

NEBRASKA





huskers.com facebook.com/nebraskabasketball @huskerhoops on twitter facebook.com/huskers 2011-12 NEBRASKA BASKETBALL

2011-12 NEBRASKA CORNHUSKERS

BASKETBALL QUICK FACTS	D C 11 - 11
Head Coach	
Record at Nebraska 89-	,
Overall Division I Record	
Career Record257-12	
Assistant Coaches David Anwar (Fitchbu	urg State, 1998)
Jeremy Cox (Mesa State	College, 1991)
Wes Flanigan	
Strength Coach	
Director of Operations	
Video Coordinator	
Assistant Athletic Trainer	
Coordinator of Basketball Operations	
Associate Media Relations Director/MBB Sh	
Devaney Center Equipment Manager	
Basketball Office Phone	
Basketball Office Fax	
Basketball Press Row Phone	
Basketball Office Mailing Address	
106 Bob Devane	
P.O. Box 880611, Lincoln, I	
TEAM INFORMATION	
2010-11 Record 19-13 (17-6	L 10 A 12 NI\
Big 12 Record (Finish)19-13 (17-6	7 0 (+ 7+h)
Big 12 Championship	
lost to Oklahoi	
Postseason	
lost at Wich	
Starters Returning/Lost	
Lettermen Returning/Lost	
Redshirts	4
Newcomers	4
Starters Returning (4): Jorge Brian Diaz, 6-11, 244, Jr., C (30 starts), 1: 38 blocks, 53.8 FG%; Toney McCray, 6-6, 215, S 8.5 ppg, 4.3 rpg, 40.7 3PT%; Brandon Richal Sr., G (27 starts), 6.4 ppg, 2.1 rpg, 57 assists, FT%; Caleb Walker, 6-4, 205, Jr., G (27 starts),	Sr., G, (22 starts), rdson, 6-0, 190, , 31 steals, 83.3
Other Lettermen Returning (5): Andre Almeida, 6-11, 310, Sr., C (2 starts); 5 55.8 FG%; 39 blocks.; Brandon Ubel, 6-10, 235, 6.1 ppg, 3.7 rpg, 51.6 FG%; Ray Gallegos, 6- start), 2.8 ppg, 1.0 rpg,; #Mike Fox, 6-4, 205 8 points (4-4 FG); Christopher Niemann, 6-1 games, 4 points; 7 rebounds	, Jr,. F (13 starts), -2, 176, Jr., G (1 , Jr., F, 7 games,
2010-11 Redshirts (4): #Kye Kurkowski, 6-10, 212, F; #Trevor Menk Bo Spencer, 6-2, 196, G; #Jordan Tyrance, 6-3	
2011-12 Newcomers (4): Corey Hilliard Jr., 6-1, 183, Fr., G; Josiah Moore David Rivers., 6-7, 174, Fr., G/F; Dylan Talley,	
Starters Lost from 2010-11 (1):	
Lance Jeter , 6-3, 222, Sr., G (32 starts), 11.7 p assists, 57 steals	pg, 4.4 rpg, 145
Other Lettermen Lost from 2010-11 (3): Drake Beranek, 6-4, 200, G; #Matt Karn, 6-3, 2 Jones, 6-4, 200, G #-Walk-on	110, G; Eshaunte
ON THE COVER	
Nebraska Coach Doc Sadler poses with 2011-1: (from left): Caleb Walker, Bo Spencer, Andre Al	

	THIS IS NEBRASKA	
	This is Nebraska Basketball	
	Magical Experience	
	Hendricks Training Complex	
	Athletic Medicine	
	Sports Nutrition	15
	Media Exposure16	6-17
	Husker Equipment18	
	Athletic Facilities	
	NBA Connection	
	Academic Success	
	Academic Experience/Life Skills28	
	University of Nebraska Campus30	
	Lincoln and Omaha – The Good Life32	
	National Powers	
	Nebraska and the Big Ten36 Expand Their Experience	
	·	50
	2011-12 SEASON OUTLOOK	40
	Nebraska Alphabetical/Numerical Rosters Team Breakdown	
	Season Preview	
	Preseason Notebook	
	Schedule	
	THE 2011-12 HUSKERS	
	Andre Almeida	48
	Jorge Brian Diaz	
	Mike Fox	
	Ray Gallegos	
	Toney McCray52	2-53
	Christopher Niemann	
	Brandon Richardson	
	Caleb Walker	
	Bo Spencer	
	Kye Kurkowski	
	Trevor Menke	
	Jordan Tyrance	
	Corey Hilliard Jr	
	Josiah Moore	
	Dylan Talley	
	Student Managers/Trainers	
	Career Game-by-Game Stats64	4-67
	Huskers.com	68
	THE COACHING STAFF	
	Head Coach Doc Sadler70)-73
	Sadler by the Numbers	
	Assistant Coach David Anwar	
	Assistant Coach Jeremy Cox	
	Assistant Coach Wes Flanigan Strength Coach Tim Wilson	
	Director of Operations Chris Croft	
	Coordinator of Basketball Operations Tony Schamber	
	Video Coordinator Jim Shaw	
	Husker Basketball Support Staff	78
	ADMINISTRATION	
	University Administration	৪Ր
	Board of Regents	
	Athletic Director Tom Osborne	
_		

Senior AdministrationSupport Staff	84-85
Big Ten Composite Schedule South Dakota/USC Rhode Island/Oregon South Dakota State/Wake Forest Creighton/Florida Gulf Coast TCU/Alcorn State Central Michigan/Wisconsin Michigan State/Ohio State Illinois/Penn State Indiana/lowa Northwestern/Minnesota Michigan/Purdue Postseason Tournament Dates Big Ten Conference Series Records vs. Big Ten Opponents Series vs. Non-Conference Opponents Nebraska vs. All Opponents Nebraska vs. All Conferences Husker All-Time Exhibition Results	
Season Review Senior Bios Statistics Results Game-by-Game Comparison Team/Individual Highs and Lows Box Scores	
Career/Single-Game Scoring Leaders. Individual Records	
NEBRASKA BASKETBALL The History of Nebraska Basketball Nebraska Lettermen Husker Award Winners/All-Americans 1,000-Point Club Nebraska Basketball – A to Z Nebraska Basketball Hall of Fame Husker Coaching Ledger Year-by-Year Summary All-Time Results	
MEDIA/GENERAL INFORMATION Athletic Directory	202 203 204-205 s206

McCray and Brandon Richardson.

THIS IS NEBRASKA BASKETBALL

Nebraska basketball is about family and winning. In his tenure on the NU sideline, Coach Doc Sadler has provided both, bringing the Cornhusker family back together and winning 89 times, which is the best five-year start for any Husker basketball coach. From former players and coaches to fans across the country and even other Nebraska coaching staffs, Sadler has engaged them all and enlisted their support as he builds the Huskers into an annual contender on the conference and national levels.

Excitement around the Nebraska basketball program is still building. Sadler's energetic and engaging personality has carried over to his hard-working and increasingly talented squad, which has earned a reputation as one of the toughest defensive units in the country. With the fans back on board and a competitive team on the court,


the Huskers know only one way to go under Sadler's direction – up.

POSTSEASON APPEARANCES

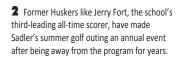
First Seven Years at Division I (Big Ten Coaches Only) No. Coach (School)..... Appearances Tom Crean (Indiana)......6 Thad Matta (Ohio State)......6 Matt Painter (Purdue) 6 Doc Sadler (Nebraska)5 Bo Ryan (Wisconsin)..... Tubby Smith (Minnesota)..... Bruce Weber (Illinois)..... John Beilein (Michigan) 4 Bill Carmody (Northwestern)......4 11. Fran McCaffery (Iowa)..... Patrick Chambers (Penn State)*.....



- 3 Numerous other former Huskers have returned to the program recently, including NBA veteran Erick Strickland and former Husker coach Danny Nee, both 2009 Nebraska and coaches to bring them back into the NU Basketball Hall of Fame inductees.
 - 4 During his time in Lincoln, Sadler has embraced all the sporting teams and coaches at Nebraska. He and wrestling coach Mark Manning and football coach Bo Pelini frequently talk and attend each others' practices and contests.
- **5** Off the court, Sadler pushes his athletes to succeed in the classroom. In Sadler's first four years at NU, 13 Huskers have received academic honors and 11 have earned their degrees. Three more Huskers are scheduled to receive diplomas within the next year.
- **6** Over the past five years, Sadler has pushed the Huskers to the postseason, making three appearances in the last four years. Nebraska has averaged 18 wins per year under Sadler and defeated eight ranked teams.



*-Division I coach for two seasons



family.





WINNINGEST COACHES AT NU (first five years only) DOC SADLER B9 DANNY NEE 87





MOE IBA

"Doc Sadler is one of the great guys in this business... He has worked his butt off here trying to build this program."

- RICK BARNES

University of Texas Head Coach following NU's win over No. 3 Texas in 2011

"Watching Doc Sadler's team practice and play is a joy because I honestly don't think there are five teams in all of college basketball that play harder or get more out of their ability than Sadler's club. Every single drill was carried out at full speed because the players' energy level was equaled by their head coach and then some. And every piece of instruction to the players was met with total attention."

- FRAN FRASCHILLA

ESPN Color Analyst

"He's making Nebraska Basketball a family. We all feel welcome to go back there anytime. His door is always open to former players and we can come back and go to games. He just wants us to come back and be a part of the program again. That makes us want to get out there and recruit for him and help him however we can."

- JAKE MUHLEISEN

Former Husker team captain

WHAT THEY'RE SAYING ABOUT COACH DOC SADLER AND NEBRASKA

"While we fixate on title contending teams and are valuing wins and losses, elevating and writing off teams, and deifying and dismissing players (all of which is fair game and fine), we can sometimes overlook just how important these games are to the players and coaches. Case in point is Nebraska's Doc Sadler. After a hard-fought win over Texas, Sadler broke down in tears talking about how much the win meant to his team.

The Cornhuskers are a hard-working bunch, laying the foundation for a program to compete with Big 12 powers. They go to work every day, and plow and sweat to get better and compete with the best teams. And nobody works any harder to win. Nebraska lays it on the line every game, and they are striving to make every game, and every possession, important.

And Nebraska is not alone. We can argue about which teams are "NCAA tournament worthy", but we also have to respect the effort put in to win, and how much it hurts to lose. These players and coaches are laying their hearts on the line every time they step onto the court."

- JAY BILAS

ESPN College Basketball Analyst following Nebraska's 58-55 win over No. 16 Texas in 2009

"I've seen Doc's teams play for many years. This guy can recruit, he can coach, he stresses academics and he has a great way with people. People gravitate toward him."

- GAR FORMAN

Chicago Bulls, General Manager

"I've had a lot of coaches over my NBA career, some well-respected in the NBA. After watching Doc go through a couple practices over the last few years, I saw that this guy can coach. He can coach and he's very, very good at coaching defense. Defense is what wins basketball games. That shows a lot about Doc Sadler and his ability to coach and get through to players."

- ERIC PIATKOWSKI

13-year NBA veteran and Nebraska Basketball Hall of Famer

"Doc is a very positive person and a person who has done a great job of coaching. His teams play hard and give good effort, and I have great confidence in him."

- TOM OSBORNE

Nebraska Athletic Director

"I think those two things together - a state-of-the-art practice facility and a state-of-the-art arena - will change everything for Nebraska basketball.

Of course, we all know that you can have the nicest facility in the world and not have a quality team. That's where Doc comes in. He's one of the best coaches I've seen in a long time."

- DAVE HOPPEN

Six-year NBA veteran and Nebraska Basketball Hall of Famer







"I think it's one of the toughest places to play in this league. The people of Nebraska understand sports, they understand momentum and they know what a big part they can play in tough situations. They are always there when those times get tough."

COACH DOC SADLER on playing at the Devaney Center




HENDRICKS TRAINING COMPLEX



The new home for the Nebraska basketball program, the Hendricks Training Complex was officially opened on Oct. 13, 2011. The 80,000-square foot facility located adjacent to the Bob Devaney Sports Center includes practice facilities with a court and a half, expanded team locker rooms and player lounges as well as areas for strength and conditioning, nutrition and athletic medicine. The two-level facility is named for Tom and Mary Hendricks of Pipe Creek, Texas, and their children, Jennifer and Brandon, for their lead gift in the project.









- **1** Members of the Hendricks and Whitehead families join Husker coaches and administrators in the ribbon-cutting ceremony of the Hendricks Training Complex on Oct. 13, 2011.
- **2** The Hendricks Training Complex is an 80,000-square foot training facility located adjacent to the Bob Devaney Sports Center.
- **3** Nebraska Coach Doc Sadler speaks at the ribbon-cutting ceremony for the opening of the Hendricks Training Complex. The facility is the training home for the Husker men's and women's basketball and wrestling programs.
- **4** One of the highlights of the Hendricks Training Complex is the details inside the building. The facility features two video walls as well as a granite basketball in the main lobby which that imported from China and weighs 5,500 pounds.
- **5** The grand lobby of the Hendricks Training Complex feature a two-story abstract net sculpture made of acrylic, metal and an interactive material called sensitile.
- **6** The men's basketball office features an expansive lobby area as well as individual offices for each coach and support staff. The area also has a balcony that overlooks the Bus Whitehead Practice Court that can hold up to a dozen visitors for observing practice.
- **7** The men's basketball conference room features an advanced video system with high-definition projector and screens, views overlooking the Bus Whitehead Practice Court and a custom-made conference table that a replica of the court.

BUS WHITEHEAD COURT





Named for one of the legendary players in program history, the Bus Whitehead Court features a court and a half for the team to practice, an auxiliary training room as well as a 103-inch plasma screen for teaching during drills. The court is named for Bus Whitehead, a two-time all-conference performer who led the Huskers to consecutive titles in 1949 and 1950 and is a member of the Nebraska Basketball Hall of Fame.






Located next to the Bus Whitehead Court, the Nebraska men's basketball team room features 24 theater-style seats with built-in tables, a high-definition video system with a 120-inch video screen and treated walls to enhance the extensive built-in sound system.

NEAL & JAMIE HAWKS PLAYERS LOUNGE



The Neal and Jamie Hawks Players Lounge is the perfect place to relax after a practice. The area features over 400 inches of high-definition TVs, leather couches that can seat more than a dozen players and a custom-created pool table, as well as a kitchen area to store or prepare food. The team area also includes a locker room with built in iPads for each player, a hydro area that features cold and hot tanks and showers with the ability to play music through built-in speakers.











- 1 The Neal and Jamie Hawks Players Lounge features a custom leather couch as well as over 400 inches of televisions, as the room features a pair of 103-inch and three 65-inch screens, all with access to cable, DirecTV and the film system built into the facility.
- **2** The custom pool table inside the lounge features a custom felt court graphic, while the sound system in the room features 25 speakers through the team area.
- **3-4** The Players' Corridor heading to the Neal and Jamie Hawks Team Lounge connects the past with the present with a wall honoring past letterwinners as well as an interactive lighting system that features 3-D basketballs that capture motion down the hallway.
- **5** The men's locker room is highlighted by 20 custom wood lockers that feature iPads in each locker as well as custom back-lit displays and personalized lock boxes for safety. The room also features a Terazzo flooring display in the center of the room.
- **6** The hydro area has extra-large hot and cold tanks while the hot tank can be changed into a custom cold tank. The area also features tiled walls and a pair of 65-inch televisions and custom surround sound.
- **7** The Neal and Jamie Hawks Players Lounge also has a built-in kitchen area as well as an 8x13-foot video wall that can be programmed to watch one game or as many as nine games at once.

HUSKER POWER

The model strength and conditioning program in the nation, Husker Power plays a major role in the continuing success of Nebraska athletics. Nebraska's strength program was the first in the nation, and with 12 staff members is one of the most comprehensive strength and conditioning organizations in the country.

The Hendricks Training Complex features a new 5,000-square foot weightroom that is used by the men's basketball team on a daily basis. Along with the athletic training room and locker room, it is just steps away from the practice court.















THREE REASONS FOR SUCCESS

PROGRAM - The Husker Power Strength and Conditioning Program is geared for maximum improvement of performance on the basketball court. Each athlete receives his own individual computerized program each year.

SUPERVISION - The Husker Power staff has eight full-time strength and conditioning specialists and four interns. Basketball strength coach Tim Wilson is devoted to working directly with the basketball program to help Husker athletes prepare for a successful career on the court. Prior to working at Nebraska, he worked with the Milwaukee Bucks for 11 years and at the University of Oregon.

FACILITIES - The Charles and Romona Myers Performance Center in the Osborne Athletic Complex is the finest all-around athletic facility in the nation, providing athletes with all the tools necessary to achieve at the highest level. Nebraska basketball players now have the Hendricks Training Complex, which opened in October of 2011. The facility has a 5,000-square foot weight room featuring five transformer machines and a strength wall.



Tim WilsonBasketball Strength Coach



"When you start talking about the training table, life skills, travel, equipment, all of that, we have everything you need to be successful."

- DOC SADLER

in September 2009 interview with ESPN.com Writer Dana O'Neill

ATHLETIC MEDICINE

Providing expert care to nearly 600 Husker student-athletes, Nebraska features one of the most well-trained and highly skilled athletic medicine staffs in the country.

Under the guidance of Director of Athletic Medicine Dr. Lonnie Albers, Head Athletic Trainer, Physical Therapist Jerry Weber and Men's Basketball Athletic Trainer R.J. Pietig, the 2011-12 Nebraska athletic medicine staff consists of five doctors, two therapist/athletic trainers, eight athletic trainers and six graduate assistant athletic trainers.

Nebraska's team of orthopaedists is led by Chief of Staff Dr. Pat Clare, a nationally respected orthopaedic surgeon with more than 30 years of service to Husker athletics.



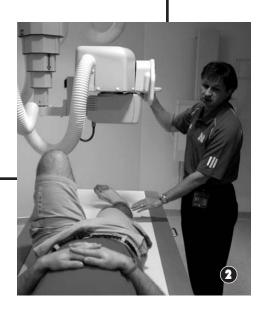
R.J. Pietig
Assistant Athletic Trainer/
Men's Basketball

- **1-3** Husker student-athletes have the benefit of using state-of-the-art equipment for rehabilitation and injury prevention at both the Bob Devaney Sports Center and the Osborne Complex. The training room at the Devaney Center was renovated in 2011, tripling its previous size.
- **4-5** Nebraska basketball players are cared for on a daily basis by Assistant Athletic Trainer R.J. Pietig, who works to keep athletes physically prepared for practice and games, and provides expert care in rehabilitation services.
- **6** Assistant Athletic Trainer R.J. Pietig provides individual care for basketball players, helping them safely reach peak performance.
- **7** In addition to the athletic medicine center at the Devaney Center, student-athletes have access to the finest equipment and rehab area in the country at the Osborne Complex on campus.
- **8** A leader in preventive care, Nebraska also has cold plunge tanks in the newly-expanded Devaney Center athletic medicine center.

















SPORTS NUTRITION

Making solid nutritional choices helps an athlete become stronger and improves game-day performance. NU Sports Nutritionists Josh Hingst and Lindsey Remmers work with all 23 of Nebraska's sports by educating athletes on topics such as gaining weight, losing body fat, staying hydrated, increasing energy and supplement use.



- 1 The Lewis Training Table was remodeled in the fall of 2010 and is a great location for athletes to utilize the training they receive from the sports nutrition staff.
- 2 At the Nutritional Oasis at the Hendricks Training Complex basketball players can grab a drink or light snack to help recharge between classes and workouts.
- 3 The sports nutrition staff keeps the area at the Landing stocked with quality nutritional products for athletes.
- 4 Student-athletes are given expert direction in how to make smart dietary choices to stay in peak shape during the season.







MEDIA EXPOSURE

Media attention is at an all-time high in college basketball and the Huskers have been the beneficiary of a great wave of positive media since Coach Doc Sadler joined the program. The media-savvy Sadler has also endeared himself to the Nebraska public, as he is one of the most engaging speakers in the state.




Follow Coach Sadler and the Husker Basketball Program on Twitter and Facebook at:

Change Will Do Ya Good?

Twitter.com/Coach_Sadler Twitter.com/HuskerHoops Facebook.com/Huskers






HUSKER EQUIPMENT

Nebraska student-athletes are fitted with the finest adidas equipment and clothing as part of the apparel manufacturer's lucrative sponsorship deal with the Nebraska Athletic Department. From head to toe, Husker athletes receive the newest gear to not only look sharp, but to also have the latest technology at their disposal.


Devaney Center Equipment Manager Pat Norris works closely with an on-campus adidas representative to make sure Husker basketball players have everything they need to represent the University in a proper manner. From warmups to workout gear and shoes to winter coats, Norris orders the best fitting, most appropriate gear for the Huskers every season, so they can look their best on and off the court.














THE NATION'S FINEST FACILITIES



ebraska's top facilities are not limited to the men's basketball program. Nearly every Husker sport enjoys a venue that ranks among the nation's best. Nebraska is dedicated to providing its athletes top-notch game-day and practice atmospheres in every sport.

Between 2009 and 2014, Nebraska is spending over \$127 million in new facilities, including the Student Life Center, the Hendricks Training Complex, an expansion of Memorial Stadium and a renovation of the Bob Devaney Sports Center as well as an indoor facility for baseball and softball.







Top: The Osborne Athletic Complex provides Nebraska student-athletes with the nation's best training facilities.

Middle: Nebraska's teams compete in some of the nation's finest facilities in front of large crowds, including the NU Coliseum (left), home of the three-time national champion volleyball team; the Bob Devaney Sports Center (middle), home of NU men's and women's basketball; and Hawks Field (right), home of the perennial power Husker baseball team.

Left: Memorial Stadium has been packed for more than 300 consecutive home games - a continuing NCAA record. Approximately 85,000 fill Memorial Stadium each game, with an electric game-day atmosphere that includes giant HuskerVision replay boards and ribbon boards spanning the east and west balconies.

NBA CONNECTION

Nebraska players have enjoyed significant professional success following their careers as Huskers. Nebraska has had 26 players drafted by teams in the National Basketball Association, including three first-round picks during the 1990s.

Mikki Moore has made a name for himself, spending 12 years in the NBA after being an undrafted free agent out of Nebraska. Moore, who led the NBA in shooting percentage in 2006-07, has played in 557 career games and helped his teams to playoff appearances in two of the past four seasons.

With former NBA veterans Eric Piatkowski, Tyronn Lue and Erick Strickland playing in the league in the last few years, Nebraska has been well represented at the highest level of basketball.



HUSKER COACHES AND THE NBA

During his career, Coach Doc Sadler has recruited or coached 19 players who have gone on to play in the NBA. Sadler personally recruited eight of those players. The Nebraska staff has combined to coach 21 players who went on to play in the league.

THE SADLER NBA CONNECTION

Players Recruited By Sadler
Michael Batiste
Tony Battie
Cory Carr
Mark Davis
Darvin Ham
Eddie House
Maurice Jeffers
Jason Sasser



Greg Anderson Mario Bennett Randy Brown Isaac Burton Byron Irvin Joe Kleine Andrew Lang Ron Riley Alvin Robertson

Darrell Walker

Rickie Winslow

Players Coached By Sadler



- 1 Tyronn Lue played for seven teams during his 11-year NBA career. During that time, he won two World Championship rings with Kobe Bryant, Shaquille O'Neill and the L.A. Lakers and played beside one of the greatest players in NBA history, Michael Jordan, with the Washington Wizards. Lue is the only league player from the Big 12 era to win multiple NBA titles. In 2008-09, Lue was traded to Orlando before the Magic's run to the NBA championship series. He is currently in his third year on the Boston Celtics coaching staff.
- 2 During his 12 years in the league, Mikki Moore has played with nine teams. Moore was the first non-drafted player to lead the league in field-goal percentage, as he hit 60.9 percent from the floor for New Jersey in 2006-07.
- **3** Eric Piatkowski played 13 seasons in the NBA and set the L.A. Clippers' club record for 3-pointers made. After retiring following the 2007-08 campaign. He served as a color analyst for Nebraska television games on Fox Sports Midwest the last two seasons.
- 4 Erick Strickland played nine years in the NBA after entering the league as an undrafted free agent.
- **5** Rich King was a 1991 first-round draft pick after helping NU to a school-record 26 wins and an NCAA Tournament appearance as a senior.
- 6 Nebraska's all-time leading scorer, Dave Hoppen was the second pick of the 1988 expansion draft by the Charlotte Hornets.
- **7** Husker great Stu Lantz played eight years in the NBA, twice averaging more than 18 points per game for a season.
- **8** Fans at the Devaney Center can check out an exhibit with the memorabilia for all former Huskers who played in the NBA.



Through the years, Nebraska has had 26 players drafted by teams in the National Basketball Association.

In the 1990s, Nebraska had three first-round selections in the NBA Draft. Rich King was the 14th selection in 1991, Eric Piatkowski was picked 15th overall in 1994 and Tyronn Lue, who entered the draft following his junior season, was selected 23rd overall in 1998.



HUSKERS IN THE NBA DRAFT

Leroy Chalk, Boston Celtics (13th)

Portland Trail Blazers (16th)

Brendy Lee, Atlanta Hawks (10th)

Jerry Fort, Boston Celtics (3rd)

Chuck Jura, Chicago Bulls (3rd)

Mike Peterson,

The first NBA draft of collegiate players was held following the 1947-48 season, but the league did not begin to keep records of team-by-team draft lists until 1952. Here is a list of the 26 Cornhusker players drafted by the NBA since 1949:

1949	Claude Retherford,	1979	Carl McPipe,
	St. Louis Bombers		Philadelphia 76ers (5th)
1950	Bus Whitehead,	1981	Andre Smith,
	Chicago Stag (7th)		Cleveland Cavaliers (7th)
1951	Bob Pierce,	1982	Jack Moore, K.C. Kings (9th)
	Indianapolis Olympians (5th)	1985	Curtis Moore,
1952	Jim Buchanan, Boston Celtics (6th)		K.COmaha Kings (6th)
1954	Bill Johnson, Boston Celtics (11th)	1986	Dave Hoppen, Atlanta Hawks (3rd)
1960	Herschell Turner,	1991	Rich King,
	Syracuse Nationals (6th)		Seattle SuperSonics
1966	Grant Simmons,		(1st/14th pick)
	Washington Bullets (12th)	1994	Eric Piatkowski,
1967	Willie Campbell,		Indiana Pacers (1st/15th pick)
	Seattle SuperSonics (15th)	1998	Tyronn Lue,
1968	Stuart Lantz, Houston Rockets (3rd)		Denver Nuggets (1st/23rd pick)
	Tom Baack, Detroit Pistons (10th)	1999	Venson Hamilton,
1970	Jim Brooks, Houston Rockets (12th)		Houston Rockets
1971	Marvin Stewart,		(2nd/50th pick)
	Philadelphia 76ers (2nd)		

Note: Nate Branch was drafted by the American Basketball Association's Oakland franchise in 1967; Stuart Lantz was drafted by Oakland in 1968; Marvin Stewart was drafted by the New York Nets in 1971; and Chuck Jura was selected by the Utah Stars in 1972.







1972

1974

1976







HUSKER CENTURY



Three numbers for Nebraska men's basketball and two on the women's side have been retired. Eric Piaktowski was the most recent honoree to have his number retired in 2006.

Entering the 116th year of Husker basketball, the Nebraska program has collected nearly 1,400 wins and 23 all-time postseason appearances.

The Huskers are looking to build on two of the strongest decades in school history. Nebraska has averaged more than 18 wins per season over the past quarter century, while making 15 postseason tournaments during that span. Thirteen of the school's 25 1,000-point scorers have also played for the Huskers since 1990.



1911-12 Nebraska Cornhuskers



Milton "Bus" Whitehead





Eric Piatkowski

HUSKER PROGRAM QUICK FACTS

- The Cornhuskers own 1,387 all-time victories, including 12 20-win seasons. Nebraska's last 20-win season came in 2007-08, as Coach Doc Sadler led NU to a 20-13 record and the second round of the National Invitation Tournament.
- Nebraska has made 23 appearances in the postseason, including six NCAA berths and 17 trips to the NIT. All but two of the postseason appearances have come since 1980.
- Overall, 25 Huskers have topped the 1,000-point mark in program history, most recently Ryan Anderson in 2010. Herschell Turner was the first to accomplish the feat in 1960.
- Dave Hoppen owns the school record with 2,167 points between 1983 and 1986. He is the only 2,000-point scorer in school history.

Danny Nee, Nebraska's all-time winningest coach

1897-1906

Nebraska posted a 59-26 (.694) record in its first decade of basketball, including three perfect seasons. In those 10 years, the Huskers were coached by Frank Lehmer, T.P. Hewitt, E. Berry, Fred Morrell, Walter Hiltner and R.G. Clapp.

1907-16

The last five teams of the Huskers' second decade all posted winning records. The 1911-12 team won the school's first Missouri Valley Conference title and then repeated as champs in 1912-13 and 1913-14

1917-1926

Nebraska fashioned its first-ever 20-win season in 1919-20, finishing 22-2 and setting a school record for wins that stood until 1990-91. During the decade, Nebraska was 111-71 (.610) and had six winning campaigns.

1927-1936

NU opened the decade in the Nebraska Coliseum, but finished under .500 at home in 1925-26. In 1928-29, Nebraska joined Missouri, Kansas, Kansas State, Iowa State and Oklahoma to form the Big Six Conference.

1937-1946

Nebraska's record of 65-120 (.351) in the decade was its worst ever. Twice, in 1943-44 and 1944-45, the Huskers mustered only two wins. Sid Held and Don Fitz earned first-team All-Big Six honors in 1940-41.

1947-1956

The Huskers were 102-141 (.420) in the decade. However, the 1948-49 team tied for first in the Big Seven Conference and beat Oklahoma to advance to the NCAA District Tournament. Claude Retherford was a first-team All-Big Seven pick that season and led the team in scoring. In 1949-50, Bus Whitehead earned first-team all-conference honors as Nebraska tied Kansas and Kansas State for the Big Seven championship.

1957-66

The Huskers' 20-5 record in 1965-66 was their first 20-win season since 1919-20. Stuart Lantz, who finished second to KU's Jo Jo White in the Sophomore-of-the-Year balloting, would go on to become a third-round NBA draft pick. For the decade, NU was 102-142 (.418).

1967-1976

Nebraska finished above .500 for the decade with a 147-111 (.570) record. Marvin Stewart was first player to average 20 points in a season in 1970-71. The Huskers opened Bob Devaney Sports Center in 1976-77 season. Jerry Fort earned three straight first-team all-conference awards from 1974 to 1976.

1977-1986

The Cornhuskers posted a 175-119 (.595) record in the decade, including a 15-14 ledger in 1976-77, the first season at the Bob Devaney Sports Center. In 1977-78, the Huskers earned their second postseason tournament bid and first since 1966-67, advancing to the second round of the NIT. NU posted 20 wins twice during the decade (1977-78, 1982-83).

1987-1996

The Huskers enjoyed their most successful decade, winning 20-or-more games five times. Nebraska advanced to the NCAA Tournament four times, won its first-ever Phillips 66 Big Eight Tournament trophy in 1994 and captured the NIT Championship in 1996. For the decade NU was 185-131 (.585).

1997-2006

Nebraska continued its success while starting its second century of play. The Huskers added a pair of 20-win seasons as NU was also one of just 15 schools to appear in nine consecutive postseason tournaments from 1991 to 1999.

2007-PRESENT

Nebraska posted back-to-back winning seasons to open the frame, including adding the program's 12th 20-win campaign. Under Doc Sadler, Nebraska has made postseason appearances in three of the last four seasons. Aleks Maric was an all-conference selection in 2007-08 and the first Husker ever with 1,600 points and 1,000 rebounds.




Sixth-year coach Doc Sadler has helped Nebraska reach the postseason NIT three times in the last four years



"I'm really psyched about the direction the program is going. I follow the Huskers as much as I can, but being in Connecticut, everyone is crazy about UConn. I saw that program turn around back when (UConn coach) Jim Calhoun took over in 1986. They had a rough first couple of years, but they got better and better, making it to the NIT, then the NCAA Tournament and before we knew it, they were winning national championships. It takes effort from coaches, players, alumni and fans. There's a certain kind of formula that worked there, and it's what I'm starting to see here with Doc."

- JERRY FORT


No. 3 on Nebraska's all-time scoring chart



Nebraska's winningest team in program history, the 1990-91 Cornhusker squad won 26 games and had a pair of eventual first-round NBA selections.



Dave Hoppen is Nebraska's all-time leading scorer and helped the Huskers to four straight postseason appearances.



Nebraska won the 1994 Big Eight Tournament title on its way to a fourth consecutive NCAA Tournament bid.

ACADEMIC SUCCESS

The success of Nebraska student-athletes reaches far beyond athletic competition. More Husker student-athletes have been selected to CoSIDA Academic All-America teams (291) than any other school in the nation, and Nebraska has produced more NCAA Top Eight Award winners (16) than any other school. As it enters its first season of Big Ten Conference competition in 2011-12, Nebraska continues to set the standard for the approximately 1,400 NCAA member institutions.

ACADEMIC TRADITION GROWS IN 2010-11

Husker student-athletes produced another stellar year at the University of Nebraska, continuing NU's tradition of academic success. Nebraska increased its nation-leading total of CoSIDA Academic All-Americans across all sports to 291 with a Big 12 and Big Ten Conference-leading 14 honorees in 2010-11. Nebraska also set Big 12 records with 192 academic all-conference selections and 688 picks to the Big 12 Commissioner's Honor Roll during the year.

ACADEMIC ALL-AMERICANS

ALL SPORTS AS OF 2011		
N	291	
₩	221	
MITENGINE	176	
	172	

Track and field All-Americans Nicholas Gordon and Natalie Willer led an impressive season for Coach Gary Pepin's program. Gordon, a two-time CoSIDA Academic All-American and the 2009 NCAA indoor long jump champion, claimed Nebraska's Male Student-Athlete-of-the-Year award. A two-time Big 12 long jump champion and a five-time All-American, the senior from Kingston, Jamaica, was a three-time first-team academic all-conference selection as a political science major. Willer, a three-time All-American and four-time Big 12 pole vault champion, added Female Student-


Athlete-of-the-Year honors. Willer also joined Gordon as a two-time CoSIDA Academic All-American in 2011. The biological sciences major from Elkhorn, Neb., was one of three Huskers across all sports to earn prestigious \$7,500 NCAA Postgraduate Scholarships, joining softball's Julie Brechtel and rifle's Ryann McGough. Willer also received a \$7,500 Dr. Prentice Gautt Big 12 Postgraduate Scholarship.


Gordon, Willer and fellow two-time track and field Academic All-American Bjorn Barrefors headlined an impressive class of 14 Husker Academic All-Americans in 2010-11. Barrefors, who earned first-team honors, joined Gordon, Adam Dailey, Tyler Hitchler and Nate Polacek on the men's track and field/cross country Academic All-America team. The Husker men's track and field program led all sports nationally in CoSIDA Academic All-Americans in 2010-11, while tying the NU record for most Academic All-Americans in one season by a Husker program (1997 football). The women's track and field team added Willer (first team) and Ashley Miller (second team) as CoSIDA Academic All-Americans.

Safety Austin Cassidy earned first-team CoSIDA Academic All-America honors to become the 99th Husker football Academic All-American. Softball players Ashley Hagemann and Nikki Haget, who were also high school teammates, added CoSIDA Academic All-America honors of their own, along with wrestler Tucker Lane, soccer player Morgan Marlborough, rifle team member Ryann McGough and baseball player Casey Hauptman. The pitcher from Omaha who was a 26th round pick of the New York Mets in the 2011 MLB Draft became the 10th Husker baseball player since 2001 to earn CoSIDA Academic All-America honors. He also earned a \$7,500 Dr. Prentice Gautt Big 12 Postgraduate Scholarship.

Top left: Nebraska Student-Athletes of the Year Nicholas Gordon and Natalie Willer earned multiple All-America awards in the classroom and in competition for the Husker track and field program

Bottom left: Drake Beranek earned his degree in May of 2011. Beranek helped the Huskers earn a berth in the NIT in 2010-11.





Top: Ryan Anderson received his degree in August of 2010 and spent the 2010-11 season playing in Europe. Under Doc Sadler, 11 of 14 Husker seniors have received their degrees in the last five years.

Bottom: Graduation ceremonies at the Bob Devaney Sports Center in May of 2011. A total of 113 Husker student-athletes earned their degrees during the 2010-11 academic year.

NEBRASKA'S 2010-11 ACADEMIC HIGHLIGHTS

- 291 All-Time CoSIDA Academic All-Americans across all sports (leads nation)
- 99 Football Academic All-Americans (leads all sports, all time)
- 36 Volleyball Academic All-Americans (leads all women's sports, all time)
- 29 Softball Academic All-Americans (No. 2 among all women's sports, all time)
- 14 CoSIDA Academic All-Americans (3 first-team, 6 second-team, 5 third-team)
- First-Team: Austin Cassidy (Football), Bjorn Barrefors (Men's Track & Field), Natalie Willer (Women's Track & Field)
- Second-Team: Nicholas Gordon (Men's Track & Field), Ashley Hagemann (Softball), Casey Hauptman (Baseball), Tucker Lane (Wrestling), Ashley Miller (Women's Track & Field), Nate Polacek (Men's Track & Field)
- Third-Team: Adam Dailey (Men's Track & Field), Nikki Haget (Softball), Tyler Hitchler (Men's Track & Field), Morgan Marlborough (Soccer), Ryann McGough (Rifle)
- Three NCAA Postgraduate Scholarship Winners (\$7,500)
 Julie Brechtel (Softball), Ryann McGough (Rifle), Natalie Willer (Track & Field)
- Dr. Prentice Gautt Big 12 Postgraduate Scholarship Winners (\$7,500) - Casey Hauptman (Baseball), Natalie Willer (Women's Track & Field)
- Big 12-Record 192 Academic All-Big 12 Selections Across All Sports (3.0 GPA)
- Big 12-Best 148 First-Team Academic All-Big 12 Picks Across All Sports (3.2 GPA)
- Big 12-Best 688 Student-Athletes Honored on Big 12 Commissioner's Fall and Spring Honor Rolls (3.0 GPA or above)
- Big 12-Record 93 Student-Athletes Earned Perfect 4.0 GPAs in either the Fall or Spring Semester
- 113 Student-Athletes Earned Degrees from August 2010 through May 2011 (August 2010--21; December 2010--26; May 2011--66)
- Male Student-Athlete of the Year Nicholas Gordon, Men's Track & Field (Political Science)
- Female Student-Athlete of the Year Natalie Willer, Women's Track & Field (Biological Sciences)
- Men's Herman Award Winner Men's Golf (3.42 GPA in 2010)
- Women's Herman Award Winner Women's Tennis (3.54 GPA in 2010)
- Life Skills Team Award Winners Football, Softball

ACADEMIC EXPERIENCE



NEBRASKA'S ATHLETIC/ACADEMIC COUNSELING - A NATIONAL LEADER

From the day student-athletes decide the University of Nebraska is the right place to be, the athletic academic counseling unit provides personal and academic support to ensure that student-athletes will get the most out of their years as Huskers.

Featuring one of the most innovative and comprehensive academic support systems in the country, Nebraska is dedicated to helping its student-athletes become outstanding leaders in their chosen fields. The academic support team is comprised of 13 full-time staff members and a tutorial staff of approximately 70 tutors addressing all subject areas.

ACADEMIC COUNSELING

Eight academic counselors and three assistant academic counselors are in place to monitor daily academic progress, receive consistent course feedback, assist with the advising/registration process and monitor continuing eligibility and progress toward graduation. Essentially, academic counselors assist student-athletes in navigating the University of Nebraska system.

Tutorial Support

A tremendous resource for all academic abilities, unlimited tutorial support is available from day one up to college graduation. Subject and mentor tutors help provide academic support and study strategies to be successful. Supplemental Instruction, a sub-component of the tutorial program, provides targeted group review sessions to help ease the transition to college academics while improving study strategies and building academic self-esteem.

Study Hal

There are two facets to the study hall program at Nebraska. Student-athletes either attend a structured study hall, typically two hours in length held four days a week, or have flex time where they study a specific number of hours each week as determined by their academic counselor and/or coach. Weekly study hall reports are provided to the coaching staff.

Mentoring

Many student-athletes meet with a mentor on a weekly basis to assist in making a smooth transition from high school to college. Mentors collect syllabi, gather and report academic progress information and teach academic success strategies.

Educational Assessments

Assessments are administered upon the request of the student-athlete, academic counselor, or coach to determine student strengths and areas for improvement. Results allow academic counselors to develop a personalized academic support program and to determine if more in-depth testing is warranted. When additional assessments are necessary, referrals are made to a consulting psychologist who conducts the assessments. If it is determined that a student-athlete has a learning disability, appropriate accommodations are made through the Office of Services for Students with Disabilities.

Multi-Cultural Programs

Designed to enhance cultural awareness, staff members concentrate efforts on issues of transition, adjustment and retention for students of color, international students and women. These support programs include Ladies First, International Night and Your Degree First. Your Degree First is a program designed to assist, motivate and promote minority student-athletes in pursuing the degree of their choice.

Student-Athlete Orientation

The academic staff coordinates New Student-Athlete Orientation to help newcomers adjust to the multiple demands of being a college student-athlete. Presentations are made by academic counselors, compliance officials, NU faculty and administrators, business/community professionals and student-athletes.

Personal Counseling

Student-athletes will find a supportive and caring environment at Nebraska. Transitional issues, stress management, time management, academic focus and problem resolution are all addressed in a proactive manner throughout the year. If necessary, counseling referrals are also made to designated practitioners.

Computer Resources

Student-athletes enjoy a new state-of-the art computer lab and technology center with nearly 60 computers and professional supervision. Laptops are also available during team travel. Student-athletes have the benefit of ongoing education and assistance from a full-time computer technician.





LIFE SKILLS

To provide proactive education, resources and support throughout college and beyond, best preparing Husker student-athletes for life after sports. Services will foster transition, retention, responsible decision-making, leadership, volunteerism and career development.

Nebraska has long been considered a pioneer in life skills support and programming. In 1998, Nebraska was one of five Division I schools nationally to win the prestigious Program of Excellence Award recognizing a strong commitment to total person development. In 2005, Keith Zimmer, Associate A.D. for Life Skills, was the recipient of the Dr. Gene Hooks Award recognizing him as the top life skills administrator in the country.

LIFE SKILLS COMPONENTS

Proactive Education

Husker Life Seminar – All incoming student-athletes complete a 16-week fall semester seminar addressing a variety of life skills topics ranging from leadership to money to relationships and study skills. Team Workshops – Campus and community experts facilitate team-specific life skills education workshops. Student-Athlete Assemblies – Meetings featuring remarks from Athletic Director Tom Osborne and nationally recognized life skills trainers.

Personalized Support/Individual Sessions

Resume Development – Each student-athlete works individually with a life skills staff member to create a personalized resume with periodic follow-up meetings to make updates through graduation. Game Plan Creation – Life skills counselors will create a "Game Plan for Life" outlining specific goals and objectives to be completed to enhance marketability prior to college graduation. Sports Psychology/Performance Enhancement – Sports psychology resources are available to assist with performance enhancement.

Community Outreach

Nebraska student-athletes combine to impact over 100,000

people statewide on an annual basis. *Team Service Requirement* – Each team participates in a minimum of two service projects per year. *School Outreach* – Individuals participate in numerous school outreach campaigns in both classroom and assembly settings. *Hospital Visits* – Huskers are frequent hospital visitors providing cheer and encouragement to a variety of patients. *Mondays Matter* – Monday evening outreach to various local community agencies placing athletics in the proper perspective. *Miscellaneous Outreach* – Outreach requests are received daily from the entire state requesting involvement from Husker student-athletes. *Mentoring Programs* – Typically requires one hour of service per week serving as a youth mentor.

Leadership/Citizenship

Life Skills promotes leadership development and provides recognition opportunities for extraordinary citizenship. Student-Athlete Advisory Committee – Elected team representatives from each of the 23 sports serve as the "voice" of the entire student-athlete population discussing student-athlete welfare, legislation and service events. Your Degree First - Leadership group providing programming and specialized support to student-athletes of color, women and international studentathletes. HERO Leadership Award – Individual recognition to Huskers who have consistently gone above and beyond serving as exemplary role models. Brook Berringer Citizenship Team – Annual "Good Works" team honoring football players for dedicated service in memory of late Husker Brook Berringer. Life Skills Award of Excellence - Presented to the single men's and women's team who scores the highest point total in the year long life skills team competition.

Career Commitment

In addition to the creation of a personalized resume and game plan, the following career resources are available to every Husker. Student-Athlete Career Fair — Attended by approximately 25 companies. Networking/Nexpo Night — Former Huskers and every UNL college educate student-athletes about major and career options. Assessments — On-line assessments to help individuals discover talents and match with a major and career. Practical Experience — Programs in place to facilitate shadowing and internship placements. Job Preparation — Expert advice on cover letter writing, interviewing skills and evaluating the job offer.

Postgraduate Assistance

Commitment to helping student-athletes pursue postgraduate plans and scholarships. *Career Nights* – Learn from the experts to gain valuable insight on timelines, application procedures, entrance requirements, personal essays and more. *Scholarships* – Seniors in their final season of athletic eligibility can apply for numerous postgraduate awards.








- **1** Every athlete who letters in a varsity sport and graduates from Nebraska is recognized in the Hall of Distinction.
- 2 Dylan Talley works with one of the tutors in the Student Life Complex. Senior Associate A.D. Dennis Leblanc and his staff keep track of the Huskers' classroom performance.
- **3** Jorge Brian Diaz and the Huskers participate in the JDRF Walk for a Cure in September.
- 4 Husker athletes, such as Cory Hilliard Jr., routinely participate in Life Skills events outside the classroom and campus, giving the athletes a chance to view the world from a different perspective.
- **5** Nebraska student-athletes, such as Brandon Richardson, continually prepare for life after basketball at functions like the business and career fairs presented by the Life Skills Department.
- 6 Andre Almeida signs an autograph at the JDRF Walk for a Cure.



LEADING THE WAY





"The Big Ten is a historically prestigious and stable academic community of scholars and students. The Big Ten, known for its athletic prowess, is highly regarded for its academic and research enterprises. There is nothing but upside for UNL to join the Big Ten."

HARVEY PERLMAN

University of Nebraska Chancellor at the June 11, 2010, press conference announcing UNL's move to the Big Ten Conference

Opposite page: The Bell Tower on campus is a focal point for students and alumni, often serving as a central meeting location on game days.

Top right: The Nebraska Student Union is the meeting place on campus where students can spend a little down time between classes. It has areas to use for studying as well as a food court.

Middle right: Named for UNL alumni Irene and Winslow Van Brunt, the Van Brunt Visitors Center is located at the gateway to the city campus. The UNL Van Brunt Visitors Center offers resources and information for visitors to the UNL campus, and is utilized extensively for recruiting new students by the UNL Office of Admissions, which has offices and staff located in the building.

Middle right: The Esther L. Kaufmann Center was completed in May 2001 and houses the Jeffery S. Raikes School of Computer Science and Management.

Bottom Right: The Don L. Love Memorial Library is the main library in the University of Nebraska-Lincoln library system. Located on City Campus, it is surrounded by both Love Garden and Cather Garden.

LINCOLN, NEBRASKA



Featuring the advantages of an urban setting, the city of Lincoln is home to the University of Nebraska campus, and is only minutes away from the scenic beauty and wide open spaces of America's Heartland. Living in Lincoln enables Nebraska student-athletes to enjoy the benefits of city life, while residing in a community that consistently ranks among the nation's best in overall quality of life.

- Also known as the Star City, Lincoln sports a population of nearly 260,000.
- Lincoln was voted the No. 2 U.S. City in Quality of Life in the Gallup-Healthways Well-Being Index in 2011.
- Forbes.com ranked Lincoln as one of the nation's "Most Livable Cities" while ranking it fifth-best for Business and Careers in 2010.
- Lincoln was listed as a "Best Sport City" by the Sporting News in 2009.
- RelocateAmerica.com ranked Lincoln as one of its Top 10 College Towns in 2010.
- Children's Health magazine listed Lincoln as the fourth-best place to raise a family in 2009.
- The city of Lincoln consistently lists one of the lowest crime rates in the nation.
- Lincoln's Public School system was recently ranked as one of the top five in the nation by Expansion Management magazine.
- With more than 6,000 acres of parks, including 10 lakes, 11 municipal swimming pools, more than 80 miles of biking and hiking trails and 12 public golf courses, Lincoln offers more park land per capita than any other city in the United States.













PROMINENT PEOPLE WITH NEBRASKA TIES

Grover Cleveland Alexander (1887–1950) Baseball Hall of Fame pitcher

Fred Astaire (1899–1987) dancer and actor

Max Baer (1909–1959)

Marlon Brando (1924–2004) Academy Award-winning actor

William Jennings Bryan (1860-1925)

U.S. Secretary of State, U.S. Representative, Democratic Party nominee for president 1896, 1900, and 1908, and prosecuting attorney in Scopes Trial

Warren Buffett (1930-)

investor; Forbes Magazine's 2008 Richest Man in the World

Richard N. Cabela (1936-)

entrepreneur, founder of Cabela's sporting store

Johnny Carson (1925-2005)

comedian

Joba Chamberlain (1985-)

Professional baseball player for the New York Yankees

Dick Cheney (1941-)

46th U.S. Vice-president

Brian Duensing (1983-)

Professional baseball player for the Minnesota Twins

Henry Fonda (1905–1982)

Academy Award-winning actor

Bob Gibson (1935-)

Baseball Hall of Fame pitcher for St. Louis Cardinals

Alex Gordon (1984-)

Professional baseball player for the Kansas City Royals

Marg Helgenberger (1958-)

actress (CSI, Mr. Brooks, In Good Company)

Peter Kiewit (1900-1979)

contractor, investor and philanthropist

Jaime King (1979-)

actress (Pearl Harbor, Sin City, My Generation)

Ted Kooser (1939-)

Poet Laureate of the United States and Pulitzer Prize winner

Larry the Cable Guy (1963-)

comedian

Malcolm X (1925-1965)

civil rights leader

Nick Nolte (1941-)

actor, producer

Edwin Perkins (1889-1961)

inventor of Kool-Aid, philanthropist

Andy Roddick (1982-)

tennis star, 2003 U.S. Open Champion

Gale Sayers (1943-)

Football Hall of Fame running back for the Chicago Bears

Elliott Smith (1969-2003)

singer-songwriter

Hilary Swank (1974-)

2-time Academy Award-winning actress

Gabrielle Union (1973-)

actress (10 Things I Hate About You, Bring It On, Ugly Betty)

James Valentine (1978-)

Maroon 5 guitarist

Paula Zahn (1956-)

Former News anchor for CNN

OMAHA





Nebraska's largest city, Omaha, is less than an hour's drive from Lincoln and has a population of nearly 800,000. Omaha is home to CenturyLink Center (top), TD Ameritrade Park (above), the NCAA College World Series, the world-renowned Henry Doorly Zoo (bottom) and the Joslyn Art Museum (bottom)







NATIONAL POWERS

One of the nation's premier athletic programs, Nebraska is dedicated to and successful in all 23 of its varsity sports. Nebraska has won a total of 24 team national championships since 1970, including five football titles, eight men's gymnastics championships, five bowling crowns, three volleyball titles and three women's track and field championships. In 2010-11, eight Husker teams finished among the top 20 in their respective sports.

NU had 15 teams advance to postseason action in 2010-11, including the Husker football team's appearance in the 2010 Holiday Bowl. The bowling team finished third at the 2011 NCAA Championships, while the women's gymnastics team matched the best finish in school history with a fourth-place showing at the 2011 NCAA Super Six. The Husker volleyball team finished seventh in the final AVCA national poll, while the men's gymnastics team added a 10th-place finish at the NCAA Championships. The Nebraska wrestling team added a second straight 12th-place finish at the NCAA Championships behind the dominance of two-time undefeated NCAA champion Jordan Burroughs. The Nebraska football team, men's and women's indoor track and field teams and the NU softball team all added top-25 national finishes in 2010-11.

While Nebraska's teams continued to perform at the highest levels, individual Husker

athletes also earned national honors. Jordan Burroughs became Nebraska's first-ever two-time NCAA wrestling champion and claimed the Huskers' first-ever Hodge Trophy presented to the nation's most outstanding wrestler. Cornerback Prince Amukamara claimed first-team All-America honors after being named the Big 12 Defensive Player of the Year. He went on to a first-round selection in the 2011 NFL Draft. Hannah Werth added Big 12 Defensive Player-of-the-Year honors of her own for the NU volleyball team, while soccer's Morgan Marlborough was named the Big 12 Offensive Player of the Year.

Several Nebraska newcomers also made major impacts at the conference and national levels in 2010-11. Junior linebacker Lavonte David was named the Big 12 Newcomer of the Year, while Lauren Cook added the same award for the Huskers in volleyball. Quarterback Taylor Martinez claimed the Big 12 Offensive Freshman-of-the-Year award, while women's track and field competitor Mara Griva was named the Big 12 Outstanding Freshman.

Overall in 2010-11, 40 Nebraska student-athletes combined to capture 51 All-America awards across all sports. Among NU's 40 All-Americans, 23 are expected to return for the Huskers during their inaugural Big Ten campaign in 2011-12.



Above: Jordan Burroughs became Nebraska's first two-time NCAA wrestling champion in 2011. The 165-pounder from Sicklerville, N.J., produced a pair of undefeated national championship seasons in 2009 (157 pounds) and 2011. Burroughs, a three-time All-American, was also Nebraska's first winner of the Hodge Trophy, presented to the nation's most outstanding wrestler.

Top: Point guard Lance Jeter led the Nebraska men's basketball team to postseason play, while helping the Huskers produce 17 home victories at the Bob Devaney Sports Center. Jeter earned All-Big 12 honors while claiming a spot on the USBWA All-District Team.

Bottom: The Nebraska women's track and field team captured the 2011 Big 12 Indoor title. It was NU's 103rd track and field conference crown in history. In 2010-11, 18 Husker men's and women's track and field athletes combined for 26 first- and second-team All-America awards.



NEBRASKA'S TOP 25 NATIONAL FINISHES IN 2010-11

Sport	Finish
Bowling	3rd
Women's Gymnastics	4th
Volleyball	7th
Men's Gymnastics	10th
Wrestling	12th
Football	17th
Women's Indoor Track & Field	17th
Men's Indoor Track & Field	20th (Tie)
Softball	21st

Top left: The Nebraska women's gymnastics team matched its best finish in school history by taking fourth at the 2011 NCAA Championships. The Huskers rolled to their 10th NCAA Super Six appearance after capturing the 2011 Big 12 Conference title. Nine Huskers combined for 11 All-America awards at the NCAA Championships.



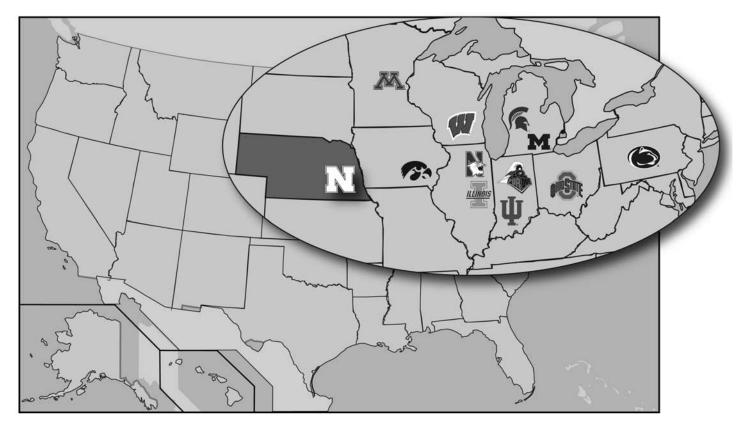
Top: Brooke Delano led a trio of All-Americans for the Nebraska volleyball team in 2010. The Huskers captured the Big 12 Conference crown while finishing with a 29-3 record. Nebraska advanced to the round of 16 in the NCAA Tournament while finishing with a No. 7 national ranking.

Bottom: Taylor Edwards made an immediate impact on the Nebraska softball program in 2011. The catcher from Murrieta, Calif., smashed Husker freshman home run and RBI records while claiming All-America honors. Taylor and her twin sister Tatum formed the nucleus of an explosive lineup that led the Huskers to a 40-win season and an NCAA Regional berth.

Top: Morgan Marlborough earned Big 12 Offensive Player-of-the-Year honors for the second straight season in 2010, before adding NSCAA All-America accolades. Nebraska soccer's 17th All-American, Marlborough heads into her junior season in 2011 ranked eighth in school history in career points (97), needing 70 to match Christine Latham's school record.

Bottom: Third baseman Cody Asche captured All-America honors before being chosen in the fourth round of the 2011 Major League Baseball First-Year Players Draft by the Philadelphia Phillies. The Huskers have had 70 players chosen in the MLB Draft since 2000, an average of six per season.

BIG RED IN THE BIG TEN



On July 1, 2010, the University of Nebraska became an official member of the Big Ten Conference, increasing the Big Ten's membership to 12 institutions for the first time in conference history. The addition of Nebraska marks the Big Ten's first expansion since Penn State University joined the conference in June of 1990. The Big Ten Conference is a union of 12 world-class academic institutions – who share a common mission of research, graduate, professional and undergraduate teaching and public service. The conference's 100-plus years of history, strong tradition of competitive intercollegiate athletic programs, vast and passionate alumni base, and consistent leadership in innovations position the Big Ten and its entire community firmly on the Big Stage.

The Big Ten has sustained a comprehensive set of shared practices and policies that enforce the priority of academics and emphasize the values of integrity, fairness and competitiveness in all aspects of its student-athletes' lives, with the ultimate goal of ensuring that each individual has the opportunity to live a Big Life.

BIG TEN CONFERENCE HIGHLIGHTS


- Big Ten universities provide approximately \$120 million in direct financial aid to more than 9,500 men and women student-athletes who compete for 25 championships.
- Conference institutions sponsor broad-based athletic programs with 298 teams. Other
 than the Ivy League, the Big Ten has the most broad-based athletic programs in the
 United States.
- Big Ten fans are some of the nation's most supportive, with nearly nine million patrons
 attending conference home contests for football, men's and women's basketball and
 volleyball during 2010-11. In 2010, the Big Ten set attendance records for overall and
 average attendance in conference football games. In men's basketball, the Big Ten
 led the nation in average home attendance for the 35th straight season, while Big Ten
 women's volleyball also led the nation in total home attendance.



- Over the last 32 seasons, the conference has ranked either No. 1 or No. 2 nationally in football, men's basketball and wrestling attendance.
- Big Ten institutions have approximately five million living alumni and nearly 350,000 undergraduate students attending their universities.
- Based on the U.S. Census projected population for 2010, the nine-state Big Ten region accounts for approximately 70 million people, which ranks second only to the Big East and well ahead of the ACC, SEC, Pac-10 and Big 12.

"Nebraska is a great addition to our league as another strong state school with a passionate following like so many in our conference. Doc Sadler is a great, defensive-minded coach from the Eddie Sutton coaching tree just like coach (Gene) Keady, and his teams will always play hard and be a difficult opponent."

- ILLINOIS COACH BRUCE WEBER



Nebraska Athletic Director Tom Osborne (left) joined Big Ten Commissioner James Delany (middle) and UNL Chancellor Harvey Perlman (right) as the Huskers were announced as the newest member of the league starting on July 1, 2011.

BIG TEN NETWORK

Headquartered in Chicago, the Big Ten Network is the first internationally distributed television network dedicated to covering one of America's premier collegiate conferences.



With more than 350 live sports events, and virtually all of them in high

definition, the Big Ten Network is the ultimate destination for Big Ten fans and alumni across the country. The network is on the air 24 hours a day, 365 days a year.

The network is available to an estimated 75 million households, through agreements with more than 300 cable/satellite affiliates and appears in 19 of the nation's top 20 media markets.

BIG TEN NETWORK FACTS

- The Big Ten's media agreements with CBS Sports, ABC/ESPN, the Big Ten Network and CBS College Sports Network provide the conference with its greatest television exposure ever.
- In 2006, the Big Ten created the first national conference-owned television network devoted
 to the athletic and academic programs of a single conference. The Big Ten Network launched
 on Aug. 30, 2007, and became the first new network in cable or satellite television history to
 reach 30 million homes in its first 30 days.
- Since the current media agreements began in 2007-08, every home football and men's basketball game has been produced while women's basketball has received more coverage than any other conference.
- The Big Ten's new media agreements have resulted in the broadcast of more than 850 events nationally and regionally on an annual basis, compared to 300 events in the final year of the previous agreements.



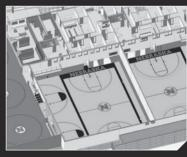
Conseco Fieldhouse in Indianapolis is the home of the annual Big Ten Men's Basketball Tournament.

BIG TEN BASKETBALL


- Big Ten programs have combined for 10 men's NCAA basketball titles in their history and four programs have played in the national title game since 2002.
- Big Ten Conference teams have made 41 Final Four appearances, including five appearances in the last seven seasons. That is second only to the Big East among all conferences.
- Since 2000, the Big Ten Conference has sent nine teams to the Final Four, second only to the ACC in that span.
- Big Ten Conference teams have combined for 320 victories in the NCAA Tournament.
- The Big Ten has led the nation in men's basketball attendance every year since 1978, and had six teams ranked in the top-20 nationally in attendance in 2010-11.
- The Big Ten annually places an average of eight basketball teams in postseason tournaments and has totaled 50 NCAA Tournament berths since 2001. Last year, the Big Ten was second among all conferences with seven NCAA bids.



It's an unprecedented time for the University of Nebraska. Facilities have a big impact on recruiting, and we believe all four projects merit the investments. Let's join together and give our student-athletes the Ultimate Competitive Advantage.



Hendricks Training Complex



East Stadium Expansion



Haymarket Park Practice Facility



Devaney Center Renovation

HELP US GAIN THE

LITAMATE COMPETITIVE ADVANTAGE




LEARN AND DONATE AT EXPANDITHEIREXPERIENCE.COM

TEXT BIGRED TO 20222 TO GIVE \$10

Text and PayPal donations are 100% tax deductible.

A one-time donation of **\$10.00** will be added to your mobile phone bill or deducted from your prepaid balance. Messaging & Data Rates May Apply. All charges are billed by and payable to your mobile service provider. All donations must be authorized by the account holder. Service is available on most carriers. Donations are collected for the benefit of the Nebraska Athletics by the University of Nebraska Foundation by the Mobile Giving Foundation and subject to the terms found at www.hmgf.org/t. You can unsubscribe at any time by texting **STOP** to short code 20222; text **HELP** to 20222 for help.





HISTORY

2011-12 NEBRASKA CORNHUSKERS

NUMERICAL ROSTER

		- 17-01-17					
No.	VL	Name	Pos.	Ht.	Wt.	Yr.	Hometown (High School/Other School)
0	**	Toney McCray	G/F	6-6	215	Sr.	Missouri City, Texas (Fort Bend Elkins)
2		David Rivers	G/F	6-7	174	Fr.	Little Rock, Ark. (Hall)
3	***	Brandon Richardson	G	6-0	190	Sr.	Los Angeles, Calif. (Hawthorne)
5		Josiah Moore	G	6-5	200	Fr.	Norcross, Ga. (Norcross)
10		Trevor Menke	G	5-11	176	R-Fr.	Beatrice, Neb. (Beatrice)
11		Jordan Tyrance	G	6-3	195	R-Fr.	Lincoln, Neb. (Southwest)
12		Corey Hilliard Jr.	G	6-1	183	Fr.	Kansas City, Mo. (Raytown South)
13	**	Brandon Ubel	F	6-10	235	Jr.	Overland Park, Kan. (Blue Valley West)
14	*	Christopher Niemann	С	6-11	275	Jr.	Kühlungsborn, Germany (Erdgas Ehingen/Urspringschule)
15	**	Ray Gallegos	G	6-2	176	Jr.	Salt Lake City, Utah (West Jordan)
21	**	Jorge Brian Diaz	С	6-11	244	Jr.	Caguas, Puerto Rico (Colegio Bautista de Caguas)
23		Bo Spencer	G	6-2	196	Sr.	Baton Rouge, La. (Glen Oaks/LSU)
24		Dylan Talley	G	6-5	214	Jr.	Camden, N.J. (Life Center Academy/Binghamton Univ./Blinn College)
25	*	Caleb Walker	G	6-4	205	Sr.	Hutchinson, Kan. (Hutchinson/Butler CC)
32	*	Andre Almeida	С	6-11	310	Sr.	Sao Paulo, Brazil (Escola Sao Jose dos Padres de Sion/Arizona Western College)
33	**	Mike Fox	F	6-4	205	Jr.	Beatrice, Neb. (Beatrice/Northwest Missouri State)
44		Kye Kurkowski	F	6-10	212	R-Fr.	Grant, Neb. (Perkins County)

ALPHABETICAL ROSTER

No.	VL	Name	Pos.	Ht.	Wt.	Yr.	Hometown (High School / Other School)
32	*	Almeida, Andre	C	6-11	310	Sr.	Sao Paulo, Brazil (Escola Sao Jose dos Padres de Sion/Arizona Western College)
21	**	Diaz, Jorge Brian	С	6-11	244	Jr.	Caguas, Puerto Rico (Colegio Bautista de Caguas)
33	**	Fox, Mike	F	6-4	205	Jr.	Beatrice, Neb. (Beatrice/Northwest Missouri State)
15	**	Gallegos, Ray	G	6-2	176	Jr.	Salt Lake City, Utah (West Jordan)
12		Hilliard Jr., Corey	G	6-1	183	Fr.	Kansas City, Mo. (Raytown South)
44		Kurkowski, Kye	F	6-10	212	R-Fr.	Grant, Neb. (Perkins County)
0	**	McCray, Toney	G/F	6-6	215	Sr.	Missouri City, Texas (Fort Bend Elkins)
10		Menke, Trevor	G	5-11	176	R-Fr.	Beatrice, Neb. (Beatrice)
5		Moore, Josiah	G	6-5	200	Fr.	Norcross, Ga. (Norcross)
14	*	Niemann, Christopher	С	6-11	275	Jr.	Kühlungsborn, Germany (Erdgas Ehingen/Urspringschule)
3	***	Richardson, Brandon	G	6-0	190	Sr.	Los Angeles, Calif. (Hawthorne)
2		Rivers, David	G/F	6-7	174	Fr.	Little Rock, Ark. (Hall)
23		Spencer, Bo	G	6-2	196	Sr.	Baton Rouge, La. (Glen Oaks/LSU)
24		Talley, Dylan	G	6-5	214	Jr.	Camden, N.J. (Life Center Academy/Binghamton Univ./Blinn College)
11		Tyrance, Jordan	G	6-3	195	R-Fr.	Lincoln, Neb. (Southwest)
13	**	Ubel, Brandon	F	6-10	235	Jr.	Overland Park, Kan. (Blue Valley West)
25	*	Walker, Caleb	G	6-4	205	Sr.	Hutchinson, Kan. (Hutchinson/Butler CC)

COACHES AND STAFF

Head Coach:

Doc Sadler (Arkansas, 1982)

89-71 in five seasons at Nebraska

137-89 in seven seasons as Division I head coach

257-128 career record in 12 seasons as head coach

Assistant Coaches:

40

David Anwar (Fitchburg College, 1998)

Jeremy Cox (Mesa State College, 1991)

Wes Flanigan (Auburn, 1997)

Director of Operations: Chris Croft

Video Coordinator: Jim Shaw

Coordinator of Basketball Operations: Tony Schamber

Assistant Athletic Trainer: R.J. Pietig Basketball Strength Coach: Tim Wilson Equipment Manager: Pat Norris

PRONUNCIATION GUIDE

Christopher Niemann	NEE-man
Brandon Ubel	YOU-bell
Ray Gallegos	GUY-eh-goes
Andre Almeida	



BIG.

huskers.com facebook.com/nebraskabasketball @huskerhoops on twitter facebook.com/huskers 2011-12 NEBRASKA BASKETBALL

ROSTER BREAKDOWN

LETTERMEN RETURNING

Name, Yr., Pos.	Exp.	G-GS	MP-Avg.	FG-FGA (FG%)	3FG-3FGA (3FG%)	FT-FTA (FT%)	RebAvg.	Α	TO	В	S	TP-Avg.
Brandon Richardson, Sr., G	3VL	31-27	723 (23.3)	59-145 (.407)	19-75 (.253)	60-72 (.833)	66-2.1	57	44	3	31	197-6.4
Jorge Brian Diaz, Jr., C	2VL	32-30	843 (26.3)	150-279 (.538)	0-0 (.000)	36-70 (.514)	140-4.4	32	57	38	15	336-10.5
Toney McCray, Sr., G	2VL	32-22	720 (22.5)	102-225 (.453)	35-86 (.407)	32-50 (.640)	137-4.3	42	61	6	32	271-8.5
Caleb Walker, Sr., G	1VL	32-27	652 (20.4)	62-134 (.463)	20-56 (.357)	49-69 (.710)	145-4.5	26	42	5	18	193-6.0
Brandon Ubel, Jr., F	2VL	32-13	644 (20.1)	63-122 (.516)	7-28 (.250)	61-77 (.792)	117-3.7	19	33	9	10	194-6.1
Andre Almeida, Sr., C	1VL	30-3	447 (14.9)	67-120 (.558)	0-0 (.000)	23-43 (.535)	100-3.3	26	44	39	7	157-5.2
Ray Gallegos, Jr., G	2VL	25-1	294 (11.8)	30-93 (.323)	6-42 (.143)	4-7 (.571)	25-1.0	8	13	4	9	70-2.8
Mike Fox, Jr., F	2VL	7-0	18 (2.6)	4-4 (1.000)	0-0 (.000)	0-4 (.000)	6-0.9	0	2	0	0	8-1.1
Christopher Niemann, Jr., C	1VL	7-0	36 (5.1)	1-5 (.200)	0-1 (.000)	2-2 (1.000)	7-1.0	1	4	0	0	4-0.6

LETTERMEN LOST

Name, Pos.	Exp.	G-GS	MP-Avg.	FG-FGA (FG%)	3FG-3FGA (3FG%)	FT-FTA (FT%)	RebAvg.	Α	TO	В	S	TP-Avg.
\$Lance Jeter, G	2 VL	32-32	967-30.2	129-273 (.473)	32-91 (.352)	83-114 (.728)	140-4.4	145	66	4	57	373-11.7
\$Drake Beranek, G	1VL	32-5	563-17.6	47-111 (.423)	16-51 (.314)	23-28 (.821)	78-2.4	30	32	3	19	133-4.2
Eshaunte Jones, G	2 VL	28-0	348-12.4	36-110 (.327)	27-80 (.338)	15-21 (.714)	38-1.4	20	16	2	8	114-4.1
\$Matt Karn, G	2 VL	9-0	20-2.2	1-6 (.167)	1-6 (.167)	0-0 (.000)	0-0.0	0	1	0	0	3-0.3
\$-completed eligibility												

RETURNEES WHO DID NOT PLAY IN 2010-11

Name, Pos.	Ехр.	Ht.	Wt.	Hometown (Last School)	Career Stats/Highlights
Bo Spencer, G	Sr.	6-2	196	Baton Rouge, La. (LSU)	14.5 ppg, 2.7 apg, 2.5 rpg at LSU in 2009-10; 15th in SEC in scoring, 3rd in SEC in Ft. Pct.
Kye Kurkowski, C	R-Fr.	6-10	212	Grant, Neb. (Perkins County)	Redshirted in 2010-11
Jordan Tyrance, G	R-Fr.	6-3	195	Lincoln, Neb. (Southwest)	Redshirted in 2010-11
Trevor Menke, G	R-Fr.	5-11	176	Beatrice, Neb. (Beatrice)	Redshirted in 2010-11

2011-12 NEWCOMERS

Name, Pos.	Exp.	Ht.	Wt.	Hometown (Last School)	Career Stats/Highlights
Corey Hilliard Jr., G	FrHS	6-1	183	Raytown, Mo. (South)	17.4 ppg, 3.0 apg, 3.0 rpg; second-team all-state
Josiah Moore, G	FrHS	6-5	200	Norcross, Ga. (Norcross)	11.1 ppg, 5.4 rpg, 2.2 apg.; second-team all-state in 2010-11
David Rivers, G/F	FrHS	6-7	174	Little Rock, Ark. (Hall)	19 ppg, 7 rpg, 3 apg; two-time first-team all-state selection
Dylan Talley, G	JrJC	6-5	214	Camden, N.J. (Blinn College)	23 ppg, 5.9 rpg, 3.8 apg,; honorable-mention NJCAA All-American; No. 11 JC player by JucoRecruiting.com

ROSTER BY CLASS

Seniors (5)

Andre Almeida, Toney McCray, Brandon Richarsdon, Bo Spencer, Caleb Walker

Juniors (6)

Jorge Brian Diaz, Mike Fox, Ray Gallegos, Christopher Niemann, Dylan Talley, Brandon Ubel Redshirt Freshmen (3)

Kye Kurkowski, Trevor Menke, Jordan Tyrance True Freshmen (3)

Corey Hilliard Jr., Josiah Moore, David Rivers

ROSTER BY STATE/COUNTRY

Arkansas (1):
David Rivers
California (1):
Brandon Richardson

orgia (1):

Georgia (1): Josiah Moore Kansas (2):

Brandon Ubel, Caleb Walker


Louisiana (1):
Bo Spencer
Missouri (1):
Corey Hilliard Jr.
Nebraska (4):

Mike Fox, Kye Kurkowski, Trevor Menke, Jordan Tyrance

New Jersey (1):
 Dylan Talley
Texas (1):
 Toney McCray
Utah (1):
 Ray Gallegos
Puerto Rico (1):
 Jorge Brian Diaz
Germany (1):
 Christopher Niemann
Brazil (1):
 Andre Almeida



2011-12 SEASON OUTLOOK



Junior center Jorge Brian Diaz produced double figures 17 times in 2010-11, including an 18-point, 11-rebound effort against lowa State. Diaz ranks 10th on Nebraska's career blocked shot list with 79.

For Doc Sadler, there is truly no substitute for experience, and that is an encouraging sign for the hopes of the Husker men's basketball program this season. Nebraska returns its most experienced team in Sadler's tenure at Nebraska, welcoming back four starters and nine letterwinners from a team that went 19-13 and reached the NIT for the third time in the last four seasons.

Seven of the nine returnees have been at Nebraska at least three seasons, including fifth-year seniors **Toney McCray** and **Brandon Richardson**, and five of the nine players have started at least 25 games in the Husker program.

"Anytime you have a team coming back with experience, it is nothing but a benefit," said Sadler, who begins his sixth season on the Nebraska sideline. "Our guys understand that if we could have done one or two more things better, because we were so close, it could have made a difference (in making the NCAA Tournament in 2010-11). When we talk with them about the sense of urgency, they have a better sense of understanding what that means because of the position we were in a year ago."

Sadler believes that the lessons learned in the wins and losses over the past three years could play a vital role in helping Nebraska reach the NCAA Tournament for the first time since 1998. Two years ago, many of the players suffered through a disappointing 15-18 campaign before helping the Huskers rebound in 2010-11, improving by five games in league play.

On the court, the Huskers return six of their top seven scorers and over 65 percent of their scoring and rebounding

from a year ago, but Sadler believes the biggest benefit of that experience is the leadership provided from the five members of the senior class.

All that experience will be necessary, as the Huskers begin their first year in the Big Ten Conference, a league that sent seven teams to the NCAA Tournament in 2011 and returns two first-team All-Americans.

"The leadership of this team has been good and a lot of that is because of the seniors we have," Sadler said. "They have been there, and they understand it. They are able to relay the message that we are trying to send to the younger guys that 'what they are saying is right.' It has spilled over to the summer training and to the fall workouts."

While Sadler will rely on his veterans, he is also encouraged by the progress of his four scholarship newcomers, led by junior college transfer **Dylan Talley**.

"It is as talented a group of newcomers as we have had in the limited opportunities we have worked with them," Sadler said. "Dylan has had success at the Division I level and had a very good year in junior college, so we are hoping that will lead to a shorter transition to this level than a typical junior college transfer, while all three of our freshman bring something to the table. The thing that has

impressed me most about them is their mental toughness. They all come from winning backgrounds, they understand the little things that make a difference between winning and losing and they are showing they can do that."

FRONTCOURT

The Huskers have ample experience in the post with the return of juniors Jorge Brian Diaz and Brandon Ubel, along with senior Andre Almeida and junior Christopher Niemann.

Diaz put together a solid sophomore campaign, averaging 10.5 points on 54 percent shooting, 4.4 rebounds and 1.2 blocks per game while starting 30 contests. The 6-foot-11 center ranked second on the team in scoring, rebounding and blocked shots, as he raised his numbers across the board from his freshman campaign and showed a soft touch around the basket. Diaz, who was eighth in the Big 12 in blocked shots, also recorded a pair of doubledoubles, including a season-high 18 points and 11 rebounds at lowa State. He produced double figures in 17 contests last year.

Diaz, who has played through foot ailments during his career, is up to 244 pounds, an increase of nearly 30 pounds



iebraska nebraska neb

RETURNING TEAM STATS

Pct. of scoring	67.3 (1,430/2,123)
Pct. of rebounds	65.7 (743/1131)
Pct. of field goals made	69.6 (538/773)
Pct. of field goals attempted	67.2 (1,127/1,677)
Pct. of 3-point FG made	53.0 (87/164)
Pct. of 3-point FG attempted	55.2 (288/522)
Pct. of free throws made	64.5 (267/414)
Pct. of free throws attempted	66.8 (394/590)
Pct. of assists	50.8 (211/415)
Pct. of steals	58.7 (122/208)
Pct. of blocked shots	90.4 (104/115)
Pct. of minutes	68.1 (4.377/6.425)

RETURNING STAT LEADERS

Points per game	Jorge Brian Diaz – 10.5
Rebounds per game	Caleb Walker – 4.5
Assists per game	Brandon Richardson – 1.8
Steals per gameT	. McCray/B. Richardson – 1.0
Blocked Shots per game	Andre Almeida – 1.3
Games Started	Jorge Brian Diaz – 30
Minutes Played	Jorge Brian Diaz - 967
Field Goals Made	Jorge Brian Diaz – 150
Field Goal Pct	Andre Almeida – 55.8
Free Throws Made	Brandon Ubel – 61
Free Throw Pct	Brandon Richardson – 83.3
3-Pointers Made	Toney McCray – 35
3-Point Field Goal Pct	Toney McCray – 40.7
	rning player stats and percentage of
overall team totals from 2010-11	

from when he arrived at Nebraska. The increased strength should help him withstand the rigors of the Big Ten.

Ubel may have been one of the Huskers' best performers down the stretch and looks to continue that momentum into this year. The 6-foot-10 forward started 13 games and averaged 6.1 points on 52 percent shooting and 3.7 rebounds per game as a sophomore, but closed the year by averaging 10.0 points on 58 percent shooting and 6.3 rebounds per game in his final four contests – all against postseason squads. He had 11 points and matched his career high with nine rebounds in a win over No. 22 Missouri and grabbed six rebounds in losses to Oklahoma State and Wichita State. One of the team's best shooters, Ubel looks to extend his range while also continuing to show increased physicality inside.

Almeida made an impact in the paint for the Huskers in his first season, playing in 30 contests and averaging 5.2 points on 56 percent shooting, 3.3 rebounds and a teamhigh 1.3 blocked shots per game. He ranked sixth in the Big 12 in blocked shots despite averaging just 15 minutes per contest. Almeida, who had a career-high 20 points in his debut and 10 points in a win over No. 3 Texas, has worked hard in the offseason to get in better condition, but has been battling a knee injury that may limit his contributions. If healthy, Almeida could play a pivotal role in the Huskers' success this season.

Niemann saw action for the first time in his college career after recovering from a pair of ACL injuries and arthroscopic surgery in November of 2010. The 6-foot-10, 275-pounder appeared in seven games and had four points and seven rebounds in limited action. Sadler said that Niemann, who is entering his fourth year at Nebraska, is in his best shape since the initial ACL surgery and could contend for minutes in the post.

Redshirt freshman **Kye Kurkowski** is a walk-on who adds depth on the interior. Kurkowski has added 25 pounds since arriving on campus and has potential to help the Huskers down the road. As a senior at Grant High School, he averaged 12.9 points, 9.2 rebounds and 3.9 blocks per game.

BACKCOURT

The one void in the starting lineup that the Huskers will have to fill is at point guard where Lance Jeter was a two-year starter and a third-team All-Big 12 selection last season. With Jeter playing professionally in Europe, senior **Bo Spencer** enters the year as the front runner to replace him

A transfer from LSU, Spencer sat out last year, but was a two-year starter at guard for the Tigers. As a junior, he averaged 14.5 points to rank 15th in the SEC in scoring and dished out 2.7 assists per game while leading the Tigers with 61 3-pointers. As a sophomore, he averaged 11.4 points and 2.6 assists per game as LSU won the SEC regular-season title and reached the second round of the NCAA Tournament.

"He's the one player on this roster who has played in the NCAA Tournament and the guys can feed off of him and learn from him," Sadler said. "Bo understands the sense of urgency. He's gone from a team that made the NCAA Tournament to a team that was less successful, so he knows the difference in doing the little things to be successful."

Spencer will likely have a veteran backcourt mate with senior **Brandon Richardson**. A three-year letterwinner, Richardson has seen action in 89 career games, but looks to bounce back from an injury-plagued junior year in which he averaged 6.4 points, 2.1 rebounds and 1.8 assists per game. A steady force in the backcourt, Richardson showed his ability to score, recording a career-high 20 points at Texas Tech, one of four games with at least 15 points. He is also one of the Huskers' best free throw shooters, hitting on 83.3 percent for the year, including 88.2 percent in Big 12 play to rank second in the league. If Richardson can regain the

shooting touch he displayed as a sophomore, the Huskers' inside game could flourish.

While Richardson, who saw extensive time at the point guard spot the last two years, could see time again at the spot, freshman **Corey Hilliard Jr.** is another newcomer who could find a spot in the rotation. Hilliard averaged 17.4 points, 3.0 assists, 3.0 rebounds and 1.8 steals per game as a senior at Raytown South to earn second-team all-state honors. An explosive scorer, he was the district MVP as a junior, averaging 15.0 points, 4.5 assists and 1.7 steals per game.

Redshirt freshman **Trevor Menke** also provides depth at the spot after redshirting last year. He was hampered by a broken foot suffered in practice in early January, which sidelined him for the rest of the season. He was a first-team all-stater performer at Beatrice High School, averaging 14.2 points, 5.1 assists and 2.3 rebounds as a senior in 2009-10.

WINGS


For most of the season, the Huskers went with a fourguard lineup, as **Toney McCray** and **Caleb Walker** started on the wings, giving the Huskers an athletic lineup that proved to be successful. Both players are back for their senior seasons, while juniors **Ray Gallegos** and Talley, along with newcomers **Josiah Moore** and **David Rivers**, make this the deepest spot on the 2011-12 roster.

McCray returned to action following elbow surgery and averaged 8.5 points, 4.0 rebounds and 1.0 steals per game despite battling plantar fasciitis at times during the year. He was the primary beneficiary when Nebraska went to a four-guard lineup, averaging 11.5 points per game in Big 12 play to finish second on the team in scoring. The 6-foot-6 guard also ranked among the conference leaders in 3-point shooting percentage (.433, fifth) and steals (1.4, eighth).



Senior Brandon Richardson was second on the team in assists with 57 last year while averaging 6.4 points per game.

PLAYERS COACHES ADMINISTRATION OPPONENTS REVIEW RECORDS HISTORY MEDIA



Toney McCray enjoyed his best season as a Husker in 2010-11, averaging 8.5 points per game while shooting 40 percent from 3-point range. He raised his average in league play to 11.5 points per game to rank second on the team behind All-Big 12 performer Lance Jeter.

McCray enjoyed the best offensive performance of his career in a loss at Baylor with 23 points, including a trio of 3-pointers, and seven rebounds.

"For Toney, the biggest key is to stay healthy," Sadler said. "He hasn't had a whole year where he is truly healthy and for him to have the year that we need him to have, it is important that he remain healthy."

Another key to the Huskers' success will be the continued development of Walker. The Hutchinson, Kan., native enjoyed a solid first year at Nebraska, averaging 6.0 points and topping the Huskers with 4.5 rebounds per game from his wing position while often being assigned to the opponent's top perimeter scorer. The 6-foot-4 Walker raised his averages across the board in conference action, as he averaged 6.8 points on 51 percent shooting and 4.7 rebounds per game while also shooting 42 percent from 3-point range.

"Sometimes, it takes junior college players a year to make the adjustment to this level, and Caleb did a lot of good things for us last year," Sadler said. "I think you will see more from him because Caleb has worked hard mentally to prepare for this season. He understands what a grind it is, not only physically, but also mentally, and has worked hard in the offseason to put himself in a position for success."

Gallegos has been a valuable backup the past two seasons and could push for playing time at either the guard or wing positions. He averaged 2.8 points and 1.0 rebounds per game as a sophomore and showed glimpses of his scoring potential. He had a career-high 14 points on 7-of-10 shooting against Grambling and averaged 10.6 ppg during Nebraska's final three non-conference games before struggling to find his shooting touch in conference play. One of the team's hardest workers, Sadler believes Gallegos can be an effective scorer. He enters his junior season in the

Talley brings impressive credentials to the Husker program after earning All-America honors at Blinn College

last year. He ranked sixth nationally with 23.0 points per game while also chipping in 5.9 rebounds, 3.8 assists and 1.5 steals per game. Talley was the highest-rated Big Ten recruit by JucoRecruiting.com for the class of 2011, which ranked him 11th nationally. He spent his freshman year at Binghamton University, where he averaged 11.8 points and 3.7 rebounds per game en route to being the America East Conference Rookie of the Year.

Rivers has been a winner throughout his career, as he helped Hall (Ark.) High School to three state titles and a runner-up finish during his prep career. A two-time first-team all-state pick, Rivers was the MVP of the Class 7A (largest class) state tournament following a 19-point, six-rebound effort in the state title game. He averaged 19 points, seven rebounds and three assists per game as a

senior and was also ranked among the top 150 prospects in the country by various scouting services.

Moore comes to Nebraska after playing for one of the nation's top high school basketball programs at Norcross (Ga.) High School. Moore averaged 11.1 points, 5.4 rebounds and 2.2 assists per game to earn second-team all-state honors from the state coaches association and third-team honors from the Atlanta Tip-Off Club. Considered one of the best defenders in the state, he also had three games of at least 20 points as a senior, highlighted by a 22-point effort in the state playoffs against Centennial and averaged 5.0 assists per game in the state tournament.

Junior walk-on **Mike Fox** is the other player who could see time at the spot, as he made seven appearances last year. Fox averaged 1.1 points and 0.9 rebounds per game, hitting all four of his shots and grabbing six rebounds in just 18 minutes of action. Redshirt freshman walk-on **Jordan Tyrance** will also provide depth at the position, as he averaged 11.1 points, 8.2 rebounds and 2.2 steals per game as a senior at Lincoln Southwest High School two years ago.

2011-12 SCHEDULE

The Huskers will be challenged by a schedule that includes 17 games against teams that played in the postseason a year ago, including non-conference matchups with USC, Oregon and traditional ACC power Wake Forest. Following Nebraska's season opener against South Dakota, the Huskers will play three consecutive games against postseason squads (USC, Rhode Island and Oregon) and will also make treks to Creighton and TCU before the start of Big Ten action.


"This is a schedule you would not want to attempt without an experienced team," Sadler said. "Hopefully, this schedule is going to help us, and we may lose some games early, but our goal is to be playing in March. We want to do everything we can to give ourselves the opportunity to play in the NCAA Tournament."

Nebraska's inaugural season in the Big Ten will pose its fare share of challenges, as seven teams made the NCAA Tournament a year ago and the conference trailed only the Big East in ratings in 2010-11. Nebraska hosts traditional powers Wisconsin and Michigan State to open its first season of Big Ten hoops, as Nebraska's first six conference games are against NCAA Tournament qualifiers.



Caleb Walker led Nebraska with 4.5 rebounds per game and had three games with at least 10 rebounds in 2010-11.

CORNHUSKER NOTEBOOK



Brandon Ubel closed 2010-11 by averaging 10.0 points and 6.3 rebounds in Nebraska's final four contests.

HUSKERS LOOK TO STAY AMONG NATION'S BEST DEFENSES

One hallmark of Nebraska basketball under Doc Sadler is a stout defense, and the Huskers were among the nation's best in 2010-11. Nebraska allowed an average of 60.5 points per game to lead the Big 12 for the third time in the last four seasons and rank 18th nationally. It is the fourth time in Sadler's seven years that his teams have led a league in scoring defense.

Team Scoring Defense Under Doc Sadler

Year	School	Ppg. Allowed	Conf.	NCAA
2004-05	UTEP	65.1	2nd	81st
2005-06	UTEP	59.5	1st	15th
2006-07	Nebraska	64.2	4th	63rd
2007-08	Nebraska	60.7	1st	18th
2008-09	Nebraska	60.4	1st	22nd
2009-10	Nebraska	65.7	4th	103rd
2010-11	Nebraska	60.5	1st	16th

60 IS THE MAGIC NUMBER

Nebraska's success has been predicated on clamping down on the opposition. Last year, the Huskers held 17 of 32 opponents under 60 points, compiling a 15-2 mark in those games. Nebraska has held 70 opponents to 60 points or less in Doc Sadler's five years at Nebraska, compiling a 62-8 record in those games.

FINDING BALANCE

While defense has been the Huskers' calling card under Doc Sadler, the 2010-11 Huskers proved to be Sadler's most balanced team offensively. With a majority of the team back this season, that balance is likely to continue. Last year, 10 different players led the Huskers in scoring at least once while 11 players reached double figures in at least one contest. Nebraska looks to replace Lance Jeter, who topped NU with 11.7 points per game last year, but six of the seven top scorers are back in the fold this winter. Nebraska also

enjoyed good shot selection last year, as its .461 shooting percentage was its best since the 2003-04 campaign.

RICHARDSON AMONG PROGRAM'S BEST FROM THE FOUL LINE

Senior Brandon Richardson has become one of Nebraska's best free throw shooters throughout his Husker career. The Los Angeles, Calif., native ranks third in school history with an .827 career percentage from the charity stripe and is one of only four players in program history to shoot over 80 percent for a career.

Last year, he was second in Big 12 action in league play, hitting .878 of his free throws, including a stretch of 25 consecutive from the line. Throughout his career, he has been his best in late-game situations, going 68-of-73 from the foul line in the final five minutes of games, a remarkable .932 percentage.

Career Free Throw Percentage

No.	Player (Years)	FT-FTA	Pct.
1.	Jack Moore (1979-82)	446-495	.901
2.	Tom Baack (1966-68)	247-297	.832
3.	Brandon Richardson (2008-present)	177-214	.827
4.	Brian Carr (1984-87)	230-287	.801

NEW CONFERENCE, OLD FOES

Nebraska's addition to the Big Ten Conference provides Husker fans a new set of rivals to get acquainted with this season. While Nebraska has squared off with every Big Ten member in its history, it has been a while since NU has played any of its new conference members. Nebraska's last contest with a Big Ten team was a 58-47 loss to Minnesota on Dec. 8, 2004

In fact, current Big Ten members have only played at the Devaney Center 17 times since the facility opened in 1976 with the Gophers (seven times) and Michigan State (three times) accounting for more than half of the total.

This season, Indiana, Michigan and Illinois all make their

ACTIVE NEBRASKA CAREER LEADERS

Points	Jorge Brian Diaz, 627
Rebounds	Jorge Brian Diaz, 273
3-Pointers	Brandon Richardson, 62
Field Goals	Jorge Brian Diaz, 283
Free Throws	Brandon Richardson, 177
Assists	Brandon Richardson, 137
Steals	Brandon Richardson, 91
Blocked Shots	Jorge Brian Diaz, 79
Games Played	Brandon Richardson, 89
Games Starts	Jorge Brian Diaz, 56
Minutes Played	. Brandon Richardson, 1,881

first-ever trips to the Devaney Center, leaving Northwestern as the only Big Ten team to never play the Huskers at the Devaney Center.

Nebraska vs. the Big Ten

0		
School	Meetings	Last Matchup
Illinois	7	1990-91
Indiana	9	1981-82
lowa	19	1976-77
Michigan	8	1992-93
Michigan State	14	1994-95
Minnesota	63	2004-05
Northwestern	4	1999-2000
Ohio State	6	1989-90
Penn State	3	1994-95
Purdue	8	1979-80
Wisconsin	16	1997-98

HOME SWEET HOME

Nebraska has been strong on its home court over the years, and will try to continue an impressive run at home under Coach Doc Sadler. In the past five seasons under Sadler, Nebraska has dominated to the tune of a 71-19 record (.789 winning percentage). Last year, Nebraska tied a program record with 17 home wins, going 17-2 in the friendly confines of the Devaney Center.

Facing non-conference opponents, the Huskers have been nearly unbeatable at home under Sadler. During his tenure, the team has earned a 48-1 record at the Devaney Center, with the lone loss coming in the 2008-09 season. The Huskers enter the 2011-12 campaign with a 24-game home winning streak against non-conference foes.



Andre Almeida's 1.3 blocked shots per game helped Nebraska rank in the top 20 nationally in scoring defense and field goal percentage defense.

2011-12 SCHEDULE

COACHES

Date	Opponent	Location	Time	Television/Internet
Monday, Nov. 7	Doane - Exhibition	Devaney Center	7 p.m.	BTN.com
Friday, Nov. 11	South Dakota	Devaney Center	7 p.m.	BTN.com
Monday, Nov. 14	at USC	Los Angeles, Calif.	9:30 p.m.	Prime Ticket
Sunday, Nov. 20	Rhode Island	Devaney Center	1 p.m.	BTN
Wednesday, Nov. 23	Oregon	Devaney Center	8 p.m.	BTN
Saturday, Nov. 26	South Dakota State	Devaney Center	1 p.m.	BTN.com
Wednesday, Nov. 30	Wake Forest (Big Ten/ACC Challenge)	Devaney Center	8:15 p.m.	ESPNU
Sunday, Dec. 4	at Creighton	Omaha, Neb.	4 p.m.	TBA
Wednesday Dec. 7	Florida Gulf Coast	Devaney Center	7 p.m.	BTN.com
Saturday, Dec. 10	at TCU	Fort Worth, Texas	7 p.m.	The Mountain (the Mtn.)
Saturday, Dec. 17	Alcorn State	Devaney Center	7 p.m.	BTN.com
Tuesday, Dec. 20	Central Michigan	Devaney Center	7 p.m.	BTN.com
Tuesday, Dec. 27	Wisconsin	Devaney Center	8 p.m.	ESPN2
Saturday, Dec. 31	Michigan State	Devaney Center	2 p.m.	BTN
Tuesday, Jan. 3	at Ohio State	Columbus, Ohio	5:30 p.m.	BTN
Saturday, Jan. 7	at Illinois	Champaign, III.	Noon	BTN
Wednesday, Jan. 11	Penn State	Devaney Center	7:30 p.m.	BTN
Sunday, Jan. 15	at Wisconsin	Madison, Wis.	5 p.m.	BTN
Wednesday, Jan. 18	Indiana	Devaney Center	6 p.m.	BTN
Saturday, Jan. 21	Ohio State	Devaney Center	7 p.m.	BTN
Thursday, Jan. 26	at Iowa	Iowa City, Iowa	6 p.m.	ESPNU
Thursday, Feb. 2	at Northwestern	Chicago, III.	6 p.m.	ESPN or ESPN2
Sunday, Feb. 5	Minnesota	Devaney Center	Noon	BTN
Wednesday, Feb. 8	Michigan	Devaney Center	7:30 p.m.	BTN
Saturday, Feb. 11	at Penn State	State College, Pa.	Noon	ESPNU
Saturday, Feb. 18	Illinois	Devaney Center	4 p.m.	BTN
Wednesday, Feb. 22	at Purdue	West Lafayette, Ind.	5:30 p.m.	BTN
Saturday, Feb. 25	at Michigan State	East Lansing, Mich.	7 p.m.	BTN
Wednesday, Feb. 29	lowa	Devaney Center	8 p.m.	ESPNU
Saturday, March 3	at Minnesota	Minneapolis, Minn.	11:30 a.m.	BTN
<u>at Big Ten Tournament</u>				
ThursSun., March 8-11	Big Ten Tournament	Indianapolis, Ind.	TBA	BTN, ESPN, ESPN2, CBS
at NCAA Tournament				
TuesWed., March 13-14	First Four	Dayton, Ohio	TBA	
ThursSun., March 15-18	Second/Third Rounds	Various Sites	TBA	
ThursFri., March 22-23	NCAA Regional Semifinals	Various Sites	TBA	
SatSun., March 24-25	NCAA Regional Finals	Various Sites	TBA	
Saturday, March 31	National Semifinals	New Orleans, La.	TBA	CBS
Monday, April 2	National Championship Game	New Orleans, La.	TBA	CBS
	· ·			


All times listed are Central; Dates and times are subject to change, check Huskers.com for updated information. All games carried on the Husker Sports Network and on Huskers.com.

REGULAR-SEASON SCHEDULE NOTES

- ♦ Wake Forest becomes the first ACC member to visit Lincoln when the Demon Deacons come to the Devaney Center on Nov. 30, as part of the Big Ten/ACC Challenge. The Huskers are 4-5 all-time against the ACC. The only time a current ACC member played in Lincoln was Miami in 1970, prior to the Hurricanes joining the ACC.
- ♦ While this is Nebraska's first appearance in the Big Ten/ACC Challenge, Nebraska has performed well in conference challenge events under Doc Sadler. The Huskers went 3-1 during the Big 12/Pac-10 Hardwood Series, equaling the best performance by a Big 12 school in the event.
- Nebraska will play 13 of its 29 games this season against teams that made the NCAA Tournament in 2010-11. In Big Ten action, seven squads qualified for the Big Dance, including No. 1 seed Ohio State, as the conference was second in the RPI. The Huskers will open their first season of Big Ten Conference action with six straight games against NCAA Tournament teams.
- ♦ Nebraska will look to keep an outstanding home winning streak alive in 2011-12, as the Huskers look for their 36th straight winning season at the Bob Devaney Sports Center. The Huskers have never had a losing season in the Devaney Center since the building opened for the 1976-77 campaign. Last year, the Huskers tied a school record with 17 wins at the Devaney Center.
- ♦ Nebraska's three true road games equal the Huskers' highest total since making four road trips in the 1997-98 season.

- ◆ The 2011-12 schedule features four first-time opponents: Rhode Island, Wake Forest, Florida Gulf Coast and Central Michigan. Wake Forest is Nebraska's first ACC opponent since the 2006-07 season.
- ◆ Nebraska has played every member of the Big Ten in basketball, but many of those new rivalries have been dormant. The Huskers have played only one Big Ten team Minnesota since the start of the 2000 season.
- ♦ Nebraska's 2011-12 schedule features a new conference in the Big Ten with 18 conference games, compared to only 16 games in Big 12 action. The Huskers' single-play opponents for the 2011-12 season are Indiana and Michigan at home and Northwestern and Purdue on the road. The Huskers will face the remaining seven teams (Wisconsin, Michigan State, Ohio State, Illinois, Iowa, Penn State and Minnesota) home and home.
- ◆ Every Nebraska game this year will be available on television or the internet, including 22 games broadcast nationally on the ESPN family of networks (ESPN, ESPN2, ESPNU) or on the Big Ten Network. Nebraska will also have its non-conference road games against TCU (The Mountain) and USC (Prime Ticket) televised. Nebraska's game at Creighton will be televised, but details have not been finalized. In addition, all of the remaining games, including the Huskers' exhibition game against Doane College, will air on BTN.com.

BIG



OUTLOOK PLAYERS COACHES ADMINISTRATION OPPONENTS REVIEW RECORDS HISTORY



CAREER HIGHS

Points	20 vs. South Dakota (11/12/10)
Rebounds	7 three times (last, 1/15/11)
Field Goals	9 vs. South Dakota (11/12/10)
Free Throws	4 vs. North Dakota (1/3/11)
3-point FG	None
Assists	4 vs. UAPB (11/15/10)
Steals	2 two times (last, 12/18/10)
Blocks	5 vs. Savannah State (1/5/11)
Minutes	22 vs. Alcorn State

CAREER HONORS

- ♦ Big 12 Rookie of the Week (2/21/11)
- ◆ Ranked sixth in Big 12 in blocked shots (1.3/game) in 2010-11
- ◆ Ranked sixth in blocked shots on NU's junior single-season chart
- Was the second Husker newcomer in the last 40 years to score 20 points in his debut
- ◆ 2010 Big 12 Commissioner's Fall Honor Roll

ANDRE ALMEIDA

#32

MEDIA

SR. | CENTER | 6-11 | 310 | SAO PAULO, BRAZIL | ESCOLA SAO JOSE DOS PADRES DE SION | ARIZONA WESTERN COLLEGE

2011-12 (Outlook)

For senior center Andre Almeida (pronounced AL-may-duh), less may mean more for the Huskers this season. The 6-foot-11 center has shed over 35 pounds since arriving on campus and has worked extensively with strength coach Tim Wilson to reshape his body.


Almeida is a skilled big man who uses his size to his advantage in gaining positioning in the post. He also possesses soft hands and the ability to find open players when facing double teams. He showed flashes in his first season at Nebraska, coming off the bench for 10 points and seven rebounds in a loss at Kansas and adding 10 points and five rebounds in 15 minutes in a win over No. 3 Texas. He could be slowed early on following off-season knee surgery last April.

2010-11 (Junior)

Almeida gave the Huskers a solid interior presence in his first season at Nebraska. He appeared in 30 contests, averaging 5.2 points on 56 percent shooting, 3.3 rebounds and 1.3 blocks per game in just under 15 minutes of action per contest. He finished sixth in the Big 12 in blocked shots and helped the Huskers rank seventh nationally in field goal defense and lead the Big 12 in scoring defense.

Almeida, who had 12 games with at least two blocks, provided his biggest contributions at the offensive end. He reached double figures five times, including a career-high 20 points in his debut against South Dakota. In that game, he connected on nine of 12 shots and became only the second Husker newcomer in the last 40 years to score 20 or more points in a debut. He also pulled down seven rebounds against USD, one of nine games with five or more caroms during his junior year. That was one of three games he reached double figures before conference action, as he had 11 points and six rebounds in 22 minutes against Alcorn State and 10 points, four rebounds and four blocks against North Dakota.

In conference action, he enjoyed his best efforts in some of the Huskers' biggest games. At No. 3 Kansas, Almeida nearly helped the Huskers upset the Jayhawks, coming off the bench for 10 points and seven rebounds, including four offensive boards. He keyed NU's win over No. 3 Texas, hitting all five shots from the field



and adding five rebounds and two blocks against a talented Longhorn front line en route to Big 12 Rookie-of-the Week honors.

Before Nebraska

Almeida was one of the nation's top junior college big men playing at Arizona Western College for Coach Kelly Green for two seasons. Almeida averaged 13.7 points, 8.5 rebounds and 4.0 blocks per game in his two-year junior college career.

A 2010 NJCAA Division I third-team All-American, Almeida averaged 13.6 points, 9.2 rebounds and 4.5 blocks per contest over 26 games in 2009-10. He ranked seventh nationally in shooting percentage at 67.3 percent (140-of-208) and fifth in blocked shots (4.5 per game) despite sitting out the final six games after having his appendix removed. A first-team all-league and all-region selection, he had a seasonhigh 30-point effort against Glendale Community College. Almeida also totaled 11 double-doubles on the year. Defensively, he had a pair of 15-rebound games and four games with seven or more blocked shots. Almeida also chipped in 57 assists and 29 steals in helping Arizona Western to a 24-8 record, including a 16-point victory over eventual national champion Howard College. Arizona Western was ranked as high as 13th nationally before Almeida was

Almeida led Arizona Western College to a 26-6 record as a freshman, including

an 18-4 mark in conference action. AWC finished the year ranked 17th nationally in NJCAA Division I. Almeida averaged 13.8 points while leading the nation in field-goal percentage by hitting an outstanding 71 percent (184-of-261) from the floor. He also led the league in blocked shots with 3.5 per game (112 total) while adding 7.9 rebounds and 1.6 assists per contest.

Almeida, who had 11 double-doubles, was honored as a second-team All-American and a first-team all-conference and all-region selection. He was also named the Arizona Community College Athletic Conference Player of the Year. Earlier in the season, Almeida was named the NJCAA Division I Player of the Week on Jan. 19, after averaging 20 points on 81 percent shooting, 12 rebounds and three blocks per game.

He attended Escola Sao Jose dos Padres de Sion High School and was a member of the Brazilian Junior National Team. He started for Brazil in the 2009 World University games, averaging 10.6 points per game on 62 percent shooting along with five rebounds and one block per game.

Persona

Andre is the son of Ernani Almeida and Gisleine Almeida and was born on Sept. 9, 1988. He has one sister, Fernanda. Andre grew up playing soccer until he was 10 years old. He majors in sociology.

ALMEIDA'S CAREER STATS =

vs. All Oppo	nents				Rebounds											
Year	MP	G-GS	FG-FGA	Pct.	3FG-3FGA	Pct.	FT-FTA	Pct.	O-D	TotAvg.	F	Α	TO	В	S	TP-Avg.
2010-11	447	30-3	67-120	.558	0-0	.000	23-43	.535	36-64	100-3.3	67	26	44	39	7	157-5.2
vs. Big 12 O	pponents	5							Rebounds							
Year	MP	G-GS	FG-FGA	Pct.	3FG-3FGA	Pct.	FT-FTA	Pct.	O-D	TotAvg.	F	Α	TO	В	S	TP-Avg.
2010-11	198	15-1	29-59	.492	0-0	.000	6-17	.353	20-24	44-2.9	36	13	19	12	1	64-4.3

huskers.com facebook.com/nebraskabasketball @huskerhoops on twitter facebook.com/huskers 2011-12 NEBRASKA BASKETBALL



CAREER HIGHS

Points	22 vs. TCU (11/21/09)
Rebounds	12 two times (last 12/10/10)
Field Goals	9 three times (last 2/26/11)
Free Throws	4 three times (last 3/16/11)
3-point FG	None
Assists	3 eight times (last 2/26/11)
Steals	3 vs. Oregon State (12/12/09)
Blocks	4 vs. Kansas State (2/23/11)
Minutes	37 vs. Iowa State (12/12/10)

CAREER HONORS

- ♦ Ranks 10th on NU's career blocks list (79)
- ◆ Two career double-doubles (vs. TCU, at lowa State)
- ◆ Eighth in the Big 12 in blocked shots (1.2 per game) in 2010-11
- One of eight freshmen in school history with multiple 20-point games (22 vs. TCU, 20 at No. 1 Kansas; 2009-10)
- ◆ Nebraska freshman record for blocks (41 in 2009-10)
- Nebraska freshman top 10 in field goals (4th, 133), points (8th, 291) and scoring average (10th, 8.82)
- ◆ 2009 Big 12 Commissioner's Fall Honor Roll

JORGE BRIAN DIAZ

IR. | CENTER | 6-11 | 244 | CAGUAS, PUERTO RICO | COLEGIO BAUTISTA DE CAGUAS



2011-12 (Outlook)

One of the strengths of the Huskers is solid post play, led by junior Jorge Brian Diaz. The 6-foot-11 junior averaged 10.5 points, 4.4 rebounds and 1.2 blocks per game, ranking second on the team in all three categories. The Huskers were 14-3 when Diaz reached double figures in 2010-11, and he is NU's first returning double-figure scorer since the 2007-08 campaign.

Entering this season, he is 10th on Nebraska's career blocked shots list and could become the 15th Husker to reach the 1,000-point plateau in three seasons with a strong junior year. He also enters this season in the best shape of his Husker career, as he had been bothered by foot ailments over the last year, and was fitted for special orthotics in hopes of alleviating the discomfort. After beginning his Husker career at 215 pounds, he has added 30 pounds and increased his strength significantly.

2010-11 (Sophomore)

Diaz put together a solid sophomore year, averaging 10.5 points, 4.4 rebounds and 1.2 blocks per game. He started 30 games and ranked second on the team in scoring, rebounding and blocked shots while shooting 54 percent. Diaz finished eighth in the Big 12 in blocked shots, and had 14 games with at least two blocks.

Diaz reached double figures 17 times, including a stretch of six consecutive games to close out the non-conference schedule, when he averaged 13.2 points on 67 percent shooting. Included in that

streak was his first career double-double, a 13-point, 12-rebound effort at TCU.

Diaz keyed NU's win over No. 13 Texas A&M on Jan. 29, scoring 16 points, grabbing five rebounds and blocking a pair of shots. The performance was more notable, as he played after the death of his aunt the day before the game and flew back to Puerto Rico following the game. Diaz overcame a slow start in Big 12 play to average 11.3 points, 4.4 rebounds and 1.6 blocks per game over the Huskers' final eight contests. He began the closing stretch with 17 points on 7-of-9 shooting and three blocked shots in NU's first win at Oklahoma since 1999. He posted his second double-double at Iowa State with a season-high 18 points and 11 rebounds, including nine offensive boards. Diaz closed the year with 12 points and eight rebounds against Wichita State in the NIT.

2009-10 (Redshirt Freshman)

Diaz posted one of the best freshman campaigns for a Husker post player in school history, averaging 8.8 points, 4.0 rebounds and 1.2 blocked shots per game. Diaz hit a team-high 52.2 percent from the floor and ranked fourth on the Nebraska freshman chart for field goals made, eighth in points (291) and 10th in points per game (8.82). Diaz also ranked seventh on the NU freshman chart in rebounds with 133, including a season-high 12 against Chicago State. He added 11 boards against USC Upstate in his first career game. His strong performance on the boards was not Diaz's only contribution on the defensive end, as

he ranked ninth in the Big 12 in blocked shots and set a school freshman mark with 41 rejections.

Offensively, Diaz provided a consistent presence in the paint, as he posted between nine and 15 points in 16 games, and added a pair of 20-point contests. With a season-best 22 points against TCU (on 9-of-10 shooting) and 20 points and nine rebounds at No. 1 Kansas, Diaz became just the eighth Husker freshman in history to post multiple 20-point games. Two of his most proficient games came against Kansas, as he combined to hit 16-of-27 shots from the field while averaging 17.5 points and 6.5 rebounds. In seven games against ranked teams, Diaz averaged 10.9 points on 53 percent shooting and 3.3 rebounds per game. His strongest stretch came in three straight games against Oklahoma, No. 7 Kansas State and No. 1 Kansas when he averaged 14.3 points and 6.3 rebounds on 50 percent shooting.

2008-09 (Freshman)

After originally attempting to come to NU at the beginning of the fall semester, Diaz was finally admitted to the University and joined the Nebraska basketball team on Jan. 17, 2009, and redshirted.

Before Nebraska

Diaz came to Nebraska from Puerto Rico, where he grew up and played high school basketball in his hometown for Coach Leonel Arill at Colegio Bautista de Caguas. He averaged about 17 points, 10 rebounds and three blocked shots per game in 2007-08 under Arill, who helped Diaz and the Caguas team to a national title in 2006.

Diaz has also played on the Puerto Rican Under-19 National Team, traveling to many international tournaments, including playing in Serbia in 2007, where he was first seen by the Nebraska coaching staff.

Personal

Jorge Brian was born Nov. 13, 1989. He is the son of Nilda Hernandez and Jorge Diaz, and he has one sister, Natalie Diaz. Jorge Brian was born in Bronx, N.Y., and lived there until he was three years old before moving to his hometown of Caguas, Puerto Rico. He majors in Spanish at NU.

DIAZ'S CAREER STATS

vs. All Opponents										Rebounds									
Year	MP	G-GS	FG-FGA	Pct.	3FG-3FGA	Pct.	FT-FTA	Pct.	O-D	TotAvg.	F	Α	TO	В	S	TP-Avg.			
2008-09	09 Redshirt								-										
2009-10	782	33-26	133-255	.522	0-0	.000	25-51	.490	57-76	133-4.0	67	33	50	41	16	291-8.8			
2010-11	843	32-30	150-279	.538	0-0	.000	36-70	.514	50-90	140-4.4	62	32	57	38	15	336-10.5			
TOTAL	1625	65-56	283-534	.530	0-0	.000	61-121	.504	107-166	273-4.2	129	65	107	79	31	627-9.6			
vs. Big 12 (Opponents								Rebounds	Rebounds									
Year	MP	G-GS	FG-FGA	Pct.	3FG-3FGA	Pct.	FT-FTA	Pct.	O-D	TotAvg.	F	Α	TO	В	S	TP-Avg.			
2008-09		Redshir	t																
2009-10	390	16-15	65-135	.481	0-0	.000	9-20	.450	28-31	59-3.7	36	11	28	16	7	139-8.7			
2010-11	459	16-15	73-149	.490	0-0	.000	18-41	.439	29-34	63-3.9	39	19	36	22	8	164-10.3			
TOTAL																			

CAREER HIGHS

Points	4 vs. UT-Pan American (12/2/09)
Rebounds	3 vs. Grambling (12/21/10)
Field Goals	1 five times (last 1/5/11)
Free Throws	3 vs. Southern Utah (12/29/09)
3-point FG	None
Assists	None
Steals	1 vs. USC Upstate (11/14/09)
Blocks	None
Minutes	5 vs. Southern Utah (12/29/09)

CAREER HONORS

- ◆ 2011 Big 12 Commissioner's Spring Honor Roll
- ♦ 2010 Big 12 Commissioner's Fall Honor Roll
- ◆ 2010 Big 12 Commissioner's Spring Honor Roll
- ♦ 2009 Big 12 Commissioner's
- Fall Honor Roll
- ♦ 2009 Big 12 Commissioner's Spring Honor Roll

MIKE FOX

#33

MEDIA

R. | FORWARD | 6-4 | 205 | BEATRICE, NEB. | BEATRICE HS | NORTHWEST MISSOURI STATE

2011-12 (Outlook)

One of four Nebraska natives on the 2011-12 roster, junior Mike Fox has been a solid role player for the Huskers after walking on to the team three years ago. Fox appeared in seven games last season, hitting all four of his shots in limited duty. Fox has been a valuable member of the Husker scout team and is appreciated by his teammates for his work ethic. Fox had arthroscopic surgery on his left knee in May and missed a good portion of the summer, but is 100 percent for the start of fall drills. Fox has excelled in the classroom at NU, earning a spot on the Big 12 Commissioner's Honor Roll in each of the last five semesters.

2010-11 (Sophomore)


Fox served in a reserve role, as he appeared in seven contests, totaling eight points and six rebounds in 18 minutes of action. He was a perfect 4-of-4 from the field, hitting baskets against Eastern Washington, Grambling, North Dakota and Savannah State and five of his six rebounds came on the offensive end. He pulled down a career-high three caroms in four minutes against Grambling on Dec. 21, and had two rebounds in three minutes against Savannah State on Jan. 5.

2009-10 (Redshirt Freshman)

Fox saw action in eight games as a redshirt freshman, averaging 0.9 points and 0.5 rebounds per game. On the season he took two shots, making his only field-goal attempt against Texas-Pan American. He also had two rebounds against UTPA and added single boards against USC Upstate and Maryland Eastern Shore. Fox had a season-best four points against UTPA and added his other three points against Southern Utah when he went 3-of-4 at the charity stripe. Overall, he was 5-of-6 at the foul line. He also added one steal in the season opener against USC Upstate.

2008-09 (Freshman)

Fox joined the Huskers at Christmas after spending his first semester in college at Northwest Missouri State. He enrolled for the fall semester, but did not officially practice with the NMSU basketball



team during the competitive season. He redshirted once he arrived at Nebraska.

Before Nebraska

Fox was an all-state performer at Beatrice High School, helping Coach Jim Weeks to a Nebraska Class B state title in 2008, when he averaged 15.8 points and 9.7 rebounds per game. The Orangemen finished with a 23-3 record, defeating Elkhorn in the state title game. Fox hit two free throws with 2.4 seconds remaining for the final margin, giving Beatrice its second state title in four years.

Fox, who was a freshman when an undefeated Beatrice squad (24-0) won the 2005 state championship, helped Beatrice to a Class B runner-up finish as a junior. He posted a career high with 31 points against Grand Island Northwest as a senior while posting multiple games with a career-best 15 rebounds.

Fox earned Class B first-team all-state

honors from both the Lincoln Journal Star and Omaha World-Herald in 2008 and was a two-time Class B player of the year. He was selected to the Journal Star's Super-State team and was a second-team All-Nebraska honoree by the World-Herald. Fox led Class B in rebounding at 9.7 boards per game in 2008, and was ranked second in the state in free throw percentage, hitting 81 percent from the stripe.

A four-year letterman in basketball, Fox also lettered three seasons in soccer and twice in tennis. He was a National Honor Society member and was on the honor roll and student council at Beatrice.

Personal

Mike is the son of Paul and Deb Fox, and was born Oct. 20, 1989. He has two brothers, Sean and Steve and one sister, Lauren. Mike majors in mathematics education at Nebraska.

FOX'S	CAREER	STATS
-------	--------	-------

vs. All Opp		JIMIJ -							Rebounds							
Year	MP	G-GS	FG-FGA	Pct.	3FG-3FGA	Pct.	FT-FTA	Pct.	O-D	TotAvg.	F	Α	TO	В	S	TP-Avg.
2008-09		Redshi	rt													
2009-10	27	8-0	1-2	.500	0-0	.000	5-6	.833	3-1	4-0.5	1	0	2	0	1	7-0.9
2010-11	18	7-0	4-4	1.000	0-0	.000	0-4	.000	5-1	6-0.9	3	0	2	0	0	8-1.1
TOTAL	45	15-0	5-6	.833	0-0	.000	5-10	.500	8-2	10-0.7	4	0	4	0	1	15-1.0
vs. Big 12 (Opponents	S							Rebounds							
Year	MP	G-GS	FG-FGA	Pct.	3FG-3FGA	Pct.	FT-FTA	Pct.	O-D	TotAvg.	F	Α	TO	В	S	TP-Avg.
2008-09		Redshi	rt													

2009-10 --- Did not play --- Did not play --- Did not play ---

50

huskers.com facebook.com/nebraskabasketball @huskerhoops on twitter facebook.com/huskers 2011-12 NEBRASKA BASKETBALL



CAREER HIGHS

Points	15 vs. Grambling (12/21/10)
Rebounds	4 vs. Creighton (12/5/10)
Field Goals	7 vs. Grambling (12/21/10)
Free Throws	3 two times (last 12/29/09)
3-point FG	3 vs. UT-Pan American (12/2/09)
Assists	3 vs. UT-Pan American (12/2/09)
Steals	2 three times (last 12/21/10)
Blocks	2 vs. USC (11/27/10)
Minutes	27 vs. East. Washington (12/10/10)

CAREER HONORS

- ♦ 2011 Second-Team Academic All-Big 12
- ◆ 2010 Big 12 Commissioner's Spring Honor Roll

RAY GALLEGOS

#15

JR. | GUARD | 6-2 | 176 | SALT LAKE CITY, UTAH | WEST JORDAN HS

2011-12 (Outlook)

Throughout his first two years at Nebraska, Ray Gallegos (pronounced GUY-eh-goes) has shown flashes of his potential while serving as a valuable reserve in the backcourt. The Salt Lake City native played in 25 games in 2010-11, averaging 2.8 points per game. One of the Huskers' fastest players, he has been a solid defender, but has struggled with consistency on offense. The 6-foot-2 guard has worked extensively on improving his offensive game in hopes of earning playing time. He enters practice in the best shape of anyone on the team and will make a push in a crowded Husker backcourt.

2010-11 (Sophomore)

Gallegos was a valuable member of the Huskers' rotation, appearing in 25 games as Nebraska advanced to the NIT. He averaged 2.8 points and 1.0 rebounds per game while serving as a backup shooting guard. Gallegos earned extensive playing time early in the season, playing at least 12 minutes in 10 of the Huskers' 14 non-conference games. Gallegos helped key the Huskers' 11-game win streak by averaging 5.0 points per game on 40 percent shooting. He enjoyed his best stretch at the close of non-conference play, averaging 10.6 points per game in a threegame stretch, highlighted by a career-high 15-point effort against Grambling. In that effort, he hit a career-best 7-of-10 shots from the floor and added two steals in 22 minutes. That came off the heels of a ninepoint effort against Eastern Washington when he played a career-high 27 minutes. He added eight points in a win against North Dakota.

Gallegos struggled with his shooting in Big 12 play, hitting just 5-of-27 shots from the floor in 11 contests. His best offensive effort in Big 12 action came at Kansas State on Feb. 2, when he had five points in 10 minutes off the bench, but his biggest contribution came in the conference opener against lowa State when he guarded Diante Garrett on the final possession and combined with Lance Jeter on a steal that led to Jeter's game-winning free throw with 0.7 seconds left.

2009-10 (Freshman)

Gallegos was one of the quickest players on the court as a freshman when he played in 30 contests. He averaged 3.0 points and 1.4 rebounds in 13.6 minutes per game while posting a solid 1.4 assist-to-turnover ratio from his shooting guard spot.

Gallegos scored in double figures twice on the year, posting a season-best 13 points against Texas-Pan American and 10 points against Creighton in back-to-back contests. He hit 4-of-7 shots from the field, including a season-high three 3-pointers against UTPA, and nailed 4-of-5 field-goal attempts while adding three rebounds against Creighton.

After missing the first two regularseason games with injury, Gallegos' solid work in games and practice early on helped him earn three starts. He drew starting assignments against Jackson State, Tulsa and BYU, helping NU to a 2-1 mark in those contests. Gallegos was one of a schoolrecord five freshmen to start for NU during the season. He helped set the school single-game mark with three freshmen in the starting lineup against BYU.

During league play, two of his best games came on the road at Missouri and nationally ranked Kansas State. He scored eight points in each contest, including combining for four 3-pointers. Gallegos' performance against KSU was his second consecutive solid game after posting five points on 2-of-4 shooting in 20 minutes at nationally ranked Texas.

Before Nebraska

Gallegos came to Nebraska after leading his West Jordan High School squad to the Utah 5A (largest class) state championship in 2009. For his efforts, he was also named MVP of the 5A first-team all-state squad.

In the state title game, he played a primary role as the Jaguars forced the reigning state player of the year, Tyler Haws, into one of his worst shooting nights of his career. Gallegos also had four treys - including consecutive 3s in a 64-second span - to help his team earn the gold and earn all-tournament team honors.


On the season, Gallegos averaged 16.7 points per game to rank sixth in the state in scoring, as the Jaguars went 21-4. He had nine games with at least 20 points, including a season-best 31 points and added 22 points in the state championship game. Gallegos was second in the state in 3-point field-goals per game, hitting a school-record 66 3-pointers in 2008-09. He had a season-best six 3-pointers against Kearns, and five treys in four other games.

Gallegos really came on during the 2008 summer AAU circuit when he was playing for the Utah Pump-N-Run White. Gallegos averaged about 25 points per game, according to Coach Brad Blanchfield. Gallegos was rated the No. 53 shooting guard in the country by Scout.com and was tabbed the No. 7 shooting guard on the West Coast following the summer.

He also helped West Jordan High School to the state tournament as a junior, averaging 10.5 points per game over 21 contests. His scoring ability helped him top 20 points in three contests as a junior.

Persona

Ray, whose given name is Rayes, is the son of Maxine Gallegos and Anthony Nelson, and was born Nov. 15, 1990. Gallegos has one brother, Jonah, and three sisters, Jessica, Sherrie and Amber. Gallegos' legal guardian is basketball coach Brad Blanchfield. Gallegos, who is a sociology major, was the first Husker basketball signee from the state of Utah since Jaron Boone (Salt Lake City, Skyline High School), who went on to become one of the top 10 all-time scorers at Nebraska.



GALLEGOS' CAREER STATS

vs. All Opp	onents								Rebound	ds						
Year	MP	G-GS	FG-FGA	Pct.	3FG-3FGA	Pct.	FT-FTA	Pct.	O-D	TotAvg.	F	Α	TO	В	S	TP-Avg.
2009-10	409	30-3	34-93	.366	15-43	.349	8-16	.500	1-40	41-1.4	27	19	14	5	10	91-3.0
2010-11	294	25-1	30-93	.323	6-42	.143	4-7	.571	3-22	25-1.0	24	8	13	4	9	70-2.8
TOTAL	703	55-4	64-186	.344	21-85	.247	12-23	.522	4-62	66-1.2	51	27	27	9	19	161-2.9
vs. Big 12 (Opponent	S							Rebounds							
Year	MP	G-GS	FG-FGA	Pct.	3FG-3FGA	Pct.	FT-FTA	Pct.	O-D	TotAvg.	F	Α	TO	В	S	TP-Avg.
2009-10	178	15-0	13-42	.310	6-20	.300	0-4	.000	0-15	15-1.0	11	6	11	1	4	32-2.1
2010-11	82	11-0	5-27	.185	2-13	.154	2-4	.500	0-8	8-0.7	11	1	4	1	4	14-1.3
TOTAL	200	20.0	10.00	201	0.22	242	2.0	250	0.22	22.00	22	7	15	2	0	AC 1 0



CAREER HIGHS

Points	23 at Baylor (2/9/11)
Rebounds	11 vs. East. Washington (12/18/10
Field Goals	8 two times (last 2/9/11)
Free Throws	5 two times (last 2/19/11)
3-point FG	4 vs. TCU (12/11/10)
Assists	3 three times (last 12/18/10)
Steals	4 vs. MdEastern Shore (1/3/09)
Blocks	3 vs. Creighton (11/29/08)
Minutes	30 at Saint Louis (11/18/09)

CAREER HONORS

- ◆ Ranked eighth in Big 12 in steals (1.4 game) in conference play in 2010-11
- ◆ Ranked fifth in Big 12 in 3-point percentage (.433) in conference play in 2010-11
- ◆ Two-time Big 12 Rookie of the Week
- Seventh on Nebraska's single-season freshman list in blocked shots (18)

TONEY MCCRAY

#0

. | GUARD/FORWARD | 6-6 | 215 | MISSOURI CITY, TEXAS | FORT BEND ELKINS HS

2011-12 (Outlook)

According to Head Coach Doc Sadler, one of the biggest keys to the Huskers' success in 2011-12 will be the health of senior Toney McCray. The 6-foot-6 guard/forward enjoyed a breakout junior year, averaging 8.5 points and 4.0 rebounds per game while playing in all 32 games.

McCray, who missed nearly all of his sophomore season with left elbow surgery, flourished when the Huskers went with a four-guard offense in mid-December. He was second on the team in scoring in Big 12 action with 11.5 points per game, and was among the league leaders in 3-point shooting percentage (.433, fifth) and steals per game (1.4, eighth). He closed the season by reaching double figures in eight of his last 10 contests, including a career-high 23-point effort at Baylor. The Missouri City, Texas, native has the range to stretch a defense, shooting 41 percent from long range a year ago and has the length to guard taller players.


McCray was limited in his summer work following surgery on both feet, but was cleared for the start of conditioning in September. One of two fifth-year seniors from Sadler's first recruiting class, McCray's leadership and experience will be vital for the Huskers.

2010-11 (Junior)

McCray enjoyed a strong season after elbow surgery, averaging 8.5 points per game while playing in all 32 games. He chipped in 4.0 rebounds per game and ranked third on the team in both assists (1.3) and steals (1.0) per game while connecting on a team-high 41 percent from 3-point range.

He got off to a slow start as he dealt with plantar fasciitis, averaging 4.4 points in the Huskers' first nine contests before Nebraska shifted to a four-guard lineup in early December, a move that coincided with the Huskers' 11-game win streak.

His breakout performance came against TCU, when he came off the bench for 15 points and 10 rebounds. McCray, who was 4-for-4 from long range, scored 12 of his 15



points in the second half, including a pair of 3-pointers in a 13-0 run that put the game away. He followed that effort with a careerhigh 11 rebounds in 20 minutes of action against Eastern Washington.

Those performances moved McCray into the starting lineup, where he averaged 10.3 points per game over the Huskers' final 20 games. He was in double figures 11 times after reaching double digits just once in non-conference play, and his average of 11.5 points per game in Big 12 play was second on the squad. He shot 47 percent from the floor and was among the conference leaders in 3-point shooting percentage (.433, fifth) and steals (1.4,

eighth).

McCray opened conference action by averaging 14.0 points per game in NU's first four games, including 17 points at Missouri, and matched his career best with 18 points and snared eight rebounds against Colorado on Jan. 18. He scored just 28 points over the next four games before coming up with the best offensive night of his career with 23 points, including a trio of 3-pointers, and seven rebounds at Baylor on Feb. 9. While he provided NU with a consistent offensive threat, his effort on the defensive end keyed the Huskers' biggest win of the season, as he held first-round draft pick Jordan Hamilton to 3-of-16 shooting from

MCCDAY'S CAPED STATS

MCCKA	I J CAR	EEK JIA														
vs. All Opp	onents								Rebounds							
Year	MP	G-GS	FG-FGA	Pct.	3FG-3FGA	Pct.	FT-FTA	Pct.	O-D	TotAvg.	F	Α	TO	В	S	TP-Avg.
2007-08		Redshi	rt							_						_
2008-09	492	30-3	69-152	.454	10-29	.345	24-41	.585	17-66	83-2.8	48	19	39	18	24	172-5.7
2009-10	56	3-0	8-15	.533	2-4	.500	1-2	.500	2-10	12-4.0	3	2	3	0	1	19-6.3
2010-11	720	32-22	102-225	.453	35-86	.407	32-50	.640	34-103	137-4.3	70	42	61	6	32	271-8.5
TOTAL	1268	65-25	179-392	.457	47-119	.395	57-93	.613	53-179	232-3.6	121	63	103	24	57	462-7.1
vs. Big 12 C	Opponents								Rebounds							
vs. Big 12 (Opponents MP	G-GS	FG-FGA	Pct.	3FG-3FGA	Pct.	FT-FTA	Pct.	Rebounds O-D	TotAvg.	F	Α	то	В	S	TP-Avg.
				Pct.	3FG-3FGA	Pct.	FT-FTA	Pct.		TotAvg.	F	Α	то	В	S	TP-Avg.
Year		G-GS		Pct. .453	3FG-3FGA	Pct. .375	FT-FTA 9-14	Pct.		TotAvg.	F 21	A 9	TO	B	S	TP-Avg. 80-4.7
<u>Year</u> 2007-08	MP	Redshi 15-0	rt 29-64						O-D		F 21					
<u>Year</u> 2007-08 2008-09	MP	Redshi 15-0	rt						O-D		F 21 39					

the floor in a 70-67 win over No. 3 Texas. McCray reached double figures in five of his final six Big 12 games and had 11 points in NU's one-point loss to Oklahoma State in the Big 12 Tournament.

2009-10 (Sophomore)

McCray played in just three games before having surgery to fix the ulnar collateral ligament in his left elbow. He averaged 6.3 points and 4.0 rebounds per contest while hitting 53.3 percent from the field. His best game came at Saint Louis when he had nine points and eight rebounds.

2008-09 (Redshirt Freshman)

McCray averaged 5.7 points and 2.8 rebounds per game in his first season of action. He shot 45.4 percent from the floor, including 34.5 percent from long range.

McCray opened with a flurry, scoring 17 points and grabbing nine rebounds in the season opener against San Jose State, helping him earn Big 12 Rookie-of-the-Week honors. From there, McCray scored in double figures three more times in the nonconference slate, all in a four-game span. He posted 12 points against NCAA Tournament participant Alabama State, 13 at Oregon State and 11 vs. IPFW, hitting 15-of-26 shots from the field in that stretch. McCray's solid

play helped him earn three starts at the end of non-conference play, against South Carolina State, Maryland Eastern Shore and Florida A&M. He hit 7-of-15 shots from the floor in that stretch, including nine points, four rebounds and a career-best four steals against UMES.

Despite a dip in playing time early in league action, McCray averaged 17 minutes per game down the stretch while posting several key baskets that helped Nebraska to a .500 record in league play for the first time in a decade. McCray started his strong finishing stretch by hitting three of his fieldgoal attempts and adding a blocked shot in 13 minutes at Colorado. Two of his baskets came late in the game and stopped a pair of Husker scoring droughts, as NU snuck out a 55-53 road victory. In the Huskers' next contest, McCray played a big role in NU's 58-55 win over No. 16 Texas, hitting 4-of-7 shots while grabbing five rebounds and two steals in the upset. McCray ended the regular season on a high note, earning his second Big 12 Rookie-of-the-Week accolade in the final week of the season. After scoring just four points against Iowa State in the home finale, McCray set a season high with 18 points on 7-of-10 shooting in a road victory at Baylor. He added four boards, two blocks and two steals.

2007-08 (Freshman)

McCray redshirted in his first year at Nebraska.

Before Nebraska

McCray came on strong during his senior season and was a fast-rising prospect before becoming the Huskers' final signee in 2007. He averaged 16 points, six rebounds and 2.5 assists per game in 2006-07 for Fort Bend Elkins High School. McCray helped Elkins to a 31-5 record as a senior and a No. 5 ranking in the state. Elkins won the district title and reached the third round of the state tournament.

McCray was named the Most Valuable Player in the district and earned first-team all-district accolades in 2006-07. McCray also earned all-region honors from the Texas Association of Basketball Coaches and was ranked among the top 20 recruits in the state according to texashoops.com.

McCray did not play basketball during his junior season as he was held out while undergoing examinations for a medical condition. The testing was necessary as his older brother, Jason, died from an enlarged heart in 1998 at age 19. Jason was a defensive end on the Navy football team and was on a summer cadet cruise that stopped in Boston where he was playing

pickup basketball when he collapsed and passed away.

Personal

Toney is the son of Valda and Tony McCray, and was born on April 13, 1989. He has one sister, Danielle. His cousin is former Nebraska quarterback Steve Taylor. After missing his junior season, McCray was not heavily recruited, but saw considerable late interest from major programs like Georgia, UConn, Washington State and Baylor before choosing Nebraska. McCray majors in sociology is in on track to graduate in May.



OUTLOOK PLAYERS COACHES ADMINISTRATION OPPONENTS REVIEW RECORDS HISTORY MEDIA



CAREER HIGHS

Points	2 two times (last 12/21/10)
Rebounds	4 vs. Grambling (12/21/10)
Field Goals	1 vs. East. Washington (12/18/10)
Free Throws	2 vs. Grambling (12/21/10)
3-point FG	None
Assists	None
Steals	None
Blocks	None
Minutes	9 vs. Grambling (12/21/10)

CAREER HONORS

- ◆ 2011 Big 12 Commissioner's Spring Honor Roll
- ◆ 2009 Big 12 Commissioner's Spring Honor Roll
- ◆ 2008 Big 12 Commissioner's Fall Honor Roll

CHRISTOPHER NIEMANN #14

JR. | CENTER | 6-11 | 275 | KUHLUNGSBORN, GERMANY | ERDGAS EHINGEN/URSPRINGSCHULE

2011-12 (Outlook)

For Christopher Niemann (pronounced NEE-man), it was a long road back to action after a pair of ACL surgeries. The 6-foot-11 junior saw his first action since high school last year and appeared in seven games. He struggled at times to find extended action, but was able to shake off some of the rust after not playing in a competitive environment for over two years.

With a full summer of good health, Niemann has worked hard to be in the best shape since his initial knee surgery and is showing flashes of the talent he showed earlier in his career. He gives the Huskers an additional low-post threat and could give the Huskers extended minutes in the post this year.

2010-11 (Sophomore)

Niemann made his long-awaited Husker debut in 2010-11, overcoming a pair of ACL tears over the previous two years. After missing the first 10 games after arthroscopic knee surgery, Niemann made his Husker debut against Eastern Washington on Dec. 18, hitting a field goal and grabbing a rebound in seven minutes. His most extensive action came three days later when he had two points and four rebounds over a season-high nine minutes against Grambling. He saw action in three conference games, including five minutes at Kansas State when Andre Almeida was sidelined with a sprained ankle. Niemann closed the season by playing eight minutes in the NIT against Wichita State.

2009-10 (Medical Redshirt)

Niemann had hopes of seeing the first action of his Nebraska career in 2009-10, as he was expected to be a key frontcourt player -- and possible starter -- for the Huskers. Those plans were put on hold in late August after he suffered the second ACL tear of his career during a non-basketball conditioning session, forcing him to miss the entire season.

2008-09 (Freshman)

Niemann was unable to play because of an NCAA ruling on his amateur status while playing in his native Germany. He practiced with the team throughout the fall and all of



the regular season and gave the Nebraska scout team a large target in the paint. His presence - and height - would have been valuable for the shortest team in Division I, as he made a favorable impression on his coaches and teammates. Unfortunately, Niemann's progress was hindered as he suffered a torn ACL during the last week of the regular season that required surgery. His rehabilitation went well until late August when he tore the same ACL for the second time in six months. He was named to the Big 12 Commissioner's Honor Roll during his first semester at Nebraska in the fall of 2008.

Before Nebraska

Niemann signed with the Cornhuskers in November of 2007 and was one of two scholarship newcomers for the 2008-09 campaign. After signing with the Huskers, Niemann put on nearly 30 pounds of muscle to his frame before arriving in Lincoln.

Niemann played with Erdgas Ehingen/

Urspringschule where he made solid contributions by hitting nearly 50 percent from the field and averaged about five points and five rebounds per game. He helped the team to a 16-16 record in the 2007-08 season.

A year earlier, Niemann helped Urspringschule win the under 19 national championship. During the regular season, Niemann averaged 9.8 points per game, but caught fire in the playoffs, helping the team with 14.8 points and 8.0 rebounds per contest while advancing to the championship. When Niemann found his offensive rhythm, he helped the squad to an 11-1 record and the first of two straight titles for the school. Niemann is a native of Kühlungsborn, Germany.

Personal

Christopher is the son of Katrin Niemann, and was born on Dec. 9, 1988. He is a triple major in computer science, computer engineering and mathmatics at Nebraska.

NIEMANN'S CAREER STATS

54

141-1417-1	1110 4	JUPPU 2														
vs. All Opp	onents								Rebounds							
Year	MP	G-GS	FG-FGA	Pct.	3FG-3FGA	Pct.	FT-FTA	Pct.	O-D	TotAvg.	F	Α	TO	В	S	TP-Avg.
2008-09		Sat out	due to NCAA a	mateurism r	uling											
2009-10		Redshi	rt (injury)		_											
2010-11	36	7-0	1-5	.200	0-1	.000	2-2	1.000	1-6	7-1.0	8	1	4	0	0	4-0.6
TOTAL	36	7-0	1-5	.200	0-1	.000	2-2	1.000	1-6	7-1.0	8	1	4	0	0	4-0.6
vs. Big 12 C	Opponent	S							Rebounds							
Year	MP	G-GS	FG-FGA	Pct.	3FG-3FGA	Pct.	FT-FTA	Pct.	O-D	TotAvg.	F	Α	TO	В	S	TP-Avg.
2008-09		Sat out	due to NCAA a	mateurism r	uling											
2009-10		Redshi	rt (injury)													
2010-11	8	3-0	0-2	.000	0-1	.000	0-0	.000	0-0	0-0.0	2	0	1	0	0	0-0.0
TOTAL	8	3-0	0-2	.000	0-1	.000	0-0	.000	0-0	0-0.0	2	0	1	0	0	0.0-0

huskers.com facebook.com/nebraskabasketball @huskerhoops on twitter facebook.com/huskers 2011-12 NEBRASKA BASKETBALL



CAREER HIGHS


Points	20 at Texas Tech (1/22/11)
Rebounds	7 two times (last 3/10/10)
Field Goals	6 three times (last 12/5/10)
Free Throws	9 two times (last 2/19/11)
3-point FG	4 vs. Creighton (12/5/10)
Assists	7 vs. Hofstra (11/21/10)
Steals	4 two times (last 11/21/09)
Blocks	1 five times (last 1/5/11)
Minutes	42 at Iowa State (2/26/11)

CAREER HONORS

- ◆ Ranks third all-time at Nebraska in career free throw percentage (.827)
- Ranked second in Big 12 in free throw percentage (.882) in conference play in 2010-11

BRANDON RICHARDSON #3

R. | GUARD | 6-0 | 190 | LOS ANGELES, CALIF. | HAWTHORNE H



2011-12 (Outlook)

One senior who looks to get this season off on the right foot is Brandon Richardson. The Huskers' top returning scorer entering 2010-11, the 6-foot guard turned his ankle on an officials' foot during the opening minutes of Nebraska's first exhibition contest, a misstep that significantly slowed his progress following a solid sophomore year. His scoring average dipped from 8.9 ppg to 6.4 ppg and he shot just 40 percent from the field.

Richardson, who joins fellow fifth-year senior Toney McCray as members of Doc Sadler's first Husker recruiting class, has shown the knack for rising to the occasion throughout his time at Nebraska. From a 19-point effort against Missouri in the 2010 Big 12 Tournament to scoring 15 points, including 9-of-11 shooting from the foul line, in the upset of No. 3 Texas, he has been in position to make plays when the Huskers need them.

Most importantly, Richardson has led by example while being a steady performer in the backcourt. He saw time at both guard spots and finished with a positive

assist-to-turnover ratio for the third straight year. In addition, he has been among the team leaders in steals in each of the last two campaigns. Richardson, who has made a team-high 89 appearances, has been a clutch performer from the line in his career, hitting 82.7 percent of his free throws to rank third on Nebraska's career list. In lategame situations he has been even better, connecting on 68-of-73 from the foul line in the final five minutes.

2010-11 (Junior)

Richardson battled through nagging injuries to be a major contributor. He was considered one of the Huskers' best defenders and chipped in 6.4 points, 2.1 rebounds and 1.8 assists per game in 31 contests while seeing time at both guard spots. Richardson was solid at the foul line, converting 83.3 percent, including 88.2 percent (45-of-51) in Big 12 play to rank second in the league. He was at his best in late-game situations, hitting 21-of-23 from the line in the final five minutes of action.


Richardson got off to a slow start because of an ankle injury suffered in the

opening minutes of NU's preseason opener and averaged just 3.3 points in Nebraska's first five games. He saw significant action at point guard in a win over Hofstra when Lance Jeter got in foul trouble. Richardson dished out a career-high seven assists and added three steals. He broke out of a shooting slump against Jackson State with 10 points on 4-of-6 shooting and four rebounds in 21 minutes. Four days later, he propelled the Huskers to a win over Creighton with a game-high 18 points, including four 3-pointers. That would be his best offensive performance in nonconference play. He was slowed by a knee sprain in the final non-conference game against Savannah State, which slowed his progress entering league action.

In Big 12 play, Richardson raised his scoring average to 7.4 points per game and was in double figures four times. His best effort came at Texas Tech, when he scored a career-high 20 points on 5-of-6 shooting from the floor and 8-of-8 from the foul line. His three foul shots with 11 seconds left gave NU a short-lived 71-70 lead. That effort began a four-game stretch where

RICHARDSON'S CAREER STATS

vs. All Opp	ononts								Rebounds							
		20.0	FG-FGA	Det	3FG-3FGA	Dat	FT-FTA	Dat			-		то	В		TD Ave
<u>Year</u>	MP	G-GS		Pct.	3FG-3FGA	Pct.	FI-FIA	Pct.	0-D	TotAvg.	г	A	10	<u>B</u>		TP-Avg.
2007-08		Redshir	rt													
2008-09	414	27-0	32-80	.400	16-51	.314	32-39	.821	5-29	34-1.3	31	24	17	0	25	112-4.1
2009-10	744	31-15	82-180	.456	27-85	.318	85-103	.825	7-78	85-2.7	66	56	40	2	35	276-8.9
2010-11	723	31-27	59-145	.407	19-75	.253	60-72	.833	4-62	66-2.1	48	57	44	3	31	197-6.4
TOTAL	1881	89-42	173-405	.427	62-211	.294	177-214	.827	16-169	185-2.1	145	137	101	5	91	585-6.6
vs. Big 12 (Opponents	5							Rebounds							
vs. Big 12 (Year	Opponents MP	G-GS	FG-FGA	Pct.	3FG-3FGA	Pct.	FT-FTA	Pct.	Rebounds O-D	TotAvg.	F	A	то	В	S	TP-Avg.
_				Pct.	3FG-3FGA	Pct.	FT-FTA	Pct.			F	Α	то	В	S	TP-Avg.
Year		G-GS		Pct. .375	3FG-3FGA 10-28	Pct. .357	FT-FTA 15-19	Pct. .789			F 13	A 8	TO	B	S	TP-Avg. 55-4.6
<u>Year</u> 2007-08	MP	G-GS Redshir	rt						O-D	TotAvg.	F 13 37				S 8 17	
<u>Year</u> 2007-08 2008-09	MP 184	G-GS Redshir 12-0	rt 15-40	.375	10-28	.357	15-19	.789	O-D 3-19	TotAvg. 22-1.8		8	8		-	55-4.6



he averaged 12.4 points per game on 56 percent shooting, capped by a team-high 16 points in a loss to No. 3 Kansas in Lincoln. Richardson's final double-figure effort came in NU's win over No. 3 Texas when he totaled 15 points, including 9-of-11 shooting from the foul line. His two free throws with 42 seconds left broke a 67-all tie.

2009-10 (Sophomore)

Richardson was one of four Huskers who made at least 15 starts on the season, ranking second on the team with 8.9 points per game. He also chipped in 2.7 rebounds, 1.8 assists and 1.1 steals per game in 24 minutes per contest. Richardson, who reached double figures in points 13 times, ranked among team leaders in points (276, 2nd), steals (35, 2nd), field-goal percentage (45.6, 2nd), 3-pointers (27, 3rd) and assists (56, 4th), while shooting a team-high 82.5 percent (85-of-103) from the charity stripe to finish fifth in the league.

He became more of a focal point in the offense in Big 12 play, raising his scoring average to 9.3 points per game, including seven double-figure efforts. He posted a then-career-high 18 points against No. 3 Kansas at home, hitting 5-of-6 shots from the floor and all five attempts from the charity stripe. He also had 16 points in a win over Oklahoma and added 15 points at No. 7 Kansas State and in a victory over Texas Tech. He closed the regular season

with a 16-point effort on 5-of-7 shooting at Oklahoma State.

Richardson saved his best for the Big 12 Tournament, establishing a career high with 19 points to help the Huskers knock off No. 5 seed Missouri. He hit 6-of-8 shots from the field in addition to his five free throw attempts and tied his career high with seven boards to lead Nebraska to the 15-point victory.

2008-09 (Redshirt Freshman)

Richardson enjoyed a solid first season on the court, averaging 4.1 points and 1.3 rebounds in 15.3 minutes per game. Despite a shoulder injury that limited him at the start of Big 12 play, he shot 40 percent from the field, including 31.4 percent from 3-point range. He was second on the team at the foul line, hitting 82.1 percent (32-of-39) of his free throws.

He also made a name for himself on the defensive end, gaining a reputation as one of the team's top man-to-man defenders. He finished with 25 steals, which ranked ninth on NU's freshman list, including six games with at least two steals.

Richardson started on a strong note, averaging more than 18 minutes and six points per game over his first four contests, including a nine-point effort against Arkansas-Pine Bluff. After a slump in December, he regained his shooting touch after the New Year, hitting 5-of-9 shots, including a pair of 3-pointers, while adding

four assists and two steals in the final two games before Big 12 play. In NU's final non-conference game against Florida A&M, Richardson hit two shots in his first 11 minutes, but suffered a shoulder injury that forced him to miss the next four games. He returned against Oklahoma State, hitting 2-of-3 shots, including a pair of 3-pointers, in an overtime loss before enjoying a breakout performance at Texas Tech. In that game, he drained a trio of 3-pointers and hit 4-of-5 shots en route to an 11-point day in a road win. Richardson posted his second double-figure road effort at nationally ranked Missouri with 12 points, including a pair of 3-pointers, and added four rebounds, an assist and a steal.

2007-08 (Freshman)

Richardson redshirted during his first season in Lincoln.

Before Nebraska

Richardson helped Hawthorne High School and Coach Mike Rios to 36 wins over his final two seasons. A two-time firstteam all-state performer by the state high school coaches association, Richardson also earned Nike All-America honors as a senior.

Richardson garnered all-conference accolades four times in his career, including first-team honors each of his last three seasons. Richardson was also named the league's most valuable player, and was an all-area and All-California Interscholastic

Federation (CIF) first-team selection after leading his squad to the playoffs as a senior. In the first round of the state playoffs, Richardson scored a career-high 38 points and came back to add 31 points in the second round. He averaged 20.4 points and 7.0 rebounds per game in 2006-07 while topping the 2,000-point scoring plateau. Richardson, who scored 20 or more in 13 of his 28 games as a senior, enjoyed a strong junior year when he averaged 22.5 points, 5.5 rebounds, 3.7 assists and 3.0 steals per game. He helped Hawthorne to a 19-10 overall record that season, including a perfect 10-0 mark in league action.

Personal

Brandon is the son of Denise and Gentry Richardson, and was born on Dec. 31, 1988. He has one brother, Trey. Brandon is majoring in sociology at Nebraska and is on track to graduate this May. Richardson was heavily recruited by several West Coast schools before signing with Nebraska.

56 B1G

2011-12 NEBRASKA BASKETBALL huskers.com facebook.com/nebraskabasketball facebook.com/huskers @huskerhoops on twitter



CAREER HIGHS

Points	14 two times (last 12/8/10)
Rebounds	9 two times (last 3/1/11)
Field Goals	6 vs. Alcorn State (12/8/10)
Free Throws	5 two times (last 3/1/10)
3-point FG	2 three times (last 2/27/10)
Assists	3 two times (last 12/5/10)
Steals	2 vs. Davidson (11/19/10)
Blocks	2 two times (12/5/10)
Minutes	31 at Wichita State (3/16/11)

CAREER HONORS

- ♦ 2011 First-Team Academic All-Big 12
- ◆ 2009 Big 12 Commissioner's Fall Honor Roll

BRANDON UBEL

JR. | FORWARD | 6-10 | 235 | OVERLAND PARK, KAN. | **BLUE VALLEY WEST**

2011-12 (Outlook)

While he has been a major contributor in each of his first two seasons, junior forward Brandon Ubel (pronounced YOU-bell) could be poised for a breakthrough season. The 6-foot-10 forward was thrown into the fire early in his career and the experiences battling against more experienced and physical players has made him into a tougher player. While Ubel showed improvement across the board last season, he closed the year with some of the best basketball of his career. He averaged 10.0 points and 6.3 rebounds in his final four games - all against postseason qualifiers - as he started to become a physical presence underneath. Ubel, who just turned 20 in late August, has added nearly 20 pounds to his frame since arriving on campus, giving him the size to battle in the paint along with a shooting touch that can open up space for teammates inside.

2010-11 (Sophomore)

Ubel was one of the Huskers' most improved players, averaging 6.1 points and 3.7 rebounds per game. He appeared in all 32 games, including 13 starts, and improved his field goal shooting to 52 percent after shooting 41 percent as a freshman. He also led the Husker post players by shooting 79 percent from the free throw line. Ubel reached double figures seven times after accomplishing the feat twice as a freshman.

He closed the season playing some of the best basketball of his career, averaging 10.0 points on 58 percent shooting and 6.3 rebounds over the Huskers' final four games. He started the stretch with a near double-double against Missouri, scoring 11 points and matching his career high with nine rebounds. In the Big 12 Tournament opener against Oklahoma State, he had 11 points, including seven straight to help NU erase a 14-point deficit, and six rebounds. That effort earned him a start in NU's NIT opener when he had nine points and six rebounds in a career-high 31 minutes against eventual NIT champ Wichita State.

Ubel started 10 of the Huskers' first 12 games in the post and enjoyed several solid efforts early. He had 10 points in 16 minutes against Vanderbilt in the

Honda Puerto Rico Tipoff and had seven points and nine rebounds the following day against Davidson. Against Jackson State, Ubel chipped in 10 points on 4-of-6 shooting and five rebounds before coming back and matching his personal best with 14 points on 6-of-7 shooting against Alcorn State.

Ubel was a solid reserve in conference action, averaging 5.1 points and 3.4 rebounds per game while shooting 91.9 percent from the foul line (34-of-37). He had seven rebounds in a home loss to Kansas State, one of five games where he snared at least five rebounds. His effort on the offensive end keyed a one-point win at Oklahoma, as he scored nine points in 24 minutes off the bench, one of five league contests where he scored at least seven points.

2009-10 (Freshman)

Ubel started 16 contests while playing in 32 games as a true freshman. He was one of three freshman post players to see action, averaging 4.4 points and 2.0 rebounds in 15.8 minutes per contest. He was one of five freshmen to earn a starting assignment during the season and one of a school-record three freshmen to start in a game when he joined Jorge Brian Diaz and Ray Gallegos in the lineup against BYU.

On the season, the youngster hit 41.1 percent from the field, including an impressive 52.4 percent (11-of-21) from 3-point range. Ubel also hit a solid 79.6 percent (39-of-49) from the free throw line.

Ubel started his career on a strong note with 12 points and two blocked shots in the season opener against USC Upstate. He came back four games later to produce 10 points on 4-of-6 shooting in a road win over Pac-10 foe USC and then added 13 points against Southern Utah in late December.

After struggling through much of the first half of the Big 12 slate, Ubel sparked the Huskers in a narrow loss at No. 1 Kansas and again in a victory over Texas Tech. He posted six points on a pair of 3-pointers to help the Huskers take a four-point lead with less than 16 minutes remaining at Allen Fieldhouse against the Jayhawks. It was one of three games he had a pair of treys. Ubel added a pair of 3s and posted

Rebounds

a career-high 14 points on 5-of-6 shooting over 20 minutes in a double-overtime win against the Red Raiders.

Before Nebraska

Ubel joined the Huskers after a great senior season on the court. He was rewarded by being named one of five players on the Class 6A (largest classification) all-state first team by the Kansas Basketball Coaches Association. Under Coach Donnie Campbell, Ubel earned the accolade after averaging 17.7 points and 7.6 rebounds per game, both team highs and among the conference leaders. As a senior, Ubel shot 51 percent inside the arc and an outstanding 80 percent (109-of-136) at the charity stripe. Ranked among the top 80 high school forwards in the country by Scout.com, Ubel showed range that extends out to the 3-point line, where he hit 21-of-64 (33 percent) as a senior. He also added 1.5 blocked shots, 1.5 steals and 1.3 assists per contest as a senior.

As a junior, he helped Blue Valley West to the first round of the state tournament and a 15-8 record while posting nearly 16 points and six rebounds per game. He hit 55 percent from the floor and 88 percent at the charity line. His team also won the Class 6A state title during his sophomore season, posting an 18-7 record.

During the 2008 summer AAU circuit, Ubel began to come into his own, averaging close to 20 points and eight rebounds per game for the Wedman Pumas.

Personal

Brandon is the son of Doug and Lynette Ubel and has one sister, Kayla. Brandon was born on Aug. 29, 1991. Ubel is a broadcasting major at Nebraska. His older sister was a middle distance runner for the Husker track and field program. Brandon drew interest from Marquette and Stanford and was offered scholarships from Drake, Illinois State and Utah State before choosing NU. At Blue Valley West, he was an honor roll student and a member of the National Honor Society.

UBEL'S CAREER STATS

vs. All Opponents

Year	MP	G-GS	FG-FGA	Pct.	3FG-3FGA	Pct.	FT-FTA	Pct.	O-D	TotAvg.	F	Α	TO	В	S	TP-Avg.
2009-10	507	32-16	46-112	.411	11-21	.524	39-49	.796	27-36	63-2.0	51	3	41	5	7	142-4.4
2010-11	644	32-13	63-122	.516	7-28	.250	61-77	.792	35-82	117-3.7	73	19	33	9	10	194-6.1
TOTAL	1151	64-29	109-234	.466	18-49	.367	100-126	.794	62-118	180-2.8	124	22	74	14	17	336-5.3
vs. Big 12 (Opponents	5							Rebounds							
vs. Big 12 (Year	Opponents MP	G-GS	FG-FGA	Pct.	3FG-3FGA	Pct.	FT-FTA	Pct.	Rebounds O-D	TotAvg.	F	Α	то	В	s	TP-Avg.
-			FG-FGA 15-40	Pct. .375	3FG-3FGA 4-6	Pct. .667	FT-FTA 11-14	Pct. .786			F 26	A2	TO 15	<u>в</u>	S	TP-Avg. 45-3.0



CAREER HIGHS

Points	13 three times (last 1/8/11)
Rebounds	12 vs. Alcorn State (10/8/10)
Field Goals	6 vs. Jackson State (12/1/10)
Free Throws	6 two times (last 12/18/10)
3-point FG	2 seven times (last 2/26/11)
Assists	5 vs. Jackson State (12/1/10)
Steals	3 two times (last 1/29/11)
Blocks	2 two times (last 1/8/11)
Minutes	33 at Kansas (1/15/11)

CAREER HONORS

◆ 2009 Big 12 Commissioner's Fall Honor Roll



#25

SR. | GUARD | 6-4 | 205 | HUTCHINSON, KAN. | HUTCHINSON HS | BUTLER CC

2011-12 (Outlook)

Senior Caleb Walker quickly made the transition to the Division I level last year, starting 27 games and averaging 6.0 points and 4.5 rebounds per game in his first year. While he provided a solid scoring threat, Walker showed he was not afraid to do the little things, as he often guarded the opponent's top perimeter scoring threat. His athleticism also helped Walker lead the Huskers in rebounding, as he grabbed 10 or more rebounds in three games and had 11 contests with at least six rebounds.

The coaching staff believes Walker could be poised for a strong senior campaign, as he has worked hard on the mental aspects of the game. With a year of Division I experience under his belt, he will be better prepared for the rigors of an entire season.

2010-11 (Junior)

Caleb Walker was one of the unsung players on the Husker roster, as the junior college transfer enjoyed a solid first season at Nebraska. The Hutchinson, Kan., native averaged 6.0 points on 46 percent shooting and a team-high 4.5 rebounds while he usually faced the opponent's top perimeter threat. Walker shot 36 percent (20-of-56) from 3-point range while playing all 32 contests, including 27 starts. Walker showed a knack for rebounding from the wing, totaling three games with at least 10 rebounds, including 10 rebounds against Creighton and a career-high 12 boards

CHILL I

against Alcorn State. With those efforts, he became the first Husker in three seasons to grab 10-or-more rebounds in consecutive contests. His other double-figure effort came at No. 3 Kansas, when he pulled down 10 rebounds in a 63-60 loss.

Walker totaled double figures eight times on the year, including a season-high 13 points in three games. He had 13 points and seven rebounds against Arkansas-Pine Bluff, 13 points on 6-of-7 shooting against Jackson State and 13 against Iowa State in NU's Big 12 opener. In that game, he hit 5-of-9 shots from the field with a pair of 3-pointers and two blocked shots while also pulling down eight rebounds.

Walker raised his numbers in conference action, averaging 6.8 points on 51 percent shooting and 4.7 rebounds per game, joining Lance Jeter as the only Husker to start every conference game. Walker also shot 42 percent (13-of-31) from 3-point range in Big 12 action. One of his best efforts of the year came at Oklahoma on Feb. 16, when he had 10 points, including eight in the first half to keep the Huskers in the game early. He also grabbed six rebounds in a 59-58 win to snap a 13-game road losing streak. He totaled 12 points, including a pair of 3-pointers, in Nebraska's loss to No. 15 Missouri on Jan. 12, and had four of his eight double-figure efforts in Big 12 play.

Before Nebraska

Walker spent two seasons at Butler Community College under Coach Mike Bargen, helping the school to 58 wins and the first Jayhawk West Conference championship since 2001.

Walker was one of the top junior college players in the nation after leading Butler CC to a 29-7 record, a No. 15 national ranking and the school's first appearance in the NJCAA Tournament since 1996. He earned first-team NJCAA All-America honors, and captured Jayhawk West Conference Player-of-the-Year and Region VI Player-of-the-Year honors. Walker was named the Region VI Tournament MVP after posting a season-high 26 points and nine boards in the title game.

On the season, Walker averaged 16.4 points and 8.0 rebounds per game while hitting better than 53 percent from the

field. He also connected on nearly 38 percent of his attempts from 3-point range, better than 71 percent at the charity stripe while ranking second on the squad in both assists and steals. In conference action, Walker ranked third in the league in scoring (16.8 ppg) and paced the Jayhawk West in rebounding (9.7 rpg). He was also among the top five in field-goal percentage (51.9) while helping the Bulldogs win 16 of 17 games before heading into the national tournament.

He was named the NJCAA Player of the Week on Jan. 19, after collecting a pair of double-doubles - two of his nine double-doubles on the season. Walker produced nine 20-point contests as a sophomore as Butler recorded its most victories in nearly 15 years.

As a freshman in 2008-09, Walker was an honorable-mention all-league performer, averaging 9.7 points and 4.6 rebounds per game. He was named the Jayhawk Conference Player of the Week on Jan. 20, averaging 20.5 points and 6.0 rebounds in two games, including a career-best 29 points against Hutchinson Community College. He began his career playing both football and basketball at Butler CC before turning his full attention to the basketball court.

Walker, who moved to Hutchinson from Kansas City at 13, starred in both sports, helping Hutchinson High School to four straight state titles as a linebacker. On the basketball court, he was a second-team all-state honoree by the Topeka Capital Journal, averaging 19.1 points, 9.7 rebounds and 2.0 steals per game as a senior.

Personal

Caleb is the son of Phillip Robinson and Charlene Walker, and was born on Dec. 16, 1989. He has one sister, Mia Robinson, and three brothers, Philchar Walker, Cordell Robinson and Treuett Robinson. Caleb, who was born in Kansas City before moving to Hutchinson as a teenager, is majoring in sociology at Nebraska.

100	
	Janes L
	DWA EDEC

WALKER'S CAREER STATS =

vs. All Oppo	nents								Rebounds								
Year	MP	G-GS	FG-FGA	Pct.	3FG-3FGA	Pct.	FT-FTA	Pct.	O-D	TotAvg.	F	Α	TO	В	S	TP-Avg.	
2010-11	652	32-27	62-134	.463	20-56	.357	49-69	.710	43-102	145-4.5	39	26	42	5	18	193-6.0	
vs. Big 12 O	pponents	6							Rebounds								
Year	MP	G-GS	FG-FGA	Pct.	3FG-3FGA	Pct.	FT-FTA	Pct.	O-D	TotAvg.	F	Α	TO	В	S	TP-Avg.	
2010-11	357	16-16	39-76	.513	13-31	.419	18-29	.621	25-50	75-4.7	20	12	22	3	11	109-6.8	

huskers.com facebook.com/nebraskabasketball @huskerhoops on twitter facebook.com/huskers 2011-12 NEBRASKA BASKETBALL



CAREER HIGHS (AT LSU)

Points	28 vs. W. Kentucky (11/17/09)
Rebounds	7 vs. W. Kentucky (11/17/09)
Field Goals	9 vs. Kentucky (2/6/10)
Free Throws	9 vs. Washington State (12/22/09)
3-point FG	5 two times (last 3/4/10)
Assists	6 three times (last 2/24/09)
Steals	5 vs. South Carolina (1/14/09)
Blocks	2 vs. Arkansas (1/14/09)
Minutes	44 vs. Washington St. (12/22/09)

CAREER HONORS

- ◆ 2010 All-Louisiana Second Team
- ♦ 2009 All-Louisiana Second Team
- ◆ Ranked 15th in the SEC in scoring (14.5 ppg) in 2009-10
- ◆ Ranked second in the SEC in minutes (36.2 mpg) in 2009-10

BO SPENCER

#23

SR. | GUARD | 6-2 | 196 | BATON ROUGE, LA. | GLEN OAKS HS | LSU

Tournament. He averaged 11.4 points,

2011-12 (Outlook)

With two-year starter Lance Jeter playing professionally overseas, the Huskers will be looking for a new point guard, and senior Bo Spencer enters the 2011-12 season as the front-runner for the position.

The 6-foot-2, 196-pounder sat out last season after transferring from LSU, where he was a two-year starter for the Tigers. He averaged 9.3 points per game in his three seasons, including 14.5 points per game in his final season at LSU. Spencer, who ranked among the SEC leaders in scoring, free throw percentage and minutes played two years ago, had 11 games of at least 20 points as a junior, including a 28-point effort against Western Kentucky and 25-point efforts in back-to-back games against Kentucky and Tennessee. Spencer reached double figures in 45 of 93 games at LSU, including 21 of 30 games in 2009-10.

While he has the potential to be an explosive scorer, he also brings valuable postseason experience to the Husker program. He started at point guard on LSU's Southeastern Conference championship team in 2009, a squad that lost to eventual national champion North Carolina in the second round of the NCAA Tournament.

2010-11 (Redshirt)

Spencer sat out the 2010-11 season after transferring from LSU.

Before Nebraska

Spencer became more of an offensive threat during his junior season at LSU, ranking 15th in the SEC with 14.5 points per game while also dishing out 2.7 assists and hauling in 2.5 rebounds per contest. He was among the SEC leaders in minutes (36.2 per game, 2nd) and free throw percentage (83.9 percent, 3rd), hitting on 99-of-118 shots from the charity stripe.

Spencer was second on the team in scoring and assists, while pacing the team with 61 3-pointers. He had 11 games of at least 20 points in 2009-10, including a 28-point performance against Western Kentucky in a second-round win in the Preseason NIT. He also put up 25 points in consecutive games against Kentucky and Tennessee.

Spencer became the starter at point guard as a sophomore, starting 32 games for an LSU team that went 27-8 and lost to eventual national champion North Carolina in the second round of the 2009 NCAA

2.9 rebounds and 2.6 assists per game for the SEC regular-season champions while averaging 31.2 minutes per contest. Spencer totaled 20 double-figure performances, including a season-high 21 points against Jackson State and Arkansas, when he went 5-for-6 from 3-point range. He dished out 87 assists on the season,

As a freshman, he played in 30 contests, averaging 3.4 points and 1.2 rebounds per game. He totaled double figures in four contests, including a 14-point performance against Arizona State when he hit 4-of-8 shots from 3-point range, in the Maui

including a pair of six-assist games, and

attempts on the year.


connected on 40.3 percent of his 3-point

Invitational.

Spencer was one of the top high school players in Louisiana for Coach Harvey Adger at Glen Oaks High School. He led the school to a pair of Class 4A state titles. As a senior, he was an all-state performer who averaged 26 points, seven assists and four rebounds a game, while totaling over 2,000 career points.

Personal

Bo is the son of John and Vanessa Spencer and was born on March 21, 1989. He has one brother, John, and two sisters, Tonya and Tamara. Bo majors in sociology at Nebraska.



SPENCER'S CAREER STATS

Career Stat	s at LSU							Rebound	ds							
Year	MP	G-GS	FG-FGA	Pct.	3FG-3FGA	Pct.	FT-FTA	Pct.	O-D	TotAvg.	F	Α	TO	В	S	TP-Avg.
2007-08	475	30-3	33-102	.324	20-62	.323	16-22	.727	10-26	36-1.2	36	43	27	1	15	102-3.4
2008-09	1,030	33-32	124-301	.412	60-149	.403	68-81	.840	25-71	96-2.9	59	87	63	3	27	376-11.4
2009-10	1,086	30-28	138-414	.333	61-215	.284	99-118	.839	12-62	74-2.5	42	80	100	5	33	436-14.5
Totals	2.591	93-63	295-817	.361	141-426	.331	183-221	.828	47-159	206-2.2	137	210	190	9	75	914-9.8



PLAYERS

2011-12 (Outlook)

After a redshirt season, Kye Kurkowski will add depth to an experienced front court this season. The 6-foot-10 forward has impressed the staff with his work ethic, adding 15 pounds and improving his strength over the last year. He has made marked improvement working against Jorge Brian Diaz, Brandon Ubel and Andre Almeida every day in practice over the last year. Kurkowski's length makes him an intriguing prospect as he continues to develop and add strength to his wiry frame.

KYE KURKOWSKI

#44

R-FR. | FORWARD | 6-10 | 212 | GRANT, NEB. | PERKINS COUNTY HS

2010-11 (Redshirt)

Kurkowski redshirted and used the year to put on additional strength and weight.

Before Nebraska

Kurkowski was a standout player for Coach Shawn Cole at Perkins County High School, a Class C-2 school in Grant, Neb.

Kurkowski was a first-team allconference and all-district performer as a senior, averaging 12.9 points, 9.2 rebounds and 3.9 blocks per game in 2009-10. He reached double figures in rebounding in 11 of 21 games as a senior and had five games with at least six blocked shots.

His best performance as a senior came in a 27-point performance against Dundy County, when he hit 11-of-14 shots from the floor and added 11 rebounds and a pair of steals. He also had a triple-double against Chase County with 18 points, 11 rebounds and 10 blocked shots.

He became a full-time starter during his junior campaign, when he averaged 8.6 points, 8.2 rebounds and 3.5 blocked shots per game.

In addition to his basketball exploits, he lettered four times in football and three years in track, giving him 10 varsity letters. Kurkowski was an accomplished student, finishing his career with a 4.0 GPA and ranking in the top five in his senior class. He was an academic all-state selection by the Lincoln Journal Star and was a member of the National Honor Society at Perkins County.

Personal

Kye is the son of Kelvin and Judy Kurkowski and was born on Dec. 25, 1991. He has three brothers, Max, Ross and Zak, and two sisters, Nikelle and Jaclyn. Kurkowski is an agricultural engineering major at Nebraska.





2011-12 (Outlook)

Point guard Trevor Menke returns to action this fall after missing most of last season with a broken foot last December. Prior to his injury, Menke had been impressive in running the scout team and helping to prepare the Huskers for games. The 5-foot-11 guard from Beatrice is a very intelligent player who gets the most out of his talent with a strong work ethic.

2010-11 (Redshirt)

60

Menke redshirted as a freshman. He missed the second half of the season with a broken foot suffered in practice.

TREVOR MENKE

#10

R-FR. | GUARD | 5-11| 172 | BEATRICE, NEB. | BEATRICE HS

Before Nebraska

Menke was one of the state's top point guards playing for Beatrice High School and legendary Coach Jim Weeks. Menke was a four-year starter, helping Beatrice to a Class B state title in 2008, two runner-up finishes (2007 and 2009) and a third-place showing as a senior.

In 2009-10, Menke earned first-team Class B and third-team All-Nebraska (all-class) honors, averaging 14.2 points, 5.1 assists and 2.3 rebounds a game. That followed on the heels of a junior campaign where he averaged 14.2 points and 5.0 assists per game while hitting 44 percent from 3-point range to earn first-team all-state accolades for the first time in his career.

Menke showed a knack for clutch performances throughout his high school career, hitting game-winning buzzer beaters in the state tournament in both his junior and senior years, including a 28-footer in the first round of the 2010 state tournament. As a freshman, he scored 18 points in a 59-52 loss to Omaha Skutt at the Devaney Center.

A four-year letterwinner in basketball,

Menke also lettered four years in track and three in cross country at Beatrice. He was a member of the National Honor Society, a member of the honor roll throughout his career and served as vice president of the student council.

Personal

Trevor is the son of Steven and Wendy Menke and was born on July 1, 1991. He has one older brother, Brent. Trevor is a social science education major at Nebraska.



BIG.



2011-12 (Outlook)

With a year of experience in the Husker program, walk-on Jordan Tyrance will look to find a role in a deep Husker backcourt this season. He has been a solid performer on the scout team and a hard worker who pushes his teammates to keep improving. Tyrance's work ethic is no surprise considering that his father (Patrick) was an All-Big Eight linebacker and academic All-American at Nebraska while his mother (Renita Robinson) won an NCAA triple jump title as a Husker.

2010-11 (Freshman)

Tyrance redshirted, as he adjusted to the rigors of playing at the Division I level.



#11

R-FR. | GUARD | 6-3 | 195 | LINCOLN, NEB. | SOUTHWEST HS

Before Nebraska

Tyrance was a two-year starter at Lincoln Southwest High School for Coach Duane Baack. Tyrance averaged nearly a double-double as a senior, averaging 11.1 points and 8.2 rebounds per game, ranking among Class A (largest class) leaders in rebounding. He also averaged 2.2 steals per game to earn first-team All-Heartland Conference honors and honorable-mention all-state accolades from both major papers in the state. He had a 27-point performance against Norfolk and grabbed 13 rebounds against Lincoln East.

During his junior campaign, he was a part-time starter for Lincoln Southwest, which went 22-3 and lost in the state championship game. He averaged seven points and four rebounds per game and was an honorable-mention all-state performer for his efforts.

Tyrance was a three-sport performer in high school, starting at wide receiver and strong safety in football, while competing in track and field, where he placed third in the state as a senior in the triple jump after finishing fourth as a junior.

Tyrance, who spent his freshman and sophomore years at Parkview Christian

High School, was a strong performer in the classroom. He earned academic all-state honors on six occasions and was a member of the National Honor Society at Lincoln Southwest.

Personal

Jordan is the son of Renita Robinson and Patrick Tyrance Jr., and was born on Oct. 31, 1992. He has one brother, Patrick. Jordan's mother, Renita, was an NCAA champion in the triple jump in 1989 and won four conference titles during her career at Nebraska. His father, Patrick, was a three-year starter in football, earning All-Big Eight honors as a junior and senior. He was also a two-time CoSIDA Academic All-American and was inducted into the CoSIDA Academic All-America Hall of Fame in 2009. Jordan majors in business adminstration.



COREY HILLIARD JR.

#12

FR. | GUARD | 6-1 | 183 | KANSAS CITY, MO. | RAYTOWN SOUTH HS



2011-12 (Outlook)

Corey Hilliard Jr. begins his college career in a position to make an immediate impact in the Nebraska program. The 6-foot-1 freshman guard from Kansas City was one of the top combo guards in the region last year, averaging 17.4 points, 3.0 assists and 1.8 steals per game at Raytown South High School near Kansas City. He has good size and athleticism at the position, and could potentially push for playing time behind seniors Bo Spencer and Brandon Richardson.

Before Nebraska

Hilliard was one of the top combo guards in the Midwest playing for Coach

Brad Oestreich at Raytown South High School. A two-time all-state performer, Hilliard averaged 17.4 points, 3.0 assists, 3.0 rebounds and 1.8 steals per game in helping Raytown South to a 20-6 mark. A second-team all-state honoree by the Missouri Sportswriters and Sportscasters Association despite missing a month of the season, Hilliard had six 20-point games as a senior, including a season-high 27-point night against Fort Osage. He was ranked as the No. 7 prospect in Missouri following his senior season.

Hilliard was a three-star selection by both Rivals.com and Scout.com and rated as the No. 52 point guard nationally by ESPN.com. A three-year starter, he was named district MVP as a junior, averaging 15.0 points, 4.5 assists, 2.8 rebounds and 1.7 steals per game in helping Raytown South to a 21-7 record. He reached double figures in 19 contests, including a seasonhigh 23 points against Raytown High, and had single-game bests of seven assists, and six steals as a junior. He moved into the starting lineup as a sophomore, averaging 10.8 points, 3.0 assists and 3.4 rebounds per game to earn first-team all-conference

Hilliard spent the summer prior to his senior year playing for the Kansas City Pump 'N Run team and Coach LJ Goolsby, winning four tournament titles on the AAU circuit. Prior to joining the Kansas City Pump 'N Run program, he played for Coach Nodie Newton in the Kansas City Truth AAU program.

Personal

Corey is the son of Corey Sr. and Vernetta Hilliard and was born on Oct. 5, 1992. He chose Nebraska over Missouri State, Wichita State, Creighton, Tulane and Southern Illinois while also drawing interest from Kansas State, Missouri and Baylor.





PLAYERS

2011-12 (Outlook)

One of the things Doc Sadler looks for in his wing players is versatility, a trait that fits freshman Josiah Moore to a tee. The 6-foot-5, 200-pounder showed those skills in helping Norcross (Ga.) High School to a state title last year, averaging 11.1 points and 5.4 rebounds per game while serving as the team's primary defensive stopper. Moore started alongside UConn star Jeremy Lamb as a junior at Norcross High School, a program that has produced a trio of NBA players in recent years. Moore will have a chance to find a role as a freshman, as the Huskers return a pair of seniors at the wing spots in Toney McCray and Caleb Walker.

JOSIAH MOORE

FR. | GUARD | 6-5 | 200 | NORCROSS, GA. | **NORCROSS HS**

Before Nebraska

Moore played for one of the nation's top high school basketball programs at Norcross (Ga.) High School. The Blue Devils, coached by Jesse McMillan, went 24-9 on the season and won the Class AAAAA (largest class) state title in 2011, defeating No. 4 Milton in the state title game.

One of three seniors on the squad to sign with Division I programs, Moore averaged 11.1 points, 5.4 rebounds and 2.2 assists per game to earn second-team allstate honors from the coaches association and third-team accolades from the Atlanta Tip-Off Club. He had three games of at least 20 points as a senior, highlighted by a 22-point effort in the state playoffs against Centennial. He totaled a pair of double-doubles on the season, including 20 points and a season-high 13 rebounds against Mill Creek. He also handled the point guard duties down the stretch, averaging 5.0 assists per game on their run to a state title. He was also considered one of the best defensive players in the state of Georgia during his final two years.


The 6-foot-5, 200-pound Moore was rated the No. 61 shooting guard in the country by ESPN and a three-star prospect by Rivals.com while also being rated as the overall No. 15 prospect in Georgia, regardless of position, by Scout.com.

As a junior, he averaged 9.3 points, 6.1 rebounds, 1.5 assists and 1.4 steals per game to help Norcross to a 27-3 record and an Elite Eight appearance before losing to eventual state champion Milton, 53-52. He was second on the squad in rebounds.

He played AAU ball for the Worldwide Renegades and Coach Ryan Falker.

Personal

Josiah is the son of Laura Nero and is originally from Oakville, Ontario. Moore, who was born on Nov. 27, 1992, looked at South Florida, St. John's, Auburn, Western Kentucky and Wichita State among others before selecting Nebraska.



2011-12 (Outlook)

Throughout his career, David Rivers has been a winner. The 6-foot-7 guard/forward won three state titles for Little Rock (Ark.) Hall High School during a decorated state career. A two-time all-state pick, Rivers is an athletic scorer with an advanced feel for the game and a high motor on the court. Rivers is just tapping the surface of his potential and will continue to develop as he gains additional strength.

Before Nebraska

Rivers came to Nebraska following a distinguished prep career, winning three state titles at Hall High School for Coach Eric Coleman. Rivers, who has started since

DAVID RIVERS

FR. | GUARD/FORWARD | 6-7 | 174 | LITTLE ROCK, ARK. | HALL HS

three-time all-conference performer and helped Hall High School win three state titles (2008, 2010, 2011) and earn a runnerup finish (2009).

As a senior, Rivers led Hall to the Class 7A (largest class) state crown and a 23-7 record, averaging 19 points, seven rebounds and three assists per game. He was a consensus first-team all-state performer and was the MVP of the state tournament, scoring 19 points and grabbing six rebounds in the title game against West Memphis after scoring 23 points in a semifinal win over Rogers High School. He was rated as the No. 46 small forward nationally by ESPN and was a three-star pick by both Rivals.com and Scout.com. He was also ranked among the top 150 prospects in the country by various scouting services. He was also named the state MVP and selected to the All-Southern Boys basketball team by the Orlando Sentinel following his senior campaign.

As a junior, he averaged 14 points, six rebounds and three blocks per game, leading Hall to a 28-3 record and a Class 6A state title. A first-team all-state selection, Rivers had 12 points, seven rebounds and five assists in a 64-59 win over West

Memphis in the Class 6A state title game. He had four games with at least 20 points as a junior, including a season-high 26 points against Jacksonville.

He played AAU ball with the Arkansas Wings and Coach Ron Crawford, helping the 17-and-under team to the 2010 AAU National Championship in Orlando, as well as the Best Buy Classic Championship in Minneapolis in 2010.

Personal

David is the son of Phillis Rivers and Ezell and Karen Rivers and was born on Feb. 22, 1993. Ezelle Rivers played collegiately at UALR from 1982 to 1985. The younger Rivers was recruited by Clemson, Wichita State, UTEP and Tulane among others before selecting Nebraska. David majors in child, youth and family services at Nebraska.



midway through his freshman year, was a

RIG

2011-12 (Outlook)

Dylan Talley has been a proven scorer throughout his college career. While the 6-foot-5 guard played junior college ball last season where he averaged 23 points and 5.9 rebounds per game, he has also enjoyed success at the Division I level, averaging 11.8 points per game at Binghamton University in 2009-10 en route to America East Rookie-of-the-Year honors.

Talley is a physical presence who knows how to get to the free throw line, as he ranked fourth nationally in free throws last year, averaging over eight attempts per game. The coaching staff hopes that Talley's previous Division I experience will ease his transition to the Big Ten and make him an important part of the Huskers' rotation.

DYLAN TALLEY

#24

JR. | GUARD | 6-5 | 214 | CAMDEN, N.J. | LIFE CENTER ACADEMY/BINGHAMTON UNIV./BLINN COLLEGI

Before Nebraska

Talley was one of the top junior college players in the country, earning honorablemention All-America honors at Blinn (Texas) College. Talley ranked sixth nationally and led Region XIV in scoring at 23.0 points per game on 49 percent shooting while also chipping in 5.9 rebounds, 3.8 assists and 1.5 steals per game for Coach Tra Arnold. The 6-foot-5 guard was a first-team all-region pick. He ranked among the region leaders in free throw percentage (77.6 percent), 3-point shooting percentage (40.0) and assists per game. The Buccaneers went 19-13 in 2010-11 and reached the second round of the Region XIV Tournament. Talley was rated as the No. 11 recruit nationally by the website JucoRecruiting.com. the highest of any Big Ten recruit in the class of 2011.

Talley spent his freshman year at Binghamton University, where he was named the America East Conference Rookie of the Year. He averaged 11.8 points, 3.7 rebounds and 2.1 assists per game playing for former Temple great Mark Macon. A five-time America East Rookie of the Week, Talley led all conference freshmen by averaging 13.5 points per game in conference action. He finished the year 13th in the league in scoring and 14th in

field goal percentage during the conference season. Talley reached double figures in 17 of 26 contests as a freshman, including a season-high 20-point effort at Vermont.

He played high school ball at Life Center Academy in Burlington, N.J., totaling over 2,000 points in his career. As a senior, he averaged 16.2 points, 4.0 assists and 2.0 steals per game, as he shot 46 percent from the field and 39 percent from 3-point range in helping LCA to a 17-9 record. As a junior,

he led LCA to a 20-8 mark by averaging 16.6 points, 4.6 rebounds and 2.6 assists per contest.

Personal

Dylan is the son of Louis Guess and Yvette Talley and the grandson of Conrad Talley. He chose Nebraska over a host of schools including LSU, Gonzaga, Colorado, Tennessee, USC and Seton Hall. Dylan, who was born on Dec. 28, 1989, is a sociology major.



2011-12 NEBRASKA BASKETBALL STUDENT STAFF



Colin Higgins Manager



Jordan Hitchcock Manager



Matt Hrdlicka Manager



Greg Keown Manager



Brent Menke Manager



Marshall Parker Student Assistant



Monte Ritchie Manager



Brad Shaw Manager



Katie Staiert Student Athletic Trainer



CAREER GAME-BY-GAME TOTALS

18

2

172

0

#0 TONEY MCCRAY

2008-09 Game-by-g	game (3	0 games	, 3 starts)							
Opponent	MP	FG-A	3FG-A	FT-A	R	F	Α	В	S	Pts.
Presbyterian	15	3-7	1-3	2-3	4	0	2	1	1	9
San Jose State	23	6-15	0-3	5-8	9	3	0	1	1	17
at TCU	24	4-7	1-1	0-1	5	2	1	0	1	9
Arkansas-Pine Bluff	8	0-0	0-0	0-0	0	0	0	0	1	0
Saint Louis	18	3-6	0-1	1-2	2	1	1	2	0	7
Creighton	23	2-5	0-2	2-4	5	0	1	3	2	6
Alabama State	19	6-10	0-0	0-0	4	2	0	1	3	12
at No. 19 Arizona St.	13	1-3	1-1	0-0	3	3	0	1	0	3
at Oregon State	27	5-9	1-2	2-4	7	1	0	1	2	13
IPFW	23	4-7	3-5	0-0	2	3	1	0	1	11
UMBC	17	0-4	0-1	0-0	2	3	0	0	0	0
South Carolina St. #	18	1-6	0-2	0-0	4	2	1	0	0	2
Md. Eastern Shore #	21	3-6	0-0	3-4	3	2	2	0	4	9
Florida A&M #	16	3-3	0-0	0-2	1	0	1	0	0	6
Missouri*	5	2-2	1-1	0-1	1	1	0	0	1	5
at Iowa State*	13	2-5	1-1	0-0	4	0	0	1	1	5
Kansas State*	12	4-7	0-1	0-0	2	4	1	1	0	8
at No. 6 Oklahoma*	16	1-2	0-0	0-2	4	2	1	0	0	2
Oklahoma State*	4	0-0	0-0	1-2	1	2	0	0	0	1
Kansas*		Did	not play (co	aches deci	sion)					
at Texas Tech*	6	1-3	1-2	0-0	1	1	0	0	0	3
at Colorado*	13	3-3	0-0	0-0	0	1	0	1	0	6
No. 16 Texas*	20	4-7	0-0	0-0	5	3	0	0	2	8
at No. 17 Missouri*	17	0-5	0-1	0-0	3	0	1	1	0	0
Colorado*	15	0-1	0-0	0-0	2	0	1	2	0	0

2009-10 Game-by-game	(3 games, 0 starts)
----------------------	---------------------

at No. 15 Kansas*

at Kansas State*

at New Mexico\$

Texas A&M*

Iowa State*

at Baylor*

vs. Baylor^

Totals

Opponent	MP	FG-A	3FG-A	FT-A	R	F	Α	В	S	Pts.
USC Upstate	14	4-6	2-3	0-0	4	2	0	0	1	10
at Saint Louis	30	4-8	0-0	1-2	8	1	0	0	0	9
TCU	12	0-1	0-1	0-0	0	0	2	0	0	0
Totals	E.C.	0 1 5	2.4	1 2	12	2	2	0	1	10

0-1

0-0

0-0

0-1

10-29

2-2

0-0

4-5

2-2

24-41

83 48 19 18

(NOTE: Injury forced McCray to sit out remainder of season and he received medical redshirt)

69-152

0-6

13 1-4

14 2-5

13 2-4

27 7-10

18 0-3

492

2010-11 Game-by-game (32 games, 22 starts)

Opponent	MP	FG-A	3FG-A	FT-A	R	F	Α	В	S	Pts.
South Dakota	20	2-4	1-2	2-2	7	1	2	0	0	7
Arkansas-Pine Bluff #	19	4-6	2-3	0-2	3	1	2	0	0	10
vs. Vanderbilt #	27	3-8	0-2	0-2	2	3	0	0	2	6
vs. Davidson #	25	2-6	0-2	1-2	4	2	2	0	1	5
vs. Hofstra #	8	0-0	0-0	0-0	1	1	1	1	0	0
USC	6	1-2	0-0	1-1	0	1	0	0	0	3
Jackson State	19	1-2	0-1	2-2	4	2	1	0	0	4
Creighton	17	0-0	0-0	1-2	5	2	0	0	0	1
Alcorn State	21	2-5	0-0	0-0	3	2	1	0	1	4
TCU	23	4-6	4-4	3-4	10	3	1	0	2	15
Eastern Washington	20	2-6	0-2	0-1	11	2	3	1	2	4
Grambling	18	3-9	0-1	0-0	5	1	0	0	2	6
North Dakota #	20	2-6	1-2	0-0	2	3	2	1	0	5
Savannah State #	18	2-6	0-1	0-0	4	2	2	0	0	4
Iowa State #*	28	5-9	0-1	2-4	4	0	2	1	1	12
at No. 15 Missouri #*	27	6-10	2-3	3-3	5	1	2	0	2	17
at No. 3 Kansas #*	15	2-6	2-2	3-4	2	4	2	0	0	9
Colorado #*	30	8-14	2-6	0-0	8	3	0	1	1	18
at Texas Tech #*	22	3-8	1-1	1-3	5	1	2	0	1	8
No. 13 Texas A&M #*	13	1-4	0-2	1-1	1	0	0	0	0	3
at Kansas State #*	26	3-5	0-2	0-0	3	4	1	0	3	6
No. 3 Kansas*	20	4-11	3-7	0-0	3	3	1	0	0	11
at Baylor*	24	8-14	3-5	4-4	7	4	2	0	2	23
Oklahoma State #*	19	3-7	1-4	0-0	3	4	0	0	1	7
at Oklahoma #*	31	5-8	2-4	0-0	1	1	3	0	0	12
No. 3 Texas #*	35	4-11	1-4	5-6	6	2	2	0	2	14
Kansas State #*	28	3-9	1-3	0-0	6	3	2	1	2	7
at Iowa State #*	32	5-10	3-4	1-2	1	4	0	0	2	14
No. 22 Missouri #*	32	4-12	3-7	2-4	5	0	1	0	3	13
at Colorado #*	24	4-7	2-5	0-1	7	5	2	0	2	10
vs. Oklahoma State #^	28	5-9	1-4	0-0	6	4	2	0	0	11
at Wichita State #\$	25	1-5	0-2	0-0	3	1	1	0	0	2
Totals	720	102-225	35-86	32-50	137	70	42	6	32	271

#3 BRANDON RICHARDSON

Totals	414	32-80	16-51	32-39	34	31	24	0	25	112
at New Mexico\$	19	2-3	1-2	2-4	0	1	2	0	0	7
vs. Baylor^	17	1-4	1-4	0-0	0	2	1	0	0	3
at Baylor*	19	1-5	0-4	2-2	2	1	1	0	0	4
Iowa State*	12	0-0	0-0	1-2	1	4	1	0	2	1
at Kansas State*	19	1-5	1-3	0-0	3	2	3	0	1	3
Texas A&M*	18	2-4	1-3	4-4	2	0	1	0	2	9
at No. 15 Kansas*	16	0-1	0-1	0-0	3	0	0	0	0	0
Colorado*	24	1-7	1-5	1-2	2	1	0	0	2	4
at No. 17 Missouri*	20	3-5	2-4	4-6	4	2	2	0	1	12
No. 16 Texas*	4	0-1	0-0	0-0	1	0	0	0	0	0
at Colorado*	13	1-3	0-1	1-1	3	1	0	0	0	3
at Texas Tech*	19	4-5	3-4	0-0	1	1	0	0	0	11
Kansas*	5	0-1	0-1	0-0	0	0	0	0	0	0
Oklahoma State*	15	2-3	2-2	2-2	0	1	0	0	0	8
at No. 6 Oklahoma*			not play (inj							
Kansas State*			not play (inj							
at Iowa State*			not play (inj							
Missouri*	-		not play (inj		,	-	-		_	
Florida A&M	11	2-3	1-2	1-1	0	0	2	0	1	6
Maryland-Eastern Shore	16	3-6	1-4	0-0	0	1	2	0	1	7
South Carolina State	9	0-1	0-1	0-0	1	2	2	0	1	0
UMBC	15	1-1	0-0	2-2	0	2	2	0	1	4
IPFW	19	0-1	0-0	2-2	2	1	1	0	3	2
at Oregon State	6	0-1	0-1	0-0	0	1	0	0	0	0
at No. 19 Arizona State	12	1-3	0-1	0-0	1	1	1	0	1	2
Alabama State	15	0-2	0-2	0-0	0	1	0	0	3	0
Creighton	18	0-3	0-2	2-2	1	1	0	0	1	2
Saint Louis	18	0-1	0-1	2-2	2	2	0	0	0	2
Arkansas-Pine Bluff	23	3-4	0-0	3-4	0	1	2	0	0	9
at TCU	16	2-3	1-1	2-2	2	1	0	0	1	7
San Jose State	16	2-4	1-2	1-1	3	1	1	0	4	6
Opponent	MP	FG-A	3FG-A	FT-A	R	F	Α	В	S	Pts
2008-09 Game-by-ga	me (2)	7 games	, 0 starts)							

2009-10 Game-by-game (31 games, 15 starts)

Opponent	MP [`]	FG-A	3FG-A	FT-A	R	F	Α	В	S	Pts
USC Upstate	20	2-3	1-2	0-0	0	1	4	0	0	5
at Saint Louis	16	1-2	0-0	2-3	0	5	2	0	0	4
TCU	25	3-7	0-1	9-10	4	3	1	0	4	15
UMKC#		Did no	ot play (inju	red)						
at USC	26	2-8	1-6	0-0	5	1	3	0	3	5
Texas-Pan American	8	0-1	0-0	0-0	0	0	1	0	0	0
at Creighton #	26	2-7	0-4	2-3	5	3	3	0	2	6
Chicago State #	23	3-5	2-4	2-2	2	2	3	0	2	10
Oregon State #	21	1-9	0-3	1-2	1	1	1	0	2	3
Jackson State		Did no	ot play (inju	red)						
vs. Tulsa	18	1-1	1-1	6-6	2	3	3	0	0	9
vs. BYU	21	3-5	1-1	6-8	0	1	2	0	2	13
Southern Utah #	26	4-7	2-3	0-0	1	1	2	0	1	10
Maryland-Eastern Shore #	15	3-5	2-4	2-3	3	2	1	1	1	10
Southeastern Louisiana #	28	5-10	3-4	2-2	2	0	3	0	0	15
at Texas A&M #*	24	3-7	0-4	0-0	1	2	2	0	1	6
No. 3 Kansas*	21	5-6	3-4	5-5	2	2	0	0	1	18
Iowa State*	18	3-5	2-3	0-0	1	1	1	0	1	8
at Missouri #*	31	3-5	0-2	5-6	5	4	1	0	1	11
at Colorado #*	27	1-7	0-3	3-4	1	0	0	0	1	5
Oklahoma*	28	6-11	2-5	2-2	3	1	0	0	2	16
No. 10/11 Kansas State*	24	2-5	0-0	2-2	6	1	3	0	1	6
at No. 1 Kansas*	18	0-4	0-1	1-2	1	5	0	0	1	1
No. 24 Baylor*	28	2-7	1-5	5-6	4	1	4	0	0	10
at No. 14 Texas*	22	3-7	0-4	0-0	3	3	1	0	0	6
at No. 7 Kansas State #*	24	5-6	1-2	4-6	4	5	1	0	0	15
Missouri #*	30	1-2	0-1	4-4	5	3	3	0	2	6
at Iowa State*	23	0-4	0-2	1-2	2	2	2	0	1	1
Texas Tech*	38	4-10	1-5	6-7	7	3	1	0	2	15
Colorado*	29	2-4	0-1	4-5	1	2	2	0	2	8
at Oklahoma State #*	25	5-7	1-3	5-6	4	2	0	1	1	16
vs. Missouri#^	34	6-8	2-4	5-5	7	4	3	0	0	19
vs. No. 23 Texas A&M # ^	27	1-5	1-3	1-2	3	2	3	0	1	4
Totals	744	82-180	27-85	85-103	85	66	56	2	35	276

2010-11 Game-by-game (31 games, 27 starts)

Opponent	MP	FG-A	3FG-A	FT-A	<u>R</u>	F	A	<u> </u>	<u> S </u>	Pts.
South Dakota	23	0-4	0-3	2-2	1	1	2	1	2	2
Arkansas-Pine Bluff #	24	1-2	1-2	2-2	4	1	2	0	2	5
vs. Vanderbilt #	22	0-3	0-2	0-0	3	2	3	0	1	0
vs. Davidson #	23	2-4	0-1	0-0	4	2	0	0	1	4
vs. Hofstra #	27	2-5	0-2	2-2	1	1	7	0	3	6
USC#	18	1-2	0-1	1-2	1	1	0	0	0	3
Jackson State #	21	4-6	2-4	0-0	4	1	2	0	3	10
Creighton #	24	6-12	4-10	2-2	3	1	1	0	0	18
Alcorn State #	24	3-8	1-4	0-2	4	2	4	1	1	7
TCU#	21	1-2	1-2	0-0	2	0	2	0	1	3

NEBRASKA NEBRASKA NE	BRASKA	NEBRASKA	NEBRASKA	NEBRASKA	NEBRA:	SKA N	EBRASK	A NEE	RASKA	NEBRA
Eastern Washington #	5	0-3	0-2	0-0	0	0	0	0	0	0
Grambling #	17	2-3	1-2	0-2	3	0	1	0	0	5
North Dakota #	22	3-5	1-3	0-1	5	1	3	0	1	7
Savannah State #	15	1-1	0-0	0-0	2	0	2	1	0	2
Iowa State*		Did r	ot play (inj	ured)						
at No. 15 Missouri*	25	3-7	1-3	0-0	3	5	0	0	1	7
at No. 3 Kansas* #	30	1-7	0-4	4-5	1	1	0	0	3	6
Colorado* #	23	1-1	0-0	4-4	0	3	3	0	0	6
at Texas Tech #*	30	5-6	2-2	8-8	2	2	2	0	0	20
No. 13 Texas A&M #*	26	3-6	0-2	4-4	0	2	0	0	2	10
at Kansas State #*	22	1-4	0-1	1-1	0	2	0	0	1	3
No. 3 Kansas #*	28	5-9	2-4	4-4	3	0	0	0	2	16
at Baylor #*	26	2-6	0-3	2-2	0	2	2	0	2	6
Oklahoma State #*	27	1-5	0-2	2-2	4	2	5	0	2	4
at Oklahoma #*	19	0-2	0-2	0-2	1	0	1	0	0	0
No. 3 Texas #*	27	3-7	0-0	9-11	3	0	1	0	0	15
Kansas State #*	29	2-4	0-1	5-6	1	3	3	0	1	9
at Iowa State #*	42	2-6	2-4	0-0	2	3	3	0	0	6
No. 22 Missouri*	26	2-3	0-1	0-0	1	4	5	0	2	4
at Colorado*	16	1-2	1-1	2-2	3	4	2	0	0	5
vs. Oklahoma State #^	20	0-4	0-3	0-0	0	1	1	0	0	0
at Wichita State #\$	21	1-6	0-4	6-6	5	1	0	0	0	8
Totals	723	59-145	19-75	60-72	66	48	57	3	31	197

#13 BRANDON UBEL

2009-10 Game-by-game (32 games, 16 starts)

Opponent	MP	FG-A	3FG-A	FT-A	R	F	Α	В	S	Pts.
USC Upstate #	27	4-12	1-2	3-4	2	1	0	2	0	12
at Saint Louis #	23	1-3	0-0	0-1	4	4	0	0	0	2
TCU #	15	1-1	0-0	3-3	5	2	0	0	0	5
UMKC#	17	2-5	0-0	0-0	3	1	1	1	0	4
at USC #	28	4-6	1-1	1-2	1	2	0	0	0	10
Texas-Pan American #	17	2-3	1-1	0-0	2	1	0	1	0	5
at Creighton #	18	1-4	0-1	0-0	0	2	0	0	0	2
Chicago State #	12	1-1	0-0	4-6	0	0	0	0	1	6
Oregon State	8	0-2	0-0	0-0	0	0	0	0	0	0
Jackson State	14	0-1	0-0	1-2	0	4	0	0	1	1
vs. Tulsa	13	3-5	2-3	0-0	2	2	0	0	0	8
vs. BYU #	24	3-7	0-1	1-2	5	0	0	0	0	7
Southern Utah #	21	4-7	1-2	4-4	1	1	0	0	1	13
Maryland-Eastern Shore #	19	2-4	0-2	3-3	2	1	0	0	0	7
Southeastern Louisiana	17	2-6	1-1	4-4	2	0	0	0	0	9
at Texas A&M *	12	1-3	0-0	0-0	3	2	0	0	0	2
No. 3 Kansas*		Did n	ot play (coa	iches decis	sion)					
Iowa State # *	17	2-4	0-0	0-0	2	2	0	0	0	4
at Missouri *	11	0-0	0-0	0-0	1	1	0	0	0	0
at Colorado *	8	1-2	0-0	0-0	1	1	0	0	0	2
Oklahoma # *	10	0-2	0-0	2-2	1	5	0	0	0	2
No. 10 Kansas State # *	19	1-4	0-0	0-0	1	0	0	0	0	2
at No. 1 Kansas # *	14	2-4	2-2	0-0	2	3	0	0	0	6
No. 24 Baylor # *	12	2-3	0-0	0-0	1	1	0	0	1	4
at No. 14 Texas *	17	0-1	0-0	2-2	3	2	0	0	1	2
at No. 7 Kansas State *	20	1-1	0-0	2-2	4	2	0	0	0	4
Missouri *	3	0-0	0-0	0-0	0	0	0	0	0	0
at Iowa State *	9	0-4	0-0	2-2	2	1	1	0	0	2
Texas Tech *	20	5-6	2-2	2-4	3	2	0	0	0	14
Colorado *	16	0-2	0-1	0-0	2	1	0	0	1	0
at Oklahoma State *	17	0-4	0-1	1-2	3	3	1	1	1	1
vs. Missouri ^	16	0-3	0-1	4-4	3	3	0	0	0	4
vs. No. 23 Texas A&M ^	13	1-2	0-0	0-0	2	1	0	0	0	2
Totals	507	46-112	11-21	39-49	63	51	3	5	7	142

2010-11 Game-by-game (32 games, 13 starts)

ZUIU-II Gaille-Dy-g	aiiie (5	z gaines	, 10 Starts)						
Opponent	MP	FG-A	3FG-A	FT-A	R	F	Α	В	S	Pts.
South Dakota #	19	4-9	0-0	2-3	4	2	0	0	0	10
Arkansas-Pine Bluff	19	3-3	0-0	2-4	3	3	1	0	0	8
vs. Vanderbilt	16	3-4	0-1	4-4	2	2	0	0	1	10
vs. Davidson #	27	1-3	0-0	5-6	9	3	1	1	2	7
vs. Hofstra #	21	1-3	0-0	0-0	3	1	0	0	0	2
USC#	15	1-2	0-0	0-1	0	4	1	1	0	2
Jackson State #	27	4-6	0-0	2-4	5	0	3	0	0	10
Creighton #	28	1-3	0-2	0-0	2	2	3	2	1	2
Alcorn State #	19	6-7	1-1	1-2	4	0	0	1	0	14
TCU #	18	1-5	0-1	3-4	5	1	0	0	0	5
Eastern Washington #	13	1-3	0-1	1-1	5	3	1	0	0	3
Grambling #	13	2-3	0-0	1-1	2	2	0	1	0	5
North Dakota	19	4-6	1-2	2-3	5	1	0	0	0	11
Savannah State	14	1-2	0-1	2-2	2	3	1	0	0	4
Iowa State*	12	1-4	0-0	4-4	5	1	0	0	0	6
at No. 15 Missouri*	12	0-1	0-1	2-2	1	2	0	0	0	2
at No. 3 Kansas*	19	1-4	0-1	0-0	3	4	0	0	0	2
Colorado*	12	2-3	1-2	1-1	1	0	0	0	0	6
at Texas Tech*	19	1-2	0-1	3-3	5	5	1	0	0	5
No. 13 Texas A&M	26	0-1	0-1	0-0	4	2	1	0	0	0
at Kansas State	21	1-3	0-1	1-1	2	4	0	0	0	3
No. 3 Kansas #	22	2-4	1-2	2-3	5	5	0	0	0	7
at Baylor #	12	1-2	1-1	4-4	2	3	1	0	1	7
Oklahoma State	21	2-3	0-1	1-1	2	1	0	0	1	5
at Oklahoma	24	3-4	0-1	3-4	1	2	1	1	0	9
No. 3 Texas	25	0-2	0-1	2-2	2	4	0	0	0	2

Totals	644	63-122	7-28	61-77	117	73	19	9	10	194
at Wichita State #	31	4-7	1-3	0-0	6	5	0	0	11	9
vs. Oklahoma State	30	4-5	1-2	2-5	6	2	2	1	1	11
at Colorado	23	4-9	0-1	1-1	4	0	0	0	0	9
No. 22 Missouri	26	3-5	0-0	5-5	9	0	1	1	0	11
at Iowa State	20	1-3	0-0	1-2	1	2	1	0	1	3
Kansas State	21	0-1	0-0	4-4	7	4	0	0	1	4

#14 CHRISTOPHER NIEMANN

2010-11 Game-by-g	ame (7	games,	0 starts)							
Opponent	MP [`]	FG-A	3FG-A	FT-A	R	F	Α	В	S	Pts
South Dakota		Did	not play (inji	ured)						
Arkansas-Pine Bluff		Did	not play (inji	ured)						
vs. Vanderbilt		Did	not play (inji	ured)						
vs. Davidson		Did	not play (inji	ured)						
vs. Hofstra		Did	not play (inju	ured)						
USC		Did	not play (inju	ured)						
Jackson State		Did	not play (inju	ured)						
Creighton		Did	not play (inju	ured)						
Alcorn State		Did	not play (inju	ured)						
TCU		Did	not play (inju	ured)						
Eastern Washington	7	1-2	0-0	0-0	1	3	0	0	0	2
Grambling	9	0-1	0-0	2-2	4	0	1	0	0	2
North Dakota			not play (inju	red)						
Savannah State	4	0-0	0-0	0-0	2	0	0	0	0	0
Iowa State*			not play (coa							
at No. 15 Missouri*			not play (coa							
at No. 3 Kansas*			not play (coa							
Colorado*			not play (coa							
at Texas Tech*			not play (coa							
No. 13 Texas A&M			not play (coa		sion)					
at Kansas State	5	0-1	0-0	0-0	0	1	0	0	0	0
No. 3 Kansas	1	0-1	0-1	0-0	0	0	0	0	0	0
at Baylor			not play (coa							
Oklahoma State			not play (coa							
at Oklahoma			not play (coa		,					
No. 3 Texas			not play (coa							
Kansas State			not play (coa							
at Iowa State			not play (coa							
No. 22 Missouri			not play (coa		sion)					
at Colorado	2	0-0	0-0	0-0	0	1	0	0	0	0
vs. Oklahoma State			not play (coa							
at Wichita State	8	0-0	0-0	0-0	0	3	0	0	0	0
Totals	36	1-5	0-1	2-2	7	8	1	0	0	4

#15 RAY GALLEGOS

2009-10 Game-by-game (32 games, 3 starts)

Opponent	MP	FG-A	3FG-A	FT-A	R	F	Α	В	S	Pts.
USC Upstate		Did r	ot play (inji	ured)						
at Saint Louis		Did r	ot play (coa	ches decis	sion)					
TCU	2	1-1	1-1	0-0	0	0	0	0	0	3
UMKC	24	2-5	0-2	3-4	3	1	0	1	1	7
at USC	2	0-0	0-0	0-0	0	0	0	0	0	0
Texas-Pan American	21	4-7	3-4	2-4	0	1	3	0	1	13
at Creighton	19	4-5	2-3	0-0	3	1	1	0	0	10
Chicago State	17	0-3	0-3	0-1	3	4	2	0	0	0
Oregon State	17	2-5	1-2	0-0	3	2	0	0	0	5
Jackson State #	26	2-8	1-4	0-0	2	2	1	0	1	5
vs. Tulsa #	17	2-4	0-0	0-0	2	2	1	0	0	4
vs. BYU #	21	0-2	0-1	0-0	3	1	1	0	0	0
Southern Utah	21	2-6	0-2	3-3	3	2	2	1	1	7
Maryland-Eastern Shore	20	0-1	0-0	0-0	3	0	1	1	0	0
Southeastern Louisiana	15	2-3	1-1	0-0	1	0	1	1	2	5
at Texas A&M*	6	0-1	0-0	0-1	1	0	0	0	0	0
No. 3 Kansas*		Did r	ot play (coa	ches decis	sion)					
Iowa State*	10	0-2	0-1	0-0	1	1	0	0	1	0
at Missouri*	17	3-7	2-5	0-0	1	0	0	0	0	8
at Colorado*	22	1-6	1-3	0-0	1	2	0	0	0	3
Oklahoma*	4	0-1	0-0	0-0	1	0	1	0	0	0-
No. 10 Kansas State*	6	0-0	0-0	0-0	0	1	0	0	0	0
at No. 1 Kansas*	10	0-1	0-1	0-0	2	1	0	1	0	0
No. 24 Baylor*	8	0-2	0-1	0-0	1	0	0	0	0	0
at No. 14 Texas*	20	2-4	1-3	0-0	2	0	0	0	0	5
at No. 7 Kansas State*	9	3-5	2-3	0-0	1	3	1	0	0	8
Missouri*	19	1-3	0-0	0-0	1	0	2	0	0	2
at Iowa State*	10	1-1	0-0	0-1	0	3	1	0	1	2
Texas Tech*	2	0-0	0-0	0-2	0	0	0	0	0	0
Colorado*	18	1-5	0-0	0-0	2	0	1	0	1	2
at Oklahoma State*	17	1-4	0-3	0-0	1	0	0	0	1	2
vs. Missouri ^	5	0-1	0-0	0-0	0	0	0	0	0	0
vs. No. 23 Texas A&M ^	4	0-0	0-0	0-0	0	0	0	0	0	0
Totals	409	34-93	15-43	8-16	41	27	19	5	10	91

2010 11	Cama	h., aama	125	~~~~	4	144040	
Z010-11	Game-	by-game	125	games.	т	Starti	

Opponent	IVIP	FG-A	3FG-A	FI-A	K	h	A	В	_ ১	Pts.
South Dakota #	8	0-3	0-1	0-0	3	0	0	0	0	0
Arkansas-Pine Bluff	21	2-6	0-4	0-0	0	0	1	0	0	4
vs. Vanderbilt	3	0-0	0-0	0-0	0	0	0	0	0	0

OUTLOOK		YERS		DACHES	⊋āSK∆			TRAT		BRASKA	OPPONENTS NEBRASKA NEBRASKA NEBRA	REVIEW	JSKA NERE	RECORD			STOI		BRASK /		MEDIA
vs. Davidson				aches decisior							at Texas Tech #*	17	3-5	0-0	0-0	1	4	1	0	0	6
vs. Hofstra	22	3-5	2-3	0-0	1	1	0	1	0	8	No. 13 Texas A&M #*		7-15	0-0	2-4	5	4	1	2	0	16
USC	13	0-2	0-2	0-0	0	0	0	2	2	0	at Kansas State #*	28	3-6	0-0	4-7	3	3	1	0	0	10
Jackson State	6	0-2	0-2	0-0	0	1	0	0	0	0	No. 3 Kansas*	24	4-7	0-0	0-0	4	4	1	1	0	8
Creighton	12	1-6 1-5	0-3 0-4	0-0	4 2	0 4	0	0	0	2	at Baylor #* Oklahoma State #*	28 29	3-7 3-7	0-0 0-0	1-2 2-2	1 6	3 1	2	0 2	1 1	7 8
Alcorn State TCU	24 16	1-3	0-4	0-0 0-0	1	2	1 1	0	1	2	at Oklahoma #*	34	7-9	0-0	3-5	4	1	1	3	0	17
Eastern Washington	27	3-8	1-3	2-3	3	1	1	0	0	9	No. 3 Texas #*	34	5-12	0-0	1-4	5	2	1	0	2	11
Grambling	22	7-10	1-2	0-0	2	1	2	0	2	15	Kansas State #*	32	2-11	0-0	1-2	1	3	1	4	2	5
North Dakota	18	4-8	0-2	0-0	1	3	0	0	0	8	at Iowa State #*	37	9-14	0-0	0-4	11	3	3	2	0	18
Savannah State Iowa State*	18 8	3-7 1-4	0-2 1-3	0-0 0-0	0	0	1	0	0 1	6 3	No. 22 Missouri #* at Colorado #*	28 27	7-9 4-7	0-0 0-0	0-1 0-2	0 3	1 0	0	1 2	0	14 8
at No. 15 Missouri*	8	1-4	0-2	0-0	1	3	0	1	0	2	vs. Oklahoma State #		4-7	0-0	0-2	3	1	2	0	1	8
at No. 3 Kansas*	3	0-1	0-0	0-0	0	0	1	0	0	0	at Wichita State\$	34	4-10	0-0	4-6	8	2	0	1	1	12
Colorado*	5	0-1	0-0	0-0	0	0	0	0	0	0	Totals	843	150-279	9 0-0	36-70	140	62	32	38	15	336
at Texas Tech*	6	0-2	0-1	0-0	0	1	0	0	1	0											
No. 13 Texas A&M	10			paches decisio		2	0	0	0	_	#25 CALEB V	WALKE	R								
at Kansas State No. 3 Kansas	10 20	1-4 2-5	1-3 0-2	2-2 0-2	1	2 1	0	0	0 1	5 4	2010-11 Game-by	y-game (3	2 games	, 27 starts	()						
at Baylor				oaches decisio		-	Ü	Ü	-		Opponent	MP	FG-A	3FG-A	FT-A	R	F	A	В	<u> </u>	Pts.
Oklahoma State	3	0-1	0-1	0-0	0	0	0	0	0	0	South Dakota #	19	0-4	0-1	3-4	1	0	1	0	0	3
at Oklahoma				oaches decisio							Arkansas-Pine Bluff vs. Vanderbilt	23 23	3-4 0-6	1-2 0-2	6-7 2-2	7 3	2	3	0	0	13 2
No. 3 Texas Kansas State				paches decisio paches decisio							vs. Davidson	14	1-2	0-0	0-0	1	1	1	0	0	2
at Iowa State	1	0-0	0-0	0-0	0	0	0	0	0	0	vs. Hofstra	14	1-2	1-2	4-4	7	1	0	0	0	7
No. 22 Missouri	1	0-0	0-0	0-0	0	0	0	0	0	0	USC #	26	3-5	2-3	2-4	5	0	0	0	1	10
at Colorado	17	0-4	0-1	0-0	2	4	0	0	1	0	Jackson State #	25	6-7	1-2	0-0	5	2	5	0	0	13
vs. Oklahoma State				oaches decisio							Creighton # Alcorn State #	20 24	2-4 0-4	2-3 0-3	0-0 2-3	10 12	0	1	0	0	6 2
at Wichita State Totals	2 294	0-1 30-93	0-0 6-42	0-0 4-7	0 25	0 24	<u>0</u> 8	<u>0</u> 4	0 9	0 70	TCU #	15	0-2	0-1	2-2	1	0	0	0	0	2
Totals	234	30-33	0-42	4-7	23	24	0	-	9	70	Eastern Washington	14	2-3	0-1	6-8	3	1	0	2	1	10
#21 JORGE BR	IAN	DIAT									Grambling #	16	2-3	0-1	0-0	5	1	0	0	1	4
			20 -44	.1							North Dakota #	13	2-3	0-0	1-2	4	0	0	0	0	5
2009-10 Game-by-ga Opponent		games, FG-A			D		۸	В	c	Pts.	Savannah State # Iowa State #*	16 30	0-1 5-9	0-1 2-4	2-2 1-2	2 8	0 1	0	0	0 1	2 13
USC Upstatec	MP 29	3-9	3FG-A 0-0	FT-A 3-4	11		3	1	0	9	at No. 15 Missouri #*		4-7	2-4	2-2	3	0	0	0	0	12
at Saint Louis #	4	0-2	0-0	0-0	1	0	0	0	0	0	at No. 3 Kansas #*	33	1-6	0-2	0-1	10	2	0	0	1	2
TCU	30	9-10	0-0	4-8	4	2	1	2	1	22	Colorado #*	30	4-6	0-2	1-2	6	3	2	0	3	9
UMKC	22	5-9	0-0	0-0	3	1	0	3	0	10	at Texas Tech #*	13	0-3 3-5	0-2 1-3	1-2 2-2	0 5	2	0	0	1	1 9
at USC # Texas-Pan American #	27 19	3-7 5-12	0-0 0-0	0-0 1-2	1	3	0 1	1	1	6 11	No. 13 Texas A&M #* at Kansas State #*	* 31 20	3-5 1-1	0-0	3-4	3	1 0	0	0	0	5
at Creighton	21	3-12	0-0	0-0	0	3	1	1	0	6	No. 3 Kansas #*	26	3-7	1-3	3-4	5	1	0	1	0	10
Chicago State	20	3-6	0-0	3-4	12	3	1	3	0	9	at Baylor #*	5	1-2	0-0	0-0	0	1	0	0	0	2
Oregon State #	36	3-4	0-0	0-0	7	2	1	3	3	6	Oklahoma State #*	21	3-4	1-2	1-2	7	1	0	0	0	8
Jackson State #	25	2-7	0-0	1-2	5	1	3	3	1	5	at Oklahoma #*	29	4-6	2-2	0-0	6	2	2	0	1	10
vs. Tulsa # vs. BYU #	30 18	5-8 3-5	0-0 0-0	1-3 1-2	6 1	1 4	2	2 1	0	11 7	No. 3 Texas #* Kansas State #*	16 21	1-2 3-3	0-0 1-1	0-0 2-2	2 6	2	1 1	0	0	2 9
Southern Utah	15	4-6	0-0	1-3	4	1	2	1	0	9	at Iowa State #*	27	3-9	2-5	0-0	5	1	2	0	0	8
Maryland-Eastern Shore	21	5-10	0-0	1-2	3	2	0	0	1	11	No. 22 Missouri #*	17	1-3	0-0	0-2	6	1	1	0	1	2
Southeastern Louisiana #*	* 19	3-4	0-0	0-0	4	0	3	1	1	6	at Colorado #*	17	2-3	1-1	2-4	3	0	0	0	0	7
at Texas A&M #*	20	5-7	0-0	0-0	2	3	0	1	0	10	vs. Oklahoma State #		1-4	0-1	0-0	2	2	0	0	0	2
No. 3 Kansas #*	27	7-10	0-0	1-2	1	4	2	1	1	15	at Wichita State #\$ Totals	20 652	0-4 62-134	0-2 20-56	1-2 49-69	2 145	4 39	26	<u>0</u> 5	2 18	1 193
lowa State #* at Missouri #*	35 21	3-13 1-3	0-0 0-0	0-0 0-0	6 2	0	1 1	3 2	0	6 2	Totals	032	02-134	20-30	43-03	143	33	20	,	10	193
at Colorado #*	20	2-4	0-0	0-0	4	3	0	0	0	4	#32 ANDRE	AI MEI	DΛ								
Oklahoma #*	30	5-9	0-0	0-0	7	1	2	1	1	10				2 atoutal							
No. 10 Kansas State #*	32	5-12	0-0	3-4	3	1	1	0	1	13	2010-11 Game-by Opponent	y-game (3 MP	v games FG-A	, 3 Starts) 3FG-A	FT-A	R		Α	В	S	Pts.
at No. 1 Kansas #* No. 24 Baylor #*	32	9-17	0-0	2-2	9 1	2	0	2	2	20	South Dakota	19	9-12	0-0	2-2	7	0	0	1	1	20
at No. 14 Texas #*	18 17	3-8 4-6	0-0 0-0	0-0 0-2	2	3	0 1	0	0	6 8	Arkansas-Pine Bluff #		1-2	0-0	3-4	3	2	4	3	0	5
at No. 7 Kansas State #*	14	0-2	0-0	0-0	2	3	1	0	1	0	vs. Vanderbilt #	18	2-4	0-0	0-0	4	3	2	2	0	4
Missouri #*	24	4-7	0-0	1-4	3	2	1	0	0	9	vs. Davidson vs. Hofstra	12	0-2	0-0	0-1	3	1	0	2	0	0
at Iowa State #*	30	6-9	0-0	0-0	5	3	0	2	1	12	VS. HOISTra USC	17 13	2-2 2-3	0-0 0-0	1-2 0-0	6 2	2	0	0	0	5 4
Texas Tech #* Colorado *	31 19	3-9 7-12	0-0 0-0	1-2 1-4	6 4	4 2	0	2 1	0	7 15	Jackson State	16	2-5 1-1	0-0	0-0	0	2	1	1	0	2
at Oklahoma State #*	20	1-7	0-0	0-0	2	3	1	1	0	2	Creighton	12	1-2	0-0	0-0	0	3	0	0	0	2
vs. Missouri #^	30	5-7	0-0	0-1	4	0	3	1	0	10	Alcorn State	22	4-6	0-0	3-6	6	2	0	1	2	11
vs. No. 23 Texas A&M #^	26	7-11	0-0	0-0	5	3	1	1	0	14	TCU	11	2-3	0-0	0-0	2	3	1	0	0	4 6
Totals	782	133-255	0-0	25-51	133	67	33	41	16	291	Eastern Washington Grambling	18 19	3-4 3-5	0-0 0-0	0-1 3-3	4 7	3 2	1	2	2	9
2010 11 0	/2		20 -1	-1							North Dakota	18	3-4	0-0	4-5	4	2	1	4	1	10
2010-11 Game-by-ga					В	F		В	c	Dan	Savannah State	17	4-4	0-0	0-0	2	2	1	5	0	8
Opponent South Dakota #	MP 27	FG-A 4-8	3FG-A 0-0	FT-A 0-0	<u>R</u>	2	<u>A</u> 2	B 0	S	<u>Pts.</u> 8	Iowa State*	12	2-3	0-0	0-0	3	3	0	0	0	4
Arkansas-Pine Bluff #	17	1-2	0-0	0-0	3	3	1	0	0	2	at No. 15 Missouri*	11	2-5	0-0	0-0	4	3	0	0	0	4
vs. Vanderbilt #	28	3-7	0-0	2-4	8	3	0	0	0	8	at No. 3 Kansas* Colorado*	21 12	5-7 3-5	0-0 0-0	0-0 0-0	7 2	2	3	2	0	10 6
vs. Davidson #	28	5-9	0-0	3-5	4	1	1	3	1	13	at Texas Tech*	21	3-6	0-0	1-4	1	3	2	0	0	7
vs. Hofstra # USC #	22	5-7 7-11	0-0 0-0	1-3	1	0	0	0 2	1	11	No. 13 Texas A&M*	9	1-3	0-0	0-0	1	0	0	0	0	2
Jackson State #	31 19	7-11 4-7	0-0 0-0	0-0 0-0	3	3	1 1	0	0	14 8	at Kansas State*			not play (inju							_
Creighton #	23	4-7 4-6	0-0	1-2	4	1	1	1	0	9	No. 3 Kansas #*	12	0-4	0-0	0-0	4	3	0	1	0	0
Alcorn State #	19	6-9	0-0	3-4	4	1	2	2	0	15	at Baylor* Oklahoma State*	16 11	0-1 1-3	0-0 0-0	2-2 0-1	5 5	4 4	1 2	1 1	1 0	2 2
TCU#	27	6-10	0-0	1-1	12	2	0	3	0	13	at Oklahoma*	4	1-3	0-0	0-1	0	3	1	0	0	2
Eastern Washington #	23	6-9	0-0	2-2	5	0	0	2	0	14	No. 3 Texas*	15	5-5	0-0	0-0	5	4	1	2	0	10
Grambling # North Dakota #	16 20	7-10 5-6	0-0 0-0	0-0 0-0	1 7	0	0 1	0	0	14 10	Kansas State*	15	1-5	0-0	2-4	2	3	0	0	0	4
Savannah State #	24	6-10	0-0	1-2	7	0	1	2	1	13	at Iowa State*	8	2-4	0-0	0-0	1	2	1	0	0	4
Iowa State* #	27	2-10	0-0	2-5	4	2	3	3	0	6	No. 22 Missouri* at Colorado*	15 16	1-3 2-3	0-0 0-0	0-2 1-4	3 1	1 1	2	3 2	0	2 5
at No. 15 Missouri* #	30	3-8	0-0	2-3	5	3	3	0	1	8	vs. Oklahoma State^	18	2-3 1-7	0-0	1-4	6	3	0	2	0	3
at No. 3 Kansas* #	25	4-14	0-0	0-0	8	4	0	0	1	8	at Wichita State\$			not play (inji			_				
Colorado* #	27	7-8	0-0	0-0	2	1	1	2	0	14	Totals	447	67-120	0-0	23-43	100	67	26	39	7	15 7

#33 MIKE FOX


vs. No. 23 Texas A&M ^ Totals


2009-10 Game-by-ga	me (8	games,	0 starts)											
Opponent	MP [`]	FG-A	3FG-A	FT-A	R	F	Α	В	S	Pts.				
USC Upstate	2	0-0	0-0	0-0	1	0	0	0	1	0				
at Saint Louis		Did n	ot play (coa	ches decisi	ion)									
TCU		Did n	ot play (coa	ches decisi	ion)									
UMKC	4	0-0	0-0	0-0	0	0	0	0	0	0				
at USC		Did n	ot play (coa	ches decisi	ion)									
Texas-Pan American	4	1-1	0-0	2-2	2	0	0	0	0	4				
at Creighton		Did n	Did not play (coaches decision)											
Chicago State	4	0-0	0-0	0-0	0	1	0	0	0	0				
Oregon State		Did n	Did not play (coaches decision)											
Jackson State	2	0-0	0-0	0-0	0	0	0	0	0	0				
vs. Tulsa			Did not play (coaches decision)											
vs. BYU			ot play (coa		ion)									
Southern Utah	5	0-0	0-0	3-4	0	0	0	0	0	3				
Maryland Eastern Shore	3	0-0	0-0	0-0	1	0	0	0	0	0				
Southeastern Louisiana	3	0-1	0-0	0-0	0	0	0	0	0	0				
at Texas A&M *			ot play (coa											
No. 3 Kansas*			ot play (coa											
Iowa State *			ot play (coa											
at Missouri *		Did not play (coaches decision)												
at Colorado *		Did not play (coaches decision)												
Oklahoma *			ot play (coa											
No. 10 Kansas State *			ot play (coa											
at No. 1 Kansas *			ot play (coa											
No. 24 Baylor *			ot play (coa											
at No. 14 Texas *			ot play (coa											
at No. 7 Kansas State *			ot play (coa		,									
Missouri *			ot play (coa											
at Iowa State *			ot play (coa											
Texas Tech *			ot play (coa											
Colorado *			ot play (coa											
at Oklahoma State *			ot play (coa											
vs. Missouri ^		Did n	ot play (coa	ches decisi	ion)									


--- Did not play (coaches decision)
1-2 0-0 5-6 4

2010-11 Game-by-game (7 games, 0 starts)

Opponent	MP	FG-A		FT-A	R	F	Α	В	S	Pts.			
South Dakota	IVIF		ot play (coad				_ A			r t3.			
Arkansas-Pine Bluff	4	0-0	0. piay (coac 0-0	0-0	0	0	0	0	0	0			
vs. Vanderbilt	4		ot play (coad		•	U	U	U	U	U			
vs. Davidson			ot play (coac										
vs. Hofstra	0	0-0	ot play (coat 0-0	0-0	0	0	0	0	0	0			
USC	U		0 0		•	U	U	U	U	U			
Jackson State			ot play (coad										
			ot play (coad										
Creighton	2	Dia n	ot play (coad 0-0	nes decis 0-2	10H)		0	0					
Alcorn State	2				0	0	0	U	0	0			
TCU	2		ot play (coad							2			
Eastern Washington	3	1-1	0-0	0-0	1	1	0	0	0	2			
Grambling	4	1-1	0-0	0-2	3	1	0	0	0	2			
North Dakota	2	1-1	0-0	0-0	0	1	0	0	0	2			
Savannah State	3	1-1	0-0	0-0	. 2	0	0	0	0	2			
Iowa State*		Did not play (coaches decision)											
at No. 15 Missouri*		Did not play (coaches decision)											
at No. 3 Kansas*			ot play (coad										
Colorado*			ot play (coad										
at Texas Tech*			ot play (coad										
No. 13 Texas A&M*			ot play (coac										
at Kansas State*			ot play (coad										
No. 3 Kansas*			ot play (coad										
at Baylor*			ot play (coad										
Oklahoma State*			ot play (coad										
at Oklahoma*		Did n	ot play (coad	hes decis	ion)								
No. 3 Texas*			ot play (coad										
Kansas State*		Did n	ot play (coad	hes decis	ion)								
at Iowa State*		Did n	ot play (coad	hes decis	ion)								
No. 22 Missouri*		Did n	ot play (coad	hes decis	ion)								
at Colorado*		Did n	ot play (coad	hes decis	ion)								
vs. Oklahoma State^		Did n	ot play (coad	hes decis	ion)								
at Wichita State\$		Did n	ot play (coad	hes decis	ion)								
Totals	18	4-4	0-0	0-4	6	3	0	0	0	8			











THE SADLER FILE

Information
Full Name: Kenneth Lee Sadler

Date of Birth: June 12, 1960 Hometown: Greenwood, Ark.

Family

Wife, Tonya Sons, Landon (18) and Matthew (15)

Education
University of Arkansas, 1982
B.A. in physical education
Northeastern State, 1991
M.S. in education

Head Coaching Experience Nebraska, 2006-present; UTEP, 2004-06; Arkansas-Fort Smith, 1998-2003

Assistant Coaching Experience
Arkansas, 1982-85; Lamar, 1985-86;
Houston, 1986; Chicago State, 1987-88;
Arkansas-Fort Smith, 1988-91;
Texas Tech, 1991-94; Arizona State,
1994-97; Arkansas-Fort Smith, 199798; UTEP, 2003-04

Awards and Honors NJCAA Region II Coach of the Year, 2001, 2002

Career Highlights

- Helped 14 teams to postseason appearances in 19 years as a Division I coach
- ◆ U.S. Under-19 National Team Trials Coach in 2007
- ♦ Recruited eight future NBA players
- Coached and developed an additional 11 players who went on to play in the NBA
- Reached the postseason following nine seasons as a head coach
- Ranks ninth in Division I history with 27 wins in his first season as a head coach
- Won at least 20 games in three of first seven years as Division I head coach
- Guided four players to first-team all-conference honors in three leagues (Big 12, WAC, C-USA) over past seven years

DOC SADLER

EAD COACH | SIXTH YEAR | ARKANSAS, 1982 | RECORD AT NEBRASKA: 89-71

For Nebraska Basketball Coach Doc Sadler, this fall's opening of the Hendricks Training Complex is the fruition of many years of goal setting, planning and hard work. The structure embodies a new era of the Husker program, as his program has embodied a similar building process over the last five years. As Nebraska begins a new era in the Big Ten this winter, Sadler has put the program's foundation in place and is looking to enjoy sustained success at both the conference and national level.

Sadler's drive and passion to build a successful program has placed Husker basketball on a winning course. Nebraska never had a coach that pushed the Huskers to at least 17 victories in each of his first three years on the sideline until Sadler arrived in Lincoln prior to the 2006-07 season. Since then, the energetic and engaging head coach has done his best 'everyman' impression to lift the Huskers into the national spotlight.

Sadler has prodded his Nebraska teams to 89 victories, the most wins by an NU coach in his first five years. In three of those seasons, he has gotten enough out of his team to reach the postseason. But it has been in the National Invitation Tournament (NIT) each of those years, and while he'll say it's an honor to be in the nation's oldest tourney, it's in the NCAA Tournament, yearin and year-out, that he wants his squad.

That determination Sadler has shown serves his program and his players well. In six seasons as a Division I head coach, his teams have averaged nearly 20 wins per year, leaving him with a .606 winning percentage (137-89 record). As a head coach, his teams have posted winning marks in 11 of his 12 years on the sideline, while seven squads have won at least 20 games. Overall, he owns a 257-128 (.668) career record as a college head coach.

The find-a-way-to-win attitude has been the cornerstone for Sadler's coaching career since he got into the profession in the early 1980s at Arkansas. It's a career that includes an outstanding resume over the past 25-plus years, highlighted by his

being named as Nebraska's 26th head coach on Aug. 8, 2006.

During his coaching tenure, Sadler has been associated with 14 postseason teams in 19 seasons, including five times in seven years as head coach at this level. He has helped 19 players reach the pinnacle of their sport – the National Basketball Association — and he personally recruited eight of those players.

Sadler's success comes as much from his background as it does from his work ethic.

He has an all-star coaching heritage dating back to his home state school, Arkansas, with future Hall of Fame Coach Eddie Sutton. That puts Sadler in the same coaching family under Mr. Henry Iba, a legend and Hall of Famer in his own right. And while Sadler served one year as an assistant and two years as head coach at UTEP, he gleaned knowledge from yet another legend of the college game, Hall of Famer Don Haskins, who won the national title with the first all-black starting lineup at Texas Western (now UTEP) in 1966.

Alongside Sadler's tradition of success, his other impressive personal traits – the charismatic personality, energy, passion and workmanlike approach to winning – made it easy for Sadler to build excitement around the Husker program in a short time in Lincoln.

In five seasons, Sadler has rebuilt the Cornhuskers from the ground up. Not only is the roster filled with more athleticism and natural ability than in recent years, but Sadler and the Husker basketball program

have created interest in the program not seen for quite a while.

- ◆ The Huskers have made three appearances in the National Invitation Tournament, as Sadler is just the third Nebraska coach in history to lead his team to three postseason berths in his first five seasons on the sideline.
- ◆ Sadler led Nebraska to just the 12th 20-win season in program history and first since 1999, as he guided the Huskers to an NIT appearance in 2007-08.
- ◆ The Cornhuskers finished the 2009 league slate with an 8-8 record, the first .500 conference record by Nebraska in a decade
- ♦ Nebraska saw an average of more than 10,000 fans per game in conference home games over each of the last four seasons, the first time league attendance at the Devaney Center averaged five figures since 1998, which is the last year the Huskers reached the NCAA Tournament.
- ◆ Attendance has gone up 16 percent in his five years as head coach over the previous four-year span. The Huskers averaged 11,266 fans in their eight conference home games in 2010-11, the highest total in a decade.
- ◆ Nebraska ranked among the nation's elite defensive teams in three of the past four seasons, ranking 16th nationally in scoring defense in 2010-11. It was the third time in the last four years the Huskers led the conference in scoring defense.

Sadler was also the only coach in program history to post at least 17 wins in

BIG

huskers.com facebook.com/nebraskabasketball @huskerhoops on twitter facebook.com/huskers 2011-12 NEBRASKA BASKETBALL

each of his three seasons on the Husker sideline. He reached that mark despite Nebraska being picked to finish ninth or lower in the preseason polls each year. That's a true Sadler trademark -- getting the most out of his players every time they step on the floor.

In 2010-11, the Huskers were led by an air-tight defense that ranked in the top 20 nationally in both scoring and field-goal percentage defense. The Huskers held opponents to a 38.9 field goal percentage, the lowest percentage in 50 years. That work on the defensive end helped the Huskers to 19 regular-season wins - NU's highest total in over a decade - playing a schedule that included 19 games against teams that reached postseason play. The season was highlighted by three wins over nationally ranked teams, including a 70-67 win over No. 3 Texas, the highest ranked foe the program has knocked off since 1994.


Overall, Sadler owns eight wins against ranked squads in five years at Nebraska.

Lance Jeter paced the Huskers in scoring and assists en route to third-team All-Big 12 honors, as he became only the third player in conference history to average 10 points, five rebounds and five assists in conference play. Jeter parlayed his senior year into a professional career overseas.

Seniors Drake Beranek and Matt Karn continued the Huskers' success in the classroom, as 11 of 14 seniors who have completed their eligibility at Nebraska have left with their degrees in Sadler's five years.

In 2009-10, the Huskers put the youngest team in the Big 12 on the floor, as seven of their 11 active scholarship players were freshmen and sophomores. Although the team struggled to a 15-18 record after losing two projected starters to season-ending injuries, the building blocks for future success were evident. Sadler's freshman class accounted for nearly 40 percent of the Huskers' scoring and 36 percent of NU's rebounding.

Nebraska opened the 2008-09 campaign with hopes of continuing the momentum



The Sadler family (from left): Matthew, Tonya, Doc and Landon.

gained the previous season and did well to meet those lofty goals. The Huskers posted 18 wins, including a solid 8-8 mark in league play that left them one game out of fourth place in the final conference standings. The Huskers faced 12 teams that reached the postseason (16 games), earning six wins including victories over Elite Eight performer Missouri and nationally ranked Texas at home.

Nebraska solidified its postseason spot by forging the best scoring defense in the league at 60.4 points per game, the secondbest mark at NU in the last 50 years. The Huskers' second straight NIT appearance marked the first time in a decade that Nebraska had played in the postseason in consecutive years. The strong finish also helped several Huskers earn individual honors as Ade Dagunduro was a third-team All-Big 12 selection and an All-Defense Team pick by the coaches. Dagunduro (All-Underrated), Ryan Anderson (All-Defense) and Paul Velander (All-Bench) were picked to postseason squads by the league's sportswriters.

Sadler's second squad in Lincoln earned every one of its 20 victories in 2007-08.

Overall, 18 of NU's 33 games were against teams that qualified for the postseason, including 13 against NCAA Tournament squads.

After starting 0-4 in league play including a pair of losses to top-five Kansas, Sadler showed a steady hand while keeping the program headed in the right direction.

Nebraska rebounded to finish 7-5 down the stretch, with only Big 12 co-champions Kansas and Texas holding better records over the final 12 games of league play.

Nebraska suffered a 10-point setback against KU in the Big 12 Tournament despite holding the largest halftime lead over the Jayhawks of any team all year (5 points) and limiting Kansas to its fewest points in any half (22). Kansas went on to win the Big 12 and national titles, while Nebraska finished the season 3-5 against ranked teams, including upsets of No. 16 Oregon, No. 24 Kansas State and No. 22 Texas A&M.

The wins over KSU and A&M came in back-to-back games, with the victory over the Aggies in College Station, Texas, marking Nebraska's first road league win over a ranked team since 1999. That was also the last time NU defeated ranked teams in back-to-back games. The Huskers' win over Oregon was the first ever against a ranked non-conference team outside of Lincoln, as the squads faced off in front of more than 12,000 fans in the Qwest Center in Omaha.

By buying into Sadler's plan, center Aleks Maric and guards Dagunduro and Steve Harley reaped the rewards with postseason accolades. Maric was a 2008 first-team All-Big 12 selection and a first-team all-district honoree, while Dagunduro and Harley — both junior college products — were tabbed to the 2008 Big 12 All-Newcomer Team.

Maric became just the third player in the Big 12 era to record at least 1,600

SADLER'S YEAR BY YEAR

Years	Team	Record	Notes
1998-99	Arkansas-Fort Smith	16-14 (.533)	First year as head coach at collegiate level
1999-00	Arkansas-Fort Smith	24-7 (.774)	Bi-State Conference East Champions
2000-01	Arkansas-Fort Smith	30-5 (.857)	Finished season ranked No. 5 nationally,
			Bi-State Conference East Champions, NJCAA Region II Champions
2001-02	Arkansas-Fort Smith	30-6 (.833)	Finished season ranked No. 7 nationally,
			NJCAA Region II Champions, Bi-State Conference East Champions
2002-03	Arkansas-Fort Smith	20-7 (.741)	Bi-State Conference East Champions
2004-05	UTEP	27-8 (.771)	WAC Tourney champs; NCAA Tournament – lost to Utah, 60-54
2005-06	UTEP	21-10 (.677)	NIT – defeated Lipscomb, 85-66; lost at Michigan, 82-67
2006-07	Nebraska	17-14 (.548)	Third-winningest first-year coach in NU history
2007-08	Nebraska	20-13 (.606)	NIT – defeated Charlotte, 67-48; lost at Mississippi, 85-75 (ot)
2008-09	Nebraska	18-13 (.581)	NIT – lost at New Mexico, 83-71
2009-10	Nebraska	15-18 (.454)	
2010-11	Nebraska	19-13 (.593)	NIT – lost at Wichita State, 76-49
	Career Totals	12 years, 257-128 (.668)	7 Postseason Appearances; 4 Conference Championships
	Division I Totals	7 years, 137-89 (.606)	5 Postseason Appearances
	At Nebraska	5 years, 89-71 (.556)	3 Postseason Appearances

a nebraska nebraska

STARTING STRONG

Doc Sadler has a history of starting strong. At UTEP, Sadler's first team posted what was then the seventh-highest single-season victories total for a first-year Division I head coach (today it's ninth). At Nebraska, Sadler has helped his first five Husker squads to three postseason appearances and 89 wins, the highest win total ever by a five-year mentor at NU.

Coaching Victories in First Five Years at Nebraska

No.	Name, Years	Wins	Record
1.	Doc Sadler, 2007-10	89	89-71
2.	Moe Iba, 1981-85	87	87-60
	Danny Nee, 1987-91	87	87-72

points and 1,000 rebounds, as he finished fifth all-time in scoring (1,630) and second in rebounding (1,030) at Nebraska. He completed his career with 19 school or conference records before going on to a professional career.

A year earlier, Sadler got up and running quickly when he was hired in August 2006, as he had less than 90 days before the start of fall practice to get his staff in order, finish the schedule and round out the roster, including re-recruiting players from the previous season. As he accomplished each task, Sadler's drive and determination rewarded the Husker faithful with immediate dividends, not only on the court but also with a feeling that the program was again headed in a positive direction.

Sadler opened his Nebraska career with five straight wins, including his 50th as a Division I head coach in a victory over nationally ranked Creighton. He went on to guide an undermanned Husker squad to 17 wins, tying for the third-most victories by a first-year coach in Nebraska history.

The Huskers' immediate improvements under Sadler were a direct reflection of his simple approach and ability to get the most out of his players. Sadler demands that his players give maximum effort every time they step on the court – whether in practice or a game. The defensive-minded coach reciprocates by providing players the freedom to create scoring opportunities on the offensive end.

The biggest benefactor of Sadler's creative style in 2006-07 was Maric, who blossomed into arguably the Big 12's top post player. Maric was one of the league's most improved players averaging 18.5 points and 8.7 rebounds per game while hitting a league-high 56.5 percent from the floor.

Maric was far from the only beneficiary of Sadler's savvy coaching. Four other Huskers entered the Nebraska record books in 2007, including seniors Charles Richardson Jr. (third in NU single-season assists) and Marcus Perry (sixth in NU single-season 3-pointers). After posting impressive numbers on the court, Richardson and Perry also became the first Huskers to earn their degrees after playing for Sadler.

Following the season, Sadler was honored to receive an invite to serve as a Trials Team Coach for the 2007 U.S. Under-19 World Championships team, the first stint of his career working with USA Basketball. Selected to the position by his peers, Sadler coached invited participants at the Dallas Mavericks' facilities and helped the coaching staff choose the team that went on to win the silver medal at the 2007 U-19 World Championships.

Before Sadler, 51, brought his engaging personality and hard-nosed basketball style to Lincoln, he spent two impressive seasons as head coach at Texas-El Paso, where he helped continue the long-standing tradition of success in Miners basketball.

Sadler's UTEP teams boasted 48 victories in his two years as head coach and won 72.7 percent of their games. Including his first season with the Miners as an assistant coach, Sadler helped UTEP to 72 victories over three years, ranking the Miners 20th nationally in victories during that span. The Miners gained three straight postseason appearances with Sadler on the bench.

A native of Greenwood, Ark., Sadler made one of the most successful Division I coaching debuts in college basketball

history, as his 2004-05 Miners squad ran to an impressive 27-8 record and an NCAA Tournament berth. UTEP won a school-record 14 Western Athletic Conference (WAC) games and its first WAC Tournament title in 15 years to earn the league's automatic bid to the Big Dance.

The 27 wins were one off the UTEP school record. They also put Sadler in rare territory, as the mark still ranks ninth in NCAA history for victories by a first-year Division I coach.

Sadler led UTEP to 21 victories in 2005-06 and an NIT berth, relying on a defense that ranked 15th nationally by allowing only 59.5 points per game. UTEP set a C-USA record by allowing just 56 points per game in conference play in 2005-06, and also allowed teams to hit just 40.6 percent from the floor on the year, the program's best mark since 1974.

While solid defense is a staple of his teams, Sadler understands the need to put creative scorers in a position to flourish. That was especially noticeable in his first UTEP team, as the 2005 Miners set the school record for points scored (2,616, 74.7 ppg), assists (579) and free throw percentage (.792).

Sadler helped two players, Omar Thomas and Filberto Rivera, earn first-team All-WAC honors in 2005, the first time UTEP had a pair of players on the first team in 20 years. Thomas also earned MVP honors after an outstanding performance at the league tournament. A year later, John Tofi, one of two 1,000-point scorers on the squad, was the third Miner to earn a first-

team all-league certificate under Sadler.

Before taking over as head coach, Sadler was an assistant at UTEP under then-head coach Billy Gillispie in 2003-04 when the Miners made their first NCAA Tournament appearance in more than a decade. Under Gillispie and Sadler, UTEP tied the biggest turnaround in NCAA history that season as it went from six wins the previous year to 24 wins in Sadler's first season assisting the Miners.

Sadler honed his coaching skills in his native state, as he served as a head coach in the junior college ranks for five years at Arkansas-Fort Smith from 1999 to 2003. The success at UTEP should have come as little surprise to anyone who knows Sadler, as he posted a 120-39 record at Fort Smith.

Sadler served two stints as an assistant coach at Arkansas-Fort Smith, first in 1988-91 and then again during the 1997-98 season. He took over as head coach and athletic director in 1998 and served in that capacity until 2003 when he left to join Gillispie at Texas-El Paso.

Sadler's teams won the Bi-State East
Conference title each of his last four years
at Arkansas-Fort Smith. The 2001 and
2002 NJCAA Region II Coach of the Year,
Sadler led the Lions to the region title and
an appearance in the NJCAA Tournament
while winning 30 games each of those
seasons. Off the court, his teams had a 95
percent graduation rate during his tenure
and every sophomore over his last two
seasons at UAFS was awarded a scholarship
to a four-year institution, including eight
Division I scholarships.



72 B1G

BRASKA NEBRASKA NEBRA

Honing his administrative and fundraising skills, Sadler oversaw a department that posted a 72.4 winning percentage across all sports under his guidance while he also spearheaded efforts to build a new basketball arena for the university.

Considered by many to be a tremendous tactician and strategist, Sadler is equally as impressive on the recruiting paths. Sadler has signed eight players who have gone on to play in the NBA, including Michael Batiste, Tony Battie, Cory Carr, Mark Davis, Darvin Ham, Eddie House, Maurice Jeffers and Jason Sasser.

Sadler has also coached 11 other players who reached the NBA -- Greg Anderson, Mario Bennett, Randy Brown, Isaac Burton, Byron Irvin, Joe Klein, Andrew Lang, Ron Riley, Alvin Robertson, Darrell Walker and Rickie Winslow. Overall, Sadler's total is an

impressive 19 former pupils who reached the highest level of professional basketball.

Sadler, who pulled in a top-25 recruiting class in 2007 in his first full season recruiting for Nebraska, has a unique ability to build relationships and then develop players both on and off the court. Along with his NBA pupils and all-conference picks, Sadler has seen his players succeed in the classroom, including 10 Huskers on the 2007-08 team who earned at least a 3.0 grade-point average in the first semester.

As an assistant coach, Sadler served stints at seven current Division I schools, including Arkansas (1982-85, under Coach Eddie Sutton), Lamar (1985-86, under Coach Pat Foster), Houston (1986), Chicago State (1987-88, under Coach Tommy Suitts), Texas Tech (1991-94, under Coach James Dickey), Arizona State (1994-97, under Coach Bill Freider) and UTEP (2003-

04, under Coach Billy Gillispie).

Over 12 full seasons as a Division I assistant coach, nine of his teams reached the postseason, including ASU's 1996 team that reached the Sweet 16 of the NCAA Tournament. At Texas Tech, Sadler helped the Red Raiders to the 1993 Southwest Conference title and an NCAA appearance. He recruited talent that helped the Red Raiders to a 28-1 record and a Sweet 16 appearance in 1996.

The energetic Sadler also served one season as a high school coach, guiding County Line High School to a 38-7 record. Sadler's late father, Charles, coached football at the high school level for more than 30 years in Arkansas, and Sadler's brother, Pedro, is currently head golf coach and assistant basketball coach at Fort Smith Southside High School.

Sadler, who was a four-year student

manager for the Arkansas Razorbacks under Coach Eddie Sutton, earned his bachelor's degree in physical education in 1982 before beginning his collegiate coaching career with Sutton at Arkansas. Sadler added a masters of science degree in education from Northeastern State in 1991. Sadler and his wife, Tonya, who is also a native of Greenwood, Ark., have two sons, Landon (18) and Matthew (15).

SADLER AGAINST ALL OPPONENTS

Team	Record
Alabama-Birmingham	1-1
Alabama A&M	
Alabama State	
Alcorn State	2-0
Arkansas-Pine Bluff	
Arizona State	
Baylor	
Boise State	
BYU	
Central Florida	
Charlotte	
Chicago State	
Colorado	
Creighton	
Davidson	
Delaware State	
East Carolina	
Eastern Washington	
Florida A&M	
Fresno State	
Georgetown	
•	
Grambling	
Hawaii	3-1

Hofstra	1-0
Houston	2-1
PFW	3-0
lowa State	
Jackson State	
Kansas	
Kansas State	
Lipscomb	1-0
Louisiana-Lafayette	
Louisiana Tech	
Lubbock Christian	
Marshall	
Maryland Eastern Shore	
Memphis	
Miami	
Michigan	
Mississippi	
Mississippi Valley State	
Missouri	
Nebraska-Omaha	
Nevada	
New Mexico	
New Mexico State	4-0
Norfolk State	1-0

North Carolina Central	1-0
North Dakota	1-0
North Texas	1-0
Occidental College	1-0
Oklahoma	3-2
Oklahoma State	2-5
Oklahoma Panhandle State	1-0
Oregon	1-1
Oregon State	1-1
Pacific	1-1
Presbyterian	1-0
Princeton	1-0
Rice	4-0
Rutgers	1-1
Saint Louis	1-1
Savannah State	3-0
San Jose State	3-0
South Carolina State	1-0
South Carolina-Upstate	1-0
South Dakota	1-0
Southeastern Louisiana	1-0
Southern Illinois	0-1
Southern Methodist	4-0
Southern Miss	2-0

Southern Utah	1-0
Syracuse	0-1
CU	3-0
exas	2-3
exas A&M	2-4
exas Pan American	1-0
exas Permian Basin	1-0
exas Southern	1-0
exas Tech	4-3
ulane	
rulsa	4-1
JMBC	
JMKC	
JSC	
Jtah	
/anderbilt	
Vestern Kentucky	
Vestern New Mexico	
Vichita State	
Vyoming	
Total	

SADLER-ERA TEAM SUPERLATIVES

Points

NU high -- 94; vs. Southern Utah (12/29/09), Opponent high -- 92; Kansas (2/17/07)

NU low -- 39; twice (last 3/8/07)

Opponent low -- 28; North Carolina Central (12/22/07)

NU high (half) -- 53; vs. Norfolk State (11/20/07) Opponent high (half) -- 56; Kansas (2/17/07)

NU low (half) -- 15; at Kansas (1/26/08) Opponent low (half) -- 8;

vs. North Carolina Central (12/22/07)

Field Goals

NU high -- 33; vs. Maryland Eastern Shore (1/4/08 and 1/3/09)

vs. Southern Utah (12/29/09)

vs. Grambling (12/21/10)

Opponent high -- 35; Kansas (2/17/07)

NU low -- 13; at Arizona State (12/7/08) Opponent low -- 9; North Carolina Central (12/22/07)

NU high attempts -- 69; Texas Tech (2/27/10) Opponent high attempts -- 69; Texas Tech (2/27/10)

NU low attempts -- 37; vs. Creighton (11/18/06) Opponent low attempts -- 37; TCU (11/19/08) NU high percentage -- .676; vs. Creighton (11/18/06)

Opponent high percentage -- .636; Rutgers (12/2/06)

NU low percentage -- .277; vs. Oklahoma State (3/8/07)

Opponent low percentage -- .211; Eastern Washington (12/18/10)

3-point Fleld Goals

NU high -- 15; vs. Miami (12/30/06)

Opponent high -- 14; twice (last 12/15/07)

NU low -- 0; vs. Vanderbilt (11/18/10)

Opponent low -- 0; Chicago State (12/10/09 NU high attempts -- 33; twice (last 2/21/07) Opponent high attempts -- 32; Creighton

(11/18/06) NU low attempts -- 9; at Creighton (11/24/07)

Opponent low attempts -- 5; UMBC (12/23/08)

NU high percentage -- .750; Texas-Pan American (12/2/09)

Opponent high percentage -- .706 Colorado (3/2/10)

NU low percentage -- .000; vs. Vanderbilt (11/18/10)

Opponent low percentage -- .000; Chicago State (12/10/09)

Free Throws

NU high -- 31; vs. Missouri (2/24/07)

Opponent high -- 32; at Kansas State (2/17/10)

NU low -- 2; twice (last, 1/16/10) Opponent low -- 1; TCU (12/11/10)

NU high attempts -- 41; vs. TCU (11/21/09)

Opponent high attempts -- 44; at Baylor (2/9/11)

NU low attempts -- 3; vs. Texas A&M (2/10/07) Opponent low attempts -- 1; USC (11/27/10) NU high percentage -- 1.000; vs. Baylor (10-10)

(3/11/09) Opponent high percentage -- 1.000; Texas Tech (2/6/07)

NU low percentage -- .250; vs. Iowa State (1/16/10)

Opponent low percentage -- .200; TCU (1-5) (12/11/10)

Rebounds

NU high -- 52; Texas Tech (2/27/10) Opponent high -- 49; at Texas (2/12/10) NU low -- 18; vs. Baylor (3/11/09) Opponent low -- 20; three times (last 3/2/10)

Assists

NU high -- 24; Maryland Eastern Shore (1/4/08)

Opponent high -- 25; twice (last 1/26/08)

NU low -- 5; at Kansas (1/26/08)

Opponent low -- 3; three times (last 2/18/09)

Turnovers

NU high -- 24; vs. Oklahoma State (3/8/07) Opponent high -- 26; North Carolina Central (12/22/07)

NU low -- 3; vs. Maryland Eastern Shore (1/3/09) Opponent low -- 7; twice (last 1/21/09)

Blocked Shots

NU high -- 9; vs. Savannah State (1/5/11) Opponent high -- 10; Kansas (1/26/08)

NU low -- 0; 19 times (last, 2/2/10) Opponent low -- 0; eight times (last, 2/16/11)

Steals

NU high -- 16; San Jose State (11/16/08) Opponent high -- 15; Creighton (11/24/07) NU low -- 1; vs. Creighton (11/18/06)

Opponent low -- 1; three times (last, 1/9/10)



THE ANWAR FILE

Education
Fitchburg (Mass.) State College, 1998
B.A in special education and sociology
Virginia Commonwealth, 2004
M.A. sports management/leadership

Coaching Experience
Nebraska, 5th season
2011-present (assistant)
2006-10 (assistant)
Arkansas-Fort Smith, 4 seasons
2000-04 (assistant)

Administrative Experience
Nebraska, 1 season
2010 -11 (director of operations)
Texas-El Paso, 2 seasons
2004-06 (director of operations)

74

DAVID ANWAR

ASSISTANT COACH | FIFTH YEAR | FITCHBURG STATE, 1998

David Anwar begins his 10th season working alongside Coach Doc Sadler and is in his fifth season on the Husker coaching staff. He returns to the bench this year after serving as director of operations during the 2010-11 season.

Anwar has been a valuable member of the Husker staff since he arrived in August of 2006. He has helped the Huskers record 89 victories, including three postseason appearances in the last four years.

He worked with the Husker wings and post players for a majority of the time at Nebraska, and played a major role in NU ranking among the top 25 nationally in scoring defense in both 2007-08 and 2008-09. The Huskers also showed the ability to score from long distance in 2009-10, as Eshaunte Jones (40-of-92, 43.5 percent), Ryan Anderson (54-of-126, 42.9 percent)

and Brandon Ubel (11-of-21, 53.4 percent) helped Nebraska set a school record and rank 15th nationally in 3-point percentage (39.7 percent).

Working primarily with the Nebraska guards in his first year, Anwar's guidance helped the Huskers power to the second-highest 3-point total in school history with 244 treys in 2006-07.

Off the court, Anwar was instrumental in recruiting, helping Nebraska reel in arguably its top-rated class in the Big 12 era. The Huskers' eight-man recruiting class for 2007 was ranked among the top 25 in the nation by at least three major scouting services, including ESPN.com's Bob Gibbons (21st), CSTV.com's Van Coleman (12th) and HoopScoopOnline.com's Clark Francis (5th). Anwar has also provided significant recruiting ties in the junior college ranks

and has been a strong voice for the Huskers in international recruiting the past two seasons as well.


When he came to Nebraska, Anwar rejoined Sadler's staff after serving two seasons under him at Texas-El Paso. During that time, Anwar was the Miners' director of operations. He was responsible for the program's budget, scheduling and practice management. Anwar also oversaw the administrative staff and assisted with special projects, camps and on-campus recruiting while helping Sadler and the Miners reach the 2005 NCAA Tournament and 2006 NIT.

Before joining the UTEP program, Anwar served as an assistant coach at Arkansas-Fort Smith for four seasons, including the final three under Sadler. Anwar had on-court and practice responsibilities and also served as the recruiting coordinator. Arkansas-Fort Smith earned a 101-29 record with Anwar on the bench, including a pair of top-seven national finishes in 2001 (fifth) and 2002 (seventh). The team won the Bi-State Conference East league title each of his three seasons under Sadler and produced numerous all-conference players on the court and in the classroom.

Anwar has helped several programs earn a successful record of academic success, including helping more than 20 players move on to four-year schools from Arkansas-Fort Smith.

Earlier in his career, Anwar helped more than 40 high school and prep players earn a spot on Division I or II rosters while serving as a coach in his native Philadelphia and in Massachusetts.

A native of Philadelphia, Anwar earned a bachelor's degree in special education and sociology from Fitchburg State in 1998 and added a master's degree in sports management/sports leadership from Virginia Commonwealth in 2004.



BIG



THE COX FILE

Education
Mesa (Colo.) State College, 1991
B.A in physical education
United States Sports Academy, 1999
M.A. sports management

Coaching Experience Nebraska, 1st season 2011 to present (assistant coach) South Florida, 2 seasons 2009-11 (assistant coach) Kentucky, 2 seasons 2007-09 (assistant coach) Texas A&M, 1 season 2006-07 (assistant coach) USA Basketball U-21 World Championships Team, 1 season 2005 (court coach) Arkansas-Fort Smith, 3 seasons 2003-06 (head coach) Arkansas-Fort Smith, 1 season 2002-03 (assistant coach) Garden City (Kan.) CC, 4 seasons 1998-2002 (head coach) No. Dakota St. College of Science, 1 season 1997-98 (head coach) UT-San Antonio, 4 seasons 1993-97 (assistant coach) Paris (Texas) College, 1 season 1992-93 (assistant coach) Wyoming, 1 season 1991-91 (graduate assistant)

Family Wife: Cindy Son: Austin Daughter: Kaili

JEREMY COX

NEBRASKA NEBRASKA NEBRASKA

ASSISTANT COACH | FIRST YEAR | MESA STATE COLLEGE, 1991

Jeremy Cox is in his first season as an assistant coach at Nebraska after joining the staff in May of 2011.

Cox, who has spent nearly two decades in the collegiate coaching ranks, has a track record of success as an assistant at the Division I level, including stints in the Big East, SEC and Big 12, as well as a head coach in the junior college ranks.

Cox, whose first game as a Division I assistant coach came against Nebraska in 1993 when he was at UTSA, said the opportunity to work with Sadler, who hired him as an assistant at Arkansas-Fort Smith was something he could not pass up.

Cox, who has coached 10 studentathletes who have reached the NBA, comes to Nebraska after spending the last two seasons at the University of South Florida. His two years at the school were highlighted by the program's first two wins in the Big East Tournament, including a 16-point comeback against Villanova in 2011,

In his first year at the school, Cox assisted the Bulls to USF's third 20-win season with a 20-13 record and the school's first postseason appearance since the 2002 NIT. The Bulls won a school-record nine Big East contests and were led by firstround draft pick Dominique Jones, who earned honorable-mention All-America honors.

Jones, who was picked by Dallas with the 25th pick after winning the Big East scoring title as a junior, was one of two players coached by Cox selected in the first round of the 2010 NBA Draft. He joined Kentucky forward Patrick Patterson, who was the No. 14 overall selection by the Houston Rockets.

Prior to coaching at USF, Cox spent two years at the University of Kentucky for coach Billy Gillispie, helping the Kentucky Wildcats to the NCAA tournament in 2008 and the NIT quarterfinals in 2009. In his two seasons as an assistant coach at Kentucky, the Wildcats posted 40 overall wins and a 12-4 conference record in 2007-08. That same season the Wildcats earned their 17th-straight berth into the NCAA tournament.

Cox was added to the Kentucky staff after serving under Gillispie as an assistant coach at Texas A&M in 2006-

07, where he helped lead the Aggies to a spot in the Sweet 16 and a school-best final ranking of ninth in both the Associated Press and Coaches' polls. That season, the Aggies finished second in the Big 12 with a 13-3 record and were led by Acie Law, who earned consensus first-team All-America honors and was a first-round pick in the 2007 NBA Draft.

Prior to his time in College Station, Cox was the head coach at UA-Fort Smith for three seasons, guiding the Lions to the 2006 National Junior College Championship while also being named the NJCAA National Coach of the Year. He led the Lions to an 85-15 record, three consecutive 20-win seasons and two Bi-State Conference East Division Championships.

In the 2006 season, UA-Fort Smith was the unanimous preseason No. 1-ranked team in the nation for the first time in recent history and won its first NJCAA Region II championship since 2002 and its first national championship since 1981.

Cox began his association with UA-Fort Smith in 2002 when he was hired by Sadler, then the head coach and athletic director of the school. Cox served as an assistant under Sadler for one year before Cox was promoted to head coach when Sadler went to UTEP.

Cox arrived in Fort Smith after serving four years (1998-99 through 2001-02) as head coach at Garden City College (Kan.), where his teams amassed a 93-36 slate (.721 winning percentage).

He got his first head coaching position at North Dakota State College of Science, where he led his team in 1997-98 to a 19-9 record and the NJCAA Region XIII Championship. He was tagged 1998 NJCAA Region XIII Coach of the Year for his efforts. In eight years as a head coach, Cox's teams have compiled a 197-63 record.

Before his years as a head coach, Cox spent time as an assistant at Paris College (Texas) in 1992-93, and later was as an assistant at the University of Texas-San Antonio for four seasons (1993-97).

He got his coaching start as a graduate assistant at the University of Wyoming during the 1991-92 season under head coach Benny Dees.

Cox also served as the court coach for the USA Basketball Under-21 World Championships team in 2005.

Cox graduated cum laude in 1991 from Mesa (Colo.) State College and received his master's degree in sports management from the United States Sports Academy (Ala.) in 1999.

He and his wife, Cindy, have a son, Austin, and a daughter, Kaili.





THE FLANIGAN FILE Education Auburn University, 1997 B.A. in health promotion

Coaching Experience
Nebraska, 2nd season
2010-present (assistant coach)
UAB, 2 seasons
2008-10 (assistant coach)
Arkansas-Little Rock, 4 seasons
2007-08 (associate head coach)
2004-07 (assistant coach)
Northwest Mississippi CC, 5 seasons
1999-2004 (assistant coach)

Family Wife: Katrina

Sons: Michael Lewis, Allen and Collin

WES FLANIGAN

ASSISTANT COACH | SECOND YEAR | AUBURN, 1997

Wes Flanigan is in his second season on the Nebraska bench after joining the coaching staff in May of 2010.

A former All-Southeastern Conference performer as a player at Auburn in the mid-1990s, Flanigan has a decade of experience in the coaching ranks, which included stints at UAB, UALR and in the junior college ranks. At Nebraska, Flanigan works with the guards and has helped each of the last three squads he has coached reach postseason play.

Last season, Flanigan worked with the Husker post players, as sophomore Jorge Brian Diaz established career highs in points (10.5 ppg) and rebounds (4.4 rpg) while shooting 54 percent from the floor. All three of the Huskers' primary post players shot over 51 percent from the floor and combined for 86 blocked shots.

Flanigan came to Lincoln after spending the past two seasons in Birmingham, Ala., where he helped UAB to 47 wins and a pair of postseason appearances.

The Blazers went 25-9 in 2009-10, including an 11-5 Conference USA finish, before reaching the quarterfinals of the National Invitation Tournament. UAB defeated Coastal Carolina and NC State before falling to eventual runner-up North

Carolina. Among the 25 victories was a December win over NCAA runner-up Butler, the Bulldogs' last loss of the regular season.

With the Blazers, Flanigan worked primarily with the perimeter players, helping UAB rank in the school record book. In 2008-09, UAB connected on 228 3-pointers, the third-highest total in school history.

Prior to his stint at UAB, Flanigan worked four seasons at UALR (2004-05 to 2007-08). In his final season with the Trojans, Flanigan served as associate head coach/recruiting coordinator, helping the UALR squad to a 20-11 record. It was the teams' second campaign with at least 18 wins with Flanigan assisting from the bench.

Like Nebraska Coach Doc Sadler,
Flanigan is a native of Arkansas (Little
Rock) and has a strong background in the
junior college ranks. Flanigan spent five
seasons as an assistant coach at Northwest
Mississippi Community College, working
with both the men's and women's squads.
They combined for a 199-90 record,
including an impressive 119-39 mark by
the men's team. The NMCC men won two
MACJC North Division titles and three
Region XXII championships to advance
to the NJCAA Tournament in Hutchinson,
Kan. The women's team recorded five

postseason appearances with Flanigan on the bench.

The similarity to Sadler's career does not end there. Flanigan is also the son of a coach (Sadler's father was a high school football coach for more than 30 years), as Al Flanigan coaches at Little Rock Parkview High School.


After playing for his father at Parkview, where Wes was named the 1992-93
Gatorade High School Player of the Year for Arkansas, Flanigan earned four letters at Auburn (1993-94 to 1996-97). He was team co-captain for three seasons and finished his college career averaging 10.1 points, 4.8 assists and 2.4 rebounds per game. He graduated from Auburn with a degree in health promotion in 1997.

As a junior, Flanigan had a stellar season, averaging 13.4 points and 6.7 assists while earning All-SEC honors and being named the team's MVP. He was honored as Auburn University's top student-athlete in 1997 and was twice recognized by the university with awards for his leadership abilities. Flanigan still ranks in the top 20 all-time for scoring (1,228 points) and ranks second in Tiger history with 573 assists.

Flanigan and his wife, Katrina, have three sons: Michael Lewis, Allen and Collin.



huskers.com facebook.com/nebraskabasketball @huskerhoops on twitter facebook.com/huskers 2011-12 NEBRASKA BASKETBALL



TIM WILSON

MEN'S BASKETBALL STRENGTH COACH

Tim Wilson is in his first year as Nebraska's strength and conditioning coach for men's basketball. He comes to Nebraska after spending the last three seasons at the University of Oregon, serving as the strength and conditioning coach for the Ducks men's basketball program.

Wilson, a Falls City, Neb., native, spent the last three seasons at Oregon, helping the Ducks to 21 wins and the CBI Championship in 2011. The Ducks closed the season with wins in seven of their last nine games.

Prior to joining the Oregon staff, Wilson spent 11 seasons in the NBA working with the Milwaukee Bucks, where he developed and implemented the strength and conditioning programs on a year-round basis. The Bucks made the playoffs six times in his tenure in Milwaukee, including the Eastern Conference Finals in 2000-01. With the Bucks, he worked with NBA All-Stars Ray Allen, Michael Redd, Glenn Robinson and Sam Cassell, as well as former Husker Erick Strickland.

As strength and conditioning coach at the University of Pittsburgh from 1991 to 1996, Wilson dealt exclusively with the football program. Wilson served under legendary college football coach Johnny Majors and helped several student-athletes on their way to successful professional careers.

Wilson had two tours of duty as strength coach at the University of Nevada-Las Vegas, named the first-ever strength coach for UNLV Athletics in 1981. At UNLV, he served under Jerry Tarkanian and the UNLV men's basketball program.

Wilson, who trained student-athletes from all sports while with the Runnin' Rebels, was a part of the 1989-90 National Championship men's basketball program featuring the likes of Larry Johnson, Stacey Augmon and Greg Anthony. He also helped prepare Randall Cunningham and Ickey Woods for futures in the NFL.

Wilson also spent four years with the Chicago White Sox (1986-89). He trained MLB Hall of Famer Carlton Fisk and current White Sox manager Ozzie Guillen during his time in the Windy City

Wilson began his career as a graduate assistant at Nebraska after graduating from the school in 1981 with a degree in exercise science.

Wilson has received certifications from both the NSCA (National Strength and Conditioning Association) and the NASM (National Academy of Sports Medicine). He has a PES and CES certification from the NASM.

Wilson and his wife Teri have one son, Tyler.



CHRIS CROFT

DIRECTOR OF OPERATIONS

One of the longest-tenured members of Doc Sadler's staff, Chris Croft is in his sixth season at Nebraska, including fifth as director of operations. He served as an assistant coach during the 2010-11 campaign.

Croft has a wealth of coaching and administative experience, serving as a head coach at the NAIA level while also serving as an assistant coach at the Division I level for nine seasons, including with schools in the Big 12 and Pacific-12 Conferences.

As director of basketball operations at Nebraska, Croft serves as the primary day-to-day administrator within the basketball office, where he handled the budget, clinics, camps and daily office operations. He is heavily involved with team scheduling and the Huskers' community involvement and Life Skills programs. Croft coordinates the Huskers' public speaking efforts, both for players and the coaching staff. Another integral part of Croft's

position is handling team travel, including all postseason trips. Croft has helped Sadler reach postseason play in four of the six seasons he has worked with him, including three of the last four seasons for the Husker program.

Croft came to Nebraska from UTEP, where he served as a program specialist for one season with Sadler's staff. He oversaw several administrative areas for the Miners, as the squad reached the National Invitation Tournament in 2006.

. Nebraska nebraska

Following eight years as a Division I assistant coach, Croft was named head coach at Martin Methodist (Tenn.) College at the age of 30. Croft's first squad in 2003-04 won 22 games and grabbed the TranSouth Conference title – the first in school history – while also advancing to the NAIA Tournament. He was the first coach in league history to win a championship in his initial season as a head coach, and also was the youngest coach in league history to win the championship. He led his team to 13 road wins to rank second nationally across all divisions of four-year colleges. Croft's team led the conference in scoring defense, as he coached four all-conference players and seven academic all-conference student-athletes.

Croft broke into the coaching profession as an undergraduate student assistant at East Central (Miss.) CC in 1991-93. While at ECCC, he was part of a state championship team and the squad made two regional tournament appearances. Croft then assisted M.K. Turk at Southern Mississippi as an undergraduate before being named an assistant coach at USM at age 22 in 1995.

Croft helped USM to two NIT appearances before moving to the Big 12 under Coach Eddie Sutton in an administrative position at Oklahoma State before the 1996-97 season. In two seasons with the Cowboys, Croft helped OSU to a pair of postseason appearances, including the second round of the 1998 NCAA Tournament. He moved on to Maryland Eastern Shore for one year in a recruiting capacity before spending four seasons (1999-2000 to 2002-2003) at Washington State. Croft also was the head coach for the Planet Basketball All-Star team that toured New Zealand in the summer of 2001.

Croft earned his bachelor's degree in coaching and sports administration from Southern Miss in 1995 and received a master's degree in human performance in 1996. Croft completed his doctoral degree in educational leadership and administration through UTEP in 2008.

Croft is a member of the NABC Committee on Academics and a member of the Winning Hoops Editorial Board and contributing writer for the publication.



TONY SCHAMBER

COORDINATOR OF BASKETBALL OPERATIONS

Tony Schamber is in his third year on the Nebraska basketball staff and his second as coordinator of basketball operations for the Husker program. In his role, he assists with administrative duties in the day-to-day operations of the program, including team travel and operations.

Schamber began his association with the Nebraska Athletic Department in August of 2008, serving for a year as an assistant academic counselor. He worked directly with the men's basketball team and assisted with football within the Academic Programs and Student Services unit.

Schamber joined the Nebraska staff after spending four years working with the basketball program at his alma mater, Wyoming. He most recently served as the director of basketball operations after spending three years as a graduate manager. Schamber was in charge of coordinating travel, scheduling, academics and summer camps in his final year at Wyoming.

Schamber's playing career started at Wyoming in the 2000-01 season. He then went on to play at Sheridan College in Sheridan, Wyo., in 2001-02. Sheridan College won the Region IX championship and advanced to the NJCAA Tournament in Hutchinson, Kan. He later played one year at Chadron State College before an injury ended his playing career.

Schamber was an outstanding high school athlete in Wyoming. In his senior season at Lander Valley High School in Lander, Wyo., he was named the 2000 Wyoming High School Player of the Year in basketball and was an all-state selection in football.

Schamber completed his bachelor's degree in physical education at the University of Wyoming in May of 2005, and received his master's degree in kinesiology and health at Wyoming in May 2007. Schamber is married to the former Holly Schoch of Evanston, Wyo., and the couple has one child, Jaxson.



JIM SHAW

VIDEO COORDINATOR

The first member of the staff hired by Coach Doc Sadler at Nebraska, Jim Shaw enters his sixth season as video coordinator in 2011-12. He oversees all aspects of the video operations, including video exchange, taping workouts and games, breaking down video and organizing the video library. Shaw also oversees student assistants who assist with the program's video needs.

Shaw helps coordinate Nebraska player appearances in the community and assists with the Huskers' team efforts in NU's Life Skills Team Award challenge. During the offseason, he plays an integral role with the Doc Sadler Basketball Camps by assisting with all phases of camp planning and supervision.

In his role, Shaw has helped five squads to postseason play in the past seven years under Sadler, including an appearance in the 2011 National Invitational Tournament (NIT), as the Huskers won 19 games. The Huskers also made consecutive NIT appearances in both 2008 and 2009, highlighted by a .500 finish in league play for the first time in a decade. Previously, Shaw helped Sadler guide Texas-El Paso to an NCAA berth in 2004 and an appearance in the 2005 NIT.

Shaw joined the Husker staff after serving as a program specialist at Texas-El Paso under Sadler and former Miners' coach Billy Gillispie. Shaw handled all duties surrounding the Miners' video system during his three years in El Paso, and was heavily involved with directing camps and clinics, including serving as director for the Doc Sadler Basketball Camps each of his last two years. He also has significant experience assisting with recruiting efforts and all areas of player development.

A native of San Antonio, Texas, Shaw is familiar with the Midwest after earning his undergraduate degree in economics at Grinnell (Iowa) College in 2003. He added a master's degree in business administration from Texas-El Paso in 2005 while working with the Miners' program.

Shaw was a four-year letterwinner at Grinnell, helping the Pioneers to four straight Division III national scoring titles, including an all-division scoring record of 124.9 points per game in 2002-03. He led Grinnell to a league title as a sophomore and senior, and in 2001, paced the conference in made 3-pointers while pushing the Pioneers to the NCAA Tournament.

Shaw was married to the former Leslie Hawley in June 2007.



78

KIM WHITEMORE

MEN'S BASKETBALL SECRETARY

Kim Whitemore joined the Nebraska Athletic Department in December of 2006 as the men's basketball office administrative assistant. In her role, she provides administrative support to all the members of the Husker coaching staff while assisting with the coordination of Doc Sadler Basketball Camps and the annual Doc Sadler Golf Classic.

Whitemore returned to Lincoln in 2006 after spending the previous six years in Kansas City, Mo., where she served as an administrative assistant at FirstGuard Health Plan. She supported two company vice-presidents and a department of six employees. Before moving to Kansas City, she worked in the front office for Lincoln orthodontist Brett Cascini.

Kim was married to Erich Whitemore in July of 2010 and resides in Fremont. Originally from Seward, Neb., Whitemore graduated from Nebraska Wesleyan in 1997 with a bachelor's degree in psychology.



PAT NORRIS

DEVANEY CENTER EQUIPMENT MANAGER, E.M.C.

Pat Norris began working as the equipment manager for the Bob Devaney Sports Center in 2004. A member of the American Equipment Managers Association, Norris is responsible for overseeing the day-to-day operations for equipment checkout and upkeep for seven Husker athletic squads, including the men's basketball team. He worked in a similar position as a student from 1997 to 1999.

Before joining the Husker staff, Norris worked five years in Chicago. He was an installations billing coordinator at Hub Group Distribution Services and an account manager at SCR Companies.

Norris married the former Elizabeth Fonfara in September of 2007, and the couple has a three-year old daughter, Parker, and a son, Charlie, born in December of 2010.



R.J. PIETIG

ASSISTANT ATHLETIC TRAINER, ATC, MS

R.J. Pietig returns for his fourth full year serving as the athletic trainer for the Nebraska men's basketball team. He originally joined the squad midway through the 2007-08 campaign, and joined the athletic medicine staff on a full-time basis in the summer of 2009.

Pietig provides preventive care at practices and games as well as rehabilitation for injured student-athletes. He attends all practices and games including traveling with the team to all away contests.

A native of Carroll, Iowa, Pietig graduated from Iowa State in 2007 with a degree in health and human performance, with a specialty in athletic training. He earned his master's degree in leadership education from Nebraska in May 2009.



SHAMUS MCKNIGHT

ASSOCIATE MEDIA RELATIONS DIRECTOR

Shamus McKnight joined the Nebraska Athletic Department in 1997 and currently serves as associate media relations director after being promoted to that position in August of 2009.

McKnight joined the full-time athletic department staff in 1999, and handles all publicity for the Husker men's basketball team while serving as the No. 2 contact for the football program. McKnight has served as the media relations director for three NCAA championships Nebraska has hosted and has worked two national championship bowl games in football. In addition, he has served on the College World Series Media Coordination team for the past five years.

A native of North Ridgeville, Ohio, he is a 1996 graduate of Baldwin-Wallace College.

TRIG

ADMINISTRATION

GRAND OPENING

Hendricks Touching Complex

ATHLETIC DIRECTOR
TOM OSBORNE



Harvey Perlman was named the 19th Chancellor of the University of Nebraska-Lincoln on April 1, 2001. He had served as Interim Chancellor of the University of Nebraska-Lincoln since July 16, 2000.

A former dean of the University of Nebraska College of Law (1983-98), Perlman has also served as interim senior vice chancellor for academic affairs at UNL (1995-96).

A Nebraska native, Perlman was raised in York, and earned a bachelor of arts in history and a juris doctorate from the University of Nebraska. During his law school years, he was editor in chief of the Nebraska Law Review and was elected to the Order of the Coif, a law honors society.

HARVEY PERLMAN, J.D.

CHANCELLOR | NEBRASKA, 1963

He joined the NU law faculty in 1967 after spending a year as a Bigelow Teaching Fellow at the University of Chicago Law School. He served on the Nebraska law faculty until 1974 when he joined the faculty at the University of Virginia Law School. He returned to Nebraska in 1983 when he accepted the deanship of the Nebraska Law College, a post he held until 1998 when he returned to the professoriate. He has also served as a visiting professor at Florida State University College of Law, the University of Puget Sound School of Law and the University of lowa College of Law.

His area of legal expertise lies in torts and intellectual property. He is a member of the Nebraska State and American Bar Associations and is a Life Fellow of the American Bar Association. Perlman is coauthor of "Intellectual Property and Unfair Competition" (5th edition, 1998) and coreporter for the American Law Institute's "Restatement of Unfair Competition" (1994).

He serves on the Council of the American Law Institute, a leading national law reform organization and as one of Nebraska's Commissioners of Uniform State Laws. He previously served as a member of the NCAA Board of Directors and is past chair of the Bowl Championship Series Presidential Oversight Committee. He serves on the Board of Directors of the Lincoln Chamber of Commerce and is Chairman of the Board of Directors of the Nebraska Innovation Campus Development Corporation. He received the George Turner Award from the Nebraska State Bar Association for contributions to the legal profession and the Roger T. Larson Community Builder Award from the Lincoln Chamber of Commerce.

Perlman and his wife, Susan, an NU alumna, are the parents of two daughters. Anne, who earned degrees from UNL and the University of Nebraska Medical Center, practices medicine in Lincoln and is married to UNL alumnus David Spinar; they have three children; Will, Ava, and Marco, Husker fans all. Daughter Amie, who received bachelors and juris doctorate degrees from UNL, is a Nebraska assistant attorney general and is married to UNL alumnus Ron Larson; they are the parents of Caleb and Finn.

NEBRASKA'S CHANCELLORS

1871-1876 — Allen R. Benton 1876-1882 — Edmund B. Farfield

1884-1889 — Irvin J. Manatt

1891-1895 — James H. Canfield

1895-1899 — George E. MacLean

1900-1908 — E. Benjamin Andrews

1908-1927 — Samuel Avery

1927-1938 — E.A. Burnett

1938-1946 — Chauncey S. Boucher

1947-1953 — R.G. Gustavson 1953-1954 — John K. Selleck

1954-1968 — Clifford Hardin

1968-1971 — Joseph Soshnik

1908-1971 — Joseph Sosnink

1972-1975 — James H. Zumberge

1975-1976 — Adam C. Breckenridge

1976-1980 — Roy A. Young 1980-1981 — Robert H. Rutford

1981-1991 — Martin A. Massengale

1991-1991 — Jack Goebel

1991-1995 — Graham B. Spanier

1995-1996 — Joan R. Leitzel*

1996-2000 — James Moeser

2000-2001 — Harvey S. Perlman*

2001-present — Harvey S. Perlman

* Interim Chancellor



Josephine (Jo) R. Potuto, the Richard H. Larson Professor of Constitutional Law, has been Nebraska's faculty representative (FAR) at the NCAA and conference level since May 15, 1997.

For the past three years, Potuto has been president of the 1A FAR (FARs from FBS institutions). In 2002, she was named Outstanding Faculty Athletics Representative by the All-American Football Foundation.

Potuto spent nine years (the maximum) on the NCAA Division I Committee on Infractions (chair her last two years) and currently substitutes on the Committee when a member cannot serve. She is a

80

JOSEPHINE POTUTO, J.D.

INSTITUTIONAL REPRESENTATIVE | RUTGERS, 1971

past Big 12 Conference representative on the NCAA Division I Management Council, served on the NCAA Men's Gymnastics Championship Committee, and currently serves on an NCAA-wide (all divisions) committee to advise NCAA staff on student-

athlete issues.

Potuto is an expert on NCAA enforcement and infractions processes as well as on the general NCAA committee structure and has authored several articles on NCAA processes and operations. She has testified before the House Subcommittee on the Constitution regarding due process in NCAA infractions hearings and has made presentations to the Knight Commission on Intercollegiate Athletics. She also has lectured on NCAA processes and issues at, among others, the Universities of Istanbul, Washington, Maryland, and Baltimore. Potuto is a past adviser to the Uniform Law Commissioners Committee to draft a sports agent statute, has drafted rules governing search and seizure and hearings for the Nebraska Racing Commission, and also has written on issues of gender equity in college athletics.

At Nebraska, Potuto is a member of the academic senate as well as the senate's intercollegiate athletics committee. She also served on Nebraska's NCAA site certification steering committee.

Potuto teaches constitutional law, procedural and criminal law, federal jurisdiction, and sports law. She has been a visiting professor of law at the University of Arizona, Rutgers University, the Cardozo College of Law at New York's Yeshiva University, the University of Oregon, the University of North Carolina, and Seton Hall University. She has worked as an assistant prosecutor in the Essex and Morris County (N.J.) prosecutor's offices.

Potuto was project director and a drafter of the Uniform Law Commissioners Sentencing and Corrections Act, as well as the drafter for the Nebraska Supreme Court Committee to Draft Criminal Jury Instructions. She is the author of three books and numerous articles. She also is a member of the American Law Institute.

Potuto earned her bachelor's degree in journalism at Rutgers' Douglass College; her master's degree in English literature at Seton Hall; and her juris doctorate at the Rutgers Law College. She is a member of the bars of Nebraska and New Jersey and is admitted to practice before the U.S. Supreme Court, the U.S. Court of Appeals for the Third Circuit, and the U.S. District Courts for Nebraska and New Jersey.

NEBRASKA'S INSTITUTIONAL REPRESENTATIVES

1931-1946 — T.J. Thompson 1947-1958 — Earl Fullbrook 1959-1964 — Charles S. Miller

1959-1964 — Charles S. Mille 1965-1968 — Merk Hobson

1969-1970 — John R. Davis

1971-1982 — Keith L. Broman 1982-1997 — James O'Hanlon

1997-pres. — Josephine Potuto


BlG

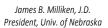
BOARD OF REGENTS

UNIVERSITY OF NEBRASKA BOARD OF REGENTS

The Board of Regents consists of eight voting members elected by district for six-year terms, and four non-voting student Regents, one from each campus, who serve during their tenure as student body president. The board supervises the general operations of the university, and the control and direction of all expenditures. The board also includes a corporation secretary who manages all records including agendas, minutes, notices, policies and bylaws. Those documents can be found on the web at nebraska.edu/board/.

The board meets regularly, primarily in Lincoln but also in Omaha and greater Nebraska. Persons wishing to provide information to the board or to appear before it should contact: Corporation Secretary, University of Nebraska, Varner Hall, 3835 Holdrege, Lincoln, NE 68583.







Timothy Clare Lincoln



Randolph Ferlic, M.D. Omaha



Chuck Hassebrook Lyons



Howard Hawks Omaha



Jim McClurg, Ph.D. Lincoln



Bob Phares North Platte



Kent Schroeder, J.D. Kearney



Bob Whitehouse Omaha



Jordan Gonzales Nebraska-Kearney



Jeremy Peterson Nebraska-Medical Center



Elizabeth O'Connor Nebraska-Omaha



Lane Carr Nebraska-Lincoln



COACHES

PLAYERS



THE OSBORNE FILE

Experience Nebraska Athletic Director (2007-present) Congressman, Third District (2000-06)Nebraska Head Coach (1973-97)Nebraska Assistant Head Coach (1972)Nebraska Assistant Coach (1967-71)Nebraska Part-Time Coach (1964-66)Nebraska Graduate Assistant (1962-63)

Education Hastings College (1959) B.A. in history Nebraska (1963) M.A. in educational psychology Nebraska (1965)

Family Wife: Nancy (Tederman) Son: Mike; Daughters: Ann, Suzanne

Ph.D. in educational psychology

DM OSBORNE

ATHLETIC DIRECTOR | HASTINGS COLLEGE, 1959

Hall of Fame football coach Tom Osborne has continued to leave a lasting impression on the history of Nebraska Athletics since returning to lead the Husker program as the school's 13th athletic director on Oct. 16, 2007. Osborne, who led Nebraska to three national championships (1994, 1995, 1997) and 255 victories in his 25 years as the Huskers' head football coach, has continued to use his impressive leadership skills to guide the NU athletic department as a whole over the past four seasons.

With the core values of integrity, trust, respect, teamwork and loyalty serving as guiding principles for Nebraska's 23-sport program as a whole, Osborne has made historic decisions to help the University of Nebraska athletic programs for years to come.

In June of 2010, Osborne joined Nebraska Chancellor Harvey Perlman and Big Ten Conference Commissioner Jim Delany to announce the Huskers would join the Big Ten beginning on July 1, 2011. Nebraska's move to the Big Ten is expected to add Universitywide academic opportunities, while providing financial stability for the athletic department for years to come.

Just a few months later. Osborne announced an aggressive expansion plan for the east side of Memorial Stadium that will increase attendance past 90,000 for the first time, while continuing Nebraska's NCAA record-setting sellout streak. The expansion, which is set for completion before the 2013 football season, will include athletic and academic research components.

In the spring of 2010, the city of Lincoln also received voter approval to begin construction on a 16,000-seat downtown arena, which will serve as the new competitive home for both Nebraska men's and women's basketball programs beginning in 2013-14.

The basketball programs, the wrestling program and many of NU's other sports will also benefit from the Hendricks Training Complex at the Bob Devaney Sports Center. The facility, which opened in October of 2011, includes new practice and team areas, in addition to expanded athletic medicine and strength training areas. The Nebraska baseball and softball programs also benefited from a new indoor practice facility at Haymarket Park, which opened in September of 2011.

The first step in Osborne's aggressive building plan for Nebraska's facilities began with the opening of the Student Life Complex in the fall of 2010. The facility directly benefits every Husker student-athlete with expanded academic resources.

While Osborne has helped initiate landmark moves off the field, he has continued to help coaches and studentathletes focus on Nebraska's tradition of success in competition. In fact, the Huskers have enjoyed renewed success in Osborne's first four years as athletic director.

In 2010-11, eight Husker teams finished among the top 20 in the nation, while 15 NU squads advanced to postseason play in their respective sports, including the Husker football team's second straight Holiday Bowl appearance.

One of Osborne's first major decisions as athletic director was to hire Bo Pelini as the Huskers' football coach. Pelini has energized Nebraska's storied tradition with back-to-back 10-win seasons and a trio of Big 12 North Division titles in his first three years.

The tradition-rich NU volleyball program has claimed three Big 12 titles and advanced to three NCAA Sweet 16 appearances, while the women's basketball program has earned two NCAA Tournament trips, including a berth in the NCAA Sweet 16 in 2010. The NU wrestling program shared the 2009 Big 12 title and finished in the top 16 at four straight NCAA Championships. The NU men's and women's track and field teams combined for three conference crowns, while producing seven top-20 finishes indoors and outdoors over the past four years.

The men's and women's gymnastics teams have produced top-10 NCAA finishes the past two years, including a school-record-tying fourth-place showing by the women in 2011. The Husker bowling team won the 2009 NCAA title and has finished in the top eight at the NCAA Championships each of the past four years. The NU rifle team has produced a pair of top-six NCAA finishes in the last four years. while the men's and women's tennis teams both earned NCAA Tournament trips in 2010

The Husker softball team has made three consecutive NCAA Tournament appearances. while the Husker women's golf and baseball programs both earned NCAA Regional bids in 2008.

While the Huskers have continued to make advancements in competition and in recruiting under Osborne's guidance, they have continued to set the bar high academically. Nebraska led the Big 12 with 14 CoSIDA Academic All-Americans in 2010-11, increasing its nation-leading total to 291 CoSIDA Academic All-Americans all-time, across all sports. The Huskers also led the Big 12 with a league-record 192 academic all-conference selections, along with a conference-record 688 Big 12 Commissioner's Honor Roll selections.

Before being asked by Chancellor Perlman to return to Nebraska as athletic director in 2007, Osborne served three terms in the U.S. House of Representatives (Nebraska's 3rd congressional district) from 2000 to 2006.

He returned to academia following a 2006 gubernatorial bid, serving as a senior lecturer at Nebraska in the College of Business Administration, teaching leadership and business ethics, in the fall of 2007. Osborne also worked as a consultant for local college athletic departments for two years.

Osborne and his wife, Nancy, continue to pour their time and support into the TeamMates mentoring program, which they founded in 1991. TeamMates provides encouragement to school-aged youth to help them graduate from high school and pursue a post-secondary education.

Osborne's leadership of the TeamMates program began while he was putting the final touches on one of the best coaching careers in college football history. The Hastings, Neb., native, who earned master's and doctoral degrees in educational psychology from the University of Nebraska, was named NU's 25th head coach following the 1972 season.

In 25 seasons with Osborne at the helm, the Huskers mounted a 255-49-3 record - the sixth-most wins in major college history. Osborne's .836 winning percentage ranked fifth all-time. His career came to a close with a 42-17 win over No. 3 Tennessee in the 1998 Orange Bowl, when he became the first coach in college football history to retire as a reigning national champion. Following his career, he became one of just four coaches in history to have the mandatory three-year waiting period waived for induction into the National Football Foundation College Hall of Fame in December of 1998.

Osborne's 1994 and 1995 teams allowed Nebraska to become just the second school in history to post back-to-back perfect national championship seasons (Oklahoma 1955-56). Nebraska put together the best five-year run in college football history from 1993 to 1997, going 60-3 with five straight 11-win seasons.

Osborne led NU to 13 conference crowns, including six of his last seven seasons on the sideline. All 25 of his Husker teams won at least nine games and went to a bowl, while 15 won 10-or-more games.

In the classroom, the NU football program totaled 65 CoSIDA Academic All-America awards in Osborne's 25 years. In fact, he accumulated more football Academic All-Americans in his 25 years as coach than any other football program in the nation has produced in its history.

Prior to becoming head coach, Osborne spent five seasons under Devaney, helping the Huskers win back-to-back national championships in 1970 and 1971. In 1973, Osborne succeeded Devaney, who also served as Nebraska's Athletic Director from 1967 to 1993.

Osborne and his wife, Nancy, have three adult children, Mike, Ann and Suzanne and four grandchildren.



Tom and Nancy Osborne.

A member of the Nebraska Athletics senior administration since May 2003, Marc Boehm (pronounced BAME) serves as executive associate athletic director and is the top assistant to the athletic director. Boehm fulfills the director's responsibilities in his absence and also serves as the department's chief operating officer.

Boehm oversees the efforts of several areas within athletics, including marketing, media relations, HuskerVision, facilities and events. Boehm also oversees the Nebraska men's and women's basketball programs and the Husker soccer program. He also played a major role in the athletic department's negotiations for its contract extension with IMG College Sports. To date, it is the largest multi-media rights contract in college athletics.

MARC BOEHM

EXECUTIVE ASSOCIATE ATHLETIC DIRECTOR | KANSAS STATE, 1984

As the primary administrator for the NU basketball programs, Boehm played an integral role in the hiring of Doc Sadler to be the Huskers' men's basketball coach on Aug. 8, 2006. Sadler has led the Huskers to three postseason appearances over the last four years. Under Boehm's supervision, Coach Connie Yori's women's basketball team enjoyed the best season in school history in 2009-10. The Huskers made their seventh straight postseason trip, advancing to the school's first NCAA Sweet 16.

NEBRASKA NEBRASKA NEBRASKA NEBRASKA NEBRASKA NEBRASKA NEBRASKA NEBRASKA NEBRASKA NEBRAS

Boehm has worked tirelessly with Nebraska's media partners to provide the men's basketball team with extensive television package in recent years. His efforts in providing a fan-friendly atmosphere at the Bob Devaney Sports Center have helped Nebraska to recordsetting attendance for women's basketball at the Devaney Center.

Boehm has also played an integral role in the planning of Nebraska's new downtown arena for men's and women's basketball, which is scheduled to open for the 2013-14 season. He has also worked to help develop Nebraska's new practice facility - the Hendricks Training Complex - which opened to rave reviews on Oct. 13, 2011. Boehm has also played a part in

helping the Nebraska athletic department make a functional transition to the Big Ten Conference in 2011-12.

Boehm was instrumental in conceptualizing and developing the Husker Nation Pavilion, which quickly became the premier pregame event around home football games.

Boehm also took the lead role in obtaining First National Bank and Ameritas as premier sponsors for the Nebraska Athletic Department for a combined deal worth more than \$7 million over a three-year period. First National Bank and Ameritas joined ALLTEL, Pepsi and adidas as premier corporate sponsors for Husker athletics.

Boehm held the same position at Pittsburgh from 1997 to 2003. Boehm assisted in the rise of the Panthers' basketball program with the men's team posting back-to-back Sweet 16 appearances in the NCAA Tournament. During construction of the Panthers' new athletic facilities, Boehm played a central role in Pitt's athletic teams moving to the UPMC Sports Performance Complex, Heinz Field and the Petersen Events Center.

Boehm served as interim athletic director at Pittsburgh for nearly five months before coming to Nebraska. During that time, he hired new men's (Jamie Dixon) and women's basketball (Agnus Berenato) and soccer (Sue-Moy Chin) head coaches for the Panther program. Under Dixon's direction, the Panthers have advanced to eight straight NCAA Tournaments, while Berenato has rejuvenated the women's program with three straight NCAA Tournament appearances from 2007 to 2009.

raska nebraska nebraska nebraska nebraska ne

Boehm also spent five years as associate executive director of the Tostitos Fiesta Bowl. He directed and managed a 125-member fund-raising committee of Arizona business people responsible for generating more than \$4.5 million in cash and in-kind partnerships. Previously he spent four years as associate executive director and public relations director of the Sun Bowl from 1987 to 1991.

Born in Grand Island, Boehm earned his bachelor's degree in communications from Kansas State in 1984 and added a master's degree in sports management from St. Thomas (Fla.) University in 1985. Boehm and his wife, the former Janelle Broderick of Minot, N.D., have three boys, Broderick, Christian and Lukas John.

NEBRASKA ATHLETIC ADMINISTRATION



Dennis Leblanc Senior Associate A.D./ Academics



Chris Anderson Associate A.D./ Community Relations



Gary Bargen Associate A.D./ Compliance



Bob Burton Associate A.D./ Administration



Butch Hug Associate A.D./ Facilities and Events



John Ingram Associate A.D./ Capital Planning and Construction



Jeff Jamrog Associate A.D./ Football Operations



Pat Logsdon Associate A.D./ Senior Woman Administrator



Paul Meyers Associate A.D./ Huskers Athletic Fund



Dan Floyd Director of Information Technology



Keith Zimmer Associate A.D./ Life Skills



Kirk Hartman Executive Director of Video Production



Holly Adam Assistant A.D./ Ticketing



Katie Jewell Associate Director of Academic Programs



Lonnie Albers Assistant A.D./ Athletic Medicine



Doak Ostergard Outreach Director



Shot Kleen Assistant A.D./ HuskerVision



Kim Schellpeper Associate Director of Academic Programs



Keith Mann Assistant A.D./ Media Relations



Randy York Senior Writer/ Customer Relations



Michael Stephens Assistant A.D./ Marketing, Licensing and Concessions



Jan Brown Director of Business Operations

E



Alvin Banks Academic Counselor/ Coord. of Special Programs



Ashtyn Beek Academic Counselor



Andrea Einspahr Academic Counselor



Sheri Hastings Academic Counselor



Mike Nieman Academic Counselor



Shawn Morrison Computer Hardware Technician



. Nebraska nebraska

Academic Administrative Assistant



Jessie Gardner Life Skills Coordinator



Anne Hackbart Administrative Assistant



Sandy McLaughlin Administration & Business Office Secretary



Jerry Weber Head Athletic Trainer



Mark Mayer Head Football Athletic Trainer



Brad Brown Assistant Athletic Trainer



Tom Dufresne Assistant Athletic Trainer



Jolene Emricson Assistant Athletic Trainer



Lisa Loewenstein Assistant Athletic Trainer



Jeff Rudy Assistant Athletic Trainer



Patrick Spieldenner Assistant Athletic Trainer



Julie Tuttle Assistant Athletic Trainer



Amy Seiler Massage Therapist



Jacqueline Wilken Administrative Coordinator



Dr. Pat Clare Chief of Staff, Orthopaedic Surgeon



Dr. Scott Strasburger Team Physician, Orthopaedic Surgeon



Dr. David Clare Team Physician, Orthopaedic Surgeon



Dr. Justin Harris Team Physician, Orthopaedic Suraeon



Josh Hingst Sports Nutritionist



Lindsey Remmers Sports Nutritionist



Dale Kruse Food Service Manager



Mike Steele Executive Chef



Deveron Baxter Training Table Team Leader



Misty Carter Dining Service Associate



Nancy Hamann Dining Service Associate



Ruth Hood Dining Service Associate



Jennifer Matlock Dining Service Associate



John Maus Dining Service Associate



Maria Perez-Segovia Dining Service Associate



Kathryn Swanson Dining Service Associate



Shawn Gariboy Supply & Distribution Clerk



Mary Timblin Sports Nutrition Administrative Assistant



Kevin Herbel Director of Planning & Reporting



Jami Haaedorn Financial & Human Resources Manager



Traci Becker Accounting Clerk



Sarah McGrath Accounting Clerk



Jane Farrell Personnel & Payroll Associate



Amy Potts Business Office Assistant



Brett Hansen IT Specialist



Computer Specialist



Associate Director of Compliance



Jena Johnson Assistant Director of Compliance for Student-Athlete Services



Compliance for

Legislation & Recruiting

Gaila Friesen

Secretarial Specialist











Fund Specialist

Peg Slagle Suite Coordinator



RIG

iebraska nebraska nebraska nebraska nebraska nebraska nebraska nebraska nebraska nebraska nebraska



KA NEBRASKA

Jav Terry Head Equipment Manager



Blake Lange Assistant Equipment Manager Assistant Equipment Manager



Chris McQuillan Director of Events



Randy Gobel Director of Facilities Devaney Center



Eric Haynes Director of Facilities Memorial Stadium



Derek Bombeck Event Management Specialist



Derek Bond Event Management



Katie Butzke Event Management



Event Management Specialist



Steve Torske Building & Grounds Supervisor



Jared Hertzel Turfgrass Manager



Matt Davidson

Mike Greenfield Building Services Manager



Chad Carter Electrician



Marv Potter Trade Supervisor



Dan Bottcher Building Services Technician



John Horstman Building Services Technician



Phil Hood Trade Supervisor



Alan Moore Buildina Services Technician



Jeff Schroder Buildina Services Technician



John Shaw Building Services Technician



Don Betten Custodian/Event Setup



Kimberly Brick Custodial Supervisor



Kim Daniel Custodial Supervisor



Mary Fisher Custodian/Event Setup



Jack Harper Custodian



Matthew Honnor Custodian



Custodian



Mikayla Martins Custodian/Event Setup



Custodian/Event Setup



Norm Tallman Stadium Custodian



Staff Secretary



Linda Ybarra Facilities & Events Administrative Assistant



Anton Engel Guest Relations/Security



Guest Relations/Security



Guest Relations/Security



Guest Relations/Security



Danny McEntarffe Guest Relations/Security



Cindy Obenchain Guest Relations/Security



Robert Richards Guest Relations/Security



George Scheel Guest Relations/Security



Jerry Zimmer Guest Relations/Security



Assistant Director of Capital Projects



Video Services Coordinator



Tvler Bassinaer Video Production Specialist





Amanda Holzwarth



Video Production Specialist Video Production Coordinator Video Production Specialist



Scott Guthrie Chief Engineer



Kelly Mosier Huskers.com Director



Janell Hall Concessions Operations . Manager



Concessions Manager



Huskers Authentic Manaaer



Ethan Rowley Assistant Marketina Director



Erynn Nicholson Spirit Squad Head Coach



Marlon Lozano Spirit Squad Manager



Shipping & Receiving

Tyler Clarke



Kristi Reetz Assistant Ticket Manage

Willie Jones

Assistant Strength Coach



Angela Christ-Zemunski Ticketina Assistant

Brian Kmitta

Assistant Strength Coach



Brandon Riaoni Assistant Strength Coach

Rusty Ruffcorn Assistant Strength Coach

Karen Williamson Conway

Ticketing Assistant



Kilev Abdouch





MEDIA

NEBRASKA COMPLIANCE GUIDELINES

The University of Nebraska Athletic Department takes great pride in abiding by the National Collegiate Athletic Association (NCAA) and the Big Ten Conference rules and guidelines that govern Division I competition. For the benefit of the many alumni, fans and booster club members who are so active in supporting and assisting the Huskers throughout the year, we would like to remind everyone of a few definitions and rules that apply to all athletic representatives and boosters.

NCAA PRINCIPLES

Institutional Control

It is the responsibility of the University of Nebraska to control its intercollegiate athletic program in compliance with the rules and regulations of the NCAA.

Responsibility

The University of Nebraska's responsibility for the conduct of its program includes responsibility for the actions of its staff members and for the actions of any other individual, booster or organization engaged in activities promoting the athletic interests of the institution.

Compliance

The University of Nebraska must monitor its program to assure compliance and to identify and report to the NCAA instances in which compliance has not been achieved. An institution found to have violated NCAA rules is subject to disciplinary and corrective actions as determined by the NCAA.

QUESTION AND ANSWERS FOR FANS, BOOSTERS, ALUMNI AND REPRESENTATIVES OF ATHLETIC INTERESTS

Definitions

Q: What is a booster?

A: Someone who belongs to a University of Nebraska athletic booster club; promotes or makes financial donations to the athletic department or a specific Husker team; assists in the recruitment of prospective student-athletes; employs, gives benefits to, or provides services to a student-athlete, a prospective student-athlete or the relative/friends of either.

REPRESENTATIVE OF ATHLETIC INTERESTS (I.E., BOOSTERS), NCAA BYLAW 13

Q: What is a Prospective Student-Athlete?

A: A prospective student-athlete is a student who has started classes for the ninth grade or above, including students in prep schools and junior colleges as well as students who have officially withdrawn from a four-year institution and plan to transfer to another institution. In addition, a student who has not started classes for the ninth grade becomes a prospective student-athlete if the institution or a Nebraska booster provides the individual or the individual's relatives or friends with any financial assistance or benefits that the institution does not provide to prospective students in general. A good rule of thumb is to treat ALL STUDENTS as prospects.

Q: What is a Student-Athlete?

A: A student-athlete is a student whose enrollment was solicited by a member of the Nebraska athletic staff or other representative of athletic interests with a view toward the student's ultimate participation in the intercollegiate athletic program.

Q: What is a contact?

A: Contact is ANY face-to-face encounter between a prospect, or the prospect's parent or legal guardian, and a Nebraska staff member or athletic representative during which any dialogue occurs.

Q: What is recruiting?

86

A: Recruiting is any solicitation of a prospect or a prospect's family member (or guardian) by an institutional staff member or by athletic representative of the institution, for the purpose of securing the prospect's enrollment and ultimate participation in Nebraska's intercollegiate athletic program.

Guidelines

Q: What is a Booster?

A: Someone who belongs to a University of Nebraska athletic booster club; promotes or makes financial donations to the athletic department or a specific Husker team; assists in the recruitment of prospective student-athletes; employs, gives benefits to, or provides services to a student-athlete, a prospective student-athlete or the relative/friends of either.

REPRESENTATIVE OF ATHLETIC INTERESTS (I.E., BOOSTERS), NCAA BYLAW 13

Q: What constitutes impermissible contact by a Booster?

A: Phone calls to prospects (9th to 12th grade) and their relatives placed for recruiting purposes (questions about the athletic program at UNL must be directed to the coach); writing, paging, text messages or instant messages to a prospect to encourage UNL attendance; contact with a prospect at a high school or club contest; contact with a prospect or his/her coach, principal, or counselor to evaluate the prospect; visiting the prospect's educational institution to pick up videotape or transcripts for evaluation purposes; contacting a prospect to congratulate him/her for signing a National Letter of Intent to attend UNL; giving anything of value to a prospect to induce him/her to attend UNL; contact of any kind while the prospect is on the UNL campus for an official or unofficial visit.

RECRUITING CONTACTS, NCAA BYLAW 13

Q: What are the rules of employment for a student-athlete?

A: A student-athlete may be employed during the academic year or summer vacation period; receive compensation equal to the going rate for similar services in the locale; receive compensation only for work performed; receive benefits provided to all other employees; teach sport-related individual skill instruction or fee-for-lesson sessions. A student-athlete may not conduct personal sport camps or promote, market, advertise or endorse a commercial business or product.

Only benefits that are authorized by NCAA legislation shall be provided to and accepted by a student-athlete. It is not permissible for a student-athlete to receive a benefit that is the result of a "special" arrangement by an institutional employee, booster, employer or fan.

EMPLOYMENT, NCAA BYLAW 12

Q: What are non-permissible benefits?

A: Free or reduced-fee housing/rent including the use of vacation or seasonal homes; free or reduced-fee meals; loans or cash advances in pay or salary; tuition costs or school supply expenses; gifts or presents of any type regardless of the occasion or purpose; use of telephone for long distance or use of telephone cards and cell phones; free use of any motor vehicle, boat or recreational vehicle; free use of services (i.e., automobile repair, hair care, laundry, copying, faxing, etc.); free or reduced-fee memberships at golf courses, health clubs, etc. (This list is not exhaustive. Only benefits that are authorized by NCAA legislation shall be provided to and accepted by a student-athlete. It is not permissible for a student-athlete to receive a benefit that is the result of a "special" arrangement by an institutional employee, booster, employer or fan.)

BENEFITS AND PREFERENTIAL TREATMENT, NCAA BYLAW 16

Q: What type of promotional activities may the student-athlete be permitted to participate?

A: Charitable, educational or non-profit promotions and events with requested approval from the Athletic Compliance Office prior to the event.

Q: What types of promotional activities are not permissible?

A: Any fundraising activity that supports a high school organization or group that assists prospective-aged students; use of his/her name or picture; or appear to promote or market a commercial business or product.

PROMOTIONAL ACTIVITIES, NCAA BYLAW 12

For further information regarding NCAA Guidelines for Athletic Representatives, please contact the athletic compliance office at (402) 472-2042 or 1-(800) 927-7220. Inquiries may also be mailed to: Athletic Compliance Office, One Memorial Stadium, P.O. Box 880219, Lincoln, NE, 68588-0219. Fax: (402) 472-4609 or e-mail compliance@huskers.com.

B**IG**



2011-12 BIG TEN COMPOSITE SCHEDULE

Nov. 11	
Stony Brook at Indiana	
Ferris State at Michigan	
Northern Illinois at Purdue6	
Chicago State at Iowa [9]7	
Bucknell at Minnesota7	
South Dakota at Nebraska	
Wright State at Ohio State [2]8	
-	p
Nov. 12 Hartford at Penn State	TRD
Kennesaw State at Wisconsin	
Nov. 13	
UT-Chattanooga at Indiana4	p.m.
Texas Pan-Am at Northwestern 6	
Nov. 14	
Radford at Penn State [3]6	p.m.
High Point at Purdue6:30	p.m.
North Carolina A&T at Iowa [9]	
South Dakota State at Minnesota7 Towson at Michigan7	n m
SIU-Edwardsville at Illinois [4] 7:30	p.m.
Nebraska at USC 9:30	
Nov. 15	
Duke vs. Michigan State [5]6	p.m.
Florida at Ohio State [2]7	p.m.
Nov. 16	
Long Island at Penn State [3]6	
Colgate at Wisconsin	
	.160
Nov. 17	
Iona vs. Purdue [6] LSU vs. Northwestern [7]	
Fairfield at Minnesota6	
Northern Illinois at Iowa7	p.m.
Western Illinois at Michigan 7:30	p.m.
Lipscomb at Illinois [4]8	p.m.
Nov. 18	
TBD vs. Northwestern [7] Texas Southern at Michigan State 5:30	
Jackson State at Ohio State [2] 8	
Nov. 19	
Kentucky vs. Penn State [3a]	Noon
Savannah State at Indiana7	p.m.
Wofford at Wisconsin [8]7	p.m.
Nov. 20	
Rhode Island at Nebraska	p.m.
Creighton at Iowa [9a]3	p.m.
ArkLittle Rock at Michigan State5	p.m.
TBD vs. Northwestern [7]	
Nov. 21	
Memphis vs. Michigan [10]2	
Gardner Webb at Indiana5:30	p.m.
Mount St. Mary's at Minnesota7	
North Florida at Ohio State [2] 7:30	
North Florida at Ohio State [2]7:30	
Nov. 22	p.m.
Nov. 22 Duke/Tennessee vs. Michigan [10]1/6	p.m.
Nov. 22	p.m. p.m. p.m.
Nov. 22 Duke/Tennessee vs. Michigan [10]1/6 UMKC at Wisconsin [8]	p.m. p.m. p.m.
Nov. 22 Duke/Tennessee vs. Michigan [10]1/6 UMKC at Wisconsin [8]	p.m. p.m. p.m. .TBD
Nov. 22 Duke/Tennessee vs. Michigan [10]1/6 UMKC at Wisconsin [8]	p.m. p.m. p.m. .TBD p.m. p.m.
Nov. 22 Duke/Tennessee vs. Michigan [10]1/6 UMKC at Wisconsin [8]	p.m. p.m. .TBD p.m. p.m. p.m.
Nov. 22 Duke/Tennessee vs. Michigan [10]1/6 UMKC at Wisconsin [8]	p.m. p.m. .TBD p.m. p.m. p.m.
Nov. 22 Duke/Tennessee vs. Michigan [10]1/6 UMKC at Wisconsin [8]	p.m. p.m. .TBD p.m. p.m. p.m. p.m.
Nov. 22 Duke/Tennessee vs. Michigan [10]1/6 UMKC at Wisconsin [8]	p.m. p.m. p.m. p.m. p.m. p.m. TBD p.m. p.m.
Nov. 22 Duke/Tennessee vs. Michigan [10]1/6 UMKC at Wisconsin [8]	p.m. p.m. p.m. p.m. p.m. p.m. TBD p.m. p.m.
Nov. 22 Duke/Tennessee vs. Michigan [10]1/6 UMKC at Wisconsin [8]	p.m. p.m. .TBD p.m. p.m. p.m. .TBD p.m. .TBD
Nov. 22 Duke/Tennessee vs. Michigan [10]1/6 UMKC at Wisconsin [8]	p.m. p.m. .TBD p.m. p.m. p.m. .TBD p.m. .TBD
Nov. 22 Duke/Tennessee vs. Michigan [10]1/6 UMKC at Wisconsin [8]	p.m. p.m. p.m. p.m. p.m. .TBD p.m. .TBD
Nov. 22 Duke/Tennessee vs. Michigan [10]1/6 UMKC at Wisconsin [8]	p.m. p.m. p.m. p.m. p.m. .TBD p.m. .TBD .TBD
Nov. 22 Duke/Tennessee vs. Michigan [10]1/6 UMKC at Wisconsin [8]	p.m. p.m. p.m. p.m. p.m. p.m. p.m. p.m.

	. Minnes	ota [11]		TBD
South Coppir BYU/N	26 at Iowa Dakota St n State at levada vs. state at St	ate at Purdue Wisco	Nebraska nsin [8a]	1	l p.m. l p.m. 7 p.m.
Butler	27 o State at at Indian i. Minneso	a		6	5 p.m.
North Illinois Miami Clems Duke a	an at Virg western a at Maryla (Fla.) at F on at Iowa at Ohio St	t Georg and [12 Purdue a [12]	gia Tech (?] [12]	12] 6:15 6:30 8:15	p.m. p.m. p.m. p.m. p.m.
Penn S Florida Virgini Wake	30 a at NC State at Bo a State at a Tech at Forest at No	oston C Michig Minne Nebras	college [1 an State sota [12] ka [12]	2] 6:15 [12]6:30 8:15 8:15	p.m. p.m. p.m. p.m. p.m.
	/alley St. a	at Nort	hwesteri	1 7	7 p.m.
Texas I USC at Brown Purdue Gonza	3 tate at M Pan-Am a Minneso at Iowa . e at Xavie ga at Illino lette at W	t Ohio : ta r	State	1:15 2:15	L a.m. 5 p.m. 2 p.m. 2 p.m. 5 p.m.
Baylor Stetso Missis	4 ska-Omah at North n at India sippi at Pe ska at Cre	westeri na enn Sta	n te	3:3(9 p.m. 9 p.m. 5 p.m.
	6 t Norther achian Sta				
Dec. Centra Lafaye Weste Florida Green		t. at Mi in State ia at Pu ist at N isconsi	chigan Si ırdue ebraska . n	tate6:30	5 p.m. 5 p.m. 9 p.m. 7 p.m. 7 p.m.
	t Iowa Sta	ate		7	7 p.m.
Oaklar UNLV a Ohio S Easter Kentud Penn S Nebras	er's at Mi er's at Mi d vs. Mic at Wiscon tate at Ka n Michiga cky at Indi state at Di ska at TCU gan State :	higan [sin insas n at Pu iana uquesn J	13] irdue	2:15	3 p.m. L p.m. 5 p.m. 3 p.m. 5 p.m. 5 p.m. 6 p.m. 7 p.m.
Dec.	11 o State at	Illinois		7	7 p.m.
	13 sas-Pine B I Michiga				
	pstate at	Ohio S	tate	6:30) p.m.
Savanı	Southern nah State				
Dec.	17 na A&M a	at Mich	igan	1	L a.m.

Cer But Not UN Boy Alco	o State at South Carolina	m. m. m. m. m.
Mo Eas	c. 18 unt St. Mary's at Penn State 3 p.i tern Illinois at Northwestern 5 p.i c. 19	
Hov Cor Cer	vard at Indiana5:30 p.i nell at Illinois	m. m.
IPF\ Cer Lan	c. 20 W at Purdue5:30 p.itral Michigan at Nebraska7 p.iar at Ohio State7:30 p.i	m.
Cor	c. 21 nell at Penn State6:30 p.I c. 22	
Bra Nor Nor Boi: Mia Mis	BC at Indiana	m. m. m. m. m.
	c. 23 s. Valley St. at Wisconsin7 p.	m.
Mir	c. 27 Inesota at Illinois	
Nor Indi Pur	c. 28 thwestern at Ohio State4:30 p.i ana at Michigan State6:30 p.i due at Iowa8:30 p.i	m.
Pen	c. 29 in State at Michigan	m.
low Mic Illin Ohi	c. 31 a at Wisconsin	m. m.
Pen	nnesota at Michigan 3 p.i in State at Northwestern 6 p.i	
Mic	oraska at Ohio State5:30 p.i chigan State at Wisconsin6 p.i	
low	ois at Northwestern	
Mic	due at Penn State7 p.: higan at Indiana8 p.:	
	n. 7 oraska at Illinois Noi o State at Iowa 3 p.1	
Wis	n. 8 iana at Penn State	m.
low	n. 10 ra at Michigan State	
noN	n. 11 thwestern at Michigan5:30 p.i in State at Nebraska7:30 p.i	
Jar	n. 12	

Wisconsin at Purdue...... 6 p.m.

Minnesota at Indiana
Jan. 14 Michigan at lowa Noon Michigan State at Northwestern 2 p.m.
Jan. 15 Minnesota at Penn State
Jan. 17 Michigan State at Michigan
Jan. 18 Indiana at Nebraska 6 p.m. Northwestern at Wisconsin 8 p.m.
Jan. 19 Illinois at Penn State8 p.m.
Jan. 21 Purdue at Michigan State 11 a.m. Michigan at Arkansas 1 p.m. Ohio State at Nebraska 7 p.m.
Jan. 22 Penn State at Indiana
Northwestern at Minnesota
Jan. 25 Penn State at Ohio State
Jan. 26 Nebraska at Iowa
Jan. 28 Purdue at Northwestern
Jan. 29 Michigan at Ohio State Noon lowa at Indiana 5 p.m.
Jan. 31 Michigan State at Illinois
Feb. 1 Indiana at Michigan
Feb. 2 Nebraska at Northwestern 6 p.m.
Feb. 4 Ohio State at Wisconsin
Feb. 5 Michigan at Michigan State
Feb. 7 Purdue at Ohio State8 p.m.
Feb. 8 Penn State at Michigan State5:30 p.m. Michigan at Nebraska7:30 p.m.
Feb. 9 Wisconsin at Minnesota 6 p.m. Illinois at Indiana 7 p.m. lowa at Northwestern 8 p.m.
Feb. 11 Nebraska at Penn State Noon Michigan State at Ohio State 5 p.m.
Feb. 12 Illinois at Michigan
Feb. 14 Ohio State at Minnesota8 p.m.

Feb. 15 Northwestern at Indiana5:30 p.m. Purdue at Illinois7:30 p.m.
Feb. 16 Wisconsin at Michigan State 6 p.m. lowa at Penn State 7 p.m.
Feb. 18 Illinois at Nebraska
Feb. 19 Indiana at IowaTBA Michigan State at PurdueTBA Penn State at WisconsinTBA
Feb. 21 Illinois at Ohio State 6 p.m. Michigan at Northwestern 7 p.m.
Feb. 22 Nebraska at Purdue5:30 p.m. Michigan State at Minnesota7:30 p.m.
Feb. 23 Wisconsin at lowa8 p.m.
Feb. 25 Nebraska at Michigan State7 p.m. Northwestern at Penn State
Feb. 25/26 Purdue at Michigan TBA Wisconsin at Ohio State TBA Indiana at Minnesota TBA
Feb. 26 lowa at Illinois 5 p.m.
Feb. 28 Michigan State at Indiana
Feb. 29 Penn State at Purdue
March 1 Michigan at Illinois8 p.m.
March 3 Nebraska at Minnesota11:30 a.m. Northwestern at lowa1:30 p.m.
March 4 Michigan at Penn StateTBA Ohio State at Michigan StateTBA Illinois at WisconsinTBA Purdue at Indiana
KEY 1 – Aircraft Carrier Classic (San Diego, Calif.) 2 – Global Sports Shootout (Columbus, Ohio) 3 – Hall of Fame Tournament (University Park, Pa.)
3a – Uncasville, Conn. 4 – Cancun Challenge (Champaign, Ill.) 4a – Cancun, Mexico
5 – Champions Classic (New York, N.Y.) 6 – Puerto Rico Invitational (San Juan, P.R.) 7 – Charleston Classic (Charleston, S.C.) 8 – Chicago Invitational (Madison, Wis.)
8a – Hoffman Estates, III. 9 – Dale Howard Invitational (Iowa City, Iowa) 9a – Des Moines, Iowa
10 – EA Sports Maui Invitational (Maui, Hawaii) 11 – ESPN Old Spice Classic (Orlando, Fla.) 12 – Big Ten/ACC Challenge (Campus Sites) 13 – Auburn Hills, Mich.
14 – Crossroads Classic (Indianapolis, Ind.) 15 – Chicago, Ill. 16 – St. Louis, Mo.
All times are Eastern. Schedule and times are as of Oct. 7, 2011, and subject to change.

SOUTH DAKOTA

FRIDAY, NOV. 11 | 7 P.M. LINCOLN, NEB. (DEVANEY CENTER)





USC

MONDAY, NOV. 14 | 9:30 P.M. LOS ANGELES, CALIF. (GALEN CENTER)

iebraska nebraska neb



2011-12 SCHEDULE







Charlie Westbrook Senior Guard

2011-12 SCHEDIII E

ZU I I - 12	SCHEDULE
Nov. 11	at Nebraska
Nov. 15	at Eastern Washington
Nov. 20	Nebraska-Omaha
Nov. 22	at Wyoming
Nov. 28	Tabor
Dec. 1	at Oakland
Dec. 3	at IPFW
Dec. 8	at Canisius
Dec. 10	at Morehead State
Dec. 18	Canisius
Dec. 21	Peru State
Dec. 28	Southern Utah
Dec. 30	Oral Roberts
Jan. 3	at Western Illinois
Jan. 7	at UMKC
Jan. 12	at South Dakota State
Jan. 14	at North Dakota State
Jan. 19	IUPUI
Jan. 21	Western Illinois
Jan. 26	at Oral Roberts
Jan. 28	at Southern Utah
Feb. 4	UMKC
Feb. 9	South Dakota State
Feb. 11	North Dakota State
Feb. 15	at IUPUI
Feb. 18	ESPN Bracket Buster

IPFW

Feb. 23



Head Coach



GENERAL INFO

Founded: 1880
Location: Los Angeles, Calif.
Enrollment: 35,000
President: C.L. Max Nikias
Athletic Director: Pat Haden
Nickname: Trojans
Colors: Garnett and Gold
Conference: Pacific-12
Home Arena: Galen Center
Capacity: 10,258
Athletic Dept. Phone: (213) 740-3843
Ticket Office Phone: (213) 740-4672
Web site: usctrojans.com

COACHING STAFF

Head Coach: Kevin O'Neil

Alma Mater (Year): McGill (1979) Career Record: 223-223 (14 years) Record at USC: 35-29 (Two years) Assistant Coaches (Alma mater, Year): Dieter Horton (Cal State Fullerton, 1994) Bob Cantu (Chapman, 1997) Tony Miller (Marquette, 1995) Basketball Office Phone: (213) 740-3815

MEDIA RELATIONS

Basketball SID: David Tuttle Office Phone: (213) 740-8480 Cell Phone: (213) 725-3102 E-mail: davidtut@usc.edu Press Row Phone: (213) 740-3900 SID Mailing Address: HPER-103 Los Angeles, CA 90089-0601

THE TROJANS

2010-11 Record: 19-15 (10-8 Pac-10, t-4th) Final 2011 AP Ranking: None 2011 Postseason Play: NCAA First Round Lettermen Returning/Lost: 7/5 Starters Returning/Lost: 2/3

TOP RETURNING PLAYERS

Maurice Jones, So., 9.9 ppg, 3.2 rpg Jio Fontan, Jr., 10.5 ppg, 3.9 rpg

Kevin O'Neill

Maurice Jones Sophomore Guard

GENERAL INFO

Founded: 1862 Location: Vermillion, S.D. Enrollment: 10,151 President: James W. Abbott Athletic Director: David Sayler Nickname: Coyotes Colors: Red and White Conference: Summit League Home Arena: DakotaDome Capacity: 10,000 Athletic Dept. Phone: (605) 677-5309 Ticket Office Phone: (605) 677-5959 Web site: USDCoyotes.com

COACHING STAFF

Head Coach: Dave Boots Alma Mater (Year): Augsburg College (1979) Career Record: 598-259 (30 years) Record at USD: 483-196 (23 years) Assistant Coaches (Alma mater, Year): Joey James (Georgia Tech, 2001) Chris Kassin (Quincy, 2007) Shawn Dirden (Idaho, 1997) Basketball Office Phone: (605) 677-5920

MEDIA RELATIONS

Basketball SID: Kit Strief Office Phone: (605) 677-5927 Cell Phone: (515) 490-4627 E-mail: kit.strief@usd.edu Press Row Phone: (605) 677-5761 SID Mailing Address: 414 East Clark Street 206 DakotaDome Vermillion, S.D. 57069

THE COYOTES

2010-11 Record: 18-15 (7-5 Great West, 4th) Final 2011 AP Ranking: None 2011 Postseason Play: None Lettermen Returning/Lost: 7/5 Starters Returning/Lost: 4/1

TOP RETURNING PLAYERS

Charlie Westbrook, Sr., 16.2 ppg, 4.7 rpg Louie Krogman, Sr., 14.8 ppg, 4.9 rpg

Feb. 25	Oakland
2010-1	RESULTS
Nov. 12	at NebraskaL, 68-76
Nov. 17	S.D. School of MinesW, 72-62
Nov. 20	at Marquette L, 69-82
Nov. 26	at Illinois StateL, 63-81
Nov. 27	vs. Jacksonville State L, 56-64
Nov. 28	vs. Louisiana-MonroeW, 79-66
Dec. 1	WyomingW, 80-70
Dec. 4	at WisconsinL, 61-76
Dec. 11	at Loyola Marymount L, 67-72
Dec. 13	Tabor CollegeW, 122-71
Dec. 20	Eastern Washington W, 78-72
Dec. 22	Loyola MarymountW, 82-70
Dec. 28	Midland LutheranW, 93-69
Dec. 30	Doane CollegeW, 109-92
Jan. 6	at Longwood L, 82-85
Jan. 8	at SIU EdwardsvilleL, 85-94 (ot)
Jan. 15	at North DakotaL, 62-75
Jan. 22	Utah ValleyW, 89-85
Jan. 27	Houston BaptistW, 90-73
Jan. 29	Texas-Pan AmericanW, 76-73
Feb. 5	North DakotaL, 73-83
Feb. 10	at Chicago StateW, 75-71
Feb. 12	at NJIT L, 68-76
Feb. 17	at Utah ValleyL, 79-94
Feb. 24	NJITW, 99-84
Feb. 26	Chicago StateW, 105-73
March 3	at Texas-Pan American L, 74-75
March 5	at Houston BaptistW, 96-87
March 10	vs. Chicago State73-70 (ot)
March 11	vs. Utah ValleyW, 72-70
March 12	vs. North Dakota76-77 (ot)

Nov. 11	Cal State Northridge
Nov. 14	Nebraska
Nov. 17	at San Diego State
Nov. 19	Cal Poly
Nov. 22	Morgan State
Nov. 25	at UNLV
Nov. 26	vs. North Carolina or South Carolina
Nov. 30	at UC Riverside
Dec. 3	at Minnesota
Dec. 10	New Mexico
Dec. 17	Georgia
Dec. 19	TCU
Dec. 22	Kansas
Dec. 29	at California
Dec. 31	at Stanford
Jan. 5	Arizona State
Jan. 8	Arizona
Jan. 15	UCLA
Jan. 19	at Oregon
Jan. 21	at Oregon State
Jan. 26	Colorado
Jan. 28	Utah
Feb. 2	at Washington State
Feb. 4	at Washington
Feb. 9	California
Feb. 12	Stanford
Feb. 15	at UCLA
Feb. 23	at Arizona
Feb. 25	at Arizona State
March 1	Washington
March 3	Washington State
March 7-10	at Pac-12 Conference Tournament

March 7-10	at Pac-12 Conference Tournament
2010-11	SCHEDULE
Nov. 13	UC Irvine
Nov. 15	Santa ClaraW, 86-73
Nov. 17	Rider L, 57-77
Nov. 20	vs. Bradley L, 63-64
Nov. 21	vs. New Mexico State W, 80-61
Nov. 24	Cal State FullertonW, 81-54
Nov. 27	at Nebraska L, 58-60
Nov. 29	at TCUL, 69-81
Dec. 5	TexasW, 73-56
Dec. 11	Northern ArizonaW, 60-52
Dec. 18	at Kansas L, 68-70
Dec. 21	at TennesseeW, 65-64
Dec. 23	LehighW, 76-49
Dec. 29	WashingtonL, 67-73 (ot)
Dec. 31	Washington StateW, 60-56
Jan. 9	UCLAW, 63-52
Jan. 13	at OregonL, 62-68
Jan. 15	at Oregon StateL, 76-80
Jan. 20	Stanford
Jan. 22	California L, 66-68
Jan. 27	at Arizona StateW, 63-61
Jan. 29	at ArizonaL, 73-82
Feb. 2	at UCLAL, 50-64
Feb. 10	Oregon StateW, 67-56
Feb. 12	Oregon L, 51-61
Feb. 17	at CaliforniaW, 78-75
Feb. 19	at StanfordW, 69-53
Feb. 24	Arizona
Feb. 26	Arizona StateW, 62-46
March 3	at Washington State L, 77-85
March 5	at WashingtonW, 62-60
March 10	vs. CaliforniaW, 70-56
March 11	vs. Arizona L, 47-62
March 16	vs. VCU L, 46-59

RHODE ISLAND

COACHES

SUNDAY, NOV. 20 | 1 P.M. LINCOLN, NEB. (DEVANEY CENTER)





a nebraska nebraska nebraska nebraska nebraska i

OREGON

WEDNESDAY, NOV. 23 | 8 P.M. **LINCOLN, NEB. (DEVANEY CENTER)**







Jim Baron Head Coach

GENERAL INFO

Location: Kingston, R.I.

Athletic Director: Thorr Bjorn Nickname: Rams

Conference: Atlantic-10

Web site: GoRhody.com

COACHING STAFF

Head Coach: Jim Baron

Capacity: 7,657

Colors: Keaney Blue, Dark Blue, White

Home Arena: Thomas M. Ryan Center

Athletic Dept. Phone: (401) 874-1000

Ticket Office Phone: (401) 874-RAMS

Enrollment: 16,392 President: Dr. David M. Dooley

Founded: 1892



Nikola Malesevic Junior Forward

2011-12 SCHEDULE

Nov. 11	Maine
Nov. 15	at Texas
Nov. 20	at Nebraska
Nov. 25	Hofstra
Nov. 26	Boston University
Nov. 27	Cleveland State
Nov. 30	at Brown
Dec. 7	Virginia Tech
Dec. 10	at Georgia State
Dec. 18	Yale
Dec. 23	Providence
Dec. 29	vs. James Madison
Dec. 30	vs. Stetson/UCF
Jan. 2	at Boston College
Jan. 7	Richmond
Jan. 11	at George Washington
Jan. 14	Duquesne
Jan. 18	at Fordham
Jan. 21	at La Salle
Jan. 25	St. Bonaventure
Jan. 28	at Dayton
Feb. 1	Massachusetts
Feb. 4	Temple
Feb. 8	at Xavier
Feb. 11	at Charlotte
Feb. 15	Saint Joseph's
Feb. 18	at St. Bonaventure
Feb. 25	Saint Louis
Feb. 29	vs. Fordham
March 3	Massachusetts
8 4 l. C 4 4	- 1 All 1' - 40 T 1

March 6-11 at Atlantic 10 Tournament Career Record: 383-344 (24 years)

Record at Rhode Island: 177-143 (10 years) Assistant Coaches (Alma mater, Year): Larry Harris (Pittsburgh, 1978) Pat Clarke (St. Bonaventure, 1992) Preston Murphy (Rhode Island, 1999) Basketball Office Phone: (401) 874-2544

Alma Mater (Year): St. Bonaventure (1977)

MEDIA RELATIONS

Basketball SID: Mike Laprey Office Phone: (401) 874-2401 Cell Phone: (401) 829-3747 E-mail: mlaprey@uri.edu Press Row Phone: (401) 874-5359 SID Mailing Address: University of Rhode Island Three Keaney Road, Suite One Kingston, RI 02881

THE RAMS

2010-11 Record: 20-14 (9-7, 6th) Final 2011 AP Ranking: None 2011 Postseason Play: CBI Second Round Lettermen Returning/Lost: 7/5 Starters Returning/Lost: 2/3

TOP RETURNING PLAYERS

Nikola Malesevic, Jr., 10.5 ppg, 4.3 rpg Jamal Wilson, Sr., 5.1 ppg, 3.6 rpg Orion Outerbridge, Sr., 6.8 ppg, 3.1 apg

2010-11	RESULTS
Nov. 8	at Pittsburgh
Na. 10	D

2010- <u>1</u> 1	RESULTS	
Nov. 8	at Pittsburgh	L, 75-83
Nov. 16	Brown	W, 92-67
Nov. 19	vs. College of Charlest	onW, 75-66
Nov. 20	at Toledo	
Nov. 21	vs. Illinois-Chicago	L, 68-74
Nov. 24	Drexel	
Nov. 27	Davidson	W, 71-58
Dec. 4	at Providence	L, 74-87
Dec. 8	at Northeastern	W, 79-67
Dec. 11	at Quinnipiac	L, 66-73
Dec. 18	New Hampshire	W, 64-52
Dec. 22	Lafayette	W, 73-65
Dec. 29	Boston College	W, 67-65
Jan. 3	at Florida	L, 59-84
Jan. 9	Xavier	L, 45-72
Jan. 13	at Richmond	,
Jan. 16	St. Bonaventure	,
Jan. 19	at Saint Joseph's	
Jan. 22	La Salle	L, 75-76
Jan. 26	at Saint Louis	
Jan. 30	at Massachusetts	L, 54-64
Feb. 2	Fordham	W, 72-52
Feb. 5	at Temple	,
Feb. 9	Dayton	,
Feb. 12	Charlotte	W, 71-70 (ot)
Feb. 19	Massachusetts	,
Feb. 23	at Duquesne	
Feb. 26	at Fordham	,
March 2	George Washington	
March 5	at St. Bonaventure	
March 8	Saint Louis	,
March 11	vs. Richmond	,
March 16	Miami (Ohio)	,
March 21	at UCF	L, 54-66

Dana Altman Head Coach



E.J. Singler Junior Forward

GENERAL INFO

Founded: 1876 Location: Eugene, Ore. Enrollment: 24,000 President: Richard Lariviere Athletic Director: Rob Mullens Nickname: Ducks Colors: Green and Yellow Conference: Pacific-12 Home Arena: Matthew Knight Arena Capacity: 12,369 Athletic Dept. Phone: (541) 346-4481 Ticket Office Phone: (541) 346-4461 Web site: goducks.com

COACHING STAFF Head Coach: Dana Altman

Alma Mater (Year): Eastern New Mexico (1980) Career Record: 431-261 (22 years) Record at Oregon: 21-18 (One year) Assistant Coaches (Alma mater, Year): Kevin McKenna (Creighton, 1993)

Brian Fish (Marshall, 1989) Tony Stubblefield (Nebraska-Omaha, 1995)

Basketball Office Phone: (541) 346-4346

MEDIA RELATIONS

Basketball SID: Chris Geraghty Office Phone: (541) 346-7332 Cell Phone: (541) 335-9158 E-mail: chrisg@uoregon.edu Press Row Phone: (541) 346-4496 SID Mailing Address: Len Casanova Athletic Center 2727 Leo Harris Parkway Eugene, OR 97401

THE DUCKS

2010-11 Record: 21-16 (7-11, T-7th) Final 2011 AP Ranking: None 2011 Postseason Play: CBI Champions Lettermen Returning/Lost: 5/8 Starters Returning/Lost: 3/2

TOP RETURNING PLAYERS

E.J. Singler, Jr., 11.7 ppg, 5.6 rpg Tyrone Nared, Sr., 5.1 ppg, 3.9 rpg Garrett Sim, Sr., 8.2 ppg, 2.3 rpg

2011-12	SCHEDULE
Nov. 11	at Vanderbilt
Nov. 17	Eastern Washington
Nov. 20	SE Missouri State
Nov. 23	at Nebraska
Nov. 29	UTEP
Dec. 3	at BYU
Dec. 10	Fresno State
Dec. 12	Portland State
Dec. 18	Virginia
Dec. 20	North Carolina Central
Dec. 21	Prairie View A&M
Dec. 22	Stephen F. Austin
Dec. 29	at Washington State
Dec. 31	at Washington
Jan. 5	Stanford
Jan. 8	California
Jan. 12	at Arizona State
Jan. 14	at Arizona
Jan. 19	USC
Jan. 21	UCLA
Jan. 29	Oregon State
Feb. 2	at Utah
Feb. 4	at Colorado
Feb. 9	Washington
Feb. 11	Washington State
Feb. 16	at California
Feb. 19	at Stanford
Feb. 26	at Oregon State
March 1	Colorado

March 1	Colorado	
March 3	Utah	
March 7-10	at Pac-12 Conference Tournament	i
2010-11	RESULTS	
Nov. 12	North Dakota StateW, 97-92 (ot)
Nov. 13	DenverW, 68-	56
Nov. 14	UC Santa BarbaraW, 72-	70
Nov. 20	San Jose State L, 72-	75
Nov. 23	Texas SouthernW, 75-	
Nov. 27	vs. DukeL, 71-	98
Dec. 2	Missouri L, 80-	83
Dec. 5	Portland StateW, 68-	49
Dec. 11	WillametteW, 100-	67
Dec. 13	Jacksonville StateW, 74-	56
Dec. 17	at VirginiaL, 48-	63
Dec. 21	IdahoL, 65-	
Dec. 30	Arizona L, 57-	
Jan. 1	Arizona StateL, 55-	60
Jan. 6	at WashingtonL, 69-	87
Jan. 8	at Washington StateL, 63-	77
Jan. 13	USCW, 68-	
Jan. 15	UCLAL, 59-	
Jan. 22	at Oregon StateW, 63-	
Jan. 27	at StanfordW, 67-	
Jan. 29	at CaliforniaL, 77-	
Feb. 3	Washington StateW, 69-	43
Feb. 5	WashingtonW, 81-	
Feb. 10	at UCLAL, 54-	
Feb. 12	at USCW, 61-	
Feb. 19	Oregon StateW, 82-	
Feb. 24	CaliforniaL, 71-	
Feb. 26	StanfordL, 71-	
March 3	at Arizona StateL, 53-	
March 5	at ArizonaL, 82-	
March 9	vs. Arizona StateW, 76-	
March 10	vs. UCLAW, 76-	
March 11	vs. WashingtonL, 51-	
March 16	Weber StateW, 68-	
March 21	Duquesne	
March 23	Boise StateW, 79-	
March 28	at CreightonL, 76-	
March 30	CreightonW, 71-	58
April 1	CreightonW, 71-	69

2011-12 NEBRASKA BASKETBALL huskers.com facebook.com/nebraskabasketball facebook.com/huskers @huskerhoops on twitter

SOUTH DAKOTA STATE

SATURDAY, NOV. 26 | 1 P.M. LINCOLN, NEB. (DEVANEY CENTER)





WAKE FOREST

WEDNESDAY, NOV. 30 | 8:15 P.M. **LINCOLN, NEB. (DEVANEY CENTER)**







GENERAL INFO

Location: Brookings, S.D. Enrollment: 12,816

President: Dr. David L. Chicoine

Athletic Director: Justin Sell

Nickname: Jackrabbits

Colors: Yellow and Blue

Founded: 1881



Nate Wolters Junior Guard

2011-12 SCHEDULE

Nov. 12	Western Michigan
Nov. 14	at Minnesota
Nov. 16	at Georgia
Nov. 21	vs. Niagara
Nov. 22	vs. Sam Houston State
Nov. 23	vs. Mercer
Nov. 26	at Nebraska
Dec. 1	at IUPUI
Dec. 3	at Western Illinois
Dec. 6	Southwest Minnesota State
Dec. 10	North Dakota
Dec. 12	Dakota State
Dec. 15	at North Dakota
Dec. 18	at Washington
Dec. 28	IPFW
Dec. 30	Oakland
Jan. 5	at Southern Utah
Jan. 7	at Oral Roberts
Jan. 12	South Dakota
Jan. 14	UMKC
1 24	at Marila Dallata Chata

Conference: The Summit League Home Arena: Frost Arena Capacity: 6,500

Athletic Dept. Phone: (605) 688-5625 Ticket Office Phone: 1-866-GO JACKS Web site: GOJACKS.COM

COACHING STAFF

Head Coach: Scott Nagy Alma Mater (Year): Delta State (1988) Career Record: 289-190 (16 years) Record at South Dakota State: same Assistant Coaches (Alma mater, Year): Rob Klinkefus (Buena Vista, 2000) Austin Hansen (South Dakota State, 2003) Brian Cooley (Nebraska Wesleyan, 2006) Basketball Office Phone: (605) 688-5626

MEDIA RELATIONS

Basketball SID: Ryan Sweeter Office Phone: (605) 688-4822 Cell Phone: (605) 376-4422 E-mail: Ryan.Sweeter@sdstate.edu Press Row Phone: (605) 688-4623 SID Mailing Address: 2820 HPER Center Brookings, SD 57007-1497

THE JACKRABBITS

2010-11 Record: 19-12 (10-8, 5th) Final 2011 AP Ranking: None 2011 Postseason Play: None Lettermen Returning/Lost: 8/3 Starters Returning/Lost: 3/2

TOP RETURNING PLAYERS

Nate Wolters, Jr., 19.5 ppg, 6.1 apg Griffan Callahan, Sr., 8.8 ppg, 4.5 rpg Tony Fiegen, Jr., 5.0 ppg, 2.9 rpg

lan. 21 at North Dakota State Jan. 26 at Oakland at IPFW Jan. 28

Feb. 2 **Oral Roberts** Feb. 4 Southern Utah Feb. 9 at South Dakota Feb. 11 at UMKC

North Dakota State Feb. 15 Feb. 18 ESPN BracketBusters Feb. 23 Western Illinois

Feb. 25 IUPUI March 3-6 at Summit League Tournament

Feb. 25

March 6

March 7

	•
2010-11	RESULTS
Nov. 12	at Eastern IllinoisW, 67-55
Nov. 14	at IowaW, 79-69
Nov. 18	Southwest Minnesota StW, 94-80
Nov. 23	Idaho StateW, 79-47
Nov. 27	Eastern IllinoisW, 84-58
Nov. 30	NevadaW, 82-65
Dec. 4	North Dakota StateL, 75-82
Dec. 8	Mayville StateW, 84-57
Dec. 11	UW-MilwaukeeL, 70-82
Dec. 18	at Western MichiganL, 74-77
Dec. 20	at Central MichiganW, 72-69
Dec. 23	at MinnesotaL, 73-85
Dec. 30	at UMKCW, 91-71
Jan. 1	at Southern UtahW, 105-95
Jan. 6	CentenaryW, 86-62
Jan. 8	Oral RobertsL, 82-90
Jan. 13	at Western IllinoisW, 81-50
Jan. 15	at IUPUIL, 76-81
Jan. 20	OaklandL, 88-97
Jan. 22	IPFWW, 87-52
Jan. 27	UMKCL, 58-63
Jan. 29	Southern UtahW, 96-79
Feb. 3	at Oral RobertsL, 73-77
Feb. 5	at CentenaryW, 102-73
Feb. 10	IUPUIW, 81-70
Feb. 12	Western IllinoisW, 82-61
Feb. 17	at IPFWW, 80-64
Feb. 19	at OaklandL, 96-105

at North Dakota StateL, 61-84

..W. 85-75

vs. IPFW



iebraska nebraska neb

Jeff Bzdelik Head Coach



Travis McKie Sophomore Forward

GENERAL INFO

Founded: 1834 Location: Winston-Salem, N.C. Enrollment: 4,657 President: Dr. Nathan O. Hatch Athletic Director: Ron Wellman Nickname: Demon Deacons Colors: Old Gold and Black Conference: Atlantic Coast Conference Home Arena: Lawrence Joel Coliseum Capacity: 14,665 Athletic Dept. Phone: (336) 758-5616 Ticket Office Phone: (888) 758-DEAC Web site: WakeForestSports.com

COACHING STAFF

Head Coach: Jeff Bzdelik Alma Mater (Year): Illinois-Chicago (1976) Career Record: 119-129 (Eight years) Record at Wake Forest: 8-24 (One year) Assistant Coaches (Alma mater, Year): Jeff Battle (Marshall, 1995) Rusty LaRue (Wake Forest, 1996) Walt Corbean (Xavier, 1991) Basketball Office Phone: (336) 758-5622

MEDIA RELATIONS Basketball SID: Scott Wortman Office Phone: (336) 758-6099 Cell Phone: (419) 203-4229 E-mail: wortmasm@wfu.edu Press Row Phone: (336) 727-2945 SID Mailing Address: 1834 Wake Forest Road Miller Center Suite 310 Winston-Salem, NC 27106

THE DEMON DEACONS

2010-11 Record: 8-24 (1-15, 12th) Final 2011 AP Ranking: None 2011 Postseason Play: None Lettermen Returning/Lost: 9/5 Starters Returning/Lost: 3/2

TOP RETURNING PLAYERS

Travis McKie, So., 13.0 ppg, 7.7 rpg C.J. Harris, Jr., 10.3 ppg, 3.5 apg Carson Desrosiers, So., 4.0 ppg, 3.2 rpg

2011-12 SCHEDULE

Nov. 11	Loyola (Md.)
Nov. 16	Georgia Southern
Nov. 20	North Carolina Central
Nov. 24	vs. Dayton
Nov. 25	vs. Arizona State/Fairfield
Nov. 27	vs. TBD
Nov. 30	at Nebraska
Dec. 3	Richmond
Dec. 7	at High Point
Dec. 10	at Seton Hall
Dec. 18	Gardner-Webb
Dec. 21	UNC Wilmington
Dec. 29	Yale
Jan. 2	Wofford
Jan. 7	Virginia Tech
Jan. 11	at Maryland
Jan. 14	NC State
Jan. 19	at Duke
Jan. 21	at Boston College
Jan. 25	Florida State
Jan. 28	at Clemson
Jan. 31	North Carolina
Feb. 4	at NC State
Feb. 8	at Virginia
Feb. 11	Clemson
Feb. 15	Georgia Tech
Feb. 18	at Miami
Feb. 25	Boston College
Feb. 28	Duke
March 3	at Georgia Tech
March 8-11	at ACC Tournament

2010-11 RESULTS

2010-11	RESULIS		
Nov. 12	StetsonL,	79-	89
Nov. 15	HamptonW,	63-	56
Nov. 16	VCUL,	69-	90
Nov. 20	at ElonW,	89-	70
Nov. 22	WinthropL,	74-	83
Nov. 23	MaristW,	81-	59
Nov. 30	lowaW,	76-	73
Dec. 4	Holy CrossW,	75-	64
Dec. 12	at UNC WilmingtonL,	69-	81
Dec. 15	UNC GreensboroW,	69-	67
Dec. 18	at Xavier L,	75-	83
Dec. 21	PresbyterianL,	64-	66
Dec. 29	at RichmondL,	74-	90
Jan. 2	GonzagaL,	63-	73
Jan. 5	High PointW,	79-	63
Jan. 8	at NC StateL,	69-	90
Jan. 12	MarylandL,	55-	74
Jan. 15	at Virginia Tech L,	65-	94
Jan. 19	at Georgia TechL,	39-	74
Jan. 22	DukeL,	59-	83
Jan. 29	VirginiaW,	76-	71
Feb. 1	at Florida StateL,	61-	85
Feb. 5	at MarylandL,	70-	91
Feb. 9	MiamiL,	73-	74
Feb. 13	NC StateL,	55-	80
Feb. 15	at North Carolina L,	64-	78
Feb. 19	Florida State L,	66-	84
Feb. 22	Virginia TechL,	62-	76
Feb. 26	at ClemsonL,		
March 3	Georgia TechL,	54-	80
March 6	at Boston CollegeL,	68-	84
March 10	vs. Boston CollegeL,	67-	81

KA NEBRASKA NEBRASKA NEBRASKA NEBRASKA NEBRASKA NEBRASKA NEBRASKA

NEBRASKA NEBRASKA NEBRASKA NEBRASKA NEBRASKA NEBRASKA NEBRASKA NEBRASKA NEBRASKA

CREIGHTON

SUNDAY, DEC. 4 | 4:05 P.M. **OMAHA, NEB. (CENTURYLINK CENTER)**



FLORIDA GULF COAST

WEDNESDAY, DEC. 7 | 7 P.M. **LINCOLN, NEB. (DEVANEY CENTER)**

REVIEW







Grea McDermott Head Coach

GENERAL INFO

Nickname: Blueiavs Colors: Blue and White Conference: Missouri Valley Home Arena: CenturyLink Center Omaha

Capacity: 17,260

President: Rev. Timothy R. Lannon, S.J. Athletic Director: Bruce Rasmussen

Athletic Dept. Phone: (402) 280-2720 Ticket Office Phone: (402) 280-5297 Web site: gocreighton.com **COACHING STAFF**

Alma Mater (Year): Northern Iowa (1988)

Head Coach: Greg McDermott

Career Record: 303-211 (17 years)

Assistant Coaches (Alma mater, Year):

Darian DeVries (Northern Iowa, 1998)

Steve Merfeld (Wisconsin-La Crosse, 1984)

Steve Lutz (Texas Lutheran, 1995)

Basketball Office Phone: (402) 280-1795

Record at CU: 23-16 (One year)

MEDIA RELATIONS

Basketball SID: Rob Anderson

Office Phone: (402) 280-5544

E-mail: randerson@creighton.edu

Press Row Phone: (402) 599-6640

Cell Phone: (402) 660-5854

2500 California Plaza

Final 2011 AP Ranking: None

Starters Returning/Lost: 3/2

Lettermen Returning/Lost: 10/5

Omaha, NE 68178

SID Mailing Address:

THE BLUEJAYS

Founded: 1878 Location: Omaha, Neb. Enrollment: 7.622



Antoine Young Senior Forward

2011-12 SCHEDULE

Nov. 11	North Carolina A&T
Nov. 13	Chicago State
Nov. 16	at UAB
Nov. 20	vs. lowa
Nov. 25	Campbell
Nov. 30	at San Diego State
Dec. 4	Nebraska
Dec. 10	at Saint Joseph's
Dec. 17	Houston Baptist
Dec. 19	at Tulsa
Dec. 22	Northwestern
Dec. 28	Missouri State
Dec. 31	at Wichita State
Jan. 3	Drake
Jan. 7	at Bradley
Jan. 10	Northern Iowa
Jan. 13	at Illinois State
Jan. 15	Southern Illinois
Jan. 18	at Missouri State
Jan. 21	Indiana State
Jan. 25	at Drake
Jan. 28	Bradley
Feb. 1	Illinois State
Feb. 4	at Northern Iowa
Feb. 7	at Evansville
Feb. 11	Wichita State
Feb. 14	at Southern Illinois
Feb. 17-19	ESPN BracketBusters
Feb. 21	Evansville
Feb. 25	at Indiana State

March 1-4

March 21

March 23

March 28

March 30

April 1

Davidson...

at Oregon.

IVIAICII 1-4	iviissouri valley lourii	aniciii
2010-11	RESULTS	
Nov. 12	Alabama State	W, 71-57
Nov. 14	Northern Arizona	W, 74-70
Nov. 17	UL-Lafayette	
Nov. 21	vs. Iowa State	
Nov. 26	Kennesaw State	
Nov. 28	at Northwestern	L, 52-65
Dec. 1	BYU	L, 65-77
Dec. 5	at Nebraska	L, 54-59
Dec. 11	Saint Joseph's	W, 82-75
Dec. 18	Idaho State	W, 66-60
Dec. 20	Western Illinois	W, 60-47
Dec. 22	Samford	W, 58-40
Dec. 29	at Illinois State	W, 64-53
Jan. 1	Drake	
Jan. 4	Missouri State	L, 55-67
Jan. 7	at Southern Illinois	W, 72-66 (ot)
Jan. 9	at Evansville	W, 74-69
Jan. 12	Wichita State	
Jan. 16	at Indiana State	
Jan. 19	Bradley	
Jan. 22	at Missouri State	
Jan. 26	at Northern Iowa	
Jan. 29	Indiana State	
Feb. 1	at Bradley	
Feb. 5	Evansville	
Feb. 8	at Drake	L, 64-67
Feb. 13	Southern Illinois	
Feb. 16	Illinois State	
Feb. 19	at Akron	
Feb. 23	at Wichita State	
Feb. 26	Northern Iowa	
March 4	vs. Northern Iowa	
March 5	vs. Missouri State	
March 15	San Jose State	W, 85-74

.....W, 102-92

Central FloridaW, 82-64

at Oregon......L, 69-71

Missouri Valley Tournament



Andy Enfield Head Coach



Sherwood Brown Junior Guard

GENERAL INFO

Founded: 1997
Location: Fort Myers, Fla.
Enrollment: 13,000
President: Dr. Wilson Bradshaw
Athletic Director: Ken Kavanagh
Nickname: Eagles
Colors: Emerald Green and Colbalt Blue
Conference: Atlantic Sun
Home Arena: Alico Arena
Capacity: 4,500
Athletic Dept. Phone: (239) 590-7012
Ticket Office Phone: (239) 590-7145
Web site: FGCUATHLETICS.com

COACHING STAFF

Head Coach: Andy Enfield Alma Mater (Year): Johns Hopkins (1991) Career Record: 0-0 (First year) Record at Florida Gulf Coast: Same Assistant Coaches (Alma mater, Year): Kevin Norris (Miami, 1998) Marty Richter (Simpson College, 1998) Michael Fly (Kentucky, 2006) Basketball Office Phone: (239) 590-7067

MEDIA RELATIONS

Basketball SID: Patrick Pierson Office Phone: (239) 590-7061 Cell Phone: (239) 357-2390 E-mail: ppierson@fgcu.edu Press Row Phone: (239) 745-3657 SID Mailing Address: 10510 FGCU Blvd. South Fort Myers, FL 33965

THE EAGLES

2010-11 Record: 10-20 (7-13, T-7th) Final 2011 AP Ranking: None 2011 Postseason Play: None Lettermen Returning/Lost: 6/8 Starters Returning/Lost: 2/3

TOP RETURNING PLAYERS

Christophe Varidel, So., 11.5 ppg, 2.4 rpg Chase Fieler, So., 5.3 ppg, 3.8 rpg Sherwood Brown, Jr., 7.0 ppg, 3.2 rpg

2011-12 SCHEDULE Nov. 11 at TCU

Nov. 14	Ave Maria
Nov. 17	Prairie View A&M
Nov. 19	at SMU
Nov. 22	at Miami
Nov. 25	at Maryland
Nov. 27	at Loyola (Md.)
Dec. 3	East Tennessee State
Dec. 7	at Nebraska
Dec. 19	USC Upstate
Dec. 22	Toledo
Dec. 29	Maine
Jan. 2	at Mercer
Jan. 4	at Kennesaw State
Jan. 7	North Florida
Jan. 9	Jacksonville
Jan. 14	at Lipscomb
Jan. 16	at Belmont
Jan. 20	at Stetson
Jan. 24	Longwood
Jan. 28	Kennesaw State
Jan. 30	Mercer
Feb. 4	at Jacksonville
Feb. 6	at North Florida
Feb. 11	Belmont
Feb. 13	Lipscomb
Feb. 17	Stetson
Feb. 23	at USC Upstate
Feb. 25	at East Tennessee State
Feb. 29-	
March 3	at Atlantic Sun Championship

2010-11 RESULTS Nov. 12 at IndianaL, 60-88 Southeast Missouri StateW, 89-78 Nov. 16 Nov. 20 at GramblingW, 74-70 Nov. 22 at ArkansasL, 47-90 MiamiL, 75-87 Nov. 27 Dec. 2 at North FloridaL, 74-81 at Jacksonville.....L, 56-71 Dec. 4 Dec. 15 at Ohio State.....L, 55-83 Dec. 18 at ToledoL, 63-75 N.C. Central......W, 87-68 Dec. 21 Dec. 27 IUPUI......L, 63-76 Belmont L, 51-83 Jan. 3 Jan. 5 Lipscomb......L, 61-75 at East Tennessee StateL, 65-84 Jan. 8 Kennesaw StateL, 70-81 Jan. 14 Jan. 16 Mercer L, 47-50 at Campbell......W, 68-66 Jan. 20 Jan. 25 at StetsonW, 111-103 (3ot) Jan. 28 at Belmont L, 56-89 Jan. 30 at Lipscomb......L, 71-88 Feb. 4 East Tennessee StateL, 59-66 USC Upstate.....W, 70-38 Feb. 6 Feb. 10 at Kennesaw StateL, 68-69 at Mercer.....L, 61-74 Feb. 12 Feb. 14 at Western Kentucky.....L, 70-80 Feb. 19 Campbell......W, 47-39 Feb. 21 Stetson......W. 64-60 Feb. 24 JacksonvilleW, 56-55 North FloridaL, 51-53 Feb. 26

Feb. 28

Doug McDermott, So., 14.9 ppg, 7.2 rpg Antoine Young, Jr., 13.1 ppg, 5.0 apg

TOP RETURNING PLAYERS

2010-11 Record: 23-16 (10-8 MVC, 4th)

2011 Postseason Play: CIT Runner-Up

92

at USC Upstate.....W, 81-62

nebraska neb

TCU



SATURDAY, DEC. 10 | 7 P.M. FORT WORTH, TEXAS (DANIEL-MEYER COLISEUM)



ALCORN STATE

SATURDAY, DEC. 17 | 7 P.M. LINCOLN, NEB. (DEVANEY CENTER)











Hank Thorns Senior Guard

Christian Hank Tho

GENERAL INFO

Founded: 1873
Location: Fort Worth, Texas
Enrollment: 9,142
Chancellor: Dr. Victor J. Boschini Jr.
Athletic Director: Chris Del Conte
Nickname: Horned Frogs
Colors: Purple and White
Conference: Mountain West
Home Arena: Daniel-Meyer Coliseum
Capacity: 7,201
Athletic Dept. Phone: (817) 257-7967
Web site: gofrogs.com

COACHING STAFF

Head Coach: Jim Christian
Alma Mater (Year): Rhode Island (1988)
Career Record: 176-116 (Nine years)
Record at TCU: 38-56 (Three years)
Assistant Coaches (Alma mater, Year):
Bill Wuczynski (UNLV, 1996)
Reggie Brown (UT Arlington, 1999)
Rob Evans (New Mexico State, 1968)
Basketball Office Phone: (817) 257-7968

MEDIA RELATIONS

Basketball SID: Andy Anderson
Office Phone: (817) 257-5367
Cell Phone: (817) 343-6465
E-mail: a.anderson2@tcu.edu
Press Row Phone: (817) 257-7337
SID Mailing Address:
2900 Stadium Dr.
Fort Worth, TX 76129

THE HORNED FROGS

2010-11 Record: 11-22 (1-15 MWC, 9th) Final 2011 AP Ranking: None 2011 Postseason Play: None Lettermen Returning/Lost: 8/4 Starters Returning/Lost: 3/2

TOP RETURNING PLAYERS

J.R. Cadot, Sr., 8.2 ppg, 6.0 rpg Garlon Green, Jr., 11.2 ppg, 4.6 rpg Hank Thorns, Sr., 10.7 ppg; 7.0 apg

Nov. 11 Florida Gulf Coast Nov. 14 Austin College Nov. 18 vs. Virginia Nov. 19/20 vs. Drexel/Norfolk State Nov. 21 vs. TBA Nov. 26 at Houston Nov. 30 Lamar at Evansville Dec. 3 Texas Tech Dec. 6 Dec. 10 Nebraska Dec. 19 at USC Dec. 22 **Grambling State** Dec. 31 Tulsa Jan. 4 Jan. 11 Texas-Pan American Jan. 14 at Colorado State Jan. 18 at UNLV Jan. 21 **Boise State** Air Force Jan. 25 Jan. 28 at New Mexico Feb. 1 Wyoming Feb. 4 at San Diego State Feb. 8 at SMU Colorado State Feb. 11 UNLV Feb. 14 Feb. 18 at Boise State Feb. 22 at Air Force Feb. 25 New Mexico Feb. 28 at Wyoming San Diego State March 3

2011-12 SCHEDULE

2010-11	I RESULTS
Nov. 12	Jackson State W, 88-62
Nov. 16	SMUW, 84-64
Nov. 20	vs. RiderL, 61-76
Nov. 21	vs. BradleyW, 74-68
Nov. 22	vs. Massachusetts L, 48-67
Nov. 27	HoustonW, 79-63
Nov. 29	USCW, 81-69
Dec. 1	Prairie View A&M W, 78-61
Dec. 4	Northern IowaL, 60-64
Dec. 8	at Texas TechW, 81-77
Dec. 11	at Nebraska L, 56-70
Dec. 21	Northwestern State W, 96-79
Dec. 28	Chicago StateW, 99-72
Dec. 30	at Tulsa L, 66-69
Jan. 2	at Rice L, 61-70
Jan. 5	San Diego StateL, 53-66
Jan. 8	at UNLVL, 49-83
Jan. 12	WyomingW, 78-60
Jan. 15	at Colorado StateL, 69-79
Jan. 18	at BYUL, 67-83
Jan. 22	Utah L, 62-75
Jan. 26	at New Mexico L, 46-71
Jan. 29	Air ForceL, 65-66 (ot)
Feb. 5	at San Diego State L, 53-60
Feb. 9	UNLV L, 79-94
Feb. 12	at Wyoming L, 67-77
Feb. 16	Colorado StateL, 55-69
Feb. 19	BYUL, 56-79
Feb. 22	at Utah L, 48-50
Feb. 26	New MexicoL, 70-80
March 2	at Air Force L, 65-70
March 9	vs. WyomingW, 70-61

at Mountain West Championship

March 8-10

March 10

vs. BYU..

.... L, 58-64



Luther Riley Head Coach



Michael Starks Junior Forward

GENERAL INFO

Founded: 1871
Location: Lorman, Miss.
Enrollment: 3,334
Interim President: Dr. Malvin Williams Sr.
Athletic Director: Brenda Square
Nickname: Braves
Colors: Purple and Gold
Conference: Southwestern Athletic Conference
Home Arena: Davey L. Whitney Complex
Capacity: 7,500
Athletic Dept. Phone: (601) 877-6500

Ticket Office Phone: (601) 877-6501

Web site: alcornsports.com

COACHING STAFF

Head Coach: Luther Riley
Alma Mater (Year): Mississippi Valley St. (1995)
Career Record: 0-0 (First year)
Record at Alcorn State: Same
Assistant Coach (Alma mater, Year):

Basketball Office Phone: (601) 877-6464

MEDIA RELATIONS

Basketball SID: LaToya Shields
Office Phone: (601) 877-6501
Cell Phone: (601) 443-1087
E-mail: latoya@alcorn.edu
Press Row Phone: N/A
SID Mailing Address:
1000 ASU Drive #510
Alcorn State, MS 39096

THE BRAVES

2010-11 Record: 4-24 (4-14, 9th) Final 2011 AP Ranking: None 2011 Postseason Play: None Lettermen Returning/Lost: 4/11 Starters Returning/Lost: 1/4

TOP RETURNING PLAYERS

Marquiz Baker, Sr., 15.9 ppg, 3.4 rpg Ian Francis, Jr., 4.4 pgg, 3.4 rpg Michael Starks, Jr., 3.9 ppg, 3.6 rpg

ZVII-IZ	JUNEDULE
Nov. 12	Blue Mountain College
Nov. 17	at West Virginia
Nov. 19	at Kent State
Nov. 25	at Tulane
Nov. 26	vs. San Diego
Nov. 27	vs. New Orleans
Nov. 30	at Texas A&M
Dec. 11	at South Alabama
Dec. 13	Point University
Dec. 17	at Nebraska
Dec. 20	Rust College
Dec. 29	at Southern Miss
Jan. 3	at Texas Southern
Jan. 5	Prairie View A&M
Jan. 7	Jackson State
Jan. 9	Grambling
Jan. 14	at Mississippi Valley State
Jan. 16	at Arkansas-Pine Bluff
Jan. 21	Alabama State
Jan. 23	Alabama A&M
Jan. 28	at Southern
Feb. 4	at Jackson State
Feb. 6	at Grambling
Feb. 11	Mississippi Valley State
Feb. 13	Arkansas-Pine Bluff
Feb. 18	at Alabama State
Feb. 20	at Alabama A&M
Feb. 25	Southern
March 1	Texas Southern
March 3	Prairie View
March 7-10	at SWAC Championship

2011-12 SCHEDULE

March 7-10	at SWAC Championship
2010-11	RESULTS
Nov. 12	at Texas A&ML, 56-88
Nov. 14	at HoustonL, 68-88
Nov. 17	at PurdueL, 48-103
Nov. 23	at ColoradoL, 51-91
Nov. 24	at DenverL, 59-69
Dec. 1	at Southern Miss L, 71-100
Dec. 6	at Kansas State L, 55-89
Dec. 8	at Nebraska L, 57-78
Dec. 21	at South AlabamaL, 76-86
Dec. 30	at Mississippi L, 62-100
Jan. 4	Prairie View A&ML, 66-68 (ot)
Jan. 6	Texas Southern L, 66-79
Jan. 8	at Jackson State L, 64-90
Jan. 10	at Grambling StateW, 75-73
Jan. 15	Mississippi Valley State L, 70-87
Jan. 17	Arkansas-Pine BluffL, 74-81
Jan. 22	at Alabama A&ML, 55-64
Jan. 24	at Alabama State L, 68-71
Jan. 29	SouthernW, 70-63
Feb. 5	Jackson State W, 81-75
Feb. 7	Grambling StateL, 60-61
Feb. 12	at Mississippi Valley State L, 83-91
Feb. 14	at Arkansas-Pine Bluff L, 62-72
Feb. 19	Alabama A&M L, 68-70
Feb. 21	Alabama StateL, 53-62
Feb. 26	at Southern
March 3	at Prairie View A&ML, 77-96
March 5	at Texas Southern L, 68-79

OUTLOOK PLAYERS ADMINISTRATION OPPONENTS REVIEW RECORDS HISTORY MEDIA COACHES

raska nebraska nebraska nebraska nebraska nebraska nebraska nebraska

CENTRAL MICHIGAN

TUESDAY, DEC. 20 | 7 P.M. LINCOLN, NEB. (DEVANEY CENTER)







WISCONSIN

TUESDAY, DEC. 27 | 8 P.M. ESPTI 2 LINCOLN, NEB. (DEVANEY CENTER)



SUNDAY, JAN. 15 | 5 P.M. MADISON, WIS. (KOHL CENTER)



NEBRASKA NEBRASKA NEBRASKA NEBRASKA NEBRASKA NEBRASKA NEBRASKA NEBRASKA NEBRAS



Ernie Zeialer Head Coach

GENERAL INFO

Enrollment: 28,389

Nickname: Chippewas

Capacity: 5.300

Colors: Maroon and Gold

Conference: Mid-American

Home Arena: McGuirk Arena

Athletic Dept. Phone: (989) 774-3041

Ticket Office Phone: 888-FIREUP-2

Location: Mount Pleasant, Mich.

President: Dr. George E. Ross

Athletic Director: Dave Heeke

Founded: 1892



Trey Zeigler Sophomore Guard

2011-12 SCHEDULE

NOV. 12	rems state
Nov. 15	Charlotte
Nov. 21	at Pepperdine
Nov. 24	vs. New Mexico State
Nov. 25	vs. UC Irvine/Southern Miss
Nov. 26	vs. TBA
Dec. 3	at Temple
Dec. 10	at Tennessee State
Dec. 13	at Minnesota
Dec. 16	Illinois-Chicago
Dec. 18	at Iowa State
Dec. 20	at Nebraska
Dec. 22	at Wright State
Jan. 7	Toledo
Jan. 11	at Eastern Michigan
Jan. 14	at Northern Illinois
Jan. 18	Ball State
Jan. 21	at Western Michigan
Jan. 25	at Bowling Green
Jan. 28	Akron
Jan. 31	Kent State
Feb. 4	at Ohio
Feb. 8	Buffalo
Feb. 11	at Miami
Feb. 14	Eastern Michigan
Feb. 18	ESPN BracketBusters
Feb. 22	at Toledo
Feb. 26	Northern Illinois
Feb. 29	at Ball State
March 2/3	Western Michigan

Web site: cmuchippewas.com **COACHING STAFF**

Head Coach: Ernie Zeigler Alma Mater (Year): Cleary College (1994) Career Record: 64-90 (Five years) Record at Central Michigan: Same Assistant Coaches (Alma mater, Year): Darren Kohne (Toledo, 2000) Pat Miller (Michigan State, 1972) Terrance Chatman (UMKC, 2001) Basketball Office Phone: (989) 774-4302

MEDIA RELATIONS

Basketball SID: Jason Kaufman Office Phone: (989) 774-7614 Cell Phone: (989) 621-9070 E-mail: jason.kaufman@cmich.edu Press Row Phone: (989) 774-3579 SID Mailing Address: Central Michigan University Athletic Communications Rose Center 100 Mount Pleasant, MI 48859

THE CHIPPEWAS

2010-11 Record: 10-21 (7-9, 3rd West) Final 2011 AP Ranking: None 2011 Postseason Play: None Lettermen Returning/Lost: 7/3 Starters Returning/Lost: 2/3

TOP RETURNING PLAYERS

Trey Zeigler, So., 16.3 ppg, 5.4 rpg Derek Jackson, So., 7.5 ppg, 2.1 rpg Andre Coimbra, Sr., 5.0 ppg, 4.5 rpg

March 7-10 at MAC Tournament

2010-11	RESULTS
Nov. 13	at Cal State FullertonW, 70-67
Nov. 14	at Montana State L, 58-65 (ot)
Nov. 16	at HawaiiL, 62-65
Nov. 20	at South AlabamaL, 76-82
Nov 24	at Illinois-ChicagoW, 62-52
Dec. 1	TempleL, 53-65
Dec. 5	at DePaulL, 62-71
Dec. 11	at LSUL, 55-59
Dec. 14	Wright StateL, 49-53
Dec. 18	DetroitL, 49-75
Dec. 20	South Dakota StateL, 69-72
Dec. 22	Cornerstone UniversityW, 63-60
Dec. 30	at UNLVL, 47-73
Jan. 9	at Western Michigan L, 56-63 (ot)
Jan. 12	ToledoW, 65-52
Jan. 15	at Ball StateL, 55-64
Jan. 20	Northern IllinoisW, 66-64
Jan. 23	at Eastern MichiganL, 38-41
Jan. 27	MiamiL, 58-68
Jan. 30	at AkronL, 43-63
Feb. 2	OhioW, 91-85
Feb. 5	at Kent StateL, 53-66
Feb. 8	at BuffaloL, 43-72
Feb. 12	Bowling GreenW, 69-64
Feb. 16	Eastern MichiganW, 66-60
Feb. 19	at NiagaraL, 55-61
Feb. 23	at Northern IllinoisW, 64-58
Feb. 26	Ball StateL, 58-65
March 1	at ToledoW, 68-56
March 5	Western MichiganL, 68-81
March 8	at BuffaloL, 50-64



Bo Rvan Head Coach



Jordan Taylor Senior Guard

GENERAL INFO

Founded: 1848 Location: Madison, Wis. Enrollment: 42,099 Interim Chancellor: David Ward Athletic Director: Barry Alvarez Nickname: Badgers Colors: Cardinal and White Conference: Big Ten Home Arena: Kohl Center Capacity: 17,230 Athletic Dept. Phone: (608) 262-1866 Ticket Office Phone: 800-GO-BADGERS Web site: UWBadgers.com

COACHING STAFF Head Coach: Bo Ryan

Alma Mater (Year): Wilkes College, (1969) Career Record: 625-194 (27 years) Record at Wisconsin: 242-91 (10 years) Assistant Coaches (Alma mater, Year): Greg Gard (UW-Platteville, 1995) Gary Close (Arizona State, 1978) Lamont Paris (Wooster, 1996) Basketball Office Phone: (608) 265-4597

MEDIA RELATIONS

Basketball SID: Patrick Herb Office Phone: (608) 890-2477 Cell Phone: (608) 957-2085 E-mail: PAH@athletics.wisc.edu Press Row Phone: (608) 265-4333 SID Mailing Address: Kellner Hall 1440 Monroe Street Madison, WI 53711

THE BADGERS

2010-11 Record: 25-9 (13-5, 3rd) Final 2011 AP Ranking: 16th 2011 Postseason Play: NCAA Sweet 16 Lettermen Returning/Lost: 11/5 Starters Returning/Lost: 2/3

TOP RETURNING PLAYERS

Jordan Taylor, Sr., 18.1 ppg, 4.7 apg, 4.1 rpg Josh Gasser, So., 5.9 ppg, 2.2 apg, 3.9 rpg Mike Bruesewitz, Jr., 4.6 ppg, 3.1 rpg

	SCHEDULE
Nov. 12	Kennesaw State
Nov. 16	Colgate
Nov. 19	Wofford
Nov. 22	UMKC
Nov. 25	vs. Bradley
Nov. 26	vs. BYU/Nevada
Nov. 30	at North Carolina
Dec. 3	Marquette
Dec. 7	Green Bay
Dec. 10	UNLV
Dec. 13	at Milwaukee
Dec. 15	Savannah State
Dec. 23	Mississippi Valley State
Dec. 27	at Nebraska *
Dec. 31	lowa *
Jan. 3	Michigan State *
Jan. 8	at Michigan *
Jan. 12	at Purdue *
Jan. 15	Nebraska *
Jan. 18	Northwestern *
Jan. 22	at Illinois *
Jan. 26	Indiana *
Jan. 31	at Penn State *
Feb. 4	Ohio State *
Feb. 9	at Minnesota *
Feb. 16	at Michigan State *
Feb. 19	Penn State *
Feb. 23	at Iowa *
Feb. 25/26	at Ohio State *
Feb. 28	Minnesota *
March 4	Illinois *
March 8-11	at Big Ten Tournament

March 8-11	at Big Ten Tournamen	t
2010-11	RESULTS	
Nov. 14	Prairie View A&M	W, 99-55
Nov. 16	North Dakota	W, 85-53
Nov. 20	at UNLV	
Nov. 25	vs. Manhattan	W, 50-35
Nov. 26	vs. Boston College	W, 65-55
Nov. 28	vs. Notre Dame	L, 51-58
Dec. 1	NC State	W, 87-48
Dec. 4	South Dakota	
Dec. 8	UW-Milwaukee	W, 61-40
Dec. 11	at Marquette	W, 69-64
Dec. 13	UW-Green Bay	W, 70-56
Dec. 23	Coppin State	W, 80-56
Dec. 28	Minnesota	W, 68-60
Jan. 2	at Illinois	L, 61-69
Jan. 5	Michigan	
Jan. 11	at Michigan State	,
Jan. 15	Illinois	,
Jan. 20	Indiana	
Jan. 23	at Northwestern	
Jan. 29	at Penn State	,
Feb. 1	Purdue	
Feb. 6	Michigan State	
Feb. 9	at lowa	
Feb. 12	Ohio State	
Feb. 16	at Purdue	,
Feb. 20	Penn State	
Feb. 23	at Michigan	
Feb. 27	Northwestern	,
March 3	at Indiana	,
March 6	at Ohio State	
March 11	vs. Penn State	
March 17	vs. Belmont	
March 19	vs. Kansas State	
March 23	vs. Butler	L, 54-61

RIG

MICHIGAN STATE



SATURDAY, DEC. 31 | 2 P.M. LINCOLN, NEB. (DEVANEY CENTER)



SATURDAY, FEB. 25 | 7 P.M. **EAST LANSING MICH. (BRESLIN CENTER)**







TUESDAY, JAN. 3 | 5:30 P.M. **COLUMBUS, OHIO (VALUE CITY ARENA)**

OHIO STATE



SATURDAY, JAN. 21 | 7 P.M. LINCOLN, NEB. (DEVANEY CENTER)



BRASKA NEBRASKA NEBRASKA NEBRASKA NEBRASKA NE



Tom Izzo Head Coach

GENERAL INFO

Enrollment: 47,100

Nickname: Spartans

Conference: Big Ten

Colors: Green and White

Home Arena: Breslin Center Capacity: 14,797

Athletic Dept. Phone: (517) 355-1623

Ticket Office Phone: (517) 355-1610

Location: East Lansing, Mich.

Athletic Director: Mark Hollis

President: Dr. Lou Anna K. Simon

Founded: 1855



Draymond Green Senior Forward

2011-12 SCHEDULE

Nov. 11	vs. North Carolina
Nov. 15	vs. Duke
Nov. 18	Texas Southern
Nov. 20	Arkansas-Little Rock
Nov. 23	Milwaukee
Nov. 27	at Eastern Michigan
Nov. 30	Florida State
Dec. 4	Nebraska-Omaha
Dec. 07	Central Connecticut
Dec. 10	at Gonzaga
Dec. 17	Bowling Green
Dec. 19	UMKC
Dec. 22	Lehigh
Dec. 28	Indiana *
Dec. 31	at Nebraska *
Jan. 3	at Wisconsin *
Jan. 10	lowa *
Jan. 14	at Northwestern *
Jan. 17	at Michigan *
Jan. 21	Purdue *
Jan. 25	Minnesota *
Jan. 31	at Illinois *
Feb. 5	Michigan *
Feb. 8	Penn State *
Feb. 11	at Ohio State *
Feb. 16	Wisconsin *
Feb. 19	at Purdue *
Feb. 22	at Minnesota *
Feb. 25	Nebraska *
Feb. 28	at Indiana *
March 4	Ohio State *

Web site: msuspartans.com COACHING STAFF

Alma Mater (Year): (Northern Michigan, 1977) Career Record: 383-161 (16 years) Record at Michigan St: Same Assistant Coaches (Alma mater, Year): Dwayne Stephens (Michigan State, 1993) Mike Garland (Northern Michigan, 1977) Dane Fife (Indiana, 2002) Basketball Office Phone: (517) 355-1643

MEDIA RELATIONS

Basketball SID: Matt Larson Office Phone: (517) 355-2271 Cell Phone: (517) 927-6421 E-mail: larson@ath.msu.edu Press Row Phone: (517) 353-1626 SID Mailing Address: Z-22 Breslin Center Michigan State University East Lansing, MI 48824

THE SPARTANS

2010-11 Record: 19-15 (9-9, t-4th) Final 2011 AP Ranking: None 2011 Postseason Play: NCAA Second Round Lettermen Returning/Lost: 5/5 Starters Returning/Lost: 2/3

TOP RETURNING PLAYERS

Draymond Green, Sr., 12.6 ppg, 8.6 rpg Keith Appling, So., 6.4 ppg, 2.8 rpg

2010-11	RESULTS
Nov. 12	Eastern Michi
Nov. 16	South Carolina

March 8-11 at Big Ten Tournament

2010-11	RESULTS	
Nov. 12	Eastern Michigan	W, 96-66
Nov. 16	South Carolina	W, 82-73
Nov. 22	vs. Chaminade	W, 82-74
Nov. 23	vs. Connecticut	L, 67-70
Nov. 24	vs. Washington	W, 76-71
Nov. 28	Tennessee Tech	W, 73-55
Dec. 1	at Duke	L, 79-84
Dec. 4	Bowling Green	W, 74-39
Dec. 7	vs. Syracuse	L, 58-72
Dec. 11	vs. Oakland	W, 77-76
Dec. 18	Prairie View A&M	W, 90-51
Dec. 22	Texas	L, 55-67
Dec. 31	Minnesota	W, 71-62
Jan. 3	at Northwestern	W, 65-62
Jan. 8	at Penn State	L, 62-66
Jan. 11	Wisconsin	W, 64-61 (ot)
Jan. 15	Northwestern	W, 71-67 (ot)
Jan. 18	at Illinois	L, 62-71
Jan. 22	at Purdue	L, 76-86
Jan. 27	Michigan	L, 57-61
Jan. 30	Indiana	W, 84-83 (ot)
Feb. 2	at lowa	L, 52-72
Feb. 6	at Wisconsin	L, 56-82
Feb. 10	Penn State	W, 75-57
Feb. 15	at Ohio State	L, 61-71
Feb. 19	Illinois	
Feb. 22	at Minnesota	W, 53-48
Feb. 27	Purdue	L, 47-67
March 2	lowa	W, 85-66
March 5	at Michigan	L, 63-70
March 10	vs. lowa	W, 66-61
March 11	vs. Purdue	
March 12	vs. Penn State	L, 48-61
March 17	vs. UCLA	L, 76-78



Thad Matta Head Coach



Jared Sullinger Sophomore Forward

GENERAL INFO

Founded: 1870 Location: Columbus, Ohio Enrollment: 53,715 President: Gordon Gee Athletic Director: Eugene Smith Nickname: Buckeyes Colors: Scarlet and Grey Conference: Big Ten Home Arena: Value City Arena Capacity: 19,049 Athletic Dept. Phone: (614) 292-7572 Ticket Office Phone: (614) 292-2624 Web site: ohiostatebuckeyes.com

COACHING STAFF

Head Coach: Thad Matta Alma Mater (Year): Butler (1990) Career Record: 292-88 (11 years) Record at Ohio State: 190-57 (Seven years) Assistant Coaches (Alma mater, Year): Dave Dickerson (Maryland, 1990) Jeff Boals (Ohio University, 1995) Chris Jent (Ohio State, 2006) Basketball Office Phone: (614) 292-0505

MEDIA RELATIONS

Basketball SID: Dan Wallenberg Office Phone: (614) 292-6861 Cell Phone: (614) 266-4306 E-mail: wallenberg.1@osu.edu Press Row Phone: (614) 688-5330 SID Mailing Address: 610 Fawcett Center 2400 Olentangy River Rd. Columbus, OH 43210

THE BUCKEYES

2010-11 Record: 34-3 (16-2, 1st) Final 2011 AP Ranking: 1st 2011 Postseason Play: NCAA Sweet 16 Lettermen Returning/Lost: 7/5 Starters Returning/Lost: 2/3

TOP RETURNING PLAYERS

Jared Sullinger, Jr., 17.2 ppg, 10.2 rpg William Buford, Sr., 14.4 ppg, 3.9 rpg

	SCHEDULE
Nov. 11	Wright State
Nov. 15	Florida
Nov. 18	Jackson State
Nov. 21	North Florida
Nov. 23	VMI
Nov. 25	Valparaiso
Nov. 29	Duke
Dec. 3	Texas-Pan American
Dec. 10	at Kansas
Dec. 14	USC-Upstate
Dec. 17	at South Carolina
Dec. 20	Lamar
Dec. 22	Miami (Ohio)
Dec. 28	Northwestern *
Dec. 31	at Indiana *
Jan. 3	Nebraska *
Jan. 7	at Iowa *
Jan. 10	at Illinois *
Jan. 15	Indiana *
Jan. 21	at Nebraska *
Jan. 25	Penn State *
Jan. 29	Michigan *
Feb. 4	at Wisconsin *
Feb. 7	Purdue *
Feb. 12	Michigan State *
Feb. 14	at Minnesota *
Feb. 18	at Michigan *
Feb. 21	Illinois *
Feb. 25/26	Wisconsin *
Feb. 29	at Northwestern *
March 4	at Michigan State *
March 8-11	at Big Ten Tournament

IVIUI CII T	at whichigan state	
March 8-11	at Big Ten Tournament	
2010-11	RESULTS	
Nov. 12	North Carolina A&T	W, 102-61
Nov. 16	at Florida	Ý, 93-75
Nov. 20	UNC Wilmington	W, 81-42
Nov. 23	Morehead State	W, 64-4
Nov. 26	Miami (Ohio)	W, 66-45
Nov. 30	at Florida State	W, 58-44
Dec. 9	IUPUI	W, 75-64
Dec. 12	Western Carolina	W, 85-60
Dec. 15	Florida Gulf Coast	W, 83-55
Dec. 18	South Carolina	W, 79-57
Dec. 21	UNC Asheville	W, 96-49
Dec. 23	Oakland	W, 92-63
Dec. 27	Tennessee-Martin	W, 100-40
Dec. 31	at Indiana	W, 85-67
Jan. 4	at lowa	
Jan. 9	Minnesota	
Jan. 12	at Michigan	W, 68-64
Jan. 15	Penn State	W, 69-66
Jan. 19	lowa	W, 70-48
Jan. 22	at Illinois	W, 73-68
Jan. 25	Purdue	W, 87-64
Jan. 29	at Northwestern	W, 58-57
Feb. 3	Michigan	W, 62-53
Feb. 6	at Minnesota	W, 82-69
Feb. 12	at Wisconsin	L, 71-67
Feb. 15	Michigan State	W, 71-61
Feb. 20	at Purdue	
Feb. 22	Illinois	
Feb. 27	Indiana	
March 1	at Penn State	W, 82-61
March 6	Wisconsin	W, 93-65
March 11	vs. NorthwesternV	
March 12	vs. Michigan	
March 13	vs. Penn State	
March 18	vs. Texas-San Antonio	W, 75-46
March 20	vs. George Mason	W, 98-66
March 25	vs. Kentucky	L, 62-60
		-

OUTLOOK PLAYERS OPPONENTS REVIEW MEDIA COACHES ADMINISTRATION RECORDS HISTORY

A NEBRASKA NEBRASKA NEBRASKA NEBRASKA NEBRASKA NEBRASKA

ILLINOIS



SATURDAY, JAN. 7 | NOON **CHAMPAIGN, ILL. (ASSEMBLY HALL)**



SATURDAY, FEB. 18 | 4 P.M. LINCOLN, NEB. (DEVANEY CENTER)





TUESDAY, JAN. 11 | 7:30 P.M. LINCOLN, NEB. (DEVANEY CENTER)

PENN STATE



SATURDAY, FEB. 11 | NOON UNIVERSITY PARK, PA. (BRYCE JORDAN CENTER)









D. I. Richardson Junior Guard

GENERAL INFO

Founded: 1867 Location: Urbana-Champaign, Ill. Enrollment: 41,918 President: Michael J. Hogan Athletic Director: Mike Thomas Nickname: Fighting Illini Colors: Orange and Blue Conference: Big Ten Home Arena: Assembly Hall Capacity: 16,618 Athletic Dept. Phone: (217) 333-3631 Ticket Office Phone: (217) 333-3470 Web site: fightingillini.com

COACHING STAFF

Head Coach: Bruce Webe Alma Mater (Year): Wisconsin-Milwaukee (1978) Career Record: 296-140 (13 years) Record at Illinois: 193-86 (Eight years) Assistant Coaches (Alma mater, Year): Wayne McClain (Illinois State, 1982) Jay Price (Kansas, 1991) Jerrance Howard (Illinois, 2004) Basketball Office Phone: (217) 333-3400

MEDIA RELATIONS

Basketball SID: Derrick Burson Office Phone: (217) 333-1391 Cell Phone: (217) 766-7315 E-mail: burson@illinois.edu Press Row Phone: (217) 333-1227 SID Mailing Address: Bielfeldt Athletics Administration Building 1700 South Fourth St. Champaign, IL 61820

THE FIGHTING ILLINI

2010-11 Record: 20-14 (9-9, t-4th) Final 2010 AP Ranking: None 2011 Postseason Play: NCAA Third Round Lettermen Returning/Lost: 8/5 Starters Returning/Lost: 1/4

TOP RETURNING PLAYERS

D.J. Richardson, Jr., 8.4 ppg, 1.8 rpg Brandon Paul, Jr., 9.0 ppg, 3.1 rpg Meyers Leonard, So., 2.1 ppg, 1.2 rpg

Loyola-Chicago Nov. 14 SIU Edwardsville Nov. 17 Lipscomb Nov. 22 vs. Richmond Nov. 23 vs. Rutgers/Illinois State Chicago State Nov. 27 Nov. 29 at Maryland Gonzaga Dec. 3 Dec. 7 St. Bonaventure Dec. 11 Coppin State vs. UNIV Dec. 17 Dec. 19 Cornell Dec. 22 vs. Missouri Dec. 27 Minnesota * Dec. 31 at Purdue * lan. 4 at Northwestern * Nebraska * Jan. 7 Ohio State * Jan. 10 Jan. 19 at Penn State * Jan. 22 Wisconsin * at Minnesota * Jan. 28 Michigan State * Jan. 31 Feb. 5 Northwestern * at Indiana * Feb. 9 Feb. 12 at Michigan *

Purdue * at Nebraska *

lowa *

Michigan *

at Ohio State *

at Wisconsin *

2011-12 SCHEDULE

Nov. 11

Feb. 15

Feb. 18

Feb. 21

Feb. 26

March 1

March 4

March 8-11	at Big Ten Tournament	
2010-11	RESULTS	
Nov. 8	UC Irvine	W, 79-65
Nov. 10	Toledo	W, 84-45
Nov. 13	Southern Illinois	W, 85-63
Nov. 18	vs. Texas	L, 84-90 (OT)
Nov. 19	vs. Maryland	W, 80-76
Nov. 23	Yale	
Nov. 27	at Western Michigan	W, 78-63
Nov. 30	North Carolina	W, 79-67
Dec. 4	vs. Gonzaga	W, 73-61
Dec. 8	Oakland	
Dec. 12	Northern Colorado	
Dec. 18	vs. UIC	
Dec. 22	vs. Missouri	
Dec. 29	at lowa	
Jan. 2	Wisconsin	,
Jan. 6	Northwestern	
Jan. 11	at Penn State	,
Jan. 15	at Wisconsin	
Jan. 18	Michigan State	
Jan. 22	Ohio State	
Jan. 27	at Indiana	
Feb. 1	Penn State	,
Feb. 5	at Northwestern	,
Feb. 10	at Minnesota	,
Feb. 13	Purdue	
Feb. 16	Michigan	
Feb. 19	at Michigan State	
Feb. 22	at Ohio State	,
Feb. 26	lowa	,
March 1	at Purdue	
March 5	Indiana	,
March 11	vs. Michigan	
March 18	vs. UNLV	,
March 20	vs. Kansas	L, 59-73

Patrick Chambers Head Coach



Tim Frazier Junior Guard

GENERAL INFO

Founded: 1855 Location: University Park, Pa. Enrollment: 44,034 Chancellor: Dr. Graham Spanier Athletic Director: Tim Curley Nickname: Nittany Lions Colors: Blue and White Conference: Big Ten Home Arena: Bryce Jordan Center Capacity: 15,261 Athletic Dept. Phone: 1-800-NITTANY Ticket Office Phone: (800) 863-3336 Web site: GoPSUsports.com

COACHING STAFF

Head Coach: Patrick Chambers Alma Mater (Year): Philadelphia University (1994) Career Record: 42-28 (Two years) Record at Penn State: 0-0 (First year) Assistant Coaches (Alma mater, Year): Eugene Burroughs (Richmond, 1994) Keith Urgo (Fairfield, 2002) Brian Daly (Saint Joseph's, 1992) Basketball Office Phone: (814) 865-5494

MEDIA RELATIONS

Basketball SID: Brian Siegrist Office Phone: (814) 865-1757 Cell Phone: (814) 777-5126 E-mail: tbs1@psu.edu Press Row Phone: (814) 863-3294 SID Mailing Address: 101 D Bryce Jordan Center University Park, PA 16802-7101

THE NITTANY LIONS

2010-11 Record: 19-15 (9-9, t-4th) Final 2011 AP Ranking: None 2011 Postseason Play: NCAA Second Round Lettermen Returning/Lost: 5/4 Starters Returning/Lost: 1/4

TOP RETURNING PLAYERS

Tim Frazier, Jr., 6.3 ppg, 5.1 apg, 3.9 rpg Jermaine Marshall, So., 2.5 ppg, 0.6 rpg Cammeron Woodyard, Sr., 1.8 ppg, 1.4 rpg

2011-12	SCHEDULE
Nov. 12	Hartford
Nov. 14	Radford
Nov. 16	Long Island
Nov. 19	vs. Kentucky
Nov. 20	vs. South Florida/Old Dominion
Nov. 23	Youngstown State
Nov. 26	at Saint Joseph's
Nov. 30	at Boston College
Dec. 4	Ole Miss
Dec. 7	Lafayette
Dec. 10	at Duquesne
Dec. 18	Mount St. Mary's
Dec. 21	Cornell
Dec. 29	at Michigan *
Jan. 1	at Northwestern *
Jan. 5	Purdue *
Jan. 8	Indiana *
Jan. 11	at Nebraska *
Jan. 15	Minnesota *
Jan. 19	Illinois *
Jan. 22	at Indiana *
Jan. 25	at Ohio State *
Jan. 31	Wisconsin *
Feb. 4	at lowa *
Feb. 8	at Michigan State *
Feb. 11	Nebraska *
Feb. 16	lowa *
Feb. 19	at Wisconsin *
Feb. 25	Northwestern *
Feb. 29	at Purdue *
March 4	Michigan *
March 8-11	at Rig Ten Tournament

Viai Cii 4	iviiciiigaii	
March 8-11	at Big Ten Tournament	
2010-11	RESULTS	
Nov. 12	Lehigh	W, 70-56
Nov. 16	St. Joseph's	W, 66-57
Nov. 19	Fairfield	W, 64-49
Nov. 22	Central Connecticut	W, 77-61
Nov. 26	at Mississippi	L, 71-84
Nov. 28	Furman	W, 70-49
Dec. 1	Maryland	L, 39-62
Dec. 4	Duquesne	
Dec. 7	Mount. St. Mary's	W, 57-53
Dec. 12	at Virginia Tech	L, 69-79
Dec. 21	Maine	L, 64-74
Dec. 27	at Indiana	W, 69-60
an. 2	at Michigan	
an. 5	Purdue	
an. 8	Michigan State	
an. 11	Illinois	
an. 15	at Ohio State	
an. 19	at Purdue	
an. 26	lowa	
an. 29	Wisconsin	
eb. 1	at Illinois	
eb. 6	Michigan	
eb. 10	at Michigan State	
eb. 14	Northwestern	
eb. 17	Minnesota	,
eb. 20	at Wisconsin	
eb. 24	at Northwestern	
March 1	Ohio State	
March 6	at Minnesota	
March 10	vs. Indiana	
March 11	vs. Wisconsin	
March 12	vs. Michigan State	
March 13	vs. Ohio State	
March 17	vs. Temple	L, 64-66

RIG

INDIANA

WEDNESDAY, JAN. 18 | 6 P.M. LINCOLN, NEB. (DEVANEY CENTER)







THURSDAY, JAN. 26 | 6 P.M. IOWA CITY, IOWA (CARVER-HAWKEYE ARENA)



ebraska nebraska nebr

WEDNESDAY, FEB. 29 | 8 P.M. LINCOLN, NEB. (DEVANEY CENTER)

IOWA







GENERAL INFO

Location: Bloomington, Ind.

Athletic Director: Fred Glass

Colors: Cream and Crimson

Home Arena: Assembly Hall

Web site: IUhoosiers.com

President: Michael A. McRobbie

Founded: 1820

Enrollment: 42,347

Nickname: Hoosiers

Conference: Big Ten

Capacity: 17,357



Verdell Jones III Senior Guard

2011-12 SCHEDULE

NOV. 11	Storry Brook
Nov. 13	Chattanooga
Nov. 16	at Evansville
Nov. 19	Savannah State
Nov. 21	Gardner Webb
Nov. 27	Butler
Nov. 30	at N.C. State
Dec. 4	Stetson
Dec. 10	Kentucky
Dec. 17	vs. Notre Dame
Dec. 19	Howard
Dec. 22	UMBC
Dec. 28	at Michigan State *
Dec. 31	Ohio State *
Jan. 5	Michigan *
Jan. 8	at Penn State *
Jan. 12	Minnesota *
Jan. 15	at Ohio State *
Jan. 18	at Nebraska *
Jan. 22	Penn State *
Jan. 26	at Wisconsin *
Jan. 29	lowa *
Feb. 1	at Michigan *
Feb. 4	at Purdue *
Feb. 9	Illinois *
Feb. 15	Northwestern *
Feb. 19	at Iowa *
Feb. 22	North Carolina Central
Feb. 25/26	at Minnesota *
Feb. 28	Michigan State *
March 4	Purdue *
March 8-11	at Big Ten Tournament

COACHING STAFF	
Head Coach: Tom Crean	

Athletic Dept. Phone: (812) 855-1966

Ticket Office Phone: 1-866-IUSPORTS

Alma Mater (Year): Central Michigan (1989)
Career Record: 218-162 (12 years)
Record at Indiana: 28-66 (Three years)
Assistant Coaches (Alma mater, Year):
Tim Buckley (Bemidji State, 1986)
Bennie Seltzer (Washington State, 1993)
Steve McClain (Chadron State, 1994)
Basketball Office Phone: (812) 855-2238

MEDIA RELATIONS

Basketball SID: J.D. Campbell
Office Phone: (812) 856-0146
Cell Phone: (812) 322-1437
E-mail: jc56@indiana.edu
Press Row Phone: (812) 855-2754
SID Mailing Address:
Athletic Media Relations, Assembly Hall
1001 East 17th St.
Bloomington, IN 47408

THE HOOSIERS

2010-11 Record: 12-20 (3-15, 11th) Final 2011 AP Ranking: None 2011 Postseason Play: None Lettermen Returning/Lost: 13/2 Starters Returning/Lost: 4/1

TOP RETURNING PLAYERS

Verdell Jones III, Sr., 12.5 ppg, 3.3 rpg, 3.1 apg Christian Watford, Jr. 16.0 ppg, 5.4 rpg Jordan Hulls, Jr., 11.0 ppg, 3.0 apg

<u> 2010-11</u>	RESULTS
Nov. 12	Florida Gulf CoastW, 88-60
Nov. 14	Wright StateW, 67-44
Nov. 16	Mississippi Valley StateW, 71-54
Nov. 21	EvansvilleW, 67-54
Nov. 23	N.C. CentralW, 72-56
Nov. 26	Northwestern StateW, 100-66
Dec. 1	at Boston CollegeL, 68-76
Dec. 4	Savannah StateW, 79-57
Dec. 11	at KentuckyL, 62-81
Dec. 17	SIU EdwardsvilleW, 88-54
Dec. 19	South Carolina StateW, 102-60
Dec. 22	vs Northern IowaL, 61-67
Dec. 23	vs ColoradoL, 69-78
Dec. 27	Penn StateL, 60-69
Dec. 31	Ohio StateL, 67-85
Jan. 4	at MinnesotaL, 63-67
Jan. 9	at NorthwesternL, 81-93
Jan. 15	MichiganW, 80-61
Jan. 20	at WisconsinL, 60-69
Jan. 23	at IowaL, 77-91
Jan. 27	IllinoisW, 52-49
Jan. 30	at Michigan State83-84 (ot)
Feb. 2	Minnesota W 60-57
Feb. 5	lowa L, 63-64
Feb. 8	at PurdueL, 53-67
Feb. 12	at MichiganL, 69-73
Feb. 19	NorthwesternL, 64-70
Feb. 23	PurdueL, 61-72
Feb. 27	at Ohio StateL, 61-82
March 3	WisconsinL, 67-77

vs. Penn State 1, 55-61

March 5 March 10



Fran McCaffery Head Coach



Matt Gatens Junior Forward

GENERAL INFO

Founded: 1847
Location: Iowa City, Iowa
Enrollment: 30,893
Presidentr: Sally Mason
Athletic Director: Gary Barta
Nickname: Hawkeyes
Colors: Gold and Black
Conference: Big Ten
Home Arena: Carver-Hawkeye Arena
Capacity: 15,500
Athletic Dept. Phone: (800) 424-2957
Ticket Office Phone: 1-800 IA-HAWKS
Web site: hawkeyesports.com

COACHING STAFF

Head Coach: Fran McCaffery
Alma Mater (Year): Pennsylvania (1982)
Career Record: 262-197 (15 years)
Record at Iowa: 11-20 (One Year)
Assistant Coaches (Alma mater, Year):
Kirk Speraw (Iowa, 1980)
Sherman Dillard (James Madison, 1978)
Andrew Francis (LIU-Southhampton, 1998)
Basketball Office Phone: (319) 335-9444

MEDIA RELATIONS

Basketball SID: Matthew Weitzel
Office Phone: (319) 430-8176
Cell Phone: (319) 430-8176
E-mail: matthew.weitzel@uiowa.edu
Press Row Phone: (319) 335-7284
SID Mailing Address:
157 Carver-Hawkeye Arena
One Elliott Drive
Iowa City, Iowa 52242

THE HAWKEYES

2010-11 Record: 11-20 (4-14, 10th) Final 2011 AP Ranking: None 2011 Postseason Play: None Lettermen Returning/Lost: 11/3 Starters Returning/Lost: 4/1

TOP RETURNING PLAYERS

Matt Gatens, Jr., 12.6 ppg, 2.4 rpg Melsahn Basabe, So., 11.0 ppg, 6.8 rpg Bryce Cartwright, Sr., 10.9 ppg, 5.9 apg

	SCHEDULE
Nov. 11	Chicago State
Nov. 14	North Carolina A&T
Nov. 17	Northern Illinois
Nov. 20	vs. Creighton
Nov. 23	Campbell
Nov. 26	IPFW
Nov. 29	Clemson
Dec. 3	Brown
Dec. 6	at Northern Iowa
Dec. 9	at Iowa State
Dec. 17	Drake
Dec. 19	Central Arkansas
Dec. 22	Boise State
Dec. 28	Purdue *
Dec. 31	at Wisconsin *
Jan. 4	at Minnesota *
Jan. 7	Ohio State *
Jan. 10	at Michigan State *
Jan. 14	Michigan *
Jan. 17	at Purdue *
Jan. 26	Nebraska *
Jan. 29	at Indiana *
Feb. 1	Minnesota *
Feb. 4	Penn State *
Feb. 9	at Northwestern *
Feb. 16	at Penn State *
Feb. 19	Indiana *
Feb. 23	Wisconsin *
Feb. 26	at Illinois *
Feb. 29	at Nebraska *
March 3	Northwestern *
March 8-11	at Big Ten Tournament

March 8-11	at Big Ten Tournament	
2010-11	RESULTS	
Nov. 14	South Dakota State	L, 69-79
Nov. 16	Louisiana-Monroe	W, 68-40
Nov. 19	vs. Xavier	L, 73-86
Nov. 20	vs. Alabama	W, 55-47
Nov. 22	vs. Long Beach State	L, 72-78
Nov. 26	SIU Edwardsville	W, 111-50
Nov. 30	at Wake Forest	L, 73-76
Dec. 4	Idaho State	W, 70-53
Dec. 7	Northern Iowa	W, 51-39
Dec. 10	Iowa State	L, 72-75
Dec. 18	at Drake	
Dec. 21	Louisiana Tech	W, 77-58
Dec. 29	Illinois	
Jan. 4	Ohio State	
Jan. 9	at Purdue	
Jan. 12	Northwestern	
Jan. 16	at Minnesota	
Jan. 19	at Ohio State	L, 48-70
Jan. 23	Indiana	W, 91-77
Jan. 26	at Penn State	
Jan. 30	at Michigan	
Feb. 2	Michigan State	
Feb. 5	at Indiana	
Feb. 9	Wisconsin	
Feb. 13	Minnesota	
Feb. 17	at Northwestern	
Feb. 19	Michigan	
Feb. 26	at Illinois	
March 2	at Michigan State	
March 5	Purdue	
March 10	vs. Michigan State	L, 61-66

OUTLOOK PLAYERS COACHES ADMINISTRATION OPPONENTS REVIEW RECORDS MEDIA HISTORY

NORTHWESTERN

WEDNESDAY, FEB. 2 | 6 P.M. **EVANSTON, ILL. (WELSH-RYAN ARENA)**













John Shurna Senior Forward

GENERAL INFO

Founded: 1851 Location: Evanston, Ill. Enrollment: 8,367 President: Morton O. Schapiro Athletic Director: Jim Phillips Nickname: Wildcats Colors: Purple and White Conference: Big Ten Home Arena: Welsh-Ryan Arena Capacity: 8,117 Athletic Dept. Phone: (847) 491-8880 Ticket Office Phone: 888-GO-PURPLE Web site: NUsports.com

COACHING STAFF

Head Coach: Bill Carmody Alma Mater (Year): Union College (1970) Career Record: 252-202 (15 years) Record at Northwestern: 160-177 (11 years) Assistant Coaches (Alma mater, Year): Tavaras Hardy (Northwestern, 2002) Fred Hill (Montclair State, 1981) Ivan Vujic (Valparaiso, 2006) Basketball Office Phone: (847) 491-7906

MEDIA RELATIONS

Basketball SID: Nick Brilowski Office Phone: (847) 467-3831 Cell Phone: (847) 239-4127 E-mail: brilowski@northwestern.edu Press Row Phone: (847) 491-8852 SID Mailing Address: Anderson Hall 1501 Central Street Evanston, IL 60208

THE WILDCATS

98

2010-11 Record: 20-14 (7-11, 8th) Final 2011 AP Ranking: None 2011 Postseason Play: NIT Third Round Lettermen Returning/Lost: 9/4 Starters Returning/Lost: 4/1

TOP RETURNING PLAYERS

John Shurna, Sr., 16.6 ppg, 4.9 rpg Drew Crawford, Jr., 12.1 ppg, 4.7 rpg Luka Mirkovic, Sr., 7.4 ppg, 5.2 rpg

2011-12 SCHEDULE

Nov. 13	Texas-Pan American
Nov. 17	vs. LSU
Nov. 18	vs. Tulsa/Western Kentucky
Nov. 20	TBD
Nov. 25	Stony Brook
Nov. 29	at Georgia Tech
Dec. 2	Mississippi Valley State
Dec. 4	Baylor
Dec. 15	Texas Southern
Dec. 17	Central Connecticut
Dec. 18	Eastern Illinois
Dec. 22	at Creighton
Dec. 28	at Ohio State *
Jan. 1	Penn State *
Jan. 4	Illinois *
Jan. 12	at Michigan *
Jan. 14	Michigan State *
Jan. 18	at Wisconsin *
Jan. 22	at Minnesota *
Jan. 28	Purdue *
Feb. 2	Nebraska *
Feb. 5	at Illinois *
Feb. 9	lowa *
Feb. 12	at Purdue *
Feb. 15	at Indiana *
Feb. 18	Minnesota *
Feb. 21	Michigan *
Feb. 25	at Penn State *
Feb. 29	Ohio State *
March 3	at lowa *
	Nov. 17 Nov. 18 Nov. 20 Nov. 25 Nov. 29 Dec. 2 Dec. 4 Dec. 15 Dec. 17 Dec. 18 Dec. 22 Dec. 28 Jan. 1 Jan. 4 Jan. 12 Jan. 12 Jan. 12 Jan. 12 Jan. 12 Jan. 12 Jan. 18 Jan. 22 Jan. 28 Feb. 2 Feb. 5 Feb. 9 Feb. 15 Feb. 15 Feb. 15 Feb. 15 Feb. 15 Feb. 15 Feb. 18 Feb. 21 Feb. 25 Feb. 29

March 8-11 at Big Ten Tournament

	RESULTS
Nov. 12	at Northern IllinoisW, 97-78
Nov. 17	at Texas-Pan AmericanW, 77-71
Nov. 19	Arkansas-Pine BluffW, 71-45
Nov. 28	CreightonW, 65-52
Nov. 30	Georgia TechW, 91-71
Dec. 13	Long IslandW, 81-65
Dec. 16	AmericanW, 78-62
Dec. 20	vs. St. Francis (N.Y.)W. 92-61
Dec. 21	at St. John's L, 69-85
Dec. 23	Mount St. Mary'sW, 70-47
Dec. 31	at Purdue L, 69-82
Jan. 3	Michigan State L, 62-65
Jan. 6	at Illinois L, 63-88
Jan. 9	IndianaW, 93-81
Jan. 12	at IowaW, 90-71
Jan. 15	at Michigan State L, 67-71 (ot)
Jan. 18	MichiganW, 74-60
Jan. 20	SIU EdwardsvilleW, 98-55
Jan. 23	Wisconsin L, 46-78
Jan. 26	at Minnesota L, 70-81
Jan. 29	Ohio State L, 57-58
Feb. 5	IllinoisW, 71-70
Feb. 9	at Michigan L, 66-75
Feb. 13	at Penn State L, 41-65
Feb. 17	lowaW, 73-70
Feb. 19	at IndianaW, 70-64
Feb. 24	Penn State L, 52-66
Feb. 27	at Wisconsin L, 63-78
March 2	MinnesotaW, 68-57
March 10	vs. MinnesotaW, 75-65
March 11	vs. Ohio State L. 61-67 (ot)
March 16	MilwaukeeW, 70-61
March 19	at Boston CollegeW, 85-67
March 23	at Washington State L, 66-69 (ot)

MINNESOTA



SUNDAY, FEB. 5 | NOON **LINCOLN, NEB. (DEVANEY CENTER)**

raska nebraska nebraska



SATURDAY, MARCH 3 | 11:30 A.M. MINNEAPOLIS, MINN. (WILLIAMS ARENA)





Tubby Smith Head Coach



Trevor Mhakwe Senior Forward

GENERAL INFO

Founded: 1851 Location: Minneapolis, Minn. Enrollment: 50,883 President: Eric Kaler Athletic Director: Joel Maturi Nickname: Golden Gophers Colors: Maroon and Gold Conference: Big Ten Home Arena: Williams Arena Capacity: 14,625 Athletic Dept. Phone: (612) 624-4497 Ticket Office Phone: (612) 624-8080 Web site: gophersports.com

COACHING STAFF Head Coach: Tubby Smith

Alma Mater (Year): High Point (1973) Career Record: 467-198 (19 years) Record at Minnesota: 80-53 (Four years) Assistant Coaches (Alma mater, Year): Ron Jirsa (Gettysburg, 1981) Vince Taylor, (Duke, 1982) Saul Smith (Kentucky, 2001) Basketball Office Phone: (612) 625-3085

MEDIA RELATIONS

Basketball SID: Matt Slieter Office Phone: (612) 625-4389 Cell Phone: (612) 236-8841 E-mail: slieter@umn.edu Press Row Phone: (612) 626-1308 SID Mailing Address: 244 Bierman Building 516 15th Ave. SE Minneapolis, MN 55455

THE GOLDEN GOPHERS

2010-11 Record: 17-14 (6-12, 9th) Final 2011 AP Ranking: None 2011 Postseason Play: None Lettermen Returning/Lost: 7/4 Starters Returning/Lost: 3/2

TOP RETURNING PLAYERS

Trevor Mbakwe, Sr., 13.9 ppg, 10.5 rpg Ralph Sampson III, Sr., 10.2 ppg, 5.4 rpg, 2.0 bpg Rodney Williams, Jr., 6.8 ppg, 3.5 rpg

2011-12 SCHEDULE

NOV. 11	Bucknell
Nov. 14	South Dakota State
Nov. 17	Fairfield
Nov. 21	Mount St. Mary's
Nov. 24	vs. DePaul
Nov. 25	Texas Tech/Indiana State
Nov. 27	TBD
Nov. 30	Virginia Tech
Dec. 3	USC
Dec. 6	Appalachian State
Dec. 10	St. Peter's
Dec. 13	Central Michigan
Dec. 22	North Dakota State
Dec. 27	at Illinois *
Jan. 1	at Michigan *
Jan. 4	lowa *
Jan. 8	Purdue *
Jan. 12	at Indiana *
Jan. 15	at Penn State *
Jan. 22	Northwestern *
Jan. 25	at Michigan State *
Jan. 28	Illinois *
Feb. 1	at lowa *
Feb. 5	at Nebraska *
Feb. 9	Wisconsin *
Feb. 14	Ohio State *
Feb. 18	at Northwestern *
Feb. 22	Michigan State *
Feb. 25/26	
Feb. 28	at Wisconsin *
March 3	
March 8-11	at Big Ten Tournament

2010-11	RESULTS
Nov. 12	WoffordW, 69-55
Nov. 15	SienaW, 76-69
Nov. 18	vs. Western KentuckyW, 95-77
Nov. 19	vs. North Carolina W, 72-67
Nov. 21	vs. West Virginia W, 74-70
Nov. 24	North Dakota State W, 84-65
Nov. 29	Virginia L, 79-87
Dec. 4	Cornell W, 71-66
Dec. 8	at St. Joseph's W, 83-73
Dec. 11	Eastern Kentucky W, 71-58
Dec. 15	Akron W, 66-58
Dec. 23	South Dakota State W, 85-73
Dec. 28	at Wisconsin L, 60-68
Dec. 31	at Michigan State L, 62-71
Jan. 4	Indiana W, 67-63
Jan. 9	at Ohio State L, 64-67
Jan. 13	Purdue W. 70-67

	13, 110, 11, 12 0,
Nov. 21	vs. West Virginia W, 74-70
Nov. 24	North Dakota State W, 84-65
Nov. 29	Virginia L, 79-87
Dec. 4	Cornell W, 71-66
Dec. 8	at St. Joseph's W, 83-73
Dec. 11	Eastern Kentucky W, 71-58
Dec. 15	Akron W, 66-58
Dec. 23	South Dakota State W, 85-73
Dec. 28	at Wisconsin L, 60-68
Dec. 31	at Michigan State L, 62-71
Jan. 4	Indiana W, 67-63
Jan. 9	at Ohio State L, 64-67
Jan. 13	Purdue W, 70-67
Jan. 16	lowaW, 69-59
Jan. 22	at MichiganW, 69-64
Jan. 26	Northwestern W, 81-70
Jan. 29	at Purdue L, 61-73
Feb. 2	at Indiana L, 57-60
Feb. 6	Ohio State L, 69-82
Feb. 10	Illinois L, 62-71
Feb. 13	at lowa W, 62-45
Feb. 17	at Penn State L, 63-66
Feb. 22	Michigan State L, 48-53
Feb. 26	Michigan L, 63-70
March 2	at Northwestern L, 57-68
March 6	Penn State L, 63-66
March 10	vs. NorthwesternL, 65-75

RIG

MICHIGAN

WEDNESDAY, FEB. 8 | 7:30 P.M. LINCOLN, NEB. (DEVANEY CENTER)





PURDUE

WEDNESDAY, FEB. 22 | 5:30 P.M. **WEST LAFAYETTE, IND. (MACKEY ARENA)**

ebraska nebraska nebr











Zach Novak Senior Guard

GENERAL INFO

Founded: 1817 Location: Ann Arbor, Mich. Enrollment: 41,924 President: Mary Sue Coleman Athletic Director: Dave Brandon Nickname: Wolverines Colors: Maize and Blue Conference: Big Ten Home Arena: Crisler Arena Capacity: TBA Athletic Dept. Phone: (734) 647-BLUE Ticket Office Phone: (734) 764-0247 Web site: mgoblue.com

COACHING STAFF

Head Coach: John Beilein Alma Mater (Year): Wheeling Jesuit (1975) Career Record: 618-385 (33 years) Record at Michigan: 67-67 (Four years) Assistant Coaches (Alma mater, Year): Jeff Meyer (Taylor, 1976) Bacari Alexander (Detroit, 1999) LaVall Jordan (Butler, 2001) Basketball Office Phone: (734) 763-5504

MEDIA RELATIONS

Basketball SID: Tom Wywrot Office Phone: (734) 647-1268 Cell Phone: (734) 320-1148 E-mail: twywrot@umich.edu Press Row Phone: (734) 998-7978 SID Mailing Address: Hartwig Building, Second Floor 1100 South State Street

Ann Arbor, MI 48109-2201

THE WOLVERINES

2010-11 Record: 21-14 (9-9, t-4th) Final 2011 AP Ranking: None 2011 Postseason Play: NCAA Third Round Lettermen Returning/Lost: 13/1 Starters Returning/Lost: 4/1

TOP RETURNING PLAYERS

Tim Hardaway Jr., So., 13.9 ppg, 3.8 rpg Jordan Morgan, Jr., 9.2 ppg, 5.4 rpg Zack Novak, Sr., 8.9 ppg, 5.8 rpg

Ferris State Nov. 14 Towson Nov. 17 Western Illinois vs. Memphis Nov. 21 Nov. 22 vs. Duke/Tennessee Nov. 23 vs. TBA Dec. 29 at Virginia Dec. 3 Iowa State Dec. 10 vs. Oakland Arkansas-Pine Bluff Dec. 13 Dec. 17 Alabama A&M Dec. 22 Bradley Dec. 29 Penn State * lan. 1 Minnesota ³ at Indiana * Jan. 5 Wisconsin 3 Jan. 8 Jan. 11 Northwestern * Jan. 14 at Iowa * Michigan State * Ian. 17 Jan. 21 at Arkansas Jan. 24 at Purdue * Jan. 29 at Ohio State * Feb. 1 Indiana * at Michigan State * Feb. 5 Feb. 8 at Nebraska 3 Feb. 12 Illinois * Ohio State * Feb. 18 at Northwestern * Feb. 21 Feb. 25/26 Purdue * at Illinois * March 1

at Penn State *

March 4

2011-12 SCHEDULE

March 8-11	at Big Ten Tournament
2010-11	RESULTS
Nov. 13	USC UpstateW, 66-35
Nov. 18	Bowling GreenW, 69-50
Nov. 21	Gardner-WebbW, 80-58
Nov. 26	vs. SyracuseL, 50-53
Nov. 27	vs. UTEPL, 56-65
Nov. 30	at ClemsonW, 69-61
Dec. 4	HarvardW, 65-62
Dec. 6	Concordia (Mich.)W, 86-65
Dec. 10	UtahW, 75-64
Dec. 14	North Carolina CentralW, 64-44
Dec. 18	OaklandW, 69-51
Dec. 23	BryantW, 87-71
Dec. 28	PurdueL, 57-80
Jan. 2	Penn StateW, 76-69
Jan. 5	at WisconsinL, 50-66
Jan. 9	KansasL, 60-67 (ot)
Jan. 12	Ohio StateL, 64-68
Jan. 15	at IndianaL, 61-80
Jan. 18	at NorthwesternL, 60-74
Jan. 22	MinnesotaL, 64-69
Jan. 27	at Michigan StateW, 61-57
Jan. 30	lowaW, 87-73
Feb. 3	at Ohio StateL, 53-62
Feb. 6	at Penn StateW, 65-62
Feb. 9	NorthwesternW, 75-66
Feb. 12	IndianaW, 73-69
Feb. 16	at IllinoisL, 52-54
Feb. 19	at lowaW, 75-72 (ot)
Feb. 23	WisconsinL, 52-53
Feb. 26	at MinnesotaW, 70-63
March 5	Michigan StateW, 70-63
March 11	IllinoisW, 60-55
March 12	vs. Ohio StateL, 61-68
March 18	vs. TennesseeW, 75-45

vs. Duke

...L. 71-73



Matt Painter Head Coach



Rohhie Hummel Senior Forward

GENERAL INFO

Founded: 1869 Location: West Lafayette, Ind. Enrollment: 39,697 President: France Córdova Athletic Director: Morgan J. Burke Nickname: Boilermakers Colors: Old Gold and Black Conference: Big Ten Home Arena: Mackey Arena Capacity: 14,123 Athletic Dept. Phone: (765) 494-3189 Ticket Office Phone: (800) 49-SPORT Web site: purduesports.com

COACHING STAFF

Head Coach: Matt Painter Alma Mater (Year): Purdue (1994) Career Record: 163-69 (Seven years) Record at Purdue: 138-64 (Six years) Assistant Coaches (Alma mater, Year) Micah Shrewsberry (Hanover, 1999) Jack Owens (Eastern Illinois, 1999) Greg Gary (Tulane, 1992) Basketball Office Phone: (765) 494-3214

MEDIA RELATIONS

Basketball SID: Cory Walton Office Phone: (765) 494-3201 Cell Phone: (765) 337-2063 E-mail: cdwalton@purdue.edu Press Row Phone: (765) 494-6365 SID Mailing Address: Mackey Arena, Room 2235 900 John R. Wooden Drive West Lafayette, IN 47907

THE BOILERMAKERS

2010-11 Record: 26-8 (14-4, 2nd) Final 2011 AP Ranking: 13th 2011 Postseason Play: NCAA Third Round Lettermen Returning/Lost: 10/4 Starters Returning/Lost: 3/2

TOP RETURNING PLAYERS

Robbie Hummel, Sr., 15.7 ppg, 6.9 rpg⁴ Lewis Jackson, Sr., 8.0 ppg, 4.0 apg ^-2009-10 stats

2011-12	SCHEDULE
Nov. 11	Northern Illinois
Nov. 14	High Point
Nov. 17	vs. lona
Nov. 18	vs. Temple/Western Michigan
Nov. 20	vs. TBA
Nov. 26	Coppin State
Nov. 29	Miami
Dec. 3	at Xavier
Dec. 7	Western Carolina
Dec. 10	Eastern Michigan
Dec. 17	vs. Butler
Dec. 20	IPFW
Dec. 28	at lowa *
Dec. 31	Illinois *
Jan. 5	at Penn State *
Jan. 8	at Minnesota *
Jan. 12	Wisconsin *
Jan. 14	Purdue *
Jan. 17	lowa *
Jan. 21	at Michigan State *
Jan. 24	Michigan *
Jan. 28	at Northwestern *
Feb. 1	Purdue *
Feb. 4	Indiana *
Feb. 7	at Ohio State *
Feb. 12	Purdue *
Feb. 15	at Illinois *
Feb. 19	Michigan State *
Feb. 22	Nebraska *
Feb. 25/26	at Michigan *
Feb. 29	Penn State *
March 4	at Indiana *
March 8-11	at Big Ten Tournament

March 8-11	at Big Ten Tournament	
2010-11	RESULTS	
Nov. 14	Howard	
Nov. 17	Alcorn State	
Nov. 21	Oakland	
Nov. 23	Austin Peay	W, 87-65
Nov. 26	vs. Southern Illinois	W, 79-60
Nov. 27	vs. Richmond	L, 54-65
Dec. 1	at Virginia Tech	
Dec. 4	Alabama	
Dec. 7	at Valparaiso	
Dec. 11	North Florida	W, 77-57
Dec. 18	vs. Indiana State	
Dec. 21	IPFW	W, 77-52
Dec. 28	at Michigan	
Dec. 31	Northwestern	
Jan. 5	at Penn State	
Jan. 9	lowa	
Jan. 13	at Minnesota	
Jan. 16	at West Virginia	
Jan. 19	Penn State	W, 63-62
Jan. 22	Michigan State	
Jan. 25	at Ohio State	
Jan. 29	Minnesota	W, 73-61
Feb. 1	at Wisconsin	
Feb. 8	Indiana	
Feb. 13	at Illinois	
Feb. 16	Wisconsin	
Feb. 20	Ohio State	
Feb. 23	at Indiana	
Feb. 27	at Michigan State	W, 67-47
March 1	Illinois	W, 75-67
March 5	at Iowa	L, 65-67
March 11	vs. Michigan State	
March 18	vs. Saint Peter's	
March 20	vs. Virginia Commonweal	thL, 76-94

POSTSEASON TOURNAMENT INFO

2012 BIG TEN TOURNAMENT

Conseco Fieldhouse in downtown Indianapolis will host the 2012 Big Ten Men's Basketball Tournament. The event, which began in 1998, is making its eighth appearance at Conseco Fieldhouse, which is home to the NBA's Indianapolis Pacers and Indiana Fever of the WNBA. The 18,165-seat facility is considered to be one of the best facilities in the NBA.

The 2012 season marks the fifth straight year that Conseco Fieldhouse has hosted the tournament. Beginning in 2013, the tournament will alternate between the United Center in Chicago and Indianapolis over the next four years.

The Big Ten Tournament receives national exposure, as every game is televised nationally on BTN, ESPN, ESPN2 or CBS.

Thursday, March 8

Game 1 – Seed 9 vs. Seed 8, 10:30 a.m. (central) - BTN

Game 2 - Seed 12 vs. Seed 5, 1 p.m. - BTN

Game 3 - Seed 7 vs. Seed 10, 4:30 p.m. - ESPN2

Game 4 - Seed 6 vs. Seed 11, 7 p.m. - ESPN2

Friday, March 9

Game 5 - Game 1 winner vs. Seed 1, 11 a.m. - ESPN

Game 6 - Game 2 winner vs. Seed 4, 1:30 p.m. - ESPN

Game 7 - Game 3 winner vs. Seed 2, 5:30 p.m. - BTN

Game 8 – Game 4 winner vs. Seed 3, 8 p.m. - BTN

Saturday, March 10

Game 9 - Game 5 winner vs. Game 6 winner, 12:40 p.m. - CBS

Game 10 – Game 7 winner vs. Game 8 winner, 3:05 p.m. - CBS

Sunday, March 11

Game 11 - Game 9 winner vs. Game 10 winner, 2:30 p.m. - CBS





TOURNAMENT
INDIANAPOLIS 2012

2012 NCAA TOURNAMENT

68-team Field

Selection Date: Sunday, March 11, 2012

First Four

Tuesday-Wednesday, March 13-14, 2012

Site (host): University of Dayton Arena, Dayton, Ohio

Second/Third Rounds

Thursday and Saturday, March 15 and 17, 2012

Site (host): The Pit, Albuquerque, N.M. (University of New Mexico, host)

Site (host): KFC Yum! Center, Louisville, Ky. (University of Louisville, host)

Site (host): Consol Energy Center, Pittsburgh, Pa. (Duquesne University, host)

Site (host): Rose Garden Arena, Portland, Ore. (University of Oregon, host)

Friday and Sunday, March 16 and 18, 2012

Site (host): Nationwide Arena, Columbus, Ohio (Ohio State University, host)

Site (host): Greensboro Coliseum, Greensboro, N.C. (Atlantic Coast Conference)

Site (host): Bridgestone Arena, Nashville, Tenn. (Ohio Valley Conference)

Site (host): CenturyLink Center Omaha, Omaha, Neb. (Creighton University)

Regionals (East/West)

Thursday and Saturday, March 24 and 26, 2012

East Site (host): TD Garden, Boston, Mass. (Boston College)

West Site (host): US Airways Center, Phoenix, Ariz. (Arizona State University)

Regionals (Southeast/Midwest)

Friday and Sunday, March 23 and 25, 2012

Southeast Site (host): Georgia Dome, Atlanta, Ga. (Georgia Institute of Technology) Midwest Site (host): Edward Jones Dome, St. Louis, Mo. (St. Louis University)

Final Four

Saturday and Monday, April 2 and 4, 2012

Tentative Tip-off times are 5:07 p.m. and 8:18 p.m. Central Time

Site (host): Louisiana Superdome, New Orleans, La. (Tulane University)

Future Final Four Sites

April 6 & 8, 2013 at Georgia Dome in Atlanta, Ga.

April 5 & 7, 2014 at Cowboys Stadium in Arlington, Texas

April 4 & 6, 2015 at Lucas Oil Stadium in Indianapolis, Ind.



Conseco Fieldhouse in Indianapolis will be the home for the 2012 Big Ten Basketball Tournament.



huskers.com facebook.com/nebraskabasketball @huskerhoops on twitter facebook.com/huskers 2011-12 NEBRASKA BASKETBALL

THE BIG TEN CONFERENCE

Formed more than 115 years ago, the Big Ten Conference is an association of world-class academic institutions with shared values and goals. Since its inception in 1896, the pursuit and attainment of academic excellence has been the priority for every member institution. However, maintaining the conference's status as one of the preeminent athletic conference's in the country also endures as an important component of the Big Ten student-athlete experience. Recognized as one of intercollegiate sports' most successful undertakings, the Big Ten strives for success from its student-athletes not only on the field and in the classroom, but around the world as well.

ACADEMICS

All Big Ten Universities have been granted Tier One Status by the Carnegie Foundation for the Advancement of Teaching, a distinction awarded to just over 100 universities in the country.

The Big Ten leads all conferences with the highest number of ranked graduate school programs among the top 25 according to U.S. News and World Report in 2011. The Big Ten ranks first with 23 top-25 programs in the fields of law, medical (research and primary care), business and engineering.

SUCCESSFUL PROGRAMS

During the 2010-11 season, the Big Ten claimed six team national championships, including titles for Northwestern women's lacrosse, Ohio State synchronized swimming and men's volleyball, Penn State women's volleyball and wrestling and Wisconsin women's ice hockey.

The Big Ten led all conferences with national titles in 13 different NCAA-sponsored championships from 2001-02 to 2010-11. Over that time period, the Big Ten produced championships in cross country, fencing, field hockey, golf, gymnastics, ice hockey, lacrosse, soccer, softball, tennis, track and field, volleyball and wrestling.

STUDENT-ATHLETE OPPORTUNITIES

Big Ten universities provide over \$120 million in direct financial aid to more than 9,500 men and women student-athletes who compete for 25 Big Ten championships, 12 for men and 13 for women.

Conference institutions sponsor 298 teams. Other than the Ivy League, the Big Ten has the most broad-based athletic programs in the United States.

TELEVISION EXPOSURE

The Big Ten's media agreements with CBS Sports, ABC/ESPN, FOX Sports and the Big Ten Network (BTN) provide the conference with its greatest television exposure ever. Over 900 Big Ten events are produced and distributed nationally on an annual basis, more than any other conference.

In 2006, the Big Ten created the first national conference-owned television network, the BTN. It launched on Aug. 30, 2007, and now is in its fifth year of operation. It is available to approximately 75 million homes nationally, and appears in 19 of the top 20 national media markets.

ATTENDANCE

Big Ten fans are some of the nation's most supportive, with more than 8.9 million patrons attending conference home contests during the 2010-11 seasons for football, men's and women's basketball and volleyball alone.

HONORING LEGENDS. BUILDING LEADERS.

The mission of the Big Ten Conference has always been to excel athletically without compromising the priority our member institutions assign to their academic standards and to their commitment to student academic success. We seek to celebrate the many accomplishments of Big Ten student-athletes while continuously reinforcing each of our member institutions' high academic standards. Striking that important balance between academics and athletics is integral to the Big Ten's identity, and that philosophy led to the genesis of the new football division names. Both names link directly to the Big Ten mission.



James E. Delany Commissioner



Rick Boyages Associate Commissioner



Valerie Todryk Krebs Assoc. Director of Communications

BIG 12 CONFERENCE

1500 West Higgins Road Park Ridge, IL, 60068-6300 Phone: (847) 696-1010 Fax: (847) 696-1150 www.bigten.org



BIG TEN ADMINISTRATION

Commissioner	,
Chief Communications Officer	
Senior Associate Commissioner-Television Administration	Mark D. Rudner
Associate Commissioner-Men's Basketball	Rick Boyages
Associate Commissioner-Championships	Wendy Fallen
Associate Commissioner-Compliance	Chad Hawley
Associate Commissioner-Governance	Jennifer Heppel
Associate Commissioner-Basketball Operations	Andrea Williams
Assistant Commissioner - Communications	Scott Chipman
Assistant Commissioner - Technology	Mike McComiskey

BIG TEN COMMUNICATIONS STAFF

Chief Communications Officer	Diane Dietz
Assistant Commissioner - Communications	Scott Chipman
Associate Director of Communications	
Assistant Director of Communications	,
Robert Hammel Communications Intern	



MEN'S BASKETBALL TOURNAMENT

BIG TEN MEN'S BASKETBALL TOURNAMENT

DIG TEN MEN 3 DASKEIDALL TOOKNAMENT			
Year	City	Facility	Champion
1997-98	Chicago	United Center	Michigan
1998-99	Chicago	United Center	Michigan State
1999-00	Chicago	United Center	Michigan State
2000-01	Chicago	United Center	Iowa
2001-02	Indianapolis	Conseco Fieldhouse	Ohio State
2002-03	Chicago	United Center	Illinois
2003-04	Indianapolis	Conseco Fieldhouse	Wisconsin
2004-05	Chicago	United Center	Illinois
2005-06	Indianapolis	Conseco Fieldhouse	Iowa
2006-07	Chicago	United Center	Ohio State
2007-08	Indianapolis	Conseco Fieldhouse	Wisconsin
2008-09	Indianapolis	Conseco Fieldhouse	Purdue
2009-10	Indianapolis	Conseco Fieldhouse	Ohio State
2010-11	Indianapolis	Conseco Fieldhouse	Ohio State
2011-12	Indianapolis	Conseco Fieldhouse	
2012-13	Chicago	United Center	
2013-14	Indianapolis	Conseco Fieldhouse	
2014-15	Chicago	United Center	
2015-16	Indianapolis	Conseco Fieldhouse	

SERIES RESULTS VS. BIG TEN SCHOOLS

ILLINOIS (NU TRAILS 2-7)

- In Lincoln: Illinois leads, 2-0 At Devaney Center: Never Played
- In Champaign: Illinois leads, 5-1 At Assembly Hall: Illinois leads, 1-0
- San Juan Shootout: Illinois leads, 1-0
- In Big Ten Conference games: 0-0
- In Big Ten Tournament games: 0-0

Husker-Illini Superlatives

- Most consecutive wins (year ended): Nebraska 1 (1921, 1990-present): Illinois 7 (1921-76)
- Most points scored: Nebraska, 100, at San Juan, P.R., Nov. 24, 1990; Illinois 73, at San Juan, P.R., Nov. 24, 1990
- Highest combined score: 173, Nebraska, 100, Illinois, 73, at San Juan, P.R., Nov. 24, 1990
- Biggest winning margin: Nebraska, 27, at San Juan, P.R., Nov. 24, 1990; Illinois, 42, Dec. 12, 1942

<u>Year</u>	Site	Result	Score
1-1-21	Α	W	30-25
1-3-21	Α	L	24-26
12-12-42	Α	L	27-69
12-29-44	Α	L	39-71
12-20-45	Н	L	51-62
12-28-46	Α	L	37-72
11-28-75	Н	L	58-60
12-11-76	Α	L	63-67
11-24-90	N	W	100-73
Totals			429-525

INDIANA (NU TRAILS 1-8)

- In Lincoln: Indiana leads, 3-1
 - At Devaney Center: Never Played
- In Bloomington: Indiana leads, 4-0
 At Assembly Hall: Indiana leads, 1-0
- In Indianapolis (Hoosier Classic): Indiana leads, 1-0
- In Big Ten Conference games: 0-0
- In Big Ten Tournament games: 0-0

Husker-Hoosier Superlatives

- Most consecutive wins (year ended): Nebraska 1 (1920); Indiana 7 (1937-present)
- Most points scored: Nebraska, 60, at Bloomington, Ind., Dec. 21, 1974; Indiana 97, at Bloomington, Ind., Dec. 21, 1974
- Highest combined score: 157, Indiana, 97, Nebraska, 60, at Bloomington, Ind., Dec. 21, 1974
- Biggest winning margin: Nebraska, 20, at Lincoln, Neb., Feb. 6, 1920; Indiana, 37, Dec. 21, 1974

<u>Year</u>	Site	Result	Score
2-5-20	Н	L	20-24
2-6-20	Н	W	38-18
12-23-37	Α	L	42-43
12-15-39	Н	L	39-49
12-15-41	Α	L	29-56
12-30-42	Н	L	39-40
12-30-44	Α	L	42-65
12-21-74	Α	L	60-97
12-30-82	N	L	50-67
Totals			369-449

IOWA (NU TRAILS 7-12)

- In Lincoln: Nebraska leads, 6-3
 - At Devaney Center: Iowa leads, 1-0
- In Iowa City: Iowa leads, 9-1
 - At Carver-Hawkeye Arena: Never Played
- In Big Ten Conference games: 0-0
- In Big Ten Tournament games: 0-0
- Husker-Hawkeye Superlatives
- Most consecutive wins (year ended): Nebraska 2 (1941-42,

- 1956-70); Iowa 3 (1943-45; 1976-present)
- Most points scored: Nebraska, 81, at Lincoln, Neb., Dec. 12, 1953; Iowa 86, at Iowa City, Iowa, Dec. 21, 1971
- Highest combined score: 163, Iowa, 86, Nebraska, 77, at Iowa City, Iowa, Dec. 21, 1971
- Biggest winning margin: Nebraska, 24, at Lincoln, Neb., Dec. 3, 1956; Iowa, 25, Dec. 17, 1945

<u>Year</u>	Site	Result	Score
1-28-1907	Н	W	25-17
2-22-1907	Α	L	29-32
3-6-1908	Α	L	26-39
1-25-30	Н	W	41-26
12-19-31	Α	L	29-34
12-20-34	Н	L	24-31
12-30-41	Α	W	41-34
12-19-42	Н	W	52-43
12-10-43	Α	L	33-50
12-16-44	Н	L	45-61
12-17-45	Α	L	35-61
12-12-53	Н	W	81-70
12-6-54	Α	L	61-84
12-3-55	Α	L	51-60
12-3-56	Н	W	67-43
12-5-70	Н	W	73-71
12-21-71	Α	L	77-86
12-2-75	Α	L	65-72
11-27-76	Н	L	57-71
Totals			912-985

MICHIGAN (NU TRAILS 2-6)

- In Lincoln: Nebraska leads, 2-0
 - At Devaney Center: Never Played
- In Ann Arbor: Michigan leads, 4-0
 At Crisler Arena: Michigan leads, 1-0
- In Honolulu, Hawaii: Michigan leads, 1-0
- In Kansas City: Michigan leads, 1-0
- In Big Ten Conference games: 0-0
- In Big Ten Tournament games: 0-0

Husker-Wolverine Superlatives

- Most consecutive wins (year ended): Nebraska 1 (1956, 1964); Michigan 2 (1949-55; 1957-63; 1980-present)
- Most points scored: Nebraska, 74, at Lincoln, Neb., Dec. 12, 1964; Michigan, 88, at Honolulu, Hawaii, Dec. 28, 1992
- Highest combined score: 161, Michigan, 88, Nebraska, 73, at Honolulu, Hawaii, Dec. 28, 1992
- Biggest winning margin: Nebraska, 13, at Lincoln, Neb., Dec. 8, 1956; Michigan, 25, Dec. 6, 1963

<u>Year</u>	Site	Result	Score
12-29-49	N	L	65-67
12-10-55	Α	L	71-77
12-8-56	Н	W	73-60
12-7-57	Α	L	57-81
12-6-63	Α	L	55-80
12-12-64	Н	W	74-73
3-6-80	Α	L	69-76
12-28-92	N	L	73-88
Totals			537-602

MICHIGAN STATE (NU TRAILS 6-8)

- In Lincoln: Nebraska leads 5-2
 - At Devaney Center: Nebraska leads 2-1
- In East Lansing: Michigan State leads 4-1
 - At Breslin Center: Michigan State leads 2-1
- In Kansas City: Michigan State leads 1-0
- In Atlanta: Michigan State Leads 1-0
 In Big Ten Conference games: 0-0
- In Big Ten Tournament games: 0-0

Husker-Spartans Superlatives

• Most consecutive wins (year ended): Nebraska 2 (1920; 1993-present); Michigan State 3 (1956-59; 1983-89)

- Most points scored: Nebraska, 96, at Lincoln, Neb., Dec. 10, 1994; Michigan State, 101, at East Lansing, Mich., Dec. 4, 1991
- Highest combined score: 187, Michigan State, 91, Nebraska, 96, at Lincoln, Neb., Dec. 10, 1994
- Biggest winning margin: Nebraska, 19, at Lincoln, Neb., Feb. 14, 1920; Michigan State, 23, Dec. 4, 1991

<u>Year</u>	Site	Result	Score
2-13-20	Н	W	43-26
2-14-20	Н	W	39-20
12-27-56	N	L	65-79
12-20-58	Α	L	55-80
12-17-59	Н	L	80-82 (OT)
12-20-67	Α	L	70-74
12-16-68	Н	W	73-59
12-29-83	N	L	45-58
11-30-88	Н	L	75-77
11-29-89	Α	L	69-80
11-28-90	Н	W	71-69
12-4-91	Α	L	78-101
12-18-93	Α	W	85-81
12-10-94	Н	W	96-91 (OT)
Totals			944-977

MINNESOTA (NU TRAILS 15-48)

- In Lincoln: Minnesota leads 13-7
 - At Devaney Center: Nebraska leads 4-3
- In Minneapolis: Minnesota leads 33-6
 - At Williams Arena: Michigan State leads 17-4
- Other: Nebraska leads 2-1 as locations for 1903 and two meetings in 1904-05 are not listed
- In Hilo, Hawaii: Nebraska leads 1-0
- In Big Ten Conference games: 0-0
- In Big Ten Tournament games: 0-0

Husker-Gopher Superlatives

12-29-34

- Most consecutive wins (year ended): Nebraska 3 (1934-36); Minnesota 17 (1937-58)
- Most points scored: Nebraska, 96, at Hilo, Hawaii, Nov. 26, 1995; Minnesota, 91, at Minneapolis, Minn., Dec. 9, 1995
- Highest combined score: 181, Nebraska, 96, Minnesota, 85, at Hilo, Hawaii, Nov. 26, 1995
- Biggest winning margin: Nebraska, 29, at Lincoln, Neb., Dec. 8, 2002; Minnesota, 42, at Minneapolis, Minn., Feb. 15, 1902

Year	Site	Result	Score
2-15-1902	Α	L	9-52
3-7-1903	Α	L	14-41
1903-1904		L	21-42
1904-05		W	22-21
1904-05		W	28-25
2-15-1907	Α	L	19-20
2-16-1907	Α	L	18-20
2-28-1908	Α	L	12-43
2-29-1908	Α	L	10-32
2-5-1909	Α	L	17-24
2-6-1909	Α	L	21-39
2-19-1909	Н	L	26-28
2-20-1909	Н	L	20-29
2-18-10	Α	L	14-33
2-19-10	Α	L	9-27
1-27-11	Α	L	10-25
1-28-11	Α	L	15-40
1-26-12	Α	L	15-40
1-25-13	Α	L	11-20
2-6-14	Α	W	21-16
2-7-14	Α	W	14-9
1-8-15	Α	L	18-22
1-9-15	Α	L	9-23
12-29-31	Α	L	24-32
12-23-32	Α	L	25-27
1-2-33	Н	L	22-32
1-1-34	Α	L	16-32

W

26-24

	ASIA HEBITASIA	NEDICASICA NEDICA	ORA NEDRADRA I
12-20-35	Α	W	41-24
12-21-36	Н	W	29-24
12-20-37	Α	L	28-33
12-21-38	Н	L	37-66
12-23-39	Α	L	37-61
12-21-40	Н	L	36-43
12-27-41	Α	L	32-56
12-13-43	Α	L	21-40
1-22-44	Н	L	32-45
12-22-44	Н	L	54-55
12-8-45	Α	L	30-55
12-23-46	Н	L	58-66
12-13-47	Α	L	59-63
12-6-48	Н	L	52-61
12-2-50	Α	L	41-55
12-8-51	Н	L	55-63
12-13-52	Α	L	62-71
12-5-53	Α	L	64-75
12-13-58	Α	L	57-78
12-7-59	Н	W	76-66
12-8-76	Н	L	58-66
12-19-77	Α	W	63-49
11-28-78	Н	W	58-48
12-15-79	Α	L	58-75
11-26-95	N	W	96-85
12-9-95	Α	L	80-91
12-21-96	Н	L	56-70
12-13-97	Α	W	70-66
12-19-98	Н	L	51-55
12-31-99	Н	W	90-78
12-28-00	Α	L	(ot) 70-74
12-22-01	Α	L	72-81
12-8-02	Н	W	80-60
12-29-03	Α	W	77-60
12-8-04	Н	L	48-57
Totals			2,414-2,933

NORTHWESTERN (NEB. LEADS 3-1)

- In Lincoln: Nebraska leads 1-0
 - At Devaney Center: Never Played
- In Evanston: Tied 1-1
 - At Welsh-Ryan Arena: Nebraska leads 1-0
- St. Charles, Mo.: Nebraska leads 1-0
- In Big Ten Conference games: 0-0
- In Big Ten Tournament games: 0-0

Husker-Wildcats Superlatives

- Most consecutive wins (year ended): Nebraska 3 (1975-present); Northwestern 1 (1933)
- Most points scored: Nebraska, 79, at Lincoln, Neb., Nov. 29, 1975; Northwestern, 68, two times, last at Evanston, Ill., Dec. 20, 1976
- Highest combined score: 147, Nebraska, 79, Northwestern 68, at Lincoln, Neb., Nov. 29, 1975
- Biggest winning margin: Nebraska, 13, at Lincoln, Neb., Nov. 29, 1975; Northwestern, 13, at Evanston, Ill., Dec. 21, 1933

Year	Site	Result	Score
12-21-33	Α	L	22-35
11-29-75	Н	W	79-68
12-20-76	Α	W	71-68
11-27-99	N	W	61-52
Totals			233-223

OHIO STATE (NU TRAILS 2-4)

- In Lincoln: Tied 1-1
 - At Devaney Center: Ohio State leads 1-0
- In Columbus: Ohio State leads 3-0
 - At Value City Arena: Never Played
- El Paso, Texas: Nebraska leads 1-0
- In Big Ten Conference games: 0-0
- In Big Ten Tournament games: 0-0

Husker-Buckeye Superlatives

- Most consecutive wins (year ended): Nebraska 1 (1936, 1985); Ohio State 3 (1987-present)
- Most points scored: Nebraska, 76, at Columbus, Ohio, Dec.

- 14, 1988; Ohio State, 103, at Columbus, Ohio, Dec. 14, 1988 • Highest combined score: 170, Ohio State, 103, Nebraska,
- Biggest winning margin: Nebraska, 9, at Lincoln, Neb., Dec. 12, 1936; Ohio State, 33, at Columbus, Ohio, Dec. 14, 1988

Year	Site	Result	Score
12-22-36	Н	W	32-23
12-11-37	Α	L	31-42
12-30-85	N	W	69-66
12-5-87	Н	L	63-72
12-14-88	Α	L	76-103
3-20-89	Α	L	74-85
Totals			345-391

PENN STATE (NU TRAILS 1-2)

- In Lincoln: Tied 1-1
 - At Devaney Center: Tied 1-1

76, at Columbus, Ohio, Dec. 14, 1988

- State College: Penn State leads 1-0
 - Bryce Jordan Center: Never Played
- In Big Ten Conference games: 0-0
 In Big Ten Tournament games: 0-0

Husker-Nittany Lion Superlatives

- Most consecutive wins (year ended): Nebraska 1 (1980); Penn State 2 (1981-present)
- Most points scored: Nebraska, 75, at Lincoln, Neb., Dec. 9, 1980; Penn State, 65, at Lincoln, Neb., March 21, 1995
- Highest combined score: 125, Nebraska, 75, Penn State, 50, at Lincoln, Neb., Dec. 9, 1980
- Biggest winning margin: Nebraska, 25, at Lincoln, Neb., Dec.
 9, 1980; Penn State, 6, at Lincoln, Neb., March 21, 1995

<u>Year</u>	Site	Result	Score Score
12-9-80	Н	W	75-50
12-21-81	Α	L	58-60
3-21-95	Н	L	59-65
Totals			192-175

PURDUE (NU TRAILS 2-6)

- In Lincoln: Purdue leads 3-2
 - At Devaney Center: Purdue leads 1-0
- West Lafayette: Purdue leads 3-0
 - Mackey Arena: Purdue leads 1-0
- In Big Ten Conference games: 0-0
- In Big Ten Tournament games: 0-0

Husker-Boilermaker Superlatives

- Most consecutive wins (year ended): Nebraska 1 (1956, 1964); Purdue 2 (1947-48, 1957-63, 1978-present)
- Most points scored: Nebraska, 96, at Lincoln, Neb., Dec. 5, 1964; Purdue, 85, at Lincoln, Neb., Dec. 5, 1964
- Highest combined score: 181, Nebraska, 96, Purdue, 85, at

Lincoln, Neb., Dec. 5, 1964

• Biggest winning margin: Nebraska, 11, at Lincoln, Neb., Dec. 5, 1964; Purdue, 22, at West Lafayette, Ind., Dec. 11, 1979.

Year	Site	Result	Score
12-8-47	Н	L	56-60
12-17-48	Α	L	47-64
12-17-56	Н	W	65-62
12-14-57	Н	L	61-70
12-7-63	Α	L	75-81
12-5-64	Н	W	96-85
12-2-78	Н	L	47-58
12-11-79	Α	L	56-78
Totals			503-558

WISCONSIN (NU LEADS 10-6)

- In Lincoln: Nebraska leads 5-1
 - At Devaney Center: Nebraska leads 2-0
- In Madison: Tied 4-4
 - Kohl Center: Never Played
- In Honolulu, Hawaii: Nebraska leads 1-0
- In Fairbanks, Alaska: Wisconsin leads 1-0
- In Big Ten Conference games: 0-0
- In Big Ten Tournament games: 0-0

Husker-Badger Superlatives

- Most consecutive wins (year ended): Nebraska 8 (1956-91); Wisconsin 3 (1907-22)
- Most points scored: Nebraska, 101, at Madison, Wis., Dec. 1, 1965; Wisconsin, 88, at Madison, Wis., Dec. 1, 1965
- Highest combined score: 189, Nebraska, 101, Wisconsin 88, at Madison, Wis., Dec. 1, 1965
- Biggest winning margin: Nebraska, 21, at Lincoln, Neb., Dec. 11, 1991; Wisconsin, 39, at Madison, Wis., March 3, 1908

Year	Site	Result	Score
1903-04	Н	W	25-22
2-21-1907	Α	L	31-35
3-3-1908	Α	L	4-43
1-4-22	Α	L	14-27
12-30-39	Α	W	53-43
1-4-41	Н	L	31-46
12-19-55	Α	L	52-71
12-10-56	Н	W	53-51
12-1-65	Α	W	101-88
11-30-68	Н	W	68-55
12-27-79	N	W	83-82 (OT)
12-5-83	Α	W	71-69 (2OT)
12-12-84	Н	W	53-51
12-11-90	Α	W	75-63
12-11-91	Н	W	86-67
11-22-98	N	L	41-78
Totals			841-891



In January 2012, Nebraska makes its first trip to Illinois' Assembly Hall since the 1975-76 season.

SERIES VS. NON-CONFERENCE OPPONENTS

Air Force (NU	Lloads /L1			Arkansas-Pi	ne Bluff	(NII lead	s 4-0)	Brandeis (O	maha) (N	III leads 1	1-0)	Centenary	(NU leads 1-	-0)
12-5-59		W	68-54	11-23-04	Н	W	97-40	1916-17	ilialia) (IN	W	29-11	11-21-02		W
12-9-61	Α	L	49-58	11-27-06	Н	W	71-42	Brigham You	una (NILL)	roile 1 4	١	Control City	(NU leads	1 0
12-8-62	Н	W	43-39	11-22-08	Н	W	67-53	1-5-31	H BILL		/ 44-55	1-26-07	, .	
12-9-72		W	57-53	11-15-10	H	W	83-40	12-17-31	Н	L L	27-31	1-20-07	П	W
12-28-81	N	W	63-47	Totals			318-175	12-17-31	Н	W	53-34	Chaminade	(NU leads 2	2-0
Totals			280-251	Arkansas Sta	ato (NIII	loads 1 0	1				39-46	11-29-87	Α	W
Alabama /NII	I traile 0 2				ate (NO H		•	12-28-35	A	L		12-28-88		W
Alabama (NU			76.00	3-16-89	п	W	81-79	12-23-09 Totals	N	L	66-88	Totals		
12-20-54	A	L	76-88	Arkansas Te	ch (NU I	eads 1-0		Totals			229-254	101013		
12-29-85	N	L	61-78	11-25-78	Н	W	70-59	Brooklyn (N	U leads 2	-0)		Charlotte (NU leads 1-0	0)
Totals			137-166	11 25 70	"	**	70 33	1-7-87	H	W	62-46	3-19-08	Н	W
Alabama A&I	M (NIII lea	4c 3-U)		Augustana (C D / (VII	Hoods 2	0)	12-21-87	Н.	W	72-44		o	
12-21-05		W	67-60		3.D.) (INI		,	Totals		VV	134-90		Charleston (
12-21-05		W	82-55	12-14-68		W	73-56					11-27-94	N	W
11-17-07		W	59-45	12-4-69	Н	W	75-56	Brown Colle	ge "B" (N	IU leads :	1-0)	Chavanna	Business Col	lloa
	П	vv		<u>11-26-83</u>	Н	W	113-69	3-15-1906	мì	W	57-12			ileg
Totals			208-160	Totals			261-181					2-7-1903	Α	
JAB (Series t	tied 2-2)			Baker (NU le	ands 3-0	١		Burgess-Nas	h (NU le	ads 1-0)		Chicago Ce	ntral (NU tra	ails
11-24-78		W	64-55	1904-05	caus 3-0	w	49-19	1-30-16	Α	W	24-20	1904-05	A	ulla
												1904-05	А	
12-22-79			92-84 (4OT)	2-3-1906	Н	W	34-23	Butler (NU l	eads 2-1)			Chicago Str	ate (NU lead	3
12-2-04	A	L	66-80	<u>2-21-1906</u>	Α	W	33-27	12-30-29	Α	L	26-38	1-16-90		W
12-3-05	Н	L	72-73	Totals			116-69	2-2-31	Н	W	32-14	12-17-05		W
Totals			294-292	Ball Chata /B	مائمين ال	1 2\		12-29-86	N	W	67-56			
Alabama Cta	to (NIII lass	lo 1 0\		Ball State (N		,	62.63	Totals			125-108	12-10-09	Н	W
Alabama Stat			00.51	12-27-80	A	L	62-67					Totals		
12-3-08	Н	W	80-51	12-19-81	Н	W	71-57	California (N	IU trails (6-7)		Cincinnati	NU trails 0-	.21
Alaska-Fairba	anke learia	c tical 1	1)	<u>11-24-02</u>	N	L	65-73	1-7-38	Н	W	38-32	,		١,
			,	Totals			191-203	12-26-38	Α	W	46-43	12-18-48	A	
12-9-00		w .	84-55	B. 1 (1991)		4.01		12-27-38	A	" L	30-58	12-19-60	A	
11-23-02	N	L	61-64	Baylor (NU l				1-6-40	Ĥ	W	46-32	12-31-96	N	
Totals			125-119	12-17-49	Н	W	69-55	12-26-40	A	VV L	24-30	Totals		
Alaama Chaha	/NILL lands	2 01		12-9-1981	Α	W	64-63					The Chester	/	2 0
Alcorn State				12-11-82	Н	W	59-56	12-11-50	A	L	59-62		l (NU leads 3	
12-29-07		W	77-53	11-28-87	N	L	79-82	12-22-61	Α	L	49-50	12-30-90		W
12-8-10	Н	W	78-57	2-19-97	Α	L	60-71	12-21-64	Н	W	87-80	12-2-91	Н	W
Totals			155-110	2-14-98	Н	W	66-55	12-22-64	Н	W	63-59	12-7-92	Н	W
	/n			3-6-98	*N	W	65-46	12-10-65	Α	L	71-87	Totals		
Angelo State				1-16-99	A	W	68-55	12-11-65	Α	W	70-68			
1-5-80	Н	W	83-70					12-21-68	N	L	73-86	Colgate (NI	J leads 3-1)	
A I I	Ct-t- /NIII	1 1 - 2	4)	1-22-00	H	W	69-55	12-8-72	N	L	50-75	2-25-21	Н	
Appalachian				3-9-00	*N	L	*55-63	Totals			706-762	2-26-21	Н	W
12-19-92		W	93-83	2-10-01	A	L	58-69					12-4-92		W
12-1-93	Α	L	82-91	2-27-02	Н	W	75-55	California-Da	avis (NU	leads 1-0))	12-5-98		W
12-31-94	H	W	108-71	2-22-03	Α	L	64-78	12-16-77	H	W	69-64	Totals		
Totals			283-245	1-21-04	Н	W	76-47					101010		
				2-12-05	Α	W	74-63	California-Ir	vine (Ser	ies tied 2	2-2)	Colorado (1	NU leads 77-	-71
Arizona (Seri		,		2-4-06	Н	W	60-45	12-1-69	H	W	76-73	2-5-03		W
12-21-60	Н	W	79-55	2-21-07	Α	L	59-63	12-28-84	N	W	73-67	1-16-20		W
12-23-68	Α	L	63-68	1-19-08	Н	Ĺ	70-72	12-2-85	Н	L	80-87	1-16-20		W
12-20-69	Н	W	79-69	3-7-09	A	W	66-62	11-28-86	A	Ī	101-109	1-10-20	Ĥ	W
2-18-99	N	L	59-80	3-11-09	N	VV L	49-65	Totals	73		330-336			W
otals			280-272	2-10-10	H	L	49-05 53-55	10(013			220-330	1-17-48		
						L		California Sa	inta Barb	ara (NU	leads 2-0)	2-25-48		W
Arizona State	e (NU trails	3-4)		2-9-11 Totals	A	L	70-74	12-22-78	N	W	75-55	2-5-49	H	W
12-20-68	A	Ĺ	76-83	Totals			1373-1349	12-27-02	N	W	60-57	2-26-49	A	W
12-7-74	Α	L	62-83	Bellevue (NI	II leade 1	I-U)		Totals	. 1 V	**	135-112	12-28-49	*N	
12-23-85		w	80-67	*		,	20.27	IUIdiS			133-117	1-16-50	Α	
12-28-02	A	 L	63-75	3-20-1906	Α	W	39-27	Cal State Ba	kersfield	(NU lead	ls 1-0)	2-18-50	Н	W
12-26-02		W	68-60	Bethune-Co	okman /	MIIIbada	1-0)	12-13-79	Н	W	94-80	1-15-51	Α	
								14-13-73	П	VV	J4-0U	2-24-51	Н	W
12-2-07		W .	62-47	12-20-04	Н	W	70-26	Cal State Ful	lerton (N	III leads 1	1-0)	12-28-51	N	••
12-7-08	A	L	44-64	Bowling Gre	on (NIII	loade 2.1	١	12-4-67	Н	W W	111-74	1-5-52	H	W
Totals			455-479				,	14-07	п	v V	111-/4			٧V
Autoria des	14			12-15-90	Н	W	99-85	Camp Funst	on (NII ti	rails 0-11		2-11-52	A *N	
Arkansas (NU				12-7-96	Н	W .	73-68	1917-18	Н	L	14-43	12-30-52	*N	
12-16-32	Н	L	24-41	1-1-97	N	L	55-58	1711-10	- 11	L	14,43	1-5-53	A	W
12-12-46	N	L	46-57	Totals			227-211	0-11 /-		4.41		2-9-53	Н	
12-30-80	Α	L	52-64	p		-/		Canisius (Se		,		2-8-54	Н	
L-9-82	Н	L	50-51	Bradley (NU				12-29-36	Α	L	34-39	2-20-54	Α	
	N	Ĺ	58-64	12-30-37	Α	L	30-50	3-13-85	Н	W	79-66	12-29-54	*N	
		w	67-54	12-17-38	Н	L	24-39	Totals			113-105	2-7-55		W
-3-83		W	78-71	12-29-45	Α	L	33-53					3-5-55	A	••
1-3-83 12-10-83		v V	78-71 65-74	12-12-49	Α	L	54-64	Carleton (NI	J trails 0	-2)		1-7-56	A	
1-3-83 12-10-83 3-17-87						_	5.01				20.40	T-/-DD		
1-3-83 12-10-83 3-17-87 3-12-98	N N	L			Δ	W	73-65	1-4-32	Н	L	30-40		1.1	
1-3-83 12-10-83 3-17-87 3-12-98		L	440-476	12-20-52	Α Δ	W	73-65 93-68		H A	L		1-21-56	Н	,
1-3-83 12-10-83 3-17-87 3-12-98 Totals	N	L losel	440-476	12-20-52 12-18-54	Α	W W	93-68	12-22-32			19-23	1-21-56 1-7-57	Н	W
1-3-83 12-10-83 3-17-87 3-12-98 Totals Arkansas-Litt 3-26-87	N tle Rock (N	L U leads	440-476	12-20-52								1-21-56		W W

Centenary (NU 11-21-02	J leads N	1-0) W	68-45
Central City (N 1-26-07	IU lead H	ls 1-0) W	40-9
Chaminade (N	U lead	s 2-0)	
11-29-87	A	W	76-75
12-28-88	Α	W	86-85
Totals			162-160
		1	
Charlotte (NU 3-19-08	leads H	1-0) W	67-48
College of Cha 11-27-94	rlesto N	n (NU lead W	is 1-0) 74-72
Cheyenne Bus 2-7-1903	iness (College (N L	U trails 0-1 28-42
Chicago Centra 1904-05	al (NU A	trails 0-1) L	22-59
Chicago State	(NIII)	ads 3-0)	
1-16-90	Н	W	92-57
12-17-05	Н.	W	76-65
12-10-09	Н.	W	74-39
Totals		**	242-161
Cincinnati (NU		0-3)	
12-18-48	Α	L	46-64
12-19-60	Α	L	60-75
12-31-96	N	L	73-84
Totals			179-223
The Citadel (N	II lead	c 3-0)	
12-30-90	A	W	94-80
12-2-91	Н	W	84-61
12-7-92	Н.	W	86-46
Totals			264-187
Colgate (NU le		1)	
2-25-21	Н	L	15-21
2-26-21	Н	W	24-15
12-4-92	Н	W	108-76
12-5-98	Н	W	60-48
Totals			207-160
Colorado (NU	leads :	77-71)	
2-5-03	A	W	28-12
1-16-20	A	W	27-16
1-16-20	A	W	24-17
1-10-38	Н	W	29-18
1-17-48	A	W	59-55
2-25-48	Н	W	58-53
2-5-49	Н.	W	45-43
2-26-49	Α	W	56-45
12-28-49	*N	 L	57-67
1-16-50	A	Ĺ	59-72
2-18-50	Н	W	59-49
1-15-51	Α	L	45-51
2-24-51	Н	W	58-45
12-28-51	N	 L	63-68
1-5-52	Н	W	63-61
2-11-52	Α	L	65-67
12-30-52	*N	Ĺ	53-67
1-5-53	Α	W	80-65
2-9-53	Н	 L	78-86
2-8-54	Н	Ĺ	67-75
2-20-54	Α	Ĺ	58-83
12-29-54	*N	L	47-89
2-7-55	Н	W	84-77
3-5-55	Α	L	66-77
1-7-56	Α	Ĺ	63-78
1-21-56	Н	Ĺ	50-77
1-7-57	Н	W	74-52
1-12-57	Α	L	56-60
2-17-58	Н	W	50-41
			30 .1

NEBRASKA NEBF	RASKA NEBRA	SKA NEB	RASKA NEBRASKA	NEBRASKA NEBRA	ASKA NEBRAS	SKA NEBR	ASKA NEBRASKA N	IEBRASKA NEBRASK	A NEBRASK	A NEBRASK	A NEBRASKA N	EBRASKA NEBRASKA	NEBRASKA	NEBRASK.	A NEBRASKA NE
2000	٨		52-54	2 20 02	Н	14/	94.70	Catnas Calle	ogo /NILLI	oods / 1\		De Deud / MILI	tuoile 1 /	1	
3-8-58 12-29-58	A *N	L	52-54 50-54	2-29-92 1-25-93	H A	W W	84-70 82-67	Cotner Colle	ege (NU I		20.24	DePaul (NU		·) W	25-18
1-5-59	A	i	50-54	2-24-93	Н	W	76-67	12-12-1908 1-7-11	Н	W	28-24 17-35	3-4-08 12-22-33	A A	vv L	13-33
2-23-59	Ĥ	W	62-61	1-8-94	Н.	W	106-67	1-7-11	Н	W	29-18	2-24-39	Н	Ĺ	33-37
12-26-59	*N	L	55-64	1-19-94	A	 L	81-86	1-17-14	н	W	56-11	12-11-43	A	Ĺ	15-55
1-16-60	A	Ĺ	57-62 (OT)	2-8-95	A	W	100-86	1916-17		W	42-10	3-28-83	N	ī	58-68
1-30-60	Н	L	54-58	2-25-95	Н	L	74-80	Totals			172-98	Totals			144-211
1-9-61	Н	W	65-61	1-10-96	Н	W	79-74		مامماد	24.40\		Detroit (NU	trails 2 /	1)	
1-14-61	Α	W	51-66**	2-28-96	Α	L	64-78	Creighton (N		-	24.46	12-28-37	A A) L	33-34
1-13-62	Н	L	56-58	1-4-97	Α	L	73-79	1922-23	A	L	24-46	12-28-37	H	L	33-34 46-47
2-10-62	Α	L	63-74	2-5-97	Н	W	77-69	1923-24	Н	W W	25-21	12-29-41	A	L	29-33
12-28-62	*N	L	47-59	1-11-98	Н	W	87-72	2-28-25 1-9-26	A A	W	15-11 20-15	1-31-59	Ĥ	W	91-77
1-7-63	Н	L	47-75	2-21-98	Α	W	79-71	2-15-26	Н	vv L	11-15	12-17-60	A	L	62-71
3-4-63	Α	L	51-80	1-23-99	Н	W	72-55	3-4-32	A	L	18-47	12-22-86	Н	W	71-55
12-30-63	*N	L	58-80	2-3-99	Α	W	57-52	3-4-32	Н	Ī	26-28	12-7-87	A	W	63-58
2-15-64	Н	L	52-60	2-8-00	Α	L	58-70	12-9-77	Н.	W	65-58	Totals			332-375
3-9-64	Α	L	73-89	2-26-00	Н	W	69-64	12-9-78	A		61-78	Doane (NU	loode 2 0	١	
12-28-64	*N	L	52-70	2-3-01	Н	L	57-60	12-8-79	Н	W	64-55	*		,	F2.7
2-6-65	Α	L	52-62	2-17-01	Α	W	87-82 (OT)	12-6-80	A	L	61-66 (OT)	1-17-1899 1899-00	Н	W W	52-7
2-13-65	Н	W	66-59	1-12-02	Н	W .	75-67	12-5-81	Н	W	86-46	Totals	Н	VV	57-3 109-10
2-21-66	H	W .	70-63	2-5-02	A	L	61-84	12-4-82	A	W	65-62				109-10
3-7-66	A	L	88-95	3-7-02	***N	L L	60-67	12-3-83	Н	W	65-56	Drake (NU l		,	
12-30-66	*N	L	66-73	1-18-03	Н	W	80-77 (OT)	3-15-84	Α	W	56-54	1-22-1909	Н	W	39-30
1-14-67	Н	W	84-80	3-8-03	A	L	69-84	12-8-84	Α	W	78-73	1-23-1909	Н	W	34-12
3-11-67	A	W L	57-64	1-14-04	H A	L	60-68	12-7-85	Н	W	71-52	2-10-1909	A	L	12-34
2-1-68	Н	VV L	87-73	3-6-04		W L	75-78	12-6-86	Α	L	66-78	2-11-1909	A	L	15-25
2-24-68	A A	L	73-75	1-12-05	A H	W	68-61 70-55	1-3-87	Н	W	70-65 (OT)	1-28-10	H	W	40-14
2-8-69 2-24-69	Н	W	81-83 79-65	3-2-05 1-25-06	A	vv L	70-33 59-81	12-9-87	Α	L	73-88	1-29-10	Н	W	27-6
12-27-69	п *N	vv L	60-72	2-22-06	Н	W	93-77	11-26-88	Н	W	86-77	2-8-10	A	W	20-16
1-17-70	Н	W	60-58	1-20-07	Н.	W	71-50	12-14-89	Α	L	83-86	2-10-10	A	W	22-13
2-10-70	A	vv L	59-76	3-3-07	A	vv L	69-73	12-6-90	Н	W	97-63	1-12-12	Н	W W	42-24
12-29-70	*N	W	77-67	1-15-08	A		51-55	12-7-91	Α	W	90-85	1-13-12	Н	W	35-13
2-16-71	A	W	65-63	3-9-08	Н	W	68-49	12-10-92	Н	W	100-83	2-21-12	A A	W	33-15 46-14
3-6-71	H	W	85-71	2-4-09	A	W	55-53	12-9-93	Α	W	67-53	2-22-12 1-31-13	H	W	40-14 32-7
1-15-72	Н	W	67-55	2-18-09	Ĥ	W	46-41	12-7-94	Н	W	85-57	2-1-13	Н	W	24-15
2-26-72	A	L	57-67	1-27-10	A	., r	60-72	12-6-95	Α	W	88-67	2-1-13	A	W	21-4
2-6-73	Н	Ĺ	59-67	3-2-10	Н	Ĺ	68-81	1-8-97	Н	W	71-52	2-19-13	A	W	25-11
3-6-73	A	Ĺ	63-71	1-18-11	Н.	W	79-67	12-10-97	Α	L	73-84	2-20-13	Н	W	32-20
2-12-74	A	Ĺ	64-65	3-5-11	A		57-67	12-9-98	Н	W	76-60	2-13-14	Н	W	31-10
3-5-74	H	W	65-42	Totals			9,800-9,351	12-9-99	Α	L	72-89	2-14-14	A	W	36-17
1-25-75	Н.	W	85-59	*at Kansas C	ity **Color:	ado forfeit		1-2-01	Н	L	51-62	2-10-15	Ā	W	14-5
2-15-75	A	L	61-62	***Phillips 6				12-12-01	Α	L	70-76	2-10-15	A	W	23-14
1-24-76	A	W	66-64	•	0 0		•	12-21-02	Н	L	73-81	2-11-15	Ĥ	VV L	19-20
2-14-76	Н	W	80-61	Colorado (College (N	U leads (6-1)	12-10-03	Α	L	54-61	2-20-15	н	W	27-11
12-28-76	*N	 L	50-55	2-4-1903	Α	W	39-11	3-16-04	Α	W	71-70	1-21-16	н	W	41-12
1-12-77	Н	W	69-54	1-14-20	Α	W	32-19	12-11-04	Н	L	48-50	1-22-16	Н.	W	44-16
2-2-77	Α	W	73-62	1-15-20	Α	L	23-25	12-11-05	Α	L	44-70	2-23-16	A	W	34-24
1-11-78	Α	L	64-73	3-5-20	Н	W	23-9	11-18-06	Н	W .	73-61	2-24-16	Α	W	40-15
2-1-78	Н	W	86-75	3-6-20	Н	W	33-12	11-24-07	A	L	62-74	1916-17		W	23-13
12-12-78	*N	L	61-74	1-4-29	Α	W	32-24	11-29-08	Н	W .	54-52	1916-17		W	26-18
1-13-79	Α	L	61-64	1-5-29	A	W	48-26	12-06-09	A	L	61-67	1917-18	Α	W	32-10
2-3-79	Н	W	79-52	Totals			230-127	12-5-10	Н	W	<u>59-54</u>	1917-18	Α	W	21-14
1-19-80	Α	W	53-44	Colorado S	State (NIII	leads 7-3	3)	Totals			2,838-2,653	1-22-19	Α	W	34-13
2-16-80	Н	L	55-56	12-23-47	Н	W	67-47	Crete (NU le	eads 1-0)			1-25-19	Α	W	24-14
1-21-81	Н	L	59-62	12-19-70	Н.	W	69-65	1-4-1907	Α	W	82-8	1-30-19	Н	L	15-22
2-11-81	Α	W	57-56	12-16-72	N	L	51-57					2-1-19	Н	W	19-9
3-3-81	***N	L	66-70	12-22-80	Н	W	54-48	Davidson (N				2-18-22	Α	L	32-34
1-30-82	Α	W	74-57	12-23-81	A	L	51-58 (OT)	11-19-2010	N	L	67-70	2-28-22	Н	L	15-29
2-24-82	Н	W	79-57	1-4-84	Н	W	56-54	Delaware St	tato (NIII	loads 3-0)		1922-23	Н	L	18-30
1-22-83	Α	L	69-72	1-12-85	Α	W	88-78 (2OT)	12-29-94	Н	W	94-52	1-25-23	A	L	25-36
2-12-83	Н	W	68-56	3-14-96	Α	W	91-83	12-29-94	Н.	W	88-41	1923-24	A	L	15-19
1-28-84	Α	L	57-60	11-25-97	Н	W	64-57	12-8-03	Н.	W	68-39	1923-24	Н	L	12-25
2-25-84	Н	W	75-67	12-12-98	Α	L	49-75	Totals		VV	250-132	1-17-25	Н	W .	20-8
1-23-85	H	W .	85-67	Totals			640-622	10tais			250-152	3-2-25	A	L	10-18
2-13-85	A	L	61-64		- المحما	1.0\		Denver (NU	leads 6-2	2)		2-2-26	A	W	23-21
2-1-86	A	W	77-60	Columbia			02.62	3-1-1907	Н	W	40-13	3-1-26	H	W .	22-21
2-26-86	H	W	79-72	1-2-88	Н	W	82-62	1-26-35	Н	W	34-22	1926-27	Н	L	34-35
1-17-87	Н	W	86-66	Connectic	ut (NU trai	ls 0-2)		1-7-36	Α	L	35-45	3-4-27	A	W	46-32
2-7-87	A	W	68-65	3-19-92	N	Ĺ	65-86	12-16-57	Н	W	68-63	1-14-28	A	. L	28-32
1-30-88	A	W	63-57	3-21-97	Α	L	67-76	12-13-60	Н	W	77-52	2-14-28	Н	W	34-27
2-21-88	Н	W	75-67	Totals	_	_	132-162	12-15-62	Н	L	54-63	2-16-29	Н	W W	37-24
2-8-89	A	\A/	80-83	Coppin Sta	te (NII lo	nds 1.0\		11-26-82	Н	W	94-58	2-23-29 1-24-31	A H	W	33-26 30-25
2-22-89	H	W	97-59 91-92	12-6-96	н (МО ТЕС	W W	88-72	1-4-02	Н	W	79-75 (OT)	1-24-31	п A	W	33-19
2-7-90	A	W W	91-82				00-12	Totals			481-391	12-9-46	H	W	48-44
2-28-90	H	W L	96-82 69-86	Cornell (N				Donuer VIII	^A /NIIII-	adc 1 0)		1-31-47	A	W	65-44
1-22-91 2-9-91	A H	W	69-86 86-72	12-29-55	N	W	70-69	Denver YM(,	44.30	12-30-87	A	vv L	68-85
2-9-91 1-11-92	H A	W	86-72 84-74	12-29-82	N	W	66-56	2-3-1903	Α	W	44-29	12-30-87	Н	W	65-57
1-11-32	А	٧V	04-74	Totals			136-125					Totals			1,715-1,221
															,,

OUTLOOK NEBRASKA NEBRASKA		PLAYER NEBRASK		DACHES BEBRASKA NEBRASK		ISTRATIO		OPPONENTS	REVI		RECORDS		HISTORY	NEBRASKA	MEDIA Nebraska nebra
Duquesne (NU	J trails :	1-2)		Georgia (S		1-1)		12-22-06	N	L	<u>72-81</u>	2-4-16	Н	W	35-21
12-20-48	Α	L	49-55	12-20-85	Н	L	63-67	Totals			542-605	2-5-16	H	W	31-14
12-9-69	Н	W	82-77	3-16-95	Н	W	69-61	Hawaii-Hilo	(NU trails	s 0-1)		2-25-16 2-26-16	A A	W W	23-14 29-17
<u>12-6-71</u> Totals	A	L	53-75 184-207	Totals			132-128	12-1-76	Α	Ĺ	66-71	2-20-10	A	vv L	7-19
IULdIS			104-207	Georgia So	uthern (N	U leads 1-	-0)	Halden d Ba	l. /bii i a	-! - 4.2\		2-23-17	Ā	Ĺ	17-24
Eastern Illinoi	s (NU le	ads 5-0)		12-1-95	Н	W	82-59	Highland Pa	rk (NU tra	. *	Score NA	3-9-17	Н	Ĺ	22-24
12-3-90	Α	W	94-64	Georgia St	ato (NIII lo	adc 2 0)		1903-04 1904-05		L	34-39	3-10-17	Н	W	24-21
1-4-92	Н	W	81-68	1-4-73	ate (NO le N	aus 2-0) W	63-54	1-23-1908	Н	W	51-23	2-9-21	Α	L	30-38
1-2-93	H	W	70-54	12-11-73	H	W	78-75 (OT)	Totals		VV	85-62	2-10-21	Α	W	32-23
11-23-99	Н	W	81-78 (2OT)	Totals		**	141-129	101010			00 02	3-4-21	Н	W	33-16
11-21-00 Totals	Н	W	85-71 411-335	101015			111 123	Hillyard's (N	IU trails 0	-1)		3-5-21	H	W	37-11
Totals			411-333	Georgia Te		ils 0-1)		1926-27	Α	L	20-36	1-9-22	Α	W .	21-14
Eastern Michi	gan (Nl	J leads 1	-0)	12-28-83	Α	L	49-66	Hofstra (Ser	ies tied 1	-1)		2-4-22	H	\L	7-26
11-29-03	Н	W	67-59	Grambling	State (NI)	leads 3-1)	3-16-06	A	L L	62-73	1-26-23 2-3-23	A H	W	21-15 17-21
Footowe Mook		/NILL Lood	0\	1-6-88	H	L	68-71 (OT)	11-21-10	N	W	62-47	2-3-23	п A	W	17-21
Eastern Wash				12-2-95	н	W	96-80	Totals			124-120	3-3-24	Н	W	27-14
12-3-79	Н	W W	82-68	12-6-97	H	W	85-48			- 1		2-24-25	Н.	W	37-17
1-14-84 12-21-91	H H	W	105-71 102-67	12-21-10	Н	W	79-39	Houston (N		3)		3-4-25	A	W	28-13
12-31-02	H	W	63-60	Totals			328-238	12-3-62	Α	L	61-68	1-23-26	H	W	18-13
12-18-10	H	W	72-42		/			12-14-63	Н	L	58-64	2-1-26	Α	W	27-12
Totals			361-248	Great Lake				12-12-69	A	L	82-112	1-29-27	Н	W	35-19
Totals			301 210	1-24-42	Н	L	40-50	12-23-06	N	W	70-57	3-3-27	Α	L	24-26
Emporia State		ads 1-0)		Greeley HS	(NU lead	s 1-0)		Totals			271-301	1-28-28	Н	W	37-26
2-4-56	Н	W	72-59	2-6-1903	Α	W	25-15	Hudson Coll	lege (NU l	eads 1-0)		2-9-28	Α	W	32-26
Evansville (Se	rios tios	111)					20 10	2-18-1907	Α	W	26-25	2-2-29	Н	W	45-39
		,	72.00	Grinnell (N	IU leads 1	7-7)						2-22-29	Α	L	33-37
1-3-85 1-6-86	A H	W W	73-80 77-70	2-23-1907	Α	L	21-27	Idaho (NU t				1-22-30	Α	W	32-22
Totals		VV	150-150	3-7-1908	Α	L	14-37	12-23-49	Н	W	66-45	2-22-30	Н	W	52-50
iotais			130-130	1916-17		L	9-22	12-17-71	H	W .	90-49	1-31-31	Н	W	31-19
Fairleigh Dicki	inson (N	IU leads	1-0)	1-23-19	Α	W .	24-14	1-2-80	A	L	55-64	2-16-31	A	L	28-42
11-22-03	Н	W	80-64	1-24-19	Α	L	15-16	11-29-80	H	L	53-64	1-8-32	Α	W .	28-24
Florido A O A A	/611111	-l- 2 0\		3-12-19	H	W .	27-15	12-5-88	A	L	68-83	2-1-32	H	L	32-33
Florida A&M (00.01	3-13-19	Н	L	21-22	12-11-89	H H	L W	72-79	1-30-33	H	L L	25-30 (OT)
12-20-93	Н	W	86-61	1-14-21	Н	W	31-10	<u>12-28-90</u> Totals	п	VV	85-65 489-449	2-28-33	A	W W	43-16
<u>1-5-09</u> Totals	H	W	81-56 167-117	1-15-21	H A	W W	28-15	IUldis			403-443	1-5-34	A H	W	37-31 (OT) 26-21
IUldis			107-117	2-11-21 2-12-21	A	W	31-16 29-22	Idaho State	(NU lead	s 1-0)		2-24-34 1-12-35	Н	W	32-31
Florida State ((NU trai	ls 0-1)		1-14-22	Н	W	27-17	12-3-94	` H	W	98-72	2-23-35	A	VV L	14-22
12-31-05	N	Ĺ	60-74	2-7-22	A	W	28-25		. /			1-25-36	Ā	Ĺ	40-41 (OT)
		0.41		1-27-23	A	W	20-23	Illinois Wes	, .			2-15-36	Н	w	49-20
Fond du Lac (I		*.		1922-23	Н	· · L	17-32	1-4-21	Α	W	32-1	1-16-37	Н.	W	45-33
1900-01	Α	L	20-32	1923-24	A	W	32-19	Independen	ce (NU le	ads 1-0)		3-3-37	A	W	48-31
Fordham (NU	leads 1	-0)		1923-24	Н	W	32-18	2-22-1906	Α	W	41-16	1-29-38	A	W	35-32
12-30-92	N	W	79-55	2-9-25	Н	W	35-27					2-14-38	Н	W	50-23
				3-3-25	Α	L	21-36	Iona (NU lea				1-30-39	Н	W	51-44
Fort Dodge (N	IU leads			1-16-26	Н	W	24-14	3-21-83	Н	W	85-73	2-27-39	Α	L	28-41
1904-05		W	53-27	1-30-26	Α	W	39-18	12-20-00	N	W	81-80	1-8-40	Н	W	44-28
3-21-1906	A	W	33-23	1926-27	Н	W	30-22	Totals			166-153	2-17-40	Α	L	33-40
2-14-1907	A	W	34-22	2-10-28	Α	W	35-22	Iowa State (NU leads	131-103)		1-25-41	Α	W	38-35
2-9-14	A	W	38-22	2-28-28	Н	W	35-16	1-15-09	Н	W	42-20	2-1-41	H	W	41-36
1917-18	H H	W	19-16	Totals			625-495	1-16-09	Н	W	40-21	1-31-42	Α	L	33-39
<u>1917-18</u> Totals	П		<u>14-21</u> 171-132	Hamline (N	III leads 2	-0)		2-8-09	Α	L	16-22	2-7-42	Н	W .	39-31
10tais			1/1-132	1-7-15	Α	W	20-9	2-9-09	Α	W	31-17	1-18-43 2-27-43	A H	W	38-50 51-36
Fort Dodge Co	ompany	G (NU tr	rails 0-1)	1916-17		W	15-8	1-21-10	Н	W	24-21	1-8-44	H	vv L	24-56
1-6-15	Α	L	18-23	Totals			35-17	1-22-10	Н	W	29-26	2-14-44	A	Ĺ	35-58
Fort Riley (NU	I loode 1	. 0)				-1		2-11-10	Α	L	23-34	1-8-45	Ĥ	Ĺ	38-50
, ,		,	42.42	Harvard (N				2-12-10	Α	L	17-18	2-19-45	A	Ĺ	45-47
2-20-1906	Α	W	43-13	12-30-48	N	W	56-54	1-20-11	Н	W .	41-20	1-14-46	A	Ĺ	39-57
Fresno State (NU lead	ds 2-0)		1-3-53	H	W	92-53	1-21-11	H	L	31-33	2-8-46	H	Ĺ	45-57
12-15-51	Н	W	72-48	12-1-89 Totals	Н	W	117-79	2-6-11	A	L	27-31	12-13-46	*N	W	54-51
3-22-96	Α	W	83-71	Totals			265-186	2-7-11	A	W	22-19	1-20-47	Α	L	44-61
Totals			155-119	Haskell (N	U trails 0-2	2)		2-2-12 2-3-12	H H	W W	33-12 40-14	2-10-47	Н	L	54-56
Engrape / Bill 1	00do 2 4	2)		2-28-1902	А	Ĺ	29-79	2-3-12	п A	W	31-21	1-6-48	Α	L	44-55
Furman (NU le			7E 74 (OT)	1-17-1903	Α	L	18-25	2-23-12	A	W	31-21	2-21-48	Н	W	62-57
1-4-88 12-17-88	A H	W W	75-74 (OT) 69-56	Totals			47-104	2-21-13	A	W	29-12	1-15-49	H	W	71-50
Totals		v V	144-130	Unation 1	م علم ما اللا	0)		2-22-13	A	W	16-10	2-19-49	A	W	44-41
iotais			144-120	Hastings (N			47.0	2-28-13	Н	W	28-8	12-30-49	*N	W	85-67 (OT)
Gardner Nava	l Reserv	ve (NU tr	ails 0-2)	1-13-20	Α	W	47-9	3-1-13	H	W	24-12	1-14-50	Н	W	64-46
1-21-43	Н	L	37-52	Hawaii (Nl	J trails 2-6)		2-20-14	A	W	15-9	2-25-50	A	W	56-54 (OT)
2-6-43	N	L	37-43	12-11-67	А	Ĺ	74-82	2-21-14	Α	W	16-3	1-8-51	H	W	51-49
Totals			74-95	12-13-67	Α	Ĺ	72-86	2-27-14	Н	W	24-16	2-2-51	A *N	L	51-67
Goorge Me-h	ington !	Milton	. 0. 1)	12-2-76	Α	W	64-59	2-28-14	Н	W	41-13	12-29-51	*N	L L	66-75
George Washi	ington (A	NO trails		12-3-76	Α	W	60-59	1-15-15	Н	W	32-15	1-28-52 2-25-52	A H	W	72-78 75-53
1-2-37	А	L	22-41	12-29-79	N	L	55-67	1-16-15	Н	W	25-12	12-29-52	п *N	W	83-79
				12-29-97	Α	L	62-87	2-12-15	A	W .	24-12	1-17-53	Н	vv L	60-78
				3-22-04	Α	L	83-84	2-13-15	Α	L	11-25	55	••	-	-5.0

OUTLOOK		PLAYERS		ACHES		STRATION		PPONENTS	REVI		RECORD		HISTORY		MEDIA
						NEBRASKA N									A NEBRASKA NEBRASKA NE
1-31-81	Н	W	57-54	1-2-26 Totals	A	L	20-36	1-30-50	Н	W	65-63 (OT)	2-3-82	H	L	
2-25-81 1-13-82	A H	L W	49-75 75-55	Totals			118-159	3-11-50 12-29-50	A *N	L L	60-63 53-72	2-27-82 1-26-83	A H	W	. 50-67 59-43
2-13-82	П A	vv L	75-55 63-66	Kansas St	ate (NU trai	ils 93-127\		2-5-51	H	L	50-72 50-79	2-16-83	п A	W	59-43 56-45
2-5-83	Н	W	68-61	1905-06	A	W	50-14	2-26-51	A	Ĺ	48-74	2-4-84	A	W	47-46
3-2-83	Α	W	60-58	1-15-08	A	W	36-18	12-27-51	*N	Ĺ	67-87	2-28-84	Н	W	63-56
1-25-84	Α	L	61-77	1-7-09	Α	W	36-31	1-12-52	Α	L	36-71	3-7-84	**H	L	
2-15-84	Н	L	66-67	1-6-10	Α	L	16-27	3-1-52	Н	L	60-75	1-16-85	H	W	75-63
2-2-85 2-28-85	H A	L L	80-91 65-70	2-14-10	Н	L	17-28	2-7-53 3-10-53	H A	W L	80-67 80-108	2-16-85 2-5-86	A ***H	L	
	**N	Ĺ	69-74	1-18-12 2-15-13	A H	W W	26-25 27-16	12-26-53	*N	W	78-74	3-1-86	A	W	64-60
1-15-86	Н	Ĺ	70-81	1-20-15	A	W	26-19	1-11-54	Н.	W	88-75	1-10-87	A	٠. ١	
2-15-86	Α	L	61-79	1-21-15	A	W	26-20	2-6-54	Α	L	70-91	2-14-87	Н	W	78-76
1-22-87	Α	L	65-86	2-11-16	Н	W	21-20	1-11-55	Н	W	69-59	3-6-87	**N	L	
2-28-87	H	W	83-81 (OT)	2-12-16	Н	W	26-25	2-5-55	A	L	62-79	2-6-88	Α	L	
1-27-88 2-16-88	H A	W L	70-68 48-70	1916-17	A	L	13-45	12-30-55 2-6-56	*N H	L L	51-79 52-66	3-2-88 3-11-88	H **N	L	. 67-77 . 70-75
2-4-89	Н	W	74-70	1916-17 1917-18	A A	L W	10-34 31-23	2-0-56	A	L	50-73	1-21-89	Н	1	
3-1-89	A	L	71-80	1917-18	A	L L	16-26	2-4-57	A	Ĺ	53-89	2-11-89	A	Ĺ	
1-8-90	Н	Ĺ	93-98	3-8-19	H	Ĺ	32-34	2-18-57	Н	Ĺ	56-81	2-3-90	Н	W	74-71
2-17-90	Α	L	67-94	3-9-19	Α	L	21-30	12-28-57	*N	L	57-88	3-3-90	Α	L	
2-5-91	A	L	77-85	2-14-22	A	W	25-24	1-11-58	A	L	59-74	1-5-91	A	W	74-69
3-3-91 3-9-91	H **N	W W	85-75 87-83	3-3-22	Н	W	21-13	3-3-58	H H	W L	55-48 43-50	2-23-91 2-8-92	H	W	85-78 . 66-70
1-25-92	A	vv L	87-83 78-103	1-6-23 1922-23	A H	W L	21-15 14-17	2-2-59 3-9-59	H A	L	43-50 54-76	2-8-92 3-4-92	A H	W	91-62
2-19-92	Н	W	81-79 (OT)	1922-23 1923-24	н Н	W	14-17 27-14	12-29-59	*N	Ĺ	63-71	1-23-93	H	vv L	
2-7-93	Н	W	68-64	1-17-24	A	L	23-26	2-20-60	Н	W	70-60	2-13-93	Α	W	80-59
3-3-93	Α	L	83-94	1-9-25	A	W	23-11	3-5-60	Α	L	74-83	3-12-93	**N	L	. 45-47
2-6-94	A	L	87-94	2-13-25	Н	W	32-20	2-27-61	Н	L	67-77	2-9-94	A	W	76-68
2-23-94	Н	W	96-87	2-9-26	Α	L	26-41	3-4-61	A *N	L	56-75	2-26-94	Н	W	86-77
1-23-95 2-14-95	A H	L L	67-84 68-91	2-16-26 1926-27	H A	L L	21-28 23-34	12-27-61 2-3-62	*N A	L L	48-60 53-72	1-12-95 3-1-95	H A	W	78-56 . 73-75
1-28-96	Н	L	73-88	1926-27 1926-27	A H	W	23-34 26-24	3-7-62	Н	L	60-84	1-31-96	A	L	
2-19-96	A	Ĺ	71-81	1-21-28	Н	L L	24-29	1-12-63	A	Ĺ	53-66	3-3-96	Н	W	70-66
2-1-97	Α	L	77-82 (OT)	2-18-28	A	Ĺ	22-28	2-2-63	Н	L	60-72	1-15-97	Н	W	87-77 (OT)
3-2-97	Н	L	65-85	1-24-29	Α	L	21-30	12-26-63	*N	L	78-100	2-10-97	A	L	
1-3-98	A	L	76-96	3-2-29	Н	W	62-45	2-3-64	Н	L	66-73 (OT)	1-28-98	A	L	
2-1-98 3-7-98	H **N	L L	71-82 59-91	1-10-30	A	W	41-39	2-17-64 2-9-65	A A	W L	48-50 62-57	2-7-98 1-13-99	H H	W	. 63-69 70-61
1-27-99	Н	W	84-69	2-1-30 2-9-31	H A	L W	42-46 37-31	3-8-65	Н	vv L	67-79	2-24-99	A	VV L	
2-10-99	A	W	64-59	2-9-31	H	vv L	30-32	1-15-66	A	W	82-71	1-8-00	A	Ĺ	
3-5-99	**N	L	53-77	1-18-32	A	Ĺ	20-32	3-1-66	Н	W	79-69	1-29-00	Н	W	81-72
1-15-00	Α	L	82-97	2-6-32	Н	W	32-26	12-27-66	*N	L	81-98	1-30-01	Α	W	63-61
2-23-00	Н	L	58-83	1-14-33	Н	W .	31-25	2-4-67	A	W	67-59 70-71	2-14-01	H **N	W	82-56
1-17-01	A	L	62-84	2-13-33	A	L	30-36	2-25-67	H *N	W	79-71	3-8-01	**N	L L	
2-25-01 1-9-02	H A	L	74-78 57-96	1-15-34 2-3-34	A H	L W	24-25 38-31	12-30-67 1-9-68	*N A	W L	66-62 62-78	2-9-02 3-2-02	H A	W	99-82 . 58-67
2-24-02	H	Ĺ	87-88	1-21-35	п А	vv I	38-31 41-47	2-10-68	H	W	92-68	1-22-03	A	Ĺ	. 53-77
1-11-03	Α	Ĺ	59-92	3-2-35	Ĥ	W	28-21	1-7-69	Α	L	72-95	2-25-03	Н	W	68-61
2-1-03	Н	L	51-81	2-1-36	Н	W	43-30	3-1-69	Н	W	88-71	2-4-04	Α	L	. 61-78
2-15-04	Н	W	74-55	2-10-36	Α	W	40-32	1-13-70	Н	L	64-71	2-18-04	Н	L L	. 50 05
3-3-04 1-19-05	A A	L L	78-67 57-50	1-30-37	A	W	41-38	2-21-70 1-0-71	A A	L L	62-79 69-70	1-8-05 3-5-05	H	W	95-85 (2ot) . 53-73
2-5-05	A H	L	57-59 65-78	2-15-37 1-22-38	H H	W W	40-37 46-32	1-9-71 3-2-71	H	W	69-70 87-71	3-5-05 1-11-06	A A	W	. 53-73 57-42
1-21-06	A	L	54-96	2-21-38	H A	vv L	46-32 29-41	2-1-72	Н	W	61-60	3-1-06	Ĥ	٠. ١	. 64-66
2-8-06	Н	Ĺ	48-69	1-17-39	Ā	Ĺ	38-43	3-11-72	A	 L	76-81 (OT)	1-27-07	Α	Ĺ	
1-29-07	Н	L	56-76	2-8-39	H	W	42-34	2-3-73	Н	L	55-82	2-13-07	Н	W	74-63
2-17-07	A	L	39-92	1-19-40	Α	L	25-32	3-3-73	A	L	70-97	2-6-08	A	L	
1-12-08	Н	L	58-79	2-13-40	H	W	61-28	12-27-73	*N	L	47-68 65.72	2-20-08	Н	W	71-64 72-51
1-26-08 3-14-08	A **N	L L	49-84 54-64	1-7-41	H	W	33-23	1-22-74 3-2-74	H A	W L	65-73 58-54	1-17-09 2-28-09	H A	W	73-51 . 72-77
1-28-09	H	L	54-64 62-68	1-17-41 1-6-42	A H	L W	32-35 44-38	3-2-74 12-30-74	*N	vv L	58-54 63-80	2-28-09	H	L	
2-21-09	A	Ĺ	53-70	2-2-42	А	··· L	35-38	1-18-75	Н	w	74-61	2-17-10	A	Ĺ	. 87-91
1-13-10	Н	L	72-84	1-5-43	A	W	41-32	2-19-75	Α	L	64-65	2-2-11	Α	L	. 53-69
2-6-10	Α	L	64-75	2-17-43	Н		50-47 (OT)	1-17-76	A	W .	65-59	2-23-11	Н	L	57-61
1-15-11	A	L	60-63	2-1-44	Н	W .	54-47	2-18-76	Н	L	53-65	Totals	ır Citu		11,897-12,555
<u>2-2-11</u> Totals	Н	L	66-86 1,958-13302	2-29-44	A *N	L	37-40 46-40	1-8-77 2-9-77	H A	L L	52-57 62-67	* at Kansa ** Phillins	is City : 66 Big Eight/Bi	σ 12 Ch	amnionshin
*at Manhattan, Ka	an.	11	,550-15502	12-23-44 1-20-45	*N A	L L	46-49 48-70	12-29-77	*N	L	60-69		s State forfeit	5 14 Cile	μημοποιήμ
**Phillips 66 Big E		12 Champi	ionship	2-24-45	Н	Ĺ	47-55	1-7-78	A	W	77-63				
1 0 -	5 -,0		· ·	12-15-45	*N	W	62-47	2-8-78	Н	W	63-50		ite (NU leads		
Kansas City YM	ICA (NI	U leads 1-	-0)	1-2-46	Н	W	44-37	1-17-79	Н	W	55-53	12-5-92	Н	W	85-61
1-29-1906	H `	W	25-24	2-28-46	Α	L	49-54	2-7-79	Α	L	46-58	12-21-00 Totals	N	W	69-68
Kansas City Ath	alotic C	lub /NIII =	raile 2 21	1-4-47	Α	L	54-63	2-28-79	**A	L	60-61 (2OT)	Totals			154-129
1-13-1906	H H	J UN) dul. W	33-22	2-27-47	H	W .	54-50	1-26-80	A	L	64-66 (20T)	Kentuck	y (NU trails 1	L-2)	
	П A	vv L	21-49	1-31-48	Н	L	45-64	2-20-80 2-29-80	H **N	W L	70-58 59-60	12-18-40	Н	W	40-39
2-23-1906				2-27-48	A	L	49-56			W		12-16-41	A	L	. 27-42
2-23-1906 2-25-1906	Α	W	26-25	12 20 40	****		7/1 //0		н		79-/19				
	A A	W L	26-25 18-27	12-28-48 1-31-49	*N H	L W	34-48 70-48	1-14-81 2-14-81	H A	vv L	59-49 49-66	<u>12-15-72</u> Totals	A	L	. 60-85 127-166

NEBRASKA NEBRASKA NEBRASKA NEBRASKA	NEBRASKA NEBRASKA NEBRASKA NEBRASKA	NEBRASKA NEBRASKA N	NEBRASKA NEBR	ASKA NEBRASKA NE	BRASKA NEBRASKA	NEBRASKA	NEBRASI	KA NEBRASKA NE
Knox (NU leads 1-0)	3-11-87 H W 78-76	2-24-22	A L	16-55	1-6-58	Α	L	54-55
- /	12-21-04 A L 62-81	1-22-23	A L		2-12-58	Н	W	67-62 (OT)
2-26-20 A W 31-24 (OT)								
	<u>11-30-05 H W 84-74</u>	2-24-23	A L	22-39	1-12-59	Н	W	81-69
La Salle (Series tied 1-1)	Totals 445-464	1-5-24	H W	24-18	3-2-59	Α	W	81-79
12-16-66 N L 76-99							W	
	Marshall (NU trails 0-1)	2-8-24		31-11	12-30-59	*N		78-67
<u>12-18-71</u> H W 75-60	,	2-21-25	A W	25-20	1-11-60	Α	L	61-69
Totals 151-159	3-13-67 N L 88-119	2-27-25	H W	24-21	2-1-60	Н	W	64-59
Lawrence (NU leads 1-0)	Marshfield (NU leads 1-0)	2-19-26	H L		12-29-60	*N	W	90-72
		3-5-26	A L	22-24	1-7-61	Н	W	62-48
1904-05 W 37-24	2-19-1907 A W 33-16	1-15-27	A W	35-23	3-6-61	Α	L	76-97
							-	
Lehigh (NU leads 1-0)	Maryland-Baltimore Co. (Series tied 1-1)	2-14-27	H W	27-22	2-17-62	Α	W	65-63
12-4-87 H W 71-66	1-17-89 H W 86-65	12-17-27	A L	15-36	2-24-62	Н	L	63-81
12-4-07 II W 71-00			H W			H	Ĺ	
1 1 (0.00)	<u>12-23-08</u> H L 64-66	1-7-28		36-26	2-9-63		_	61-69
Lewis (NU trails 0-1)	Totals 150-131	1-12-29	H L	25-30	3-6-63	Α	L	72-84
1904-05 L 32-61		2-25-29	A W	39-33	1-11-64	Н	W	74-69 (OT)
150.00	Maryland-Eastern Shore (NU leads 3-0)							
Lincoln High (NU leads 1-0)	,	1-18-30	A L		2-1-64	Α	L	60-78
	1-4-08 H W 86-50	2-15-30	H W	34-31	2-15-65	Н	L	74-92
1903-04 W 49-26	1-3-09 H W 88-56	1-10-31	H W	42-32	3-2-65	Α	L	66-84
	1-2-10 H W 74-60							
Lincoln YMCA (NU leads 10-4)		2-7-31	A L	20-33	12-27-65	*N	W	69-67 (OT)
2-2-1897 H W 11-8	Totals 248-166	1-16-32	A L	18-30	1-8-66	Н	W	82-60
		2-26-32	H L	28-32	2-19-66	Α	W	71-53
2-23-1897 H W 23-14	Memphis (NU trails 0-1)							
1-8-1898 H L 9-15	,	1-7-33	A L	33-37	1-28-67	Н	W	99-82
	12-22-54 A L 79-86	2-25-33	H L	31-39	2-28-67	Α	W	80-73
2-1-1898 H L 13-20			A L		1-13-68	Н	W	75-66
1899-00 H W 39-7	Menasha (NU leads 1-0)	1-13-34	-					
1900-01 H W 10-8	1904-05 W 37-19	2-9-34	H W	34-27	3-7-68	Α	L	70-91
	150105 11 57 15	1-19-35	A L	31-32	12-30-68	*N	W	76-70
2-1-1902 H W 32-30	Mass (NIII loads 1.0)							
12-18-1902 H W 25-18	Mesa (NU leads 1-0)	2-4-35	H L	21-23	2-1-69	Н	W	87-71
	1-7-83 H W 94-57	1-10-36	H W	31-26	2-11-69	Α	L	60-79
1-24-1903 H L 24-35						Н	W	
2-20-1903 H W 33-20	Miami (NU leads 3-1)	2-8-36		43-33	2-14-70			60-48
1903-1904 W Score NA		1-9-37	A W	31-22	2-28-70	Α	L	63-80
	12-22-51 A L 60-70	2-19-37	H W	50-21	2-13-71	Н	W	81-72
1903-1904 W Score NA	12-18-70 H W 85-58							
1903-1904 H W 31-12		1-14-38	H L	18-27	2-27-71	Α	L	65-77
12-17-1908 H L 16-34	12-16-00 N W 72-64	2-12-38	A L	30-38	12-27-71	*N	L	64-76
	12-30-06 A W 82-67	1-21-39	A L		2-15-72	Α	L	65-80
Totals 266-221	Totals 299-259							
	101013	2-18-39	H L	36-46	3-4-72	Н	L	54-61
Lipscomb (NU leads 2-0)	Miami (Ohio) (NIII loods 2.1)	1-13-40	A L	33-46	1-27-73	Н	L	65-78
, ,	Miami (Ohio) (NU leads 2-1)	2-3-40	H L	40-41	3-10-73	Α	L	70-86
	12-17-62 H W 72-69						_	
<u>12-22-03</u> H W 75-52	11-27-89 A L 71-91	1-20-41	H W	40-29	2-9-74	Н	W	75-58
Totals 145-112		2-15-41	A W	38-36	2-16-74	Α	W	88-87
101013	12-22-90 H W 88-73							
Long Booch Chata (NIII londs 2 0)	Totals 231-233	1-12-42	H W	51-45	2-1-75	Α	L	74-88
Long Beach State (NU leads 3-0)		2-28-42	A W	41-40	2-22-75	Н	W	80-77
12-6-74 N W 67-55		1-16-43	A W	39-36	1-31-76	Н	L	57-62
1-9-95 A W 82-71	Middle Tennessee State (NU trails 0-1)							
		2-20-43	H W	56-50	2-21-76	Α	L	84-95 (OT)
<u>1-6-96 H W 69-68</u>	12-8-73 N L 65-76	2-5-44	H L	32-36 (OT)	1-22-77	Α	L	63-76
Totals 218-194				, ,				
101013	Millikin (NU trails 0-1)	2-12-44		=5	2-12-77	Н	W	60-58
Languaged (NIII loads 1 0)	1-4-35 A L 35-36	2-3-45	H L	41-47	1-21-78	Н	W	56-55
Longwood (NU leads 1-0)	1-4-33 A L 33-30	2-17-45	A L		2-11-78	Α	L	52-74
11-18-05 H W 80-65	8.61 P. MARON (NULL 1.4.6)			, ,				
	Minneapolis YMCA (NU leads 1-0)	12-14-45	*N L	54-63	3-3-78	**N	L	58-61
Louisiana State (NU trails 0-1)	1903-04 W 15-10	1-18-46	A W	44-42	12-28-78	*N	W	58-56 (OT)
	100001							60.76
12-30-88 N L 87-90	Minnocoto Ag Collogo (NIII trails 0.1)	2-25-46	H W	42-39	1-20-79	Α	L	60-76
	Minnesota Ag College (NU trails 0-1)	1-18-47	A L	41-47	1-12-80	Н	L	63-84
Louisiana Tech (NU leads 1-0)	3-6-1903 A L 4-13	2-22-47	H L	49-60	2-2-80	Α	L	60-73
11-20-05 H W 59-56								
11 20-03 II W 33-30	Minnesota-Duluth (NU leads 1-0)	12-18-47	*N W	46-44	1-24-81	Н	W	66-53
Levieville (NIII traile 0.3)	,	1-12-48	H L	54-66	2-21-81	Α	L	45-55
Louisville (NU trails 0-2)	12-3-73 H W 77-50	2-14-48	A L		1-16-82	Н	L	42-44
12-30-46 A L 53-68	and the Harris Harris All							
12-30-79 N L 58-65	Mississippi (NU trails 1-2)	12-29-48	*N L		2-6-82	Α	W	67-51
	12-17-77 H W 80-70	2-21-49	H W	47-46	3-5-82	**N	L	53-58
Totals 111-133		3-7-49	A W	52-48	1-29-83	Α	L	56-79
Lovala (III.) (Series tied 1.4)	3-24-08 A L 75-85 (ot)	2-6-50	H W	50-41	2-26-83	Н	L	51-54
Loyola (III.) (Series tied 1-1)	Totals 222-225	2-20-50	A W	55-48	3-11-83	**N	L	63-69
12-26-36 A L 35-53		12-28-50	*N W	54-52	1-21-84	Н	Ĺ	48-50
2-19-38 H W 39-38	Mississippi State (NIII trails 0.1)							
	Mississippi State (NU trails 0-1)	2-19-51	H W	54-52	2-11-84	Α	W	61-56 (OT)
Totals 74-91	12-30-95 N L 66-69	3-7-51	A L	57-68	1-26-85	Н	W	74-66
		2-2-52					L	
Loyola Marymount (NU leads 1-0)	841				2-23-85	A		50-69
12-12-80 N W 67-66	Missouri (NU trails 93-126)	3-3-52	A L	53-68	1-18-86	Н	L	67-68
12 12-00 IN VV 07-00	1-31-08 H W 41-30	1-19-53	H W	73-62	2-8-86	Α	W	75-66
Lubbaal Christian (BULL- 1-4-6)								
Lubbock Christian (NU leads 1-0)	2-1-08 H W 43-31	2-21-53	A L		1-28-87	Н	L	71-87
11-21-06 H W 65-42	2-1-09 H L 24-26	12-30-53	*N L	57-72	2-18-87	Α	L	64-80
03 42	2-8-11 A L 26-39	1-18-54	H W	80-72	1-16-88	Н	W	70-68
MacMurray (NIII loads 1 0)								
MacMurray (NU leads 1-0)	2-9-11 A L 36-37 (OT)	3-1-54	A L	67-82	2-11-88	Α	L	67-92
12-15-73 H W 76-50	2-26-11 H W 30-23	12-27-54	*N L	58-75	1-28-89	Н	L	72-89
Mankato State (NU leads 1-0)	2-27-11 H L 20-23	1-8-55	A L		2-19-89	Α	L	63-79
,	2-9-17 H L 16-18	2-14-55	H L	73-76	3-10-89	**N	L	70-98
12-22-76 H W 64-61	2-10-17 H L 7-18	12-28-55	*N L		1-13-90	Н	L	95-111
Marquette (Series tied 4-4)								
	2-8-18 H L 9-22	1-16-56	H W	83-77	2-10-90	Α	L	85-107
12-20-33 A L 22-25	2-9-18 H L 8-16	3-5-56	A L	80-88	1-30-91	Н	W	89-75
					2-20-91	A		
12-14-40 H W 35-20		12 20 56	* () () ()					
12-14-40 H W 35-20	2-14-19 A W 28-26	12-28-56	*N W	70-65			L	71-91
12-14-40 H W 35-20 12-31-45 A L 36-49		12-28-56 1-19-57	*N W A W	70-65 84-65	3-10-91	**N	L	82-90
12-14-40 H W 35-20	2-14-19 A W 28-26 2-15-19 A W 21-14	1-19-57	A W	84-65	3-10-91	**N	L	82-90
12-14-40 H W 35-20 12-31-45 A L 36-49	2-14-19 A W 28-26							

OUTLOOK	ı	PLAYERS	S COA	CHES	ADMINISTRATION		▼ OPPONENTS	REVIEW	RECOR	DS	HISTORY		MEDIA
BRASKA NEBRASKA N	IEBRASKA	NEBRASKA	NEBRASKA NEBI	RASKA NEBRASKA	NEBRASKA NEBRASKA I	NEBRASKA	NEBRASKA NEBRASKA N	NEBRASKA NEBRASKA	NEBRASKA NEBR	RASKA NEBRASKA	A NEBRASKA 1	NEBRASKA	NEBRASKA NE
2-17-92	Α	L	61-87		e (NU leads 1-0)		New Orleans	(NU leads 1-0)		12-29-81	Α	W	53-42
1-30-93	Н	W	88-87 (OT)	12-6-04	H W	64-34	11-22-97	H W	81-66	12-17-83	Н	W	90-64
2-21-93	Α	W	76-75	Morningsido	(NU leads 7-0)					12-31-93	Н	W	70-63
1-24-94	Н	L	73-89	1903-04	,	F7 27	Niagara (NU I	leads 2-0)		12-22-94	Α	W	95-88 (OT)
3-5-94	Α	L	78-80		W A W	57-27	1-1-38	A W	43-37	12-16-95	Н	L	104-109
3-12-94	**N	W	98-91	1-26-11 1-27-12	A W A W	23-19 62-10	3-19-04	H W	78-70	2-13-97	Α	W	77-69
1-7-95	Н	L	74-82		H W	37-14	Totals		121-107	Totals			1,056-893
2-22-95	Α	W	78-75	12-17-19	H W	39-9	Noufall, Ctata	(NU leads 1-0)		Northern I	Michigan (N	III laads	1_0)
1-24-96	Н	W	76-58	12-18-19	A W	44-12		. ,	02.40	12-15-69	H H	W	92-68
2-7-96	Α	L	98-99	2-24-20	A W		11-20-07	H W	83-48	12-13-03	11	vv	32-06
1-18-97	Н	W	76-53	<u>2-25-20</u> Totals	A W	50-13 312-104	North Carolin	na (NU trails 0-1)		NW Misso	uri State (N	U leads	10-0)
1-22-97	Α	L	74-75	IULdIS		312-104	1-6-73	N L	62-79	12-1-48	н`	W	59-39
3-6-97	**N	L	72-78	Morrison (N	U trails 0-1)		1073	., -	02 75	12-7-49	Н	W	58-39
2-4-98	Α	L	76-81 (OT)	3-5-1908	A L	19-23	North Carolin	na A&T (NU leads	4-0)	12-4-50	Н	W	61-39
2-18-98	Н	W	67-66 (OT)				11-28-98	H W	65-47	12-11-51	Н	W	59-43
1-2-99	Α	L	57-80	Muscatine (N	NU trails 0-1)		11-20-01	H W	69-57	1-21-55	Н	W	74-54
2-6-99	Н	W	69-61	1-11-1908	H L	21-39	12-18-04	H W	71-49	12-1-58	Н	W	85-44
2-5-00	Н	L	78-84		(2001)		12-19-05	H W	107-57	12-13-76	Н	W	88-53
3-1-00	Α	L	72-86	,	e (NU trails 0-2)		Totals		312-210	12-20-80	H	W	79-59
1-6-01	Α	L	66-68	11-25-90	N L	79-81				1-7-84	Н	W	93-67
1-24-01	Н	W	85-79	12-30-00	H L	71-79		na Central (NU lea	,	1-5-87	Н	W	105-64
1-5-02	Α	L	53-60	Totals		150-160	12-22-07	H W	71-28	Totals			761-501
2-13-02	Н	L	71-87	NATTC (NU t	rails 0-1)		LINC Groonsh	oro (NU leads 2-0	1)				
1-29-03	Н	L	56-63	1-15-45	A L	34-57	11-16-97	H W	75-51	Northwest	tern (NU lea	ads 3-1)	
2-18-03	Α	L	50-67	1-15-45	Λ	34-37	11-10-97	H W	79-59	12-21-33	Α	L	22-35
3-13-03	**N	L	61-70	Navy Pre-Flig	ght (NU trails 0-2)		Totals	п и	-	11-29-75	Н	W	79-68
1-24-04	Α	L	51-72	1-30-45	ĺH L	42-62	101d15		154-110	12-20-76	Α	W	71-68
2-7-04	Н	W	78-62	2-20-45	A L	41-55	UNC Wilming	ton (NU leads 1-0))	11-27-99	N	W	61-52
1-22-05	Α	L	70-80	Totals		83-117	12-5-97	H W	85-68	Totals			233-223
2-19-05	Н	L	53-56	Nebraska-Or	maha (NU leads 2-0))					/600.1	= 0\	
3-10-05	**N	L	67-70	1-25-88	H W	96-67	North Dakota	(NU leads 2-1)			ne (NU lead		
1-28-06	Н	W	65-52	11-14-06	H W	76-62	12-29-33	A L	22-50	2-20-20	Α	W	25-18
3-5-06	Α	L	63-64	Totals		172-129	12-23-33	H W	34-21	2-21-20	Н	W	31-15
3-9-06	**N	W	71-64	Totals		1,2 123	1-3-11	H W	77-46	2-18-21	Н	W	25-18
2-3-07	Α	W	66-61	Nebraska W	esleyan (NU leads 2	0-6)	Totals	11 VV	133-117	2-19-21	Н	W	39-21
2-24-07	Н	W	82-77 (OT)	12-13-1898	H W	37-5	10(a)3		155-117	12-9-57	Α	L	56-69
1-30-08	Α	W	66-62	2-2-1899	A W	57-3	North Dakota	State (NU leads	1-0)	12-14-59	Н	L	62-70
2-13-08	Н	L	78-86 (OT)	1899-00	H W	42-9	12-30-33	A W	32-29	12-11-61	Н	W	65-61
3-13-08	**N	W	61-56	1-18-1902	H W	63-14				Totals			303-262
1-10-09	Н	W	56-51	1903-04	W	47-10		(NU leads 4-0)		Ohio (NU I	oads 3-0)		
2-14-09	Α	L	47-70	1903-04	L	31-32	11-24-72	H W	64-46	12-19-57	H	W	61-53
1-23-10	Н	L	53-70	1903-04	W	25-9	12-10-74	A W	69-56	12-19-57	Н	W	81-64
2-20-10	Α	L	59-74	1904-05	W	32-31	12-2-88	H W	90-84	12-10-01	Н	W	94-68
3-10-10	**N	W	74-60	1904-05	W	57-23	<u>11-29-06</u>	H W	76-57	Totals	п	VV	236-185
1-12-11	Α	L	69-77	1-11-1907	A W	38-26	Totals		299-243	IUldis			250-165
3-1-11	Н	W	69-58	3-25-1907	H W	59-11	NE Louisiana	(NU leads 1-0)		Oklahoma	(NU trails 8	33-104)	
Totals		12	2,260-12,905	12-18-1907	A W	33-19			00.77	1-31-21	Н	W	34-20
* at Kansas City	** Pl	nillips 66 B	ig Eight/Big 12	3-8-1909	A L	32-62	11-25-94	H W	99-77	2-1-21	Н	W	28-15
Championship		•		1-14-11	H W	42-26	NE Missouri S	State (NU leads 3-	0)	1-27-22	Α	L	21-29
			-	1-18-13	H W	39-26	12-14-73	H W	67-54	2-22-22	Н	W	39-34
Missouri-St. L			•	2-7-13	A W	27-20	12-7-83	H W	82-61	1922-23	Н	W	25-19
12-27-86	Н	W	89-63	1-23-14	H W	29-20	1-11-86	H W	99-56	1922-23	Α	L	25-31
Missouri Sout	horn (N	III loade	1_0)	1-24-14	H L	18-24	Totals		248-171	1923-24	Н	W	35-21
12-2-77	н Н	W	61-54	2-5-15	A W	13-9				1923-24	Α	L	20-32
16 6 //	"	••	01 34	3-3-15	H L	15-39		ı Illinois (NU lead:	,	1-10-25	Α	W	23-18
Missouri Wes	tern (N	U leads 1	0)	2-18-16	A L	19-23	12-21-94	H W	101-60	2-7-25	Н	W	31-17
12-20-82	Н	W	93-43	1916-17	W	27-14	<u>12-18-95</u>	H W	94-76	1926-27	Α	W	37-29
				1916-17	L	15-18	Totals		195-136	1926-27	Н	W	36-26
Monmouth (N		,		1917-18	A W	18-10	Nouthous Col	orado (NU leads 3	0)	2-25-28	Н	L	36-38
12-4-99	Н	W	63-47	1917-18	H W	24-14	1-2-48	A W		3-3-28	Α	L	28-43
Montana (NU	loads 3	-21		1922-23	H W	24-22			58-54	1-26-29	Α	L	20-29
12-19-36	H	W	53-39	Totals		863-519	12-19-49 1-3-06	H W H W	63-43 60-50	2-11-29	Н	L	34-39
12-6-58	H	W	75-43	Navada Las V	Vanna (Cautaa Ataal 4	4)	· · · · · · · · · · · · · · · · · · ·	п и		1-20-30	Н	W	35-20
12-23-59	A	VV L	58-64		Vegas (Series tied 1-		Totals		241-147	2-8-30	Α	W	47-37
12-23-80	Н	W	69-46	12-23-78		63-79	Northern Illin	nois (NU leads 2-1)	1-17-31	Α	W	36-30
11-29-82	A	**	51-61	3-10-99 Tabala	H W	68-55	1-12-89	H W	71-56	2-28-31	Н	W	41-30
Totals	A		306-253	Totals		131-134	12-5-89	A L	56-65	1-23-32	Н	L	34-37
10(a)3			300-233	Nevada (NU	leads 3-1)		2-18-91	H W	82-73	2-13-32	Α	L	32-46
Montana Stat	e (NU le	eads 4-1)		12-30-47	A L	58-63	Totals		209-194	2-11-33	Α	L	35-39
1-11-30	Н	L	30-61	12-14-70	H W	116-71				3-4-33	Н	L	27-38
12-23-77	Н	W	104-60	12-12-77	H W	67-50		/a (NU leads 13-1		1-27-34	Н	L	36-44
12-3-84	Н	W	86-65	3-18-97	A W	78-68	12-11-48	H W	63-52	2-17-34	Α	L	23-53
12-14-85	Α	W	76-59	Totals		319-252	12-14-49	H W	60-54	2-9-35	Α	L	32-38
1-2-05	Н	W	78-45				12-19-50	H W	63-55	2-18-35	Н	W	32-24
Totals			374-290	New Mexico	State (Series tied 1		12-1-51	H W	60-44	1-18-36	Α	W	40-33
				12-20-75	A W	79-75	12-1-60	H W	78-68	2-24-36	Н	W	55-28
Morehead Sta			,	3-19-93	N L	79-93	12-10-62	H W	78-59	1-18-37	Н	L	31-34
12-29-88	N	W	81-77	Totals		158-168	12-7-70	H W	95-71	2-12-37	Α	W	33-29
12-2-94	Н	W	96-55				12-20-73	H W	73-55	2-5-38	Α	L	48-50
Totals			177-132										
110													

NEBRASKA NEBI	RASKA NEBRA	SKA NEB	RASKA NEBRASKA I	NEBRASKA NEB	RASKA NEBRAS	SKA NEE	BRASKA NEBRASKA	NEBRASKA NEBRA	ASKA NEBRAS	KA NEBR	ASKA NEBRASKA N	IEBRASKA NEBRAS	KA NEBRAS	KA NEBRAS	KA NEBRASKA N
2 2 2 2			50.40				70.70	Oklahama	City /Couin	ا اممئد م	1\	2.0.05		147	CC 40
2-9-38	Н	W	52-42	2-7-72	A	W		Oklahoma 1-18-64	City (Serie	w W	1) 74-65	2-9-85 1-22-86	H A	W W	66-48 62-61
1-28-39 3-4-39	A H	L L	39-56 45-53	1-15-73 2-17-73	H A	W	74-67 59-67	2-8-66	П A	VV I	81-85 (OT)	2-12-86	H	W	68-52
1-27-40	Н	L	43-33 41-56	1-19-74	Н	W	63-58	Totals			155-150	3-7-86	**N	W	82-75
2-9-40	A	Ĺ	28-45	1-13-74	A	VV I	63-85					2-1-87	H	W	73-66
1-10-41	Н	Ĺ	29-40	12-26-74	*N	W	75-64	Oklahoma	State (NU	leads 6	3-54)	2-25-87	A	W	79-77 (2OT)
2-22-41	A	W	43-42	1-22-75	A	W	68-61	2-5-1927	Α	L	24-27	2-4-88	Н	L	56-72
2-16-42	A	L	29-37	2-12-75	Н	 L	57-65 (OT)	2-19-1927	Н	W	35-25	2-24-88	Α	L	73-90
2-21-42	Н	Ĺ	41-46	12-29-75	*N	W	75-53	2-4-28	Н	L	21-32	1-14-89	Α	L	69-82
1-30-43	Н	Ĺ	32-56	1-21-76	Н	W	68-67	3-5-28	Α	L	43-47	2-14-89	Н	W	79-77
3-1-43	Α	L	48-65	2-11-76	Α	L	60-65	2-12-36	*N	L	19-36	1-20-90	Α	L	71-84
1-17-44	Α	L	35-45	12-30-76	*N	W	66-56	12-19-47	*N	L	46-47	2-14-90	Н	L	84-103
2-26-44	Н	L	32-43	1-19-77	Н	L	58-65	3-16-49	*N	L	35-52	2-2-91	Н	L	68-81
1-3-45	Н	L	37-44	2-16-77	Α	L	62-72	12-27-58	*N	W	55-48	2-27-91	Α	L	69-80
1-13-45	Α	L	45-48	12-30-77	*N	W	75-68	1-10-59 2-7-59	H A	W	47-44 39-54	2-5-92	Н	W	85-69
1-7-46	Α	L	48-70	1-18-78	Α	W	78-64	2-7-39	A	i.	59-54 47-52	2-26-92	Α	L	51-72
2-11-46	Н	L	44-51	2-15-78	Н	L		2-0-00	H	W	54-47	1-16-93	A	L	73-78
12-14-46	*N	L	52-63	12-30-78	*N	W	69-53	12-30-60	*N	W	70-61	2-15-93	Н	L	63-73
1-6-47	Н	W .	44-41	1-24-79	Н	W .	74-56	2-4-61	A	L	47-55	2-19-94	A	L	80-98
2-17-47	A	L	49-63	2-14-79	A	L		2-18-61	Н	Ĺ	61-65	3-2-94	H **N	W	89-81
12-19-47	*N	L	46-47	1-30-80	Н	W .	59-58	12-29-61	*N	W	52-51	3-13-94 2-1-95	Н	vv L	77-68 65-82
2-9-48	A	L	57-79	2-23-80	Α	L	00.0	2-5-62	Н	W	57-56	2-1-95 2-18-95	П А	L	53-93
3-1-48	Н	L L	74-81 45-47	2-26-80	***H	W W	75-68 71-59	3-3-62	Α	L	64-65	3-10-95	**N	L	48-68
2-14-49 3-5-49	A H	L	45-47 49-56	2-4-81 2-28-81	A H	W	90-63	2-16-63	Α	L	41-51	1-20-96	A	W	66-57
3-14-49	**N	W	57-56	1-27-82	A	VV I	48-51	2-25-63	Н	W	49-48	2-17-96	Н	., r	57-72
2-13-50	A	W	57-55	2-15-82	Н	W	65-51	2-10-64	Н	W	54-53	2-26-97	н	w	77-68
3-4-50	Н	L	48-64	2-2-83	Н	W	60-59	2-29-64	Α	L	45-81	1-7-98	A	W	67-62
2-12-51	A	Ĺ	49-72	2-24-83	A	٠,	71-84	12-29-64	*N	L	61-74	2-17-99	Н	L	48-60
3-3-51	Н	W	46-44	2-8-84	Н	Ĺ		1-9-65	Α	L	54-93	2-19-2000	Α	L	55-94
2-9-52	Н	W	67-66	3-1-84	Α	L		1-23-65	Н	L	53-55	2-7-01	Н	W	78-75 (OT)
2-18-52	Α	L	59-65	2-6-85	Α	L	74-83	2-5-66	A	W	45-41 (OT)	1-23-02	Α	L	63-70
2-16-53	Α	W	59-53	3-2-85	Н	L	62-65	2-8-66	Н	W	85-64	2-12-03	Н	L	70-77
2-28-53	Н	L	70-78	1-29-86	Α	L	60-87	12-29-66	*N	W	73-64	2-21-04	Α	L	83-87 (OT)
12-29-53	*N	L	70-86	2-19-86	Н	W	66-64	1-7-67	A	W	67-57	2-22-05	Н	W	74-67
1-9-54	Н	W	76-72	2-4-87	Н	L	66-80	3-6-67	H *N	W W	88-71	1-31-06	Α	W	59-57
2-15-54	Α	L	68-76	2-21-87	Α	L	97-133	12-29-67 2-3-68	A	W	48-46 63-62	3-5-07	Н	W	85-73
2-12-55	Н	W	75-67	2-9-88	Н	L		2-3-06	Н	W	82-73	3-8-07	**N	L	39-54
2-21-55	Α	L	76-78	3-5-88	Α	L		1-27-69	H	vv L	52-73	3-1-08	A	L	63-77
2-13-56	Α	W	68-61 (OT)	1-9-89	Н	L		3-6-69	A	Ĺ	63-72	1-24-09	H	L	74-76 (OT)
3-3-56	Н	W .	64-63 (OT)	3-4-89	A	L		2-2-70	A	Ĺ	58-81	3-6-10	A	L L	55-74
2-25-57	Α	L	53-55	1-31-90	Α	L		3-2-70	Н	W	61-55	2-12-11	H **N	W	65-64
3-6-57	H	W	64-55	2-21-90	H ***N	L	66-88	12-28-70	*N	W	71-58	<u>3-9-10</u> Totals	N	W	53-54 7,247-6,966
1-13-58	H	W	57-54	3-9-90		\A/	65-78	1-30-71	Н	W	80-59	*at Kansas Cit	3/		7,247-0,900
2-10-58 12-30-58	A *N	W	39-66 60-43	1-26-91 2-16-91	A H	W W	111-99 105-93	2-20-71	Α	W	57-55	**Phillips 66 I		g 12 Cham	nionshin
2-9-59	A	vv L	48-54	3-8-91	***N	W	103-93 117-113 (OT)	12-29-71	*N	W	64-56	1 1111111111111111111111111111111111111	DIS LISTIC/DI	5 12 Cildili	pionsnip
3-5-59	Н	Ĺ	54-65	1-28-92	Н	VV I	76-79	1-8-72	Н	W	73-59	Old Domini	ion (NU le	eads 1-0)	
2-8-60	A	ī	54-63	3-7-92	A	i	97-106	1-26-72	Α	W	64-63	12-30-96	N	W	72-66
2-22-60	H	Ĺ	49-50	3-13-92	***N	i	85-107	12-30-72	*N	L	73-75	Owerhe Alex	: /NILL	laada 2 0	١
2-6-61	A	Ĺ	58-69	1-14-93	A	Ĺ		1-13-73	Н	L	55-68	Omaha Alu			
2-20-61	H	W	83-61	3-7-93	Н	W	94-83	2-19-73	A	W	76-64	1-17-13 1-10-14	A	W W	46-13 44-22
1-10-62	Н	W	57-56	1-29-94	Н	L		12-28-73	*N	W	69-62	2-17-14	A A	W	44-22 40-19
3-5-62	Α	W	71-69 (OT)	2-14-94	Α	L	111-115 (OT)	1-26-74	A	L	66-79	Totals		VV	130-54
12-29-62	*N	W	93-86	3-11-94	***N	W	105-88	2-23-74	H	W	71-63	iotais			130-34
2-18-63	Α	L	77-84	1-28-95	Α	L	72-82	1-29-75	H	W	73-58	Omaha A.C	. (NU lead	ds 2-0)	
3-2-63	Н	L	75-77	2-5-95	Н	W	71-59	2-26-75	A *N	W	59-58	1-9-20	Н	W	51-10
12-28-63	*N	L	66-75	1-13-96	Α	L	100-117 (3OT)	12-30-75 1-28-76	*N A	W W	56-49 52-48	1-10-20	Н	W	26-23
2-8-64	Н	W	76-69 (2OT)	2-25-96	Н	L	76-80 (OT)	2-28-76	Н	W	60-54	Totals			77-33
3-2-64	Α	L	76-82	1-25-97	Α	L		1-29-77	H	W	66-54	Omaha Chr	iction (NII	Lloade 1	0)
1-11-65	Α	L	82-89	1-18-98	Н	W	53-43	2-23-77	A	vv L	60-62	1903-04	istian (ivi	y reads 1	- 1
2-27-65	Н	W	67-63	1-20-99	Α	W	96-81	12-27-77	*N	W	70-58	1905-04		VV	35-26
12-26-65	*N	W	92-79	2-14-00	Н	L		1-28-78	Н	W	63-57	Omaha YM	CA (NU le	eads 6-3)	
1-22-66	Н	W	86-78	1-27-01	A	L	66-77	2-25-78	A	W	67-56	1-15-1898	` H	L	12-16
2-7-66	A	W .	85-81	1-16-02	Н	L	51-78	2-28-78	**N	W	71-63	2-22-1898	Α	W	10-9
1-9-67	A	L	87-99	3-4-03	A	L	51-76	1-31-79	A	L	57-66	1-20-1899	Н	W	21-14
1-26-67	H *N	W	97-78	2-1-04	H ***N	L		2-24-79	Н	W	76-67	1899-00	Н	W	26-14
12-28-67 1-27-68	*N H	W	75-65 110-90	3-11-04 2-16-05		L		1-23-80	Н	W	74-73 (OT)	1900-01	Α	W	13-11
1-27-68 2-5-68	H A	W	110-90 89-83	2-16-05 1-7-06	A H	W	60-83 59-58	2-13-80	A	L	68-83	1900-01	Н	W	20-12
2-5-68 12-28-68	*N	W	89-83 70-47	3-10-06	***N	W	59-58 69-63	1-17-81	Α	L	70-81	1900-01		L	20-28
2-3-69	H	W	70-47 90-83	3-10-06 1-17-07	A	VV L		2-7-81	Н	W	62-54	1904-05		W	24-21
2-3-69 3-8-69	П A	W	70-64	2-27-08	H	W	63-45	1-20-82	Α	L	50-52	1904-05		L	29-30
1-31-70	A	W	70-60	1-21-09	A	vv L		2-10-82	Н	W	75-63	Totals			175-155
2-23-70	Н	W	79-66	1-30-10	Н	W	63-46	3-2-81	**H	W	*60-49	Oral Rober	ts (NII lon	ds 2_1\	
2-2-70	A	VV L	67-79	2-16-11	A	W	59-48	2-9-83	Α	L	63-71 (2OT)	12-22-99	is (NO lea	W W	80-65
2-22-71	Н	Ĺ	56-65	Totals			11,394-11,767	3-5-83	Н	W	77-68	11-18-00	A	vv L	83-87
12-30-71	*N	W	84-68		City **Big Sev	en Play	off, at Kansas City	2-1-84	Н	W	54-52 (OT)	12-8-01	Ĥ	w	61-55
1-10-72	Н	W	77-70		66 Big Eight/B			2-22-84	A	W	67-64	Totals			223-207
		_		•	-			1-19-85	А	L	66-68				-

OUTLOOK BRASKA NEBRASKA NEBR	PLAYERS		ACHES BRASKA NEBRASKA	ADMINISTRATIO		OPPONENTS NEBRASKA NEBRASKA	REVIEW			HISTORY	MEDIA a nebraska neb	BRASKA N <u>EBRAS</u> I
Oregon (NU leads	s 7-4)		12-2-06	A L	73-75	Shattuck (N	U leads 2-0)		12-8-05	H W	76-67	
12-22-41 H	H L	42-49	12-9-07	H W	63-51	1904-05	W	44-22	Totals		694-549	
	A L A I	68-84 72.74	Totals		198-207	3-22-1906 Totals	A W	59-23 103-45	South Flori	da (Series tied 1-	1)	
12-22-53 / 12-2-66 H	-	72-74 79-56	Sacramento	State (NU leads 3	-0)	IUldiS		103-45	12-5-02	A L	60-65	
	A W	85-77	12-13-78	H W	91-56	Simpson (Se	eries tied 1-1)		12-6-03	H W	75-52	
12-1-86	H W	76-60	1-6-82	H W	93-61	2-18-14	Α	L 21-22	Totals		135-117	
	A W	67-62	1-20-93	H W	86-70	1916-17	W		Southoasto	rn Louisiana (NU	leads 1-0\	
	N W	114-106	Totals		270-187	Totals		41-35	1-5-10	rn Louisiana (NO H W	77-59	
	N W A L	99-76 56-68	Sacred Hear	rt (NU leads 1-0)		Claur City V	MCA (Carian t	iod 1 1\				
12-15-07 *F		88-79 (ot)	1-24-13	A W	31-9	2-17-1902	MCA (Series ti	,		olorado (NU lead	,	
Totals		846-791	Saint Louis ((Series tied 4-4)		1903-1904	A W	L 14-49	11-29-84	H W	89-67	
*at Qwest Center Om	naha		12-28-29	(Series tied 4-4) A L	27-37	Totals		56-73		linois (NU leads 2		
Oregon State (NU	J trails 4-61		2-12-30	H W	45-43				11-26-85	H W	85-50	
	A L	38-61	2-10-32	H L	28-31		ite (NU leads 1		12-10-86	A W	87-85 172 135	
	H W	48-40	3-3-34	H W	29-25	1-5-81	H W	84-49	Totals		172-135	
	A L	55-83	1-5-35	A L	28-30	Courth Court	: /C! A!	444)	Southern N	lethodist (NU lea	ads 4-2)	
	A L	60-63	11-23-90 11-25-08	N W H W	107-79 71-57		ina (Series tie	,	12-19-51	A L	55-61	
	N L	65-67	11-25-08 <u>11-18-09</u>	H W A L	71-57 55-69	1-6-76 1-3-77	H W A	69-68 L 49-54	12-7-61	H W	63-60	
	H W A L	75-63 67-79	Totals	., с	390-371	Totals	П	118-122	12-12-70 12-11-71	A L H W	75-80 84-76	
	H W	75-67		De \ /NULL I . e e'					12-11-71	H W N W	69-67	
	A L	63-64		Pa.) (NU leads 1-0)			ina State (NU	leads 1-0)	12-20-74	N W	72-70	
12-12-09 H	H W	50-44	1-6-04	H W	93-49	12-30-08	H W	77-63	Totals		418-414	
Totals		596-622	St. Mary's (0	Calif.) (Series tied	1-1)				Courthouse	diaa (NIII tuaila O 3	1)	
Ottumwa Navy (N	NU leads 2-01		12-17-46	H L	54-58		ina Upstate (I		3-24-87	liss (NU trails 0-2 N L	,	
, ,	H W	65-45	<u>12-10-75</u>	H W	68-57	11-14-09	H W	76-49	11-26-99	N L	48-75	
	A W	72-53	Totals		122-115	South Dake	ta (NU leads 3	20-5)	Totals		123-157	
Totals		137-98	St. Joseph's	(Iowa) (NU leads	3-0)	2-4-11	H W	30-25		tab (NIII laada 4		
Pacific (NU leads	3_1)		1-23-13	A W	25-11	1-23-20	H W	41-12		tah (NU leads 4-	,	
	э-т <i>)</i>	90-78	2-5-14	A W	48-11	1-24-20	H W	33-12	11-30-91 1-5-93	A W H W	106-101 100-85	
	N W	85-59	1916-17 Totals	W	21-11	1-21-21	H W		1-5-94	H W	89-85	
1-4-2000 H	H W	92-68	Totals		94-33	12-18-25	H	L 19-20	12-29-09	H W	94-61	
	A L	52-75		(Pa.) (NU leads 1-		1-15-29	H W	46-28 19 17	Totals		389-332	
Totals		319-280	3-28-96	N W	60-56	12-13-30 12-12-31	A W H	18-17 L 36-41	SF Missour	i State (NU leads	2-0)	
Pennsylvania (NU	J trails 0-1)		St. Thomas	(Minn.) (NU leads	1-0)	2-18-33	H W		1-15-83	H W	98-46	
	N L	80-90	1916-17	W	23-8	2-3-36	H W		<u>11-27-05</u>	H W	69-54	
Pentahlon (NU le	ads 1.0\					12-11-36	Α	L 31-33	Totals		167-100	
•	ads 1-0)	54-40		(Pa.) (NU leads 1-0	-	12-17-37	H W		SM/ Misson	ri State (NU lead	s 1-0)	
		J 1-1 0	12-30-36	A W	42-41	12-10-38	H W	44-30	1-15-83	H W	98-46	
Pepperdine (NU I	,	40		on State (NU leads		12-9-39 12-6-40	H W A	39-15 L 39-40				
12-2-89 I	H W	104-100		H W	89-70	12-0-40	H W			tate (NU leads 1-		
Pittsburgh (NU tra	ails 1-3)		1-6-90	H W	99-91	12-7-42	A	L 30-40	12-4-98	H W	63-54	
1-4-30	A L	27-34	11-23-91 12-15-01	H W H L	91-42 70-74	12-18-43	H W	41-31	SW Louisia	na (NU trails 0-1)		
12-19-30 H	H L	22-23	12-15-01 Totals	L	349-277	12-11-45	H W	52-29	12-29-92	N L		
	H W	69-57				12-4-46	H W	68-37	Springfield	(Mass.) (NU lead	ls 1_0\	
<u>12-2-00</u> / Totals	A L	51-52 160 166		tate (NU trails 0-1)		12-16-47 1-29-49	H W H W	65-38 72-50	12-17-52	H W	82-73	
IUldis		169-166	12-3-71	H L	61-63	1-2-50	п w H W	72-50 47-40			52 13	
Port Washington			San Francisc	co (NU leads 2-1)		1-3-51	H W	74-49		IU trails 3-6)	47.04	
1904-05	W	47-36	12-30-86	N W	66-60	1-26-52	H W	82-59	1-3-33	H L	17-21	
Portage Company	v F (NU trails 0)-2)	12-27-98	A W	62-52	12-6-52	H W	65-53	1-2-35 1-4-36	H L A L	31-34 39-42	
0 ,	A L	23-27	12-20-99 Totals	H L	100 176	12-15-53	H W	70-53	1-3-39	A L	47-56	
	A L	16-39	Totals		188-176	12-11-54 12-7-64	H W	87-51 74 62	12-20-39	H W	48-47	
Totals		39-66	San Jose Sta	ate (NU leads 3-2)		12-7-64 12-18-65	H W H W	74-63 77-60	12-27-40	A L	46-57	
Portland (NU lead	ds 2-01		12-29-47	A L	38-39	12-16-03	H W	94-61	12-27-47	A W	51-47	
•	N W	71-69	12-23-71	H W .	80-63	1-3-76	H W	72-59	12-23-61	A L		
	H W	111-85	12-17-74	H L	66-80	12-10-77	H W	74-64	<u>12-20-65</u> Totals	H W	71-67 409-443	
Totals		182-154	12-3-88 11-16-08	H W H W	90-76 63-46	12-1-84	H W	101-69				
Portland State (N	III leads 1-0)		Totals	٧٧	337-304	11-12-10 Totals	H W			int A.C. (NU trails		
	H W	74-52		/NIII Au-!!- 4 6\		Totals		1,910-1,368	1900-01	A L	13-38	
				(NU trails 1-2)	40.00		ta State (NU le	eads 11-0)	Tampa (NU	trails 0-1)		
Presbyterian (NU			1-3-36	A L A W	48-61 53-38	12-20-28	H W	36-25	12-21-51	A L	76-81	
11-10-07	H W	67-52	12-12-50 12-29-84	A W A L	53-38 59-78	1-14-30	H W	29-27				
Princeton (NU lea	ads 1-0)		Totals	A L	160-177	2-1-46	H W	52-50	Temple (NU	,	27.42	
*	N W	74-64				2-4-47	H W	53-34	1-1-37	A L	27-43	
				tate (NU leads 4-0)		2-3-48 12-3-49	H W	66-56 61-32	Tennessee	(NU leads 2-0)		
Ripon (NU trails 0	,	20.22	1-2-02	H W	66-47	12-3-49	п w H W	64-52	12-13-03	H W	77-62	
1904-05	L	28-32	1-3-07 12-11-07	H W H W	81-53 82-37	11-30-74	H W	87-72	12-30-04	A W	62-61	
Rutgers (NU trails	,		12-11-07 1-5-11	п w H W	68-48	11-30-79	H W	100-83	Totals		139-123	
11-28-99 N	N L	62-81	Totals	**	297-185	12-7-81	H W	70-51				

112



The Huskers and fans celebrate their win over No. 13 Texas A&M on Jan. 29, 2011. It was one of three wins over ranked opponents in 2010-11.

Tennessee	e Tech (NU	leads 1-	.0)	2-11-04	Α	W	83-77	12-15-58	Н	W	54-46	Tulsa (NU t	rails 1-2)	
12-14-90	Н	W	113-92	1-26-05	Н	W	77-67	12-1-62	Α	W	68-66	12-1-97	Α,	L
				2-25-06	Α	L	55-66	12-9-63	Н	L	60-76	12-1-98	Н	L
Texas (NU	J trails 6-16	5)		2-10-07	Н	L	55-66	12-20-64	Α	L	78-82	12-22-09	N	W
12-18-64	А	, I	73-77	2-23-08	Α	W	65-59	11-29-83	Н	L	45-59	Totals		
12-14-65	Н	w	75-64	2-24-09	Н	L	55-57	12-15-84	Α	W	79-74 (OT)			
3-15-78	*A		48-67	1-9-10	Α	L	53-64	12-11-88	Α	W	71-69	UCLA (NU t	rails 2-5)	
11-28-93	H	ī	75-78	3-11-10	N	L	64-70*	12-9-89	Н	W	76-69	12-29-38	Α	W
1-4-95	A	ī	74-102	1-29-11	Н	W	57-48	2-8-97	Α	L	74-87**	12-30-38	Α	L
1-3-96	Н	w	85-69	Totals			1,432-1,242	2-25-98	Н	W	82-65	12-20-41	Н	L
11-23-96	A		81-83 (OT)	*Phillips 66 Big	g Eight/Big	12 Champ	ionship	2-20-99	Α	L	68-73	12-16-55	Н	W
2-16-97	Н	w	79-67				·	3-4-99	*N	W	69-50	11-30-56	Α	L
1-21-98	A		91-105	Texas-Arling	gton (NU	leads 1-	0)	1-19-00	Н	W	70-67	12-1-56	Α	L
1-10-99	Н	ī	76-89	12-21-92	Н	W	116-95	2-21-01	Α	L	64-65	3-19-85	A	L
1-25-00	A	i	55-82	12 21 32		••	110 30	1-30-02	Н	W	80-69	Totals		
1-13-01	Н	w	80-67	TCU (NU lea	ids 6-2)			2-5-03	Α	L	49-75	LIBAICC (BILL	laada 44	4)
1-19-02	A	" 1	66-77	12-20-51	Α	L	57-58 (OT)	2-24-04	Н	W	72-44	UMKC (NU		,
2-15-03	Н	ī	63-75	12-11-70	Α	W	69-64	1-29-05	Α	L	68-84	12-8-82	H	W
1-17-04	A	i	61-63	12-11-72	Н	W	72-58	2-18-06	Н	L	64-70	11-25-89	Н	W
1-15-05	Н	ī	53-63	3-24-83	Н	W	67-57	2-6-07	Α	W	61-59	1-9-91	A	W
2-11-06	A	ī	59-78	3-15-99	Α	L	89-101	2-9-08	Н	W	73-62	1-20-92	Н	W
1-24-07	Н	i	61-62	11-19-08	Α	W	62-50	1-31-09	Α	W	82-69	1-9-93	Α	W
3-4-08	A	i	66-70	11-21-09	Н	W	90-77	2-27-10	Н	W	83-79 (2OT)	1-5-94	Н	W
2-7-09	Ĥ	w	58-55	12-11-10	Н	W	70-56	1-22-11	Α	L	71-72	1-18-95	Α	W
2-7-03	A	٧٧	51-91	Totals			576-521	Totals			1,730-1,594	1-17-96	Н	W
2-19-11	Ĥ	w	70-67					*-Phillips 66 B	Big 12 Cham	pionship	, ,	12-11-96	A	W
Totals		VV	1,500-1,651	Texas-Pan A	\merican	(NU lead	ds 1-0)	**Texas Tech				12-30-98	A	W
	vitation Tour	nament	1,300-1,031	12-02-09	Н	W	81-53			Ü		12-8-00	Н	L
ivational in	ivitation loui	Halliell						Toledo (NU		,		11-24-09	Н	W
Toyas A 9.1	M (NU lead	lc 12 0\		Texas South			- /	12-8-90	Н	W	105-68	Totals		
12-13-69	N N	15 12-0) W	78-69	11-27-04	Н	W	78-58	1-2-92	Α	W	57-52	USC (NU tra	ails 3-5)	
12-13-69	A A	VV	78-69 64-66	Texas-San A	ntonio /	NIII looda	. F 0\	<u>11-24-95</u>	N	W	72-59	12-21-62	н	
12-14-80	H	W	92-60				,	Totals			234-179	12-21-62	Н.	i
12-2-87	n H	W	92-60 91-68	11-27-93	Н	W	96-85	Topeka YM	CA (Caria	ا امانه	1)	12-20-63	A	i
				12-3-96	Н	W	79-76				,	12-20-63	Â	
1-11-97	Н	W	74-72	11-29-97	H	W	68-59	3-3-1902	Α	L	36-52	11-25-91	Н	W
2-27-98	A	W	75-58	11-28-01	H	W	81-63	<u>3-22-1902</u>	Н	W	27-13	12-23-91	A	VV I
1-19-99	Н	W .	87-68	12-1-02	Н	W	69-53	Totals			63-65	11-29-09	A	W
3-4-00	A	. L	76-83 (OT)	Totals			393-336	Tulane (NU	leads 2-0))		11-29-09	H	W
2-28-01	Н	W	97-69	Texas Tech	(NII lead	s 16-10\		3-17-83	H	W	72-65	Totals	п	VV
2-20-02	A	W .	82-72	12-9-55	(140 геац Н	W W	69-63 (OT)	3-17-63	N	W	90-78	IUldis		
1-15-03	Н	L	52-53	12-3-33	۸	\/\	67-66	3-20-30 Totals	114	v v	162-1/13			

12-20-56

W

67-66

Totals

162-143

68-85 49-52 74-70 191-207

35-30 40-42 36-42 71-65 56-69 60-78 63-82 361-408

69-50

91-76

97-78

74-71

66-65

92-71

63-60

87-69 76-64

81-65 71-82 70-48 937-799

> 49-58 53-55 73-79 64-79 93-84 64-74

51-48 60-58 507-535

J	UUTLOOK		PLAYE	RS (
BR	ASKA NEBRASKA NE	BRAS	KA NEBRAS	KA NEBRASKA
	Utah (NU trails	1-2)		
	12-30-35	Α,	W	48-47
	12-27-39	Н	L	40-63
	12-13-80	Α	L	55-57
	Totals			143-167
	Utah State (NU	lead	s 2-0)	
	12-7-60	Н	W	65-60
	3-8-78	Н	W	67-66
	Totals			132-126
	Utah Valley Stat 2-1-05	te (N H	IU leads : W	1-0) 91-57
	Valuanaiaa (NIII	اممما	- 2.0\	
	Valparaiso (NU 2-27-20	iead A	S 2-0) W	30-17
	2-28-20	A	W	35-20
	Totals			65-37
	Manadanhila (BIII)	A!	- 2 5\	
	Vanderbilt (NU 12-21-55	traii H	S 2-5) L	48-66
	12-22-56	Α	Ĺ	54-78
	12-7-73	Α	Ĺ	58-82
	12-23-74	Н	W	81-66
	12-22-75	Α	W	68-57
	12-30-97	N	L	69-80
	11-18-10	N	L	49-59
	Totals			427-488
	Villanova (NU tr	rails	0-2)	
	11-27-87	N	L	53-70
	11-19-98	N	L	60-75
	Totals			113-145
	Virginia (NU lea	ds 1	-0)	
	12-27-97	N	W	80-65
	Virginia Tech (N	Utr	ails 0-1)	
	11-26-94	N	L	81-87
	/51		0)	
	Wagner (NU lea 12-30-89	ids 1 H	0) W	88-67
	12-30-09	П	VV	00-07
	Washburn (NU			
	1-16-1908	Α	W	26-25
	Washington (NI	J tra	ils 3-6)	
	12-27-30	Α	Ĺ	38-41
	12-29-30	Α	L	24-27
	12-30-30	Α	L	32-38
	12-8-50	A	L	49-54
	12-9-50 12-6-75	A H	L	53-71 63-75
	11-29-76	A	W	59-58 (OT)
	3-21-87	Н	W	81-76
	3-12-97	Н	W	67-63
	Totals			466-503
	Washington (M	0) (NII leads	12-6)
	1917-18	Α	L	17-44
	2-7-19	Н	W	35-25
	2-8-19	Н	W	28-13
	1-7-22	Н	W	31-23
	2-25-22	Α	W .	33-32
	1922-23 1922-23	H A	W L	32-34 24-22
	2-9-24	A	W	32-18
	1923-24	Н	W	38-17
	2-20-25	Α	W	24-20
	3-5-25	Н	L	16-36
	2-20-26	Н	W .	26-20
	3-6-26	A	L L	14-22
	1926-27 1926-27	A H	W W	37-20 41-24
	12-16-27	А	vv L	27-28
	1-9-28	Н	L	19-30
	1-11-49	Н	W	48-45
	Totals			522-473
	Washington Sta	te (I	VU leads	6-2)
	12-12-66	Н	W	100-75
	12-13-66	Н	W	80-78

OUTLOOK

PLAYERS

COACHES

ADMINISTRATION

12-9-67	Α	W	91-76	12-12-92	Α	W	71-64
12-22-84	Н	L	58-63	12-11-93	Н	W	94-72
12-12-85	Α	W	79-72	3-16-11	Α	L	49-76
3-19-96	Н	W	82-73	Totals			816-874
11-21-98	N	W	95-84	Minthuon /NI	II laada	2.0\	
Totals			655-614	Winthrop (N 11-27-00	U leads	2-U) W	65-44
Weber State (NU lea	ds 1-0)		11-24-01	Н	W	73-65
11-26-96	Н	W	83-66	Totals			138-109
Wesleyan Aut			,	UW-Green B	, ,	,	
3-5-14	Н	L	19-31	1-2-91	Α	W	70-63
West Virginia	(NIII tr	ails 0-1)		12-30-91	Н	W	76-68
1-2-30	Α	ulio 0-1)	19-45	Totals			146-131
		-		UW-Oshkosh	(NU lea	ds 1-0)	
Western Caro	lina (N	U trails	0-1)	1-4-80	Н	W	96-72
12-3-99	Н	L	72-74				
Western Illino	sic /NILL	loads /	0)	UW-Stevens			- /
12-21-77	UVI) SIC H	W	73-72	11-30-81	Н	W	74-45
12-21-77	Н	W	69-62	1-9-85	Н	W	69-62
11-19-97	Н	W	86-57	Totals			143-107
12-5-01	Н	W	72-53				
12-5-01 Totals	н	VV	72-53 300-244	UW-Stout (N	U leads	1-0)	
IOLdIS			300-244	11-23-85	Н	W	71-53
Western Kent	ucky (N	IU trails	1-3)	UW-Superior	(NIII tra	ils 0-1)	
12-31-46	Α	L	56-74	12-28-31	Α	III3 0-1)	34-36
3-14-86	N	L	59-67	12 20 31	А	-	3+ 30
1-6-07	Н	W	82-71	Wofford (NU	leads 1	-0)	
12-5-07	A	L	62-69 (OT)	12-2-01	Н	W	65-46
Totals			269-281	144		46.40\	
Western Rese	ruo (NII	Lloads '	2.0)	Wyoming (N		/	24.22
12-28-36	A A	W W	41-35	1-20-34	Н	L	24-33
12-20-50	A	W	83-80	12-15-34	A	L	23-26
12-21-46 Totals	A	VV	124-115	12-27-35	A H	W	46-42
iotais			124-113	1-13-36		W	31-22
Wichita State	(NU le	ads 6-5)		12-23-38	Н	W	38-30
12-12-55	` A	L	46-71	12-5-57	Н	W .	77-66
12-3-60	Н	L	63-65	12-20-61	A	L W	70-71
12-4-61	Α	L	49-79	12-2-63	Н	••	79-72
12-10-68	Н	W	94-92 (3OT)	12-3-64	A A	L	68-94
12-6-69	Α	W	81-79 (OT)	12-7-66	A H	W	98-102 82-74
12-23-70	Α	W	72-71	12-23-67		••	
12-4-71	Н	L	61-74	12-1-70	A	W W	68-63
1-7-74	Α	L	58-66	12-1-71	Н	••	81-63
12-14-74	Н	W	78-65	12-1-72	Α	L	59-65

OPPONENTS

REVIEW

RECORDS

12-1-73	Н	W	70-62
11-28-80	Н	L	59-62 (OT)
11-27-81	Α	L	48-62
12-18-82	Н	W	68-57
12-20-83	Α	W	67-64
12-10-84	Н	W	79-65
11-30-85	Α	W	64-53
12-20-86	Н	W	62-61
12-19-87	Α	L	58-87
1-23-89	Н	W	71-58
1-22-90	Α	L	65-95
12-20-06	N	W	73-58
Totals			1,628-1,545
Varian /NIII A	۱۰ ۱۰ ۵۱		
Xavier (NU t	,		
3-19-84	A	L	57-58
3-14-91	N	L	84-89
Totals			141-147
Vale (NIII lea	dc 1_0\		
Yale (NU lea	,	W	73-64
Yale (NU lead 11-19-05	ds 1-0) H	W	73-64
*	Н	••	73-64
11-19-05	Н	••	73-64 23-14
11-19-05 York College	Н	ds 1-0)	

HISTORY

MEDIA



The support of the Red Zone helped Nebraska post a 17-2 record at the Bob Devaney Sports Center in 2010-11.

Α

70-93

SERIES RESULTS VS. ALL OPPONENTS

	First	Last	
Opponent			
Air Force			
Alabama A&M			
Alabama State	2008	2008	1-0
Alaska-Fairbanks			
Alcorn State			
Angelo State Appalachian State			
Arizona			
Arizona State	1969	2008	3-4
Arkansas			
Arkansas-Little Rock Arkansas-Pine Bluff			
Arkansas-Pine Bium			
Arkansas Tech			
Augustana (S.D.)			
Baker			
Ball State			
Baylor Bellevue			
Bethune-Cookman			
Bowling Green			
Bradley			
Brandeis (Omaha)			
Brigham Young			
Brooklyn Brown Coll. "B" Tm			
Burgess-Nash			
Butler			
California			
California-Davis			
California-Irvine			
California Santa Barbara Cal State Bakersfield			
Cal State Fullerton			
Camp Funston			
Canisius			
Carleton			
Centenary			
Central CityChaminade			
Charlotte			
College of Charleston			
Cheyenne Business College			
Chicago Central	1905	1905	0-1
Chicago State			
The Citadel			
Colgate			
Colorado			
Colorado College			
Colorado State			
Columbia Connecticut			
Coppin State	1997	1997	1-0
Cornell (N.Y.)			
Cotner College			
Creighton			
Crete Davidson			
Delaware State			
Denver			
Denver YMCA			
DePaul			
Detroit Doane			
Drake			
Duquesne			
Eastern Illinois			
Eastern Michigan			
Eastern Washington			
Emporia State Evansville			
Fairleigh Dickinson			
Florida A&M			
Florida State	2005	2005	1-0
Fond du Lac			
Fordham	ـــــــــــــــــــــــــــــــــــــ	1993 NF 7<3	1-0
」らいしょい(ししじょ) 🌉 し	التاتيد	מווע	

Fort Dodge	1905	1019 5-1
Fort Dodge Co. G		
Fort Riley		
Fresno State		
Furman		
Gardner Naval Res		
George Washington		
Georgia		
Georgia Southern		
Georgia State		
Georgia Tech	1984	19840-1
Grambling State		
Great Lakes		
Greeley H.S	1903	19031-0
Grinnell	1907	192817-7
Hamline	1915	19172-0
Harvard		
Haskell		
Hastings		
Hawaii		
Hawaii-Hilo		
Highland Park		
Hillyard's	1027	1027 0.1
Hofstra		
Houston		
Hudson CollegeIdaho		
Idaho State		
Illinois		
Illinois Wesleyan		
Independence College		
Indiana		
lona		
lowa		
Iowa State		
IPFW	2002	20083-0
Jackson State		
Kansas		
Kansas City YMCA	1906	19061-0
Kansas State	1908	201193-127
K.C. Athletic Club	1906	19262-3
Kent State	1993	20012-0
Maraki i alii i		
Kentucky	1941	19731-2
Knox		
	1920	19201-0
Knox	1920 1967	19201-0 19721-1
KnoxLa SalleLawrence	1920 1967 1905	19201-0 19721-1 19051-0 19881-0
KnoxLa SalleLawrence	1920 1967 1905	19201-0 19721-1 19051-0 19881-0
KnoxLa SalleLawrenceLehighLewis	1920 1967 1905 1988	1920
KnoxLa SalleLawrenceLehighLewisLincoln High School	1920	1920
Knox	.1920	
Knox	.1920	
Knox	.1920	1920
Knox	.1920	1920
Knox	1920	
Knox	.1920	
Knox	1920	
Knox		
Knox	1920	
Knox		
Knox		
Knox	.1920	
Knox	.1920	
Knox		
Knox	.1920	
Knox		
Knox	.1920	
Knox		
Knox	.1920	.1920
Knox	.1920	.1920
Knox	.1920	.1920

						_		
								0-1
								93-126
								1-0
								1-0
								1-0
								1-0
								3-2
								2-0
								1-0
	0							7-0
								0-1
								0-2
								0-1
								0-2
								20-6
Nev	/ada-Las \	/egas	 	197	9		1999	1-1
								3-1
								0-1
								1-1
								2-0
								1-0
								4-0
								·1-0
UN	C Greensb	oro	 	199	8		1999	2-0
								1-0
								2-1
								4-0
								3-0
								2-0
								3-0
								13-1
								1-0
								10-0
								5-2
								3-0
								2-4
								83-104
								1-1
								3-0
								2-0
								1-0
								1-0
Ora	l Roberts		 	200	0		2002	2-1
								7-4
								4-6
								3-1
								0-1
								1-2
								1-0
								1-3
								1-0
								0-2
								2-0
								1-0
								1-0
								2-6
								·1-2
Sac	ramento :	State	 	197	9		.1993	3-0
								1-0
								4-4 1-0
								1-0
St	Joseph's (lowa)	 	191	3		.1917	3-0
								1-0
St.	i nomas (I	viinn.)	 	191	<i>/</i>		.1917	1-0


St. Thomas (Pa.)		
Sam Houston State		
San Diego State		
San Francisco		
San Jose State		
Santa Clara		
Savannah State		
Shattuck		
Simpson		
Sioux City YMCA		
Sonoma State		
South Carolina		
South Carolina State		
South Carolina Upstate		
South Dakota		
South Dakota State		
South Florida		
Southeastern Louisiana		
Southern Colorado		
Southern Illinois		
Southern Methodist		
Southern Mississippi		
Southern Utah		
SE Missouri State		
Southwest Texas State		
Southwestern La		
Springfield (Mass.)		
Stanford		
Stevens Point A.C		
Tampa		
Temple		
Tennessee		
Tennessee Tech		
Texas		
Texas-Arlington		
Texas A&M		
TCU		
Texas-Pan American		
Texas-San Antonio		
Texas Southern		
Texas Tech		
Toledo		
Topeka YMCA		
Tulane		
Tulsa		
UAB		
UCLA		
UMKC		
USC		
Utah		
Utah State		
Utah Valley State		
Valparaiso		
Vanderbilt		
Villanova		
Virginia		
Virginia Tech		
Wagner		
Washburn		
Washington		
Washington (Mo.)		
Washington State		
Weber State		
Wesleyan Auto		
West Virginia		
Western Carolina		
Western Illinois		
Western Kentucky		
Western Reserve		
Wichita State		
Winthrop		
Wisconsin		
UW-Green Bay		
UW-Oshkosh		
UW-Stevens Point		
UW-Stout		
UW-Superior		
Wofford		
Wyoming		
Xavier (Ohio)		
Yale		
York College	1917	19171-0

NEBRASKA VS. NCAA DIVISION I CONFERENCES

Conference (Number of Teams)	GG		Pct.
America East (9)	2 .	1-1.	500
Atlantic Coast (12)			
Atlantic 10 (14)			
Big East (16)			
Atlantic Sun (10)			
Big Sky (9)	26 .	23-3.	884
Big South (9)			
Big 12 (10)		580-728.	443
Big Ten (12)			
Big West (9)			
Colonial Athletic (12)	5 .	4-1.	800
Conference USA (12)			
Great West (6)			
Horizon (10)			
lvy (8)			
Metro Atlantic Athletic (10)	6 .	5-1.	833
Mid-American (12)	21 .	16-5.	762
Mid-Eastern Athletic (13)			
Missouri Valley (10)	139 .	93-46.	669
Mountain West (8)			
Northeast (11)	4 .	4-0.	1.000
Ohio Valley (10)			
Pacific-12 (12)			
Patriot League (8)			
Southeastern (11)			
Southern (12)			
Southland (12)			
Southwestern Athletic (10)	17 .	16-1.	941
Summit (9)			
Sun Belt (12)			
West Coast (9)			
Western Athletic (8)			
Independents (9)			

NEBRASKA IN EXHIBITION PLAY (49-6)

NEBRAS	KA IN EXHIBITION	N PLAY (49-6)			
Season	Opponent	ResultScore	Season	Opponent	ResultScore
1966-67	Swedish Nationals	W 103-78	1997-98	Pella Windows Basketball	W83-63
1968-69	Athletes in Action	W74-65		Marathon Oil	W87-72
1972-73	Yugoslavian	L80-82	1998-99	Pella Windows Basketball	W 67-61
1978-79	Windsor	W 113-69		Next Level Sports	W86-76
1981-82	Windsor	W94-51	1999-2000	Calif. South All-Stars (ot)	W107-99
1982-83	Brandon	W96-68		Ural Great-Russia (ot)	L98-102
1983-84	Windsor	W117-49	2000-01	Global Sports	L62-74
1985-86	Bratislava	W101-67		Sports Tours Int'l.	W89-49
1986-87	Club Bosnia	W90-82	2001-02	Nebraska-Kearney	W58-55
1987-88	Czechoslovakia	L66-69		Delta Jammers	W75-57
1988-89	Athletes in Action (ot)	L102-104	2002-03	EA Sports	W63-46
	Victoria All-Stars	W109-84		Sports Tours Int'l.	W113-76
1989-90	Brisbane Bullets	W76-74	2003-04	Alaska-Fairbanks	W84-53
	Athletes in Action	W 104-90		Athletes in Action	W78-73
1990-91	High Five America	W 128-89	2004-05	Monterrey Tech	W89-48
	Czechoslovakia	W92-71		Nebraska-Kearney	W84-71
1991-92	Ukraine Nationals	W80-71	2005-06	Nebraska-Omaha	W70-65
	High Five America	W93-84		Holy Family (Pa.)	W76-54
1992-93	Cuban Nationals	W114-76	2006-07	Nebraska-Kearney	W74-72
	Marathon Oil	W126-96		SIU-Edwardsville	L50-54
1993-94	Kiev Baskets	W 122-59	2007-08	Nebraska Wesleyan	W70-50
	Marathon Oil	W 109-91		Wayne State	W74-51
1994-95	USA Verich Reps	W117-101	2008-09	Chadron State	W85-54
	Russian Red Army	W 105-83	2009-10	Arkansas-Fort Smith	W86-66
1995-96	Spalding Americas	W 113-68		Hastings	W71-39
	Team Pella	W97-75	2010-11	Peru State	W75-43
1996-97	Pella Windows Basketball	W82-71		Bellevue	W82-58
	Marathon Oil	W82-81			



2010-11 SEASON NOTES

STOUT DEFENSE CARRIES HUSKERS BACK TO POSTSEASON

For the Nebraska men's basketball program, the 2010-11 campaign marked a return to postseason play after a one-year absence. The Huskers relied on a stifling defense to finish the year with a 19-13 record and an appearance in the NIT, falling to eventual champion Wichita State in the first round.

Although the Huskers fell shy of their goal of reaching the NCAA Tournament, Nebraska enjoyed a strong season in making its third postseason appearance in the last four years.

The Huskers won 19 regular-season games - matching the program's highest regular-season win total in 15 years. The Huskers tied for seventh in the Big 12 - the third-toughest conference in the country in terms of RPI - and ended up one game out of fifth in the final standings.

Nebraska led the Big 12 in scoring defense for the third time in four years, averaging 60.5 points per game to rank 16th nationally. The Huskers also ranked seventh nationally in field goal percentage defense, holding opponents to 38.9 percent shooting. It was the lowest opponent field goal percentage in 50 years.

After a 2-2 start, the Huskers rolled off 11 straight wins - the longest win streak in 17 seasons, including victories over three postseason teams in the run. The streak was highlighted by a pair of double-digit comebacks, including a school-record 20-point comeback against NCAA Tournament qualifier USC on Nov. 27. It was only the 10th double-figure win streak in the program's 115-year history. Nebraska finished the non-conference portion of its season with a 12-2 record before starting its final season of Big 12 play with a one-point win over lowa State.

The Iowa State game set the tone for Big 12 play, as Nebraska had eight of its 16 Big 12 games decided by five points or less. In that game, the Huskers trailed by four points with 3:40 left, but held the Cyclones scoreless down the stretch. The Huskers broke a 62-all tie as Lance Jeter stole a pass with four seconds left and was fouled with 0.7 seconds remaining. The senior split the free throws, helping the Huskers improve to 13-2 on the season.

The Huskers were in nearly every Big 12 contest, as five of their nine league losses were by five points or less, including a three-point loss at No. 3 Kansas and one-point setbacks at Texas Tech and at lowa State.

Nebraska defended its home court, matching a school record with 17 home wins, including three wins over ranked teams. The Huskers defeated No. 3 Texas, 70-67, on Feb. 19. The win over the Longhorns, which snapped Texas' 11-game Big 12 winning streak and was UT's first conference setback, was the first time since 1994 that Nebraska had defeated a team ranked in the top three nationally. Nebraska also posted a 57-48 win over No. 13 Texas A&M on Jan. 29 and a 69-58 triumph over No. 22 Missouri on March 1, in the Huskers' final Big 12 home game.

The Huskers were in position to make an NCAA Tournament run with an 18-8 record after the win over Texas, but struggled down the stretch with losses in four of their final five regular-season games, including a four-point loss to Kansas State, a one-point overtime loss at lowa State and a one-point setback against Oklahoma State in the Big 12 Championship.

Jeter was honored for his accomplishments, as a third-team All-Big 12 selection by the league's coaches. The senior from Beaver Falls, Pa., led Nebraska in scoring (11.7), assists (4.5) and steals (1.8) per game, while ranking among the Big 12 leaders in assists and steals.

Jeter, who received the Jack Moore Award as team MVP, became the first Husker to lead the team in points and assists in the same year since Cookie Belcher in 2001 and only the third Big 12 player to average 10.0 points, 5.0 assists and 5.0 rebounds in league play, joining lowa State's Jamaal Tinsley (1999-2000) and Kansas' Kirk Hinrich (2001-02).

2010-11 QUICK NOTES

- ◆ Nebraska won 19 games, marking the third time in the last four seasons the Huskers have won at least 18 games in a season. The Huskers received votes in both the AP and ESPN/USA Today Coaches Poll on Jan. 30, the first time NU have received votes in either national poll in Doc Sadler's five years at Nebraska. NU won 19 regular-season games, matching its highest total in the Big 12 era (1997-2011).
- \blacklozenge Nebraska played 19 of its 32 games against teams that reached postseason play in 2010-

11, including wins over NCAA Tournament qualifiers Texas, USC, Texas A&M and Missouri. Overall, the Huskers went 4-6 against teams that made the 2011 NCAA Tournament.


♦ Nebraska continued to be one of the nation's best defensive teams, leading the Big 12 in points per game allowed (60.5) for the third time in the last four seasons. The Huskers also ranked seventh nationally in field goal defense at 38.9 percent - the best performance by a Nebraska team since the 1960-61 season. It was made more impressive considering the Huskers played 11 games against teams that finished in the top-40 nationally in points per game.

NCAA FG Def. Percentage Defense								
Rank	Name	OPP FG%						
1.	Florida State	.363						
2.	St. Peter's	.376						
3.	Utah State	.383						
4.	Hampton	.384						
5.	Alabama	.386						
6.	Texas	.387						
7.	Nebraska	.389						
8.	Hawaii	.389						
9.	Stony Brook	.390						
10.	Vermont	.392						



Seniors Matt Karn, Drake Beranek and Lance Jeter were honored prior to the Huskers' final home game against Missouri on March 1, 2011. Nebraska defeated No. 22 Missouri, 69-58, iin the Huskers' final Big 12 home game.

BIG



Caleb Walker had three games with at least 10 rebounds, and became the first Husker since 2007-08 with consecutive games of at least 10 boards.

- ◆ The Huskers held seven teams (Arkansas-Pine Bluff, Vanderbilt, Hofstra, Eastern Washington, Grambling State, Kansas and Texas A&M) to season lows in points during the 2010-11 season while only four teams scored above their season average against the Huskers.
- ◆ Nebraska showed its defensive prowess, holding 10 consecutive opponents to less than 60 points. It was the longest stretch since a 21-game span covering the 1948-49 and 1949-50 seasons.
- ♦ Nebraska played in five one-point games in 2010-11, all against conference foes, matching the second-highest total in school history. Only the 1961-62 squad, which had seven one-point contests, was involved in more one-point games than the 2010-11 Huskers.
- ♦ The Huskers strung together an 11-game win streak in 2010-11, only the 10th double-figure win streak in 115 years of basketball at Nebraska, and the longest since the 1993-94 campaign. The win streak featured six consecutive wins in double figures the longest stretch since 1992. Prior to last season, the Huskers' longest win streak under Doc Sadler was six games.
- ♦ Nebraska continued an impressive run at home under Coach Doc Sadler in 2010-11. The Huskers matched a school record with 17 home wins (also 1982-83 and 2007-08). NU matched its best home mark in Big 12 play by going 6-2 at the Devaney Center. In Doc Sadler's five seasons at Nebraka, the Huskers are an impressive 71-19 (.789) at home.


Most	Home Win	s in School History
No.	Year	Home Wins
1.	2010-11	17
	1982-83	17
	2007-08	17

- ♦ Nebraska's three wins over ranked teams marked the third time in the last 15 years the Huskers knocked off three ranked foes in a season (also 1998-99 and 2007-08), while the win over No. 3 Texas was the first top-three opponent the Huskers downed since a 98-91 win over No. 3 Missouri in the 1994 Big Eight Tournament. Prior to the win over the Longhorns, the highest ranked team NU had defeated in the Big 12 era (1996-97 season to 2010-11) was No. 4 Oklahoma State on Feb. 22, 2005.
- ♦ Nebraska overcame a pair of double-digit deficits during the 2010-11 season, including a 20-point first-half deficit against USC on Nov. 27 (Nebraska trailed at 37-17 with 2:05 left in the first half) to win 60-58. The 20-point deficit against USC equaled the largest deficit

the Huskers overcame in a game in the Big 12 era (1996-97 to 2010-11) and equaled the largest deficit NU overcame in a win. The Huskers also overcame a 20-point deficit in an 87-77 overtime win against Kansas State on Jan. 15, 1997. Nebraska owns five double-digit comebacks under Doc Sadler.

nebraska neb

- ◆ Senior Lance Jeter finished his two-year career with 279 assists, the most by any Husker who played two or fewer seasons in the program. He earned third-team All-Big 12 honors, leading Nebraska in both points (11.7) and assists (4.5) while chipping in 4.4 rebounds per game. He was the first Husker in a decade to lead the Big Red in both scoring and assists and ranked in the top five in the Big 12 in assist-to-turnover ratio (2.2-to-1, second), assists per game (fifth) and steals per game (1.8, fourth). Jeter finished with a pair of double-doubles on the year, including a career-high 27 point, 10-rebound effort at lowa State where he hit a career-high five 3-pointers.
- ♦ Jeter cracked Nebraska's single-season top-10 list in both assists and assists per game, as his 4.5 assists per game was the third-best effort by a Husker in the Big 12 era. Only Charles Richardson Jr. (5.8 in 2006-07) and Tyronn Lue (4.8 in 1997-98) averaged more assists per game over the past 15 seasons.
- ◆ Sophomore Jorge Brian Diaz became a consistent offensive force in 2010-11, reaching double figures in 17 contests while averaging 10.5 points on 54 percent shooting. He finished eighth in the Big 12 with 1.2 blocks per game and ranks 10th on Nebraska's career list with 79 blocked shots in two seasons at Nebraska. He is just 21 blocked shots away from being the eighth Husker to reach 100 career blocks. Diaz was playing some of his best basketball down the stretch, averaging 11.3 points, 4.4 rebounds and 1.6 blocks per game over Nebraska's final eight contests.
- ◆ Sophomores **Brandon Ubel** and **Ray Gallegos** continued Nebraska's tradition of success in the classroom, as both players were named to the Academic All-Big 12 team. Ubel was named to the first team, while Gallegos was a second-team honoree. Nebraska was one of four Big 12 programs with multiple selections in 2010-11.
- ♦ Ubel finished the season playing some of the best basketball of his career. The 6-foot-10 sophomore averaged 10.0 points on 58 percent shooting and 6.3 rebounds over the Huskers final four games. He started the stretch with a near double-double against No. 22 Missouri, scoring 11 points and matching his career high with nine rebounds. In the Big 12 Tournament opener against Oklahoma State, he had 11 points, including seven straight to help NU erase a 14-point deficit, and six rebounds before nine points and six rebounds in the NIT opener at Wichita State. On the season, he averaged 6.1 points on 52 percent shooting and 3.7 rebounds per game.



Jorge Brian Diaz ranked among the Big 12 leaders in blocked shots with 1.2 per game in 2010-11.


2010-11 SENIOR BIOS

DRAKE BERANEK'S NEBRASKA CAREER STATS

13-16 13-1			EK 2 MEI	BRASKA C	AKEEK 3	IAIS											
	- 1.1.																
No.																	
Rebounds																	
	TOTAL	563	32-5	47-111	.423	16-51	.314	23-28	.821	8-70	78-2.4	46	30	32	3	19	133-4.2
13-16 13-1	vs. Big 12 C	Opponents	S							Rebounds							
Components	Year	MP	G-GS	FG-FGA	Pct.	3FG-3FGA	Pct.	FT-FTA	Pct.	O-D	TotAvg.	F	Α	TO	В	S	TP-Avg.
LANCE JETER'S CAREER STATS Sr. All Opponents (ear MP G-GS FG-FGA Pct. 3FG-3FGA Pct. FT-FTA Pct. O-D Tot-Avg. F A TO B S TP-Avg. 2009-10 1024 33-33 91-221 .412 25-63 .397 42-61 .689 24-100 124-38 98 134 69 4 29 249-7: 2010-11 967 32-32 129-273 .473 32-91 .352 83-114 .728 15-125 140-4.4 71 145 66 4 57 373-11 TOTAL 1991 65-65 220-494 .445 57-154 .370 125-175 .714 39-225 264-4.1 169 279 135 8 86 622-9.6 (ear MP G-GS FG-FGA Pct. 3FG-3FGA Pct. FT-FTA Pct. O-D Tot-Avg. F A TO B S TP-Avg. 2009-10 508 16-16 44-113 .389 13-35 .371 22-35 .629 12-53 65-4.1 58 61 36 0 14 123-7: 2010-11 528 16-16 70-151 .464 16-47 .340 47-64 .734 8-72 80-5.0 41 83 37 1 25 203-12 TOTAL 1036 32-32 114-264 .432 29-82 .354 69-99 .697 20-125 145-4.5 99 144 73 1 39 326-10 MATT KARN'S CAREER STATS Sr. All Opponents (ear MP G-GS FG-FGA Pct. 3FG-3FGA Pct. FT-FTA Pct. O-D Tot-Avg. F A TO B S TP-Avg. 2009-10 33 9-0 3-5 .600 3-5 .600 0-0 .000 0-2 2-0.2 3 3 2 0 1 9-1.0 2010-11 20 9-0 1-6 .167 1-6 .167 0-0 .000 0-2 2-0.2 3 3 2 0 1 9-1.0 2010-11 20 9-0 1-6 .167 1-6 .167 0-0 .000 0-2 2-0.2 3 3 2 0 1 9-1.0 2010-11 20 9-0 1-6 .167 1-6 .167 0-0 .000 0-2 2-0.1 3 3 3 0 1 12-0.7 S. Big 12 Opponents (ear MP G-GS FG-FGA Pct. 3FG-3FGA Pct. FT-FTA Pct. O-D Tot-Avg. F A TO B S TP-Avg. 2010-11 20 9-0 1-6 .167 1-6 .167 0-0 .000 0-2 2-0.1 3 3 3 0 1 12-0.7 S. Big 12 Opponents (ear MP G-GS FG-FGA Pct. 3FG-3FGA Pct. FT-FTA Pct. O-D Tot-Avg. F A TO B S TP-Avg. 2010-11 20 9-0 1-6 .167 1-6 .167 0-0 .000 0-2 2-0.1 3 3 3 0 1 12-0.7 S. Big 12 Opponents (ear MP G-GS FG-FGA Pct. 3FG-3FGA Pct. FT-FTA Pct. O-D Tot-Avg. F A TO B S TP-Avg. 2010-11 1 1-0 0-0 .000 0-0 .000 0-0 .000 0-0 0-0 0-	2010-11	294	16-4	21-57	.368	7-27	.259	13-16	.813	2-37	39-2.4	26	11	15	2	12	62-3.9
Sear MP G-GS FG-FGA Pct. 3FG-3FGA Pct. FT-FTA Pct. O-D Tot-Avg. F A TO B S TP-Avg	TOTAL	294	16-4	21-57	.368	7-27	.259	13-16	.813	2-37	39-2.4	26	11	15	2	12	62-3.9
Near MP G-GS FG-FGA Pct. 3FG-3FGA Pct. FT-FTA Pct. O-D TotAvg. F A TO B S TP-Avg	LANCE J	JETER'S	CAREER	STATS													
1009-10 1024 33-33 91-221 .412 25-63 .397 42-61 .689 24-100 124-3.8 98 134 69 4 29 249-7.5	vs. All Opp	onents								Rebounds							
100 100	Year	MP						FT-FTA		0-D					В		TP-Avg.
Rebounds	2009-10	1024	33-33	91-221	.412	25-63	.397	42-61	.689	24-100	124-3.8	98	134	69	4	29	249-7.5
Rebounds Rebounds Rebounds Rebounds Rebounds Rebounds Responds	2010-11	967	32-32	129-273	.473	32-91	.352	83-114	.728	15-125	140-4.4	71	145	66	4	57	373-11.7
MP G-GS FG-FGA Pct. 3FG-3FGA Pct. FT-FTA Pct. O-D TotAvg. F A TO B S TP-Avg	TOTAL	1991	65-65	220-494	.445	57-154	.370	125-175	.714	39-225	264-4.1	169	279	135	8	86	622-9.6
12-53 16-16 16-16 16-16 16-16 16-16 16-16 16-17 16-17 16-1	vs. Big 12 C	Opponents	S							Rebounds							
## A TO B S TP-Avg ## A TO B S T	Year	MP	G-GS	FG-FGA	Pct.	3FG-3FGA	Pct.	FT-FTA	Pct.	O-D	TotAvg.	F	Α	TO	В	S	TP-Avg.
MATT KARN'S CAREER STATS /S. All Opponents /S. Big 12 Opponents	2009-10	508	16-16	44-113	.389	13-35	.371	22-35	.629	12-53	65-4.1	58	61	36	0	14	123-7.7
MATT KARN'S CAREER STATS ### ### ### ### ### ### ### ### ### #	2010-11	528	16-16	70-151	.464	16-47	.340	47-64	.734	8-72	80-5.0	41	83	37	1	25	203-12.7
Rebounds	TOTAL	1036	32-32	114-264	.432	29-82	.354	69-99	.697	20-125	145-4.5	99	144	73	1	39	326-10.2
Vear MP G-GS FG-FGA Pct. 3FG-3FGA Pct. FT-FTA Pct. O-D TotAvg. F A TO B S TP-Avg 2009-10 33 9-0 3-5 .600 3-5 .600 0-0 .000 0-2 2-0.2 3 3 2 0 1 9-1.0 2010-11 20 9-0 1-6 .167 1-6 .167 0-0 .000 0-0 0-0.0 0 0 1 0 0 3-0.3 FOTAL 53 18-0 4-11 .364 4-11 .364 0-0 .000 0-2 2-0.1 3 3 3 0 1 12-0.7 VS. Big 12 Opponents Rebounds Year MP G-GS FG-FGA Pct. 3FG-3FGA Pct. FT-FTA Pct. O-D TotAvg. F A TO B S TP-Avg 2010-11	MATT K	ARN'S (CAREER	STATS													
Vear MP G-GS FG-FGA Pct. 3FG-3FGA Pct. FT-FTA Pct. O-D TotAvg. F A TO B S TP-Avg 2009-10 33 9-0 3-5 .600 3-5 .600 0-0 .000 0-2 2-0.2 3 3 2 0 1 9-1.0 2010-11 20 9-0 1-6 .167 1-6 .167 0-0 .000 0-0 0-0.0 0 0 1 0 0 3-0.3 FOTAL 53 18-0 4-11 .364 4-11 .364 0-0 .000 0-2 2-0.1 3 3 3 0 1 12-0.7 VS. Big 12 Opponents Rebounds Year MP G-GS FG-FGA Pct. 3FG-3FGA Pct. FT-FTA Pct. O-D TotAvg. F A TO B S TP-Avg 2010-11	vs. All Opp	onents								Rebounds							
2009-10 33 9-0 3-5 .600 3-5 .600 0-0 .000 0-2 2-0.2 3 3 2 0 1 9-1.0 .0010-11 20 9-0 1-6 .167 1-6 .167 0-0 .000 0-0 0-0 0-0 0 0 1 0 0 3-0.3 .00TAL 53 18-0 4-11 .364 4-11 .364 0-0 .000 0-2 2-0.1 3 3 3 0 1 12-0.7	Year	MP	G-GS	FG-FGA	Pct.	3FG-3FGA	Pct.	FT-FTA	Pct.	O-D	TotAvg.	F	Α	TO	В	S	TP-Avg.
TOTAL 53 18-0 4-11 .364 4-11 .364 0-0 .000 0-2 2-0.1 3 3 3 0 1 12-0.7 V.S. Big 12 Opponents Vear MP G-GS FG-FGA Pct. 3FG-3FGA Pct. FT-FTA Pct. 0-D TotAvg. F A TO B S TP-Avg. 2010-11 1 1-0 0-0 .000 0-0 .000 0-0 .000 0-0 0-0.0 0 0 0	2009-10	33	9-0	3-5	.600	3-5	.600	0-0	.000	0-2	2-0.2	3	3	2	0	1	9-1.0
TOTAL 53 18-0 4-11 .364 4-11 .364 0-0 .000 0-2 2-0.1 3 3 3 0 1 12-0.7 V.S. Big 12 Opponents Vear MP G-GS FG-FGA Pct. 3FG-3FGA Pct. FT-FTA Pct. 0-D TotAvg. F A TO B S TP-Avg. 2010-11 1 1-0 0-0 .000 0-0 .000 0-0 .000 0-0 0-0 0-	2010-11	20	9-0	1-6	.167	1-6	.167	0-0	.000	0-0	0-0.0	0	0	1	0	0	3-0.3
/ear MP G-GS FG-FGA Pct. 3FG-3FGA Pct. FT-FTA Pct. O-D TotAvg. F A TO B S TP-Avg 2010-11 1 1-0 0-0 .000 0-0 .000 0-0 0-0.0 0	TOTAL	53	18-0	4-11	.364	4-11	.364	0-0	.000	0-2	2-0.1	3	3	3	0	1	
/ear MP G-GS FG-FGA Pct. 3FG-3FGA Pct. FT-FTA Pct. O-D TotAvg. F A TO B S TP-Avg 2010-11 1 1-0 0-0 .000 0-0 .000 0-0 0-0.0 0	vs. Big 12 C	Opponents	S							Rebounds							
	Year			FG-FGA	Pct.	3FG-3FGA	Pct.	FT-FTA	Pct.	O-D	TotAvg.	F	Α	TO	В	S	TP-Avg.
TOTAL 1 1-0 0-0 .000 0-0 .000 0-0 .000 0-0 0-0.0 0 0 0	2010-11	1	1-0	0-0	.000	0-0	.000	0-0	.000	0-0	0-0.0	0	0	0	0	0	0-0.0
	TOTAL	1	1-0	0-0	.000	0-0	.000	0-0	.000	0-0	0-0.0	0	0	0	0	0	0-0.0







Jeter Drake Beranek Matt Karn

120 BLG



LANCE JETER Guard | 6-4 | 222 Beaver Falls, Pa. Beaver Falls HS Cincinnati | Polk (Fla.) CC



DRAKE **BERANEK** Guard | 6-4 | 200 Ravenna, Neb. Ravenna HS Nebraska-Kearney



MATT **KARN** Guard | 6-3 | 200 Philpot, Ky. Ohio County HS Shawnee (III.) CC

CAREER HONORS

- 2010-11 Third-Team All-Big 12 (coaches)
- 2010-11 USBWA All-District VII Team
- 2010-11 Jack Moore Award winner
- 2009-10 Big 12 All-Newcomer Team (media)

Lance Jeter put together one of the best seasons by a Husker point guard in recent memory in 2010-11. The Jack Moore Award winner for team MVP, Jeter was a third-team All-Big 12 performer, averaging 11.7 points, 4.5 assists and 4.4 rebounds per game. He became the first Husker since 2001 to lead NU in both scoring and assists in the same season and cracked Husker single-season top-10 lists in both assists (145, sixth) and assists per game (4.53, eighth). He finished among the Big 12 leaders in assist-to-turnover ratio (2.2-to-1, second), assists per game (fifth) and steals per game (1.8, fourth) and was the only player in the Big 12 to average at least 10 points, four assists and four rebounds per game. Jeter was at his best down the stretch, averaging 16.4 points, 6.4 rebounds and 5.2 assists over the last five games to help the Huskers to a postseason bid.

He raised his play during Big 12 action, leading Nebraska in scoring (12.7 ppg), assists (5.2 apg) and rebounds (5.0 rpg), while ranking among league leaders in assist-toturnover ratio (2.3-to-1, second), assists (second), steals (1.6 apg, third) and scoring (18th). Jeter also became only the third player in Big 12 history to average more than five rebounds and five assists per game in league action, joining Iowa State's Jamaal Tinsley (1999-2000) and Kansas' Kirk Hinrich (2001-02).

Jeter produced a pair of double-doubles as a senior, highlighted by a career-high 27-point performance at Iowa State. In that game he hit a career-high five 3-pointers, including a game-tying shot with 3.4 seconds left, grabbed 10 rebounds and dished out five assists. His other doubledouble came against No. 2 Kansas when he had 10 points and a season-high 10 assists, the most assists by a Kansas opponent in four years. Jeter's effort against KU was no surprise, as he averaged 10.7 points and 6.0 assists in six games against ranked opponents, while posting an impressive 3-to-1 assist to turnover ratio.

Nebraska Career Highs Points: 27 at Iowa State (2/26/11) Rebounds: 10 at Iowa State (2/26/11) Field Goals: 10 at Iowa State (2/26/11) Free Throws: 7 two times (last, 3/9/11) 3-point FG: 5 at Iowa State (2/26/11) Assists: 12 at Kansas State (2/17/10) Steals: 7 vs. Alcorn State (12/8/11) Blocks: 2 at Creighton (12/6/09) Minutes: 42 vs. Texas Tech (2/27/10)

CAREER HONORS

• 2010-11 Paul Velander Hustle Award Winner

Drake Beranek played an important role in helping the Huskers win 19 games and reach the postseason for the third time in four years. He appeared in all 32 games, including five starts, and averaged 4.2 points and 2.4 rebounds per contest. Beranek was selected as the 2011 Paul Velander Hustle Award winner by the coaching staff, as he ranked among the team leaders in floor burns and charges taken.

He reached double figures three times while coming off the bench, including a pair of times in conference action. He had 10 points, including a pair of 3-pointers, and a seasonbest three assists at Baylor on Feb. 9, while also totaling 10 points, four rebounds and two assists in a win over Colorado on Jan. 18. His other double figure effort came against Jackson State when he hit 4-of-5 shots from the field, including both of his 3-point attempts.

Beranek made four of his five starts in Big 12 action, including a start against Iowa State when he had nine points and seven rebounds while limiting Scott Christopherson, who was leading the Big 12 in 3-point percentage at the time, to just six points on 2-of-7 shooting. He keyed a Senior Night win over No. 22 Missouri with all seven of his points in the second half of a 69-58 win over the Tigers.

Beranek walked on at Nebraska for the 2009-10 season with the goal of trying his hand at Division I basketball. He had a tremendous opportunity after being one of the top players in Division II his first three years at Nebraska-Kearney when he led the Lopers to a 51-35 record.

Individually, Beranek was a three-time all-conference selection after averaging 17.9 points per game over his career. A two-time all-region selection, he ranked 15th on the UNK career scoring chart with 1,453 career points in 81 games.

As a junior, Beranek led the conference in scoring at 21.9 points per game, an average that ranked 11th in Division II. He hit 49.5 percent (211-of-426) from the floor - including an impressive 43.3 percent (52-of-120) from beyond the arc - while draining 82.1 percent (96-of-117) at the free throw line. He also averaged 6.9 rebounds per game and more than three assists per contest.

Nebraska Career Highs Points: 10 three times (last, 2/9/11) Rebounds: 7 vs. Iowa State (1/8/11) Field Goals: 4 three times (last, 2/9/11) Free Throws: 5 vs. Colorado (1/18/11) 3-point FG: 2 two times (last, 2/9/11) Assists: 3 at Baylor (2/9/11) Steals: 2 five times (last, 2/16/11) Blocks: 1 three times (last, 2/26/11) Minutes: 32 two times (last, 2/9/11)

Walk-on Matt Karn spent three years in the Husker program and helped the Huskers make a pair of postseason appearances. After missing his first season because of knee surgery, Karn was a backup guard who worked extensively on the Husker scout team. A solid 3-point shooter, Karn also became the first member of the 2011 Husker senior class to earn his degree, as he received a degree in history in May of 2010, and is currently in graduate school.

As a senior, he appeared in nine contests, as Nebraska won 19 games and reached the NIT. He had three points against Arkansas-Pine Bluff on Nov. 15 and made seven appearances in non-conference action. Karn made his Big 12 debut on Senior Night, as he played the final minute of Nebraska's 69-58 win over No. 22 Missouri, and he also saw action against Wichita State in the NIT.

As a junior, Karn saw action in nine contests (33 minutes) during the non-conference slate, hitting 3-of-5 from the field on the season, with all five of his shots coming from 3-point range. The long-range specialist had 3-pointers against Chicago State, Southern Utah and Southeastern Louisiana. He also added single rebounds vs. Texas-Pan American and SELU while adding assists against Southern Utah and Southeastern Louisiana. Karn had one steal against Southern Utah.

Karn redshirted his first season in Lincoln, sitting out the 2008-09 campaign while rehabilitating a knee injury.

Nebraska Career Highs Points: 3 four times (last, 11/15/10) Rebounds: 1 two times (last 1/5/10) Field Goals: 1 four times (last, 11/15/10) Free Throws: None 3-point FG: 1 four times (last, 11/15/10) Assists: 1 Three times (last 1/5/10)

Steals: 1 vs. Southern Utah (12/29/09) Blocks: None

Minutes: 6 vs. Chicago State (12/10/09) Blocks: 2 four times (last 2/27/10) Minutes: 38 vs. Texas Tech (2/27/10)

2010-11 NEBRASKA STATISTICS

OVERALL	(RECORD:	19-13)
---------	----------	--------

						TOT	AL		3-P1	'S					REB	OUNDS										
##	Player	GP	GS	Min	Avg	FG	FGA	Pct	3FG	FGA	Pct	FT	FTA	Pct	Off	Def	Tot	Avg	PF	FO	Α	TO	Blk	Stl	Pts	Avg
34	Jeter, Lance	32	32	967	30.2	129	273	.473	32	91	.352	83	114	.728	15	125	140	4.4	71	3	145	66	4	57	373	11.7
21	Diaz, Jorge Brian	32	30	843	26.3	150	279	.538	0	0	.000	36	70	.514	50	90	140	4.4	62	0	32	57	38	15	336	10.5
11	Standhardinger, Christian	6	0	106	17.7	19	41	.463	0	5	.000	19	25	.760	15	18	33	5.5	13	0	4	6	1	1	57	9.5
00	McCray, Toney	32	22	720	22.5	102	225	.453	35	86	.407	32	50	.640	34	103	137	4.3	70	1	42	61	6	32	271	8.5
03	Richardson, Brandon	31	27	723	23.3	59	145	.407	19	75	.253	60	72	.833	4	62	66	2.1	48	1	57	44	3	31	197	6.4
13	Ubel, Brandon	32	13	644	20.1	63	122	.516	7	28	.250	61	77	.792	35	82	117	3.7	73	3	19	33	9	10	194	6.1
25	Walker, Caleb	32	27	652	20.4	62	134	.463	20	56	.357	49	69	.710	43	102	145	4.5	39	0	26	42	5	18	193	6.0
32	Almeida, Andre	30	3	447	14.9	67	120	.558	0	0	.000	23	43	.535	36	64	100	3.3	67	0	26	44	39	7	157	5.2
31	Beranek, Drake	32	5	563	17.6	47	111	.423	16	51	.314	23	28	.821	8	70	78	2.4	46	0	30	32	3	19	133	4.2
01	Jones, Eshaunte	28	0	348	12.4	36	110	.327	27	80	.338	15	21	.714	6	32	38	1.4	22	0	20	16	2	8	114	4.1
15	Gallegos, Ray	25	1	294	11.8	30	93	.323	6	42	.143	4	7	.571	3	22	25	1.0	24	0	8	13	4	9	70	2.8
23	Brown, Kamyron	5	0	44	8.8	3	9	.333	1	1	1.000	7	8	.875	1	6	7	1.4	4	0	5	4	1	1	14	2.8
33	Fox, Mike	7	0	18	2.6	4	4	1.000	0	0	.000	0	4	.000	5	1	6	0.9	3	0	0	2	0	0	8	1.1
14	Niemann, Christopher	7	0	36	5.1	1	5	.200	0	1	.000	2	2	1.000	1	6	7	1.0	8	0	1	4	0	0	4	0.6
12	Karn, Matt	9	0	20	2.2	1	6	.167	1	6	.167	0	0	.000	0	0	0	0.0	0	0	0	1	0	0	3	0.3
TM	TEAM														47	45	92	2.9	0			6			0	
	Total	32				773	1677	.461	164	522	.314	414	590	.702	303	828	1131	35.3	550	8	415	431	115	208	2124	66.4
	Opponents	32				657	1691	.389	229	681	.336	393	581	.676	310	706	1016	31.8	556	-	351	420	104	201	1936	60.5

BIG 12 (RECORD: 7-9, 7TH PLACE)

						TOT	AL		3-P1	rs					REE	BOUNDS	6									
##	Player	GP	GS	Min	Avg	FG	FGA	Pct	3FG	FGA	Pct	FT	FTA	Pct	Off	Def	Tot	Avg	PF	FO	Α	TO	Blk	Stl	Pts	Avg
34	Jeter, Lance	16	16	528	33.0	70	151	.464	16	47	.340	47	64	.734	8	72	80	5.0	41	1	83	37	1	25	203	12.7
00	McCray, Toney	16	14	406	25.4	68	145	.469	26	60	.433	22	32	.688	22	45	67	4.2	39	1	22	34	3	22	184	11.5
21	Diaz, Jorge Brian	16	15	459	28.7	73	149	.490	0	0	.000	18	41	.439	29	34	63	3.9	39	0	19	36	22	8	164	10.3
03	Richardson, Brandon	15	12	396	26.4	32	75	.427	8	30	.267	45	51	.882	2	22	24	1.6	33	1	27	18	0	16	117	7.8
25	Walker, Caleb	16	16	357	22.3	39	76	.513	13	31	.419	18	29	.621	25	50	75	4.7	20	0	12	22	3	11	109	6.8
13	Ubel, Brandon	16	2	315	19.7	22	51	.431	3	14	.214	34	37	.919	17	37	54	3.4	39	2	6	14	2	4	81	5.1
32	Almeida, Andre	15	1	198	13.2	29	59	.492	0	0	.000	6	17	.353	20	24	44	2.9	36	0	13	19	12	1	64	4.3
31	Beranek, Drake	16	4	294	18.4	21	57	.368	7	27	.259	13	16	.813	2	37	39	2.4	26	0	11	15	2	12	62	3.9
01	Jones, Eshaunte	13	0	162	12.5	13	42	.310	12	33	.364	8	11	.727	3	17	20	1.5	9	0	11	9	1	4	46	3.5
23	Brown, Kamyron	2	0	19	9.5	1	6	.167	0	0	.000	1	1	1.000	0	1	1	0.5	1	0	1	2	0	0	3	1.5
15	Gallegos, Ray	11	0	82	7.5	5	27	.185	2	13	.154	2	4	.500	0	8	8	0.7	11	0	1	4	1	4	14	1.3
14	Niemann, Christopher	3	0	8	2.7	0	2	.000	0	1	.000	0	0	.000	0	0	0	0.0	2	0	0	1	0	0	0	0.0
12	Karn, Matt	1	0	1	1.0	0	0	.000	0	0	.000	0	0	.000	0	0	0	0.0	0	0	0	0	0	0	0	0.0
TM	TEAM														29	25	54	3.4	0			2			0	_
	Total	16				373	840	.444	87	256	.340	214	303	.706	157	372	529	33.1	296	5	206	213	47	107	1047	65.4
	Opponents	16				357	823	.434	116	296	.392	236	338	.698	147	361	508	31.8	275	-	193	201	50	91	1066	66.6

FINAL BIG 12 STANDINGS

		Confer	ence	Overall	Overall						
Team		W-L	Pct.	W-L	Pct.	Postseason					
1.	Kansas	14-2	.875	35-3	.921	NCAA Elite Eight					
2.	Texas	13-3	.812	28-8	.778	NCAA Third Round					
3.	Texas A&M	10-6	.625	24-9	.727	NCAA Second Round					
	Kansas State	10-6	.625	23-11	.676	NCAA Third Round					
5.	Missouri	8-8	.500	23-11	.676	NCAA Second Round					
	Colorado	8-8	.500	24-14	.632	NIT Semifinals					
7.	Nebraska	7-9	.438	19-13	.594	NIT First Round					
	Baylor	7-9	.438	18-13	.581						
9.	Oklahoma State	6-10	.375	20-14	.588	NIT Second Round					
10.	Oklahoma	5-11	.312	14-18	.438						
	Texas Tech	5-11	.312	13-19	.406						
12.	Iowa State	3-13	.188	16-16	.500						

NEBRASKA RECORD BY LINEUP

1. Diaz, Gallegos, Jeter, Ubel, Walker	No.	Starting Lineup	Record
3. Diaz, Jeter, McCray, Richardson, Ubel. 1-1 4. Diaz, Jeter, Richardson Ubel, Walker 6-3 5. Beranek, Diaz, Jeter, Richardson, Ubel. 1-0 6. Diaz, Jeter, McCray, Richardson, Walker 7-4 7. Beranek, Diaz, Jeter, McCray, Walker 2-2	1.	Diaz, Gallegos, Jeter, Ubel, Walker	1-0
4. Diaz, Jeter, Richardson Ubel, Walker 6-3 5. Beranek, Diaz, Jeter, Richardson, Ubel 1-0 6. Diaz, Jeter, McCray, Richardson, Walker 7-4 7. Beranek, Diaz, Jeter, McCray, Walker 2-2	2.	Almeida, Diaz, Jeter, McCray, Richardson	1-1
5. Beranek, Diaz, Jeter, Richardson, Ubel. 1-0 6. Diaz, Jeter, McCray, Richardson, Walker. 7-4 7. Beranek, Diaz, Jeter, McCray, Walker. 2-2	3.	Diaz, Jeter, McCray, Richardson, Ubel	1-1
6. Diaz, Jeter, McCray, Richardson, Walker	4.	Diaz, Jeter, Richardson Ubel, Walker	6-3
7. Beranek, Diaz, Jeter, McCray, Walker2-2	5.	Beranek, Diaz, Jeter, Richardson, Ubel	1-0
	6.	Diaz, Jeter, McCray, Richardson, Walker	7-4
8. Almeida, Jeter, Richardson, Walker, Ubel0-1	7.	Beranek, Diaz, Jeter, McCray, Walker	2-2
	8.	Almeida, Jeter, Richardson, Walker, Ubel	0-1
9. Jeter, McCray, Richardson, Ubel, Walker0-1	9.	Jeter, McCray, Richardson, Ubel, Walker	0-1

ALL-BIG 12 TEAM (COACHES)

First Team

G	LaceDarius Dunn, Baylor
G	Jacob Pullen, Kansas State
G	Alec Burks, Colorado
G	Marcus Denmon, Missouri
G/F	Jordan Hamilton, Texas
F	Marcus Morris, Kansas
Second Team	
G	Diante Garrett, Iowa State
F	Khris Middleton, Texas A&M
F	Tristan Thompson, Texas
F	Markieff Morris, Kansas
	Perry Jones III, Baylor
Third Team	
G	Cory Higgins, Colorado
G	Lance Jeter, Nebraska
F1	Marshall Moses, Oklahoma State
F	Gary Johnson, Texas
	David Loubeau, Texas A&M

Honorable Mention:

Quincy Acy (Baylor), Scott Christopherson (Iowa State), Brady Morningstar (Kansas), Tyrel Reed (Kansas), Laurence Bowers (Missouri), Ricardo Ratliffe (Missouri), Cade Davis (Oklahoma), Andrew Fitzgerald (Oklahoma), Cory Joseph (Texas), B.J. Holmes (Texas A&M), John Roberson (Texas Tech)

BIG 12 ALL-DEFENSIVE TEAM

First Team
G Brady Morningstar, Kansas
GJacob Pullen, Kansas State
GDogus Balbay, Texas
F Laurence Bowers, Missouri
F Tristan Thompson, Texas
All-Rookie Team
GCory Joseph, Texas
F Tristan Thompson, Texas
F Jéan-Paul Olukemi, Oklahoma State
F Ricardo Ratliffe, Missouri

LEAGUE HONORS

Coach of the Year: Bill Self, Kansas
Player of the Year: Marcus Morris, Kansas
Defensive Player of the Year: Dogus Balbay, Texas
Newcomer of the Year: Ricardo Ratliffe, Missouri
Freshman of the Year: Tristan Thompson, Texas
Sixth Man of the Year: Quincy Acy, Baylor; Levi
Knutson, Colorado

B**IG**

2010-11 SEASON RESULTS

GAME-BY-GAME REVIEW

	L-DI-OAME KEVI					(Nebraska Individual Leaders-)
Date	Opponent	Result	Record (B12)	Attendance	Points	Rebounds	Assists	Steals
11/12	South Dakota	W, 76-68	1-0 (0-0)	8,528	Almeida, 20	Almeida, McCray, 7	Jeter, 4	Jeter, Richardson, 2
11/15	Arkansas-Pine Bluff	W, 83-40	2-0 (0-0)	7,716	Standhardinger, 20	Standhardinger, 11	Almeida, 4	Richardson, 2
11/18	vs. Vanderbilt #	L, 49-59	2-1 (0-0)	4,018	Ubel, 10	Diaz, 8	Richardson, 3	McCray, 2
11/19	vs. Davidson #	L, 67-70	2-2 (0-0)	10,127	Jeter, 18	Ubel, 9	Jeter, 5	Jeter, 4
11/21	vs. Hofstra #	W, 62-47	3-2 (0-0)	11,575	Diaz, 11	Walker, 7	Richardson, 7	Richardson, 3
11/27	USC	W, 60-58	4-2 (0-0)	8,756	Diaz, 14	Jeter, 8	Jeter, 5	Diaz, Gallegos, 2
12/1	Jackson State	W, 76-57	5-2 (0-0)	7,823	Jones, Walker, 13	Ubel, Walker, 5	Jeter, Walker, 5	Richardson, 3
12/5	Creighton	W, 59-54	6-2 (0-0)	9,824	Richardson, 18	Walker, 10	Jeter, 6	Ubel, Beranek, 1
12/8	Alcorn State	W, 78-57	7-2 (0-0)	7,646	Jeter, 16	Walker, 12	Jeter, 6	Jeter, 7
12/11	TCU	W, 70-56	8-2 (0-0)	8,057	McCray, Jeter 15	Diaz, 12	Richardson, Jeter 2	McCray, 2
12/18	Eastern Washington	W, 72-42	9-2 (0-0)	7,434	Diaz, 14	McCray, 11	McCray, 3	Beranek, McCray, Jones,
12/21	Grambling	W, 79-39	10-2 (0-0)	7,555	Gallegos, 15	Jones, Almeida, 7	Jeter, 5	Jeter, McCray, Gallegos, 2
1/3	North Dakota	W, 77-46	11-2 (0-0)	7,579	Jones, Ubel, 11	Diaz, 7	Jeter, 4	Jeter, 2
1/5	Savannah State	W, 68-48	12-2 (0-0)	7,458	Diaz, 13	Diaz, 7	Jeter, McCray, Richardson, 2	Jeter, 3
1/8	Iowa State*	W, 63-62	13-2 (1-0)	11,610	Walker, 13	Walker, 8	Jeter, 7	Jeter, 5
1/12	at No. 15 Missouri *	L, 69-77	13-3 (1-1)	11,318	McCray, 17	Walker, Diaz 5	Jeter, 5	McCray, 2
1/15	at No. 3 Kansas *	L, 60-63	13-4 (1-2)	16,300	Jeter, 13	Walker, 10	Jeter, 6	Richardson, 3
1/18	Colorado *	W, 79-67	14-4 (2-2)	8.477	McCray, 18	McCray, 8	Jeter, 9	Walker, 3
1/22	at Texas Tech*	L, 71-72	14-5 (2-3)	8,783	Richardson, 20	McCray, Ubel, Jeter, 5	Almeida, Richardson, McCray, 2	5 players, 1
1/29	No. 13 Texas A&M*	W, 58-47	15-5 (3-3)	11,101	Diaz, 16	Jeter, 6	Jeter, 4	Walker, 3
2/3	at Kansas State*	L, 53-69	15-6 (3-4)	12,528	Jeter, 16	Beranek, 5	Jeter, 4	Jeter, McCray, 3
2/5	No. 2 Kansas*	L, 66-86	15-7 (3-5)	13,602	Richardson, 16	Ubel, Walker, 5	Jeter, 10	Jeter, 3
2/9	at Baylor*	L, 70-74	15-8 (3-6)	6,058	McCray, 23	McCray, 7	Jeter, 6	McCray, Richardson, 2
2/12	Oklahoma State*	W, 65-54	16-8 (4-6)	10,034	Jeter, 16	Walker, 7	Richardson, 6	Richardson, Beranek, 2
2/16	at Oklahoma*	W, 59-58	17-8 (5-6)	7,990	Diaz, 17	Jeter, 8	Jeter, McCray, 3	Jeter, Beranek, 2
2/19	No. 3 Texas*	W, 70-67	18-8 (6-6)	12,208	Richardson, 15	McCray, 6	Jeter, 4	Diaz, McCray, 2
2/23	Kansas State*	L, 57-61	18-9 (6-7)	12,178	Jeter, 11	Jeter, 7	Jeter, Richardson, 3	Diaz, McCray, 2
2/26	at Iowa State*	L, 81-82 (ot)	18-10 (6-8)	12,684	Jeter, 27	Diaz, 11	Jeter, 5	McCray, Jeter, 2
3/1	No. 22 Missouri*	W, 69-58	19-10 (7-8)	10,921	Jeter 16	Ubel, 9	Jeter, 7	McCray, 3
3/5	at Colorado*	L, 57-67	19-11 (7-9)	11,112	Jeter, McCray, 10	McCray 7	Jeter, 7	McCray, 2
3/9	vs. Oklahoma State \$	L, 52-53	19-12 (7-9)	18,910	Jeter, 17	McCray, Ubel, 7	Jeter, 4	Jeter, 2
3/16	at Wichita State&	L, 49-76	19-13 (7-9)	7,336	Jeter, Diaz, 12	Diaz, 8	Jeter, 3	Jeter, 3

^{* --} Big 12 game; \$ -- Honda Puerto Rico Tip Off; \$ -- at Phillips 66 Big 12 Championship; & -- NIT

MISCELLANEOUS REVIEW

Nebraska Record When:All	Home	Away
Ahead at Halftime	12-0	1-3
Behind at Halftime5-10	4-2	1-8
Tied at Halftime0-0	0-0	0-0
Bench Outscores Opponent's14-10	12-2	2-8
Opponent Bench Outscores NU3-2	2-0	0-2
Bench scoring is even2-1	2-0	0-1
Shooting 50% or Better12-0	10-0	2-0
Shooting Under 50%7-13	7-2	0-11
Opp. Shoots 50% or Better0-4	0-1	0-3
Opp. Shoots Under 50%19-9	17-1	2-8
Outshooting Opponent (pct.)	16-0	2-3
Outshot by Opponent (pct.)1-9	1-2	0-7
Shooting is even0-1	0-0	0-1
Outrebounding Opponent15-6	14-1	1-5
Outrebounded by Opponent4-6	3-1	1-5
Rebounds are Even0-1	0-0	0-1
Committing More TOs than Opp4-9	3-2	1-7
Committing Fewer TOs than Opp11-2	11-0	0-3
Turnovers are Even4-1	3-0	1-1
Leading with 5:00 left17-1	15-0	2-1
Trailing with 5:00 left1-12	1-2	0-10
Tied with 5:00 left1-0	1-0	0-0
In Overtime0-1	0-0	0-1
Scoring 80 or more points1-1	1-0	0-1
Scoring 61 to 79 points14-7	13-1	1-6
Scoring 60 or fewer points4-5	3-1	1-4
Allowing 80 or more points0-2	0-1	0-1
Allowing 61 to 79 points4-9	4-2	0-7
Allowing 60 or fewer points15-2	13-0	2-2

HOME/AWAY/NEUTRAL STATISTICS

Field-Goal P	ercentage by Site: H (BDSC) 486-1006= 48.3	A -287-671 = 42.8					
OPP	A288-662 = 43.5	H (BDSC) -369-1029 = 35.9					
Free-Throw NU OPP	Percentage by Site: H (BDSC) 251-355 = 70.7 A201-280= 71.8	A 163-2235 =69.4 H (BDSC)192-301= 63.8					
NU Average at Devaney: 69.7 ppg (1324) Opp. Average at Devaney: 56.2 ppg (1068)							
NU Average on Road/Neutral: 61.5 (800) Opp. Average on Homecourt/Neutral: 66.8 (868)							

ATTENDANCE

Location	G	W-L	Total	Avg.	<u>High</u>
Home	19	17-2	178,507	9,395	13,602 vs. Kansas
Big 12	8	6-2	90,131	11,266	13,602 vs. Kansas
Away	9	1-8	94,149	10,461	16,300 at Kansas
Big 12	8	1-7	86,813	10,852	16,300 at Kansas
Neutral	4	1-3	44,630	11,158	18,910 vs. Oklahoma State
Totals	32	19-13	317,286	9,915	18,910 vs. Oklahoma State
Big 12	16	7-9	176,944	11,059	16,300 at Kansas

OUTLOOK PLAYERS COACHES ADMINISTRATION OPPONENTS REVIEW RECORDS HISTORY MEDIA

GAME-BY-GAME COMPARISON

Team	FG-FGA	Pct.	3FG-3FGA	Pct.	FT-FTA	Pct.	O-D	Reb.	PF	Α	то	В	S	Pts.	W/L
South Dakota	24-62	.387	7-30	.233	13-18	.722	8-23	31	18	10	13	2	11	68	
at Nebraska	27-62	.435	3-14	.214	19-21	.905	12-32	44	12	17	14	3	5	76	W
Arkansas-Pine Bluff at Nebraska	10-40 29-46	.250 .630	5-19 7-20	.263 .350	15-28 18-27	.536 .667	6-17 5-31	23 36	19 20	6 19	13 14	0 3	8 2	40 83	W
vs. Vanderbilt	18-46	.391	5-17	.294	18-26	.692	5-29	34	21	10	12	8	6	59	
Nebraska	18-51	.353	0-10	.000	13-23	.565	11-26	37	23	8	15	3	4	49	L
vs. Davidson Nebraska	23-53 21-47	.434 .447	11-28 2-11	.393 .182	13-20 23-31	.650 .742	6-25 7-28	31 35	24 22	15 10	15 16	4 6	5 10	70 67	L
Hofstra	16-52	.308	6-19	.316	9-12	.667	12-14	26	17	9	11	3 4	6	47	14/
Nebraska USC	23-42 25-59	.548 .424	6-12 6-19	.500 .316	10-15 2-2	.667 1.000	8-26 11-21	34 32	18 17	15 8	14 14	4	8 7	62 58	W
at Nebraska	24-48	.500	5-15	.400	6-11	.545	7-23	30	12	12	13	5	7	60	W
Jackson State at Nebraska	18-42 30-50	.429 .600	12-22 9-19	.545 .474	9-17 7-10	545 .700	9-13 9-20	22 29	14 14	10 20	16 12	4 1	5 7	57 76	W
Creighton	22-60	.367	6-33	.182	4-7	.571	11-30	41	13	10	11	2	4	54	
at Nebraska	22-59	.373	9-31	.290	6-7	.750	7-30	37	11	14	8	3	2	59	W
Alcorn State at Nebraska	19-64 29-60	.297 .483	5-19 3-17	.263 .176	14-17 17-27	.778 .630	11-24 14-35	35 49	20 16	8 18	17 18	5 5	12 13	57 78	W
TCU at Nebraska	22-58 24-48	.379 .500	11-28 10-17	.393 .588	1-5 12-15	.200 .800	9-17 8-30	26 38	15 14	13 9	13 17	1 3	9 5	56 70	W
Eastern Washington	12-57	.211	7-31	.226	11-19	.579	19-21	40	19	7	17	2	8	42	14/
at Nebraska	28-56 16-64	.500	4-18	.222 .083	12-18 5-6	.667 .883	11-32 8-25	43	20	10	14	8	10 6	72	W
Grambling State at Nebraska	33-62	.250 .532	2-24 2-13	.154	5-6 11-16	.688	8-40	33 48	14 12	11 12	17 14	4	8	39 79	W
Savannah State Nebraska	17-56 25-45	.304 .556	5-26 3-12	.192 .250	9-14 15-20	.643 .750	14-16 6-28	30 34	17 11	7 12	13 13	3 9	4	48 68	W
North Dakota Nebraska	16-58 31-56	.276 .554	7-29 7-20	.241 .350	7-15 8-13	.467 .615	13-22 7-34	35 41	18 14	6 15	12 10	4 6	6 5	46 77	
Iowa State	23-57	.404	7-19	.368	9-13	.692	10-30	40	18	8	14	2	3	62	
Nebraska	22-60	.367	4-17	.235	15-24	.625	14-27	41	13	13	8	6	10	63	W
at No. 15 Missouri Nebraska	25-59 25-59	.424 .424	6-18 6-17	.333 .353	21-30 13-16	.700 .813	11-27 10-26	38 36	19 25	14 12	9 15	6 1	10 5	77 69	L
at No. 3 Kansas Nebraska	23-50 22-61	.460 .361	7-21 3-13	.333 .231	10-19 13-16	.526 .813	9-23 19-24	32 43	17 19	14 12	15 15	6	5 7	63 60	L
Colorado Nebraska	24-54 30-53	.444 .566	12-30 4-17	.400 .235	7-9 15-18	.778 .833	8-18 7-24	26 31	15 14	13 18	16 13	1	5 8	67 79	W
at Texas Tech	27-52	.519	8-17	.471	10-18	.556	12-24	36	22	11	18	1	4	72	VV
Nebraska	23-51	.451	6-16	.375	19-26	.731	7-18	25	21	11	13	1	5	71	L
Texas A&M Nebraska	18-46 21-48	.391 .438	6-19 3-15	.316 .200	6-14 12-17	.429 .706	10-24 6-20	34 26	19 14	8 9	14 7	0	2 6	48 57	W
at Kansas State Nebraska	21-51 19-43	.412 .442	6-19 3-12	.316 .250	21-25 12-16	.840 .750	12-20 5-19	32 24	15 22	14 6	13 22	3	7 8	69 53	L
No. 2 Kansas	25-45	.556	13-24	.542	23-33	.697	4-29	33	16	16	12	3	8	86	
Nebraska	23-56	.411	7-20	.350	13-17	.765	7-23	30	24	13	13	3	7	66	L
at Baylor Nebraska	20-40 23-51	.500 .451	3-11 8-19	.273 .421	31-44 16-19	.705 .842	7-22 8-19	29 27	15 24	12 17	13 15	5 1	8	74 70	L
Oklahoma State	18-50	.360	5-15	.333	13-19	.684	11-17	28	17	9	13	1	5	54	
Nebraska at Oklahoma	22-50 23-53	.440 .434	6-19 5-14	.316 .357	15-18 7-10	.833 .700	12-26 7-21	38 28	18 15	13 14	13 11	3	8	65 58	W
Nebraska	23-44	.523	5-15	.333	8-13	.615	3-24	27	13	14	11	5	5	59	W
No. 3 Texas Nebraska	20-55 24-51	.364 .471	8-19 4-10	.421 .400	19-28 18-25	.679 .720	16-18 13-26	34 39	22 22	10 12	12 11	3 2	5 6	67 70	W
Kansas State	17-47	.362	4-14	.286	23-43	.719	9-23	32	21	4	10	6	6	61	
Nebraska at Iowa State	17-49 27-53	.347 .509	5-13 10-21	.385 .478	18-27 19-22	.667 .864	14-24 5-25	38 30	23 12	10 18	17 9	6 4	7 2	57 82	L
Nebraska	32-67	.478	12-22	.545	6-13	.462	13-22	35	12	15	8	3	6	81	L
No. 22 Missouri Nebraska	23-55 25-47	.418 .532	10-22 5-13	.455 .385	2-4 14-23	.500 .609	9-15 11-24	24 35	20 9	16 17	17 17	4 5	9 8	58 69	W
at Colorado	23-56	.411	6-13	.462	15-18	.833	7-25	32	12	12	5	5	9	67	
Nebraska vs. Oklahoma State	22-50 18-45	.440 .400	6-18 7-15	.333 .467	7-15 10-16	.467 .625	8-26 8-27	34 35	17 18	14 10	15 14	4	3 7	57 53	L
Nebraska	19-55	.345	4-19	.211	10-15	.667	12-23	35	17	12	10	4	4	52	L
at Wichita State Nebraska	24-52 17-50	.462 .340	12-26 2-18	.462 .111	17-20 13-17	.850 .765	13-21 14-18	34 32	17 18	18 6	11 16	6 1	6 7	76 49	L

BIG

huskers.com facebook.com/nebraskabasketball @huskerhoops on twitter facebook.com/huskers 2011-12 NEBRASKA BASKETBALL

NEBRASKA NE

Fouls

SEASON HIGHS AND LOWS

2010-11 INDIVIDUAL SUPERLATIVES

2010-11 INDIVIDUAL SUPERLATIVES						
Nebraska Individual Gam	e Highs					
Points	27 23	Jeter, Lance at Iowa State (2/26/11) McCray, Toney at Baylor (2/9/11)				
Field Goals Made	20 10	Three Times Jeter, Lance at Iowa State (2/26/11)				
	9 9	Diaz, Jorge Brian at Iowa State (2/26/11) Almeida, Andre vs. South Dakota (11/12/10)				
Field Goal Att.	17 15	Jeter, Lance at Iowa State (2/26/11) Diaz, Jorge Brian vs. Texas A&M (1/29/11)				
FG Pct. (min. 5 made)	1.000 (5-5) .875 (7-8) .875 (7-8)	Almeida, Andre vs. Texas (2/19/11) Diaz, Jorge Brian vs. Colorado (1/18/11) Jeter, Lance vs. Davidson (11/19/10)				
3-Point FG Made	5 4 4	Jeter, Lance at Iowa State (2/26/11) McCray, Toney vs. TCU (12/11/10) Richardson, Brandon vs. Creighton (12/5/10)				
3-Point FG Att.	10 7 7 7	Richardson, Brandon vs. Creighton (12/5/10) McCray, Toney vs. Missouri (3/1/11) Jeter, Lance at Iowa State (2/26/11) McCray, Toney vs. Kansas (2/5/11)				
3-Pt. FG Pct. (min. 2 made) Free Throws Made	1.000 (4-4) 10 9	McCray, Toney vs. TCU (12/11/10) Standhardinger, Christian vs. Davidson (11/19/10) Richardson, Brandon vs. Texas (02/19/11)				
Free Throw Att.	12 11	Standhardinger, Christian vs. Davidson (11/19/10) Richardson, Brandon vs. Texas (2/19/11)				
FT Pct. (min. 4 made) Rebounds	1.000 (8-8) 12 12	Richardson, Brandon at Texas Tech (1/22/11) Diaz, Jorge Brian vs. TCU (12/11/10) Walker, Caleb vs. Alcorn State (12/08/10)				
Assists	10 9	Jeter, Lance vs. Kansas (2/5/11) Jeter, Lance vs. Colorado (1/18/11)				
Steals Blocked Shots	7 5	Jeter, Lance vs. Alcorn State (12/08/10) Almeida, Andre vs. Savannah State (01/05/11)				
Opponent Individual Gam	ne Highs					
Points	32 27 27	Baker, Marquiz vs. Alcorn State (12/8/10) Pullen, Jacob vs. Kansas State (2/23/11) Page of Marque at Microsci (1/12/11)				
Field Goals Made	10 10	Denmon, Marcus at Missouri (1/12/11) Baker, Marquiz vs. Alcorn State (12/8/10) Westbrook, Charlie vs. South Dakota (11/12/10)				
Field Goal Att. FG. Pct (min. 5 made)	27 1.000 (6-6)	Baker, Marquiz vs. Alcorn State (12/8/10) Morris, Markieff vs. Kansas (2/05/11)				
3-Point FG Made	7 6	Roberson, John at Texas Tech (1/22/11) McKillop, Brendan vs. Davidson (11/19/10)				
3-Point FG Att.	12 11	Baker, Marquiz vs. Alcorn State (12/8/10) Four Times				
3-Pt. FG Pct. (min. 2 made) Free Throws Made	1.000 (5-5) 12 10	Denmon, Marcus vs. Missouri (3/1/11) Dunn, LaceDarius at Baylor (2/9/11) Pullen, Jacob vs. Kansas State (2/23/11)				
Free Throw Att.	13 13	Acy, Quincy at Baylor (2/9/11) Dunn, LaceDarius at Baylor (2/9/11)				
FT Pct. (min. 4 made) Rebounds	1.000 (6-6) 12	Five Times Pilgrim, Matt vs. Oklahoma State (3/9/11)				
Assists	12 9 8	Anderson, Jake vs. Iowa State (1/08/11) Garrett, Diante at Iowa State (2/26/11) Blair, Carl at Oklahoma (2/16/11)				
Steals Blocked Shots	5 4 4	Baker, Marquiz vs. Alcorn State (12/8/10) Ratliffe, Ricardo at Missouri (1/12/11) Tchiengang, Steve vs. Vanderbilt (11/18/10)				

MISCELLANEOUS STREAKS

2010-11 TEAM SUPERLATIVES

Nebraska Team Game Highs		
Points	83	Arkansas-Pine Bluff (11/15/10)
Field Goals Made	33	Grambling (12/21/10)
Field Goal Attempts	67	at Iowa State (2/26/11)
Field Goal Percentage	.630 (29-46)	Arkansas-Pine Bluff (11/15/10)
3-Pt. Field Goals Made	12	at Iowa State (2/26/11)
3-Pt. Field Goals Attempts	31	Creighton (12/5/10)
3-Pt. Field Goals Percentage	.588 (10-17)	TCU (12/11/10)
Free Throws Made	23	vs. Davidson (11/19/10)
Free Throws Attempts	31	vs. Davidson (11/19/10)
Free Throws Percentage	.905 (19-21)	South Dakota (11/12/10)
Rebounds	49	Alcorn State (12/8/10)
Assists	20	Jackson State (12/1/10)
Steals	13	Alcorn State (12/8/10)
Blocked Shots	9	Savannah State (1/5/11)
Turnovers	22	at Kansas State (2/2/11)
Fouls	25	at Missouri (1/12/11)
Nebraska Team Game Lows		

Nebraska Team Game Lows		
Points	49	Two Times
Field Goals Made	17	Two Times
Field Goal Attempts	42	vs. Hofstra (11/21/10)
Field Goal Percentage	.340 (17-50)	at Wichita State (3/16/11)
3-Pt. Field Goals Made	0	vs. Vanderbilt (11/18/10)
3-Pt. Field Goals Attempts	10	Two Times
3-Pt. Field Goals Percentage	.000 (0-10)	vs. Vanderbilt (11/18/10)
Free Throws Made	6	Four Times
Free Throws Attempts	8	Creighton (12/5/10)
Free Throws Percentage	.462 (6-13)	at Iowa State (2/26/11)
Rebounds	24	at Kansas State (2/2/11)
Assists	6	Two Times
Steals	2	Two Times
Blocked Shots	0	at Kansas State (2/2/11)
Turnovers	7	Texas A&M (1/29/11)

Missouri (03/1/11)

Opponent Team Game Highs Points	91	Two times
Points	86	Kansas (2/5/11)
Field Goals Made	27	Two times
Field Goal Attempts	64	Two times
Field Goal Percentage	.556 (25-45)	Kansas (2/5/11)
3-Pt. Field Goals Made	13	Kansas (2/5/11)
3-Pt. Field Goals Attempts	33	Creighton (12/5/10)
3-Pt. Field Goals Percentage	.545 (12-22)	Jackson State (12/1/10)
Free Throws Made	31	at Baylor (2/9/11)
Free Throws Attempts	44	at Baylor (2/9/11)
Free Throws Percentage	.864 (19-22)	at Iowa State (2/26/11)
Rebounds	41	Creighton (12/5/10)
Assists	18	Two times
Steals	12	Alcorn State (12/8/10)
Blocked Shots	8	vs. Vanderbilt (11/18/10)
Turnovers	18	at Texas Tech (1/22/11)
Fouls	24	vs. Davidson (11/19/10)

. 0 0.10		10. 24.1450 (22/25/25/
Opponent Team Game Lows		
Points	39	Grambling (12/21/10)
Field Goals Made	10	Arkansas-Pine Bluff (11/15/10)
Field Goal Attempts	40	Two times
Field Goal Percentage	.211 (12-57)	Eastern Washington (12/18/10)
3-Pt. Field Goals Made	2	Grambling (12/21/10)
3-Pt. Field Goals Attempts	11	at Baylor (2/9/11)
3-Pt. Field Goals Percentage	.083 (2-24)	Grambling (12/21/10)
Free Throws Made	1	TCU (12/11/10)
Free Throws Attempts	2	USC (11/27/10)
Free Throws Percentage	.200 (1-5)	TCU (12/11/10)
Rebounds	22	Jackson State (12/1/10)
Assists	4	Kansas State (2/23/11)
Steals	2	Two times
Blocked Shots	0	Three times
Turnovers	5	at Colorado (3/5/11)
Fouls	12	Two times

2010-11 NEBR	ASKA WIN/	LOSS MARGIN
--------------	-----------	-------------

Category	1	2	3	4	5	6	7	8	9	10	11	12	13	14	15	16	17	18	19	20	+20
Husker Wins	2	1	1	0	1	0	0	1	1	0	2	1	0	1	1	0	0	0	1	1	5
Husker Losses	3	0	2	2	0	0	0	1	0	2	0	0	0	0	0	1	0	0	0	1	1

2010-11 BOX SCORES

)-1)	tot	-fg	3-p	ot			reb	oun	ds							
Player			fga	fg	fga	ft	fta	of	de	tot	pf	tp	а	to	blk	S	mi
	f	3	5	0	1	1	2	1	2	3	4		0		1	1	16
Westbrook, Charlie	g	10	17	2	4	2		1	4	5	4	24	0	2	1	2	29
Krogman, Louie	g	0	6	0	5	0	0	0	3	3	1	0	0	1	0	0	22
Cutler, Kendall	g	3	7	0	1	4	4	0	2	2	2	10	3		0	1	27
Thomas, Jake	g	1	11	1	9	2	2	0	3	3	2	5	3	3	0	3	35
Bouie, Mitchell		0	1	0	0	0	0	1	0	1	0	0	1	1	0	0	9
Tecker, Steve		2	5	1	4	1	2	1	2	3	0	6	1	0	0	0	18
Boots, Jordan		3	7	3	6	2	3	1	1	2	1	11	2	0	0	1	21
Krutwig, Conrad		0	0	0	0	0	0	0	0	0	0	0	0	1	0	1	3
Gruis, Trevor		2	3	0	0	1	2	2	4	6	4	5	0	1	0	2	20
TEAM								1	2	3							
Totals		24	62	7	30	13	18	8	23	31	18	68	10	13	2	11	20
AL FG% 1st Half: FG% 1st Half: row % 1st Half: IE TEAM: Nebraska (2	2-14 1 7-10 7	4.3%		2nd	Half: 1 Half: 5 Half: 6	-16 3		Ga	me:	38.7% 23.3% 72.2%						EADB BOU	
FG% 1st Half: row% 1st Half: IE TEAM: Nebraska (2	2-14 1 7-10 7	14.3% 70.0% tot	-fg	2nd 2nd	Half: 5 Half: 6	-16 3 -8 75	1.3% .0%	Ga	me: me:	38.7% 23.3% 72.2% ds					RE 3	BOU	IND
FG% 1st Half: row % 1st Half: 1E TEAM: Nebraska (2	2-14 1 7-10 7 1-0)	14.3% 70.0% tot fg	-fg fga	2nd 2nd 3-r fg	Half: 5 Half: 6 ot fga	-16 3 -8 75	1.3% .0%	Ga Ga rek of	me: me: oun de	38.7% 23.3% 72.2% ds tot	pf	tp	a	to	RE 3	BOU s	IND
FG% 1st Half: row % 1st Half: IE TEAM: Nebraska (2 Player Ubel, Brandon	2-14 1 7-10 7 1-0)	14.3% 70.0% tot fg 4	- fg fga 9	2nd 2nd 3-r fg 0	Half: 5 Half: 6 ot fga 0	-16 3 -8 75 <u>ft</u> 2	1.3% .0% fta	Ga Ga reb of	me: me: oun de	38.7% 23.3% 72.2% ds tot 4	2	10	0	2	8E 3 blk 0	s 0	m 19
FG% 1st Half: row % 1st Half: IE TEAM: Nebraska (2 Player Ubel, Brandon Diaz, Jorge Brian	2-14 1 7-10 7 1-0) f	14.3% 70.0% tot fg 4 4	- fg fga 9 8	2nd 2nd 3-r fg 0	Half: 5 Half: 6 ot fga 0 0	-16 3 -8 75 -8 2 0	1.3% .0% fta 3	Ga Ga reb of 0	me: me: oun de 4 2	38.7% 23.3% 72.2% ds tot 4 4	2	10 8	0	2	8E 3	s 0 0	m 19 21
FG% 1st Half: row % 1st Half: 1E TEAM: Nebraska (: Player Ubel, Brandon Diaz, Jorge Brian Gallegos, Ray	2-14 1 7-10 7 1-0) f	tot fg 4 4 0	- fg fga 9 8 3	2nd 2nd 3-r fg	Half: 5 Half: 6 ot fga 0 0 0	-16 3 -8 75 ft 2 0	1.3% .0% fta 3 0	reb of 0 2	me: me: de 4 2 3	38.7% 23.3% 72.2% ds tot 4 4 4 3	2 2 0	10 8 0	0 2 0	2 0 0	RE 3 blk 0 0 0	s 0 0	m 19 27 8
FG% 1st Half: row% 1st Half: IE TEAM: Nebraska (: Player Ubel, Brandon Diaz, Jorge Brian Gallegos, Ray Walker, Caleb	2-14 1 7-10 7 1-0) f c g	tot fg 4 4 0	-fg fga 9 8 3 4	2nd 2nd 3-r fg	Half: 5 Half: 6 o fga 0 0 1	-16 3 -8 75 ft 2 0 0 3	1.3% .0% fta 3 0 0 4	reb of 0 2 0	oun de 4 2 3	38.7% 23.3% 72.2% ds tot 4 4 3 1	2 2 0 0	10 8 0 3	0 2 0 1	2 0 0 2	88 3 blk 0 0 0 0 0	s 0 0 0	m 19 27 8
FG% 1st Half: row% 1st Half: IE TEAM: Nebraska (2 Player Ubel, Brandon Diaz, Jorge Brian Gallegos, Ray Walker, Caleb Jeter, Lance	2-14 1 7-10 7 1-0) f	tot fg 4 4 0 0 1	-fg fga 9 8 3 4	2nd 2nd 3-r fg	Half: 5 Half: 6 o fga 0 0 1 1	-16 3 -8 75 -8 75 -8 75 -8 75 -8 75	1.3% .0% fta 3 0 0 4 6	Ga Ga reb of 0 2 0 0	oun de 4 2 3 1 5	38.7% 23.3% 72.2% ds tot 4 4 3 1 6	2 2 0 0 2	10 8 0 3 8	0 2 0 1 4	2 0 0 2 2	8E 3 blk 0 0 0 0 0	s 0 0 0 0	m 19 27 8 19 28
FG% 1st Half: row% 1st Half: IE TEAM: Nebraska (: Player Ubel, Brandon Diaz, Jorge Brian Gallegos, Ray Walker, Caleb Jeter, Lance McCray, Toney	2-14 1 7-10 7 1-0) f c g	tot fg 4 4 0 0 1 2	-fg fga 9 8 3 4 4 4	2nd 2nd 3-r fg	Half: 5 Half: 6 ot fga 0 0 1 1 1 2	-16 3 -8 75 ft 2 0 0 3 6 2	1.3% .0% fta 3 0 0 4 6 2	Ga Ga reb of 0 2 0 0 1 2	oun de 4 2 3 1 5	38.7% 23.3% 72.2% ds tot 4 4 3 1 6 7	2 2 0 0 2 1	10 8 0 3 8 7	0 2 0 1 4 2	2 0 0 2 2 3	Blk 0 0 0 0 0 0 0 0 0 0 0 0 0 0 0 0 0 0 0	s 0 0 0 0 2	m 19 27 8 19 28 28
FG% 1st Half: row% 1st Half: IE TEAM: Nebraska (: Player Ubel, Brandon Diaz, Jorge Brian Gallegos, Ray Walker, Caleb Jeter, Lance McCray, Toney Jones, Eshaunte	2-14 1 7-10 7 1-0) f c g g	tot fg 4 4 0 0 1 2	-fg fga 9 8 3 4 4 4 4 3	2nd 2nd 3-r fg 0 0 0 0 0 0	Half: 5 Half: 6 ot fga 0 0 1 1 1 2 3	-16 3 -8 75 -8 75 -8 75 0 0 3 6 2 0	1.3% .0% fta 3 0 0 4 6 2 0	Ga G	me: me: 00un de 4 2 3 1 5 0	38.7% 23.3% 72.2% ds tot 4 4 3 1 6 7 0	2 2 0 0 2 1	10 8 0 3 8 7 3	0 2 0 1 4 2	2 0 0 2 2 2 3 1	8E 3 blk 0 0 0 0 0 1	s 0 0 0 0 2 0	m 19 27 8 19 28 20 13
FG% 1st Half: ow% 1st Half: IE TEAM: Nebraska (: Player Ubel, Brandon Diaz, Jorge Brian Gallegos, Ray Walker, Caleb Jeter, Lance McCray, Toney Jones, Eshaunte Richardson, Brandon	2-14 1 7-10 7 1-0) f c g g g	tot fg 4 4 0 0 1 2 1	-fg fga 9 8 3 4 4 4 4 3 4	2nd 2nd 3-r fg	Half: 5 Half: 6 o t fga 0 0 1 1 1 2 3 3	-16 3 -8 75 -8 75 -8 75 -8 75 -8 75 -8 75 -8 75 -8 75 -8 75	11.3% .0% fta 3 0 0 4 6 2 0 2	Ga G	me: me: 00un de 4 2 3 1 5 0 1	38.7% 23.3% 72.2% ds tot 4 4 3 1 6 7 0 1	2 2 0 0 2 1 0	10 8 0 3 8 7 3 2	0 2 0 1 4 2 2 2	2 0 0 2 2 3 1 1	8E 3 blk 0 0 0 0 0 1 1	s 0 0 0 0 0 2 0 0	m 19 27 8 19 28 20 13 23
FG% 1st Half: row% 1st Half: IE TEAM: Nebraska (: Player Ubel, Brandon Diaz, Jorge Brian Gallegos, Ray Walker, Caleb Jeter, Lance McCray, Toney Jones, Eshaunte Richardson, Brandon Standhardinger, Chr.	2-14 1 7-10 7 1-0) f c g g g	tot fg 4 4 0 0 1 2 1 0 4	-fg fga 9 8 3 4 4 4 3 4 8	2nd 2nd 3-r fg	Half: 5 Half: 6 ot fga 0 0 1 1 1 2 3 3 1	-16 3 -8 75 ft 2 0 0 3 6 2 0 2 2	1.3% .0% fta 3 0 0 4 6 2 0 2 2	Ga G	me: me: 4 2 3 1 5 0 1 0	38.7% 23.3% 72.2% ds tot 4 4 3 1 6 7 0 1 3	2 2 0 0 2 1 0 1 2	10 8 0 3 8 7 3 2 10	0 2 0 1 4 2 2 2	2 0 0 2 2 3 1 1	BIR 0 0 0 0 0 0 1 1 0 0 0 0 0 0 0 0 0 0 0	s 0 0 0 0 2 0 0 2	m 19 27 8 19 28 20 13 23
FG% 1st Half: ow% 1st Half: IE TEAM: Nebraska (: Player Ubel, Brandon Diaz, Jorge Brian Gallegos, Ray Walker, Caleb Jeter, Lance McCray, Toney Jones, Eshaunte Richardson, Brandon Standhardinger, Chr. Brown, Kamyron	2-14 1 7-10 7 1-0) f c g g g	tott fg 4 4 0 0 1 2 1 0 4 0 0	-fg fga 9 8 3 4 4 4 3 4 8 0	2nd 2nd 3-r fg	Half: 5 Half: 6 ot fga 0 0 1 1 1 2 3 3 1 0	-16 3 -8 75 ft 2 0 0 3 6 2 0 2 2 0	1.3% .0% fta 3 0 0 4 6 2 0 2 2	Ga G	me: me: booun de 4 2 3 1 5 0 1 0 2	38.7% 23.3% 72.2% ds tot 4 4 3 1 6 7 0 1 3 2	2 2 0 0 2 1 0 1 2	10 8 0 3 8 7 3 2 10 0	0 2 0 1 4 2 2 2 1	2 0 0 2 2 3 1 1 1 0	BIK 0 0 0 0 0 0 1 1 1 0 0 0	s 0 0 0 0 0 2 0 0 0 2 0 0 0 0	m 19 27 8 19 28 20 13 23 15 4
FG% 1st Half: ow% 1st Half: IE TEAM: Nebraska (: Player Ubel, Brandon Diaz, Jorge Brian Gallegos, Ray Walker, Caleb Jeter, Lance McCray, Toney Jones, Eshaunte Richardson, Brandon Standhardinger, Chr. Brown, Kamyron Beranek, Drake	2-14 1 7-10 7 1-0) f c g g g	tot fg 4 4 0 0 1 2 1 0 4 0 2	-fg fga 9 8 3 4 4 4 3 4 8 0 3	2nd 2nd 3-r fg	Half: 5 Half: 6 ot fga 0 0 0 1 1 1 2 3 3 1 0 2	-16 3 -8 75 ft 2 0 0 3 6 2 0 2 2 0 0	1.3% .0% fta 3 0 0 4 6 2 0 2 2 0 0	Ga G	me: me: noun de 4 2 3 1 5 0 1 0 2 2	38.7% 23.3% 72.2% ds tot 4 4 3 1 6 7 0 1 3 2 2	2 2 0 0 2 1 0 1 2 1	10 8 0 3 8 7 3 2 10 0 5	0 2 0 1 4 2 2 2 2 1 1	2 0 0 2 2 3 1 1 1 0 2	RE 3 3 blk 0 0 0 0 0 1 1 1 0 0 0 0	s 0 0 0 0 0 2 0 0 0 0 0 0 0 0 0 0 0 0 0	m 19 27 8 19 28 20 13 23 4 5
FG% 1st Half: ow% 1st Half: IE TEAM: Nebraska (: Player Ubel, Brandon Diaz, Jorge Brian Gallegos, Ray Walker, Caleb Jeter, Lance McCray, Toney Jones, Eshaunte Richardson, Brandon Standhardinger, Chr. Brown, Kamyron	2-14 1 7-10 7 1-0) f c g g g	tott fg 4 4 0 0 1 2 1 0 4 0 0	-fg fga 9 8 3 4 4 4 3 4 8 0	2nd 2nd 3-r fg	Half: 5 Half: 6 ot fga 0 0 1 1 1 2 3 3 1 0	-16 3 -8 75 ft 2 0 0 3 6 2 0 2 2 0	1.3% .0% fta 3 0 0 4 6 2 0 2 2	Ga G	me: me: booun de 4 2 3 1 5 0 1 0 2	38.7% 23.3% 72.2% ds tot 4 4 3 1 6 7 0 1 3 2	2 2 0 0 2 1 0 1 2	10 8 0 3 8 7 3 2 10 0	0 2 0 1 4 2 2 2 1	2 0 0 2 2 3 1 1 1 0	BIK 0 0 0 0 0 0 1 1 1 0 0 0	s 0 0 0 0 0 2 0 0 0 2 0 0 0 0	m 19 27 8 19 28 20 13 23 15 4
	Andreotti, Ricardo Westbrook, Charlie Krogman, Louie Cutler, Kendall Thomas, Jake Bouie, Mitchell Tecker, Steve Boots, Jordan Krutwig, Conrad Gruis, Trevor TEAM	Andreotti, Ricardo f Westbrook, Charlie g Krogman, Louie g Cutler, Kendall g Thomas, Jake g Bouie, Mitchell Tecker, Steve Boots, Jordan Krutwig, Conrad Gruis, Trevor	Andreotti, Ricardo f 3 Westbrook, Charlie g 10 Krogman, Louie g 0 Cutler, Kendall g 3 Thomas, Jake g 1 Bouie, Mitchell 0 Tecker, Steve 2 Boots, Jordan 3 Krutwig, Conrad 0 Gruis, Trevor 2 TEAM	Andreotti, Ricardo f 3 5 Westbrook, Charlie g 10 17 Krogman, Louie g 0 6 Cutler, Kendall g 3 7 Thomas, Jake g 1 11 Bouie, Mitchell 0 1 Tecker, Steve 2 5 Boots, Jordan 3 7 Krutwig, Conrad 0 0 Gruis, Trevor 2 3 TEAM	Andreotti, Ricardo f 3 5 0 Westbrook, Charlie g 10 17 2 Krogman, Louie g 0 6 0 Cutler, Kendall g 3 7 0 Thomas, Jake g 1 11 1 Bouie, Mitchell 0 1 0 Tecker, Steve 2 5 1 Boots, Jordan 3 7 3 Krutwig, Conrad 0 0 0 TEAM	Andreotti, Ricardo f 3 5 0 1 Westbrook, Charlie g 10 17 2 4 Krogman, Louie g 0 6 0 5 Cutler, Kendall g 3 7 0 1 Thomas, Jake g 1 11 1 9 Bouie, Mitchell 0 1 0 0 Tecker, Steve 2 5 1 4 Boots, Jordan 3 7 3 6 Krutwig, Conrad 0 0 0 0 TEAM	Andreotti, Ricardo f 3 5 0 1 1 Westbrook, Charlie g 10 17 2 4 2 Krogman, Louie g 0 6 0 5 0 Cutler, Kendall g 3 7 0 1 4 Thomas, Jake g 1 11 1 9 2 Bouie, Mitchell 0 1 0 0 0 Tecker, Steve 2 5 1 4 1 Boots, Jordan 3 7 3 6 2 Krutwig, Conrad 0 0 0 0 0 Textra Gruis, Trevor 2 3 0 0 1 TEAM	Andreotti, Ricardo f 3 5 0 1 1 2 Westbrook, Charlie g 10 17 2 4 2 3 Krogman, Louie g 0 6 0 5 0 0 Cutler, Kendall g 3 7 0 1 4 4 Thomas, Jake g 1 11 1 9 2 2 Bouie, Mitchell 0 1 0 0 0 0 Tecker, Steve 2 5 1 4 1 2 Boots, Jordan 3 7 3 6 2 3 Krutwig, Conrad 0 0 0 0 0 0 Texis, Trevor 2 3 0 0 1 2 TEAM	Andreotti, Ricardo f 3 5 0 1 1 2 1 Westbrook, Charlie g 10 17 2 4 2 3 1 Krogman, Louie g 0 6 0 5 0 0 0 1 Cutler, Kendall g 3 7 0 1 4 4 0 Thomas, Jake g 1 11 1 9 2 2 0 Bouie, Mitchell 0 1 0 0 0 0 1 Tecker, Steve 2 5 1 4 1 2 1 Boots, Jordan 3 7 3 6 2 3 1 Krutwig, Conrad 0 0 0 0 0 0 0 Tequis, Trevor 2 3 0 0 1 2 2 TEAM	Andreotti, Ricardo f 3 5 0 1 1 2 1 2 Westbrook, Charlie g 10 17 2 4 2 3 1 4 Krogman, Louie g 0 6 0 5 0 0 0 0 3 Cutler, Kendall g 3 7 0 1 4 4 0 2 Thomas, Jake g 1 11 1 9 2 2 0 3 Bouie, Mitchell 0 1 0 0 0 0 1 0 Tecker, Steve 2 5 1 4 1 2 1 2 Boots, Jordan 3 7 3 6 2 3 1 1 Krutwig, Conrad 0 0 0 0 0 0 0 0 0 Gruis, Trevor 2 3 0 0 1 2 2 4 TEAM	Andreotti, Ricardo f 3 5 0 1 1 2 1 2 3 Westbrook, Charlie g 10 17 2 4 2 3 1 4 5 Krogman, Louie g 0 6 0 5 0 0 0 3 3 Cutler, Kendall g 3 7 0 1 4 4 0 2 2 Thomas, Jake g 1 11 1 9 2 2 0 3 3 Bouie, Mitchell 0 1 0 0 0 1 1 0 1 Tecker, Steve 2 5 1 4 1 2 1 2 3 Boots, Jordan 3 7 3 6 2 3 1 1 2 Krutwig, Conrad 0 0 0 0 0 0 0 0 0 0 TEAM 1 2 3	Andreotti, Ricardo f 3 5 0 1 1 2 1 2 3 4 Westbrook, Charlie g 10 17 2 4 2 3 1 4 5 4 Krogman, Louie g 0 6 0 5 0 0 0 0 3 3 1 Cutler, Kendall g 3 7 0 1 4 4 0 2 2 2 Thomas, Jake g 1 11 1 9 2 2 0 3 3 2 2 Bouie, Mitchell 0 1 0 0 0 1 1 0 1 0 Boots, Jordan 3 7 3 6 2 3 1 1 2 1 Krutwig, Conrad 0 0 0 0 0 0 0 0 0 0 0 Texture for a first or	Andreotti, Ricardo f 3 5 0 1 1 2 1 2 3 4 7 Westbrook, Charlie g 10 17 2 4 2 3 1 4 5 4 24 Krogman, Louie g 0 6 0 5 0 0 0 3 3 1 0 Cutler, Kendall g 3 7 0 1 4 4 0 2 2 2 10 Thomas, Jake g 1 11 1 9 2 2 0 3 3 2 5 Bouie, Mitchell 0 1 0 0 0 0 1 0 1 0 0 0 Tecker, Steve 2 5 1 4 1 2 1 2 3 0 6 Boots, Jordan 3 7 3 6 2 3 1 1 2 1 11 Krutwig, Conrad 0 0 0 0 0 0 0 0 0 0 0 0 Text Steve 2 3 0 0 1 2 2 4 6 4 5 TEAM	Andreotti, Ricardo f 3 5 0 1 1 2 1 2 3 4 7 0 Westbrook, Charlie g 10 17 2 4 2 3 1 4 5 4 24 0 Krogman, Louie g 0 6 0 5 0 0 0 3 3 1 0 0 Cutler, Kendall g 3 7 0 1 4 4 0 2 2 2 10 3 Thomas, Jake g 1 11 1 9 2 2 0 3 3 2 5 3 Bouie, Mitchell 0 1 0 0 0 0 1 0 1 0 0 0 1 Ecker, Steve 2 5 1 4 1 2 1 2 3 0 6 1 Boots, Jordan 3 7 3 6 2 3 1 1 2 1 11 2 Krutwig, Conrad 0 0 0 0 0 0 0 0 0 0 0 0 0 TEAM 1 2 3	Andreotti, Ricardo f 3 5 0 1 1 2 1 2 3 4 7 0 2 Westbrook, Charlie g 10 17 2 4 2 3 1 4 5 4 24 0 2 Krogman, Louie g 0 6 0 5 0 0 0 3 3 1 0 0 0 1 Cutler, Kendall g 3 7 0 1 4 4 0 2 2 2 10 3 2 Thomas, Jake g 1 11 1 9 2 2 0 3 3 2 5 3 3 Bouie, Mitchell 0 1 0 0 0 0 1 0 1 0 0 0 1 1 Tecker, Steve 2 5 1 4 1 2 1 2 3 0 6 1 0 0 Boots, Jordan 3 7 3 6 2 3 1 1 2 1 11 2 0 Krutwig, Conrad 0 0 0 0 0 0 0 0 0 0 0 0 0 1 Gruis, Trevor 2 3 0 0 1 2 2 4 6 4 5 0 1 TEAM	Andreotti, Ricardo f 3 5 0 1 1 2 1 2 3 4 7 0 2 1 Westbrook, Charlie g 10 17 2 4 2 3 1 4 5 4 24 0 2 1 Krogman, Louie g 0 6 0 5 0 0 0 3 3 1 0 0 1 0 Cutler, Kendall g 3 7 0 1 4 4 0 2 2 2 10 3 2 0 Thomas, Jake g 1 11 1 9 2 2 0 3 3 2 5 3 3 0 Bouie, Mitchell 0 1 0 0 0 0 1 0 1 0 0 0 1 1 0 Crecker, Steve 2 5 1 4 1 2 1 2 3 0 6 1 0 0 Boots, Jordan 3 7 3 6 2 3 1 1 2 1 11 2 0 0 Krutwig, Conrad 0 0 0 0 0 0 0 0 0 0 0 0 0 0 0 1 0 Gruis, Trevor 2 3 0 0 1 2 2 4 6 4 5 0 1 0 TEAM	Andreotti, Ricardo f 3 5 0 1 1 2 1 2 3 4 7 0 2 1 1 Westbrook, Charlie g 10 17 2 4 2 3 1 4 5 4 24 0 2 1 2 Krogman, Louie g 0 6 0 5 0 0 0 3 3 1 0 0 0 1 0 0 0 Cutler, Kendall g 3 7 0 1 4 4 0 2 2 2 10 3 2 0 1 Thomas, Jake g 1 11 1 9 2 2 2 0 3 3 2 2 5 3 3 0 3 Bouie, Mitchell 0 1 0 0 0 0 1 0 1 0 0 0 1 1 0 0 0 Boots, Jordan 3 7 3 6 2 3 1 1 2 1 11 2 0 0 1 Krutwig, Conrad 0 0 0 0 0 0 0 0 0 0 0 0 0 0 1 0 1 0 1

Officials: Terry Davis, K.C. Ely, Trent Lovewell. Technical fouls: USD-None. NU-None. Attendance: 8,528

Score by Periods

2nd Total 31 31 37 45 68 76 South Dakota Nebraska

	15/10 7:06 p.m. at Lind TORS: Arkansas-Pine B			Deva	ney C	enter)								IV: I	Vone			
			tot		3-p					oun								
##	Player			fga	fg	fga	ft	fta	of		tot	pf	tp	a	to		S	min
24	Moore, Dominic	f	0	3	0	1	2	2	2	3	5	2	2	0	3	0	0	31
44	Broughton, Daniel	f	1	5	0	0	7	9	0	5	5	5	9	0	4	0	0	20
10	Ootsey, Antonio	g	0	3	0	1	0	0	0	0	0	2	0	1	0	0	1	12
15	Smith, Allen	g	3	7	3	7	0	0	0	2	2	3	9	1	2	0	0	36
23	Townsend, Savalace	g	3	9	1	4	3	4	1	2	3	0	10	3	1	0	2	38
12	Ross, Keith		1	3	1	3	0	1	0	0	0	1	3	0	0	0	1	9
25	Mosley, Marcel		1	4	0	2	2	3	0	1	1	2	4	1	2	0	2	24
30	Montgomery, Gavin		1	6	0	1	1	9	1	3	4	3	3	0	1	0	2	28
12	Jones, Anthony		0	0	0	0	0	0	0	0	0	1	0	0	0	0	0	2
	TEAM								2	1	3							
	Totals		10	40	5	19	15	28	6	17	23	19	40	6	13	0	8	200
1OI	ME TEAM: Nebraska (2	2-U)																
	,	-,	tot		3-p					oun								
	Player		fg	fga	fg	fga	ft	fta	of	de	tot	pf	tp	a	to	blk		min
21	Player Diaz, Jorge Brian	f	fg 1	fga 2	fg 0	fga 0	0	0	of	de 3	tot 3	3	2	1	2	0	0	17
21 34	Player Diaz, Jorge Brian Jeter, Lance	f	1 4	fga 2 7	fg 0 2	fga 0 4	0	0 2	of 0 0	de 3 2	tot 3 2	3	2 11	1 2	2	0	0	17 20
21 84 82	Player Diaz, Jorge Brian Jeter, Lance Almeida, Andre	f f c	1 4 1	fga 2 7 2	fg 0 2 0	fga 0 4 0	0 1 3	0 2 4	0 0 0 1	3 2 2	tot 3 2 3	3 3 2	2 11 5	1 2 4	2 2 1	0 0 3	0 0 0	17 20 19
21 34 32 00	Player Diaz, Jorge Brian Jeter, Lance Almeida, Andre McCray, Toney	f f c	1 4 1 4	fga 2 7 2 6	fg 0 2 0 2	fga 0 4 0 3	0 1 3 0	0 2 4 2	0 0 0 1	3 2 2 3	3 2 3 3	3 3 2 1	2 11 5 10	1 2 4 2	2 2 1 3	0 0 3 0	0 0 0 0	17 20 19 19
21 34 32 00 03	Player Diaz, Jorge Brian Jeter, Lance Almeida, Andre McCray, Toney Richardson, Brandon	f f c g g	1 4 1 4 1	fga 2 7 2 6 2	0 2 0 2 1	fga 0 4 0 3 2	0 1 3 0 2	0 2 4 2 2	0 0 1 0 0	3 2 2 3 4	3 2 3 3 4	3 3 2 1 1	2 11 5 10 5	1 2 4 2 2	2 2 1 3 1	0 0 3 0	0 0 0 0 0	17 20 19 19 24
21 34 32 00 03	Player Diaz, Jorge Brian Jeter, Lance Almeida, Andre McCray, Toney Richardson, Brandon Standhardinger, Chr.	f f c g g	1 4 1 4 1 8	fga 2 7 2 6 2 10	0 2 0 2 1 0	0 4 0 3 2 2	0 1 3 0 2 4	0 2 4 2 2 6	0 0 1 0 0 4	de 3 2 2 3 4 7	tot 3 2 3 3 4 11	3 3 2 1 1 3	2 11 5 10 5 20	1 2 4 2 2 1	2 2 1 3 1 0	0 0 3 0 0	0 0 0 0 2	17 20 19 19 24 20
21 34 32 00 03 11	Player Diaz, Jorge Brian Jeter, Lance Almeida, Andre McCray, Toney Richardson, Brandon Standhardinger, Chr. Karn, Matt	f f c g g	1 4 1 4 1 8 1	fga 2 7 2 6 2 10 1	0 2 0 2 1 0 1	fga 0 4 0 3 2 2 1	0 1 3 0 2 4 0	0 2 4 2 2 6 0	0 0 1 0 0 4 0	de 3 2 2 3 4 7 0	tot 3 2 3 3 4 11 0	3 3 2 1 1 3 0	2 11 5 10 5 20 3	1 2 4 2 2 1 0	2 2 1 3 1 0 0	0 0 3 0 0 0	0 0 0 0 2 0	17 20 19 19 24 20 3
21 34 32 00 03 11 12	Player Diaz, Jorge Brian Jeter, Lance Almeida, Andre McCray, Toney Richardson, Brandon Standhardinger, Chr. Karn, Matt Ubel, Brandon	f f c g g	1 4 1 4 1 8 1 3	fga 2 7 2 6 2 10 1 3	0 2 0 2 1 0 1 0	fga 0 4 0 3 2 2 1 0	0 1 3 0 2 4 0 2	0 2 4 2 2 6 0 4	0 0 1 0 0 4 0	de 3 2 2 3 4 7 0 3	tot 3 2 3 3 4 11 0 3	3 2 1 1 3 0 3	2 11 5 10 5 20 3 8	1 2 4 2 2 1 0	2 2 1 3 1 0 0	0 0 3 0 0 0 0	0 0 0 0 2 0 0	17 20 19 19 24 20 3 19
21 34 32 00 03 11 12 13	Player Diaz, Jorge Brian Jeter, Lance Almeida, Andre McCray, Toney Richardson, Brandon Standhardinger, Chr. Karn, Matt Ubel, Brandon Gallegos, Ray	f f c g g	1 4 1 4 1 8 1 3 2	fga 2 7 2 6 2 10 1 3 6	fg 0 2 0 2 1 0 1 0 0 0	fga 0 4 0 3 2 2 1 0 4	0 1 3 0 2 4 0 2 0	0 2 4 2 2 6 0 4 0	0 0 1 0 0 4 0 0	3 2 2 3 4 7 0 3 0	tot 3 2 3 3 4 11 0 3 0	3 3 2 1 1 3 0 3	2 11 5 10 5 20 3 8 4	1 2 4 2 2 1 0 1	2 2 1 3 1 0 0 0	0 0 3 0 0 0 0	0 0 0 0 2 0 0 0	17 20 19 19 24 20 3 19 21
21 34 32 00 03 11 12 13 15	Player Diaz, Jorge Brian Jeter, Lance Almeida, Andre McCray, Toney Richardson, Brandon Standhardinger, Chr. Karn, Matt Ubel, Brandon Gallegos, Ray Walker, Caleb	f f c g g	fg 1 4 1 4 1 8 1 3 2 3	fga 2 7 2 6 2 10 1 3 6 4	fg 0 2 0 2 1 0 1 0 0 1	fga 0 4 0 3 2 2 1 0 4 2	0 1 3 0 2 4 0 2 0 6	0 2 4 2 2 6 0 4 0 7	0 0 1 0 0 4 0 0 0	de 3 2 2 3 4 7 0 3 0 7	tot 3 2 3 3 4 11 0 3 0 7	3 3 2 1 1 3 0 3 0 2	2 11 5 10 5 20 3 8 4 13	1 2 4 2 2 1 0 1 1 3	2 2 1 3 1 0 0 0 1 3	0 0 3 0 0 0 0 0	0 0 0 0 2 0 0 0 0	17 20 19 19 24 20 3 19 21 23
21 34 32 00 03 11 12 13 15 25	Player Diaz, Jorge Brian Jeter, Lance Almeida, Andre McCray, Toney Richardson, Brandon Standhardinger, Chr. Karn, Matt Ubel, Brandon Gallegos, Ray Walker, Caleb Beranek, Drake	f f c g g	fg 1 4 1 8 1 3 2 3 1	fga 2 7 2 6 2 10 1 3 6 4 3	fg 0 2 0 2 1 0 1 0 0 1 0 0	fga 0 4 0 3 2 2 1 0 4 2 2	0 1 3 0 2 4 0 2 0 6	0 2 4 2 2 6 0 4 0 7	0 0 0 1 0 0 4 0 0 0 0	de 3 2 2 3 4 7 0 3 0 7	tot 3 2 3 3 4 11 0 3 0 7	3 3 2 1 1 3 0 3 0 2 2	2 11 5 10 5 20 3 8 4 13 2	1 2 4 2 2 1 0 1 1 3 2	2 2 1 3 1 0 0 0 1 3 1	0 0 3 0 0 0 0 0 0	0 0 0 0 2 0 0 0 0	17 20 19 19 24 20 3 19 21 23 11
21 34 32 00 03 11 12 13 15 25	Player Diaz, Jorge Brian Jeter, Lance Almeida, Andre McCray, Toney Richardson, Brandon Standhardinger, Chr. Karn, Matt Ubel, Brandon Gallegos, Ray Walker, Caleb Beranek, Drake Fox, Mike	f f c g g	fg 1 4 1 4 1 8 1 3 2 3	fga 2 7 2 6 2 10 1 3 6 4	fg 0 2 0 2 1 0 1 0 0 1	fga 0 4 0 3 2 2 1 0 4 2	0 1 3 0 2 4 0 2 0 6	0 2 4 2 2 6 0 4 0 7	0 0 1 0 0 4 0 0 0	de 3 2 2 3 4 7 0 3 0 7	tot 3 2 3 3 4 11 0 3 0 7	3 3 2 1 1 3 0 3 0 2	2 11 5 10 5 20 3 8 4 13	1 2 4 2 2 1 0 1 1 3	2 2 1 3 1 0 0 0 1 3	0 0 3 0 0 0 0 0	0 0 0 0 2 0 0 0 0	17 20 19 19 24 20 3 19 21 23
1 4 2 0 3 1 2 3 5 5	Player Diaz, Jorge Brian Jeter, Lance Almeida, Andre McCray, Toney Richardson, Brandon Standhardinger, Chr. Karn, Matt Ubel, Brandon Gallegos, Ray Walker, Caleb Beranek, Drake Fox, Mike TEAM	f f c g g	1 4 1 8 1 3 2 3 1 0	fga 2 7 2 6 2 10 1 3 6 4 3	fg 0 2 0 2 1 0 0 1 0 0 1 0 0	fga 0 4 0 3 2 2 1 0 4 2 2 0	0 1 3 0 2 4 0 2 0 6 0	0 2 4 2 2 6 0 4 0 7 0	0 0 0 1 0 0 4 0 0 0 0	de 3 2 2 3 4 7 0 3 0 7 0 0	tot 3 2 3 3 4 11 0 3 0 7 0 0	3 3 2 1 1 3 0 3 0 2 2 2	2 111 5 10 5 20 3 8 4 13 2	1 2 4 2 2 1 0 1 1 3 2	2 2 1 3 1 0 0 0 1 3 1	0 0 3 0 0 0 0 0 0	0 0 0 0 2 0 0 0 0	17 20 19 19 24 20 3 19 21 23 11 4
21 34 32 00 03 11 12 13 15 25 31	Player Diaz, Jorge Brian Jeter, Lance Almeida, Andre McCray, Toney Richardson, Brandon Standhardinger, Chr. Karn, Matt Ubel, Brandon Gallegos, Ray Walker, Caleb Beranek, Drake Fox, Mike TEAM Totals	f f c g g	fg 1 4 1 8 1 3 2 3 1 0	fga 2 7 2 6 2 10 1 3 6 4 3 0 46	fg 0 2 0 2 1 0 1 0 0 1 0 0 7	fga 0 4 0 3 2 2 1 0 4 2 2 0	0 1 3 0 2 4 0 2 0 6 0 0	0 2 4 2 2 6 0 4 0 7 0 0	of 0 0 0 1 0 0 0 0 0 0 0 0 5	de 3 2 2 3 4 7 0 3 0 7 0 0 0 3	tot 3 2 3 3 4 11 0 3 0 7 0 0 36	3 3 2 1 1 3 0 3 0 2 2	2 11 5 10 5 20 3 8 4 13 2	1 2 4 2 2 1 0 1 1 3 2	2 2 1 3 1 0 0 0 1 3 1 0	0 0 3 0 0 0 0 0 0 0	0 0 0 0 0 2 0 0 0 0 0 0 0	17 20 19 19 24 20 3 19 21 23 11 4
	Player Diaz, Jorge Brian Jeter, Lance Almeida, Andre McCray, Toney Richardson, Brandon Standhardinger, Chr. Karn, Matt Ubel, Brandon Gallegos, Ray Walker, Caleb Beranek, Drake Fox, Mike TEAM Totals	f f c g g	fg 1 4 1 4 1 8 8 1 3 2 2 3 1 0 0 29 552.69	fga 2 7 2 6 2 10 1 3 6 4 3 0 46	fg 0 2 0 2 1 0 1 0 0 1 0 7	fga 0 4 0 3 2 2 1 0 4 2 2 0 2 0 4 2 2 1 0 4 1 0 4 0 1 0 1 0 1 0 1 1 0 1 0 1 0	0 1 3 0 2 4 0 2 0 6 0 0 0	0 2 4 2 2 6 0 4 0 7 0 0 0	of 0 0 0 1 0 0 0 0 0 0 0 5 Ga	de 3 2 2 3 4 7 0 3 0 7 0 0 3 1 me:	tot 3 2 3 3 4 11 0 3 0 7 0 0 36 63.0%	3 3 2 1 1 3 0 3 0 2 2 2	2 111 5 10 5 20 3 8 4 13 2	1 2 4 2 2 1 0 1 1 3 2	2 2 1 3 1 0 0 0 1 3 1 0	0 0 3 0 0 0 0 0 0 0	0 0 0 0 0 2 0 0 0 0 0 0	17 20 19 19 24 20 3 19 21 23 11 4
21 34 32 00 03 11 12 13 15 25 31 33	Player Diaz, Jorge Brian Jeter, Lance Almeida, Andre McCray, Toney Richardson, Brandon Standhardinger, Chr. Karn, Matt Ubel, Brandon Gallegos, Ray Walker, Caleb Beranek, Drake Fox, Mike TEAM Totals	f f c g g	fg 1 4 1 1 8 1 3 2 3 1 0 29 552.69 3.3%	fga 2 7 2 6 2 10 1 3 6 4 3 0 46	fg 0 2 0 0 2 1 0 0 1 0 0 0 7 2nd 2nd 2nd	fga 0 4 0 3 2 2 1 0 4 2 2 0 2 2 1 1 0 4 2 2 2 1 1 0 4 1 1 1 1 1 1 1 1 1 1 1 1 1 1 1 1	0 1 3 0 2 4 0 2 0 6 0 0 18	0 2 4 2 2 6 0 4 0 7 0 0 0	of 0 0 1 0 0 0 4 0 0 0 0 0 0 5 Ga Ga	de 3 2 2 3 4 7 0 3 0 7 0 0 3 1 me:	tot 3 2 3 3 4 11 0 3 0 7 0 0 36	3 3 2 1 1 3 0 3 0 2 2 2	2 111 5 10 5 20 3 8 4 13 2	1 2 4 2 2 1 0 1 1 3 2	2 2 1 3 1 0 0 0 1 3 1 0	0 0 3 0 0 0 0 0 0 0	0 0 0 0 0 2 0 0 0 0 0 0	17 20 19 19 24 20 3 19 21 23 11 4


Officials: Don Daily, Paul Janssen, Toby Martinez, Technical fouls: UAPB-None. NU-None. Attendance: 7,716

Score by Periods	1st	2nd	Tota
Arkansas-Pine Bluff	15	25	40
Nebraska	28	55	83

1/18/10 1:30 ISITORS: Neb		San J	uan,	PR (C	oliseo	de Pu	erto I	Rico)						TV: I	SPN	U		
# Player	()			t-fg fga	3-p	ot fga	ft	fta		oun	ds tot	pf	tp	а	to	blk	c	min
1 Diaz, Jorg	e Brian	f	3	7	0	0	2	4	0	8	8	3	8	0	1	0	0	28
Almeida,		С	2	4	0	0	0	0	1	3	4	3	4	2	3	2	0	18
McCray, 1		g	3	8	0	2	0	2	0	2	2	3	6	0	0	0	2	27
	on, Brandon	g	0	3	0	2	0	0	0	3	3	2	0	3	4	0	1	22
1 Jeter, Lan		g	3	9	0	2	2	6	1	3	4	3	8	2	2	1	0	32
L Jones, Esl			0	0	0	0	0	0	0	0	0	0	0	0	0	0	0	0+
	dinger, Chr.		2	7	0	0	3	5	2	3	5	3	7	0	0	0	0	17
Ubel, Bra			3	4	0	1	4	4	1	1	2	2	10	0	1	0	1	16
Gallegos,			0	0	0	0	0	0	0	0	0	0	0	0	0	0	0	3
Walker, C			0	6	0	2	2	2	3	0	3	2	2	0	2	0	0	23 14
I Beranek, TFAM	Drake		2	3	0	1	U	U	3	3	3	2	4	1	2	U	0	14
Totals			18	51	0	10	13	23	3 11	26	3 37	23	49	8	15	3	4	200
	1st Half: 1			%		Half: 6					35.3%						EADE	
OTAL FG% -Pt. FG% Throw % OME TEAM: \	1st Half: 0 1st Half: 4)-5 (). 1-6 (6	0%	%	2nd	Half: 6 Half: 0 Half: 9	-5 0.0)%	Ga	me:	35.3% 0.0% 56.5%							JNDS
-Pt. FG% Throw % OME TEAM: \	1st Half: 0 1st Half: 4)-5 (). 1-6 (6	0% 5.7% to !	t-fg	2nd 2nd	Half: 0 Half: 9	-5 0.0 -17 5)% 2.9%	Ga Ga rek	ime: ime:	0.0% 56.5% ds					RI 3	EBOL	JNDS
-Pt. FG% Throw % OME TEAM: \ # Player	1st Half: (1st Half: 4 Vanderbilt(2	0-5 0. 1-6 66 -0)	0% 5.7% tot	t-fg fga	2nd 2nd 3-r fg	Half: 0 Half: 9 ot fga	-5 0.0 -17 5 ft	0% 2.9% fta	Ga Ga rek of	ime: ime: ooun de	0.0% 56.5% ds tot	pf	tp	a	to	RI 3	EBOU s	JNDS min
Pt. FG% Throw % OME TEAM: \ Player Taylor, Je	1st Half: 0 1st Half: 4 Vanderbilt(2	0-5 0. 1-6 66 -0)	0% 5.7% tot fg 3	t-fg fga 7	2nd 2nd 3-r fg 2	Half: 0 Half: 9 ot fga 2	-5 0.0 -17 5 <u>ft</u> 6	0% 2.9% fta 12	Ga Ga rek of	ooun de	0.0% 56.5% ds tot 4	2	14	3	1	81 3 blk	s 1	JNDS min 34
Pt. FG% Throw % OME TEAM: \(\frac{t}{2} \) Player 1 Taylor, Je 1 Walker, A	1st Half: (1st Half: 4 Vanderbilt(2 effery Andre	0-5 0. 1-6 66 -0) f	0% 5.7% tot fg 3 2	t-fg fga 7 5	2nd 2nd 3-r fg 2 0	Half: 0 Half: 9 ot fga 2 0	-5 0.0 -17 5 <u>ft</u> 6 0	0% 2.9% fta 12 0	rek of 0	ooun de 4	0.0% 56.5% ds tot 4 3	2 5	14 4	3 0	1 2	81 3 blk 1	s 1 0	min 34 27
Pt. FG% Throw % OME TEAM: \(\) # Player 4 Taylor, Je 4 Walker, A 3 Ezeli, Fesi	1st Half: (1st Half: 4 Vanderbilt(2 effery Andre tus	0-5 0. 1-6 66 -0) f f	0% 5.7% tot fg 3 2 0	t-fg fga 7 5	2nd 2nd 3-µ fg 2 0 0	Half: 0 Half: 9 ot fga 2 0 0	-5 0.0 -17 5 -18 6 0 2	% 2.9% fta 12 0 2	rek of 0	ooun de 4 3 2	0.0% 56.5% ds tot 4 3 5	2 5 4	14 4 2	3 0 0	1 2 2	81 3 blk 1 1	s 1 0 0	min 34 27 13
Pt. FG% Throw % OME TEAM: \(\) # Player 4 Taylor, Je 4 Walker, A B Ezeli, Fesi 1 Tinsley, B	1st Half: 0 1st Half: 4 Vanderbilt(2 offery Andre tus	0-5 0. 1-6 66 -0) f f c	0% 5.7% tot fg 3 2 0 2	t-fg fga 7 5 4 7	2nd 2nd 3-i fg 2 0 0 1	Half: 0 Half: 9 ot <u>fga</u> 2 0 0 4	-5 0.0 -17 5 ft 6 0 2 2	fta 12 0 2 2	rek of 0 0 3	ooun de 4 3 2 5	0.0% 56.5% ds tot 4 3 5 6	2 5 4 0	14 4 2 7	3 0 0 5	1 2 2 2	blk 1 1 0	s 1 0 0 2	min 34 27 13 35
Pt. FG% Throw % OME TEAM: \(\frac{\psi}{2} \) # Player 4 Taylor, Je 4 Walker, A 3 Ezeli, Fest 1 Tinsley, B 3 Jenkins, J	1st Half: 0 1st Half: 4 Vanderbilt(2 offery Andre tus Brad ohn	0-5 0. 1-6 66 -0) f f	0% 5.7% tot fg 3 2 0 2 8	t-fg fga 7 5 4 7	2nd 2nd 3-1 fg 2 0 0 1 1	Half: 0 Half: 9 ot fga 2 0 0 4 5	-5 0.0 -17 5 ft 6 0 2 2 5	fta 12 0 2 2 6	rek of 0 0 3 1	ooun de 4 3 2 5	0.0% 56.5% ds tot 4 3 5 6 2	2 5 4 0	14 4 2 7 22	3 0 0 5 1	1 2 2 2 1	Blk 1 1 0 1 1 1	s 1 0 0 2 1	min 34 27 13 35 35
Pt. FG% Throw % OME TEAM: \(\frac{\psi}{2} \) Player Taylor, Je \(\frac{\psi}{2} \) Walker, A \(\frac{\psi}{2} \) Ezeli, Fest \(\frac{\psi}{2} \) Tinsley, B \(\frac{\psi}{2} \) Jenkins, J. \(\frac{\psi}{2} \) Goulbour	1st Half: 0 1st Half: 4 Vanderbilt(2 offery Andre tus brad ohn rne, Lance	0-5 0. 1-6 66 -0) f f c	0% 5.7% tot fg 3 2 0 2 8 1	t-fg fga 7 5 4 7 13 2	2nd 2nd 3-1 fg 2 0 0 1 1 0	Half: 0 Half: 9 ot fga 2 0 0 4 5 1	-5 0.0 -17 5 -17 5	fta 12 0 2 6 4	rek of 0 0 3 1 0	ooun de 4 3 2 5 2	0.0% 56.5% ds tot 4 3 5 6 2 1	2 5 4 0 0 2	14 4 2 7 22 5	3 0 0 5 1 0	1 2 2 2 1 1	Blk 1 1 0 1 1 0 0	s 1 0 0 2 1 1	min 34 27 13 35 35 14
Pt. FG% Throw % OME TEAM: \(\frac{\psi}{2} \) Player Taylor, Je Walker, A Ezeli, Fest Tinsley, B Jenkins, J Goulbour Fuller, Ky	1st Half: (2 1st Half: 4 Vanderbilt(2 effery Andre tus Brad ohn me, Lance	0-5 0. 1-6 66 -0) f f c	0% 5.7% tot fg 3 2 0 2 8	t-fg fga 7 5 4 7	2nd 2nd 3-1 fg 2 0 0 1 1	half: 0 Half: 9 ot fga 2 0 0 4 5 1 1	-5 0.0 -17 5 ft 6 0 2 2 5	fta 12 0 2 2 6	rek of 0 0 3 1	ooun de 4 3 2 5	0.0% 56.5% ds tot 4 3 5 6 2	2 5 4 0	14 4 2 7 22	3 0 0 5 1 0	1 2 2 2 1	Blk 1 1 0 1 1 1	s 1 0 0 2 1	min 34 27 13 35 35 14 10
Pt. FG% Throw % OME TEAM: \(\) # Player Taylor, Je Walker, A Ezeli, Fest Tinsley, B Jenkins, J G Goulbour Fuller, Ky Tchiengal	1st Half: (2 1st Half: 4 Vanderbilt(2 Andre tus Irad ohn me, Lance le ng, Steve	0-5 0. 1-6 66 -0) f f c	0% 5.7% tot fg 3 2 0 2 8 1 0	t-fg fga 7 5 4 7 13 2	2nd 2nd 3-i fg 2 0 0 1 1 0 0	Half: 0 Half: 9 ot fga 2 0 0 4 5 1	-5 0.0 -17 5 ft 6 0 2 2 5 3 0	fta 12 0 2 2 6 4 0	rek of 0 0 3 1 0 0	ooun de 4 3 2 5 2 1 1	0.0% 56.5% ds tot 4 3 5 6 2 1	2 5 4 0 0 2 1	14 4 2 7 22 5 0	3 0 0 5 1 0	1 2 2 2 1 1 1	Blk 1 1 0 1 1 0 0 0	s 1 0 0 2 1 1 0	min 34 27 13 35 35 14
Pt. FG% Throw % OME TEAM: \(\) # Player 1 Taylor, Je 1 Walker, A 2 Ezeli, Fest 1 Tinsley, B 3 Jenkins, J 5 Goulbour 1 Fuller, Ky 7 Tchiengai	1st Half: (2 1st Half: 4 Vanderbilt(2 Andre tus Irad ohn me, Lance le ng, Steve	0-5 0. 1-6 66 -0) f f c	0% 5.7% tot fg 3 2 0 2 8 1 0 2	t-fg fga 7 5 4 7 13 2 2	2nd 2nd 3-F fg 2 0 0 1 1 0 0 1	half: 9 ot fga 2 0 0 4 5 1 1 2	-5 0.0 -17 5 ft 6 0 2 2 5 3 0 0	fta 12 0 2 2 6 4 0 0	rek of 0 0 3 1 0 0 0 0	ooun de 4 3 2 5 2 1 1 8	0.0% 56.5% ds tot 4 3 5 6 2 1 1 8	2 5 4 0 0 2 1 4	14 4 2 7 22 5 0 5	3 0 0 5 1 0 0	1 2 2 2 1 1 1 2	Blk 1 1 0 0 4	s 1 0 0 2 1 1 0	min 34 27 13 35 35 14 10 25
Pt. FG% Throw % OME TEAM: Player Taylor, Je Walker, A B Ezeli, Fest Tinsley, B Jenkins, J G Goulbour Fuller, Ky Tchiengal Odom, Ro	1st Half: (2 1st Half: 4 Vanderbilt(2 deffery Andre tus trad ohn me, Lance le ng, Steve od	0-5 0. 1-6 66 -0) f f c	0% 55.7% tot fg 3 2 0 2 8 1 0 2 0	t-fg fga 7 5 4 7 13 2 2	2nd 2nd 3-F fg 2 0 0 1 1 0 0 1	half: 9 ot fga 2 0 0 4 5 1 1 2	-5 0.0 -17 5 -17 5	fta 12 0 2 2 6 4 0 0	rek of 0 0 0 3 1 0 0 0 0	ooun de 4 3 2 5 2 1 1 8	0.0% 56.5% ds tot 4 3 5 6 2 1 1 8 3	2 5 4 0 0 2 1 4	14 4 2 7 22 5 0 5	3 0 0 5 1 0 0	1 2 2 2 1 1 1 2	Blk 1 1 0 0 4	s 1 0 0 2 1 1 0	min 34 27 13 35 35 14 10 25

Officials: Randy Heimerman, Bert Smith, Steve Skiles Technical fouls: Nebraska-None. Vanderbilt-None Attendance: 4,018

1st 28 26 Score by Periods 2nd Total Nebraska Vanderbilt 21 33 49 59



Brandon Richardson dished out a career-high seven assists in a win over Hofstra in the Honda Puerto Rico Tip-Off in San Juan.

Davidson (1-2) r n, Jake n, Clint llop, Brendan nan, JP ey, Tom 'an, Nik ss, De'Mon ning, Jordan	f f g g	6 2 7	-fg fga 10 4	3-p fg 2	t fga	0.0.		rob	ounds							
n, Jake n, Clint llop, Brendan nan, JP ey, Tom ran, Nik ks, De'Mon	f g g	6 2 7	10			ft fta			de tot	pf	tp	а	to	blk	S	mir
llop, Brendan nan, JP ey, Tom ran, Nik ss, De'Mon	g g	7	Λ		5	5 7		1	4 5	4	19	0	2	1	2	30
nan, JP ey, Tom ran, Nik ks, De'Mon	g		4	0	0	1 2		1	1 2	5	5	0	2	0	0	12
ey, Tom ran, Nik ks, De'Mon			14	6	11	1 2		0	3 3	0	21	5	1	1	0	38
ran, Nik ks, De'Mon	g	4	7	1	4	2 2		1	5 6	3	11	5	5	0	2	36
s, De'Mon	•	0	3	0	1	3 4		2	1 3	3	3	3	2	0	0	29
		0	5	0	4	0 1		0	0 0	1	0	1	0	0	0	11
		4	8	2	3	1 2		1	8 9	4	11	0	2	1	0	26
		Ó	1	0	0	0 0		0	0 0	0	0	1	1	0	Ō	7
ze, Frank		0	î	0	0	0 0		0	2 2	4	0	0	Ô	1	1	11
1		•	-	•	•	0 0		•	1 1		·	•	•	-	-	
		23	53	11	28	13 20		6		2/	70	15	15	1	5	200
			%				%							RI 2	EBOU	INDS
.M: Nebraska (2	!-2)	tot	£_													
r				2_r	ıt.			rok	ounds							
				3-p		ft fta			ounds de tot	nf	tn	а	to	hlk	ç	mir
	f	fg	fga	fg	fga	ft fta		of	de tot	<u>pf</u> 3	<u>tp</u> 7	<u>a</u> 1	to	blk 1		<u>miı</u> 27
Brandon	f	fg	fga 3	fg 0	fga 0	5 6		of 2	de tot 7 9	3	7	1	2	1	2	27
Brandon Jorge Brian	f	fg 1 5	fga 3 9	fg 0 0	fga 0 0	5 6 3 5		of 2 0	de tot 7 9 4 4	3	7 13	1	2	1	2	27 28
Brandon Jorge Brian ay, Toney	f	fg 1 5 2	fga 3 9 6	0 0 0 0	fga 0 0 2	5 6 3 5 1 2		of 2 0 0	de tot 7 9 4 4 4 4	3 1 2	7 13 5	1 1 2	2 0 3	1 3 0	2 1 1	27 28 25
Brandon Jorge Brian ay, Toney rdson, Brandon	f g g	fg 1 5 2 2	fga 3 9 6 4	fg 0 0 0 0	fga 0 0 2 1	5 6 3 5 1 2 0 0		of 2 0 0 0	de tot 7 9 4 4 4 4 4 4	3 1 2 2	7 13 5 4	1 1 2 0	2 0 3 2	1 3 0 0	2 1 1	27 28 25 23
Brandon Jorge Brian ay, Toney rdson, Brandon Lance	f	fg 1 5 2 2 7	fga 3 9 6 4 8	0 0 0 0 0 2	fga 0 0 2 1 3	5 6 3 5 1 2 0 0 2 3		of 2 0 0 0 0	de tot 7 9 4 4 4 4 4 4 1 1	3 1 2 2 5	7 13 5 4 18	1 1 2 0 5	2 0 3 2 2	1 3 0 0	2 1 1 1 4	27 28 25 23 24
Brandon Jorge Brian ay, Toney rdson, Brandon Lance , Eshaunte	f g g	fg 1 5 2 2 7 0	fga 3 9 6 4 8 5	0 0 0 0 0 2	fga 0 0 2 1 3 3	5 6 3 5 1 2 0 0 2 3 0 0		of 2 0 0 0 0 0	7 9 4 4 4 4 4 1 1 1 0 0	3 1 2 2 5 2	7 13 5 4 18 0	1 1 2 0 5	2 0 3 2 2 0	1 3 0 0 0	2 1 1 4 0	27 28 25 23 24 15
Brandon Jorge Brian ay, Toney rdson, Brandon Lance , Eshaunte lhardinger, Chr.	f g g	fg 1 5 2 2 7 0 2	fga 3 9 6 4 8 5 6	0 0 0 0 0 2 0	fga 0 0 2 1 3 3	5 6 3 5 1 2 0 0 2 3 0 0 10 12		of 2 0 0 0 0 0 0 3	de tot 7 9 4 4 4 4 1 1 0 0 2 5	3 1 2 2 5 2	7 13 5 4 18 0 14	1 1 2 0 5 0	2 0 3 2 2 0 2	1 3 0 0 0 0	2 1 1 4 0 1	27 28 25 23 24 15 13
Brandon Jorge Brian ay, Toney rdson, Brandon Lance , Eshaunte lhardinger, Chr. er, Caleb	f g g	fg 1 5 2 2 7 0 2 1	fga 3 9 6 4 8 5 6 2	fg 0 0 0 0 0 2 0 0 0 0 0	fga 0 0 2 1 3 3 1 0	5 6 3 5 1 2 0 0 2 3 0 0 10 12 0 0		of 2 0 0 0 0 0 0 0	de tot 7 9 4 4 4 4 1 1 0 0 2 5 1 1	3 1 2 2 5 2 1 1	7 13 5 4 18 0 14 2	1 1 2 0 5 0 0	2 0 3 2 2 0 2 3	1 3 0 0 0 0 0	2 1 1 4 0 1 0	27 28 25 23 24 15 13 14
Brandon Jorge Brian ay, Toney rdson, Brandon Lance s, Eshaunte lhardinger, Chr. er, Caleb nek, Drake	f g g	fg 1 5 2 2 7 0 2 1 1	fga 3 9 6 4 8 5 6 2 2	0 0 0 0 0 2 0 0 0	fga 0 0 2 1 3 3 1 0 1	5 6 3 5 1 2 0 0 2 3 0 0 10 12 0 0 2 2		of 2 0 0 0 0 0 0 1	de tot 7 9 4 4 4 4 1 1 0 0 2 5 1 1 2 3	3 1 2 2 5 2 1 1 4	7 13 5 4 18 0 14 2 4	1 1 2 0 5 0 0 1	2 0 3 2 2 0 2 3 0	1 3 0 0 0 0 0 0	2 1 1 4 0 1 0 0	27 28 25 23 24 15 13 14 19
Brandon Jorge Brian ay, Toney rdson, Brandon Lance i, Eshaunte Ihardinger, Chr. er, Caleb lek, Drake ida, Andre	f g g	fg 1 5 2 2 7 0 2 1	fga 3 9 6 4 8 5 6 2	fg 0 0 0 0 0 2 0 0 0 0 0	fga 0 0 2 1 3 3 1 0	5 6 3 5 1 2 0 0 2 3 0 0 10 12 0 0		of 2 0 0 0 0 0 0 1	de tot 7 9 4 4 4 4 4 1 1 0 0 2 5 1 1 2 3 3 3	3 1 2 2 5 2 1 1	7 13 5 4 18 0 14 2	1 1 2 0 5 0 0	2 0 3 2 2 0 2 3 0 1	1 3 0 0 0 0 0	2 1 1 4 0 1 0	27 28 25 23 24 15 13 14
Brandon Jorge Brian ay, Toney rdson, Brandon Lance , Eshaunte lhardinger, Chr. er, Caleb nek, Drake ida, Andre	f g g	fg 1 5 2 2 7 0 2 1 1 0	fga 3 9 6 4 8 5 6 2 2 2	fg 0 0 0 0 0 0 0 0 0 0 0 0 0 0 0 0 0 0 0	fga 0 0 2 1 3 3 1 0 1	5 6 3 5 1 2 0 0 2 3 0 0 10 12 0 0 2 2 0 1		of 2 0 0 0 0 0 0 3 0 1	de tot 7 9 4 4 4 4 4 1 1 0 0 2 5 1 1 2 3 3 3 1	3 1 2 2 5 2 1 1 4	7 13 5 4 18 0 14 2 4 0	1 1 2 0 5 0 0 1 0	2 0 3 2 2 0 2 3 0 1 1	1 3 0 0 0 0 0 0 0	2 1 1 4 0 1 0 0 0	27 28 25 23 24 15 13 14 19
Brandon Jorge Brian ay, Toney rdson, Brandon Lance i, Eshaunte Ihardinger, Chr. er, Caleb lek, Drake ida, Andre	f g g	fg 1 5 2 2 7 0 2 1 1	fga 3 9 6 4 8 5 6 2 2 2	0 0 0 0 0 2 0 0 0	fga 0 0 2 1 3 3 1 0 1	5 6 3 5 1 2 0 0 2 3 0 0 10 12 0 0 2 2		of 2 0 0 0 0 0 0 1	de tot 7 9 4 4 4 4 4 1 1 0 0 2 5 1 1 2 3 3 3	3 1 2 2 5 2 1 1 4	7 13 5 4 18 0 14 2 4	1 1 2 0 5 0 0 1	2 0 3 2 2 0 2 3 0 1 1	1 3 0 0 0 0 0 0 0	2 1 1 4 0 1 0 0	27 28 25 23 24 15 13 14 19
Brandon Jorge Brian ay, Toney rdson, Brandon Lance , Eshaunte Ihardinger, Chr. er, Caleb lek, Drake ida, Andre 1	f g g g	fg 1 5 2 2 7 0 2 1 1 0	fga 3 9 6 4 8 5 6 2 2 2	fg 0 0 0 0 2 0 0 0 0 0 0 2	fga 0 0 2 1 3 3 1 0 1 0	5 6 3 5 1 2 0 0 0 2 3 0 0 10 12 0 0 2 2 0 1		of 2 0 0 0 0 0 0 0 1 0 1 7	de tot 7 9 4 4 4 4 4 1 1 0 2 5 1 1 2 3 3 3 1 2 28 35	3 1 2 2 5 2 1 1 4 1	7 13 5 4 18 0 14 2 4 0	1 1 2 0 5 0 0 1 0	2 0 3 2 2 0 2 3 0 1 1	1 3 0 0 0 0 0 0 0 2	2 1 1 4 0 1 0 0 0	27 28 25 23 24 15 13 14 19 12
Brandon Jorge Brian ay, Toney rdson, Brandon Lance , Eshaunte lhardinger, Chr. er, Caleb nek, Drake ida, Andre	f g g g	fg 1 5 2 2 7 0 2 1 1 0 21	fga 3 9 6 4 8 5 6 2 2 2	fg 0 0 0 0 0 2 0 0 0 0 0 2 2 2 2 2 1 d	fga 0 0 2 1 3 3 1 0 1 0 1 1	5 6 3 5 1 2 0 0 2 3 0 0 10 12 0 0 2 2 0 1		of 2 0 0 0 0 0 3 0 1 7 Ga	de tot 7 9 4 4 4 4 4 1 1 0 0 2 5 1 1 2 3 3 3 1	3 1 2 2 5 2 1 1 4 1	7 13 5 4 18 0 14 2 4 0	1 1 2 0 5 0 0 1 0	2 0 3 2 2 0 2 3 0 1 1	1 3 0 0 0 0 0 0 0 2	2 1 1 4 0 1 0 0 0	27 28 25 23 24 15 13 14 19 12 200
	5 6 1st Half: 1st Half: 1st Half:	5 6 1st Half: 9-28 3 1st Half: 1-6 16	6	5	6 1st Half: 9-28 32.1% 2nd 1st Half: 1-6 16.7% 2nd 1st Half: 11-13 84.6% 2nd 1	6 1st Half: 9-28 32.1% 2nd Half: 1 1st Half: 1-6 16.7% 2nd Half: 1 1st Half: 11-13 84.6% 2nd Half: 1	6 1st Half: 9-28 32.1% 2nd Half: 12-19 63.2: 1st Half: 1-6 16.7% 2nd Half: 12-19 66.7% 2nd Half: 12-18 66.7% 2nd Half: 12-18 66.7%	6 1st Half: 9-28 32.1% 2nd Half: 12-19 63.2% 1st Half: 11-13 84.6% 2nd Half: 12-18 66.7%	6 1st Half: 9-28 32.1% 2nd Half: 12-19 63.2% Ga 1st Half: 16-16.7% 2nd Half: 12-19 66.7% Ga 1st Half: 11-13 84.6% 2nd Half: 12-18 66.7% Ga	6 1st Half: 9-28 32.1% 2nd Half: 12-19 63.2% Game: 44.75 1st Half: 16-16.7% 2nd Half: 12-18 66.7% Game: 74.25 2nd Half: 12-18 66.7% Game: 74.2	6 1st Half: 9-28 32.1% 2nd Half: 12-19 63.2% Game: 44.7% 1st Half: 1-6 16.7% 2nd Half: 12-19 63.2% Game: 18.2% 1st Half: 11-13 84.6% 2nd Half: 12-18 66.7% Game: 74.2%	6 1st Half: 9-28 32.1% 2nd Half: 12-19 63.2% Game: 44.7% 1st Half: 11-13 84.6% 2nd Half: 12-18 66.7% Game: 74.2%	6 1st Half: 9-28 32.1% 2nd Half: 12-19 63.2% Game: 44.7% 1st Half: 1-6 16.7% 2nd Half: 12-19 63.2% Game: 18.2% 1st Half: 11-13 84.6% 2nd Half: 12-18 66.7% Game: 74.2%	6 1st Half: 9-28 32.1% 2nd Half: 12-19 63.2% Game: 44.7% 1st Half: 1-6 16.7% 2nd Half: 12-19 63.2% Game: 18.2% 1st Half: 11-13 84.6% 2nd Half: 12-18 66.7% Game: 74.2%	6 1st Half: 9-28 32.1% 2nd Half: 12-19 63.2% Game: 44.7% 1st Half: 1-6 16.7% 2nd Half: 12-19 63.2% Game: 18.2% Rhlst Half: 11-13 84.6% 2nd Half: 12-18 66.7% Game: 74.2% 2	6

1st 28 30

2nd Total 42 70 37 67

	27/10 5:07 p.m. at Lind TORS: USC (4-3)	coln, N	leb. (Deva	ney Ce	enteri								TV: I				
##	Plaver			-fg	3-p fg		ft	fta	reb of	oun	ds tot	n.f	***		+0	blk		min
05	Vucevic. Nikola	f	<u>ig</u> 2	fga 15	1g 1	6 6	0	0	2	7	9	pf 1	<u>tp</u> 5	a 0	<u>to</u> 3	3	0	40
01	Stepheson, Alex	g	7	10	0	0	0	0	4	5	9	1	14	0	3	1	1	39
10	Jones, Maurice	g	4	13	1	4	1	1	1	3	4	3	10	5	1	Ô	2	40
15	Jones, Bryce	g	3	8	0	3	0	0	1	1	2	4	6	1	4	0	1	24
43	Simmons, Marcus	g	1	1	0	0	0	0	0	1	1	3	2	1	2	0	2	17
14	Smith, Donte	•	5	9	3	5	1	1	1	3	4	3	14	0	0	0	1	29
20	Strangis, Eric		0	0	0	0	0	0	0	0	0	0	0	0	0	0	0	2
33	Jackson, Garrett		3	3	1	1	0	0	1	1	2	2	7	1	1	0	0	9
	TEAM								1		1							
	Totals		25	59	6	19	2	2	11	21	32	17	58	8	14	4	7	200
Th	t. FG% 1st Half: nrow % 1st Half:	0-0 0.0		5		Half: 1 Half: 2					31.6% 100%					RI O	EBOL	INDS
	ME TEAM: Nebraska (4																	
ITU	IVIE TEAIVI. NEDI dSKd (4	4-2)	to	t-fg	3-p	t			reb	oun	ds							
	Player	,		t-fg fga	3-p fg		ft	fta			ds tot	pf	tp	a	to	blk		mir
##	,	f	fg 1	fga 2		fga 0	0	1	of 0	de 0	tot 0	4	2	<u>а</u>	2	1	0	15
## 13 21	Player Ubel, Brandon Diaz, Jorge Brian	f f	fg 1 7	fga 2 11	fg 0 0	fga 0 0	0	1 0	of 0 1	de 0 2	0 3	4	2 14	1	2 0	1	0	15 31
## 13 21 34	Player Ubel, Brandon Diaz, Jorge Brian Jeter, Lance	f f f	fg 1 7 5	fga 2 11 9	0 0 1	fga 0 0 3	0 0 2	1 0 3	0 1 1	0 2 7	tot 0 3 8	4 2 0	2 14 13	1 1 5	2 0 0	1 2 0	0 2 1	15 31 34
## 13 21 34 03	Player Ubel, Brandon Diaz, Jorge Brian Jeter, Lance Richardson, Brandon	f f f	fg 1 7 5 1	fga 2 11 9 2	fg 0 0 1 0	fga 0 0 3 1	0 0 2 1	1 0 3 2	0 1 1 0	0 2 7 1	0 3 8 1	4 2 0 1	2 14 13 3	1 1 5 0	2 0 0	1 2 0 0	0 2 1 0	15 31 34 18
## 13 21 34 03 25	Player Ubel, Brandon Diaz, Jorge Brian Jeter, Lance Richardson, Brandon Walker, Caleb	f f f	fg 1 7 5 1 3	fga 2 11 9 2 5	0 0 1 0 2	fga 0 0 3 1 3	0 0 2 1 2	1 0 3 2 4	0 1 1 0 1	0 2 7 1 4	0 3 8 1 5	4 2 0 1 0	2 14 13 3 10	1 1 5 0	2 0 0 1 1	1 2 0 0	0 2 1 0	15 31 34 18 26
## 13 21 34 03 25 00	Player Ubel, Brandon Diaz, Jorge Brian Jeter, Lance Richardson, Brandon Walker, Caleb McCray, Toney	f f f	fg 1 7 5 1 3	fga 2 11 9 2 5 2	0 0 1 0 2 0	fga 0 0 3 1 3 0	0 0 2 1 2	1 0 3 2 4 1	of 0 1 1 0 1 0	0 2 7 1 4 0	tot 0 3 8 1 5 0	4 2 0 1 0 1	2 14 13 3 10 3	1 1 5 0 0	2 0 0 1 1	1 2 0 0 0	0 2 1 0 1	15 31 34 18 26 6
## 13 21 34 03 25 00 01	Player Ubel, Brandon Diaz, Jorge Brian Jeter, Lance Richardson, Brandon Walker, Caleb McCray, Toney Jones, Eshaunte	f f f g	fg 1 7 5 1 3 1 2	fga 2 11 9 2 5 2 3	fg 0 0 1 0 2 0 2	fga 0 0 3 1 3 0 3	0 0 2 1 2 1 0	1 0 3 2 4 1	of 0 1 1 0 1 0 0	de 0 2 7 1 4 0 1	tot 0 3 8 1 5 0	4 2 0 1 0 1 1	2 14 13 3 10 3 6	1 1 5 0 0 0 2	2 0 0 1 1 1 2	1 2 0 0 0 0	0 2 1 0 1 0	15 31 34 18 26 6 13
## 13 21 34 03 25 00 01	Player Ubel, Brandon Diaz, Jorge Brian Jeter, Lance Richardson, Brandon Walker, Caleb McCray, Toney Jones, Eshaunte Standhardinger, Chr.	f f f g	fg 1 7 5 1 3 1 2	fga 2 11 9 2 5 2 3 6	fg 0 0 1 0 2 0 2 0 0	fga 0 0 3 1 3 0 3 1	0 0 2 1 2 1 0 0	1 0 3 2 4 1 0	of 0 1 1 0 1 0 0 2	de 0 2 7 1 4 0 1 3	tot 0 3 8 1 5 0 1 5	4 2 0 1 0 1 1 2	2 14 13 3 10 3 6 2	1 1 5 0 0 0 2 2	2 0 0 1 1 1 2	1 2 0 0 0 0 0 0	0 2 1 0 1 0 0	15 31 34 18 26 6 13 21
## 13 21 34 03 25 00 01 11	Player Ubel, Brandon Diaz, Jorge Brian Jeter, Lance Richardson, Brandon Walker, Caleb McCray, Toney Jones, Eshaunte Standhardinger, Chr. Gallegos, Ray	f f f g	fg 1 7 5 1 3 1 2 1 0	fga 2 11 9 2 5 2 3 6 2	fg 0 0 1 0 2 0 2 0 0 0	fga 0 0 3 1 3 0 3 1 2	0 0 2 1 2 1 0 0	1 0 3 2 4 1 0 0	0 1 1 0 1 0 0 2	0 2 7 1 4 0 1 3 0	tot 0 3 8 1 5 0 1 5 0 0	4 2 0 1 0 1 1 2 0	2 14 13 3 10 3 6 2 0	1 1 5 0 0 0 2 2	2 0 0 1 1 1 2 1 3	1 2 0 0 0 0 0 0 0	0 2 1 0 1 0 0 0 0	15 31 34 18 26 6 13 21 13
## 13 21 34 03 25 00 01 11 15	Player Ubel, Brandon Diaz, Jorge Brian Jeter, Lance Richardson, Brandon Walker, Caleb McCray, Toney Jones, Eshaunte Standhardinger, Chr. Gallegos, Ray Beranek, Drake	f f f g	fg 1 7 5 1 3 1 2 1 0 1	fga 2 11 9 2 5 2 3 6 2 3	fg 0 0 1 0 2 0 0 0 1 1	fga 0 0 3 1 3 0 3 1 2 2	0 0 2 1 2 1 0 0 0	1 0 3 2 4 1 0 0 0	0 1 1 0 1 0 0 2 0	0 2 7 1 4 0 1 3 0	tot 0 3 8 1 5 0 1 5 0 1	4 2 0 1 0 1 1 2 0 0	2 14 13 3 10 3 6 2 0 3	1 1 5 0 0 0 2 2 0 0	2 0 0 1 1 1 2 1 3	1 2 0 0 0 0 0 0 0 2	0 2 1 0 1 0 0 0 2	15 31 34 18 26 6 13 21 13
## 13 21 34 03 25 00 01 11 15	Player Ubel, Brandon Diaz, Jorge Brian Jeter, Lance Richardson, Brandon Walker, Caleb McCray, Toney Jones, Eshaunte Standhardinger, Chr. Gallegos, Ray Beranek, Drake Almeida, Andre	f f f g	fg 1 7 5 1 3 1 2 1 0	fga 2 11 9 2 5 2 3 6 2	fg 0 0 1 0 2 0 2 0 0 0	fga 0 0 3 1 3 0 3 1 2	0 0 2 1 2 1 0 0	1 0 3 2 4 1 0 0	of 0 1 1 0 1 0 0 2 0 0	0 2 7 1 4 0 1 3 0 1	tot 0 3 8 1 5 0 1 5 0 1 2	4 2 0 1 0 1 1 2 0	2 14 13 3 10 3 6 2 0	1 1 5 0 0 0 2 2	2 0 0 1 1 1 2 1 3	1 2 0 0 0 0 0 0 0	0 2 1 0 1 0 0 0 0	15 31 34 18 26 6 13 21 13
# 3 1 4 3 5 10 1 1 1 5	Player Ubel, Brandon Diaz, Jorge Brian Jeter, Lance Richardson, Brandon Walker, Caleb McCray, Toney Jones, Eshaunte Standhardinger, Chr. Gallegos, Ray Beranek, Drake Almeida, Andre TEAM	f f f g	fg 1 7 5 1 3 1 2 1 0 1 2	fga 2 11 9 2 5 2 3 6 2 3 3	fg 0 0 1 0 2 0 0 1 0 0 0 1 0 0 0 0 0 0 0 0	fga 0 0 3 1 3 0 3 1 2 2 0	0 0 2 1 2 1 0 0 0	1 0 3 2 4 1 0 0 0 0	0 1 1 0 1 0 0 2 0	0 2 7 1 4 0 1 3 0 1 1 3	tot 0 3 8 1 5 0 1 5 0 1 2 4	4 2 0 1 0 1 1 2 0 0	2 14 13 3 10 3 6 2 0 3 4	1 1 5 0 0 0 2 2 0 0	2 0 1 1 1 2 1 3 0 2	1 2 0 0 0 0 0 0 2 0	0 2 1 0 1 0 0 0 2	15 31 34 18 26 6 13 21 13 10 13
## 13 21 34 03 25 00 01 11 15 31 32	Player Ubel, Brandon Diaz, Jorge Brian Jeter, Lance Richardson, Brandon Walker, Caleb McCray, Toney Jones, Eshaunte Standhardinger, Chr. Gallegos, Ray Beranek, Drake Almeida, Andre TEAM Totals	f f f g g	fg 1 7 5 1 3 1 2 1 0 1 2	fga 2 111 9 2 5 2 3 6 2 3 3 48	fg 0 0 1 0 2 0 0 1 0 0 1 0 6	fga 0 0 3 1 3 0 3 1 2 2 0 0 15	0 0 2 1 2 1 0 0 0 0	1 0 3 2 4 1 0 0 0 0 0	of 0 1 1 0 0 1 0 0 0 2 0 0 1 1 1 7	de 0 2 7 1 4 0 1 3 0 1 1 3 23	tot 0 3 8 1 5 0 1 5 0 1 2 4 30	4 2 0 1 0 1 1 2 0 0	2 14 13 3 10 3 6 2 0 3	1 1 5 0 0 0 2 2 0 0	2 0 0 1 1 1 2 1 3	1 2 0 0 0 0 0 0 0 2 0 0	0 2 1 0 1 0 0 0 0 2 1 0	15 31 34 18 26 6 13 21 13 10 13
## 13 21 34 03 25 00 01 11 15 31 32	Player Ubel, Brandon Diaz, Jorge Brian Jeter, Lance Richardson, Brandon Walker, Caleb McCray, Toney Jones, Eshaunte Standhardinger, Chr. Gallegon, Say Beranek, Drake Almeida, Andre TEAM Totals	f f f g g	fg 1 7 5 1 3 1 2 1 0 1 2 2 4	fga 2 111 9 2 5 2 3 6 2 3 3 48	fg 0 0 1 0 2 0 2 0 0 1 0 6 2nd 1	fga 0 0 3 1 3 0 3 1 2 2 0 Half: 1	0 0 2 1 2 1 0 0 0 0	1 0 3 2 4 1 0 0 0 0 0 0	of 0 1 1 0 0 1 0 0 0 0 1 1 7 7 Ga	de 0 2 7 1 4 0 1 3 0 1 1 3 23 me:	tot 0 3 8 1 5 0 1 5 0 1 2 4 30 50.0%	4 2 0 1 0 1 1 2 0 0	2 14 13 3 10 3 6 2 0 3 4	1 1 5 0 0 0 2 2 0 0	2 0 1 1 1 2 1 3 0 2	1 2 0 0 0 0 0 0 0 2 0 0	0 2 1 0 1 0 0 0 2 1 0	15 31 34 18 26 6 13 21 13 10 13
## 13 21 34 03 25 00 01 11 15 31 32	Player Ubel, Brandon Diaz, Jorge Brian Jeter, Lance Richardson, Brandon Walker, Caleb McCray, Toney Jones, Eshaunte Standhardinger, Chr. Gallegos, Ray Beranek, Drake Almeida, Andre TEAM Totals	f f f g g	fg 1 7 5 1 3 1 2 1 0 1 2 2 4 41.7 4.4%	fga 2 111 9 2 5 2 3 6 2 3 3 48	fg 0 0 0 1 0 2 0 0 1 0 6 2 nd 1 2 nd 1	fga 0 0 3 1 3 0 3 1 2 2 0 15 Half: 1	0 0 2 1 2 1 0 0 0 0 0	1 0 3 2 4 1 0 0 0 0 0 0 11 58.3%	of 0 1 1 0 0 1 0 0 0 2 0 0 0 1 1 7 7 Ga Ga	de 0 2 7 1 4 0 1 3 0 1 1 3 23 me:	tot 0 3 8 1 5 0 1 5 0 1 2 4 30 50.0% 40.0%	4 2 0 1 0 1 1 2 0 0	2 14 13 3 10 3 6 2 0 3 4	1 1 5 0 0 0 2 2 0 0	2 0 1 1 1 2 1 3 0 2	1 2 0 0 0 0 0 0 0 0 0 0 0 0 0 5	0 2 1 0 1 0 0 0 2 1 0	31 34 18 26 6 13 21 13 10 13
## 13 21 34 03 25 00 01 11 15 31 32 TOT 3-P	Player Ubel, Brandon Diaz, Jorge Brian Jeter, Lance Richardson, Brandon Walker, Caleb McCray, Toney Jones, Eshaunte Standhardinger, Chr. Gallegos, Ray Beranek, Drake Almeida, Andre TEAM Totals	f f f g g g	fg 1 7 5 1 3 1 2 1 0 1 2 2 44.7 44.7 6.7%	fga 2 111 9 2 5 2 3 6 2 3 3 48	fg 0 0 0 1 0 2 0 0 0 1 0 0 0 0 0 0 0 0 0 0	fga 0 0 0 3 1 3 0 3 1 2 2 0 15 Half: 1 Half: 4	0 0 2 1 2 1 0 0 0 0 0 6 4-24	1 0 3 2 4 1 0 0 0 0 0 0 1 1 58.3%	of 0 1 1 0 0 1 0 0 0 0 1 1 7 7 Gaa Gaa Gaa Gaa	de 0 2 7 1 4 0 1 3 0 1 1 3 23 me: me:	tot 0 3 8 1 5 0 1 5 0 1 2 4 30 50.0% 40.0% 54.5%	4 2 0 1 0 1 1 2 0 0 1 1 1 2	14 13 3 10 3 6 2 0 3 4	1 1 5 0 0 0 0 2 2 0 0 1	2 0 1 1 1 2 1 3 0 2	1 2 0 0 0 0 0 0 0 2 0 0	0 2 1 0 1 0 0 0 2 1 0	15 31 34 18 26 6 13 21 13 10 13
## 13 21 34 03 25 00 01 11 15 31 33-P F Th	Player Ubel, Brandon Diaz, Jorge Brian Jeter, Lance Richardson, Brandon Walker, Caleb McCray, Toney Jones, Eshaunte Standhardinger, Chr. Gallegos, Ray Beranek, Drake Almeida, Andre TEAM Totals	f f f g g g	fg 1 7 5 1 3 1 2 1 0 1 2 2 44.7 44.7 6.7%	fga 2 111 9 2 5 2 3 6 2 3 3 48	fg 0 0 0 1 0 2 0 0 0 1 0 0 0 0 0 0 0 0 0 0	fga 0 0 0 3 1 3 0 3 1 2 2 0 15 Half: 1 Half: 4 Half: 4	0 0 2 1 2 1 0 0 0 0 0 6 4-24	1 0 3 2 4 1 0 0 0 0 0 0 1 1 58.3%	of 0 1 1 0 0 1 0 0 0 0 1 1 7 7 Gaa Gaa Gaa Gaa	de 0 2 7 1 4 0 1 3 0 1 1 3 23 me: me:	tot 0 3 8 1 5 0 1 5 0 1 2 4 30 50.0% 40.0% 54.5%	4 2 0 1 0 1 1 2 0 0 1 1 1 2	14 13 3 10 3 6 2 0 3 4	1 1 5 0 0 0 0 2 2 0 0 1	2 0 1 1 1 2 1 3 0 2	1 2 0 0 0 0 0 0 0 0 0 0 0 0 0 5	0 2 1 0 1 0 0 0 2 1 0	15 31 34 18 26 6 13 21 13 10 13
## 13 21 34 03 25 00 01 11 15 31 33-P	Player Ubel, Brandon Diaz, Jorge Brian Jeter, Lance Richardson, Brandon Walker, Caleb McCray, Toney Jones, Eshaunte Standhardinger, Chr. Gallegos, Ray Beranek, Drake Almeida, Andre TEAM Totals	f f f g g g	fg 1 7 5 1 3 1 2 1 0 1 2 2 44.7 44.7 6.7%	fga 2 111 9 2 5 2 3 6 2 3 3 48	fg 0 0 0 1 0 2 0 0 0 1 0 0 0 0 0 0 0 0 0 0	fga 0 0 0 3 1 3 0 3 1 2 2 0 15 Half: 1 Half: 4 Half: 4	0 0 2 1 2 1 0 0 0 0 6 4-24 -6 33 -8 50 x. Te	1 0 3 2 4 1 0 0 0 0 0 0 1 1 58.3%	of 0 1 1 0 0 1 0 0 0 0 1 1 7 7 Gaa Gaa Gaa Gaa	de 0 2 7 1 4 0 1 3 0 1 1 3 23 me: me:	tot 0 3 8 1 5 0 1 5 0 1 2 4 30 50.0% 40.0% 54.5%	4 2 0 1 0 1 1 2 0 0 1 1 1 2	14 13 3 10 3 6 2 0 3 4	1 1 5 0 0 0 0 2 2 0 0 1	2 0 1 1 1 2 1 3 0 2	1 2 0 0 0 0 0 0 0 0 0 0 0 0 0 5	0 2 1 0 1 0 0 0 2 1 0	15 31 34 18 26 6 13 21 13 10 13
## 13 21 34 03 25 00 01 11 15 31 33 F Th	Player Ubel, Brandon Diaz, Jorge Brian Jeter, Lance Richardson, Brandon Walker, Caleb McCray, Toney Jones, Eshaunte Standhardinger, Chr. Gallegos, Ray Beranek, Drake Almeida, Andre TEAM Totals	f f f g g g	fg 1 7 5 1 3 1 2 1 0 1 2 2 44.7 44.7 6.7%	fga 2 111 9 2 5 2 3 6 2 3 3 48	fg 0 0 0 1 0 2 0 0 2 0 0 0 1 0 0 6 2nd 1 2nd 1 2nd 1	fga 0 0 3 1 3 0 3 1 2 2 0 15 Half: 1 Half: 2 Half: 4 odeau	0 0 2 1 2 1 0 0 0 0 6 4-24 -6 33 -8 50 x. Te	1 0 3 2 4 1 0 0 0 0 0 0 0 11 58.3%	of 0 1 1 0 0 1 0 0 0 0 1 1 7 7 Gaa Gaa Gaa Gaa	de 0 2 7 1 4 0 1 3 0 1 1 3 23 me: me:	tot 0 3 8 1 5 0 1 5 0 1 2 4 30 50.0% 40.0% 54.5%	4 2 0 1 0 1 1 2 0 0 1 1 1 2	14 13 3 10 3 6 2 0 3 4	1 1 5 0 0 0 0 2 2 0 0 1	2 0 1 1 1 2 1 3 0 2	1 2 0 0 0 0 0 0 0 0 0 0 0 0 0 5	0 2 1 0 1 0 0 0 2 1 0	15 31 34 18 26 6 13 21 13 10 13

Total Fig. Section S	ESPNU	/: ES	T۱							coj	erto						aska (3-2)	TORS: Nebr	visi.
100 McCray, Toney																	usita (S 2)		
13 Ubel, Brandon f 1 3 0 0 0 0 1 2 3 1 2 0 1 0 0 0 1 1 1 1 1																t	onov		
11 Diaz, Jorge Brian	-	0									-		-						-
38 Richardson, Brandon g 2 5 0 2 2 2 0 1 1 1 6 7 2 0 3 41 Jeter, Lance g 2 4 1 1 2 1 2 3 3 5 6 6 5 0 2 42 Jeter, Lance g 2 4 1 1 2 1 2 0 3 3 3 5 6 6 5 0 0 43 Jeter, Lance g 2 4 1 1 2 1 2 0 3 3 3 5 6 6 5 0 0 44 Jeter, Lance g 2 4 1 1 2 1 2 0 3 3 3 6 0 0 0 45 Jeter, Lance g 2 4 1 1 2 1 2 0 3 3 3 3 6 0 0 0 40 Jeter, Lance g 2 4 1 1 2 1 2 0 3 3 3 3 6 0 0 0 41 Jones, Eshaunte 2 6 1 2 1 2 0 0 0 0 0 0 0 0 0		1																	
4 Jeter, Lance		3																	
1 Jones, Eshaunte		2											-	-		-			
1 Standhardinger, Chr. 2 4 0 0 0 0 0 1 3 4 2 4 0 2 1 0 0 0 0 0 0 0 0 0 0 0 0 0 0 0 0 0		2												6		ь			
2 Karn, Matt 0 0 0 0 0 0 0 0 0 0 0 0 0 0 0 0 0 0		0																	
5 Gallegos, Ray 3 5 2 3 0 0 0 1 1 1 1 8 0 0 1 1 0 5 Walker, Caleb 1 2 1 2 4 4 1 6 7 1 7 0 0 0 0 1 1 1 1 8 0 0 1 1 0 1 0 1 1 1 1	0 +	0				0		0			0	0	0	0					
15 Malker, Caleb 1 2 1 2 4 4 1 6 7 1 7 7 0 0 0 0 0	21	Ō	1	Ō	Õ	8	1	1	1	Ö	Ō	3	2	5	3				
2 Almeida, Andre 2 2 0 0 1 2 1 5 6 2 5 0 1 1 1 0 1 1 5 6 0 2 5 0 1 1 1 0 1 1 5 6 0 1 1 1 0 1 1 1 1 1 1 1 1 1 1 1 1 1 1	14	0	0	0	0	7	1	7	6	1	4	2	1	2	1				5
3 Fox,Mike	14	0	0	1	1	7	1	1	1	0	0	2	1	4	3		Drake	Beranek, [1
TEAM Totals	17	0	1	1	0	5	2	6	5	1	1	0	0	2	2		Andre	Almeida, A	2
Totals	0+	0	0	0	0	0	0	0	0	0	0	0	0	0	0			Fox, Mike	3
OTAL FG%				1				3	1	2								TEAM	
Pt. FG% 1st Halif: 4-10 40.0% 2nd Halif: 2-2 100% Game: 50.0% 2 Introv 1st Halif: 2-4 50.0% 2nd Halif: 8-11 72.7% Game: 50.0% Game: 66.7% 2 IOME TEAM: Hofstra (1-3)	3 20	8	4	14	15	62	18	34	26	5 8	10	12	-						
State Imes, David Fig. State	001103	BOU	RE					50.0%	ame:	.6% 6	2 10	Half: 1 Half: 2	2nd 2nd	%	4 54.2 40.0%	4-10 2-4 5	1st Half: 1 1st Half: 4 1st Half: 2	AL FG% :. FG% irow %	Pt Th
1 McMillan, Dwan g 2 4 1 2 0 1 0 2 2 3 5 2 2 0 0 2 Jenkins, Charles g 5 10 1 4 4 6 1 2 3 3 15 5 4 0 0 3 Moore, Mike g 3 14 1 5 5 5 2 2 4 3 12 1 1 1 1 1 1 1 1 1 1 1 3 0			RE 2	to	a	tn	nf	50.0% 66.7% ds	iame: iame: eboun	.6% G	2 10 11 7	Half: 1 Half: 2 Half: 8	2nd 2nd 2nd 2nd	% t-fg	4 54.2 40.0% 0.0%	4-10 2-4 5	1st Half: 1 1st Half: 4 1st Half: 2	AL FG% :. FG% irow % ME TEAM: H	-Pt Th
22 Jenkins, Charles g 5 10 1 4 4 6 1 2 3 3 15 5 5 4 0 0	s mii		RE 2		_			50.0% 66.7% ds tot	ame: ame: boun de	.6% G 7% G	2 10 11 7 ft	Half: 1 Half: 2 Half: 8 ht fga	2nd 2nd 2nd 2nd	% t-fg fga	4 54.2 40.0% 0.0% tot	4-10 · 2-4 5)	1st Half: 1 1st Half: 4 1st Half: 2 Hofstra (1-3)	AL FG% :. FG% irow % ME TEAM: H	-Pt Th ION
3 Moore, Mike g 3 14 1 5 5 5 2 2 4 3 12 1 1 1 1 5 5 5 5 McLendon, Shemiye 1 5 1 3 0 0 1 0 1 0 1 1 3 0 0 0 0 0 1 0 1 0	s mi	s	8	0	0	8	3	50.0% 66.7% ds tot 3	ame: ame: boun f de	.6% 66 7% 67 7% 67 7% 67 76 76 76 76 76 76 76 76 76 76 76 76	2 10 11 7: <u>ft</u> 0	Half: 1 Half: 2 Half: 8 ot fga 4	2nd 2nd 2nd 2nd 3-µ fg 2	% t-fg fga 10	4 54.2 40.0% 0.0% tot fg 3	4-10 - 2-4 5	1st Half: 1 1st Half: 4 1st Half: 2 Hofstra (1-3)	AL FG% :. FG% irow % ME TEAM: H Player Imes, Davi	-Pt Th ION
5 McLendon, Shemiye 1 5 1 3 0 0 1 0 1 0 1 1 3 0 0 0 0 4 Juse, Yves 0 1 0 1 0 1 0 0 0 0 0 0 0 1 0 0 1 0 0 4 Nwaukoni, Stephen 1 2 0 0 0 0 1 2 3 3 2 0 1 0 0 TEAM 3 1 4 Totals 16 52 6 19 9 12 12 12 14 26 17 47 9 11 3 6 OTAL FG% 1st Half: 8-24 33.3% 2nd Half: 8-28 28.6% Game: 30.8% DEA P-P. FG% 1st Half: 3-4 75.0% 2nd Half: 4-12 33.3% Game: 31.6% REB Throw % 1st Half: 3-4 75.0% 2nd Half: 6-8 75.0% Game: 75.0% 1	s mi 1 36 4 32	<u>s</u>	8	0	0	8	3	50.0% 66.7% ds tot 3 6	eboun f de 0	.6% 6% 67% 67% 67% 67% 67% 67% 67% 67% 67	2 10 11 7: ft 0 0	Half: 1 Half: 2 Half: 8 ot fga 4 0	2nd 2nd 2nd 3-r fg 2 0	% fga 10 6	4 54.2 40.0% 0.0% tot fg 3 1	4-10 d 2-4 5	1st Half: 1 1st Half: 4 1st Half: 2 Hofstra (1-3) id on, Greg	AL FG% :. FG% irow % ME TEAM: H Player Imes, Davi Washingto	-Pt Th ION #
0 Jules, Yves 0 1 0 1 0 0 0 0 0 0 0 1 0 0 0 0 0 1 0 0 0 0 0 1 0	s mil 1 36 4 32 0 24	s 1 4	8E 2 2 blk 1 1 0	0 3 2	0 0 2	8 2 5	3 1 3 3	50.0% 66.7% ds tot 3 6 2	eboun f de 0 5 2 2	.6% 6% 67% 67% 67% 67% 110 110 110 110 110 110 110 110 110 11	2 100 11 7: ft 0 0 0	Half: 1 Half: 8 Half: 8 ot fga 4 0 2	2nd 2nd 2nd 3-r fg 2 0 1	% fga 10 6 4	4 54.2 40.0% 0.0% tot fg 3 1 2 5	4-10 (2-4 5)) f f	1st Half: 1 1st Half: 4 1st Half: 2 Hofstra (1-3) id on, Greg	AL FG% :. FG% irow % ME TEAM: H Player Imes, Davi Washingto McMillan,	-Pt Th ION # 5 2
4 Nwaukoni, Stephen 1 2 0 0 0 1 2 3 3 2 0 1 0 0 TEAM Totals	s mii 36 1 36 4 32 0 24 0 35 1 32	\$ 1 4 0 0	blk 1 1 0 0	0 3 2 4 1	0 0 2 5 1	8 2 5 15 12	3 1 3 3	50.0% 66.7% ds tot 3 6 2 3 4	eboun f de 0 5 2 2	.6% 66 67% 67% 67% 67% 67% 67% 67% 67% 67	2 10 11 7: ft 0 0 0 4 5	Half: 1 Half: 2 Half: 8 ot fga 4 0 2 4 5	2nd 2nd 2nd 3-F fg 2 0 1 1 1	% fga 10 6 4 10 14	4 54.2 40.0% 0.0% tor fg 3 1 2 5 3	4-10 - 2-4 50) f f g	1st Half: 1 1st Half: 4 1st Half: 2 Hofstra (1-3) id on, Greg Dwan harles like	AL FG% FG% FGW ME TEAM: H Player Imes, Davi Washingto McMillan, Jenkins, Cl Moore, M	-Pt Th ION # 5 2 1 2 3
TEAM 3 1 4 Totals	s mii 1 36 4 32 0 24 0 35 1 32 0 24	\$ 1 4 0 0 1	blk 1 1 0 0 1	0 3 2 4 1 0	0 0 2 5 1 0	8 2 5 15 12 3	3 1 3 3 3	50.0% 66.7% ds tot 3 6 2 3 4 1	eboun f de 0 5 2 2 2	.6% 66 67% 67% 67% 67% 67% 67% 67% 67% 67	2 100 11 7: ft 0 0 0 4 5 0	Half: 1 Half: 2 Half: 8 ot fga 4 0 2 4 5 3	2nd 2nd 2nd 3-r fg 2 0 1 1 1 1	% fga 10 6 4 10 14 5	4 54.2 40.0% 0.0% tot fg 3 1 2 5 3 1	4-10 - 2-4 50) f f g	1st Half: 1 1st Half: 4 1st Half: 2 Hofstra (1-3) id on, Greg Dwan harles like n, Shemiye	AL FG% FG% FGW ME TEAM: H Player Imes, Davi Washingte McMillan, Jenkins, Cl Moore, M McLendor	-Pt Th ION # 5 2 1 2 3
Totals 16 52 6 19 9 12 12 14 26 17 47 9 11 3 6 OTAL FG% 1st Half: 8-24 33.3% 2nd Half: 8-28 28.6% Game: 30.8% DEA -Pt: FG% 1st Half: 2-7 28.6% 2nd Half: 4-12 33.3% Game: 31.6% REB Throw % 1st Half: 3-4 75.0% 2nd Half: 6-8 75.0% Game: 75.0% 1	s miii 1 36 4 32 0 24 0 35 1 32 0 24 0 5	\$ 1 4 0 0 1 0	blk 1 1 0 0 1 0	0 3 2 4 1 0	0 0 2 5 1 0	8 2 5 15 12 3 0	3 1 3 3 3 1	50.0% 66.7% ds tot 3 6 2 3 4 1	eboun f de 0 5 2 2 2 0	.6% 66 67% 67% 67% 67% 67% 67% 67% 67% 67	2 100 11 7: ft 0 0 0 4 5 0 0	Half: 1 Half: 2 Half: 8 ot fga 4 0 2 4 5 3 1	2nd 2nd 2nd 3-r fg 2 0 1 1 1 1 0	t-fg fga 10 6 4 10 14 5	4 54.2 40.0% 0.0% tot fg 3 1 2 5 3 1 0	4-10 - 2-4 50) f f g	1st Half: 1 1st Half: 1 1st Half: 2 Hofstra (1-3) iid on, Greg Dwan harles iike n, Shemiye	AL FG% FG% rrow % ME TEAM: H Player Imes, Davi Washingto McMillan, Jenkins, Cl Moore, M McLendor Jules, Yves	-Pt Th ION # 5 2 1 2 3 5 0
OTAL FG% 1st Half: 8-24 33.3% 2nd Half: 8-28 28.6% Game: 30.8% DEA -Pt. FG% 1st Half: 2-7 28.6% 2nd Half: 4-12 33.3% Game: 31.6% REB Throw % 1st Half: 3-4 75.0% 2nd Half: 6-8 75.0% Game: 75.0% 1 officials: Kelly Self, Terry Davis, Bert Smith 1 1 1	s mii 1 36 4 32 0 24 0 35 1 32 0 24 0 5	\$ 1 4 0 0 1	blk 1 1 0 0 1 0	0 3 2 4 1 0	0 0 2 5 1 0	8 2 5 15 12 3 0	3 1 3 3 3 1	50.0% 66.7% ds tot 3 6 2 3 4 1 0 3	eboun f de 0 5 2 2 2 0 0	.6% 66 67% 67% 67% 67% 67% 67% 67% 67% 67	2 100 11 7: ft 0 0 0 4 5 0 0	Half: 1 Half: 2 Half: 8 ot fga 4 0 2 4 5 3 1	2nd 2nd 2nd 3-r fg 2 0 1 1 1 1 0	t-fg fga 10 6 4 10 14 5	4 54.2 40.0% 0.0% tot fg 3 1 2 5 3 1 0	4-10 - 2-4 50) f f g	1st Half: 1 1st Half: 1 1st Half: 2 Hofstra (1-3) iid on, Greg Dwan harles iike n, Shemiye	AL FG% : FG% : FGW WE TEAM: H Player Imes, Davi Washingto McMillan, Jenkins, Cl Moore, M McLendo Jules, Yves Nwaukoni	-Pt Th ION # 5 2 1 2 3 5 0
-Pt. FG% 1st Half: 2-7 28.6% 2nd Half: 4-12 33.3% Game: 31.6% REB Throw % 1st Half: 3-4 75.0% 2nd Half: 6-8 75.0% Game: 75.0% 1	s mii 1 36 4 32 0 24 0 35 1 32 0 24 0 5 0 12	\$ 1 4 0 0 1 0 0 0 0 0	blk 1 1 0 0 1 0 0 0 0 0	0 3 2 4 1 0 0	0 0 2 5 1 0	8 2 5 15 12 3 0 2	3 1 3 3 1 0 3	50.0% 66.7% ds tot 3 6 2 3 4 1 0 3 4	eboun f de 0 5 2 2 2 0 0 2	.6% 6% 6% 6% 6% 6% 6% 6% 6% 6% 6% 6% 6% 6	2 100 11 7 7 0 0 0 0 4 5 0 0 0 0	Half: 1 Half: 2 Half: 8 ot fga 4 0 2 4 5 3 1 0	2nd 2nd 2nd 3-ifg 2 0 1 1 1 1 0 0	% fga 10 6 4 10 14 5 1 2	4 54.2 40.0% 0.0% tor fg 3 1 2 5 3 1 0	4-10 - 2-4 50) f f g	1st Half: 1 1st Half: 2 1st Half: 2 1st Half: 2 Idofstra (1-3) id on, Greg Dwan harles like 1, Shemiye 1st Stephen	AL FG% E. FG% ME TEAM: H Player Imes, Davi Washingta McMillan, Jenkins, CI Moore, M McLendor Jules, Yves Nwaukoni TEAM	-Pt Th ION # 5 2 1 2 3 5 0
Throw % 1st Half: 3-4 75.0% 2nd Half: 6-8 75.0% Game: 75.0% 1 Officials: Kelly Self, Terry Davis, Bert Smith	s miu 1 36 4 32 0 24 0 35 1 32 0 24 0 5 0 12	s 1 4 0 0 1 0 0 0 0	BIR 2 blk 1 1 0 0 1 0 0 0 3	0 3 2 4 1 0 0	0 0 2 5 1 0	8 2 5 15 12 3 0 2	3 1 3 3 1 0 3	50.0% 66.7% ds tot 3 6 2 3 4 1 0 3 4 26	Bame: Bame: Bam	.6% 66 67% 60 77% 60 11 1 2 1 1 1 3 3 2 1 1	2 100 111 7: 6t 0 0 0 4 5 0 0 0	Half: 1 Half: 8 Half: 8 Half: 8 Half: 8 4 0 2 4 5 3 1 0	2nd 2nd 2nd 3-r fg 2 0 1 1 1 1 0 0	% fga 10 6 4 10 14 5 1 2	454.2 40.0% 0.0% tof fg 3 1 2 5 3 1 0 1	4-10 · 2-4 5 i	1st Half: 1 1st Half: 2 1st Half: 2 Hofstra (1-3) id on, Greg Dwan harles like n, Shemiye s i, Stephen	AL FG%: FG% IT FGW IT FEAM: H Player Imes, Davi Washingte McMillan, Jenkins, Cl Moore, M McLendor Jules, Yves Nwaukoni TEAM Totals	HON # 15 12 13 15 10 14
Officials: Kelly Self, Terry Davis, Bert Smith	s min 1 36 4 32 0 24 0 35 1 32 0 24 0 5 0 12	\$ 1 4 0 0 0 1 0 0 0 0 6	BIR 2 blk 1 1 0 0 0 1 0 0 0 0 3 DI	0 3 2 4 1 0 0	0 0 2 5 1 0	8 2 5 15 12 3 0 2	3 1 3 3 1 0 3	50.0% 66.7% ds tot 3 6 2 3 4 1 0 3 4 26 30.8%	6ame: 6ame: 6ame: 6ame: 7 de 0 5 2 2 2 0 0 0 2 1 1 1 1 1 1 1 1 1 1 1 1 1	.6% 66 67% 60 77% 10 11 1 1 1 1 1 1 1 1 1 1 1 1 1 1 1 1	2 100 11 7: ft 0 0 0 4 5 0 0 0 9	Half: 1 Half: 8 Half: 8 Half: 8 Half: 8 4 0 2 4 5 3 1 0	2nd 2nd 2nd 3-I fg 2 0 1 1 1 1 0 0	% fga 10 6 4 10 14 5 1 2	454.240.0% 0.00% toloring 3 1 2 5 3 1 0 1 16	4-10 · 2-4 5 · 6 · 7 · 7 · 7 · 7 · 7 · 7 · 7 · 7 · 7	1st Half: 1 1st Half: 2 1st Half: 2 Hofstra (1-3) id on, Greg Dwan harles iike n, Shemiye s i, Stephen 	AL FG% FG% FG% rrow % ME TEAM: H Player Imes, Davi Washingta McMillan, Jenkins, Cl Moore, M McLendor Jules, Yves Nwaukoni TEAM Totals	H 10N 15 12 13 15 10 14 14 15 15 15 15 15 15 15 15 15 15 15 15 15
	s min 1 36 4 32 0 24 0 35 1 32 0 5 0 12	\$ 1 4 0 0 0 1 0 0 0 0 6	BIR 2 2 blk 1 1 0 0 0 1 0 0 0 3 DI RE	0 3 2 4 1 0 0	0 0 2 5 1 0	8 2 5 15 12 3 0 2	3 1 3 3 1 0 3	50.0% 66.7% ds tot 3 6 2 3 4 1 0 3 4 26 30.8% 31.6%	Bame: Beboun f de 0 5 2 2 0 0 2 1 Came: Came: Came:	.6% 6% 67% 67% 67% 67% 67% 67% 67% 67% 67	2 100 11 7: ft 0 0 0 4 5 0 0 0 9 28 2: 12 3:	Half: 1 Half: 8 Half: 8 Half: 8 4 0 2 4 5 3 1 0 19 Half: 8	2nd 2nd 2nd 3-I fg 2 0 1 1 1 1 0 0 6	% fga 10 6 4 10 14 5 1 2	454.240.0% 0.0% tol fg 3 1 2 5 3 1 0 1 16	4-10. 2-4 5) f f g g g g	1st Half: 1 1st Half: 1 1st Half: 2 Hofstra (1-3) id on, Greg Dwan harles iiike 1, Shemiye s i, Stephen 	AL FG% .: FG% Irow % ME TEAM: H Player Imes, Davi Washingto McMillan, Jenkins, Cl Moore, M McLendor Jules, Yves Nwaukoni TEAM Totals AL FG% .: FG%	H-Pt Th HON # 15 12 13 15 10 14
	s min 1 36 4 32 0 24 0 35 1 32 0 5 0 12	\$ 1 4 0 0 0 1 0 0 0 0 6	BIR 2 2 blk 1 1 0 0 0 1 0 0 0 3 DI RE	0 3 2 4 1 0 0	0 0 2 5 1 0	8 2 5 15 12 3 0 2	3 1 3 3 1 0 3	50.0% 66.7% ds tot 3 6 2 3 4 1 0 3 4 26 30.8% 31.6%	Bame: Beboun f de 0 5 2 2 0 0 2 1 Came: Came: Came:	.6% 6% 67% 67% 67% 67% 67% 67% 67% 67% 67	2 100 11 7: ft 0 0 0 4 5 0 0 0 9 28 2: 12 3:	Half: 1 Half: 8 Half: 8 Half: 8 4 0 2 4 5 3 1 0 19 Half: 8	2nd 2nd 2nd 2nd 3-ifg 2 0 1 1 1 1 0 0 6	% fga 10 6 4 10 14 5 1 2 52	4 54.2 40.0% 0.0% tol fg 3 1 2 5 3 1 0 1 1 6 33.3% 8.6% 5.0%	f f g g g s 3-24 7	1st Half: 1 1st Half: 1 1st Half: 2 Hofstra (1-3) id on, Greg Dwan harles like n, Shemiye s s, Stephen 	AL FG% .: FG%	-Pt Th ION #
core by Periods 1st 2nd Total Nebraska 32 30 62	s miu 1 36 4 32 0 24 0 35 1 32 0 24 0 5 0 12	\$ 1 4 0 0 0 1 0 0 0 0 6	BIR 2 2 blk 1 1 0 0 0 1 0 0 0 3 DI RE	0 3 2 4 1 0 0	0 0 2 5 1 0	8 2 5 15 12 3 0 2	3 1 3 3 1 0 3	50.0% 66.7% ds tot 3 6 2 3 4 1 0 3 4 26 30.8% 31.6%	Bame: Beboun f de 0 5 2 2 0 0 2 1 Came: Came: Came:	.6% 6% 67% 67% 67% 67% 67% 67% 67% 67% 67	2 100 11 7: ft 0 0 0 4 5 0 0 0 9 28 2: 12 3:	Half: 1 Half: 8 Half: 8 Half: 8 4 0 2 4 5 3 1 0 19 Half: 8	2nd 2nd 2nd 2nd 3-ifg 2 0 1 1 1 1 0 0 6	% fga 10 6 4 10 14 5 1 2 52	4 54.2 40.0% 0.0% tol fg 3 1 2 5 3 1 0 1 1 6 33.3% 8.6% 5.0%	f f g g g s 3-24 7	1st Half: 1 1st Half: 2 1st Half: 2 Hofstra (1-3) id on, Greg Dwan harles like 1, Shemiye s i, Stephen 	AL FG% I. FG% I. FG% Irow % ME TEAM: H Player Imes, Davi Washingto McMillan, Jenkins, Cl Moore, M McLendor Jules, Yves Nwaukoni TEAM Totals AL FG% I. FG% Irow % cials: Kelly S	8-Pt Th HOM ## 05 32 11 22 23 15 20 24

		Neb.	(Deva	aney C	enter)							TV: N	one				
,	-0)					ft	fta				pf	to	а	to	blk	s	mii
	f	5	12	5	9	0	0	0	1	1	0	15	0	2	0	0	33
Gregory, Raymond	f	1	2	Ō	0	3	6	Ō	1	1	1	5	Ō	0	1	Ō	11
Melvin, Rod	g	2	4	1	3	2	3	0	1	1	3	7	7	2	0	0	31
Bush, Jenirro	g	5	10	4	6	0	0	1	3	4	1	14	1	3	0	0	33
Dixon, De'Suan	g	1	2	0	1	1	2	1	2	3	1	3	2	2	1	0	26
		_		_	_	-	-		-				-			-	12
						-										-	10
																	0+
				-	-	-		-	-			-	-		-	_	16
																	2
																	19
		-	-	-	-		-		-	-	-	-		-	-	-	4
		0	0	0	0	0	0				U	0	0	0	0	0	3
		10	42	12	22	0	17				1.4	F 7	10	10	4	_	20
TOLAIS		18	42	12	22	9	1/	9	13	22	14	5/	10	10	4	5	20
AL FG% 1st Half: 5	5-17 2	9.4%	Ś	2nd I	Half: 1	3-25	52.0%	Ga	me:	42.9%					DE	EADB	ALL
				2nd I	Half: 7	-9 77	.8%										
row % 1st Half: 6	5-12 5	0.0%	Ś	2nd I	Half: 3	-5 60	.0%	Ga	me:	52.9%					3		
/IF TEAM: Nebraska (5	-2)																
,	,																
	1																<u>mi</u> 27
																	19
																	21
																	25
								Λ									
																2	28
Jeter, Lance	g	2	6	1	3	1	2	Ō	3	3	1	6	5	1	0	2	
Jeter, Lance McCray, Toney		2	6	1	3 1	1	2	0	3	3	1 2	6 4	5	1	0	0	19
Jeter, Lance McCray, Toney Jones, Eshaunte		2 1 4	6 2 8	1 0 3	3 1 5	1 2 2	2 2 2	0 1 2	3 3 1	3 4 3	1 2 1	6 4 13	5 1 0	1 3 0	0 0	0 0	19 20
Jeter, Lance McCray, Toney Jones, Eshaunte Gallegos, Ray		2 1 4 0	6 2 8 2	1 0 3 0	3 1 5 2	1 2 2 0	2 2 2 0	0 1 2 0	3 3 1 0	3 4 3 0	1 2 1 1	6 4 13 0	5 1 0 0	1 3 0 0	0 0 0 0 0	0 0 0	19 20 6
Jeter, Lance McCray, Toney Jones, Eshaunte Gallegos, Ray Beranek, Drake		2 1 4 0 4	6 2 8 2 5	1 0 3 0 2	3 1 5 2 2	1 2 2 0 0	2 2 2 0 0	0 1 2	3 3 1 0 1	3 4 3 0 2	1 2 1 1	6 4 13 0 10	5 1 0 0 2	1 3 0 0	0 0 0 0 0 0 0	0 0 0 2	19 20 6 19
Jeter, Lance McCray, Toney Jones, Eshaunte Gallegos, Ray		2 1 4 0	6 2 8 2	1 0 3 0	3 1 5 2	1 2 2 0	2 2 2 0	0 1 2 0 1	3 3 1 0	3 4 3 0	1 2 1 1	6 4 13 0	5 1 0 0	1 3 0 0	0 0 0 0 0 0	0 0 0	19 20 6 19
Jeter, Lance McCray, Toney Jones, Eshaunte Gallegos, Ray Beranek, Drake Almeida, Andre		2 1 4 0 4 1	6 2 8 2 5	1 0 3 0 2	3 1 5 2 2	1 2 2 0 0	2 2 2 0 0	0 1 2 0 1	3 3 1 0 1 0	3 4 3 0 2	1 2 1 1	6 4 13 0 10	5 1 0 0 2	1 3 0 0 1 3	0 0 0 0 0	0 0 0 2	19 20 6 19 16
Jeter, Lance McCray, Toney Jones, Eshaunte Gallegos, Ray Beranek, Drake Almeida, Andre TEAM Totals	90	2 1 4 0 4 1	6 2 8 2 5 1	1 0 3 0 2 0	3 1 5 2 2 0	1 2 2 0 0 0 7	2 2 2 0 0 0	0 1 2 0 1 0	3 3 1 0 1 0	3 4 3 0 2 0	1 2 1 1 1 2	6 4 13 0 10 2	5 1 0 0 2 1	1 3 0 0 1 3 1	0 0 0 0 0 1	0 0 0 2 0	19 20 6 19 16
Jeter, Lance McCray, Toney Jones, Eshaunte Gallegos, Ray Beranek, Drake Almeida, Andre TEAM Totals	g 11-24	2 1 4 0 4 1 30 45.8	6 2 8 2 5 1	1 0 3 0 2 0	3 1 5 2 2 0 19 Half: 1	1 2 2 0 0 0 7 9-26	2 2 2 0 0 0 0 10 73.1%	0 1 2 0 1 0 9	3 3 1 0 1 0 20	3 4 3 0 2 0 29 60.0%	1 2 1 1 1 2	6 4 13 0 10 2	5 1 0 0 2 1	1 3 0 0 1 3 1	0 0 0 0 0 1	0 0 0 2 0 7 EADB	19 20 6 19 16 20
Jeter, Lance McCray, Toney Jones, Eshaunte Gallegos, Ray Beranek, Drake Almeida, Andre TEAM Totals	g 11-24 3-10 3	2 1 4 0 4 1 30 45.8	6 2 8 2 5 1	1 0 3 0 2 0 9 2nd I 2nd I	3 1 5 2 2 0 19 Half: 1	1 2 2 0 0 0 7 9-26	2 2 2 0 0 0 0 10 73.1%	0 1 2 0 1 0 9 Ga	3 3 1 0 1 0 20 ame:	3 4 3 0 2 0 29 60.0% 47.4%	1 2 1 1 1 2	6 4 13 0 10 2	5 1 0 0 2 1	1 3 0 0 1 3 1	0 0 0 0 0 1	0 0 0 2 0	19 20 6 19 16 20
Jeter, Lance McCray, Toney Jones, Eshaunte Gallegos, Ray Beranek, Drake Almeida, Andre TEAM Totals	g 11-24 3-10 3	2 1 4 0 4 1 30 45.8	6 2 8 2 5 1	1 0 3 0 2 0 9 2nd I 2nd I	3 1 5 2 2 0 19 Half: 1	1 2 2 0 0 0 7 9-26	2 2 2 0 0 0 0 10 73.1%	0 1 2 0 1 0 9 Ga	3 3 1 0 1 0 20 ame:	3 4 3 0 2 0 29 60.0%	1 2 1 1 1 2	6 4 13 0 10 2	5 1 0 0 2 1	1 3 0 0 1 3 1	0 0 0 0 0 1	0 0 0 2 0 7 EADB	19 16 20 ALL
Jeter, Lance McCray, Toney Jones, Eshaunte Gallegos, Ray Beranek, Drake Almeida, Andre TEAM Totals	g 11-24 3-10 3 3-5 60	2 1 4 0 4 1 30 45.8 0.0%	6 2 8 2 5 1 50	1 0 3 0 2 0 9 2nd I 2nd I 2nd I	3 1 5 2 2 0 19 Half: 1	1 2 2 0 0 0 7 9-26	2 2 2 0 0 0 0 10 73.1%	0 1 2 0 1 0 9 Ga	3 3 1 0 1 0 20 ame:	3 4 3 0 2 0 29 60.0% 47.4%	1 2 1 1 1 2	6 4 13 0 10 2	5 1 0 0 2 1	1 3 0 0 1 3 1	0 0 0 0 0 1	0 0 0 2 0 7 EADB	19 20 6 19 16 20
	Player Hanson, Tyrone Gregory, Raymond Melvin, Rod Bush, Jenirro Dixon, De'Suan Burk, Cason Blake, Gertavin Lewis, Jonathan Willias, Phillip Jefferson, Oliver Maxey, Grant Hyche, Chris Pittman, Jacolby TEAM Totals	Player Hanson, Tyrone f Gregory, Raymond f Melvin, Rod g Bush, Jenirro g Dixon, De'Suan g Burk, Cason Blake, Gertavin Lewis, Jonathan Willias, Phillip Jefferson, Oliver Maxey, Grant Hyche, Chris Pittman, Jacolby TEAM. AL FG% 1st Half: 5-17 2 FG% 1st Half: 5-13 3 row % 1st Half: 6-12 5 ME TEAM: Nebraska (5-2) Player Ubel, Brandon f Diaz, Jorge Brian c Kichardson, Brandon g	Torustan Torustan Torustan Torustan	Vol. Vol.	No. No.	Note	Player	Toks: Jackson State (1-6)	Toks: Jackson State (1-6)	TORS: Jackson State (1-6)	Total Tota	Toks: Jackson State (1-6)	Total Tota	Total Tota	Total Tota	Total Tota	Total Tota

Total 57

Score by Periods Jackson State Nebraska NEBRASKA 76, JACKSON STATE 57

Score by Periods Davidson

Nebraska

a nebraska nebraska

12/11/10 1:07 p.m. at Lincoln, Neb. (Devaney Center) VISITORS: TCU (7-4)

NEBRASKA 70, TCU 56

TV: Fox Sports Midwest

GAME 10

VISITORS: Creighton (4-4)	•	VISITORS: TCU (7-4)	
tot-fg 3-pt	rebounds	tot-fg 3-pt	rebounds
## Plaver fg fga fg fga ft fta	of de tot pf tp a to blk s min	## Player fg fga fg fga ft fta	of de tot pf tp a to blk s min
03 McDermott, Doug f 5 13 0 4 0 0	2 4 6 0 10 1 1 0 0 28	15 Gacesa, Nikola f 3 8 0 2 0 1	0 2 2 3 6 1 1 0 1 26
24 Ashford, Darryl f 3 5 1 3 0 0	3 3 6 2 7 0 1 2 0 33	33 Green, Garlon f 5 10 3 4 0 0	1 3 4 2 13 2 1 0 2 30
25 Lawson Jr., Kenny c 3 9 0 5 1 1	1 7 8 1 7 2 2 0 0 27	05 Moss, Ronnie g 5 11 3 7 1 2	0 5 5 2 14 3 4 0 1 31
15 Korver, Kaleb g 3 5 2 4 0 0	0 5 5 1 8 1 1 0 2 31	10 Thorns, Hank g 3 7 2 6 0 0	0 1 1 1 8 4 3 0 3 35
30 Young, Antoine g 4 13 0 5 1 4	0 2 2 3 9 6 2 0 1 38	23 Cadot, J.R. g 3 5 0 1 0 2	2 1 3 1 6 2 0 0 0 30
05 Jones, Josh 0 2 0 2 0 0	0 0 0 1 0 0 2 0 0 3	03 Yeager, Sammy 3 12 3 8 0 0	1 0 1 1 9 0 2 1 1 24
		04 Fields, Amric 0 2 0 0 0 0	1 2 3 2 0 1 1 0 0 13
		12 Cerina, Nikola 0 3 0 0 0 0	2 1 3 3 0 0 0 0 1 11
		TEAM	2 2 4 1
34 Wragge, Ethan 2 6 2 6 2 2		Totals	9 17 26 15 56 13 13 1 9 200
TEAM	2 2 4	10ldl5 22 30 11 20 1 3	9 1/ 20 15 50 15 15 1 9 200
Totals 22 60 6 33 4 7	11 30 41 13 54 10 11 2 4 200	TOTAL 500/ 4-11-15 40 22 20 20/ 2-111-15 42 25 40 00/	C 27 00/
		TOTAL FG% 1st Half: 10-33 30.3% 2nd Half: 12-25 48.0%	Game: 37.9% DEADBALL
TOTAL FG% 1st Half: 12-32 37.5% 2nd Half: 10-28 35.7%		3-Pt. FG% 1st Half: 4-15 26.7% 2nd Half: 7-13 53.8%	Game: 39.3% REBOUNDS
3-Pt. FG% 1st Half: 2-15 13.3% 2nd Half: 4-18 22.2%		F Throw % 1st Half: 0-1 0.0% 2nd Half: 1-4 25.0%	Game: 20.0% 1
F Throw % 1st Half: 3-5 60.0% 2nd Half: 1-2 50.0%	Game: 57.1% 0		
		HOME TEAM: Nebraska (8-2)	
		tot-fg 3-pt	rebounds
HOME TEAM: Nebraska (6-2)		## Player fg fga fg fga ft fta	of de tot pf tp a to blk s min
tot-fg 3-pt	rebounds	13 Ubel, Brandon f 1 5 0 1 3 4	2 3 5 1 5 0 1 0 0 18
## Player fg fga fg fga ft fta	of de tot pf tp a to blk s min	21 Diaz, Jorge Brian c 6 10 0 0 1 1	3 9 12 2 13 0 3 3 0 27
13 Ubel, Brandon f 1 3 0 2 0 0	0 2 2 2 2 3 0 2 1 28	03 Richardson, Brandon g 1 2 1 2 0 0	0 2 2 0 3 2 2 0 1 21
21 Diaz, Jorge Brian c 4 6 0 0 1 2	0 4 4 1 9 1 1 1 0 23	25 Walker, Caleb g 0 2 0 1 2 2	1 0 1 0 2 0 2 0 0 15
03 Richardson, Brandon g 6 12 4 10 2 2	0 3 3 1 18 1 1 0 0 24	34 Jeter, Lance g 6 9 3 4 0 0	0 4 4 2 15 2 1 0 1 31
25 Walker, Caleb g 2 4 2 3 0 0	4 6 10 0 6 1 1 0 0 20	00 McCray, Toney 4 6 4 4 3 4	1 9 10 3 15 1 2 0 2 23
34 Jeter, Lance g 4 13 2 5 2 2	1 5 6 0 12 6 0 0 0 30	01 Jones, Eshaunte 1 5 1 3 0 0	0 0 0 0 3 1 1 0 0 11
00 McCray, Toney 0 0 0 0 1 2	1 4 5 2 1 0 2 0 0 17	15 Gallegos, Ray 1 3 0 1 0 0	0 1 1 2 2 1 0 0 1 16
01 Jones, Eshaunte 1 7 1 6 0 0	0 0 0 1 3 2 1 0 0 16	31 Beranek, Drake 2 3 1 1 3 4	0 0 0 1 8 1 1 0 0 27
15 Gallegos, Ray 1 6 0 3 0 0	0 4 4 0 2 0 1 0 0 12	32 Almeida, Andre 2 3 0 0 0 0	0 2 2 3 4 1 4 0 0 11
31 Beranek, Drake 2 6 0 2 0 0	0 1 1 1 4 0 1 0 1 18	TEAM	1 1
32 Almeida, Andre 1 2 0 0 0 0	0 0 0 3 2 0 0 0 0 12	Totals 24 48 10 17 12 15	8 30 38 14 70 9 17 3 5 200
TFAM	1 1 2		
Totals 22 59 9 31 6 8	7 30 37 11 59 14 8 3 2 200	TOTAL FG% 1st Half: 12-27 44.4% 2nd Half: 12-21 57.1%	Game: 50.0% DEADBALL
100000000000000000000000000000000000000	, 50 57 11 55 11 0 5 2 200	3-Pt. FG% 1st Half: 5-9 55.6% 2nd Half: 5-8 62.5%	Game: 58.8% REBOUNDS
TOTAL FG% 1st Half: 7-29 24.1% 2nd Half: 15-30 50.0%	% Game: 37.3% DEADBALL	F Throw % 1st Half: 4-5 80.0% 2nd Half: 8-10 80.0%	Game: 80.0% 2
3-Pt. FG% 1st Half: 3-18 16.7% 2nd Half: 6-13 46.2%			
F Throw % 1st Half: 4-6 66.7% 2nd Half: 2-2 100%	Game: 75.0% 2	Officials: Scott Thornley, Brad Ferrie, Greg Rennegarbe	
1 1110W /0 13C1Idil. 4 0 00.7/0 21Id 1Idil. 2 2 100/0	dune: 75.070	Technical fouls: TCU-None. Nebraska-None.	
Officials: Mike Stuart, Tom Eades, Paul Janssen		Attendance: 8,057	
Technical fouls: Creighton-None. Nebraska-None.			
Attendance: 9,824		Score by Periods 1st 2nd Total	
Attendance. 3,024		TCU 24 32 56	
Score by Periods 1st 2nd Total	ı	Nebraska 33 37 70	
	l	14cb1d3kd 33 37 70	
Nebraska 21 38 59			


GAME 11

	08/10 7:06 p.m. at Linc FORS: Alcorn State (0-		Neb. (Deva	ney Ce	enter)								TV:	Vone			
#	Plaver	o)	tot	-fg fga	3-p fg	t fga	ft	fta	rel of	our	ids tot	pf	tp	а	to	blk	•	mi
0	McDonald, Kendrick	g	1	9	0	2	2	2	0.	2	2	1	4	3	4	0	1	28
5	Baker, Marguiz	g		27	5	12	7		2	6	8	2	32	1	4	0	5	40
5	Davenport, Chris	g	1	4	0	0	0	Ō	1	1	2	3	2	0	2	1	2	16
4	Francis,lan	f	2	6	Ō	Ō	2	2	1	3	4	3	6	1	2	1	2	31
2	Starks.Michael	f	3	4	0	0	0	0	1	1	2	1	6	0	0	0	0	21
3	Savannah, Alex	•	1	4	Ô	1	ñ	ñ	ñ	3	3	1	2	2	ñ	ñ	ñ	11
1	Ingram,Shaunvanta		Ô	3	0	1	0	Ö	Ö	1	1	1	0	0	1	0	1	9
3	Sanders, Korey		0	2	0	1	1	2	1	4	5	4	1	0	1	0	0	15
3	Brownlee, Willis		1	4	0	2	2	4	Ô	2	2	2	4	1	2	0	1	16
3	Martin, Michael		0	1	0	0	0	0	2	1	3	2	0	0	1	3	Ō	13
5	Team		U	1	U	U	U	U	3	1	3	2	U	U	1	J	U	1.
	Totals		19	64	5	19	14	1 18		24		20	57	8	17	5	12	20
Pt	AL FG% 1st Half: . FG% 1st Half: row % 1st Half:	0-70	.0%		2nd	Half: 5	5-12	40.6% 41.7% 75.0%	Ga	me:	29.7% 26.3% 77.8%						EADB EBOU	
10	ИЕ TEAM: Nebraska (7	-2)																
#	pl		tot		3-p					our						L.II.		
	Player	_		fga	1g 1	fga 4	<u>ft</u> 0		of	<u>ae</u>	tot 4	pf	tp 7	<u>a</u>	to	blk		
3	Richardson, Brandon		3 6	8		1	1	2	2	2	4	2		0	1	1	1	19
1	Ubel, Brandon	f c	6	9	1	0	3	4	2	2	4	1	14 15	2	2	2	0	19
5	Diaz, Jorge Brian		0	4	0	3	2	3	1	11		3		2	3	0	2	24
	Walker, Caleb	g	5	9		2				3	12		2	6	2		7	
4	Jeter, Lance	g			0	0	6	6	1	3		1	16			0		26
0	McCray, Toney		2	5	0	-	0	0	0		3	2	4	1	3	0	1	21
1	Jones, Eshaunte		1	2	0	0	0	0	0	0	0	0	2	0	0	0	0	2
2	Karn, Matt		0		0	0	0		0	1	0	4	0		0	0	0	24
5	Gallegos, Ray		1	5	0	4	0	0	1					1	0	0	0	
1	Beranek, Drake		1	5	1	3	2	2 6	2	4	6	1 2	5	2	2	0	0	14 22
2	Almeida, Andre		0	6	0	0	0	2	0	0	6 0	0	11 0	0	1	1	0	2
3	Fox, Mike		U	U	U	U	U	2			4	U	U	U	1	U	U	2
	TEAM Totals		29	60	3	17	17	7 27	3 14	1 35		16	78	18	18	5	13	20
ΩT	AL FG% 1st Half:	17-3 ⁻	1 54 R	%	2nd	Half· 1	12-20	41.4%	G	me.	48.3%					D	FADR	ΔΠ
	. FG% 1st Half:					Half: 1					17.6%						EBOU	
	row % 1st Half:							65.0%			63.0%					3		
ecl	cials: Gary Maxwell, Ra nnical fouls: Alcorn Sta ndance: 7,646						h											

12/18/10 6:06 p.m. at Lincoln VISITORS: Eastern Washingto		aney Center)					TV:	None	•		
## Player Fig. 1	tot-fg fg fga 0 1 1 6 1 8 2 8	3-pt fg fga 0 0 0 0 1 6 2 6 3 9 1 7 0 0 0 3 0 0	ft fta 1 2 2 5 4 4 0 0 1 2 0 0 0 2 2 2 1 2	rebounds of de tot 3 1 4 4 6 10 0 5 5 0 1 1 1 1 2 1 3 4 1 0 1 1 0 1 6 3 9 2 1 3 19 21 40	pf 5 2 2 1 1 2 0 4 2	tp 1 4 7 6 14 5 0 2 3	a 0 1 2 2 0 2 0 0 0	to 2 4 3 1 1 1 0 5 0	blk 0 2 0 0 0 0 0	\$ 1 4 0 2 1 0 0 0 0 8	min 13 20 32 35 29 26 10 11 24
TOTAL FG% 1st Half: 6-2 3-Pt. FG% 1st Half: 4-1 F Throw % 1st Half: 6-8 HOME TEAM: Nebraska (9-2)	5 26.7% 75.0%	2nd Half: 6- 2nd Half: 3- 2nd Half: 5-	-16 18.8%	Game: 21.1% Game: 22.6% Game: 57.9%						EADB EBOU	
## Player 13 Ubel, Brandon f 12 Diaz, Jorge Brian o 13 Richardson, Brandon g 13 Beranek, Drake g 14 Jeter, Lance g 15 McCray, Toney 16 Jones, Eshaunte 17 Karn, Matt 18 Niemann, Christopher 18 Gallegos, Ray 19 Walker, Caleb 19 Almeida, Andre 19 TEAM 10 Totals	6 9 0 3 2 4	3-pt fg fga 0 1 0 0 0 2 1 1 1 1 3 0 2 1 5 0 0 0 0 0 0 2 1 1 1 1 3 0 0 0 0 1 3 0 0 0 0 4 18	ft fta 1 1 2 2 0 0 0 0 0 0 1 1 1 2 0 0 0 0 0 0 1 1 1 2 0 0 0 0 0 0 1 1 1 2 1 1 2 1 3 1 6 8 0 1 0 0 1 1 1 2 18	rebounds of de tot 2 3 5 1 4 5 0 0 0 0 0 3 3 0 4 4 1 1 1 2 0 0 0 0 0 1 1 1 2 3 1 2 3 2 2 4 0 1 1 1 1 32 43	pf 3 0 0 3 0 2 3 0 3 1 1 3 1	3 14 0 5 11 4 6 0 2 9 10 6 2	1 0 0 2 1 3 1 0 0 0 1 0 0 1 0 0 1 0 0 0 1 0 0 0 1 0	to 0 0 0 1 3 3 1 0 0 2 2 1 0 1 1 1	blk 0 2 0 1 0 0 0 0 0 0 2 2 0 8	\$ 0 0 0 2 1 2 2 0 0 1 1 2 1 1 1 1 1 1 1 1	min 13 23 5 23 28 20 16 3 7 27 14 18 3
TOTAL FG% 1st Half: 13-3-Pt. FG% 1st Half: 3-1 F Throw % 1st Half: 4-8 Officials: Rick Crawford, K.C. Technical fouls: Eastern Was Attendance: 7.434	1 27.3% 50.0% Ely, Jeb Hart		-7 14.3% -10 80.0%	Game: 50.0% Game: 22.2% Game: 66.7%						EADB EBOU	
Score by Periods Eastern Washington Nebraska		1st 2nd 22 20 33 39	d Total 42 72								

NEBRASKA 72, EASTERN WASHINGTON 42

2011-12 NEBRASKA BASKETBALL facebook.com/nebraskabasketball @huskerhoops on twitter facebook.com/huskers a nebraska nebraska



Toney McCray came off the bench for 15 points, including 4-for-4 from 3-point range, in a 70-56 win over TCU.

GAME 12	2	NE	BR	AS	KA :	79,	GR	AMB	Ц	NG	39							
12/21/10 7:06 բ VISITORS: Gram			leb. (Deva	ney Ce	enter)							TV: N	one				
## Player	ibiiiig State	(2 3)		-fg fga	3-p fg	t fga	ft	fta		oun de		pf	tp	а	to	blk	s	min
11 Patton, Just 21 Rose, Rupi 00 Hobbs, De 02 Qualls, Do 05 Knowles, Z 32 Johnson, 2 33 Britt-Black 40 Roberson, Totals	, Steven laschard T. stin ert rron nald Zane 'ondarius ; Chris Peter	f g g g g		6 2 11 13 7 2 5 2 1 14 64	0 0 1 1 0 0 0 0 0	4 0 5 7 3 0 3 1 1 0 0 24	2 0 0 0 1 0 2 0 0 0 0 5	2 0 0 0 2 0 2 0 0 0 0 0 0	0 3 0 2 0 0 0 0 0 0 0 3 8	3 0 4 5 6 1 1 0 0 2 3 25	3 3 4 7 6 1 1 0 0 2 6 33	0 2 3 1 5 0 0 0 1 0 2 14	2 0 7 7 3 2 4 0 0 2 12 39	1 0 4 1 0 2 2 0 1 0 0 11	1 1 2 3 3 0 3 0 1 0 3 17	0 0 0 0 0 0 0 0 1 2	0 0 0 2 3 1 0 0 0 0	20 15 27 25 33 6 19 7 6 7 31 200
TOTAL FG% 3-Pt. FG% F Throw % HOME TEAM: N	1st Half: 8 1st Half: 2 1st Half: 0 lebraska (10	2-12 1)-0 0.0	6.7% 0%		2nd I 2nd I	Half: 8 Half: 0 Half: 5	-12 0	.0%	Ga Ga	ime:	25.0% 8.3% 83.3%						EADE EBOU	SALL INDS
## Plaver			tot fg	-fg fga	3-p fe	t fga	f÷	fta	reb of	oun	ds tot	pf	tp	а	to	blk	s	min
13 Ubel, Bran 21 Diaz, Jorge 03 Richardson 25 Walker, Ca 34 Jeter, Land 00 McCray, To 01 Jones, Esh 12 Karn, Mati	e Brian n, Brandon aleb ce oney aunte t Christopher Ray Andre	go go	2 7 2 2 2 3 2 0 0 7 2 3 1	3 10 3 3 5 9 6 2 1 10 4 5 1	0 0 1 0 0 0 0 0 0 0 1 0	0 0 2 1 2 1 3 2 0 2 0 0 0	1 0 0 0 0 0 3 0 2 0 2 3 0	1 0 2 0 0 0 0 4 0 2 0 2 0 2 2 3 2 1 1 1 1 1 1 1 1 1 1 1 1 1 1 1 1	0 0 0 0 1 0 3 0 0 0 0 0 0 1 3 8 8	2 1 3 4 2 2 7 0 4 2 4 6 0 3 40	2 1 3 5 2 5 7 0 4 2 4 7 3 3 3 48	2 0 0 1 1 1 1 1 0 0 1 2 2 1	5 14 5 4 4 6 7 0 2 15 6 9 2	0 0 1 0 5 0 1 0 1 2 1 1 0	3 1 1 0 0 0 1 0 0 1 1 2 3 1	1 0 0 0 0 0 0 0 0 0 0 0 0 0 0 0 0 0 0 0	0 0 0 1 2 2 0 0 0 0 2 1 0 0	13 16 17 16 23 18 23 4 9 22 19 19 4
TOTAL FG% 3-Pt. FG% F Throw %	1st Half: 1 1st Half: 1 1st Half: 0	L-4 25	.0%	%	2nd I	Half: 1	-9 11	48.4% .1% 78.6%	Ga	me:	53.2% 15.4% 68.8%						EADE EBOL	SALL INDS

Officials: Mike Stuart, Kevin Mathis, Warren Evans Technical fouls: Grambling-None. Nebraska-None. Attendance: 7,555

Score by Periods 2nd Total Grambling State Nebraska

ETALUOD MAT WELVE

	03/11 7:06 p.m. at Linc TORS: North Dakota (5		ven. (Deva	ney C	enterj							TV: N	one				
##	Plaver	- /	tot fo	-fg fga	3-p fg		ft	fta	reb of	oun	ds tot	pf	to	а	to	blk	s	mi
)5	Huff, Troy	f	2	10	1	4	1	2	0	3	3	2	6	0	1	0	1	29
4	Benter, Derek	f	0	2	0	1	0	0	0	0	0	4	0	0	1	1	1	19
1	Webb, Jamal	g	5	11	1	3	0	0	1	6	7	1	11	1	2	0	1	33
2	Schuler, Josh	g	3	9	2	6	3	4	0	1	1	4	11	3	2	0	1	30
5	Mitchell, Patrick	g	4	13	3	10	3	5	3	1	4	2	14	0	2	2	1	26
0	Anderson, Aaron	•	2	6	0	1	0	1	1	1	2	1	4	1	1	0	0	18
2	Haugen, Nick		0	3	0	1	0	0	0	0	0	0	0	0	0	0	0	8
ļ	Mathison, Mike		0	0	0	0	0	0	0	2	2	0	0	0	0	0	0	2
2	Allard, Jordan		0	0	0	0	0	2	1	1	2	1	0	1	0	1	1	6
1	Brekke, Brandon		0	1	0	0	0	1	3	4	7	1	0	0	1	0	0	15
L	Clausen, Chris		0	3	0	3	0	0	0	1	1	2	0	0	2	0	0	12
3	Archer, Doug		0	0	0	0	0	0	0	0	0	0	0	0	0	0	0	2
	TEAM								4	2	6							
	Totals		16	58	7	29	7	15	13	22	35	18	46	6	12	4	6	20
TC	'AL FG% 1st Half: 8	8-25 3	32.0%		2nd	Half: 8	-33 2	4.2%	Ga	me:	27.6%					D	EADE	BALL
-Pt	. FG% 1st Half: 3	3-13 2	3.1%		2nd	Half: 4	-16 2	5.0%		me:	24.1%						EBOL	
	:. FG% 1st Half: 3 row % 1st Half: 1					Half: 4 Half: 6			Ga									
Th		1-2 50							Ga		24.1%					RI		
Tŀ	row % 1st Half:	1-2 50				Half: 6			Ga Ga		24.1% 46.7%					RI		
Th	row % 1st Half: 1 ME TEAM: Nebraska (1 Player	1-2 50	0.0% tot	:-fg fga	2nd	Half: 6 t fga	-13 4	6.2% fta	Ga Ga reb of	me: oun de	24.1% 46.7% ds tot	pf	tp	a	to	RI 3	EBOL s	JNDS mi
Th OI #	row % 1st Half: 1 ME TEAM: Nebraska (1 Player Diaz, Jorge Brian	1-2 50 1-2) c	0.0% tot fg 5	-fg fga	2nd 3-r fg 0	Half: 6 t fga 0	-13 4	6.2% fta 0	Ga Ga reb of	me: oun de 6	24.1% 46.7% ds tot 7	2	10	1	2	81 3 blk 0	s 0	JNDS mi 20
Th OI #	row % 1st Half: : ME TEAM: Nebraska (1 Player Diaz, Jorge Brian McCray, Toney	1-2 50 1-2) c g	0.0% tot fg 5 2	:-fg fga 6 6	2nd 3-r fg 0 1	Half: 6 t fga 0 2	-13 4 -13 6 -13 6	6.2% fta 0 0	reb of	me: oun de 6 1	24.1% 46.7% ds tot 7 2	3	10 5	1 2	2	81 3 blk 0 1	s 0 0	mi 20 20
Th OI # 1 0	row % 1st Half: : ME TEAM: Nebraska (1 Player Diaz, Jorge Brian McCray, Toney Richardson, Brandon	1-2 50 1-2) c g	tot fg 5 2 3	:- fg <u>fga</u> 6 6	2nd 3-r fg 0 1 1	half: 6 t fga 0 2 3	-13 4 -13 4 0 0 0	fta 0 0 1	reb of 1 1	me: oun de 6 1 5	24.1% 46.7% ds tot 7 2 5	2 3 1	10 5 7	1 2 3	2 0 1	81 3 blk 0 1	s 0 0	m 20 20 22
Th 01 1 0 3	row % 1st Half: : ME TEAM: Nebraska (1 Player Diaz, Jorge Brian McCray, Toney Richardson, Brandon Walker, Caleb	1-2 50 1-2) c g g	tot fg 5 2 3	- fg fga 6 6 5	2nd 3-r fg 0 1 1 0	half: 6 t fga 0 2 3 0	-13 4 0 0 0 0	fta 0 0 1 2	reb of 1 1 0 2	oun de 6 1 5	24.1% 46.7% ds tot 7 2 5 4	2 3 1 0	10 5 7 5	1 2 3 0	2 0 1 0	81 3 blk 0 1 0	s 0 0 1 0	m 20 20 22 13
Th OI # 1 0 3	row % 1st Half: : VE TEAM: Nebraska (1 Player Diaz, Jorge Brian McCray, Toney Richardson, Brandon Walker, Caleb Jeter, Lance	1-2 50 1-2) c g	tot fg 5 2 3 2	- fg fga 6 6 5 7	2nd 3-F fg 0 1 0 1	ot fga 0 2 3 0 3	-13 4 0 0 0 1 1	fta 0 0 1 2	reb of 1 1 0 2	00un 6 1 5 2	24.1% 46.7% ds tot 7 2 5 4 0	2 3 1 0 0	10 5 7 5 6	1 2 3 0 4	2 0 1 0	Blk 0 1 0 0 0 0	s 0 0 1 0 2	m 20 20 22 13
Th OI # 1 0 3 5 4	rrow % 1st Half: : ME TEAM: Nebraska (1 Player Diaz, Jorge Brian McCray, Toney Richardson, Brandon Walker, Caleb Jeter, Lance Jones, Eshaunte	1-2 50 1-2) c g g	tot fg 5 2 3 2 2	-fg fga 6 6 5 3 7	2nd 3-r fg 0 1 1 0 1 3	half: 6 t fga 0 2 3 0 3 6	ft 0 0 0 1 1 0	fta 0 0 1 2 1 0	reb of 1 1 0 2 0	me: oun 6 1 5 2 0 1	24.1% 46.7% ds tot 7 2 5 4 0 1	2 3 1 0 0	10 5 7 5 6 11	1 2 3 0 4 0	2 0 1 0 1	blk 0 1 0 0 0	s 0 0 1 0 2	m 20 20 22 13 20 16
Th OI # 1 0 3 5 4 1	rrow % 1st Half: : ME TEAM: Nebraska (1 Player Diaz, Jorge Brian McCray, Toney Richardson, Brandon Walker, Caleb Jeter, Lance Jones, Eshaunte Karn, Matt	1-2 50 1-2) c g g	tot fg 5 2 3 2 4 0	-fg fga 6 6 5 3 7 7	3-r fg 0 1 1 0 1 3 0	half: 6 t fga 0 2 3 0 3 6 1	-13 4 0 0 0 1 1 0 0	fta 0 0 1 2 1 0	Ga Ga reb of 1 1 0 2 0 0	oun 6 1 5 2 0 1	24.1% 46.7% ds tot 7 2 5 4 0 1	2 3 1 0 0 1	10 5 7 5 6 11 0	1 2 3 0 4 0 0	2 0 1 0 1 1 0	Blk 0 1 0 0 0 0 0 0 0 0	s 0 0 1 0 2 0	m 20 20 22 13 20 16 2
Th OI # 1 0 3 5 4 1 2 3	rrow % 1st Half: : ME TEAM: Nebraska (1 Player Diaz, Jorge Brian McCray, Toney Richardson, Brandon Walker, Caleb Jeter, Lance Jones, Eshaunte Karn, Matt Ubel, Brandon	1-2 50 1-2) c g g	5 2 3 2 4 0 4	-fg fga 6 6 5 3 7 7 1 6	2nd 3-r fg 0 1 1 0 1 3 0 1	half: 6 t fga 0 2 3 0 3 6 1 2	-13 2 0 0 0 1 1 0 0 2	fta 0 0 1 2 1 0 0 3	reb of 1 1 0 2 0 0 0	me: Ooun	24.1% 46.7% ds tot 7 2 5 4 0 1 0 5	2 3 1 0 0 1 0	10 5 7 5 6 11 0 11	1 2 3 0 4 0 0	2 0 1 0 1 1 0 2	Blk 0 1 0 0 0 0 0 0 0 0 0	s 0 0 1 0 2 0 0	m 20 20 22 13 20 16 2
Th OI # 1 0 3 5 4 1 2 3 5	rrow % 1st Half: : ME TEAM: Nebraska (1 Player Diaz, Jorge Brian McCray, Toney Richardson, Brandon Walker, Caleb Jeter, Lance Jones, Eshaunte Karn, Matt Ubel, Brandon Gallegos, Ray	1-2 50 1-2) c g g	5 2 3 2 4 0 4	-fg fga 6 6 5 7 7 1 6 8	3-r fg 0 1 1 0 1 3 0 1 0 1	half: 6 t fga 0 2 3 0 3 6 1 2 2	ft 0 0 0 1 1 0 0 0 2 0	fta 0 0 1 2 1 0 0 3	Ga G	me: coun de 6	24.1% 46.7% ds tot 7 2 5 4 0 1 0 5 1	2 3 1 0 0 1 0 1 3	10 5 7 5 6 11 0 11 8	1 2 3 0 4 0 0 0	2 0 1 0 1 1 0 2	Blk 0 1 0 0 0 0 0 0 0 0 0 0 0 0	\$ 0 0 1 1 0 2 0 0 0 0 0 0	m 20 20 22 13 20 16 2 18
Th 01 1 1 1 1 1 1 1 1 1 1 1 1 1 1 1 1 1 1	rrow % 1st Half: : ME TEAM: Nebraska (1 Player Diaz, Jorge Brian McCray, Toney Richardson, Brandon Walker, Caleb Jeter, Lance Jones, Eshaunte Karn, Matt Ubel, Brandon Gallegos, Ray Brown, Kamyron	1-2 50 1-2) c g g	tot fg 5 2 3 2 4 0 4 4 1	:-fg fga 6 6 6 5 7 7 1 6 8 1	2nd 3-F fg 0 1 1 0 1 3 0 1 0 0	ot fga 0 2 3 0 3 6 1 2 2 0	ft 0 0 0 1 1 0 0 0 2 0 0 0	fta 0 0 1 2 1 0 0 3 0	Ga G	me: coun de 6	24.1% 46.7% ds tot 7 2 5 4 0 1 0 5 1 2	2 3 1 0 0 1 0 1 3	10 5 7 5 6 11 0 11 8 2	1 2 3 0 4 0 0 0 0	2 0 1 0 1 1 0 2 0	Blk 0 1 0 0 0 0 0 0 1 1	\$ 0 0 1 0 2 0 0 0 0	m 20 20 22 13 20 16 2 18 18
Th OI # 10 3 5 4 11 23 3 5 11	rrow % 1st Half: : ME TEAM: Nebraska (1 Player Diaz, Jorge Brian McCray, Toney Richardson, Brandon Walker, Caleb Jeter, Lance Jones, Eshaunte Karn, Matt Ubel, Brandon Gallegos, Ray Brown, Kamyron Beranek, Orake	1-2 50 1-2) c g g	tott fg 5 2 3 2 4 0 4 1 0	-fg fga 6 6 5 7 7 1 6 8 1 1	2nd 3-F fg 0 1 0 1 3 0 1 0 0 0 0 0 0 0 0 0 0 0 0 0	half: 6 t fga 0 2 3 0 3 6 1 2 2 0 1	ft 0 0 0 1 1 1 0 0 0 0 0 0 0 0 0 0 0 0 0	fta 0 0 1 2 1 0 0 3 0 1	Ga Ga Ga reb of 1 1 0 0 0 0 0 1 0 1 1	me: coun de 6	24.1% 46.7% ds tot 7 2 5 4 0 1 0 5 1 2 6	2 3 1 0 0 1 0 1 3 0	10 5 7 5 6 11 0 11 8 2	1 2 3 0 4 0 0 0 0 2 2	2 0 1 0 1 1 0 2 0 1	Blk 0 1 0 0 0 0 0 0 1 0	\$ 0 0 1 0 2 0 0 0 1 0 0 0 0 0 0 0 0 0 0 0	m 20 20 22 13 20 16 2 18 10 20
Th OI # 1 0 3 5 4 1 2 3 5 3 1 2	row % 1st Half: : ME TEAM: Nebraska (1 Player Diaz, Jorge Brian McCray, Toney Richardson, Brandon Walker, Caleb Jeter, Lance Jones, Eshaunte Karn, Matt Ubel, Brandon Gallegos, Ray Brown, Kamyron Beranek, Drake Almeida, Andre	1-2 50 1-2) c g g	toth fg 5 2 3 2 2 4 0 4 4 1 0 3 3	-fg fga 6 6 5 7 7 1 6 8 1 1 4	2nd 3-r fg 0 1 1 0 1 3 0 1 0 0 0 0 0 0 0 0 0 0 0 0 0	half: 6 t fga 0 2 3 0 3 6 1 2 0 1 0	ft 0 0 0 1 1 0 0 0 2 0 0 0 4	fta 0 0 1 2 1 0 0 3 0 1 2 1 0 5	Ga G	me: 6 1 5 2 0 1 0 5 0 2 5 3	24.1% 46.7% ds tot 7 2 5 4 0 1 0 5 1 2 6 4	2 3 1 0 0 1 0 1 3 0 0 2	10 5 7 5 6 11 0 11 8 2 0	1 2 3 0 4 0 0 0 0 2 2	2 0 1 0 1 1 0 2 0 1 0 2	Blk 0 1 0 0 0 0 0 0 0 1 0 4	\$ 0 0 0 1 0 0 0 1 0 1 0 1	m 20 20 22 13 20 16 2 18 10 20
Th DI L D S S L D S S L D	rrow % 1st Half: : ME TEAM: Nebraska (1 Player Diaz, Jorge Brian McCray, Toney Richardson, Brandon Walker, Caleb Jeter, Lance Jones, Eshaunte Karn, Matt Ubel, Brandon Gallegos, Ray Brown, Kamyron Beranek, Drake Almeida, Andre Fox, Mike	1-2 50 1-2) c g g	tott fg 5 2 3 2 4 0 4 1 0	-fg fga 6 6 5 7 7 1 6 8 1 1	2nd 3-F fg 0 1 0 1 3 0 1 0 0 0 0 0 0 0 0 0 0 0 0 0	half: 6 t fga 0 2 3 0 3 6 1 2 2 0 1	ft 0 0 0 1 1 1 0 0 0 0 0 0 0 0 0 0 0 0 0	fta 0 0 1 2 1 0 0 3 0 1	Ga Ga Ga reb of 1 1 0 0 0 0 0 1 0 1 1	me: coun de 6	24.1% 46.7% ds tot 7 2 5 4 0 1 0 5 1 2 6 4 0	2 3 1 0 0 1 0 1 3 0	10 5 7 5 6 11 0 11 8 2	1 2 3 0 4 0 0 0 0 2 2	2 0 1 0 1 1 0 2 0 1	Blk 0 1 0 0 0 0 0 0 1 0	\$ 0 0 1 0 2 0 0 0 1 0 0 0 0 0 0 0 0 0 0 0	m 20 22 13 20 10 2 11 10 20
	rrow % 1st Half: : ME TEAM: Nebraska (1 Player Diaz, Jorge Brian McCray, Toney Richardson, Brandon Walker, Caleb Jeter, Lance Jones, Eshaunte Karn, Matt Ubel, Brandon Gallegos, Ray Brown, Kamyron Beranek, Drake Almeida, Andre Fox, Mike TEAM	1-2 50 1-2) c g g	tot fg 5 2 3 2 2 4 0 4 4 1 0 3 1	-fg fga 6 6 5 7 7 1 6 8 1 1 4	2nd 3-i fg 0 1 1 0 1 3 0 0 0 0 0 0 0	Half: 6 ot fga 0 2 3 0 3 6 1 2 0 1 0 0	ft 0 0 0 0 1 1 0 0 0 0 0 0 0 0 0 0 0 0 0	fta 0 0 1 2 1 0 0 3 0 1 0 5 0 0	Ga G	me: 0 un de 6 1 5 2 0 1 0 5 0 2 5 3 0 4	24.1% 46.7% ds tot 7 2 5 4 0 1 0 5 1 2 6 4 0 4	2 3 1 0 0 1 0 1 3 0 0 2 1	10 5 7 5 6 11 0 11 8 2 0 10 2	1 2 3 0 4 0 0 0 0 2 2 1 0	2 0 1 0 1 1 0 2 0 1 0 2 0 1	Blk 0 1 0 0 0 0 0 0 0 0 0 4 0 0	s 0 0 1 0 2 0 0 0 0 1 0 0	m 2 2 2 1 2 1 1 1 2 1 2 2
# L D 3 5 1 L D	row % 1st Half: : ME TEAM: Nebraska (1 Player Diaz, Jorge Brian McCray, Toney Richardson, Brandon Walker, Caleb Jeter, Lance Jones, Eshaunte Karn, Matt Ubel, Brandon Gallegos, Ray Brown, Kamyron Beranek, Drake Almeida, Andre Fox, Milke TEAM Totals	c g g g g	tot fg 5 2 3 2 2 4 0 4 4 1 0 3 1	-fg fga 6 6 5 7 7 1 6 8 1 1 4 1	2nd 3-F fg 0 1 1 0 1 3 0 0 0 0 7	half: 6 t fga 0 2 3 0 3 6 1 2 2 0 1 0 0 2	ft 0 0 0 1 1 0 0 0 0 0 4 0 0 8	fta 0 0 1 2 1 0 0 0 3 0 0 1 0 5 0 0 13	Ga Ga Ga reb of 1 1 0 0 0 0 0 1 1 0 0 7	me: 00un de 6 1 5 2 0 1 0 5 0 4 34	24.1% 46.7% ds tot 7 2 5 4 0 1 0 5 1 2 6 4 0 4 4 0 4	2 3 1 0 0 1 0 1 3 0 0 2	10 5 7 5 6 11 0 11 8 2 0	1 2 3 0 4 0 0 0 0 2 2	2 0 1 0 1 1 0 2 0 1 0 2	Blk 0 1 0 0 0 0 0 0 0 0 4 0 0 6	\$ 0 0 1 0 2 0 0 0 0 1 0 0 5	m 20 20 21 10 20 11 11 10 20 11 12 20 20 20 20 20 20 20 20 20 20 20 20 20
Th 101 103 541 235 31 23	rrow % 1st Half: : ME TEAM: Nebraska (1 Player Diaz, Jorge Brian McCray, Toney Richardson, Brandon Walker, Caleb Jeter, Lance Jones, Eshaunte Karn, Matt Ubel, Brandon Gallegos, Ray Brown, Kamyron Beranek, Drake Almeida, Andre Fox, Mike TEAM	c g g g g g	tot fg 5 2 3 2 2 4 0 4 1 0 3 1 355.29	-fg fga 6 6 5 7 7 1 6 8 1 1 4 1	2nd 3-F fg 0 1 1 0 1 3 0 0 0 7 2nd	half: 6 t fga 0 2 3 0 3 6 1 2 2 0 1 0 0 2	ft 0 0 0 0 1 1 0 0 0 2 0 0 0 4 0 0 8 5-27	fta 0 0 1 2 1 0 0 3 0 1 0 5 0 0 13 55.6%	Ga G	me: ooun de 6 1 5 2 0 1 0 5 0 4 34 me:	24.1% 46.7% ds tot 7 2 5 4 0 1 0 5 1 2 6 4 0 4	2 3 1 0 0 1 0 1 3 0 0 2 1	10 5 7 5 6 11 0 11 8 2 0 10 2	1 2 3 0 4 0 0 0 0 2 2 1 0	2 0 1 0 1 1 0 2 0 1 0 2 0 1	Blk 0 1 0 0 0 0 0 0 0 0 4 0 0 6 D	s 0 0 1 0 2 0 0 0 0 1 0 0	20 20 21 21 20 21 21 21 21 21 22 33 21

Game: 61.5%

2nd Half: 8-12 66.7%

NEBRASKA 68, SAVANNAH STATE 48

1st Half: 0-1 0.0% Officials: John Higgins, Mike Thibodeaux, Jeff Malham Technical fouls: North Dakota-None. Nebraska-None. Attendance: 7,579

3-Pt. FG% F Throw %

GAME 14

Score by Periods North Dakota Total 46 77 1st 20 2nd Nebraska 36 41

	/11 7:06 p.m. at Lincoln TORS: Savannah State (vane	y Cent	er)						TV: No	ne					
VISI ##	Plaver	2-15)	tot	-fg fga	3-p	t fga	ft	fta		oun de	ds tot	pf	tp	а	to	blk	c	min
12	Montgomery, Joshua	f	1	9	1	7	5	8	0	4	4	0	8	1	3	0	1	34
44	Smith, Jyles	f	1	5	0	0	0	0	2	4	6	4	2	0	3	2	0	20
01	Blackmon, Preston	g	4	11	2	7	0	0	1	1	2	3	10	2	2	1	2	35
15	Richards, Keierre	g	1	3	0	0	0	0	0	0	0	1	2	2	1	0	0	16
20	Shuler, Jovonni	g	3	17	2	11	2	2	3	3	6	2	10	1	1	0	0	34
02	Jones, Darnel		0	0	0	0	0	0	0	0	0	1	0	0	0	0	0	2
05	Spears, Christopher		0	2	0	0	0	0	0	1	1	2	0	0	0	0	0	20
10	Edwards, Keith		0	0	0	0	0	0	0	0	0	0	0	0	1	0	0	1 13
11 23	Wilson, Stephen Smith, Cedric		6	7	0	0	2	4	2	3	5	1	14	1	0	0	0	24
24	Connor, Richard		1	1	0	0	0	0	1	0	1	0	2	0	0	0	0	1
24	TFAM		1	1	U	U	U	U	5	U	5	U	-	U	2	U	U	1
	Totals		17	56	5	26	9	14	14	16		17	48	7	13	3	4	200
3-P1	TAL FG% 1st Half: 6 t. FG% 1st Half: 3 nrow % 1st Half: 5	-12 2	5.0%		2nd H	Half: 1 Half: 2 Half: 4	-14 1		Ga	me:	30.4% 19.2% 64.3%						EADB BOU	
HOI	ME TEAM: Nebraska (12	2-2)																
				-fg	3-p					oun								
##_ 21	Player	С	<u>fg</u> 6	fga 10	<u>fg</u> 0	fga 0	<u>ft</u> 1	fta 2	<u>ot</u> 2	<u>de</u> 5	tot 7	pf 0	13	<u>a</u> 1	to 0	blk 2	<u>s</u>	<u>min</u> 24
00	Diaz, Jorge Brian McCray, Toney	g	2	6	0	1	0	0	0	4	4	2	4	2	1	0	0	18
03	Richardson, Brandon		1	1	0	Ô	0	0	0	2	2	0	2	2	3	1	0	15
25	Walker, Caleb	g	Ô	1	Ö	1	2	2	0	2	2	Ö	2	ō	Ö	Ō	Ö	16
34	Jeter, Lance	g	2	3	0	1	3	6	0	4	4	1	7	2	2	1	3	24
01	Jones, Eshaunte	•	2	4	1	3	0	0	0	1	1	0	5	0	0	0	0	17
12	Karn, Matt		0	1	0	1	0	0	0	0	0	0	0	0	1	0	0	3
13	Ubel, Brandon		1	2	0	1	2	2	0	2	2	3	4	1	3	0	0	14
14	Niemann, Christopher	r	0	0	0	0	0	0	1	1	2	0	0	0	0	0	0	4
15	Gallegos, Ray		3	7	0	2	0	0	0	0	0	0	6	1	1	0	0	18
23	Brown, Kamyron		1	2	1	1	6	6	1	1	2	2	9	1	1	0	0	11
31 32					1	1	1	2	0	2	2	1	6	1	0	0	0	16 17
33	Beranek, Drake					Λ	^	0	^									1/
	Almeida, Andre		4	4	0	0	0	0	0	2	2	2	8	1	1	5	0	2
33	Almeida, Andre Fox, Mike					0	0	0	0 2	0	2	0	2	0	0	0	0	3
33	Almeida, Andre		1	4	0		Ō											3 200
	Almeida, Andre Fox, Mike TEAM Totals	20.4	4 1 25	4 1 45	0 0 3	0 12	0 15	0	6	0 2 28	2 2 34	0	2	0	0	9	0	200
тот	Almeida, Andre Fox, Mike TEAM Totals		4 1 25	4 1 45	0 0 3 2nd F	0 12 Half: 1	0 15 6-25	0 20 64.0%	2 6 Ga	0 2 28 me:	2 2 34 55.6%	0	2	0	0	0 9 DI	0 4 EADB	200 ALL
TOT 3-Pt	Almeida, Andre Fox, Mike TEAM Totals	-5 0.0	25 -5.0%	4 1 45	0 0 3 2nd H 2nd H	0 12 Half: 1 Half: 3	0 15 6-25 -7 42	0 20 64.0%	2 6 Ga Ga	0 2 28 me: me:	2 2 34	0	2	0	0	0 9 DI	0	200 ALL

Score by Periods Savannah State Nebraska 2nd Total 20 28 45 48

	08/11 7:06 p.m. at Lin TORS: Iowa State (13-			evan	ey Ce	enter)							TV: Fo	x Spc	rts N	/lidwe	est	
	,	-, -	tot-f		3-p					oun								
#	Player		fg f		fg			fta			tot	pf	tp	<u>a</u>	to	blk		mir
10 11	Garrett, Diante Christopherson, Scot	g		16	2	4	0	0	2	1	3 1	3	18 6	3	5	0	1	33 39
13	Vanderbeken, Jamie			.0	2	6	1	2	1	7	8	5	9	1	2	1	0	28
	Ejim, Melvin	f		0	1	1	3	5	2	3	5	4	12	0	0	0	1	35
	Anderson, Jake	f		7	0	2	3	4	0		12	4	9	3	3	0	Ô	36
	Palo, Bubu		0 1		0	0	2	2	0	0	0	1	2	0	1	0	0	9
5	Godfrey, Calvin TEAM		3 6		Ö	Ö	0	0	3	4	7 4	1	6	Ö	Ō	1	1	20
	Totals		23 5	57	7	19	9	13	10	30	40	18	62	8	14	2	3	200
-Pt	AL FG% 1st Half: :. FG% 1st Half: irow % 1st Half:	3-11	27.3%		2nd	Half: 1 Half: 4 Half: 5	-8 50		Ga	me:	40.4% 36.8% 69.2%						EADB EBOU	
	ME TEAM: Nebraska (13-2, 1	tot-f	g	3-p					oun								
##	Player		fg f			fga		fta			tot	pf	tp	a	to	blk		
00	McCray, Toney	g	5 9)	0	1	2	4	2	2	4	0	12	2	0	1	1	28
00	McCray, Toney Diaz, Jorge Brian	Č	5 9	0	0	1 0	2	4 5	2	2	4	0	12 6	2	0	1 3	1	28 27
0 1 5	McCray, Toney Diaz, Jorge Brian Walker, Caleb	c g	5 9 2 1 5 9) 10)	0 0 2	1 0 4	2 2 1	4 5 2	2 2 3	2 2 5	4 4 8	0 2 1	12 6 13	2 3 0	0 4 1	1 3 2	1 0 1	28 27 30
10 11 15 11	McCray, Toney Diaz, Jorge Brian Walker, Caleb Beranek, Drake	c g g	5 9 2 1 5 9 4 1) 10) 10	0 0 2 0	1 0 4 3	2 2 1 1	4 5 2 1	2 2 3 0	2 2 5 7	4 4 8 7	0 2 1 3	12 6 13 9	2 3 0 0	0 4 1 0	1 3 2 0	1 0 1 1	28 27 30 32
10 15 15 14	McCray, Toney Diaz, Jorge Brian Walker, Caleb Beranek, Drake Jeter, Lance	c g	5 9 2 1 5 9 4 1 2 7) 10) 10	0 0 2 0	1 0 4 3 3	2 2 1 1 5	4 5 2 1 8	2 2 3 0 2	2 2 5 7 4	4 4 8 7 6	0 2 1 3 2	12 6 13 9 10	2 3 0 0 7	0 4 1 0 1	1 3 2 0 0	1 0 1 1 5	28 27 30 32 36
0 1 1 1 1 1 1 1 1 1	McCray, Toney Diaz, Jorge Brian Walker, Caleb Beranek, Drake Jeter, Lance Jones, Eshaunte	c g g	5 9 2 1 5 9 4 1 2 7) 10) 10 7	0 0 2 0 1	1 0 4 3 3	2 2 1 1 5 0	4 5 2 1 8 0	2 2 3 0 2 0	2 2 5 7 4 1	4 4 8 7 6 1	0 2 1 3 2	12 6 13 9 10 0	2 3 0 0 7 1	0 4 1 0 1 1	1 3 2 0 0	1 0 1 1 5	27 30 32 36 11
10 15 14 14 13	McCray, Toney Diaz, Jorge Brian Walker, Caleb Beranek, Drake Jeter, Lance Jones, Eshaunte Ubel, Brandon	c g g	5 9 2 1 5 9 4 1 2 7) 10) 10 , 10	0 0 2 0	1 0 4 3 3	2 2 1 1 5	4 5 2 1 8	2 2 3 0 2	2 2 5 7 4	4 4 8 7 6	0 2 1 3 2	12 6 13 9 10	2 3 0 0 7	0 4 1 0 1	1 3 2 0 0	1 0 1 1 5	28 27 30 32 36
10 15 14 11 .3	McCray, Toney Diaz, Jorge Brian Walker, Caleb Beranek, Drake Jeter, Lance Jones, Eshaunte	c g g	5 9 2 1 5 9 4 1 2 7 0 3) 10) 10 7 3	0 0 2 0 1 0 0	1 0 4 3 3 3	2 2 1 1 5 0 4	4 5 2 1 8 0 4	2 2 3 0 2 0 2	2 5 7 4 1 3	4 4 8 7 6 1 5	0 2 1 3 2 1	12 6 13 9 10 0 6	2 3 0 0 7 1	0 4 1 0 1 1 0	1 3 2 0 0 0	1 0 1 1 5 1 0	28 27 30 32 36 11 12
00 21 25 31 34 31 33	McCray, Toney Diaz, Jorge Brian Walker, Caleb Beranek, Drake Jeter, Lance Jones, Eshaunte Ubel, Brandon Gallegos, Ray	c g g	5 9 2 1 5 9 4 1 2 7 0 3 1 4	1000	0 0 2 0 1 0 0	1 0 4 3 3 3 0 3	2 2 1 1 5 0 4 0	4 5 2 1 8 0 4 0	2 3 0 2 0 2	2 5 7 4 1 3 2	4 4 8 7 6 1 5	0 2 1 3 2 1 1	12 6 13 9 10 0 6 3	2 3 0 0 7 1 0	0 4 1 0 1 1 0 0	1 3 2 0 0 0 0	1 0 1 1 5 1 0 1	28 27 30 32 36 11 12 8
00 21 25 31 34 01 13	McCray, Toney Diaz, Jorge Brian Walker, Caleb Beranek, Drake Jeter, Lance Jones, Eshaunte Ubel, Brandon Gallegos, Ray Brown, Kamyron Almeida, Andre TEAM	c g g	5 9 2 1 5 9 4 1 2 7 0 3 1 4 0 1 2 3	10 10 10 10 7 11 1	0 0 2 0 1 0 0 1 0	1 0 4 3 3 3 0 3 0 0	2 2 1 1 5 0 4 0 0	4 5 2 1 8 0 4 0 0	2 3 0 2 0 2 0 2 1	2 5 7 4 1 3 2 0 1	4 4 8 7 6 1 5 2 0 3 1	0 2 1 3 2 1 1 0 0 3	12 6 13 9 10 0 6 3 0 4	2 3 0 7 1 0 0 0	0 4 1 0 1 1 0 0 0 0	1 3 2 0 0 0 0 0 0	1 0 1 1 5 1 0 1 0	28 27 30 32 36 11 12 8 4 12
00 21 25 31 34 01 13 15 23	McCray, Toney Diaz, Jorge Brian Walker, Caleb Beranek, Drake Jeter, Lance Jones, Eshaunte Ubel, Brandon Gallegos, Ray Brown, Kamyron Almeida, Andre TEAM Totals	C 25 25 25	5 9 1 5 9 1 5 9 1 5 9 1 6 1 6 1 6 1 6 1 6 1 6 1 6 1 6 1 6 1	10 10 10 7 3 1 1 1 1 1 1	0 0 2 0 1 0 0 1 0	1 0 4 3 3 3 0 3 0 0	2 2 1 1 5 0 4 0 0 0	5 2 1 8 0 4 0 0 0	2 3 0 2 0 2 0 0 2 1 14	2 5 7 4 1 3 2 0 1	4 4 8 7 6 1 5 2 0 3 1 41	0 2 1 3 2 1 1 0	12 6 13 9 10 0 6 3	2 3 0 0 7 1 0 0	0 4 1 0 1 1 0 0 0	1 3 2 0 0 0 0 0 0	1 0 1 1 5 1 0 1 0 0	28 27 30 32 36 11 12 8 4 12
00 21 25 31 34 01 13 15 23 32	McCray, Toney Diaz, Jorge Brian Walker, Caleb Beranek, Drake Jeter, Lance Jones, Eshaunte Ubel, Brandon Gallegos, Ray Brown, Kamyron Almeida, Andre TEAM Totals	c g g g	5 9 1 5 9 1 5 9 1 5 9 1 6 1 6 1 6 1 6 1 6 1 6 1 6 1 6 1 6 1	100 100 100 7 13 14 14 15 15 15 15 15 15 15 15 15 15 15 15 15	0 0 2 0 1 0 0 1 0 4	1 0 4 3 3 0 3 0 0 17 Half: 7	2 2 1 1 5 0 4 0 0 0	4 5 2 1 8 0 4 0 0 0 0	2 3 0 2 0 2 0 0 2 1 14	2 2 5 7 4 1 3 2 0 1 27 me:	4 4 8 7 6 1 5 2 0 3 1 41 36.7%	0 2 1 3 2 1 1 0 0 3	12 6 13 9 10 0 6 3 0 4	2 3 0 7 1 0 0 0	0 4 1 0 1 1 0 0 0 0	1 3 2 0 0 0 0 0 0 0	1 0 1 1 5 1 0 1 0 0	28 27 30 32 36 11 12 8 4 12 200
00 21 25 31 34 01 13 15 23 32	McCray, Toney Diaz, Jorge Brian Walker, Caleb Beranek, Drake Jeter, Lance Jones, Eshaunte Ubel, Brandon Gallegos, Ray Brown, Kamyron Almeida, Andre TEAM Totals	g g g g 4-10	5 9 2 1 5 9 4 1 2 7 0 3 1 4 1 4 0 1 2 3 22 6 44.1% 40.0%	100 100 100 7 13 14 14 15 15 16 16	0 0 2 0 1 0 0 0 1 0 0 4	1 0 4 3 3 0 3 0 0 17 Half: 7	2 2 1 1 5 0 4 0 0 0 0 -26 2 -7 0.0	4 5 2 1 8 0 4 0 0 0 0	2 2 3 0 2 0 2 0 2 0 2 1 14 Ga	2 5 7 4 1 3 2 0 1 27 me:	4 4 8 7 6 1 5 2 0 3 1 41	0 2 1 3 2 1 1 0 0 3	12 6 13 9 10 0 6 3 0 4	2 3 0 7 1 0 0 0	0 4 1 0 1 1 0 0 0 0	1 3 2 0 0 0 0 0 0 0	1 0 1 1 5 1 0 1 0 0	28 27 30 32 36 11 12 8 4 12 200
3-Pt F Th Offi Tecl	McCray, Toney Diaz, Jorge Brian Walker, Caleb Beranek, Drake Jeter, Lance Jones, Eshaunte Ubel, Brandon Gallegos, Ray Brown, Kamyron Almeida, Andre TEAM Totals	g g g 15-34 4-10 4 5-7 7	5 9 2 1 5 9 4 1 2 7 0 3 1 4 0 1 2 3 22 6 444.1% 40.0% 1.4%	100 100 100 133 141 141 158	0 0 2 0 1 0 0 1 0 0 4 2nd	1 0 4 3 3 3 0 0 0 17 Half: 7	2 2 1 1 5 0 4 0 0 0 0 -26 2 -7 0.0	4 5 2 1 8 0 4 0 0 0 0 0 0 24 24 24 26.9%	2 2 3 0 2 0 2 0 2 0 2 1 14 Ga	2 5 7 4 1 3 2 0 1 27 me:	4 4 8 7 6 1 5 2 0 3 1 41 36.7% 23.5%	0 2 1 3 2 1 1 0 0 3	12 6 13 9 10 0 6 3 0 4	2 3 0 7 1 0 0 0	0 4 1 0 1 1 0 0 0 0	1 3 2 0 0 0 0 0 0 0	1 0 1 1 5 1 0 1 0 0	28 27 30 32 36 11 12 8 4 12 200
00 21 25 31 34 01 13 15 23 32 TOT 3-Pt F Th	McCray, Toney Diaz, Jorge Brian Walker, Caleb Beranek, Drake Jeter, Lance Jones, Eshaunte Ubel, Brandon Gallegos, Ray Brown, Kamyron Almeida, Andre TEAM Totals AL FG% 1st Half: FG% 1st Half: row % 1st Half: cials: Rick Hartzell, Be nnical fouls: lowa Stafendance: 11,610	g g g 15-34 4-10 4 5-7 7	5 9 2 1 5 9 4 1 2 7 0 3 1 4 0 1 2 3 22 6 444.1% 40.0% 1.4%	100 100 100 100 111 111 111 115 115 115	0 0 2 0 1 0 0 1 0 0 4 2nd 2nd	1 0 4 3 3 3 0 0 0 17 Half: 7 Half: 1	2 2 1 1 5 0 4 0 0 0 0 15 -26 2 -7 0.1	4 5 2 1 8 0 4 0 0 0 0 0 0 24 24 26.9% 0% 58.8%	2 2 3 0 2 0 2 0 2 0 2 1 14 Ga	2 5 7 4 1 3 2 0 1 27 me:	4 4 8 7 6 1 5 2 0 3 1 41 36.7% 23.5%	0 2 1 3 2 1 1 0 0 3	12 6 13 9 10 0 6 3 0 4	2 3 0 7 1 0 0 0	0 4 1 0 1 1 0 0 0 0	1 3 2 0 0 0 0 0 0 0	1 0 1 1 5 1 0 1 0 0	28 27 30 32 36 11 12 8 4 12 200
00 21 25 31 34 01 13 15 23 32 FOT S-Pt	McCray, Toney Diaz, Jorge Brian Walker, Caleb Beranek, Drake Jeter, Lance Jones, Eshaunte Ubel, Brandon Gallegos, Ray Brown, Kamyron Almeida, Andre TEAM Totals	g g g 15-34 4-10 4 5-7 7	5 9 2 1 5 9 4 1 2 7 0 3 1 4 0 1 2 3 22 6 444.1% 40.0% 1.4%	100 100 100 100 111 111 111 115 115 117 117 117 117 117	0 0 2 0 1 0 0 1 0 0 4 2nd	1 0 4 3 3 3 0 0 0 17 Half: 7	2 2 1 1 5 0 4 0 0 0 0 15 -26 2 -7 0.1	4 5 2 1 8 0 4 0 0 0 0 0 0 24 24 24 26.9%	2 2 3 0 2 0 2 0 2 0 2 1 14 Ga	2 5 7 4 1 3 2 0 1 27 me:	4 4 8 7 6 1 5 2 0 3 1 41 36.7% 23.5%	0 2 1 3 2 1 1 0 0 3	12 6 13 9 10 0 6 3 0 4	2 3 0 7 1 0 0 0	0 4 1 0 1 1 0 0 0 0	1 3 2 0 0 0 0 0 0 0	1 0 1 1 5 1 0 1 0 0	28 27 30 32 36 11 12 8 4 12 200

Big 12) tot-fg 3-pt rebounds fg fga fg fga ft fta of de tot pf tp a to blk s 4 14 0 0 0 0 4 4 8 4 8 0 2 0 1	
26 2 2 3 4 2 0 2 4 9 2 2 0 0	
17 0 4 4 5 0 1 1 1 6 0 2 0 3	
16 0 2 0 1 3 7 10 2 2 0 0 0 1	
5 10 0 2 3 3 0 4 4 0 13 6 3 0 2	
1 3 1 1 3 3 1 1 2 0 6 0 1 0 0	
14 0 1 0 0 1 2 3 4 2 0 2 0 0	
01 00 00 00 0 0 1 0 0 0	
2 3 0 1 0 0 1 1 2 2 4 0 0 0 0	-
5 7 0 0 0 0 4 3 7 2 10 3 2 2 0	
3 1 4 1	
22 61 3 13 13 16 19 24 43 19 60 12 15 2 7	20
8 42.9% 2nd Half: 10-33 30.3% Game: 36.1% DFA	DBALL
	OUNDS
35.7% 2nd Half: 7-9 77.8% Game: 81.3% 0	20110
tot-fg 3-pt rebounds	
	10
1 1	20
23 50 7 21 10 19 9 23 32 17 63 14 15 6 5	DDAII
33.3% 2nd Half: 15-26 57.7% Game: 46.0% DEA	
33.3% 2nd Half: 15-26 57.7% Game: 46.0% DEA	OUND:
33.3% 2nd Half: 15-26 57.7% Game: 46.0% DEA 30.8% 2nd Half: 3-8 37.5% Game: 33.3% REBI	
33.3% 2nd Half: 15-26 57.7% Game: 46.0% DEA. 30.8% 2nd Half: 3-8 37.5% Game: 33.3% REB. 55.6% 2nd Half: 5-10 50.0% Game: 52.6% 3 Tron George, Jeb Hartness e. Kansas-None.	
33.3% 2nd Half: 15-26 57.7% Game: 46.0% DEA. 30.8% 2nd Half: 3-8 37.5% Game: 33.3% REB. 55.6% 2nd Half: 5-10 50.0% Game: 52.6% 3	
D Big 12) tot-fg 3-pt rebounds	k s 1 0 0 0 1 1 0 0 0 5

	1/11 6 p.m. at Columbi FORS: Nebraska (13-3,			zou	Arena)							TV: I	OX SP				
	, ,	1-1 D	tot-		3-p					oun		,						
## 21	Player	_		fga 8	<u>tg</u>	fga ()	<u>ft</u> 2	fta 3	<u>of</u> 2	<u>de</u> 3	tot 5	<u>pf</u> 3	<u>tp</u> 8	<u>a</u> 3	<u>to</u> 2	<u>blk</u> 0	<u>s</u>	<u>mir</u> 30
00	Diaz, Jorge Brian McCray, Toney	C	-	8 10	2	3	3	3	1	4	5	1	8 17	2	0	0	2	27
00 25	Walker, Caleb	g	-	7	2	4	2	2	1	2	3	0	12	0	0	0	0	21
25 31	Beranek, Drake	g		2	1	2	2	2	0	3	3	2	5	1	4	0	0	20
		g		9	0	2	1		0	4	4		9	5	1	0	1	31
-	Jeter, Lance	g			-			3	-			5			_	-	_	
03	Richardson, Brandon			7	1	3	0	0	0	3	3	5	7	0	1	0	1	25
	Ubel, Brandon			1	0	1	2	2	1	0	1	2	2	0	1	0	0	12
15	Gallegos, Ray			5	0	2	0	0	0	1	1	3	2	0	1	1	0	8
23	Brown, Kamyron			5	0	0	1	1	0	1	1	1	3	1	2	0	0	15
32	Almeida, Andre		2	5	0	0	0	0	2	2	4	3	4	0	3	0	0	11
	TEAM								3	3	6							
	Totals		25	59	6	17	13	16	10	26	36	25	69	12	15	1	5	20
TOT	AL FG% 1st Half: 1	10-29	34.5%	6	2nd	Half: 1	5-30	50.0%	Ga	me:	42.4%					D	EADB	BALL
3-Pt	. FG% 1st Half: 2	2-10 2	20.0%		2nd	Half: 4	-7 57	.1%	Ga	me:	35.3%					R	EBOU	JNDS
Th	row % 1st Half: 6	5-8 75	5.0%		2nd	Half: 7	-8 87	.5%	Ga	me:	81.3%					0		
	ME TEAM: Missouri (14	-2, 1-	tot-		3-p	ot fga	ft	fta		oun de	ds tot	pf	tp	a	to	blk	S	m
##	Player		tot- fg	fg fga	fg	fga			of	de	tot	pf				blk		
##_ 10	Player Ratliffe, Ricardo	f	tot- fg 5	fg fga 9	fg 0	fga 1	2	4	of 4	de 3	tot 7	3	12	2	0	blk 4	0	mi 26
## 10 23	Player Ratliffe, Ricardo Safford, Justin	f	tot- fg 5 2	fg fga 9 5	fg 0 0	fga 1 0	2	4 0	of 4 1	de 3 3	tot 7 4	3	12 4	2	0	blk 4 0	0	26 20
##	Player Ratliffe, Ricardo Safford, Justin Dixon, Michael	f f g	tot- fg 5 2 3	fg fga 9 5	0 0 0 0	fga 1 0 2	2 0 2	4 0 2	of 4 1 2	3 3 1	7 4 3	3 0 3	12 4 8	2 2 4	0 1 2	blk 4 0 0	0 0 2	26 20 24
## 10 23 11	Player Ratliffe, Ricardo Safford, Justin Dixon, Michael Denmon, Marcus	f f g	tot- fg 5 2 3 8	fga 9 5 9 14	fg 0 0 0 0 5	fga 1 0 2 7	2 0 2 6	4 0 2 8	of 4 1 2	3 3 1 3	7 4 3 4	3 0 3 0	12 4 8 27	2 2 4 0	0 1 2 0	blk 4 0 0 0	0 0 2 1	26 20 24 33
##	Player Ratliffe, Ricardo Safford, Justin Dixon, Michael Denmon, Marcus English, Kim	f f g	5 2 3 8 1	fga 9 5 9 14 5	0 0 0 0 5	fga 1 0 2 7 4	2 0 2 6 6	4 0 2 8 6	of 4 1 2 1 0	3 3 1 3 3	7 4 3 4 3	3 0 3 0 2	12 4 8 27 9	2 2 4 0 0	0 1 2 0 2	blk 4 0 0 0	0 0 2 1 0	26 24 33 26
##	Player Ratliffe, Ricardo Safford, Justin Dixon, Michael Denmon, Marcus English, Kim Pressey, Phil	f f g	tot- fg 5 2 3 8 1	fga 9 5 9 14 5	0 0 0 5 1	fga 1 0 2 7 4 2	2 0 2 6 6 2	4 0 2 8 6 2	of 4 1 2 1 0 0	de 3 3 1 3 3 0	7 4 3 4 3 0	3 0 3 0 2 2	12 4 8 27 9	2 2 4 0 0 4	0 1 2 0 2 1	blk 4 0 0 0	0 0 2 1 0 2	26 20 24 33 26 21
##	Player Ratliffe, Ricardo Safford, Justin Dixon, Michael Denmon, Marcus English, Kim Pressey, Phil Kreklow, Ricky	f f g	tot- fg 5 2 3 8 1 0 0	fg fga 9 5 9 14 5 3	fg 0 0 0 5 1 0 0 0	fga 1 0 2 7 4 2 1	2 0 2 6 6 2 0	4 0 2 8 6 2 0	of 4 1 2 1 0 0	de 3 3 1 3 3 0 1	tot 7 4 3 4 3 0 2	3 0 3 0 2 2 2	12 4 8 27 9 2	2 2 4 0 0 4 0	0 1 2 0 2 1 1	blk 4 0 0 0 0 0	0 0 2 1 0 2 4	26 20 24 33 26 21 8
## 10 23 11 12 24 01 02 03	Player Ratliffe, Ricardo Safford, Justin Dixon, Michael Denmon, Marcus English, Kim Pressey, Phil Kreklow, Ricky Pressey, Matt	f f g	5 2 3 8 1 0 0	fg fga 9 5 9 14 5 3 2	fg 0 0 0 5 1 0 0 0 0	fga 1 0 2 7 4 2 1	2 0 2 6 6 2 0	4 0 2 8 6 2 0 2	of 4 1 2 1 0 0 1 0	de 3 3 1 3 3 0 1 1	tot 7 4 3 4 3 0 2 1	3 0 3 0 2 2 2 2	12 4 8 27 9 2 0 2	2 2 4 0 0 4 0	0 1 2 0 2 1 1 0	blk 4 0 0 0 0 0	0 0 2 1 0 2 4 1	26 20 24 33 26 21 8 7
## 10 23 11 12 24 01 02 03 21	Player Ratiiffe, Ricardo Safford, Justin Dixon, Michael Denmon, Marcus English, Kim Pressey, Phil Kreklow, Ricky Pressey, Matt Bowers, Laurence	f f g	tot- fg 5 2 3 8 1 0 0 1 5	fg fga 9 5 9 14 5 3 2 3	fg 0 0 0 0 5 1 0 0 0 0 0 0	fga 1 0 2 7 4 2 1 1 0	2 0 2 6 6 2 0 0	4 0 2 8 6 2 0 2 4	of 4 1 2 1 0 0 1 0	3 3 1 3 0 1 1 6	tot 7 4 3 4 3 0 2 1 7	3 0 3 0 2 2 2 2 3 2	12 4 8 27 9 2 0 2	2 2 4 0 0 4 0 1	0 1 2 0 2 1 1 0 1	blk 4 0 0 0 0 0 0 0 0 0 2	0 0 2 1 0 2 4 1	26 20 24 33 26 21 8 7 24
## 10 23 11 12 24 01 02 03 21	Player Ratliffe, Ricardo Safford, Justin Dixon, Michael Denmon, Marcus English, Kim Pressey, Phil Kreklow, Ricky Pressey, Matt Bowers, Laurence Moore, Steve	f f g	tot- fg 5 2 3 8 1 0 0 1 5	fg fga 9 5 9 14 5 3 2	fg 0 0 0 5 1 0 0 0 0	fga 1 0 2 7 4 2 1	2 0 2 6 6 2 0	4 0 2 8 6 2 0 2	of 4 1 2 1 0 0 1 0 1 0	3 3 1 3 0 1 1 6 3	tot 7 4 3 4 3 0 2 1 7 3	3 0 3 0 2 2 2 2	12 4 8 27 9 2 0 2	2 2 4 0 0 4 0	0 1 2 0 2 1 1 0	blk 4 0 0 0 0 0	0 0 2 1 0 2 4 1	26 20 24 33 26 21 8 7
##	Player Ratiiffe, Ricardo Safford, Justin Dixon, Michael Denmon, Marcus English, Kim Pressey, Phil Kreklow, Ricky Pressey, Matt Bowers, Laurence	f f g	tot- fg 5 2 3 8 1 0 0 1 5	fg fga 9 5 9 14 5 3 2 3 9	fg 0 0 0 0 5 1 0 0 0 0 0 0	fga 1 0 2 7 4 2 1 1 0	2 0 2 6 6 2 0 0 2 1	4 0 2 8 6 2 0 2 4	of 4 1 2 1 0 0 1 0 1 0 1	3 3 1 3 0 1 1 6	tot 7 4 3 4 3 0 2 1 7 3 4	3 0 3 0 2 2 2 2 3 2	12 4 8 27 9 2 0 2	2 2 4 0 0 4 0 1	0 1 2 0 2 1 1 0 1	blk 4 0 0 0 0 0 0 0 0 0 2	0 0 2 1 0 2 4 1	26 20 24 33 26 21 8 7 24
##	Player Ratliffe, Ricardo Safford, Justin Dixon, Michael Demmon, Marcus English, Kim Pressey, Phil Kreklow, Ricky Pressey, Matt Bowers, Laurence Moore, Steve TEAM Totals	f f g g g	tot- fg 5 2 3 8 1 0 0 0 1 5 0 25	fg fga 9 5 9 14 5 3 2 3 9 0	fg 0 0 0 0 5 1 0 0 0 0 0 0 6 2nd 2nd 1	fga 1 0 2 7 4 2 1 1 0 0 0	2 0 2 6 6 6 2 0 0 2 1 21	4 0 2 8 6 2 0 2 4 2 30 44.4%	of 4 1 2 1 0 0 0 1 0 1 0 1 1 0 6 6 6 7	de 3 3 1 3 0 1 1 6 3 3 27	7 4 3 4 3 0 2 1 7 3 4 38 42.4% 33.3%	3 0 3 0 2 2 2 2 3 2	12 4 8 27 9 2 0 2 12 1	2 2 4 0 0 4 0 1 0	0 1 2 0 2 1 1 0 1	blk 4 0 0 0 0 0 0 0 0 0 0 0 6 D R	0 0 2 1 0 2 4 1 0 0 10	26 20 24 33 26 21 8 7 24 11
##	Player Ratliffe, Ricardo Safford, Justin Dixon, Michael Demmon, Marcus English, Kim Pressey, Phil Kreklow, Ricky Pressey, Matt Bowers, Laurence Moore, Steve TEAM Totals	f f g g g	tot- fg 5 2 3 8 1 0 0 0 1 5 0 25	fg fga 9 5 9 14 5 3 2 3 9 0	fg 0 0 0 0 5 1 0 0 0 0 0 0 6 2nd 2nd 1	fga 1 0 2 7 4 2 1 1 0 0 0	2 0 2 6 6 6 2 0 0 2 1 21	4 0 2 8 6 2 0 2 4 2 30	of 4 1 2 1 0 0 0 1 0 1 0 1 1 0 6 6 6 7	de 3 3 1 3 0 1 1 6 3 3 27	tot 7 4 3 4 3 0 2 1 7 3 4 38	3 0 3 0 2 2 2 2 3 2	12 4 8 27 9 2 0 2 12 1	2 2 4 0 0 4 0 1 0	0 1 2 0 2 1 1 0 1	blk 4 0 0 0 0 0 0 0 0 0 0 0 6	0 0 2 1 0 2 4 1 0 0 10	26 20 24 33 26 21 8 7 24 11
## 10 23 11 12 24 01 02 03 21 32 TOTA 3-Pt F Th	Player Ratliffe, Ricardo Safford, Justin Dixon, Michael Demmon, Marcus English, Kim Pressey, Phil Kreklow, Ricky Pressey, Matt Bowers, Laurence Moore, Steve TEAM Totals	f f g g g g s 313-32 5-12 4 5-8 62 nes Br	tot- fg 5 2 3 8 1 0 0 1 5 0 25 40.6% 1.7% eedin	fg fga 9 5 9 14 5 3 2 3 9 0 59 %	fg 0 0 0 0 5 1 0 0 0 0 0 0 0 0 0 0 0 0 0 0	fga 1 0 2 7 4 2 1 1 0 0 0 18 Half: 1 Half: 1 eaux	2 0 2 6 6 6 2 0 0 2 1 21	4 0 2 8 6 2 0 2 4 2 30 44.4%	of 4 1 2 1 0 0 0 1 0 1 0 1 1 0 6 6 6 7	de 3 3 1 3 0 1 1 6 3 3 27	7 4 3 4 3 0 2 1 7 3 4 38 42.4% 33.3%	3 0 3 0 2 2 2 2 3 2	12 4 8 27 9 2 0 2 12 1	2 2 4 0 0 4 0 1 0	0 1 2 0 2 1 1 0 1	blk 4 0 0 0 0 0 0 0 0 0 0 0 6 D R	0 0 2 1 0 2 4 1 0 0 10	26 20 24 33 26 21 8 7 24 11
## 10 23 11 12 24 01 02 03 21 33-Pt F Th	Player Ratliffe, Ricardo Safford, Justin Dixon, Michael Denmon, Marcus English, Kim Pressey, Phil Kreklow, Ricky Pressey, Matt Bowers, Laurence Moore, Steve TEAM Totals	f f g g g g s 313-32 5-12 4 5-8 62 nes Br	tot- fg 5 2 3 8 1 0 0 1 5 0 25 40.6% 1.7% eedin	fg fga 9 5 9 14 5 3 2 3 9 0 59 %	fg 0 0 0 0 5 1 0 0 0 0 0 0 0 0 0 0 0 0 0 0	fga 1 0 2 7 4 2 1 1 0 0 0 18 Half: 1 Half: 1 eaux	2 0 2 6 6 2 0 0 2 1 21 21 2-27 1-6 16	4 0 2 8 6 2 0 2 4 2 30 44.4%	of 4 1 2 1 0 0 0 1 0 1 0 1 1 0 6 6 6 7	de 3 3 1 3 0 1 1 6 3 3 27	7 4 3 4 3 0 2 1 7 3 4 38 42.4% 33.3%	3 0 3 0 2 2 2 2 3 2	12 4 8 27 9 2 0 2 12 1	2 2 4 0 0 4 0 1 0	0 1 2 0 2 1 1 0 1	blk 4 0 0 0 0 0 0 0 0 0 0 0 6 D R	0 0 2 1 0 2 4 1 0 0 10	26 20 24 33 26 21 8 7 24 11
## 10 23 11 12 24 01 02 03 21 32 TOTA 3-Pt F Th Office F Correction	Player Ratilife, Ricardo Safford, Justin Dixon, Michael Denmon, Marcus English, Kim Pressey, Phil Kreklow, Ricky Pressey, Matt Bowers, Laurence Moore, Steve TEAM Totals	f f g g g g s 313-32 5-12 4 5-8 62 nes Br	tot- fg 5 2 3 8 1 0 0 1 5 0 25 40.6% 1.7% eedin	fg fga 9 5 9 14 5 3 2 3 9 0 59 %	fg 0 0 0 0 5 1 0 0 0 0 0 0 0 0 0 0 0 0 0 0	fga 1 0 2 7 4 2 1 1 0 0 0 18 Half: 1 Half: 1	2 0 2 6 6 2 0 0 2 1 21 2-27 2-6 16 6-22	4 0 2 8 6 2 0 2 4 2 30 44.4% 772.7%	of 4 1 2 1 0 0 0 1 0 1 0 1 1 0 6 6 6 7	de 3 3 1 3 0 1 1 6 3 3 27	7 4 3 4 3 0 2 1 7 3 4 38 42.4% 33.3%	3 0 3 0 2 2 2 2 3 2	12 4 8 27 9 2 0 2 12 1	2 2 4 0 0 4 0 1 0	0 1 2 0 2 1 1 0 1	blk 4 0 0 0 0 0 0 0 0 0 0 0 6 D R	0 0 2 1 0 2 4 1 0 0 10	20 24 33 20 22 8 7 24 12

VISI	TORS: Colorado (14-5,	2-1 D	tot		3-pt				rol	oun	de							
##	Player			fga	fg		ft	fta			tot	pf	tp	а	to	blk	s	min
33	Dufault, Austin	f	3	6		1	0	0	0	2	2	1	6	1	0	0	0	26
)1	Tomlinson, Nate	g	0	2		1	0	0	0	0	0	1	0	3	0	0	1	14
)5	Relphorde, Marcus	g	3	6	_	4	1	2	0	2	2	2	9	2	3	0	1	33
.0	Burks, Alec	g	7	17		6	6	6	4	4	8	3	22	4	7	0	0	32
1	Higgins, Cory	g	3	8		5	0	0	0	3	3	1	8	1	3	1	1	37
12	Sharpe, Shannon		0	1	-	1	0	0	0	1	1	0	0	1	0	0	1	10
!1	Roberson, Andre		2	2		1	0	1	1	4	5	3	5_	0	3	0	1	19
24	Knutson, Levi		6	12		11	0	0	1	2	3	4	17	1	0	0	0	28
5	Eckloff, Trey		0	0	0	0	0	0	0	0	0	0	0	0	0	0	0	1
	TEAM				4.0		_		2		2						_	
	Totals		24	54	12	30	7	9	8	18	26	15	67	13	16	1	5	200
ОТ	'AL FG% 1st Half:	12-26	46.29	%	2nd Ha	alf: 12	2-28	42.9%	Ga	me:	44.4%					DE	ADB	ALL
-P1	t. FG% 1st Half:	6-14	12.9%		2nd Ha	alf: 6-	163	7.5%	Ga	me:	40.0%					RE	BOL	INDS
	row % 1st Half:				2nd Ha						77.8%					0		
	Player	f		fga		fga		fta 0	of		tot	pf 1	tp	<u>a</u>	to	blk		
#	Player			-fg			ft	fta				pf	tp	а	to	blk	s	mir
1	Diaz, Jorge Brian	f	fg 7	-fg fga 8	fg 0	fga O	0	0	of	de 2	tot 2	1	14	1	1	2	0	27
10	Diaz, Jorge Brian McCray, Toney	g	7 8	-fg fga 8 14	fg 0 2	fga 0 6	0	0	of 0 2	de 2 6	tot 2 8	1	14 18	1 0	1 2	2	0	27 30
1 00 03	Diaz, Jorge Brian McCray, Toney Richardson, Brandon	g	7 8 1	-fg fga 8 14 1	fg 0 2 0	fga 0 6 0	0 0 4	0 0 4	0 2 0	de 2 6 0	tot 2 8 0	1 3 3	14 18 6	1 0 3	1 2 1	2 1 0	0 1 0	27 30 23
21 00 03 25	Diaz, Jorge Brian McCray, Toney Richardson, Brandon Walker, Caleb	g g g	7 8 1 4	-fg fga 8 14 1 6	0 2 0 0	fga 0 6 0 2	0 0 4 1	0 0 4 2	0 2 0 3	2 6 0 3	tot 2 8 0 6	1 3 3 3	14 18 6 9	1 0 3 2	1 2 1 2	2 1 0 0	0 1 0 3	27 30 23 30
11 00 03 25 84	Diaz, Jorge Brian McCray, Toney Richardson, Brandon Walker, Caleb Jeter, Lance	g	7 8 1 4 3	-fg fga 8 14 1 6 10	0 2 0 0 0 0 0 0 0 0 0 0 0 0 0 0 0 0 0 0	fga 0 6 0 2 4	0 0 4 1 4	0 0 4 2 5	0 2 0 3 1	de 2 6 0 3 5	2 8 0 6	1 3 3 3 2	14 18 6 9 10	1 0 3 2 9	1 2 1 2 2	2 1 0 0 0	0 1 0 3 2	27 30 23 30 33
11 00 03 15 14	Diaz, Jorge Brian McCray, Toney Richardson, Brandon Walker, Caleb Jeter, Lance Jones, Eshaunte	g g g	7 8 1 4 3 0	fga 8 14 1 6 10 1	fg 0 2 0 0 0 0 0 0 0	fga 0 6 0 2 4 1	0 0 4 1 4 0	0 0 4 2 5 0	0 2 0 3 1	de 2 6 0 3 5 2	tot 2 8 0 6 6 2	1 3 3 3 2 0	14 18 6 9 10 0	1 0 3 2 9	1 2 1 2 2 0	2 1 0 0 0 0	0 1 0 3 2 0	27 30 23 30 33 6
1 10 13 15 14 11 .3	Diaz, Jorge Brian McCray, Toney Richardson, Brandon Walker, Caleb Jeter, Lance Jones, Eshaunte Ubel, Brandon	g g g	7 8 1 4 3 0 2	-fg fga 8 14 1 6 10 1 3	fg 0 2 0 0 0 0 0 1 1 1 1 1 1 1 1 1 1 1 1 1	fga 0 6 0 2 4 1 2	0 0 4 1 4 0	0 0 4 2 5 0	of 0 2 0 3 1 0 0	de 2 6 0 3 5 2	tot 2 8 0 6 6 2 1	1 3 3 3 2 0	14 18 6 9 10 0 6	1 0 3 2 9 1 0	1 2 1 2 2 0 0	2 1 0 0 0 0 0	0 1 0 3 2 0 0	27 30 23 30 33 6 12
11 00 03 15 14 01 13	Diaz, Jorge Brian McCray, Toney Richardson, Brandon Walker, Caleb Jeter, Lance Jones, Eshaunte Ubel, Brandon Gallegos, Ray	g g g	7 8 1 4 3 0 2	-fg fga 8 14 1 6 10 1 3	fg 0 2 0 0 0 0 0 0 1 0 0 0	fga 0 6 0 2 4 1 2	0 0 4 1 4 0 1 0	0 0 4 2 5 0 1	of 0 2 0 3 1 0 0	de 2 6 0 3 5 2 1 0	tot 2 8 0 6 6 2 1 0	1 3 3 2 0 0	14 18 6 9 10 0 6	1 0 3 2 9 1 0	1 2 1 2 2 0 0	2 1 0 0 0 0 0 0	0 1 0 3 2 0 0	27 30 23 30 33 6 12 5
1 10 13 15 14 11 13 15 15	Diaz, Jorge Brian McCray, Toney Richardson, Brandon Walker, Caleb Jeter, Lance Jones, Eshaunte Ubel, Brandon Gallegos, Ray Beranek, Drake	g g g	7 8 1 4 3 0 2 0 2	-fg fga 8 14 1 6 10 1 3 1 4	fg 0 2 0 0 0 0 0 0 1 0 1 1 0 1 1 1 1 1 1 1	fga0 0 6 0 2 2 4 1 2 0	0 0 4 1 4 0 1 0 5	0 0 4 2 5 0 1 0 6	0 2 0 3 1 0 0 0	de 2 6 0 3 5 2 1 0 4	tot 2 8 0 6 6 2 1 0 4	1 3 3 2 0 0 0 2	14 18 6 9 10 0 6 0	1 0 3 2 9 1 0 0	1 2 1 2 2 0 0 0 0	2 1 0 0 0 0 0 0 0	0 1 0 3 2 0 0 0 2	27 30 23 30 33 6 12 5
1 10 13 15 14 11 13 15 15	Diaz, Jorge Brian McCray, Toney Richardson, Brandon Walker, Caleb Jeter, Lance Jones, Eshaunte Ubel, Brandon Gallegos, Ray Beranek, Drake Almeida, Andre TEAM	g g g	7 8 1 4 3 0 2	-fg fga 8 14 1 6 10 1 3	fg 0 2 0 0 0 0 0 0 1 0 1 1 0 1 1 1 1 1 1 1	fga 0 6 0 2 4 1 2	0 0 4 1 4 0 1 0	0 0 4 2 5 0 1	of 0 2 0 3 1 0 0	de 2 6 0 3 5 2 1 0	tot 2 8 0 6 6 2 1 0	1 3 3 2 0 0	14 18 6 9 10 0 6	1 0 3 2 9 1 0	1 2 1 2 2 0 0	2 1 0 0 0 0 0 0	0 1 0 3 2 0 0	27 30 23 30 33 6 12 5 22 12
11 100 13 15 14 11 13	Diaz, Jorge Brian McCray, Toney Richardson, Brandon Walker, Caleb Jeter, Lance Jones, Eshaunte Ubel, Brandon Gallegos, Ray Beranek, Drake Almeida, Andre	g g g	7 8 1 4 3 0 2 0 2 3	-fg fga 8 14 1 6 10 1 3 1 4	fg 0 2 0 0 0 0 0 0 1 0 0 0 0 0 0 0 0 0 0 0	fga0 0 6 0 2 2 4 1 2 0	0 0 4 1 4 0 1 0 5	0 0 4 2 5 0 1 0 6	0 2 0 3 1 0 0 0	de 2 6 0 3 5 2 1 0 4 1	tot 2 8 0 6 6 2 1 0 4	1 3 3 2 0 0 0 2	14 18 6 9 10 0 6 0	1 0 3 2 9 1 0 0	1 2 1 2 2 0 0 0 0	2 1 0 0 0 0 0 0 0 0	0 1 0 3 2 0 0 0 2	27 30 23 30 33 6 12 5 22 12
1 10 13 15 14 11 13 15 14 12	Diaz, Jorge Brian McCray, Toney Richardson, Brandon Walker, Caleb Jeter, Lance Jones, Eshaunte Ubel, Brandon Gallegos, Ray Beranek, Drake Almeida, Andre TEAM	80 80 80 80	7 8 1 4 3 0 2 0 2 3	-fg fga 8 14 1 6 10 1 3 1 4 5	fg 0 2 0 0 0 0 0 1 0 0 1 0 0 4	fga 0 6 0 2 4 1 2 0 2 0	0 0 4 1 4 0 1 0 5 0	0 0 4 2 5 0 1 0 6	of 0 2 0 3 1 0 0 0 0 0 1	de 2 6 0 3 5 2 1 0 4 1	tot 2 8 0 6 6 2 1 0 4 2	1 3 3 3 2 0 0 0 0 2	14 18 6 9 10 0 6 0 10 6	1 0 3 2 9 1 0 0 2 0	1 2 1 2 2 0 0 0 0 2 3	2 1 0 0 0 0 0 0 0 0 0	0 1 0 3 2 0 0 0 2 0	27 30 23 30 33 6 12 5 22 12
1 0 3 5 4 1 3 5 1 2	Diaz, Jorge Brian McCray, Toney Richardson, Brandon Walker, Caleb Jeter, Lance Jones, Eshaunte Ubel, Brandon Gallegos, Ray Beranek, Drake Almeida, Andre TEAM Totals	g g g g g	7 8 1 4 3 0 2 0 2 3 3 30 50.09	-fg fga 8 14 1 6 10 1 3 1 4 5	fg 0 2 0 0 0 0 0 1 0 0 1 0 0 4	fga 0 6 0 2 2 4 1 1 2 2 0 0 1 1 7	0 0 4 1 4 0 1 0 5 0	0 0 4 2 5 0 1 0 6 0	of 0 2 0 3 1 0 0 0 0 1 7 Ga	de 2 6 0 3 5 2 1 0 4 1 24	tot 2 8 0 6 6 6 2 1 0 4 2 31	1 3 3 3 2 0 0 0 0 2	14 18 6 9 10 0 6 0 10 6	1 0 3 2 9 1 0 0 2 0	1 2 1 2 2 0 0 0 0 2 3	2 1 0 0 0 0 0 0 0 0 0	0 1 0 3 2 0 0 0 2 0	27 30 23 30 33 6 12 5 22 12
11 100 13 15 14 11 13 15 15 15 17	Diaz, Jorge Brian McCray, Toney Richardson, Brandon Walker, Caleb Jeter, Lance Jones, Eshaunte Ubel, Brandon Gallegos, Ray Beranek, Drake Almeida, Andre TEAM Totals	g g g g g g 2-9 22	fg 7 8 1 4 3 0 2 0 2 3 3 30 550.09 2.2%	-fg fga 8 14 1 6 10 1 3 1 4 5	fg : 0 : 2 : 0 : 0 : 0 : 0 : 0 : 1 : 0 : 0 : 4 : 2nd Ha	fga 0 66 0 22 4 4 11 22 0 0 27 17 17 17 18 18 15 16 15 16 15 2 -	0 0 4 1 4 0 1 0 5 0 15 5-25 8 25	0 0 4 2 5 0 1 0 6 0 18	of 0 2 0 3 1 0 0 0 0 1 7 Ga Ga Ga	de 2 6 0 3 5 2 1 0 4 1 24 ime:	tot 2 8 0 6 6 6 2 1 0 4 2 31 56.6%	1 3 3 3 2 0 0 0 0 2	14 18 6 9 10 0 6 0 10 6	1 0 3 2 9 1 0 0 2 0	1 2 1 2 2 0 0 0 0 2 3	2 1 0 0 0 0 0 0 0 0 0	0 1 0 3 2 0 0 0 2 0	30 23 30 33 6 12 5 22 12
1 0 3 5 4 1 3 5 1 2	Diaz, Jorge Brian McCray, Toney McCray, Toney Richardson, Brandon Walker, Caleb Jeter, Lance Jones, Eshaunte Ubel, Brandon Gallegos, Ray Beranek, Drake Almeida, Andre TEAM Totals	g g g g g g 14-28 2-9 22	fg 7 8 1 4 3 0 2 0 2 3 3 30 2.2% 0.0%	-fg fga 8 14 1 6 10 1 3 1 4 5 5 53	fg 0 1 2 0 0 0 0 0 1 0 0 0 1 0 0 0 1 0 0 0 1 0 0 0 1 0 0 0 1 0 0 0 1 0 0 0 1 0 0 0 0 1 0 0 0 0 1 0	fga 0 0 6 6 6 0 2 2 4 4 1 1 2 2 0 0 2 2 1 7 7 1 7 1 7 1 7 1 7 1 7 1 7 1 7 1	0 0 4 1 4 0 1 0 5 0 15 5-25 8 25	0 0 4 2 5 0 1 0 6 0 18	of 0 2 0 3 1 0 0 0 0 1 7 Ga Ga Ga	de 2 6 0 3 5 2 1 0 4 1 24 ime:	tot 2 8 0 6 6 2 1 0 4 2 31 56.6% 23.5%	1 3 3 3 2 0 0 0 0 2	14 18 6 9 10 0 6 0 10 6	1 0 3 2 9 1 0 0 2 0	1 2 1 2 2 0 0 0 0 2 3	2 1 0 0 0 0 0 0 0 0 0 0	0 1 0 3 2 0 0 0 2 0	27 30 23 30 33 6 12 5 22 12
11 10 13 15 14 11 3 5 11 12 11 11 11 11 11 11 11 11 11 11 11	Diaz, Jorge Brian McCray, Toney McCray, Toney Richardson, Brandon Walker, Caleb Jeter, Lance Jones, Eshaunte Ubel, Brandon Gallegos, Ray Beranek, Drake Almeida, Andre TEAM Totals	g g g g g g g g g g g g g g g g g g g	fg 7 8 1 4 3 0 2 0 2 3 3 30 8 50.0% (well,	-fg fga 8 14 1 6 10 1 3 1 4 5	fg 0 0 0 0 0 0 0 0 0 0 0 0 0 0 0 0 0 0 0	fga 0 6 6 0 0 2 2 4 4 1 1 2 2 0 0 2 2 0 0 1 1 7	0 0 4 1 4 0 5 0 15 5 -25 8 25 1-16	0 0 4 2 5 0 1 0 6 0 18 64.0% 87.5%	of 0 2 0 3 1 0 0 0 0 1 7 GG GG GG	de 2 6 0 3 5 2 1 0 4 1 24 ime:	tot 2 8 0 6 6 2 1 0 4 2 31 56.6% 23.5%	1 3 3 3 2 0 0 0 0 2	14 18 6 9 10 0 6 0 10 6	1 0 3 2 9 1 0 0 2 0	1 2 1 2 2 0 0 0 0 2 3	2 1 0 0 0 0 0 0 0 0 0 0	0 1 0 3 2 0 0 0 2 0	27 30 23 30 33 6 12 5 22 12
11 100 13 15 14 11 13 15 15 15 15 17 17 17 17 18 17 18 18 18 18 18 18 18 18 18 18 18 18 18	Diaz, Jorge Brian McCray, Toney Richardson, Brandon Walker, Caleb Jeter, Lance Jones, Eshaunte Ubel, Brandon Gallegos, Ray Beranek, Drake Almeida, Andre TEAM Totals	g g g g g g g g g g g g g g g g g g g	fg 7 8 1 4 3 0 2 0 2 3 3 30 8 50.0% (well,	-fg fga 8 14 1 6 10 1 3 1 4 5	fg 0 0 0 0 0 0 0 0 0 0 0 0 0 0 0 0 0 0 0	fga 0 6 6 0 0 2 2 4 4 1 1 2 2 0 0 2 2 0 0 1 1 7	0 0 4 1 4 0 1 0 5 0 15 -25 8 25 1-16	0 0 4 2 5 0 1 0 6 0 18 64.0% 87.5%	of 0 2 0 3 1 0 0 0 0 1 7 GG GG GG	de 2 6 0 3 5 2 1 0 4 1 24 ime:	tot 2 8 0 6 6 2 1 0 4 2 31 56.6% 23.5%	1 3 3 3 2 0 0 0 0 2	14 18 6 9 10 0 6 0 10 6	1 0 3 2 9 1 0 0 2 0	1 2 1 2 2 0 0 0 0 2 3	2 1 0 0 0 0 0 0 0 0 0 0	0 1 0 3 2 0 0 0 2 0	27 30 23 30 33 6 12 5 22 12
S-Pi Th Offi Tec Atte	Diaz, Jorge Brian McCray, Toney Richardson, Brandon Walker, Caleb Jeter, Lance Jones, Eshaunte Ubel, Brandon Gallegos, Ray Beranek, Drake Almeida, Andre TEAM Totals	g g g g g g g g g g g g g g g g g g g	fg 7 8 1 4 3 0 2 0 2 3 3 30 8 50.0% (well,	-fg fga 8 14 1 6 10 1 3 1 4 5	fg 0 2 0	fga 0 0 6 0 0 2 2 4 4 1 1 2 2 0 0 2 2 1 7 7 1 7 7 1 7 1 7 1 7 1 7 1 7 1 7	0 0 4 1 4 0 1 0 5 0 15 -25 8 25 1-16	0 0 4 2 5 0 0 1 1 8 6 6 0 0 1 8 8 7 5 8	of 0 2 0 3 1 0 0 0 0 1 7 GG GG GG	de 2 6 0 3 5 2 1 0 4 1 24 ime:	tot 2 8 0 6 6 2 1 0 4 2 31 56.6% 23.5%	1 3 3 3 2 0 0 0 0 2	14 18 6 9 10 0 6 0 10 6	1 0 3 2 9 1 0 0 2 0	1 2 1 2 2 0 0 0 0 2 3	2 1 0 0 0 0 0 0 0 0 0 0	0 1 0 3 2 0 0 0 2 0	27 30 23 30 33 6 12 5 22 12

130 BIG

	2/11 6:30 p.m. at Lubb TORS: Nebraska (14-5,				.cu Jp	IIIL AII	ciiaj					1 7. 17.	Tech Sp	101131	vetw	OI KY L	JI 14.	J.CO11
##	Plaver			-fg fga	3-p	ot fga	ft	fta		oun	ds tot	pf	tp	а	to	blk		miı
21	Diaz, Jorge Brian	f	3	<u>18a</u>	0	0	0	0	0	1	1	4	6	1	2	0	0	17
00	McCray, Toney	g	3	8	1	1	1	3	3	2	5	1	8	2	3	Ô	1	22
03	Richardson, Brandon		5	6	2	2	8	8	0	2	2	2	20	2	0	0	Ô	30
25	Walker, Caleb	g	0	3	0	2	1	2	0	0	0	2	1	0	1	Ô	1	13
34	Jeter, Lance	g	7	10	2	2	3	4	1	4	5	3	19	1	2	Ö	1	36
01	Jones, Eshaunte	ь	1	6	1	6	2	2	0	3	3	0	5	1	0	0	0	16
13	Ubel, Brandon		1	2	0	1	3	3	3	2	5	5	5	1	1	0	0	19
15	Gallegos, Ray		0	2	0	1	0	0	0	0	0	1	0	0	0	0	1	6
31	Beranek, Drake		0	3	0	1	0	0	0	1	1	0	0	1	2	1	1	20
32	Almeida, Andre		3	6	0	0	1	4	0	1	1	3	7	2	2	0	Ü	21
32	TFAM		3	U	U	U	1	4	U	2	2	3	,	2	2	U	U	21
	Totals		22	51	6	16	10	26	7		25	21	71	11	13	1	5	200
	10(a)5		23	31	U	10	15	20	,	10	23	21	/1	11	13	1	J	201
TOT	'AL FG% 1st Half: :	12-25	48 N	%	2nd	Half: 1	1-26	42.3%	Ga	me.	45.1%					D	FADE	11Δ
	FG% 1st Half:			,,		Half: 5					37.5%					_	EBOL	
	row % 1st Half:			2/		Half: 9					73.1%					4	LDOC	NUS
HOI	ME TEAM: Texas Tech (9-11,				ot			reb	ooun	ıds							
##	Player		tot fg	-fg fga	3-p fg	fga		fta	of	de	tot	pf_	<u>tp</u>	<u>a</u>	to	blk		
## 05	Player Roberts, D'walyn	f	tot fg 3	-fg fga 3	3-p fg 0	fga 0	1	2	of 2	de 3	tot 5	3	7	0	2	0	1	<u>mi</u> 27
## 05 32	Player Roberts, D'walyn Singletary, Mike	f	fg 3 5	-fg fga 3 13	3-p fg 0 0	fga 0 0	1 4	2 7	of 2 4	de 3 3	tot 5 7	3	7 14	0	2	0 1	1	27 39
## 05 32 15	Player Roberts, D'walyn Singletary, Mike Lewandowski, Robert	f f c	tot fg 3 5 4	-fg fga 3 13 7	3-r fg 0 0 0	fga 0 0 0	1 4 1	2 7 3	of 2 4 1	de 3 3 8	5 7 9	3 3 4	7 14 9	0 4 2	2 3 3	0 1 0	1 1 0	27 39 29
## 05 32 15 01	Player Roberts, D'walyn Singletary, Mike Lewandowski, Robert Reese, Brad	f f c	3 5 4 4	:-fg fga 3 13 7 9	3-p fg 0 0 0 0	fga 0 0 0 0 4	1 4 1 2	2 7 3 2	of 2 4 1 0	3 3 8 2	tot 5 7 9	3 3 4 2	7 14 9 10	0 4 2 2	2 3 3 3	0 1 0 0	1 1 0 1	27 39 29 32
## 05 32 15 01 21	Player Roberts, D'walyn Singletary, Mike Lewandowski, Robert Reese, Brad Roberson, John	f f c	3 5 4 4 8	3 13 7 9	3-p fg 0 0 0 0 0 7	fga 0 0 0 4 10	1 4 1 2 2	2 7 3 2 3	of 2 4 1 0 1	3 3 8 2 3	5 7 9 2 4	3 3 4 2 4	7 14 9 10 25	0 4 2 2 2	2 3 3 3 3	0 1 0 0	1 0 1 0	27 39 29 32 40
## 05 32 15 01 21 02	Player Roberts, D'walyn Singletary, Mike Lewandowski, Robert Reese, Brad Roberson, John Davis, Mike	f f c	tot fg 3 5 4 4 8 2	-fg fga 3 13 7 9 11 4	3-p fg 0 0 0 0 7 1	0 0 0 4 10 2	1 4 1 2 2 0	2 7 3 2 3 0	of 2 4 1 0 1 2	de 3 3 8 2 3 0	tot 5 7 9 2 4 2	3 3 4 2 4 1	7 14 9 10 25 5	0 4 2 2 2 1	2 3 3 3 3 1	0 1 0 0 0	1 0 1 0 0	27 39 29 32 40 7
## 05 32 15 01 21 02 25	Player Roberts, D'walyn Singletary, Mike Lewandowski, Robert Reese, Brad Roberson, John Davis, Mike Tairu, David	f f c	tot fg 3 5 4 4 8 2 0	3 13 7 9 11 4 3	3-r fg 0 0 0 0 7 1	fga 0 0 0 4 10 2	1 4 1 2 2 0 0	2 7 3 2 3 0 0	of 2 4 1 0 1 2 0	de 3 8 2 3 0 2	tot 5 7 9 2 4 2 2	3 3 4 2 4 1 0	7 14 9 10 25 5	0 4 2 2 2 1 0	2 3 3 3 3 1 0	0 1 0 0 0 0	1 0 1 0 0 0	27 39 29 32 40 7 11
## 05 32 15 01 21 02 25 30	Player Roberts, D'walyn Singletary, Mike Lewandowski, Robert Reese, Brad Roberson, John Davis, Mike Tairu, David Crockett, Jaye	f f c	3 5 4 4 8 2 0 1	Figa 3 13 7 9 11 4 3 2	3-r fg 0 0 0 0 7 1 0	fga 0 0 0 4 10 2 1 0	1 4 1 2 2 0 0	2 7 3 2 3 0 0	of 2 4 1 0 1 2 0 0	de 3 8 2 3 0 2 0	tot 5 7 9 2 4 2 2 0	3 3 4 2 4 1 0	7 14 9 10 25 5 0	0 4 2 2 2 1 0 0	2 3 3 3 1 0 0	0 1 0 0 0 0 0	1 0 1 0 0 0	27 39 29 32 40 7 11 4
## 05 32 15 01 21 02 25 30	Player Roberts, D'walyn Singletary, Mike Lewandowski, Robert Reese, Brad Roberson, John Davis, Mike Tairu, David Crockett, Jaye Cooper, Paul	f f c	tot fg 3 5 4 4 8 2 0	3 13 7 9 11 4 3	3-r fg 0 0 0 0 7 1	fga 0 0 0 4 10 2	1 4 1 2 2 0 0	2 7 3 2 3 0 0	of 2 4 1 0 1 2 0 0 0	3 3 8 2 3 0 2 0 1	tot 5 7 9 2 4 2 2 0 1	3 3 4 2 4 1 0	7 14 9 10 25 5	0 4 2 2 2 1 0	2 3 3 3 1 0 0 2	0 1 0 0 0 0	1 0 1 0 0 0	27 39 29 32 40 7 11
## 05 32 15 01 21 02 25 30	Player Roberts, D'walyn Singletary, Mike Lewandowski, Robert Reese, Brad Roberson, John Davis, Mike Tairu, David Crockett, Jaye	f f c	3 5 4 4 8 2 0 1 0	3 13 7 9 11 4 3 2	3-r fg 0 0 0 0 7 1 0	fga 0 0 0 4 10 2 1 0	1 4 1 2 2 0 0 0	2 7 3 2 3 0 0	of 2 4 1 0 1 2 0 0 0 0 2	de 3 8 2 3 0 2 0	tot 5 7 9 2 4 2 2 0 1 4 4	3 3 4 2 4 1 0	7 14 9 10 25 5 0	0 4 2 2 2 1 0 0	2 3 3 3 1 0 0	0 1 0 0 0 0 0	1 0 1 0 0 0	27 39 29 32 40 7 11 4
## 05 32 15 01 21 02 25 30 31	Player Roberts, D'Walyn Singletary, Mike Lewandowski, Robert Reese, Brad Roberson, John Davis, Mike Tairu, David Crockett, Jaye Cooper, Paul TEAM	f f c g	tot fg 3 5 4 4 8 2 0 1 0	3 13 7 9 11 4 3 2 0	3-p fg 0 0 0 0 7 1 0 0	fga 0 0 4 10 2 1 0 0	1 4 1 2 2 0 0 0 0	2 7 3 2 3 0 0 0	of 2 4 1 0 1 2 0 0 0 2 12	de 3 3 8 2 3 0 2 0 1 2 24	tot 5 7 9 2 4 2 2 0 1 4 4	3 3 4 2 4 1 0 1 4	7 14 9 10 25 5 0 2	0 4 2 2 2 1 0 0	2 3 3 3 1 0 0 2 1	0 1 0 0 0 0 0 0	1 0 1 0 0 0 1	27 39 29 32 40 7 11 4 11
## 05 32 15 01 21 02 25 30 31	Player Roberts, D'walyn Singletary, Mike Lewandowski, Robert Reese, Brad Roberson, John Davis, Mike Tairu, David Crockett, Jaye Cooper, Paul TEAM Totals	f f t c g g	tot fg 3 5 4 4 8 2 0 1 0 27	3 13 7 9 11 4 3 2 0	3-I fg 0 0 0 0 7 1 0 0 0	fga 0 0 4 10 2 1 0 0	1 4 1 2 2 0 0 0 0 10	2 7 3 2 3 0 0 0 1 18 61.9%	of 2 4 1 0 1 2 0 0 0 2 12 Ga	de 3 3 8 2 3 0 2 0 1 2 24	tot 5 7 9 2 4 2 2 0 1 4 36	3 3 4 2 4 1 0 1 4	7 14 9 10 25 5 0 2	0 4 2 2 2 1 0 0	2 3 3 3 1 0 0 2 1	0 1 0 0 0 0 0 0	1 0 1 0 0 0 1 0	27 39 29 32 40 7 11 4 11 20
## 05 32 15 01 21 02 25 30 31	Player Roberts, D'Walyn Singletary, Mike Lewandowski, Robert Reese, Brad Roberson, John Davis, Mike Tairu, David Crockett, Jaye Cooper, Paul TEAM Totals	f f f c g g	tot fg 3 5 4 4 8 2 0 1 0 27 45.29 4.4%	3 13 7 9 11 4 3 2 0	3-I fg 0 0 0 0 7 1 0 0 0 8 2nd 2nd	fga 0 0 0 4 10 2 1 0 0 17	1 4 1 2 2 0 0 0 0 10	2 7 3 2 3 0 0 0 1 18 61.9%	of 2 4 1 0 1 2 0 0 0 2 12 Ga Ga	de 3 3 8 2 3 0 2 0 1 2 24 24 24	tot 5 7 9 2 4 2 2 0 1 4 36 51.9%	3 3 4 2 4 1 0 1 4	7 14 9 10 25 5 0 2	0 4 2 2 2 1 0 0	2 3 3 3 1 0 0 2 1	0 1 0 0 0 0 0 0	1 0 1 0 0 0 1 0	27 39 29 32 40 7 11 4 11 20
## 05 32 15 01 21 02 25 30 31 TOT 3-Pt Tec	Player Roberts, D'walyn Singletary, Mike Lewandowski, Roberl Reese, Brad Roberson, John Davis, Mike Tairu, David Crockett, Jaye Cooper, Paul TEAM Totals	f f f c c g g g	tot fg 3 5 4 4 8 2 0 1 0 27 4.45.25 4.4% 6.7%	7 9 111 4 3 2 0 52 %	3-i fg 0 0 0 0 0 7 1 0 0 0 0 8 2nd 2nd 2nd	fga 0 0 0 4 10 2 1 0 0 17 Half: 1 Half: 8	1 4 1 2 2 0 0 0 0 0 10 13-21 1-8 50 3-15 5	2 7 3 2 3 0 0 0 1 18 61.9%	of 2 4 1 0 1 2 0 0 0 2 12 Ga Ga	de 3 3 8 2 3 0 2 0 1 2 24 24 24	tot 5 7 9 2 4 2 2 0 1 4 36 51.9% 47.1%	3 3 4 2 4 1 0 1 4	7 14 9 10 25 5 0 2	0 4 2 2 2 1 0 0	2 3 3 3 1 0 0 2 1	0 1 0 0 0 0 0 0 0	1 0 1 0 0 0 1 0	27 39 29 32 40 7 11 4 11 20
## 05 32 15 01 21 02 25 30 31 TOT Tec Atte	Player Roberts, D'walyn Singletary, Mike Lewandowski, Robert Reese, Brad Roberson, John Davis, Mike Tairu, David Crockett, Jaye Cooper, Paul TEAM Totals AL FG% 1st Half: FG% 1st Half: Crow % 1st Half: Cials: Rick Crawford, Ginnical fouls: Nebraska-	f f f c c g g g	tot fg 3 5 4 4 8 2 0 1 0 27 4.45.25 4.4% 6.7%	7 9 111 4 3 2 0 52 %	3-i fg 0 0 0 0 0 7 1 0 0 0 0 8 2nd 2nd 2nd	fga 0 0 0 4 10 2 1 0 0 17 Half: 1 Half: 8	1 4 1 2 2 0 0 0 0 0 10 13-21 1-8 50 3-15 5	2 7 3 2 3 0 0 0 1 18 61.9%	of 2 4 1 0 1 2 0 0 0 2 12 Ga Ga	de 3 3 8 2 3 0 2 0 1 2 24 24 24	tot 5 7 9 2 4 2 2 0 1 4 36 51.9% 47.1%	3 3 4 2 4 1 0 1 4	7 14 9 10 25 5 0 2	0 4 2 2 2 1 0 0	2 3 3 3 1 0 0 2 1	0 1 0 0 0 0 0 0 0	1 0 1 0 0 0 1 0	27 39 29 32 40 7 7 11 4 11 20
## 05 32 15 01 21 02 25 30 31 TOT 3-Pf Tec Atte	Player Roberts, D'walyn Singletary, Mike Lewandowski, Robert Reese, Brad Roberson, John Davis, Mike Tairu, David Crockett, Jaye Cooper, Paul TEAM Totals	f f f c c g g g	tot fg 3 5 4 4 8 2 0 1 0 27 4.45.25 4.4% 6.7%	7 9 111 4 3 2 0 52 %	3-j fg 0 0 0 0 0 7 1 0 0 0 0 8 2nd 2nd 2nd ch-North	fga 0 0 0 4 10 2 1 0 0 17 Half: 1 Half: 8	1 4 1 2 2 0 0 0 0 0 10 13-21 1-8 50 3-15 5	2 7 3 2 3 0 0 0 1 18 61.9% .0% 3.3%	of 2 4 1 0 1 2 0 0 0 2 12 Ga Ga	de 3 3 8 2 3 0 2 0 1 2 24 24 24	tot 5 7 9 2 4 2 2 0 1 4 36 51.9% 47.1%	3 3 4 2 4 1 0 1 4	7 14 9 10 25 5 0 2	0 4 2 2 2 1 0 0	2 3 3 3 1 0 0 2 1	0 1 0 0 0 0 0 0 0	1 0 1 0 0 0 1 0	27 39 29 32 40 7 7 11 4 11 20

	/11 7 p.m. CT at Manha TORS: Nebraska (15-6, 3				mlage	Colise	um)					TV: Big	12 Net	work				
	, ,	J + D	tot	-fg	3-p					oun								
##	Player	_		fga		fga	ft				tot	pf	tp	<u>a</u>	to	blk		mi 20
21	Diaz, Jorge Brian McCray, Toney	C	3	6 5	0	0	4 0	7 0	0	3	3	3 4	10 6	1	3 7	0	0	28 26
)3	Richardson, Brandon	g	1	4	0	1	1	1	0	0	0	2	3	0	2	0	1	22
25	Walker, Caleb	g	1	1	0	0	3	4	1	2	3	0	5	0	2	0	0	20
34	Jeter, Lance	g	7	13	1	3	1	1	1	1	2	2	16	4	3	0	3	35
)1	Jones, Eshaunte	Б	ó	2	0	0	0	0	0	1	1	2	0	0	1	0	1	13
13	Ubel, Brandon		1	3	0	1	1	1	1	1	2	4	3	0	2	0	0	21
14	Niemann, Christopher		0	1	0	0	0	0	0	0	0	1	0	0	1	0	0	5
15	Gallegos, Ray		1	4	1	3	2	2	0	1	1	2	5	0	0	0	0	10
31	Beranek, Drake		2	4	1	2	0	0	0	5	5	2	5	0	1	0	0	20
) 1	TFAM		2	7	1	2	U	U	U	4	4	2	5	U	1	U	U	20
	Totals		19	43	3	12	12	16	5		24	22	53	6	22	0	8	200
-Pt	AL FG% 1st Half: 7 :. FG% 1st Half: 0 !row % 1st Half: 3	-4 0. -4 75	0% 5.0%		2nd 2nd	Half: 1 Half: 3 Half: 9	-8 37		Ga	me:	44.2% 25.0% 75.0%					_		BALL JNDS
101	ME TEAM: Kansas State	15 0	12 5	D1 - 4	21													
HUI	VIL ILAWI. Kalibab State	13-0																
		13-0	tot	t-fg	3-p		4	fta		oun		nf	tn	2	to	Ыk		mir
##	Player		tot	fga	3-p fg	fga	ft_	fta 4	of	de	tot	pf ⊿	<u>tp</u>	<u>a</u>	<u>to</u>	blk 1		
## 24	Player Kelly, Curtis	f	tot fg 6	fga 10	3-p fg 0	fga 0	4	4	of 2	de 2	tot 4	4	16	2	2	1	2	30
##_ 24 32	Player Kelly, Curtis Samuels, Jamar	f f	tot	fga	3-p fg	fga	4 5		of	de	tot				2			
## 24 32 00	Player Kelly, Curtis Samuels, Jamar Pullen, Jacob	f f g	fg 6	fga 10 4	3-p fg 0 1	fga 0 3	4	4 6	of 2 2	2 2	4 4	4	16 8	2	2	1	2	30 29
##	Player Kelly, Curtis Samuels, Jamar Pullen, Jacob Southwell, Shane	f f g	fg 6 1 6 2	10 4 15	3-p fg 0 1	fga 0 3 5	4 5 5 0	4 6 7	2 2 0 0	2 2 1 3	4 4 1	4 4 0 2	16 8 18 5	2 2 6 1	2 1 3	1 0 1	2 1 2	30 29 39
##	Player Kelly, Curtis Samuels, Jamar Pullen, Jacob Southwell, Shane McGruder, Rodney	f f g	6 1 6	10 4 15 5	3-p fg 0 1 1	fga 0 3 5 2	4 5 5 0 3	4 6 7 0	2 2 0	2 2 1	4 4 1 3	4 4 0 2 0	16 8 18	2 2 6	2 1 3 3	1 0 1	2 1 2 1	30 29 39 22
# 24 32 30 31 22 33	Player Kelly, Curtis Samuels, Jamar Pullen, Jacob Southwell, Shane McGruder, Rodney Irving, Martavious	f f g	tot fg 6 1 6 2 3	10 4 15 5 7	3-r fg 0 1 1 1	fga 0 3 5 2 3	4 5 5 0	4 6 7 0 4	of 2 2 0 0 1	2 2 1 3 3	4 4 1 3 4	4 4 0 2	16 8 18 5 10	2 2 6 1 3	2 1 3 3 2	1 0 1 1 0	2 1 2 1	30 29 39 22 33
## 24 32 00 01 22 03 04	Player Kelly, Curtis Samuels, Jamar Pullen, Jacob Southwell, Shane McGruder, Rodney Irving, Martavious Myles, Juevol	f f g	fg 6 1 6 2 3	10 4 15 5 7 4	3-r fg 0 1 1 1 1	fga 0 3 5 2 3 3	4 5 5 0 3 2	4 6 7 0 4 2	of 2 2 0 0 1	de 2 2 1 3 3 1	tot 4 4 1 3 4 1	4 4 0 2 0 2	16 8 18 5 10 5	2 2 6 1 3 0	2 1 3 3 2 0	1 0 1 1 0 0	2 1 2 1 1 0	30 29 39 22 33 19
## 14 132 100 11 12 13 14 10	Player Kelly, Curtis Samuels, Jamar Pullen, Jacob Southwell, Shane McGruder, Rodney Irving, Martavious	f f g	fg 6 1 6 2 3 1 0	10 4 15 5 7 4 0	3-r fg 0 1 1 1 1 1 0	fga 0 3 5 2 3 3 0	4 5 5 0 3 2 0	4 6 7 0 4 2	of 2 2 0 0 1 0 0	de 2 2 1 3 3 1 0	4 4 1 3 4 1 0	4 4 0 2 0 2 0	16 8 18 5 10 5	2 2 6 1 3 0	2 1 3 3 2 0 0	1 0 1 1 0 0	2 1 2 1 1 0 0	30 29 39 22 33 19 4
## 24 32 00 01 22 03 04 10 21	Player Kelly, Curtis Samuels, Jamar Pullen, Jacob Southwell, Shane McGruder, Rodney Irving, Martavious Myles, Juevol Ojeleye, Victor	f f g	6 1 6 2 3 1 0 0	1-fg fga 10 4 15 5 7 4 0	3-r fg 0 1 1 1 1 0 0	fga 0 3 5 2 3 3 0 0	4 5 5 0 3 2 0	4 6 7 0 4 2 0	of 2 2 0 0 1 0 0 0	de 2 2 1 3 3 1 0 0	4 4 1 3 4 1 0 0	4 4 0 2 0 2 0 2	16 8 18 5 10 5 0	2 2 6 1 3 0 0	2 1 3 3 2 0 0 0	1 0 1 1 0 0 0	2 1 2 1 1 0 0	30 29 39 22 33 19 4
##_24 32 00 01 22 03 04 10	Player Kelly, Curtis Samuels, Jamar Pullen, Jacob Southwell, Shane McGruder, Rodney Irving, Martavious Myles, Juevol Ojeleye, Victor Henriquez-Roberts, J.	f f g	tot fg 6 1 6 2 3 1 0 0	10 4 15 5 7 4 0 0 3	3-r fg 0 1 1 1 1 0 0	fga 0 3 5 2 3 0 0 0	4 5 5 0 3 2 0 0 2	4 6 7 0 4 2 0 0 2	of 2 2 0 0 1 0 0 0 4	de 2 2 1 3 3 1 0 0 4	tot 4 4 1 3 4 1 0 0 8	4 4 0 2 0 2 0 2 0 3	16 8 18 5 10 5 0 0	2 2 6 1 3 0 0 0	2 1 3 3 2 0 0 0 1	1 0 1 1 0 0 0 0	2 1 2 1 0 0 0	29 39 22 33 19 4 1
##_24 32 00 01 22 03 04 10	Player Kelly, Curtis Samuels, Jamar Pullen, Jacob Southwell, Shane McGruder, Rodney Irving, Martavious Myles, Juevol Ojeleye, Victor Henriquez-Roberts, J. Spradling, Will	f f g	tot fg 6 1 6 2 3 1 0 0	10 4 15 5 7 4 0 0 3	3-r fg 0 1 1 1 1 0 0	fga 0 3 5 2 3 0 0 0	4 5 5 0 3 2 0 0 2 0	4 6 7 0 4 2 0 0 2	of 2 2 0 0 1 0 0 0 4 0 3	de 2 2 1 3 3 1 0 0 4 2	tot 4 4 1 3 4 1 0 0 8 2 5	4 4 0 2 0 2 0 2 0 3	16 8 18 5 10 5 0 0	2 2 6 1 3 0 0 0	2 1 3 3 2 0 0 0 1	1 0 1 1 0 0 0 0	2 1 2 1 0 0 0	30 29 39 22 33 19 4 1 15 8
## 24 32 00 01 22 03 04 10 21	Player Kelly, Curtis Samuels, Jamar Pullen, Jacob Southwell, Shane McGruder, Rodney Irving, Martavious Myles, Juevol Ojeleye, Victor Henriquez-Roberts, J. Spradling, Will TEAM	f f g g g	tot fg 6 1 6 2 3 1 0 0 1 1	t-fg fga 10 4 15 5 7 4 0 0 3 3	3-j fg 0 1 1 1 1 0 0 0 1	fga 0 3 5 2 3 3 0 0 0 0 3 3	4 5 5 0 3 2 0 0 2 0	4 6 7 0 4 2 0 0 2 0	of 2 2 2 0 0 1 0 0 0 4 0 3 12	de 2 2 1 3 3 1 0 0 4 2 2 20	tot 4 4 1 3 4 1 0 0 8 2 5	4 4 0 2 0 2 0 0 0 3 0	16 8 18 5 10 5 0 0 4 3	2 2 6 1 3 0 0 0 0	2 1 3 3 2 0 0 0 1 0	1 0 1 1 0 0 0 0 0 0	2 1 2 1 1 0 0 0 0	30 29 39 22 33 19 4 1 15 8
## 24 32 00 01 22 03 04 10 21 55	Player Kelly, Curtis Samuels, Jamar Pullen, Jacob Southwell, Shane McGruder, Rodney Irving, Martavious Myles, Juevol Ojeleye, Victor Henriquez-Roberts, J. Spradling, Will TEAM Totals	f f g g g	tot fg 6 1 6 2 3 1 0 0 1 1 1 21 44.44	t-fg fga 10 4 15 5 7 4 0 0 3 3 5 5 7	3-i fg 0 1 1 1 1 0 0 0 1 6	fga 0 3 5 2 3 3 0 0 0 3 3 19	4 5 5 0 3 2 0 0 2 0 2	4 6 7 0 4 2 0 0 0 2 0 2 7 5 5	of 2 2 2 0 0 0 1 0 0 0 4 0 3 12 Ga	de 2 2 1 3 3 1 0 0 4 2 2 20 me:	tot 4 4 1 3 4 1 0 0 8 2 5 32	4 4 0 2 0 2 0 0 0 3 0	16 8 18 5 10 5 0 0 4 3	2 2 6 1 3 0 0 0 0	2 1 3 3 2 0 0 0 1 0	1 0 1 1 0 0 0 0 0 0	2 1 2 1 0 0 0 0 7	30 29 39 22 33 19 4 1 15 8
## 24 32 00 01 22 03 04 10 21 55	Player Kelly, Curtis Samuels, Jamar Pullen, Jacob Southwell, Shane McGruder, Rodney Irving, Martavious Myles, Juevol Ojeleye, Victor Henriquez-Roberts, J. Spradling, Will TEAM Totals	f f g g g	tot fg 6 1 6 2 3 1 0 0 1 1 1 21 44.44 33.3%	t-fg fga 10 4 15 5 7 4 0 0 3 3 5 5 7	3-F fg 0 1 1 1 1 0 0 0 1 6	fga 0 3 5 2 3 0 0 0 0 3 19 Half: 9	4 5 5 0 0 2 0 2 2 0 -243	4 6 7 0 4 2 0 0 0 2 0 2 7 5 5	of 2 2 2 0 0 0 1 0 0 0 4 0 3 12 Ga	de 2 2 1 3 3 1 0 0 4 2 2 20 me:	tot 4 4 1 3 4 1 0 0 8 2 5 32 41.2%	4 4 0 2 0 2 0 0 0 3 0	16 8 18 5 10 5 0 0 4 3	2 2 6 1 3 0 0 0 0	2 1 3 3 2 0 0 0 1 0	1 0 1 1 0 0 0 0 0 0	2 1 2 1 1 0 0 0 0 7	30 29 39 22 33 19 4 1 15 8
## 24 32 00 01 22 03 04 10 21 55 TOT 3-Pt F Th	Player Kelly, Curtis Samuels, Jamar Pullen, Jacob Southwell, Shane McGruder, Rodney Irving, Martavious Myles, Juevol Ojeleye, Victor Henriquez-Roberts, J. Spradling, Will TEAM ALFG% 1st Half: 1 I-FG% 1st Half: 1	f f g g g 2-27 -12 3 -4 75	tot fg 6 1 6 2 3 1 0 0 1 1 1 21 44.44 33.33% 55.0%	fga 10 4 15 5 7 4 0 0 3 3 51	3-j fg 0 1 1 1 1 1 1 0 0 0 1 1 6 2nd 2nd 2nd 2nd	fga 0 3 5 2 3 3 0 0 0 0 3 3 19 Half: 19 Dglesb	4 5 5 0 0 2 0 2 0 -243 8-21	4 6 7 0 4 2 0 0 2 0 2 5 7.5% 6% 85.7%	of 2 2 0 0 0 1 0 0 0 4 0 3 12 Ga Ga Ga	de 2 2 1 3 3 1 0 0 4 2 2 20 me:	4 4 1 3 4 1 0 0 8 2 5 32 4 1.2% 31.6%	4 4 0 2 0 2 0 0 0 3 0	16 8 18 5 10 5 0 0 4 3	2 2 6 1 3 0 0 0 0	2 1 3 3 2 0 0 0 1 0	1 0 1 1 0 0 0 0 0 0	2 1 2 1 1 0 0 0 0 7	30 29 39 22 33 19 4 1 15 8
## 24 32 00 01 22 03 04 10 21 55 TOT 3-Pt F Th	Player Kelly, Curtis Samuels, Jamar Pullen, Jacob Southwell, Shane McGruder, Rodney Irving, Martavious Myles, Juevol Ojeleye, Victor Henriquez-Roberts, J. Spradling, Will TEAM Totals	f f g g g 2-27 -12 3 -4 75	tot fg 6 1 6 2 3 1 0 0 1 1 1 21 44.44 33.33% 55.0%	fga 10 4 15 5 7 4 0 0 3 3 51	3-j fg 0 1 1 1 1 1 1 0 0 0 1 1 6 2nd 2nd 2nd 2nd	fga 0 3 5 2 3 3 0 0 0 0 3 3 19 Half: 19 Dglesb	4 5 5 0 3 2 0 0 21 -24 3 -7 28 8-21 y	4 6 7 0 4 2 0 0 2 0 2 5 7.5% 6% 85.7%	of 2 2 0 0 0 1 0 0 0 4 0 3 12 Ga Ga Ga	de 2 2 1 3 3 1 0 0 4 2 2 20 me:	4 4 1 3 4 1 0 0 8 2 5 32 4 1.2% 31.6%	4 4 0 2 0 2 0 0 0 3 0	16 8 18 5 10 5 0 0 4 3	2 2 6 1 3 0 0 0 0	2 1 3 3 2 0 0 0 1 0	1 0 1 1 0 0 0 0 0 0	2 1 2 1 1 0 0 0 0 7	30 29 39 22 33 19 4 1 15 8
## 24 32 00 01 22 03 04 10 21 55 TOT 3-Pt F Th Offii Tecl	Player Kelly, Curtis Samuels, Jamar Pullen, Jacob Southwell, Shane McGruder, Rodney Irving, Martavious Myles, Juevol Ojeleye, Victor Henriquez-Roberts, J. Spradling, Will TEAM Totals	f f g g g 2-27 -12 3 -4 75	tot fg 6 1 6 2 3 1 0 0 1 1 1 21 44.44 33.33% 55.0%	fga 10 4 15 5 7 4 0 0 3 3 51	3-F fg 0 1 1 1 1 1 1 1 1 0 0 0 0 1 1 6 2 nd 2 nd 2 nd 2 nd Terry (tate-H	fga 0 3 5 2 3 3 0 0 0 0 3 19 Half: 9 Half: 1 Dglesb enriqu	4 5 5 0 3 2 0 0 21 -24 3 -7 28 8-21 y	4 6 7 0 4 4 2 0 0 0 2 2 0 0 2 2 5 7.5% 6.6% 885.7%	of 2 2 0 0 0 1 0 0 0 4 0 3 12 Ga Ga Ga	de 2 2 1 3 3 1 0 0 4 2 2 20 me:	4 4 1 3 4 1 0 0 8 2 5 32 4 1.2% 31.6%	4 4 0 2 0 2 0 0 0 3 0	16 8 18 5 10 5 0 0 4 3	2 2 6 1 3 0 0 0 0	2 1 3 3 2 0 0 0 1 0	1 0 1 1 0 0 0 0 0 0	2 1 2 1 1 0 0 0 0 7	30 29 39 22 33 19 4 1 15 8

	1/11 1:05 p.m. at Deva FORS: Texas A&M (17-				coln, N	leb.)								TV	: Nor	ie		
IJI	TURS: Texas A&IVI (17-	3, 4-2		fg	3-p	ot			reb	oun	ds							
##	Player			fga	fg	fga	ft	fta			tot	pf	tp	а	to	blk	s	min
.0	Loubeau, David	f	3	5	0	0	1	3	1	4	5	2	7	0	2	0	0	29
22	Middleton, Khris	f	4	9	1	4	3	4	2	2	4	5	12	0	3	0	0	33
15	Walkup, Nathan	f	5	10	2	3	1	2	2	1	3	2	13	0	0	0	0	28
)5	Harris, Dash	g	2	7	0	2	0	2	0	5	5	1	4	3	4	0	0	31
1	Holmes, B.J.	g	1	6	1	5	0	1	2	4	6	3	3	4	0	0	0	30
)4	Davis, Keith		0	0	0	0	0	0	0	0	0	2	0	0	1	0	0	5
2	Darko, Andrew		2	4	2	4	0	0	0	1	1	1	6	0	2	0	1	11
23	Hibbert, Naji		0	2	0	1	0	0	1	2	3	1	0	1	0	0	0	15
32	Roberson, Kourtney		1	2	0	0	1	2	1	1	2	1	3	0	1	0	0	9
35	Turner, Ray		0	1	0	0	0	0	0	0	0	1	0	0	1	0	1	9
	TEAM								1	4	5							
	Totals		18	46	6	19	6	14	10	24	34	19	48	8	14	0	2	200
Th	. FG% 1st Half: 4 row % 1st Half: 1 //E TEAM: Nebraska (1	1-2 50	0.0% 3-3 Bi _l		2nd	Half: 2 Half: 5			Ga	me:	31.6% 42.9%					Ri 6	EBOL	JNDS
				-fg	3-p					oun								
#	Player			fga		fga		fta			tot	pf	tp	a	to	blk		min
21	Diaz, Jorge Brian	С	7	15	0	0	2	4	2	3	5	4	16	1	2	2	0	32
00	McCray, Toney	g	1	4	0	2	1	1	0	1	1	0	3	0	1	0	0	13
)3	Richardson, Brandon		3	6	0	2	4	4	0	0	0	2	10	0	0	0	2	26
25	Walker, Caleb	g	3	5	1	3	2	2	2	3	5	1	9	3	0	0	3	31
34	Jeter, Lance	g	4	10	0	4	2	4	0	6	6	3	10	4	1	0	0	31
	Jones, Eshaunte		2	3	2	2	1	2	0	3	3	0	7	0	1	0	0	16
)1													0	1	0	0	0	26
)1 13	Ubel, Brandon		0	1	0	1	0	0	0	4	4	2						
)1 13 31	Beranek, Drake		0	1	Ō	1	0	Ō	Ō	0	0	2	Ō	0	1	Ō	1	16
)1 3 3	Beranek, Drake Almeida, Andre								0		0						1	16 9
)1 3 3	Beranek, Drake Almeida, Andre TEAM		0	1	0	1 0	0	0	0 1 1	0	0 1 1	0	0	0	1	0	0	9
01 13 31 32	Beranek, Drake Almeida, Andre		0 1 21 37.5%	1 3 48	0 0 3 2nd	1 0 15	0 0 12 2-24	0 0 17 50.0%	0 1 1 6	0 0 20 me:	0	2	Ō	0	1	0 0 2 D	0 6 EADE	9
01 13 81 82 TOTA	Beranek, Drake Almeida, Andre TEAM Totals	2-11 :	0 1 21 37.5% 18.2%	1 3 48	0 0 3 2nd 2nd	1 0 15 Half: 1	0 0 12 2-24 -4 25	0 0 17 50.0%	0 1 1 6 Ga	0 0 20 me: me:	0 1 1 26 43.8%	0	0	0	1	0 0 2 D	0 6 EADE	9 200 BALL
D1 13 31 31 32 FOTA 3-Pt Th	Beranek, Drake Almeida, Andre TEAM Totals AL FG% 1st Half: 2	2-11 1 4-6 66 Davis	0 1 21 37.5% 18.2% 6.7% s, Bra	1 3 48 d Fer	0 0 3 2nd 2nd 2nd	1 0 15 Half: 1 Half: 1 Half: 8	0 0 12 2-24 -4 25	0 0 17 50.0%	0 1 1 6 Ga	0 0 20 me: me:	0 1 1 26 43.8% 20.0%	0	0	0	1	0 0 2 D RI	0 6 EADE	9 200 BALL
D1 13 31 32 FOTA 3-Pt Th Office Fech Atte	Beranek, Drake Almeida, Andre TEAM Totals	2-11 1 4-6 66 Davis	0 1 21 37.5% 18.2% 6.7% s, Bra	1 3 48 d Fer	0 0 3 2nd 2nd 2nd	1 0 15 Half: 1 Half: 1 Half: 8	0 0 12 2-24 -4 25 -11 7	0 0 17 50.0%	0 1 1 6 Ga	0 0 20 me: me:	0 1 1 26 43.8% 20.0%	0	0	0	1	0 0 2 D RI	0 6 EADE	9 200 BALL

Kansas (22-1, 7-er ris, Markieff ris, Marcus rr, Tyshawn ningstar, Brady l, Tyrel nson, Thomas ey, Jeff son, Elijah l, Mario ford, Travis fi st Half: st Half: AM: Nebraska (1	f f g g g 7-12 58 5-7 71.	tot fg 6 5 2 5 4 1 0 1 1 0 25 55.66 8.3% .4%	6	3 1 0 5 3 0 0 0 1 0 13 2nd 2nd	fga 3 3 1 7 6 0 0 2 1 1 24 Half: 1 Half: 1	5 9 2 4 5 4 5 6 8 0 0 0 1 4 4 5 6 8 6 8 6 8 6 8 6 8 6 8 6 8 6 8 6 8 6	3 9 9 2 5 4 4 8 0 0 2 0 3 3 5.6%	of 0 1 1 0 0 0 0 0 0 0 0 2 4 Gaa	1 6 2 2 3 6 0 3 1 1 4 29	tot 1 7 3 2 3 6 0 3 1 1 6	pf 2 3 4 1 1 0 2 2 0 16	tp 17 16 6 19 14 8 0 2 4 0	a 0 1 5 6 0 1 0 1 2 0	5 1 3 0 1 0 0 0 0 0 2 12		2 1 1 1 1 1 0 0 0 8 EADB	
ris, Markieff is, Marcus ry, Tyshawn ningstar, Brady l, Tyrel nson, Thomas ey, Jeff son, Elijah l, Mario ford, Travis d ls	f g g g 15-27 5 7-12 58 5-7 71.	6 5 2 5 4 1 0 1 1 1 0 25 5 5.6'8.3% .4%	6 7 8 7 8 2 0 4 2 1 45	3 1 0 5 3 0 0 0 1 0 1 2nd 2nd 2nd	3 3 1 7 6 0 0 2 1 1 24 Half: 1 Half: 1	2 3 5 2 2 4 5 3 4 6 8 0 0 0 1 2 0 0 0 1 2 3 5 5 1 1 2 5 0 1 1 2 5	3 9 9 2 5 4 4 8 0 0 2 0 3 3 5.6%	0 1 1 0 0 0 0 0 0 0 0 0 2 4	1 6 2 2 3 6 0 3 1 1 4 29	1 7 3 2 3 6 0 3 1 1 6 33 55.6% 54.2%	2 3 4 1 1 1 0 2 2	17 16 6 19 14 8 0 2 4	0 1 5 6 0 1 0 1 2	5 1 3 0 1 0 0 0 0 0 2	1 1 0 0 0 0 1 0 0 0 0 0 0	2 1 1 1 1 1 0 0 0 8 EADB	33 29 27 37 32 16 1 14 9 2
ris, Marcus or, Tyshawn iningstar, Brady i, Tyrel nson, Thomas ey, Jeff son, Elijah c, Mario ford, Travis d is	f g g g 15-27 5 7-12 58 5-7 71.	5 2 5 4 1 0 1 1 1 0 25 55.66 8.3% .4%	7 8 7 8 2 0 4 2 1 45	1 0 5 3 0 0 0 1 0 1 3 2nd 2nd 2nd	3 1 7 6 0 0 2 1 1 24 Half: 1 Half: 6	5 2 2 4 5 3 4 6 8 0 0 0 1 2 3 3 0 0 - 18 5 5 0 i - 12 5 0 0 0 0 0 0 0 0 0 0 0 0 0 0 0 0 0 0	9 2 5 4 8 0 0 2 0 33 5.6%	1 1 0 0 0 0 0 0 0 0 0 2 4	6 2 2 3 6 0 3 1 1 4 29	7 3 2 3 6 0 3 1 1 6 33 55.6% 54.2%	3 4 1 1 1 0 2 2 0	16 6 19 14 8 0 2 4	1 5 6 0 1 0 1 2	1 3 0 1 0 0 0 0 0	1 0 0 0 0 1 0 0 0 0	1 1 1 1 0 1 0 0 8 EADB	29 27 37 32 16 1 14 9 2
or, Tyshawn Ingstar, Brady I, Tyrel Inson, Thomas ey, Jeff soon, Elijah t, Mario ford, Travis M Ist Half: 1st Half: AM: Nebraska (1	g g g 15-27 5 7-12 58 5-7 71.	2 5 4 1 0 1 1 0 25 55.66 8.3% .4%	8 7 8 2 0 4 2 1 45 % 6 5 S	0 5 3 0 0 0 1 0 13 2nd 2nd 2nd	1 7 6 0 0 2 1 1 24 Half: 1 Half: 6	2 4 5 4 5 6 8 0 0 0 0 0 0 0 0 0 0 0 0 0 0 0 0 0 0	2 5 4 8 0 0 2 0 33 5.6%	1 0 0 0 0 0 0 0 0 2 4	2 2 3 6 0 3 1 1 4 29	3 2 3 6 0 3 1 1 6 33 55.6% 54.2%	4 1 1 1 0 2 2 0	6 19 14 8 0 2 4 0	5 6 0 1 0 1 2 0	3 0 1 0 0 0 0 0 2	0 0 0 1 0 0 0 0 0	1 1 1 0 1 0 0 8 EADB	27 37 32 16 1 14 9 2 20
ningstar, Brady , Tyrel , Tyrel son, Elijah , Mario ford, Travis d ls	g g 15-27 5 7-12 58 5-7 71.	5 4 1 0 1 1 0 25 55.66 8.3% .4%	7 8 2 0 4 2 1 45 %	5 3 0 0 0 1 0 13 2nd 2nd 2nd	7 6 0 2 1 1 24 Half: 1 Half: 6	4 5 6 8 0 0 0 0 1 2 0 0 0 1 2 3 3 0 1 8 5 5 0 1 2 5 0	5 4 8 0 0 2 0 33 5.6%	0 0 0 0 0 0 0 2 4	2 3 6 0 3 1 1 4 29	2 3 6 0 3 1 1 6 33 55.6% 54.2%	1 1 1 0 2 2 0	19 14 8 0 2 4 0	6 0 1 0 1 2	0 1 0 0 0 0 0 0	0 0 1 0 0 0 0 0	1 1 0 1 0 0 8 EADE	37 32 16 1 14 9 2 20 3ALL
I, Tyrel nson, Thomas ey, Jeff son, Elijah , Mario ford, Travis d ls	g 15-27 5 7-12 58 5-7 71.	4 1 0 1 1 0 25 55.66 8.3% .4%	8 2 0 4 2 1 45 %	3 0 0 0 1 0 13 2nd 2nd 2nd	6 0 0 2 1 1 24 Half: 1 Half: 6	3 4 6 8 0 0 1 2 0 0 23 3 0-18 55 1-12 50	4 8 0 0 2 0 33 5.6%	0 0 0 0 0 0 2 4	3 6 0 3 1 1 4 29	3 6 0 3 1 1 6 33 55.6% 54.2%	1 1 0 2 2 0	14 8 0 2 4 0	0 1 0 1 2 0	1 0 0 0 0 0 0 2	0 1 0 0 0 0 0	1 0 1 0 0 8 EADB	32 16 1 14 9 2 20
nson, Thomas ey, Jeff son, Elijah t, Mario ford, Travis d ls	15-27 5 7-12 58 5-7 71.	0 1 1 0 25 55.6 8.3% .4%	0 4 2 1 45 %	0 0 1 0 13 2nd 2nd 2nd	0 2 1 1 24 Half: 1 Half: 6	0 (0 (1 2 0 (23 3 0-18 55 -12 50.	0 0 2 2 0 33 5.6%	0 0 0 0 2 4	0 3 1 4 29 ame:	0 3 1 1 6 33 55.6% 54.2%	0 2 2 0	0 2 4 0	0 1 2 0	0 0 0 0 2	0 0 0 0 0	0 1 0 0 8 EADB	1 14 9 2 20 3ALL
ey, Jeff son, Elijah , Mario ford, Travis M Is % 1st Half: 1st Half: 4 1st Half: 4 AM: Nebraska (1	7-12 58 5-7 71.	1 1 0 25 55.69 8.3% .4% -5 Big	4 2 1 45 %	0 1 0 13 2nd 2nd 2nd 2nd	2 1 1 24 Half: 1 Half: 6 Half: 1	0 (1 2 0 (23 3 0-18 5 -12 50	0 2 0 33 5.6%	0 0 0 2 4 Ga	3 1 4 29 ame:	3 1 1 6 33 55.6% 54.2%	2 2 0	2 4 0	1 2 0	0 0 0 2	0 0 0 3	1 0 0 8 EADB	14 9 2 20 3ALL
són, Elijah , Mario ford, Travis M Is 1st Half: 1st Half: AM: Nebraska (1	7-12 58 5-7 71.	25 55.69 8.3% .4% -5 Big	2 1 45 %	1 0 13 2nd 2nd 2nd	1 1 24 Half: 1 Half: 6 Half: 1	23 3 0-18 59 -12 50	2 0 33 5.6%	0 0 2 4 Ga	1 4 29 ame:	1 1 6 33 55.6% 54.2%	0	4 0	0	0 0 2	0 0 3 D RI	0 0 8 EADB	9 2 20 3ALL
ford, Travis I Is 1st Half: 1st Half: 1st Half: AM: Nebraska (1	7-12 58 5-7 71.	25 55.69 8.3% .4% -5 Big	1 45 % 5	0 13 2nd 2nd 2nd 2nd	24 Half: 1 Half: 6 Half: 1	23 3 0-18 5 -12 50	33 5.6%	0 2 4 Ga	1 4 29 ame:	1 6 33 55.6% 54.2%	0	0	0	0	0 3 D RI	0 8 EADB EBOU	2 20 3ALL
M / / / / / / / / / / / / / / / / / / /	7-12 58 5-7 71.	25 55.6 8.3% .4% -5 Big	45 % (s	13 2nd 2nd 2nd	24 Half: 1 Half: 6 Half: 1	23 3 0-18 5 -12 50	33 5.6% .0%	2 4 Ga	4 29 ame:	6 33 55.6% 54.2%	Ü	Ü	-	2	3 D RI	8 EADE EBOU	20 BALL
% 1st Half: 1st Half: 1st Half: 5 1st Half: AM: Nebraska (1	7-12 58 5-7 71.	55.66 8.3% .4% -5 Big	% 5 g 12)	2nd 2nd 2nd	Half: 1 Half: 6 Half: 1	0-18 5! -12 50.	5.6%	4 Ga Ga	29 ime:	33 55.6% 54.2%	16	86	16		D RI	EADE EBOU	BALL
% 1st Half: 1st Half: 5 1st Half: AM: Nebraska (1	7-12 58 5-7 71.	55.66 8.3% .4% -5 Big	% 5 g 12)	2nd 2nd 2nd	Half: 1 Half: 6 Half: 1	0-18 5! -12 50.	5.6%	Ga Ga	me:	55.6% 54.2%	16	86	16	12	D RI	EADE EBOU	BALL
1st Half: 5 1st Half: ! AM: Nebraska (1	7-12 58 5-7 71.	8.3% .4% -5 Big	g 12)	2nd 2nd	Half: 6 Half: 1	-12 50.	.0%	Ga	me:	54.2%					RI	EBOL	
er	, 5	tot		2_r													
								reb	ooun	ıds							
		fg	fga		fga	ft f	fta	of	de	tot	pf	tp	а	to	blk	S	m
, Brandon	f	2	4	1	2		3	0	5	5	5	7	0	0	0	0	22
ida, Andre	C	0	4	0	0		0	1	3	4	3	0	0	2	1	0	12
ardson, Brandon	g	5	9	2	4		4	0	3	3	0	16	0	2	0	2	28
er, Caleb	g	3	7	1	3	-	4	2	3	5	1	10	0	1	1	0	26
, Lance	g	3	8	0	1		4	0	0	0	4	10	10	2	0	3	34
ray, Toney		4	11	3	7		0	1	2	3	3	11	1	1	0	0	20
nann, Christophe	r	0	1	0	1		0	0	0	0	0	0	0	0	0	0	1
				-	_			-		_					-	_	20
																	24
		U	U	U	U	0 (U				3	U	1	U	U	1	13
		22	г.с	-	20	12 /	17	_			24	cc	12	12	2	7	20
15		23	50	/	20	13 .	1/	/	23	30	24	00	13	13	3	/	21
			%												_		
																	JND:
s 1st Half:	2-2 100	0%		2nd	Half: 1	1-15 7	3.3%	Ga	me:	76.5%					1		
9	gos, Ray Jorge Brian lek, Drake l i	gos, Ray Jorge Brian iek, Drake i i	gos, Ray 2 Jorge Brian 4 lek, Drake 0	gos, Ray 2 5 Jorge Brian 4 7 eke, Drake 0 0 	gos, Ray 2 5 0 Jorge Brian 4 7 0 ek, Drake 0 0 0 0 1 	gos, Ray 2 5 0 2 Jorge Brian 4 7 0 0 Let, Drake 0 0 0 0 0 Let, State 1 1 1 1 1 1 1 1 1 1 1 1 1 1 1 1 1 1 1	gos, Ray 2 5 0 2 0 lorge Brian 4 7 0 0 0 ek, Drake 0 0 0 0 0	gos, Ray 2 5 0 2 0 2 lorge Brian 4 7 0 0 0 0 0 elek, Drake 0 0 0 0 0 0 0 0 1 1 1 1 1 1 1 2 1 2 3 56 7 20 13 17 6 1st Half: 14-31 45.2% 2nd Half: 3-11 27.3% 1st Half: 2-2 100% 2nd Half: 3-11 27.3% 2nd Half: 11-15 73.3%	gos, Ray 2 5 0 2 0 2 0 1 1 1 1 1 1 1 1 1 1 1 1 1 1 1	gos, Ray 2 5 0 2 0 2 0 2 0 2 10 2 10 2 10 2 10 2	gos, Ray 2 5 0 2 0 2 0 2 2 Jorge Brian 4 7 0 0 0 0 1 3 4 ek, Drake 0 0 0 0 0 0 1 1 ist	gos, Ray 2 5 0 2 0 2 0 2 2 1 Jorge Brian 4 7 0 0 0 0 1 3 4 4 ek, Drake 0 0 0 0 0 0 1 1 3 2 1 3	305, Ray 2 5 0 2 0 2 0 2 2 1 4 4 1 8 1 9 1 9 1 9 1 9 1 9 1 9 1 9 1 9 1 9	gos, Ray 2 5 0 2 0 2 0 2 2 1 4 0 Orge Brian 4 7 0 0 0 0 1 3 4 4 8 1 ek, Drake 0 0 0 0 0 0 0 1 1 3 0 1 1 2 1 3 0 1 1 1 1 1 1 1 1 1 1 1 1 1 1 1 1 1	gos, Ray 2 5 0 2 0 2 0 2 2 1 4 0 2 2 1 1 4 0 2 1 1 1 1 1 1 1 1 1 1 1 1 1 1 1 1 1 1	gos, Ray 2 5 0 2 0 2 0 2 2 1 4 0 2 0 2 0 2 0 1 1 0 1 0 1 0 1 0 1 0 1 0	gos, Ray 2 5 0 2 0 2 0 2 2 1 4 0 2 0 1 1 1 1 1 1 1 1 1 1 1 1 1 1 1 1 1

2nd Total 44 86 32 66

1st 42 34

Score by Periods Kansas Nebraska

	/11 7:04 p.m. at Waco, TORS: Nebraska (15-8,				citter	,							14.2	lig 12 I	*****	UIK		
			tot		3-p					oun								
##	Player	,		fga	fg	fga	ft			de		pf	<u>tp</u>	<u>a</u>	to	blk		mi
13	Ubel, Brandon	f	1	2	1	1	4	4	0	2	2	3	7	1	0	0	1	12
21	Diaz, Jorge Brian	С	3	7	0	0	1	2	0	1	1	3	7	2	3	0	1	28
03	Richardson, Brandon		2	6	0	3	2	2	0	0	0	2	6	2	2	0	2	26
25	Walker, Caleb	g	1	2	0	0	0	0	0	0	0	1	2	0	0	0	0	5
34	Jeter, Lance	g	4	7	2	3	3	4	0	3	3	4	13	6	4	0	0	36
00	McCray, Toney		8	14	3	5	4	4	2	5	7	4	23	2	5	0	2	24
01	Jones, Eshaunte		0	5	0	3	0	0	0	2	2	1	0	0	0	0	1	21
31	Beranek, Drake		4	7	2	4	0	1	0	1	1	2	10	3	1	0	0	32
32	Almeida, Andre		0	1	0	0	2	2	3	2	5	4	2	1	0	1	1	16
	TEAM Totals		23		8	19	4.0	19	3	3 19	6 27	24	70	17	15	1	8	20
01	"AL FG% 1st Half: 9	9-25 3	6.0%		2nd	Half: 1	4-26	53.8%	Gá	me:	45.1%					D	EADE	BALL
3-P	TAL FG% 1st Half: 9 t. FG% 1st Half: 3 nrow % 1st Half: 9	3-8 37	7.5%		2nd	Half: 1 Half: 5 Half: 7	-11 4	5.5%	Ga	me:	45.1% 42.1% 84.2%						EBOL	
3-P	t. FG% 1st Half: 3 nrow % 1st Half: 9	3-8 37 9-10 9	7.5% 90.0%		2nd	Half: 5	-11 4	5.5%	Ga	me:	42.1%					R	EBOL	
3-P	t. FG% 1st Half: 3	3-8 37 9-10 9	7.5% 90.0%	:)	2nd	Half: 5 Half: 7	-11 4	5.5%	Ga	me:	42.1% 84.2%					R	EBOL	
3-Pi F Th HOI	t. FG% 1st Half: 3 nrow % 1st Half: 9	3-8 37 9-10 9	7.5% 90.0% Big 12 tot	:)	2nd 2nd	Half: 5 Half: 7	-11 4	5.5% .8%	Ga	ame:	42.1% 84.2% ds	pf	tp	a	to	R	EBOU 1	
3-P1 F Th HOI	t. FG% 1st Half: 3 nrow % 1st Half: 9 ME TEAM: Baylor (16-7	3-8 37 9-10 9	7.5% 90.0% Big 12 tot) -fg	2nd 2nd	Half: 5 Half: 7 ot fga 0	-11 4 -9 77 ft 3	5.5% .8%	Ga	ame: ame:	42.1% 84.2% ds tot 7	pf 1	tp 11	a 2	2	Ri 1,	EBOU 1	JND: <u>m</u> 36
3-P1 F Th HOI ## 05	t. FG% 1st Half: 3 arow % 1st Half: 9 ME TEAM: Baylor (16-7) Player Jones III, Perry Jones, Anthony	3-8 37 9-10 9 , 5-4 I	7.5% 90.0% Big 12 tot fg 4 0) - fg <u>fga</u> 6	2nd 2nd 3-r fg	Half: 5 Half: 7 ot fga 0 2	-11 4 -9 77	5.5% .8% fta 6 4	rel of	ooun de 4 2	42.1% 84.2% ds tot 7 3	1 2	11 4	2	2	Ri 1, blk 0 1	EBOU 1	m 36 32
3-P1 F Th HOI ## 05 41 11	t. FG% 1st Half: 3 frow % 1st Half: 9 ME TEAM: Baylor (16-7) Player Jones III, Perry Jones, Anthony Morgan, J'mison	3-8 37 9-10 9 , 5-4 I	7.5% 90.0% Big 12 tot fg 4 0 2) - fg fga 6 3	2nd 2nd 3-r fg	Half: 5 Half: 7 ot fga 0 2 0	ft 3 4 2	5.5% .8% fta 6 4 2	rel of 3 1	ooun de 4 2	42.1% 84.2% ds tot 7 3 0	1 2 3	11 4 6	2 2 0	2 3 0	Ri 1, blk 0 1	EBOU 1 s 0	m 36 32 15
3-Pi F Th HOI ##_ 05 41 11 22	t. FG% 1st Half: 5 rrow % 1st Half: 9 ME TEAM: Baylor (16-7) Player Jones III, Perry Jones, Anthony Morgan, J'mison Walton, A.J.	3-8 37 9-10 9 , 5-4 I	7.5% 90.0% Big 12 tot fg 4 0 2 2) -fg fga 6 3 2	2nd 2nd 3-r fg	Half: 5 Half: 7 ot <u>fga</u> 0 2 0 2	-11 4 -9 77 <u>ft</u> 3 4 2 3	5.5% .8% fta 6 4 2 4	rel of 3 1 0	ooun de 4 2 0 3	42.1% 84.2% ds tot 7 3 0 3	1 2 3 4	11 4 6 8	2 2 0 2	2 3 0 1	Blk 0 1 2 0	s 0 0	m 36 32 15 29
3-P1 F Th HOI ## 05 41 11 22 24	t. FG% 1st Half: 1 Ist Half: 9 ME TEAM: Baylor (16-7) Player Jones III, Perry Jones, Anthony Morgan, J'mison Walton, A.J. Dunn, LaceDarius	f f c	7.5% 90.0% Big 12 tot fg 4 0 2 2 5	fga 6 3 2 4	2nd 2nd 3-r fg	Half: 5 Half: 7 ot fga 0 2 0 2 7	ft 3 4 2 3 12	5.5% .8% fta 6 4 2 4 13	rel of 3 1 0 0	ooun de 4 2 0 3	42.1% 84.2% ds tot 7 3 0 3 4	1 2 3 4 1	11 4 6 8 24	2 2 0 2 4	2 3 0 1 6	blk 0 1 2 0 0	s 0 0 0 4 0	m 36 32 15 29 36
3-P [†] F Th HOI ## 05 41 11 22 24 03	1st Half: 1st Ha	f f c g	7.5% 90.0% Big 12 tot fg 4 0 2 2 5 1	fga 6 3 2 4 13 2	2nd 2nd 3-r fg 0 0 0 1 2 0 0	Half: 5 Half: 7 ot fga 0 2 0 2 7 0	-11 4 -9 77 ft 3 4 2 3 12 2	5.5% .8% fta 6 4 2 4 13 2	rel of 3 1 0 0	ooun de 4 2 0 3 3	42.1% 84.2% ds tot 7 3 0 3 4 3	1 2 3 4 1	11 4 6 8 24 4	2 2 0 2 4 1	2 3 0 1 6	Blk 0 1 2 0 0 0 0	s 0 0 0 4 0	m 36 32 15 29 36
3-P [†] F Th HOI ## 05 41 11 22 24 03 04	t. FG% 1st Half: 1 1st Half: 9 ME TEAM: Baylor (16-7) Player Jones III, Perry Jones, Anthony Morgan, J'mison Walton, AJ. Dunn, LaceDarius Ellis, Fred Acy, Quincy	f f c g	7.5% 90.0% Big 12 tot fg 4 0 2 2 5 1 5	fga 6 3 2 4 13 2 7	2nd 2nd 3-r fg 0 0 0 1 2 0 0	Half: 5 Half: 7 ot fga 0 2 0 2 7 0 0	ft 3 4 2 3 12 2 5	5.5% .8% fta 6 4 2 4 13 2 13	rel of 3 1 0 0 1 1 1 1 1	ooun de 4 2 0 3 3 2 6	42.1% 84.2% ds tot 7 3 0 3 4 3 7	1 2 3 4 1 1	11 4 6 8 24 4 15	2 2 0 2 4 1	2 3 0 1 6 0	Blk 1, 0 1 2 0 0 0 0 2	s 0 0 0 4 0 0 4	m 36 32 15 29 36 12 29
3-P	t. FG% 1st Half:	f f c g	7.5% 90.0% Big 12 tot fg 4 0 2 2 5 1	fga 6 3 2 4 13 2	2nd 2nd 3-r fg 0 0 0 1 2 0 0	Half: 5 Half: 7 ot fga 0 2 0 2 7 0	-11 4 -9 77 ft 3 4 2 3 12 2	5.5% .8% fta 6 4 2 4 13 2	rel of 3 1 0 0	ooun de 4 2 0 3 3 2 6 1	42.1% 84.2% ds tot 7 3 0 3 4 3 7 1	1 2 3 4 1	11 4 6 8 24 4	2 2 0 2 4 1	2 3 0 1 6	Blk 0 1 2 0 0 0 0	s 0 0 0 4 0	m 36 32 15 29 36
3-P [†] F Th HOI ## 05 41 11 22 24 03 04	1st Half: 1st Ha	f f c g	7.5% 90.0% Big 12 tot fg 4 0 2 2 5 1 5	fga 6 3 2 4 13 2 7	2nd 2nd 3-r fg	Half: 5 Half: 7 ot fga 0 2 0 2 7 0 0 0	-11 4 -9 77 ft 3 4 2 3 12 2 5 0	5.5% .8% fta 6 4 2 4 13 2 13 0	rel of 3 1 0 0 1 1 1 0 0	ooun de 4 2 0 3 3 2 6 1 1 1	42.1% 84.2% ds tot 7 3 0 3 4 3 7 1 1	1 2 3 4 1 1 3 0	11 4 6 8 24 4 15 2	2 2 0 2 4 1 1	2 3 0 1 6 0 0	blk 0 1 2 0 0 0 2 0	\$ 0 0 0 4 0 0 0 4 0 0	m 36 32 15 29 36 12 29
3-P [†] F Th HOI ## 05 41 11 22 24 03 04	t. FG% 1st Half:	f f c g	7.5% 90.0% Big 12 tot fg 4 0 2 2 5 1 5	fga 6 3 2 4 13 2 7	2nd 2nd 3-r fg 0 0 0 1 2 0 0	Half: 5 Half: 7 ot fga 0 2 0 2 7 0 0	-11 4 -9 77 ft 3 4 2 3 12 2 5 0	5.5% .8% fta 6 4 2 4 13 2 13	rel of 3 1 0 0 1 1 1 1 1	ooun de 4 2 0 3 3 2 6 1 1 1	42.1% 84.2% ds tot 7 3 0 3 4 3 7 1	1 2 3 4 1 1	11 4 6 8 24 4 15	2 2 0 2 4 1	2 3 0 1 6 0	Blk 1, 0 1 2 0 0 0 0 2	s 0 0 0 4 0 0 4	m 36 32 15 29 36 12 29
3-P† F Th HOI ## 05 41 11 22 24 03 04 20	1st Half: 1st Ha	f f c g	7.5% 00.0% Big 12 tot fg 4 0 2 2 5 1 5 1	fga 6 3 2 4 13 2 7 3 40	2nd 2nd 3-F fg	Half: 5 Half: 7 ot fga 0 2 0 2 7 0 0 0	-11 4 -9 77 ft 3 4 2 3 12 2 5 0	5.5% .8% fta 6 4 2 4 13 2 13 0	rel of 3 1 0 0 1 1 1 0 7	ooun de 4 2 0 3 3 2 6 1 1 22	42.1% 84.2% ds tot 7 3 0 3 4 3 7 1 1	1 2 3 4 1 1 3 0	11 4 6 8 24 4 15 2	2 2 0 2 4 1 1	2 3 0 1 6 0 0	Blk 0 1 2 0 0 0 2 0 5	\$ 0 0 0 4 0 0 0 4 0 0	m 36 32 15 29 36 12 29 11
3-P† F Th HOI ## 05 41 11 22 24 03 04 20	1st Half: 1st Ha	f f c g g	7.5% 90.0% Big 12 tot fg 4 0 2 2 5 1 20 83.3%	fga 6 3 2 4 13 2 7 3 40	2nd 2nd 3-г fg	Half: 5 Half: 7 t fga 0 2 0 2 7 0 0 11 Half: 11 Half: 12	-11 4 -9 77 ft 3 4 2 3 12 2 5 0 31 4-22 -6 33	5.5% .8% fta 6 4 2 4 13 2 13 0 44 63.6%	Ga G	ooun de 4 2 0 3 3 2 6 1 1 22 anme:	42.1% 84.2% ds tot 7 3 0 3 4 3 7 1 1 29	1 2 3 4 1 1 3 0	11 4 6 8 24 4 15 2	2 2 0 2 4 1 1	2 3 0 1 6 0 0	Blk 0 1 2 0 0 0 2 0 5 D	\$ 0 0 0 4 0 0 4 0 0 8	m 36 32 19 29 36 12 20 11

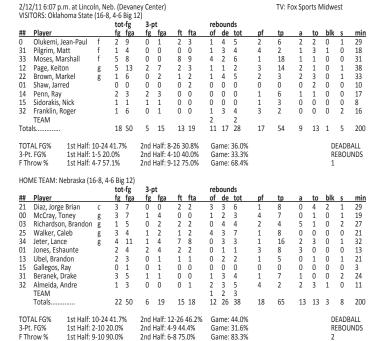


30 40 70 32 42 74

Total


Score by Periods

Nebraska



Officials: Randy McCall, Duke Edsall, Bret Smith Technical fouls: Oklahoma State-None. Nebraska-None. Attendance: 10,034

Score by Periods	1st	2nd	Tota
Oklahoma State	25	29	54
Nebraska	31	34	65
INCDIASKA	31	34	05



Andre Almeida went 5-for-5 from the field in Nebraska's win over No. 3 Texas, the highest opponent the Huskers have knocked off in 17 years.

NEBRASKA 59, OKLAHOMA 58

2/16/11 8 p.m VISITORS: Neb	. at Norman				ble C	enter)							TV: E	SPNU				
## Player			tot	t-fg fga		fga		fta	of		tot	pf	tp	a	to	blk		min
21 Diaz, Jorg 00 McCray, 7 03 Richardso 25 Walker, C	Toney on, Brandon	C gg gg gg	7 5 0 4	9 8 2 6	0 2 0 2	0 4 2 2	3 0 0	5 0 2 0	2 0 0 0	2 1 1 6	4 1 1 6	1 1 0 2	17 12 0 10	1 3 1 2	1 0 1 3	3 0 0 0	0 0 0	34 31 19 29
34 Jeter, Lan 01 Jones, Esl 13 Ubel, Bra	nce haunte Indon	g	0 3	9 1 4	1 0 0	4 1 1	0 3	2 0 4	1 0 0	7 1 1	8 1 1	3 0 2	7 0 9	3 0 1	2 2 1	1 0 1	0	31 5 24
31 Beranek, 32 Almeida, TEAM Totals	Andre		1 1 22	3 2 44	0 0 5	1 0	0 0	0 0 13	0 0 3	4 0 1 24	4 0 1 27	1 3	2 2 59	2 1 14	1 0	0	0	23 4 200
TOTAL FG% 3-Pt. FG% F Throw %	1st Half: 1 1st Half: 1 1st Half: 1	2-6 33 2-3 66	3.3% 5.7%		2nd 2nd 2nd	Half: 12 Half: 3- Half: 6-	9 33	52.2% 3.3%	Ga	me:	52.3% 33.3% 61.5%						EADB EBOU	
## Player	Oklahoma (1	12-13,	to	Big 12 t-fg fga	3-p	ot fga	ft	fta		oun de	ds tot	pf	tp	а	to	blk	ç	min
	d, Andrew	f	7 3	15 9	0	0	1	1	2	3	5	4	15	0	4	0	1 0	31
02 Pledger, S 14 Blair, Carl 21 Clark, Car 34 Davis, Car 05 Washingt 11 Newell, C 15 Neal, Tyle 31 Honore, E	l meron de ton, C.J. Calvin er	80 80 80 80	2 4 4 0 1 2 0	6 10 9 0 1 3	2 0 0 3 0 0 0	5 2 1 6 0 0 0	3 1 0 2 0 0 0 0	3 1 0 5 0 0 0	0 0 1 0 0 1 0 0 3	2 2 8 0 1 3 0	2 2 3 8 0 2 3 0 3	0 3 0 2 3 0 2 1	11 5 8 13 0 2 4 0	0 8 2 2 0 2 0	2 1 1 2 1 0 0	0 0 0 0 0 0 0	0 1 1 0 0 0	30 27 34 39 7 13 16 3
02 Pledger, S 14 Blair, Carl 21 Clark, Carl 34 Davis, Cal 05 Washingt 11 Newell, C 15 Neal, Tyle	l meron de ton, C.J. Calvin er Barry	g g	2 4 4 0 1 2 0	6 10 9 0 1 3	0 0 3 0 0	2 1 6 0 0	1 0 2 0 0 0	1 0 5 0 0	0 1 0 0 1 0	2 8 0 1 3	2 3 8 0 2 3 0 3	3 0 2 3 0 2	5 8 13 0 2 4	8 2 2 0 2 0	1 1 2 1 0 0	0 0 0 0 0	1 1 0 0	27 34 39 7 13 16
02 Pledger, S 14 Blair, Carl 21 Clark, Car 34 Davis, Ca 05 Washingt 11 Newell, C 15 Neal, Tyle 31 Honore, E TEAM	l meron de ton, C.J. Calvin er Barry	g g g 12-29 2-5 40	2 4 4 0 1 2 0 23 41.4 0.0%	6 10 9 0 1 3 0	0 0 3 0 0 0 0 5	2 1 6 0 0 0	1 0 2 0 0 0 0 7	1 0 5 0 0 0 0 0 10 45.8%	0 1 0 0 1 0 0 3 7	2 8 0 1 3 0 21	2 3 8 0 2 3 0 3	3 0 2 3 0 2 1	5 8 13 0 2 4 0	8 2 2 0 2 0 0	1 1 2 1 0 0	0 0 0 0 0 0 0	1 1 0 0 0	27 34 39 7 13 16 3 200
02 Pledger, 5 14 Blair, Carl 21 Clark, Car 21 Clark, Car 21 Washingt 11 Newell, C 15 Neal, Tyle TEAM Totals TOTAL FG% 3-Pt. FG%	Il meron de ton, C.J. Lalvin er Barry	g g g 12-29 2-5 40 1-1 10 y Heii None	2 4 4 0 1 2 0 23 41.4 0.0% 00%	6 10 9 0 1 3 0 53	0 0 3 0 0 0 0 5 2nd l 2nd l	2 1 6 0 0 0 0 14 Half: 11 Half: 3- Half: 6-	1 0 2 0 0 0 0 7	1 0 5 0 0 0 0 0 10 45.8%	0 1 0 0 1 0 0 3 7	2 8 0 1 3 0 21	2 3 8 0 2 3 0 3 28 43.4% 35.7%	3 0 2 3 0 2 1	5 8 13 0 2 4 0	8 2 2 0 2 0 0	1 1 2 1 0 0	0 0 0 0 0 0 0	1 1 0 0 0 0 3	27 34 39 7 13 16 3 200

33 31

132 B1G

Nebraska Oklahoma

GAME 25

a nebraska nebraska

	9/11 12:47 p.m. at Li TORS: Texas (23-4, 1			(Deva	iney C	enter)							TV: Bi	g 12 N	ietw	ork		
	DI	Ü		t-fg	3-p					oun								
##)1	Johnson, Gary	f	<u>rg</u> 4	fga 6	<u></u>	fga O	ft 0	fta 0	<u> 01</u> 3	<u>ае</u> 6	tot 9	pf 2	tp 8	a 0	<u>to</u> 1	blk 0	<u>s</u> 0	<u>miı</u> 28
13	Thompson, Tristan		1	4	0	Ö	3	7	1	2	3	4	5	1	3	1	2	33
)3	Hamilton, Jordan	g	3	16	3	11	9	11	2	3	5	2	18	3	2	1	2	37
)4	Balbay, Dogus	g	0	1	0	0	0	0	2	1	3	2	0	2	2	0	0	15
)5	Joseph, Cory	g	5	12	3	5	0	1	1	1	2	5	13	1	0	1	0	33
	Lucas, Jai		0	0	0	0	0	0	0	0	0	0	0	1	0	0	0	3
4	Brown, J'Covan		7	13	2	3	2	3	0	1	1	0	18	2	3	0	0	25
	Wangmene, Alexis		0	1	0	0	5	6	3	0	3	2	5	0	0	0	1	12
1	Hill, Matt TFAM		0	2	0	0	0	0	2	0	2 6	5	0	0	1	0	0	14
	Totals		20	55	8	19	19	28		18		22	67	10	12	3	5	200
8-Pt	AL FG% 1st Hal FG% 1st Hal row % 1st Hal	f: 6-10 f: 3-5 6	60.0% 0.0%		2nd	Half: 8 Half: 2 Half: 1	2-9 22		Ga	me:	36.4% 42.1% 67.9%						EADB EBOU	
ION		1100	c c n:	- 121														
HON	ME TEAM: Nebraska	(18-8, 6		g 12) t-fg	3-	ot			reb	oun	ıds							
##	Player		to fg	t-fg fga	fg	fga		fta	of	de	tot	pf	tp	a	to	blk	s	min
#	Player Diaz, Jorge Brian	c	to fg 5	t-fg fga 12	fg 0	fga 0	1	4	of 2	de 3	tot 5	2	11	1	2	0	2	34
# !1 10	Player Diaz, Jorge Brian McCray, Toney	c	to fg 5 4	t-fg fga 12 11	fg 0 1	fga 0 4	1 5	4 6	of 2 1	de 3 5	tot 5	2	11 14	1	2	0	2	34 35
##	Player Diaz, Jorge Brian McCray, Toney Richardson, Brando	c g on g	5 4 3	t-fg fga 12 11 7	0 1 0	fga 0 4 0	1 5 9	4 6 11	of 2 1 1	3 5 2	tot 5 6 3	2 2 0	11 14 15	1 2 1	2 3 0	0 0 0	2 2 0	34 35 27
##	Player Diaz, Jorge Brian McCray, Toney Richardson, Brando Walker, Caleb	c g on g	fg 5 4 3 1	t-fg fga 12 11	fg 0 1 0 0	fga 0 4	1 5	4 6	of 2 1	de 3 5	tot 5	2	11 14	1	2	0	2	34 35
# 21 00 03 25 84	Player Diaz, Jorge Brian McCray, Toney Richardson, Brando	c g on g	5 4 3	fga 12 11 7 2	0 1 0	fga 0 4 0 0	1 5 9 0	4 6 11 0	of 2 1 1	3 5 2 1	tot 5 6 3 2	2 2 0 2	11 14 15 2	1 2 1 1	2 3 0 2	0 0 0 0	2 2 0 0	34 35 27 16
# !1 !0 !5 !4	Player Diaz, Jorge Brian McCray, Toney Richardson, Brandi Walker, Caleb Jeter, Lance Jones, Eshaunte Ubel, Brandon	c g on g	5 4 3 1 3	t-fg fga 12 11 7 2 6 4 2	0 1 0 0 0	fga 0 4 0 0 0 4 1	1 5 9 0 0	4 6 11 0 0 0	of 2 1 1 1 0	de 3 5 2 1 3 2 0	tot 5 6 3 2 3 3 2 2	2 0 2 4 2 4	11 14 15 2 6	1 2 1 1 4	2 3 0 2 2	0 0 0 0	2 2 0 0 1	34 35 27 16 20
## 21 00 03 25 34 01 13	Player Diaz, Jorge Brian McCray, Toney Richardson, Brandi Walker, Caleb Jeter, Lance Jones, Eshaunte Ubel, Brandon Beranek, Drake	c g on g	5 4 3 1 3 3 0 0	t-fg fga 12 11 7 2 6 4 2 2	fg 0 1 0 0 0 0 0 0 0	fga 0 4 0 0 0 4 1 1	1 5 9 0 0 0 2 1	4 6 11 0 0 0 2 2	of 2 1 1 1 0 1 2 0	de 3 5 2 1 3 2 0 2	tot 5 6 3 2 3 3 2 2	2 0 2 4 2 4 2	11 14 15 2 6 9 2	1 2 1 1 4 2 0 0	2 3 0 2 2 0 0	0 0 0 0 0 0	2 2 0 0 1 1 0 0	34 35 27 16 20 21 25 7
## 21 00 03 25 34 01 13	Player Diaz, Jorge Brian McCray, Toney Richardson, Brand Walker, Caleb Jeter, Lance Jones, Eshaunte Ubel, Brandon Beranek, Drake Almeida, Andre	c g on g	to fg 5 4 3 1 3 3 0	t-fg fga 12 11 7 2 6 4 2	0 1 0 0 0 3 0	fga 0 4 0 0 0 4 1	1 5 9 0 0 0 2	4 6 11 0 0 0	of 2 1 1 0 1 2 0 1	3 5 2 1 3 2 0 2 4	tot 5 6 3 2 3 3 2 5 5	2 0 2 4 2 4	11 14 15 2 6 9	1 2 1 1 4 2 0	2 3 0 2 2 0 0	0 0 0 0 0	2 2 0 0 1 1	34 35 27 16 20 21 25
## 21 00 03 25 34 01 13	Player Diaz, Jorge Brian McCray, Toney Richardson, Brandi Walker, Caleb Jeter, Lance Jones, Eshaunte Ubel, Brandon Beranek, Drake	c g on g	5 4 3 1 3 0 0 5	t-fg fga 12 11 7 2 6 4 2 2	fg 0 1 0 0 0 0 0 0 0	fga 0 4 0 0 0 4 1 1	1 5 9 0 0 0 2 1	4 6 11 0 0 0 2 2	of 2 1 1 0 1 2 0 1 4	de 3 5 2 1 3 2 0 2	tot 5 6 3 2 3 3 2 2 5 8	2 0 2 4 2 4 2	11 14 15 2 6 9 2	1 2 1 1 4 2 0 0	2 3 0 2 2 0 0	0 0 0 0 0 0 0 0	2 2 0 0 1 1 0 0	34 35 27 16 20 21 25 7
##	Player Diaz, Jorge Brian McCray, Toney Richardson, Brandt Walker, Caleb Jeter, Lance Jones, Eshaunte Ubel, Brandon Beranek, Drake Almeida, Andre TEAM Totals	c g on g g g	to fg 5 4 3 1 3 0 0 5	t-fg fga 12 11 7 2 6 4 2 2 5	fg 0 1 0 0 0 0 3 0 0 0	fga 0 4 0 0 0 4 1 1 0	1 5 9 0 0 0 2 1 0	4 6 11 0 0 0 2 2 0	of 2 1 1 1 0 1 2 0 1 4 13	de 3 5 2 1 3 2 0 2 4 4 4 26	tot 5 6 3 2 3 3 2 2 5 8 39	2 2 0 2 4 2 4 2 4 2	11 14 15 2 6 9 2 1	1 2 1 1 4 2 0 0	2 3 0 2 2 0 0 1 1	0 0 0 0 0 0 0 0 2	2 2 0 0 1 1 0 0 0	34 35 27 16 20 21 25 7 15
##	Player Diaz, Jorge Brian McCray, Toney Richardson, Brand Walker, Caleb Jeter, Lance Jones, Eshaunte Ubel, Brandon Beranek, Drake Almeida, Andre TEAM	c g on g g g	to fg 5 4 3 1 3 0 0 5 24 37.5%	t-fg fga 12 11 7 2 6 4 2 2 5	fg 0 1 0 0 0 3 0 0 0 4 2nd	fga 0 4 0 0 0 4 1 1 0	1 5 9 0 0 2 1 0	4 6 11 0 0 0 2 2 2 0	of 2 1 1 1 0 1 2 0 1 4 13 Ga	de 3 5 2 1 3 2 0 2 4 4 26	tot 5 6 3 2 3 3 2 2 5 8	2 2 0 2 4 2 4 2 4 2	11 14 15 2 6 9 2 1	1 2 1 1 4 2 0 0	2 3 0 2 2 0 0 1 1	0 0 0 0 0 0 0 2 2	2 2 0 0 1 1 0 0	34 35 27 16 20 21 25 7 15 200
##	Player Diaz, Jorge Brian McCray, Toney Richardson, Brand Walker, Caleb Jeter, Lance Jones, Eshaunte Ubel, Brandon Beranek, Drake Almeida, Andre TEAM Totals	c g on g g g g f: 9-24	to fg 5 4 3 1 3 0 0 5 24 37.5%	t-fg fga 12 11 7 2 6 4 2 2 5	fg 0 1 0 0 0 3 0 0 0 4 2nd 2nd	fga 0 4 0 0 0 4 1 1 0 Half: 1 Half: 2	1 5 9 0 0 2 1 0 18	4 6 11 0 0 0 2 2 2 0	of 2 1 1 1 0 1 2 0 1 4 13 Ga	de 3 5 2 1 3 2 0 2 4 4 26 me:	tot 5 6 3 2 3 3 2 2 5 8 39 47.1%	2 2 0 2 4 2 4 2 4 2	11 14 15 2 6 9 2 1	1 2 1 1 4 2 0 0	2 3 0 2 2 0 0 1 1	0 0 0 0 0 0 0 2 2	2 2 0 0 1 1 0 0 6	34 35 27 16 20 21 25 7 15 200
## 21 00 03 25 34 01 13 31 32 TOT 3-Pt F Th	Player Diaz, Jorge Brian McCray, Toney Richardson, Brand Walker, Caleb Jeter, Lance Jones, Eshaunte Ubel, Brandon Beranek, Drake Almeida, Andre TEAM Totals	c g g g g f: 9-24 f: 2-7 2: f: 6-8 7:	to' fg 5 4 3 1 1 3 3 0 0 5 5 24 37.5% 8.6% \$ 8.6%	t-fg fga 12 11 7 2 6 4 2 2 5 5 5 5 5 5 6 6 6 6 6 6 6 6 6 6 6 6	fg 0 0 1 0 0 0 0 3 0 0 0 0 4 2nd 2nd 2nd 2nd 3 3 3 3 3 3 3 3 3 3 3 3 3 3 3 3 3 3 3	fga 0 4 0 0 0 4 1 1 0 10 Half: 1 Half: 1	1 5 9 0 0 0 2 1 0 18 15-27 2-3 66 12-17	4 6 11 0 0 0 2 2 2 0 25 55.6%	of 2 1 1 1 0 1 2 0 1 4 13 Ga	de 3 5 2 1 3 2 0 2 4 4 26 me:	tot 5 6 3 2 3 3 2 2 2 5 8 39 47.1% 40.0%	2 2 0 2 4 2 4 2 4 2	11 14 15 2 6 9 2 1	1 2 1 1 4 2 0 0	2 3 0 2 2 0 0 1 1	0 0 0 0 0 0 0 0 2 2	2 2 0 0 1 1 0 0 6	34 35 27 16 20 21 25 7 15 200
## 21 00 03 25 34 01 13 31 33 F Th Office Tech	Player Diaz, Jorge Brian McCray, Toney Richardson, Brand Walker, Caleb Jeter, Lance Jones, Eshaunte Ubel, Brandon Beranek, Drake Almeida, Andre TEAM Totals AL FG% 1st Hal rG% 1st Hal rGw 1st Hal cials: Mark Whitehe nnical fouls: Texas-N endance: 12,208 er by Periods	c g g g g f: 9-24 f: 2-7 2: f: 6-8 7:	to' fg 5 4 3 1 1 3 3 0 0 5 5 24 37.5% 8.6% \$ 8.6%	t-fg fga 12 11 7 2 6 4 2 2 5 5 5 5 5 5 6 6 6 6 6 6 6 6 6 6 6 6	fg 0 1 0 0 0 0 0 0 0 0 0 0 0 0 0 0 0 0 0	fga 0 4 0 0 0 0 4 1 1 0 10 Half: 1 Half: 1	1 5 9 0 0 0 2 1 0 18 15-27 2-3 66 12-17	4 6 11 0 0 0 2 2 0 25 55.6% 70.6%	of 2 1 1 1 0 1 2 0 1 4 13 Ga	de 3 5 2 1 3 2 0 2 4 4 26 me:	tot 5 6 3 2 3 3 2 2 2 5 8 39 47.1% 40.0%	2 2 0 2 4 2 4 2 4 2	11 14 15 2 6 9 2 1	1 2 1 1 4 2 0 0	2 3 0 2 2 0 0 1 1	0 0 0 0 0 0 0 0 2 2	2 2 0 0 1 1 0 0 6	34 35 27 16 20 21 25 7 15 200
## 21 00 03 25 34 01 13 31 32 TOT 3-Pt Theck	Player Diaz, Jorge Brian McCray, Toney Richardson, Brand Walker, Caleb Jeter, Lance Jones, Eshaunte Ubel, Brandon Beranek, Drake Almeida, Andre TEAM Totals AL FG% 1st Hal rG% 1st Hal rGw 1st Hal cials: Mark Whitehe nnical fouls: Texas-N endance: 12,208 er by Periods	c g g g g f: 9-24 f: 2-7 2: f: 6-8 7:	to' fg 5 4 3 1 1 3 3 0 0 5 5 24 37.5% 8.6% \$ 8.6%	t-fg fga 12 11 7 2 6 4 2 2 5 5 5 5 5 5 6 6 6 6 6 6 6 6 6 6 6 6	fg 0 1 0 0 0 0 3 0 0 0 0 4 2nd	fga 0 4 0 0 0 4 1 1 0 10 Half: 1 Half: 1	1 5 9 0 0 0 2 1 0 18 15-27 2-3 66 12-17	4 6 11 0 0 0 2 2 2 0 25 55.6% 70.6%	of 2 1 1 1 0 1 2 0 1 4 13 Ga	de 3 5 2 1 3 2 0 2 4 4 26 me:	tot 5 6 3 2 3 3 2 2 2 5 8 39 47.1% 40.0%	2 2 0 2 4 2 4 2 4 2	11 14 15 2 6 9 2 1	1 2 1 1 4 2 0 0	2 3 0 2 2 0 0 1 1	0 0 0 0 0 0 0 0 2 2	2 2 0 0 1 1 0 0 6	34 35 27 16 20 21 25 7 15 200

	3/11 8:05 p.r		ln, Ne	eb. (D	evan				NEB						Т	V: ES	PNU		
VISI	TORS: Kansa	s State (19	-9, /-		12) :-fg	3-p	t			reb	oun	ds							
##	Player			fg	fga	fg		ft				tot	pf	tp	а	to	blk		min
24	Kelly, Curti		f	4	12	0	0	0	0	1	0	1	5	8	0	2	2	0	28
32	Samuels, Ja		f	2	3	0	0	4	6	2	3	5	5	8	1	3	0	1	20
00	Pullen, Jaco		g	7	17	3	7	10		0	2	2	2	27	2	3	0	2	35
01	Southwell,		g	0	1	0	0	2	2	0	3	3	1	2	0	2	0	0	20
22	McGruder,		g	3	9	1	4	4	4	4	4	8	2	11	1	0	1	1	38
03	Irving, Mar			0	0	0	0	1	5	0	2	2	1	1	0	0	0	0	14
10	Ojeleye, Vi			0	0	0	0	0	0	0	1	1	0	0	0	0	0	0	0+
21	Henriquez-			1	1	0	0	1	2	1	5	6	3	3	0	0	3	0	19
55	Spradling, \	Nill		0	4	0	3	1	2	0	1	1	2	1	0	0	0	2	26
	TEAM									1	2	3							
	Totals			17	47	4	14	23	32	9	23	32	21	61	4	10	6	6	200
TOT	AL FG%	1st Half: 1	10-23	43.5	%	2nd	Half: 7	-24 2	9.2%	Ga	me:	36.2%					D	EADE	BALL
3-Pt	. FG%	1st Half: 2	2-5 40	0.0%		2nd	Half: 2	-9 22	.2%	Ga	me:	28.6%					RI	BOL	JNDS
F Th	row %	1st Half: 7	7-11 6	3.6%		2nd	Half: 1	6-21	76.2%	Ga	me:	71.9%					6		
10H	ME TEAM: No	ebraska (1	8-9, 6	-7 Big		3-p					oun								

Player
Diaz, Jorge Brian
McCray, Toney
Richardson, Brandon
Walker, Caleb ## 21 00 03 25 34 01 13 31 32 min 32 28 29 21 35 15 21 4 15 2 1 0 3 2 2 4 1 2 10 5 1 Jeter, Lance Jones, Eshaunte 4 4 0 4 7 0 2 0 1 0 11 1 0 1 0 0 0 0 0 4 4 0 0 2 4 Ubel, Brandon Beranek, Drake 0 0 0 1 0 0 1 0 Almeida, Andre TEAM 17 49 Totals. 5 13 18 27 14 24 38 23 57 10 17 6 7 200 1st Half: 9-21 42.9% 1st Half: 1-4 25.0% 1st Half: 8-9 88.9% 2nd Half: 8-28 28.6% Game: 34.7% 2nd Half: 4-9 44.4% Game: 38.5% 2nd Half: 10-18 55.6% Game: 66.7% TOTAL FG% DEADBALL 3-Pt. FG% F Throw % REBOUNDS

Officials: Kelly Self, Terry Oglesby, Kipp Kissinger Technical fouls: Kansas State-TEAM. Nebraska-None. Attendance: 12,178

 Score by Periods
 1st
 2nd
 Total Kansas State
 29
 32
 61

 Nebraska
 27
 30
 57

2/26/11 12:47 p.m. at Ames, lowa (Hilton Coliseum) TV: Big 12 Network VISITORS: Nebraska (18-10, 6-8 Big 12) tot-fg 3-pt rebounds ## Player fg fga fg fga ft fta of de tot pf to blk s 00 McCray, Toney g 5 10 3 4 1 2 1 0 1 4 14 0 1 0 2 2 3 6 3 2 0 0 2 2 3 6 3 2 0 0 2 2 3 6 3 2 0 0 2 2 3 6 3 2 0 0 2 2 3 6 3 2 0 0 0 2 2 3 6 3 2 0 0 0 2 2 3 6 3 2 0 0 0 0 0 0	min 32 42 37 27 38 5 20 1 15 8
Tot-fg T	32 42 37 27 38 5 20 1 15 8
00 McCray, Toney g 5 10 3 4 1 2 1 0 1 4 14 0 1 0 2 03 Richardson, Brandon g 2 6 2 4 0 0 0 2 2 3 6 3 2 0 0 21 Diaz, Jorge Brian c 9 14 0 0 4 9 2 11 3 18 3 3 2 0 0 25 Walker, Caleb g 3 9 2 5 0 0 0 5 5 1 8 2 0 0 34 Jeter, Lance g 10 17 5 7 2 3 1 9 10 2 27 5 1 0 2 01 Jones, Eshaunte 0 0 0 0 0 0	32 42 37 27 38 5 20 1 15 8
32 Almeida, Andre 2 4 0 0 0 0 1 0 1 2 4 1 0 0 0 TEAM	
Totals	
HOME TEAM: lowa State (15-15, 2-12 Big 12)	
tot-fg 3-pt rebounds ## Player fg fga fg fga ft fta of de tot pf tp a to blk s	min
03 Ejim, Melvin f 5 8 0 1 3 4 0 2 2 4 13 0 1 0 1 05 Anderson, Jake f 4 9 2 4 2 3 1 1 2 1 12 2 1 0 0 0 0 0 0 0 1 1 1 1 2 2 3 1 1 2 2 3 0 0 0 0 0 1 1 1 4 6 6 2 3 5 1 1 4 2 0 0 0 0 1 9 1 0	25 32 45 44 39 1 13 26
TOTAL FG% 1st Half: 14-28 50.0% 2nd Half: 9-19 47.4% Game: 50.9% DEADE 3-Pt. FG% 1st Half: 8-13 61.5% 2nd Half: 1-6 16.7% Game: 47.6% REBOU F Throw% 1st Half: 5-6 83.3% 2nd Half: 12-12 100% Game: 86.4% 2,1	
Officials: Ted Hillary, John Hampton, Anthony Jordan Technical fouls: Nebraska-None. Iowa State-None. Attendance: 12,684	
Score by Periods 1st 2nd OT Total Nebraska 33 39 10 82 lowa State 41 31 11 83	

	/11 7:04 p.m. at Linco				y Cen	ter)								P 15 1	vetw	ork		
	TORS: Missouri (22-8,	8-7 BI	to	t-fg	3-p					oun								
##	Player		fg			fga		fta	of		tot	pf	tp	a	to		S	mir
.0	Ratliffe, Ricardo	f	3	7	0	1	0	0	2	2	4	1	6	1	2	1	0	34
1	Bowers, Laurence	f	5	8	0	0	0	0	0	5	5	3	10	3	1	3	0	26
)1	Pressey, Phil	g	2	6	1	4	0	0	1	2	3	2	5	5	4	0	3	25
12	Denmon, Marcus	g	7	11	5	5	0	0	0	2	2	4	19	1	1	0	0	26
24	English, Kim	g	1	9	1	4	1	2	0	0	0	3	4	2	2	0	1	23
)2	Kreklow, Ricky	ь	Ô	1	Ô	1		0	0	0	0	2	0	0	1	0	Ô	9
)3	Pressey, Matt		1	3	0	1	1	2	0	1	1	0	3	0	2	0	2	16
1			4	7	3	4		0	1	0	1	2	11	3	3	0	3	22
	Dixon, Michael																	
3	Safford, Justin		0	3	0	2		0	0	1	1	3	0	1	1	0	0	14
2	Moore, Steve		0	0	0	0	0	0	0	1	1	0	0	0	0	0	0	5
	TEAM								5	1	6							
	Totals		23	55	10	22	2	4	9	15	24	20	58	16	17	4	9	200
	:. FG% 1st Half: row % 1st Half:			,		Half: 2	-9 55. -4 50.				45.5% 50.0%					1	EBUU	INDS
Th		0-0 0.	0% 7-8 E		2nd	Half: 2			Ga		50.0%						EBUU	מחאוו
Th	row % 1st Half:	0-0 0.	0% 7-8 E to	Big 12 t-fg	2nd) 3-r	Half: 2	-4 50.		rel	me:	50.0% ds	pf	to	а	to			
Th ION	row % 1st Half: ME TEAM: Nebraska (1 Player	0-0 0. 19-10,	7-8 E to	Big 12	2nd) 3-r	Half: 2	-4 50.	0%	rel	ooun	50.0% ds	pf 2	<u>tp</u> 16	<u>а</u> 7	<u>to</u>	1		<u>mir</u> 34
Th	row % 1st Half: ME TEAM: Nebraska (1 Player Jeter, Lance	0-0 0. 19-10,	0% 7-8 E to	sig 12 t-fg fga 7	2nd) 3-r fg 1	Half: 2	-4 50.	0% <u>fta</u> 7	rel of	ooun de 6	50.0% ds tot 7	2	16	7	3	1 blk 0	<u>s</u>	<u>mii</u> 34
Th	row % 1st Half: ME TEAM: Nebraska (1 Player Jeter, Lance Diaz, Jorge Brian	0-0 0. 19-10,	7-8 E to fg 5 7	Big 12 t-fg fga 7 9	2nd) 3-r fg 1 0	half: 2	-4 50. ft 5 0	0% <u>fta</u> 7 1	rel of	ooun de 6 0	50.0% ds tot 7 0	2	16 14	7 0	3	1 blk 0 1	\$ 1 0	mii 34 28
Th	row % 1st Half: ME TEAM: Nebraska (: Player Jeter, Lance Diaz, Jorge Brian McCray, Toney	0-0 0. 19-10, g c g	7-8 E to fg 5 7 4	Sig 12 t-fg fga 7 9	2nd) 3-r fg 1 0 3	ot <u>fga</u> 1 0 7	-4 50. ft 5 0 2	0% fta 7 1 4	rel of 1 0	ooun de 6 0 4	50.0% ds tot 7 0 5	2 1 0	16 14 13	7 0 1	3 3 4	1 blk 0 1 0	\$ 1 0 3	mii 34 28 32
# 4 1 10 5	Ist Half: ME TEAM: Nebraska (Player Jeter, Lance Diaz, Jorge Brian McCray, Toney Walker, Caleb	0-0 0. 19-10, g c g	7-8 E to fg 5 7 4 1	Sig 12 t-fg fga 7 9 12 3	2nd) 3-r fg 1 0 3 0	half: 2	-4 50. ft 5 0 2 0	0% fta 7 1 4 2	rel of 1 0 1 3	ooun de 6 0 4 3	50.0% ds tot 7 0 5 6	2 1 0 1	16 14 13 2	7 0 1 1	3 3 4 4	1 blk 0 1 0 0	\$ 1 0 3 1	mii 34 28 32 17
# 4 1 10 5	row % 1st Half: ME TEAM: Nebraska (1 Player Jeter, Lance Diaz, Jorge Brian McCray, Toney Walker, Caleb Beranek, Drake	0-0 0. 19-10, g c g	7-8 E to fg 5 7 4 1 2	Big 12 t-fg fga 7 9 12 3 5	2nd) 3-r fg 1 0 3 0 1	half: 2	-4 50. ft 5 0 2 0 2	0% fta 7 1 4 2 2	rel of 1 0 1 3 0	ooun de 6 0 4 3	50.0% ds tot 7 0 5 6 1	2 1 0 1 0	16 14 13 2 7	7 0 1 1 0	3 4 4 0	1 blk 0 1 0 0 0 0	\$ 1 0 3 1 1	mii 34 28 32 17 20
HON ## 134 11 100 15 131	rrow % 1st Half: ME TEAM: Nebraska (2 Player Jeter, Lance Diaz, Jorge Brian McCray, Toney Walker, Caleb Beranek, Drake Richardson, Brandor	0-0 0. 19-10, g c g	7-8 E to fg 5 7 4 1 2 2 2	Sig 12 t-fg fga 7 9 12 3 5	2nd) 3-r fg 1 0 3 0 1 0	ot <u>fga</u> 1 0 7 0 4 1	-4 50. ft 5 0 2 0 2 0	fta 7 1 4 2 2 0	rel of 1 0 1 3 0	ooun de 6 0 4 3 1	50.0% ds tot 7 0 5 6 1 1	1 0 1 0 4	16 14 13 2 7 4	7 0 1 1 0 5	3 3 4 4 0 0	blk 0 1 0 0 0	\$ 1 0 3 1 1 2	mii 34 28 32 17 20 26
HON ## 134 121 131 131 121	rrow % 1st Half: WE TEAM: Nebraska (2 Player Jeter, Lance Diaz, Jorge Brian McCray, Toney Walker, Caleb Beranek, Drake Beranek, Drake Karn, Matt	0-0 0. 19-10, g c g	7-8 E to fg 5 7 4 1 2 2 0	Sig 12 t-fg fga 7 9 12 3 5 3	2nd) 3-F fg 1 0 3 0 1 0 0 0	ot fga 1 0 7 0 4 1 0 0	-4 50. ft 5 0 2 0 0 0	fta 7 1 4 2 2 0 0 0	reli 0 1 3 0 0 0 0	ooun de 6 0 4 3 1 1 0	50.0% ds tot 7 0 5 6 1 1 0	2 1 0 1 0 4 0	16 14 13 2 7 4 0	7 0 1 1 0 5	3 3 4 4 0 0	blk 0 1 0 0 0 0	\$ 1 0 3 1 1 2 0	mii 34 28 32 17 20 26 1
##	rrow % 1st Half: ME TEAM: Nebraska (1 Player Jeter, Lance Diaz, Jorge Brian McCray, Toney Walker, Caleb Beranek, Drake Richardson, Brandor Karn, Matt Ubel, Brandon	0-0 0. 19-10, g c g	7-8 E to fg 5 7 4 1 2 2 0 3	Sig 12 t-fg fga 7 9 12 3 5 3 0 5	2nd) 3-F fg 1 0 3 0 1 0 0 0 0	ot fga 1 0 7 0 4 1 0 0 0	-4 50. ft 5 0 2 0 0 5	0% fta 7 1 4 2 2 0 0 5	relt of 1 0 1 3 0 0 0 4	ooun de 6 0 4 3 1 1 0 5	50.0% ds tot 7 0 5 6 1 1 0 9	2 1 0 1 0 4 0	16 14 13 2 7 4 0 11	7 0 1 1 0 5 0	3 3 4 4 0 0 0 3	1 0 0 0 0 0 0	\$ 1 0 3 1 1 2 0 0	mir 34 28 32 17 20 26 1 26
# 4 1 10 5 1 13 2 3 5	rrow % 1st Half: ME TEAM: Nebraska (2 Player Jeter, Lance Diaz, Jorge Brian McCray, Toney Walker, Caleb Beranek, Drake Richardson, Brandon Karn, Matt Ubel, Brandon Gallegos, Ray	0-0 0. 19-10, g c g	7-8 E to fg 5 7 4 1 2 2 0 3 0	sig 12 t-fg fga 7 9 12 3 5 3 0 5	2nd) 3-i fg 1 0 3 0 1 0 0 0 0 0	ot <u>fga</u> 1 0 7 0 4 1 0 0 0	-4 50. ft 5 0 2 0 2 0 5 0	fta 7 1 4 2 2 0 0 5 0	rela of 1 0 1 3 0 0 0 4 0 0	ooun de 6 0 4 3 1 1 0 5 0	50.0% ds tot 7 0 5 6 1 1 0 9 0	2 1 0 1 0 4 0 0	16 14 13 2 7 4 0 11 0	7 0 1 1 0 5 0 1	3 3 4 4 0 0 0 0 3 0	1 blk 0 1 0 0 0 0 1 0 0 0 1 0	\$ 1 0 3 1 1 2 0 0 0 0	miu 34 28 32 17 20 26 1 26 1
# 4 1 0 5 1 3 2 3 5	rrow % 1st Half: ME TEAM: Nebraska (1 Player Jeter, Lance Diaz, Jorge Brian McCray, Toney Walker, Caleb Beranek, Drake Richardson, Brandor Karn, Matt Ubel, Brandon	0-0 0. 19-10, g c g	7-8 E to fg 5 7 4 1 2 2 0 3	Sig 12 t-fg fga 7 9 12 3 5 3 0 5	2nd) 3-F fg 1 0 3 0 1 0 0 0 0	ot fga 1 0 7 0 4 1 0 0 0	-4 50. ft 5 0 2 0 0 5	0% fta 7 1 4 2 2 0 0 5	relt of 1 0 1 3 0 0 0 4	ooun de 6 0 4 3 1 1 0 5	50.0% ds tot 7 0 5 6 1 1 0 9	2 1 0 1 0 4 0	16 14 13 2 7 4 0 11	7 0 1 1 0 5 0	3 3 4 4 0 0 0 3	1 0 0 0 0 0 0	\$ 1 0 3 1 1 2 0 0	mir 34 28 32 17 20 26 1 26
# 4 1 10 5 1 3 2 3 5 2	rrow % 1st Half: WE TEAM: Nebraska (2 Player Jeter, Lance Diaz, Jorge Brian McCray, Toney Walker, Caleb Beranek, Drake Richardson, Brandor Karn, Matt Ubel, Brandon Gallegos, Ray Almeida, Andre TEAM	0-0 0. 19-10, g c g g	7-8 E tor fg 5 7 4 1 2 2 0 3 0 1	sig 12 t-fg fga 7 9 12 3 5 0 5 0 3	2nd) 3-r fg 1 0 3 0 1 0 0 0 0	half: 2	ft 5 0 2 0 0 5 0 0	fta 7 1 4 2 2 0 0 5 0 2	relt of 1 0 1 3 0 0 0 4 0 0 0 2	ooun de 6 0 4 3 1 1 0 5 0 3 1	50.0% ds tot 7 0 5 6 1 1 0 9 0 3 3	2 1 0 1 0 4 0 0	16 14 13 2 7 4 0 11 0	7 0 1 1 0 5 0 1	3 3 4 4 0 0 0 0 3 0	1 blk 0 1 0 0 0 0 1 0 3	\$ 1 0 3 1 1 2 0 0 0 0 0	miu 34 28 32 17 20 26 1 26 1 15
HON ## 34 1 1 1 1 1 1 1 1 1 1 1 1 1 1 1 1 1 1	rrow % 1st Half: ME TEAM: Nebraska (1 Player Jeter, Lance Diaz, Jorge Brian McCray, Toney Walker, Caleb Beranek, Drake Richardson, Brandor Karn, Matt Ubel, Brandon Gallegos, Ray Almeida, Andre TEAM AL FG% 1st Half:	0-0 0. 19-10, g c g g g	7-8 E tor fg 5 7 4 1 2 2 0 3 0 1 42.3	sig 12 t-fg fga 7 9 12 3 5 0 5 0 3	2nd) 3-jr fg 1 0 3 0 1 0 0 0 2nd	half: 2	ft 5 0 2 0 0 5 0 0 4-21 €	0% fta 7 1 4 2 2 0 0 5 0 2 2	relt of 1 0 1 3 0 0 0 4 0 0 0 2 Ga	ooun de 6 0 4 3 1 1 0 5 0 3 1 1 anme:	50.0% ds tot 7 0 5 6 1 1 0 9 0 3 3 53.2%	2 1 0 1 0 4 0 0	16 14 13 2 7 4 0 11 0	7 0 1 1 0 5 0 1	3 3 4 4 0 0 0 0 3 0	1 blk 0 1 0 0 0 0 1 0 3 D	\$ 1 0 3 1 1 2 0 0 0 0 0 EADB	mir 34 28 32 17 20 26 1 26 1 15
HON ## 100 125 131 121 131 153 153 154	row% 1st Half: WE TEAM: Nebraska (1 Player Jeter, Lance Diaz, Jorge Brian McCray, Toney Walker, Caleb Beranek, Drake Richardson, Brandon Karn, Matt Ubel, Brandon Gallegos, Ray Almeida, Andre TEAM AL FG% 1st Half: FG% 1st Half:	0-0 0. 19-10, g c g g g	7-8 E to fg 5 7 4 1 2 2 0 3 0 1 42.3 5.0%	sig 12 t-fg fga 7 9 12 3 5 0 5 0 3	2nd) 3-F fg 1 0 3 0 1 0 0 0 2nd 2nd	Half: 2 bt fga 1 0 7 0 4 1 0 0 0 Half: 1 Half: 1	ft 5 0 2 0 0 5 0 0 4-21 € -5 60.	0% fta 7 1 4 2 2 0 0 5 0 2 66.7% 0%	rete of 1 0 1 3 0 0 0 4 0 0 0 2 Ga Ga	ooun de 6 0 4 3 1 1 0 5 0 3 1 1 anme:	50.0% ds tot 7 0 5 6 1 1 0 9 0 3 3 5 5 6 2 9 0 3 3 5 6 1 1 1 1 1 1 1 1 1 1 1 1 1	2 1 0 1 0 4 0 0	16 14 13 2 7 4 0 11 0	7 0 1 1 0 5 0 1	3 3 4 4 0 0 0 0 3 0	blk 0 1 0 0 0 0 0 1 0 3 DI RE	\$ 1 0 3 1 1 2 0 0 0 0 0 0	mir 34 28 32 17 20 26 1 26 1 15
## 34 21 00 25 31 12 13 15 32	rrow % 1st Half: ME TEAM: Nebraska (1 Player Jeter, Lance Diaz, Jorge Brian McCray, Toney Walker, Caleb Beranek, Drake Richardson, Brandor Karn, Matt Ubel, Brandon Gallegos, Ray Almeida, Andre TEAM AL FG% 1st Half:	0-0 0. 19-10, g c g g g	7-8 E to fg 5 7 4 1 2 2 0 3 0 1 42.3 5.0%	sig 12 t-fg fga 7 9 12 3 5 0 5 0 3	2nd) 3-F fg 1 0 3 0 1 0 0 0 2nd 2nd	half: 2	ft 5 0 2 0 0 5 0 0 4-21 € -5 60.	0% fta 7 1 4 2 2 0 0 5 0 2 66.7% 0%	rete of 1 0 1 3 0 0 0 4 0 0 0 2 Ga Ga	ooun de 6 0 4 3 1 1 0 5 0 3 1 1 anme:	50.0% ds tot 7 0 5 6 1 1 0 9 0 3 3 53.2%	2 1 0 1 0 4 0 0	16 14 13 2 7 4 0 11 0	7 0 1 1 0 5 0 1	3 3 4 4 0 0 0 0 3 0	1 blk 0 1 0 0 0 0 1 0 3 D	\$ 1 0 3 1 1 2 0 0 0 0 0 EADB	mil 34 28 32 17 20 26 1 26 1 15

Total 58 69

2nd 33 42

Score by Periods

Missouri Nebraska

	/11 7:05 p.m. at Bould TORS: Nebraska (19-11				Event	Cent	er)						TV: N	one				
	,	, -	to	t-fg	3-p					oun								
#	Player Diaz, Jorge Brian	С	<u>rg</u> 4	fga 7	<u>fg</u> 0	fga 0	<u>ft</u> 	fta 2	<u>or</u> 2	<u>de</u> 1	3	pf 0	<u>tp</u> 8	a 0	<u>to</u> 1	blk 2	<u>s</u> 0	<u>min</u> 27
21				7		5	-			7	7	5	10			0		24
00 25	McCray, Toney	g	4	3	2	1	0	1	0	2	3	0	7	2	1	0	2	17
25 31	Walker, Caleb	g	0	3	0	2	0	0	0	2	2	1	0	0	1	0	0	15
	Beranek, Drake	g	4	э 7	1	3	1	1	0	6	6	1	10	7	3	0	0	32
34)1	Jeter, Lance	g	1	5	1	4	0	0	1	0	1	0	3	3	2	0	0	11
	Jones, Eshaunte					1	2	2			3	4			2		0	
)3	Richardson, Brandon		1	2	1		_	_	0	3			5	2	_	0	-	16
13	Ubel, Brandon		4	9	0	1	1	1	1	3	4	0	9	0	0	0	0	23
4	Niemann, Christophe	er	0	0	0	0	0	0	0	0	0	1	0	0	0	0	0	2
15	Gallegos, Ray		0	4	0	1	0	0	0	2	2	4	0	0	1	0	1	17
2	Almeida, Andre		2	3	0	0	1	4	1	0	1	1	5	0	0	2	0	16
	TEAM Totals		22	50	6	18	7	15	2	26	2 34	17	57	14	15	4	3	200
3-Pt	AL FG% 1st Half: : FG% 1st Half: :row % 1st Half: ME TEAM: Colorado (1	4-11 3 4-8 50	6.4% 0.0% 8-8 B		2nd 2nd	Half: 2 Half: 3	-7 28		Ga	me:	44.0% 33.3% 46.7%						EADB EBOU	INDS
##	Plaver			fga			ft	fta	of		tot	pf	tp	а	to	blk	•	min
33	Dufault, Austin	f	2	4	0	0	0	0	0	3	3	3	4	0	0	2	0	19
)5	Relphorde, Marcus	g	5	12	3	3	6	6	1	4	5	2	19	2	1	ō	4	31
10	Burks, Alec	g	3	11	Õ	3	6	8	1	1	2	1	12	3	2	Ō	1	33
11	Higgins, Cory	g	5	12	0	1	2	2	0	3	3	1	12	3	0	0	1	34
24	Knutson, Levi	g	5	10	3	5	0	0	Ö	3	3	ī	13	2	Ö	Ö	Ō	29
)1	Tomlinson, Nate	ь	0	0	0	0	1	2	0	1	1	ī	1	1	1	0	1	16
)2	Sharpe, Shannon		0	0	0	0	0	0	0	2	2	0	0	0	0	0	0	8
13	Beckley, Trent		1	2	0	0	0	0	0	0	0	1	2	0	Õ	0	0	3
14	Coney, Javon		0	1	Õ	Ō	ō	Ō	1	Õ	1	0	0	Õ	Õ	Ō	Ō	2
21	Roberson, Andre		2	4	0	1	0	0	3	7	10	2	4	1	1	3	2	25
-	TEAM		-		•	-	•	Ü	1	1	2	-		-	-	,	-	
	Totals		23	56	6	13	15	18	7		32	12	67	12	5	5	9	200
		12_21	41.9	%				40.0%			41.1%						EADB	
	AL FG% 1st Half:								Ga	me.	46.2%					RI	BOU	INDS
3-Pt	. FG% 1st Half:	4-10 4		,		Half: 2										2		
3-Pt		4-10 4		Ď				85.7%			83.3%					3		
3-Pt F Th Offi Tecl	. FG% 1st Half:	4-10 4 3-4 75 en Ev	i.0% ans, I	Pat B	2nd oeh	Half: 1	2-14									3		
3-Pt F Th Offi Tecl Atte	: FG% 1st Half: row % 1st Half: : cials: Ted Hillary, Warr nnical fouls: Nebraska-	4-10 4 3-4 75 en Ev	i.0% ans, I	Pat B	2nd oeh	Half: 1	2-14 one.									3		
3-Pt F Th Offi Tecl Atte	FG% 1st Half: row % 1st Half: cials: Ted Hillary, Warr nnical fouls: Nebraska- endance: 11,112	4-10 4 3-4 75 en Ev	i.0% ans, I	Pat B	2nd oeh Color	Half: 1 ado-N	2-14 one. d	85.7%								3		
3-Pt F Th Offi Tecl Atte Scor Neb	: FG% 1st Half: row % 1st Half: cials: Ted Hillary, Warr nnical fouls: Nebraska- endance: 11,112 re by Periods	4-10 4 3-4 75 en Ev	i.0% ans, I	Pat B	2nd beh Color 1st	Half: 1 ado-N 2n	2-14 one. d	85.7% Total								3		

/ISI	/11 11:38 a.m. at Kansa TORS: Oklahoma State		2)	٠,									Big 12				
##	Player			t-fg fga	3-	ot fga	ft fta	re of	bour de	nds tot	pf	tp	а	to	blk	s	min
1	Pilgrim, Matt	f	1	7	0	0	0 2	3	9	12	4	2	1	0	0	1	29
3	Moses, Marshall	f	4	7	0	0	2 3	3	2	5	2	10	3	4	1	1	37
5	Dowell, Reger	g	3	4	1	2	1 1	0	0	0	2	8	1	3	0	1	21
2	Page, Keiton	g	6	13	4	8	0 1	0	1	1	3	16	1	2	0	0	37
.5	Sidorakis, Nick	g	1	2	1	2	0 0	0	2	2	0	3	1	0	0	2	15
0	Olukemi, Jean-Paul		1	6	0	1	3 5	1	5	6	3	5	1	2	0	1	22
1	Shaw, Jarred		0	0	0	0	0 0	0	1	1	1	0	0	1	0	0	4
2	Brown, Markel		2	6	1	2	4 4	0	3	3	0	9	2	2	2	1	25
2	Franklin, Roger		0	0	0	0	0 0	0	0	0	3	0	0	0	0	0	10
	TEAM Totals		18	45	7	15	10 16	1	4 27	5 35	18	53	10	14	3	7	200
		5-9 55 9-121	,				-7 71.4%	0	unic.	62.5%					2		
101	ME TEAM: Nebraska (1		to	t-fg	3-	ot		re	bour	nds							
101	ME TEAM: Nebraska (1	9-12)	to fg	fga	3-	ot fga	ft fta	re of	bour de	nds tot	pf	tp «	<u>a</u>	to	blk	<u>\$</u>	mir 26
101 #	ME TEAM: Nebraska (19 Player Diaz, Jorge Brian	9-12) c	to fg 4	fga 9	3- fg 0	ot fga 0	ft fta 0 0	re of	bour de 1	nds tot	1	8	2	3	blk 0	1	26
101 # 1	ME TEAM: Nebraska (19) Player Diaz, Jorge Brian McCray, Toney	9-12) c g	to fg 4 5	fga 9 9	3- fg 0 1	ot fga 0 4	ft fta 0 0 0 0	re of 2 0	bour de 1 6	nds tot 3 6	1	8 11	2	3	blk 0 0	1	26 28
# 1 0 3	ME TEAM: Nebraska (19 Player Diaz, Jorge Brian McCray, Toney Richardson, Brandon	0-12) c g	to fg 4 5	fga 9 9 4	3- fg 0 1 0	0 4 3	ft fta 0 0 0 0 0 0	re of 2 0 0	bour de 1 6 0	1ds tot 3 6 0	1 4 1	8 11 0	2 2 1	3 0 1	blk 0 0 0	1 0 0	26 28 20
HO!	ME TEAM: Nebraska (1: Player Diaz, Jorge Brian McCray, Toney Richardson, Brandon Walker, Caleb	0-12) c g g	to fg 4 5	fga 9 9	3- fg 0 1	ot fga 0 4	ft fta 0 0 0 0	re of 2 0	bour de 1 6	nds tot 3 6	1	8 11	2	3	blk 0 0	1	26 28
# 1 0 3 5	ME TEAM: Nebraska (19 Player Diaz, Jorge Brian McCray, Toney Richardson, Brandon	0-12) c g	to fg 4 5 0	fga 9 9 4 4	3-j fg 0 1 0	ot fga 0 4 3 1	ft fta 0 0 0 0 0 0 0 0 0 0	re of 2 0 0 2	bour de 1 6 0	nds tot 3 6 0 2	1 4 1 2	8 11 0 2	2 2 1 0	3 0 1 0	blk 0 0 0 0	1 0 0 0	26 28 20 13
# 1 0 3 5 4	ME TEAM: Nebraska (19) Player Diaz, Jorge Brian McCray, Toney Richardson, Brandon Walker, Caleb Jeter, Lance	0-12) c g g	to fg 4 5 0 1 4	fga 9 9 4 4 4 12	3-j fg 0 1 0 0 2	ot fga 0 4 3 1 5	ft fta 0 0 0 0 0 0 0 0 7 8	re of 2 0 0 2 0	bour de 1 6 0 0	nds tot 3 6 0 2 4	1 4 1 2 4	8 11 0 2 17	2 2 1 0 4	3 0 1 0 3	blk 0 0 0 0 1	1 0 0 0 2	26 28 20 13 34
HOI H 10 10 13 15 14 11 3	ME TEAM: Nebraska (19) Player Diaz, Jorge Brian McCray, Toney Richardson, Brandon Walker, Caleb Jeter, Lance Jones, Eshaunte	0-12) c g g	to fg 4 5 0 1 4 0	9 9 4 4 12 3	3-I fg 0 1 0 0 2	ot fga 0 4 3 1 5 2	ft fta 0 0 0 0 0 0 0 0 7 8 0 0	rei of 2 0 0 2 0 0	bour de 1 6 0 0 4	3 6 0 2 4	1 4 1 2 4 0	8 11 0 2 17 0	2 2 1 0 4 0	3 0 1 0 3	blk 0 0 0 0 1	1 0 0 0 2	26 28 20 13 34 5
HO! # 100 13 15 14 11 3	ME TEAM: Nebraska (1: Player Diaz, Jorge Brian McCray, Toney Richardson, Brandon Walker, Caleb Jeter, Lance Jones, Eshaunte Ubel, Brandon	0-12) c g g	to fg 4 5 0 1 4 0 4	9 9 4 4 12 3 5	3-j fg 0 1 0 0 2 0	ot fga 0 4 3 1 5 2 2 2	ft fta 0 0 0 0 0 0 0 0 7 8 0 0 2 5	rei of 2 0 0 2 0 0 2	bour de 1 6 0 4 0 4	3 6 0 2 4 0 6	1 4 1 2 4 0 2	8 11 0 2 17 0 11	2 2 1 0 4 0 2	3 0 1 0 3 0 1	0 0 0 0 1 0	1 0 0 0 2 0 1	26 28 20 13 34 5 30
# 1 0 3 5 4 1 3	ME TEAM: Nebraska (1: Player Diaz, Jorge Brian McCray, Toney Richardson, Brandon Walker, Caleb Jeter, Lance Jones, Eshaunte Ubel, Brandon Beranek, Drake Almeida, Andre TEAM	0-12) c g g	to fg 4 5 0 1 4 0 4 0	9 9 4 4 12 3 5 2	3-j fg 0 1 0 0 2 0 1 0	ot fga 0 4 3 1 5 2 2 2 2	ft fta 0 0 0 0 0 0 0 0 7 8 0 0 2 5 0 0	rei of 2 0 0 2 0 0 2 1 3 2	bour de 1 6 0 0 4 0 4 4 3 1	nds tot 3 6 0 2 4 0 6 5 6 3	1 4 1 2 4 0 2 0 3	8 11 0 2 17 0 11 0	2 2 1 0 4 0 2 1 0	3 0 1 0 3 0 1 1	0 0 0 0 1 0 1	1 0 0 0 2 0 1	26 28 20 13 34 5 30 26 18
# 1 0 3 5 4 1 3	ME TEAM: Nebraska (1: Player Diaz, Jorge Brian McCray, Toney Richardson, Brandon Walker, Caleb Jeter, Lance Jones, Eshaunte Ubel, Brandon Beranek, Drake Almeida, Andre	0-12) c g g	to fg 4 5 0 1 4 0 4 0 1	9 9 4 4 12 3 5 2	3-j fg 0 1 0 0 2 0 1 0	ot fga 0 4 3 1 5 2 2 2 2	ft fta 0 0 0 0 0 0 0 0 7 8 0 0 2 5 0 0	re of 2 0 0 2 0 0 2 1 3	bour de 1 6 0 0 4 0 4 4 3 1	nds tot 3 6 0 2 4 0 6 5 6 3	1 4 1 2 4 0 2 0	8 11 0 2 17 0 11 0	2 2 1 0 4 0 2	3 0 1 0 3 0 1 1	0 0 0 0 1 0 1	1 0 0 0 2 0 1	26 28 20 13 34 5 30 26 18
# 1 0 3 5 4 1 3 1 2	ME TEAM: Nebraska (1: Player Diaz, Jorge Brian McCray, Toney Richardson, Brandon Walker, Caleb Jeter, Lance Jones, Eshaunte Ubel, Brandon Beranek, Drake Almeida, Andre TEAM	9-12) c g g g g	to fg 4 5 0 1 4 0 0 1 1 19 12.6%	fga 9 9 4 4 12 3 5 2 7	3-i fg 0 1 0 0 2 0 1 0 0 0 4 2nd	ot fga 0 4 3 1 5 2 2 0 19 Half: 1	ft fta 0 0 0 0 0 0 0 0 0 7 8 0 0 0 2 5 0 0 1	re of 2 0 0 2 0 0 2 1 3 2 12	bour de 1 6 0 0 4 4 4 3 1 23	nds tot 3 6 0 2 4 0 6 5 6 3	1 4 1 2 4 0 2 0 3	8 11 0 2 17 0 11 0 3	2 2 1 0 4 0 2 1 0	3 0 1 0 3 0 1 1	0 0 0 0 1 0 1 0 2	1 0 0 0 2 0 1 0	26 28 20 13 34 5 30 26 18
## HO! ## 21 00 03 25 34 01 13 31 33 32	ME TEAM: Nebraska (1: Player Diaz, Jorge Brian McCray, Toney Richardson, Brandon Walker, Caleb Jeter, Lance Jones, Eshaunte Ubel, Brandon Beranek, Drake Almeida, Andre	0-12) c g g	to fg 4 5 0 1 4 0 4 0	9 9 4 4 12 3 5 2	3-j fg 0 1 0 0 2 0 1 0	ot fga 0 4 3 1 5 2 2 2 2	ft fta 0 0 0 0 0 0 0 0 7 8 0 0 2 5 0 0	re of 2 0 0 2 0 0 2 1 3	bour de 1 6 0 4 0 4 4 3	nds tot 3 6 0 2 4 0 6 5 6	1 4 1 2 4 0 2 0	8 11 0 2 17 0 11 0	2 2 1 0 4 0 2	3 0 1 0 3 0 1 1	0 0 0 0 1 0 1	1 0 0 0 2 0 1	

2nd Total 23 53 31 52


	6/11 6:03 p.m. at Wichi TORS: Nebraska (19-13)		an. (C	harle	s Koch	n Aren	a)								,	V: ES		
	, ,	1		-fg	3-p					oun		,						
#_	Player	*	_fg_	fga 5	fg ()	fga 2	0	fta O		<u>de</u> 2	tot 3	pf 1	<u>tp</u> 2	<u>a</u> 1	to	blk 0	0	<u>mi</u> 25
)0)3	McCray, Toney Richardson, Brandon	*	1	6	0	4	6	6	1	3	5	1	8	0	2	0	0	25
13	Ubel. Brandon	*	4	7	1	3	0	0	3	3	6	5	9	0	1	0	1	31
15	Walker, Caleb	*	0	4	0	2	1	2	1	1	2	4	1	1	1	0	2	20
4	Jeter, Lance	*	5	10	0	2	2	3	1	4	5	2	12	3	3	0	3	35
1	Jones, Eshaunte		1	3	1	3	0	0	0	0	0	0	3	0	0	0	0	6
2	Karn, Matt		ō	1	0	1	0	0	0	0	0	0	0	0	0	0	0	2
4	Niemann, Christopher	r	0	Ô	0	Ô	0	0	0	0	0	3	0	0	2	0	0	8
5	Gallegos, Ray		0	1	n	0	0	0	0	n	0	0	0	0	0	0	0	2
1	Diaz, Jorge Brian		4	10	Ö	Ö	4	6	4	4	8	2	12	Ö	5	1	1	34
1	Beranek, Drake		1	3	0	1	0	0	0	0	0	0	2	1	0	0	0	16
	TEAM								2	1	3							
	Tatala		47	F0	-													
-Pt	Totals	!-10 2 !-4 50	32.0% 20.0% 0.0%		2nd I	18 Half: 9 Half: 0 Half: 1	-25 3 -8 0.0)%	Ga	me:	32 34.0% 11.1% 76.5%	18	49	6	16		7 EADE EBOU	BALL
B-Pt Th	TAL FG% 1st Half: 8 t. FG% 1st Half: 2 rrow % 1st Half: 2 ME TEAM: Wichita State	!-10 2 !-4 50	32.0% 20.0% 0.0% -8)	:-fg	2nd 2nd 2nd 2nd	Half: 9 Half: 0 Half: 1	-25 3 -8 0.0 1-13	6.0% 0% 84.6%	Ga Ga Ga	ime: ime: ime:	34.0% 11.1% 76.5%					D RI 2	EADE EBOU	JND:
-Pt Th	TAL FG% 1st Half: 8 t. FG% 1st Half: 2 nrow % 1st Half: 2 ME TEAM: Wichita State	!-10 2 !-4 50 e (25-	32.0% 20.0% 0.0% -8) tot	-fg fga	2nd 2nd 2nd 2nd	Half: 9 Half: 0 Half: 1 ot fga	-25 3 -8 0.0 1-13	6.0% 0% 84.6% fta	Ga Ga Ga reb of	ime: ime: ime: ooun de	34.0% 11.1% 76.5% ds tot	pf	tp	a	to	D Ri 2	EADE EBOU	BALL JND:
-Pt Th IOI #	AL FG% 1st Half: 8 t. FG% 1st Half: 2 rrow % 1st Half: 2 ME TEAM: Wichita State Player Ragland, Joe	!-10 2 !-4 50 e (25-	32.0% 20.0% 0.0% -8) tot fg 2	-fg fga	2nd 2nd 2nd 2nd 3-p fg 2	Half: 9 Half: 0 Half: 1 ot fga 4	-25 3 -8 0.0 1-13 <u>ft</u> 2	6.0% 0% 84.6% <u>fta</u> 2	Ga Ga Ga reb of	ime: ime: ime: ooun de 0	34.0% 11.1% 76.5% ds tot	pf 3	tp 8	<u>а</u> 2	to 0	D RI 2	EADEEBOU	BALL JND:
-Pt Th OI #	AL FG% 1st Half: 8 t. FG% 1st Half: 2 prow % 1st Half: 2 ME TEAM: Wichita State Player Ragland, Joe Hatch, Graham	?-10 2 ?-4 50 e (25-	32.0% 20.0% 0.0% tot fg 2 3	-fg fga 5	2nd 2nd 2nd 2nd 3-p fg 2 3	Half: 9 Half: 0 Half: 1 ot fga 4 4	-25 3 -8 0.0 1-13 ft 2 2	6.0% 9% 84.6% fta 2 2	Ga Ga Ga reb of	ooun de 0	34.0% 11.1% 76.5% ds tot 1 2	pf 3 3 3	tp 8 11	a 2 1	to 0 2	D RI 2 blk 0	EADE BOU	M 17 21
-Pt Th Of # 1 4	AL FG% 1st Half: 8 t. FG% 1st Half: 2 trow % 1st Half: 2 ME TEAM: Wichita State Player Ragland, Joe Hatch, Graham Murry, Toure'	!-10 2 !-4 50 e (25-	32.0% 20.0% 0.0% -8) tot fg 2 3 4	-fg fga 5 5 7	2nd 2nd 2nd 2nd 3-r fg 2 3 0	Half: 9 Half: 0 Half: 1 ot fga 4 4 2	-25 3 -8 0.0 1-13 ft 2 2 0	6.0% 0% 84.6% fta 2 2 0	Ga Ga Ga reb of	ooun de 0 1 2	34.0% 11.1% 76.5% ds tot 1 2 3	pf 3 3 0	tp 8 11 8	2 1 4	to 0 2 1	D RI 2 2 blk 0 0 0	S 1 2 0	m 17 21
-Pt Th Of # 1 4 3	AL FG% 1st Half: 8 I. FG% 1st Half: 2 Irow% 1st Half: 2 ME TEAM: Wichita State Player Ragland, Joe Hatch, Graham Murry, Toure' Durley, J.T.	?-10 2 ?-4 50 e (25-	32.0% 20.0% 0.0% tot fg 2 3 4 3	- fg fga 5 5 7	2nd 2nd 2nd 3-r fg 2 3 0 0	Half: 9 Half: 0 Half: 1 ot <u>fga</u> 4 4 2 2	-25 3 -8 0.0 1-13 ft 2 2 0 6	6.0%)% 84.6% fta 2 2 0 6	Ga Ga Ga reb of 1 1 1 2	ooun de 0 1 2	34.0% 11.1% 76.5% ds tot 1 2 3 6	pf 3 3 0 0	tp 8 11 8 12	2 1 4 3	to 0 2 1 0	D RI 2 2 blk 0 0 0 0 0	s 1 2 0	m 17 21 24 24
-Pt Th O! #_1 4 3 1 2	AL FG% 1st Half: 8: FG% 1st Half: 2 FORW 1st Half: 2 ME TEAM: Wichita State Player Ragland, Joe Hatch, Graham Murry, Toure' Durley, J.T. Blair, Gabe	!-10 2 !-4 50 e (25-	82.0% 20.0% 0.0% tot fg 2 3 4 3	-fg fga 5 5 7	2nd 2nd 2nd 3-r fg 2 3 0 0 0	Half: 9 Half: 0 Half: 1 ot fga 4 4 4 2 2 0	-25 3 -8 0.0 1-13 ft 2 2 2 0 6 0	6.0%)% 84.6% fta 2 2 0 6	Ga Ga Ga reb of 1 1 1 2	ooun de 0 1 2 4 3	34.0% 11.1% 76.5% ds tot 1 2 3 6 4	pf 3 3 0 0 3	tp 8 11 8 12 2	2 1 4 3	0 2 1 0 2	D RI 2 2 blk 0 0 0 0 0 3	s 1 2 0 0	m 17 21 24 18
-Pt Th OI 4 3 1 2 0	AL FG% 1st Half: 8 I. FG% 1st Half: 2 Irow% 1st Half: 2 ME TEAM: Wichita State Player Ragland, Joe Hatch, Graham Murry, Toure' Durley, J.T. Blair, Gabe Ellis, Aaron	!-10 2 !-4 50 e (25-	2.0% 20.0% 0.0% tot fg 2 3 4 3 1	5 5 7 8	2nd 2nd 2nd 3-r fg 2 3 0 0	Half: 9 Half: 0 Half: 1 ot <u>fga</u> 4 4 2 2	-25 3 -8 0.0 1-13 ft 2 2 0 6	6.0%)% 84.6% fta 2 2 0 6	Ga Ga Ga reb of 1 1 1 2	ooun de 0 1 2	34.0% 11.1% 76.5% ds tot 1 2 3 6	pf 3 3 0 0	tp 8 11 8 12	2 1 4 3	to 0 2 1 0	D RI 2 2 blk 0 0 0 0 0	s 1 2 0	m 17 24 24 18
-Pt Th O! #_1 4 3 1 2 0 5	AL FG% 1st Half: 8: FG% 1st Half: 2 FORW 1st Half: 2 ME TEAM: Wichita State Player Ragland, Joe Hatch, Graham Murry, Toure' Durley, J.T. Blair, Gabe	!-10 2 !-4 50 e (25-	82.0% 20.0% 0.0% tot fg 2 3 4 3	-fg fga 5 7 8 1 4	2nd 2nd 2nd 3-r fg 2 3 0 0 0 0	Half: 9 Half: 0 Half: 1 ot fga 4 4 2 2 0 0	-25 3 -8 0.0 1-13 ft 2 2 0 6 0 1	6.0%)% 84.6% fta 2 2 0 6 0 2	Ga Ga Ga reb of	ooun de 0 1 2 4 3 2	34.0% 11.1% 76.5% ds tot 1 2 3 6 4 3	pf 3 3 0 0 3 3	tp 8 11 8 12 2 3	2 1 4 3 1	to 0 2 1 0 2 1	D RI 2 2 blk 0 0 0 0 3 0	\$ 1 2 0 0 0	m 17 24 24 18
-Pt Th OI # 1 4 3 1 2 0 5	AL FG% 1st Half: 8 I. FG% 1st Half: 2 Irow% 1st Half: 2 ME TEAM: Wichita State Player Ragland, Joe Hatch, Graham Murry, Toure' Durley, J.T. Blair, Gabe Ellis, Aaron Williams, Demetric	!-10 2 !-4 50 e (25-	22.0% 20.0% 0.0% tot fg 2 3 4 3 1 1 2	-fg fga 5 5 7 8 1 4 3	2nd 2nd 2nd 3-F fg	Half: 9 Half: 0 Half: 1 ot fga 4 4 2 2 0 0 1	-25 3 -8 0.0 1-13 ft 2 2 0 6 0 1 2	6.0%)% 84.6% fta 2 2 0 6 0 2 2	Ga G	ooun de 0 1 2 4 3 2 2 2	34.0% 11.1% 76.5% ds tot 1 2 3 6 4 3 2	pf 3 3 0 0 3 3 1	tp 8 11 8 12 2 3 7	2 1 4 3 1 0 4	to 0 2 1 0 2 1 3	D RI 2 2 blk 0 0 0 0 3 0 0 0	\$ 1 2 0 0 0 0 0 0 0	m 17 24 24 18 17
-Pt Th Of # 1 4 3 1 2 0 5 1 0	AL FG% 1st Half: 8: FG% 1st Half: 2 rrow% 1st Half: 2 ME TEAM: Wichita State Player Ragland, Joe Hatch, Graham Murry, Toure' Durley, J.T. Blair, Gabe Ellis, Aaron Williams, Demetric Walker, Josh	!-10 2 !-4 50 e (25-	82.0% 80.0% 0.0% tot fg 2 3 4 3 1 1 2 0	5 5 7 8 1 4 3	2nd 2nd 2nd 3-r fg	Half: 9 Half: 1 ot fga 4 4 2 0 0 1 0	-25 3 -8 0.0 11-13	6.0% 0% 84.6% fta 2 2 0 6 0 2 2 0	Ga G	ooun de 0 1 2 4 3 2 2 1	34.0% 11.1% 76.5% ds tot 1 2 3 6 4 3 2 1	pf 3 3 0 0 3 3 1 0	**************************************	2 1 4 3 1 0 4 0	to 0 2 1 0 2 1 3 1	D RI 2 2 blk 0 0 0 0 3 0 0 0 0 0	\$ 1 2 0 0 0 0 0 0 0 0 0	m 17 24 24 18 17
-Pt Th ION # 1 4 3 1 2 0 5 1 0 1	AL FG% 1st Half: 8 I. FG% 1st Half: 2 Irow% 1st Half: 2 ME TEAM: Wichita State Player Ragland, Joe Hatch, Graham Murry, Toure' Durley, J.T. Blair, Gabe Ellis, Aaron Williams, Demetric Walker, Josh Smith, Ben	!-10 2 !-4 50 e (25-	82.0% (0.0%) (0.	-fg fga 5 5 7 8 1 4 3 1 6	2nd 2nd 2nd 2nd 3-F fg 2 3 0 0 0 0 0 1	Half: 9 Half: 0 Half: 1 ot fga 4 4 2 0 0 1 0 3	-25 3 -8 0.0 11-13	6.0% 0% 84.6% fta 2 2 0 6 0 2 2 0 2	Ga G	ooun de 0 1 2 4 3 2 2 1 3	34.0% 11.1% 76.5% ds tot 1 2 3 6 4 3 2 1 5	pf 3 3 0 0 3 3 1 0	tp 8 11 8 12 2 3 7 0 9	a 2 1 4 3 1 0 4 0 2	to 0 2 1 0 2 1 3 1 0	D RI 2 2 blk 0 0 0 0 3 0 0 0 0 0 0 0	\$ 1 2 0 0 0 0 0 0 0 0 0 0	m 17 21 24 24 18 17 19 3
-Pt Th	AL FG% 1st Half: 8: FG% 1st Half: 2 FORW 1st Half: 2 ME TEAM: Wichita State Player Ragland, Joe Hatch, Graham Murry, Toure' Durley, J.T. Blair, Gabe Ellis, Aaron Williams, Demetric Walker, Josh Smith, Ben Orukpe, Ehimen	!-10 2 !-4 50 e (25-	32.0% 20.0% 20.0% tot fg 2 3 4 3 1 1 2 0 3 0	5 5 7 8 1 4 3 1 6 0	2nd 2nd 2nd 3-r fg	Half: 9 Half: 0 Half: 1 tt fga 4 4 2 0 0 1 0 3 0	-25 3 -8 0.0 1-13	6.0%)% 84.6% fta 2 2 0 6 0 2 2 0 2 0 2	Ga G	ooun de 0 1 2 4 3 2 2 1 3 0	34.0% 11.1% 76.5% ds tot 1 2 3 6 4 3 2 1 5	pf 3 3 0 0 3 3 1 0 1	tp 8 11 8 12 2 3 7 0 9 0	a 2 1 4 3 1 0 4 0 0 2 0	to 0 2 1 0 2 1 3 1 0 0 0	D RI 2 2 blk 0 0 0 0 0 0 0 0 0 0 0 0	\$ 1 2 0 0 0 0 0 0 0 0 0 0 0 0 0 0 0 0 0 0	m 17 21 24 18 17 19 3 17 4
HOI # 10 1 1 2 1 4 1 5 1 1 2 1 4 1 5 1 1 2 1 4 1 5 1 1 1 2 1 4 1 5 1 1 1 1 1 1 1 1 1 1 1 1 1 1 1 1	AL FG% 1st Half: 8: FG% 1st Half: 2 FORW 1st Half: 2 ME TEAM: Wichita State Player Ragland, Joe Hatch, Graham Murry, Toure' Durley, J.T. Blair, Gabe Ellis, Aaron Williams, Demetric Walker, Josh Smith, Ben Orukpe, Ehimen Richardson, Tyler Kyles, David Brown, Derek	!-10 2 !-4 50 e (25-	82.0% 20.0% 3.00% 5.00%	5 5 7 8 1 4 3 1 6 0 0 7 1	2nd 2nd 2nd 3-r fg	Half: 9 Half: 0 Half: 1 tt fga 4 4 2 2 0 0 1 0 3 0 7 1	-25 3 -8 0.6 1-13 ft 2 2 0 6 0 1 2 0 0 0 1 0 0	6.0% %84.6% Fta 2 2 0 6 0 2 2 0 0 2 2 0 0 0 2 2 0 0 0 0 0 0 0 0 0 0 0 0 0	Ga Ga Ga reb of 1 1 1 2 1 1 1 0 0 2 1 0 1 0 1 0	me: me: me: 0 1 2 4 3 2 2 1 3 0 0 1 1	34.0% 11.1% 76.5% ds tot 1 2 3 6 4 3 2 1 5 1 0 2 1	pf 3 3 0 0 3 3 1 0 0 1	8 11 8 12 2 3 7 0 9 0 0 13 0	a 2 1 4 3 1 0 0 4 0 0 2 0 0 0	to 0 2 1 0 2 1 3 1 0 0 0 0 0 0 0	D Rl 2 blk 0 0 0 0 0 0 0 0 0 0 0 1 1 0 0 0 0 0 1 0	\$ 1 2 0 0 0 0 0 0 0 0 1 1 1	m 17 24 24 18 17 4 4 4 17 3
-Pt Th Of #	AL FG% 1st Half: 8 I. FG% 1st Half: 2 Irow% 1st Half: 2 ME TEAM: Wichita State Player Ragland, Joe Hatch, Graham Murry, Toure' Durley, J.T. Blair, Gabe Ellis, Aaron Williams, Demetric Walker, Josh Smith, Ben Orukpe, Ehimen Richardson, Tyler Kyles, David	!-10 2 !-4 50 e (25-	10.0% 10.0% 10.0% 10.0% 10.0% 10.0% 10.0% 10.0% 10.0% 10.0% 10.0% 10.0%	5 5 7 8 1 4 3 1 6 0 7	2nd 2nd 2nd 2nd 3-r fg	Half: 9 Half: 0 Half: 1 tt fga 4 4 2 2 0 0 1 0 3 0 7 1 2	-25 3 -8 0.0 11-13	6.0%)% 84.6% fta 2 2 0 6 0 2 2 2 0 0 2 2	Ga Ga Ga reb of 1 1 1 2 1 1 1 0 0 2 1 0 1 1	me: me: me: 0 1 2 4 3 2 2 1 3 0 0 1 1	34.0% 11.1% 76.5% ds tot 1 2 3 6 4 3 2 1 5 1 0 2	pf 3 3 0 0 0 3 3 1 0 0 1 0 0 1	8 11 8 12 2 3 7 0 9 0 0	a 2 1 4 3 1 0 4 0 2 0 0 0 0 0	to 0 2 1 0 2 1 3 1 0 0 0 0 0 0	D RI 2 2 blk 0 0 0 0 0 0 0 0 0 1 1 1	\$ 1 2 0 0 0 0 0 0 0 0 0 1 1	m 17 21 24 18 17 19 3 17 4 4 4

Officials: Jim Burr, Rick Hartzell, Kipp Kissinger Technical fouls: Nebraska-None. Wichita State-None. Attendance: 7,336

 Score by Periods
 1st
 2nd
 Total

 Nebraska
 20
 29
 49

 Wichita State
 40
 36
 76



Brandon Ubel had 11 points and six rebounds against Oklahoma State in the first round of the 2011 Big 12 Championship in Kansas City.

Attendance: 18,910 Score by Periods Oklahoma State Nebraska

RECORDS

ERIC PIATKOWSKI

32

HISTORY

NEBRASKA ALL-TIME SCORING CHART

CARE	ER POINTS	(TOP	60	SCORERS)
Rank	Player, Seasons	•		•	G

Rank	Player, Seasons	Ġ	FG-FGA (Pct.)	FT-FTA (Pct.)	Points (3pt.)	Avg.
1.	Dave Hoppen, 1983-84-85-86	111	804-1,341 (.600)	559-724 (.772)	2,167	19.5
2.	Eric Piatkowski, 1991-92-93-94	123	676-1,436 (.471)	380-489 (.777)	1,934 (202)	15.7
3.	Jerry Fort, 1973-74-75-76	105	777-1,793 (.433)	328-486 (.675)	1,882	17.9
4. 5.	Andre Smith, 1978-79-80-81	114 121	673-1,148 (.586)	371-562 (.660)	1,717 1,630 (4)	15.1 13.5
6.	Aleks Maric, 2005-06-07-08 Jaron Boone, 1993-94-95-96	127	589-1,102 (.534) 575-1,327 (.433)	448-679 (.660) 274-387 (.708)	1 11 1	12.7
7.	Erick Strickland, 1993-94-95-96	127	535-1,219 (.439)	337-434 (.776)	1,609 (184) 1,586 (179)	12.7
8.	Tyronn Lue, 1996-97-98	99	560-1,255 (.446)	312-396 (.788)	1,577 (145)	15.9
9.	Cookie Belcher, 1997-98-99-2000-01	131	576-1,291 (.446)	255-400 (.638)	1,552 (146)	11.9
10.	Rich King, 1988-89-90-91	124	564-1,000 (.564)	345-510 (.676)	1,475 (2)	11.9
11.	Venson Hamilton, 1996-97-98-99	129	528-1,002 (.527)	360-590 (.610)	1,416	11.0
12.	Carl McPipe, 1976-77-78-79	104	546-1,126 (.485)	208-317 (.656)	1,300	12.5
13.	Tom Baack, 1966-67-68	75	526-1,138 (.462)	247-297 (.832)	1,299	17.3
14.	Stuart Lantz, 1966-67-68	75	488-1,007 (.485)	293-395 (.742)	1,269	16.9
15.	Chuck Jura, 1970-71-72	77	500-910 (.549)	255-427 (.597)	1,255	16.3
16.	Larry Florence, 1997-98-99-2000	123	496-1,150 (.431)	220-325 (.677)	1,223 (11)	9.9
17.	Jack Moore, 1979-80-81-82	105	379-830 (.457)	446-495 (.901)	1,204	11.5
18.	Brian Carr, 1984-85-86-87	123	447-942 (.475)	230-287 (.801)	1,182 (58)	9.6
19.	Brian Banks, 1976-77-78-79	110	471-986 (.478)	208-298 (.698)	1,150	10.5
20.	Marvin Stewart, 1969-70-71	66	435-921 (.472)	268-359 (.747)	1,138	17.2
21.	Clifford Scales,1988-89-90-91	123	441-902 (.489)	209-272 (.768)	1,136 (45)	9.2
	Carl Hayes, 1990-91-92	90	439-945 (.465)	221-360 (.614)	1,136 (37)	12.6
23.	Ryan Anderson, 2007-08-09-10	122	390-888 (.439)	160-213 (.751)	1,125 (185)	9.2
24.	Cary Cochran, 1999-2000-01-02	119	333-800 (.416)	147-164 (.896)	1,081 (268)	9.1
25.	Herschell Turner, 1958-59-60	72	371-898 (.413)	314-474 (.662)	1,056	14.7
26.	Mikki Moore, 1994-95-96-97	114	374-676 (.553)	235-359 (.655)	986 (3)	8.6
27.	Beau Reid, 1988-89-90-91	102	320-775 (.413)	250-337 (.742)	976 (86)	9.6
28. 29.	Bob Siegel, 1974-75-76-77	101 75	405-973 (.416)	160-232 (.690)	970	9.6 12.9
29. 30.	Tom Scantlebury, 1968-69-70 Nate Branch, 1965-66-67	75 75	369-835 (.442) 367-871 (.421)	227-303 (.749) 224-320 (.700)	965 958	12.9
31.	Terrance Badgett, 1993-94-95-96	127	395-764 (.517)	141-229 (.616)	953 (22)	7.5
32.	Jamar Johnson, 1992-93-94	87	333-723 (.461)	166-210 (.790)	927 (95)	10.7
33.	Jason Dourisseau, 2003-04-05-06	117	330-726 (.455)	214-380 (.563)	912 (38)	7.8
34.	Jake Muhleisen, 2002-03-04-05	100	319-751 (.425)	178-241 (.739)	911 (95)	9.1
35.	John Turek, 2002-03-04-05	115	352-779 (.452)	194-358 (.545)	901 (2)	7.8
36.	Rex Ekwall, 1955-56-57	65	296-690 (.429)	288-394 (.731)	880	13.5
37.	Bruce Chubick, 1991-92-93-94	119	303-540 (.561)	264-400 (.660)	878 (8)	7.4
38.	Sek Henry, 2007-08-09-10	128	296-719 (.412)	185-284 (.651)	872 (95)	6.8
39.	Grant Simmons, 1964-65-66	74	305-709 (.430)	239-350 (.683)	849	11.5
40.	Dapreis Owens, 1989-90-91-92	117	329-679 (.484)	187-302 (.619)	845	7.2
41.	Bob Gratopp, 1968-69-70	76	255-608 (.419)	316-400 (.790)	826	10.9
42.	Jim Buchanan, 1950-51-52	69	345-942 (.366)	131-203 (.645)	821	11.9
43.	Bill Johnson, 1952-53-54	65	264-652 (.405)	286-484 (.591)	814	12.5
	Claude Retherford, 1947-48-49	74	318-1,090 (.292)	178-283 (.629)	814	11.0
45.	Bernard Day, 1986-87	63	309-567 (.545)	184-264 (.697)	802	12.7
46.	Stan Cloudy, 1983-84	62	347-672 (.516)	81-119 (.681)	775	12.5
47.	Bus Whitehead, 1948-49-50	72	275-831 (.331)	215-314 (.685)	765	10.6
48.	Nate Johnson, 2003-04	58	263-606 (.434)	186-234 (.795)	762 (50)	13.1
	Fred Seger, 1952-53-54	65	263-724 (.363)	236-360 (.656)	762	11.7
50.	Larry Cox, 1974-75-76	74	270-432 (.625)	217-297 (.731)	757	10.2
51.	Daryl Petsch, 1962-63-64	69	315-709 (.444)	124-197 (.629)	754	10.9
52.	Kimani Ffriend, 2000-01	58	267-460 (.580)	212-440 (.482)	746	12.9
53.	Andrew Drevo, 2003-04	60 75	262-608 (.431)	133-187 (.711)	737 (80)	12.3
54.	Charlie Jones, 1962-63-64	75 110	300-731 (.410)	135-216 (.625)	735	9.8
55.	Brian Conklin, 2001-02-03-04	119	243-576 (.422)	67-81 (.827)	729 (176)	6.1
56.	Steffon Bradford, 2000-01	60 76	280-504 (.556)	156-247 (.632)	717	12.0
57. 58.	Leroy Chalk, 1969-70-71	76	291-555 (.524)	133-197 (.675)	715	9.4
٦X	Tom Russell, 1961-62	49	233-444 (.525)	246-329 (.748)	712	14.5
		110	252-505 / 4221	111_1/1/ / 771\	711 (06)	60
59. 60.	Wes Wilkinson, 2003-04-05-06 Derrick Chandler, 1992-93	118 60	252-595 (.423) 297-585 (.508)	111-144 (.771) 112-196 (.571)	711 (96) 706	6.0 11.8

^{*}Records kept only since 1948. NOTE: Year listed is for the second half of the season played, i.e., 82 would be for the 1981-82 season.

() Number in parenthesis following point total indicates number of career 3-point field goals made.

SINGLE-GAME F	POINTS, FRE	SHMAN		Bob Siegel	26	1973-74
Player	Points	Year	9.	Christian Standhardinger	25	2009-10
Tyronn Lue	30	1995-96		Dave Hoppen	25	1982-83
2. Ryan Anderson	29	2006-07	11.	Joe McCray	24	2004-05
3. Jamel White	28	2005-06		Dave Hoppen	24	1982-83
Erick Strickland	28	1992-93		Jerry Fort	24	1972-73
5. Dave Hoppen	27	1982-83		Jerry Fort	24	1972-73
Jerry Fort	27	1972-73		Jerry Fort	24	1972-73
7. Joe McCray	26	2004-05		Jerry Fort	24	1972-73

SI	NGLE-GAN	E POINTS	
(all	games over 30	points)	
	Player	Opponent (Date)	Point
1.	Eric Piatkowski	vs. Oklahoma (3/11/94)	4
2.	Aleks Maric	Kansas State (2/13/07)	4
3.	Rich King	Northern Illinois (2/18/91)	4
	Jerry Fort	Missouri (2/22/75)	4
5.	Tom Russell	Kansas (2/21/62)	3
6.	Aleks Maric	at Iowa State (2/15/06)	3
7.	Aleks Maric	Iowa State (2/28/07)	3
	Tyronn Lue	Virginia (12/27/97)	3
10	W.W. Walsh	Crete (1906-07)	3
10.	Eric Piatkowski	Texas (11/28/93)	3
	Dave Hoppen	Southern Colo. (11/29/84)	3
12	Herschell Turner	vs. Missouri (12/30/59)	3
13.	Tyronn Lue	Western Illinois (11/19/97)	3
	Andre Smith	E. Washington (12/3/79)	3
	Jerry Fort	at Kansas State (1/17/76)	3
	Chuck Jura	at Oklahoma St. (1/26/72)	3
	Bill Johnson	Missouri (1/18/54)	3
10	W.E. Anderson	Kansas (3/2/1900)	3
19.	Eric Piatkowski	Kansas (2/23/94)	3
	Dave Hoppen	at Oklahoma St. (1/19/85) vs. CalifIrvine (12/28/84)	3
	Dave Hoppen Andre Smith	Wisconsin-Oshkosh (1/4/80)	3
	Andre Smith	AlaBirmingham (12/22/79)	3
	Jerry Fort	Missouri (2/16/74)	3
	Chuck Jura	Kansas (2/19/72)	3
	Marvin Stewart	Nevada (12/14/70)	3
	Tom Baack	vs. Marshall (3/13/67)	3
	Fred Hare	at Texas (12/18/64)	
29	Aleks Maric	Missouri (2/13/08)	3
	Eric Piatkowski	Oklahoma State (3/2/94)	3
	Dave Hoppen	at Montana St. (12/14/85)	3
	Dave Hoppen	at Oklahoma (2/6/85)	
	Dave Hoppen	at Colorado State (1/12/85)	
	Jerry Fort	Oklahoma (2/12/75)	
	Marvin Stewart	Iowa State (1/16/71)	3
	Marvin Stewart	Iowa State (2/15/69)	3
37.	Aleks Maric	Missouri (2/24/07)	3
	Tyronn Lue	at Colorado (2/21/98)	3
	Jaron Boone	at Colorado (2/8/95)	3
	Rich King	Harvard (12/1/89)	3
	Eric Johnson	Creighton (11/26/88)	3
	Jerry Fort	vs. Oklahoma St. (12/28/73)	3
	Harold Cebrun	Wyoming (12/2/63)	3
	Herschell Turner	at Missouri (3/2/59)	3
45.	Aleks Maric	IPFW (11/26/07)	3
	Tyronn Lue	Colorado (1/11/98)	3
	Tyronn Lue	at Iowa State (2/22/97)	3
	Tyronn Lue	at Oklahoma (1/25/97)	3
	Tyronn Lue	vs. Oregon (11/25/95)	3
	Jaron Boone	vs. Oregon (11/25/95)	3
	Dapreis Owens	E. Washington (12/21/91)	3
	Eric Johnson	Michigan State (11/30/89)	
	Dave Hoppen	South Dakota (12/1/84)	3
	Andre Smith	vs. Michigan (3/6/80)	3
	Lee Harris	Texas Christian (12/11/72)	3
	Marvin Stewart	at Missouri (2/27/71)	3
	Charlie Jones	at Texas Tech (12/1/62)	3
	Herschell Turner	Detroit (1/31/59)	3
	Herschell Turner	vs. Oklahoma St. (12/27/58)	3
	Don Weber	vs. Kansas State (12/28/53)	3

INDIVIDUAL RECORDS

POINTS - GAME

Overall:

42, Eric Piatkowski, vs. Oklahoma, at Kansas City, March 11, 1994 (B8T)

41, Aleks Maric, vs. Kansas State, Feb. 13, 2007 Away:

37, Aleks Maric, at Iowa State, Feb. 15, 2006 Neutral:

42, Eric Piatkowski, vs. Oklahoma, at Kansas City, March 11, 1994 (B8T) Half:

24, Aleks Maric, vs. Missouri, Feb. 13, 2008 (2nd)

24, Tyronn Lue, vs. Virginia, Dec. 27, 1997 (2nd)

24, Dave Hoppen, vs. South Dakota, Dec. 1, 1984 (1st)

24, Jerry Fort, vs. Missouri, Feb. 22, 1975 (2nd) Losing Effort:

38, Tom Russell, vs. Kansas, Feb. 21, 1962 Freshman:

30, Tyronn Lue, vs. Oregon, Nov. 25, 1995 Sophomore:

37, Aleks Maric, at Iowa State, Feb. 15, 2006 Junior:

41, Aleks Maric, vs. Kansas State, Feb. 13, 2007 Senior:

42, Eric Piatkowski, vs. Oklahoma, at Kansas City, March 11, 1994 (B8T) Two Players:

65, Eric Piatkowski (42) and Bruce Chubick (23), vs. Oklahoma, at Kansas City, March 11, 1994 (B8T)

By Opponent:

46. Wilt Chamberlain, at Kansas, Feb. 8, 1958

46, Joe Scott, at Missouri, March 6, 1961 46, George Stone, Marshall, March 13, 1967 (NIT)

By Opponent, Half:

28, Jim McKean, Washington St., Dec. 12, 1966

By Opponent, Two Players:

70, George Stone (46) and Danny D'Antoni (24), Marshall, March 13, 1967 (NIT)

POINTS - SEASON

Overall:

704, Dave Hoppen, 1984-85 (30 games) Conference:

349, Tyronn Lue, 1997-98 (16 games)

23.5, Dave Hoppen, 1984-85 (704 in 30 games) Conference Average:

23.0, Dave Hoppen, 1984-85 (322 in 14 games)

445, Dave Hoppen, 1982-83 (32 games) Sophomore:

603, Tyronn Lue, 1996-97 (32 games)

704, Dave Hoppen, 1984-85 (30 games)

646, Eric Piatkowski, 1993-94 (31 games)

20-Point-or-Better Scoring Games:

21, Dave Hoppen, 1984-85

Consecutive 20-Point-or-Better Scoring Games:

10, Dave Hoppen, 1984-85

Consecutive Double-Figure Scoring Games by a Freshman:

9, Joe McCray, Dec. 18, 2004 to Jan. 22, 2005 and Feb. 8 to March 10, 2005

POINTS - CAREER

Overall:

2,167, Dave Hoppen, 1983-86 (111 games) Conference:

1,055, Jerry Fort, 1973-76 (56 games) Average:

19.5, Dave Hoppen, 1983-86 (2,167 in 111 games)

Conference Average:

20.3, Dave Hoppen, 1983-86 (975 in 48 games)

20-Point-or-Better Scoring Games:

56, Dave Hoppen, 1983-86

Consecutive Games in Double Figures:

84, Dave Hoppen, March 11, 1983 to Feb. 1, 1986

FIELD GOALS - GAME

Made:

16, Marvin Stewart, vs. Nevada, Dec. 14, 1970 (24 attempts)

Conference Made:

15, Aleks Maric, vs. Iowa State, Feb. 28, 2007

15, Jerry Fort, three times

Attempted:

34, by several players

No Misses:

9, Chuck Jura, vs. Iowa, Dec. 5, 1970

9, Dave Hoppen, vs. S. Illinois, Nov. 26, 1985

9, Venson Hamilton, vs. Iowa St., Feb. 3, 1996

9, Mikki Moore at Nevada, March 18, 1997 (NIT)

9, Ade Dagunduro vs. UMBC, Dec. 23, 2008

No Misses, Conference Game:

9, Venson Hamilton, vs. Iowa St., Feb. 3, 1996 Consecutive Made (Multiple Games):

15, Ade Dagunduro, Dec. 20 to Dec. 30, 2008 (3 games)

Opponent Made: 20, George Stone, Marshall,

March 13, 1967 (NIT, 38 attempts) **Opponent Attempted:**

38, George Stone, Marshall, March 13, 1967 (NIT, 20 made)

Opponent Made, No Misses:

11, Lanny Van Eman, at Wichita St., Dec. 4, 1961

FIELD GOALS - SEASON

Made:

270, Dave Hoppen, 1984-85 (418 attempts) **Conference Made:**

132, Jerry Fort, 1974-75 (294 attempts) Attempted:

547, Tyronn Lue, 1997-98 (240 made) **Conference Attempted:**

294, Jerry Fort, 1974-75 (132 made) Percentage*:

.672, Larry Cox, 1975-76 (133-198) Conference Percentage*:

.648, Dave Hoppen, 1984-85 (127-196) Freshman Percentage:

.563, Mike Naderer, 1977-78 (63-112) *Minimum 5 attempts per team game

FIELD GOALS - CAREER

Made:

804, Dave Hoppen, 1983-86 (1,341 attempts) Conference Made:

438, Jerry Fort, 1973-76 (1,018 attempts) Attempted:


1,793, Jerry Fort, 1973-76 (777 made) **Conference Attempted:**

1,018, Jerry Fort, 1973-76 (438 made) Percentage*:

.625, Larry Cox, 1974-76 (270-432) Conference Percentage**:

.619, Larry Cox, 1974-76 (159-257)

*Minimum 400 attempts; **Minimum 200 attempts



Nebraska's all-time leading scorer and the only player in school history with more than 2,000 career points, Dave Hoppen was the first Nebraska player to have his jersey (42) retired.

RECORDS COACHES **ADMINISTRATION OPPONENTS** REVIEW HISTORY MEDIA

3-PT. FIELD GOALS - GAME

Made:

8, Cary Cochran, vs. Baylor, Feb. 27, 2002 (13 att.) Conference Made:

8, Cary Cochran, vs. Baylor, Feb. 27, 2002 (13 att.) Attempted:

14, Marcus Perry, at Colorado, March 3, 2007 (5 made) Percentage*:

1.000, Ryan Anderson (5-5),

at Rutgers, Dec. 2, 2006

1.000, Brian Conklin (5-5),

vs. Missouri, Feb. 7, 2004

1.000, Cary Cochran (5-5),

at Missouri, Jan. 6, 2001

Conference Percentage*:

1.000, Brian Conklin (5-5),

vs. Missouri, Feb. 7, 2004

1.000, Cary Cochran (5-5), at Missouri, Jan. 6, 2001

Opponent Made:

8, Obi Muonelo, Oklahoma State, March 5, 2007 (11 att.)

8, Josh Carter, Texas A&M, Feb. 10, 2007 (11 att.)

8, Devin Brown, UT-San Antonio, Nov. 28, 2001 (13 att.)

8, Eric Martin, at Oklahoma, Jan. 20, 1999 (10 att.)

8, Jerald Brown, Texas A&M,

Jan. 11, 1997 (10 att.)

8, Randy Rutherford, Oklahoma State,

Feb. 1, 1995 (14 att.)

8, Dave Sieger, at Oklahoma, Feb. 21, 1987 (13 att.)

Opponent Attempted:

17, Dominick Young, at Fresno State, March 22, 1996 (5 made)

Opponent, No Misses:

6, Craig Michaelis, at Miami (Ohio), Nov. 27, 1989

*Minimum 5 attempts

3-PT. FIELD GOALS - SEASON

89, Cary Cochran, 2001-02 (207 att.) **Conference Made:**

53, Cary Cochran, 2001-02 (121 att.) Freshman Made:

80, Joe McCray, 2004-05 (226 att.) Attempted:

226, Joe McCray, 2004-05 (80 made) **Conference Attempted:**

132, Joe McCray, 2004-05 (45 made) Percentage*:

.559, Brian Conklin, 2003-04 (66-118)

Conference Percentage*: .617, Brian Conklin, 2003-04 (37-60)

Freshman Percentage*:

.463, Jay-R Strowbridge, 2006-07 (25-54) Consecutive Games 3-Point Goal Scored:

35, Cary Cochran, Dec. 20, 2000 to Jan. 5, 2002 *Minimum 1.5 attempts per team game

3-PT. FIELD GOALS - CAREER

268, Cary Cochran, 1999-02 (630 att.) **Conference Made:**

156, Cary Cochran, 1999-02 (356 att.) Attempted:

630, Cary Cochran, 1999-02 (268 made)

Conference Attempted:

356, Cary Cochran, 1999-02 (156 made) Percentage:

.431, Brian Conklin, 2001-04 (173-401) Conference Percentage:

.463, Henry T. Buchanan, 1987-88 (38-82)

FREE THROWS - GAME

Made:

18, David Ponce, at Creighton, Dec. 4, 1982 (19 att.) Conference Made:

16, Tom Russell, vs. Kansas, Feb. 21, 1962 (17 att.) Attempted:

25, Aleks Maric, vs. Kansas State, Feb. 13, 2007 (15 made)

Conference Attempted:

25, Aleks Maric, vs. Kansas State, Feb. 13, 2007 (15 made)

No Misses:

15, Jack Moore, vs. Oklahoma St., Feb. 10, 1982 Opponent Made:

18, Wilt Chamberlain, at Kansas, Feb. 8, 1958 (23 att.) Opponent Attempted:

23, Wilt Chamberlain, at Kansas, Feb. 8, 1958 (18 made)

Opponent Made, No Misses:

15, John Crawford, Iowa State, at Kansas City Dec. 29, 1956 (Holiday Tournament)

FREE THROWS - SEASON

Made:

184, Jack Moore, 1979-80 (211 att.)

Conference Made:

88, Aleks Maric, 2006-07 (132 att.)

Attempted:

227; Kimani Ffriend, 1999-00 (115 made) Conference Attempted:

132; Aleks Maric, 2006-07 (88 made) Percentage*:

.939, Jack Moore, 1981-82 (123-131) Conference Percentage*:

.938, Jack Moore, 1981-82 (60-64)

Freshman Percentage*:

.837, Eric Piatkowski, 1990-91 (72-86) Consecutive Made:

39, Jack Moore, Jan. 27 to Feb. 15, 1982 *Minimum 2 attempts per team game

FREE THROWS - CAREER

Made:

559, Dave Hoppen, 1983-86 (724 att.) Conference Made:

267, Dave Hoppen, 1983-86 (338 att.) Attempted:

724, Dave Hoppen, 1983-86 (559 made) **Conference Attempted:**

371, Aleks Maric, 2005-08 (254 made) Percentage*:

.901, Jack Moore, 1979-82 (446-495) Conference Percentage*:

.877, Jack Moore, 1979-82 (185-211) *Minimum 200 attempts

REBOUNDS - GAME

Rebounds:

26, Bill Johnson, vs. Iowa State, Jan. 4, 1954

15, Carl McPipe, vs. California-Davis, Dec. 16, 1977 (1st)

Two Players:

39, Leroy Chalk (20) and Chuck Jura (19), vs. Colorado, March 6, 1971

Opponent:

24, Bill Bridges, Kansas, twice

24, Andy Hopson, at Oklahoma St., Jan. 26, 1974 Opponent Two Players:

39, Dave DeBusschere (23) and Charlie North (16) at Detroit, Dec. 17, 1960


REBOUNDS - SEASON

Overall:

335, Aleks Maric, 2007-08 (33 games) 335, Venson Hamilton, 1998-99 (33 games)



Eric Piatkowski helped Nebraska to four straight NCAA Tournament appearances in the early 1990s and posted 1,934 career points to rank second on the Nebraska scorina chart.



Brian Carr holds the Husker career assist record with 682 and is more than 200 assists ahead of second place.

Conference:

186, Aleks Maric, 2007-08 (16 games) Freshman:

169, Aleks Maric, 2004-05 (27 games)
Average:

11.7, Chuck Jura, 1971-72 (305 in 26 games) Conference Average:

11.6, Aleks Maric, 2007-08 (186 in 16 games)

REBOUNDS - CAREER

Overall

1,080, Venson Hamilton, 1996-99 (129 games)
Conference:

574, Aleks Maric, 2005-08 (64 games) **Average:**

10.4, Rex Ekwall, 1955-57 (679 in 65 games) Conference Average:

10.5, Leroy Chalk, 1969-71 (442 in 42 games)

ASSISTS - GAME

Assists:

18, Brian Carr, at Evansville, Jan. 3, 1985 Conference*:

13, Brian Carr, vs. Missouri, Jan. 28, 1987 Half:

10, Brian Carr, at Evansville, Jan. 3, 1985 (2nd)

10, Charles Richardson Jr., at Rutgers, Dec. 2, 2006 (2nd)

Opponent

18, Tom Kivisto, Kansas, at Kansas City,

Dec. 29, 1973 (Big Eight Holiday Tournament)

*Note: Carr had 14 assists at Kansas in a Big Eight Tournament game, March 5, 1985.

ASSISTS - SEASON

Assists:

237, Brian Carr, 1984-85 (30 games) Conference:

113, Brian Carr, 1984-85 (14 games) Freshman:

144, Tyronn Lue, 1995-96 (35 games) Average:

7.90, Brian Carr, 1984-85 (237 in 30 games) Conference Average:

8.10, Brian Carr, 1984-85 (113 in 14 games)

ASSISTS - CAREER

Assists:

682, Brian Carr, 1984-87 (123 games) Conference:

297, Brian Carr, 1984-87 (56 games) Average:

5.54, Brian Carr, 1984-87 (682 in 123 games) Conference Average:

5.30, Brian Carr, 1984-87 (297 in 56 games) Note: Assist records available only since 1974.

STEALS - GAME

Steals:

8, Greg Downing, vs. UMKC, Dec. 8, 1982

8, Cookie Belcher, at Texas Tech, Feb. 20, 1999

8, Venson Hamilton, vs. Texas Tech, March 4, 1999 (B12T)

8, Cookie Belcher, vs. Oklahoma St., Feb. 7, 2001 Conference:

8, Cookie Belcher, at Texas Tech, Feb. 20, 1999

8, Cookie Belcher, vs. Oklahoma St., Feb. 7, 2001 Opponent:

8, Alvin Robertson, at Arkansas, Jan. 3, 1983

8, Dominick Young, at Fresno St., March 22, 1996

8, Jose Winston, Colorado, Jan. 23, 1999

STEALS - SEASON

Steals:

102, Cookie Belcher, 1998-99 (32 games) Freshman:

87, Cookie Belcher, 1996-97 (33 games)

STEALS - CAREER

Steals:

353, Cookie Belcher, 1997-2001 (131 games)
Conference:

163, Cookie Belcher, 1997-2001 (64 games) Note: Steal statistics available only since 1978.

BLOCKS - GAME

Blocks:

9, Mikki Moore, vs. Coppin State, Dec. 6, 1996 Conference:

7, Rich King, at Oklahoma State, Jan. 20, 1990

7, Kimani Ffriend, at Kansas St., Jan. 30, 2001

7, John Turek, vs. Colorado, March 2, 2005 Opponent:

8, Walter Downing, DePaul, March 28, 1983 (NIT)

8, John Flippen, Baylor, March 9, 2000 (B12)

BLOCKS - SEASON

Blocks:

91, Derrick Chandler, 1991-92 (29 games)
Conference:

43, Venson Hamilton, 1998-99 (16 games) Freshman:

41, Jorge Brian Diaz, 2009-10 (33 games)

BLOCKS - CAREER

Blocks:

241, Venson Hamilton, 1996-99 (129 games)
Conference:

106, Venson Hamilton, 1996-99 (59 games)
Note: Blocked shot statistics available only since 1978.

MINUTES PLAYED - GAME

Minutes Played:

60, Jack Moore and Andre Smith, vs. UAB, Dec. 22, 1979 (40T)

PLAYING TIME - SEASON

Games Played:

35, Terrance Badgett, Bernard Garner, Tyronn Lue, Mikki Moore, Erick Strickland, 1995-96 Games Started:

34, Beau Reid, Clifford Scales, 1990-91

34, Jaron Boone, Bernard Garner, Tyronn Lue, Erick Strickland, 1995-96

Minutes Played:

1,155, Dave Hoppen, 1984-85 (30 games)
Conference Minutes Played:

614, Tyronn Lue, 1996-97 (16 games) Minutes Played Per Game:

38.5, Dave Hoppen, 1984-85 (1,155 in 30 games)

Conference Minutes Played Per Game:

39.1, Dave Hoppen, 1984-85 (548 in 14 games)

PLAYING TIME - CAREER

Games Played:

131, Cookie Belcher, 1997-2001

Consecutive Games Played:

128, Sek Henry, 2007-10

Games Started:

128, Cookie Belcher, 1997-2001 (131 games)
Consecutive Games Started:

111, Dave Hoppen, 1983-86 Minutes Played:

4,095, Cookie Belcher, 1997-2001 (131 games) Conference Minutes Played:

2,004, Cookie Belcher, 1997-2001 (64 games)

Minutes Played Per Game, Four-Year Career:

33.4, Dave Hoppen, 1983-86 (3,711 in 111 games) Minutes Played Per Game, Three-Year Career:

34.5, Andre Smith, 1979-81 (2,901 in 84 games; minutes not available for Smith's freshman year, 1978)

Minutes Played Per Game, Two-Year Career:

33.3, Stan Cloudy, 1983-84 (2,066 in 62 games) Conference Minutes Played Per Game:

35.5, Tyronn Lue, 1996-98 (1,633 in 46 games)

TEAM RECORDS

POINTS - GAME

Overall:

117, vs. Oklahoma (113), at Kansas City, Mo., March 8, 1991 (OT, B8T); vs. Harvard (79), Dec. 1, 1989

Conference:

111, at Oklahoma (99), Jan. 26, 1991; at Oklahoma (115), Feb. 14, 1994 (OT) Home Court:

117, vs. Harvard (79), Dec. 1, 1989

Opponent's Court:

111, at Oklahoma (99), Jan. 26, 1991

111, at Oklahoma (115), Feb. 14, 1994 (OT)

117, vs. Oklahoma (113), at Kansas City, Mo., March 8, 1991 (OT, B8T)

First Half:

64, vs. Tennessee Tech, Dec. 14, 1990 Second Half:

66, vs. Oklahoma, Feb. 16, 1991 **Both Teams:**

230, at Oklahoma (133), Nebraska (97), Feb. 21, 1987

230, Nebraska (117), Oklahoma (113), at Kansas City, Mo., March 8, 1991 (OT, B8T)

Losing Effort: 111, at Oklahoma (115), Feb. 14, 1994 (OT)

Margin of Victory: 74, Nebraska (82), at Crete (8), Jan. 4, 1907 Margin of Defeat:

56, at Kansas (102), Nebraska (46), Feb. 8, 1958 Players Scoring in Double Figures:

8, at Oklahoma, Jan. 26, 1991, [Tony Farmer (22), Carl Hayes (16), Beau Reid (14), Rich King (12), Jose Ramos (12), Eric Piatkowski (11), Keith Moody (11), Clifford Scales (10)]

8, vs. Appalachian State, Dec. 31, 1994, [Erick Strickland (21), Jaron Boone (17), Mikki Moore (12), Chris Sallee (12), Tom Wald (11), Melvin Brooks (10), Terrance Badgett (10), Chester Surles (10)]

Opponent:

133, at Oklahoma (NU 97), Feb. 21, 1987 Opponent, Half:

70, at Oklahoma, Feb. 21, 1987 (2nd)

POINTS - SEASON

Overall:

2,977, 1990-91 (34 games) Conference:

1,219, 1993-94 (14 games) Average:

87.6, 1990-91 (2,977 in 34 games) Conference Average:

87.1, 1993-94 (1,219 in 14 games)

2,672, 1990-91 (34 games) Opponent, Conference:

1,297, 1989-90 (14 games)

Opponent Average:

86.1, 1989-90 (2,410 points in 28 games) **Opponent Conference Average:**

92.6, 1989-90 (1,297 in 14 games) NU 100-Point Games:

7, 1990-91

Opponent 100-Point Games: 6, 1989-90

FIELD GOALS - GAME

Made:

51, vs. Nevada, Dec. 14, 1970 (81 att.) Conference Made:

44, vs. Missouri, Jan. 28, 1967 (86 att.) Attempted:

97, vs. Cal State Fullerton, Dec. 4, 1967 (41 made) Conference Attempted:

83, vs. Oklahoma, Jan. 25, 1992 (28 made) Percentage:

.750, vs. Nebraska-Omaha, Jan. 25, 1988 (42-56) Conference Percentage:

.679, at Kansas, Feb. 5, 1980 (19-28) Half Percentage:

.840, vs. Nebraska-Omaha, Jan. 25, 1988 (21-25, 1st) Conference Half Percentage:

.833, vs. Iowa State, Feb. 21, 1985 (15-18, 2nd) Opponent Made:

50, at Oklahoma, Feb. 21, 1987 (88 att.) Opponent Attempted:

91, three times, most recently at Southern Utah, Nov. 30, 1991 (39 made)

Opponent Percentage:

.771, Kansas State, at Nebraska, Feb. 3, 1982 (27-35) Opponent Half Percentage:

.857, Kansas State, at Nebraska, Feb. 3, 1982 (12-14, 1st)

FIELD GOALS - SEASON

Made:

1,081, 1990-91 (2,185 att.) Conference Made:

439, 1997-98 (976 att.)

Attempted:

2,185, 1990-91 (1,081 made) Conference Attempted:

976, 1997-98 (439 made)

Percentage:

.514, 1983-84 (786-1,529)

Conference Percentage:

.511, 1982-83 (346-677)

Opponent Percentage:

.521, 1979-80 (856-1,644) **Opponent Conference Percentage:**

.530, 1979-80 (366-694)

3-PT. FIELD GOALS - GAME

Made:

18, vs. Kansas, Feb. 24, 2002 (37 att.) Attempted:

37, vs. Kansas, Feb. 24, 2002 (18 made) Percentage*:

.750, vs. Texas-Pan American, Dec. 2, 2009 (9-12) Conference Percentage*:

.667, at Kansas State, Feb. 17, 2010 (14-21) Opponent Made:

17, at Oklahoma, Feb. 21, 1987 (27 att.) Opponent Attempted:

37, Baylor, Feb. 14, 1998 (9 made) Opponent Percentage*:

.765, at Kansas State, Jan. 10, 1987 (13-17) *Minimum 10 attempts

3-PT. FIELD GOALS - SEASON

Made:

267, 2001-02 (729 att.)

Conference Made:

167, 2001-02 (447 att.)

Attempted:

729, 2001-02 (267 made)

Conference Attempted:

447, 2001-02 (167 made)

Percentage:

.397, 2009-10 (217-547)


Conference Percentage: .413, 1986-87 (52-126)

Opponent Percentage:

.423, 1986-87 (143-338)

Opponent Conference Percentage:

.500, 1986-87 (59-118)



Before leaving a year early for the NBA Draft, Tyronn Lue led NU to three postseason tournament appearances. He ranks eighth on the Nebraska career scoring chart and fourth in career assists.

BRASKA NEBRASKA NEBRASKA

FREE THROWS - GAME

Made:

43, vs. Texas, Jan. 3, 1996 (59 att.)

Attempted:

60, vs. Kansas State, Jan. 11, 1954 (36 made)

No Misses:

17, at Oklahoma State, Jan. 31, 1979

No Misses, Half:

17, vs. Oklahoma, at Kansas City,

March 8, 1991 (1st, B8T)

Consecutive Made:

25 vs. Oklahoma, at Kansas City, Dec. 28, 1967

Opponent Made:

44, Oklahoma State, at Nebraska, Feb. 14, 1990 (52 att.)

Opponent Attempted:

52, Oklahoma St., at Nebraska, Feb. 14, 1990 (44 made)

Opponent No Misses:

16, at Kansas State, Jan. 26, 1980

FREE THROWS - SEASON

Made:

690, 1990-91 (981 att.)

Conference Made:

301, 1990-91 (417 att.)

Attempted:

981, 1990-91 (690 made)

Conference Attempted:

417, 1990-91 (301 made)

Percentage:

.765, 1967-68 (504-659)

Conference Percentage:

.782, 1993-94 (258-330)

Consecutive Made:

34, 1985-86 (last 13 at Oklahoma, Jan. 29;

first 21 at Colorado, Feb. 1)

Opponent Percentage:

.750, 1979-80 (389-519)

Opponent Conference Percentage:

.800, 1979-80 (179-212)

REBOUNDS - GAME

Rebounds:

77, vs. Kansas State, Feb. 18, 1957

Opponent:

77, at Kansas, Feb. 23, 1957

REBOUNDS - SEASON

Rebounds:

1,454, 1990-91 (34 games)

Conference:

655, 1959-60 (14 games)

Average:

48.8, 1959-60 (1,170 in 24 games)

Conference Average:

46.8, 1959-60 (655 in 14 games)

Highest Margin:

+6.6, 1990-91 (42.8-36.2)

Opponent Average:

49.6, 1959-60 (1,191 in 24 games)

ASSISTS - GAME

Assists:

36, vs. Montana State, Dec. 23, 1977

Conference:

31, vs. Iowa State, Feb. 4, 1973

Opponent:

36, at Oklahoma, Feb. 21, 1987

ASSISTS - SEASON

Assists:

696, 1990-91 (34 games)

Conference:

289, 1984-85 (14 games)

Average:

20.5, 1984-85 (615 in 30 games)

Conference Average:

20.6, 1984-85 (289 in 14 games)

Opponent:

579, 1990-91 (34 games)

Opponent Conference:

309, 1989-90 (14 games)

Note: Assist statistics available only since 1974.

TURNOVERS - GAME

Fewest

3, vs. Baylor, Feb. 10, 2010

3, vs. Maryland Eastern Shore, Jan. 3, 2009

3, vs. Iowa State, Feb. 16, 2002

Most:

31, at Creighton, Dec. 11, 2005

Fewest by Opponent:

4, Missouri, March 10, 2010 (B12T)

4, Western Kentucky, March 14, 1986 (NCAA)

4, at Evansville, Jan. 3, 1985

Most by Opponent:

35, Denver, at Nebraska, Nov. 26, 1982

TURNOVERS - SEASON

Fewest

302, 1981-82 (28 games)

Fewest Conference:

132, 1981-82 (14 games)

Most:

627, 1995-96 (35 games)

Most Conference:

310, 1999-00 (16 games)

Fewest Per Game:

10.8, 1981-82 (302 in 29 games)

Most Per Game:

19.3, 1999-00 (579 in 30 games)

Fewest Opponent:

363, 1985-86 (30 games)

Fewest Opponent Conference:

168, 1984-85 (14 games)

Most Opponent:

618, 1990-91 (34 games)

Most Opponent Conference:

291, 1998-99 (16 games)

Note: Turnover statistics available only since 1978.

BLOCKED SHOTS - GAME

Most

15, vs. Coppin State, Dec. 6, 1996

Conference:

12, vs. Colorado, March 2, 2005

Opponent:

17, at Iowa State, Jan. 25, 2003

BLOCKED SHOTS - SEASON

Most:

202, 1996-97 (33 games)

Conference:

85, 1996-97 (16 games)

Opponent:

144, 2002-03 (30 games)

Opponent Conference:

95, 2002-03 (16 games)

Note: Blocked shot statistics available only since 1978.

STEALS - GAME

Steals:

23, vs. Texas Tech, March 4, 1999 (B12T)

ASKA NEBRASKA NEBRASKA NEBRASKA NEBRASKA NEB

Conference:

21, vs. Texas, Jan. 10, 1999

Opponent:

20, at Oklahoma, Jan. 14, 1993

STEALS - SEASON

Steals:

359, 1998-99 (33 games)

Conference:

166, 1998-99 (16 games)

Opponent:

327, 1995-96 (35 games)

Opponent Conference:

165, 1991-92 (14 games)

Note: Steal statistics available only since 1978.

GAMES PLAYED - SEASON

Played:

35, 1995-96 (21-14)

Victories:

26, 1990-91 (8 losses)

Conference Victories:

12, 1915-16 (12-0)

12, 1965-66 (12-2)

Home Victories:

17, 2010-11 (2 losses) 17*, 2007-08 (3 losses)

17, 1982-83 (1 loss)

* game at Qwest Center Omaha considered home game

Road Victories:

12, 1990-91 (7 losses)

Percentage:

.933, 1911-12 (14-1) Conference Percentage:

1.000, 1911-12 (8-0)

1.000, 1912-13 (10-0) 1.000, 1913-14 (7-0)

1.000, 1915-16 (12-0)

Losses:

19, 1962-63 (6 wins); 1999-2000 (11 wins); 2002-03 (11 wins)

Conference Losses:

14, 2009-10 (2 wins)

Home Losses: 9, 1931-32 (1 win); 1962-63 (4 wins)

Road Losses: 13, 1951-52 (0 wins)

13, 1963-64 (1 win)

13, 1999-00 (1 win) 13, 2002-03 (3 wins)

Overtime Games: 4, 1955-56 (won 3)

4, 1979-80 (won 3)

4, 1986-87 (won 4) 4, 1996-97 (won 2)

4, 2007-08 (won 1) Overtimes, Single Game:

4, Nebraska 92, UAB 84, at Nebraska, Dec. 22, 1979

SINGLE-SEASON RECORDS

PO	INTS SCORED				3-I	POINT FIELD GOALS	ATTEMPTED)	RE	BOUND AVG. (min. 175 rebo	unds)		
1.	Dave Hoppen (1985)		7	04	1.	Joe McCray (2005)		226			G	Reb.	Avg.
2.	Tyronn Lue (1998)				2.	Tyronn Lue (1998)			1.	Chuck Jura (1972)	26	305	11.7
3.	Eric Piatkowski (1994)				3.	Cary Cochran (2002)			2.	Rex Ekwall (1955)		241	11.5
4.	Tyronn Lue (1997)				4.	Jaron Boone (1995)			3.	Bill Johnson (1954)		236	11.2
5.	Andre Smith (1980)				5.	Eric Piatkowski (1994)			4.	Leroy Chalk (1971)		290	11.1
6.	Dave Hoppen (1984)				6.	Jaron Boone (1996)			5.	Rex Ekwall (1956)		224	10.7
7.	Jaron Boone (1995)				7.	Cary Cochran (2001)			6.	Aleks Maric (2008)		335	10.7
7. 8.	Aleks Maric (2007)				7. 8.	Marcus Perry (2007)			0.	Venson Hamilton (1999)		335	10.2
ō.									0	, ,			
40	Marvin Stewart (1971)				9.	John Robinson II (2002)			8.	Leroy Chalk (1969)		257	9.9
10.	Chuck Jura (1972)		5	51		Cary Cochran (2000)			9.	Venson Hamilton (1998)		315	9.8
SCO	ORING AVERAGE (mi	in 400 nts)				Erick Strickland (1995)		160	10.	Leroy Chalk (1970)	24	235	9.8
		G G	Pts. A	vg.	3- F	POINT PCT. (min. 25 made)		AS	SISTS			
1.	Dave Hoppen (1985)	30		3.5		,	3FG-Att.	Pct.	1.	Brian Carr (1985)			237
2.	Dave Hoppen (1986)				1.	Brian Conklin (2004)	66-118	.559	2.	Brian Carr (1986)			
3.	Eric Piatkowski (1994)				2.	Cary Cochran (2001)		.473	3.	Charles Richardson Jr. (2007)			
4.	Marvin Stewart (1971)				3.	Jay-R Strowbridge (2007)		.473	4.	Brian Carr (1987)			
5.	Chuck Jura (1972)				4.	Clifford Scales (1991)		.456	5.	Tyronn Lue (1998)			
6.	Tyronn Lue (1998)				5.	Henry T. Buchanan (1987)		.452	6.	Lance Jeter (2011)			
7.	Jerry Fort (1975)				6.	Eshaunte Jones (2010)		.435	0.	Jack Moore (1980)			1/15
8.	Dave Hoppen (1984)				7.	Brian Conklin (2002)		.433	8.	Tyronn Lue (1996)			
9.	Andre Smith (1980)				8.	Ryan Anderson (2007)		.433	0.	Cookie Belcher (1999)			
									10	Tyronn Lue (1997)			
10.	Stuart Lantz (1968)	25	482 19		9. 10.	Cary Cochran (2002) Ryan Anderson (2010)		.430	10.	Tyronn Lue (1997)			136
FIE	LD GOALS MADE				10.	Ryan Anderson (2010)	54-120	.429	AS	SISTS PER GAME (min. 100	Assists)		
1.	Dave Hoppen (1985)		2	70	FRI	EE THROWS MADE						Assists	APG
2.	Tyronn Lue (1998)		2		1.	Jack Moore (1980)		184	1.	Brian Carr (1985)	30	237	7.90
3.	Andre Smith (1980)				2.	Dave Hoppen (1985)			2.	Brian Carr (1986)		201	6.70
4.	Eric Piatkowski (1994)				3.	Dave Hoppen (1984)			3.	Charles Richardson Jr. (2007)		179	5.77
5.	Dave Hoppen (1984)				4.	Aleks Maric (2007)			4.	Brian Carr (1987)		166	5.03
J.	Chuck Jura (1972)				5.	Bob Gratopp (1969)			5.	Tyronn Lue (1998)		152	4.75
7.	Jerry Fort (1975)				5. 6.	Tom Russell (1962)			5. 6.	Jack Moore (1980)		145	4.73
										Jamar Johnson (1992)			
8.	Marvin Stewart (1971)				7.	Tony Farmer (1991)			7.	, ,		130	4.64
40	Tyronn Lue (1997)				8.	Aleks Maric (2008)			8.	Lance Jeter (2011)		145	4.53
10.	Jerry Fort (1974)		2	07		Stuart Lantz (1968)			9. 10.	Jamar Johnson (1994) Cookie Belcher (2001)		123 131	4.39 4.37
FIE	LD GOALS ATTEMP	TED				Herschell Turner (1959)		130	10.	COOKIE BEICHEI (2001)	30	131	4.57
FIE 1.	LD GOALS ATTEMP Tyronn Lue (1998)		5	47	FRI	, ,		130		EALS	50	131	4.57
1.	Tyronn Lue (1998)					EE THROWS ATTEMP	ΓED		STI	EALS			
1. 2.	Tyronn Lue (1998) Jerry Fort (1975)		5	08	1.	EE THROWS ATTEMP1 Kimani Ffriend (2000)	ſED	221	STI	EALS Cookie Belcher (1999)			102
1.	Tyronn Lue (1998) Jerry Fort (1975) Jerry Fort (1974)		5 4	08 84	1. 2.	EE THROWS ATTEMP1 Kimani Ffriend (2000)Aleks Maric (2007)	[ED	221 216	STI 1. 2.	EALS Cookie Belcher (1999) Erick Strickland (1995)			102
1. 2. 3.	Tyronn Lue (1998)		5 4 4	08 84 84	1. 2. 3.	Kimani Ffriend (2000)Aleks Maric (2007)	[ED	221 216 213	1. 2. 3.	Cookie Belcher (1999) Erick Strickland (1995) Cookie Belcher (1997)			102 89 87
1. 2. 3.	Tyronn Lue (1998)		4 4 4	08 84 84 76	1. 2. 3. 4.	Kimani Ffriend (2000)	red ————————————————————————————————————	221 216 213 212	1. 2. 3. 4.	Cookie Belcher (1999)			102 89 87
1. 2. 3. 5. 6.	Tyronn Lue (1998)		5 4 4 4	08 84 84 76 56	1. 2. 3. 4. 5.	Kimani Ffriend (2000)	TED	221 216 213 212 211	1. 2. 3. 4. 5.	Cookie Belcher (1999)			102 89 87 82
1. 2. 3. 5. 6. 7.	Tyronn Lue (1998)			08 84 84 76 56	1. 2. 3. 4. 5.	Kimani Ffriend (2000)	TED	221 216 213 212 211	1. 2. 3. 4. 5. 6.	Cookie Belcher (1999)			102 89 87 82 75
1. 2. 3. 5. 6. 7. 8.	Tyronn Lue (1998)		5 4 4 4 4	08 84 84 76 56 55	1. 2. 3. 4. 5. 6. 7.	Kimani Ffriend (2000)	TED	221 216 213 212 211 210 208	1. 2. 3. 4. 5.	Cookie Belcher (1999)			102 89 87 82 75 68
1. 2. 3. 5. 6. 7. 8. 9.	Tyronn Lue (1998)			08 84 84 76 56 55 52	1. 2. 3. 4. 5. 6. 7.	EE THROWS ATTEMP1 Kimani Ffriend (2000)	TED	221 216 213 212 211 210 208	5TI 1. 2. 3. 4. 5. 6. 7.	Cookie Belcher (1999)			102 89 82 75 68 67
1. 2. 3. 5. 6. 7. 8.	Tyronn Lue (1998)			08 84 84 76 56 55 52 26	1. 2. 3. 4. 5. 6. 7. 8. 9.	EE THROWS ATTEMP1 Kimani Ffriend (2000)	TED	221216213212211210208207	1. 2. 3. 4. 5. 6. 7. 9.	Cookie Belcher (1999)			102 89 87 82 75 68 67
1. 2. 3. 5. 6. 7. 8. 9.	Tyronn Lue (1998)		55 44 44 44 44 44 44 44 44 44 44 44 44 4	08 84 84 76 56 55 52 26	1. 2. 3. 4. 5. 6. 7.	EE THROWS ATTEMP1 Kimani Ffriend (2000)	TED	221216213212211210208207	5TI 1. 2. 3. 4. 5. 6. 7.	Cookie Belcher (1999)			102 89 87 82 75 68 67
1. 2. 3. 5. 6. 7. 8. 9.	Tyronn Lue (1998)	5 att./team g	54444444444	08 84 84 76 56 55 52 26	1. 2. 3. 4. 5. 6. 7. 8. 9.	Kimani Ffriend (2000)	TED	221216213212211210208207	1. 2. 3. 4. 5. 6. 7. 9. 10.	Cookie Belcher (1999)			102 89 87 82 75 68 67
1. 2. 3. 5. 6. 7. 8. 9. 10.	Tyronn Lue (1998)	5 att./team g		08 84 84 76 55 55 52 26 18	1. 2. 3. 4. 5. 6. 7. 8. 9.	EE THROWS ATTEMP1 Kimani Ffriend (2000)	att./game)	221 216 213 212 211 208 207 198 197	\$\frac{1}{1}. 2. 3. 4. 5. 6. 7. 9. 10.	Cookie Belcher (1999)			102 89 87 82 75 68 67 67
1. 2. 3. 5. 6. 7. 8. 9. 10.	Tyronn Lue (1998)	5 att./team g FG-FG. 133-19		08 84 84 76 56 55 52 26 18	1. 2. 3. 4. 5. 6. 7. 8. 9. 10.	Kimani Ffriend (2000)	att./game)	221216213212210208207198197	\$\frac{1}{1}. 2. 3. 4. 5. 6. 7. 9. 10. BL.	Cookie Belcher (1999)			102 89 87 82 75 68 67 67 64
1. 2. 3. 5. 6. 7. 8. 9. 10.	Tyronn Lue (1998)	5 att./team g FG-FG 133-19 270-41		08 84 84 76 55 55 52 26 18	1. 2. 3. 4. 5. 6. 7. 8. 9. 10.	Kimani Ffriend (2000)	att./game) FT-FTA123-131	221216213212210208207198197 Pct939	1. 2. 3. 4. 5. 6. 7. 9. 10. BL 1. 2.	Cookie Belcher (1999)			102 89 87 82 75 68 67 63
1. 2. 3. 5. 6. 7. 8. 9. 10. FIE	Tyronn Lue (1998)	5 att./team g FG-FG 133-1 270-4		08 84 84 76 55 55 52 26 18 ct. 72 46	1. 2. 3. 4. 5. 6. 7. 8. 9. 10. FRI	Kimani Ffriend (2000)	att./game) FT-FTA123-13171-77	221216213212211210208207198197 Pct939 .9221	1. 2. 3. 4. 5. 6. 7. 9. 10. BL 1. 2. 3.	Cookie Belcher (1999)			102 89 87 82 75 68 67 63
1. 2. 3. 5. 6. 7. 8. 9. 10. FIE 1. 2. 3. 4.	Tyronn Lue (1998)	5 att./team g FG-FG 133-19 270-4' 144-2' 151-24		08 84 84 76 55 55 52 26 118 ct. 72 46 23	1. 2. 3. 4. 5. 6. 7. 8. 9. 10. FRI 1. 2. 3.	Kimani Ffriend (2000)	att./game) FT-FTA123-13171-77118-128	221216213212210208207198197 Pct939 .9221 .9219	5TI 1. 2. 3. 4. 5. 6. 7. 9. 10. BLC 1. 2. 3. 4.	Cookie Belcher (1999)			102 89 87 68 67 67 64 63
1. 2. 3. 5. 6. 7. 8. 9. 10. FIE 1. 2. 3. 4. 5.	Tyronn Lue (1998)	5 att./team g FG-FG 		08 84 84 76 55 55 52 26 118 ct. 72 46 23 16	1. 2. 3. 4. 5. 6. 7. 8. 9. 10. FRI 1. 2. 3. 4.	Kimani Ffriend (2000)	att./game) FT-FTA71-77118-128184-211	221216213212210208207198197 Pct9399219219872	5TI 1. 2. 3. 4. 5. 6. 7. 9. 10. BL(1. 2. 3. 4. 5.	Cookie Belcher (1999)			102 89 87 68 67 67 64 63
1. 2. 3. 5. 6. 7. 8. 9. 10. FIE 1. 2. 3. 4. 5. 6.	Tyronn Lue (1998)	5 att./team g FG-FG. 133-12: 270-4: 151-2: 237-38: 155-2:		08 84 84 76 55 55 52 26 118 ct. 72 46 23 16	1. 2. 3. 4. 5. 6. 7. 8. 9. 10. FRI 1. 2. 3. 4. 5.	EE THROWS ATTEMP1 Kimani Ffriend (2000)	att./game) FT-FTA128-13171-77118-128184-21167-77	221216212212210208207198197 Pct9392919219872870	STI 1. 2. 3. 4. 5. 6. 7. 9. 10. BLC 1. 2. 3. 4. 5. 6. 6.	Cookie Belcher (1999)			102 89 87 68 67 67 64 63 81 88 85 80
1. 2. 3. 5. 6. 7. 8. 9. 10. FIE 1. 2. 3. 4. 5. 6. 7.	Tyronn Lue (1998)	5 att./team g FG-FG 133-12 270-42 151-22 151-22 237-38 155-25 220-36		08 84 84 76 55 55 55 226 118 ct. 72 46 23 16	1. 2. 3. 4. 5. 6. 7. 8. 9. 10. FRI 1. 2. 3. 4. 5. 6.	Kimani Ffriend (2000)	att./game) FT-FTA123-13171-77118-128184-21167-77103-119	221216213212210208207198197 Pct9392199219219876866	5TI 1. 2. 3. 4. 5. 6. 7. 9. 10. BLC 1. 2. 3. 4. 5. 6. 7.	Cookie Belcher (1999)			102 89 87 68 67 67 64 63 91 88 80 74 71
1. 2. 3. 5. 6. 7. 8. 9. 10. FIE 1. 2. 3. 4. 5. 6. 7. 8.	Tyronn Lue (1998)	5 att./team gr FG-FG		08 84 84 76 55 55 52 26 118 ct. 72 46 23 16 11 10 33 99	1. 2. 3. 4. 5. 6. 7. 8. 9. 10. FRI 1. 2. 3. 4. 5. 6. 7.	Kimani Ffriend (2000)	att./game) FT-FTA123-13171-77118-128184-21164-77103-11935-41	221216213212210208207198197 Pct93992219219219219219399221	5TI 1. 2. 3. 4. 5. 6. 7. 9. 10. BLC 1. 2. 3. 4. 5. 6. 7.	Cookie Belcher (1999)			102 89 82 75 68 67 64 63 85 85 85 85 86
1. 2. 3. 5. 6. 7. 8. 9. 10. FIE 1. 2. 3. 4. 5. 6. 7. 8. 9.	Tyronn Lue (1998)	5 att./team gr FG-FG 133-15 270-42 151-24 237-38 155-25 220-36 181-30		08 84 84 76 55 55 52 26 118 ct. 72 46 23 16 11 10 33 99 99 99	1. 2. 3. 4. 5. 6. 7. 8. 9. 10. FRI 1. 2. 3. 4. 5. 6. 7. 8. 9.	Kimani Ffriend (2000)	att./game) FT-FTA123-13171-77118-12884-21164-77103-11935-4192-108	221216213212210208207198197 Pct939 .9221 .9219 .872 .870 .866 .854 .852	5TI 1. 2. 3. 4. 5. 6. 7. 9. 10. BLC 1. 2. 3. 4. 5. 6. 7. 8. 9.	Cookie Belcher (1999)			102 89 82 75 68 67 63 91 88 80 74 71 68
1. 2. 3. 5. 6. 7. 8. 9. 10. FIE 1. 2. 3. 4. 5. 6. 7. 8.	Tyronn Lue (1998)	5 att./team gr FG-FG 133-15 270-42 151-24 237-38 155-25 220-36 181-30		08 84 84 76 55 55 52 26 118 ct. 72 46 23 16 11 03 99 99 99 99 90 39	1. 2. 3. 4. 5. 6. 7. 8. 9. 10. FRI 1. 2. 3. 4. 5. 6. 7. 8. 9.	EE THROWS ATTEMP1 Kimani Ffriend (2000)	att./game) FT-FTA123-13171-77118-12864-7167-77103-11935-4192-10879-93	221216213212210208207198197 Pct939 .9221 .9219 .872 .870 .866 .854 .852 .849	5TI 1. 2. 3. 4. 5. 6. 7. 9. 10. BLC 1. 2. 3. 4. 5. 6. 7.	Cookie Belcher (1999)			102 89 82 75 68 67 63 91 88 80 74 71 68
1. 2. 3. 5. 6. 7. 8. 9. 10. FIE 1. 2. 3. 4. 5. 6. 7. 8. 9. 10.	Tyronn Lue (1998)	5 att./team g. FG-FG. 133-19. 270-4; 144-2; 237-38. 155-29. 220-36. 181-36. 111-18. 185-31		08 84 84 76 55 55 52 26 118 ct. 72 46 23 16 11 03 99 99 99 99 90 39	1. 2. 3. 4. 5. 6. 7. 8. 9. 10. FRI 1. 2. 3. 4. 5. 6. 7. 8. 9.	Kimani Ffriend (2000)	att./game) FT-FTA123-13171-77118-12864-7167-77103-11935-4192-10879-93	221216213212210208207198197 Pct939 .9221 .9219 .872 .870 .866 .854 .852	5TI 1. 2. 3. 4. 5. 6. 7. 9. 10. BL(1. 2. 3. 4. 5. 6. 7. 8. 9. 10.	Cookie Belcher (1999)			102 89 82 75 68 67 63 91 88 80 74 71 68
1. 2. 3. 5. 6. 7. 8. 9. 10. FIE 1. 2. 3. 4. 5. 6. 7. 8. 9. 10. 3-F	Tyronn Lue (1998)	5 att./team g FG-FG 		08 84 84 76 55 55 55 52 26 118 ct. 77 246 23 16 11 10 33 99 99 90 39	1. 2. 3. 4. 5. 6. 7. 8. 9. 10. FRI 1. 2. 3. 4. 5. 6. 7. 8. 9. 10.	EE THROWS ATTEMP1 Kimani Ffriend (2000)	att./game) FT-FTA123-13171-77118-12864-7167-77103-11935-4192-10879-93	221216213212210208207198197 Pct939 .9221 .9219 .872 .870 .866 .854 .852 .849	STI 1. 2. 3. 4. 5. 6. 7. 9. 10. BL(1. 2. 3. 4. 5. 6. 7. 8. 9. 10.	Cookie Belcher (1999)			102 89 87 68 67 64 63 85 85 85 85 85 86 74 71 68 74 68
1. 2. 3. 5. 6. 7. 8. 9. 10. FIE 1. 2. 3. 4. 5. 6. 7. 8. 9. 10. 3-F1.	Tyronn Lue (1998)	5 att./team g. FG-FG. 133-19. 270-4: 144-2: 237-38. 155-29. 220-36. 181-30. 111-18. 185-31		08 84 84 76 55 55 55 52 26 118 ct. 72 46 23 16 11 10 33 99 99 90 90 39	1. 2. 3. 4. 5. 6. 7. 8. 9. 10. FRI 1. 2. 3. 4. 5. 6. 7. 8. 9. 10. FRI 1. 2. 3. 4. 5. 6. 7. 8. 9. 10. REI	Kimani Ffriend (2000)	att./game) FT-FTA 123-13171-77118-128184-21167-77103-11935-4192-10879-9353-63	221216213212210208207198197 Pct939 .9221 .9219 .872 .870 .866 .854 .852 .849 .841	STI 1. 2. 3. 4. 5. 6. 7. 9. 10. BL(1. 2. 3. 4. 5. 6. 7. 8. 9. 10. MI	Cookie Belcher (1999)			102 89 87 68 67 67 63 91 85 80 74 71 68 67 66
1. 2. 3. 5. 6. 7. 8. 9. 10. FIE 1. 2. 3. 4. 5. 6. 7. 8. 9. 10. 3-F 1. 2.	Tyronn Lue (1998)	5 att./team g FG-FG. 133-12: 270-4: 151-2: 237-3: 155-2: 220-3: 181-3: 111-1: 185-3: S MADE		08 84 84 76 55 55 55 55 226 18 **: 72 46 23 16 11 10 33 99 99 92 90 90 89 89 80	1. 2. 3. 4. 5. 6. 7. 8. 9. 10. FRI 1. 2. 3. 4. 5. 6. 7. 8. 9. 10.	EE THROWS ATTEMPI Kimani Ffriend (2000)	att./game) FT-FTA	221216213212210208207198197 Pct9399221219870866854852849841	9. 10. BL. 2. 3. 4. 5. 6. 7. 8. 9. 10. MI	Cookie Belcher (1999) Erick Strickland (1995) Cookie Belcher (1997) Cookie Belcher (2001) Cookie Belcher (2001) Cookie Belcher (1998) Eric Johnson (1989) Venson Hamilton (1999) Brian Carr (1987) Clifford Scales (1991) Tyronn Lue (1998) OCKED SHOTS Derrick Chandler (1992) Mikki Moore (1997) Kimani Ffriend (2000) Venson Hamilton (1999) Kimani Ffriend (2001) Mikki Moore (1996) Rich King (1991) Mikki Moore (1995) Venson Hamilton (1998) Wes Wilkinson (2006) NUTES PLAYED Dave Hoppen (1985) Tyronn Lue (1997)			102 89 82 75 68 67 63 91 88 85 80 74 68 71 68 67
1. 2. 3. 5. 6. 7. 8. 9. 10. FIE 1. 2. 3. 4. 5. 6. 7. 8. 9. 10. 3-F1.	Tyronn Lue (1998)	5 att./team gr FG-FG 133-12 270-4 144-2 151-2 237-38 155-2! 20-36 181-30 111-18 185-3: S MADE		08 84 84 76 55 55 55 52 26 118 21 11 10 33 99 99 99 99 99 99 99 99 99 99 99 99	1. 2. 3. 4. 5. 6. 7. 8. 9. 10. FRI 1. 2. 3. 4. 5. 6. 7. 8. 9. 10. FRI 1. 1. 2. 3. 4. 5. 6. 7. 8. 9. 10. REI 1.	EE THROWS ATTEMPI Kimani Ffriend (2000)	att./game) FT-FTA123-13171-77118-128184-21167-77103-11935-4192-10879-9353-63	221216213212210208207198197 Pct939 .9221 .9219 .872 .870 .866 .854 .852 .849 .841	STI 1. 2. 3. 4. 5. 6. 7. 9. 10. BLC 1. 2. 3. 4. 5. 6. 7. 8. 9. 10. MI 1. 2. 3.	Cookie Belcher (1999)			102 89 87 68 67 64 63 91 88 85 80 71 68 71 68 67 66 61
1. 2. 3. 5. 6. 7. 8. 9. 10. FIE 1. 2. 3. 4. 5. 6. 7. 8. 9. 10. 3-F 2. 3.	Tyronn Lue (1998)	5 att./team gr FG-FG 133-15 270-4: 144-2: 151-22 220-36 181-3(111-18 185-3)		08 84 84 76 55 55 55 226 118 23 16 11 13 39 99 92 90 39	1. 2. 3. 4. 5. 6. 7. 8. 9. 10. FRI 1. 2. 3. 4. 5. 6. 7. 8. 9. 10. REI 1. 3.	EE THROWS ATTEMP1 Kimani Ffriend (2000)	att./game) FT-FTA123-13171-77118-12884-21184-27103-11935-4192-10879-9353-63	221216213212210208207198197 Pct939 .9221 .9219 .872 .870 .866 .854 .852 .849 .841335315	STI 1. 2. 3. 4. 5. 6. 7. 9. 10. BLC 1. 2. 3. 4. 5. 6. 7. 8. 9. 10. MI 1. 2. 3. 4.	Cookie Belcher (1999)			102 89 87 68 67 64 63 80 91 88 80 74 74 68 67 66 61
1. 2. 3. 5. 6. 7. 8. 9. 10. FIE 1. 2. 3. 4. 5. 6. 7. 8. 9. 10. 3-F 1. 2. 3. 4. 5. 6. 7. 8. 9. 10.	Tyronn Lue (1998)	5 att./team gr FG-FG 133-15 270-4: 144-2: 151-2/ 237-38 181-30 111-18 185-3: S MADE		08 84 84 76 55 55 55 226 118 ct. 77 46 23 16 11 13 39 99 99 99 90 89 89 88 78 78	1. 2. 3. 4. 5. 6. 7. 8. 9. 10. FRI 1. 2. 3. 4. 5. 6. 7. 8. 9. 10. REI 1. 3. 4.	Kimani Ffriend (2000)	att./game) FT-FTA123-13171-77118-12884-21167-77103-11935-4192-10879-9353-63	221216213212210208207198197 Pct939 .9221 .9219 .872 .870 .866 .854 .852 .849 .841335315305	STI 1. 2. 3. 4. 5. 6. 7. 9. 10. BL(1. 2. 3. 4. 5. 6. 7. 8. 9. 10. MI 1. 2. 3. 4. 5.	Cookie Belcher (1999)			102898982686763639188807461666161
1. 2. 3. 5. 6. 7. 8. 9. 10. FIE 1. 2. 3. 4. 5. 6. 7. 8. 9. 10. 3-F 1. 2. 3. 6. 7. 8. 9. 10. 3-F 1. 2. 3. 6. 7. 8. 9. 10.	Tyronn Lue (1998)	5 att./team gr FG-FG 133-15 270-4 151-24 237-38 155-25 181-30 111-18 185-3:		08 84 84 84 76 55 55 52 26 118 ct. 77 46 23 16 11 13 39 99 99 99 99 99 89 88 89 88 78 78 77 67	1. 2. 3. 4. 5. 6. 7. 8. 9. 10. FRI 1. 2. 3. 4. 5. 6. 7. 8. 9. 10. REI 1. 3. 4. 5. 6. 7. 8. 9. 10.	Kimani Ffriend (2000)	att./game) FT-FTA123-13171-77118-128184-21167-77103-11935-4192-10879-9353-63	221216218219	5TI 1. 2. 3. 4. 5. 6. 7. 9. 10. BL(1. 2. 3. 4. 5. 6. 7. 8. 9. 10. MI 1. 2. 3. 4. 5. 6. 6.	Cookie Belcher (1999)			102898968676867639188858074746161
1. 2. 3. 5. 6. 7. 8. 9. 10. FIE 1. 2. 3. 4. 5. 6. 7. 8. 9. 10. 3-F 1. 2. 3. 6. 7. 7. 8. 9. 10.	Tyronn Lue (1998)	5 att./team g FG-FG 133-19 270-4: 151-2- 237-38 155-29 220-36 181-30 111-18 185-31		08 84 84 84 76 55 55 55 52 26 118 ct. 77 246 23 16 11 10 33 99 90 39 90 89 80 77 87 87 87 87 86 67 66	1. 2. 3. 4. 5. 6. 7. 8. 9. 10. FRI 1. 2. 3. 4. 5. 6. 7. 8. 9. 10. REI 1. 3. 4. 5. 6.	EE THROWS ATTEMP1 Kimani Ffriend (2000)	att./game) FT-FTA123-13171-77118-128184-21167-77103-11935-4192-10879-353-63	221216218219	5TI 1. 2. 3. 4. 5. 6. 7. 9. 10. BL(1. 2. 3. 4. 5. 6. 7. 8. 9. 10. MI 1. 2. 3. 4. 5. 6. 7.	Cookie Belcher (1999)			10289896867686763918885807471666761
1. 2. 3. 5. 6. 7. 8. 9. 10. FIE 1. 2. 3. 4. 5. 6. 7. 8. 9. 10. 3-F 1. 2. 3. 6. 7. 8. 8. 9. 10.	Tyronn Lue (1998)	5 att./team g FG-FG 		08 84 84 87 65 55 55 55 22 61 18 23 16 11 10 33 99 90 39 89 80 78 77 66 67 66 66 66 66	1. 2. 3. 4. 5. 6. 7. 8. 9. 10. FRI 1. 2. 3. 4. 5. 6. 7. 8. 9. 10. REI 1. 3. 4. 5. 6. 7. 8. 9. 10.	EE THROWS ATTEMPI Kimani Ffriend (2000)	att./game) FT-FTA123-13171-77118-128184-21167-77103-11935-4192-10879-353-63	221216218219	STI 1. 2. 3. 4. 5. 6. 7. 9. 10. BL(1. 2. 3. 4. 5. 6. 7. 8. 9. 10. MI 1. 2. 3. 4. 5. 6. 7. 8.	Cookie Belcher (1999) Erick Strickland (1995) Cookie Belcher (1997) Cookie Belcher (2001) Cookie Belcher (1998) Eric Johnson (1989) Venson Hamilton (1999) Brian Carr (1987) Clifford Scales (1991) Tyronn Lue (1998) OCKED SHOTS Derrick Chandler (1992) Mikki Moore (1997) Kimani Ffriend (2000) Venson Hamilton (1999) Kimani Ffriend (2001) Mikki Moore (1996) Rich King (1991) Mikki Moore (1995) Venson Hamilton (1998) Wes Wilkinson (2006) NUTES PLAYED Dave Hoppen (1985) Tyronn Lue (1997) Tyronn Lue (1997) Tyronn Lue (1998) Jack Moore (1980) Andre Smith (1980) Charles Richardson Jr. (2007) Brian Carr (1985) Jaron Boone (1996)			1028987686764639188858074716871687161
1. 2. 3. 5. 6. 7. 8. 9. 10. FIE 1. 2. 3. 4. 5. 6. 7. 8. 9. 10. 3-F 1. 2. 3. 6. 7. 8. 9. 10.	Tyronn Lue (1998)	5 att./team g. FG-FG. 133-19. 270-4; 144-2; 237-38. 155-29. 220-36. 181-36. 111-18. 185-31		08 84 84 87 76 55 55 55 52 26 118 ct. 72 46 23 16 111 03 39 99 99 99 90 39 89 80 77 87 87 87 87 87 87 87 87 87 87 87 87	1. 2. 3. 4. 5. 6. 7. 8. 9. 10. FRI 1. 2. 3. 4. 5. 6. 7. 8. 9. 10. REI 1. 3. 4. 5. 6. 7. 8. 9. 10.	EE THROWS ATTEMPI Kimani Ffriend (2000)	att./game) FT-FTA123-13171-77118-128184-21167-77103-11935-4192-10879-9353-63	221216213212210208207198197 Pct93992219219870866854852849841335335315355290274269269	5TI 1. 2. 3. 4. 5. 6. 7. 9. 10. BL(1. 2. 3. 4. 5. 6. 7. 8. 9. 10. MI 1. 2. 3. 4. 5. 6. 7. 8. 9.	Cookie Belcher (1999)			102898768676463918885807468676661
1. 2. 3. 5. 6. 7. 8. 9. 10. FIE 1. 2. 3. 4. 5. 6. 7. 8. 9. 10. 3-F 1. 2. 3. 6. 7. 8. 8. 9. 10.	Tyronn Lue (1998)	5 att./team g FG-FG. 133-19. 270-4: 151-2: 237-38. 155-25. 220-36. 181-3(08 84 84 87 76 55 55 55 55 22 6 18 21 16 11 10 33 99 99 99 99 90 89 89 80 78 77 66 66 66 66 66 66 66 66 66 66 66 66	1. 2. 3. 4. 5. 6. 7. 8. 9. 10. FRI 1. 2. 3. 4. 5. 6. 7. 8. 9. 10. REI 1. 3. 4. 5. 6. 7. 8. 9. 10.	EE THROWS ATTEMPI Kimani Ffriend (2000)	att./game) FT-FTA123-13171-77118-128184-21167-77103-11935-4192-10879-9353-63	221216218219210208207198197 Pct93992219219870866854852849841335315305290274269263260	STI 1. 2. 3. 4. 5. 6. 7. 9. 10. BL(1. 2. 3. 4. 5. 6. 7. 8. 9. 10. MI 1. 2. 3. 4. 5. 6. 7. 8.	Cookie Belcher (1999) Erick Strickland (1995) Cookie Belcher (1997) Cookie Belcher (2001) Cookie Belcher (1998) Eric Johnson (1989) Venson Hamilton (1999) Brian Carr (1987) Clifford Scales (1991) Tyronn Lue (1998) OCKED SHOTS Derrick Chandler (1992) Mikki Moore (1997) Kimani Ffriend (2000) Venson Hamilton (1999) Kimani Ffriend (2001) Mikki Moore (1996) Rich King (1991) Mikki Moore (1995) Venson Hamilton (1998) Wes Wilkinson (2006) NUTES PLAYED Dave Hoppen (1985) Tyronn Lue (1997) Tyronn Lue (1997) Tyronn Lue (1998) Jack Moore (1980) Andre Smith (1980) Charles Richardson Jr. (2007) Brian Carr (1985) Jaron Boone (1996)			102898768676463918885807468676661

3-POINT FIELD GOALS ATTEMPTED

REBOUND AVG. (min. 400 rebounds)

CAREER RECORDS

POINTS

	INIS (4000.05)		2.467		POINT FIELD GOALS ATTE		500	KE	BOUND AVG. (min. 400 rebounds)		
1.	Dave Hoppen (1983-86)			1.	Cary Cochran (1999-2002)			4	G	Reb.	Avg.
2.	Eric Piatkowski (1991-94)			2. 3.	Eric Piatkowski (1991-94) Erick Strickland (1993-96)			1. 2.	Rex Ekwall (1955-57)	679	10.4
3.	Jerry Fort (1973-76) Andre Smith (1978-81)			3. 4.	Jaron Boone (1993-96)			2. 3.	Leroy Chalk (1969-71) 76 Chuck Jura (1970-72) 77	782	10.3 9.6
4. 5.	Aleks Maric (2005-08)			4. 5.	Ryan Anderson (2007-10)			3. 4.	Bill Johnson (1952-54)	740 569	9.5
5. 6.	Jaron Boone (1993-96)			5. 6.	Cookie Belcher (1997-2001)			4. 5.	Tom Russell (1961-62)	432	8.8
7.	Erick Strickland (1993-96)			7.	Brian Conklin (2001-04)			5. 6.	Herschell Turner (1958-60)	626	8.7
7. 8.	Tyronn Lue (1996-98)		,	7.	Tyronn Lue (1996-98)			o. 7.	Kimani Ffriend (2000-01)		8.5
o. 9.	Cookie Belcher (1997-2001)			9.	Joe McCray (2005-06)			7. 8.	Aleks Maric (2005-08)	492 1,015	8.39
9. 10.	Rich King (1988-91)			10.	Paul Velander (2006-09)			o. 9.	Venson Hamilton (1996-99)	1,015	8.37
			1,473		, ,		523	10.	Derrick Chandler (1992-93)	490	8.2
SC	ORING AVERAGE (min. 6			3-	POINT FG PCT. (min. 100 att.)	250 204	Dat	AC			
		G Pts.	Avg.	1	Brian Conklin (2001-04)	3FG-3PA	Pct. .432	A 5.	SISTS (since 1974) Brian Carr (1984-87)		602
1.	Dave Hoppen (1983-86)		19.5	1. 2.	Cary Cochran (1999-2002)		.432	1. 2.	Cookie Belcher (1997-2001)		
	Jerry Fort (1973-76)		17.9	3.	Jay-R Strowbridge (2007-08)		.410	3.	Jaron Boone (1993-96)		
	Tom Baack (1966-68)		17.3	3. 4.	Clifford Scales (1988-91)		.409	3. 4.	Tyronn Lue (1996-98)		
	Marvin Stewart (1969-71)		17.2	4. 5.	Henry T. Buchanan (1987-88)		.406	4. 5.	Erick Strickland (1993-96)		
	Stuart Lantz (1969-71)		16.9	J. -	Toney McCray (2009-present)		.3949	5. 6.	Charles Richardson Jr. (2004-07)		
	Chuck Jura (1970-72)		16.3	6.	Chris Cresswell (1990-92)		.3946	o. 7.	Jack Moore (1979-82)		
	Tyronn Lue (1996-98)		15.9	7.	Ryan Anderson (2007-10)		.3936	7. 8.	Jamar Johnson (1992-94)		
	Eric Piatkowski (1991-94)		15.7	8.	Marcus Perry (2006-07)		.3935	o. 9.	Clifford Scales (1988-91)		
	Andre Smith (1978-81)		15.1	9.	Eshaunte Jones (2010-2011)		.390	9. 10.	Beau Reid (1988-91)		
10.	Herschell Turner (1958-60)	72 1,056	14.7	10.	Paul Velander (2006-09)		.389		, ,		344
FIE	LD GOALS MADE			ED	EE TUDOWS MADE				EALS (since 1978)		252
1.	Dave Hoppen (1983-86)		804		EE THROWS MADE			1.	Cookie Belcher (1997-2001)		
2.	Jerry Fort (1973-76)		777	1.	Dave Hoppen (1983-86)			2.	Erick Strickland (1993-96)		
3.	Eric Piatkowski (1991-94)		676	2.	Aleks Maric (2005-08)			3.	Venson Hamilton (1996-99)		
4.	Andre Smith (1978-81)		673	3.	Jack Moore (1979-82)			4.	Clifford Scales (1988-91)		
5.	Aleks Maric (2005-08)			4.	Eric Piatkowski (1991-94)			5.	Ryan Anderson (2007-10)		
6.	Jaron Boone (1993-96)			5.	Andre Smith (1978-81)			6.	Brian Carr (1984-87)		
7.	Rich King (1988-91)			6.	Venson Hamilton (1996-99)			7.	Tyronn Lue (1996-98)		
8.	Tyronn Lue (1996-98)			7.	Rich King (1988-91)			8.	Larry Florence (1997-2000)		
9.	Carl McPipe (1976-79)		546	8.	Erick Strickland (1993-96)			9.	Jaron Boone (1993-96)		
10.	Erick Strickland (1993-96)		535	9. 10.	Jerry Fort (1973-76) Bob Gratopp (1968-70)			10.	Eric Johnson (1988-89) Jack Moore (1979-82)		
EIE	ELD GOALS ATTEMPTE	in.					510		,		120
1.	Jerry Fort (1973-76)		1 793		EE THROW ATTEMPTS				OCKED SHOTS (since 1978)		244
2.	Eric Piatkowski (1991-94)			1.	Dave Hoppen (1983-86)			1.	Venson Hamilton (1996-99)		
3.	Dave Hoppen (1983-86)			2.	Aleks Maric (2005-08)			2.	Mikki Moore (1994-97)		
4.	Jaron Boone (1993-96)			3.	Venson Hamilton (1996-99)			3.	Rich King (1988-91)		
5.	Tyronn Lue (1996-98)			4.	Andre Smith (1978-81)			4.	John Turek (2002-05)		
6.	Erick Strickland (1993-96)			5.	Rich King (1988-91)			5.	Kimani Ffriend (2000-01)		
7.	Larry Florence (1997-2000)			6.	Jack Moore (1979-82)			6.	Aleks Maric (2005-08)		
8.	Andre Smith (1978-81)			7.	Eric Piatkowski (1991-94)			7.	Derrick Chandler (1992-93)		
9.	Tom Baack (1966-68)		,	8.	Jerry Fort (1973-76)			8.	Wes Wilkinson (2003-06)		
10.	Carl McPipe (1976-79)			9.	Bill Johnson (1952-54)			9.	Cookie Belcher (1997-2001)		
			, -	10.	Herschell Turner (1958-60)		4/4	10.	Jorge Brian Diaz (2010-present)		79
FIE	LD GOAL PCT. (min. 400			FR	EE THROW PCT. (min. 200 att.)				MES PLAYED		
1	Laure Care (1074.76)	FG-FGA	Pct.			FT-FTA		1.	Cookie Belcher (1997-2001)		
1.	Larry Cox (1974-76)			1.	Jack Moore (1979-82)		.901	2.	Venson Hamilton (1996-99)		
2. 3.	Dave Hoppen (1983-86) Andre Smith (1978-81)		.600	2.	Tom Baack (1966-68)		.832	3.	Sek Henry (2007-10)		
	Kimani Ffriend (2000-01)		.586	-	Brandon Richardson (2009-present)		.827	4.	Terrance Badgett (1993-96)		
4. 5.			.580	3.	Brian Carr (1984-87)		.801		Erick Strickland (1993-96)		
6.	Rich King (1988-91) Bruce Chubick (1991-94)		.564	4.	Nate Johnson (2003-04)		.798	7	Jaron Boone (1993-96)		
7.	Mikki Moore (1994-97)		.561	5.	Jamar Johnson (1992-94)		.790	7.	Andy Markowski (1996-99)		
			.553		Bob Gratopp (1968-70)		.790	0	Rich King (1988-91)		
8.	Chuck Jura (1970-72)		.549	7.	Tyronn Lue (1996-98)		.788	9.	Larry Florence (1997-2000)		
9. 10.	Bernard Day (1985-86) Pete Manning (1988-89)		.545 .543	8.	Charles Richardson Jr. (2004-07)		.780		Eric Piatkowski (1991-94)		
			.545	9.	Eric Piatkowski (1991-94)		.777		Brian Carr (1984-87) Clifford Scales (1988-91)		
3- I	POINT FIELD GOALS <i>I</i>			10.	Erick Strickland (1993-96)	337-434	.776		, ,		123
1.	Cary Cochran (1999-2002)			RE	BOUNDS (since 1952)				MES STARTED		420
2.	Eric Piatkowski (1991-94)			1.	Venson Hamilton (1996-99)			1.	Cookie Belcher (1997-2001)		
3.	Ryan Anderson (2007-10)			2.	Aleks Maric (2005-08)			2.	Dave Hoppen (1983-86)		
4.	Jaron Boone (1993-96)			3.	Leroy Chalk (1969-71)		782	3.	Larry Florence (1997-2000)		
5.	Erick Strickland (1993-96)			4.	Dave Hoppen (1983-86)		773	4.	Jaron Boone (1993-96)		
6.	Brian Conklin (2001-04)			5.	Rich King (1988-91)		761	5.	Ryan Anderson (2007-10)		
7.	Cookie Belcher (1997-2001)			6.	Andre Smith (1978-81)		753	6.	Sek Henry (2007-10)		
8.	Tyronn Lue (1996-98)			7.	Chuck Jura (1970-72)		740	c	Aleks Maric (2005-08)		
9.	Paul Velander (2006-09)			8.	Carl McPipe (1976-79)			8	Jake Muhleisen (2002-05)		
10.	Joe McCray (2005-06)		117	9.	John Turek (2002-05)			9. 10.	Jerry Fort (1973-76) Tyronn Lue (1996-98)		
				10.	Rex Ekwall (1955-57)		679	10.	19101111 Lue (1330-30)		50

NGLE-SEASON RECORDS BY CLASS

C	of the state of th	
	nior	C 4 C
1.	Eric Piatkowski (1994)	. 646
2.	Marvin Stewart (1971)	
3.	Chuck Jura (1972)	
4.	Rich King (1991)	
5.	Aleks Maric (2008)	
6.	Venson Hamilton (1999)	
7.	Erick Strickland (1996)	
8.	Jerry Fort (1976)	513
9.	Cookie Belcher (2001)	492
10.	Andre Smith (1981)	475
Jun	iior	
1.	Dave Hoppen (1985)	704
2.	Tyronn Lue (1998)	678
3.	Andre Smith (1980)	
4.	Jaron Boone (1995)	
5.	Aleks Maric (2007)	
6.	Jerry Fort (1975)	
7.	Erick Strickland (1995)	
8.	Eric Piatkowski (1993)	
9.	Carl Hayes (1991)	
10.	Chuck Jura (1971)	
10.	Cliuck Jula (1971)	. 433
Sop	phomore	
1.	Tyronn Lue (1997)	
2.	Dave Hoppen (1984)	. 598
3.	Jerry Fort (1974)	468
4.	Jack Moore (1980)	458
5.	Carl McPipe (1977)	440
6.	Eric Piatkowski (1992)	414
7.	Brian Banks (1977)	. 386
8.	Beau Reid (1989)	. 382
9.	Jaron Boone (1984)	366
10.	Andre Smith (1979)	364
Fre	shman	
1.	Dave Hoppen (1983)	445
2.	Joe McCray (2005)	
3.	Jerry Fort (1973)	
4.	Eric Piatkowski (1991)	
5.	Jake Muhleisen (2002)	
6.	Cookie Belcher (1997)	
7.	Tyronn Lue (1996)	
8.	Jorge Brian Diaz (2010)	
9.	Jamel White (2006)	
9. 10.	, ,	
10.	Ryan Anderson (2007)	. 283
SC	ORING AVERAGE (since 1970)	
	nior	
1.	Dave Hoppen (1986)	22 1
2.	Eric Piatkowski (1994)	
۷.	AA '- Cl	24.3

SCO	PRING AVERAGE (since 1970)
Senio	, ,
1.	Dave Hoppen (1986)
2.	Eric Piatkowski (1994)
3.	Marvin Stewart (1971)
4.	Chuck Jura (1972)21.2
5.	Jerry Fort (1976)
6.	Andre Smith (1981)
7.	Cookie Belcher (2001)
8.	Aleks Maric (2008)
9.	Venson Hamilton (1999)
10.	Rich King (1991)
Junio	
1.	Dave Hoppen (1985)
2.	Tyronn Lue (1998)
3.	Jerry Fort (1975)
4.	Andre Smith (1980)
5.	Tyronn Lue (1997)
6.	Aleks Maric (2007)
7.	Jaron Boone (1995)
	Chuck Jura (1971)
9.	Eric Piatkowski (1993)
10.	Erick Strickland (1995)

JOPI	oniore	
1.	Dave Hoppen (1984)	19.9
2.	Tyronn Lue (1997)	18.8
3.	Jerry Fort (1974)	18.0
4.	Carl McPipe (1977)	15.2
5.	Jack Moore (1980)	14.8
6.	Eric Piatkowski (1992)	14.3
7.	Andre Smith (1979)	13.5
8.	Brian Banks (1977)	13.3
9.	Jaron Boone (1994)	. 12.2
10.	Carl Hayes (1990)	. 12.1
Fresh	nman	
1.	Joe McCray (2005)	15.5
2.	Jerry Fort (1973)	14.5
3.	Dave Hoppen (1983)	13.9
4.	Jake Muhleisen (2002)	. 11.7
5.	Eric Piatkowski (1991)	. 10.9
6.	Ryan Anderson (2007)	10.1
7.	Andre Smith (1978)	9.3
8.	Cookie Belcher (1997)	9.2
9.	Ron Taylor (1974)	8.83
10.	Jorge Brian Diaz (2010)	8.82

FIE	LD GOALS MADE (since 1970)	
Senio	or	
1.	Eric Piatkowski (1994)	. 226
2.	Chuck Jura (1972)	. 220
3.	Marvin Stewart (1971)	215
4.	Rich King (1991)	202
5.	Jerry Fort (1976)	201
6.	Aleks Maric (2008)	. 191
7.	Venson Hamilton (1999)	. 194
8.	Andre Smith (1981)	. 185
9.	Stan Cloudy (1984)	. 178
10.	Cookie Belcher (2001)	. 177
Junio	or	
1.	Dave Hoppen (1985)	. 270
2.	Tyronn Lue (1998)	240
3.	Andre Smith (1980)	237
4.	Jerry Fort (1975)	218
5.	Aleks Maric (2007)	203
6.	Jaron Boone (1995)	. 199
7.	Carl Hayes (1991)	. 192
8.	Carl McPipe (1978)	. 190
9.	Chuck Jura (1971)	. 181
10.	Eric Piatkowski (1993)	. 178

Sophomore 1.

Dave Hoppen (1984)	220
Tyronn Lue (1997)	215
Jerry Fort (1974)	207
Carl McPipe (1977)	183
Brian Banks (1977)	160
Jorge Brian Diaz (2011)	150
Andre Smith (1979)	146
Eric Piatkowski (1992)	144
Jaron Boone (1994)	138
Jack Moore (1980)	137
shman	
Dave Hoppen (1983)	163
	Tyronn Lue (1997)

162	IIIIdII	
	Dave Hoppen (1983)	163
	Jerry Fort (1973)	151
	Joe McCray (2005)	143
	Jorge Brian Diaz (2010)	133
	Cookie Belcher (1997)	117
	Jake Muhleisen (2002)	115
	Tyronn Lue (1996)	105
	Andre Smith (1978)	105
١.	Ryan Anderson (2007)	103
0.	Larry Florence (1997)	92

3-POINTERS MADE (since 1987)

3-F	OINTERS MADE (SINCE 1987)	
Senio	or	
1.	Cary Cochran (2002)	39
2.	Marcus Perry (2007)	67
3.	Brian Conklin (2004)	66
4.	Eric Piatkowski (1994)	63
5.	Wes Wilkinson (2006)	62
6.	Paul Velander (2009)	60
7.	Jaron Boone (1996)	59
	Chris Cresswell (1992)	59
9.	Brian Carr (1987)	58
10.	Ryan Anderson (2010)	54

Junio	r	
1.	Cary Cochran (2001)	78
	Tyronn Lue (1998)	78
3.	Jaron Boone (1995)	70
4.	Ray Richardson (1989)	57
5.	Erick Strickland (1995)	54
6.	Danny Walker (2000)	53
7.	Andrew Drevo (2003)	48
	Eric Piatkowski (1993)	48
9.	Cookie Belcher (1999)	39
10.	Troy Piatkowski (1998)	38




Jerry Fort held the Husker freshman scoring average record from 1973 until 2005 when Joe McCray bettered his mark by nearly 1.0 point per game.

Sop	homore	A	\\$9	ISTS (since 1974)		Sop	homore	
1.	Brian Conklin (2002) 65		eni			1.	Cookie Belcher (1998)	75
2.	Cary Cochran (2000)			Charles Richardson Jr. (2007)	179	2.	Erick Strickland (1994)	60
3.	Ryan Anderson (2008)			Brian Carr (1987)		3.	Ryan Anderson (2008)	47
4.	Tyronn Lue (1997)			Lance Jeter (2011)		4.	Venson Hamilton (1997)	
	Eric Piatkowski (1992)			Eric Johnson (1989)		5.	Cookie Miller (2009)	
6.	Erick Strickland (1994)			Jaron Boone (1996)		6.	Jack Moore (1980)	
7.	Jamar Johnson (1992)	٠.				7.	Tyronn Lue (1997)	
8.	Joe McCray (2006)			Cookie Belcher (2001)		8.	Brian Carr (1985)	
٥.				Beau Reid (1991)		9.	Jamar Johnson (1992)	
40	Chris Cresswell (1990)	0.		David Ponce (1984)		9.		
10.	Jaron Boone (1994)	٠.		Jamar Johnson (1994)			Carl Hayes (1990)	38
		10	0.	Erick Strickland (1996)		_		
Fres	hman			Allen Holder (1977)	119		shman	
1.	Joe McCray (2005) 80)				1.	Cookie Belcher (1997)	
2.	Ryan Anderson (2007) 48	3 Ju	unio	r		2.	Cookie Miller (2008)	
3.	Jamel White (2006) 44	1.		Brian Carr (1996)	201	3.	Tyronn Lue (1996)	50
	Eric Piatkowski (1991) 44	1 2.		Tyronn Lue (1998)		4.	Erick Strickland (1993)	47
5.	Eshaunte Jones (2010)			Cookie Belcher (1999)		5.	Joe McCray (2005)	32
6.	Cary Cochran (1999)			Lance Jeter (2010)			Clifford Scales (1988)	32
7.	Jake Muhleisen (2002)			Erick Strickland (1995)		7.	Jake Muhleisen (2002)	
8.	Erick Strickland (1993)	٥.		Tom Wald (1995)		8.	Jaron Boone (1993)	
9.	Cookie Belcher (1997)	٠.		Jaron Boone (1995)		9.	Brandon Richardson (2009)	
10.	Marcus Walker (2006)			Eric Johnson (1988)		٥.	Ryan Anderson (2007)	
10.	Beau Reid (1988) 26						170117110013011 (2007)	23
	Dedu Neiu (1900)	٥.		Clifford Scales (1990)			AGUED GUATA	
		10	U.	Jack Moore (1981)	108	RL	OCKED SHOTS (since 1978)	
RE	BOUNDS (since 1969)					Sen	ior	
Seni	or	S	oph	omore		1.	Mikki Moore (1997)	88
1.	Aleks Maric (2008)	; 1.		Brian Carr (1985)	237	2.	Venson Hamilton (1999)	80
	Venson Hamilton (1999)			Jack Moore (1980)	145	3.	Kimani Ffriend (2001)	
3.	Chuck Jura (1972)			Tyronn Lue (1997)	136	4.	Rich King (1991)	
4.	Leroy Chalk (1971)			Beau Reid (1989)		5.	Wes Wilkinson (2006)	
5.	Rich King (1991)	· _		Jamar Johnson (1992)		6.	Aleks Maric (2008)	
5. 6.	Derrick Chandler (1993)			Cookie Belcher (1998)		7.	Derrick Chandler (1993)	
	, ,			Cookie Miller (2009)		8.	John Turek (2005)	
7.	Mikki Moore (1997)	,		Jaron Boone (1994)	100	o. 9.		
8.	Steffon Bradford (2001)			Eric Piatkowski (1992)			Carl McPipe (1979)	
9.	Jason Dourisseau (2006)	,		Erick Strickland (1994)		10.	Andrew Drevo (2004)	22
10.	Kimani Ffriend (2001)229) 10	U.					
				Brian Banks (1977)	96	Juni		
Juni	or	_				1.	Derrick Chandler (1992)	
1.	Venson Hamilton (1998)	,		ıman		2.	Kimani Ffriend (2000)	85
2.	Kimani Ffriend (2000)263			Tyronn Lue (1996)		3.	Mikki Moore (1996)	
3.	Aleks Maric (2007)) 2.		Cookie Miller (2008)		4.	Venson Hamilton (1998)	66
4.	Dave Hoppen (1985)	3.		Jake Muhleisen (2002)	105	5.	Rich King (1990)	45
5.	Tony Farmer (1991)			Jaron Boone (1993)	87	6.	Andre Almeida (2011)	39
	Andre Smith (1980)			Brian Carr (1984)	78		John Turek (2004)	
7.	Steffon Bradford (2000)			Marcus Walker (2006)	74	8.	Aleks Maric (2007)	
	Chuck Jura (1971)	_		Cookie Belcher (1997)	68		Wes Wilkinson (2005)	
9.	Derrick Chandler (1992)			Eric Piatkowski (1991)		10.	Carl Hayes (1991)	
10.	Leroy Chalk (1970)			Charles Richardson Jr. (2004)	66	10.	Carriayes (1551)	
10.	Letoy Clidik (1970)	,		Erick Strickland (1993)		Son	homore	
C				Ener Scholland (1999)	00			C7
	homore		-	A16		1.	Mikki Moore (1995)	
1.	Venson Hamilton (1997)			ALS (since 1979)		2.	Venson Hamilton (1997)	
2.	Leroy Chalk (1969)		eni			3.	John Turek (2003)	
3.	Aleks Maric (2006)			Cookie Belcher (2001)		4.	Rich King (1989)	
4.	Carl McPipe (1977)241			Eric Johnson (1989)	68	5.	Aleks Maric (2006)	
5.	Bob Siegel (1975)	' 3.		Venson Hamilton (1999)	67	6.	Jorge Brian Diaz (2011)	
6.	Dave Hoppen (1984)	,		Brian Carr (1987)	67	7.	Terrance Badgett (1994)	
7.	Mikki Moore (1995) 198	5.		Clifford Scales (1991)		8.	Louis Truscott (2000)	24
8.	John Turek (2003)			Erick Strickland (1996)		9.	Bruce Chubick (1992)	23
9.	Rich King (1989)			Lance Jeter (2011)		10.	Carl Hayes (1990)	21
10.	Chuck Jura (1970)			Charles Richardson Jr. (2007)			, , ,	
20.	232	. o. 9.		Ryan Anderson (2010)		Free	shman	
Eros	hman					1.	Jorge Brian Diaz (2010)	//1
		10	U.	Henry T. Buchanan (1988)	4ō	1. 2.	John Turek (2002)	
1.	Aleks Maric (2005)					۷.	Venson Hamilton (1996)	
2.	John Turek (2002)		unio			4		
3.	Venson Hamilton (1996)			Cookie Belcher (1999)		4.	Cookie Belcher (1997)	
_	Dave Hoppen (1983)			Erick Strickland (1995)		_	Rich King (1988)	
5.	Andre Smith (1978)			Tyronn Lue (1998)		6.	Brant Harriman (1988)	
6.	Joe McCray (2005)140			Eric Johnson (1988)	60		Dave Hoppen (1983)	
7.	Jorge Brian Diaz (2010)	5.		Carl Hayes (1991)	54	8.	Toney McCray (2009)	
8.	Ryan Anderson (2007)			Venson Hamilton (1998)			Eric Piatkowski (1991)	
9.	Cookie Belcher (1997)			Jamar Johnson (1993)		10.	Aleks Maric (2005)	16
10.	Eric Piatkowski (1991)			Brennon Clemmons (2002)				
		9.		Stan Cloudy (1983)				
		10		Andy Markowski (1998)	11			

Clifford Scales (1990)..

TEAM SEASON AND GAME TOP-10 LISTS

CTORIES 1991	26		POINT FG MADE 2002	267		BOUNDS 1991	1.
1983		2.	2007		2.	1996	,
1978		3.	2006	221	3	1994	,
1920		Δ.	2010		Δ.	1992	
1996		5.	2004		- 7.	1997	
1987					5.		
		6.	2009		6.	1989	
2008		7.	1994		7.	1993	
1999		8.	2008	190	8.	2006	
1998	20	9.	2001	184	9.	1998	
1966	20	10.	1992	183	10.	2000	1
1994	20						
1993	20		POINT FG ATTEMPTED	720		BOUND AVERAGE	
SSES		1.	2002		1.	1961	
1963	10	2.	2007			1960	
2000		3.	2006		3.	1962	
		4.	2009	571	4.	1992	4
2003		5.	1994	564	5.	1959	
1964		6.	2008	555	6.	1963	
1988	18	7	2005		7	1974	
1990	18	8.			7.		
2010	18	ō.	2010		ō.	1991	
1932		9.	2004			1964	
1945		10.	1995		10.	1966	4
1952			2003	504			
1960		2 -	POINT FG PERCENTAGE			SSISTS (since 1974)	
1973		3-1 1.	OINT FG PERCENTAGE	207		1991 1985	
ORING AVERAGE		2.	2004			1996	
1991	87.6	3.	2001	383	4.	1989	
1994		4.	2007	375	5.	1994	
1990		5.	1992	374	6.	1995	
			1987			1986	
1992							
1993		7.	2002			1983	
1996	80.2	8.	1989		9.	1993	
1967	78.9	9.	2009	361		1992	
1995		10.	1988	358			
1968					FE	WEST TURNOVERS (since 197	77)
1966		FRI	EE THROWS MADE		1.	1982	
1300		1.	1991	690	2.	2002	
ELD GOALS MADE		2.	1996			1981	
1991	1 001	3.	1987			1985	
	,	٥.					
1996	,	4.	1989		5.	1986	
1994		5.	1969		884		
1989	936	6.	1993	523	M	OST TURNOVERS (since 1977)	
1993	908		1995	523	1.	1996	
1995	907	8.	1994		2.	1991	
1987		9.	1953			1999	
1997		10.	2006	508		1997	
1985	873	EDI	E THROWS ATTEMPTED		5.	1989	
1998	807	1.	1991	981	BL	OCKED SHOTS (since 1978)	
ELD GOALS ATTEMPTED		2.	1996	897	1.	1997	
1991		3.	1989		2.	1996	
1996	2,089	4.	1953		3.		
1989			1987		4.		
		5.			4.		
1994		6.	1954		5.	1999	
1993	,	7.	1995	766	6.		
1995	,	8.	1993	765	7.	1995	
1998	1,938	9.	2006		8.	2000	
1987	1,933		1997		q	1993	
1997		10.	1557		10	2006	
1992		FDI	EE THROW PERCENTAGE		10.		
	2,020		1968	756	ST	EALS (since 1978)	
ELD GOAL PERCENTAGE		2.	1981		1	1. 1999	
1984	514	3.	1980	749	2	2. 1998	
1983	513	3. 4.				3. 1991	
1985			1994				
		5.	1986			4. 1995	
1986		6.	1982	741		5. 1997	
1980		7.	1967	727	6	6. 1996	
1971	505	8.	1976		7	7. 2008	
1991	495	9.	1985		,	8. 1988	
1981					(9. 1994	
		10.	2004	18			
1978						0. 2009	



Cary Cochran helped the Huskers set the school record with 267 3-pointers as a team during the 2001-02 season.

FEWEST POINTS ALLOWED, SEASON

1.	1950	1,233
2.	1949	1,322
3.	1951	1,345
4.	1948	1,356
5.	1953	1,432
6.	1958	1,478
7.	1959	1,504
8.	1955	1,508
9.	1960	1,516
10.	1957	1,519

FEWEST POINTS ALLOWED PER GAME

1.	1949	50.8
2.	1950	53.6
3.	1982	55.3
4.	1948	56.5
5.	1951	58.5
6.	1959	60.2
7.	2009	60.4
8.	2011	60.5
9.	2008	60.7
10.	1983	60.9

FEWEST POINTS ALLOWED, SINGLE GAME (since 1947)

- 1. 26 vs. Bethune-Cookman, Dec. 20, 2003 (NU 70)
- 28 vs. North Carolina Central, Dec. 22, 2007 (71)
- 3. 32 vs. South Dakota, Dec. 3, 1949 (61)
- 34 vs. Morgan State, Dec. 6, 2004 (64) 34 vs. Kansas, Jan. 8, 1949 (52)
- 6. 37 vs. Savannah State, Dec. 11, 2007 (82)
- 38 vs. South Dakota, Dec. 16, 1947 (65) 38 vs. Santa Clara, Dec. 12, 1950 (53)
 - 38 vs. Kansas, Feb. 11, 1961 (33)
- 39 vs. Grambling, Dec. 21, 2010
 - 39 at San Jose State, Dec. 29, 1947 (38)
 - 39 vs. Northwest Missouri State, Dec. 1, 1948 (59)

 - 39 at Kansas, Feb. 11, 1961 (33)
 - 39 vs. Northwest Missouri State, Dec. 8, 1949 (58)
 - 39 vs. Northwest Missouri State, Dec. 4, 1950 (61)
 - 39 vs. Air Force, Dec. 8, 1962 (43)
 - 39 vs. Delaware State, Dec. 8, 2003 (68)
 - 39 vs. Chicago State, Dec. 10, 2009 (74)

MOST POINTS ALLOWED, SEASON

1.	1991	2,9//
2.	1996	2,643
3.	1988	2,578
4.	1987	2,454
5.	1994	2.419

MOST POINTS ALLOWED PER GAME

1.	1990	86.1
2.	1994	80.6
3.	1991	78.2
4.	1989	78.1
5.	1967	77.6

FEWEST POINTS BY NU, SINGLE GAME

- 28 at Kansas State (53), March 1, 1949
- 33 vs. Kansas (38), Feb. 11, 1961 2.
- 3. 34 vs. Kansas State (48), Dec. 27, 1948
- 35 vs. Oklahoma State (52), March 16, 1949 (NCAA Playoff)
- 36 at Kansas (49), Feb. 11, 1950
 - 36 at Kansas State (71), Jan. 12, 1952
- 38 at San Jose State (39), Dec. 29, 1947 7. 39 at Oklahoma (66), Feb. 10, 1958
 - 39 at Oklahoma State (54), Feb. 7, 1959

 - 39 vs. Kansas (45), Feb. 23, 1963
 - 39 vs. Kansas State (41), March 7, 1984 (B8T)
 - 39 vs. Kansas (92), Feb. 17, 2007
 - 39 vs. Oklahoma State (54), March 8, 2007 (B12T)

MOST POINTS, BOTH TEAMS

- 1. 230 at Oklahoma 133, Nebraska 97, Feb. 21, 1987
- Nebraska 117, Oklahoma 113, March 8, 1991 (B8T, OT)
- 3. 226 at Oklahoma 115, Nebraska 111, Feb. 14, 1994 (OT)
- 4. 220 Nebraska 114, Oregon 106, Nov. 25, 1995 (OT)
- at Oklahoma 117, Nebraska 100, Jan. 13, 1996 (3OT)
- 6. 213 Northern Iowa 109, Nebraska 104, Dec. 16, 1995
- at Nebraska 116, Texas-Arlington 95, Dec. 21, 1992
- 210 Nebraska 111, at Oklahoma 99, Jan. 26, 1991
- at California-Irvine 109, Nebraska 101,
- 10. 207 Marshall 119, Nebraska 88, March 13, 1967 (NIT)
 - 207 Nebraska 106, at Southern Utah 101, Nov. 30, 1991

FEWEST POINTS, BOTH TEAMS

- 1. 71 Kansas 38, at Nebraska 33, Feb. 11, 1961
- at San Jose State 39, Nebraska 38, Dec. 29, 1947
- 3. 80 Kansas State 41, at Nebraska 39, March 7, 1984 (B8T)
- 4. 81 at Kansas State 53, Nebraska 28, March 1, 1949
- 5. 82 Kansas State 48, Nebraska 34, Dec. 27, 1948 (KC,B7HT)
- at Nebraska 43, Air Force 39, Dec. 8, 1962 82
- at Nebraska 43, Kansas 41, Feb. 22, 1958
- Kansas 45, at Nebraska 39, Feb. 23, 1963
- 9. 85 Nebraska 44, at Iowa State 41, Feb. 19, 1949
- 85 at Kansas 49, Nebraska 36, Feb. 11, 1950

100-POINT HUSKER GAMES

- 117 vs. Harvard (79), Dec. 1, 1989
 - 117 vs. Oklahoma (113), March 8, 1991 (B8T, OT)
- 116 vs. Nevada (71), Dec. 14, 1970
 - 116 vs. Texas-Arlington (95), Dec. 21, 1992
- 114 vs. Oregon (106), Nov. 25, 1995 (OT)
- 113 vs. Augustana, S.D. (69), Nov. 26, 1983
- 113 vs. Tennessee Tech (92), Dec. 14, 1990 111 vs. Cal State Fullerton (74), Dec. 4, 1967
- 111 at Oklahoma (99), Jan. 26, 1991 111 vs. Portland (85), Dec. 4, 1993
 - *111 at Oklahoma (115), Feb. 14, 1994 (OT)
 - 110 vs. Oklahoma (90), Jan. 27, 1968
- 108 vs. Appalachian State (71), Dec. 31, 1994
 - 108 vs. Colgate (76), Dec. 4, 1992

- 15. 107 vs. Saint Louis (79), Nov. 23, 1990 107 vs. North Carolina A&T (57), Dec. 19, 2005
- 106 at Southern Utah (101), Nov. 30, 1991
- 106 vs. Colorado (67), Jan. 8, 1994
- 105 vs. Eastern Washington (71), Jan. 14, 1984 105 vs. Northwest Missouri St. (64), Jan. 5, 1987 105 vs. Toledo (68), Dec. 8, 1990

 - 105 vs. Oklahoma (93), Feb. 16, 1991 105 vs. Oklahoma (88), March 11, 1994 (B8T)
- 104 vs. Montana State (60), Dec. 23, 1978
 - 104 vs. Pepperdine (100), Dec. 2, 1989
 - 104 vs. Northern Iowa (109), Dec. 16, 1995
- 102 vs. Eastern Washington (67), Dec. 21, 1991 102 vs. Iowa State (86), Feb. 12, 1994
- 101 at Wisconsin (88), Dec. 1, 1965
 - 101 vs. South Dakota (69), Dec. 1, 1984
 - 101 at California-Irvine (109), Nov. 28, 1986 101 vs. Northeastern Illinois (60), Dec. 21, 1994
- 33. 100 vs. Washington State (75), Dec. 12, 1966
- 100 vs. South Dakota State (83), Nov. 30, 1979
- 100 vs. Illinois (73), Nov. 24, 1990
 - 100 vs. Creighton (83), Dec. 10, 1992
 - 100 vs. Southern Utah (85), Jan. 5, 1993
 - 100 at Colorado (86), Feb. 8, 1995
 - 100 at Oklahoma (117), Jan. 13, 1996 (30T)

Note: Nebraska is 35-4 when it has scored 100 or more points. *Most points scored in loss

100-POINT GAMES AGAINST NU

- 133 at Oklahoma, Feb. 21, 1987 (NU 97)
- 119 by Marshall, March 13, 1967 (88, NIT)
- 117 at Oklahoma, Jan. 13, 1996 (100, 3OT)
- 115 at Oklahoma, Feb. 14, 1994 (111, OT)
- 114 at Kansas State, Jan. 10, 1987 (82) 114 at Iowa State, Jan. 28, 1988 (76)
- 113 at Oklahoma, March 5, 1988 (93)
- 113 by Oklahoma, March 8, 1991 (117, B8T, OT)## 112 at Houston, Dec. 12, 1969 (82)
- *111 by Missouri, Jan. 13, 1990 (95)
- 110 at Kansas, Feb. 26, 1966 (73)
- 109 at California-Irvine, Nov. 28, 1986 (101) 109 by SW Louisiana, Dec. 29, 1992 (80) 109 by Northern Iowa, Dec. 16, 1995 (104)
- 15. 108 at Kansas State, March 10, 1953 (80)
- 107 at Missouri, Feb. 10, 1990 (85)
- 107 by Oklahoma, March 13, 1992 (85, B8T)
- 106 at Oklahoma, March 7, 1992 (97)
- 106 by Oregon, Nov. 25, 1995 (114, OT)## 105 at Oklahoma, Jan. 31, 1990 (64)
- 105 at Texas, Jan. 21, 1998 (91)
- 103 at Ohio State, Dec. 14, 1988 (76)
 - 103 at Oklahoma, March 4, 1989 (76)
 - 103 vs. Oklahoma State, Feb. 14, 1990 (84)
- 103 at Kansas, Jan. 25, 1992 (78) 26. 102 at Kansas, Feb. 8, 1958 (46)
- 102 at Wyoming, Dec. 7, 1966 (98)
 - 102 at Oklahoma, Jan. 14, 1993 (89)
 - 102 at Texas, Jan. 4, 1995 (74)
- 101 at Iowa State, Feb. 24, 1990 (85)
- 101 at Michigan State, Dec. 4, 1991 (78) 101 at Southern Utah, Nov. 30, 1992 (106)##
- 101 at Texas Christian, March 15, 1999 (89) 34. 100 vs. Kansas State, Dec. 26, 1963 (78) 100 at Kansas, Feb. 17, 1970 (87)

100 vs. Pepperdine, Dec. 2, 1989 (104)## Note: Nebraska is 4-32 when allowing 100 or more points, (wins indicated with ##). *Most points scored against NU in Lincoln. UTLOOK PLAYERS COACHES ADMINISTRATION OPPONENTS REVIEW **RECORDS** HISTORY MEDIA

LARGEST VICTORY MARGIN

No.	Margin	Score	H/A	Opponent	Season
1.	74	82-8	Α	Crete	1906-07
2.	57	97-40	Н	Arkansas-Pine Bluff	2004-05
3.	54	57-3	Н	Doane	1899-1900
	54	57-3	Α	Nebraska Wesleyan	1898-99
5.	52	98-46	Н	Southwest Missouri State	1982-83
	52	62-10	Н	Morningside	1911-12
7.	50	107-57	Н	North Carolina A&T	2005-06
	50	93-43	Н	Missouri Western State	1982-83
9.	49	91-42	Н	Sam Houston State	1991-92
	49	63-14	Н	Nebraska Wesleyan	1901-02
11.	47	88-41	Н	Delaware State	1995-96
12.	45	82-37	Н	Savannah State	2007-08
	45	116-71	Н	Nevada	1970-71
	45	56-11	Н	Cotner	1913-14
	45	57-12	Н	Brown College "B"	1905-06
	45	52-7	Н	Doane	1898-99
				_	

Note: Nebraska's largest margin of victory over a conference opponent was 40 points vs. Kansas, March 2, 1901 (48-8).

LARGEST LOSING MARGIN

	LAKOLSI LOSINO MAKOIN				
No.	Margin	Score	Opponent	Season	
1.	56	46-102	at Kansas	1957-58	
2.	53	39-92	at Kansas	2006-07	
3.	44	29-73	at Haskell Institute	1901-02	
4.	43	9-52	at Minnesota	1901-02	
5.	42	54-96	at Kansas	2005-06	
	42	27-69	at Illinois	1942-43	
	42	30-72	at Kansas	1945-46	
	42	47-89	vs. Colorado (at K.C.)	1954-55	
9.	41	64-105	at Oklahoma	1989-90	
10.	40	51-91	at Texas	2009-10	
	40	15-55	at DePaul	1943-44	
	40	53-93	at Oklahoma State	1994-95	
13.	39	4-43	at Wisconsin	1907-08	
	39	16-55	at Missouri	1921-22	
	39	54-93	at Oklahoma State	1964-65	
	39	55-94	at Oklahoma State	1999-2000	
	39	57-96	at Kansas	2001-02	

LARGEST VICTORY MARGIN AT DEVANEY CENTER

No.	Margin	Score	Opponent	Season
1.	57	97-40	Arkansas-Pine Bluff	2004-05
2.	52	98-46	Southwest Missouri State	1982-83
3.	50	107-57	North Carolina A&T	2005-06
	50	93-43	Missouri Western State	1982-83
5.	49	91-42	Sam Houston State	1991-92
6.	47	88-41	Delaware State	1995-96
7.	45	82-37	Savannah State	2007-08
8.	44	104-60	Montana State	1977-78
	44	113-69	Augustana (S.D.)	1983-84
	44	70-26	Delaware State	2003-04
11.	43	83-40	Arkansas-Pine Bluff	2010-11
	43	71-28	North Carolina Central	2007-08
	43	99-56	Northeast Missouri State	1985-86
14.	42	94-52	Delaware State	1994-95
15.	41	105-64	Northwest Missouri State	1986-87
	41	96-55	Morehead State	1994-95
	41	101-60	Northeastern Illinois	1994-95
18.	40	79-39	Grambling	2010-11
	40	86-46	Creighton	1981-82
	40	86-46	The Citadel	1992-93

HUSKER WINNING STREAKS

No.	Season	Win Streak*	Date Started	Date Ended
1.	1990-91	14 games	11-28-90	1-22-91
	1911-12/12-13	14 games	1-27-12	1-25-13
3.	1919-20/20-21	13 games	2-6-20	1-3-21
	1897-98/1900-01	13 games	2-22-1898	1901**
5.	1912-13	12 games	1-31-13	3-12-13
6.	2010-11	11 games	11-20-10	1-12-11
	1993-94	11 games	12-3-93	1-19-94
	1905-06/06-07	11 games	2-25-06	2-15-07
9.	1994-95	10 games	11-27-94	1-4-95
	1977-78	10 games	12-2-77	12-29-77

^{**}Dates unavailable

Consecutive Conference Victories:

29, all eight in 1911-12, all 10 in 1912-13, all seven in 1913-14, first four in 1914-15 (ended at Kansas, 43-18, Jan. 22, 1915)

Consecutive Home Victories:

20, all 11 games in 1965-66, first nine games in 1966-67 (ended by Kansas, 64-57, March 4, 1967)

Consecutive Home Conference Victories:

15, all four games in 1911-12, all five games in 1912-13, all four games in 1913-14, first two games in 1914-15 (ended by Drake, 20-19, Feb. 19, 1915)

Consecutive Losses:

13, final six games of 1931-32, first seven games of 1932-33 (ended vs. Kansas State, 31-25, Jan. 14, 1933)

Consecutive Conference Losses:


12, last six in 1943-44, first six in 1944-45 (ended vs. Kansas, 59-45, Feb. 10, 1945)

Consecutive Home Losses:

7, games five through 11 in 1962-63 (ended vs. Oklahoma State, 49-48, Feb. 25, 1963)

Consecutive Home Conference Losses:

9, last four games of 1961-62, first five games of 1962-63 (ended vs. Oklahoma State, 49-48, Feb. 25, 1963)



Derrick Chandler blocked 144 shots during his two-year career. He holds the Nebraska single-season blocked shots record with 91 rejections in 1991-92.

2011-12 NEBRASKA BASKETBALL facebook.com/nebraskabasketball @huskerhoops on twitter

STATISTICAL LEADERS SINCE 1947

POI	NTS SCORED			
Year		G	Pts.	PPG
2011	Lance Jeter, Sr., G	32	373	11.7
2010	Ryan Anderson, Sr., G	31	351	11.3
2009	Ade Dagunduro, Sr., G	31	398	12.8
2008	Aleks Maric, Sr., C	33	519	15.7
2007	Aleks Maric, Jr., C	30	556	18.5
2006	Wes Wilkinson, Sr., F	32	382	11.9
2005	Joe McCray, Fr., G	28	433	15.5
2004	Nate Johnson, Sr., G	30	389	13.0
2003	Andrew Drevo, Jr., F	29	402	13.9
2002	Cary Cochran, Sr., G	28	392	14.0
2001	Cookie Belcher, Sr., G	30	492	16.4
2000	Larry Florence, Sr., F	30	389	13.0
1999	Venson Hamilton, Sr., C	33	518	15.7
1998	Tyronn Lue, Jr., G	32	678	21.2
1997	Tyronn Lue, So., G	32	603	18.8
1996	Erick Strickland, Sr., G	35	516	14.7
1995	Jaron Boone, Jr., G	32	559	17.5
1994	Eric Piatkowski, Sr., F	30	646	21.5
1993	Eric Piatkowski, Jr., F	30	502	16.7
1992	Eric Piatkowski, So., F	29	414	14.3
1991	Rich King, Sr., C	34	526	15.5
1990	Rich King, Jr., C	28	450	16.1
1989	Beau Reid, So., F	32	382	11.9
1988	Derrick Vick, Sr., F	31	348	11.2
1987	Bernard Day, Sr., F	33	410	12.4
1986	Dave Hoppen, Sr., C	19	420	22.1
1985	Dave Hoppen, Jr., C	30	704	23.5
1984	Dave Hoppen, So., C	30	598	19.9
1983	Dave Hoppen, Fr., C	32	445	13.9
1982	Jack Moore, Sr., G	27	343	12.7
1981	Andre Smith, Sr., C	26	475	18.3
1980	Andre Smith, Jr., C	31	600	19.4
1979	Andre Smith, So., C	27 29	364 445	13.5
1978 1977	Carl McPipe, Jr., C	29		15.3 15.2
1977	Carl McPipe, So., C Jerry Fort, Sr., G	29 27	440 513	19.0
1975	Jerry Fort, Jr., G	26	525	20.2
1974	Jerry Fort, So., G	26	468	18.0
1973	Jerry Fort, Fr., G	26	376	14.5
1972	Chuck Jura, Sr., C	26	551	21.2
1971	Marvin Stewart, Sr., G	26	556	21.4
1970	Tom Scantlebury, Jr., G	25	361	14.4
1969	Marvin Stewart, So., G	26	381	14.6
1968	Stuart Lantz, Sr., G	25	482	19.3
1967	Stuart Lantz, Jr., G	25	481	19.2
1966	Tom Baack, So., F	25	386	15.4
1965	Fred Hare, So., F	25	380	15.2
1964	Charlie Jones, F	25	322	12.9
1963	Daryl Petsch, G	25	369	14.8
1962	Tom Russell, Sr., F/C	25	412	16.5
1961	Tom Russell, Jr., F/C	24	300	12.5
1960	Herschell Turner, G	24	382	15.9
1959	Herschell Turner, G	25	428	17.1
1958	Wilson Fitzpatrick, G	23	264	11.5
	Gary Reimers, G	23	264	11.5
1957	Rex Ekwall, F	23	307	13.3
1956	Rex Ekwall, F	21	312	14.9
1955	Willard Fagler, C	21	285	13.6
1954	Bill Johnson, C	21	382	18.2
1953	Bill Johnson, C	20	277	13.9
1952	Jim Buchanan, G	24	400	16.7
1951	Bob Pierce, C	23	384	16.7
1950	Bus Whitehead, C	23	360	15.7
1949	Claude Retherford, G	26	311	12.0
1948	Claude Retherford, G	24	259	10.8

FIELD GOAL PERCENTAGE

Year	Leader*	G	FG-FGA	Pct.
2011	Jorge Brian Diaz, So., C	32	150-279	.538
2010	Jorge Brian Diaz, Fr., C	33	133-255	.522
2009	Ade Dagunduro, Sr., G	31	143-275	.520
2008	Aleks Maric, Sr., C	33	191-332	.575
2007	Aleks Maric, Jr., C	30	203-359	.565

2006	Jason Dourisseau, Sr., G	33	127-266	.477
2005	John Turek, Sr., F	28	88-170	.518
2004	Nate Johnson, Sr., G	30	127-271	.469
2003	Corey Simms, So., G	29	77-167	.461
2002	Cary Cochran, Sr., G	28	116-277	.419
2001	Kimani Ffriend, Sr., C	28	144-231	.623
2000	Kimani Ffriend, Jr., C	30	123-229	.537
1999	Larry Florence, Jr., F	33	133-262	.508
1998	Venson Hamilton, Jr., C	32	139-269	.517
1997	Mikki Moore, Sr., C	33	144-247	.583
1996	Mikki Moore, Jr., C	35	118-202	.584
1995	Terrance Badgett, Jr., F	32	106-212	.500
1994	Bruce Chubick, Sr., F	31	121-215	.563
1993	Bruce Chubick, Jr., F	31	90-173	.520
1992	Dapreis Owens, Sr., F	29	116-213	.545
1991	Rich King, Sr., C	34	202-352	.574
1990	Rich King, Jr., C	28	170-305	.557
1989	R. van Poelgeest, Jr., C	29	103-177	.582
1988	Pete Manning, Jr., F	31	111-188	.590
1987	Derrick Vick, Jr., F	32	131-240	.546
1986	Bernard Day, Jr., F	30	158-280	.564
1985	Dave Hoppen, Jr., C	30	270-418	.646
1984	Dave Hoppen, So., C	30	220-367	.599
1983	Greg Downing, Sr., G/F	31	101-174	.580
1982	Ray Collins, Sr., G/F	28	111-221	.502
1981	Andre Smith, Sr., C	26	185-314	.589
1980	Andre Smith, Jr., C	31	237-388	.611
1979	Andre Smith, So., C	27	146-256	.570
1978	Andre Smith, Fr., C	27	105-190	.553
1977	Carl McPipe, Jr., C	29	183-376	.487
1976	Larry Cox, Sr., C	27	133-198	.672
1975	Larry Cox, Jr., C	26	72-151	.589
1974	Tom Novak, Sr., G	22	62-140	.443
1973	Brendy Lee, Jr., C/F	26	88-192	.458
1972	Chuck Jura, Sr., C	26	111-181	.613
1971	Chuck Jura, Jr., C	26	181-306	.592
1970	Sam Martin, Sr., C	22	58-116	.500
1969	Leroy Chalk, So., C	26	98-182	.538
1968	Stuart Lantz, Sr., G	25	173-349	.496
1967	Stuart Lantz, Jr., G	25	190-368	.516
1966	Grant Simmons, So., G	25	131-267	.491
1965	Willie Campbell, G	18 25	47-111	.423
1964 1963	Charlie Jones, F Ivan Grupe, F	25 25	143-320 100-210	.447 .476
1962	Tom Russell. F/C	25 25	136-243	.560
1961	Tom Russell, F/C	24	97-201	.483
1960	Herschell Turner, G	24	143-326	.439
1959	Wavne Hester. G	25	68-147	.463
1958	Gary Reimers, G	23	84-203	.414
1957	Gary Reimers, G	23	106-229	.463
1956	Rex Ekwall, F	21	102-237	.430
1955	Rex Ekwall, F	21	88-194	.454
1954	Bill Johnson, C	21	130-301	.432
1953	Bill Johnson, C	20	80-199	.422
1952	Jim Buchanan, G	24	173-484	.357
1951	Bob Pierce, C	23	131-327	.401
1950	Jim Buchanan, G	23	58-159	.365
1949	Bus Whitehead, C	26	99-284	.349
1948	Rodney Cox, F	24	62-180	.344
	num of 5 att. per game while pla			
	. •			
REB	OUNDS			

Year	Leader	G	Reb.	RPG
2011	Caleb Walker, Jr., G	32	145	4.5
2010	Ryan Anderson, Sr., G	31	164	5.3
2009	Ade Dagunduro, Sr., G	31	135	4.4
2008	Aleks Maric, Sr., C	33	335	10.2
2007	Aleks Maric, Jr., C	30	260	8.7
2006	Aleks Maric, So., C	31	251	8.1
2005	Aleks Maric, Fr., C	27	169	6.3
2004	John Turek, Jr., F	31	182	5.9
2003	Andrew Drevo, Jr., F	29	212	7.3
2002	John Turek, Fr., F	26	162	6.2
2001	Kimani Ffriend, Sr., C	28	229	8.2
2000	Kimani Ffriend, Jr., C	30	263	8.8

1999	Venson Hamilton, Sr., C	33	335	10.2
1998	Venson Hamilton, Jr., C	32	315	9.8
1997	Venson Hamilton, So., C	32	269	8.4
1996	Bernard Garner, Jr., F	35	222	6.3
1995	Mikki Moore, So., C	32	198	6.2
1994	Bruce Chubick, Sr., F	31	219	7.3
1993	Derrick Chandler, Sr., C	31	252	8.1
1992	Derrick Chandler, Jr., C	29	238	8.2
1991	Rich King, Sr., C	34	274	8.1
1990	Rich King, Jr., C	28	208	7.4
1989	Pete Manning, Sr., F/C	33	201	6.1
1988	Derrick Vick, Sr., F	31	162	5.2
1987	Bill Jackman, Sr., F	33	213	6.5
1986	Bernard Day, Jr., F	30	198	6.6
1985	Dave Hoppen, Jr., C	30	258	8.6
1984	Dave Hoppen, So., C	30	207	6.9
1983	Claude Renfro, Sr., F	32	175	5.5
1982	Jerry Shoecraft, Sr., F	28	122	4.4
1981	Andre Smith, Sr., C	26	172	6.6
1980	Andre Smith, Jr., C	31	251	8.1
1979	Carl McPipe, Sr., C	26	196	7.5
1978	Carl McPipe, Jr., C	29	228	7.9
1977	Carl McPipe, So., C	29	241	8.3
1976	Larry Cox, Sr., C	27	166	6.1
1975	Bob Siegel, So., F	26	227	8.7
1974	Brendy Lee, Sr., F/C	26	197	7.6
1973	Brendy Lee, Sr., F/C	26	185	7.1
1972	Chuck Jura, Sr., C	26	305	11.7
1971	Leroy Chalk, Sr., C	26	290	11.7
1970	Leroy Chalk, Jr., C	24	235	9.4
1969	Leroy Chalk, So., C	26	257	9.9
1968	Stuart Lantz, Sr., G	25	179	7.2
1967	Stuart Lantz, Jr., G	25	193	7.7
1966		25	199	8.0
1965	Stuart Lantz, So., G			
1965	Fred Hare, So., F Charlie Jones, F	25 25	185 171	7.4 6.8
	,			
1963	Charlie Jones, F	25	204	8.2
1962	Tom Russell, Sr., F/C	25	200	8.0
1961	Tom Russell, Jr., F/C	24	232	9.7
1960	Herschell Turner, G	24	193	8.0
1959	Herschell Turner, G	25	244	9.8
1958	Herschell Turner, G	23	189	8.2
1957	Rex Ekwall, F	23	214	9.3
1956	Rex Ekwall, F	21	224	10.7
1955	Rex Ekwall, F	21	241	11.5
1954	Bill Johnson, C	21	236	11.2
1953	Bill Johnson, C	20	188	9.4
1952	Bill Johnson, C	19*	145	7.6
*Rebou	nding statistics missing for five ga	ames in 1	952, and not a	vailable

for seasons prior to 1952.

FREE THROW PERCENTAGE

LVE	E IUKAM LEKAEIJI	AGE	i	
Year	Leader*	G	FT-FTA	Pct.
2011	Brandon Richardson, Jr., G	31	60-72	.833
2010	Brandon Richardson, So., G	31	85-103	.825
2009	Cookie Miller, So., G	30	58-71	.817
2008	Steve Harley, Jr., G	32	61-86	.709
2007	Charles Richardson Jr., Sr., G	31	68-81	.840
2006	Jamel White, Fr., G	33	69-86	.802
2005	Marcus Neal Jr., Sr., G	28	54-68	.794
2004	Nate Johnson, Sr., G	30	103-119	.866
2003	Nate Johnson, Jr., G	28	83-114	.728
2002	Cary Cochran, Sr., G	28	71-77	.922#
2001	Cookie Belcher, Sr., G	30	90-121	.744
2000	Danny Walker, Jr., G	29	59-76	.776
1999	Larry Florence, Sr., F	33	73-99	.737
1998	Tyronn Lue, Jr., G	32	120-145	.828
1997	Tyronn Lue, So., G	32	126-155	.813
1996	Erick Strickland, Sr., G	35	116-141	.823
1995	Tom Wald, Jr., G	32	80-96	.833
1994	Erick Strickland, So., G	30	77-95	.811
1993	Eric Piatkowski, Jr., F	30	98-129	.760
1992	Jamar Johnson, So., G	28	53-63	.841
1991	Eric Piatkowski, Fr., F	34	72-86	.837

NEBRASKA	OUTLOOK NEBRASKA NEBRASK	PLAYERS	IEBRASK	COACHES				OPPONEN'		REVIEW		ECORDS HIST		BRASKA NEB	MEDIA Raska nebrask	KA NEBRASI
1990	,		26	84-100	.840	ASS	STS				STE/					
1989			32	94-121	.777	<u>Year</u>	Leader	G	No.	Avg.	Year	Leader	G	No.	Avg.	
1988 1987			31 33	74-88 84-104	.841 .808	2011	Lance Jeter, Sr., G	33	145	4.5	2011	Lance Jeter, Sr., G	32	57	1.8	
1986			30	79-93	.849	2010	Lance Jeter, Jr., G	33	134	4.1	2010	Ryan Anderson, Sr., G	31	53	1.7	
1985			30	164-210	.781	2009	Cookie Miller, So., G	30	109	3.6	2009	Cookie Miller, So., G	30	45	1.5	
1984		•	30	67-77	.870	2008 2007	Cookie Miller, Fr., G Charles Richardson Jr., Sr	30 r., G 31	109 179	3.6 5.8	2000	Steve Harley, Sr., G	31	45	1.5	
1983		•	30	85-106	.802	2007	Charles Richardson Jr., Jr.		100	3.3	2008	Cookie Miller, Fr., G	30	58	1.7	
1982			27	123-131	.939	2005	Marcus Neal Jr., Sr., G	., G 30 28	93	3.3	2007	Charles Richardson Jr., Sr., G Charles Richardson Jr., Jr., G	31	56 34	1.8	
1981			27	118-128	.922	2004	Charles Richardson Jr., Fr		66	2.1	2006 2005	Joe McCray, Fr., G	30 28	32	1.1 1.1	
1980	Jack Moore, So.,	, G	31	184-211	.872	2003	Brennon Clemmons, Sr.		68	2.6	2003	Jake Muhleisen, Jr., G	31	36	1.2	
1979	Andre Smith, So.	., C	27	72-110	.655	2002	Jake Muhleisen, Fr., G	28	105	3.8	2004	Brennon Clemmons, Sr., G	26	47	1.8	
1978	Brian Banks, Jr.,	G	30	73-103	.709	2001	Cookie Belcher, Sr., G	30	131	4.4	2003	Brennon Clemmons, Jr., G	28	48	1.7	
1977			29	74-108	.685	2000	Danny Walker, Jr., G	29	97	3.3	2001	Cookie Belcher, Sr., G	30	82	2.7	
1976			27	92-124	.742	1999	Cookie Belcher, Jr., G	32	138	4.3	2000	Larry Florence, Sr., F	30	44	1.5	
1975			26	78-104	.750	1998	Tyronn Lue, Jr., G	32	152	4.8	1999	Cookie Belcher, Jr., G	32	102	3.2	
1974	•		26	42-56	.750	1997	Tyronn Lue, So., G	32	136	4.3	1998	Cookie Belcher, So., G	32	75	2.3	
1973			26	43-56	.768	1996	Tyronn Lue, Fr., G	35	144	4.1	1997	Cookie Belcher, Fr., G	33	87	2.6	
1972 1971			19 26	35-41 44-58	.854 750	1995	Erick Strickland, Jr., G	31	133	4.3	1996	Erick Strickland, Sr., G	35	61	1.7	
1971			26	52-63	.759 .825	1994	Jamar Johnson, Sr., G	28	123	4.4	1995	Erick Strickland, Jr., G	31	89	2.9	
1969			25	81-104	.779	1993 1992	Jamar Johnson, Jr., G Jamar Johnson, So., G	28 28	102 130	3.3 4.6	1994	Erick Strickland, So., G	30	60	2.0	
1968	,	, ,	26	141-178	.792	1992	Beau Reid, Sr., F	28 34	130	4.b 3.8	1993	Jamar Johnson, Jr., G	31	52	1.7	
1967			25	82-99	.828	1991	Clifford Scales, Jr., G	34 26	110	3.8 4.2	1992	Jamar Johnson, So., G	28	36	1.3	
1966			25	73-90	.811	1989	Eric Johnson, Sr., G	32	135	4.2	1991	Clifford Scales, Sr., G	34	64	1.9	
1965	Tom Baack, Fr., F	:	25	92-108	.852	1505	Beau Reid, So., F	32	135	4.2	1990	Clifford Scales, Jr., G	26	44	1.7	
1964	Grant Simmons,	So., G	25	82-121	.678	1988	Eric Johnson, Jr., G	31	112	3.6	1989	Eric Johnson, Sr., G	32	68	2.1	
1963	,		24	56-88	.636	1987	Brian Carr, Sr., G	33	166	5.0	1988	Eric Johnson, Jr., G	31	60 67	1.9	
1962			25	66-90	.733	1986	Brian Carr, Jr., G	30	201	6.7	1987 1986	Brian Carr, Sr., G Brian Carr, Jr., G	33 30	67 31	2.0 1.0	
1961			25	140-182	.769	1985	Brian Carr, So., G	30	237	7.9	1985	Curtis Moore, Sr., F	30	45	1.5	
1960			18	46-62	.742	1984	David Ponce, Sr., G	30	124	4.1	1984	David Ponce, Sr., G	30	36	1.2	
1959			24	46-62	.742	1983	Stan Cloudy, Jr., F	28	106	3.3	1983	Greg Downing, Sr., G/F	31	46	1.5	
1958 1957			18 25	31-39 136-183	.795 .743	1982	Jack Moore, Sr., G	27 27	109	4.0	1982	Ray Collins, Sr., G/F	28	38	1.4	
1956			23	96-123	.780	1981	Jack Moore, Jr., G	27	108	4.0	1981	Jack Moore, Jr., G	27	36	1.3	
1955			23	95-127	.748	1980 1979	Jack Moore, So., G Bob Moore, Sr., G	31 27	145 81	4.7 3.0	1980	Jack Moore, So., G	31	42	1.4	
1954			21	108-151	.715	1979	Brian Banks, Jr., G	30	96	3.2	1979	Brian Banks, Sr., G	24	34	1.4	
1953	,		21	53-68	.779	1977	Allen Holder, Sr., G/F	29	119	4.1	1978	Brian Banks, Jr., G	30	36	1.2	
1952			21	90-139	.647	1976	Jerry Fort, Sr., G	27	85	3.1						
1951	•	e	18	35-47	.745	1975	Steve Erwin, Sr., F	26	85	3.3	MIN	UTES PLAYED				
1950			22	52-75	.693	1974	Ricky Marsh, So., G	26	77	3.0	<u>Year</u>	Leader	G	Min.	Avg.	
1949			23	122-158	.772						2011	Lance Jeter, Sr., G	33	967	30.2	
1948			23	37-49	.755	BLO	CKED SHOTS				2010	Lance Jeter, Jr., G	33	1,024	31.0	
1947	Bus Whitehead		26	75-108 38-57	.694 .667		Leader	G_	No.	Avg.	2009	Steve Harley, Sr., G Ryan Anderson, So., G	31	937	30.2	
1046	Podpov Cov				.007		Andre Almeida, Jr., C	30	39	1.3		kvan Anderson, So., G			29.7	
1946 *Min			24 wing in		f taam's								33	980		
*Min	imum of 2 att. per	game while pla	ying in	75 percent o	of team's	2010	Jorge Brian Diaz, Fr., C	33	41	1.2	2007	Charles Richardson Jr., Sr., G	31	1,125	36.3	
*Min		game while pla	ying in	75 percent o	f team's	2010 2009	Jorge Brian Diaz, Fr., C Toney McCray, Fr., G	33 30	18	1.2 0.6	2007 2006	Charles Richardson Jr., Sr., G Jason Dourisseau, Sr., G	31 33	1,125 1,006	36.3 30.5	
*Min game	imum of 2 att. per	game while pla free throw per	ying in	75 percent o	of team's	2010 2009 2008	Jorge Brian Diaz, Fr., C Toney McCray, Fr., G Aleks Maric, Sr., C	33 30 33	18 57	1.2 0.6 1.7	2007 2006 2005	Charles Richardson Jr., Sr., G Jason Dourisseau, Sr., G Joe McCray, Fr., G	31 33 28	1,125	36.3 30.5 29.7	
*Min game	imum of 2 att. per s. #Led nation in	game while pla free throw perc	ying in	75 percent o	f team's Pct.	2010 2009 2008 2007	Jorge Brian Diaz, Fr., C Toney McCray, Fr., G Aleks Maric, Sr., C Aleks Maric, Jr., C	33 30 33 30	18 57 33	1.2 0.6 1.7 1.1	2007 2006	Charles Richardson Jr., Sr., G Jason Dourisseau, Sr., G Joe McCray, Fr., G Jake Muhleisen, Jr., G	31 33	1,125 1,006 832	36.3 30.5	
Min game	imum of 2 att. per es. #Led nation in POINT PERC Leader	game while pla free throw perc	aying in centage	75 percent o		2010 2009 2008 2007 2006	Jorge Brian Diaz, Fr., C Toney McCray, Fr., G Aleks Maric, Sr., C Aleks Maric, Jr., C Wes Wilkinson, Sr., F	33 30 33 30 32	18 57 33 61	1.2 0.6 1.7 1.1 1.9	2007 2006 2005 2004	Charles Richardson Jr., Sr., G Jason Dourisseau, Sr., G Joe McCray, Fr., G	31 33 28 31	1,125 1,006 832 827	36.3 30.5 29.7 26.7	
Min game 3-F <u>Year</u>	imum of 2 att. per is. #Led nation in POINT PERC Leader Toney McCray, Jr Eshaunte Jones,	game while pla free throw perc ENTAGE r., G Fr., G	eying in centage	75 percent o	Pct.	2010 2009 2008 2007	Jorge Brian Diaz, Fr., C Toney McCray, Fr., G Aleks Maric, Sr., C Aleks Maric, Jr., C	33 30 33 30	18 57 33	1.2 0.6 1.7 1.1	2007 2006 2005 2004 2003	Charles Richardson Jr., Sr., G Jason Dourisseau, Sr., G Joe McCray, Fr., G Jake Muhleisen, Jr., G Nate Johnson, Jr., G	31 33 28 31 28	1,125 1,006 832 827 895	36.3 30.5 29.7 26.7 32.0	
Min game 3-F Year 2011 2010 2009	imum of 2 att. per es. #Led nation in POINT PERC Leader Toney McCray, Jr Eshaunte Jones, Paul Velander, Si	game while pla free throw perc ENTAGE r., G Fr., G r., G	eying in centage G 32 29 31	75 percent o	Pct. .407 .435 .400	2010 2009 2008 2007 2006 2005	Jorge Brian Diaz, Fr., C Toney McCray, Fr., G Aleks Maric, Sr., C Aleks Maric, Jr., C Wes Wilkinson, Sr., F John Turek, Sr., F	33 30 33 30 32 28	18 57 33 61 35	1.2 0.6 1.7 1.1 1.9	2007 2006 2005 2004 2003 2002 2001 2000	Charles Richardson Jr., Sr., G Jason Dourisseau, Sr., G Joe McCray, Fr., G Jake Muhleisen, Jr., G Nate Johnson, Jr., G Jake Muhleisen, Fr., G Cookie Belcher, Sr., G Steffon Bradford, Jr., F	31 33 28 31 28 28 30 30	1,125 1,006 832 827 895 821 1,024 904	36.3 30.5 29.7 26.7 32.0 29.3 34.1 30.1	
Min game 3-F Year 2011 2010 2009 2008	imum of 2 att. per ss. #Led nation in POINT PERC Leader Toney McCray, Jr Eshaunte Jones, Paul Velander, Sr Paul Velander, Jr.	game while pla free throw perc ENTAGE r., G Fr., G r., G	eying in centage G 32 29 31 31	75 percent o	Pct. .407 .435 .400 .383	2010 2009 2008 2007 2006 2005 2004	Jorge Brian Diaz, Fr., C Toney McCray, Fr., G Aleks Maric, Sr., C Aleks Maric, Jr., C Wes Wilkinson, Sr., F John Turek, Sr., F John Turek, Jr., F	33 30 33 30 32 28 31	18 57 33 61 35 37	1.2 0.6 1.7 1.1 1.9 1.3	2007 2006 2005 2004 2003 2002 2001 2000 1999	Charles Richardson Jr., Sr., G Jason Dourisseau, Sr., G Joe McCray, Fr., G Jake Muhleisen, Jr., G Nate Johnson, Jr., G Nate Johnson, Jr., G Cookie Belcher, Sr., G Steffon Bradford, Jr., F Venson Hamilton, Sr., C	31 33 28 31 28 28 30 30 30	1,125 1,006 832 827 895 821 1,024 904 1,074	36.3 30.5 29.7 26.7 32.0 29.3 34.1 30.1 32.5	
Min game 3-F Year 2011 2010 2009 2008 2007	imum of 2 att. per is. #Led nation in POINT PERC Leader Toney McCray, Jr Eshaunte Jones, Paul Velander, Sr Paul Velander, Jr Jay-R Strowbridg	game while pla free throw perc ENTAGE r., G Fr., G r., G c., G ge, Fr., G	G 32 29 31 31 29	75 percent o	Pct. .407 .435 .400 .383 .463	2010 2009 2008 2007 2006 2005 2004 2003 2002 2001	Jorge Brian Diaz, Fr., C Toney McCray, Fr., G Aleks Maric, Sr., C Aleks Milkinson, Sr., F John Turek, Sr., F John Turek, Jr., F John Turek, So., F John Turek, So., F John Turek, So., F	33 30 33 30 32 28 31 30 26 28	18 57 33 61 35 37 52 39 74	1.2 0.6 1.7 1.1 1.9 1.3 1.2 1.7 1.4 2.6	2007 2006 2005 2004 2003 2002 2001 2000 1999 1998	Charles Richardson Jr., Sr., G Jason Dourisseau, Sr., G Joe McCray, Fr., G Jake Muhleisen, Jr., G Nate Johnson, Jr., G Jake Muhleisen, Fr., G Cookie Belcher, Sr., G Steffon Bradford, Jr., F Venson Hamilton, Sr., C Tyronn Lue, Jr., G	31 33 28 31 28 28 30 30 33 32	1,125 1,006 832 827 895 821 1,024 904 1,074 1,149	36.3 30.5 29.7 26.7 32.0 29.3 34.1 30.1 32.5 35.9	
Min game 3-F Year 2011 2010 2009 2008 2007 2006	imum of 2 att. per is. #Led nation in POINT PERC Leader Toney McCray, Jr Eshaunte Jones, Paul Velander, Jr Jay-R Strowbridg Wes Wilkinson, S	game while pla free throw perc ENTAGE r., G Fr., G r., G c., G ge, Fr., G Sr., F	G 32 29 31 31 29 32	75 percent o 3FG-Att. 35-86 40-92 60-150 36-94 25-54 62-148	Pct407 .435 .400 .383 .463 .419	2010 2009 2008 2007 2006 2005 2004 2003 2002 2001 2000	Jorge Brian Diaz, Fr., C Toney McCray, Fr., G Aleks Maric, Sr., C Aleks Maric, Ir., C Wes Wilkinson, Sr., F John Turek, Sr., F John Turek, So., F John Turek, Fr., F Kimani Ffriend, Sr., C Kimani Ffriend, Jr., C	33 30 33 30 32 28 31 30 26 28 30	18 57 33 61 35 37 52 39 74 85	1.2 0.6 1.7 1.1 1.9 1.3 1.2 1.7 1.4 2.6 2.8	2007 2006 2005 2004 2003 2002 2001 2000 1999 1998 1997	Charles Richardson Jr., Sr., G Jason Dourisseau, Sr., G Joe McCray, Fr., G Jake Muhleisen, Jr., G Nate Johnson, Jr., G Jake Muhleisen, Fr., G Cookie Belcher, Sr., G Steffon Bradford, Jr., F Venson Hamilton, Sr., C Tyronn Lue, Jr., G	31 33 28 31 28 28 30 30 30 33 32 32	1,125 1,006 832 827 895 821 1,024 904 1,074 1,149 1,150	36.3 30.5 29.7 26.7 32.0 29.3 34.1 30.1 32.5 35.9 35.9	
Min game 3-F Year 2011 2010 2009 2008 2007 2006 2005	imum of 2 att. per is. #Led nation in POINT PERC Leader Toney McCray, Jr Eshaunte Jones, Paul Velander, Sr Paul Velander, Jay-R Strowbridg Wes Wilkinson, Joe McCray, Fr., V	game while pla free throw perc ENTAGE r., G Fr., G r., G r., G se, Fr., G Sr., F G	G 32 29 31 31 29 32 29	75 percent o 3FG-Att. 35-86 40-92 60-150 36-94 25-54 62-148 80-226	Pct407 .435 .400 .383 .463 .419 .354	2010 2009 2008 2007 2006 2005 2004 2003 2002 2001 2000 1999	Jorge Brian Diaz, Fr., C Toney McCray, Fr., G Aleks Maric, Sr., C Aleks Maric, Ir., C Wes Wilkinson, Sr., F John Turek, Sr., F John Turek, So., F John Turek, Fr., F Kimani Ffriend, Sr., C Venson Hamilton, Sr., C	33 30 33 30 32 28 31 30 26 28 30 33	18 57 33 61 35 37 52 39 74 85 80	1.2 0.6 1.7 1.1 1.9 1.3 1.2 1.7 1.4 2.6 2.8 2.4	2007 2006 2005 2004 2003 2002 2001 2000 1999 1998 1997	Charles Richardson Jr., Sr., G Jason Dourisseau, Sr., G Joe McCray, Fr., G Jake Muhleisen, Jr., G Nate Johnson, Jr., G Jake Muhleisen, Fr., G Cookie Belcher, Sr., G Steffon Bradford, Jr., F Venson Hamilton, Sr., C Tyronn Lue, Jr., G Tyronn Lue, So., G Jaron Boone, Sr., G	31 33 28 31 28 28 30 30 30 33 32 32 34	1,125 1,006 832 827 895 821 1,024 904 1,074 1,149 1,150 1,105	36.3 30.5 29.7 26.7 32.0 29.3 34.1 30.1 32.5 35.9 35.9 32.5	
Min game 3-F Year 2011 2010 2009 2008 2007 2006 2005 2004	imum of 2 att. per is. #Led nation in POINT PERC Leader Toney McCray, Jr Eshaunte Jones, Paul Velander, Sr Paul Velander, Jr Jay-R Strowbridg Wes Wilkinson, Joe McCray, Fr., Brian Conklin, Sr	game while pla free throw perc ENTAGE r., G Fr., G c., G ge, Fr., G Sc., F	G 32 29 31 31 29 32 29 31 31 32 29 32	75 percent o 	Pct407 .435 .400 .383 .463 .419 .354 .559	2010 2009 2008 2007 2006 2005 2004 2003 2002 2001 2000 1999 1998	Jorge Brian Diaz, Fr., C Toney McCray, Fr., G Aleks Maric, Sr., C Aleks Maric, Jr., C Wes Wilkinson, Sr., F John Turek, Sr., F John Turek, So., F John Turek, Fr., F Kimani Ffriend, Sr., C Kimani Ffriend, Jr., C Venson Hamilton, Jr., C	33 30 33 30 32 28 31 30 26 28 30 33 32	18 57 33 61 35 37 52 39 74 85 80 66	1.2 0.6 1.7 1.1 1.9 1.3 1.2 1.7 1.4 2.6 2.8 2.4 2.1	2007 2006 2005 2004 2003 2002 2001 2000 1999 1998 1997 1996	Charles Richardson Jr., Sr., G Jason Dourisseau, Sr., G Joe McCray, Fr., G Jake Muhleisen, Jr., G Nate Johnson, Jr., G Jake Muhleisen, Fr., G Cookie Belcher, Sr., G Steffon Bradford, Jr., F Venson Hamilton, Sr., C Tyronn Lue, Jr., G Tyronn Lue, So., G Jaron Boone, Sr., G	31 33 28 31 28 28 30 30 33 32 32 32 34 32	1,125 1,006 832 827 895 821 1,024 904 1,074 1,149 1,150 1,105 1,043	36.3 30.5 29.7 26.7 32.0 29.3 34.1 30.1 32.5 35.9 35.9 32.5 32.6	
Min game 3-F Year 2011 2010 2009 2008 2007 2006 2005 2004 2003	imum of 2 att. per is. #Led nation in POINT PERC Leader Toney McCray, Jr. Eshaunte Jones, Paul Velander, Sr. Paul Velander, Jr. Jay-R Strowbridg Wes Wilkinson, Joe McCray, Fr., Brian Conklin, Sr. Andrew Drevo, J	game while pla free throw perc ENTAGE r., G Fr., G c., G ge, Fr., G Sr., F G r., F	G 32 29 31 31 29 32 28 31 29	75 percent o 	Pct407 .435 .400 .383 .463 .419 .354 .559 .322	2010 2009 2008 2007 2006 2005 2004 2002 2001 2000 1999 1998 1997	Jorge Brian Diaz, Fr., C Toney McCray, Fr., G Aleks Maric, Sr., C Aleks Maric, Jr., C Wes Wilkinson, Sr., F John Turek, Sr., F John Turek, Jr., F John Turek, So., F John Turek, Fr., F Kimani Ffriend, Sr., C Kimani Ffriend, Jr., C Venson Hamilton, Sr., C Venson Hamilton, Jr., C Mikki Moore, Sr., C	33 30 33 30 32 28 31 30 26 28 30 26 28 30 33 33 32 33 33 33 34 35 36 37 37 38 38 38 38 38 38 38 38 38 38 38 38 38	18 57 33 61 35 37 52 39 74 85 80 66 88	1.2 0.6 1.7 1.1 1.9 1.3 1.2 1.7 1.4 2.6 2.8 2.4 2.1 2.7	2007 2006 2005 2004 2003 2002 2001 2000 1999 1998 1997 1996 1995	Charles Richardson Jr., Sr., G Jason Dourisseau, Sr., G Joe McCray, Fr., G Jake Muhleisen, Jr., G Nate Johnson, Jr., G Jake Muhleisen, Fr., G Cookie Belcher, Sr., G Steffon Bradford, Jr., F Venson Hamilton, Sr., C Tyronn Lue, Jr., G Tyronn Lue, So., G Jaron Boone, Sr., G Jaron Boone, Jr., G Eric Piatkowski, Sr., F	31 33 28 31 28 28 30 30 33 32 32 34 32 30	1,125 1,006 832 827 895 821 1,024 904 1,074 1,149 1,150 1,105 1,043 972	36.3 30.5 29.7 26.7 32.0 29.3 34.1 30.1 32.5 35.9 35.9 32.5 32.6 32.4	
Min game 3-F Year. 2011 2010 2009 2008 2007 2006 2005 2004 2003 2002	imum of 2 att. per is. #Led nation in POINT PERC Leader Toney McCray, Jr Eshaunte Jones, Paul Velander, Sr Paul Velander, Jr Jay-R Strowbridg Wes Wilkinson, Some McCray, Fr., Brian Conklin, Sr Andrew Drevo, J Brian Conklin, Sc Andrew Drevo, J Brian Conklin, Sc	game while pla free throw perc ENTAGE r., G Fr., G r., G gg, Fr., G Sr., F G r., F Ir., F	G 32 29 31 31 29 32 28 31 29 32 28	75 percent o 3FG-Att. 35-86 40-92 60-150 36-94 25-54 62-148 80-226 66-118 48-149 65-150	Pct407 .435 .400 .383 .463 .419 .354 .559 .322 .433	2010 2009 2008 2007 2006 2005 2004 2003 2002 2001 2000 1999 1998 1997 1996	Jorge Brian Diaz, Fr., C Toney McCray, Fr., G Aleks Maric, Sr., C Aleks Maric, Jr., C Wes Wilkinson, Sr., F John Turek, Sr., F John Turek, Sr., F John Turek, So., F John Turek, So., F John Turek, Fr., F Kimani Ffriend, Sr., C Kimani Ffriend, Jr., C Venson Hamilton, Sr., C Venson Hamilton, Jr., C Mikki Moore, Sr., C Mikki Moore, Jr., C	33 30 33 30 32 28 31 30 26 28 31 30 26 33 33 32 33 33 33	18 57 33 61 35 37 52 39 74 85 80 66 88 71	1.2 0.6 1.7 1.1 1.9 1.3 1.2 1.7 1.4 2.6 2.8 2.4 2.1 2.7 2.1	2007 2006 2005 2004 2003 2002 2001 2000 1999 1998 1997 1996 1995 1994	Charles Richardson Jr., Sr., G Jason Dourisseau, Sr., G Joe McCray, Fr., G Jake Muhleisen, Jr., G Nate Johnson, Jr., G Jake Muhleisen, Fr., G Cookie Belcher, Sr., G Steffon Bradford, Jr., F Venson Hamilton, Sr., C Tyronn Lue, Jr., G Tyronn Lue, So., G Jaron Boone, Sr., G Jaron Boone, Jr., G Eric Piatkowski, Sr., F Eric Piatkowski, Jr., F	31 33 28 31 28 28 30 30 33 32 32 34 32 30 30	1,125 1,006 832 827 895 821 1,024 904 1,074 1,149 1,150 1,105 1,043 972 892	36.3 30.5 29.7 26.7 32.0 29.3 34.1 30.1 32.5 35.9 35.9 32.5 32.6 32.4 29.7	
Min game 3 - F Year 2011 2010 2009 2008 2007 2006 2005 2004 2003 2002 2001	imum of 2 att. per ss. #Led nation in POINT PERC Leader Toney McCray, Jr Eshaunte Jones, Paul Velander, Jr Jay-R Strowbridg Wes Wilkinson, Joe McCray, For Brian Conklin, Sr Andrew Drevo, J Brian Conklin, Sc Cary Cochran, Jr.	game while pla free throw percent of the percent of	G 32 29 31 31 29 32 28 31 29 28 31 29 28 31	75 percent o 3FG-Att. 35-86 40-92 60-150 36-94 25-54 62-148 80-226 66-118 48-149 65-150 78-165	Pct407 .435 .400 .383 .463 .419 .354 .559 .322 .433 .473	2010 2009 2008 2007 2005 2004 2003 2002 2001 2000 1998 1998 1997 1996	Jorge Brian Diaz, Fr., C Toney McCray, Fr., G Aleks Maric, Sr., C Aleks Maric, Jr., C Wes Wilkinson, Sr., F John Turek, Sr., F John Turek, Jr., F John Turek, So., F John Turek, Fr., F Kimani Ffriend, Sr., C Kimani Ffriend, Jr., C Venson Hamilton, Jr., C Wiski Moore, Sr., C Mikki Moore, Sr., C Mikki Moore, Sr., C	33 30 33 30 32 28 31 30 26 28 30 33 33 33 33 33 33	18 57 33 61 35 37 52 39 74 85 80 66 88 71 67	1.2 0.6 1.7 1.1 1.9 1.3 1.2 1.7 1.4 2.6 2.8 2.4 2.1 2.7 2.1	2007 2006 2005 2004 2003 2002 2001 2000 1999 1998 1997 1996 1995 1994 1993	Charles Richardson Jr., Sr., G Jason Dourisseau, Sr., G Joe McCray, Fr., G Jake Muhleisen, Jr., G Nate Johnson, Jr., G Nate Johnson, Jr., G Cookie Belcher, Sr., G Steffon Bradford, Jr., F Venson Hamilton, Sr., C Tyronn Lue, Jr., G Tyronn Lue, So., G Jaron Boone, Jr., G Eric Piatkowski, Sr., F Eric Piatkowski, Jr., F	31 33 28 31 28 28 30 30 30 33 32 32 34 32 30 30 30 29	1,125 1,006 832 827 895 821 1,024 904 1,074 1,149 1,150 1,105 1,043 972 892 873	36.3 30.5 29.7 26.7 32.0 29.3 34.1 30.1 32.5 35.9 35.9 32.5 32.6 32.4 29.7 30.1	
Min game 3 - F Year 2011 2009 2008 2007 2006 2005 2004 2003 2002 2001	imum of 2 att. per s. #Led nation in POINT PERC Leader Toney McCray, Jr Eshaunte Jones, Paul Velander, Sr Paul Velander, Jr Jay-R Strowbridg Wes Wilkinson, S Joe McCray, Fr, Brian Conklin, Sc Cary Cochran, Jr. Cary Cochran, Sc	game while pla free throw percentage r., G Fr., G r., G ge, Fr., G Sr., F G r., F Jo., F Jo., F	G 32 29 31 31 29 32 28 31 29 28 30 29	75 percent o 3FG-Att. 35-86 40-92 60-150 36-94 25-54 62-148 80-226 66-118 48-149 65-150	Pct407 .435 .400 .383 .463 .419 .354 .559 .322 .433 .473 .388	2010 2009 2008 2007 2005 2004 2003 2002 2001 2000 1999 1998 1997 1996 1995	Jorge Brian Diaz, Fr., C Toney McCray, Fr., G Aleks Maric, Sr., C Aleks Maric, Jr., C Wes Wilkinson, Sr., F John Turek, Sr., F John Turek, Jr., F John Turek, Fr., F Kimani Ffriend, Sr., C Kimani Ffriend, Jr., C Venson Hamilton, Jr., C Wenson Hamilton, Jr., C Mikki Moore, Sr., C Mikki Moore, Jr., C Mikki Moore, So., C Terrance Badgett, So., C	33 30 32 28 31 30 26 28 30 26 28 30 32 33 32 32 33 32 32	18 57 33 61 35 37 52 39 74 85 80 66 88 71 67 26	1.2 0.6 1.7 1.1 1.9 1.3 1.2 1.7 1.4 2.6 2.8 2.4 2.1 2.7 2.1 2.1 0.9	2007 2006 2005 2004 2003 2002 2001 2000 1999 1998 1997 1996 1995 1994 1993 1992	Charles Richardson Jr., Sr., G Jason Dourisseau, Sr., G Joe McCray, Fr., G Jake Muhleisen, Jr., G Nate Johnson, Jr., G Nate Johnson, Jr., G Steffon Bradford, Jr., F Venson Hamilton, Sr., C Tyronn Lue, Jr., G Tyronn Lue, So., G Jaron Boone, Sr., G Jaron Boone, Sr., G Fric Piatkowski, Sr., F Eric Piatkowski, Sr., F Eric Piatkowski, So., F Clifford Scales, Sr., G	31 33 28 31 28 28 30 30 33 32 32 34 32 30 30 30 33	1,125 1,006 832 827 895 821 1,024 904 1,074 1,149 1,150 1,105 1,043 972 892 873 982	36.3 30.5 29.7 26.7 32.0 29.3 34.1 30.1 32.5 35.9 35.9 32.5 32.6 32.4 29.7 30.1 28.9	
Min game 3 - F Year 2011 2010 2009 2008 2007 2006 2005 2004 2003 2002 2001	imum of 2 att. per s. #Led nation in POINT PERC Leader Toney McCray, Jr Eshaunte Jones, Paul Velander, Sr Paul Velander, Jr Jay-R Strowbridg Wes Wilkinson, S Joe McCray, Fr., Brian Conklin, Sr Andrew Drevo, J Brian Conklin, Sc Cary Cochran, Jr. Cary Cochran, Sc Cary Cochran, Fr.	game while pla free throw percentages. F.r., G. F.r., G. F.r., G. F.r., G. F.r., G. S.r., F. G. F.r., F. F.r., F. F.r., F. F.r., G. F.r.,	G 32 29 31 31 29 32 28 31 29 28 31 29 28 31	75 percent o 	Pct407 .435 .400 .383 .463 .419 .354 .559 .322 .433 .473 .388 .398	2010 2009 2008 2007 2006 2005 2004 2003 2002 2001 2000 1999 1998 1997 1996 1995 1994 1993	Jorge Brian Diaz, Fr., C Toney McCray, Fr., G Aleks Maric, Sr., C Aleks Maric, Ir., C Wes Wilkinson, Sr., F John Turek, Sr., F John Turek, So., F John Turek, Fr., F Kimani Ffriend, Sr., C Kimani Ffriend, Jr., C Venson Hamilton, Sr., C Wenson Hamilton, Jr., C Mikki Moore, Sr., C Mikki Moore, Sr., C Terrance Badgett, So., F Derrick Chandler, Sr., C	33 30 32 28 31 30 26 28 30 26 28 30 32 28 33 32 29 33 35 32	18 57 33 61 35 37 52 39 74 85 80 66 88 71 67 26 53	1.2 0.6 1.7 1.1 1.9 1.3 1.2 1.7 1.4 2.6 2.8 2.4 2.1 2.7 2.1 0.9 1.7	2007 2006 2005 2004 2003 2002 2001 2000 1999 1998 1997 1996 1995 1994 1993 1992 1991	Charles Richardson Jr., Sr., G Jason Dourisseau, Sr., G Joe McCray, Fr., G Jake Muhleisen, Jr., G Nate Johnson, Jr., G Nate Johnson, Jr., G Cookie Belcher, Sr., G Steffon Bradford, Jr., F Venson Hamilton, Sr., C Tyronn Lue, Jr., G Tyronn Lue, So., G Jaron Boone, Sr., G Jaron Boone, Sr., G Fric Piatkowski, Sr., F Eric Piatkowski, Jr., F Eric Piatkowski, So., F Clifford Scales, Jr., G	31 33 28 31 28 28 30 30 33 32 32 34 32 30 30 30 31 32 32 34 32 36 36 37 38 38 38 38 38 38 38 38 38 38 38 38 38	1,125 1,006 832 827 895 821 1,024 904 1,074 1,149 1,150 1,105 1,043 972 892 873 982 824	36.3 30.5 29.7 26.7 32.0 29.3 34.1 30.1 32.5 35.9 35.9 32.5 32.6 32.4 29.7 30.1 28.9 31.7	
Min game 3 - F Year 2011 2010 2009 2008 2007 2006 2005 2004 2003 2002 2001 2000 1999	imum of 2 att. per is. #Led nation in POINT PERC Leader Toney McCray, Jr Eshaunte Jones, Paul Velander, Sr Paul Velander, Jr Jay-R Strowbridg Wes Wilkinson, Joe McCray, Fr., Brian Conklin, Sr Andrew Drevo, J Brian Conklin, Sc Cary Cochran, Jr. Cary Cochran, Fr Tyronn Lue, Jr., C	game while pla free throw perc ENTAGE r., G Fr., G r., G ge, Fr., G Sr., F G G., F I., F D., F D., G D., G	G 32 29 31 31 29 32 28 31 29 32 28 31 29 32 28 31 29 32 29 31 32 29 31 32 29 32 32 32 32 32 32 32 32 32 32 32 32 32	75 percent o 3FG-Att. 35-86 40-92 60-150 36-94 25-54 62-148 80-226 66-118 48-149 65-150 78-165 62-160 39-98	Pct407 .435 .400 .383 .463 .419 .354 .559 .322 .433 .473 .388	2010 2009 2008 2007 2006 2005 2004 2003 2002 2001 2000 1999 1998 1997 1996 1995 1994 1993 1992	Jorge Brian Diaz, Fr., C Toney McCray, Fr., G Aleks Maric, Sr., C Aleks Maric, Ir., C Wes Wilkinson, Sr., F John Turek, Sr., F John Turek, Jr., F John Turek, Fr., F Kimani Ffriend, Sr., C Kimani Ffriend, Jr., C Venson Hamilton, Jr., C Venson Hamilton, Jr., C Mikki Moore, Sr., C Mikki Moore, Jr., C Mikki Moore, Sr., C Terrance Badgett, So., F Derrick Chandler, Sr., C Derrick Chandler, Jr., C	33 30 32 28 31 30 26 28 30 26 28 30 32 33 32 33 35 52 29	18 57 33 61 35 37 52 39 74 85 80 66 88 71 67 26 53 91	1.2 0.6 1.7 1.1 1.9 1.3 1.2 1.7 1.4 2.6 2.8 2.4 2.1 2.7 2.1 0.9 1.7 3.1	2007 2006 2005 2004 2003 2002 2001 2000 1999 1998 1997 1996 1995 1994 1993 1992 1991 1990 1989	Charles Richardson Jr., Sr., G Jason Dourisseau, Sr., G Joe McCray, Fr., G Jake Muhleisen, Jr., G Nate Johnson, Jr., G Nate Johnson, Jr., G Steffon Bradford, Jr., F Venson Hamilton, Sr., C Tyronn Lue, Jr., G Tyronn Lue, So., G Jaron Boone, Sr., G Jaron Boone, Jr., G Eric Piatkowski, Sr., F Eric Piatkowski, Jr., F Eric Piatkowski, So., F Clifford Scales, Jr., G Eric Johnson, Sr., G	31 33 28 31 28 28 30 30 33 32 32 34 32 30 30 30 31 32 32 34 32 30 30 30 30 30 30 30 30 30 30 30 30 30	1,125 1,006 832 827 895 821 1,024 904 1,074 1,149 1,150 1,105 1,043 972 892 873 982	36.3 30.5 29.7 26.7 32.0 29.3 34.1 30.1 32.5 35.9 35.9 32.6 32.4 29.7 30.1 28.9 31.7 31.1	
Min game 3-F Year 2011 2010 2009 2008 2007 2006 2005 2004 2003 2002 2001 2000 1999 1998	imum of 2 att. per is. #Led nation in POINT PERC Leader Toney McCray, Jr Eshaunte Jones, Paul Velander, Sr Paul Velander, Jr Jay-R Strowbridg Wes Wilkinson, Joe McCray, Fr., Brian Conklin, Sc Cary Cochran, Jr. Cary Cochran, Sc Cary Cochran, Fr Tyronn Lue, Jr., C Cookie Belcher, I	game while pla free throw perc ENTAGE r., G Fr., G r., G ge, Fr., G Sr., F G G., F I., F D., F D., G G., G	G 32 29 31 31 29 32 28 31 29 32 28 31 29 32 28 31 29 32 29 31 32 29 31 32 29 31 32 29 31 32 32 32 32 32 32 32 32 32 32 32 32 32	75 percent o 3FG-Att. 35-86 40-92 60-150 36-94 25-54 62-148 80-226 66-118 48-149 65-150 78-165 62-160 39-98 78-209	Pct407 .435 .400 .383 .463 .419 .354 .559 .322 .433 .473 .388 .398 .373	2010 2009 2008 2007 2006 2005 2004 2002 2001 2000 1999 1998 1997 1996 1995 1994 1993 1992	Jorge Brian Diaz, Fr., C Toney McCray, Fr., G Aleks Maric, Sr., C Aleks Maric, Ir., C Wes Wilkinson, Sr., F John Turek, Sr., F John Turek, Jr., F John Turek, So., F John Turek, So., F John Turek, Fr., F Kimani Ffriend, Jr., C Venson Hamilton, Jr., C Wenson Hamilton, Jr., C Mikki Moore, Sr., C Mikki Moore, Sr., C Terrance Badgett, So., F Derrick Chandler, Sr., C Derrick Chandler, Jr., C Rich King, Sr., C	33 30 33 30 32 28 31 30 26 28 30 26 28 30 32 33 35 27 32 33 32 32 33 32 32 32 32 32 32 32 32	18 57 33 61 35 37 52 39 74 85 80 66 88 71 67 26 53 91 68	1.2 0.6 1.7 1.1 1.9 1.3 1.2 1.7 1.4 2.6 2.8 2.4 2.1 2.7 2.1 0.9 1.7 3.1 2.0	2007 2006 2005 2004 2003 2002 2001 2000 1999 1998 1997 1996 1995 1994 1993 1992 1991	Charles Richardson Jr., Sr., G Jason Dourisseau, Sr., G Joe McCray, Fr., G Jake Muhleisen, Jr., G Nate Johnson, Jr., G Nate Johnson, Jr., G Cookie Belcher, Sr., G Steffon Bradford, Jr., F Venson Hamilton, Sr., C Tyronn Lue, Jr., G Tyronn Lue, So., G Jaron Boone, Sr., G Jaron Boone, Sr., G Fric Piatkowski, Sr., F Eric Piatkowski, Jr., F Eric Piatkowski, So., F Clifford Scales, Jr., G	31 33 28 31 28 28 30 30 33 32 32 34 32 30 30 30 31 32 32 34 32 36 36 37 38 38 38 38 38 38 38 38 38 38 38 38 38	1,125 1,006 832 827 895 821 1,024 904 1,074 1,149 1,150 1,105 1,043 972 892 873 982 824 996	36.3 30.5 29.7 26.7 32.0 29.3 34.1 30.1 32.5 35.9 35.9 32.5 32.6 32.4 29.7 30.1 28.9 31.7	
Min game 3-F Year 2011 2010 2009 2008 2007 2006 2005 2004 2003 2002 2001 2000 1999 1998	imum of 2 att. per is. #Led nation in POINT PERC Leader Toney McCray, Jr Eshaunte Jones, Paul Velander, Sr Paul Velander, Jr Jay-R Strowbridg Wes Wilkinson, Joe McCray, Fr., & Brian Conklin, Sr Andrew Drevo, J Brian Conklin, Sr Cary Cochran, Jr. Cary Cochran, Fr Tyronn Lue, Jr., & Cookie Belcher, I Jaron Boone, Sr., Jaron Boone, Sr.,	game while pla free throw perc ENTAGE r., G Fr., G c., G se, Fr., G Sr., F G G., F Ir., F D., F D., G G., G	G 32 29 31 31 29 32 28 30 29 32 32 33 33 33	75 percent o 3FG-Att. 35-86 40-92 60-150 36-94 25-54 62-148 80-226 66-118 48-149 65-150 78-165 62-160 39-98 78-209 30-76	Pct.	2010 2009 2008 2007 2006 2005 2004 2002 2001 2000 1999 1998 1997 1996 1995 1994 1993 1992 1991	Jorge Brian Diaz, Fr., C Toney McCray, Fr., G Aleks Maric, Sr., C Aleks Maric, Ir., C Wes Wilkinson, Sr., F John Turek, Sr., F John Turek, Jr., F John Turek, Fr., F Kimani Ffriend, Sr., C Kimani Ffriend, Jr., C Venson Hamilton, Jr., C Wenson Hamilton, Jr., C Mikki Moore, Sr., C Mikki Moore, Sr., C Mikki Moore, So., C C Derrick Chandler, Jr., C Derrick Chandler, Jr., C Rich King, Sr., C Rich King, Jr., C	33 30 33 30 32 28 31 30 26 28 30 30 32 33 32 32 33 35 32 4 29 31 29 32 32 33 34 32 32 32 32 32 32 32 32 32 32 32 32 32	18 57 33 61 35 37 52 39 74 85 80 66 88 71 67 26 53 91	1.2 0.6 1.7 1.1 1.9 1.3 1.2 1.7 1.4 2.6 2.8 2.4 2.1 2.7 2.1 0.9 1.7 3.1 2.0 1.6	2007 2006 2005 2004 2003 2002 2001 2000 1999 1998 1997 1996 1995 1994 1993 1992 1991 1990 1989	Charles Richardson Jr., Sr., G Jason Dourisseau, Sr., G Joe McCray, Fr., G Jake Muhleisen, Jr., G Nate Johnson, Jr., G Jake Muhleisen, Jr., G Jake Muhleisen, Fr., G Cookie Belcher, Sr., G Steffon Bradford, Jr., F Venson Hamilton, Sr., C Tyronn Lue, Jr., G Tyronn Lue, So., G Jaron Boone, Sr., G Jaron Boone, Jr., G Eric Piatkowski, Sr., F Eric Piatkowski, Sr., F Clifford Scales, Sr., G Clifford Scales, Jr., G Eric Johnson, Sr., G Eric Johnson, Jr., G	31 33 28 31 28 30 30 33 32 34 32 34 32 30 30 29 34 26 32 31	1,125 1,006 832 827 895 821 1,024 904 1,074 1,149 1,150 1,105 1,043 972 892 873 982 824 996 889	36.3 30.5 29.7 26.7 32.0 29.3 34.1 30.1 32.5 35.9 35.9 32.6 32.4 29.7 30.1 28.9 31.7 31.1 28.7	
Min game 3 - F Year 2011 2010 2009 2008 2007 2006 2005 2004 2003 2002 2001 2000 1999 1998 1997 1996 1995 1994	imum of 2 att. per is. #Led nation in POINT PERC Leader Toney McCray, Jr Eshaunte Jones, Paul Velander, Sr Paul Velander, Jr Jay-R Strowbridg Wes Wilkinson, Joe McCray, For Brian Conklin, Sc Cary Cochran, Jr. Cary Cochran, Sr Cary Cochran, Sc	game while pla free throw perc ENTAGE r., G Fr., G r., G gg, Fr., G Sc., F Gr., F LI,, F DD., F DD., G Gr., G	G 32 29 31 31 29 32 28 31 29 32 28 33 32 33 34 32 33 30	75 percent o 3FG-Att. 35-86 40-92 60-150 36-94 25-54 62-148 80-226 66-118 48-149 65-150 78-165 62-160 39-98 78-209 30-76 59-167 70-182 35-95	Pct. 407 435 400 383 463 419 354 559 322 433 473 388 398 373 395 353 385 368	2010 2009 2008 2007 2006 2005 2004 2002 2001 2000 1999 1998 1997 1996 1995 1994 1993 1992	Jorge Brian Diaz, Fr., C Toney McCray, Fr., G Aleks Maric, Sr., C Aleks Maric, Ir., C Wes Wilkinson, Sr., F John Turek, Sr., F John Turek, Jr., F John Turek, So., F John Turek, So., F John Turek, Fr., F Kimani Ffriend, Jr., C Venson Hamilton, Jr., C Wenson Hamilton, Jr., C Mikki Moore, Sr., C Mikki Moore, Sr., C Terrance Badgett, So., F Derrick Chandler, Sr., C Derrick Chandler, Jr., C Rich King, Sr., C	33 30 33 30 32 28 31 30 26 28 30 26 28 30 32 33 35 27 32 33 32 32 33 32 32 32 32 32 32 32 32	18 57 33 61 35 37 52 39 74 85 80 66 88 71 67 26 53 91 68 45	1.2 0.6 1.7 1.1 1.9 1.3 1.2 1.7 1.4 2.6 2.8 2.4 2.1 2.7 2.1 0.9 1.7 3.1 2.0	2007 2006 2005 2004 2003 2002 2001 2000 1999 1998 1997 1996 1995 1994 1993 1992 1991 1990 1989 1988	Charles Richardson Jr., Sr., G Jason Dourisseau, Sr., G Joe McCray, Fr., G Jake Muhleisen, Jr., G Nate Johnson, Jr., G Jake Muhleisen, Jr., G Jake Muhleisen, Fr., G Cookie Belcher, Sr., G Steffon Bradford, Jr., F Venson Hamilton, Sr., C Tyronn Lue, Jr., G Tyronn Lue, So., G Jaron Boone, Sr., G Jaron Boone, Jr., G Eric Piatkowski, Sr., F Eric Piatkowski, Jr., F Eric Piatkowski, So., F Clifford Scales, Jr., G Cric Johnson, Sr., G Eric Johnson, Jr., G Brian Carr, Sr., G	31 33 28 31 28 30 30 33 32 32 34 32 30 30 30 30 31 32 32 34 32 31 31 32 31 32 31 31 31 31 31 31 31 31 31 31 31 31 31	1,125 1,006 832 827 895 821 1,024 904 1,074 1,149 1,150 1,105 1,043 972 892 873 982 824 996 889 1,065	36.3 30.5 29.7 26.7 32.0 29.3 34.1 30.1 32.5 35.9 35.9 32.6 32.4 29.7 30.1 28.9 31.7 31.1 28.7 32.3	
Min game 3 - F Year 2011 2010 2009 2008 2007 2006 2005 2004 2003 2002 2001 2000 1999 1998 1997 1996 1995 1994	imum of 2 att. per is. #Led nation in POINT PERC Leader Toney McCray, Jr Eshaunte Jones, Paul Velander, Sr Paul Velander, Sr Paul Velander, Sr Paul Velander, Jr Jay-R Strowbridg Wes Wilkinson, Some Joe McCray, Forian Conklin, Sr Cary Cochran, Jr. Cary Cochran, Fr Tyronn Lue, Jr., Jaron Boone, Sr., Jaron Boone, Sr., Jaron Boone, So., Eric Piatkowski, J.	game while pla free throw percentage of the perc	G 29 31 31 32 29 32 28 30 29 32 32 32 33 33 34 32 30 30 30	75 percent o 3FG-Att. 35-86 40-92 60-150 36-94 25-54 62-148 80-226 66-118 48-149 65-150 78-165 62-160 39-98 78-209 30-76 59-167 70-182 35-95 48-129	Pct407 .435 .400 .383 .463 .419 .354 .559 .322 .433 .473 .388 .398 .373 .395 .353 .385 .368 .372	2010 2009 2008 2007 2006 2005 2004 2002 2001 2000 1999 1998 1997 1996 1995 1994 1993 1992 1991 1990 1989	Jorge Brian Diaz, Fr., C Toney McCray, Fr., G Aleks Maric, Sr., C Aleks Maric, Ir., C Wes Wilkinson, Sr., F John Turek, Sr., F John Turek, Fr., F Kimani Ffriend, Sr., C Kimani Ffriend, Jr., C Venson Hamilton, Jr., C Wesson Hamilton, Jr., C Mikki Moore, Sr., C Mikki Moore, Sr., C Mikki Moore, Sr., C C Mikki Moore, Sr., C C Mikki Moore, Sr., C C C C C C C C C C C C C C C C C C C	33 30 33 30 32 28 31 30 26 28 30 32 33 32 32 32 32 32 32 32 32 32 32 32	18 57 33 61 35 37 52 39 74 85 80 66 88 71 67 26 53 91 68 45 50	1.2 0.6 1.7 1.1 1.9 1.3 1.2 1.7 1.4 2.6 2.8 2.4 2.1 2.7 2.1 0.9 1.7 3.1 2.0 1.6 1.5	2007 2006 2005 2004 2003 2002 2001 2000 1998 1997 1996 1995 1994 1993 1992 1991 1990 1988 1987 1988	Charles Richardson Jr., Sr., G Jason Dourisseau, Sr., G Joe McCray, Fr., G Jake Muhleisen, Jr., G Nate Johnson, Jr., G Jake Muhleisen, Jr., G Steffon Bradford, Jr., F Venson Hamilton, Sr., C Tyronn Lue, Jr., G Tyronn Lue, So., G Jaron Boone, Sr., G Jaron Boone, Sr., G Jaron Boone, Jr., G Eric Piatkowski, Sr., F Eric Piatkowski, Jr., F Eric Piatkowski, So., F Clifford Scales, Jr., G Eric Johnson, Sr., G Eric Johnson, Jr., G Brian Carr, Sr., G Brian Carr, Sr., G Brian Carr, Sr., G	31 33 28 31 28 30 30 33 32 32 34 32 30 30 29 34 26 32 31 33 33 33	1,125 1,006 832 827 895 821 1,024 904 1,074 1,149 1,150 1,105 1,043 972 892 873 982 824 996 889 1,065 1,063	36.3 30.5 29.7 26.7 32.0 29.3 34.1 30.1 32.5 35.9 35.9 32.5 32.6 32.4 29.7 30.1 28.9 31.7 31.1 28.7 32.3	
Min game 3 - F Year 2011 2009 2008 2007 2006 2005 2004 2003 2002 2001 2000 1999 1998 1997 1996 1995 1994 1993 1992	imum of 2 att. per is. #Led nation in POINT PERC Leader Toney McCray, Jr Eshaunte Jones, Paul Velander, Sr Paul Velander, Sr Paul Velander, Sr Paul Velander, Sr Paul Velander, Jr Jay-R Strowbridg Wes Wilkinson, S Joe McCray, Fr., Rrian Conklin, Sc Cary Cochran, Jr. Cary Cochran, Sc Cary Cochran, Fr Tyronn Lue, Jr., G Cookie Belcher, J Jaron Boone, Sr., Jaron Boone, Sr., Jaron Boone, So. Eric Piatkowski, Jamar Johnson, S.	game while pla free throw percentages. F. F. G.	G 29 31 31 32 29 32 28 30 29 32 32 33 34 33 34 33 30 30 28	75 percent o 3FG-Att. 35-86 40-92 60-150 36-94 25-54 62-148 80-226 66-118 48-149 65-150 78-165 62-160 39-98 78-209 30-76 59-167 70-182 35-95 48-129 39-95	Pct.	2010 2009 2008 2007 2006 2005 2004 2003 2002 2001 2000 1998 1997 1996 1995 1994 1993 1992 1999 1999 1999	Jorge Brian Diaz, Fr., C Toney McCray, Fr., G Aleks Maric, Sr., C Aleks Maric, Jr., C Wes Wilkinson, Sr., F John Turek, Sr., F John Turek, Jr., F John Turek, So., F John Turek, Sr., C Kimani Ffriend, Sr., C Kimani Ffriend, Jr., C Venson Hamilton, Jr., C Venson Hamilton, Jr., C Mikki Moore, Sr., C Mikki Moore, Sr., C Terrance Badgett, So., F Derrick Chandler, Jr., C Rich King, Jr., C Rich King, Jr., C Rich King, Jr., C Rich King, So., C Derrick Vick, Sr., F	33 30 33 30 32 22 31 30 26 28 30 32 33 33 35 32 47 29 31 29 31 29 31 32 33 33 33 30 30 30 30 30 30 30 30 30 30	18 57 33 61 35 37 52 39 74 85 80 66 88 71 67 26 53 91 68 45 50 21	1.2 0.6 1.7 1.1 1.9 1.3 1.2 1.7 1.4 2.6 2.8 2.4 2.1 2.7 2.1 2.1 0.9 1.7 3.1 2.0 1.6 1.5 0.7	2007 2006 2005 2004 2003 2002 2001 2000 1999 1998 1997 1996 1995 1994 1993 1992 1991 1990 1988 1987 1986 1985	Charles Richardson Jr., Sr., G Jason Dourisseau, Sr., G Joe McCray, Fr., G Jake Muhleisen, Jr., G Nate Johnson, Jr., G Nate Johnson, Jr., G Steffon Bradford, Jr., F Venson Hamilton, Sr., C Tyronn Lue, Jr., G Tyronn Lue, Jr., G Jaron Boone, Jr., G Eric Piatkowski, Sr., F Eric Piatkowski, Sr., F Eric Piatkowski, So., F Clifford Scales, Sr., G Clifford Scales, Jr., G Eric Johnson, Jr., G Brian Carr, Sr., G Brian Carr, Sr., G Brian Carr, Sr., G Brian Carr, Jr., G Dave Hoppen, Jr., C	31 33 28 31 28 30 30 33 32 32 34 32 30 30 30 30 31 32 32 34 25 30 30 30 30 30 30 30 30 30 30 30 30 30	1,125 1,006 832 827 895 821 1,024 904 1,074 1,149 1,150 1,105 1,043 972 892 873 982 824 996 889 1,065 1,063 1,155	36.3 30.5 29.7 26.7 32.0 29.3 34.1 30.1 32.5 35.9 32.5 32.6 32.4 29.7 30.1 28.9 31.7 31.1 28.7 32.3 35.4 38.5	
Min game 3-F Year. 2011 2010 2009 2008 2007 2006 2005 2004 2003 2002 2001 2000 1999 1998 1997 1996 1995 1994 1993 1992 1991	imum of 2 att. per is. #Led nation in POINT PERC Leader Toney McCray, Jr Eshaunte Jones, Paul Velander, Sr Paul Velander, Jr Jay-R Strowbridg Wes Wilkinson, Joe McCray, Fr., Brian Conklin, Sc Cary Cochran, Jr. Cary Cochran, Fr Tyronn Lue, Jr., G Cookie Belcher, Jaron Boone, Sr., Jaron Boone, Sr., Jaron Boone, So., Eric Piatkowski, Jamar Johnson, C Clifford Scales, S	game while pla free throw perc ENTAGE r., G Fr., G Fr., G G., F G., F G., F G., F G., G G., G	G 229 31 31 229 32 28 31 229 32 32 33 34 33 32 33 30 30 28 34	75 percent o 3FG-Att. 35-86 40-92 60-150 36-94 25-54 62-148 80-226 66-118 48-149 65-150 78-165 62-160 39-98 78-209 30-76 59-167 70-182 35-95 48-129 39-95 26-57	Pct.	2010 2009 2008 2007 2006 2005 2004 2003 2002 2001 2000 1999 1998 1997 1996 1995 1994 1993 1992 1991 1990 1988 1988	Jorge Brian Diaz, Fr., C Toney McCray, Fr., G Aleks Maric, Sr., C Aleks Maric, Jr., C Wes Wilkinson, Sr., F John Turek, Sr., F John Turek, Jr., F John Turek, Fr., F Kimani Ffriend, Sr., C Kimani Ffriend, Jr., C Venson Hamilton, Jr., C Wenson Hamilton, Jr., C Mikki Moore, Sr., C Mikki Moore, Sr., C Mikki Moore, Sr., C Terrance Badgett, So., F Derrick Chandler, Jr., C Rich King, Sr., C Rich King, Sr., C Rich King, Jr., C Rich King, So., C Derrick Vick, Sr., F Derrick Vick, Jr., F	33 30 32 28 31 30 26 28 30 26 28 30 32 32 32 32 34 29 34 28 33 31 32	18 57 33 61 35 37 52 39 74 85 80 66 88 71 67 26 53 91 68 45 50 21 19	1.2 0.6 1.7 1.1 1.9 1.3 1.2 1.7 1.4 2.6 2.8 2.4 2.1 2.7 2.1 2.1 0.9 1.7 3.1 2.0 1.6 1.5 0.7 0.6	2007 2006 2005 2004 2003 2002 2001 2000 1999 1998 1997 1996 1999 1999 1999 1989 1989 1988 1987 1986 1985 1984	Charles Richardson Jr., Sr., G Jason Dourisseau, Sr., G Jae McCray, Fr., G Jake Muhleisen, Jr., G Nate Johnson, Jr., G Nate Johnson, Jr., G Steffon Bradford, Jr., F Venson Hamilton, Sr., C Tyronn Lue, Jr., G Tyronn Lue, Jr., G Jaron Boone, Sr., G Jaron Boone, Sr., G Jaron Boone, Jr., F Eric Piatkowski, Sr., F Eric Piatkowski, Jr., F Eric Piatkowski, So., F Clifford Scales, Jr., G Eric Johnson, Jr., G Brian Carr, Sr., G Brian Carr, Sr., G Brian Carr, Jr., G Dave Hoppen, Jr., C Dave Hoppen, Jr., C Stan Cloudy, Jr., F Jack Moore, Sr., G	31 33 28 31 28 30 30 30 33 32 32 34 32 30 30 30 30 31 32 32 34 32 30 30 30 30 30 30 30 30 30 30 30 30 30	1,125 1,006 832 827 895 821 1,024 904 1,074 1,149 1,150 1,105 1,043 972 892 873 982 824 996 889 1,065 1,063 1,155 1,058 1,021 1,017	36.3 30.5 29.7 26.7 32.0 29.3 34.1 30.1 32.5 35.9 35.9 32.6 32.4 29.7 30.1 28.9 31.7 31.1 28.7 32.3 35.4 38.5 35.3 31.9 37.7	
Min game 3-F Year. 2011 2010 2009 2008 2007 2006 2005 2004 2003 2002 2001 2000 1999 1998 1997 1996 1995 1994 1993 1992 1991	imum of 2 att. per is. #Led nation in POINT PERC Leader Toney McCray, Jr Eshaunte Jones, Paul Velander, Sr Paul Velander, Jr Jay-R Strowbridg Wes Wilkinson, Joe McCray, Fr., Brian Conklin, Sr Andrew Drevo, J Brian Conklin, Sc Cary Cochran, Jr. Cary Cochran, Fr Tyronn Lue, Jr., G Cookie Belcher, Jaron Boone, Sr., Jaron Boone, So., Eric Piatkowski, Jamar Johnson, Clifford Scales, S Chris Cresswell, St.	game while pla free throw perc ENTAGE r., G Fr., G Fr., G Fr., G Fr., G Fr., F Fr., G Fr., F Fr., G	rying in incentage G 32 32 33 31 31 29 332 28 31 29 32 28 31 30 29 32 33 34 32 30 30 28 34 26	75 percent o 3FG-Att. 35-86 40-92 60-150 36-94 25-54 62-148 80-226 66-118 48-149 65-150 78-165 62-160 39-98 78-209 30-76 59-167 70-182 35-95 48-129 39-95 26-57 37-97	Pct.	2010 2009 2008 2007 2006 2005 2004 2003 2002 2001 2000 1999 1998 1997 1996 1995 1994 1993 1992 1991 1999 1988 1987 1986	Jorge Brian Diaz, Fr., C Toney McCray, Fr., G Aleks Maric, Sr., C Aleks Maric, Jr., C Wes Wilkinson, Sr., F John Turek, Sr., F John Turek, Jr., F John Turek, Fr., F Kimani Ffriend, Jr., C Wenson Hamilton, Jr., C Wenson Hamilton, Jr., C Windi Moore, Sr., C Mikki Moore, Sr., C Mikki Moore, Sr., C C Terrance Badgett, So., F Derrick Chandler, Jr., C Rich King, Sr., C Rich King, Sr., C Rich King, Jr., C Rich King, Jr., C Rich King, Sr., C Derrick Vick, Jr., F Derrick Vick, Jr., F Dave Hoppen, Sr., C	33 30 32 28 31 30 26 28 30 26 28 30 32 33 32 32 32 32 34 29 34 28 33 31 29 31	18 57 33 61 35 37 52 39 74 85 80 66 88 71 67 26 53 91 68 45 50 21 19 11	1.2 0.6 1.7 1.1 1.9 1.3 1.2 1.7 1.4 2.6 2.8 2.4 2.1 2.7 2.1 2.1 0.9 1.7 3.1 2.0 1.6 1.5 0.7 0.6 0.6	2007 2006 2005 2004 2003 2002 2001 2000 1999 1998 1997 1996 1995 1994 1993 1992 1991 1990 1988 1987 1988 1987 1988 1987 1988 1988	Charles Richardson Jr., Sr., G Jason Dourisseau, Sr., G Joe McCray, Fr., G Jake Muhleisen, Jr., G Nate Johnson, Jr., G Nate Johnson, Jr., G Steffon Bradford, Jr., F Venson Hamilton, Sr., C Tyronn Lue, Jr., G Tyronn Lue, So., G Jaron Boone, Sr., G Jaron Boone, Sr., G Jaron Boone, Jr., G Eric Piatkowski, Sr., F Eric Piatkowski, Sr., F Eric Piatkowski, Sr., G Clifford Scales, Jr., G Eric Johnson, Jr., G Brian Carr, Sr., G Brian Carr, Sr., G Brian Carr, Jr., G Dave Hoppen, Jr., C Dave Hoppen, Jr., C Stan Cloudy, Jr., F Jack Moore, Jr., G Jack Moore, Jr., G Jack Moore, Jr., G	31 33 28 31 28 30 30 33 32 32 34 32 30 30 30 30 31 32 32 34 26 32 31 33 30 30 30 30 30 30 30 30 30 30 30 30	1,125 1,006 832 827 895 821 1,024 904 1,074 1,149 1,150 1,105 1,043 972 892 873 982 824 996 889 1,065 1,063 1,155 1,058 1,017 984	36.3 30.5 29.7 26.7 32.0 29.3 34.1 30.1 32.5 35.9 35.9 32.6 32.4 29.7 30.1 28.9 31.7 31.1 28.7 32.3 35.4 38.5 35.3 31.9 37.7 36.4	
Min game 3-F Year. 2011 2010 2009 2008 2007 2006 2005 2004 2003 2002 2001 2000 1999 1998 1997 1996 1995 1994 1993 1992 1991 1990 1989	imum of 2 att. per is. #Led nation in POINT PERC Leader Toney McCray, Jr Eshaunte Jones, Paul Velander, Sr Paul Velander, Jr Jay-R Strowbridg Wes Wilkinson, Joe McCray, Fr., Brian Conklin, Sr Andrew Drevo, J Brian Conklin, Sc Cary Cochran, Jr. Cary Cochran, Fr Tyronn Lue, Jr., C Cookie Belcher, I Jaron Boone, Sr., Jaron Boone, Sr., Jaron Boone, Jr., Jaron Boone, Sr. Cifford Scales, S Chris Cresswell, Ray Richardson,	game while pla free throw perc ENTAGE r., G Fr., G Fr., G G., G G., Fr., G Sr., F G D., F D., G D., G G G Fr., G G G Fr., G G G G G G G G G G G G G G G G G G G	G 32 32 33 31 31 32 29 32 28 31 29 32 28 31 29 32 32 33 33 34 32 33 33 34 32 32 32 33 32 33 34 36 37 38 38 38 38 38 38 38 38 38 38 38 38 38	75 percent o 3FG-Att. 35-86 40-92 60-150 36-94 25-54 62-148 80-226 66-118 48-149 65-150 78-165 62-160 39-98 78-209 30-76 59-167 70-182 35-95 48-129 39-95 26-57 37-97 57-145	Pct.	2010 2009 2008 2007 2006 2005 2004 2003 2002 2001 2000 1999 1998 1997 1996 1995 1994 1993 1992 1991 1999 1988 1987 1986	Jorge Brian Diaz, Fr., C Toney McCray, Fr., G Aleks Maric, Sr., C Aleks Maric, Sr., C Aleks Maric, Ir., C Wes Wilkinson, Sr., F John Turek, Jr., F John Turek, Jr., F John Turek, So., F John Turek, Fr., F Kimani Ffriend, Sr., C Kimani Ffriend, Jr., C Venson Hamilton, Sr., C Venson Hamilton, Jr., C Mikki Moore, Sr., C Mikki Moore, Jr., C Mikki Moore, Jr., C Rich King, Sr., C Rich King, Jr., C Rich King, Jr., C Rich King, Sr., C Rerrick Vick, Jr., F Dave Hoppen, Sr., C Ronnie Smith, Sr., C/F	33 30 32 28 31 30 26 28 30 26 28 30 32 33 35 32 29 34 28 33 31 29 34 28 33 31 29 31 29 31 29 31 32 31 32 32 32 32 32 32 32 32 32 32 32 32 32	18 57 33 61 35 37 52 39 74 85 80 66 88 71 67 26 53 91 68 45 50 21 19 11 13	1.2 0.6 1.7 1.1 1.9 1.3 1.2 1.7 1.4 2.6 2.8 2.4 2.1 2.7 2.1 2.1 2.9 1.7 3.1 2.0 1.6 1.5 0.7 0.6 0.6 0.6 0.4 0.4 0.4	2007 2006 2005 2004 2003 2002 2001 2000 1999 1998 1997 1996 1995 1994 1993 1992 1991 1990 1988 1987 1986 1987 1988 1987 1988 1987 1988 1988 1989 1988 1989 1988 1989 1988 1989 1988 1989 1988 1989 1988 1989 1988 1989 1988 1989 1988 1989 1988 1989 1988 1989 1988 1989 1988 1989 1988 1989 198 198	Charles Richardson Jr., Sr., G Jason Dourisseau, Sr., G Joe McCray, Fr., G Jake Muhleisen, Jr., G Nate Johnson, Jr., G Jake Muhleisen, Jr., G Jake Muhleisen, Fr., G Cookie Belcher, Sr., G Steffon Bradford, Jr., F Venson Hamilton, Sr., C Tyronn Lue, Jr., G Tyronn Lue, So., G Jaron Boone, Sr., G Jaron Boone, Jr., G Eric Piatkowski, Sr., F Eric Piatkowski, Sr., F Eric Piatkowski, Sr., F Clifford Scales, Sr., G Clifford Scales, Jr., G Eric Johnson, Jr., G Brian Carr, Sr., G Brian Carr, Sr., G Brian Carr, Jr., G Dave Hoppen, Jr., C Dave Hoppen, So., C Stan Cloudy, Jr., F Jack Moore, Sr., G Jack Moore, Sr., G Jack Moore, Jr., G Jack Moore, Jr., G Jack Moore, Sr., G Jack Moore, So., G	31 33 28 31 28 30 30 33 32 32 34 32 30 30 30 30 30 30 30 30 31 32 32 34 32 31 32 31 31 31 31 31 31 31 31 31 31 31 31 31	1,125 1,006 832 827 895 821 1,024 904 1,074 1,149 1,150 1,105 1,043 972 892 873 982 824 996 889 1,065 1,063 1,155 1,058 1,017 984 1,017 984 1,143	36.3 30.5 29.7 26.7 32.0 29.3 34.1 30.1 32.5 35.9 35.9 32.6 32.4 29.7 30.1 28.9 31.7 31.1 28.7 32.3 35.4 38.5 35.3 31.9 37.7 36.4 36.9	
Min game 3-F Year 2011 2010 2009 2008 2007 2006 2005 2004 2003 2002 2001 2000 1999 1998 1997 1996 1995 1994 1993 1992 1991 1990 1989 1988	imum of 2 att. per is. #Led nation in POINT PERC Leader Toney McCray, Jr Eshaunte Jones, Paul Velander, Sr Paul Velander, Jr Jay-R Strowbridg Wes Wilkinson, Joe McCray, Fr., Brian Conklin, Sr Andrew Drevo, J Brian Conklin, Sc Cary Cochran, Sc Cary Cochran, Fr Tyronn Lue, Jr., C Cookie Belcher, I Jaron Boone, Sr., Jaron Boone, Sr., Jaron Boone, Sr., Ciffrord Scales, S Chris Cresswell, Ray Richardson, Beau Reid, Fr., F	game while pla free throw perc ENTAGE r., G Fr., G r., G ge, Fr., G Sr., F G D., G D., G G., G Jr., F Sr., G Jr., G Jr., G	rying in centage G 32 32 33 31 31 29 32 28 31 29 32 28 31 30 29 32 32 33 34 32 30 30 30 30 32 32 33 34 26 32 28	75 percent o 3FG-Att. 35-86 40-92 60-150 36-94 25-54 62-148 80-226 66-118 48-149 65-150 78-165 62-160 39-98 78-209 30-76 59-167 70-182 35-95 48-129 39-95 26-57 37-97 57-145 26-67	Pct.	2010 2009 2008 2007 2006 2005 2004 2002 2001 2000 1999 1998 1997 1996 1993 1992 1991 1990 1988 1987 1996 1988 1988 1988	Jorge Brian Diaz, Fr., C Toney McCray, Fr., G Aleks Maric, Sr., C Aleks Maric, Ir., C Wes Wilkinson, Sr., F John Turek, Sr., F John Turek, Jr., F John Turek, So., F John Turek, So., F John Turek, Fr., F Kimani Ffriend, Jr., C Venson Hamilton, Jr., C Wenson Hamilton, Jr., C Mikki Moore, Sr., C Mikki Moore, Jr., C Mikki Moore, Jr., C C Mikki Moore, Jr., C C Rich King, Jr., C Rich King, Jr., C Rich King, Jr., C Rich King, So., C Derrick Vick, Jr., F Dave Hoppen, Sr., C Dave Hoppen, Sr., C Dave Hoppen, Sr., C Dave Hoppen, So., C Dave Hoppen, Fr., C	33 30 33 30 32 28 31 30 26 28 30 30 33 33 35 32 29 31 29 31 29 34 28 33 31 32 29 31 30 30 30 30 30 30 30 30 30 30 30 30 30	18 57 33 61 35 37 52 39 74 85 80 66 88 71 67 26 53 91 68 45 50 21 19 11 13 13 12 19	1.2 0.6 1.7 1.1 1.9 1.3 1.2 1.7 1.4 2.6 2.8 2.4 2.1 2.7 2.1 2.1 2.9 1.7 3.1 2.0 1.6 1.5 0.7 0.6 0.6 0.4 0.4 0.4 0.4 0.4 0.6	2007 2006 2005 2004 2003 2002 2001 2000 1999 1998 1997 1996 1995 1994 1993 1992 1991 1990 1988 1987 1988 1987 1988 1987 1988 1988	Charles Richardson Jr., Sr., G Jason Dourisseau, Sr., G Joe McCray, Fr., G Jake Muhleisen, Jr., G Nate Johnson, Jr., G Nate Johnson, Jr., G Steffon Bradford, Jr., F Venson Hamilton, Sr., C Tyronn Lue, Jr., G Tyronn Lue, So., G Jaron Boone, Sr., G Jaron Boone, Sr., G Jaron Boone, Jr., G Eric Piatkowski, Sr., F Eric Piatkowski, Sr., F Eric Piatkowski, Sr., G Clifford Scales, Jr., G Eric Johnson, Jr., G Brian Carr, Sr., G Brian Carr, Sr., G Brian Carr, Jr., G Dave Hoppen, Jr., C Dave Hoppen, Jr., C Stan Cloudy, Jr., F Jack Moore, Jr., G Jack Moore, Jr., G Jack Moore, Jr., G	31 33 28 31 28 30 30 33 32 32 34 32 30 30 30 30 31 32 32 34 26 32 31 33 30 30 30 30 30 30 30 30 30 30 30 30	1,125 1,006 832 827 895 821 1,024 904 1,074 1,149 1,150 1,105 1,043 972 892 873 982 824 996 889 1,065 1,063 1,155 1,058 1,017 984	36.3 30.5 29.7 26.7 32.0 29.3 34.1 30.1 32.5 35.9 35.9 32.6 32.4 29.7 30.1 28.9 31.7 31.1 28.7 32.3 35.4 38.5 35.3 31.9 37.7 36.4	
Min game 3-F Year 2011 2010 2009 2008 2007 2006 2005 2004 2003 2002 2001 2000 1999 1998 1997 1996 1995 1994 1993 1992 1991 1990 1889 1988	imum of 2 att. per is. #Led nation in #Led nation in POINT PERC Leader Toney McCray, Jr Eshaunte Jones, Paul Velander, Sr Paul Velander, Jr Jay-R Strowbridg Wes Wilkinson, Joe McCray, For Strowbridg Wes Wilkinson, Strain Conklin, Sr Cary Cochran, Jr. Cary Cochran, Jr. Cary Cochran, Jr. Cary Cochran, Fr Tyron Lue, Jr., Jaron Boone, Sr., Jaron Boone, Sr., Jaron Boone, Sr., Jaron Boone, Sr., Jaron Boone, So. Eric Piatkowski, Jamar Johnson, Sc. Chris Cresswell, Ray Richardson, Beau Reid, Fr., F Henry T. Buchan	game while pla free throw perc ENTAGE r., G Fr., G Fr., G Fr., G Fr., F G Fr., G G Fr., G G G G G G G G G G G G G G G G G G G	rying in incentage G 32 29 31 31 29 32 28 31 29 32 28 31 30 29 32 32 33 34 32 30 30 30 22 8 33 4 26 32 28 33	75 percent o 3FG-Att. 35-86 40-92 60-150 36-94 25-54 62-148 80-226 66-118 48-149 65-150 78-165 62-160 39-98 78-209 30-76 59-167 70-182 35-95 48-129 39-95 26-57 37-97 57-145 26-67 28-62	Pct.	2010 2009 2008 2007 2006 2005 2004 2003 2002 2001 2000 1998 1997 1996 1995 1994 1993 1992 1999 1988 1987 1986 1985 1985	Jorge Brian Diaz, Fr., C Toney McCray, Fr., G Aleks Maric, Sr., C Aleks Maric, Jr., C Wes Wilkinson, Sr., F John Turek, Sr., F John Turek, Jr., F John Turek, So., F John Turek, Sr., C Kimani Ffriend, Sr., C Kimani Ffriend, Jr., C Venson Hamilton, Jr., C Venson Hamilton, Jr., C Mikki Moore, Sr., C Mikki Moore, Sr., C Mikki Moore, Sr., C C Rich King, Sr., C Rich King, Sr., C Rich King, Jr., C Rich King, Jr., C Rich King, Jr., C Ronie Smith, Sr., C Ronne Smith, Sr., C Ronne Smith, Sr., C C Dave Hoppen, So., C Dave Hoppen, Jr., C Lenard Johnson, Jr., F/C Lenard Johnson, Jr., F/C	33 30 33 30 32 22 31 30 26 28 30 32 33 33 35 32 47 29 31 29 31 29 31 29 31 29 31 32 29 31 31 32 20 31 31 31 32 32 31 31 32 32 32 32 32 32 32 32 32 32 32 32 32	18 57 33 61 35 37 52 39 74 85 80 66 88 71 67 26 53 91 68 45 50 21 19 11 13 13 12 19 23	1.2 0.6 1.7 1.1 1.9 1.3 1.2 1.7 1.4 2.6 2.8 2.4 2.1 2.7 2.1 2.1 0.9 1.7 3.1 2.0 1.6 1.5 0.7 0.6 0.6 0.4 0.4 0.4 0.6 0.9	2007 2006 2005 2004 2003 2002 2001 2000 1999 1998 1997 1996 1995 1994 1993 1992 1991 1990 1988 1987 1986 1987 1988 1987 1988 1987 1988 1988 1989 1988 1989 1988 1989 1988 1989 1988 1989 1988 1989 1988 1989 1988 1989 1988 1989 1988 1989 1988 1989 1988 1989 1988 1989 1988 1989 1988 1989 198 198	Charles Richardson Jr., Sr., G Jason Dourisseau, Sr., G Joe McCray, Fr., G Jake Muhleisen, Jr., G Nate Johnson, Jr., G Jake Muhleisen, Jr., G Jake Muhleisen, Fr., G Cookie Belcher, Sr., G Steffon Bradford, Jr., F Venson Hamilton, Sr., C Tyronn Lue, Jr., G Tyronn Lue, So., G Jaron Boone, Sr., G Jaron Boone, Jr., G Eric Piatkowski, Sr., F Eric Piatkowski, Sr., F Eric Piatkowski, Sr., F Clifford Scales, Sr., G Clifford Scales, Jr., G Eric Johnson, Jr., G Brian Carr, Sr., G Brian Carr, Sr., G Brian Carr, Jr., G Dave Hoppen, Jr., C Dave Hoppen, So., C Stan Cloudy, Jr., F Jack Moore, Sr., G Jack Moore, Sr., G Jack Moore, Jr., G Jack Moore, Jr., G Jack Moore, Sr., G Jack Moore, So., G	31 33 28 31 28 30 30 33 32 32 34 32 30 30 30 30 30 30 30 30 31 32 32 34 32 31 32 31 31 31 31 31 31 31 31 31 31 31 31 31	1,125 1,006 832 827 895 821 1,024 904 1,074 1,149 1,150 1,105 1,043 972 892 873 982 824 996 889 1,065 1,063 1,155 1,058 1,017 984 1,017 984 1,143	36.3 30.5 29.7 26.7 32.0 29.3 34.1 30.1 32.5 35.9 35.9 32.6 32.4 29.7 30.1 28.9 31.7 31.1 28.7 32.3 35.4 38.5 35.3 31.9 37.7 36.4 36.9	
*Min game 3 - F Year 2011 2010 2009 2008 2007 2006 2005 2004 2003 2002 2001 2000 1999 1998 1997 1996 1995 1994 1993 1992 1991 1990 1988 1987 *Min	imum of 2 att. per is. #Led nation in #POINT PERC Leader* Toney McCray, Jr Eshaunte Jones, Paul Velander, Sr Paul Velander, Jr Jay-R Strowbridg Wes Wilkinson, Joe McCray, For Strowbridg Wes Wilkinson, Brian Conklin, Sc Cary Cochran, Jr Cary Cochran, Sc Cary Ca	game while pla free throw perc ENTAGE r., G Fr., G Fr., G Fr., G Fr., F G Fr., G G Fr., G G G G G G G G G G G G G G G G G G G	rying in incentage G 32 29 31 31 29 32 28 31 29 32 28 31 30 29 32 32 33 34 32 30 30 30 22 8 33 4 26 32 28 33	75 percent o 3FG-Att. 35-86 40-92 60-150 36-94 25-54 62-148 80-226 66-118 48-149 65-150 78-165 62-160 39-98 78-209 30-76 59-167 70-182 35-95 48-129 39-95 26-57 37-97 57-145 26-67 28-62	Pct.	2010 2009 2008 2007 2006 2005 2004 2003 2002 2001 2000 1999 1998 1997 1996 1995 1994 1993 1992 1991 1998 1988 1987 1986 1985	Jorge Brian Diaz, Fr., C Toney McCray, Fr., G Aleks Maric, Sr., C Aleks Maric, Jr., C Wes Wilkinson, Sr., F John Turek, Sr., F John Turek, Jr., F John Turek, So., F John Turek, Fr., F Kimani Ffriend, Jr., C Wenson Hamilton, Jr., C Wenson Hamilton, Jr., C Winkiki Moore, Sr., C Mikki Moore, Sr., C Mikki Moore, Sr., C C Terrance Badgett, So., F Derrick Chandler, Jr., C Rich King, Sr., C Rich King, Sr., C Rich King, Sr., C Ronnie Smith, Sr., C/F Dave Hoppen, Jr., C Lenard Johnson, Jr., F/C Andre Smith, Sr., C,	33 30 32 28 31 30 26 28 30 26 28 30 32 29 31 29 34 29 34 29 34 29 31 32 29 31 32 29 31 32 29 31 32 32 33 33 33 34 35 36 37 37 37 37 37 37 37 37 37 37 37 37 37	18 57 33 61 35 37 52 39 74 85 80 66 88 71 67 26 53 91 68 45 50 21 19 11 13 13 12 19 23 20	1.2 0.6 1.7 1.1 1.9 1.3 1.2 1.7 1.4 2.6 2.8 2.4 2.1 2.7 2.1 2.1 0.9 1.7 3.1 2.0 1.6 0.6 0.4 0.4 0.4 0.4 0.4 0.6 0.9 0.8	2007 2006 2005 2004 2003 2002 2001 2000 1999 1998 1997 1996 1995 1994 1993 1992 1991 1990 1988 1987 1986 1987 1988 1987 1988 1987 1988 1988 1989 1988 1989 1988 1989 1988 1989 1988 1989 1988 1989 1988 1989 1988 1989 1988 1989 1988 1989 1988 1989 1988 1989 1988 1989 1988 1989 1988 1989 198 198	Charles Richardson Jr., Sr., G Jason Dourisseau, Sr., G Joe McCray, Fr., G Jake Muhleisen, Jr., G Nate Johnson, Jr., G Jake Muhleisen, Jr., G Jake Muhleisen, Fr., G Cookie Belcher, Sr., G Steffon Bradford, Jr., F Venson Hamilton, Sr., C Tyronn Lue, Jr., G Tyronn Lue, So., G Jaron Boone, Sr., G Jaron Boone, Jr., G Eric Piatkowski, Sr., F Eric Piatkowski, Sr., F Eric Piatkowski, Sr., F Clifford Scales, Sr., G Clifford Scales, Jr., G Eric Johnson, Jr., G Brian Carr, Sr., G Brian Carr, Sr., G Brian Carr, Jr., G Dave Hoppen, Jr., C Dave Hoppen, So., C Stan Cloudy, Jr., F Jack Moore, Sr., G Jack Moore, Sr., G Jack Moore, Jr., G Jack Moore, Jr., G Jack Moore, Sr., G Jack Moore, So., G	31 33 28 31 28 30 30 33 32 32 34 32 30 30 30 30 30 30 30 30 31 32 32 34 32 31 32 31 31 31 31 31 31 31 31 31 31 31 31 31	1,125 1,006 832 827 895 821 1,024 904 1,074 1,149 1,150 1,105 1,043 972 892 873 982 824 996 889 1,065 1,063 1,155 1,058 1,017 984 1,017 984 1,143	36.3 30.5 29.7 26.7 32.0 29.3 34.1 30.1 32.5 35.9 35.9 32.6 32.4 29.7 30.1 28.9 31.7 31.1 28.7 32.3 35.4 38.5 35.3 31.9 37.7 36.4 36.9	
Min game 3-F Year 2011 2010 2009 2008 2007 2006 2005 2004 2003 2002 2001 2000 1999 1998 1997 1996 1995 1994 1993 1992 1991 1990 1989 1988 1987	imum of 2 att. per is. #Led nation in #POINT PERC Leader Toney McCray, Jr Eshaunte Jones, Paul Velander, Sr Paul Velander, Jr Jay-R Strowbridg Wes Wilkinson, Joe McCray, For Strowbridg Wes Wilkinson, Brian Conklin, Sc Cary Cochran, Jr Cary Cochran, Sc Cary Ca	game while pla free throw perc ENTAGE r., G Fr., G Fr., G Fr., G Fr., F G Fr., G G Fr., G G G G G G G G G G G G G G G G G G G	rying in incentage G 32 29 31 31 29 32 28 31 29 32 28 31 30 29 32 32 33 34 32 30 30 30 22 8 33 4 26 32 28 33	75 percent o 3FG-Att. 35-86 40-92 60-150 36-94 25-54 62-148 80-226 66-118 48-149 65-150 78-165 62-160 39-98 78-209 30-76 59-167 70-182 35-95 48-129 39-95 26-57 37-97 57-145 26-67 28-62	Pct.	2010 2009 2008 2007 2006 2005 2004 2003 2002 2001 2000 1999 1998 1997 1996 1995 1994 1993 1992 1991 1988 1987 1986 1985	Jorge Brian Diaz, Fr., C Toney McCray, Fr., G Aleks Maric, Sr., C Aleks Maric, Jr., C Wes Wilkinson, Sr., F John Turek, Sr., F John Turek, Jr., F John Turek, So., F John Turek, Fr., F Kimani Ffriend, Jr., C Wenson Hamilton, Jr., C Wenson Hamilton, Jr., C Wenson Hamilton, Jr., C Mikki Moore, Sr., C Mikki Moore, Sr., C Mikki Moore, Sr., C Rich King, Sr., C Ronnie Smith, Sr., C/F Dave Hoppen, Jr., C Dave Hoppen, Jr., C Lenard Johnson, Jr., F/C Andre Smith, Sr., C, G Greg Downing, Fr., C/F	33 30 32 28 31 30 26 28 30 26 28 30 32 33 33 32 32 34 29 34 28 39 31 29 31 29 31 29 31 32 32 31 32 32 32 32 32 32 32 32 32 32 32 32 32	18 57 33 61 35 37 52 39 74 85 80 66 88 71 67 26 53 91 68 45 50 21 19 11 13 13 13 12 19 20 15 15 15 15 15 15 15 15 15 15	1.2 0.6 1.7 1.1 1.9 1.3 1.2 1.7 1.4 2.6 2.8 2.4 2.1 2.7 2.1 2.1 0.9 1.7 3.1 2.0 1.6 1.5 0.7 0.6 0.6 0.4 0.4 0.4 0.4 0.4 0.5 0.9 0.9 0.9 0.9 0.9 0.9 0.9 0.9	2007 2006 2005 2004 2003 2002 2001 2000 1999 1998 1997 1996 1995 1994 1993 1992 1991 1990 1988 1987 1986 1987 1988 1987 1988 1987 1988 1988 1989 1988 1989 1988 1989 1988 1989 1988 1989 1988 1989 1988 1989 1988 1989 1988 1989 1988 1989 1988 1989 1988 1989 1988 1989 1988 1989 1988 1989 198 198	Charles Richardson Jr., Sr., G Jason Dourisseau, Sr., G Joe McCray, Fr., G Jake Muhleisen, Jr., G Nate Johnson, Jr., G Jake Muhleisen, Jr., G Jake Muhleisen, Fr., G Cookie Belcher, Sr., G Steffon Bradford, Jr., F Venson Hamilton, Sr., C Tyronn Lue, Jr., G Tyronn Lue, So., G Jaron Boone, Sr., G Jaron Boone, Jr., G Eric Piatkowski, Sr., F Eric Piatkowski, Sr., F Eric Piatkowski, Sr., F Clifford Scales, Sr., G Clifford Scales, Jr., G Eric Johnson, Jr., G Brian Carr, Sr., G Brian Carr, Sr., G Brian Carr, Jr., G Dave Hoppen, Jr., C Dave Hoppen, So., C Stan Cloudy, Jr., F Jack Moore, Sr., G Jack Moore, Sr., G Jack Moore, Jr., G Jack Moore, Jr., G Jack Moore, Sr., G Jack Moore, So., G	31 33 28 31 28 30 30 33 32 32 34 32 30 30 30 30 30 30 30 30 31 32 32 34 32 31 32 31 31 31 31 31 31 31 31 31 31 31 31 31	1,125 1,006 832 827 895 821 1,024 904 1,074 1,149 1,150 1,105 1,043 972 892 873 982 824 996 889 1,065 1,063 1,155 1,058 1,017 984 1,017 984 1,143	36.3 30.5 29.7 26.7 32.0 29.3 34.1 30.1 32.5 35.9 35.9 32.6 32.4 29.7 30.1 28.9 31.7 31.1 28.7 32.3 35.4 38.5 35.3 31.9 37.7 36.4 36.9	
*Min game 3-F Year 2011 2010 2009 2008 2007 2006 2005 2004 2003 2002 2001 2000 1999 1998 1997 1996 1995 1994 1993 1992 1991 1990 1988 1987 *Min	imum of 2 att. per is. #Led nation in #POINT PERC Leader* Toney McCray, Jr Eshaunte Jones, Paul Velander, Sr Paul Velander, Jr Jay-R Strowbridg Wes Wilkinson, Joe McCray, For Strowbridg Wes Wilkinson, Brian Conklin, Sc Cary Cochran, Jr Cary Cochran, Sc Cary Ca	game while pla free throw perc ENTAGE r., G Fr., G Fr., G Fr., G Fr., F G Fr., G G Fr., G G G G G G G G G G G G G G G G G G G	rying in incentage G 32 29 31 31 29 32 28 31 29 32 28 31 30 29 32 32 33 34 32 30 30 30 22 8 33 4 26 32 28 33	75 percent o 3FG-Att. 35-86 40-92 60-150 36-94 25-54 62-148 80-226 66-118 48-149 65-150 78-165 62-160 39-98 78-209 30-76 59-167 70-182 35-95 48-129 39-95 26-57 37-97 57-145 26-67 28-62	Pct.	2010 2009 2008 2007 2006 2005 2004 2003 2002 2001 2000 1999 1998 1997 1996 1995 1994 1993 1992 1991 1998 1988 1987 1986 1985	Jorge Brian Diaz, Fr., C Toney McCray, Fr., G Aleks Maric, Sr., C Aleks Maric, Jr., C Wes Wilkinson, Sr., F John Turek, Sr., F John Turek, Jr., F John Turek, So., F John Turek, Fr., F Kimani Ffriend, Jr., C Wenson Hamilton, Jr., C Wenson Hamilton, Jr., C Winkiki Moore, Sr., C Mikki Moore, Sr., C Mikki Moore, Sr., C C Terrance Badgett, So., F Derrick Chandler, Jr., C Rich King, Sr., C Rich King, Sr., C Rich King, Sr., C Ronnie Smith, Sr., C/F Dave Hoppen, Jr., C Lenard Johnson, Jr., F/C Andre Smith, Sr., C,	33 30 32 28 31 30 26 28 30 26 28 30 32 29 31 29 34 29 34 29 34 29 31 32 29 31 32 29 31 32 29 31 32 32 33 33 33 34 35 36 37 37 37 37 37 37 37 37 37 37 37 37 37	18 57 33 61 35 37 52 39 74 85 80 66 88 71 67 26 53 91 68 45 50 21 19 11 13 13 12 19 23 20	1.2 0.6 1.7 1.1 1.9 1.3 1.2 1.7 1.4 2.6 2.8 2.4 2.1 2.7 2.1 2.1 0.9 1.7 3.1 2.0 1.6 0.6 0.4 0.4 0.4 0.4 0.4 0.6 0.9 0.8	2007 2006 2005 2004 2003 2002 2001 2000 1999 1998 1997 1996 1995 1994 1993 1992 1991 1990 1988 1987 1986 1987 1988 1987 1988 1987 1988 1988 1989 1988 1989 1988 1989 1988 1989 1988 1989 1988 1989 1988 1989 1988 1989 1988 1989 1988 1989 1988 1989 1988 1989 1988 1989 1988 1989 1988 1989 198 198	Charles Richardson Jr., Sr., G Jason Dourisseau, Sr., G Joe McCray, Fr., G Jake Muhleisen, Jr., G Nate Johnson, Jr., G Jake Muhleisen, Jr., G Jake Muhleisen, Fr., G Cookie Belcher, Sr., G Steffon Bradford, Jr., F Venson Hamilton, Sr., C Tyronn Lue, Jr., G Tyronn Lue, So., G Jaron Boone, Sr., G Jaron Boone, Jr., G Eric Piatkowski, Sr., F Eric Piatkowski, Sr., F Eric Piatkowski, Sr., F Clifford Scales, Sr., G Clifford Scales, Jr., G Eric Johnson, Jr., G Brian Carr, Sr., G Brian Carr, Sr., G Brian Carr, Jr., G Dave Hoppen, Jr., C Dave Hoppen, So., C Stan Cloudy, Jr., F Jack Moore, Sr., G Jack Moore, Sr., G Jack Moore, Jr., G Jack Moore, Jr., G Jack Moore, Sr., G Jack Moore, So., G	31 33 28 31 28 30 30 33 32 32 34 32 30 30 30 30 30 30 30 30 31 32 32 34 32 31 32 31 31 31 31 31 31 31 31 31 31 31 31 31	1,125 1,006 832 827 895 821 1,024 904 1,074 1,149 1,150 1,105 1,043 972 892 873 982 824 996 889 1,065 1,063 1,155 1,058 1,017 984 1,017 984 1,143	36.3 30.5 29.7 26.7 32.0 29.3 34.1 30.1 32.5 35.9 35.9 32.6 32.4 29.7 30.1 28.9 31.7 31.1 28.7 32.3 35.4 38.5 35.3 31.9 37.7 36.4 36.9	

NEBRASKA YEAR BY YEAR

Season	Won-Lost		FG-FGA	Pct.	FT-FTA	Pct.	RebA	/g.	PtsAvg.
1948	11-13		194-1,717	.288	356-613	.581	*		1,344-56.0
1949	16-10		504-1,719	.293	351-595	.590	*		1,359-52.3
1950	16-7		190-1,506	.325	369-598	.617	*		1,349-58.7
1951	9-14		140-1,283	.343	329-447	.662	*		1,209-52.6
1952	7-17		569-1,661	.343	357-603	.592	888-37		1,495-62.3
1953	9-11		144-1,252	.355	510-795	.642	835-41		1,398-69.9
1954	8-13		503-1,336	.376	463-772	.600	747-35		1,469-70.0
1955	9-12		506-1,288	.393	474-681	.696	882-42		1,486-70.8
1956	7-16		190-1,421	.345	452-715	.632	770-33		1,432-62.3
1957	11-12		187-1,301	.374	446-667	.669	905-39		1,420-61.7
1958	10-13		170-1,255	.375	387-637	.608	892-38		1,327-57.7
1959	12-13		531-1,422	.373	402-619	.649	1,122-4		1,464-58.6
1960	7-17		61-1,559	.360	370-573	.646	1,170-4		1,492-62.7
1961	10-14		554-1,447	.383	437-651	.671	1,162-4		1,545-64.4
1962	9-16		575-1,470	.391	389-592	.657	1,128-4		1,539-61.6
1963	6-19		573-1,502	.381	341-554	.616	1,101-4		1,487-59.5
1964	8-17		545-1,676	.385	289-521	.555	1,063-4		1,579-63.2
1965	10-15		35-1,611	.394	436-724	.602	1,053-4		1,706-68.2
1966	20-5		739-1,708	.433	450-650	.692	1,061-4		1,928-77.2
1967	16-9		784-1,749	.448	424-583	.727	1,032-4		1,992-78.9
1968	15-10		725-1,612	.450	504-659	.765 (3)	835-33		1,954-78.2
1969	12-14		590-1,587	.435	527-739	.713	908-34		1,908-73.4
1970	16-9		596-1,527	.455	421-620	.679	899-36		1,813-72.5
1971	18-8		753-1,490	.505 (6)	402-574	.700	890-34		1,908-73.4
1972	14-12		734-1,509	.486	367-579	.634	1,022-3		1,835-70.6
1973 1974	9-17 14-12		704-1,647 725-1,730	.427 .419	244-380 291-443	.642 .657	972-37 1,121-4		1,652-63.5 1,741-67.0
1974	14-12		741-1,679	.441	317-485	.654			1,799-69.2
1976	19-8		715-1,637	.465	385-532	.724	1,032-3 890-33		1,815-67.2
1970	15-14		732-1,638	.447	350-541	.647	1,010-3		1,814-62.6
1977	22-8		32-1,036 329-1,696	.489	374-551	.679	963-32		2,032-67.7
1978	22-8 14-13		720-1,555	.463	289-438	.660	882-32		1,729-64.0
1980	18-13		312-1,600	.508	507-677	.749 (15)	809-26		2,131-68.7
1981	15-12		566-1,360	.490	380-507	.750 (11)	737-27		1,712-63.4
1982	16-12		579-1,441	.471	409-552	.741 (11)	777-27		1,767-63.1
1983	22-10		355-1,667	.513	478-696	.687	979-30		2,188-68.4
1984	18-12		786-1,529	.514	376-534	.704	846-28		1,948-64.9
1985	16-14		373-1,706	.512	409-568	.720	913-30		2,155-71.8
1986	19-11		335-1,635	.511	455-612	.743	902-30		2,125-70.8
			-,						-,
Season	Won-Lost	FG-FGA	Pct.	3FG-Att.	Pct.	FT-FTA	Pct.	RebAvg.	PtsAvg.
1987	21-12	904-1,933	.468	120-325	.369	544-778	.699	1,119-33.9	2,472-74.9
1988	13-18	832-1,737	.479	88-246	.358	456-636	.718	1,016-32.8	2,208-71.2
1989	17-16	936-1,991	.470	122-335	.364	541-808	.670	1,292-39.2	2,535-76.8
1990	10-18	829-1,759	.471	106-302	.351	495-717	.690	1,069-38.2	2,259-80.7
1991	26-8	1,081-2,185	.495	125-358	.349	690-981	.703	1,454-42.8	2,977-87.6
1992	19-10	842-1,826	.461	183-489	.374	467-739	.632	1,305-45.0	2,334-80.5
1993	20-11	908-1,975	.460	158-468	.338	523-765	.684	1,283-41.4	2,497-80.5
1994	20-10	956-1,978	.483	194-564	.344	514-690	.745 (9)	1,201-40.0	2,620-87.3(11)
1995	18-14	907-1,947	.466	173-504	.343	523-766	.683	1,209-37.8	2,510-78.4
1996	21-14	1,007-2,089	.482	176-494	.356	618-897	.689	1,353-38.7	2,808-80.2
1997	18-15	895-1,927	.464	113-349	.324	504-752	.670	1,295-39.2	2,407-72.9
1998	20-12	867-1,938	.447	150-436	.344	406-649	.626	1,263-39.5	2,290-71.6
1999	20-13	799-1,764	.453	113-365	.310	466-716	.651	1,169-35.4	2,177-66.0
2000	11-19	737-1,729	.426	144-434	.332	432-700	.617	1,217-40.6	2,050-68.3
2001	14-16	755-1,591	.487 (11)	184-480	.383	400-670	.597	1,075-35.8	2,134-71.1
2002	13-15	656-1,668	.393	267-729#	.366	375-555	.676	998-35.6	1,954-69.8
2003	11-19	686-1,724	.398	139-504	.276	389-599	.649	1,114-38.1	1,900-63.3
2004	18-13	765-1,641	.466	210-540	.389 (19)	444-618	.718	1,120-36.1	2,184-70.5
2005	14-14	661-1,556	.425	174-550	.316	409-620	.660	1,072-38.3	1,905-68.0
2006	19-14	736-1,796	.410	221-637	.347	508-758	.670	1,277-38.7	2,201-66.7
2007	17-14	700-1,537	.455	244-650	.375	428-600	.713	928-29.9	2,072-66.8
2008	20-13	790-1,729	.457	190-555	.342	444-667	.666	1,131-34.3	2,214-67.1
2009	18-13	686-1,571	.437	206-571	.361	421-600	.702	861-27.8	1,999-64.5
2010	15-18	768-1,745	.440	217-547	.397 (15)	441-654	.674	1,069-32.4	2,194-66.5
2011	19-13	773-1,677	.461	164-522	.314	414-590	.702	1,131-35.3	2,124-66.4
*Pohounding stat	tistics unavailable prior to	1052 and for five gain	moc in 1052 #Thir	d nationally in 2 noi	inters made nor same	Note: National ton 3	5 rank if any indicator	l in /\	

*Rebounding statistics unavailable prior to 1952 and for five games in 1952. #Third nationally in 3-pointers made per game. Note: National top-25 rank, if any, indicated in ().



OPPONENTS YEAR BY YEAR

Season	Games	FG-FGA	Pct.		FT-FTA	Pct.	Reb/	Avg.	PtsAvg.
1948	24	503-*	*		350-588	.627	*		1,356-56.5
1949	26	487-*	*		348-600	.580	*		1,322-50.8
1950	23	437-*			359-586	.613	*		1,233-53.6
1951	23	531-1,462 *	.363		283-445	.636 *	*		1,345-58.5
1952	24						700	20.5	1,580-65.8
1953	20	487-1,409	.346		458-707	.648	790-3		1,432-71.6
1954	21	546-1,407	.388		461-721	.639	707-		1,553-74.0
1955	21	497-1,451	.343		514-748	.687	940-		1,508-71.8
1956	23	574-1,626	.353		491-712	.690	1,019-		1,639-71.3
1957	23	513-1,475	.348		493-754	.654	1,010-		1,519-66.0
1958	23	567-1,526	.372		344-539	.638	985-4		1,478-64.3
1959	25	565-1,538	.367		374-559	.669	1,135-		1,504-60.2
1960	24	545-1,476	.369		426-655	.650	1,191-		1,516-63.2
1961	24	595-1,621	.367		381-571	.667	1,161-		1,571-65.5
1962	25	656-1,584	.414		364-518	.703	1,052-		1,676-67.0
1963	25	622-1,457	.427		441-639	.690	1,062-		1,685-67.4
1964	25	661-1,633	.405		478-698	.685	1,097-		1,800-72.0
1965	25	676-1,631	.414		486-714	.681	946-3		1,838-73.5
1966	25	718-1,666	.431		367-575	.638	987-		1,803-72.1
1967	25	730-1,635	.446		480-691	.695	992-3		1,940-77.6
1968	25	750-1,526	.491		370-550	.673	799-		1,870-74.8
1969	26	736-1,639	.449		451-656	.688	886-3		1,923-74.0
1970	25	674-1,457	.462		456-675	.676	839-3		1,804-72.1
1971	26	689-1,483	.465		384-600	.640	906-3		1,762-67.7 (15)
1972	26	654-1,519	.431		451-657	.686	973-3		1,759-67.7
1973	26	767-1,706	.450		275-423	.650	1,194-		1,809-69.2
.974	26	716-1,729	.414		301-448	.672	1,084-		1,733-66.7
1975	26	716-1,598	.448		365-525	.695	1,121-		1,797-69.1
1976	27	674-1,447	.468		347-518	.670	907-		1,695-62.8 (8)
1977	29	694-1,572	.441		383-547	.700	1,049-		1,771-61.1 (6)
1978	30	735-1,546	.475		418-608	.688	967-		1,888-62.9 (8)
1979	27	646-1,333	.485		391-552	.708	931-		1,683-62.3 (9)
1980	31	856-1,644	.521		389-519	.750	952-		2,101-67.8
1981	27	631-1,265	.499		350-473	.739	753-2		1,612-62.0 (14)
1982	28	607-1,351	.449		335-474	.707	883-3		1,549-55.3 (10)
1983	32	766-1,606	.477		418-609	.686	963-		1,950-60.9
1984	30	723-1,452	.498		403-565	.713	821-		1,849-61.6
1985	30	834-1,652	.505		401-574	.699	935-		2,069-69.0
1986	30	822-1,669	.493		356-537	.663	923-3	30.8	2,000-66.7
Season	Games	FG-FGA	Pct.	3FG-Att.	Pct.	FT-FTA	Pct.	RebAvg.	PtsAvg.
1987	33	887-1,888	.470	143-338	.423	537-773	.695	1,201-36.4	2,454-74.4
1988	31	803-1,684	.477	120-317	.379	602-844	.713	1,018-32.8	2,328-75.1
1989	33	916-2,011	.455	160-420	.381	586-880	.666	1,204-36.5	2,578-78.1
1990	28	863-1,817	.475	168-417	.403	516-715	.722	1,065-38.0	2,410-86.1
	34	950-2,173	.437	209-605	.345	563-891	.632	1,230-36.2	2,672-78.6
1992	29	950-2,173 846-2,016		209-605 178-544	.345 .327	563-891 345-563	.613	1,118-38.6	2,215-76.4
1992 1993	29 31	950-2,173 846-2,016 827-1,923	.437 .429 .430	209-605 178-544 154-508	.345 .327 .303	563-891 345-563 538-833		,	2,215-76.4 2,346-75.7
1992 1993 1994	29 31 30	950-2,173 846-2,016 827-1,923 850-1,951	.437 .429 .430 .436	209-605 178-544 154-508 196-599	.345 .327	563-891 345-563 538-833 523-791	.613 .646 .661	1,118-38.6 1,175-37.9 1,165-38.8	2,215-76.4 2,346-75.7 2,419-80.6
1992 1993 1994	29 31 30 32	950-2,173 846-2,016 827-1,923	.437 .429 .430	209-605 178-544 154-508	.345 .327 .303	563-891 345-563 538-833	.613 .646	1,118-38.6 1,175-37.9	2,215-76.4 2,346-75.7
1992 1993 1994 1995	29 31 30 32 35	950-2,173 846-2,016 827-1,923 850-1,951	.437 .429 .430 .436	209-605 178-544 154-508 196-599	.345 .327 .303 .327	563-891 345-563 538-833 523-791	.613 .646 .661	1,118-38.6 1,175-37.9 1,165-38.8	2,215-76.4 2,346-75.7 2,419-80.6 2,367-74.0 2,643-75.5
1991 1992 1993 1994 1995 1996	29 31 30 32 35 33	950-2,173 846-2,016 827-1,923 850-1,951 831-1,997	.437 .429 .430 .436 .416	209-605 178-544 154-508 196-599 230-652	.345 .327 .303 .327 .353	563-891 345-563 538-833 523-791 475-707	.613 .646 .661 .672	1,118-38.6 1,175-37.9 1,165-38.8 1,272-39.8	2,215-76.4 2,346-75.7 2,419-80.6 2,367-74.0 2,643-75.5 2,356-71.4
.992 .993 .994 .995 .996 .997	29 31 30 32 35 33 32	950-2,173 846-2,016 827-1,923 850-1,951 831-1,997 900-2,174 791-1,928 774-1,935	.437 .429 .430 .436 .416 .414 .410	209-605 178-544 154-508 196-599 230-652 212-613 185-519 202-635	.345 .327 .303 .327 .353 .346 .356	563-891 345-563 538-833 523-791 475-707 631-956 589-864 442-671	.613 .646 .661 .672 .660 .682	1,118-38.6 1,175-37.9 1,165-38.8 1,272-39.8 1,319-37.7 1,162-35.2 1,222-38.2	2,215-76.4 2,346-75.7 2,419-80.6 2,367-74.0 2,643-75.5 2,356-71.4 2,192-68.5
.992 .993 .994 .995 .996 .997 .998	29 31 30 32 35 33 32 33	950-2,173 846-2,016 827-1,923 850-1,951 831-1,997 900-2,174 791-1,928 774-1,935 752-1,809	.437 .429 .430 .436 .416 .414 .410 .400 .416	209-605 178-544 154-508 196-599 230-652 212-613 185-519 202-635 207-609	.345 .327 .303 .327 .353 .346 .356 .318	563-891 345-563 538-833 523-791 475-707 631-956 589-864 442-671 410-639	.613 .646 .661 .672 .660 .682 .659	1,118-38.6 1,175-37.9 1,165-38.8 1,272-39.8 1,319-37.7 1,162-35.2	2,215-76.4 2,346-75.7 2,419-80.6 2,367-74.0 2,643-75.5 2,356-71.4 2,192-68.5 2,121-64.3
.992 .993 .994 .995 .996 .997 .998	29 31 30 32 35 33 32	950-2,173 846-2,016 827-1,923 850-1,951 831-1,997 900-2,174 791-1,928 774-1,935	.437 .429 .430 .436 .416 .414 .410	209-605 178-544 154-508 196-599 230-652 212-613 185-519 202-635	.345 .327 .303 .327 .353 .346 .356	563-891 345-563 538-833 523-791 475-707 631-956 589-864 442-671	.613 .646 .661 .672 .660 .682	1,118-38.6 1,175-37.9 1,165-38.8 1,272-39.8 1,319-37.7 1,162-35.2 1,222-38.2	2,215-76.4 2,346-75.7 2,419-80.6 2,367-74.0 2,643-75.5 2,356-71.4 2,192-68.5 2,121-64.3 2,220-74.0
1.992 1.993 1.994 1.995 1.996 1.997 1.998 1.999 1.000	29 31 30 32 35 33 32 33 30 30	950-2,173 846-2,016 827-1,923 850-1,951 831-1,997 900-2,174 791-1,928 774-1,935 752-1,809 797-1,888 742-1,720	.437 .429 .430 .436 .416 .414 .410 .400 .416 .422 .431	209-605 178-544 154-508 196-599 230-652 212-613 185-519 202-635 207-609 228-661 184-543	.345 .327 .303 .327 .353 .346 .356 .318 .340 .345	563-891 345-563 538-833 523-791 475-707 631-956 589-864 442-671 410-639 398-609 418-594	.613 .646 .661 .672 .660 .682 .659 .642 .654	1,118-38.6 1,175-37.9 1,165-38.8 1,272-39.8 1,319-37.7 1,162-35.2 1,222-38.2 1,139-34.5 1,113-37.1 980-32.7	2,215-76.4 2,346-75.7 2,419-80.6 2,367-74.0 2,643-75.5 2,356-71.4 2,192-68.5 2,121-64.3 2,220-74.0 2,086-69.5
1.992 1.993 1.994 1.995 1.996 1.997 1.998 1.999 1.000	29 31 30 32 35 33 32 33 30 30 28	950-2,173 846-2,016 827-1,923 850-1,951 831-1,997 900-2,174 791-1,928 774-1,935 752-1,809 797-1,888 742-1,720 706-1,631	.437 .429 .430 .436 .416 .414 .410 .400 .416 .422 .431	209-605 178-544 154-508 196-599 230-652 212-613 185-519 202-635 207-609 228-661 184-543 213-610	.345 .327 .303 .327 .353 .346 .356 .318 .340	563-891 345-563 538-833 523-791 475-707 631-956 589-864 442-671 410-639 398-609 418-594 355-510	.613 .646 .661 .672 .660 .682 .659 .642 .654 .704	1,118-38.6 1,175-37.9 1,165-38.8 1,272-39.8 1,319-37.7 1,162-35.2 1,222-38.2 1,139-34.5 1,113-37.1 980-32.7 1,135-40.5	2,215-76.4 2,346-75.7 2,419-80.6 2,367-74.0 2,643-75.5 2,356-71.4 2,192-68.5 2,121-64.3 2,220-74.0 2,086-69.5 1,980-70.7
1.992 1.993 1.994 1.995 1.996 1.997 1.998 1.999 1.000 1.001	29 31 30 32 35 33 32 33 30 30 28 30	950-2,173 846-2,016 827-1,923 850-1,951 831-1,997 900-2,174 791-1,928 774-1,935 752-1,809 797-1,888 742-1,720 706-1,631 724-1,776	.437 .429 .430 .436 .416 .414 .410 .400 .416 .422 .431 .433	209-605 178-544 154-508 196-599 230-652 212-613 185-519 202-635 207-609 228-661 184-543 213-610 193-639	.345 .327 .303 .327 .353 .346 .356 .318 .340 .345 .339 .349	563-891 345-563 538-833 523-791 475-707 631-956 589-864 442-671 410-639 398-609 418-594 355-510 413-585	.613 .646 .661 .672 .660 .682 .659 .642 .654 .704	1,118-38.6 1,175-37.9 1,165-38.8 1,272-39.8 1,319-37.7 1,162-35.2 1,222-38.2 1,139-34.5 1,113-37.1 980-32.7 1,135-40.5 1,172-39.1	2,215-76.4 2,346-75.7 2,419-80.6 2,367-74.0 2,643-75.5 2,356-71.4 2,192-68.5 2,121-64.3 2,220-74.0 2,086-69.5 1,980-70.7 2,054-68.5
1992 1993 1994 1995 1996	29 31 30 32 35 33 32 33 30 30 28 30 31	950-2,173 846-2,016 827-1,923 850-1,951 831-1,997 900-2,174 791-1,928 774-1,935 752-1,809 797-1,888 742-1,720 706-1,631	.437 .429 .430 .436 .416 .414 .410 .400 .416 .422 .431	209-605 178-544 154-508 196-599 230-652 212-613 185-519 202-635 207-609 228-661 184-543 213-610 193-639 180-551	.345 .327 .303 .327 .353 .346 .356 .318 .340 .345 .339	563-891 345-563 538-833 523-791 475-707 631-956 589-864 442-671 410-639 398-609 418-594 355-510	.613 .646 .661 .672 .660 .682 .659 .642 .654 .704	1,118-38.6 1,175-37.9 1,165-38.8 1,272-39.8 1,319-37.7 1,162-35.2 1,222-38.2 1,139-34.5 1,113-37.1 980-32.7 1,135-40.5	2,215-76.4 2,346-75.7 2,419-80.6 2,367-74.0 2,643-75.5 2,356-71.4 2,192-68.5 2,121-64.3 2,220-74.0 2,086-69.5 1,980-70.7
1.992 1.993 1.994 1.995 1.996 1.997 1.998 1.999 1.000 1.001 1.002 1.003	29 31 30 32 35 33 32 33 30 30 28 30	950-2,173 846-2,016 827-1,923 850-1,951 831-1,997 900-2,174 791-1,928 774-1,935 752-1,809 797-1,888 742-1,720 706-1,631 724-1,776	.437 .429 .430 .436 .416 .414 .410 .400 .416 .422 .431 .433	209-605 178-544 154-508 196-599 230-652 212-613 185-519 202-635 207-609 228-661 184-543 213-610 193-639	.345 .327 .303 .327 .353 .346 .356 .318 .340 .345 .339 .349	563-891 345-563 538-833 523-791 475-707 631-956 589-864 442-671 410-639 398-609 418-594 355-510 413-585	.613 .646 .661 .672 .660 .682 .659 .642 .654 .704	1,118-38.6 1,175-37.9 1,165-38.8 1,272-39.8 1,319-37.7 1,162-35.2 1,222-38.2 1,139-34.5 1,113-37.1 980-32.7 1,135-40.5 1,172-39.1	2,215-76.4 2,346-75.7 2,419-80.6 2,367-74.0 2,643-75.5 2,356-71.4 2,192-68.5 2,121-64.3 2,220-74.0 2,086-69.5 1,980-70.7 2,054-68.5
1992 1993 1994 1995 1996 1997 1998 1999 2000 2001 2002 2003	29 31 30 32 35 33 32 33 30 30 28 30 31	950-2,173 846-2,016 827-1,923 850-1,951 831-1,997 900-2,174 791-1,928 774-1,935 752-1,809 797-1,888 742-1,720 706-1,631 724-1,776 685-1,711	.437 .429 .430 .436 .416 .414 .410 .400 .416 .422 .431 .433 .408	209-605 178-544 154-508 196-599 230-652 212-613 185-519 202-635 207-609 228-661 184-543 213-610 193-639 180-551	.345 .327 .303 .327 .353 .346 .356 .318 .340 .345 .339 .349 .302	563-891 345-563 538-833 523-791 475-707 631-956 589-864 442-671 410-639 398-609 418-594 355-510 413-585 399-583	.613 .646 .661 .672 .660 .682 .659 .642 .654 .704 .696	1,118-38.6 1,175-37.9 1,165-38.8 1,272-39.8 1,319-37.7 1,162-35.2 1,222-38.2 1,139-34.5 1,113-37.1 980-32.7 1,135-40.5 1,172-39.1 995-32.1	2,215-76.4 2,346-75.7 2,419-80.6 2,367-74.0 2,643-75.5 2,356-71.4 2,192-68.5 2,121-64.3 2,220-74.0 2,086-69.5 1,980-70.7 2,054-68.5 1,949-62.9
1.992 1.993 1.994 1.995 1.996 1.997 1.998 1.999 1.000 1.001 1.002 1.003 1.004 1.005	29 31 30 32 35 33 32 33 30 30 28 30 31	950-2,173 846-2,016 827-1,923 850-1,951 831-1,997 900-2,174 791-1,928 774-1,935 752-1,809 797-1,888 742-1,720 706-1,631 724-1,776 685-1,711 618-1,493	.437 .429 .430 .436 .416 .414 .410 .400 .416 .422 .431 .433 .408 .400 (20)	209-605 178-544 154-508 196-599 230-652 212-613 185-519 202-635 207-609 228-661 184-543 213-610 193-639 180-551 169-520	.345 .327 .303 .327 .353 .346 .356 .318 .340 .345 .339 .349 .302 .327	563-891 345-563 538-833 523-791 475-707 631-956 589-864 442-671 410-639 398-609 418-594 355-510 413-585 399-583 385-567	.613 .646 .661 .672 .660 .682 .659 .642 .654 .704 .696 .706	1,118-38.6 1,175-37.9 1,165-38.8 1,272-39.8 1,319-37.7 1,162-35.2 1,222-38.2 1,139-34.5 1,113-37.1 980-32.7 1,135-40.5 1,172-39.1 995-32.1 926-33.1	2,215-76.4 2,346-75.7 2,419-80.6 2,367-74.0 2,643-75.5 2,356-71.4 2,192-68.5 2,121-64.3 2,220-74.0 2,086-69.5 1,980-70.7 2,054-68.5 1,949-62.9 1,790-63.9
1.992 1.993 1.994 1.995 1.996 1.997 1.998 1.999 1.000 1.001 1.002 1.003 1.004	29 31 30 32 35 33 32 33 30 30 28 30 31 28 33	950-2,173 846-2,016 827-1,923 850-1,951 831-1,997 900-2,174 791-1,928 774-1,935 752-1,809 797-1,888 742-1,720 706-1,631 724-1,776 685-1,711 618-1,493 793-1,928	.437 .429 .430 .436 .416 .414 .410 .400 .416 .422 .431 .433 .408 .400 (20) .414	209-605 178-544 154-508 196-599 230-652 212-613 185-519 202-635 207-609 228-661 184-543 213-610 193-639 180-551 169-520 252-693	.345 .327 .303 .327 .353 .346 .356 .318 .340 .345 .339 .349 .302 .327 .325	563-891 345-563 538-833 523-791 475-707 631-956 589-864 442-671 410-639 398-609 418-594 355-510 413-585 399-583 385-567 342-522	.613 .646 .661 .672 .660 .682 .659 .642 .654 .704 .696 .706 .684	1,118-38.6 1,175-37.9 1,165-38.8 1,272-39.8 1,319-37.7 1,162-35.2 1,222-38.2 1,139-34.5 1,113-37.1 980-32.7 1,135-40.5 1,172-39.1 995-32.1 926-33.1 1,159-35.1	2,215-76.4 2,346-75.7 2,419-80.6 2,367-74.0 2,643-75.5 2,356-71.4 2,192-68.5 2,121-64.3 2,220-74.0 2,086-69.5 1,980-70.7 2,054-68.5 1,949-62.9 1,790-63.9 2,180-66.1 1,989-64.2
1.992 1.993 1.994 1.995 1.996 1.997 1.998 1.999 1.000 1.001 1.002 1.003 1.004 1.005 1.006	29 31 30 32 35 33 32 33 30 30 28 30 31 28 33 31	950-2,173 846-2,016 827-1,923 850-1,951 831-1,997 900-2,174 791-1,928 774-1,935 752-1,809 797-1,888 742-1,720 706-1,631 724-1,776 685-1,711 618-1,493 793-1,928 686-1,593	.437 .429 .430 .436 .416 .414 .410 .400 .416 .422 .431 .433 .408 .400 (20) .414 .411	209-605 178-544 154-508 196-599 230-652 212-613 185-519 202-635 207-609 228-661 184-543 213-610 193-639 180-551 169-520 252-693 236-624	.345 .327 .303 .327 .353 .346 .356 .318 .340 .345 .339 .349 .302 .327 .325 .364	563-891 345-563 538-833 523-791 475-707 631-956 589-864 442-671 410-639 398-609 418-594 355-510 413-585 399-583 385-567 342-522 381-541	.613 .646 .661 .672 .660 .682 .659 .642 .654 .704 .696 .706 .684 .679	1,118-38.6 1,175-37.9 1,165-38.8 1,272-39.8 1,319-37.7 1,162-35.2 1,222-38.2 1,139-34.5 1,113-37.1 980-32.7 1,135-40.5 1,172-39.1 995-32.1 926-33.1 1,159-35.1 994-32.1	2,215-76.4 2,346-75.7 2,419-80.6 2,367-74.0 2,643-75.5 2,356-71.4 2,192-68.5 2,121-64.3 2,220-74.0 2,086-69.5 1,980-70.7 2,054-68.5 1,949-62.9 1,790-63.9 2,180-66.1 1,989-64.2 2,002-60.7 (18
1.992 1.993 1.994 1.995 1.996 1.997 1.998 1.999 1.000 1.0002 1.0002 1.0003 1.0004 1.0005 1.0006 1.0007 1.0007	29 31 30 32 35 33 32 33 30 30 28 30 31 28 33 31 33	950-2,173 846-2,016 827-1,923 850-1,951 831-1,997 900-2,174 791-1,928 774-1,935 752-1,809 797-1,888 742-1,720 706-1,631 724-1,776 685-1,711 618-1,493 793-1,928 686-1,593 687-1,710	.437 .429 .430 .436 .416 .414 .410 .400 .416 .422 .431 .433 .408 .400 (20) .414 .411 .431	209-605 178-544 154-508 196-599 230-652 212-613 185-519 202-635 207-609 228-661 184-543 213-610 193-639 180-551 169-520 252-693 236-624 243-668	.345 .327 .303 .327 .353 .346 .356 .318 .340 .345 .349 .302 .327 .325 .364 .378	563-891 345-563 538-833 523-791 475-707 631-956 589-864 442-671 410-639 398-609 418-594 355-510 413-585 399-583 385-567 342-522 381-541 385-548	.613 .646 .661 .672 .660 .682 .659 .642 .654 .704 .696 .706 .684 .679 .655	1,118-38.6 1,175-37.9 1,165-38.8 1,272-39.8 1,319-37.7 1,162-35.2 1,222-38.2 1,139-34.5 1,113-37.1 980-32.7 1,135-40.5 1,172-39.1 995-32.1 926-33.1 1,159-35.1 994-32.1 1,063-32.2	2,215-76.4 2,346-75.7 2,419-80.6 2,367-74.0 2,643-75.5 2,356-71.4 2,192-68.5 2,121-64.3 2,220-74.0 2,086-69.5 1,980-70.7 2,054-68.5 1,949-62.9 1,790-63.9 2,180-66.1

*Rebounding statistics unavailable prior to 1952 and for five games in 1952. Note: NU's national defensive rank, if any, indicated in ().

BOB DEVANEY SPORTS CENTER

Named after longtime athletic director and football coach Bob Devaney, the Bob Devaney Sports Center has been home to Nebraska basketball since it opened in time for the 1976-77 season. In the past 35 years, the Huskers have amassed over 400 victories in the building, providing NU a strong home court advantage.

The multi-purpose facility is the home of the Husker men's and women's basketball programs as well as the men's and women's gymnastics, men's and women's indoor track and women's swimming program.

Over the years, the Devaney Center has seen a number of dramatic improvements to stay among the forefront of college facilities. In 2000, fans saw the addition of two HuskerVision replay screens, hustle stat boards and digital message boards as well as new sound and lighting systems to help make an impressive gameday atmosphere even better. That same year, there were other upgrades such as the addition of a ring of honor and the Husker Hall of Fame. The displays in the concourse areas highlight more than 100 years of Nebraska athletics and more than three decades of women's athletics at the university

The addition of the Hendricks Training Complex in 2011 opened up additional areas for renovation inside the Devaney Center over the next three years. The project includes a 10,000 sq. ft. grand entrance addition on the south side, interior renovation of the arena level, concourse level and arena interior. Premium seating will be added with the addition of suites and a new premium seating hospitality room

While the facility continues to be updated to keep it among the elite college athletic facilities in the country, Nebraska has excelled on its home court. The Huskers have shown an ability to raise their game in the facility as they have defeated 32 ranked teams in front of their raucous home crowds over the years.

At the start of the 2000s, the student section was reorganized and reborn as the Red Zone, providing Nebraska with a lively student section.

The Nebraska basketball team is not the only tenant of the versatile facility. The Husker women's basketball team also calls the Devaney Center home, along with Nebraska teams for gymnastics, women's swimming and diving, track and field and wrestling.

With a capacity of 13,595, the Devaney Center has hosted numerous NCAA postseason events since opening its doors in 1976. The Husker men's basketball team has enjoyed playing on the Devaney Center court, as NU has an all-time record of 427-133 (.763) in the building. Nebraska has posted less than eight home victories just once (1976-77) in the 35-year history of the Devaney Center.

DEVANEY CENTER FACTS

Games: 560 in 35 seasons Record: 427-133 (.763) Overtime Record: 19-5 (.792)

Most Consecutive Home Winning Seasons:

35, 1976-77-present

Most Home Games, Season: 19, 2005-06, 2007-08; 2010-11 Most Wins in Devaney Center, Season: 17, 1982-83; 2010-11 Most Home Wins, Season: 17, 1982-83; 2007-08*; 2010-11

(*includes one game at Qwest Center Omaha) Most Home Losses, Season: 6, nine times

Most Consecutive Home Wins:

16, last four games of 1982 first 12 of 1983, ended by Missouri, 54-51, Feb. 26, 1983

Most Consecutive Home Losses:

4, ended against Kansas State, March 3, 1996

4, ended against Kansas State, Feb. 25, 2003

Most Consecutive Home Conference Wins:

8, last three games of 1982, first five games of 1983, ended by Missouri, 54-51,

Feb. 26, 1983 (excludes tournament games)

Most Consecutive Home Conference Losses: 5, last two games of 1988, first three of 1989, ended vs. Kansas, 74-70, Feb. 4, 1989

DEVANEY CENTER CROWDS

Top 10 Regular-Season Crowds

1.	15,038	Oklahoma State, 1980-81
2.	15,003	Oklahoma, 1980-81*
3.	14,999	Colorado, 1978-79*
4.	14,912	Kansas State, 1977-78*
5.	14,878	Kansas, 1984-85*
6.	14,865	Kansas State, 1988-89*
7.	14,759	Kansas, 1996-97*
8.	14,753	Missouri, 1977-78*
9.	14,753	TCU, 1982-83* (NIT)
10.	14,747	Iowa State, 1977-78*

*capacity crowd


14,000-plus crowds 79 (last in 2002 vs. Kansas)

Season Opener Record 14,561, vs. Michigan State, Nov. 28, 1990

Opening-Night Attendance 10,516, vs. Iowa, Nov. 27, 1976

Last Conference Sellout 13,602, vs. Kansas, Feb. 5, 2011

Last Non-Conference Sellout 13,832, vs. Creighton, Nov. 18, 2006



The 13,595-seat arena at the Bob Devaney Sports Center is home to the men's and women's basketball teams as well as the men's and women's gymnastics, women's swimming and diving, track and field and wrestlina teams.

DEVANEY CENTER SERIES HISTORY

Opponent W-L	(Pct.)
Alabama A&M 3-0	(1.000)
Alabama State 1-0	(1.000)
Alaska-Fairbanks1-0	(1.000)
Alcorn State 2-0	(1.000)
Angelo State 1-0	(1.000)
Appalachian State2-0	(1.000)
Arizona State 3-0	(1.000)
Arkansas 2-1	(.667)
Arkansas-Pine Bluff	(1.000)
Arkansas State 1-0	(1.000)
Arkansas Tech 1-0	(1.000)
Augustana (S.D.)	(1.000)
Ball State1-0	(1.000)
Baylor 6-2	(.750)
Bethune-Cookman 1-0	(1.000)
Bowling Green 2-0	(1.000)
Brooklyn 2-0	(1.000)
California-Davis	(1.000)
California-Irvine 0-1	(.000)
Cal State Bakersfield 1-0	(1.000)
Canisius 1-0	(1.000)
Charlotte1-0	(1.000)
Chicago State 3-0	(1.000)
The Citadel2-0	(1.000)
Colgate2-0	(1.000)
Colorado	(.806)
Colorado State3-0	(1.000)
Columbia 1-0	(1.000)
Coppin State 1-0	(1.000)
Creighton	(.833)
Delaware State 3-0	(1.000)
Denver	(1.000)

Detroit 1-0	(1.000)
Drake 1-0	(1.000)
Eastern Illinois 4-0	(1.000)
Eastern Michigan 1-0	(1.000)
Eastern Washington 5-0	(1.000)
Evansville 1-0	(1.000)
Fairleigh Dickinson1-0	(1.000)
Florida A&M 2-0	(1.000)
Furman 1-0	(1.000)
Georgia1-1	(.500)
Georgia Southern 1-0	(1.000)
Grambling State3-1	(.750)
Harvard1-0	(1.000)
Idaho 1-2	(.333)
Idaho State 1-0	(1.000)
lona1-0	(1.000)
lowa0-1	(.000)
lowa State	(.611)
IPFW 3-0	(1.000)
Jackson State2-0	(1.000)
Kansas 16-19	(.457)
Kansas State 24-11	(.667)
Kent State 1-0	(1.000)
Lehigh1-0	(1.000)
Lipscomb 2-0	(1.000)
Long Beach State 1-0	(1.000)
Longwood1-0	(1.000)
Louisiana Tech 1-0	(1.000)
Lubbock Christian 1-0	(1.000)
Mankato State 1-0	(1.000)
Marquette 2-0	(1.000)
Maryland-Baltimore County 1-1	(.500)
Maryland Eastern Shore 3-0	(1.000)

Mesa 1-0	(1.000)
Miami (Ohio) 1-0	(1.000)
Michigan State2-1	(.667)
Minnesota* 3-4	(.429)
Mississippi 1-0	(1.000)
Missouri	(.514)
Missouri-St. Louis 1-0	(1.000)
Missouri Southern 1-0	(1.000)
Missouri Western 1-0	(1.000)
Monmouth 1-0	(1.000)
Montana1-0	(1.000)
Montana State3-0	(1.000)
Morehead State1-0	(1.000)
Morgan State1-0	(1.000)
Murray State0-1	(.000)
Nebraska-Omaha2-0	(1.000)
Nevada 1-0	(1.000)
New Orleans 1-0	(1.000)
Niagara 1-0	(1.000)
Norfolk State1-0	(1.000)
North Carolina A&T 4-0	(1.000)
North Carolina Central1-0	(1.000)
North Dakota1-0	(1.000)
North Texas2-0	(1.000)
Northern Colorado 1-0	(1.000)
NE Missouri State 2-0	(1.000)
Northeastern Illinois2-0	(1.000)
Northern Illinois 2-0	(1.000)
Northern Iowa 2-1	(.667)
NW Missouri State 4-0	(1.000)
Ohio1-0	(1.000)
Ohio State 0-1	(.000)
Oklahoma 14-14	(.500)

Oklahoma State	(.690)
Oral Roberts2-0	(1.000)
Oregon1-0	(1.000)
Oregon State2-0	(1.000)
Pacific 1-0	(1.000)
Penn State 1-1	(.500)
Pepperdine 1-0	(1.000)
Pittsburgh 1-0	(1.000)
Portland1-0	(1.000)
Portland State 1-0	(1.000)
Presbyterian 1-0	(1.000)
Purdue 0-1	(.000)
Rutgers 1-0	(1.000)
St. Francis (Pa.) 1-0	(1.000)
Sacramento State 3-0	(1.000)
Saint Louis 1-0	(1.000)
Sam Houston State 3-1	(.750)
San Francisco 1-0	(1.000)
San Jose State2-0	(1.000)
Savannah State 4-0	(1.000)
Sonoma State 1-0	(1.000)
South Dakota4-0	(1.000)
South Florida 1-0	(1.000)
South Carolina State1-0	(1.000)
South Dakota State	(1.000)
Southeastern Louisiana 1-0	
	(1.000)
Southern Colorado 1-0	(1.000)
Southern Illinois 1-0	(1.000)
Southern Utah 3-0	(1.000)
SE Missouri State1-0	(1.000)
SW Missouri State 1-0	(1.000)
SW Texas State1-0	(1.000)
TCU 3-0	(1.000)
Tennessee	(1.000)
Tennessee Tech 1-0	(1.000)
Texas 5-5	(.500)
Texas A&M	(.700)
Texas-Arlington	(1.000)
Texas-Pan American 1-0	(1.000)
Texas-San Antonio 5-0	(1.000)
Texas Southern 1-0	(1.000)
Texas Tech	(.778)
Toledo1-0	(1.000)
Tulane 1-0	(1.000)
Tulsa 0-1	(.000)
UAB1-1	(.500)
UMKC6-1	(.857)
UNC Greensboro 2-0	(1.000)
UNC Wilmington1-0	(1.000)
UNLV1-0	(1.000)
USC	(1.000)
USC Upstate 1-0	(1.000)
Utah State1-0	(1.000)
Utah Valley State 1-0	(1.000)
Wagner 1-0	(1.000)
Washington 2-0	(1.000)
Washington State 1-1	(.500)
Weber State	(1.000)
Western Carolina0-1	(.000)
Western Illinois 4-0	(1.000)
Western Kentucky 1-0	(1.000)
Wichita State 1-0	(1.000)
Winthrop 2-0	(1.000)
Wisconsin 2-0	(1.000)
UW-Green Bay	(1.000)
•	٠,
UW-Oshkosh	(1.000)
UW-Stevens Point2-0	(1.000)
UW-Stout1-0	(1.000)
Wyoming 4-1	(.800)
Wofford 1-0	(1.000)
Yale 1-0	(1.000)
Non-Conference Totals	(.890)
	. ,
Conference	(.615)
All-Time Record 427-133	(.763)
*Minnesota later forfeited one game to NU	J

MEDIA

DEVANE		YEAR E			
_	Overall		Conference		
Season	W-L	Pct.	W-L	Pct.	Losses
1976-77	7-4	.636	5-2	.714	Iowa, Minnesota, Kansas State, Oklahoma
1977-78	15-2	.882	5-2	.714	Iowa State, Oklahoma
1978-79	9-2	.818	6-1	.857	Purdue, Iowa State
1979-80	14-2	.875	5-2	.714	Missouri, Colorado
1980-81	11-4	.733	6-1	.857	Wyoming, Idaho, Colorado (twice)
1981-82	11-3	.786	5-2	.714	Arkansas, Missouri, Kansas State
1982-83	17-1	.944	6-1	.857	Missouri
1983-84	11-6	.647	3-4	.429	Texas Tech, Missouri, Oklahoma, Kansas, Iowa State, Kansas State (B8T)
1984-85	12-3	.800	5-2	.714	Washington State, Kansas, Oklahoma
1985-86	10-5	.667	4-3	.571	Cal-Irvine, Georgia, Kansas, Missouri, Kansas State
1986-87	15-2	.882	5-2	.714	Missouri, Oklahoma
1987-88	8-6	.571	3-4	.429	Ohio State, Grambling State, Oklahoma State, Oklahoma, Iowa State, Kansas State
1988-89	14-4	.778	4-3	.571	Michigan State, Oklahoma, Kansas State, Missouri
1989-90	9-6	.600	2-5	.286	Idaho, Kansas, Missouri, Iowa State, Oklahoma State, Oklahoma
1990-91	14-1	.933	6-1	.857	Oklahoma State
1991-92	14-2	.875	5-2	.714	Missouri, Oklahoma
1992-93	14-2	.875	5-2	.714	Kansas State, Oklahoma State
1993-94	13-3	.813	5-2	.714	Texas, Missouri, Oklahoma
1994-95	11-6	.647	2-5	.286	Missouri, Oklahoma State, Kansas, Colorado, Iowa State, Penn State (NIT)
1995-96	11-5	.688	3-4	.429	Northern Iowa, Kansas, Iowa State, Oklahoma State, Oklahoma
1996-97	13-3	.813	6-2	.750	Minnesota, Iowa State, Kansas
1997-98	13-2	.867	6-2	.750	Kansas, Kansas State
1998-99	12-4	.750	6-2	.750	Tulsa, Minnesota, Texas, Oklahoma State
1999-2000	10-6	.625	4-4	.500	Western Carolina, San Francisco, Iowa State, Missouri, Oklahoma, Kansas
2000-01	8-6	.571	5-3	.625	Missouri-Kansas City, Murray State, Creighton, Iowa State, Colorado, Kansas
2001-02	12-4	.750	5-3	.625	Sam Houston State, Oklahoma, Missouri, Kansas
2002-03	9-6	.600	3-5	.375	Creighton, Texas A&M, Missouri, Kansas, Oklahoma State, Texas
2003-04	15-3	.833	5-3	.625	Colorado, Oklahoma, Kansas State
2004-05	10-6	.625	4-4	.500	Minnesota, Creighton, Texas, Kansas, Iowa State, Missouri
2005-06	14-5	.737	4-4	.500	UAB, Iowa State, Kansas, Texas Tech, Kansas State
2006-07	12-4	.750	4-4	.500	Texas, Kansas, Texas A&M, Iowa State
2007-08	16-3	.842	5-3	.625	Kansas, Baylor, Missouri
2007-08	14-4	.778	5-3	.625	UMBC, Oklahoma State, Kansas, Texas A&M
2009-10	12-6	.667	2-6	.250	Kansas, Iowa State, Kansas State, Baylor, Missouri, Colorado
2010-10	17-2	.895	6-2	.750	Kansas, Kansas State, Kansas State, Baylor, Wilssburr, Colorado
35 Years	427-133	.763	*160-100	.615	nansas, nansas state

DEVANEY CENTER RECORDS

NEBRASKA INDIVIDUAL

Points:

41, Aleks Maric vs. Kansas State, Feb. 13, 2007 Field Goals:

15, Andre Smith vs. Wisconsin-Oshkosh, Jan. 4, 1980 (18 att.) 15, Aleks Maric vs. Iowa State, Feb. 28, 2007 (30 att.)

Field Goal Attempts:

30, Aleks Maric vs. Iowa State, Feb. 28, 2007 (15 made) Field Goals, No Misses:

9, Dave Hoppen vs. S. Illinois, Nov. 26, 1985

9, Venson Hamilton vs. Iowa St., Feb. 3, 1996

9, Ade Dagunduro vs. UMBC, Dec. 23, 2008

Field Goals, Consecutive Games: 15, Ade Dagunduro vs. IPFW, UMBC and South Carolina State, Dec. 20 to Dec. 30, 2008

3-Point Field Goals:

8, Cary Cochran vs. Baylor, Feb. 27, 2002 (13 att.) 3-Point Field Goals Attempted:

13, Cary Cochran vs. Baylor, Feb. 27, 2002 (8 made) 3-Point Field Goal Percentage:

1.000, Brian Conklin vs. Missouri, Feb. 7, 2004 (5-5) Free Throws:

16, Eric Johnson vs. Creighton, Nov. 26, 1988 (18 att.)

16, Rich King vs. N. Illinois, Feb. 18, 1991 (19 att.) Free Throw Attempts:

25, Aleks Maric vs. Kansas St., Feb. 13, 2007 (15 made) Free Throws, No Misses:

15, Jack Moore vs. Oklahoma St., Feb. 10, 1982 Rebounds:

21, Kimani Ffriend vs. Oral Roberts, Dec. 22, 1999

14, Brian Carr vs. California-Irvine, Dec. 2, 1985 **Blocked Shots:**

9, Mikki Moore vs. Coppin State, Dec. 6, 1996 Steals:

8, Greg Downing, vs. UNKC, Dec. 8, 1982

8, Cookie Belcher vs. Oklahoma St., Feb. 7, 2001 Minutes:

60, Jack Moore and Andre Smith vs. Ala.-Birmingham, Dec. 22, 1979 (40T)

OPPONENT INDIVIDUAL

43, Harold Miner, USC, Nov. 25, 1991 Field Goals:

16, Ron Kellogg, Kansas, Feb. 2, 1985 (19 att.) Field Goal Attempts:

34, Harold Miner, USC, Nov. 25, 1991 (15 made) Field Goals, No Misses:

7, Gary Taylor, Southern Colorado, Nov. 29, 1984;

7, Mohamed Berte, South Dakota State, Dec. 8, 2005 3-Point Field Goals:

8, Brad Soucie, Eastern Michigan

vs. Pittsburgh, March 18, 1988 (NCAA, 14 att.)

8, Randy Rutherford, Oklahoma St., Feb. 1, 1995 (14 att.)

8, Jerald Brown, Texas A&M, Jan. 11, 1997 (10 att.)

8, Devin Brown, UT-San Antonio, Nov. 28, 2001 (14 att.)

8, Josh Carter, Texas A&M, Feb. 10, 2007 (11 att.)

8, Obi Muonelo, Oklahoma State, March 5, 2007 (11 att.) 3-Point Field Goals Attempted:

15, Nathan Binam, Oral Roberts, Dec. 22, 1999 (5 made) 3-Point Field Goal Percentage:

.833, Matt Roggenburk, Creighton, Nov. 26, 1988 (5-6) Free Throws:

16, Tyray Pearson, Iowa State, Jan. 26, 2002 (20 att.) Free Throw Attempts:

20, Tyray Pearson, Iowa State, Jan. 26, 2002 (16 made) Free Throws, No Misses:

12, Jeff Hornacek, Iowa State, Feb. 18, 1984

12, Tim Ellis, Kansas State, Feb. 18, 2004 Rebounds:

20, Jerome Lane, Pittsburgh vs. Vanderbilt, March 20, 1988 (NCAA)

14, Jeff Bowling, Air Force vs. Pepperdine, Dec. 1, 1989 Blocked Shots:

6, Ekpe Udoh, Baylor, Feb. 10, 2010

6, Wendell Williams, North Texas vs. Army, Dec. 3, 1988

8, Jose Winston, Colorado, Jan. 23, 1999 Minutes Played:

58, Keith McCord, Alabama-Birmingham, Dec. 22, 1979 (4OT)

NEBRASKA TEAM

Points in a Game:

117, vs. Harvard, Dec. 1, 1989

Fewest Points in a Game:

39, vs. Kansas State, March 7, 1984

Points in a Half:

66, vs. Oklahoma, Feb. 16, 1991 (2nd)

Fewest Points in a Half:

15, vs. Kansas State, March 7, 1984 (2nd) Margin of Victory:

57, vs. Arkansas-Pine Bluff, Nov. 23, 2004 (97-40) Field Goals:

48, vs. Montana State, Dec. 23, 1977 (87 att.)

48, vs. Eastern Washington, Jan. 14, 1984 (80 att.) Field Goal Attempts:

88, vs. Tennessee Tech, Dec. 14, 1990 (45 made) Field Goal Percentage:

.750, vs. Nebraska-Omaha, Jan. 25, 1988 (42-56)

Lowest Field Goal Percentage:

.246, vs. Oklahoma, Jan. 16, 2002 (16-65)

3-Point Field Goals: 18, vs. Kansas, Feb. 24, 2002 (37 att.)

3-Point Field Goals Attempted:

37, vs. Kansas, Feb. 24, 2002 (18 made)

3-Point Field Goal Percentage:

.750, vs. Texas-Pan American, Dec. 2, 2009 (9-12) Free Throws:

43, vs. Texas, Jan. 3, 1996 (59 att.)

Fewest Free Throws:

1, vs. Kansas State, Jan. 21, 1989 (6 att.)

Free Throw Attempts:

59, vs. Texas, Jan. 3, 1996 (43 made)

Fewest Free Throws Attempted:

3, vs. Missouri, Jan. 16, 1982 (2 made)

3, vs. Texas A&M, Feb. 10, 2007 (2 made)

Free Throw Percentage:

1.000, vs. Kansas, Feb. 15, 2004 (12-12)

Rehounds:

72, vs. Oklahoma, Jan. 27, 1992

Fewest Rebounds:

14, vs. Missouri, Feb. 26, 1983

Personal Fouls:

34, vs. Kansas, Jan. 8, 1990

Fewest Personal Fouls:

8, vs. Florida A&M, Jan. 5, 2009

Assists:

36, vs. Montana State, Dec. 23, 1977

Turnovers:

30, vs. Texas, Jan. 3, 1996

Fewest Turnovers:

3, vs. Baylor, Feb. 10, 2010

3, vs. Maryland Eastern Shore, Jan. 3, 2009

Blocked Shots:

15, vs. Coppin State, Dec. 6, 1996

22, vs. Florida A&M, Dec. 20, 1993

OPPONENT TEAM

Points in a Game:

111, by Missouri, Jan. 13, 1990

Fewest Points in a Game:

26, by Bethune-Cookman, Dec. 20, 2003

Points in a Half:

62, by Missouri, Jan. 13, 1990 (2nd)

by Oklahoma State, Feb. 14, 1990 (2nd)

Fewest Points in a Half:

8, by North Carolina Central, Dec. 22, 2007 (1st)

Margin of Victory: 30, by Kansas, Feb. 1, 2003 (81-51)

Field Goals: 43, by Pittsburgh vs. Eastern Michigan, March 18, 1988 (NCAA, 69 att.)

Field Goal Attempts:

85, by Tennessee Tech, Dec. 14, 1990

Field Goal Percentage:

.771, by Kansas State, Feb. 3, 1982 (27-35)

Lowest Field Goal Percentage:

.196, by North Carolina Central, Dec. 22, 2007

3-Point Field Goals:

15, by Northern Iowa, Dec. 16, 1995

3-Point Field Goals Attempted:

37, by Baylor, Feb. 14, 1998 (9 made)

3-Point Field Goal Percentage:

.750, by Creighton, Nov. 26, 1988 (9-12)

Free Throws:

44, by Oklahoma State, Feb. 14, 1990 (52 att.)

Fewest Free Throws:

0, by Arkansas-Pine Bluff, Nov. 23, 2004 (4 att.)

Free Throw Attempts:

52, by Oklahoma State, Feb. 14, 1990 (44 made) **Fewest Free Throw Attempts:**

2, four times, most recently by USC, Nov. 17, 2010 (2 made)

Free Throw Percentage:

1.000, by Kansas, Jan. 26, 1977 (11-11)

1.000, by Colorado, Feb. 16, 1980 (14-14) 1.000, by Colorado, Jan. 21, 1981 (12-12)

Rebounds:

54, by Bowling Green vs. Alabama State, Dec. 14, 1990

54, by Florida A&M, Dec. 20, 1994

Fewest Rebounds:

15, by Wisconsin-Stevens Point, Jan. 9, 1985

Personal Fouls:

38, by Texas, Jan. 3, 1996

Fewest Fouls:

7, by Wake Forest vs. Kansas, March 18, 1984 (NCAA) Disqualifications:

5, by Pepperdine, Dec. 2, 1989

Assists:

29, by Pittsburgh vs. E. Michigan, March 18, 1988 (NCAA) Turnovers:

35, by Denver, Nov. 26, 1982

Fewest Turnovers:

6, by Vanderbilt vs. Pittsburgh, March 20, 1988 (NCAA);

6, by Colorado, Feb. 22, 2006

Blocked Shots:

13, by Kansas State, Jan. 15, 1997

Steals:

17, by Eastern Washington, Dec. 3, 1979

MEDIA COACHES **ADMINISTRATION OPPONENTS REVIEW**

DEVANEY CENTER HISTORY

DEVANEY CENTER ATTENDANCE

DEVAILE	CEIVII	EK MITERID	AITCE			
		Total			Conference	
<u>Year</u>	G	Att.	Avg.	G	Att.	Avg.
1976-77	11	106,868	9,715	7	74,243	10,606
1977-78	17	172,892	10,170	7	90,514	12,931
1978-79	11	131,769	11,979	7	87,502	12,500
1979-80	16	145,626	9,102	7	79,015	11,288
1980-81	15	136,483	9,099	7	82,009	11,716
1981-82	14	143,819	10,273	7	79,329	11,333
1982-83	18	195,333	10,852	7	86,511	12,359
1983-84	17	173,721	10,219	7	82,233	11,746
1984-85	15	176,045	11,736	7	95,221	13,603
1985-86	15	146,117	9,741	7	78,208	11,173
1986-87	17	197,395	11,611	7	81,680	11,669
1987-88	14	159,100	11,364	7	90,875	12,982
1988-89	18	193,545	10,753	7	87,283	12,469
1989-90	15	150,190	10,013	7	81,894	11,699
1990-91	15	199,605	13,307	7	100,740	14,391
1991-92	16	207,950	12,997	7	100,079	14,297
1992-93	16	*213,715	*13,357	7	100,620	14,374
1993-94	16	212,447	13,278	7	*100,973	*14,475
1994-95	17	202,688	11,923	7	95,768	13,681
1995-96	16	168,225	10,514	7	87,065	12,438
1996-97	16	174,119	10,882	8	99,167	12,396
1997-98	15	141,472	9,431	8	87,060	10,883
1998-99	16	146,653	9,166	8	77,477	9,685
1999-2000	16	117,466	7,342	8	70,321	8,790
2000-01	14	122,602	8,757	8	77,057	9,632
2001-02	16	130,053	8,128	8	78,637	9,830
2002-03	15	121,179	8,079	8	70,264	8,783
2003-04	18	144,663	8,037	8	79,274	9,909
2004-05	16	131,763	8,235	8	72,869	9,109
2005-06	19	125,267	6,593	8	72,233	9,029
2006-07	16	134,981	8,436	8	75,009	9,376
2007-08	19	155,258	8,171	8	80,875	10,109
2008-09	18	146,964	8,164	8	81,744	10,218
2009-10	18	122,387	6,799	8	66,777	8,347
2010-11	19	178,507	9,395	8	90,131	11,266
*C'						



More than 4 million fans have packed the Devaney Center since it opened in 1976, including nearly 2.5 million during conference action.

LARGEST CROWDS TO SEE NEBRASKA

1.	25,348	Xavier, at Minneapolis, Minn., March 14, 1991 (NCAA)
2.	18,999	Kansas, at Dallas, March 11, 2006 (B12T)
3.	18,910	Oklahoma State, at Kansas City, Mo., March 9, 2011 (B12T)
4.	18,892	Oklahoma, at Dallas, March 10, 2006 (B12T)
5.	18,879	Oklahoma State, at Oklahoma City, March 8, 2007 (B12T)
6.	18,268	Missouri, Dallas, Texas, March 10, 2004 (B12T)
7.	17,876	Iowa State, at Kansas City, Mo., March 8, 1996 (B8T)
8.	17,816	Missouri, at Dallas, March 9, 2006 (B12T)
9.	17,496	Missouri, at Kansas City, Mo., March 12, 1994 (B8T)
10.	17,200	Missouri, at Kansas City, Mo., March 5, 1982 (B8T)

MISCELLANEOUS ATTENDANCE

Largest attendance for Nebraska game in the Devaney Center 15,038, vs. Oklahoma State, 1980-81 Largest attendance for Nebraska conference game in the Devaney Center 15,038, vs. Oklahoma State, 1980-81 Smallest attendance for Nebraska game in the Devaney Center 3,571, vs. Montana, Dec. 23, 1980 Smallest attendance for Nebraska conference game in the Devaney Center 6,387, vs. Texas A&M, Jan. 15, 2003

DEVANEY CENTER OVERTIME GAMES

(NU holds an 19-5 record))
Jan. 27, 1979	Nebraska 66, Kansas 64
Dec. 22, 1979	Nebraska 92, Alabama-Birmingham 84 (40T)
Jan. 23, 1980	Nebraska 74, Oklahoma State 73
March 8, 1980	Louisville 71, Kansas State 69 (NCAA)
March 8, 1980	Missouri 87, Notre Dame 84 (NCAA)
Nov. 28, 1980	Wyoming 62, Nebraska 59
Feb. 8, 1984	Nebraska 54, Oklahoma State 52
Jan. 3, 1987	Nebraska 70, Creighton 55
Feb. 28, 1987	Nebraska 83, Kansas 81
Jan. 6, 1988	Grambling State 71, Nebraska 68
March 20, 1988	Vanderbilt 80, Pittsburgh 74 (NCAA)
Dec. 3, 1988	North Texas 82, Army 79 (Ameritas Classic)
Feb. 19, 1992	Nebraska 81, Kansas 79
Jan. 30, 1993	Nebraska 88, Missouri 87
Dec. 10, 1994	Nebraska 96, Michigan State 91
Feb. 25, 1996	Oklahoma 80, Nebraska 76
Jan. 15, 1997	Nebraska 87, Kansas State 77
Feb. 18, 1998	Nebraska 67, Missouri 66
Nov. 23, 1999	Nebraska 81, Eastern Illinois 78 (20T)
Feb. 7, 2001	Nebraska 78, Oklahoma State 75
Jan. 26, 2002	Nebraska 86, Iowa State 84
Jan. 4, 2003	Nebraska 79, Denver 75
Jan. 18, 2003	Nebraska 80, Colorado 77
Jan. 8, 2005	Nebraska 95, Kansas State 85 (20T)
Feb. 24, 2007	Nebraska 82, Missouri 77
Feb. 13, 2008	Missouri 86, Nebraska 78
Jan. 24, 2009	Oklahoma State 76, Nebraska 74

Nebraska 83, Texsas Tech 79 (2OT)

Feb. 27, 2010

CONFERENCE TOURNAMENT RESULTS

1977 (NU, 0-1) at Kansas 61, Nebraska 58, Tournament Champion: Kansas State Champion: Kansas State (11-3 Big Eight, 23-8 Overall)

1978 (NU, 1-1) Nebraska 71, Oklahoma State 63 Missouri 61, Nebraska 58 Tournament Champion: Missouri Champion: Kansas (13-1, 24-5)

1979 (NU, 0-1) at Kansas State 61, Nebraska 60 (2OT) Tournament Champion: Oklahoma Champion: Oklahoma (10-4, 21-10)

1980 (NU, 1-1) Nebraska 75, Oklahoma 68 Kansas State 60, Nebraska 59 Jack Moore, All-Tournament Champion: Missouri (11-3, 25-6) Tournament Champion: Kansas State

1981 (NU, 0-1) Colorado 70, Nebraska 66 Tournament Champion: Kansas Champion: Missouri (10-4, 22-10)

1982 (NU, 1-1) Nebraska 60, Oklahoma State 49 Missouri 58, Nebraska 53 Tournament Champion: Missouri Champion: Missouri (12-2, 27-4)

1983 (NU, 1-1) Nebraska 94, Iowa State 71 Missouri 69, Nebraska 63 Tournament Champion: Oklahoma St. Champion: Missouri (12-2, 26-8)

1984 (NU, 0-1) Kansas State 41, Nebraska 39 Tournament Champion: Kansas Champion: Oklahoma St. (13-1, 29-5)

1985 (NU, 0-1) at Kansas 74, Nebraska 69 Tournament Champion: Oklahoma Champion: Oklahoma (13-1, 31-6)

Nebraska 82, Oklahoma State 75 Iowa State 75, Nebraska 58 Bernard Day, All-Tournament Tournament Champion: Kansas Champion: Kansas (13-1, 35-4)

1986 (NU, 1-1)

1987 (NU, 0-1) Kansas State 47, Nebraska 45 Tournament Champion: Missouri Champion: Missouri (11-3, 24-10)

1988 (NU, 0-1) Kansas State 75, Nebraska 70 Tournament Champion: Oklahoma Champion: Oklahoma (12-2, 35-4)

1989 (NU, 0-1) Missouri 98, Nebraska 70 Tournament Champion: Missouri Champion: Oklahoma (12-2, 30-6) 1990 (NU, 0-1) Oklahoma 78, Nebraska 65 Tournament Champion: Oklahoma Champion: Missouri (12-2, 26-6)

BRASKA NEBRASKA NEBRASKA NEBRASKA NEBRASKA

1991 (NU, 2-1) Nebraska 117, Oklahoma 113 (OT) Nebraska 87, Kansas 83 Missouri 90, Nebraska 82 Clifford Scales and Tony Farmer,

All-Tournament Tournament Champion: Missouri Co-Champions: Oklahoma State (10-4, 24-8), Kansas (10-4, 27-8)

1992 (NU, 0-1) Oklahoma 107, Nebraska 85 Tournament Champion: Kansas Champion: Kansas (11-3, 27-5)

1993 (NU, 0-1) Kansas State 47, Nebraska 45 Tournament Champion: Missouri Champion: Kansas (11-3, 29-7)

1994 (NU, 3-0)
Nebraska 105, Oklahoma 88
Nebraska 98, Missouri 91
Nebraska 77, Oklahoma State 66
Tournament Champion: Nebraska
All-Tournament: Eric Piatkowski (MVP),
Bruce Chubick, Jaron Boone,
Champion: Missouri (14-0, 28-4)

1995 (NU, 0-1) Oklahoma State 68, Nebraska 48 Tournament Champion: Oklahoma St. Champion: Kansas (11-3, 25-6)

1996 (NU, 0-1) lowa State 62, Nebraska 60 Tournament Champion: Iowa State Champion: Kansas (12-2, 29-5)

1997 (NU, 0-1) Missouri 78, Nebraska 72 Tournament Champion: Kansas Champion: Kansas (15-1, 34-2)

1998 (NU, 1-1) Nebraska 65, Baylor 46 Kansas 91, Nebraska 59 Tournament Champion: Kansas Champion: Kansas (15-1, 35-4)

1999 (NU, 1-1) Nebraska 69, Texas Tech 50 Kansas 77, Nebraska 53 Tournament Champion: Kansas Champion: Texas (13-3, 19-13)

2000 (NU, 0-1) Baylor 63, Nebraska 55 Tournament Champion: Iowa State Champion: Iowa State (14-2, 32-5)

2001 (NU, 0-1) Kansas State 72, Nebraska 68 Tournament Champion: Oklahoma Champion: Iowa State (13-3, 25-6) 2002 (NU, 0-1) Colorado 67, Nebraska 60 Tournament Champion: Oklahoma Champion: Kansas (16-0, 27-2)

2003 (NU, 0-1) Missouri 70, Nebraska 61 Tournament Champion: Oklahoma Champion: Kansas (14-2. 30-8)

2004 (NU, 0-1) Oklahoma 63, Nebraska 59 Tournament Champion: Oklahoma St. Champion: Oklahoma St. (14-2, 31-4)

2005 (NU, 0-1)Missouri 70, Nebraska 67Tournament Champion: Oklahoma St.Co-Champions: Oklahoma (12-4, 25-8),Kansas (12-4, 23-7)

2006 (NU, 2-1) Nebraska 71, Missouri 64 Nebraska 69, Oklahoma 63 Kansas 79, Nebraska 65 Tournament Champion: Kansas Co-Champions: Texas (13-3, 30-7), Kansas (13-3, 25-8) 2007 (NU, 0-1)

Oklahoma State 54, Nebraska 39 Tournament Champion: Kansas Champion: Kansas (14-2, 33-5)

2008 (NU, 1-1) Nebraska 61, Missouri 56 Kansas 64, Nebraska 54 Tournament Champion: Kansas Co-Champions: Texas (13-3, 31-7), Kansas (13-3, 37-3)

2009 (NU, 0-1) Baylor 65, Nebraska 49 Tournament Champion: Missouri Champion: Kansas (14-2, 27-8)

2010 (NU, 1-1) Nebraska 75, Missouri 60 Texas A&M 70, Nebraska 64 Tournament Champion: Kansas Champion: Kansas (15-1, 33-3)

2011 (NU, 0-1) Oklahoma State 53, Nebraska 52 Tournament Champion: Kansas Champion: Kansas (14-2, 35-3)

TOURNAMENT RECORD VS. OPPONENT

		League		
	League	Tourney	Overall	Overall
NU Opponent	Tourney	In Kemper	In Kemper	In K.C.
Baylor	1-2	1-1	1-1	1-1
Colorado	0-2	0-1	0-3	1-14
Iowa State	1-2	0-2	1-2	5-8
Kansas	1-6	1-2	1-4	4-18
Kansas State	0-7	0-5	0-7	3-17
Missouri	4-8	1-7	2-7	12-13
Oklahoma	4-3	2-2	7-2	15-5
Oklahoma State	4-3	2-1	4-1	12-7
Texas Tech	1-0	1-0	1-0	1-0
Texas A&M	0-1	0-0	0-0	0-1
Others				4-4

Tournament Titles by School (titles/final game appearances): Kansas (12/17); Missouri (7/10); Oklahoma (6/11); Oklahoma State (4/7); Kansas State (2/7); Iowa State (2/5); Nebraska (1/2); Texas (0/5); Baylor (0/1); Colorado (0/1); Texas Tech (0/1)

NEBRASKA BY ROUND

NEBRASKA BY RO	UND
First*	
Home:	0-0
Away:	0-0
Kansas City:	3-6
Dallas:	1-2
Oklahoma City:	0-2
All-Time:	4-10
Quarterfinals:	
Home:	4-2
Away:	0-3
Kansas City:	4-11
Dallas:	
All-Time:	9-16
Semifinals	
Home:	0-0
Away:	0-0
Kansas City:	
Dallas:	0-1
All-Time:	2-7

Championship	
Home:	
Away:	0-0
Kansas City:	1-1
All-Time:	1-1
Totals	
Home:	4-2
Away:	0-3
Kansas City:	10-24
Dallas:	2-3
Oklahoma City	0-2
All-Time:	16-34

^{*-}First round refers to opening round of Big 12 tourney; quarterfinals are opening round of Big Eight tourney, quarterfinals of Big 12.

COACHES

CONFERENCE TOURNAMENT RECORDS

INDIVIDUAL GAME

Points--42; Eric Piatkowski vs. Oklahoma, 1994

Opponent--34; Jeff Webster, Oklahoma, 1994

Field Goals--14; Eric Piatkowski vs. Oklahoma, 1994 (23 att.)

Opponent--12; Jeff Webster, Oklahoma, 1994 (21 att.)

Field Goal Attempts--23; Eric Piatkowski vs. Oklahoma,

1994 (14 made); Tyronn Lue vs. Missouri, 1997 (10 made)

Opponent--21; John Douglas, Kansas, Feb. 26, 1977 (9 made);

Jeff Webster, Oklahoma, 1994 (12 made); Larry Reid, Kansas State,

March 3, 2001 (10 made)

Field Goals, No Misses--6; Andre Smith vs. Colorado, 1981

Opponent--8; Ed Nealy, Kansas State, 1980

3-Point Field Goals--6; Cary Cochran vs. Colorado, 2002 (11 att.)

Opponent--6; Randy Rutherford, Oklahoma State, 1994 (11 att.);

Blair Wilson, Colorado, 2002 (11 att.)

3-Point Field Goal Attempts--11; Cary Cochran vs. Colorado, 2002 (6 made)

Opponent--14; Mark Atkins, Missouri, 1994 (4 made)

3-Point Field Goal Pct.--1.000; Clifford Scales vs. Oklahoma, 1991 (3-3);

Marcus Perry, vs. Oklahoma, 2006 (3-3)

Opponent--.750; Askia Jones, Kansas State, 1993 (3-4)

.750; Curtis Jerrells, Baylor, 2009 (3-4)

Free Throws--13; Tony Farmer, vs. Kansas, 1991 (16 att.)

Opponent--12; Doug Smith, Missouri, 1991 (14 att.)

Free Throw Attempts--16; Tony Farmer vs. Kansas, 1991 (13 made)

Opponent--14; Doug Smith, Missouri, 1991 (12 made)

Free Throws Made, No Misses--*12; Tony Farmer vs. Oklahoma, 1991

Opponent--11; Mark Tucker, Oklahoma State, 1978

Rebounds--16; Bruce Chubick vs. Missouri, 1994

Opponent--20; Kevin Rogers, Baylor, 2009

Assists--14; Brian Carr at Kansas, 1985

Opponent--9; Lee Coward, Missouri, 1989

Blocked Shots--5; Derrick Chandler vs. Kansas State, 1993

Opponent--*8; John Flippen, Baylor, 2000

Steals--*8; Venson Hamilton vs. Texas Tech, 1999

Opponent--6; Nick Bradford, Kansas, 1998

Minutes--*50; Andre Smith and Brian Banks at Kansas State, 1979

Opponent--*50; Glenn Marshall, Kansas State, 1979

*Indicates overall tournament record

INDIVIDUAL CAREER

Points--136; Eric Piatkowski, 1991-94 (8 games)

Field Goals--45; Eric Piatkowski, 1991-94 (110 att., 8 games)

Field Goal Attempts--110; Eric Piatkowski, 1991-94 (45 made, 8 games)

Field Goal Percentage--.667; Mike Naderer, 1978-81 (24-36, 6 games)

3-Point Field Goals--13; Eric Piatkowski, 1991-94 (47 att., 8 games);

Erick Strickland, 1993-96 (30 att., 6 games)

3-Point Field Goal Attempts--47; Eric Piatkowski, 1991-94 (13 made, 8 games)

3-Point Field Goal Pct.--.556; Eric Johnson, 1988-89 (5-9, 2 games)

Free Throws--33; Eric Piatkowski, 1991-94 (41 att., 8 games)

Free Throw Attempts--41; Eric Piatkowski, 1991-94 (33 made, 8 games)

Free Throw Percentage--.900; Jack Moore, 1980-82 (27-30, 5 games)

Rebounds--54; Aleks Maric, 2005-08 (7 games)

Assists--29; Brian Carr, 1984-87 (5 games)

Blocked Shots--15; Venson Hamilton, 1996-99 (6 games)

Steals--15; Venson Hamilton, 1996-99 (6 games)

Minutes Played--255; Eric Piatkowski, 1991-94 (8 games)

Minutes Per Game--*40.75; Brian Banks, 1977-79 (163 in 4 games)

*Indicates overall tournament record

TEAM GAME

Points--117; vs. Oklahoma, 1991 (OT)

Opponent--113; Oklahoma, 1991 (OT)

Points in Half--59; vs. Oklahoma, 1991 (2nd)

Opponent--59; Missouri, 1994 (2nd)

Field Goals--38; vs. Oklahoma, 1991 (84 att.)

Opponent--39; Missouri, 1989 (68 att.); Oklahoma, 1992 (73 att.)

Field Goal Attempts--84; vs. Oklahoma, 1991 (38 made)

Opponent--82; Missouri, 1994 (32 made)

Field Goal Percentage--.646; vs. Oklahoma State, 1986 (31-48)

Opponent--.610; Missouri, 1983 (25-41)

3-Point Field Goals--10; vs. Missouri, 1994 (24 att.); vs. Missouri, 2003 (33 att.)

Opponent--12; Baylor, 2000 (27 att.)

3-Point Field Goals Attempted--*33; vs. Missouri, 2003 (10 made)

Opponent--28; Missouri, 1994 (7 made)

3-Point Field Goal Pct.--.571; vs. Kansas, 1991 (4-7)

Opponent--.692; Oklahoma, 1992 (9-13)

Free Throws--34; vs. Iowa State, 1983 (42 att.); Oklahoma, 1991 (41 att.)

Opponent--37; Oklahoma, 1991 (51 att.)

Free Throw Attempts--42; vs. Iowa State, 1983 (34 made)

Opponent--*51; Oklahoma, 1991 (37 made)

Free Throw Percentage--1.000; vs. Baylor, 2009 (10-10)

Opponent--.923; Missouri, 1991 (12-13)

Rebounds--55; vs. Oklahoma, 1991

Opponent--53; Kansas, 1998

Assists--22; vs. Oklahoma State, 1986


Opponent--26; Kansas, 1998

Blocked Shots--10; vs. Iowa State, 1996

Opponent--9; Baylor, 2000; Colorado, 2002

Steals--*23; vs. Texas Tech, 1999

Opponent--15; Kansas, 1999



Venson Hamilton scored more than 1,400 career points and was the first player in Nebraska history to record more than 1,000 career rebounds.

POSTSEASON RESULTS

Year	Tournament/Round	Opponent	Result	Site	NU High Scorer	NU High Rebounds	NU High Assists
1948-49	*NCAA Playoff	Oklahoma State	L, 35-52	Kansas City, Mo.	N/A	N/A	N/A
1966-67	NIT/First	Bye					
	Quarterfinals	Marshall	L, 88-119	New York City	Tom Baack, 33	Tom Baack, 10	Tom Baack, 5
1977-78	NIT/First	Utah State	W, 67-66	Lincoln, Neb.	Andre Smith, 18	Carl McPipe, 7	Novak, Banks, 6
	Quarterfinals	Texas	L, 48-67	Austin, Texas	Carl McPipe, 16	Carl McPipe, 7	Terry Novak, 3
1979-80	NIT/First	Michigan	L, 69-76	Ann Arbor, Mich.	Andre Smith, 30	Andre Smith, 12	Jack Moore, 2
1982-83	NIT/First	Tulane	W, 72-65	Lincoln, Neb.	Stan Cloudy, 20	Stan Cloudy, 14	Stan Cloudy, 7
	Second	Iona	W, 85-73	Lincoln, Neb.	Stand Cloudy, 24	Stan Cloudy, 8	Cloudy, Williams, 5
	Quarterfinals	TCU	W, 67-57	Lincoln, Neb.	Stand Cloudy, 18	Stan Cloudy, 9	Ponce, Downing, 7
	Semifinals	DePaul	L, 58-68	New York City	Dave Hoppen, 15	Dave Hoppen, 9	Greg Downing, 5
1983-84	NIT/First	Creighton	W, 56-54	Omaha, Neb.	Dave Hoppen, 25	Dave Hoppen, 10	Carr, Ponce, 5
	Second	Xavier	L, 57-58	Cincinnati, Ohio	Dave Hoppen, 22	Dave Hoppen, 7	Eric Williams, 5
1984-85	NIT/First	Canisius	W, 79-66	Lincoln, Neb.	Dave Hoppen, 21	Bill Jackman, 10	Harvey Marshall, 5
	Second	UCLA	L, 63-82	Los Angeles, Calif.	Dave Hoppen, 23	Dave Hoppen, 9	Brian Carr, 6
1985-86	NCAA/First	Western Kentucky	L, 59-67	Charlotte, N.C.	Bernard Day, 18	Chris Logan, 12	Brian Carr, 5
1986-87	NIT/First	Marquette	W, 78-76	Lincoln, Neb.	Bernard Day, 18	Vick, Day, 6	Bernard Day, 5
	Second	Arkansas	W, 78-71	Lincoln, Neb.	Anthony Bailous, 20	Bill Jackman, 9	Henry T. Buchanan, 6
	Quarterfinals	Washington	W, 81-76	Lincoln, Neb.	Carr, Vick, 17	Derrick Vick, 8	Three with 3
	Semifinals	Southern Mississippi	L, 75-82	New York City	Derrick Vick, 19	Bill Jackman, 9	Brian Carr, 7
	Third Place	Arkansas-Little Rock	W, 76-67 (OT)	New York City	Brian Carr, 18	Derrick Vick, 12	Brian Carr, 9
1988-89	NIT/First	Arkansas State	W, 81-79	Lincoln, Neb.	Eric Johnson, 18	Pete Manning, 5	Clifford Scales, 10
	Second	Ohio State	L, 74-85	Columbus, Ohio	Eric Johnson, 23	Reid, Owens, 7	Reid, Johnson, 5
1990-91	NCAA/First	Xavier	L, 84-89	Minneapolis, Minn.	Rich King, 25	Rich King, 12	Rich King, 4
1991-92	NCAA/First	Connecticut	L, 65-86	Cincinnati, Ohio	Derrick Chandler, 17	Derrick Chandler, 11	Eric Piatkowski, 5
1992-93	NCAA/First	New Mexico State	L, 79-93	Syracuse, N.Y.	Eric Piatkowski, 29	Derrick Chandler, 10	Three with 3
1993-94	NCAA/First	Pennsylvania	L, 80-90	Uniondale, N.Y.	Eric Piatkowski, 23	Piatkowski, Chubbick, 8	Jamar Johnson, 5
1994-95	NIT/First	Georgia	W, 69-61	Lincoln, Neb.	Erick Strickland, 21	Erick Strickland, 10	Jaron Boone, 6
	Second	Penn State	L, 59-65	Lincoln, Neb.	Mikki Moore, 15	Erick Strickland, 7	Erick Strickland, 8
1995-96	NIT/First	Colorado State	W, 91-83	Fort Collins, Colo.	Erick Strickland, 19	Mikki Moore, 10	Tyronn Lue, 5
	Second	Washington State	W, 82-73	Lincoln, Neb.	Erick Strickland, 18	Venson Hamilton, 12	Boone, Strickland, 4
	Third	Fresno State	W, 83-71	Fresno, Calif.	Erick Strickland, 17	Moore, Garner, 10	Erick Strickland, 5
	Semifinals	Tulane	W, 90-78	New York City	Garner, Strickland, 20	Venson Hamilton, 9	Jaron Boone, 6
	Championship	St. Joseph's	W, 60-56	New York City	Erick Strickland, 13	Mikki Moore, 13	Lue, Boone, 4
1996-97	NIT/First	Washington	W, 67-63	Lincoln, Neb.	Tyronn Lue, 14	Venson Hamilton, 10	Moore, Lue, 4
	Second	Nevada	W, 78-68	Reno, Nev.	Mikki Moore, 21	Mikki Moore, 15	Tyronn Lue, 4
	Third	Connecticut	L, 67-76	Storrs, Conn.	Mikki Moore, 24	Venson Hamilton, 6	Belcher, Markowski 2
1997-98	NCAA/First	Arkansas	L, 65-74	Boise, Idaho	Tyronn Lue, 18	Venson Hamilton, 10	Tyronn Lue, 6
1998-99	NIT/First	UNLV	W, 68-55	Lincoln, Neb.	Cookie Belcher, 17	Andy Markowski, 11	Cookie Belcher, 5
	Second	TCU	L, 89-101	Fort Worth, Texas	Cary Cochran, 23	Venson Hamilton, 10	Three with 4
2003-04	NIT/Opening	Creighton	W, 71-70	Omaha, Neb.	Andrew Drevo, 20	Andrew Drevo, 9	Marcus Neal, 4
	First	Niagara	W, 78-70	Lincoln, Neb.	Turek, Johnson, 17	John Turek, 8	Brian Conklin, 4
	Second	Hawaii	L, 83-84	Honolulu, Hawaii	Nate Johnson, 26	Brian Conklin, 6	Marcus Neal, 3
2005-06	NIT/First	Hofstra	L, 62-73	Hempstead, N.Y.	Jason Dourisseau, 15	Aleks Maric, 12	Jamel White, 6
2007-08	NIT/First	Charlotte	W, 67-48	Lincoln, Neb.	Ade Dagunduro, 15	Aleks Maric, 10	Aleks Maric, 5
	NIT/Second	Mississippi	L, 75-87 (ot)	Oxford, Miss.	Aleks Maric, 18	Aleks Maric, 10	Sek Henry, 5
2008-09	NIT/First	New Mexico	L, 71-83	Albuquerque, N.M.	Sek Henry, 13	Ade Dagunduro, 5	Cookie Miller, 4
2010-11	NIT/First	Wichita State	L, 49-76	Wichita, Kan.	Jeter, Diaz, 12	Jorge Brian Diaz, 8	Lance Jeter, 3
			,	, -	-, -,	J , -	· · · · · · · / ·





NEBRASKA IN THE POSTSEASON

All-Time Postseason Appearances*: 23 (6 NCAA, 17 NIT) All-Time Postseason Record: 23-22

In the NCAA Tournament: 0-6 (1986, 1991, 1992, 1993, 1994, 1998) In the NIT: 23-16 (1967, 1978, 1980, 1983, 1984, 1985, 1987, 1989, 1995, 1996, 1997, 1999, 2004, 2006, 2008, 2009, 2011)

In the NCAA Playoffs: 0-1* (1949)

*Playoff game between Big Seven and Missouri Valley Conference champions for berth in eight-team NCAA Tournament field. Not considered to be "official" participation in the NCAA Tournament.

POSTSEASON RECORDS

INDIVIDUAL GAME

Points--33, Tom Baack vs. Marshall, March 13, 1967

Opponent--46, George Stone, Marshall, March 13, 1967 Field Goals--13, Tom Baack vs. Marshall, March 13, 1967 (24 att.)

Opponent--20, George Stone, Marshall, March 13, 1967 (38 att.)

Field Goal Attempts--24, Tom Baack vs. Marshall, March 13, 1967 (13 made)

Opponent--38, George Stone, Marshall, March 13, 1967 (20 made)

Field Goal Percentage (min. 5 att.)--1.000, Mikki Moore at Nevada, March 18, 1997 (9-9) Opponent--1.000, Adrian Uter, Hofstra, March 16, 2006 (6-6)

3-Point Field Goals--7, Cary Cochran at TCU, March 15, 1999 (7-9)

Opponent--6, Jason Carter, Hawaii, March 22, 2004 (7 att.)

3-Point Field Goal Attempts--12, Brian Conklin vs. Hawaii, March 22, 2004 (6 made) Opponent--17, Dominick Young, Fresno State, March 22, 1996 (5 made)

3-Point Field Goal Pct.--.778, Cary Cochran at TCU, March 15, 1999 (7-9)

Opponent--.857, Jason Carter, Hawaii, March 22, 2004 (6-7)

Free Throws--13, Dave Hoppen vs. Canisius, March 13, 1985 (16 att.)
Opponent--9, Reggie Miller, UCLA, March 19, 1985 (9 att.)

Free Throw Attempts-16, Dave Hoppen vs. Canisius, March 13, 1985 (13 made)

Opponent--11, Kevin Freeman, Connecticut, March 21, 1997 (7 made)

Free Throws, No Misses--7, Sek Henry at New Mexico, March 17, 2009

Opponent--9, Reggie Miller, UCLA, March 19, 1985

Rebounds--15, Mikki Moore at Nevada, March 18, 1997

Opponent--16, Bob Allen, Marshall, March 13, 1967;

16, Tyrone Corbin, DePaul, March 28, 1983

Assists--10, Clifford Scales vs. Arkansas State, March 16, 1989

Opponent--16, Sam Crawford, New Mexico State, March 19, 1993

Blocked Shots--5, Aleks Maric at Hofstra, March 16, 2006

Opponent--8, Walter Downing, DePaul, March 28, 1983

Steals--6, Brian Carr vs. Arkansas-Little Rock, March 26, 1987; Cookie

Belcher vs. Washington, March 12, 1997; Cookie Belcher vs. Arkansas,

March 12, 1998; Cookie Belcher vs. UNLV, March 10, 1999;

Opponent--8, Dominick Young, Fresno State, March 22, 1996

NEBRICH 32

Mikki Moore led Nebraska to the 1996 NIT championship game, where the Huskers defeated St. Joseph's, 60-56, to earn their first-ever basketball title on the national level.

TEAM GAME

Points--91, vs. Colorado State, March 14, 1996

Opponent--119, by Marshall, March 13, 1967

Points in a Half--52, vs. Colorado State, March 14, 1996 (2nd)

Opponent--61, by Marshall, March 13, 1967 (2nd)

Field Goals--37, vs. Marshall, March 13, 1967 (90 att.)

Opponent--46, by Marshall, March 13, 1967 (90 att.)

Field Goal Attempts--90, vs. Marshall, March 13, 1967 (37 made)

Opponent--90, by Marshall, March 13, 1967 (46 made)

Field Goal Percentage--.588, vs. Washington State, March 19, 1996 (30-51)

Opponent--.621, by TCU, March 15, 1999 (36-58)

3-Point Field Goals--10, vs. Colorado State, March 14, 1996 (17 att.);

10, at TCU, March 15, 1999 (19 att.)

Opponent--12, by Penn State, March 21, 1995 (28 att.)

3-Point Field Goal Attempts--27, at Hofstra, March 16, 2006 (9 made)

Opponent--28, by Penn State, March 21, 1995 (12 made)

3-Point Field Goal Pct.--.588, vs. Colorado State, March 14, 1996 (10-17)

Opponent--.571, by Arkansas State, March 16, 1989 (8-14)

Free Throws--33, vs Canisius, March 13, 1985 (41 att.); vs. Tulane, March 26, 1996 (45 att.)

Opponent--29, by Xavier, March 14, 1991 (40 att.)

Free Throw Attempts--45, vs. Tulane, March 26, 1996 (33 made)

Opponent--40, by Xavier, March 14, 1991 (28 made)

Free Throw Percentage--.900, at Ohio State, March 20, 1989 (9-10)

Opponent--.905, Arkansas, March 12, 1998 (19-21)

Rebounds--49, vs. Connecticut, March 19, 1992

Opponent--63, by Marshall, March 13, 1967

Assists--24, three times, most recently vs. Arkansas State, March 16, 1989

Opponent--26, by TCU, March 15, 1999


Blocked Shots--7, at Hofstra, March 16, 2006

Opponent--10, by DePaul, March 28, 1983; by Connecticut, March 21,

1997; by TCU, March 15, 1999;

Steals--15, vs. Washington, March 12, 1997

Opponent--16, by Tulane, March 26, 1996



Cary Cochran holds Nebraska's posteason record for 3-pointers in a game, hitting 7-of-9 shots against TCU in the 1999 NIT Tournament.

HISTORY

TYRONN LUE

THE HISTORY OF NEBRASKA BASKETBALL

By Mike Babcock

As near as anyone can determine, the University of Nebraska was first represented by a men's basketball team on Feb. 2, 1897, just six years after Dr. James A. Naismith set down the rules of the game at the International YMCA Training School in Springfield, Mass.


A team from the Lincoln YMCA was the opponent, and Nebraska posted an 11-8 victory at Grant Memorial Hall, the home of the Huskers for all but two seasons until the Coliseum opened in 1926. The same teams played in Grant Hall three weeks later with a similar result, as NU won 23-14. Nebraska had to rally in the second game. The Hesperian, a student newspaper, reported: "At the end of the first half the score stood 9 to 6 in favor of the visitors but during the second half our boys took a brace and some excellent work was done."

Such was the modest beginning of a program that has enjoyed its greatest success since 1980. In that span, NU has earned a 504-379 record and 18 postseason appearances, including six NCAA Tournaments, while adding a Phillips 66 Big Eight Tournament title in 1994 and the 1996 National Invitation Tournament championship.

Nebraska doubled its schedule in 1898, losing twice to the Lincoln YMCA and splitting two games with the Omaha YMCA. A 16-12 loss against the Omaha YMCA provided evidence as to why Nebraska finished 1-3 that season. According to The Hesperian account: "The great difficulty of the University team was mere recklessness. Our boys have been playing with a loose interpretation of the rules. The officials were strict and of course the resulting advantage was in favor of Omaha." Then as now, overly aggressive play had its drawbacks.

Nebraska played teams from other universities for the first time in 1899, winning two games against Nebraska Wesleyan and one against Doane en route to the unofficial state championship. The next season, Nebraska played an out-of-state opponent for the first time, defeating the University of Kansas, 48-8, at Lincoln. That game still ranks as the worst loss for a Jayhawk team and was the first for either school against a present-day NCAA Division I school and the first matching present-day Big 12 Conference institutions.

The Kansas team was coached by Dr. Naismith. The Nebraska student yearbook, Sombrero, wrote: "A closely contested game was looked for. The Jayhawkers were, however, completely outclassed, the score being 48-8." Based on the victory against Kansas and four other similarly decisive victories, "the basketball team for this year was undoubtedly superior to any in the west," the Sombrero concluded. It would be several years before such a claim could be made again.



Bus Whitehead was a two-time All-Big Seven selection in 1949 and 1950.


Nebraska hired its first full-time coach in 1911. E.O. "Jumbo" Stiehm, who scored 24 points against Nebraska as a Wisconsin basketball player in 1908, coached both football and basketball. His first Husker basketball team won 14 of 15 games, its only loss coming at Minnesota, 40-15. The student newspaper, The Daily Nebraskan, blamed the loss on Nebraska's inability to adjust to the Gophers' "100-foot floor."

A Daily Nebraskan account of Nebraska's 29-28 season-ending victory against Kansas at Lincoln in 1912 provides evidence that some fans' behavior hasn't changed much over the years.

"The game as a whole was entirely unsatisfactory, being marred by rough tactics of the

visitors, incompetent work on the part of the referee and interruptions by the audience, which were in part justifiable."

Nebraska shared the Missouri Valley Conference championship with Kansas in 1912 and 1914 and won the title outright in 1913 under Stiehm's leadership. The 1913-14 team was "so fast it took a movie camera to catch 'em," according to the Cornhusker student yearbook. It was described as a "point-aminute" team, which wasn't quite accurate. Typically, games lasted 40 minutes (though that wasn't always the case), and Nebraska averaged 30 points per game. Guard Sam Carrier became Nebraska's first All-America basketball player in 1913. He and Carl Underwood led the Huskers to 17 victories in 19 games. Underwood was the Missouri Valley Conference scoring leader with 66 points in 10 conference games.



Chuck Jura earned All-Big Eight honors in 1972 for Head Coach Joe Cipriano.

Nebraska won another

conference title outright in 1916, after Sam Waugh replaced Stiehm as the Cornhuskers' coach for one season. Stiehm, who coached the first game of the season before giving way to Waugh, had planned to remain at Nebraska through the basketball season before leaving to become coach and athletic director at Wisconsin. But the Nebraska Athletic Board decided to replace him.

Waugh was succeeded by E.J. "Doc" Stewart, whose three Cornhusker teams had a combined record of 29-23. Nebraska was 22-2 in 1919-20 and 11-3 in 1920-21 under Coach P.J. Schissler. After the 1919-20 season, Schissler challenged the University of Chicago to a game, but to no avail. The Cornhuskers also were invited to a postseason AAU tournament in Atlanta but didn't go.

Schissler's teams played as independents. Nebraska lost its affiliation with the Missouri Valley Conference because of a decision to play a football game against Oklahoma in Omaha in 1919. Conference rules prohibited such games (Oklahoma had not yet joined the Missouri Valley Conference). Nebraska returned to the Missouri Valley Conference in 1921, and Owen Frank replaced Schissler as basketball coach. The remainder of the Roaring 1920s was, for the most part, undistinguished.

Basketball was rough and tumble. There was a center jump after every basket and no requirement to cross mid-court in 10 seconds or less. The ball was a lot different, too, more like a medicine ball, which contributed to some dull games.

The most significant event during the 1920s was the building of the Coliseum, which was dedicated on Feb. 6, 1926. The Cornhuskers dropped a 25-14 decision to Kansas in the first game at their new home, which was built at a cost of \$445,000 and seated 8,000 for basketball. Prior to that, Nebraska played most of its home games in Grant Hall, which seated about a fourth as many fans as the Coliseum and was located just to the north of where the Sheldon Art Gallery now stands.

Athletic Director Fred Leuhring arranged for Nebraska to play its home basketball games at the State Fairgrounds Coliseum in 1921, in order to accommodate more spectators. The



Claude Retherford was the leading scorer on NU's 1949 Big Seven Championship team.

Cornhuskers played two seasons at the Fairgrounds Coliseum, which had a wider court than Grant Hall.

The first game there was played on Jan.
14, 1921. Nebraska defeated conference opponent Grinnell 31-10 before an audience of 1,500, according to newspaper estimates. After two seasons, the Cornhuskers returned to Grant Hall, which had been remodeled, and continued to play home games there until the NU Coliseum opened.

Nebraska ended the decade with an 11-5 season under Charles T. Black, a former Kansas All-American in 1928-29. In the next 19 seasons, the Huskers had just two winning records, back-to-back campaigns

under Coach W.H. Browne in 1935-36 and 1936-37. The 1937 team tied Kansas for the Big Six championship, after finishing second to the Jayhawks in 1936.

The 1930s produced four more Cornhusker All-Americans: center Don Maclay in 1931, guard Steve Hokuf in 1933, guard George Wahlquist in 1936 and guard Robert Parsons in 1937. Maclay was the Big Six scoring leader in 1930, scoring 112 points in 10 league games.

Harry Good was hired as head coach in 1946 and after two losing seasons, turned Nebraska's fortunes around. In 1948-49, Good's Huskers went 16-10, tied Oklahoma for the Big Seven regular-season championship and defeated the Sooners, 57-56, in a conference playoff to qualify for an NCAA playoff game. The NCAA Tournament was structured differently then, and the Cornhuskers needed to win that playoff to advance into the NCAA field. They lost to Oklahoma A&M, the Missouri Valley Conference champion, 52-35, at Kansas City, Mo. Coach Henry P. Iba's Aggies went on to finish second to Kentucky, coached by Adolph Rupp, in the NCAA Tournament.

In 1949-50, Nebraska again won 16 games and shared the Big Seven crown with Kansas and Kansas State. That marks the last time the conference had a three-way tie at the top. "We were King in our day," Claude Retherford once told a newspaper reporter. "They were firing football coaches left and right, but we packed 'em in. Oh, people were interested in football, but basketball was THE game on the Nebraska campus when we played." Retherford earned All-Big Seven recognition in 1949 after leading the conference in scoring with a 12.4 pointsper-game average.

The Cornhuskers had another first-team All-Big Seven performer in 1949, Milton "Bus" Whitehead. The 6-10 center from Scottsbluff, Neb., also earned all-conference honors in 1950, when he averaged a then-school-record 15.7 points per game. Whitehead was named to the District V All-America team by Collier's Magazine. Whitehead also was the first Cornhusker selected to play in the East-West All-Star Game in New York City's Madison Square Garden. When he graduated, Whitehead held nine school scoring records.

Nebraska basketball experienced another drought beginning in 1950-51, with 15 consecutive losing seasons. Despite playing for a team that finished last in the Big Seven in 1952, Husker guard Jim Buchanan earned All-America and all-conference honors. And even though the late Jerry Bush, dubbed the "Big Bear of the Coliseum," never produced a winning team in his nine seasons as head coach at Nebraska, his colorful personality and uncanny ability to fashion upsets kept Cornhusker fans entertained.

The most dramatic upset during Bush's tenure as coach came on Feb. 22, 1958, against Kansas. The Jayhawks featured 7-foot center Wilt Chamberlain and were ranked fourth in the nation when they came to Lincoln. Earlier in the season, the Jayhawks had defeated the Huskers, 102-46, at Lawrence, Kan., with Chamberlain matching Nebraska by scoring 46 points. Nebraska scored a 43-41 victory in the rematch, when 5-9 guard Jim Kubacki hit a 15-foot jump shot with two seconds remaining.

But that's only part of the drama. Kubacki, a senior from Toledo, Ohio, spent all but the final 6:53 of the game sitting on the bench in street clothes, forced there by a knee injury and the kind of fate from which legends are built. When the Cornhuskers' captain, Gary Reimers,

left the game with leg cramps, Kubacki convinced Bush to let him suit up. Four minutes and seven seconds later, Kubacki went into the game. Two minutes and 44 seconds after that, he hit the winning shot.

Bush also had the distinction of coaching the school's first 1,000-point scorer, guard Herschell Turner, who came from Indianapolis, Ind., where he was rated the second-best high school player in the state as a senior, behind only crosstown-rival Oscar Robertson. Turner earned All-America honors in 1959 and followed with All-Big Eight honors in 1960 and ended his Cornhusker career with 1,056 points.


Following the 1962-63 season, Bush was replaced as head coach by Joe Cipriano, who brought the nickname "Slippery Joe" and up-tempo basketball to the Coliseum. His teams pressed full-court and ran a fast-break offense, which led the Big Eight in scoring average in 1966. 1967 and 1968.

Cipriano's first two teams had a combined record of 17-33. But his third team, in 1965-66, was one of the most successful in school history, finishing 20-5 and second to Kansas in the Big Eight. All-Big Eight guard Grant Simmons, the first Cornhusker to earn academic All-Big Eight honors, was the team's leader.

The 1966-67 team finished 16-9 and made the school's first appearance in the 16-team National Invitation Tournament, played at New York City's Madison Square Garden. Guard Stu Lantz was a two-time All-Big Eight pick and led the Cornhuskers in scoring and rebounding in both 1966-67 and 1967-68.

Guard Marvin Stewart and center Chuck Jura earned All-Big Eight honors for Cipriano in 1971 and 1972, respectively. Guard Jerry Fort, who finished his career with a then-school-record 1,882 points, was the first Nebraska player chosen first-team all-conference three times, from 1974 through 1976. With Fort's leadership, Nebraska began a string of 14 winning seasons.

In the fall of 1976, Cornhusker basketball moved out of the Coliseum and into the state-ofthe-art Bob Devaney Sports Center. Located on the State Fairgrounds, the \$13 million athletic complex was financed by a special cigarette tax.



Andre Smith was the Big Eight Player of the Year for Nebraska in 1981.

Cipriano coached Nebraska to another 20-victory season in 1977-78. The Cornhuskers, led by All-Big Eight guard Brian Banks, finished with a 22-8 record and advanced to the second round of the NIT. Despite failing health – a battle against cancer that he finally lost – Cipriano shared coaching duties with his assistant, Moe Iba, in 1979-80, and took Nebraska to the NIT again. For their efforts, the duo shared United Press International Big Eight Coach-of-the-Year honors.

Cipriano brought Nebraska into the modern era, coaching 17 seasons and 450 games. His record was 253-197, and those 253 victories represent nearly one-fifth of Nebraska's all-time total. Following Cipriano's death, Iba was named head coach, and he continued Cipriano's winning ways. In Iba's six seasons on the bench, Nebraska was 106-71 and advanced to postseason play four times.

Center Andre Smith was the 1981 Big Eight MVP and twice earned All-Big Eight honors. However, it was the late Jack Moore, a 5-10 playmaker from Muncie, Ind., who captured the hearts of Nebraska fans from 1980 through 1982. Moore earned All-Big Eight honors in 1982, when he won the Naismith Award, given annually to the nation's top player under 6-feet tall. The first three-time academic All-Big Eight pick in Nebraska history, Moore scored 1,204 points and hit .901 from the free throw line during his career.

The cornerstone of Iba's teams from 1983 through 1986 was Omaha, Neb., native Dave Hoppen, a three-time All-Big Eight center and the first Nebraska basketball player to have his jersey number (42) retired by the school. In 1982-83, Hoppen's freshman season, the Cornhuskers were 22-10 and won three games in the NIT before losing to DePaul in the semifinals at Madison Square Garden. The Cornhuskers returned to the NIT each of the next two seasons, advancing to the second round both times.

Hoppen's college career, though, was ended by a knee injury he sustained in a game at Colorado on Feb. 1, 1986. He finished as the school's all-time scoring leader with 2,167 points and broke or tied 19 school records during his four-year stay. After Hoppen's injury, Iba's team regrouped and went on to earn the school's first-ever "official" NCAA Tournament berth. Nebraska lost to Western Kentucky in the first round of the Southeast Regional, 67-59. Following the game, Iba announced his resignation.

On March 27, 1986, Danny Nee was officially introduced as Nebraska's 24th basketball coach. During a news conference to announce his hiring, Nee said a "new era" in Cornhusker basketball was beginning.


Nee's 14 teams appeared in postseason play 11 times and topped the 20-victory mark in seven seasons. In his first season, Nebraska was 21-12 and finished third in the NIT.

After a 13-18 record in his second season, the Cornhuskers got back over the .500 mark with a 17-16 record in 1988-89 and advanced to the second round of the NIT.

Nebraska missed the school single-season record for losses by one in 1989-90 (10-18), then won a school-record 26 games, with only eight losses, in 1990-91. The Cornhuskers reached the Big Eight Tournament championship game for the first time and advanced to the NCAA Tournament, losing to Xavier 89-84 in the first round of the regionals at Minneapolis, Minn.



Nebraska won the 1996 NIT title at Madison Square Garden. It was the third time since 1980 that the Huskers reached at least the NIT semifinals.



Nebraska won its only Big Eight Tournament title during the 1994 season as the Huskers won three straight over Oklahoma, No. 3 Missouri and No. 23 Oklahoma State.

The 1990-91 team included two first-round NBA draft picks, senior Rich King and redshirt freshman Eric Piatkowski. The 7-2 King was the tallest player in Cornhusker history.

Piatkowski, Nebraska's sixth-man in 1990-91, went on to win first-team all-conference honors twice. He ranks second on the Cornhuskers' career-scoring list with 1,934 points, and he is the only Nebraska player to finish with at least 1,900 points, 600 rebounds (669) and 300 assists (322). In 2006, Piatkowski became the third Husker, joining Hoppen and Stu Lantz (No. 22), to have his jersey number (52) retired.

Three more NCAA Tournament appearances followed the record-shattering 1991 season. In 1992-93, the Huskers registered their highest league finish under Nee by tying for second in the Big Eight.

In addition to reaching the NCAA Tournament for a fourth consecutive season and recording back-to-back 20-victory seasons for the first time in school history, Nee's 1993-94 team made history by winning the school's first Phillips 66 Big Eight Tournament title. The Cornhuskers defeated Oklahoma, Missouri and Oklahoma State, in that order, to earn the tournament championship.

Nebraska's NCAA Tournament run ended at four in 1994-95, but the Huskers kept their postseason streak alive with an NIT berth, advancing to the second round. The 1995-96 team struggled down the stretch but was back in the NIT and capped its season with a run to the tournament title.

The Huskers won two games on the road and scored more than 80 points in four of their five postseason games. They finished with a 60-56 victory against St. Joseph's at Madison Square Garden.


"The NIT run was incredible when you look at the teams we beat and how we beat them," Nee said after the remarkable run. "I don't care what anybody says, it was domination."

The 1996 NIT championship team was one of the most talented in school history. Two future NBA players, Erick Strickland and 1998 first-round draft pick Tyronn Lue, were in the backcourt. And two other players on the team scored 1,000 career points, Jaron Boone and freshman Venson Hamilton, who would finish his career in 1999 as the school's all-time leading rebounder and shot-blocker.

Lue's contributions as a freshman to the NIT championship team were only a preview of

BIG

MEDIA



Venson Hamilton was the second Husker to be named conference player of the year when he earned the award in 1999.

what was to come. The lightning-quick, 6-0 point guard finished his career as the seventh-leading scorer in school history, and he ranked in the top 10 in 12 other career categories. His leadership carried the 1996-97 Cornhusker team, the first to play in the Big 12, to another NIT appearance.

Behind a late-season run, which included Nebraska's longest conference winning streak in 20 years, Nee's 12th team finished fourth in the Big 12 and returned to the NCAA Tournament. The bid was the Cornhuskers' fifth during the 1990s and extended the school-record postseason run to eight.

The streak reached nine in 1999, as the Cornhuskers just missed an NCAA Tournament bid and advanced to the second round of the NIT. In the process, NU reached the 20-victory mark for a second consecutive season, and Hamilton was named Big 12 Player of the Year.

The optimism that preceded the 1999-2000 season, Nee's last, quickly faded with the loss of guard Cookie Belcher, who was sidelined by a wrist injury and forced to take a medical redshirt. The Cornhuskers were off-balance almost from the beginning of the season and fell far short of expectations.

Even though Nee became the winningest coach in school history in 1999-2000, getting victory No. 254 to pass Joe Cipriano in the Cornhuskers' final home game against Colorado, his final team finished with an 11-19 record. The 19 losses tied for the most in school history.

With then-Director of Athletics Bill Byrne setting his sites on bringing NU basketball back to national prominence, he hired Barry Collier as the Cornhuskers' new coach on April 5, 2000. In Collier's first season with the Huskers, Nebraska finished with a 14-16 mark as Belcher returned to the lineup and earned second-team All-Big 12 Conference honors while finishing third in NCAA history for career steals with 353.

In Collier's fourth season, Nebraska ran to an 18-13 record and its first postseason bid in five years. Nebraska won its first two games in the 2004 NIT, including an exhilarating 71-70 road victory over in-state foe Creighton in the opening round. After a home-court victory over Niagara, the Huskers' season came to an end three days later in a valiant effort at Hawaii when NU came back from 17 points down at halftime to tie the game at the first media timeout of the second period before eventually falling by a point.

Nebraska struggled the following season but an influx of young talent helped the Huskers move forward. Freshman 6-11 center Aleks Maric made an immediate impact as he broke the NU freshman rebounds record and ranked in the rookie top 10 for blocked shots. Maric — the first Australian to ever play basketball for the Huskers — was a force in the paint as he tied the school freshman record for double-doubles. It was a sign of good things to come as he finished his four-year career ranked fifth all-time in scoring and was only the second Husker ever to record at least 1,000 career rebounds.

NU made its second postseason appearance in three years in 2006 before finishing with a

19-14 record. It was the most wins under Collier and the first time his Huskers won a game at the Big 12 Championship as NU reached the semifinals of the conference tourney for the first time since winning the Big Eight Tournament title in 1994.

Collier looked to have a solid base in place for 2006-07 before abruptly resigning in early August to take the position of athletic director at his alma mater, Butler University, ending his career at Nebraska with an 89-91 overall record.

The late opening posed little challenge for Nebraska as one week later, on Aug. 8, 2006, Kenneth 'Doc' Sadler was introduced as the 26th head coach in program history.

Sadler's selection as the leader of the men's basketball program has proven to be a successful venture through his first five seasons in Lincoln. During that time, he has embraced the Husker faithful and provided a breath of excitement across the state. The surge of goodwill was evidenced by fans coming out in droves over the past four seasons as NU has averaged more than 10,000 per game at the Devaney Center in league play each of those years for the first time since 1997-98.

The success on the court played the biggest part in the ground swell of fan support. Nebraska finished first in the Big 12 and 18th nationally in scoring defense in 2007-08, allowing just 60.7 points per game. Sadler's specialty was highlighted again in 2008-09 as the Huskers proved it was no fluke, claiming another first-place defense in the league while ranking 22nd nationally by giving up just 60.4 points per contest. It was the second-lowest total in the Husker record book since 1951, giving Sadler-coached squads three of the top four Husker scoring defenses in the past half century. In 2010-11, Nebraska led the Big 12 for the third time in four seasons, allowing just 60.5 points per game and ranking seventh nationally in field goal defense (.389).

The defensive strategy Sadler employs has paid dividends as Nebraska has earned 89 victories through five seasons. The total is the most by a Husker mentor in his first five years in Lincoln and he is already fourth on the school's all-time wins list.

Adding to Sadler's growing list of accomplishments is the fact that he was just the second NU coach ever to reach the postseason twice in his first three seasons and only the second since World War II to post at least three winning seasons in his first four years on the bench.

Among the 89 victories are eight against ranked teams, including three ranked teams during the 2010-11 season. That year, the Huskers reached the NIT, the school's third postseason appearance in the last four seasons.

The Huskers' 20-13 record in 2007-08 included a 7-9 record in league play, after starting the Big 12 campaign with an 0-4 mark. In 2008-09, Sadler helped Nebraska continue its upward trend with eight league victories, marking NU's first .500 record in conference play in a decade.

The 2011-12 season begins a new era for Nebraska basketball, as the Huskers are now members of the Big Ten Conference. The conference is annually one of the best leagues in the country, sending seven teams to the NCAA Tournament in 2010-11. This fall also marks the opening of the Hendricks Training Complex, the new home for the Husker basketball program. The facility features a practice facility, locker room, team lounge, offices and much more, giving Nebraska one of the best facilities in the nation.



Aleks Maric finished his career ranked fifth all-time in scoring and second in rebounding, becoming only the third player in Big 12 history to record at least 1,600 points and 1,000 rebounds in a career.

PLAYERS COACHES ADMINISTRATION OPPONENTS REVIEW RECORDS MEDIA

ME LETTERWINNERS


Note: Lettermen lists are not available for 1894, 1895, 1897, 1904 and 1906. The year listed is for the year in which the season ended. For example 1918 represents the 1917-18 season. Hometowns are listed, when available. If you have any updates or corrections, email them to sportsinfo@huskers.com

AAA

Adkins, R.F., 1918
Akromis, Bernard, 1951Omaha, Neb.
Almeida, Andre, 2011Sao Paulo, Brazil
Amberson, A.B., 1910
Amen, Paul, 1936-37-38Lincoln, Neb.
Anderson, Chuck, 1980North Platte, Neb.
Anderson, Kenneth, 1947-49
Anderson, R.D., 1899
Anderson, R.R., 1900
Anderson, Ryan, 2007-08-09-10 Seattle, Wash.
Anderson, W.E., 1899-1900
Andresen, Roy H., 1925-26-27 Bloomfield, Neb.
Antulov, Bob, 1964New York City, N.Y.
Artman, Allan, 1942-43-44Kearney, Neb.
Arwood, Jim, 1956-57-58Fostoria, Ohio
Augustine, Kevin, 2001 Santa Ana, Calif.
ВВВ

B B B
Baack, Tom, 1966-67-68Ft. Wayne, Ind.
Babson, (no first name), 1901
Badgett, Terrance, 1993-94-95-96 Omaha, Neb.
Bailey, Russell, 1919-20-21
Bailous, Anthony, 1986-87Los Angeles, Calif.
Baker, Howard, 1935-36-37
Balham, Chris, 2007-08-09Kansas City, Kan.
Banks, Brian, 1976-77-78-79 Hammond, Ind.
Bargen, Jed, 1988-89Lincoln, Neb.
Barger, Gerald, 1932
D D 11 4046

Barth, Phil, 1960
Beerkle, Wilmer J., 1924-25-26
Beers, F.R., 1905
Bekins, Melvin, 1920-21
Belcher, Cookie, 1997-98-99-01 Mexico, Mo.
Belka, Robert, 1933
Bell, Dwight, 1907-08-09
Bell, Paul, 1905-07-08
Benedict, Maurice, 1903 Lincoln, Neb.
Beranek, Drake, 2011Ravenna, Neb.
Berwald, Lance, 1980-81Minneapolis, Minn.
Best, Tom, 1993-94South Holland, Ill.
Black, Leo, 1924-25
Bloss, Dale, 1945
Boeker, Justin, 2001-02 Houston, Texas
Bohac, Adam, 2001-02-03-04Kimball, Neb.
Boich, Arnold, 1955
Booker, Kenny, 2000 Clarksdale, Miss.
Boone, Jaron, 1993-94-95-96Salt Lake City, Utah
Bornschlegl, Larry, 1963-64 Geneva, Neb.
Boswell, Hubert, 1932-33Lincoln, Neb.
Bottorf, John, 1942-43
Bowers, Bill, 1960-61-62Lincoln, Neb.
Bradford, Steffon, 2000-01Clewiston, Fla.
Branch, Nate, 1965-66-67 Palo Alto, Calif.
Brand, Daniel, 1956Bellevue, Neb.
Brandenburg, Darrel, 1948, 1950
Brooks, Jim, 1969Akron, Ohio
Brooks, Melvin, 1994-95 Elizabeth City, N.C.
Brothers, Ralph, 1896
Brown, Burton, 1943
Brown, Darren, 1986Detroit, Mich.
Brown, John, 1926-27-28
Brown, Joseph, 1946-47-48-50 Nashville, Tenn.
Bryan, Tom, 1969-71Fort Recovery, Ohio
Buchanan, Demetrius, 1985 South Bend, Ind.



Cookie Belcher holds Nebraska's career record for steals (353) and is second in assists (477) while scoring 1,552 career points during his Husker career.

Buchanan, James, 1950-51-52Ft. Wayne, Ind. Buckendahl, Ross, 1999-2000-02 Battle Creek, Neb. Buel, Duane, 1954-55-56Malcolm, Neb. Burbach, Chad, 1997-98Columbus, Neb. Burke, A.G, 1896 Burrus, R.M., 1905-07-08 Buuck, A. Allen, 1960-61Ft. Wayne, Ind.
CCC
Cahill, John, 1959
Carman, Frank, 1921-22 Carr, Brian, 1984-85-86-87Muncie, Ind. Carrier, Sam, 1911-12-13 Cassidy, Fred, 1943
Cauble, Ken, 1968-69-70 Midland, Texas
Cebrun, Harold, 1964 Houston, Texas
Cech, Henry, 1948-49-50Berwyn, Ill.
Cerv, Bob, 1947-48-49-50 Weston, Neb.
Chalk, Leroy, 1969-70-71 Big Sandy, Texas
Chambers, Phil, 1975
Chandler, Derrick, 1992-93 Mitchellville, Md.
Chesnut, Ben, 2001Omaha, Neb. Christline, Cal, 1971-72-73Sterling, Neb.
Chubick, Bruce, 1991-92-93-94Atkinson, Neb.
Clemmons, Brennon, 2002-03Indianapolis, Ind.
Cloudy, Stan, 1983-84Center, Texas
Coard, Eric, 1975-76-77Washington, D.C.
Cochran, Cary, 1999-2000-01-02 Minden, Iowa
Coker, Fred, 1974 Redondo Beach, Calif.
Collins, J.C., 1917
Collins, Ray, 1979-80-81-82Chicago, Ill.
Conklin, Brian, 2001-02-03-04 Hubbard, Ohio Conklin, Leonard, 1931
Cook, Thomas, 1946
Copple, Leland, 1932-33-34 Rosalie, Neb.
Cortelyou, Spencer, 1899-1900-01-02 Omaha, Neb.
Coufal, Norman, 1955-56David City, Neb.
Cox, Larry, 1974-75-76Denver, Colo.
Cox, Rodney, 1947-48-49
Cozier, Kenneth J., 1923-24 Cresswell, Chris, 1990-91-92 Merced, Calif.
Cunningham, Bill, 1979 Ft. Wayne, Ind.
Curran, Sammy, 1980Liberal, Kan.
'
D D D
Dagunduro, Ade, 2008-09Inglewood, Calif. Damm, Jim, 1966-67-68Bellflower, Calif.
Davey, G. Seldon, 1930-31
Davison, Charles Minot, 1931-32
Davison, Matt, 2000Tecumseh, Neb.
Day, Bernard, 1986-87Washington, D.C.
Despot, Srebrenko, 1978Zagreb, Yugoslavia
Dewitz, Rufus, 1924Stanton, Neb.
Diaz, Jorge Brian, 2010-11 Caguas, Puerto Rico Dock, Titus, 1984 Perkins, Ga.
DOCK, TILUS, 1304PEIKINS,Ga.

eb. D.C. avia eb. ,Ga. Doebele, Dudley, 1956-57... ..Elmwood, Neb. Dohrmann, Elmer, 1936-37-38..... Staplehurst, Neb.

Dolezal, Eric, 1989...La Porte, Ind. Dourisseau, Jason, 2003-04-05-06 Omaha, Neb. Downing, Greg, 1980-81-82-83 Duluth, Minn. Drevo, Andrew, 2003-04... Lincoln, Neb. Dworak, Thomas, 1944

EEE

Ebaugh, Floyd, 1936-37-38	Superior, Neb.
Eckelman, Eric, 1979	Muncie, Ind.
Edwards, Alonzo, 2009	Houston, Texas
Ekstrom, Fred, 1924-25-26	
Ekwall, Rex, 1955-56-57	Holmesville, Neb.
Eldridge, Bruce, 1918	
Elliott, Newell J., 1903	Beatrice, Neb.
Elliott, Robert, 1937-38-39	West Point, Neb.
Elliott, Thomas, 1926-27-28	

Elson, Kenneth, 1942-43	North Platte, Neb.
Empkey, Frank, 1966-67	Omaha, Neb.
Enright, Mark, 1974	Cedar Rapids, Iowa
Enright, Roy, 2003	Omaha, Neb.
Erwin, Steve, 1973-74-75	Laurel, Neb.
Extrom, LeGrand, 1952	

Fagler, Willard, 1952-53-54-55 Harvard, Neb.
Farmer, Tony, 1991Los Angeles, Calif.
Ferguson, J.M., 1903
Ffriend, Kimani, 2000-01 Kingston, Jamaica
Fields, Rodney, 2000-01Tampa, Fla.
Fisher, Morris, 1929-30-31Lincoln, Neb.
Fitz, Don, 1939-40-41
Fitzgibbon, John, 1941-42-43
Fitzpatrick, Wilson, 1958 Marshall, Mo.
Florence, Larry, 1997-98-99-2000 Phenix City, Ala.
Flothow, Paul, 1917
Flynn, W.H., 1917
Ford, Kedrick, 2001-02 Macon, Ga.
Fort, Jerry, 1973-74-75-76 Chicago, Ill.
Fox, Mike, 2010-11Beatrice, Neb.
Frank, Owen, A., 1911-12 Grand Island
Fredstrom, Paul, 1952-53Lincoln, Neb.

GGG

Gallegos, Ray, 2010-11Salt Lake City, Utah
Galter, Morris, 1944 Lincoln, Neb.
Gardner, Charles, 1916
Gardner, J., 1916
Garner, Bernard, 1996-97Many, La.
Gates, Bob, 1950 Lincoln, Neb.
Gerelick, Philip, 1926-27
Gerhart, H., 1918
Geter, Lewis, 1990 Columbus, Ohio
Gibson, J.P., 1911-12
Gillilan, Charles, 1919
Gilreath, Ivan, 1981Omaha, Neb.
Glock, Jason, 1992-94-95-96 Wahoo, Neb.
Goetze, Hartmann, 1940-41-42
Gohde, George, 1928
Good, Joseph, 1951-52-53 Lincoln, Neb.
Goodson, Orr, 1924-25
Grace, Harvey, 1928-29-30
Gratopp, Bob, 1968-69-70 Geneva, Neb.
Graves, Allen, 1958Lincoln, Neb.
Gregory, Amos, 1993Nashville, Tenn.
Gregory, Tom, 1971-72Fullerton, Calif.
Gribble, George, 1942
Grimm, Lloyd, 1937-38-39Omaha, Neb.
Grupe, Ivan, 1961-62-63
Gutleben, J.S., 1896

HHH


Hagensick, E.H., 1905
Hagensick, Ed 1902
Hahn, Robert, 1945
Hale, Leland, 1935-36-37 Lincoln, Neb
Hamilton, Venson, 1996-97-98-99 Forest City, N.C
Hankins-Cole, Quincy, 2010Roosevelt, N.Y
Hanzlik, M., 1912-14
Hare, Fred, 1965-66Omaha, Neb
Hare, Jerry, 1954 Grand Island, Neb
Harley, Steve, 2008-09 Temple Hills, Md
Harriman, Brant, 1998Mason City, Iowa
Harris, Lee, 1972Omaha, Neb
Harris, Rickey, 1974-75-76-77Denver, Colo
Harry, Robert, 1958-59-60York, Neb
Hartley, Harold S., 1921Harvard, Neb
Haskell, Ross, 1912-13-14
Hassler, Francis, 1943 McCook, Neb
Hawkins, Earl, 1913-14-15
Hay, John, 1940-41
Hayes, Carl, 1990-91-92Chicago, Ill
Hecox, Fred. 1945-46Cozad, Neb

NEBRASKA NEBRASKA NEBRASKA	NEBRASKA NEBRAS
Hedberg, Curt, 1975-77-78-79.	Lincoln, Neb.
Heimos, Dan, 2002-03	Waterloo, Ill.
Heinzelman, Robert, 1942-43	
Held, Sidney, 1940-41-42	
Henrion, Walter, 1932-33	
Henry, Sek, 2007-08-09-10	Los Angeles Calif
Hester, Wayne, 1958-59-60	
	LITICOTT, INED.
Hewitt, I.P., 1902-03	
Hiltner, A.H., 1910-11-12	
Hiltner, W., 1903	
Hinckley, Ryan, 1997	Pocatello, Idaho
Hoar, J.W., 1903-05-07	
Hoemann, Vic, 1945	
Hoffman, J.F., 1991-92	Cambridge Neb
Hokuf, Stephen, 1930-31-33	
Holder, Allen, 1976-77	
Holley, Myles, 2010	
Hollins, Kenneth, 1944-45	Valley, Neb.
Holm, Elmer, 1927-28-29	Omaha, Neb.
Holmes, Joe, 1999	Seat Pleasant, Md.
Hoppen, Dave, 1983-84-85-86.	
Howard, Terry, 1957	
Howard, Warren, 1914	
Hubka, Ernest, 1918	
Huge, Jim, 1961-63	Holdrege, Neb.
Hugg, Ed, 1914-15-16	
Hughes, Brett, 1982-83	Waterloo, Ind.
Hughes, Michael, 1992	
Hussey, John W., 1920	
Hutchinson, W.C., 1910-11	
Hyde, Leslie E., 1913	
111	
Ideus, Chad, 1996	Adams, Neb.
Ingersoll, A.E., 1909-10	
111	
Jackman, Bill, 1985-86-87	Grant, Neb.
Jackson, Carl, 1918-19	
Jackson, Don, 1973	Chatsworth, Calif.
Jackson, Jack, 1939	,,
Jackson, Stanley, 1977	Lac Vogas Nov
	Las vegas, ivev.
Jackson, W.C., 1917	
Jaeger, Chad, 1994	Lexington, Neb.
Jensen, Clifford, 1930	
Jeter, Lance, 2010-11	Beaver Falls, Pa.
Johnette, Michael, 1997-98	Omaha, Neb.
Johnson, Bill, 1987-88	
Johnson, Chad, 1998-99	
Johnson, Eric, 1988-89	DIOUKIYII, IN.T.
Johnson, Handy, 1982-83	Chicago, III.
Johnson, Jamar, 1992-93-94	Elkhart, Ind.
Johnson, Lenard, 1982-83	Kirkwood, Mo.
Johnson, Nate, 2003-04	Kansas City, Kan.
Johnson, William, 1952-53-54	Lincoln. Neb.
Jones, Charles, 1962-63-64	
Jones, Eshaunte, 2010-11	
	i ort vvayne, ma.
Jones, W.A., 1910	
Jungmeier, Walter, 1920	
Jungmeier, Wesley, 1920	
Jungmeier, Wesley, 1920 Jura, Chuck, 1970-71-72	Schuyler, Neb.
Jura, Chuck, 1970-71-72	Schuyler, Neb.
Jura, Chuck, 1970-71-72 Jussel, Alfred, 1948-50	Schuyler, Neb.
Jura, Chuck, 1970-71-72	Schuyler, Neb.
Jura, Chuck, 1970-71-72 Jussel, Alfred, 1948-50	Schuyler, Neb.
Jura, Chuck, 1970-71-72 Jussel, Alfred, 1948-50 K K Kacer, Oldyn, 1919	
Jura, Chuck, 1970-71-72 Jussel, Alfred, 1948-50 K K K Kacer, Oldyn, 1919 Kaplan, Eddie, 1952-56	Brooklyn, N.Y.
Jura, Chuck, 1970-71-72 Jussel, Alfred, 1948-50 K K K Kacer, Oldyn, 1919 Kaplan, Eddie, 1952-56 Karn, Matt, 2010-11	Brooklyn, N.Y.
Jura, Chuck, 1970-71-72 Jussel, Alfred, 1948-50 K K K Kacer, Oldyn, 1919 Kaplan, Eddie, 1952-56 Karn, Matt, 2010-11 King, Lyle, 1940-41-42	Brooklyn, N.Y. Philpot, Ky.
Jura, Chuck, 1970-71-72 Jussel, Alfred, 1948-50 K K K Kacer, Oldyn, 1919 Kaplan, Eddie, 1952-56 Karn, Matt, 2010-11 King, Lyle, 1940-41-42 King, Rich, 1988-89-90-91	Brooklyn, N.Y. Philpot, Ky. Omaha, Neb.
Jura, Chuck, 1970-71-72 Jussel, Alfred, 1948-50 K K K Kacer, Oldyn, 1919 Kaplan, Eddie, 1952-56 Karn, Matt, 2010-11 King, Lyle, 1940-41-42 King, Rich, 1988-89-90-91 Kipper, Paul, 1951	Brooklyn, N.Y Philpot, Ky Omaha, Neb Lincoln, Neb.
Jura, Chuck, 1970-71-72 Jussel, Alfred, 1948-50 K K K Kacer, Oldyn, 1919 Kaplan, Eddie, 1952-56 Karn, Matt, 2010-11 King, Lyle, 1940-41-42 King, Rich, 1988-89-90-91	Brooklyn, N.Y Philpot, Ky Omaha, Neb Lincoln, Neb.
Jura, Chuck, 1970-71-72 Jussel, Alfred, 1948-50 K K K Kacer, Oldyn, 1919 Kaplan, Eddie, 1952-56 King, Lyle, 1940-41-42 King, Rich, 1988-89-90-91 Kirlin, Albert, 1947	Brooklyn, N.Y. Philpot, Ky. Omaha, Neb. Lincoln, Neb. Havelock, Neb.
Jura, Chuck, 1970-71-72 Jussel, Alfred, 1948-50 K K K Kacer, Oldyn, 1919 Kaplan, Eddie, 1952-56 Karn, Matt, 2010-11 King, Lyle, 1940-41-42 King, Rich, 1988-89-90-91 Kipper, Paul, 1951 Kirlin, Albert, 1947 Klepser, Merritt J., 1923-25-27.	Brooklyn, N.Y. Philpot, Ky. Omaha, Neb. Lincoln, Neb. Havelock, Neb. Omaha, Neb.
Jura, Chuck, 1970-71-72 Jussel, Alfred, 1948-50 K K K Kacer, Oldyn, 1919 Kaplan, Eddie, 1952-56 King, Lyle, 1940-41-42 King, Rich, 1988-89-90-91 Kipper, Paul, 1951 Kirlin, Albert, 1947 Klepser, Merritt J., 1923-25-27. Knutzen, Owen, 1943	Brooklyn, N.Y. Philpot, Ky. Omaha, Neb. Lincoln, Neb. Havelock, Neb. Omaha, Neb.
Jura, Chuck, 1970-71-72 Jussel, Alfred, 1948-50 K K K Kacer, Oldyn, 1919 Kaplan, Eddie, 1952-56 King, Lyle, 1940-41-42 King, Rich, 1988-89-90-91 Kipper, Paul, 1951 Kirlin, Albert, 1947 Klepser, Merritt J., 1923-25-27. Knutzen, Owen, 1943 Koca, Todd, 1988-89	Brooklyn, N.Y. Philpot, Ky. Omaha, Neb. Lincoln, Neb. Havelock, Neb. Omaha, Neb.
Jura, Chuck, 1970-71-72 Jussel, Alfred, 1948-50 K K K Kacer, Oldyn, 1919 Kaplan, Eddie, 1952-56 King, Lyle, 1940-41-42 King, Rich, 1988-89-90-91 Kipper, Paul, 1951 Kirlin, Albert, 1947 Klepser, Merritt J., 1923-25-27. Knutzen, Owen, 1943 Koca, Todd, 1988-89 Koehler, John P., 1901-02	Brooklyn, N.Y. Philpot, Ky. Omaha, Neb. Lincoln, Neb. Havelock, Neb. Omaha, Neb. Cedar Bluffs, Neb. Papillion, Neb.
Jura, Chuck, 1970-71-72 Jussel, Alfred, 1948-50 K K K Kacer, Oldyn, 1919 Kaplan, Eddie, 1952-56 King, Lyle, 1940-41-42 King, Rich, 1988-89-90-91 Kipper, Paul, 1951 Kirlin, Albert, 1947 Klepser, Merritt J., 1923-25-27 Knutzen, Owen, 1943 Koca, Todd, 1988-89 Koehler, John P., 1901-02 Koenig, Robert, 1945	Brooklyn, N.Y. Philpot, Ky. Omaha, Neb. Lincoln, Neb. Havelock, Neb. Omaha, Neb. Cedar Bluffs, Neb. Papillion, Neb.
Jura, Chuck, 1970-71-72 Jussel, Alfred, 1948-50 K K K Kacer, Oldyn, 1919 Kaplan, Eddie, 1952-56 King, Lyle, 1940-41-42 King, Rich, 1988-89-90-91 Kipper, Paul, 1951 Kirlin, Albert, 1947 Klepser, Merritt J., 1923-25-27. Knutzen, Owen, 1943 Koca, Todd, 1988-89 Koehler, John P., 1901-02	Brooklyn, N.Y. Philpot, Ky. Omaha, Neb. Lincoln, Neb. Havelock, Neb. Omaha, Neb. Cedar Bluffs, Neb. Papillion, Neb.
Jura, Chuck, 1970-71-72 Jussel, Alfred, 1948-50 K K K Kacer, Oldyn, 1919 Kaplan, Eddie, 1952-56 King, Lyle, 1940-41-42 King, Rich, 1988-89-90-91 Kipper, Paul, 1951 Kirlin, Albert, 1947 Klepser, Merritt J., 1923-25-27 Knutzen, Owen, 1943 Koca, Todd, 1988-89 Koehler, John P., 1901-02 Koenig, Robert, 1945	Brooklyn, N.Y. Philpot, Ky. Omaha, Neb. Lincoln, Neb. Havelock, Neb. Omaha, Neb. Cedar Bluffs, Neb. Papillion, Neb.
Jura, Chuck, 1970-71-72 Jussel, Alfred, 1948-50 K K K Kacer, Oldyn, 1919 Kaplan, Eddie, 1952-56 Karn, Matt, 2010-11 King, Lyle, 1940-41-42 King, Rich, 1988-89-90-91 Kirjper, Paul, 1951 Kirlin, Albert, 1947 Klepser, Merritt J., 1923-25-27. Knutzen, Owen, 1943 Koca, Todd, 1988-89 Koehler, John P., 1901-02 Koenig, Robert, 1945 Kohl, Adam, 1922 Korte, Robert, 1946	Brooklyn, N.Y. Philpot, Ky. Omaha, Neb. Lincoln, Neb. Havelock, Neb. Omaha, Neb. Cedar Bluffs, Neb. Papillion, Neb.
Jura, Chuck, 1970-71-72 Jussel, Alfred, 1948-50 K K K Kacer, Oldyn, 1919 Kaplan, Eddie, 1952-56 Karn, Matt, 2010-11 King, Lyle, 1940-41-42 King, Rich, 1988-89-90-91 Kipper, Paul, 1951 Kirlin, Albert, 1947 Klepser, Merritt J., 1923-25-27. Knutzen, Owen, 1943 Koca, Todd, 1988-89 Koehler, John P., 1901-02 Koenig, Robert, 1945 Kohl, Adam, 1922 Korte, Robert, 1946 Kortus, Joel, 1963-64-65	Brooklyn, N.Y. Philpot, Ky. Omaha, Neb. Lincoln, Neb. Havelock, Neb. Cedar Bluffs, Neb. Papillion, Neb. Yankton, S.D.
Jura, Chuck, 1970-71-72 Jussel, Alfred, 1948-50 K K K Kacer, Oldyn, 1919 Kaplan, Eddie, 1952-56 Karn, Matt, 2010-11 King, Lyle, 1940-41-42 King, Rich, 1988-89-90-91 Kirjper, Paul, 1951 Kirlin, Albert, 1947 Klepser, Merritt J., 1923-25-27. Knutzen, Owen, 1943 Koca, Todd, 1988-89 Koehler, John P., 1901-02 Koenig, Robert, 1945 Kohl, Adam, 1922 Korte, Robert, 1946	Brooklyn, N.Y. Philpot, Ky. Omaha, Neb. Lincoln, Neb. Havelock, Neb. Cedar Bluffs, Neb. Papillion, Neb. Yankton, S.D.

1	NEBRASKA NEBRASKA NEBRASKA NEBRASKA
	Kovanda, William, 1937-38-39Elk Creek, Neb.
	Kowalke, James, 1959-60-61 Sioux City, Iowa
	Krake, L.S., 1905-07
	Krall, Robert, 1928-29
	Krenk, Nick, 2007-08-09 Nebraska City, Neb.
	Kubacki, Jim, 1956-57-58Toledo, Ohio Kuhlman, Elza, 1944
	LLL
	Lantz, Stuart, 1966-67-68 Uniontown, Pa. Lawry, Anton, 1947-48-49-50 Omaha, Neb.
	Lawson, Wm. Vinton, 1926Omaha, Neb.
	Leacox, Robert, 1935-36
	Lebsack, Gayle, 1946-47Lincoln, Neb.
	Ledsome, Jim, 2006Severna Park, Md.
	Lee, Brendy, 1972-73-74Brush, Colo. Leitner, Roger, 1967-68McCook, Neb.
	Lenser, Kurt, 1932
	LeRossignol, Curt, 1971-72Lincoln, Neb.
	Letts, Madison, 1932
	Lewandowski, Adolph .J., 1928-29-30 Chicago, Ill.
	Lively, Kelly, 1989-90-91 Torrington, Wyo. Livingston, Dale, 1946
	Livingston, Leslie, 1940-41-42
	Loder, Dwight, 1934
	Logan, Chris, 1985-86Natchez, Miss.
	Lue, Tyronn, 1996-97-98 Mexico, Mo.
	Lundholm, William, 1959 Mt. Morris, Ill. Lunney, Kenneth, 1932-33-34
	M M M
	MacFarlane, Dave, 1980Plattsmouth, Neb. Maclay, Donald, 1929-30-31
	Malecek, Joseph, 1949-50Osage, Iowa
	Mann, Kyle, 1998Omaha, Neb.
	Manning, Pete, 1988-89Trenton, N.J.
	Maric, Aleks, 2005-06-07-08 Sydney, Australia
	Markowski, Andy, 1996-97-98-99Ord, Neb. Marks, Kyle, 2006-07Riviera Beach, Fla.
	Marquiss, Warren, 1943
	Marsh, Ricky, 1973-74 New York, N.Y.
	Marshall, Harvey, 1985-86 Jackson, Tenn.
	Martin, Sam, 1968-69-70 Pawnee City, Neb.
	Martin, Val, 1976 South Bend, Ind. Martz, Mike, 1984-85-86-87 Beatrice, Neb.
	Mason, Paul, 1932-33-34
	Matson, Charles E., 1896
	Matzke, John, 1982-84-85-86 Lincoln, Neb.
	Matzke, Stan, 1952-53-54-55 Lincoln, Neb. Mauch, Arthur, 1931-32
	Maxey Sr., Al, 1959-60Indianapolis, Ind.
	McCarty, Marques, 2002-03Sugarland, Texas
	McCray, Joe, 2005 Fort Lauderdale, Fla.
	McCray, Toney, 2009-11Missouri City, Texas
	McDonald, Paul, 1977Chisholm, Minn. McPipe, Carl, 1976-77-78-79 Hammond, Ind.
	McVicker, Mark, 1977-78-79-80 Hastings, Neb.
	Mercier, Bob, 1951 Lincoln, Neb.
	Mielenz, Frank, 1926
	Miller, Cookie, 2008-09 Charleston, W.V. Mitchell, Alvin, 1997 Omaha, Neb.
	Moller, Cliff, 1969 New York, N.Y.
	Moody, Keith, 1990-91Herndon, Va.
	Moore, Bob, 1978-79Pittsburgh, Pa.
	Moore, Curtis, 1984-85 Mount Vernon, N.Y.
	Moore, Jack, 1979-80-81-82Muncie, Ind.
	Moore, James, 1984Omaha, Neb. Moore, M.S., 1899
	Moore, Mikki, 1994-95-96-97 Gaffney, S.C.
	Morrell, (no first name), 1912
	Morrison, C.C., 1899
	Morrison, C.E., 1896
	Moser, W.A., 1905-07 Mosser, Cornelius, 1948Cambridge, Ohio
	Muhleisen, Jake, 2002-03-04-05 Lincoln, Neb.
	Mulvaney, Charles, 1946
	Munger, Glen, 1922
	Munn, Glen B., 1929Lincoln, Neb. Munn, Glenn, 1928Lincoln, Neb.
	Gicini, 1020 Ellicolli, NCD.

Munn, Glenn, 1928.....Lincoln, Neb.

Munn, Monte, 1920-21 Lincoln, Neb.




Bill Jackman totaled 500 points, 418 rebounds and 101 assists in his three-year Husker career.

Phipps, Hansel, 1931

Piatkowski, Eric, 1991-92-93-94 Rapid City, S.D. Piatkowski, Troy, 1997-98-99....... Rapid City, S.D.

Munson, Bob, 1971Bradford, Vt. Myers, C.B., 1914-15	
Myrthil, Gerard, 1978-79 New York, N.Y.	
N N N Naderer, Mike, 1978-79-80-81Scottsdale, Ariz. Nagl, (no first name), 1912	
Nannen, Lyle, 1956-57Syracuse, Neb. Nannen, Neil, 1962-63-64Syracuse, Neb.	
Neal Jr., Marcus, 2004-05Annapolis, Md	
Nelson, Ben, 2007-08-09-10 Atwater, Minn. Nelson, Douglas, 1944Wausa, Neb. Nelson, H., 1916-17	
Nelson, Lawrence, 1936	
Nelson, Leif, 1996Riverside, Calif Neubert, Keith, 1984-86-87Fort Atkinson, Wis. Newman, Richard, 1919-20-21Columbus, Neb. Newton, Bernard A., 1903Beaver City, Neb. Newton, Christopher, 1994Milford, Neb. Nielson, R., 1901	
Niemann, Christopher, 2011Kühlungsborn, German, Nissen, Al, 1970-71-72Miller, S.D. Novak, Terry, 1975-77-78Lincoln, Neb. Novak, Tom, 1972-73-74Lincoln, Neb.	
Olson, Carl, 1928-29 Othmer, Kenneth, 1927-28 Owen, L.R., 1911 Owens, Dapreism 1989-90-91-92Mansfield, Ohio)
PPP	
Page, Theodore, 1927 Parsons, Robert, 1936-37-38Lincoln, Neb. Parsons, Rollin, 1933-34-35Lincoln, Neb. Parsons, Ronald, 1957Cleveland, Ohic Patty, Jesse, 1919-20	
Pearson, Brice, 1965 San Mateo, Calif. Perry, H.O., 1908-09-10	
Perry, Marcus, 2006-07Anniston, Ala. Peterson, Arthur, 1945	
Peterson, Mike, 1970-71-72 Omaha, Neb. Petrashek, G.L., 1909-10	
Petsch, Daryl, 1962-63-64Marysville, Kan. Phifer, Ryan, 1997-98North Platte, Neb. Phillips, Albert, 1918	

Platkowski, Iroy, 1997-98-99 Rapid City, S.D.
Pickett, John, 1919-20
Pierce, Robert, 1949-50-51 Lincoln, Neb.
Pillsbury, Melville P., 1899-1902
Ping, Shang, 2008 Haerbin, China
Pitcaithley, Harry, 1939-40
Placek, Emil E., 1896Wahoo, Neb.
Ploetz, John, 1978Shorewood, Wis.
Ponce, David, 1983-84San Jose, Calif.
Poynter, Floyd, 1920
Puelz, Dennie, 1962-63Lincoln, Neb.
D D D
RRR
Ramos, Jose, 1991 Miami, Fla.
Randall, Albert, 1939-40-41
Raymond, Isaac P., 1902
Reckewey, Kent, 1973-74-75 Lincoln, Neb.
Reid, Beau, 1988-89-90-91Lancaster, Ohio
Reimers, Gary, 1956-57-58 Millard, Neb.
Reiners, Al, 1966 Hastings, Neb.
Rekeweg, Jeff, 1987-88Kendallville, Ind.
Renfro, Claude, 1981-82-83Winslow, Ariz.
Renzelman, Gary, 1953-54-55Scottsbluff, Neb.
Retherford, Claude, 1947-48-49 French Lick, Ind.
Reynolds, Burch, 1919
Reynolds, James, 2004Los Angeles, Calif.
Richardson Jr., Charles, 2004-05-06-07 Maywood, Ill.
Richardson, Brandon, 2009-10-11Los Angeles, Calif.
Richardson, Ray, 1989-90 South Bend, Ind.
Rickers, Fred, 1961-62Wayne, Neb.
Riddell, Ted, 1917 Beatrice, Neb.
Riddlesbarger, W.P., 1922-23
Riehl, Tony, 1971-72-73 Louisville, Ky.
Robinson II, John, 2001-02 Channelview, Tenn.
Robinson, Magnus, 1946Norfolk, Neb.
Rooney, Patrick, 1944Brownville, Neb.
Roots, Al, 1960-61Kansas City, Kan.
Roy, William, 1955Berwyn, Ill.
Russell, Robert C., 1920-22Washington, D.C.
Russell, Thomas R., 1961-62 Independence, Kan.
Rutherford, Richard B., 1914-15-16 Beatrice, Neb.
Numeriora, Nicilata D., 1514-15-10 Deathice, Neb.



Bus Whitehead led Nebraska to back-to-back conference championships in 1949 and 1950. earning first-team all-league honors in both seasons.

168

SSS
Sallee, Chris, 1995-96Scottsdale, Ariz.
Salomon, Cole, 2008-09Omaha, Neb.
Sandbulte, Gerald, 1952-53Sioux Center, Iowa
Sandstedt, James, 1946
Sauer, George, 1932-33 Lincoln, Neb.
Scales, Clifford, 1988-89-90-91 Maywood, Ill.
Scantlebury, Tom, 1968-69-70 Oakland, Calif.
Scarlett, Trent, 1982-83Las Vegas, Nev.
Schleiger, Richard, 1947-48-49Omaha, Neb.
Schliep, Bronsen, 2003-04-05-06Fairfield, Neb.
Schmidt, A., 1908-09
Schmidt, A.C., 1909-10
Schneider, Leo, 1946
Schwindt, Andy, 1997Palos Verdes, Calif.
Sealer, Joel, 1985-86-87Omaha, Neb.
Seger, Fred, 1952-53-54Omaha, Neb.
Shaver, Dan, 1966-67La Crecenta, Calif.
Shellenberg, E., 1918-19-20
Shields, Paul, 1915-16Omaha, Neb.
Shields, Paul, 1947-48Monrovia, Ind.
Shipwright, Richard, 1959 Pender, Neb.
Shoecraft, Jerry, 1979-80-81-82 Muncie, Ind.
Siegel, Bob, 1974-75-76-77Fairbury, Neb.
Simmons, Grant, 1964-65-66Omaha, Neb.
Simmons, Ron, 1966-67-68 Sumner, Neb.
Simms, Corey, 2002-03-04-05 St. Louis, Mo.
Sladovnic, Charles, 1962Omaha, Neb.
Smaha, Clark, 1925-26-27
Smidt, Don, 1956-57-58 Helena, Mont.
Smith, Andre, 1978-79-80-81Chicago, Ill.
Smith, Austin, 1920-21-22
Smith, Charles L., 1954-55-56Anderson, Ind.
Smith, H.B., 1899
Smith, Mike, 2007 Bronx, N.Y.
Smith, Richard, 1988Chicago, Ill.
Smith, Ronnie, 1984-85Galveston, Texas
Smith, Terry, 1982-83 Moberly, Mo.
Smith, Todd, 1999 Millegeville, Ga.
Snyder, James, 1951 Winchester, Ind.
Solomon, Jerry, 1948-50
Sorensen, Harry, 1934-35-37 Hardy, Neb.
•

Spear, John, 1922
Spear, Wallace, 1918-19
Spears, Jerry, 1964-65 Columbus, Ohio
Sprague, Leon, 1926York, Neb.
Srb, Richard, 1947-48-49Lincoln, Neb.
Stacy, Donald, 1948-50
Standhardinger, Christian, 2010 Munich, Germany
Stange, Drew, 1981-82Lincoln, Neb.
Stebbins, (no first name), 1900
Stegall, Shuan, 2004Stone Mountain, Ga.
Steinbrook, Lee, 1995Columbus, Neb.
Stewart, Marvin, 1969-70-71Chicago, Ill.
Stipsky, Ed, 1931
Stone, Charles, 1967Oakland, Calif.
Story, C.M., 1899
Strahan, James, 1945
Strasil, Ernie, 1966-67Falls City, Neb.
Strickland, Erick, 1993-94-95-96 Bellevue, Neb.
Stromer, Byron, 1918
Strowbridge, Jay-R, 2007-08Ardmore, Ala.
Stryker, Herbert, 1912-13
Sullivan, Denton, 1966-67Lima, Ohio
Surles, Chester, 1995-96Saginaw, Mich.
Svehla, Matt, 1988-89Clarkson, Neb.
Swank, George, 1959Mansfield, Ohio
Swett, Rex, 1960-61-62Huron, S.D.
T T T
Tallman, Frank, 1938-39-40Creston, Iowa
Tangeman, Robert, 1944
Taylor, Ron, 1974-75 Midland, Texas
Theisen, Ralph, 1916
Therien, Robert, 1939-40 Lincoln, Neb.
Thom, Jim, 1956 Lincoln, Neb.
Thomas, (no first name), 1901
Thomas, Dwight P., 1918
Thomas, Grant, 1938-39Kearney, Neb.
Thomas, Ryan, 2000-01St. Joseph, Mich.
Thomas, Wilson, 2001-02Omaha, Neb.
Thompson, John, 1941-42-43
Thornton, Marcus, 2001Rochester, N.Y.
Tipton, Milo, 1923-24-25

)	Tipton, Paul, 1922 Torrens, Lee, 1969-70Bellevue, Neb. Truscott, Louis, 1999-2000Houston, Texas Turek, John, 2002-03-04-05Council Bluffs, Iowa Turner, Herschell, 1958-59-60Indianapolis, Ind.
	U U U
	Ubel, Brandon, 2010-11Overland Park, Kan. Underwood, Clinton, 1912-13 Usher, Willard O., 1923-24-25
	V V V
	Vacanti, Charles, 1940
	Van Poelgeest, Richard, 1987-88-89-90
	Ryswijk, Netherlands
	Vance, Deak, 1986
)	www
	Wagner, Robert, 1967-68 Erie, Pa.
	Wahlquist, George, 1933-35-36
)	Wald, Tom, 1995-96Brooklyn Park, Minn.
	Walin, Elmer, 1961 Lincoln, Neb.
	Walker, B.J., 2006Cincinnati, Ohio
	Walker, Caleb, 2011Hutchinson, Kan.
ì	Walker, Danny, 2000Los Angeles, Calif.
	Walker, G.E., 1899
5	Walker, Marcus, 2006Kansas City, Mo.
	Wall, Jan, 1960-61 Lincoln, Neb.
	Walsh, Larry, 1950Ponca, Neb.
	Walsh, W.W., 1907-08-09
	Walton, Kenny, 1981-82-83Indianapolis, Ind.
	Wampler, Lloyd, 1936
	Ward, Harrison, 1951 Plainfield, Ind.
	Warfield, G.A., 1896
	Warren, (no first name), 1901
	Warren, Glen, 1921-22-23
	Waterman, R.L., 1900
	Watters, F.E., 1911

1	Vatts, Randy, 1971-72
١	Y Y 'affee, Irvin, 1939-40Omaha, Neb. 'ates, James, 1961-64Randolph, Iowa 'oung. Max. 1941-42-43

BIG

HUSKER AWARD WINNERS

ALL-AMERICANS (8)

1913 Sam Carrier, Guard 1931 Don Maclay, Center 1933 Steve Hokuf, Guard 1936 George Wahlquist, Guard 1937 Robert Parsons, Guard 1952 James Buchanan, Guard Herschell Turner, Guard 1959 1978 Carl McPipe, Center

ALL-CONFERENCE (43)

Missouri Valley (10) 1909 W.W. Walsh, Forward 1910 H.O. Perry, Forward J.P. Gibson, Forward 1911 O.A. Frank, Guard 1913 Ross Haskell, Forward Sam Carrier, Guard 1919 Carl Jackson, Forward 1925 Orr Goodson, Center Mathias "Mutt" Volz, Guard 1927 Clark Smaha, Forward

Big Six (8)


1930 Don Maclay, Center
1931 Steve Hokuf, Guard
1933 Steve Hokuf, Guard
1936 George Wahlquist, Forward
1937 Robert Parsons, Guard
1938 Robert Parsons, Guard
1941 Sid Held, Guard
1941 Don Fitz, Guard

Big Seven (4)

 1949 Claude Retherford, Guard Milton "Bus" Whitehead, Forward
 1950 Milton "Bus" Whitehead, Forward
 1952 James Buchanan, Guard

Big Eight (18)

1960 Herschell Turner, Guard



The second three-time all-conference player in NU history, Dave Hoppen finished his career with a school-record 2,167 points.

1966	Grant Simmons, Guard
1967	Stuart Lantz, Guard
1968	Stuart Lantz, Guard
1971	Marvin Stewart, Guard
1972	Chuck Jura, Center
1974	Jerry Fort, Guard
1975	Jerry Fort, Guard
1976	Jerry Fort, Guard
1978	Brian Banks, Guard
1980	Andre Smith, Center
1981	Andre Smith, Center
1982	Jack Moore, Guard

1984	Dave Hoppen, Center
1985	Dave Hoppen, Center
1986	Dave Hoppen, Center

1993 Eric Piatkowski, Guard1994 Eric Piatkowski, Guard

Big 12 (3)

1998 Tyronn Lue, Guard 1999 Venson Hamilton, Center 2008 Aleks Maric, Center

BIG EIGHT COACH OF THE YEAR (6)

 1966
 Joe Cipriano (AP)

 1978
 Joe Cipriano (UPI)

 1980
 Moe Iba (AP/UPI)

 Joe Cipriano (UPI)
 Moe Iba (UPI)

 1981
 Moe Iba (UPI)

 1991
 Danny Nee (AP/UPI)

BIG EIGHT PLAYER OF THE YEAR (1)

1981 Andre Smith (AP/UPI)

BIG 12 PLAYER OF THE YEAR (1)

1999 Venson Hamilton (AP/Coaches)

BIG EIGHT FRESHMAN OF THE YEAR (1)

1993 Erick Strickland (AP/Coaches)

WORLD UNIVERSITY GAMES (2)

1985 Dave Hoppen, Center (Silver) 1993 Eric Piatkowski, Guard (Gold)

WORLD CHAMPIONSHIPS (1)

1954 Bill Johnson, Forward (U.S., Gold)

22 & UNDER WORLD CHAMPIONSHIPS (1)

1997 Tyronn Lue, Guard (U.S., Fifth)

21 & UNDER WORLD CHAMPIONSHIPS (1)

2005 Aleks Maric (Australia, Fourth)

U.S. OLYMPIC FESTIVAL (3)


983 Dave Hoppen, Center (Bronze) Moe Iba, Coach, North (Bronze)

1991 Eric Piatkowski, Guard (Gold)


Note: Piatkowski was named to the 1991 U.S. Olympic Festival All-Tournament Team.

NABC ALL-STAR GAME (4)

1972 Chuck Jura, Center
1991 Rich King, Center
1994 Eric Piatkowski, Guard
2008 Aleks Maric, Center



Danny Nee is the winningest coach in Nebraska history with 254 career victories over 14 seasons. A 2009 Nebraska Basketball Hall of Fame inductee, Nee was the Big Eight Coach of the Year in 1991 after leading NU to a school-record 26 victories.



After earning all-league honors as a junior, Tyronn Lue was a first-round NBA selection in 1998. During his collegiate career, he helped Nebraska to three postseason appearances and finished eighth in school history in scoring.



Lance Jeter won the Jack Moore Award as team MVP during the 2010-11 season.

JACK MOORE AWARD

Lance Jeter was honored by the coaching staff as the winner of the Jack Moore Award, given annually to the team's most valuable player, in 2010-11. The award is named for late-Husker guard Jack Moore, a 5-9 playmaker who set 17 school records in a career that ended in 1982. Moore was presented with the 1982 Francis Pomeroy-Naismith Award as the best collegiate player in the nation under six feet tall. A consensus All-Big Eight performer in 1982, Moore was killed in a plane crash in March of 1984.

A third-team All-Big 12 performer as a senior, Jeter averaged a team-high 11.7 points, 4.4 rebounds and 4.5 assists per game in 2010-11. He was among the Big 12 leaders in assist-to-turnover ratio (2.2-to-1, second), assists (fifth) and steals (fifth) and ranked in the top 10 in single-season assists (145) and assists per game. In conference action, he became just the third player in Big 12 history to average more than five assists and five rebounds per game. In his two-year career at Nebraska, Jeter started all 65 games and his 279 assists ranked 14th on Husker charts and were the most by any player in two years at Nebraska.

		,	
Year	PlayerPosition	1997-98	Tyronn LueGuard
1984-85	Dave HoppenCenter	1998-99	Venson HamiltonCenter
1985-86	Dave HoppenCenter	1999-2000	Larry Florence Forward
	Bernard DayForward	2000-01	Cookie BelcherGuard
1986-87	Brian CarrGuard	2001-02	Cary CochranGuard
1987-88	Henry T. BuchananGuard	2002-03	Andrew Drevo Forward
1988-89	Eric JohnsonGuard	2003-04	Nate JohnsonGuard
1989-90	Clifford ScalesGuard	2004-05	Joe McCrayGuard
1990-91	Rich KingCenter		Jason DourisseauGuard
	Beau ReidForward	2005-06	Jason DourisseauGuard
	Clifford ScalesGuard		Wes WilkinsonForward
1991-92	Jamar JohnsonGuard	2006-07	Charles Richardson JrGuard
1992-93	Eric PiatkowskiForward		Marcus PerryGuard
1993-94	Eric PiatkowskiForward	2007-08	Aleks MaricCenter
1994-95	Jaron BooneGuard	2008-09	Paul VelanderGuard
1995-96	Erick StricklandGuard	2009-10	Ryan AndersonGuard
1996-97	Tyronn LueGuard	2010-11	Lance JeterGuard



Drake Beranek received the Paul Velander Hustle Award in 2011.

PAUL VELANDER HUSTLE AWARD

170

Drake Beranek was the 2010-11 recipient of the Paul Velander Hustle Award. The award is selected by the coaching staff and given to the player on the current squad who shows the same type of hustle, determination and effort of former Husker walk-on Paul Velander, the 2009 Jack Moore Award winner.

Beranek led the team in floor burns (24) and was among the team leaders in charges taken (seven, second) and charges attempted (13, first) in his lone season as a Husker. Beranek joins Brandon Richardson, who won the award in 2010, as the only two recipients of the honor.


RASKA NEB	RASKA NEBRASKA NEBRASKA NEBRASKA N	EBRASKA NEB	RASKA NEBRASKA NEBRASKA NEBRASKA NE
ACAD	DEMIC AMERICANS (5)	1988 1989	Bill Jackman, Forward Henry T. Buchanan, Guard Beau Reid, Forward
1972 1981 1984 1989 1991	Chuck Jura, 3rd team Jack Moore, 2nd team John Matzke, 2nd team Beau Reid, 3rd team Beau Reid, 3rd team	1990 1991 1992 1993	Rich King, Center Beau Reid, Forward Bruce Chubick, Forward Bruce Chubick, Forward
	,	1994	Bruce Chubick, Forward
	GRADUATE	1995	Jason Glock, Guard
	DLARS (6)	Big 12 ((26)
NCAA (1972		1996	Leif Nelson, Center
1972	Al Nissen John Matzke		Erick Strickland, Guard
1986	Bill Jackman	1997	Andy Markowski, Forward
1991	Beau Reid	1998	Andy Markowski, Forward
2006	Bronsen Schliep	1999	Andy Markowski, Forward
	·	2002	Cary Cochran, Guard
Big Eigl		2002	Brian Conklin, Forward
1976	Kent Reckeway	2003	John Turek, Forward
Big 12	(1)	2004*	Adam Bohac, Guard Brian Conklin, Forward
2006	Bronsen Schliep		Jason Dourisseau, Guard
	•		Jake Muhleisen, Guard
ACAL	DEMIC		John Turek, Forward
ALL-	CONFERENCE (51)		Tony Wilbrand, Center
Big Eigl	ht (25)	2005	Jason Dourisseau, Guard
1966	Grant Simmons, Guard	2003	Jake Muhleisen, Guard
1972	Chuck Jura, Center		Bronsen Schliep, Forward
1974	Tom Novak, Guard		John Turek, Forward
1975	Larry Cox, Forward/Center		Tony Wilbrand, Center
1976	Larry Cox, Forward/Center	2006	Jason Dourisseau, Guard
1978	Curt Hedberg, Forward		Bronsen Schliep, Forward
1979	Curt Hedberg, Forward		Tony Wilbrand, Center
1980	Jack Moore, Guard	2007	Paul Velander, Guard
1981	Jack Moore, Guard	2008	Paul Velander, Guard
1982	Jack Moore, Guard	2009	Paul Velander, Guard
1984	John Matzke, Forward		Nick Krenk, Guard
1985	John Matzke, Forward Dave Hoppen, Center	2011	Brandon Ubel, Forward
1986	John Matzke, Forward		Ray Gallegos, Guard
1300	JOHN MALZNE, I OI WAI U	*D: 42	1 : 6:



Brian Carr, Guard

Brian Carr, Guard

1987



*Big 12 record six first-team selections in 2004.

NOTE: No team selected from 1967 through

1971.

Brandon Ubel (left) and Ray Gallegos were named to the academic All-Big 12 team in 2011, the first time either player was selected. Nebraska had 18 academic all-conference picks over the last seven seasons.

B1G

huskers.com facebook.com/nebraskabasketball @huskerhoops on twitter facebook.com/huskers 2011-12 NEBRASKA BASKETBALL

NEBRASKA'S 1,000-POINT SCORERS

1. DAVE HOPPEN - 2,167 POINTS

6-11, 235, C, 1983-86, Omaha, Neb. (Benson)

Three-time All-Big Eight center Dave Hoppen finished his career as Nebraska's all-time leading scorer with 2,167 points. Hoppen, whose four-year collegiate career was cut short by a knee injury in a game at Colorado, Feb. 1, 1986, broke or tied 19 Nebraska records and five Big Eight marks during his standout career. A native of Omaha, Neb., Hoppen was the first player in Husker basketball history to have his jersey number (42) retired. Originally drafted by the NBA's Atlanta



Hawks in the third round of the 1986 draft, he played with both Charlotte and Philadelphia, and a stint in the CBA. Hoppen was inducted into the Nebraska Basketball Hall of Fame in 1996.

Season	G-GS	FG-FGA	Pct.	FT-FTA	Pct.	RebAvg.	TP-Avg.
1982-83	32-32	163-311	.524	119-159	.784	161-5.0	445-13.9
1983-84	30-30	220-367	.599	158-208	.760	207-6.9	598-19.9
1984-85	30-30	270-418	.646	164-210	.781	258-8.6	704-23.5
1985-86	19-19	151-245	.616	118-147	.803	147-7.7	420-22.1
Totals	111-111	1,804-1,341	.600	559-724	.772	773-7.0	2,167-19.5

2. ERIC PIATKOWSKI - 1,934 POINTS

6-7, 215, F, 1991-94, Rapid City, S.D. (Stevens)

One of only two players in school history to play on four consecutive NCAA Tournament teams, Eric Piatkowski finished his career as the second-leading scorer in school history with 1,934 points. The Most Valuable Player in the 1994 Phillips 66 Big Eight Tournament, Piatkowski had a school and tournament-record 42-point outburst in Nebraska's first-round victory over Oklahoma. A two-time, first-team All-Big Eight pick, Piatkowski averaged 21.5 points in his final



season as a Husker, and became the first player in school history to score 1,900 points (1,934), grab 600 rebounds (669) and dish out 300 assists (322). A first-round draft pick of the NBA's Indianapolis Pacers, Piatkowski's draft rights were then traded to the Los Angeles Clippers, who he played with for eight seasons before joining the Houston Rockets during the summer of 2003. He was traded to the Chicago Bulls in the summer of 2004 and signed with the Phoenix Suns where he played his final three years in the league. Piatkowski's jersey No. 52 was retired by the Huskers in 2006, the same year he was inducted into the Nebraska Basketball Hall of Fame.

Season	G-GS	FG-FGA	.Pct	3Pt FG	.Pct	FT-FTA	.Pct	RebAvg.	PtsAvg.
1990-91	34-1	128-275	.465	44-127	.346	72-86	.837	125-3.7	372-10.9
1991-92	29-28	144-338	.426	47-136	.346	79-109	.725	184-6.3	414-14.3
1992-93	30-30	178-367	.485	48-129	.372	98-129	.760	171-5.7	502-16.7
1993-94	30-30	226-456	.496	63-172	.366	131-165	.794	189-6.3	646-21.5
Totals	123-89	676-1,436	.471	202-564	.358	380-489	.777	669-5.4	1,934-15.7

3. JERRY FORT - 1,882 POINTS

6-3, 170, G, 1973-76, Chicago, III. (Franciscan)

The first Husker basketball player to earn All-Big Eight honors for three straight seasons, Jerry Fort finished his career with 1,882 points – a record that stood for nine seasons, until Dave Hoppen broke it, Dec. 15, 1985. Fort was a third-round draft pick of the Boston Celtics following his senior season. He scored a then-school-record 40 points against Missouri as a junior. Fort was inducted into the Nebraska Basketball Hall of Fame in 1991.




Season	G-GS	FG-FGA	Pct.	FT-FTA	Pct.	RebAvg.	TP-Avg.
1972-73	26-18	151-349	.433	74-104	.712	106-4.0	376-14.5
1973-74	26-26	207-484	.428	54-88	.614	110-4.2	468-18.0
1974-75	26-26	218-508	.429	89-138	.645	91-3.5	525-20.2
1975-76	27-27	201-452	.445	111-156	.712	87-3.2	513-19.0
Totals	105-97	777-1.793	.433	328-486	.675	394-3.8	1.882-17.9

4. ANDRE SMITH - 1,717 POINTS

6-7, 215, C/F, 1978-81, Chicago, Ill. (Kennedy)

Andre Smith closed his brilliant four-year career in 1980-81 when he led the Big Eight Conference in scoring with a 19.5 average in league-only games. Smith was named the conference's player of the year for his efforts – the only Husker to earn that honor in the Big Eight era. Smith was also a two-time all-conference selection. He scored 1,717 points and grabbed 753 rebounds during his Husker career and was chosen in the seventh round of the 1981 NBA Draft



by the Cleveland Cavaliers. He was inducted into the Nebraska Basketball Hall of Fame in 1994.

Season	G-GS	FG-FGA	Pct.	FT-FTA	Pct.	RebAvg.	TP-Avg.
1977-78	30-2	105-190	.533	68-111	.613	144-4.8	278-9.3
1978-79	27-27	146-256	.570	72-110	.655	186-6.9	364-13.5
1979-80	31-31	237-388	.610	126-189	.670	251-8.1	600-19.4
1980-81	26-26	185-314	.589	105-152	.691	172-6.6	475-18.3
Totals	114-86	673-1,148	.586	371-562	.660	753-6.6	1,717-15.1

5. ALEKS MARIC - 1,630 POINTS

6-11, 275, C, 2005-08, Sydney, Australia (Life Center (N.J.)/Australian Institute for Sport)

Aleks Maric was one of the most dominant big men in the first 12 years of the Big 12 era. The Aussie was a first-team All-Big 12 selection by the Associated Press as a senior and a two-time second-team pick by the coaches. During his senior year, he became only the third player in league history to record at least 1,500 points and 1,000



rebounds in a career. Marictied the school single-season record with

335 boards as a senior in 2007-08. Maric led NU and ranked in the top seven in the league in
scoring, rebounding, field-goal percentage and blocked shots as a senior. He finished his career
tying or breaking 19 Nebraska and Big 12 Conference records. After declaring for the NBA Draft
following his sophomore season, Maric withdrew and returned to Nebraska where he became
just the ninth player in program history to reach 1,000 points before the start of his senior
campaign (and 24th player overall). He has played overseas following his career and was an AllEuroleague first-team selection in 2010. In 2011, he helped Panathinaikos win a Euroleague title.

Season	G-GS	FG-FGA	Pct.	3FG-Att.	Pct.	FT-FTA	Pct.	RebAvg.	TP-Avg.
2004-05	27-10	79-165	.479	0-2	.000	58-81	.716	169-6.3	216-8.0
2005-06	31-26	116-246	.472	0-0	.000	107-175	.611	251-8.1	339-10.9
2006-07	30-30	203-359	.565	3-10	.300	147-216	.681	260-8.7	556-18.5
2007-08	33-33	191-332	.575	1-6	.167	136-207	.657	335-10.2	519-15.7
Totals	121-99	589-1.102	.534	4-18	.222	448-679	.660	1.015-8.4	1.630-13.5

6. JARON BOONE - 1,609 POINTS

6-6, 195, G, 1993-96, Salt Lake City, Utah (Skyline)

Jaron Boone played in 127 games and started 102 to rank third and fourth, respectively, in school history. Boone became the 17th player in school history to reach 1,000 points, but just the fifth to do so before completing his junior season. Boone earned second-team All-Big Eight honors as a junior and helped Nebraska to the NIT championship his senior year. Boone's 559 points in his junior season is the seventh-highest single-season output in school history. Boone scored at least 20 points 18 times in his career and




ranks among the school leaders in 3-point shots made (fourth, 181) and attempted (fourth, 501), assists (third, 446) and minutes (fourth, 3,624).

Season	G-GS	FG-FGA	Pct.	3FG-Att.	Pct.	FT-FTA	Pct.	Reb-Avg	TP-Avg.
1992-93	31-8	76-185	.411	17-57	.298	46-56	.821	72-2.3	215-6.9
1993-94	30-28	138-290	.476	35-95	.368	55-78	.705	78-2.6	366-12.2
1994-95	32-32	199-455	.437	70-182	.385	91-134	.679	106-3.3	559-17.5
1995-96	34-34	162-397	.408	59-167	.353	86-123	.699	92-2.7	469-13.8
Totals	127-102	575-1,327	.433	184-501	.367	274-387	.708	348-2.7	1,609-12.7

7. ERICK STRICKLAND - 1,586 POINTS

6-3, 210, G, 1993-96, Bellevue, Neb. (West)

One of two 1,000-point scorers on the 1995-96 team, Erick Strickland finished his career with 1,586 points. Strickland was a second-team all-conference selection as a senior when he led the team in scoring (14.7) and was named the MVP of the NIT. Strickland played in 127 career games, tied for third in school history, and started 84. His 516 points during his senior season rank 14th in school single-season history. A three-time member of the Big Eight All-Defensive Team, he



is second in steals at NU with 257. Strickland ranks fifth in 3-point field goals made (179), third in 3-point field goal attempts (512) and fifth in assists (414). He spent nine years in the NBA, including four with the Dallas Mavericks and two with the Milwaukee Bucks. He was inducted into the Nebraska Basketball Hall of Fame on Jan. 17, 2009.

Season	G-GS	FG-FGA	Pct.	3FG-Att.	Pct.	FT-FTA	Pct.	Reb-Avg	TP-Avg.
1992-93	31-6	84-185	.454	32-88	.364	43-59	.729	63-2.0	243-7.8
1993-94	30-13	102-241	.423	41-117	.350	77-95	.811	103-3.4	322-10.7
1994-95	31-31	175-394	.444	54-160	.338	101-139	.727	167-5.4	505-16.3
1995-96	35-34	174-399	.436	52-148	.351	116-141	.823	170-4.9	516-14.7
Totals	127-84	535-1.219	.439	179-512	.350	337-434	.776	503-4.0	1.586-12.5

8. TYRONN LUE - 1,577 POINTS

6-0, 175, G, 1996-98, Mexico, Mo. (Raytown)

Tyronn Lue became one of the few Huskers to eclipse the 1,000-point mark by early in his junior season. He finished his career with 1,577 points before turning pro a year early. Lue was a first-round NBA draft pick of the Denver Nuggets before being traded on draft night to the Los Angeles Lakers where he won a pair of NBA titles. He also played for the Washington Wizards, Orlando Magic, Houston Rockets, Atlanta Hawks, Dallas Mavericks




and Milwaukee Bucks. Lue ranks in the top 10 in 13 Husker career categories, including assists (fourth, 432), 3-pointers (eighth, 145), games started (ninth, 96) and steals (seventh, 154). Lue started 96 of 99 games in his Husker career and led NU to three straight postseason appearances, including an NCAA berth in 1998. He has been a member of Doc Rivers' staff with the Boston Celtics for the past two years.

Season	G-GS	FG-FGA	Pct.	3FG-Att.	Pct.	FT-FTA	.Pct.	RebAvg.	PtsAvg.
1995-96	35-34	105-232	.453	20-61	.328	66-96	.688	106-3.0	296-8.5
1996-97	32-30	215-476	.452	47-137	.343	126-155	.813	93-2.9	603-18.8
1997-98	32-32	240-547	.439	78-209	.373	120-145	.828	137-4.3	678-21.2
Totals	99-96	560-1 255	446	145-407	356	312-396	788	336-3.4	1 577-15 9

9. COOKIE BELCHER - 1,552 POINTS

6-4, 205, G, 1997-2001, Mexico, Mo. (Mexico)

During the 1999 season, Cookie Belcher became the 21st player in school history to join the Huskers' 1,000-point club. With another stellar campaign in 2001, he moved into the Huskers' all-time top 10, finishing his career with 1,552 points. He was just the eighth player in NU history to reach 1,000 points before the start of his senior season. Belcher made a strong mark on the Husker record books in other areas. He owns the Nebraska game, season and



career records for steals and finished his career ranked third in NCAA history with 353 steals. He also ranks in the top 10 on NU's career 3-point (seventh, 146) and assist lists (second, 477) and owns the school records for most career starts (129) and games played (131). He enjoyed a successful professional career in Italy and Israel for the past decade.

Season	G-GS	FG-FGA	Pct.	3FG-Att.	Pct.	FT-FTA	Pct.	RebAvg.	TP-Avg.
1996-97	33-33	117-256	.457	30-76	.395	41-83	.494	126-3.8	305-9.2
1997-98	32-32	135-305	.443	29-102	.284	55-87	.632	126-3.9	354-11.1
1998-99	32-32	137-320	.428	39-128	.305	64-102	.627	107-3.3	377-11.8
1999-00	4-2	10-16	.625	0-1	.000	4-7	.571	15-3.8	24-6.0
2000-01	30-30	177-394	.449	48-143	.336	90-121	.744	152-5.1	492-16.4
Totals	131-129	576-1,291	.446	146-450	.324	255-400	.638	526-4.0	1,552-11.9

NEBRASKA NEB

7-2, 260, C, 1988-91, Omaha, Neb. (Burke)

The tallest player in Nebraska history at 7-2, Rich King finished his career with 1,475 points and then-school records for blocked shots (183) and games played (124). King had a big hand in the Huskers' record-breaking 26-8 campaign in 1990-91, as he led the team in scoring (15.5 ppg) and rebounding (8.1 rpg) en route to honorablemention All-America honors from both AP and UPI. A first-round draft pick of the Seattle SuperSonics in the 1991 NBA Draft, King tied Jerry




Fort's then-school single-game scoring record with a 40-point outburst against Northern Illinois, Feb. 18, 1991. He was inducted into the Nebraska Basketball Hall of Fame in 2001.

Season	G-GS	FG-FGA	Pct.	3FG-Att.	Pct.	FT-FTA	.Pct.	RebAvg.	PtsAvg.
1987-88	29-5	56-108	.519	0-0		24-34	.706	84-2.9	136-4.7
1988-89	33-22	136-235	.579	0-0		91-139	.655	195-5.9	363-11.0
1989-90	28-21	170-305	.557	0-0		110-158	.696	208-7.4	450-16.1
1990-91	34-27	202-352	.574	2-5	.400	120-179	.670	274-8.1	526-15.5
Totals	124-75	564-1,000	.564	2-5	.400	345-510	.676	761-6.1	1,475-11.9

11. VENSON HAMILTON - 1,416 POINTS

6-10, 240, C, 1996-99, Forest City, N.C. (Oak Hill Academy)

One of two Huskers to reach the 1,000-point plateau in 1998-99, Venson Hamilton was a four-year standout for Coach Danny Nee. Hamilton finished his career with 1,416 points and ranks 11th on NU's all-time scoring list. His senior season was one of the finest campaigns in school history. For his efforts, Hamilton earned Big 12 Player-of-the-Year honors, the first Husker since 1981 to capture the league honor. Hamilton still owns NU records for rebounds (1,080)



and blocked shots (241) and is second in games played (129). Hamilton was just the fourth player all-time among Big 12 schools to score 1,000 points, grab 1,000 rebounds and block 200 shots in his collegiate career. He was a second-round draft pick of the Houston Rockets, and has since experienced a successful professional career in Europe.

Season	G-GS	FG-FGA	Pct.	3FG-Att.	Pct.	FT-FTA	Pct.	Reb-Avg	TP-Avg.
1995-96	32-1	71-130	.546	0-1	.000	54-100	.540	161-5.0	196-6.1
1996-97	32-25	124-215	.577	0-0		96-148	.649	269-8.4	344-10.8
1997-98	32-30	139-269	.517	0-0		80-144	.556	315-9.8	358-11.2
1998-99	33-32	194-388	.500	0-1	.000	130-198	.657	335-10.2	518-15.7
Totals	129-88	528-1,002	.527	0-2	.000	360-590	.610	1,080-8.4	1,416-11.0

12. CARL MCPIPE - 1,300 POINTS

6-8, 225, C, 1976-79, Hammond, Ind. (Technical)

One-half of the "Hammond Hustlers" (Brian Banks was the other), 'Pipe' and 'BB' provided Nebraska with a great four-year, one-two punch. McPipe, a three-year starter, finished his career with 1,300 points. As a junior, McPipe earned USBWA District V honors and was one of 12 starters designated as an All-American by the Citizens Savings Athletic Foundation. In his final year in a Husker uniform, McPipe was a repeat pick on the USBWA team and a fifth-round draft selection of the Philadelphia 76ers.



Season	G-GS	FG-FGA	Pct.	FT-FTA	Pct.	RebAvg.	TP-Avg.
1975-76	20-1	25-67	.373	16-22	.727	58-2.9	66-3.3
1976-77	29-29	183-376	.487	74-108	.685	241-8.3	440-15.2
1977-78	29-29	190-357	.532	65-97	.670	228-7.9	445-15.3
1978-79	26-26	148-326	.454	53-90	.589	196-7.5	349-13.4
Totals	104-85	546-1.126	.485	208-317	.656	723-7.0	1.300-12.5

172 BIG

13. TOM BAACK - 1,299 POINTS

6-5, 192, F, 1966-68, Fort Wayne, Ind. (Concordia)

Tom Baack, a 1995 Nebraska Hall of Fame inductee, finished his career with 1,299 points, a figure that stood as the school record until guard Jerry Fort came along 10 years later. Baack played on three straight winning NU teams from 1965 through 1968, and helped the Huskers to an NIT appearance in 1966-67—NU's firstever bid to the nation's oldest postseason tournament. Known for his satin-smooth jump shot, Baack had a 17.3 points-per-game

BRASKA NEBRASKA NEBRASKA NEBRASKA NEBRASKA NEBRASKA NEBRASKA NEBRASKA




average for his career, which still ranks third in school history. Baack served as an assistant at Nebraska for eight seasons after his playing days. He was selected in the 10th round of the 1968 NBA Draft by the Detroit Pistons.

Season	G	FG-FGA	Pct.	FT-FTA	Pct.	RebAvg.	TP-Avg.
1965-66	25	147-325	.542	92-108	.852	106-4.2	386-15.4
1966-67	25	188-401	.469	73-90	.811	152-6.1	449-18.0
1967-68	25	191-412	.466	82-99	.828	134-5.4	464-18.6
Totals	75	526-1.138	.462	247-297	.832	392-5.2	1.299-17.3

14. STUART LANTZ - 1,269 POINTS

6-3, 175, G, 1966-68, Uniontown, Pa.

Stuart Lantz teamed with Tom Baack to give Nebraska a potent one-two offensive punch. Lantz finished his career with 1,269 points and 571 rebounds. A two-time All-Big Eight pick, Lantz went on to play eight years in the NBA with four teams (San Diego/Houston Rockets, Detroit Pistons, New Orleans Jazz, Los Angeles Lakers). A charter member of the Nebraska Basketball Hall of Fame, Lantz had his jersey (No. 22) retired in the fall of 1989. He has been the Lakers' television color commentator since 1987.



Season	G	FG-FGA	Pct.	FT-FTA	Pct.	RebAvg.	TP-Avg.
1965-66	25	125-290	.431	56-85	.659	199-8.0	306-12.2
1966-67	25	190-368	.516	101-129	.783	193-7.7	481-19.2
1967-68	25	173-349	.495	136-181	.757	179-7.2	482-19.2
Totals	75	488-1,007	.485	293-395	.742	571-7.6	1,269-16.9

15. CHUCK JURA - 1,255 POINTS

6-10, 220, C, 1970-72, Schuyler, Neb.

One of the top all-around centers in Nebraska history, Chuck Jura's 1,255 points rank 15th on the school's all-time list, and trail Stuart Lantz's career total by 14 points. Jura earned All-Big Eight honors as a senior and was an academic All-Big Eight choice. One of only six players in NU history to average more than 20 points in a season (21.2), Jura ranks sixth on the rebounding chart (740) and his 11.7 rebounds per game (305 total) in his final season are still an



NU single-season record. Like Lantz, Jura was a charter member of the Nebraska Basketball Hall of Fame. A third-round NBA draft pick by the Chicago Bulls, Jura played professional basketball in Europe for several seasons.

Season	G	FG-FGA	Pct.	FT-FTA	Pct.	RebAvg.	TP-Avg.
1969-70	25	99-205	.483	51-86	.593	192-7.7	249-9.9
1970-71	26	181-306	.592	93-160	.594	243-9.3	455-17.5
1971-72	26	220-399	.551	111-181	.613	305-11.7	551-21.2
Totals	77	500-910	.549	255-427	.597	740-9.6	1.255-16.3

16. LARRY FLORENCE - 1,223 POINTS

6-5, 220, F, 1997-2000, Phenix City, Ala.

NEBRASKA NEBRASKA NEBRASKA NEBRASKA NEBRASKA NEBRASKA NEBRASKA NEBRASK

Forward Larry Florence surpassed the 1,000-point milestone midway through the 1999-2000 season. Florence ranks third at Nebraska in career starts (105) and is tied for ninth in games played (123). A four-year starter, Florence was Nebraska's captain as a senior and led the Huskers in scoring at 13.0 points per game. In his senior season, Florence earned honorable-mention All-Big 12 honors from the league's coaches. Florence also earned the reputation as a



strong defender and a hard worker in the weight room. He was named the Husker Power Male Athlete of the Year for all sports in 1999 and was a three-time men's basketball lifter of the year.

Season	G-GS	FG-FGA	Pct.	3FG-Att.	Pct.	FT-FTA	Pct.	RebAvg.	TP-Avg.
1996-97	30-29	92-240	.383	1-7	.143	41-58	.707	113-3.8	226-7.5
1997-98	30-19	115-259	.444	1-5	.200	37-63	.587	110-3.7	268-8.9
1998-99	33-27	133-262	.508	1-4	.250	73-99	.737	135-4.1	340-10.3
1999-00	30-30	156-389	.401	8-32	.250	69-105	.657	161-5.4	389-13.0
Totals	123-105	496-1,150	.431	11-48	.229	220-325	.677	519-4.2	1,223-9.9

17. JACK MOORE - 1,204 POINTS

5-9, 165, G, 1979-82, Muncie, Ind. (Central)

Jack Moore will long be remembered by Husker faithful for his gutty play on the basketball court. He was honored with the 1982 Francis Pomeroy-Naismith Award, which is presented annually to the nation's top player under 6-feet tall. During his four-year career, Moore scored 1,204 points, and shot .901 from the free-throw line – among the all-time best career marks in NCAA Division I history. Moore's .901 free-throw percentage broke the Big Eight record for



career marksmanship, which had been held by his coach, Moe Iba. A consensus All-Big Eight selection as a senior, Moore was the first Husker cager to earn first-team academic All-Big Eight honors for three straight seasons, and his 382 career assists stand seventh on NU's all-time chart. Nebraska's MVP Award is named in honor of Moore, who was killed in a March 1984 plane crash. Moore was inducted into the Nebraska Basketball Hall of Fame in 1993.

Season	G-GS	FG-FGA	Pct.	FT-FTA	Pct.	RebAvg.	TP-Avg.
1978-79	20-0	21-61	.344	21-25	.840	19-1.0	63-3.2
1979-80	31-30	137-291	.471	184-211	.872	53-1.7	458-14.8
1980-81	27-27	111-221	.502	118-128	.922	54-2.0	340-12.6
1981-82	27-27	110-257	.428	123-131	.939	58-2.1	343-12.7
Totals	105-84	379-830	.457	446-495	.901	184-1.8	1,204-11.5

18. BRIAN CARR - 1,182 POINTS

6-0, 165, G, 1984-87, Muncie, Ind. (Burris)

Brian Carr is the only player in Nebraska history to score 1,000 points and collect more than 600 assists in a career. Carr, who finished his four-year career with 14 Nebraska school records, scored 1,182 points and collected 682 assists. The 682 assists ranked as the third-best total in Big Eight history, behind only former Kansas stars Cedric Hunter and Jacque Vaughn. Carr also ranks second in career minutes played at NU. A second-team All-Big Eight selection



as a senior (UPI), Carr was a two-time, first-team academic All-Big Eight performer. Carr was inducted into the Nebraska Basketball Hall of Fame in 2001.

Sea	ason	G-GS	FG-FGA	Pct.	3FG-Att.	Pct.	FT-FTA	Pct.	RebAvg.	TP-Avg.
19	83-84	30-0	59-114	.518		.000	19-32	.594	22-0.7	137-4.6
19	84-85	30-30	118-210	.562		.000	48-58	.828	58-1.9	284-9.5
19	85-86	30-30	139-293	.464		.000	79-93	.849	51-1.7	357-11.9
19	86-87	33-33	131-325	.403	58-157	.369	84-104	.808	47-1.4	404-12.2
To	talc	123-93	447-942	475	58-157	369	230-287	201	178 ₋ 1 4	1 182-9 6

19. BRIAN BANKS - 1,150 POINTS

6-0, 160, G, 1976-79, Hammond, Ind.

The other half of the "Hammond Hustlers," along with Carl McPipe, Brian Banks was a three-year starter at guard for the Huskers from 1976-77 through 1978-79. His best season was as a junior in 1977-78, when he averaged 14 points and helped NU to a 22-8 record and an NIT bid. For his efforts, Banks earned first-team All-Big Eight honors. He was inducted into the Nebraska Basketball Hall of Fame in 1999.




Season	G-GS	FG-FGA	Pct.	FT-FTA	Pct.	RebAvg.	TP-Avg.
1975-76	27-1	42-93	.452	38-49	.776	33-1.2	122-4.5
1976-77	29-29	160-330	.485	66-100	.660	73-2.5	386-13.3
1977-78	30-30	173-351	.493	73-103	.709	84-2.8	419-14.0
1978-79	24-23	96-212	.453	31-46	.674	66-2.8	223-9.3
Totals	110-83	471-986	.478	208-298	.698	256-2.3	1,150-10.5

20. MARVIN STEWART - 1,138 POINTS

6-3, 180, G, 1969-71, Chicago, Ill. (Dunbar)

Marvin Stewart finished his three-year career with 1,138 points, and is remembered by Husker fans as one of the finest fast-breaking guards in NU history. In his senior season, Stewart averaged 21.4 points, the fourth-best season average in school history, and earned first-team All-Big Eight honors. Stewart owns the distinction of being the only 1,000-point club member to top the mark in fewer than 70 games, as he appeared in just 66. Stewart was a second-



round draft selection of the NBA's Chicago Bulls in 1971. He was inducted into the Nebraska Basketball Hall of Fame in 1994.

Season	G	FG-FGA	Pct.	FT-FTA	Pct.	RebAvg.	TP-Avg.
1968-69	26	137-321	.426	107-150	.713	66-2.5	381-14.6
1969-70	14	83-174	.477	35-56	.625	28-2.0	201-14.4
1970-71	26	215-426	.505	126-153	.824	54-2.1	556-21.4
Totals	66	435-921	.472	268-359	.747	148-2.2	1,138-17.2

T21. CLIFFORD SCALES - 1,136 POINTS

6-2, 170, G, 1988-91, Maywood, Ill. (Westchester St. Joseph)

A steady player throughout his four-year Nebraska career, Clifford Scales tallied 1,136 points from 1988 through 1991. An honorablemention All-Big Eight pick as a senior and a member of UPI's All-Big Eight Defensive team, Scales' 177 career steals ranked as the most ever by a Cornhusker cager when he completed his career. One of five double-figure scorers on the 1990-91 Nebraska team at 10.2 points per game, Scales hit a then-school-record 45.6 percent from 3-point




range as a senior. He co-captained the Huskers' record-setting 26-8 squad during the 1990-91 season. He was inducted into the Nebraska Basketball Hall of Fame in 2002.

Season	G-GS	FG-FGA	Pct.	3FG-Att.	Pct.	FT-FTA	Pct.	RebAvg.	TP-Avg.
1987-88	31-5	71-139	.511	3-10	.300	25-35	.714	41-1.3	170-5.5
1988-89	32-27	122-253	.482	6-19	.316	52-77	.675	91-2.8	302-9.4
1989-90	26-26	112-219	.511	10-24	.417	84-100	.840	93-3.6	318-12.2
1990-91	34-34	136-291	.467	26-57	.456	48-60	.800	110-3.2	346-10.2
Totals	123-96	441-901	489	45-110	409	209-272	768	335-2.7	1 136-9 2

T21. CARL HAYES - 1,136 POINTS

6-9, 200, F, 1990-92, Chicago, Ill. (Westchester St. Joseph)

An exciting player in the open court, Carl Hayes finished his three-year Nebraska career with 1,136 points, which is tied for 21st on NU's all-time chart along with former high school and college teammate Clifford Scales. A two-time honorable-mention All-Big Eight performer, Hayes was a starter on NU teams that earned back-to-back NCAA Tournament bids, including the Husker squad that won a school-record 26 games in 1991.



Season	G-GS	FG-FGA	Pct.	3FG-Att.	Pct.	FT-FTA	Pct.	RebAvg.	TP-Avg.
1989-90	28-19	121-261	.464	5-16	.313	92-132	.697	138-4.9	339-12.1
1990-91	34-28	192-390	.492	1-12	.600	75-125	.600	179-5.3	460-13.5
1991-92	28-16	126-294	.429	31-84	.369	54-103	.524	155-5.5	337-12.0
Totals	90-63	439-945	.465	37-112	.330	221-360	.614	472-5.2	1,136-12.6

IEBRASKA NEBRASKA NEBRASKA NEBRASKA NEBRASKA NEBRASKA NEBRASKA 23. RYAN ANDERSON – 1,125 POINTS

6-4, 195, G, 2006-2010, Seattle, Wash. (Rainier Beach)

One of the most versatile players in Nebraska history, the 6-4 Anderson played out of position all four years, working in the '4' spot where he made a name for himself. Anderson created mismatches on the offensive end, where his ability from 3-point range was evident. He finished his career ranked third in 3-pointers at Nebraska with 185 and was in the top 10 in Nebraska history for 3-point percentage (.394), steals (166) and games started (101), while also ranking in the



top 25 for points, rebounds, assists and games played. He was named to the Big 12 All-Defense Team as a junior and the All-Underrated team as a senior, when he became the first Husker—and just the eighth player overall—in the Big 12 era to record 1,000 points, 500 rebounds and 150 3-pointers. Anderson played in Europe during the 2010-11 season.

Season	G-GS	FG-FGA	Pct.	3FG-Att.	Pct.	FT-FTA	Pct.	RebAvg.	TP-Avg.
2006-07	28-25	103-219	.470	48-111	.432	29-39	.744	129-4.6	283-10.1
2007-08	33-33	98-232	.422	59-136	.368	23-40	.800	176-5.3	278-8.4
2008-09	30-12	72-179	.402	33-97	.340	36-50	.720	115-3.8	213-7.1
2009-10	31-31	117-258	.453	54-126	.429	63-84	.750	164-5.3	351-11.3
Totals	122-10	1 390-888	.439	185-470	.394	160-213	.751	584-4.8	1,125-9.2

24. CARY COCHRAN - 1,082 POINTS

6-1, 190, G, 1999-2002, Minden, Iowa (Tri-Center)

One of the most dangerous long-distance threats in Nebraska and Big 12 history, Cary Cochran topped the 1,000-point mark during his senior campaign. Cochran set Nebraska records for career (268), single-season (89) and single-game (8) 3-pointers during his senior season. He led the team in scoring at 14.0 points per game as a senior, and led the conference and nation in free-throw percentage by hitting 92.2 percent at the charity stripe. For




his career, Cochran was an 89.6 percent shooter from the foul line, and was second in Nebraska history by hitting 42.5 percent from behind the arc. Cochran was an honorable-mention All-Big 12 pick by the coaches as a senior, and earned academic all-district and all-conference honors.

Season	G-GS	FG-FGA	Pct.	3FG-Att.	Pct.	FT-FTA	Pct.	RebAvg.	TP-Avg.
1998-99	32-0	52-130	.400	39-98	.398	29-31	.935	45-1.4	173-5.4
1999-00	29-11	73-193	.378	62-160	.388	20-25	.800	73-2.5	228-7.9
2000-01	30-23	92-200	.460	78-165	.473	27-31	.871	71-2.4	289-9.6
2001-02	28-28	116-277	.419	89-207	.430	71-77	.922	93-3.3	392-14.0
Totals	119-62	333-800	.416	268-630	.425	147-164	.896	282-2.4	1.082-9.1

25. HERSCHELL TURNER - 1,056 POINTS

G, 1958-60, Indianapolis, Ind. (Shortbridge)

The first Husker cager to top the 1,000-point mark, Herschell Turner finished his career with 1,056 points. Turner teamed with Al Maxey to provide a strong offensive punch for Coach Jerry Bush's teams in the late 1950s. A first-team All-Big Eight selection as a senior, Turner earned All-America honors as a junior. Turner was a strong rebounder and held NU's single-season rebounding record (244) for 10 seasons, until Leroy Chalk grabbed 257 rebounds in



1969. Turner finished his career with 626 rebounds, which ranks 13th on NU's all-time chart. He was a sixth-round draft choice of the NBA's Syracuse Nationals in 1960. He was inducted into the Nebraska Basketball Hall of Fame in 1990.

Season	G	FG-FGA	Pct.	FT-FTA	Pct.	RebAvg.	TP-Avg.
1957-58	23	82-211	.389	82-136	.603	189-8.2	246-10.7
1958-59	25	146-361	.404	136-183	.743	244-9.8	428-17.1
1959-60	24	143-326	.439	96-155	.619	193-8.0	382-15.9
Totals	72	371-898	.413	314-474	.662	626-8.7	1,056-14.7

174 B1G

huskers.com facebook.com/nebraskabasketball @huskerhoops on twitter facebook.com/huskers 2011-12 NEBRASKA BASKETBALL

NEBRASKA BASKETBALL FROM A TO Z

A

Academic All-Conference— NU has had 55 academic all-league pick in program history, including 23 players since 2002.

Academic All-Americans – The Huskers have produced five.

All-Americans- Nebraska has had eight.

Armory – Home of Husker basketball until the NU Coliseum opened its doors in the mid-1920s.

Attendance— Nebraska has averaged more than 10,000 fans per game over a complete season 18 times in the Bob Devaney Sports Center.

В

Baack, Tom— Ranks 13th on Nebraska's all-time scoring list with 1,299 points and served as an assistant coach under Moe Iba.

Belcher, Cookie—Holds Nebraska single-game, season and career steals records, along with the Big 12 steals record at 353. He owns NU's career record for games played, games started and minutes played.

Big 12- Nebraska's conference from 1997 until 2011.

Big Eight— Nebraska's conference from 1960 until 1996.

Big Ten– Nebraska's new conference, as Nebraska became the league's 12th member on July 1, 2011 after being accepted as the league's 12th member on June 11, 2010.

Boone, Jaron– Husker swingman from 1993 to 1996 who ranks in the top five in nine career categories, including scoring (6th, 1,609) and assists (3rd, 446).

Branch, Nate-Former Husker who went on to fame with the Harlem Globetrotters.

Browne, William – Guided Huskers to 1937 Big Six title.

Bush, Jerry– Known as the "Big Bear of the Coliseum," this popular Husker coach guided NU from 1955 to 1963, and directed two of the greatest upsets ever – a 43-41 victory over top-ranked Kansas and Wilt Chamberlain, and a 55-48 victory over No. 4 Kansas State and Olympian Bob Boozer during the 1957-58 campaign.

C

Carr, Brian – Nebraska's all-time assist leader, with 682 from 1984 to 1987.

Carrier, Sam- First Husker cager to earn All-America honors (1913).

Chalk, Leroy- Third on Nebraska's all-time rebounding list with 782 boards.

Cipriano, Joe— Second-winningest coach in school history with an all-time mark of 253-197 from 1964 through 1980.

Coliseum – Home of Nebraska basketball from the 1926-27 season through the 1975-76 campaign.

D

Day, Bernard— Ranks as highest-scoring junior college transfer in school history with 802 points from 1985 to 1987.

Devaney, Bob– Longtime Nebraska football coach and athletic director who passed away in May of 1997. Nebraska's home court, the Bob Devaney Sports Center, which opened its



Cookie Belcher set the Nebraska and Big 12 record for steals and ranked third in NCAA history with 353 during his Husker career.

doors for the 1976-77 season, bears his name. The Devaney Center underwent a major facelift for the 1999-2000 season and has had several updates in the past decade.

Ε

Ekwall, Rex– Standout for NU in mid-1950s whose 10.4 career rebound average still ranks as a school record.

ESPN—The national cable network that features a Big Ten game on its weekly "Super Tuesday" package and also has Big Ten games on Thursday and Saturday.

F

First-Round Draft Choices— Nebraska had three in the 1990s, Rich King (1991), Eric Piatkowski (1994) and Tyronn Lue (1998).

Fort, Jerry– First three-time first-team All-Big Eight selection in school history who finished his career with 1,882 points, which currently ranks third all-time at Nebraska.

G

Good, Harry— Served as NU head coach from 1947 through 1954 and guided the Huskers to shares of the 1949 and 1950 Big Seven titles. He was enshrined into the Citizens Savings College Basketball Hall of Fame in 1975.

Н

Hamilton, Venson– The 1999 Big 12 Player of the Year and Nebraska's all-time leader in career rebounds and blocked shots.

Hammond Hustlers– Nickname given to Hammond, Ind., natives Brian Banks and Carl McPipe, who finished their careers with 1,150 and 1,300 points, respectively.

Hare, Fred— His follow-up basket at the buzzer with no time left gave Nebraska a 74-73 upset of No. 1 Michigan and Cazzie Russell in Lincoln during the 1964-65 season.

Hokuf, Steve— Standout all-around athlete who earned first-team all-conference honors in football, won the Big Six javelin title and earned All-America and all-conference honors in basketball.

Hoppen, Dave– NU's all-time leading scorer with 2,167 points who was the second three-time first-team All-Big Eight pick in school history and the first player in school history to have his jersey number (42) retired.

ī

Iba, Moe– The son of legendary coach Henry P. Iba, Moe posted 106 wins on the Husker bench from 1981 to 1986 and guided the school to its first "official" NCAA Tournament berth in 1986.

International—The NCAA allows schools to take a foreign trip once every four years, allowing the Huskers to visit Australia (1988, 2004), Europe (1992) and the Bahamas (2010) in recent years.

J

Johnson, Bill– Grabbed a school single-game record 26 rebounds against lowa State in 1954.

Jura, Chuck– Earned first-team All-Big Eight honors on the court and in the classroom as a senior in 1972. Averaged a school-record 11.7 rebounds per game in 1971-72.

K

King, Rich—Became the first first-round NBA draft pick in school history when the Seattle SuperSonics selected him with the 14th selection of the 1991 draft.

Kubacki, Jim– Hit the game-winning jumper to beat No. 1 Kansas and Wilt Chamberlain, 43-41, during the 1957-58 season.

L

Lantz, Stuart—Two-time first-team All-Big Eight pick (1967-68) who went on to an eight-year NBA career and had his Husker jersey number (22) retired in 1989. He has spent more than a decade as a broadcaster on the Los Angeles Lakers' television network.

Lehmer, Frank– First basketball coach in school history (1897-99), he finished his career with a 7-3 record.

Lue, Tyronn– 1998 All-Big 12 pick who ranks eighth in career scoring at Nebraska and is tied for the school record with seven 30-point games. A first-round NBA draft pick in 1998, Lue won two NBA titles and played for seven teams during an 11-year NBA career.

OUTLOOK PLAYERS COACHES ADMINISTRATION OPPONENTS REVIEW RECORDS HISTORY MEDIA

M

Maclay, Don-Earned All-America honors in 1931.

Maric, Aleks— Australian big man finished his career fifth in scoring (1,630 points) and second in rebounding (1,080). He was only the third player in Big 12 history with more than 1,500 points and 1,000 rebounds.

Matzke, John and Stan – Stan lettered from 1952 through 1955, while his son, John, was a second-team academic All-America pick in 1984.

Moore, Jack— One of the most popular Cornhuskers ever, he earned the 1982 Francis-Pomeroy-Naismith Award as the nation's top player under six feet. Nebraska's most valuable player award is named in honor of Moore, who was killed in a 1984 plane crash.

Moore, Mikki—One of four Huskers to play in NBA after signing as a free agent. Led the NBA in field-goal percentage in 2007, the first undrafted player in league history to accomplish the feat.

N

National Basketball Association—Twenty-six Huskers have been drafted by NBA teams over the years.

National Invitation Tournament— NU has made 17 appearances in the nation's oldest postseason tournament with its most recent berth coming in 2011. NU captured the 1996 tournament title, defeating St. Joseph's in Madison Square Garden.

NCAA Tournament— The Huskers have earned six bids to the "Big Dance," including five bids in the 1990s with the last coming in 1998.

Nee, Danny— Winningest coach in Nebraska history, who posted a 254-190 record in 14 seasons from 1986 to 2000 and led NU to 11 postseason appearances.

0

Overtime— The Huskers are 57-39 all-time in OT games, including 19-5 at home in the Bob Devaney Sports Center.

P

Parsons, Robert – Two-time first-team All-Big Six performer who earned All-America honors in 1937

Polish Rifle— Nickname of two-time All-Big Eight pick and 1994 Big Eight Tournament MVP Eric Piatkowski, Nebraska's second all-time leading scorer before spending 13 years in the NBA with four teams. He was inducted to the Nebraska Basketball Hall of Fame in 2006, the same year he had his jersey (No. 52) retired. He now serves as a Huskers' television color analyst.

Postseason- Nebraska has made 23 all-time appearances.

Q

Quadruple— Nebraska and UAB played four overtimes on Dec. 22, 1979, (NU won 92-84), in the school's longest game ever.

R

Rankings— Nebraska posted its highest year-end national rankings ever in 1990-91, finishing at No. 9 in UPI and No. 11 in AP.

Rebounder's Club- Booster organization for NU basketball.

Red Zone – The Nebraska student section at the Devaney Center.

Retherford, Claude—Leading scorer on NU's 1949 Big Seven championship team and a twotime first-team all-conference selection.

S

Sadler, Doc – Husker head coach since 2006-07 who has won 89 games in five years to move to fourth on the all-time coaching list at NU. He has guided Nebraska to three postseason appearances in the last four seasons.

Sauer, George – The only Husker football All-American to earn a basketball letter, he was an All-America fullback in 1933 and lettered on the hardwood in 1932 and 1933.


Simmons, Grant– First-team All-Big Eight pick in 1966 and the school's first first-team academic All-Big Eight selection.

Smith, Andre– 1981 Big Eight Player of the Year, and NU's only conference player of the year until Venson Hamilton in 1999.

Stewart, Marvin– The only player in school history to reach the 1,000-point plateau in fewer than 70 career games.

Stiehm, E.O.— NU's first full-time basketball coach (1912-15) and the only man in conference history to win league titles in football (1912, 1913, 1914) and basketball (1912, 1913, 1914) in the same year.

Strickland, Erick— A three-year starter for Nebraska who is second on the Huskers' steals list and seventh in scoring. Strickland played in the NBA for nine seasons, including his final



Andre Smith was the Big Eight Player of the Year in 1981, one of only two Huskers to earn the conference's top honor.

two with the Milwaukee Bucks. He was inducted into the Nebraska Basketball Hall of Fame in 2009.

T

Three-Pointers— Nebraska hit a school-record 267 3-pointers during the 2001-02 campaign. Brian Carr hit the first 3-pointer in school history in a game at Cal-Irvine during the 1986-87 season.

Titles– Nebraska won or shared seven league titles, all prior to 1951. NU also captured the 1994 Phillips 66 Big Eight Tournament title.

Turner, Herschell– All-American player who was the first Husker to score 1,000 career points. Later went on to fame with the Harlem Globetrotters.

U

Upset– NU has knocked off three No. 1 teams, handing Kansas a 43-41 loss in 1958, Michigan a 74-73 loss in 1964-65 and Missouri a 67-51 loss at Columbia during the 1981-82 campaign. Nebraska nearly added a top-ranked victim in 1996-97 when it took Kansas to overtime before losing 82-77, and another in 2001-02 when it fell to Kansas by just one point, 88-87, in Lincoln as NU hit a school-record 18 3-pointers.

V

van Poelgeest, Richard

Born in The Netherlands, van Poelgeest was a four-year letterwinner from 1987 through 1990.

Volz, "Mutt" - First-team All-Missouri Valley Conference guard in 1925.

W

Wahlquist, George – All-America guard on NU's 1936 Big Six championship team.
 Walsh, W.W. – The first first-team all-conference performer in school history (1909).
 Whitehead, Bus – Two-time first-team All-Big Seven pick and the catalyst of the Huskers' 1949 and 1950 league title teams. Named as the captain of NU's all-time basketball team and earned the first Distinguished Hall of Fame Alumni award in 2003.

X

Xavier- Ended Nebraska's most successful basketball season ever by handing the No. 3-seed Huskers an 89-84 loss in the first round of the 1991 NCAA Tournament at Minneapolis, Minn. NU finished with a school-record 26 victories against just eight losses.

Y

YMCA – Nebraska's first basketball game was played against a team from the Lincoln YMCA, Feb. 1, 1897. NU won 11-8.

Z

Zero– Number of home losing seasons by Nebraska in Devaney Center history.

2011-12 NEBRASKA BASKETBALL facebook.com/huskers huskers.com facebook.com/nebraskabasketball @huskerhoops on twitter

NEBRASKA BASKETBALL HALL OF FAME

Bruce Chubick became the most recent inductee to the Nebraska Basketball Hall of Fame. inducted as the 62nd member of the elite basketball fraternity on Feb. 19, 2011.

Chubick was an integral part in helping Nebraska to an 85-39 record and four NCAA Tournament bids during his playing career. As a senior, he was instrumental in helping Nebraska to a 20-10 record and the school's first Big Eight Tournament title, averaging 11.7 points on a team-best .563 shooting percentage and a team-high 7.3 rebounds per game, as the Huskers finished 22nd in the final AP poll.

He was at his best in the 1994 Big Eight Tournament, scoring a career-high 23 points and grabbing 13 rebounds in the opener against Oklahoma before pulling down 16 rebounds and scoring 17 points in a 98-91 win over third-ranked Missouri in the semifinals. Chubick earned a spot on the Big Eight All-Tournament team, while his 16 rebounds against the Tigers remains the school record for rebounds in a conference tournament.

In his career, Chubick played in 119 games as a Husker, totaling 878 points and ranking in the top 15 in school history in both shooting percentage (.561, sixth) and rebounds (618, 15th). He was fourth on the team in scoring and second in rebounding as a junior, following a sophomore season when he was named to the league's All-Improved Team despite suffering a broken foot in the preseason. Chubick served as a key reserve on NU's record-setting 26-8 team in 1990-91, seeing action in 29 of 34 games that season. Away from the court, he was a three-time first-team academic All-Big Eight pick.

Also in 2011, Albert Maxey Sr. was recognized with the Whitehead Distinguished Alumni Award, which honors a former player and Hall of Fame member who has been a positive force in the state and local community since his playing days ended. This year, the award was renamed after Bus Whitehead, who passed away in 2010, to recognize his contributions to the Nebraska basketball program. Maxey, who was inducted into the Nebraska Basketball Hall of Fame in 1995, has been active in the community since his playing career ended. He served as Director of Basketball for the Cornhusker State games and worked for the Lincoln Police Department for 35 years. He has also served as a visiting artist in the Lincoln Public Schools for the last 13 years and was the 2009 Tour de Nebraska Spirit Award winner.

Harley and Marcia Bergmeyer received the Bud Cuca Special Merit Award, becoming the second and third honorees since the award was renamed in 2003. The award is given to someone who helps shape the Husker basketball program from a supporting role and was renamed in 2003 in honor of Bud Cuca, a long-time Husker basketball supporter who passed away in 2002 following a battle with cancer.

Harley and Marcia have been long-time supporters of Nebraska sports, serving as members of the Rebounders Club and the Courtside Club, as well as the Devaney Society. Harley, who graduated from Peru State College, is a long-time Rebounders Club board member and is currently the Chairman of the Board for First State Bank and a current member of the Board of Directors of the Federal Home Loan Bank Topeka.

The Nebraska Basketball Hall of Fame was the brainchild of longtime Husker athletic supporter Jerry Solomon, who first approached the University about the project in 1988. Solomon, along with Jack Bock, Dale Herman and Dale Jensen, provided financial support for the Hall of Fame at that time. The Hall is now co-sponsored by the Nebraska Athletic Department and the Rebounders Club.



From left: Bruce Chubick addresses the crowd during the 2011 Nebraska Basketball Hall of Fame induction ceremony. The Huskers knocked off No. 3 Texas, 70-67, that afternooon.

HALL OF FAME MEMBERS (62)

1989 (11) James Buchanan, 1950-51-52 Sam Carrier, 1911-12-13 Steve Hokuf, 1930-31-33 Chuck Jura, 1970-71-72 Stuart Lantz, 1966-67-68 Don Maclay, 1929-30-31 Robert Parsons, 1936-37-38 Claude Retherford, 1947-48-49 Mathias "Mutt" Volz, 1923-24-25 George Wahlquist, 1933-35-36

1990 (3) Herschell Turner, 1958-59-60

Coach Harry Good, 1947-54

Milton "Bus" Whitehead, 1948-49-50 Coach Joe Cipriano, 1964-80

1991 (3)

Leroy Chalk, 1969-70-71 Jerry Fort, 1973-74-75-76 Coach Jerry Bush, 1955-63

1992 (4)

Sid Held. 1940-41-42 Rex Ekwall, 1955-56-57 Marvin Stewart, 1969-70-71 Coach W.H. Browne, 1933-40

1993 (4) Bob Pierce, 1949-50-51

Bill Johnson, 1952-53-54-55 Grant Simmons, 1964-65-66 Jack Moore, 1979-80-81-82

1994 (4)

Bob Cerv, 1947-48-49-50 Tom Russell, 1961-62 Nate Branch, 1965-66-67 Andre Smith, 1978-79-80-81

1995 (4)

Carl Olson, 1928-29 Don Fitz, 1939-40-41 Al Maxey, 1959-60 Tom Baack, 1966-67-68

1996 (7)

Walter Henrion, 1932-33 Gary Reimers 1956-57-58 Wilson Fitzpatrick, 1958 Bob Grattop, 1968-69-70 Bob Siegel, 1974-75-76-77 Dave Hoppen, 1983-84-85-86 Coach Moe Iba, 1981-86

1997 (3) Elmer Dohrmann, 1936-37-38 Fred Seger, 1952-53-54

Tom Scantlebury, 1968-69-70

1998 (3) Paul Amen. 1936-37-38 Willard Fagler, 1952-53-54-55 Willie Campbell, 1965-66-67

1999 (3)

Don Smidt, 1956-57-58 Jim Kubacki, 1956-57-58 Brian Banks, 1976-77-78-79

2000 (3)

Daryl Petsch, 1962-63-64 Larry Cox, 1974-75-76 Stan Cloudy, 1983-84

2001 (3)

Brian Carr, 1984-85-86-87 Rich King, 1988-89-90-91 Floyd Ebaugh, 1936-37-38

2002 (2)

Clifford Scales, 1988-89-90-91 Willard Witte, 1928-29-30

2003 (1)

Beau Reid. 1988-89-90-91

2006 (1)

Eric Piatkowski, 1991-92-93-94

2009 (2)

Erick Strickland, 1993-94-95-96 Coach Danny Nee, 1987-2000

2011 (1)

Bruce Chubick, 1991-92-93-94

NEBRASKA HALL OF FAME WHITEHEAD DISTINGUISHED **ALUMNI AWARD**

2003-Milton 'Bus' Whitehead 2009-Rex Fkwall 2011-Albert Maxey Sr.

BUD CUCA SPECIAL MERIT AWARD

1989–Ed Childress and Bud Cuca, Lincoln 1990-Paul Schneider, Lincoln

1991-Bob Devaney, Lincoln

1992-Don Bryant, Lincoln

1993-Tony Sharpe, Lincoln

1994-George Sullivan, Lincoln

1995-Jerry Lott, Lincoln

1996-Al Papik, Lincoln

1997-Mel Worster

and Woody Varner, Lincoln

1998-Ed Kaplan, Houston, Texas

and Jerry Solomon, Lincoln

1999-Lloyd Castner, Columbus

and Dick Perry, Lincoln

2000-Larry Frederick, Lincoln

2001-George Andreas, Lincoln

2003-Jack 'Butch' Lindley, Omaha

2009-Kent Pavelka, Omaha

2011- Harley and Marcia Bergmeyer, Dewitt

OUTLOOK PLAYERS COACHES ADMINISTRATION OPPONENTS REVIEW RECORDS HISTORY MEDIA

NEBRASKA COACHING LED



Doc Sadler 2007-present

Barry Collier

2001-2006



L.F. Klein 1946



Paul Schlisser 1920-21



Dr. E.J. Stewart



1917-19

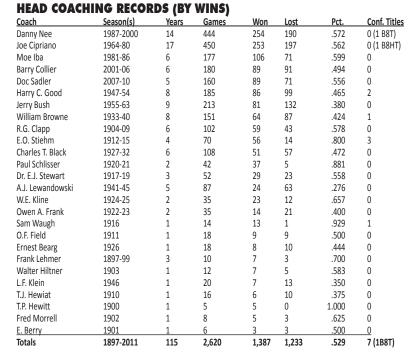


A.J. Lewandowski

William Browne 1933-40



Sam Waugh 1916





Danny Nee

1987-2000

Moe Iba 1981-86



Charles T. Black 1927-32



E.O. Stiehm 1912-15



Fred Morrell 1902



O.F. Field 1911



E. Berry 1901



1964-80

Jerry Bush

1955-63

Harry Good

1947-54

178



1926



W.E. Kline



1924-25

Owen A. Frank

1922-23



T.J. Hewiat 1910



R.G. Clapp 1904-09



T.P. Hewitt 1900



Frank Lehmer 1897-99

ALL-TIME ASSISTANT COACHES

<u>Name</u>

ituiic .	icuis
Amen, Paul	1940-41
Anwar, David	2007-2010, 2011-pres.
Armstrong, Charles	1938, 1942-40
Baack, Tom	1978-86
Bargen, Gary	1987-95
Benford, Tony	2006-2008
Broughton, Mike	2003
Campbell, Dave	2001-02
Carter, Tim	1984
Cipriano, Randy	1982-86
Croft, Chris	2010-11
Cox, Jeremy	2011-pres.
Farley, Doug	1985-86
Fisher, Morris	1935-37
Flanigan, Wes	2010-pres.
Francis Jr., Jerome	2006
Gates, Bob	1964-66
Gay, Larry	2000
Hammond, John	1981
Harshman, Dave	1978
Harrell, Bill	1968-69
Hill, Cleo	1999-2000
Howard, Scott	1996-98
Hughes, Rex	1970-72
lba, Moe	1971-80
Johnson, Bill	1996-97
Lewandowski, A.J.	1938-40
Mathews, Philip	2007-10
Mitchem, Lynn	1987-92
Mouton, Kevin	2001
Novsek, Doug	2003-06
Porter, Lonnie	1973-77
Rankin, Reggie	2001-03
Reid, Arden	1987-89
Roese, Walter	2009-10
Roth, Randy	1997-2000
Sharpe, Tony	1947-63
Smith, Jeff	1990-95
Spinelli, Scott	2004-06
Spoonhour, Charlie	1982-83
· ·	
Stevens, Ed	1967 1980
Stewart, Ron	
Webster, Tracy	2010-11
Williams, Jimmy	1993-99
Whitehead, Milton "Bus"	1955

Years



115 YEARS OF NEBRASKA BASKETBALL

	All Gar	nes		Con	ference		1962-63	6	19	1	13	8th, Big Eight School-record 19 losses
Year	W	L	W	L		Highlights, Notes	1963-64	7	18	5	9	tie 6th, Big EightJoe Cipriano's first season
1896-97	2	0	0	0		both games seven-on-seven	1964-65	10	15	5	9	tie 6th, Big Eight beat No. 1 Michigan in Lincoln
1897-98	1	3	0	0		all games against YMCA teams	1965-66	20	5	12	2	2nd, Big Eightfirst winning season in 15 years,
1898-99	4	0	0	0		eb. Wesleyan first collegiate foe						school's second 20-win campaign
1899-1900	5	0	0	0		first meeting with Kansas						finished season ranked 11th (UPI)
1900-01	3	3	0	0		win streak reaches 13 games						Grant Simmons, All-Big Eight
1901-02	5	3	0	0			1966-67	16	9	10	4	tie 2nd, Big Eightfirst-ever NIT Tournament bid,
1902-03	7	5	Ö	0			2500 07		,		•	Stuart Lantz, All-Big Eight
1903-04	9	5	0	0		Wisconsin is first Big Ten foe	1967-68	15	10	8	6	tie 3rd, Big EightLantz, All-Big Eight pick
1904-05	11	5	0	0			1507 00	13	10	O	Ü	NU won Big Eight Holiday title
1905-06	12	2	0	0		then-school record 12 wins	1968-69	12	14	5	9	tie 6th, Big Eight
1906-07	10	6	0	0		U record 74-point win vs. Crete	1969-70	16	9	7	7	tie 3rd, Big Eighttie 3rd, Big Eight
1907-08	9	10	4	2		first losing season in 10 years	1970-71	18	8	8	6	4th, Big Eight Marvin Stewart, All-Big Eight
1908-09	8	15	5	5		W.W. Walsh, first-team MVC	1971-72	14	12	7	7	4th, Big Eight
1909-10	6	10	6	2		E.O. Perry, first-team MVC	1972-73	9	17	4	10	tie 6th, Big Eight
1910-11	9	9	6	6		I.P. Gibson, A.O. Frank, All-MVC	1973-74	14	12	7	7	4th, Big EightJerry Fort, All-Big Eight
1911-12	14	1	8	0		Won season's final nine games	1974-75	14	12	7	7	4th, Big EightJerry Fort, All-Big Eight,
1912-13	17	2	10	0		Sam Carrier, Ross Haskell,	1374-73	14	12	,	,	then-school-record 40 points against Missouri
1312 13	17	2	10	U	130, 141 4 0	.All-MVC; Carrier, All-American	1975-76	19	8	10	4	3rd, Big EightJerry Fort, All-Big Eight,
1913-14	15	3	7	0			1373-70	13	O	10	7	finished with then-school-record 1,882 points,
1914-15	10	8	8	4		first MVC loss in four years						last season in NU Coliseum
1914-15	13	1	12	0		perfect 12-0 in Missouri Valley	1976-77	15	14	7	7	5th, Big Eight first season in Devaney Center
1916-17	12	10	4	8		periect 12-0 iii iviissouri valley	13/0-//	13	14	,	1	first NU-Creighton meeting in 45 years
1917-18	7	7	4	5			1977-78	22	8	9	5	2nd, Big Eight
1917-18	10	6	10	6		Carl Johnson, All-MVC pick	1977-70	22	0	9	3	
	22	2	0	0		en-NU record 22 wins stood for	1070 70	1.4	12	7	7	Brian Banks, All-Big Eight
1919-20	22	2	U	U		asons, no conference affiliation	1978-79	14	13	7 8		5th, Big Eight
1020.21	15	2	0	1			1979-80	18	13	8	6	tie 2nd, Big EightAndre Smith, All-Big Eight
1920-21	15 8	3 9	9 8	1			1000.01	15	12	0	_	Moe Iba, Big Eight Coach of the Year
1921-22		12	5		,		1980-81	15	12	9	5	tie 2nd, Big EightSmith, Big Eight POW
1922-23	6			11			4004.03	16	42	-	_	Iba, Big Eight Coach of the Year
1923-24	11	7	10	6			1981-82	16	12	7	7	tie 4th, Big Eight Jack Moore, All-Big Eight
1924-25	12	5	11	5		r Goodson, Mutt Volz, All-MVC	4000.00	22	40	•	_	NU defeated No. 1 Missouri
1925-26	8	10	7	7		first season in NU Coliseum	1982-83	22	10	9	5	tie 3rd, Big Eight NU reached NIT semifinals
1926-27	12	6	7	5		Clark Smatha, All-MVC pick	1983-84	18	12	7	7	3rd, Big EightSecond straight NIT bid,
1927-28	7	11	7	11		all games vs. league foes	4004.05	4.6		_	•	
1928-29	11	5	5	5		first season of play in Big Six	1984-85	16	14	5	9	tie 5th, Big Eight Hoppen, All-Big Eight, set
1929-30	9	9	6	4		on Maclay, first-team All-Big Six						six school records
1930-31	9	9	6	4	3rd, Big Six	Don Maclay, All-American	1985-86	19	11	8	6	3rd, Big EightNU's first-ever NCAA berth,
						eve Hokuf, first-team All-Big Six						Hoppen, All-Big Eight, finished as
1931-32	3	17	2	8						_		NU's all-time leading scorer
1932-33	3	13	2	8		Hokuf, All-Big Six, All-American	1986-87	21	12	7	7	5th, Big Eight third place in NIT
1933-34	7	11	5	5			1987-88	13	18	4	10	7th, Big Eight first losing season in 15 years
1934-35	6	12	3	7	5th, Big Six		1988-89	17	16	4	10	7th, Big Eight second NIT bid in three years
1935-36	13	8	7	3	2nd, Big Six	George Wahlquist, All-Big Six,	1989-90	10	18	3	11	7th, Big Eight
		_				All-American	1990-91	26	8	9	5	3rd, Big EightSchool-record 26 wins, finished
1936-37	13	7	8	2		shared Big Six title,						with highest-ever ranking at No. 9,
					Robert P	arsons, All-Big Six, All-American						NU-record tying 14 straight wins
1937-38	9	11	4	6		Parsons, All-Big Six	1991-92	19	10	7	7	5th, Big Eight Second straight NCAA bid
1938-39	7	13	3	7			1992-93	20	11	8	6	tie 2nd, Big Eight Third straight NCAA bid,
1939-40	6	12	2	8								Eric Piatkowski, All-Big Eight
1940-41	8	10	6	4		Sid Held, Don Fritz, All-Big Six	1993-94	20	10	7	7	4th, Big EightFourth straight NCAA bid,
1941-42	6	13	4	6								second straight 20-win season,
1942-43	6	10	5	5								Big Eight Tournament champs
1943-44	2	13	1	9	tie 5th, Big Six	fewest wins in 46 seasons						Piatkowski, All-Big Eight
1944-45	2	17	1	9	6th, Big Six		1994-95	18	14	4	10	7th, Big EightNIT bid, fifth straight postseason
1945-46	7	13	3	7			1995-96	21	14	4	10	7th, Big EightNIT Champions
1946-47	10	14	3	7		league Holiday tourney begins	1996-97	18	15	7	9	7th, Big 12School-record seventh straight
1947-48	11	13	5	7	5th, Big Seven	first year of Big Seven						postseason appearance (NIT)
1948-49	16	10	9	3	tie 1st, Big Seven	NU lost in NCAA District game,	1997-98	20	12	10	6	4th, Big 12 First NCAA berth in four years,
					Cla	ude Retherford, Big Seven MVP						Tyronn Lue, All-Big 12
						Bus Whitehead, All-Big Seven	1998-99	20	13	10	6	tie 5th, Big 12 Ninth straight postseason (NIT)
1949-50	16	7	8	4	tie 1st, Big Seven	Bus Whitehead, All-Big Seven						Venson Hamilton, Big 12 Player of Year
					tied	for second straight league title	1999-2000	11	19	4	12	tie 8th, Big 12Nee is NU's winningest coach
1950-51	9	14	4	8	5th, Big Seven		2000-01	14	16	7	9	7th, Big 12 Collier's first season with Huskers
1951-52	7	17	3	9	7th. Big Seven	Jim Buchanan, All-American,	2001-02	13	15	6	10	tie 7th, Big 12Cochran career record 268 3-ptrs.
					. •	All-Big Seven	2002-03	11	19	3	13	12th, Big 12 tied school record for losses
1952-53	9	11	4	8			2003-04	18	13	6	10	9th, Big 12 First postseason bid under Collier
1953-54	8	13	5	7	, 0		2004-05	14	14	7	9	t8th, Big 12McCray, Maric set NU frosh records
1954-55	9	12	6	6			2005-06	19	14	7	9	6th, Big 12 Second postseason bid in three years
1955-56	7	16	3	9		efeated Wooden-coached UCLA	2006-07	17	14	6	10	t7th, Big 12 First season under Doc Sadler
1956-57	11	12	5	7			2007-08	20	13	7	9	t7th, Big 12 12th 20-win season, postseason NIT
1957-58	10	13	5	7		defeated two No. 4 teams				-	-	
1958-59	12	13	5	9	tie 5th, Big Eight	first season of Big Eight	2008-09	18	13	8	8	8th, Big 12 first .500 record in Big 12 in decade
1959-60	7	17	4	10	tie 7th. Big Fight	Herschell Turner, All-Big Eight,	_000 00		10	Ü	-	second straight postseason NIT
	-					NU's first 1,000-point scorer	2009-10	15	18	2	14	12th, Big 12
1960-61	10	14	4	10			2010-11	19	13	7	9	t7th, Big 12Third postseason appearance in four years
1961-62	9	16	5	9			Totals	1,387	1,233	619	699	6 NCAA, 17 NIT appearances
	-		-	-				_,	_,0			,FF

YEAR-BY-YEAR RESULTS

14

5

7

14

1896-97

Season Notes: Six years after Dr. James Naismith invented the game, NU fielded its first team... Coach Frank Lehmer guided first team... both games were played seven-on-seven.

1897-98

Overall Record: 1-3 Home: 0-3 Away: 1-0 Coach: Frank Lehmer H 1/8 Lincoln YMCA Omaha YMCA 1/15 16 Lincoln YMCA H 2/1 13 20 L Omaha YMCAW A 2/22 10 9 Season Note: After three straight losses to open season, Nebraska ended its second year of intercollegiate basketball with 10-9 win

1898-99

Overall Record: 4-0 Home: 3-0 Away: 1-0 Coach: Frank Lehmer 12/13 Nebraska Wesleyan Н 1/17 Doane...W 52 Н 1/20 Omaha YMCAW 21 Nebraska WesleyanW A 2/2 57

over Omaha YMCA in its first-ever road game.

A 2/2 Nebraska Wesleyan............W 57 3 Season Notes: Second undefeated season in school history...final season for NU's first coach, Frank Lehmer..after six games in first two seasons of intercollegiate basketball against Lincoln and Omaha YMCA teams, Huskers faced first collegiate opponent in Nebraska Wesleyan.

1899-1900

Overall Record: 5-0 Home: 5-0 Away: 0-0

H Nebraska WesleyanW 42	9
11 11CD1U3NU 11CSICYUII	
H Lincoln YMCAW 39	7
H DoaneW 57	3
H Omaha YMCAW 26	14
H 3/2 KansasW 48	8

Season Notes: Third and final undefeated season in school history...Kansas game at Lincoln was first-ever between Big Eight Conference schools and ranks as worst loss ever for Jayhawks... W.E. Anderson had school's first 30-point game with 34 vs. KU... Coach T.P. Hewitt's only season.

1900-01

Overall Record: 3-3 Home: 2-1 Away: 1-2 Coach: E. Berry

0000	2			
Α	Omaha YMCAW		13	11
Н	Lincoln YMCAW		10	8
Н	Omaha YMCAW		20	12
Н	Omaha YMCA	L	20	28
Α	Fond du Lac	L	20	32
Α	Stevens Point A.C	L	13	38

Season Notes: NU opened season with three straight wins to run win streak to 13 straight, but then dropped final three games to finish .500...third consecutive .500 or better record...only season for Coach E. Berry.

1901-02

Overall Record: 5-3 Home: 3-0 Away: 2-3 Coach: Fred Morrell

Co	ach: Fred	d Morrell		
Н	1/18	Nebraska WesleyanW	63	14
Н	2/1	Lincoln YMCAW	32	30
Α	2/15	Minnesota L	9	52
Α	2/17	Sioux City YMCAW	42	24
Α	2/28	Haskell L	29	79
٨	2/1	Kansas W	35	20

Α	3/3	Topeka YMCA	L	36	52				
Н	3/22	Topeka YMCAW		27	13				
Sea	Season Notes: First and only season for Coach Fred Morrellfourth								
stra	straight .500 or better season.								

1902-03

Overall Record: 7-5 Home: 3-1 Away: 4-4 Coach: Walter Hiltner 12/18 Lincoln YMCA 25 18 1/17 Haskell 18 25 Lincoln YMCA 24 35 1/24 Н 1/31 W 23 Kansas ... 18 Α 2/3 Denver YMCA .. .W 44 29 2/4 Colorado College 39 11 2/5 28 Α ColoradoW 12 Α 2/6 Greeley High..... .W 25 15 2/7 Cheyenne Business.. 28 42 Н 2/20 Lincoln YMCA 33 20 Α 3/6 Minnesota Ag.... 13 3/7 Minnesota 14 1 41

Season Notes: In only season under Coach Walter Hiltner, Nebraska posted 7-5 record... fifth straight .500-plus campaign.

1903-04

Overall Record: 9-5 Coach: R.G. Clapp (Sites and dates unavailable)

les allu uales ullavallable)			
Nebraska WesleyanW		47	10
Highland Park	L	N/A	N/A
Lincoln HighW		49	26
Nebraska Wesleyan	L	31	32
Lincoln YMCA	L	N/A	N/A
Lincoln YMCAW		N/A	N/A
Lincoln YMCAW		31	12
Nebraska WesleyanW		25	9
Omaha ChristianW		35	26
Sioux City YMCA	L	14	49
MorningsideW		57	27
Minnesota	L	21	42
Minneapolis YMCAW		15	10
WisconsinW		25	22

Season Notes: In first season under Coach R.G. Clapp, Nebraska won school-record nine games...Wisconsin was first Big Ten school to play Huskers at Lincoln.

1904-05

Overall Record: 11-5 Coach: R.G. Clapp (Sites and dates unavailable)

Nebraska WesleyanW		32	31
Highland Park	L	34	39
Nebraska WesleyanW		57	23
Omaha YMCAW		24	21
Fort DodgeW		53	27
ShattuckW		44	22
MinnesotaW		22	21
MinnesotaW		28	25
Omaha YMCA	L	29	30
BakerW		49	19
Port WashingtonW		47	36
Ripon	L	28	32
MenashaW		37	19
LawrenceW		37	24
Lewis	L	32	61
Chicago Central	L	22	59
	11 0		

Season Note: Huskers won then-school-record 11 games.

1905-06

Overall Record: 12-2 Home: 4-1 Away: 8-1 Coach: R.G. Clapp

Coad	h: R.G. C	lapp		
Н	1/13	Kansas City A.CW	33	22
Н	1/29	Kansas City YMCAW	25	24
Н	2/3	BakerW	34	23
Н	2/12	Kansas L	17	37
Α	2/19	Kansas StateW	50	14
Α	2/20	Fort RileyW	43	13
Α	2/21	BakerW	33	27
Α	2/22	IndependenceW	41	16
Α	2/23	Kansas City A.C L	21	49
Α	2/25	Kansas City A.CW	26	25
Н	3/15	Brown "B"W	57	12
Α	3/20	BellevueW	39	27
Α	3/21	Fort DodgeW	33	23
Α	3/22	ShattuckW	59	23
Seas	on Note:	Nebraska won then-school-record	12 games	with

Season Note: Nebraska won then-school-record 12 games with just two losses.



Nebraska's first basketball team posted a 2-0 record in 1896-97.

Overall Record: 10-6 Home: 5-0 Away: 5-6 Coach: R.G. Clapp Α 1/4 Crete 1/11 Nebraska Wesleyan 38 26 Н 1/26 Central City..... 40 9 17 25 1/28 lowa..... W Н 2/9 Kansas 32 19 2/14 Fort Dodge..... ..W 22 2/15 Minnesota 19 20 Minnesota 2/16 18 20 2/18 Hudson..... 26 25 2/19 Marshfield (Co. A)W Α 2/20 Portage (Co. F).....L 27 Wisconsin 2/21 31 35 2/22 lowa. 29 32 2/23 27 Grinnell..... 3/1 Denver..... 40 13 3/25 Н Nebraska WesleyanW 59 11 Season Notes: Nebraska posted ninth straight .500 or better record,

1907-08

Overall Record: 9-10 Conference: 4-2 in Missouri Valley (2nd)

third consecutive under Coach R.G. Clapp...74-point margin of victory

Home: 3-3 (2-2) Away: 6-7 (2-0)

over Crete (82-8) is largest in school history.

Coa	ch: R.G.	Clapp			
Α	12/18	Nebraska WesleyanW		33	19
Н	1/11	Muscatine	L	21	39
Α	1/15	Kansas StateW		36	18
Α	1/16	WashburnW		26	25
Α	1/17	KansasW		20	17
Α	1/18	KansasW		23	21
Н	1/23	Highland ParkW		51	23
Н	1/31	MissouriW		41	30
Н	2/1	MissouriW		43	31
Н	2/21	Kansas	L	26	28
Н	2/22	Kansas	L	25	28
Α	2/28	Minnesota	L	12	43
Α	2/29	Minnesota	L	10	32
Α	3/2	Portage	L	16	39
Α	3/3	Wisconsin	L	4	43
Α	3/4	DePaulW		25	18
Α	3/5	Morrison	L	19	23
Α	3/6	lowa	L	26	39
Α	3/7	Grinnell	L	14	37
Cna	can Nato	oc. First coasan as mambar	٥f	Miccouri	Valloy

Season Notes: First season as member of Missouri Valley Conference...Huskers won MVC North Division title with 4-2 record, but because of scheduling difficulties, did not play a game against a team in own division...Husker Wilbur Wood was nation's second black college basketball player at a predominately white institution... Jumbo Stiehm, who would later become NU's football and basketball

coach, scored 24 points in Wisconsin's 43-4 victory at Madison... second sub.-500 record in school history.

1908-09

ka nebraska nebraska

Overall Record: 8-15 Conference: 5-5 in Missouri Valley (2nd) Home: 5-5 (4-0) Away: 3-10 (1-5)

Coach: R.G. Clapp

Н	12/12	CotnerW		28	24		
Н	12/17	Lincoln YMCA	L	16	34		
Α	1/7	Kansas StateW		36	31		
Α	1/8	Kansas	L	13	48		
Α	1/9	Kansas	L	17	36		
Н	1/15	Iowa StateW		42	20		
Н	1/16	Iowa StateW		40	21		
Н	1/22	DrakeW		39	30		
Н	1/23	DrakeW		34	12		
Н	1/30	Kansas	L	13	18		
Н	2/1	Missouri	L	24	26		
Α	2/5	Minnesota	L	17	24		
Α	2/6	Minnesota	L	21	39		
Α	2/8	Iowa State	L	16	22		
Α	2/9	Iowa StateW		31	17		
Α	2/10	Drake	L	12	34		
Α	2/11	Drake	L	15	25		
Н	2/19	Minnesota	L	26	28		
Н	2/20	Minnesota	L	20	29		
KC	3/4	Kansas	L	22	28		
KC	3/5	Kansas	L	15	24		
KC	3/6	KansasW		32	29		
Α	3/8	Nebraska Wesleyan	L	32	62		
Seas	Season Notes: For second straight year, Nebraska captured MVC						
Nor	thern Divi	sion titleKansas took two of th	ree	games aga	inst		

1909-10

Overall Record: 6-10 Conference: 6-2 in Missouri Valley (2nd) Home: 4-3 (4-0) Away: 2-7 (2-2)

Cornhuskers in playoff at Kansas City, Mo., and won conference

title...W.W. Walsh earned first-team All-MVC honors, first NU player ever honored...Coach R.G. Clapp retired after six seasons.

Coach: T.J. Hewiat

Coacii. I.J. Hewiat							
Α	1/6	Kansas State	L	16	27		
Α	1/7	Kansas	L	17	32		
Α	1/8	Kansas	L	16	40		
Н	1/21	Iowa StateW		24	21		
Н	1/22	Iowa StateW		29	26		
Н	1/28	DrakeW		40	14		
Н	1/29	DrakeW		27	6		
Α	2/8	DrakeW		20	16		
Α	2/10	DrakeW		22	13		
Α	2/11	Iowa State	L	23	34		
Α	2/12	Iowa State	L	17	18		
Н	2/14	Kansas State	L	17	28		



The 1911-12 team captured the school's first Missouri Valley Conference title.

Α	2/18	Minnesota	L	14	33
Α	2/19	Minnesota	L	9	27
Н	2/26	Kansas	L	20	40
Н	2/27	Kansas	1	13	40

Season Notes: In only season under Coach T.J. Hewiat, Nebraska finished 6-10...Huskers won MVC North Division title for third straight year, but Kansas had better division record than NU and was declared conference champion...E.O. Perry was first-team All-Missouri Valley Conference pick.

1910-11

Overall Record: 9-9 Conference: 6-6 in Missouri Valley (2nd) Home: 6-3 (4-2) Away: 3-6 (2-4)

Coach: O.F. Field

cou	CII. O.I. I	iciu					
Н	1/7	Cotner	L	17	35		
Н	1/14	Nebraska WesleyanW		42	26		
Н	1/20	Iowa StateW		41	20		
Н	1/21	Iowa State	L	31	33		
Α	1/26	MorningsideW		23	19		
Α	1/27	Minnesota	L	10	25		
Α	1/28	Minnesota	L	15	40		
Н	2/4	South DakotaW		30	25		
Α	2/6	Iowa State	L	27	31		
Α	2/7	Iowa StateW		22	19		
Α	2/8	Missouri	L	26	39		
Α	2/9	Missouri (OT)	L	36	37		
Α	2/10	KansasW		15	11		
Α	2/11	Kansas	L	12	37		
Н	2/24	KansasW		38	28		
Н	2/25	KansasW		34	24		
Н	2/26	MissouriW		30	23		
Н	2/27	Missouri	L	20	23		
Sea	eason Notes: NU finished second in Missouri Valley Conference						

Season Notes: NU finished second in Missouri Valley Conference, three games behind Kansas...J.P. Gibson and O.A. Frank earned first-team All-Missouri Valley Conference honors...NU's first-ever overtime game.

1911-12

Overall Record: 14-1 Conference: 8-0 in Missouri Valley (1st) Home: 6-0 (4-0) Away: 8-1 (4-0)

Coach: E.O. "Jumbo" Stiehm

000		Va			
Н	1/12	DrakeV	/	42	24
Н	1/13	DrakeV	/	35	13
Д	1/18	Kansas StateV	1	26	25
Д	1/19	KansasV	/	30	27
Д	1/20	KansasV	/	30	26
Д	1/26	Minnesota	L	15	40
Д	1/27	MorningsideV	/	62	10
Н	2/2	Iowa StateV	/	33	12
Н	2/3	Iowa StateV	/	40	14
Д	2/21	DrakeV	/	33	15
Д	2/22	DrakeV	/	46	14
Д	2/23	Iowa StateV	/	31	21
Д	2/24	Iowa StateV	/	31	12
Н	3/1	KansasV	1	49	21
Н	3/2	KansasV	1	29	28

Season Notes: Huskers claimed MVC North Division crown with 8-0 record...after 25-point loss at Minnesota in sixth game of season, Nebraska won final nine games...in first season as Husker mentor, Stiehm made history by becoming first coach in conference history to win football and basketball titles in the same academic year...he repeated the feat a year later.

1912-13

Overall Record: 17-2 Conference: 10-0 in Missouri Valley (1st) Home: 10-0 (5-0) Away: 7-2 (5-0)

Coach: E.O. "Jumbo" Stiehm

COc	icii. E.U.	Julipo Stielilli			
Н	1/11	CotnerW		29	18
Н	1/17	Omaha XW		46	13
Н	1/18	Nebraska WesleyanW		39	26
Α	1/23	St. Joseph'sW		25	11
Α	1/24	Sacred HeartW		31	9
Α	1/25	Minnesota	L	11	20
Н	1/31	DrakeW		32	7
Н	2/1	DrakeW		24	15
Α	2/7	Nebraska WesleyanW		27	20
Н	2/15	Kansas StateW		27	16
Α	2/19	DrakeW		21	4
Α	2/20	DrakeW		25	11
Α	2/21	Iowa StateW		29	12
Α	2/22	Iowa StateW		16	10

OUTLOOK	PLAYERS	COACHES	ADMINISTRATION	OPPONENTS	REVIEW	RECORDS	HISTORY	MEDIA ska nebraska nebraska nebra
H 2/28 lowa State. H 3/1 Kansas A 3/11 Kansas N 3/12 Kansas* *Manhattan, Kan. Season Notes: Huskers w. recognized as league cha Division champ Kansas, 3 and Sam Carrier were fit selections; Carrier also ea 1913-14 Overall Record: 15-3 Con Home: 7-2 (4-0) Away: 8 Coach: E.O. "Jumbo" Stie H 1/10 Omaha X H 1/17 Cotner H 1/24 Nebraska V A 2/5 St. Joseph's A 2/6 Minnesota A 2/7 Minnesota A 2/7 Minnesota A 2/7 More and a 2/7 Minnesota A 2/7 Minnesota A 2/8 Simpson A 2/10 Drake A 2/11 Drake A 2/11 Owas State. A 2/21 lowa State. A 2/21 lowa State. H 2/27 lowa State. H 2/28 lowa State. H 2/28 lowa State. H 2/27 lowa State. H 2/28 lowa State. H 2/28 lowa State. H 2/28 lowa State. H 3/5 Wesleyan A Season Notes: Nebraska North Division crown with a Minute" team, because movie camera to catch it. 1914-15 Overall Record: 10-8 Con Home: 3-2 (3-1) Away: 1 Coach: E.O. "Jumbo" Stie A 1/6 Ft. Dodge A 1/7 Hamline A 1/8 Minnesota A 1/9 Minnesota H 1/15 lowa State. H 1/16 Lowa State. H 1/16 Iowa State. H 1/17 Lowa State. H 1/18 Minnesota A 1/20 Kansas Stat A 1/20 Kansas Stat A 1/21 Kansas Stat A 1/22 Kansas A 1/20 Kansas Stat A 1/21 Kansas Stat A 1/21 Kansas Stat A 1/22 Kansas A 2/11 Drake	W W W W W W W W W W W W W	28 8 24 12 40 25 18 16 24 30 with 10-0 record, fff game to South anRoss Haskell falley Conference fors. ri Valley (1st) 44 22 56 11 29 20 31 10 40 19 21 22 36 17 15 9 16 3 24 16 41 13 19 31 alley Conference sknown as "Point e so fast it took a value for some sknown as "Po	A 2/25 lowa State A 2/26 lowa State A 2/26 lowa State Season Notes: Huskers won 12-0 record; finished 13-1 in Sam Waughlone loss was Nebraska Wesleyan. 1916-17 Overall Record: 12-10 Confere Coach: Dr. E.J. Stewart (Some sites and dates unava Simpson Cotner Grinnell St. Joseph's St. Thomas (N. Hamline	Missouri Valley Conference only season under directic season under	23 14 29 17 e title with on of Coach of town rival 20 13 42 10 9 22 11 11 23 8 15 8 29 11 23 14 26 18 17 14 16 18 7 18 13 45 10 34 21 19 10 30 7 19 17 24 23 13 26 18 13 25 18 15 18 22 24 24 21 27 24 28 16 29 21 29 21 20 21 21 11 21 22 24 22 25 23 13 26 18 27 24 28 16 29 20 2	1919-20 Overall Record: 22-2 Confer Home: 11-1 Away: 11-1 Coach: Paul Schlisser H 12/17 Morningside H 1/9 Omaha Athlet Omaha Athlet A 1/13 Hastings A 1/14 Colorado Colle A 1/15 Colorado Colle A 1/15 Colorado Colle A 1/16 Colorado H 1/24 South Dakota. H 1/24 South Dakota. H 1/24 South Dakota. H 1/24 South Dakota. H 2/5 Indiana H 2/6 Indiana H 2/13 Michigan Statt H 2/14 Michigan Statt H 2/14 Michigan Statt H 2/14 Michigan Statt H 2/14 Morningside. A 2/20 Notre Dame A 2/24 Morningside. A 2/25 Morningside. A 2/26 Knox (OT) A 2/27 Valparaiso H 3/5 Colorado Colle Season Notes: Playing withous since 1906-07 season, Nebra ever (22 victories) fewest lowins would stand as school season on Husker sideline for 1920-21 Overall Record: 15-3 Confer Home: 10-1 (6-0) Away: 5-Coach: Paul Schlisser A 1/1 Illinois Wesley H 1/14 Grinnell A 1/3 Illinois Scape A 1/1 Oklahoma A 1/3 Illinois Wesley H 1/14 Grinnell A 2/10 Owa State A 2/10 Iowa State A 2/10 Iowa State A 2/11 Grinnell A 2/11 Grinnell A 2/12 Grinnell A 2/14 Iowa State A 2/15 Iowa State A 2/16 Iowa State A 2/17 Iowa State A 2/19 Iowa State A 2/19 Iowa State A 2/19 Iowa State A 2/11 Grinnell	ence: No conference a	ffiliation 37
H 2/27 lowa State. H 2/28 lowa State. H 3/5 Wesleyan A Season Notes: Nebraska North Division crown with a Minute" team, because movie camera to catch it. 1914-15 Overall Record: 10-8 Con Home: 3-2 (3-1) Away: 7 Coach: E.O. "Jumbo" Stie A 1/6 Ft. Dodge (A 1/7 Hamline A 1/8 Minnesota A 1/9 Minnesota A 1/9 Minnesota H 1/15 lowa State. A 1/20 Kansas Stat A 1/21 Kansas Stat A 1/21 Kansas Stat A 1/23 Kansas A 2/13 Nebraska V A 2/10 Drake A 2/11 lowa State. A 2/12 lowa State. A 2/13 lowa State. A 2/13 lowa State. A 2/13 lowa State. A 2/13 lowa State. A 2/10 Drake A 2/12 lowa State. A 2/13 lowa State. A 2/13 lowa State. A 2/10 Drake A 2/12 lowa State. A 2/13 lowa State. A 2/10 Drake A 2/10 Drake A 2/12 lowa State. A 2/13 lowa State. A 2/10 Drake A 2/10 Drake A 2/12 lowa State. A 2/13 lowa State. A 2/10 Drake		24 16 41 13 - 19 31 alley Conference s known as "Point e so fast it took a Valley (2nd) - 18 23 20 9 - 18 22 - 9 23 32 15 25 12 26 19 26 20 - 18 43 - 23 30 - 13 9 - 14 5 - 23 14 - 24 12 - 11 25 - 19 20 - 27 11 - 15 39	H 3/9 lowa State H 3/10 lowa State Season Note: First season or 1917-18 Overall Record: 7-7 Confere Home: 3-3 (1-1) Away: 4-4 Coach: Dr. E. J. Stewart H Camp Funstor Fort Dodge A Washington (I A 2/8 Missouri A 2/9 Missouri H 2/15 Kansas A Nebraska Wes A Drake A Drake A Season Note: Eighth straight 1918-19 Overall Record: 10-6 Confere Home: 6-3 (6-3) Away: 4-3 Coach: Dr. E.J. Stewart A 1/22 Drake		22 24 24 21 wart. (5th) 14 43 19 16 14 21 17 44 9 22 8 16 24 23 25 31 18 10 24 14 32 10 21 14 31 23 16 26 (3rd)	ever (22 victories)fewest lowins would stand as school season on Husker sideline for the season Notes: Nebraska fini with 9-1 markfinal season 1921-22 Overall Record: 53 Confere for the season Notes: Nebraska fini with 9-1 markfinal season 1921-22 Overall Record: 8-9 Confere	sses for NU since 1915- record until 1990-91 or r Coach Paul Schlisser. ence: 9-1 in Missouri V 2 (3-1) W Lan	-16 season22 campaignfirst falley (2nd) 30
Coach E.O. Stiehm. 1915-16 Overall Record: 13-1 Con Home: 8-0 (8-0) Away: 5 Coach: Sam Waugh H 1/14 Kansas H 1/15 Kansas H 1/21 Drake H 1/22 Drake A 1/30 Burgess-Nč H 2/4 Iowa State. H 2/5 Iowa State. H 2/11 Kansas Stat H 2/12 Kansas Stat A 2/18 Nebraska V A 2/23 Drake	ference: 12-0 in Missour	ri Valley (1st) 34 33 40 27 41 12 44 16 24 20 35 21 31 14 21 20 26 25	H 1/30 Drake		15 22 19 9 35 25 28 13 28 26 21 14 17 31 29 24 32 34 21 30 27 15 21 22 encerace	A 1/4 Wisconsin H 1/7 Washington (No. 1/9 Iowa State H 1/13 Missouri H 1/14 Grinnell H 1/19 Kansas A 1/27 Oklahoma A 2/14 Iowa State A 2/14 Kansas State A 2/14 Kansas State A 2/18 Drake A 2/24 Missouri A 2/24 Missouri A 2/25 Washington (No. 1/2) H 2/28 Drake H 3/3 Kansas State		14 27 31 23 21 14 31 46 27 17 15 25 21 29 7 26 28 25 25 24 32 34 39 34 16 55 33 32 15 29 21 13 18 41 rank, Nebraska

Overall Record: 6-12 Conference: 5-11 in Missouri Valley (6th) Home: 2-7 (1-7) Away: 4-5 (4-4)

Coach: Owen A. Frank						
Α	1/5	Kansas	L	20	30	
Α	1/6	Kansas StateW		21	15	
Н		Drake	L	18	30	
Н		OklahomaW		25	19	
Н	1/22	Missouri	L	18	33	
Α	1/25	Drake	L	25	36	
Α	1/26	Iowa StateW		21	15	
Α	1/27	GrinnellW		20	13	
Н		Grinnell	L	17	32	
Н	2/3	Iowa State	L	17	21	
Α		Oklahoma	L	25	31	
Н	2/12	Kansas	L	15	36	
Н		Kansas State	L	14	17	
Н		Washington (Mo.)	L	32	34	
Α	2/24	Missouri	L	22	39	
Α		Washington (Mo.)W		24	22	
Н		Nebraska WesleyanW		24	22	
Α		Creighton	1	24	46	

Season Note: Final season for Coach Owen A. Frank.

season

Overall Record: 11-7 Conference: 10-6 in Missouri Valley (3rd) Home: 8-2 (7-2) Away: 3-5 (3-4)

Coa	Coach: W.E. Kline						
Α		Kansas City A.C	L	18	27		
Н	1/5	MissouriW		24	18		
Н		OklahomaW		35	21		
Н		Kansas StateW		27	14		
Α	1/17	Kansas State	L	23	26		
Α	1/18	Kansas	L	18	19		
Α		Oklahoma	L	20	32		
Н	1/26	Kansas	L	10	13		
Н		CreightonW		25	21		
Α		Drake	L	15	19		
Α		GrinnellW		32	19		
Α	2/8	MissouriW		31	11		
Α	2/9	Washington (Mo.)W		32	18		
Н		GrinnellW		32	18		
Н		Washington (Mo.)W		38	17		
Α	2/27	Iowa StateW		18	16		
Н	3/3	Iowa StateW		27	14		
Н		Drake	L	12	25		
Sea	son Note:	Nebraska finished 11-7 in Coach	W.E.	Kline's ro	okie		

ebraska nebraska nebraska nebraska nebraska nebraska nebraska nebraska nebras 1924-25

Overall Record: 12-5 Conference: 11-5 in Missouri Valley (2nd) Home: 6-2 (6-2) Away: 6-3 (5-3) Coach: W.E. Kline

Α	1/9	Kansas StateW		23	11
Α	1/10	OklahomaW		23	18
Н	1/17	DrakeW		20	8
Н	1/31	Kansas	L	20	25
Н	2/7	OklahomaW		31	17
Н	2/9	GrinnellW		35	27
Н	2/13	Kansas StateW		32	20
Α	2/17	Kansas	L	20	28
Α	2/20	Washington (Mo.)W		24	20
Α	2/21	MissouriW		25	20
Н	2/24	Iowa StateW		37	17
Н	2/27	MissouriW		24	21
Α	2/28	CreightonW		15	11
Α	3/2	Drake	L	10	18
Α	3/3	Grinnell	L	21	36
Α	3/4	Iowa StateW		28	13
Н	3/5	Washington (Mo.)	L	16	36
Sea	son Notes	 In second and final season under 	er Coach	n W F	Kline

Season Notes: In second and final season under Coach W.E. Kline, Huskers finished second to Kansas in Missouri Valley Conference race...Orr Goodson and Mutt Volz were first-team all-conference picks, first time a Husker player had been so honored since 1918-19 season; first time two NU players landed spot on first unit since 1912-13.

1925-26

Overall Record: 8-10 Conference: 7-7 in Missouri Valley (5th) Home: 4-5 (4-3) Away: 4-5 (3-4)

Coa	ch: Ernes	t Bearg			
Н	12/18	South Dakota	L	19	20
Α	1/2	Kansas City A.C	L	20	36
Α	1/9	CreightonW		20	15
Н	1/16	GrinnellW		24	14
Н	1/23	Iowa StateW		18	13
Α	1/30	GrinnellW		39	18
Α	2/1	Iowa StateW		27	12
Α	2/2	DrakeW		23	21
Н	2/6	Kansas	L	14	25
Α	2/9	Kansas State	L	26	41
Н	2/15	Creighton	L	11	15
Н	2/16	Kansas State	L	21	28
Н	2/19	Missouri	L	24	26
Н	2/20	Washington (Mo.)W		26	20
Α	2/27	Kansas	L	17	30
Н	3/1	DrakeW		22	21
Α	3/5	Missouri	L	22	24
Α	3/6	Washington (Mo.)	L	14	22

Season Notes: In only season under Coach Ernest Bearg, Huskers finished 8-10...after playing in Grant Hall since 1897, NU dropped first-ever game in NU Coliseum to Kansas, 25-14.



Grant Hall was Nebraska's home from 1897 until 1926, when the NU Coliseum opened.

1926-27

Overall Record: 12-6 Conference: 7-5 in Missouri Valley (4th) Home: 7-2 (4-2) Away: 5-4 (3-3)

Coach: Charles T. Black

Α		Hillyard's	L	20	36
Α		Kansas State	L	23	34
Α		Washington (Mo.)W		37	20
Α	1/15	MissouriW		35	23
Α	1/19	KansasW		27	24
Н		Drake	L	34	35
Н	1/29	Iowa StateW		35	19
Α		OklahomaW		37	29
Α		Oklahoma State	L	24	27
Н		GrinnellW		30	22
Н		Kansas StateW		26	24
Н	2/14	MissouriW		27	22
Н		OklahomaW		36	26
Н		Washington (Mo.)W		41	24
Н	2/26	Kansas	L	25	34
Н		Oklahoma StateW		35	25
Α	3/3	Iowa State	L	24	26
Α	3/4	DrakeW		46	32
Sea	son Note	s: In first season under Coach Char	les T	Black a for	mer

Season Notes: In first season under Coach Charles T. Black, a former Kansas All-American, Huskers finished 12-6 and 7-5 in Missouri Valley, good for fourth place...Clark Smatha earned first-team All-Missouri Valley Conference honors.

1927-28

Overall Record: 7-11 Conference: 7-11 in Missouri Valley (t-7th) Home: 5-4 (5-4) Away: 2-7 (2-7)

Coach: Charles T. Black

Α	12/16	Washington (Mo.)	L	27	28
Α	12/17	Missouri	L	15	36
Н	1/7	MissouriW		36	26
Н	1/9	Washington (Mo.)	L	19	30
Α	1/14	Drake	L	28	32
Н	1/21	Kansas State	L	24	29
Н	1/28	Iowa StateW		37	26
Н	2/4	Oklahoma State	L	21	32
Α	2/9	Iowa StateW		32	26
Α	2/10	GrinnellW		35	22
Н	2/14	DrakeW		34	27
Α	2/17	Kansas	L	27	33
Α	2/18	Kansas State	L	22	28
Н	2/24	KansasW		32	28
Н	2/25	Oklahoma	L	36	38
Н	2/28	GrinnellW		35	16
Α	3/3	Oklahoma	L	28	43
Α	3/5	Oklahoma State	L	43	47
Seas	on Notes	: Entire schedule was played	against	confere	nce

opponents...NU was 7-9 with two games left, but lost bid for .500 with losses at Oklahoma and Oklahoma State to end season.

1928-29

Overall Record: 11-5 Conference: 5-5 in Big Six (3rd) Home: 6-2 (3-2) Away: 5-3 (2-3)

Coa	ch: Charl	les T. Black			
Н	12/20	South DakotaW		36	25
Α	1/4	Colorado CollegeW		32	24
Α	1/5	Colorado CollegeW		48	26
Н	1/12	Missouri	L	25	30
Н	1/15	South DakotaW		46	28
Н	1/19	KansasW		30	29
Α	1/24	Kansas State	L	21	30
Α	1/26	Oklahoma	L	20	29
Н	2/2	Iowa StateW		45	39
Α	2/7	KansasW		37	31
Н	2/11	Oklahoma	L	34	39
Н	2/16	DrakeW		37	24
Α	2/22	Iowa State	L	33	37
Α	2/23	DrakeW		33	26
Α	2/25	MissouriW		39	33
Н	3/2	Kansas StateW		62	45

Season Notes: After being affiliated with the Missouri Valley Conference since 1907-08, Nebraska, Missouri, Kansas, Kansas State, Iowa State and Oklahoma formed the Big Six...second winning season in three years for Coach Charles T. Black.



The NU Coliseum served as the home of Nebraska basketball from 1926 until 1976.

Overall Record: 9-9 Conference: 6-4 in Big Six (3rd) Home: 6-3 (3-2) Away: 3-6 (3-2)

Coach: Charles T. Black						
Α	12/28	Saint Louis	L	27	37	
Α	12/30	Butler	L	26	38	
Α	1/2	West Virginia	L	19	45	
Α	1/4	Pittsburgh	L	27	34	
Α	1/10	Kansas StateW		41	39	
Н	1/11	Montana State	L	30	61	
Н	1/14	South Dakota StateW		29	27	
Α	1/18	Missouri	L	21	27	
Н	1/20	OklahomaW		35	20	
Α	1/22	Iowa StateW		32	22	
Н	1/25	lowaW		41	26	
Н	2/1	Kansas State	L	42	46	
Α	2/8	OklahomaW		47	37	
Α	2/10	Kansas	L	20	27	
Н	2/12	Saint LouisW		45	43	
Н	2/15	MissouriW		34	31	
Н	2/22	Iowa StateW		52	50	
Н	3/1	Kansas	L	35	36	

Season Notes: Nebraska led Big Six in scoring at 34.9 points per game...Don Maclay was first-team All-Big Six center...NU finished two games back of league champion Missouri.

1930-31

Overall Record: 9-9 Conference: 6-4 in Big Six (2nd)

Home: 5-4 (3-2) Away: 4-5 (3-2)

Co	ach: Chai	rles T. Black			
Α	12/13	South DakotaW		18	17
Н	12/19	Pittsburgh	L	22	23
Α	12/27	Washington	L	38	41
Α	12/29	Washington	L	24	27
Α	12/30	Washington	L	32	38
Н	1/5	Brigham Young	L	44	55
Н	1/10	MissouriW		42	32
Α	1/17	OklahomaW		36	30
Α	1/19	Kansas (OT)W		31	30
Н	1/24	DrakeW		30	25
Н	1/31	Iowa StateW		31	19
Н	2/2	ButlerW		32	14
Α	2/7	Missouri	L	20	33
Α	2/9	Kansas StateW		37	31
Н	2/14	Kansas	L	29	34
Α	2/16	Iowa State	L	28	42
Н	2/24	Kansas State	L	30	32
Н	2/28	OklahomaW		41	30

Season Notes: Nebraska's second-place finish in Big Six race was its best since 1924-25 campaign...Huskers finished one game back of first-place Kansas...center Don Maclay earned All-America honors... Steve Hokuf earned first-team All-Big Six honors as a guard.

1931-32

Overall Record: 3-17 Conference: 2-8 in Big Six (6th) Home: 1-9 (1-4) Away: 2-8 (1-4)

Coa	ch: Charl	es I. Black			
Н	12/12	South Dakota	L	36	41
Н	12/17	Brigham Young	L	27	31
Α	12/19	lowa	L	29	34
Α	12/28	Wisconsin-Superior	L	34	36
Α	12/29	Minnesota	L	24	32
Н	1/4	Carleton	L	30	40
Α	1/8	Iowa StateW		28	24
Α	1/9	DrakeW		33	19
Н	1/12	Kansas	L	31	34
Α	1/16	Missouri	L	18	30
Α	1/18	Kansas State	L	20	32
Н	1/23	Oklahoma	L	34	37
Н	2/1	Iowa State	L	32	33
Н	2/6	Kansas StateW		32	26
Н	2/10	Saint Louis	L	28	31
Α	2/13	Oklahoma	L	32	46
Α	2/15	Kansas	L	19	51
Н	2/26	Missouri	L	28	32
Α	3/4	Creighton	L	18	47
Н	3/7	Creighton	L	26	28

Season Notes: Three wins were fewest for Huskers since 1900-01 season...last year of NU-Creighton series until 1977-78 campaign... final season for Coach Charles T. Black.

1932-33

Overall Record: 3-13 Conference: 2-8 in Big Six (t-5th)

Home: 2-7 (1-4) Away: 1-6 (1-4)

Coa	Coach: William H. Browne								
Н	12/16	Arkansas	L	24	41				
Α	12/22	Carleton	L	19	23				
Α	12/23	Minnesota	L	25	27				
Н	1/2	Minnesota	L	22	32				
Н	1/3	Stanford	L	17	21				
Α	1/6	Kansas	L	29	32				
Α	1/7	Missouri	L	33	37				
Н	1/14	Kansas StateW		31	25				
Н	1/30	Iowa State	L	25	30				
Н	2/4	Kansas	L	20	34				
Α	2/11	Oklahoma	L	35	39				
Α	2/13	Kansas State	L	30	36				
Н	2/18	South DakotaW		34	25				
Н	2/25	Missouri	L	31	39				
Α	2/28	Iowa StateW		43	16				
Н	3/4	Oklahoma	L	27	38				

Season Notes: Huskers finished with three wins for second consecutive season...debut for Coach William H. Browne...Steve Hokuf was first-team All-Big Six pick and earned All-America honors.

1933-34

Overall Record: 7-11 Conference: 5-5 in Big Six (4th)

Home: 5-2 (4-1) Away: 2-9 (1-4) Coach: William H. Browne

000						
Α	12/20	Marquette	L	22	25	
Α	12/21	Northwestern	L	22	35	
Α	12/22	DePaul	L	13	33	
Α	12/29	North Dakota	L	22	50	
Α	12/30	North Dakota StateW		32	29	
Α	1/1	Minnesota	L	16	32	
Α	1/5	Iowa State (OT)W		37	31	
Н	1/9	KansasW		24	21	
Α	1/13	Missouri	L	26	36	
Α	1/15	Kansas State	L	24	25	
Н	1/20	Wyoming	L	24	33	
Н	1/27	Oklahoma	L	36	44	
Н	2/3	Kansas StateW		38	31	
Н	2/9	MissouriW		34	27	
Α	2/17	Oklahoma	L	23	53	
Α	2/19	Kansas	L	24	25	
Н	2/24	Iowa StateW		26	21	
Н	3/3	Saint LouisW		29	25	
Season Note: Nebraska lost four straight to open the season, then						

1934-35

Overall Record: 6-12 Conference: 3-7 in Big Six (5th)

Home: 6-4 (3-2) Away: 0-8 (0-5)

went 7-7 over last 14 games.

LUdi	LII. VVIIIId	III n. Browne				
A	12/15	Wyoming	L	23	26	
Н	12/20	lowa	L	24	31	
Н	12/22	North DakotaW		34	21	
Н	12/29	MinnesotaW		26	24	
Н	1/2	Stanford	L	31	34	
A	1/4	Millikin	L	35	36	
A	1/5	Saint Louis	L	28	30	
Н	1/12	Iowa StateW		32	31	
A	1/19	Missouri	L	31	32	
A	1/21	Kansas State	L	41	47	
Н	1/26	DenverW		34	22	
Н	2/4	Missouri	L	21	23	
A	2/9	Oklahoma	L	32	38	
А	2/11	Kansas	L	21	32	
Н	2/15	Kansas	L	24	32	
Н	2/18	OklahomaW		32	24	
Α	2/23	Iowa State	L	14	22	
Н	3/2	Kansas StateW		28	21	
Season Note: NU won Big Six opener, then dropped six straight in						

conference play and finished with fourth consecutive losing record.

2/10

2/15

2/24

2/29

Kansas State

Iowa State.....

Oklahoma...

Kansas

Overall Record: 13-8 Conference: 7-3 in Big Six (2nd)

Home: 7-1 (4-1) Away: 6-7 (3-2)

Coa	ch: Willia	m H. Browne			
Н	12/17	Brigham YoungW		53	34
Α	12/20	MinnesotaW		41	24
Α	12/27	WyomingW		46	42
Α	12/28	Brigham Young	L	39	46
Α	12/30	UtahW		48	47
Α	1/3	Santa Clara	L	48	61
Α	1/4	Stanford	L	39	42
Α	1/7	Denver	L	35	45
Н	1/10	MissouriW		31	26
Н	1/13	WyomingW		31	22
Α	1/18	OklahomaW		40	33
Α	1/20	Kansas	L	23	45
Α	1/25	Iowa State (OT)	L	40	41
Н	2/1	Kansas StateW		43	30
Н	2/3	South DakotaW		48	27
Α	2/8	MissouriW		43	33

Olympic Playoff Oklahoma State..... Season Notes: George Wahlquist was first-team All-Big Six selection and earned All-America honors...NU finished second to Kansas tin

Big Six race, three games back of 10-0 Jayhawks...13 wins were most for Huskers since school-record 22 victories in 1919-20.

32

20

40

55 28

36 43 nebraska neb

1936-37

Overall Record: 13-7 Conference: 8-2 in Big Six (t-1st)

Home: 7-1 (4-1) Away: 6-6 (4-1) Coach: William H. Browne

CUa	CII. VVIIIIC	IIII II. DIOWIIC			
Α	12/11	South Dakota	L	31	33
Н	12/19	MontanaW		53	39
Н	12/21	MinnesotaW		29	24
Н	12/22	Ohio StateW		32	23
Α	12/26	Loyola (III.)	L	35	53
Α	12/28	Western ReserveW		41	35
Α	12/29	Canisius	L	34	39
Α	12/30	St. Thomas (Pa.)W		42	41
Α	1/1	Temple	L	27	43
Α	1/2	George Washington	L	22	41
Α	1/9	MissouriW		31	22
Н	1/16	Iowa StateW		45	33
Н	1/18	Oklahoma	L	31	34
Α	1/30	Kansas StateW		41	38
Α	2/2	Kansas	L	22	27
Α	2/12	OklahomaW		33	29
Н	2/15	Kansas StateW		40	37
Н	2/19	MissouriW		50	21
Н	2/27	KansasW		37	32
Α	3/3	Iowa StateW		48	31

Season Notes: Nebraska closed season with five straight wins to earn a share of Big Six title for first time since 1915-16...Robert Parsons was first-team All-Big Six pick and earned All-America honors...NU had consecutive double-digit win total for first time in more than a decade.

1937-38

Overall Record: 9-11 Conference: 4-6 in Big Six (t-3rd)

Home: 7-3 (3-2) Away: 2-8 (1-4)

Coad	ch: Willia	m H. Browne			
Α	12/11	Ohio State	L	31	42
Н	12/17	South DakotaW		44	28
Α	12/20	Minnesota	L	28	33
Α	12/23	Indiana	L	42	43
Α	12/28	Detroit	L	33	34
Α	12/30	Bradley	L	30	50
Α	1/1	NiagaraW		43	37
Н	1/7	CaliforniaW		38	32
Н	1/10	ColoradoW		29	18
Н	1/14	Missouri	L	18	27
Н	1/22	Kansas StateW		46	32
Α	1/29	Iowa StateW		35	32
Α	2/2	Kansas	L	33	48
Α	2/5	Oklahoma	L	48	50
Н	2/9	OklahomaW		52	42
Α	2/12	Missouri	L	30	38
Н	2/14	Iowa StateW		50	23
Н	2/19	Loyola (III.)W		39	38
Α	2/21	Kansas State	L	29	41
Н	2/26	Kansas	L	47	50
Seas	on Note:	Robert Parsons was first-team	All-Big	Six pick	for

second straight season.

1938-39

Overall Record: 7-13 Conference: 3-7 in Big Six (5th)

Home: 5-5 (3-2) Away: 2-8 (0-5)

11011	110. 33 (3	21 Away. 20(03)			
Coa	ch: Willia	m H. Browne			
Н	12/10	South DakotaW		44	30
Н	12/17	Bradley	L	24	39
Н	12/21	Minnesota	L	37	66
Н	12/23	WyomingW		38	30
Α	12/26	CaliforniaW		46	43
Α	12/27	California	L	30	58
Α	12/29	UCLAW		35	30
Α	12/30	UCLA	L	40	42
Α	1/3	Stanford	L	47	56
Н	1/14	KansasW		48	37
Α	1/17	Kansas State	L	38	43
Α	1/21	Missouri	L	41	54
Α	1/28	Oklahoma	L	39	56
Н	1/30	Iowa StateW		51	44
Н	2/8	Kansas StateW		42	34
Α	2/14	Kansas	L	46	49
Н	2/18	Missouri	L	36	46
Н	2/24	DePaul	L	33	37
Α	2/27	Iowa State	L	28	41
Н	3/4	Oklahoma	L	45	53

Season Notes: NU ended season with five straight losses; recorded second consecutive losing season...Oklahoma, a team that swept the Huskers, represented Big Six in first NCAA Tournament.

1939-40

Overall Record: 6-12 Conference: 2-8 in Big Six (t-4th)

Home: 5-6 (2-3) Away: 1-6 (0-5) Coach: William H. Browne

LUai	CII. VVIIIIQ	III II. DIOWIIC			
Н	12/9	South DakotaW		39	15
Н	12/15	Indiana	L	39	49
Н	12/20	StanfordW		48	47
Д	12/23	Minnesota	L	37	61
Н	12/27	Utah	L	40	63
Д	12/30	WisconsinW		53	43
Н	1/2	Detroit	L	46	47
Н	1/6	CaliforniaW		46	32
Н	1/8	Iowa StateW		44	28
Д	1/13	Missouri	L	33	46
Д	1/19	Kansas State	L	25	32
4	1/23	Kansas	L	24	40
Н	1/27	Oklahoma	L	41	56
Н	2/3	Missouri	L	40	41
Д	2/9	Oklahoma	L	28	45
Н	2/13	Kansas StateW		61	28
Д	2/17	Iowa State	L	33	40
Н	2/24	Kansas	L	41	48

Season Notes: Nebraska dropped eight of last nine games to spoil Coach W.H. Browne's final season...Huskers dropped 10-point decision to $eventual\, national\, champion\, Indiana\, at\, Lincoln\, in\, second\, game\, of\, season.$

1940-41

Overall Record: 8-10 Conference: 6-4 in Big Six (3rd)

Home: 5-4 (3-2) Away: 3-6 (3-2)

Loa	cn: A.J. Le	ewandowski						
Д	12/6	South Dakota	L	39	40			
Н	12/14	MarquetteW		35	20			
Н	12/18	KentuckyW		40	39			
Н	12/21	Minnesota	L	36	43			
Д	12/26	California	L	24	30			
Д	12/27	Stanford	L	46	57			
Д	12/30	Oregon State	L	38	61			
Н	1/4	Wisconsin	L	31	46			
Н	1/7	Kansas StateW		33	23			
Н	1/10	Oklahoma	L	29	40			
Д	1/17	Kansas State	L	32	35			
Н	1/20	MissouriW		40	29			
Д	1/25	Iowa StateW		38	35			
Н	2/1	Iowa StateW		41	36			
Д	2/10	Kansas	L	38	44			
Д	2/15	MissouriW		38	36			
Д	2/22	OklahomaW		43	42			
Н	3/1	Kansas	L	53	55			
	Sancan Natas, Two maint lass to Kansas in sancan finale kent Nahra							

Season Notes: Two-point loss to Kansas in season finale kept Nebraska from .500 record for first time since 1936-37 season...Sid Held and Don

Fritz earned first-team All-Big Six honors...first season of five-year tenure for Coach A.J. Lewandowski...for second straight year, NU lost game to eventual national champion (Wisconsin) in non-league play.

1941-42

Overall Record: 6-13 Conference: 4-6 in Big Six (4th)

Home: 4-4 (3-2) Away: 2-9 (1-4) Coach: A.J. Lewandowski

Н	12/12	South DakotaW		48	28			
Α	12/15	Indiana	L	29	56			
Α	12/16	Kentucky	L	27	42			
Н	12/20	UCLA	L	36	42			
Н	12/22	Oregon	L	42	49			
Α	12/27	Minnesota	L	32	56			
Α	12/29	Detroit	L	29	33			
Α	12/30	lowaW		41	34			
Н	1/6	Kansas StateW		44	38			
Н	1/12	MissouriW		51	45			
Α	1/17	Kansas	L	32	51			
Н	1/24	Great Lakes	L	40	50			
Α	1/31	Iowa State	L	33	39			
Α	2/2	Kansas State	L	35	38			
Н	2/7	Iowa StateW		39	31			
Α	2/14	Kansas	L	30	58			
Α	2/16	Oklahoma	L	29	37			
Н	2/21	Oklahoma	L	41	46			
Α	2/28	MissouriW		41	40			

Season Note: After 2-0 Big Six start, NU lost four straight and seven of last nine games to finish with sub-.500 record for fifth straight season.

1942-43

Overall Record: 6-10 Conference: 5-5 in Big Six (t-3rd)

Home: 4-4 (3-2) Away: 2-6 (2-3)

Coach: A.J. Lewandowski

	=				
Α	12/7	South Dakota	L	30	40
Α	12/12	Illinois	L	27	69
Н	12/19	lowaW		52	43
Н	12/30	Indiana	L	39	40
Α	1/5	Kansas StateW		41	32
Α	1/16	MissouriW		39	36
Α	1/18	Iowa State	L	38	50
Н	1/21	Gardner Naval	L	37	52
Н	1/30	Oklahoma	L	32	56
KC	2/6	Gardner Naval	L	37	43
Н	2/13	Kansas	L	24	56
Н	2/17	Kansas State (OT)W		50	47
Н	2/20	MissouriW		56	50
Α	2/23	Kansas	L	33	52
Н	2/27	Iowa StateW		51	36
Α	3/1	Oklahoma	L	48	65

Season Notes: Huskers swept Missouri third straight season...also swept Kansas State for first time in seven seasons.



Nebraska's 1936-37 team tied for the Big Six Conference title.

Overall Record: 2-13 Conference: 1-9 in Big Six (t-5th)

Home: 2-5 (1-4) Away: 0-8 (0-5) Coach: A.J. Lewandowski

Cou	CII. M.J. L	. WUITUU WSKI			
Α	12/10	lowa	L	33	50
Α	12/11	DePaul	L	15	55
Α	12/13	Minnesota	L	21	40
Н	12/18	South DakotaW		41	31
Α	1/8	Iowa State	L	24	56
Α	1/15	Kansas	L	27	51
Α	1/17	Oklahoma	L	35	45
Н	1/22	Minnesota	L	32	45
Н	2/1	Kansas StateW		54	47
Н	2/5	Missouri (OT)	L	32	36
Α	2/12	Missouri	L	29	44
Α	2/14	Iowa State	L	35	58
Н	2/19	Kansas	L	47	56
Н	2/26	Oklahoma	L	32	43
Α	2/29	Kansas State	L	37	40

Season Notes: Fewest wins in season for Huskers since 1897-98 campaign...Nebraska failed to win road game for first time in eight years.

1944-45

Overall Record: 2-17 Conference: 1-9 in Big Six (6th) Home: 2-7 (1-4) Away: 0-10 (0-5)

Coa	Coach: A.J. Lewandowski								
Н	12/16	lowa	L	45	61				
Н	12/22	Minnesota	L	54	55				
KC	12/23	Kansas State	L	46	49				
Н	12/27	PentahlonW		54	40				
Α	12/29	Illinois	L	39	71				
Α	12/30	Indiana	L	42	65				
Н	1/3	Oklahoma	L	37	44				
Α	1/8	Iowa State	L	38	50				
Α	1/12	Kansas	L	33	48				
Α	1/13	Oklahoma*	L	45	48				
Α	1/15	NATTC**	L	34	57				
Α	1/20	Kansas State	L	48	70				
Н	1/30	Navy Pre-Flight	L	42	62				
Н	2/3	Missouri	L	41	47				
Н	2/10	KansasW		59	45				
Α	2/17	Missouri (20T)	L	54	55				
Α	2/19	Iowa State	L	45	47				
Α	2/20	Navy Pre-Flight***	L	41	55				
Н	2/24	Kansas State	L	47	55				
*at Oklahoma City, Okla.; **at Norman, Okla.;									

Season Notes: Final season for Coach A.J. Lewandowski... Huskers lost 10 straight from Dec. 27 through Feb. 3, ended streak with 14-point homecourt win over Kansas, then lost final four games of season.


1045-46

***at Iowa City, Iowa

Overall Record: 7-13 Conference: 3-7 in Big Six (t-4th) Home: 5-4 (2-3) Away: 2-9 (1-4) Coach: L.F. Klein

CUd	CII. L.F. I	Melli			
Α	12/8	Minnesota	L	30	55
Н	12/11	South DakotaW		52	29
KC	12/14	Missouri	L	54	63
KC	12/15	Kansas StateW		62	47
Α	12/17	lowa	L	35	61
Н	12/20	Illinois	L	51	62
Н	12/28	Oregon StateW		48	40
Α	12/29	Bradley	L	33	53
Α	12/31	Marquette	L	36	49
Н	1/2	Kansas StateW		44	37
Α	1/7	Oklahoma	L	48	70
Н	1/11	Kansas	L	45	56
Α	1/14	Iowa State	L	39	57
Α	1/18	MissouriW		44	42
Н	2/1	South Dakota StateW		52	50
Н	2/8	Iowa State	L	45	57
Н	2/11	Oklahoma	L	44	51
Α	2/15	Kansas	L	30	72
Н	2/25	MissouriW		42	39
Α	2/28	Kansas State	L	49	54
Sea	son Note	I F Klein renlaced A I Lewand	lowsk	i as NII	head

coach and guided Huskers to 7-13 record in only season on bench.



Nebraska's 1949-50 team tied Kansas and Kansas State for the Big Seven title with an 8-4 record.

1946-47

1740-4/									
Overall Record: 10-14 Conference: 3-7 in Big Six (t-5th)									
	Home: 7-4 (3-2) Away: 3-10 (0-5)								
Coach: Harry Good									
Н	12/4	South DakotaW		68	37				
Н	12/7	Ottumwa NavyW		65	45				
Н	12/9	DrakeW		48	44				
Big	Six Holid	ay Tournament							
KC	12/12	Arkansas	L	46	57				
	12/13	Iowa StateW		54	51				
KC	12/14	Oklahoma	L	52	63				
Н	12/17	St. Mary's (Calif.)	L	54	58				
Н	12/23	Minnesota	L	58	66				
Α	12/28	Illinois	L	37	72				
Α	12/30	Louisville	L	53	68				
Α	12/31	Western Kentucky	L	56	74				
Α	1/4	Kansas State	L	54	63				
Н	1/6	OklahomaW		44	41				
Н	1/14	KansasW		48	46				
Α	1/18	Missouri	L	41	47				
Α	1/20	Iowa State	L	44	61				
Α	1/31	DrakeW		65	44				
Α	2/1	Ottumwa NavyW		72	53				
Н	2/4	South Dakota StateW		53	34				
Н	2/10	Iowa State	L	54	56				
Α	2/15	Kansas	L	37	69				
Α	2/17	Oklahoma	L	49	63				
Н	2/22	Missouri	L	49	60				
Н	2/27	Kansas StateW		54	50				
Sea	Season Notes: NU was 9-10 with five games to go, but lost four of								
1	last five serves to and 10.14. Have Cond because the MII bond								

Season Notes: NU was 9-10 with five games to go, but lost four of last five games to end 10-14...Harry Good became the NU head coach after several seasons at the University of Indiana...first year of league-sponsored Holiday Tournament at Kansas City, Mo., an event that lasted through 1978-79.

1947-48

 Home:
 6-4 (3-3)
 Away:
 5-9 (2-4)

 Coach:
 Harry Good

 H
 12/8
 Purdue
 L
 56

 A
 12/13
 Minnesota
 L
 59

 H
 12/16
 South Dakota
 W
 65

Overall Record: 11-13 Conference: 5-7 in Big Seven (5th)

63 38 Big Seven Holiday Tournament KC 12/18 Missouri..... 44 Oklahoma State..... 47 KC 12/19 KC 12/20 Kansas (OT)..... 60 64 1 Н 12/23 Colorado State... .W 67 47 12/27 Stanford*..... 51 47 12/29 San Jose State..... 38 39

Α	12/30	Nevada-Reno	L	58	63		
Α	1/2	Northern ColoradoW		58	54		
Α	1/6	Iowa State	L	44	55		
Н	1/12	Missouri	L	54	66		
Α	1/17	ColoradoW		59	55		
Н	1/31	Kansas State	L	45	64		
Н	2/3	South Dakota StateW		66	56		
Α	2/7	KansasW		61	57		
Α	2/9	Oklahoma	L	57	79		
Α	2/14	Missouri	L	41	47		
Н	2/21	Iowa StateW		62	57		
Н	2/25	ColoradoW		58	53		
Α	2/27	Kansas State	L	49	56		
Н	3/1	Oklahoma	L	74	81		
Н	3/6	KansasW		70	64		
*San Francisco, Calif.							

Season Notes: Claude Retherford led team in scoring, tallied school single-season record 244 points...Huskers were 10-11 going into final three games of season and had shot at first winning season since 1935-36, but dropped two of those games for 11th straight losing season...Colorado joined Big Six and the league changed its name to the Big Seven...NU led Big Seven in scoring at 55.9 points per game for all games.

1948-49

60

Overall Record: 16-10 Conference: 9-3 in Big Seven (t-1st) Home: 9-2 (5-1) Away: 7-8 (4-2) Coach: Harry Good

Η	12/1	NW Missouri StateW		59	39
Н	12/6	Minnesota	L	52	61
Н	12/11	Northern IowaW		63	52
4	12/17	Purdue	L	47	64
4	12/18	Cincinnati	L	46	64
4	12/20	Duquesne	L	49	55
4	12/21	Western ReserveW		83	80
Big S	Seven Hol	iday Tournament			
(C	12/28	Kansas State	L	34	48
(C	12/29	Missouri	L	50	52
(C	12/30	HarvardW		56	54
4	1/0	Kancac W/		52	2/

Big	ig Seven Holiday Tournament									
C	12/28	Kansas State	L	34	48					
C	12/29	Missouri	L	50	52					
C	12/30	HarvardW		56	54					
ł	1/8	KansasW		52	34					
ł	1/11	Washington (Mo.)W		48	45					
ł	1/15	Iowa StateW		71	50					
ł	1/29	South DakotaW		72	50					
ł	1/31	Kansas StateW		70	48					
ł	2/5	ColoradoW		45	43					
١	2/12	KansasW		49	39					
١	2/14	Oklahoma	L	45	47					
١	2/19	Iowa StateW		44	41					
ł	2/21	MissouriW		47	46					



Coach Harry Good guided NU to a share of the 1949 and 1950 Big Seven titles.

Α	2/26	ColoradoW		56	45			
Α	3/1	Kansas State	L	28	53			
Н	3/5	Oklahoma	L	49	56			
Α	3/7	MissouriW		52	48			
Big S	Seven Play	off (
KC	3/14	OklahomaW		57	56			
NCA	A District	Tournament						
KC	3/16	Oklahoma State (2)	L	35	52			
Seas	on Notes	: Cornhuskers tied Oklahoma for f	irst-plac	ce in leag	gue,			
beat	Soonersi	n league playoff for spot in NCAA Di	strict To	urname	nt			
first	NU title o	n hardwood since 1936-37 season.	Claude	Rether	ford			
led t	eam in sc	oring for third straight year, finish	ed with	then-sch	1001			
sing	le-season	record 311 pointsRetherford w	as first-	team All	-Big			
Seve	en pick, le	d conference in scoring for league	games-	only at 1	12.4			
poin	points per game and was conference MVPBus Whitehead also							
earned first-team all-conference honorsfor second straight year,								
NU led league in scoring with 52.3 average.								

Overall Record: 16-7 Conference: 8-4 in Big Seven (t-1st)

Home: 12-1 (5-1) Away: 4-6 (3-3)

Hon	ne: 12-1 (5-1) Away: 4-6 (3-3)			
Coa	ch: Harry	Good			
Н	12/3	South Dakota StateW		61	32
Н	12/7	NW Missouri StateW		58	39
Α	12/12	Bradley (1)	L	54	64
Н	12/14	Northern IowaW		60	54
Н	12/17	BaylorW		69	55
Н	12/19	Northern ColoradoW		63	43
Н	12/23	IdahoW		66	45
Big !	Seven Hol	iday Tournament			
KC	12/28	Colorado	L	57	67
KC	12/29	Michigan	L	65	67
KC	12/30	Iowa State (OT)W		85	67
Н	1/2	South DakotaW		47	40
Н	1/10	KansasW		57	56
Н	1/14	Iowa StateW		64	46
Α	1/16	Colorado	L	59	72
Н	1/30	Kansas State (OT, 12)W		65	63
Н	2/6	MissouriW		50	41
Α	2/11	Kansas	L	36	49
Α	2/13	OklahomaW		57	55
Н	2/18	ColoradoW		59	49
Α	2/20	MissouriW		55	48
Α	2/25	Iowa State (OT)W		56	54
Н	3/4	16/Oklahoma	L	48	64
Α	3/11	Kansas State (14)	L	60	63
Spa	on Notac	 Nahracka tiad Kancac and Kanca 	c Stata f	or Rig Sc	wΔn

Season Notes: Nebraska tied Kansas and Kansas State for Big Seven title; second straight year Huskers earned share of conference crown...NU went into final regular-season game with chance to win crown outright, but dropped three-point decision at Kansas State, forced to settle for tie with Jayhawks and Wildcats... Huskers finished seventh in Big Seven Holiday tourney, but opened league play 4-1, then after 13-point loss at Kansas, rebounded to win four straight before losing back-to-back games to end season...Bus Whitehead was first-team All-Big Seven performer, led Cornhuskers in scoring

and tallied then-single-season record 360 points...NU made first-ever appearance in AP poll at No. 16 the week of Feb. 28.

1950-51

Overall Record: 9-14 Conference: 4-8 in Big Seven (5th) Home: 7-2 (4-2) Away: 2-12 (0-6)

Coach: Harry Good 12/2 Minnesota..... L 41

Н	12/4	NW Missouri StateW		61	39				
4	12/8	Washington	L	49	54				
Д	12/9	Washington	L	53	71				
Д	12/11	California*	L	59	62				
Д	12/12	Santa ClaraW		53	38				
Н	12/19	Northern IowaW		63	55				
Big S	Seven Hol	iday Tournament							
KČ	12/28	Missouri (9)W		54	52				
KC	12/29	Kansas State	L	53	72				
KC	12/30	Kansas (10)	L	47	63				
Н	1/3	South DakotaW		74	49				
Д	1/6	Kansas (20)	L	41	66				
Η	1/8	Iowa StateW		51	49				
4	1/15	Colorado	L	45	51				
4	2/2	Iowa State	L	51	67				
Н	2/5	Kansas State (4)	L	50	79				
Н	2/10	Kansas (20)	L	52	61				
4	2/12	Oklahoma	L	49	72				
Н	2/19	MissouriW		54	52				
Н	2/24	ColoradoW		58	45				
4	2/26	Kansas State (5)	L	48	74				
Н	3/3	OklahomaW		46	44				
4	3/7	Missouri	L	57	68				
*Sar	San Francisco, Calif.								
Season Notes: After a 1-1 start in league play, NU lost five straight,									

before winning three of last five league games...Bob Pierce averaged $\,$ team-high 16.7 points, broke NU single-season scoring mark with 384 points...Jim Buchanan was only other player in double digits.

1951-52

Overall Record: 7-17 Conference: 3-9 in Big Seven (7th)

Home: 7-4 (3-3) Away: 0-13 (0-6) Coach: Harry Good 12/1 Northern Iowa.....W Н Minnesota L 12/8 55 63 12/11 NW Missouri State.....W Н 59 43 Н 12/15 Fresno State.....W 72 48 Southern Methodist..... L Α 12/19 55 61 Texas Christian (OT)..... L Α 12/20 57 58 Α 12/21 Tampa.....L 76 81 12/22 Miami ... 70 Big Seven Holiday Tournament KC 12/27 87 Kansas State (8) KC 12/28 Colorado..... 68 KC 12/29 Iowa State..... L 75 H 1/5 Colorado..... 63 61 1/12 Kansas State (7).....L Α 71

Н	1/14	Kansas (1)	L	66	69
Н	1/26	South DakotaW		82	59
Α	1/28	Iowa State	L	72	78
Н	2/2	Missouri	L	55	60
Н	2/9	OklahomaW		67	66
Α	2/11	Colorado	L	65	67
Α	2/16	Kansas (9)	L	52	90
Α	2/18	Oklahoma	L	59	65
Н	2/25	Iowa StateW		75	53
Н	3/1	Kansas State (3)	L	60	75
Α	3/3	Missouri	L	53	68

Season Notes: Huskers posted second straight losing record and finished last in league for first time since 1944-45 campaign...guard Jim Buchanan earned All-America honors and was first-team All-Big Seven pick...Buchanan led Huskers in scoring with 16.7 average.

1952-53

Overall Record: 9-11 Conference: 4-8 in Big Seven (6th)

Home: 5-4 (2-4) Away: 4-7 (2-4) Coach: Harry Good

Н	12/6	South DakotaW		65	53
Α	12/13	Minnesota	L	62	71
Н	12/17	SpringfieldW		82	73
Α	12/20	BradleyW		73	65
Big S	Seven Hol	iday Tournament			
KC	12/27	Kansas	L	66	73
KC	12/29	Iowa StateW		83	79
KC	12/30	Colorado	L	53	67
Н	1/3	HarvardW		92	53
Α	1/5	ColoradoW		80	65
Н	1/12	Kansas	L	59	65
Н	1/17	Iowa State	L	60	78
Н	1/19	MissouriW		73	62
Н	2/7	Kansas State (5)W		80	67
Н	2/9	Colorado	L	78	86
Α	2/14	Kansas (14)	L	58	77
Α	2/16	OklahomaW		59	53
Α	2/21	Missouri	L	59	66
Н	2/28	Oklahoma	L	70	78
Α	3/2	Iowa State	L	66	93
Α	3/10	Kansas State (8)	L	80	108

Season Notes: Huskers were 8-5 at one point, but lost six of final seven games to post third straight losing season...Bill Johnson led team in both scoring (13.9) and rebounding (9.4).

1953-54

Overall Record: 8-13 Conference: 5-7 in Big Seven (t-4th) Home: 6-3 (4-2) Away: 2-10 (1-5)

Coach: Harry Good

Д	12/5	Minnesota	L	64	75
Н	12/12	lowaW		81	70
Н	12/15	South DakotaW		70	53
Д	12/19	Oregon State (11)	L	55	83
Д	12/21	Oregon	L	68	84
Д	12/22	Oregon	L	72	74
Big !	Seven Hol	iday Tournament			
KČ	12/26	Kansas StateW		78	74
KC	12/29	Oklahoma	L	70	86
KC	12/30	Missouri	L	57	72
Д	1/4	Iowa StateW		74	60
Н	1/9	OklahomaW		76	72
Н	1/11	Kansas StateW		88	75
Н	1/18	MissouriW		80	72
Д	2/6	Kansas State	L	70	91
Н	2/8	Colorado	L	67	75
Д	2/13	Kansas (20)	L	68	79
Д	2/15	Oklahoma	L	68	76
Д	2/20	Colorado	L	58	83
Н	2/22	Kansas (17)	L	62	67
Н	2/27	Iowa StateW		78	65
Д	3/1	Missouri	L	67	82

Season Notes: Huskers got off to 3-6 start, opened Big Seven play with four straight wins, but lost six straight and seven of their final eight games to finish 8-13...Bill Johnson led team in both scoring (18.2) and rebounding (11.2) for second straight season...Johnson's scoring average stood as NU record for 13 seasons...Johnson grabbed NU single-game record 26 rebounds in Jan. 4 game at Iowa State.

Hon	ne: 7-1 (5	i-1) Away: 2-11 (1-5)							
Coa	Coach: Jerry Bush								
Α	12/6	lowa (4)	L	61	84				
Н	12/11	South DakotaW		87	51				
Α	12/18	BradleyW		93	68				
Α	12/20	Alabama (19)	L	76	88				
Α	12/22	Memphis State	L	79	86				
Big :	Seven Ho	liday Tournament							
KC	12/27	Missouri (7)	L	58	75				
KC	12/29	Colorado	L	47	89				
KC	12/30	Kansas (16)	L	66	69				
Н	1/4	Iowa StateW		76	63				
Α	1/8	Missouri (9)	L	59	67				
Н	1/11	Kansas StateW		69	59				
Н	1/15	KansasW		66	62				
Н	1/21	NW Missouri StateW		74	54				
Α	2/5	Kansas State	L	62	79				
Н	2/7	ColoradoW		84	77				
Н	2/12	OklahomaW		75	67				
Н	2/14	Missouri (14)	L	73	76				
Α	2/19	KansasW		68	55				

Season Notes: Under the direction of first-year mentor Jerry Bush, the Huskers finished 9-12...Bush, who replaced Harry Good as NU's coach, came to Lincoln after posting a 129-59 record in seven years at Toledo...Huskers were 9-9 after 18 games, but lost last three games to record school's fifth straight losing season...Willard Fagler led team in scoring with 13.6 average, while Rex Ekwall averaged team-high 11.5 rebounds per game.

Oklahoma Iowa State.....

Colorado.....

1955-56

2/21

3/5

Α

Α 2/26

Overall Record: 7-16 Conference: 3-9 in Big Seven (6th) Home: 5-5 (2-4) Away: 2-11 (1-5)

Coa	ch: Jerry	Bush			
Α	12/3	lowa	L	51	60
Н	12/9	Texas Tech (OT)W		69	63
Α	12/10	Michigan	L	71	77
Α	12/12	Wichita State	L	46	71
Н	12/16	UCLAW		71	65
Α	12/19	Wisconsin	L	52	71
Н	12/21	Vanderbilt (8)	L	48	66
Big	Seven Ho	liday Tournament			
KC	12/28	Missouri	L	66	71
KC	12/29	Cornell (N.Y.)W		70	69
KC	12/30	Kansas State	L	51	79
Α	1/7	Colorado	L	63	78
Н	1/16	MissouriW		83	77
Н	1/21	Colorado	L	50	77
Н	2/4	Emporia StateW		72	59
Н	2/6	Kansas State	L	52	66
Α	2/11	Kansas	L	56	80
Α	2/13	Oklahoma (OT)W		68	61
Н	2/18	Iowa State (OT)	L	69	71
Α	2/20	Kansas State	L	50	73
Н	2/25	Kansas	L	56	60
Н	3/3	Oklahoma (OT)W		64	63
Α	3/5	Missouri	L	80	88
Α	3/9	Iowa State	L	74	94
San	can Natac	· Diggoet win of coacon was 71 65 l	homoci	ourt doc	icior

Season Notes: Biggest win of season was 71-65 homecourt decision over eventual Pac-8 Conference champion UCLA, the only time an NU team beat a John Wooden-coached Bruin squad...three of NU's seven wins were in overtime...Rex Ekwall led NU in both scoring (14.9) and rebounding (10.7).

1956-57

Overall Record: 11-12 Conference: 5-7 in Big Seven (t-4th) Home: 7-2 (4-2) Away: 4-10 (1-5)

> 56 69

> 60 78

> 67 43

73 60

53 51

65 62

67

54 78

Coach: Jerry Bush						
Α	11/30	UCLA	L			
Α	12/1	UCLA	L			
Н	12/3	lowaW				
Н	12/8	MichiganW				
Н	12/10	WisconsinW				
Н	12/17	PurdueW				
Α	12/20	Texas TechW				

Vanderbilt.....

Big 3	seven Hol	iday lournament			
KC	12/27	Michigan State	L	65	79
KC	12/28	MissouriW		70	65
KC	12/29	Iowa State (14)	L	69	89
Н	1/7	ColoradoW		74	52
Α	1/12	Colorado	L	56	60
Α	1/19	MissouriW		84	65
Α	2/4	Kansas State	L	53	89
Н	2/9	Kansas (2)	L	54	69
Α	2/11	MissouriW		53	49
Α	2/16	Iowa State (9)	L	47	59
Н	2/18	Kansas State (17)	L	56	81
Α	2/23	Kansas (2)	L	60	87
Α	2/25	Oklahoma	L	53	55
Н	3/6	OklahomaW		64	55
Н	3/9	Iowa State (17)W		67	58
Seas	on Notes	: After 0-2 start, Huskers won f	ive	straight	games,

with four of those victories against Big Ten schools...NU was 8-6 after Jan. 19 win over Missouri, but dropped five of its next seven games for seventh straight losing season...Rex Ekwall led team in both scoring (13.3) and rebounding (9.3).

1957-58

78

77

76

75 82 Overall Record: 10-13 Conference: 5-7 in Big Seven (t-4th) Home: 9-2 (5-1) Away: 1-11 (0-6) Coach: Jerry Bush

Н	12/2	South Dakota StateW		64	52
Н	12/5	WyomingW		77	66
Α	12/7	Michigan	L	57	81
Α	12/9	Notre Dame (15)	L	56	69
Н	12/14	Purdue	L	61	70
Н	12/16	DenverW		68	63
Н	12/19	OhioW		61	53
Α	12/21	Marquette	L	64	79
Big S	Seven Hol	iday Tournament			
KC	12/27	PrincetonW		74	64
KC	12/28	Kansas State (3)	L	57	88
KC	12/30	Iowa State (20)	L	51	61
Α	1/6	Missouri	L	54	55
Α	1/11	Kansas State (4)	L	59	74
Н	1/13	Oklahoma (14)W		57	54
Н	1/18	Iowa State	L	52	57
Α	2/1	Iowa State	L	63	78
Α	2/8	Kansas (2)	L	46	102
Α	2/10	Oklahoma (20)	L	39	66
Н	2/12	Missouri (OT)W		67	62
Н	2/17	ColoradoW		50	41
Н	2/22	Kansas (4) W		43	41
Н	3/3	Kansas State (1)W		55	48
Α	3/8	Colorado	L	52	54
Seas	on Notes	: After splitting its first eight games	s, NU los	st eight	of its

next nine games before winning four of final five games...two of the school's most-memorable wins came late in season...Kansas handed NU its worst loss ever, 102-46, at Lawrence, but Huskers avenged loss by knocking off fourth-ranked Jayhawks in Lincoln, 43-41...NU guard Jimmy Kubacki hit a 15-foot jumper with two seconds left to give the Huskers the win over the Wilt Chamberlain-led Jayhawks... nine days later, the Huskers shocked No. 4 Kansas State and Omaha native Bob Boozer...K-State went into March 3 game ranked fourth in AP poll, but was No. 1 when the new poll was released on March 4...Wilson Fitzpatrick and Gary Reimers both averaged a team-best 11.5 points per game, while Herschell Turner led team in rebounding with an 8.2 average.

1958-59

Overall Record: 12-13 Conference: 5-9 in Big Eight (t-5th)

Hon	ne: 9-3 (4	-3) Away: 3-10 (1-6)			
Coa	ch: Jerry	Bush			
Н	12/1	NW Missouri StateW		85	44
Н	12/6	Montana StateW		75	43
Н	12/8	Marquette (17)W		62	60
Α	12/13	Minnesota	L	57	78
Н	12/15	Texas TechW		54	46
Α	12/18	Bradley (11)	L	48	85
Α	12/20	Michigan State (11)	L	55	80
Big I	Eight Holi	day Tournament			
KC	12/27	Oklahoma StateW		55	48
KC	12/29	Colorado	L	50	54
KC	12/30	OklahomaW		60	43
Α	1/5	Colorado	L	50	57
Н	1/10	Oklahoma State W		Δ7	44

Н	1/12	MissouriW		81	69			
Н	1/17	Iowa StateW		52	49			
Н	1/31	DetroitW		91	77			
Н	2/2	Kansas State (3)	L	43	50			
Α	2/7	Oklahoma State	L	39	54			
Α	2/9	Oklahoma	L	48	54			
Н	2/14	Kansas	L	55	63			
Α	2/21	Kansas	L	50	66			
Н	2/23	ColoradoW		62	61			
Α	2/28	Iowa State	L	56	59			
Α	3/2	MissouriW		81	79			
Н	3/5	Oklahoma	L	54	65			
Α	3/9	Kansas State (2)	L	54	76			
دم	Sasson Notes: NII finished with host record in nine-year tenure							

Season Notes: NU finished with best record in nine-year tenure of Coach Jerry Bush...NU was 12-11 heading into final two games, and needed one win to secure first winning season since 1949-50, but it dropped both games to finish 12-13...Herschell Turner led team in scoring (17.1) and rebounding (9.8)...Turner was first-team All-Big Eight pick and third-team All-America...Turner's scoring average was best for NU player since Bill Johnson's 18.2 mark in 1953-54...Oklahoma State's addition to the league made the Big Seven the Big Eight.

1959-60

Overall Record: 7-17 Conference: 4-10 in Big Eight (t-7th) Home: 6-5 (4-3) Away: 1-12 (0-7)

Coa	ch: Jerry	Bush			
Н	12/5	Air ForceW		68	54
Н	12/7	MinnesotaW		76	66
Н	12/14	Notre Dame	L	62	70
Н	12/17	Michigan State (20T)	L	80	82
Α	12/19	Oregon State	L	60	63
N*	12/21	Oregon State	L	65	67
Α	12/23	Montana State	L	58	64
Big B	Eight Holi	day Tournament			
KC	12/26	Colorado	L	55	64
KC	12/29	Kansas State	L	63	71
KC	12/30	MissouriW		78	67
Α	1/4	Iowa State	L	53	57
Н	1/9	Kansas	L	47	60
Α	1/11	Missouri	L	61	69
Α	1/16	Colorado (OT)	L	57	62
Н	1/30	Colorado	L	54	58
Н	2/1	MissouriW		64	59
Α	2/6	Oklahoma State	L	47	52
Α	2/8	Oklahoma	L	54	63
Н	2/13	Iowa StateW		69	49
Н	2/20	Kansas StateW		70	60
Н	2/22	Oklahoma	L	49	50
Н	2/27	Oklahoma StateW		54	47
Α	3/5	Kansas State	L	74	83
Α	3/7	Kansas	L	74	79
*n	41				

Season Notes: After a 2-0 start, NU lost seven straight and 12 of its next 13 games and went on to finish 7-17...Herschell Turner was a first-team All-Big Eight performer after leading team in scoring (15.9) and rebounding (8.0) for second straight season...Turner became first 1,000-point scorer in school history with 1,056 points.

1960-61

Overall Record: 10-14 Conference: 4-10 in Big Eight (6th)

HOII	ie: 7-5 (3	-4) Away: 3-9 (1-6)			
Coa	ch: Jerry	Bush			
Н	12/1	Northern IowaW		78	68
Н	12/3	Wichita State	L	63	65
Н	12/7	Utah StateW		65	60
Н	12/13	DenverW		77	52
А	12/17	Detroit (3)	L	62	71
А	12/19	Cincinnati	L	60	75
Н	12/21	ArizonaW		79	55
Big B	Eight Holid	day Tournament			
KČ	12/28	Kansas	L	53	78
KC	12/29	MissouriW		90	72
KC	12/30	Oklahoma StateW		70	61
Н	1/7	MissouriW		62	48
Н	1/9	Colorado (OT)W		65	61
A	1/14	Colorado*	L	51	66
Н	1/21	Iowa State	L	58	66
A	2/4	Oklahoma State	L	47	55
A	2/6	Oklahoma	L	58	69
Н	2/11	Kansas	L	33	38

12/22



Herschell Turner (left) earned third-team All-America honors under Coach Jerry Bush in 1959. Turner was also a two-time All-Big Eight performer for the Huskers.

Α	2/13	Iowa State	L	62	68			
Н	2/18	Oklahoma State	L	61	65			
Н	2/20	OklahomaW		83	61			
Α	2/25	KansasW		69	68			
Н	2/27	Kansas State (8)	L	67	77			
Α	3/4	Kansas State (7)	L	56	75			
Α	3/6	Missouri	L	76	97			
*CU	*CU won game, but later forfeited							

Season Notes: After back-to-back wins over Oklahoma and Kansas in late February, Huskers stood 10-11 and needed two wins in final three games to secure first winning season since 1949-50, but NU lost all three games to finish 10-14...Tom Russell led NU in both scoring (12.5) and rebounding (9.7).

1961-62

Overall Record: 9-16 Conference: 5-9 in Big Eight (t-5th)

Home: 5-5 (2-5) Away: 4-11 (3-4)

11011	ic. 5 5 (2	3) Away. + 11 (3 +)			
Coa	ch: Jerry	Bush			
Α	12/4	Wichita State	L	49	79
Н	12/7	Southern MethodistW		63	60
Α	12/9	Air Force	L	49	58
Н	12/11	Notre DameW		65	61
Н	12/16	OhioW		81	64
Α	12/20	Wyoming	L	70	71
Α	12/22	California	L	49	50
Α	12/23	Stanford	L	59	72
Big I	Eight Holi	day Tournament			
KC	12/27	Kansas State (5)	L	48	60
KC	12/29	Oklahoma StateW		52	51
KC	12/30	Kansas	L	68	69
Α	1/6	KansasW		69	67
Н	1/10	OklahomaW		57	56
Н	1/13	Colorado	L	56	58
Α	1/20	Iowa State	L	72	84
Α	2/3	Kansas State (4)	L	53	72
Н	2/5	Oklahoma StateW		57	56
Α	2/10	Colorado	L	63	74
Н	2/12	Iowa State	L	66	79
Α	2/17	MissouriW		65	63
Н	2/21	Kansas	L	70	73
Н	2/24	Missouri	L	63	81
Α	3/3	Oklahoma State	L	64	65
Α	3/5	Oklahoma (OT)W		71	69
Н	3/7	Kansas State (3)	L	60	84
Seas	on Notes	:: Six losses by three or fewer p	oints g	ave Hus	ker
0.10	rocord r	athor than 15 10 mark for soco	nd ctro	abt coo	

9-16 record rather than 15-10 mark...for second straight season, Tom Russell led NU in both scoring (16.5) and rebounding (8.0)... Russell also ranked seventh nationally in field goal percentage at .560...Russell scored then-school-record 38 points in Huskers' 73-70 homecourt loss to Kansas.

1962-63

Overall Record: 6-19 Conference: 1-13 in Big Eight (8th) Home: 4-9 (1-6) Away: 2-10 (0-7)

Coach: Jerry Bush							
Α	12/1	Texas TechW		68	66		
Α	12/3	Houston	L	61	68		
Н	12/8	Air ForceW		43	39		
Н	12/10	Northern IowaW		78	59		
Н	12/15	Denver	L	54	63		
Н	12/17	Miami (Ohio)W		72	69		
Н	12/21	Southern California	L	49	58		
Н	12/22	Southern California	L	53	55		
Big	Eight Holi	day Tournament					
KC	12/26	Iowa State	L	68	82		
KC	12/28	Colorado	L	47	59		
KC	12/29	OklahomaW		93	86		
Н	1/7	Colorado	L	47	75		
Α	1/12	Kansas State	L	53	66		
Α	1/19	Kansas	L	53	72		
Н	2/2	Kansas State	L	60	72		
Α	2/4	Iowa State	L	69	83		
Н	2/9	Missouri	L	61	69		
Н	2/11	Iowa State	L	54	75		
Α	2/16	Oklahoma State	L	41	51		
Α	2/18	Oklahoma	L	77	84		
Н	2/23	Kansas	L	39	45		
Н	2/25	Oklahoma StateW		49	48		
Н	3/2	Oklahoma	L	75	77		
Α	3/4	Colorado	L	51	80		
Α	3/6	Missouri	L	72	84		
Sea	son Notes	s: After a 4-2 start, NU lost 14	of next	: 15 gan	nes,		
incl	including 10 straight to open Big Eight Conference playHuskers						
ave	avert winless conference record and snan 10-game losing streak						

avert winless conference record and snap 10-game losing streak with 49-48 win over Oklahoma State late in February...season was last for Coach Jerry Bush, who resigned following the season after nine years at the helm...the 19 losses were most ever in one year for a Husker team...Daryl Petsch led team in scoring with 14.8 average, while Charlie Jones was club's top rebounder (8.2).

1963-64

Overall Record: 7-18 Conference: 5-9 in Big Eight (t-6th) Home: 6-5 (4-3) Away: 1-13 (1-6)

Coa	ch: Joe C	ipriano			
Н	12/2	WyomingW		79	72
Α	12/6	Michigan (8)	L	55	80
Α	12/7	Purdue	L	75	81
Н	12/9	Texas Tech	L	60	76
Н	12/14	Houston	L	58	64
Α	12/20	Southern California	L	73	79
Α	12/21	Southern California	L	64	79
Big	Eight Holi	day Tournament			
KC	12/26	Kansas State	L	78	100
KC	12/28	Oklahoma	L	66	75
KC	12/30	Colorado	L	58	80
Α	1/6	Iowa StateW		55	52
Н	1/11	Missouri (OT)W		74	69
Α	1/14	Kansas	L	48	74

Н	1/18	Oklahoma CityW		74	65
Α	2/1	Missouri	L	60	78
Н	2/3	Kansas State (OT)	L	66	73
Н	2/8	Oklahoma (20T) W		76	69
Н	2/10	Oklahoma StateW		54	53
Н	2/15	Colorado	L	52	60
Α	2/17	Kansas State	L	48	50
Н	2/22	Iowa StateW		57	55
Н	2/24	Kansas	L	55	64
Α	2/29	Oklahoma State	L	45	81
Α	3/2	Oklahoma	L	76	82
Α	3/9	Colorado	L	73	89
_					

Season Notes: After guiding Idaho to a 22-5 record in 1962-63, Joe Cipriano was tabbed as the Huskers' 22nd basketball coach, replacing Jerry Bush, who resigned after the 1962-63 season... NU scored 79-72 win over Wyoming in Cipriano's debut, then lost nine straight before opening Big Eight play with a 55-52 win at Iowa State...Charlie Jones led NU in scoring (12.9) and rebounding (6.8).

1964-65

Overall Record: 10-15 Conference: 5-9 in Big Eight (t-6th) Home: 8-4 (3-4) Away: 2-11 (2-5)

Coach: Joe Cipriano

Cou	cii. Joe ci	priurio			
Α	12/3	Wyoming	L	68	94
Н	12/5	PurdueW		96	85
Н	12/7	South DakotaW		74	63
Н	12/12	Michigan (1)W		74	73
Α	12/18	Texas	L	73	77
Α	12/20	Texas Tech	L	78	82
Н	12/21	CaliforniaW		87	80
Н	12/22	CaliforniaW		63	59
Big I	Eight Holid	day Tournament			
KC	12/28	Colorado	L	52	70
KC	12/29	Oklahoma State	L	61	74
KC	12/30	Iowa State	L	62	69
Н	1/4	Kansas	L	56	66
Α	1/9	Oklahoma State	L	54	93
Α	1/11	Oklahoma	L	82	89
Н	1/18	Iowa StateW		88	77
Н	1/23	Oklahoma State	L	53	55
Α	2/6	Colorado	L	52	62
Α	2/9	Kansas StateW		62	57
Н	2/13	ColoradoW		66	59
Α	2/15	Missouri	L	74	92
Α	2/20	Iowa StateW		69	65
Α	2/23	Kansas	L	62	71
Н	2/27	OklahomaW		67	63
Α	3/2	Missouri	L	66	84
Н	3/8	Kansas State	L	67	79
Seas	son Note	s: Fred Hare's buzzer-beater ga	ve	Huskers	74-73

homecourt upset win over top-ranked Michigan...Hare led NU in both scoring (15.2 ppg) and rebounding (7.4 rpg)...NU started 5-3, then dropped six straight and nine of its next 10 to assure 15th straight losing season.

1965-66

Overall Record: 20-5 Conference: 12-2 in Big Eight (2nd)

Home: 11-0 (7-0) Away: 9-5 (5-2)

Coad	ch: Joe Ci	priano			
Α	12/1	WisconsinW		101	88
Н	12/7	Oregon StateW		75	63
Α	12/10	California	L	71	87
Α	12/11	CaliforniaW		70	68
Н	12/14	TexasW		75	64
Н	12/18	South DakotaW		77	60
Н	12/20	StanfordW		71	67
Big B	Eight Holi	day Tournament			
KC	12/27	Missouri (OT)W		69	67
KC	12/29	OklahomaW		92	79
KC	12/30	Kansas	L	61	71
Α	1/4	Iowa StateW		76	74
Н	1/8	MissouriW		82	60
Α	1/15	Kansas StateW		82	71
Н	1/18	Kansas (6)W		83	75
Н	1/22	OklahomaW		86	78
Α	2/5	Oklahoma State (OT)W		45	41
Α	2/7	OklahomaW		85	81
Α	2/8	9/Oklahoma City (OT)	L	81	85
Н	2/12	9/Iowa StateW		81	70
Α	2/19	9/MissouriW		71	53
Н	2/21	9/ColoradoW		70	63

PLAYERS

Grant Simmons was Nebraska's first academic All-Big Eight player in 1966.

Α	2/26	8/Kansas (6) L	. 73	110
Н	3/1	9/Kansas StateW	79	69
Α	3/5	ColoradoL	. 88	95
Н	3/7	Oklahoma StateW	85	64

Season Notes: The frustration of 15 straight losing seasons was wiped out in the Big Red's 20-5 campaign that ended one win short of a share of the school's first league title in some 15 years...NU headed into the final week of conference play tied with Kansas for the league's top spot, but a loss at Colorado ended the Huskers' title hopes...Huskers posted only second 20-win season in school history, first in 45 seasons...NU moved into the wire service polls, was rated as high as eighth and finished 11th in the final United Press $International \ listing... Grant \ Simmons \ was \ first-team \ All-Big \ Eight \ pick$ and landed a spot on the USBWA District V all-star team...Stuart Lantz finished second in Big Eight sophomore-of-the-year voting to KU standout Jo Jo White...NU topped century mark for first time ever in 101-88 victory at Wisconsin to open season; later made first appearance in Big Eight Holiday Tournament championship game.

Overall Record: 16-9 Conference: 10-4 in Big Eight (t-2nd) Home: 10-1 (6-1) Away: 6-8 (4-3)

11011	110111e. 10-1 (0-1) Away. 0-0 (4-5)							
Coa	ch: Joe Ci	ipriano						
Н	12/2	OregonW		79	56			
Α	12/7	Wyoming	L	98	102			
Н	12/10	PacificW		90	78			
Н	12/12	Washington StateW		100	75			
Н	12/13	Washington StateW		80	78			
Van	derbilt Inv	vitational*						
N	12/16	La Salle*	L	76	99			
N	12/17	Portland*W		71	69			
Big		day Tournament						
KC	12/27	Kansas State	L	81	98			
KC	12/29	Oklahoma StateW		73	64			
KC	12/30	Colorado	L	66	73			
Α	1/7	Oklahoma StateW		67	57			
Α	1/9	Oklahoma	L	87	99			
Н	1/14	ColoradoW		84	80			
Н	1/26	OklahomaW		97	78			
Н	1/28	MissouriW		99	82			
Α	2/4	Kansas StateW		67	59			
Α	2/7	Kansas (7)	L	58	84			
Н	2/11	Iowa StateW		94	82			
Α	2/18	Iowa StateW		76	65			
Н	2/25	Kansas StateW		79	71			
Α	2/28	MissouriW		80	73			
Н	3/4	Kansas (4)	L	57	64			
Н	3/6	Oklahoma StateW		88	71			
Α	3/11	Colorado	L	57	64			

National Invitation Tournament			
N^ 3/13 Marshall	L	88	119
*Nashville, Tenn.; ^New York City, N.Y.			

OPPONENTS

Season Notes: The Big Eight preseason favorite, Nebraska finished second in the league race, three games back of first-place Kansas... Huskers landed first National Invitation Tournament bid ever, but dropped a 119-88 decision to Marshall in the first round at Madison Square Garden...NU posted back-to-back winning seasons for first time since 1948-49 and 1949-50 campaigns...Stuart Lantz earned first-team All-Big Eight recognition and landed a spot on the USBWA District V all-star squad...Tom Baack and Nate Branch were secondteam all-league picks...school-record 20-game homecourt win string snapped by Kansas in late February...after season, Coach Cipriano took Huskers on 13-game Latin America tour.

1967-68

Overall Record: 15-10 Conference: 8-6 in Big Eight (t-3rd)

Home: 9-1 (6-1) Away: 6-9 (2-5) Coach: Joe Cipriano

Coa	cn: Joe C	ipriano			
Н	12/4	Cal State FullertonW		111	74
Н	12/5	South DakotaW		94	61
Α	12/8	Washington State	L	70	93
Α	12/9	Washington StateW		91	76
Α	12/11	Hawaii	L	74	82
Α	12/13	Hawaii	L	72	86
Α	12/20	Michigan State	L	70	74
Н	12/23	WyomingW		82	74
Big I	Eight Holi	day Tournament			
KC	12/28	OklahomaW		75	65
KC	12/29	Oklahoma StateW		48	46
KC	12/30	Kansas StateW		66	62
Α	1/5	Iowa State	L	70	85
Α	1/9	Kansas State	L	62	78
Н	1/13	MissouriW		75	66
Н	1/27	OklahomaW		110	90
Н	2/1	ColoradoW		87	73
Α	2/3	Oklahoma StateW		63	62
Α	2/5	OklahomaW		89	83
Н	2/10	Kansas StateW		92	68
Α	2/17	Kansas	L	60	71
Н	2/19	Oklahoma StateW		82	73
Α	2/24	Colorado	L	73	75
Н	2/27	KansasW		76	69
Н	3/1	Iowa State (OT)	L	92	93
Α	3/7	Missouri	L	70	91

Season Notes: For the first time ever, NU had two 1,000-point career scorers on the floor at the same time, as Tom Baack and Stuart Lantz reached that plateau during the 1967-68 campaign... Baack finished three-year career with a then-school-record 1,293 points and would later become Husker assistant coach...Lantz logged 1,266 points over his three-year career and was a first-team All-Big Eight pick and a District V all-star as a senior...Lantz was a third-round draft pick of the National Basketball Association's San Diego Rockets and would go on to play eight seasons of pro hoops... Baack was a 10th-round pick of the Detroit Pistons...NU won its first Big Eight Holiday title, scoring wins over Oklahoma, Oklahoma State and Kansas State... Huskers' post third straight, 500 or better record, a feat the school hadn't accomplished since a three-year string from 1929 through 1931.

1968-69 Overall Record: 12-14 Conference: 5-9 in Big Eight (t-6th) Home: 8-3 (4-3) Away: 4-11 (1-6) Coach: Joe Cipriano 11/30 Wisconsin... 55 79 12/6 67 Α Oregon State L Α 12/7 Oregon.... .W 85 77 12/10 Wichita State (30T) 94 92 12/14 Augustana (S.D.) 73 56 Michigan State.. Н 12/16 .W 59 Sun Devil Classic* 12/20 Arizona State* 83 California* (15)..... N 12/21 73 86 L 12/23 Arizona ... L 63 68 Big Eight Holiday Tournament KC 12/26 Kansas (8) L 56 82 KC 12/28 Oklahoma..... 70 47 KC 12/30 Missouri.... W 76 70 Н 1/4 Kansas (5). L 52 56 1/7 72 95 Kansas State 1/25 Iowa State (OT)..

H 1/27 H 2/1 H 2/3 A 2/8 A 2/11	Oklahoma State L Missouri W Oklahoma W Colorado (20) L Missouri L	52 87 90 81 60	76 71 83 83 79				
,		٠.					
A 2/8	Colorado (20) L	81	83				
A 2/11	Missouri L	60	79				
H 2/15	Iowa State (OT)L	74	75				
A 2/22	Kansas (16) L	73	79				
H 2/24	Colorado (18)W	79	65				
H 3/1	Kansas StateW	88	71				
A 3/6	Oklahoma State L	63	72				
A 3/8	OklahomaW	70	64				
*Tempe, Ariz.							

Season Notes: Leroy Chalk led Big Eight in field goal percentage with a .538 mark and grabbed a then-school-record 257 rebounds... another sophomore, Marvin Stewart, led NU in scoring with a 14.6 average...Huskers started Big Eight play 0-4, then went 5-5 in final 10 league games.

1969-70

Overall Record: 16-9 Conference: 7-7 in Big Eight (t-3rd)

Home: 10-1 (6-1) Away: 6-8 (1-6)

11011	iie. 10-1 i	(0-1) Away. 0-0 (1-0)			
Coa	ch: Joe C	ipriano			
Н	12/1	California-IrvineW		76	73
Α	12/4	Augustana (S.D.)W		75	56
Α	12/6	Wichita State (OT)W		81	79
Н	12/9	Duquesne (7)W		82	77
Α	12/12	Houston*	L	82	112
N	12/13	Texas A&M*W		78	69
Н	12/15	Northern MichiganW		92	68
Н	12/20	ArizonaW		79	69
Big	Eight Holi	day Tournament			
KC	12/27	Colorado	L	60	72
KC	12/29	Iowa StateW		74	66
KC	12/30	Kansas (16)W		78	73
Α	1/6	Iowa State	L	70	72
Н	1/13	Kansas State	L	64	71
Н	1/17	ColoradoW		60	58
Α	1/31	OklahomaW		70	60
Α	2/2	Oklahoma State	L	58	81
Н	2/7	KansasW		84	73
Α	2/10	Colorado	L	59	76
Н	2/14	MissouriW		60	48
Α	2/17	Kansas	L	87	100
Α	2/21	Kansas State (18)	L	62	69
Н	2/23	OklahomaW		79	66
Α	2/28	Missouri	L	63	80
Н	3/2	Oklahoma StateW		61	55
Н	3/7	Iowa StateW		87	81
*11.	Ta				

Season Notes: Huskers won nine of first 11 games, and went 7-7 in Big Eight to finish 16-9 overall...Tom Scantlebury led team in scoring with a 14.5 average, but junior Marvin Stewart, the Huskers' top point producer in 1968-69, averaged 14.3 points through 14 games, then missed last 11 games because of academic problems...Leroy Chalk $led \, team \, in \, rebounding \, for \, second \, straight \, season \, with \, a \, 9.4 \, average.$

1970-71

Α 2/9

Н

2/13

Overall Record: 18-8 Conference: 8-6 in Big Eight (4th)

Home: 10-2 (5-2) Away: 8-6 (3-4)

11011	IC. 10 2 (3 21 Away. 00 (3 4)			
Coa	ch: Joe Ci	priano			
Α	12/1	WyomingW		68	63
Н	12/5	lowaW		73	71
Н	12/7	Northern IowaW		95	71
Α	12/11	Texas ChristianW		69	64
Α	12/12	Southern Methodist	L	75	80
Н	12/14	Nevada-RenoW		116	71
Husl	ker Classic	*			
Н	12/18	Miami*W		85	58
Н	12/19	Colorado State*W		69	65
Α	12/23	Wichita StateW		72	71
Big B	ight Holid	day Tournament			
KC	12/28	Oklahoma StateW		71	58
KC	12/29	ColoradoW		77	67
KC	12/30	Kansas (12)	L	52	72
Α	1/9	Kansas State	L	69	70
Н	1/16	Iowa StateW		84	62
Н	1/30	Oklahoma StateW		80	59
Α	2/1	Oklahoma	L	67	79
Н	2/6	Kansas (5)	L	67	81

Iowa State (OT).....

\٨/

69 67

81 72

Α	2/16	ColoradoW		65	63
Α	2/20	Oklahoma StateW		57	55
Н	2/22	Oklahoma	L	56	65
Н	2/27	Missouri	L	65	77
Н	3/2	Kansas StateW		87	71
Н	3/6	ColoradoW		85	71
Α	3/13	Kansas (5)	L	54	59


Season Notes: Marvin Stewart became first NU player to average 20 points in a season, finishing with school-record 21.4 point-pergame average...Stewart led Big Eight in free-throw percentage at .824, became third NU player to top 1,000-point plateau for career, finished with 1,138 points...Stewart was first-team All-Big Eight pick and was named to all-tourney team at Big Eight Holiday Tournament...Chuck Jura hit then-school-record and Big Eight-best .592 from field...NU won own Husker Classic and later advanced to title game of Big Eight Holiday Tournament for third time ever (lost to KU in title game, 72-52)...Cipriano became first 100-game winner in school history with Huskers' 69-64 win at Texas Christian...Moe Iba joined Cip's staff as freshman coach...KU won Big Eight title with 14-0 record, first unbeaten champ since Kansas State in 1958-59.

1971-72

Overall Record: 14-12 Conference: 7-7 in Big Eight (4th)

Home.	11-2	(n-T)	Away	. J
Caach.	Inn C	inria	nn	

поп	ie: 11-2 (0-1) Awdy: 3-9 (1-0)			
Coa	ch: Joe Ci	priano			
Н	12/1	WyomingW		81	63
Н	12/3	San Diego State	L	61	63
Н	12/4	Wichita State	L	61	74
Α	12/6	Duquesne	L	53	75
Н	12/11	Southern MethodistW		84	76
Husl	ker Classio	*			
Н	12/17	Idaho*W		90	49
Н	12/18	La Salle*W		75	60
Α	12/21	lowa	L	77	86
Н	12/23	San Jose StateW		80	63
Big I	0	day Tournament			
KC	12/27	Missouri	L	64	76
KC	12/29	Oklahoma StateW		64	56
KC	12/30	OklahomaW		84	68
Н	1/8	Oklahoma StateW		73	59
Н	1/10	OklahomaW		77	70
Н	1/15	ColoradoW		67	55
Α	1/26	Oklahoma StateW		64	63
Α	1/29	Kansas (OT)	L	55	57
Н	2/1	Kansas StateW		61	60
Α	2/7	Oklahoma	L	70	72
Н	2/12	Iowa StateW		76	71
Α	2/15	Missouri (15)	L	65	80



Marvin Stewart scored 1,138 points in only 66 games for the

2/19	Kansas	W	99	78			
2/26	Colorado	L	57	67			
3/4	Missouri (19)	L	54	61			
3/6	Iowa State	L	67	76			
3/11	Kansas State (OT)	L	76	81			
Season Notes: Center Chuck Jura was first-team All-Big Eight pick and							
	2/26 3/4 3/6 3/11	2/26 Colorado 3/4 Missouri (19) 3/6 Iowa State 3/11 Kansas State (OT)	2/26 Colorado	2/26 Colorado L 57 3/4 Missouri (19) L 54 3/6 Iowa State L 67 3/11 Kansas State (OT) L 76			

first-team academic All-Big Eight...Jura led NU in scoring (21.2) and rebounding (11.7)...rebound average was school record and topped Big Eight...Jura finished his career with totals of 1,255 points and 740 rebounds...NU won Husker Classic for second straight season.

1972-73

Overall Record: 9-17 Conference: 4-10 in Big Eight (t-6th) Home: 4-5 (2-5) Away: 5-12 (2-5)

Coach:		

Coad	ch: Joe Ci	priano			
Н	11/24	North TexasW		64	46
Α	12/1	Wyoming	L	59	65
Μοι	ıntaineer				
N	12/8	California*	L	50	75
N	12/9	Air Force*W		57	53
Н	12/11	Texas ChristianW		72	58
Kent	ucky Invit	ational**			
Α	12/15	Kentucky**	L	60	85
N	12/16	Colorado State**	L	51	57
Big E	ight Holic	day Tournament			
KC	12/27	Iowa State	L	64	75
KC	12/29	KansasW		74	72
KC	12/30	Oklahoma State	L	73	75
N	1/4	Georgia State***W		63	54
N	1/6	North Carolina**** (9)	L	62	79
Н	1/13	Oklahoma State	L	55	68
Н	1/15	OklahomaW		74	67
Н	1/27	Missouri (7)	L	65	78
Α	1/30	Iowa State	L	60	81
Н	2/3	Kansas State (18)	L	55	82
Н	2/6	Colorado	L	59	67
Α	2/10	KansasW		59	46
Α	2/17	Oklahoma	L	59	67
Α	2/19	Oklahoma StateW		76	64
Н	2/24	KansasW		62	59
Н	2/27	Iowa State	L	76	82
Α	3/3	Kansas State (16)	L	70	97
Α	3/6	Colorado	L	63	71
Α	3/10	Missouri (15)	L	70	86
		n, W.Va.; **Lexington, Ky.;	***De	catur,	Ga.;
***	*Greensb	oro, N.C.			

Season Notes: Without departed All-Big Eight center Chuck Jura, Huskers finished 9-17...NU's last losing season until 1987-88... freshman Jerry Fort led NU in scoring with 14.5 ppg, first Husker frosh ever to lead team in that department.

1973-74

Overall Record: 14-12 Conference: 7-7 in Big Eight (4th) Home: 11-2 (5-2) Away: 3-10 (2-5)

Coach: Joe Cipriano

000	0 000 0	p.14110			
Н	12/1	WyomingW		70	62
Н	12/3	Minnesota-DuluthW		77	50
Van	derbilt Inv	vitational*			
Α	12/7	Vanderbilt*	L	58	82
N	12/8	Middle Tennessee St.*	L	65	76
Н	12/11	Georgia State (OT)W		78	75
Н	12/14	NW Missouri StateW		67	54
Н	12/15	MacMurrayW		76	50
Н	12/20	Northern IowaW		73	55
Big	Eight Holi	day Tournament			
KC	12/27	Kansas State (18)	L	47	68
KC	12/28	Oklahoma StateW		69	62
KC	12/29	Kansas	L	66	75
Α	1/7	Wichita State	L	58	66
Α	1/12	Kansas	L	64	79
Н	1/19	OklahomaW		63	58
Н	1/22	Kansas State	L	65	73
Α	1/26	Oklahoma State	L	66	79
Α	1/28	Oklahoma	L	63	85
Н	2/5	Iowa State (3OT)W		91	88
Н	2/9	MissouriW		75	58
Α	2/12	Colorado	L	64	65
Α	2/16	MissouriW		88	87
Н	2/23	Oklahoma StateW		71	63
Н	2/26	Kansas (15)	L	46	51
Α	3/2	Kansas StateW		58	54

Н	3/5	Colorado	W	65	42
Д	3/9	Iowa State	L	58	76
kΝ!	achvilla	Tonn			

Season Notes: Sophomore guard Jerry Fort led NU in scoring for $\,$ second straight season with 18.0 average and was first-team All-Big Eight pick...Huskers toured Italy following season and finished 2-5 on their three-week journey.

1974-75

Overall Record: 14-12 Conference: 7-7 in Big Eight (4th)

Home: 8-3 (5-2) Away: 6-9 (2-5)

1e: 8-3 (5	-2) Away: 6-9 (2-5)			
ch: Joe Ci	priano			
11/30	South Dakota StateW		87	72
Devil Clas	sic*			
12/6	Long Beach State*W		67	55
,		L	62	83
12/10	North TexasW		69	56
12/14	Wichita StateW		78	65
12/17	San Jose State	L	66	80
12/20	Southern Methodist**W		69	67
12/21	Indiana** (2)	L	60	97
12/23	VanderbiltW		81	66
Eight Holid	day Tournament			
12/26	Oklahoma (18)W		75	64
12/28	Kansas	L	62	63
12/30	Kansas State	L	63	80
1/18	Kansas StateW		74	61
1/22	OklahomaW		68	61
1/25	ColoradoW		85	59
1/29	Oklahoma StateW		73	58
2/1	Missouri	L	74	88
2/5	Kansas	L	44	72
2/8	Iowa StateW		75	62
2/12	Oklahoma (OT)	L	57	65
2/15	Colorado	L	61	62
2/19	Kansas State	L	64	65
2/22	MissouriW		80	77
2/26	Oklahoma StateW		59	58
3/5	Kansas (20T)	L	77	79
3/8	Iowa State	L	69	82
npe, Ariz.	; **Bloomington, Ind.			
	ch: Joe Ci 11/30 Devil Clas 12/6 12/7 12/10 12/14 12/17 ana Classi 12/20 12/21 12/23 Eight Holid 12/26 12/28 12/30 11/25 1/25 1/29 2/1 2/5 2/5 2/12 2/12 2/12 2/15 2/19 2/26 3/5 3/8	Devil Classic* 12/6 Long Beach State* W 12/7 Arizona State* W 12/10 North Texas W 12/14 Wichita State W 12/17 San Jose State W ana Classic** 12/20 Southern Methodist** W 12/21 Indiana** (2) W 12/23 Vanderbilt W 12/26 Oklahoma (18) W 12/28 Kansas W 12/28 Kansas State W 1/2/30 Kansas State W 1/2/30 Kansas State W 1/22 Oklahoma W 1/25 Colorado W 1/29 Oklahoma State W 2/1 Missouri W 2/12 Oklahoma (OT) W 2/19 Kansas State W 2/19 Kansas State W 2/12 Missouri W 2/22 Missouri	th: Joe Cipriano 11/30 South Dakota State	th: Joe Cipriano 11/30 South Dakota State

Season Notes: For third straight season, Jerry Fort led NU in scoring at 20.2 points per game, and became only third Husker to ever average 20-plus points in season...Fort earned first-team All-Big Eight honors for second straight year....NU started Big Eight play 4-0, finished first half 5-2, but went 2-5 in second half...three of losses during second half of league schedule were by a combined four points...Fort scored then-school-record 40 points in Huskers' homecourt win over Missouri...his scoring outburst broke the old mark of 38 held by Tom Russell during the 1961-62 season.

1975-76

Overall Record: 19-8 Conference: 10-4 in Big Eight (3rd) Home: 9-4 (5-2) Away: 10-4 (5-2)

Coa	ch: Joe Ci	ipriano			
Н	11/28	Illinois	L	58	60
Н	11/29	NorthwesternW		79	68
Α	12/2	lowa	L	65	72
Н	12/6	Washington (20)	L	63	75
Н	12/10	St. Mary's (Calif.)W		68	57
Roa	drunner li	nvitational*			
N	12/19	Pacific*W		85	59
Α	12/20	New Mexico State*W		79	75
Α	12/22	VanderbiltW		68	57
Big I	Eight Holi	day Tournament			
KC	12/27	Kansas	L	66	69
KC	12/29	OklahomaW		75	53
KC	12/30	Oklahoma StateW		56	49
Н	1/3	South DakotaW		72	59
Н	1/6	South CarolinaW		69	68
Α	1/17	Kansas StateW		65	59
Н	1/21	OklahomaW		68	67
Α	1/24	ColoradoW		66	64
Α	1/28	Oklahoma StateW		52	48
Н	1/31	Missouri (13)	L	57	62
Н	2/4	KansasW		57	54
Α	2/7	Iowa StateW		66	56
Α	2/11	Oklahoma	L	60	65
Н	2/14	ColoradoW		80	61
Н	2/18	Kansas State	L	53	65

Α	2/21	Missouri (OT, 14)	L	84	95	
Н	2/28	Oklahoma StateW		60	54	
Α	3/3	KansasW		62	58	
Н	3/6	Iowa StateW		82	66	
*Las Cruces, N.M.						

Season Notes: Jerry Fort was a first-team All-Big Eight selection for third straight season, finished career with then-NU-record 1,882 points...Huskers reached 19-win mark for first time since a 20-5 record in 1965-66...Larry Cox led the Big Eight and set an NU single-season record for field-goal percentage with a .672 mark... Cox shot a Big Eight-record .625 from the field for his career...as a team, the Huskers led Big Eight and finished eighth nationally in scoring defense, yielding 62.8 points per game...NU says good-bye to the NU Coliseum, the home of Husker basketball since the 1925-26 season, with an 82-66 victory over lowa State, March 6, 1975.

1976-77

Overall Record: 15-14 Conference: 7-7 in Big Eight (5th) Home: 7-4 (5-2) Away: 8-10 (2-5) Coach: Joe Cipriano

CUa	cii. Jue ci	priario			
Н	11/27	lowa	L	57	71
Α	11/29	Washington (OT)W		59	58
Α	12/1	Hawaii-Hilo	L	66	71
Α	12/2	HawaiiW		64	59
Α	12/3	HawaiiW		60	59
Н	12/8	Minnesota	L	58	66
Α	12/11	Illinois	L	63	67
Н	12/13	NW Missouri StateW		88	53
Α	12/20	Northwestern W		71	68
Н	12/22	Mankato StateW		64	61
Big I	Eight Holid	day Tournament			
KC	12/28	Colorado	L	50	55
KC	12/29	Iowa StateW		75	55
KC	12/30	OklahomaW		66	56
Α	1/3	South Carolina	L	49	54
Н	1/8	Kansas State	L	52	57
Н	1/12	ColoradoW		69	54
Α	1/15	Iowa StateW		49	48
Н	1/19	Oklahoma	L	58	65
Α	1/22	Missouri	L	63	76
Н	1/26	KansasW		60	57
Н	1/29	Oklahoma StateW		66	54
Α	2/2	ColoradoW		73	62
Н	2/5	Iowa StateW		66	51
Α	2/9	Kansas State	L	62	67
Н	2/12	MissouriW		60	58
Α	2/16	Oklahoma	L	62	72
Α	2/19	Kansas	L	66	74
Α	2/23	Oklahoma State	L	60	62
Big I	Eight Tour	nament			
Α	2/26	Kansas	L	58	61
Seas	son Notes	: After some 50 years of play in	the NI	J Colise	ım,

Season Notes: After some 50 years of play in the NU Coliseum, Nebraska moved into the 15,000-seat NU Sports Complex, which would later be renamed the Bob Devaney Sports Center after the Huskers' longtime football coach and athletic director...Huskers led the Big Eight and ranked sixth nationally in scoring defense at 61.1 points per game, lowest since 1958-59 squad allowed 60.2 points per game...Nebraska and Creighton met for the first time since the 1931-32 season...first year Big Eight sponsored a season-ending tournament to determine league's automatic bid to the NCAA Tournament.

1977-78

Overall Record: 22-8 Conference: 9-5 in Big Eight (2nd) Home: 14-2 (5-2) Away: 7-6 (4-3)

HOII	ne: 14-2 (:	5-2) Away: 7-6 (4-3)			
Coa	ch: Joe Ci	priano			
Н	12/2	Missouri SouthernW		61	54
Н	12/9	CreightonW		65	58
Н	12/10	South DakotaW		74	64
Н	12/12	Nevada-RenoW		67	50
Н	12/16	California-DavisW		69	64
Н	12/17	MississippiW		80	70
Α	12/19	MinnesotaW		63	49
Н	12/21	Western IllinoisW		73	72
Н	12/23	Montana StateW		104	60
Big I	Eight Holi	day Tournament			
KC	12/27	Oklahoma StateW		70	58
KC	12/29	Kansas State	L	60	69
KC	12/30	OklahomaW		75	68
Α	1/7	Kansas StateW		77	63
Α	1/11	Colorado	L	64	73

Н	1/14	Iowa State	L	59	65		
Α	1/18	OklahomaW		78	64		
Н	1/21	MissouriW		56	55		
Н	1/25	Kansas (8)W		62	58		
Н	1/28	Oklahoma StateW		63	57		
Н	2/1	ColoradoW		86	75		
Α	2/4	Iowa StateW		62	56		
Н	2/8	19/Kansas StateW		63	50		
Α	2/11	19/Missouri	L	52	74		
Н	2/15	Oklahoma	L	68	74		
Α	2/18	Kansas (6)	L	70	75		
Α	2/25	Oklahoma StateW		67	56		
Big I	Eight Tour	nament^					
N	2/28	Oklahoma StateW		71	63		
N	3/3	Missouri	L	58	61		
Nati	ional Invit	ation Tournament					
Н	3/8	Utah StateW		67	66		
Α	3/15	Texas (17)	L	48	67		
	^Kansas City, Mo.						
C	on Notos	. Makasala asasal fisak asakasas			1.:4		

Season Notes: Nebraska earned first postseason tournament bid since 1966-67, and advanced to second round of NIT before being knocked out by champion Texas...NU tied school record for season victories and its second-place league finish was its highest since 1965-66 season...Brian Banks earned first-team All-Big Eight honors, while Carl McPipe was named one of 12 All-America centers, by Citizens Saving Athletic Foundation...NU led Big Eight and ranked eighth nationally in scoring defense, allowing 62.9 ppg...NU was only Big Eight team to beat league champion Kansas...Coach Cipriano picked up his 200th win at NU with Huskers' victory over Missouri Southern.

1978-79

Overall Record: 14-13 Conference: 7-7 in Big Eight (5th)								
	Home: 9-2 (6-1) Away: 5-11 (1-6)							
	Coach: Joe Cipriano							
Α	11/24	Alabama-BirminghamW		64	55			
Н	11/25	Arkansas TechW		70	59			
Н	11/28	MinnesotaW		58	48			
Н	12/2	Purdue	L	47	58			
Α	12/9	Creighton	L	61	78			
Н	12/13	Sacramento StateW		91	56			
N	12/16	Mississippi*	L	67	70			
Reb	el Roundu	ıp**						
N	12/22	UC-Santa BarbaraW		75	55			
Α	12/23	UNLV (18)	L	63	79			
Big	Eight Holi	day Tournament						
KC	12/28	Missouri (OT)W		58	56			
KC	12/29	Colorado	L	61	74			
KC	12/30	OklahomaW		69	53			
Α	1/6	Iowa StateW		72	68			
Α	1/13	Colorado	L	61	64			
Н	1/17	Kansas StateW		55	53			
Α	1/20	Missouri	L	60	76			
Н	1/24	OklahomaW		74	56			
Н	1/27	Kansas (OT)W		66	64			
Α	1/31	Oklahoma State	L	57	66			
Н	2/3	ColoradoW		79	52			
Α	2/7	Kansas State	L	46	58			
Н	2/10	Iowa State	L	46	48			
Α	2/14	Oklahoma	L	58	79			
Н	2/17	MissouriW		76	64			
Α	2/21	Kansas	L	59	66			
Н	2/24	Oklahoma StateW		76	67			
Big	Eight Tour	nament						
Α	2/28	Kansas State (20T)	L	60	61			
*Biloxi, Miss.; **Las Vegas, Nev.								

Season Notes: Huskersled the Big Eight and ranked ninth nationally in team defense at 62.3 ppg...NU's 17-for-17 effort at the free-throw line at Oklahoma State stands as best single-game free-throw percentage mark in school history...Andre Smith was a second-team UPI All-Big Eight pick and led team in scoring at 13.5 ppg...Carl McPipe, one-half of the Huskers' "Hammond Hustlers," was named to USBWA District V all-star team and finished career with 1,300 points...the other half of the "Hammond Hustlers," Brian Banks, ended career with 1,150 points...final year of Big Eight Holiday Tournament, an event that started in 1946.

1979-80

Overall Record: 18-13 Conference: 8-6 in Big Eight (t-2nd)

Home: 14-2 (5-2) Away: 4-11 (5-2)

Coach: Joe Cipriano Assistant Coach: Moe Iba



Joe Cipriano ranks second on the school's all-time wins list with 253 victories in 17 seasons.

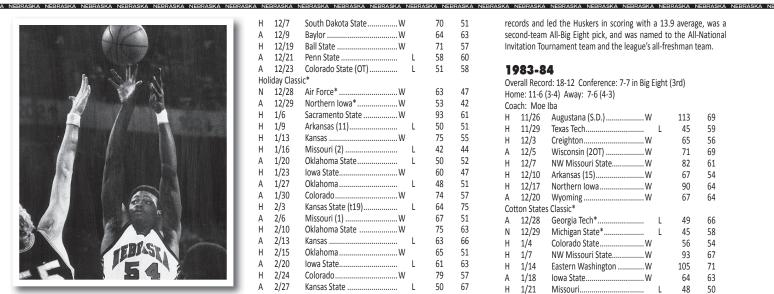
Н	11/30	South Dakota StateW		100	83			
Н	12/1	Portland StateW		74	52			
Н	12/3	Eastern WashingtonW		82	68			
Н	12/8	CreightonW		64	55			
Α	12/11	Purdue (9)	L	56	78			
Н	12/13	Cal State-BakersfieldW		94	80			
Α	12/15	Minnesota	L	58	75			
Н	12/22	UAB (40T)W		92	84			
Rair	nbow Clas	sic*						
N	12/27	Wisconsin* (OT)W		83	82			
N	12/29	Hawaii*	L	55	67			
N	12/30	Louisville* (12)	L	58	65			
Α	1/2	Idaho	L	55	64			
Н	1/4	Wisconsin-OshkoshW		96	72			
Н	1/5	Angelo StateW		83	70			
Α	1/9	Iowa StateW		58	50			
Н	1/12	Missouri (13)	L	63	84			
Н	1/16	KansasW		64	57			
Α	1/19	ColoradoW		53	44			
Н	1/23	Oklahoma State (OT)W		74	73			
Α	1/26	Kansas State (2OT)	L	64	66			
Н	1/30	OklahomaW		59	58			
Α	2/2	Missouri (14)	L	60	73			
Α	2/5	KansasW		61	56			
Н	2/9	Iowa StateW		69	66			
Α	2/13	Oklahoma State	L	68	83			
Н	2/16	Colorado	L	55	56			
Н	2/20	Kansas StateW		70	58			
Α	2/23	Oklahoma	L	60	78			
Big	Eight Tou	rnament						
Н	2/26	OklahomaW		75	68			
N	2/29	Kansas State [^]	L	59	60			
Nat	ional Invit	ation Tournament						
Α	3/6	Michigan	L	69	76			
*Нс	*Honolulu, Hawaii; ^Kansas City, Mo.							

media, NU wound up in second-place tie and earned its third NIT berth...Huskers' had longest game ever, a four-overtime affair, against Alabama-Birmingham...Joe Cipriano, who was stricken with cancer, was named UPI Big Eight Co-Coach of the Year with assistant Moe Iba, who guided Huskers in Cip's absence...Iba was tabbed AP Big Eight Coach of the Year and NABC District 12 Coach of the Year...Andre Smith led team in scoring for second straight season with a 19.4 average and was first-team AP/UPI All-Big Eight

performer and AP honorable-mention All-American...Jack Moore

Season Notes: Picked to finish sixth in a preseason poll of Big Eight

was second-team AP All-Big Eight pick.



Carl McPipe is 12th on the Husker career scoring list and eighth on the career rebounding chart.

Overall Record: 15-12 Conference: 9-5 in Big Eight (t-2nd) Home: 11-4 (6-1) Away: 4-8 (3-4) Coach: Moe Iba

CUa	CII. IVIOC	iba					
Н	11/28	Wyoming (OT)	L	59	62		
Н	11/29	Idaho	L	53	64		
Α	12/6	Creighton (OT)	L	61	66		
Н	12/9	Penn StateW		75	50		
Uta	h Classic*						
N	12/12	Loyola Marymount*W		67	66		
Α	12/13	Utah*	L	55	57		
Н	12/20	NW Missouri StateW		79	59		
Н	12/22	Colorado StateW		54	48		
Н	12/23	MontanaW		69	46		
Α	12/27	Ball State	L	62	67		
Α	12/30	Arkansas	L	52	64		
Н	1/5	Sonoma StateW		84	49		
Н	1/14	Kansas StateW		59	49		
Α	1/17	Oklahoma State	L	70	81		
Н	1/21	Colorado	L	59	62		
Н	1/24	MissouriW		66	53		
Α	1/28	Iowa StateW		61	56		
Н	1/31	Kansas (18)W		57	54		
Α	2/4	OklahomaW		71	59		
Н	2/7	Oklahoma StateW		62	54		
Α	2/11	ColoradoW		57	56		
Α	2/14	Kansas State	L	49	66		
Н	2/18	Iowa StateW		81	61		
Α	2/21	Missouri	L	45	55		
Α	2/25	Kansas	L	49	75		
Н	2/28	OklahomaW		90	63		
Big	Eight Tour	nament					
Н	3/3	Colorado	L	66	70		
Sea	Season Notes: Coach Joe Cipriano died after year-long battle against						

cancer three days before season opener, and Moe Iba was named Huskers' acting head coach...Iba was UPI Big Eight Coach of the Year for leading NU to its second straight second-place league finish... Andre Smith was AP/UPI Big Eight Player of the Year, first-team AP/ UPI All-Big Eight selection, USBWA District V performer and an AP honorable-mention All-American...Smith led league in scoring for conference games only with a 19.5 average, while his .589 fieldgoal percentage mark for all games topped league...Jack Moore was second-team AP All-Big Eight and a CoSIDA Second-Team Academic All-American...Moore led league in free-throw percentage (.922)...Devaney Center-record crowd of 15,038 watched NU stop Oklahoma State, 62-54.

1981-82

Overall Record: 16-12 Conference: 7-7 in Big Eight (t-4th) Home: 11-3 (5-2) Away: 5-9 (2-5)

Coach: Moe Iba 11/27 Wyoming 62 11/30 UW-Stevens Point...... 74 45 Creighton..... 46

Н	12/7	South Dakota StateW		70	51
Α	12/9	BaylorW		64	63
Н	12/19	Ball StateW		71	57
Α	12/21	Penn State	L	58	60
Α	12/23	Colorado State (OT)	L	51	58
Hol	iday Classi	ic*			
N	12/28	Air Force*W		63	47
Α	12/29	Northern Iowa*W		53	42
Н	1/6	Sacramento StateW		93	61
Н	1/9	Arkansas (11)	L	50	51
Н	1/13	KansasW		75	55
Н	1/16	Missouri (2)	L	42	44
Α	1/20	Oklahoma State	L	50	52
Н	1/23	Iowa StateW		60	47
Α	1/27	Oklahoma	L	48	51
Α	1/30	ColoradoW		74	57
Н	2/3	Kansas State (t19)	L	64	75
Α	2/6	Missouri (1)W		67	51
Н	2/10	Oklahoma StateW		75	63
Α	2/13	Kansas	L	63	66
Н	2/15	OklahomaW		65	51
Α	2/20	Iowa State	L	61	63
Н	2/24	ColoradoW		79	57
Α	2/27	Kansas State	L	50	67
Big	Eight Tour	nament			
Н	3/2	Oklahoma StateW		60	49
Ν	3/5	Missouri^ (5)	L	53	58
*Ce	dar Falls,	Iowa; ^Kansas City, Mo.			

Season Notes: NU scored one of its biggest wins ever, a 67-51 victory at 19-0 and No. 1 Missouri...Jack Moore earned Naismith Award. given annually to nation's best player under 6-0 tall, and was AP/UPI first-team All-Big Eight pick and third-team UPI All-American... Moore joined 1,000-point club, finishing career with 1,204 points... Moore hit Big Eight-record .939 from free throw line for season, .901 mark for career was best ever by Big Eight performer and second-best all-time in NCAA Division I history at that time.

1982-83

Overall Record: 22-10 Conference: 9-5 in Big Eight (t-3rd) Home: 17-1 (6-1) Away: 5-9 (3-4)

Coa	ch: Moe I	ba			
Н	11/26	DenverW		94	58
Α	11/29	Montana	L	51	61
Α	12/4	CreightonW		65	62
Н	12/8	UMKCW		69	50
Н	12/11	BaylorW		59	56
Н	12/18	WyomingW		68	57
Н	12/20	Missouri WesternW		93	43
Hoc	osier Class				
N	12/29	Cornell*W		66	56
N	12/30	Indiana* (1)	L	50	67
N	1/3	Arkansas** (11)	L	58	64
Н	1/7	MesaW		94	57
Н	1/15	SW Missouri StateW		98	46
Α	1/18	Iowa StateW		59	54
Α	1/22	Colorado	L	69	72
Н	1/26	Kansas StateW		59	43
Α	1/29	Missouri (13)	L	56	79
Н	2/2	OklahomaW		60	59
Н	2/5	KansasW		68	61
Α	2/9	Oklahoma State (2OT)	L	63	71
Н	2/12	ColoradoW		68	56
Α	2/16	Kansas StateW		56	45
Н	2/19	Iowa StateW		67	66
Α	2/24	Oklahoma	L	71	84
Н	2/26	Missouri (15)	L	51	54
Α	3/2	KansasW		60	58
Н	3/5	Oklahoma StateW		77	68
Big	Eight Tou				
Н	3/8	Iowa StateW		94	71
N	3/11	Missouri^ (12)	L	63	69
Nat		tation Tournament			
Н	3/17	TulaneW		72	65
Н	3/21	IonaW		85	73
Н	3/24	Texas ChristianW		67	57
NY	3/28	DePaul	L	58	68
*Ind	dianapolis	s, Ind. **Little Rock, Ark. ^Kansa	as City	, Mo.	

Season Notes: Nebraska tied school record for victories in a 22-10 season, and advanced further in postseason play than any previous Husker squad by reaching the semifinals of the National Invitation Tournament...freshman Dave Hoppen, who set seven NU freshman records and led the Huskers in scoring with a 13.9 average, was a second-team All-Big Eight pick, and was named to the All-National Invitation Tournament team and the league's all-freshman team.

1983-84

Н

Α 3/1

H 3/7

3/15

*Atlanta, Ga.

Big Eight Tournament

Overall Record: 18-12 Conference: 7-7 in Big Eight (3rd)

Home: 11-6 (3-4) Away: 7-6 (4-3) Coach: Moe Iba 11/26 Augustana (S.D.) 113 11/29 59 Texas Tech..... 45 56 12/3 Creighton..... 65 12/5 Wisconsin (20T)W 71 69 Α 12/7 NW Missouri State..... 82 61 12/10 Arkansas (15)..... Northern Iowa..... 90 64 Н 12/17 .. W Wyoming 67 12/20 Cotton States Classic* 12/28 Georgia Tech*.. 12/29 Michigan State*..... 45 58 Н 1/4 Colorado State..... 56 54 67 Н 1/7 NW Missouri State..... 93 1/14 Eastern Washington 105 71 64 1/18 Iowa State..... ...W 63 Α 48 50 Н 1/21 Missouri..... 1/25 Kansas 77 Α 1/28 Colorado..... 57 L Oklahoma State (OT) Н 2/1 54 52 47 2/4 Kansas State 46 Н 2/8 Oklahoma (10)..... 67 78 2/11 Missouri (OT)..... 61 56 Н 67 2/15 Kansas 66 Н 2/18 Iowa State..... 48 69 2/22 Oklahoma State..... W 75 2/25 Colorado..... 2/28

 $Season\,Notes:\,Nebraska\,earned\,back-to-back\,postseason\,tournament$ bids for the first time in school history, advanced to the second round of the NIT...Huskers' 11th straight winning season...Dave Hoppen tops the 1,000-point mark in his career and earns first-team All-Big Eight honors.

63 56

70 79

39 41

56 54


Kansas State

Oklahoma (6).....

Kansas State

Creighton.....

National Invitation Tournament



Andre Smith was named the Big Eight Player of the Year in 1981 and earned honorable-mention All-America honors in each of his final two seasons at Nebraska.

OUTLOOK	PLAYERS	COACHE		ADMINISTRATION	OPPONENTS	REVIEW	RECORDS	HISTORY	MEDIA SKA NEBRASKA NEBE	RASKA NEBRAS
1984-85					ucky** L	59 67		W	72 44	, , , , , , , , , , , , , , , , , , ,
Overall Record: 16-14 C	onference: 5-9 in Big Eig	ght (t-5th)		*El Paso, Texas.; **Charlotte			A 12/30 Drake	L	68 85	
Home: 12-3 (5-2) Away		•		^Kansas City, Mo.	All Dia Field as 11 1 D	Hanna-f		W	82 62	
Coach: Moe Iba	Colorado W	Q٨	67	Season Notes: Nebraska lost season with a knee injury in F			A 1/4 Furman (OT) H 1/6 Grambling Sta	W te (OT) L	75 74 68 71	
	ColoradoW kotaW	89 101	67 69	to make school's first-ever NC	:AA Tournament appearan	ceHuskers'		W	70 68	
H 12/3 Montana	StateW	86	65	loss to Western Kentucky in N	CAA first round was last gar	me for Coach	A 1/20 Iowa State (10) L	76 114	
A 12/8 Creighton	ıW	78	73	Moe Iba, who resigned follow				ahaW	96 67	
	W	79 52	65 51	All-Big Eight pick for third si school-record 2,167 points an				W	70 68 63 57	
	nW h (OT)W	53 79	51 74	to have his jersey retired (No				vv teL	56 72	
	on StateL		63	or tied 19 school records and	five Big Eight Conference n	narksBrian	A 2/6 Kansas State	L	63 65	
Cable Car Classic*				Carr became school's all-time				L	77 92	
	-Irvine*W ra* I	73	67 78	the slack and shared team N Eight selection.	rivr awaiu with the three	-tittle All-Big	· .	L	67 92 48 70	
	ra* L ! l		78 80					W	48 70 75 67	
H 1/9 UW-Steve	ens PointW	69	62	1986-87		1.3	A 2/24 Oklahoma Sta	teL	73 90	
	State (20T)W	88	78	Overall Record: 21-12 Confe		:h)		L	84 85	
	ateW	75 66	63	Home: 15-2 (5-2) Away: 6-1 Coach: Danny Nee	10 (2-3)			L	67 77 93 113	
'	a State	L 66 85	68 67	,	ne L	101 109	Big Eight Tournament [^]	L	55 115	
	W	74	66	H 12/1 Oregon	W	76 60		L	70 75	
A 1/30 Iowa State	e l	L 65	76		L	66 78	*Lahaina, Hawaii; ^Kansas Ci			
	9) L		91		ois W L	87 85 64 66	Season Notes: Nebraska's stri five consecutive postseason			
	a (7) L a StateW	L 74 66	83 48		W	62 61	Huskers finished 13-18Rich		,	
	l		64	H 12/22 Detroit	W	71 55	Big Eight's all-freshman team.	Henry T. Buchanan ear	ned honorable-	
A 2/16 Kansas St	ate L	L 62	68		ouisW	89 63	mention All-Big Eight honors			
H 2/21 Iowa State	eW	74	57	Rochester Classic* N 12/29 Butler*	W	67 56	honorsPete Manning led th .590NU beat eventual natio			
			69 70		*W	66 60	Kansas, 70-68, on a jumper b			
	a (6) l		65	H 1/3 Creighton (OT	`)W	70 65			-	
Big Eight Tournament	, ,					105 64	1988-89	rango: 4 10 i= Bi= Fi-1	+ (7+h)	
	0) L	L 69	74		W L	62 46 82 114	Overall Record: 17-16 Confe Home: 14-4 (4-3) Away: 3-1		t (7th)	
National Invitation Touri H 3/13 Canisius	nament W	79	66	· · · · · · · · · · · · · · · · · · ·	W	86 66	Head Coach: Danny Nee	- (0 /)		
	vv l		82	A 1/20 Iowa State	L	75 91	H 11/26 Creighton	W	86 77	
*San Francisco, Calif.					L	65 86		e L	75 77	
Season Notes: Nebrask					L	71 87 73 66	Ameritas Classic* H 12/2 North Texas*	W	90 84	
Tournament appearance Dave Hoppen earned firs					ite L	73 66 66 80		*W	90 84	
straight season and bec					W	68 65		L	68 83	
season, as he finished wi	th 704Hoppen broke si	x school reco	rds	H 2/11 Iowa State	W	66 65		W	71 69	
Brian Carr set four Big Ei					W L	78 76 64 80) L W	76 103 69 56	
game (8.1) and tied NCA	NA single-game record of	TS at Evansv	/IIIe.		 3) L	97 133		W	65 57	
1985-86				A 2/25 Oklahoma Sta	ite (20T)W	79 77	Chaminade New Year's Class	ic**	5,	
Overall Record: 19-11		ght (3rd)		H 2/28 Kansas (OT, 16	5)W	83 81	A 12/28 Chaminade**	W	86 85	
Home: 10-5 (4-3) Away:	: 9-6 (4-3)			Big Eight Tournament^	1	15 17	N 12/29 Morehead Sta N 12/30 Louisiana Stat	te**W e**L	81 77 87 90	
Coach: Moe Iba H 11/23 Wisconsir	n-StoutW	71	53	N 3/6 Kansas State . National Invitation Tournam	L ent	45 47		StateW	87 90 89 70	
	IllinoisW	85	50		W	78 76		L	81 89	
A 11/30 Wyoming	W	64	53	H 3/17 Arkansas	W	78 71	H 1/12 Northern Illino	oisW	71 56	
	-Irvine L		87		W	81 76		teL	69 82	
	on StateW	71 79	52 72		sissippi L Rock (OT)W	75 82 76 67		imore Co W	86 65 68 80	
, ·	StateW	79 76	72 59	*Rochester, N.Y.; ^Kansas Cit	` '		*.	W	71 58	
H 12/20 Georgia	l	L 63	67	Season Notes: Under the dir	ection of first-year Coach	, ,	H 1/28 Missouri (5)	L	72 89	
	tateW	80	67	Nebraska finished 21-12, mi		,		L	76 88	
Sun Bowl Classic* N 12/29 Alabama*	k ı	£1	79	one, and finished third in t Huskers recorded their 14th			1,	W L	74 70 80 83	
	* l e*W	L 61 69	78 66	their fifth straight postseaso	0 0			L	66 80	
	·W	77	70	a second-team All-Big Eight p	ick, ended career with 682	2 assists, two	H 2/14 Oklahoma Sta	teW	79 77	
*.	ouri StateW	99	56	off the league record of 684				L	63 79	
)L		81	1987-88			· .	W	97 59 77 74	
*.	L a StateW	L 67 62	68 61	Overall Record: 13-18 Confe	erence: 4-10 in Big Eight (7	7th)	*.	VV	71 80	
	eW	75	58	Home: 8-6 (3-4) Away: 5-12		•		L	76 103	
A 1/29 Oklahoma	a (6) L	L 60	87	Coach: Danny Nee			Big Eight Tournament [^]		70 00	
	W	77	60	Maui Classic* N 11/27 Villanova*	L	53 70	N 3/10 Missouri (10) . National Invitation Tourname	L	70 98	
	ate*** l W	L 54 75	64 66	· ·	L	79 82		ent 2W	81 79	
*.	a StateW	68	52	· · · · · · · · · · · · · · · · · · ·	W	76 75		L	74 85	
A 2/15 Kansas (3)l	L 61	79		W	92 60	**Honolulu, Hawaii; ^Kansas	City, Mo.		
	a (10)W	66	64	Ameritas Classic**	\4/	71 66	Season Notes: Huskers ma			
	e	L 73 79	81 72		W L	71 66 63 72	appearance in three seasons to second round of NITBe			
	ateW	64	60		W	63 58	All-America honors and was f			
Big Eight Tournament^					L	73 88	Eric Johnson and Rich King ea			
N 3/7 Oklahoma	a StateW	82	75	A 12/12 Oregon	W	67 62	honorsJohnson broke the	n-NU single-season re	cord for steals	

82

58

75

75

A 12/12 A 12/19

Wyoming (6)...

Oregon....

L

67 62

58 87 honors...Johnson broke then-NU single-season record for steals

(68), King set then-school marks for blocks in game (5), season (50) and career (70).

N 3/8

Big Eight Tournament[^] N 3/7 Oklahom

NCAA Tournament

Oklahoma State.....W

Iowa State.....

2011-12 NEBRASKA BASKETBALL facebook.com/huskers huskers.com facebook.com/nebraskabasketball @huskerhoops on twitter

1989-90

Overall Record: 10-18 Conference: 3-11 in Big Eight (7th)

Hon	ne: 9-6 (2	-5) Away: 1-12 (1-6)			
Coa	ch: Dann	y Nee			
Н	11/25	UMKCW		91	76
Α	11/27	Miami (Ohio)	L	71	91
Α	11/29	Michigan State	L	69	80
Ame	eritas Clas	sic*			
Н	12/1	Harvard*W		117	79
Н	12/2	Pepperdine*W		104	100
Α	12/5	Northern Illinois	L	56	65
Н	12/9	Texas TechW		76	69
Н	12/11	Idaho	L	72	79
Α	12/14	Creighton	L	83	86
Н	12/30	WagnerW		88	67
Н	1/6	Sam Houston StateW		99	91
Н	1/8	Kansas (1)	L	93	98
Н	1/13	Missouri (5)	L	95	111
Н	1/16	Chicago StateW		92	57
Α	1/20	Oklahoma State	L	71	84
Α	1/22	Wyoming	L	65	95
Н	1/27	Iowa State	L	83	91
Α	1/31	Oklahoma (9)	L	64	105
Н	2/3	Kansas StateW		74	71
Α	2/7	ColoradoW		91	82
Α	2/10	Missouri (1)	L	85	107
Н	2/14	Oklahoma State	L	84	103
Α	2/17	Kansas (1)	L	67	94
Н	2/21	Oklahoma (10)	L	66	88
Α	2/24	Iowa State	L	85	101
Н	2/28	ColoradoW		96	82
Α	3/3	Kansas State	L	57	80
Big I	Eight Tour	nament^			

 $Season\,Notes:\,NU's\,top\,scorer\,the\,previous\,year,\,Beau\,Reid\,sustained$ a preseason knee injury that limited him for much of the season... Rich King, Clifford Scales, Carl Hayes earned honorable-mention All-Big Eight honors...King set the school career blocks record at 115.

1990-91

N 3/9

^Kansas City, Mo.

Overall Record: 26-8 Conference: 9-5 in Big Eight (3rd) Home: 14-1 (6-1) Away: 12-7 (3-4)

Oklahoma (1).....

Coach: Danny Nee						
San	Juan Sho	otout*				
N	11/23	Saint Louis*W		107	79	
N	11/24	Illinois*W		100	73	
N	11/25	Murray State*	L	79	81	
Н	11/28	Michigan State (5)W		71	69	
Α	12/3	Eastern IllinoisW		94	64	
Н	12/6	CreightonW		97	63	
Н	12/8	ToledoW		105	68	
Α	12/11	WisconsinW		75	63	
Am	eritas Cla	ssic**				
Н	12/14	Tennessee Tech**W		113	92	
Н	12/15	Bowling Green**W		99	85	
Н	12/22	22/Miami (Ohio)W		88	73	
Н	12/28	22/IdahoW		85	65	
Α	12/30	22/The CitadelW		94	80	
Α	1/2	19/UW-Green BayW		70	63	
Α	1/5	19/Kansas StateW		74	69	
Α	1/9	18/UMKCW		97	78	
Н	1/12	18/Iowa StateW		97	87	
Α	1/22	14/Colorado	L	69	86	
Α	1/26	14/Oklahoma (13)W		111	99	
Н	1/30	11/MissouriW		89	75	
Н	2/2	11/Oklahoma State	L	68	81	
Α	2/5	15/Kansas (18)	L	77	85	
Н	2/9	15/ColoradoW		86	72	
Α	2/13	17/Iowa StateW		65	57	
Н	2/16	17/OklahomaW		105	93	
Н	2/18	17/Northern IllinoisW		82	73	
Α	2/20	14/Missouri	L	71	91	
Н	2/23	14/Kansas StateW		85	78	
Α	2/27	15/Oklahoma State (12)	L	69	80	
Н	3/3	15/Kansas (10)W		85	75	
Big	Eight Tou	rnament^				
N	3/8	13/Oklahoma (OT)W		117	113	
N	3/9	13/Kansas (12)W		87	83	
N	3/10	13/Missouri	L	82	90	
NCA	AA Tourna	ment***				

N	3/14	11/Xavier		L	84	89
*Sa	n Juan, I	Puerto Rico; ***Minneapoli	s, Minn	.;		
۸Ka	ncac Cit	, Mo				

Season Notes: After three straight seventh-place Big Eight finishes, Nebraska won a school-record 26 games (against eight losses) and made school's second-ever NCAA Tournament appearance... Huskers held a national ranking for a school-record 14 straight weeks, finished with highest rankings ever of No. 9 by UPI and No. 11 by AP...NU finished third in Big Eight race after being tabbed for eighth in preseason poll of league media and made its first-ever appearance in the league's postseason tournament title game... Cornhuskers had school-record tying 14-game win string from late November through late January...Rich King was second-team All-Big Eight pick, finished career with fourth-highest point total in school history (1,475) and would go on to become NU's first-ever NBA first-round draft pick (14th pick, Seattle SuperSonics).

1991-92

2/5 Α 2/8

BRASKA NEBRASKA NEBRASKA

Overall Record: 19-10 Conference: 7-7 in Big Eight (5th)

Home: 14-2 (5-2) Away: 5-8 (2-5)

Coa	Coach: Danny Nee									
Н	11/23	Sam Houston StateW		91	42					
Н	11/25	Southern CaliforniaW		93	84					
Α	11/30	Southern UtahW		106	101					
Н	12/2	The CitadelW		84	61					
Α	12/4	Michigan State (22)	L	78	101					
Α	12/7	CreightonW		90	85					
Н	12/11	WisconsinW		86	67					
Ame	eritas Clas	sic*								
Н	12/20	Texas A&M*W		91	68					
Н	12/21	Eastern Washington*W		102	67					
Н	12/30	UW-Green BayW		76	68					
Α	1/2	ToledoW		57	52					
Н	1/4	Eastern IllinoisW		81	68					
Α	1/11	ColoradoW		84	74					
Н	1/18	Missouri (13)	L	73	83					
Н	1/20	UMKCW		74	71					
Α	1/25	Kansas (5)	L	78	103					
Н	1/28	Oklahoma (18)	L	76	79					
Н	2/1	Iowa StateW		68	63					

Oklahoma State (2).....W

66 70

Kansas State



The tallest player in school history at 7-2, Rich King was a first-round draft pick of the Seattle SuperSonics.

Н	2/19	Kansas (OT, 3)W		81	79
Α	2/22	Iowa State (23)W		80	70
Α	2/26	25/Oklahoma St. (14)	L	51	72
Н	2/29	25/ColoradoW		84	70
Н	3/4	Kansas StateW		91	62
Α	3/7	Oklahoma	L	97	106
Big I	Eight Tour	nament^			
N	3/13	Oklahoma (24)	L	85	107
NCA	A Tourna	ment			
N	3/19	Connecticut**	L	65	86
**^	incinnati	Ohio: Akansas City Mo			

Season Notes: Nebraska made back-to-back NCAA Tournament appearances for the first time ever...picked to finish sixth in a preseason poll of Big Eight media, the Huskers were fifth at 7-7... Huskers' appearance at No. 25 in the Feb. 24 AP poll marked first time NU had been rated in consecutive years...eight of 10 losses were to nationally ranked opponents and all 10 were to postseason $tournament \, teams... two \, biggest \, wins \, of \, the \, season \, came \, in \, February,$ an 86-65 decision over 20-0 and No. 2 Oklahoma State and an 81-79 overtime victory over No. 3 Kansas two weeks later...Jamar Johnson was second-team All-Big Eight pick...Derrick Chandler broke NU single-season record for blocked shots and finished year with second-highest one-year total in Big Eight history (91).

1992-93

Overall Record: 20-11 Conference: 8-6 in Big Eight (t-2nd)

Home: 14-2 (5-2) Away: 6-9 (3-4)

Coach: Danny Nee Ameritas Classic* 12/4

AIII	critus cius	JJIC .			
Н	12/4	25/Colgate*W		108	76
Н	12/5	25/Kent State*W		85	61
Н	12/7	25/The CitadelW		86	46
Н	12/10	25/CreightonW		100	83
Α	12/12	25/Wichita StateW		71	64
Н	12/19	20/Appalachian StW		93	83
Н	12/21	17/Texas-ArlingtonW		116	95
Α	12/23	17/Southern California	L	64	74
Rair	nbow Clas	sic**			
N	12/28	20/Michigan** (6)	L	73	88
N	12/29	20/Southwestern La.**	L	80	109
N	12/30	20/Fordham**W		79	55
Н	1/2	20/Eastern IllinoisW		70	54
Н	1/5	Southern UtahW		100	85
Α	1/9	UMKCW		66	65
Α	1/14	Oklahoma (10)	L	89	102
Α	1/16	Oklahoma State	L	73	78
Н	1/20	Sacramento StateW		86	70
Н	1/23	Kansas State	L	64	66
Α	1/25	ColoradoW		82	67
Н	1/30	Missouri (OT)W		88	87
Α	2/3	Iowa State	L	69	96
Н	2/7	Kansas (3)W		68	64
Α	2/13	Kansas State (23)W		80	59
Н	2/15	Oklahoma State	L	63	73
Α	2/21	MissouriW		76	75
Н	2/24	ColoradoW		76	67
Н	2/27	Iowa StateW		91	87
Α	3/3	Kansas (8)	L	83	94
Н	3/7	OklahomaW		94	83
Big	Eight Toui	rnament^			
N	3/12	Kansas State	L	45	47
NCA	AA Tourna	ment			
N	3/19	New Mexico State*** (24)	L	79	93
H	Ionolulu, I	Hawaii; *Syracuse, N.Y.; ^Kansa	as Cit	y, Mo.	
		 For a Children Control of the Control of the Control 			ALC A A

Season Notes: For third straight season, Nebraska earns an NCAA Tournament invite...second time in three seasons that Cornhuskers win 20 games...Nee becomes first person in NU history to coach three 20-game winners...Eric Piatkowski earned first-team All-Big Eight honors, the first Husker honored since Dave Hoppen earned the last of three straight awards in 1985-86...Piatkowski became 16th player in school history to reach the 1,000-point plateau... Nebraska began year ranked 25th in AP poll, was ranked in six of first seven polls before falling out... Huskers' 21-point win at Manhattan, Kan., was their largest on the road in conference play since the 1931-32 season.

1993-94

Overall Record: 20-10 Conference: 7-7 in Big Eight (4th) Home: 13-3 (5-2) Away: 7-7 (2-5)

Coach: Danny Nee

H 11/27 Texas-San Antonio 85

BRAS	KA NEBRA	SKA NEBRASKA NEBRASKA NEBRA	ASKA	NEBRASI	KA N
Н	11/28	Texas	L	75	78
Α	12/1	Appalachian State	L	82	91
Am	eritas Clas				
Н	12/3	Ohio*W		94	68
Н	12/4	Portland*W		111	85
Α	12/9	CreightonW		67	53
Н	12/11	Wichita StateW		94	72
Α	12/18	Michigan StateW		85	81
Н	12/20	Florida A&MW		86	61
Н	12/31	Northern IowaW		70	63
Α	1/3	Iowa StateW		78	72
Н	1/5	Southern UtahW		89	85
Н	1/8	ColoradoW		106	67
Н	1/15	UMKCW		92	71
Α	1/19	Colorado	L	81	86
Н	1/24	Missouri (24)	L	73	89
Н	1/29	Oklahoma	L	76	79
Α	2/6	Kansas (3)	L	87	94
Α	2/9	Kansas StateW		76	68
Н	2/12	Iowa StateW		102	96
Α	2/14	Oklahoma (OT)	L	111	115
Α	2/19	Oklahoma State	L	80	98
Н	2/23	Kansas (10)W		96	87
Н	2/26	Kansas StateW		86	77
Н	3/2	Oklahoma State (21)W		89	81
Α	3/5	Missouri (6)	L	78	80
Big	Eight Tou	rnament^			
N	3/11	OklahomaW		105	88
N	3/12	Missouri (3)W		98	91
N	3/13	Oklahoma State (23)W		77	68
NC	AA Tourna	ment			
N	3/17	22/Pennsylvania**	L	80	90
**L	ong Island	d, N.Y.; ^Kansas City, Mo.			

Season Notes: For first time in school history, NU recorded back-toback 20-win seasons, as Huskers finished 20-10 overall en route to a fourth straight NCAA Tournament appearance...after 1-2 start, NU ran off 11-straight wins, a streak highlighted by road wins at Michigan State and Iowa State (snapped Cyclones' 22-game homecourt win streak)...Huskers were 4-6 in Big Eight with four games to play, but rallied to win three of their last four, then went on to capture first-ever Phillips 66 Big Eight Tournament title...Eric Piatkowski earned first-team All-Big Eight honors for second straight season, averaged 21.5 points and finished his career as No. 2 scorer in school history with 1,817 points...Bruce Chubick earned first-team Phillips 66 Academic All-Big Eight honors for third straight season... NU was ranked 22nd in final AP poll, marking fourth straight season it appeared in the rankings, and only third time in school history it had been ranked in season-ending poll.

1994-95

Overall Record: 18-14 Conference: 4-10 in Big Eight (7th)

Home: 11-6 (2-5) Away: 7-8 (2-5) Coach: Danny Nee

San Juan Shootout[^] 11/25 Northeast Louisiana[^] ... 99 77 11/26 Virginia Tech^... 81 87 72 11/27 Coll. of Charleston ... 74 Ameritas Classic* 12/2 Morehead State*.. 96 55 12/3 Idaho State* .. 98 72 Н 12/7 Creighton.. .W 85 57 12/10 Michigan St. (15, OT) .W 96 91 12/17 Western Illinois.. 69 Н 12/21 Northeastern Illinois .. W 101 60 12/22 Northern Iowa (OT) 95 88 Α .W Н 12/29 23/Delaware State. .W 94 52 12/31 23/Appalachian St... 108 71 .W 1/4 19/Texas 74 102 Α 74 Н 1/7 19/Missouri... 82 Α 1/9 Long Beach State 82 71 1/12 Kansas State. 78 56 1/18 UMKC.... .W 63 60 Α Kansas (7) 67 1/23 84 1/28 Oklahoma (25). 72 82 2/1 Oklahoma State 82 Н 2/5 71 59 Oklahoma (24).. 2/8 100 86 Α Colorado... 2/11 Iowa State (19, OT) 69 72 2/14 Kansas (3). 2/18 53 93 Α Oklahoma State (22). Α 2/22 Missouri (14) .. 78 75 2/25 Colorado... 74 80 73 75 Α 3/1 Kansas State. 3/5 79 Iowa State (24). 77 Big Eight Tournament% 3/10 Oklahoma State (19)... 48 68 National Invitation Tournament 3/16 Georgia.... 69 61 3/21 Penn State 59 65

^San Juan Shootout, San Juan, P.R.; %Kansas City, Mo. Season Notes: Nebraska reached the second round of the NIT in its fifth straight postseason appearance...Huskers climbed as high as 18th (CNN/USA Today) and 19th (AP) in the national polls...Jaron Boone earned second-team All-Big Eight honors and set then-singleseason school records for 3-point field goals and 3-point attempts... Erick Strickland, a Big Eight All-Defensive team member, established then-school record for steals in a season (89)...Nebraska won 18



The Huskers earned four straight NCAA Tournament bids between 1991 and 1994. Nebraska earned the league's automatic berth in 1993-94 as it captured the school's first Big Eight Tournament title.

games for only the 15th time and the sixth time under Danny Nee.

1995-96

nebraska neb

Overall Record: 21-14 Conference: 4-10 in Big Eight (7th) Home: 11-5 (3-4) Away: 10-9 (1-6)

		3-4) Away: 10-9 (1-6)			
	ch: Danny				
Big	Island Inv				
N	11/24	Toledo^W		72	59
N	11/25	Oregon^ (OT)W		114	106
N	11/26	Minnesota^W		96	85
Ame	eritas Clas				
Н	12/1	Georgia Southern*W		82	59
Н	12/2	Grambling State*W		96	80
Α	12/6	CreightonW		88	67
Α	12/9	Minnesota	L	80	91
Н	12/16	Northern Iowa	L	104	109
Н	12/18	Northeast IllinoisW		94	76
Н	12/20	Delaware StateW		88	41
Far	West Clas	sic%			
N	12/29	Oregon%W		99	76
N	12/30	Mississippi State% (17)	L	66	69
Н	1/3	Texas (23)W		85	69
Н	1/6	Long Beach StateW		69	68
Н	1/10	ColoradoW		79	74
Α	1/13	Oklahoma (30T)	L	100	117
Н	1/17	UMKCW		87	69
Α	1/20	Oklahoma StateW		66	57
Н	1/24	MissouriW		76	58
Н	1/28	Kansas (3)	L	73	88
Α	1/31	Kansas State	L	68	77
Н	2/3	Iowa State	L	65	75
Α	2/7	Missouri	L	98	99
Α	2/10	lowa State (21)	L	59	74
Н	2/17	Oklahoma State	L	57	72
Α	2/19	Kansas (5)	L	71	81
Н	2/25	Oklahoma (OT)	L	76	80
Α	2/28	Colorado	L	64	78
Н	3/3	Kansas StateW		70	66
Big	Eight Tour	nament^			
N	3/8	Iowa State (23)	L	60	62
Nati	ional Invit	ation Tournament			
Α	3/14	Colorado StateW		91	83
Н	3/19	Washington StateW		82	73
Α	3/22	Fresno StateW		83	71
NY	3/26	Tulane#W		90	78
NY	3/28	St. Joseph's#W		60	56
^Hil	o, Hawaii	; * Lincoln, Neb. % Far West Clas	sic,	Portland,	Ore.;

Season Notes: The Huskers captured the NIT title, Nebraska's first national tournament title of any kind...1995-96 marked the end of NU's five-year stretch being ranked in the national polls at least one

week during the season...Erick Strickland earned second-team All-Big Eight honors, was named to the Big Eight All-Defensive team and was the NIT Most Valuable Player...Tyronn Lue was a first-team Big Eight All-Freshman selection and was named to the NIT All-Star team.

1996-97

Overall Record: 18-15 Conference: 7-9 in Big 12 (7th)

Home: 13-3 (6-2) Away: 5-12 (1-7)

1101	110. 13 3 (0 2// / / / / / / / / / / / / / / / / /			
Coa	ch: Danny	/ Nee			
Α	11/23	Texas (17) (OT)	L	81	83
Н	11/26	Weber StateW		83	66
Н	11/30	Oregon StateW		75	67
Н	12/3	Texas-San AntonioW		79	76
Ame	eritas Clas	ssic*			
Н	12/6	Coppin State*W		88	72
Н	12/7	Bowling Green*W		73	68
Α	12/11	UMKCW		76	64
Н	12/21	Minnesota (16)	L	56	70
Pue	rto Rico H	Ioliday Classic@			
N	12/30	Old Dominion@W		72	66
N	12/31	Cincinnati (6)@	L	73	84
N	1/1	Bowling Green @	L	55	58
Α	1/4	Colorado	L	73	79
Н	1/8	CreightonW		71	52
Н	1/11	Texas A&MW		74	72
Н	1/15	Kansas State (OT)W		87	77
Н	1/18	MissouriW		76	53
Α	1/22	Missouri	L	74	75
Α	1/25	Oklahoma	L	77	84
Н	1/29	lowa State (11)	L	67	77
Α	2/1	Kansas (1) (OT)	1	77	82

huskers.com facebook.com/nebraskabasketball @huskerhoops on twitter facebook.com/huskers 2011-12 NEBRASKA BASKETBALL

a nebraska nebraska nebraska nebraska nebraska nebraska n		BRASKA NEBRASKA NEBRASKA NEBRASKA NEBRASKA NEBRASKA NEBRASKA
		Braska nebraska nebraska nebraska nebraska nebraska nebraska
H 2/5 Colorado (15)W 77 69	Coach: Danny Nee	A 2/12 Iowa State (17) L 65 87
A 2/8 &Texas Tech (23) L 74 87	H 11/14 UNC GreensboroW 79 59	H 2/14 Oklahoma (20) L 54 62
A 2/10 Kansas State L 53 61	N 11/19 Villanova* L 60 75	A 2/19 Oklahoma State (8) L 55 94
The state of the s	N 11/21 Washington State*W 95 84	H 2/23 Kansas (23) L 58 83
		,
H 2/16 TexasW 79 67	N 11/22 Wisconsin* L 41 78	H 2/26 ColoradoW 69 64
A 2/19 Baylor L 60 71	H 11/28 North Carolina A&TW 65 47	A 3/1 Missouri L 72 86
A 2/22 Iowa State (7) (OT)W 74 69	H 12/1 Tulsa L 49 52	A 3/4 Texas A&M (OT) L 76 83
H 2/26 Oklahoma StateW 77 68	Ameritas Classic**	Phillips 66 Big 12 Tournament [^]
H 3/2 Kansas (1) L 65 85	H 12/4 SW Texas State**W 63 54	N 3/9 Baylor L 55 63
	t.	
Phillips 66 Big 12 Tournament [^]	H 12/5 Colgate**W 60 48	* Hoop and Quill Classic, St. Charles, Mo.; ** Lincoln, Neb.; *** Las
N 3/6 Missouri# L 72 78	H 12/9 CreightonW 76 60	Vegas Showdown, Las Vegas, Nev. ^Kansas City, Mo.
National Invitation Tournament	A 12/12 Colorado State L 49 75	Season Notes: Danny Nee established a new school record for
H 3/12 WashingtonW 67 63	H 12/19 Minnesota (17) L 51 55	coaching victories with 254NU tied the school record for losses
A 3/18 NevadaW 78 68	A 12/27 San FranciscoW 62 52	with 19 and did not win a game on an opponent's home court for
	·	
A 3/21 Connecticut L 67 76	·	the first time since 1960Kimani Ffriend earned second-team
* Ameritas Classic, Lincoln, Neb.; @ Puerto Rico Holiday Classic,	A 1/2 Missouri L 57 80	All-Big 12 honors, and Larry Florence and Steffon Bradford were
Bayamon, P.R.; ^Kansas City, Mo.; & Texas Tech later forfeited game	H 1/10 Texas L 76 89	honorable-mention picks.
Season Notes: Nebraska won 18 or more games for the seventh	H 1/13 Kansas State W 70 61	
straight year and reached postseason play for the seventh straight	A 1/16 BaylorW 68 55	2000-01
	A 1/20 Oklahoma (25)W 96 81	
yearthe Huskers defeated a ranked team for the seventh straight		Overall Record: 14-16 Conference: 7-9 in Big 12 (7th)
season with wins over Colorado and Iowa StateNU appeared in	H 1/23 ColoradoW 72 55	Home: 8-6 (5-3) Away: 6-10 (2-6)
the NIT for the third consecutive seasonMikki Moore became	H 1/27 Kansas (20)W 84 69	Coach: Barry Collier
NU's all-time blocked shot leaderTyronn Lue earned second-team	A 1/30 Iowa State L 47 52	A 11/18 Oral Roberts L 83 87
All-Big 12 honorsCookie Belcher was a first-team All-Big 12 Rookie	A 2/3 ColoradoW 57 52	H 11/21 Eastern Illinois
selectionNU was 13-3 at home, losing only to Kansas, Iowa State	H 2/6 Missouri (24)W 69 61	*.
	A 2/10 Kansas (24)W 64 59	H 11/27 WinthropW 65 44
and Minnesota, three teams that advanced to the NCAA Sweet 16.		A 12/2 Pittsburgh L 51 52
1007.00	H 2/13 Iowa StateW 59 57	Husker Classic#
1997-98	H 2/17 Oklahoma State L 48 60	H 12/8 UMKC# L 71 82
Overall Record: 20-12 Conference: 10-6 in Big 12 (4th)	A 2/20 Texas Tech L 68 73	H 12/9 Alaska-Fairbanks#W 84 55
Home: 13-2 (6-2) Away: 7-10 (4-4)	A 2/24 Kansas State L 45 62	FedEx Orange Bowl Classic%
Coach: Danny Nee	H 2/27 Texas A&MW 87 68	
H 11/16 UNC Greensboro		N 12/16 Miami%W 72 64
• · · · · · · · · · · · · · · · · · · ·	Phillips 66 Big 12 Tournament [^]	San Juan Shootout^
H 11/19 Western IllinoisW 86 57	N 3/4 Texas TechW 69 50	N 12/20 Iona^W 81 80
H 11/22 New OrleansW 81 66	N 3/5 Kansas L 53 77	N 12/21 Kent State^W 69 68
H 11/25 Colorado StateW 64 57	National Invitation Tournament	N 12/22 Southern Methodist^W 72 70
H 11/29 Texas-San Antonio	H 3/10 UNLVW 68 55	A 12/28 Minnesota (OT) L 70 74
A 12/1 Tulsa L 68 85	A 3/15 TCU L 89 101	
Ameritas Classic*	•	H 12/30 Murray State L 71 79
	* Top of the World Classic, Fairbanks, Alaska;	H 1/2 Creighton L 51 62
H 12/5 UNC Wilmington*W 85 68	** Lincoln, Neb. ^Kansas City, Mo.	A 1/6 Missouri L 66 68
H 12/6 Grambling State*W 85 48	Season Notes: Nebraska's school record of consecutive postseason	H 1/13 Texas (22)W 80 67
A 12/10 Creighton L 73 84	appearances reached nine seasonsNebraska won 20 games for the	, , , , , , , , , , , , , , , , , , , ,
A 12/13 MinnesotaW 70 66	sixth time in nine seasons, the seventh time under Danny Nee	
Rainbow Classic@		H 1/20 Iowa State (23) L 59 60
	senior center Venson Hamilton was named first-team All-Big 12, the	H 1/24 MissouriW 85 79
, , ,	Big 12 Player of the Year and an honorable-mention All-American	A 1/27 Oklahoma (24) L 66 77
A 12/29 Hawaii@ L 62 87	Hamilton also became NU's all-time leader in rebounding, blocked	A 1/30 Kansas StateW 63 61
	the state of the s	H 2/3 Colorado L 57 60
N 12/30 Vanderbilt@ L 69 80	shots and games played and joined NU's 1.000-point clubjunior	
	shots and games played and joined NU's 1,000-point clubjunior	
A 1/3 Kansas (2) L 76 96	guard Cookie Belcher broke the NU single-game, season and career	H 2/7 Oklahoma State (OT)W 78 75
A 1/3 Kansas (2) L 76 96 A 1/7 Oklahoma State W 67 62	guard Cookie Belcher broke the NU single-game, season and career steals record and was a third-team All-Big 12 pickNU swept Kansas	H 2/7 Oklahoma State (OT)W 78 75 A 2/10 Baylor L 58 69
A 1/3 Kansas (2) L 76 96 A 1/7 Oklahoma State	guard Cookie Belcher broke the NU single-game, season and career steals record and was a third-team All-Big 12 pickNU swept Kansas for the first time since 1983 and also won at Lawrence for the first	H 2/7 Oklahoma State (OT)W 78 75
A 1/3 Kansas (2) L 76 96 A 1/7 Oklahoma State	guard Cookie Belcher broke the NU single-game, season and career steals record and was a third-team All-Big 12 pickNU swept Kansas	H 2/7 Oklahoma State (OT)W 78 75 A 2/10 Baylor L 58 69 H 2/14 Kansas StateW 82 56
A 1/3 Kansas (2) L 76 96 A 1/7 Oklahoma State	guard Cookie Belcher broke the NU single-game, season and career steals record and was a third-team All-Big 12 pickNU swept Kansas for the first time since 1983 and also won at Lawrence for the first time since the same seasonNU won 10 conference games for	H 2/7 Oklahoma State (OT)W 78 75 A 2/10 Baylor L 58 69 H 2/14 Kansas StateW 82 56 A 2/17 Colorado (OT)W 87 82
A 1/3 Kansas (2) L 76 96 A 1/7 Oklahoma State	guard Cookie Belcher broke the NU single-game, season and career steals record and was a third-team All-Big 12 pickNU swept Kansas for the first time since 1983 and also won at Lawrence for the first time since the same seasonNU won 10 conference games for the second straight season and posted four straight wins against	H 2/7 Oklahoma State (OT) W 78 75 A 2/10 Baylor L 58 69 H 2/14 Kansas State W 82 56 A 2/17 Colorado (OT) W 87 82 A 2/21 Texas Tech L 64 65
A 1/3 Kansas (2) L 76 96 A 1/7 Oklahoma State	guard Cookie Belcher broke the NU single-game, season and career steals record and was a third-team All-Big 12 pickNU swept Kansas for the first time since 1983 and also won at Lawrence for the first time since the same seasonNU won 10 conference games for	H 2/7 Oklahoma State (OT) W 78 75 A 2/10 Baylor L 58 69 H 2/14 Kansas State W 82 56 A 2/17 Colorado (OT) W 87 82 A 2/21 Texas Tech L 64 65 H 2/25 Kansas (10) L 74 78
A 1/3 Kansas (2) L 76 96 A 1/7 Oklahoma State	guard Cookie Belcher broke the NU single-game, season and career steals record and was a third-team All-Big 12 pickNU swept Kansas for the first time since 1983 and also won at Lawrence for the first time since the same seasonNU won 10 conference games for the second straight season and posted four straight wins against nationally ranked opponents for the first time ever.	H 2/7 Oklahoma State (OT)W 78 75 A 2/10 BaylorL 58 69 H 2/14 Kansas StateW 82 56 A 2/17 Colorado (OT)W 87 82 A 2/21 Texas TechL 64 65 H 2/25 Kansas (10)L 74 78 H 2/28 Texas A&MW 97 69
A 1/3 Kansas (2) L 76 96 A 1/7 Oklahoma State W 67 62 H 1/11 Colorado W 87 72 H 1/18 Oklahoma W 53 43 A 1/21 Texas L 91 105 H 1/24 Iowa State W 63 49 A 1/28 Kansas State L 49 72 H 2/1 Kansas (5) L 71 82	guard Cookie Belcher broke the NU single-game, season and career steals record and was a third-team All-Big 12 pickNU swept Kansas for the first time since 1983 and also won at Lawrence for the first time since the same seasonNU won 10 conference games for the second straight season and posted four straight wins against	H 2/7 Oklahoma State (OT)W 78 75 A 2/10 Baylor L 58 69 H 2/14 Kansas StateW 82 56 A 2/17 Colorado (OT)W 87 82 A 2/21 Texas TechL 64 65 H 2/25 Kansas (10)L 74 78 H 2/28 Texas A&MW 97 69 A 3/3 Iowa State (8)W 173 86
A 1/3 Kansas (2) L 76 96 A 1/7 Oklahoma State W 67 62 H 1/11 Colorado W 87 72 H 1/18 Oklahoma W 53 43 A 1/21 Texas L 91 105 H 1/24 Iowa State W 63 49 A 1/28 Kansas State L 49 72 H 2/1 Kansas (5) L 71 82 A 2/4 Missouri (OT) L 76 81	guard Cookie Belcher broke the NU single-game, season and career steals record and was a third-team All-Big 12 pickNU swept Kansas for the first time since 1983 and also won at Lawrence for the first time since the same seasonNU won 10 conference games for the second straight season and posted four straight wins against nationally ranked opponents for the first time ever.	H 2/7 Oklahoma State (OT)W 78 75 A 2/10 Baylor L 58 69 H 2/14 Kansas StateW 82 56 A 2/17 Colorado (OT)W 87 82 A 2/21 Texas TechL 64 65 H 2/25 Kansas (10)L 74 78 H 2/28 Texas A&MW 97 69 A 3/3 Iowa State (8)W 173 86
A 1/3 Kansas (2) L 76 96 A 1/7 Oklahoma State W 67 62 H 1/11 Colorado W 87 72 H 1/18 Oklahoma W 53 43 A 1/21 Texas L 91 105 H 1/24 Iowa State W 63 49 A 1/28 Kansas State L 49 72 H 2/1 Kansas (5) L 71 82 A 2/4 Missouri (0T) L 76 81 H 2/7 Kansas State L 63 69	guard Cookie Belcher broke the NU single-game, season and career steals record and was a third-team All-Big 12 pickNU swept Kansas for the first time since 1983 and also won at Lawrence for the first time since the same seasonNU won 10 conference games for the second straight season and posted four straight wins against nationally ranked opponents for the first time ever. 1999-2000 Overall Record: 11-19 Conference: 4-12 in Big 12 (t-8th)	H 2/7 Oklahoma State (OT)W 78 75 A 2/10 Baylor
A 1/3 Kansas (2)	guard Cookie Belcher broke the NU single-game, season and career steals record and was a third-team All-Big 12 pickNU swept Kansas for the first time since 1983 and also won at Lawrence for the first time since the same seasonNU won 10 conference games for the second straight season and posted four straight wins against nationally ranked opponents for the first time ever. 1999-2000 Overall Record: 11-19 Conference: 4-12 in Big 12 (t-8th) Home: 10-6 (4-4) Away: 1-13 (0-8)	H 2/7 Oklahoma State (OT)W 78 75 A 2/10 Baylor
A 1/3 Kansas (2)	guard Cookie Belcher broke the NU single-game, season and career steals record and was a third-team All-Big 12 pickNU swept Kansas for the first time since 1983 and also won at Lawrence for the first time since the same seasonNU won 10 conference games for the second straight season and posted four straight wins against nationally ranked opponents for the first time ever. 1999-2000 Overall Record: 11-19 Conference: 4-12 in Big 12 (t-8th) Home: 10-6 (4-4) Away: 1-13 (0-8) Coach: Danny Nee	H 2/7 Oklahoma State (OT)W 78 75 A 2/10 BaylorL 58 69 H 2/14 Kansas StateW 82 56 A 2/17 Colorado (OT)W 87 82 A 2/21 Texas TechL 64 65 H 2/25 Kansas (10)L 74 78 H 2/28 Texas A&MW 97 69 A 3/3 Iowa State (8)W 97 69 Phillips 66 Big 12 Tournament* N 3/8 Kansas StateL 58 62 #-Lincoln, Neb.; %-Miami, Fla.; ^-Carolina, P.R.
A 1/3 Kansas (2)	guard Cookie Belcher broke the NU single-game, season and career steals record and was a third-team All-Big 12 pickNU swept Kansas for the first time since 1983 and also won at Lawrence for the first time since the same seasonNU won 10 conference games for the second straight season and posted four straight wins against nationally ranked opponents for the first time ever. 1999-2000 Overall Record: 11-19 Conference: 4-12 in Big 12 (t-8th) Home: 10-6 (4-4) Away: 1-13 (0-8) Coach: Danny Nee H 11/23 Eastern Illinois (20T)	H 2/7 Oklahoma State (OT)W 78 75 A 2/10 Baylor
A 1/3 Kansas (2) L 76 96 A 1/7 Oklahoma State W 67 62 H 1/11 Colorado W 87 72 H 1/18 Oklahoma W 53 43 A 1/21 Texas L 91 105 H 1/24 Iowa State W 63 49 A 1/28 Kansas State L 49 72 H 2/1 Kansas (5) L 71 82 A 2/4 Missouri (0T) L 76 81 H 2/7 Kansas State L 63 69 A 2/11 Texas A&M W 75 58 H 2/14 Baylor W 66 55 H 2/18 Missouri (0T) W 66 55	guard Cookie Belcher broke the NU single-game, season and career steals record and was a third-team All-Big 12 pickNU swept Kansas for the first time since 1983 and also won at Lawrence for the first time since the same seasonNU won 10 conference games for the second straight season and posted four straight wins against nationally ranked opponents for the first time ever. 1999-2000 Overall Record: 11-19 Conference: 4-12 in Big 12 (t-8th) Home: 10-6 (4-4) Away: 1-13 (0-8) Coach: Danny Nee H 11/23 Eastern Illinois (20T)	H 2/7 Oklahoma State (OT)W 78 75 A 2/10 BaylorL 58 69 H 2/14 Kansas StateW 82 56 A 2/17 Colorado (OT)W 87 82 A 2/21 Texas TechL 64 65 H 2/25 Kansas (10)L 74 78 H 2/28 Texas A&MW 97 69 A 3/3 lowa State (8)W 97 69 A 3/3 lowa State (8)W 97 69 H 3/8 Kansas State 58 62 #-Lincoln, Neb.; %-Miami, Fla.; ^-Carolina, P.R. *Kansas City, Mo. Season Notes: Barry Collier became the 25th head coach in school
A 1/3 Kansas (2) L 76 96 A 1/7 Oklahoma State W 67 62 H 1/11 Colorado W 87 72 H 1/18 Oklahoma W 53 43 A 1/21 Texas L 91 105 H 1/24 Iowa State W 63 49 A 1/28 Kansas State L 49 72 H 2/1 Kansas (5) L 71 82 A 2/4 Missouri (OT) L 76 81 H 2/7 Kansas State L 63 69 A 2/11 Texas A&M W 75 58 H 2/14 Baylor W 66 55 H 2/18 Missouri (OT) W 67 66 A 2/21 Colorado W 79 71	guard Cookie Belcher broke the NU single-game, season and career steals record and was a third-team All-Big 12 pickNU swept Kansas for the first time since 1983 and also won at Lawrence for the first time since the same seasonNU won 10 conference games for the second straight season and posted four straight wins against nationally ranked opponents for the first time ever. 1999-2000 Overall Record: 11-19 Conference: 4-12 in Big 12 (t-8th) Home: 10-6 (4-4) Away: 1-13 (0-8) Coach: Danny Nee H 11/23 Eastern Illinois (20T)	H 2/7 Oklahoma State (OT)W 78 75 A 2/10 Baylor
A 1/3 Kansas (2) L 76 96 A 1/7 Oklahoma State W 67 62 H 1/11 Colorado W 87 72 H 1/18 Oklahoma W 53 43 A 1/21 Texas L 91 105 H 1/24 Iowa State W 63 49 A 1/28 Kansas State L 49 72 H 2/1 Kansas (5) L 71 82 A 2/4 Missouri (OT) L 76 81 H 2/7 Kansas State L 63 69 A 2/11 Texas A&M W 75 58 H 2/14 Baylor W 66 55 H 2/18 Missouri (OT) W 67 66 A 2/21 Colorado W 79 71 H 2/25 Texas Tech W 82 65	guard Cookie Belcher broke the NU single-game, season and career steals record and was a third-team All-Big 12 pickNU swept Kansas for the first time since 1983 and also won at Lawrence for the first time since the same seasonNU won 10 conference games for the second straight season and posted four straight wins against nationally ranked opponents for the first time ever. 1999-2000 Overall Record: 11-19 Conference: 4-12 in Big 12 (t-8th) Home: 10-6 (4-4) Away: 1-13 (0-8) Coach: Danny Nee H 11/23 Eastern Illinois (20T)	H 2/7 Oklahoma State (OT)W 78 75 A 2/10 Baylor
A 1/3 Kansas (2)	guard Cookie Belcher broke the NU single-game, season and career steals record and was a third-team All-Big 12 pickNU swept Kansas for the first time since 1983 and also won at Lawrence for the first time since the same seasonNU won 10 conference games for the second straight season and posted four straight wins against nationally ranked opponents for the first time ever. 1999-2000 Overall Record: 11-19 Conference: 4-12 in Big 12 (t-8th) Home: 10-6 (4-4) Away: 1-13 (0-8) Coach: Danny Nee H 11/23 Eastern Illinois (20T)	H 2/7 Oklahoma State (OT)
A 1/3 Kansas (2)	guard Cookie Belcher broke the NU single-game, season and career steals record and was a third-team All-Big 12 pickNU swept Kansas for the first time since 1983 and also won at Lawrence for the first time since the same seasonNU won 10 conference games for the second straight season and posted four straight wins against nationally ranked opponents for the first time ever. 1999-2000 Overall Record: 11-19 Conference: 4-12 in Big 12 (t-8th) Home: 10-6 (4-4) Away: 1-13 (0-8) Coach: Danny Nee H 11/23 Eastern Illinois (20T)	H 2/7 Oklahoma State (OT)
A 1/3 Kansas (2)	guard Cookie Belcher broke the NU single-game, season and career steals record and was a third-team All-Big 12 pickNU swept Kansas for the first time since 1983 and also won at Lawrence for the first time since the same seasonNU won 10 conference games for the second straight season and posted four straight wins against nationally ranked opponents for the first time ever. 1999-2000 Overall Record: 11-19 Conference: 4-12 in Big 12 (t-8th) Home: 10-6 (4-4) Away: 1-13 (0-8) Coach: Danny Nee H 11/23 Eastern Illinois (2OT)	H 2/7 Oklahoma State (OT)
A 1/3 Kansas (2)	guard Cookie Belcher broke the NU single-game, season and career steals record and was a third-team All-Big 12 pickNU swept Kansas for the first time since 1983 and also won at Lawrence for the first time since the same seasonNU won 10 conference games for the second straight season and posted four straight wins against nationally ranked opponents for the first time ever. 1999-2000 Overall Record: 11-19 Conference: 4-12 in Big 12 (t-8th) Home: 10-6 (4-4) Away: 1-13 (0-8) Coach: Danny Nee H 11/23 Eastern Illinois (2OT)	H 2/7 Oklahoma State (OT)W 78 75 A 2/10 Baylor
A 1/3 Kansas (2)	guard Cookie Belcher broke the NU single-game, season and career steals record and was a third-team All-Big 12 pickNU swept Kansas for the first time since 1983 and also won at Lawrence for the first time since the same seasonNU won 10 conference games for the second straight season and posted four straight wins against nationally ranked opponents for the first time ever. 1999-2000 Overall Record: 11-19 Conference: 4-12 in Big 12 (t-8th) Home: 10-6 (4-4) Away: 1-13 (0-8) Coach: Danny Nee H 11/23 Eastern Illinois (2OT)	H 2/7 Oklahoma State (OT)
A 1/3 Kansas (2)	guard Cookie Belcher broke the NU single-game, season and career steals record and was a third-team All-Big 12 pickNU swept Kansas for the first time since 1983 and also won at Lawrence for the first time since the same seasonNU won 10 conference games for the second straight season and posted four straight wins against nationally ranked opponents for the first time ever. 1999-2000 Overall Record: 11-19 Conference: 4-12 in Big 12 (t-8th) Home: 10-6 (4-4) Away: 1-13 (0-8) Coach: Danny Nee H 11/23 Eastern Illinois (20T)	H 2/7 Oklahoma State (OT)
A 1/3 Kansas (2)	guard Cookie Belcher broke the NU single-game, season and career steals record and was a third-team All-Big 12 pickNU swept Kansas for the first time since 1983 and also won at Lawrence for the first time since the same seasonNU won 10 conference games for the second straight season and posted four straight wins against nationally ranked opponents for the first time ever. 1999-2000 Overall Record: 11-19 Conference: 4-12 in Big 12 (t-8th) Home: 10-6 (4-4) Away: 1-13 (0-8) Coach: Danny Nee H 11/23 Eastern Illinois (20T)	H 2/7 Oklahoma State (OT)W 78 75 A 2/10 Baylor
A 1/3 Kansas (2)	guard Cookie Belcher broke the NU single-game, season and career steals record and was a third-team All-Big 12 pickNU swept Kansas for the first time since 1983 and also won at Lawrence for the first time since the same seasonNU won 10 conference games for the second straight season and posted four straight wins against nationally ranked opponents for the first time ever. 1999-2000 Overall Record: 11-19 Conference: 4-12 in Big 12 (t-8th) Home: 10-6 (4-4) Away: 1-13 (0-8) Coach: Danny Nee H 11/23 Eastern Illinois (20T)	H 2/7 Oklahoma State (OT)
A 1/3 Kansas (2)	guard Cookie Belcher broke the NU single-game, season and career steals record and was a third-team All-Big 12 pickNU swept Kansas for the first time since 1983 and also won at Lawrence for the first time since the same seasonNU won 10 conference games for the second straight season and posted four straight wins against nationally ranked opponents for the first time ever. 1999-2000 Overall Record: 11-19 Conference: 4-12 in Big 12 (t-8th) Home: 10-6 (4-4) Away: 1-13 (0-8) Coach: Danny Nee H 11/23 Eastern Illinois (20T)	H 2/7 Oklahoma State (OT)
A 1/3 Kansas (2)	guard Cookie Belcher broke the NU single-game, season and career steals record and was a third-team All-Big 12 pickNU swept Kansas for the first time since 1983 and also won at Lawrence for the first time since the same seasonNU won 10 conference games for the second straight season and posted four straight wins against nationally ranked opponents for the first time ever. 1999-2000 Overall Record: 11-19 Conference: 4-12 in Big 12 (t-8th) Home: 10-6 (4-4) Away: 1-13 (0-8) Coach: Danny Nee H 11/23 Eastern Illinois (2OT)	H 2/7 Oklahoma State (OT)
A 1/3 Kansas (2)	guard Cookie Belcher broke the NU single-game, season and career steals record and was a third-team All-Big 12 pickNU swept Kansas for the first time since 1983 and also won at Lawrence for the first time since the same seasonNU won 10 conference games for the second straight season and posted four straight wins against nationally ranked opponents for the first time ever. 1999-2000 Overall Record: 11-19 Conference: 4-12 in Big 12 (t-8th) Home: 10-6 (4-4) Away: 1-13 (0-8) Coach: Danny Nee H 11/23 Eastern Illinois (20T)	H 2/7 Oklahoma State (OT)
A 1/3 Kansas (2)	guard Cookie Belcher broke the NU single-game, season and career steals record and was a third-team All-Big 12 pickNU swept Kansas for the first time since 1983 and also won at Lawrence for the first time since the same seasonNU won 10 conference games for the second straight season and posted four straight wins against nationally ranked opponents for the first time ever. 1999-2000 Overall Record: 11-19 Conference: 4-12 in Big 12 (t-8th) Home: 10-6 (4-4) Away: 1-13 (0-8) Coach: Danny Nee H 11/23 Eastern Illinois (2OT)	H 2/7 Oklahoma State (OT)
A 1/3 Kansas (2)	guard Cookie Belcher broke the NU single-game, season and career steals record and was a third-team All-Big 12 pickNU swept Kansas for the first time since 1983 and also won at Lawrence for the first time since the same seasonNU won 10 conference games for the second straight season and posted four straight wins against nationally ranked opponents for the first time ever. 1999-2000 Overall Record: 11-19 Conference: 4-12 in Big 12 (t-8th) Home: 10-6 (4-4) Away: 1-13 (0-8) Coach: Danny Nee H 11/23 Eastern Illinois (20T) W 81 78 Hoop and Quill Classic* N 11/26 Southern Mississippi* L 48 75 N 11/27 Northwestern* W 61 52 N 11/28 Rutgers* L 62 81 Ameritas Classic** H 12/3 Western Carolina** L 72 74 H 12/4 Monmouth** W 63 47 A 12/9 Creighton L 72 89 H 12/11 Pittsburgh W 69 57 N 12/18 Arizona (4)*** L 59 80 H 12/20 San Francisco L 60 64 H 12/22 Oral Roberts W 80 65 H 12/31 Minnesota W 90 78	H 2/7 Oklahoma State (OT)
A 1/3 Kansas (2)	guard Cookie Belcher broke the NU single-game, season and career steals record and was a third-team All-Big 12 pickNU swept Kansas for the first time since 1983 and also won at Lawrence for the first time since the same seasonNU won 10 conference games for the second straight season and posted four straight wins against nationally ranked opponents for the first time ever. 1999-2000 Overall Record: 11-19 Conference: 4-12 in Big 12 (t-8th) Home: 10-6 (4-4) Away: 1-13 (0-8) Coach: Danny Nee H 11/23 Eastern Illinois (2OT)	H 2/7 Oklahoma State (OT)
A 1/3 Kansas (2)	guard Cookie Belcher broke the NU single-game, season and career steals record and was a third-team All-Big 12 pickNU swept Kansas for the first time since 1983 and also won at Lawrence for the first time since the same seasonNU won 10 conference games for the second straight season and posted four straight wins against nationally ranked opponents for the first time ever. 1999-2000 Overall Record: 11-19 Conference: 4-12 in Big 12 (t-8th) Home: 10-6 (4-4) Away: 1-13 (0-8) Coach: Danny Nee H 11/23 Eastern Illinois (2OT)	H 2/7 Oklahoma State (OT)
A 1/3 Kansas (2)	guard Cookie Belcher broke the NU single-game, season and career steals record and was a third-team All-Big 12 pickNU swept Kansas for the first time since 1983 and also won at Lawrence for the first time since the same seasonNU won 10 conference games for the second straight season and posted four straight wins against nationally ranked opponents for the first time ever. 1999-2000 Overall Record: 11-19 Conference: 4-12 in Big 12 (t-8th) Home: 10-6 (4-4) Away: 1-13 (0-8) Coach: Danny Nee H 11/23 Eastern Illinois (20T)	H 2/7 Oklahoma State (OT)
A 1/3 Kansas (2)	guard Cookie Belcher broke the NU single-game, season and career steals record and was a third-team All-Big 12 pickNU swept Kansas for the first time since 1983 and also won at Lawrence for the first time since the same seasonNU won 10 conference games for the second straight season and posted four straight wins against nationally ranked opponents for the first time ever. 1999-2000 Overall Record: 11-19 Conference: 4-12 in Big 12 (t-8th) Home: 10-6 (4-4) Away: 1-13 (0-8) Coach: Danny Nee H 11/23 Eastern Illinois (2OT)	H 2/7 Oklahoma State (OT)
A 1/3 Kansas (2)	guard Cookie Belcher broke the NU single-game, season and career steals record and was a third-team All-Big 12 pickNU swept Kansas for the first time since 1983 and also won at Lawrence for the first time since the same seasonNU won 10 conference games for the second straight season and posted four straight wins against nationally ranked opponents for the first time ever. 1999-2000 Overall Record: 11-19 Conference: 4-12 in Big 12 (t-8th) Home: 10-6 (4-4) Away: 1-13 (0-8) Coach: Danny Nee H 11/23 Eastern Illinois (20T)	H 2/7 Oklahoma State (OT)
A 1/3 Kansas (2)	guard Cookie Belcher broke the NU single-game, season and career steals record and was a third-team All-Big 12 pickNU swept Kansas for the first time since 1983 and also won at Lawrence for the first time since the same seasonNU won 10 conference games for the second straight season and posted four straight wins against nationally ranked opponents for the first time ever. 1999-2000 Overall Record: 11-19 Conference: 4-12 in Big 12 (t-8th) Home: 10-6 (4-4) Away: 1-13 (0-8) Coach: Danny Nee H 11/23 Eastern Illinois (20T) W 81 78 Hoop and Quill Classic* N 11/26 Southern Mississippi* L 48 75 N 11/27 Northwestern* W 61 52 N 11/28 Rutgers* L 62 81 Ameritas Classic** H 12/3 Western Carolina** L 72 74 H 12/4 Monmouth** W 63 47 A 12/9 Creighton L 72 89 H 12/11 Pittsburgh W 69 57 N 12/18 Arizona (4)*** L 59 80 H 12/20 San Francisco L 60 64 H 12/22 Oral Roberts W 80 65 H 12/31 Minnesota W 90 78 H 1/4 Pacific W 92 68 A 1/8 Kansas State L 79 97 H 1/12 lowa State L 65 66 A 1/15 Kansas (8) L 82 97 H 1/19 Texas Tech W 70 67	H 2/7 Oklahoma State (OT)
A 1/3 Kansas (2)	guard Cookie Belcher broke the NU single-game, season and career steals record and was a third-team All-Big 12 pickNU swept Kansas for the first time since 1983 and also won at Lawrence for the first time since the same seasonNU won 10 conference games for the second straight season and posted four straight wins against nationally ranked opponents for the first time ever. 1999-2000 Overall Record: 11-19 Conference: 4-12 in Big 12 (t-8th) Home: 10-6 (4-4) Away: 1-13 (0-8) Coach: Danny Nee H 11/23 Eastern Illinois (2OT) W 81 78 Hoop and Quill Classic* N 11/26 Southern Mississippi* L 48 75 N 11/27 Northwestern* W 61 52 N 11/28 Rutgers* L 62 81 Ameritas Classic** H 12/3 Western Carolina** L 72 74 H 12/4 Monmouth** W 63 47 A 12/9 Creighton L 72 89 H 12/11 Pittsburgh W 69 57 N 12/18 Arizona (4)*** L 59 80 H 12/20 San Francisco L 60 64 H 12/21 Minnesota W 90 78 H 1/4 Pacific W 90 78 H 1/4 Pacific W 90 78 H 1/12 lowa State L 79 97 H 1/12 lowa State L 79 97 H 1/12 lowa State L 65 66 A 1/15 Kansas (8) L 82 97 H 1/19 Texas Tech W 70 67 H 1/22 Baylor W 69 55	H 2/7 Oklahoma State (OT)
A 1/3 Kansas (2)	guard Cookie Belcher broke the NU single-game, season and career steals record and was a third-team All-Big 12 pickNU swept Kansas for the first time since 1983 and also won at Lawrence for the first time since the same seasonNU won 10 conference games for the second straight season and posted four straight wins against nationally ranked opponents for the first time ever. 1999-2000 Overall Record: 11-19 Conference: 4-12 in Big 12 (t-8th) Home: 10-6 (4-4) Away: 1-13 (0-8) Coach: Danny Nee H 11/23 Eastern Illinois (2OT)	H 2/7 Oklahoma State (OT)
A 1/3 Kansas (2)	guard Cookie Belcher broke the NU single-game, season and career steals record and was a third-team All-Big 12 pickNU swept Kansas for the first time since 1983 and also won at Lawrence for the first time since the same seasonNU won 10 conference games for the second straight season and posted four straight wins against nationally ranked opponents for the first time ever. 1999-2000 Overall Record: 11-19 Conference: 4-12 in Big 12 (t-8th) Home: 10-6 (4-4) Away: 1-13 (0-8) Coach: Danny Nee H 11/23 Eastern Illinois (2OT)	H 2/7 Oklahoma State (OT)
A 1/3 Kansas (2)	guard Cookie Belcher broke the NU single-game, season and career steals record and was a third-team All-Big 12 pickNU swept Kansas for the first time since 1983 and also won at Lawrence for the first time since the same seasonNU won 10 conference games for the second straight season and posted four straight wins against nationally ranked opponents for the first time ever. 1999-2000 Overall Record: 11-19 Conference: 4-12 in Big 12 (t-8th) Home: 10-6 (4-4) Away: 1-13 (0-8) Coach: Danny Nee H 11/23 Eastern Illinois (2OT)	H 2/7 Oklahoma State (OT)

Overall Record: 20-13 Conference: 10-6 in Big 12 (t-5th) Home: 12-4 (6-2) Away: 8-9 (4-4)

OUTLOOK Nebraska nebraska neb	PLAYERS		ACHE			INISTR		OPPONEN			REVIEW	RECO		HISTORY			EDIA
H 1/2 Savanna	ah StateW		66	47	Н	12/6	South Florida	W	BRASKA	75	52	earned hono	rable-mention	All-Big 12 honors fron	n the coa	iches a	and
	i (17) (1)		53 57	60 96		12/8 12/10	Delaware State Creighton			68 54	39 61			n records for scoring a in the Big 12freshr			
	0W	_	75	67		12/13	Tennessee		_	77	62			ecord for rebounds (1			
H 1/16 Oklahoi	ma (5)		51	78	Н	12/20	Bethune-Cookm	anW		70	26			honors, including Jak	e Muhle	isen w	/ho
			66	77		12/22	Lipscomb			75	52	was also nan	ned academic a	ll-district.			
	na State (11)W	L	63 86	70 84		12/29 1/6	Minnesota St. Francis (Pa.)			77 93	60 49	2005-0	4				
	ech (20)W		80	69		1/10	lowa State		L	74	89		-	erence: 7-9 in Big 12	(6th)		
A 2/5 Colorad	0	L	61	84	Н	1/14	Colorado		L	60	68		4-4) Away: 5-9		ottij		
'	State W		99	82		1/17	Texas (18)		L	61	63	Coach: Barry					
'	ʻiate		71 79	87 85		1/21 1/24	Baylor Missouri		1	76 51	47 72			Basketball Challenge		, ,	C.F.
	&MW	-	82	72		2/1	Oklahoma (25)			50	52	H 11/18 H 11/19			80 73		65 64
	(1)	L	87	88		2/4	Kansas State			61	78	H 11/20		h^W	59		56
	W		75	55		2/7	Missouri			78	62	H 11/27		tateW	69		54
A 3/2 Kansas Phillips 66 Big 12 Tour	State	L	58	67		2/11 2/15	Texas A&M Kansas (12)			83 74	77 55	H 11/30		W	84		74 72
	0	L	60	67		2/13	Kansas State		L	58	63	H 12/3 H 12/8		StateW	72 76		73 67
^Kansas City, Mo.						2/21	Oklahoma St. (7		L	83	87	A 12/11		L	44		70
	Cary Cochran set Nebra					2/24	Texas Tech (25).			72	44	H 12/17		W	76		65
	ds for 3-pointers, and fini Iran led the nation in free					2/28 3/3	Iowa State Kansas (21)		1	68 67	65 78	H 12/19		a A&TW	107		57 60
,	NU single-season histor			U		3/6	Colorado		Ĺ	75	78	H 12/21 Micro PCS O	range Bowl Clas	VW ssic@	67	, ,	60
	en the season, and finishe						; 12 Tournament8					N 12/31	•	@L	60) 7	74
	Cochran and senior Joh					3/11	Oklahoma		L	59	63	H 1/3	Northern Col	oradoW	60) !	50
	ention All-Big 12 (coac ned to the academic All-Bi	,				onal Invit 3/16	ation Tournamen Creighton			71	70	H 1/7		2)W	59		58
	o the Verizon Academic Al					3/19	Niagara			78	70	A 1/11 H 1/17		W L	57 75		42 88
						3/22	Hawaii		L	83	84	A 1/21		L	54		96
2002-03						las, Texa						A 1/25		L	59		81
	Conference: 3-13 in Big	12 (12t	h)				: Nebraska picked t under Coach Ba					H 1/28		W	65		52
Home: 9-6 (3-5) Away Coach: Barry Collier	1: 2-13 (0-8)						aska finished with					A 1/31 H 2/4		ateW	59 60		57 45
Top of the World Class	ic!						home wins in Dev			. , .		H 2/8	•	L			69
	ary!W		68	45			in scoring (13.0) v					A 2/11		L			78
	airbanks!		61	64			e honorsJohnso er in school histo					A 2/15		W	73		63
· .	te!W	L	65 69	73 53			Conklin set a Big					H 2/18 H 2/22			64 93		70 77
	lorida	L	60	65			3-point rangeT					A 2/25		L			66
H 12/8 Minnes	ota (20)W		80	60			allowed in a cor	ntest (26) and in	n a hal	f (12) ag	gainst	H 3/1	Kansas State	L	64		66
*.	W		63	46	Beth	une-Coo	kman.					A 3/5		L	63	3 6	64
H 12/21 Creighte ASU Hoops Classic#	on (20)	L	73	81	20	04-0	5					N 3/9	g 12 Tourname Missouri	nt# W	71	1 6	64
	a Barbara#W		60	57			d: 14-14 Confere	nce: 7-9 in Big 1	L2 (t-8t	h)		N 3/10		2)W	69		63
· .	State#	L	63	75			4-4) Away: 4-8 (3-	-5)				N 3/11		L	65	5 7	79
	WashingtonW		63 79	60 75		h: Barry		lff \A/		07	40		tation Tournam		c.	, -	73
	(OT)W nbW		79 70	60			Arkansas-Pine B Texas Southern.			97 78	40 58			L Fla.; #Dallas, Texas	62	2 1	/3
	(14)	L	59	92		12/2	UAB		L	66	80			19 games, its most si	nce 1998	8-99 t	the
		L	52	53		12/6	Morgan State			64	34			d postseason NIT app			
	o (OT)W		80	77 77		12/8	Minnesota			48	57			sh in the Big 12, their			
	State ate		53 61	77 71		12/11 12/18	Creighton North Carolina A		L	48 71	50 49			semifinals by winning he first time in the Big			
· ·	ri (25)	Ĺ	56	63		12/21	Marquette		L	62	81			nked teams, both aga			
	(12)	L	51	81		12/30	Tennessee			62	61			the Big 12 in double-c	oubles i	n leagu	ue-
· ·	ech	L	49 70	75 77		1/2 1/8	Montana State .			78 05	45 85	only games a	nd was third ov	verall in rebounding.			
· ·	na State (13) i)	L	63	77 75		1/12	Kansas State (2c Colorado			95 68	61	2006-0	7				
	i	Ĺ	50	67		1/15	Texas (10)		L	53	63			erence: 6-10 in Big 12	(t-7th)		
		L	64	78		1/19	Kansas (2)			57	59		4-4) Away: 5-1	0	(/		
	StateW		68	61		1/22 1/26	Missouri		L	70	80	Coach: Doc S			_	_	
· ·	ateW ma (5)W	ı	69 51	61 76		1/29	Texas A&M Texas Tech		1	77 68	67 84	H 11/14 H 11/18		nahaW	76 73		62 c1
		Ĺ	69	84		2/1	Utah Valley Stat		-	91	57	H 11/18 H 11/21))W stianW	65		61 42
Phillips 66 Big 12 Tour						2/5	Kansas (3)			65	78	H 11/27		e BluffW	71		42
	'i	L	61	70		2/8	Iowa State		L	60	65	H 11/29		W	76		57
	「empe, Ariz.; @Dallas, T a finished the year 9-6 at t		anev Ce	nter.		2/12 2/16	Baylor Oklahoma (21)		1	74 60	63 83	A 12/2 Pape Jam!	Rutgers	L	73	3 7	75
	vinning season, but lost a					2/19	Missouri			53	56	N 12/9	Oregon	L	56	5 6	68
	Andrew Drevo and Na					2/22	Oklahoma State			74	67	H 12/17		ИW	82		55
	I-Big 12 honors by AP and					2/27	Iowa State			76 70	69	Rainbow Cla	ssic\$		_		
coaches, respectively	.John Turek was named a	ıcademi	ıc All-Bl	g 12.		3/2 3/5	Colorado Kansas State		1	70 53	55 73	N 12/20	Wyoming\$	W L	73		58 91
2003-04							12 Tournament		-	55	, ,	A 12/22 N 12/23	Houston\$	W	72 70		81 57
	Conference: 6-10 in Big	12 (t-9t	:h)		N	3/10	Missouri		L	67	70		range Bowl Clas		, (
Home: 15-3 (5-3) Awa						sas City,		t laact 10 hans	mana	r forth-	22rd	N 12/30	_	W	82		67
Coach: Barry Collier	n Dickinson		90	61			: Nebraska won a rs at the Devaney		•			H 1/3		teW	81		53 71
	n DickinsonW MichiganW		80 67	64 59			me at home agai					H 1/6 A 1/10		:uckyW L	82 62		71 71
	StateW		66	60			-five program sinc					A 1/17		L			70

Braska nebraska nebrask

Н	1/20	ColoradoW		71	50
Н	1/24	Texas	L	61	62
Α	1/27	Kansas State	L	45	61
Н	1/29	Kansas (6)	L	56	76
Α	2/3	MissouriW		66	61
Α	2/6	Texas TechW		61	59
Н	2/10	Texas A&M (6)	L	55	66
Н	2/13	Kansas StateW		74	63
Α	2/17	Kansas (9)	L	39	92
Α	2/21	Baylor	L	59	63
Н	2/24	Missouri (ot)W		82	77
Н	2/28	Iowa State	L	63	69
Α	3/3	Colorado	L	69	73
Н	3/5	Oklahoma StateW		85	73
Phill	ips 66 Big	12 Tournament [^]			
N	3/8	Oklahoma State	L	39	54
!Por	tland, Ore	e.; \$Honolulu, Hawaii.;			
@Su	ınrise, Fla	.; ^Oklahoma City, Okla.			
Seas	on Notes	Doc Sadler became the 26th hea	nd coach	in nrog	ram

Season Notes: Doc Sadler became the 26th head coach in program history on Aug. 8, 2006, after former coach Barry Collier left his position in early August to become Athletic Director at his alma mater, Butler University... the Huskers reeled off five straight wins to open the season, including a victory over nationally ranked Creighton, on their way to a 17-14 overall record... Nebraska played only one home game in the month of December while traveling more than 15,000 miles for six games... Nebraska defeated five teams that went on to play in the postseason...Aleks Maric earned second-team All-Big 12 honors from the coaches and Associated Press after averaging 18.5 points and 8.7 rebounds per game, totals that were fourth and second, respectively, in the conference...Maric also earned all-district honors from the coaches and the basketball writer's associations... Paul Velander was named to the academic all-league team.

2007-08

Overall Record: 20-13 Conference: 7-9 in Big 12 (t-7th) Home: 17-3 (5-3) Away: 3-10 (2-6)

Coa	ach: Doc S	Sadler			
Н	11/10	PresbyterianW		67	52
Н	11/17	Alabama A&MW		59	45
Н	11/20	Norfolk StateW		83	48
Α	11/24	Creighton	L	62	74
Н	11/26	IPFWW		79	62
Н	12/2	Arizona StateW		62	47
Α	12/5	Western Kentucky (ot)	L	62	69
Н	12/9	RutgersW		63	51
Н	12/11	Savannah StateW		82	37
Н	12/15	Oregon& (16, ot)W		88	79
Н	12/22	North Carolina CentralW		71	28
Н	12/29	Alcorn StateW		77	53
Н	1/4	Maryland Eastern Shore W		86	50
Н	1/12	Kansas (3)	L	58	79
Α	1/15	Colorado	L	51	55
Н	1/19	Baylor	L	70	72
Α	1/26	Kansas (2)	L	49	84
Α	1/30	MissouriW		66	62
Н	2/2	Iowa StateW		64	56
Α	2/6	Kansas State (20)	L	64	71
Н	2/9	Texas TechW		73	62
Н	2/13	Missouri (ot)	L	78	86
Α	2/16	Iowa State	L	52	60
Н	2/20	Kansas State (24)W		71	64
Α	2/23	Texas A&M (22)W		65	59
Н	2/27	OklahomaW		63	45
Α	3/1	Oklahoma State	L	63	77
Α	3/4	Texas (9)	L	66	70
Н	3/9	ColoradoW		68	49
Phi	llips 66 Bi	ig 12 Tournament^			
N	3/13	MissouriW		61	56
N	3/14	Kansas (5)	L	54	64
Nat	tional Invi	itation Tournament			
Н	3/19	CharlotteW		67	48
Α	3/24	Mississippi (ot)	L	75	85
& a	it Qwest (Center in Omaha ^Kansas City, N	1o.		

Season Notes: Nebraska earned just the 12th 20-win season in program history and Coach Doc Sadler tied the record for a Husker mentor with 37 wins in his first two years combined...it was the 14th $over all\,NIT appearance\,by\,Nebraska...senior\,center\,Aleks\,Maric\,who$ earned first-team All-Big 12 honors from the AP and second-team accolades from the coaches after averaging 15.7 points and 10.2 rebounds per game...Maricalso earned first-team all-district honors from the coaches and the basketball writer's associations... Maric was only second player in school history to top 1,000 career rebounds, and tied the school single-season record with 335 boards...Maric was only the third player in the Big 12 era with at least 1,600 points and 1,000 rebounds in a career.

2008-09

3/11

3/17

Baylor.

New Mexico...

National Invitation Tournament

Overall Record: 18-13 Conference: 8-8 in Big 12 (8th) Home: 14-4 (5-3) Away: 4-8 (3-5)

HOI	ne: 14-4 (5-3) Away: 4-8 (3-5)			
Coa	ch: Doc S	adler			
Н	11/16	San Jose StateW		63	46
Α	11/19	TCUW		62	50
Н	11/22	Arkansas-Pine BluffW		67	53
Н	11/25	Saint LouisW		71	57
Н	11/29	CreightonW		54	52
Н	12/3	Alabama StateW		80	51
Α	12/7	Arizona State (19)	L	44	64
Α	12/13	Oregon State	L	63	64
Н	12/20	IPFWW		75	48
Н	12/23	UMBC	L	64	66
Н	12/30	South Carolina StateW		77	63
Н	1/3	Maryland Eastern Shore W		88	56
Н	1/5	Florida A&MW		81	56
Н	1/10	MissouriW		56	51
Α	1/14	Iowa State	L	53	65
Н	1/17	Kansas StateW		73	51
Α	1/21	Oklahoma (6)	L	61	72
Н	1/24	Oklahoma State (ot)	L	74	76
Н	1/28	Kansas	L	62	68
Α	1/31	Texas TechW		82	69
Α	2/4	ColoradoW		55	53
Н	2/7	Texas (16)W		58	55
Α	2/14	Missouri (17)	L	47	70
Н	2/18	ColoradoW		46	41
Α	2/21	Kansas (15)	L	53	70
Н	2/24	Texas A&M	L	55	57
Α	2/28	Kansas State	L	72	77
Н	3/4	Iowa StateW		77	61
Α	3/7	BaylorW		66	62
Phil	lips 66 Big	g 12 Tournament^			

^Oklahoma City, Okla. Season Notes: Despite fielding the shortest team in Division I in 2008-09, Nebraska finished with its first .500 record in Big 12 play in 10 years, and only the third time in the Big 12 era...with 18 regularseason wins, the Huskers earned their second straight NIT berth and 22nd postseason berth in school history...coach Doc Sadler set the Nebraska record for most wins in his first three years in Lincoln, posting 55 over three seasons...senior guard Ade Dagunduro was a third-team All-Big 12 selection by the coaches and media, and was selected to the coaches All-Defense Team...the Huskers continued a streak with at least one win over a ranked opponent for the ninth straight season, defeating No. 16 Texas, 58-55, at home.

2009-10

Overall Record: 15-18 Conference: 2-14 in Big 12 (12th) Home: 12-6 (2-6) Away: 3-12 (0-8)

Н

Α

Н

Н

Н Α

Н Н

Н

Ν

Ν

Н

Н

Н

Н

Н

Α

Α

Н

oach: Doc	Sadler			
11/14	USC UpstateW		76	49
11/18	Saint Louis	L	55	69
11/21	TCUW		90	77
11/24	UMKCW		70	48
11/29	USCW		51	48
12/2	Texas-Pan AmericanW		81	53
12/6	Creighton	L	61	67
12/10	Chicago State@W		74	39
12/12	Oregon StateW		50	44
12/19	Jackson State@W		57	41
12/22	Tulsa\$W		74	70
12/23	BYU\$	L	66	88
12/29	Southern UtahW		94	61
1/2	Maryland Eastern Shore W		74	60
1/5	Southeastern Louisiana W		77	59
1/9	Texas A&M	L	53	64
1/13	Kansas (3)	L	72	84
1/16	Iowa State	L	53	56
1/23	Missouri	L	53	70
1/27	Colorado	L	60	72
1/30	OklahomaW		63	46
2/2	Kansas State (10)	L	57	76

Α	2/6	Kansas (1)	L	64	75
Н	2/10	Baylor (24)	L	53	55
Α	2/2	Texas (14)	L	51	91
Α	2/17	Kansas State (7)	L	87	91
Н	2/20	Missouri	L	59	74
Α	2/24	Iowa State	L	74	78
Н	2/27	Texas Tech (2ot)W		83	79
Н	3/2	Colorado	L	68	81
Α	3/6	Oklahoma State	L	55	74
Phill	lips 66 Big	12 Tournament [^]			
N	3/10	MissouriW		75	60
N	3/11	Texas A&M (23)	L	64	70
@La	s Vegas C	lassic, campus sites			

\$Las Vegas Classic, Las Vegas, Nev.; ^Kansas City, Mo.

Season Notes: Nebraska finished 2-14 in conference play, the Huskers' most league losses in school history... despite the league record, NU became just the second No. 12 seed to win a game at the Big 12 Championship... NU played seven games against ranked squads, including a school-record five straight games against top-25 teams... the Huskers set the school record for 3-point percentage, hitting 39.7 percent to rank 15th nationally... senior Ryan Anderson led the Big 12 Conference in 3-point percentage and finished his career as just the third Husker ever with at least 1,000 points, 500 rebounds and 150 3-pointers...center Jorge Brian Diaz set the NU freshman record for blocked shots with 41 on the season, and was the only freshman ranked in the top 15 in the conference.

2010-11

65

71 83

Overall Record: 19-13 Conference: 7-9 in Big 12 (t-7th) Home: 17-2 (6-2) Away: 2-15 (1-7)

Coach: Doc Sadler				
Н	11/12	South Dakota		
Н	11/15	Arkansas-Pine		


	44/40	6 4 6 1 4			
Н	11/12	South DakotaW		76	68
Н	11/15	Arkansas-Pine BluffW		83	40
		Rico Tip-Off @			
N	11/18	Vanderbilt @	L	49	59
N	11/19	Davidson @	L	67	70
N	11/21	Hofstra @W		62	47
Н	11/27	USCW		60	58
Н	12/1	Jackson StateW		76	57
Н	12/5	CreightonW		59	54
Н	12/8	Alcorn StateW		78	57
Н	12/11	TCUW		70	56
Н	12/18	Eastern WashingtonW		72	42
Н	12/21	GramblingW		79	39
Н	1/3	North DakotaW		77	46
Н	1/5	Savannah StateW		68	48
Н	1/8	Iowa StateW		63	62
Α	1/12	Missouri (15)	L	69	77
Α	1/15	Kansas (3)	L	60	63
Н	1/18	ColoradoW		79	67
Α	1/22	Texas Tech	L	71	72
Н	1/29	Texas A&M (13)W		57	48
Α	2/2	Kansas State	L	53	69
Н	2/5	Kansas (2)	L	66	86
Α	2/9	Baylor	L	70	74
Н	2/12	Oklahoma StateW		65	54
Α	2/16	OklahomaW		59	58
Н	2/19	Texas (3)W		70	67
Н	2/23	Kansas State	L	57	61
Α	2/26	Iowa State (ot)	L	82	83
Н	3/1	Missouri (22)W		69	58
Α	3/5	Colorado	L	57	67
Phill	ips 66 Big	12 Tournament^			
Α	3/9	Oklahoma State	L	52	53
	-, -	ation Tournament			
A		Wichita State	L	49	76
	ın Juan, P.I				-
	,				

Season Notes: Nebraska reached the postseason for the third time in four years, winning 19 games and reaching the NIT, the school's 23rd postseason appearance in school history...Nebraska enjoyed an 11-game win streak, the program's longest win streak since 1991... senior point guard Lance Jeter earned third-team All-Big 12 honors and became just the third player in Big 12 history to average 10 points, five rebounds and five assists in conference play...Nebraska went 3-3 against ranked teams, as the Huskers' upset of No. 3 Texas was the highest ranked opponent Nebraska has kocked off since 1994. Nebraska's game with North Dakota was moved from Jan. 2 to Jan. 3 because of travel conditions.

NEBRASKA

HUSKERS.COM - THE OFFICIAL WEB SITE OF NEBRASKA ATHLETICS

Stay updated on the latest news, scores, schedules & live stats, access game recaps, team rosters, student-athlete features and more!



THIS IS THE ULTIMATE ONLINE DESTINATION FOR HUSKERS FANS!



Watch live & on-demand video with HuskersNside



Place your bid on exclusive memorabilia auctions



Shop online for gear at Huskers Authentic



Purchase athletics photos online at the Photo Store



Official Online Book and DVD Store Open Now!

Husker fans can now purchase books, historic games and much more from the Huskers.com Official Online Book and DVD Store. Proceeds from the sale of Tom Osborne's new book, Beyond the Final Score, will support Nebraska's new Student Life Complex.



ATHLETIC DEPARTMENT DIRECTORY

UNIVERSITY OF NEBRASKA

The University of Nebraska-Lincoln does not discriminate based on gender, age, disability, race, color, religion, marital status, veteran's status, national or ethnic origin or sexual orientation.

ATHLETIC DEPARTMENT MISSION

The mission of the University of Nebraska Athletic Department is to serve our student-athletes, coaches, staff and fans by: Displaying Integrity in every decision and action; Building and maintaining Trust with others; Giving Respect to each person we encounter; Pursuing unity of purpose through Teamwork; Maintaining Loyalty to student-athletes, co-workers, fans and the University of Nebraska.

FACILITY USE RESTRICTIONS

The University of Nebraska-Lincoln has an interest in protecting its facilities, property and reputation associated with its intercollegiate sports. Therefore, no person shall be permitted to access or use the arenas, facilities and other University of Nebraska intercollegiate athletic venues without first securing the permission of the Athletic Director or his/her designee. The only exception is an individual who records an image (e.g. photograph, videotape) for his/her non-commercial personal use. In no case shall any person be permitted to use these venues for the purposes of promoting the sale or manufacture of alcohol or tobacco or the promotion of any venture associated directly or indirectly with legal or illegal gaming or gambling.

ATHLETIC DEPARTMENT FACTS

Founded (Enrollment)	Lincoln, Neb. (258,379)
	Scarlet and Cream
First year of basketball All-time record NCAA Appearances (last) NIT Appearances (last) Arena (Opened) Bot Capacity	

ATHLETIC ADMINISTRATION(402) 472-3011
Athletic Director:Tom Osborne
Executive Associate Athletic Director:Marc Boehm
Senior Associate A.D./Academics:Dennis Leblanc
Associate A.D./Community Relations:Chris Anderson
Associate A.D./AdministrationBob Burton
Associate A.D./Compliance:Gary Bargen
Associate A.D./Facilities and Events:Butch Hug
Associate A.D./Capital Planning and Construction:John Ingram
Associate A.D./Football Operations: Jeff Jamrog
Associate A.D./Senior Woman Administrator: Pat Logsdon
Associate A.D./Huskers Athletic Fund:Paul Meyers
Associate A.D./Life Skills:Keith Zimmer
Assistant A.D./Ticketing:Holly Adam
Assistant A.D./Athletic Medicine:Lonnie Albers, M.D.

Assistant A.D./HuskerVision:Shot Kleen
Assistant A.D./Media Relations:Keith Mann
Assistant A.D./Marketing, Licensing and Concessions:
Michael Stephens
Director of Business Operations:Jan Brown
Director of Information Technology: Dan Floyd
Executive Director of Video Production: Kirk Hartman
Associate Director of Academic Programs:Katie Jewell
Outreach Director: Doak Ostergard
Associate Director of Academic Programs: Kim Schellpeper
Senior Writer/Customer Relations: Randy York
ATHLETIC MEDICINE (402) 472-2276

ATHLETIC MEDICINE (402) 472-2276				
Associate Director of Athletic Medicine/				
Head Athletic TrainerJerry Weber				
Head Football Athletic TrainerMark Mayer				
Men's Basketball Athletic TrainerR.J. Pietig				
Assistant Athletic Trainers Brad Brown, Tom Dufresne,				
Jolene Emricson, Lisa Loewenstein, Jeff Rudy,				
Patrick Spieldenner, Julie Tuttle				
Chief of Staff/Orthopaedic SurgeonDr. Pat Clare				
Orthopaedists Dr. Scott Strasburger, Justin Harris,				
Dr. David Clare				
Sports NutritionistsJosh Hingst, Lindsey Remmers				

ATHLETIC PERFORMANCE	(402) 472-3333
Director of Strength and Conditioning	Mike Arthur
Head Football Strength Coach	James Dobson
Men's Basketball Strength Coach	Tim Wilson
Women's Basketball Strength Coach	Rusty Ruffcorn
Assistant Strength Coaches Laura Butterm	ore, Tyler Clarke,
Willie Jones, Brian Kmitta, Brandon Ri	goni, Chad Wade

HUSKERVISION	(402) 472-4645
Chief Engineer	Scott Guthrie
Video Services Coordinator	Mike Hodges
Video Production Coordinator	. Amanda Holzwarth
Video Production Specialists	
Tyler Bassinger Brad Colee (MBB)	Chris Pankonin (MRR)

ACADEMIC PROGRAMS AND STUDENT SERVICES

AID 515DEII 5ERVICE5(402) 472-2042
Coordinator of Student-Athlete Development: Alvin Banks
Academic CounselorsAndrea Einspahr, Sheri Hastings,
Mike Nieman
Administrative AssistantLeah Huber

(402) 472-2042

SUPPORT STAFF

Marketing Director	Ethan Rowley
Concessions Manager	.Roxanne Rasmussen
Concessions Operations Manager	Janell Hall
Director of Web Operations	Kelly Mosier
Assistant Director of Athletic Facilities	Randy Gobel

NEBRASKA HEAD COACHES

Baseball	Darin Erstad	.472-2269
Basketball (Men)	Doc Sadler	.472-2265
Basketball (Women)	Connie Yori	.472-6462
Bowling (Women)	Bill Straub	.472-0404
Cross Country	David Harris	.472-6461
Football	Bo Pelini	.472-3116
Golf (Men)	Bill Spangler	.472-6472
Golf (Women)	Robin Krapfl	. 472-1415
Gymnastics (Men)	Chuck Chmelka	. 472-6476
Gymnastics (Women)	Dan Kendig	.472-3808
Rifle (Women)	Morgan Hicks	.472-6167
Soccer (Women)	John Walker	.472-0456
Softball	Rhonda Revelle	.472-8801
Swimming/Diving	Pablo Morales	.472-3186
Tennis (Men)	Kerry McDermott	. 472-6464
Tennis (Women)	Scott Jacobson	.472-6473
Track and Field	Gary Pepin	.472-6461
Volleyball	John Cook	.472-2399
Wrestling	Mark Manning	.472-9430

MEDIA GUIDE CREDITS

The 2011-12 Nebraska men's basketball media guide was produced by the Nebraska Media Relations Office. The guide was written, designed and edited by Associate Media Relations Director Shamus McKnight with editing assistance provided by Assistant A.D./Media Relations Keith Mann and Director of Media Relations Operations Jeff Griesch. Additional research and editing by Administrative Assistant Vicki Capazo and student assistants Scott Pulverenti, Brad Merritt, Brett Crevier and Connor Stange. Special thanks to freelance writer Mike Babcock for his writing contributions.

Photo credits to Scott Bruhn, Nebraska Media Relations; Tom Slocum and Richard Voges, UNL Photo Productions; John F. Grieshop/Schwartzman Photos; Steven Maikoski, USA Basketball; Scott Cunningham, NBAE/Getty Images and Dennis Hubbard.

Inside and outside cover design by Annie Wood. Cover photography by Scott Bruhn.

Copyrighted by Nebraska Media Relations. The cost of the 2011-12 Nebraska media guide is \$9.34 plus \$0.66 tax.



NEBRASKA MEDIA OUTLETS

ASSOCIATED PRESS

ap.org

909 N. 96th, Suite 104, Omaha, NE 68114 402-391-0031 (800-642-9920) Fax: 402-391-1412

Eric Olson (eolson@ap.org)

LINCOLN JOURNAL STAR

iournalstar.com

926 P Street, Lincoln. NE 68508

402-473-7431 Fax: 402-473-7291

Sports Editor-Darnell Dickson (ddickson@iournalstar.com) Beat Writer- Brian Rosenthal (brosenthal@journalstar.com)

Columnist-Steve Sipple (ssipple@journalstar.com)

OMAHA WORLD-HERALD

omaha.com

1314 Douglas St., #100, Omaha, NE 68102

402-444-1000 (800-284-6397) Fax: 402-344-3343

Omaha World-Herald Lincoln Bureau

635 S. 14th, Suite 310, Lincoln, NE 68508 402-473-9587

Sports Editor-Thad Livingston (thad.livingston@owh.com) Beat Writer-Lee Barfknecht (lee harfknecht@owh.com)

Columnist-Tom Shatel (tom.shatel@owh.com)

DAILY NEBRASKAN

dailynebraskan.com

20 Nebraska Union, Lincoln, NE 68588-0448

402-472-1765 Fax: 402-472-1761

Sports Editor-Dan Hoppen (sports@dailynebraskan.com)

BEATRICE SUN

beatricedailysun.com

200 North 7th Street, Beatrice, NE 68310

402-223-5233 Fax: 402-228-3571

Sports Editor-Jane White (beatrice.news@lee.net)

COLUMBUS TELEGRAM

columbustelegram com

1254 27th Ave., Columbus, NE 68601

402-564-2741 Fax: 402-563-7500

Sports Editor-Nate Carey (sports@columbustelegram.com)

FREMONT TRIBUNE

ftrib.com

135 N. Main St, Fremont, NE 68025

402-721-5000 Fax: 402-721-8047

Sports Editor-Brent Wasenius (tribnews@ftrib.com)

GRAND ISLAND INDEPENDENT

theindependent.com

422 W 1st., P.O. Box 1208, Grand Island, NE 68801

308-382-1000 Fax: 308-382-8129

 $Sports\ Editor\mbox{-}Bob\ Hamar\ (bob.hamar\@theindependent.com)$

HASTINGS TRIBUNE

hastingstribune.com

908 W. 2nd Street, P.O. Box 788, Hastings, NE 68902

402-462-2131 Fax: 402-462-2184

Sports Editor-Vince Kuppig (vkuppig@hastingstribune.com)

HOLDREGE DAILY CITIZEN

418 Garfield Street, Holdrege, NE 68949 308-995-4441 Fax: 308-995-5992

Sports Editor-Craig Brown

KEARNEY HUB

kearnevhub.com

13 East 22nd Street, Kearney, NE 68848

308-237-2152 Fax: 308-233-9745

Sports Editor-Buck Mahoney (kearneyhub@kearney.net)

MCCOOK GAZETTE

mccookgazette.com

W. 1st And E Streets, P.O. Box 1268, McCook, NE 69001

308-345-4500 Fax: 308-345-7881

Sports Editor-Steve Kodad (sports@mccookgazette.com)

NEBRASKA CITY NEWS-PRESS

ncnewspress.com

Braska nebraska nebraska nebraska nebraska nebraska nebraska nebraska nebraska

P.O. Box 757. Nebraska City. NE 68410

402-873-3334 Fax: 402-873-5436

Sports Editor-Kirt Manion (kmanion@ncnewspress.com)

NORFOLK DAILY NEWS

norfolkdailynews.com

525 Norfolk Ave., Norfolk, NE 68701

402-371-1020 Fax: 402-644-2080

Sports Editor-Jay Prauner (jprauner@norfolkdailynews.com)

NORTH PLATTE TELEGRAPH

nntelegraph com

621 N. Chestnut Street, North Platte, NE 69101

308-532-6000 Fax: 308-532-9268

Sports Editor-Roger Bluhm (sports@nptelegraph.com)

SCOTTSBLUFF STAR-HERALD

starherald com

1405 Broadway, Box 1709, Scottsbluff, NE 69363

308-632-9000 Fax: 308-632-9003

Sports Editor-Jeff Fielder (sports@starherald.com)

YORK NEWS-TIMES

vorknewstimes.com

327 Platte Ave., P.O. Box 279, York, NE 68467

402-362-4478 Fax: 402-362-6748

Sports Editor-Ken Kush (ken.kush@yorknewstimes.com)

KOLN-TV (CBS, CHANNELS 10-11)

kolnkgin.com

840 N 40th Lincoln NE 68503

402-467-9270 Fax: 402-467-9208

Sports Director-Kevin Sjuts (sports@kolnkgin.com); Dan Hedman, Matt SantaMaria, Dave Polzin

KLKN-TV (ABC, CHANNEL 8)

klknty com

3240 So. 10th, Lincoln, NE 68502

402-434-8000 Fax: 402-436-2236

Sports Director–Brett Edwards (sports@klkntv.com); Ryan Gager

WOWT-TV (NBC, CHANNEL 6)

wowt.com

3501 Farnam Street, Omaha, NE 68131

402-233-7940 Fax: 402-346-6740

Sports Director-Ross Jernstrom (sixonline@wowt.com);

Greg Ortiz, John Chapman

KETV (ABC, CHANNEL 7)

2265 Douglas St., Omaha, NE 68131

402-978-8958 Fax: 402-978-8931

Sports Director-Andy Kendeigh (sports@theomahachannel.com); Thor Tripp

KMTV (CBS, CHANNEL 3)

10714 Mockingbird, Omaha, NE 68127

402-592-4330 Fax: 402-592-4714

Sports Director-Travis Morgan (travis@km3news.com); Garrett Morgan

KPTM-TV (FOX, CHANNEL 9)

4625 Farnam Street, Omaha, NE 68132

402-554-4286 Fax: 402-554-4292

Sports Director-Adam Krueger (sports42@kptm.com)

NTV (ABC, CHANNEL 13)

P.O. Box 220. Kearney. NE 68848

308-743-2494 Fax: 308-743-2660 Sports Anchor-Dave Griek (dgriek@nebraska.tv)

KHAS-TV (NBC, CHANNEL 5)

khastv.com

P.O. Box 578, Hastings, NE 68901

402-463-1321 Fax: 402-463-6551

Sports Director-Ed Littler (ed.littler@khastv.com)

KNOP-TV (NBC, CHANNEL 2)

PO Box 749 North Platte NF 69101 308-532-2222 Fax: 308-532-9579

Sports Director-Joe Swift (sports@knoptv.com)

NET SPORTS (PBS, CHANNEL 12)

1800 No. 33rd Street, Lincoln, NE 68583-0747

402-472-3611 Fax: 402-472-5347

Executive Producer-Joe Turco (jturco1@unl.edu)

Producer/Director-Jim Carmichael (jcarmichael1@unl.edu)

nebraska nebraska nebraska nebraska nebraska nebraska nebraska nebraska nebraska ne

KLIN (1400 AM)*

klin.com

4343 O St., Lincoln, NE 68510

402-475-4567 Fax: 402-474-8011

Program Director–John Bishop (jbishop@broadcasthouse.com)

*Lincoln Designate for Husker Sports Network

KFAB (1110 AM)*

5010 Underwood Ave., Omaha, NE 68132

402-556-8000 Fax: 402-556-8937

Program Director-Gary Sadlemyer (garysadlemyer@hotmail.com)

News Director-Tom Stanton

*Omaha Designate for Husker Sports Network

KRVN (880 AM)*

krvn.com

1007 Plum Creek Pkwy., Lexington, NE 68850-0880

308-324-2371 Fax: 308-324-5786

Program Director-Stafford Thompson (sthompson@krvn.com)

Sports Director-Jayson Jorgensen (jjorgensen@krvn.com)

*Designate for Husker Sports Network

KRNU (90.3 FM)

krnu.unl.edu

201 Andersen Hall, Lincoln, NE 68588-0466

402-472-3054 Fax: 402-472-8403

Station Manager-Rick Alloway (krnu@unl.edu)

KFOR (1240 AM) kfor1240 com

3800 Cornhusker Hwy., Lincoln, NE 68504

402-466-1234 Fax: 402-467-4095

Sports Director-Chuck Stevens (cstevens@threeeagles.com); Dick Janda

KLMS (1480 AM)

espn1480.com

3800 Cornhusker Hwy., Lincoln, NE 68504

402-466-1234 Fax: 402-467-4095

402-951-1620 Fax: 402-342-7041

KOZN (1620 AM)

1620thezone.com

5011 Capitol Suite, #300, Omaha, NE 68132

Program Director- Neil Nelkin

Sports Director-Kevin Kugler (kevin@1620thezone.com)

KOMJ (590 AM) bigsports590.com

11128 John Galt Blvd., Omaha, NE 68137

402-592-5300 Fax: 402-331-1348

HUSKERS ILLUSTRATED huskersillustrated.com 7755 S. 23rd St., Lincoln, NE 68512

402-474-4355 Fax: 402-474-5132

Customer Service: 800-524-9527 Editor-Aaron Babcock (ababcock@gobarnstorm.com)

Contributing Writer-Mike Babcock (477-8053, mbabcock1@neb.rr.com)

BIG RED REPORT bigredreport.com

1656 Prairie Lane, Lincoln, NE 68521 402-742-0125 Fax: 402-742-0028

Publisher-Josh Harvey (jharvey@scout.com) Editor-Shane Gilster (shaneg@scout.com)

2011-12 MEDIA INFORMATION & POLICIES

The 2011-12 Nebraska media guide is designed to assist the media in its coverage of the Nebraska Cornhusker men's basketball program. Additional information, including releases, photographs and video may be obtained by contacting the Media Relations Office at (402) 472-2263, or in many cases can be found on Huskers.com.

Please take a moment to review the following policies and services, which are intended to assist media members in their coverage of Nebraska basketball this season.

MEDIA CREDENTIALS

All requests for press, broadcast, photo and parking credentials for Nebraska basketball home games should be directed to Vicki Capazo, One Memorial Stadium, P.O. Box 880123, Lincoln, NE, 68588-0123. Credential requests can also be sent via e-mail to Associate Media Relations Director Shamus McKnight (smcknight@huskers.com) at least one week before the game.

As a general rule, working space is allocated on the following basis:

- 1) daily newspaper and wire-service writers covering for next-day publication;
- 2) radio and television personnel for broadcast origination;
- 3) sports editors of Nebraska daily newspapers;
- 4) official school student daily newspaper;
- 5) approved special coverage;
- 6) press and TV working photographers.

Generally, weekly newspaper representatives, Internet news services and non-originating radio representatives cannot be accommodated because of space limitations. Internet writers for sites affiliated with established, nationally recognized media outlets will be considered on a game-by-game basis as space allows. Credentials will not be granted for writers or photographers for Internet sites that are not affiliated with an accredited news organization.

MEDIA WILL CALL/MEDIA PARKING

Media passes that are not mailed may be picked up at the Will-Call window, located under the south ramp of the Bob Devaney Sports Center. The Will-Call window opens 90 minutes before tipoff. Photo identification is required for credentials or tickets. All other Will-Call windows are located on the upper north concourse.

For the 2011-12 season, media parking is located next to and across the street from the Bob Devaney Sports Center in a portion of Lot 52. Enter on 14th Street and follow around the west side of Devaney Center.

COACH SADLER INTERVIEW TIME

The best time for local media to reach Coach Doc Sadler for an interview is 30 minutes before practice on the Devaney Center court. All interviews with Coach Sadler must be scheduled through the Media Relations Office.

Out-of-town media are encouraged to participate in the Big Ten weekly teleconference. Coach Sadler will participate in the telephonic press conferences (see schedule, above right) each week beginning at 9 a.m. (CST). The teleconferences begin Dec. 12 and continue throughout the season. Contact the Big Ten Conference communications staff at (847) 696-1010 for more information on how to join the conference call.

POSTGAME INTERVIEWS

Nebraska's locker room is closed to the media at home and on the road. For home games, Nebraska's postgame news conference will be held following a brief cooling off period in the designated postgame interview room off the southeast corner of the Devaney Center court. The opposing team is housed in the visitor's locker room, located off the hallway at the northwest corner of the playing floor and will be available following the cooling off

BIG TEN WEEKLY TELECONFERENCE

The Big Ten Conference men's basketball coaches will participate in a weekly media-only teleconference during the 2011-12 season. The calls begin on Dec. 12, followed by weekly teleconferences beginning on Jan. 2. The tentative schedule follows:

Monday, Dec. 12 Monday, Feb. 6
Thursday, Jan. 2 Monday, Feb. 13
Monday, Jan. 9 Monday, Feb. 20
Monday, Jan. 16 Monday, Feb. 27
Monday, Jan. 23 Monday, March 5
Monday, Jan. 30

The teleconference begins at 9 a.m. Central Time. Contact the Big Ten Communications Office at (847) 696-1010 for the call in and replay phone numbers as well as the weekly passcode. The calls will also be available for play back roughly two hours after each teleconference through Wednesday of the week and also on www.Bigten.org.

Fran McCaffery, Iowa 9:10 a.m. 9:20 a.m. Bruce Weber, Illinois 9:30 a.m. Bill Carmody, Northwestern - Ed DeChellis, Penn State 9:40 a.m. 9:50 a.m. - Matt Painter, Purdue 10:00 a.m. - Tom Izzo, Michigan State 10:10 a.m. - Bo Ryan, Wisconsin 10:20 a.m. - John Beilein, Michigan 10:30 a.m. - Thad Matta, Ohio State 10:40 a.m. - Tubby Smith, Minnesota 10:50 a.m. -Doc Sadler, Nebraska

Tom Crean, Indiana

9:00 a.m.

period. During conference and select non-conference games, they will also be brought to the postgame interview room. Make requests for opposing players and coaches through the visiting SID.

On the road, Coach Sadler and select players will be available upon request after the cooling off period. Check with Associate Media Relations Director Shamus McKnight regarding where player interviews will take place.

PLAYER INTERVIEWS

All media requests for interviews with Nebraska basketball players should be directed to Associate Media Relations Director Shamus McKnight [office phone: (402) 472-7772, cell phone: (402) 540-0268] at least one day in advance. The best time for in-season interviews is before practice between 1-1:20 p.m., depending on class schedules. Players are usually available for telephone interviews before practice, except on game days when no interviews are allowed. Nebraska is tentatively scheduled to practice from 1:30-4 p.m. during the season, with practices typically at the Hendricks Training Complex. With advance notice, interviews can be arranged for other times during the day at the Devaney Center or in the Media Relations Office during the day if the players' class schedule allows.

Media are welcome to attend practice, but should contact the media relations office for the practice time and location. Practices that take place at the Devaney Center will be listed on Huskers.com and are open to the public, while practices in the Hendricks Training Complex are closed to the public.

NEBRASKA MEDIA RELATIONS STAFF



Keith Mann Assistant A.D./ Media Relations



Shamus McKnight Associate Media Relations Director/ Men's Basketball



Jeff Griesch Media Relations Director of Operations



Jeremy Foote Assistant Media Relations Director



Matt Smith Assistant Media Relations Director



Hilary Winter
Assistant Media
Relations Director



Vicki Capazo Administrative Assistant



Scott Bruhn Athletic Department Photographer



Annie Wood Design Specialist

204

huskers.com facebook.com/nebraskabasketball @huskerhoops on twitter facebook.com/huskers 2011-12 NEBRASKA BASKETBALL



PRESS SEATING

The press area for Nebraska basketball games is located in the lower portion of section C-12 (upper level) on the south side of the playing floor (opposite the team benches).

Television and radio crews originating an officially sanctioned broadcast of the game (see Broadcast Rights below) will be seated on the floor, with the visiting radio adjacent to the visiting team's bench when there is a TV telecast (east side of the scorer's table) and the home radio and television broadcasting teams positioned at midcourt opposite the team benches. When there is no television or internet broadcast, both radios will broadcast from floor level opposite the team benches.

The camera deck is located at the top of the arena, directly behind the press box. Live originating telecasts may be shot from either floor level (northeast or southwest baselines) or the camera deck in marked areas, but may not occupy space in the press box.

MEDIA WORK ROOM

The media work room is located on the south side of the lower level, across from the media will-call window. Media can use the room prior to, during and after the game to write and send stories. Phone and free wireless Internet will be available in the media work room, along with limited ethernet lines. Wireless Internet and limited ethernet lines will also be available in the photography area on the southwest concourse level.

WIRELESS INTERNET

The Bob Devaney Sports Center and Nebraska's other athletic facilities have a secured wireless network for media use. Media members are encouraged to register for the network in advance and should contact the Media Relations Office for registration information and instructions.

MEDIA SERVICES

Notes, flipcards and media guides will be provided before each game. Final statistics, playby-play sheets and quotes from each locker room will be distributed following the game and will be available on Huskers.com. Refreshments will be available to the media in a designated area before the game.

Any media wishing to place a phone in the press box should contact University Information Services at (402) 472-2000 at least two weeks before the game.

RADIO/TELEVISION BROADCAST SPACE

Requests for live radio and television broadcast space should be made to Associate Media Relations Director Shamus McKnight at smcknight@huskers.com. If statisticians are needed, contact Shamus McKnight at least three days in advance.

RADIO BROADCAST RIGHTS

The University of Nebraska-Lincoln and IMG World own exclusive radio broadcast rights to all of the University's men's basketball games. Other than the Husker Sports Network and the University of Nebraska student radio station (KRNU), the only radio stations or networks allowed to broadcast Nebraska games from the Devaney Center are those that have rights to broadcast games played by the opposing team.

All radio stations and networks broadcasting from the Bob Devaney Sports Center must receive prior permission from the University. Any representative of a radio station or network that has not purchased such rights shall not air live game action or description of any game while it is in progress, nor shall such representatives air tape-recorded or live commentary of Nebraska coaches or players from the premises for one hour before or 20 minutes after a game.

Only stations that have purchased broadcast rights may install telephone lines on press row, or use telephone lines on press row for reporting on games. By accepting media credentials, representatives of stations and networks that have not purchased broadcast rights signify their agreement to all stipulations.

ebraska nebraska nebras

BROADCAST TELEPHONE LINES

The Husker Sports Network installs telephone lines for visiting official broadcasts and charges a fee for the use of those lines for non-conference games. Big Ten official stations receive the use of the lines free of charge as part of a cooperative. Those interested in using the lines should contact Mike Elliott of Husker Sports Network at (402) 332-4000.

Official visiting radio stations are welcome to have their own telephone lines installed at the visiting radio position and may do so by contacting University Information Service at (402) 472-2000. Visiting teams should contact Associate Media Relations Director Shamus McKnight before the game to find out where the broadcast position is located.

PRO SCOUTING PASSES

Per Big Ten Conference rules, the University of Nebraska provides press box access to scouts of professional basketball teams based on availability. If no space is available in the press box, scouts may arrange through the Media Relations Office (402-472-2263) to purchase tickets for Nebraska home games.

DEVANEY CENTER DIRECTIONS

The Bob Devaney Sports Center is located on the west edge of the Nebraska's Innovation Campus. To reach it from the Lincoln Municipal Airport, turn right on Northwest 12th Street as you drive out of the airport. Northwest 12th Street becomes Cornhusker Highway, which intersects with 14th Street. Exit south on 14th Street off Cornhusker Highway. Travel to Military Avenue and turn left. Continue a half mile and enter Innovation Campus. Take the first right turn before the Devaney Center and follow the access road to Lot 54 on the South Side of the arena.

From Omaha's Eppley Airfield, follow the signs to downtown Omaha and I-480. Take I-480 West to I-80, then take I-80 West approximately 60 miles to I-180. Exit South on I-180, then exit East to Cornhusker Highway and follow the instructions above.

TELEVISION, RADIO, INTERNET BROADCAST RIGHTS AND RESTRICTIONS

Nebraska, its opponent and the respective conference designate the broadcast rights for all games. No pregame coverage shall be permitted for two hours before the game without the express permission of the University of Nebraska, the Big Ten Conference and the broadcast rights holder. Live postgame interviews may not be aired while the television rights holder is still on the air.

Per the Big Ten Conference, a maximum of two minutes (2:00) of game video footage (without audio) may be utilized during the seven days following the conclusion of the game solely within regularly scheduled bona fide news programming distributed via television, and may not be distributed via the internet, wireless or other forms of media.

Any secondary use of any picture, photograph, audio description, video, film/tape, drawing or other description of a game taken or made by the accredited organization or individual to whom this credential has been issued (including, but not limited to use in delayed editorial or non-editorial advertising, sales promotion or merchandising) is prohibited without prior specific written approval of the Big Ten Conference. Nothing in these terms and conditions authorizes or allows bearer to violate any of the trademarks, copyright and other proprietary rights of the Big Ten Conference.

This restriction also includes highlights of games while in progress (live or recorded). Use of video highlights in any other manner or any media distribution platform without the advanced written permission of the Big Ten Conference is expressly prohibited. Any agency wishing to use film or video in any other manner must obtain written permission for such usage from the Big Ten Conference.

Local television stations may not originate a pre- or post-game show from inside the Bob Devaney Sports Center.

Any blogs, live chats, social media posts, etc. from the game site should not serve as a substitute for, or otherwise approximate, play-by-play accounts of a game in any medium.

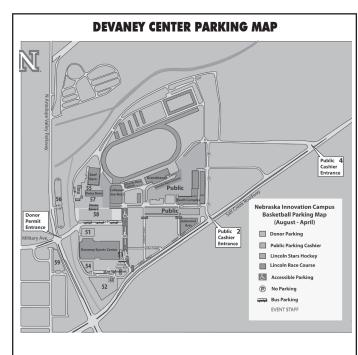
Non-originating radio stations or internet sites may not provide play-by-play coverage, live or delayed, but may provide short news updates provided such news update is one minute or less occurring no more than once per hour. No pregame coverage from the Devaney Center shall be permitted for two hours before the game without the express permission of the University of Nebraska and the broadcast rights holder.

MEDIA RELATIONS OFFICE

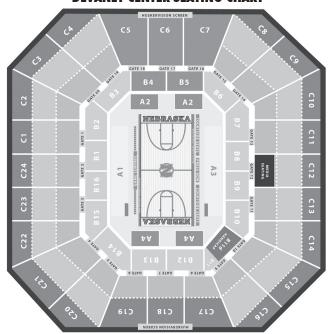
The University of Nebraska Media Relations Office is located on the third floor of the Osborne Athletic Complex, which is at the north end of Memorial Stadium. The building address is One Memorial Stadium, Lincoln, NE 68588, and is located approximately one mile away from the Devaney Center.



DEVANEY CENTER MAPS AND REGULATIONS



DEVANEY CENTER SEATING CHART



PROHIBITED ITEMS

The University of Nebraska reserves the right to examine the contents of any container brought into the Devaney Center. The following items are prohibited:

- Coolers, large bags and backpacks
- Any outside food or drink
- Video cameras
- Noise makers
- Banners/flags on poles
- Glass bottles and cans
- Knives
- Alcoholic beverages or controlled substances
- Limited use of cameras and portable radios is permitted. Flash photography is prohibited. Game action may not be filmed. Consideration of other spectators is expected.
- With the passage of a concealed weapons law in the state of Nebraska, fans are reminded that concealed weapons are not allowed on the UNL campus and are prohibited at all collegiate sporting events.

IMPORTANT INFORMATION

Text Messaging with UNL Police: Fans at the Devaney Center are able to utilize a text-messaging reporting system to quickly summon the UNL Police. In case of emergencies or to report a disturbance in your area, send a SMS text message to 69050, keyword UNLPD. Then type in the complaint and location. Standard SMS text message rates apply. This is a two-way texting system that will allow the UNL Police to respond back, as needed.

First Aid: The Red Cross provides emergency medical services and the first aid station is located in the southwest corner of the concourse level.

Restrooms: Restrooms are located on the north and south sides of the court level and on the east and west ends of the concourse level. A handicap-only family restroom is located in the southeast corner of court level. An elevator is located in the southeast corner of the building. **No Smoking Policy:** Smoking is NOT permitted in the Devaney Center. If you choose to leave the building to smoke, you must have both your ticket stub and a hand stamp to re-enter the Devaney Center.

Public Telephones & ATMs: Public pay phones are located on the four corners of the concourse level and the court level. An ATM can be found on the northeast corner of the concourse level.

Lost and Found: If you have lost anything - or found a lost item - please report/return it to the nearest event staff member or police officer. All lost and found items will be kept until the end of the season. Items may be claimed by contacting the Athletic Events Office at (402)

Will Call: Will call tickets will be available for pickup at the Devaney Center ticket window, outside the north entrance at the top of the upper ramp, beginning 90 minutes prior to tipoff. Media will call is available at the media entrance on court level on the south side. A photo ID is required to pick up will call tickets.

IMPORTANT TELEPHONE NUMBERS

University of Nebraska Campus Police: (402) 472-2222

Text Message UNL Police: 69050 keyword UNLPD, type in message/location

Lincoln Police Department: (402) 441-7237 In-game Security Assistance: (402) 472-FANS

Nebraska Men's Basketball Office: (402) 472-2265 Huskers Athletic Fund Office: (402) 472-2367

Nebraska Ticket Office (Monday-Friday, 8 a.m.-5 p.m.): (800) 8-BIG-RED Nebraska Ticket Office (Opens 90 minutes prior to tipoff): (402) 472-1401

Nebraska Events Office/Lost & Found: (402) 472-1003

DIRECTIONS FROM LINCOLN MUNICIPAL AIRPORT

Exit the airport on W. Adams Street, the main road leading out to Cornhusker Highway. Follow W. Adams Street to the first stoplight and turn right on Cornhusker Highway. Follow Cornhusker Highway and take a right on 14th Street. Proceed on 14th Street and take a left on West Entrance Road to enter the state fairgrounds and Devaney Center.

DIRECTIONS FROM OMAHA'S EPPLEY AIRPORT

Exit the airport to the stoplight and turn right onto Abbott Drive. Go approximately one mile to Storz Expressway (Abbott Drive turns into Storz Expressway). Proceed approximately three miles to I-480 South. Follow the signs onto I-80 West to Lincoln. Follow I-80 for approximately 60 miles and take the 27th Street Exit. Follow 27th Street south to Cornhusker Highway and turn right. Follow Cornhusker Highway and take a right onto 14th Street. Proceed on 14th Street and take a left on West Entrance Road.

RIG

huskers.com facebook.com/nebraskabasketball @huskerhoops on twitter facebook.com/huskers 2011-12 NEBRASKA BASKETBALL

HUSKERS ON RADIO AND TELEVISION

HUSKER SPORTS NETWORK

The IMG Husker Sports Network will continue the strong tradition of broadcasting excellence in 2011-12. All basketball games this season will be broadcast by the Husker Sports Network, which includes 29 radio markets that cover most of the Midwest. KFAB (1110 AM) serves as the Omaha affiliate and KLIN (1400 AM) serves as the Lincoln affiliate, while KRVN (880 AM) is a third affiliate that reaches around the state. The national coverage area is broad and all games will also be heard live on Huskers.com with many also carried live on Sirius Satellite Radio.

The Husker Sports Network, in its 17th year of producing and marketing the live broadcast of University of Nebraska Athletics, extended and expanded its agreement with the University on June 13, 2008. Under the agreement, IMG College's Husker Sports Marketing will manage and market all rights associated with the radio programming, Coaches' TV and radio shows, program sales, sponsorship inventory and publication printing rights.

IMG College, which purchased Host Communications and the Husker Sports Network on Nov. 16, 2007, also recently purchased ISP Sports. IMG College is the leader in developing integrated licensing, marketing and multi-media opportunities for the nation's top collegiate brands across local, regional and national platforms. In addition to Nebraska, IMG College represents athletic organizations from across the country including such Universities as Alabama, Arizona, Cincinnati, Connecticut, Florida, Georgia, Kansas, Kentucky, Michigan, Michigan State, Notre Dame, Ohio State, Oregon, Tennessee, Texas and Virginia Tech to name a few. IMG College represents multi-media rights to over 70 collegiate properties, leading conferences CLC licensing Company and the NCAA® and its 88 championships and NCAA® Football. IMG College is a division of IMG Worldwide a global sports, fashion and media business, with nearly 3,000 employees operating in 30 countries around the globe. For more information, visit www.imgworld.com.

Kent Pavelka returns behind the microphone to handle his 25th overall season calling Husker hoops. Pavelka previously called Nebraska basketball for two long stints between 1974 and 1996 before returning to the Husker basketball play-by-play chair before the 2006-07 season. A six-time winner of the Nebraska Sportscaster-of-the-Year Award, Pavelka also handled color analyst duties on NU football broadcasts from 1974 to 1983, and was the play-by-play announcer from 1983 to 1996. Pavelka was honored in January 2009 with the Bud Cuca Special Merit Award given by the Nebraska Basketball Hall of Fame for his contributions to the NU men's basketball program.

Alongside Pavelka as color analysts this year will be Matt Davison. He returns for his eighth season on the basketball broadcast and also handles duties on the Nebraska football radio broadcasts.

The Husker Sports Network will also carry a weekly radio show with Coach Doc Sadler and host Lane Grindle, which can be heard statewide on the network on Monday nights at 7 p.m. during the season. All Nebraska games and coaches shows can also be heard for free on the Internet at Huskers.com.



Kent Pavelka Play by Play



Matt Davison Color Analyst

HUSKER SPORTS NETWORK AFFILIATES (MBB)

Ainsworth	KBRB-AM	1400	Kearney	KGFW-AM	1340
Alliance	KCOW-AM	1400	Lexington	KRVN-AM	880
Aurora	KRGY-FM	97.3	Lincoln	KLIN-AM	1400
Beatrice	KWBE-AM	1450	McCook	KSWN-FM	93.9
Broken Bow	KBBN-FM	95.3	Norfolk	KNEN-FM	94.7
Chadron	KCSR-AM	610	North Platte	KODY-AM	1240
Columbus	KJSK-AM*	900	Ogallala	KZTL-FM	93.5
Fairbury	KUTT-FM	99.5	Omaha	KFAB-AM	1110
Falls City	KTNC-AM	1230	Scottsbluff	KNEB-AM*	960
	KLZA-FM	101.3	Sidney	KSID-AM	1340
Fremont	KHUB-AM	1340	Superior	KRFS-FM	103.9
	KFMT-FM	105.5	Valentine	KVSH-AM	940
Grand Island	KRGI-AM	1430	West Point	KTIC-FM	107.9
Hastings	KLIQ-FM	94.5	Atlantic, Iowa	KWSI-FM	95.7
	KHAS-AM	1230	*will air only sel	ected games	
Holdrege	KUVR-AM	1380			



NEBRASKA BASKETBALL ON TELEVISION

With the move to the Big Ten Conference, Nebraska basketball will receive unprecedented television exposure during the 2011-12 season. A minimum of 24 regular-season games will be televised during the season, including 23 national telecasts, as the Big Ten has contracts with ESPN and CBS, as well as the Big Ten Network which reaches over 75 million homes around the country.

2011-12 TELEVISION SCHEDULE

Date	Opponent	Time (central)	Television
Monday, Nov. 14	at USC	9:30 p.m.	Prime Ticket
Sunday, Nov. 20	Rhode Island	1 p.m.	BTN
Wednesday, Nov. 23	Oregon	8 p.m.	BTN
Wednesday, Nov. 30	Wake Forest	8:15 p.m.	ESPNU
Saturday, Dec. 10	at TCU	7 p.m.	The Mountain (the Mtn.)
Tuesday, Dec. 27	Wisconsin	8 p.m.	ESPN2
Saturday, Dec. 31	Michigan State	2 p.m.	BTN
Tuesday, Jan. 3	at Ohio State	5:30 p.m.	BTN
Saturday, Jan. 7	at Illinois	Noon	BTN
Wednesday, Jan. 11	Penn State	7:30 p.m.	BTN
Sunday, Jan. 15	at Wisconsin	5 p.m.	BTN
Wednesday, Jan. 18	Indiana	6 p.m.	BTN
Saturday, Jan. 21	Ohio State	7 p.m.	BTN
Thursday, Jan. 26	at Iowa	6 p.m.	ESPNU
Thursday, Feb. 2	at Northwestern	6 p.m.	ESPN or ESPN2
Sunday, Feb. 5	Minnesota	Noon	BTN
Wednesday, Feb. 8	Michigan	7:30 p.m.	BTN
Saturday, Feb. 11	at Penn State	Noon	ESPNU
Saturday, Feb. 18	Illinois	4 p.m.	BTN
Wednesday, Feb. 22	at Purdue	5:30 p.m.	BTN
Saturday, Feb. 25	at Michigan State	7 p.m.	BTN
Wednesday, Feb. 29	lowa	8 p.m.	ESPNU
Saturday, March 3	at Minnesota	11:30 a.m.	BTN
ThursSun., March 8-11	Big Ten Tournament	TBA	BTN, ESPN, ESPN2, CBS

HUSKERS.COM - THE ONLINE HOME OF NEBRASKA ATHLETICS

Huskers.com, the official home of Nebraska athletics, gives Husker fans an exclusive look inside the program with access to game reports, scores and live statistics, rosters, bios, schedules, ticket purchasing, free gameday audio, streaming press conference video, and on demand access to video highlights and post game soundbites.

Daily practice reports give fans a weeklong inside look at game preparation as well as weekly press conference video, exclusive player and coach features, and Sports Nightly free audio streaming every night from the Husker Sports Network.

On gameday Huskers.com is the place to follow all the action at the Devaney Center with Television and Radio information, free live audio stream from the Husker Sports Network, live blog updates from the press box, live stats, gameday video features, and a place for fans to connect. After the game you can catch the post game press conference on Huskers Nside, watch exclusive, indepth video highlights, and check out game recaps.

You can also take the Huskers with you on your iPhone or Android mobile phone with the official Nebraska Huskers App. Listen to live streaming audio, catch score updates and recaps, and chat with fellow Huskers from your phone.

Friend us on Facebook at www.facebook.com/huskers or follow us on Twitter at www. twitter.com/huskers to stay up to date with the latest news and special features from inside Huskers.com.

TV/RADIO ROSTER



O TONEY MCCRAY Sr. | G/F | 6-6 | 215



2 DAVID RIVERS Fr. | G/F | 6-7 | 174



3 BRANDON RICHARDSON Sr. | G | 6-0 | 190



ka nebraska nebraska

5 JOSIAH MOORE Fr. | G | 6-5 | 200



10 TREVOR MENKE R-Fr. | G | 5-11 | 176



11 JORDAN TYRANCE R-Fr. | G | 6-3 | 195



12 COREY HILLIARD JR. Fr. | G | 6-1 | 183



13 BRANDON UBEL Jr. | F | 6-10 | 235



14 CHRISTOPHER NIEMANN Jr. | C | 6-11 | 275



15 RAY GALLEGOS Jr. | G | 6-2 | 176



21 JORGE BRIAN DIAZJr. | C | 6-11 | 244



23 BO SPENCER Sr. | G | 6-2 | 196



24 DYLAN TALLEYJr. | G | 6-2 | 214



25 CALEB WALKER Sr. | G | 6-4 | 205



32 ANDRE ALMEIDA Sr. | C | 6-11 | 310



33 MIKE FOX Jr. | F | 6-4 | 205



45 KYE KURKOWSKI R-Fr. | F | 6-10 | 212



DOC SADLER Head Coach



DAVID ANWAR Assistant Coach



JEREMY COX
Assistant Coach



WES FLANIGAN
Assistant Coach



CHRIS CROFTDirector of Basketball
Operations



TIM WILSONBasketball Strength Coach



JIM SHAW
Video Coordinator



TONY SCHAMBERCoordinator of
Basketball Operations



R.J. PIETIGAssistant Athletic Trainer



PAT NORRISEquipment Manager



