2023 SCHEDULE (18-0, 9-0 BIG TEN)

AUG	iUST	TV	TIME (CT)
25	Utah State	W, 3-0 (25-2	0, 25-17, 25-17)
26	Lipscomb	W, 3-0 (25-1	0, 25-21, 25-16)
27	SMU	W, 3-0 (25-1	6, 25-23, 25-16)
30	Omaha	W, 3-0 (25-14	4, 25-14, 25-13)

<u>SEP</u>	TEMBER	TV	TIME (CT)
3	at Kansas State	W, 3-0 (25-21,	25-15, 25-19)
6	#16 Creighton	W, 3-1 (25-9, 25-13, 2	3-25, 25-20)
9	Long Beach St.	W, 3-0 (25-18,	25-8, 25-21)
12	at #5 Stanford	W, 3-1 (25-23, 25-16,	19-25, 25-21)
17	#21 Kentucky	W, 3-1 (25-14, 25-22, 2	3-25, 25-21)
22	#21 Ohio State	W, 3-0 (25-14, 2	5-16, 25-21)
24	#12 Minnesota	W, 3-0 (25-23, 2	5-20, 25-22)
29	at #17 Purdue V	V. 3-2 (23-25, 25-22, 25-18,	19-25, 15-12)

30 at Indiana W, 3-1 (23-25, 25-23, 25-15, 25-19)

<u> 0CT</u>	OBER	TV	<u>TIME (CT)</u>
6	at Michigan State	W, 3-1 (25-23, 16	-25, 25-15, 25-11)
7	at Michigan	W, 3-0 (29	-27, 25-17, 25-14)
13	Michigan State	W, 3-1 (25-12, 25-	19, 22-25, 25-15)
14	#13 Penn State	W, 3-0 (25-2	2, 25-22, 25-19)
18	at Northwestern	W, 3-0 (25-1	5, 25-16, 25-21)
21	#1 Wisconsin	BTN	7 p.m.
27	Maryland		7 p.m.
28	Rutgers		7 p.m.
NOV	/EMBER	TV	TIME (CT)
3	at #11 Penn State	BTN	7:30 p.m.
5	at Rutgers		Noon
8	Northwestern	NPM	7 p.m.
12	Illinois	NPM	2 p.m.
17	Michigan	BTN	8 p.m.
19	at lowa		2 p.m.
24	at #1 Wisconsin	BTN	3 p.m.

* = Big Ten Conference match

at Minnesota

25

All matches televised on BTN are streamed on FoxSports.com -All matches televised on Nebraska Public Media are streamed on

BTN

8 p.m.

B1G+ (BigTenPlus.com, subscription required)

-All non-TV matches are streamed on B1G+

(BigTenPlus.com, subscription required)

#2 NEBRASKA CORNHUSKERS vs. #1 WISCONSIN BADGERS



#2 NEBRASKA CORNHUSKERS Record: 18-0, 9-0 Big Ten Head Coach: John Cook Nebraska Record: 674-98 (24th year) Career Record: 835-171 (30th year)

#1 WISCONSIN BADGERS

Record: 18-0, 9-0 Big Ten Head Coach: Kelly Sheffield Wisconsin Record: 282-57 (11th year) Career Record: 555-169 (23rd year) Date: Saturday, Oct. 21 Time: 7 p.m. Location: Lincoln, Neb. Arena: Bob Devaney Sports Center (8,309) TV: BTN Watch Online: FoxSports Radio: Huskers Radio Network Listen: Huskers.com, Huskers App Series Record: Nebraska leads 19-13-1 Streak: Wisconsin, W10

MATCH PREVIEW

• The unbeaten No. 2 Nebraska volleyball team will host unbeaten No. 1 Wisconsin on Saturday at 7 p.m. at the Bob Devaney Sports Center.

• Saturday's match will be televised on Big Ten Network and streamed on FoxSports. Larry Punteney and Emily Ehman will be on the call.

The Huskers Radio Network will broadcast all the action on their radio affiliates, including 107.3 FM in Lincoln and 105.9 FM in Omaha. A live audio stream will be provided at Huskers.com and on the Huskers app.
 An in-house radio broadcast at the Devaney Center can be heard on 87.7 FM.

 John Baylor is in his 30th season doing play-by-play for the Husker volleyball program. Lauren (Cook) West, a former All-America setter for the Huskers, will provide color commentary.

ABOUT THE HUSKERS

• Nebraska (18-0, 9-0 Big Ten) is off to its best start to a season since beginning the 2008 season with a 20-0 record.

• The Huskers, who led the nation in defense in 2022, have held their opponents this season to a combined .123 hitting percentage, which leads the nation.

• Nebraska has been sharp offensively this season, hitting .297 to rank eighth nationally and second in the Big Ten.

• Two-time All-America junior libero Lexi Rodriguez paces the Husker defense with 3.55 digs per set.

• Junior opposite hitter Merritt Beason, a Florida transfer, contributes a team-leading 3.60 kills per set and 2.05 digs per set. Beason is a two-time Big Ten Player of the Week this season.

• Freshman outside hitter Harper Murray is averaging 3.40 kills per set and 1.89 digs per set with a team-high 18 service aces. Murray has been named Big Ten Freshman of the Week three times this season.

• Junior outside hitter Lindsay Krause adds 2.50 kills per set and has a .366 hitting percentage since the Sept. 29 win at Purdue.

• Sophomore middle blocker Bekka Allick leads the Huskers at the net with 1.39 blocks per set to go with 1.60 kills per set.

• Freshman middle blocker Andi Jackson is off to a strong start as a Husker, averaging 2.19 kills per set on a team-high .415 hitting percentage, which ranks second among Big Ten players and 19th in the nation. Jackson is also contributing 1.15 blocks per set.

• Freshman setter Bergen Reilly is putting up 10.48 assists and 2.45 digs per set. Reilly, who leads all Big Ten players in assists per set, became just the second true freshman setter to be a day one starter under John Cook (Nicklin Hames). Reilly has been named Big Ten Setter of the Week twice this year and leads the conference in assists per set.

• Nebraska is 9-10 all-time against AVCA No. 1 ranked teams. The last time the Huskers beat an AVCA No. 1 ranked team at home was Oct. 28, 2012 against Penn State at the NU Coliseum.

• From Sept. 12-Sept. 29, Nebraska played five straight ranked teams and won all five matches. It was the sixth time in school history Nebraska played five matches in a row against ranked teams but the first time NU won all five.

• The Huskers went undefeated in non-conference play for the first time since 2016 and just the second time since 2008.

SCOUTING REPORT: WISCONSIN

• Wisconsin (18-0, 9-0 Big Ten) has won 27 straight Big Ten matches dating back to 2022. The Badgers have also won 30 sets in a row entering Saturday's match.

• Wisconsin ranks third nationally in hitting percentage (.315) and fourth in opponent hitting percentage (.143).

- Sarah Franklin leads the Badgers with 3.85 kills per set, while Devyn Robinson adds 2.91 kills per set.
- Carter Booth ranks first in the Big Ten and eighth nationally in blocks per set at 1.45.
- Anna Smrek is hitting a Big Ten-best .418 on the season and puts up 2.66 kills and 1.03 blocks per set.

AVCA COACHES POLL (OCT. 16)

AV	CA COACHES P	OLL (OCT.	16)	
Rk	Team	Points	Record	Last
1	Wisconsin (59)	1594	17-0	1
2	Nebraska (5)	1539	17-0	2
3	Stanford	1475	15-2	3
4	Washington State	1380	17-2	4
5	Louisville	1338	16-2	6
6	Texas	1277	13-3	7
7	Pittsburgh	1175	16-3	8
8	Oregon	1141	16-3	5
9	BYU	1087	16-3	9
10	Arkansas	1004	17-2	12
11	Penn State	935	13-4	13
12	Tennessee	884	16-2	10
13	Georgia Tech	761	15-3	11
14	Kansas	688	13-4	16
15	Creighton	588	15-4	17
16	Dayton	517	20-2	18
17-	l Arizona State	504	18-2	19
17-	ſ Florida	504	12-4	14
19	Purdue	455	11-6	15
20	Kentucky	429	8-7	23
21	Baylor	389	10-7	20
22	Houston	255	9-7	21
23	Auburn	241	14-4	22
24	UCF	162	16-2	NR
25	Western Kentucky	151	18-4	NR
0.1				4.0

Others Receiving Votes: Minnesota 101, James Madison 40, Iowa State 33, UC Santa Barbara 32, Indiana 30, Ohio State 27, Texas A&M 24, Marquette 15

NEBRASKA'S WEEKLY RANKING

t5
4
4
4
2
2 2 2 2 2 2 2
2
2
2

AVCA POLL RECORDS

Most Weeks Ra	nked	Most Weeks in Top 10		
1. Nebraska	612	1. Nebraska	551	
2. Stanford	604	2. Stanford	522	
3. Penn State	562	3. Texas	441	
4. UCLA	555	4. Penn State	393	
5. USC	521	5. Hawaii	367	
Most Weeks at	<u>No. 1</u>			
1. Nebraska	102			
2. Penn State	97			
3. Stanford	78			
4. UCLA	56			
5. Texas	49			

MATCH NOTES

SERIES HISTORY

• Nebraska is 19-13-1 all-time against Wisconsin, but the Badgers have won the last 10 meetings between the two teams. Nebraska and Wisconsin played twice last year with UW winning 3-0 in Madison on Oct. 26 and 3-1 in Lincoln on Nov. 25. The last time Nebraska beat Wisconsin was Sept. 30, 2017, a 3-2 win in Lincoln.

NO. 1 VS. NO. 2 HISTORY

• Saturday is believed to be the 42nd time No. 1 has played No. 2, including the 33rd time in the regular season. It's the first 1-2 matchup since Nebraska-Stanford in 2019.

• Saturday will be the 16th time No. 1 has played No. 2 in a conference matchup. It's the first since Nebraska-Minnesota in 2016.

- The No. 1 team is 28-13 all-time in 1 vs. 2 matchups.
- The last four 1 vs. 2 matchups have all involved Nebraska, including this Saturday's match.
- Saturday will be the fifth time a 1 vs. 2 matchup has been played in the state of Nebraska.
- The 1 vs. 2 matchup has resulted in a sweep (15 times) more times than it has gone five sets (9 times).
- Current Big Ten teams have been involved in 17 of the 42 all-time 1 vs. 2 matchups (including each of the last 6 times and 11 of the last 14 times).
- Current and future Big Ten teams (including USC, UCLA, Washington and Oregon) have been involved in 33
- of the 42 all-time 1 vs. 2 matchups (including each of the last 9 times and 22 of the last 23 times).

• This will be the sixth time Nebraska has been involved in a 1 vs. 2 matchup. The Huskers are 2-3 all-time in 1-2 matches.

Aug. 26, 1995	#1 Stanford 3, #2 Nebraska 1
Dec. 16, 2006	#1 Nebraska 3, #2 Stanford 1
Aug. 27, 2016	#1 Nebraska 3, #2 Texas 0
Nov. 23, 2016	#2 Minnesota 3, #1 Nebraska 2
Sept. 18, 2019	#2 Stanford 3, #1 Nebraska 1

HUSKERS RANKED NO. 2 IN AVCA COACHES POLL

- Nebraska is ranked second in the AVCA Coaches Poll this week.
- The Huskers have been ranked in the top 10 a total of 551 times, which is also the most in NCAA history.
- Nebraska has appeared in all 612 AVCA Coaches Polls it has been eligible for since it was established in 1982. Nebraska is the only program to be ranked in every eligible poll all-time.

• Nebraska's 612 consecutive weeks of being ranked is the longest active streak in Division I for any sport, leading Connecticut women's basketball and North Carolina women's soccer.

• Nebraska has been ranked No. 1 in 102 all-time polls, the most in NCAA history.

AVCA HALL OF FAMER JOHN COOK IN 24TH SEASON AT NEBRASKA

• Nebraska head coach John Cook is in his 24th season as the Nebraska volleyball head coach in 2023. He has led the Huskers to four national championships, 10 final fours, 12 conference championships and 21 top-10 final rankings since 2000.

• Cook has 833 career wins and is one of the all-time winningest coaches in NCAA history. Since taking over the program in 2000, Cook has led the Huskers to a nation-leading .873 win percentage (672-98).

• Under Cook, the Huskers have achieved 64 AVCA All-Americans and 20 CoSIDA Academic All-Americans, both among the best in the nation. He is a two-time AVCA National Coach of the Year, earning the prestigious honor in 2000 and 2005, and a seven-time conference coach of the year, including Big Ten Coach of the Year in 2016 and 2017, his first and second Big Ten honors with the Huskers in their Big Ten era (2011-present).

• Cook is one of only two active coaches - and one of six all-time - to be a two-time AVCA National Coach of the Year and was honored in 2008 by USA Volleyball, receiving its All-Time Great Coach Award.

• Cook was inducted into the AVCA Hall of Fame in 2017, joining former Husker volleyball coach Terry Pettit in the hall.

HUSKER VOLLEYBALL SETS ATTENDANCE RECORDS

• It was a record-breaking night at Memorial Stadium on Aug. 30 when Nebraska hosted Omaha in an outdoor volleyball match. The attendance of 92,003 set a record for the largest crowd to watch a women's sporting event in the United States. The crowd of more than 92,000 also surpassed what is widely regarded as the world-record attendance for any women's sporting event.

• The previously recognized world record was 91,648 fans in an UEFA Champions League match between Barcelona and Wolfsburg on April 22, 2022, at Camp Nou in Barcelona, Spain. The previous record for an American women's sporting event was 90,185 in USA's FIFA World Cup Final against China on July 10, 1999, at the Rose Bowl in Pasadena, Calif.

Along with the two records mentioned above, the Huskers shattered a pair of NCAA records, exceeding the
previous records for any NCAA volleyball match and an NCAA volleyball regular-season match.

• Entering the match, the largest-ever crowd for any NCAA volleyball match was 18,755 when Nebraska played Wisconsin in the NCAA Final at Nationwide Arena in Columbus, Ohio, on Dec. 18, 2021. The largest NCAA volleyball regular-season attendance was 16,833 when Wisconsin hosted Florida at the Kohl Center in Madison, Wis., on Sept 16, 2022.

• The Husker volleyball program has sold out 313 consecutive regular-season matches entering this week. Nebraska's sellout streak is an NCAA women's record. The Huskers have led the nation in attendance every season since moving into the Bob Devaney Sports Center in 2013.

MATCH NOTES

2023 NEBRASKA VOLLEYBALL HONORS

7/28	Lexi Rodriguez	Preseason All-Big Ten Team
8/27	Laney Choboy	Ameritas Challenge All-Tourney
8/27	Lexi Rodriguez	Ameritas Challenge All-Tourney
8/27	Harper Murray	Ameritas Challenge MVP
8/28	Harper Murray	Big Ten Freshman of the Week
9/18	Harper Murray	Big Ten Freshman of the Week
9/18	Merritt Beason	Big Ten Player of the Week
9/25	Bergen Reilly	Big Ten Freshman of the Week
9/25	Bergen Reilly	Big Ten Setter of the Week
10/2	Harper Murray	Big Ten Freshman of the Week
10/2	Bergen Reilly	Big Ten Setter of the Week
10/2	Merritt Beason	Big Ten Player of the Week
10/9	Lindsay Krause	Big Ten Player of the Week
10/16	Lexi Rodriguez	Big Ten Defensive Player of the Week

RECORD WATCH

Care	er Digs		
1.	1,890	Justine Wong-Orantes	2013-16
2.	1,706	Kayla Banwarth	2007-10
3.	1,587	Nicklin Hames	2018-22
4.	1,568	Jennifer Saleaumua	2002-05
5.	1,410	Jordan Larson	2005-08
6.	1,406	Kenzie Maloney	2015-18
7	1,367	Hannah Werth	2009-12
8.	1,281	Dani Busboom	2003-06
9.	1,255	Kadie Rolfzen	2013-16
10.	1,208	Lexi Rodriguez	2021-pres.

• Nine of the top 11 crowds in NCAA volleyball history are matches that have involved the Huskers.

• Of the 16 largest NCAA volleyball regular-season crowds, 14 have been Nebraska matches.

• On Sept. 22, Nebraska broke its Devaney Center attendance record since the arena was reconfigured for volleyball in 2013. A crowd of 8,711 turned out to see the Nebraska-Ohio State match. Over the summer, 402 seats were added to the Devaney Center, increasing the capacity to 8,309.

HUSKERS RACK UP BIG TEN WEEKLY AWARDS

• On Aug. 28, Nebraska freshman outside hitter Harper Murray was named Big Ten Freshman of the Week. In her first collegiate matches, Murray led the Huskers to a 3-0 record at the Ameritas Players Challenge. The Ann Arbor, Mich., native averaged 3.67 kills per set with a .343 hitting percentage. She also posted 2.33 digs per set and totaled six blocks, five aces and four set assists. Murray had nine kills on .350 hitting with five blocks and four digs in her collegiate debut against Utah State. She followed with 10 kills on .389 hitting with seven digs and three aces. Murray finished the weekend with 14 kills on .310 hitting with 10 digs for her first collegiate double-double.

• On Sept. 18, Merritt Beason was named Big Ten Player of the Week. Beason led the Huskers to a 3-1 road win at No. 5 Stanford and a 3-1 home win against No. 21 Kentucky with 4.00 kills per set on a .354 hitting percentage to go with 1.88 digs per set. Beason had a season-high 17 kills and 10 digs and hit .438 in the win over Kentucky. The junior from Gardendale, Ala., had 15 kills and hit .273 at Stanford.

• Also on Sept. 18, Murray earned her second Big Ten Freshman of the Week honor after averaging 3.63 kills per set with a .349 hitting percentage and 2.00 digs per set in Nebraska's two victories. The Ann Arbor, Mich., native finished with 17 kills and 10 digs and hit .308 in the win over Kentucky. She had 12 kills, six digs, four blocks and three aces while hitting .417 at Stanford.

• On Sept. 25, Bergen Reilly was named the Big Ten Setter of the Week and the Big Ten Freshman of the Week. She led the Huskers to sweeps of No. 21 Ohio State and No. 12 Minnesota by averaging 12.67 assists per set, 1.67 digs per set and 0.83 blocks per set. In the 3-0 win against the Buckeyes, Reilly had 37 assists as the Huskers hit .333. Against Minnesota, Reilly showed her defensive prowess, totaling 39 assists with eight digs and four blocks, including a solo stuff.

• On Oct. 2, Beason was named Big Ten Player of the Week for the second time. Beason led the Huskers to road wins at No. 17 Purdue and Indiana with 4.56 kills per set on a .384 hitting percentage to go with 2.33 digs per set. The junior opposite hitter had 19 kills and hit .368 with nine digs and five blocks in a 3-2 win at No. 17 Purdue. Beason followed up in a 3-1 win at Indiana with a career-high 22 kills and season-high 12 digs while hitting .400.

• Also on Oct. 2, Murray was named Big Ten Freshman of the Week for the third time. Murray posted 4.22 kills per set and 1.67 digs per set while hitting .278 in wins at No. 17 Purdue and Indiana. At Purdue, she had a career-high 21 kills with 10 digs and two blocks in a 3-2 win over the Boilermakers. She followed up the next day at Indiana with 17 kills on a .368 hitting percentage to go with five digs.

• Finally on Oct. 2, Reilly earned Big Ten Setter of the Week for the second week in a row. Reilly led the Huskers to wins at No. 17 Purdue and Indiana over the weekend with 11.89 assists per set and 1.89 digs per set with eight kills and a pair of service aces. She guided the Huskers to a combined .323 hitting percentage on the road. In a 3-2 win at No. 17 Purdue, Reilly had a career-high 54 assists with 12 digs and five kills. She followed up on Saturday in a 3-1 win at Indiana with 53 assists, five digs and three kills.

• On Oct. 9, Lindsay Krause earned her first career Big Ten Player of the Week award after sparking the Huskers to a 3-1 win at Michigan State and a 3-0 sweep at Michigan with 3.43 kills per set on a .458 hitting percentage. Krause had a season-high 15 kills and just one error on 27 swings for a .519 hitting percentage at Michigan. One day earlier at Michigan State, Krause posted nine kills with four digs and two aces while hitting .381.

• On Oct. 16, Lexi Rodriguez earned Big Ten Defensive Player of the Week for the fourth time in her career. Rodriguez led the Huskers to a pair of wins against Michigan State and Penn State by averaging 4.86 digs per set along with 1.57 assists per set. The two-time All-American libero tied her season high with 18 digs in a sweep of No. 13 Penn State on Oct. 14. She had 12 digs alone in the first set. Rodriguez also had four set assists and was perfect on 23 receptions. On Oct. 13 against Michigan State, Rodriguez had 16 digs in a 3-1 win with seven set assists and 10 perfect receptions.

BIG TEN STANDINGS	Conf.	Pct.	Overall	Pct.	Home	Away	Neutral	Streak
Nebraska	9-0	1.000	18-0	1.000	11-0	7-0	0-0	W18
Wisconsin	9-0	1.000	18-0	1.000	8-0	7-0	3-0	W18
Penn State	7-1	.875	13-4	.765	8-0	5-2	0-2	L1
Purdue	6-3	.667	12-6	.667	7-5	4-1	1-0	W2
Indiana	5-4	.556	15-7	.682	7-1	4-4	4-2	L1
Michigan State	5-4	.556	13-7	.650	6-3	5-3	2-1	W2
Minnesota	4-4	.500	8-8	.500	5-3	2-5	1-0	W2
Ohio State	4-5	.444	7-11	.389	2-4	3-6	2-1	L2
Maryland	3-5	.375	13-7	.650	4-2	3-5	6-0	L3
Illinois	3-5	.375	8-10	.444	5-3	3-4	0-3	W1
Northwestern	3-6	.333	9-10	.474	3-5	4-4	2-1	L2
Rutgers	1-7	.125	9-9	.500	2-4	3-5	4-0	L2
Michigan	1-8	.111	3-15	.167	2-6	0-8	1-1	L4
lowa	0-8	.000	8-12	.400	5-7	1-4	2-1	L8

ROSTER

UNIVERSITY QUICK FACTS

Location	Lincoln, Neb.
Population	
Founded	
Enrollment	
Nickname	Cornhuskers, Huskers
Colors	Scarlet & Cream
Conference	Big Ten
Facility (cap.)	Bob Devaney Sports Center (8,309)
Vice Chancellor, Director of Athle	eticsTrev Alberts
Executive Associate AD - SWA	Marquita Armstead

PROGRAM HISTORY

First Year of Volleyball	
	1,451-267-12 (.842)
Conference All-Time Record	
NCAA Tournament Record	
NCAA Semifinal Appearances	
NCAA Final Appearances	
National Championships	. 5 (1995, 2000, 2006, 2015, 2017)
Conference Titles	

TEAM INFORMATION

2022 Overall Record	
2022 Big Ten Record, Finish	
2022 NCAA Tournament	NCAA Regional Semifinals
2022 Final AVCA Ranking	9
2022 AVCA All-Americans Returning/Lost	
2022 Starters Returning/Lost	2+Libero/4
2022 Letterwinners Returning/Lost	
Newcomers	

HUSKERS RADIO NETWORK

John Baylor is in his 30th season as the play-by-play voice of Nebraska volleyball. Lauren (Cook) West, a former All-America setter for the Huskers, has been the color commentator for the Huskers since 2017. Nebraska volleyball matches do not always air on the below affiliate stations. However, all matches can be streamed for free online at Huskers.com or on the official Huskers app.

PLAYFLY HUSKERS RADIO NETWORK VOLLEYBALL AFFILIATES

City	A.ff:1:	Chattan
City	Affiliate	Station
Ainsworth	KBRB-AM*	1400 AM
Ainsworth	KBRB-FM*	92.7 FM
Alliance	KCOW*	1400 AM
Beatrice	KWBE*	1450 AM
Broken Bow	KBBN*	95.3 FM
Columbus	KLIR*	101.1 FM
Fairbury	KUTT*	99.5 FM
Fairbury	KGMT*	1310 AM
Falls City	KTNC*	1230 AM
Fremont	KHUB*	1340 AM
Grand Island	KRGI*	1430 AM
Hastings	KHAS*	1230 AM
Hastings	KLIQ*	94.5 FM
Kearney	KGFW*	1340 AM
Lexington	KRVN*	880 AM
Lincoln	KBBK	107.3 FM
McCook	KSWN	93.9 FM
Nebraska City	KNCY*	1600 AM
North Platte	KHAQ	98.5 FM
Omaha	KXSP*	590 AM
Omaha	KKCD	105.9 FM
Scottsbluff	KNEB*	960 AM
Sidney	KSID-AM*	1340 AM
Sidney	KSID-FM*	98.7 FM
Superior	KRFS	1600 AM
Valentine	KVSH*	940 AM
West Point	KTIC*	840 AM
*Affiliates that only carry se	elected broadcasts	

2023 NEBRASKA VOLLEYBALL NUMERICAL ROSTER

					U STER
No.	Name	Pos.	Ht.	Yr.	Hometown / Previous School
2	Bergen Reilly	S	6-1	Fr.	Sioux Falls, S.D. / O'Gorman
5	Bekka Allick	MB	6-4	So.	Lincoln, Neb. / Waverly
6	Laney Choboy	DS/L	5-3	Fr.	Raleigh, N.C. / Leesville Road
7	Maisie Boesiger	DS/L	5-6	So.	Firth, Neb. / Norris
8	Lexi Rodriguez	DS/L	5-5	Jr.	Sterling, III / Sterling
9	Kennedi Orr	S	6-0	Jr.	Eagan, Minn. / Eagan
10	Caroline Jurevicius	OH	6-2	Fr.	Cleveland, Ohio / Notre Dame-Cathedral Latin
11	Hayden Kubik	OH	6-2	So.	West Des Moines, Iowa / Valley
13	Merritt Beason	OH	6-4	Jr.	Gardendale, Ala. / Gardendale/Florida
14	Ally Batenhorst	OH	6-5	Jr.	Houston, Texas / Seven Lakes
15	Andi Jackson	MB	6-3	Fr.	Brighton, Colo. / Brighton
22	Lindsay Krause	OH	6-4	Jr.	Papillion, Neb. / Skutt Catholic
27	Harper Murray	OH	6-2	Fr.	Ann Arbor, Mich. / Skyline
44	Maggie Mendelson	MB	6-5	So.	Ogden, Utah / Fremont

COACHING STAFF

Head Coach: John Cook (24th year; San Diego, 1979) Assistant Coach/Recruiting Coordinator: Jaylen Reyes (6th year; BYU, 2015) Assistant Coach: Kelly Hunter (2nd year; Nebraska, 2017) Assistant Coach: Jordan Larson (1st year; Nebraska, 2008) Director of Operations: Lindsay Peterson (18th year; Nebraska, 2003) Video & Administrative Coordinator: Brian Magbitang (4th year; Wichita State, 2016)

2023 NEBRASKA VOLLEYBALL ALPHABETICAL ROSTER

204		LLL I DALL	ALFIIA	DLIICA	
No.	Name	Pos.	Ht.	Yr.	Hometown / Previous School
5	Bekka Allick	MB	6-4	So.	Lincoln, Neb. / Waverly
14	Ally Batenhorst	OH	6-5	Jr.	Houston, Texas / Seven Lakes
13	Merritt Beason	OH	6-4	Jr.	Gardendale, Ala. / Gardendale/Florida
7	Maisie Boesiger	DS/L	5-6	So.	Firth, Neb. / Norris
6	Laney Choboy	DS/L	5-3	Fr.	Raleigh, N.C. / Leesville Road
15	Andi Jackson	MB	6-3	Fr.	Brighton, Colo. / Brighton
10	Caroline Jurevicius	OH	6-2	Fr.	Cleveland, Ohio / Notre Dame-Cathedral Latin
22	Lindsay Krause	OH	6-4	Jr.	Papillion, Neb. / Skutt Catholic
11	Hayden Kubik	OH	6-2	So.	West Des Moines, Iowa / Valley
44	Maggie Mendelson	MB	6-5	So.	Ogden, Utah / Fremont
27	Harper Murray	OH	6-2	Fr.	Ann Arbor, Mich. / Skyline
9	Kennedi Orr	S	6-0	Jr.	Eagan, Minn. / Eagan
2	Bergen Reilly	S	6-1	Fr.	Sioux Falls, S.D. / O'Gorman
8	Lexi Rodriguez	DS/L	5-5	Jr.	Sterling, III / Sterling

COACHING STAFF

Head Coach: John Cook (24th year; San Diego, 1979) Assistant Coach/Recruiting Coordinator: Jaylen Reyes (6th year; BYU, 2015) Assistant Coach: Kelly Hunter (2nd year; Nebraska, 2017) Assistant Coach: Jordan Larson (1st year; Nebraska, 2008) Director of Operations: Lindsay Peterson (18th year; Nebraska, 2003) Video & Administrative Coordinator: Brian Magbitang (4th year; Wichita State, 2016)

PRONUNCIATION GUIDE

FROMUNCIAL	
Ally Batenhorst	BAY-ten-horst
	MAY-see BO-siq-er
Laney Choboy	СНО-boy
Caroline Jurevicius	CARE-oh-line jur-uh-VISH-us
	KRAU-zee (rhymes with WOW-zee)
	CUE-bik

HEAD COACH JOHN COOK

At Nebraska

- Head Coach (2000-present)
- Associate Head Coach (1999)
- Assistant Coach (1988-91)

Other Coaching Experience

 Head Coach, Wisconsin (1992-98) • Assistant Coach, U.S. Men's National

Team (1992)

- San Diego VB Club (1986-88)
- UC-San Diego (1983-84)
- Francis Parker High School (1981-88)

Education

- University of San Diego (1979)
- Bachelor's Degree, History
- San Diego State University (1991) Master's Degree, Teaching and Coaching Effectiveness

NCAA Winningest Programs Since 2000 (entering week)

No.	Team	Record	Pct.
1.	Nebraska	673-98	.873
2.	Florida	653-105	.861
3.	Penn State	678-120	.850
4.	Hawaii	613-109	.849
5.	Stanford	627-130	.828

NCAA Winningest Active Coaches (entering week)

No.	Team	Record	Pct.
1.	Heather Olmstead, BYU	230-32	.878
2.	Mary Wise, Florida	1,038-199	.839
3.	Dan Fisher, Pittsburgh	349-67	.839
4.	Jerritt Elliott, Texas	624-125	.833
5.	John Cook, Nebraska	834-171	.830

(record at four-year colleges only; minimum five years)

NCAA All-Time Winningest Coaches (entering week)

No.	Team	Record	Pct.
1.	Don Shaw, Stanford	440-70	.863
2.	Dave Shoji, Hawaii	1,202-204-1	.855
3.	Russ Rose, Penn State	1,330-229	.853
4.	*Mary Wise, Florida	1,038-199	.839
5.	*Jerritt Elliott, Texas	624-125	.833
6.	*John Cook, Nebraska	834-171	.830
7.	John Dunning, Pacific/Stanford	888-185	.828
8.	Terry Pettit, Nebraska	694-148-12	.820
9.	Elaine Michaelis, BYU	886-219-5	.800
10.	Brian Gimmillaro, Long Beach St.	835-221	.791
*-ac	tive		

(record at four-year colleges only; minimum 10 years)

Career Achievements

- 4 National Championships (2000, 2006, 2015, 2017)
- 7 NCAA Finals appearances
- 10 NCAA Semifinals appearances
- 21 NCAA Regional Final (19 at NU) appearances
- 25 NCAA Regional (22 at NU) appearances
- 13 Conference Championships (12 at NU)

Coaching Honors

- AVCA Hall of Fame Inductee (2017)
- USA Volleyball All-Time Great Coach Award (2008)
- AVCA Division I National Coach of the Year (2000, 2005)
- Volleyball Magazine National Coach of the Year (2008, 2018)
- AVCA Division I Region Coach of the Year (2000, 2005, 2008, 2016)
- Big Ten Coach of the Year (1997, 2016, 2017)
- Big 12 Coach of the Year (2001, 2005, 2008, 2010)
- NACDA/USOC Collegiate Coaches Award (1997)

Year-by-Year Record Conf. Record Conf. Place Postseason Finish AVCA Rk. Year Overall Pct. Pct. 1992 (UW) 14-17 .452 9-11 450 7th NR 1993 (UW) 19-13 .593 11-9 .550 5th NCAA Second Round NR 11-9 1994 (UW) 21-12 .636 .550 5th NCAA First Round NR 1995 (UW) 22-15 .595 9-11 .450 7th **NIVC Champion** NR 1996 (UW) 25-8 .758 13-7 .650 5th NCAA Regional Semifinals 15th 1997 (UW) 30-3 .909 19-1 .950 t1st NCAA Regional Finals 5th NCAA Regional Finals 1998 (UW) 30-5 17-3 .850 2nd 7th .857 NCAA Champion 2000 (NU) 34-0 1.000 20-0 1.000 1st 1st 2001 (NU) 31-2 .940 20-0 1.000 1st NCAA Semifinals 3rd 2002 (NU) 31-2 .940 20-0 1.000 NCAA Regional Finals 5th 1st 2003 (NU) 28-5 .850 17-3 .850 2nd NCAA Regional Semifinals 13th 2004 (NU) 30-2 .938 20-0 1.000 NCAA Regional Finals 1st 5th 2005 (NU) 33-2 .943 19-1 .950 1st NCAA Runner-Up 2nd 33-1 .971 19-1 .950 NCAA Champion 2006 (NU) 1st 1st NCAA Regional Finals 2007 (NU) 30-2 .938 19-1 .950 5th 1st 2008 (NU) 31-3 .912 18-2 900 NCAA Semifinals 1st 3rd 2009 (NU) 26-7 .788 16-4 .800 3rd NCAA Regional Finals 5th 2010 (NU) 29-3 .906 19-1 .950 1st NCAA Regional Semifinals 7th 2011 (NU)* 25-5 .833 17-3 .850 NCAA Second Round 12th 1st 2012 (NU) 26-7 .788 15-5 .750 t2nd NCAA Regional Finals 7th NCAA Regional Finals 2013 (NU) 26-7 .788 16-4 .800 2nd 7th NCAA Regional Finals 23-10 .697 14-6 .700 4th 8th 2014 (NU) 2015 (NU) 32-4 .889 17-3 .850 2nd NCAA Champion 1st 2016 (NU) 31-3 .939 18-2 .900 NCAA Semifinals 4th 1st 2017 (NU) 32-4 .889 19-1 .950 t1st NCAA Champion 1st 2018 (NU) 29-7 .806 15-5 .750 t3rd NCAA Runner-Up 2nd 2019 (NU) 28-5 .848 17-3 .850 t2nd NCAA Regional Finals 5th 2020 (NU) 16-3 .842 14-2 .875 3rd NCAA Regional Finals 6th 26-8 .765 15-4 .789 2nd NCAA Runner-Up 2nd 2021 (NU) 16-4 .800 NCAA Regional Semifinals 2022 (NU) 26-6 .827 2nd 9th 2023 (NU) 18-0 1.000 9-0 1.000 .825 Totals

*Nebraska's first year in the Big Ten

Major Player Honors Under Cook

Honda-Broderick Cup Winner

• Sarah Pavan (2006)

Olympians

- Justine Wong-Orantes (2020)
- Kayla Banwarth (2016)
- Kelsey Robinson (2016, 2020)
- Sarah Pavan (2016 Beach, 2020
- Beach)
- Jordan Larson (2012, 2016, 2020)
- Nancy Metcalf (Meendering) (2004)

- U.S. National Team • Greichaly Cepero (2002-03)
- Nancy Metcalf (Meendering) (2002-13)
- Tracy Stalls (2007-11)
- Jordan Larson (2009-present)
- Kayla Banwarth (2011-16)
- Kelsey Robinson (2014-present)
- Amber Rolfzen (2017-2020)
- Justine Wong-Orantes (2017-present)
- Kadie Rolfzen (2018-2020)
- Mikaela Foecke (2019-2020)

Canadian National Team

• Sarah Pavan (Beach, 2013-pres.)

AVCA National Player of the Year

- Greichaly Cepero (2000)
- Christina Houghtelling (2005)

Honda Sport Award Winners Greichaly Cepero (2000)

• Sarah Pavan (2006)

- AVCA Hall of Fame Inductee
- Two-time AVCA National Coach of the Year
- USA Volleyball All-Time Great Coach Award
- Seven-time Conference Coach of the Year
- 64 AVCA All-Americans at NU (27 first team)
- 20 CoSIDA Academic All-Americans at NU (13 first team)
- Nation's best win percentage while at NU

Collegiate Record

- Overall: 835-171 (.830)
- At Nebraska: 674-98 (.873)
- Big Ten Overall: 291-93 (.758)
- Big Ten at Nebraska: 202-42 (.828)
- NCAA Overall: 92-24 (.793)
- NCAA at Nebraska: 84-19 (.816)

Sarah Pavan (2010-13)

- - Sarah Pavan (2006)

- 835-171 .830 498-106

OFFSEASON STORIES

Huskers Add Transfer Merritt Beason

The Nebraska volleyball program announced the addition of Florida transfer Merritt Beason on Dec. 23. Beason, a 6-3 opposite hitter, joined the Huskers in January after playing the last two seasons at Florida, where she was an All-SEC and AVCA All-Southeast Region honoree in 2022, as well as an All-SEC Freshman Team selection in 2021.

As a sophomore at Florida in 2022, Beason helped the Gators win a share of the SEC Championship by averaging 3.35 kills per set with a .261 hitting percentage. She had doubledigit kills in 21 of 28 matches played and had a career-best 21 kills with eight digs, three aces and a pair of blocks in a five-set win at Wisconsin in September. Beason also led the Gators with 38 service aces on the season – ranking third in the SEC - and contributed 1.92 digs per set and 0.88 blocks per set. She led the Gators in kills and aces per set and was second in digs and third in blocks. Beason received All-America honorable mention by VolleyballMag.com following the season after captaining the Gators to an NCAA regional semifinal appearance.

Beason was named the MVP of the 2022 Pan American Cup as the U.S. Women's U21 National Team won gold last June in La Paz, Mexico. Beason played alongside current Huskers Lexi Rodriguez and Bekka Allick on the team. In the 3-1 championship win over Argentina, Beason had a team-high 14 kills and three blocks, while Allick had 12 kills and two blocks and Rodriguez had 24 digs.

Huskers Welcome Five Talented Freshmen

The 2023 Nebraska volleyball signing class was ranked the No. 1 class by PrepVolleyball.com, the second time in three years the Huskers were awarded the top spot. The Huskers' five freshmen, who all enrolled in January, are:

- Laney Choboy, 5-3, DS/L, Raleigh, N.C.
- Andi Jackson, 6-3, MB, Brighton, Colo.
- Caroline Jurevicius, 6-2, OH, Chardon, Ohio
- Harper Murray, 6-2, OH, Ann Arbor, Mich.
- Bergen Reilly, 6-1, S, Sioux Falls, S.D.

Jordan Larson Named Assistant Coach

Nebraska volleyball and U.S. Women's National Team legend Jordan Larson has been named a full-time assistant coach for the Nebraska volleyball program, head coach John Cook announced June 13. Larson will join Cook and assistant coaches Jaylen Reyes and Kelly Hunter on the Husker staff once her summer playing schedule wraps up in September. The NCAA Division I Council adopted a proposal in January that, among other changes, allows teams that utilize a volunteer coach to add a full-time coach position beginning this season.

"One of the greatest honors of being the Nebraska volleyball coach is when I have the opportunity to coach with a former player," Cook said. "Jordan and I have talked for years about coaching at Nebraska. She will bring a wealth of experience that she can share with our players. There is no place like Nebraska!"

One of the greatest American volleyball players in history, Larson was the team captain, Best Outside Hitter and Most Valuable Player when the U.S. won its first Olympic women's volleyball gold medal in Tokyo in 2021. After the Olympics, she continued to play club volleyball in China and Italy but planned to retire from international competition. However, in May she announced her return to the national team.

A native of Hooper, Neb., Larson was a standout on some of the greatest teams in program history from 2005 to 2008 and was inducted into the Nebraska Athletic Hall of Fame in 2020. She helped Nebraska to a top-five NCAA Tournament finish in each of her four seasons. The Huskers went 127-8 during her career with four Big 12 Conference titles and three trips to the NCAA semifinals, including the 2006 national title and a runner-up finish in 2005.

Individually, Larson was an All-American on the court and in the classroom. She was a three-time All-American and a twotime first-team All-American. At the conference level, Larson was a two-time Big 12 Defensive Player of the Year and the 2008 Big 12 Player of the Year. She was also an Academic All-American as a senior. Larson finished her Husker career with 1,600 kills, 1,410 digs and a school-record 186 aces.

Huskers Complete 17-Day Brazil Trip

The Nebraska volleyball team took a foreign team trip to Brazil in June 2023. The Huskers spent 17 days traveling in Belo Horizonte, Rio de Janeiro, Saquarema and Búzios. Nebraska went 5-0 on the trip and was crowned tournament champions. The highlights included a 4-1 win against the Brazil U21 National Team and a 3-2 win over the Brazil Military Selection Team after the Huskers trailed 2-1. The Huskers visited Sugarloaf Mountain and the Christ the Redeemer statue and also spent time at outreach events with local youth.

"It was perfect for us," Cook said. "The great thing was that we could play two teams because we took 14 players. Sometimes you don't get to take everybody so it was great. We had one team one night and then we switch setters and play another team. We mix them up, and so it was very productive in that way. We won a lot of close games. I think we only lost one close, deuce game. So we won all the other ones. I saw them step up. We were down, I think, 24-21 in a game and we made three unreal plays to tie it up and then win it. They were big-time plays. So it's good to see your team step up on the road like that and be able to win those.

Beason, Rodriguez Named Team Captains

Junior opposite hitter Merritt Beason and two-time All-American libero Lexi Rodriguez will serve as the Huskers' team captains for the 2023 season. Rodriguez was one of three team captains as a sophomore last year, while Beason is in her first year in the program after transferring from Florida, where she was a captain in 2022. The Huskers have no seniors on their roster. Rodriguez and Beason were notified of their captaincy by the captain of the flight home from Brazil.

Rodriguez is a two-time AVCA All-American and All-Big Ten libero. She was also a third-team Academic All-American in 2022 majoring in advertising and public relations. Rodriguez led the Huskers to a nation-leading .128 opponent hitting percentage with 4.26 digs per set in 2022. Beason was an All-SEC and AVCA All-Region selection as a sophomore at Florida in 2022. As a sophomore she helped the Gators win a share of the SEC Championship by averaging 3.35 kills per set with a .261 hitting percentage.

Huskers on TV 20 Times in 2023

• The Nebraska volleyball team will have 20 of its 29 regularseason matches set for TV broadcasts this season.

• The Huskers will play on Big Ten Network 14 times, on Nebraska Public Media five times and on ESPN once. All matches televised on Big Ten Network can be streamed on FoxSports.com. The five matches televised on Nebraska Public Media can be streamed on B1G+ with a subscription.

• The four non-televised home matches will be streamed on B1G+ with a subscription. Those matches include: Lipscomb (Aug. 26), SMU (Aug. 27), Maryland (Oct. 27) and Rutgers (Oct. 28).

Rodriguez Named to Preseason All-Big Ten Team

 Nebraska junior libero Lexi Rodriguez was a unanimous selection to the Preseason All-Big Ten Team. Rodriguez was one of just three players who was unanimously selected by the league's 14 head coaches.

• Rodriguez is a two-time AVCA All-American and All-Big Ten selection. The Sterling, Ill., native was a unanimous All-Big Ten pick last year after leading the Huskers to a nation-leading .128 opponent hitting percentage with 4.26 digs per set. Rodriguez earned AVCA second team All-America accolades in 2022, and she was a first-team All-American and the AVCA National Freshman of the Year in 2021, as well as the Big Ten Defensive Player of the Year.

• The Huskers were picked second in the preseason poll behind Wisconsin. Minnesota was third, followed by Penn State and Purdue.

#2 BERGEN REILLY

2 BERGEN REILLY

FRESHMAN • SETTER 6-1 • SIOUX FALLS, S.D.



CAREER HONORS & AWARDS

• Big Ten Setter of the Week (Sept. 25, 2023; Oct. 2, 2023)

- Big Ten Freshman of the Week (Sept. 25, 2023)
- Tom Osborne Citizenship Team (2023)

PERSONAL

- Born May 26, 2005
- Parents are Brendan and Tiffany
- Major is business and law

2023 MATCH-BY-MATCH

				A	ttac	k		Set			S	erve			Rec	ept			Blo	cki	ng		Те	am	
Date	Opponent	SP	к	E	TA	PCT	Α	TA	PCT	SA	SE	TA	PCT	RE	TA	PCT	DIG	BS	BA	BE	TOTAL	BHE	POINTS	HIT%	SCORE
08/25/2023	Utah St.	*3	4	0	6	.667	26	64	.406	0	1	17	.941	0	0	.000	7	0	3	1	3.0	0	5.5	.286	3-0
08/26/2023	Lipscomb	*3	2	1	4	.250	29	61	.475	1	2	15	.867	0	0	.000	9	0	1	0	1.0	0	3.5	.366	3-0
08/27/2023	SMU	*3	1	0	5	.200	29	92	.315	0	1	16	.938	0	0	.000	9	0	2	0	2.0	0	2.0	.144	3-0
08/30/2023	Omaha	*3	3	0	6	.500	19	61	.311	0	1	11	.909	0	0	.000	7	0	1	0	1.0	0	3.5	.263	3-0
09/03/2023	at Kansas St.	*3	1	0	4	.250	29	69	.420	1	1	18	.944	0	0	.000	12	0	1	0	1.0	0	2.5	.277	3-0
09/06/2023	Creighton	*4	0	1	5	200	42	86	.488	2	0	23	1.000	0	1	1.000	11	0	2	0	2.0	0	3.0	.305	3-1
09/09/2023	Long Beach St.	*3	4	0	7	.571	32	61	.525	1	3	13	.769	0	0	.000	8	0	0	0	0.0	0	5.0	.393	3-0
09/12/2023	at Stanford	*4	3	0	4	.750	37	84	.440	0	5	24	.792	0	0	.000	7	0	3	0	3.0	0	4.5	.333	3-1
09/17/2023	Kentucky	*4	2	1	10	.100	46	96	.479	0	3	23	.870	0	0	.000	12	0	3	0	3.0	1	3.5	.338	3-1
09/22/2023	Ohio St.	*3	1	0	4	.250	37	71	.521	1	2	13	.846	0	0	.000	2	0	1	0	1.0	1	2.5	.333	3-0
09/24/2023	Minnesota	*3	1	1	7	.000	39	83	.470	0	1	11	.909	0	0	.000	8	1	3	0	4.0	0	3.5	.214	3-0
09/29/2023	at Purdue	*5	5	0	9	.556	54	128	.422	1	1	28	.964	0	0	.000	12	0	1	0	1.0	0	6.5	.311	3-2
09/30/2023	at Indiana	*4	3	0	5	.600	53	104	.510	1	2	19	.895	0	0	.000	5	0	1	0	1.0	0	4.5	.338	3-1
10/06/2023	at Michigan St.	*4	1	0	2	.500	29	86	.337	1	2	17	.882	0	0	.000	5	0	0	0	0.0	0	2.0	.168	3-1
10/07/2023	at Michigan	*3	1	1	5	.000	40	79	.506	1	5	14	.643	0	0	.000	7	0	0	0	0.0	0	2.0	.343	3-0
10/13/2023	Michigan St.	*4	3	1	8	.250	38	85	.447	0	4	22	.818	0	0	.000	16	0	3	0	3.0	0	4.5	.302	3-1
10/14/2023	Penn St.	*3	2	1	4	.250	33	80	.413	0	3	11	.727	0	0	.000	9	0	3	0	3.0	0	3.5	.269	3-0
10/18/2023	at Northwestern	*3	2	1	3	.333	38	72	.528	2	2	13	.846	0	0	.000	6	0	0	0	0.0	0	4.0	.395	3-0
Totals		62	39	8	98	.316	650	1462	.445	12	39	308	.873	0	1	1.000	152	1	28	1	29.0	2	66.0		

Sets Played	Kills per set	Assists per set	Service aces per set	Digs per set	Blocks per set	Points per set
62	0.63	10.48	0.19	2.45	0.47	1.06

2023 (FRESHMAN)

- Was named Big Ten Setter of the Week and Freshman of the Week on Sept. 25 following 39 assists and eight digs against No. 12 Minnesota (Sept. 24) and 37 assists against Ohio State (Sept. 22)
- Put up 54 assists with 12 digs and five kills in a 3-2 win at No. 17 Purdue (Sept. 29)
- Registered 53 assists in a 3-1 win at Indiana (Sept. 30)
- Named Big Ten Setter of the Week on Oct. 2 following her performances at Purdue and Indiana
- Had 46 assists and 12 digs in a 3-1 win over No. 21 Kentucky (Sept. 17)
- Recorded 42 assists and 11 digs with a pair of service aces in a 3-1 win against No. 16 Creighton (Sept. 6)
- Had 38 assists and 16 digs in a 3-1 win over Michigan State (Oct. 13)
- Posted 37 assists, seven digs and three blocks in a 3-1 victory at No. 5 Stanford (Sept. 12)
- Set the Huskers to a Big Ten-leading .299 hitting percentage in non-conference play

- Won gold with the U.S. Girls U19 Team at the 2022 Pan American Cup and was named MVP and "Best Setter" of the tournament
- Competed on the U.S. Girls U18 Team at the 2021 FIVB World Championships, earning the bronze medal
- Was called up to the U.S. Women's National Team in September of 2022 for the Pan Am Final Six and appeared in 11 sets and made two starts to help the Americans earn the silver medal
- Selected to play in the 2022 Under Armour All-America Game
- Named an AVCA and MaxPreps High School First-Team All-American
- Attended O'Gorman High School in Sioux Falls, S.D.
- Was a three-time South Dakota Gatorade Player of the Year after leading O'Gorman to back-to-back Class AA state championships in 2020 and 2021
- Was a four-time South Dakota Class AA first-team all-state selection and three-time Sioux Falls Argus Leader Super Six Player of the Year
- As a senior outside hitter for the Knights, led the team with 4.7 kills per set with a .307 hitting percentage, as well as 60 service aces and 338 digs
- Played club volleyball for Kairos
- Ranked No. 4 overall and the No. 1 setter recruit by PrepVolleyball.com

#5 BEKKA ALLICK

5 BEKKA ALLICK

SOPHOMORE • MIDDLE BLOCKER 6-4 • LINCOLN, NEB.



CAREER HONORS & AWARDS

- AVCA All-Region Team (2022)
- All-Big Ten Second Team (2022)
- All-Big Ten Freshman Team (2022)
- Big Ten Freshman of the Week (Oct. 17, 2022; Oct. 24, 2022)
- Nebraska Scholar-Athlete Honor Roll (Fall 2022; Spring 2022)
- Sam Foltz 27 Hero Leadership Award (2023)
- Tom Osborne Citizenship Team (2023)

PERSONAL

- Born on Jan. 26, 2004
- Mother is Colleen Ziegelbein

• Brother, Josiah, is a grad transfer on the Nebraska men's basketball team

• Major is business management

2023 MATCH-BY-MATCH

				A	ttack			S	et		S	erv	е		Rec	ept			Blo	ocki	ing		Те	am	
Date	Opponent	SP	K	E	TA	PCT	Α	TA	PCT	SA	SE	TA	PCT	RE	TA	PCT	DIG	BS	BA	BE	TOTAL	BHE	POINTS	HIT%	SCORE
08/25/2023	Utah St.	*3	5	1	8	.500	0	1	.000	1	1	9	.889	0	0	.000	0	1	6	1	7.0	0	10.0	.286	3-0
08/27/2023	SMU	*3	7	4	15	.200	0	0	.000	0	0	0	.000	0	0	.000	1	0	4	0	4.0	0	9.0	.144	3-0
08/30/2023	Omaha	*2	0	0	5	.000	0	0	.000	0	0	0	.000	0	0	.000	0	0	3	0	3.0	0	1.5	.263	3-0
09/03/2023	at Kansas St.	*3	3	3	10	.000	1	2	.500	0	0	0	.000	0	1	1.000	1	0	7	0	7.0	0	6.5	.277	3-0
09/06/2023	Creighton	*3	7	1	10	.600	0	0	.000	0	0	0	.000	0	0	.000	0	0	2	0	2.0	0	8.0	.305	3-1
09/09/2023	Long Beach St.	*2	3	2	10	.100	0	0	.000	0	0	0	.000	0	0	.000	0	0	4	0	4.0	0	5.0	.393	3-0
09/12/2023	at Stanford	*4	7	1	12	.500	1	1	1.000	0	0	0	.000	0	1	1.000	1	0	8	0	8.0	0	11.0	.333	3-1
09/17/2023	Kentucky	*4	4	1	10	.300	0	0	.000	0	0	0	.000	1	1	.000	1	0	6	2	6.0	0	7.0	.338	3-1
09/22/2023	Ohio St.	*3	8	1	15	.467	0	1	.000	0	0	0	.000	0	0	.000	1	0	5	1	5.0	0	10.5	.333	3-0
09/24/2023	Minnesota	*3	5	3	9	.222	0	0	.000	0	0	0	.000	0	0	.000	0	0	3	0	3.0	0	6.5	.214	3-0
09/29/2023	at Purdue	*5	9	2	14	.500	0	2	.000	0	0	0	.000	0	0	.000	2	4	4	0	8.0	0	15.0	.311	3-2
09/30/2023	at Indiana	*2	0	1	4	250	1	1	1.000	0	0	0	.000	0	0	.000	0	0	0	1	0.0	0	0.0	.338	3-1
10/06/2023	at Michigan St.	*4	1	3	10	200	1	2	.500	0	0	0	.000	0	0	.000	3	1	3	0	4.0	0	3.5	.168	3-1
10/07/2023	at Michigan	*3	4	1	11	.273	1	1	1.000	0	0	0	.000	0	0	.000	1	1	2	0	3.0	0	6.0	.343	3-0
10/13/2023	Michigan St.	2	5	2	8	.375	0	1	.000	0	0	0	.000	0	0	.000	0	0	3	0	3.0	0	6.5	.302	3-1
10/14/2023	Penn St.	*3	6	4	13	.154	0	2	.000	0	0	0	.000	0	0	.000	3	0	3	1	3.0	0	7.5	.269	3-0
10/18/2023	at Northwestern	*3	9	1	10	.800	0	1	.000	0	0	0	.000	0	0	.000	1	0	2	0	2.0	0	10.0	.395	3-0
Totals		52	83	31	174	.299	5	15	.333	1	1	9	.889	1	3	.667	15	7	65	6	72.0	0	123.5		
Plaver Aver	-																								

Sets Played	Kills per set	Assists per set	Service aces per set	Digs per set	Blocks per set	Points per set
52	1.60	0.10	0.02	0.29	1.38	2.38

2023 (SOPHOMORE)

- Recorded nine kills on .800 hitting in a sweep at Northwestern (Oct. 18)
- Posted nine kills on .500 hitting with eight blocks (four solo) at No. 17 Purdue (Sept. 29)
- Had eight kills on .467 hitting with five blocks in her Big Ten opener against No. 21 Ohio State (Sept. 22)
- Posted seven kills, eight blocks and hit .500 in a 3-1 win at No. 5 Stanford (Sept. 12)
- Also had seven kills on .600 hitting in a 3-1 victory against No. 16 Creighton (Sept. 6)
- Had seven blocks in matches against Utah State (Aug. 25) and Kansas State (Sept. 3)
- Ranked first in the Big Ten and fourth nationally in non-conference play with 1.71 blocks per set

2022 (FRESHMAN)

- Named to the AVCA All-Region Team after finishing her first season as a Husker with 1.89 kills per set, 1.01 blocks per set and a team-high .326 hitting percentage
- Also served 10 aces and made 50 digs in 29 matches played
- Was an All-Big Ten Second Team and a unanimous All-Big Ten Freshman Team member
- Named Big Ten Freshman of the Week twice

- Was the Nebraska Gatorade Player of the Year following her senior season at Waverly High School in 2021
- Was a four-year high school letterwinner, playing at Lincoln North Star for two years and Waverly for two years
- Earned Class A all-state honorable mention as a freshman and sophomore
- Suffered an injury in her junior season but garnered Class B all-state honorable mention
- Selected to the U.S. U21 National Team that won gold at the 2022 Pan American Cup in Mexico
- Had 14 points on 12 kills and two blocks in the championship match against Argentina
- Was a member of the U.S. U18 National Team and competed at the FIVB U18 World Championships, where the Americans finished third
- Had 13 kills and three blocks against Serbia in the bronze-medal match
- Played club for VC Nebraska, winning a national championship on her 18 Club team with all-tournament team honors
- Ranked the No. 6 player nationally in the 2022 class by PrepVolleyball.com

#6 LANEY CHOBOY

6 LANEY CHOBOY

FRESHMAN · DS/LIBERO 5-3 · RALEIGH, N.C.



CAREER HONORS & AWARDS

- Ameritas Players Challenge All-Tournament Team (2023)
- Tom Osborne Citizenship Team (2023)

PERSONAL

- Born Jan. 6, 2005
- Parents are Jon and Tammy
- Major is psychology

2023 MATCH-BY-MATCH

				A	ttad	:k		Se	t		S	erve			Rece	ept			Blo	ocki	ng		Te	am	
Date	Opponent	SP	ĸ	E	TA	PCT	Α	TA	PCT	SA	SE	TA	PCT	RE	TA	PCT	DIG	BS	BA	BE '	TOTAL	BHE	POINTS	HIT%	SCORE
08/25/2023	Utah St.	*3	0	0	0	.000	1	2	.500	0	0	0	.000	0	8	1.000	1	0	0	0	0.0	0	0.0	.286	3-0
08/26/2023	Lipscomb	3	0	0	0	.000	0	1	.000	0	0	2	1.000	1	3	.667	4	0	0	0	0.0	0	0.0	.366	3-0
08/27/2023	SMU	*3	0	0	0	.000	1	2	.500	0	0	5	1.000	0	7	1.000	7	0	0	0	0.0	0	0.0	.144	3-0
08/30/2023	Omaha	*3	0	0	0	.000	3	4	.750	1	2	9	.778	0	4	1.000	1	0	0	0	0.0	0	1.0	.263	3-0
09/03/2023	at Kansas St.	*3	0	0	0	.000	1	2	.500	0	1	4	.750	0	8	1.000	8	0	0	0	0.0	0	0.0	.277	3-0
09/06/2023	Creighton	*4	0	0	0	.000	2	4	.500	3	2	19	.895	0	8	1.000	10	0	0	0	0.0	0	3.0	.305	3-1
09/09/2023	Long Beach St.	*3	0	0	0	.000	4	4	1.000	1	2	15	.867	0	10	1.000	4	0	0	0	0.0	0	1.0	.393	3-0
09/12/2023	at Stanford	*4	0	0	0	.000	0	1	.000	0	1	12	.917	1	19	.947	4	0	0	0	0.0	0	0.0	.333	3-1
09/22/2023	Ohio St.	*3	0	0	0	.000	0	2	.000	0	1	11	.909	0	8	1.000	7	0	0	0	0.0	0	0.0	.333	3-0
09/24/2023	Minnesota	*3	0	0	0	.000	0	0	.000	0	1	13	.923	0	19	1.000	8	0	0	0	0.0	0	0.0	.214	3-0
09/29/2023	at Purdue	*5	0	0	0	.000	2	3	.667	0	3	14	.786	1	25	.960	14	0	0	0	0.0	0	0.0	.311	3-2
09/30/2023	at Indiana	*4	0	0	0	.000	3	5	.600	0	2	15	.867	0	19	1.000	8	0	0	0	0.0	0	0.0	.338	3-1
10/06/2023	at Michigan St.	*4	0	0	0	.000	0	1	.000	0	0	5	1.000	1	14	.929	3	0	0	0	0.0	0	0.0	.168	3-1
10/07/2023	at Michigan	*3	0	0	0	.000	0	0	.000	0	0	0	.000	0	7	1.000	2	0	0	0	0.0	0	0.0	.343	3-0
10/13/2023	Michigan St.	*4	0	0	0	.000	1	3	.333	0	2	3	.333	0	13	1.000	6	0	0	0	0.0	0	0.0	.302	3-1
10/14/2023	Penn St.	*3	0	0	0	.000	2	2	1.000	0	0	0	.000	0	5	1.000	1	0	0	0	0.0	0	0.0	.269	3-0
10/18/2023	at Northwestern	*3	0	0	0	.000	0	0	.000	0	2	10	.800	0	7	1.000	2	0	0	0	0.0	0	0.0	.395	3-0
Totals		58	0	0	0	.000	20	36	.556	5	19	137	.861	4	184	.978	90	0	0	0	0.0	0	5.0		

Player Averages						
Sets Played	Kills per set	Assists per set	Service aces per set	Digs per set	Blocks per set	Points per set
58	0.00	0.34	0.09	1.55	0.00	0.09

2023 (FRESHMAN)

- Recorded 14 digs in a 3-2 win at No. 17 Purdue (Sept. 29)
- Had 10 digs and three service aces in a 3-1 win over No. 16 Creighton
- Had eight digs and three set assists in a 3-1 win at Indiana (Sept. 30)
- Posted eight digs in a sweep at Kansas State (Sept. 3)
- Tallied seven digs in a sweep of SMU (Aug. 27)
- Named to the Ameritas Players Challenge All-Tournament Team after the opening weekend

HIGH SCHOOL/CLUB

• Won gold with the U.S. Girls U19 Team at the 2022 Pan American Cup and was named the "Best Receiver" at the tournament

- Competed on the U.S. Girls U18 Team at the 2021 FIVB World Championships, earning the bronze medal
- Selected to play in the 2022 Under Armour All-America Game
- Attended Leesville Road High School in Raleigh, N.C.
- Named a MaxPreps High School First-Team All-American
- Playing as a hitter for her high school team, averaged a team-best 3.6 kills per set and 4.3 digs per set as a senior in 2022
- Led the Pride to the North Carolina 4A state tournament in 2021 and 2022
- Played club volleyball for NC VB Academy and was a three-time club MVP
- Ranked No. 8 overall and the No. 1 libero recruit by PrepVolleyball.com

#7 MAISIE BOESIGER

2023 MATCH-BY-MATCH

				Α	tta	ck		S	et		S	erv	e		Rec	ept			Ble	ocki	ing		Те	am	
Date	Opponent	SP	κ	E	TA	РСТ	A	ТΑ	РСТ	SA	SE	TA	РСТ	RE	ТΑ	РСТ	DIG	BS	BA	BE	TOTAL	BHE PC	INTS	HIT%	SCORE
08/26/2023	Lipscomb	3	0	0	0	.000	0	1	.000	0	0	9	1.000	0	0	.000	2	0	0	0	0.0	0	0.0	.366	3-0
08/27/2023	SMU	3	0	0	0	.000	0	0	.000	0	0	9	1.000	0	0	.000	5	0	0	0	0.0	0	0.0	.144	3-0
08/30/2023	Omaha	3	0	0	0	.000	0	0	.000	0	0	6	1.000	0	0	.000	0	0	0	0	0.0	0	0.0	.263	3-0
09/03/2023	at Kansas St.	3	0	0	0	.000	0	1	.000	0	0	6	1.000	0	0	.000	0	0	0	0	0.0	0	0.0	.277	3-0
09/06/2023	Creighton	4	0	0	0	.000	0	1	.000	1	1	11	.909	0	0	.000	1	0	0	0	0.0	0	1.0	.305	3-1
09/17/2023	Kentucky	4	0	0	0	.000	0	1	.000	1	1	12	.917	0	3	1.000	6	0	0	0	0.0	0	1.0	.338	3-1
09/29/2023	at Purdue	1	0	0	0	.000	0	0	.000	0	0	1	1.000	0	0	.000	0	0	0	0	0.0	0	0.0	.311	3-2
10/06/2023	at Michigan St.	1	0	0	0	.000	0	0	.000	0	0	2	1.000	0	1	1.000	1	0	0	0	0.0	0	0.0	.168	3-1
10/07/2023	at Michigan	1	0	0	0	.000	0	0	.000	0	1	2	.500	0	0	.000	2	0	0	0	0.0	0	0.0	.343	3-0
Totals		23	0	0	0	.000	0	4	.000	2	3	58	.948	0	4	1.000	17	0	0	0	0.0	0	2.0		
Player Avera	ages																								
Sets Pla	yed Kills pe	er se	et		As	sists	pe	r se	et	S	erv	ice :	aces p	er s	et	Dig	s pe	r se	t	E	Blocks	per set	P	oints	per sei

0.09

0.74

0.00

0.09

	Sets Played	KIIIS
SOPHOMORE · DS/LIBERO	23	
5-6 • FIRTH, NEB.		



MAISIE

BOESIGER

CAREER HONORS & AWARDS

- Big Ten Distinguished Scholar (Beach-2023)
- Academic All-Big Ten (Beach-2023)
- Nebraska Scholar-Athlete Honor Roll (Fall 2022; Spring 2022)
- Tom Osborne Citizenship Team (2022, 2023)

PERSONAL

- Born Sept. 7, 2003
- Parents are Chris and Christina
- Major is advertising and public relations

2023 (SOPHOMORE)

• Made a career-high six digs with one ace in a 3-1 win over No. 21 Kentucky (Sept. 17)

0.00

• Posted five digs in a sweep of SMU (Aug. 27)

0.00

• Had two digs in a sweep at Michigan (Oct. 7)

2022 (FRESHMAN)

- Played in 23 matches as a serving sub for the Huskers and recorded three aces, six set assists and 12 dig
- Had a season-high four digs, two assists and one ace against Delaware State (Dec. 1)

- Enrolled at Nebraska in the spring semester of 2022
- Lettered four years for her mother, coach Christina Boesiger, at Norris High School
- Earned two Class B all-state awards -- second-team as a sophomore and first-team as a junior -- and was also a third-team Super State pick in 2020
- Was twice named first-team all-conference and helped the Titans to four district championships and six conference titles
- As a senior, led the Titans to a state runner-up finish for the second straight year and was named to the all-tournament team
- Finished her career as the Titans' all-time leader for career assists (3,460) and aces (226), as well as fifth for digs (995)
- Was part of four straight state tournament teams
- Played in the Premier club program, winning the 17 Open championship at Northern Lights and tying for 11th at nationals

#8 LEXI RODRIGUEZ

2023 MATCH-BY-MATCH

				A	tta	ck		Set			S	erve			Rece	ept			Blo	ocki	ing		Те	am	
Date	Opponent	SP	к	Ε	TA	PCT	Α	TA	PCT	SA	SE	TA	PCT	RE	TA	PCT	DIG	BS	BA	BE	TOTAL	BHE	POINTS	HIT%	SCORE
08/25/2023	Utah St.	3	0	0	0	.000	4	9	.444	0	1	14	.929	1	12	.917	9	0	0	0	0.0	0	0.0	.286	3-0
08/26/2023	Lipscomb	3	0	0	0	.000	7	9	.778	0	1	11	.909	0	8	1.000	10	0	0	0	0.0	0	0.0	.366	3-0
08/27/2023	SMU	3	0	0	0	.000	4	8	.500	2	1	13	.923	0	10	1.000	14	0	0	0	0.0	0	2.0	.144	3-0
08/30/2023	Omaha	3	0	0	0	.000	3	11	.273	3	2	14	.857	0	14	1.000	15	0	0	0	0.0	0	3.0	.263	3-0
09/03/2023	at Kansas St.	3	0	0	0	.000	6	17	.353	0	1	19	.947	1	16	.938	11	0	0	0	0.0	0	0.0	.277	3-0
09/06/2023	Creighton	4	0	0	1	.000	2	13	.154	0	0	15	1.000	0	18	1.000	14	0	0	0	0.0	1	0.0	.305	3-1
09/09/2023	Long Beach St.	3	0	0	1	.000	3	8	.375	0	1	13	.923	0	14	1.000	3	0	0	0	0.0	0	0.0	.393	3-0
09/12/2023	at Stanford	4	0	0	0	.000	5	10	.500	0	1	18	.944	0	19	1.000	12	0	0	0	0.0	0	0.0	.333	3-1
09/17/2023	Kentucky	4	0	0	0	.000	6	20	.300	1	0	15	1.000	0	7	1.000	18	0	0	0	0.0	0	1.0	.338	3-1
09/22/2023	Ohio St.	3	0	0	0	.000	0	7	.000	0	1	13	.923	0	8	1.000	6	0	0	0	0.0	0	0.0	.333	3-0
09/24/2023	Minnesota	3	0	0	0	.000	2	10	.200	0	1	8	.875	0	11	1.000	12	0	0	0	0.0	0	0.0	.214	3-0
09/29/2023	at Purdue	5	0	0	0	.000	6	15	.400	0	1	21	.952	0	26	1.000	6	0	0	0	0.0	0	0.0	.311	3-2
09/30/2023	at Indiana	4	0	0	0	.000	1	10	.100	0	3	20	.850	0	21	1.000	18	0	0	0	0.0	0	0.0	.338	3-1
10/06/2023	at Michigan St.	4	0	0	0	.000	5	14	.357	2	2	16	.875	1	10	.900	13	0	0	0	0.0	0	2.0	.168	3-1
10/07/2023	at Michigan	3	0	0	0	.000	3	9	.333	0	0	13	1.000	0	15	1.000	16	0	0	0	0.0	0	0.0	.343	3-0
10/13/2023	Michigan St.	4	0	0	0	.000	7	19	.368	0	2	19	.895	0	10	1.000	16	0	0	0	0.0	0	0.0	.302	3-1
10/14/2023	Penn St.	3	0	0	0	.000	4	9	.444	0	2	15	.867	0	23	1.000	18	0	0	0	0.0	0	0.0	.269	3-0
10/18/2023	at Northwestern	3	0	0	0	.000	1	4	.250	2	1	14	.929	3	14	.786	9	0	0	0	0.0	0	2.0	.395	3-0
Totals		62	0	0	2	.000	69	202	.342	10	21	271	.923	6	256	.977	220	0	0	0	0.0	1	10.0		
Plaver Aver	ages																								
Sets Pl		oer s	set			Assis	ts p	er se	:	S	ervi	ce ac	es per	set		Digs	per s	et		Bl	ocks p	er se	t P	oints	per set
	62	0.	00					1.11					(0.16			3.5	5				0.00			0.16

2023 (JUNIOR)

- Named Big Ten Defensive Player of the Week on Oct. 16 after leading the Huskers to a pair of wins against Michigan State and Penn State by averaging 4.86 digs per set along with 1.57 assists per set.
- Tied her season high with 18 digs in a sweep of No. 13 Penn State (Oct. 14)
- Recorded 16 digs in a 3-1 win over Michigan State with seven set assists (Oct. 13)
- Had 18 digs in a 3-1 win at Indiana (Sept. 30)
- Tallied 18 digs, six set assists and one ace in a 3-1 win over No. 21 Kentucky (Sept. 17)
- Posted 15 digs, three aces and three assists in a sweep of Omaha (Aug. 30)
- Recorded 14 digs in wins over SMU (Aug. 27) and No. 16 Creighton (Sept. 6)
- In a 3-1 road win at No. 5 Stanford, had 12 digs and five assists
- Notched 12 digs in a sweep of No. 12 Minnesota
- Named to the Ameritas Players Challenge All-Tournament Team after the opening weekend

2022 (SOPHOMORE)

- Named an AVCA Second-Team All-American and was a unanimous All-Big Ten First Team selection and an AVCA All-Region Team member for the second consecutive year
- Led the Huskers to a nation-leading .128 opponent hitting percentage with 4.26 digs per set
- Selected Big Ten Co-Defensive Player of the Week on Oct. 10 after averaging 6.00 digs per set in sweeps at Michigan State and No. 24 Michigan

2021 (FRESHMAN)

- Recognized as the AVCA National Freshman of the Year, a first-team AVCA All-American, North Region Freshman of the Year and first-team All-North Region
- Won Big Ten Defensive Player of the Year and was first-team All-Big Ten and Big Ten All-Freshman Team
- Captured six weekly Big Ten awards, including four as Freshman of the Week (Aug. 30, Oct. 11, Oct. 18 and Nov. 29) and two as Defensive Player of the Week (Oct. 18 and Nov. 15)
- Appeared in all 34 matches, averaging 4.33 digs and 1.10 assists per set while adding 16 aces
- Finished the season with 524 digs, which ranked fifth in school history and set a Nebraska freshman record
- Set a career high with 28 digs to go with five assists in a five-set marathon at No. 11 Minnesota (Oct. 30)

HIGH SCHOOL/CLUB

- Named the 2019-20 Illinois Volleyball Gatorade Player of the Year
- Was a two-time PrepVolleyball.com and MaxPreps All-American
- Named the best volleyball player in Illinois by MaxPreps in 2020
- Helped the United States to a fifth-place finish at the FIVB U20 World Championship in 2021, its highest finish in a decade
- Was the Americans' starting libero for all eight matches and led Team USA in digs and ranked eighth among all players at the U20 World Championship in digs
- Was a member of the 2020 U.S. Women's Junior National Team Training program
- Was a member of the 2019 U.S. U18 National Team that won the FIVB Volleyball Girls' U18 World Championship in Egypt
- Helped Sterling claim the Illinois 3A state title in 2018 and 2019
- Ranked the No. 10 overall prospect and No. 1 libero by PrepVolleyball.com

- Nebraska Scholar-Athlete Honor Roll (Fall 2022;
- Tom Osborne Citizenship Team (2022, 2023)

CAREER HONORS & AWARDS

AVCA All-America First Team (2021)

• AVCA All-Region Team (2021, 2022)

• All-Big Ten First Team (2021, 2022)

• Big Ten All-Freshman Team (2021)

AVCA All-America Second Team (2022)

 Academic All-America Third Team (2022) • AVCA North Region Freshman of the Year (2021)

• Big Ten Defensive Player of the Year (2021)

• Big Ten Freshman of the Week (four times)

• Big Ten Defensive Player of the Week (Oct. 25, 2021; Nov. 15, 2021; Oct. 10, 2022; Oct. 16, 2023)

• Nebraska Female Newcomer of the Year (2021-22)

• Husker Invitational All-Tournament Team (2022)

Ameritas Players Challenge All-Tournament Team

• Academic All-Big Ten (2022; Beach-2022, 2023)

• AVCA National Freshman of the Year (2021)

LEXI

RODRIGUEZ

JUNIOR · DS/LIBERO 5-5 · STERLING, ILL.

PERSONAL

(2022, 2023)

- Born on March 11, 2003
- Parents are Chris and Crystal Rodriguez
- Spring 2021)

• Academic All-District (2022)

- Major is advertising and public relations

#9 KENNEDI ORR

9 KENNEDI ORR

JUNIOR • SETTER 6-0 • EAGAN, MINN.



CAREER HONORS & AWARDS

- Big Ten Distinguished Scholar (2022)
- Academic All-Big Ten (2022; Beach-2022)
- Arthur Ashe Jr. Sports Scholar Award (2022)
- Nebraska Scholar-Athlete Honor Roll (Fall 2021,
- 2022; Spring 2021, 2022)
- Tom Osborne Citizenship Team (2022, 2023)

PERSONAL

- Born on Nov. 7, 2002
- Parents are Lorenzo and Gretchen Orr
- Major is communication studies

2023 MATCH-BY-MATCH

				Α	tta	ck		S	et		S	Serve		I	Rec	ept			Blo	ock	ing		Те	am	
Date	Opponent	SP	K	E	TA	PCT	A	TA	PCT	SA	SE	TA	PCT	RE	ΤА	РСТ	DIG	BS	BA	BE	TOTAL	BHE	POINTS	HIT%	SCORE
09/09/2023	Long Beach St.	3	0	0	0	.000	0	0	.000	0	1	12	.917	0	0	.000	5	0	0	0	0.0	0	0.0	.393	3-0
09/12/2023	at Stanford	4	0	0	0	.000	0	0	.000	0	3	11	.727	0	0	.000	2	0	0	0	0.0	0	0.0	.333	3-1
09/17/2023	Kentucky	4	0	0	0	.000	1	1	1.000	1	0	14	1.000	0	0	.000	1	0	0	0	0.0	0	1.0	.338	3-1
09/22/2023	Ohio St.	3	0	0	0	.000	0	0	.000	0	2	9	.778	0	0	.000	1	0	0	0	0.0	0	0.0	.333	3-0
09/24/2023	Minnesota	3	0	0	0	.000	0	0	.000	0	1	9	.889	0	0	.000	2	0	0	0	0.0	0	0.0	.214	3-0
09/29/2023	at Purdue	5	0	0	0	.000	0	0	.000	1	1	16	.938	0	0	.000	2	0	0	0	0.0	0	1.0	.311	3-2
09/30/2023	at Indiana	4	0	0	0	.000	0	0	.000	0	1	12	.917	0	0	.000	2	0	0	0	0.0	0	0.0	.338	3-1
10/06/2023	at Michigan St.	4	0	0	0	.000	1	1	1.000	1	1	11	.909	0	0	.000	0	0	0	0	0.0	0	1.0	.168	3-1
10/07/2023	at Michigan	3	0	0	0	.000	0	0	.000	0	0	5	1.000	0	0	.000	0	0	0	0	0.0	0	0.0	.343	3-0
10/13/2023	Michigan St.	4	0	0	0	.000	0	0	.000	1	1	11	.909	0	0	.000	0	0	0	0	0.0	0	1.0	.302	3-1
10/14/2023	Penn St.	3	0	0	0	.000	0	0	.000	0	0	11	1.000	0	0	.000	0	0	0	0	0.0	0	0.0	.269	3-0
10/18/2023	at Northwestern	3	0	0	0	.000	1	1	1.000	0	0	8	1.000	0	0	.000	2	0	0	0	0.0	0	0.0	.395	3-0
Totals		43	0	0	0	.000	3	3	1.000	4	11	129	.915	0	0	.000	17	0	0	0	0.0	0	4.0		
Player Aver	ages																								
Sets Pla	yed Kills pe	er se	et		As	sists	pe	r se	et	Se	rvic	e ace	es per s	set		Digs	per	set		В	locks p	per se	et P	oints	per set
	43	0.0	0					0.0	7				0.	.09			(0.40				0.0	0		0.09

2023 (JUNIOR)

- Had five digs in her season debut as a serving sub against Long Beach State (Sept. 9)
- Recorded two digs and an ace in a 3-2 win at No. 17 Purdue (Sept. 29)
- Posted two digs in a sweep at Northwestern (Oct. 18)
- Had one dig and one ace in a 3-1 win over No. 21 Kentucky (Sept. 17)

2022 (SOPHOMORE)

- In her second season with the Huskers, played in 17 matches and recorded 5.11 assists per set and 1.98 digs per set in 53 sets played
- Put up a season-high 27 assists, six digs and a season-best five blocks in a sweep of Pepperdine (Aug. 27)

2021 (FRESHMAN)

- Averaged 7.29 assists, 2.86 digs and 0.43 blocks per set for the season
- Made her career debut with 17 assists, 10 digs and two blocks vs. Colgate (Aug. 27)
- Posted a season-high 34 assists, 10 digs and a block vs. Kansas State (Aug. 28)

- Named the Minnesota Volleyball Gatorade Player of the Year in 2018 and 2019
- Was a three-time PrepVolleyball.com All-American and two-time MaxPreps All-American
- Won gold with the U.S. U18 National Team at the FIVB U18 World Championship in Egypt, a first for the U.S. in that age group
- Played on the U.S. U18 National Team that won gold at the NORCECA Championship in Honduras in 2018
- Named best setter at both the 2019 FIVB World Championships and at NORCECA in 2018
- Started at setter for Eagan High School since the end of seventh grade, playing six varsity seasons
- Helped Eagan to two state titles in 2015 and 2016 and three runner-up state finishes in 2017, 2018 and 2019
- Named the 2020 Minnesota High School Volleyball Player of the Year
- Selected as the 2019 Star Tribune Metro Volleyball Player of the Year in Minnesota
- Was an all-conference selection four times and an all-state tournament team member three times
- Played club for Northern Lights and was a member of the U17 team that won the gold medal at USA Volleyball's Junior Olympics in 2018
- Named the MVP at USA Volleyball's Junior Olympics in 2018
- Ranked the No. 1 overall prospect and No. 1 setter by PrepVolleyball.com

#10 CAROLINE JUREVICIUS

2023 MATCH-BY-MATCH

HIGH SCHOOL/CLUB

- Competed on the U.S. Girls U18 Team at the 2021 FIVB World Championships, earning the bronze medal
- Selected to play in the 2022 Under Armour All-America Game
- Attended Notre Dame-Cathedral Latin High School in Chardon, Ohio
- Named a MaxPreps High School First-Team All-American
- Won the Ohio Division II state title with NDCL as a senior in 2022, recording 27 kills in the five-set final
- Named the Ohio Division II Player of the Year by Cleveland.com and was a finalist for Greater Cleveland Female High School Athlete of the Year
- Averaged 4.9 kills per set with a .360 hitting percentage as a senior, along with 224 digs, 44 blocks and 41 aces
- Led the Lions to the Ohio DII state championship match as a sophomore in 2020
- Played club volleyball for AVC
- Ranked No. 17 overall and the No. 3 opposite hitter recruit by PrepVolleyball.com



10

CAROLINE

JUREVICIUS



CAREER HONORS & AWARDS

• Tom Osborne Citizenship Team (2023)

PERSONAL

- Born Aug. 9, 2004
- Parents are Joe and Meagan
- Father, Joe, was a Super Bowl champion wide receiver
- with the Tampa Bay Buccaneers in 2002
- Major is International business

#11 HAYDEN KUBIK

2023 MATCH-BY-MATCH

				A	۱tta	ck		S	et		S	erv	'e		Rec	ept			Blo	ock	ing		Те	am	
Date	Opponent	SP	κ	Ε	ТΑ	РСТ	Α	TA	PCT	SA	SE	ТΑ	PCT	RE	ТΑ	PCT	DIG	BS	BA	BE	TOTAL	BHE	POINTS	HIT%	SCORE
08/27/2023	SMU	1	0	2	2	-1.000	0	0	.000	0	0	0	.000	0	0	.000	1	0	0	0	0.0	0	0.0	.144	3-0
08/30/2023	Omaha	1	0	0	0	.000	0	0	.000	0	0	0	.000	0	0	.000	0	0	0	0	0.0	0	0.0	.263	3-0
10/13/2023	Michigan St.	2	2	0	2	1.000	0	1	.000	0	0	3	1.000	0	5	1.000	1	0	0	0	0.0	0	2.0	.302	3-1
10/14/2023	Penn St.	1	0	0	0	.000	0	0	.000	0	1	1	.000	0	1	1.000	1	0	0	0	0.0	0	0.0	.269	3-0
Totals		5	2	2	4	.000	0	1	.000	0	1	4	.750	0	6	1.000	3	0	0	0	0.0	0	2.0		

Sets Pla	/ed	Kills per set	Assists per set	Service aces per set	Digs per set	Blocks per set	Points per set
	5	0.40	0.00	0.00	0.60	0.00	0.40

SOPHOMORE · OUTSIDE HITTER 6-2 · WEST DES MOINES, IOWA

HAYDEN

KUBIK



CAREER HONORS & AWARDS

- Academic All-Big Ten (Beach-2023)
 Nebraska Scholar-Athlete Honor Roll (Fall 2022; Spring 2022)
- Tom Osborne Citizenship Team (2022, 2023)

PERSONAL

- Born April 8, 2004
- Parents are Brad and Renae
- Major is communication studies

2023 (SOPHOMORE)

- Produced a pair of kills on two swings in a 3-1 win against Michigan State (Oct. 13)
- Had one dig in her season debut against SMU (Aug. 27)

2022 (FRESHMAN)


- Played in 14 matches in her first season as a Husker and recorded 1.12 kills per set and 0.79 blocks per set in 42 sets played
- Put down a season-best six kills to go with four blocks against Stanford (Sept. 13)
- Tied her season high with six kills to go with two blocks in a sweep of Michigan State (Sept. 23)

- Enrolled at Nebraska in the spring semester of 2022
- Was a four-year letterwinner at Valley High School in West Des Moines, Iowa
- As a senior, averaged 5.2 kills per set with 488 total kills while hitting 296
- Earned first-team all-conference recognition and was nominated to play in the Under Armour Senior Tournament and the IGCA Senior All-Star Match
- Following her senior season, was tabbed all-state, all-district and all-conference for the fourth straight year
- Was a two-time all-state elite selection and racked up more than 1,500 kills in her prep career
- Was part of three Valley teams to finish in the top five in the state
- Played club for Club Ignit Select, winning the Midwest Power League in 2020 and finishing in the top five at the Show Me Qualifier and the top eight at Colorado Crossroads
- Club team was ranked No. 1 nationally in 2019
- Ranked by PrepVolleyball.com as the No. 18 recruit in the 2022 class

#13 MERRITT BEASON

13 MERRITT BEASON

JUNIOR • OUTSIDE HITTER 6-4 • GARDENDALE, ALA.



CAREER HONORS & AWARDS

- AVCA All-Region Team (2022)
- All-SEC Team (2022)
- SEC All-Freshman Team (2021)
- Big Ten Player of the Week (Sept. 18, 2023; Oct. 2, 2023)
- SEC Offensive Player of the Week (Aug. 29, 2022; Nov. 14, 2022)
- SEC Freshman of the Week (Oct. 4, 2021; Nov. 8, 2021)
- SEC Academic Honor Roll (Fall 2021)
- Tom Osborne Citizenship Team (2023)

PERSONAL

- Born April 16, 2003
- Parents are Scott and Lori
- Majoring in child, youth, and family studies

2023 MATCH-BY-MATCH

				At	tack			Se	t		S	erve			Rec	ept			Blo	cki	ng		Те	am	
Date	Opponent	SP	K	E	TA	PCT	A	TA	PCT	SA	SE	TA	PCT	RE	TA	PCT	DIG	BS	BA	BE	TOTAL	BHE	POINTS	HIT%	SCORE
08/25/2023	Utah St.	*3	9	5	20	.200	0	0	.000	0	1	10	.900	1	1	.000	5	0	2	0	2.0	0	10.0	.286	3-0
08/26/2023	Lipscomb	*3	11	4	24	.292	0	0	.000	0	3	7	.571	0	0	.000	5	0	3	0	3.0	0	12.5	.366	3-0
08/27/2023	SMU	*3	8	4	25	.160	3	4	.750	1	2	12	.833	0	4	1.000	8	0	2	0	2.0	0	10.0	.144	3-0
08/30/2023	Omaha	*3	3	2	20	.050	0	0	.000	2	3	23	.870	0	1	1.000	8	0	4	0	4.0	0	7.0	.263	3-0
09/03/2023	at Kansas St.	*3	10	4	28	.214	1	2	.500	1	2	10	.800	0	0	.000	3	0	6	0	6.0	0	14.0	.277	3-0
09/06/2023	Creighton	*4	17	9	37	.216	3	3	1.000	0	2	12	.833	2	5	.600	7	1	2	1	3.0	0	19.0	.305	3-1
09/09/2023	Long Beach St.	*3	9	2	20	.350	1	1	1.000	1	0	10	1.000	0	0	.000	8	0	3	0	3.0	0	11.5	.393	3-0
09/12/2023	at Stanford	*4	15	6	33	.273	1	4	.250	1	2	12	.833	0	6	1.000	5	0	2	0	2.0	0	17.0	.333	3-1
09/17/2023	Kentucky	*4	17	3	32	.438	1	2	.500	1	0	18	1.000	0	7	1.000	10	0	1	0	1.0	0	18.5	.338	3-1
09/22/2023	Ohio St.	*3	14	3	24	.458	1	2	.500	2	0	15	1.000	1	6	.833	9	1	0	0	1.0	0	17.0	.333	3-0
09/24/2023	Minnesota	*3	11	6	34	.147	1	3	.333	2	1	13	.923	1	2	.500	10	2	0	0	2.0	0	15.0	.214	3-0
09/29/2023	at Purdue	*5	19	5	38	.368	0	1	.000	0	3	10	.700	1	9	.889	9	0	5	0	5.0	0	21.5	.311	3-2
09/30/2023	at Indiana	*4	22	8	35	.400	1	1	1.000	1	1	14	.929	0	3	1.000	12	0	0	1	0.0	0	23.0	.338	3-1
10/06/2023	at Michigan St.	*4	9	5	31	.129	0	0	.000	2	3	14	.786	0	5	1.000	8	0	3	0	3.0	0	12.5	.168	3-1
10/07/2023	at Michigan	*3	10	4	25	.240	0	3	.000	1	2	10	.800	0	0	.000	1	0	2	0	2.0	0	12.0	.343	3-0
10/13/2023	Michigan St.	*4	13	2	26	.423	2	3	.667	1	2	17	.882	0	1	1.000	8	0	3	0	3.0	0	15.5	.302	3-1
10/14/2023	Penn St.	*3	13	2	33	.333	1	3	.333	0	3	10	.700	0	0	.000	4	0	3	0	3.0	0	14.5	.269	3-0
10/18/2023	at Northwestern	*3	13	3	31	.323	2	6	.333	1	1	11	.909	0	0	.000	7	0	3	0	3.0	0	15.5	.395	3-0
Totals		62	223	77	516	.283	18	38	.474	17	31	228	.864	6	50	.880	127	4	44	2	48.0	0	266.0		

Sets Played	Kills per set	Assists per set	Service aces per set	Digs per set	Blocks per set	Points per set
62	3.60	0.29	0.27	2.05	0.77	4.29

2023 (JUNIOR)

- Had a career-high 22 kills with 12 digs and a .400 hitting percentage at Indiana (Sept. 30)
- Posted 19 kills on .368 hitting with nine digs and five blocks in a 3-2 win at No. 17 Purdue (Sept. 29)
- Was named Big Ten Player of the Week on Oct. 2 following her matches at Indiana and Purdue
- Recorded 17 kills and 10 digs with a .438 hitting percentage in a 3-1 win over No. 16 Kentucky (Sept. 17)
- Tallied 15 kills on .273 hitting with five digs in a 3-1 road victory at No. 5 Stanford (Sept. 12)
- Was named Big Ten Player of the Week following her performances against Stanford and Kentucky
- Had 17 kills, seven digs and three blocks in a 3-1 win against No. 16 Creighton (Sept. 6)
- Posted 14 kills and hit .458 with nine digs in a sweep of No. 21 Ohio State (Sept. 22)
- Recorded 13 kills and hit .423 with eight digs and three blocks at Michigan State (Oct. 13)
- Tallied six blocks to go with 10 kills in a sweep at Kansas State (Sept. 3)

2022 (SOPHOMORE AT FLORIDA)

- Was an All-SEC and AVCA All-Region selection as a sophomore at Florida in 2022 before transferring to Nebraska
- In her sophomore season at Florida in 2022, helped the Gators win a share of the SEC Championship by averaging 3.35 kills per set with a .261 hitting percentage
- Had double-digit kills in 21 of 28 matches played and had 21 kills with eight digs, three aces and a pair of blocks in a five-set win at Wisconsin
- Received All-America honorable mention by VolleyballMag.com following the season after captaining the Gators to an NCAA regional semifinal appearance

2021 (FRESHMAN AT FLORIDA)

- As a freshman for the Gators in 2021, had a season-high 16 kills on .462 hitting with seven digs against Minnesota in just her fifth collegiate match
- Finished her freshman season with 2.24 kills per set, 1.78 digs per set, 0.89 blocks per set and 15 service aces and was twice named SEC Freshman of the Week
- Posted 16 kills and 17 points against Minnesota on Sept. 5 both season bests

- A native of Gardendale, Ala., was a first-team all-state selection in Alabama in 2020 for Gardendale High School • Named a 2020 AVCA Under Armour Third-Team All-American and was a two-time AAU Academic All-American in
- high school, graduating in the top 10 percent of her class with an advanced diploma
- Selected to the 2020 Alabama North/South All-Star Game
- Was a two-time Area Tournament MVP and three-time County All-Tournament Team selection
- Was a 2019 AL.com Super All-State Team and All-Regional Team member
- Named to the 2020 AVCA All-America Watch List and was a 2020 AVCA Under Armour All-America Third Team selection
- Was a PrepVolleyball.com Top 100 prospect in the 2020 class

#14 ALLY BATENHORST

Kills per set

2023 MATCH-BY-MATCH

				A	ttack			S	et		S	erv	e		Rec	ept			Blo	ocki	ing		Те	am	
Date	Opponent	SP	K	E	TA	PCT	Α	TA	PCT	SA	SE	TA	PCT	RE	TA	PCT	DIG	BS	BA	BE	TOTAL	BHE	POINTS	HIT%	SCORE
08/26/2023	Lipscomb	*3	5	2	13	.231	0	0	.000	0	1	7	.857	1	9	.889	1	0	2	0	2.0	0	6.0	.366	3-0
08/27/2023	SMU	2	0	1	5	200	0	0	.000	0	0	3	1.000	0	6	1.000	2	0	1	0	1.0	0	0.5	.144	3-0
08/30/2023	Omaha	1	2	0	6	.333	0	0	.000	0	0	0	.000	0	0	.000	0	0	1	0	1.0	0	2.5	.263	3-0
09/06/2023	Creighton	1	1	0	2	.500	0	0	.000	0	0	1	1.000	0	1	1.000	0	0	0	0	0.0	0	1.0	.305	3-1
09/09/2023	Long Beach St.	1	6	0	8	.750	0	0	.000	0	0	0	.000	0	4	1.000	1	0	0	0	0.0	0	6.0	.393	3-0
09/17/2023	Kentucky	*4	12	3	32	.281	1	3	.333	0	0	0	.000	0	14	1.000	2	0	1	0	1.0	0	12.5	.338	3-1
09/22/2023	Ohio St.	3	2	3	14	071	0	1	.000	0	0	0	.000	1	10	.900	2	0	7	0	7.0	0	5.5	.333	3-0
09/24/2023	Minnesota	3	9	2	21	.333	1	3	.333	0	0	0	.000	1	8	.875	3	0	0	0	0.0	0	9.0	.214	3-0
09/29/2023	at Purdue	1	0	1	6	167	0	0	.000	0	0	0	.000	0	2	1.000	0	0	1	0	1.0	0	0.5	.311	3-2
09/30/2023	at Indiana	2	2	1	4	.250	0	0	.000	0	0	0	.000	0	4	1.000	0	0	0	0	0.0	0	2.0	.338	3-1
10/06/2023	at Michigan St.	2	0	0	3	.000	0	0	.000	0	0	0	.000	1	4	.750	0	0	2	0	2.0	0	1.0	.168	3-1
10/13/2023	Michigan St.	2	5	0	11	.455	0	0	.000	0	0	0	.000	0	0	.000	2	0	1	0	1.0	0	5.5	.302	3-1
10/18/2023	at Northwestern	3	4	2	16	.125	0	0	.000	0	1	1	.000	0	2	1.000	4	0	1	0	1.0	0	4.5	.395	3-0
Totals		28	48	15	141	.234	2	7	.286	0	2	12	.833	4	64	.938	17	0	17	0	17.0	0	56.5		
Player Avera										-													_		

Digs per set

Blocks per set

_	

Sets Played



• Recorded 12 kills and two digs in a 3-1 win over No. 21 Kentucky (Sept. 17)

Assists per set

- Had nine kills and hit .333 in a sweep of No. 12 Minnesota (Sept. 24)
- Posted six kills on eight swings (.750) in a sweep of Long Beach State (Sept. 9)
- Had five kills and two blocks in a sweep of Lipscomb (Aug. 26)
- Tallied five kills and hit .455 against Michigan State (Oct. 13)
- Registered a career-high seven blocks in a sweep of No. 21 Ohio State (Sept. 22)

2022 (SOPHOMORE)

- Played in 26 matches and posted 2.33 kills per set to go with 1.06 digs per set and 0.57 blocks per set in 72 total sets played
- Had a season-best 15 kills and hit .256 at No. 6 Ohio State (Nov. 13)
- Tied her season high with 15 kills and added a career-high 12 digs against No. 9 Oregon in the NCAA regional semifinal and was named to the Louisville Regional All-Tournament Team (Dec. 8)

2021 (FRESHMAN)

- Appeared in 28 matches, making 16 starts
- Averaged 1.99 kills, 0.63 digs and 0.31 blocks per set
- Put up a season-high 15 kills while hitting .375 to go with three digs and two blocks at No. 13 Penn State (Oct. 8)
- Matched her season high of 15 kills while hitting .406 and adding two blocks and two digs at No. 2 Texas in the NCAA Regional Final (Dec. 11)

HIGH SCHOOL/CLUB


- Named the Gatorade National Player of the Year and Texas Player of the Year for 2020-21
- Was a First-Team Under Armour All-American in 2020 and a PrepVolleyball.com All-American in 2017 and 2019
- Named the Texas AVCA/MaxPreps Player of the Week twice in her prep career
- Earned PrepVolleyball.com's National Freshman of the Year in 2017
- Selected to the AVCA All-Region Team in 2020 and named a MaxPreps Underclass All-American in 2017 and 2018

• Was a member of the 2020 U.S. Women's National Training Team and the 2019 U.S. U18 Women's National Training Team program

- Played on the U.S. U18 National Team that won gold at the NORCECA Championship in Honduras in 2018
- Named VYPE Magazine All-State Team Hitter of the Year on 2019
- Named the 6A District Most Valuable Attacker four times in her career
- Was a four-time first-team all-district selection and Texas Girls Coaches Association All-Texas Team selection
- Led Seven Lakes High School to the Texas state title in 2020 and was named tournament MVP



6-5 · HOUSTON, TEXAS



CAREER HONORS & AWARDS

- Louisville Regional All-Tournament Team (2022)
- Big Ten Distinguished Scholar (Beach-2022)
- Academic All-District (2022)
- Academic All-Big Ten (2022; Beach-2022, 2023)
- Nebraska Scholar-Athlete Honor Roll (Fall 2021, 2022; Spring 2021, 2022)
- Tom Osborne Citizenship Team (2022, 2023)

PERSONAL

- Born on July 26, 2002 in Omaha, Neb.
- Parents are Kurt and Susan Batenhorst
- Susan attended Nebraska and Kurt played basketball and ran track at Nebraska Wesleyan
- Major is communication studies

#15 ANDI JACKSON

15 ANDI JACKSON

FRESHMAN • MIDDLE BLOCKER 6-3 • BRIGHTON, COLO.



CAREER HONORS & AWARDS

• Tom Osborne Citizenship Team (2023)

PERSONAL

- Born June 15, 2005
- Parents are Dennis and Heidi
- Major is business administration

2023 MATCH-BY-MATCH

						Attack		Set		Serve		Recept			Blocking		ng		Те	am					
Date	Opponent	SP	K	E	TA	PCT	Α	TA	PCT	SA	SE	TA	PCT	RE	TA	PCT	DIG	BS	BA	BE	TOTAL	BHE	POINTS	HIT%	SCORE
08/26/2023	Lipscomb	*3	8	1	10	.700	0	1	.000	0	0	0	.000	0	0	.000	0	0	4	1	4.0	0	10.0	.366	3-0
08/27/2023	SMU	*3	5	2	9	.333	0	0	.000	0	0	0	.000	0	0	.000	0	0	7	0	7.0	0	8.5	.144	3-0
08/30/2023	Omaha	*3	8	2	12	.500	0	1	.000	0	0	0	.000	0	0	.000	0	0	2	0	2.0	1	9.0	.263	3-0
09/03/2023	at Kansas St.	*3	10	1	12	.750	0	0	.000	0	0	0	.000	0	0	.000	1	1	4	0	5.0	0	13.0	.277	3-0
09/06/2023	Creighton	*4	5	1	15	.267	0	2	.000	0	0	0	.000	0	1	1.000	0	0	6	1	6.0	0	8.0	.305	3-1
09/09/2023	Long Beach St.	*3	8	0	12	.667	0	0	.000	0	0	0	.000	1	1	.000	0	0	4	0	4.0	0	10.0	.393	3-0
09/12/2023	at Stanford	*4	8	2	13	.462	0	0	.000	0	0	0	.000	0	0	.000	0	0	3	1	3.0	0	9.5	.333	3-1
09/17/2023	Kentucky	*4	10	2	16	.500	0	2	.000	0	0	0	.000	0	0	.000	1	1	2	0	3.0	0	12.0	.338	3-1
09/22/2023	Ohio St.	*3	6	0	10	.600	0	0	.000	0	0	0	.000	0	0	.000	1	0	5	1	5.0	0	8.5	.333	3-0
09/24/2023	Minnesota	*3	7	2	14	.357	0	0	.000	0	0	0	.000	1	1	.000	1	0	1	0	1.0	0	7.5	.214	3-0
09/29/2023	at Purdue	*5	12	5	25	.280	1	2	.500	0	0	0	.000	0	1	1.000	0	0	7	0	7.0	0	15.5	.311	3-2
09/30/2023	at Indiana	*4	8	5	17	.176	0	1	.000	0	0	0	.000	0	0	.000	0	0	2	2	2.0	0	9.0	.338	3-1
10/06/2023	at Michigan St.	*4	7	5	12	.167	0	2	.000	0	0	0	.000	0	0	.000	1	0	2	0	2.0	0	8.0	.168	3-1
10/07/2023	at Michigan	*3	5	3	11	.182	1	2	.500	0	0	0	.000	0	0	.000	1	0	3	0	3.0	0	6.5	.343	3-0
10/13/2023	Michigan St.	*4	13	2	21	.524	0	1	.000	0	0	0	.000	0	0	.000	2	1	5	0	6.0	0	16.5	.302	3-1
10/14/2023	Penn St.	*3	2	2	6	.000	0	0	.000	0	0	0	.000	0	0	.000	0	0	5	0	5.0	0	4.5	.269	3-0
10/18/2023	at Northwestern	*3	7	1	9	.667	0	0	.000	0	0	0	.000	0	0	.000	0	1	2	0	3.0	0	9.0	.395	3-0
Totals		59	129	36	224	.415	2	14	.143	0	0	0	.000	2	4	.500	8	4	64	6	68.0	1	165.0		

Player Averages						
Sets Played	Kills per set	Assists per set	Service aces per set	Digs per set	Blocks per set	Points per set
59	2.19	0.03	0.00	0.14	1.15	2.80

2023 (FRESHMAN)

- Put down 13 kills and hit .524 with six blocks in a 3-1 win over Michigan State (Oct. 13)
- Tallied 12 kills and seven blocks in a 3-2 win at No. 17 Purdue (Sept. 29)
- Had 10 kills and five blocks and hit .750 in a sweep at Kansas State (Sept. 3)
- Recorded 10 kills and hit .500 with three blocks in a 3-1 win over No. 21 Kentucky (Sept. 17)
- Tallied eight kills in matches against Lipscomb (Aug. 26), Omaha (Aug. 30), Long Beach State (Sept. 9) and No. 5 Stanford (Sept. 12)
- Recorded seven kills and hit .667 in a sweep at Northwestern (Oct. 18)
- Had six kills on .600 hitting with five blocks in a sweep of No. 21 Ohio State (Sept. 22)
- Had seven blocks in a sweep of SMU (Aug. 27) and six blocks in a 3-1 win against No. 16 Creighton (Sept. 6)
- Posted a .515 hitting percentage in non-conference play, the second-best mark in the nation

- Won gold with the U.S. Girls U19 Team at the 2022 Pan American Cup
- Selected to play in the 2022 Under Armour All-America Game
- Attended Brighton High School in Brighton, Colo.
- Was a first-team all-state selection following her senior season in 2022
- As a senior, averaged 3.5 kills per set with a .386 hitting percentage and led the Bulldogs with 67 service aces and 202 digs
- Played club volleyball for The Diff
- A standout all-around athlete, qualified for the USATF National Championships in the long jump at age 10
- Ranked No. 6 overall and the No. 1 middle blocker recruit by PrepVolleyball.com

#22 LINDSAY KRAUSE

LINDSAY KRAUSE

JUNIOR · OUTSIDE HITTER 6-4 · PAPILLION, NEB.



CAREER HONORS & AWARDS

- Big Ten Player of the Week (Oct. 9, 2023)
- NCAA Austin Regional All-Tournament Team (2021)
- Big Ten All-Freshman Team (2021)
- Big Ten Freshman of the Week (Sept. 27, 2021)
- Academic All-District (2022)
- Academic All-Big Ten (2022; Beach-2023)
- Nebraska Scholar-Athlete Honor Roll (Fall 2021; Spring 2022)
- Tom Osborne Citizenship Team (2022, 2023)

PERSONAL

- Born on Dec. 11, 2002, in Omaha, Neb.
- Parents are Pat Krause and JoAnna Draper
- Major is English

2023 MATCH-BY-MATCH Attack Blocking Set Serve Recept Team K E TA PCT A TA PCT SA SE TA PCT RE TA PCT DIG BS BA BE TOTAL BHE POINTS HIT% SCORE Date Oppor nt SP 08/25/2023 Utah St. 08/26/2023 Lipscomb 6 3 21 .143 0 1 .000 2 1 14 .929 0 0 .000 2 0 2 1.000 0 0 .000 0 1 1 .000 0 0 .000 2 0 0 0 0 0 0 0 0.0 0 8.0 .286 3-0 2.0 .366 3-0 0.0 08/27/2023 SMU 08/30/2023 Omaha 5.0 0 1.0 0 5.5 .144 3-0 5.5 .263 3-0 09/03/2023 at Kansas St. 09/06/2023 Creighton 0 11.0 .277 3-0 13.5 .305 3-1 4.0 3.0 3.0 0 3.0 0 09/09/2023 Long Beach St. .393 09/12/2023 at Stanford 8.5 .333 3-1 09/29/2023 at Purdue 3.0 .311 09/30/2023 at Indiana 1.0 0 9.5 .338 3-1 10/06/2023 at Michigan St. 10/07/2023 at Michigan 0.0 0 11.0 17.0 .343 3-0 10/13/2023 Michigan St. .302 0.0 10/14/2023 Penn St. 2.0 0 16.0 .269 44 110 34 267 .285 4 16 .250 8 8 58 .862 2 48 .958 30 1 24 0 Totals

. ocuis			 					•					 		-	 •		· ·	20210	1 1	
Player Averages																					
Sets Played	Kills per	set	Assis	sts pe	r se	et	S	ervi	ce a	aces p	er s	et	Digs	oer s	et	Ble	ocks p	er se	t I	Points po	er set
44	2	2.50			0.0	9					0.1	18		0.6	68			0.57	7		2.98

3-0

2023 (JUNIOR)

 $\left| \right|$

- Named Big Ten Player of the Week on Oct. 9 following her matches at Michigan State and Michigan in which she had 15 kills on .519 hitting at Michigan and nine kills on .381 hitting at Michigan State
- Recorded 13 kills with a .300 hitting percentage in a sweep of No. 13 Penn State (Oct. 14)
- Posted 12 kills with a .478 hitting percentage to go with three blocks in a 3-1 win over No. 16 Creighton (Sept. 6)
- Had nine kills and hit .471 in a 3-1 win at Indiana (Sept. 30)
- Put down nine kills with four blocks in a sweep at Kansas State (Sept. 3)
- Recorded eight kills and hit .412 with three blocks in a 3-2 win at No. 17 Purdue (Sept. 29)
- Had seven kills and three blocks in a 3-1 win at No. 5 Stanford (Sept. 12)
- Tallied five blocks in a sweep of SMU (Aug. 27)

2022 (SOPHOMORE)

- Played in 31 matches and averaged 2.26 kills per set with a .271 hitting percentage
- Totaled 44 blocks and 45 digs on the season
- Had a career-high 16 kills with three blocks in a 3-2 win at No. 17 Creighton (Sept. 7)

2021 (FRESHMAN)

- Recognized with a spot on the Big Ten All-Freshman Team after averaging 2.38 kills per set with 267 total kills
- Honored as Big Ten Freshman of the Week on Sept. 27 after 15 kills on .500 hitting at Northwestern and 12 kills on .500 hitting against lowa
- Named to the NCAA Austin Regional All-Tournament Team after 3.00 kills, 1.14 blocks and 0.86 digs per set

HIGH SCHOOL/CLUB

- Named the 2020 High School National Player of the Year by VolleyballMag.com and the 2019 High School National Junior of the Year by PrepVolleyball.com
- Was an Under Armour First-Team All-American in 2020 and selected to compete in the Under Armour All-American game (which was canceled due to COVID-19)
- Named a three-time PrepVolleyball.com All-American and two-time MaxPreps All-American
- Played on the USA U18 National Team that won gold at the NORCECA Championship in Honduras in 2018
- Won gold with the USA U18 National Team at the 2019 FIVB U18 World Championship in Egypt, a first for the U.S. in that age group
- Member of the 2020 USA Women's Junior National Team Training program
- Helped the USA to a fifth-place finish at the FIVB U20 World Championships in Netherlands and Belgium in 2021, its highest finish in a decade

• Named the Nebraska Gatorade Volleyball Player of the Year in 2019 and 2020, the first and only back-to-back winner of the award

Was a four-time Omaha World-Herald All-Nebraska selection and Lincoln Journal Star Super-State selection

• Led Skutt Catholic to four Nebraska Class B state titles and finished her career with 1,449 kills and 135 solo blocks in 338 sets played


• Helped her club team, Premier Nebraska 18 Gold, win the gold medal at the USAV National Championships -Open Division

- Took the silver medal with Premier Nebraska 15 Gold at the USAV National Championships National Division
- Ranked the No. 1 outside hitter and No. 2 overall prospect by PrepVolleyball.com and the No. 1 prospect in the

#27 HARPER MURRAY

27 HARPER MURRAY

FRESHMAN • OUTSIDE HITTER 6-2 • ANN ARBOR, MICH.



CAREER HONORS & AWARDS

- Big Ten Freshman of the Week (Aug. 28, 2023; Sept. 18, 2023)
- Ameritas Players Challenge MVP (Aug. 27, 2023)
- Tom Osborne Citizenship Team (2023)

PERSONAL

- Born Feb. 24, 2005
- Parents are Sarah and the late Vada Murray
- Major is business and law

2023 MATCH-BY-MATCH

scomb U Jaha Kansas St. ighton Ig Beach St. Stanford htucky	*3 *3 *3 *3 *3 *4 *3 *4 *4 *4	K 9 10 14 6 9 10 12 17	2 3 5 2 3 4 2	TA 20 18 29 15 26 25 18 24	PCT .350 .389 .310 .267 .231 .280 .333	A 2 2 0 0 0 0 0 1	2 3 0 0 2	1.000 1.000 .000 .000 .000 .000	SA 1 3 1 1 0 0	SE 2 0 3 4 2 1	TA 10 21 16 10 14 16	PCT .800 1.000 .813 .600 .857	RE 3 1 1 1	TA 24 13 14 9 22	PCT .875 .769 .929 .889 .955	DIG 4 7 10 1 5	1 0 0	4 0 1 0	0 0 0 0	5.0 0.0 1.0 0.0	BHE 0 0 0 0	POINTS 13.0 13.0 15.5 7.0 9.0	HIT% .286 .366 .144 .263 .277	3-0 3-0 3-0 3-0 3-0 3-0
scomb U Jaha Kansas St. ighton Ig Beach St. Stanford htucky	*3 *3 *3 *4 *3 *4 *4 *4 *4	10 14 6 9 10 10 12	3 5 2 3 3 4 2	18 29 15 26 25 18	.389 .310 .267 .231 .280 .333	2 0 0 0 0	2 3 0 0 2	1.000 .000 .000 .000 .000	3 1 1 0	0 3 4 2	21 16 10 14	1.000 .813 .600 .857	3 1	13 14 9	.769 .929 .889	7 10 1	0	0 1 0	0 0 0	0.0 1.0 0.0	0 0 0	13.0 15.5 7.0	.366 .144 .263	3-0 3-0 3-0
U Iaha Cansas St. ighton Ig Beach St. Stanford Itucky	*3 *3 *3 *4 *3 *4 *4 *4	14 6 9 10 10 12	5 2 3 3 4 2	29 15 26 25 18	.310 .267 .231 .280 .333	0 0 0 0 0	3 0 0 2	.000 .000 .000 .000	1 1 0	3 4 2	16 10 14	.813 .600 .857	1	14 9	.929 .889	1	0	1 0	0	1.0 0.0	0	15.5 7.0	.144 .263	3-0 3-0
aha Kansas St. ighton Ig Beach St. Stanford htucky	*3 *3 *4 *3 *4 *4	6 9 10 10 12	2 3 3 4 2	15 26 25 18	.267 .231 .280 .333	0 0 0	0 0 2	.000 .000 .000	1 0	4	10 14	.600 .857	-	9	.889	1		-	0	0.0	0	7.0	.263	3-0
Kansas St. ighton ig Beach St. Stanford itucky	*3 *4 *3 *4 *4	9 10 10 12	3 3 4 2	26 25 18	.231 .280 .333	0	0 2	.000. .000	0	2	14	.857	1	-		1	0	-	-		-			
ighton ig Beach St. Stanford htucky	*4 *3 *4 *4	10 10 12	3 4 2	25 18	.280 .333	0	2	.000	-				1	22	055	5	0	0	0		0	0.0	277	3-0
ig Beach St. Stanford htucky	*3 *4 *4	10 12	4 2	18	.333		1		0	1	16				.555	J	0	0	0	0.0	0	9.0	.211	5.0
Stanford htucky	*4 *4	12	2			1	2				10	.938	0	19	1.000	3	1	1	0	2.0	0	11.5	.305	3-1
ntucky	*4			24	417		2	.333	0	3	11	.727	0	11	1.000	3	0	3	0	3.0	0	11.5	.393	3-0
		17	-		.417	3	6	.500	3	5	16	.688	3	19	.842	6	0	4	0	4.0	0	17.0	.333	3-1
o St.			5	39	.308	3	12	.250	0	2	15	.867	3	37	.919	10	0	3	0	3.0	0	18.5	.338	3-1
	*3	11	4	26	.269	3	5	.600	0	3	12	.750	1	12	.917	8	0	2	0	2.0	0	12.0	.333	3-0
nesota	*3	13	8	27	.185	1	3	.333	1	2	20	.900	0	15	1.000	8	0	1	0	1.0	0	14.5	.214	3-0
Purdue	*5	21	10	52	.212	3	4	.750	0	3	16	.813	1	32	.969	10	0	2	1	2.0	0	22.0	.311	3-2
ndiana	*4	17	3	38	.368	2	4	.500	0	7	17	.588	0	21	1.000	5	0	0	0	0.0	0	17.0	.338	3-1
Aichigan St.	*4	12	6	34	.176	1	4	.250	2	5	19	.737	1	23	.957	7	1	0	0	1.0	0	15.0	.168	3-1
Michigan	*3	13	2	26	.423	0	2	.000	2	2	18	.889	3	21	.857	11	0	3	0	3.0	0	16.5	.343	3-0
higan St.	*4	7	5	25	.080	0	2	.000	0	2	12	.833	1	25	.960	7	1	2	0	3.0	0	9.0	.302	3-1
n St.	*3	10	4	22	.273	3	7	.429	0	3	16	.813	0	23	1.000	8	0	0	1	0.0	0	10.0	.269	3-0
Vorthwestern	*3	10	3	17	.412	0	2	.000	4	4	16	.750	1	24	.958	4	0	0	0	0.0	0	14.0	.395	3-0
	62 2	211	74	481	.285	24	63	.381	18	53	275	.807	23	364	.937	117	4	26	2	30.0	0	246.0		
Pu Mie Mie hi	rdue diana chigan St. chigan gan St. St. rthwestern	rdue *5 diana *4 chigan St. *4 chigan *3 gan St. *4 St. *3 rthwestern *3	rdue *5 21 liana *4 17 chigan St. *4 12 chigan St. *4 13 gan St. *4 7 St. *3 10 rthwestern *3 10	rdue *5 21 10 liana *4 17 3 chigan St. *4 12 6 chigan St. *3 13 2 gan St. *4 7 5 St. *3 10 4 rthwestern *3 10 3	rdue *5 21 10 52 liana *4 17 3 38 chigan St. *4 12 6 34 chigan St. *3 12 2 26 gan St. *4 7 5 25 25 St. *3 10 4 22 rthwestern *3 10 3 17	rdue *5 21 10 52 212 ilana *4 17 3 38 368 higan 5 *1 12 6 44 17 chigan 5 *1 12 6 43 176 chigan *3 13 2 26 423 gan 5L *4 7 5 25 980 St. *3 10 4 22 273 rthwestern *3 10 3 17 4.12	rdue *5 21 10 52 .212 3 ilana *4 17 3 38 .368 2 higan 5 *4 12 6 .41 .176 1 chigan 4 12 6 .42 .16 .176 1 chigan 4 31 12 2 .26 .423 .0 gan 5L *4 7 5 .25 .680 .0 St. *3 10 4 .22 .273 .3 rthwestern *3 10 3 .17 .412 .0	rdue *5 21 10 52 212 3 4 liana *4 17 3 38 368 2 4 higans *4 12 6 34 176 1 4 chigan *3 13 2 26 423 0 2 3 4 chigan *3 13 2 26 423 0 2 3 4 chigan *3 13 2 26 423 0 2 3 4 7 5 25 .080 0 2 3 4 7 5 25 .081 0 2 24 .13 10 4 2 273 3 10 4 2 273 3 10 2 2173 3 10 4 2 2 273 3 10 2 2 2 2 3 3 10 3 1	rdue *5 21 10 52 2.12 3 4 7,50 iiana *4 17 3 38 368 2 4 .500 higans *4 12 6 34 1.76 1 4 2.50 chigant *3 12 2 64.23 0 2 .000 gan St. *4 7 5 25 .080 0 2 .000 St. *3 10 4 2.2 .733 .7 .429 rthwestern *3 10 3 2 .261 .001 2 .000	rdue *5 21 10 52 .212 3 4 .750 0 iiana *4 17 3 38 .368 2 4 .500 0 hipans *4 17 3 38 .368 2 4 .500 0 chipans *4 12 6 .4176 1 4 .250 2 chipan *3 13 2 26 .423 0 2 .000 2 gan St. *4 7 5 25 .080 0 2 .000 0 st. *3 10 4 .27 .27 .3 7 .429 0 .2 .000 4 rthwestern *3 10 3 17 .412 0 2 .000 4	rdue *5 21 10 52 .212 3 4 .750 0 3 iiana *4 17 3 38 .368 2 4 .750 0 7 iiana *4 17 3 38 .368 2 4 .500 0 7 chigants *4 12 6 .4176 1 4 .250 2 2 chigants *4 17 5 .26 .423 0 2 .000 2 .2 2 gan St. *4 7 5 25 .080 0 2 .000 0 2 .2 st. *3 10 4 2 .273 3 7 .429 0 2 .000 2 .2 .000 4 .4 rthwestern *3 10 3 17 .420 0 .000 4 <td< td=""><td>rdue *5 21 10 52 .212 3 4 .750 0 3 16 liana *4 17 3 38 .368 2 4 .750 0 3 16 hipans *4 17 3 38 .368 2 4 .500 0 7 17 chipans *4 12 6 .41 .16 1 4 .250 2 5 .9 chipans *3 13 2 26 .423 0 2 .000 2 2 18 gan St. *4 7 5 .5 .080 0 2 .000 2 2 18 St. *3 10 4 27 273 3 7 .429 0 3 16 rthwestern *3 10 3 17 .421 0 2 .000 4<td>rdue *5 21 10 52 .21 3 4 .750 0 3 16 8.13 iiana 4 17 3 36 .368 2 4 .500 0 7 17 .588 chipants 43 12 6 .412 1.76 1 4 .500 0 7 17 .588 chipants 43 12 6 .421 .0 2 .000 2 19 .737 chipants *3 13 2 26 .423 .0 2 .000 2 2 18 .889 gan St. *4 7 5 .55 .080 0 2 .000 0 2 12 .833 sth 7 10 4 .27 .27 .3 7 .429 .0 16 .813 rthwestern *3 10 3 .</td><td>rdue *5 21 10 52 .21 3 4 .750 0 3 16 .813 1 liana *4 17 3 38 .368 2 4 .500 0 7 17 .588 0 chigants *4 12 6 .41 .16 1 4 .250 2 19 .737 1 chigants *4 17 5 25 .080 0 2 2 18 .889 3 gan St. *4 75 5 .55 .080 0 2 .000 2 12 .833 1 St. *3 10 4 2 2 2 .000 0 2 12 .833 1 rthwesterm *3 10 4 2 2 .000 4 4 16 .750 1 </td><td>rdue *5 21 10 52 .21 3 4 .750 0 3 16 .813 1 32 liana 44 17 3 38 .368 2 4 .500 0 7 17 .588 0 21 chipants *4 12 6 .413 .17 1 4 .250 2 19 .771 1 23 chipants *4 12 6 .41 .17 1 4 .250 2 19 .771 1 23 chipants *4 17 5 25 .080 2 .200 2 2 18 .889 3 1 gan St. *4 7 5 .25 .080 2 .000 2 12 .28.33 13 2 St. *10 10 42 .27.33 17 .429 0 2</td><td>rdue *5 21 10 52 212 3 4 7.50 0 3 16 813 1 32 969 iiana *4 17 3 368 2 4 500 0 7 17 588 0 21 1.00 chipans. *1 12 6 471 1 4 500 0 7 17 588 0 21 1.00 chipans. *1 12 6 471 1 4 250 2 18 789 3 1 23 957 chipans. *3 13 2 26 423 0 2 00 2 2 18 889 3 21 857 gan St. *4 7 5 25 080 0 2 200 0 2 12 18.33 1 25 960 St. *3</td><td>rdue *5 21 10 52 .212 3 4 .750 0 3 16 .813 1 32 .969 10 liana *4 17 3 38 .368 2 4 .500 0 7 17 .588 0 21 .1000 5 chigans. *4 12 63 41 .176 1 4250 2 5 19 .737 1 23.957 7 chigans. *4 7 5 25 .080 0 2 .000 2 12 .833 1 25 .969 10 gan St. *4 7 5 25 .080 0 2 .000 2 12 .833 1 25 .969 10 gan St. *4 7 5 25 .080 0 2 .000 2 12 .833 1 25</td><td>rdue *5 21 10 52 212 3 4 .750 0 3 16 813 1 32 .969 10 0 iiana 44 17 3 38 368 2 4 .500 0 7 17 .588 0 21 1.000 5 0 iiana 42 6 3 1 25 2 19 .77 1 23 .969 10 0 chigants 41 12 6 3 .368 2 4 .500 0 7 17 .588 0 21 .100 5 0 chigants 43 12 6 42 0 2 .500 0 2 18 .889 3 21 .857 11 0 gan St. *4 7 5 25 .080 0 2 .200 2 12 .833 1 25 .960 7 1 st. *3 10 4 2 .7429 0 16 .813 0 23 .100 8 0 rthwesterm *3 10</td></td></td<> <td>rdue *5 21 10 52 212 3 4 .750 0 3 16 .813 1 32 .969 10 0 2 liana 44 17 3 38 26 2 4 .500 0 7 17 .588 0 21 1.000 5 0 0 chigants 41 12 63 176 1 2.50 2 5 19 .737 12 3.937 71 10 3 chigants 43 13 2 26 423 0 2 .000 2 2 18 .889 3 21 .857 11 0 3 gan St. 44 7 5 25 .080 0 2 .21 .838 1 25 .960 71 2 strat 47 7 5 25 .080 0 2 .21 .838 1 23 .957 11 0 3 gan St. 44 7 5 25 .080 0 2 .21 .233 16 .23 .23 .960 71 <t< td=""><td>rdue *5 21 10 52 .21 3 4 .750 0 3 16 .813 1 32 .969 10 0 2 1 liana 44 17 3 38 .368 2 4 .500 0 7 17 .588 0 21 1.000 5 0 <t< td=""><td>rdue *5 21 10 52 21.2 3 4 .750 0 3 16 8.13 1 32 .969 10 0 2 1 2.0 liana 44 17 3 38 .368 2 4 .500 0 7 17 .588 0 21 1.000 5 0</td><td>rdue *5 21 10 52 21.2 3 4 .750 0 3 16 .813 1 32 .969 10 0 2 1 2.0 0 liana 44 17 3 3.8 .368 2 4 .500 0 7 17 .588 0 21 1.000 5 0 0 0.00 0 0.01 0 0.01 0 0 0.00 0 0.01 0 0.01 0 0.01 0 0.01 0 0.01 0 0.01 0 0.01 0 0.01 0 0.01 0 0.01 0 0.01 0 0.01 0 0.01 0 0.01 0 0.01 0 0.01 0 0.01 0 0.01 0 0.01 0</td><td>rdue *5 21 10 52 21.2 3 4 .750 0 3 16 .813 1 32 .969 10 0 2 1 2.0 0 22.0 liana 44 17 3 38 .368 2 4 .500 0 7 17 .588 0 21 1.000 5 0 0 0 1.00 1.00 0 0.00 0 0 1.00<</td><td>rdue *5 21 10 52 21.2 3 4 .750 0 3 16 .813 1 32 .969 10 0 2 1 2.0 0 22.0 .311 liana 44 17 3 3.68 2 4 .500 0 7 17 .588 0 21 1.000 5 0 0 0 1 1 32 .969 10 0 2 1 2.0 0 2.10 .100 5 0 0 0 0 0 0 0 0 1 0 1 23 .957 7 1 0 0 0 0 10.0 15.00 168 13 12 .597 7 1 0 0 10.0</td></t<></td></t<></td>	rdue *5 21 10 52 .212 3 4 .750 0 3 16 liana *4 17 3 38 .368 2 4 .750 0 3 16 hipans *4 17 3 38 .368 2 4 .500 0 7 17 chipans *4 12 6 .41 .16 1 4 .250 2 5 .9 chipans *3 13 2 26 .423 0 2 .000 2 2 18 gan St. *4 7 5 .5 .080 0 2 .000 2 2 18 St. *3 10 4 27 273 3 7 .429 0 3 16 rthwestern *3 10 3 17 .421 0 2 .000 4 <td>rdue *5 21 10 52 .21 3 4 .750 0 3 16 8.13 iiana 4 17 3 36 .368 2 4 .500 0 7 17 .588 chipants 43 12 6 .412 1.76 1 4 .500 0 7 17 .588 chipants 43 12 6 .421 .0 2 .000 2 19 .737 chipants *3 13 2 26 .423 .0 2 .000 2 2 18 .889 gan St. *4 7 5 .55 .080 0 2 .000 0 2 12 .833 sth 7 10 4 .27 .27 .3 7 .429 .0 16 .813 rthwestern *3 10 3 .</td> <td>rdue *5 21 10 52 .21 3 4 .750 0 3 16 .813 1 liana *4 17 3 38 .368 2 4 .500 0 7 17 .588 0 chigants *4 12 6 .41 .16 1 4 .250 2 19 .737 1 chigants *4 17 5 25 .080 0 2 2 18 .889 3 gan St. *4 75 5 .55 .080 0 2 .000 2 12 .833 1 St. *3 10 4 2 2 2 .000 0 2 12 .833 1 rthwesterm *3 10 4 2 2 .000 4 4 16 .750 1 </td> <td>rdue *5 21 10 52 .21 3 4 .750 0 3 16 .813 1 32 liana 44 17 3 38 .368 2 4 .500 0 7 17 .588 0 21 chipants *4 12 6 .413 .17 1 4 .250 2 19 .771 1 23 chipants *4 12 6 .41 .17 1 4 .250 2 19 .771 1 23 chipants *4 17 5 25 .080 2 .200 2 2 18 .889 3 1 gan St. *4 7 5 .25 .080 2 .000 2 12 .28.33 13 2 St. *10 10 42 .27.33 17 .429 0 2</td> <td>rdue *5 21 10 52 212 3 4 7.50 0 3 16 813 1 32 969 iiana *4 17 3 368 2 4 500 0 7 17 588 0 21 1.00 chipans. *1 12 6 471 1 4 500 0 7 17 588 0 21 1.00 chipans. *1 12 6 471 1 4 250 2 18 789 3 1 23 957 chipans. *3 13 2 26 423 0 2 00 2 2 18 889 3 21 857 gan St. *4 7 5 25 080 0 2 200 0 2 12 18.33 1 25 960 St. *3</td> <td>rdue *5 21 10 52 .212 3 4 .750 0 3 16 .813 1 32 .969 10 liana *4 17 3 38 .368 2 4 .500 0 7 17 .588 0 21 .1000 5 chigans. *4 12 63 41 .176 1 4250 2 5 19 .737 1 23.957 7 chigans. *4 7 5 25 .080 0 2 .000 2 12 .833 1 25 .969 10 gan St. *4 7 5 25 .080 0 2 .000 2 12 .833 1 25 .969 10 gan St. *4 7 5 25 .080 0 2 .000 2 12 .833 1 25</td> <td>rdue *5 21 10 52 212 3 4 .750 0 3 16 813 1 32 .969 10 0 iiana 44 17 3 38 368 2 4 .500 0 7 17 .588 0 21 1.000 5 0 iiana 42 6 3 1 25 2 19 .77 1 23 .969 10 0 chigants 41 12 6 3 .368 2 4 .500 0 7 17 .588 0 21 .100 5 0 chigants 43 12 6 42 0 2 .500 0 2 18 .889 3 21 .857 11 0 gan St. *4 7 5 25 .080 0 2 .200 2 12 .833 1 25 .960 7 1 st. *3 10 4 2 .7429 0 16 .813 0 23 .100 8 0 rthwesterm *3 10</td>	rdue *5 21 10 52 .21 3 4 .750 0 3 16 8.13 iiana 4 17 3 36 .368 2 4 .500 0 7 17 .588 chipants 43 12 6 .412 1.76 1 4 .500 0 7 17 .588 chipants 43 12 6 .421 .0 2 .000 2 19 .737 chipants *3 13 2 26 .423 .0 2 .000 2 2 18 .889 gan St. *4 7 5 .55 .080 0 2 .000 0 2 12 .833 sth 7 10 4 .27 .27 .3 7 .429 .0 16 .813 rthwestern *3 10 3 .	rdue *5 21 10 52 .21 3 4 .750 0 3 16 .813 1 liana *4 17 3 38 .368 2 4 .500 0 7 17 .588 0 chigants *4 12 6 .41 .16 1 4 .250 2 19 .737 1 chigants *4 17 5 25 .080 0 2 2 18 .889 3 gan St. *4 75 5 .55 .080 0 2 .000 2 12 .833 1 St. *3 10 4 2 2 2 .000 0 2 12 .833 1 rthwesterm *3 10 4 2 2 .000 4 4 16 .750 1	rdue *5 21 10 52 .21 3 4 .750 0 3 16 .813 1 32 liana 44 17 3 38 .368 2 4 .500 0 7 17 .588 0 21 chipants *4 12 6 .413 .17 1 4 .250 2 19 .771 1 23 chipants *4 12 6 .41 .17 1 4 .250 2 19 .771 1 23 chipants *4 17 5 25 .080 2 .200 2 2 18 .889 3 1 gan St. *4 7 5 .25 .080 2 .000 2 12 .28.33 13 2 St. *10 10 42 .27.33 17 .429 0 2	rdue *5 21 10 52 212 3 4 7.50 0 3 16 813 1 32 969 iiana *4 17 3 368 2 4 500 0 7 17 588 0 21 1.00 chipans. *1 12 6 471 1 4 500 0 7 17 588 0 21 1.00 chipans. *1 12 6 471 1 4 250 2 18 789 3 1 23 957 chipans. *3 13 2 26 423 0 2 00 2 2 18 889 3 21 857 gan St. *4 7 5 25 080 0 2 200 0 2 12 18.33 1 25 960 St. *3	rdue *5 21 10 52 .212 3 4 .750 0 3 16 .813 1 32 .969 10 liana *4 17 3 38 .368 2 4 .500 0 7 17 .588 0 21 .1000 5 chigans. *4 12 63 41 .176 1 4250 2 5 19 .737 1 23.957 7 chigans. *4 7 5 25 .080 0 2 .000 2 12 .833 1 25 .969 10 gan St. *4 7 5 25 .080 0 2 .000 2 12 .833 1 25 .969 10 gan St. *4 7 5 25 .080 0 2 .000 2 12 .833 1 25	rdue *5 21 10 52 212 3 4 .750 0 3 16 813 1 32 .969 10 0 iiana 44 17 3 38 368 2 4 .500 0 7 17 .588 0 21 1.000 5 0 iiana 42 6 3 1 25 2 19 .77 1 23 .969 10 0 chigants 41 12 6 3 .368 2 4 .500 0 7 17 .588 0 21 .100 5 0 chigants 43 12 6 42 0 2 .500 0 2 18 .889 3 21 .857 11 0 gan St. *4 7 5 25 .080 0 2 .200 2 12 .833 1 25 .960 7 1 st. *3 10 4 2 .7429 0 16 .813 0 23 .100 8 0 rthwesterm *3 10	rdue *5 21 10 52 212 3 4 .750 0 3 16 .813 1 32 .969 10 0 2 liana 44 17 3 38 26 2 4 .500 0 7 17 .588 0 21 1.000 5 0 0 chigants 41 12 63 176 1 2.50 2 5 19 .737 12 3.937 71 10 3 chigants 43 13 2 26 423 0 2 .000 2 2 18 .889 3 21 .857 11 0 3 gan St. 44 7 5 25 .080 0 2 .21 .838 1 25 .960 71 2 strat 47 7 5 25 .080 0 2 .21 .838 1 23 .957 11 0 3 gan St. 44 7 5 25 .080 0 2 .21 .233 16 .23 .23 .960 71 <t< td=""><td>rdue *5 21 10 52 .21 3 4 .750 0 3 16 .813 1 32 .969 10 0 2 1 liana 44 17 3 38 .368 2 4 .500 0 7 17 .588 0 21 1.000 5 0 <t< td=""><td>rdue *5 21 10 52 21.2 3 4 .750 0 3 16 8.13 1 32 .969 10 0 2 1 2.0 liana 44 17 3 38 .368 2 4 .500 0 7 17 .588 0 21 1.000 5 0</td><td>rdue *5 21 10 52 21.2 3 4 .750 0 3 16 .813 1 32 .969 10 0 2 1 2.0 0 liana 44 17 3 3.8 .368 2 4 .500 0 7 17 .588 0 21 1.000 5 0 0 0.00 0 0.01 0 0.01 0 0 0.00 0 0.01 0 0.01 0 0.01 0 0.01 0 0.01 0 0.01 0 0.01 0 0.01 0 0.01 0 0.01 0 0.01 0 0.01 0 0.01 0 0.01 0 0.01 0 0.01 0 0.01 0 0.01 0 0.01 0</td><td>rdue *5 21 10 52 21.2 3 4 .750 0 3 16 .813 1 32 .969 10 0 2 1 2.0 0 22.0 liana 44 17 3 38 .368 2 4 .500 0 7 17 .588 0 21 1.000 5 0 0 0 1.00 1.00 0 0.00 0 0 1.00<</td><td>rdue *5 21 10 52 21.2 3 4 .750 0 3 16 .813 1 32 .969 10 0 2 1 2.0 0 22.0 .311 liana 44 17 3 3.68 2 4 .500 0 7 17 .588 0 21 1.000 5 0 0 0 1 1 32 .969 10 0 2 1 2.0 0 2.10 .100 5 0 0 0 0 0 0 0 0 1 0 1 23 .957 7 1 0 0 0 0 10.0 15.00 168 13 12 .597 7 1 0 0 10.0</td></t<></td></t<>	rdue *5 21 10 52 .21 3 4 .750 0 3 16 .813 1 32 .969 10 0 2 1 liana 44 17 3 38 .368 2 4 .500 0 7 17 .588 0 21 1.000 5 0 <t< td=""><td>rdue *5 21 10 52 21.2 3 4 .750 0 3 16 8.13 1 32 .969 10 0 2 1 2.0 liana 44 17 3 38 .368 2 4 .500 0 7 17 .588 0 21 1.000 5 0</td><td>rdue *5 21 10 52 21.2 3 4 .750 0 3 16 .813 1 32 .969 10 0 2 1 2.0 0 liana 44 17 3 3.8 .368 2 4 .500 0 7 17 .588 0 21 1.000 5 0 0 0.00 0 0.01 0 0.01 0 0 0.00 0 0.01 0 0.01 0 0.01 0 0.01 0 0.01 0 0.01 0 0.01 0 0.01 0 0.01 0 0.01 0 0.01 0 0.01 0 0.01 0 0.01 0 0.01 0 0.01 0 0.01 0 0.01 0 0.01 0</td><td>rdue *5 21 10 52 21.2 3 4 .750 0 3 16 .813 1 32 .969 10 0 2 1 2.0 0 22.0 liana 44 17 3 38 .368 2 4 .500 0 7 17 .588 0 21 1.000 5 0 0 0 1.00 1.00 0 0.00 0 0 1.00<</td><td>rdue *5 21 10 52 21.2 3 4 .750 0 3 16 .813 1 32 .969 10 0 2 1 2.0 0 22.0 .311 liana 44 17 3 3.68 2 4 .500 0 7 17 .588 0 21 1.000 5 0 0 0 1 1 32 .969 10 0 2 1 2.0 0 2.10 .100 5 0 0 0 0 0 0 0 0 1 0 1 23 .957 7 1 0 0 0 0 10.0 15.00 168 13 12 .597 7 1 0 0 10.0</td></t<>	rdue *5 21 10 52 21.2 3 4 .750 0 3 16 8.13 1 32 .969 10 0 2 1 2.0 liana 44 17 3 38 .368 2 4 .500 0 7 17 .588 0 21 1.000 5 0	rdue *5 21 10 52 21.2 3 4 .750 0 3 16 .813 1 32 .969 10 0 2 1 2.0 0 liana 44 17 3 3.8 .368 2 4 .500 0 7 17 .588 0 21 1.000 5 0 0 0.00 0 0.01 0 0.01 0 0 0.00 0 0.01 0 0.01 0 0.01 0 0.01 0 0.01 0 0.01 0 0.01 0 0.01 0 0.01 0 0.01 0 0.01 0 0.01 0 0.01 0 0.01 0 0.01 0 0.01 0 0.01 0 0.01 0 0.01 0	rdue *5 21 10 52 21.2 3 4 .750 0 3 16 .813 1 32 .969 10 0 2 1 2.0 0 22.0 liana 44 17 3 38 .368 2 4 .500 0 7 17 .588 0 21 1.000 5 0 0 0 1.00 1.00 0 0.00 0 0 1.00<	rdue *5 21 10 52 21.2 3 4 .750 0 3 16 .813 1 32 .969 10 0 2 1 2.0 0 22.0 .311 liana 44 17 3 3.68 2 4 .500 0 7 17 .588 0 21 1.000 5 0 0 0 1 1 32 .969 10 0 2 1 2.0 0 2.10 .100 5 0 0 0 0 0 0 0 0 1 0 1 23 .957 7 1 0 0 0 0 10.0 15.00 168 13 12 .597 7 1 0 0 10.0

Player Averages Sets Played	Kills per set	Assists per set	Service aces per set	Digs per set	Blocks per set	Points per set
62	3.40	0.39	0.29	1.89	0.48	3.97

2023 (FRESHMAN)

- Had a career-high 21 kills with 10 digs in a 3-2 win at No. 17 Purdue, the most kills by a Husker freshman since Madi Kubik had 22 in 2019.
- Recorded 17 kills on .368 hitting in a 3-1 win at Indiana (Sept. 30)
- Was named Big Ten Freshman of the Week on Oct. 3 after her performances at Purdue and Indiana
- Posted 17 kills on .308 hitting with 10 digs and three blocks in a 3-1 win over No. 21 Kentucky
- Had 12 kills on .417 hitting with six digs and four blocks in a 3-1 victory at No. 5 Stanford
- Was named Big Ten Freshman of the Week for a second time following her Kentucky and Stanford performances
- Tallied 14 kills with 10 digs and hit .310 against SMU (Aug. 27)
- Had 13 kills and eight digs in a sweep of No. 12 Minnesota (Sept. 24)
- Notched 13 kills on .423 hitting with 11 digs and two aces in a sweep at Michigan (Oct. 7)
- Posted 10 kills with a .412 hitting percentage and four service aces in a sweep at Northwestern (Oct. 18)
- Recorded 10 kills and seven digs with three aces and a .389 hitting percentage against Lipscomb (Aug. 26)
- Named Ameritas Players Challenge MVP and the Big Ten Freshman of the Week (Aug. 28)

- Named the Gatorade National Player of the Year and Michigan Volleyball Player of the Year for 2022
- Won gold with the U.S. Girls U19 Team at the 2022 Pan American Cup and received the "Best Spiker" award at the tournament
- Had 13 kills and two blocks in the 3-0 win over Brazil in the championship match
- Competed on the U.S. Girls U18 Team at the 2021 FIVB World Championships, earning the bronze medal
- Selected to play in the 2022 Under Armour All-America Game
- Named an AVCA and MaxPreps High School First-Team All-American
- Attended Skyline High School in Ann Arbor, Mich.
- Received Michigan's Miss Volleyball honor for 2022
- Led the Eagles to the Division I regional semifinals in 2022 with 726 kills, 409 digs, 86 aces and a .405 hitting percentage
- As a junior, finished runner-up in the Division I state finals and ended the season with 652 kills and a .430 hitting percentage
- Played club volleyball for Legacy and won the AAU U17 National Championship in 2021
- Ranked the No. 1 overall recruit by PrepVolleyball.com

#44 MAGGIE MENDELSON

2023 MATCH-BY-MATCH

	SCOR 3-0
	3-0
366	
	3-0
.263	3-0
.305	3-1
.393	3-0
.338	3-1
.168	3-1
5	
0	

PI	ayer Averages	i					
	Sets Played	Kills per set	Assists per set	Service aces per set	Digs per set	Blocks per set	Points per set
	14	1.07	0.00	0.00	0.29	0.50	1.32
·							

- **2023 (SOPHOMORE)** • Recorded four kills in a 3-1 win at Indiana (Sept. 30)
- Had four kills and a pair of blocks in a sweep of Lipscomb (Aug. 26)
- Posted three kills, three blocks and three digs in a season-opening sweep of Utah State (Aug. 25)
- Notched two kills and two blocks against Omaha (Aug. 30)

2022 (FRESHMAN)

- Played in 14 matches in her first season as a Husker and recorded 1.12 kills per set and 0.79 blocks per set in 42 sets played
- Put down a season-best six kills to go with four blocks against Stanford (Sept. 13)
- Tied her season high with six kills to go with two blocks in a sweep of Michigan State (Sept. 23)

HIGH SCHOOL/CLUB

• A standout volleyball and basketball player, came to Nebraska as the top dual-sport star in the nation after reclassifying and graduating a year early in 2022 from Fremont High School in Plain City, Utah

- Competed with Team USA at the FIVB U18 World Championships, where the Americans finished third
- At Fremont High School in Utah, lettered three years and passed the 1,000 career kills milestone in just two and a half years
- In 2021, totaled 407 kills on .294 hitting with 59 aces and earned third-team AVCA All-America and first-team All-Region 1 honors
- As a sophomore, was an outside hitter who helped her team to a third-place finish in the state tournament and a Region 1 championship
- Had 417 kills on .312 hitting and earned 6A first-team all-state recognition by the Deseret News, Region 1 Most Valuable Player and All-Area MVP by the Standard-Examiner for the second straight year
- Was a top-20 finalist for Prep Volleyball's National Freshman of the Year and earned a spot on the publication's special mention list for high school All-American
- Played club volleyball for the Utah Hive, winning the Triple Crown SLC Tournament and taking third at the Red Rock Rave
- Ranked No. 4 overall and the No. 1 middle blocker recruit for 2022 by PrepVolleyball.com
- Was originally a 2023 recruit but reclassified to 2022
- On the basketball court, was tabbed the No. 32 recruit by ESPN and the sixth-ranked post in the country



MAGGIE

MENDELSON

SOPHOMORE • MIDDLE BLOCKER 6-5 • OGDEN, UTAH

CAREER HONORS & AWARDS

• Tom Osborne Citizenship Team (2023)

PERSONAL

• Born April 22, 2005

• Parents are Phil and Jenny, who both played college basketball at Weber State

Major is environmental studies

CAREER HIGHS

#2 BERGEN REILLY

	Season
Kills:	5 at Purdue (9/29)
Assists:	54 at Purdue (9/29)
Aces:	2 two times
Digs:	16 vs. Michigan State (10/13)
Blocks:	4 vs. Minnesota (9/24)

#5 BEKKA ALLICK

Season Kills: 9 two times Hitting Pct: .800 at Northwestern (10/18) 1 vs. Utah State (8/25) Aces: 8 two times Blocks:

#6 LANEY CHOBOY

Season 4 vs. Long Beach State (9/9) Assists: 3 vs. Creighton (9/6) Aces: 14 at Purdue (9/29) Digs:

#7 MAISIE BOESIGER

	Season
Assists:	
Aces:	1 two times
Digs:	6 vs. Kentucky (9/17)

#8 LEXI RODRIGUEZ

Season 7 two times Assists: 3 vs. Omaha (8/30) Aces: 18 three times Digs:

#9 KENNEDI ORR

Season Kills: Assists: 1 at Northwestern (10/18) Aces: 1 four times Digs: 5 vs. Long Beach State (9/9) Blocks:

#10 CAROLINE JUREVICIUS Season

Kills: Assists: Aces: Digs: Blocks:

Career

Career same

same

same

same

same

13 at Wisconsin (10/26/22) .647 at Wisconsin (10/26/22) 3 at Northwestern (11/6/22) 8 three times

Career same same same

> Career 2 vs. Delaware State (12/1/22) 1 five times same

Career

9 three times 3 three times 28 two times

Career 2 vs. Pepperdine (8/27/22) 34 vs. Kansas State (8/28/21) 3 at Rutgers (9/30/22) 10 three times 5 vs. Pepperdine (8/27/22)

Career

#11 HAYDEN KUBIK Season

Kills: 2 vs. Michigan State (10/13) Hitting Pct: Aces: Digs: 1 three times Blocks:

#13 MERRITT BEASON Season

Kills: 22 at Indiana (9/30) .458 vs. Ohio State (9/22) Hitting Pct. Aces: 2 four times Digs: 12 at Indiana (9/30) Blocks: 6 at Kansas State (9/3)

#14 ALLY BATENHORST

Season Kills: 12 vs. Kentucky (9/17) Hitting Pct: .455 vs. Michigan State (10/13) Aces: Digs: 4 at Northwestern (10/18) Blocks: 7 vs. Ohio State (9/22)

#15 ANDI JACKSON

Kills:

Season 13 vs. Michigan State (10/13) Hitting Pct: .750 at Kansas State (9/3) Blocks: 7 two times

#22 LINDSAY KRAUSE

Season Kills: 15 at Michigan (10/7) Hitting Pct: .519 at Michigan (10/7) Aces: 2 four times Digs: 5 two times 5 vs. SMU (8/27) Blocks:

#27 HARPER MURRAY

Season 21 at Purdue (9/29) Kills: .423 at Michigan (10/7) Hitting Pct: 4 at Northwestern (10/18) Aces: Digs: 11 at Michigan (10/7) Blocks: 5 vs. SMU (8/27)

#44 MAGGIE MENDELSON

Season Kills: 4 two times Hitting Pct: .273 vs. Lipscomb (8/26) 3 vs. Utah State (8/25) Digs: Blocks: 3 vs. Utah State (8/25)

Career

6 at Creighton (9/7/22) .250 at Creighton (9/7/22) 0 5 at Creighton (9/7/22) 1 at Creighton (9/7/22)

Career

same .692 vs. Ole Miss (10/2/21) 4 three times 17 at Arkansas (11/13/21) 8 vs. LSU (10/9/22)

Career

15 four times .714 vs. Indiana (2021) 2 two times 12 vs. Oregon (12/8) same

Career

same same same

Career

16 two times .667 vs. Purdue (11/20/22) same 8 vs. Colgate (8/27/21) 10 vs. Omaha (9/3/21)

Career

same same same same same

Career

6 two times .800 at Michigan State (10/6/22) 3 four times 4 four times

2023 OVERALL STATS

2023 NEBRASKA OVERALL STATISTICS

18-0 9-0 11-0 7-0 0-0	Overall	Conference	Home	Away	Neutral
		9 - 0	11 - 0	7 - 0	0 - 0

Team Box Score

Ball handling errors

Dates/Avg Per Date

Neutral Site #/Avg

Current win streak

Home win streak

ATTENDANCE Total 4

0/0

0 0

177540

11/16140

7

31326

7/4475

				A	ttacl	(S	5et		Serv	е		C	Dig			Blockin	g			
##	Player	SP	K	K/S	Ε	TA	РСТ	Α	A/S	SA	SE	SA/S	RE	DIG	DIG/S	BS	BA	TOT/S	BLK/S	BE	BHE	PTS
2	Reilly, Bergen	62	39	0.63	8	98	.316	650	10.48	12	39	0.19	0	152	2.45	1	28	29	0.47	1	2	66.0
5	Allick, Bekka	52	83	1.60	31	174	.299	5	0.10	1	1	0.02	1	15	0.29	7	65	72	1.38	6	0	123.5
6	Choboy, Laney	58	0	0.00	0	0	.000	20	0.34	5	19	0.09	4	90	1.55	0	0	0	0.00	0	0	5.0
7	Boesiger, Maisie	23	0	0.00	0	0	.000	0	0.00	2	3	0.09	0	17	0.74	0	0	0	0.00	0	0	2.0
8	Rodriguez, Lexi	62	0	0.00	0	2	.000	69	1.11	10	21	0.16	6	220	3.55	0	0	0	0.00	0	1	10.0
9	Orr, Kennedi	43	0	0.00	0	0	.000	3	0.07	4	11	0.09	0	17	0.40	0	0	0	0.00	0	0	4.0
11	Kubik, Hayden	5	2	0.40	2	4	.000	0	0.00	0	1	0.00	0	3	0.60	0	0	0	0.00	0	0	2.0
13	Beason, Merritt	62	223	3.60	77	516	.283	18	0.29	17	31	0.27	6	127	2.05	4	44	48	0.77	2	0	266.0
14	Batenhorst, Ally	28	48	1.71	15	141	.234	2	0.07	0	2	0.00	4	17	0.61	0	17	17	0.61	0	0	56.5
15	Jackson, Andi	59	129	2.19	36	224	.415	2	0.03	0	0	0.00	2	8	0.14	4	64	68	1.15	6	1	165.0
22	Krause, Lindsay	44	110	2.50	34	267	.285	4	0.09	8	8	0.18	2	30	0.68	1	24	25	0.57	0	0	131.0
27	Murray, Harper	62	211	3.40	74	481	.285	24	0.39	18	53	0.29	23	117	1.89	4	26	30	0.48	2	0	246.0
44	Mendelson, Maggie	16	16	1.00	4	45	.267	0	0.00	0	0	0.00	0	4	0.25	0	8	8	0.50	2	0	20.0
NE	BRASKA	62	861	13.89	281	1952	.297	797	12.85	77	189	1.24	52	817	13.18	21	276	159	2.56	19	4	1,097.0
Ор	ponents	62	614	9.90	368	2000	.123	570	9.19	52	185	0.84	77	669	10.79	25	197	123.5	1.99	41	7	789.5

	NEBR	OPP	Date	Opponent		Score	Score-by-set	Att.
ATTACK			08/25/2023	Utah St.	W	3-0	25-20,25-17,25-17	8436
Kills	861	614	08/26/2023	Lipscomb	W	3-0	25-10,25-21,25-16	8583
Errors	281	368	08/27/2023	SMU	W	3-0	25-16,25-23,25-16	8311
Total Attacks	1952	2000	08/30/2023	Omaha	W	3-0	25-14,25-14,25-13	92003
Attack Pct	.297	.123	09/03/2023	at Kansas St.	W	3-0	25-21,25-15,25-19	3044
Kills/Set	13.89	9.90	09/06/2023	Creighton	W	3-1	25-9,25-13,23-25,25-20	8656
SET			09/09/2023	Long Beach St.	W	3-0	25-18,25-8,25-21	8589
Assists	797	570	09/12/2023	at Stanford	W	3-1	25-23,25-16,19-25,25-21	3363
Attempts	1862	1969	09/17/2023	Kentucky	W	3-1	25-14,25-22,23-25,25-21	8531
Assist Pct	.428	.289	* 09/22/2023	Ohio St.	W	3-0	25-14,25-16,25-21	8711
Assists/Set	12.85	9.19	* 09/24/2023	Minnesota	W	3-0	25-23,25-20,25-22	8591
SERVE			* 09/29/2023	at Purdue	W	3-2	23-25,25-22,25-18,19-25,15-12	2415
Aces	77	52	* 09/30/2023	at Indiana	W	3-1	23-25,25-23,25-15,25-19	2632
Errors	189	185	* 10/06/2023	at Michigan St.	W	3-1	25-23,16-25,25-15,25-11	8789
Attempts	1489	1174	* 10/07/2023	at Michigan	W	3-0	29-27,25-17,25-14	7831
Serve Pct	.873	.842	* 10/13/2023	Michigan St.	W	3-1	25-12,25-19,22-25,25-15	8539
Aces/Set	1.24	0.84	* 10/14/2023	Penn St.	W	3-0	25-22,25-22,25-19	8590
SERVE RECEPTIONS			* 10/18/2023	at Northwestern	W	3-0	25-15,25-16,25-21	3252
Errors	52	77	I					
Errors/Set	0.84	1.24						
Attempts	989	1300						
Reception Pct	.947	.999						
DEFENSE								
Digs	817	669						
Digs/Set	13.18	10.79						
BLOCKING								
Block solo	21	25						
Block Assist	276	197						
Total Blocks	159	123.5						
Blocks/Set	2.56	1.99						
Block Errors	19	41						

2023 BIG TEN STATS

2023 NEBRASKA OVERALL STATISTICS

Overall	Conference	Home	Away	Neutral
9 - 0	9 - 0	4 - 0	5 - 0	0 - 0

Team Box Score

					Attac	k		S	Set		Serv	e		[Dig		I	Blockin	g			
##	Player	SP	K	K/S	Ε	TA	РСТ	Α	A/S	SA	SE	SA/S	RE	DIG	DIG/S	BS	BA	TOT/S	BLK/S	BE	BHE	PTS
2	Reilly, Bergen	32	19	0.59	5	47	.298	361	11.28	7	22	0.22	0	70	2.19	1	12	13	0.41	0	1	33.0
5	Allick, Bekka	28	47	1.68	18	94	.309	3	0.11	0	0	0.00	0	11	0.39	6	25	31	1.11	3	0	65.5
6	Choboy, Laney	32	0	0.00	0	0	.000	8	0.25	0	11	0.00	2	51	1.59	0	0	0	0.00	0	0	0.0
7	Boesiger, Maisie	3	0	0.00	0	0	.000	0	0.00	0	1	0.00	0	3	1.00	0	0	0	0.00	0	0	0.0
8	Rodriguez, Lexi	32	0	0.00	0	0	.000	29	0.91	4	13	0.13	4	114	3.56	0	0	0	0.00	0	0	4.0
9	Orr, Kennedi	32	0	0.00	0	0	.000	2	0.06	3	7	0.09	0	9	0.28	0	0	0	0.00	0	0	3.0
11	Kubik, Hayden	3	2	0.67	0	2	1.000	0	0.00	0	1	0.00	0	2	0.67	0	0	0	0.00	0	0	2.0
13	Beason, Merritt	32	124	3.88	38	277	.310	8	0.25	10	16	0.31	3	68	2.13	3	19	22	0.69	1	0	146.5
14	Batenhorst, Ally	16	22	1.38	9	75	.173	1	0.06	0	1	0.00	3	11	0.69	0	12	12	0.75	0	0	28.0
15	Jackson, Andi	32	67	2.09	25	125	.336	2	0.06	0	0	0.00	1	6	0.19	2	32	34	1.06	3	0	85.0
22	Krause, Lindsay	22	62	2.82	13	134	.366	3	0.14	6	6	0.27	2	16	0.73	0	6	6	0.27	0	0	71.0
27	Murray, Harper	32	114	3.56	45	267	.258	13	0.41	9	31	0.28	8	68	2.13	2	10	12	0.38	2	0	130.0
44	Mendelson, Maggie	7	5	0.71	2	19	.158	0	0.00	0	0	0.00	0	1	0.14	0	1	1	0.14	0	0	5.5
NE	BRASKA	32	462	14.44	155	1040	.295	430	13.44	39	109	1.22	26	430	13.44	14	117	72.5	2.27	9	1	573.5
Ор	ponents	32	320	10.00	173	1021	.144	292	9.13	26	85	0.81	39	356	11.13	17	102	68	2.13	20	4	414.0

Team statistics

Team statistics			Team Result
	NEBR	OPP	Date
ATTACK			* 09/22/2023
Kills	462	320	* 09/24/2023
Errors	155	173	* 09/29/2023
Total Attacks	1040	1021	* 09/30/2023
Attack Pct	.295	.144	* 10/06/2023
Kills/Set	14.44	10.00	* 10/07/2023
SET			* 10/13/2023
Assists	430	292	* 10/14/2023
Attempts	990	993	* 10/18/2023
Assist Pct	.434	.294	
Assists/Set	13.44	9.13	
SERVE			
Aces	39	26	
Errors	109	85	
Attempts	760	630	
Serve Pct	.857	.865	
Aces/Set	1.22	0.81	
SERVE RECEPTIONS			
Errors	26	39	
Errors/Set	0.81	1.22	
Attempts	545	651	
Reception Pct	.952	.998	
DEFENSE			
Digs	430	356	
Digs/Set	13.44	11.13	
BLOCKING			
Block solo	14	17	
Block Assist	117	102	
Total Blocks	72.5	68	
Blocks/Set	2.27	2.13	
Block Errors	9	20	
Ball handling errors	1	4	
ATTENDANCE			
Total	34431	24919	
Dates/Avg Per Date	4/8608	5/4984	
Neutral Site #/Avg	0/0	-	
Current win streak	0	-	
Home win streak	0		

Team Results

	 20	in Results					
OPP		Date	Opponent		Score	Score-by-set	Att.
	*	09/22/2023	Ohio St.	W	3-0	25-14,25-16,25-21	8711
320	*	09/24/2023	Minnesota	W	3-0	25-23,25-20,25-22	8591
173	*	09/29/2023	at Purdue	W	3-2	23-25,25-22,25-18,19-25,15-12	2415
1021	*	09/30/2023	at Indiana	W	3-1	23-25,25-23,25-15,25-19	2632
.144	*	10/06/2023	at Michigan St.	W	3-1	25-23,16-25,25-15,25-11	8789
10.00	*	10/07/2023	at Michigan	W	3-0	29-27,25-17,25-14	7831
	*	10/13/2023	Michigan St.	W	3-1	25-12,25-19,22-25,25-15	8539
292	*	10/14/2023	Penn St.	W	3-0	25-22,25-22,25-19	8590
993	*	10/18/2023	at Northwestern	W	3-0	25-15,25-16,25-21	3252

2023 NEBRASKA VOLLEYBALL 2023 MATCH-BY-MATCH

2023 NEBRASKA MATCH-BY-MATCH

				At	tack			Set			S	erve			Recep	ot			Blo	ckin	g			
Date	Opponent	SP	K	E	TA	РСТ	Α	TA	РСТ	SA	SE	TA	РСТ	RE	TA	РСТ	DIG	BS	BA	BE	TOTAL	BHE	POINTS	SCORE
08/25/2023	Utah St.	3	36	12	84	.286	33	79	.418	4	7	74	.905	5	45	.889	31	2	18	3	11.0	0	51.0	3-0
08/26/2023	Lipscomb	3	42	12	82	.366	38	75	.507	4	8	73	.890	5	34	.853	38	0	12	1	6.0	0	52.0	3-0
08/27/2023	SMU	3	38	22	111	.144	37	109	.339	4	7	74	.905	1	43	.977	60	0	22	0	11.0	0	53.0	3-0
08/30/2023	Omaha	3	29	8	80	.263	25	77	.325	7	12	73	.836	1	32	.969	33	0	14	0	7.0	1	43.0	3-0
09/03/2023	at Kansas St.	3	42	14	101	.277	39	98	.398	2	7	74	.905	3	50	.940	46	1	22	0	12.0	0	56.0	3-0
09/06/2023	Creighton	4	52	16	118	.305	49	111	.441	6	6	97	.938	2	58	.966	47	2	16	3	10.0	1	68.0	3-1
09/09/2023	Long Beach St.	3	46	11	89	.393	41	79	.519	3	10	74	.865	1	42	.976	33	1	16	0	9.0	0	58.0	3-0
09/12/2023	at Stanford	4	52	16	108	.333	47	107	.439	4	17	93	.817	4	71	.944	38	0	23	1	11.5	0	67.5	3-1
09/17/2023	Kentucky	4	62	15	139	.338	58	137	.423	4	6	97	.938	4	69	.942	61	1	16	2	9.0	1	75.0	3-1
09/22/2023	Ohio St.	3	42	11	93	.333	41	89	.461	3	9	73	.877	3	44	.932	37	1	20	2	11.0	1	56.0	3-0
09/24/2023	Minnesota	3	46	22	112	.214	44	102	.431	3	7	74	.905	3	56	.946	52	3	8	0	7.0	0	56.0	3-0
09/29/2023	at Purdue	5	74	24	161	.311	67	156	.429	2	12	106	.887	3	99	.970	56	4	23	1	15.5	0	91.5	3-2
09/30/2023	at Indiana	4	65	20	133	.338	61	127	.480	2	16	97	.835	3	76	.961	53	0	4	4	2.0	0	69.0	3-1
10/06/2023	at Michigan St.	4	39	20	113	.168	38	113	.336	10	15	90	.833	4	60	.933	45	2	10	0	7.0	0	56.0	3-1
10/07/2023	at Michigan	3	48	12	105	.343	45	96	.469	6	12	78	.846	4	48	.917	46	1	10	0	6.0	0	60.0	3-0
10/13/2023	Michigan St.	4	57	18	129	.302	48	116	.414	2	14	96	.854	2	58	.966	59	2	18	0	11.0	0	70.0	3-1
10/14/2023	Penn St.	3	46	17	108	.269	44	105	.419	2	13	73	.822	0	57	1.000	47	0	16	2	8.0	0	56.0	3-0
10/18/2023	at Northwestern	3	45	11	86	.395	42	86	.488	9	11	73	.849	4	47	.915	35	1	8	0	5.0	0	59.0	3-0
Totals		62	861	281	1952	.297	797	1862	.428	77	189	1489	.873	52	989	.947	817	21	276	19	159.0	4	1097.0	
Opponents		62	614	368	2000	.123	570	1969	.289	52	185	1174	.842	77	1300	.941	669	25	197	41	123.5	7	789.5	

Sets Played	Kills per set	Assists per set	Service aces per set	5	Blocks per set	Points per set	Ball handling error per set	Reception errors per set
62	13.89	12.85	1.24	13.18	2.56	17.69	0.06	0.84

2023 OPPONENT MATCH-BY-MATCH

				At	tack			Set			S	erve			Recep	t			Blog	ckin	g			
Date	Opponent	SP	K	E	TA	РСТ	A	TA	РСТ	SA	SE	TA	РСТ	RE	TA	РСТ	DIG	BS	BA	BE	TOTAL	BHE	POINTS	SCORE
08/25/2023	Utah St.	3	30	24	99	.061	29	100	.290	5	10	55	.818	4	67	.940	28	0	12	4	6.0	0	41.0	3-0
08/26/2023	Lipscomb	3	22	14	88	.091	22	87	.253	5	15	49	.694	4	65	.938	25	1	10	3	6.0	0	33.0	3-0
08/27/2023	SMU	3	25	20	110	.045	20	106	.189	1	13	56	.768	4	67	.940	41	0	14	1	7.0	0	33.0	3-0
08/30/2023	Omaha	3	18	25	88	080	18	92	.196	1	11	43	.744	7	61	.885	37	0	9	1	4.5	0	23.5	3-0
09/03/2023	at Kansas St.	3	31	25	108	.056	30	109	.275	3	6	56	.893	2	67	.970	36	3	8	1	7.0	0	41.0	3-0
09/06/2023	Creighton	4	42	28	128	.109	40	128	.313	2	10	68	.853	6	91	.934	41	2	2	2	3.0	2	47.0	3-1
09/09/2023	Long Beach St.	3	25	20	91	.055	22	90	.244	1	6	48	.875	3	64	.953	27	1	11	4	6.5	0	32.5	3-0
09/12/2023	at Stanford	4	48	22	119	.218	46	119	.387	4	15	86	.826	4	76	.947	30	0	17	3	8.5	0	60.5	3-1
09/17/2023	Kentucky	4	53	17	148	.243	51	145	.352	4	14	83	.831	4	91	.956	48	1	12	2	7.0	1	64.0	3-1
09/22/2023	Ohio St.	3	27	19	89	.090	25	91	.275	3	9	53	.830	3	64	.953	29	1	6	0	4.0	2	34.0	3-0
09/24/2023	Minnesota	3	32	15	107	.159	28	100	.280	3	10	66	.848	3	67	.955	36	2	14	2	9.0	0	44.0	3-0
09/29/2023	at Purdue	5	60	25	153	.229	57	146	.390	3	4	103	.961	2	94	.979	47	0	24	1	12.0	0	75.0	3-2
09/30/2023	at Indiana	4	43	21	131	.168	40	123	.325	3	7	83	.916	2	81	.975	40	6	10	5	11.0	0	57.0	3-1
10/06/2023	at Michigan St.	4	34	24	113	.088	31	117	.265	4	15	75	.800	10	75	.867	50	0	12	1	6.0	2	44.0	3-1
10/07/2023	at Michigan	3	30	13	98	.173	26	94	.277	4	11	59	.814	6	66	.909	37	4	2	2	5.0	0	39.0	3-0
10/13/2023	Michigan St.	4	36	23	134	.097	32	128	.250	2	14	72	.806	2	82	.976	49	0	12	7	6.0	0	44.0	3-1
10/14/2023	Penn St.	3	32	19	111	.117	30	107	.280	0	8	65	.877	2	60	.967	42	2	16	1	10.0	0	42.0	3-0
10/18/2023	at Northwestern	3	26	14	85	.141	23	87	.264	4	7	54	.870	9	62	.855	26	2	6	1	5.0	0	35.0	3-0
Opponent t	totals	62	614	368	2000	.123	570	1969	.289	52	185	1174	.842	77	1300	.941	669	25	197	41	123.5	7	789.5	
Nebraska t	otals	62	861	281	1952	.297	797	1862	.428	77	189	1489	.873	52	989	.947	817	21	276	19	159.0	4	1097.0	

realli Averages								
Sets Played	Kills	Assists	Service aces	Digs	Blocks	Points	Ball handling error	Reception errors
Sets Flayeu	per set	per set	per set	per set	per set	per set	per set	per set
62	9.90	9.19	0.84	10.79	1.99	12.73	0.11	1.24

MATCH 1: #5 NEBRAS	SKA 3, UTAH STAT	ΈO	AUC	<u>G. 25, 2023</u>	MATCH 2: #5 NEBR/	ASKA 3, LIPSCOM	B 0		AUG. 26, 2023
## Utah St. 1 Holdaway, Jordi 4 Hone, Kendel 5 Witton-Laboy, Leah 7 Schneggenburger, Jill 8 Watson, Kelsey 10 Boyd, Kennedi 12 Ray, Kaylie 14 Caplionch, Shelby 15 Wooden, Bella 16 Mehmedovic, Adna 20 Rodrigues, Beatriz TEAM Totals Attack By Sat	L L L 3 3 3 3 5 4 22 1 3 3 3 5 4 22 1 3 3 4 22 1 3 3 4 411 3 9 5 22 2 2 3 9 3 6 5 21 0 0 0 3 1 1 2 3 1 2 3 3 4 4 11 3 9 5 22 3 1 2 3 3 4 4 11 3 9 5 22 3 1 2 3 2 3 3 4 4 11 3 9 5 22 3 1 2 3 1 2 3 2 3 3 2 3 3 4 4 11 3 9 5 3 1 2 3 1 2 3 1 2 3 1 2 3 2 3 3 2 3 3 2 3 3 4 4 11 3 9 5 3 1 1 2 3 1 2 3 1 2 3 1 2 3 1 2 3 1 2 3 1 2	000 3 .10 .30 .110 000 1 .50 280 .31 12 000 13 .50 280 .1 18 004 1 .2 .500 .1 1 1 000 . .000 .0 .1 1 1 1 000 . .000 .000 .1 .1 1 1 100 . .000 .000 .1 .1 1 .1 112 .3 .000 .1	AP5 . .000 5 AP7 27 3 .900 3 . 00 . .000 . . . 000 . .000 . . . 000 . .000 . . . 000 . .000 . . . 000 . .000 . . . 000 . .000 . . . 000 . .000 3 . .000 . .000 . . .000 . .000 . . .000 . .000 . . .000 . .000 . . .000 . .000 . . .000 . .000 . . .000 . .000 . .	$\begin{array}{cccccccccccccccccccccccccccccccccccc$	## Lipscomb 0 ter Kulle, Cora 2 Jones, Courtney 3 Mersman, Meg 5 Hudepohl, Sophia 6 Miranda, Ninah 8 Stogner, Caroline 9 Mischler, Berkley 11 Fuchs, Brooklyn 12 Divita, Jada 13 Smith, Delaney 14 Renfrow, Connelly 17 Zaleski, Jade Tetals	Image: Constraint of the second sec	Pcd Ast Err TA Pcd -214 - - 000 125 - - 000 273 - - 000 273 - - 000 500 20 - - 000 111 - - 000 - - 000 - - 000 - - 000 000 - - 000 - - 000 - - 000 - - 000 - - 000 - - 000 - - 000 - - 000 - - 000 - - 000 - - 000 0.000 - - 000 - 0.000 0.000 - 0.000 - 0.000 - 0.000 - 0.000 - 0.000 - 0.000 - 0.000 - 0.000	. 2 4 500 7 100 . 2 13	$\begin{array}{cccccccccccccccccccccccccccccccccccc$
Set K E TA Pct Sideout 1 10 6 32 .125 13-25 2 11 10 36 .028 13-24 3 9 8 31 .032 12-25	Pct 52% 54% 48%	SET SCORES 1 Utah St. (0) 20 Nebraska (3) 25	TOTAL TEAM BLOCK 2 3 17 17 25 25	S 6.0 Team records: 0-1, 0-0 1-0, 0-0	Attack By Set Fermion Pot Sideout 1 6 6 29 .000 8-24 2 10 4 29 .207 13-25 3 6 4 30 .067 12-24	Pct 33% 52% 50%	SET SCORES Lipscomb Nebraska	TOTAL TEAN 1 2 3 (0) 10 21 16 (3) 25 25 25	BLOCKS 6.0 Team records: 0-2, 0-0 2-0, 0-0
## Nebraska 2 Rellijv, Bergen 5 Allick, Berka 6 Choboy, Laney 8 Rodriguez, Lexi 13 Beason, Merritt 22 Kause, Lindsay 27 Murray, Harper 44 Mendelson, Maggie TEAM Totals Attack By Set Set Set K E 1 12 7 27 36 2 10 22 32 34-18 3 14 3 32 344 12-17	3 6 3 21 3 9 2 20 3 3 1 9 	667 26 . 64 .406 . 1 17 500 . . 1 .001 1 .9 000 1 .	000 8 . 1.000 1 929 1 1 900 . 900 . 1 0.000 2 929 . .000 2 . 929 . .000 2 . 929 . .000 2 . 900 . .000 3 . 900 . .000 . . 905 40 5 .889 31 2 TOTAL TEAM BLOCK3 Ports Center) 8436 Time: 1:3 .	3 1 . 55 6 1 . 100 . . 0.0 . . 0.0 2 . 100 . . 0.0 2 . . 1 1. 8.0 4 . . 1.00 3 1 . 4.5 . . . 0.0 2 . . 0.0 3 1 . 4.5 . . . 0.0 18 3 . 51.0	## Nebraska 2 Reilly, Bergen 6 Choboy, Laney 7 Beslger, Malsie 8 Rodriguez, Lexi 13 Beason, Merritt 14 Batenhorst, Ally 15 Jackson, Merritt 12 Krause, Lindsay 27 Muray, Harper 44 Mendelson, Maggie TEAM Totals Attack By Set Set K Set K E 1 13 2 3 16 4 35 343 13-17	3 10 3 18 3 4 1 11 3 42 12 82	N N	2 1000 2 1 66 9 1000 - 000 1 11 909 8 1 00 - 1 7 571 - 00 - 1 7 587 8 1 88 - - 000 - 00 - 00 3 21 1000 10 3 77 - - 000 - 00 - 00 3 21 1000 10 3 77 - 000 - 00 - - 0000 1 100 10 - 00 - 00 - 00 - 00 - 00 - 00 - 00 - 00 - 00 - 00 - 00 - 00 - 00 - 00 - 00 - 00 <t< td=""><td>$\begin{array}{c ccccccccccccccccccccccccccccccccccc$</td></t<>	$\begin{array}{c ccccccccccccccccccccccccccccccccccc$
MATCH 3: #5 NEBRAS ## SMU 1 Ohlinger, Lauren 2 Frazier, Brooke 3 Cullen, Celia 5 Batenhorst, Casey 12 Shine, Naya 15 Wheeler, Jamison 16 Clothier, Emma 16 Uchtier, Emma 23 Uluave, Sinalaulri 23 Uluave, Sinalaulri	1 2 3 4 5 K E TAttack 1 2 2 2 4 1 1 - - 1 2 2 4 3 - - - 1 3 3 - - - - - 1 0 3 - - - - - 1 0 3 - - - - - 1 0 1 2 1 2 18 2 19 2 1 2 18 -	.000 1 .4 .250 1 1 12 .571 15 .94 .160 000 . .1 .000 . 2 . 066 . .1 .000 . 3 13 056 . .1 1 .000 .3 3 056 . .1 .100 .3 7 167 . .2 .000 .3 2	Reception Ref Pet Dig E 000 3 .1000 2 0.0 . . . 1.0 . 2 . . 5.0 . . 0.0 . . . 2 1 . 7.0 . 1 . . 1.5 . 3 . . 3.5 . . . 1.0	MATCH 4: #4 NEBR/ Omaha Curry, Olivia Tukuafu, Olivia Jurgensmeier, Kali Ruch, McKenna Arnold, Brynlee Hardt, Amanda McCornick, Shayla Fava, Erica Huss, Emily	ASKA 3, OMAHA © 2 © 4 s s к к аласк П 0 3 к П 1 П 2 2 4 11 П 2 3 1 1 7 П 3 5 4 15 П 3 5 4 15 П 3 5 4 15 П 3 5 4 15 П 3 1 1 1 П 3 1 1 1	Set Set Pct Ast Err TA Pcl .000 10 2 43 233 .000 . 11 .000 182 . .000 .000 .000 . . .000 .000 . . .000 .000 . . .000 .000 . . .000 .000 . . .000 .000 . . .000 .001 . . .000		AUG. 30, 2023 Ped Dya BS GA BE BHE Pts 04 00 00 00 03 00 03 00 01 . 1 25 00 1 . 1 25 00 1 . 1
53 Perdue, Natalie 58 Glover, Alex TEAM Totals Attack By Set	3 3 1 10		.000000 .		Fairbanks, Rachel Leuck, Ivy TEAM Totals	3 1 3 10 3 . 1 1	200 1 .000 -1.000 8 1 30 .267 .000000	. 3 6 .500 5 . 1.0 . 1 7 .8570 0000	000 7 . . 1.0 000 7 . . 1.0 000 1 . . 0.0 000 . . . 0.0 000 . . . 0.0 000 . . . 0.0 0385 37 . 9 1 . 23.6
Set K E TA Pct Sideout 1 5 7 30 -067 8-25 2 11 5 44 .136 16-24 3 9 8 36 .028 12-25	Pct 32% 66% 48%	SET SCORES 1 SMU (0) 16 Nebraska (3) 25 Set Serve Serve	2 3 23 16	Team records: 1-2, 0-0 3-0, 0-0 Block	uttack By Set Set K E TA Pct Sideout 1 8 7 29 .034 11-24 2 6 8 42 .048 10-25 3 4 10 17 353 10-24	Pct 45% 40% 41%	SET SCORES Omaha Nebraska	TOTAL TEAD 1 2 3 (0) 14 14 13 (3) 25 25 25	M BLOCKS 4.5 Team records: 0-3, 0-0 4-0, 0-0
## Nebraska 2 Reilly, Bergen 5 Allick, Bergen 6 Choboy, Laney 7 Bossiger, Masie 8 Rodriguez, Lexi 11 Kubik, Hayden 13 Besson, Merritt 14 Batenhorst, Ally 15 Jackson, Andi 22 Krause, Indisay 22 Krause, Indisay 22 Krause, Undsay 25 Krause, Undsay 26 Katse, By Set Set K E TA Pct Sideout	① 2 ③ 4 5 8 K E TA ③ 3 1 . 5 . . □ □ □ 3 □ □ □ 3 □ □ □ 3 □ □ □ 3 □ □ □ 3 □ □ □ 3 □ □ □ 3 □ □ □ 3 . 2 . 1 □ □ □ 3 3 3 3 4 25 □ □ □ 3 14 5 2 .	Pei Ait Err TA Peit SA SE TA 200 29 .92 .315 . 1 1 1 200 1 .2 .305 . . 1 . 200 .000 000 100 <td>Pert 0 RE Pert 0 E 938 . . .000 9 . 000 . .000 1 . .000 1 1000 7 .1000 7 . .000 5 923 10 . .000 1 . .000 5 923 10 . .000 1 . .000 1 000 . .000 . .000 1 . .000 1 000 . .000 . .000 . .000 . .000 . .000 . .000 . .000 . .000 . .000 . .000 . .000 . .000 . .000 . .000 . . .000 . . .000 . . .000 . . .000 . .</td> <td>IS BA BE PHE Pha 2 2 . 2 2 2 4 . . 90 . 90 90 0.0 0.0 0.0 . . . 0.0 0.0 . . . 0.0 0.0 . . . 0.0 0.0 . . . 0.5 0.0 </td> <td>Nebraska Reilly, Bergen Allick, Bekka Choboy, Laney Boesiger, Malsie Rodriguez, Lexi Kubik, Høyden Besson, Meritt Batenhorst, Ally Jackson, Andi Krause, Lindsay Murray, Harper Mendelson, Maggie TEAM Totals</td> <td>1 3 4 6 Autor 1 3 3 3 3 3 5 1 1 3 3 - 6 - - - 1 1 -<td>.500 1.9 1. 61 311 .000 . <</td><td>$\begin{array}{cccccccccccccccccccccccccccccccccccc$</td><td>Perbon Des Des Des Des Des Des Des Des Des Sample Sample</td></td>	Pert 0 RE Pert 0 E 938 . . .000 9 . 000 . .000 1 . .000 1 1000 7 .1000 7 . .000 5 923 10 . .000 1 . .000 5 923 10 . .000 1 . .000 1 000 . .000 . .000 1 . .000 1 000 . .000 . .000 . .000 . .000 . .000 . .000 . .000 . .000 . .000 . .000 . .000 . .000 . .000 . .000 . . .000 . . .000 . . .000 . . .000 . .	IS BA BE PHE Pha 2 2 . 2 2 2 4 . . 90 . 90 90 0.0 0.0 0.0 . . . 0.0 0.0 . . . 0.0 0.0 . . . 0.0 0.0 . . . 0.5 0.0 	Nebraska Reilly, Bergen Allick, Bekka Choboy, Laney Boesiger, Malsie Rodriguez, Lexi Kubik, Høyden Besson, Meritt Batenhorst, Ally Jackson, Andi Krause, Lindsay Murray, Harper Mendelson, Maggie TEAM Totals	1 3 4 6 Autor 1 3 3 3 3 3 5 1 1 3 3 - 6 - - - 1 1 - <td>.500 1.9 1. 61 311 .000 . <</td> <td>$\begin{array}{cccccccccccccccccccccccccccccccccccc$</td> <td>Perbon Des Des Des Des Des Des Des Des Des Sample Sample</td>	.500 1.9 1. 61 311 .000 . <	$\begin{array}{cccccccccccccccccccccccccccccccccccc$	Perbon Des Des Des Des Des Des Des Des Des Sample Sample
1 14 9 38 132 8-16 2 12 9 44 068 17-24 3 12 4 29 276 12-16	50% 70% 75%	Site: Lincoln (Bob Devaney S Date: 08/27/2023 Attendit Referes: Charles Fleet, Mar Nicholson 1 2 2 3 Tie Scores 3 9 1 Lead changes 2 2 0	8311 Time: 1:		uttack By Sot Set K E TA Pct Sideout 1 1 3 28 288 12.15 2 11 3 28 288 12.15 3 7 2 17 294 11-14	Pct 80% 71% 78%	Date: 08/30/202 Referees: Suzan Myres Tie Scores	TOTAL TEAN (Memorial Stadium) 3 Attend: 92003 te Lowry, Bill Stanley, Na 1 2 3 1 2 0 0 0 0	Time: 1:33

ATCH 5: #4 NEBRA	<u>SKA 3, KANSAS S</u>	IAILU							SEPT. 6, 20
Nebraska	① 2 ③ 4 5 S K E TA	Set S Pct Ast Err TA Pct SA SE	erve Reception TA Pct 0 RE Pct Dig B5	Block S BA BE BHE Pts	Creighton	1 @ 3 @ 5 S K E TA	Set Pct Ast Err TA Pct	Serve Reception SA SE TA Pct 0 RE F	Pct Dig BS BA BE BHE
ly, Bergen	■■■ 3 1 . 4			1 2.5	Bolton, Ellie	LLLL 4	.000 4 . 15 .267	1 1 13 .923 8 . 1.0	00 11
ck, Bekka bboy, Laney	3 3 3 10	.000 1 . 2 .500 .000 1 2 .500 1	000 1 . 1.000 1 . 4 .750 8 . 1.000 8 .	7 6.5	McCune, Sky Remmes, Ann Marie	4 4	.000 1 . 1 1.000 .053 1 .000		13 4
esiger, Maisie	3	.000 1 .000	6 1.000000	0.0	Reinhardt, Kiara Martin, Ava		.250000	0000	00 3
driguez, Lexi ason, Merritt	LLL 3		19 .947 15 1 .938 11 . 10 .800000 3 .	6 14.0	Schmitt, Kiana		029 1 . 4 .250 143 1 .000		23 5 1 1
kson, Andi	■■■ 3 10 1 12	.750000	000000 1 1	4 13.0	Bichelmeyer, Ellie Wait, Kendra			0000	00
use, Lindsay rray, Harper	□□□ 3 9 3 21 ■■■ 3 9 3 26		3 1.000 2 . 1.000 5 . 14 .857 21 1 .955 5 .	4 11.0	Ndam-Simpson, Destiny	4 13 5 33	.242000	. 4 6 .333 14 . 1.0	
AM			000 . 1 .000	0.0	Clark, Audrey Breissinger, Sydney		-1.000 4 .000		00
lls	3 42 14 10	.277 39 . 98 .398 2 7	74 .905 47 3 .940 46 1	22 56.0	TEAM		.000000	0000	00
By Set K E TA Pct Sideout	5-1		TOTAL TEAM BLOCKS	S 12.0	Totals	4 42 28 128	.109 40 . 128 .312	2 10 68 .853 85 6 .9	34 41 2 2 2 2 2
18 4 38 .368 16-21	Pct 76%	SET SCORES Nebraska (3)	1 2 3 25 25 25	Team records: 5-0. 0-0	uttack By Set			TOTAL TEAM	BLOCKS 3.0
11 5 29 .207 10-16 13 5 34 .235 11-19	62% 57%		25 25 25 21 15 19	4-1, 0-0	Set K E TA Pct Sideout 1 4 13 31290 8-25	Pct 32%	SET SCORES	1 2 3 4	
	Attack	Set S	erve Reception	Block	2 9 5 33 .121 11-24	45%	Creighton Nebraska	(1) 9 13 25 20 (3) 25 25 23 25	5-2, 0-0 6-0, 0-0
nsas St.		Pct Ast Err TA Pct SA SE	TA Pct 0 RE Pct Dig BS	S BA BE BHE Pts	3 15 4 31 .355 17-24 4 14 6 33 .242 14-24	70% 58%		(0) 20 20 20 20	00,00
gorski, Liz ter, Aliyah	3 7 6 33 3 9 7 27	.030 2 .000 .074 1 . 3 .333 2 2	8 1.000 25 . 1.000 2 . 11 .818 24 . 1.000 6 .	2	Nebraska	1 2 3 4 5 S K E TA	Set Pct Ast Err TA Pct	Serve Reception SA SE TA Pct 0 RE F	Pct Dig BS BA BE BHE
nsey, Molly nholz, Kadye	□ □ 2	.000000 . 1	5 .800000 000 1 . 1.000 2 .	0.0	Reilly, Bergen		-200 42 . 86 .488		00 11 . 2
nton, Aniya	3 5 4 15	.067000	000 1 . 1.000 1 1	1 6.5	Allick, Bekka Choboy, Laney	3 7 1 10			00 2
ikle, Loren ers, Shaylee	□■□ 3 ■ 1 . 2 8		7 .714000 6 .	0.0	Boesiger, Maisie	0000 4	.000 1 .000	1 1 11 .9090	00 1
Iczewski, Izzi	3 2 1 5	.200 23 . 79 .291 1 1	10 .900 1 . 1.000 5 .	1 3.5	Rodriguez, Lexi Beason, Merritt	LLLL 4 1	.000 2 . 13 .154 .216 3 . 3 1.000		00 14 1
lding, Sydney rris, Mackenzie	■■■ 3 5 3 13 LLL 3	.154 1 . 1 1.000 .000 3 . 11 .273		2 4 9.0 0.0	Batenhorst, Ally	1 1 . 2	.500000	1 1.000 1 . 1.0	00
AM			000 . 1 .000	0.0	Jackson, Andi Krause, Lindsay				00 6 1 .
tals	3 31 25 108	056 30 . 109 .275 3 6	56 .893 65 2 .970 36 3	8 8 1 . 41.0	Murray, Harper	4 10 3 25	.280 2 .000	. 1 16 .938 19 . 1.0	00 3 1 1
k By Set			TOTAL TEAM BLOCKS	s 7.0	Mendelson, Maggie TEAM	• 1 · · ·	.000000		00 1 .
K E TA Pct Sideout 14 5 41 .220 16-25	Pct 64%	Site: Manhattan (Braml	age Coliseum)		Totals	4 52 16 118		6 6 97 .938 56 2 .9	
8 12 33121 9-24 9 8 34 .029 11-25	37% 44%	Date: 09/03/2023 Att	end: 3044 Time: 1:3	34	ttack By Set				
		Referees: Craig Wiedel,	Daryl Korinek		Set K E TA Pct Sideout	Pct		TOTAL TEAM	
		1 2	<u>3 Total</u>		1 7 3 21 190 8-9 2 16 1 35 429 12-14	88% 85%		Devaney Sports Center	
		Tie Scores 10 0 Lead changes 4 0	3 13 3 7		3 13 7 29 .207 16-24 4 16 5 33 .333 15-21	66% 71%	Date: 09/06/2023 Referees: Robyn 0	Courchane, Christina Fie	ime: 1:58 bich, Ken Corum, A
		Edda ondrigoo			4 10 0 00 .000 10-21	7176	Nicholson		
							Tie Scores 2		Total 11
							Lead changes 1		4
10H 7• #4 NERPA	SKA 3 LONG REA		SE	PT 9 2023	MATCH 8- #4 NFRP	ASKA 3 #5 STANF	ORD 1		SEPT 12 20
TCH 7: #4 NEBRA	Attac	s Set	Serve Reception	PT. 9, 2023	MATCH 8: #4 NEBRA	Attack	k Sat	Serve Reception	SEPT. 12, 20
ng Beach St.	1 @ 3 4 5 S K E T/	K Set A Pct Ast Err TA Pct SA SI	Serve Reception TA Pct 0 RE Pct Dig I	Block BS BA BE BHE Pts	## Nebraska	1 ② 3 ④ 5 S K E TA	k Set A Pct Ast Err TA Pct	SA SE TA Pct 0 RE P	Pct Dig BS BA BE BHE
ng Beach St. rich, Abby	1 ② 3 4 5 S K E T/	C Set C Pct Ast Err TA Pct SA Si 5 .120 1 .000	Serve Reception E TA Pct 0 RE Pct Dig I	Block BS BA BE BHE Pts 1 1 1 . 7.5		1 2 3 4 5 S K E TA	k Set A Pct Ast Err TA Pct	SA SE TA Pct 0 RE P . 5 24 .79200	Pct Dig BS BA BE BHE 00 7 . 3
ng Beach St. rich, Abby eyer, Zayna con, Kameron	1 ② 3 4 5 S K E T/I □ □ 3 6 3 24 ■ ■ 3 5 1 6 ■ ■ 3 3 2 1	A Ct Set A Pct Ast Err TA Pct SA SI 5 120 . 1 .000 667 16 .71 .225 091 0000 . .	Serve Reception 0 Reception Pct Dig Dig Dig 0 I . .000 2 . 1.000 . 7 1.000 . .000 6 . . .000 . .000 . .	Block BS BA BE BHE Pts 1 1 1 . 7.5 . 3 . 6.5 . 1 1 . 3.5	## Nebraska 2 Reilly, Bergen 5 Allick, Bekka 6 Choboy, Laney	1 ② 3 ④ 5 S K E TA	k Set Pct Ast Err TA Pct .750 37 .84 .440 2 .500 1 .1 1.000 .000 . .1 .000	SA SE TA Pct 0 RE P . 5 24 .79200 000 1 . 1.00 . 1 12 .917 18 1 .94	Block BHE 00 7 . 3 . 00 1 . 8 . . 47 4
ng Beach St. rich, Abby eyer, Zayna con, Kameron siak, Hanna acon, Savana	I Q 3 4 5 K E T/ II	K Set Ast Err TA Pct Ast Err TA 5 120 . 1	Serve Reception TA Pct 0 RE Pct Dig 1 . .000 2 .1.000 .	Block BHE BHE Pts 1 1 1 . 7.5 . 3 . . 6.5 . 1 1 1 0.0 1.0	## Nebraska 2 Reilly, Bergen 5 Allick, Bekka 6 Choboy, Laney 8 Rodriguez, Lexi 9 Orr, Kennedi	1 ③ 3 ④ 5 S K E TA 4 3 . 4 4 7 1 12 4 L L L L 4	k Set Ast Err TA Pct .750 37 .84 .440 2.500 1 .1 1.000 .000 . .1 .000 .000 5 .10 .500	SA SE TA Pet 0 RE P . 5 24 .792 . .00 . . .000 1 .100 . 1 12 .917 18 1 .94 . 3 11 .727 . .000	Block Block 00 7 3 . 00 7 3 . 00 1 . 8 . 47 4 . . . 00 12 . . . 00 12 . . .
ng Beach St. rich, Abby eyer, Zayna con, Kameron siak, Hanna iacon, Savana pez, Kailia	1 2 3 4 5 S K E T 0 0 0 3 6 3 22 0 0 0 3 6 3 22 0 0 0 3 5 1 6 3 3 2 1 0 0 0 3 2 1 0 0 0 3 1 3 5 1 6 3 3 2 1 0 0 0 3 1 3 5 1 6 3 3 2 1 0 0 0 3 1 1 1 1 1 1 1 1 1 1 1 1 1 1 1 1	C Set A Set Ast Err TA Pct SA SI 5 120 . . 1 .000 . . .667 16 . 71 .225 . <t< td=""><td>Serve Reception 0 RE Pct Dig I 1.000 2 1.000 .</td><td>Block BHE Pts 1 1 1 . 7.5 . 3 . 6.5 . 1 1 . 3.5 . . 1 . 0.0 . . . 1.0 0.0 0.0</td><td>## Nebraska 2 Reilly, Bergen 5 Allick, Bekka 6 Choboy, Laney 8 Rodriguez, Lexi</td><td>1 ③ 3 ④ 5 S K E TA 4 3 . 4 4 7 1 12 4 L L L L 4</td><td>k Set Pct Ast Err TA Pct 750 37 . 84 .40 2 .500 1 . 1 1.000 .000 . . 1 0.000 .000 5 . 10 .500 .000 . . .000 . . .000 .000 . . .000 . .000 . .000 . . .000 . . .000 . . .000 . . .000 . . .000 . . .000 . . .000 . . .000 .<</td><td>SA SE TA Pet 0 RE P . 5 24 .792 . .00 . . .000 1 .100 . 1 12 .917 18 1 .94 . 1 18 .944 19 .100 .3 11 .727 .000 1 2 12 .833 6 .1000 .000</td><td>Block Block BHE 00 7 .3 . 00 1 .8 . . 47 4 . . . 00 12 . . . 00 12 . . . 00 5 .2 . .</td></t<>	Serve Reception 0 RE Pct Dig I 1.000 2 1.000 .	Block BHE Pts 1 1 1 . 7.5 . 3 . 6.5 . 1 1 . 3.5 . . 1 . 0.0 . . . 1.0 0.0 0.0	## Nebraska 2 Reilly, Bergen 5 Allick, Bekka 6 Choboy, Laney 8 Rodriguez, Lexi	1 ③ 3 ④ 5 S K E TA 4 3 . 4 4 7 1 12 4 L L L L 4	k Set Pct Ast Err TA Pct 750 37 . 84 .40 2 .500 1 . 1 1.000 .000 . . 1 0.000 .000 5 . 10 .500 .000 . . .000 . . .000 .000 . . .000 . .000 . .000 . . .000 . . .000 . . .000 . . .000 . . .000 . . .000 . . .000 . . .000 .<	SA SE TA Pet 0 RE P . 5 24 .792 . .00 . . .000 1 .100 . 1 12 .917 18 1 .94 . 1 18 .944 19 .100 .3 11 .727 .000 1 2 12 .833 6 .1000 .000	Block Block BHE 00 7 .3 . 00 1 .8 . . 47 4 . . . 00 12 . . . 00 12 . . . 00 5 .2 . .
ng Beach St. ich, Abby yer, Zayna con, Kameron iak, Hanna acon, Savana pez, Kailia ff, Nicole nnedy, Katie	1 2 3 4 5 5 K E T/ 0 0 0 3 6 3 22 0 0 0 3 5 1 6 3 22 0 0 0 3 5 1 6 6 0 0 0 3 2 1 0 0 0 3 5 1 6 0 0 0 3 2 1 0 0 0 3 5 1 6 0 0 0 3 5 1 6 0 0 0 0 0 1 0	X Pct Ast Err TA Pct Sat Err Sa Si Sa Sa <t< td=""><td>Serve Reception Pat 0 RE Pat Dig 1 1 .000 2 .1000 .<</td><td>Block BHE BHE Pts 1 1 1 7.5 3 6.5 3 . 1 5.5 3.5 6.5 . 1 1 . 3.5 6.5 . . 1 . 0.0 0.0 . . . 1 0.0 0.0 0.0 0.0 0.0 0.5 . 1 . 0.5 . . 0.5</td><td>## Nebraska 2 Reilly, Bergen 5 Allick, Bekka 6 Choboy, Laney 8 Rodriguez, Lexi 9 Orr, Kennedi 13 Beason, Merritt 15 Jackson, Andi 22 Krause, Lindsay</td><td>1 2 3 K E TAtach 4 3 4 3 4 4 4 7 1 12 4 4 7 1 12 4 4 7 5 1 12 4 1 1 1 1 12 4 1 7 5 2 13 4 16 4 1 - - - 4 15 6 33 4 8 2 13 4 18 2 13 7 5 2 14</td><td>k Pct Ast Set .750 37 .84 .440 .500 1 .1 1.000 .000 . .1 1.000 .000 . .100 .500 .000 . .1000 .000 .000 . .1000 .000 .000 . .000 .000 .000 .000 .000 .000 .000 .000 .000 .000 .000 .000 .000 .000 .000 .000 .000 .000 .000 .000 .000 .000 .001 .000 .000 .000 .001 .001 .1 .000</td><td>SA SE TA Pet 0 RE P . 5 24 .792 <</td><td>Pet Dig BBiock BHE 00 7 3 . . 00 1 . 8 . 47 4 . . . 00 2 . . . 00 5 . 2 . 00 5 . 3 1 00 1 . 3 .</td></t<>	Serve Reception Pat 0 RE Pat Dig 1 1 .000 2 .1000 .<	Block BHE BHE Pts 1 1 1 7.5 3 6.5 3 . 1 5.5 3.5 6.5 . 1 1 . 3.5 6.5 . . 1 . 0.0 0.0 . . . 1 0.0 0.0 0.0 0.0 0.0 0.5 . 1 . 0.5 . . 0.5	## Nebraska 2 Reilly, Bergen 5 Allick, Bekka 6 Choboy, Laney 8 Rodriguez, Lexi 9 Orr, Kennedi 13 Beason, Merritt 15 Jackson, Andi 22 Krause, Lindsay	1 2 3 K E TAtach 4 3 4 3 4 4 4 7 1 12 4 4 7 1 12 4 4 7 5 1 12 4 1 1 1 1 12 4 1 7 5 2 13 4 16 4 1 - - - 4 15 6 33 4 8 2 13 4 18 2 13 7 5 2 14	k Pct Ast Set .750 37 .84 .440 .500 1 .1 1.000 .000 . .1 1.000 .000 . .100 .500 .000 . .1000 .000 .000 . .1000 .000 .000 . .000 .000 .000 .000 .000 .000 .000 .000 .000 .000 .000 .000 .000 .000 .000 .000 .000 .000 .000 .000 .000 .000 .001 .000 .000 .000 .001 .001 .1 .000	SA SE TA Pet 0 RE P . 5 24 .792 <	Pet Dig BBiock BHE 00 7 3 . . 00 1 . 8 . 47 4 . . . 00 2 . . . 00 5 . 2 . 00 5 . 3 1 00 1 . 3 .
ig Beach St. ich, Abby ver, Zayna on, Kameron iak, Hanna ucon, Savana ez, Kailia f, Nicole nedy, Katie mbi, Jenna	1 ② 3 4 5 S K E T/ □ □ □ 3 6 3 24 ■ □ □ 3 6 3 24 ■ □ 3 5 1 6 3 3 2 1 ■ □ 2 . 3 10 L L L 3 □ □ 3	K Set 120 Set 120 FT Pet 100 SA SI 047 16 71 225 .	Serve Reception 0 RE Pct 0 I 0 I 0 I 0 I 0 I 0 I 0 I 0 I 0 I 0 I 0 I 0 I I 0 I I 0 I I 0 I I 0 I I 0 I	Block BHE Pts 1 1 . 7.5 . 3 . . 6.5 . 1 1 . 3.5 . 1 1 . 5.5 . 1 1 . 0.5 . 1 1 . . 0.0 . . . 0.0 . . 0.0 0.0 . . . 0.5 . . . 0.05 . . 0.05	## Nebraska 2 Reilly, Bergen 5 Allick, Bekka 6 Choboy, Laney 8 Rodriguez, Lexi 9 Orr, Kennedi 13 Beason, Merritt 15 Jackson, Andi	1 2 3 K E TAtach 4 3 4 3 4 4 4 7 1 12 4 4 7 1 12 4 4 7 5 1 12 4 1 1 1 1 12 4 1 7 5 2 13 4 16 4 1 - - - 4 15 6 33 4 8 2 13 4 18 2 13 7 5 2 14	k Pct Ast Set .750 37 .84 .440 .500 1 .1 1.000 .000 . .1 1.000 .000 . .100 .500 .000 . .1000 .000 .000 . .1000 .000 .000 . .000 .000 .000 .000 .000 .000 .000 .000 .000 .000 .000 .000 .000 .000 .000 .000 .000 .000 .000 .000 .000 .000 .001 .000 .000 .000 .001 .001 .1 .000	SA SE TA Pet 0 RE PH . 5 24 .792 . <t< td=""><td>Vet Dig BS BA BE BHE 00 7 .3 . . 00 1 .8 . 00 7 00 1 00 1 00 1 00 2 00 5 00 5 00 1 3 42 6 4 </td></t<>	Vet Dig BS BA BE BHE 00 7 .3 . . 00 1 .8 . 00 7 00 1 00 1 00 1 00 2 00 5 00 5 00 1 3 42 6 4
ng Beach St. rich, Abby yer, Zaynä con, Kameron niäck, Hanna acon, Savana acon, Savana acon, Savana acon, Savana acon, Savana acon, Savana mbi, Jenna tisse mbi, Jenna Elise mijora, Elia	1 (2) 3 4 5 8 K T 0 0 3 6 3 24 0 0 3 6 3 24 0 0 3 3 2 1 0 0 3 3 2 1 0 0 3 . . . 0 0 3 . . . 0 0 3 . . . 0 0 3 . . . 0 0 3 . . . 0 0 0 2 7 1 13 . 0 2 7 1 11 4 .	K Set 120 Set 120 FT Pet 3 Set 120 Set 120 Set 120 Set 120 Set 120 <thset 120<="" th=""> <thset 120<="" th=""></thset></thset>	Serve Reception Pig 1 0.00 2 1.000 . 7 1.000 . .000 . . 7 1.000 . .000 5 1.000 . . .000 . <td>Block Block BE BHE Pis BS BA BE BHE Pis 1 1 1 . 65 . 1 1 . 65 . 1 1 . 65 . 1 1 . 00 . . . 100 . . . 0.0 . . . 0.0 . . . 0.0 . . . 0.0 . . . 0.0 . . . 0.0 . . . 0.0 . . . 0.0 . . . 0.0 . . . 0.0 0.0 <td< td=""><td>## Nebraska 2 Reilly, Bergen 5 Allick, Bekka 6 Choboy, Laney 8 Rodriguez, Lexi 9 Orr, Kennedi 13 Beason, Merritt 15 Jackson, Andi 12 Krause, Lindsay 27 Murray, Harper</td><td>1 (3) 3 (3) 8 S K E TA 1 (3) 4 3 4 3 4 4 (7) 1 12 12 12 1 L L L 4 - - - 0 D D 4 - - - 0 D D 4 - - - 0 D D 4 - - - 0 D D 4 12 - - 0 D D 4 12 24 - 0 D D 4 2 2 - - 0 D D 4 2 2 - -</td><td>K Pct Ast Err TA Pct 7750 37 . 84 440 0000 500 1 1.000 0000 . . 1 .000 0000 . . . 0.000 3 000 4462 4462 0001 . . 1 . <</td><td>SA SE TA Pet 0 RE PH . 5 24 .792 . <t< td=""><td>Mat Dig BS BA BHE BHE 00 7 3 . . 00 1 8 . . 47 4 . . . 00 12 00 12 00 2 00 - 00 - 00 1 .3 . . . 00 1 .3 . . . 00 1 .3 . . . 00 0 </td></t<></td></td<></td>	Block Block BE BHE Pis BS BA BE BHE Pis 1 1 1 . 65 . 1 1 . 65 . 1 1 . 65 . 1 1 . 00 . . . 100 . . . 0.0 . . . 0.0 . . . 0.0 . . . 0.0 . . . 0.0 . . . 0.0 . . . 0.0 . . . 0.0 . . . 0.0 . . . 0.0 0.0 <td< td=""><td>## Nebraska 2 Reilly, Bergen 5 Allick, Bekka 6 Choboy, Laney 8 Rodriguez, Lexi 9 Orr, Kennedi 13 Beason, Merritt 15 Jackson, Andi 12 Krause, Lindsay 27 Murray, Harper</td><td>1 (3) 3 (3) 8 S K E TA 1 (3) 4 3 4 3 4 4 (7) 1 12 12 12 1 L L L 4 - - - 0 D D 4 - - - 0 D D 4 - - - 0 D D 4 - - - 0 D D 4 12 - - 0 D D 4 12 24 - 0 D D 4 2 2 - - 0 D D 4 2 2 - -</td><td>K Pct Ast Err TA Pct 7750 37 . 84 440 0000 500 1 1.000 0000 . . 1 .000 0000 . . . 0.000 3 000 4462 4462 0001 . . 1 . <</td><td>SA SE TA Pet 0 RE PH . 5 24 .792 . <t< td=""><td>Mat Dig BS BA BHE BHE 00 7 3 . . 00 1 8 . . 47 4 . . . 00 12 00 12 00 2 00 - 00 - 00 1 .3 . . . 00 1 .3 . . . 00 1 .3 . . . 00 0 </td></t<></td></td<>	## Nebraska 2 Reilly, Bergen 5 Allick, Bekka 6 Choboy, Laney 8 Rodriguez, Lexi 9 Orr, Kennedi 13 Beason, Merritt 15 Jackson, Andi 12 Krause, Lindsay 27 Murray, Harper	1 (3) 3 (3) 8 S K E TA 1 (3) 4 3 4 3 4 4 (7) 1 12 12 12 1 L L L 4 - - - 0 D D 4 - - - 0 D D 4 - - - 0 D D 4 - - - 0 D D 4 12 - - 0 D D 4 12 24 - 0 D D 4 2 2 - - 0 D D 4 2 2 - -	K Pct Ast Err TA Pct 7750 37 . 84 440 0000 500 1 1.000 0000 . . 1 .000 0000 . . . 0.000 3 000 4462 4462 0001 . . 1 . <	SA SE TA Pet 0 RE PH . 5 24 .792 . <t< td=""><td>Mat Dig BS BA BHE BHE 00 7 3 . . 00 1 8 . . 47 4 . . . 00 12 00 12 00 2 00 - 00 - 00 1 .3 . . . 00 1 .3 . . . 00 1 .3 . . . 00 0 </td></t<>	Mat Dig BS BA BHE BHE 00 7 3 . . 00 1 8 . . 47 4 . . . 00 12 00 12 00 2 00 - 00 - 00 1 .3 . . . 00 1 .3 . . . 00 1 .3 . . . 00 0
ag Beach St. ch, Abby ver, Zayna on, Kameron lak, Hanna con, Savana ez, Kallia ch, Nicole nedy, Katle mbi, Jenna Elise Elise Elise	1 ② 3 4 5 8 K E T □ □ □ 3 5 8 K E T □ □ □ 3 5 1 6 ■ □ 0 3 5 1 6 ■ □ 0 3 3 2 1 1 ■ □ 0 3 ■ □ 0 2 . 3 4 5 2 ■ □ 0 2 ■ □ 0 2 ■ □ 0 2	K Set 120 Set 120 FT Pet 3 Set 120 Set 120 Set 120 Set 120 Set 120 <thset 120<="" th=""> <thset 120<="" th=""></thset></thset>	Serve Reception Pig 1 0 RE Pcf 0 RE Pcf 0 . 7 000 2 . 1.000 .<	Block Block BLeck Pts 8S BA BE BHE Pts 1 1 1 7.5 3 . 6.5 1 1 . 3.5 . 1 1 . 0.0 . . . 0.0 0.0 0.0 0.0 0.0 0.0 0.0 0.0 0.0	## Nebraska 2 Relily, Bergen 5 Allick, Bekka 6 Choboy, Laney 8 Rodriguez, Lexi 9 Orr, Kennedi 13 Beason, Merritt 15 Jackson, Andi 22 Krause, Lindsay 27 Muray, Harper TEAM Totals Attack By Set	1 (◯) 1 (◯) 0 5 K Attack 1 (◯) 1 (◯) 0 5 K T 4 4 7 1 12 4 4 7 1 12 4 4 7 1 12 4 15 6 33 4 15 6 33 4 15 6 33 4 15 6 33 4 15 6 33 4 15 6 33 4 17 5 22 4 12 2 4 52 16 10	K Pct Ast Err TA Pct 7750 37 . 84 440 0000 500 1 1.000 0000 . . 1 .000 0000 . . . 0.000 3 000 4462 4462 0001 . . 1 . <	SA SE TA Pcd 0 RE P 1 5 24 .792 . .00 1 12 .917 18 .94 1 12 .917 18 .94 3 11 .727 . .00 1 212 .833 6 .100 . . .000 . .100 . . .000 . .100 . . .000 . .100 . . .000 . .100 . . .000 . .100 . 000 000 000 000 . 000 000 000 000	Max Dig BS BA BE BHE 00 7 3 . . 00 1 8 . . 47 4 . . . 00 2 . . . 00 2 . . . 00 2 . . . 00 2 . . . 00 1 3 . . 00 1 3 . . 00 1 3 . . 00 . 3 1 . 00 00 42 6 . . . 44 38 . 23 1
ig Beach St. ch, Abby ier, Zayna on, Kameron ak, Hanna con, Savana ez, Kalila M. Nicole nedy, Katie bi, Jona Elise Elise Bio Bio Ratalie M	1 (2) 3 4 5 8 K T 0 0 3 6 3 24 0 0 3 6 3 24 0 0 3 3 2 1 0 0 3 3 2 1 0 0 3 . . . 0 0 3 . . . 0 0 3 . . . 0 0 3 . . . 0 0 3 . . . 0 0 0 2 7 1 13 . 0 2 7 1 11 4 .	N Det Ast Err TA Pet Ast Err TA Pet Ast Err SA Si 667 16 71 205 . <td>Barve Reception P 1 0 RE P 0 RE P 0 2 1 000 2 1 000 1 7 1000 2 - 0000 1 5 1000 6 - 0000 1 9 389 18 2 9000 7 7 387 - 0000 2 0000 2 0000 . 0.000 0 000 3 6 433 5 1.000 4 . .000 . .0000 . 0.000 4 . .000 4 . .000 4 . .000 .000 . .000 .000 . .000 . .000 . .000 . .000 . .000 .000 . .000 . .000 . .000 . .000 .<td>Block BA BHE PHE PIs 3 </td><td>## Nebraska 2 Reilly, Bergen 5 Allick, Betka 6 Choboy, Laney 8 Rodriguez, Lexi 9 Orr, Kennedi 13 Beason, Merritt 15 Jackson, Andi 22 Krause, Lindsay 27 Murray, Harper TEAM Totals Attack By Set Set K E TA Pct Sideou</td><td>1 (2) 3 (2) 6 8 K E TA 4 3 4 4 3 4 4 4 4 7 1 12 L L L 4 L L L 4 4 7 5 22 4 7 5 22</td><td>k Perc Ast Err TA Perc 750 37 84 440 2 500 1 1 1000 0001 . 1 000 . 0000 . 1 000 . 000 0000 . . 000 . 000 3 273 1 . 42 . 000 2 061 . 1 0000 . . 000 8 333 477 . 107 433 SET SCORES SET SCORES SET SCORES SET SCORES SET SCORES SET SCORES</td><td>SA SE TA Ped 0 RE P 5 24 792 . 000 1 100 1 12 91 81 100 1 100 1 12 11 81 94 19 100 3 11 727 . 000 1 000 . 000 1 21 233 6 100 . . 000 . 00 . 00 . . 000 . .00 . .00 . .00 . .00 . .00 . .00 . .00 . .00 . .00 .00 . .00 .0</td><td>Biock Biock Biock 00 7 3 - 00 7 3 - - 00 1 8 - - 00 1 8 - - 00 1 8 - - 00 2 - - - 00 2 - - - 00 2 - - - 00 - 3 - - 00 - 3 - - 00 - 3 - - 00 - 3 - - 00 - 3 - - 4138 - 23 1 - 4138 - 3 - - 1 - - - - 1 - - - - 1</td></td>	Barve Reception P 1 0 RE P 0 RE P 0 2 1 000 2 1 000 1 7 1000 2 - 0000 1 5 1000 6 - 0000 1 9 389 18 2 9000 7 7 387 - 0000 2 0000 2 0000 . 0.000 0 000 3 6 433 5 1.000 4 . .000 . .0000 . 0.000 4 . .000 4 . .000 4 . .000 .000 . .000 .000 . .000 . .000 . .000 . .000 . .000 .000 . .000 . .000 . .000 . .000 . <td>Block BA BHE PHE PIs 3 </td> <td>## Nebraska 2 Reilly, Bergen 5 Allick, Betka 6 Choboy, Laney 8 Rodriguez, Lexi 9 Orr, Kennedi 13 Beason, Merritt 15 Jackson, Andi 22 Krause, Lindsay 27 Murray, Harper TEAM Totals Attack By Set Set K E TA Pct Sideou</td> <td>1 (2) 3 (2) 6 8 K E TA 4 3 4 4 3 4 4 4 4 7 1 12 L L L 4 L L L 4 4 7 5 22 4 7 5 22</td> <td>k Perc Ast Err TA Perc 750 37 84 440 2 500 1 1 1000 0001 . 1 000 . 0000 . 1 000 . 000 0000 . . 000 . 000 3 273 1 . 42 . 000 2 061 . 1 0000 . . 000 8 333 477 . 107 433 SET SCORES SET SCORES SET SCORES SET SCORES SET SCORES SET SCORES</td> <td>SA SE TA Ped 0 RE P 5 24 792 . 000 1 100 1 12 91 81 100 1 100 1 12 11 81 94 19 100 3 11 727 . 000 1 000 . 000 1 21 233 6 100 . . 000 . 00 . 00 . . 000 . .00 . .00 . .00 . .00 . .00 . .00 . .00 . .00 . .00 .00 . .00 .0</td> <td>Biock Biock Biock 00 7 3 - 00 7 3 - - 00 1 8 - - 00 1 8 - - 00 1 8 - - 00 2 - - - 00 2 - - - 00 2 - - - 00 - 3 - - 00 - 3 - - 00 - 3 - - 00 - 3 - - 00 - 3 - - 4138 - 23 1 - 4138 - 3 - - 1 - - - - 1 - - - - 1</td>	Block BA BHE PHE PIs 3	## Nebraska 2 Reilly, Bergen 5 Allick, Betka 6 Choboy, Laney 8 Rodriguez, Lexi 9 Orr, Kennedi 13 Beason, Merritt 15 Jackson, Andi 22 Krause, Lindsay 27 Murray, Harper TEAM Totals Attack By Set Set K E TA Pct Sideou	1 (2) 3 (2) 6 8 K E TA 4 3 4 4 3 4 4 4 4 7 1 12 L L L 4 L L L 4 4 7 5 22 4 7 5 22	k Perc Ast Err TA Perc 750 37 84 440 2 500 1 1 1000 0001 . 1 000 . 0000 . 1 000 . 000 0000 . . 000 . 000 3 273 1 . 42 . 000 2 061 . 1 0000 . . 000 8 333 477 . 107 433 SET SCORES SET SCORES SET SCORES SET SCORES SET SCORES SET SCORES	SA SE TA Ped 0 RE P 5 24 792 . 000 1 100 1 12 91 81 100 1 100 1 12 11 81 94 19 100 3 11 727 . 000 1 000 . 000 1 21 233 6 100 . . 000 . 00 . 00 . . 000 . .00 . .00 . .00 . .00 . .00 . .00 . .00 . .00 . .00 .00 . .00 .0	Biock Biock Biock 00 7 3 - 00 7 3 - - 00 1 8 - - 00 1 8 - - 00 1 8 - - 00 2 - - - 00 2 - - - 00 2 - - - 00 - 3 - - 00 - 3 - - 00 - 3 - - 00 - 3 - - 00 - 3 - - 4138 - 23 1 - 4138 - 3 - - 1 - - - - 1 - - - - 1
g Beach St. ch. Abby ver, Zayna on, Kameron ak, Hanna con, Savana ez, Kailia f, Nicole nedy, Katie mbi, Jenna Elise Elise Elise Bigora, Ella m, Natalie M M Is Elise	1 (3) 4 4 5 8 K E T 1 (3) 4 5 8 K E T 1 (3) 4 5 8 K E T 1 (3) 5 1 6 3 2 1 (3) 5 1 6 3	N Det Ast Err TA Pet Ast Err TA Pet Ast Err SA Si 667 16 71 205 . <td>Barve Reception P 1 0 RE P 0 RE P 0 2 1 000 2 1 000 1 7 1000 2 - 0000 1 5 1000 6 - 0000 1 9 389 18 2 9000 7 7 387 - 0000 2 0000 2 0000 . 0.000 0 000 3 6 433 5 1.000 4 . .000 . .0000 . 0.000 4 . .000 4 . .000 4 . .000 .000 . .000 .000 . .000 . .000 . .000 . .000 . .000 .000 . .000 . .000 . .000 . .000 .<td>Block Pres BS BA BE BHE Pres 1 1 1 - 65 3 . 6.5 . 6.5 1 1 . 3.5 . . 1 1 . 3.5 . 1 1 0.0 0.0 0.0 0.0 . . . 0.0 . 1 . . . 0.0 0.0 </td><td>## Nebraska 2 Relity, Bergen 5 Allick, Betka 6 Choboy, Laney 8 Rodriguez, Lexi 9 Orr, Kennedi 13 Beason, Merritt 15 Jackson, Andi 22 Krause, Lindsay 27 Murray, Harper TEAM Totals Attack By Set Set Set K E 1 9 4 1 9 36 2 1 1 23 68</td><td>1 (⊙) 3 (⊙) 8 K E TA 4 4 3 4 4 4 7 1 0 0 4 - - 0 0 4 - - 0 0 4 15 6 33 0 0 4 15 6 33 0 0 0 4 7 5 2 4 12 2 4 12 2 2 4 52 16 10 12 2 2 4 52 16 10 12 2 2 4 52 16 10 12 2 2 4 52 16 10 12 2 2 4 52 16 10 13 14 15 16 81% 5 16 10 15 16 10</td><td>k Pct A Err A Set Pct A Pct A Err A Pct A A4 A4 2 500 1 1 1000 000 5 1 000 5 1 000 5 1 000 5 1 000 3 200 1 - 1 000 3 200 1 - 1 000 3 200 1 - 1 000 3 422 3 42 200 1 - 1 000 - - 000 1 - 000 - - 000 - - 000 - - 000 - - 000 - - 000 - - 000 - - 000 - - 000 - - 000 - - 000 - - 000 - - 000 - - 000 - -</td><td>SA SE TA Ped 0 RE P 5 24 792 . .000 1 100 . 1 2.917 18 19 .100 . 1 18 944 19 .100 . 3 11 .727 . .001 . 3 11 .727 . .001 . 1 12 .023 6 .100 . . .0000 . .000 . .001 . . .0000 . .000 . .001 . . .0000 . .000 . .000 . . .0000 . .000 . .001 . .0000 . .000 . .001 .001 . .0000 . .000 . .001 .001 . .0000 . <t< td=""><td>Ver Dig BS BA BE BHE BHE</td></t<></td></td>	Barve Reception P 1 0 RE P 0 RE P 0 2 1 000 2 1 000 1 7 1000 2 - 0000 1 5 1000 6 - 0000 1 9 389 18 2 9000 7 7 387 - 0000 2 0000 2 0000 . 0.000 0 000 3 6 433 5 1.000 4 . .000 . .0000 . 0.000 4 . .000 4 . .000 4 . .000 .000 . .000 .000 . .000 . .000 . .000 . .000 . .000 .000 . .000 . .000 . .000 . .000 . <td>Block Pres BS BA BE BHE Pres 1 1 1 - 65 3 . 6.5 . 6.5 1 1 . 3.5 . . 1 1 . 3.5 . 1 1 0.0 0.0 0.0 0.0 . . . 0.0 . 1 . . . 0.0 0.0 </td> <td>## Nebraska 2 Relity, Bergen 5 Allick, Betka 6 Choboy, Laney 8 Rodriguez, Lexi 9 Orr, Kennedi 13 Beason, Merritt 15 Jackson, Andi 22 Krause, Lindsay 27 Murray, Harper TEAM Totals Attack By Set Set Set K E 1 9 4 1 9 36 2 1 1 23 68</td> <td>1 (⊙) 3 (⊙) 8 K E TA 4 4 3 4 4 4 7 1 0 0 4 - - 0 0 4 - - 0 0 4 15 6 33 0 0 4 15 6 33 0 0 0 4 7 5 2 4 12 2 4 12 2 2 4 52 16 10 12 2 2 4 52 16 10 12 2 2 4 52 16 10 12 2 2 4 52 16 10 12 2 2 4 52 16 10 13 14 15 16 81% 5 16 10 15 16 10</td> <td>k Pct A Err A Set Pct A Pct A Err A Pct A A4 A4 2 500 1 1 1000 000 5 1 000 5 1 000 5 1 000 5 1 000 3 200 1 - 1 000 3 200 1 - 1 000 3 200 1 - 1 000 3 422 3 42 200 1 - 1 000 - - 000 1 - 000 - - 000 - - 000 - - 000 - - 000 - - 000 - - 000 - - 000 - - 000 - - 000 - - 000 - - 000 - - 000 - - 000 - -</td> <td>SA SE TA Ped 0 RE P 5 24 792 . .000 1 100 . 1 2.917 18 19 .100 . 1 18 944 19 .100 . 3 11 .727 . .001 . 3 11 .727 . .001 . 1 12 .023 6 .100 . . .0000 . .000 . .001 . . .0000 . .000 . .001 . . .0000 . .000 . .000 . . .0000 . .000 . .001 . .0000 . .000 . .001 .001 . .0000 . .000 . .001 .001 . .0000 . <t< td=""><td>Ver Dig BS BA BE BHE BHE</td></t<></td>	Block Pres BS BA BE BHE Pres 1 1 1 - 65 3 . 6.5 . 6.5 1 1 . 3.5 . . 1 1 . 3.5 . 1 1 0.0 0.0 0.0 0.0 . . . 0.0 . 1 . . . 0.0 0.0 	## Nebraska 2 Relity, Bergen 5 Allick, Betka 6 Choboy, Laney 8 Rodriguez, Lexi 9 Orr, Kennedi 13 Beason, Merritt 15 Jackson, Andi 22 Krause, Lindsay 27 Murray, Harper TEAM Totals Attack By Set Set Set K E 1 9 4 1 9 36 2 1 1 23 68	1 (⊙) 3 (⊙) 8 K E TA 4 4 3 4 4 4 7 1 0 0 4 - - 0 0 4 - - 0 0 4 15 6 33 0 0 4 15 6 33 0 0 0 4 7 5 2 4 12 2 4 12 2 2 4 52 16 10 12 2 2 4 52 16 10 12 2 2 4 52 16 10 12 2 2 4 52 16 10 12 2 2 4 52 16 10 13 14 15 16 81% 5 16 10 15 16 10	k Pct A Err A Set Pct A Pct A Err A Pct A A4 A4 2 500 1 1 1000 000 5 1 000 5 1 000 5 1 000 5 1 000 3 200 1 - 1 000 3 200 1 - 1 000 3 200 1 - 1 000 3 422 3 42 200 1 - 1 000 - - 000 1 - 000 - - 000 - - 000 - - 000 - - 000 - - 000 - - 000 - - 000 - - 000 - - 000 - - 000 - - 000 - - 000 - - 000 - -	SA SE TA Ped 0 RE P 5 24 792 . .000 1 100 . 1 2.917 18 19 .100 . 1 18 944 19 .100 . 3 11 .727 . .001 . 3 11 .727 . .001 . 1 12 .023 6 .100 . . .0000 . .000 . .001 . . .0000 . .000 . .001 . . .0000 . .000 . .000 . . .0000 . .000 . .001 . .0000 . .000 . .001 .001 . .0000 . .000 . .001 .001 . .0000 . <t< td=""><td>Ver Dig BS BA BE BHE BHE</td></t<>	Ver Dig BS BA BE BHE
g Beach St. ch, Abby er, Zayna on, Kameron ak, Hanna con, Savana ez, Kailia ex, Kailia Mile Bise Bise By Set K E TA Pct Sideout	1 ③ 3 4 5 S K E T 1 0 □ 0 3 6 3 2 3 6 3 2 □ □ 0 3 5 1 6 • • • 3 3 3 2 1 6 3 3 2 □ □ 0 3 6 • • • 3 3 3 • • • 3 3 3 • • • 3 3 • • • 3 3 • • • 3	Set Set Pat Ast Err TA Pet Ast Err TA <	Serve Reception Reception 10 000 2 1.000 1.000 000 2 1.000 6 000 2 0.000 6 000 2 0.000 6 000 6 .000 6 7 1.000 2 .000 5 1.000 6 .000 7 1.000 .000 .000 6 0.000 .000 .000 0.000 1 .000 .000 0.000 .000 .000 .000 0.000 .000 .000 .000 0.000 .000 .000 .000 0.000 .000 .000 .000 0.000 .000 .000 .000 0.000 .000 .000 .000 0.000 .000 .000 .000 0.000 .000 .000 .000 0.000	Block B BA BHE PHE PIs 1 1 7.5 3 65 1 1 5 6.5 1 1 5 6.5 1 1 0.0 6.5 1 1 0.0 0.0 . . . 0.0 . . . 0.0 . . . 0.0 . . . 0.0 . . . 0.0 . . . 0.0 . . . 0.0 0.0 . 1 0.0 </td <td>## Nebraska 2 Relily, Bergen 5 Allick, Bekka 6 Choboy, Laney 8 Rodriguez, Lexi 9 Orr, Kennedi 13 Beason, Merritt 15 Jackson, Andi 22 Krause, Lindsay 27 Muray, Harper TEAM Totals Attack By Set Set K E TA 1 9 4 25 200 15/24</td> <td>1 (3) 3 (3) 6 5 K Attack 1 (3) 3 (3) 6 5 K T 4 4 7 1 12 1 (1) 1 4 - - - 1 L L L 4 - - - 1 L L L 4 - - - 1 L L L 4 - - - 1 L L L 4 - - - 1 L L L 4 - - - 4 15 6 33 - 4 15 6 33 - 4 12 2 4 12 2 4 12 2 16 10 4 7 5 25 - - 4 12 2 4 12 2 4 12 2 16 10 4 12 5 16 10</td> <td>k Perc Ast Err TA Perc 750 37 84 440 2 500 1 1 1000 0001 . 1 000 . 0000 . 1 000 . 000 0000 . . 000 . 000 3 273 1 . 42 . 000 2 061 . 1 0000 . . 000 8 333 477 . 107 433 SET SCORES SET SCORES SET SCORES SET SCORES SET SCORES SET SCORES</td> <td>SA SE TA Ped 0 RE P 5 24 792 . 000 1 100 1 12 91 81 100 1 100 1 12 11 81 94 19 100 3 11 727 . 000 1 000 . 000 1 21 233 6 100 . . 000 . 00 . 00 . . 000 . .00 . .00 . .00 . .00 . .00 . .00 . .00 . .00 . .00 .00 . .00 .0</td> <td>Ver Dig BS BA BE BHE BHE</td>	## Nebraska 2 Relily, Bergen 5 Allick, Bekka 6 Choboy, Laney 8 Rodriguez, Lexi 9 Orr, Kennedi 13 Beason, Merritt 15 Jackson, Andi 22 Krause, Lindsay 27 Muray, Harper TEAM Totals Attack By Set Set K E TA 1 9 4 25 200 15/24	1 (3) 3 (3) 6 5 K Attack 1 (3) 3 (3) 6 5 K T 4 4 7 1 12 1 (1) 1 4 - - - 1 L L L 4 - - - 1 L L L 4 - - - 1 L L L 4 - - - 1 L L L 4 - - - 1 L L L 4 - - - 4 15 6 33 - 4 15 6 33 - 4 12 2 4 12 2 4 12 2 16 10 4 7 5 25 - - 4 12 2 4 12 2 4 12 2 16 10 4 12 5 16 10	k Perc Ast Err TA Perc 750 37 84 440 2 500 1 1 1000 0001 . 1 000 . 0000 . 1 000 . 000 0000 . . 000 . 000 3 273 1 . 42 . 000 2 061 . 1 0000 . . 000 8 333 477 . 107 433 SET SCORES SET SCORES SET SCORES SET SCORES SET SCORES SET SCORES	SA SE TA Ped 0 RE P 5 24 792 . 000 1 100 1 12 91 81 100 1 100 1 12 11 81 94 19 100 3 11 727 . 000 1 000 . 000 1 21 233 6 100 . . 000 . 00 . 00 . . 000 . .00 . .00 . .00 . .00 . .00 . .00 . .00 . .00 . .00 .00 . .00 .0	Ver Dig BS BA BE BHE
geach St. ch, Abby er, Zayna on, Saveron ak, Hanna con, Savana zz, Kailia tedy, Katie obj, Jenna Elise igora, Elia n, Natalie tedy K K Z S By Set K T 26 200 3 200 3 200	1 ③ 3 4 5 S K E T 1 0 □ 0 3 5 S K E T 0 □ 0 3 5 I 6 3 2 • • • 3 3 2 I 1 6 1 6 • • • 3 3 2 I 3 1<	Set Set Pcl Ast Err TA Pcl SA SI 0.720 . 1 000 . 000 . <td>Serve E TA Reception 0 Reception RE Part 1000 0.000 2 1.000 1.000 0.000 2 1.000 1.000 0.000 0.000 0.000 1.000 0.000 0.000 0.000 1.000 9 889 18 2.900 7 7 7.857 .0000 1.000 2.000 0.000 .0000 .000 .000 .000 0.000 .000 .000 .000 .000 9 78 5 1 833 1 000 .000 .000 .000 .000 .000 9 78 5 1 833 1 000 .000 .000 .000 .000 .000 48 875 61 3 93 27 TOTAL TEAM BLOOD 18 8 21 1</td> <td>Block B BHE BHE PHE PHE 1 1 1 7.5 3 . 6.5 3 1 1 0.0 . . . 6.5 . 1 1 0.0 . . . 0.0 0.0 . . . 0.0 . . . 0.0 . . . 0.0 . . . 0.0 . . . 0.0 . . . 0.0 .</td> <td>## Nebraska 2 Relily, Bergen 5 Allick, Bekka 6 Choboy, Laney 8 Rodriguez, Lexi 9 Orr, Kennedi 13 Beason, Merritt 15 Jackson, Andi 22 Krause, Lindsay 27 Muray, Harper TEAM Totals Sattack By Set Set 5 K E 1 9 25 1 9 20 1 9 25 4 15 5 3 11 6 3 11 6 3 11 6 3 11 6 3 11 6 3 11 6 3 11 6 3 11 6 4 15 5 4 15 5 3 15</td> <td>1 (3) 3 (3) 8 K Attack 1 (3) 3 (3) 8 S K E 4 4 7 1 12 4 4 7 1 12 1 L L L 4 - - - L L L L 4 - - - 1 L L L 4 - - - 1 L L L 4 - - - 1 L L L 4 - - - 4 15 6 33 - 4 8 1 D D D 4 7 5 22 4 12 2 4 52 16 4 22 12 2 4 52 16 4 25 16 10 - - - 4 24 52 16 10 - 4 24 52 16 10 10 55</td> <td>k Pct 750 37 Set 84 440 2 500 1 1 1000 000 1 1 1000 0001 1 100 000 0000 - 100 000 0001 - 100 000 3 273 1 - 42 4421 - 000 - 000 000 - 0000 - 000 8 333 477 107 439 SET SCORES Nebraska Statford</td> <td>SA SE TA Ped 0 RE P 5 24 792 . 0.00 1 100 1 12 718 1 90 1 100 1 12 718 1 90 100 100 3 11 727 . 0.00 1 000 1 100 3 11 727 . 0.00 .</td> <td>No Biock Biock Bit Biock Bit Bit Bit Bit Bit Bit Bit Bit Bit Bit</td>	Serve E TA Reception 0 Reception RE Part 1000 0.000 2 1.000 1.000 0.000 2 1.000 1.000 0.000 0.000 0.000 1.000 0.000 0.000 0.000 1.000 9 889 18 2.900 7 7 7.857 .0000 1.000 2.000 0.000 .0000 .000 .000 .000 0.000 .000 .000 .000 .000 9 78 5 1 833 1 000 .000 .000 .000 .000 .000 9 78 5 1 833 1 000 .000 .000 .000 .000 .000 48 875 61 3 93 27 TOTAL TEAM BLOOD 18 8 21 1	Block B BHE BHE PHE PHE 1 1 1 7.5 3 . 6.5 3 1 1 0.0 . . . 6.5 . 1 1 0.0 . . . 0.0 0.0 . . . 0.0 . . . 0.0 . . . 0.0 . . . 0.0 . . . 0.0 . . . 0.0 .	## Nebraska 2 Relily, Bergen 5 Allick, Bekka 6 Choboy, Laney 8 Rodriguez, Lexi 9 Orr, Kennedi 13 Beason, Merritt 15 Jackson, Andi 22 Krause, Lindsay 27 Muray, Harper TEAM Totals Sattack By Set Set 5 K E 1 9 25 1 9 20 1 9 25 4 15 5 3 11 6 3 11 6 3 11 6 3 11 6 3 11 6 3 11 6 3 11 6 3 11 6 4 15 5 4 15 5 3 15	1 (3) 3 (3) 8 K Attack 1 (3) 3 (3) 8 S K E 4 4 7 1 12 4 4 7 1 12 1 L L L 4 - - - L L L L 4 - - - 1 L L L 4 - - - 1 L L L 4 - - - 1 L L L 4 - - - 4 15 6 33 - 4 8 1 D D D 4 7 5 22 4 12 2 4 52 16 4 22 12 2 4 52 16 4 25 16 10 - - - 4 24 52 16 10 - 4 24 52 16 10 10 55	k Pct 750 37 Set 84 440 2 500 1 1 1000 000 1 1 1000 0001 1 100 000 0000 - 100 000 0001 - 100 000 3 273 1 - 42 4421 - 000 - 000 000 - 0000 - 000 8 333 477 107 439 SET SCORES Nebraska Statford	SA SE TA Ped 0 RE P 5 24 792 . 0.00 1 100 1 12 718 1 90 1 100 1 12 718 1 90 100 100 3 11 727 . 0.00 1 000 1 100 3 11 727 . 0.00 .	No Biock Biock Bit Biock Bit
Image Beach St. ich, Abby yer, Zayna yen, Kameron xik, Hanna con, Savana zez, Kalila f, Nicole medy, Katie mbi, Jenna Elise igora, Ella ms sts K K T 7 7 7 31 30 130 207	1 ③ 3 4 5 8 K E K Hato 1 □ □ 0 3 5 1 6 3 2 ■ ■ 3 5 1 6 3 2 ■ ■ 3 5 1 6 3 2 ■ ■ 3 3 2 1 1 ■ ■ 2 3 3 4 □ □ 0 3 . . ■ □ 0 3 . . ■ □ 0 3 . . ■ □ 0 3 . . ■ □ 0 3 . . ■ □ 1 4 . 1 4 □ 0 3 . 7 1 1: ■ 1 4 . 3 7 1: . . . 3 25 20 9 . 52% .	Set Set Pcl Ast Err TA Pcl SA SI 667 16 .71 200 . <td>Serve Reception Participant 1 A 0 RE Pcf 0 0.00 2 1.000</td> <td>Block BK BHE BHE PIs 1 1 1 7.5 3 . . 6.5 1 1 3.5 . . . 1 1 3.5 . . . 1 1 0.0 . . . 0.0 . . . 0.0 . . 0.0 1 . . 0.0 . . . 0.0 . . . 0.0 . . . 0.0 1 . . 0.5 . . 0.0 1 11 4 . 32.5 . . KS 6.5 Team records: 34.0-0 .<!--</td--><td>## Nebraska 2 Reilly, Bergen 5 Allick, Bekka 6 Choboy, Laney 8 Rodriguez, Lexi 9 Orr, Kennedi 13 Beason, Merritt 15 Jackson, Andi 22 Krause, Lindsay 27 Murray, Harper TEAM Totals Attack By Set Set K E TA Pct Sideou 1 9 4 25 200 15-24 2 17 1 23 696 13-16 3 11 6 30 .ifer 13-16 2 Miner, Kami</td><td>1 (2) 3 (2) 6 (5) K Attack 1 (2) 3 (2) 6 (5) K (7) 1 12 4 (7) 1</td><td>k Pet 750 37 Set 84 440 2.500 1 - 1 1.000 000 . 1 000 0.00 000 . 1 0.00 0.00 000 . 1 0.00 0.00 3 273 1 . 42 400 . . 0.00 . . 3 273 1 . 4 250 4471 . 1 0.00 . . 0.00 8 .333 477 . 1 0.00 8 .333 477 . 1.07 439 SET SCORES Nebraska Set Nebraska Set Pet Ast Err TA Pet Ast Err 7.0 97 322</td><td>SA SE TA Ped 0 RE P 5 24 72 . .000 1 100 . 12 91 18 1 94 1 94 . 11 18 944 19 . .000 1 100 . 11 12 923 36 .100 . .001 . 1 212 933 6 .100 . .000 . .001 . . .000 . .000 . .000 . .001 . . .000 . .000 . .001</td><td>Net Dig BS BA BE BHE BHE</td></td>	Serve Reception Participant 1 A 0 RE Pcf 0 0.00 2 1.000	Block BK BHE BHE PIs 1 1 1 7.5 3 . . 6.5 1 1 3.5 . . . 1 1 3.5 . . . 1 1 0.0 . . . 0.0 . . . 0.0 . . 0.0 1 . . 0.0 . . . 0.0 . . . 0.0 . . . 0.0 1 . . 0.5 . . 0.0 1 11 4 . 32.5 . . KS 6.5 Team records: 34.0-0 . </td <td>## Nebraska 2 Reilly, Bergen 5 Allick, Bekka 6 Choboy, Laney 8 Rodriguez, Lexi 9 Orr, Kennedi 13 Beason, Merritt 15 Jackson, Andi 22 Krause, Lindsay 27 Murray, Harper TEAM Totals Attack By Set Set K E TA Pct Sideou 1 9 4 25 200 15-24 2 17 1 23 696 13-16 3 11 6 30 .ifer 13-16 2 Miner, Kami</td> <td>1 (2) 3 (2) 6 (5) K Attack 1 (2) 3 (2) 6 (5) K (7) 1 12 4 (7) 1</td> <td>k Pet 750 37 Set 84 440 2.500 1 - 1 1.000 000 . 1 000 0.00 000 . 1 0.00 0.00 000 . 1 0.00 0.00 3 273 1 . 42 400 . . 0.00 . . 3 273 1 . 4 250 4471 . 1 0.00 . . 0.00 8 .333 477 . 1 0.00 8 .333 477 . 1.07 439 SET SCORES Nebraska Set Nebraska Set Pet Ast Err TA Pet Ast Err 7.0 97 322</td> <td>SA SE TA Ped 0 RE P 5 24 72 . .000 1 100 . 12 91 18 1 94 1 94 . 11 18 944 19 . .000 1 100 . 11 12 923 36 .100 . .001 . 1 212 933 6 .100 . .000 . .001 . . .000 . .000 . .000 . .001 . . .000 . .000 . .001</td> <td>Net Dig BS BA BE BHE BHE</td>	## Nebraska 2 Reilly, Bergen 5 Allick, Bekka 6 Choboy, Laney 8 Rodriguez, Lexi 9 Orr, Kennedi 13 Beason, Merritt 15 Jackson, Andi 22 Krause, Lindsay 27 Murray, Harper TEAM Totals Attack By Set Set K E TA Pct Sideou 1 9 4 25 200 15-24 2 17 1 23 696 13-16 3 11 6 30 .ifer 13-16 2 Miner, Kami	1 (2) 3 (2) 6 (5) K Attack 1 (2) 3 (2) 6 (5) K (7) 1 12 4 (7) 1	k Pet 750 37 Set 84 440 2.500 1 - 1 1.000 000 . 1 000 0.00 000 . 1 0.00 0.00 000 . 1 0.00 0.00 3 273 1 . 42 400 . . 0.00 . . 3 273 1 . 4 250 4471 . 1 0.00 . . 0.00 8 .333 477 . 1 0.00 8 .333 477 . 1.07 439 SET SCORES Nebraska Set Nebraska Set Pet Ast Err TA Pet Ast Err 7.0 97 322	SA SE TA Ped 0 RE P 5 24 72 . .000 1 100 . 12 91 18 1 94 1 94 . 11 18 944 19 . .000 1 100 . 11 12 923 36 .100 . .001 . 1 212 933 6 .100 . .000 . .001 . . .000 . .000 . .000 . .001 . . .000 . .000 . .001	Net Dig BS BA BE BHE
g Beach St. ch, Abby er, Zayna nn, Kameron ak, Hama non, Savana zz, Kalila tedy, Katie bbl, Jenna Elise B By Set K T 76 3 11<30	1 ③ 3 4 5 S K E T 1 ○ □ □ 3 5 1 6 3 2 1 □ □ □ 3 3 2 1 3 3 2 1 ■ ■ 3 5 1 6 3 2 1 ■ ■ 3 3 1 3 2 1 ■ ■ 3 3 3 2 1 ■ ■ 3 3 3 3 2 1 ■ ■ 3 3 3 3 2 1 ■ ■ 3 3 3 3 2 1 ■ ■ 3 3 3 3 2 1 ■ ■ 2 3 3 4 □ □ □ 3 ■ ■ 2 7 1 11 ■ 1 4 6 7 11 ■ ■ 1 4	Set Set Pet Ast Err TA Pet SA Si 5120 1.000 000 000 000 <t< td=""><td>Serve Reception Reception TA 000 2 1.000 1.000 000 2 1.000 6 1.000 6 000 2 1.000 6 1.000 6 000 2 1.000 6 1.000 4 9 389 18 2 .000 7 7 387 .000 .000 1 .000 1 0.000 1 .000</td><td>Block B BA BE BHE PIs 1 1 7.5 3 65 1 1 7.5 3.5 3 - 6.5 1 1 0.0 . 1 0.0 . . 1.0 . . 0.0 . . 0.0 . . 0.0 . . 0.0 . . 0.0 . . 0.0 . . 0.0 . . 0.0 . . 0.0 . . 0.0 . . 0.0 . . 0.0 <t< td=""><td>## Nebraska 2 Reilly, Bergen 5 Allick, Berka 6 Choboy, Laney 8 Rodriguez, Lexi 9 Orr, Kennedi 13 Beason, Merritt 15 Jackson, Andi 22 Kinuse, Lindsay 27 Murray, Harper TEAM Totals Attack By Set Set K E TA 21 17 1 23 dee 15-24 21 17 1 23 dee 15-24 3 11 6 30</td><td>1 (⊙) 1 (⊙) 1 (⊙) 8 K E TA 1 (⊙) 1 (⊙) 8 K E TA 4 7 1 12 1 (⊙) 1 (⊙) 8 K E TA 4 7 1 12 1 (⊙) 1 (</td><td>k Pct 750 37 Set 84 440 2 500 1 1 1000 000 1 1 1000 0000 2 10 100 0000 5 10 500 0000 5 10 500 2 091 1 000 3 273 1 42 6 303 477 1000 6 333 477 107 8 Starford Set Nebraska Starford Set Pct Ast Err TA 623 38 1 97 325 0000 . 1 000 . 1<000</td></t<></td><td>SA SE TA Ped 0 RE P 5 24 792 000 1 100 1 12 91 10 100 1 100 1 12 11 81 94 19 100 3 11 727 000 1 100 3 12 12 333 6 100 000 7 100 3 15 16 683 16 3 24 0000 000 000 000 000 000 000 000 0 0 0 0 </td><td>Her Biock Biock Biock Ver Dig BS BA BE BHE 00 7 A A A A 000 1 A A A A 000 1 A A A A 001 2 - A A A 001 2 - A A A 001 - 2 - A A 001 - 2 - A A 001 - - - - A 001 - - - - - 001 - - - - - - 1 BLOCK 11.5 S Biock BHE BHE Ver Dig S. A. B B B B - - - - -<!--</td--></td></t<>	Serve Reception Reception TA 000 2 1.000 1.000 000 2 1.000 6 1.000 6 000 2 1.000 6 1.000 6 000 2 1.000 6 1.000 4 9 389 18 2 .000 7 7 387 .000 .000 1 .000 1 0.000 1 .000	Block B BA BE BHE PIs 1 1 7.5 3 65 1 1 7.5 3.5 3 - 6.5 1 1 0.0 . 1 0.0 . . 1.0 . . 0.0 . . 0.0 . . 0.0 . . 0.0 . . 0.0 . . 0.0 . . 0.0 . . 0.0 . . 0.0 . . 0.0 . . 0.0 . . 0.0 <t< td=""><td>## Nebraska 2 Reilly, Bergen 5 Allick, Berka 6 Choboy, Laney 8 Rodriguez, Lexi 9 Orr, Kennedi 13 Beason, Merritt 15 Jackson, Andi 22 Kinuse, Lindsay 27 Murray, Harper TEAM Totals Attack By Set Set K E TA 21 17 1 23 dee 15-24 21 17 1 23 dee 15-24 3 11 6 30</td><td>1 (⊙) 1 (⊙) 1 (⊙) 8 K E TA 1 (⊙) 1 (⊙) 8 K E TA 4 7 1 12 1 (⊙) 1 (⊙) 8 K E TA 4 7 1 12 1 (⊙) 1 (</td><td>k Pct 750 37 Set 84 440 2 500 1 1 1000 000 1 1 1000 0000 2 10 100 0000 5 10 500 0000 5 10 500 2 091 1 000 3 273 1 42 6 303 477 1000 6 333 477 107 8 Starford Set Nebraska Starford Set Pct Ast Err TA 623 38 1 97 325 0000 . 1 000 . 1<000</td></t<>	## Nebraska 2 Reilly, Bergen 5 Allick, Berka 6 Choboy, Laney 8 Rodriguez, Lexi 9 Orr, Kennedi 13 Beason, Merritt 15 Jackson, Andi 22 Kinuse, Lindsay 27 Murray, Harper TEAM Totals Attack By Set Set K E TA 21 17 1 23 dee 15-24 21 17 1 23 dee 15-24 3 11 6 30	1 (⊙) 1 (⊙) 1 (⊙) 8 K E TA 1 (⊙) 1 (⊙) 8 K E TA 4 7 1 12 1 (⊙) 1 (⊙) 8 K E TA 4 7 1 12 1 (⊙) 1 (k Pct 750 37 Set 84 440 2 500 1 1 1000 000 1 1 1000 0000 2 10 100 0000 5 10 500 0000 5 10 500 2 091 1 000 3 273 1 42 6 303 477 1000 6 333 477 107 8 Starford Set Nebraska Starford Set Pct Ast Err TA 623 38 1 97 325 0000 . 1 000 . 1<000	SA SE TA Ped 0 RE P 5 24 792 000 1 100 1 12 91 10 100 1 100 1 12 11 81 94 19 100 3 11 727 000 1 100 3 12 12 333 6 100 000 7 100 3 15 16 683 16 3 24 0000 000 000 000 000 000 000 000 0 0 0 0	Her Biock Biock Biock Ver Dig BS BA BE BHE 00 7 A A A A 000 1 A A A A 000 1 A A A A 001 2 - A A A 001 2 - A A A 001 - 2 - A A 001 - 2 - A A 001 - - - - A 001 - - - - - 001 - - - - - - 1 BLOCK 11.5 S Biock BHE BHE Ver Dig S. A. B B B B - - - - - </td
g Beach St. ch, Abby er, Zayna non, Kameron ak, Hanna con, Savana zz, Kailia bb, Jenna Elise Elise gora. Elia n, Natalie Y Stata Y Ses Stata Y Savana 13 13 2 3 13 2 3 13 2 3 13 13 2 3 13 15 2 3 13 2 3 14 15 2 15 3 14 2 35 31 31	1 0 3 4 5 8 K E T7 0 0 0 3 5 1 6 3 2 0 0 0 3 1 0 0 0 3 0 0 0 0 0 0 0 0 0 0 0 0 0 0 0 0 0 0 0	Set Set Pct Ast Err TA Pct SA St 667 150 . 1 000 . 000 . 000 . 000 . 000 . 000 . 000 . 000 . 000 . 000 . .	Serve Reception 0 Reception RE Part 0 1 0.000 2 1.000 1.000 0 0.000 0.000 0.000 1.000 0 0.000 0.000 0.000 1.000 1.000 0 0.000 0.000 0.000 1.000 <t< td=""><td>Block BS BA BE BHE PIS BS BA BE BHE PIS 1 1 1, 7,5 3 65 1 1</td><td>## Nebraska 2 Reilly, Bergen 5 Allick, Berka 6 Choboy, Laney 8 Rodriguez, Lexi 9 Orr, Kennedi 13 Beason, Merritt 15 Jackson, Andi 22 Krause, Lindsay 27 Murray, Harper TetAl Attack By Set Set K E TA Pct Sideou 1 9 4 25 200 15:24 2 17 1 23 dee 15:25 4 15 5 30 .333 15:21 ## Stanford 2 Miner, Kami 3 Pringle, Anna 4 Beaven, Taylor</td><td>1 (⊙) (⊙) (⊙) S K E TA 1 (⊙) (⊙) S K E TA 4 4 7 1 12 1 (□) (□) 4 7 1 12 1 (□) 4 - - - 1 (□) 4 1 - - 1 (□) 4 7 5 2 4 15 6 3 - 4 12 2 2 - 4 12 2 2 - 4 12 2 2 - 4 12 12 2 - 4 5 16 10 - 62% 81% 5 16 10 81% 60% K K E 14 0 □ □ □ 2 - - - - 0 □ □ □ 4 - - - - </td></t<> <td>k Pct 750 37 Set 7 Pct 7 A = Err 7 A = 44 2 500 1 . 1 0.00 000 . 1 . 1 0.00 0000 . . 1 0.00 0.00 0000 . . 0.00 0</td> <td>SA SE TA Ped 0 RE P 5 24 72 . 000 1 100 1 12 91 10 100 1 100 1 12 12 333 6 100 1 10 3 11 727 . 000 1 100 1 10 3 11 727 . 000 1 100 . 100 3 16 385 16 385 16 38 16 .</td> <td>Her Block Block Block 00 7 3 - 00 7 8 - 00 7 8 - 00 7 8 - 00 1 8 - 00 1 8 - 00 2 - - 00 2 - - 00 2 - - 00 1 - 3 - 41 3 - 2 - 42 3 - 23 1 41 3 - 23 1 43 0 - 3 1 43 0 - 3 1 40 65 Bab Block BHE 00 3 2 - - 00 2 - - - 00<!--</td--></td>	Block BS BA BE BHE PIS BS BA BE BHE PIS 1 1 1, 7,5 3 65 1 1	## Nebraska 2 Reilly, Bergen 5 Allick, Berka 6 Choboy, Laney 8 Rodriguez, Lexi 9 Orr, Kennedi 13 Beason, Merritt 15 Jackson, Andi 22 Krause, Lindsay 27 Murray, Harper TetAl Attack By Set Set K E TA Pct Sideou 1 9 4 25 200 15:24 2 17 1 23 dee 15:25 4 15 5 30 .333 15:21 ## Stanford 2 Miner, Kami 3 Pringle, Anna 4 Beaven, Taylor	1 (⊙) (⊙) (⊙) S K E TA 1 (⊙) (⊙) S K E TA 4 4 7 1 12 1 (□) (□) 4 7 1 12 1 (□) 4 - - - 1 (□) 4 1 - - 1 (□) 4 7 5 2 4 15 6 3 - 4 12 2 2 - 4 12 2 2 - 4 12 2 2 - 4 12 12 2 - 4 5 16 10 - 62% 81% 5 16 10 81% 60% K K E 14 0 □ □ □ 2 - - - - 0 □ □ □ 4 - - - -	k Pct 750 37 Set 7 Pct 7 A = Err 7 A = 44 2 500 1 . 1 0.00 000 . 1 . 1 0.00 0000 . . 1 0.00 0.00 0000 . . 0.00 0	SA SE TA Ped 0 RE P 5 24 72 . 000 1 100 1 12 91 10 100 1 100 1 12 12 333 6 100 1 10 3 11 727 . 000 1 100 1 10 3 11 727 . 000 1 100 . 100 3 16 385 16 385 16 38 16 .	Her Block Block Block 00 7 3 - 00 7 8 - 00 7 8 - 00 7 8 - 00 1 8 - 00 1 8 - 00 2 - - 00 2 - - 00 2 - - 00 1 - 3 - 41 3 - 2 - 42 3 - 23 1 41 3 - 23 1 43 0 - 3 1 43 0 - 3 1 40 65 Bab Block BHE 00 3 2 - - 00 2 - - - 00 </td
g Beach St. ch, Abby er, Zayna nn, Kameron ak, Hanna con, Savana zz, Kailia billia redy, Katie billia redy, Katie billia redy, Katie billia row and the static st	1 0 3 4 5 8 K E T7 0 0 0 3 5 1 6 3 2 0 0 0 3 1 0 0 0 3 0 0 0 0 0 0 0 0 0 0 0 0 0 0 0 0 0 0 0	Set Set Pct Ast Err TA Pct SA SI 667 16 .71 200 . . 000 . . 000 . . 000 . . 000 . . 000 . . 000 .	Serve Reception 0 Reception RE Reception 0 Reception RE Reception 0 1 0.000 2 1.000 1.	Block Block Pts SS BA BE BHE Pts J 1 1 7.5 J . . 6.5 J 1 1 3.5 J 1 1 . 0.0 . . . 0.0 . . . 0.0 . . . 0.0 . . . 0.0 . . . 0.5 . . . 0.0 1 1 . . 2.5 	## Nebraska 2 Reilly, Bergen 5 Allick, Bekka 6 Choboy, Laney 8 Rodriguez, Lexi 9 Orr, Kennedi 13 Beason, Merritt 15 Jackson, Andi 22 Krause, Lindsay 27 Murray, Harper TEAM Totals Attack By Set 2 17 4 25 200 15-24 2 17 1 23 696 13-16 3 11 6 30 .ife 13-16 3 Thingle, Anna 3 Pringle, Anna 4 Beaven, Taylor	1 (◯) 3 (◯) 6 5 K Attack 1 (◯) 3 (◯) 6 5 K E 4 4 7 1 4 4 7 1 1 4 7 1 1 4 7 1 1 4 7 1 1 4 7 5 1 1 1 2 4 15 6 3 4 7 4 12 2 4 12 2 4 5 8 13 13 14 12 15 15 16 2 17% 4	k Pert 750 37 Set 84 Err TA Pert Pert 2 500 1 1 100 000 . 1 000 000 . 1 000 000 . 1 000 000 . . 000 3 23 1 . 42 4471 3 6 500 . 000 . . 000 . . 4471 3 6 500 . . SET SCORES Nebraška Stanford . . K Pert Azat Err TA . . . 000 . . 107 .000 . . . 000 . . 17 . . . 2000 . . 107 . . . 000 .	$\begin{array}{c ccccccccccccccccccccccccccccccccccc$	Ver Dig BS BA BE BHE
g Beach St. ch, Abby er, Zayna on, Kameron ak, Hanna con, Savana ez, Kailia bi, Jenna Elise Elise By Set K E TA Pet Sideout 7 7 26 000 13-25 BY Set BY Set S 3 11 30 - 227 7-24 15 2 35 371 15-25 Praska y, Bergen k, Bergen k, Bergen by, Laney Tiguez, Leki	1 (□ 3 4 5 s) K = T Attac 1 (□ 0 3 5 s) 5 1 6 3 2 3 5 1 6 3 2 1 0 0 3 3 5 1 6 3 2 1 1 1 1 1 0 0 3 3 5 1 6 2 .3 3 1 1 1 1 1 1 0 0 3 3 3 1	Set Prcl Ast Err TA Prcl TA Prcl TA Prcl TA <	Serve E TA Reception 0 Reception RE Reception 0 Reception 0	Block Block Bit Pts SS BA BE BHE Pts J 1 1 7.5 J - - 6.5 J 1 1 3.5 - 1 1 0.0 - - 0.0 0.0 - - 0.0 0.0 1 - 0.5 0.0 1 - 0.5 0.0 1 - 0.5 0.0 1 1 - 0.5 1 - 0.5 0.0 1 11 4 .3 2.5 KS 6.5 Team records: 3.4, 0-0 7-0, 0-0	## Nebraska 2 Reilly, Bergen 5 Allick, Bekka 6 Choboy, Laney 8 Rodriguez, Lexi 9 Orr, Kennedi 13 Beason, Merritt 15 Jackson, Andi 22 Krause, Lindsay 27 Murray, Harper TEAM Totals Attack By Set 2 17 4 25 200 15-24 2 17 1 23 696 13-16 3 11 6 30 .ifer 13-16 3 Pringle, Anna 4 Beaven, Taylor 9 Oglivie, Elena 1 0 Kipp, Kendall 13 Rubin, Elia 14 Vicini, McKenna	1 (◯) 3 (◯) 6 S K Attack 1 (◯) 3 (◯) 6 S K T 4 4 7 1 4 4 7 1 1 4 7 1 1 4 7 1 1 4 7 1 1 4 7 7 1 1 1 - 1 1 1 - 1 1 1 - 1 1 1 1 1 1 2 1 1 1 2 1 1 2 1 1 1 2 1 1 1 2 1 1 1 2 1 1 1 2 1 1 1 1 2 1	k Pert 750 37 Set 84 Aut Fit Set Pert 750 Set 7 94 440 2 500 1 1 1000 000 1 1 1000 000 5 100 5000 3 273 1 - 420 4 400 5 - 100 300 5 - 100 000 3 273 1 - 4 2500 400 - - 000 000 - - 000 471 3 6 500 - 000 - 000 8333 47 7 107 439 SET SCORES Nebraska Starford 4 253 36 197 322 0000 - 10 000 - 000 0000 - 1000 000 - 000 <td>$\begin{array}{c ccccccccccccccccccccccccccccccccccc$</td> <td>Ver Dig BS 0A BE BHE Dig BS 0A BE BHE Dig D T 3 - 00 1 8 - - 00 1 8 - - 00 1 8 - - 00 1 8 - - 00 1 2 - - 00 2 - - - 00 1 3 - - 00 1 3 - - 44 3 - 23 1 HELOCKS 11.5 Team record 6-2,0-0 2et 00 3 2 - 00 3 2 - - 00 3 2 - - 00 2 - - - 00 3 - - - 00</td>	$\begin{array}{c ccccccccccccccccccccccccccccccccccc$	Ver Dig BS 0A BE BHE Dig BS 0A BE BHE Dig D T 3 - 00 1 8 - - 00 1 8 - - 00 1 8 - - 00 1 8 - - 00 1 2 - - 00 2 - - - 00 1 3 - - 00 1 3 - - 44 3 - 23 1 HELOCKS 11.5 Team record 6-2,0-0 2et 00 3 2 - 00 3 2 - - 00 3 2 - - 00 2 - - - 00 3 - - - 00
g Beach St. ch, Abby er, Zayna ax, Hanna con, Savana ax, Hanna con, Savana zz, Kalilia nbi, Jenna Elise Elise By Set K K 13 23 30 23 31 23 31 23 31 32 37 28 wraska y, Bergen k, Bekka boy, Laney riguez, Lexi	1 (□) 3 4 5 s K E C Attac 1 (□) 0 0 3 3 5 1 6 3 2 1 3 5 1 6 3 2 ■ ■ 3 5 1 6 3 2 1 1 3 2 1 1 ■ ■ 3 5 1 6 3 2 3 3 2 1 1	Set Set Pcl Ast Err TA Pcl SA SI 667 16 .71 200 . . 000 . 000 . 000 . 000 . 000 . . 000	Serve E TA Reception 0 Reception RE Reception 0 Reception 0	Block BS BA BE BHE P19 BIO 1 1	## Nebraska 2 Reilly, Bergen 5 Allick, Bekka 6 Choboy, Laney 8 Rodriguez, Lexi 9 Orr, Kennedi 13 Beason, Merritt 15 Jackson, Andi 22 Krause, Lindsay 27 Murray, Harper TEAM Totals Attack By Set 24 17 1 23 696 13-16 3 11 6 30 .ifer 13-25 4 15 5 30 .333 15-21 # Stanford 2 Miner, Kami 3 Pringle, Anna 4 Beaven, Taylor 3 Ning, Kandall 13 Rubin, Elia 14 Vicini, McKenna 17 Francis, Sami 24 Rayle, Catite	1 (3) 3 (3) 6 S K Attack 1 (3) 3 (3) 6 S K E TA 4 4 7 1 12 1 (1) 1 4 - - - 1 (1) 1 4 - - - 1 (1) 1 4 - - - 1 (1) 1 4 1 2 - 1 (1) 1 4 1 2 2 1 (1) 2 2 2 - 4 12 2 2 4 12 2 2 4 12 2 2 4 12 2 2 4 12 2 2 4 12 16 10 62% 81% 5 16 62% 81% - - 62% 8 K K 62% 8 K K 71% 4 1 1 0 0 2 - - 0 0 2 - - 0 0 2 - - 1 12 2 - 1 12 5 2	k Pert Pert Pert Pert Pert Pert Pert Pert	$\begin{array}{c c c c c c c c c c c c c c c c c c c $	Ver Dig BS 0A BE BHE Dig BS 0A BE BHE Dig D T 3 - 00 1 8 - - 00 1 8 - - 00 1 8 - - 00 1 8 - - 00 1 2 - - 00 2 - - - 00 1 3 - - 00 1 3 - - 44 3 - 23 1 HELOCKS 11.5 Team record 6-2,0-0 2et 00 3 2 - 00 3 2 - - 00 3 2 - - 00 2 - - - 00 3 - - - 00
Beach St. ch, Abby rer, Zayna on, Kameron ak, Hanna con, Savana cz, Kalila i, Honole nedy, Katie mbi, Jenna Elsie Bis BS Set K E TA Pct Sideout 15 2 35 3 11 30 2 37 15 Prot Sideout ky, Bergen k, Bekka boy, Laney riguez, Lexi Kennedi son, Merritt	1 (□) 3 4 5 s K E Attac 1 (□) 0 0 3 5 1 6 3 2 0 0 0 3 5 1 6 3 2 0 0 0 3 5 1 6 3 2 0 0 0 3 0 0 0 3 0 0 0 3 0 0 0 3 0 0 0 3 0 0 0 3 0 0 0 3 3 25 0 9 . . 25% 25% 0 1 4 5 . . . 25% 25% 	Set Set Pct Ast Err TA Pct SA SI 667 16 .71 200 . .607 16 .71 205 . .001 . .000 . .000 .000 2 .3 .667 . .000 1 .9 .011 1 . .000 1 .9 .011 1 . .000 1 .9 .011 1 . .000 1 .2 .500 . . .000 2 .2 1.000 . . .000 2 .2 1.000 . . .000 2 .2 .000 000 . . .000 000 . . .000 000 . . .	Berve E TA Reception 0 Reception RE Part 1000 0.000 2 1.000 1.000 0.000 2 1.000 1.000 7 1.000 6 1.000 6 0.000 6 1.000 6 1.000 1.000 9 889 182 900 7 5.000 6 0.000 . 0.000 . 0.000 . 0.000 . 0.000 . .000 . 0.000 . . 0.000 . 0.000 . .000 . .000 . . 0.000 . 0.000 . .000 . .000 . . .000 . .000 . 0 77 5 1 .000 . .000 . .000 . .000 . .000 . .000 . .000 . .000 . <t< td=""><td>Block Block BE BHE PIs B B.1 1 1 7.5 J J 1 1 3.5 J J 1 3.5 J J 1 3.5 J J 1 3.5 J J J 0.0 J J J 0.0 J J J 0.0 J J J 55 J J J 55 J J J 55 J J J 55 J J J S25 Start records: J4(0-0) J J J20, D-0 S S0 Block BHE BHE Phs S B.5 S S0 J J S S0 S0 J J S</td><td>## Nebraska 2 Reilly, Bergen 5 Allick, Bekka 6 Choboy, Laney 8 Rodriguez, Lexi 9 Orr, Kennedi 13 Beason, Merritt 15 Jackson, Andi 22 Krause, Lindsay 27 Muray, Harper Totals Attack By Set Set K 2 1 12 4 2 7 12 3 000 1 9 4 2 Mirae, Kami 3 15:21 ## Stanford 2 2 Mirner, Kami 3 Fringle, Anna 4 Beaven, Taylor 9 Oglivice, Elena 10 Kipp, Kendall 13 Rubin, Eliä 13 Rubin, Eliä 14 Vicini, McKenna 17 Francis, Sami 22 Baird, Catlet TEAM TEAM</td><td>1 0 0 S K Attack 1 (0) 3 4 3 4 3 4 4 4 7 1 12 1 <td1< td=""><td>k Perc 750 37 Set 84 440 2 500 1 1 1000 000 1 1 1000 000 1 1 000 000 1 1 000 000 5 10 500 1 1 000 000 2 31 1 42 2 001 - 000 2 031 - 000 4471 3 6 500 0000 - - 000 8 333 47 - 107 0000 - 1 000 - 1 0000 - 1 000 - 1 000 0000 - - 000 000 - - 000 0000 - - 000 000 - - 000 0000</td></td1<></td></t<> <td>$\begin{array}{c c c c c c c c c c c c c c c c c c c$</td> <td>Image Digits BBook BHE Var Digits BA BE BHE 00 1 3 - - 00 1 8 - - - 00 1 8 - - - 00 1 8 - - - 00 1 3 - - - 00 2 - - - - 00 3 - 4 - - 41/38 - 2.3 1 - HDCKS 11.5 - - - 10 1 - - - - 10 3 - - - - - 10 1 - - - - - - 10 2 - - - - - - <</td>	Block Block BE BHE PIs B B.1 1 1 7.5 J J 1 1 3.5 J J 1 3.5 J J 1 3.5 J J 1 3.5 J J J 0.0 J J J 0.0 J J J 0.0 J J J 55 J J J 55 J J J 55 J J J 55 J J J S25 Start records: J4(0-0) J J J20, D-0 S S0 Block BHE BHE Phs S B.5 S S0 J J S S0 S0 J J S	## Nebraska 2 Reilly, Bergen 5 Allick, Bekka 6 Choboy, Laney 8 Rodriguez, Lexi 9 Orr, Kennedi 13 Beason, Merritt 15 Jackson, Andi 22 Krause, Lindsay 27 Muray, Harper Totals Attack By Set Set K 2 1 12 4 2 7 12 3 000 1 9 4 2 Mirae, Kami 3 15:21 ## Stanford 2 2 Mirner, Kami 3 Fringle, Anna 4 Beaven, Taylor 9 Oglivice, Elena 10 Kipp, Kendall 13 Rubin, Eliä 13 Rubin, Eliä 14 Vicini, McKenna 17 Francis, Sami 22 Baird, Catlet TEAM TEAM	1 0 0 S K Attack 1 (0) 3 4 3 4 3 4 4 4 7 1 12 1 <td1< td=""><td>k Perc 750 37 Set 84 440 2 500 1 1 1000 000 1 1 1000 000 1 1 000 000 1 1 000 000 5 10 500 1 1 000 000 2 31 1 42 2 001 - 000 2 031 - 000 4471 3 6 500 0000 - - 000 8 333 47 - 107 0000 - 1 000 - 1 0000 - 1 000 - 1 000 0000 - - 000 000 - - 000 0000 - - 000 000 - - 000 0000</td></td1<>	k Perc 750 37 Set 84 440 2 500 1 1 1000 000 1 1 1000 000 1 1 000 000 1 1 000 000 5 10 500 1 1 000 000 2 31 1 42 2 001 - 000 2 031 - 000 4471 3 6 500 0000 - - 000 8 333 47 - 107 0000 - 1 000 - 1 0000 - 1 000 - 1 000 0000 - - 000 000 - - 000 0000 - - 000 000 - - 000 0000	$\begin{array}{c c c c c c c c c c c c c c c c c c c $	Image Digits BBook BHE Var Digits BA BE BHE 00 1 3 - - 00 1 8 - - - 00 1 8 - - - 00 1 8 - - - 00 1 3 - - - 00 2 - - - - 00 3 - 4 - - 41/38 - 2.3 1 - HDCKS 11.5 - - - 10 1 - - - - 10 3 - - - - - 10 1 - - - - - - 10 2 - - - - - - <
ng Baach St. ich, Abby yer, Zayna con, Kanneron ilak, Hanna acon, Savana rez, Kailia mibi, Jenna Lisiac Lisiac Lisiac Lisiac K By Set K By Set K By Set K By Set Set Sa 11 30 - 2e7 7-24 15 2 35 - 371 15-25 brask Uly, Bergen ck, Bekka boby, Laney diriguez, Lexixi , Keennedi sason, Merritt Kenhorst, Ally Kson, Andi use, Lindsay	I I	Set Prcl Ast Err TA Prcl A	Berve E TA Reception 0 Reception RE Part 1000 0.000 2 1.000 1.000 0.000 2 1.000 1.000 7 1.000 6 1.000 6 0.000 6 1.000 6 1.000 1.000 9 889 182 900 7 5.000 6 0.000 . 0.000 . 0.000 . 0.000 . 0.000 . .000 . 0.000 . . 0.000 . 0.000 . .000 . .000 . . 0.000 . 0.000 . .000 . .000 . . .000 . .000 . 0 77 5 1 .000 . .000 . .000 . .000 . .000 . .000 . .000 . .000 . <t< td=""><td>Block BE BHE PIS BS BA BE BHE PIS 3 1 1 7, 7, 7, 7, 7, 7, 7, 7, 7, 7, 7, 7, 7,</td><td>## Nebraska 2 Reilly, Bergen 5 Allick, Bekka 6 Choboy, Laney 8 Rodriguez, Lexi 9 Orr, Kennedi 13 Beason, Merritt 15 Jackson, Andi 27 Murray, Harper Totals Attack By Set Set K E TA Pct Sideou 1 9 7 4 25 200 15-22 2 17 9 7 4 25 200 15-22 2 18 3 200 15-21 3 4 15 5 30 -333 15-21 # Stanford 2 Miner, Karni 3 Pringle, Anna 4 Beaven, Taylor 9 Oglivice, Elena 10 Kipp, Kendall 13 Rubin, Elia 14 Vicini, McKenna 17 Francis, Sami 28 Jard, Catlie TEAM</td><td>1 0 0 S K Attack 1 (0) 3 4 3 4 3 4 4 4 7 1 12 1 <td1< td=""><td>k Perc 750 37 Set 84 440 2 500 1 1 1000 000 1 1 1000 000 1 1 000 000 1 1 000 000 5 10 500 1 1 000 000 2 31 1 42 2 001 - 000 2 031 - 000 4471 3 6 500 0000 - - 000 8 333 47 - 107 0000 - 1 000 - 1 0000 - 1 000 - 1 000 0000 - - 000 000 - - 000 0000 - - 000 000 - - 000 0000</td></td1<></td></t<> <td>$\begin{array}{c c c c c c c c c c c c c c c c c c c$</td> <td>Image Digits BBook BHE Var Digits BA BE BHE 00 1 3 - - 00 1 8 - - - 00 1 8 - - - 00 1 8 - - - 00 1 3 - - - 00 2 - - - - 00 3 - 4 - - 41/38 - 2.3 1 - HDCKS 11.5 - - - 10 1 - - - - 10 3 - - - - - 10 1 - - - - - - 10 2 - - - - - - <</td>	Block BE BHE PIS BS BA BE BHE PIS 3 1 1 7, 7, 7, 7, 7, 7, 7, 7, 7, 7, 7, 7, 7,	## Nebraska 2 Reilly, Bergen 5 Allick, Bekka 6 Choboy, Laney 8 Rodriguez, Lexi 9 Orr, Kennedi 13 Beason, Merritt 15 Jackson, Andi 27 Murray, Harper Totals Attack By Set Set K E TA Pct Sideou 1 9 7 4 25 200 15-22 2 17 9 7 4 25 200 15-22 2 18 3 200 15-21 3 4 15 5 30 -333 15-21 # Stanford 2 Miner, Karni 3 Pringle, Anna 4 Beaven, Taylor 9 Oglivice, Elena 10 Kipp, Kendall 13 Rubin, Elia 14 Vicini, McKenna 17 Francis, Sami 28 Jard, Catlie TEAM	1 0 0 S K Attack 1 (0) 3 4 3 4 3 4 4 4 7 1 12 1 <td1< td=""><td>k Perc 750 37 Set 84 440 2 500 1 1 1000 000 1 1 1000 000 1 1 000 000 1 1 000 000 5 10 500 1 1 000 000 2 31 1 42 2 001 - 000 2 031 - 000 4471 3 6 500 0000 - - 000 8 333 47 - 107 0000 - 1 000 - 1 0000 - 1 000 - 1 000 0000 - - 000 000 - - 000 0000 - - 000 000 - - 000 0000</td></td1<>	k Perc 750 37 Set 84 440 2 500 1 1 1000 000 1 1 1000 000 1 1 000 000 1 1 000 000 5 10 500 1 1 000 000 2 31 1 42 2 001 - 000 2 031 - 000 4471 3 6 500 0000 - - 000 8 333 47 - 107 0000 - 1 000 - 1 0000 - 1 000 - 1 000 0000 - - 000 000 - - 000 0000 - - 000 000 - - 000 0000	$\begin{array}{c c c c c c c c c c c c c c c c c c c $	Image Digits BBook BHE Var Digits BA BE BHE 00 1 3 - - 00 1 8 - - - 00 1 8 - - - 00 1 8 - - - 00 1 3 - - - 00 2 - - - - 00 3 - 4 - - 41/38 - 2.3 1 - HDCKS 11.5 - - - 10 1 - - - - 10 3 - - - - - 10 1 - - - - - - 10 2 - - - - - - <
ng Beach St. lich, Abby yer, Zayna on, Kameron lak, Hanna con, Savnaron lak, Hanna con, Savana tez, Kalila r, Nicole redy, Katie migora, Ella nn, Natalie st K By Set K By Set Son 12-25 Son 7-24 Son	1 (□ 3 4 5 s) K = 1/5 K = 1/5 K = 1/5 C <thc< th=""> C <thc< th=""> <th< td=""><td>Set Prcl Ast Err TA Prcl A</td><td>Serve Reception 0 Reception RE Reception 0 Reception RE Reception 0 Reception 0 <</td><td>Block Block BE BHE PIs 1 1 1 7.5 3 . . 6.5 1 1 3.5 1 1 3.5 . . 1 0.0 . . . 0.0 . . . 0.0 1 . . 0.0 . . . 0.0 1 . . 0.5 . . . 0.0 1 1 4 . 3.2.5 . . . 0.0 . 1 1 4 . 3.2.5 KS G.5 Team records: </td><td>## Nebraska 2 Reilly, Bergen 5 Allick, Bekka 6 Choboy, Laney 8 Rodriguez, Lexi 9 Orr, Kennedi 13 Beason, Merritt 15 Jackson, Andi 22 Krause, Lindsay 27 Murray, Harper TEAM Totals Attack By Set 54 K E TA Pct Sideou 1 9 4 25 200 15-24 2 17 1 23 696 13-16 3 11 6 30 .ifer 13-16 3 11 6 30 .ifer 13-16 3 11 6 30 .ifer 13-16 4 15 5 30 .333 15-21 # Stanford 2 Miner, Kami 3 Pringle, Anna 4 Beaven, Taylor 9 Oglivie, Elena 10 Kipp, Kendall 13 Rubin, Elia 14 Vicini, McKenna 17 Francis, Sami 22 Baird, Catile TEAM Totals</td><td>1 (◯) 3 (◯) 6 S K Attack 1 (◯) 3 (◯) 8 K T 4 4 7 1 12 4 4 7 1 12 4 1 - - - 1 1 - - - 1 1 - - - 1 1 1 - - 1 1 1 - - 1 1 1 - - 1 1 1 - - 4 1 2 - - 4 1 2 - - 4 1 2 1 1 1 1 2 - - 4 1 5 K Attack 0 2 0 4 5 K 1 1 1 2 - - 4 1 5 K T 2 0 4 5 K T 2 - - - - 4 1 1 2 1</td><td>k Perc 750 37 Set 84 440 2 500 1 1 1000 000 1 1 1000 000 1 1 000 000 1 1 000 000 5 10 500 1 1 000 000 2 31 1 42 2 001 - 000 2 031 - 000 4471 3 6 500 0000 - - 000 8 333 47 - 107 0000 - 1 000 - 1 0000 - 1 000 - 1 000 0000 - - 000 000 - - 000 0000 - - 000 000 - - 000 0000<td>$\begin{array}{c c c c c c c c c c c c c c c c c c c$</td><td>Image Dig BS BA BE BHE Dig BS BA BE BHE BHE Dig T 3 - - D01 1 8 - - D01 2 - - - D01 2 - - - D01 2 - - - D01 1 3 - - D02 2 - - - D01 2 - - - D02 6 4 - - - D03 2 - - - - D03 2 - - - - D03 2 - - - - D03 1</td></td></th<></thc<></thc<>	Set Prcl Ast Err TA Prcl A	Serve Reception 0 Reception RE Reception 0 Reception RE Reception 0 Reception 0 <	Block Block BE BHE PIs 1 1 1 7.5 3 . . 6.5 1 1 3.5 1 1 3.5 . . 1 0.0 . . . 0.0 . . . 0.0 1 . . 0.0 . . . 0.0 1 . . 0.5 . . . 0.0 1 1 4 . 3.2.5 . . . 0.0 . 1 1 4 . 3.2.5 KS G.5 Team records: 	## Nebraska 2 Reilly, Bergen 5 Allick, Bekka 6 Choboy, Laney 8 Rodriguez, Lexi 9 Orr, Kennedi 13 Beason, Merritt 15 Jackson, Andi 22 Krause, Lindsay 27 Murray, Harper TEAM Totals Attack By Set 54 K E TA Pct Sideou 1 9 4 25 200 15-24 2 17 1 23 696 13-16 3 11 6 30 .ifer 13-16 3 11 6 30 .ifer 13-16 3 11 6 30 .ifer 13-16 4 15 5 30 .333 15-21 # Stanford 2 Miner, Kami 3 Pringle, Anna 4 Beaven, Taylor 9 Oglivie, Elena 10 Kipp, Kendall 13 Rubin, Elia 14 Vicini, McKenna 17 Francis, Sami 22 Baird, Catile TEAM Totals	1 (◯) 3 (◯) 6 S K Attack 1 (◯) 3 (◯) 8 K T 4 4 7 1 12 4 4 7 1 12 4 1 - - - 1 1 - - - 1 1 - - - 1 1 1 - - 1 1 1 - - 1 1 1 - - 1 1 1 - - 4 1 2 - - 4 1 2 - - 4 1 2 1 1 1 1 2 - - 4 1 5 K Attack 0 2 0 4 5 K 1 1 1 2 - - 4 1 5 K T 2 0 4 5 K T 2 - - - - 4 1 1 2 1	k Perc 750 37 Set 84 440 2 500 1 1 1000 000 1 1 1000 000 1 1 000 000 1 1 000 000 5 10 500 1 1 000 000 2 31 1 42 2 001 - 000 2 031 - 000 4471 3 6 500 0000 - - 000 8 333 47 - 107 0000 - 1 000 - 1 0000 - 1 000 - 1 000 0000 - - 000 000 - - 000 0000 - - 000 000 - - 000 0000 <td>$\begin{array}{c c c c c c c c c c c c c c c c c c c$</td> <td>Image Dig BS BA BE BHE Dig BS BA BE BHE BHE Dig T 3 - - D01 1 8 - - D01 2 - - - D01 2 - - - D01 2 - - - D01 1 3 - - D02 2 - - - D01 2 - - - D02 6 4 - - - D03 2 - - - - D03 2 - - - - D03 2 - - - - D03 1</td>	$\begin{array}{c c c c c c c c c c c c c c c c c c c $	Image Dig BS BA BE BHE Dig BS BA BE BHE BHE Dig T 3 - - D01 1 8 - - D01 2 - - - D01 2 - - - D01 2 - - - D01 1 3 - - D02 2 - - - D01 2 - - - D02 6 4 - - - D03 2 - - - - D03 2 - - - - D03 2 - - - - D03 1
g Beach St. ch. Abby	1 (□ 3 4 5 8) Attac 1 (□ 0 3 5 16 3 5 1 6 3 2 1 0 0 3 3 5 1 6 3 2 1 0 0 3 3 5 1 6 3 2 1 0 0 3 3 5 1 6 3 2 1 0 0 3 3 5 1 6 3 2 1 0 0 3 3 5 1 6 3 2 1 0 0 3 3 5 1 6 3 3 5 1 6 0 0 3 3 5 1 6 2 3 3 5 1 0 0 3 3 5 1 7 3 5 7 10 0 0 3 3 5 7 10 3 5 7 10 0 0 3 3 7 7 11 3 5 7 10 0 0 3 3 7 7 11 3 5 7 10 0 0 3 3 7 7 10 3 2 5 20 9 Pct 3 4 7 1 52% 52% 60% 3 4 7 1 0 0 3 9 2 2(10 1 3 2 10) 3 2 7 1 0 0 3 9 2 2(10 3 2 1 10) 3 9 2 2(10 1 3 2 10) 0 0 3 9 2 2(10 3 3 2 10) 1 6 . 8 3 10 0 0 0 3 9 2 2(10 1 1 6 1 10) 1 7 10 4 11 0 0 2 4 3 10 4 11 1 1 2 . 3 10	Set Prcl Ast Err TA Prcl A	Serve TA Recepton 0 Recepton RE Recepton 0 Recepton 0 Recepton	Block Block BE BHE PIs 3 1 1 7.5 3 . . 6.5 1 1 3.5 . . . 1 1 3.5 . . . 1 1 . 0.0 . . . 0.0 . . . 0.0 1 . . 0.0 1 . . 0.0 1 . . 0.5 . . . 0.0 1 1 4 . 3.25 KS 6.5 Team records: 	## Nebraska 2 Reilly, Bergen 5 Allick, Bekka 6 Choboy, Laney 8 Rodriguez, Lexi 9 Orr, Kennedi 13 Beason, Merritt 15 Jackson, Andi 22 Krause, Lindsay 27 Murray, Harper TEAM Totals Attack By Set 24 17 1 23 696 13-16 3 11 6 30 .ifer 13-16 2 Miner, Kami 3 Pringle, Anna 4 Beaven, Taylor 9 Oglivie, Elena 10 Kipp, Kendall 13 Rubin, Elia 14 Vicini, McKenna 17 Francis, Sami 22 Baird, Catile TEAM Stat K E TA PC Sideou 1 13 7 7 27 22 14-24	1 (●) 3 (●) 6 K Attack 1 (●) 3 (●) 6 K Attack 4 4 7 1 1 4 7 1 1 4 7 1 1 4 7 1 1 4 7 1 1 4 7 6 1 1 1 1 4 15 6 3 4 15 4 12 2 4 12 2 6 5 K 71% 4 5 0 0 2 4 5 8 0 0 2 4 4 5 11 2 12 2 4 4 12 5 4 4 12 11 12 5 4 4 12 12 4 4 12 13 4 4 4 4 13 11 14 12 14 15 15	k Pert Pert Pert Pert Pert Pert Pert Pert	$\begin{array}{c c c c c c c c c c c c c c c c c c c $	Image Dig BS BA BE BHE Dig BS BA BE BHE BHE Dig T 3 - - D01 1 8 - - D01 2 - - - D01 2 - - - D01 2 - - - D01 1 3 - - D02 2 - - - D01 2 - - - D02 6 4 - - - D03 2 - - - - D03 2 - - - - D03 2 - - - - D03 1
g Beach St. ch. Abby yer, Zayna on, Kameron ak, Hanna con, Savana ez, Kailia thicole medy, Katie Eise E	1 (□ 3 4 5 8) Attac 1 (□ 0 3 5 16 3 5 1 6 3 2 1 0 0 3 3 5 1 6 3 2 1 0 0 3 3 5 1 6 3 2 1 0 0 3 3 5 1 6 3 2 1 0 0 3 3 5 1 6 3 2 1 0 0 3 3 5 1 6 3 2 1 0 0 3 3 5 1 6 3 3 5 1 6 0 0 3 3 5 1 6 2 3 3 5 1 0 0 3 3 5 1 7 3 5 7 10 0 0 3 3 5 7 10 3 5 7 10 0 0 3 3 7 7 11 3 5 7 10 0 0 3 3 7 7 11 3 5 7 10 0 0 3 3 7 7 10 3 2 5 20 9 Pct 3 4 7 1 52% 52% 60% 3 4 7 1 0 0 3 9 2 2(10 1 3 2 10) 3 2 7 1 0 0 3 9 2 2(10 3 2 1 10) 3 9 2 2(10 1 3 2 10) 0 0 3 9 2 2(10 3 3 2 10) 1 6 . 8 3 10 0 0 0 3 9 2 2(10 1 1 6 1 10) 1 7 10 4 11 0 0 2 4 3 10 4 11 1 1 2 . 3 10	Set 0 Pct 18 Err 17 Pct 0 Set 0 Set 0 <	Serve TA Recepton 0 Recepton RE Recepton 0 Recepton 0 Recepton	Block Block BE BHE PIs 3 1 1 7.5 3 . . 6.5 1 1 3.5 . . . 1 1 3.5 . . . 1 1 . 0.0 . . . 0.0 . . . 0.0 1 . . 0.0 1 . . 0.0 1 . . 0.5 . . . 0.0 1 1 4 . 3.25 KS 6.5 Team records: 	## Nebraska 2 Reilly, Bergen 5 Allick, Bekka 6 Choboy, Laney 8 Rodriguez, Lexi 9 Orr, Kennedi 13 Beason, Merritt 15 Jackson, Andi 22 Krause, Lindsay 27 Murray, Harper TEAM Totals Attack by Set Sate K E TA Pct Sideou 1 9 4 25 200 15-24 2 17 1 23 696 13-16 3 11 6 30 .ifer 13-16 3 11 6 30 .ifer 13-16 3 11 6 30 .ifer 13-16 4 Beaven, Taylor 9 Oglivie, Elena 10 Kipp, Kendall 13 Rubin, Elia 14 Vicini, McKenna 17 Francis, Sami 22 Bard, Catile TEAM Totals Attack by Set Satta K By Set Satt K E TA Pct Sideou 2 17 22 14-24 2 18 ard, Catile TEAM Totals	1 (1) 3 (2) 6 5 K Attack 1 (2) 3 (2) 6 5 K E TA 4 4 7 1 12 1 (1) 1 4 - - - 1 (1) 1 4 - - - 1 (1) 1 4 - - - 1 (1) 1 4 - - - 1 (1) 1 4 7 5 2 4 12 2 4 7 6 12 2 4 5 8 13 - - - 4 15 - 3 - 6 2 4 5 5 K 6 2 - - - 1 2 - - - 1 1 2 - - 1 1 2 - - 1 1 2 - - 1 1 2 - - 1 1 2 - - 1 1 2 1 - 1 1 2 1 -	k Pert Pert Pert Pert Pert Pert Pert Pert	SA SE TA Ped 0 RE P 5 24 792 . 0.00 1 100 . . .000 1 100 100 . . .000 1 100 100 . . .000 1 .000 1 .000 . . .000 . .000 .000 .000 . . .0000 . .000 .000 .000 . . .0000 .000 .000 .000 .000 . .0000 .000 .000 .000 .000 .000 . .0000 .000 .000 .000 .000 .000 . .000 .000 .000 .000 .000 .000 . .000 .000 .000 .000 .000 .000 .000 .000 .000 .000 .000 .000	Hog Block Block Hog 05 04 06 00 7 3 1 000 7 8 - 000 7 8 - 000 1 8 - 001 1 8 - 001 2 - - 001 1 3 - 001 1 3 - 001 - - - 001 - 3 - 44 38 23 1 44 38 23 1 48 00 - - 600 - 2 - 001 - 2 - 002 - - - 003 - 1 - 003 - 1 - 003 - 1 -
ng Beach St. ich, Abby yer, Zayna con, Kameron iak, Hanna acon, Savana pez, Kailia f, Nicole nnedy, Katie min, Nataile min, Nataile min, Nataile min, Nataile min, Nataile KBy Set KBY Set KBY Set Nation Mitic Set	1 (□ 3 4 5) K E T 1 (□ 0 0 3 5 1 6 3 2) 3 5 1 6 3 2) 3 5 1 6 3 2) ■ ■ 3 5 1 6 3 2) 3 2 1 1 ■ □ 0 3 3 2 1 1 3 2 1 ■ ■ 2 2 3 1 1 3 2 1 1 ■ □ 0 3 3 2 1 . □ □ 0 3 □ □ 0 3 □ □ 0 3 □ □ 0 3 □ □ 0 3 □ □ 0 3 □ □ 0 3 □ □ 0 3 □ □ 0 3 □ □ 0 3 0 1 4 0 2 0 4 5 8 K K E T 0 3 4 2 0 3 4 2 0 1 6 0 1 6 0 1 6 0 1 6	Set Prcl Ast Err TA Prcl A	Serve E TA Reception 0 Reception RE Part Dia 1 0.000 2 1.000 1 0.000 1 0.000 2 1.000 1 0.000 1 0.000 2 1.000 1 0.000 1 0.000 1 0.000 1 0.000 1 9 889 18 2 900 1 1 8.000 1 1.000 1 0.000 1 0.000 1 0.000 1 0.000 1 0.000 1 0.000 - 0.000 - 0.000 1 0.000 1 0 9.778 5 1.033 1 3 9 778 5 1.033 1 3 3 1.033 3 27 7 TOTAL TEAM BLOOD 1 3 93 21 25 5 5 6 1.000 1 1.000 1 <td< td=""><td>Block BS BA BE BHE 100 1 1 1</td><td>## Nebraska 2 Reilly, Bergen 5 Allick, Becka 6 Choboy, Laney 8 Rodriguez, Lexi 9 Orr, Kennedi 13 Beason, Merritt 15 Jackson, Andi 22 Krause, Lindsay 27 Murray, Harper Totals Attack By Set Set K E TA Pet Sideou 1 9 4 25 200 15-26 2 11 23 deg 13-24 2 11 1 23 deg 13-24 2 11 1 23 deg 13-24 2 15 30 -333 15-21 ## Stanford 2 Miner, Kami 3 Pringle, Anna 4 Beaven, Taylor 9 Oglivice, Elena 10 Kipp, Kendall 13 Rubin, Elia 14 Vicini, McKenna 77 Francis, Sami 22 Baird, Caitie TEAM Totals Attack By Set Set K E TA Pet Sideou 1 13 7 27 222 14-24 2 9 4 26 4 26 14</td><td>1 (1) 3 (2) 6 5 K Attack 1 (2) 3 (2) 6 5 K E TA 4 4 7 1 12 1 (1) 1 4 - - - 1 (1) 1 4 - - - 1 (1) 1 4 - - - 1 (1) 1 4 - - - 1 (1) 1 4 7 5 2 4 12 2 4 7 6 12 2 4 5 8 13 - - - 4 15 - 3 - 6 2 4 5 5 K 6 2 - - - 1 2 - - - 1 1 2 - - 1 1 2 - - 1 1 2 - - 1 1 2 - - 1 1 2 - - 1 1 2 1 - 1 1 2 1 -</td><td>k Pert Pert Pert Pert Pert Pert Pert Pert</td><td>SA ETA Ped 0 RE P 5 24 792 .</td><td>Hend Block Bit Hend B BA BE BHE 00 7 3 - - 000 7 3 - - 000 7 3 - - 000 1 8 - - 001 2 - - - 001 1 3 - - 001 - 3 1 - 001 - 3 1 - 001 - - - - 44 38 23 1 - 4BLOCKS 11.5 Team record 6-2,0-0 42 6 4 - - 002 - - - - 003 - 2 - - 003 - 1 1 - 003 - 1 -</td></td<>	Block BS BA BE BHE 100 1 1 1	## Nebraska 2 Reilly, Bergen 5 Allick, Becka 6 Choboy, Laney 8 Rodriguez, Lexi 9 Orr, Kennedi 13 Beason, Merritt 15 Jackson, Andi 22 Krause, Lindsay 27 Murray, Harper Totals Attack By Set Set K E TA Pet Sideou 1 9 4 25 200 15-26 2 11 23 deg 13-24 2 11 1 23 deg 13-24 2 11 1 23 deg 13-24 2 15 30 -333 15-21 ## Stanford 2 Miner, Kami 3 Pringle, Anna 4 Beaven, Taylor 9 Oglivice, Elena 10 Kipp, Kendall 13 Rubin, Elia 14 Vicini, McKenna 77 Francis, Sami 22 Baird, Caitie TEAM Totals Attack By Set Set K E TA Pet Sideou 1 13 7 27 222 14-24 2 9 4 26 4 26 14	1 (1) 3 (2) 6 5 K Attack 1 (2) 3 (2) 6 5 K E TA 4 4 7 1 12 1 (1) 1 4 - - - 1 (1) 1 4 - - - 1 (1) 1 4 - - - 1 (1) 1 4 - - - 1 (1) 1 4 7 5 2 4 12 2 4 7 6 12 2 4 5 8 13 - - - 4 15 - 3 - 6 2 4 5 5 K 6 2 - - - 1 2 - - - 1 1 2 - - 1 1 2 - - 1 1 2 - - 1 1 2 - - 1 1 2 - - 1 1 2 1 - 1 1 2 1 -	k Pert Pert Pert Pert Pert Pert Pert Pert	SA ETA Ped 0 RE P 5 24 792 .	Hend Block Bit Hend B BA BE BHE 00 7 3 - - 000 7 3 - - 000 7 3 - - 000 1 8 - - 001 2 - - - 001 1 3 - - 001 - 3 1 - 001 - 3 1 - 001 - - - - 44 38 23 1 - 4BLOCKS 11.5 Team record 6-2,0-0 42 6 4 - - 002 - - - - 003 - 2 - - 003 - 1 1 - 003 - 1 -
ng Beach St. irich, Abby yer, Zayna con, Kameron iak, Hanna acon, Savana pez, Kalia ari, Natalia fr, Nicole mobi, Jenna ari, Natalia beach, Ratie mobi, Jenna ari, Natalia beach, Ratie b	1 (□ 3 4 5 s) Attac 1 (□ 0 0 3 5 1 6 3 2) 3 5 1 6 6 3 2) 0 0 0 3 5 1 6 3 2) 3 5 1 6 6 3 2) 0 0 0 3 5 1 6 3 2) 3 2 1 1 0 0 0 3 3 2 1 1 3 2 1 1 0 0 0 3 3 2 1 1 3 2 1 1 0 0 0 3 3 2 1 1 3 2 1 1 0 0 0 3 3 2 7 1 11 3 7 11 0 0 0 3 1 2 7 1 11 3 7 11 0 0 0 3 2 5 20 9 0 0 0 2 (0 4 5 8 K E 77 1 12 5 7 11 2 5 7 12 5 7 11 12 5 7 12 5 7 11 12 5 7 12 5 7 11 12 5 7 12 5 7 11 12 5 7 12 5 7 11 12 5 7 12 5 7 11 12 5 7 12 5 7 11 12 5 7 12 5	Set Set Pct Ast Err TA Pct SA Si 667 150 . 1 000 . 000 . 000 . 000 . 000 . 000 . 000 . 000 . 000 . 000 . 000 . 1 000 . 1 000 . 1 000 . 1 000 . 1 000 . 1 000 . 1 000 . 1 000 . 1 000 . 1 000 . 1 000 . . 1 000 . . 1 000 . . 1 000 000 .	Serve E TA Reception 0 Reception RE Reception 0 Reception 0	Biock BE BHE PIE BS BA BE BHE PIE 1 1 1	## Nebraska 2 Reilly, Bergen 5 Allick, Bekka 6 Choboy, Laney 8 Rodriguez, Lexi 9 Orr, Kennedi 13 Beason, Merritt 15 Jackson, Andi 22 Krause, Lindsay 27 Murray, Harper TEAM Totals Attack by Set Sate K E TA Pct Sideou 1 9 4 25 200 15-24 2 17 1 23 696 13-16 3 11 6 30 .ifer 13-16 3 11 6 30 .ifer 13-16 3 11 6 30 .ifer 13-16 4 Beaven, Taylor 9 Oglivie, Elena 10 Kipp, Kendall 13 Rubin, Elia 14 Vicini, McKenna 17 Francis, Sami 22 Bard, Catile TEAM Totals Attack by Set Satta K By Set Satt K E TA Pct Sideou 2 17 22 14-24 2 18 ard, Catile TEAM Totals	1 (1) 3 (2) 6 5 K Attack 1 (2) 3 (2) 6 5 K E TA 4 4 7 1 12 1 (1) 1 4 - - - 1 (1) 1 4 - - - 1 (1) 1 4 - - - 1 (1) 1 4 - - - 1 (1) 1 4 7 5 2 4 12 2 4 7 6 12 2 4 5 8 13 - - - 4 15 - 3 - 6 2 4 5 5 K 6 2 - - - 1 2 - - - 1 1 2 - - 1 1 2 - - 1 1 2 - - 1 1 2 - - 1 1 2 - - 1 1 2 1 - 1 1 2 1 -	k Pct 750 37 Set 750 Set 7 Pct 750 37 84 440 2 500 1 1 1 1000 0000 1 1 1 000 0000 5 1 0 000 0000 5 1 0 000 0001 5 1 0 000 2 031 - 4 250 0000 - 1 000 0 000 8 333 47 - 107 439 SET SCORES Nebraska Stet 7 71 0000 - 1 000 000 - 1 000 0000 - 1 000 - 000 - 000 - 000 - 000 - 000 - 000 - 000 - 000 - <td>SA ETA Ped 0 RE P 5 24 792 . 000 1 100 1 12 91 10 100 1 100 1 12 12 333 6 100 1 10 1 12 12 333 6 100 . 100 3 11 727 . 000 1 100 . . 100 .<!--</td--><td>Her Dig Biock Ver Dig S DA BE 00 7 A A A 000 7 A A A 000 7 A A A 000 1 A A A 001 2 - A A 001 2 - A A 001 1 - 3 1 A 001 - 2 1 - A 001 - 2 - - - 001 2 - - - - 001 2 - - - - 001 1 1</td></td>	SA ETA Ped 0 RE P 5 24 792 . 000 1 100 1 12 91 10 100 1 100 1 12 12 333 6 100 1 10 1 12 12 333 6 100 . 100 3 11 727 . 000 1 100 . . 100 . </td <td>Her Dig Biock Ver Dig S DA BE 00 7 A A A 000 7 A A A 000 7 A A A 000 1 A A A 001 2 - A A 001 2 - A A 001 1 - 3 1 A 001 - 2 1 - A 001 - 2 - - - 001 2 - - - - 001 2 - - - - 001 1 1</td>	Her Dig Biock Ver Dig S DA BE 00 7 A A A 000 7 A A A 000 7 A A A 000 1 A A A 001 2 - A A 001 2 - A A 001 1 - 3 1 A 001 - 2 1 - A 001 - 2 - - - 001 2 - - - - 001 2 - - - - 001 1 1
g Beach St. ch, Abby er, Zayna on, Kameron ak, Hanna con, Savana ez, Kailia bi, Jenna Elise By Set K E TA Pct Sideout 7 7 26 000 13-25 By Set K E TA Pct Sideout 15 2 35 371 15-25 vraska boy, Laney riguez, Leki Kennedi Son, Adri son, Margie By Set Kennedi Son, Margie By Set Kennedi Son Set Set Set Set Set Set Set Set	1 (□ 3 4 5 8) Attac 1 (□ 0 3 5 16 3 5 1 6 3 2 1 1 0 0 3 5 1 6 3 2 1 1 0 0 3 5 1 6 3 2 1 1 0 0 3 3 2 1 3 3 2 1 1 0 0 3 3 2 1 3 3 2 1 1 0 0 3 3 2 1 3 3 2 1 0 0 3 3 2 3 2 0 0 3 3 2 .3 4 0 0 3 3 3 0 0 3 3 3 0 0 3 3 3 0 0 3 3 3 2 2 7 1 11 3 3 25 20 9 Pet 52% 60% 0 5 (0 1 4 5) 0 2 (0 4 5) 3 4 0 3 0 1 6 1 0 0 3 1 1 0 0 3 1 1 2 1 1 2 1 2 4 3 11 8 1 2 4 3 11 8 1 2 1 3 46 11 8 1 2 1 2 1 3 46 11 8	Set Set Pcl Ast Err TA Pcl SA SI 667 16 .71 200 . . 000 . . <td>Serve E TA Reception 0 Reception RE Reception 0 Reception 0 Reception 0</td> <td>Block Block Bes BHE Pts Pts 1 1 1 7.5 3 . . 6.5 3 1 . 0.0 . . 0.0 . . . 0.0 . . 0.0 . . . 0.0 . . 0.0 . . . 0.0 . . 0.0 . . . 0.0 . . 0.0 . . . 0.5 . 0.0 <!--</td--><td>## Nebraska 2 Reilly, Bergen 5 Allick, Bekka 6 Choboy, Laney 8 Rodriguez, Lexi 9 Orr, Kennedi 13 Beason, Merritt 15 Jackson, Andi 22 Krause, Lindsay 27 Murray, Harper TEAM Totals Attack by Set Sate K E TA Pct Sideou 1 9 4 25 200 15-24 2 17 1 23 696 13-16 3 11 6 30 .ifer 13-16 3 11 6 30 .ifer 13-16 3 11 6 30 .ifer 13-16 4 Beaven, Taylor 9 Oglivie, Elena 10 Kipp, Kendall 13 Rubin, Elia 14 Vicini, McKenna 17 Francis, Sami 22 Bard, Catile TEAM Totals Attack by Set Satta K By Set Satt K E TA Pct Sideou 2 17 22 14-24 2 18 ard, Catile TEAM Totals</td><td>1 (1) 3 (2) 6 5 K Attack 1 (2) 3 (2) 6 5 K E TA 4 4 7 1 12 1 (1) 1 4 - - - 1 (1) 1 4 - - - 1 (1) 1 4 - - - 1 (1) 1 4 - - - 1 (1) 1 4 7 5 2 4 12 2 4 7 6 12 2 4 5 8 13 - - - 4 15 - 3 - 6 2 4 5 5 K 6 2 - - - 1 2 - - - 1 1 2 - - 1 1 2 - - 1 1 2 - - 1 1 2 - - 1 1 2 - - 1 1 2 1 - 1 1 2 1 -</td><td>k Pert Pert Pert Pert Pert Pert Pert Pert</td><td>SA SE TA Ped 0 RE P 5 24 792 . 000 1 100 000 1 100 100 . . .000 1 .000 1 .000 1 .000 . . .000 . .000 . .000 . .000 . .000 . .000 . .000 . .000 . .000 . .000 . .000 . .000 . .000 . .000 . .000 . .000 . .000 . .000</td><td>Image Book Burner Image BB BA BE BH BE Image Image Image Image Image Image Image Image Ima</td></td>	Serve E TA Reception 0 Reception RE Reception 0 Reception 0	Block Block Bes BHE Pts Pts 1 1 1 7.5 3 . . 6.5 3 1 . 0.0 . . 0.0 . . . 0.0 . . 0.0 . . . 0.0 . . 0.0 . . . 0.0 . . 0.0 . . . 0.0 . . 0.0 . . . 0.5 . 0.0 </td <td>## Nebraska 2 Reilly, Bergen 5 Allick, Bekka 6 Choboy, Laney 8 Rodriguez, Lexi 9 Orr, Kennedi 13 Beason, Merritt 15 Jackson, Andi 22 Krause, Lindsay 27 Murray, Harper TEAM Totals Attack by Set Sate K E TA Pct Sideou 1 9 4 25 200 15-24 2 17 1 23 696 13-16 3 11 6 30 .ifer 13-16 3 11 6 30 .ifer 13-16 3 11 6 30 .ifer 13-16 4 Beaven, Taylor 9 Oglivie, Elena 10 Kipp, Kendall 13 Rubin, Elia 14 Vicini, McKenna 17 Francis, Sami 22 Bard, Catile TEAM Totals Attack by Set Satta K By Set Satt K E TA Pct Sideou 2 17 22 14-24 2 18 ard, Catile TEAM Totals</td> <td>1 (1) 3 (2) 6 5 K Attack 1 (2) 3 (2) 6 5 K E TA 4 4 7 1 12 1 (1) 1 4 - - - 1 (1) 1 4 - - - 1 (1) 1 4 - - - 1 (1) 1 4 - - - 1 (1) 1 4 7 5 2 4 12 2 4 7 6 12 2 4 5 8 13 - - - 4 15 - 3 - 6 2 4 5 5 K 6 2 - - - 1 2 - - - 1 1 2 - - 1 1 2 - - 1 1 2 - - 1 1 2 - - 1 1 2 - - 1 1 2 1 - 1 1 2 1 -</td> <td>k Pert Pert Pert Pert Pert Pert Pert Pert</td> <td>SA SE TA Ped 0 RE P 5 24 792 . 000 1 100 000 1 100 100 . . .000 1 .000 1 .000 1 .000 . . .000 . .000 . .000 . .000 . .000 . .000 . .000 . .000 . .000 . .000 . .000 . .000 . .000 . .000 . .000 . .000 . .000 . .000</td> <td>Image Book Burner Image BB BA BE BH BE Image Image Image Image Image Image Image Image Ima</td>	## Nebraska 2 Reilly, Bergen 5 Allick, Bekka 6 Choboy, Laney 8 Rodriguez, Lexi 9 Orr, Kennedi 13 Beason, Merritt 15 Jackson, Andi 22 Krause, Lindsay 27 Murray, Harper TEAM Totals Attack by Set Sate K E TA Pct Sideou 1 9 4 25 200 15-24 2 17 1 23 696 13-16 3 11 6 30 .ifer 13-16 3 11 6 30 .ifer 13-16 3 11 6 30 .ifer 13-16 4 Beaven, Taylor 9 Oglivie, Elena 10 Kipp, Kendall 13 Rubin, Elia 14 Vicini, McKenna 17 Francis, Sami 22 Bard, Catile TEAM Totals Attack by Set Satta K By Set Satt K E TA Pct Sideou 2 17 22 14-24 2 18 ard, Catile TEAM Totals	1 (1) 3 (2) 6 5 K Attack 1 (2) 3 (2) 6 5 K E TA 4 4 7 1 12 1 (1) 1 4 - - - 1 (1) 1 4 - - - 1 (1) 1 4 - - - 1 (1) 1 4 - - - 1 (1) 1 4 7 5 2 4 12 2 4 7 6 12 2 4 5 8 13 - - - 4 15 - 3 - 6 2 4 5 5 K 6 2 - - - 1 2 - - - 1 1 2 - - 1 1 2 - - 1 1 2 - - 1 1 2 - - 1 1 2 - - 1 1 2 1 - 1 1 2 1 -	k Pert Pert Pert Pert Pert Pert Pert Pert	SA SE TA Ped 0 RE P 5 24 792 . 000 1 100 000 1 100 100 . . .000 1 .000 1 .000 1 .000 . . .000 . .000 . .000 . .000 . .000 . .000 . .000 . .000 . .000 . .000 . .000 . .000 . .000 . .000 . .000 . .000 . .000 . .000	Image Book Burner Image BB BA BE BH BE Image Image Image Image Image Image Image Image Ima
gBeach St. ch, Abby	I O 3 4 5 K E Attac 1 O 0 3 5 1 6 3 2 0 0 3 5 1 6 3 2 0 0 3 5 1 6 3 2 0 0 3 2 2 3 3 1 0 0 3 2 2 3 1 1 0 0 3 2 7 1 1 1 1 0 0 2 7 1 4 6 6 5 2 7 1 0 0 3 2 7 1 4 6 6 6 5 2 7 1<	Set Set PC 120 -1 000 .667 16 .71 225 .001 - 000 . 000 .002 3 667 . .000 2 3 667 . .000 2 90 111 1 .000 . 900 1 . .000 . 2 500 . .000 . 2 100 . .000 . . 000 . .000 . . 000 . .000 . . 000 . .000 . . 000 . .000 . . 000 . .000 . . 000 . .000 . . 000 . .000 . . . 000	Serve E TA Reception 0 Reception RE Reception 0 Reception 0	Buck BE BHE PIS BS BA BE BHE PIS 3 1 1 7.5 3 1 65 1 1 3.5 00 	## Nebraska 2 Reilly, Bergen 5 Allick, Bekka 6 Choboy, Laney 8 Rodriguez, Lexi 9 Orr, Kennedi 13 Beason, Merritt 15 Jackson, Andi 22 Krause, Lindsay 27 Murray, Harper TEAM Totals Attack by Set Sate K E TA Pct Sideou 1 9 4 25 200 15-24 2 17 1 23 696 13-16 3 11 6 30 .ifer 13-16 3 11 6 30 .ifer 13-16 3 11 6 30 .ifer 13-16 4 Beaven, Taylor 9 Oglivie, Elena 10 Kipp, Kendall 13 Rubin, Elia 14 Vicini, McKenna 17 Francis, Sami 22 Bard, Catile TEAM Totals Attack by Set Satta K By Set Satt K E TA Pct Sideou 2 17 22 14-24 2 18 ard, Catile TEAM Totals	1 (1) 3 (2) 6 5 K Attack 1 (2) 3 (2) 6 5 K E TA 4 4 7 1 12 1 (1) 1 4 - - - 1 (1) 1 4 - - - 1 (1) 1 4 - - - 1 (1) 1 4 - - - 1 (1) 1 4 7 5 2 4 12 2 4 7 6 12 2 4 5 8 13 - - - 4 15 - 3 - 6 2 4 5 5 K 6 2 - - - 1 2 - - - 1 1 2 - - 1 1 2 - - 1 1 2 - - 1 1 2 - - 1 1 2 - - 1 1 2 1 - 1 1 2 1 -	k Pert Pert Pert Pert Pert Pert Pert Pert	SA SE TA Ped 0 RE P 5 24 792 . 000 1 100 1 12 772 . 000 1 100 1 12 771 8 1 90 100 3 11 777 . 000 1 000 . 000 1 12 233 6 . 100 . . 000 . 000 . . 000 . . 000 . . 000 . . 000 .	Image Book Bunch Image BB BA BE BH BE Image B BA BE BH BE ST C <t< td=""></t<>
gBeach St. ch, Abby	1 (□ 3 4 5 8) Attac 1 (□ 0 3 5 16 3 5 1 6 3 2 1 1 0 0 3 5 1 6 3 2 1 1 0 0 3 5 1 6 3 2 1 1 0 0 3 3 2 1 3 3 2 1 1 0 0 3 3 2 1 3 3 2 1 1 0 0 3 3 2 1 3 3 2 1 0 0 3 3 2 3 2 0 0 3 3 2 .3 4 0 0 3 3 3 0 0 3 3 3 0 0 3 3 3 0 0 3 3 3 2 2 7 1 11 3 3 25 20 9 Pet 52% 60% 0 5 (0 1 4 5) 0 2 (0 4 5) 3 4 0 3 0 1 6 1 0 0 3 1 1 0 0 3 1 1 2 1 1 2 1 2 4 3 11 8 1 2 4 3 11 8 1 2 1 3 46 11 8 1 2 1 2 1 3 46 11 8	Set Set Pct Ast Err TA Pct SA SI 667 16 .71 200 . 000 . 000 . 000 . 000 . 000 . 000 . 000 . 000 . 000 . 000 . 000 . 1 000 . 1 000 . . 0 . <td< td=""><td>Berree Reception Point TA 000 2 1.000 1 0.000 2 1.000 1 0.000 1 0.000 2 1.000 1 0.000 1 0.000 6 1.000 1 0.000 1 0.000 7 7.857 2 0.000 1 0.000 1 1.000 2 0.00 1 0.000 1 1.000 2 0.00 1 0.000 1 1.000 2 1.000 1 0.000 1 1.000 2 1.833 1 0.000 1 1.000 1 .933 25<td>Buck BE BHE PIS BS BA BE BHE PIS 3 1 1 7.5 3 1 65 1 1 3.5 00 00 </td><td>## Nebraska 2 Reilly, Bergen 5 Allick, Bekka 6 Choboy, Laney 8 Rodriguez, Lexi 9 Orr, Kennedi 13 Beason, Merritt 15 Jackson, Andi 22 Krause, Lindsay 27 Murray, Harper TEAM Totals Attack by Set Sate K E TA Pct Sideou 1 9 4 25 200 15-24 2 17 1 23 696 13-16 3 11 6 30 .ifer 13-16 3 11 6 30 .ifer 13-16 3 11 6 30 .ifer 13-16 4 Beaven, Taylor 9 Oglivie, Elena 10 Kipp, Kendall 13 Rubin, Elia 14 Vicini, McKenna 17 Francis, Sami 22 Bard, Catile TEAM Totals Attack by Set Satta K By Set Satt K E TA Pct Sideou 2 17 22 14-24 2 18 ard, Catile TEAM Totals</td><td>1 (1) 3 (2) 6 5 K Attack 1 (2) 3 (2) 6 5 K E TA 4 4 7 1 12 1 (1) 1 4 - - - 1 (1) 1 4 - - - 1 (1) 1 4 - - - 1 (1) 1 4 - - - 1 (1) 1 4 7 5 2 4 12 2 4 7 6 12 2 4 5 8 13 - - - 4 15 - 3 - 6 2 4 5 5 K 6 2 - - - 1 2 - - - 1 1 2 - - 1 1 2 - - 1 1 2 - - 1 1 2 - - 1 1 2 - - 1 1 2 1 - 1 1 2 1 -</td><td>k Pert Pert Pert Pert Pert Pert Pert Pert</td><td>SA SE TA Ped 0 RE P 5 24 792 . 000 1 100 1 12 772 . 000 1 100 1 12 771 8 1 90 100 3 11 777 . 000 1 000 . 000 1 12 233 6 . 100 . . 000 . 000 . . 000 . . 000 . . 000 . . 000 .</td><td>Image Book Building Image BB BA BE BH Image B BA BE BH BH Image Image B BA BE BH A Image BH BH A Image BH A Image Image</td></td></td<>	Berree Reception Point TA 000 2 1.000 1 0.000 2 1.000 1 0.000 1 0.000 2 1.000 1 0.000 1 0.000 6 1.000 1 0.000 1 0.000 7 7.857 2 0.000 1 0.000 1 1.000 2 0.00 1 0.000 1 1.000 2 0.00 1 0.000 1 1.000 2 1.000 1 0.000 1 1.000 2 1.833 1 0.000 1 1.000 1 .933 25 <td>Buck BE BHE PIS BS BA BE BHE PIS 3 1 1 7.5 3 1 65 1 1 3.5 00 00 </td> <td>## Nebraska 2 Reilly, Bergen 5 Allick, Bekka 6 Choboy, Laney 8 Rodriguez, Lexi 9 Orr, Kennedi 13 Beason, Merritt 15 Jackson, Andi 22 Krause, Lindsay 27 Murray, Harper TEAM Totals Attack by Set Sate K E TA Pct Sideou 1 9 4 25 200 15-24 2 17 1 23 696 13-16 3 11 6 30 .ifer 13-16 3 11 6 30 .ifer 13-16 3 11 6 30 .ifer 13-16 4 Beaven, Taylor 9 Oglivie, Elena 10 Kipp, Kendall 13 Rubin, Elia 14 Vicini, McKenna 17 Francis, Sami 22 Bard, Catile TEAM Totals Attack by Set Satta K By Set Satt K E TA Pct Sideou 2 17 22 14-24 2 18 ard, Catile TEAM Totals</td> <td>1 (1) 3 (2) 6 5 K Attack 1 (2) 3 (2) 6 5 K E TA 4 4 7 1 12 1 (1) 1 4 - - - 1 (1) 1 4 - - - 1 (1) 1 4 - - - 1 (1) 1 4 - - - 1 (1) 1 4 7 5 2 4 12 2 4 7 6 12 2 4 5 8 13 - - - 4 15 - 3 - 6 2 4 5 5 K 6 2 - - - 1 2 - - - 1 1 2 - - 1 1 2 - - 1 1 2 - - 1 1 2 - - 1 1 2 - - 1 1 2 1 - 1 1 2 1 -</td> <td>k Pert Pert Pert Pert Pert Pert Pert Pert</td> <td>SA SE TA Ped 0 RE P 5 24 792 . 000 1 100 1 12 772 . 000 1 100 1 12 771 8 1 90 100 3 11 777 . 000 1 000 . 000 1 12 233 6 . 100 . . 000 . 000 . . 000 . . 000 . . 000 . . 000 .</td> <td>Image Book Building Image BB BA BE BH Image B BA BE BH BH Image Image B BA BE BH A Image BH BH A Image BH A Image Image</td>	Buck BE BHE PIS BS BA BE BHE PIS 3 1 1 7.5 3 1 65 1 1 3.5 00 	## Nebraska 2 Reilly, Bergen 5 Allick, Bekka 6 Choboy, Laney 8 Rodriguez, Lexi 9 Orr, Kennedi 13 Beason, Merritt 15 Jackson, Andi 22 Krause, Lindsay 27 Murray, Harper TEAM Totals Attack by Set Sate K E TA Pct Sideou 1 9 4 25 200 15-24 2 17 1 23 696 13-16 3 11 6 30 .ifer 13-16 3 11 6 30 .ifer 13-16 3 11 6 30 .ifer 13-16 4 Beaven, Taylor 9 Oglivie, Elena 10 Kipp, Kendall 13 Rubin, Elia 14 Vicini, McKenna 17 Francis, Sami 22 Bard, Catile TEAM Totals Attack by Set Satta K By Set Satt K E TA Pct Sideou 2 17 22 14-24 2 18 ard, Catile TEAM Totals	1 (1) 3 (2) 6 5 K Attack 1 (2) 3 (2) 6 5 K E TA 4 4 7 1 12 1 (1) 1 4 - - - 1 (1) 1 4 - - - 1 (1) 1 4 - - - 1 (1) 1 4 - - - 1 (1) 1 4 7 5 2 4 12 2 4 7 6 12 2 4 5 8 13 - - - 4 15 - 3 - 6 2 4 5 5 K 6 2 - - - 1 2 - - - 1 1 2 - - 1 1 2 - - 1 1 2 - - 1 1 2 - - 1 1 2 - - 1 1 2 1 - 1 1 2 1 -	k Pert Pert Pert Pert Pert Pert Pert Pert	SA SE TA Ped 0 RE P 5 24 792 . 000 1 100 1 12 772 . 000 1 100 1 12 771 8 1 90 100 3 11 777 . 000 1 000 . 000 1 12 233 6 . 100 . . 000 . 000 . . 000 . . 000 . . 000 . . 000 .	Image Book Building Image BB BA BE BH Image B BA BE BH BH Image Image B BA BE BH A Image BH BH A Image BH A Image
y Beach St. h, Abby r, Zayna n, Kameron k, Hanna on, Savana z, Kailia Nicole eddy, Katie idedy, Katie eddy, Katie By Sot C E TA Pct Sideout 7 7 26 .000 13-25 S By Sot C E TA 9 Pct Sideout 7 7 26 .000 13-25 S 235 .371 15-25 raska y, Bergen c, Betka 11 30 .28 .302 y, Harper Jelson, Margile S By Sot C E TA pct Sideout S By Sot C E TA Pct Sideout S S S S S S S S S S S S S	1 (□ 3 4 5 8) Attac 1 (□ 0 3 5 16 3 5 1 6 3 2 1 1 0 0 3 5 1 6 3 2 1 1 0 0 3 5 1 6 3 2 1 1 0 0 3 3 2 1 3 3 2 1 1 0 0 3 3 2 1 3 3 2 1 1 0 0 3 3 2 1 3 3 2 1 0 0 3 3 2 3 2 0 0 3 3 2 .3 4 0 0 3 3 3 0 0 3 3 3 0 0 3 3 3 0 0 3 3 3 2 2 7 1 11 3 3 25 20 9 Pet 52% 60% 0 5 (0 1 4 5) 0 2 (0 4 5) 3 4 0 3 0 1 6 1 0 0 3 1 1 0 0 3 1 1 2 1 1 2 1 2 4 3 11 8 1 2 4 3 11 8 1 2 1 3 46 11 8 1 2 1 2 1 3 46 11 8	Set Set PC 120 1 000 . .667 16 .71 225 . .001 . 000 . 000 . .001 . 000 . 000 . .000 2 .3 .667 . . .000 1 .000 000 1 .000 000 1 000 2 .2 .000 000 1 . .000 000 1 . .000 000 000 	Berrey E TA Reception 0 Reception RE Part 1000 0.000 2 1.000 1 0.000 2 1.000 1 0.000 6 1.000 1 0.000 6 1.000 1 0.000 1 0.000 1 0.000 1 0.000 1 0.000 1 0.000 1 0.000 1 0.000 1 0.000 1 1.000 1 0.000 1 1.000 1 0.000 1 1.000 1 0.000 1 1.000 1 0.000 1 1.000 1 0.001 1 2 3 13 .000 1 13 76 0 0.000 1 0.000 10 0.000 1 0.000 1 0.000 10 0.000 1 0.000 1 <	Buck BE BHE PIS BS BA BE BHE PIS 3 1 1 7.5 3 1 65 1 1 3.5 00 	## Nebraska 2 Reilly, Bergen 5 Allick, Bekka 6 Choboy, Laney 8 Rodriguez, Lexi 9 Orr, Kennedi 13 Beason, Merritt 15 Jackson, Andi 22 Krause, Lindsay 27 Murray, Harper TEAM Totals Attack by Set Sate K E TA Pct Sideou 1 9 4 25 200 15-24 2 17 1 23 696 13-16 3 11 6 30 .ifer 13-16 3 11 6 30 .ifer 13-16 3 11 6 30 .ifer 13-16 4 Beaven, Taylor 9 Oglivie, Elena 10 Kipp, Kendall 13 Rubin, Elia 14 Vicini, McKenna 17 Francis, Sami 22 Bard, Catile TEAM Totals Attack by Set Satta K By Set Satt K E TA Pct Sideou 2 17 22 14-24 2 18 ard, Catile TEAM Totals	1 (1) 3 (2) 6 5 K Attack 1 (2) 3 (2) 6 5 K E TA 4 4 7 1 12 1 (1) 1 4 - - - 1 (1) 1 4 - - - 1 (1) 1 4 - - - 1 (1) 1 4 - - - 1 (1) 1 4 7 5 2 4 12 2 4 7 6 12 2 4 5 8 13 - - - 4 15 - 3 - 6 2 4 5 5 K 6 2 - - - 1 2 - - - 1 1 2 - - 1 1 2 - - 1 1 2 - - 1 1 2 - - 1 1 2 - - 1 1 2 1 - 1 1 2 1 -	k Pert Pert Pert Pert Pert Pert Pert Pert	SA SE TA Ped 0 RE P 5 24 792 . 000 1 100 1 12 772 . 000 1 100 1 12 771 8 1 90 100 3 11 777 . 000 1 000 . 000 1 12 233 6 . 100 . . 000 . 000 . . 000 . . 000 . . 000 . . 000 .	Image Block Bunck Image BS BA BE BHE 00 7 3 - - 000 7 8 - - 000 1 8 - - 000 1 8 - - 001 2 - - - 001 1 3 - - 001 1 3 - - 001 - 3 - - 001 - - - - 001 - - - - 001 - - - - 001 - - - - 002 - - - - 003 - 2 - - 003 - 1 - - 003 - 1 -
gBeach St. ch, Abby	1 (□ 3 4 5 8) Attac 1 (□ 0 3 5 16 3 5 1 6 3 2 1 1 0 0 3 5 1 6 3 2 1 1 0 0 3 5 1 6 3 2 1 1 0 0 3 3 2 1 3 3 2 1 1 0 0 3 3 2 1 3 3 2 1 1 0 0 3 3 2 1 3 3 2 1 0 0 3 3 2 3 2 0 0 3 3 2 .3 4 0 0 3 3 3 0 0 3 3 3 0 0 3 3 3 0 0 3 3 3 2 2 7 1 11 3 3 25 20 9 Pet 52% 60% 0 5 (0 1 4 5) 0 2 (0 4 5) 3 4 0 3 0 1 6 1 0 0 3 1 1 0 0 3 1 1 2 1 1 2 1 2 4 3 11 8 1 2 4 3 11 8 1 2 1 3 46 11 8 1 2 1 2 1 3 46 11 8	Pct Ast Evr Ast St St <td>Berrey E TA Reception 0 Reception RE Part 1000 0.000 2 1.000 1 0.000 2 1.000 1 0.000 6 1.000 1 0.000 6 1.000 1 0.000 1 0.000 1 0.000 1 0.000 1 0.000 1 0.000 1 0.000 1 0.000 1 0.000 1 1.000 1 0.000 1 1.000 1 0.000 1 1.000 1 0.000 1 1.000 1 0.000 1 1.000 1 0.001 1 2 3 13 .000 1 13 76 0 0.000 1 0.000 10 0.000 1 0.000 1 0.000 10 0.000 1 0.000 1 <</td> <td>Buck BE BHE PIS BS BA BE BHE PIS 3 1 1 7.5 3 1 65 1 1 3.5 00 00 </td> <td>## Nebraska 2 Reilly, Bergen 5 Allick, Bekka 6 Choboy, Laney 8 Rodriguez, Lexi 9 Orr, Kennedi 13 Beason, Merritt 15 Jackson, Andi 22 Krause, Lindsay 27 Murray, Harper TEAM Totals Attack by Set Sate K E TA Pct Sideou 1 9 4 25 200 15-24 2 17 1 23 696 13-16 3 11 6 30 .ifer 13-16 3 11 6 30 .ifer 13-16 3 11 6 30 .ifer 13-16 4 Beaven, Taylor 9 Oglivie, Elena 10 Kipp, Kendall 13 Rubin, Elia 14 Vicini, McKenna 17 Francis, Sami 22 Bard, Catile TEAM Totals Attack by Set Satta K By Set Satt K E TA Pct Sideou 2 17 22 14-24 2 18 ard, Catile TEAM Totals</td> <td>1 (1) 3 (2) 6 5 K Attack 1 (2) 3 (2) 6 5 K E TA 4 4 7 1 12 1 (1) 1 4 - - - 1 (1) 1 4 - - - 1 (1) 1 4 - - - 1 (1) 1 4 - - - 1 (1) 1 4 7 5 2 4 12 2 4 7 6 12 2 4 5 8 13 - - - 4 15 - 3 - 6 2 4 5 5 K 6 2 - - - 1 2 - - - 1 1 2 - - 1 1 2 - - 1 1 2 - - 1 1 2 - - 1 1 2 - - 1 1 2 1 - 1 1 2 1 -</td> <td>k Pert Pert Pert Pert Pert Pert Pert Pert</td> <td>SA SE TA Ped 0 RE P 5 24 792 . 000 1 100 1 12 772 . 000 1 100 1 12 771 8 1 90 100 3 11 777 . 000 1 000 . 000 1 12 233 6 . 100 . . 000 . 000 . . 000 . . 000 . . 000 . . 000 .</td> <td>Image Block Bunck Image BS BA BE BHE 00 7 3 - - 000 7 8 - - 000 7 8 - - 000 1 8 - - 001 2 - - - 001 1 3 - - 001 - 3 - - 001 - 3 - - 001 - - - - 001 - - - - 44 38 2.3 1 - 48LOCKS 11.5 - - - 002 - - - - 003 - 2 - - 003 - 1 - - 003 - 1 -</td>	Berrey E TA Reception 0 Reception RE Part 1000 0.000 2 1.000 1 0.000 2 1.000 1 0.000 6 1.000 1 0.000 6 1.000 1 0.000 1 0.000 1 0.000 1 0.000 1 0.000 1 0.000 1 0.000 1 0.000 1 0.000 1 1.000 1 0.000 1 1.000 1 0.000 1 1.000 1 0.000 1 1.000 1 0.000 1 1.000 1 0.001 1 2 3 13 .000 1 13 76 0 0.000 1 0.000 10 0.000 1 0.000 1 0.000 10 0.000 1 0.000 1 <	Buck BE BHE PIS BS BA BE BHE PIS 3 1 1 7.5 3 1 65 1 1 3.5 00 	## Nebraska 2 Reilly, Bergen 5 Allick, Bekka 6 Choboy, Laney 8 Rodriguez, Lexi 9 Orr, Kennedi 13 Beason, Merritt 15 Jackson, Andi 22 Krause, Lindsay 27 Murray, Harper TEAM Totals Attack by Set Sate K E TA Pct Sideou 1 9 4 25 200 15-24 2 17 1 23 696 13-16 3 11 6 30 .ifer 13-16 3 11 6 30 .ifer 13-16 3 11 6 30 .ifer 13-16 4 Beaven, Taylor 9 Oglivie, Elena 10 Kipp, Kendall 13 Rubin, Elia 14 Vicini, McKenna 17 Francis, Sami 22 Bard, Catile TEAM Totals Attack by Set Satta K By Set Satt K E TA Pct Sideou 2 17 22 14-24 2 18 ard, Catile TEAM Totals	1 (1) 3 (2) 6 5 K Attack 1 (2) 3 (2) 6 5 K E TA 4 4 7 1 12 1 (1) 1 4 - - - 1 (1) 1 4 - - - 1 (1) 1 4 - - - 1 (1) 1 4 - - - 1 (1) 1 4 7 5 2 4 12 2 4 7 6 12 2 4 5 8 13 - - - 4 15 - 3 - 6 2 4 5 5 K 6 2 - - - 1 2 - - - 1 1 2 - - 1 1 2 - - 1 1 2 - - 1 1 2 - - 1 1 2 - - 1 1 2 1 - 1 1 2 1 -	k Pert Pert Pert Pert Pert Pert Pert Pert	SA SE TA Ped 0 RE P 5 24 792 . 000 1 100 1 12 772 . 000 1 100 1 12 771 8 1 90 100 3 11 777 . 000 1 000 . 000 1 12 233 6 . 100 . . 000 . 000 . . 000 . . 000 . . 000 . . 000 .	Image Block Bunck Image BS BA BE BHE 00 7 3 - - 000 7 8 - - 000 7 8 - - 000 1 8 - - 001 2 - - - 001 1 3 - - 001 - 3 - - 001 - 3 - - 001 - - - - 001 - - - - 44 38 2.3 1 - 48LOCKS 11.5 - - - 002 - - - - 003 - 2 - - 003 - 1 - - 003 - 1 -
gBeach St. ch, Abby cer, Zayna on, Kameron ak, Hanna con, Savana cz, Kalila i, Micole nedy, Katie mbi, Jenna Elise igora, Ella is SB Sat r 7 26 000 13-25 3 11 30 -267 7-24 is Varsaka varsaka boy, Laney riguez, Lexi Ke, Berkia boy, Laney riguez, Lexi kennedi deson, Margie M is	1 (□ 3 4 5 8) Attac 1 (□ 0 3 5 16 3 5 1 6 3 2 1 1 0 0 3 5 1 6 3 2 1 1 0 0 3 5 1 6 3 2 1 1 0 0 3 3 2 1 3 3 2 1 1 0 0 3 3 2 1 3 3 2 1 1 0 0 3 3 2 1 3 3 2 1 0 0 3 3 2 3 2 0 0 3 3 2 .3 4 0 0 3 3 3 0 0 3 3 3 0 0 3 3 3 0 0 3 3 3 2 2 7 1 11 3 3 25 20 9 Pet 52% 60% 0 5 (0 1 4 5) 0 2 (0 4 5) 3 4 0 3 0 1 6 1 0 0 3 1 1 0 0 3 1 1 2 1 1 2 1 2 4 3 11 8 1 2 4 3 11 8 1 2 1 3 46 11 8 1 2 1 2 1 3 46 11 8	Set Set PC 120 1 000 . .667 16 .71 225 . .001 . 000 . 000 . .001 . 000 . 000 . .000 2 .3 .667 . . .000 1 .000 000 1 .000 000 1 000 2 .2 .000 000 1 . .000 000 1 . .000 000 000 	Berrey E TA Reception 0 Reception RE Part 1000 0.000 2 1.000 1 0.000 2 1.000 1 0.000 6 1.000 1 0.000 6 1.000 1 0.000 1 0.000 1 0.000 1 0.000 1 0.000 1 0.000 1 0.000 1 0.000 1 0.000 1 1.000 1 0.000 1 1.000 1 0.000 1 1.000 1 0.000 1 1.000 1 0.000 1 1.000 1 0.001 1 2 3 13 .000 1 13 76 0 0.000 1 0.000 10 0.000 1 0.000 1 0.000 10 0.000 1 0.000 1 <	Buck BE BHE PIS BS BA BE BHE PIS 3 1 1 7.5 3 1 65 1 1 3.5 00 	## Nebraska 2 Reilly, Bergen 5 Allick, Bekka 6 Choboy, Laney 8 Rodriguez, Lexi 9 Orr, Kennedi 13 Beason, Merritt 15 Jackson, Andi 22 Krause, Lindsay 27 Murray, Harper TEAM Totals Attack by Set Sate K E TA Pct Sideou 1 9 4 25 200 15-24 2 17 1 23 696 13-16 3 11 6 30 .ifer 13-16 3 11 6 30 .ifer 13-16 3 11 6 30 .ifer 13-16 4 Beaven, Taylor 9 Oglivie, Elena 10 Kipp, Kendall 13 Rubin, Elia 14 Vicini, McKenna 17 Francis, Sami 22 Bard, Catile TEAM Totals Attack by Set Satta K By Set Satt K E TA Pct Sideou 2 17 22 14-24 2 18 ard, Catile TEAM Totals	1 (1) 3 (2) 6 5 K Attack 1 (2) 3 (2) 6 5 K E TA 4 4 7 1 12 1 (1) 1 4 - - - 1 (1) 1 4 - - - 1 (1) 1 4 - - - 1 (1) 1 4 - - - 1 (1) 1 4 7 5 2 4 12 2 4 7 6 12 2 4 5 8 13 - - - 4 15 - 3 - 6 2 4 5 5 K 6 2 - - - 1 2 - - - 1 1 2 - - 1 1 2 - - 1 1 2 - - 1 1 2 - - 1 1 2 - - 1 1 2 1 - 1 1 2 1 -	k Pert Pert Pert Pert Pert Pert Pert Pert	SA SE TA Ped 0 RE P 5 24 792 . 000 1 100 1 12 772 . 000 1 100 1 12 771 8 1 90 100 3 11 777 . 000 1 000 . 000 1 12 233 6 . 100 . . 000 . 000 . . 000 . . 000 . . 000 . . 000 .	Image Digits BAD BE BHE Var Digits BA BE BHE BHE D00 1 3 . <td< td=""></td<>

MATCH 9: #4 NEBRAS	SKA 3, #21 KENT	JCKY 1	SE	PT. 17, 2023	MATCH 10: #2 NEB	BRASKA 3, #21 (OHIO STATE O		SEPT. 22, 2	<u>2023</u>
## Kentucky 1 Wilson, Megan 4 Grome, Emma 6 Beavin, Eleanor 10 Rutherford, Reagan 11 Goetzinger, Elise 12 Tuozzo, Molly 15 Tealer, Azhani 17 DeLeye, Brooklyn 19 Whitworth, Audrey TEAM Totals Attack By Set	Image: Constraint of the	.372 . .3 .000 .4 17 .333 . . .000 . .10 .000 3 .5 .600 2 1 9 .125 . .1 .000 . . .	Pet 0 RE Pet Dig .000 7 . 1.000 1 .643 . .000 4 .944 .37 1 .974 11 .765 6 . 1.000 8 1.000 1 . 1.000 1 .889 8 . 1.000 16 .000 . .0000 . .000 .667 17 2 .895 1 .899 11 . 1.000 7	$\begin{array}{cccccccccccccccccccccccccccccccccccc$	Ohio St. Morbitzer, Sarah Sue Thorpe, Chelsea Turman, Mia Murphy, Lauren Taylor, Sydney Hoffman, Kaitlyn Rader, Rylee Ragler, Zaria Londot, Emily Brandewie, Eloise TEAM Totals	① 2 0 4 5 K E □ □ 3 3 .	$\begin{array}{cccccccccccccccccccccccccccccccccccc$	Pet SA SE TA Pet 0 500 . 3 5 400 13 000 . . .000 . 2000 12 283 18 0000 . 2 12 .833 18 .000 . . .000 13 .000 . .000 . . .000 . . .000 . . .000 . . .000 . . .000 . . .000 . . .000 . . .000 . . .000 . . .000 . . .000 . . .000 . . .000 . . .000 . . .000 . . .000 000 1 . 2 . . 000 6 1 . . 2 .900 6 . . . 1000 2 1000 9 000 000 1000 4 . 1 . . 1000 	BHE Pts . 0.0 . 3.0 2 5.0 . 5.0 . 0.0 . 0.0 . 0.0 . 0.0 . 10.5 . 3.5 . 0.0 2 34.0
Set K E TA Pct Sideout 1 9 5 30 .133 10-25 2 12 2 32 .312 14-24 3 19 3 37 .432 16-24 4 13 7 49 .122 12-24	Pct 40% 58% 66% 50%	SET SCORES Kentucky (1) 14 Nebraska (3) 26	1 2 3 4 4 22 25 21 5 25 23 25	Team records: 2-6, 0-0 9-0, 0-0	uttack By Set Set K E TA Pct Sideout 1 10 9 30 .033 9-24 2 7 3 28 .143 12-25 3 10 7 31 .097 16-24	t Pct 37% 48% 66%	SET SCORES Ohio St. Nebraska	TOTAI 1 2 3 (0) 14 16 21 (3) 25 25 25	3-7, 0-1	cords:
## Nebraska 2 Reilly, Bergen 5 Allick, Bekka 7 Boesiger, Maisie 8 Rodriguez, Lexi 9 Orr, Kennedi 13 Beason, Merritt 14 Batenhorst, Ally 15 Jackson, Andi 27 Murray, Harper TEAM Totals	4 12 3 32 4 10 2 16 4 17 5 39 	.300 000 . </td <td>Pet 0 RE Pet Dig 8.70 . . .000 12 0.00 . 1.000 1 .000 9.17 3 . 1.000 18 1.000 7 . 1.000 18 1.000 7 . 1.000 12 0.000 14 .000 1 .000 1.000 7 . .000 1 .000 1 .000 1 .000 .000 1 .000 1 .000 .000 . .000 1 .000 .000 . .000 .000 .000</td> <td>$\begin{array}{cccccccccccccccccccccccccccccccccccc$</td> <td>Nebraska Reilly, Bergen Allick, Beckka Choboy, Laney Redriguez, Lexi Orr, Kennedi Beason, Merritt Batenhorst, Ally Jackson, Andi Murray, Harper TEAM Totals</td> <td>1 (2) 3 4 5 8 K E 3 1 . 3 3 1 . 3 8 1 . 4 3 3 8 1 4 3 3 . 4 3 3 . 4 4 3 5 4 4 3 5 4 4 3 5 4 5 4 3 5 4 5 4 5 4 5 4 5 4 5 4 5 4 5 4 5 4 5 4</td> <td>$\begin{array}{cccccccccccccccccccccccccccccccccccc$</td> <td>Ped SA SE TA Ped 0 521 1 2 13 846 . 000 . 1 11 .000 8 000 . 1 11 .909 8 000 . 1 3 .923 8 000 . 1 3 .923 8 000 . 1 13 .923 8 000 . 2 .9 .778 . 000 . . .000 .000 . 000 . . .000 .000 . 000 . . .000 .000 . 000 . . .000 .000 .</td> <td>. 000 1 . 5 1 . 1000 7 . . 1000 6 . . 0000 1 . . 0000 2 . 7 . . 0000 1 . 5 1</td> <td>1 2.5 . 10.5 . 0.0 . 0.0 . 17.0 . 5.5 . 8.5 . 12.0 . 0.0</td>	Pet 0 RE Pet Dig 8.70 . . .000 12 0.00 . 1.000 1 .000 9.17 3 . 1.000 18 1.000 7 . 1.000 18 1.000 7 . 1.000 12 0.000 14 .000 1 .000 1.000 7 . .000 1 .000 1 .000 1 .000 .000 1 .000 1 .000 .000 . .000 1 .000 .000 . .000 .000 .000	$\begin{array}{cccccccccccccccccccccccccccccccccccc$	Nebraska Reilly, Bergen Allick, Beckka Choboy, Laney Redriguez, Lexi Orr, Kennedi Beason, Merritt Batenhorst, Ally Jackson, Andi Murray, Harper TEAM Totals	1 (2) 3 4 5 8 K E 3 1 . 3 3 1 . 3 8 1 . 4 3 3 8 1 4 3 3 . 4 3 3 . 4 4 3 5 4 4 3 5 4 4 3 5 4 5 4 3 5 4 5 4 5 4 5 4 5 4 5 4 5 4 5 4 5 4 5 4	$\begin{array}{cccccccccccccccccccccccccccccccccccc$	Ped SA SE TA Ped 0 521 1 2 13 846 . 000 . 1 11 .000 8 000 . 1 11 .909 8 000 . 1 3 .923 8 000 . 1 3 .923 8 000 . 1 13 .923 8 000 . 2 .9 .778 . 000 . . .000 .000 . 000 . . .000 .000 . 000 . . .000 .000 . 000 . . .000 .000 .	. 000 1 . 5 1 . 1000 7 . . 1000 6 . . 0000 1 . . 0000 2 . 7 . . 0000 1 . 5 1	1 2.5 . 10.5 . 0.0 . 0.0 . 17.0 . 5.5 . 8.5 . 12.0 . 0.0
Attack By Set Set K E TA Pct Sideout 1 15 2 28 464 10-14 2 18 6 35 .343 15-23 3 14 2 34 .353 15-24 4 15 5 42 .238 13-22	Pct 71% 65% 62% 59%	Site: Lincoln, Nebraska (Bo Date: 09/17/2023 Attenc Referees: Craig Wiedel, To 1 2 3	d: 8531 Time: 2	Center) 2:18 Jurik, Sarah Myres	uttack By Set Set K E TA Pct Sideout 1 12 4 27 -296 10-15 2 17 1 31 -516 12-16 3 13 6 35 -200 17-22	66% 75%	Date: 09/22/20	Nebraska (Bob Devane 023 Attend: 8711	TEAM BLOCKS 11. y Sports Center) Time: 1:32 Jyres, Nathan Wagner,	
MATCH 11: #2 NEBR/ ## Minnesota 3 Wucherer, Mckenna 4 Crowi, Lauren 5 Shaffmaster, Melani 6 Murr, Kylie 9 Grote, Lydia 10 McGhie, Elise	1 ② 3 4 5 S K E TA ■ ■ ■ 3 11 8 30 □ 1 ■ ■ 3 1 . 7 L L L 3	Set Serve Serve Pct Ast Err TA Pct SA SE TA .100 . 1 000 . 1 9 413 21 . 78 269 2 1 10 .000 6 . 14 429 . 2 7 .901 . . 1 .000 3 16	Reception Pct 0 RE Pct Dig .889 20 . 1.000 7 .900 . . .000 7 .900 . . .000 1 .714 15 .1000 1 .812 2 . 1.000 1	1 2 9.0	MATCH 12: #2 NEB ## Nebraska 2 Reilly, Bergen 5 Allick, Bekka 6 Choboy, Laney 7 Boesiger, Maisie 8 Rodriguez, Lexi 9 Orr, Kennedi	1 ② 3 ④ 5 8 K E	Attack Set TA Pct Ast Err TA 9 .556 54 2 128 2 14 .500 . 1 2 . .000 2 . 3 . . .000 6 . 15	Pet SA SE TA Pet 0 .422 1 1 28 .964 . .000 000 . .667 . 3 14 .786 24 .000 . 1 1 .000 . .400 . 1 21 .952 26	000 12 . 1 . 000 2 4 4 . 1 .960 14 . . . 000 1.000 6 	BHE Pts . 6.5 . 15.0 . 0.0 . 0.0 . 0.0
## Minnesota 3 Wucherer, Mckenna 4 Crowl, Lauren 5 Shaffmaster, Melani 6 Murr, Kylie	1 ② 3 4 5 5 K ∈ TA 3 11 8 30 1 1 2 3 1 8 30 1 1 1 2 3 1 3 1 8 30 1 1 1 1 8 30 1 1 1 1 8 30 1 1 1 1 8 30 1 3 1 1 1 8 30 3 1 1 1 8 30 3 2 1 3 3 1 3 3 2 1 3 3 1	Set Pci Ast Err TA Pci SA Serve SA Serve SA Serve SA Serve SA 00 . . 1 000 . 1 000 . 1 000 . 1 000 . 1 000 . 1 000 . 1 000 . 1 000 . 1 000 . 1 100 . 3 160 . 1	Pectopion Pectopion Pett 0 PEE Pett 0 889 20 . .000 7 000 7 000 1 	Block BHE Pfs 1 BS BA BE BHE Pfs . 1	## Nebraska 2 Reilly, Bergen 5 Allick, Bekka 6 Choboy, Laney 7 Boesiger, Maisie 8 Rodriguez, Lexki 9 Orr, Kennedi 13 Beason, Merritt 14 Batenhorst, Ally 15 Jackson, Andi 22 Krause, Lindsay 27 Murray, Harper TEAM	1000 s k k c c s s s s s s s s s s s s s s s	Attack Set Set TA Pert Att Err TA 9 565 64 2 128 14 500 - 1 2 2 . .000 - . 3 3 . .000 - 000 - 000 - 000 - 000 - 001 001 001 000 	Pet SA SE TA Pet 0 422 1 1 28 964 . 00 - - 000 . 000 . 000 . 000 . 000 . 000 . 000 . 000 . 1 1000 .	Dep (Do Dep (BS Block B MC D0 Q S A E	BHE P1s . 6.5 . 15.0 . 0.0 . 0.0 . 0.0 . 1.0 . 21.5 . 15.5 . 15.5 . 9.5 . 22.0 . 0.0
## Minnesota 3 Wucherer, McKenna 4 Crowi, Lauren 5 Shaffmaster, Melani 6 Murr, Kylie 9 Grote, Lydia 10 McShie, Elise 12 Landfair, Taylor 17 Awoleye, Phoebe 20 Davis, Arica 22 Hanson, Julia TetAM Totals Attack By Sot 2 8 8 35 400 11-24 3 11 4 37 .188 15-25	1 (2) 3 4 6 8 K E TA 1 (2) 3 4 6 8 K E TA 1 1	Set Pcl Set Er Serve Pcl Serve 8 Serve Pcl Serve 8 Serve 9 Serve 10	Pect Reception NE Pect Pect Pect Pect Pect Pect Pect Pect Pect Pect Pect	Bick Bar Bute Phe 1 1 1 1 1 3 1 1 1 1 3 1 4.5 0.0 1 1 2 0.0 1 0.0 1 2 7.5 1 6 1 1 2.5 30 1 2 1.4 2 440 0 CKS 9.0 Tam records: 5-5, 1-1 11-0, 2-0 1 1.2 1	## Nebraska 2 Reilly, Bergen 5 Allick, Bekka 6 Choboy, Laney 7 Boesiger, Maisie 8 Rodriguez, Lexi 9 Orr, Kennedi 13 Beason, Merritt 14 Batenhorst, Ally 15 Jackson, Andi 22 Murray, Harper TEAM Totals Attack By Set Set K E TA Pct Sidee 2 1 4 5 34 .265 11-52 3 16 5 5 .00 .377 12-1	1 ③ 3 ④ 8 K E 1 ③ 3 ④ 8 K E 5 9 2 1 0 1 0 1 0 1 0 1 0 1 0 1 0 1 0 1 0 1 0	Attack Set Set TA Pert Att Err TA 9 565 64 2 128 14 500 - 1 2 2 . .000 - . 3 3 . .000 - 000 - 000 - 000 - 000 - 001 001 001 000 	Peri SA SE TA Peri O Peri SA Peri O Peri O <th< th=""><th>December December Block B ME PCIDq BS BA BE 000 12 1 . . 0000 2 4 4 . 1 360 14 . . 1 360 6 . . 1 360 6 . . 1 360 9 . 5 . 1 360 9 . 5 . 1 1 1000 . . 7 . . . 1 360 10 . 2 1 1 360 10 3 370 56 4 23 1 . . L EAMBLOCKS 120.3 . 1 . . <t< th=""><th>BHE Pts . 6.5 . 15.0 . 0.0 . 0.0 . 0.0 . 0.0 . 0.0 . 0.5 . 15.5 . 9.5 . 22.0 . 0.0 . 91.5</th></t<></th></th<>	December December Block B ME PCIDq BS BA BE 000 12 1 . . 0000 2 4 4 . 1 360 14 . . 1 360 6 . . 1 360 6 . . 1 360 9 . 5 . 1 360 9 . 5 . 1 1 1000 . . 7 . . . 1 360 10 . 2 1 1 360 10 3 370 56 4 23 1 . . L EAMBLOCKS 120.3 . 1 . . <t< th=""><th>BHE Pts . 6.5 . 15.0 . 0.0 . 0.0 . 0.0 . 0.0 . 0.0 . 0.5 . 15.5 . 9.5 . 22.0 . 0.0 . 91.5</th></t<>	BHE Pts . 6.5 . 15.0 . 0.0 . 0.0 . 0.0 . 0.0 . 0.0 . 0.5 . 15.5 . 9.5 . 22.0 . 0.0 . 91.5
## Minnesota 3 Wucherer, McKenna 4 Crowi, Lauren 5 Shaffmaster, Melani 6 Murr, Kylie 9 Grote, Lydia 10 McGhie, Elise 12 Landfair, Taylor 17 Awoleye, Phoebe 20 Davis, Arica 22 Hanson, Julia TEAM Totals Attack By Set Set K E TA Pet Sideout 1 13 3 35 286 14:25 2 8 8 5 5000 11:24	1 ② 3 4 5 S K E TA 1 1 1 1 1 1 1 1 1 1 1 1 1 7 2 3 1 7 3 2 3 3 1 7 3 3 1 7 3 2 4 3 1 7 3 3 1 7 2 4 4 3 1 7 3 3 1 8 1 7 3 3 1 9 1 3 3 1 9 1 45% 5 K K Thork 60% 5 5 8 K E TA 60% 3 2 1 7 1 60% 3 2 1 7 1 60% <td< td=""><td>Att Set Fr Att Set Fr Att Set Fr Att Set Fr Set Fr</td><td>Pect Reception NE Pect Pect Pect Pect Pect Pect Pect 989 20 - 1.000 7 900 - 1.000 7 900 - 1.000 7 900 - 0.000 7 774 15 1.000 1 833 - 0.000 - 900 - - 0.000 000 - - 0.000 000 - - 0.000 000 - - 0.000 1 23 20 22 5 25 25 25 990 - - 0.000 0.000 - - 0.000 900 - 0.000 - 900 - 0.000 - 0.000 1 23 19 - 0.000 900 - 0.000 -</td><td>Block Bas BarE PHE PHE 1 1 1 1 1 1 3 1 1 1 1 1 1 3 1 2 00 1 1 10 1 2 00 1 1 10 1 2 00 1 1 2 1 1 2 30 - 30 30 - 30 </td><td>## Nebraska 2 Reilly, Bergen 5 Allick, Bekka 6 Choboy, Laney 7 Boesiger, Maisie 8 Rodriguez, Lexi 9 Orr, Kennedi 13 Beason, Merritt 14 Batenhorst, Ally 15 Jackson, Andi 22 Krause, Lindsay 27 Murray, Harper TEAM Totals Attack By Set Set K E TA Pct Sideo 1 16 36 361 1 16 36 361 12- 2 14 5 34 265</td><td>1 (3 3 (0) 8 5 K (2 5 5 1 (3 3 (0) 8 5 5 1 (3 3 (0) 8 5 5 1 (3 1 0 0 0 0 0 5 1 (1 1 0 0 0 0 5 5 (1 2 5 0 0 0 0 0 5 5 (1 2 5 0 0 0 0 0 5 5 (1 2 5 0 0 0 0 0 5 5 (1 2 5 0 0 0 0 0 5 5 (1 2 5 0 0 0 0 0 5 5 (1 2 5 0 0 0 0 0 5 5 (1 2 5 0 0 0 0 0 5 5 (1 2 5 0 0 0 0 0 0 5 5 (1 2 5 0 0 0 0 0 0 5 5 (1 2 5 0 0 0 0 0 0 5 5 (1 2 5 0 0 0 0 0 0 5 5 (1 2 5 0 0 0 0 0 0 5 5 (1 2 5 0 0 0 0 0 0 5 5 (1 2 5 0 0 0 0 0 0 0 5 5 (1 2 5 0 0 0 0 0 0 0 0 0 0 0 0 0 0 0 0 0 0</td><td>Attack E TA Set E TA Set E TA Err TA 9 556 64 2 128 2 128 2 128 2 128 2 128 2 128 3 30 1 1 2 3 3 30 1</td><td>Perc SA E TA Pec O Sec TA Pec O Sec Sec</td><td>Despiner Dog Biock Biock Biock ME Prof. Biock Biock Biock Biock </td><td>BHE Pts - 6.5 - 15.0 - 0.0 - 0.0 - 1.0 - 22.0 - 22.0 - 0.0 - 22.0 - 0.0 - 22.0 - 0.0 - 22.0 - 0.0 - 22.0 - 0.0 - 0.0 - 0.0 - 0.0 - 0.5 - 0.5 - 0.5 - 0.0 - 0.5 - 0.5 -</td></td<>	Att Set Fr Att Set Fr Att Set Fr Att Set Fr	Pect Reception NE Pect Pect Pect Pect Pect Pect Pect 989 20 - 1.000 7 900 - 1.000 7 900 - 1.000 7 900 - 0.000 7 774 15 1.000 1 833 - 0.000 - 900 - - 0.000 000 - - 0.000 000 - - 0.000 000 - - 0.000 1 23 20 22 5 25 25 25 990 - - 0.000 0.000 - - 0.000 900 - 0.000 - 900 - 0.000 - 0.000 1 23 19 - 0.000 900 - 0.000 -	Block Bas BarE PHE PHE 1 1 1 1 1 1 3 1 1 1 1 1 1 3 1 2 00 1 1 10 1 2 00 1 1 10 1 2 00 1 1 2 1 1 2 30 - 30 30 - 30 	## Nebraska 2 Reilly, Bergen 5 Allick, Bekka 6 Choboy, Laney 7 Boesiger, Maisie 8 Rodriguez, Lexi 9 Orr, Kennedi 13 Beason, Merritt 14 Batenhorst, Ally 15 Jackson, Andi 22 Krause, Lindsay 27 Murray, Harper TEAM Totals Attack By Set Set K E TA Pct Sideo 1 16 36 361 1 16 36 361 12- 2 14 5 34 265	1 (3 3 (0) 8 5 K (2 5 5 1 (3 3 (0) 8 5 5 1 (3 3 (0) 8 5 5 1 (3 1 0 0 0 0 0 5 1 (1 1 0 0 0 0 5 5 (1 2 5 0 0 0 0 0 5 5 (1 2 5 0 0 0 0 0 5 5 (1 2 5 0 0 0 0 0 5 5 (1 2 5 0 0 0 0 0 5 5 (1 2 5 0 0 0 0 0 5 5 (1 2 5 0 0 0 0 0 5 5 (1 2 5 0 0 0 0 0 5 5 (1 2 5 0 0 0 0 0 0 5 5 (1 2 5 0 0 0 0 0 0 5 5 (1 2 5 0 0 0 0 0 0 5 5 (1 2 5 0 0 0 0 0 0 5 5 (1 2 5 0 0 0 0 0 0 5 5 (1 2 5 0 0 0 0 0 0 5 5 (1 2 5 0 0 0 0 0 0 0 5 5 (1 2 5 0 0 0 0 0 0 0 0 0 0 0 0 0 0 0 0 0 0	Attack E TA Set E TA Set E TA Err TA 9 556 64 2 128 2 128 2 128 2 128 2 128 2 128 3 30 1 1 2 3 3 30 1	Perc SA E TA Pec O Sec TA Pec O Sec	Despiner Dog Biock Biock Biock ME Prof. Biock Biock Biock Biock	BHE Pts - 6.5 - 15.0 - 0.0 - 0.0 - 1.0 - 22.0 - 22.0 - 0.0 - 22.0 - 0.0 - 22.0 - 0.0 - 22.0 - 0.0 - 22.0 - 0.0 - 0.0 - 0.0 - 0.0 - 0.5 - 0.5 - 0.5 - 0.0 - 0.5 -

	<u>ASKA 3, INDIANA</u>			<u>5EPT. 30, 2023</u>	<u>MATCH 14: #2 NEBF</u>	<u>RASKA 3, MICI</u>	HIGAN STATE 1		OCT. 6, 2023
## Nebraska 2 Reilly, Bergen 5 Allick, Bekka 6 Choby, Laney 8 Rodriguez, Lexi 9 Orr, Kennedi 13 Beason, Merritt 14 Batenhorst, Ally 15 Jackson, Andi 22 Krause, Lindsay 27 Murray, Harper 44 Mendelson, Maggie TEAM Totals Attack By Sat	Image: Constraint of the second sec	.000 3 .5 .600 . .000 1 .10 1.00 . . .000 . . .000 .		$\begin{array}{cccccccccccccccccccccccccccccccccccc$	Nebraska Reilly, Bergen Allick, Bekka Choboy, Laney Boesiger, Maisie Rodriguez, Lexi Orr, Kennedi Beason, Merritt Batenhorst, Ally Jackson, Andi Krause, Lindsay Murray, Harper Mendelson, Maggie TEAM Totals	① 2 0 4 5 K E ■ ■ 4 1 3 4 1 3 ■ ■ ■ 4 1 3 4 1 3 ■ ■ ■ ■ 4 1 3 - - □ □ 1 4 . -	$\begin{array}{cccccccccccccccccccccccccccccccccccc$	337 1 2 17 882 . . 000 . . 5 1.00 1 . 000 . . 5 1.00 1 . 307 2 16 875 9 1 307 2 2 16 875 9 1 000 1 1 1 900 . . . 000 1 . 000 . . . 000 . . . 000 . . . 000 . . . 000 000 . <td>Per Digg BS AB DE DEE Pere Pere 000 5 .</td>	Per Digg BS AB DE DEE Pere Pere 000 5 .
Set K E TA Pct Sideout 1 19 7 43 .279 15-24 2 16 7 33 .273 15-24 3 14 4 30 .333 11-15 4 16 2 27 .519 16-20	Pct 62% 62% 73% 80%		1 2 3 4 (3) 23 25 25 25 (1) 25 23 15 19 Serve Reception	Team records: 13-0, 4-0 12-5, 2-2	tttack By Set Set K E TA Pct Sideout 1 12 6 39 .154 13-23 2 6 9 29 .103 11-25 3 13 4 31 .290 11-15 4 8 1 14 500 12-12	Pct 56% 44% 73% 100%	SET SCORES Nebraska Michigan St.	1 2 3	EAM BLOCKS 7.0 4 Team records: 25 14-0, 5-0 11 11-5, 3-2
## Indiana 3 Alonso-Corcelles, Candela 4 Saris, Mady 6 Daffinee, Kenzie 10 Haworth, Camryn 12 Gosnell, Grae 13 Tatum, Avry 15 Kjolhede, Savannah 16 Geddes, Morgan 18 Rammelsberg, Kaley 22 Lopez, Isa 22 Gary, Ramsey TEAM Totals Attack By Sot	1 ③ ③ ⑤ \$ S K E TA 1 ① □ 2 2 3 7 □ □ □ 2 2 3 7 □ □ □ 4 1 1 10 □ □ □ □ 4 1 1 1 □ □ □ □ 4 10 1 1 □ □ □ □ 4 10 1 14 ■ ■ ■ ■ 4 10 1 9 7 ■ ■ ■ ■ 4 3 1 1 1 ■ ■ ■ ■ 4 3 1 15 □ □ □ □ □ ↓	Pet Ast Err TA Pet SA 0.066 2 1 7 2.86 0.00 .	SE TA Pet 0 RE Pet 0 RE Pet 1 RE RE 1<	$\begin{array}{c ccccccccccccccccccccccccccccccccccc$	Michigan St. Tosia, Nalani Clayton, Makya O'Gorman, Maradith Doezema, Evie Moore, Allyah Holdem, Taylah Kelly, Grace Swain, Jayhlin McArthur, Amani Berger, Cameron Bishop, Julia TEAM Totais	1 (3 3 (5 5 5 K / 2 L L L L 4 1 0 1 0 1 4 1 1 1 5 1 1 6 1 4 5 1 1 6 1 4 5 1 1 6 1 6 10 1 6 1	$\begin{array}{cccccccccccccccccccccccccccccccccccc$	000 1 1 15 .933 18 5 500 000 4 1 000 1 4 11 .636 12 2 250 000 . . . 342 1 2 11 .818 . . . 217 1 2 13 .846 1 . . 000 	Pet Dig BS BA BE BHE Pis 923 16 0.00 00 0.00 000 1 . . 1.00 0.00 000 3 . 3 . 1.00 . . 6.5 1.000 2 . 4 783 11 . 2 . . 18.1 . <t< td=""></t<>
Set K E TA Pet Sideout 1 14 1 37 331 16-24 2 12 6 30 200 14-24 3 7 7 33 000 11-25 4 10 7 31 097 15-24	Pct 66% 58% 44% 62%	1 Tie Scores 2	Attend: 2632 Time Mary Faragher, Shane W 2 3 4 Tot 8 1 3 1	e: 2:24 Vhite, Natalian Bolton	uttack By Set Set K E TA Pct Sideout 1 12 9 39 0.077 13-26 2 11 325 320 11-26 3 6 4 30 .067 11-25 4 5 8 19 -158 11-24	Pct 52% 68% 44% 45%	Date: 10/06/20	TOTAL TE sing, Mich. (Breslin Event 123 Attend: 8789 n Hemelgarn, Barbara Zv 1 2 3 4 8 1 0 0 5 0 0 0	Time: 1:56
					1				
MATCH 15: #2 NEBR	ASKA 3, MICHIGA	IN O		OCT. 7, 2023	MATCH 16: #2 NEBF	RASKA 3, MICI	HIGAN STATE 1		OCT. 13, 2023
MATCH 15: #2 NEBR # Nebraska 2 Reilly, Bergen 5 Allick, Bekka 6 Choboy, Laney 7 Boesiger, Maisie 8 Rodriguez, Lexi 9 Orr, Kennedi 15 Jackson, Andi 15 Jackson, Andi 15 Jackson, Andi 22 Krause, Lindsay 27 Murray, Harper TEAM Totais Attack By Set	O 2 0 4 5 K E TA ■ 3 1 1 5 3 4 1 1 5 ■ 3 4 1 1 5 3 4 1 1 1 1 5 3 4 1	PRI Ast Err TA Pct St 000 40 .79 506 1 273 1 .1000 .000 . 0000 . . 0.000 . .000 0000 . . 0.000 . .000 0000 . . 0.000 . .000 2400 . 33 .000 . .000 182 1 .2 .000 . .000 . 516 . . .000 . .000 . 0014:22 . .000 . <td< td=""><td>000000 000 7 . 1.000</td><td>Block PH 00 BS BA BE BHE PI 1 1 2.0 20 20 20 2 . . . 00 00 16 . . . 00 16 . . . 00 1 .2 . . 00 1 .2 . . 00 1 .3 . . . 1 .3 11 .3 . . 165 11 .3 . . 165 </td><td>MATCH 16: #2 NEBP ## Michigan St. 1 losia, Nalani 2 Staniszewska, Karolina 6 Okur, Nil 12 Dozema, Evie 13 Moore, Aliyah 14 Holdem, Taylah 16 Kelly, Grace 17 Swain, Jayhlin 18 Mulsenga, Rachel 19 McArtur, Ananal 28 Bishop, Julia TEAM Totals</td><td>2 3 K L L 4 </td><td>Attack Set E TA Pot Att Err TA 1 0.00 A 21 Att Err TA 1 2 00 - 3 3 1 2 00 - 1 2 2 8 00 - 1 2 9 41 0.73 - 1 2 2 30 00 - 1 2 1 0.00 8 - 1 2 1 35 - - 2 2 1 1.000 2 - 9 - - 1 1.000 2 - 9 - - - 1 0.000 18 - 2 - - 1 0.000 18 - - -</td><td>190 2 17 882 2 1 8 1 0 0 1 1 0 0 1 1 0 0 1 1 0 0 1 1 0 0 1 1 0 0 1 1 0 0 0 1 1 0 0 0 0 1 1 0 0 0 1 1 0 0 0 1 1 0 0 1 1 0 0 1 1 0 1 1 0 0 1 1 0 0 1 1 0 0 1 1 0 0 1 1 0 0 1 1 0 1 1 0 0 1 1 1 1 1 1 1 1 1 1 1 1 1 1 1 1 1 1<td>OP Part DB BS BA BHE B</td></td></td<>	000000 000 7 . 1.000	Block PH 00 BS BA BE BHE PI 1 1 2.0 20 20 20 2 . . . 00 00 16 . . . 00 16 . . . 00 1 .2 . . 00 1 .2 . . 00 1 .3 . . . 1 .3 11 .3 . . 165 11 .3 . . 165 	MATCH 16: #2 NEBP ## Michigan St. 1 losia, Nalani 2 Staniszewska, Karolina 6 Okur, Nil 12 Dozema, Evie 13 Moore, Aliyah 14 Holdem, Taylah 16 Kelly, Grace 17 Swain, Jayhlin 18 Mulsenga, Rachel 19 McArtur, Ananal 28 Bishop, Julia TEAM Totals	2 3 K L L 4	Attack Set E TA Pot Att Err TA 1 0.00 A 21 Att Err TA 1 2 00 - 3 3 1 2 00 - 1 2 2 8 00 - 1 2 9 41 0.73 - 1 2 2 30 00 - 1 2 1 0.00 8 - 1 2 1 35 - - 2 2 1 1.000 2 - 9 - - 1 1.000 2 - 9 - - - 1 0.000 18 - 2 - - 1 0.000 18 - - -	190 2 17 882 2 1 8 1 0 0 1 1 0 0 1 1 0 0 1 1 0 0 1 1 0 0 1 1 0 0 1 1 0 0 0 1 1 0 0 0 0 1 1 0 0 0 1 1 0 0 0 1 1 0 0 1 1 0 0 1 1 0 1 1 0 0 1 1 0 0 1 1 0 0 1 1 0 0 1 1 0 0 1 1 0 1 1 0 0 1 1 1 1 1 1 1 1 1 1 1 1 1 1 1 1 1 1 <td>OP Part DB BS BA BHE B</td>	OP Part DB BS BA BHE B
## Nebraska 2 Reilly, Bergen 5 Allick, Bekka 6 Choby, Laney 7 Boesiger, Maisie 8 Rodriguez, Lexi 9 Orr, Kennedi 13 Beason, Merritt 15 Jackson, Andi 22 Krause, Lindsay 27 Murray, Harper TEAM Totals Attack By Set Set K E TA Pct Sideout 1 9 7.489 200 18-27 2 15 4.34 324 11-18 3 14 23 .565 13-14	O 2 0 4 5 K E TA 0 2 0 4 5 S K E TA 1 1 5 3 4 1 1 5 1 1 5 1 1 3 1 1 5 1 1 5 1 1 5 1 1 5 1 1 5 1 1 5 1 1 5 1 1 5 1 1 5 1 1 5 1 1 5 1 1 5 3 1 4 2 3 5 3 1 4 2 3	Pel Ast Set T.A. Pel S.V. 00 40 .79 .56 1 273 1 .1000 .000 .000 000 .000 .000 .000 000 .000 .000 .000 240 .000 . .000 519 .000 . .000 423 .000 . .000 000 .000 . .000 519 .000 . .000 6 .000 . 000 .000 . 000 000 000 1000 000	SE TA Peta 0 RE Peta 5 14 44.3 . .000 . 0000 . .000 . 0000 . .000 . 1000 15 .1000 1 2 500 . .000 . 1000 15 .1000 . .000 2 10 800 . .000 . .000 1 28 84 4 1 1800 . .000 1 27 80 846 44 4 .001 1 28 846 14 2.000 . .000 1 27 848 14 4 .001 .001 1 2 3 . .002 . .000 . 1 2 3 . .002 . .001 . .001 . .001 <td>Block PHE PHE PL 00 BS AE BHE PHE PL 1 1 2 . 20 20 1 1 2 . . 00 2 . . . 00 10 . . . 00 11 . 2 . . 00 1 . 2 . . 00 1 . 2 . . 00 1 . 2 . . 00 1 . 2 . . 00 1 00 46 1 1 . . 00 3LOCKS 6.0 . . . 15-0.6-0 3.12, 1-5 . .</td> <td>## Michigan St. 1 Iosia, Nalani 2. Staniszewska, Karolina 6 Vkur, Nil 12. Doezema, Evie 13 13< Moze, Allyah</td> 14 14 Hoidem, Taylah 16 Kelly, Grace, Allyah 19 McArthur, Amani 28 Berger, Cameron 25 Bishop, Julia TEAM Totals Attack Sy Set 28 6 28 6 28 14 29 7 3 13 7 74 3 7	Block PHE PHE PL 00 BS AE BHE PHE PL 1 1 2 . 20 20 1 1 2 . . 00 2 . . . 00 10 . . . 00 11 . 2 . . 00 1 . 2 . . 00 1 . 2 . . 00 1 . 2 . . 00 1 . 2 . . 00 1 00 46 1 1 . . 00 3LOCKS 6.0 . . . 15-0.6-0 3.12, 1-5 . .	## Michigan St. 1 Iosia, Nalani 2. Staniszewska, Karolina 6 Vkur, Nil 12. Doezema, Evie 13 13< Moze, Allyah	() 2 () 4 5 S K L L L 4 . 	Attack Set E TA Pot Att Err TA 1 0.00 A 21 Att Err TA 1 2 00 - 3 3 1 2 00 - 1 2 2 8 00 - 1 2 9 41 0.73 - 1 2 2 30 00 - 1 2 1 0.00 8 - 1 2 1 35 - - 2 2 1 1.000 2 - 9 - - 1 1.000 2 - 9 - - - 1 0.000 18 - 2 - - 1 0.000 18 - - -	Peri SA TA Peri O RE 000 000 000 000 000 <td< td=""><td>OP DO Block PIE DE BAL BHE BHE PIE 1000 15 . . . 20 1000 5 . . . 00 1000 5 . . . 00 1000 5 . . . 00 000 982 8 1 2 . . . 00 1000 1 982 8 1 2 . . . 00 1000 1 00 . . . 00 . . . 00 . . . 00 . . . 00 . . . 00 . . . 00</td></td<>	OP DO Block PIE DE BAL BHE BHE PIE 1000 15 . . . 20 1000 5 . . . 00 1000 5 . . . 00 1000 5 . . . 00 000 982 8 1 2 . . . 00 1000 1 982 8 1 2 . . . 00 1000 1 00 . . . 00 . . . 00 . . . 00 . . . 00 . . . 00 . . . 00
## Nebraska 2 Reilly, Bergen 5 Allick, Bekka 6 Choboy, Laney 7 Boesiger, Masie 8 Rodriguez, Lexi 9 Orr, Kennedi 13 Beason, Merritt 15 Jackson, Andi 22 Krause, Lindsay 27 Murray, Harper TEAM Totals Attack By Set Set K E TA Pct Sideout 1 19 7 48 280 18-27 2 15 4 34 342 11-18	O 2 0 4 5 S K E TA 0 1 1 5 1 1 5 1 1 5 0 1	Ped Ast Set Ped Ast Ent TA Ped Soft 273 1 1 1000 0000 0000 0000	SE TA Pei 0 RE Pei 5 14 443 - - - - - 000 - - 000 - - 000 12 500 - - 000 - - 000 13 1000 15 - 000 - - 000 2 10 800 - - 000 - - 000 2 10 800 - - 000 - - 000 2 10 800 - - 000 - - 000 - 000 - 000 - 000 - 000 - 000 - 000 - 000 - 000 - 000 - 000 - 000 - 000 - 000 - 000 - 000 - 000 -	Block Block BHE PHE PH 1 1 2 2 2 1 1 2 3 4 00 2 - - 4 00 1 1 2 - 4 00 1 - 2 - 4 00 1 - 3 - 1 120 1 - 3 - 1 00 1 - 3 - 120 120 1 - 3 - - 600 31 - - - 600 3150 5 - - - 600 3150 600 3150 6 1 10 120 120 120 120 1 - - - 4 100 100 100 3 - -	## Michigan St. 1 losia, Nalani 2 Staniszewska, Karolina 6 Okur, Nil 2 Doezema, Evie 13 13 Moze, Alyah 14 Holdem, Taylah 16 Kely, Grace 17. Swain, Jayhlin 18 18 Mizen, Cance 19 Mozer, Mayah 16 Kely, Grace 17 Swain, Jayhlin 18 Mizenga, Rachel 19 McArthur, Amani 28 Berger, Cameron 28 Bishop, Julia Tetals Tatas Attack By Set Sa 2 8 6 30 7 4.4 31 7 3 40 Orr, Kennedi 11 13 Batenhorst, Ally 15 9 Swain, Maryitt 14 18 Batenhorst, Ally 15 19 Jackson, Andi 14 19 Totats Totats <td>3 3 1 1 1 <td>Attack E Set E Set E Set E</td><td>Peri SA SE TA Peri O RE Para O RE Para Para<</td><td>$\begin{array}{c c c c c c c c c c c c c c c c c c c$</td></td>	3 3 1 1 1 <td>Attack E Set E Set E Set E</td> <td>Peri SA SE TA Peri O RE Para O RE Para Para<</td> <td>$\begin{array}{c c c c c c c c c c c c c c c c c c c$</td>	Attack E Set E Set E Set E	Peri SA SE TA Peri O RE Para O RE Para Para<	$\begin{array}{c c c c c c c c c c c c c c c c c c c $
## Nebraska 2 Reilly, Bergen 5 Allick, Bekka 6 Choboy, Lancy 7 Boesiger, Maisie 8 Rodriguez, Lexi 9 Orr, Kennedi 13 Beason, Meritt 15 Jackson, Andi 22 Krause, Lindsay 27 Murray, Harper TEAM Totals Attack By Set Set K E TA Pct Sideout 1 19 7 48 220 18-27 2 15 4 24 324 11-83 3 14 1 23 .965 13-14 ## Michigan 1 Nyambio, Screna 3 Humphrey, Brooke 4 Johnson, Scottee 6 McBurrows, Saj 10 Greskovics, Carly 13 Vaulet, Valentina 17 Boney, Jacque 19 Cuchran, Maddi 27 Murray, Kendall TEAM Totals Attack By Set Set K E TA Pct Sideout 1 12 2 35 266 18-29	Q Q 4 5 K Attack 3 4 1 1 1 1 5 1 1 3 4 1 </td <td>Ped Ast Set Ped Set Err TA Ped Set 273 1 1 1000 .000 <</td> <td>SE TA Ped 0 RE Ped 5 14 443 - - - 000 - 000 - - 000 - 000 1 200 - - 000 - 000 - 000 12 500 - - 000<!--</td--><td>$\begin{array}{c c c c c c c c c c c c c c c c c c c$</td><td>## Michigan St. 1 Iosia, Nalani 2 Staniszewska, Karolina 6 Okur, Nil 2 Doezema, Evie 13 13 Moze, Alyah 14 Holdem, Taylah 15 Moze, Alyah 16 Kelly, Grace 17 Swain, Jayhlin 18 Musen, Cameron 25 Bishop, Julia TEA Totals Attack By Set Set Set K Total Attack By Set Set Set K Total 2 8 Grave, Cameron 25 3 7 34 363 4 7 3 24 11 4 7 3 24 114 14-22 4 7 3 24 116 14-22 9 Orr, Kennedi 11 Kubik, Hayden 13 Batenhorst, Ally 15 Jackson, Andi 22 Krause, Lindsay 27 <td< td=""><td>(2 2 3 4 5 5 K (4 5 4 7 3 3 - 3 - 4 7 3 - 4 7 - 4 7 - 4 6</td><td>Attack E TA Set E TA Set E TA Set E TA Pert E At Err TA 21 2 3 3 4 1 2 2 9 1 1 3 3 4 1 2 2 9 1 1 1 2 2 1 2 2 1 2 1 2 2 1 2 2 1</td><td>Peri SA SE TA Peri O Peri O PE Peri O PE PE<</td><td>$\begin{array}{c c c c c c c c c c c c c c c c c c c$</td></td<></td></td>	Ped Ast Set Ped Set Err TA Ped Set 273 1 1 1000 .000 <	SE TA Ped 0 RE Ped 5 14 443 - - - 000 - 000 - - 000 - 000 1 200 - - 000 - 000 - 000 12 500 - - 000 </td <td>$\begin{array}{c c c c c c c c c c c c c c c c c c c$</td> <td>## Michigan St. 1 Iosia, Nalani 2 Staniszewska, Karolina 6 Okur, Nil 2 Doezema, Evie 13 13 Moze, Alyah 14 Holdem, Taylah 15 Moze, Alyah 16 Kelly, Grace 17 Swain, Jayhlin 18 Musen, Cameron 25 Bishop, Julia TEA Totals Attack By Set Set Set K Total Attack By Set Set Set K Total 2 8 Grave, Cameron 25 3 7 34 363 4 7 3 24 11 4 7 3 24 114 14-22 4 7 3 24 116 14-22 9 Orr, Kennedi 11 Kubik, Hayden 13 Batenhorst, Ally 15 Jackson, Andi 22 Krause, Lindsay 27 <td< td=""><td>(2 2 3 4 5 5 K (4 5 4 7 3 3 - 3 - 4 7 3 - 4 7 - 4 7 - 4 6</td><td>Attack E TA Set E TA Set E TA Set E TA Pert E At Err TA 21 2 3 3 4 1 2 2 9 1 1 3 3 4 1 2 2 9 1 1 1 2 2 1 2 2 1 2 1 2 2 1 2 2 1</td><td>Peri SA SE TA Peri O Peri O PE Peri O PE PE<</td><td>$\begin{array}{c c c c c c c c c c c c c c c c c c c$</td></td<></td>	$ \begin{array}{c c c c c c c c c c c c c c c c c c c $	## Michigan St. 1 Iosia, Nalani 2 Staniszewska, Karolina 6 Okur, Nil 2 Doezema, Evie 13 13 Moze, Alyah 14 Holdem, Taylah 15 Moze, Alyah 16 Kelly, Grace 17 Swain, Jayhlin 18 Musen, Cameron 25 Bishop, Julia TEA Totals Attack By Set Set Set K Total Attack By Set Set Set K Total 2 8 Grave, Cameron 25 3 7 34 363 4 7 3 24 11 4 7 3 24 114 14-22 4 7 3 24 116 14-22 9 Orr, Kennedi 11 Kubik, Hayden 13 Batenhorst, Ally 15 Jackson, Andi 22 Krause, Lindsay 27 <td< td=""><td>(2 2 3 4 5 5 K (4 5 4 7 3 3 - 3 - 4 7 3 - 4 7 - 4 7 - 4 6</td><td>Attack E TA Set E TA Set E TA Set E TA Pert E At Err TA 21 2 3 3 4 1 2 2 9 1 1 3 3 4 1 2 2 9 1 1 1 2 2 1 2 2 1 2 1 2 2 1 2 2 1</td><td>Peri SA SE TA Peri O Peri O PE Peri O PE PE<</td><td>$\begin{array}{c c c c c c c c c c c c c c c c c c c$</td></td<>	(2 2 3 4 5 5 K (4 5 4 7 3 3 - 3 - 4 7 3 - 4 7 - 4 7 - 4 6	Attack E TA Set E TA Set E TA Set E TA Pert E At Err TA 21 2 3 3 4 1 2 2 9 1 1 3 3 4 1 2 2 9 1 1 1 2 2 1 2 2 1 2 1 2 2 1 2 2 1	Peri SA SE TA Peri O Peri O PE Peri O PE PE<	$\begin{array}{c c c c c c c c c c c c c c c c c c c $

2023 BOX SCORES

OCT. 14, 2023

				At	tack			s	Set			Se	erve		R	ecer	tion			Block	c	L 1	
## Penn St.	1 2 3 4 5	s	к	E	TA	Pct	Ast			Pct	SA	SE		Pct	0	RE		Dig				BHE	Р
1 Trammell, Taylor		3	2	1	6	.167				.000				.000	2		1.000			2			3
2 Bilinovic, Maddy		3				.000	2		3	.667		1	12	.917	12		1.000	6					0
3 Grimes, Gillian	LLL	3				.000	1		10	.100		2	21	.905	7		1.000	15					0
5 Podraza, Mac		3	1		3	.333	27		84	.321		1	6	.833			.000	4		2	1		2
8 Hannah, Camryn		3	7	5	20	.100				.000				.000			.000	2		1			7
9 Mruzik, Jess		3	12	8	55	.073			1	.000		2	11	.818	18	2	.900	6	1	3			14
10 Starck, Anjelina		2			1	.000			2	.000			4	1.000	16		1.000	7					0
12 Kuerschen, Cassie		1				.000				.000			2	1.000	3		1.000						0
17 Weatherington, Zoe	-	1	3	2	10	.100				.000				.000			.000			2			4.
19 Markley, Alexa		2	2	3	8	125			2	.000			1	1.000			.000						2.
20 Holland, Allie		3	5		8	.625			1	.000		2	4	.500			.000	1	1	6			9.
24 Menger, Quinn		3				.000			4	.000			4	1.000			.000	1					0.
TEAM						.000				.000				.000			.000						0.
Totals		3	32	19	111	.117	30		107	.280		8	65	.877	58	2	.967	42	2	16	1	•	42
Attack By Set														т	ота	AL T	EAM B	LOC	скѕ		1	0.0	
Set K E TA Pct Sideout	Pct						тsc	-00	= 0				1	2		3				т.,		acord	
1 12 5 44 .159 14-24	58%						nn S		ES			(m)		-		-							s:
2 9 5 26 154 15-25	60%											(0)	22			19					4, 7-		
3 11 9 41 .049 13-24	54%					Ne	bras	ка				(3)	25	25	2	25				17-	0, 8-	0	
## Nebraska					tack TA				Set			Se SE	erve	Pct		ecep RE	otion Pct			Block		BHE	P
	1 ② 3 4 5	s	ĸ	E				Err		Pct	5A				-	IXE.		-	100		DL	Dric	
2 Reilly, Bergen		3	2	1	4	.250	33	Err	80	.412		3	11	.727			.000	9		3			
2 Reilly, Bergen 5 Allick, Bekka		3 3		_		.250 .154	33		80 2	.412 .000				.727			.000 .000	9 3			. 1		7.
2 Reilly, Bergen 5 Allick, Bekka 6 Choboy, Laney		3 3 3	2 6	1	4	.250 .154 .000	33 2		80 2 2	.412 .000 1.000		3	11	.727 .000 .000	5		.000 .000 1.000	9 3 1		3			7.
2 Reilly, Bergen 5 Allick, Bekka 6 Choboy, Laney 8 Rodriguez, Lexi		3 3 3 3	2 6	1	4	.250 .154 .000 .000	33		80 2	.412 .000 1.000 .444	эл		11 15	.727 .000 .000 .867			.000 .000 1.000 1.000	9 3 1 18		3			7. 0.
2 Reilly, Bergen 5 Allick, Bekka 6 Choboy, Laney 8 Rodriguez, Lexi 9 Orr, Kennedi		3 3 3 3 3	2 6	1	4	.250 .154 .000 .000 .000	33 2		80 2 2	.412 .000 1.000 .444 .000		3 2	11 15 11	.727 .000 .000 .867 1.000	5 23		.000 .000 1.000 1.000 .000	9 3 1 18		3		-	7. 0. 0.
2 Reilly, Bergen 5 Allick, Bekka 6 Choboy, Laney 8 Rodriguez, Lexi 9 Orr, Kennedi 11 Kubik, Hayden		3 3 3 3 3 1	2 6	1 4	4 13	.250 .154 .000 .000 .000 .000	33 2 4		80 2 2 9	.412 .000 1.000 .444 .000 .000		3 2 1	11 15 11 1	.727 .000 .000 .867 1.000 .000	5		.000 .000 1.000 1.000 .000 1.000	9 3 1 18 1		3			7. 0. 0. 0.
2 Reilly, Bergen 5 Allick, Bekka 6 Choboy, Laney 8 Rodriguez, Lexi 9 Orr, Kennedi 11 Kubik, Hayden 13 Beason, Merritt		3 3 3 3 3 1 3	2 6 13	1 4 2	4 13	.250 .154 .000 .000 .000 .000 .333	33 2		80 2 2	.412 .000 1.000 .444 .000 .000 .333		3 2	11 15 11	.727 .000 .000 .867 1.000 .000 .700	5 23		.000 .000 1.000 1.000 .000 1.000 .000	9 3 1 18 1 4		3 3 3	1	-	7. 0. 0. 0. 14
2 Reilly, Bergen 5 Allick, Bekka 6 Choboy, Laney 8 Rodriguez, Lexi 9 Orr, Kennedi 11 Kubik, Hayden 13 Beason, Merritt 15 Jackson, Andi		3 3 3 3 3 1 3 3 3	2 6 13 2	1 4 2 2	4 13	.250 .154 .000 .000 .000 .333 .000	33 2 4 1		80 2 9 3	.412 .000 1.000 .444 .000 .000 .333 .000	· · ·	3 2 1 3	11 15 11 1 10	.727 .000 .000 .867 1.000 .000 .700 .000	5 23 1		.000 .000 1.000 .000 1.000 .000 .000	9 3 1 18 1 4		3 3 3 5			7. 0. 0. 0. 14 4.
2 Reilly, Bergen 5 Allick, Bekka 6 Choboy, Laney 8 Rodriguez, Lexi 9 Orr, Kennedi 11 Kubik, Hayden 13 Beason, Merritt 15 Jackson, Andi 22 Krause, Lindsay		3 3 3 3 1 3 3 3 3 3 3	2 6 13 2 13	1 4 2 2 4	4 13	.250 .154 .000 .000 .000 .333 .000 .300	33 2 4 1 1	-	80 2 9 3 2	.412 .000 1.000 .444 .000 .000 .333 .000 .500		3 2 1 3 1	11 15 11 1 10 9	.727 .000 .867 1.000 .000 .700 .000 .889	5 23 1 5		.000 .000 1.000 .000 1.000 .000 .000 1.000	9 3 1 18 1 4 3		3 3 3	1		7. 0. 0. 14 4. 16
2 Reilly, Bergen 5 Allick, Bekka 6 Choboy, Laney 8 Rodriguez, Lexi 9 Orr, Kennedi 11 Kubik, Hayden 13 Beason, Merritt 15 Jackson, Andi 22 Krause, Lindsay 27 Murray, Harper		3 3 3 3 3 1 3 3 3	2 6 13 2	1 4 2 2	4 13	.250 .154 .000 .000 .000 .333 .000 .300 .273	33 2 4 1		80 2 9 3	.412 .000 1.000 .444 .000 .333 .000 .500 .429	· · ·	3 2 1 3	11 15 11 1 10	.727 .000 .000 .867 1.000 .000 .700 .000 .889 .812	5 23 1		.000 .000 1.000 1.000 .000 1.000 .000 1.000 1.000	9 3 1 18 1 4		3 3 3 5	1		7. 0. 0. 14 4. 16 10
2 Relily, Bergen 5 Allick, Bekka 6 Choby, Laney 8 Rodriguez, Lexi 9 Orr, Kennedi 11 Kubik, Hayden 13 Beason, Merritt 15 Jackson, Andi 22 Krause, Lindsay 27 Kurray, Harper TEAM		3 3 3 3 3 1 3 3 3 3 3 3 3	2 6 13 13 13 10	1 4 2 2 4 4	4 13	.250 .154 .000 .000 .000 .333 .000 .300 .273 .000	33 2 4	· · · · · · · · · ·	80 2 9 3 2 7	.412 .000 1.000 .444 .000 .333 .000 .500 .429 .000		3 2 1 3 1 3	11 15 11 1 10 9 16	.727 .000 .000 .867 1.000 .000 .700 .000 .889 .812 .000	23 1 5 23		.000 .000 1.000 .000 1.000 .000 .000 1.000 1.000 .000	9 3 1 18 1 4 3 8		3	1		7. 0. 0. 14 4. 16 10 0.
2 Reilly, Bergen 5 Allick, Bekka 6 Choboy, Laney 8 Rodriguez, Lexi 9 Orr, Kennedi 11 Kubik, Hayden 13 Beason, Merritt 15 Jackson, Andl 22 Krause, Lindsay 22 Krause, Lindsay 22 Krause, Lindsay 27 Kurzy, Harper TEAM Totals		3 3 3 3 3 1 3 3 3 3 3 3 3	2 6 13 13 13 10	1 4 2 2 4 4	4 13	.250 .154 .000 .000 .000 .333 .000 .300 .273	33 2 4	· · · · · · · · · ·	80 2 9 3 2	.412 .000 1.000 .444 .000 .333 .000 .500 .429		3 2 1 3 1 3	11 15 11 1 10 9	.727 .000 .000 .867 1.000 .000 .700 .000 .889 .812	23 1 5 23		.000 .000 1.000 1.000 .000 1.000 .000 1.000 1.000	9 3 1 18 1 4 3 8		3 3 3 5	1		3. 7. 0. 0. 0. 14 4. 16 10 0. 56
2 Reilly, Bergen 5 Allick, Bekka 6 Choboy, Laney 8 Rodriguez, Lexi 9 Orr, Kennedi 11 Kubik, Hayden 13 Beason, Merritt 15 Jackson, Andi 22 Krause, Lindsay 22 Krause, Lindsay 22 Krause, Lindsay 27 Murray, Harper TEAM Totals Attack By Set		3 3 3 3 3 1 3 3 3 3 3 3 3	2 6 13 13 13 10	1 4 2 2 4 4	4 13	.250 .154 .000 .000 .000 .333 .000 .300 .273 .000	33 2 4	· · · · · · · · · ·	80 2 9 3 2 7	.412 .000 1.000 .444 .000 .333 .000 .500 .429 .000		3 2 1 3 1 3	11 15 11 1 10 9 16	.727 .000 .000 .867 1.000 .700 .000 .889 .812 .000 .822	5 23 1 5 23 5 57	· · · · · ·	.000 .000 1.000 .000 1.000 .000 .000 1.000 1.000 .000	9 3 1 18 1 4 3 8 47	· · · · ·	3	· · · · · · · · · · · · · · · · · · ·		7 0 0 14 4 16 10 0
2 Reilly, Bergen 5 Allick, Bekka 6 Choby, Laney 8 Rodriguez, Lexi 9 Orr, Kennedi 11 Kubik, Hayden 13 Beason, Merritt 15 Jackson, Andi 22 Krause, Lindsay 22 Krause, Lindsay 22 Krause, Lindsay 22 Krause, Lindsay 22 Krause, Berger TEAM Totals Attack By Set Set K E TA Pct Sideout		3 3 3 3 3 1 3 3 3 3 3 3 3	2 6 13 13 13 10	1 4 2 2 4 4	4 13	.250 .154 .000 .000 .333 .000 .300 .273 .000 .269	33 2 4 1 1 3 44	· · · · · · · ·	80 2 9 3 2 7 105	.412 .000 1.000 .444 .000 .333 .000 .500 .429 .000 .419	· · · · · · · · · · · · · · · · · · ·	3 2 1 3 1 3 13	111 15 11 1 10 9 16 73	.727 .000 .000 .867 1.000 .000 .700 .000 .889 .812 .000 .822	5 23 1 5 23 1 5 57 57		.000 .000 1.000 .000 1.000 .000 1.000 1.000 1.000 1.000 EAM B	9 3 1 18 1 4 3 8 47 LOC		3 3	· · · · · · · · · · · · · · · · · · ·		7. 0. 0. 14 4. 16 10 0.
2 Reilly, Bergen 5 Allick, Bekka 6 Choboy, Laney 8 Rodriguez, Lexi 9 Orr, Kennedi 11 Kubik, Hayden 13 Beason, Merritt 15 Jackson, Andl 22 Krause, Lindsay 22 Krause, Lindsay 22 Krause, Lindsay 22 Krause, Lindsay 24 Krause, Bergen Totals Attack By Set Set K E TA Pct Sideout 1 18 5 46 283 15-23	Pct 65%	3 3 3 3 3 1 3 3 3 3 3 3 3	2 6 13 13 13 10	1 4 2 2 4 4	4 13	.250 .154 .000 .000 .333 .000 .300 .273 .000 .269	33 2 4 1		80 2 9 3 2 7 105	.412 .000 1.000 .444 .000 .333 .000 .500 .429 .000 .419		3 2 1 3 1 3 13	11 15 11 1 10	.727 .000 .000 .867 1.000 .700 .700 .000 .889 .812 .000 .822 T	5 23 1 5 23 57 57 0T/		.000 .000 1.000 .000 1.000 .000 1.000 1.000 1.000 EAM B	9 3 1 18 1 4 3 8 47 LOC	CKS	3 3	· · · · · · · · · · · · · · · · · · ·		7. 0. 0. 14 4. 16 10 0.
2 Reilly, Bergen 5 Allick, Bekka 6 Choboy, Laney 8 Rodrayez, Lexi 9 Orr, Kennedi 11 Kubik, Hayden 13 Beason, Merritt 15 Jackson, Andi 22 Krause, Lindsay 22 Krause, Lindsay 22 Krause, Lindsay 22 Kause, Lindsay 22 Kause, Lindsay 22 Kause, Lindsay 22 Kause, Lindsay 21 Kause, Lindsay 2		3 3 3 3 3 1 3 3 3 3 3 3 3	2 6 13 13 13 10	1 4 2 2 4 4	4 13	.250 .154 .000 .000 .000 .333 .000 .273 .000 .269 Sit Da	33 2 4		80 2 9 3 2 7 105	.412 .000 1.000 .444 .000 .333 .000 .500 .429 .000 .419 .000 .419	2 2 2 2	3 2 1 3 13	11 15 11 10 9 16 73 (Bol end	.727 .000 .000 .867 1.000 .000 .700 .000 .889 .812 .000 .822 T T D Dev : 855	5 23 1 5 23 5 57 0T/ 0T/ 23		.000 .000 1.000 .000 .000 1.000 1.000 1.000 T.000 EAM B Sport	9 3 1 18 1 4 3 8 47 LOC s C e: :	CKS entu	3 3 3 5 2 16 er)	1		7. 0. 0. 14 4. 16 10 0.
2 Reilly, Bergen 5 Allick, Bekka 6 Choboy, Laney 8 Rodriguez, Lexi 9 Orr, Kennedi 11 Kubik, Hayden 13 Beason, Merritt 15 Jackson, Andi 22 Krause, Lindsay 22 Krause, Lindsay 22 Kause, Lindsay 22 Kause, Lindsay 24 Kause, Berger TeAM Totals Attack By Set Set K E TA Pct Sideout 1 18 5 4 283 15-23	Pct 65% 68%	3 3 3 3 3 1 3 3 3 3 3 3 3	2 6 13 13 13 10	1 4 2 2 4 4	4 13	.250 .154 .000 .000 .333 .000 .333 .000 .273 .000 .269 Sit Da Re	33 2 4		80 2 9	.412 .000 1.000 .444 .000 .333 .000 .500 .429 .000 .419 .000 .419	2 2 2 2	3 2 1 3 13	11 15 11 10 9 16 73 (Bol end	.727 .000 .000 .867 1.000 .000 .700 .000 .889 .812 .000 .822 T T D Dev : 855	5 23 1 5 23 5 57 0T/ 0T/ 23		.000 .000 1.000 .000 1.000 .000 1.000 1.000 1.000 EAM B	9 3 1 18 1 4 3 8 47 LOC s C e: :	CKS entu	3 3 3 5 2 16 er)	1		7. 0. 0. 14 4. 16 10 0.
2 Reilly, Bergen 5 Allick, Bekka 6 Choboy, Laney 8 Rodriguez, Lexi 9 Orr, Kennedi 11 Kübik, Hayden 13 Beason, Merritt 15 Jackson, Andi 22 Krause, Lindsay 22 Krause, Lindsay 22 Kause, Lindsay 22 Kause, Lindsay 22 Kause, Lindsay 22 Kause, Lindsay 22 Kause, Lindsay 23 Kause, Lindsay 24 Kause, Lindsay 2	Pct 65% 68%	3 3 3 3 3 1 3 3 3 3 3 3 3	2 6 13 13 13 10	1 4 2 2 4 4	4 13	.250 .154 .000 .000 .333 .000 .333 .000 .273 .000 .269 Sit Da Re	33 2 4		80 2 9	.412 .000 1.000 .444 .000 .333 .000 .500 .429 .000 .419 .419 .419 .000 .419 .000 .419 .000 .419 .000 .419 .000 .419 .000 .410 .000 .000 .000 .000 .000 .000	2 2 1 1 1 1 1 1 1 1 1 1 1 1 1 1 1	3 2 1 3 1 3 13 13	11 15 11 1 10 9 16 73 (Bol end yn (.727 .000 .000 .867 1.000 .000 .700 .000 .889 .812 .000 .822 T T D Dev : 855	5 23 1 5 23 5 57 0T/ 0T/ 23		.000 .000 1.000 .000 1.000 .000 1.000 1.000 1.000 EAM B Sport Tim Sarah	9 3 1 18 4 3 8 47 LOC e: 1 1 M	CKS entu	3 3 3 5 2 16 er)	1		7. 0. 0. 14 4. 16 10 0.
2 Reilly, Bergen 5 Allick, Bekka 6 Choboy, Laney 8 Rodriguez, Lexi 9 Orr, Kennedi 11 Kübik, Hayden 13 Beason, Merritt 15 Jackson, Andi 22 Krause, Lindsay 22 Krause, Lindsay 22 Kause, Lindsay 22 Kause, Lindsay 22 Kause, Lindsay 22 Kause, Lindsay 22 Kause, Lindsay 23 Kause, Lindsay 24 Kause, Lindsay 2	Pct 65% 68%	3 3 3 3 3 1 3 3 3 3 3 3 3	2 6 13 13 13 10	1 4 2 2 4 4	4 13	.250 .154 .000 .000 .333 .000 .273 .000 .269 Sit Da Re Ni	33 2 4		80 2 9	.412 .000 1.000 .444 .000 .333 .000 .500 .429 .000 .419 .000 .419	2 2 2 1 1 1 1	3 2 1 3 13	11 15 11 10 9 16 73 (Bol end	.727 .000 .000 .867 1.000 .000 .700 .000 .889 .812 .000 .822 T T D Dev : 855	5 23 1 5 23 5 57 0T/ 0T/ 23		.000 .000 1.000 .000 1.000 .000 1.000 1.000 1.000 EAM B Sport Tim Sarah	9 3 1 18 1 4 3 8 47 LOC s C e: :	CKS entu	3 3 3 5 2 16 er)	1		7 0 0 14 4 16 10 0

MATCH 17: #2 NEBRASKA 3, #13 PENN STATE 0

		1		At	tack				Set	1			rve	- 1	R	ecep				Block		1	
lebraska	1 2 3 4 5		к	Е	TA	Pct	Ast	Err	TA	Pct	SA	SE	TA	Pct	0	RE	Pct	Dig	BS	BA	BE	BHE	F
Reilly, Bergen		3	2	1	3	.333			72	.528	2	2	13	.846			.000				.		4
Allick, Bekka		3	9	1	10	.800			1	.000				.000			.000			2			1
Choboy, Laney		3				.000				.000		2	10	.800	7		1.000						0
Rodriguez, Lexi	LLL	3				.000			4	.250	2	1	14	.929	11	3	.786						1
Drr, Kennedi		3				.000			1	1.000				1.000			.000						
Beason, Merritt		3	13		31	.323			6	.333	1	1	11	.909			.000			3			1
Batenhorst, Ally		3	4	2	16	.125				.000		1	1	.000	2		1.000			1			
ackson, Andi		3	7	1	9	.667				.000				.000			.000		1	2			
Aurray, Harper		3	10	3	17	.412			2	.000	4	4	16	.750	23	1	.958	4			.		1
EAM						.000				.000				.000			.000						
otals		3	45	11	86	.395	42		86	.488	9	11	73	.849	43	4	.915	35	1	8			5
ack By Set														т	ота	N TI	FAM F	81.00	ска		5	.0	
et K E TA Pct Sideout	Pct					-														-			
17 3 29 .483 10-16	62%						TSC		ES				1	2		3						cord	s:
14 1 24 .542 12-16	75%						bras					(3)	25	25		25				18-0	,		
14 7 33 .212 15-22	68%					No	orthv	vest	ern		1	(0)	15	16	2	21				9-10	, 3-6		
		L.	1	At	tack		1	:	Set			Se	irve	1	R	ecep	tion			Block	1	1	I
Northwestern	1 2 3 4 5	s	к	Е	TA	Pct	Ast	Err	TA	Pct	SA	SE	TA	Pct	0	RE	Pct	Dig	BS	BA	BE	BHE	
Vright, Drew	000	3				.000	1		3	.333			9	1.000	12		1.000	3					5
Chinn, Maddy		2		2	6	333			2	.000			0	.000	4	1	.800			1			
Rousseau. Alexa		3	1	1	9	.000	21		64	328	1	1	8	.875	1		1.000	3					
Stinson, Ellee	LLL	3				.000			7	.000		1	9	.889	10	3	.769	7					
odson. Leilani		3	5	3	12	.167			1	.000	1	2	5	.600			.000		1	3	1		
lernandez. Averie		3	11	3	31	258			3	000	2	-	12	1 000	9	1	900	6		1			1
Carter, Lauren	0	1				.000				.000		1	1	.000			.000				1		
fill, Kennedy		3	3	1	7	.286			1	.000				.000	1		1.000	i.	1				
Randorf, Kathryn		2	2		8	250	-			000				000	6		1 000			1			
Reid, Rylen	000	3	4	4	12	.000			3	.000				.000			.000	1			1		
lavarrete, Gigi		3		-		.000		÷	3	.333		2	10	.800	10	3	.769				1		
FAM						.000				.000		-		.000		1	.000						
otals		3	26	14	85	.141	-		87	.264	4	7	54	.870	53	9	.855	26	2	6	1		3
ack By Set														_							_		
t K E TA Pct Sideout	Pct													Т	017	∿∟ fl	EAM E		JKS		5	i.0	
7 4 22 136 9-24	37%					C 14						- D			1								
9 4 31 .161 12-25	48%									on (W									1.00	_			
10 6 32 .125 14-24	58%									2023				: 325					1:22				
							etere bin			nes l	Kuz	iela	, Als	ston	Cle	aer	y, Sc	ott	Pro	x, Ci	nqu	e	
										1		<u>2</u>	<u>3</u>				Te	otal					
						Tie	e So	ores	5	1		0	4					5					
						Le	ad c	har	nges	1		0	0					1					

TV/PHOTO ROSTER



#2 BERGEN REILLY Fr. • S • Sioux Falls, S.D.



#9 KENNEDI ORR Jr. • S • Eagan, Minn.



#5 BEKKA ALLICK So. • MB • Lincoln, Neb.



#10 CAROLINE JUREVICIUS



#6 LANEY CHOBOY Fr. • DS/L • Raleigh, N.C.




#7 MAISIE BOESIGER So. • DS/L • Firth, Neb.

0000

Jr. • OH • Gardendale, Ala.

#13 MERRITT BEASON



Jr. • DS/L • Sterling, III.



#14 ALLY BATENHORST Jr. • OH • Houston, Texas



#15 ANDI JACKSON Fr. • MB • Brighton, Colo.







So. • OH • West Des Moines, Iowa



#27 HARPER MURRAY Fr. • OH • Ann Arbor, Mich.



#44 MAGGIE MENDELSON So. • MB • Ogden, Utah

in la



ЈОНИ СООК Head Coach



ebraska

#22 LINDSAY KRAUSE

Jr. • OH • Papillion, Neb.

JAYLEN REYES Assistant Coach



KELLY HUNTER Assistant Coach



JORDAN LARSON Assistant Coach



LINDSAY PETERSON Director of Operations