

# SCORE BY QUARTERS

Team	1st	2nd	3rd	4th	Total
Maryland	0	7	0	6	13
Nebraska	0	0	10	0	10

#### SCORING SUMMARY

Qtr	Time	Scoring Play	V-H
2nd	02:31	UM - #10 T.Felton 16 yd pass from #3 T.Tagovailoa (#91 J.Howes kick), 2-69, 00:33	7-0
3rd	11:35	NEB - #16 J.Bonner 2 yd rush (#30 T.Alvano kick), 6-27, 02:23	7-7
3rd	08:26	NEB - #30 T.Alvano 38 yd FG, 6-11, 02:25	7-10
4th	12:42	UM - #91 J.Howes 35 yd FG, 4-3, 02:12	10-10
4th	00:00	UM - #91 J.Howes 24 yd FG, 12-75, 03:37	13-10

### TIME DETAILS

Kickoff time: 11:07 AM End of Game: 02:19 PM Total elapsed: 03:11

#### OFFICIALS

Referee: Bryan Banks Umpire: Edward Feaster Linesman: Rod Ammari Line judge: Sergio DeHoyos Back judge: Douglas Warns Field judge: Nicole Randolph Side judge: Steven Thielen Center judge: Ron Kay Replay Official: Ron Tipton

#### WEATHER

Weather: Sunny 55 F Wind: South 16 mph





FULL GAME	UM	NEB
FIRST DOWNS	19	18
Rushing	6	13
Passing	12	2
Penalty	1	3
NET YARDS RUSHING	101	183
Rushing Attempts	26	40
Average Per Rush	3.9	4.6
Rushing Touchdowns	0	1
Yards Gained Rushing	124	195
Yards Lost Rushing	23	12
NET YARDS PASSING	283	86
Completions-Attempts-Int	27-40-1	10-21-4
Average Per Attempt	7.1	4.1
Average Per Completion	10.5	8.6
Passing Touchdowns	1	0
TOTAL OFFENSE YARDS	384	269
Total offense plays	66	61
Average Gain Per Play	5.8	4.4
Fumbles: Number-Lost	2-2	1-1
Penalties: Number-Yards	10-92	1-15
PUNTS-YARDS	3-112	2-89
Average Yards Per Punt	37.3	44.5
Net Yards Per Punt	35.3	41.5
Inside 20	3	0
50+ Yards	1	0
Touchbacks	0	0
Fair catch	1	0
KICKOFF-YARDS	3-176	3-195
Average Yards Per Kickoff	58.7	65.0
Net Yards Per Kickoff	38.7	40
Touchbacks	2	3
Fair Catch Yards	0	0
Punt returns: Number-Yards-TD	1-6-0	1-6-0
Average Per Return	6.0	6.0
Kickoff returns: Number-Yds-TD	0-0-0	1-10-0
Average Per Return	0.0	10.0
Interceptions: Number-Yds-TD	4-40-0	1-0-0
Fumble Returns: Number-Yds-TD	0-0-0	0-0-0
Miscellaneous Yards	0	0
Possession Time	28:59	31:01
	08:54	06:06
1st Quarter	03:02	11:58
2nd Quarter		
3rd Quarter	08:31	06:29
4th Quarter	08:32	06:28
Third-Down Conversions	6-12	2-9
Fourth-Down Conversions	0-2	2-3
Red-Zone Scores-Chances	3-5	2-3
Touchdowns	1-5	1-3
Field goals	2-5	1-3
Sacks By: Number-Yards	1-3	1-11
PAT Kicks	1-1	1-1
2Pts Conversions	0-0	0-0
Field Goals	2-2	1-1
Points off Turnover	6	10





# FULL GAME

# MARYLAND

RUSHING	No.	Gain	Loss	Net	TD	Lg	Avg
Roman Hemby	16	76	2	74	0	21	4.6
Taulia Tagovailoa	5	38	11	27	0	22	5.4
Colby McDonald	2	8	3	5	0	8	2.5
Antwain Littleton II	2	2	1	1	0	2	0.5
Octavian Smith Jr.	1	0	6	-6	0	0	-6.0
Totals:	26	124	23	101	0	22	3.9

PASSING	C-A-I	Yds	TD	Long	Sack
Taulia Tagovailoa	27-40-1	283	1	53	1
Totals:	27-40-1	283	1	53	1

\_\_\_\_ .. .. . ....

RECEIVING			TAR	No.	Yards	YA	١C	TD	Long
Jeshaun Jones			8	5	86	3	7	0	43
Tai Felton			7	5	73	1	8	1	53
Corey Dyches			7	5	40	1	7	0	11
Kaden Prather			6	4	39	C	)	0	17
Roman Hemby			5	3	15	3	0	0	11
Preston Howard			3	2	11	2	2	0	8
Antwain Littleton II			1	1	10	C	)	0	10
Shaleak Knotts			1	1	5	C	)	0	5
Colby McDonald			1	1	4	9	>	0	4
Octavian Smith Jr.			1	0	0	C	)	0	0
	Tota	als:	40	27	283	11	13	1	53
PUNTING			No.	Yds	Avg	Lor	ng	In20	TB
Brenden Segovia			3	112	37.3	50	)	3	0
	Tota	als:	3	112	37.3	50	)	3	0
RETURNS		Pur	ıt		Kickoff	:	I	nterc	ept
	No	Yd	s Lg	No	Yds	Lg	No	Yd	s Lg
Tarheeb Still	1	6	6	0	0	0	2	19	19
Dante Trader Jr.	0	0 0		0	0	0	2	21	21
Totals:	1	6	6	0	0	0	4	40	21

FIELD GOALS	Qtr	Time		Dist	R	Result	
Jack Howes	4th	12:	42	35	G	OOD	
Jack Howes	4th	00:	00	24 G0		OOD	
KICKOFFS	No.	Yard	s	Avg	ΤВ	OB	
Jack Howes	3	176	5	58.7	2	0	
ALL-PURPOSE	Rush	Rcv	KR	PR	IR	Total	
Roman Hemby	74	15	0	0	0	89	
Jeshaun Jones	0	86	0	0	0	86	
Tai Felton	0	73 0		0	0	73	
Corey Dyches	0	40	0	0	0	40	

FUMBLES

Maryland - Tai Felton 1-1,Roman Hemby 1-1 Nebraska - Jeff Sims 1-1

### NEBRASKA

RUSHING		No.	Gain	Loss	N	et	TD	Lg	Avg
Emmett Johnson		17	87	3	8	4	0	29	4.9
Jeff Sims		10	37	4	3	3	0	12	3.3
Chubba Purdy		3	33	0	3	3	0	13	11.0
Nate Boerkircher		1	11	0	1	1	0	11	11.0
Josh Fleeks		3	11	0	1	1	0	5	3.7
Anthony Grant		3	11	2	9	7	0	9	3.0
Janiran Bonner		1	2	0	2	2	1	2	2.0
Heinrich Haarberg		2	3	3	0	)	0	3	0.0
1	Totals:	40	195	12	18	33	1	29	4.6
PASSING		C	C-A-I	Yc	s	TD	L	ong	Sack
Jeff Sims		8	-13-2	62	2	0		25	0
Heinrich Haarberg		1	-5-1	C		0		0	1
Chubba Purdy		1	-3-1	24	1	0		24	0
	Totals:	10	)-21-4	8	86			25	1
RECEIVING		TA	R No	). Ya	rds	Y	AC	TD	Long
Emmett Johnson		4	3		9	1	17	0	6
Billy Kemp		5	2	3	0	1	13	0	24
Josh Fleeks		2	2	1	.1		0	0	8
Jaylen Lloyd		1	1	2	5		3	0	25
Thomas Fidone II		4	1		9		7	0	9
Alex Bullock		2	1		2		5	0	2
Malachi Coleman		3	0		C		0	0	0
	Totals:	21	1 10	) 8	6	4	45	0	25

PUNTING			No.	Yds	Avg	Lor	ng I	n20	ТВ
Brian Buschini			2	89	44.5	40	5	0	0
	Tota	als:	2	89	44.5	40	5	0	0
RETURNS		Pur	nt		Kickof	f	h	nterce	pt
	No	Yd	s Lg	No	Yds	Lg	No	Yds	Lg
Ethan Nation	1	6	6	0	0	0	0	0	0
Trevin Luben	0	0	0	1	10	10	0	0	0
Javin Wright	0	0	0	0	0	0	1	0	0
Totals:	1	6	6	1	10	10	1	0	0
FIELD GOALS		Qtr		Ti	Time		Dist		ult
Tristan Alvano			3rd	08	3:26	38	3	GOOD	

KICKOFFS	Yard	s .	Avg	ТВ	OB	
Tristan Alvano	3	195	i (	65.0	3	0
ALL-PURPOSE	Rush	Rcv	KR	PR	IR	Total
Emmett Johnson	84	9	0	0	0	93
Jeff Sims	33	0	0	0	0	33
Chubba Purdy	33	0	0	0	0	33
Billy Kemp	0	30	0	0	0	30





#### FULL GAME MARYLAND

23 Anthony Grant

John Bullock

94 Riley Van Poppel

66 Ben Scott

5

0

0

1

1

38

1 1

0

0

28

Totals

1

1

1

1

66

0.0-0

0.0-0

0.0-0

0.0-0

1.0-11

0.0-0

0.0-0

0.0-0

0.5-0

8.0-28

0

0

0

0

2

0-0

0-0

0-0

0-0

2-0

0-0

0-0

0-0

0-0

1-0

0

0

0

0

7

0

0

0

0

0

0

0

0

0

3

#	Name		Solo	Ast	Total	Sacks-Yds	TFL-Yds	FF	FR-Yds	Int-Yds	BrUp	Blks	QBH
4	Tarheeb Still		5	2	7	0.0-0	0.0-0	0	0-0	2-19	0	0	0
11	Ruben Hyppolite II		4	2	6	0.0-0	0.0-0	0	0-0	0-0	0	0	0
1	Jaishawn Barham		4	1	5	0.0-0	0.0-0	0	0-0	0-0	1	0	1
2	Beau Brade		3	2	5	0.0-0	0.0-0	1	0-0	0-0	0	0	0
12	Dante Trader Jr.		3	2	5	0.0-0	0.0-0	0	0-0	2-21	0	0	0
3	Jaquan Sheppard		4	0	4	0.0-0	1.0-4	0	0-0	0-0	1	0	0
45	Kellan Wyatt		3	1	4	1.0-3	1.0-3	0	1-0	0-0	0	0	0
40	Taizse Johnson		2	1	3	0.0-0	0.0-0	0	0-0	0-0	0	0	0
93	Tre'Darius Colbert		1	2	3	0.0-0	0.0-0	0	0-0	0-0	0	0	0
44	Caleb Wheatland		0	3	3	0.0-0	0.0-0	0	0-0	0-0	0	0	0
5	Quashon Fuller		2	0	2	0.0-0	1.0-2	0	0-0	0-0	0	0	0
8	Jordan Phillips		2	0	2	0.0-0	1.0-1	0	0-0	0-0	0	0	0
9	Fa'Najae Gotay		1	1	2	0.0-0	0.0-0	0	0-0	0-0	0	0	0
19	Donnell Brown		0	2	2	0.0-0	0.0-0	0	0-0	0-0	0	0	1
26	Gavin Gibson		1	0	1	0.0-0	0.0-0	0	0-0	0-0	0	0	0
27	Eli Mason		1	0	1	0.0-0	0.0-0	0	0-0	0-0	0	0	0
13	Glendon Miller		1	0	1	0.0-0	0.0-0	0	0-0	0-0	0	0	0
57	Isaac Bunyun		1	0	1	0.0-0	1.0-2	0	0-0	0-0	0	0	0
10	Tai Felton		0	1	1	0.0-0	0.0-0	0	0-0	0-0	0	0	0
22	Sean Greeley		0	1	1	0.0-0	0.0-0	0	0-0	0-0	0	0	0
6	Corey Coley Jr.		0	1	1	0.0-0	0.0-0	0	0-0	0-0	0	0	0
		Totals	38	22	60	1.0-3	5.0-12	1	1-0	4-40	2	0	2
NEB	RASKA												
#	Name		Solo	Ast	Total	Sacks-Yds	TFL-Yds	FF	FR-Yds	Int-Yds	BrUp	Blks	QBH
33	Javin Wright		3	5	8	0.0-0	0.0-0	1	0-0	1-0	0	0	0
2	Isaac Gifford		2	5	7	0.0-0	0.5-0	0	0-0	0-0	0	0	0
9	Ty Robinson		2	5	7	0.0-0	1.5-3	0	1-0	0-0	2	0	1
31	Tommi Hill		4	2	6	0.0-0	0.5-0	0	0-0	0-0	2	0	0
12	Omar Brown		3	3	6	0.0-0	0.0-0	1	1-0	0-0	2	0	0
24	Marques Buford Jr.		3	2	5	1.0-11	1.5-12	0	0-0	0-0	0	0	0
3	Nick Henrich		2	3	5	0.0-0	0.5-2	0	0-0	0-0	0	0	0
4	Luke Reimer		1	3	4	0.0-0	0.0-0	0	0-0	0-0	0	0	2
0	Nash Hutmacher		1	3	4	0.0-0	1.0-2	0	0-0	0-0	0	0	0
42	Mikai Gbayor		0	4	4	0.0-0	0.5-2	0	0-0	0-0	0	0	0
13	Malcolm Hartzog		3	0	3	0.0-0	0.0-0	0	0-0	0-0	0	0	0
10	Jimari Butler		2	1	3	0.0-0	1.5-7	0	0-0	0-0	1	0	0





# . . . . . . . . .

MARY	LAND		NEBRAS	NEBRASKA				
Pos	##	OFFENSE	Pos	##	OFFENSE			
WR	1	Prather, Kaden	QB	10	Haarberg, Heinrich			
WR	10	Felton, Tai	WR	15	Coleman, Malachi			
RB	24	Hemby, Roman	WR	19	Lloyd, Jaylen			
QB	3	Tagovailoa, Taulia	RB	21	Johnson, Emmett			
OL	51	Bullock, Corey	TE	24	Fidone II, Thomas			
WR	6	Jones, Jeshaun	OL	51	Evans-Jenkins, Justin			
OL	66	Harris, Aric	OL	54	Benhart, Bryce			
OL	70	Moran, Amelio	OL	63	Nouili, Nouredin			
OL	72	Ayedze, Gottlieb	OL	65	Prochazka, Teddy			
OL	74	Glaze, Delmar	OL	66	Scott, Ben			
TE	85	Howard, Preston	TE	87	Boerkircher, Nate			
Pos	##	DEFENSE	Pos	##	DEFENSE			
LB	1	Barham, Jaishawn	DL	0	Hutmacher, Nash			
LB	11	Hyppolite II, Ruben	DL	11	Lenhardt, Cameron			
DB	12	Trader Jr., Dante	DB	12	Brown, Omar			
DL	19	Brown, Donnell	DB	13	Hartzog, Malcolm			
DB	2	Brade, Beau	DB	2	Gifford, Isaac			
DB	3	Sheppard, Jaquan	DB	24	Buford Jr., Marques			
DB	4	Still, Tarheeb	LB	3	Henrich, Nick			
LB	45	Wyatt, Kellan	DB	31	Hill, Tommi			
DL	5	Fuller, Quashon	LB	4	Reimer, Luke			
DL	8	Phillips, Jordan	LB	42	Gbayor, Mikai			
DT	93	Colbert, Tre'Darius	DL	9	Robinson, Ty			

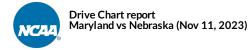
#### Maryland

13-Miller, Glendon, 16-Wingate, Daniel, 19-Wisloski, Braeden, 2-Dyches, Corey, 21-Spraggins, Gereme, 22-Greeley, Sean, 23-McDonald, Colby, 26-Gibson, Gavin, 27-Mason, Eli, 34-Scruggs, Lavain, 4-Knotts, Shaleak, 40-Johnson, Taizse, 41-Fleming, Rex, 43-Segovia, Brenden, 44-Wheatland, Caleb, 46-Fontus, Dillan, 5-Smith Jr., Octavian, 57-Bunyun, Isaac, 59-Gough, Ethan, 6-Coley Jr., Corey, 7-Littleton II, Antwain, 7-Akingbesote, Tommy, 9-Gotay, Fa'Najae, 91-Howes, Jack, 92-Teague, Christian, 99-Spangler, Colton

#### Nebraska

1-Kemp, Billy, 10-Butler, Jimari, 11-Fleeks, Josh, 12-Purdy, Chubba, 14-Borders, Chief, 15-Lynum, Tamon, 16-Jeudy, Elijah, 16-Bonner, Janiran, 17-Hahn, Ty, 18-Umanmielen, Princewill, 18-Buschini, Brian, 22-Hausmann, Ashton, 23-Grant, Anthony, 23-Collier Jr., Corey, 28-Nation, Ethan, 28-Ives, Kwinten, 30-Alvano, Tristan, 33-Wright, Javin, 34-Snodgrass, Garrett, 35-Luben, Trevin, 37-Sanford, Phalen, 43-Booker III, Michael, 44-Lindenmeyer, Luke, 45-Ortiz, Marco, 48-Sherman, MJ, 5-Bullock, John, 56-Tagge, Grant, 59-Lutovsky, Henry, 61-Parrott, Dylan, 7-Sims, Jeff, 75-Knaak, Tyler, 77-Gottula, Gunnar, 83-Appleget, Jake, 84-Bullock, Alex, 90-Williams, James, 94-Van Poppel, Riley, 97-Gunnerson, Blaise





# MARYLAND

			Drive St	arted			Driv	/e Ende	ed	Consu	med
Team	Qtr	Spot	Time	Obta	ined	Spot	Time		How lost	PI - Yds	TOP
UM	1st	UM 25	15:00	Kicl	off	NEB37	10:30		Punt	11 - 38	04:30
UM		NEB44	05:03	Interce	eption	NEB41	00:39		Punt	6 - 3	04:24
UM	2nd	UM 42	12:49	Pu	nt	UM 45	10:45		Punt	3 - 3	02:04
UM		UM 31	03:04	Dov	Ins	NEB00	02:31		*TOUCHDOWN	2 - 69	00:33
UM		UM 20	00:25	Interce	eption	NEB44	00:00		Downs	5 - 36	00:25
UM	3rd	UM 21	14:05	Pu	nt	UM 27	13:58		Fumble	1 - 6	00:07
UM		UM 25	11:35	Kicl	off	UM 36	10:51		Interception	4 - 11	00:44
UM		UM 25	08:26	Kicl	off	NEB18	00:46		Downs	14 - 57	07:40
UM	4th	NEB21	14:54	Furr	ble	NEB18	12:42		*FIELD GOAL	4 - 3	02:12
UM		NEB49	12:35	Interce	eption	NEB03	09:52		Fumble	6 - 46	02:43
UM		UM 19	03:37	Interce	eption	NEB06	00:00		*FIELD GOAL	12 - 75	03:37
Maryland				Q1	Q2	Q3		Q4	H1	H2	Total

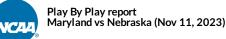
wai yiana	Q.I	GZ	60	<b>9</b>	111	1 12	Total
Time of possession	08:54	03:02	08:31	08:32	11:56	17:03	28:59
3rd down conversions	3-5	0-2	2-3	1-2	3-7	3-5	6-12
Average field position	UM 41	UM 31	UM 24	UM 50	UM 35	UM 37	UM 36
4th down conversions	0-0	0-1	0-1	0-0	0-1	0-1	0-2

# NEBRASKA

			Drive Sta	rted		Drive I	Ended	Consu	ned
Team	Qtr	Spot	Time	Obtained	Spot	Time	How lost	PI - Yds	TOP
NEB	1st	NEB10	10:30	Punt	UM 49	05:03	Interception	10 - 41	05:27
NEB		NEB06	00:39	Punt	NEB21	12:49	Punt	5 - 15	02:50
NEB	2nd	NEB11	10:45	Punt	UM 31	03:04	Downs	12 - 58	07:41
NEB		NEB25	02:31	Kickoff	UM 30	00:25	Interception	6 - 45	02:06
NEB	3rd	NEB29	14:57	Kickoff	NEB33	14:05	Punt	3 - 4	00:52
NEB		UM 27	13:58	Fumble	UM 00	11:35	<b>*TOUCHDOWN</b>	6 - 27	02:23
NEB		UM 31	10:51	Interception	UM 20	08:26	*FIELD GOAL	6 - 11	02:25
NEB		NEB18	00:46	Downs	NEB21	14:54	Fumble	2 - 3	00:52
NEB	4th	NEB25	12:42	Kickoff	NEB25	12:35	Interception	1 - 0	00:07
NEB		NEB03	09:52	Fumble	UM 07	03:37	Interception	11 - 90	06:15

Nebraska	Q1	Q2	Q3	Q4	H1	H2	Total
Time of possession	06:06	11:58	06:29	06:28	18:04	12:57	31:01
3rd down conversions	0-2	0-2	1-3	1-2	0-4	2-5	2-9
Average field position	NEB08	NEB18	NEB47	NEB14	NEB13	NEB36	NEB27
4th down conversions	1-1	1-2	0-0	0-0	2-3	0-0	2-3





# 1st Quarter

Nebraska wins toss and defers; UM will receive; NEB will defend South end-zone. #30 T.Alvano kickoff 65 yards to the UM 00, Touchback. Maryland drive starts at 15:00 No Huddle-Shotgun #24 R.Hemby rush middle for 2 yards gain to the UM 27 (#42 M.Gbayor; #24 M.Buford Jr.). 1-10 UM 25 No Huddle-Shotgun #3 T.Tagovailoa rush right for 2 yards gain to the UM 29, out of bounds at UM 29. 2-8 UM 27 3-6 UM 29 No Huddle-Shotgun #3 T.Tagovailoa pass complete short middle to #2 C.Dyches for 10 yards to the UM 39 (#12 O.Brown), P1 1ST DOWN. 1-10 UM 39 No Huddle-Shotgun #7 A.Littleton II rush left for 2 yards gain to the UM 41 (#4 L.Reimer). No Huddle-Shotgun #3 T.Tagovailoa pass complete short middle to #2 C.Dyches for 10 yards to the NEB49 (#4 L.Reimer; #2 P2 2-8 UM 41 .Gifford), 1ST DOWN 1-10 NEB49 No Huddle-Shotgun #3 T.Tagovailoa pass incomplete short right to #6 J.Jones QB hurried by #4 L.Reimer. No Huddle-Shotgun #3 T.Tagovailoa pass incomplete short middle to #85 P.Howard broken up by #10 J.Butler. 2-10 NEB49 3-10 NEB49 No Huddle-Shotgun #3 T.Tagovailoa pass complete short right to #7 A.Littleton II for 10 yards to the NEB39 (#13 M.Hartzog), **P**3 1ST DOWN, PENALTY NEB Offside declined. No Huddle-Shotgun #3 T.Tagovailoa pass complete short middle to #85 P.Howard for 8 yards to the NEB31 (#3 N.Henrich; 1-10 NEB39 #33 J.Wright). 2-2 NEB31 No Huddle-Shotgun #5 O.Smith Jr. rush left for 6 yards loss to the NEB37 (#10 J.Butler). NEB37 No Huddle-Shotgun #3 T.Tagovailoa pass incomplete short left to #10 T.Felton broken up by #31 T.Hill. 3-8 NEB37 #43 B.Segovia punt 27 yards to the NEB10 fair catch by #1 B.Kemp at NEB10. 4-8 11 plays, 38 yards, 04:30 Nebraska drive starts at 10:30 1-10 NEB10 No Huddle-Shotgun #10 H.Haarberg rush middle for 3 yards gain to the NEB13 (#1 J.Barham). 2-7 NEB13 No Huddle-Shotgun #21 E.Johnson rush middle for 10 yards gain to the NEB23 (#11 R.Hyppolite II), 1ST DOWN.
 1-10 NEB23 No Huddle-Shotgun #10 H.Haarberg pass complete short left to #21 E.Johnson for 0 yards to the NEB23 (#4 T.Still). R1 2-10 NEB23 No Huddle-Shotgun #10 H.Haarberg pass incomplete short right to #21 E.Johnson QB hurried by #1 J.Barham. No Huddle-Shotgun #10 H.Haarberg pass intercepted by #12 D.Trader Jr. at UM 45 #12 D.Trader Jr. return 7 yards to the NEB48, End Of Play PENALTY UM Holding (#45 K.Wyatt) 10 yards from NEB23 to NEB33, 1ST DOWN. NO PLAY. 3-10 NEB23 X2 No Huddle-Shotgun #21 E.Johnson rush right for 4 yards gain to the NEB37 (#11 R.Hyppolite II; #19 D.Brown). 1-10 NEB33 No Huddle-Shotgun #21 E.Johnson rush middle for 1 yard gain to the NEB38 (#1 J.Barham; #93 T.Colbert). 2-6 NEB37 No Huddle-Shotgun #10 H.Haarberg pass incomplete deep left to #84 A.Bullock broken up by #3 J.Sheppard. No Huddle #87 N.Boerkircher rush left for 11 yards gain to the NEB49 (#26 G.Gibson), 1ST DOWN. 3-5 NEB38 4-5 NEB38 R3 1-10 NEB49 No Huddle-Shotgun #23 A.Grant rush middle for 2 yards gain to the UM 49 (#40 T.Johnson). No Huddle-Shotgun #10 H.Haarberg pass intercepted by #12 D.Trader Jr. at UM 35 #12 D.Trader Jr. return 21 yards to the 2-8 UM 49 NEB44 (#23 A.Grant). 10 plays, 41 yards, 05:27 Maryland drive starts at 05:03 1-10 NEB44 No Huddle-Shotgun #3 T.Tagovailoa pass complete short right to #24 R.Hemby for 1 yard loss to the NEB45 (#0 N.Hutmacher; #9 T.Robinson). 2-11 NEB45 No Huddle-Shotgun #3 T.Tagovailoa pass incomplete short middle to #5 O.Smith Jr. broken up by #12 O.Brown. 3-11 NEB45 No Huddle-Shotgun #3 T.Tagovailoa pass complete short right to #10 T.Felton for 17 yards to the NEB28, out of bounds at NEB28 PENALTY UM Delay Of Game 5 yards from NEB45 to NEB50. NO PLAY. 3-16 NEB50 No Huddle-Shotgun #3 T.Tagovailoa pass complete short left to #1 K.Prather for 17 yards to the NEB33, End Of Play, 1ST P4 DOWN. The previous play is under review. The ruling on the field stands. 1-10 NEB33 No Huddle-Shotgun #3 T.Tagovailoa pass complete short right to #6 J.Jones for 5 yards to the NEB28 (#12 O.Brown; #4 L.Reimer). NEB28 No Huddle-Shotgun #23 C.McDonald rush right for 3 yards loss to the NEB31 (#9 T.Robinson; #24 M.Buford Jr.). 2-5 No Huddle-Shotgun #3 T.Tagovailoa sacked for loss of 4 yards to the NEB35 (#9 T.Robinson) PENALTY UM False Start (#70 3-8 NEB31 A.Moran) 6 yards from NEB31 to NEB37. NO PLAY. No Huddle-Shotgun #3 T.Tagovailoa pass complete short right to #10 T.Felton for 2 yards to the NEB35 (#9 T.Robinson). 3-14 NEB37 4-12 NEB35 PENALTY UM Delay Of Game 6 yards from NEB35 to NEB41. NO PLAY. 4-18 NEB41 #43 B.Segovia punt 35 yards to the NEB06.

#### Nebraska drive starts at 00:39

1-10 NEB06 No Huddle-Shotgun #21 E.Johnson rush left for 3 yards gain to the NEB09 (#3 J.Sheppard).

		Time		1st D	owns		Conve	rsions			
Summary	Score	Poss	R	Ρ	Х	Т	3rd	4td	Rushing	Passing	Penalties
Maryland	0	08:54	0	4	0	4	3-5	0-0	53	8-12-0-61	4-27
Nebraska	0	06:06	2	0	1	3	0-1	1-1	7-34	1-4-1-0	0-0

6 plays, 3 yards, 04:24





FIRST QUARTER									UM				NE	В	
Score									0				0		
FIRST DOWNS									4				3		
RUSHES-YARDS (NET)	)								53				7-3	4	
PASSING YDS (NET)									61				0		
Passes Cmp-Att-Int									8-12-0				1-4-	·1	
TOTAL OFFENSE PLAY	/S-YAR	DS							17-58				11-3	34	
Fumble Returns-Yards									0-0				0-0	)	
Punt Returns-Yards									0-0				0-0	)	
Kickoff Returns-Yards									0-0				0-0	)	
Interception Returns-Ya	ards								1-21				0-0	)	
Punts (Number-Avg)									2-31.0				0-0	.0	
Fumbles-Lost									0-0				0-0	)	
Penalties-Yards									4-27				0-0	)	
Possession Time									08:54				06:0	)6	
Third-Down Conversion	ns								3 of 5				0 of	1	
Fourth-Down Conversion	ons								0 of 0				1 of	1	
Red-Zone Scores-Chan	ces								0-0				0-0	)	
	I	MARYI	LAND							NEBR	ASKA				
Rushing	No.	Gain	Loss	Net	TD	Lg	Avg	Rushing	No.	Gain	Loss	Net	TD	Lg	Avg
Roman Hemby	1	2	0	2	0	2	2.0	Emmett Johnson	4	18	0	18	0	10	4.5
Taulia Tagovailoa	1	2	0	2	0	2	2.0	Nate Boerkircher	1	11	0	11	0	11	11.0
Antwain Littleton II	1	2	0	2	0	2	2.0	Heinrich Haarberg	1	3	0	3	0	3	3.0
Colby McDonald	1	0	3	-3	0	0	-3.0	Anthony Grant	1	2	0	2	0	2	2.0
Passing	C-7	A-I	Yds	TD	Le	ong	Sack	Passing	C-/	<b>\-I</b>	Yds	TD	Lo	ng	Sack
Taulia Tagovailoa	8-1	2-0	61	0	:	17	0	Heinrich Haarberg	1-4	-1	0	0	C	)	0
Receiving	TAR	No.	Yards	Y/	AC	TD	Long	Receiving	TAR	No.	Yards	; Y	'AC	TD	Long
Corey Dyches	2	2	20	1	1	0	10	Emmett Johnson	2	1	0		6	0	0
Kaden Prather	1	1	17	(	)	0	17	Alex Bullock	1	0	0		0	0	0
Antwain Littleton II	1	1	10	(	)	0	10	Thomas Fidone II	1	0	0		0	0	0
Preston Howard	2	1	8	2	2	0	8								
Punting	No.	Yds	Avg	Lor	ıg	In20	ТВ	Punting	No.	Yds	Avg	Lo	ng	In20	ТВ
Brenden Segovia	2	62	31.0	35	5	2	0								
Punt Returns	No.		Yards		TD		Long	Punt Returns	No	•	Yards		TD		Long
Kick Returns	No.		Yards		TD		Long	Kick Returns	No		Yards		TD		Long
Tackles	UA	-A	Total		Sack	٢S	TFL	Tackles	UA	A-A	Total		Sack	s	TFL
Jaishawn Barham	1-	1	2		0.0	)	0.0	Luke Reimer	1	-2	3		0.0		0.0
Ruben Hyppolite II	1-	1	2		0.0	)	0.0	Ty Robinson	1	-2	3		0.0		1.0
Donnell Brown	0-	1	1		0.0	)	0.0	Marques Buford Jr.	0	-2	2		0.0		0.5
Gavin Gibson	1-	0	1		0.0	)	0.0	Omar Brown	1	-1	2		0.0		0.0
Qtr Time Scoring Pla	ay														V-H





R4

#### 2nd Quarter

- 2-7 NEB09 No Huddle-Shotgun #21 E.Johnson rush left for 10 yards gain to the NEB19 (#5 Q.Fuller), 1ST DOWN.
- 1-10 NEB19 No Huddle-Shotgun #10 H.Haarberg pass incomplete short middle to #15 M.Coleman.

- 2-10 NEB19 No Huddle-Shotgun #11 J.Fleeks rush left for 5 yards gain to the NEB24 (#4 T.Still), out of bounds.
  3-5 NEB24 No Huddle-Shotgun #10 H.Haarberg sacked for loss of 3 yards to the NEB21 (#45 K.Wyatt).
  4-8 NEB21 #18 B.Buschini punt 43 yards to the UM 36 #4 T.Still return 6 yards to the UM 42 (#2 I.Gifford), out of bounds.
  - 5 plays, 15 yards, 02:50

#### Maryland drive starts at 12:49

- 1-10 UM 42 No Huddle-Shotgun #24 R.Hemby rush right for 4 yards gain to the UM 46 (#5 J.Bullock; #42 M.Gbayor).
- UM 46 No Huddle-Shotgun #24 R.Hemby rush middle for 1 yard loss to the UM 45 (#10 J.Butler; #2 I.Gifford). 2-6
- PENALTY UM False Start (#4 S.Knotts) 5 yards from UM 45 to UM 40. NO PLAY. 3-7 UM 45
- 3-12 UM 40 No Huddle-Shotgun #3 T.Tagovailoa pass complete short left to #4 S.Knotts for 5 yards to the UM 45 (#31 T.Hill) PENALTY UM Illegal Formation declined.
- 4-7 UM 45 #43 B.Segovia punt 50 yards to the NEB05 #28 E.Nation return 6 yards to the NEB11 (#10 T.Felton; #22 S.Greeley). 3 plays, 3 yards, 02:04

						3	plays, s	yarus, uz.u	4				
		ive starts at 1		0:	المامة أحمد ما	10							DC
											3 T.Colbert), 1ST 4 C.Wheatland).	DOWN.	R5
										5 K.Wyatt), 1ST [			R6
											Y UM Personal F	oul (#9	X7
		F.Gotay) 15 y							· · · · ·	· · · · <b>)</b> )		<b>,</b>	
1-10 N	NEB50	No Huddle-Sh	notgun #7 J	.Sims ru	sh right i	for 4 ya	rds gain t	the UM 4	6 (#2 B.Brad	de; #44 C.Wheat	land).		
2-6 l	JM 46		notgun #7 J	.Sims pa	iss comp	plete sho	ort left to	#84 A.Bullo	ck for 2 yar	ds to the UM 44	(#45 K.Wyatt; #12	2 D.Trader	
241		Jr.).	- t 47 I	0:			l	4		(40 D D			
3-4 L	JIVI 44	No Huddle-Sh (05:57) Timeo			sn iert to	or 2 yard	is gain to	the UN 42	(#4 T.Still; #	F19 D.Brown).			
4-2 L	IM 42	No Huddle-Sh	otaun #21	F. Johns	on rush	middle f	for 7 vard	ls gain to th	e LIM 35 (#4	15 K.Wyatt), 1ST			R8
										ards to the UM 3			1.0
		No Huddle-Sh									)_ (// · · · · •••//		
3-8 L	JM 33	No Huddle-Sh	notgun #7 J	.Sims pa	iss comp	olete sho	ort middle	to #1 B.Ke	mp for 6 ya	rds ṫo ťhe UM 27	(#2 B.Brade).		
		(03:10) Timeo	out by NEB.								. ,		
4-2 L	JM 27	No Huddle-Sh	notgun #7 J	.Sims ru	sh right i					pard).			
Manda	المرام المرامية		2.04			12	plays, 58	8 yards, 07:	41				
		ve starts at 0		Tagova	uloa nas	e compl	lata daan	right to #1		or 53 vards to th	e NEB16, End Of	Play 19T	P5
1-10 C		DOWN.	iotgun #5 i	. Tayova	illoa pas	is compi	ele deep	fight to # h		of 55 yards to the		Flay, 101	FJ
1-10 N	NEB16		notaun #3 T	Tagova	iloa pas	s compl	ete short	right to #10	T.Felton fo	or 16 vards to the	e NEB00 TOUCHI	DOWN.	P6
		clock 02:31, 1						5		,		- ,	
<u> </u>	NEB03	#91 J.Howes I	kick attemp	t good (l	H: #99 C	Spang.	ler, LS: #	59 E.Gougł	ו).				
								Nebraska					
								yards, 00:3	33				
Nobro	aka dr	#91 J.Howes I ive starts at 0		ards to t		JU, TOU	спраск.						
				l Flooks	ruch ric	aht for 3	varde da	uin to the NF	-B28 (#12 F	.Trader Jr.), out	of bounds		
2-7 N	VFB28	No Huddle-Sh	notaun #7 .I	Sims na	iss comr	olete der	en middle	e to #19.111	$rac{1}{2}$ ovd for 25 v	ards to the UM 4	47 (#2 B.Brade), 1	IST	P9
- · ·		DOWN.	lotgun #1 0	.enno pa					0,4101 20 ,		( <i>iii</i> 2.5.6440),		10
1-10 L	JM 47	No Huddle-Sh	notgun #7 J	.Sims pa	iss comp	olete sho	ort middle	e to #11 J.F	eeks for 8 y	ards to the UM 3	39, End Of Play.		
										D.Trader Jr.), 19			R10
											/I 30 (#1 J.Barhan	n).	
2-4 l	JM 30	No Huddle-Sh	notgun #7 J	.Sims pa	iss intere					k.			
Mondo	مط طعة	ve eterte et O	0.25			6	blays, 45	yards, 02:0	16				
		ve starts at 0			iloa nas	s compl	lata daan	left to #6 1	lones for A	3 vards to the NE	EB37, End Of Play	/ 1ST	P7
1-10 0		DOWN.		. Tayova	illoa pas	is comp	ele deep					y, 101	. ,
		(00:17) Timeo	out by UM.										
1-10 N	NEB37			Tagova	iloa pas	s compl	lete short	left to #24	R.Hemby fo	r 5 yards to the I	NEB32, out of bou	unds at	
		NEB32.											
										QB hurried by #4			
3-5 N	NEB32										NEB29 (#12 O.B	rown; #33	
					necessa	ry Roug	inness (#	2 C.Dyches	s) 15 yards f	rom NEB29 to N	EB44.		
/ 17 N		(00:03) Timeo			uloa nas	e incom	nloto doc	n middlo to		on broken up by	#31 T Lill		
				. Tayova	illoa pas			yards, 00:2		on broken up by	$\pi$ <b>J T T T I I I I I I I I I I</b>		
						51		,,	-				
			Time		1st D	owns		Conve	rsions				
Summa		Score	Poss	R	Р	X	Т	3rd	4td	Rushing	Passing	Penalti	es
Maryla		7	03:02	0	3	0	3	0-2	0-1	2-3	6-8-0-125	3-35	
Nebras	ska	0	11:58	5	1	1	7	0-3	1-2	14-50	6-8-1-50	0-0	





SECOND QUARTER									UM				NE	3	
Score									7				0		
FIRST DOWNS									3				7		
RUSHES-YARDS (NE	Г)								2-3				14-5	0	
PASSING YDS (NET)									125				50		
Passes Cmp-Att-Int									6-8-0				6-8-	1	
TOTAL OFFENSE PLA	YS-YARE	S							10-128				22-1	00	
Fumble Returns-Yards	5								0-0				0-0	)	
Punt Returns-Yards									1-6				1-6		
Kickoff Returns-Yards	;								0-0				0-0	)	
Interception Returns-`	Yards								1-0				0-0	)	
Punts (Number-Avg)									1-50.0				1-43	.0	
Fumbles-Lost									0-0				0-0	)	
Penalties-Yards									3-35				0-0	)	
Possession Time									03:02				11:5	8	
Third-Down Conversion	ons								0 of 2				0 of	3	
Fourth-Down Convers	sions								0 of 1				1 of	2	
Red-Zone Scores-Cha	nces								1-1				0-0	)	
	Ν	/ARY	LAND							NEBR	ASKA				
Rushing	No.	Gain	Loss	Net	TD	Lg	Avg	Rushing	No.	Gain	Loss	Net	TD	Lg	Av
Roman Hemby	2	4	1	3	0	4	1.5	Emmett Johnson	6	29	1	28	0	10	4.
								Jeff Sims	4	18	4	14	0	12	3.
								Josh Fleeks	3	11	0	11	0	5	3.1
								Heinrich Haarberg	1	0	3	-3	0	0	-3.
Passing	C-A	·I	Yds	TD	Long	S	ack	Passing	C-A	<b>-</b> I	Yds	TD	Lor	ng	Sack
Taulia Tagovailoa	6-8-	0	125	1	53		0	Jeff Sims	6-7	-1	50	0	25	5	0
								Heinrich Haarberg	0-1	-0	0	0	0		1
Receiving	TAR	No.	Yards	YAG	с то		ong	Receiving	TAR	No.	Yards	5 Y	AC	TD	Long
Tai Felton	3	2	69	11	1		53	Emmett Johnson	2	2	9		11	0	6
Jeshaun Jones	1	1	43	0	0		43	Jaylen Lloyd	1	1	25		3	0	25
Shaleak Knotts	1	1	5	0	0		5	Josh Fleeks	1	1	8		0	0	8
Roman Hemby	1	1	5	8	0		5	Billy Kemp	1	1	6		0	0	6
Punting	No.	Yds	Avg	Long	ln2	20	тв	Punting	No.	Yds	Avg	Lo	ng	In20	TE
Brenden Segovia	1	50	50.0	50	1	-	0	Brian Buschini	1	43	43.0	4	3	0	0
Punt Returns	No.		Yards	т	D	Lor	ng	Punt Returns	No.		Yards		TD		Long
Tarheeb Still	1		6	(	C	6		Ethan Nation	1		6		0		6
Kick Returns	No.		Yards	Т	D	Lor	ng	Kick Returns	No.		Yards		TD		Long
Tackles	UA-	A	Total	9	Sacks	٦	FFL	Tackles	UA	-A	Total		Sack	s	TFL
	3-:	1	4		1.0		1.0	Isaac Gifford	1-	1	2		0.0		0.5
Kellan Wyatt		1	3		0.0	(	0.0	Javin Wright	0-	1	1		0.0		0.0
	2-3	L													
Kellan Wyatt Beau Brade Caleb Wheatland	2-: 0-:		3		0.0	(	0.0	Jimari Butler	0-	1	1		0.0		0.5
Beau Brade		3	3 3		0.0 0.0		0.0 0.0	Jimari Butler John Bullock	0-		1		0.0 0.0		0.5

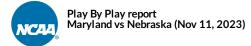




# 3rd Quarter

3rd Quarter	
#91 J.Howes kickoff 46 yards to the NEB19 #35 T.Luben return 10 yards to the NEB29 (#27 E.Mason). Nebraska drive starts at 14:57	
<ul> <li>1-10 NEB29 No Huddle-Shotgun #7 J.Sims rush left for 4 yards gain to the NEB33 (#3 J.Sheppard).</li> <li>2-6 NEB33 No Huddle-Shotgun #7 J.Sims pass incomplete short right to #1 B.Kemp.</li> <li>3-6 NEB33 No Huddle-Shotgun #7 J.Sims pass incomplete short right to #24 T.Fidone II.</li> </ul>	
4-6 NEB33 #18 B.Buschini punt 46 yards to the UM 21, out of bounds at UM 21. 3 plays, 4 yards, 00:52	
Maryland drive starts at 14:05	
1-10 UM 21 No Huddle-Shotgun #3 T.Tagovailoa pass complete short left to #10 T.Felton for 6 yards to the UM 27 fumbled by #10 T.Felton at UM 27 forced by #12 O.Brown recovered by NEB #12 O.Brown at UM 27, End Of Play. 1 plays, 6 yards, 00:07	
<b>Nebraska drive starts at 13:58</b> 1-10 UM 27 No Huddle-Shotgun #7 J.Sims rush right for 11 yards gain to the UM 16 (#4 T.Still), 1ST DOWN. #87 N.Boerkircher injured on the play.	R11
1-10 UM 16 No Huddle-Shotgun #23 A.Grant rush middle for 9 yards gain to the UM 07 (#11 R.Hyppolite II; #4 T.Still). #11 R.Hyppolite II injured on the play.	
<ul> <li>2-1 UM 07 No Huddle-Shotgun #21 E.Johnson rush middle for 3 yards gain to the UM 04 (#40 T.Johnson), 1ST DOWN.</li> <li>#7 T.Akingbesote injured on the play.</li> </ul>	R12
1-G UM 04 No Huddle-Shotgun #21 E.Johnson rush middle for 2 yards gain to the UM 02 (#11 R.Hyppolite II).	
<ul> <li>2-G UM 02 No Huddle-Shotgun #7 J.Sims rush right for 0 yards to the UM 02 (#2 B.Brade; #12 D.Trader Jr.).</li> <li>3-G UM 02 No Huddle-Shotgun #16 J.Bonner rush right for 2 yards gain to the UM 00 TOUCHDOWN, clock 11:35.</li> </ul>	
UM 03 #30 T.Alvano kick attempt good (H: #18 B.Buschini, LS: #45 M.Ortiz). Maryland 7, Nebraska 7.	
6 plays, 27 yards, 02:23	+
#30 T.Alvano kickoff 65 yards to the UM 00, Touchback. Maryland drive starts at 11:35	
1-10 UM 25 No Huddle-Shotgun #3 T.Tagovailoa pass complete short right to #24 R.Hemby for 11 yards to the UM 36 (#13 M.Hartzog), out of bounds, 1ST DOWN.	P8
1-10 UM 36 No Huddle-Shotgun #3 T.Tagovailoa pass incomplete short right to #24 R.Hemby broken up by #9 T.Robinson. 2-10 UM 36 No Huddle-Shotgun #3 T.Tagovailoa pass incomplete short left to #6 J.Jones.	
3-10 UM 36 No Huddle-Shotgun #3 T.Tagovailoa pass intercepted by #33 J.Wright at UM 46 broken up by #12 O.Brown QB hurried by #9 T.Robinson, End Of Play PENALTY UM UNS: Unsportsmanlike Conduct (#6 J.Jones) 15 yards from UM 46 to UM 31, 1ST	X9
DOWN. <i>4 plays, 11 yards, 00:44</i>	
Nebraska drive starts at 10:51 1-10 UM 31 No Huddle-Shotgun #7 J.Sims pass complete short right to #24 T.Fidone II for 9 yards to the UM 22 (#11 R.Hyppolite II).	
2-1 UM 22 No Huddle-Shotgun #7 J.Sims rush middle for 1 yard gain to the UM 21 (#93 T.Colbert), 1ST DOWN.	R13
<ul> <li>1-10 UM 21 No Huddle-Shotgun #7 J.Sims pass complete short right to #11 J.Fleeks for 3 yards to the UM 18, End Of Play.</li> <li>2-7 UM 18 No Huddle-Shotgun #23 A.Grant rush middle for 2 yards loss to the UM 20 (#5 Q.Fuller).</li> <li>(08:33) Timeout by NEB.</li> </ul>	
3-9 UM 20 No Huddle-Shotgun #7 J.Sims pass incomplete short right to #1 B.Kemp broken up by #1 J.Barham. 4-9 UM 20 #30 T.Alvano field goal attempt from 38 yards GOOD (H: #18 B.Buschini, LS: #45 M.Ortiz), clock 08:26.	
<u>Maryland 7, Nebraska 10.</u> 6 plays, 11 yards, 02:25	
#30 T.Alvano kickoff 65 yards to the UM 00, Touchback.	
Maryland drive starts at 08:26 1-10 UM 25 No Huddle-Shotgun #3 T.Tagovailoa pass complete short right to #1 K.Prather for 5 yards to the UM 30 (#31 T.Hill).	
<ul> <li>2-5 UM 30 No Huddle-Shotgun #24 R.Hemby rush left for 6 yards gain to the UM 36 (#33 J.Wright), 1ST DOWN.</li> <li>1-10 UM 36 No Huddle-Shotgun #24 R.Hemby rush middle for 2 yards gain to the UM 38 (#2 I.Gifford; #33 J.Wright).</li> <li>2-8 UM 38 No Huddle-Shotgun #24 R.Hemby rush right for 1 yard gain to the UM 39 (#33 J.Wright; #9 T.Robinson).</li> </ul>	R10
3-7 UM 39 No Huddle-Shotgun #3 T.Tagovailoa pass complete short left to #6 J.Jones for 10 yards to the UM 49 (#12 O.Brown; #2 I.Gifford), 1ST DOWN.	P11
1-10 UM 49 No Huddle-Shotgun #3 T.Tagovailoa pass complete short left to #7 A.Littleton II for 29 yards to the NEB22 (#13 M.Hartzog), out of bounds PENALTY UM Holding (#51 C.Bullock) 10 yards from UM 49 to UM 39. NO PLAY.	
<ul> <li>1-20 UM 39 No Huddle-Shotgun #3 T.Tagovailoa pass incomplete short right to #24 R.Hemby.</li> <li>2-20 UM 39 No Huddle-Shotgun #3 T.Tagovailoa rush right for 5 yards gain to the UM 44 (#10 J.Butler), out of bounds.</li> </ul>	
3-15 UM 44 No Huddle-Shotgun #3 T.Tagovailoa pass complete short right to #6 J.Jones for 18 yards to the NEB38 (#24 M.Buford Jr.), out of bounds, 1ST DOWN.	P12
1-10 NEB38 No Huddle-Shotgun #3 T.Tagovailoa pass complete short right to #23 C.McDonald for 4 yards to the NEB34 (#0 N.Hutmacher).	
<ul> <li>2-6 NEB34 No Huddle-Shotgun #23 C.McDonald rush middle for 8 yards gain to the NEB26 (#33 J.Wright; #31 T.Hill), 1ST DOWN.</li> <li>1-10 NEB26 No Huddle-Shotgun #3 T.Tagovailoa pass complete short right to #10 T.Felton for 4 yards loss to the NEB30 (#3 N.Henrich; #42 M.Gbayor).</li> </ul>	R13
2-14 NEB30 No Huddle-Shotgun #3 T.Tagovailoa pass complete short left to #1 K.Prather for 9 yards to the NEB21, out of bounds at NEB21.	
<ul> <li>3-5 NEB21 PENALTY UM False Start (#1 K.Prather) 5 yards from NEB21 to NEB26. NO PLAY.</li> <li>3-10 NEB26 No Huddle-Shotgun #3 T.Tagovailoa rush middle for 9 yards gain to the NEB17, End Of Play.</li> <li>(00:50) Timeout by UM</li> </ul>	
(00:50) Timeout by UM . 4-1 NEB17 No Huddle-Shotgun #7 A.Littleton II rush middle for 1 yard loss to the NEB18 (#0 N.Hutmacher; #31 T.Hill). <i>14 plays, 57 yards, 07:40</i>	
Nebraska drive starts at 00:46 1-10 NEB18 No Huddle-Shotgun #7 J.Sims rush middle for 3 yards gain to the NEB21 (#9 F.Gotay; #40 T.Johnson).	





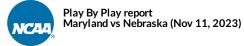
		Time		1st D	owns		Conve	rsions			
Summary	Score	Poss	R	Р	Х	Т	3rd	4td	Rushing	Passing	Penalties
Maryland	0	08:31	2	3	0	5	2-3	0-1	7-30	8-12-1-59	3-30
Nebraska	10	06:29	3	0	1	4	1-3	0-0	10-33	2-5-0-12	0-0





THIRD QUARTER									UM				NE	3	
Score									0				10		
FIRST DOWNS									5				4		
RUSHES-YARDS (NET	)								7-30				10-3	33	
PASSING YDS (NET)									59				12		
Passes Cmp-Att-Int									8-12-1				2-5-	0	
TOTAL OFFENSE PLAY	/S-YARI	DS .							19-89				15-4	15	
Fumble Returns-Yards									0-0				0-C	)	
Punt Returns-Yards									0-0				0-0	)	
Kickoff Returns-Yards									0-0				1-1	0	
Interception Returns-Y	ards								0-0				1-0	)	
Punts (Number-Avg)									0-0.0				1-46	.0	
Fumbles-Lost									1-1				0-0	)	
Penalties-Yards									3-30				0-0	)	
Possession Time									08:31				06:2	.9	
Third-Down Conversio	ns								2 of 3				1 of	3	
Fourth-Down Conversi	ons								0 of 1				0 of	0	
Red-Zone Scores-Chan	ces								0-1				2-2	2	
	1	MARY	LAND							NEBR	ASKA				
Rushing	No.	Gain	Loss	Net	TD	Lg	Avg	Rushing	No.	Gain	Loss	Net	TD	Lg	Av
Taulia Tagovailoa	2	14	0	14	0	9	7.0	Jeff Sims	5	19	0	19	0	11	3.8
Roman Hemby	3	9	0	9	0	6	3.0	Anthony Grant	2	9	2	7	0	9	3.5
Colby McDonald	1	8	0	8	0	8	8.0	Emmett Johnson	2	5	0	5	0	3	2.5
Antwain Littleton II	1	0	1	-1	0	0	-1.0	Janiran Bonner	1	2	0	2	1	2	2.0
Passing	C-/	<b>-</b> -I	Yds	TD	Lo	ng	Sack	Passing	C-4	<b>-</b> -I	Yds	TD	Lor	ng	Sack
Taulia Tagovailoa	8-1	2-1	59	0	1	.8	0	Jeff Sims	2-5	-0	12	0	9		0
Receiving	TAR	No.	Yards	YA	٨C	TD	Long	Receiving	TAR	No.	Yards	Y	AC	TD	Long
Jeshaun Jones	4	2	28	1	5	0	18	Thomas Fidone II	2	1	9		7	0	9
Kaden Prather	2	2	14	C	)	0	9	Josh Fleeks	1	1	3		0	0	3
Tai Felton	2	2	2	7	7	0	6	Billy Kemp	2	0	0		0	0	0
Roman Hemby	3	1	11	1	7	0	11								
Punting	No.	Yds	Avg	Lon	g	In20	ТВ	Punting	No.	Yds	Avg	Lo	ng	In20	TB
					-			Brian Buschini	1	46	46.0	4	6	0	0
Punt Returns	No.		Yards		TD		Long	Punt Returns	No		Yards		TD		Long
Kick Returns	No.		Yards		TD		Long	Kick Returns	No		Yards		TD		Long
								Trevin Luben	1	-	10		0		10
Tackles	UA	-Δ	Total		Sack	s	TFL	Tackles		A-A	Total		Sack	s	TFL
Ruben Hyppolite II	2-		3		0.0		0.0	Javin Wright		-3	4		0.0		0.0
Taizse Johnson	1-		2		0.0		0.0	Tommi Hill		-2	3		0.0		0.5
Tarheeb Still	1-		2		0.0		0.0	Isaac Gifford		-2	2		0.0		0.0
Beau Brade	0-		1		0.0		0.0	Nash Hutmacher		-1	2		0.0		0.5
Qtr Time Scoring Pl		-	-		0.0		0.0		-	-	2		0.0		V-H
3rd 11:35 NEB - #10		0 1 2 1 4	ruch (#20	TAbra	nokie		27 02.22								
JU 11:32 NER-#10	2 J.BOUN	er∠yd	rusri (#30	i.Aiva	I IO KIO	_к), о-	27,02:23								0-7





#### 4th Quarter

# 2-7 NEB21 No Huddle-Shotgun #7 J.Sims rush right for 0 yards to the NEB21 fumbled by #7 J.Sims at NEB21 forced by #2 B.Brade recovered by UM #45 K.Wyatt at NEB21, End Of Play.

2 plays, 3 yards, 00:52

#### Maryland drive starts at 14:54

		ve starts at 14:54	
		No Huddle-Shotgun #3 T.Tagovailoa sacked for loss of 11 yards to the NEB32 (#24 M.Buford Jr.).	
		No Huddle-Shotgun #3 T.Tagovailoa pass complete short right to #2 C.Dyches for 6 yards to the NEB26 (#12 O.Brown).	
3-15		No Huddle-Shotgun #3 T.Tagovailoa pass complete short right to #1 K.Prather for 8 yards to the NEB18 (#31 T.Hill). #91 J.Howes field goal attempt from 35 yards GOOD (H: #99 C.Spangler, LS: #59 E.Gough), clock 12:42.	
4-7	NLDTO	Maryland 10, Nebraska 10.	
L		4 plays, 3 yards, 02:12	
		#91 J.Howes kickoff 65 yards to the NEB00, Touchback.	
Nehr	aska dr	ive starts at 12:42	
		No Huddle-Shotgun #7 J.Sims pass intercepted by #12 D.Trader Jr. at NEB49, End Of Play.	
		1 plays, 0 yards, 00:07	
Mary	land dri	ve starts at 12:35	
1-10	NEB49	No Huddle-Shotgun #24 R.Hemby rush right for 3 yards gain to the NEB46 (#3 N.Henrich).	
2-7	NEB46	No Huddle-Shotgun #24 R.Hemby rush middle for 10 yards gain to the NEB36 (#3 N.Henrich; #4 L.Reimer), 1ST DOWN.	R14
1-10	NEB36	No Huddle-Shotgun #3 T.Tagovailoa pass incomplete deep right to #1 K.Prather.	
		No Huddle-Shotgun #3 T.Tagovailoa rush right for 22 yards gain to the NEB14, End Of Play, 1ST DOWN.	R15
		No Huddle-Shotgun #24 R.Hemby rush right for 3 yards gain to the NEB11 (#3 N.Henrich).	
2-7	NEB11	No Huddle-Shotgun #24 R.Hemby rush middle for 8 yards gain to the NEB03 fumbled by #24 R.Hemby at NEB03 forced by	
		#33 J.Wright recovered by NEB #9 T.Robinson at NEB03, End Of Play.	
		6 plays, 46 yards, 02:43	
		ive starts at 09:52	
		No Huddle-Shotgun #21 E.Johnson rush left for 2 yards gain to the NEB05 (#11 R.Hyppolite II).	R14
2-8	INEDUS	No Huddle-Shotgun #12 C.Purdy rush right for 13 yards gain to the NEB18 (#3 J.Sheppard), out of bounds, 1ST DOWN. (08:33) Timeout by NEB.	R14
1 10		No Huddle-Shotgun #21 E.Johnson rush middle for 2 yards gain to the NEB20 (#1 J.Barham).	
2-8		No Huddle-Shotgun #21 E.Johnson rush middle for 2 yards gain to the NEB22 (#1 J.Barham).	
3-6		No Huddle-Shotgun #12 C.Purdy pass complete short left to #1 B.Kemp for 24 yards to the NEB46 (#12 D.Trader Jr.), 1ST	P15
00			1 10
1-10	NEB46	No Huddle-Shotgun #12 C.Purdy rush left for 9 yards gain to the UM 45 (#4 T.Still), out of bounds.	
		No Huddle-Shotgun #21 E.Johnson rush right for 29 yards gain to the UM 16 (#8 J.Phillips), 1ST DOWN.	R16
		No Huddle-Shotgun #12 C.Purdy rush right for 11 yards gain to the UM 05 (#13 G.Miller), 1ST DOWN.	R17
		No Huddle-Shotgun #12 C.Purdy pass incomplete short right to #24 T.Fidone II QB hurried by #19 D.Brown.	
2-G	UM 05	No Huddle-Shotgun #21 E.Johnson rush middle for 2 yards loss to the UM 07 (#57 I.Bunyun).	
3-G	UM 07	No Huddle-Shotgun #12 C.Purdy pass intercepted by #4 T.Still at UM 00 #4 T.Still return 19 yards to the UM 19 (#66	
		B.Scott).	
		11 plays, 90 yards, 06:15	
		ve starts at 03:37	
		No Huddle-Shotgun #3 T.Tagovailoa pass incomplete short middle to #1 K.Prather broken up by #9 T.Robinson.	
		No Huddle-Shotgun #3 T.Tagovailoa pass incomplete short left to #2 C.Dyches.	
3-10	UM 19	No Huddle-Shotgun #3 T.Tagovailoa pass incomplete deep right to #10 T.Felton PENALTY NEB Pass Interference (#31	X16
4 40	1.0.4.0.4	T. Hill) 15 yards from UM 19 to UM 34, 1ST DOWN. NO PLAY.	
	UM 34	No Huddle-Shotgun #24 R.Hemby rush right for 6 yards gain to the UM 40 (#9 T.Robinson).	
		No Huddle-Shotgun #24 R.Hemby rush right for 3 yards gain to the UM 43 (#0 N.Hutmacher; #9 T.Robinson).	R17
		No Huddle-Shotgun #24 R.Hemby rush middle for 2 yards gain to the UM 45 (#2 I.Gifford; #42 M.Gbayor), 1ST DOWN. No Huddle-Shotgun #3 T.Tagovailoa pass complete short left to #85 P.Howard for 3 yards to the UM 48 (#33 J.Wright).	
		No Huddle-Shotgun #24 R.Hemby rush right for 21 yards gain to the NEB31 (#24 M.Buford Jr.), 1ST DOWN.	R18
		No Huddle-Shotgun #3 T.Tagovailoa pass complete short right to #2 C.Dyches for 11 yards to the NEB20 (#31 T.Hill), 1ST	P19
1 10		DOWN.	1 10
1-10	NFB20	No Huddle-Shotgun #3 T.Tagovailoa pass complete short left to #6 J.Jones for 10 yards to the NEB10 (#13 M.Hartzog), 1ST	P20
		DOWN.	•
		(00:33) Timeout by UM.	
1-G	NEB10	No Huddle-Shotgun #24 R.Hemby rush left for 1 yard loss to the NEB11 (#9 T.Robinson; #94 R.Van Poppel).	
		(00:29) Timeout by NEB.	
2-G	NEB11	No Huddle-Shotgun #24 R.Hemby rush middle for 5 yards gain to the NEB06 (#2 I.Gifford).	
		(00:03) Timeout by UM .	
<u>3-G</u>	NEB06	#91 J.Howes field goal attempt from 24 yards GOOD (H: #99 C.Spangler, LS: #59 E.Gough), clock 00:00.	<u> </u>
		Maryland 13, Nebraska 10.	
		12 plays, 75 yards, 03:37	_

		Time	1st Downs				Conve	rsions			
Summary	Score	Poss	R	Р	Х	Т	3rd	4td	Rushing	Passing	Penalties
Maryland	6	08:32	4	2	1	7	1-2	0-0	12-71	5-8-0-38	0-0
Nebraska	0	06:28	3	1	0	4	1-2	0-0	9-66	1-4-2-24	1-15





FOURTH QUARTER									UM				NEE	3		
Score									6				0			
FIRST DOWNS								7				4				
<b>RUSHES-YARDS (NET</b>	)								12-71				9-66	5		
PASSING YDS (NET)									38				24			
Passes Cmp-Att-Int									5-8-0				1-4-	2		
TOTAL OFFENSE PLAY	YS-YARI	DS							20-109				13-9	0		
Fumble Returns-Yards									0-0			0-0				
Punt Returns-Yards								0-0				0-0				
Kickoff Returns-Yards									0-0			0-0				
Interception Returns-Y	'ards								2-19				0-0			
Punts (Number-Avg)									0-0.0				0-0.	0		
Fumbles-Lost									1-1				1-1			
Penalties-Yards									0-0				1-15	5		
Possession Time									08:32				06:28			
Third-Down Conversio	ns								1 of 2			1 of 2				
Fourth-Down Conversion	ions								0 of 0			0 of 0				
Red-Zone Scores-Char	nces								2-3				0-1			
	1	MARY	LAND							NEBR	ASKA					
Rushing	No.	Gain	Loss	Net	TD	Lg	Avg	Rushing	No.	Gain	Loss	Net	TD	Lg	Avg	
Roman Hemby	10	61	1	60	0	21	6.0	Emmett Johnson	5	35	2	33	0	29	6.6	
Taulia Tagovailoa	2	22	11	11	0	22	5.5	Chubba Purdy	3	33	0	33	0	13	11.0	
								Jeff Sims	1	0	0	0	0	0	0.0	
Passing	C-A-I		Yds	TD	Long		Sack	Passing	C-A	-I	Yds	TD	Lon	ıg	Sack	
Taulia Tagovailoa	5-8-0		38	0	11		1	Chubba Purdy	1-3-	-1	24	0	24	ł	0	
								Jeff Sims	0-1-1		0	0	0	0	0	
Receiving	TAR	No.	Yards	5 Y/	AC 1	٢D	Long	Receiving	TAR	No.	Yards	Y	AC	TD	Long	
Corey Dyches	3	2	17	ć	5	0	11	Billy Kemp	2	1	24	1	13	0	24	
Jeshaun Jones	1	1	10	1	2	0	10	Thomas Fidone II	1	0	0	(	0	0	0	
Kaden Prather	3	1	8	(	)	0	8	Malachi Coleman	1	0	0	(	0	0	0	
Preston Howard	1	1	3	(	)	0	3									
Punting	No.	Yds	Avg	Lon	g Ir	า20	ТВ	Punting	No.	Yds	Avg	Lon	ng	In20	ТВ	
Punt Returns	No.		Yards		TD		Long	Punt Returns	No.		Yards		TD		Long	
Kick Returns	No.		Yards		TD		Long	Kick Returns	No.		Yards		TD		Long	
Tackles	es UA-A		Total	Sacks			TFL	Tackles	UA-A		Total	Sacks		5	TFL	
Jaishawn Barham	2-0		2			0.0		Nick Henrich	2-1		3	0.0			0.0	
Beau Brade	1-0		1	0.0			0.0	Ty Robinson	1-2		3	0.0			0.5	
Dante Trader Jr. 1-0		0	1	0.0			0.0	Isaac Gifford	1-1		2	0.0			0.0	
Dante Trader Jr.	1-	0	-		0.0				2-0			0.0				
Dante Trader Jr. Glendon Miller	1-0		1		0.0		0.0	Javin Wright	2-	0	2		0.0		0.0	
	1-				0.0		0.0	Javin Wright	2-	0	2		0.0		0.0 <b>V-H</b>	
Glendon Miller	1- lay	0	1	02:12	0.0		0.0	Javin Wright	2-	0	2		0.0			

