

NEBRASKA BASKETBALL

2023-24 GAME NOTES







GAME 9

OPPONENT: AT MINNESOTA DATE: WED., DEC. 6 TIPOFF: 8 P.M.

LOCATION: MINNEAPOLIS, MINN. ARENA: WILLIAMS ARENA

GAME AT A GLANCE

..... 7-1 (0-0 Big Ten)

.... Fred Hoiberg



Willinesota Golden GC	phileis
2023-24 Record:	5-3 (0-1 Big Ten
Head Coach:	Ben Johnsor
Record at School	27-42 (3rd year
Career Record	Same

Record at Nebraska: 47-84 (5th year) Career Record:........ 162-140 (10th year)

*-Big Ten Conference Game; Home games are in red and bold

osota Goldon Gonhari

Nebraska Cornhuskers

2023-24 Record: ...

Head Coach: .



٦	Huskers Radio Netw	ork
F	Play-by-Play:	Kent Pavelk
	Play-by-Play: Analyst:	Jake Muhleise

BTN



,	Play-by-Play:	Cory Provus
	Analyst:	Robbie Hummel
	also available on	Fox Sports App

		2023-24 SCHED	ULE	
Date	AP Rk.	Opponent	TV/Online	Time
Nov. 6		Lindenwood	BTN+	W 84-52
Nov. 9		Florida A&M	BTN+	W, 81-54
Nov. 13		Rider (Cornhusker Classic)	BTN	W, 64-50
Nov. 15		Stony Brook (Cornhusker Classic)	BTN+	W, 84-63
Nov. 18		vs. Oregon State	Peacock	W, 84-63
Nov. 22		Duquesne (Cornhusker Classic)	BTN	W, 89-79
Nov. 26		Cal State Fullerton	BTN+	W, 85-72
Dec. 3		No. 15 Creighton	FS1	L, 60-89
Dec. 6		at Minnesota *	BTN	8 p.m.
Dec. 10		Michigan State *	BTN	5:30 p.m.
Dec. 17		at Kansas State	Big 12 Now	2 p.m.
Dec. 20		North Dakota	BTN+	6:30 p.m.
Dec. 29		South Carolina State	BTN+	6:30 p.m.
Jan. 3		Indiana *	BTN	8 p.m.
Jan. 6		at Wisconsin *	BTN	1:15 p.m.
Jan. 9		Purdue *	Peacock	8 p.m.
Jan. 12		at lowa *	BTN	8 p.m.
Jan. 17		at Rutgers*	BTN	6 p.m.
Jan. 20		Northwestern *	BTN	1:15 p.m.
Jan. 23		Ohio State *	Peacock	6 p.m.
Jan. 27		at Maryland *	BTN	11 a.m.
Feb. 1		Wisconsin *	BTN	7:30 p.m.
Feb. 4		at Illinois *	BTN	5:30 p.m.
Feb. 7		at Northwestern *	BTN	8 p.m.
Feb. 10		Michigan *	BTN	5:30 p.m.
Feb. 17		Penn State *	BTN	11 a.m.
Feb. 21		at Indiana *	BTN	7:30 p.m.
Feb. 25		Minnesota *	BTN	5:30 p.m.
Feb. 29		at Ohio State *	FS1	5:30 p.m.
March 3		Rutgers *	BTN	5:30 p.m.
March 10		at Michigan *	BTN	11 a.m.
March 13-2	17	at Big Ten Tournament	TBA	TBA

ON THE AIR

Radio: Wednesday's game will be carried on the Huskers Radio Network with Kent Pavelka and Jake Muhleisen on the call, including KLIN (1400 AM) in Lincoln, KXSP (590 AM) in Omaha and KRVN (880 AM) in Lexington and will also be available on Huskers.com and the Huskers app. The pregame show begins an hour before tipoff.

TV/Online: Wednesday's game will be on BTN with Cory Provus and Robbie Hummel on the call. It will also be available online on the Fox Sports app.

HUSKERS OPEN BIG PLAY AT MINNESOTA WEDNESDAY NIGHT

The Nebraska men's basketball team hits the road for the first time this season, as the Huskers travel to Minnesota Wednesday evening. Tipoff from Williams Arena in Minneapolis is set for shortly after 8 p.m. and the game will be televised on BTN and carried on the Husker Radio Network.

Wednesday's game is the first of two Big Ten games this week for the Huskers, as conference play started on Dec. 1 and goes throughout the week before resuming in January. Nebraska's other Big Ten matchup will be on Sunday when the Huskers take on Michigan State.

The Huskers (7-1) look to rebound following a loss to No. 15 Creighton on Sunday afternoon. Nebraska, whose 7-0 start was its best since the 1977-78 season, was held to a season-low 60 points after entering the game averaging over 80 points per game. The Huskers shot just 34 percent from the field, including 2-of-22 from 3-point range. NU led the Big Ten in 3-pointers per game coming into the contest.

One highlight for NU was senior guard Keisei Tominaga who led the Huskers with 20 points for his second 20-point game of the season. Tominaga, who missed the first two games of the season with an ankle injury suffered on Oct. 29, has rounded into form in recent games, averaging 16.8 ppg over his last five games while shooting 58 percent from the floor, including 44 percent from 3-point range.

Tominaga leads a balanced Husker attack which features four players averaging double figures, as Nebraska enters the week ranks sixth in the Big Ten with 78.9 points per game. Juwan Gary has been exceptional off the bench, averaging 14.4 points per game on 54 percent shooting, while newcomers Rienk Mast (14.0 ppg, 9.8 rpg) and Brice Williams (13.5 ppg, 4.6 rpg) round out NU's double-figure quartet.

Minnesota (5-3, 0-1) comes off an 84-74 loss at Ohio State on Sunday night. Dawson Garcia led all scorers with 36 points and 11 rebounds to pace three Golden Gophers in double figures. Garcia tops the Gophers in scoring (20.5 ppg) and rebounding (8.3 rpg) while shooting nearly 50 percent from the field.

Nebraska committed just eight turnovers in the loss to Creighton and ranks third in the Big Ten with 9.6 turnovers per game. Over the last four games, that number dips to 6.3 per outing.

2023-24 ROSTER AT A GLANCE GP/GS MPG PPG **BPG** Ht. Wt. Yr. **RPG APG** SPG <u>No</u> Name Pos Hometown 0 C.J. Wilcher G 6-5 214 Jr. Plainfield, N.J. 8/2 17.4 6.0 1.5 1.0 0.3 0.4 Sam Hoiberg G 6-0 183 So. Lincoln, Neb. 8/0 17.0 4.4 0.8 0.8 0.3 2.4 Ramel Lloyd Jr. G 6-6 210 RFr Woodland Hills, Calif. 2 -/-3 **Brice Williams** G 6-7 213 Jr. Huntersville, N.C. 8/8 25.8 13.5 4.6 2.4 0.5 0.6 4 Juwan Gary F 6-6 221 Jr. Columbia, S.C. 5/0 23.0 14.4 5.8 1.0 1.2 0.6 Ahron Ulis G 6-3 190 Chicago, Ill. -/-5 Ir. Jarron Coleman G 213 Indianapolis, Ind. 8/0 14.3 2.4 2.5 2.5 0.3 0.1 10 Jamarques Lawrence G 6-3 182 So Plainfield, N.J. 8/8 25.0 5.1 4.0 3.1 0.8 0.0 213 0.0 11 Eli Rice G 6-8 Fr. Gallatin, Tenn. 6/0 9.3 4.5 0.3 0.3 1.5 15 Blaise Keita F 6-11 257 Jr. Bamako, Republic of Mali 21 Matar Diop F 6-10 213 Fr. Dakar, Senegal 5/0 3.8 1.4 1.2 0.2 0.0 0.4 24 Jeff Grace G 6-3 197 Elmhurst, Ill. 5/0 2.0 0.8 0.2 0.2 0.0 0.0 So. 30 Keisei Tominaga 179 Sr. Moriyama Nagoya Aichi, Japan 6/6 24.3 15.5 2.5 0.8 0.8 0.0 6-2 31 G 200 Fr Ashland, Neb. 5/0 0.2 Cale Jacobsen 6-4 5.0 1.0 0.2 0.4 0.0 35 Henry Burt F 6-7 217 Omaha, Neb. 4/0 1.8 0.5 0.5 0.0 0.0 0.0 51 Rienk Mast F 6-10 248 Jr. Groningen, Netherlands 8/8 27.9 14.0 9.8 2.6 0.0 0.1 53 Josiah Allick 6-8 231 Sr. Lincoln, Neb. 8/8 27.9 14.0 9.8 2.6 0.0 0.1

	2023-24 NEBRASKA BASKETBALL ROSTER									
No.	VL	Name	Pos.	Ht.	Wt.	Yr.	Hometown	Previous School	X/Twitter	Instagram
0	**	C.J. Wilcher	G	6-5	214	Jr.	Plainfield, N.J.	Xavier	@CJWilcher	cj_wilcher
1	*	Sam Hoiberg	G	6-0	183	So.	Lincoln, Neb.	Pius X	@samhoiberg	samhoiberg
2		Ramel Lloyd Jr.	G	6-6	204	RFr.	Woodland Hills, Calif.	Sierra Canyon	@ramellloyd22	ramellloydd
3		Brice Williams	G	6-7	213	Jr.	Huntersville, N.C.	Charlotte	@ bgotit_	blavissh
4	*	Juwan Gary	F	6-6	215	Jr.	Columbia, S.C.	Alabama	@takflight24	wanwitdabutter
5		Ahron Ulis	G	6-3	190	Jr.	Chicago, III.	lowa	@AhronUlis	ahron1_
9		Jarron Coleman	G	6-5	213	Sr.	Indianapolis, Ind.	Ball State	@jarron_coleman	frontl1neboog
10	*	Jamarques Lawrence	G	6-3	183	So.	Plainfield, N.J.	Roselle Catholic	@JLawrence10_	rf.jaymar
11		Eli Rice	G	6-8	213	Fr.	Gallatin, Tenn.	IMG Academy	@iamelirice	iamelirice
15	*	Blaise Keita	F	6-11	257	Jr.	Bamako, Republic of Mali	Coffeyville Community College	@Blaisekeita15	blaise.keita
21		Matar Diop	F	6-10	213	Fr.	Dakar, Senegal	Keystone Athletic Academy	@dmatar832	deerfam_21
24	*	Jeffrey Grace III	G	6-3	197	So.	Elmhurst, Ill.	Arizona State	@JeffreyGraceII1	jg3is23
30	**	Keisei Tominaga	G	6-2	179	Sr.	Moriyama Nagoya Aichi, Japan	Ranger College	@KeiseiTominaga	keisei.kbz30
31		Cale Jacobsen	G	6-4	200	RFr.	Ashland, Neb.	Ashland-Greenwood	@calejacobsen_	calejacobsen_
35		Henry Burt	F	6-7	216	RFr.	Omaha, Neb.	Elkhorn South	@HenryBurt15	henryburt0
51		Rienk Mast	F	6-10	248	Jr.	Groningen, Netherlands	Bradley		rienk_mast
53		Josiah Allick	F	6-8	231	Sr.	Lincoln, Neb.	New Mexico	@allick_josiah	josiahallick

2023-24 NEBRASKA BASKETBALL COACHING STAFF

Head Coach

Fred Hoiberg, fifth season (Iowa State, 1995)

Assistant Coaches

Adam Howard, second season (Western Kentucky, 2008) Nate Loenser, third season (Iowa State, 2002) Ernie Zeigler, second season (Cleary, 1994)

Support Staff

Director of Men's Basketball Strength & Conditioning: Kurt Joseph
Dir. of Basketball Strategies & Business Operations: Luca Virgilio
Assistant Director of Basketball Operations: Sheryl Burbs
Director of Player Development: Emmanuel T
Video Coordinator: Michael Bar

Recruiting Coordinator: Graduate Managers: Athletic Trainer:

Team Nutritionist: Sports Psychologist: NAPL Director: Equipment Manager: Kurt Joseph Luca Virgilio Sheryl Burbach Emmanuel Tommy Michael Bania Padyn Borders Nihilo Ibarra, Justin Moore, Joey St. Pierre

Joey St. Pierre Andrew McCabe Jake Blattner Heather Kiefer Matt Thome Pat Norris

PRONUNCIATION GUIDE

	Pronunciation
Josiah Allick	AL-ick
Matar Diop	MA-tar JOPE (as in hope)
Blaise Keita	Blaze KAY-ta
Juwan Gary	Juh-WAHN
Rienk Mast	RINK
Keisei Tominaga	Kay-say Toe-me-nawga
Ahron Ulis	YOU-liss
C.J. Wilcher	WILL-chur

HUSKERS RADIO NETWORK



KENT PAVELKA

- Is in his 37th season of calling Husker men's basketball
- Called NU basketball for two stretches from 1974-1996 before returning to play-by-play duties full time in 2006-07
- Called his 1,000th Husker basketball game in 2018-19
- Six-time Nebraska Sportscaster of the Year who was inducted into the Nebraska Broadcasters Hall of Fame in 2019



JAKE MUHLEISEN

- Is in his sixth season as full-time color analyst after serving in a part-time basis for five seasons
- Was a four-year starter at guard for Nebraska from 2002-05
- \bullet Three-year team captain and started 98 games in his career
- Served as a graduate assistant at Creighton from 2005-07

City	Station	Frequency
Ainsworth	KBRB	1400 AM
Alliance	KCOW	1400 AM
Beatrice	KWBE	1450 AM
Broken Bow	KBBN	95.3 FM
Chadron	KCSR	610 AM
Columbus	KJSK	900 AM
Cozad	KAMI	1580 AM
Fairbury	KGMT	1310 AM
Falls City	KTNC	1230 AM
Fremont	KFMT	105.5 FM
Grand Island	KRGI	1430 AM
Hastings	KHAS	1230 AM
Hastings	KLIQ	94.5 FM
Holdrege	KUVR	1380 AM
Imperial	KADL	102.9 FM
Kearney	KGFW	1340 AM
Lexington	KRVN	880 AM
Lincoln	KLIN	1400 AM
Lincoln	KLIN	99.3 FM
McCook	KSWN	93.9 FM

McCook	KZMC	102.1 FM
Nebraska City	KNCY	1600 AM
Norfolk	KNEN	94.7 FM
North Platte	KODY	1240 AM
Omaha	KXSP	590 AM
Scottsbluff	KNEB	960 AM
Scottsbluff	KNEB	994.1 FM
Sidney	KSID	1340 AM
Superior	KRFS	1600 AM
Superior	KRFS	103.9 FM
Valentine	KVSH	940 AM
West Point	KTIC	840 AM

Also available nationwide on Huskers.com and the Huskers App.

PROBABLE STARTERS VS. MINNESOTA (BASED ON LAST GAME)

BIG

#10 JAMARQUES LAWRENCE | G | SO. | 6-3 | 185 | PLAINFIELD, N.J.

2023-24 Averages: PPG: 5.1 | RPG: 4.0 | APG: 3.1

Worth Noting: Finished with two assists and four boards vs. Creighton...Finished with season highs in points (11) and assists (six) vs. Cal State Fullerton...Has a 14-2 assist-to-turnover ratio in the last four games...Named Big Freshman of the Week on March 6, 2023 (15.0 ppg, 4.5 rpg, 3.5 apg)...Tied career high with 15 points, including five 3-pointers, and four assists at lowa...Had 15 points on 7-of-10 shooting vs. Michigan State...Starred at Roselle (N.J.) Catholic, helping the school to a 29-3 record, a state title and a top-10 national finish in 2021-22...Earned first-team all-state honors as a senior, averaging 15.9 points, 5.0 rebounds and 3.5 assists per game.

Career Bests: Pts: 15 (2x) | Reb: 9 | Ast: 6 | BI: 1 (4x) | St: 3 (2x)




#30 KEISEI TOMINAGA | G | JR. | 6-2 | 179 | MORIYAMA NAGOYA AICHI, JAPAN

2023-24 Averages: PPG: 15.5 | RPG: 2.5

Worth Noting: Led NU with 20 points vs. Creighton and is averaging 20.0 ppg on 58 percent over the last three games...Totaled 17 points on just five FG attempts (5-5 FG, 3-3 from 3pt, 4-4 FT) against Cal State Fullerton...Totaled a season-high 23 points, including 9-of-10 from the line, vs. Duquesne...33 career double-figure games and 12 20+ games...Preseason All-Big Ten selection...Averaged 13.1 ppg while shooting 50 percent from the field and 40 percent from 3-point range in 2022-23...Posted a career-high 30 points vs. Penn State..Saw action in 30 games in 2021-22, averaging 5.7 points per game...Averaged 16.3 ppg at Ranger College, helping the school to the NJCAA semifinals in 2021.

Career Bests: Pts: 30 | Reb: 4 (3x) | Ast: 2 (8x) | Stl: 4



#3 BRICE WILLIAMS | G | JR. | 6-7 | 213 | HUNTERSVILLE, N.C.

2023-24 Averages: PPG: 13.5 | **RPG**: 4.6 | **APG**: 2.4

Worth Noting: Graduate transfer who played three seasons at Charlotte...Has been in double figures six times in 2023-24...Held to six points and seven boards vs. Creighton...Had a season-high 25 points vs. Oregon State...Totaled 17 points, nine boards and four assists against Stony Brook...Was a second-team Conference USA pick in 2022-23, averaging 13.8 ppg and 5.3 rpg...Named MVP of the CBI (16.3 ppg, 7.8 rpg, 3.0 apg)...Two time C-USA Player of the Week in 2022-23...Two-time all-district pick who averaged 21.2 ppg as a senior at Hopewell (N.C.) High School...Father (Henry) scored a school-record 2,382 points at Charlotte and is a member of the school's Hall of Fame.

Career Bests (includes Charlotte): Pts: 32 | Reb: 13 | Ast: 4 (2x) | Stl: 3 (2x)



#53 JOSIAH ALLICK | F | SR. | 6-8 | 231 | LINCOLN, NEB.

2023-24 Averages: PPG: 7.3 | **RPG**: 5.9 | **APG**: 1.1

Worth Noting: Totaled six points and six boards vs. Creighton...Has three double-figure games, including season highs in points (12) and assists (five) along with seven boards vs. Duquesne...Spent last season at New Mexico, where he averaged 8.4 ppg and 7.3 rpg and was second in the Mountain West in rebounding....Played three years at UMKC, earning honorable-mention all-Summit League honors in 2020-21...Lincoln native who played at North Star High School...Comes from an athletic family as his mother (Colleen Ziegelbein), father (Melvin Allick) and stepfather (Bill Ziegelbein) were collegiate athletes... younger sister (Bekka) is the starting middle blocker on the top-ranked NU volleyball team.

Career Bests (includes UMKC/UNM): Pts: 29 | Reb: 18 | Ast: 5 (3x) | Stl: 3 | Bl: 3 (2x)



#51 RIENK MAST | F | JR. | 6-10 | 248 | GRONINGEN, NETHERLANDS

2023-24 Averages: PPG: 14.0 | **RPG**: 9.8 | **APG**: 2.6

Worth Noting: Bradley grad transfer leads Huskers in rebounding and is second in assists...Had nine points and seven boards vs. Creighton...Finished with 19 points, including 3-of-3 from 3-point range, and nine boards vs. Cal State Fullerton...Has three double-doubles...Posted season highs of 20 points and 16 rebounds against Florida A&M...Spent the summer with the Netherlands National Team...Earned All-Missouri Valley Conference honors in 2022 & 2023 at Bradley...Earned first-team All-MVC honors last season, leading Bradley in both scoring (13.8 ppg) and rebounding (8.0 rpg)...Totaled nine double-doubles and ranked in the top five of the MVC in caroms (2nd) and field goal percentage (4th).

Career Bests (includes Bradley): Pts: 30 | Reb: 17 | Ast: 5 (4x) | Stl: 3 (3x) | Bl: 3 (2x)

NATIONAL POLLS

ASSOCIATED PRESS (DEC. 4)

No	Team (1st)	Record	Points	Prev.
1	Arizona (59)	7-0	1,571	2
2	Kansas (1)	7-1	1,460	5
3	Houston (3)	8-0	1,432	4
4	Purdue	7-1	1,407	1
5	UConn	7-1	1,340	4
6	Baylor	8-0	1,234	9
7	Gonzaga	6-1	1,146	11
8	Marquette	6-2	1,134	3
9	North Carolina	7-1	1,004	17
10	Creighton	7-1	921	15
11	Florida Atlantic	7-1	901	19
12	Texas	6-1	763	16
13	Colorado State	8-0	755	20
14	BYU	7-0	732	19
15	Miami (FL)	6-1	638	8
16	Kentucky	6-2	544	12
17	Tennessee	4-3	509	10
18	James Madison	8-0	381	22
19	Oklahoma	7-0	355	25
20	Illinois	6-1	322	24
21	Texas A&M	6-2	306	14
22	Duke	5-3	296	7
23	Wisconsin	6-2	245	NR
24	Clemson	7-0	227	NR
25	San Diego State	7-1	168	NR

Others receiving votes: Virginia 148, Ohio St. 122, TCU 87, Northwestern 77, Alabama 50, Michigan St. 46, Princeton 35, UCLA 23, Cincinnati 21, Mississippi 15, Arkansas 14, Providence 13, South Carolina 9, Villanova 8, Colorado 5, Memphis 5, Nevada 4, Georgia Tech 2.

USA TODAY COACHES (DEC. 4)

05/	USA TUDAY CUACHES (DEC. 4)				
No	Team (1st)	Record	Points	Prev.	
1	Arizona (26)	7-0	792	2	
2	Houston (5)	8-0	742	5	
3	Kansas (1)	7-1	738	6	
4	Purdue	7-1	706	1	
5	UConn	7-1	668	4	
6	Baylor	8-0	630	9	
7	Marquette	6-2	583	3	
8	Gonzaga	6-1	579	10	
9	Florida Atlantic	7-1	477	17	
10	North Carolina	7-1	476	16	
11	Creighton	7-1	475	14	
12	Colorado State	8-0	376	21	
13	Tennessee	4-3	352	11	
13	BYU	7-0	352	19	
15	Miami (Fla.)	6-1	263	8	
16	Texas	6-1	252	18	
17	Kentucky	6-2	229	12	
18	Illinois	6-1	207	24	
19	Texas A&M	6-2	194	13	
20	Clemson	7-0	180	NR	
21	Duke	5-3	175	7	
22	Oklahoma	7-0	136	NR	
23	Virginia	7-1	134	NR	
24	James Madison	8-0	132	23	
25	Ohio State	7-1	101	NR	

Others receiving votes: Wisconsin 66; Alabama 55; TCU 53; Michigan State 42; Princeton 38; San Diego State 34; Northwestern 24; Ole Miss 23; Iowa State 23; Auburn 21; UCLA 17; Nevada 13; Memphis 9; Florida State 8; Cincinnati 8; Villanova 5; Utah 5; USC 5; Mississippi State 2;

BIG TEN STANDINGS (AS OF DEC. 4)

Team	B1G	Pct.	Overall	Pct.
Ohio State	1-0	1.000	7-1	.875
Illinois	1-0	1.000	6-1	.857
Indiana	1-0	1.000	6-1	.857
Northwestern	1-0	1.000	6-1	.857
Nebraska	0-0	.000	7-1	.875
Wisconsin	0-0	.000	6-2	.750
lowa	0-0	.000	5-2	.714
Michigan State	0-0	.000	4-3	.571
Michigan	0-0	.000	4-4	.500
Penn State	0-0	.000	4-4	.500
Purdue	0-1	.000	7-1	.875
Rutgers	0-1	.000	4-2	.667
Minnesota	0-1	.000	5-3	.625
Maryland	0-1	.000	4-4	.500

Date	Contest	Time
Nov. 27	Rutgers 71, Saint Peter's 40	
	Northwestern 89, NIU 67	
	Wisconsin 71, Western III. 49	
Nov. 28	Purdue 99, Texas Southern 67	
	Michigan State 86, Ga. Southern 55	
	Maryland 103, Rider 76	
Nov. 29	Ohio State 88, Central Mich. 61	
	Iowa 103, North Florida 78	
Nov. 30	Minnesota 97, New Orleans 64	
Dec. 1	Northwestorn 02 Durdug 00	
Dec. 1	Northwestern 92, Purdue 88, Indiana 65, Maryland 53	
	iliulalia 03, ivial ylaliu 33	
Dec. 2	Bucknell 76, Penn State 67	
	Illinois 76, Rutgers 58	
	Wisconsin 75, Marquette 64	

Dec. 4	Iowa at Purdue	6 p.m.
Dec. 5	Illinois vs. Florida Atlantic	5:30 p.m.
	Wisconsin at Michigan State	6 p.m.
	Indiana at Michigan	8 p.m.

Oregon 86, Michigan 83

Creighton 89, Nebraska 60,

Ohio State 84, Minnesota 74

Dec. 3

Dec. 6	Rutgers at Wake Forest	5 p.m.
	Miami (Ohio) at Ohio State	6 p.m.
	Penn State at Maryland	6 p.m.
	Nebraska at Minnesota	8 p.m.
Dec 7	lows at lows State	7 n m

Dec. 9	Florida Gulf Coast at Minnesota	11 a.m.
	Illinois at Tennessee	11 a.m.
	Purdue vs. Alabama	12:30 p.m.
	Auburn vs. Indiana	1 p.m.
	Wisconsin at Arizona	2:15 p.m.
	Ohio State at Penn State	5 p.m.
	Rutgers at Seton Hall	7:30 p.m.

Dec. 10	Detroit at Northwestern	1 p.m.
	Michigan at Iowa	3:30 p.m.
	Michigan State at Nebraska	5:30 p.m.

Dec. 12	Alcorn State at Maryland IUPUI at Minnesota	6 p.m. 7 p.m.
Dec. 13	Chicago State at Northwestern	7 p.m.

		ΙEΙ				

Nebraska Cornhuskers			Minnesota Golden Gophers					
2023-24 Team Statistics (Record: 7	7-1, 0-0 Big Ten)	2023-24 Team Statistics (Record: 5-3, 0-1 Big Ten)					
Category	Nebraska	OPP	Category	Minnesota	OPP			
SCORING	631	522	Scoring	632	550			
Points per game	78.9	65.2	Points per game	79.0	68.8			
Scoring margin	+13.6	-	Scoring margin	+10.3	-			
FIELD GOALS-ATT	209-476	191-509	Field goals-att	220-458	203-501			
Field goal pct	.439	.375	Field goal pct	.480	.405			
3 POINT FG-ATT	69-216	57-204	3 point fg-att	59-179	49-149			
3-point FG pct	.319	.279	3-point FG pct	.330	.329			
3-pt FG made per game	8.6	7.1	3-pt FG made per game	7.4	6.1			
FREE THROWS-ATT	144-195	83-108	Free throws-att	133-181	95-129			
Free throw pct	.738	.769	Free throw pct	.735	.736			
F-Throws made per game	18.0	10.4	F-Throws made per game	16.6	11.9			
REBOUNDS	337	288	Rebounds	321	256			
Rebounds per game	42.1	36.0	Rebounds per game	40.1	32.0			
Rebounding margin	+6.1		Rebounding margin	+8.1	-			
ASSISTS	124	71	Assists	145	94			
Assists per game	15.5	8.9	Assists per game	18.1	11.8			
TURNOVERS	77	85	Turnovers	113	88			
Turnovers per game	9.6	10.6	Turnovers per game	14.1	11.0			
Turnover margin	+1.0	-	Turnover margin	-3.1	-			
Assist/turnover ratio	1.6	0.8	Assist/turnover ratio	1.3	1.1			
STEALS	37	50	Steals	46	78			
Steals per game	4.6	6.3	Steals per game	5.8	9.8			
BLOCKS	22	27	Blocks	39	29			
Blocks per game	2.8	3.4	Blocks per game	4.9	3.6			

ABOUT MINNESOTA

Ben Johnson is in his third season at the helm of the Golden Gopher program. Johnson, who played at both Minnesota and Northwestern during his college career, won 13 games in his first season at Minnesota before his team battled through a bunch of injuries in 2022-23. Johnson has ties to NU, as he spent one season at Nebraska as an assistant coach under Tim Miles in 2012-13.

Minnesota has been solid at home with a 5-1 mark, with the only setback being a two-point loss to Missouri on Nov. 16. The Gophers feature one of the best big men in the conference in Dawson Garcia, who played at Marquette and North Carolina before returning to his home state. Garcia is averaging 20.5 ppg on 49 percent shooting while getting to the foul line nearly seven times per contest. He also paces the Golden Gophers with 8.3 rebounds per game. He is the only upperclassmen among the Gophers' top four scorers. Freshman Cam Christie is averaging 11.0 ppg while shooting 52 percent from 3-point range while sophomores Pherrel Payne (9.4 ppg) and Joshua Ola-Joseph (8.8 ppg) are both shooting over 60 percent from the field.

Series History: Nebraska and Minnesota will meet for the 85th time on Wednesday, which is the most between the Huskers and any other Big Ten member. It is NU's longest-running series in the Big Ten, dating back to February of 1902. The Gophers lead the all-time series, 58-26, while the Huskers have won 11 of the past 16 meetings. Minnesota snapped NU's four-game win streak in the 2023 Big Ten Tournament. The home team has won 15 of the past 17 meetings on campus dating back to March of 2012, with NU posting wins in Minneapolis in 2019 and 2023. Prior to joining the Big Ten in 2011-12, NU and Minnesota met in non-conference action every year from 1995 until 2004 after not playing for 16 years.

Last Meeting: Keisei Tominaga's 23 points led four

SERIES AT A GLANCE

- All-time: Minnesota leads, 58-26
- In Lincoln: Nebraska leads, 17-11

At Pinnacle Bank Arena: Nebraska leads, 8-0

- In Minneapolis: Minnesota leads, 42-10 At Williams Arena: Minnesota leads, 23-6
- In Hilo, Hawaii: Nebraska leads 1-0
- In Big Ten Conference games: Nebraska leads, 11-8
- In Big Ten Tournament games: Minnesota leads, 1-0 Note: Minnesota vacated wins vs. NU in 1995, 1996 & 1998

Husker-Gopher Superlatives

- Most consecutive wins (year ended): Nebraska 4 (2021-23); Minnesota 17 (1937-58)
- Most points scored: Nebraska, 96, at Hilo, Hawaii, Nov. 26, 1995; Minnesota, 107, at Minneapolis, Minn., March 8, 2020
 Highest combined score: 182, Minnesota 107, Nebraska 75, at Minneapolis, Minn., March 8, 2020
- Biggest winning margin: Nebraska, 29, at Lincoln, Neb., Dec. 8, 2002; Minnesota, 42, at Minneapolis, Minn., Feb. 15, 1902

RECENT MEETINGS (SINCE NU JOINED BIG TEN)

Date	Site	Rankings	Result	Neb.	Minn.
2-5-12	Н	-/-	L	61	69
3-3-12	Α	-/-	L	69	81
1-29-13	Α	-/23	L	65	84
3-6-13	Н	-/-	W	53	51
1-26-14	Н	-/-	W	82	78
1-20-15	Н	-/-	W	52	49
1-31-15	Α	-/-	L	42	60
1-12-16	Н	-/-	W	84	59
3-2-17	Α	-/-	L	73	88
12-5-17	Н	-/14	W	78	68
2-5-18	Α	-/-	W	91	85
12-5-18	Α	24/-	L	78	85
2-13-19	Н	-/-	W	62	61
3-8-20	Α	-/-	L	75	107
2-8-21	Α	-/-	L	61	79
2-27-21	Н	-/-	W	78	74
2-9-22	Н	-/-	W	78	65
1-7-23	Α	-/-	W (OT)	81	70
2-25-23	Н	-/-	W	78	69
3-8-23	N	-/-	L	75	78
1					

Huskers in double figures, and Nebraska cut a double-digit deficit to one but could not complete the comeback in a 78-75 loss to Minnesota in the opening round of the 2023 Big Ten Tournament

CAREER TOTALS VS. MINNESOTA

Player	GP-GS	Min-Avg	FG-FGA	Pct	3FG-FGA	Pct	FT-FTA	Pct	Off	Def	Tot	Avg	PF	Α	TO	Blk	Stl	Pts	Avg
Gary	1-1	33-33.0	7-11	.636	1-4	.250	3-3	1.000	3	3	6	6.0	1	1	0	0	0	18	18.0
Allick*	2-2	61-31.5	9-19	.473	3-6	.500	6-8	.750	5	7	12	6.0	5	1	5	3	0	27	13.5
Lawrence	2-2	66-33.0	8-19	.421	5-12	.417	2-8	.250	1	5	6	3.0	3	2	2	0	1	23	11.5
Tominaga	4-2	85-21.3	15-28	.536	5-12	.417	7-7	1.000	2	4	6	1.5	5	1	2	0	6	42	10.5
Hoiberg	2-0	41-20.5	4-6	.667	0-1	.000	5-5	1.000	1	5	6	3.0	5	1	1	0	4	13	6.5
Keita	1-0	3-3.0	0-0	.000	0-0	.000	0-0	.000	0	0	0	0.0	0	0	1	0	0	0	0.0
Wilcher *-at UMKC	4-3	113-28.3	13-27	.481	4-15	.267	4-5	.800	2	12	14	3.5	7	6	2	0	4	34	8.5

Tominaga hit 8-of-14 shots from the field en route to his ninth 20-point game, and the junior nearly sent the game to overtime as his halfcourt shot was just off the mark. Sam Griesel added 16 points and 12 rebounds, while Derrick Walker and Jamarques Lawrence chipped in 12 points apiece for the Huskers, who fell to 16-16 on the season.

Dawson Garcia ked four Gophers in double figures with 18 points and 13 rebounds, while Ta'lon Cooper (16), Jaden Henley (14) and Jamison Battle (13) all reached double figures, as Minnesota shot 52 percent from the floor and hit 10 3-pointers.

Minne	sota	Probable	Starters
No.	Nam	ρ.	

No.	Name	Pos.	Ht.	Wt.	Yr.	G/GS	PPG	RPG	Other			
0	Elijah Hawkins	G	5-11'	165	Jr.	8/8	7.8	4.0	5.3 apg			
4	Braeden Carrington	G	6-4	195	So.	8/8	5.4	5.0	1.8 apg			
1	Joshua Ola-Joseph	F	6-7	215	So.	8/8	8.8	2.5	.634 FG Pct.			
5	Isaiah Ihnen	F	6-9	220	Jr.	8/7	5.9	3.5	1.1 apg			
3	Dawson Garcia	F	6-11	230	Jr.	8/8	20.5	8.3	1.3 bpg			

LAST TIME OUT

Keisei Tominaga had a game-high 20 points, but Nebraska was unable to overcome No. 15 Creighton's 3-point shooting in an 89-60 loss on Dec. 3. Tominaga hit 8-of-16 shots from the floor but was the only NU player in double figures. The Huskers were held to 33.8 percent shooting, including just 2-of-22 from 3-point range in suffering their first loss of the season.

Baylor Scheierman led Creighton with 24 points, including 20 in the first half on six 3-pointers, as the Bluejays went 10-of-23 from beyond the arc in the opening 20 minutes.

Creighton led 20-14 before Tominaga and Juwan Gary led the Huskers on a 9-2 spurt, taking a 23-22 lead after a Tominaga jumper with 8:54 left in the half, as Tominaga had 16 of his 20 points in the opening 20 minutes.

Postgame Notes

2023-24 Stats

- Keisei Tominaga led Nebraska with 20 points, his second 20-point game of the season and 12th of his career.
- Nebraska tied a season high with seven steals in the game. The Huskers also had seven steals against Florida A&M. Juwan Gary had a season-high three steals in the game.
- Nebraska saw its 12-game home win streak against non-conference foes come to an end.
- NU was held to a season-low 60 points, as its previous low was 64 against Rider on Nov. 13. The Huskers went just 2-of-22 from 3-point range, as NU entered the leading the Big Ten with 9.6 3-pointers per game.

Best Starts in School History

Year

1977-78

1915-16

2023-24

1992-93

1984-85

Wins

10-0

9-0

7-0

7-0

7-0

• Nebraska committed just eight turnovers, the fourth straight game with less than 10 turnovers.

Creighton then took over the Bluejays used a 11-2 spurt to build a 33-25 lead with 6:56 left in the half after a pair of Baylor Scheierman 3-pointers. Nebraska was within nine with less than two minutes remaining in the half after a Gary basket, but the Bluejays closed the half on a 9-3 run, including four free throws from Steven Ashworth to take a 52-27 lead in the break.

Nebraska got within 54-39 after a Gary steal and dunk with just over 18 minutes remaining, but Creighton used a 9-2 spurt to push the lead to 62-41, and Nebraska was unable to whittle down the margin.

WORTH NOTING

- Nebraska opened the season with a 7-0 record before losing to No. 15 Creighton on Dec. 3. It marked just the fifth time in program history that Nebraska opened the season with seven straight wins.
- Nebraska's 7-1 record is the Huskers' best record for the first eight games since the 2018-19 team also opened with a 7-1 mark. A win at Minnesota Wednesday would match NU's best record in the first nine games (also 2003-04, 1994-95, 1991-

92; 1990-91 and 1984-85) since the 1977-78 team opened the year with 10 straight wins.

- The Huskers will be looking for their third straight road win dating back to last season after closing the 2022-23 season with road wins at Rutgers and at Iowa. NU is 6-7 in its last 13 road games dating back to the end of the 2021-22 season. Wednesday's game marks the fifth straight year that Nebraska has opened Big Ten Conference play on the road.
- Nebraska Head Coach Fred Hoiberg returns to Minneapolis, where he spent two seasons with the Minnesota Timberwolves (2003-05) before joining the Timberwolves front office for five seasons (2005-10). Hoiberg helped the Timberwolves to 58 wins and the Western Conference Finals in 2003-04 and led the NBA in 3-point shooting his final season with Minnesota.

8.6

Despite going 2-of-22 from the arc in the loss to Creighton, NU ranks second in the Big Ten with 8.6 3-pointers per game as of Dec. 4. NU has averaged more than 8.0 3-pointers/game twice in program history (2001-02 and 2020-21).

TOP-10 PBA CROWDS

NI.	Attond	Onnonont	Data
No.	Attend.	Opponent	<u>Date</u>
1.	15,998	Wisconsin	March 9, 2014
2.	15,991	Penn State	Feb. 25, 2018
3.	15,987	Tennessee-Martin	Nov. 28, 2014
4.	15,978	Northwestern	March 1, 2014
5.	15,960	lowa	Feb. 25, 2022
6.	15,952	lowa	Jan. 27, 2018
7.	15,950	Creighton	Dec. 8, 2018
8.	15,949	Arkansas State	Dec. 14, 2013
9.	15,946	South Dakota State	Nov. 15, 2019
10	15,945	Minnesota	Jan. 26, 2014

RECORD AT PINNACLE BANK ARENA

Season	Wins	Losses	Pct.
2013-14	15	1	.938
2014-15	10	6	.625
2015-16	10	8	.556
2016-17	8	8	.500
2017-18	16	1	.941
2018-19	13	5	.722
2019-20	5	11	.313
2020-21	6	9	.400
2021-22	7	11	.368
2022-23	11	4	.733
2023-24	6	1	.857
Totals	107	66	.618

2023-24 MISC. STATS

TEAM LEADERS

Double-Figure Scoring Games:Mast (7); Williams (6); Allick (3); Gary (4); Tominaga (4); Wilcher (2); Hoiberg (1); Rice (1); Lawrence (1)

10+ Rebounding Games:	
10+ Assist Games:	N/A
Double-Doubles:	
Triple-Doubles:	N/A
20-Point Games: Mast (1); Williams (1)); Gary (1); Tominaga (2)

Games Leading NU in Scoring:* Hoiberg (1); Mast (2); Wilcher (1); Gary (1); Williams (1); Tominaga (2)

Games Leading NU in Rebounding:*.. Allick (2); Mast (5); Williams (2)

Games Leading NU in Assists:*......Coleman (1); Lawrence (4); Williams (2); Mast (1); Allick (1)

Games Leading NU in Blocks* ..

Wilcher (2); Gary (2); Allick (1); Williams (2); Coleman (1); Diop (1); Rice (1); Mast (1); Hoiberg (1); None (1)

Games Leading NU in Steals...Allick (2); Hoiberg (1); Lawrence (1); Tominaga (2); Williams (1); Wilcher (1); Gary (2)

HUSKER DOUBLE-DOUBLES IN 2023-24

Player	Opponent	Totals
Mast	Florida A&M	20 pts./16 reb.
Mast	Rider	12 pts./13 reb.
Mast	Oregon State	15 pts./13 reb.
Gary	Oregon State	12 pts./10 reb.

HUSKER DOUBLE-DOUBLES BOARD

I IOOKEK DOODE			20711
Player	2023-24	at Neb	Career
Mast	3	3	23
Allick	0	0	11
Williams	0	0	4
Gary	1	2	4
Keita	0	1	1
Coleman	0	0	2
Totals	4	6	45
*-Includes previo	us D-1 school		

2023-24 MBB QUICK FACTS

Location	Lincoln, Neb.
Founded	1869
Enrollment	
Nickname	. Cornhuskers, Huskers
Colors	Scarlet & Cream
Affiliation	
Conference	Big Ten Conference
Home Arena	Pinnacle Bank Arena
Capacity/Year Opened	15,000/2013
Chancellor	Rodney Bennett
Faculty Rep	Scott M. Fuess Jr.
Vice Chancellor, Director of Athletics	
Athletic Dept. Phone	(402) 472-4224
Assistant A.D./Ticketing	Holly Adam
Ticket Office Phone(402) 472-3	111 or 1-800-8BIGRED
Website	Huskers.com

BASKETBALL HISTORY

First year of basketball	1896-97
Regular-season conference titles (last)	7 (1950)
Postseason conference titles (last)	1 (1994)
All-time postseason appearances	26
All-time postseason record	24-25
NCAA Appearances (last)	7 (2014)
NIT Appearances (last)	19 (2019)

BASKETBALL STAFF

Head Coach Fred Hoiberg (5	th season)
Alma Mater (Year)lowa St	ate (1995)
Assistant Coaches Adam Howard (2r	nd season)
Nate Loenser (3	rd season)
Ernie Zeigler (2r	nd season)
Director of Men's Basketball Strength and Conditioni	ing
K	urt Joseph
Director of Basketball Strategies & Business Operation	ns
Lu	ıca Virgilio
Asst. Director of OperationsShery	yl Burbach
Director of Player DevelopmentEmmanu	uel Tommy
Video CoordinatorMic	hael Bania
Recruiting CoordinatorPady	n Borders
Graduate ManagersNihilo Ibarra, Just	in Moore,
Joey	St. Pierre
Athletic Trainer Andre	w McCabe
Equipment Manager	Pat Norris

2023-24 TEAM INFORMATION

2022-23 Record	16-16 (11-4 H, 4-9 A, 1-3 N)
Big Ten Record (Finish)	9-11 (t-11th)
Big Ten Championship	0-1, lost to Minnesota, 78-75
Postseason	None
Starters Returning/Lost	3/3
Lettermen Returning/Lost	7/6
Scholarship Newcomers	7

COMMUNICATIONS INFORMATION

Associate A.D./Communications	Keith Mann
Office Phone	(402) 472-2263
Sr. Assoc. Director/MBB Contact	Shamus McKnight
Office/Cell Phone(402) 4	72-7772/ (402) 540-0268
E-Mail	smcknight@huskers.com
Press Row Phone	(402) 904-5925
Communications Mailing Address	P.O. Box 880123,
800 Stadium Drive	e, Lincoln, NE 68588-0123

MEDIA WEBSITE

Media can access Nebraska's media site for headshots, the digital media guide, press conference videos and more.

Huskers.com/media

Nebraska has had seven runs of at least 10-0 in the first eight games of the season, including a 20-0 run against Oregon State and 17-0 against Rider.

- The Huskers are 13-4 over the last 17 games dating back to Feb. 1, 2023. A big reason for that is NU's offense, as NU has averaged 77.6 ppg on 48 percent shooting in that stretch. Sunday's game marked only the third time in the last 17 games where NU was held to under 70 points. The Huskers had scored 80+ points in six of its first seven games this year.
- Nebraska is 20-4 under Hoiberg when scoring at least 80 points including 15-1 over the last three seasons. The only loss was a 104-100 quadruple overtime game at North Carolina State on Dec. 1, 2021. NU has won its last 13 games when reaching the 80-point plateau.

Offensive Improvement		
Category	First 23	Since Feb. 1
Games	23	16
Points per Game	65.4	76.5
FG Pct.	.442	.469
3-Pt Pct.	.310	.341
3 Pt/Gam	6.3	8.1
70+ Games	7	14
80+ Games	3	8

Best Single-Game FT Pct. Since 2019-20

Cal St Fullerton (11/26/23) 19-20

FT-FTA Pct.

.950

B1G Rk.

6th

4th

4th

5th

28-31 .903

14-16 .875

15-17

No.

65.3

.375

.279

No. Opponent (Date)

Duguesne (11/22/23)

vs. Auburn (12/11/22)

at Iowa (2/13/22)

Big Red Defense

Points per Game

FG Pct. Defense

Opponent 3-Pt Pct.

Rebounding Margin

Category

- Nebraska won its first seven games by 10 or more points. It was just the second time in over 100 years the other was from Dec. 3-30, 1990 - that the Huskers won seven straight games by double figures.
- Nebraska has been exceptional at the charity stripe in the last three games, going 57-of 65 (.877) at the foul line, including two of the best foul shooting performances in Hoiberg's five seasons at Nebraska. NU's 19of-20 effort against Cal State Fullerton on Nov. 26 was its best percentage (min. 20 att.) since going 20-of-21 (.952) against Minnesota on Nov. 26,

1995.
• Nebraska has made an effort to get to the foul line, as the Huskers are
third in the Big Ten in free throw attempts with 195. while opponents have
gotten to the line just 108 times. NU leads the Big Ten and is tied for fourth
nationally in fewest fouls per game (12.8)

	• Despite the loss to Creighton, Nebraska has been solid on the defensive
е	end of the floor during the early season. The Huskers are among the Big Ten
le	eaders in points per game (65.3, sixth), field goal percentage defense (.375,
f	ourth). 3-point percentage defense (.279, fourth) and rebound margin (+6.1

fifth). The loss to Creighton marked just the second time NU has been out-rebounded this season.

- Nebraska had multiple 20-point scorers against Duquesne on Nov. 22 (Keisei Tominaga-23; Juwan-Gary 20) for the eighth time in Fred Hoiberg's five seasons.
- Nebraska's bench has provided a spark, averaging 25.0 points per game in the first eight contests. The Huskers' leading scorer has come from the bench three times (Hoiberg-Lindenwood; Wilcher-Rider; Gary-Stony Brook) and NU has had seven double-figure efforts from its bench in 2023-24. Juwan Gary's 20-point effort against Duquesne on Nov. 22 marked the seventh time under Fred Hoiberg that NU had a player score at least 20 points off the bench.

FINDING BALANCE

Nebraska relied on its depth and balance early in the season. While the Huskers have four players averaging double figures, three others are between 5.0 and 7.4 ppg after seven games.

- Nebraska has had nine different players reach double figures and have six different leading scorers through the first eight games. Only Rienk Mast (twice) and Keisei Tominaga (twice) have led NU in scoring more than once.
- No Husker averages more than 28 minutes per game, while nine Huskers are averaging double figures in minutes. Despite the number of different lineups NU has been forced to use, the Huskers have had at least eight players play double-figure minutes in each of the first nine games.
- NU has gotten at least one double-figure effort from its bench in each of the first seven contests. The Huskers have gotten almost 32 percent of their scoring from the bench over the first eight contests.

TOMINAGA RETURNS TO ALL-BIG TEN FORM

Nebraska's lineup has been boosted by the return of fifth-year senior Keisei Tominaga, who missed NU's first two games with an ankle injury. He leads the Huskers in scoring at 15.5 ppg and is shooting 51 percent from the field and almost 40 percent from 3-point range.

- Over his last five games, Tominaga is averaging 16.8 points per game while shooting 58 percent from the field and 44 percent from 3-point range.
- He posted his 12th career 20-point game in Sunday's loss to No. 15 Creighton, finishing with 20 points on 8-of-16 shooting. He now has 12 career 20-point games as a Husker.
- Tominaga has a season-high 23 points in NU's win over Duquesne on Nov. 18, including 9-of-10 from the foul line.
- He had a perfect shooting performance against Cal State Fullerton on Nov. 26, as he went 5-of-5 from the field, including 3-of-3 from 3-point range, and 4-of-4 from the foul line.

Prior to Tominaga, the last player to have at least 15 points on a perfect shooting night was David Rivers at Michigan State on Jan. 13, 2013 (8-8 FG, 1-1 3Pt, 1-1 FT).

Preseason All Big Ten Team

Terrence Shannon Jr., G. Illinois Julian Reese, F, Maryland Jahmir Young, G, Maryland Dawson Garcia, F. Minnesota A.J. Hoggard, G, Michigan State Tyson Walker, G. Michigan State Keisei Tominaga, G, Nebraska Boo Buie, G, Northwestern Zach Edey, C, Purdue Clifford Omoruyi, C, Rutgers

NU All-Time Preseason All B1G

HUSKEI	Icai
Keisei Tominaga	2022-23
James Palmer Jr.	2018-19
Terran Petteway	2014-15

According to Sports Reference, only three power conference players have totaled at least 15 points on a perfect shooting night this season as of Dec. 3.

Power Conference Players with at Least 15 Points on Perfect Shooting

Player	School	Opponent	Date	FG	3Pt	FT	Pts
Olivier Nkamhoua	Michigan	Youngstown State	Nov. 10	7-7	1-1	2-2	17
Keisei Tominaga	Nebraska	Cal State Fullerton	Nov. 26	5-5	3-3	4-4	17
Tristan Da Silva	Colorado	Pepperdine	Dec. 3	5-5	2-2	10-10	22

Tominaga was named to the preseason All-Big Ten team, becoming just the third Husker to receive the honor since Nebraska joined the conference in the 2011-12 season. Last season, he averaged 13.1 points per game on 53 percent shooting, including 40 percent from 3-point range, while appearing in all 32 contests. Tominaga led the Huskers in 3-pointers with 66 and was one of only six players nationally to average double figures and shoot 50 percent from the field, 40 percent from 3-point range and 85 percent from the foul line.

Name

Rienk Mast

Aleks Maric

Aleks Maric

Aleks Maric

MAST'S MASSIVE NIGHT

Rienk Mast put together a strong performance in Nebraska's win against Florida A&M on Nov. 9. The 6-foot-10 forward had game highs of 20 points and 16 rebounds for his first double-double as a Husker.

- He became the first Husker in the Big Ten era (2011-12 to present) to have a game with at least 20 points and 15 rebounds, and the first Husker to do so since All-Big 12 performer Aleks Maric in 2008.
- Since 1990, only six Huskers have had games with at least 20 points and 15 rebounds. That list includes Aleks Maric, Kimani Ffriend, Venson Hamilton, Mikki Moore and Eric Piatkowski.

t 20 points and	Aleks Maric	vs. Houston	12/23/06	21	15
since All-Big 12	Aleks Maric	at Iowa State	2/15/06	37	16
Since All-Big 12	Kimani Ffriend	Baylor	1/22/00	21	19
	Venson Hamilton	Okla. St.	2/17/99	20	15
games with at	Mikki Moore	at Nevada	3/18/97	21	15
includes Aleks	Eric Piatkowski	Kent	12/5/92	23	16
Mikki Moore	Eric Piatkowski	E. Wash.	12/21/91	23	15

Huskers with 20+ Points/15+ Rebounds (Since 1990)

Date

Alabama A&M 11/17/07 21

11/9/23

2/13/08

2/24/07

20

32

16

16

16

19

Opponent

FAMU

Missouri

Missouri

- Mast's 16 rebounds were the most by a Husker since Yvan Ouedraogo had 19 rebounds against Northwestern on March 1, 2020, and the second-highest rebound total in Hoiberg's four-plus seasons at Nebraska.
- Mast enters the week in the top-20 in the Big Ten in both scoring (14.0 ppg) and rebounding (9.8 rpg) while averaging 2.6 assists per game. Mast and Cal's Keonte Kennedy are the only two power conference players averaging 10.0 points, 9.0 rebounds and 2.5 assists per game as of Dec. 4.

NEW FACES, NEW ROLES

Nebraska made a big splash in the transfer portal, adding five players to the roster, and their impact is already being felt during the early portion of the season. The group of Josiah Allick (New Mexico), Jarron Coleman (Bradley), Rienk Mast (Bradley), Ahron Ulis (Iowa) and Brice Williams (Charlotte) combined for more than 4,300 points, 2,100 rebounds and 800 assists entering this year.

- Mast is averaging 14.0 points per game while leading the Huskers in rebounding (9.8 rpg) and ranking second in assists (2.6 apg). Mast currently ranks second in the Big Ten in rebounding and 20th in scoring, as his 9.8 rebounds per game ranks 25th nationally. The 6-foot-10 forward has been in double figures in a team-high seven contests, highlighted by a 20-point, 16-rebound effort against Florida A&M. He is also third in the Big Ten with three double-doubles this season and has 23 career double-doubles
- Williams has started all eight contests and is 22nd in the Big Ten in scoring at 13.5 points per game, while chipping in 4.6 rebounds and 2.4 assists per game. The 6-foot-7 guard has been in double figures six times this season, highlighted by a 25-point effort in the win against Oregon State on Nov. 17 and a 17-point, nine-rebound, four-assist effort against Stony Brook on Nov. 15. Williams is 91 points away from 1,000 points for his career.
- Allick has been a force inside, averaging 7.3 points per game and 5.9 rebounds per game. He is 17th in the Big Ten in rebounds and is a big reason why the Huskers are among the Big Ten leaders in rebounding margin. Allick has three double-figure efforts this season, including 12 points, seven rebounds and five assists vs. Duquesne.
- Coleman has come off the bench in all eight contests and is third on the team in assists at 2.5 per game while posting a 1.8-to-1 assist-to-turnover ratio.

Adding Experience (Entering Creighton Game)

Player	Last School	GP/Starts	Points	Rebounds	Assists
Josiah Allick	New Mexico	111/92	1,062	649	113
Jarron Coleman	Ball State	113/86	1,184	487	354
Rienk Mast	Bradley	96/97	1,113	735	172
Ahron Ulis	lowa	84/27	333	134	160
Brice Williams	Charlotte	96/35	909	366	91
Totals		500/337	4601	2371	890

IMPROVED BOARD WORK

One area where Nebraska has made significant improvement is on the glass. The additions of Rienk Mast, Josiah Allick and Brice Williams along with the return of Juwan Gary have made the Huskers formidable on the glass.

2

Nebraska matched a school record with two turnovers in the win over Duquesne on Nov. 22, matching a record originally set in 2013. As of Dec. 3, it ties for the lowest total by a power conference team in 2023-24.

HUSKERS IN THE PROS

With the start of the basketball season, a total of 23 former Huskers are playing professionally around the world.

NBA/G LEAGUE

Player (Years at NU)	Team
Dalano Banton (2020-21)	Boston Celtics
Bryce McGowens (2022)	Charlotte Hornets
Isaiah Roby (2017-19) W	estchester Knicks/G League
Trey McGowens (2020-22)	Long Island Nets/G League

HUSKERS PLAYING OVERSEAS

HOUNERO LATINO OF EROLAG	
Player (Years at NU)	Country
Sek Henry (2007-10)	Turkey
Caleb Walker (2011-12)	France
Jorge Brian Diaz (2010-12)	Puerto Rico
Ray Gallegos (2010-14)	Mexico
Shavon Shields (2013-16)	Italy
Leslee Smith (2014-15)	England
Tai Webster (2014-17)	Australia
Jack McVeigh (2016-18)	Australia
Anton Gill (2017-18)	Colombia
Glynn Watson Jr. (2016-19)	Germany
James Palmer Jr. (2018-19)	Turkey
Isaac Copeland Jr. (2018-19)	Saudi Arabia
Dachon Burke Jr. (2019-20)	Lithuania
Matej Kavas (2020)	Austria
Thorir Thorbjarnarson (2018-21)	Iceland
Shamiel Stevenson (2010-21)	Croatia
Lat Mayen (2021-22)	Australia
Alonzo Verge Jr. (2022)	Qatar
Sam Griesel (2023)	Germany
Derrick Walker (2021-23)	



MCGOWENS HELPS USATO GOLD

Former Nebraska men's basketball player Trey McGowens earned a gold medal this past October, leading Team USA to a gold medal in the FIBA 3x3 U23 World Cup on Sunday in Lublin, Poland.

McGowens, who played at Nebraska for two seasons (2020-22), was named MVP of the Tournament and named to the Team of the Tournament, as the United States went 7-0. McGowens, who played for the Long Island Nets in the NBA G League last season, led all tournament players with 54 points during the competition.

At Nebraska, McGowens was a two-year starter for the Huskers (2020-22). He averaged 9.2 points, 4.0 rebounds, 2.0 assists and 1.5 steals per game at NU while he was often assigned to the opponent's top perimeter scoring threat.

HUSKER MBB RADIO SHOW

The Husker Basketball Radio Show airs throughout the 2023-24 season across the Huskers Radio Network. Join hosts Greg Sharpe and Jessica Coody with Head Coach Fred Hoiberg or a member of the Husker Basketball Coaching staff each week. The show typically airs on Monday nights during the season. A complete schedule is below.

The show can be heard across Huskers Radio Network stations and for free on Huskers.com. Fans are encouraged to text their questions to (402) 413-2400 and join the discussion. Fans can also watch for free on the internet at YouTube.com/Huskers.

Date	Time
Monday, November 20	6 p.m.*
Monday, November 27	6 p.m.*
Monday, December 4	6 p.m.
Monday, December 11	6 p.m.
Monday, December 18	6 p.m.
Tues., Dec. 27 or Wed, Dec. 28	6 p.m.
Tuesday, January 2	6 p.m.
Monday, January 8	6 p.m.*
Monday, January 15	6 p.m.
Monday, January 22	6 p.m.
Monday, January 29	6 p.m.
Monday, February 5	6 p.m.*
Monday, February 12	6 p.m.
Monday, February 19	6 p.m.
Monday, February 26	6 p.m.
Monday, March 4	6 p.m.
Monday, March 11	6 p.m.
*-Taped segments	

HOIBERG'S HUSKER TIES

While Fred Hoiberg grew up in Ames and played his high school (Ames High School) and college basketball (Iowa State) there, he was born in Lincoln and has numerous ties to the city and to the University of Nebraska.

- Fred's father (Eric) and mother (Karen) both earned their undergraduate degrees from Nebraska in 1966. In fact, Eric earned his undergraduate degree, Master's degree, and Ph.D. in sociology from the university.
- His maternal grandfather was former Husker basketball coach Jerry Bush. Known as the "Big Bear of the Coliseum," Bush guided NU from 1955 to 1963, and directed two of the greatest upsets ever - a 43-41 victory over top-ranked Kansas and Wilt Chamberlain, and a 55-48 victory over No. 4 Kansas State and Olympian Bob Boozer during the 1957-58 campaign.
- His paternal grandfather (Otto) received his Master's Degree and Ph.D from Nebraska. He joined the faculty of the University of Nebraska in 1948, where he taught sociology and served as director of the community development program in the University of Nebraska Extension Division.
- · Fred's son (Sam) is in his third season on the Husker basketball team after walking on. Fred and Sam are one of 22 father-son duos in Division I this season.

- Nebraska has a +6.1 rebound margin through eight games to rank fifth in the Big Ten. Last season the Huskers were 11th in rebound margin (-1.0).
- NU had a positive rebound margin (+3.1) prior to Juwan Gary's seasonending injury last January. Gary was second on the team in rebounding (6.5 rpg) and 15th in the Big Ten in that category on Jan. 10. Over the final 16 games of the 2022-23 season, NU was outrebounded by 5.1 rebounds per game.

• Mast (MVC) and Allick (Mountain West) both ranked second in their
respective conferences in 2022-23 in rebounding, while Williams was 15th
in Conference USA. In addition, Mast led the MVC in rebounding during the
2021-22 season.

Improving on the Boards		
Season	Reb Margin (B1G Rk.)	
2023-24	+6.1 (5th)	
2022-23	-1.0 (11th)	
2021-22	-7.0 (14th)	
2020-21	-3.0 (14th)	
2019-20	-9.6 (14th)	
2018-19	-2.3 (t12th)	

• NU out-rebounded four straight opponents by at least 10 boards from Nov. 9-18, the first time that happened since the first four games of the 2004-05 season.

A QUICK LOOK AT THE HUSKERS

Nebraska entered the 2023-24 season with its most experienced roster in Fred Hoiberg's five seasons at the helm. The Huskers returned seven letterwinners and three redshirts while adding seven new players to the roster.

- For the first time since 2018-19 and the third time since 2012-13, the Huskers return more than 50 percent of their scoring from the previous year.
- NU also returned 86 starts, which is the most since the 2018-19 NIT team. That breakdown is as follows: C.J. Wilcher (26); Keisei Tominaga (25); Juwan Gary (17); Jamarques Lawrence (12); Blaise Keita (5); Sam Hoiberg (1).
- The Huskers return five of their top eight scorers from a year ago, as Keisei Tominaga's 13.1 ppg is the highest for a Husker returnee since James Palmer Jr. in 2018-19 (17.2 ppg).
- The 2023-24 Huskers are an experienced bunch with nine of the 13 scholarship players in at least their fourth season of college basketball. The group features one sixth-year senior in Jarron Coleman and five others who are in their fifth season of college basketball.
- The 2023-24 roster combined for 766 appearances, including 409 starts, at the Division I level entering the season. That does not include two seasons of junior college basketball for both Keisei Tominaga and Blaise Keita.

TOMINAGA, MAST SPEND SUMMERS WITH NATIONAL TEAMS

A pair of Huskers spent the summer representing their national teams in international events. Rienk Mast represented the Netherlands in the FIBA Olympic Pre-Qualifying Tournament in Turkey, while Keisei Tominaga played for Japan in the FIBA World Cup.

- Mast played in all three games for the Netherlands, averaging 6.0 points, 6.0 rebounds and 1.3 assists per game as the team posted a 1-2 record. His best performance was an eight-point, seven-rebound effort in a win over Belgium.
- Tominaga played in all five games for Japan, averaging 11.4 points per game in helping the team qualify for the 2024 Paris Olympics as the highest finishing team from Asia. He was named player of the game in the win over Cape Verde, finishing with 22 points on 8-of-11 shooting from the field, including 6-of-8 from 3-point range. Of the five NCAA players who played in the World Cup, Tominaga was the only one to average double figures.

NCAA Players in 2023 FIBA World Cup

Player	School/Country	GP	MGP	PPG	RPG	APG
Keisei Tominaga	Nebraska/Japan	5	17.9	11.4	1.2	1.4
Zach Edey	Purdue/Canada	5	4.6	3.8	1.4	0.4
Miro Little	Baylor/Finland	5	17.5	5.0	1.8	4.6
Olivier Nkamhoua	Michigan/Finland	5	18.2	8.0	3.8	2.0
Adam Moussa	Tarleton State/Egypt	5	11.8	2.0	0.6	1.4

ALL IN THE FAMILY

Several members of the 2023-24 Huskers have family members who have played basketball at the college or professional levels. The list is led by Fred Hoiberg, who played in the NBA for a decade after a standout career at Iowa State. In addition, Ramel Lloyd was a Parade All-American who scored over 1,600 points at the college level at Syracuse and Long Beach State, while Henry Williams scored a school-record 2,383 points at Charlotte and his number 34 jersey was retired by the school. Keisei Tominaga's father didn't play college basketball but was a center on the Japanese national team at the 1998 FIBA World Championship and played professionally in Japan for a decade.

Player	Relative	College (Sport)
Josiah Allick	Bekka (Sister)	Nebraska (VB)
	Bill Ziegelbein (Stepfather)	Nebraska (FB)
	Colleen Ziegelbein (Mother)	Northwest Missouri State (WBB)
	Melvin (Father)	UNLV (Swimming)

Nebraska's assist-to-turnover ratio this season, which is third in the Big Ten and in the top 25 nationally as of Dec. 4. NU's best assist-to-turnover ratio in the last decade is 1.32, set in the 2018-19 season. That season, NU had 9.96 turnovers per game, the lowest average since assists were tracked in 1978-79.

3.14

Nebraska posted a team GPA of 3.14 during the 2022-23 academic year. The Huskers were a finalist for the Herman Team GPA award for the first time in program history. In addition, NU matched a school record with six Academic All-Big Ten selections.

Sam Hoiberg	Fred (Father)	Iowa State/NBA (MBB)
	Jack (Brother)	Michigan State/UT-Arlington (MBB)
Keisei Tominaga	Hiroyuki (Father)	Played Internationally for Japan (MBB)
Ramel Lloyd Jr.	Ramel Sr. (Father)	Syracuse/Long Beach State (MBB)
Ahron Ulis	Tyler (Brother)	Kentucky/NBA (MBB)
C.J. Wilcher	Sergio (Father)	Morgan State (MBB)
	Simeon (Brother)	St. John's (MBB)
Brice Williams	Henry (Father)	Charlotte (MBB)

QUICK HITTERS

• Nebraska improved its win total from 10 to 16 games in 2022-23. NU was one of four Big Ten teams which increased its win total by at least six games last season (also Northwestern, Maryland and Penn State). Of Nebraska's 16 losses this season, 12 were against NCAA Tournament qualifiers.

Nebraska has improved its season record in each of the last three years under Fred Hoiberg and increased its win total in each of the last two seasons. If Nebraska can increase its win total in 2023-24, it will mark the first time since the mid-1960s (1963-64 to 1965-66) that the Huskers increased their win total for three straight years.

- Nebraska's nine Big Ten wins were the most since winning a school-record 13 Big Ten games in 2017-18. It was NU's third-highest conference win total since joining the Big Ten in 2011-12. In all, 11 Big Ten teams reached postseason play, including eight NCAA Tournament teams, in 2022-23.
- Nebraska had multiple All-Big Ten selections with Derrick Walker and Keisei Tominaga. It marked the first time since 2017-18 that NU had multiple all-conference picks. Walker became the first Husker to receive second team or higher All-Big Ten honors since James Palmer Jr. in 2017-18.
- Sam Hoiberg led NU in scoring for the first time in his career with 15 points against Lindenwood on Nov. 6. Hoiberg became the first walk-on to lead Nebraska in scoring in a game since Paul Velander had 20 points in a 73-51 win over Kansas State on Jan. 17, 2009.

HUSKER ROSTER HAS INTERNATIONAL FLAVOR

NU's roster has had an international flavor in recent seasons and that trend will continue in 2023-24. Four Huskers hail from overseas, including Keisei Tominaga (Moriyama Nagoya Aichi, Japan), Matar Diop (Dakar, Senegal), Blaise Keita (Bamako, Mali), and Rienk Mast (Groningen, Netherlands).

In five seasons under Hoiberg, NU has had players on its roster from a host of countries, including Australia, Canada, England, France, Iceland, Lithuania, and Slovenia.

NBA COACHES: BACK TO SCHOOL

Fred Hoiberg is one of eight active NCAA coaches to have coached in the NBA, as he spent three-plus seasons with the Chicago Bulls from 2015 to 2018. Hoiberg's 270 regular-season NBA games rank third among the eight former NBA coaches in the collegiate ranks.

Division I Coaches with NBA Head Coaching Experience

Coach, School	NBA Head Coach, Years
John Calipari, Kentucky	New Jersey, 1996-99
Leonard Hamilton, Florida State	Washington, 2000-01
Fred Hoiberg, Nebraska	Chicago, 2015-18
Eric Musselman, Arkansas	Golden State, 2002-04; Sacramento, 2006-07
Rick Pitino, St. John's	New York, 1987-89; Boston, 1997-2001
Reggie Theus, Bethune-Cookman	Sacramento, 2007-09
Darrell Walker, Arkansas Little Rock	Toronto, 1996-98; Washington, 1999-2000
Mike Woodson, Indiana	Atlanta 2004-2010; New York, 2011-14

HUSKERS TO BE CHALLENGED IN 2023-24

Nebraska will play 12 games this season against ranked teams or teams receiving votes in either the Associated Press or the USA Today Coaches preseason polls.

- Nebraska's home schedule features three preseason top-10 opponents in No. 3/2 Purdue, No. 4/4 Michigan State and No. 8/8 Creighton. In addition, NU also hosts three other teams (Wisconsin, Indiana and Ohio State receiving votes.
- Nebraska travels to No. 25/RV Illinois and makes trips to four other teams that received preseason votes in Kansas State, Maryland, Indiana and Ohio State.

SINGLE-GAME TICKETS ON SALE NOW

Single-game tickets for the 2023-24 Nebraska men's basketball season are on sale now. 300 Level seats are now available for all 2023-24 games. The Big Ten Conference games are priced at \$11 apiece, while the remaining non-conference games are priced at \$8 per game.

Tickets can be purchased by visiting Huskers.com/Tickets or calling the Nebraska Athletic Ticket Office at 800-8-BIG-RED during business hours (8 a.m.-5 p.m., Monday-Friday).

DOUBLE-DIGIT RUNS IN 2023-24

Nebraska had totaled seven double-figure runs this season, including a 20-0 run against Oregon State. It marked the second 20-0 run in two seasons, as NU had one against Iowa on Dec. 29, 2022.

Run	Opponent	Time (Half)
20-0	vs. Oregon State	10:54-2:51 (1st)
17-0	Rider	10:19-1:30 (2nd)
13-0	Duquesne	13:14-9:38 (2nd)
12-0	Florida A&M	15:20-11:31 (1st)
10-0	Lindenwood	6:29-4:07 (1st)
10-0	Florida A&M	6:29-4:27 (1st)
10-0	Florida A&M	0:47 (1st)-16:02 (2nd)

HUSKERS COMPLETE SPAIN TRIP WITH 3-0 MARK

Nebraska made its first overseas trip since 2019 and went 3-0 against teams in Madrid (89-84, OT), Valencia (86-83) and Barcelona (82-62) despite having just nine players available for the trip.

C.J. Wilcher led five Huskers who averaged double figures with 17.0 ppg, while Brice Williams (16.3 ppg) and Eli Rice (16.0 ppg) both averaged at least 16 points per game. Redshirt freshman Cale Jacobsen led NU in rebounding at 8.3 per game and tied Jarmarques Lawrence for the team high in assists per game (4.3 apg).

HUSKER COACHING STAFF RETURNS INTACT

Nebraska's full-time coaching staff remains the same as it was during the 2022-23 season with Nate Loenser, Adam Howard and Ernie Zeigler joining Head Coach Fred Hoiberg on the Husker bench.

- Loenser begins his third season on the Husker staff. He joined the Husker program after spending five seasons with the Chicago Bulls organization. Loenser was an assistant coach for the Bulls under both Fred Hoiberg and Jim Boylan for three seasons. He also served as the Bulls' video coordinator and head coach of the Windy City Bulls. Loenser worked with Hoiberg at Iowa State for
- Howard is in his second year on the coaching staff. He was selected to participate in the 2023 TopConnect Basketball Symposium, an event featuring some of the nation's top assistant coaches. Prior to joining the NU staff, he spent four years at South Alabama, helping the program to 75 wins in that span after the program had seven straight losing seasons. In 2021-22, South Alabama won 21 games, the school's highest total since 2008. Howard also coached at Troy, Tennessee, Southern Miss and Morehead State after playing collegiately at Western Kentucky.
- Zeigler is also in his second year at Nebraska. He joined the NU staff in August of 2022 after spending six years on Ben Howland's staff at Mississippi State. The Bulldogs had four postseason appearances between 2018-22. Zeiger spent six seasons as the head coach at Central Michigan (2007-12) and previously served stints at UCLA, Pittsburgh, Kansas State, Detroit, and Bowling Green.

NEBRASKA BASKETBALL RADIO/TV ROSTER



0 | C.J. WILCHER Jr. | G | 6-5 | 214



1 | SAM HOIBERG So. | G | 6-0 | 183



2 | RAMEL LLOYD JR. RFr. | G | 6-6 | 210



3 | BRICE WILLIAMS

Jr. | G | 6-7 | 213



4 | JUWAN GARYJr. | F | 6-6 | 221



5 | AHRON ULISJr. | G | 6-3 | 190



9 | JARRON COLEMAN Sr. | G | 6-5 | 213



10 | JAMARQUES LAWRENCE So. | G | 6-3 | 182



11 | ELI RICE Fr. | G | 6-8 | 213



15 | BLAISE KEITA Jr. | F | 6-11 | 257



21 | MATAR DIOP Fr. | F | 6-10 | 213



24 | JEFFREY GRACE IIISo. | G | 6-3 | 197



30 | KEISEI TOMINAGA Sr. | G | 6-2 | 179



31 | CALE JACOBSEN *RFr.* | *G* | 6-4 | 20



BURT RFr. | F | 6-7 | 216



51 | RIENK MAST Jr. | F | 6-10 | 248



53 | JOSIAH ALLICK Sr. | F | 6-8 | 231



FRED HOIBERG Head Coach



ADAM HOWARD
Assistant Coach



NATE LOENSERAssistant Coach



ERNIE ZEIGLERAssistant Coach



KURT JOSEPH
Director of Men's
Basketball Strength &
Conditioning



LUCA VIRGILIODirector of Basketball
Strategies & Business
Operations



EMMANUEL TOMMY Director of Player Development



MICHAEL BANIA Video Coordinator



PADYN BORDERS

Recruiting

Coordinator



SHERYL BURBACH Assistant Director of Basketball Operations



ANDREW MCCABE
Athletic Trainer



PAT NORRIS *Equipment Manager*



JAKE BLATTNER

Performance

Nutrition Coordinator



MATT THOME NAPL Director



NIHILO IBARRAGraduate Manager



JUSTIN MOORE Graduate Manager



JOEY ST. PIERRE Graduate Manager



2023-24 Nebraska Roster

Reb.

Asst

Stls.

Reb.

Reb

Asst

Pts.

Reb.

Pts.

Reb.

Pts.

Reb.

Asst.

Stls

Pts.

Reb

Asst

Stls.

Asst.

Pts.

Reb

Asst.

22. at Indiana (12/7/22)

3, vs. Idaho St. (11/19/21)

Asst. 2, vs. Lindenwood (11/6/23)

4, vs. Florida A&M (11/9/23)

6. Three times

4. Three times

2. Two times

15, Two times

6. Three times

1, Three times

32. vs. UAB (3/4/23)

13, vs. Rice (2/25/23)

20 vs. Duquesne (11/22/23)

3. vs. Florida St. (11/27/22)

4, at Kansas St. (12/17/22)

33. vs. Toledo (3/11/21)

13, at Ole Miss (1/18/22)

4, Two times

3, Two times

3, Four times

11. Three times

3. Two times

4, Two times

2. Three times

15. Two times

9. vs. Penn St. (2/5/23)

Asst. 6, Cal St. Fullertson (11/26/23)

Stls. 3 vs. Florida A&M (11/9/23)

Pts. 16 vs. Florida A&M (11/9/23)

Reb. 5 vs. Lindenwood (11/6/23)

Pts. 3 vs. Lindenwood (11/6/23)

Reb. 2, vs. Oregon State (11/18)

Asst. 1, vs. Oregon State (11/18)

N/A

1. Two times

4, Two times

2, 10 times

1, Three times

1, Two times

5, Fourtime

3, Four times

3. Two time

5, Three times

N/A

30, vs. Penn St. (2/5/23)

vs. Minnesota (2/25/23)

1 vs. Lindenwood (11/6/23)

1 vs. Lindenwood (11/6/23)

30. vs. UNI (3/3/23)

17. vs. UIC (12/31/22)

18, vs. Boise St. (1/20/23)

F / 6-7 / 216 / RFr. / Omaha, Neb.

1 vs. Lindenwood (11/6/23)

N/A

N/A



BROADCAST NOTES

2023-24 RECORD

7-1/0-0 Big Ten

LAST GAME Sun., Dec. 3

No. 15 Creighton UPCOMING GAMES

Wed., Dec. 6 at Minnesota Sun., Dec. 10 Michigan State.... 5:30 p.m./BTN Sun. Dec. 17 at Kansas State 2 p.m./ESPN+

....7 p.m./B1G+

HEAD COACH

Fred Hoiberg (Iowa St., 1995) Nebraska: 47-84 / 5th Career: 162-140 / 10th

ASSISTANTS

Wed., Dec. 20

North Dakota...

Adam Howard, 2nd season Ernie Zeigler, 2nd season

2023-24 SCHEDULE

	•
6	Lindenwood W, 84-52
9	Florida A&MW, 81-54
13	Rider W. 64-50
15	Stony BrookW, 84-63
18	vs. Oregon State W, 84-63
22	DuquesneW, 89-79
26	Cal State Fullerton W, 85-72

DEC

- 3 No. 15 Creighton 60-89 at Minnesota *
- 10 Michigan State *
- 17 at Kansas State
- 20 North Dakota
- 29 South Carolina State

JAN

- 3 Indiana *
- at Wisconsin
- 12 at lowa *
- 17 at Rutgers*
- 20 Northwestern 3 23 Ohio State *
- 27 at Maryland 3

FEB 1 Wisconsin *

- at Illinois *
- at Northwestern * 10 Michigan *
- 17 Penn State *
- 21 at Indiana *
- 25 Minnesota *
- 29 at Ohio State 3

MARCH

- Rutgers * 10 at Michigan *
- 17 at Big Ten Tournament

C.J. WILCHER (WILL-CHUR)



	GP/GS	PPG	RPG	APG	SPG	FG%	3PT%	FT%
Season	8/2	6.0	1.5	1.0	0.3	.436	.308	.750
B1G	0/0	0.0	0.0	0.0	0.0	.000	.000	.000
Career	86/29	7.1	2.0	1.0	0.6	.429	.357	.654

SAM HOIBERG

G / 6-0 / 183 / So. / Lincoln, Neb. GP/GS PPG RPG APG SPG FG% 3PT% FT% 8/0 4.4 2.4 0.8 0.8 .444 .400 .500 B1G 0/0 0.0 0.0 0.0 0.0 .000 .000 .000 29/1 4.2 2.0 0.4 0.7 .513 .405 .737 Career

RAMEL LLOYD JR.



₹.				G / 6	Long B	Long Beach, Cal			
	GP/GS	PPG	RPG	APG	SPG	FG%	3PT%	FT%	
Season	0/0	0.0	0.0	0.0	0.0	.000	.000	.000	
B1G	0/0	0.0	0.0	0.0	0.0	.000	.000	.000	
Career	0/0	0.0	0.0	0.0	0.0	.000	.000	.000	

MS

C	E WILLIAI	
	9-9	

	GP/GS	PPG	RPG	APG	SPG	FG%	3PT%	FT%	
Season	8/8								_
B1G	0/0	0.0	0.0	0.0	0.0	.000	.000	.000	
Career	96/35	9.5	3.8	0.9	0.5	.464	.398	.806	

G / 6-7 / 213 / Jr. / Huntersville, N.C.

G / 6-3 / 182 / So. / Plainfield, N.J.

JUWAN GARY (JUH-W

VAHN)					F / 6-6	/ 221 /	Jr. / Colu	ımbia,	
	GP/GS	PPG	RPG	APG	SPG	FG%	3PT%	FT%	
eason	5/0	14.4	5.8	1.0	1.2	.540	.333	.688	
16	n/n	0.0	0.0	0.0	0.0	000	000	nnn	

Career 81/35 6.6 4.0 0.4 0.8 .495 .250 .602 JARRON "BOOGIE" COLEMAN G / 6-5 / 213 / Sr. / Indianapolis, Ind.

GP/GS PPG RPG APG SPG FG% 3PT% FT% 8/0 2.4 2.5 2.5 0.3 .192 .133 .636 0/0 0.0 0.0 0.0 0.0 .000 .000 .000

JAMARQUES LAWRENCE



	GP/GS	PPG	RPG	APG	SPG	FG%	3PT%	FT%	
Season	8/8	5.1	4.0	3.1	0.8	.319	.200	.667	
B1G	0/0	0.0	0.0	0.0	0.0	.000	.000	.000	
Career	36/20	5.0	2.6	1.5	0.5	.382	.330	.450	
		F / 6-8 / 213 / Fr. / Lebanon, Ind.							

Career 113/86 10.5 4.3 3.1 0.9 .398 .337 .716

30

31

51

CALE JACOBSEN

RIENK MAST (RINK)

JOSIAH ALLICK (AL-ICK)

4



								,
	GP/GS	PPG	RPG	APG	SPG	FG%	3PT%	FT%
Season	6/0	4.5	1.5	0.3	0.0	.412	.364	.643
B1G	0/0	0.0	0.0	0.0	0.0	.000	.000	.000
Career	6/0	4.5	1.5	0.3	0.0	.412	.364	.643

GP/GS PPG RPG APG SPG FG% 3PT% FT%

GP/GS PPG RPG APG SPG FG% 3PT% FT%

5/0 1.0 0.2 0.4 0.2 .667 .000 .250

GP/GS PPG RPG APG SPG FG% 3PT% FT%

GP/GS PPG RPG APG SPG FG% 3PT% FT%

Career 111/92 9.6 5.8 1.0 0.6 .543 .283 .686

0.0

1.0 0.2 0.4 0.2 .667 .000 .250

14.0 9.8 2.6 0.0 .463 .321 .900

0.0 0.0 0.0 0.0 .000 .000 .000

11.6 7.6 1.8 0.4 .492 .329 .742

7.3 5.9 1.1 0.6 .400 .222 .774

0.0 0.0 0.0 0.0 0.0 0.0 0.0 0.0

F / 6-10 / 248 / Jr. / Groningen, Netherlands

0.0 0.0 0.0

10.0 1.6 0.7

15.5 2.5 0.8 0.8 .508 .382 .762

.000 .000 .000

.465 .373 .839

G / 6-4 / 200 / RFr. / Ashland, Neb.

.000 .000 .000

F / 6-8 / 231 / Sr. / Lincoln, Neb.

0.0

0.7

MATAR DIOP (MA-TAR JOPE [AS IN HOPE])

Season 6/6

0/0

0/0 0.0 0.0 0.0

0/0

0/0

B1G

Career 68/31


Season

Career 5/0

Season 8/8

Career 96/87

B1G



G / 6-5 / 214 / Jr. / Plainfield, N.J. Last Game: Finished with four points in 15 minutes of work vs. Creighton

- Came off the bench for 13 points and five rebounds vs. Rider
- ◀ Third-year Husker who has played every game over the last two seasons, including 29 starts
- Averaged 8.0, 2.4 rebounds & 1.4 assists per game in 2022-23, with 10 double-figure games ◀ Has two career 20-point games (22 at Indiana; 20 vs. Omaha) and 26 career double-figure

Last Game: Grabbed five rebounds and had a steal in 11 minutes vs. Creighton

- Led NU with a career-high 15 points and added five rebounds and two assists vs. Lindenwood
- Moved in the rotation over the final 12 games, averaging 6.6 ppg on 58 percent shooting
- Had a career-high 16 points, including 3-of-3 from 3-point range, at Maryland on Jan. 28, 2023

◀ Sports media and communications major who hosts his own radio show during the season

Last Game: Has not played in 2023-24

- Redshirt freshman who is recovering from a knee injury suffered during the first day of practice
- Played in all three games in Spain, averaging 5.7 ppg, 8.0 rpg, and 4.0 apg
- ◆ Top-100 recruit averaged 11.6 ppg, 4.0 rpg and 1.9 apg at Sierra Canyon HS in 2021-22
- ◀ Co-hosts his own radio show with his father during the season

Last Game: Finished with six points and seven boards in 21 minutes vs. Creighton

- Finished with a season-high 25 points, two assists and two steals vs. Oregon State
- ◀ 2nd-team All C-USA pick who averaged 13.8 ppg and 5.3 rpg in helping Charlotte to 2023 CBI title
- Father (Henry) scored 2,383 points at Charlotte and his No. 34 was retired by the schoool in 1992 ■ Ranked among C-USA leaders in scoring (eighth), rebounding (15th) and free throw pct. (.843, fifth)

Last Game: Finished with eight points and three steals off the bench vs. Creighton

- Had a career-high 20 points, including nine points in a 13-0 second-half run vs. Duquesne
- Totaled 12 points and 10 rebounds for his fourth career double-double vs. Oregon State
- Returns after suffering season-ending injury in January after averaging 9.5 ppg and 6.5 rpg in 17 games
- ◆ Played two seasons at Alabama, helping Crimson Tide to SEC title and NCAA Sweet 16 in 2020-21

Last Game: Went scoreless in 11 minutes off the bench against Creighton

- Had three assists and two boards in 15 minutes against Oregon State
- ◆ Earned second-team All-MAC honors in 2022-23, averaging 14.3 ppg, 4.9 rpg and 3.8 apg
- Started 21 games at Missouri in 2021-22, averaging 8.6 ppg with a team-high 86 assists
- Was 2019-20 MAC Freshman of the Year (9.3 ppg, 4.8 rpg, 2.9 apg)

Last Game: Finished with one point, two assists and four rebounds vs. Creighton

- Had a season-high 11 points and a career-high six assists against Cal State Fullerton
- ◆ Played in 28 games, including 12 starts as a freshman, averaging 5.0 points, 2.2 rebounds per game Started NU's final 12 games, averaging 9.0 ppg and 3.5 rpg, while shooting 39% from 3-point range.
- Named Big Ten Freshman of the Week on March 6, 2022 after 15-point games vs. MSU and at Iowa

Last Game: Had six points in five minutes against Creighton

- True freshman who can play either on the wing or in the frontcourt
- ◀ Finished with 16 points, including 3-of-6 from 3-point range, and four boards against FAMU
- Played at IMG Academy in '22-23, averaging 19 points and seven rebounds per game
- Was an all-state pick at Beech (Tenn.) High School in 2021-22, averaging 17.2 ppg and 7.1 rpg

Last Game: Grabbed a rebound in four minutes of work vs. Creighton

- ◀ Freshman who is one of NU's backup bigs as Blaise Keita recovers from offseason surgery ◀ Has a 7-foot-2 wingspan and provides the Huskers with interior size and athleticism
- Played at Keystone Athletic Academy in 2022-23, averaging 13 points and 13 rebounds per game
- ◆ Product of NBA Academy Africa who picked up the sport as a teenager

KEISEI TOMINAGA (KAY-SAY TOE-ME-NAWGA) G/6-2/179/Sr./Moriyama Nagoya Aichi, Japan Last Game: Led NU with 20 points on 8-of-16 shooting vs. Creighton

- ◆ Finished with 17 points (5-5 FG, 3-3 3pt, 4-4 FT) vs. Cal State Fullerton
- ◀ Played for Japanese National Team, averaging 11.4 ppg in helping Japan qualify for the 2024 Olympics
- ◀ Has 12 career 20-point games, including a career-high 30 points against Penn State on Feb. 5, 2023 ◆ Spent two years at Ranger College, earning All-America honors in 2020-21 (16.3 ppg. 3.4 3/gm).

<u>Last Game</u>: Played the final 3:27 against Creighton and missed his only field goal attempt

- ◀ Walk-on who had first three career points and an assist in five minutes vs. FAMU ◀ Averaged 12.7 ppg in Spain with 4.3 apg, 8.3 rpg & 2.3 spg
- Averaged 17.9 ppg, 6.1 apg, 5.8 rpg as a senior in leading Ashland-Greenwood to a state title
- ◀ Multi-sport athlete who also played quarterback and wide receiver during high school career

Last Game: Had nine points and seven rebounds vs. Creighton

- Was first Husker with 20/15 game since '08 with 20 points and 16 rebounds vs. FAMU ◆ Transfer who was a two-time All-Missouri Valley Conference selection (2022 & 2023)
- Played for the Netherlands Senior National Team in summer of 2023 (6.0 ppg, 6.0 rpg, 1.3 apg)
- Averaged 13.8 ppg and 8.0 rpg as Bradley won the MVC regular-season title

Last Game: Finished with six points and six board in 25 minutes vs. Creighton

- ◀ Three double-figure games in 23-24, including 12 points, seven boards & five assists vs. Duquesne
- Lincoln native who is a grad transfer from New Mexico and spent three years at UMKC ◆ Helped New Mexico to a 22-12 record in 2022-23, 8.4 ppg on on 56% shooting and 7.2 rpg

Stls. 3. vs. South Dakota (2/24/22)

◆ Ranked 2nd in the Mountain West in rebounding and 12th in blocked shots (0.8 bpg)

AHRON ULIS (VOLI-LISS) G / 6-3 / 190 / Jr. / Chicago, III. GP/GS PPG RPG APG SPG FG% 3PT% FT%

Season 0.0 0.0 0.0 0.0 .000 B1G 0/0 0.0 0.0 0.0 0.0 .000 .00 0.0 84/27 5.0 1.6 1.9 Career

¶ lowa transfer who spent last 3 years with the Hawkeyes and posted better than 2-to-1 asst.-to-TO ratio

Started 27 games at point guard in 2022-23, averaging 6.1 ppg, 2.1 spg Scored a career-high 17 points on 8-of-10 shooting at Michigan State on 1/26/2023 JEFFREYGRACE III



						,			
	GP/GS	PPG	RPG	APG	SPG	FG%	3PT%	FT%	
Season	5/0	0.8	0.2	0.2	0.0	.667	.000	.000	
B1G	0/0	0.0	0.0	0.0	0.0	.000	.000	.000	
Career	16/0	0.5	0.3	0.1	0.1	.600	.000	.400	
◀ Walk-	on who pl	ayed in	11 gan	nes in 2	2022-23	3 (4 pts	/3 reb)		

Averaged 11.0 ppg, 5.0 rpg and 3.0 apg at York (III.) HS in 2020-21

G / 6-3 / 197 / So. / Elmhurst. III.

BLAISE KEITA (BLAZE KAY-TA)

F / 6-11 / 257 / Jr. / Bamako, Republic of Mali GP/GS PPG RPG APG SPG FG% 3PT% FT% Season 0.0 0.0 0.0 0.0 0/0 .000 .000 B1G 0/0 0.0 0.0 0.0 0.0 .000. 000. 000. 2.0 3.5 0.5 Career

Returnee who is coming back from ankle surgery after playing in 21 games in 2022-23

 Averaged 2.0 ppg on 51 percent shooting and 3.5 rpg while grabbing 10+ rebounds three times Grabbed 11 rebounds in 23 minutes in the Huskers' overtime win over Wisconsin on Feb. 11, 2023

HENRY BURT



	GP/GS	PPG	RPG	APG	SPG	FG%	3PT%	FT%	
Season	4/0	0.5	0.5	0.0	0.0	1.000	.000	.000	
B1G	0/0	0.0	0.0	0.0	0.0	.000	.000	.000	
Career	4/0	0.5	0.5	0.0	0.0	1.000	.000	.000	

◀ Redshirt freshman who scored first points vs. Florida A&M. Averaged 12.6 ppg & 6.1 rpg as a senior at Elkhorn South

NEBRASKA HEAD COACH FRED HOIBERG

NEBRASKA (2019-PRESENT)

- Hired as Nebraska's 28th men's basketball coach on March 30, 2019, a position his grandfather (Jerry Bush) held for nine seasons from 1954 to 1963.
- Is the only coach in school history with two road wins against top-10 teams
- Guided Nebraska to three consecutive road wins over ranked opponents (No. 23 Ohio State and No. 10 Wisconsin in 2021-22 and No. 7 Creighton in 2022-23) for the first time in school history
- Brought in the highest-ranked recruiting class in school history, as his 2021 class was ranked 13th nationally by ESPN.com
- Had NBA Draft Picks in both 2021 (Dalano Banton) and 2022 (Bryce McGowens) and has produced 12 players who have reached the NBA

CHICAGO BULLS (2015-18)

- Coached the Chicago Bulls for three-plus seasons, posting a 115-155 record.
- Became just the fifth coach in franchise history to post a winning record in his debut season.
- Took the Bulls to the 2017 NBA Playoffs where they won the first two games against the top-seeded Boston Celtics, as the Bulls were the first No. 8 seed to take a 2-0 lead against a No. 1 seed since 1993.
- Was the fifth coach in NBA history to have each of his first two career playoff victories come on the road.

IOWA STATE (2010-15)

- Served as head coach at his alma mater for five seasons, posting a 115-56 record, which is the top winning
 percentage in school history (.673).
- Led the Cyclones to four straight NCAA Tournament appearances a program record while his 115 wins were the most in a five-year stretch in school history.
- Guided Iowa State to back-to-back Big 12 Tournament titles in 2014 and 2015.
- Produced four All-Americans, 12 All-Big 12 honorees and 10 players who played in the NBA.
- Named Big 12 Coach of the Year in 2012, as the Cyclones went from three conference wins to 12 in one season.
- Won 28 games and reached the NCAA Sweet 16 in 2014.
- Led the Big 12 in scoring offense in two of his last four seasons and topped the conference in 3-pointers four times in five years.

MINNESOTA TIMBERWOLVES (2005-10)

- Served as Vice President of Basketball Operations in 2009-10, overseeing the day-today operations of basketball programs including college and pro scouting, salary cap management and NBA Draft preparations.
- Was the Assistant General Manager for three seasons, helping the Timberwolves orchestrate a draft-day trade for five-time all-star Kevin Love in 2008.

AS AN NBA PLAYER (1995-2005)

- Spent 10 years in the NBA with the Indiana Pacers (four seasons), Chicago Bulls (four seasons) and Minnesota Timberwolves (two seasons) after being selected in the second round of the 1995 NBA Draft.
- Was a member of three NBA Playoff Teams, including a Timberwolves team that reached the 2004 Western Conference Finals.
- Shot 40 percent from 3-point range during his career and led the NBA in 3-point shooting in his final season (48.3, 2004-05).
- Ended his NBA career abruptly at the age of 33 after undergoing open-heart surgery to repair an aneurysm in his aortic root.

AS A PLAYER AT IOWA STATE (1991-95)

- Started all four seasons at Iowa State, averaging 15.8 points, 6.9 rebounds,
 2.8 assists and 1.6 steals per game in his collegiate career.
- His No. 32 was retired by Iowa State in 1997 and Hoiberg is a member of the Iowa State Hall of Fame.
- Garnered third-team All-America honors as a senior in 1994-95, averaging 19.9 points per game to help the Cyclones win a then-schoolrecord 23 games and was named Big Eight Co-Male Athlete of the Year in 1995.
- Two-time Academic All-American who was inducted into the CSC Academic Hall of Fame in 2016.

cord - while his 115 wins were in the NBA. rence wins to 12 in conference in y-tos

FRED HOIBERG'S COLLEGIATE COACHING RECORD

Year	School	Overall Record	Pct.	Conf. Record	Pct	Conf. Finish	Postseason
2010-11	Iowa State	16-16	.500	3-13	.188	12th	None
2011-12	Iowa State	23-11	.676	12-6	.677	T-3rd	NCAA Third Round
2012-13	Iowa State	23-12	.657	11-7	.611	T-4th	NCAA Third Round
2013-14	Iowa State	28-8	.778	11-7	.611	T-3rd	NCAA Sweet 16
2014-15	Iowa State	25-9	.735	12-6	.677	T-2nd	NCAA Second Round
2019-20	Nebraska	7-25	.219	2-18	.100	14th	None
2020-21	Nebraska	7-20	.259	3-16	.158	14th	None
2021-22	Nebraska	10-22	.313	4-16	.200	T-13th	None
2022-23	Nebraska	16-16	.500	9-11	.450	T-11th	None
2023-24	Nebraska	7-1	1.000	0-0	.000		
Totals		162-140	.536	67-100	.401		

THE LAST TIME...

. , ,	Never Happened
	Dec. 31, 2018 (No. 24) Dec. 31, 2018 (No. 23)
	lost at No. 1 Indiana (47-76), 2/13/2013
	at No. 1 Missouri (67-51), 2/6/1982
•	lost at No. 2 Michigan (47-62), 1/9/13
	vs. No. 2 Oklahoma State (85-69), 2/5/1992
•	lost at No. 3 Purdue (55-73), 1/13/2023
· · · · · · · · · · · · · · · · · · ·	vs. No. 3 Texas (70-67), 2/19/2011
	won at No. 7 Creighton (63-53), 12/4/2022 at No. 7 Creighton (63-53), 12/4/2022
•	at No. 23 Ohio State (78-70), 3/1/2022
	at No. 7 Creighton (63-53), 12/4/2022
•	at No. 7 Creighton (65-63), 12/4/2022
·	
•	
·	
·	
	750, vs. Nebraska-Omaha (42-56), 1/25/1988 \$
	723; vs. UNC Wilmington (34-47), 12/5/1997
Made TO as seem free there	Nevertherman
	60, vs. Kansas State (36-60), 1/11/1954 -\$
	50, vs. tansas state (35 30), 1, 11, 133 1 \$
· · · · · · · · · · · · · · · · · · ·	50, vs. UTSA (37-50), 12/20/2017
•	31; vs. Duquesne (28-31), 11/22/2023
· · · · · · · · · · · · · · · · · · ·	
Shot 95% from the foul line (min 10 att.)	950; vs. Cal State Fullerton (19-20), 11/26/2023
Shot 90% from the foul line (min 10 att.)	0.50 0.10 0.50 0.50 0.00 0.00 0.00 0.00
51.01.5075 11.0111 tille 10.011 11.11 20.01.11, 11.1111	950; vs. Cal State Fullerton (19-20), 11/26/20233
	950; vs. Cal State Fullerton (19-20), 11/26/2023
Shot 90% from the foul line (min 20 att.)	950; vs. Cal State Fullerton (19-20), 11/26/2023
Shot 90% from the foul line (min 20 att.)	950; vs. Cal State Fullerton (19-20), 11/26/2023 Never Happened
Shot 90% from the foul line (min 20 att.)	950; vs. Cal State Fullerton (19-20), 11/26/2023
Shot 90% from the foul line (min 20 att.)	950; vs. Cal State Fullerton (19-20), 11/26/2023 Never Happened
Shot 90% from the foul line (min 20 att.) Made 20 or more 3-pointers Made 15 or more 3-pointers Made 10 or more 3-pointers Made 0 3-pointers	950; vs. Cal State Fullerton (19-20), 11/26/2023
Shot 90% from the foul line (min 20 att.) Made 20 or more 3-pointers Made 15 or more 3-pointers Made 10 or more 3-pointers Made 0 3-pointers Held Opponent to 0 3-pointers Attempted 40 or more 3-pointers	950; vs. Cal State Fullerton (19-20), 11/26/2023
Shot 90% from the foul line (min 20 att.) Made 20 or more 3-pointers Made 15 or more 3-pointers Made 10 or more 3-pointers Made 0 3-pointers Held Opponent to 0 3-pointers Attempted 40 or more 3-pointers Attempted 30 or more 3-pointers	950; vs. Cal State Fullerton (19-20), 11/26/2023
Shot 90% from the foul line (min 20 att.) Made 20 or more 3-pointers Made 15 or more 3-pointers Made 10 or more 3-pointers Held Opponent to 0 3-pointers Attempted 40 or more 3-pointers Attempted 30 or more 3-pointers Attempted 20 or more 3-pointers	950; vs. Cal State Fullerton (19-20), 11/26/2023
Shot 90% from the foul line (min 20 att.) Made 20 or more 3-pointers Made 15 or more 3-pointers Made 10 or more 3-pointers Made 0 3-pointers Held Opponent to 0 3-pointers Attempted 40 or more 3-pointers Attempted 30 or more 3-pointers Attempted 20 or more 3-pointers Shot 75% from 3-point range (min. 10 att)	950; vs. Cal State Fullerton (19-20), 11/26/2023
Shot 90% from the foul line (min 20 att.) Made 20 or more 3-pointers Made 15 or more 3-pointers Made 10 or more 3-pointers Made 0 3-pointers Held Opponent to 0 3-pointers Attempted 40 or more 3-pointers Attempted 30 or more 3-pointers Attempted 20 or more 3-pointers Shot 75% from 3-point range (min. 10 att)	950; vs. Cal State Fullerton (19-20), 11/26/2023
Shot 90% from the foul line (min 20 att.) Made 20 or more 3-pointers Made 15 or more 3-pointers Made 10 or more 3-pointers Made 0 3-pointers Held Opponent to 0 3-pointers Attempted 40 or more 3-pointers Attempted 30 or more 3-pointers Attempted 20 or more 3-pointers Shot 75% from 3-point range (min. 10 att) Shot 50% from 3-point range (min. 10 att) Shot 50% from 3-point range (min. 10 att)	950; vs. Cal State Fullerton (19-20), 11/26/2023
Shot 90% from the foul line (min 20 att.) Made 20 or more 3-pointers Made 15 or more 3-pointers Made 10 or more 3-pointers Made 0 3-pointers Held Opponent to 0 3-pointers Attempted 40 or more 3-pointers Attempted 30 or more 3-pointers Attempted 20 or more 3-pointers Shot 75% from 3-point range (min. 10 att) Shot 50% from 3-point range (min. 10 att) Shot 50% from 3-point range (min. 10 att)	950; vs. Cal State Fullerton (19-20), 11/26/2023
Shot 90% from the foul line (min 20 att.) Made 20 or more 3-pointers Made 15 or more 3-pointers Made 10 or more 3-pointers Made 0 3-pointers Made 0 3-pointers Held Opponent to 0 3-pointers Attempted 40 or more 3-pointers Attempted 30 or more 3-pointers Attempted 20 or more 3-pointers Shot 75% from 3-point range (min. 10 att) Shot 50% from 3-point range (min. 10 att) Shot 50% from 3-point range (min. 10 att) Shot 50% from 3-point range (min. 20 att)	950; vs. Cal State Fullerton (19-20), 11/26/2023
Shot 90% from the foul line (min 20 att.) Made 20 or more 3-pointers Made 15 or more 3-pointers Made 10 or more 3-pointers Made 0 3-pointers Held Opponent to 0 3-pointers Attempted 40 or more 3-pointers Attempted 30 or more 3-pointers Attempted 20 or more 3-pointers Shot 75% from 3-point range (min. 10 att) Shot 50% from 3-point range (min. 10 att) Shot 50% from 3-point range (min. 10 att) Shot 50% from 3-point range (min. 20 att) Had 60 or more rebounds	950; vs. Cal State Fullerton (19-20), 11/26/2023
Shot 90% from the foul line (min 20 att.) Made 20 or more 3-pointers Made 15 or more 3-pointers Made 10 or more 3-pointers Made 0 3-pointers Held Opponent to 0 3-pointers Attempted 40 or more 3-pointers Attempted 30 or more 3-pointers Attempted 20 or more 3-pointers Shot 75% from 3-point range (min. 10 att) Shot 50% from 3-point range (min. 10 att) Shot 50% from 3-point range (min. 10 att) Shot 50% from 3-point range (min. 20 att) Had 60 or more rebounds	950; vs. Cal State Fullerton (19-20), 11/26/2023
Shot 90% from the foul line (min 20 att.) Made 20 or more 3-pointers Made 15 or more 3-pointers Made 10 or more 3-pointers Made 0 3-pointers Made 0 3-pointers Held Opponent to 0 3-pointers Attempted 40 or more 3-pointers Attempted 30 or more 3-pointers Attempted 20 or more 3-pointers Shot 75% from 3-point range (min. 10 att) Shot 50% from 3-point range (min. 10 att) Shot 50% from 3-point range (min. 20 att) Had 60 or more rebounds Had 50 or more rebounds	950; vs. Cal State Fullerton (19-20), 11/26/2023
Shot 90% from the foul line (min 20 att.) Made 20 or more 3-pointers Made 15 or more 3-pointers Made 10 or more 3-pointers Made 0 3-pointers Made 0 3-pointers Held Opponent to 0 3-pointers Attempted 40 or more 3-pointers Attempted 30 or more 3-pointers Shot 75% from 3-point range (min. 10 att) Shot 50% from 3-point range (min. 10 att) Shot 50% from 3-point range (min. 10 att) Shot 50% from 3-point range (min. 20 att) Had 60 or more rebounds Had 50 or more rebounds Had 30 or more rebounds	950; vs. Cal State Fullerton (19-20), 11/26/2023
Shot 90% from the foul line (min 20 att.) Made 20 or more 3-pointers Made 15 or more 3-pointers Made 10 or more 3-pointers Made 0 3-pointers Held Opponent to 0 3-pointers Attempted 40 or more 3-pointers Attempted 30 or more 3-pointers Attempted 20 or more 3-pointers Shot 75% from 3-point range (min. 10 att) Shot 60% from 3-point range (min. 10 att) Shot 50% from 3-point range (min. 10 att) Shot 50% from 3-point range (min. 20 att) Had 60 or more rebounds Had 50 or more rebounds Had 30 or more assists Had 25 or more assists	950; vs. Cal State Fullerton (19-20), 11/26/2023
Shot 90% from the foul line (min 20 att.) Made 20 or more 3-pointers Made 15 or more 3-pointers Made 10 or more 3-pointers Made 0 3-pointers Held Opponent to 0 3-pointers Attempted 40 or more 3-pointers Attempted 30 or more 3-pointers Attempted 20 or more 3-pointers Shot 75% from 3-point range (min. 10 att) Shot 60% from 3-point range (min. 10 att) Shot 50% from 3-point range (min. 10 att) Shot 50% from 3-point range (min. 20 att) Had 60 or more rebounds Had 50 or more rebounds Had 30 or more assists Had 25 or more assists Had 20 or more assists	950; vs. Cal State Fullerton (19-20), 11/26/2023
Shot 90% from the foul line (min 20 att.) Made 20 or more 3-pointers Made 15 or more 3-pointers Made 10 or more 3-pointers Made 03-pointers Held Opponent to 0 3-pointers Attempted 40 or more 3-pointers Attempted 30 or more 3-pointers Attempted 20 or more 3-pointers Shot 75% from 3-point range (min. 10 att) Shot 50% from 3-point range (min. 10 att) Shot 50% from 3-point range (min. 10 att) Shot 50% from 3-point range (min. 20 att) Had 60 or more rebounds Had 50 or more assists Had 25 or more assists Had 20 or more assists Had 20 or more assists Had 15 or more assists	950; vs. Cal State Fullerton (19-20), 11/26/2023
Shot 90% from the foul line (min 20 att.) Made 20 or more 3-pointers Made 15 or more 3-pointers Made 10 or more 3-pointers Made 03-pointers Held Opponent to 0 3-pointers Attempted 40 or more 3-pointers Attempted 30 or more 3-pointers Attempted 20 or more 3-pointers Shot 75% from 3-point range (min. 10 att) Shot 50% from 3-point range (min. 10 att) Shot 50% from 3-point range (min. 10 att) Shot 50% from 3-point range (min. 20 att) Had 60 or more rebounds Had 50 or more rebounds Had 50 or more assists Had 25 or more assists Had 20 or more assists Had 20 or more assists Had 20 or more assists	950; vs. Cal State Fullerton (19-20), 11/26/2023
Shot 90% from the foul line (min 20 att.) Made 20 or more 3-pointers Made 15 or more 3-pointers Made 10 or more 3-pointers Made 0 3-pointers Held Opponent to 0 3-pointers Attempted 40 or more 3-pointers Attempted 30 or more 3-pointers Attempted 20 or more 3-pointers Shot 75% from 3-point range (min. 10 att) Shot 50% from 3-point range (min. 10 att) Shot 50% from 3-point range (min. 10 att) Shot 50% from 3-point range (min. 20 att) Had 60 or more rebounds Had 50 or more assists Had 25 or more assists Had 25 or more assists Had 20 or more assists Had 15 or more steals. Had 15 or more steals.	950; vs. Cal State Fullerton (19-20), 11/26/2023
Shot 90% from the foul line (min 20 att.) Made 20 or more 3-pointers Made 15 or more 3-pointers Made 10 or more 3-pointers Made 0 3-pointers Held Opponent to 0 3-pointers Attempted 40 or more 3-pointers Attempted 30 or more 3-pointers Attempted 20 or more 3-pointers Shot 75% from 3-point range (min. 10 att) Shot 50% from 3-point range (min. 10 att) Shot 50% from 3-point range (min. 10 att) Shot 50% from 3-point range (min. 20 att) Had 60 or more rebounds Had 50 or more assists Had 25 or more assists Had 25 or more assists Had 20 or more assists Had 15 or more steals. Had 15 or more steals.	950; vs. Cal State Fullerton (19-20), 11/26/2023
Shot 90% from the foul line (min 20 att.) Made 20 or more 3-pointers Made 15 or more 3-pointers Made 10 or more 3-pointers Made 0 3-pointers Held Opponent to 0 3-pointers Attempted 40 or more 3-pointers Attempted 20 or more 3-pointers Shot 75% from 3-point range (min. 10 att) Shot 60% from 3-point range (min. 10 att) Shot 50% from 3-point range (min. 10 att) Shot 50% from 3-point range (min. 20 att) Had 60 or more rebounds Had 50 or more rebounds Had 20 or more assists Had 25 or more assists Had 20 or more assists Had 20 or more steals. Had 15 or more steals. Had 10 or more steals.	950; vs. Cal State Fullerton (19-20), 11/26/2023
Shot 90% from the foul line (min 20 att.) Made 20 or more 3-pointers Made 15 or more 3-pointers Made 10 or more 3-pointers Made 0 3-pointers Held Opponent to 0 3-pointers Attempted 40 or more 3-pointers Attempted 30 or more 3-pointers Attempted 20 or more 3-pointers Shot 75% from 3-point range (min. 10 att) Shot 50% from 3-point range (min. 10 att) Shot 50% from 3-point range (min. 10 att) Shot 50% from 3-point range (min. 20 att) Had 60 or more rebounds Had 50 or more assists Had 25 or more assists Had 25 or more assists Had 20 or more assists Had 15 or more steals. Had 10 or more steals. Had 15 or more blocked shots.	950; vs. Cal State Fullerton (19-20), 11/26/2023
Shot 90% from the foul line (min 20 att.) Made 20 or more 3-pointers Made 15 or more 3-pointers Made 10 or more 3-pointers Made 0 3-pointers Held Opponent to 0 3-pointers Attempted 40 or more 3-pointers Attempted 30 or more 3-pointers Attempted 20 or more 3-pointers Shot 75% from 3-point range (min. 10 att) Shot 50% from 3-point range (min. 10 att) Shot 50% from 3-point range (min. 10 att) Shot 50% from 3-point range (min. 20 att) Had 60 or more rebounds Had 50 or more assists Had 25 or more assists Had 25 or more assists Had 20 or more assists Had 15 or more steals. Had 10 or more steals. Had 15 or more blocked shots.	950; vs. Cal State Fullerton (19-20), 11/26/2023
Shot 90% from the foul line (min 20 att.) Made 20 or more 3-pointers Made 15 or more 3-pointers Made 10 or more 3-pointers Made 0 3-pointers Made 0 3-pointers Attempted 40 or more 3-pointers Attempted 30 or more 3-pointers Attempted 20 or more 3-pointers Shot 75% from 3-point range (min. 10 att) Shot 60% from 3-point range (min. 10 att) Shot 50% from 3-point range (min. 10 att) Shot 50% from 3-point range (min. 20 att) Had 60 or more rebounds Had 50 or more rebounds Had 30 or more assists Had 20 or more assists Had 20 or more assists Had 15 or more steals. Had 10 or more steals. Had 15 or more blocked shots. Had 10 or more blocked shots.	950; vs. Cal State Fullerton (19-20), 11/26/2023
Shot 90% from the foul line (min 20 att.) Made 20 or more 3-pointers Made 15 or more 3-pointers Made 10 or more 3-pointers Made 0 3-pointers Held Opponent to 0 3-pointers Attempted 40 or more 3-pointers Attempted 30 or more 3-pointers Attempted 20 or more 3-pointers Shot 75% from 3-point range (min. 10 att) Shot 60% from 3-point range (min. 10 att) Shot 50% from 3-point range (min. 10 att) Shot 50% from 3-point range (min. 20 att) Had 60 or more rebounds Had 50 or more assists Had 25 or more assists Had 20 or more assists Had 20 or more steals. Had 15 or more steals. Had 15 or more blocked shots. Had 30 or more blocked shots. Had 30 or more turnovers Had 30 or more turnovers.	950; vs. Cal State Fullerton (19-20), 11/26/2023

Nebraska Player	20 Kairai Tanai ana a Gariaha a 42/2/2022
Had 20 or more points:	
Had 25 or more points:	, , , , , , , , , , , , , , , , , , , ,
Had 30 or more points:	=
Had 40 or more points:	
Had 20 or more points in a half:	20; Lat Mayen vs. Rutgers (1st), 3/1/2021
Had No Player in Double Figures:	vs. Ohio State, 1/21/2012
Had Five Players with 10 or more points	
Had Six Players with 10 or more points	
Two Huskers with 20 or more points, same game:	
iwo nuskers with 20 of more points, same game.	
Two Huskers with 25 or more points, same game:	- · · · · · · · · · · · · · · · · · · ·
Two Truskers with 25 of more points, sume game.	
Three Huskers with 20 or more points, same game	
James Palme	
Two Huskers with 30 or more points, same game:	
Tyronn Lue (30)	
, , , ,	, , ,
Had 10 or more rebounds: 13; Rienk Mast a	and 10; Juwan Gary vs. Oregon State, 11/13/2023
Had 15 or more rebounds:	15; Rienk Mast vs. Florida A&M, 11/9/2023
Had 20 or more rebounds:	
Had 25 or more rebounds:	
Two Huskers with 10 or more rebounds, same gan	
Three Huskers with 10 or more rebounds, same ga	
(Steffon Br	radford 16; Kimani Ffriend 12; Louis Truscott 11)
Had 5 or more 3-pointers:	5: Jamarques Lawrence at Jowa (5-8) 3/5/2023
Had 6 or more 3-pointers:	
Had 7 or more 3-pointers:	
Had 8 or more 3-pointers:	
·	
Had 5 or more assists:6; Jamarqu	es Lawrence vs. Cal State Fullerton, 11/26/2023
Had 10 or more assists:	11; Alonzo Verge Jr. at Ohio State, 3/1/2022
Had 15 or more assists:	
Had 18 or more assists:	18; Brian Carr, at Evansville, 1/3/1985 - \$
Had 5 or more blocked shots:	Eulesiah Behyura Northwestern 2/16/2010
Had 6 or more blocked shots:	
Had 7 or more blocked shots:	
Had 9 or more blocked shots:9;	
Had 10 or more blocked shots:	
Tidd 10 of more blocked shots	
Had 5 or more steals:	5; Sam Griesel at Penn State, 1/21/2023
Had 6 or more steals: 6; GlyI	
Had 7 or more steals:	
Had 8 or more steals:8, C	
Had 10 or more steals:	
Had Triple-Double (Points/Rebounds/Assists):	
Had Two Players with Double-Doubles:	
Rienk Mast (15 pts./13 reb.) and Juwan Gary	
Had Double-Double (Points/Assists): Had Double-Double (Points/Rebounds):	
Had Double-Double (Points/Rebounds): Had Double-Double (Points/Steals):	(, ,, , ,
Had Double-Double (Points/Steals):	
nau Double-Double (Politis/Blocks):	ічечег паррепеа

\$ - School Record - #- Tied School record As of 12/3/2023

NEBRASKA BASKETBALL

	2023-24 GAME BY GAME														
Team	FG-FGA	Pct.	3FG-3FGA	Pct.	FT-FTA	Pct.	O-D	Reb.	PF	Α	то	В	S	Pts.	W/L
Lindenwood	22-68	.324	3-16	.188	5-9	.556	13-27	40	21	2	12	2	4	52	
at Nebraska	27-56	.482	11-30	.367	19-29	.655	8-36	44	12	19	9	7	5	84	W
Florida A&M	20-66	.303	4-20	.200	10-17	.588	11-24	35	26	10	14	3	8	54	
at Nebraska	23-56	.411	10-28	.357	25-36	.694	16-39	55	17	15	18	5	7	81	W
Rider	17-56	.304	6-25	.240	10-12	.833	7-27	34	18	8	11	5	10	50	
at Nebraska	19-57	.333	9-32	.281	17-22	.773	14-33	47	9	13	11	0	3	64	W
Stony Brook	25-66	.379	7-30	.233	6-10	.600	9-19	28	17	6	9	2	10	63	
at Nebraska	33-60	.500	8-26	.308	10-17	.588	12-33	45	13	19	14	1	3	84	W
Oregon State	19-54	.352	6-22	.273	19-21	.905	9-22	31	23	11	9	3	4	63	
vs. Nebraska	30-65	.462	8-24	.333	16-26	.615	17-27	44	18	16	6	3	3	84	W
Duquesne	28-63	.444	8-29	.276	15-17	.882	14-23	37	24	8	6	3	1	79	
at Nebraska	26-53	.491	9-24	.375	28-31	.903	7-22	29	13	18	2	2	1	89	W
Cal State Fullerton	28-67	.418	9-22	.409	7-9	.778	15-20	35	17	9	12	5	8	72	
at Nebraska	27-58	.466	12-30	.400	19-20	.950	11-25	36	9	18	9	3	3	85	W
Creighton	32-69	.464	14-40	.350	11-13	.846	14-34	48	14	17	12	4	5	89	
at Nebraska	24-71	.338	2-22	.091	10-14	.714	14-23	37	10	6	8	1	7	60	L

GAME BY GAME STARTERS										
Opponent	Date	Result	Guard	Guard	Guard/Forward	Forward	Forward			
Lindenwood	11/6	W, 84-52	Lawrence	Wilcher	Williams	Allick	Mast			
Florida A&M	11/9	W, 81-54	Lawrence	Wilcher	Williams	Allick	Mast			
Rider	11/13	W, 64-50	Lawrence	Tominaga	Williams	Allick	Mast			
Stony Brook	11/15	W, 84-63	Lawrence	Tominaga	Williams	Allick	Mast			
vs. Oregon State	11/18	W, 84-63	Lawrence	Tominaga	Williams	Allick	Mast			
Duquesne	11/22	W, 89-79	Lawrence	Tominaga	Williams	Allick	Mast			
Cal State Fullerton	11/26	W, 85-72	Lawrence	Tominaga	Williams	Allick	Mast			
Creighton	12/3	L, 60-89	Lawrence	Tominaga	Williams	Allick	Mast			

2023-24 SUPERLATIVES

NEBR	ASKA TEAM GAI	ME HIGHS	OPPONEN
POINTS	89	DUQUESNE (11/22/23)	POINTS
	85	CAL ST. FULLERTON (11/26/23)	
FIELD GOALS MADE	33	STONY BROOK (11/15/23)	FIELD GOALS MADE
	30	vs Oregon St. (11/18/23)	
FIELD GOAL ATTEMPTS	71	CREIGHTON (12/03/23)	
	65	vs Oregon St. (11/18/23)	FIELD GOAL ATTEMPTS
FIELD GOAL PERCENTAGE	.550 (33-60)	STONY BROOK (11/15/23)	
	.491 (26-53)	DUQUESNE (11/22/23)	FIELD GOAL PERCENTAGE
3 PT FIELD GOALS MADE	12	CAL ST. FULLERTON (11/26/23)	
	11	LINDENWOOD (11/06/23)	3 PT FIELD GOALS MADE
3 PT FG ATTEMPTS	32	RIDER (11/13/23)	0.1.1.225 00.125
	30	CAL ST. FULLERTON (11/26/23)	3 PT FG ATTEMPTS
	30	LINDENWOOD (11/06/23)	31116701200113
3 PT FG PERCENTAGE	.400 (12-30)	CAL ST. FULLERTON (11/26/23)	3 PT FG PERCENTAGE
	.375 (9-24)	DUQUESNE (11/22/23)	311101ERCENTROL
FREE THROWS MADE	28	DUQUESNE (11/22/23)	FREE THROWS MADE
	25	FLORIDA A&M (11/09/23)	THEE THROWS WADE
FREE THROW ATTEMPTS	36	FLORIDA A&M (11/09/23)	FREE THROW ATTEMPTS
	31	DUQUESNE (11/22/23)	THEE THROW ATTEMPTS
FREE THROW PERCENTAGE	.950 (19-20)	CAL ST. FULLERTON (11/26/23)	
	.903 (28-31)	DUQUESNE (11/22/23)	FREE THROW PERCENTAGE
REBOUNDS	55	FLORIDA A&M (11/09/23)	FREE THROW PERCENTAGE
	47	RIDER (11/13/23)	REBOUNDS
ASSISTS	19	STONY BROOK (11/15/23)	REBOUNDS
7.00.0.10	19	LINDENWOOD (11/06/23)	ASSISTS
STEALS	8	vs Oregon St. (11/18/23)	A331313
0.2.120	7	CREIGHTON (12/03/23)	STEALS
	7	FLORIDA A&M (11/09/23)	STEALS
BLOCKED SHOTS	7	LINDENWOOD (11/06/23)	BLOCKED SHOTS
220 0.123 011010	5	FLORIDA A&M (11/09/23)	PLOCKED 2UO12
TURNOVERS	18	FLORIDA A&M (11/09/23)	TURNOVERS
FOULS	19	vs Oregon St. (11/18/23)	TURNOVERS
10013	13	V3 OTEBOTI 3t. (11/10/23)	FOULS

OPPON	ENT TEAM GAI	ME HIGHS
POINTS	89	CREIGHTON (12/03/23)
	79	DUQUESNE (11/22/23)
FIELD GOALS MADE	32	CREIGHTON (12/03/23)
	28	CAL ST. FULLERTON (11/26/23)
	28	DUQUESNE (11/22/23)
FIELD GOAL ATTEMPTS	69	CREIGHTON (12/03/23)
	68	LINDENWOOD (11/06/23)
FIELD GOAL PERCENTAGE	.464 (32-69)	CREIGHTON (12/03/23)
	.444 (28-63)	DUQUESNE (11/22/23)
3 PT FIELD GOALS MADE	14	CREIGHTON (12/03/23)
	9	CAL ST. FULLERTON (11/26/23)
3 PT FG ATTEMPTS	40	CREIGHTON (12/03/23)
	30	STONY BROOK (11/15/23)
3 PT FG PERCENTAGE	.409 (9-22)	CAL ST. FULLERTON (11/26/23)
	.350 (14-40)	CREIGHTON (12/03/23)
FREE THROWS MADE	19	vs Oregon St. (11/18/23)
	15	DUQUESNE (11/22/23)
FREE THROW ATTEMPTS	21	vs Oregon St. (11/18/23)
	17	DUQUESNE (11/22/23)
	17	FLORIDA A&M (11/09/23)
FREE THROW PERCENTAGE	.905 (19-21)	vs Oregon St. (11/18/23)
	.882 (15-17)	DUQUESNE (11/22/23)
REBOUNDS	48	CREIGHTON (12/03/23)
	40	LINDENWOOD (11/06/23)
ASSISTS	17	CREIGHTON (12/03/23)
	11	vs Oregon St. (11/18/23)
STEALS	10	STONY BROOK (11/15/23)
	10	RIDER (11/13/23)
BLOCKED SHOTS	5	CAL ST. FULLERTON (11/26/23)
	5	RIDER (11/13/23)
TURNOVERS	14	FLORIDA A&M (11/09/23)
FOULS	26	FLORIDA A&M (11/09/23)

NEBRASKA TEAM GAME LOWS POINTS			
FIELD GOALS MADE 19 RIDER (11/13/23) FIELD GOALS MADE 19 RIDER (11/13/23) FIELD GOAL ATTEMPTS 53 DUQUESNE (11/22/23) 56 LINDENWOOD (11/06/23) 56 FLORIDA A&M (11/09/23) FIELD GOAL PERCENTAGE .333 (19-57) RIDER (11/13/23) 3 PT FIELD GOALS MADE 2 CREIGHTON (12/03/23) 8 STONY BROOK (11/15/23) 8 STONY BROOK (11/15/23) 8 YS Oregon St. (11/18/23) 24 YS Oregon St. (11/18/23) 24 VS Oregon St. (11/18/23) 3 PT FG PERCENTAGE .091 (2-22) CREIGHTON (12/03/23) 3 PT FG PERCENTAGE .091 (2-22) CREIGHTON (12/03/23) FREE THROWS MADE 10 STONY BROOK (11/15/23) FREE THROW ATTEMPTS 14 CREIGHTON (12/03/23)	NEBRAS	SKATEAM GAI	ME LOWS
FIELD GOALS MADE 19 RIDER (11/13/23) 23 FLORIDA A&M (11/09/23) FIELD GOAL ATTEMPTS 53 DUQUESNE (11/22/23) 56 LINDENWOOD (11/06/23) 56 FLORIDA A&M (11/09/23) FIELD GOAL PERCENTAGE 333 (19-57) RIDER (11/13/23) 3 PT FIELD GOALS MADE 2 CREIGHTON (12/03/23) 8 STONY BROOK (11/15/23) 8 STONY BROOK (11/15/23) 8 VS Oregon St. (11/18/23) 24 VS Oregon St. (11/18/23) 24 VS Oregon St. (11/18/23) 24 DUQUESNE (11/203/23) 24 DUQUESNE (11/203/23) 25 PT FG PERCENTAGE 0.091 (2-22) CREIGHTON (12/03/23) FREE THROWS MADE 10 STONY BROOK (11/15/23) FREE THROW ATTEMPTS 14 CREIGHTON (12/03/23) FREE THROW ATTEMPTS 14 CREIGHTON (12/03/23)	POINTS	60	CREIGHTON (12/03/23)
FIELD GOAL ATTEMPTS 53 DUQUESNE (11/22/23) 56 LINDENWOOD (11/06/23) 56 FLORIDA A&M (11/09/23) 57 RIDER (11/13/23) 338 (24-71) CREIGHTON (12/03/23) 8 STONY BROOK (11/15/23) 8 VS Oregon St. (11/18/23) 24 VS Oregon St. (11/18/23) 24 DUQUESNE (11/22/23) 3 PT FG PERCENTAGE 291 (2-22) 201 (2-11/22/23) 21 (2-11/22/23) 22 (REIGHTON (12/03/23) 24 DUQUESNE (11/12/23) 3 PT FG PERCENTAGE 291 (2-22) 201 (REIGHTON (12/03/23) 201 (RIDER (11/13/23) 202 (REIGHTON (12/03/23) 203 (RIDER (11/13/23) 203 (RIDER (11/13/23) 204 (RIGHTON (12/03/23) 205 (RIGHTON (12/03/23) 205 (RIGHTON (12/03/23) 207 (REIGHTON (12/03/2		64	RIDER (11/13/23)
FIELD GOAL ATTEMPTS 53	FIELD GOALS MADE	19	RIDER (11/13/23)
S6		23	FLORIDA A&M (11/09/23)
Teled Goal Percentage 333 (19-57) Rider (11/13/23)	FIELD GOAL ATTEMPTS	53	DUQUESNE (11/22/23)
STONY BROOK (11/13/23) STONY BROEK (11/13/23) STEE THROWS MADE STONY BROOK (11/15/23) STEE THROW STIELD GOALS MADE STONY BROOK (11/15/23) STONY BROOK (11/15/23) STONY BROOK (11/15/23) STONY BROOK (11/15/23) STONY BROOK (11/18/23) STONY BROOK (11/13/23) STONY BROOK (11/15/23) STONY BROOK (11/15/		56	LINDENWOOD (11/06/23)
338 (24-71) CREIGHTON (12/03/23) 3 PT FIELD GOALS MADE 2 CREIGHTON (12/03/23) 8 STONY BROOK (11/15/23) 8 VS Oregon St. (11/18/23) 3 PT FG ATTEMPTS 22 CREIGHTON (12/03/23) 24 VS Oregon St. (11/18/23) 24 DUQUESNE (11/12/23) 3 PT FG PERCENTAGE 0.91 (2-22) CREIGHTON (12/03/23) 281 (9-32) RIDER (11/13/23) FREE THROWS MADE 10 STONY BROOK (11/15/23) 10 CREIGHTON (12/03/23) FREE THROW ATTEMPTS 14 CREIGHTON (12/03/23)		56	FLORIDA A&M (11/09/23)
3 PT FIELD GOALS MADE 2 CREIGHTON (12/03/23) 8 STONY BROOK (11/15/23) 8 VS Oregon St. (11/18/23) 3 PT FG ATTEMPTS 22 CREIGHTON (12/03/23) 24 VS Oregon St. (11/18/23) 24 DUQUESNE (11/12/23) 3 PT FG PERCENTAGE 0.91 (2-22) CREIGHTON (12/03/23) 281 (9-32) RIDER (11/13/23) FREE THROWS MADE 10 STONY BROOK (11/15/23) 10 CREIGHTON (12/03/23) FREE THROW ATTEMPTS 14 CREIGHTON (12/03/23)	FIELD GOAL PERCENTAGE	.333 (19-57)	RIDER (11/13/23)
8 STONY BROOK (11/15/23) 8 vs Oregon St. (11/18/23) 3 PT FG ATTEMPTS 22 CREIGHTON (12/03/23) 24 vs Oregon St. (11/18/23) 24 DUQUESNE (11/28/23) 3 PT FG PERCENTAGE .091 (2-22) CREIGHTON (12/03/23) 281 (9-32) RIDER (11/13/23) FREE THROWS MADE 10 STONY BROOK (11/15/23) 10 CREIGHTON (12/03/23) FREE THROW ATTEMPTS 14 CREIGHTON (12/03/23)		.338 (24-71)	CREIGHTON (12/03/23)
8 vs Oregon St. (11/18/23) 3 PT FG ATTEMPTS 22 CREIGHTON (12/03/23) 24 vs Oregon St. (11/18/23) 24 DUQUESNE (11/22/23) 3 PT FG PERCENTAGE .091 (2-22) CREIGHTON (12/03/23) 281 (9-32) RIDER (11/13/23) FREE THROWS MADE 10 STONY BROOK (11/15/23) 10 CREIGHTON (12/03/23) FREE THROW ATTEMPTS 14 CREIGHTON (12/03/23)	3 PT FIELD GOALS MADE	2	CREIGHTON (12/03/23)
3 PT FG ATTEMPTS 22 CREIGHTON (12/03/23) 24 vs Oregon St. (11/18/23) 24 DUQUESNE (11/22/23) 3 PT FG PERCENTAGE 0.91 (2-22) CREIGHTON (12/03/23) 281 (9-32) RIDER (11/13/23) FREE THROWS MADE 10 STONY BROOK (11/15/23) 10 CREIGHTON (12/03/23) FREE THROW ATTEMPTS 14 CREIGHTON (12/03/23)		8	STONY BROOK (11/15/23)
24 vs Oregon St. (11/18/23) 24 DUQUESNE (11/22/23) 3 PT FG PERCENTAGE 0.991 (2-22) CREIGHTON (12/03/23) .281 (9-32) RIDER (11/13/23) FREE THROWS MADE 10 STONY BROOK (11/15/23) 10 CREIGHTON (12/03/23) FREE THROW ATTEMPTS 14 CREIGHTON (12/03/23)		8	vs Oregon St. (11/18/23)
24 DUQUESNE (11/22/23) 3 PT FG PERCENTAGE .091 (2-22) CREIGHTON (12/03/23) .281 (9-32) RIDER (11/13/23) FREE THROWS MADE 10 STONY BROOK (11/15/23) 10 CREIGHTON (12/03/23) FREE THROW ATTEMPTS 14 CREIGHTON (12/03/23)	3 PT FG ATTEMPTS	22	CREIGHTON (12/03/23)
3 PT FG PERCENTAGE .091 (2-22) CREIGHTON (12/03/23) .281 (9-32) RIDER (11/13/23) FREE THROWS MADE 10 STONY BROOK (11/15/23) 10 CREIGHTON (12/03/23) FREE THROW ATTEMPTS 14 CREIGHTON (12/03/23)		24	vs Oregon St. (11/18/23)
.281 (9-32) RIDER (11/13/23) FREE THROWS MADE 10 STONY BROOK (11/15/23) 10 CREIGHTON (12/03/23) FREE THROW ATTEMPTS 14 CREIGHTON (12/03/23)		24	DUQUESNE (11/22/23)
FREE THROWS MADE 10 STONY BROOK (11/15/23) 10 CREIGHTON (12/03/23) FREE THROW ATTEMPTS 14 CREIGHTON (12/03/23)	3 PT FG PERCENTAGE	.091 (2-22)	CREIGHTON (12/03/23)
10 CREIGHTON (12/03/23) FREE THROW ATTEMPTS 14 CREIGHTON (12/03/23)		.281 (9-32)	RIDER (11/13/23)
FREE THROW ATTEMPTS 14 CREIGHTON (12/03/23)	FREE THROWS MADE	10	STONY BROOK (11/15/23)
		10	CREIGHTON (12/03/23)
17 STONY BROOK (11/15/23)	FREE THROW ATTEMPTS	14	CREIGHTON (12/03/23)
		17	STONY BROOK (11/15/23)
FREE THROW PERCENTAGE .588 (10-17) STONY BROOK (11/15/23)	FREE THROW PERCENTAGE	.588 (10-17)	STONY BROOK (11/15/23)
.615 (16-26) vs Oregon St. (11/18/23)		.615 (16-26)	vs Oregon St. (11/18/23)
REBOUNDS 29 DUQUESNE (11/22/23)	REBOUNDS	29	DUQUESNE (11/22/23)
36 CAL ST. FULLERTON (11/26/23)		36	CAL ST. FULLERTON (11/26/23)
ASSISTS 6 CREIGHTON (12/03/23)	ASSISTS	6	CREIGHTON (12/03/23)
13 RIDER (11/13/23)		13	RIDER (11/13/23)
STEALS 1 DUQUESNE (11/22/23)	- · - · · - ·	=	
BLOCKED SHOTS 0 RIDER (11/13/23)	BLOCKED SHOTS		
1 STONY BROOK (11/15/23)			
1 CREIGHTON (12/03/23)			
TURNOVERS 2 DUQUESNE (11/22/23)			
FOULS 9 RIDER (11/13/23)	FOULS		
9 CAL ST. FULLERTON (11/26/23)		9	CAL ST. FULLERTON (11/26/23)

OPPO	NENT TEAM GAI	MELOWS
POINTS	50	RIDER (11/13/23)
	52	LINDENWOOD (11/06/23)
FIELD GOALS MADE	17	RIDER (11/13/23)
	19	vs Oregon St. (11/18/23)
FIELD GOAL ATTEMPTS	54	vs Oregon St. (11/18/23)
	56	RIDER (11/13/23)
FIELD GOAL PERCENTAGE	.303 (20-66)	FLORIDA A&M (11/09/23)
	.304 (17-56)	RIDER (11/13/23)
3 PT FIELD GOALS MADE	3	LINDENWOOD (11/06/23)
	4	FLORIDA A&M (11/09/23)
3 PT FG ATTEMPTS	16	LINDENWOOD (11/06/23)
	20	FLORIDA A&M (11/09/23)
3 PT FG PERCENTAGE	.188 (3-16)	LINDENWOOD (11/06/23)
	.200 (4-20)	FLORIDA A&M (11/09/23)
FREE THROWS MADE	5	LINDENWOOD (11/06/23)
	6	STONY BROOK (11/15/23)
FREE THROW ATTEMPTS	9	LINDENWOOD (11/06/23)
	9	CAL ST. FULLERTON (11/26/23)
FREE THROW PERCENTAGE	.556 (5-9)	LINDENWOOD (11/06/23)
	.588 (10-17)	FLORIDA A&M (11/09/23)
REBOUNDS	28	STONY BROOK (11/15/23)
	31	vs Oregon St. (11/18/23)
ASSISTS	2	LINDENWOOD (11/06/23)
	6	STONY BROOK (11/15/23)
STEALS	1	DUQUESNE (11/22/23)
	4	LINDENWOOD (11/06/23)
	4	vs Oregon St. (11/18/23)
BLOCKED SHOTS	2	LINDENWOOD (11/06/23)
	2	STONY BROOK (11/15/23)
TURNOVERS	6	DUQUESNE (11/22/23)
FOULS	14	CREIGHTON (12/03/23)

2023-24 SUPERLATIVES

	WON/LOSS MARGIN																					
	1	2	3	4	5	6	7	8	9	10		11	12	13	14	15	16	17	18	19	20	+20
Husker Wins	0	0	0	0	0	0	0	0	0	1		0	0	1	1	0	0	0	0	0	0	4
Husker Losses	0	0	0	0	0	0	0	0	0	0		0	0	0	0	0	0	0	0	0	0	1

20	023-24 IND	IVIDUAL GAME HIGHS	2023-24	OPPONEN	IT INDIVIDUAL GAME
Points	25	Brice Williams vs Oregon St. (11/18/23)	Points	30	Max Jones vs Cal St. Fullerton (
	23	Keisei Tominaga vs Duquesne (11/22/23)		25	Jordan Pope vs Oregon St. (11/
Field Goals Made	9	Brice Williams vs Oregon St. (11/18/23)	Field Goals Made	10	Max Jones vs Cal St. Fullerton (
	8	Keisei Tominaga vs Creighton (12/03/23)		8	Baylor Scheierman vs Creightor
	8	Rienk Mast vs Cal St. Fullerton (11/26/23)		8	Jordan Pope vs Oregon St. (11/
	8	Juwan Gary vs Stony Brook (11/15/23)	Field Goal Att.	22	Baylor Scheierman vs Creightor
Field Goal Att.	17	Brice Williams vs Oregon St. (11/18/23)		20	K'Jei Parker vs Florida A&M (11
	16	Keisei Tominaga vs Creighton (12/03/23)	FG Pct (min 5 made)	.714 (5-7)	Fousseyni Drame vs Duquesne
FG Pct (min 5 made)	1.000 (5-5)	Keisei Tominaga vs Cal St. Fullerton (11/26/23)		.667 (8-12)	Jordan Pope vs Oregon St. (11/
	.727 (8-11)	Juwan Gary vs Stony Brook (11/15/23)	3-Point FG Made	6	Baylor Scheierman vs Creightor
3-Point FG Made	3	Keisei Tominaga vs Cal St. Fullerton (11/26/23)		5	Max Jones vs Cal St. Fullerton (
	3	Rienk Mast vs Cal St. Fullerton (11/26/23)	3-Point FG Att.	19	Baylor Scheierman vs Creightor
	3	Brice Williams vs Oregon St. (11/18/23)		8	Grayson Carper vs Cal St. Fuller
	3	Keisei Tominaga vs Rider (11/13/23)		8	Kareem Rozier vs Duquesne (11
	3	C.J. Wilcher vs Rider (11/13/23)		8	Dae Dae Grant vs Duquesne (13
	3	Eli Rice vs Florida A&M (11/09/23)		8	Jared Frey vs Stony Brook (11/1
3-Point FG Att.	11	Keisei Tominaga vs Rider (11/13/23)		8	Allen Powell vs Rider (11/13/23
	7	Juwan Gary vs Cal St. Fullerton (11/26/23)	3-Pt FG Pct (min 2 made)	1.000 (2-2)	Mason Miller vs Creighton (12/
	7	Keisei Tominaga vs Duquesne (11/22/23)		.714 (5-7)	Max Jones vs Cal St. Fullerton (
	7	Brice Williams vs Oregon St. (11/18/23)	Free Throws Made	9	Dae Dae Grant vs Duquesne (1:
3-Pt FG Pct (min 2 made)	1.000 (3-3)	Rienk Mast vs Cal St. Fullerton (11/26/23)		7	Tyler Bilodeau vs Oregon St. (12
	1.000 (3-3)	Keisei Tominaga vs Cal St. Fullerton (11/26/23)	Free Throw Att.	9	Dae Dae Grant vs Duquesne (1:
Free Throws Made	9	Keisei Tominaga vs Duquesne (11/22/23)		7	Max Jones vs Cal St. Fullerton (
	7	Brice Williams vs Florida A&M (11/09/23)		7	Tyler Bilodeau vs Oregon St. (13
Free Throw Att.	10	Keisei Tominaga vs Duquesne (11/22/23)	FT Pct (min 4 made)	1.000 (9-9)	Dae Dae Grant vs Duguesne (12
	8	Eli Rice vs Florida A&M (11/09/23)	,	1.000 (7-7)	Tyler Bilodeau vs Oregon St. (1:
T Pct (min 4 made)	1.000 (7-7)	Brice Williams vs Florida A&M (11/09/23)		1.000 (6-6)	Jordan Pope vs Oregon St. (11/
	1.000 (6-6)	Rienk Mast vs Duquesne (11/22/23)		1.000 (4-4)	Jimmy Clark III vs Duquesne (11
	1.000 (6-6)	Rienk Mast vs Florida A&M (11/09/23)		1.000 (4-4)	Keenon Cole vs Lindenwood (1:
Rebounds	16	Rienk Mast vs Florida A&M (11/09/23)	Rebounds	12	Ryan Kalkbrenner vs Creighton
	13	Rienk Mast vs Oregon St. (11/18/23)		10	Baylor Scheierman vs Creightor
	13	Rienk Mast vs Rider (11/13/23)	Assists	5	Trey Alexander vs Creighton (12
Assists	6	Jamarques Lawrence vs Cal St. Fullerton (11/26/23)	7 1001010	3	Francisco Farabello vs Creighton
	5	Josiah Allick vs Duguesne (11/22/23)		3	Baylor Scheierman vs Creightor
	5	Rienk Mast vs Stony Brook (11/15/23)		3	Max Jones vs Cal St. Fullerton (
Steals	4	Sam Hoiberg vs Florida A&M (11/09/23)		3	Dae Dae Grant vs Duguesne (12
	3	Juwan Gary vs Creighton (12/03/23)		3	Jordan Pope vs Oregon St. (11/
	3	Jamarques Lawrence vs Florida A&M (11/09/23)		3	Allen Powell vs Rider (11/13/23
Blocked Shots	2	Brice Williams vs Cal St. Fullerton (11/26/23)		3	K'Jei Parker vs Florida A&M (11
Siderica Silots	2	Juwan Gary vs Oregon St. (11/18/23)	Steals	4	Max Jones vs Cal St. Fullerton (
	2	C.J. Wilcher vs Lindenwood (11/06/23)	Steals	3	Francisco Farabello vs Creighto
Turnovers	4	Josiah Allick vs Creighton (12/03/23)		3	Jared Frey vs Stony Brook (11/1
idilloveis	4	Jarron Coleman vs Cal St. Fullerton (11/26/23)		3	Dean Noll vs Stony Brook (11/1
	4	Jamarques Lawrence vs Florida A&M (11/09/23)		3	Tariq Ingraham vs Rider (11/13)
Fouls	4	Matar Diop vs Florida A&M (11/09/23)	Blocked Shots	3	Ryan Kalkbrenner vs Creighton
ouis	4	C.J. Wilcher vs Florida A&M (11/09/23)	BIOCKEU SHOLS	3	JT Langston Jr. vs Rider (11/13/
Minutes	31	Rienk Mast vs Duguesne (11/22/23)	Turnovors	5 4	
viiiutes	31		Turnovers		Corey McKeithan vs Rider (11/2
		Josiah Allick vs Rider (11/13/23) Price Williams vs Cal St. Fullerton (11/26/23)		3	Baylor Scheierman vs Creighton
	30	Brice Williams vs Cal St. Fullerton (11/26/23)		3	Steven Ashworth vs Creighton (
	30	Brice Williams vs Duquesne (11/22/23)		3	Trey Alexander vs Creighton (12
				3	Beril Kabamba vs Cal St. Fullert
				3	Jordan Pope vs Oregon St. (11/
				3	Shannon Grant vs Florida A&M
				3	Keenon Cole vs Lindenwood (1:

	2023-24 HUSKER LINEUPS	
No.	Starting Lineup	Record
1.	Allick, Lawrence, Mast, Wilcher, Williams	2-0
2.	Allick, Lawrence, Mast, Tominaga, Williams	5-1

Points	30	Max Jones vs Cal St. Fullerton (11/26/23)
	25	Jordan Pope vs Oregon St. (11/18/23)
Field Goals Made	10	Max Jones vs Cal St. Fullerton (11/26/23)
	8	Baylor Scheierman vs Creighton (12/03/23)
Field Cool Att	8	Jordan Pope vs Oregon St. (11/18/23)
Field Goal Att.	22 20	Baylor Scheierman vs Creighton (12/03/23) K'Jei Parker vs Florida A&M (11/09/23)
FG Pct (min 5 made)	.714 (5-7)	Fousseyni Drame vs Duquesne (11/22/23)
TO Tet (IIIII 5 IIIaac)	.667 (8-12)	Jordan Pope vs Oregon St. (11/18/23)
3-Point FG Made	6	Baylor Scheierman vs Creighton (12/03/23)
	5	Max Jones vs Cal St. Fullerton (11/26/23)
3-Point FG Att.	19	Baylor Scheierman vs Creighton (12/03/23)
	8	Grayson Carper vs Cal St. Fullerton (11/26/23)
	8	Kareem Rozier vs Duquesne (11/22/23)
	8	Dae Dae Grant vs Duquesne (11/22/23)
	8	Jared Frey vs Stony Brook (11/15/23)
	8	Allen Powell vs Rider (11/13/23)
3-Pt FG Pct (min 2 made)	1.000 (2-2)	Mason Miller vs Creighton (12/03/23)
Fron Through Mada	.714 (5-7)	Max Jones vs Cal St. Fullerton (11/26/23)
Free Throws Made	9 7	Dae Dae Grant vs Duquesne (11/22/23) Tyler Bilodeau vs Oregon St. (11/18/23)
Free Throw Att.	9	Dae Dae Grant vs Duquesne (11/22/23)
TICC IIIIOW Att.	7	Max Jones vs Cal St. Fullerton (11/26/23)
	7	Tyler Bilodeau vs Oregon St. (11/18/23)
FT Pct (min 4 made)	1.000 (9-9)	Dae Dae Grant vs Duquesne (11/22/23)
, ,	1.000 (7-7)	Tyler Bilodeau vs Oregon St. (11/18/23)
	1.000 (6-6)	Jordan Pope vs Oregon St. (11/18/23)
	1.000 (4-4)	Jimmy Clark III vs Duquesne (11/22/23)
	1.000 (4-4)	Keenon Cole vs Lindenwood (11/06/23)
Rebounds	12	Ryan Kalkbrenner vs Creighton (12/03/23)
	10	Baylor Scheierman vs Creighton (12/03/23)
Assists	5	Trey Alexander vs Creighton (12/03/23)
	3	Francisco Farabello vs Creighton (12/03/23) Baylor Scheierman vs Creighton (12/03/23)
	3	Max Jones vs Cal St. Fullerton (11/26/23)
	3	Dae Dae Grant vs Duquesne (11/22/23)
	3	Jordan Pope vs Oregon St. (11/18/23)
	3	Allen Powell vs Rider (11/13/23)
	3	K'Jei Parker vs Florida A&M (11/09/23)
Steals	4	Max Jones vs Cal St. Fullerton (11/26/23)
	3	Francisco Farabello vs Creighton (12/03/23)
	3	Jared Frey vs Stony Brook (11/15/23)
	3	Dean Noll vs Stony Brook (11/15/23)
Blocked Shots	3	Tariq Ingraham vs Rider (11/13/23) Ryan Kalkbrenner vs Creighton (12/03/23)
DIOCKEU SHOUS	3	JT Langston Jr. vs Rider (11/13/23)
Turnovers	4	Corey McKeithan vs Rider (11/13/23)
Tarriovers	3	Baylor Scheierman vs Creighton (12/03/23)
	3	Steven Ashworth vs Creighton (12/03/23)
	3	Trey Alexander vs Creighton (12/03/23)
	3	Beril Kabamba vs Cal St. Fullerton (11/26/23)
	3	Jordan Pope vs Oregon St. (11/18/23)
	3	Shannon Grant vs Florida A&M (11/09/23)
	3	Keenon Cole vs Lindenwood (11/06/23)
Fouls	5	Jimmy Clark III vs Duquesne (11/22/23)
	5	David Dixon vs Duquesne (11/22/23)
	5 5	Justin Rochelin vs Oregon St. (11/18/23) Mervin James vs Rider (11/13/32)
	5	Mervin James vs Rider (11/13/23) Chase Barrs vs Florida A&M (11/09/23)
	5	Shannon Grant vs Florida A&M (11/09/23)
	5	Shamon Grant vs Horida Activi (11/03/23)

					2023-24 G	AME RECAPS		
					(Nebraska Individual Le	aders)
Date	Opponent	Result	Record (B1G)	Attend.	Points	Rebounds	Assists	Steals
11/6	Lindenwood	W, 84-52	1-0 (0-0)	13,478	Hoiberg (15)	Allick (8)	Coleman (4)	Allick (2)
11/9	Florida A&M	W, 81-54	2-0 (0-0)	13,766	Mast (20)	Mast (16)	Lawrence (4)	Hoiberg (4)
11/13	Rider	W, 64-50	3-0 (0-0)	13,478	Wilcher (13)	Mast (13)	Williams (3)	Lawrence (2)
11/15	Stony Brook	W, 84-63	4-0 (0-0)	13,614	Gary (19)	Williams (9)	Mast (5)	Tominaga (2)
11/18	vs. Oregon State	W, 84-63	5-0 (0-0)	2,938	Williams (25)	Mast (13)	Lawrence (3)	Allick, Williams, Tominaga (2)
11/22	Duquesne	W, 89-70	6-0 (0-0)	14,426	Tominaga (24)	Allick (7)	Allick (5)	Wilcher (1)
11/26	Cal State Fullerton	W, 85-72	7-0 (0-0)	14,171	Mast (19)	Mast (9)	Lawrence (5)	Gary (2)
12/3	No. 15 Creighton	L, 60-89	7-1 (0-0)	15,838	Tominaga (20)	Mast, Williams (7)	Williams, Lawrence (2)	Gary (3)

	THE LAST TIME	
	Nebraska	A Nebraska Opponent
Scored 100 or more points	100; at NC State, 12/1/21	102; Michigan, 12/7/21
Scored 90 or more points	93; at Penn State, 12/27/22	92; at Michigan, 2/9/23
Scored 41 to 50 points	50; Illinois, 1/10/23	50, Rider, 11/13/23
Scored 40 or fewer points	38; at Oregon, 12/15/12	38; Southwest Minnesota State, 12/28/18
Shot 70% from the field	, , , , ,	.723; Kansas, 2/2/85 (34-47)
Shot 60% from the field		.630; Michigan, 3/5/17 (34-54)
Shot 90% from the free throw line (Min 10 attempts)	909; vs. Southwest Minnesota State, 12/28/18 (10-11)	.905; vs. Oregon State, 11/18/23 (19-21)
Made 10, 3-Point Field Goals	12; vs. Cal State Fullerton, 11/26/2023 (12-30)	14, Creighton, 12/3/23 (14-40)
Had 60 rebounds	60; vs. Oral Roberts, 12/22/99	70; at NC State, 12/1/21
Had 50 rebounds	55; vs. Florida A&M, 11/9/2023	52; at St. John's, 11/17/22
Had 30 assists	35, vs. Northeastern Illinois, 12/21/94	32; at Minnesota, 3/8/20
Had 15 steals	16, vs. McNeese State, 11/25/20	16; at Creighton, 12/11/2020
Had 10 blocked shots	14; at Northwestern, 1/2/18	11; at NC State, 12/1/21
Had 10 or fewer turnovers	8; Creighton, 12/3/23	9; vs. Oregon State, 11/18/2023
Had 20 or more turnovers	20; vs. Memphis, 11/25/00	21; Kennesaw State, 12/22/21
Had three players with 20 points	vs. Iowa, 3/10/19	Michigan, 1/14/17
	(Palmer Jr. 27; Watson Jr. 23; Roby 23)	(Wagner 23, Irvin 21, Walton 20)
Had three players with 10 rebounds	vs. Texas Tech, 1/19/00	at Kansas, 1/9/02
	, , , , , , , , , , , , , , , , , , , ,	(Collison 13, Gooden 12, Simien 10)
Had five players reach double-figure points	vs. Cal State Fullerton, 11/26/23	Minnesota, 2/25/23
	(Mast-19; Tominaga-17; Williams-14; Gary-13; Lawrence-11)	(Cooper-12; Battle-12; Garcia-11; Henley-11; Payne-10)
Had a player score 40 points	41; Teddy Allen vs. Penn State 2/23/21	41; Marcus Carr, Minnesota, 2/27/21
Had a player score 30 points	30; Keisei Tominaga vs. Penn State, 2/5/23	30; Max Jones, Cal State Fullerton, 11/26/23
Had a player grab 15 rebounds	16; Rienk Mast vs. Florida A&M, 11/9/2023	16; Julian Reece, Maryland, 2/19/23
Had a player dish out 10 assists	12; Alonzo Verge Jr. at Ohio State, 3/1/22	12; Te'lon Cooper, vs. Minnesota, 3/8/23
Had a player collect five steals	5; Sam Griesel, at Penn State, 1/21/23	6; Jamhir Young, at Maryland, 1/28/23
Had a player block five shots		7; Zach Edey, Purdue, 12/10/2022
Had a player with a triple double	13 pt/11 reb/10 asst.; Dalano Banton vs. Doane, 12/17/20	12 pt/11 reb./10 asst.; Trayce Jackson-Davis, Indiana, 12/7/22

SPECALITY STATS

						MIS	C. REVIEW						
Nebraska Record When:	All (W)	All(L)	H(W)	H(L)	A (W)	A (L)	Rebounds are Even	0	0	0	0	0	0
Ahead at Halftime	6	0	5	0	1	0	Committing More TOs than Opp	2	0	2	0	0	0
Behind at Halftime	1	1	1	1	0	0	Committing Fewer TOs than Opp	4	1	3	1	1	0
Tied at Halftime	0	0	0	0	0	0	Turnovers are Even	1	0	1	0	0	0
Bench Outscores Opponent's	6	0	5	0	1	0	Leading with 5:00 left	7	0	6	0	1	0
Opponent Bench Outscores NU	0	1	0	1	0	0	Trailing with 5:00 left	0	1	0	1	0	0
Bench scoring is even	1	0	1	0	0	0	Tied with 5:00 left	0	0	0	0	0	0
Shooting 50% or Better	1	0	1	0	0	0	In Overtime	0	0	0	0	0	0
Shooting Under 50%	6	1	5	1	1	0	Scoring 80 or more points	6	0	5	0	1	0
Opp. Shoots 50% or Better	0	0	0	0	0	0	Scoring 61 to 79 points	1	0	1	0	0	0
Opp. Shoots Under 50%	7	1	6	1	1	0	Scoring 60 or fewer points	0	1	0	1	0	0
Outshooting Opponent (pct.)	7	0	6	0	1	0	Allowing 80 or more points	0	1	0	1	0	0
Outshot by Opponent (pct.)	0	1	0	1	0	0	Allowing 61 to 79 points	4	0	3	0	1	0
Shooting is even	0	0	0	0	0	0	Allowing 60 or fewer points	3	0	3	0	0	0
Outrebounding Opponent	6	0	5	0	1	0							
Outrebounded by Opponent	1	1	1	1	0	0							

	MISC.	TOTALS
Biggest margin of victory		Largest ha Largest le Largest de Largest ru Largest op

Largest halftime lead surrendered in loss	NA
Largest lead at any time	
Largest deficit at any time	31, Creighton (12/3)
Largest runs without opponent scoring	20 vs. Oregon State (9:26-2:51, 1st)
Largest opponent run without NU scoring	11 vs. Creighton (9:19-6:20, 2nd)

	SPECIALITY STATS												
Opponent	NU-Opp Paint	NU-Opp off TO	NU-Opp 2nd Ch.	NU-Opp Bench	Largest Lead	Largest Deficit	Tip	1st Sub(s)					
Lindenwood	32-32	8-4	11-9	27-21	36 (2nd, 5:34)	2 (1st, 19:36)	L	Hoiberg					
Florida A&M	24-26	11-9	18-9	30-24	29 (2nd, 12:39)	1 (1st. 15:38)	L	Hoiberg, Coleman, Rice					
Rider	18-16	9-4	13-10	26-14	17 (2nd, 1;44)	-	W	Hoiberg, Coleman					
Stony Brook	42-18	7-19	12-9	29-14	23 (2nd, 1:47)	2 (1st. 17:59)	W	Gary					
vs. Oregon State	38-16	14-5	22-6	25-17	31 (2nd, 14:06)	6 (1st, 18:12)	L	Gary					
Duquesne	32-34	7-3	8-16	27-19	17 (2nd, 6:57)	6 (1st, 12:37)	L	Wilcher, Hoiberg, Gary, Colemar					
Cal State Fullerton	28-32	11-7	8-14	18-18	19 (2nd, 4:51)	3 (1st, 18:43)	L	Coleman					
Creighton	34-36	13-5	10-16	18-20	3 (1st, 14:56)	31 (2nd, 1:44)	L	Gary					



C.J. WILCHER

JUNIOR • GUARD • 6-5 • 214 • PLAINFIELD, N.J. • ROSELLE CATHOLIC

- Experienced guard who can either start or come off the bench and has over 100 3-pointers in his Husker career
- Is one of the Huskers' leaders and has played every game since arriving at Nebraska in 2021-22
- Has two double-figures efforts this season, including 13 points and five rebounds in the win over Rider
- Played in all 32 games, including 24 starts, in 2022-23 and averaged 8.0 points per game while ranking second on the team with 42 3-pointers
- Totaled 10 double-figure efforts as a sophomore, including a career-high 22 points at No. 14 Indiana on Dec. 7, 2022
- Played in all 32 games in 2021-22, averaging 8.1 points and 2.3 rebounds per game as the Huskers' sixth man
- Paced NU in 3-pointers (52) and 3-point percentage (.406), while he also shot 43 percent from long range in Big Ten play
- Spent the 2020-21 season at Xavier, playing in 15 games and averaging 3.3 points and 1.1 rebounds per game
- Was a four-star recruit who ranked No. 81 by ESPN in the class of 2021
- Playing for Dave Boff at Roselle Catholic, averaging 18.8 points, 4.5 rebounds and 2.8 assists per game to earn first-team all-state honors
- Younger brother (Simeon) is a freshman guard at St. John's in 2023-24

MI	SC. STAT	ΓS
Category	2023-24	Career*
10+ Points	2	26
20+ Points	0	2
30+ Points	0	0
40+ Points	0	0
Double-Doubles	0	0
10+ Rebounds	0	0
10+ Assists	0	0
Led NU in Scoring	1	5
Led NU in Reb.	0	0
Led NU in Assists	0	1
*Includes Xavier		

SEASON/CAREER	HIGHS
Points	
Season:	13, Two times (last, 11/13/23)
College Career:	22, at Indiana (12/7/22)
Rebounds	
Season:	5, Rider (11/13/23)
College Career:	6, Three times (last, 2/25/23)
Field Goals	
Season:	4, Two times (last, 11/13/23)
College Career:	8, vs. Omaha (11/10/22)
3-Point Field Goals	
Season:	3, Rider (11/13/23)
College Career:	5, at Rutgers (2/14/23)
Free Throws	
Season:	3, Lindenwood (11/6/23)
College Career:	6, at Indiana (12/7/22)
Free Throw Attempts	
Season:	4, Lindenwood (11/6/23)
College Career:	6, at Indiana (12/7/22)
Assists	
Season:	2, Two times (last, 11/9/23)
College Career:	4, Three times (last, 2/14/23)
Steals	
Season:	1, Two times (last, 11/22/23)
College Career:	3, Idaho State (11/19/21)
Blocks	
Season:	2, Lindenwood (11/6/23)
College Career:	2, Two times (last, 11/6/23)
Minutes Played	
Season:	23, Rider (11/13/23)
College Career:	38, Two times (last, 1/7/23)

	CAREER STATS																			
				Field G	oals	3-Poir	nt	F-Th	ows		Rebo	unds							Sco	ring
SEASON	TEAM	GP-GS	MIN/AVG	FG-FGA	FG%	3FG-3FGA	3FG%	FT-FTA	FT%	OFF	DEF	тот	AVG	PF-FO	Α	то	BLK	STL	PTS	AVG
2020-21	XU	15-1	151/10.1	18-45	.400	10-29	.345	4-4	1.000	7	9	16	1.1	11-0	5	7	1	5	50	3.3
2021-22	Nebr	32-2	791/24.7	92-199	.462	52-128	.406	22-35	.629	17	56	73	2.3	42-1	26	31	3	25	258	8.1
2022-23	Nebr	32-24	870/27.2	95-238	.399	42-134	.313	23-36	.639	17	61	78	2.4	52-1	44	47	6	18	255	8.0
2023-24	Nebr	8-2	140/17.5	17-39	.436	8-26	.308	6-8	.750	5	7	12	1.5	8-0	8	3	3	2	48	6.0
TOTAL FO	R Nebr	72-28	1801/25.0	204-476	.429	102-288	.354	51-79	.646	39	124	163	2.3	102-2	78	81	12	45	561	7.8
TOTA	۱L	87-29	1952/22.4	222-521	.426	112-317	.353	55-83	.663	46	133	179	2.1	113-2	83	88	13	50	611	7.0

	Total 3-Pointers Free throws Rebounds																		
	-			Tota	al	3-Pointe	ers Free throws				Rebounds								
Opponent	Date	GS	MIN	FG-FGA	PCT	3FG-3FGA	PCT	FT-FTA	PCT	OFF	DEF	тот	AVG	PF.	ΑТ	O BLK	STL	PTS	AVG
Lindenwood	11/06/2023	*	22:08	4-8	.500	2-5	.400	3-4	.750	0	1	1	1.0	0	2	0 2	0	13	13.0
Florida A&M	11/09/2023	*	19:51	2-6	.333	1-4	.250	1-2	.500	0	1	1	1.0	4	2	0 1	. 0	6	9.5
Rider	11/13/2023		22:51	4-8	.500	3-5	.600	2-2	1.000	4	1	5	2.3	2	1	3 0	0	13	10.7
Stony Brook	11/15/2023		14:23	1-3	.333	0-2	.000	0-0	.000	0	0	0	1.8	0	0	0 0	1	2	8.5
vs Oregon St.	11/18/2023		12:44	1-2	.500	1-2	.500	0-0	.000	0	0	0	1.4	0	1	0 0	0	3	7.4
Duquesne	11/22/2023		16:17	1-2	.500	0-1	.000	0-0	.000	0	2	2	1.5	1	1	0 0	1	2	6.5
Cal St. Fullerton	11/26/2023		16:37	2-6	.333	1-5	.200	0-0	.000	1	2	3	1.7	1	1	0 0	0	5	6.3
Creighton	12/03/2023		14:56	2-4	.500	0-2	.000	0-0	.000	0	0	0	1.5	0	0	0 0	0	4	6.0
Totals		2	139:46	17-39	.436	8-26	.308	6-8	.750	5	7	12	1.5	8	8	3 3	2	48	6.0

Games Played	Minutes/ game	Points/ game	FG Pct	3FG Pct	FT Pct	Rebounds/ game	Assists/ game	Turnovers/ game	Assist/Turnover ratio	Steals/ game	Blocks/ game
8	17.5	6.0	43.6	30.8	75.0	1.5	1.0	0.4	2.7	0.3	0.4



2023-24 HONORS

SAM HOIBERG

SOPHOMORE · GUARD · 6-0 · 183 · LINCOLN, NEB. · PIUS X

- Savvy guard who brings a spark off the bench and has become more than a spot-up shooter as he is used in several roles
- Matched his season high with five rebounds vs. No. 15 Creighton
- Topped NU against Lindenwood in the season opener, matching his career high with 15 points, along with five rebounds and two assists
- Played in 21 contests, including one start, in 2022-23 and was one of NU's top guards off the bench as he averaged 4.1 points per game on 55 percent shooting
- Provided an offensive spark down the stretch, averaging 6.6 ppg on 58 percent shooting and 2.9 rpg over the final 12 contests of 2022-23
- Poured in a career-high 15 points on 6-of-8 shooting in 26 minutes at Maryland on Jan. 27, 2023
- Garnered honorable-mention all-state honors as a senior, averaging 14.9 points, 4.2 rebounds and 3.8 assists at Lincoln Pius X High School in 2020-21, helping the school to an 18-4 record and a berth in the Class A (largest class) state tournament
- Sports and Media Communications major who hosts his own weekly radio show
- Is the son of NU Head Coach Fred Hoiberg, who played collegiately at Iowa State and in the NBA for a decade, while his oldest brother, Jack, played at both Michigan State (2017-21) and Texas Arlington (2021-22) and works in the San Antonio Spurs organization in the video department

MI	SC. STAT	S
Category	2023-24	Career
10+ Points	1	3
20+ Points	0	0
30+ Points	0	0
40+ Points	0	0
Double-Doubles	0	0
10+ Rebounds	0	0
10+ Assists	0	0
Led NU in Scoring	1	1
Led NU in Reb.	0	1
Led NU in Assists	0	0

leason: 15, Lindenwood (11/6/23) college Career: 15, Two times (1/28/23) tebounds ieason: 5, Two times (last, 12/3/23) college Career: 6, Three times (last, 2/25/23) ield Goals ieason: 5, Lindenwood (11/6/23) college Career: 6, at Maryland (1/28/23) college Career: 6, at Maryland (1/28/23) college Career: 3, at Maryland (1/28/23) college Career: 3, at Maryland (1/28/23) college Career: 5, Two times (last, 2/28/23) college Career: 5, Two times (last, 2/28/23) college Career: 6, Michigan State (2/28/23) college Career: 2, Two times (last, 11/6/23) college Career: 2, Two times (last, 11/6/23) college Career: 3, Two times (last, 11/6/23) college Career: 1, Two times (last, 11/22/23) college Career: 2, Two times (last, 11/22/23) college Career: 3, Two times (last, 11/22/23) college Career: 2, Two times (last, 11/22/23) college Career: 3, Two times (last, 11/22/23)		
Points leason: 15, Lindenwood (11/6/23) Pollege Career: 15, Two times (1/28/23) Pollege Career: 15, Two times (1/28/23) Pollege Career: 6, Three times (last, 12/3/23) Pollege Career: 6, Three times (last, 2/25/23) Pollege Career: 6, Three times (last, 2/25/23) Pollege Career: 6, Three times (last, 2/25/23) Pollege Career: 6, at Maryland (1/28/23) Pollege Career: 3, at Maryland (1/28/23) Pollege Career: 3, at Maryland (1/28/23) Pollege Career: 5, Two times (last, 2/28/23) Pollege Career: 5, Lindenwood (11/6/23) Pollege Career: 6, Michigan State (2/28/23) Pollege Career: 2, Two times (last, 11/6/23) Pollege Career: 3, Two times (last, 11/6/23) Pollege Career: 1, Two times (last, 11/22/23) Pollege Career: 2, Lindenwood (11/6/23) Pollege Career: 3, Two times (last, 11/22/23) Pollege Career: 4, Two times (last, 11/22/23) Pollege Career: 4, Two		
leason: 15, Lindenwood (11/6/23) college Career: 15, Two times (1/28/23) tebounds leason: 5, Two times (last, 12/3/23) college Career: 6, Three times (last, 2/25/23) tield Goals leason: 5, Lindenwood (11/6/23) college Career: 6, at Maryland (1/28/23) telege Career: 6, at Maryland (1/28/23) telege Career: 3, at Maryland (1/28/23) telege Career: 3, at Maryland (1/28/23) telege Career: 5, Two times (last, 2/28/23) telege Career: 5, Two times (last, 2/28/23) telege Career: 6, Michigan State (2/28/23) telege Career: 6, Michigan State (2/28/23) telege Career: 2, Two times (last, 11/6/23) telege Career: 2, Two times (last, 11/6/23) telege Career: 3, Two times (last, 11/6/23) telege Career: 1, Two times (last, 11/22/23) telege Career: 2, Lindenwood (11/6/23) telege Career: 2, Two times (last, 11/22/23) telege Career: 3, Two times (last, 11/22/23) telege Career: 2, Two times (last, 11/22/23) telege Career: 3, Two times (last, 11/22/23) telege Career: 4, Three times (last, 11/22/23) telege Career: 5, Lindenwood (11/6/23) telege Career: 4, Three times (last, 11/22/23) telege Career: 5, Lindenwood (11/6/23)	SEASON/CAREE	R HIGHS
tollege Career: 15, Two times (1/28/23) tebounds season: 5, Two times (last, 12/3/23) tollege Career: 6, Three times (last, 2/25/23) tield Goals season: 5, Lindenwood (11/6/23) 6, at Maryland (1/28/23) t-Point Field Goals season: 2, Lindenwood (11/6/23) tollege Career: 3, at Maryland (1/28/23) t-Point Field Goals season: 2, Lindenwood (11/6/23) tollege Career: 3, at Maryland (1/28/23) tree Throws season: 3, Lindenwood (11/6/23) tollege Career: 5, Two times (last, 2/28/23) tollege Career: 6, Michigan State (2/28/23) tollege Career: 6, Michigan State (2/28/23) tollege Career: 2, Two times (last, 11/6/23) tollege Career: 2, Two times (last, 11/6/23) tollege Career: 3, Two times (last, 11/6/23) tollege Career: 3, Two times (last, 11/22/23) tollege Career: 3, Two times (last, 11/22/23) tollege Career: 1, Two times (last, 11/22/23) tollege Career: 1, Tree times (last, 11/22/23) tollege Career: 2, Lindenwood (11/6/23) t	Points	
Rebounds Rebounds Rebounds Rebounds Rebounds Reason: Solidege Career: God Rebounds Reason: Solidege Career: God Rebounds Rebou	Season:	15, Lindenwood (11/6/23)
leason: 5, Two times (last, 12/3/23) follege Career: 6, Three times (last, 2/25/23) field Goals feason: 5, Lindenwood (11/6/23) follege Career: 6, at Maryland (1/28/23) free Throws free Throws feason: 3, Lindenwood (11/6/23) follege Career: 5, Two times (last, 2/28/23) free Throw fleeson: 5, Lindenwood (11/6/23) follege Career: 5, Two times (last, 2/28/23) free Throw Attempts fleeson: 5, Lindenwood (11/6/23) follege Career: 6, Michigan State (2/28/23) free Throw Attempts fleeson: 2, Lindenwood (11/6/23) follege Career: 6, Michigan State (2/28/23) follege Career: 2, Two times (last, 11/6/23) follege Career: 1, Two times (last, 11/6/23) follege Career: 1, Two times (last, 11/22/23) follege Career: 1, Two times (last, 11/22/23) follege Career: 1, Two times (last, 11/22/23) follege Career: 1, Three times (last, 11/22/23) follege Career: 2, Lindenwood (11/6/23) follege Career: 1, Three times (last, 11/22/23) follege Career: 2, Lindenwood (11/6/23) follege Career: 2, Lindenwood (11/6/23) follege Career: 3, Two times (last, 11/22/23) follege Career: 4, Two times (last, 1	College Career:	15, Two times (1/28/23)
tollege Career: 6, Three times (last, 2/25/23) reason: 5, Lindenwood (11/6/23) reason: 6, at Maryland (1/28/23) reason: 2, Lindenwood (11/6/23) reason: 3, Lindenwood (11/6/23) reason: 3, Lindenwood (11/6/23) reason: 3, Lindenwood (11/6/23) reason: 3, Lindenwood (11/6/23) reason: 5, Two times (last, 2/28/23) reason: 6, Michigan State (2/28/23) reason: 2, Lindenwood (11/6/23) reason: 2, Lindenwood (11/6/23) reason: 2, Lindenwood (11/6/23) reason: 2, Lindenwood (11/6/23) reason: 2, Two times (last, 11/6/23) reason: 1, Two times (last, 11/22/23) reason: 1, Two times (last, 11/22/23) reason: 1, Two times (last, 11/22/23) reason: 1, Three times (last, 11/22/23) reason: 1, Three times (last, 11/22/23) reason: 2, Lindenwood (11/6/23) reason: 1, Two times (last, 11/22/23) reason: 1, Two times (last, 11/22/23) reason: 2, Lindenwood (11/6/23)	Rebounds	
Sield Goals Sieason: Sied Goals Sieason: Sieason	Season:	5, Two times (last, 12/3/23)
Season: Seas	College Career:	6, Three times (last, 2/25/23)
tollege Career: 6, at Maryland (1/28/23) teason: 2, Lindenwood (11/6/23) tollege Career: 3, at Maryland (1/28/23) tree Throws teason: 3, Lindenwood (11/6/23) tollege Career: 5, Two times (last, 2/28/23) tree Throw Attempts teason: 5, Lindenwood (11/6/23) tollege Career: 6, Michigan State (2/28/23) tollege Career: 2, Lindenwood (11/6/23) tollege Career: 2, Two times (last, 11/6/23) tollege Career: 3, Two times (last, 11/6/23) tollege Career: 5, Two times (last, 11/22/23)	Field Goals	
-Point Field Goals leason: 2, Lindenwood (11/6/23) 3, at Maryland (1/28/23) rece Throws leason: 3, Lindenwood (11/6/23) lollege Career: 5, Two times (last, 2/28/23) rece Throw Attempts leason: 5, Lindenwood (11/6/23) lollege Career: 6, Michigan State (2/28/23) lollege Career: 2, Lindenwood (11/6/23) lollege Career: 2, Two times (last, 11/6/23) lollege Career: 3, Two times (last, 11/6/23) lollege Career: 5, Two times (last, 11/22/23) lollege Career: 1, Two times (last, 11/22/23) lollege Career: 1, Two times (last, 11/22/23) lollege Career: 1, Three times (last, 11/22/23) lollege Career: 2, Lindenwood (11/6/23) lollege Career: 2, Two times (last, 11/22/23) lollege Career: 3, Two times (last, 11/22/23)	Season:	5, Lindenwood (11/6/23)
Reason: 2, Lindenwood (11/6/23) Rollege Career: 3, at Maryland (1/28/23) Reason: 3, Lindenwood (11/6/23) Rollege Career: 5, Two times (last, 2/28/23) Rollege Career: 6, Michigan State (2/28/23) Rollege Career: 2, Lindenwood (11/6/23) Rollege Career: 2, Two times (last, 11/6/23) Rollege Career: 3, Two times (last, 11/6/23) Rollege Career: 4, Florida A&M (11/9/23) Rollege Career: 5 Rollege Career: 1, Two times (last, 11/22/23) Rollege Career: 1, Three times (last, 11/22/23) Rollege Career: 1, Three times (last, 11/22/23) Rollege Career: 2, Lindenwood (11/6/23) Rollege Career: 1, Three times (last, 11/22/23) Rollege Career: 2, Lindenwood (11/6/23) Rollege Career: 2, Lindenwood (11/6/23)	College Career:	6, at Maryland (1/28/23)
Tollege Career: 3, at Maryland (1/28/23)	3-Point Field Goals	
ree Throws reason: 3, Lindenwood (11/6/23) college Career: 5, Two times (last, 2/28/23) reeason: 5, Lindenwood (11/6/23) college Career: 6, Michigan State (2/28/23) reason: 2, Lindenwood (11/6/23) college Career: 2, Two times (last, 11/6/23) reason: 4, Florida A&M (11/9/23) reason: 4, Florida A&M (11/9/23) reason: 1, Two times (last, 11/22/23) reason: 1, Two times (last, 11/22/23) reason: 25, Lindenwood (11/6/23) reason: 25, Lindenwood (11/6/23) reason: 25, Lindenwood (11/6/23) reason: 25, Lindenwood (11/6/23)	Season:	2, Lindenwood (11/6/23)
eason: 3, Lindenwood (11/6/23) follege Career: 5, Two times (last, 2/28/23) ree Throw Attempts leason: 5, Lindenwood (11/6/23) loollege Career: 6, Michigan State (2/28/23) stassists leason: 2, Lindenwood (11/6/23) loollege Career: 2, Two times (last, 11/6/23) loollege Career: 3, Two times (last, 11/6/23) loollege Career: 5ame solicks loollege Career: 1, Two times (last, 11/22/23) loollege Career: 1, Three times (last, 11/22/23) loollege Career: 2, Two times (last, 11/22/23) loollege Career: 1, Two times (last, 11/22/23) loollege Career: 2, Lindenwood (11/6/23) loollege Career: 2, Lindenwood (11/6/23)	College Career:	3, at Maryland (1/28/23)
Sollege Career: 5, Two times (last, 2/28/23)	Free Throws	
See Throw Attempts	Season:	
icason: 5, Lindenwood (11/6/23) college Career: 6, Michigan State (2/28/23) sussists icason: 2, Lindenwood (11/6/23) college Career: 2, Two times (last, 11/6/23) icason: 4, Florida A&M (11/9/23) college Career: Same slocks icason: 1, Two times (last, 11/22/23) college Career: 1, Three times (last, 11/22/23) dinutes Played icason: 25, Lindenwood (11/6/23)	College Career:	5, Two times (last, 2/28/23)
college Career: 6, Michigan State (2/28/23) classists 2, Lindenwood (11/6/23) college Career: 2, Two times (last, 11/6/23) cleason: 4, Florida A&M (11/9/23) college Career: Same clocks 1, Two times (last, 11/22/23) college Career: 1, Three times (last, 11/22/23) dinutes Played 25, Lindenwood (11/6/23)	Free Throw Attempts	
Assists Jeason: 2, Lindenwood (11/6/23) Jollege Career: 2, Two times (last, 11/6/23) Steals 4, Florida A&M (11/9/23) Jollege Career: Same Blocks 1, Two times (last, 11/22/23) Jollege Career: 1, Three times (last, 11/22/23) Jollege Career: 1, Three times (last, 11/22/23) Jollege Career: 25, Lindenwood (11/6/23)	Season:	5, Lindenwood (11/6/23)
eason: 2, Lindenwood (11/6/23) college Career: 2, Two times (last, 11/6/23) teals eason: 4, Florida A&M (11/9/23) college Career: Same blocks eason: 1, Two times (last, 11/22/23) college Career: 1, Three times (last, 11/22/23) dinutes Played eason: 25, Lindenwood (11/6/23)	College Career:	6, Michigan State (2/28/23)
college Career: 2, Two times (last, 11/6/23) citeals 4, Florida A&M (11/9/23) college Career: Same blocks 4, Two times (last, 11/22/23) college Career: 1, Two times (last, 11/22/23) college Career: 1, Three times (last, 11/22/23) college Career: 25, Lindenwood (11/6/23)	Assists	
Steals	Season:	
eason: 4, Florida A&M (11/9/23) follege Career: Same slocks 1, Two times (last, 11/22/23) follege Career: 1, Three times (last, 11/22/23) finutes Played 25, Lindenwood (11/6/23)	College Career:	2, Two times (last, 11/6/23)
college Career: Same slocks eason: 1, Two times (last, 11/22/23) college Career: 1, Three times (last, 11/22/23) dinutes Played leason: 25, Lindenwood (11/6/23)	Steals	
Solocks 1, Two times (last, 11/22/23)	Season:	, , , , ,
ieason: 1, Two times (last, 11/22/23) follege Career: 1, Three times (last, 11/22/23) Ainutes Played 25, Lindenwood (11/6/23)	College Career:	Same
College Career: 1, Three times (last, 11/22/23) Minutes Played ieason: 25, Lindenwood (11/6/23)	Blocks	
Minutes Played leason: 25, Lindenwood (11/6/23)	Season:	, , , , ,
eason: 25, Lindenwood (11/6/23)	College Career:	1, Three times (last, 11/22/23)
, , , , ,	Minutes Played	
College Career: 37, Maryland (2/19/23)	Season:	
	College Career:	37, Maryland (2/19/23)

	CAREER STATS																			
Field Goals 3-Point F-Throws Rebounds Sc										Sco	ring									
SEASON	TEAM	GP-GS	MIN/AVG	FG-FGA	FG%	3FG-3FGA	3FG%	FT-FTA	FT%	OFF	DEF	тот	AVG	PF-FO	Α	TO	BLK	STL	PTS	AVG
2022-23	Nebr	21-1	267/12.7	27-49	.551	9-22	.409	23-28	.821	8	30	38	1.8	19-0	7	8	1	13	86	4.1
2023-24	Nebr	8-0	136/17.0	12-27	.444	6-15	.400	5-10	.500	5	14	19	2.4	13-0	6	5	2	6	35	4.4
тот	AL	29-1	403/13.9	39-76	.513	15-37	.405	28-38	.737	13	44	57	2.0	32-0	13	13	3	19	121	4.2

	2023-24 GAME BY GAME																			
				Tota	al	3-Point	ers	Free th	rows		Rebo	und	5							
Opponent	Date	GS	MIN	FG-FGA	PCT	3FG-3FGA	PCT	FT-FTA	PCT	OFF	DEF	тот	AVG	PF	Α	то	BLK	STL	PTS	AVG
Lindenwood	11/06/2023		25:14	5-7	.714	2-4	.500	3-5	.600	0	5	5	5.0	1	2	0	1	1	15	15.0
Florida A&M	11/09/2023		22:37	1-3	.333	1-3	.333	0-0	.000	1	2	3	4.0	1	1	2	0	4	3	9.0
Rider	11/13/2023		22:04	2-4	.500	1-3	.333	2-2	1.000	2	2	4	4.0	2	1	1	0	0	7	8.3
Stony Brook	11/15/2023		12:41	1-2	.500	0-1	.000	0-0	.000	0	0	0	3.0	3	1	1	0	0	2	6.8
vs Oregon St.	11/18/2023		11:48	2-4	.500	1-3	.333	0-1	.000	0	0	0	2.4	3	0	1	0	0	5	6.4
Duquesne	11/22/2023		14:43	1-3	.333	1-1	1.000	0-0	.000	0	0	0	2.0	0	0	0	1	0	3	5.8
Cal St. Fullerton	11/26/2023		15:20	0-1	.000	0-0	.000	0-0	.000	0	2	2	2.0	3	1	0	0	0	0	5.0
Creighton	12/03/2023		11:12	0-3	.000	0-0	.000	0-2	.000	2	3	5	2.4	0	0	0	0	1	0	4.4
Totals		0	135:39	12-27	.444	6-15	.400	5-10	.500	5	14	19	2.4	13	6	5	2	6	35	4.4

Games Played	Minutes/ game	Points/ game	FG Pct	3FG Pct	FT Pct	Rebounds/ game	Assists/ game	Turnovers/ game	Assist/Turnover ratio	Steals/ game	Blocks/ game
8	17.0	4.4	44.4	40.0	50.0	2.4	0.8	0.6	1.2	0.8	0.3



2023-24 HONORS

BRICE WILLIAMS

JUNIOR • GUARD • 6-7 • 213 • HUNTERSVILLE, N.C. • CHARLOTTE

- Three-level scorer who is a career 40 percent shooter from 3-point range and possesses the ability and wingspan to guard several positions
- Has been in double figures six times in eight games, including a season-high 25-point effort in the win over Oregon State
- Scored 16 of his 17 points in the second half and added a season-high nine rebounds against Stony Brook
- Returned from a knee injury to earn second-team All-Conference USA honors in 2022-23, averaging 13.8 points and 5.8 rebounds per game while shooting almost 40 percent from 3-point range.
- MVP of the 2023 College Basketball Invitational, averaging 16.3 points, 7.8 rebounds and 3.0 assists per game and posting two double-doubles in four games
- Two-time C-USA Player of the Week who earned USBWA National Player of the Week after averaging 31.0 points on 78 percent shooting, 5.5 rebounds and 1.5 assists per game
- Was a second-team Charlotte Observer All-Mecklenburg County pick after averaging 21.2 points and 5.3 rebounds per game at Hopewell High
- Graduated from Charlotte with a degree in mass communications in July of 2023 and is in NU's graduate program
- His father (Henry) is Charlotte's all-time leading scorer with 2,383 points and was a second-round pick of the San Antonio Spurs in 1992 before playing in Europe for a decade

MIS	SC. STAT	rs
Category	2023-24	Career*
10+ Points	6	45
20+ Points	1	13
30+ Points	0	2
40+ Points	0	0
Double-Doubles	0	4
10+ Rebounds	0	4
10+ Assists	0	0
Led NU in Scoring	1	1
Led NU in Reb.	2	2
Led NU in Assists	2	2
Includes Charlotte		

SEASON/CAREE	R HIGHS
Points	
Season:	25, vs. Oregon State (11/18/23)
College Career:	32, UAB (3/4/23)
Rebounds	
Season:	9, Stony Brook (11/15/23)
College Career:	13, Rice (2/25/23)
Field Goals	
Season:	9, vs. Oregon State (11/18/23)
College Career:	12, UAB (3/4/23)
3-Point Field Goals	
Season:	3, vs. Oregon State (11/18/23)
College Career:	4, vs. Milwaukee (3/20/23)
Free Throws	
Season:	7, Florida A&M (11/9/23)
College Career:	11, Middle Tenn. St. (12/29/22)
Free Throw Attempts	
Season:	7, Florida A&M (11/9/23)
College Career:	14, Louisiana Tech (12/31/22)
Assists	
Season:	4, Stony Brook (11/15/23)
College Career:	4, Two times (last, 11/15/23)
Steals	
Season:	2, vs. Oregon State (11/18/23)
College Career:	3, Two times (last, 3/18/23)
Blocks	
Season:	2, Cal State Fullerton (11/26/23)
College Career:	3, Two times (last, 3/20/23)
Minutes Played	
Season:	30, Two times (last, 11/26/23)

College Career:

CAREER STATS																				
				Field G	oals	3-Poir	nt	F-Thro	ws		Rebo	unds	i						Sco	ring
SEASON	TEAM	GP-GS	MIN/AVG	FG-FGA	FG%	3FG-3FGA	3FG%	FT-FTA	FT%	OFF	DEF	TOT	AVG	PF-FO	Α	то	BLK	STL	PTS	AVG
2019-20	CLT	27-0	244/9.0	23-62	.371	9-30	.300	8-12	.667	5	35	40	1.5	18-0	4	11	7	6	63	2.3
2020-21	CLT	25-14	738/29.5	86-182	.473	31-72	.431	40-57	.702	20	79	99	4.0	54-0	25	27	11	19	243	9.7
2022-23	CLT	36-13	976/27.1	170-355	.479	58-146	.397	97-115	.843	28	162	190	5.3	48-1	43	46	13	20	495	13.8
2023-24	Nebr	8-8	207/25.8	33-74	.446	13-31	.419	29-32	.906	9	28	37	4.6	15-0	19	8	5	4	108	13.5
TOTAL FO	R Nebr	207/25.8	.446	13-31	.419	29-32	.906	9	28	37	4.6	15-0	19	8	5	4	108	13.5		
тоти	AL	96-35	2165/22.6	312-673	.464	111-279	.398	174-216	.806	62	304	366	3.8	135-1	91	92	36	49	909	9.5


2027 24 CANAL DV CANAL

	2025-24 GAIVIE BY GAIVIE																			
				Tota	tal 3-Pointers			Free ti	F	5										
Opponent	Date	GS	MIN	FG-FGA	PCT	3FG-3FGA	PCT	FT-FTA	PCT	OFF	DEF	тот	AVG	PF	Α	то	BLK	STL	PTS	AVG
Lindenwood	11/06/2023	*	23:15	4-11	.364	2-6	.333	3-4	.750	0	1	1	1.0	1	2	1	1	0	13	13.0
Florida A&M	11/09/2023	*	22:19	3-9	.333	2-4	.500	7-7	1.000	2	4	6	3.5	3	2	1	1	0	15	14.0
Rider	11/13/2023	*	28:01	1-6	.167	1-3	.333	4-5	.800	0	8	8	5.0	1	3	1	0	1	7	11.7
Stony Brook	11/15/2023	*	23:26	6-9	.667	2-3	.667	3-4	.750	2	7	9	6.0	3	4	3	0	0	17	13.0
vs Oregon St.	11/18/2023	*	28:21	9-17	.529	3-7	.429	4-4	1.000	3	0	3	5.4	0	2	0	1	2	25	15.4
Duquesne	11/22/2023	*	30:06	3-6	.500	1-3	.333	4-4	1.000	0	1	1	4.7	3	1	0	0	0	11	14.7
Cal St. Fullerton	11/26/2023	*	29:48	4-9	.444	2-5	.400	4-4	1.000	0	2	2	4.3	3	3	1	2	0	14	14.6
Creighton	12/03/2023	*	21:19	3-7	.429	0-0	.000	0-0	.000	2	5	7	4.6	1	2	1	0	1	6	13.5
Totals		8	206:35	33-74	.446	13-31	.419	29-32	.906	9	28	37	4.6	15	19	8	5	4	108	13.5

Player Averages

Games Played	Minutes/ game	Points/ game	FG Pct	3FG Pct	FT Pct	Rebounds/ game	Assists/ game	Turnovers/ game	Assist/Turnover ratio	Steals/ game	Blocks/ game
8	25.8	13.5	44.6	41.9	90.6	4.6	2.4	1.0	2.4	0.5	0.6

46, UAB (3/4/23)



2023-24 HONORS

JUWAN GARY

JUNIOR · GUARD/FORWARD · 6-6 · 215 · COLUMBIA, S.C. · ALABAMA

- Returning starter at forward who has been the Huskers' sixth man since returning to action on Nov. 15
- Gives the Huskers toughness and athleticism and has worked to significantly improve his shooting
- $\bullet \ \text{Has been in double figures four times in five games, tying or setting career highs in scoring twice in 2023-24}\\$
- Totaled a career-high 20 points on 7-of-10 shooting against Duquesne
- Recorded a double-double in the win over Oregon State with 12 points and a season-high 10 rebounds, marking his fourth career double-double
- Starting forward who played in 17 games before suffering a season-ending left shoulder injury on Jan. 10, 2023
- Had nine double-figure games and three games with 10+ rebounds in 17 contests
- Had a season-high 18 points, including the go-ahead basket with 55 seconds left in OT, and six boards at Minnesota
- Played in 29 games at Alabama in 2021-22, averaging 6.5 points per game on 51 percent shooting and 3.4 rebounds per game
- Totaled eight double-figure efforts, including a career-high 19 points in wins over both Houston and at Florida, and two double-doubles
- Helped Alabama to an SEC title and an NCAA Sweet 16 berth in 2020-21, playing in 30 games, including two starts, as Alabama went 26-7
- Suffered a torn right ACL in October of 2019 and missed the entire season
- Ranked No. 64 overall by ESPN and was No. 82 in the RSCI Composite after averaging 25 points, seven rebounds and two blocks per game for Liberty Heights Charter School

MIS	SC. STAT	rs
Category	2023-24	Career*
10+ Points	4	24
20+ Points	1	1
30+ Points	0	0
40+ Points	0	0
Double-Doubles	1	4
10+ Rebounds	1	6
10+ Assists	0	0
Led NU in Scoring	1	4
Led NU in Reb.	0	4
Led NU in Assists	0	0
*Includes Alahama		

OE ACONICA DEE	DUICHO
SEASON/CAREE	R HIGHS
Points	
Season:	20, Duquesne (11/22/23)
College Career:	19, Two times (last, 1/5/22)
Rebounds	
Season:	10, vs. Oregon State (11/18/23)
College Career:	11, Three times (last, 12/17/22)
Field Goals	
Season:	8, Stony Brook (11/15/23)
College Career:	7, Four times (last, 1/7/23)
3-Point Field Goals	
Season:	2, Three times (last, 11/26/23)
College Career:	3 vs. Davidson (12/21/21)
Free Throws	
Season:	5, Cal State Fullerton (11/26/23)
College Career:	6 vs. Houston (12/11/21)
Free Throw Attempts	
Season:	6, Cal State Fullerton (11/26/23)
College Career:	9 vs. Houston (12/11/21)
Assists	
Season:	3, Two times (last, 11/22/23)
College Career:	3, Three times (last, 11/22/23)
Steals	
Season:	3, Creighton (12/3/23)
College Career:	4, at Kansas State (12/17/22)
Blocks	
Season:	2 vs. Oregon State (11/18/23)
College Career:	3, Two times (last, 3/18/22)
Minutes Played	
Season:	24, Cal State Fullerton (11/26/23)
College Career:	37, lowa (12/29/22)
0	- / (///

						CAR	EEK	R STA	TS											
				Field G	oals	3-Poir	nt	F-Thre	ows		Rebo	unds							Sco	oring
SEASON	TEAM	GP-GS	MIN/AVG	FG-FGA	FG%	3FG-3FGA	3FG%	FT-FTA	FT%	OFF	DEF	тот	AVG	PF-FO	Α	то	BLK	STL	PTS	AVG
2020-21	Bama	30-2	284/9.5	48-89	.539	1-9	.111	18-34	.529	40	45	85	2.8	40-1	5	13	12	14	115	3.8
2021-22	Bama	29-16	450/15.5	73-142	.514	9-41	.220	33-54	.611	49	50	99	3.4	61-1	9	18	16	17	188	6.5
2022-23	Nebr	17-17	502/29.6	64-147	.435	15-57	.263	18-29	.621	35	75	110	6.5	32-0	14	15	9	24	161	9.5
2023-24	Nebr	5-0	115/23.1	27-50	.540	7-21	.333	11-16	.688	11	18	29	5.8	6-0	5	2	3	6	72	14.4
TOTAL FO	R Nebr	22-17	618/28.1	91-197	.462	22-78	.282	29-45	.644	46	93	139	6.3	38-0	19	17	12	30	233	10.6
тоти	AL	81-35	1351/16.7	212-428	.495	32-128	.250	80-133	.602	135	188	323	4.0	139-2	33	48	40	61	536	6.6

					UZ3	-24 GA	IVIE	BYG	AM	=										
				Tota	al	3-Point	ers	Free ti	nrows	ı	Rebo	unds	5							
Opponent	Date	GS	MIN	FG-FGA	PCT	3FG-3FGA	PCT	FT-FTA	PCT	OFF	DEF	тот	AVG	PF	A	TO E	BLK	STL	PTS	AVG
Stony Brook	11/15/2023		23:18	8-11	.727	2-4	.500	1-4	.250	2	5	7	7.0	0	0	0	0	0	19	19.0
vs Oregon St.	11/18/2023		20:58	5-10	.500	1-4	.250	1-2	.500	4	6	10	8.5	3	2	2	2	1	12	15.5
Duquesne	11/22/2023		22:03	7-10	.700	2-4	.500	4-4	1.000	2	3	5	7.3	3	1	0	0	0	20	17.0
Cal St. Fullerton	11/26/2023		24:46	3-10	.300	2-7	.286	5-6	.833	2	4	6	7.0	0	1	0	0	2	13	16.0
Creighton	12/03/2023		24:11	4-9	.444	0-2	.000	0-0	.000	1	0	1	5.8	0	1	0	1	3	8	14.4
Totals		0	115:17	27-50	.540	7-21	.333	11-16	.688	11	18	29	5.8	6	5	2	3	6	72	14.4

ames layed	Minutes/ game	Points/ game	FG Pct	3FG Pct	FT Pct	Rebounds/ game	Assists/ game	Turnovers/ game	Assist/Turnover ratio	Steals/ game	Blocks/ game
5	23.1	14.4	54.0	33.3	68.8	5.8	1.0	0.4	2.5	1.2	0.6



JARRON COLEMAN

SENIOR • GUARD • 6-5 • 213 • INDIANAPOLIS, IND, • BALL STATE

- Grad transfer from Ball State who comes off the bench to give the Husker backcourt size and leadership
- Has recorded multiple assists in seven of eight games, including four assists in wins over Lindenwood and Duquesne
- Totaled five points, six boards and four assists in the win over Lindenwood
- Was a second-team All-Mid-American Conference pick in 2022-23, topping Ball State in scoring (14.6 ppg), assists (3.8 apg) and steals (1.3 spg), as he finished eighth in the MAC in assists and 3-pointers per game
- Spent the 2021-22 season at Missouri, where he averaged 8.6 points, 3.4 rebounds and 2.8 assists per game, leading the Tigers in assists and 3-pointers (46) while totaling 14 double-figure efforts
- Was the MAC Freshman of the Year in 2019-20 at Ball State, leading all MAC Freshmen in scoring, assists and rebounding in conference action
- Played at Cathedral High School in Indianapolis, where he averaged 17.2 points, 6.3 rebounds and 4.1 assists per game to garner IBCA Senior All-State Supreme 15 honors
- Received his undergraduate degree from Ball State in July of 2023, becoming the first college graduate in his family, and is currently studying sports communications at Nebraska

MI	SC. STAT	ΓS
Category	2023-24	Career*
10+ Points	0	51
20+ Points	0	9
30+ Points	0	0
40+ Points	0	0
Double-Doubles	0	11
10+ Rebounds	0	13
10+ Assists	0	0
Led NU in Scoring	0	0
Led NU in Reb.	0	0
Led NU in Assists	1	1
*Includes Ball State/N	/lissouri	

SEASON/CAREE	R HIGHS
Points	
Season:	5, Lindenwood (11/6/23)
College Career:	33, Toledo (3/11/21)
Rebounds	, , , , ,
Season:	6, Lindenwood (11/6/23)
College Career:	13, at Ole Miss (1/18/22)
Field Goals	
Season:	1, Five times (11/22/23)
College Career:	12, Toledo (3/11/21)
3-Point Field Goals	
Season:	1, Two times (11/9/23)
College Career:	7, Two times (last, 1/24/23)
Free Throws	
Season:	2, Two times (last, 11/15/23)
College Career:	9, Kent State (2/21/23)
Free Throw Attempts	
Season:	3, Florida A&M (11/9/23)
College Career:	10, Kent State (2/21/23)
Assists	
Season:	4, Duquesne (11/22/23)
College Career:	8, Four times (last, 2/21/23)
Steals	
Season:	1, Two times (last, 11/18/23)
College Career:	4, Two times (last, 1/17/23)
Blocks	
Season:	1, Florida A&M (11/9/23)
College Career:	2, Three times (last, 12/10/22)
Minutes Played	
Season:	20, Lindenwood (11/6/23)

College Career:

						C/	IRE	ER ST	AT:	S										
				Field Go	als	3-Poi	nt	F-Thro	ws		Rebo	unds	;						Sco	ring
SEASON	TEAM	GP-GS	MIN/AVG	FG-FGA	FG%	3FG-3FGA	3FG%	FT-FTA	FT%	OFF	DEF	TOT	AVG	PF-FO	Α	то	BLK	STL	PTS	AVG
2019-20	BSU	31-25	791/25.5	109-239	.456	26-80	.325	44-67	.657	25	123	148	4.8	56-1	91	83	8	27	288	9.3
2020-21	BSU	13-10	351/27.0	62-130	.477	31-73	.425	25-32	.781	15	53	68	5.2	25-0	42	41	6	9	180	13.8
2021-22	MIZ	31-21	888/28.6	97-269	.361	46-152	.303	27-42	.643	15	90	105	3.4	64-2	86	85	7	28	267	8.6
2022-23	BSU	30-30	1026/34.2	143-380	.376	68-193	.352	76-98	.776	17	129	146	4.9	76-1	115	75	10	40	430	14.3
2023-24	Nebr	8-0	115/14.4	5-26	.192	2-15	.133	7-11	.636	1	19	20	2.5	8-0	20	11	1	2	19	2.4
TOTAL FO	R Nebr	8-0	115/14.4	5-26	.192	2-15	.133	7-11	.636	1	19	20	2.5	8-0	20	11	1	2	19	2.4
TOTA	AL	113-86	3170/28.1	416-1044	.398	173-513	.337	179-250	.716	73	414	487	4.3	229-4	354	295	32	106	1184	10.5
		,			20	023-2	4 G	ΔMF	RY (GΔ	MF									

					UZJ)-24 GF	(IAIL	יום.	HIV	-										
				Tota	al	3-Point	ers	Free ti	irows		Rebo	unds	;							
Opponent	Date	GS	MIN	FG-FGA	PCT	3FG-3FGA	PCT	FT-FTA	PCT	OFF	DEF	тот	AVG	PF	Α	то	BLK :	STL	PTS	AVG
Lindenwood	11/06/2023		19:47	1-3	.333	1-2	.500	2-2	1.000	0	6	6	6.0	1	4	2	0	1	5	5.0
Florida A&M	11/09/2023		17:54	1-3	.333	1-3	.333	1-3	.333	0	3	3	4.5	0	3	3	1	0	4	4.5
Rider	11/13/2023		18:46	1-5	.200	0-3	.000	1-2	.500	0	3	3	4.0	1	2	0	0	0	3	4.0
Stony Brook	11/15/2023		10:47	1-2	.500	0-1	.000	2-2	1.000	0	1	1	3.3	1	2	2	0	0	4	4.0
vs Oregon St.	11/18/2023		14:50	0-2	.000	0-2	.000	1-2	.500	0	2	2	3.0	1	3	0	0	1	1	3.4
Duquesne	11/22/2023		13:38	1-5	.200	0-1	.000	0-0	.000	1	1	2	2.8	1	4	0	0	0	2	3.2
Cal St. Fullerton	11/26/2023		08:31	0-2	.000	0-1	.000	0-0	.000	0	2	2	2.7	1	2	4	0	0	0	2.7
Creighton	12/03/2023		10:36	0-4	.000	0-2	.000	0-0	.000	0	1	1	2.5	2	0	0	0	0	0	2.4
Totals		0	114:49	5-26	.192	2-15	.133	7-11	.636	1	19	20	2.5	8	20	11	1	2	19	2.4

Player Averages

Games Played	Minutes/ game	Points/ game	FG Pct	3FG Pct	FT Pct	Rebounds/ game	Assists/ game	Turnovers/ game	Assist/Turnover ratio	Steals/ game	Blocks/ game
8	14.4	2.4	19.2	13.3	63.6	2.5	2.5	1.4	1.8	0.3	0.1

43, Eastern Michigan (2/3/23)



JAMARQUES LAWRENCE

SOPHOMORE • GUARD • 6-3 • 182 • PLAINFIELD, N.J. • ROSELLE CATHOLIC

- Is the Huskers starting point guard after playing more of an off the ball role in 2022-23
- A solid defender and shooter who excels the pushing the tempo and continues to make strides
- Possesses a 2.1-to-1 assist-to-turnover rate, including 14 assists and two turnovers in his last four games
- Had season highs in both points (11) and assists (six) in the win over Cal State Fullerton on Nov. 26.
- Played in 28 games, including 12 starts, as a true freshman, averaging 5.7 points per game while shooting 37 percent from 3-point range.
- Started NU's final 12 games of 2022-23, averaging 9.0 points, 3.5 rebounds and 1.9 assists per game and totaling seven double-figure efforts.
- Matched his season high with 15 points, including five 3-pointers, and dished out four assists in a win at Iowa
- Scored a career high 15 points on 7-of-10 shooting and added four rebounds and three assists vs. Michigan State
- Starred at Roselle (N.J.) Catholic, helping the school to a 29-3 record, a state title and a top-10 national finish in 2021-22
- Earned first-team all-state honors as a senior, averaging 15.9 points, 5.0 rebounds and 3.5 assists per game
- Attended the same high school as C.J. Wilcher, although their tenures at the school did not overlap
- Totaled 1,447 points, including over 200 3-pointers, as well as 280 rebounds and 250 assists during his high school career
- Chose Nebraska over a host of schools including Wake Forest, DePaul, Virginia Tech, Cal and Wichita State

MI	SC. STAT	S
Category	2023-24	Career
10+ Points	1	8
20+ Points	0	0
30+ Points	0	0
40+ Points	0	0
Double-Doubles	0	0
10+ Rebounds	0	0
10+ Assists	0	0
Led NU in Scoring	0	0
Led NU in Reb.	0	1
Led NU in Assists	4	4

SEASON/CARE	ED HIGHS
	LK HIGHS
Points	44 0 10: 1 5 11 1 (44/00/00)
Season:	11, Cal State Fullerton (11/26/23)
College Career:	15, Two times (last, 3/5/23)
Rebounds	
Season:	6, Lindenwood (11/9/23)
College Career:	9, Penn State (2/5/23)
Field Goals	
Season:	4, Two times (last, 11/26/23)
College Career:	7, vs. Michigan State (2/28/23)
3-Point Field Goals	
Season:	2, Two times (last, 11/22/23)
College Career:	5, at Iowa (3/5/23)
Free Throws	
Season:	2, Cal State Fullerton (11/26/23)
College Career:	2, Three times (last, 11/26/23)
Free Throw Attempts	
Season:	2, Four times (last, 11/26/23)
College Career:	6, Minnesota (2/25/23)
Assists	
Season:	6, Cal State Fullerton (11/26/23)
College Career:	Same
Steals	
Season:	3, Florida A&M (11/9/23)
College Career:	Same
Blocks	
Season:	None
College Career:	1, Four times (last, 2/14/23)
Minutes Played	_,
Season:	29, Creighton (12/3/23)
College Career:	35, vs. Wisconsin (2/11/23)
concectance.	JJ, VJ. VVIJCOIIJIII (Z/ II/ ZJ)

						CA	REE	R ST/	STA											
				Field G	oals	3-Poi	nt	F-Thr	ows		Rebo	und	5						Sco	ring
SEASON	TEAM	GP-GS	MIN/AVG	FG-FGA	FG%	3FG-3FGA	3FG%	FT-FTA	FT%	OFF	DEF	тот	AVG	PF-FO	Α	то	BLK	STL	PTS	AVG
2022-23	Nebr	28-12	506/18.1	50-123	.407	28-75	.373	12-31	.387	8	53	61	2.2	41-0	28	30	4	11	140	5.0
2023-24	Nebr	8-8	201/25.1	15-47	.319	5-25	.200	6-9	.667	4	28	32	4.0	15-0	25	12	0	6	41	5.1
тоти	ΔL	36-20	707/19.6	65-170	.382	33-100	.330	18-40	.450	12	81	93	2.6	56-0	53	42	4	17	181	5.0

				2	023	5-24 G/	YME	E BY (GAN	ıΕ										
		-		Tota	al	3-Point	ers	Free t	hrows	ı	Rebo	und	S							
Opponent	Date	GS	MIN	FG-FGA	PCT	3FG-3FGA	PCT	FT-FTA	PCT	OFF	DEF	тот	AVG	PF	Α	то	BLK	STL	PTS	AVG
Lindenwood	11/06/2023	*	18:22	2-8	.250	2-6	.333	1-2	.500	2	4	6	6.0	3	1	2	0	0	7	7.0
Florida A&M	11/09/2023	*	24:40	2-6	.333	0-3	.000	1-2	.500	0	5	5	5.5	1	4	4	0	3	5	6.0
Rider	11/13/2023	*	24:48	0-5	.000	0-2	.000	0-0	.000	0	3	3	4.7	2	2	1	0	2	0	4.0
Stony Brook	11/15/2023	*	27:26	4-8	.500	0-2	.000	0-0	.000	1	4	5	4.8	3	4	3	0	0	8	5.0
vs Oregon St.	11/18/2023	*	22:45	1-3	.333	0-0	.000	1-1	1.000	0	5	5	4.8	2	3	0	0	0	3	4.6
Duquesne	11/22/2023	*	26:22	2-4	.500	2-4	.500	0-0	.000	0	2	2	4.3	1	3	0	0	0	6	4.8
Cal St. Fullerton	11/26/2023	*	27:25	4-10	.400	1-5	.200	2-2	1.000	1	1	2	4.0	1	6	0	0	1	11	5.7
Creighton	12/03/2023	*	29:09	0-3	.000	0-3	.000	1-2	.500	0	4	4	4.0	2	2	2	0	0	1	5.1
Totals		8	200:57	15-47	.319	5-25	.200	6-9	.667	4	28	32	4.0	15	25	12	0	6	41	5.1

Games Played	Minutes/ game	Points/ game	FG Pct	3FG Pct	FT Pct	Rebounds/ game	Assists/ game	Turnovers/ game	Assist/Turnover ratio	Steals/ game	Blocks/ game
8	25.1	5.1	31.9	20.0	66.7	4.0	3.1	1.5	2.1	0.8	0.0



- Preseason All-Big Ten
- Japan Senior National Team
- FIBA World Cup Player of the Game vs. Cape Verde

KEISEI TOMINAGA

SENIOR · GUARD · 6-2 · 179 · MORIYAMA NAGOYA AICHI, JAPAN · RANGER COLLEGE

- Senior guard who is a preseason All-Big Ten selection and one of the best shooters in college basketball
- Led NU with 20 points and grabbed three rebounds in the loss to No. 15 Creighton
- Finished with 17 points without missing a shot (5-5 FG, 3-3 3pt, 4-4 FT) and tied a career-high with four rebounds vs. Cal State Fullerton
- Led NU with 23 points in the win over Duquesne, going 9-of-10 from the line
- Totaled 16 points on 7-of-11 shooting against Stony Brook
- Missed NU's first two games with an ankle injury suffered in the first half of NU's exhibition game against Doane
- Played for Japanese National Team over the summer, helping his nation qualify for the 2024 Olympics
- Averaged 11.4 points per game, including 38 percent from 3-point range, as Japan went 3-2 in its most successful World Cup appearance
- Earned honorable-mention All-Big Ten honors, averaging 13.1 points on 50 percent shooting, including 40 percent 3-point shooting.
- One of six players in Division I to average double figures on 50% shooting from the field, 40% from 3-point range and 85% from the line
- Moved into the starting lineup in late January and averaged 17.4 ppg over Nebraska's final 14 games
- Totaled nine 20-point games in 2022-23, highlighted by a career-high 30-point effort against Penn State on Feb. 5, 2023
- Represented Japan in 3x3 Basketball in the 2020 Tokyo Olympics
- Spent two seasons at Ranger (Texas) College, earning second-team NJCAA All-America honors in 2020-21, averaging 16.3 points per game on 51 percent shooting, ranking ninth in 3-pointers per game (3.4/gm) and 19th in 3-point percentage (48.7)
- His father (Hiroyuki) was a center on the Japan national team and played in the 1998 FIBA World Championship (precursor to FIBA World Cup)

MI	SC. STAT	S
Category	2023-24	Career
10+ Points	4	33
20+ Points	2	12
30+ Points	0	1
40+ Points	0	0
Double-Doubles	0	0
10+ Rebounds	0	0
10+ Assists	0	0
Led NU in Scoring	2	15
Led NU in Reb.	0	0
Led NU in Assists	0	0

	CAREER STATS																			
				Field G	oals	3-Poir	nt	F-Thr	ows		Rebo	ounds	5						Sco	ring
SEASON	TEAM	GP-GS	MIN/AVG	FG-FGA	FG%	3FG-3FGA	3FG%	FT-FTA	FT%	OFF	DEF	TOT	AVG	PF-FO	Α	то	BLK	STL	PTS	AVG
2021-22	Nebr	30-11	493/16.4	59-158	.373	36-109	.330	16-19	.842	8	37	45	1.5	20-0	18	10	1	23	170	5.7
2022-23	Nebr	32-14	803/25.1	154-306	.503	66-165	.400	46-53	.868	10	41	51	1.6	31-0	22	27	2	18	420	13.1
2023-24	Nebr	6-6	146/24.4	32-63	.508	13-34	.382	16-21	.762	1	14	15	2.5	4-0	5	6	0	5	93	15.5
TOTA	TOTAL 68-31 1443/21.2 245-527 .465 115-308 .373 78-93 .839 19 92 111 1.6 55-0 45 43 3 46 683 10.0																			

	2023-24 GAME BY GAME																			
	<u> </u>			Tot	al	3-Point	ers	Free ti	nrows	F	Rebo	unds	5							
Opponent	Date	GS	MIN	FG-FGA	PCT	3FG-3FGA	PCT	FT-FTA	PCT	OFF	DEF	TOT	AVG	PF	Α	то	BLK	STL	PTS	AVG
Rider	11/13/2023	*	22:07	3-13	.231	3-11	.273	0-0	.000	0	1	1	1.0	0	1	0	0	0	9	9.0
Stony Brook	11/15/2023	*	25:48	7-11	.636	2-6	.333	0-3	.000	0	3	3	2.0	0	2	2	0	2	16	12.5
vs Oregon St.	11/18/2023	*	25:09	3-6	.500	2-3	.667	0-0	.000	0	2	2	2.0	2	2	2	0	2	8	11.0
Duquesne	11/22/2023	*	23:15	6-12	.500	2-7	.286	9-10	.900	0	2	2	2.0	1	0	0	0	0	23	14.0
Cal St. Fullerton	11/26/2023	*	25:22	5-5	1.000	3-3	1.000	4-4	1.000	1	3	4	2.4	0	0	1	0	0	17	14.6
Creighton	12/03/2023	*	24:48	8-16	.500	1-4	.250	3-4	.750	0	3	3	2.5	1	0	1	0	1	20	15.5
Totals		6	146:30	32-63	.508	13-34	.382	16-21	.762	1	14	15	2.5	4	5	6	0	5	93	15.5

Player Averages

Games Played	Minutes/ game	Points/ game	FG Pct	3FG Pct	FT Pct	Rebounds/ game	Assists/ game	Turnovers/ game	Assist/Turnover ratio	Steals/ game	Blocks/ game
6	24.4	15.5	50.8	38.2	76.2	2.5	0.8	1.0	0.8	0.8	0.0

SEASON/CAREER H	HIGHS
Points	
Season:	23, Duquesne (11/22/23)
College Career:	30, Penn State (2/5/23)
Rebounds	
Season:	4, Cal State Fullerton (11/26/23)
College Career:	4, Three times (11/26/23)
Field Goals	
Season:	8, Creighton (12/3/23)
College Career:	12, Penn State (2/5/23)
3-Point Field Goals	
Season:	3, Two times (last, 11/26/23)
College Career:	5, Four Times (last, 2/11/23)
Free Throws	
Season:	9, Duquesne (11/22/23)
College Career:	Same
Free Throw Attempts	
Season:	10, Duquesne (11/22/23)
College Career:	Same
Assists	
Season:	2, Two times (last 11/18/23)
College Career:	2, Nine times (last, 11/18/23)
Steals	
Season:	2, Two times (last 11/18/23)
College Career:	4, Minnesota (2/25/23)
Blocks	
Season:	None
College Career:	1, Three times (last, 2/14/23)
Minutes Played	

Season: College Career: 26, Stony Brook (11/15/23)

43, Two times (2/18/23)



Netherlands Senior National Team

RIENK MAST

JUNIOR · FORWARD · 6-10 · 248 · GRONINGEN, NETHERLANDS · BRADLEY

- Experienced player who is comfortable on the block or stepping out to 3-point range and has become one of the team's leaders as a newcomer
- Skilled playmaker for his size, giving the Huskers someone who can get NU into its five-out offense
- Has been in double figures in seven of eight games and is second in the Big Ten in rebounding
- * Finished with nine points and seven rebounds in the loss to No. 15 Creighton, the first time he has been held out of double figures in 2023-24
- Totaled 19 points on 8-of-12 shooting and nine rebounds against Cal State Fullerton
- Recorded his third double-double of the year against Oregon State with 15 points and 13 rebounds, as he also had double-doubles vs. Rider (12 points/13 rebounds) and Florida A&M (20 points/16 rebounds)
- Became the first Husker since Aleks Maric in 2008 to have a game with at least 20 points and 15 rebounds when he 20 points and 16 rebounds against Florida A&M
- Spent the summer playing for the Netherlands National Team as they tried to qualify for the 2024 Olympics. He averaged 6.0 points, 6.0 rebounds and 1.3 assists in the 2023 FIBA Olympic Pre-Qualifying Tournament and was second on the team in rebounds per game
- Played three seasons at Bradley, totaling 1,001 points and 657 rebounds after missing the 2019-20 season because of injury
- Earned first-team All-Missouri Valley Conference honors in 2022-23, leading Bradley in scoring (13.8 ppg) and rebounding (8.0 rpg) while shooting 51 percent from the floor and 35 percent from 3-point range.
- Totaled nine double-doubles in 2022-23, including 14 points and 12 rebounds in Bradley's NIT loss to Wisconsin
- Was a second-team All-MVP pick in 2021-22, leading the conference with 8.4 rebounds per game while scoring 11.6 ppg
- Graduated from Bradley with a degree in physics in May of 2023 and is working on a master's degree in applied science

MI	SC. STAT	rs
Category	2023-24	Career*
10+ Points	7	63
20+ Points	1	9
30+ Points	0	1
40+ Points	0	0
Double-Doubles	3	23
10+ Rebounds	3	26
10+ Assists	0	0
Led NU in Scoring	2	2
Led NU in Reb.	5	5
Led NU in Assists	1	1
*Includes Bradley		

SEASON/CARE	ER HIGHS
Points	
Season:	30, vs. Northern Iowa (3/3/23)
College Career:	20, Florida A&M (11/9/23)
Rebounds	
Season:	16, Florida A&M (11/9/23)
College Career:	17, UIC (12/31/22)
Field Goals	
Season:	8, Cal State Fullertson (11/26/23)
College Career:	12, vs. Northern Iowa (3/3/23)
3-Point Field Goals	
Season:	3, Cal State Fullertson (11/26/23)
College Career:	4, Southern Illinois (3/4/21)
Free Throws	
Season:	6, Three times (last, 11/22/23)
College Career:	7, Two times (last, 12/17/22)
Free Throw Attempts	
Season:	6, Duquesne (11/22/23)
College Career:	9, Two times (last, 12/17/22)
Assists	
Season:	5, Stony Brook (11/15/23)
College Career:	5, Two times (last, 11/15/23)
Steals	
Season:	None
College Career:	3, Two times (last, 12/22/22)
Blocks	
Season:	1, Duquesne (11/23/23)
College Career:	3, Two times (last, 3/3/23)
Minutes Played	
Season:	31, Duquesne (11/23/23)

38, Two times (last, 1/8/22)

College Career:

CAREER STATS																				
				Field G	oals	3-Poi	nt	F-Thro	ws		Rebo	unds							Sco	ring
SEASO	I TEAM	GP-GS	MIN/AVG	FG-FGA	FG%	3FG-3FGA	3FG%	FT-FTA	FT%	OFF	DEF	TOT	AVG	PF-FO	Α	то	BLK	STL	PTS	AVG
2020-21	BRAD	28-19	657/23.4	93-192	.484	33-92	.359	21-29	.724	46	118	164	5.9	43-0	37	33	13	8	240	8.6
2021-22	BRAD	31-31	852/27.5	138-290	.476	27-95	.284	57-82	.695	81	180	261	8.4	54-0	44	49	29	17	360	11.6
2022-23	BRAD	29-29	834/28.8	162-313	.518	24-68	.353	53-72	.736	64	168	232	8.0	62-0	70	52	15	18	401	13.8
2023-24	Nebr	8-8	222/27.7	38-82	.463	9-28	.321	27-30	.900	24	54	78	9.8	13-0	21	11	1	0	112	14.0
TOTAL F	OR Nebr	8-8	222/27.7	38-82	.463	9-28	.321	27-30	.900	24	54	78	9.8	13-0	21	11	1	0	112	14.0
то	TAL	96-87	2565/26.7	431-877	.491	93-283	.329	158-213	.742	215	520	735	7.7	172-0	172	145	58	43	1113	11.6

	2023-24 GAME BY GAME																			
	Total 3-Pointers Free throws Rebounds																			
Opponent	Date	GS	MIN	FG-FGA	PCT	3FG-3FGA	PCT	FT-FTA	PCT	OFF	DEF	тот	AVG	PF	Α	то	BLK :	STL	PTS	AVG
Lindenwood	11/06/2023	*	25:18	5-7	.714	1-3	.333	2-3	.667	1	5	6	6.0	1	3	2	0	0	13	13.0
Florida A&M	11/09/2023	*	27:21	6-14	.429	2-5	.400	6-6	1.000	5	11	16	11.0	2	2	2	0	0	20	16.5
Rider	11/13/2023	*	27:48	4-12	.333	0-4	.000	4-5	.800	2	11	13	11.7	0	2	1	0	0	12	15.0
Stony Brook	11/15/2023	*	27:33	5-8	.625	2-4	.500	2-2	1.000	1	7	8	10.8	2	5	2	0	0	14	14.8
vs Oregon St.	11/18/2023	*	28:53	5-12	.417	0-2	.000	5-6	.833	6	7	13	11.2	2	2	0	0	0	15	14.8
Duquesne	11/22/2023	*	30:39	2-6	.333	0-2	.000	6-6	1.000	2	4	6	10.3	3	3	2	1	0	10	14.0
Cal St. Fullerton	11/26/2023	*	28:54	8-12	.667	3-3	1.000	0-0	.000	4	5	9	10.1	0	3	2	0	0	19	14.7
Creighton	12/03/2023	*	25:14	3-11	.273	1-5	.200	2-2	1.000	3	4	7	9.8	3	1	0	0	0	9	14.0
Totals		8	221:40	38-82	.463	9-28	.321	27-30	.900	24	54	78	9.8	13	21	11	1	0	112	14.0

Games Played	Minutes/ game	Points/ game	FG Pct	3FG Pct	FT Pct	Rebounds/ game	Assists/ game	Turnovers/ game	Assist/Turnover ratio	Steals/ game	Blocks/ game
8	27.7	14.0	46.3	32.1	90.0	9.8	2.6	1.4	1.9	0.0	0.1



JOSIAH ALLICK

SENIOR • FORWARD • 6-8 • 231 • LINCOLN, NEB. • NEW MEXICO

NOTING ALLICK

- Graduate transfer from New Mexico who is a high-energy player and is active on the glass and helps impact winning
- Has been in double figures three times and ranks in the top 20 of the Big Ten in rebounding
- Played his best game in the win over Duquesne with 12 points, seven rebounds and a season-high five assists
- Nearly recorded a double-double in his Husker debut with 11 points and eight rebounds in 23 minutes vs. Lindenwood
- Started all 34 games at New Mexico in 2022-23, averaging 8.4 points on 56 percent shooting and 7.3 rebounds per game.
- Ranked second in the Mountain West in rebounding and 12th in blocked shots in his lone season at New Mexico.
- Played three years at Missouri-Kansas City, averaging 12.9 points per game on 55 percent shooting and 6.1 rebounds per game, as the Roos won 19 games in 2021-22, the highest total in 30 years.
- Earned honorable-mention All-Summit League honors in 2020-21, averaging 15.0 ppg and 6.0 rpg.
- Lincoln native who played at Lincoln North Star High School and is the first product of the school to receive a basketball scholarship at Nebraska
- Wears #53 in honor of his stepfather (Bill Ziegelbein) who played football at Nebraska from 1987-91
- Working on his master's degree in business analytics after graduating from New Mexico in May

MI	SC. STAT	rs .
Category	2023-24	Career*
10+ Points	3	54
20+ Points	0	9
30+ Points	0	0
40+ Points	0	0
Double-Doubles	0	11
10+ Rebounds	0	13
10+ Assists	0	0
Led NU in Scoring	0	0
Led NU in Reb.	2	2
Led NU in Assists	1	1
*Includes LIMKC/New	Mexico	

SEASON/CAREE	R HIGHS
Points	
Season:	12, Duquesne (11/22/23)
College Career:	29, Greenville (11/27/20)
Rebounds	
Season:	8, Lindenwood (11/6/23)
College Career:	18, Boise State (1/20/23)
Field Goals	
Season:	4, Lindenwood (11/6/23)
College Career:	12, Greenville (11/27/20)
3-Point Field Goals	
Season:	1, Two times (last, 11/22/23)
College Career:	3, South Dakota (1/8/21)
Free Throws	
Season:	5, Duquesne (11/22/23)
College Career:	8, Kansas Christian (11/17/21)
Free Throw Attempts	
Season:	7, Duquesne (11/22/23)
College Career:	9, Two times (last, 3/13/21)
Assists	
Season:	5, Duquesne (11/22/23)
College Career:	5, Three times (last, 11/23/23)
Steals	
Season:	2, Two times (last, 11/18/23)
College Career:	3, South Dakota (2/24/22)
Blocks	
Season:	1, Three times (11/26/23)
College Career:	3, UTSA (12/20/22)
Minutes Played	
Season:	30, Rider (11/13/23)
College Career:	47, at Nevada (1/23/23)

						C	ARE	ER ST	AT	S										
				Field G	oals	3-Poi	nt	F-Thro	ws		Rebo	unds							Scor	ing
SEASON	TEAM	GP-GS	MIN/AVG	FG-FGA	FG%	3FG-3FGA	3FG%	FT-FTA	FT%	OFF	DEF	TOT	AVG	PF-FO	Α	то	BLK	STL	PTS	AVG
2019-20	KC	30-12	490/16.3	59-118	.500	8-31	.258	44-67	.657	37	81	118	3.9	91-3	10	31	18	16	170	5.7
2020-21	KC	22-22	592/26.9	133-232	.573	16-45	.356	48-74	.649	41	91	132	6.0	66-5	27	44	7	20	330	15.0
2021-22	KC	17-16	461/27.1	82-149	.550	13-36	.361	42-56	.750	23	81	104	6.1	53-2	19	39	8	9	219	12.9
2022-23	UNM	34-34	1086/31.9	113-203	.557	6-38	.158	54-81	.667	89	159	248	7.3	95-1	48	53	28	17	286	8.4
2023-24	Nebr	8-8	203/25.4	16-40	.400	2-9	.222	24-31	.774	22	25	47	5.9	8-0	9	11	3	5	58	7.3
TOTAL FO	R Nebr	8-8	203/25.4	16-40	.400	2-9	.222	24-31	.774	22	25	47	5.9	8-0	9	11	3	5	58	7.3
тот	٩L	111-92	2833/25.5	403-742	.543	45-159	.283	212-309	.686	212	437	649	5.8	313-11	113	178	64	67	1063	9.6

					.025	-24 GA	ME	BYG	AMI											
	-			Tot	al	3-Point	ers	Free th	irows	ı	Rebo	unds	;							
Opponent	Date	GS	MIN	FG-FGA	PCT	3FG-3FGA	PCT	FT-FTA	PCT	OFF	DEF	тот	AVG	PF	Α	то	BLK	STL	PTS	AVG
Lindenwood	11/06/2023	*	23:30	4-5	.800	1-1	1.000	2-2	1.000	2	6	8	8.0	1	2	0	1	2	11	11.0
Florida A&M	11/09/2023	*	28:38	1-3	.333	0-0	.000	3-4	.750	3	2	5	6.5	1	0	2	1	0	5	8.0
Rider	11/13/2023	*	30:18	3-3	1.000	0-0	.000	4-6	.667	4	2	6	6.3	1	0	3	0	0	10	8.7
Stony Brook	11/15/2023	*	24:16	0-5	.000	0-2	.000	0-0	.000	4	3	7	6.5	1	1	0	0	0	0	6.5
vs Oregon St.	11/18/2023	*	24:59	2-6	.333	0-0	.000	4-6	.667	2	2	4	6.0	3	0	1	0	2	8	6.8
Duquesne	11/22/2023	*	22:57	3-5	.600	1-1	1.000	5-7	.714	2	5	7	6.2	0	5	0	0	0	12	7.7
Cal St. Fullerton	11/26/2023	*	23:17	1-3	.333	0-1	.000	4-4	1.000	1	3	4	5.9	0	1	1	1	0	6	7.4
Creighton	12/03/2023	*	25:00	2-10	.200	0-4	.000	2-2	1.000	4	2	6	5.9	1	0	4	0	1	6	7.3
Totals		8	202:55	16-40	.400	2-9	.222	24-31	.774	22	25	47	5.9	8	9	11	3	5	58	7.3

Games Played	Minutes/ game	Points/ game	FG Pct	3FG Pct	FT Pct	Rebounds/ game	Assists/ game	Turnovers/ game	Assist/Turnover ratio	Steals/ game	Blocks/ game
8	25.4	7.3	40.0	22.2	77.4	5.9	1.1	1.4	0.8	0.6	0.4

LLOYD'S SEASON/CAREER HIGHS

Points None College Career: Same Rebounds Season None College Career: Same Field Goals Season None College Career: Same 3-Point Field Goals Season None College Career: Same Free Throws None Season College Career: Same Free Throw Attempts Season: None College Career: Same **Assists** Season None College Career: Same Steals Season None College Career: Same Blocks Season None College Career: Same Minutes Played Season: None

ULIS' SEASON/CAREER HIGHS Points Season None College Career: 17, at Michigan State (1/26/23) Rebounds College Career: 7, Iowa State (12/8/22) Season: None College Career: 8, at Michigan State (1/26/23) 3-Point Field Goals None Season: College Career: 2, Four times (last, 1/29/23) Free Throws None Season: College Career: 7, Two times (last, 1/31/22) Free Throw Attempts Season: None 8. Two times (last, 1/31/22) College Career: **Assists** Season: None 8, Western Michigan (11/22/21) College Career: Steals Season: None College Career: 3, Illinois (12/6/21) Blocks Season: None

1, Five times (last, 2/12/23)

36, Iowa State (12/8/22)

None

Season:

College Career:

RICE'S SEASON/CAREER HIGHS Points 16, Florida A&M (11/9/23) Season College Career Season 5. Lindenwood (11/6/23) College Career: 4, Florida A&M (11/9/23) Season: College Career: Same 3-Point Field Goals 3, Florida A&M (11/9/23) Season College Career: Same Free Throws 5, Florida A&M (11/9/23) Season College Career: Same Free Throw Attempts 8. Florida A&M (11/9/23) Season: **Assists**

College Career: Same Season 1 Two times (last 11/13/23) College Career: Same Steals None

Season College Career: Same Blocks Season 1, Two times (last, 1/15/23) College Career Same Minutes Played

22, Florida A&M (11/9/23)

Same

KEITA'S SEASON/CAREER HIGHS

Points Season

College Career: Rebounds Season: None **College Career** 12, vs. Omaha (11/10/22)

14, vs. Arkansas-Pine Bluff (11/20/22)

None

Field Goals Season None College Career 6, vs. Arkansas-Pine Bluff (11/20/22)

3-Point Field Goals Season College Career

Free Throws

Season **College Career** 2, vs. Arkansas-Pine Bluff (11/20/22) Free Throw Attempts

Season College Career: 5, vs. Arkansas-Pine Bluff (11/20/22)

Assists Season None College Career: 2, Three times (last, 11/30/22)

Steals None Season College Career: 2, Wisconsin (2/11/23)

Blocks Season None College Career: 2. vs. Oklahoma (11/24/22)

Minutes Played Season: None 27, vs. Omaha (11/10/22) College Career:

DIOP'S SEASON/CAREER HIGHS

College Career:

Points 3. Lindenwood (11/6/23) Season College Career: Same Rebounds Season: 2, vs. Oregon State (11/18/23) College Career: Same **Field Goals** Season: 1, Two times (last, 11/18/23) College Career: Same 3-Point Field Goals Season: None College Career: Same Free Throws 2, Stony Brook (11/15/23) Season College Career: Same Free Throw Attempts 2, Three times (last, 11/18/23) College Career: **Assists** Season: 1, vs. Oregon State (11/18/23) College Career: Same Steals None Season: College Career: Same Blocks 1, Two times (last, 11/9/23) Season College Career: Same Minutes Played 6. Lindenwood (11/6/23) Season: College Career: Same

GRACE'S SEASON/CAREER HIGHS

College Career:

Minutes Played

College Career:

Season:

Season:

College Career:

Same

Points 2 Two times (last 11/9/23) Season: College Career: 2, Three times (last, 11/9/23) Rebounds Season: 1 Florida A&M (11/9/23) College Career: 1, Three times (last, 11/9/23) **Field Goals** Season: 2, Two times (last, 11/9/23) College Career: 2, Three times (last, 11/9/23) 3-Point Field Goals None Season: College Career: Free Throws None Season College Career: 2, at Michigan (2/8/23) Free Throw Attempts 1, Lindenwood (11/6/23) College Career: 2, Two times (last, 2/8/23) Assists Season 1, Lindenwood (11/6/23) College Career: Same Steals None Season: College Career: 1 at Maryland (1/28/23) Blocks None Season: College Career: Same Minutes Played

4, Lindenwood (11/6/23)

Same

College Career:

JACOBSEN'S SEASON/CAREER HIGHS

Points 3. Florida A&M (11/9/23) Season Same College Career Rebounds Season: 1. Lindenwood (11/6/23) College Career: Same Field Goals Season: 1, Two times (last, 11/18/23) College Career Same 3-Point Field Goals Season None College Career: Same Free Throws 1, Florida A&M (11/9/23) Season College Career: Free Throw Attempts 2, Florida A&M (11/9/23) Season College Career: Assists Season 1, Two times (last, 11/9/23) College Career: Same Steals 1, Lindenwood (11/6/23) Season: College Career: Same **Blocks** None Season College Career: Same Minutes Played 12. Lindenwood (11/6/23) Season:

BURT'S SEASON/CAREER HIGHS

Points 2. Florida A&M (11/9/23) Season College Career Same Rebounds Season: 1, Two times (last, 11/15/23) College Career Same **Field Goals** Season: 1, Florida A&M (11/9/23) College Career: Same 3-Point Field Goals Season None **College Career** Same Free Throws Season None College Career: Same Free Throw Attempts 2, Florida A&M (11/9/23) College Career: Assists Season: None College Career: Same Steals None Season: College Career: Same Blocks Season None College Career Same Minutes Played

Season:

Same

College Career

3. Lindenwood (11/6/23)

Same



RAMEL LLOYD JR.

REDSHIRT FRESHMAN · GUARD · 6-6 · 210 · LONG BEACH, CALIF. · SIERRA CANYON

CAREER STATS

2023-24 GAME BY GAME

MI	SC. STAT	S
Category	2023-24	Career
10+ Points	0	0
20+ Points	0	0
30+ Points	0	0
40+ Points	0	0
Double-Doubles	0	0
10+ Rebounds	0	0
10+ Assists	0	0
Led NU in Scoring	0	0
Led NU in Reb.	0	0
Led NU in Assists	0	0



MISC. STATS Category 10+ Points 2023-24 Career 0 20+ Points 0 0 0 30+ Points 0 40+ Points Double-Doubles 10+ Rebounds 0 0 10+ Assists 0 0 Led NU in Scoring 0 4 Led NU in Reb. 0 0 Led NU in Assists *-Includes Iowa

AHRON ULIS

JUNIOR · GUARD · 6-3 · 190 · CHICAGO, ILL. · IOWA

						CAR	EER	STA	TS											
				Field G	oals	3-Poir	nt	F-Thre	ows		Rebo	unds	,						Sco	ring
SEASON	TEAM	GP-GS	MIN/AVG	FG-FGA	FG%	3FG-3FGA	3FG%	FT-FTA	FT%	OFF	DEF	TOT	AVG	PF-FO	Α	то	BLK	STL	PTS	AVG
2020-21	lowa	17-0	120/7.0	5-15	.333	0-3	.000	18-20	.900	6	9	15	0.9	8-0	20	6	1	1	28	1.6
2021-22	Iowa	35-0	486/13.9	34-100	.340	4-12	.333	38-48	.792	19	50	69	2.0	41-0	73	32	0	19	110	3.1
2022-23	lowa	32-27	722/22.6	72-182	.396	22-69	.319	29-41	.707	6	44	50	1.6	42-0	67	35	4	17	195	6.1
TOTAL FO	R Nebr	0-0	0/0.0	0-0	.000	0-0	.000	0-0	.000	0	0	0	0.0	0-0	0	0	0	0	0	0.0
TOTA	\L	84-27	1328/15.8	111-297	.374	26-84	.310	85-109	.780	31	103	134	1.6	91-0	160	73	5	37	333	4.0

2023-24 GAME BY GAME



MIS	SC. STAT	S
Category	2023-24	Career
10+ Points	1	1
20+ Points	0	0
30+ Points	0	0
40+ Points	0	0
Double-Doubles	0	0
10+ Rebounds	0	0
10+ Assists	0	0
Led NU in Scoring	0	0
Led NU in Reb.	0	0
Led NU in Assists	0	0

ELI RICE

FRESHMAN · GUARD · 6-8 · 213 · GALLATIN, TENN. · IMG ACADEMY

ļ					CAI	REE	R STA	TS											
			Field G	ioals	3-Poi	nt	F-Thr	ows	F	lebo	unds	5						Sco	ring
SEASON TEAM	GP-GS	MIN/AVG	FG-FGA	FG%	3FG-3FGA	3FG%	FT-FTA	FT%	OFF	DEF	тот	AVG	PF-FO	A	то	BLK	STL	PTS	AVG
2023-24 Nebr	6-0	56/9.4	7-17	.412	4-11	.364	9-14	.643	2	7	9	1.5	4-0	2	2	2	0	27	4.5
TOTAL	6-0	56/9.4	7-17	.412	4-11	.364	9-14	.643	2	7	9	1.5	4-0	2	2	2	0	27	4.5

					202	3-24 G	AME	BYC	BAM	E										
				Tot	al	3-Point	ers	Free t	hrows		Rebo	und	s							
Opponent	Date	GS	MIN	FG-FGA	PCT	3FG-3FGA	PCT	FT-FTA	PCT	OFF	DEF	тот	AVG	PF	A	то	BLK	STL	PTS	AVG
Lindenwood	11/06/2023		19:08	0-3	.000	0-2	.000	2-4	.500	2	3	5	5.0	2	1	2	1	0	2	2.0
Florida A&M	11/09/2023		22:18	4-9	.444	3-6	.500	5-8	.625	0	4	4	4.5	1	0	0	0	0	16	9.0
Rider	11/13/2023		03:17	1-1	1.000	1-1	1.000	0-0	.000	0	0	0	3.0	0	1	0	0	0	3	7.0
Stony Brook	11/15/2023		04:08	0-1	.000	0-1	.000	0-0	.000	0	0	0	2.3	0	0	0	1	0	0	5.3
vs Oregon St.	11/18/2023		02:25	0-1	.000	0-1	.000	0-0	.000	0	0	0	1.8	1	0	0	0	0	0	4.2
Creighton	12/03/2023		05:14	2-2	1.000	0-0	.000	2-2	1.000	0	0	0	1.5	0	0	0	0	0	6	4.5
Totals		0	56:30	7-17	.412	4-11	.364	9-14	.643	2	7	9	1.5	4	2	2	2	0	27	4.5

Player Averages

i iuyci z	verages										
Games Played	Minutes/ game	Points/ game	FG Pct	3FG Pct	FT Pct	Rebounds/ game	Assists/ game	Turnovers/ game	Assist/Turnover ratio	Steals/ game	Blocks/ game
6	9.4	4.5	41.2	36.4	64.3	1.5	0.3	0.3	1.0	0.0	0.3



MI	SC. STAT	S
Category	2023-24	Career
10+ Points	0	1
20+ Points	0	0
30+ Points	0	0
40+ Points	0	0
Double-Doubles	0	1
10+ Rebounds	0	3
10+ Assists	0	0
Led NU in Scoring	0	0
Led NU in Reb.	0	5
Led NU in Assists	0	0

BLAISE KEITA

JUNIOR • FORWARD • 6-11 • 257 • BAMAKO, REPUBLIC OF MALI • COFFEYVILLE CC

						CA	REE	R ST/	ATS											
				Field G	ioals	3-Poir	nt	F-Thr	ows	ı	Rebo	unds	;						Sco	ring
SEASON	TEAM	GP-GS	MIN/AVG	FG-FGA	FG%	3FG-3FGA	3FG%	FT-FTA	FT%	OFF	DEF	тот	AVG	PF-FO	Α	то	BLK	STL	PTS	AVG
2022-23	Nebr	21-5	212/10.1	18-35	.514	0-0	.000	6-17	.353	22	52	74	3.5	22-0	11	10	5	5	42	2.0
TOT	AL	21-5	212/10.1	18-35	.514	0-0	.000	6-17	.353	22	52	74	3.5	22-0	11	10	5	5	42	2.0

2023-24 GAME BY GAME



MATAR DIOP

FRESHMAN · FORWARD · 6-10 · 213 · DAKAR, SENEGAL · KEYSTONE ATHLETIC ACADEMY

						CAI	REE	R STA	TS											
	Field Goals 3-Point F-Throws Rebounds S															Sco	ring			
SEASON T	EAM G	P-GS	MIN/AVG	FG-FGA	FG%	3FG-3FGA	3FG%	FT-FTA	FT%	OFF	DEF	тот	AVG	PF-FO	A	то	BLK	STL	PTS	AVG
2023-24 N	lebr	5-0	19/3.8	2-4	.500	0-1	.000	3-6	.500	1	5	6	1.2	5-0	1	4	2	0	7	1.4
TOTAL		5-0	19/3.8	2-4	.500	0-1	.000	3-6	.500	1	5	6	1.2	5-0	1	4	2	0	7	1.4

					202	3-24 G/	AME	BY	AM	E										
				Tot	al	3-Pointe	ers	Free th	nrows		Rebo	und	s							
Opponent	Date	GS	MIN	FG-FGA	PCT	3FG-3FGA	PCT	FT-FTA	PCT	OFF	DEF	тот	AVG	PF	Α	то	BLK	STL F	'nΤS	AVG
Lindenwood	11/06/2023		05:34	1-2	.500	0-1	.000	1-2	.500	0	1	1	1.0	1	0	0	1	0	3	3.0
Florida A&M	11/09/2023		05:17	0-0	.000	0-0	.000	0-0	.000	0	1	1	1.0	4	0	3	1	0	0	1.5
Stony Brook	11/15/2023		01:47	0-0	.000	0-0	.000	2-2	1.000	0	1	1	1.0	0	0	1	0	0	2	1.7
vs Oregon St.	11/18/2023		02:25	1-1	1.000	0-0	.000	0-2	.000	0	2	2	1.3	0	1	0	0	0	2	1.8
Creighton	12/03/2023		03:58	0-1	.000	0-0	.000	0-0	.000	1	0	1	1.2	0	0	0	0	0	0	1.4
Totals		0	19:01	2-4	.500	0-1	.000	3-6	.500	1	5	6	1.2	5	1	4	2	0	7	1.4

Player Averages


u.y c. <i>r</i>	ire.uges										
Games Played	Minutes/ game	Points/ game	FG Pct	3FG Pct	FT Pct	Rebounds/ game	Assists/ game	Turnovers/ game	Assist/Turnover ratio	Steals/ game	Blocks/ game
		-			_		-			-	
5	3.8	1/1	50.0	1 00	50.0	1 1 2	0.2	กล	0.3	0.0	0.4

MISC. STATS

Category	2023-24	Career
10+ Points	0	0
20+ Points	0	0
30+ Points	0	0
40+ Points	0	0
Double-Doubles	0	0
10+ Rebounds	0	0
10+ Assists	0	0
Led NU in Scoring	0	0
Led NU in Reb.	0	0
Led NU in Assists	0	0

JEFFREY GRACE III

SOPHOMORE · GUARD · 6-3 · 197 · ELMHURST, ILL. · ARIZONA STATE



		Γ
		6
		١
		ŀ
		1
		Γ
		L
100	Ι.	
990		r

- 100	١.	Sī	7 ° 1	

Category	2023-24	Career
10+ Points	0	0
20+ Points	0	0
30+ Points	0	0
40+ Points	0	0
Double-Doubles	0	0
10+ Rebounds	0	0
10+ Assists	0	0
Led NU in Scoring	0	0
Led NU in Reb.	0	0
Led NU in Assists	0	0

CAREER STATS																				
				Field G	ioals	3-Poir	nt	F-Thr	ows	I	Rebo	und	5						Sco	ring
SEASON	TEAM	GP-GS	MIN/AVG	FG-FGA	FG%	3FG-3FGA	3FG%	FT-FTA	FT%	OFF	DEF	тот	AVG	PF-FO	Α	то	BLK	STL	PTS	AVG
2022-23	Nebr	11-0	12/1.1	1-2	.500	0-1	.000	2-4	.500	2	1	3	0.3	0-0	1	2	0	1	4	0.4
2023-24	Nebr	5-0	10/2.0	2-3	.667	0-0	.000	0-1	.000	1	0	1	0.2	0-0	1	0	0	0	4	0.8
TOTA	AL	16-0	22/1.4	3-5	.600	0-1	.000	2-5	.400	3	1	4	0.3	0-0	2	2	0	1	8	0.5
1017	101AL 10-0 22/1			3-3	.000	0-1	.000	2-3	.400		•		0.5	0-0	_	_		-	_ •	υ.

2023-24 GAME BY GAME Total 3-Pointers Rebounds Free throws GS MIN FG-FGA PCT 3FG-3FGA PCT FT-FTA PCT OFF DEF TOT AVG PF A TO BLK STL PTS AVG Opponent Date Lindenwood 11/06/2023 04:00 .500 0-0 .000 0-1 .000 0 0.0 0 1 0 0 1-2 0-0 1 0.5 0 0 0 0 0 2 2.0 Florida A&M 11/09/2023 02:20 1-1 1.000 0-0 .000 .000 0 1 Stony Brook 11/15/2023 01:47 0-0 .000 0-0 .000 0-0 .000 0 0 0 0.3 0 0 0 0 0 0 1.3 vs Oregon St. 11/18/2023 01:09 0-0 .000 0-0 .000 0-0 .000 0 0 0 0.3 0 0 0 0 0 0 1.0 0 0.2 0 0 0 0 0 0 0 0.8 1 0.2 0 1 0 0 0 4 0.8 Creighton 12/03/2023 00:56 .000 0-0 .000 0-0 .000 0-0 0 0 Totals 0 10:11 2-3 .667 0-0 .000 .000 0 0-1

Games Played	Minutes/ game	Points/ game	FG Pct	3FG Pct	FT Pct	Rebounds/ game	Assists/ game	Turnovers/ game	Assist/Turnover ratio	Steals/ game	Blocks/ game
5	2.0	0.8	66.7	0.0	0.0	0.2	0.2	0.0	1.0	0.0	0.0



			TS

Category	2023-24	Career
10+ Points	0	0
20+ Points	0	0
30+ Points	0	0
40+ Points	0	0
Double-Doubles	0	0
10+ Rebounds	0	0
10+ Assists	0	0
Led NU in Scoring	0	0
Led NU in Reb.	0	0
Led NU in Assists	0	0

CALE JACOBSEN


REDSHIRT FRESHMAN · GUARD · 6-4 · 200 · ASHLAND, NEB. · ASHLAND-GREENWOOD

					CAI	REE	R STA	TS											
			Field G	ioals	3-Poir	nt	F-Thr	ows	ı	Rebo	unds	5						Sco	ring
SEASON TEAM	GP-GS	MIN/AVG	FG-FGA	FG%	3FG-3FGA	3FG%	FT-FTA	FT%	OFF	DEF	тот	AVG	PF-FO	Α	то	BLK	STL	PTS	AVG
2023-24 Nebr	5-0	24/4.8	2-3	.667	0-0	.000	1-4	.250	0	1	1	0.2	3-0	2	1	0	1	5	1.0
TOTAL	5-0	24/4.8	2-3	.667	0-0	.000	1-4	.250	0	1	1	0.2	3-0	2	1	0	1	5	1.0

					2023	5-24 G/	AME	BY G	AM	E										
				Tot	al	3-Point	ers	Free th	rows		Rebo	und	5							
Opponent	Date	GS	MIN	FG-FGA	PCT	3FG-3FGA	PCT	FT-FTA	PCT	OFF	DEF	тот	AVG	PF	Α	то	BLK	STL	PTS	AVG
Lindenwood	11/06/2023		11:07	0-0	.000	0-0	.000	0-0	.000	0	1	1	1.0	1	1	0	0	1	0	0.0
Florida A&M	11/09/2023		05:05	1-1	1.000	0-0	.000	1-2	.500	0	0	0	0.5	0	1	1	0	0	3	1.5
Stony Brook	11/15/2023		01:47	0-0	.000	0-0	.000	0-0	.000	0	0	0	0.3	0	0	0	0	0	0	1.0
vs Oregon St.	11/18/2023		02:25	1-1	1.000	0-0	.000	0-2	.000	0	0	0	0.3	2	0	0	0	0	2	1.3
Creighton	12/03/2023		03:27	0-1	.000	0-0	.000	0-0	.000	0	0	0	0.2	0	0	0	0	0	0	1.0
Totals		0	23:51	2-3	.667	0-0	.000	1-4	.250	0	1	1	0.2	3	2	1	0	1	5	1.0

Player Averages

riayei <i>F</i>	avei ages										
Games Played	Minutes/ game	Points/ game	FG Pct	3FG Pct	FT Pct	Rebounds/ game	Assists/ game	Turnovers/ game	Assist/Turnover ratio	Steals/ game	Blocks/ game
5	4.8	1.0	66.7	0.0	25.0	0.2	0.4	0.2	2.0	0.2	0.0



MISC. STATS

Category	2023-24	Caree
10+ Points	0	0
20+ Points	0	0
30+ Points	0	0
40+ Points	0	0
Double-Doubles	0	0
10+ Rebounds	0	0
10+ Assists	0	0
Led NU in Scoring	0	0
Led NU in Reb.	0	0
Led NU in Assists	0	0

HENRY BURT

REDSHIRT FRESHMAN \cdot FORWARD \cdot 6-7 \cdot 216 \cdot OMAHA, NEB. \cdot ELKHORN SOUTH

						CAF	REER	STA	TS											
				Field (Goals	3-Poir	nt	F-Thr	ows		Rebo	und	5						Sco	ring
SEASON	TEAM	GP-GS	MIN/AVG	FG-FGA	FG%	3FG-3FGA	3FG%	FT-FTA	FT%	OFF	DEF	тот	AVG	PF-FO	A	то	BLK	STL	PTS	AVG
2023-24	Nebr	4-0	6/1.6	1-1	1.000	0-0	.000	0-2	.000	0	2	2	0.5	0-0	0	0	0	0	2	0.5
TOT	٩L	4-0	6/1.6	1-1	1.000	0-0	.000	0-2	.000	0	2	2	0.5	0-0	0	0	0	0	2	0.5

					2023	5-24 GA	ME	BY G	ΑM	Ε									
	-			Tot	al	3-Pointe	ers	Free th	rows		Rebo	und	5						
Opponent	Date	GS	MIN	FG-FGA	PCT	3FG-3FGA	PCT	FT-FTA	PCT	OFF	DEF	тот	AVG	PF	ΑT	D BLK	STL	. PTS	AVG
Lindenwood	11/06/2023		02:37	0-0	.000	0-0	.000	0-0	.000	0	0	0	0.0	0	0	0 0	0	0	0.0
Florida A&M	11/09/2023		01:40	1-1	1.000	0-0	.000	0-2	.000	0	1	1	0.5	0	0	0 0	0	2	1.0
Stony Brook	11/15/2023		00:53	0-0	.000	0-0	.000	0-0	.000	0	1	1	0.7	0	0	0 0	0	0	0.7
vs Oregon St.	11/18/2023		01:09	0-0	.000	0-0	.000	0-0	.000	0	0	0	0.5	0	0	0 0	0	0	0.5
Totals		0	06:19	1-1	1.000	0-0	.000	0-2	.000	0	2	2	0.5	0	0 () 0	0	2	0.5

Games Played	Minutes/ game	Points/ game	FG Pct	3FG Pct	FT Pct	Rebounds/ game	Assists/ game	Turnovers/ game	Assist/Turnover ratio	Steals/ game	Blocks/ game
4	1.6	0.5	100.0	0.0	0.0	0.5	0.0	0.0	0.0	0.0	0.0

2023-24 BOXSCORES

NEBRASKA 84, LINDENWOOD 52

NC44

35 Henry Burt Totals

LWU NEB

Official Basketball Box Score - Final **Lindenwood at Nebraska** 11/06/23 Phnacle Bank Arena, Lincoln Nebraska vs. Lindenwood

Officials: TimCorner, Andy O'Brien, Mason Siler

Linde	nwood - 52		Re	cord: 0-	1														
				FG	3P	FT					uls	TP	AS	то	ST		cks	+/-	ı E
NO.	Name		Min	M-A	M-A	M-A	OR	DR	TOT	PF	FD					BS	BA		1 ⁸
0	David Ware	F	19:42	0-3	0-1	0-0	2	5	7	2	1	0	0	0	2	0	1	-14	ıl
5	Jaylon McDaniel	F	22:27	3-7	0-0	0-3	1	5	6	4	2	6	0	2	0	1	1	-19	
24	Keenon Cole	F	31:26	5-16	0-1	4-4	2	2	4	2	3	14	0	3	0	0	2	-31	2º
15	Nathan Johnson Jr.	G	25:45	2-5	0-1	1-1	1	1	2	1	1	5	0	2	1	0	1	-25	ı
25	Darius Beane	G	20:24	3-8	0-0	0-1	2	2	4	4	2	6	0	1	0	0	0	-10	ıI.
3	Tommie Williams		19:35	1-5	0-1	0-0	1	2	3	2	1	2	2	2	0	0	0	-9	G
23	Jeremiah Talton		20:00	4-11	2-5	0-0	1	2	3	1	0	10	0	0	1	0	2	-14	ıl
1	Colin Ruffin		20:14	4-8	1-3	0-0	0	5	5	3	1	9	0	0	0	0	0	-20	ᆫ
22	Isaac Ondekane		10:07	0-0	0-0	0-0	0	1	1	0	0	0	0	0	0	1	0	-13	ı
11	Amoro Lado		10:20	0-5	0-4	0-0	0	0	0	2	1	0	0	1	0	0	0	-5	ı
Tean	n						3	2	5			0		1					i
Tota	ls			22-68	3-16	5-9	13	27	40	21	12	52	2	12	4	2	7	-32	ı

3PT% 1-5 20.0% FT% 3-3 100% 2nd FG% 12-35 34.3% 3PT% 2-11 18.2% FT% 2-6 33.3% GM FG% 22-68 32.4% 3PT% 3-16 18.8%			
3PT% 1-5 20.0% FT% 3-3 100% 2nd FG% 12-35 34.3% 3PT% 2-11 18.2% FT% 2-6 33.3% GM FG% 22-68 32.4% 3PT% 3-16 18.8%	Shooti	ng By Pe	eriod
PT% 3-3 100% 2nd FG% 12-35 34.3% 3PT% 2-11 18.2% FT% 2-6 33.3% GM FG% 22-68 32.4% 3PT% 3-16 18.8%	1st FG%	10-33	30.3%
2nd FG% 12-35 34.3% 3PT% 2-11 18.2% FT% 2-6 33.3% GM FG% 22-68 32.4% 3PT% 3-16 18.8%	3PT%	1-5	20.0%
3PT% 2-11 18.2% FT% 2-6 33.3% GM FG% 22-68 32.4% 3PT% 3-16 18.8%	FT%	3-3	100%
FT% 2-6 33.3% GM FG% 22-68 32.4% 3PT% 3-16 18.8%	2 nd FG%	12-35	34.3%
GM FG% 22-68 32.4% 3PT% 3-16 18.8%	3PT%	2-11	18.2%
3PT% 3-16 18.8%	FT%	2-6	33.3%
	GM FG%	22-68	32.4%
	3PT%	3-16	18.8%
FT% 5-9 55.6%	FT%	5-9	55.6%

ear	n						3	2	!	5			0		1					
ota	ıls			22-68	3-16	5-9	13	27	7 4	10 2	21 1	2 !	52	2	12	4	2	7	-32	
ebra	aska - 84		R	ecord: 1	٠									T	echr	nical	Fou	ls: N	ONE	
NO.	Name		Min	FG M-A	3P M-A	FT M-A				ınds TOT		uls FD		AS	то	ST	Blo	cks BA	+/-	Sho 1 st FG
51	Rienk Mast	F	25:18	5-7	1-3	2-3	:	1	5	6	1	3	13	3	2	0	0	0	11	3P1
53	Josiah Allick	F	23:30	4-5	1-1	2-2	: :	2	6	8	1	4	11	2	0	2	1	0	34	FT5
0	C.J. Wilcher	G	22:08	4-8	2-5	3-4	.	0	1	1	0	2	13	2	0	0	2	0	26	2 nd FG
3	Brice Williams	G	23:15	4-11	2-6	3-4	.	0	1	1	1	2	13	2	1	0	1	1	30	3P1
10	Jamarques Lawrence	G	18:22	2-8	2-6	1-2	١.	2	4	6	3	1	7	1	2	0	0	0	16	FT5
1	Sam Hoiberg		25:14	5-7	2-4	3-5	,	0	5	5	1	3	15	2	0	1	1	0	30	GM FG
9	Jarron Coleman		19:47	1-3	1-2	2-2		0	6	6	1	2	5	4	2	1	0	0	19	3P1
11	Eli Rice		19:08	0-3	0-2	2-4		2	3	5	2	2	2	1	2	0	1	1	3	FT'
31	Cale Jacobsen		11:07	0-0	0-0	0-0	١.	0	1	1	1	0	0	1	0	1	0	0	1	De
21	Matar Diop		05:34	1-2	0-1	1-2		0	1	1	1	1	3	0	0	0	1	0	-3	
24	Jeff Grace		04:00	1-2	0-0	0-1	-	0	0	0	0	1	2	1	0	0	0	0	-3	
35	Henry Burt		02:37	0-0	0-0	0-0		0	0	0	0	0	0	0	0	0	0	0	-4	
ear	n						Т	1	3	4			0		0					
ota	als			27-56	11-30	19-2	9	8	36	44	12	21	84	19	9	5	7	2	32	
														T	echr	ical	Fou	e N	ONE	

Shootii	ng By Pe	riod
1st FG%	17-30	56.7%
3PT%	9-19	47.4%
FT%	8-11	72.7%
2 nd FG%	10-26	38.5%
3PT%	2-11	18.2%
FT%	11-18	61.1%
GM FG%	27-56	48.2%
3PT%	11-30	36.7%
FT%	19-29	65.5%
Dead I	Ball Rebo	unds: 4, 0

Shooti	ng By Pe	riod
1st FG%	17-30	56.7%
3PT%	9-19	47.4%
FT%	8-11	72.7%
2 nd FG%	10-26	38.5%
3PT%	2-11	18.2%
FT%	11-18	61.1%
GM FG%	27-56	48.2%
3PT%	11-30	36.7%
FT%	19-29	65.5%

NEBRASKA 81, FLORIDA A&M 54

		l		٠.		•••	~~~		. ~		TD	24	TO	CT.			+/-
NO.	Name	Min	M-A	M-A	M-A	OR	DR	TOT	PF	FD	:	₹	2	5	BS	BA	.,-
5	Keith Lamar F	22:51	2-8	0-1	1-2	1	2	3	3	2	5	2	1	1	0	0	-18
13	Shannon Grant F	19:48	2-3	0-0	0-0	0	3	3	5	1	4	0	3	2	0	0	-10
2	Jordan Chatman G	10:11	0-3	0-1	0-0	0	0	0	4	0	0	0	1	1	0	1	-7
4	Hantz Louis-Jeune G	18:32	3-7	1-3	1-2	0	5	5	3	2	8	0	0	1	2	2	-21
12	K'Jei Parker	36:54	5-20	1-6	2-2	1	5	6	1	3	13	3	2	0	0	0	-25
11	Roderick Coffee III	20:38	0-6	0-4	2-4	1	1	2	1	3	2	2	1	0	0	1	-4
24	Ja'Derryus Eatmon	18:21	3-7	0-0	2-2	3	1	4	2	3	8	0	2	1	1	1	-15
10	Chase Barrs	15:08	0-1	0-0	1-2	3	1	4	5	1	1	1	1	0	0	0	-10
23	Miles Hall	13:40	1-3	0-0	1-2	0	3	3	0	1	3	1	0	1	0	0	-14
3	Morrell Schramm	22:05	4-7	2-4	0-1	1	2	3	2	1	10	1	2	1	0	0	-8
34	Richard Mathews	01:52	0-1	0-1	0-0	0	0	0	0	0	0	0	0	0	0	0	-3
Tear	n					1	1	2			0		1				
Tota	ls		20-66	4-20	10-17	11	24	35	26	17	54	10	14	8	3	5	-27

1st FG%	9-31	29.0%
3PT%	2-9	22.2%
FT%	5-6	83.3%
2 nd FG%	11-35	31.4%
3PT%	2-11	18.2%
FT%	5-11	45.5%
GM FG%	20-66	30.3%
3PT%	4-20	20.0%
FT%	10-17	58.8%
Dead	Ball Rebo	ounds: 3, 0

														CIIII	ICCII	· ou	15. IV	OIVE
Nebra	aska - 81		R	ecord: 2														
				FG	3P	FT	Re	bou	ınds	Fo	uls	тв	46	то	ет	Blo	cks	+/-
NO.	Name		Min	M-A	M-A	M-A	OR	DR	TOT	PF	FD	11	~	10	31	BS	BA	+/-
51	Rienk Mast	F	27:21	6-14	2-5	6-6	5	11	16	2	4	20	2	2	0	0	0	26
53	Josiah Allick	F	28:38	1-3	0-0	3-4	3	2	5	1	4	5	0	2	0	1	0	27
0	C.J. Wilcher	G	19:51	2-6	1-4	1-2	0	1	1	4	1	6	2	0	0	1	1	19
3	Brice Williams	G	22:19	3-9	2-4	7-7	2	4	6	3	4	15	2	1	0	1	1	20
10	Jamarques Lawrence	G	24:40	2-6	0-3	1-2	0	5	5	1	1	5	4	4	3	0	0	10
1	Sam Hoiberg		22:37	1-3	1-3	0-0	1	2	3	1	2	3	1	2	4	0	0	14
9	Jarron Coleman		17:54	1-3	1-3	1-3	0	3	3	0	3	4	3	3	0	1	0	11
11	Eli Rice		22:18	4-9	3-6	5-8	0	4	4	1	5	16	0	0	0	0	1	11
21	Matar Diop		05:17	0-0	0-0	0-0	0	1	1	4	0	0	0	3	0	1	0	-6
31	Cale Jacobsen		05:05	1-1	0-0	1-2	0	0	0	0	1	3	1	1	0	0	0	0
24	Jeff Grace		02:20	1-1	0-0	0-0	1	0	1	0	0	2	0	0	0	0	0	1
35	Henry Burt		01:40	1-1	0-0	0-2	0	1	1	0	1	2	0	0	0	0	0	2
Tear	n						4	5	9			0		0				
Tota	als			23-56	10-28	25-36	16	39	55	17	26	81	15	18	7	5	3	27

Sh	ooti	ng By P	eriod
1 st FG	%	14-33	42.4%
3P	Т%	6-14	42.9%
FT	%	7-10	70%
2 nd FG	%	9-23	39.1%
3P	Т%	4-14	28.6%
FT	%	18-26	69.2%
GM FG	%	23-56	41.1%
3P	Т%	10-28	35.7%
FT	%	25-36	69.4%
D	ead	Ball Reb	ounds: 4, 0

Technical Fouls: NONE

	FAMU	NEB
Biggest lead	1 (1 st 15:38)	29 (2 nd 12:39)
Best Scoring Run	5 (2 nd 10:54)	12 (1 st 12:12)
Lead Changes		2
Times Tied		0
Time with Lead	00:18	39:12

oints from	FAMU	NEB	Period b	y Pe	riod S	coring
urnovers	9	11		1st	2nd	TOT
Paint	26	24				
Second Chance	9	18	FAMU	25	29	54
ast Breaks	3	9	NEB	41	40	81
Bench	24	30	NEB	41	40	81

NEBRASKA 64, RIDER 50



Official Basketball Box Score - Final **Rider at Nebraska** 11/13/23 Pnnacle Bank Arena, Lincoln Nebraska vs. Rider

Period by Period Scoring
1st 2nd TOT

52

LWU 24 28

NEB 51 33

der	- 50		Re	ecord: 1	-2															
NO.	Name		Min	FG M-A	3P M-A	FT M-A			inds TOT		uls FD		AS	то	ST	Blo	CKS BA	+/-	Shooti 1 st FG%	ng 1
14	JT Langston Jr.	F	23:50	1-4	0-1	1-2	1	3	4	1	1	3	0	0	2	3	0	-8	3PT%	5
33	Tariq Ingraham	F	33:30	1-6	0-0	2-2	1	7	8	3	1	4	2	0	3	1	0	-10	FT%	
2	Allen Powell	G	35:16	2-13	1-8	0-0	0	2	2	2	1	5	3	0	2	0	0	-8	2nd FG%	6
3	Corey McKeithan	G	34:19	6-14	2-6	4-5	0	5	5	1	2	18	2	4	0	1	0	-14	3PT%	
35	T.J. Weeks Jr.	G	28:56	2-9	1-5	1-1	1	4	5	4	1	6	0	1	2	0	0	-12	FT%	
5	Mervin James		19:44	4-7	2-3	0-0	2	3	5	5	1	10	1	2	1	0	0	-8	GM FG%	1
0	DJ Dudley		14:41	1-3	0-2	2-2	0	3	3	0	1	4	0	2	0	0	0	-1	3PT%	
31	Tyriek Weeks		01:52	0-0	0-0	0-0	0	0	0	0	0	0	0	0	0	0	0	-4	FT%	1
23	Anthony McCall		07:52	0-0	0-0	0-0	1	0	1	2	1	0	0	2	0	0	0	-5	Dead	Ba
Tear	n						1	0	1			0		0						
Tota	ls			17-56	6-25	10-12	7	27	34	18	9	50	8	11	10	5	0	-14		

Shoo	ting By Pe	eriod
1st FG%	11-30	36.7%
3PT%	6 5-15	33.3%
FT%	2-3	66.7%
2nd FG%	6-26	23.1%
3PT%	6 1-10	10.0%
FT%	8-9	88.9%
GM FG%	17-56	30.4%
3PT%	6-25	24.0%
FT%	10-12	83.3%

NEBRASKA 84, STONY BROOK 63



Official Basketball Box Score - Final **Stony Brook at Nebraska** 11/15/23 Phnacle Bank Arena, Lincoh Nebraska vs. Stony Brooke

Officials: Kelly Pfeifer, Tariq Lewis, Jourdan Love

Stony	Brook - 63	R	cord: 1	-3																
			FG	3P	FT	Re	bou	nds	Fo	uls	TP	40	то	ст	Blo	cks	+/-	Shootii	ng By Pe	riod
NO.	Name	Min	M-A	M-A	M-A	OR	DR	TOT	PF	FD	IP	AS	10	31	BS	BA	- /-	1st FG%	10-31	32.3%
4	Chris Maidoh F	21:12	4-5	0-0	1-1	3	5	8	3	2	9	2	0	1	1	0	1	3PT%	3-17	17.6%
5	Aaron Clarke C	32:37	3-11	1-7	0-2	0	5	5	0	3	7	2	1	1	0	0	-15	FT%	5-6	83.3%
13	Dean Noll C	29:01	6-14	2-5	0-0	1	2	3	4	3	14	0	1	3	0	0	-15	2 nd FG%	15-35	42.9%
21	Andre Snoddy C	25:06	1-4	0-1	2-3	0	3	3	2	2	4	0	1	0	0	0	-23	3PT%	4-13	30.8%
24	Jared Frey C	28:02	6-14	3-8	0-0	0	0	0	1	1	15	1	0	3	0	0	-14	FT%	1-4	25%
3	Toby Onyekonwu	27:50	3-11	1-7	0-0	0	1	1	1	0	7	1	1	2	0	0	-14	GM FG%	25-66	37.9%
32	Keenan Fitzmorris	23:05	1-3	0-2	3-4	3	3	6	3	2	5	0	2	0	1	0	-26	3PT%	7-30	23.3%
1	Sabry Philip	07:46	0-1	0-0	0-0	1	0	1	2	0	0	0	1	0	0	0	-5	FT%	6-10	60.0%
11	Ra'Sean Frederick	01:47	0-1	0-0	0-0	0	0	0	0	0	0	0	0	0	0	0	2	Dead	Ball Rebo	unds: 3, 0
23	Kaiden Space	01:47	1-1	0-0	0-0	0	0	0	0	0	2	0	0	0	0	0	2			
34	Rocco Muratori	01:47	0-1	0-0	0-0	0	0	0	1	0	0	0	0	0	0	1	2			
Tean	n	•				1	0	1			0		2							
Tota	ls		25-66	7-30	6-10	9	19	28	17	13	63	6	9	10	2	1	-21			

		To To
By Pe	riod	
2-31	38.7%	Ne
-18	38.9%	
7-9	77.8%	N
-26	26.9%	
-14	14.3%	
)-13	76.9%	,
3-57	33.3%	
-32	28.1%	3
-22	77.3%	
Rebo	ounds: 2, 0	

Technical Fouls: Nebraska - 84 Record: 4-0													ls: N	ONE				
		FT						TP	AS	то	ST		cks	+/-				
	Name		Min	M-A	M-A	M-A	OR	DR	TOT	PF	FD					BS	BA	
51	Rienk Mast	F	27:33	5-8	2-4	2-2	1	7	8	2	1	14	5	2	0	0	0	17
53	Josiah Allick	F	24:16	0-5	0-2	0-0	4	3	7	1	4	0	1	0	0	0	2	18
3	Brice Williams	G	23:26	6-9	2-3	3-4	2	7	9	3	3	17	4	3	0	0	0	14
10	Jamarques Lawrence	G	27:26	4-8	0-2	0-0	1	4	5	3	0	8	4	3	0	0	0	31
30	Keisei Tominaga	G	25:49	7-11	2-6	0-3	0	3	3	0	4	16	2	2	2	0	0	29
4	Juwan Gary		23:18	8-11	2-4	1-4	2	5	7	0	3	19	0	0	0	0	0	16
0	C.J. Wilcher		14:23	1-3	0-2	0-0	0	0	0	0	0	2	0	0	1	0	0	-7
1	Sam Hoiberg		12:40	1-2	0-1	0-0	0	0	0	3	0	2	1	1	0	0	0	3
9	Jarron Coleman		10:47	1-2	0-1	2-2	0	1	1	1	1	4	2	2	0	0	0	-8
11	Eli Rice		04:08	0-1	0-1	0-0	0	0	0	0	0	0	0	0	0	1	0	-2
21	Matar Diop		01:47	0-0	0-0	2-2	0	1	1	0	1	2	0	1	0	0	0	-2
24	Jeff Grace		01:47	0-0	0-0	0-0	0	0	0	0	0	0	0	0	0	0	0	-2
31	Cale Jacobsen		01:47	0-0	0-0	0-0	0	0	0	0	0	0	0	0	0	0	0	-2
35	Henry Burt		00:53	0-0	0-0	0-0	0	1	1	0	0	0	0	0	0	0	0	0
Toor	n				•		2	-1	3			0		Λ				

Shoot	ing By Pe	riod
1st FG%	14-31	45.2%
3PT%	3-17	17.6%
FT%	5-9	55.6%
2 nd FG%	19-29	65.5%
3PT%	5-9	55.6%
FT%	5-8	62.5%
GM FG%	33-60	55.0%
3PT%	8-26	30.8%
FT%	10-17	58.8%
Deac	Ball Rebo	unds: 3. (

Nebra	lebraska - 64 Record: 3-0																	
				FG	3P	FT	Re	bou	ınds	Fo	ouls	тр	۸6	то	ет	Blo	cks	+/-
NO.	Name		Min	M-A	M-A	M-A	OR	DR	TOT	PF	FD	11-	~	10	31	BS	BA	+/-
51	Rienk Mast	F	27:48	4-12	0-4	4-5	2	11	13	0	4	12	2	1	0	0	1	8
53	Josiah Allick	F	30:18	3-3	0-0	4-6	4	2	6	1	6	10	0	3	0	0	0	14
3	Brice Williams	; G	28:01	1-6	1-3	4-5	0	8	8	1	3	7	3	1	1	0	0	12
10	Jamarques La	wrence G	24:48	0-5	0-2	0-0	0	3	3	2	0	0	2	1	2	0	2	18
30	Keisei Tomina	iga G	22:07	3-13	3-11	0-0	0	1	1	0	0	9	1	0	0	0	1	8
0	C.J. Wilcher		22:51	4-8	3-5	2-2	4	1	5	2	2	13	1	3	0	0	0	13
1	Sam Hoiberg		22:04	2-4	1-3	2-2	2	2	4	2	0	7	1	1	0	0	0	0
9	Jarron Colema	an	18:46	1-5	0-3	1-2	0	3	3	1	2	3	2	0	0	0	1	-4
11	Eli Rice		03:17	1-1	1-1	0-0	0	0	0	0	0	3	1	0	0	0	0	1
Tear	n						2	2	4			0		1				
Tota	ls			19-57	9-32	17-22	14	33	47	9	17	64	13	11	3	0	5	14
													Т	echr	nical	Fou	ls: N	ONE
		RID	Ni	EΒ	D-1	ints fro	_	_	RID	NE	Б	_						,
Bigg	est lead	0 (1 st 20:00)	18 (2 ^r	id 1:44)		nover		-	4	9		Per	iod	•		_	oring	1
Rest	Scoring Run				Pai		3	_	16	18	_	_		1st	2n	d	ГОТ	4
	Changes			1.44)		ond C	han			-	_	RI	D	29	21		50	
	s Tied					t Brea		ue	10	10		<u> </u>			<u> </u>	_		4
			_				KS	_	2	14		NE	В	38	26	,	64	
I IME	Time with Lead 00:00 37:12				Be	nch			14	26	j				_	_		1

oints from	RID	NEB	Period by Period Scoring							
urnovers	4	9		1st	2nd	TOT				
Paint	16	18	DID	-00						
Second Chance	10	13	RID	29	21	50				
ast Breaks	2	14	NEB	38	26	64				
Bench	14	26	NED	30	20	04				

='					
	SBS	NEB			
Biggest lead	2 (1 st 17:59)	23 (2 nd 1:47)			
Best Scoring Run	8 (2 nd 12:03)	8 (2 nd 19:47)			
Lead Changes	4				
Times Tied	3				
Time with Lead	02:09	34:34			

Points from	SBS	NEB	Period by Period Scoring						
Turnovers	19	7		1st	2nd	TOT			
Paint	18	42							
Second Chance	9	12	SBS	28	35	63			
Fast Breaks	0	4	NEB	36	40	84			
Bench	14	29	NEB	36	48	84			

2023-24 BOXSCORES

NEBRASKA 84, OREGON STATE 63

NC44

Nebraska - 84

NO. Name
51 Rienk Mast
53 Josiah Allick
3 Brice Williams 3 Brice Williams 10 Jamarques Lawrence 30 Keisei Tominaga

30 Keisei Tomina
4 Juwan Gary
0 C.J. Wilcher
1 Sam Hoiberg
9 Jarron Colema
11 Eli Rice
21 Matar Diop
31 Cale Jacobsei
24 Jeff Grace

35 Henry Burt Team

Biggest lead

Official Basketball Box Score - Final **Oregon St. at Nebraska** 11/18/23 Sanford Pentagon, Sioux Falls 2023-24 Man's Basketball

Game Time: 3:00 PM Game Duration: 1:56 Attendance: 2:938

NC44

NEBRASKA 89, DUQUESNE 79

Official Basketball Box Score - Fin: Duquesne at Nebraska 11/22/23 Pinnacle Bank Arena, Lincol Nebraska vs. Duquesne

26.7% 87.5% 46.7% 28.6% 88.9% 44.4% 27.6% 88.2%

FG% 14-33 42.49

st FG% 14-33 3PT% 4-15 FT% 7-8 and FG% 14-30 3PT% 4-14 FT% 8-9 MFG% 28-63 3PT% 8-29 FT% 15-17

Oreg	on St 63		R	cord:	3-1													
				FG	3P	FT	Re	bοι	ınds	Fo	uls	TD	46	то	ет	Blo	cks	+/-
NO.	Name		Min	M-A	M-A	M-A	OR	DR	TOT	PF	FD	11	~	10	31	BS	BA	+,
34	Tyler Bilodeau	F	32:53	4-10	0-2	7-7	0	7	7	4	4	15	1	2	1	1	1	-18
15	Chol Marial	С	05:35	0-1	0-1	0-0	0	1	1	1	0	0	0	0	0	0	0	-4
0	Jordan Pope	G	35:41	8-12	3-5	6-6	2	1	3	1	5	25	3	3	0	0	1	-2
1	Christian Wright	G	19:40	2-5	1-2	1-2	0	1	1	3	2	6	2	2	0	0	0	-4
4	Dexter Akanno	G	14:42	0-7	0-4	0-0	0	1	1	2	2	0	0	0	1	0	1	-15
24	KC lbekwe		10:34	1-4	0-0	0-0	4	1	5	1	1	2	0	0	0	1	0	-22
5	Justin Rochelin		13:25	2-8	2-6	2-2	2	1	3	5	1	8	0	0	1	0	0	2
11	DaJohn Craig		17:37	1-3	0-1	1-2	0	2	2	2	1	3	2	1	0	0	0	-18
22	Thomas Ndong		11:02	0-0	0-0	0-0	0	1	1	2	2	0	1	0	1	0	0	10
12	Michael Rataj		09:39	0-3	0-1	0-0	1	1	2	0	0	0	1	0	0	1	0	-4
3	Gavin Marrs		12:51	1-1	0-0	0-0	0	1	1	1	0	2	0	1	0	0	0	-3
2	Josiah Lake II		13:31	0-0	0-0	2-2	0	1	1	1	1	2	1	0	0	0	0	1
14	Jayden Stevens		02:50	0-0	0-0	0-0	0	1	1	0	0	0	0	0	0	0	0	-9
Tear	n						0	2	2			0		0				
Tota	ıls			19-54	6-22	19-21	9	22	31	23	19	63	11	9	4	3	3	-21
													Te	chn	ical	Fou	ls: N	ON

9-30 1-12 5-5 t FG% 30.09 8.3% 100% 41.7% 50.0% 87.5% 35.2% 27.3% 90.5% 3PT% FT% PT% 5-5 2nd FG% 10-24 3PT% 5-10 FT% 14-16 GM FG% 19-54 3PT% 6-22 FT% 19-21

3	-21				
ıls: N	ONE				
ocks			Shootir	ng By Po	eriod
BA	+/-		FG%	16-36	44.4%
0	22		3PT%	5-15	33.3%
1	17		FT%	7-13	53.8%
1	25	2 nd	FG%	14-29	48.3%
0	14		3PT%	3-9	33.3%
0	19		FT%	9-13	69.2%
1	7	GM	IFG%	30-65	
o o	0		3PT%		33.3%
0	6		FT%	16-26	61.5%
0	10		Dead B	all Rebo	unds: 5, 1
0	-3				
0	-3				
0	-3				
0	-3				
0	-3				

Duqu	esne - 79		Re															
				FG	3P	FT	Re	bou	nds	Fo	uls	TP	AS	то	ST	Blo	cks	+/-
NO.	Name		Min	M-A	M-A	M-A	OR	DR	TOT	PF	FD	IP	AS	10	51	BS	ВА	+/-
5	Halil Barre	F	21:54	1-3	0-0	0-0	1	2	3	2	0	2	0	0	0	3	0	-11
23	Andrei Savrasov	F	14:05	1-3	1-2	0-0	0	3	3	2	1	3	0	1	0	0	0	-18
1	Jimmy Clark III	G	24:44	5-13	1-5	4-4	1	3	4	5	2	15	2	1	0	0	0	-8
3	Dae Dae Grant	G	38:04	7-16	1-8	9-9	1	2	3	1	6	24	3	0	0	0	0	-7
32	Kareem Rozier	G	30:10	6-10	4-8	0-0	1	0	1	4	0	16	1	1	1	0	1	-7
33	Hassan Drame		14:22	0-5	0-2	0-0	2	4	6	2	1	0	1	0	0	0	1	-4
34	Fousseyni Drame		29:33	5-7	1-2	1-2	2	6	8	1	1	12	0	2	0	0	0	-2
2	David Dixon		11:48	3-3	0-0	1-2	4	2	6	5	1	7	0	0	0	1	0	14
55	Kailon Nicholls		06:10	0-1	0-0	0-0	0	1	1	1	1	0	0	0	0	0	0	0
7	Jakub Necas		09:10	0-2	0-2	0-0	1	0	1	1	0	0	1	1	0	0	0	-7
_	-						1	0	1			0		0				
rear	TI .							U				U		U				
Tota				28-63	8-29	15-17		23	37 chnic	24 al F	13 oul	79	8 ark II	6	1	4 Tear	2 n 2 ⁿ	_
Tota			Re	cord: 6-	0		14	23 Te	37 chnic	al F	oul	79	-	6		Tear	n 2 ⁿ	
Tota	uls uska - 89			cord: 6-	3P	FT	14 Re	23 Te	37 chnic	al F	oul	79	-	6 I 2 nd	2:10	Tear	n 2 ⁿ	-10 d0:1
Tota	uls uska - 89		Min	FG M-A	3P M-A	FT M-A	14 Re	Z3 Te	37 chnic	Fo	oul uls FD	79 s:Cla	AS	6 I 2 nd	2:10 ST	Blo BS	n 2 ⁿ	d0:1
NO.	Issuska - 89 Name Rienk Mast	F	Min 30:39	FG M-A	3P M-A 0-2	FT M-A 6-6	Re or 2	Te bou DR	37 chnic	Fo PF	uls FD	79 s:Cla	AS 3	6 2 nd TO	2:10 ST 0	Blo BS	n 2 ⁿⁱ cks BA	+/
Tota	iska - 89 Name Rienk Mast Josiah Allick	F	Min 30:39 22:57	FG M-A 2-6 3-5	3P M-A 0-2 1-1	FT M-A 6-6 5-7	14 Re	Z3 Te	37 chnic	Fo PF 3	oul uls FD	79 s:Cla TP 10 12	AS 3 5	6 2 12 10 2 0	2:10 ST 0 0	Blo BS 1	n 2 ⁿ	d0:1
NO.	Issa - 89 Name Rienk Mast Josiah Allick Brice Williams	F G	Min 30:39 22:57 30:06	FG M-A 2-6 3-5 3-6	3P M-A 0-2 1-1 1-3	FT M-A 6-6 5-7 4-4	14 Re or 2 2 0	DR 4 5 1	onds tot 6 7	Fo PF 3 0 3	uls FD 3 6 4	79 s:Cla TP 10 12 11	AS 3 5	6 2 12 10 2 0 0	2:10 ST 0 0	Blo BS 1 0	n 2 ⁿⁱ cks BA 0 1	+/ -5 14
NO.	Name Rienk Mast Josiah Allick Brice Williams Jamarques Lawrence	F G G	Min 30:39 22:57 30:06 26:22	eord: 6- FG M-A 2-6 3-5 3-6 2-4	3P M-A 0-2 1-1 1-3 2-4	FT M-A 6-6 5-7 4-4 0-0	14 Re or 2 2 0 0	DR 4 5 1 2	37 chnic inds tot 6 7 1 2	Fo PF 3 0 3	uls FD 3 6 4 0	79 s:Cla TP 10 12 11 6	AS 3 5 1 3	TO 2 0 0 0	2:10 ST 0 0 0	Blo BS 1 0 0	0 1 0 0	+/ -5 14 0
NO.	Name Rienk Mast Josiah Allick Brice Williams Jamarques Lawrence Keisel Tominaga	F G	Min 30:39 22:57 30:06 26:22 23:15	eord: 6- FG M-A 2-6 3-5 3-6 2-4 6-12	3P M-A 0-2 1-1 1-3 2-4 2-7	FT M-A 6-6 5-7 4-4 0-0 9-10	14 OR 2 2 0 0	23 Te bou DR 4 5 1 2 2	37 chnic inds TOT 6 7 1 2	Fo PF 3 0 3 1 1	uls FD 3 6 4 0 6	79 s:Cla TP 10 12 11 6 23	AS 3 5 1 3 0	TO 2 0 0 0 0	2:10 ST 0 0 0 0	Blo BS 1 0 0 0	0 1 0 0 0	+/ -5 14 0 -2
NO. 51 53 3 10	Name Rienk Mast Josiah Allick Brice Williams Jamarques Lawrence Keisei Tominaga C.J. Wilcher	F G G	Min 30:39 22:57 30:06 26:22 23:15 16:17	2-6 3-5 3-6 2-4 6-12 1-2	3P M-A 0-2 1-1 1-3 2-4 2-7 0-1	FT M-A 6-6 5-7 4-4 0-0 9-10 0-0	14 Re or 2 2 0 0 0	23 Te bou DR 4 5 1 2 2 2	37 chnic inds TOT 6 7 1 2 2	FO PF 3 0 3 1 1 1	uls FD 3 6 4 0 6	79 s:Cla TP 10 12 11 6 23 2	3 5 1 3 0 1	TO 2 0 0 0 0 0 0	2:10 ST 0 0 0 0 1	Blo BS 1 0 0 0 0 0 0 0	0 1 0 0 0 0	+// -5 14 0 -2 -3
NO. 51 53 3 10 30	Is Name Rienk Mast Josiah Allick Brice Williams Jamarques Lawrence Kelsei Tominaga C.J. Wilcher Sam Hölberg	F G G	Min 30:39 22:57 30:06 26:22 23:15 16:17 14:43	2-6 3-5 3-6 2-4 6-12 1-2	3P M-A 0-2 1-1 1-3 2-4 2-7 0-1 1-1	FT M-A 6-6 5-7 4-4 0-0 9-10 0-0 0-0	14 OR 2 2 0 0 0 0	23 Te DR 4 5 1 2 2 2 0	37 chnic inds TOT 6 7 1 2 2 2	FO PF 3 0 3 1 1 1 0	uls FD 3 6 4 0 6 1	79 s:Cla TP 10 12 11 6 23 2 3	AS 3 5 1 3 0 1 0	TO 2 0 0 0 0 0 0 0	2:10 ST 0 0 0 0 1	Blo BS 1 0 0 0 0	0 1 0 0 0 2	+// -5 14 0 -2 -3 14
NO. 51 53 3 10 30 0	Is uska - 89 Name Rienk Mast Josiah Allick Brice Williams Jamarques Lawrence Keisei Tominaga C.J. Wilcher Sam Hoberg Juwan Gary	F G G	Min 30:39 22:57 30:06 26:22 23:15 16:17 14:43 22:03	2-6 3-5 3-6 2-4 6-12 1-2 1-3 7-10	3P M-A 0-2 1-1 1-3 2-4 2-7 0-1 1-1 2-4	FT M-A 6-6 5-7 4-4 0-0 9-10 0-0 0-0 4-4	14 Re or 2 2 0 0 0	23 Te bou DR 4 5 1 2 2 2	37 chnic inds TOT 6 7 1 2 2 2 2 0 5	FO PF 3 0 3 1 1 1	uls FD 3 6 4 0 6	79 s:Cla TP 10 12 11 6 23 2 3 20	AS 3 5 1 3 0 1 0 1	TO 2 0 0 0 0 0 0 0 0	2:10 ST 0 0 0 0 1 0	Blo BS 1 0 0 0 0 0 0 0	0 1 0 0 0 0	+// -5 14 0 -2 -3 14
NO. 51 53 3 10 30 0 1	Is Name Rienk Mast Josiah Allick Brice Williams Jamarques Lawrence Kelsei Tominaga C.J. Wilcher Sam Hölberg	F G G	Min 30:39 22:57 30:06 26:22 23:15 16:17 14:43	2-6 3-5 3-6 2-4 6-12 1-2	3P M-A 0-2 1-1 1-3 2-4 2-7 0-1 1-1	FT M-A 6-6 5-7 4-4 0-0 9-10 0-0 0-0	14 OR 2 2 0 0 0 0	23 Te DR 4 5 1 2 2 2 0	37 chnic inds TOT 6 7 1 2 2 2	FO PF 3 0 3 1 1 1 0	uls FD 3 6 4 0 6 1	79 s:Cla TP 10 12 11 6 23 2 3	AS 3 5 1 3 0 1 0	TO 2 0 0 0 0 0 0 0	2:10 ST 0 0 0 0 1	Blo BS 1 0 0 0 0	0 1 0 0 0 2	+// -5 14 0 -2 -3 14

Shoot	ing By Pe	eriod
1 st FG%	13-28	46.4%
3PT%	4-13	30.8%
FT%	7-9	77.8%
2 nd FG%	13-25	52.0%
3PT%	5-11	45.5%
FT%	21-22	95.5%
GM FG%	26-53	49.1%
3PT%	9-24	37.5%
FT%	28-31	90.3%

	DUQ	NEB	Fe Fe
Biggest lead	6 (1 st 12:37)	17 (2 nd 6:57)	
Best Scoring Run	10(2 nd 4:31)	13(2 nd 10:22)	Ī
Lead Changes		9	5
Times Tied		7	F
Time with Lead	18:48	18:21	Ē

						. 00.0.				
Points from	DUQ	NEB	Period by Period Scoring							
Turnovers	3	7		1st	2nd	TOT				
Paint	34	32	DUQ	39	- 10	70				
Second Chance	16	8	DUQ	39	40	79				
ast Breaks	10	8	NEB	37	52	89				
Bench	19	27	NEB	3/	52	89				

NO. 15 CREIGHTON 89, NEBRASKA 60

0 (1 10.12)	31 (2 14.00)
7 (2 nd 11:15)	20 (1 st 3:21)
	1
	0
06:21	33:14
	7 (2 nd 11:15)

OSU NEB

6 (1 st 18:12) 31 (2 nd 14:06)

01:09 0-0 0-0 0-0

FG M-A 5-12 2-6 9-17 1-3 3-6

Points from	OSU	NEB	Pe
Turnovers	5	14	
Paint	16	38	
Second Chance	6	22	0
Fast Breaks	5	21	
Bench	17	25	N

30-65 8-24 16-26 17 27 44 19 23 84 16 6 8 3 3 21

FT Rebounds Fouls | Fouls | Fouls | Fouls | From |

Period	by Pe	eriod S	Scoring
	1st	2nd	TOT
osu	24	39	63
NEB	44	40	84

NEBRASKA 85, CAL STATE FULLERTON 72



Official Basketball Box Score - Final **Cal St. Fullerton at Nebraska** 11/26/23 Phnacle Bank Arena, Lincoln Nebraska vs. Cal State Fullerton

			FG	3P	FT			ınds			TP	AS	то	ST		cks	+/-	Shoot
NO.	Name	Min	M-A	M-A	M-A	ÖR	DR	TOT	PF	FD					BS	BA		1st FG%
3	Beril Kabamba F	20:44	0-2	0-0	0-0	2	4	6	3	0	0	2	3	0	0	1	-13	3PT%
13	Vincent Lee F	16:39	3-5	0-0	2-2	1	0	1	0	1	8	0	0	1	2	1	5	FT%
2	Max Jones G	31:10	10-19	5-7	5-7	0	3	3	1	6	30	3	1	4	1	0	-8	2 nd FG%
7	Dominic Brewton G	31:41	5-16	0-3	0-0	1	4	5	1	1	10	1	2	2	0	1	-20	3PT%
21	Grayson Carper G	36:15	2-8	2-8	0-0	3	4	7	2	0	6	1	1	0	1	0	-8	FT%
24	Kendrick De Luna	12:47	0-2	0-0	0-0	1	0	1	2	0	0	0	1	0	1	0	-16	GM FG%
0	Jalen Cooper	15:12	1-2	0-0	0-0	1	2	3	3	0	2	1	1	0	0	0	-5	3PT% FT%
5	Donovan Oday	27:21	7-13	2-4	0-0	1	2	3	4	0	16	1	2	1	0	0	0	
12	Zachary Visentin	08:11	0-0	0-0	0-0	2	0	2	1	1	0	0	1	0	0	0	0	Dead
Tear	n					3	1	4			0		0					
Tota	ls		28-67	9-22	7-9	15	20	35	17	9	72	9	12	8	5	3	-13	
	•											1	Tech	nica	ΙFοι	ıls: N	IONE	

Shoo	ting By Pe	
1st FG%	14-33	42.4%
3PT%	4-11	36.4%
FT%	4-6	66.7%
2nd FG%	14-34	41.2%
3PT%	5-11	45.5%
FT%	3-3	100%
GM FG%	28-67	41.8%
3PT%	9-22	40.9%
FT%	7-9	77.8%

				FG	3P	FT	Re	bou	ınds	Fo	uls	-				Blo	cks	۰
NO.	Name		Min	M-A	M-A	M-A			TOT		FD	TP	AS	то	ST		BA	
13	Mason Miller	F	13:53	2-2	2-2	0-0	1	0	1	0	0	6	1	0	0	0	0	
11	Ryan Kalkbrenner	С	28:23	4-5	0-0	5-6	5	7	12	2	3	13	1	1	0	3	0	
1	Steven Ashworth	G	32:31	3-9	3-7	4-5	0	3	3	2	3	13	2	3	0	0	0	
23	Trey Alexander	G	32:29	6-17	1-6	0-0	0	5	5	2	0	13	5	3	2	1	1	
55	Baylor Scheierman	G	32:32	8-22	6-19	2-2	1	9	10	2	2	24	3	3	0	0	0	
41	Isaac Traudt		09:42	2-4	0-2	0-0	2	4	6	2	0	4	1	0	0	0	0	
5	Francisco Farabello		28:01	3-4	2-3	0-0	0	1	1	2	0	8	3	0	3	0	0	
33	Fredrick King		11:37	3-4	0-0	0-0	2	4	6	1	1	6	0	0	0	0	0	
15	Josiah Dotzler		03:58	1-2	0-1	0-0	0	0	0	0	0	2	0	0	0	0	0	
0	Jasen Green		03:27	0-0	0-0	0-0	1	0	1	1	0	0	0	0	0	0	0	
2	Johnathan Lawson		03:27	0-0	0-0	0-0	0	1	1	0	0	0	1	0	0	0	0	
Tear	n						2	0	2			0		2				
Tota	ıls			32-69	14-40	11-13	14	34	48	14	9	89	17	12	5	4	1	
						•							T	echn	ical	Foul	s:N	
le bra	aska - 60		R	ecord: 7	ч													
	-			FG	3P	FT	Pal	2011	nds	En:	·lo					Bloc	J.	

NC44

					Offic	ais: Haul Szeic, Kelly Meirer, Eari Watsi
۸C	то	ет	Blo	cks	+/-	Shooting By Period
~	10	31	BS	BA	+/-	1st FG% 17-36 47.2%
1	0	0	0	0	7	3PT% 10-23 43.5%
1	1	0	3	0	24	FT% 8-9 88.9%
2	3	0	0	0	25	2 nd FG% 15-33 45.5%
5	3	2	1	1	25	3PT% 4-17 23.5%
3	3	0	0	0	19	FT% 3-4 75%
1	0	0	0	0	11	GM FG% 32-69 46.4%
3	0	3	0	0	25	3PT% 14-40 35.0%
0	0	0	0	0	5	FT% 11-13 84.6%
0	0	0	0	0	0	Dead Ball Rebounds: 2, 0
0	0	0	0	0	2	
1	0	0	0	0	2	
	2					

Nebra	aska - 85	R	ecord: 7	'-0													
NO.	Name	Min	FG M-A	3P M-A	FT M-A			nds TOT		uls FD	ΤP	AS	то	ST	Blo BS	cks BA	+/-
51	Rienk Mast F	28:54	8-12	3-3	0-0	4	5	9	0	1	19	3	2	0	0	1	10
53	Josiah Allick F	23:17	1-3	0-1	4-4	1	3	4	0	3	6	1	1	0	1	1	14
3	Brice Williams G	29:48	4-9	2-5	4-4	0	2	2	3	4	14	3	1	0	2	1	12
10	Jamarques Lawrence G	27:25	4-10	1-5	2-2	1	1	2	1	1	11	6	0	1	0	0	6
30	Keisei Tominaga G	25:22	5-5	3-3	4-4	1	3	4	0	4	17	0	1	0	0	0	15
4	Juwan Gary	24:46	3-10	2-7	5-6	2	4	6	0	4	13	1	0	2	0	1	6
9	Jarron Coleman	08:31	0-2	0-1	0-0	0	2	2	1	0	0	2	4	0	0	0	8
0	C.J. Wilcher	16:37	2-6	1-5	0-0	1	2	3	1	0	5	1	0	0	0	0	-3
1	Sam Hoiberg	15:20	0-1	0-0	0-0	0	2	2	3	0	0	1	0	0	0	1	-3
Tear	n					1	1	2			0		0				
Tota	als		27-58	12-30	19-20	11	25	36	9	17	85	18	9	3	3	5	13
												Te	chn	ical	Foul	s: N	ONE

Shooti	ng By Pe	eriod
1st FG%	16-33	48.5%
3PT%	7-17	41.2%
FT%	8-8	100%
2 nd FG%	11-25	44.0%
3PT%	5-13	38.5%
FT%	11-12	91.7%
GM FG%	27-58	46.6%
3PT%	12-30	40.0%
FT%	19-20	95.0%
Dead	Ball Rebo	ounds: 1, 0

bra	nska - 60	R	cord: 7	ч													
			FG	3P	FT	Re	bou	nds	Fo	uls	тр	46	то	ет	Blo	cks	+/-
10.	Name	Min	M-A	M-A	M-A	OR	DR	TOT	PF	FD	-	2	2	5	ß	BA	+/-
51	Rienk Mast F	25:14	3-11	1-5	2-2	3	4	7	3	1	9	1	0	0	0	0	-18
53	Josiah Allick F	25:00	2-10	0-4	2-2	4	2	6	1	3	6	0	4	1	0	2	-24
3	Brice Williams G	21:19	3-7	0-0	0-0	2	5	7	1	1	6	2	1	1	0	0	-20
10	Jamarques Lawrence G	29:09	0-3	0-3	1-2	0	4	4	2	2	1	2	2	0	0	0	-22
30	Keisei Tominaga G	24:48	8-16	1-4	3-4	0	3	3	1	2	20	0	1	1	0	2	-19
4	Juwan Gary	24:11	4-9	0-2	0-0	1	0	1	0	0	8	1	0	3	1	0	-19
0	C.J. Wilcher	14:56	2-4	0-2	0-0	0	0	0	0	0	4	0	0	0	0	0	-9
1	Sam Hoiberg	11:12	0-3	0-0	0-2	2	3	5	0	2	0	0	0	1	0	0	-7
9	Jarron Coleman	10:36	0-4	0-2	0-0	0	1	1	2	1	0	0	0	0	0	0	-5
11	Eli Rice	05:14	2-2	0-0	2-2	0	0	0	0	2	6	0	0	0	0	0	-1
21	Matar Diop	03:58	0-1	0-0	0-0	1	0	1	0	0	0	0	0	0	0	0	0
31	Cale Jacobsen	03:27	0-1	0-0	0-0	0	0	0	0	0	0	0	0	0	0	0	-2
24	Jeff Grace	00:56	0-0	0-0	0-0	0	0	0	0	0	0	0	0	0	0	0	1
ear	n					1	1	2			0		0				
ota	ıls		24-71	2-22	10-14	14	23	37	10	14	60	6	8	7	1	4	-29

	Shooti	ng By Pe	eriod
1st	FG%	14-36	38.9%
	3PT%	1-10	10.0%
	FT%	8-10	80%
2 nd	FG%	10-35	28.6%
	3PT%	1-12	8.3%
	FT%	2-4	50%
GM	FG%	24-71	33.8%
	3PT%	2-22	9.1%
	FT%	10-14	71.4%
	D	Ball Rebo	

	CAL	NEB
Biggest lead	3 (1 st 18:43)	19 (2 nd 4:51)
Best Scoring Run	7 (2 nd 2:26)	8 (1 st 16:30)
Lead Changes		1
Times Tied		2
Time with Lead	01:02	37:07

Points from	CAL	NEB	Period	by Pe	eriod S	coring
Turnovers	7	11		1st	2nd	TOT
Paint	32	28	CAL	36	36	72
Second Chance	14	8	CAL	36	36	/2
Fast Breaks	2	10	NEB	47	38	85
Bench	18	18	NED	47	30	65

			i
	CRE	NEB	Points from
Biggest lead	31 (2 nd 1:44)	3 (1 st 14:56)	Turnovers
Best Scoring Run	11 (2 nd 6:26)	7 (1 st 10:02)	Paint
Lead Changes	8	3	Second Chance
Times Tied	3	3	Fast Breaks
Time with Lead	36:26	03:06	Bench

			٠.		ouio.		aga i
oints from	CRE	NEB	1	Period	by Pe	eriod S	coring
ırnovers	5	13			1st	2nd	TOT
aint	34	36					
econd Chance	16	10		CRE	52	37	89
st Breaks	7	11		NEB	37	23	60
ench	20	18		NED	31	23	60

Totals



2023-24 Nebraska Men's Basketball Combined Team Statistics All games

Page 1/1 as of Dec 04, 2023

Game Records

Record	Overall	Home	Away	Neutral
ALL GAMES	7-1	6-1	0-0	1-0
CONFERENCE	0-0	0-0	0-0	0-0
NON-CONFERENCE	7-1	6-1	0-0	1-0

Score by Periods

l	Team	1st	2nd	ОТ	тот
l	Nebraska	331	300	0	631
l	Opponents	257	265	0	522

Team Box Score

NI.	Diavas				Total			nt	F-Throw			Rebounds										
NO.	Player	GP-GS	MIN	AVG	FG-FGA	FG%	3FG-3FGA	3FG%	FT-FTA	FT%	OFF	DEF	TOT	AVG	PF	DQ	Α	то	BLK	STL	PTS	AVG
30	TOMINAGA, Keisei	6-6	146:30	24.4	32-63	.508	13-34	.382	16-21	.762	1	14	15	2.5	4	0	5	6	0	5	93	15.5
4	GARY, Juwan	5-0	115:17	23.1	27-50	.540	7-21	.333	11-16	.688	11	18	29	5.8	6	0	5	2	3	6	72	14.4
51	MAST, Rienk	8-8	221:40	27.7	38-82	.463	9-28	.321	27-30	.900	24	54	78	9.8	13	0	21	11	1	0	112	14.0
3	WILLIAMS, Brice	8-8	206:35	25.8	33-74	.446	13-31	.419	29-32	.906	9	28	37	4.6	15	0	19	8	5	4	108	13.5
53	ALLICK, Josiah	8-8	202:55	25.4	16-40	.400	2-9	.222	24-31	.774	22	25	47	5.9	8	0	9	11	3	5	58	7.3
0	WILCHER, C.J.	8-2	139:46	17.5	17-39	.436	8-26	.308	6-8	.750	5	7	12	1.5	8	0	8	3	3	2	48	6.0
10	LAWRENCE, Jamarques	8-8	200:57	25.1	15-47	.319	5-25	.200	6-9	.667	4	28	32	4.0	15	0	25	12	0	6	41	5.1
11	RICE, Eli	6-0	56:30	9.4	7-17	.412	4-11	.364	9-14	.643	2	7	9	1.5	4	0	2	2	2	0	27	4.5
1	HOIBERG, Sam	8-0	135:39	17.0	12-27	.444	6-15	.400	5-10	.500	5	14	19	2.4	13	0	6	5	2	6	35	4.4
9	COLEMAN, Jarron	8-0	114:49	14.4	5-26	.192	2-15	.133	7-11	.636	1	19	20	2.5	8	0	20	11	1	2	19	2.4
21	DIOP, Matar	5-0	19:01	3.8	2-4	.500	0-1	.000	3-6	.500	1	5	6	1.2	5	0	1	4	2	0	7	1.4
31	JACOBSEN, Cale	5-0	23:51	4.8	2-3	.667	0-0	.000	1-4	.250	0	1	1	0.2	3	0	2	1	0	1	5	1.0
24	GRACE, Jeff	5-0	10:11	2.0	2-3	.667	0-0	.000	0-1	.000	1	0	1	0.2	0	0	1	0	0	0	4	0.8
35	BURT, Henry	4-0	06:19	1.6	1-1	1.000	0-0	.000	0-2	.000	0	2	2	0.5	0	0	0	0	0	0	2	0.5
Tea	ım										13	16	29					1				
Tot	al	8	1600		209-476	.439	69-216	.319	144-195	.738	99	238	337	42.1	102	0	124	77	22	37	631	78.9
Op	ponents	8	1600		191-509	.375	57-204	.279	83-108	.769	92	196	288	36.0	160	6	71	85	28	50	522	65.3

Team Statistics

	NEBR	OPP
Scoring	631	522
Points per game	78.9	65.3
Scoring margin	+13.6	-
Field goals-att	209-476	191-509
Field goal pct	.439	.375
3 point fg-att	69-216	57-204
3-point FG pct	.319	.279
3-pt FG made per game	8.6	7.1
Free throws-att	144-195	83-108
Free throw pct	.738	.769
F-Throws made per game	18.0	10.4
Rebounds	337	288
Rebounds per game	42.1	36.0
Rebounding margin	+6.1	-
Assists	124	71
Assists per game	15.5	8.9
Turnovers	77	85
Turnovers per game	9.6	10.6
Turnover margin	+1.0	-
Assist/turnover ratio	1.6	0.8
Steals	37	50
Steals per game	4.6	6.3
Blocks	22	28
Blocks per game	2.8	3.5
Winning streak	0	-
Home win streak	0	-
Attendance	98771	0
Home games-Avg/Game	7-14110	0-0
Neutral site-Avg/Game	-	1-2938

Team Results

i caiii itcsaits					
Date	Opponent	Score	Att.		
11/06/2023	Lindenwood	W	84-52	13478	
11/09/2023	Florida A&M	W	81-54	13766	
11/13/2023	Rider	w	64-50	13478	
11/15/2023	Stony Brook	W	84-63	13614	
11/18/2023	vs Oregon St.	W	84-63	2938	
11/22/2023	Duquesne	W	89-79	14426	
11/26/2023	Cal St. Fullerton	W	85-72	14171	
12/03/2023	Creighton	L	60-89	15838	

