RASK

WOMEN'S BASKETBALL GAME NOTES

SUNDAY, DEC. 17, 2023

2023-24 SCHEDULE (8-2, 1-0 BIG TEN)

2023-24	3CHEDULE (0-2, 1-0 BIG	I EIV)
Date	Opponent Ti	ime/Result
Oct. 29	Dakota Wesleyan (exh.) [B1G+]	W, 83-47
Nov. 6	Northwestern State [B1G+]	W, 90-42
Nov. 10	at Wyoming [MW]	W, 71-52
Nov. 14	Alcorn State [B1G+]	W, 79-32
Nov. 19	22/24 Creighton [BTN]	L, 74-79
Nov. 23-25	at St. Pete Classic (St. Petersburg,	, Fla.)
Nov. 23	vs. Lamar [BeTheBeast]	W, 75-61
Nov. 25	vs. TCU [BeTheBeast]	L, 81-88
Nov. 29	Florida Atlantic [B1G+]	W, 77-53
Dec. 2	Georgia Tech [B1G+]	W, 80-72
Dec. 5	UNC Wilmington [B1G+]	W, 108-35
Dec. 9	at Michigan State^ [BTN]	W, 80-74
Dec. 17	Southern [NPM/B1G+]	Noon
Dec. 20	at Kansas [ESPN+]	6:30 p.m.
Dec. 31	Maryland^ [BTN]	1:30 p.m.
Jan. 4	at Wisconsin^ [BTN]	8 p.m.
Jan. 7	Indiana^ [BTN]	TBA
Jan. 11	Illinois^ [BTN]	7 p.m.
Jan. 14	at Minnesota^ [B1G+]	2 p.m.
Jan. 17	Michigan^ [B1G+]	7 p.m.
Jan. 21	at Penn State^ [B1G+]	Noon
Jan. 27	at lowa^ [BTN]	1 p.m.
Jan. 31	Purdue^ [NPM World/B1G+]	7 p.m.
Feb. 3	Rutgers^ [NPM/B1G+]	2 p.m.
Feb. 6	at Michigan^ [B1G+]	6 p.m.
Feb. 11	Iowa^ [FS1]	Noon
Feb. 14	at Ohio State^ [Peacock]	6 p.m.
Feb. 17	at Purdue^ [B1G+]	3 p.m.
Feb. 20	Northwestern^ [BTN]	8 p.m.
Feb. 24	Minnesota^ [B1G+]	4 p.m.
March 3	at Illinois^ [BTN or B1G+]	TBA
	at Big Ten Tournament (Minnea	polis)
March 17	NCAA Selection Show [ESPN]	TBA
March 20-21	NCAA First Four	TBA
March 22-25	NCAA First & Second Rounds	TBA
March 29-	NCAA Regionals	TBA
April 1	(Albany, N.Y.; Portland, Ore.)	
April 5-7	NCAA Women's Final Four (Clevela	and, Ohio)

All times listed are Central. Home games in bold at Pinnacle Bank Arena. ^- Denotes Big Ten game. All of Nebraska's games can be heard live on the Huskers Radio Network, including B107.3 FM in Lincoln and ESPN 590 AM (or CD105.9 FM) in Omaha, and free on Huskers.com. [BTN] - Big Ten Network; [B1G+] - Live Video Streams of BTN and B1G+ games.

HUSKERS.COM TICKETS: 1-800-8-BIG-RED





8-2.1-0 **BIG TEN**

NEBRASKA CORNHUSKERS **VS. SOUTHERN JAGUARS**

Sunday, Dec. 17, 2023, Noon (CT) Pinnacle Bank Arena - Lincoln, Nebraska Tickets: Huskers.com/Tickets

Special Event: Happy Husker Holidays Television: Nebraska Public Media Live Video: B1G+ (subscription)

Live Radio: Huskers Radio Network (11:30 a.m.)

Matt Coatney (PBP), Jeff Griesch (Analyst)

Huskers.com, Huskers App Live Stats: Huskers.com



1-7, 0-0 **SWAC**

HUSKERS TAKE ON SWAC POWER SOUTHERN SUNDAY

- The Nebraska women's basketball team closes its home non-conference schedule on Sunday when the Huskers take on 2023 NCAA Tournament qualifier and SWAC Champion Southern.
- Tip-off between the Huskers (8-2) and Jaquars (1-7) at Pinnacle Bank Arena is set for Noon (CT) with live television coverage from Nebraska Public Media with Larry Punteney and Kara Graham on the call. A live video stream of the NPM production will be available to subscribers of B1G+.
- Nebraska fans can listen across the Huskers Radio Network, the Huskers App and Huskers.com, as Matt Coatney and Jeff Griesch team up for their 23rd season. Pregame starts at 11:30 p.m. (CT).
- Nebraska is riding a four-game winning streak after an impressive 80-74 win at then-NCAA NET No. 8 Michigan State (Dec. 9). Alexis Markowski led four Huskers in double figures with her fifth consecutive double-double, registering 13 points and 17 rebounds. Jaz Shelley added 11 points, seven boards and nine assists just days after notching her second career triple-double in a rout of UNCW (Dec. 5). Nebraska led the Spartans by 17 points with just over two minutes left in the game.
- Two-time Ann Meyers-Drysdale Award candidate Jaz Shelley notched her second career tripledouble with 19 points, 10 rebounds and 11 assists in 26 minutes against UNCW. The 5-9 guard from Moe (pronounced MOE-ee), Australia, is the first Husker in history to record multiple career tripledoubles (also vs. North Carolina Central, Nov. 20, 2021). Shelley surpassed 500 career assists in the win at Michigan State and needs just two three-pointers to catch current WNBA player and 14-year international pro Yvonne Turner for fourth on the Nebraska career three-point list (183).
- Two-time Lisa Leslie Award candidate Alexis Markowski is the only Big Ten player averaging a double-double (16.8 ppg, 10.3 rpg) and owns six double-doubles this season. Markowski, who ranks fifth in Husker history with 27 career double-doubles, needs 18 points to reach 1,000 in her career.
- Natalie Potts continued her first season by averaging 10.5 points, 6.5 rebounds and 2.0 blocks last week to claim her third Big Ten Freshman-of-the-Week award (Dec. 11). Potts, who has scored in double figures in four straight games and eight of the first 10 to open her career, is averaging 12.2 points and 5.4 rebounds while hitting 76.8 percent (43-56) of her two-point field goal attempts.
- Darian White, a four-year starter and three-time All-Big Sky performer at Montana State before transferring to Nebraska as a graduate student, gives Nebraska another potent weapon. The 5-6 guard is averaging 9.6 points, 5.9 rebounds and 4.4 assists, which ranks eighth in the Big Ten.

2023-24 NEBRASKA ROSTER

No.	Player	Ht.	CI.	Pos.	G-GS	PPG	RPG	APG	SPG	BPG
0	Darian White	5-6	Gr.	G	10-10	9.6	5.9	4.4	1.0	0.1
1	Jaz Shelley**	5-9	Gr.	G	10-9	13.7	3.8	4.9	1.7	0.3
2	Logan Nissley	6-0	Fr.	G	10-0	6.5	2.2	0.9	0.5	0.1
3	Allison Weidner**	5-10	Jr.	G	Out for s	eason - leg	injury			
12	Jessica Petrie	6-2	Fr.	F	10-0	6.2	2.0	0.4	0.2	0.1
14	Callin Hake*	5-8	So.	G	10-1	7.1	3.2	2.2	0.6	0.1
15	Kendall Moriarty**	6-1	Jr.	G	10-4	2.6	1.3	1.7	0.3	0.1
21	Annika Stewart***	6-3	Sr.	F	2-0	9.0	5.0	0.0	0.0	1.0
22	Natalie Potts	6-2	Fr.	F	10-10	12.2	5.4	0.6	0.7	1.0
32	Kendall Coley***	6-2	Jr.	F/G	10-0	3.1	2.4	1.2	0.4	0.4
40	Alexis Markowski**	6-3	Jr.	C/F	10-10	16.8	10.3	0.7	0.8	0.3
42	Maddie Krull*	5-9	Gr.	G	7-6	2.7	1.7	1.1	0.7	0.1
44	Maggie Mendelson*	6-5	So.	F/C	0-0	0.0	0.0	0.0	0.0	0.0

NEBRASKA CORNHUSKERS

(8-2, 1-0 BIG TEN - NCAA NET 18)

, ,	,				•		
No.	Player	Ht.	Yr.	Pos.	PPG	RPG	
22	Natalie Potts	6-2	Fr.	F/G	12.2	5.4	
40	Alexis Markowski	6-3	Jr.	C/F	16.8	10.3	
0	Darian White	5-6	Gr.	G	9.6	5.9	
1	Jaz Shelley	5-9	Gr.	G	13.7	3.8	
42		5-9	Gr.	G	2.7	1.7	
Off th	ne Bench						
21	Annika Stewart	6-3	Sr.	F	9.0	5.0	
14	Callin Hake	5-9	So.	G	7.1	3.2	
2	Logan Nissley	6-0	Fr.	G	6.5	2.2	
12	Jessica Petrie	6-2	Fr.	F	6.2	2.0	
32	Kendall Coley	6-2	Jr.	F	3.1	2.4	
15	Kendall Moriarty	6-1	Jr.	G	2.6	1.3	
Head Coach: Amy Williams (Nebraska, 1998)							
Eighth Season at Nebraska (122-101)							
17th	Season Overall (31	5-210))				

SOUTHERN JAGUARS

(1-7 0-0 SWAC)

\ITZ,	U-U SVVAC)					
No.	Player	Ht.	Yr.	Pos.	PPG	RPG
14	Soniyah Reed	6-0	Jr.	G	7.1	3.6
15	Sky Častro	6-2	Sr.	F	4.3	3.5
2	Aleighyah Fontenot	5-9	Jr.	G	8.1	2.9
3	Taylor Williams	5-8	Gr.	G	8.9	3.1
4	Chloe Fleming	5-6	Gr.	G	7.5	3.5
Off th	ne Bench					
22	Sirviva Legions	5-7	So.	G	6.0	1.6
24	Kyanna Morgan	5-10	Sr.	G	5.5	4.5
21	Tionna Lidge	6-4	Jr.	С	3.5	5.4
11	Cayla Obillo	5-2	Gr.	G	1.9	1.8
23	Osha Cummings	5-6	Sr.	G	1.3	0.1
25	Genovea Johnson	5-8	Gr.	G	0.0	0.0
44	Raven White	6-1	Sr.	F	0.0	0.0
Head Coach: Carlos Funchess (ULM, 1992)						
Sixth Season at Southern (81-77)						
Sixth	Season Overall (81	-77)				

HUSKER NUGGETS

- Natalie Potts earned her third Big Ten Freshmanof-the-Week award (Dec. 11) in five weeks. She won the first weekly honor (Nov. 13) before adding her second award (Nov. 27). Potts (23rd, 12.2 ppg) is the only Big Ten freshman to rank in the top 25 in the league in scoring. She also leads all Big Ten freshmen in rebounding (5.4 rpg).
- Alexis Markowski was named to the Big Ten Weekly Honor Roll three of the first four weeks of the 2023-24 season. She also earned a spot on the St. Pete Showcase All-Tournament Team after averaging 15.0 points and 9.5 rebounds over two games in Florida.
- Markowski leads the Big Ten in rebounding (10.3) rpg) while ranking eighth in scoring (16.8 ppg) and fourth in field goal percentage (.534).
- Jaz Shelley earned a spot on the Big Ten Weekly Honor Roll (Dec. 11) after averaging 15.0 points, 8.5 rebounds and 10.0 assists last week. Nebraska has put a player on the honor roll in four of the first five weeks this season.
- The Huskers had seven players produce double figures in points against UNCW, which is believed to be the first time that has been accomplished in school history. It is the second time this season the Huskers have had six players score in double figures in a game (Northwestern State, Nov. 6).
- The Huskers have hit at least one three in 474 straight games dating back to a loss at UTEP on Dec. 20, 2008. Nebraska has hit at least two threes in 353 consecutive games.
- Nebraska has hit 10 or more threes 32 times in the last 82 games, including five times in 2023-24. The Huskers hit a season-high 16 threes against UNCW (Dec. 5). NU hit 10 threes vs. Northwestern State (Nov. 6), Florida Atlantic (Nov. 29), Georgia Tech (Dec. 2) and Michigan State (Dec. 9).
- Through the first 20 seasons with the three-point shot in women's basketball (1988-2007), Nebraska hit 10 threes in a game just six times (591 games).

SCOUTING THE SOUTHERN JAGUARS

- Coach Carlos Funchess brings his Southern Jaguars to Lincoln in the midst of one of the toughest non-conference schedules in the nation. Funchess, who is in his sixth season at Southern and has led the Jaguars to a pair of SWAC titles and NCAA Tournament appearances (2019, 2023), was the 1991 College Slam Dunk Champion and played professionally across many levels including the NBA, before joining the Southern coaching staff as an assistant 20 years ago.
- The Jags, who went 18-15 overall and 12-6 in the SWAC before winning the conference tournament title last season to advance to the NCAA First Four, opened 2023-24 with an 85-53 loss to current No. 10 Baylor (Nov. 6), before falling 80-35 at current No. 5 Texas (Nov. 8). SU battled Purdue to a 67-50 loss at Mackey Arena in West Lafayette, Ind. (Nov. 12), before fighting current top-25 Miami down to the wire in a 61-57 loss in Coral Gables **HISTORY VS. JAGUARS** Game (Date)

(Nov. 17). The Jaguars suffered a 78-60 loss at Iowa State (Nov. 20), before playing their first home game of the season against Northwestern State (Dec. 3). That game resulted in a surprising 46-35 loss to a team Nebraska defeated 90-42 at PBA to open the season (Nov. 6).

• Southern notched its first win with a 101-45 victory over NAIA Louisiana Christian at home in Baton Rouge (Dec. 9), before suffering a 67-37 loss at Oregon (Dec. 11).

 Chloe Fleming, who started in Southern's last appearance at PBA back in 2019, leads SU with 7.5 points, 3.5 rebounds and a team-best 3.4 assists per game. Fleming is 4-for-8 from three-point range after going just 1-for-5 from beyond the arc all of last year. The 5-6 graduate guard has made 41 straight starts for the Jags, including all 33 games last year. She averaged 4.5 points, 3.4 rebounds and team bests of 2.8 assists and 1.5 steals in 2022-23.

Result

W, 73-39

W, 89-38

W, 87-64

SU (11/20/19)

SU (11/23/15)

SU (11/24/13)

- Current Jaguars Genovea Johnson and Raven White were also starters on the 2019-20 squad that came to Lincoln, but neither Johnson nor White have played yet this season for Southern. Johnson, a 1,000-point career scorer who has been Southern's top point producer each of the last three seasons, led SU in scoring (11.4 ppg) and rebounding (4.8 rpg) a year ago. She was also a member of the 2023 SWAC All-Tournament Team. White, who has made 102 career starts, added 6.5 points and 4.0 rebounds while making 31 starts.
- · Graduate Taylor Williams has stepped up her production early this season in the absence of Johnson and White. The 5-8 guard is averaging a team-best 8.9 points to go with 3.2 rebounds, after averaging 4.0 points per game a year ago when she made 21 starts.
- Junior guards Aleighyah Fontenot (8.1 ppg, 2.9 rpg) and Soniyah Reed (7.1 ppg, 3.6 rpg) and senior forward Sky Castro (4.3 ppg, 3.5 rpg) have joined Fleming in the starting five for all eight games this season. Reed has hit 11-of-30 three-pointers (.367). Fontenot leads the Jaguars with 13 threes but is hitting just 22.4 percent of her long-range attempts.
- Sirviva Legions has made two starts in place of Williams. A 5-7 sophomore, Legions has contributed 6.0 points and 1.2 boards.
- Kyanna Morgan (5.5 ppg, 4.5 rpg), a 5-10 senior, has appeared in all eight contests, while 6-4 junior center Tionna Lidge (3.5 ppg, 5.4 rpg) is SU's top rebounder this season. Cayla Obillo, a 5-2 graduate guard, also has played in all eight contests.
- As a team, Southern is averaging 53.5 points but has surrendered 66.1 points per game to some of the nation's best teams. The Jaquars have been outrebounded, 42.3-33.1, but own a plus-1.4 turnover margin. SU is shooting 36.4 percent from the field, 26.6 percent from three-point range and 48.7 percent from the free throw line.

NEBRASKA VS. SOUTHERN SERIES HISTORY

- Nebraska leads the all-time series with Southern 3-0, including a 73-39 win over the Jaquars in Lincoln in the last meeting on Nov. 20, 2019.
- Current Jaguars Chloe Fleming, Genovea Johnson and Raven White were starters in that game. Fleming led the SU starters with eight points, four rebounds and two assists. White managed four points and two boards, while Johnson added two points and a rebound before fouling out. SU's starters combined for just 19 points in the game. Amani McWain led SU with 15 points in 20 minutes off the bench, including a trio of three pointers.
 - Nebraska rolled to an 89-38 win over Southern on Nov. 23, 2015, after leading 49-12 at the half.
- The Huskers met the Jaguars in the fifth regular-season women's basketball game in the history of Pinnacle Bank Arena, as Nebraska battled to an 87-64 win over Southern on Nov. 24, 2013. All-American Jordan Hooper led the Huskers with 23 points, while Emily Cady added a double-double with 18 points and 14 rebounds for the No. 11 Huskers. Southern guard Kendra Coleman led all scorers with 30 points on 7-of-12 shooting from three-point range. She entered the game just 3-for-25 from beyond the arc.

NEBRASKA NOTES FROM MICHIGAN STATE

- Nebraska opened Big Ten play with a road win for the third consecutive year after defeating NCAA NET No. 8 Michigan State, 80-74, in East Lansing (Dec. 9). The Huskers defeated AP No. 20 Maryland 90-67 (Dec. 4, 2022), after knocking off Minnesota 70-67 (Dec. 6, 2021).
- The Huskers improved to 11-6 all-time against the Spartans, including 3-3 in the last six games despite playing five of the last six games against MSU away from Lincoln with four true road contests.
- Alexis Markowski recorded her fifth consecutive double-double this season with 13 points and 17 rebounds. It was her third straight double-double against the Spartans.
- Jessica Petrie matched her career high for the second straight game with 11 points in just over 11 first-half minutes against the Spartans.
 - Kendall Coley tied her season high with eight points on 3-for-3 shooting all in the first half.

Coley hit a pair of first-half buzzer beaters, knocking down a huge three at the end of the first quarter before getting a two-pointer at the end of the second quarter.

• Nebraska hit 10-of-23 three-pointers at Michigan State to mark its fourth consecutive game with 10 or more threes. The Huskers have hit 10 or more threes five times this season.

NOTES FROM NEBRASKA'S WIN OVER UNCW

- Nebraska's 108-35 win over UNCW (Dec. 5) left some significant marks in the Husker record book, starting with a 73-point victory margin that was the largest in school history over an NCAA Division I team. The only greater margins came with an 87-point win over NCAA Division III Nebraska Wesleyan (Jan. 22, 1975) in the fourth game in program history, prior to women's basketball becoming a full varsity sport, and a 76-point win over InterAmerican (Dec. 21, 1993).
 - NU's 62 first-half points tied the school record (Oral Roberts, Dec. 29, 2013)
- The Big Red's 12 points allowed to UNCW in the first half tied for the second fewest allowed by the Huskers in a first half in history, which also occurred earlier this season against Northwestern State (Nov. 6) and five other times.
- Nebraska's 31 first-quarter points tied for the most in an opening quarter since the quarter system took effect (2015-16).
- NU's 108 points scored tied for the 10th most in a game in school history and tied for the second-highest total under Coach Amy Williams at Nebraska (113 vs. NC Central, Nov. 20, 2021).
- Seven Huskers scored in double figures, which has not previously been recorded in Nebraska history. It is the second time this season that six different Huskers scored in double figures in a game.
- Jaz Shelley recorded the fifth triple-double in school history and became the first Husker to record two triple-doubles in a career with 19 points, 10 rebounds and 11 assists. Shelley had eight points, eight rebounds and 10 assists in 13 first-half minutes.
- Nebraska hit 16 three-pointers against the Seahawks, which tied for the second-highest total in a game in school history.
- The Huskers improved to 10-0 all-time at home against teams from the state of North Carolina, and stretched their overall winning streak to nine straight games against North Carolina schools (including wins over NC State, Duke (2) and Wake Forest) during that stretch.

SHELLEY, MARKOWSKI NAMED PRESEASON ALL-BIG TEN

- Jaz Shelley and Alexis Markowski captured preseason All-Big Ten honors from both coaches and media when the conference announced its honors on Oct. 4.
- Nebraska joined Ohio State (Cotie McMahon, Jacy Sheldon) as the only schools in the conference to place two players on the Preseason All-Big Ten teams.
- Shelley, a 2023 first-team All-Big Ten selection, averaged 14.5 points, 4.8 rebounds and a team-leading 6.2 assists while also ranking among Big Ten leaders with 79 three-pointers last season.
- The 5-9 guard from Moe, Australia (pronounced MO-ee) was a second-team All-Big Ten choice in her first season with the Huskers in 2021-22. She was also a member of the media's Big Ten All-Defensive Team, helping Nebraska to a 2022 NCAA Tournament berth. She was the only Big Ten player to rank among the top 20 in all five major statistical categories scoring (13.1 ppg), rebounding (6.3 rpg), assists (5.0 apg), steals (1.8 spg) and blocked shots (0.9 bpg) in 2021-22.
- Markowski claimed Preseason All-Big Ten honors for the second consecutive season. The two-time second-team All-Big Ten choice averaged 11.9 points and 9.8 rebounds per game as a sophomore for the Huskers in 2022-23.
- The 6-3 center led the Big Ten with 322 total rebounds and was the only conference player to average a double-double (12.4 ppg, 10.2 rpg) during regular-season Big Ten action a year ago. She also led all league post players with 15 double-doubles.

ROSTER IN-DEPTH

HUSKER PRONUNCIAT	ION GUIDE
Julian Assibey	Ah-SEE-bay
Kendall Coley	COAL-ee
Callin Hake	
Jace Henderson	
Ben Huver	HOOV-er
Alex Jardine	
Alexis Markowski	MAR-cow-skee
Maggie Mendelson	MEN-dull-son
Kendall Moriarty	MORE-ee-ARE-tee
Logan Nissley	NISS-lee
Jessica Petrie	PEE-tree
Annika Stewart	AH-nick-uh
Allison Weidner	WIDE-ner

HUSKER HOMES

Idaho (1): Darian White Illinois (1): Kendall Moriarty Minnesota (3): Kendall Coley, Callin Hake, Annika Stewart Missouri (1): Natalie Potts Nebraska (3): Maddie Krull, Alexis Markowski, Allison Weidner

North Dakota (1): Logan Nissley Utah (1): Maggie Mendelson Australia (2): Jessica Petrie, Jaz Shelley

HUSKERS BY YEAR

5th (2): Jaz Shelley, Darian White 4th (3): Kendall Coley, Maddie Krull, Annika Stewart 3rd (3): Alexis Markowski, Kendall Moriarty Allison Weidner

2nd (2): Callin Hake, Maggie Mendelson 1st (3): Logan Nissley, Jessica Petrie, Natalie Potts

HUSKERS BY MAJOR

Graduate Majors

Child, Youth & Family Studies: Maddie Krull Journalism & Mass Communications: Jaz Shelley Youth Development (certificate): Darian White

Undergraduate Majors

Advertising & PR: Kendall Coley, Kendall Moriarty Business Admin.: Alexis Markowski, Natalie Potts Child, Youth & Family Studies: Allison Weidner Communication Studies: Jessica Petrie Environmental Science: Maggie Mendelson

Marketing: Callin Hake Nutrition & Health Sciences: Annika Stewart Sports Media & Communication: Kendall Moriarty Undeclared: Logan Nissley

2023-24 NEBRASKA CORNHUSKERS

No.	Name	Pos.	Ht.	Cl.	Hometown (High School/Other School)	Worth Noting
0	Darian White	G	5-6	Gr.	Boise, Idaho (Mountain View/Montana State	First-Team All-Big Sky (2021, 2022, 2023); Big Sky Defensive POY (2021, 2022)
1	Jaz Shelley**	G	5-9	Gr.	Moe, Australia (Berwick College/Oregon) First-Team All-Big Ten (2023); Australian National Team; Meyers-Drysdale Watch List
2	Logan Nissley	G	6-0	Fr.	Bismarck, N.D. (Bismarck Century)	North Dakota Gatorade Player of the Year (2021, 2022, 2023); 4 games in double figures
3	Allison Weidner**	G	5-10	Jr.	Humphrey, Neb. (Humphrey St. Francis)	10.2 ppg, 6.2 rpg in 13 games as starter (2022-23); Out for Season (leg injury)
12	Jessica Petrie	F	6-2	Fr.	Gold Coast, Australia (Centre of Excellence)	Australia U19 National Team (2023); 11 points vs. UNCW (12/5/23) & MSU (12/9/23)
14	Callin Hake*	G	5-8	So.	Victoria, Minn. (Chanhassen)	2022 Metro West POY at Chanhassen HS; 4 games in double figures in 2023-24
15	Kendall Moriarty**	G	6-1	Jr.	Wheaton, Ill. (Benet Academy)	33 games as sophomore (2022-23); Five straight starts prior to Lamar win (11/23/23)
21	Annika Stewart***	F	6-3	Sr.	Plymouth, Minn. (Wayzata)	No. 35 Post in Nation (ESPN, 2020); 16.8 points, 9.1 reb per 40 min (2022-23)
22	Natalie Potts	F/G	6-2	Fr.	O'Fallon, Mo. (Incarnate Word Academy)	Missouri Player of the Year (2021, 2023); B1G Freshman of the Week (11/14; 11/27; 12/11)
32	Kendall Coley***	F/G	6-2	Jr.	Minneapolis, Minn. (St. Louis Park)	Top-50 Recruit (2021); Early enrollee (2020-21); 5.2 ppg, 76.9 FG% last 5 games
40	Alexis Markowski**	C/F	6-3	Jr.	Lincoln, Neb. (Lincoln Pius X)	Lisa Leslie Award Candidate; Big Ten Freshman of the Year (2022); 2-Time All-Big Ten (2nd, 2022, 2023)
42	Maddie Krull*	G	5-9	Gr.	Omaha, Neb. (Millard South/South Dakota)	Started 60 games in 2 seasons at USD; 2022 NCAA Sweet 16; 30 starts for NU
44	Maggie Mendelson*	F/C	6-5	So.	Ogden, Utah (Fremont)	U.S. U-16 Gold Medalist (FIBA Americas Championship, 2021); NU Volleyball Team
*deni	ntes letters earned at N	Jehrask	ra		_	· · ·

Head Coach: Amy Williams (Nebraska, 1998), 315-210 (17th season overall) 122-101 (Eighth season at Nebraska)

Assistant Coaches: Tandem Mays, Eighth Season (Tulsa, 2007); Jessica Keller, Second Season (Quincy, 2009); Julian Assibey, First Season (William Penn, 2005)

Director of Operations: Amanda Hart, Eighth Season (Dakota Wesleyan, 2014)

Director of Player Personnel, Development & Influence: Jace Henderson, Second Season (Montana, 2019)

Video & Creative Content Coordinator: Eddie Praley, First Season (Guilford College, 2015)

Strength Coach: Alex Jardine, Third Season (Colorado, 2012) Athletic Trainer: Ben Huver, Third Season (Colorado Mesa, 2015)

Graduate Assistant Manager: Taylor Edwards, First Season (Montana State-Billings, 2019)

AMY WILLIAMS

(NEBRASKA, 1998)

(122-101, Eighth Season at Nebraska) (315-210, 17th Season Overall)

Big Ten Coach of the Year (2018) Summit League Coach of the Year (2015, 2016) WNIT Championship Team (2016)



NAIA				
Season	School	Won	Lost	Pct.
2007-08	Rogers State	13	18	.419
2008-09	Rogers State	18	14	.563
2009-10	Rogers State	21	11	.656
2010-11	Rogers State	23	10	.697
2011-12	Rogers State	22	12	.647
Total	5 seasons	97	65	.599
NCAA Divis	sion I			
2012-13	South Dakota	19	16	.543
2013-14	South Dakota	19	14	.576
2014-15	South Dakota	26	8	.765
2015-16	South Dakota	32	6	.842
2016-17	Nebraska	7	22	.241
2017-18	Nebraska	21	11	.656
2018-19	Nebraska	14	16	.467
2019-20	Nebraska	17	13	.567
2020-21	Nebraska	13	13	.500
2021-22	Nebraska	24	9	.727
2022-23	Nebraska	18	15	.545
2023-24	Nebraska	8	2	.800
Div I Total	12 seasons	218	145	601

WILLIAMS IN POSTSEASON

315 210

.600

17 seasons

Year (Tournament)	Results
2023 (WNIT)	Round of 16
2022 (NCAA)	First Round
2021 (WNIT)	Round of 16
2018 (NCAA)	First Round
2016 (WNIT)	Champion
2015 (WNIT)	Second Round
2014 (NCAA)	First Round
2013 (WBI)	Semifinals
2012 (NAIA)	Elite Eight
2011 (NAIA)	First Round

NOTING COACH WILLIAMS

NCAA Tournament (Nebraska, 2018, 2022) Summit League Regular-Season Champions (South Dakota, 2015, 2016)

NCAA Tournament (South Dakota, 2014)
Summit League Tournament Champions (2014)
Four Summit League Championship Game Appearances
Assistant Coach, Tulsa (2006-07)
Assistant Coach, Oklahoma State (2002-05)
Assistant Coach, Texas-San Antonio (2001)
Graduate Assistant, Nebraska-Kearney (1999-2000)
Four-Year Letterwinner Nebraska (1995-98)

2023-24 NCAA NET RANKINGS

2025-24 NCAA NET KANKING	•
Nebraska Opponents (Dec. 12)	
Team Div. I Re	
7. lowa [2]	10-1
11. @ Michigan State (NEB W, 80-74)	7-2
15. @ Ohio Štate	8-1
16. Creighton (NEB L, 75-79)	7-1
18. NEŠRASKA	8-2
24. vs. TCU (NEB L, 81-88)	9-0
29. Michigan [2]	8-2
30. Indiana	8-1
34. @ Penn State	7-3
43. Minnesota [2]	9-1
48. Maryland	7-3
49. @ Kansas	5-4
50. Illinois [2]	5-3
58. Georgia Tech (NEB W, 80-72)	7-3
84. Purdue [2]	6-4
93. @ Wyoming (NEB W, 71-52)	3-4
113. @ Wisconsin	5-4
120. vs. Lamar (NEB W, 75-61)	2-3
160. Rutgers	6-6
233. Florida Atlantic (NEB W, 77-53)	3-3
246. Southern	0-7
257. Northwestern State (NEB W, 90-42)	2-4
269. Northwestern	3-6
318. Alcorn State (NEB W, 79-32)	1-5
353. UNC Wilmington (NEB W, 108-35)	1-6
361 teams ranked in NCAA Division I	

- The 2022 Big Ten Freshman of the Year, Markowski averaged 12.8 points and 8.0 rebounds while becoming a starter during the conference season. She helped the Huskers to three wins over AP Top 10 teams and a trip to the Big Ten semifinals before advancing to the 2022 NCAA Tournament.
- Shelley and Markowski are both among the preseason candidates for the 2024 Naismith and Wooden national player-of-the-year awards.

MARKOWSKI NAMED TO LISA LESLIE AWARD WATCH LIST

- Nebraska's **Alexis Markowski** was named to the Lisa Leslie Center of the Year Watch List when the Naismith Memorial Basketball Hall of Fame announced its list of 20 preseason candidates for the award on Oct. 20.
- Markowski, a 6-3 center from Lincoln, Neb., has been one of the nation's top post players each of her first two seasons as a Husker. The junior earned preseason first-team All-Big Ten honors for the second straight year entering 2023-24. A two-time second-team All-Big Ten choice, Markowski was the only Big Ten player to average a double-double (12.4 ppg, 10.2 rpg) during the 2022-23 regular season. She finished the year by averaging 11.9 points and a Big Ten-best 9.8 rebounds, while leading Nebraska and tying for seventh in the conference with 31 blocks.
- She scored in double figures 23 times, while adding 19 double-digit rebound games, and led all Big Ten posts with 15 double-doubles on the year. Markowski's 322 total rebounds also led the Big Ten and ranked as the fifth-highest season total in Nebraska history.
- The 2022 Big Ten Freshman of the Year, Markowski earned her second straight appearance on the Lisa Leslie Award Watch List. Last season, as the only sophomore on the list, she advanced to the Midseason Top 10 for the award.
- The list of candidates will be narrowed to 10 in late January, with plans to announce five finalists for the award in late March. South Carolina's Aliyah Boston won the past four consecutive awards.
- The Lisa Leslie Award, presented by the Naismith Memorial Basketball Hall of Fame and the WBCA, honors the nation's top center in NCAA Division I women's basketball. It is named after three-time All-American and 1994 National Player of the Year Lisa Leslie, who was inducted into the Naismith Memorial Basketball Hall of Fame in 2015.
 - Fans are encouraged to vote for their favorite players daily at hoophallawards.com.

SHELLEY NAMED TO MEYERS-DRYSDALE WATCH LIST

- Nebraska's Jaz Shelley was named to the Ann Meyers-Drysdale Shooting Guard of the Year Watch List when the Naismith Memorial Basketball Hall of Fame announced its list of 20 preseason candidates for the award on Oct. 17.
- Shelley, a 5-9 guard from Moe, Australia (pronounced MOee), has been one of the nation's best guards in each of her first two seasons as a Husker. The graduate student earned first-team All-Big Ten honors last season after averaging 14.5 points and 4.8 rebounds per game. She also ranked third in the Big Ten in both assists (6.2 apg) and three-pointers per game (2.4).
- Shelley, who also earned recognition on the Ann Meyers-Drysdale Preseason Watch List a year ago, opened her Husker career by claiming second-team All-Big Ten accolades in 2022. She was also a member of the Big Ten All-Defensive Team while leading Nebraska to the 2022 NCAA Tournament. She averaged 13.1 points, 6.1 rebounds and 5.0 assists per game.
- Shelley is one of five Big Ten Conference shooting guards on the 2023 Meyers-Drysdale Watch List, joining 2021 award winner Ashley Owusu, who claimed the honor at Maryland. She spent the 2023 season at Virginia Tech, before transferring to Penn State for the 2023-24 campaign.
- Michigan's Laila Phelia, Indiana's Sara Scalia and Ohio State's Celeste Taylor join Shelley on the watch list.
- A group of returning AP All-Americans also fills the list, including Paige Bueckers (UConn), Sonia Citron (Notre Dame), Shaylee Gonzales (Texas), Ta'Niya Latson (Florida State), Charlisse Leger-Walker (Washington State), Charisma Osborne (UCLA), Owusu, Taylor and Hailey Van Lith (LSU). Bueckers (first team) and Owusu (second team) were AP All-Americans in 2021, while the rest of the previously named group earned honorable-mention accolades from the AP in either 2022 or 2023.
- A national committee of top college basketball personnel determined the watch list of 20 candidates for the Ann Meyers-Drysdale Award. In late January, the watch list of 20 players for the 2023 Ann Meyers-Drysdale Award was narrowed to 10. In late February a final list of five candidates will be selected. In March, the five finalists will be presented to Meyers-Drysdale and the Hall of Fame selection committee with a winner being selected.
- Shelley is one of 14 graduate students (9) or seniors (5) among the 20 Ann Meyers-Drysdale Award candidates, while five juniors also fill the list. The lone sophomore in the group is Florida State's Latson.

LESLIE AWARD WATCH LIST

Cameron Brink, Sr. (Stanford) Mackenzie Holmes, Gr. (Indiana) Elizabeth Kitley, Gr. (Virginia Tech) Alexis Markowski, Jr. (Nebraska) Ayoka Lee, Sr. (Kansas State) Jessika Carter, Gr. (Mississippi St.) Taiyanna Jackson, Jr. (Kansas) Tamari Key, RSr. (Tennessee) Taylor Jones, Sr. (Texas) Bella Murekatete, Gr. (Wash. St.) Rayah Marshall, Jr. (USC) Sedona Prince, RJr. (TCU) Lauren Betts, So. (UCLA) Liz Scott, RSr. (Oklahoma) Kennedy Brown, Sr. (Duke) Ila Lane, Gr. (California) Raegen Beers, So. (Oregon State) Kamila Cardosa, Sr. (South Carolina) Desi-Rae Young, Sr. (UNLV) Maria Gakdeng, Jr. (North Carolina)

MEYERS-DRYSDALE AWARD WATCH LIST

Jaz Shelley, Gr. (Nebraska) Ashley Owusu, Sr. (Penn State) Laila Phelia, Jr. (Michigan) Sara Scalia, Gr. (Indiana) Celeste Taylor, Sr. (Ohio State) Paige Bueckers, RJr. (UConn) Hailey Van Lith, Gr. (LSU) Sonia Citron, Jr. (Notre Dame) Ta'Niya Latson, So. (Florida State) Charlisse Leger-Walker, Sr. (Wash. St.) Charisma Osborne, Gr. (UCLA) Shaylee Gonzales, Gr. (Texas) Gabby Gregory, Gr. (Kansas State) Abbey Hsu, Sr. (Columbia) Hannah Jump, Gr. (Stanford) Gianna Kneepkens, Jr. (Utah) Quinesha Lockett, Gr. (Toledo) Brynna Maxwell, Gr. (Gonzaga) Sammie Puisis, Sr. (USF) JJ Quinerly, Jr. (West Virginia)

The list of candidates will be narrowed to 10 in late January, with plans to announce five finalists for the award in late March.

• The Ann Meyers-Drysdale Award, presented by the Naismith Memorial Basketball Hall of Fame and the WBCA, honors the nation's top shooting guard in NCAA Division I women's basketball. It is named after the first player, male or female, selected to an All-America team in four straight college seasons (UCLA, 1975-78).

WHITE SHINES IN STARTING ROLE FOR HUSKERS

- Nebraska has received an immediate boost in the backcourt from three-time first-team All-Big
- Through 10 games, White is averaging 9.6 points and 5.9 rebounds while ranking eighth in the Big Ten with 4.4 assists. She scored a season-high 16 points against TCU (Nov. 25).
- The 5-6 graduate student transferred into the Husker program during the summer after averaging 14.3 points, 5.1 rebounds, 3.7 assists and 2.2 steals over 120 starts in four seasons at Montana State.
- The No. 2 scorer in Montana State history, White finished with 1,716 points, 612 rebounds, 449 assists and 260 steals.
- White was the 2022 Big Sky Tournament MVP, leading the Bobcats to the conference title and a trip to the 2022 NCAA Tournament.
- She was also a two-time Big Sky Defensive Player of the Year (2021, 2022) and the 2020 Big Sky Freshman of the Year.
- White was the 2019 Idaho Gatorade High School Player of the Year and joins three-time North Dakota Gatorade Player of the Year Logan Nissley, two-time Missouri MaxPreps Player of the Year Natalie Potts and Australian National Program forward Jessica Petrie in Nebraska's group of four newcomers for 2023-24.
- White produced her first Husker double-double with season highs of 13 points and 10 rebounds against No. 22 Creighton (Nov. 19).
- In her Nebraska regular-season debut, White scored 13 points, including six in a 16-0 run to start the game, while adding game highs of nine rebounds and three steals to go along with four assists in Nebraska's 90-42 win over Northwestern State (Nov. 6).
- She was strong in all phases of her first road game as a Husker, contributing 11 points, four rebounds and two assists in a 71-52 victory at Wyoming.
- White had 11 points, four rebounds, six assists and two steals in a season-low 20 minutes in the win over UNCW (Dec. 5).
- She made her Big Ten debut with nine points, six rebounds, five assists and her first blocked shot of the season in an 80-74 win at NCAA NET No. 8 Michigan State (Dec. 9).
- White took the court for the first time at Pinnacle Bank Arena in Nebraska's exhibition win over Dakota Wesleyan (Oct. 29), producing 13 points, seven rebounds and game highs of eight assists and four steals.

POTTS CLAIMS THREE BIG TEN FRESHMAN AWARDS

- Two-time Missouri MaxPreps High School Player of the Year Natalie Potts has made an instant impact on Nebraska's lineup. The 6-2 forward from O'Fallon, Mo., claimed her third Big Ten Freshmanof-the-Week award (Dec. 11) over the first five weeks of the season after averaging 10.5 points, 6.5 rebounds, 2.0 blocks and an assist in two Husker wins.
- Potts capped Nebraska's four-game winning streak with her fourth straight double-figure scoring effort by getting 10 points, five rebounds and two blocks in the win over NCAA Net No. 8 Michigan State (Dec. 9). She opened the week with 11 points, eight rebounds and two blocks in just 21 minutes in a win over UNCW (Dec. 5).
- She won her second Big Ten Freshman award (Nov. 22) after averaging 14.0 points in two games at the St. Pete Showcase. Potts opened the week with a career-high 22 points on 9-of-10 shooting from the field, including a three-pointer, in a 75-61 win over Lamar.
- She opened another strong week by notching her first double-double with 12 points and a careerhigh 12 rebounds in a win over Florida Atlantic (Nov. 29). She followed with 13 points, four rebounds, two assists and a steal in a win over Georgia Tech (Dec. 2).
- Potts averaged 12.5 points, 3.5 rebounds, 2.0 steals and 1.0 block to earn her first Big Ten Freshman-of-the-Week award (Nov. 13).
- In Nebraska's 71-52 road win at Wyoming, Potts was a catalyst at both ends of the court, erupting for 15 points on 6-of-7 shooting, while adding two steals and a blocked shot. Potts was a menace defensively, creating easy offensive opportunities with deflections at the front of Nebraska's press to help turn an early Husker deficit into a double-digit road victory over the Cowgirls.
- In her regular-season collegiate debut, Potts added 10 points, five rebounds, an assist, two steals and a block while hitting 5-of-7 shots from the field in a 90-42 win over Northwestern State (Nov. 6).
- She backed up her opening-week efforts by averaging 11.5 points, 7.5 rebounds and 2.0 blocks in her second week. Potts capped the week with a then-career-high 16 points on 6-of-9 shooting against No. 22 Creighton (Nov. 19), after getting seven points and career highs of 11 rebounds and three blocks in a win over Alcorn State (Nov. 14).
- Potts, who is averaging 12.2 points and 5.4 rebounds through 10 games, is the only Big Ten freshman among the conference's top 25 in scoring while leading league freshmen in rebounding.
- Through 10 games, Potts has hit 43-of-56 (.768) two-point field goal attempts. She owns eight double-figure scoring efforts on the season.

NEBRASKA

2023-24 OLUCK FACTS
2023-24 QUICK FACTS Institution
Location Lincoln, Neb.
Population298,126
Enrollment
Founded
Colors Scarlet and Cream
Home ArenaPinnacle Bank Arena
Capacity
Conference
Vice Chancellor, Director of Athletics Trev Alberts
2023-24 Overall Record
Away Record2-0
Neutral Record1-1
Bia Ten Record1-0
2022-23 Overall Record18-15
Big Ten Record8-10 Head CoachAmy Williams
Alma Mater/YearNebraska/1998
Record at Nebraska 122-101 (Fighth season)
Career Record
NCAA Div. I Record218-145 (12th season)
Williams' Nebraska Home Record
Big Ten Conference Record58-65 Big Ten Home Record36-25
Big Ten Road Record23-40
Big Ten Tournament Record4-7
NČAA Tournament Record0-3
Last NCAA Tournament Appearance2022
Assistant Coaches:Julian Assibey,
Assistant Coaches:
Director of Player Personnel,
Development & InfluenceJace Henderson
Video & Creative Content CoordinatorEddie Praley
Strength Coach Alex Jardine
Athletic TrainerBen Huver
Graduate Assistant Manager Taylor Edwards Basketball Office Phone(402) 472-6462
Basketball Office Fax(402) 472-0402
Women's Basketball Contact Jeff Griesch
Communications Office Phone (402) 472-2263
Griesch's Direct Line(402) 472-7775
Griesch's Cell Phone(402) 540-0279
Griesch's E-mailjgriesch@huskers.com
Communications Fax(402) 472-2005 Best Way to Contact Williams Through Griesch
Starters Returning/Lost4/2
Letterwinners Returning/Lost9/3
Newcomers4
Returning Starters (4, 2022-23 Stats)
Jaz Shelley, G (14.5 ppg, 4.8 rpg, 6.2 apg) Alexis Markowski, F/C (11.9 ppg, 9.8 rpg)
Allison Weidner, G (10.2 ppg, 6.2 rpg, 2.4 apg)
Allison Weidner, G (10.2 ppg, 6.2 rpg, 2.4 apg) Maddie Krull, G (6.1 ppg, 2.0 rpg, 1.8 apg)
Others Returning (5, 2022-23 Stats)
Annika Stewart, F (5.3 ppg, 2.9 rpg)
Kendall Coley, F/G (1.5 ppg, 1.1 rpg)
Kendall Moriarty, G (3.4 ppg, 1.6 rpg) Callin Hake, G (4.3 ppg, 1.3 rpg)
Maggie Mendelson, F/C (2.0 ppg, 2.2 rpg)
Starters Lost (2, 2022-23 Stats)
Isabelle Bourne, F (12.6 ppg, 6.7 rpg, 1.2 apg) Sam Haiby, G (10.8 ppg, 5.0 rpg, 2.9 apg)
Sam Haiby, G (10.8 ppg, 5.0 rpg, 2.9 apg)
Other Lost (2, 2022-23 Stats)
Nailah Dillard, G (Did Not Play)
Newcomers (4)
Darian White, 5-6, Gr., G
Logan Nissley, 6-0 Fr., G
Jessica Petrie, 6-2, Fr., F Natalie Potts, 6-2, Fr., F

..Natalie Potts, 6-2, Fr., F

HUSKER CAREER HIGHS

SCORING

Player (Game, Date)	Points
Jaz Shelley (at Minnesota, 2/15/23)	37
Alexis Markowski (at Iowa, 1/16/22)	27
Annika Stewart (vs. TAMUCC, 11/25/22)	23
Allison Weidner (vs. Minnesota, 2/20/22)	23
Natalie Potts (vs. Lamar, 11/23/23)	22
Maddie Krull (vs. Omaha, 11/7/22)	18
Logan Nissley (vs. UNCW, 12/5/23)	18
Callin Hake (vs. Penn State, 1/11/23)	16
Darian White (vs. TCU, 11/25/23)	16
Kendall Coley (vs. NC Central, 11/20/21)	11
Kendall Moriarty (vs. Samford, 12/10/22)	11
Jessica Petrie (at MSU, 12/9/23; vs. UNCW, 12/5/23	3) 11
Maggie Mendelson (vs. KU, 12/21/22; vs. WYO, 12/18/2	22) 9

REBOUNDING

Player (Game, Date)
Rebounds
Alexis Markowski (at Michigan, 2/12/23; vs. Tarleton, 11/22/22) 18
Allison Weidner (at Maryland, 12/4/22) 15
Jaz Shelley (vs. Northwestern, 2/26/23) 13
Natalie Potts (vs. Florida Atlantic, 11/29/23) 12
Darian White (vs. Creighton, 11/19/23) 10
Maggie Mendelson (vs. Kansas, 12/21/22) 9
Annika Stewart (vs. Maryland, 1/22/23) 9
Kendall Coley (Three Times, vs. Alcorn State, 11/14/23) 7
Callin Hake (vs. Alcorn State, 11/14/23) 7
Jessica Petrie (vs. Alcorn State, 11/14/23) 6
Maddie Krull (at Minnesota, 2/15/23; at Rutgers, 17/23) 5
Kendall Moriarty (vs. Miss. St., 11/26/22; vs. HCU, 11/11/22) 5
Logan Nissley (vs. UNCW, 12/5/23) 5

ASSISTS

Player (Game, Date)

Assists
Jaz Shelley (vs. Tarleton, 11/22/22; vs. Minn, 2/20/22)

Allison Weidner (vs. NC Central, 11/20/21)

Barian White (vs. Florida Atlantic, 11/29/23)

Maddie Krull (Five Times, vs. Mich. St., 2/2/23)

Kendall Coley (vs. Omaha, 11/7/22)

Callin Hake (vs. UNCW, 12/5/23; vs. FAU, 11/29/23)

Alexis Markowski (vs. Mich. St., 3/2/23; at Illinois, 2/22/23)

Kendall Moriarty (vs. TAMUCC, 11/25/22; at lowa, 1/16/22)

Logan Nissley (vs. UNCW, 12/5/23)

Maggie Mendelson (at lowa, 1/28/23)

Natalie Potts (vs. Georgia Tech, 12/2/23)

Annika Stewart (Six Times, vs. Penn State, 1/11/23)

Jessica Petrie (Three Timess, vs. UNCW, 12/5/23)

STEALS

| Player (Game, Date) | Steals | Jaz Shelley (vs. Ohio St., 1/14/23; vs. HCU, 11/11/22) | 5 | Allison Weidner (vs. Samford, 12/10/22) | 5 | Alexis Markowski (vs. Mississippi State, 11/26/22) | 4 | Kendall Coley (vs. Alcorn State, 11/14/23) | 3 | Callin Hake (vs. Alcorn State, 11/14/23) | 3 | Maddie Krull (at Rutgers, 1/7/23) | 3 | Kendall Moriarty (vs. UNI, 3/19/23; vs. Mich., 12/28/22) | 3 | Logan Nissley (vs. UNCW, 12/5/23) | 3 | Darian White (vs. Northwestern State, 11/6/23) | 3 | Natalie Potts (at Wyoming, 11/10/23; vs. NSU, 11/6/23) | 2 | Annika Stewart (vs. Oral Roberts, 12/4/20) | 2

BLOCKED SHOTS

Player (Game, Date) Blocks
Jaz Shelley (at Northwestern, 2/6/23; vs. Drexel, 11/26/21) 4
Kendall Coley (vs. Samford, 12/10/22) 3
Alexis Markowski (Six Times, vs. Missouri St., 3/15/23) 3
Maggie Mendelson (vs. Wyoming, 12/18/22) 3
Natalie Potts (vs. Alcorn State, 11/14/23) 3
Annika Stewart (vs. Wyoming, 12/22/21) 3
Kendall Moriarty (vs. Wyoming, 12/22/21) 2
Allison Weidner (vs. Kansas, 12/21/22) 2
Callin Hake (vs. UNCW, 12/5/23) 1
Maddie Krull (Four Times, vs. Georgia Tech, 12/2/23) 1
Logan Nissley (vs. Northwestern State, 11/6/23) 1
Darian White (at Michigan State, 12/9/23)

MINUTES PLAYED

MINU I ES PLATED	
Player (Game, Date)	Minutes
Jaz Shelley (vs. Kansas, 12/21/22)	51
Maddie Krull (vs. Kansas, 12/21/22)	42
Alexis Markowski (vs. Kansas, 12/21/22)	42
Darian White (vs. Lamar, 11/23/23)	34
Allison Weidner (vs. Michigan, 3/4/22)	33
Natalie Potts (vs. Georgia Tech, 12/2/23)	30
Kendall Moriarty (at Kansas, 3/23/23)	28
Kendall Coley (vs. Wisconsin, 12/7/22)	26
Callin Hake (vs. Alcorn State, 11/14/23)	25
Jessica Petrie (vs. Alcorn State, 11/14/23)	24
Annika Stewart (vs. Wyoming, 12/18/22; TAMUCC, 11/25	/22) 23
Logan Nissley (vs. Alcorn State, 11/14/23)	23
Maggie Mendelson (vs. Kansas, 12/21/22)	17

RETURNING STARTER WEIDNER OUT FOR SEASON

- Allison Weidner suffered a right leg injury in practice on Friday, Oct. 13, and will miss the 2023-24 season. She underwent surgery on Oct. 25.
- Weidner, a 5-10 junior from Humphrey, Neb., averaged 10.2 points and 6.2 rebounds through 13 games as a starter in 2022-23 before suffering a season-ending left leg injury in the fourth quarter of an 85-79 triple-overtime victory over No. 20 Kansas at Pinnacle Bank Arena on Dec. 21. Weidner's recovery and rehabilitation on her left leg since surgery on Jan. 10, 2023, had gone well, and she was expecting to return to action for the start of this season before suffering the right leg injury.
- Weidner averaged 13.0 points, 10.6 rebounds and 6.0 assists in two wins over Big Ten opponents Maryland and Wisconsin in December of 2022. Nebraska was 10-3 overall with Weidner in the starting lineup.
- As a true freshman, Weidner played in all 33 games, including nine starts, helping Nebraska to the 2022 NCAA Tournament. She averaged 7.2 points, 3.7 rebounds and 2.2 assists as a freshman.

HUSKER NUMBERS TO WATCH

- Darian White is seven assists away from 500 in her career. Jaz Shelley reached the 500 mark in her college career by notching nine assists at Michigan State (Dec. 9) to push her total to 507. Only five previous Huskers in history have totaled 500 collegiate assists (Lindsey Moore, Meggan Yedsena, Rachel Theriot, Jina Johansen, Nicole Kubik).
- Jaz Shelley is two three-pointers from catching WNBA star Yvonne Turner (2007-10) at No. 4 on the Nebraska career three-point list (183). Shelley owns 181 threes as a Husker.
 - Maddie Krull is 12 points away from 700 in her career.
 - Alexis Markowski is 18 points (982) from reaching 1,000 career points.
- Markowski is 10 rebounds away from 700 in her career and just 60 rebounds from 750, which would move her into a tie for No. 10 on the Nebraska career rebound list.
 - Annika Stewart is four points away from 500 in her career.

NEBRASKA NOTABLES

- Two-time All-Big Ten center **Alexis Markowski** (Lincoln, Neb.) was the Big Ten's top rebounder with 322 rebounds in 2022-23. She was the only Big Ten player to average a double-double (12.4 ppg, 10.2 rpg) during regular-season conference play.
- Alexis Markowski is No. 5 on Nebraska's career double-doubles list (27) after notching her sixth double-double of the season in the win at Michigan State (Dec. 9). She needs six double-doubles to catch Emily Cady at No. 4 (33). The Husker record for career double-doubles is 40 by first-team All-Americans Kelsey Griffin (2006-10) and Jordan Hooper (2011-14).
 - Darian White is 188 points away from 2,000 in her college career.
- Natalie Potts reached 100 career points in her eighth career game. She is in line with some of the best Husker freshmen in recent history in the pace of reaching the 100-point mark, including Jordan Hooper (6th game), Kelsey Griffin (7th), Kate Cain (10th), Sam Haiby (10th), Alexis Markowski (12th), Emily Cady (14th), Isabelle Bourne (20th).
- Darian White has scored in double figures 102 times in her college career (97, Montana State; 5, Nebraska). She scored a season-high 16 points against unbeaten TCU (Nov. 25).

NEBRASKA POSTS 19TH STRAIGHT PERFECT GSR

- In the eyes of the NCAA's Division I Graduation Success Rate (GSR), the Husker women's basketball program has been perfect for 19 consecutive years. Nebraska is the only program among the 14 Big Ten Conference schools to accomplish the perfect score for 19 straight seasons.
- The NCAA announced the release of its annual Graduation Success Rate report Dec. 6, 2023, and Nebraska was a national leader in women's basketball for the 19th straight season, dating back to the initial public tracking of the GSR since 2004-05.
- The Nebraska women's basketball program joins the Husker women's tennis and volleyball programs as Husker teams that have produced perfect 100 percent rates each of the last 19 years.
- Overall, the Nebraska Athletic Department produced a GSR of 94 percent. In all, 11 Husker sports posted perfect 100 percent GSR last season, including softball, soccer, swimming and diving, women's gymnastics, women's golf, bowling, rifle and men's tennis.
- Nebraska continues to lead NCAA Division I in Academic All-Americans across all sports (351) and NCAA Today Top Ten Award winners (18). More than 100 Huskers have also earned NCAA Postgraduate Scholarships in history.

HUSKER ROSTER FILLED WITH STATE PLAYERS OF THE YEAR

STATE HIGH SCHOOL

Athlete

Alexis Markowski

Maggie Mendelson

Natalie Potts

Darian White

PLAYERS OF THE YEAR

Logan Nissley North Dakota

State

Utah

Idaho

Nebraska

Missouri

- The 2023-24 Nebraska women's basketball roster features five state players of the year in basketball, who won their respective awards from their home states from 2019 to 2023. The group of five combined for eight state basketball player-of-the-year honors, while adding three state volleyball player-of-the-year awards. Nebraska's group does not include **Allison Weidner**, who was the state of Nebraska's overall girls athlete of the year across all sports in 2021.
- Freshman Logan Nissley carries the most state player-of-theyear honors with her to Lincoln. The 6-0 guard from Bismarck was a three-time North Dakota Gatorade High School Player of the Year

in basketball. She led Bismarck Century to three straight state championship game appearances, including a title in 2022. Nissley was also the North Dakota Volleyball Player of the Year as a junior

NE

NE

NE NE NE

NE

NE

NE

NE

NEBRASKATV GAMES

at Ohio St. (2/14) Peacock

Northwestern (2/20) BTN

Network

BTN

BTN

BTN

BTN

BTN

BTN

BTN

FS1

Big Ten TV

Opponent (Date)

Creighton (11/19)

at Mich. St. (12/9)

Maryland (12/31)

at Wiscsonin (1/4)

Indiana (1/7)

Illinois (1/11)

lowa (2/11)

at lowa (1/27)

(2021) and senior (2022).

- Fellow freshman Natalie Potts added a pair of Missouri MaxPreps High School Player of the Year honors in 2021 and 2023. She was also the Gatorade Player of the Year in 2021. Potts, a 6-2 forward from O'Fallon, Mo., led Incarnate Word Academy to a 100-game winning streak to close her career. She finished her high school career with 2,108 points and 1,008 rebounds - just the third player in Missouri high school history to achieve that combined milestone.
- Junior center Alexis Markowski was the 2021 Nebraska Gatorade and MaxPreps High School Player of the Year at Lincoln Pius X. One of 10 semifinalists for the Lisa Leslie Center of the Year Award in 2023, Markowski was the 2022 Big Ten Freshman of the Year at Nebraska. She is a two-time preseason All-Big Ten selection and a two-time second-team All-Big Ten choice. Before arriving at Nebraska, Markowski led Pius X to back-to-back Class A state titles in 2020 and 2021 as the captain of the Class A All-Tournament team.
- Sophomore center/forward Maggie Mendelson was the Utah High School Player of the Year in both basketball and volleyball in 2021. Mendelson graduated from Fremont High School in Utah a year early and joined the Nebraska volleyball and women's basketball programs for the 2022-23 season. She has helped the volleyball team to a current No. 1 national ranking. In the summer of 2021, Mendelson helped the U.S. Under 16 National Team to gold at the FIBA Americas Championship in August. She also played for the U.S. Under 18 National Volleyball Team at the FIVB U18 World Championships a month later, before winning volleyball gold with the U.S. Under 19 National Team at the Pan American Cup in July of 2022. She played in 22 basketball games for the Huskers as a freshman.
- Graduate transfer Darian White was the 2019 Idaho Gatorade Player of the Year at Mountain View High School. The 5-6 point guard averaged 15.2 points, 5.7 rebounds, 3.2 assists and 3.4 steals on her way to All-Idaho Player-of-the-Year honors. She led Mountain View to a 25-1 record and a state runner-up finish as a senior, before earning 2020 Big Sky Freshman-of-the-Year accolades at Montana State. She went on to be a three-time first-team All-Big Sky selection at Montana State (2021, 2022, 2023) and a two-time Big Sky Defensive Player of the Year (2021, 2022). She was also the Big Sky Tournament MVP in 2022.
- Junior Allison Weidner was not a state basketball player of the year, but she was Nebraska's overall Girls High School Athlete of the Year in 2021. The two-time first-team all-class all-state pick in basketball was a two-time Class D2 first-team all-state volleyball player and an eight-time Nebraska state track and field champion at Humphrey St. Francis.

HUSKERS TO PLAY AT LEAST 10 GAMES ON BIG NETWORKS

- Nebraska will play a minimum of 10 games on conferenceaffiliated television networks during the 2023-24 regular season.
- The television appearances will come early and often for the Big Red, beginning with a Sunday, Nov. 19 clash with Creighton at Pinnacle Bank Arena that will be televised live by the Big Ten Network with a tip time set for 1 p.m. (CT). It is the first of at least eight regular-season games for the Huskers to be televised by BTN, and each of Nebraska's first four televised home games during the stretch will come against 2023 NCAA Tournament qualifiers (Creighton, Maryland, Indiana,
- Nebraska's Big Ten Conference opener at Michigan State on Saturday, Dec. 9 also will be televised by BTN. Tip time in East Lansing is set for 1 p.m. (CT). In fact, each of NU's first five Big Ten contests will be carried by BTN, including its Big Ten home opener with Maryland, Sunday, Dec. 31 at 1 p.m. (CT). The Huskers will be back on BTN on Thursday, Jan. 4 at Wisconsin. Tip time in Madison will be 8 p.m. (CT).
- Nebraska will face Indiana at Pinnacle Bank Arena on Sunday, Jan. 7 in a game televised by BTN. Game time between the Huskers and Hoosiers will not be announced until late-December, as networks await decisions regarding TV time slots in Week 18 of the NFL season.
- The Huskers will wrap up their fifth consecutive Big Ten game on BTN by playing host to Illinois at Pinnacle Bank Arena on Thursday, Jan. 11 at 7 p.m. (CT).
- The Big Red will be back on BTN when the Huskers travel to lowa City to battle the Hawkeyes on Saturday, Jan. 27 at 1 p.m. (CT). The rematch between Nebraska and Iowa is set for Sunday, Feb. 11 at Noon (CT) at Pinnacle Bank Arena in a game televised by FS1 on Super Bowl Sunday. The NFL's championship game does not kick off until 5:30 p.m. (CT), so Husker fans will have plenty of time to come and participate in Play4Kay Day - Nebraska's Pink Game - to promote cancer awareness and support cancer survivors and those currently battling cancer.
- The Huskers will make their first-ever appearance on Peacock when they travel to Ohio State on Wednesday, Feb. 14. Tip off on Valentine's Day in Columbus against the Buckeyes is set for 6 p.m.
- Nebraska will make its eighth scheduled BTN appearance against Northwestern at Pinnacle Bank Arena on Tuesday, Feb. 20 at 8 p.m. (CT).
- The Big Red could be back on BTN for a ninth time in the regular-season finale at Illinois on Sunday, March 3, but that network designation and tip time will not be announced until February.
- All rounds of the Big Ten Tournament at the Target Center in Minneapolis (March 6-10) will be televised by the conference's television partners. All first-round games will be televised by Peacock on Wednesday, March 6, before BTN carries every game from the second round through the semifinals (March 7-9). The Big Ten Championship Game will be televised by CBS on Sunday, March 10.
- All of Nebraska's non-televised home games and all of the Big Red's non-televised Big Ten road games will be live streamed to subscribers of B1G+.

EB leads at the half 7. EB trails at the half 1. EB is tied at the half 0. EB leads after 3rd quarter 8. EB trails after 3rd quarter 0. EB tied after 3rd quarter 0. EB tied after 3rd quarter 0. EB in overtime 0. EB attempts more FG than opponent 5. EB attempts fewer FG than opponent 5.	EB trails after 1st quarter	1-2
EB trails at the half 0.00 EB is tied at the half 0.00 EB leads after 3rd quarter 0.00 EB trails after 3rd quarter 0.00 EB tied after 3rd quarter 0.00 EB in overtime 0.00 EB attempts more FG than opponent 5.00 EB attempts fewer FG than opponent 5.00 EB is in opponent 5.00 EB attempts fewer FG than opponent 5.00 EB is in opponent 5.00 EB attempts fewer FG than opponent 5.00 EB is in	EB tied after 1st quarter	1-0
EB is tied at the half EB leads after 3rd quarter EB trails after 3rd quarter EB tied after 3rd quarter EB in overtime EB attempts more FG than opponent EB attempts fewer FG than opponent 5-	EB leads at the half	7-0
EB leads after 3rd quarter 8: EB trails after 3rd quarter 0: EB tied after 3rd quarter 0: EB in overtime 0: EB attempts more FG than opponent 5: EB attempts fewer FG than opponent 5:	EB trails at the half	1-2
EB trails after 3rd quarter 0. EB tied after 3rd quarter 0. EB in overtime 0. EB attempts more FG than opponent 3. EB attempts fewer FG than opponent 5.	EB is tied at the half	0-0
EB tied after 3rd quarter 0- EB in overtime 0- EB attempts more FG than opponent 3- EB attempts fewer FG than opponent 5-	EB leads after 3rd quarter	8-0
EB in overtime 0. EB attempts more FG than opponent 3. EB attempts fewer FG than opponent 5.	EB trails after 3rd quarter	0-2
EB attempts more FG than opponent 5- EB attempts fewer FG than opponent 5-	EB tied after 3rd quarter	0-0
EB attempts fewer FG than opponent 5	EB in overtime	0-0
EB attempts fewer FG than opponent 5	EB attempts more EG than opponent	3-1
		5-1
Eb attempts same i o as opponent		0-0
	EB accompts same 1 G as opponent	

NEB has better FG Pct. than opponent NEB has worse FG Pct. than opponent

NEB shoots 50 percent or better FG NEB shoots less than 50 percent FG

NEB shoots 40 percent or better FG NEB shoots less than 40 percent FG

NEB shoots more FT than opponent NEB shoots fewer FT than opponent

NEB makes more FT than opponent NEB makes fewer FT than opponent NEB makes same FT as opponent

NEB has fewer rebounds than opponent NEB has same rebounds as opponent

NEB has more O-rebounds than opponent NEB has fewer O-rebounds than opponent NEB has same O-rebounds as opponent

NEB has fewer assists than opponent NEB has same assists as opponent

NEB has fewer turnovers than opponent NEB has same turnovers as opponent

NEB has fewer steals than opponent NEB has same steals as opponent

NEB has fewer blocks than opponent NEB has same blocks as opponent

NEB commits more fouls than opponent NEB commits fewer fouls than opponent

Games are decided by 20 or more points Games are decided by 10 or more points Games are decided by 9 or fewer points Games are decided by 5 or fewer points Games are decided by 3 or fewer points

0-0

Playing on Tuesday Playing on Wednesday Playing on Thursday Playing on Friday Playing on Saturday Playing on Sunday Playing in November Playing in December Playing in January

Playing in February

Playing in March

HUSKERS BY THE NUMBERS NEB leads after 1st quarter 6-0 NEB makes more FG than opponent NEB makes fewer FG than opponent 0-2NEB makes same FG as opponent 0-0 7-1 1-1 NEB has same FG Pct. as opponent 0-0 4-0 4-2 8-2 0-0 5-1 2-1 NEB shoots same FT as opponent 1-0 5-1 2-1 1-0 NEB has more rebounds than opponent 1-1 0-0 6-2 2-0 0-0 7-0 NEB has more assists than opponent 0-2 1-0 3-1 NEB has more turnovers than opponent 4-0 1-1 NEB has more steals than opponent 4-2 2-0 2-0 5-0 NEB has more blocks than opponent 2-2 1-0 5-1 2-1 1-0 NEB commits same fouls as opponent 4-0 6-0 2-2 0-1 0-0 **Overtime Games** 0-0 1-0 Playing on Monday 2-0 1-0 1-0 1-0 2-1 0-1 5-2 3-0 0-0

ASSOCIATED PRESS TOP 25

(MONDAY, DECEMBER 11, 2023) 1-South Carolina (9-0) [36] 900 (1) 2-UCLA (9-0) 861 (2) 3-NC State (10-0) 800 (3) 6-USC (8-0)...... 697 (6) 7-LSU (9-1) 679 (7) 10-Baylor (7-0) 572 (10) 11-Utah (8-2)......498 (11) 12-Kansas State (9-1) 488 (13) 14-Notre Dame (7-1)......459 (14) 16-Virginia Tech (7-2) 391 (15) 17-UConn (6-3)...... 343 (17) 18-Louisville (9-1)......314 (18) 19-Marquette (9-0).......252 (19) 21-Gonzaga (10-2) 165 (23) 22-Florida State (7-3)......113 (20) 23-UNLV (9-0)......103 (NR) 24-Miami (8-0)......100 (NR) 25-North Carolina (6-4) 37 (24) Note: Nebraska 2023-24 opponents in italics. Receiving Votes:

28-TCU (22); 31-Penn State (3); 36-Minnesota (2); T37-Nebraska (1); T37-Michigan State (1)

USA TODAY/WBCA TOP 25 THESDAY DECEMBED 12 2023)

(TUESDAY, DECEMBER 12, 202	25)
1-South Carolina (9-0) [32] 800	(1)
2-UCLA (9-0)	(2)
3-lowa (10-1)	(3)
4-NC State (10-0) 694	(5)
5-USC (8-0)647	(6)
6-LSU (9-1) 643	(4)
7-Texas (10-0) 589	
8-Colorado (9-1)567	(8)
9-Stanford (8-1) 534 (10)
10-Utah (8-2)522	(7)
11-Ohio State (8-1) 482 (11)
12-Notre Dame (7-1) 439 (12)
13-Baylor (7-0) 411 (14)
14-Virginia Tech (7-2) 393 (13)
15-Indiana (8-1)352 (
16-Kansas State (9-1) 334 (16)
17-Louisville (9-1)273 (18)
18-UConn (6-3)272 (17)
19-Marquette (9-0)238 (19)
20-Creighton (7-1)	21)
21-Gonzaga (10-2) 140 (23)
22-Florida State (7-3) 108 (20)
23-Miami (8-0)98 (I	NR)
24-UNLV (9-0) 86 (
25-North Carolina (6-4) 45 (24)
Note: Nebraska 2023-24 opponents in ital	ics.
Receiving Votes:	
28-MIchigan (14); 32-Maryland (4); 35-TCU	(2)

NEBRASKA PUBLIC MEDIA TO TELEVISE THREE GAMES

• The Nebraska women's basketball team will add three games to its television schedule for 2023-24 with Nebraska Public Media producing a trio of regular-season games to be carried statewide, the Huskers announced on Wednesday, Oct. 25.

• The Huskers will make their first appearance of the season on Nebraska Public Media when they play host to 2023 NCAA Tournament qualifier Southern University at Pinnacle Bank Arena on Sunday, Dec. 17 at Noon. The Tigers won the 2023 SWAC tournament championship and will be NU's final home regular-season nonconference opponent of the year.

NEBRASKA ON NPM

Nebraska Public Media TV Opponent Date, Time Southern Dec. 17, Noon Purdue Jan. 31, 7 p.m. Feb. 3, 2 p.m. Rutgers

• The Big Red will be on Nebraska Public Media World in January when the Huskers play host to Big Ten rival Purdue on Wednesday, Jan. 31 at 7 p.m. The Boilermakers also secured a spot in the 2023 NCAA Tournament.

- The Husker's will be on Nebraska Public Media for a statewide television audience just three days later, when Nebraska takes on Rutgers in Lincoln on Saturday, Feb. 3 at 2 p.m.
- All three of Nebraska's women's basketball games produced by Nebraska Public Media also will be streamed live for subscribers of B1G+.

HUSKER BACKCOURT PLAYING WITH DEGREES IN HAND

- Nebraska's 2023-24 roster features a starting backcourt of graduate students, including two-time Ann Meyers-Drysdale Shooting Guard of the Year candidate Jaz Shelley, three-time first-team All-Big Sky point guard Darian White and three-year Division I starter Maddie Krull.
- Shelley, a 5-9 guard from Moe, Australia, earned her bachelor's degree from Nebraska in May of 2023 as an advertising and public relations major. She is pursuing a master's degree in journalism and
- White, a 5-6 guard from Boise, Idaho, earned her bachelor's degree from Montana State in May of 2023 as a community health major. The four-year starting guard for the Bobcats came to Nebraska as a graduate transfer and is seeking a graduate certificate in youth development from UNL.
- Krull, a 5-9 guard from Omaha, Neb., claimed her bachelor's degree from Nebraska in August of 2023 in just three years. Krull, who spent her first two college seasons at South Dakota, was a child, youth and family studies major as an undergraduate. She is pursuing a master's degree in the same field. Krull has two years of basketball eligibility remaining.

HUSKERS ADD TALENTED TRIO FOR 2024-25

- Five-star recruit and reigning Nebraska Gatorade High School Player of the Year Britt Prince headlines a three-player signing class announced by Coach Amy Williams on Nov. 8.
- Prince, a senior at Elkhorn North High School and the No. 28 ranked prospect in the nation by ESPN, joins Amiah Hargrove (Christopher, Illinois) and Lincoln Southwest High School guard Kennadi Williams in Nebraska's trio of 2024-25 newcomers who made their college plans official.
- "Today is an exciting day for Nebraska Women's Basketball with the addition of these three outstanding student-athletes," Williams said. "They are winners who want to be a part of something special. They are committed to developing as people and as basketball players and will fit in perfectly with our team's culture."

BRITT PRINCE, 5-11, G, OMAHA, NEB. (ELKHORN NORTH)

- Through her first three high school seasons, Prince has totaled 1,790 points, 574 rebounds, 362 assists and 276 steals. The Gatorade and Max Preps Nebraska Player of the Year in 2023, Prince averaged 24.2 points, 8.6 rebounds and 6.2 assists while hitting 59 percent of her shots from the floor, including 46 percent of her three-pointers, and 92 percent of her free throws while playing for her mother and coach Ann Prince at Elkhorn North.
- One of 50 candidates nationally for the 2024 Naismith Trophy High School Girl's Player of the Year Award, Prince was a 2023 adidas All-American and a Max Preps Junior Second-Team All-American. She is a three-time Super State and All-Nebraska selection who led the Wolves to three consecutive Class B state championships. At the 2023 state tournament, Prince totaled 84 points on 29-of-40 shooting, including 10-of-14 from long range. She was also a perfect 16-for-16 at the free throw line. During the regular season, Prince recorded a triple-double with 33 points, 11 rebounds and 10 assists in a win over Hastings.
 - "Britt is an extremely gifted athlete and when

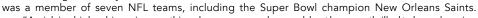
USKERS

you partner that with an intense passion for basketball, a work ethic that is unmatched, high character, and a winning mindset, the result is something special," Williams said. "It has been amazing to watch Britt utilize her unique talents to accomplish so much already in her basketball journey, and we cannot wait for that to continue into her college career here as a Husker. Britt's decision to stay home and represent her home state says a lot about Husker Nation and how special it is to play for Nebraska."

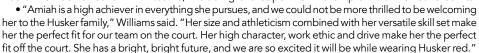
- A talented all-around athlete, the 5-11 Prince finished fifth at the state cross country championships as a freshman, before winning state titles as a member of the 4x400 relay team on the track as both a freshman and sophomore. She also won state gold in the 800-meter run as a sophomore, after taking silver in the event as a freshman. She added another relay gold in the 4x800 relay as a sophomore after taking silver as a freshman.
- An Academic All-State selection in both cross country and basketball in 2023, Prince is a member of National Honor Society and the Honor Roll at Elkhorn North.
- "I chose Nebraska because I have grown up a Husker fan and I have dreamed about playing for Nebraska ever since I was a little kid," Prince said. "I believe the program is headed in a great direction and I have developed great relationships with both the players and coaches."

AMIAH HARGROVE, 6-2, G/F, CHRISTOPHER, ILL. (CHRISTOPHER)

- Hargrove, a 6-2 wing at Christopher High School in Illinois, averaged 24.7 points, 9.7 rebounds, 1.4 assists, 2.2 steals and 1.3 blocks while hitting 62.8 percent of her shots from the field and 85 percent of her free throws as a junior in 2022-23. The three-time Illinois Class 1A all-state selection was the 2023 Associated Press Illinois Class 1A Player of the Year and a two-time Southern Illinois Girls Basketball Player of the Year. She was also a three-time conference MVP and three-time all-conference selection.
- An explosive all-around athlete, Hargrove erupted for a career-high 55 points against Salem and 51 points against Cobden. She led Christopher High School to a state runner-up finish after capturing sectional and super-sectional titles. She has also fueled the Bearcats to a trio of conference championships and two regional crowns.
- Over the past two high school seasons, Hargrove has totaled 1,408 points, 550 rebounds and 146 steals. Her father, Anthony, was an NFL defensive end from 2004 to 2013. He was drafted out of Georgia Tech by the St. Louis Rams and




HARGRO



- Hargrove also has competed in volleyball, softball and track and field, while earning third-team Academic All-America honors. She was a member of the High Honor Roll and National Honor Society at Christopher and plans to major in marine biology at Nebraska.
 - Hargrove chose Nebraska over Creighton, Missouri, Illinois and Marquette.
- "I chose Nebraska because it was the perfect fit for me," Hargrove said. "From the Lincoln community to the coaching staff, it instantly reminded me of home. I know that sounds cliche, but it is so true. I cannot wait to be a Husker!"

KENNADI WILLIAMS, 5-4, G, LINCOLN, NEB. (LINCOLN SOUTHWEST)

- Williams will become a Husker after an outstanding career as a multi-sport star at Lincoln Southwest. The daughter of Husker Head Coach Amy Williams, Kennadi was the 2022 Lincoln Journal Star High School Female Athlete of the Year and the Girls Basketball Player of the Year as a sophomore. She helped the Silver Hawks to a state runner-up finish as a sophomore, scoring 24 points in the Class A state quarterfinal game. During her sophomore season, she averaged 11.9 points, 3.2 assists and 3.0 steals per game while earning second-team Super State honors.
- She missed much of her junior year after suffering a knee injury in June of 2022, but returned to the court in mid-February to lead Southwest back to the state tournament, scoring 23 points in the state quarterfinals as a junior.
- "It is a special day for us to be officially adding Kennadi to the Husker women's basketball family. She has been passionate about this program since we came to Lincoln, and it is her dream to represent the Huskers and help push this program to national prominence," Williams said.



"She is a tough competitor, a gifted athlete, and an amazing teammate who will do whatever it takes to help her team win. I am really looking forward to sharing this experience with her."



2023-24 BIG TEN STANDINGS

Team	Big Ten (Overall)
lowa	10-1 (1-0)
Minnesota	9-1 (1-0)
Indiana	8-1 (1-0)
Ohio State	8-1 (1-0)
Nebraska	8-2 (1-0)
Michigan	8-2 (1-0)
Maryland	8-3 (1-0)
Michigan State	7-2 (0-1)
Penn State	7-3 (0-1)
Illinois	5-3 (0-1)
Purdue	6-4 (0-1)
Wisconsin	5-4 (0-1)
Rutgers	6-6 (0-1)
Northwestern	3-6 (0-1)

BIG TEN PRESEASON TOP 5

Coaches Media
1. Iowa 1. Iowa
2. Ohio State 2. Indiana
3. Indiana 3. Ohio State
4. Maryland 4. Maryland
5. Illinois 5. Michigan

PRESEASON ALL-BIG TEN (COACHES)

Makira Cook, Sr., G, Illinois Mackenzie Holmes, Gr., F, Indiana Caitlin Clark, Sr., G, Iowa Shyanne Sellers, Jr., G, Maryland Laila Phelia, Jr., G, Michigan Mara Braun, So., G, Minnesota Alexis Markowski, Jr., C/F, Nebraska Jaz Shelley, Gr., G, Nebraska Cotie McMahon, So., F, Ohio State Jacy Sheldon, Gr., G, Ohio State Makenna Marisa, Sr., G, Penn State

PRESEASON ALL-BIG TEN (MEDIA)

Makira Cook, Sr., G, Illinois
Mackenzie Holmes, Gr., F, Indiana
Caitlin Clark, Sr., G, Iowa
Shyanne Sellers, Jr., G, Maryland
Laila Phelia, Jr., G, Michigan
Alexis Markowski, Jr., C/F, Nebraska
Jaz Shelley, Gr., G, Nebraska
Cotle McMahon, So., F, Ohio State
Jacy Sheldon, Gr., G, Ohio State
Makenna Marisa, Sr., G, Penn State
Preseason Player of the Year: Caitlin Clark, Iowa

NEBRASKA BIG TEN HONORS

Freshman of the Week: Natalie Potts (Nov. 13, Nov. 27, Dec. 11) Honor Roll: Alexis Markowski (Nov. 13, Nov. 20, Dec. 4) Jaz Shelley (Dec. 11)

BIG TEN UPCOMING SCHEDULE

Tuesday, Dec. 12 Towson at Maryland, 10 a.m. (B1G+)

Wednesday, Dec. 13 Grambling State at Minnesota, 11 a.m. (B1G+) Rutgers at Princeton, 6 p.m. Northwestern at DePaul, 7 p.m. (FloHoops) Wisconsin at St. Thomas, 7 p.m. (Summit)

Friday, Dec. 15 Grand Valley State at Ohio State, 5 p.m. (B1G+)

Saturday, Dec. 16 Miami (Ohio) at Michigan, 10 a.m. (B1G+) Cleveland State vs. Iowa, 6 p.m. (BTN)

Sunday, Dec. 17 Bradley at Northwestern 2 p.m. (B1G+) Purdue at Notre Dame, 11 a.m. (ACCN) St. Francis (Pa.) at Penn State, Noon (B1G+) Central Michigan at Michigan State, 1 p.m. (B1G+) Southern at Nebraska, Noon (B1G+) Missouri at Illinois, 3 p.m. (BTN) Virginia Tech at Rutgers, 4:30 p.m. (B1G+)

NU CAREER 20-POINT GAMES Jaz Shelley (14) at Minnesota (2/15/23) 37 32 31 30 29 26 24 24 22 21 21 20 vs. Mississippi State (11/26/22) vs. Illinois (3/3/22) Wisconsin (12/7/22) vs. Drexel (11/26/21) at Maryland (12/4/22) at Illinois (2/22/23) vs. Michigan State (3/2/23) Kansas (12/21/22) Georgia Tech (12/2/23) Prairie View A&M (11/11/21) vs. Michigan (12/28/22) at Illinois (2/12/22) at Wisconsin (2/23/22) Alexis Markowski (11) at lowa (1/16/22) 27 24 23 23 23 22 21 20 20 Creighton (11/19/23) Tarleton (11/22/22) at Penn State (2/17/22) at Ohio State (2/10/22) Purdue (1/30/22) vs. Wyoming (12/18/22) vs. Illinois (3/3/22) at Drake (11/19/22) Alcorn State (11/14/23) Michigan (1/4/22) Annika Stewart (2) vs. Texas A&M-Corpus Christi (11/25/22) 23 Wyoming (12/22/21) 21 Allison Weidner (2) Minnesota (2/20/22) 23 Houston Christian (11/11/22) 20 Natalie Potts (1) vs. Lamar (11/23/23) 22

NU CAREER DOUBLE FIGURE GA	AMES
Player (Years)	Games
1. Alexis Markowski (2021-present)	54
2. Jaz Shelley (2021-present)	50
3. Annika Stewart (2021-present)	19
4. Allison Weidner (2021-present)	14
5. Callin Hake (2023-present)	8
Maddie Krull (2023-present)	8
Natalie Potts (2024-present)	8
8. Darian White (2024-present)	5
9. Logan Nissley (2024-present)	4
10. Kendall Coley (2021-present)	2
Jessica Petrie (2024-present)	2
12.Kendall Moriarty (2022-present)	1

HUSKER DOUBLE-DOU	JBLES
Player (Years)	Double-Doubles
1. Alexis Markowski (2022-pres	sent) 27
2. Jaz Shelley (2021-present)	11
3. Allison Weidner (2021-prese	nt) 2
4. Natalie Potts (2024-present)	
Darian White (2024-present)	1

HUSKERS READY TO PACK PBA

- Nebraska women's basketball formally kicked off its "Pack PBA" promotion for 2023-24, when Coach Amy Williams made the official announcement on Wednesday, Nov. 8.
- The Huskers plan to Pack PBA when they take on defending Big Ten regular-season champion Indiana on Sunday, Jan. 7 at Pinnacle Bank Arena.
 Sunday, Jan. 7 will be Alumni Day in Lincoln, with the Nebraska women's basketball program honoring the 2014 Big Ten Tournament Champion Huskers on the 10th anniversary of winning the conference title. The 2014 Huskers will be welcomed back to PBA, along with the 2013 NCAA Sweet Sixteen Huskers.

 On Nov. 18, Nebraska announced the Huskers
- would be retiring the No. 35 jersey worn by 2014 first-team All-American Jordan Hooper. The ceremony will be part of Pack PBA/Alumni Day.
- Last season, Nebraska set a program home attendance record of 14,289 on Play4Kay Day in its first-ever Pack PBA game on Feb. 18, 2023.

- A four-year varsity letter winner in basketball and softball while also starring in soccer at Lincoln Southwest, the 5-4 Williams was a Class A all-state selection and a member of the Nebraska Class A All-Tournament Team in 2022. She was also an honorable-mention all-state choice in 2023. She plans to play both basketball and softball as a Husker. She led Southwest to a Class A state semifinal appearance as senior a in softball, leading Class A in runs scored. She missed her junior year with injury. As a sophomore, Williams batted .362 with six home runs, seven doubles and 29 RBIs as a shortstop and center fielder while helping the Silver Hawks to a Class A state championship. She also helped the Southwest soccer team to the state tournament.
- "I chose Nebraska because I love the culture and team chemistry between all of the girls," Williams said. "It's also close to home."

HUSKERS FACED HISTORIC STRENGTH OF SCHEDULE

- Nebraska finished 2022-23 with an 18-15 record after facing arguably its strongest schedule in school history with 12 games against Associated Press Top 25 opponents at game time.
- Since joining the Big Ten (2011-12), the Huskers had not played more than eight games in a season vs. AP Top 25 foes prior to 2022-23.
- Nebraska's second game with Iowa (Feb. 18) was its fifth against an AP Top 10 team in 2022-23. The Huskers have never faced more than five AP Top 10 teams in the same season. In fact, Nebraska played six games against teams that entered the NCAA Tournament ranked in the AP top seven nationally, including No. 2 Indiana (1), No. 3 Iowa (2), No. 4 Virginia Tech (1) and No. 7 Maryland (2).

 Nebraska's Big Ten road wins at No. 25 Illinois (90-57, +33, Feb. 22) and at No. 20 Maryland (90-67, +23, Dec. 4) represent the largest road victory margins in school history against AP Top 25 teams.

NEBRASKA'S 2022-23 NET NOTES

- The Huskers, who finished No. 41 in the final NET rankings, played 20 games against final NCAA NET Top 64 teams, including 5-Indiana (1), 6-Iowa (2), 7-Virginia Tech (1), 11-Maryland (2), 16-Ohio State (1); 23-Creighton (1); 25-Michigan (2); 30-Kansas (2); 32-Mississippi State (1); 43-Illinois (2); 45-Michigan State (2); 50-Purdue (1), 51-Drake (1), 64-Northern Iowa (1). Nebraska played 22 games against final NET Top 100 teams (88-Penn State, 95-Wyoming).
- Nebraska notched six wins over NCAA NET Top 50 teams (Maryland, Kansas, Mississippi State, Illinois, Michigan State, Purdue).
- The Huskers played 22 games against NET Top 100 teams, posting nine top-100 wins. A total of 13 of NU's 15 losses came against teams ranked in the NET Top 51. All 13 of those losses came to teams that advanced to the 2023 NCAA Tournament.
 - Nebraska played 19 games in 2022-23 against teams that recorded 20 wins on the season.
- Nebraska played 21 games against NCAA or WNIT postseason teams in 2022-23. The Huskers also played two games against Michigan State, which was postseason eligible but chose not to participate in the WNIT.

HUSKER OPENER FEATURED LIFE SKILLS PEP RALLY

- Nebraska's regular-season opener with Northwestern State (Nov. 6, noon) included the annual Life Skills Sportsmanship Pep Rally.
- The 2023 Nebraska Life Skills Sportsmanship Pep Rally, which was cosponsored by the Nebraska High School Hall of Fame, featured messages from Husker student-athletes and coaches. This year, the Huskers welcomed 2,966 students and 348 accompanying staff members from 62 schools across the state of Nebraska.
- The 2023 opener marked the fifth time (2013, 2019, 2021, 2022) Pinnacle Bank Arena and Nebraska women's basketball have teamed with the Nebraska High School Hall of Fame to host the Pep Rally for middle grades students. The students and accompanying staff were provided complimentary water from Pepsi and pizza from Nebraska Athletics.
- The Sportsmanship Pep Rally began at 9:30 a.m. on the main court at Pinnacle Bank Arena and featured messages from Nebraska Head Coach Amy Williams and Husker women's basketball players Annika Stewart and Callin Hake, along with appearances by Olympian Jordan Larson and Husker Bekka Allick (volleyball) and All-American men's gymnast Taylor Christopulos. World champion jump roper Tori Boggs also performed at both the rally and at halftime of the men's and women's games. The Sportsmanship Pep Rally concluded at 10:45 a.m.
- A group of Valentine Middle School students traveled nearly five hours and just over 300 miles, making the longest journey to the pep rally for the second consecutive year. A strong representation of Northeast, Southeast and Central Nebraska community schools are also attending, including 160 from Raymond Central and well over 100 each from Centennial, Fort Calhoun, Freeman, Malcolm, North Bend Central and Seward public schools.

HUSKERS SMASH SINGLE-GAME ATTENDANCE RECORD

- Nebraska shattered its single-game attendance record by attracting 14,289 fans for Pack PBA on Play4Kay Day at Pinnacle Bank Arena (Feb. 18, 2023) vs. No. 7 Iowa.
- Nebraska's Pack PBA crowd eclipsed its previous women's basketball attendance mark of 13,595 fans (sellout) against Missouri at the Devaney Center on Feb. 27, 2010. NU drew 10 straight crowds of more than 10,000 fans at the Devaney Center in 2009-10.

SEASON-OPENING

SCHEDULE STRENGTH

Season

2022-23

2000-01

2001-02

2009-10

2008-09

2007-08

1999-00

AP Top 25 Foes

12

11

10

10

ATTENDANCE Nebraska's Best Crowds for Home Openers Game (Year) Crowd 1. UCLA (2013) 9,750 2. NSU (2023) 7,065 2. Omaha (2022) 6,233 3. NC A&T (2012) 5.584 4. Ala. A&M (2019) 5,250

- ullet The record Pack PBA crowd also eclipsed the previous Pinnacle Bank Arena record crowd of 9,750 to open its stay in the arena with a win over UCLA on Nov. 8, 2013. The home-opening crowd at PBA is also a Nebraska non-conference record.
- Nebraska ranked No. 13 nationally in average home attendance (5,761) over 17 games in 2022-23. It was an increase of 1,282 fans per contest at Pinnacle Bank Arena over 2021-22, when Nebraska averaged 4,489 fans while going 16-1 at home.
- The Huskers have ranked among the top 25 nationally in attendance for 13 consecutive seasons (not including 2020-21 when no fans were allowed at Pinnacle Bank Arena).
- In 155 games with attendance allowed (excludes 11 games during COVID pandemic in 2020-21), the Huskers have averaged 5,070 fans per game (785,878 total fans/155 games).
- Nebraska produced its top attendance season in school history by ranking No. 7 nationally with a record 7,390 fans per game at the Bob Devaney Sports Center in 2009-10. The Huskers went 16-0 at the Devaney Center on their way to a perfect 29-0 record, a Big 12 title and a No. 1 seed in the NCAA Tournament.

BIG RED DOMINANCE AT PINNACLE BANK ARENA

- Nebraska tied a school record by winning 16 home games at Pinnacle Bank Arena in 2021-22. The Huskers finished 16-1, matching the 1997-98 (16-0), 2009-10 (16-0) and 2013-14 (16-2) teams for most home wins. Coach Amy Williams was a senior quard on Nebraska's 1997-98 team coached by 2022 Women's Basketball Hall of Fame inductee Paul Sanderford.
- Nebraska's 16 home wins matched UNLV for the most regular-season home wins in NCAA Division I women's basketball in 2021-22.
- The Huskers didn't just win at home, they won big, posting the largest home combined cumulative margin of victory in school history despite losing a game to Big Ten co-champion Iowa (Jan. 9). The 2021-22 Huskers produced a total home victory margin of 429 points (25.2 ppg). The 2009-10 Huskers that earned a No. 1 seed in the NCAA Tournament and finished No. 3 in the AP final regular-season poll won their 16 games by a total of 388 points (24.3 ppg).
- Nebraska delivered double-digit margins in 15 of 16 home wins, including wins over top-10 Michigan (79-58) and Indiana (72-57) teams, with only 2022 NCAA Elite Eight qualifier Creighton falling by single digits (67-62).
- The Huskers also ranked No. 14 nationally in total attendance (76,317) and 18th in average home attendance (4,489).
- Over 17 games in 2022-23, Nebraska ranked No. 13 nationally in average home attendance (5,761) for an increase of 1,272 fans per game. The Huskers went 12-5 at Pinnacle Bank Arena in 2022-23.

NEBRASKA'S HISTORY OF HOME SUCCESS

- The Huskers are 511-174 (.746) all-time at home, including 5-1 in 2023-24.
- Nebraska tied the school record for home victories by going 16-1 at Pinnacle Bank Arena in 2021-22. NU has posted double-figure home victory totals 17 times in the last 20 seasons.
- The Huskers were 15-4 at Pinnacle Bank Arena in 2015-16 after going 12-3 (13-3 at home) in 2014-15. The Huskers are 122-44 (.735) all-time at PBA since the building opened in 2013-14. The Big Red went 16-2 at home in 2013-14, suffering their only Big Ten loss to Purdue, 77-75, on Jan. 19, 2014. NU's 16 home wins in 2013-14 tied the school record for single-season home victories.
- The Huskers played the first regular-season game in arena history against USA Today No. 25 UCLA (Nov. 8, 2013) and rolled to a 77-49 win over the Bruins, NU's first win over an AP Top 25 team came with a 76-56 win over No. 24 Michigan State on Feb. 8, 2014. The Huskers added their first-ever win over an AP Top 10 team at the arena with a 94-74 victory over No. 8 Penn State on Feb. 24, 2014.
- NU won its first Big Ten home game at Pinnacle Bank Arena with a 66-65 thriller over Northwestern Jan. 2, 2014, before an 88-85 win over Minnesota on Jan. 16, 2014, marked the first overtime game.
 - NU suffered its first loss at the arena to Washington State (76-72) on Nov. 30, 2013.
- Nebraska notched its first postseason home victory at Pinnacle Bank Arena with its 74-65 win over Missouri State (March 15, 2023), before adding a 77-57 win over Northern Iowa in the second round (March 19, 2023). It marked the first time Nebraska had ever won two home games in the same postseason tournament (NCAA or WNIT). NU's only other postseason home game at PBA came with a 64-62 loss to Northern Iowa (March 17, 2016). The Huskers are 4-3 all-time in Lincoln in Postseason WNIT games, including 4-1 against Missouri Valley Conference opponents.
- The Huskers are 47-3 all-time in home season openers, following a 90-42 win over Northwestern State on Nov. 6, 2023. Nebraska has won 17 of its last 18 season openers.
- Nebraska played in the Devaney Center from 1976-77 through 2012-13, and added one appearance at Devaney against Utah on Nov. 23, 2014. The Huskers own a 389-130 record at the Devaney Center, including 146-88 (.624) mark in conference play.

HUSKERS RADIO NETWORK COVERS WORLD

- The Huskers Radio Network is in its second season of producing and marketing the live broadcasts of Nebraska women's basketball in 2023-24, but play-by-play announcer Matt Coatney and color commentator Jeff Griesch team up for their 23rd season as the Husker broadcast team.
- The Huskers Radio Network will carry every game, home and away, around the world for free on Huskers.com, marking the 23rd year that all of Nebraska's women's basketball games have been free and available to fans. In addition to carrying every women's basketball game free on Huskers.com, the Huskers Radio Network flagship stations B107.3 FM-KBBK (Lincoln) and ESPN 590 AM-KXSP (Omaha) provide strong signals for Husker women's basketball. When a network conflict occurs in Omaha, the Huskers also can be heard on CD105.9 FM-KKCD. 880-AM-KRVN (Lexington) also provides a huge AM



NEBRASKA IN BIG TEN STATISTICS

TEAM (Final 2022-23) 2nd - Total Rebounds - 40.5 rpg 2nd - 3FG Made - 8.2 pg 3rd - Defensive Rebounds - 28.5 rpg 3rd - Rebound Margin - +4.5 rpg 3rd - Opponent FG Pct. - .395 4th - Offensive Rebounds - 12.0 rpg 4th - Attendance - 5,761 5th - Scoring Defense - 65.3 ppg 5th - Blocked Shots - 3.5 bpg 7th - Assists - 15.9 apg 7th - Assist-to-Turnover Ratio - 1.04 7th - Opponent 3FG Pct. - .312 8th - Opponent Rebounds - 36.0 rpg

8th - Scoring Margin - +6.0 ppg 9th - Scoring Offense - 71.2 ppg 10th - 3FG Pct. - .327 10th - Free Throw Pct. - .710 10th - Turnover Margin - -0.2 pg 11th - Field Goal Pct. - .412

11th - Opponent FT Pct. - .702 11th - Steals - 7.4 spg

INDIVIDUAL (Final 2022-23)

Scoring - Jaz Shelley - 16th (14.5 ppg) Rebounds - Alexis Markowski - 2nd (9.8 rpg) Isabelle Bourne - 11th (6.7 rpg)

Assists - Jaz Shelley - 3rd (6.2 apg)
Assist-to-Turnover - Jaz Shelley - 8th (1.8 FT Pct. - Jaz Shelley - 7th (.849)
3FG Pct. - Jaz Shelley - 7th (.361)
FG Pct. - Isabelle Bourne - 9th (.494)
3FGM Per Game - Jaz Shelley - 3rd (2.4)
Steals - Jaz Shelley - 13th (1.7 spg) Steals - Jaz Shelley - 13th (1.7 spg) Blocks - Alexis Markowski - 8th (0.9 bpg) Jaz Shelley - 24th (0.7 bpg) Minutes - Jaz Shelley - 1st (36.0 mpg)



NEBRASKA IN NCAA RANKINGS

TEAM (Final 2022-23) 13th - Attendance - 5,761 23rd - 3FG Attempts Per Game - 25.2 27th - 3FG Made Per Game - 8.2 27th - Defensive Rebounds Per Game - 28.5 31st - Assists Per Game - 15.8 apg 40th - Rebounds Per Game - 40.5 rpg 61st - Rebound Margin - +4.5 rpg 64th - Scoring Offense - 71.2 ppg 67th - Assist-to-Turnover - 1.04 94th - Scoring Margin - +6.0 ppg

INDIVIDUAL (Top 100 rankings)
Assists - Jaz Shelley - 9th (206)
Assists Per Game - Jaz Shelley - 13th (6.2 apg)
Rebounds - Alexis Markowski - 21st (322)
Double-Doubles - Alexis Markowski - 23rd (15) Rebounds Per Game - Alexis Markowski - 29th (9.8 rpg) Minutes Per Game - Alexis Markowski - 24th (9.6 rpg Minutes Per Game - Jaz Shelley - 42nd (36.0) 3FG Made - Jaz Shelley - 42nd (79) 3FG Attempts - Jaz Shelley - 44th (219) 3FGM Per Game - Jaz Shelley - 64th (2.4) FG Pct. - Isabelle Bourne - 72nd (.494) 3FG Pct. - Jaz Shelley - 82nd (.361) Assist-to-Turnover - Jaz Shelley - 84th (1.79)

NEBRASKATRIPLE-DOUBLES (5)

THE PROPERTY OF THE PROPERTY O	-
Player	
Jaz Shelley (vs. UNCW, Dec. 5, 2023)	2
19 points, 10 rebounds, 11 assists	
Jaz Shelley (vs. NC Central, Nov. 20, 2021)	
14 points, 10 rebounds, 10 assists	
Kate Cain (vs. FAU, Dec. 19, 2017)	1
22 points, 14 rebounds, 11 blocked shots	
Natalie Romeo (vs. Northwestern, Feb. 28, 2016)	1
12 points, 10 rebounds, 10 assists	
Lindsey Moore (vs. Florida A&M, Jan. 2, 2011)	1
12 points, 10 rebounds, 11 assists	

MERDASKA CADEED ASSISTS

NEDRASILA CAREER ASS	
Player (Years)	Assists
1. Lindsey Moore (2010-13)	699
2. Meggan Yedsena (1991-94)	696
3. Rachel Theriot (2013-16)	626
4. Jina Johansen (2002-05)	567
5. Nicole Kubik (1997-00)	563
6. Sam Haiby (2019-23)	477
7. Hannah Whitish (2017-20)	470
8. Amy Stephens (1986-89)	444
9. Jaz Shelley (2022-present)	415
10. Stacy Imming (1984-87)	402
3(112121)	

NEBRASKA GAME 3FG MADE

Game	3FGM
1. vs. Vermont, Nov. 13, 2010	17
2. vs. UNCW, Dec. 5, 2023	16
vs. Penn State, Feb. 24, 2014	16
4. vs. Illinois, March 3, 2022	15
5. vs. Omaha, Nov. 7, 2022	14
at Iowa, Jan. 16, 2022	14
vs. NC Central, Nov. 20, 2021	14
vs. Miss. Valley St., Nov. 15, 2011	14

HUSKER 30-POINT QUARTERS	5
Game, Quarter	Points
1. vs. San Jose St., Dec. 8, 2018 (4th)	34
at Iowa, Jan. 28, 2018 (2nd)	34
vs. FAU, Dec. 19, 2017 (4th)	34
4. vs. Georgia Tech, Dec. 2, 2023 (3rd)	33
at Minnesota, Feb. 15, 2023 (3rd)	33
vs. Omaha, Nov. 7, 2022 (3rd)	33
vs. NC Central, Nov. 20, 2021 (2nd)	33
vs. Prairie View A&M, Nov. 11, 2021 (3rd)	
vs. Michigan, Dec. 28, 2018 (4th)	33
10.vs. NC Central, Nov. 21, 2015 (4th)	32
11. vs. UNCW, Dec. 5, 2023 (2nd)	31
vs. UNCW, Dec. 5, 2023 (21d)	31
vs. TCU, Nov. 25, 2023 (3rd)	31
at Northwestern, Feb. 17, 2021 (4th)	31
	31
vs. Denver, Dec. 15, 2018 (1st)	
16. vs. Northwestern, Feb. 26, 2023 (3rd)	30
at Northwestern, Feb. 6, 2023 (1st)	30
at Maryland, Dec. 4, 2022 (4th)	30
vs. Minnesota, Feb. 20, 2022 (3rd)	30
at Iowa, Jan. 16, 2022 (1st)	30
vs. Maine, Nov. 9, 2021 (3rd)	30
vs. Alabama A&M, Nov. 14, 2021 (3rd)	30
vs. Penn State, Feb. 21, 2021 (3rd)	30

NEBRASKA NCAA APPEARANCES

15 Appearances, 23 Games (8-15)				
Season (Sd.)	Opponent	Site	Result	
2022 (8)	vs. (9) Gonzaga	Louisville, Ky.	L, 55-68	
2018 (10)	vs. (7) Arizona St.	Austin, Texas	L, 62-73	
2015 (9)	vs. (8) Syracuse	Columbia, S.C.	L, 69-72	
2014 (4)	vs. (12) BYU	Los Angeles, Calif.	L, 76-80	
2014 (4)	vs. (13) Fresno St.	Los Angeles, Calif.	W, 74-55	
2013 (6)	vs. (2) Duke	Norfolk, Va.	L, 45-53	
2013 (6)	at (3) Texas A&M	College Station, Texas	W, 74-63	
2013 (6)	vs. (11) Chattanooga	College Station, Texas	W, 73-59	
2012 (6)	vs. (11) Kansas	Little Rock	L, 49-57	
2010 (1)	vs. (4) Kentucky	Kansas City	L, 67-76	
2010 (1)	vs. (8) UCLA	Minneapolis	W, 83-70	
2010 (1)	vs. (16) Northern Iowa	Minneapolis	W, 83-44	
2008 (8)	at (1) Maryland	College Park, Md.	L, 64-76	
2008 (8)	vs. (9) Xavier	College Park, Md.	W, 61-58	
2007 (9)	vs. (8) Temple	Raleigh, N.C.	L, 61-64	
2000 (12)	vs. (5) Boston College	Charlottesville, Va.	L, 76-93	
1999 (11)	vs. (6) Kentucky	Los Angeles	L, 92-98	
1998 (9)	at (1) Old Dominion	Norfolk, Va.	L, 60-75	
1998 (9)	vs. (8) New Mexico	Norfolk, Va.	W, 76-59	
1996 (9)	vs. (8) Colo. St.	Stanford, Calif.	L, 62-66	
1993 (6)	at (3) USC	Los Angeles	L, 60-78	
1993 (6)	vs. (11) San Diego	Lincoln	W, 81-58	
1988 (5)	at (4) USC	Los Angeles	L, 82-100	

signal statewide in central Nebraska, while more than 20 stations carry the Huskers Radio Network's women's basketball coverage across the state and the Midwest.

- Inside Pinnacle Bank Arena, fans can access the direct radio call of the game at 87.7 FM.
- Nebraska's game against Southern will be Coatney and Griesch's 744th women's basketball broadcast together, more than any other Husker radio broadcast team across all sports in history. The 2022-23 regular-season opener with Omaha was their 700th broadcast together.
- Griesch also has an active streak of 703 consecutive Husker games called dating back to Jan. 5, 2003. The last game he missed came against Penn State on Dec. 30, 2002 at the Surf & Slam in San Diego, following the birth of he and his wife Emily's first child, Hollan (21). She is now a junior at the University of Nebraska and has three younger brothers, Jackson (19), Brennan (15) and Isaac (10).
- Griesch continued his streak in 2022-23 despite undergoing open heart surgery on Sept. 28, 2022 to replace his aortic valve. Less than five weeks later, he was on air with Coatney for Nebraska's exhibition game with Washburn. Griesch also had open heart surgery as a junior in high school on May 1, 1990.

NEBRASKA OVERTIME FACTS

- Nebraska is 25-26 all-time in overtime games, including 13-12 at home, 8-11 in true road games and 4-3 on neutral courts in overtime.
 - The Huskers were 2-1 in OT in 2022-23, following a 74-62 OT loss at No. 4 Indiana (Jan. 1).
- Nebraska notched an 85-79 3OT win over No. 20 Kansas at Pinnacle Bank Arena (Dec. 21, 2022). It matched the longest game in school history and was the first triple-overtime game in women's basketball at Pinnacle Bank Arena.
- The Huskers defeated Mississippi State 73-65 in OT at the Puerto Rico Clasico at Roberto Clemente Coliseum in San Juan (Nov. 26, 2022). It marked Nebraska's first overtime game since 2019-20.
- The Huskers, who did not play an overtime game in 2020-21 or 2021-22, were 1-2 in OT in 2019-20 with an 80-74 OT loss to Ohio State (Feb. 2) and a 78-70 OT loss at Michigan State (Dec. 31, 2019). The Huskers opened non-conference road action with a 90-85 OT win at Missouri (Nov. 10, 2019).
- The 2019-20 season marked the first time that Nebraska played three overtime games in the same season since 2011-12 - NU's first season in the Big Ten. In 2011-12, the Huskers played a total of seven OT periods in those three games.
 - Nebraska has never played four overtime games in the same season.
- Nebraska's lone overtime game of 2018-19 also came in the Huskers' first road game of the season, but NU suffered an 87-84 double-overtime loss at Washington State (Nov. 16, 2019). It marked the second straight season that Nebraska played a multi-overtime game (also at Drake, Dec. 9, 2017).
- The Huskers went 1-1 in overtime in 2017-18, including a 69-64 overtime loss to No. 23 Michigan at Pinnacle Bank Arena (Jan. 13). The Huskers won their first overtime game of 2017-18 with an 89-85 double-overtime win at Drake (Dec. 9).
- Nebraska was 1-1 in overtime in 2016-17, including a 76-74 win over Michigan State at Pinnacle Bank Arena to close the regular season (Feb. 26, 2017). The Huskers lost 79-69 in OT to Minnesota at the arena (Feb. 4, 2017).
 - The Huskers are 5-6 in overtime games under Coach Amy Williams.
 - Nebraska is 3-3 in overtime games at Pinnacle Bank Arena.
- Nebraska is 6-2 in multi-overtime games with its most recent contest coming with an 85-79 3OT win over No. 20 Kansas in Lincoln (Dec. 21, 2022). The most recent loss in a multi-overtime game came with an 87-84 2OT setback at Washington State (Nov. 16, 2018) in Pullman. NU's only other loss in a multi-overtime game came to Purdue in the 2012 Big Ten Championship Game, 74-70 in doubleovertime in Indianapolis.
- The Huskers defeated Minnesota 88-85 in overtime on Jan. 16, 2014. It marked the first overtime game in the history of Pinnacle Bank Arena. Nebraska's first overtime game in the history of the Bob Devaney Sports Center also came against Minnesota - a 68-67 win for the Huskers on Dec. 30, 1977.
- The Huskers have played 16 all-time overtime games against Big Ten opponents and own a 5-11 record. NU is 4-8 against Big Ten opponents in OT since joining the conference in 2011-12.
- Nebraska played its fourth OT game in 73 meetings with Missouri in a 90-85 OT win at Mizzou Arena (Nov. 10, 2019). All four OT games against the Tigers were settled in a single overtime period.
- Nebraska's next most frequent overtime opponents are Big Ten foes Purdue, Minnesota and Wisconsin and former Big 12 foe Kansas. The Huskers and Purdue have played three overtime games in 17 all-time meetings. NU's six total OTs Purdue are the most against any team in school history.
- The Huskers also have played three overtime games against Minnesota (29 games), including two of the six overtime games in Pinnacle Bank Arena history.
- Nebraska recently played its third overtime game in history against its most frequest all-time rival, Kansas. The Huskers defeated Kansas 85-79 in 3OT (Dec. 21, 2022). It marked the third overtime game in 85 all-time contests with the Jayhawks. Nebraska improved to 2-1 in OT against KU with all three games coming in Lincoln.
 - In 22 all-time games with Wisconsin the Huskers have played three overtime contests.
- Nebraska has never played back-to-back overtime games at home. The Huskers have played back-to-back overtime games only once in school history, an 83-81 loss to Texas A&M in College Station on Dec. 30, 1985, before returning to Lincoln for an 80-75 win over Eastern Kentucky at the Devaney Center on Jan. 2, 1986.

NEBRASKA'S WINS OVER AP TOP 25 FOES SINCE 1997-98

- 58 Wins Over AP Top 25 Teams at Game Time (Last 25+ Seasons)
- 36 Wins Over AP Top 20 Teams at Game Time
- 26 Wins Over AP Top 15 Teams at Game Time

- 12 Wins Over AP Top 10 Teams at Game Time
- 3 Wins Over AP Top 5 Teams at Game Time

Head Coach Amy Williams (8 Seasons)

(15 Top 25 Wins; 9 Top 20 Wins; 5 Top 15 Wins; 3 Top 10 Wins; 1 Top 5 Win) (10 Top 25 Home Wins; 4 Top 25 Road Wins; 1 Top 25 Neutral Win)

#25 Illinois (Feb. 22, 2023) - 90-57 - Champaign, Ill.

#20 Kansas (Dec. 21, 2022) - 85-79 3OT - Pinnacle Bank Arena

#20 Maryland (Dec. 4, 2022) - 90-67 - College Park, Md.

#10 Michigan (March 4, 2022) - 76-73 - Indianapolis, Ind.

#5 Indiana (Feb. 14, 2022) - 72-55 - Pinnacle Bank Arena

#8 Michigan (Jan. 4, 2022) - 79-58 - Pinnacle Bank Arena

#24 Northwestern (Feb. 17, 2021) - 71-64 - Evanston, III.

#15 Ohio State (Jan. 16, 2021) - 63-55 - Pinnacle Bank Arena

#23 Michigan State (Jan. 10, 2021) - 68-64 - East Lansing, Mich.

#15 Northwestern (Dec. 31, 2020) - 65-63 - Pinnacle Bank Arena

#24 Minnesota (Jan. 4, 2020) - 72-58 - Pinnacle Bank Arena

#24 Michigan State (Feb. 17, 2019) - 82-71 - Pinnacle Bank Arena

#23 Minnesota (Jan. 20, 2019) - 63-57 - Pinnacle Bank Arena Amy Williams)

#20 Iowa (Jan. 16, 2018) - 74-65 - Pinnacle Bank Arena (Amy Williams)

#17 Michigan State (Feb. 14, 2016) - 73-66 - Pinnacle Bank Arena

Head Coach Connie Yori (14 Seasons)

(33 Top 25 Wins; 23 Top 20 Wins; 18 Top 15 Wins; 9 Top 10 Wins; 2 Top 5 Wins) (23 Top 25 Home Wins; 5 Top 25 Road Wins; 5 Top 25 Neutral Wins)

#9 Duke (Dec. 3, 2014) 60-54 Pinnacle Bank Arena

#23 Iowa (March 9, 2014) 72-65 Indianapolis, Ind.

#19 Michigan State (March 8, 2014) 86-58 Indianapolis, Ind.

#8 Penn State (Feb. 24, 2014) 94-74 Pinnacle Bank Arena

#24 Michigan State (Feb. 8, 2014) 76-56 Pinnacle Bank Arena

#9 Texas A&M (March 25, 2013) 74-53 College Station, Texas

#25 Michigan State (Jan. 24, 2013) 59-54 Devaney Center

#24 Florida State (Dec. 8, 2012) 78-77 Devaney Center

#14 Ohio State (March 3, 2012) 77-62 Indianapolis, Ind.

#8 Ohio State (Feb. 26, 2012) 71-57 Devaney Center

#15 Purdue (Feb. 2, 2012) 93-89 3OT West Lafayette, Ind.

#16 Penn State (Dec. 30, 2011) 71-63 University Park, Pa.

#23 USC (Nov. 18, 2011) 68-50 Devaney Center

#22 UCLA (March 23, 2010) 83-70 Minneapolis

#11 Oklahoma (Feb. 24, 2010) 80-64 Norman, Okla.

#13 Iowa State (Feb. 17, 2010) 60-50 Devaney Center

#12 Texas A&M (Feb. 6, 2010) 71-60 Devaney Center

#10 Oklahoma State (Feb. 3, 2010) 88-67 Devaney Center

#9 Baylor (Jan. 17, 2010) 65-56 Waco, Texas

#19 Texas (Jan. 12, 2010) 91-79 Devaney Center

#5 LSU (Dec. 20, 2009) 77-63 Devaney Center

#20 Kansas State (Feb. 25, 2009) 52-47 Devaney Center

#24 Arizona State (Dec. 28, 2008) 62-58 Devaney Center

#21 Texas A&M (Jan. 23, 2008) 73-60 Devaney Center

#15 Texas (Jan. 9, 2008) 56-45 Devaney Center

#13 Baylor (Feb. 3, 2007) 76-67 Devaney Center

#25 Kansas State (Jan. 17, 2007) 70-63 Devaney Center

#18 New Mexico (Nov. 13, 2006) 66-59 Tempe, Ariz. #14 Iowa State (Feb. 12, 2005) 88-59 Devaney Center

#2 Baylor (Jan. 12, 2005) 103-99 3OT Devaney Center

#9 Kansas State (Jan. 24, 2004) 81-63 Devaney Center

#13 Ohio State (Dec. 12, 2003) 60-55 Devaney Center

#25 Cincinnati (Dec. 15, 2002) 65-55 Devaney Center

Head Coach Paul Sanderford (5 Seasons)

(10 Top 25 Wins; 4 Top 20 Wins; 3 Top 15 Wins; 0 Top 10 Wins; 0 Top 5 Win) (8 Top 25 Home Wins; 1 Top 25 Road Win; 1 Top 25 Neutral Win)

#11 Kansas State (Feb. 10, 2002) - 67-52 - Devaney Center

#25 UC Santa Barbara (Nov. 19, 2000) - 69-61 - Devaney Center

#23 Kansas (Feb. 13, 2000) - 75-72 - Devaney Center

#21 Kansas (Jan. 11, 2000) - 81-69 - Lawrence, Kan.

#15 Iowa State (Feb. 7, 1999) - 68-67 - Devaney Center

#23 Kansas (Jan. 16, 1999) - 82-62 - Devaney Center

#21 Arizona (Nov. 15, 1998) - 72-48 - Devaney Center

#22 Iowa State (Feb. 28, 1998) - 68-60 - Devaney Center

#16 Western Kentucky (Nov. 20, 1997) - 84-70 - Storrs, Conn.

#11 Alabama (Nov. 16, 1997) - 74-66 - Devaney Center

NE	BRA:	SKA	1,000	D-PO	INT	CLU	В

NEBRASKA I,UUU-POIN	II CLUB
Player (Years)	Points
1. Karen Jennings (1990-93)	2,405
2. Jordan Hooper (2011-14)	2,357
3. Maurtice Ivy (1985-88)	2,131
4. Kelsey Griffin (2006-10)	2,033
5. Amy Stephens (1986-89)	1,976
6. Kiera Hardy (2004-07)	1,930
7. Nicole Kubik (1997-00)	1,867
8. Anna DeForge (1995-98)	1,859
9. Debra Powell (1982-85)	1,843
10. Kathy Hagerstrom (1980-83)	1,778
11. Lindsey Moore (2010-13)	1,673
12. Sam Haiby (2019-23)	1,618
13. Angie Miller (1984-87)	1,541
14. Emily Cady (2012-15)	1,461
15. Diane DelVigna (1979-80)	1,433
16. Cory Montgomery (2007-10)	1,348
17. Rachel Theriot (2013-16)	1,288
18. Janet Smith (1979-82)	1,284
19. Brooke Schwartz (1997-00)	1,243
20. Hannah Whitish (2017-20)	1,228
21. Isabelle Bourne (2020-23)	1,218
22. Jan Crouch (1976-79)	1,183
23. Tear'a Laudermill (2012-15)	1,133
24. Meggan Yedsena (1991-94)	1,116
25. Jessica Shepard (2016-17)	1,112
26. Dominique Kelley (2008-11)	1,107
27. Yvonne Turner (2007-10)	1,101
28. Ann Halsne (1988-91)	1,096
29. Nafeesah Brown (1992-94)	1,089
Kate Cain (2018-21)	1,085
31. Tina McClain (1994-97)	1,074
32. Kate Galligan (1993-96)	1,069
33. Cathy Owen (1982-85)	1,048
34. Stacy Imming (1984-87)	1,036
35. Alexa Johnson (2001-04)	1,035
36. Jaz Shelley (2022-present)	1,033 (1,329)
37. Charlie Rogers (1997-00)	1,001
Alexis Markowski (2022-pres	sent) 982
NEDDAOKA OF ACON ZEC	MADE

NEBRASKA SEASON 3FG MADE

	~ ~ ~ ~ ~ ~ ~ ~ ~ ~ ~ ~ ~ ~ ~ ~ ~ ~ ~ ~
Season	3FGM
1. 2021-22	279
2. 2022-23	271
3. 2017-18	250
4. 2018-19	235
5. 2013-14	231
6. 2011-12	230
7. 2009-10	225
8. 2010-11	218
9. 2012-13	214
10. 2016-17	197
2019-20	196

NEBRASKA CAREER 3FGM

Player (Years)	3FGM
1. Jordan Hooper (2011-14)	295
2. Kiera Hardy (2004-07)	267
3. Hannah Whitish (2107-20)	258
4. Yvonne Turner (2007-10)	183
5. Jaz Shelley (2022-present)	181
6. Lindsey Moore (2010-13)	173
7. Tear'a Laudermill (2012-15)	157
8. Natalie Romeo (2015-16)	155
Anna DeForge (1995-98)	155
10. Kate Galligan (1993-96)	145

NU INDIVIDUAL SEASON 3FG PCT.

Player (Season) 1. Kate Galligan (1995-96) .456 (52-114) Taylor Kissinger (2018-19) .456 (62-136) 3. Chelsea Aubry (2006-07) .434 (33-76) 4. Rachel Theriot (2013-14) 430 (40-93) 5. Natalie Romeo (2015-16) 424 (104-245 6. Emily Wood (2017-18) 423 (33-78 6. Emily Wood (2017-16) 7. Ashley Scoggin (2021-22) 7. Amy Stephens (1987-88) 8. Jina Johansen (2003-04) 9. Hannah Whitish (2016-17) 420 (55-131 411 (44-107 411 (30-73) .407 (57-140) Kate Galligan (1993-94) 407 (50-123 1. Jaz Shelley (2021-22)

2023-24 OVERALL SEASON STATISTICS

OVERALL RECORD: 8-2 HOME: 5-1 AWAY: 2-0 NEUTRAL: 1-1

									Reb	ounds							
Player	G-GS	Min-Avg.	FG-FGA	Pct.	3P-3PA	Pct.	FT-FTA	Pct.	Off-Def	Tot/Avg.	PF-D	Α	то	BK	ST	TP/Avg.	
40-Alexis Markowski	10-10	272-27.2	63-119	.529	4-24	.167	38-53	.717	34-69	103/10.3	19-0	7	17	3	8	168/16.8	
1-Jaz Shelley	10-9	279-27.9	42-108	.389	20-61	.328	33-39	.846	7-31	38/3.8	18-0	49	19	3	17	137/13.7	
22-Natalie Potts	10-10	236-23.6	49-75	.653	6-19	.316	18-23	.783	21-33	54/5.4	29-0	6	14	10	7	122/12.2	
0-Darian White	10-10	279-27.9	34-78	.436	3-13	.231	25-41	.610	19-40	59/5.9	17-0	44	22	1	10	96/9.6	
21-Annika Stewart	2-0	31-15.7	5-15	.333	3-9	.333	5-6	.833	1-9	10/5.0	7-0	0	4	2	0	18/9.0	
14-Callin Hake	10-1	168-16.8	23-52	.442	14-29	.483	11-12	.917	2-30	32/3.2	13-0	22	15	1	6	71/7.1	
2-Logan Nissley	10-0	161-16.1	22-51	.431	15-40	.375	6-7	.857	6-16	22/2.2	13-0	9	6	1	5	65/6.5	
12-Jessica Petrie	10-0	125-12.5	24-40	.600	4-13	.308	10-18	.556	5-15	20/2.0	11-0	4	6	1	2	62/6.2	
32-Kendall Coley	10-0	163-16.3	11-18	.611	6-10	.600	3-4	.750	8-16	24/2.4	17-0	12	9	4	4	31/3.1	
42-Maddie Krull	7-6	137-19.6	6-20	.300	5-17	.294	2-4	.500	2-10	12/1.7	12-0	8	6	1	5	19/2.7	
15-Kendall Moriarty	10-4	147-14.7	11-31	.355	2-12	.167	2-2	1.000	4-9	13/1.3	17-0	17	9	1	3	26/2.6	
Team									21-23	44/4.4			2				
Total	10	2,000	290-607	.478	82-247	.332	153-209	.732	130-301	431/43.1	173-0	178	129	28	67	815/81.5	
Opponents	10	2,000	210-589	.357	54-224	.241	114-159	.717	101-217	318/31.8	188-6	103	138	27	53	588/58.8	
Score by Periods		1 2 3 4 OT			Total				Deadball Rebounds								
Nebraska	20	05 18	188 214 208 0		815				27								
Opponents	14	19 14	1 147		151	0				588				21			



Jaz Shelley led seven Huskers in double figures with 19 points while becoming the first Husker in history to record two career triple-doubles by adding 10 rebounds and 11 assists in Nebraska's 108-35 win over UNC Wilming (Dec. 5). A member of the Ann Meyers-Drysdale Award watch list for the second straight year, Shelley was named to the Naismith Trophy and Wooden Award Preseason Watch Lists alongside teammate Alexis Markowski. Shelley and Markowski were also a preseason All-Big Ten selections. A first-team All-Big Ten choice in 2022-23, Shelley was a second-team all-conference pick and a member of the media's All-Defensive Team in 2021-22. She was the only player in the Big Ten to rank among the top 20 in the conference in scoring, rebounding, assists, steals and blocked shots in 2021-22.

2023-24 BIG TEN-ONLY STATISTICS

BIG TEN RECORD: 1-0 HOME: 0-0 AWAY: 1-0 NEUTRAL: 0-0 Rebounds Pct. 3P-3PA Min-Avg. FG-FGA <u>Player</u> G-GS Pct. FT-FTA Pct. Off-Def Tot/Avg. PF-D A TO BK ST TP/Avg. 28-28.4 .545 0-0 .000 .500 17/17.0 13/13.0 40-Alexis Markowski 1-1 6-11 1-2 4-13 2-0 3 35-34.7 .200 1-7 .143 9 0 1-Jaz Shelley 1-1 2-10 6-6 1.000 1-6 7/7.0 3-0 4 0 11/11.0 12-11.6 .500 1-0 5-7 .714 1-2 0-0 .000 0-0 0/0.0 0-0 0 Ω Ω 11/11.0 12-Jessica Petrie 1 4-8 .000 10/10.0 22-Natalie Potts 1-1 25-24.8 .500 0-1 2-3 2-3 5/5.0 3-0 3 Ω .667 2 14-Callin Hake 1-0 16-15.9 3-6 .500 3-5 .600 0-0 .00 0-0 0/0.0 2-0 n Ω 9/9.0 0-Darian White 1-1 33-32.8 3-9 .333 0-1 .000 3-6 .500 1-5 6/6.0 4-0 5 9/9.0 1 32-Kendall Coley 1-0 18-17.6 3-3 1.000 2-2 1.000 0-0 .000 1-2 3/3.0 1-0 3 0 8/8.0 3/3.0 2-Logan Nissley 1-0 12-12.0 1-2 .500 1-1 1.000 0-0 .000 1-1 2/2.0 0-0 0 0 3/3.0 42-Maddie Krull 1-1 13-12.5 1-2 .500 1-2 .500 0-0 .000 0-1 1/1.0 4-0 0 1 0 15-Kendall Moriarty 1-0 10-9.7 1-3 .333 1-2 .500 0-0 .000 1-0 1/1.0 1-0 2 3/3.0 4/4.0 Team 3-1 80/80.0 Total 1 200 29-61 .475 10-23 .435 12-17 .706 14-32 46/46.0 20-0 20 24 3 5 74/74.0 1 200 27-67 .403 4-27 10-20 30/30.0 12 5 12 Opponents .148 16-22 .727 15-0 16 2 4 OT **Deadball Rebounds** Score by Periods 1 3 Total Nebraska 21 22 17 20 0 80 4 19 20 0 74 3 Opponents 13 22



Alexis Markowski opened Big Ten play with a big double-double, finishing with 13 points and a game-high 17 rebounds in a win at Michigan State (Dec. 9). Markowski, who produced 13 points and 15 rebounds in the second half alone, owns six double-doubles in 2023-24 and 27 double-doubles in her career to rank No. 5 in Husker history in that category. The two-time Lisa Leslie Award candidate is the only Big Ten player averaging a double-double with 16.8 points and a Big Ten-best 10.3 rebounds per game. Markowski is closing in on becoming the 38th 1,000-point scorer in Nebraska history while quickly approaching 700 career rebounds.

2023-24 GAME RESULTS

OVERALL RECORD: 8-2 BIG TEN: 1-0 HOME: 5-1 AWAY: 2-0 NEUTRAL: 1-1

Date	Opponent	W/L	Score	Home	Away	Neutral	Total	Big Ten	Att.	High Points	High Rebounds	High Assists
11/6	Northwestern State	€ W	90-42	1-0	0-0	0-0	1-0	0-0	7,065	(17) Shelley	(9) White	(6) Shelley
11/10	at Wyoming	W	71-52	1-0	1-0	0-0	2-0	0-0	3,460	(17) Markowski	(13) Markowski	(7) Shelley
11/14	Alcorn State	W	79-32	2-0	1-0	0-0	3-0	0-0	3,917	(20) Markowski	(11) Potts	(3) Coley
												(3) Hake
												(3) White
11/19	22/24 Creighton	L	74-79	2-1	1-0	0-0	3-1	0-0	6,604	(24) Markowski	(10) White	(5) Shelley
11/23	vs. Lamar^	W	75-61	2-1	1-0	1-0	4-1	0-0	283	(22) Potts	(9) White	(5) White
11/25	vs. TCU^	L	81-88	2-1	1-0	1-1	4-2	0-0	252	(17) Shelley	(14) Markowski	(2) White
												(2) Krull
												(2) Nissley
11/29	Florida Atlantic	W	77-53	3-1	1-0	1-1	5-2	0-0	3,897	(18) Markowski	(12) Potts	(8) White
12/2	Georgia Tech	W	80-72	4-1	1-0	1-1	6-2	0-0	4,578	(22) Shelley	(10) Markowski	(8) Shelley
12/5	UNC Wilmington	W	108-35	5-1	1-0	1-1	7-2	0-0	3,950	(19) Shelley	(12) Markowski	(11) Shelley
	_									-	(10) Shelley	-
12/9	at Michigan State*	W	80-74	5-1	2-0	1-1	8-2	0-0	3.194	(13) Markowski	(17) Markowski	(9) Shellev

Home Attendance (Avg.) -- 30,011 (5,002) Road Attendance (Avg.) -- 6,654 (3,327) Neutral Attendance (Avg.) -- 535 (268) Total Attendance (Avg.) -- 37,200 (3,720)

AP Ranking at game time listed before team ^ St. Pete Classic (St. Petersburg, Fla.)

^{*} Big Ten Conference game

[#] Big Ten Tournament game (Target Center, Minneapolis, Minn.)

2023-24 GAME-BY-GAME LINESCORES

Game	FG	FGA	PCT	3FGM	3FGA	PCT	FTM	FTA	PCT	OR	DR	TOT	PF	Α	TO	BS	ST	TP
RV/RV Nebraska	26	61	.426	10	32	.313	28	33	.848	12	39	51	22	21	14	6	12	90
Northwestern State	12	55	.218	5	20	.250	13	19	.684	8	25	33	22	5	21	4	5	42
RV/RV Nebraska	26	52	.500	3	17	.176	16	23	.696	6	34	40	23	14	16	2	5	71
at Wyoming	16	54	.296	5	21	.238	15	18	.833	6	24	30	20	10	12	1	7	52
Nebraska	24	49	.490	6	19	.316	25	36	.694	16	36	52	10	13	17	4	8	79
Alcorn State	12	61	.197	2	15	.133	6	8	.750	14	17	31	31	5	17	1	8	32
Nebraska	26	58	.448	3	21	.143	19	28	.679	14	27	41	16	14	12	3	4	74
22/24 Creighton	28	66	.424	9	28	.321	14	16	.875	13	24	37	22	19	10	4	3	79
Nebraska	26	51	.510	7	23	.304	16	17	.941	12	26	38	19	12	15	0	5	75
vs. Lamar	23	53	.434	5	22	.227	10	17	.588	9	14	23	18	12	10	0	2	61
Nebraska	29	69	.420	7	25	.280	16	21	.762	17	21	38	20	9	7	0	4	81
vs. TCU	30	63	.476	10	32	.313	18	23	.783	14	25	39	18	12	7	6	3	88
Nebraska	29	71	.408	10	26	.385	9	11	.818	17	22	39	17	20	9	1	7	77
Florida Atlantic	19	46	.413	4	15	.267	11	18	.611	6	25	31	16	5	18	3	7	53
Nebraska	32	61	.525	10	26	.385	6	13	.462	3	26	29	13	23	5	1	5	80
Georgia Tech	29	53	.460	8	26	.308	6	9	.667	10	29	39	16	12	13	0	2	72
Nebraska	43	74	.581	16	35	.457	6	10	.600	19	38	57	13	32	11	8	12	108
UNC Wilmington	14	61	.230	2	18	.111	5	9	.556	11	14	25	10	7	18	3	4	35
Nebraska	29	61	.475	10	23	.435	12	17	.706	14	32	46	20	20	24	3	5	80
at Michigan State	27	67	.403	4	27	.148	16	22	.727	10	20	30	15	16	12	5	12	74

2023-24 TEAM HIGHS & LOWS

HUSKER TEAM SEASON HIGHS

Points	108	UNCW, 12/5/23
First Quarter Points	31	UNCW, 12/5/23
Second Quarter Points		
First Half Points	62 (NU record)	.UNCW, 12/5/23
Third Quarter Points		
Fourth Quarter Points		
	25	Georgia Tech, 12/2/23
Second Half Points		
Field Goals Made		
Field Goals Att	74	UNCW, 12/5/23
Field Goal Pct	581 (43-74)	UNCW, 12/5/23
Three-Pt. FG Made		
Three-Pt. FG Att		
Three-Pt. FG Pct	457 (16-35)	UNCW, 12/5/23
Free Throws Made	28	Northwestern St., 11/6/23
Free Throws Att	36	Alcorn State, 11/14/23
Free Throw Pct	947 (16-17)	vs. Lamar, 11/23/23
Rebounds	57	UNCW, 12/5/23
Offensive Rebounds	19	UNCW, 12/5/23
		Northwestern St., 11/6/23
Rebound Margin		
Assists	32	UNCW, 12/5/23
Steals		
		Northwestern St., 11/6/23
Blocked Shots	8	UNCW, 12/5/23
		at Michigan State, 12/9/23
Fouls	23	at Wyoming, 11/10/23

OPPONENT TEAM SEASON LOWS

Points	.32	.Alcorn State, 11/14/23
First Quarter Points		
	.7	.Northwestern St., 11/6/23
Second Quarter Points		
	.5	.Northwestern St., 11/6/23
First Half Points	.12	.UNCW, 12/5/23
	.12	.Northwestern St., 11/6/23
Third Quarter Points	.10	.UNCW, 12/5/23
	.10	.Florida Atlantic, 11/29/23
	.10	.Northwestern St., 11/6/23
Fourth Quarter Points	.5	.Alcorn State, 11/14/23
Second Half Points	.17	.Alcorn State, 11/14/23
Field Goals Made	.12	.Alcorn State, 11/14/23
	.12	.Northwestern St., 11/6/23
		.Florida Atlantic, 11/29/23
Field Goal Pct	197 (12-61)	.Alcorn State, 11/14/23
Three-Pt. FG Made	.2	.UNCW, 12/5/23
	.2	.Alcorn State, 11/14/23
Three-Pt. FG Att	.15	.Florida Atlantic, 11/29/23
	.15	.Alcorn State, 11/14/23
Three-Pt. FG Pct	111 (2-18)	.UNCW, 12/5/23
Free Throws Made		
Free Throws Att	.8	.Alcorn State, 11/14/23
Free Throw Pct		
Rebounds		
Offensive Rebounds	.6	.Florida Atlantic, 11/29/23
	.6	.at Wyoming, 11/10/23
Defensive Rebounds	.14	.UNCW, 12/5/23
	.14	.vs. Lamar, 11/23/23
Rebound Margin	32 (25-57)	.UNCW, 12/5/23
Assists	.5	.Florida Atlantic, 11/29/23
	.5	.Alcorn State, 11/14/23
		.Northwestern St., 11/6/23
Steals		
	.2	.vs. Lamar, 11/23/23
Blocked Shots	.0	.Georgia Tech, 12/2/23
Turnovers		
Fouls	.10	.UNCW, 12/5/23

HUSKER TEAM SEASON LOWS

I IOOKEK I EAM OF		
Points		at Wyoming, 11/10/23
First Quarter Points	14	vs. Lamar, 11/23/23
Second Quarter Points		
First Half Points		
Third Quarter Points	16	Creighton, 11/19/23
Fourth Quarter Points	12	Alcorn State, 11/14/23
Second Half Points	30	Alcorn State, 11/14/23
Field Goals Made	24	Alcorn State, 11/14/23
Field Goals Att	49	Alcorn State, 11/14/23
Field Goal Pct	408 (29-71)	Florida Atlantic, 11/29/23
Three-Pt. FG Made		
	3	at Wyoming, 11/10/23
Three-Pt. FG Att	17	at Wyoming, 11/10/23
Three-Pt. FG Pct	143 (3-21)	Creighton, 11/19/23
Free Throws Made	6	UNCW, 12/5/23
	6	Georgia Tech, 12/2/23
Free Throws Att		
Free Throw Pct	462 (6-13)	Georgia Tech, 12/2/23
Rebounds	29	Georgia Tech, 12/2/23
Offensive Rebounds	3	Georgia Tech, 12/2/23
Defensive Rebounds		
Rebound Margin		
Assists		
Steals		
Blocked Shots	0	vs. TCU, 11/25/23
	0	vs. Lamar, 11/23/23
Turnovers		
Fouls	10	Alcorn State, 11/14/23

OPPONENT TEAM SEASON HIGHS

OPPONENT TEA	IVI SEASON	I HIGHS
Points	88	vs. TCU, 11/25/23
First Quarter Points	28	Creighton, 11/19/23
Second Quarter Points.		
First Half Points	47	Creighton, 11/19/23
		Georgia Tech, 12/2/23
Fourth Quarter Points	24	vs. TČU, 11/25/23
Second Half Points	43	vs. TCU, 11/25/23
Field Goals Made	30	vs. TCU, 11/25/23
Field Goals Att	66	Creighton, 11/19/23
Field Goal Pct		
Three-Pt. FG Made	10	vs. TCU, 11/25/23
Three-Pt. FG Att		
Three-Pt. FG Pct	321 (9-28)	Creighton, 11/19/23
Free Throws Made	18	vs. TCU, 11/25/23
Free Throws Att	23	vs. TCU, 11/25/23
Free Throw Pct	875 (14-16)	Creighton, 11/19/23
		Georgia Tech, 12/2/23
		vs. TČU, 11/25/23
Offensive Rebounds	14	vs. TCU, 11/25/23
	14	Alcorn State, 11/14/23
		Georgia Tech, 12/2/23
Rebound Margin	+10 (39-29)	Georgia Tech, 12/2/23
Assists		
Steals	12	at Michigan State, 12/9/23
Blocked Shots		
Turnovers	21	Northwestern St., 11/6/23
		Alcorn State, 11/14/23

THE LAST TIME...

A HUSKER

A HUSKER		
Had 20 or more points	. 22	Jaz Shelley vs. Georgia Tech (Dec. 2, 2023)
Had 25 or more points		
Had 30 or more points		
		Karen Jennings vs. Kansas State (Jan. 21, 1992)
Had 10 or more rebounds	. 17	Alexis Markowski at Michigan State (Dec. 9, 2023)
Had 15 or more rebounds	. 17	Alexis Markowski at Michigan State (Dec. 9, 2023)
Had 20 or more rebounds		
Had 25 or more rebounds		
Had 5 or more 3FG		
Had 6 or more 3FG	. 7	Jaz Shelley at Minnesota (Feb. 15, 2023)
		Jaz Shelley at Minnesota (Feb. 15, 2023)
Had 8 or more 3FG	. 9	Jaz Shelley vs. Illinois (March 3, 2022)
Had 9 or more 3FG		
		Jaz Shelley at Michigan State (Dec. 9, 2023)
	. 5	Darian White at Michigan State (Dec. 9, 2023)
Had 10 or more assists		
Had 15 or more assists	. 15	Rachel Theriot vs. California (Jan. 12, 2015)
Had 18 or more assists	. 18	Rachel Theriot vs. Minnesota (March 7, 2014)
Had 5 or more blocks	. 5	Kate Cain vs. Penn State (Feb. 21, 2021)
Had 6 or more blocks		
Had 7 or more blocks		
Had 8 or more blocks	. 9	Kate Cain vs. Ohio State (Jan. 16, 2021)
Had 9 or more blocks	. 9	Kate Cain vs. Ohio State (Jan. 16, 2021)
Had 10 or more blocks	. 11	Kate Cain vs. Florida Atlantic (Dec. 19, 2017)
Had 5 or more steals	. 5	Jaz Shelley vs. Ohio State (Jan. 14, 2023)
Had 6 or more steals	. 6	Sam Haiby at Michigan State (Dec. 30, 2021)
Had 7 or more steals	. 8	Yvonne Turner vs. Arkansas-Pine Bluff (Jan. 2, 2008)
Had 8 or more steals	. 8	Yvonne Turner vs. Arkansas-Pine Bluff (Jan. 2, 2008)
Had 10 or more steals	. 10	Kathy Hawkins vs. Wichita State (Feb. 5, 1977)
Had a Triple-Double (Points, Rebounds,	Blocks)	Kate Cain (22 points, 14 rebounds, 11 blocks vs. Florida Atlantic, Dec. 19, 2017)
Had a Triple-Double (Points, Rebounds,	Assists)	Jaz Shelley (19 points, 10 rebounds, 11 assists vs. UNCW, Dec. 5, 2023)
Had a Double-Double (Points, Rebounds	s)	Alexis Markowski (13 points, 17 rebounds at Michigan State, Dec. 9, 2023)
Had a Double-Double (Points, Assists)		Jaz Shelley (19 points, 10 rebounds, 11 assists vs. UNCW, Dec. 5, 2023)
Had a Double-Double (Points, Blocks)		Kate Cain (22 points, 11 blocks vs. Florida Atlantic, Dec. 19, 2017)
Had a Double-Double (Points, Steals)		Never Accomplished
Had a Double-Double (Rebounds, Assist	s)	Jaz Shelley (19 points, 10 rebounds, 11 assists vs. UNCW, Dec. 5, 2023)
NEBRASKA		
		vs. UNCW (Dec. 5, 2023)
/ las Challey 10: Alasia Madages	res	Nicolary 10: Jacobian Datain 11: Notalia Data 11: Dation White 11: Callin Halia 10)
(Jaz Snelley, 19; Alexis Markows	iki, 18; Logan i	Nissley, 18; Jessica Petrie, 11; Natalie Potts, 11; Darian White, 11; Callin Hake, 10)
/ las Challes 10. Alasia Madassa		
(Jaz Snelley, 17; Alexis Markows	ıkı, 16; Logan I	Nissley, 18; Jessica Petrie, 11; Natalie Potts, 11; Darian White, 11; Callin Hake, 10)
(leg Challey 10) Alexis Marie vie	5	vs. UNCW (Dec. 5, 2023)
(Jaz Snelley, 17; Alexis Markows	кі, тв; Logan i	Nissley, 18; Jessica Petrie, 11; Natalie Potts, 11; Darian White, 11; Callin Hake, 10)
Had Two Players in Double Figures		vs. UConn (Dec. 21, 2016)
nau Iwo riayers with 20 or More Points		at Minnesota (Feb. 15, 2023)
Had Three Players with 20 as Maria Pair		(Jaz Shelley, 37; Isabelle Bourne 21)
nau inree riayers with 20 or wore Poin	ts	vs. Miami (Nov. 17, 2010) (Dominique Kelley, 25; Jordan Hooper, 22; Lindsey Moore, 22)
Had Too Blacens with 20 as Mana Bainta		(Dominique Keiley, 25; Jordan Hooper, 22; Lindsey Moore, 22)

NEBRASKA 90 NORTHWESTERN STATE 42 LINCOLN, NEB., NOV. 6, 2023

FT_ NW State Min RB PF FG 1-1 0-0 0 Dixon* 20 0 Woodson* 30 3-13 0-0 0 3 Miljanic* 16 0 - 3 Ω - Ω 0 1 0 1 0 Celaya* 0-4 0-0 Ayres* 3-14 34 0 3-6 11 22 3-8 Dean 7-8 Ntambwe 9 1-4 1-2 3 2 0 0 3 Brown 0-10-0 1 0 0 0 Todd 17 0-0 2-2 Hardison 8 1-5 0-1 1 0 0 1 2 12 0-2 0-0 3 0 1 0 Ervin McLemore 2 0-0 0-0 0 1 0 0 0 Team Rebounds 5 42 Totals 200 12-55 13-19 33 22 5 Nebraska Min FT RB Potts* 19 5-7 0-05 2 1 Markowski* 20 3-8 7-7 8 2 2 13 White* 25 3-5 7-8 3 13 5-10 5 2 Shelley* 28 4-4 3 17 21 2 Moriarty* 1-5 0-04 4 17 4-6 Ω - Ω 12 Hake Nissley 21 1-8 0-0 4 2 0 Petrie 13 1-2 5-8 3 1 0 0 7 Stewart 20 3-9 5-6 4 0 0 13 Coley 16 0-1 Team Rebounds 200 26-61 28-33 51 22 21 12 90

	1st	2nd	3rd	4th	Final
Northwestern S	t. 7	5	10	20	42
Nebraska	21	25	20	24	90

3FG: Northwestern State 5-20 (Woodson 3-6, Ayres 2-9, Brown 0-1, Celaya 0-1, Dean 0-1, Ervin 0-1, Ntambwe 0-1). Nebraska 10-32 (Hake 4-4, Shelley 3-6, Stewart 2-5, Nissley 1-8, Petrie 0-1, Potts 0-1, White 0-1, Markowski 0-3, Moriarty 0-3). **3FG%:** Northwestern State 25.0; Nebraska 31.3. **FG%:** Northwestern State 21.8; Nebraska 42.6. **FT%:** Northwestern State 68.4; Nebraska 48.8. **Steals:** Northwestern State 5 (Woodson 2); Nebraska 12 (Shelley, White 3). **Blocked Shots:** Northwestern State 4 (Dean 2); Nebraska 6 (Stewart 2). **Turnovers:** Northwestern State 21; Nebraska 14. **Technical Fouls:** None. **Officials:** Berger, Brown, Maxey. **Attendance:** 7.065.

Game Highlights: Six Huskers produced double figures for the first time since 2020, and Nebraska played outstanding defense for three quarters on its way to a 90-42 season-opening win over Northwestern State in front of the second-largest season-opening crowd in school history. The Huskers opened the game with a 16-0 run and never looked back, pushing the lead to 46-12 at the half. The 12 points allowed by NU in the first 20 minutes tied for the second-fewest points allowed in a first half in school history. Jaz Shelley led Nebraska with game highs of 17 points, six assists and three steals, while Darian White added 13 points and a game-high nine rebounds to go with four assists and three steals. Alexis Markowski contributed 13 points and eight boards, while Annika Stewart added 13 points and seven rebounds off the bench. Callin Hake pitched in 12 points on 4-of-4 three-point shooting, while Natalie Potts rounded out the Huskers in double figures with 10 points and five boards in her first career start.

NEBRASKA 71 WYOMING 52 LARAMIE, WYO., NOV. 10, 2023

<u>Nebraska</u>	Min	FG	FT	RB	PF	Α	ST	TP
Potts*	23	6-7	2-4	2	2	0	2	15
Markowski ³	* 29	7-11	3-5	13	2	0	0	17
White*	30	4-6	2-3	4	2	2	0	11
Shelley*	32	5-12	5-7	4	2	7	3	15
Moriarty*	22	0-3	0-0	1	4	3	0	0
Nissley	18	0-3	0-0	1	2	0	0	0
Hake	15	1-2	4-4	1	3	0	0	6
Coley	11	0-1	0-0	3	2	1	0	0
Stewart	11	2-6	0-0	3	3	0	0	5
Petrie	9	1-1	0-0	3	1	1	0	2
Team Reb				5				
Totals	200	26-52	16-23	40	23	14	5	71
Wyoming		FG	FT	RB	PF	Α_	ST	TP
Barnes*	24	2-7	0-0	2	2	1	1	4
Fertig*	26	5-10	1-2	4	3	0	0	11
Mellema*	17	1-5	0-0	1	2	0	0	2
Pedersen*	28	2-9	8-10	7	2	3	2	13
Dickerson'		0-4	0-0	1	2	0	0	0
Ustowska	28	2-5	0-0	5	1	3	1	6
Ollilainen	24	1-5	2-2	2	3	2	0	5
Savic	14	1-5	0-0	4	2	0	0	2
Symons	16	0-1	0-0	1	1	0	2	0
Moyers	0	0-0	0-0	0	0	0	0	0
McKenna	13	2-3	4-4	0	2	1	1	9
Team Rebo	ound	s		3				
Totals	200	16-54	15-18	30	20	10	7	52

	151	Zna	31 u	4111	rillai
Nebraska	15	17	22	17	71
Wyoming	15	13	16	8	52

3FG: Nebraska 3-17 (White 1-1, Potts 1-2, Stewart 1-4, Coley 0-1, Moriarty 0-1, Markowski 0-2, Shelley 0-4). Wyoming 5-21 (Ustowska 2-4, McKenna 1-1, Ollilainen 1-3, Pedersen 1-4, Savic 0-1, Dickerson 0-1, Mellema 0-2, Barnes 0-4). **3FG%:** Nebraska 17.6; Wyoming 23.8. **FG%:** Nebraska 50.0; Wyoming 29.6. **FT%:** Nebraska 69.6; Wyoming 83.3. **Steals:** Nebraska 5 (Shelley 3); Wyoming 7 (Pedersen, Symons 2). **Blocked Shots:** Nebraska 2 (Petrie, Potts 1); Wyoming 1 (Fertig 1). **Turnovers:** Nebraska 16; Wyoming 14. **Technical Fouls:** None. **Officials:** Krommenhoek, Hall, Luna. **Attendance:** 3,460.

Game Highlights: Alexis Markowski scored 10 straight points to open a decisive 19-2 secondhalf surge and power Nebraska to a 71-52 win at Wyoming. Markowski produced her first doubledouble of the season with game highs of 17 points and 13 rebounds to lead the Huskers, while Jaz Shelley and Natalie Potts each contributed 15 points. Darian White rounded out the four Huskers in double figures with 11 points, as the quartet combined for all 19 points during Nebraska's game-clinching outburst. The Huskers, who were held scoreless for the game's first 4:30, overcame a slow start to tie the score at 15 at the end of the first quarter. The Big Red scored the final five points of the first period and the first 13 points of the second quarter to cap an 18-0 run and take a 28-15 lead with four minutes left in the first half. Wyoming closed the half strong to cut the margin to 32-28 and kept the NU edge at four points until the final minute of the third quarter, when Markowski took over. The All-Big Ten center scored the final six points of the third quarter and the first four points of the fourth to give NU a 58-44 lead.

NEBRASKA 79 ALCORN STATE 32 LINCOLN, NEB., NOV. 14, 2023

Alcorn St.		FG	<u>FT</u>	RB	PF	Α_	ST	TP
Cheatham		2-11	0-0	9	3	0	2	5
Brown*	26	2-8	5-7	2	5	0	1	9
Backus*	18	0-3	0-0	0	0	2	0	0
White*	22	2-13	0-0	5	2	0	1	4
Henderson ³	* 21	2-7	0-0	4	4	1	1	4
Jackson	17	1-5	0-0	0	2	0	0	2
Anderson	4	0-1	0-0	0	0	1	0	0
Gibson	12	2-4	1-1	1	2	0	2	5
Watkins	6	0-0	0-0	0	5	0	0	0
Ford	6	0-0	0-0	0	4	0	0	0
McCalphia	a 20	0-6	0-0	0	1	1	1	0
lyekekpolo	r 16	1-3	0-0	4	3	0	0	3
Team Reb	ound	S		6				
Totals	200	12-61	6-8	31	31	5	8	32
<u>Nebraska</u>	Min	FG	FT	RB	PF	Α	ST	TP
Nebraska Potts*	<u>Min</u> 24	FG 2-3	FT 2-4	RB	PF 4	A	ST	TP 7
	24							
Potts*	24	2-3	2-4	11	4	0	0	7
Potts* Markowski	24 * 20	2-3 6-11	2-4 8-10	11 9	4 1	0	0 1	7 20
Potts* Markowski White*	24 * 20 29	2-3 6-11 2-7	2-4 8-10 2-4	11 9 5	4 1 3	0 0 3	0 1 1	7 20 6
Potts* Markowski White* Shelley*	24 * 20 29 3	2-3 6-11 2-7 1-1	2-4 8-10 2-4 0-0	11 9 5 0	4 1 3 0	0 0 3 0	0 1 1 0	7 20 6 3
Potts* Markowski White* Shelley* Moriarty*	24 * 20 29 3 27	2-3 6-11 2-7 1-1 2-6	2-4 8-10 2-4 0-0 2-2	11 9 5 0 1	4 1 3 0 0	0 0 3 0 3	0 1 1 0 1	7 20 6 3 6
Potts* Markowski White* Shelley* Moriarty* Hake	24 * 20 29 3 27 25	2-3 6-11 2-7 1-1 2-6 5-12	2-4 8-10 2-4 0-0 2-2 3-4	11 9 5 0 1 7	4 1 3 0 0 0	0 0 3 0 3 2	0 1 1 0 1 3	7 20 6 3 6 14
Potts* Markowski White* Shelley* Moriarty* Hake Coley	24 * 20 29 3 27 25 25	2-3 6-11 2-7 1-1 2-6 5-12 1-1	2-4 8-10 2-4 0-0 2-2 3-4 2-2	11 9 5 0 1 7	4 1 3 0 0 0	0 0 3 0 3 2 3	0 1 1 0 1 3 1	7 20 6 3 6 14 5
Potts* Markowski White* Shelley* Moriarty* Hake Coley Nissley	24 * 20 29 3 27 25 25 23 24	2-3 6-11 2-7 1-1 2-6 5-12 1-1 3-5 2-3	2-4 8-10 2-4 0-0 2-2 3-4 2-2 2-2	11 9 5 0 1 7 7	4 1 3 0 0 0 0	0 0 3 0 3 2 3 1	0 1 1 0 1 3 1	7 20 6 3 6 14 5 10
Potts* Markowski White* Shelley* Moriarty* Hake Coley Nissley Petrie	24 * 20 29 3 27 25 25 23 24 ound	2-3 6-11 2-7 1-1 2-6 5-12 1-1 3-5 2-3	2-4 8-10 2-4 0-0 2-2 3-4 2-2 2-2 4-8	11 9 5 0 1 7 7 1 6 5	4 1 3 0 0 0 0	0 0 3 0 3 2 3 1	0 1 1 0 1 3 1	7 20 6 3 6 14 5 10
Potts* Markowski White* Shelley* Moriarty* Hake Coley Nissley Petrie Team Rebe	24 * 20 29 3 27 25 25 23 24 ound	2-3 6-11 2-7 1-1 2-6 5-12 1-1 3-5 2-3	2-4 8-10 2-4 0-0 2-2 3-4 2-2 2-2 4-8	11 9 5 0 1 7 7 1 6 5	4 1 3 0 0 0 0 1 1	0 0 3 0 3 2 3 1 1	0 1 1 0 1 3 1 1	7 20 6 3 6 14 5 10 8

3FG: Alcorn State 2-15 (lyekekpolor 1-1, Cheatham 1-3, Anderson 0-1, Backus 0-2, Jackson 0-3, McCalphia 0-5). Nebraska 6-19 (Nissley 2-4, Coley 1-1, Shelley 1-1, Potts 1-2, Hake 1-4, Petrie 0-1, White 0-1, Markowski 0-2, Moriarty 0-3). **3FG%:**

20

Nebraska

18 12

State 19.7; Nebraska 49.0. FT%: Alcorn State 75.0; Nebraska 69.4. Steals: Alcorn State 8 (Cheatham, Gibson 2); Nebraska 8 (Hake 3). Blocked Shots: Alcorn State 1 (Brown 1); Nebraska 4 (Potts 3). Turnovers: Alcorn State 17; Nebraska 17. Technical Fouls: None. Officials: Camy, Garland, Brooks. Attendance: 3,917.

Alcorn State 13.3; Nebraska 31.6. FG%: Alcorn

Game Highlights: Alexis Markowski led a shorthanded group of Huskers with 20 points and nine rebounds, as Nebraska used outstanding defense in a 79-32 win over Alcorn State. Only nine Huskers were available for the start of the game, and All-Big Ten guard Jaz Shelley left less than three minutes into the game with a lower leg injury and did not return to action. The Huskers were unphased, using back-to-back 16-0 runs to take a 49-15 halftime lead. Callin Hake stepped up her production in Shelley's absence, putting up 14 points and career highs of seven rebounds and three steals. Logan Nissley put three Huskers in double figures with 10 points off the bench, while Jessica Petrie added eight points and six boards. Natalie Potts, who was named Big Ten Freshman of the Week for her performance in the opening week, contributed seven points and game highs of 11 rebounds and three blocked shots. The 32 points allowed by Nebraska tied for the eighth-fewest by an opponent in school history and NU's lowest total in eight seasons under Coach Amy Williams. The Big Red drew 31 fouls on the Lady Braves.

22/24 CREIGHTON 79 NEBRASKA 74 LINCOLN, NEB., NOV. 19, 2023

Creighton Min FG RB PF FT Brake* 35 4-7 0-1 10 4 Ronsiek* 36 9-17 3-3 6 21 Jensen* 37 4-16 4-4 6 4 1 14 Mogensen* 26 2-5 0-0 2 Maly* 33 7-15 3 0 4-4 Lockett 4 18 1-3 1-2 Horan 4 0-1 0-0 1 0 1 0 0 Townsend 9 1-1 2-2 0 1 2 0 Harshaw 0-1 0-0 0 Team Rebounds 5 200 28-66 14-16 37 22 19 3 79 Nebraska Min FG FT RB PF A ST TP Potts* 28 6-9 3-3 4 2 16 9_15 Markowski* 34 6-8 5 1 1 0 31 5-9 White* 4-9 10 1 13 Hake* 1-4 0-0 13 6 0 1 Moriarty* 12 1-2 0-0 1 3 Shelley 32 2-11 2-4 1 1 0 Krull 21 1-2 2-2 4 4 1 5 3 0 Petrie 6 1-2 0-00-1 0 12 Ω - Ω 1 1 0 0 Colev

	1st	2nd	3rd	4th	Final
Creighton	28	19	18	14	79
Nehraska	23	17	16	18	74

1-2

5

200 26-58 19-28 41 16 14 4 74

11

Team Rebounds

1-3

Nisslev

Totals

3FG: Creighton 9-28 (Maly 5-9, Jensen 2-8, Lockett 1-2, Mogensen 1-3, Brake 0-1, Harshaw 0-1, Horan 0-1, Ronsiek 0-3). Nebraska 3-21 (Krull 1-2, Potts 1-3, Shelley 1-8, Coley 0-1, Markowski 0-1, Hake 0-2, Nissley 0-2, White 0-2). **3FG%:** Creighton 32.1; Nebraska 14.3. **FG%:** Creighton 42.4; Nebraska 44.8. **FT%:** Creighton 87.5; Nebraska 67.9. **Steals:** Creighton 4 (Brake 2); Nebraska 5 (Krull, Potts, Shelley, White 1). **Blocked Shots:** Creighton 4 (Brake 2); Nebraska 3 (Markowski, Potts, Shelley 1). **Turnovers:** Creighton 10; Nebraska 12. **Technical Fouls:** None. **Officials:** Jones, Knight, Reynolds. **Attendance:** 6,604.

Game Highlights: Alexis Markowski scored a game-high 24 points and Darian White added her first Husker double-double, but No. 22 Creighton escaped from Lincoln with a 79-74 win. Markowski played big from start to finish, hitting 9-of-15 shots from the field and 6-of-8 free throws. White added 13 points and 10 rebounds, while helping the Huskers with six fourth-quarter points to turn a double-digit third-quarter deficit into a threepoint game with just over three minutes left. With . Nebraska trailing 72-69, White worked her way to the foul line with a chance to cut the CU lead. However, she missed both free throws. She grabbed the offensive rebound on the second miss, but Nebraska was unable to cash in on the possession and Creighton held on for the win. Natalie Potts added another solid effort with 16 points on 6-of-9 shooting, while Jaz Shelley managed seven off the bench despite battling a lower leg injury. Maddie Krull also came off the bench in her first regularseason appearance of the year while working through a foot injury. Morgan Maly led Creighton with 23 points, including four first-quarter threepointers, as Creighton went 8-for-13 from long range in the period.

NEBRASKA 75 LAMAR 61 ST. PETERSBURG, FLA., NOV. 23, 2023

Nebraska	Min	FG	FT	RB	PF	Α	ST	ΤP
Potts*	24	9-10	3-3	3	4	0	0	22
Markowski*		5-6	5-6	5	4	0	0	16
White*	34	4-8	0-0	9	1	5	1	8
Shelley*	28	4-9	6-6	4	3	1	3	17
Krull*	18	0-6	0-0	2	0	1	0	0
Coley	16	0-1	0-0	1	1	2	1	0
Hake	11	1-3	2-2	1	1	1	0	5
Moriarty	11	1-1	0-0	2	4	1	0	2
Nissley	18	1-5	0-0	3	0	1	0	3
Petrie	10	1-2	0-0	0	1	0	0	2
Team Reb	ound	s		8				
Totals	200	26-51	16-17	38	19	12	5	75
Lamar	Min	FG	FT	RB	PF	Α	ST	TP
Hill*	12	1-2	0-0	0	2	0	0	2
		_		8	3	2	0	11
Davis*	37	3-6	5-10	Ö	3	2	U	
Davis* Denley*	37 23	3-6 3-8	5-10 0-1	0	3 1	2	1	7
							-	
Denley*	23	3-8	0-1	0	1	2	1	7
Denley* Dean*	23 29	3-8 7-11	0-1 4-4	0	1 4	2 1	1	7 19
Denley* Dean* Mitchell*	23 29 15	3-8 7-11 1-4	0-1 4-4 0-0	0 3 1	1 4 3	2 1 1	1 1 0	7 19 3
Denley* Dean* Mitchell* Miner	23 29 15 27	3-8 7-11 1-4 5-7	0-1 4-4 0-0 1-2	0 3 1 2	1 4 3 3	2 1 1 0	1 1 0 0	7 19 3 11
Denley* Dean* Mitchell* Miner McQueen	23 29 15 27 24	3-8 7-11 1-4 5-7 2-7	0-1 4-4 0-0 1-2 0-0	0 3 1 2 6	1 4 3 3 0	2 1 1 0 1	1 1 0 0 0	7 19 3 11 6
Denley* Dean* Mitchell* Miner McQueen Taylor	23 29 15 27 24 29 3	3-8 7-11 1-4 5-7 2-7 1-8 0-0	0-1 4-4 0-0 1-2 0-0 0-0	0 3 1 2 6 0	1 4 3 3 0 1	2 1 1 0 1 5	1 1 0 0 0 0	7 19 3 11 6 2
Denley* Dean* Mitchell* Miner McQueen Taylor Weems	23 29 15 27 24 29 3 ound	3-8 7-11 1-4 5-7 2-7 1-8 0-0	0-1 4-4 0-0 1-2 0-0 0-0 0-0	0 3 1 2 6 0 0 3	1 4 3 3 0 1	2 1 1 0 1 5	1 1 0 0 0 0	7 19 3 11 6 2
Denley* Dean* Mitchell* Miner McQueen Taylor Weems Team Rebe	23 29 15 27 24 29 3 ound	3-8 7-11 1-4 5-7 2-7 1-8 0-0 s 23-53	0-1 4-4 0-0 1-2 0-0 0-0 0-0	0 3 1 2 6 0 0 3 23	1 4 3 3 0 1 1	2 1 1 0 1 5 0	1 1 0 0 0 0 0	7 19 3 11 6 2 0
Denley* Dean* Mitchell* Miner McQueen Taylor Weems Team Rebo	23 29 15 27 24 29 3 ound	3-8 7-11 1-4 5-7 2-7 1-8 0-0 s 23-53	0-1 4-4 0-0 1-2 0-0 0-0 0-0 10-17	0 3 1 2 6 0 0 3 23	1 4 3 3 0 1 1 1 18 4th	2 1 1 0 1 5 0	1 1 0 0 0 0 0	7 19 3 11 6 2 0
Denley* Dean* Mitchell* Miner McQueen Taylor Weems Team Rebe	23 29 15 27 24 29 3 ound	3-8 7-11 1-4 5-7 2-7 1-8 0-0 s 23-53	0-1 4-4 0-0 1-2 0-0 0-0 0-0	0 3 1 2 6 0 0 3 23	1 4 3 3 0 1 1	2 1 1 0 1 5 0	1 1 0 0 0 0 0	7 19 3 11 6 2 0

3FG: Nebraska 7-23 (Shelley 3-7, Hake 1-2, Markowski 1-3, Potts 1-2, Nissley 1-5, Coley 0-1, White 0-1, Krull 0-2). Lamar 5-22 (McQueen 2-7, Mitchell 1-3, Dean 1-4, Denley 1-4, Taylor 0-4). **3FG%:** Nebraska 30.4; Lamar 22.7. **FG%:** Nebraska 51.0; Lamar 43.4. **FT%:** Nebraska 94.1; Lamar 58.8. **Steals:** Nebraska 5 (Shelley 3); Lamar 2 (Dean, Orliey 1). **Blocked Shots:** Nebraska 0; Lamar 0. **Turnovers:** Nebraska 15; Lamar 10. **Technical Fouls:** None. **Officials:** Caldwell, Fortner, Perez. **Attendance:** 283.

Game Highlights: Natalie Potts scored a gamehigh 22 points on 9-of-10 shooting from the field to power Nebraska to a 75-61 win over Lamar at the St. Pete Showcase on Thanksgiving Day. Jaz Shelley added 17 points on 3-of-6 three-point shooting, while Alexis Markowski pitched in 16 points on 5-of-6 shooting from the floor to help the Huskers. Potts and Shelley combined for the first 12 points of a 21-3 second-quarter surge that turned a 25-14 deficit into a 37-31 halftime lead for the Huskers. The duo joined forced for 10 consecutive points in the fourth quarter as well to seal the victory for Nebraska. Darian White added a solid performance for the Big Red with eight points and game highs of nine rebounds and five assists. As a team, the Huskers connected on 51 percent of their shots, including Potts and Markowski combining to go 12-for-12 from two-point range. Nebraska also hit 16-of-17 free throws while out-rebounding the Cardinals 38-23 on the day. Lamar opened the game by hitting 11-of-13 field goals, before the Huskers held LU to 12-of-40 shooting the rest of the game. Sabria Dean led Lamar with 19 points, while Akasha Davis and T'Aliyah Miner each contributed

TCU 88 NEBRASKA 81 ST. PETERSBURG, FLA., NOV. 25, 2023

TCU	Min	FG	FT	RB	PF	Α	ST	TP
Prince*	39	6-12	11-13	11	4	1	0	23
Owens*	40	2-7	2-4	4	3	6	1	6
Conner*	39	5-15	2-2	5	3	3	1	13
Jovanovic ³	* 16	2-5	0-0	0	2	1	1	5
Emma-Nnopu	*37	9-13	2-2	7	5	0	0	26
Roberson	27	6-11	1-2	4	1	0	0	15
Manumaleug	a 1	0-0	0-0	0	0	1	0	0
Turner	1	0-0	0-0	0	0	0	0	0
Team Reb	ound	s		8				
Totals	200	30-63	18-23	39	18	12	3	88
<u>Nebraska</u>	Min	FG	FT	RB	PF	Α	ST	TP
Potts*	19	3-6	0-0	0	3	0	0	6
Markowski*	31	5-16	3-3	14	4	1	1	14
White*	30	5-11	5-7	7	1	2	1	16
Shelley*	35	6-17	5-6	4	3	0	1	17
Krull*	20	1-3	0-2	2	0	2	1	2
Hake	11	0-0	0-0	1	0	1	0	0
Coley	21	3-3	0-0	1	4	0	0	8
Moriarty	12	1-3	0-0	1	0	1	0	2
Petrie	9	2-4	0-0	0	3	0	0	5
Nissley	12	3-6	3-3	1	2	2	0	11
Team Reb	ound	s		7				
Totals	200	29-69	16-21	38	20	9	4	81
		1st	2nd	3rd	4th	ı	Fina	I
TCU		23	22	19	24		88	
Nebraska		16	9	31	25		81	

3FG: TCU 10-32 (Emma-Nnopu 6-10, Roberson 2-6, Jovanovic 1-4, Conner 1-8, Prince 0-1, Owens 0-3). Nebraska 7-25 (Coley 2-2, Nissley 2-5, Petrie 1-2, White 1-2, Markowski 1-6, Moriarty 0-1, Krull 0-2, Potts 0-2, Shelley 0-3). **3FG%:** TCU 31.3; Nebraska 28.0. **FG%:** TCU 47.6; Nebraska 42.0. **FT%:** TCU 78.3; Nebraska 76.2. **Steals:** TCU 3 (Conner, Jovanovic, Owens 1); Nebraska 4 (Krull, Markowski, Shelley, White 1). **Blocked Shots:** TCU 6, Prince 3); Nebraska 0. **Turnovers:** TCU 7; Nebraska 7. **Technical Fouls:** None. **Officials:** Caldwell, Anderson, Brooks. **Attendance:** 253.

Game Highlights: Nebraska produced a huge second-half rally to cut a 21-point deficit early in the third quarter down to four points, but unbeaten TCU held on for an 88-81 win in the championship game of the St. Pete Showcase. The Huskers trailed 45-25 at halftime before erupting for 31 points in the third quarter to cut the lead to 64-56 entering the fourth. TCU pushed the margin back to 13 points before Nebraska rallied again, cutting the Horned Frog lead to 80-76 with 37.1 seconds left. However Sedona Prince and Madison Conner sank free throws down the stretch to secure the win for TCU. Prince was named the tournament MVP after producing 23 points, 11 rebounds and three blocks. But it was Agnes Emma-Nnopu that set the tone for the Horned Frogs by scoring 20 of her careerhigh 26 points in the first half. Emma-Nnopu hit all of her career-high six three-pointers in the first 20 minutes to account for the halftime margin. Jaz Shelley led Nebraska with 17 points, while Darian White contributed 16 points and seven rebounds. Alexis Markowski pitched in her second doubledouble of the year with 14 points and 14 rebounds to earn a spot on the all-tournament team. Logan Nissley put four Huskers in double figures with 11 points in just 12 minutes off the bench.

NEBRASKA 77 FLORIDA ATLANTIC 53 LINCOLN, NEB., NOV. 29, 2023

FAU	Min	FG	<u>FT</u>	RB	PF	Α	ST	TP
Rozentale ³	* 23	3-6	0-0	6	1	1	1	7
Van Der Woude	* 16	2-3	1-2	2	2	0	1	5
Hubbard*	14	3-4	1-2	1	4	1	2	8
Perry*	20	2-7	0-0	3	1	0	1	5
Caverly*	32	2-5	5-6	3	1	1	1	9
Moore	27	2-8	1-2	2	3	2	1	5
Hanna	23	2-2	0-2	7	3	0	0	4
Scott	23	3-9	1-2	2	0	0	0	8
Tylka	11	0-1	0-0	1	0	0	0	0
Zaph	4	0-1	0-0	0	0	0	0	0
Myklebust	7	0-0	2-2	1	1	0	0	2
Team Reb	ound	S		3				
Totals	200	19-46	11-18	31	16	5	7	53
<u>Nebraska</u>	Min	FG	FT	RB	PF	Α	ST	TP
Potts*	23	3-9	6-6	12	3	0	0	12
Markowski	i*26	8-16	1-1	10	2	1	0	18
White*	22	2-7	1-2	2	0	8	1	5

Totals	200	29-71	9-11	39	17	20	7	77
Team Rebo	ound	S		3				
Nissley	13	1-3	0-0	2	1	0	0	3
Moriarty	15	2-4	0-0	1	2	2	1	5
Hake	21	4-8	0-0	3	2	4	0	11
Petrie	14	4-8	1-2	0	3	0	1	9
Coley	17	1-4	0-0	3	1	2	0	2
Krull*	23	1-4	0-0	1	1	1	1	3
Shelley*	26	3-8	0-0	2	2	2	3	9
White*	22	2-7	1-2	2	0	8	1	5
Markowski	i*26	8-16	1-1	10	2	1	0	18
Potts*	23	3-9	6-6	12	3	0	0	12

	1st	2nd	3rd	4th	Final
Florida Atlantic	10	19	10	14	53
Nebraska	19	18	17	23	77

3FG: Florida Atlantic 4-15 (Hubbard 1-2, Rozenthale 1-2, Scott 1-3, Perry 1-4, Tylka 0-1, Zaph 0-1, Caverly 0-2). Nebraska 10-26 (Hake 3-4, Shelley 3-6, Moriarty 1-1, Nissley 1-2, Markowski 1-3, Krull 1-4, Coley 0-1, Potts 0-1, Petrie 0-2, White 0-2). **3FG%:** Florida Atlantic 26.7; Nebraska 38.5. **FG%:** Florida Atlantic 41.3; Nebraska 40.8. **FT%:** Florida Atlantic 7 (Hubbard 2); Nebraska 7 (Shelley 3). **Blocked Shots:** Florida Atlantic 3 (Hanna, Rozenthale, Van Der Woude 1); Nebraska 1 (Markowski 1). **Turnovers:** Florida Atlantic 18; Nebraska 9. **Technical Fouls:** None. **Officials:** Dickerson, Br. Enterline, Paris. **Attendance:** 3.897.

Game Highlights: Alexis Markowski and Natalie Potts both notched double-doubles to power Nebraska to a 77-53 victory over Florida Atlantic at Pinnacle Bank Arena. Markowski led all scorers with 18 points, including the first nine Husker points in the fourth quarter, while adding 10 rebounds for her third double-double of the season and 24th of her career. Potts added her first career double-double with 12 points and 12 rebounds in another impressive effort. Callin Hake put three Huskers in double figures with 11 points on 3-of-4 three-point shooting off the bench. She added four assists and three rebounds. Jaz Shelley also knocked down a trio of three-pointers as Nebraska connected on 10 triples on the night. The Huskers dominated the possession game, attempting 71 field goals compared to just 46 for the Owls. NU was plus-nine (18-9) in the turnover department and outscored FAU 17-2 in points off turnovers. The Big Red added 17 offensive rebounds and turned them into 17 points.

NEBRASKA 80 GEORGIA TECH 72 LINCOLN, NEB., DEC. 2, 2023

Ga. Tech	Min	FG	FT	RB	PF	Α	ST	TP
Wone Aranaz ³	20	2-2	0-0	1	4	3	1	4
Blackshear*	33	3-9	0-2	7	2	1	0	6
Morgan*	33	9-14	1-2	5	2	6	1	20
Noguero*	23	3-6	4-4	4	4	1	0	11
Augustinaite	* 32	2-9	0-0	5	1	0	0	6
Dunn	30	9-19	1-1	5	2	0	0	22
Johnson	18	0-3	0-0	6	1	1	0	0
Termis	11	1-1	0-0	0	0	0	0	3
Team Reb	ound:	S		6				
Totals	200	29-63	6-9	39	16	12	2	72
Nebraska	Min	FG	FT	RB	PF	Α	ST	TP
Potts*	30	6-9	0-0	4	3	2	1	13
Markowski*	34	7-14	1-5	10	0	1	2	15
White*	27	2-7	0-2	3	1	7	0	4
Shelley*	35	8-16	3-4	1	1	8	0	22
Krull*	25	1-2	0-0	1	3	2	1	3
Hake	18	0-3	2-2	4	0	3	1	2
Coley	9	2-2	0-0	1	3	0	0	5
Moriarty	2	0-0	0-0	0	0	0	0	0
Petrie	7	2-2	0-0	1	0	0	0	5
Nissley	13	4-6	0-0	2	2	0	0	11
Team Reb	ound:	S		2				
Totals	200	32-61	6-13	29	13	23	5	80
		1st	2nd	3rd	4th	ı	Fina	I
Georgia Te	ech	12	20	22	18		72	
Nebraska		16	6	33	25		80	

3FG: Georgia Tech 8-26 (Dunn 3-8, Augustinaite 2-9, Termis 1-1, Morgan 1-2, Noguero 1-4, Johnson 0-2). Nebraska 10-26 (Nissley 3-5, Shelley 3-9, Coley 1-1, Petrie 1-1, Krull 1-2, Potts 1-3, White 0-1, Hake 0-2, Markowski 0-2). **3FG%:** Georgia Tech 30.8; Nebraska 38.5. **FG%:** Georgia Tech 46.0; Nebraska 52.5. **FT%:** Georgia Tech 66.7; Nebraska 46.2. **Steals:** Georgia Tech 2 (Morgan, Wone Aranaz 1); Nebraska 5 (Markowski 2). **Blocked Shots:** Georgia Tech 0; Nebraska 1 (Krull 1). **Turnovers:** Georgia Tech 13; Nebraska 5. **Technical Fouls:** None. **Officials:** Tieman, Cruse, Resch. **Attendance:** 4,578.

Game Highlights: Jaz Shelley erupted for game highs of 22 points and eight assists, while Alexis Markowski added her third straight double-double to help the Huskers to a huge second half in an 80-72 win over Georgia Tech. Nebraska led 16-12 after one quarter before going 3-for-19 from the field in the second quarter. Georgia Tech scored seven straight points to close the second period, including a half-court buzzer beater from Kara Dunn, who led the Yellow Jackets with 22 points. Tech took a 32-22 lead to halftime, then quickly pushed the lead to 15 points early in the third. Kendall Coley ignited the Huskers with five points in 25 seconds, and Nebraska went on to hit 13-of-15 shots in the quarter to take a 55-54 lead to the fourth. Ines Noquero hit a three-pointer for Georgia Tech to regain the lead, before Logan Nissley hit back-to-back threes to to give Nebraska the lead for good at 61-57. Natalie Potts, who finished with 13 points, Shelley and Markowski capped a 12-0 run that pushed NU's lead to 67-57, flipping the lead 25 points in 12 minutes. Nissley, who finished with 11 points on 3-of-5 three-point shooting, helped the Huskers go 8-for-12 from long range in the half. NU hit 22-of-29 shots overall after halftime. Jaz Shelley reached 1,000 points as a Husker while climbing into the top five on the NU career three-point list.

NEBRASKA 108 UNC WILMINGTON 35 LINCOLN, NEB., DEC. 5, 2023

UNCW	Min	FG	FT	RB	PF	Α	ST	ΤP
McLaughlin		1-2	0-0	1	1	0	0	2
Range*	27	1-6	0-2	7	1	1	1	2
Ferrito*	30	1-7	1-2	1	1	1	0	3
Henderson		4-14	1-2	3	1	4	1	9
Miller*	29	2-13	0-0	3	1	0	2	5
Silver	26	3-11	3-3	0	2	0	0	9
King	18	1-3	0-0	3	0	1	0	3
Urmuleviciut	e 15	1-5	0-0	3	1	0	0	2
Ackles	10	0-0	0-0	2	2	0	0	0
Team Reb	ound	S		2				
Totals	200	14-61	5-9	25	10	7	4	35
							- -	
<u>Nebraska</u>		FG_	FT_	RB	<u>PF</u>	_A_	ST	<u>TP</u>
Potts*	21	5-7	0-0	8	3	1	1	11
Markowski*		7-10	3-6	12	1	0	0	18
White*	20	5-9	0-0	4	2	6	2	11
Shelley*	25	6-13	2-2	10	1	11	3	19
Krull*	17	1-3	0-0	1	0	2	1	3
Nissley	20	7-10	4-6	5	1	4	3	18
Petrie	21	5-9	0-0	4	1	1	1	11
Hake	21	4-8	0-0	5	0	4	0	10
Coley	19	1-1	1-2	2	3	1	1	3
Moriarty	17	2-4	0-0	3	1	2	0	4
Team Reb				3				
Totals	200	43-74	6-10	57	13	32	12	108
		1st	2nd	3rd	4th		Fina	ı
UNCW		7	5	10	13		35	
Nebraska		31	31	21	25		108	

3FG: UNCW 2-18 (King 1-2, Miller 1-5, Silver 0-1, Urmuleviciute 0-1, Henderson 0-2, Ferrito 0-3, Range 0-4). Nebraska 16-35 (Shelley 5-10, Nissley 4-6, Hake 2-6, White 1-1, Markowski 1-2, Potts 1-2, Krull 1-3, Petrie 1-4, Moriarty 0-1). **3FG%:** UNCW 11.1; Nebraska 45.7. **FG%:** UNCW 23.0; Nebraska 58.1. **FT%:** UNCW 55.6; Nebraska 60.0. **Steals:** UNCW 4 (Miller 2); Nebraska 12 (Nissley, Shelley 3). **Blocked Shots:** UNCW 3 (Ackles, Ferrito, Silver 1); Nebraska 8 (Coley, Potts 2). **Turnovers:** UNCW 18; Nebraska 11. **Technical Fouls:** None. **Officials:** McConnell, Suffren, Parker. **Attendance:** 3,950.

Game Highlights: Jaz Shelley became the first Husker in history to record two career doubledoubles, producing game highs of 19 points and 11 assists to go with 10 rebounds in a 108-35 win over UNC Wilmington at Pinnacle Bank Arena. Shelley nearly notched her triple-double in 13 first-half minutes, posting eight points, eight rebounds and 10 assists in sparking NU to a 62-12 halftime lead. The 62 points tied the most first-half points by the Huskers in school history, while the 12 points allowed tied for the second-fewest by an opponent in the NU record book. In the end, Nebraska's 73-point margin was the largest against an NCAA Division I team in school history. Alexis Markowski added her fourth straight double-double with 18 points and a game-high 12 rebounds in just 19 minutes, while Logan Nissley erupted for 18 points, five rebounds, four assists and three steals off the bench. Natalie Potts, Jessica Petrie and Darian White all contributed 11 points, while Callin Hake rounded out seven Huskers in double figures with 10 points. Nebraska also knocked down the second-most three-pointers in school history with 16, including 10 in the first half. The Big Red dominated in every phase of the game, including a plus-32 rebound margin.

NEBRASKA 80 MICHIGAN STATE 74 EAST LANSING, MICH., DEC. 9, 2023

<u>Nebraska</u>	Min	FG	FT	RB	PF	Α	ST	TP
Potts*	25	4-8	2-3	5	3	1	0	10
Markowski*	28	6-11	1-2	17	2	1	3	13
White*	33	3-9	3-6	6	4	5	0	9
Shelley*	35	2-10	6-6	7	3	9	0	11
Krull*	12	1-2	0-0	1	4	0	0	3
Hake	16	3-6	0-0	0	2	2	0	9
Coley	17	3-3	0-0	3	1	1	1	8
Petrie	12	5-7	0-0	0	0	0	0	11
Nissley	12	1-2	0-0	2	0	0	0	3
Moriarty	10	1-3	0-0	1	1	1	1	3
Team Rebo	ound	S		4				
Totals	200	29-61	12-17	46	20	20	5	80
Mich. St.	Min	FG	FT	RB	PF	Α	ST	TP
Tate*	23	3-6	0-1	6	4	1	3	6
Hagemann*	31	3-7	1-2	0	2	2	0	8
Kimball*	24	2-8	2-2	3	2	1	0	7
Joiner*	39	5-14	7-8	4	2	2	3	18
Ayrault*	24	3-10	3-4	6	2	5	0	9
Ozment	25	4-9	0-0	3	3	1	2	9
Hallock	32	7-12	3-5	3	0	4	4	17
Ross	1	0-1	0-0	0	0	0	0	0
Meng	1	0-0	0-0	0	0	0	0	0
Team Rebo	ound	S		5				
Totals	200	27-67	16-22	30	15	16	12	74
		1st	2nd	3rd	4th	-	Fina	I
Nebraska		21	22	17	20		80	
Michigan S	State	19	20	13	22		74	

3FG: Nebraska 10-23 (Hake 3-5, Coley 2-2, Nissley 1-1, Krull 1-2, Moriarty 1-2, Petrie 1-2, Shelley 1-7, Potts 0-1, White 0-1); Michigan State 4-27 (Hagemann 1-2, Ozment 1-3, Kimball 1-7, Joiner 1-8, Tate 0-1, Hallock 0-2, Ayrault 0-4). **3FG%:** Nebraska 43.5; Michigan State 14.8. **FG%:** Nebraska 47.5; Michigan State 40.3. **FT%:** Nebraska 70.6; Michigan State 72.7. **Steals:** Nebraska 5 (Markowski 3); Michigan State 12 (Hallock 4). **Blocked Shots:** Nebraska 3 (Potts 2); Michigan State 5 (Ayrault 2). **Turnovers:** Nebraska 24; Michigan State 12. **Technical Fouls:** None. **Officials:** Gulbeyan, Camy, K. Enterline. **Attendance:** 3,194.

Game Highlights: Alexis Markowski erupted for 13 points and 15 rebounds in the second half to help power Nebraska to a 17-point fourth-quarter lead on its way to an 80-74 road win at Michigan State in the Big Ten Conference opener for both teams. Markowski, who finished with 13 points, a game-high 17 rebounds and three steals in the game, was strapped with foul trouble in the first half. Freshman Jessica Petrie stepped up in a big way for the Huskers, pumping in 11 first-half points on 5-of-7 shooting. Kendall Coley was also huge in the first half, going 3-for-3 with two three-pointers. Coley beat the first-quarter buzzer with a threepointer, before beating the halftime buzzer with a layup. Those five points helped the Huskers to a 43-39 halftime lead. Jaz Shelley nearly notched a double-double of her own, finishing with 11 points, nine assists and seven rebounds. Natalie Potts put four Huskers in double figures with 10 points and five rebounds. Darian White and Callin Hake both contributed nine points, while all 10 Huskers who played in the game scored at least three points. Nebraska dominated the glass, 46-30, and hit 10of-23 threes compared to just 4-for-27 shooting for the Spartans.



HONORS & AWARDS

- All-Big Sky Conference
- (First Team, 2021, 2022, 2023; HM, 2020)
- Big Sky Tournament MVP (2022)
- Big Sky Defensive Player of the Year (2021, 2022)
- Big Sky Freshman of the Year (2020)
- No. 2 Scorer in Montana State History (1,716 Points, 2020-23)
- 130 Career Collegiate Starts
- 102 Career Double-Figure Scoring Games
- Academic All-Big Sky (2021, 2022)
- Idaho Gatorade High School Player of the Year (2019)

GRADUATE (2023-24)

Darian White is making an immediate impact on Nebraska's backcourt as a graduate student in 2023-24. She opened her Husker career with 13 points, a game-high nine rebounds, four assists and three steals in a win over Northwestern State (Nov. 6), before adding 11 points, four rebounds and two assists in a win at Wyoming (Nov. 10).

She notched her first Husker double-double while recording her 100th career game scoring in double figures with 13 points and 10 rebounds against No. 22 Creighton (Nov. 19).

White produced a season-high 16 points to go along with seven rebounds against TCU (Nov. 25). She enters the Southern game averaging 9.6 points and 5.9 rebounds while ranking in the top 10 in the Big Ten with 4.4 assists.

She opened Big Ten play with nine points, six rebounds and five assists in a win at NET No. 8 Michigan State (Dec. 9). It followed an 11-point, four-rebound, six-assist effort in a win over UNCW (Dec. 5).

A four-year starter at Montana State, White became the first player in Big Sky Conference history to total more than 1,700 points, 600 rebounds, 400 assists and 200 steals in a career. A unanimous first-team All-Big Sky selection for the third consecutive season in 2022-23, the 5-6 guard closed her Bobcat career at No. 2 on the

DARIAN WHITE

5-6 Graduate Guard Boise, Idaho (Mountain View/Montana State)

school's all-time scoring list with 1,716 points in 120 career starts. She added 612 rebounds, 449 assists and 260 steals to help Montana State to 84 victories over four seasons, including a trip to the 2022 NCAA Tournament.

SENIOR (MONTANA STATE, 2022-23)

White started all 31 games as a senior at Montana State in 2022-23, averaging team bests of 14.3 points, 5.6 rebounds and 3.6 assists while adding 1.1 steals per game. She hit 41.7 percent (151-362) of her shots from the field and 75.7 percent (131-173) of her free throws for the 20-11 Bobcats, who finished 13-5 in the Big Sky.

White scored in double figures 20 times as a senior, pushing her career total to 97 games in double digits. She put up 10 or more points in each of her last eight games as a Bobcat, including a season-high 27 against Eastern Washington (Feb. 27). She added 26 points, five rebounds and five assists at Sacramento State (Feb. 23), after beginning the eight-game stretch with 25 points, eight boards and six assists at Northern Colorado (Feb. 4). She also had 25 points, five rebounds and five assists at Eastern Washington (Dec. 31). She finished the season with seven 20-point games. White also notched a double-double with 18 points and a seasonhigh 11 rebounds against Idaho (Jan. 16), which marked her ninth career double-double and eighth career double-digit rebound effort.

JUNIOR (MONTANA STATE, 2021-22)

White was the MVP of the 2022 Big Sky Tournament after averaging 18.3 points, 5.0 assists, 2.7 rebounds and 2.0 steals over three games to lead the Bobcats to the tournament title and a trip to the NCAA Tournament to face

WHITE'S CAREER BESTS

Category T	otal	Game
Points	32	Northern Colorado (3/4/22)
	32	Idaho (2/7/22)
Rebounds	12	Montana State-Billings (12/9/21)
Assists	11	Sacramento State (2/27/22)
Steals	7	Eastern Washington (2/11/22)
	7	North Dakota (11/20/21)
Blocks	2	Weber State (2/5/22)
FGA	23	Montana State-Billings (12/9/21)
FGM	13	Northern Colorado (3/4/22)
	13	Idaho (2/7/22)
FTA	14	Three Times, most recent
	14	Weber State (1/14/23)
FTM	12	Montana (1/30/21)
3-PT FGA	7	Weber State (12/30/21)
3-PT FGM	3	North Texas (11/26/21)

Stanford. She also captured Big Sky Defensive Player of the Year honors for the second straight season in 2021-22, after leading the conference with 84 steals to rank 15th in the NCAA. She led Montana State with team bests of 15.6 points, 4.4 assists and 2.5 steals while adding 4.9 rebounds over 34 starts as a first-team All-Big Sky pick. She also ranked 15th nationally in free throws made (162) and attempted (200), while hitting 76 percent of her free throws.

White produced an outstanding season with 30 games in double figures, including each of the first 22 contests to extend a streak of 36 consecutive games in double digits. She capped the streak with a career-high 32 points to go with six rebounds and eight assists at Idaho (Feb. 7). She matched that scoring performance with 32 points on 13-of-18 shooting to go with eight rebounds and five steals at Northern Colorado (March 4). White also put up 29 points, six

WHITE'S 2023-24 GAME-BY-GAME STATISTICS (NEBRASKA)

				IU ta		J- LS.				1	Men	Julius	>							
Opponent	G-GS	Date	Min	FG-FGA	Pct.	3FG-FGA	Pct.	FT-FTA	Pct.	Off	Def	Tot	Ávg	.PF-FO	Α	TO	Blk	Stl	Pts	Avg.
Northwestern St.	1-1	11/6	25	3-5	.600	0-1	.000	7-8	.875	4	5	9	9.0	2-0	4	3	0	3	13	13.0
at Wyoming	2-2	11/10	30	4-6	.667	1-1	1.000	2-3	.667	1	3	4	6.5	2-0	2	3	0	0	11	12.0
Alcorn State	3-3	11/14	28	2-7	.286	0-1	.000	2-4	.500	2	3	5	6.0	3-0	3	3	0	1	6	10.0
#22 Creighton	4-4	11/19	31	4-9	.444	0-2	.000	5-9	.556	3	7	10	7.0	1-0	2	4	0	1	13	10.8
vs. Lamar	5-5	11/23	34	4-8	.500	0-1	.000	0-0	.000	4	5	9	7.4	1-0	5	2	0	1	8	10.2
vs. TCU	6-6	11/25	30	5-11	.455	1-2	.500	5-7	.714	2	5	7	7.3	1-0	2	1	0	1	16	11.2
Florida Atlantic	7-7	11/29	22	2-7	.286	0-2	.000	1-2	.500	1	1	2	6.6	0-0	8	1	0	1	5	10.3
Georgia Tech	8-8	12/2	27	2-7	.286	0-1	.000	0-2	.000	0	3	3	6.1	1-0	7	0	0	0	4	9.5
UNCW	9-9	12/5	21	5-9	.556	1-1	1.000	0-0	.000	1	3	4	5.9	2-0	6	0	0	2	11	9.7
at Michigan State*	10-10	12/9	33	3-9	.333	0-1	.000	3-6	.500	1	5	6	5.9	4-0	5	5	1	0	9	9.6
Totals	10-10		281	34-78	.436	3-13	.231	25-41	.610	19	40	59	5.9	17-0	44	22	1	10	96	9.6

DARIAN WHITE career statistics (montana state 2019-23 / nebraska 2023-24)

Year	G-GS	Min	FG-FGA	Pct.	3P-3PA	Pct.	FT-FTA	Pct.	Off-Def	RebAvg.	PF-D	Α	TO	Blk	ST	Pts-Avg.
2019-20	31-31	936	133-289	.460	19-60	.317	109-135	.807	38-112	150-4.8	63-0	104	68	2	76	394-12.7
2020-21	24-24	691	118-282	.418	13-44	.295	101-133	.759	46-76	122-5.1	49-0	91	57	6	65	350-14.6
2021-22	34-34	1,073	179-488	.367	20-78	.256	152-200	.760	51-115	166-4.9	54-0	143	83	4	84	530-15.6
2022-23	31-31	946	151-362	.417	9-37	.243	131-173	.757	41-133	174-5.6	43-0	111	59	1	35	442-14.3
2023-24	10-10	281	34-78	.436	3-13	.231	25-41	.610	19-40	59-5.9	17-0	44	22	1	10	96-9.6
Career 13	30-130	3,917	615-1,499	.410	64-232	.276	518-682	.760	195-476	671-5.2	226-0	493	289	14	270	1,812-13.9

25

CAREER GAME-BY-GAME STATS

WHITE'S 2023-24 SEASON BESTS

Category Total Game TCU (11/25/23) **Points** 16 Rebounds Creighton (11/19/23) 10 Assists 8 Florida Atlantic (11/29/23) Steals 3 Northwestern State (11/6/23) Michigan State (12/9/23) Blocks **FGA** TCU (11/25/23) **FGM** UNCW (12/5/23) TCU (11/25/23) 5 FTA Creighton (11/19/23) FTM Northwestern State (11/6/23) 3-PT FGA Three Times, most recent 2 Florida Atlantic (11/29/23) 3-PT FGM Three Times, most recent UNCW (12/5/23)

rebounds and five steals at Weber State (Dec. 30). Overall, White finished with seven 20-point efforts on the year.

White also notched a trio of double-doubles as a junior, including 22 points and 12 rebounds in a career-high 46 minutes against Montana State-Billings (Dec. 9). She added 16 points and 10 assists to go with seven rebounds against North Texas (Nov. 26). White posted her third double-double with 13 points and 10 boards against BYU (Dec. 21).

SOPHOMORE (MONTANA STATE, 2020-21)

The 2021 Big Sky Defensive Player of the Year, White earned first-team all-conference honors after leading Montana State in scoring (14.6 ppg), rebounding (5.1 rpg), assists (3.8 apg) and steals (2.7 spg). She scored in double figures 22 times, including each of the final 14 games of 2020-21.

White opened the season with 22 points against North Dakota (Dec. 6), before scoring a then-career high 24 points at Portland, when she also pulled down 11 rebounds and dished out nine assists. She also snagged five steals against the Pilots (Dec. 17). It was her third 20-point effort in the first four games as a sophomore, joining a 21-point performance at Utah (Dec. 11).

She closed the season with three 20-point efforts and three double-doubles, including 16 points and 10 rebounds at Eastern Washington (Feb. 11) and 10 points and 10 boards against Northern Colorado (Jan. 9).

FRESHMAN (MONTANA STATE, 2019-20)

White put together arguably the best freshman season in Montana State history by ranking second on the team in scoring (12.7 ppg) and third in rebounding (4.8 ppg), while leading the Bobcats in both assists (3.4 apg) and steals (2.5 spg). She was named the Big Sky Freshman of the Year and was an honorable-mention All-Big Sky choice. Playing alongside Big Sky Player of the Year Fallyn Freije (13.7 ppg, 7.7 rpg), White helped Montana State to the conference regular-season title and a trip to the Big Sky

WHITE'S 2022-23 GAME-BY-GAME STATISTICS (MONTANA STATE)

				Tota		3-Pts.			• •••		Reb	ounds	;		_,					
Opponent	G-GS	Date	Min	FG-FGA	Pct.	3FG-FGA	Pct.	FT-FTA	Pct.	Off	Def	Tot	Ávg	.PF-FO	Α	TO	Blk	Stl	Pts	Avg.
Providence (MT)	1-1	11/7	21	5-6	.833	0-0	.000	2-5	.400	1	3	4	4.0	0-0	4	1	0	3	12	12.0
at BYU	2-2	11/12	35	5-11	.455	1-2	.500	5-6	.833	2	6	8	6.0	1-0	4	1	0	2	16	14.0
Arizona State	3-3	11/15	29	1-7	.143	0-0	.000	6-8	.750	1	4	5	5.7	3-0	1	0	0	0	8	12.0
North Dakota	4-4	11/18	29	4-8	.500	1-2	.500	8-12	.667	2	2	4	5.3	2-0	5	1	0	1	17	13.3
at San Jose St.	5-5	11/22	35	2-9	.222	0-3	.000	0-1	.000	4	6	10	6.2	2-0	2	4	0	1	4	11.4
vs. Abilene Christian		11/25	35	8-17	.471	0-5	.000	4-7	.571	3	5	8	6.5	2-0	1	2	0	1	20	12.8
at North Texas	7-7	11/27	33	3-8	.375	0-0	.000	6-8	.750	3	1	4	6.1	1-0	1	1	0	0	12	12.7
South Dakota St.	8-8	11/30	34	3-10	.300	0-1	.000	10-12	.833	1	6	7	6.3	1-0	8	1	0	2	16	13.1
at Wyoming	9-9	12/2	33	3-8	.375	0-0	.000	2-2	1.000		5	7	6.3	1-0	4	3	0	0	8	12.6
Saint Mary's (CA)	10-10		25	2-9	.222	1-2	.500	2-2	1.000		0	1	5.8	0-0	5	1	0	2	7	12.0
vs. LSU		12/17	24	1-7	.143	0-0	.000	4-4			2	4	5.6	1-0	2	1	0	0	6	11.5
vs. Nevada		12/18	28	3-8	.375	0-1	.000	2-3	.667	0	3	3	5.4	1-0	7	6	0	1	8	11.2
at Idaho		12/29	26	4-13	.308	1-2	.500	0-0	.000	0	4	4	5.3	0-0	5	1	0	0	9	11.0
at E. Washington		12/31	35	10-15	.667	0-2	.000	5-6	.833	2	3	5	5.3	0-0	5	0	0	3	25	12.0
Northern Colorado	15-15		24	3-9	.333	1-2	.500	0-0	.000	0	2	2	5.1	1-0	7	2	0	0	7	11.7
Northern Arizona	16-16		34	6-11	.545	0-0	.000	2-5	.400	2	4	6	5.1	1-0	4	3	0	3	14	11.8
at Idaho State	17-17		29	1-11	.091	0-1	.000	0-0	.000	0	7	7	5.2	1-0	2	3	0	1	2	11.2
at Weber State	18-18		33	4-11	.364	0-1	.000	9-14	.643	2	6	8	5.4	1-0	2	3	0	1	17	11.6
Idaho	19-19		32	6-14	.429	0-2	.000	6-7	.857	3	8	11	5.7	3-0	2	2	0	1	18	11.9
at Montana	20-20		33	9-16	.563	1-1	1.000	3-4	.750	0	7	7	5.8	0-0	2	3	0	1	22	12.4
Portland State	21-21		31	2-10	.200	0-0	.000	4-4	1.000		3	3	5.6	3-0	3	2	1	1	8	12.2
Sacramento State	22-22		35	5-10	.500	0-1	.000	3-3	1.000		5	5	5.6	2-0	4	3	0	3	13	12.2
			22	3-9	.333	0-0	.000	2-2	1.000		2	3	5.5	2-0	3	4	0	0	8	12.0
at Northern Colorado	24-24		31	12-19	.632	0-0	.000	1-1	1.000		8	8	5.6	1-0	6	1	0	0	25	12.6
Weber State	25-25		31	7-15	.467	0-0	.000	9-13	.692	1	3	4	5.5	1-0	2	1	0	1	23	13.0
Idaho State	26-26		27	5-15	.333	1-3	.333	8-8			4	4	5.5	4-0	1	1	0	1	19	13.2
Montana	27-27		34	6-16	.375	1-2	.500	6-8	.750	2	6	8	5.6	1-0	6	3	0	0	19	13.4
at Sacramento St.	28-28		34	9-15	.600	1-2	.500	7-10	.700	1	4	5	5.5	2-0	5	1	0	4	26	13.9
at Portland State	29-29		27	6-12	.500	0-0	.000	0-0	.000	1	4	5	5.5	0-0	4	1	0	0	12	13.8
E. Washington	30-30		33	8-17	.471	0-0	.000	11-13	.846	1	6	7	5.6	2-0	1	1	0	1	27	14.3
vs. Portland State	31-31	3/5	34	5-16	.313	0-2	.000	4-5	.800	3	4	7	5.6	3-0	3	2	0	1_	14	14.3
Totals	31-31		946	151-362	.417	9-37	.243	131-173	3./57	41	133	174	5.6	43-0	111	59	1	35	442	14.3

WHITE'S 2021-22 GAME-BY-GAME STATISTICS (MONTANA STATE)

				Iotal		3-Pts.						ounds								
Opponent	G-GS	Date	Min	FG-FGA	Pct.	3FG-FGA	Pct.	FT-FTA	Pct.	Off	Def	Tot	Ávg	.PF-FO	Α	TO	Blk	Stl	Pts	Avg.
Carroll (MT)	1-1	11/9	29	5-16	.313	1-3	.333	0-0	.000	2	3	5	5.0	3-0	2	1	0	3	11	11.0
at Gonzaga	2-2	11/11	29	5-14	.357	1-2	.500	4-4	1.000	4	4	8	6.5	3-0	2	3	1	1	15	13.0
at UNLV	3-3	11/13	31	5-13	.385	1-3	.333	1-2	.500	2	3	5	6.0	1-0	4	3	0	0	12	12.7
at South Dakota St.	4-4	11/18	28	5-15	.333	0-4	.000	2-2	1.000	0	2	2	5.0	1-0	1	2	0	2	12	12.5
at North Dakota	5-5	11/20	34	5-15	.333	2-2	1.000	2-5	.400	1	2	3	4.6	4-0	7	4	0	7	14	12.8
vs. North Texas	6-6	11/26	38	6-16	.375	3-4	.750	1-1	1.000	2	5	7	5.0	4-0	10	2	0	3	16	13.3
at Cal Poly	7-7	11/27	35	6-14	.429	1-1	1.000	6-7	.857	0	5	5	5.0	0-0	6	7	0	3	19	14.1
Northern Colorado	8-8	12/2	34	3-10	.300	0-1	.000	4-6	.667	0	3	3	4.8	2-0	3	3	0	3	10	13.6
Sacramento State	9-9	12/4	34	5-13	.385	0-4	.000	9-14	.643	1	4	5	4.8	2-0	5	1	0	2	19	14.2
Montana StBillings	10-10	12/9	46	6-23	.261	0-3	.000	10-12	.833	5	7	12	5.5	3-0	5	3	0	2	22	15.0
Utah Valley	11-11		35	4-14	.286	1-3	.333	5-6	.833	0	2	2	5.2	0-0	6	2	0	1	14	14.9
Seattle U	12-12	12/18	29	8-17	.471	1-4	.250	4-5	.800	2	1	3	5.0	3-0	4	3	0	6	21	15.4
BYU	13-13	12/21	31	5-18	.278	0-3	.000	3-4	.750	5	5	10	5.4	1-0	3	3	0	3	13	15.2
at Weber State	14-14	12/30	36	11-22	.500	2-7	.286	5-5	1.000	4	2	6	5.4	2-0	3	3	0	5	29	16.2
Idaho	15-15	1/17	34	7-16	.438	0-2	.000	7-9	.778	1	3	4	5.3	0-0	4	1	0	1	21	16.5
Northern Arizona	16-16	1/20	29	5-14	.357	1-2	.500	5-6	.833	2	5	7	5.4	1-0	3	6	0	0	16	16.5
Portland State	17-17	1/22	24	3-10	.300	0-3	.000	4-4	1.000	2	2	4	5.4	1-0	7	2	0	1	10	16.1
Montana	18-18	1/24	30	4-14	.286	0-3	.000	5-6	.833	0	2	2	5.2	1-0	5	0	0	2	13	15.9
at E. Washington	19-19	1/27	32	6-15	.400	0-1	.000	5-6	.833	1	2	3	5.1	1-0	2	2	0	6	17	16.0
Idaho State	20-20	2/3	24	2-10	.200	1-3	.333	9-10	.900	1	3	4	5.0	3-0	3	1	Ō	2	14	15.9
Weber State	21-21	2/5	34	6-17	.353	1-2	.500	6-10	.600	4	2	6	5.0	3-0	2	1	2	4	19	16.0
at Idaho	22-22		32	13-21	.619	1-2	.500	5-7	.714	2	4	6	5.1	2-0	8	1	1	3	32	16.8
at Southern Utah	23-23		33	1-13	.077	0-3	.000	6-8	.750	0	5	5	5.1	4-0	3	2	0	Ō	8	16.4
at Northern Arizona	24-24	2/12	29	3-10	.300	0-1	.000	5-7	.714	1	2	3	5.0	0-0	4	3	0	2	11	16.2
E. Washington	25-25		35	3-13	.231	0-1	.000	4-6	.667	1	5	6	5.0	0-0	8	2	0	3	10	15.9
Southern Utah	26-26		23	3-11	.273	0-0	.000	4-8	.500	2	4	6	5.1	0-0	5	2	Ō	3	10	15.7
at Portland State	27-27		25	3-8	.375	1-1	1.000	1-2	.500	0	3	3	5.0	2-0	4	6	0	2	8	15.4
at Montana	28-28	2/26	30	3-12	.250	0-2	.000	3-5	.600	1	5	6	5.0	3-0	2	2	0	2	9	15.2
at Sacramento St.	29-29		30	2-10	.200	0-1	.000	8-12	.667	Ó	5	5	5.0	2-0	4	0	Ō	1	12	15.1
at Northern Colorado	30-30	3/4	36	13-18	.722	1-2	.500	5-5	1.000	2	6	8	5.1	1-0	2	2	0	5	32	15.6
vs. Weber State	31-31		28	8-17	.471	0-1	.000	6-8	.750	0	0	0	5.0	0-0	6	2	0	4	22	15.8
vs. Idaho	32-32		36	7-19	.368	1-2	.500	1-1	1.000	2	3	5	5.0	1-0	4	1	Ō	2	16	15.8
vs. Northern Arizona			32	6-10	.600	0-1	.000	5-5	1.000		3	3	4.9	0-0	5	1	Ō	0	17	15.9
at Stanford	34-34		28	2-10	.200	0-1	.000	2-2	1.000	1	3	4	4.9	0-0	1	6	0	0	6	15.6
Totals			1073	179-488	.367	20-78	.256	152-200		51	115	166	4.9	54-0	143		4	84	530	

DARIAN WHITE conference statistics (big sky, 2019-23 / big ten, 2023-24)

Year	G-GS	Min	FG-FGA	Pct.	3P-3PA	Pct.	FT-FTA	Pct.	Off-Def I	RebAvg.	PF-D	Α	TO	Blk	ST	Pts-Avg.
2019-20	20-20	622	93-195	.477	12-38	.316	66-86	.767	26-79	105-5.3	41-0	74	38	2	55	290-14.5
2020-21	16-16	448	73-180	.406	9-30	.300	68-85	.800	32-49	81-5.1	35-0	57	34	2	44	223-13.9
2021-22	19-19	584	96-257	.374	8-41	.195	100-136	.735	25-67	92-4.8	30-0	77	40	3	47	300-15.8
2022-23	18-18	551	106-238	.445	6-19	.316	76-98	.776	16-86	102-5.7	25-0	64	35	1	21	294-16.3
2023-24	1-1	33	3-9	.333	0-1	.000	3-6	.500	1-5	6-6.0	4-0	5	5	1	0	9-9.0
Career	74.74	2 2 3 8	371-879	422	35-120	271	313_411	762	100-286	386-5 2	135-0	277	152	0	167	1 116-15 1

CAREER GAME-BY-GAME STATS



WHITE'S 2020-21 GAME-BY-GAME STATISTICS (MONTANA STATE)

				10 ta		3-1 t3.						Juliu								
Opponent	G-GS	Date	Min	FG-FGA	Pct.	3FG-FGA	Pct.	FT-FTA	Pct.	Off	Def	Tot	Ávg	.PF-FO	Α	TO	Blk	Stl	Pts	Avg.
North Dakota	1-1	12/6	31	7-12	.583	1-2	.500	7-12	.583	3	2	5	5.0	1-0	6	5	0	4	22	22.0
at BYU	2-2	12/10	24	4-7	.571	1-2	.500	7-7	1.000	0	3	3	4.0	1-0	0	2	0	4	16	19.0
at Utah	3-3	12/11	36	10-19	.526	1-1	1.000	0-0	.000	0	3	3	3.7	2-0	3	3	0	3	21	19.7
at Portland	4-4	12/17	32	8-15	.533	1-2	.500	7-9	.778	5	6	11	5.5	1-0	9	4	1	5	24	20.8
South Dakota St.	5-5	12/21	28	6-14	.429	0-2	.000	2-3	.667	2	3	5	5.4	2-0	5	1	1	2	14	19.4
at Utah Valley	6-6	1/2	28	1-9	.111	0-1	.000	3-4	.750	0	4	4	5.2	2-0	5	4	1	2	5	17.0
Northern Colorado	7-7	1/7	30	4-9	.444	1-1	1.000	7-7	1.000	1	3	4	5.0	1-0	1	0	0	2	16	16.9
Northern Colorado	8-8	1/9	30	3-19	.158	0-4	.000	4-5	.800	6	4	10	5.6	3-0	4	3	1	3	10	16.0
at Portland State	9-9	1/14	32	6-11	.545	1-1	1.000	4-5	.800	1	4	5	5.6	0-0	3	2	0	2	17	16.1
at Portland State	10-10	1/16	35	0-6	.000	0-1	.000	2-2	1.000	5	2	7	5.7	3-0	8	4	0	2	2	14.7
Northern Arizona	11-11	1/21	27	5-12	.417	0-2	.000	5-6	.833	0	1	1	5.3	1-0	5	3	0	3	15	14.7
Northern Arizona	12-12	1/23	25	3-10	.300	0-2	.000	6-9	.667	3	6	9	5.6	2-0	6	3	0	2	12	14.5
Montana	13-13	1/28	31	5-11	.455	0-1	.000	3-4	.750	2	2	4	5.5	2-0	4	3	0	3	13	14.4
at Montana	14-14	1/30	30	3-11	.273	1-3	.333	12-14	.857	2	2	4	5.4	4-0	1	4	0	1	19	14.7
Weber State	15-15	2/4	18	6-10	.600	2-4	.500	3-4	.750	1	1	2	5.1	1-0	2	2	0	1	17	14.9
Weber State	16-16	2/6	20	4-6	.667	2-2	1.000	4-5	.800	2	3	5	5.1	3-0	2	3	0	2	14	14.8
at E. Washington	17-17	2/11	22	7-13	.538	0-0	.000	2-2	1.000	4	6	10	5.4	1-0	4	1	0	7	16	14.9
at E. Washington	18-18	2/13	21	4-12	.333	0-1	.000	2-2	1.000	0	5	5	5.4	2-0	2	0	0	2	10	14.6
at Idaho State	19-19	2/18	33	6-12	.500	0-1	.000	4-7	.571	1	3	4	5.3	2-0	1	1	0	4	16	14.7
Idaho State	20-20	2/20	36	4-13	.308	1-3	.333	3-4	.750	0	2	2	5.2	4-0	3	2	0	3	12	14.6
at Sacramento St.	21-21	3/3	32	7-14	.500	0-2	.000	3-5	.600	1	4	5	5.1	4-0	4	1	1	2	17	14.7
at Sacramento St.	22-22	3/5	26	6-11	.545	1-2	.500	4-4	1.000	3	1	4	5.1	2-0	7	2	0	5	17	14.8
vs. Sacramento St.	23-23	3/9	30	4-15	.267	0-3	.000	2-6	.333	2	2	4	5.0	3-0	2	2	0	0	10	14.6
vs. Idaho	24-24	3/10	34	5-11	.455	0-1	.000	5-7	.714	2	4	6	5.1	2-0	4	2	1	1	15	14.6
Totals	24-24		691	118-282	.418	13-44	.295	101-13	3 .759	46	76	122	5.1	49-0	91	57	6	65	350	14.6

WHITE'S 2019-20 GAME-BY-GAME STATISTICS (MONTANA STATE)

WHILESE	017-	20 (JAIVI	Tota		3-Pts		1103) (IVI			ound		IAI	L ,					
Opponent	G-GS	Date	Min	FG-FGA		3FG-FGA		FT-FTA	Pct.					.PF-FO	Α	TO	Blk	Stl	Pts	Avg.
UC Davis	1-1	11/8	31	5-10	.500	2-3	.667	3-4	.750	3	3	6	6.0	1-0	4	4	0	3	15	15.0
Carroll (MT)	2-2	11/11	17	0-3	.000	0-0	.000	2-2	1.000	0	2	2	4.0	2-0	1	1	0	0	2	8.5
Mont. StNorthern	3-3	11/17	21	4-9	.444	2-4	.500	4-5	.800	1	2	3	3.7	3-0	3	2	0	1	14	10.3
at South Dakota St.	4-4	11/21	23	2-6	.333	0-1	.000	5-5	1.000	1	6	7	4.5	2-0	3	6	0	1	9	10.0
at Minnesota	5-5	11/23	34	3-14	.214	0-3	.000	6-6	1.000	1	2	3	4.2	4-0	3	2	0	2	12	10.4
at Seattle U	6-6	11/30	29	4-6	.667	1-1	1.000	2-2	1.000	3	1	4	4.2	1-0	1	2	0	2	11	10.5
Gonzaga	7-7	12/5	22	2-6	.333	0-0	.000	2-2	1.000	1	2	3	4.0	3-0	1	3	0	1	6	9.9
vs. Wichita State	8-8	12/20	36	4-9	.444	0-3	.000	4-5	.800	0	4	4	4.0	1-0	6	3	0	5	12	10.1
vs. Texas A&M	9-9	12/21	31	5-8	.625	0-1	.000	1-2	.500	2	2	4	4.0	2-0	4	2	0	1	11	10.2
at Sacramento St.	10-10	12/28	29	4-8	.500	0-1	.000	4-4	1.000	2	8	10	4.6	2-0	1	2	0	4	12	10.4
at Northern Arizona	11-11	12/30	35	5-11	.455	0-2	.000	5-8	.625	2	2	4	4.5	1-0	2	1	0	5	15	10.8
Northern Colorado	12-12	1/2	24	5-8	.625	0-0	.000	0-0	.000	1	4	5	4.6	2-0	2	1	0	3	10	10.8
Southern Utah	13-13	1/4	25	3-9	.333	1-1	1.000	6-6	1.000	2	3	5	4.6	2-0	4	2	0	1	13	10.9
Idaho	14-14	1/9	43	1-14	.071	0-2	.000	0-0	.000	1	2	3	4.5	1-0	4	1	0	2	2	10.3
at Portland State	15-15	1/11	35	9-12	.750	0-2	.000	1-2	.500	1	5	6	4.6	4-0	5	3	0	4	19	10.9
at E. Washington	16-16	1/18	45	8-15	.533	1-3	.333	6-6	1.000	3	6	9	4.9	1-0	7	4	0	5	23	11.6
Weber State	17-17	1/23	24	2-7	.286	0-0	.000	3-4	.750	1	2	3	4.8	3-0	3	2	0	3	7	11.4
Idaho State	18-18	1/25	31	3-10	.300	0-1	.000	6-8	.750	2	3	5	4.8	3-0	0	1	0	1	12	11.4
at Montana	19-19	2/1	42	3-9	.333	0-3	.000	7-9	.778	3	2	5	4.8	0-0	3	1	0	4	13	11.5
at Idaho	20-20	2/6	26	5-8	.625	2-3	.667	0-0	.000	3	4	7	4.9	4-0	2	2	0	2	12	11.5
E. Washington	21-21	2/8	27	4-10	.400	1-2	.500	0-0	.000	1	4	5	4.9	2-0	3	1	0	3	9	11.4
at Idaho State	22-22	2/13	31	4-8	.500	0-1	.000	4-6	.667	0	6	6	5.0	3-0	3	4	0	5	12	11.4
at Weber State	23-23	2/15	28	4-5	.800	1-1	1.000	6-8	.750	0	3	3	4.9	0-0	3	2	1	5	15	11.6
Portland State	24-24	2/20	26	8-12	.667	2-4	.500	0-1	.000	1	8	9	5.0	2-0	3	1	0	1	18	11.8
Montana	25-25	2/22	29	5-11	.455	1-4	.250	4-4	1.000	1	1	2	4.9	3-0	4	1	1	1	15	12.0
Sacramento State	26-26	2/27	25	6-10	.600	1-1	1.000	0-2	.000	1	5	6	5.0	2-0	11	1	0	0	13	12.0
Northern Arizona	27-27	2/29	33	3-10	.300	0-4	.000	9-10	.900	0	5	5	5.0	1-0	4	2	0	2	15	12.1
at Southern Utah	28-28	3/4	33	6-9	.667	1-2	.500	4-4	1.000	0	2	2	4.9	1-0	7	1	0	3	17	12.3
at Northern Colorado	29-29	3/6	31	5-9	.556	1-1	1.000	1-4	.250	1	4	5	4.9	4-0	3	5	0	1	12	12.3
vs. Northern Colorado	30-30	3/10	37	4-9	.444	1-3	.333	10-11	.909	0	6	6	4.9	1-0	3	4	0	2	19	12.5
vs. Northern Arizona	a 31-31	3/11	33	7-14	.500	1-3	.333	4-5	.800	0	3	3	4.8	2-0	1	1	0	3	19	12.7
Totals			936	133-289	.460	19-60	.317	109-13	5 .807	38	112	2 150	4.8	63-0	104	1 68	2	76	394	12.7

Tournament Championship Game. However, the tournament title game was canceled by the onset of COVID-19, as the Bobcats finished with a 25-6 overall record and a 19-1 Big Sky mark. She averaged 19.0 points, 4.5 rebounds, 2.5 steals and 2.0 assists in two Big Sky Tournament games.

White scored in double figures 25 times, including each of the final 10 contests of the year. She scored a season-high 23 points to go with nine rebounds, seven assists and five steals in 45 minutes at Eastern Washington (Jan. 18). White produced a pair of double-doubles on the year, including 13 points and a career-high 11 assists against Sacramento State (Feb. 27). She

notched her first career double-double with 12 points and 10 boards against Sacramento State (Dec. 28).

HIGH SCHOOL

A native of Boise, White was the 2019 Idaho Gatorade Player of the Year at Mountain View High School. The Idaho Press Player of the Year, White averaged 15.2 points, 5.7 rebounds, 3.2 assists and 3.4 steals on her way to 5A All-Idaho Player of the Year honors. She was also named the 5A Southern Idaho Conference Player of the Year. She led Mountain View to a 25-1 record and a state runner-up finish as a senior in 2018-19. As a junior, White was second-team 5A All-

Idaho after averaging 12.1 points, 5.5 rebounds, 2.5 assists and 3.5 steals. She played her club basketball for Idaho Hoop Dreams.

PERSONAL

The daughter of Derrick White and Amy Myers, Darian earned Academic All-Big Sky Conference honors in 2021 and 2022 as a community health major. She earned her bachelor's degree from Montana State in May of 2023. She is pursuing a graduate certificate in youth development at Nebraska.



HONORS & AWARDS

- Naismith Trophy Watch List (2023, 2024)
- Wooden Award Preseason Top 50 (2024)
- Ann Meyers-Drysdale Watch List (2023, 2024)
- All-Big Ten (First Team, 2023; Second Team, 2022)
- Big Ten All-Defensive Team (Media, 2022)
- Nebraska Team MVP (2023)
- Nebraska 3FGM Game Record (9 vs. Illinois, March 3, 2022)
- Big Ten Tournament 3FGM Game Record (9 vs. Illinois, March 3, 2022)
- Triple-Double vs. UNC Wilmington (19 pts, 10 rebs, 11 asts, Dec. 5, 2023)
- Triple-Double vs. North Carolina Central (14 pts, 10 rebs, 10 asts, Nov. 21, 2021)
- 11 Double-Doubles (1, 2023-24)
- Big Ten Weekly Honor Roll (6 Times) (Nov. 22, Nov. 29, 2021; Dec. 12, Dec. 27, 2022; Feb. 27, Dec. 11, 2023)
- NBA Student-Athlete Summit (Summer 2022 & 2023)
- CSC Academic All-District VII (2023)
- Academic All-Big Ten (2023)
- Nebraska Scholar-Athlete Honor Roll (Fall 2021, 2022; Spring 2022, 2023)
- Tom Osborne Citizenship Team (2022, 2023)
- Australian National Team (2020-present)
- FIBA Asia Cup (Bronze, 2021)
- Australian U19 National Team (2017)
- FIBA U17 World Championship (Gold, 2016)
- Australian U18 National Team (2016)
- Australian U17 National Team (2016)
- Australian U16 National Team (2015)

GRADUATE (2023-24)

Jaz Shelley returns for her fifth college season and third at Nebraska hoping to lead the Huskers to the 2024 NCAA Tournament.

The preseason All-Big Ten selection is one of 20 shooting guards on the Ann Meyers-Drysdale Watch List for the second straight year.

The Australian National Team member captured first-team All-Big Ten honors last

JAZ SHELLEY

5-9 Graduate Guard Moe, Australia (Berwick College/Oregon)

season after averaging 14.5 points, 4.8 rebounds and 6.2 assists while also ranking among the Big Ten's best three-point shooters for the second straight season.

The 5-9 guard from Moe, Australia (pronounced MO-ee) became the first Husker in history to record two career triple-doubles, producing 19 points, 10 rebounds and 11 assists against UNCW (Dec. 5). She notched her first triple-double with 14 points, 10 rebounds and 10 assists against North Carolina Central (Nov. 20. 2021).

She pumped in a season-high 22 points to go with eight assists in NU's win over Georgia Tech (Dec. 2). She scored her 1,000th point as a Husker on a bank, three-point hook shot as time expired on the shot clock late in the fourth quarter. She also moved into Nebraska's top five in career threes and top 10 in career assists against the Yellow Jackets.

Through 10 games, Shelley is averaging 13.7 points, 3.8 rebounds, 4.9 assists, and a teambest 1.7 steals.

Shelley opened the 2023-24 season with game highs of 17 points, six assists and three steals, while adding five rebounds in a win over Northwestern State (Nov. 6). She added 15 points and game highs of seven assists and three steals in a win at Wyoming (Nov. 10).

She played less than three minutes in a win over Alcorn State (Nov. 14), before suffering a lower leg injury and leaving the game. Shelley did not start because of the injury against No. 22 Creighton, but she did play 32 minutes against the Jays, managing seven points and five assists.

SHELLEY'S CAREER BESTS

Category To	otal	Game
Points	37	Minnesota (2/15/23)
Rebounds	13	Northwestern (2/26/23)
Assists	12	Tarleton (11/22/22)
	12	Minnesota (2/20/22)
Steals	5	Ohio State (1/14/23)
	5	Houston Christian (11/11/22)
Blocks	4	Northwestern (2/6/23)
	4	Drexel (11/26/21)
FGA	21	Minnesota (2/15/23)
FGM	12	Wisconsin (12/7/22)
FTA	11	Michigan State (3/2/23)
FTM	10	Illinois (2/9/23)
3-PT FGA	14	UC Riverside (12/16/19)
3-PT FGM	10	UC Riverside (12/16/19)

SENIOR (NEBRASKA, 2022-23)

Shelley became Nebraska's first first-team All-Big Ten selection under Coach Amy Williams in 2023. Shelley led the Huskers with 14.5 points, 6.2 assists and 1.7 steals per game, while adding 4.8 rebounds.

Shelley earned her third spot on the Big Ten Weekly Honor Roll after notching her 10th career double-double and fourth of the year with 19 points and a career-high 13 rebounds to go with six assists in a win over Northwestern (Feb. 26). It followed 26 points and six assists in a 90-57 win at No. 25 Illinois (Feb. 22) - Nebraska's largest victory margin ever over a top-25 team. She added a 24-point effort against Michigan State in the Big Ten Tournament (March 2) - her eighth 20-point performance of the season.

SHELLEY'S 2023-24 GAME-BY-GAME STATISTICS (NEBRASKA)

				Tota	l	3-Pts.					Rebo	ound	s							
Opponent	G-GS	Date	Min	FG-FGA	Pct.	3FG-FGA	Pct.	FT-FTA	Pct.	Off	Def	Tot	Áva	.PF-FO	Α	TO	Blk	Stl	Pts	Ava.
Northwestern St.	1-1	11/6	28	5-10	.500	3-6	.500	4-4	1.000	1	4	5	5.0	2-0	6	4	1	3	17	17.0
at Wyoming	2-2	11/10	32	5-12	.417	0-4	.000	5-7	.714	0	4	4	4.5	2-0	7	0	0	3	15	16.0
Alcorn State	3-3	11/14	3	1-1	1.000	1-1	1.000	0-0	.000	0	0	0	3.0	0-0	0	0	0	0	3	11.7
#22 Creighton	4-3	11/19	32	2-11	.182	1-8	.125	2-4	.500	0	1	1	2.5	1-0	5	1	1	1	7	10.5
vs. Lamar	5-4	11/23	28	4-10	.400	3-7	.429	6-6	1.000	3	1	4	2.8	3-0	1	4	0	3	17	11.8
vs. TCU	6-5	11/25	35	6-17	.353	0-3	.000	5-6	.833	1	3	4	3.0	3-0	0	2	Ó	1	17	12.7
Florida Atlantic	7-6	11/29	26	3-8	.375	3-6	.500	0-0	.000	0	2	2	2.9	2-0	2	2	0	3	9	12.1
Georgia Tech	8-7	12/2	35	8-16	.500	3-9	.333	3-4	.750	0	1	1	2.6	1-0	8	1	0	0	22	13.4
UNCW	9-8	12/5	25	6-13	.462	5-10	.500	2-2	1.000	1	9	10	3.4	1-0	11	1	1	3	19	14.0
at Michigan State*	10-9	12/9	35	2-10	.200	1-7	.143	6-6	1.000	1	6	7	3.8	3-0	9	4	0	0	11	13.7
Totals	10-9		279	42-108	.389	20-61	.328	33-39	.846	7	31	38	3.8	18-0	49	19	3	17	137	13.7

JAZ SHELLEY career statistics (oregon 2019-20 & 2020-21 / nebraska 2021-22, 2022-23, 2023-24)

Year	G-GS	Min	FG-FGA	Pct.	3P-3PA	Pct.	FT-FTA	Pct.	Off-Def	RebAvg.	PF-D	Α	TO	Blk	ST	Pts-Avg.
2019-20	33-1	584	71-167	.425	47-112	.420	20-32	.625	12-21	33-1.0	24-0	50	24	2	23	209-6.3
2020-21	22-11	387	35-99	.354	14-46	.304	3-8	.375	11-26	37-1.7	28-0	42	26	4	22	87-4.0
2021-22	32-32	987	139-327	.425	82-202	.406	58-75	.773	54-147	201-6.3	55-0	160	82	30	56	418-13.1
2022-23	33-33	1,187	154-396	.389	79-219	.361	91-111	.820	37-123	160-4.8	49-1	206	115	22	57	478-14.5
2023-24	10-9	279	42-108	.389	20-61	.328	33-39	.846	7-31	38-3.8	18-0	49	19	3	17	137-13.7
Career	130-86	3.614	440-1.097	.401	243-640	.380	205-265	.774	121-348	469-3.6	174-1	507	266	62	175	1.329-10.2

CAREER GAME-BY-GAME STATS

SHELLEY'S 2023-24 SEASON BESTS

Category Total Game **Points** 22 Georgia Tech (12/2/23) Rebounds 10 UNCW (12/5/23) Assists 11 UNCW (12/5/23) Steals Five Times, most recent UNCW (12/5/23) 3 **Blocks** Three Times, most recent UNCW (12/5/23) 1 **FGA** 17 TCU (11/25/23) **FGM** 8 Georgia Tech (12/2/23) FTA 7 Wyoming (11/10/23) FTM Michigan State (12/9/23) Lamar (11/25/23) 6 3-PT FGA 10 UNCW (12/5/23) 3-PT FGM 5 UNCW (12/5/23)

Shelley erupted for a career-high 37 points at Minnesota (Feb. 15). She matched her previous career high with 32 points while adding eight assists in an overtime win over Mississippi State in Puerto Rico (Nov. 26). She hit a season-high seven threes in both games, and matched that number with 7-of-12 shooting in a Big Ten win over Wisconsin (Dec. 7), when she scored 31 points. Shelley added a big effort in NU's firstever win over Maryland (Dec. 4). She scored 22 of her game-high 29 points in an 11-minute span in the second and third quarters to turn a 10-point Nebraska deficit into a 60-56 lead heading to the fourth. The Huskers pulled away for a 90-67 win over the No. 20 Terrapins in College Park. Shelley hit 6-of-10 threes at Maryland.

Shelley came through huge in another win over a ranked foe, scoring a team-high 24 points while adding six rebounds and six assists against No. 20 Kansas (Dec. 21). Shelley scored 22 points after halftime, including 10 in overtime against the unbeaten Jayhawks. Her two threes in triple overtime shot the Huskers to their fifth consecutive win.

Shelley nearly notched a triple-double with 10 points, 10 assists and eight rebounds in a win over Penn State (Jan. 11). It was her first double-double of the season. She added her second double-double of the year with 10 points and 11 assists at No. 10 lowa (Jan. 28), before getting a third double-double with 14 points and 10 assists at No. 12 Michigan (Feb. 12).

After earning her second spot of the month on the Big Ten Weekly Honor Roll (Dec. 12, Dec. 27), Shelley led NU with 21 points against No. 14 Michigan (Dec. 28). She also dished out five assists

JUNIOR (NEBRASKA, 2021-22)

Shelley led Nebraska in scoring (13.1 ppg), assists (5.0 apg), steals (1.8 spg) and blocks (0.9 bpg) while ranking second in rebounding (6.3 rpg). She was the only Big Ten player to rank among the top 20 in all five statistical categories in 2021-22.

She erupted for a season-high 32 points (11-16 FG) with a Nebraska and Big Ten Tournament

SHELLEY'S 2022-23 GAME-BY-GAME STATISTICS (NEBRASKA)

				Iotal		3-Pts.						ounas								
Opponent	G-GS	Date	Min	FG-FGA	Pct.	3FG-FGA	Pct.	FT-FTA	Pct.	Off	Def	Tot	Ávg	.PF-FO	Α	TO	Blk	Stl	Pts	Avg.
Omaha	1-1	11/7	27	2-7	.286	1-6	.167	0-0	.000	0	2	2	2.0	2-0	10	2	1	4	5	5.0
Houston Christian	2-2	11/11	29	4-9	.444	2-6	.333	1-1	1.000	1	3	4	3.0	0-0	8	1	0	5	11	8.0
at #20 Creighton	3-3	11/15	35	4-14	.286	2-8	.250	4-4	1.000	0	2	2	2.7	3-0	4	2	0	1	14	10.0
at Drake	4-4	11/19	32	2-10	.200	0-5	.000	5-5	1.000	0	1	1	2.3	1-0	6	3	0	2	9	9.8
Tarleton	5-5	11/22	34	3-9	.333	0-2	.000	2-3	.667	2	4	6	3.0	1-0	12	5	0	1	8	9.4
vs. TAMUCC	6-6	11/25	26	4-8	.500	2-3	.667	1-1	1.000	2	2	4	3.2	1-0	5	4	0	1	11	9.7
vs. Mississippi State	7-7	11/26	42	11-19	.579	7-12	.583	3-3	1.000	0	3	3	3.1	0-0	8	6	0	0	32	12.9
at #9 Virginia Tech	8-8	12/1	33	2-10	.200	0-4	.000	0-0	.000	0	3	3	3.1	0-0	6	1	0	0	4	11.8
at #20 Maryland*	9-9	12/4	39	10-17	.588	6-10	.600	3-3	1.000	0	3	3	3.1	0-0	5	2	1	3	29	13.7
Wisconsin*	10-10	12/7	34	12-19	.632	7-12	.583	0-0	.000	0	5	5	3.3	0-0	4	2	0	0	31	15.4
Samford	11-11	12/10	34	6-14	.429	2-4	.500	1-2	.500	1	2	3	3.3	1-0	6	3	1	1	15	15.4
Wyoming	12-12	12/18	26	4-8	.500	1-1	1.000	0-0	.000	0	7	7	3.6	1-0	5	7	0	0	9	14.8
#20 Kansas	13-13	12/21	51	9-19	.474	4-9	.444	2-3	.667	1	5	6	3.8	1-0	6	6	1	1	24	15.5
#14 Michigan*	14-14	12/28	38	6-12	.500	2-4	.500	7-9	.778	1	1	2	3.6	0-0	5	2	0	1	21	15.9
at #4 Indiana*	15-15	1/1	42	2-11	.182	1-4	.250	0-0	.000	1	6	7	3.9	1-0	6	6	0	4	5	15.2
at Rutgers*	16-16		35	0-10	.000	0-8	.000	0-2	.000	0	2	2	3.8	2-0	6	1	1	0	0	14.2
Penn State*	17-17		33	4-9	.444	2-3	.667	0-0	.000	2	6	8	4.0	1-0	10	6	2	3	10	14.0
#3 Ohio State*	18-18	1/14	36	2-12	.167	1-6	.167	1-1	1.000	3	1	4	4.0	1-0	6	5	1	5	6	13.6
at Purdue*	19-19		38	0-3	.000	0-2	.000	4-4	1.000	3	2	5	4.1	2-0	3	2	0	0	4	13.1
#11 Maryland*	20-20		34	4-12	.333	2-6	.333	0-0	.000	1	5	6	4.2	1-0	4	5	0	0	10	12.9
at #10 lowa*	21-21		39	4-13	.308	1-7	.143	1-1	1.000		4	5	4.2	3-0	11	3	2	2	10	12.8
Michigan State*	22-22		37	2-10	.200	2-9	.222	2-2	1.000		4	5	4.2	2-0	6	6	2	1	8	12.5
at Northwestern*		2/6	37	2-9	.222	2-6	.333	6-8	.,	1	7	8	4.4	0-0	7	5	4	2	12	12.5
Illinois*	24-24		36	1-6	.167	0-3	.000	10-10	1.000		8	8	4.5	4-0	2	3	2	1	12	12.5
at #12 Michigan*	25-25		37	5-12	.417	2-6	.333	2-2	1.000		1	2	4.4	5-1	10	5	0	3	14	12.6
at Minnesota*	26-26		39	11-21	.524	7-13	.538	8-8	1.000		2	2	4.3	4-0	5	2	0	0	37	13.5
#7 lowa*	27-27		38	6-13	.462	3-9	.333	4-5	.800	4	5	9	4.5	2-0	4	4	1	1	19	13.7
at #25 Illinois*	28-28		38	8-14	.571	6-11	.545	4-4			5	5	4.5	2-0	6	2	0	1	26	14.1
Northwestern*	29-29		38	5-14	.357	2-8	.250	7-8	.875	0	13	13	4.8	1-0	6	4	0	3	19	14.3
. J	30-30		37	6-15	.400	5-10	.500	7-11	.636	4	1	5	4.8	2-0	2	5	0	2	24	14.6
vs. Missouri State\$	31-31		38	3-8	.375	3-6	.500	2-2			0	2	4.7	1-0	6	1	2	3	11	14.5
vs. Northern Iowa\$	32-32		36	5-14	.357	3-9	.333	3-4	.750	3	5	8	4.8	1-0	7	3	1	3	16	14.6
at Kansas\$	33-33	3/23	40	5-15	.333	1-7	.143	1-5	.200	2	3	5	4.8	3-0	9	1	0	3	12	14.5
Totals	33-33		1,187	154-396	.389	79-219	.361	91-111	.820	37	123	160	4.8	49-1	206	115	22	57	478	14.5

SHELLEY'S 2021-22 GAME-BY-GAME STATISTICS (NEBRASKA)

				Tota		3-Pts.					Rebo	ounds	s							
Opponent	G-GS	Date	Min	FG-FGA	Pct.	3FG-FGA	Pct.	FT-FTA	Pct.	Off	Def	Tot	Ávg	.PF-FO	Α	TO	Blk	Stl	Pts	Avg.
Maine	1-1	11/9	21	3-3	1.000	2-2	1.000	0-0	.000	0	1	1	1.0	1-0	5	0	2	2	8	8.0
Prairie View A&M	2-2	11/11	25	8-12	.667	6-9	.667	0-0	.000	2	9	11	6.0	0-0	3	2	2	2	22	15.0
Alabama A&M	3-3	11/14	18	2-8	.250	0-4	.000	4-6	.667	6	6	12	8.0	2-0	6	1	1	2	8	12.7
Creighton	4-4	11/17	32	1-6	.167	0-2	.000	2-4	.500	2	7	9	8.3	2-0	3	1	0	1	4	10.5
NC Čentral	5-5	11/20	20	5-6	.833	4-5	.800	0-0	.000	1	9	10	8.6	1-0	10	1	3	0	14	11.2
vs. Drexel	6-6	11/26	31	8-9	.889	6-7	.857	8-9	.889	1	6	7	8.3	2-0	2	2	4	0	30	14.3
at San Diego	7-7	11/27	34	5-12	.417	5-8	.625	1-2	.500	0	2	2	7.4	1-0	3	5	0	4	16	14.6
at Wake Forest	8-8	12/1	31	5-10	.500	4-8	.500	4-4	1.000	1	5	6	7.3	1-0	6	2	0	0	18	15.0
at Minnesota*	9-9	12/6	35	5-12	.417	3-9	.333	2-2	1.000	1	3	4	6.9	2-0	5	2	3	3	15	15.0
Indiana State	10-10		25	6-9	.667	1-4	.250	4-5	.800	0	3	3	6.5	0-0	4	3	0	2	17	15.2
Drake	11-11	12/19	23	2-7	.286	1-3	.333	2-2	1.000	2	1	3	6.2	0-0	3	2	0	2	7	14.5
Wyoming	12-12	12/22	30	5-9	.556	2-4	.500	0-0	.000	2	9	11	6.6	1-0	7	1	0	1	12	14.3
at Michigan State*	13-13	12/30	35	3-16	.188	2-12	.167	0-0	.000	5	4	9	6.8	4-0	5	1	0	3	8	13.8
#8 Michigan*	14-14	1/4	32	5-9	.556	2-5	.400	0-0	.000	3	9	12	7.1	3-0	3	6	2	2	12	13.6
#22 lowa*	15-15	1/9	33	6-17	.353	1-8	.125	1-3	.333	5	6	11	7.4	1-0	3	0	2	3	14	13.7
at #6 Indiana*	16-16	1/13	37	5-11	.455	1-2	.500	4-5	.800	3	6	9	7.5	3-0	3	6	0	2	15	13.8
at lowa*		1/16	Did N	Not Play - II	Iness															
Wisconsin*	17-17	1/27	30	2-6	.333	1-4	.250	0-0	.000	2	7	9	7.6	1-0	9	3	1	2	5	13.2
Purdue*	18-18	1/30	30	3-6	.500	1-4	.250	1-2	.500	1	6	7	7.6	2-0	6	4	3	3	8	12.9
Rutgers*	19-19	2/1	31	3-7	.429	1-4	.250	1-2	.500	3	2	5	7.4	0-0	5	3	1	1	8	12.7
Penn State*	20-20		31	2-6	.333	2-6	.333	0-0	.000	3	9	12	7.7	3-0	11	2	3	1	6	12.4
at #17 Maryland*		2/6	22	0-10	.000	0-5	.000	0-0	.000	1	4	5	7.5	1-0	2	3	0	0	0	11.8
at #21 Ohio State*	22-22	2/10	35	3-12	.250	1-5	.200	7-8	.875	2	1	3	7.3	2-0	5	3	1	1	14	11.9
at Illinois*	23-23		36	8-17	.471	5-13	.385	0-0	.000	1	5	6	7.3	2-0	2	4	1	2	21	12.3
#5 Indiana*	24-24		35	4-13	.308	3-7	.429	3-4	.750	1	5	6	7.2	2-0	3	2	1	3	14	12.3
at Penn State*	25-25		37	3-11	.273	3-9	.333	1-2	.500	2	3	5	7.1	2-0	5	4	0	2	10	12.2
Minnesota*	26-26		31	1-9	.111	1-4	.250	2-2	1.000	0	5	5	7.0	3-0	12	3	0	3	5	12.0
at Wisconsin*	27-27		36	7-14	.500	4-8	.500	2-3	.667	2	3	5	7.0	3-0	4	3	0	1	20	12.3
Northwestern*	28-28	2/27	35	6-11	.545	3-6	.500	2-2	1.000	0	3	3	6.8	2-0	5	2	0	2	17	12.4
vs. Illinois#	29-29	3/3	29	11-16	.688	9-13	.692	1-1	1.000	1	4	5	6.8	1-0	7	2	0	2	32	13.1
vs. #10 Michigan#	30-30	3/4	38	3-7	.429	2-5	.400	4-4	1.000	0	2	2	6.6	3-0	4	3	0	2	12	13.1
vs. #12 lowa#	31-31	3/5	38	5-15	.333	3-9	.333	2-3	.667	1	1	2	6.5	0-0	5	4	0	2	15	13.1
vs. Gonzaga\$	32-32	3/18	31	4-11	.364	3-8	.375	0-0	.000	0	1	1	6.3	4-0	4	2	0	0	11	13.1
Totals	32-32		987	139-327	.425	82-202	.406	58-75	.773	54	147	201	6.3	55-0	160	82	30	56	418	13.1

JAZ SHELLEY conference statistics (pac-12, 2019-21 / big ten, 2021-24)

Year	G-GS	Min	FG-FGA	Pct.	3P-3PA	Pct.	FT-FTA	Pct.	Off-Def I	RebAvg.	PF-D	Α	TO	Blk	ST	Pts-Avg.
2019-20	18-0	333	30-79	.380	19-50	.380	14-25	.560	4-13	17-0.9	13-0	22	8	0	13	93-5.2
2020-21	17-9	321	34-84	.405	14-37	.378	1-6	.167	10-20	30-1.8	22-0	31	21	4	20	83-4.9
2021-22	17-17	568	66-187	.353	34-111	.306	26-35	.743	35-81	116-6.8	36-0	88	51	18	34	192-11.3
2022-23	18-18	669	84-217	.387	46-127	.362	59-67	.881	19-80	99-5.5	31-1	106	65	16	30	273-15.2
2023-24	1-1	35	2-10	.200	1-7	.143	6-6	1.000	1-6	7-7.0	3-0	9	4	0	0	<u> 11-11.0</u>
Career	71-45	1,926	216-577	.374	114-332	.343	106-139	.763	69-200	269-3.8	105-1	256	149	38	97	652-9.2

CAREER GAME-BY-GAME STATS



record-tying nine threes in a win over Illinois (March 3). She added seven assists. It was her second 30-point and fifth 20-point effort of the year. Shelley poured in 30 points in a 65-53 win over Drexel (Nov. 26). She added seven boards and a career-high four blocks. She added 16 points and a season-high four steals in a win at San Diego (Nov. 27).

Shelley had 21 points and five threes at Illinois (Feb. 12). She scored 20 in a win at Wisconsin (Feb. 23) and led NU with 18 points, six rebounds and six assists in a win at Wake Forest (Dec. 1). She closed Big Ten play with 17 points in a win over Northwestern (Feb. 27). She added 15 points, five assists, three blocks and three steals in a win at Minnesota (Dec. 6) and 17 points in a win over Indiana State (Dec. 11).

Shelley produced her first triple-double with 14 points, 10 rebounds and 10 assists in 20 minutes in a win over NC Central (Nov. 20). She had her first career double-double with 22 points and 11 boards against Prairie View A&M (Nov. 11), when she connected on 6-of-9 threes. Shelley added points-rebounds double-doubles vs. Wyoming (12-11), No. 8 Michigan (12-12) and No. 22 lowa (14-11).

Shelley had a double-double with 12 points and a career-high-tying 12 boards in a 79-58 win over No. 8 Michigan (Jan. 4), before getting a double-double with 12 rebounds and 11 assists in a win over Penn State (Feb. 3). She also had 15 points and nine boards at No. 6 Indiana (Jan. 13).

Shelley and Isabelle Bourne were teammates for the silver-medal winning Gems at the 2019 FIBA U19 World Championships.

SOPHOMORE (OREGON, 2020-21)

Shelley played 22 games with 11 starts. She missed Oregon's first two NCAA Tourney games with injury before facing No. 8 Louisville. She had an assist and a steal in five minutes.

Shelley averaged 4.0 points, 1.7 rebounds and 1.9 assists. She had a season-high 13 points in a win over USC (Jan. 1) when she tied a thencareer high with five assists. She added 11 points vs. Utah (Dec. 6) and Washington State (Dec. 21).

FRESHMAN (OREGON, 2019-20)

Shelley averaged 6.3 points, 1.5 assists and 1.0 rebound over 33 games to help Oregon to a

				Total		3-Pts					·Reb	ound:	S							
Opponent	G-GS	Date	Min	FG-FGA	Pct.	3FG-FGA	Pct.	FT-FTA	Pct.	Off	Def	Tot	Avg	.PF-FO	Α	TO	Blk	Stl	Pts	Avg.
Seattle	1-1	11/28	14	0-5	.000	0-5	.000	0-0	.000	1	2	3	3.0	1-0	5	0	0	0	0	0.0
at Portland	2-1	11/30	14	0-2	.000	0-2	.000	2-2	1.000	0	1	1	2.0	2-0	2	3	0	1	2	1.0
Colorado	3-1	12/4	14	2-4	.500	0-2	.000	0-2	.000	1	2	3	2.3	1-0	2	3	0	1	4	2.0
Utah	4-1	12/6	22	5-7	.714	1-2	.500	0-1	.000	1	3	4	2.8	1-0	2	0	0	2	11	4.3
at Oregon State	5-1	12/13	22	2-8	.250	1-3	.333	0-0	.000	2	2	4	3.0	0-0	3	1	0	2	5	4.4
at Washington	6-2	12/19	18	1-4	.250	0-1	.000	0-0	.000	0	3	3	3.0	1-0	4	1	1	3	2	4.0
at Washington St.	7-2	12/21	15	4-9	.444	3-4	.750	0-0	.000	1	1	2	2.9	2-0	1	2	0	0	11	5.0
USC	8-3	1/1	30	5-8	.625	2-4	.500	1-3	.333	2	1	3	2.9	2-0	5	0	0	2	13	6.0
UCLA	9-4	1/3	24	1-3	.333	1-3	.333	0-0	.000	0	0	0	2.6	1-0	2	2	1	1	3	5.7
at Stanford	10-5	1/8	21	0-3	.000	0-1	.000	0-0	.000	0	1	1	2.4	2-0	2	1	0	1	0	5.1
at California	11-6	1/10	18	3-6	.500	0-1	.000	0-0	.000	0	0	0	2.2	2-0	2	0	0	3	6	5.2
at Arizona	12-7	1/14	13	2-3	.667	1-1	1.000	0-0	.000	1	2	3	2.3	3-0	0	3	0	0	5	5.2
Washington St.	13-7	1/22	20	2-3	.667	0-0	.000	0-0	.000	0	1	1	2.2	2-0	2	1	0	0	4	5.1
Washington	14-8	1/24	25	1-4	.250	1-4	.250	0-0	.000	0	0	0	2.0	2-0	2	2	0	1	3	4.9
UC Davis	15-9	2/6	23	1-4	.250	0-1	.000	0-0	.000	0	1	1	1.9	0-0	3	1	0	0	2	4.7
Arizona			14	0-6	.000	0-1	.000	0-0	.000	1	2	3	2.0	1-0	0	0	0	1	0	4.4
Stanford	17-10		24	2-5	.400	2-5	.400	0-0	.000	0	0	0	1.9	0-0	2	2	0	2	6	4.5
at UCLA	18-10		19	3-8	.375	1-3	.333	0-0	.000	1	2	3	1.9	2-0	1	3	1	1	7	4.7
at USC	19-10		13	1-2	.500	1-2	.500	0-0	.000	0	0	0	1.8	0-0	0	0	0	0	3	4.6
Oregon State	20-11	2/28	9	0-1	.000	0-0	.000	0-0	.000	0	0	0	1.8	0-0	1	0	1	0	0	4.4
vs. Oregon State	21-11	3/4	10	0-2	.000	0-0	.000	0-0	.000	0	2	2	1.8	3-0	0	0	0	0	0	4.1
vs. Louisville	22-11	3/28	5	0-2	.000	0-1	.000	0-0	.000	0	0	0	1.7	0-0	1_	1	0	_1_	0	4.0
Totals	22-11		387	35-99	354	14-46	304	3_8	375	11	26	37	17	28-0	42	26	4	22	87	4 0

SHELLEY'S 2019-20 GAME-BY-GAME STATISTICS (OREGON)

				lotal		J-PtS						ounas								
Opponent	G-GS	Date	Min	FG-FGA	Pct.	3FG-FGA	Pct.	FT-FTA	Pct.	Off	De	f Tot	Ávg	.PF-F	0 A	TO	Blk	Stl	Pts	Avg.
Northeastern	1-0	11/11	17	2-9	.222	2-7	.286	0-0	.000	0	0	0	0.0	2-0	3	1	0	1	6	6.0
Utah State	2-0	11/13	16	5-7	.714	3-4	.750	2-2	1.000	0	1	1	0.5	1-0	3	2	0	0	15	10.5
Texas Southern	3-0	11/16	23	2-6	.333	1-3	.333	0-0	.000	1	1	2	1.0	1-0	3	2	0	3	5	8.7
at Syracuse	4-0	11/24	7	1-4	.250	0-2	.000	0-1	.000	1	0	1	1.0	0-0	0	0	0	1	2	7.0
vs. Óklahoma St.	5-0	11/28	11	1-5	.200	1-4	.250	2-2	1.000	0	1	1	1.0	0-0	0	0	0	0	5	6.6
vs. UT Arlington	6-0	11/29	20	3-9	.333	1-6	.167	0-0	.000	1	0	1	1.0	1-0	3	1	0	1	7	6.7
vs. Louisville	7-0	11/30	5	0-0	.000	0-0	.000	0-0	.000	0	0	0	0.9	1-0	0	0	1	0	0	5.7
South Dakota St.	8-0	12/8	18	2-5	.400	1-3	.333	0-0	.000	0	2	2	1.0	1-0	3	0	0	1	5	5.6
at Long Beach St.	9-0	12/14	3-	6-10	.600	5-8	.625	0-0	.000	1	0	1	1.0	0-0	3	4	0	1	17	6.9
UC Riverside	10-1	12/16	30	10-16	.625	10-14	.714	2-2	1.000	2	0	2	1.1	0-0	2	2	0	1	32	9.4
Kansas State	11-1	12/21	17	1-3	.333	0-2	.000	0-0	.000	0	1	1	1.1	0-0	1	1	0	0	2	8.7
Colorado	12-1	1/3	22	4-7	.571	2-3	.667	0-1	.000	1	2	3	1.3	2-0	2	0	0	0	10	8.8
Utah	13-1	1/5	24	3-8	.375	1-5	.200	0-0	.000	0	1	1	1.2	0-0	1	0	0	1	7	8.7
at Arizona State	14-1	1/10	14	3-5	.600	1-2	.500	0-2	.000	0	1	1	1.2	2-0	0	0	0	1	7	8.6
at Arizona	15-1	1/12	22	2-5	.400	2-4	.500	0-0	.000	0	1	1	1.2	1-0	3	1	0	3	6	8.4
Stanford	16-1	1/16	19	1-3	.333	0-1	.000	0-0	.000	0	0	0	1.1	0-0	1	0	0	0	2	8.0
California	17-1	1/19	17	1-4	.250	0-1	.000	0-0	.000	1	0	1	1.1	0-0	3	0	0	0	2	7.6
Oregon State	18-1	1/24	17	1-2	.500	1-2	.500	0-0	.000	0	0	0	1.1	0-0	0	2	0	0	3	7.4
at Oregon State	19-1	1/26	19	1-7	.143	1-5	.200	0-0	.000	0	0	0	1.0	0-0	1	0	0	0	3	7.2
at Utah	20-1	1/30	18	1-7	.143	1-4	.250	5-6	.833	0	1	1	1.0	1-0	0	1	0	1	8	7.2
at Colorado	21-1	2/1	20	2-4	.500	2-4	.500	1-2	.500	0	1	1	1.0	1-0	0	2	0	1	7	7.2
at UConn	22-1	2/3	5	0-0	.000	0-0	.000	0-0	.000	0	0	0	1.0	0-0	0	1	1	0	0	6.9
Arizona	23-1	2/7	17	0-3	.000	0-2	.000	0-2	.000	0	1	1	1.0	1-0	1	0	0	3	0	6.6
Arizona State	24-1	2/9	20	5-5	1.000	4-4	1.000	0-0	.000	0	1	1	1.0	1-0	1	0	0	1	14	6.9
at UCLA	25-1	2/14	12	1-1	1.000	1-1	1.000	0-0	.000	0	0	0	0.9	2-0	0	0	0	0	3	6.7
at USC	26-1	2/16	22	1-3	.333	1-3	.333	0-0	.000	0	0	0	0.9	0-0	1	0	0	0	3	6.6
at California	27-1	2/21	18	3-7	.429	1-3	.333	0-0	.000	1	0	1	0.9	1-0	4	0	0	0	7	6.6
at Stanford	28-1	2/24	25	1-3	.333	1-2	.500	3-4	.750	0	1	1	0.9	1-0	1	0	0	0	6	6.6
Washington State	29-1	2/28	13	0-3	.000	0-2	.000	0-2	.000	1	1	2	0.9	0-0	1	1	0	0	0	6.3
Washington	30-1	3/1	14	0-2	.000	0-2	.000	5-6	.833	0	2	2	1.0	0-0	2	1	0	2	5	6.3
vs. Utah	31-1	3/6	23	4-5	.800	2-3	.667	0-0	.000	0	1	1	1.0	3-0	2	1	0	0	10	6.4
vs. Arizona	32-1	3/7	13	2-5	.400	1-4	.250	0-0	.000	2	0	2	1.0	0-0	3	1	0	1	5	6.4
vs. Stanford	33-1	3/8	16	2-4	.500	1-2	.500	0-0	.000	0	1_	1	1.0	1-0	2	0	0	0	5	6.3
Total	33-1		584	71-167	.425	47-112	.420	20-32	.625	12	21	33	1.0	24-0	50	24	2	23	209	6.3

pair of Pac-12 titles. In her only start, Shelley had 32 points and set the Oregon record by going 10-for-14 from three-point range in a win over UC Riverside (Dec. 16, 2019). She was the Pac-12 Freshman of the Week. She scored double figures six times, including 17 points (5-8 3FG) at Long Beach State. She added 14 points (4-4 3FG) in a win over Arizona State (Feb. 9), and had 10 points in a Pac-12 Tourney win over Utah (March 6).

HIGH SCHOOL

Shelley was chosen to the 23-player Australian Senior National Team (Opals) in 2020. She played at the 2017 FIBA U19 Women's World Cup, averaging 10.6 points and 3.6 assists, including a tournament-best 26 points on 9-of-18 shooting with five threes in a win over Russia. She led Australia to a semifinal upset of the USA at the 2016 FIBA U17 World Championship with a game-high 23 points, eight rebounds and five assists. Australia won gold at the 2016 FIBA U17 World Championship for the first time in history. She also played for Australia at the 2016 FIBA U18 Oceania Championship and the 2015 FIBA U16 Oceania Championship.

PERSONAL

The daughter of Phil and Carolyn (Caz) Shelley, Jaz has a sister, Sam, and two brothers, Luke and Austin. Jaz was born May 13, 2000.

Both her parents played basketball competitively in Australia and Jaz's father was her shooting coach. Her older brother, Luke, played basketball at NCAA Div. II Kentucky Wesleyan, where he was a senior in 2013-14. Her younger brother, Austin, was a freshman guard at West Texas A&M in 2021-22.

An advertising and public relations major, Shelley earned her bachelor's degree from Nebraska in May 2023. She is seeking a master's degree in journalism and mass communications. Shelley was a CSC Academic All-District honoree and claimed Academic All-Big Ten honors in 2023. She is a four-time Nebraska Scholar-Athlete Honor Roll selection. She was a member of the Tom Osborne Citizenship Team in 2022 and 2023. She attended the NBA Student-Athlete Summit during the summers of both 2022 and 2023.



HONORS & AWARDS

- North Dakota Gatorade Player of the Year (2021, 2022, 2023)
- North Dakota MaxPreps Player of the Year (2021, 2023)
- No. 91 Player in the Nation (ESPN, 2022)
- North Dakota State Basketball Champion (2021)
- North Dakota State Basketball Runner-Up (2022, 2023)
- North Dakota Volleyball Player of the Year (2021, 2022)
- North Dakota State Volleyball Runner-Up (2022)

FRESHMAN (2023-24)

Three-time North Dakota Gatorade Player of the Year Logan Nissley joins the Huskers after a tremendous career at Bismarck Century High School. The 6-0 guard averaged 20.8 points, 7.4 rebounds, 2.5 assists and 3.9 steals as a senior in 2022-23, on her way to finishing her career for the Patriots with 1,664 points.

One of the top 100 recruits in the nation according to ESPN, Nissley signed her National Letter of Intent in November of 2022.

Nissley produced her best performance of the season with career highs of 18 points, five rebounds, four assists and three steals in 20 minutes in a win over UNCW (Dec. 5). She hit a career-best four threes against the Seahawks on her way to her fourth double-figure scoring effort of the year.

It followed an 11-point effort in 13 minutes in a win over Georgia Tech (Dec. 2). Nissley hit three threes against the Yellow Jackets, including back-to-back fourth-quarter threes to turn a two-point NU deficit into a four-point lead the Huskers never relinquished.

She also had 11 points in 12 minutes against TCU (Nov. 25). She notched her first double-figure effort as a Husker with 10 points in a win over Alcorn State (Nov. 14).

Through 10 games, Nissley is averaging 6.5 points and 2.2 rebounds in 16 minutes per game.

Over the last five games, she is averaging 9.2 points, 2.4 rebounds and 1.2 assists in 14 minutes per game. Through the first five games,

LOGAN NISSLEY

6-0 Freshman Guard Bismarck, N.D. (Bismarck Century)

Nissley averaged 3.8 points, 2.0 rebounds and 0.6 assists in 18.2 minutes per game.

"Logan is a prolific shooter and has an incredible feel for the game," Nebraska Coach Amy Williams said. "Her skill-set translates perfectly to our team and system, and she is a great match for our team's culture. Her experience in winning multiple state championships will add to our winning culture. We are definitely excited to get her in a Husker uniform."

During Nebraska's three-game tour of Greece in early August, Nissley averaged 11.3 points, 4.3 rebounds, 2.0 assists and a team-best 3.7 steals.

HIGH SCHOOL

A three-time North Dakota basketball state player of the year, Nissley averaged 20.8 points, 7.4 rebounds, 2.5 assists and 3.9 steals as a senior in 2022-23. She helped the Patriots to a state runner-up finish for the second straight year, while closing her career with 1,664 points.

Nissley was ranked as the No. 91 player in the Class of 2023 by ESPN after averaging more than 21 points and three steals while hitting 47 percent of her three-pointers as a junior in 2021-22. She led Bismarck Century to a 50-game winning streak over two seasons before claiming a state runner-up finish in 2022. In the 2022 Class A state championship game, Nissley put up 32 points, 11 rebounds and four assists.

As a sophomore in 2020-21, Nissley powered Bismarck Century to a state title to win Gatorade and MaxPreps North Dakota Player of the Year honors after producing school records with 556 points (21.4 ppg), 100 assists and 93 steals while hitting 46.4 percent of her three-point attempts.

A four-time volleyball letterwinner, Nissley captured back-to-back North Dakota Volleyball Player of the Year awards in 2021 and 2022. She

NISSLEY'S CAREER BESTS

Category TotalGamePoints18UNCW (12/5/23)Rebounds5UNCW (12/5/23)

Rebounds 5 UNCW (12/5/23) Assists 4 UNCW (12/5/23) Steals 3 UNCW (12/5/23)

Blocks 1 Northwestern St. (11/6/23) FGA 10 UNCW (12/5/23)

FGA 10 UNCW (12/5/23) FGM 7 UNCW (12/5/23) FTA 3 TCU (11/25/23) FTM 3 TCU (11/25/23)

3-PT FGA 8 Northwestern St. (11/6/23)

3-PT FGM 4 UNCW (12/5/23)

finished her career with more than 1,000 career kills and 1,000 career digs. As a senior, she recorded 361 digs, 357 kills, 34 blocks and 19 service aces while leading the Patriots to their second straight volleyball state championship.

Nissley played her club basketball for North Tartan - the same program as former Husker Sam Haiby and current Nebraska teammate Annika Stewart.

PERSONAL

The daughter of Brad and Ashley Nissley, Logan was born Oct. 3, 2004 in Bismarck, N.D. She has a younger brother, Garrett. Logan has not declared a major at Nebraska. She selected Nebraska over Gonzaga, Minnesota, Utah and lowa.

"I chose Nebraska because of the family culture the girls brought to me when I visited," Nissley said. "The program itself and the facilities are amazing, but it felt like my second home and I knew it was meant for me. The coaches were unmatched and were by far my favorite because they cared about me as a person not just an athlete."

NISSLEY'S 2023-24 GAME-BY-GAME STATISTICS (NEBRASKA)

Opponent	G-GS	Date	Min	FĠ-FGA	Pct.	3FG-FGA	Pct.	FT-FTA	Pct.	Off	Def	Tot	Ávq	.PF-FO	Α	TO	Blk	Stl	Pts	Avg.
Northwestern St.	1-0	11/6	21	1-8	.125	1-8	.125	0-0	.000	1	3	4	4.0	2-0	0	1	1	1	3	3.0
at Wyoming	2-0	11/10	18	0-3	.000	0-2	.000	0-0	.000	0	1	1	2.5	2-0	0	0	0	0	0	1.5
Alcorn State	3-0	11/14	23	3-5	.600	2-4	.500	2-2	1.000	0	1	1	2.0	1-0	1	1	0	1	10	4.3
#22 Creighton	4-0	11/19	11	1-3	.333	0-2	.000	1-2	.500	0	1	1	1.8	2-0	1	0	0	0	3	4.0
vs. Lamar	5-0	11/23	18	1-5	.200	1-5	.200	0-0	.000	0	3	3	2.0	0-0	1	1	0	0	3	3.8
vs. TCU	6-0	11/25	12	3-6	.500	2-5	.400	3-3	1.000	1	0	1	1.8	2-0	2	0	0	0	11	5.0
Florida Atlantic	7-0	11/29	13	1-3	.333	1-2	.500	0-0	.000	2	0	2	1.9	1-0	0	0	0	0	3	4.7
Georgia Tech	8-0	12/2	13	4-6	.667	3-5	.600	0-0	.000	0	2	2	1.9	2-0	0	0	0	0	11	5.5
UNCW	9-0	12/5	20	7-10	.700	4-6	.667	0-0	.000	1	4	5	2.2	1-0	4	2	Ó	3	18	6.9
at Michigan State*	10-0	12/9	12	1-2	.500	1-1	1.000	0-0	.000	1	1	2	2.2	0-0	0	1	0	0	3	6.5
Totals	10-0		161	22-51	.431	15-40	.375	6-7	.857	6	16	22	2.2	13-0	9	6	1	5	65	6.5

LOGAN NISSLEY career statistics

Year	G-GS	Min	FG-FGA	Pct.	3P-3PA	Pct.	FT-FTA	Pct.	Off-Def	RebAvg.	PF-D	Α	TO	Blk	ST	Pts-Avg.
2023-24	10-0	161	22-51	.431	15-40	.375	6-7	.857	6-16	22-2.2	13-0	9	6	1	5	65-6.5
Career	10-0	161	22-51	.431	15-40	.375	6-7	.857	6-16	22-2.2	13-0	9	6	1	5	65-6.5



HONORS & AWARDS

- Academic All-Big Ten (2023)
- Nebraska Scholar-Athlete Honor Roll (Fall 2021, 2022; Spring 2023)
- Tom Osborne Citizenship Team (2022, 2023)
- No. 80 Player in the Nation (ESPN, 2021)
- No. 32 Guard in the Nation (ESPN, 2021)
- Nebraska State Girls High School Athlete of the Year (All Sports, Lincoln Journal Star, 2021)
- Nebraska Super-State First Team (Lincoln Journal Star, 2020, 2021)
- All-Nebraska First Team (Omaha World-Herald, 2020, 2021)
- Nebraska Class D2 Basketball All-State (2018, 2019-Captain, 2020-Captain, 2021-Captain)
- Nebraska Class D2 Basketball All-Tournament (2018, 2020, 2021)
- Nebraska Class D2 Volleyball All-State (First Team, 2019, 2020; HM, 2018)
- Nebraska Class D2 Volleyball All-Tournament (2019, 2020)
- Eight-Time Nebraska State Track & Field Champion

REDSHIRT (2023-24)

Allison Weidner (pronounced WIDE-ner) joins fellow junior Alexis Markowski and graduate student Maddie Krull as native Nebraskans on the Husker roster in 2023-24.

Weidner, a 5-10 guard from the small town of Humphrey (pop. 832) in Northeast Nebraska, was producing a breakout season as a sophomore before suffering a season-ending left knee injury in NU's final non-conference game against Kansas (Dec. 21).

Her recovery and rehab went well, and she entered 2023-24 ready to regain her starting role. However, she suffered a season-ending injury to her right knee in practice Oct. 13 and underwent surgery on Oct. 25. She will be with the Huskers on the sideline during the season, as she works for a return to the lineup next year after taking a redshirt season in 2023-24.

SOPHOMORE (2022-23)

Weidner showed major improvements to her all-around game while taking on a greater

ALLISON WEIDNER

5-10 Junior Guard Humphrey, Nebraska (Humphrey St. Francis)

leadership role in her second season. She averaged 10.2 points, 6.2 rebounds and 2.4 assists while starting each of Nebraska's first 13 games of 2022-23. She scored in double figures in four consecutive games before suffering season-ending leg injury early in the fourth quarter of NU's triple-overtime win over No. 20 Kansas (Dec. 21). She underwent successful surgery on Jan. 10, 2023.

Weidner had 13 points, seven rebounds and three assists in a win over Wyoming (Dec. 18). It followed her second double-double of the season with 15 points, 11 rebounds and a careerhigh five steals in a win over Samford (Dec. 10).

She notched her first career double-double with 13 points and a career-high 15 rebounds in Nebraska's upset of No. 20 Maryland in College Park (Dec. 4). Weidner, who added five assists against the Terps, scored all 13 of her points and grabbed eight of her rebounds in the second half alone, as NU outscored Maryland 59-31 in the second half. Weidner's effort helped the Huskers secure their first-ever win over Maryland, which went on to advance to the NCAA Elite Eight.

Weidner added 13 points, five rebounds and seven assists in an 82-54 win over Wisconsin (Dec. 7) to help the Huskers improve to 2-0 in Big Ten play despite the absence of starters Isabelle Bourne, Trinity Brady and Sam Haiby - who all missed the game with injuries.

Weidner opened the season with 19 points and a then-career-high nine rebounds in a win over Omaha (Nov. 7). She made a career-high nine field goals in just 11 attempts against the Mavs. She added her second career 20-point performance with 20 points and seven boards in a win over Houston Christian (Nov. 11).

She was injured on an offensive rebound on the first possession of the game against Tarleton (Nov. 22), but still finished the play with a bucket in the opening minute before she left the court. Weidner, who played 59 seconds, did not return to the game after suffering an eye injury. She did return to the starting lineup three days later in NU's win over Texas A&M-Corpus Christi at the Puerto Rico Clasico (Nov. 25). She had 13 points and five rebounds against the Islanders.

FRESHMAN (2021-22)

Weidner joined Alexis Markowski as freshman starters in Nebraska's lineup down the stretch in 2021-22. Weidner averaged 7.2 points, 3.7 rebounds and 2.2 assists while playing in all 33 games for the 24-9 Huskers in 2021-22.

She moved into Nebraska's starting five for the final eight games of the season and started nine contests overall for the Huskers, who finished No. 23 in the NET rankings and advanced to the 2022 NCAA Tournament.

WEIDNER'S CAREER BESTS

 Category Total
 Game

 Points
 23
 Minnesota (2/20/22)

 Rebounds
 15
 Maryland (12/4/22)

 Assists
 8
 NC Central (11/20/21)

 Steals
 5
 Samford (12/10/22)

 Blocks
 2
 Kansas (12/21/22)

FGA 13 Houston Christian (11/11/22)
FGM 9 Omaha (11/7/22)
FTA 8 Three Times, most recent
8 Maryland (12/4/22)
FTM 6 Maryland (12/4/22)

6 Drake (12/19/21) 3-PT FGA 4 Samford (12/10/22) 3-PT FGM 3 Minnesota (2/20/22)

She produced the most memorable performance of her young career with a teamhigh 16 points, including two free throws with 5.5 seconds left to seal Nebraska's 76-73 victory over No. 10 Michigan in the Big Ten Tournament quarterfinals in Indianapolis (March 4). Weidner added three rebounds, two assists and two steals against the Wolverines to give Nebraska two wins over the eventual 2022 NCAA Elite Eight qualifiers.

Weidner put together her best game with a career-high 23 points and a career-best three threes in a 93-70 win over Minnesota (Feb. 20). She hit 8-of-10 shots from the field, including all three of her long-range attempts, while also going 4-for-4 from the free throw line against the Gophers. She added five rebounds.

She scored in double figures seven times on the season, including 11 points, eight rebounds and five assists in just 18 minutes off the bench in a win over Prairie View A&M (Nov. 11). She added 10 points, five boards and three assists in a victory over Drake (Dec. 19), before producing her first double-digit effort in Big Ten play with 14 points and five rebounds off the bench in a win over Purdue (Jan. 30). She scored all 14 points in the first half against the Boilermakers.

Weidner matched that performance with 14 points, four rebounds, two assists and two steals in a win over Penn State (Feb. 3). She scored 10 points in the fourth quarter to help the Huskers turn a one-point lead into a 15-point win. Weidner also had 11 points, four rebounds, two assists and a steal in Nebraska's 72-55 run past No. 5 Indiana (Feb. 14). She hit 5-of-7 shots from the field, including her lone three-point attempt, to help the Huskers to their largest victory margin ever against a top-five team. The win over Indiana marked Weidner's last game off the bench in 2021-22.

In nine starts on the season, Weidner averaged 9.3 points, 4.4 rebounds and 3.0

WEIDNER'S 2023-24 GAME-BY-GAME STATISTICS (NEBRASKA)

Opponent G-GS Date Min FG-FGA Pct. 3FG-FGA Pct. FT-FTA Pct. Off Def Tot Avg.PF-FO A TO Blk Stl Pts Avg. Out for Season

ALLISON WEIDNER career statistics

Year	G-GS	Min	FG-FGA	Pct.	3P-3PA	Pct.	FT-FTA	Pct.	Off-Def I	RebAvg.	PF-D	Α	TO	Blk	ST	Pts-Avg.
2021-22	33-9	626	90-196	.459	12-43	.279	47-59	.797	34-87	121-3.7	48-0	73	40	3	24	239-7.2
2022-23	13-13	325	46-85	.541	8-22	.364	32-43	.744	23-57	80-6.2	28-0	31	29	5	14	132-10.2
2023-24	C	Out for S	<u>Season - Re</u>	dshirt	(Leg injury	·)										
Caroor	16.22	051	136-281	181	20.65	308	70-102	775	57-144	201_/ /	76.0	104	60	Q	38	371 ₋₈ 1

CAREER GAME-BY-GAME STATS

WEIDNER'S 2022-23 SEASON BESTS

Category T	otal	Game
Points	20	Houston Christian (11/11/22)
Rebounds	15	Maryland (12/4/22)
Assists	7	Wisconsin (12/7/22)
Steals	5	Samford (12/10/22)
Blocks	2	Kansas (12/21/22)
FGA	13	Houston Christian (11/11/22)
FGM	9	Omaha (11/7/22)
FTA	8	Maryland (12/4/22)
	8	Mississippi State (11/26/22)
FTM	6	Maryland (12/4/22)
3-PT FGA	4	Samford (12/10/22)
3-PT FGM	2	Samford (12/10/22)

assists. She made her first career start in place of an injured Sam Haiby at Iowa (Jan. 16), in a game the Huskers also played without starting guard Jaz Shelley (COVID protocols). Weidner finished with eight points, three rebounds, five assists and a block against the Hawkeyes.

Weidner made a solid debut with nine points in a win over Maine (Nov. 9) and threatened a triple-double with eight points, eight rebounds and eight assists in just 18 minutes off the bench in a win over North Carolina Central (Nov. 20). Her eight rebounds and eight assists were both season highs.

HIGH SCHOOL

One of the top small-school players in Nebraska history, Weidner finished her four-year high school career with 2,282 points, 741 assists and 629 steals. Her career point total ranked No. 3 across all classes in Nebraska girls basketball history, while she became just the 13th player in state history to score 2,000 career points. The star from Humphrey St. Francis High School was a four-time first-team Class D2 All-State selection for Coach Bryan Reichmuth. A first-team all-class, all-state pick by both the Omaha World-Herald and the Lincoln Journal Star as both a junior and senior, Weidner led the state in scoring with 25.0 points per game as a senior, while also leading the state with 6.4 assists per game. Her 6.4 steals per game also ranked second in the state across all classes, while she added 7.0 rebounds per contest. Weidner scored 71 points over three state tournament wins to lead Humphrey St. Francis to the state title.

As a junior, Weidner averaged 25.2 points, 6.1 rebounds, 6.5 assists and a whopping 7.3 steals per game as a junior in 2020. She also led the Flyers to a state runner-up finish while earning a spot on the Class D2 All-Tournament team. She scored a state tournament-best 83 points over three games as a junior. She led St. Francis to a Class D2 state runner-up finish as a freshman and claimed her first selection to the all-tournament team. Weidner also guided the Flyers to a state tournament bid as a sophomore in 2019.

As a junior in 2020, Weidner nearly notched a quadruple-double with 28 points, 10 assists, 10 steals and 9 rebounds against Elkhorn Valley. She also produced a triple-double with 29 points, 12 rebounds and 10 steals against Fullerton. In the 2020 state tournament, she erupted for a career-

WEIDNER'S 2022-23 GAME-BY-GAME STATISTICS (NEBRASKA)

Opponent	G-GS	Date	Min	FĠ-FGA	Pct.	3FG-FGA	Pct.	FT-FTA	Pct.	Off	Def	Tot	Ávq	.PF-FO	Α	TO	Blk	Stl	Pts	Avg.
Omaha	1-1	11/7	19	9-11	.818	1-2	.500	0-0	.000	3	6	9	9.0	3-0	3	1	0	1	19	19.0
Houston Christian	2-2	11/11	27	8-13	.615	1-2	.500	3-3	1.000	3	4	7	8.0	1-0	1	0	0	1	20	19.5
at #20 Creighton	3-3	11/15	28	1-3	.333	0-0	.000	3-4	.750	2	5	7	7.7	1-0	2	4	0	0	5	14.7
at Drake	4-4	11/19	26	2-6	.333	1-2	.500	3-4	.750	1	2	3	6.5	4-0	1	4	0	0	8	13.0
Tarleton	5-5	11/22	1	1-2	.500	0-1	.000	0-0	.000	1	0	1	5.4	0-0	0	0	0	0	2	10.8
vs. TAMUCC	6-6	11/25	23	5-6	.833	1-2	.500	2-2	1.000	1	4	5	5.3	2-0	1	0	1	2	13	11.2
vs. Mississippi State	7-7	11/26	32	0-3	.000	0-2	.000	3-8	.375	2	3	5	5.3	4-0	2	6	1	1	3	10.0
at #9 Virginia Tech	8-8	12/1	27	1-5	.200	0-1	.000	2-2	1.000	2	0	2	4.9	3-0	3	4	0	0	4	9.3
at #20 Maryland*	9-9	12/4	29	3-5	.600	1-2	.500	6-8	.750	3	12	15	6.0	4-0	5	2	0	0	13	9.7
Wisconsin*	10-10	12/7	30	5-7	.714	1-2	.500	2-2	1.000	1	4	5	5.9	2-0	7	4	1	1	13	10.0
Samford	11-11	12/10	31	5-10	.500	2-4	.500	3-4	.750	3	8	11	6.4	3-0	1	1	0	5	15	10.5
Wyoming	12-12	12/18	30	5-9	.556	0-1	.000	3-4	.750	1	6	7	6.4	1-0	3	2	0	2	13	10.7
#20 Kansas	13-13	12/21	22	1-5	.200	0-1	.000	2-2	1.000	0	3	3	6.2	0-0	2	_1	2	1_	4	10.2
Totals	13-13		325	46-85	.541	8-22	.364	32-43	.744	23	57	80	6.2	28-0	31	29	5	14	132	10.2

WEIDNER'S 2021-22 GAME-BY-GAME STATISTICS (NEBRASKA)

|--Total---| |--3-Pts,---| |--Rebounds--|

Opponent	G-GS	Date	Min	FG-FGA	Pct.	3FG-FGA	Pct.	FT-FTA	Pct.	Off	De	f Tot	Avg	. PF-FC	Α (TO	Blk	Stl	Pts	Avg.
Maine	1-0	11/9	16	4-6	.667	0-0	.000	1-3	.333	0	4	4	4.0	0-0	2	0	0	0	9	9.0
Prairie View A&M	2-0	11/11	19	3-5	.600	1-2	.500	4-6	.667	0	8	8	6.0	2-0	5	1	1	1	11	10.0
Alabama A&M	3-0	11/14	19	0-3	.000	0-0	.000	3-6	.500	1	2	3	5.0	0-0	4	2	0	0	3	7.7
Creighton	4-0	11/17	13	1-3	.333	0-1	.000	2-2	1.000		1	3	4.5	2-0	2	1	0	0	4	6.8
NC Čentral	5-0	11/20	18	2-6	.333	0-1	.000	4-4	1.000	1	7	8	5.2	3-0	8	0	0	0	8	7.0
vs. Drexel	6-0	11/26	9	1-2	.500	0-1	.000	0-0	.000	0	2	2	4.7	0-0	1	0	0	0	2	6.2
at San Diego	7-0	11/27	11	0-3	.000	0-1	.000	0-0	.000	0	3	3	4.4	0-0	1	0	0	0	0	5.3
at Wake Forest	8-0	12/1	12	2-4	.500	0-1	.000	2-2	1.000	0	1	1	4.0	3-0	1	0	0	0	6	5.4
at Minnesota*	9-0	12/6	13	1-2	.500	0-0	.000	0-0	.000	3	0	3	3.9	1-0	1	2	0	0	2	5.0
Indiana State	10-0	12/11	17	3-5	.600	0-1	.000	0-0	.000	0	2	2	3.7	2-0	3	2	0	3	6	5.1
Drake	11-0	12/19	18	2-6	.333	0-1	.000	6-8	.750	3	2	5	3.8	1-0	3	1	0	2	10	5.5
Wyoming	12-0	12/22	10	0-0	.000	0-0	.000	0-0	.000	0	3	3	3.8	1-0	3	1	0	0	0	5.1
at Michigan State*	13-0	12/30	9	1-2	.500	0-0	.000	0-0	.000	1	2	3	3.7	2-0	0	1	0	0	2	4.8
#8 Michigan*	14-0	1/4	20	3-6	.500	0-2	.000	1-1	1.000		0	2	3.6	0-0	2	1	0	1	7	5.0
#22 lowa*	15-0	1/9	16	3-5	.600	1-3	.333	2-2	1.000	1	3	4	3.6	3-0	2	2	0	1	9	5.3
at #6 Indiana*	16-0	1/13	16	1-2	.500	0-0	.000	5-6	.833	1	4	5	3.7	2-0	0	3	0	0	7	5.4
at lowa*	17-1	1/16	21	4-10	.400	0-1	.000	0-1	.000	0	3	3	3.6	3-0	5	2	1	0	8	5.5
Wisconsin*	18-1	1/27	13	3-6	.500	0-0	.000	0-0	.000	1	0	1	3.5	0-0	1	0	0	2	6	5.6
Purdue*	19-1	1/30	17	5-7	.714	1-2	.500	3-3	1.000	0	5	5	3.6	2-0	1	2	0	1	14	6.0
Rutgers*	20-1	2/1	16	1-5	.200	0-1	.000	0-0	.000	1	2	3	3.6	1-0	0	1	0	2	2	5.8
Penn State*	21-1	2/3	20	5-9	.556	0-2	.000	4-4	1.000	1	3	4	3.6	1-0	2	0	0	2	14	6.2
at #17 Maryland*	22-1	2/6	16	4-9	.444	0-0	.000	0-0	.000	1	1	2	3.5	2-0	0	4	1	0	8	6.3
at #21 Ohio State*	23-1	2/10	21	3-7	.429	2-2	1.000	0-0	.000	2	1	3	3.5	3-0	1	1	0	0	8	6.3
at Illinois*	24-1	2/12	15	2-4	.500	0-1	.000	2-2	1.000		0	0	3.3	1-0	1	0	0	0	6	6.3
#5 Indiana*	25-1	2/14	28	5-7	.714	1-1	1.000		.000	2	2	4	3.4	3-0	2	2	0	1	11	6.5
at Penn State*	26-2	2/17	30	3-10	.300	0-1	.000	1-1	1.000		4	8	3.5	1-0	6	4	0	2	7	6.5
Minnesota*	27-3	2/20	25	8-10	.800	3-3	1.000	4-4	1.000		3	5	3.6	2-0	1	0	0	0	23	7.1
at Wisconsin*	28-4	2/23	24	4-8	.500	0-1	.000	0-0	.000	0	3	3	3.6	1-0	3	0	0	2	8	7.2
Northwestern*	29-5	2/27	30	3-8	.375	1-3	.333	1-2	.500	1	4	5	3.6	1-0	2	1	0	0	8	7.2
vs. Illinois#	30-6	3/3	24	3-7	.429	0-2	.000	0-0	.000	1	3	4	3.6	1-0	3	2	0	0	6	7.2
vs. #10 Michigan#	31-7	3/4	33	6-14	.429	2-5	.400	2-2	.000	0	3	3	3.6	2-0	3	2	0	2	16	7.5
vs. #12 lowa#	32-8	3/5	28	3-8	.375	0-3	.000	0-0	.000	2	1	3	3.6	2-0	1	0	0	1	6	7.4
vs. Gonzaga\$	33-9	3/18	29	1-7	.143	0-1	.000	0-0	.000	1_	5_	6	3.7	0-0	3	2	0	1	2	7.2
Totals	33-9		626	90-196	.459	12-43	.279	47-59	.797	34	87	121	3.7	48-0	73	40	3	24	239	7.2

high 39 points against Mullen. She had 38 points against Howells/Dodge.

She also led the state in assists in both 2018 and 2019, and steals in 2019.

Weidner played club basketball for the Nebraska Attack and Coach Zach Isherwood. She led the Attack to the championship of the Nike Tournament of Champions Session 2, Gold Division. The Nebraska Attack also finished fifth at Under Armour Nationals and won the Midwest Basketball Showcase.

Chosen as one of the top multi-sport athletes in the state by the Lincoln Journal Star in 2018-19, 2019-20 and 2020-21, Weidner was also a first-team all-stater in volleyball while leading St. Francis to a state runner-up finish as a junior in 2019. She was also an honorable-mention Class D2 all-state choice and led the Flyers to a third-place finish as a sophomore in 2018. She guided Humphrey St. Francis back to the state tournament as a senior in 2020.

On the track, Weidner swept the Class D2 state titles in the 400 and 800-meter runs in 2018, 2019 and 2021. She added two more state titles as a member of the 3,200-meter relay team as a sophomore and senior, after helping

the 1,600-meter relay to a state runner-up finish as a freshman. Weidner also finished sixth in the triple jump as a senior. No state track and field championships were held in 2020 because of COVID-19.

She earned 11 letters across basketball, volleyball and track at St. Francis, capturing a total of 10 individual or team state championships.

Weidner was also a leader in the classroom at Humphrey St. Francis. She earned Academic All-State honors in basketball as a senior (winter 2021) and volleyball as a junior (fall 2019). She was a two-year member of the National Honor Society, serving as the group's treasurer as a senior. She was also a member in the Big Sisters Program at Humphrey St. Francis.

PERSONAL

The daughter of Dan and Cathy Weidner, Allison was born April 29, 2003, in Norfolk, Neb. She has two older brothers, Brandon and Nathan. A child, youth and family studies major, Allison earned Academic All-Big Ten recognition in 2023. She is a three-time Nebraska Scholar-Athlete Honor Roll selection and a two-time member of the Tom Osborne Citizenship Team.

ALLISON WEIDNER big ten conference statistics

Year	G-GS	Min	FG-FGA	Pct.	3P-3PA	Pct.	FT-FTA	Pct.	Off-Def I	RebAvg.	PF-D	Α	TO	Blk	ST	Pts-Avg.
2021-22	18-5	350	59-117	.504	9-23	.391	23-26	.885	23-40	63-3.5	29-0	30	26	2	14	150-8.3
2022-23	2-2	59	8-12	.667	2-4	.500	8-10	.800	4-16	20-10.0	6-0	12	6	1	1	26-13.0
Career	20-7	409	67-129	.519	11-27	.407	31-36	.861	27-56	83-4.2	35-0	42	32	3	15	176-8.8



HONORS & AWARDS

- Australian U19 National Team (FIBA World Cup, Spain, 2023)
- Australian U18 National Team (FIBA Asian Championships, India, 2022)
- Australian U17 National Team (FIBA World Cup, Hungary, 2022)
- Australian U16 National Team (FIBA Asian Championships, Jordan, 2022)
- Australian Schools Championship Defensive MVP (2022)
- Australian Schools Championship All-Star Five (2022)

FRESHMAN (2023-24)

Australian National Program member Jessica Petrie joins the Nebraska women's basketball team for the 2023-24 season, after the 6-2 power forward signed with Head Coach Amy Williams and the Huskers on the opening day of the spring signing period on April 12, 2023.

Petrie is coming off back-to-back careerhigh 11-point efforts. She scored 11 points on 5-of-7 shooting in 12 first-half minutes in a win at Michigan State (Dec. 9). Petrie's production came in place of All-Big Ten post Alexis Markowski, who missed much of the first half with foul trouble.

Petrie established her career high with 11 points on 5-of-9 shooting, while adding four rebounds, an assist and a steal in a win over UNCW (Dec. 5).

Petrie opened NU's three-game home stand with nine points to go with her first career steal in NU's win over Florida Atlantic (Nov. 29). She added eight points and a career-best six rebounds in a win over Alcorn State (Nov. 14), after tipping the season with seven points and three boards in a win over Northwestern State.

She is averaging 6.2 points and 2.0 rebounds in 12.5 minutes per game.

Petrie competed for Australia in three different age divisions (U16, U17, U18) in the summer of 2022 and at the U19 World Cup in Madrid, Spain (July 15-23, 2023).

Petrie, from Gold Coast, Queensland, averaged 17.6 points, 9.1 rebounds, 3.0 assists and 1.1 steals through seven games for the Basketball Centre of Excellence in Australia's

JESSICA PETRIE

6-2 Freshman Forward Gold Coast, Australia (Centre of Excellence)

12

semi-professional NBL1 East Division in 2023.

"Husker fans are going to love watching this exciting young woman grow in her time here in the United States. She is one of the most talented and promising women's basketball players in Australia, and we are very excited to have her joining the Huskers," Williams said. "She has already played with and against some of the best in the world. She has a tremendous work ethic, and she matches the competitive desires we have in this program."

HIGH SCHOOL

Petrie averaged 6.1 points, 3.9 rebounds and 1.9 assists in 14.5 minutes per game in her first appearance with the Australian U19 National Team at the 2023 FIBA U19 World Cup in Spain in July. She helped the Australians to a 4-3 record.

She starred at three levels for the Australian National Team in the summer of 2022. She averaged 7.0 points, 5.0 rebounds and 2.0 assists over five games for the Australian U18 National Team at the FIBA Asian Championship in Bengaluru, India in September. She helped the Australia Gems to a gold medal with a championship game win over China. In a semifinal victory over Taipei, Petrie produced 11 points and three rebounds, after getting eight points, eight rebounds and three assists in a win over Korea.

Her performance at the U18 level followed a seven-game stint with the Australian U17 National Team at the World Cup in Debrecen, Hungary, July 9-17, 2022. She averaged 12.3 points, 8.1 rebounds and 2.4 assists, posting double-doubles against both Belgium and Spain before capping the World Cup with 15 points and nine rebounds in a win over Hungary.

At the 2022 FIBA U16 Asian Championship in Amman, Jordan, June 24-30, Petrie averaged eight points, five rebounds and four assists. In the championship game against Japan, Petrie finished with 12 points, six rebounds and a game-high six assists to help the Sapphires to a 59-58 victory. Her performance against Japan followed a near triple-double in a semifinal win

PETRIE'S CAREER BESTS

Category Total Game **Points** 11 Michigan State (12/9/23) 11 UNCW (12/5/23) Rebounds Alcorn State (11/14/23) Four Times, most recent Assists UNCW (12/5/23) UNCW (12/5/23) Steals Florida Atlantic (11/29/23) **Blocks** Wyoming (11/10/23) FGA UNCW (12/5/23) **FGM** Michigan State (12/9/23) UNCW (12/5/23) 5 FTA Alcorn State (11/14/23) Northwestern St. (11/6/23) Northwestern St. (11/6/23) FTM 5 3-PT FGA UNCW (12/5/23) 3-PT FGM Four Times, most recent 1 Michigan State (12/9/23)

over Korea, when she produced 13 points, nine rebounds and 10 assists.

Petrie also starred at Lake Ginninderra College, leading the Lakers to the Australian Schools Championship at Gold Coast in December of 2022. Petrie was named to the tournament's all-star five and was the Defensive MVP of the tournament. She averaged 23.8 points, 16.8 rebounds and 6.4 assists at the tournament.

PERSONAL

The daughter of Anthony and Sarah (Berry) Petrie, Jessica was born May 17, 2005. Her father was a long-time forward (2007-18) in Australia's NBL, helping the Adelaide 36ers to NBL Grand Final appearances in both 2014 and 2016. In 2009-10, he was second-team All-NBL and was named the NBL's Most Improved Player. He is currently coaching for the Gold Coast Rollers in NBL1. Her mother, Sarah, was a two-time WNBL champion with the Canberra Capitals. Jess has younger sisters, Emma and Holly, and a younger brother, William.

Jess is majoring in communication studies at Nebraska.

PETRIE'S 2023-24 GAME-BY-GAME STATISTICS (NEBRASKA)

				lota	I	J-FtS.					reb(ounas	5							
Opponent	G-GS	Date	Min	FG-FGA	Pct.	3FG-FGA	Pct.	FT-FTA	Pct.	Off	Def	Tot	Ávq	.PF-FO	Α	TO	Blk	Stl	Pts	Avg.
Northwestern St.	1-0	11/6	13	1-2	.500	0-1	.000	5-8	.625	1	2	3	3.0	1-0	0	1	0	0	7	7.0
at Wyoming	2-0	11/10	10	1-1	1.000	0-0	.000	0-0	.000	0	3	3	3.0	1-0	1	0	1	0	2	4.5
Alcorn State	3-0	11/14	24	2-3	.667	0-1	.000	4-8	.500	3	3	6	4.0	1-0	1	1	0	0	8	5.7
#22 Creighton	4-0	11/19	5	1-2	.500	0-0	.000	0-0	.000	1	2	3	3.8	0-0	1	1	0	0	2	4.8
vs. Lamar	5-0	11/23	10	1-2	.500	0-0	.000	0-0	.000	0	0	0	3.0	1-0	0	0	0	0	2	4.2
vs. TCU	6-0	11/25	9	2-4	.500	1-2	.500	0-0	.000	0	0	0	2.5	3-0	0	0	0	0	5	4.3
Florida Atlantic	7-0	11/29	14	4-8	.500	0-2	.000	1-2	.500	0	0	0	2.1	3-0	0	0	0	1	9	5.0
Georgia Tech	8-0	12/2	7	2-2	1.000	1-1	1.000	0-0	.000	0	1	1	2.0	0-0	0	0	0	0	5	5.0
UNCŴ	9-0	12/5	21	5-9	.556	1-4	.250	0-0	.000	0	4	4	2.2	1-0	1	2	0	1	11	5.7
at Michigan State*	10-0	12/9	12	5-7	.714	1-2	.500	0-0	.000	0	0	0	2.0	0-0	0	1	0	0	11	6.2
Totals	10-0		125	24-40	.600	4-13	.308	10-18	.556	5	15	20	2.0	11-0	4	6	1	2	62	6.2

JESSICA PETRIE career statistics

Year	G-GS	Min	FG-FGA	Pct.	3P-3PA	Pct.	FT-FTA	Pct.	Off-Def	RebAvg.	PF-D	Α	TO	Blk	ST	Pts-Avg.
2023-24	10-0	125	24-40	.600	4-13	.308	10-18	.556	5-15	20-2.0	11-0	4	6	1	2	62-6.2
Career	10-0	125	24-40	.600	4-13	.308	10-18	.556	5-15	20-2.0	11-0	4	6	1	2	62-6.2



HONORS & AWARDS

- Nebraska Women's Basketball Lifter of the Year (2023)
- Nebraska Scholar-Athlete Honor Roll (Fall 2022; Spring 2023)
- Tom Osborne Citizenship Team (2023)
- Metro West Conference Player of the Year (2022)
- Four-Time Metro West All-Conference (First Team, 2019, 2020, 2021, 2022)
- Metro West All-Defensive Team (2022)
- MGBCA All-Star Series Three-Point Champion (2022)
- All-Metro Honorable Mention (Minneapolis Star-Tribune, 2022)
- Four-Time Chanhassen Most Valuable Player (2019, 2020, 2021, 2022)

SOPHOMORE (2023-24)

Callin Hake (pronounced CAL-in HAKE) is making greater contributions to Nebraska's lineup in her second season as a Husker. The 5-8 guard from Victoria, Minn., is averaging 7.1 points, 3.2 rebounds and 2.2 assists. She produced her fourth double-figure scoring effort of the year with 10 points, five rebounds, a career-high-tying four assists and her first career block in a win over UNCW (Dec. 5). She opened NU's three-game home stand with 11 points and a career-high four assists in a win over Florida Atlantic (Nov. 29).

Hake, who is shooting 48.3 percent (14-29) from three-point range, opened the season with 12 points on perfect 4-for-4 three-point shooting in a win over Northwestern State (Nov. 6). She added a season-high 14 points and career highs of seven rebounds and three steals in a win over Alcorn State (Nov. 14).

She added nine big points on 3-of-5 three-point shooting in a Big Ten-opening win at Michigan State (Dec. 9).

Hake, who averaged 4.3 points while playing in 31 games as a true freshman, has stepped up after a season-ending leg injury to returning starter Allison Weidner. Hake also saw increased time with an early season injury to returning starter Maddie Krull. Hake made her second career start in place of Jaz Shelley against No. 22

CALLIN HAKE

5-8 Sophomore Guard Victoria, Minnesota (Chanhassen)

Creighton (Nov. 19).

"Callin is a versatile guard that can bring a lot of things to our team on the basketball court," Nebraska Coach Amy Williams said. "I love that she is committed to playing hard on both ends of the court. Not only is Callin the perfect fit for us on the court, but she fits our family. She is not afraid to work and understands how to be a great teammate."

FRESHMAN (2022-23)

Hake was a regular contributor for the Nebraska women's basketball team as a true freshman in 2022-23.

She appeared in 31 of Nebraska's 33 games, while making her first career start in a victory at Purdue (Jan. 18). She scored eight points in place of Maddie Krull in Nebraska's 71-64 win over the Boilermakers. Hake, who averaged 4.3 points and 1.3 rebounds, produced four double-figure scoring efforts in a five-game span early in Big Ten play.

Hake put up a career-high 16 points on 4-of-6 three-point shooting in Nebraska's run past Penn State (Jan. 11). She opened the stretch with 11 points on 3-of-4 three-point shooting against No. 14 Michigan (Dec. 28), before capping the group of double-digit efforts with 11 more points on 3-of-6 three-point shooting against No. 3 Ohio State. She added 10 points on a pair of threes in an overtime setback at No. 4 Indiana (Jan. 1).

In Nebraska's second-round WNIT win over Northern Iowa (March 19), Hake stepped up with six points, three rebounds and two assists off the bench after starter Sam Haiby suffered a lower leg injury that knocked her out for the rest of the game.

Hake scored six points on a pair of threes in wins over Houston Christian (Nov. 11) and Texas A&M-Corpus Christi (Nov. 25). She opened her

HAKE'S CAREER BESTS

Category To	otal	Game
Points	16	Penn State (1/11/23)
Rebounds	7	Alcorn State (11/14/23)
Assists	4	UNCW (12/5/23)
	4	Florida Atlantic (11/29/23)
Steals	3	Alcorn State (11/14/23)
Blocks	1	UNCW (12/5/23)
FGA	12	Alcorn State (11/14/23)
	12	Indiana (1/1/23)
FGM	6	Penn State (1/11/23)
FTA	4	Three Times, most recent
	4	Alcorn State (11/14/23)
FTM	4	Wyoming (11/10/23)
3-PT FGA	7	Maryland (1/22/23)
3-PT FGM	4	Northwestern St. (11/6/23)
	4	Penn State (1/11/23)

career with three points, three rebounds, an assist and a steal in a win over Omaha (Nov. 7). She also knocked down a three-pointer at No. 20 Creighton (Nov. 15).

Overall, Hake connected on at least one three-pointer in 20 games, including nine games with multiple threes.

HIGH SCHOOL

A four-time first-team All-Metro West Conference selection for the Storm, Hake was also a four-time Chanhassen team most valuable player. She captured Metro West Player-of-the-Year honors as a senior in 2021-22 after averaging 22.2 points per game. She became Chanhassen's first career 2,000-point scorer after a 26-point, 12-rebound performance against Cooper on Jan. 31, 2022. That performance followed a then-career-high and Chanhassen-record 37-point effort in a win over Waconia (Jan. 30). She topped that mark with 38 points in a win over New Prague (Feb. 18).

Opponent	G-GS	Date	Min	FG-FGA	Pct.	3FG-FGA	Pct.	FT-FTA	Pct.	Off	Def	Tot	Ávq	.PF-FO	Α	TO	Blk	Stl	Pts	Avg.
Northwestern St.	1-0	11/6	17	4-6	.667	4-4	1.000	0-0	.000	0	4	4	4.0	4-0	3	0	0	2	12	12.0
at Wyoming	2-0	11/10	15	1-2	.500	0-0	.000	4-4	1.000	0	1	1	2.5	3-0	0	3	0	0	6	9.0
Alcorn State	3-0	11/14	25	5-12	.417	1-4	.250	3-4	.750	0	7	7	4.0	0-0	2	3	0	3	14	10.7
#22 Creighton	4-1	11/19	13	1-4	.250	0-2	.000	0-0	.000	1	5	6	4.5	1-0	2	4	0	0	2	8.5
vs. Lamar	5-1	11/23	11	1-3	.333	1-2	.500	2-2	1.000	0	1	1	3.8	1-0	1	1	0	0	5	7.8
vs. TCU	6-1	11/25	11	0-0	.000	0-0	.000	0-0	.000	0	1	1	3.3	0-0	1	1	0	0	0	6.5
Florida Atlantic	7-1	11/29	21	4-8	.500	3-4	.750	0-0	.000	0	3	3	3.3	2-0	4	1	0	0	11	7.1
Georgia Tech	8-1	12/2	18	0-3	.000	0-2	.000	2-2	1.000	1	3	4	3.4	0-0	3	0	0	1	2	6.5
UNCW	9-1	12/5	21	4-8	.500	2-6	.333	0-0	.000	0	5	5	3.6	0-0	4	2	1	0	10	6.9
at Michigan State*	10-1	12/9	16	3-6	.500	3-5	.600	0-0	.000	0	0	0	3.2	2-0	2	0	0	0	9	7.1
Totals	10-1		168	23-52	.442	14-29	.483	11-12	.917	2	30	32	3.2	13-0	22	15	1	6	71	7.1

CALLIN HAKE career statistics

Year	G-GS	Min	FG-FGA	Pct.	3P-3PA	Pct.	FT-FTA	Pct.	Off-Def R	lebAvg.	PF-D	Α	TO	Blk	ST	Pts-Avg.
2022-23	31-1	397	45-136	.331	33-98	.337	11-14	.786	13-26	39-1.3	30-0	18	24	0	6	134-4.3
2023-24	10-1	168	23-54	.442	14-29	.483	11-12	.917	2-30	32-3.2	13-0	22	15	1	6	71-7.1
Career	41-2	565	68-188	.362	47-127	.370	22-26	.846	15-56	71-1.7	43-0	40	39	1	12	205-5.0

CAREER GAME-BY-GAME STATS

HAKE'S 2023-24 SEASON BESTS

Category Total Game

Points	14	Alcorn State (11/14/23)
Rebounds	7	Alcorn State (11/14/23)
Assists	4	UNCW (12/5/23)
	4	Florida Atlantic (11/29/23)
Steals	3	Alcorn State (11/14/23)
Blocks	1	UNCW (12/5/23)
FGA	12	Alcorn State (11/14/23)
FGM	5	Alcorn State (11/14/23)
FTA	4	Alcorn State (11/14/23)
	4	Wyoming (11/10/23)
FTM	4	Wyoming (11/10/23)
3-PT FGA	6	UNCW (12/5/23)
3-PT FGM	4	Northwestern St. (11/6/23)

A McDonald's All-America Midwest nominee, Hake earned honorable-mention All-Metro accolades from the Minneapolis Star-Tribune as a senior. She was also named to the Metro West Conference All-Defensive Team before capping her high school career by playing in the Minnesota Girls Basketball Coaches Association All-Star Series. She claimed the MGBCA Three-Point Championship by draining 14 three-pointers in 45 seconds.

As a junior in a COVID-shortened 2020-21 season, Hake averaged 21.5 points per game. She averaged 22.2 points per game as a sophomore and 20.4 points per contest as a freshman at Class 4A Chanhassen.

She entered her junior season with high school career totals of 1,633 points, 442 rebounds, 147 steals and 120 assists. She added 599 points as a senior to finish with 2,232 career points.

Hake spent six years competing for the UAA Minnesota Fury, helping the team to a national runner-up finish. She was a first-team Minnesota AAU all-state selection in 2021.

She also earned three letters in track and field at Chanhassen. She was also involved as the DECA President and won the DECA Outstanding Student Award in 2021-22. She was also a two-year National Honor Society member and a four-year Key Club member.

PERSONAL

The daughter of Chad and Jill Hake, Callin was born Feb. 25, 2004 in Waconia, Minn. She has an older brother, Carson, who is a senior infielder for the North Dakota State baseball team in 2024. Callin is double-majoring in management/marketing. She earned spots on the Nebraska Scholar-Athlete Honor Roll in both the fall and spring semesters of 2022-23. She was also a member of the 2023 Tom Osborne Citizenship Team.

"I chose Nebraska because of the endless opportunities the University has to offer, the coaching staff and their visions and goals, and the tight bond the girls have on and off the court," Hake said. "Also, getting to play in the best conference and go out and battle every single night is something I have always wanted to do."

HAKE'S 2022-23 GAME-BY-GAME STATISTICS (NEBRASKA)

				10ta		3-Pts.						ouna:								
Opponent		Date	Min	FĠ-FGA		3FG-FGA		FT-FTA		Off	Def	Tot	Avg	<u>.PF-FO</u>	<u> </u>	TO	Blk	St	Pts	Avg.
Omaha	1-0	11/7	16	1-5	.200	1-4	.250	0-0	.000	1	2	3	3.0	2-0	1	0	0	1	3	3.0
Houston Christian	2-0	11/11	10	2-3	.667	2-3	.667	0-0	.000	0	1	1	2.0	1-0	0	1	0	0	6	4.5
at #20 Creighton	3-0	11/15	7	1-2	.500	1-1	1.000	0-0	.000	0	0	0	1.3	1-0	0	0	0	0	3	4.0
at Drake	4-0	11/19	13	0-5	.000	0-2	.000	0-0	.000	1	0	1	1.3	0-0	2	0	0	0	0	3.0
Tarleton	5-0	11/22	9	1-9	.111	0-6	.000	0-0	.000	4	0	4	1.8	0-0	0	2	0	0	2	2.8
vs. TAMUCC	6-0	11/25	12	2-5	.400	2-4	.500	0-0	.000	1	0	1	1.7	1-0	0	0	0	0	6	3.3
vs. Mississippi State		11/26	0	0-0	.000	0-0	.000	0-0	.000	0	0	0	1.7	0-0	0	Ó	0	0	0	3.3
at #9 Virginia Tech	7-0	12/1	12	2-3	.667	1-2	.500	0-0	.000	1	2	3	1.9	2-0	0	2	0	0	5	3.6
at #20 Maryland*	8-0	12/4	7	0-1	.000	0-1	.000	0-0	.000	0	0	0	1.6	1-0	0	0	0	0	0	3.1
Wisconsin*	9-0	12/7	9	1-4	.250	1-3	.333	0-0	.000	Ō	Ō	Õ	1.4	3-0	Õ	Õ	Õ	Õ	3	3.1
Samford	10-0	12/10	12	1-5	.200	1-5	.200	0-0	.000	Ĭ.	Ĭ.	2	1.5	0-0	Õ	Õ	Õ	Õ	3	3.1
Wyoming	11-0	12/18	14	1-3	.333	0-1	.000	1-2	.500	Ò	0	0	1.4	0-0	1	1	Ō	1	3	3.1
#20 Kansas		12/21	0	0-0	.000	0-0	.000	0-0	.000	Õ	Õ	Õ	1.4	0-0	Ó	Ò	Õ	Ò	Õ	3.1
#14 Michigan*	12-0	12/28	19	3-5	.600	3-4	.750	2-2	1.000	1	Ō	ī	1.3	0-0	Õ	ī	Õ	Õ	11	3.8
at #4 Indiana*	13-0	1/1	21	4-12	.333	2-6	.333	0-1	.000	Ó	3	3	1.5	1-0	Ō	2	Ō	Õ	10	4.2
at Rutgers*	14-0	1/7	14	0-4	.000	0-4	.000	0-0	.000	1	Õ	1	1.4	2-0	1	1	Õ	Õ	0	3.9
Penn State*	15-0	1/11	18	6-9	.667	4-6	.667	0-0	.000	Ò	ĭ	1	1.4	1-0	1	ż	Õ	1	16	4.7
#3 Ohio State*	16-0	1/14	21	4-9	.444	3-6	.500	0-0	.000	Õ	2	2	1.4	3-0	3	Ō	Ö	1	11	5.1
at Purdue*	17-1	1/18	21	2-6	.333	1-5	.200	3-4	.750	Õ	3	3	1.5	1-0	1	1	Ŏ	Ò	8	5.3
#11 Maryland*	18-1	1/22	17	2-10	.200	2-7	.286	0-0	.000	Õ	3	3	1.6	2-0	Ò	2	Õ	Õ	6	5.3
at #10 lowa*	19-1	1/28	11	2-5	.400	2-5	.400	0-0	.000	Ô	0	0	1.5	0-0	1	1	0	ñ	6	5.4
Michigan State*	20-1	2/2	14	3-4	.750	2-3	.667	0-0	.000	1	Õ	1	1.5	1-0	1	2	Õ	Õ	8	5.5
at Northwestern*	21-1	2/6	11	0-0	.000	0-0	.000	0-0	.000	Ò	Õ	Ò	1.4	1-0	1	Ō	Õ	Õ	Õ	5.2
Illinois*	22-1	2/9	22	1-4	.250	1-3	.333	0-0	.000	ñ	Õ	0	1.4	1-0	1	1	0	1	3	5.1
at #12 Michigan*	23-1	2/12	10	1-4	.250	1-3	.333	2-2	1.000	0	Õ	Õ	1.3	0-0	1	Ò	Õ	Ò	5	5.1
at Minnesota*	24-1	2/15	8	0-0	.000	0-0	.000	0-0	.000	Õ	Õ	Õ	1.3	1-0	1	Õ	Õ	Õ	Õ	4.9
#7 lowa*	25-1	2/18	11	0-4	.000	0-4	.000	0-0	.000	Õ	2	2	1.3	0-0	Ó	Õ	Ö	Ô	Õ	4.7
at #25 Illinois*	26-1	2/22	6	1-1	1.000	1-1	1.000	0-0	.000	Õ	Ō	Ō	1.2	1-0	ŏ	1	Ŏ	Õ	3	4.7
Northwestern*	27-1	2/26	9	1-3	.333	0-2	.000	2-2	1.000		ĭ	2	1.3	1-0	ŏ	ż	Ŏ	Õ	4	4.6
vs. Michigan State#	28-1	3/2	4	0-1	.000	0-1	.000	0-0	.000	0	Ô	0	1.2	1-0	Õ	Ō	0	ñ	Ò	4.5
vs. Missouri State\$	29-1	3/15	10	0-2	.000	0-1	.000	0-0	.000	Õ	1	1	1.2	0-0	Õ	1	Õ	ñ	ñ	4.3
vs. Northern Iowa\$	30-1	3/19	18	2-5	.400	1-3	.333	1-1	1.000		3	3	1.3	2-0	2	i	Ô	Õ	6	4.4
at Kansas\$	31-1	3/23	12	1-3	.333	1-2	.500	0-0	.000	n	1	1	1.3	0-0	0	'n	ñ	1	3	4.3
Totals	31-1	J, 20	397	45-136	.331	33-98	.337	11-14	.786	13	26	39	1.3	30-0	18	24	Ö	6	134	4.3



CALLIN HAKE big ten conference statistics

Year	G-GS	Min	FG-FGA	Pct.	3P-3PA	Pct.	FT-FTA	Pct.	Off-Def R	ebAvg.	PF-D	Α	TO	Blk	ST	Pts-Avg.
2022-23	18-1	249	31-85	.365	23-63	.365	9-11	.818	4-15	19-1.1	20-0	12	16	0	3	94-5.2
2023-24	1-0	16	3-6	.500	3-5	.600	0-0	.000	0-0	0-0.0	2-0	2	0	0	0	9-9.0
Career	19-1	265	34-91	.374	26-68	.382	9-11	.818	4-15	19-1.0	22-0	14	16	0	3	103-5.4



HONORS & AWARDS

- "Best Thing I Saw Today" (SVP, ESPN, Half-court Shot, Jan. 11, 2023)
- Academic All-Big Ten (2023)
- Nebraska Scholar-Athlete Honor Roll (Fall 2021, 2022; Spring 2023)
- Tom Osborne Citizenship Team (2022, 2023)
- U.S. U16 National Team Trials Participant (2019)
- No. 74 Player in the Nation (Prospects Nation, 2021)
- No. 77 Player in the Nation (All-Star Girls Report, 2021)
- No. 100 Player in the Nation (Prep Girls Hoops, 2021)
- No. 6 Player in Illinois (Prep Girls Hoops, 2021)
- Illinois Class 4A All-State (Second-Team, 2020, 2021)

JUNIOR (2023-24)

Kendall Moriarty hopes to make a major impact on Nebraska's lineup, especially with a season-ending injury to Allison Weidner.

Moriarty opened 2023-24 by starting NU's first four games, before returning starter Maddie Krull returned to action after suffering a foot injury in preseason practice.

Moriarty has averaged 2.6 points, 1.3 rebounds and 1.7 assists through 10 games, including a season-high six points against Alcorn State (Nov. 14) and five points against Florida Atlantic (Nov. 29). She pitched in four points, three rebounds and two assists in a win over UNCW (Dec. 5)

The 6-1 junior guard from Wheaton, Ill., averaged 3.4 points and 1.6 rebounds while playing all 33 games a year ago. She made her first start in NU's WNIT Super 16 game at Kansas (March 23, 2023), when she scored 10 points on 4-of-6 shooting.

"Kendall fits perfectly into all aspects of our program," Nebraska Coach Amy Williams said. "She is a long, tough, gritty player with great versatility. She is a talented scorer, but her willingness to do all the dirty work on the court is what separates her."

SOPHOMORE (2022-23)

Moriarty played a greater role for the Huskers in her second season, more than doubling her

KENDALL MORIARTY 15

6-1 Junior Guard Wheaton, Illinois (Benet Academy)

points (111-45), knocking down more than six times as many threes (19-3), snagging more than seven times the steals (22-3) and grabbing more than four times the rebounds (54-12) in 2022-23 than she did as a freshman.

She played in all 33 of Nebraska's games as a sophomore, making her first career start in Nebraska's WNIT Super 16 appearance at Kansas (March 23). Moriarty produced the second double-digit scoring performance of her career with 10 points on 4-of-6 shooting, including a pair of threes, against the eventual WNIT champion Jayhawks at Allen Fieldhouse. She added two steals in a career-high 28 minutes.

Moriarty ended her sophomore season by averaging 3.4 points and 1.6 rebounds, while adding 27 assists and 22 steals on the season.

She produced the best week of her career by averaging 10.0 points, 2.5 rebounds and 1.5 assists in 24 minutes per game off the bench in wins over Wisconsin (Dec. 7) and Samford (Dec. 10). She hit 5-of-8 threes, including a career-best 3-for-3 from beyond the arc in the second half to finish with a career-high 11 points in the win over Samford. It followed a then-career-high nine points in the win over Wisconsin.

Moriarty added eight big points off the bench in Nebraska's road rally to a 71-64 win at Purdue (Jan. 18). She also scored eight big points while adding a career-high five rebounds in NU's overtime win over eventual NCAA Tournament qualifier Mississippi State in Puerto Rico (Nov. 26). She also had eight points in Nebraska's win over Tarleton (Nov. 22) helping ease the loss of starter Allison Weidner, who suffered an eye injury in the game's opening minute and was not able to return.

Moriarty also provided one of the most memorable moments of the 2022-23 season for the Huskers when she drained an unlikely, running half-a-hook shot from beyond half court on a baseline inbounds play as the shot clock expired in the closing seconds of Nebraska's win over Penn State (Jan. 11). The shot provided Moriarty with her only points of the night, while

MORIARTY'S CAREER BESTS

Category Total Game Samford (12/10/22) **Points** Rebounds Mississippi State (11/26/22) Houston Christian (11/11/22) lowa (1/16/22) Assists Northern Iowa (3/19/23) Steals Michigan (12/28/22) **Blocks** Wyoming (12/22/21) **FGA** Five Times, most recent Alcorn State (11/14/23) **FGM** Kansas (3/23/23) Purdue (1/18/23) FTA FTM 3 Purdue (1/18/23) 3-PT FGA 5 Wisconsin (12/7/22) 3-PT FGM 3 Samford (12/10/22)

earning recognition as Scott Van Pelt's "Best Thing I Saw Today" on ESPN.

Moriarty's efforts helped Nebraska overcome the absences of starters Isabelle Bourne, Sam Haiby, Trinity Brady and Weidner at different points in 2022-23. In three Postseason WNIT games, Moriarty averaged 6.7 points, 1.3 rebounds and 2.3 steals, while hitting 8-of-11 field goal attempts, including 4-of-7 three-point tries.

FRESHMAN (2021-22)

Moriarty competed in 30 of Nebraska's 33 games as a true freshman, averaging 1.5 points and shooting 48.8 percent (20-41) from the field in 2021-22. She matched her season high with six points on 3-of-3 shooting from the field in Nebraska's 77-44 win over Wisconsin (Jan. 27). She added two rebounds, an assist and a steal.

Her performance against Wisconsin followed five points and a career-high four assists at Iowa (Jan. 16), when the Huskers played without starting guards Jaz Shelley (COVID protocols) and Sam Haiby (injury). She also had five points and a steal in a win over Minnesota (Feb. 20), and she scored five points with an assist in a win over Alabama A&M (Nov. 14).

MORIARTY'S 2023-24 GAME-BY-GAME STATISTICS (NEBRASKA)

				Iota		3-Pts.					Rebo	unds	5							
Opponent	G-GS	Date	Min	FG-FGA	Pct.	3FG-FGA	Pct.	FT-FTA	Pct.	Off	Def	Tot	Ávg	.PF-FO	Α	TO	Blk	Stl	Pts	Avg.
Northwestern St.	1-1	11/6	21	1-5	.200	0-3	.000	0-0	.000	0	2	2	2.0	2-0	3	0	0	0	2	2.0
at Wyoming	2-2	11/10	22	0-3	.000	0-1	.000	0-0	.000	0	1	1	1.5	4-0	3	2	0	0	0	1.0
Alcorn State	3-3	11/14	27	2-6	.333	0-3	.000	2-2	1.000	0	1	1	1.3	0-0	3	3	0	1	6	2.7
#22 Creighton	4-4	11/19	12	1-2	.500	0-0	.000	0-0	.000	0	1	1	1.3	3-0	1	0	0	0	2	2.5
vs. Lamar	5-4	11/23	11	1-1	1.000	0-0	.000	0-0	.000	0	2	2	1.4	4-0	1	2	0	0	2	2.4
vs. TCU	6-4	11/25	12	1-3	.333	0-1	.000	0-0	.000	1	0	1	1.3	0-0	1	0	0	0	2	2.3
Florida Atlantic	7-4	11/29	15	2-4	.500	1-1	1.000	0-0	.000	0	1	1	1.3	2-0	2	0	0	1	5	2.7
Georgia Tech	8-4	12/2	2	0-0	.000	0-0	.000	0-0	.000	0	0	0	1.1	0-0	0	0	0	0	0	2.4
UNCW	9-4	12/5	17	2-4	.500	0-1	.000	0-0	.000	2	1	3	1.3	1-0	2	0	1	0	4	2.6
at Michigan State*	10-4	12/9	10	1-3	.333	1-2	.500	0-0	.000	1	0	1	1.3	1-0	1	2	0	1	3	2.6
Totals	10-4		149	11-31	.355	2-12	.167	2-2	1.000	4	9	13	1.3	17-0	17	9	1	3	26	2.6

KENDALL MORIARTY career statistics

Year	G-GS	Min	FG-FGA	Pct.	3P-3PA	Pct.	FT-FTA	Pct.	Off-Def R	lebAvg.	PF-D	Α	TO	Blk	ST	Pts-Avg.
2021-22	30-0	266	20-41	.488	3-18	.167	2-8	.250	3-9	12-0.4	30-0	17	16	3	3	45-1.5
2022-23	33-1	527	40-106	.377	19-61	.311	12-17	.706	12-42	54-1.6	54-0	27	34	5	22	111-3.4
2023-24	10-4	149	11-31	.355	2-12	.167	2-2	1.000	4-9	13-1.3	17-0	17	9	1	3	26-2.6
Career	73-5	942	71-178	.399	24-91	.264	16-27	.593	19-60	79-1.1	101-0	61	59	9	28	183-2.5

MORIARTY'S 2023-24 SEASON BESTS

Category To	tal	Game
Points	6	Alcorn State (11/14/23)
Rebounds	3	UNCW (12/5/23)
Assists	3	Three Times, most recent
	3	Alcorn State (11/14/23)
Steals	1	Three Times, most recent
	1	Michigan State (12/9/23)
Blocks	0	None
FGA	6	Alcorn State (11/14/23)
FGM	2	Alcorn State (11/14/23)
FTA	2	Alcorn State (11/14/23)
FTM	2	Alcorn State (11/14/23)
3-PT FGA	3	Alcorn State (11/14/23)
	3	Northwestern St. (11/6/23)
3-PT FGM	1	Michigan State (12/9/23)
	1	Florida Atlantic (11/29/23)

Moriarty had six points and two rebounds in a win over North Carolina Central (Nov. 20). She hit her first career three-pointer in NU's win over Creighton (Nov. 17), before adding three-pointers against Minnesota (Feb. 20) and against Gonzaga in the first round of the NCAA Tournament. She finished with three points in eight minutes against the Bulldogs.

HIGH SCHOOL

Moriarty was ranked among the nation's top 100 players by Prospects Nation (74), All-Star Girls Report (77) and Prep Girls Hoops (100).

She earned second-team Illinois Class 4A all-state honors for the second straight season in 2021, after leading Benet to a fourth consecutive ESCC league title. Moriarty was Benet's leading scorer as a senior, averaging 13 points per game. She led Benet to a final No. 2 ranking in the state of Illinois by both the AP and MaxPreps.

Moriarty earned second-team IBCA Class 4A All-State honors as a junior and senior at Benet Academy. She also claimed All-Area honors from both the Naperville Sun and the Daily Herald DuPage County, while leading Benet to four consecutive ESCC Conference titles and earning all-conference honors.

Moriarty averaged 11 points while hitting 43.1 percent of her three-pointers in 2019-20. She led Benet Academy in three-point percentage and overall field goal percentage (.458). An elite defender, she also led the team in steals and deflections as a junior and senior.

She led Benet to a No. 1 ranking in Illinois and a No. 23 team rank nationally at one point as a junior. In 2019, Moriarty was invited to the USA 16U National Team trials, advancing to the top 68. She also played volleyball and soccer as a freshman at Benet Academy.

Moriarty played club for M14 Bluestar and Coach Ryan Haun. She was a top scorer and rebounder while helping the team to a 2019 Run 4 Roses championship. She was named to the all-tournament team at Run 4 Roses and at the USJN All-Star Team at the Windy City Classic.

PERSONAL

The daughter of Margaret Moriarty and Sean Moriarty, Kendall has an older brother, Peyton,

MORIARTY'S 2022-23	GAME-BY	'-GAME STATIST	TICS (NEBRASKA)
	ITotalI	2 D+c	Pohounde

				10ta		3-Pts						ouna	5							
Opponent	G-GS	Date	Min	FĠ-FGA	Pct.	3FG-FGA	Pct.	FT-FTA	Pct.	Off	Def	Tot	Áva	.PF-FO	Α	TO	Blk	Stl	Pts	Avg.
Omaha	1-0	11/7	17	1-4	.250	1-3	.333	0-0	.000	0	2	2	2.0	2-0	2	0	0	0	3	3.0
Houston Christian	2-0	11/11	20	2-3	.667	1-1	1.000	0-0	.000	0	5	5	3.5	2-0	1	1	0	1	5	4.0
at #20 Creighton	3-0	11/15	18	2-6	.333	0-1	.000	0-0	.000	0	1	1	2.7	4-0	2	2	1	1	4	4.0
at Drake	4-0	11/19	15	1-3	.333	0-1	.000	0-1	.000	1	1	2	2.5	3-0	0	1	0	1	2	3.5
Tarleton	5-0	11/22	14	3-4	.750	0-1	.000	2-2	1.000	0	1	1	2.2	0-0	0	3	0	0	8	4.4
vs. TAMUCC	6-0	11/25	23	0-4	.000	0-3	.000	2-2	1.000	0	4	4	2.5	0-0	4	1	0	0	2	4.0
vs. Mississippi State	7-0	11/26	21	3-5	.600	2-4	.500	0-0	.000	2	3	5	2.9	2-0	1	1	0	1	8	4.6
at #9 Virginia Tech	8-0	12/1	18	1-2	.500	0-0	.000	0-0	.000	0	2	2	2.8	2-0	1	1	0	0	2	4.3
at #20 Maryland*	9-0	12/4	9	0-2	.000	0-1	.000	2-2	1.000	2	0	2	2.7	2-0	0	2	1	0	2	4.0
Wisconsin*	10-0	12/7	23	3-6	.500	2-5	.400	1-2	.500	1	2	3	2.7	0-0	2	1	0	0	9	4.5
Samford	11-0	12/10	25	3-5	.600	3-3	1.000	2-2	1.000	1	1	2	2.6	3-0	1	1	0	0	11	5.1
Wyoming	12-0	12/18	21	1-5	.200	0-3	.000	0-0	.000	0	1	1	2.5	3-0	0	2	1	1	2	4.8
#20 Kansas	13-0	12/21	24	0-1	.000	0-1	.000	0-0	.000	0	1	1	2.4	2-0	2	2	0	1	0	4.5
#14 Michigan*	14-0	12/28	20	0-5	.000	0-3	.000	0-0	.000	0	1	1	2.3	1-0	2	0	0	3	0	4.1
at #4 Indiana*	15-0	1/1	19	2-3	.667	1-2	.500	0-0	.000	0	1	1	2.2	3-0	0	2	0	0	5	4.2
at Rutgers*	16-0	1/7	11	0-2	.000	0-2	.000	0-0	.000	0	0	0	2.1	0-0	0	0	0	0	0	3.9
Penn Štate*	17-0	1/11	14	1-4	.250	1-3	.333	0-0	.000	1	1	2	2.1	1-0	2	2	0	2	3	3.9
#3 Ohio State*	18-0	1/14	10	0-1	.000	0-1	.000	0-0	.000	0	0	0	1.9	0-0	2	0	0	0	0	3.7
at Purdue*	19-0	1/18	15	2-3	.667	1-2	.500	3-4	.750	0	0	0	1.8	1-0	0	0	0	0	8	3.9
#11 Maryland*	20-0	1/22	16	1-5	.200	0-0	.000	0-0	.000	2	2	4	2.0	4-0	0	1	0	0	2	3.8
at #10 lowa*	21-0	1/28	9	0-2	.000	0-0	.000	0-0	.000	0	1	1	1.9	1-0	0	0	0	0	0	3.6
Michigan State*	22-0	2/2	9	1-2	.500	1-2	.500	0-0	.000	0	0	0	1.8	1-0	0	0	0	1	3	3.6
at Northwestern*	23-0	2/6	14	1-3	.333	1-3	.333	0-0	.000	0	2	2	1.8	2-0	3	3	1	0	3	3.6
Illinois*	24-0	2/9	6	0-1	.000	0-1	.000	0-0	.000	0	0	0	1.8	0-0	0	1	0	0	0	3.4
at #12 Michigan*	25-0	2/12	12	1-1	1.000	1-1	1.000	0-2	.000	0	1	1	1.7	2-0	0	0	0	0	3	3.4
at Minnesota*	26-0	2/15	5	0-1	.000	0-0	.000	0-0	.000	0	0	0	1.7	1-0	0	0	0	0	0	3.4
#7 lowa*	27-0	2/18	14	2-8	.250	0-4	.000	0-0	.000	0	3	3	1.7	2-0	0	2	0	1	4	3.3
at #25 Illinois*	28-0	2/22	15	0-1	.000	0-1	.000	0-0	.000	0	1	1	1.7	0-0	0	1	0	0	0	3.2
Northwestern*	29-0	2/26	16	1-3	.333	0-2	.000	0-0	.000	0	3	3	1.7	2-0	0	0	0	2	2	3.1
vs. Michigan State#	30-0	3/2	5	0-0	.000	0-0	.000	0-0	.000	0	0	0	1.7	1-0	0	2	0	0	0	3.0
vs. Missouri State\$	31-0	3/15	14	1-1	1.000	0-0	.000	0-0	.000	0	1	1	1.6	1-0	0	1	0	2	2	3.0
vs. Northern Iowa\$	32-0	3/19	25	3-4	.750	2-3	.667	0-0	.000	1	1	2	1.7	2-0	1	0	0	3	8	3.2
at Kansas\$	33-1	3/23	28	4-6	.667	2-4	.500	0-0	.000	1_	0	1_	1.6	4-0	1	1_	1_	2	10	3.4
Totals	33-1		527	40-106	.377	19-61	.311	12-17	.706	12	42	54	1.6	54-0	27	34	5	22	111	3.4

MORIARTY'S 2021-22 GAME-BY-GAME STATISTICS (NEBRASKA)

				lota	1	3-Pts					-Reb	ound	s							
Opponent	G-GS	Date	Min	FG-FGA	Pct.	3FG-FGA	Pct.	FT-FTA	Pct.	Off	De	f Tot	Ávg	.PF-FO	Α	TO	Blk	St	Pts	Avg.
Maine	1-0	11/9	15	1-2	.500	0-0	.000	0-0	.000	1	1	2	2.0	1-0	0	0	0	0	2	2.0
Prairie View A&M	2-0	11/11	16	2-4	.500	0-1	.000	0-0	.000	0	0	0	1.0	3-0	1	1	0	0	4	3.0
Alabama A&M	3-0	11/14	13	2-2	1.000	0-0	.000	1-2	.500	0	0	0	0.7	1-0	1	1	0	0	5	3.7
Creighton	4-0	11/17	7	1-1	1.000	1-1	1.000	0-0	.000	0	0	0	0.5	1-0	0	0	0	0	3	3.5
NC Čentral	5-0	11/20	18	3-6	.500	0-2	.000	0-1	.000	0	2	2	0.8	2-0	2	3	0	0	6	4.0
vs. Drexel	6-0	11/26	6	0-0	.000	0-0	.000	0-0	.000	0	0	0	0.7	0-0	2	0	0	0	0	3.3
at San Diego	7-0	11/27	4	0-0	.000	0-0	.000	0-0	.000	0	0	0	0.6	1-0	0	1	0	0	0	2.9
at Wake Forest	8-0	12/1	13	1-2	.500	0-1	.000	0-0	.000	0	0	0	0.5	1-0	1	0	0	0	2	2.8
at Minnesota*	9-0	12/6	3	0-0	.000	0-0	.000	0-0	.000	0	0	0	0.4	1-0	0	1	0	0	0	2.4
Indiana State	10-0	12/11	12	0-2	.000	0-1	.000	0-0	.000	0	0	0	0.4	1-0	1	1	0	0	0	2.2
Drake	11-0	12/19	10	0-1	.000	0-1	.000	0-2	.000	0	1	1	0.5	0-0	0	0	0	0	0	2.0
Wyoming	12-0	12/22	11	0-0	.000	0-0	.000	0-0	.000	1	0	1	0.5	1-0	0	0	2	0	0	1.8
at Michigan State*	13-0	12/30	12	0-2	.000	0-2	.000	0-0	.000	0	0	0	0.5	1-0	0	0	0	0	0	1.7
#8 Michigan*	14-0	1/4	6	0-1	.000	0-1	.000	0-0	.000	0	0	0	0.4	1-0	1	0	0	0	0	1.6
#22 lowa*		1/9	Did N	Not Play																
at #6 Indiana*	15-0	1/13	1	0-0	.000	0-0	.000	0-0	.000	0	0	0	0.4	2-0	0	0	0	0	0	1.5
at lowa*	16-0	1/16	20	2-3	.667	0-1	.000	1-2	.500	0	0	0	0.4	4-0	4	2	0	0	5	1.7
Wisconsin*	17-0	1/27	12	3-3	1.000	0-0	.000	0-1	.000	1	1	2	0.5	2-0	1	1	0	1	6	1.9
Purdue*	18-0	1/30	11	0-2	.000	0-1	.000	0-0	.000	0	2	2	0.6	0-0	0	1	0	0	0	1.8
Rutgers*	19-0	2/1	11	0-2	.000	0-2	.000	0-0	.000	0	0	0	0.5	1-0	0	0	0	0	0	1.7
Penn State*		2/3	Did N	Not Play																
at #17 Maryland*	20-0	2/6	6	0-0	.000	0-0	.000	0-0	.000	0	0	0	0.5	1-0	0	0	0	0	0	1.7
at #21 Ohio State*	21-0	2/10	5	1-1	1.000	0-0	.000	0-0	.000	0	1	1	0.5	1-0	0	1	0	0	2	1.7
at Illinois*	22-0	2/12	4	0-1	.000	0-1	.000	0-0	.000	0	0	0	0.5	1-0	0	0	0	0	0	1.6
#5 Indiana*		2/14	Did N	Not Play																
at Penn State*	23-0	2/17	1	0-0	.000	0-0	.000	0-0	.000	0	0	0	0.5	0-0	0	0	0	0	0	1.5
Minnesota*	24-0	2/20	11	2-2	1.000	1-1	1.000	0-0	.000	0	0	0	0.5	0-0	2	0	0	1	5	1.7
at Wisconsin*	25-0	2/23	9	1-1	1.000	0-0	.000	0-0	.000	0	0	0	0.4	1-0	0	0	0	0	2	1.7
Northwestern*	26-0	2/27	3	0-0	.000	0-0	.000	0-0	.000	0	1	1	0.5	0-0	0	1	0	0	0	1.6
vs. Illinois#	27-0	3/3	12	0-1	.000	0-0	.000	0-0	.000	0	0	0	0.4	1-0	1	0	1	0	0	1.6
vs. #10 Michigan#	28-0	3/4	2	0-0	.000	0-0	.000	0-0	.000	0	0	0	0.4	0-0	0	0	0	0	0	1.5
vs. #12 lowa#	29-0	3/5	3	0-1	.000	0-1	.000	0-0	.000	0	0	0	0.4	0-0	0	0	0	1	0	1.4
vs. Gonzaga\$	30-0	3/18	8	1-1	1.000	1-1	1.000	0-0	.000	0	0	0	0.4	1-0	0	2	0	0	3	1.5
Totals	30-0		267	20-41	.488	3-18	.167	2-8	.250	3	9	12	0.4	30-0	17	16	3	3	45	1.5

and an older sister, Lexi. Kendall is majoring in advertising and public relations/sports media and communication and earned Academic All-Big Ten honors in 2023. She is also a three-time Nebraska Scholar-Athlete Honor Roll selection and a two-time member of the Tom Osborne Citizenship Team.

She chose Nebraska over Iowa, Wisconsin, Penn State, Illinois, Marquette, Vanderbilt, Northwestern and DePaul. "I chose Nebraska because of the family atmosphere and the culture the coaches and players create," Moriarty said. "Nebraska has amazing fan support for their athletic programs, which I love. All of the coaches are great people who will push me to become a great player and even a better person. Visiting Nebraska just made me feel at home."

KENDALL MORIARTY big ten conference statistics

Year	G-GS	Min	FG-FGA	Pct.	3P-3PA	Pct.	FT-FTA	Pct.	Off-Def	RebAvg.	PF-D	Α	TO	Blk	ST	Pts-Avg.
2021-22	15-0	117	9-18	.500	1-9	.111	1-3	.333	1-5	6-0.4	16-0	8	7	0	2	20-1.3
2022-23	18-0	239	15-53	.283	8-33	.242	6-10	.600	6-18	24-1.3	23-0	11	15	2	9	44-2.4
2023-24	1-0	10	1-3	.333	1-2	.500	0-0	.000	1-0	1-1.0	1-0	1	2	0	1	3-3.0
Career	34-0	366	25-74	.338	10-44	.227	7-13	.538	8-23	31-0.9	40-0	20	24	2	12	67-2.0



- Nebraska Women's Basketball Lifter of the Year (2022)
- Big Ten Weekly Honor Roll (Dec. 27, 2021)
- Big Ten Distinguished Scholar (2023)
- Academic All-Big Ten (2022, 2023)
- Nebraska Scholar-Athlete Honor Roll (Fall 2020, 2021, 2022; Spring 2021, 2023)
- Tom Osborne Citizenship Team (2021, 2022, 2023)
- No. 35 Post in the Nation (ESPN, 2020)
- Minnesota Class 4A All-State (First Team, 2020)
- Minneapolis All-Metro (2019, 2020)
- All-Lake Conference (2018, 2019, 2020)

SENIOR (2023-24)

Annika (pronounced AH-nick-ah) Stewart hopes to continue to be a major contributor inside as a fourth-year Husker in 2023-24.

Stewart has provided a reliable presence inside throughout her career and has proven herself as a dangerous three-point shooter.

Also a standout in the classroom, Stewart is a 2023 Big Ten Distinguished Scholar and a twotime Academic All-Big Ten selection.

The 6-3 post player opened the season with 13 points, seven rebounds and two blocked shots in 20 minutes off the bench in Nebraska's 90-42 victory over Northwestern State (Nov. 6). She matched a pair of career highs by going 5-for-6 at the free throw line against the Lady Demons. She missed Nebraska's next eight games with a right leg injury suffered in practice (Nov. 13).

JUNIOR (2022-23)

Stewart continued to make significant contributions for the Huskers in her third season at Nebraska in 2022-23.

The 6-3 forward from Plymouth, Minn., appeared in all 33 games while making the first four starts of her career. She averaged 5.4 points and 2.9 rebounds.

Stewart was 4-0 as a starter, including 3-0 in place of an injured Isabelle Bourne (Wisconsin,

ANNIKA STEWART

6-3 Senior Forward Plymouth, Minnesota (Wayzata)

Samford, Wyoming) in early December, and 1-0 in place of Alexis Markowski in a win over Northwestern (Feb. 26).

Stewart produced double figures four times in 2022-23, including career highs of 23 points and eight rebounds in a season-high 23 minutes off the bench in Nebraska's win over Texas A&M-Corpus Christi in Puerto Rico (Nov. 25). She went 8-for-10 from the field, including 3-of-5 from three-point range, and 4-for-4 at the free throw line in the 73-44 win over the Islanders, who advanced to the 2023 Postseason WNIT.

She opened the season with 10 points and seven rebounds in just 15 minutes in a run past Omaha (Nov. 7), before adding 10 points at No. 9 Virginia Tech (Dec. 1). The Hokies went on to the NCAA Women's Final Four as the ACC champions.

Stewart added 10 points and six rebounds in her first career start in NU's Big Ten win over Wisconsin (Dec. 7). She contributed eight points and five rebounds in a second straight start in a win over Samford (Dec. 10). She made her third start in a win over eventual WNIT qualifier Wyoming (Dec. 18).

She scored eight points and grabbed six rebounds against No. 14 Michigan (Dec. 28), before just missing a double-double with nine points on 4-of-5 shooting and a career-high nine rebounds against No. 11 Maryland (Jan. 22). The Terps advanced to the NCAA Elite Eight.

Stewart added eight points and a pair of three-pointers in Nebraska's win at Northwestern (Feb. 6). She scored in each of Nebraska's final 14 games and 31 of NU's 33 games on the season.

SOPHOMORE (2021-22)

Stewart continued to be a key contributor in her second season at Nebraska. She averaged 5.1 points and 2.1 rebounds in nine minutes per game over 27 contests.

STEWART'S CAREER BESTS

Category To	otal	Game
Points	23	TAMUCC (11/25/22)
Rebounds	9	Maryland (1/22/23)
Assists	2	Six Times, most recent
	2	Penn State (1/11/23)
Steals	3	Wyoming (12/18/22)
Blocks	3	Wyoming (12/22/21)
FGA	13	Wyoming (12/22/21)
FGM	8	TAMUCC (11/25/22)
	8	Wyoming (12/22/21)
FTA	6	Northwestern St. (11/6/23)
	6	Idaho State (12/6/20)
FTM	5	Northwestern St. (11/6/23)
	5	Idaho State (12/6/20)
3-PT FGA	7	Wyoming (12/22/21)
3-PT FGM	3	Five Times, most recent
	3	TAMUCC (11/25/22)

Stewart scored in double figures five times, including a career-high 21 points on 8-of-13 shooting from the field in just 15 minutes off the bench in a victory over Wyoming (Dec. 22). She knocked down a trio of three-pointers and blocked a career-high three shots against the Cowgirls. It followed a 10-point, five-rebound performance in just 12 minutes off the bench in a win over Drake (Dec. 19). For her efforts in those two games, Stewart earned a spot on the Big Ten Weekly Honor Roll (Dec. 27).

She produced a huge 12-point effort in 10 minutes off the bench in a Big Ten quarterfinal win over No. 10 Michigan (March 4). She opened the season with 12 points, five rebounds, a block and a steal in a win over 2021 America East champion Maine (Nov. 9), before pouring in 15 points in just over 12 minutes in a win over North Carolina Central (Nov. 20).

STEWART'S 2023-24 GAME-BY-GAME STATISTICS (NEBRASKA)

				10 tal		J-F LS.					renc	Junas	>							
Opponent	G-GS	Date	Min	FG-FGA	Pct.	3FG-FGA	Pct.	FT-FTA	Pct.	Off	Def	Tot	Ávq	.PF-FO	Α	TO	Blk	Stl	Pts	Avg.
Northwestern St.	1-0	11/6	20	3-9	.333	2-5	.400	5-6	.833	1	6	7	7.0	4-0	0	1	2	0	13	13.0
at Wyoming	2-0	11/10	11	2-6	.333	1-4	.250	0-0	.000	0	3	3	5.0	3-0	0	3	0	0	5	9.0
Alcorn State	Did N	ot Play -	Lower	Lea Injury																
#22 Creighton	Did N	ot Play -	Lower	Leg Injury																
vs. Lamar	Did N	ot Play -	Lower	Leg Injury																
vs. TCU	Did N	ot Play -	Lower	Leg Injury																
Florida Atlantic	Did N	ot Play -	Lower	Leg Injury																
Georgia Tech	Did N	ot Play -	Lower	Leg Injury																
UNCW	Did N	ot Play -	Lower	Leg Injury																
at Michigan State*	Did N	ot Play -	Lower	Leg Injury																
Totals	2-0	,	31	5-15	.333	3-9	.333	5-6	.833	1	9	10	5.0	7-0	0	4	2	0	18	9.0

ANNIKA STEWART career statistics Year G-GS Min FG-FGA Pct. 3P-3PA Pct. FT-FTA F 2020-21 26-0 340 62-128 .484 29-65 .446 13-16 .8

Year	G-GS	Min	FG-FGA	Pct.	3P-3PA	Pct.	FT-FTA	Pct.	Off-Def I	RebAvg.	PF-D	Α	TO	Blk	ST	Pts-Avg.
2020-21	26-0	340	62-128	.484	29-65	.446	13-16	.813	19-58	77-3.0	42-0	17	21	11	5	166-6.4
2021-22	27-0	240	53-114	.465	22-64	.344	10-13	.769	13-44	57-2.1	24-0	7	15	7	5	138-5.1
2022-23	33-4	415	65-152	.428	21-74	.284	23-30	.767	31-64	95-2.9	50-1	12	27	6	10	174-5.3
2023-24	2-0	31	5-15	.333	3-9	.333	5-6	.833	1-9	10-5.0	7-0	0	4	2	0	18-9.0
Career	88-4	1 026	185-409	452	75-212	354	51-65	785	64-175	230-27	123-1	36	67	26	20	496-5 6

39

CAREER GAME-BY-GAME STATS

STEWART'S 2023-24 SEASON BESTS

taı	Game
13	Northwestern St. (11/6/23)
7	Northwestern St. (11/6/23)
0	None
0	None
2	Northwestern St. (11/6/23)
9	Northwestern St. (11/6/23)
3	Northwestern St. (11/6/23)
6	Northwestern St. (11/6/23)
5	Northwestern St. (11/6/23)
5	Northwestern St. (11/6/23)
2	Northwestern St. (11/6/23)
	13 7 0 0 2 9 3 6 5

Stewart scored six points on a pair of threepointers in Nebraska's 79-58 win over No. 8 Michigan (Jan. 4). She missed six games during the season while battling a nagging injury.

Overall, Stewart averaged 22.7 points and 9.4 rebounds per 40 minutes. She hit 34.4 percent (22-64) of her three-pointers on the year.

FRESHMAN (2020-21)

Stewart played in all 26 games and averaged 6.4 points and 3.0 rebounds as a true freshman for the Huskers. She scored in double figures nine times, including 13 points on 5-of-6 shooting at Minnesota (Feb. 24) and 11 points on 4-of-6 shooting with a trio of three-pointers against Colorado in the Postseason WNIT (March 20).

Over her final seven games of 2020-21, Stewart hit 65.6 percent (21-32) of her field goals, including 63.2 percent (12-19) of her three-pointers. She had 55 points and 16 rebounds in 71 total minutes during the seven contests. Stewart opened the stretch with 10 points on 4-of-5 shooting with a pair of threes in a win over Penn State (Feb. 21).

In her collegiate debut, Stewart got off to an impressive start with 12 points, seven rebounds, an assist, a block and two steals in 16 minutes of action in a 90-61 win over Oral Roberts (Dec. 4). Stewart hit her first five shots, including a pair of three-pointers, against the Golden Eagles to help shoot NU to victory.

She starred again off the bench with 15 points and two threes in just nine minutes in a 64-51 win over Idaho State (Dec. 6).

Stewart finished with 13 points, five rebounds, two assists and a block in a win over Wisconsin (Jan. 28), after pumping in 12 points on a career-high three threes at Illinois (Jan. 25). Stewart hit back-to-back threes in a one-minute span midway through the fourth quarter to give the Big Red the lead for good.

She scored 12 points on 5-of-6 shooting, including 2-of-3 threes at Rutgers (Feb. 7). She had 10 points, six rebounds and an assist at Creighton (Dec. 14).

Stewart supplied seven big points off the bench, including a clutch fourth-quarter three-pointer in NU's upset of No. 15 Northwestern (Dec. 31). She contributed five points, three rebounds and two blocks to help Nebraska complete a season sweep at No. 24 Northwestern (Feb. 17). In Nebraska's first-round Postseason

STEWART'S 2022-23 GAME-BY-GAME STATISTICS (NEBRASKA)

				Tota	l	3-Pts.					Reb	ound	s							
Opponent	G-GS	Date	Min	FG-FGA		3FG-FGA			Pct.		De	f Tot	Ävg	.PF-FC) A	TO	Blk	Stl	Pts	Avg.
Omaha	1-0	11/7	15	4-8	.500	2-3	.667	0-0	.000	3	4	7	7.0	2-0	1	1	1	1	10	10.0
Houston Christian	2-0	11/11	13	3-7	.429	0-3	.000	1-1	1.000	0	2	2	4.5	3-0	0	2	0	0	7	8.5
at #20 Creighton	3-0	11/15	12	2-7	.286	0-2	.000	0-0	.000	1	5	6	5.0	0-0	0	0	0	0	4	7.0
at Drake	4-0	11/19	13	4-9	.444	1-3	.333	0-0	.000	2	4	6	5.3	0-0	0	2	0	1	9	7.5
Tarleton	5-0	11/22	11	0-2	.000	0-1	.000	0-0	.000	0	1	1	4.4	1-0	1	0	1	0	0	6.0
vs. TAMUCC	6-0	11/25	23	8-10	.800	3-5	.600	4-4	1.000	2	6	8	5.0	3-0	0	1	0	1	23	8.8
vs. Mississippi State	7-0	11/26	12	1-1	1.000	1-1	1.000	0-0	.000	1	4	5	5.0	1-0	0	2	0	0	3	8.0
at #9 Virginia Tech	8-0	12/1	18	3-10	.300	2-5	.400	2-2	1.000		1	1	4.5	3-0	1	1	0	0	10	8.3
at #20 Maryland*	9-0	12/4	12	2-4	.500	1-2	.500	1-1	1.000	0	0	0	4.0	2-0	0	1	0	0	6	8.0
Wisconsin*	10-1	12/7	22	4-5	.800	1-1	1.000	1-2	.500	3	3	6	4.2	2-0	0	2	0	1	10	8.2
Samford	11-2	12/10	19	3-11	.273	1-5	.200	1-1	1.000	3	2	5	4.3	2-0	1	1	0	0	8	8.2
Wyoming	12-3	12/18	23	1-5	.200	0-4	.000	0-0	.000	1	1	2	4.1	1-0	1	1	0	3	2	7.7
#20 Kansas	13-3	12/21	7	0-4	.000	0-3	.000	2-2	1.000	0	0	0	3.8	0-0	0	0	0	0	2	7.2
#14 Michigan*	14-3	12/28	18	3-10	.300	1-5	.200	1-2	.500	3	3	6	3.9	3-0	1	0	0	0	8	7.3
at #4 Indiana*	15-3	1/1	8	1-4	.250	0-2	.000	0-0	.000	1	0	1	3.7	1-0	1	1	0	0	2	6.9
at Rutgers*	16-3	1/7	8	1-3	.333	0-2	.000	1-2	.500	0	1	1	3.6	0-0	0	0	0	0	3	6.7
Penn State*	17-3	1/11	10	2-3	.667	1-1	1.000	0-0	.000	0	1	1	3.4	0-0	2	2	2	0	5	6.6
#3 Ohio State*	18-3	1/14	10	1-3	.333	0-2	.000	0-0	.000	1	0	1	3.3	0-0	0	0	0	1	2	6.3
at Purdue*	19-3	1/18	4	0-0	.000	0-0	.000	0-0	.000	0	1	1	3.2	1-0	0	1	0	0	0	6.0
#11 Maryland*	20-3	1/22	19	4-5	.800	0-1	.000	1-3	.333	4	5	9	3.5	1-0	0	2	1	0	9	6.2
at #10 lowa*	21-3	1/28	11	2-3	.667	1-2	.500	0-0	.000	0	1	1	3.3	2-0	0	0	0	0	5	6.1
Michigan State*	22-3	2/2	10	1-3	.333	1-3	.333	2-2	1.000		2	2	3.3	4-0	0	1	1	0	5	6.0
at Northwestern*	23-3	2/6	11	2-3	.667	2-3	.667	2-2	1.000		2	2	3.2	4-0	0	1	0	0	8	6.1
Illinois*	24-3	2/9	9	0-3	.000	0-2	.000	2-2	1.000		2	2	3.2	2-0	0	1	0	0	2	6.0
at #12 Michigan*	25-3	2/12	10	1-4	.250	0-2	.000	0-0	.000	0	1	1	3.1	3-0	1	0	0	0	2	5.8
at Minnesota*	26-3	2/15	9	1-2	.500	0-0	.000	1-2	.500	1	1	2	3.0	5-1	0	2	0	0	3	5.7
#7 lowa*	27-3	2/18	12	1-5	.200	0-2	.000	1-2	.500	2	1	3	3.0	1-0	1	1	0	1	3	5.6
at #25 Illinois*	28-3	2/22	13	2-2	1.000	0-0	.000	0-0	.000	0	2	2	3.0	1-0-	0	0	0	1	4	5.5
Northwestern*	29-4	2/26	6	1-1	1.000	0-0	.000	0-0	.000	0	0	0	2.9	2-0	0	0	0	0	2	5.4
vs. Michigan State#	30-4	3/2	6	1-1	1.000	1-1	1.000	0-0	.000	0	0	0	2.8	0-0	0	0	0	0	3	5.3
vs. Missouri State\$	31-4	3/15	14	3-8	.375	1-5	.200	0-0	.000	1	2	3	2.8	0-0	0	0	0	0	7	5.4
vs. Northern Iowa\$	32-4	3/19	13	1-3	.333	0-1	.000	0-0	.000	2	3	5	2.9	0-0	1	0	0	0	2	5.3
at Kansas\$	33-4	3/23	13	2-3	.667	1-2	.500	0-0	.000	0	3	3	2.9	0-0	0	1	0	0	5	5.3
Totals	33-4		415	65-152	.428	21-74	.284	23-30	.767	31	64	95	2.9	50-1	12	27	6	10	174	5.3

STEWART'S 2021-22 GAME-BY-GAME STATISTICS (NEBRASKA)

				Iota		3-Pts						ouna								
Opponent	G-GS	Date	Min	FĠ-FGA	Pct.	3FG-FGA		FT-FTA	Pct.	Off	Def	Tot	Ávg	.PF-FC) A	TO	Blk	Stl	Pts	Avg.
Maine	1-0	11/9	15	5-8	.625	1-3	.333	1-1	1.000	0	5	5	5.0	0-0	0	2	1	1	12	12.0
Prairie View A&M	2-0	11/11	10	1-4	.250	0-1	.000	1-2	.500	1	1	2	3.5	1-0	0	1	1	0	3	7.5
Alabama A&M	3-0	11/14	11	2-4	.500	1-3	.333	1-2	.500	1	3	4	3.7	2-0	0	1	0	1	6	7.0
Creighton	4-0	11/17	2	0-0	.000	0-0	.000	0-0	.000	0	0	0	2.8	0-0	0	0	0	0	0	5.3
NC Čentral	5-0	11/20	12	5-8	.625	2-3	.667	3-3	1.000	2	1	3	2.8	1-0	1	1	0	0	15	7.2
vs. Drexel	6-0	11/26	5	2-5	.400	1-2	.500	1-1	1.000	0	1	1	2.5	0-0	0	1	0	0	6	7.0
at San Diego	7-0	11/27	7	2-2	1.000	1-1	1.000	0-0	.000	0	2	2	2.4	0-0	0	1	0	0	5	6.7
at Wake Forest	8-0	12/1	12	2-3	.667	0-1	.000	1-1	1.000	1	2	3	2.5	0-0	0	0	0	0	5	6.5
at Minnesota*	9-0	12/6	3	0-1	.000	0-1	.000	0-0	.000	0	0	0	2.2	0-0	0	1	0	0	0	5.8
Indiana State	10-0	12/11	10	1-4	.250	1-4	.250	0-0	.000	0	5	5	2.5	0-0	1	0	0	0	3	5.5
Drake	11-0	12/19	12	4-7	.571	2-3	.667	0-0	.000	1	4	5	2.7	2-0	1	0	0	0	10	5.9
Wyoming	12-0	12/22	15	8-13	.615	3-7	.429	2-3	.667	0	1	1	2.6	2-0	0	0	3	1	21	7.2
at Michigan State*	13-0	12/30	9	2-5	.400	1-4	.250	0-0	.000	2	1	3	2.6	1-0	0	2	0	0	5	7.0
#8 Michigan*	14-0	1/4	17	2-6	.333	2-5	.400	0-0	.000	1	1	2	2.6	2-0	0	1	0	1	6	6.9
#22 lowa*	15-0	1/9	14	1-5	.200	0-2	.000	0-0	.000	0	1	1	2.5	1-0	0	0	0	0	2	6.6
at #6 Indiana*	16-0	1/13	16	2-6	.333	2-5	.400	0-0	.000	0	3	3	2.5	1-0	0	1	1	0	6	6.6
at lowa*	17-0	1/16	12	1-1	1.000	1-1	1.000	0-0	.000	0	5	5	2.6	3-0	0	1	1	0	3	6.4
Wisconsin*	18-0	1/27	10	2-2	1.000	0-0	.000	0-0	.000	2	0	2	2.6	3-0	2	0	0	0	4	6.2
Purdue*	19-0	1/30	2	1-2	.500	1-1	1.000	0-0	.000	0	0	0	2.5	0-0	1	0	0	0	3	6.1
Rutgers*	20-0	2/1	7	1-6	.167	0-4	.000	0-0	.000	1	1	2	2.5	0-0	1	1	0	0	2	5.9
Penn State*	21-0	2/3	6	1-5	.200	0-3	.000	0-0	.000	1	1	2	2.4	0-0	0	1	0	0	2	5.7
at #17 Maryland*	22-0	2/6	12	2-3	.667	1-2	.500	0-0	.000	0	1	1	2.4	1-0	0	0	0	0	5	5.6
at #21 Ohio State*		2/10		lot Play																
at Illinois*		2/12		lot Play																
#5 Indiana*		2/14		lot Play																
at Penn State*		2/17		lot Play						_					_	_	_	_	_	
Minnesota*	23-0	2/20	2	0-2	.000	0-1	.000	0-0	.000	0	1	1	2.3	0-0	0	0	0	0	0	0.0
at Wisconsin*		2/23		lot Play																
Northwestern*		2/27		lot Play						_					_	_	_	_	_	
vs. Illinois#	24-0	3/3	5	1-4	.250	0-2	.000	0-0	.000	0	1	1	2.3	1-0	0	0	0	0	2	5.3
vs. #10 Michigan#	25-0	3/4	10	5-6	.833	2-3	.667	0-0	.000	0	3	3	2.3	2-0	0	0	0	1	12	5.5
vs. #12 lowa#	26-0	3/5	6	0-1	.000	0-1	.000	0-0	.000	0	0	0	2.2	1-0	0	0	0	0	0	5.3
vs. Gonzaga\$	27-0	3/18	2	0-1	.000	0-1	.000	0-0	.000	0	U	0	2.1	0-0	<u> U</u>	0	0	<u>0</u>	0	5.1
Totals	27-0		243	53-114	.465	22-64	.344	10-13	.769	13	44	57	2.1	24-0	/	15	7	5	138	5.1

ANNIKA STEWART big ten conference statistics

Year	G-GS	Min	FG-FGA	Pct.	3P-3PA	Pct.	FT-FTA	Pct.	Off-Def F	RebAvg.	PF-D	Α	TO	Blk	ST	Pts-Avg.
2020-21	19-0	260	39-91	.429	18-46	.391	6-8	.750	11-39	50-2.6	32-0	12	16	9	2	102-5.4
2021-22	12-0	109	15-44	.341	8-29	.276	0-0	.000	7-15	22-1.8	12-0	4	8	2	1	38-3.2
2022-23	18-2	202	29-63	.460	8-30	.267	13-20	.650	15-26	41-2.3	34-1	5	15	5	4	79-4.4
2023-24	0-0	0	0-0	.000	0-0	.000	0-0	.000	0-0	0-0.0	0-0	0	0	0	0	0-0.0
Career	49-2	571	83-198	.419	34-105	.324	19-28	.679	33-80	113-2.3	78-1	21	39	16	7	219-4.5

WNIT win over Ohio Valley Conference regularseason champion UT Martin (March 19), Stewart scored eight points and grabbed six rebounds while adding an assist, a steal and a block for the Big Red.

BEFORE NEBRASKA

Stewart scored 27 points in her final game against Hopkins and Gatorade National High School Player of the Year Paige Bueckers in the 6-4A sectional championship game.

Stewart averaged approximately 20.0 points, 8.1 rebounds and 1.8 assists while hitting 65.6 percent of her two-point field goal attempts, 41.5 percent (39-94) of her threes and 89.5 percent (51-57) of her free throws as a senior. She led Wayzata to a 24-5 record with three of its losses coming to national No. 1 Hopkins.

Over the final 12 games of the season, Stewart turned up her production to 25 points per contest. Stewart opened the 4A playoffs with 27 points in a win over Armstrong, before erupting for a season-high 36 points in a sectional semifinal win over St. Louis Park. Wayzata finished with a final No. 3 ranking in the state.

Stewart earned first-team Class 4A All-State honors from the Minnesota Girls Coaches Association, while also earning first-team All-Lake Conference honors. She was also an All-Metro selection.

Stewart averaged 12.2 points and 7.0 rebounds as a junior for 26-3 Wayzata, while earning All-Lake Conference and All-Metro honors. She produced 10.0 points and 6.0 rebounds per game as a sophomore for the 25-3 Trojans to earn All-Lake Conference honors in her first season at the school. She played her eighth grade and freshman seasons in North Dakota at Minot's Bishop Ryan High School, before her family moved to Minneapolis. Wayzata was the No. 2 ranked team in Class 4A in Minnesota in both 2018 and 2019.

After coming off the bench as an eighth grader, Stewart averaged 15.2 points and 7.1 rebounds as a freshman for Bishop Ryan. She earned all-region and all-conference honors while helping Bishop Ryan to a 20-5 record on the season. She totaled 1,675 points, 836 rebounds, 130 blocks and 119 three-pointers in her five high school seasons combined.

Stewart played her summer club basketball for North Tartan - the same program that produced Husker Sam Haiby (Moorhead). In the summer of 2019, Stewart earned an all-tournament selection at the Nike Boo Williams in Hampton, Va.

PERSONAL

The daughter of Peter and Julie Stewart, Annika was born April 17, 2002, in Minot, N.D. She has an older sister, Hannah, who was a starting forward as a senior at Iowa in 2018-19. Annika also has an older brother, Elijah, is a U.S. Naval Academy graduate.

A nutrition and health sciences major, Annika was a Big Ten Distinguished Scholar in 2023. The two-time Academic All-Big Ten selection is also a five-time Nebraska Scholar-Athlete Honor Roll choice. She is also a three-time member of the Tom Osborne Citizenship Team. Stewart chose Nebraska over Minnesota and Iowa.

"I really like the coaching staff and the family atmosphere," Stewart said. "I believe it is a special place with great support to thrive as a student-athlete. I'm excited to be a Husker!"



CTENA/A DT'C つのつ(1 21 CARRE DV	CAME STATISTICS	/NIEDDACKAL

				Tota		3-Pts.					Reb	ounds	s							
Opponent	G-GS	Date	Min	FG-FGA		3FG-FGA		FT-FTA		Off	Def	Tot	Ávg	.PF-FO	Α	TO	Blk	Stl	Pts	Avg.
Oral Roberts	1-0	12/4	16	5-7	.714	2-2	1.000	0-0	.000	0	7	7	7.0	3-0	1	0	1	2	12	12.0
Idaho State	2-0	12/6	9	4-8	.500	2-5	.400	5-6	.833	0	2	2	4.5	2-0	1	1	0	0	15	13.5
Illinois*	3-0	12/10	16	1-4	.250	1-1	1.000	1-2	.500	1	2	3	4.0	1-0	0	1	0	0	4	10.3
at Creighton	4-0	12/14	19	4-5	.800	1-2	.500	1-1	1.000		5	6	4.5	2-0	1	1	0	0	10	10.3
at #15 Īndiana*	5-0	12/20	22	1-6	.167	1-6	.167	0-0	.000	0	6	6	4.8	3-0	1	0	2	0	3	8.8
at Purdue*	6-0	12/23	14	0-3	.000	0-2	.000	0-0	.000	1	2	3	4.5	2-0	2	4	0	0	0	7.3
#15 Northwestern*	7-0	12/31	13	3-5	.600	1-3	.333	0-0	.000	1	2	3	4.3	3-0	0	3	0	0	7	7.3
Rutgers*	8-0	1/3	6	0-1	.000	0-1	.000	0-0	.000	0	2	2	4.0	0-0	0	1	1	0	0	6.4
at #15 Michigan*	9-0	1/7	16	1-4	.250	0-2	.000	0-0	.000	0	2	2	3.8	3-0	0	0	0	0	2	5.9
at #23 Michigan St.*		1/10	16	1-7	.143	0-2	.000	0-0	.000	0	1	1	3.5	1-0	2	0	0	0	2	5.5
#15 Ohio State*	11-0	1/16	13	0-5	.000	0-3	.000	0-0	.000	0	3	3	3.5	1-0	2	3	1	0	0	5.0
Minnesota*	12-0	1/19	10	2-2	1.000	1-1	1.000	0-0	.000	1	1	2	3.3	1-0	0	0	0	0	5	5.0
at Illinois*	13-0	1/25	19	3-9	.333	3-5	.600	3-4	.750	1	3	4	3.4	1-0	0	2	0	1	12	5.5
Wisconsin*	14-0	1/28	19	6-11	.545	1-2	.500	0-0	.000	1	4	5	3.5	4-0	2	0	1	0	13	6.1
at Penn State*	15-0	2/4	1	0-0	.000	0-0	.000	0-0	.000	0	0	0	3.3	0-0	0	0	0	0	0	5.7
at Rutgers*	16-0	2/7	22	5-6	.833	2-3	.667	0-0	.000	1	1	2	3.2	3-0	0	1	1	0	12	6.1
lowa*	17-0	2/11	13	1-6	.167	0-2	.000	2-2	1.000		3	7	3.4	3-0	1	1	0	1	4	5.9
#9 Maryland*	18-0	2/14	13	2-3	.667	1-2	.500	0-0	.000	0	0	0	3.2	1-0	1	0	1	0	5	5.9
at #24 Northwestern*		2/17	12	2-4	.500	1-2	.500	0-0	.000	0	3	3	3.2	0-0	0	0	2	0	5	5.8
Penn State*	20-0	2/21	7	4-5	.800	2-3	.667	0-0	.000	0	1	1	3.1	0-0	0	0	0	0	10	6.1
at Minnesota*	21-0	2/24	17	5-6	.833	3-4	.750	0-0	.000	0	2	2	3.0	2-0	1	0	0	0	13	6.4
at lowa*	22-0	3/6	8	2-4	.500	1-2	.500	0-0	.000	0	1	1	3.0	3-0	0	0	0	0	5	6.3
vs. Minnesota#	23-0	3/10	7	1-1	1.000	1-1	1.000	0-0	.000	1	1	2	2.9	0-0	0	1	0	0	3	6.2
vs. #7 Maryland#	24-0	3/11	5	2-4	.500	1-2	.500	0-0	.000	2	0	2	2.9	0-0	1	0	0	0	5	6.1
vs. UT Martin\$	25-0	3/19	16	3-6	.500	1-3	.333	1-1	1.000	2	4	6	3.0	2-0	1	1	1	1	8	6.2
vs. Colorado\$	26-0	3/20	11	4-6	.667	3-4	.750	0-0	.000	2	0	2	3.0	1-0	0	1	0	0	11	6.4
Totals	26-0		340	62-128	.484	29-65	.446	13-16	.813	19	58	77	3.0	42-0	17	21	11	5	166	6.4



- Big Ten Freshman of the Week (Nov. 13, Nov. 27, Dec. 11)
- Missouri MaxPreps Player of the Year (2021, 2023)
- Missouri Gatorade Player of the Year (2021)
- St. Louis Metro Area Player of the Year (2021, 2023)
- Missouri Class 6 All-State (2021, 2022, 2023)
- Three Consecutive High School Team Titles
- 100 Consecutive Victories

FRESHMAN (2023-24)

Two-time Missouri High School Player of the Year Natalie Potts brings explosive all-around ability, while providing a winning attitude on and off the court for the Huskers in 2023-24.

The three-time Big Ten Freshman of the Week is averaging 12.2 points and 5.4 rebounds while hitting 76.8 percent (43-56) of her two-point attempts and 78.3 percent (18-23) of her free throws through 10 games. She leads all Big Ten freshmen in both scoring and rebounding.

Potts notched her first career double-double with 12 points and a career-high 12 rebounds in a win over Florida Atlantic (Nov. 29), before adding 13 points on 6-of-9 shooting in a win over Georgia Tech (Dec. 2). She closed NU's threegame stand with 11 points and eight rebounds in a win over UNCW (Dec. 5), averaging 12 points and eight boards on the stand.

Potts pitched in 10 points, five rebounds and two blocks in a win at Michigan State (Dec. 9) on her way to her third Big Ten Freshman of the Week honor (Dec. 11). She led Nebraska to a win over Lamar on Thanksgiving with a career-high 22 points on 9-of-10 shooting at the St. Pete Showcase. Potts earned her second Big Ten Freshman of the Week (Nov. 27).

Potts was named the inaugural Big Ten Freshman of the Week (Nov. 13) after averaging 12.5 points, 3.5 rebounds, 2.0 steals and 1.0 block, while going 11-for-14 from the field.

She opened her college career with 10 points, five rebounds, an assist, a block and two steals in a win over Northwestern State (Nov. 6). Potts was even better in her first road game, going for 15 points on 6-of-7 shooting, including a three-pointer, while adding two more steals and a block in a win at Wyoming (Nov. 10).

NATALIE POTTS

6-2 Freshman Forward O'Fallon, Mo. (Incarnate Word Academy)

Potts pumped in 16 points while adding four boards, an assist, a block and a steal against No. 22 Creighton (Nov. 19). She had seven points, 11 rebounds and a career-high three blocks in a win

over Alcorn State (Nov. 14).

The 6-2 forward from O'Fallon, Mo., led Incarnate Word Academy to three consecutive Missouri state championships (no 2020 state tournament because of COVID-19) and a nation's best 100-game winning streak to close her prep career. She led the Red Knights to a 117-4 record during her four high school seasons, including a 32-0 mark in Class 6, as Incarnate Word finished No. 6 nationally by MaxPreps and No. 10 in the final ESPN SCNext national rankings in 2022-23.

Potts captured Missouri MaxPreps Player of the Year honors in both 2021 and 2023, while adding a Gatorade Player of the Year award as a sophomore in 2021. She was also the St. Louis Post-Dispatch Metro Player of the Year in both 2021 and 2023.

Potts closed her high school career with 2,108 points and 1,008 rebounds in four seasons - just the third player in Missouri high school history to reach the combined milestones of 1,000 points and 1,000 boards.

"We are so excited to add Natalie to our Husker women's basketball family," Williams said. "She is a great fit for us both on and off the basketball court. She has an incredible motor, and her competitive spirit matches the values we have for our team. She is versatile and a proven winner from one of the most successful high school programs in the country. We can't wait to see her thrive in a Husker uniform."

HIGH SCHOOL

Potts averaged 18.7 points, 7.4 rebounds and 2.9 assists per game as a senior for Incarnate Word Academy in Bel Nor, Mo., which won its sixth consecutive Missouri state championship. She capped her career with a 32-0 record, a third straight Class 6 state title and a No. 6 final national ranking from MaxPreps.

She produced 19.3 points, 8.6 rebounds, 3.3 assists and 1.5 blocks per game while hitting 61.9 percent of her shots as a junior to lead Missouri Hall of Fame Head Coach Dan Rolfes' team to a 32-0 record, another Class 6 state championship and recognition as the Blue Star Media 25 national champion in 2021-22.

POTTS' CAREER BESTS

Category TotalGamePoints22Lamar (11/23/23)Rebounds12Florida Atlantic (11/29/23)

Assists

 Steals
 2 Wyoming (11/10/23)

 2 Northwestern St. (11/6/23)

 Blocks
 3 Alcorn State (11/14/23)

 FGA
 10 Lamar (11/23/23)

Georgia Tech (12/2/23)

FGM 9 Lamar (11/23/23)
FTA 6 Florida Atlantic (11/29/23)
FTM 6 Florida Atlantic (11/29/23)
3-PT FGA 3 Georgia Tech (12/2/23)
3 Creighton (11/19/23)
3-PT FGM 1 Six Times, most recent

1 UNCW (12/5/23)

Potts averaged 20.7 points and 9.3 rebounds as a sophomore to earn Gatorade and MaxPreps Missouri Player-of-the-Year honors after leading Incarnate Word Academy to a Class 6 state championship in 2021. She was also the St. Louis Metro Area Player of the Year. Incarnate Word Academy finished No. 20 in the final espnW national rankings with a perfect 29-0 record.

She also broke the Incarnate Word Academy single-game scoring record with 40 points on 19-of-21 shooting in a win over Ladue on Feb. 3, 2021. The previous record was held by two-time UConn first-team All-American Napheesa Collier. Potts finished her career with four 30-point games and 36 career double-doubles.

Potts opened her high school career with averages of 10.1 points and 8.3 rebounds as a freshman in 2019-20.

Potts, who played AAU basketball for Phee Elite, was ranked as the No. 1 recruit in the state of Missouri by Prep Girls Hoops.

PERSONAL

The daughter of Eric and Sharon Potts, Natalie was born Nov. 7, 2004, in St. Louis, Mo. She has an older brother, Kyle, and a sister, Sarah. Natalie is majoring in business administration at Nebraska. She selected Nebraska over Gonzaga.

"I chose Nebraska because I loved the community and the family feel. Everything about the campus and the town was what I wanted," Potts said. "The coaching staff and the team are just super sweet and welcoming and just a good group of people to be around."

POTTS' 2023-24 GAME-BY-GAME STATISTICS (NEBRASKA)

				Iota	I	3-Pts	1				-кер	ouna:	S								
Opponent	G-GS	Date	Min	FG-FGA	Pct.	3FG-FGA	Pct.	FT-FTA	Pct.	Off	Def	Tot	Ávg	.PF-FO	Α	TO	Blk	St	Pts	Avg.	
Northwestern St.	1-1	11/6	19	5-7	.714	0-1	.000	0-0	.000	3	2	5	5.0	2-0	1	2	1	2	10	10.0	
at Wyoming	2-2	11/10	24	6-7	.857	1-2	.500	2-4	.500	1	1	2	3.5	2-0	0	0	1	2	15	12.5	
Alcorn State	3-3	11/14	23	2-3	.667	1-2	.500	2-4	.500	2	9	11	6.0	4-0	0	3	3	0	7	10.7	
#22 Creighton	4-4	11/19	28	6-9	.667	1-3	.333	3-3	1.000	2	2	4	5.5	2-0	1	0	1	1	16	12.0	
vs. Lamar	5-5	11/23	24	9-10	.900	1-2	.500	3-3	1.000	1	2	3	5.0	4-0	0	0	0	0	22	14.0	
vs. TCU	6-6	11/25	19	3-6	.500	0-2	.000	0-0	.000	0	0	0	4.2	3-0	0	1	0	0	6	12.7	
Florida Atlantic	7-7	11/29	23	3-9	.333	0-1	.000	6-6	1.000	6	6	12	5.3	3-0	0	1	0	0	12	12.6	
Georgia Tech	8-8	12/2	30	6-9	.667	1-3	.333	0-0	.000	0	4	4	5.1	3-0	2	2	0	1	13	12.6	
UNCW	9-9	12/5	21	5-7	.714	1-2	.500	0-0	.000	4	4	8	5.4	3-0	1	2	2	1	11	12.4	
at Michigan State*	10-10	12/9	25	4-8	.500	0-1	.000	2-3	.667	2	3	5	5.4	3-0	1	3	2	0	10	12.2	
Totals	10-10		236	49-75	.653	6-19	.316	18-23	.783	21	33	54	5.4	29-0	6	14	10	7	122	12.2	

NATALIE POTTS career statistics

Year	G-GS	Min	FG-FGA	Pct.	3P-3PA	Pct.	FT-FTA	Pct.	Off-Def F	RebAvg.	PF-D	Α	TO	Blk	ST	Pts-Avg.
2023-24	10-10	236	49-75	.653	6-19	.316	18-23	.783	21-33	54-5.4	29-0	6	14	10	7_	122-12.2
Career	10-10	236	49-75	.653	6-19	.316	18-23	.783	21-33	54-5.4	29-0	6	14	10	7	122-12.2



- Arthur Ashe Jr. Sports Scholar (Third Team, 2022)
- Academic All-Big Ten (2022, 2023)
- Nebraska Scholar-Athlete Honor Roll (Fall 2021, 2022; Spring 2021, 2022, 2023)
- Tom Osborne Citizenship Team (2022, 2023)
- No. 36 Player in the Nation (All-Star Girls Report, 2021)
- No. 39 Player in the Nation (Prospects Nation, 2021)
- No. 49 Player in the Nation (ESPN, 2021)
- No. 52 Player in the Nation (Blue Star, 2021)
- No. 9 Wing in the Nation (ESPN, 2021)
- All M:
- All-Minnesota (Honorable Mention, 2020)
- All-Metro West Conference (2020)

JUNIOR (2023-24)

Kendall Coley is her fourth season looking to provide versatility to Nebraska's lineup. The 6-2 forward from Minneapolis has appeared in 80 games after enrolling early at Nebraska in January of 2021.

She played a huge role in Nebraska's 80-74 win at NCAA NET No. 8 Michigan State, hitting all three of her field goal attempts, including two three-pointers, to match her season high with eight points. Two of her hits were buzzer beaters at the end of the first and second quarters to give Nebraska wins in both quarters to take a 43-39 lead to the half.

Over the last three games, Coley is 6-for-6 from the field, totaling 16 points, six rebounds, two assists, two blocks and two steals over 46 total minutes. She is averaging career bests of 3.1 points, 2.4 rebounds and 1.2 assists on the season.

She established her season high with eight points on 3-of-3 shooting against TCU (Nov. 25). She added five straight points to start NU's rally from a 15-point third-quarter deficit that turned into an 80-72 win over Georgia Tech (Dec. 2).

Coley notched five points, a career-high-tying seven rebounds, three assists, a block and a steal in a win over Alcorn State (Nov. 14).

SOPHOMORE (2022-23)

Coley opened her third season at Nebraska strong with five points, three rebounds, a career-high four assists and a block in a win over Omaha (Nov. 7). She added a season-high eight points, two boards, a career-high two steals and another block in a win over

KENDALL COLEY

6-2 Junior Guard/Forward Minneapolis, Minnesota (St. Louis Park)

Houston Christian (Nov. 11).

Coley pitched in six points, two rebounds, two assists and a block in a career-high 26 minutes in Nebraska's Big Ten win over Wisconsin (Dec. 7), before getting six points on 2-for-2 three-point shooting in a 90-57 win at No. 25 Illinois (Feb. 22) - Nebraska's largest road victory margin over an AP Top 25 opponent in school history.

She added four points, a season-high six rebounds and two assists in 10 minutes off the bench against No. 11 Maryland (Jan. 22).

For the season, Coley averaged 1.5 points and 1.1 rebounds. She also added 11 blocks.

FRESHMAN (2021-22)

Coley was a consistent contributor in her second season at Nebraska, averaging 2.4 points and 1.7 rebounds in 11 minutes per game off the bench. Coley, who enrolled early at Nebraska in January of 2021 after signing with the Huskers in November of 2020, put up career highs of 11 points, seven rebounds and two blocked shots in a win over North Carolina Central (Nov. 20).

She produced her first career double-figure scoring effort with 10 points and seven rebounds in a season-high 19 minutes in a win over Prairie View A&M (Nov. 11). She added eight big points to go with two rebounds, an assist and a block in NU's 86-60 win at Wake Forest in the Big Ten/ACC Challenge (Dec. 1). Coley was outstanding with seven points on perfect shooting to go along with two rebounds and a steal in NU's 79-58 win over No. 8 Michigan (Jan. 4).

She opened the season with six points, a rebound and an assist in a win over Maine (Nov. 9), before adding three points and four boards in a win over Alabama A&M (Nov. 14).

Coley was disruptive on defense with two blocks and a steal to go with three points and three boards in a win over Creighton (Nov. 17).

Coley hit 9-of-22 three-pointers (.409) and 85.7 percent (12-14) of her free throws.

FRESHMAN (2020-21)

Coley came to Nebraska as the top-ranked player in a top-25 recruiting class for the 2021-22 Huskers. The 6-2 wing from Minneapolis was ranked as one of the top-50 players in the nation by All-Star Girls Report

COLEY'S CAREER BESTS

Category Total Game NC Central (11/20/21) **Points** 11 Rebounds Three Times, most recent Alcorn State (11/14/21) Assists Omaha (11/7/22) Samford (12/10/22) Steals Houston Christian (11/11/22) **Blocks** Samford (12/10/22) Drake (11/19/22) **FGA** NC Central (11/20/21) **FGM** FTA Prairie View A&M (11/11/21) Prairie View A&M (11/11/21) FTM 3 3-PT FGA Wake Forest (12/1/21) Minnesota (3/10/21) 3-PT FGM Seven Times, most recent

(36), Prospects Nation (39) and ESPN Hoopgurlz (49) in 2021, while adding a No. 52 ranking from Blue Star.

Michigan State (12/9/23)

Coley, who committed to NU in April 2020, averaged 15.5 points, 7.4 rebounds and 3.7 assists as a junior at St. Louis Park High School.

She chose to graduate from high school in mid-January of 2021 and enroll early at Nebraska after the high school basketball season in Minnesota was delayed by the pandemic for nearly two months.

Coley joined the Nebraska roster on Jan. 19, and became immediately eligible to play. She went through her first practice on Jan. 21, and was in uniform for NU's win at Illinois (Jan. 25), but did not play in the game. She made her first appearance in Nebraska's win over Wisconsin in Lincoln (Jan. 28) and also saw game action at Rutgers (Feb. 7) and against lowa (Feb. 11).

She finished with two points, a rebound and an assist in 10 minutes of action against No. 9 Maryland (Feb. 14).

Coley hit her first three-pointer, grabbed two rebounds and added a block in NU's win over Penn State (Feb. 21). She followed with a season-high six points on 2-for-2 three-point shooting at Minnesota (Feb. 24). She added six more points on a pair of threes while grabbing a season-high four rebounds against the Golden Gophers in the Big Ten Tournament in Indianapolis (March 10). Coley hit both of her threes in

COLEY'S 2023-24 GAME-BY-GAME STATISTICS (NEBRASKA)

				Tota		3-Pts.					Rebo	ound	s							
Opponent	G-GS	Date	Min	FG-FGA	Pct.	3FG-FGA	Pct.	FT-FTA		Off	Def	Tot	Ávg	.PF-FO	Α	TO	Blk	Stl	Pts	Avg.
Northwestern St.	1-0	11/6	16	0-1	.000	0-0	.000	0-0	.000	0	2	2	2.0	1-0	2	0	1	0	0	0.0
at Wyoming	2-0	11/10	11	0-1	.000	0-1	.000	0-0	.000	0	3	3	2.5	2-0	1	0	0	0	0	0.0
Alcorn State	3-0	11/14	25	1-1	1.000	1-1	1.000	2-2	1.000	3	4	7	4.0	0-0	3	2	1	1	5	1.7
#22 Creighton	4-0	11/19	12	0-1	.000	0-1	.000	0-0	.000	1	0	1	3.3	1-0	0	1	0	0	0	1.3
vs. Lamar	5-0	11/23	16	0-1	.000	0-1	.000	0-0	.000	0	1	1	2.8	1-0	2	0	0	1	0	1.0
vs. TCU	6-0	11/25	21	3-3	1.000	2-2	1.000	0-0	.000	0	1	1	2.5	4-0	0	0	0	0	8	2.2
Florida Atlantic	7-0	11/29	17	1-4	.250	0-1	.000	0-0	.000	2	1	3	2.6	1-0	2	2	0	0	2	2.1
Georgia Tech	8-0	12/2	9	2-2	1.000	1-1	1.000	0-0	.000	0	1	1	2.4	3-0	0	0	0	0	5	2.5
UNCW	9-0	12/5	19	1-1	1.000	0-0	.000	1-2	.500	1	1	2	2.3	3-0	1	1	2	1	3	2.6
at Michigan State*	10-0	12/9	18	3-3	1.000	2-2	1.000	0-0	.000	1	2	3	2.4	1-0	1	3	0	1	8	3.1
Totals	10-0		164	11-18	.611	6-10	.600	3-4	.750	8	16	24	2.4	17-0	12	9	4	4	31	3.1

KENDALL COLEY career statistics

Year	G-GS	Min	FG-FGA	Pct.	3P-3PA	Pct.	FT-FTA	Pct.	Off-Def	RebAvg.	PF-D	Α	то	Blk	ST	Pts-Avg.
2020-21	12-0	92	8-27	.296	7-22	.318	0-2	.000	3-9	12-1.0	11-0	5	3	2	1	23-1.9
2021-22	27-0	302	22-49	.449	9-22	.409	12-14	.857	17-30	47-1.7	38-0	10	13	10	6	65-2.4
2022-23	31-0	280	19-54	.352	9-28	.321	1-1	1.000	10-25	35-1.1	42-0	22	12	11	6	48-1.5
2023-24	10-0	164	11-18	.611	6-10	.600	3-4	.750	8-16	24-2.4	17-0	12	9	4	4	31-3.1
Career	80-0	848	60-148	.405	31-82	.378	16-21	.762	38-80	118-1.5	108-0	49	37	27	17	167-2.1

43

CAREER GAME-BY-GAME STATS

COLEY'S 2023-24 SEASON BESTS

Category To	tal	Game
Points	8	Michigan State (12/9/23)
	8	TCU (11/25/23)
Rebounds	7	Alcorn State (11/14/23)
Assists	3	Alcorn State (11/14/23)
Steals	1	Four Times, most recent
	1	Michigan State (12/9/23)
Blocks	2	UNCW (12/5/23)
FGA	4	Florida Atlantic (11/29/23)
FGM	3	TCU (11/25/23)
FTA	2	UNCW (12/5/23)
	2	Alcorn State (11/14/23)
FTM	2	Alcorn State (11/14/23)
3-PT FGA	2	Michigan State (12/9/23)
	2	TCU (11/25/23)
3-PT FGM	2	Michigan State (12/9/23)
	2	TCU (11/25/23)

an 18-3 Husker surge midway through the first half to take control of the game. She continued to contribute with three points in 13 minutes of a win over UT Martin in the Postseason WNIT (March 19). She added a pair of rebounds against Colorado in the WNIT.

Coley played double-figure minutes in each of Nebraska's four postseason games in the Big Ten and WNIT tournaments. For the season, she averaged 1.9 points and 1.0 rebound in just under eight minutes per game over 12 contests.

HIGH SCHOOL

Coley averaged 15.5 points, 7.4 rebounds and 3.7 assists as a junior at St. Louis Park High School to earn All-Metro West Conference honors. The honorablemention All-Minnesota selection was named her team's MVP and Most Improved Player, while also winning the team's Oriole Award for her outstanding team spirit. A multi-sport athlete, Coley earned four letters in basketball and four letters in volleyball at St. Louis Park.She played AAU for FBC North.

PERSONAL

The daughter of Tylor Coley and the late-Kelli Jo Behrens-Coley, Kendall was born Nov. 3, 2002, in Minneapolis. Kendall has an older sister, Chase, who was a starting forward at lowa. Their mother lettered as a basketball player at Minnesota in 1983 and 1984 before playing professionally in France and Australia. She was also Minnesota Miss Basketball runner-up in 1982. Tylor Coley was a basketball player at Grace College (NAIA) in Indiana and played professionally in Germany and Australia. Kendall has a younger brother, Khaysen, and a younger sister, Cade. Kendall's best friend since preschool, Kennadi Orr, was a setter on the U.S. Youth National Team and was the 2019 Gatorade Minnesota Volleyball Player of the Year. Orr is a member of the Nebraska volleyball team.

An advertising and public relations major, Coley is a two-time Academic All-Big Ten selection. She has earned five spots on the Nebraska Scholar-Athlete Honor Roll and is a two-time member of the Tom Osborne Citizenship Team. She chose Nebraska over Washington, Purdue, Minnesota, Arkansas, Ohio State, Wisconsin, Illinois and Michigan.

COLEY'S 2022-23 GAME-BY-GAME STATISTICS (NEBRASKA)

				Tota	al	3-Pts					Reb	ound								
Opponent	G-GS	Date	Min	FG-FGA	Pct.	3FG-FGA	Pct.	FT-FTA	Pct.	Off	Def	f Tot	Åvg	.PF-FC	A C	TO	Blk	Stl	Pts	Avg.
Omaha	1-0	11/7	19	2-3	.667	1-1	1.000	0-0	.000	0	3	3	3.0	1-0	4	0	1	0	5	5.0
Houston Christian	2-0	11/11	18	3-4	.750	2-3	.667	0-0	.000	1	1	2	2.5	3-0	1	2	1	2	8	6.5
at #20 Creighton	3-0	11/15	16	0-3	.000	0-3	.000	0-0	.000	1	2	3	2.7	3-0	1	1	0	1	0	4.3
at Drake	4-0	11/19	16	2-7	.286	0-2	.000	0-0	.000	1	1	2	2.5	2-0	0	0	0	0	4	4.3
Tarleton	5-0	11/22	10	0-2	.000	0-1	.000	0-0	.000	2	0	2	2.4	0-0	1	0	1	0	0	3.4
vs. TAMUCC	6-0	11/25	17	2-4	.500	1-1	1.000	0-0	.000	1	2	3	2.5	3-0	1	0	0	0	5	3.7
vs. Mississippi State		11/26	3	0-0	.000	0-0	.000	0-0	.000	0	0	0	2.1	2-0	1	0	0	0	0	3.1
at #9 Virginia Tech	8-0	12/1	7	0-0	.000	0-0	.000	0-0	.000	0	1	1	2.0	1-0	1	0	0	0	0	2.8
at #20 Maryland*	9-0	12/4	10	1-3	.333	0-1	.000	0-0	.000	0	1	1	1.9	0-0	1	1	0	0	2	2.7
Wisconsin*	10-0	12/7	26	2-4	.500	1-1	1.000	1-1	1.000	0	2	2	1.9	3-0	2	1	1	0	6	3.0
Samford	11-0	12/10	17	0-2	.000	0-1	.000	0-0	.000	0	1	1	1.8	4-0	1	0	3	2	0	2.7
Wyoming	12-0	12/18	11	0-0	.000	0-0	.000	0-0	.000	0	2	2	1.8	4-0	1	3	0	0	0	2.5
#20 Kansas	13-0	12/21	11	1-2	.500	1-1	1.000	0-0	.000	0	1	1	1.8	0-0	0	0	1	0	3	2.5
#14 Michigan*	14-0	12/28	9	0-2	.000	0-1	.000	0-0	.000	1	0	1	1.7	2-0	1	0	1	0	0	2.4
at #4 Indiana*	15-0	1/1	6	0-1	.000	0-0	.000	0-0	.000	0	0	0	1.6	1-0	0	0	0	0	0	2.2
at Rutgers*	16-0	1/7	/	1-2	.500	1-1	1.000	0-0	.000	0	1	1	1.6	1-0	1	0	0	0	3	2.3
Penn State*	17-0	1/11	6	0-0	.000	0-0	.000	0-0	.000	0	2	2	1.6	1-0	1	1	0	Õ	0	2.1
#3 Ohio State*	18-0	1/14	5	0-0	.000	0-0	.000	0-0	.000	0	Õ	0	1.5	1-0	Ŏ	0	0	Ŏ	Ŏ	2.0
at Purdue*	18-0	1/18	0	0-0	.000	0-0	.000	0-0	.000	0	Õ	Ó	1.5	0-0	0	0	0	Õ	0	2.0
#11 Maryland*	19-0	1/22	10	2-4	.500	0-2	.000	0-0	.000	3	3	6	1.7	2-0	2	1	0	Ŏ	4	2.1
at #10 lowa*	20-0	1/28	3	0-2	.000	0-2	.000	0-0	.000	0	0	0	1.7	1-0	0	0	0	Ü	0	2.0
Michigan State*	21-0	2/2	2	0-0	.000	0-0	.000	0-0	.000	0	0	0	1.6	1-0	Ŭ	Ü	0	Ŭ	0	1.9
at Northwestern*	21-0	2/6	Ŭ	0-0	.000	0-0	.000	0-0	.000	0	0	0	1.6	0-0	0	0	0	U	0	1.9
Illinois*	22-0	2/9	ğ	0-2	.000	0-2	.000	0-0	.000	0	0	0	1.5	1-0 1-0	0	I	0	ı	0	1.8 1.7
at #12 Michigan*	23-0	2/12 2/15	5	0-0 0-1	.000	0-0 0-0	.000	0-0 0-0	.000	0	0	0	1.4	0-0	0	0	0	0	0	
at Minnesota*	24-0		4		.000		.000		.000				1.4		Ü	U		Ü		1.7
#7 lowa*	25-0	2/18 2/22	Ļ	0-0 2-2	.000 1.000	0-0 2-2	.000 1.000	0-0 0-0	.000	0	0	0	1.3	0-0 0-0	0	0	0	0	0 6	1.6 1.8
at #25 Illinois*	26-0 27-0	2/26	2	0-1		2-2 0-1		0-0		0	0	0	1.3	0-0	1	0	0		0	1.7
Northwestern*	28-0	3/2	3	0-1	.000	0-1 0-1	.000	0-0	.000	0	0	0	1.2	1-0	1	0	0	0	0	1.6
vs. Michigan State#	29-0	3/15	7	0-0	.000	0-1	.000	0-0	.000	0	0	0	1.1	0-0	ı	0	0	0	0	1.6
vs. Missouri State\$ vs. Northern Iowa\$	30-0	3/15	11	1-1	1.000	0-0	.000	0-0	.000	0	1	1	1.1	2-0	0	1	1	Ď	2	1.6
at Kansas\$	31-0	3/23	11	0-1	.000	0-0	.000	0-0	.000	0	1	1	1.1	1-0	0	Ů	1	0	0	1.5
Totals	31-0	3/23	280	19-54	.352	9-28	.321	1-1	1.000	10	25	35	1.1	42-0	22	12	11	6	48	1.5
IULAIS	J1-U		∠00	17-34	.332	7-20	.521	1-1	1.000	10	۷۵	JJ	1.1	42-0	22	12	- 1 1	O	40	1.5

COLEY'S 2021-22 GAME-BY-GAME STATISTICS (NEBRASKA)

				IO to		J-1 t3						ound								
Opponent	G-GS	Date	Min	FG-FGA	Pct.	3FG-FGA	Pct.	FT-FTA		Off	De	f Tot	Ávo	i. PF-FC) A	TO	Blk	St	Pts	Avg.
Maine	1-0	11/9	16	2-2	1.000	0-0	.000	2-2	1.000	0	1	1	1.0	1-0	1	0	0	0	6	6.0
Prairie View A&M	2-0	11/11	19	3-4	.750	1-2	.500	3-4	.750	3	4	7	4.0	3-0	1	1	0	0	10	8.0
Alabama A&M	3-0	11/14	11	1-3	.333	1-1	1.000	0-0	.000	1	3	4	4.0	1-0	0	1	0	1	3	6.3
Creighton	4-0	11/17	18	1-4	.250	1-2	.500	0-0	.000	2	1	3	3.8	3-0	Ó	0	2	1	3	5.5
NC Čentral	5-0	11/20	18	4-5	.800	1-1	1.000	2-2	1.000	3	4	7	4.4	1-0	Ó	0	2	0	11	6.6
vs. Drexel	6-0	11/26	12	0-1	.000	0-0	.000	0-0	.000	1	1	2	4.0	0-0	2	Ó	0	0	0	5. <u>5</u>
at San Diego	7-0	11/27	8	0-0	.000	0-0	.000	0-0	.000	0	0	0	3.4	3-0	0	0	0	0	0	4.7
at Wake Forest	8-0	12/1	19	2-5	.400	2-4	.500	2-2	1.000	0	2	2	3.3	1-0	1	2	1	0	8	5.1
at Minnesota*	9-0	12/6	10	0-1	.000	0-1	.000	0-0	.000	0	0	0	2.9	1-0	1	0	0	0	0	4.6
Indiana State	10-0	12/11	15	2-3	.667	0-1	.000	1-2	.500	1	3	4	3.0	3-0	0	2	1	1	5	4.6
Drake	11-0	12/19	10	1-3	.333	0-1	.000	0-0	.000	1	Ó	1	2.8	1-0	1	0	2	1	2	4.4
Wyoming	12-0	12/22	16	0-3	.000	0-2	.000	0-0	.000	0	2	2	2.8	1-0	0	1	0	0	0	4.0
at Michigan State*	13-0	12/30	9	0-2	.000	0-1	.000	0-0	.000	1	0	1	2.6	1-0	0	0	0	0	0	3.7
#8 Michigan*	14-0	1/4	14	2-2	1.000	1-1	1.000	2-2	1.000	0	2	2	2.6	4-0	0	1	0	1	7	3.9
#22 lowa*	15-0	1/9	21	1-4	.250	1-3	.333	0-0	.000	2	0	2	2.5	1-0	0	0	1	0	3	3.9
at #6 Indiana*	16-0	1/13	18	0-1	.000	0-1	.000	0-0	.000	0	3	3	2.6	3-0	0	0	1	1	0	3.6
at lowa*	17-0	1/16	8	0-2	.000	0-0	.000	0-0	.000	0	2	2	2.5	3-0	0	2	0	0	0	3.4
Wisconsin*	18-0	1/27	12	0-1	.000	0-0	.000	0-0	.000	0	0	0	2.4	1-0	1	0	0	0	0	3.2
Purdue*	19-0	1/30	10	0-0	.000	0-0	.000	0-0	.000	0	0	0	2.3	0-0	1	1	0	0	0	3.1
Rutgers*		2/1	Did N	Not Play																
Penn State*	20-0	2/3	2	0-0	.000	0-0	.000	0-0	.000	0	0	0	2.2	0-0	0	1	0	0	0	2.9
at #17 Maryland*	21-0	2/6	10	1-1	1.000	0-0	.000	0-0	.000	1	0	1	2.1	1-0	0	0	0	0	2	2.9
at #21 Ohio State*	22-0	2/10	7	0-0	.000	0-0	.000	0-0	.000	0	0	0	2.0	2-0	0	0	0	0	0	2.7
at Illinois*	23-0	2/12	4	1-1	1.000	0-0	.000	0-0	.000	0	1	1	2.0	1-0	1	1	0	0	2	2.7
#5 Indiana*	24-0	2/14	2	0-0	.000	0-0	.000	0-0	.000	0	0	0	1.9	0-0	0	0	0	0	0	2.6
at Penn State*	25-0	2/17	2	0-0	.000	0-0	.000	0-0	.000	0	0	0	1.9	0-0	0	0	0	0	0	2.6
Minnesota*	26-0	2/20	5	1-1	1.000	1-1	1.000	0-0	.000	0	0	0	1.8	2-0	0	0	0	0	3	2.6
at Wisconsin*		2/23	Did N	Not Play																
Northwestern*	27-0	2/27	2	0-0	.000	0-0	.000	0-0	.000	0	1	1	1.8	0-0	0	0	0	0	0	2.5
vs. Illinois#	28-0	3/3	5	0-0	.000	0-0	.000	0-0	.000	1	0	1	1.7	0-0	0	0	0	0	0	2.4
vs. #10 Michigan#				Not Play																
vs. #12 lowa#				Not Play																
vs. Gonzaga\$				Not Play																
Totals	28-0		302	22-49	.449	9-22	.409	12-14	.857	17	30	47	1.7	38-0	10	13	10	6	65	2.4

COLEY'S 2020-21 GAME-BY-GAME STATISTICS (NEBRASKA)

				ITotal		I3-Pts.					Rebo	ounds	sl							
Opponent	G-GS	Date	Min	FG-FGA	Pct.	3FG-FGA	P'ct.	FT-FTA	Pct.	Off	Def	Tot	Åvg	.PF-FO	Α	TO	Blk	Stl	Pts	Avg.
Wisconsin*	1-0	1/28	2	0-1	.000	0-1	.000	0-0	.000	0	0	0	0.0	0-0	0	0	0	0	0	0.0
at Penn State*	Did N	ot Play																		
at Rutgers*	2-0	2/7	1	0-0	.000	0-0	.000	0-2	.000	1	0	0	0.5	0-0	0	0	0	0	0	0.0
lowa*	3-0	2/11	4	0-1	.000	0-1	.000	0-0	.000	0	0	0	0.3	0-0	0	0	0	0	0	0.0
#9 Maryland*	4-0	2/14	10	1-3	.333	0-2	.000	0-0	.000	0	1	1	0.5	1-0	1	0	1	0	2	0.5
at #24 Northwestern*	5-0	2/17	3	0-0	.000	0-0	.000	0-0	.000	0	1	1	0.6	0-0	0	0	0	0	0	0.4
Penn State*	6-0	2/21	8	1-3	.333	1-3	.333	0-0	.000	0	2	2	0.8	1-0	0	0	1	0	3	0.8
at Minnesota*	7-0	2/24	7	2-2	1.000	2-2	1.000	0-0	.000	0	0	0	0.7	0-0	1	1	0	0	6	1.6
at lowa*	8-0	3/6	4	0-1	.000	0-0	.000	0-0	.000	0	0	0	0.6	1-0	0	0	0	0	0	1.4
vs. Minnesota#	9-0	3/10	15	2-5	.400	2-4	.500	0-0	.000	1	3	4	1.0	3-0	1	0	0	0	6	1.9
vs. #7 Maryland#	10-0	3/11	16	1-4	.250	1-3	.333	0-0	.000	1	0	1	1.0	2-0	2	1	0	1	3	2.0
vs. UT Martin\$	11-0	3/19	13	1-4	.250	1-4	.250	0-0	.000	0	0	0	0.9	0-0	0	0	0	0	3	2.1
vs. Colorado\$	12-0	3/20	11	0-3	.000	0-2	.000	0-0	.000	0	2	2	1.0	3-0	0	1	0	0	0	1.9
Totals	12-0		94	8-27	296	7-22	318	0-2	OOO	3	9	12	1 0	11-0	5	3	2	1	23	19

KENDALL COLEY big ten conference statistics

Year	G-GS	Min	FG-FGA	Pct.	3P-3PA	Pct.	FT-FTA	Pct.	Off-Def R	RebAvg.	PF-D	Α	TO	Blk	ST	Pts-Avg.
2020-21	8-0	38	4-11	.364	3-9	.333	0-2	.000	1-4	5-0.6	3-0	2	1	2	0	11-1.4
2021-22	15-0	135	6-16	.375	3-8	.375	2-2	1.000	4-9	13-0.9	20-0	4	6	2	2	17-1.1
2022-23	16-0	110	8-24	.333	4-13	.308	1-1	1.000	4-9	13-0.8	15-0	9	5	2	1	21-1.3
2023-24	1-0	18	3-3	1.000	2-2	1.000	0-0	.000	1-2	3-3.0	1-0	1	3	0	1	8-8.0
Career	40-0	301	21-54	.389	12-32	.375	3-5	.600	10-24	34-0.9	39-0	16	15	6	4	57-1.4



- Naismith Trophy Watch List (2023, 2024)
- Lisa Leslie Award Midseason Top 10 (2023) • Lisa Leslie Award Watch List (2023, 2024)
- All-Big Ten (Second Team, 2022, 2023) • Big Ten Rebounding Leader (322, 2023)
- Preseason All-Big Ten (First Team, 2023, 2024)
 Big Ten Player of the Week (Dec. 19, 2022)
- Big Ten Freshman of the Year (2022)
- Big Ten All-Freshman Team (2022)
- USBWA Freshman of the Week (Jan. 11, 2022)
- Eight-Time Big Ten Freshman of the Week (Nov. 29, Dec. 20, 2021; Jan. 10, Jan. 17, Jan. 31, Feb. 7, Feb. 21, Feb. 28, 2022)
- No. 5 at Nebraska, Double-Doubles (Career, 27)
- Nebraska Offensive MVP (2022)
- Academic All-Big Ten (2023)
- Nebraska Scholar-Athlete Honor Roll (Fall 2021, 2022; Spring 2023)
- Tom Osborne Citizenship Team (2022, 2023)
- No. 76 Player in the Nation (World Exposure, 2021)
- Nebraska Gatorade Player of the Year (2021)
- Nebraska MaxPreps Player of the Year (2021)
- Nebraska Super-State
- (First Team, 2020, 2021; Third Team, 2019)
- All-Nebraska (First Team, 2020, 2021) • Nebraska Class A All-State Captain (2020, 2021)
- Nebraska Class A All-Tournament Team
- (2019, 2020, 2021)
- Nebraska Class A All-State Volleyball (Second Team, 2020)

JUNIOR (2023-24)

Alexis Markowski will contend for All-Big Ten honors as one of the nation's top centers in 2023-24. The 6-3 junior from Lincoln is a Lisa Leslie Award contender after leading all Big Ten post players with 15 double-doubles a year ago. Markowski was the only Big Ten player to average a double-double (12.4 ppg, 10.2 rpg) during regular-season conference action and could provide an even bigger presence inside for Nebraska this season.

Markowski posted her fifth straight doubledouble and sixth overall on the season with 13 points and a season-high 17 rebounds in NU's win over Michigan State (Dec. 9). Markowski, who had 13 points and 15 rebounds in the second half alone at MSU, had 18 points and 12 rebounds in just 19 minutes in a win over UNCW (Dec. 5). It followed

LEXIS MARKOWSKI

Junior Center/Forward Lincoln, Nebraska (Lincoln Pius X)

15 points and 10 boards in a win over Georgia Tech (Dec. 2) and an 18-point, 10-board effort in a win over FAU (Nov. 29). She opened her five-game stretch of doubles with 14 points and 14 rebounds against TCU (Nov. 25). She notched her first double-double of the season with game highs of 17 points and 13 rebounds in a win at Wyoming (Nov. 10). Markowski owns 27 double-doubles in her career.

Markowski erupted for a season-high 24 points against No. 22 Creighton (Nov. 19), after putting up 20 points and nine boards in a win over Alcorn State (Nov. 14). She opened the season with 13 points and eight boards in 20 minutes in a win over Northwestern State (Nov. 6), and had 16 points on 5-of-6 shooting in a win over Lamar (Nov. 23).

She leads the Huskers and ranks seventh in the Big Ten in scoring (16.8 ppg), while leading the Big Ten in rebounding (10.3 rpg). She ranks 11th in the conference in field goal percentage (.534) and 21st in free throw percentage (.717).

SOPHOMORE (2022-23)

Markowski advanced to the 2023 Lisa Leslie Award Midseason list of the top 10 centers in college basketball an claimed second-team All-Big Ten honors after averaged 11.9 points and 9.8 rebounds as a sophomore for the Huskers.

She led the Big Ten with 322 total rebounds and 15 double-doubles led all Big Ten posts.

She closed the regular season with 16 points and 14 rebounds in a win over Northwestern (Feb. 26), before getting 12 points, 13 rebounds and a careerhigh-tying four assists against Michigan State in the Big Ten Tournament (March 2).

She capped a string of five straight double-doubles with 18 points and a career-high-tying 18 rebounds at No. 12 Michigan (Feb. 12). It followed 14 points and 11 rebounds against Illinois (Feb. 9), and 11 points and 10 boards in a win at Northwestern (Feb. 6). She had 11 points and 13 rebounds in a win over Michigan State (Feb. 2), and 12 points and 11 boards at No. 10 Iowa (Jan. 28). She also had 19 points and 10 rebounds in a win at Purdue (Jan. 18).

Markowski produced her largest double-double of the year with 24 points and a career-high 18 rebounds in a win over Tarleton (Nov. 22). She also tied career bests with three blocks and three steals against the Texans.

She added a double-double with 11 points and 15 boards in a win over Penn State (Jan. 11).

Markowski notched a double-double with 18 points and 10 rebounds in Nebraska's 3OT win over

MARKOWSKI'S CAREER BESTS

Category Total Game lowa (1/16/22) **Points** Rebounds Michigan (2/12/23) 18 Tarleton (11/22/22) Michigan State (3/2/23) Assists 4 Illinois (2/22/23) 4 Mississippi State (11/26/22) Steals **Blocks** Five Times, most recent

Missouri State (3/15/23) **FGA** 18 Drake (11/19/22) **FGM** 11 Tarleton (11/22/22) Northwestern (2/26/23) FTA 11 Penn State (2/3/22)

FTM Northwestern (2/26/23) 3-PT FGA lowa (1/16/22) 3-PT FGM 6 lowa (1/16/22)

No. 20 Kansas (Dec. 21). She added three assists, two blocks and two steals against the Jayhawks.

She added a double-double with 22 points, 10 rebounds and three blocks in a win over Wyoming (Dec. 18) to earn the first Big Ten Player-of-the-Week award of her career (Dec. 19). Her double-double against Wyoming followed a 16-point, 15-rebound effort in a win over Samford (Dec. 10).

Markowski posted her first double-double with 12 points and 11 rebounds at No. 20 Creighton (Nov. She added a double-double with 10 points and 10 boards in a win over Texas A&M-Corpus Christi in Puerto Rico (Nov. 25). It followed a 21-point effort at Drake (Nov. 19) when she also tied a career high with three steals. She opened with 13 points and eight rebounds in a win over Omaha (Nov. 7).

She had 15 points and eight boards against No. 3 Ohio State (Jan. 14). Markowski averaged 11.9 points and 9.8 rebounds. She also led NU with 31 blocks.

FRESHMAN (2021-22)

Markowski was the Big Ten Freshman of the Year and the only unanimous choice by the league coaches to the Big Ten All-Freshman Team. She was also a second-team All-Big Ten selection after winning eight Big Ten Freshman-of-the-Week awards.

The only Power Five freshman to average 12.0 points (12.8 ppg) and 6.0 rebounds (8.0 rpg) Markowski averaged 15.4 points, 9.1 rebounds, 1.3 steals and 0.8 blocks in 20 games as a starter. She was the USBWA National Freshman of the Week (Jan. 11)

MARKOWSKI'S 2023-24 GAME-BY-GAME STATISTICS (NEBRASKA)

				IULa	11	J- L3	1			1	.uen	Julius	>							
Opponent	G-GS	Date	Min	FG-FGA	Pct.	3FG-FGA	Pct.	FT-FTA	Pct.	Off	Def	Tot	Áva.	PF-FO	Α	TO	Blk	St	Pts	Ava.
Northwestern St.	1-1	11/6	20	3-8	.375	0-3	.000	7-7	1.000	0	8	8	8.0	2-0	2	2	0	1	13	13.0
at Wyoming	2-2	11/10	29	7-11	.636	0-2	.000	3-5	.600	3	10	13	10.5	2-0	0	4	0	0	17	15.0
Alcorn State	3-3	11/14	20	6-11	.545	0-2	.000	8-10	.800	5	4	9	10.0	1-0	0	1	0	1	20	16.7
#22 Creighton	4-4	11/19	34	9-15	.600	0-1	.000	6-8	.750	2	3	5	8.8	1-0	1	1	1	0	24	18.5
vs. Lamar	5-5	11/23	30	5-7	.714	1-3	.333	5-6	.833	1	4	5	8.0	4-0	0	2	0	0	16	18.0
vs. TCU	6-6	11/25	31	5-16	.313	1-6	.167	3-3	1.000	6	8	14	9.0	4-0	1	1	0	1	14	17.3
Florida Atlantic	7-7	11/29	26	8-16	.500	1-3	.333	1-1	1.000	4	6	10	9.1	2-0	1	2	1	0	18	17.4
Georgia Tech	8-8	12/2	34	7-14	.500	0-2	.000	1-5	.200	2	8	10	9.3	0-0	1	1	0	2	15	17.1
UNCW	9-9	12/5	19	7-10	.700	1-2	.500	3-6	.500	7	5	12	9.6	1-0	0	0	1	0	18	17.2
at Michigan State*	10-10	12/9	28	6-11	.545	0-0	.000	1-2	.500	4	13	17	10.3	2-0	1	3	0	3	13	16.8
Totals	10-10		271	63-119	.529	4-24	.167	38-53	.717	34	69	103	10.3	19-0	7	17	3	8	168	16.8

ALEXIS MARKOWSKI career statistics

Year	G-GS	Min	FG-FGA	Pct.	3P-3PA	Pct.	FT-FTA	Pct.	Off-Def	RebAvg.	PF-D	Α	TO	Blk	ST	Pts-Avg.
2021-22	33-20	711	146-297	.492	21-42	.500	108-164	.659	97-168	265-8.0	84-0	18	48	21	26	421-12.8
2022-23	33-32	890	145-335	.433	26-79	.329	77-126	.611	108-214	322-9.8	92-2	35	71	31	29	393-11.9
2023-24	10-10	271	63-119	.529	4-24	.167	38-63	.717	34-69	103-10.3	19-0	7	17	3	8	168-16.8
Caraar	76.62	1 972	25/ 751	171	E1 1/1E	252	222 242	450	220 /51	600 0 1	105 2	40	126	55	62	092120

Points 24 Creighton (11/19/23)

Category Total Game

Rebounds	17	Michigan State (12/9/23)
Assists	2	Northwestern St. (11/6/23)
Steals	3	Michigan State (12/9/23)
Blocks	1	Florida Atlantic (11/29/23)
	1	Creighton (11/19/23)
FGA	16	Florida Atlantic (11/29/23)
	16	TCU (11/25/23)
FGM	9	Creighton (11/19/23)
FTA	10	Alcorn State (11/14/23)
FTM	8	Alcorn State (11/14/23)
3-PT FGA	6	TCU (11/25/23)
3-PT FGM	1	Three Times, most recent
	1	Florida Atlantic (11/29/23)

after averaging 17.0 points and 7.5 rebounds while making her first career starts against top-25 Michigan and Iowa teams. Markowski posted six 20-point games including 22 in a Big Ten Tournament win over Illinois (March 3), and had six double-doubles.

She had 16 points and 12 rebounds in a win over Northwestern (Feb. 27). She had 10 points and a season-high 15 rebounds in a win over No. 5 Indiana (Feb. 14). She had 23 points and 15 boards at No. 21 Ohio State (Feb. 10). Markowski had her first career 20-point game and seven rebounds in a 79-58 win over No. 8 Michigan in her first career start (Jan. 4). She added 23 points and seven boards at Penn State (Feb. 17). She had 15 points and nine boards in a win over Minnesota (Feb. 20) and 14 points and eight boards vs. No. 22 Iowa (Jan. 9).

She erupted for a career-high 27 points on 10-of-12 shooting (6-of-7 3FG) at lowa (Jan. 16). Her effort included 16 first-quarter points as she outscored the Hawkeyes 16-14 to help NU to a 30-14 lead. She had 23 points, including 20 in the second half, in a win over Purdue (Jan. 30).

She led NU with 17 points, seven rebounds and and three steals at No. 6 İndiana (Jan. 13). Markowski followed with 16 points and 15 rebounds in a win over Rutgers (Feb. 1), before leading NU with 18 points in a win over Penn State (Feb. 3). She scored double figures in 18 of NU's last 21 games, including 10 points and nine boards against Gonzaga in the NCAA . Tournament (March 18).

Markowski notched her first double-double with 17 points and 10 boards in a run past Indiana State (Dec. 11). She added a double-double with 15 points and 10 rebounds in a win over Drake (Dec. 19). She had 15 points in a win over Wisconsin (Jan. 27) and 14 in a win over Prairie View A&M (Nov. 11). She added 11 points in 12 minutes in a win over Creighton (Nov. 17) and 11 points at Michigan State (Dec. 30).

HIGH SCHOOL

Markowski was the Nebraska Gatorade and MaxPreps State High School Player of the Year after averaging 23.3 points, 13 rebounds and two blocks while leading Lincoln Pius X to a second straight Class A state title in 2021. She averaged 23.7 points and 19.3 rebounds in three state tournament wins for the 25-0 Thunderbolts. Markowski scored a Pius X schoolrecord 42 in a win over Fremont (Jan. 2, 2021). The state's leading rebounder, she had 16 double-doubles and pulled down 20 or more boards four times. In a state semifinal win over Omaha Central, she had 30 points and 27 rebounds in a 47-38 win. She added 27 points and 19 boards in a title game win over Fremont. As a junior, she averaged 21.5 points and

MARKOWSKI'S 2023-24 SEASON BESTS MARKOWSKI'S 2022-23 GAME-BY-GAME STATISTICS (NEBRASKA)

				J IUla		J-1 LS.	1			11	reno	ullus	>							
Opponent	G-GS	Date	Min	FG-FGA	Pct.	3FG-FGA	Pct.	FT-FTA	Pct.	Off	Def	Tot	Áva	.PF-FO	Α	TO	Blk	Stl	Pts	Avg.
Omaha	1-1	11/7	24	6-8	.750	1-2	.500	0-0	.000	1	7	8	8.0	1-0	1	1	1	1	13	13.0
Houston Christian	2-2	11/11	22	2-9	.222	0-3	.000	4-5	.800	2	4	6	7.0	1-0	1	Ò	Ò	2	8	10.5
at #20 Creighton	3-3	11/15	28	4-8	.500	1-2	.500	3-7	.429	ā	į.	11	8.3	3-0	i	ă	1	ō	12	11.0
at Drake	4-4	11/19	28	8-18	.444	2-5	.400	3-3	1.000	3	2	5	7.5	3-0	'n	ż	Ò	ž	21	13.5
Tarleton	5-5	11/22	29	11-15	.733	1-1	1.000	1-1	1.000	7	11	18	9.6	2-0	ž	5	ž	วั	24	15.6
vs. TAMUCC	6-6	11/25	22	4-7	.571	1-1	1.000	1-3	.333	Λ	6	10	9.7	4-0	1	1	ň	ň	10	14.7
vs. Mississippi State	7-7	11/26	36	2-8	.250	0-2	.000	2-6	.333	2	13	15	10.4		2	2	ň	1	6	13.4
at #9 Virginia Tech	8-8	12/1	26	3-10	.300	1-3	.333	0-0	.000	Ô	1	1	9.3	4-0	ň	2	2	Õ	7	12.6
at #20 Maryland*	9-9	12/4	24	5-9	.556	0-0	.000	4-6	.667	2	3	6	8.9	4-0	1	-	0	0	14	12.8
		12/4	27			0-0				J.	9				1	2		Ú		
Wisconsin*			31	3-10	.300		.000	0-0	.000	3		12	9.2	2-0 3-0	Ŭ	1	0	2	6	12.1
Samford		12/10		7-12	.583	1-3	.333	1-2	.500	4	11	15	9.7		Ų	3	ž	Ŏ	16	12.5
Wyoming	12-12		30	9-14	.643	4-5	.800	0-0	.000	3	/	10	9.8	2-0	Ĭ	2	3	0	22	13.3
#20 Kansas	13-13		42	6-15	.400	2-5	.400	4-6	.667	۷.	8	10	9.8	5-1	3	0	4	2	18	13.6
#14 Michigan*	14-14		24	2-5	.400	0-0	.000	1-4	.250	4	4	8	9.6	3-0	Ü	2	1	0	5	13.0
at #4 Indiana*	15-15		30	3-7	.429	1-1	1.000	3-3	1.000	0	6	6	9.4	3-0	0	2	0	0	10	12.8
at Rutgers*		1/7	23	1-8	.167	0-1	.000	3-4	.750	2	1	3	9.0	1-0	0	1	3	1	5	12.3
Penn State*	17-17		26	4-8	.500	0-2	.000	3-4	.750	6	9	15	9.4	2-0	1	2	0	1	11	12.2
#3 Ohio State*	18-18		33	7-15	.467	0-3	.000	1-3	.333	4	4	8	9.3	2-0	0	0	1	0	15	12.4
at Purdue*	19-19		25	8-14	.571	1-3	.333	2-3	.667	5	5	10	9.3	3-0	2	1	1	0	19	12.7
#11 Maryland*	20-20		16	0-3	.000	0-2	.000	2-4	.500	3	7	10	9.4	4-0	0	4	1	0	2	12.2
at #10 lowa*	21-21	1/28	28	4-10	.400	1-5	.200	3-4	.750	3	8	11	9.4	4-0	0	4	0	2	12	12.2
Michigan State*	22-22	2/2	27	3-7	.429	0-0	.000	5-8	.625	5	8	13	9.6	2-0	1	7	0	1	11	12.1
at Northwestern*	23-23	2/6	23	4-7	.571	1-1	1.000	2-5	.400	1	9	10	9.6	5-2	1	1	1	0	11	12.1
Illinois*	24-24	2/9	30	6-12	.500	1-2	.500	1-6	.167	4	7	11	9.7	2-0	1	0	0	1	14	12.2
at #12 Michigan*	25-25	2/12	38	5-14	.357	3-4	.750	5-7	.714	4	14	18	10.0	4-0	0	5	0	0	18	12.4
at Minnesota*	26-26		30	3-14	.214	1-5	.200	2-2	1.000	4	10	14	10.2	2-0	2	2	Õ	Õ	9	12.3
#7 lowa*	27-27		28	5-10	.500	1-3	.333	4-6	.667	6	3	9	10.1	1-0	Ō	2	Õ	ĭ	15	12.4
at #25 Illinois*	28-28		23	5-8	.625	0-0	.000	1-2	.500	3	4	Ź	10.0		ă	ñ	ĭ	Ó	11	12.3
Northwestern*	29-28		24	3-6	.500	1-1	1.000	9-11	.818	6	8	14			1	ĭ	ò	ž	16	12.4
vs. Michigan State#		3/2	33	4-14	.286	1-4	.250	3-4	.750	5	8	13	10.2		À	i	1	Ō	12	12.4
vs. Missouri State\$	31-30		28	3-9	.333	0-3	.000	1-4	.250	ž	Š	7		4-0	ň	2	2	2	7	12.3
vs. Northern Iowa\$	32-31		19	4-11	.364	0-3	.000	3-3	1.000	2	1	4	9.9	3-0	2	1	1	ń	11	12.2
at Kansas\$	33-32		24	1-10	.100	0-2	.000	0-0	.000	ň	1	1	9.8	3-0	2	1	2	1	2	11.9
Totals	33-32	3/23	900	145-335	.433	26-79	.329	77-126	.611	108	214	322	9.8	92-2	35	71	31	29	393	11.9
iotais	JJ-JZ		/00	140-000	.400	20-17	.527	11-120	.011	100	۷14	JZZ	7.0	12-2	JJ	/ 1	JΙ	∠7	573	11.7

				Iota		3-Pts.					Reb	ound	S							
Opponent	G-GS	Date	Min	FĠ-FGA	Pct.	3FG-FGA	Pct.	FT-FTA	Pct.	Off	Def	Tot	Ávq	.PF-FO	Α	TO	Blk	Stl	Pts	Avg.
Maine	1-0	11/9	15	2-9	.222	0-0	.000	4-4	1.000	3	4	7	7.0	2-0	0	0	0	0	8	8.0
Prairie View A&M	2-0	11/11	16	4-8	.500	0-0	.000	6-7	.857	3	3	6	6.5	0-0	0	1	0	0	14	11.0
Alabama A&M	3-0	11/14	15	2-4	.500	0-0	.000	3-3	1.000	1	5	6	6.3	2-0	0	2	1	0	7	9.7
Creighton	4-0	11/17	12	4-7	.571	0-1	.000	3-5	.600	1	3	4	5.8	4-0	0	3	1	0	11	10.0
NC Čentral	5-0	11/20	15	2-9	.222	0-0	.000	4-6	.667	3	2	5	5.6	2-0	0	1	0	0	8	9.6
vs. Drexel	6-0	11/26	15	2-2	1.000	0-0	.000	1-2	.500	1	8	9	6.2	0-0	0	3	1	0	5	8.8
at San Diego	7-0	11/27	14	3-5	.600	0-0	.000	1-6	.167	5	2	7	6.3	4-0	1	2	1	0	7	8.6
at Wake Forest	8-0	12/1	10	1-3	.333	0-0	.000	1-2	.500	1	4	5	6.1	2-0	0	1	0	0	3	7.9
at Minnesota*	9-0	12/6	11	1-4	.250	0-0	.000	2-4	.500	1	1	2	5.7	2-0	0	1	0	0	4	7.4
Indiana State	10-0	12/11	17	5-6	.833	2-2	1.000	5-10	.500	6	4	10	6.1	2-0	0	4	1	1	17	8.4
Drake	11-0	12/19	16	6-8	.750	0-0	.000	3-3	1.000	5	5	10	6.5	3-0	0	1	0	1	15	9.0
Wyoming	12-0	12/22	12	1-8	.125	0-1	.000	1-2	.500	2	4	6	6.4	3-0	0	1	0	0	3	8.5
at Michigan State*	13-0	12/30	14	3-8	.375	0-0	.000	5-6	.833	3	3	6	6.4	2-0	1	0	0	0	11	8.7
#8 Michigan*	14-1	1/4	27	7-10	.700	1-1	1.000	5-8	.625	3	4	7	6.4	2-0	0	1	1	2	20	9.5
#22 lowa*	15-2	1/9	18	6-9	.667	0-0	.000	2-3	.667	5	3	8	6.5	4-0	0	1	0	1	14	9.8
at #6 Indiana*	16-3	1/13	26	8-15	.533	1-2	.500	0-3	.000	4	3	7	6.6	4-0	0	0	0	3	17	10.3
at lowa*	17-4	1/16	26	10-12	.833	6-7	.857	1-2	.500	2	2	4	6.4	4-0	1	1	0	2	27	11.2
Wisconsin*	18-5	1/27	18	6-12	.500	1-2	.500	2-4	.500	3	5	8	6.5	2-0	1	0	0	1	15	11.4
Purdue*	19-6	1/30	28	8-14	.571	3-3	1.000	4-6	.667	1	6	7	6.5	2-0	2	1	1	2	23	12.1
Rutgers*	20-7	2/1	29	5-12	.417	0-4	.000	6-6	1.000	5	10	15	7.0	0-0	0	1	0	2	16	12.3
Penn State*	21-8	2/3	28	6-14	.429	0-0	.000	6-11	.545	2	2	4	6.8	3-0	1	0	0	1	18	12.5
at #17 Maryland*	22-9	2/6	24	3-6	.500	0-1	.000	2-2	1.000	4	8	12	7.0	4-0	1	3	2	1	8	12.3
at #21 Ohio State*	23-10	2/10	24	9-17	.529	0-1	.000	5-5	1.000	8	7	15	7.4	4-0	1	3	0	0	23	12.8
at Illinois*	24-11	2/12	23	2-2	1.000	0-0	.000	5-6	.833	2	5	7	7.4	4-0	1	1	0	1	9	12.6
#5 Indiana*	25-12	2/14	31	3-7	.429	0-0	.000	4-9	.444	2	13	15	7.7	2-0	1	3	2	0	10	12.5
at Penn State*	26-13	2/17	31	10-15	.667	0-1	.000	3-5	.600	3	4	7	7.7	1-0	0	0	0	0	23	12.9
Minnesota*	27-14	2/20	28	5-10	.500	1-3	.333	4-6	.667	1	8	9	7.7	3-0	0	1	1	1	15	13.0
at Wisconsin*	28-15	2/23	31	4-12	.333	0-0	.000	3-3	1.000	3	6	9	7.8	1-0	2	2	1	0	11	12.9
Northwestern*	29-16	2/27	30	6-10	.600	2-3	.667	2-4	.500	1	11	12	7.9	4-0	1	4	2	0	16	13.0
vs. Illinois#	30-17	3/3	26	7-17	.412	3-6	.500	5-7	.714	5	4	9	7.9	1-0	1	1	3	1	22	13.3
vs. #10 Michigan#	31-18	3/4	30	0-3	.000	0-0	.000	4-4	1.000	1	8	9	8.0	4-0	2	4	0	3	4	13.0
vs. #12 lowa#	32-19	3/5	26	2-9	.222	0-2	.000	3-4	.750	2	7	9	8.0	3-0	1	1	1	3	7	12.8
vs. Gonzaga\$	33-20		27	3-10	.300	1-2	.500	3-6	.500	5	4	9	8.0	4-0	0	Ó	2	Õ	10	12.8
Totals	33-20		711	146-297	.492	21-42	.500	108-16	4.669	97	168	265	8.0	84-0	18	48	21	26	421	12.8

12.1 rebounds. She tied the Class A tournament record with 80 points in leading Pius X to the 2020 title. She earned Class A All-Tournament honors for the second time and was the captain of the All-Nebraska and Super-State teams. She finished with school records of 1,484 and 867 rebounds over 76 games (19.5 ppg, 11.4 rpg). She missed her freshman season (2017-18) with a foot injury. She played for the Nebraska Lasers and was coached by her father Andy.

PERSONAL

The daughter of Andy and Jaime Markowski, Alexis was born July 13, 2003, in Toledo, Ohio. Alexis has two younger sisters, Adison and Ava, and a younger brother, Jake.

Alexis' father, Andy, was a 6-8 forward for the Husker men's basketball team from 1994-95 to 1998-99. He was a two-time team captain (1998, 1999) and was a member of four Nebraska postseason teams, helping the Huskers to the 1998 NCAA Tournament and the 1996 NIT championship. He was a three-time first-team Academic All-Big 12 selection.

A business administration major, Alexis is a twotime Nebraska Scholar-Athlete Honor Roll selection. She was a member of the 2022 Tom Osborne Citizenship Team.

ALEXIS MARKOWSKI big ten conference statistics

Year	G-GS	Min	FG-FGA	Pct.	3P-3PA	Pct.	FT-FTA	Pct.	Off-Def	RebAvg.	PF-D	Α	TO	Blk	ST	Pts-Avg.
2021-22	18-16	444	102-189	.540	15-28	.536	61-93	.656	53-101	154-8.6	48-0	13	23	10	17	280-15.6
2022-23	18-17	478	71-167	.425	11-34	.324	51-82	.622	66-119	185-10.3	52-1	14	40	9	11	204-11.3
2023-24	1-1	28	6-11	.545	0-0	.000	1-2	.500	4-13	17-17.0	2-0	1	3	0	3	13-13.0
Caroor	37-36	950	170-367	122	26-62	110	112-177	438	122-222	354-0 A	102-1	28	66	10	21	/07 ₋ 13 /



- Nebraska Defensive MVP (2023)
- Nebraska Scholar-Athlete Honor Roll (Fall 2022; Spring 2023)
- Tom Osborne Citizenship Team (2023)
- 60 Consecutive Starts at South Dakota
- Two NCAA Tournament Appearances
- NCAA Sweet Sixteen (South Dakota, 2022)
- Summit League All-Newcomer Team (2021)
- Summit League Commissioner's List of Academic Excellence (2022)
- Summit League Academic Honor Roll (2021, 2022)
- No. 67 Player in the Nation (ESPN, 2020)
- No. 19 Guard in the Nation (ESPN, 2020)
- Nebraska Super-State, Lincoln Journal Star (Second Team, 2019, 2020) (Third Team, 2018)
- Nebraska Class A All-State, Lincoln Journal Star First Team (2018, 2019, 2020)
 Honorable Mention (2017)
- Class A All-Tournament Team (2018)

GRADUATE (2023-24)

Maddie Krull returns for her second season as a Husker and fourth year of college basketball in 2023-24. The 5-9 guard from Omaha joins Alexis Markowski and Allison Weidner as Nebraska natives on the NU roster.

Krull missed Nebraska's first three regularseason games after suffering a foot injury in practice Nov. 4. She returned to score five points and grab four rebounds in 21 minutes off the bench against No. 22 Creighton (Nov. 19).

Krull will look to be a major contributor in a talented and experienced Nebraska backcourt again in 2023-24, after earning her bachelor's degree from Nebraska in August of 2023.

JUNIOR (NEBRASKA, 2022-23)

Krull started 24 of Nebraska's final 25 games and helped the Huskers advance to the Postseason WNIT Super 16. She averaged 6.1 points, 2.0 rebounds and 1.8 assists in her first

MADDIE KRULL

5-9 Graduate Guard Omaha, Nebraska (Millard South/South Dakota)

season as a Husker, joining the starting lineup for the first time in Nebraska's first-ever win at No. 20 Maryland (Dec. 4) after Trinity Brady was lost for the season to an injury at No. 9 Virginia Tech (Dec. 1). Krull remained in the starting five throughout the season following a triple-overtime win over No. 20 Kansas (Dec. 21) that included a season-ending injury to starting guard Allison Weidner.

Krull provided a stabilizing presence throughout the season that allowed the Huskers to overcome injuries in the backcourt to Brady, Weidner and fifth-year starter Sam Haiby.

Krull averaged 7.5 points and 2.5 boards in Big Ten play.

Krull opened her Husker career with 18 points, including a career-high-tying four three-pointers, in a win over Omaha (Nov. 7). She hit 7-of-9 shots overall and added two assists in her first college game as a non-starter. She produced her second-highest scoring total of the year with 15 points in a win at Purdue (Jan. 18), when she came off the bench (illness) for the only time in the final 25 games. Krull's three-pointer with 2:47 left helped seal Nebraska's come-from-behind road win.

She put up 14 points on 3-of-5 three-point shooting in Nebraska's run past Penn State (Jan. 11), before adding an impressive effort with 11 points on 5-of-9 shooting in Nebraska's 33-point win at No. 25 Illinois (Feb. 22). It marked NU's largest road victory margin in history over an AP Top 25 opponent. She had 13 points, a seasonhigh five rebounds and three assists at Minnesota (Feb. 15). Krull produced double figures for the

KRULL'S CAREER BESTS

Category T	otal	Game
Points	20	North Dakota St. (2/27/21)
Rebounds	11	Pittsburgh (11/27/21)
Assists	6	Denver (1/3/21)
Steals	3	Five Times, most recent
	3	Rutgers (1/7/23)
Blocks	2	Three Times, most recent
	2	Creighton (12/16/21)
FGA	16	Oral Roberts (3/6/21)
FGM	8	North Dakota St. (2/27/21)
FTA	9	Kansas City (1/9/21)
FTM	5	Three Times, most recent
	5	Pittsburgh (11/27/21)
3-PT FGA	6	Omaha (11/7/22)
3-PT FGM	4	Omaha (11/7/22)
	4	Creighton (12/16/21)

first time in Big Ten play with 11 points, a seasonhigh five rebounds and a career-high-tying three steals at Rutgers (Jan. 7).

Krull finished the season with eight doublefigure scoring efforts, including 10 points in Nebraska's second-round WNIT win over Northern Iowa (March 19).

SOPHOMORE (SOUTH DAKOTA, 2021-22)

Krull started all 35 games for a South Dakota team that advanced to the NCAA Sweet Sixteen. For the season, Krull averaged 6.8 points, 4.0 rebounds, 2.1 assists and 1.3 steals in 31.5 minutes per game.

A tough, talented and versatile guard all over the court, Krull had 13 points, three rebounds

KRULL'S 2023-24 GAME-BY-GAME STATISTICS (NEBRASKA)

				IUla		3-1 t3.						Julius								
Opponent	G-GS	Date	Min	FG-FGA	Pct.	3FG-FGA	Pct.	FT-FTA	Pct.	Off	Def	Tot	Ávg	.PF-FO	Α	TO	Blk	St	Pts	Avg.
Northwestern St.	Did N	lot Play -	Foot ir	njury									•							•
at Wyoming		lot Play -																		
Alcorn State	Did N	lot Play -	Foot ir	njury																
#22 Creighton	1-0	11/19	21	1-2	.500	1-2		2-2	1.000	1	3	4	4.0	4-0	0	0	0	1	5	5.0
vs. Lamar	2-1	11/23	18	0-6	.000	0-4	.000	0-0	.000	0	2	2	3.0	0-0	1	3	0	0	0	2.5
vs. TCU	3-2	11/25	20	1-3	.333	0-2	.000	0-2	.000	1	1	2	2.7	0-0	2	1	0	1	2	2.3
Florida Atlantic	4-3	11/29	23	1-4	.250	1-4	.250	0-0	.000	0	2	2	2.5	2-0	1	0	0	1	3	3.0
Georgia Tech	5-4	12/2	25	1-2	.500	1-2	.500	0-0	.000	0	1	1	2.0	3-0	2	1	1	1	3	2.6
UNCŴ	6-5	12/5	17	1-3	.333	1-3	.333	0-0	.000	0	1	1	1.8	0-0	2	0	0	1	3	2.7
at Michigan State*	7-6	12/9	13	1-2	.500	1-2	.500	0-0	.000	0	1	1	1.7	4-0	0	1	0	0	3	2.7
Totals	7-6		137	6-22	.273	5-19	.263	2-4	.500	2	11	13	1.7	13-0	8	6	1	5	19	2.7

MADDIE KRULL career statistics (south dakota 2020-21 & 2021-22 / nebraska 2022-23, 2023-24)

Year	G-GS	Min	FG-FGA	Pct.	3P-3PA	Pct.	FT-FTA	Pct.	Off-Def	RebAvg.	PF-D	Α	TO	Blk	ST	Pts-Avg.
2020-21	25-25	775	87-235	.370	11-49	.224	45-63	.714	14-80	94-3.8	56-1	59	35	6	26	230-9.2
2021-22	35-35	1,102	85-237	.359	24-78	.308	43-58	.741	27-114	141-4.0	75-1	75	48	13	46	237-6.8
2022-23	33-24	920	70-175	.400	29-90	.322	33-41	.805	9-57	66-2.0	59-0	59	47	3	28	202-6.1
2023-24	7-6	137	6-22	.273	5-19	.263	2-4	.500	2-11	13-1.9	13-0	8	6	1	5	19-2.7
Career	100-90	2,934	248-669	.371	69-236	.292	123-166	.741	52-262	314-3.1	203-2	201	136	23	105	688-6.9

KRULL'S 2023-24 SEASON BESTS

Category To	tal	Game
Points	5	Creighton (11/19/23)
Rebounds	4	Creighton (11/19/23)
Assists	2	Three Times, most recent
	2	UNCW (12/5/23)
Steals	1	Five Times, most recent
	1	UNCW (12/5/23)
Blocks	1	Georgia Tech (12/2/23)
FGA	6	Lamar (11/23/23)
FGM	1	Six Times, most recent
	1	Michigan State (12/9/23)
FTA	2	Creighton (11/19/23)
FTM	2	Creighton (11/19/23)
3-PT FGA	4	Florida Atlantic (11/29/23)
	4	Lamar (11/23/23)
3-PT FGM	1	Five Times, most recent
	1	Michigan State (12/9/23)

and four assists while playing the full 40 minutes in USD's first-round NCAA Tournament victory over Ole Miss.

She added six points, seven rebounds, two assists and three steals to help the Coyotes to a 61-47 upset of No. 7 Baylor (March 20) to propel them to the Sweet Sixteen.

For the season, Krull scored in double figures 10 times, including her first career double-double with 12 points and a career-high 11 rebounds in an overtime win over Pittsburgh (Nov. 27) at the Paradise Jam in the Virgin Islands.

She put up a season-high 16 points to go along with four assists, two rebounds and a career-high two blocked shots in a 73-71 win at Creighton (Dec. 16). Krull also knocked down a career-best four three-pointers on just five attempts against the eventual NCAA Elite Eightqualifying Jays.

She closed her USD career with five points, seven rebounds and an assist in a low-scoring 52-49 loss to No. 12 Michigan in Wichita (March 24)

Off the court, Krull earned a spot on the Summit League Commissioner's List of Academic Excellence, which recognizes student-athletes for having a 3.5 GPA or better in at least their third academic semester. She also claimed her second spot on the Summit League Academic Honor Roll.

FRESHMAN (SOUTH DAKOTA, 2020-21)

A member of the Summit League All-Newcomer Team as a true freshman at South Dakota, Krull helped the Coyotes win the Summit League Tournament title and advance to the 2021 NCAA Tournament.

One of five Coyotes to play in all 25 games, she became the first freshman starter at USD since 2016. Along the way, she ranked fourth on the team by averaging 9.2 points per game, while adding 3.8 rebounds and 2.4 assists per game.

She scored in double figures 13 times, including her first career 20-point game with 20 points in a win over North Dakota State (Feb.

KRULL'S 2022-23 GAME-BY-GAME STATISTICS (NEBRASKA) |---Total---| |---3-Pts.---| |---Rebounds--|

				10 ta		3-1 13:						Juliu								
Opponent	G-GS	Date	Min	FG-FGA	Pct.	3FG-FGA	Pct.	FT-FTA	Pct.	Off	Def	Tot	Áva	.PF-FC) A	TO	Blk	Stl	Pts	Ava.
Omaha	1-0	11/7	21	7-9	.778	4-6	.667	0-0	.000	0	0	0	0.0	2-0	2	1	0	1	18	18.0
Houston Christian	2-0	11/11	16	0-3	.000	0-1	.000	1-2	.500	0	0	0	0.0	3-0	3	1	0	1	1	9.5
at #20 Creighton	3-0	11/15	22	1-2	.500	0-0	.000	0-0	.000	0	2	2	0.7	1-0	2	1	1	1	2	7.0
at Drake	4-0	11/19	20	0-3	.000	0-1	.000	0-0	.000	0	1	1	0.8	1-0	1	1	0	0	0	5.3
Tarleton	5-0	11/22	25	2-5	.400	1-3	.333	0-0	.000	0	0	0	0.6	0-0	1	1	1	0	5	5.2
vs. TAMUCC	6-0	11/25	23	0-4	.000	0-4	.000	0-0	.000	0	3	3	1.0	2-0	5	1	0	0	0	4.3
vs. Mississippi State	7-0	11/26	26	1-2	.500	1-2	.500	0-2	.000	0	1	1	1.0	2-0	0	1	0	0	3	4.1
at #9 Virginia Tech	8-0	12/1	22	2-6	.333	1-2	.500	2-2	1.000	0	3	3	1.3	1-0	1	0	0	1	7	4.5
at #20 Maryland*	9-1	12/4	35	2-8	.250	0-3	.000	2-2	1.000	0	2	2	1.3	1-0	5	1	0	0	6	4.7
Wisconsin*	10-2	12/7	29	0-5	.000	0-3	.000	4-4	1.000	0	2	2	1.4	2-0	5	3	1	2	4	4.6
Samford	11-3	12/10	29	1-6	.167	1-4	.250	0-0	.000	0	0	0	1.3	1-0	5	2	0	1	3	4.5
Wyoming	12-4	12/18	26	1-2	.500	0-0	.000	0-0	.000	0	2	2	1.3	0-0	0	0	0	1	2	4.3
#20 Kansas	13-5	12/21	42	1-2	.500	1-2	.500	0-0	.000	0	3	3	1.5	2-0	1	4	0	2	3	4.2
#14 Michigan*	14-6	12/28	22	0-4	.000	0-3	.000	0-0	.000	1	1	2	1.5	2-0	2	1	0	0	0	3.9
at #4 Indiana*	15-7	1/1	28	1-2	.500	1-1	1.000	0-2	.000	0	1	1	1.5	2-0	1	1	0	1	3	3.8
at Rutgers*	16-8	1/7	33	3-6	.500	1-3	.333	4-4	1.000	2	3	5	1.7	3-0	1	2	0	3	11	4.3
Penn State*	17-9	1/11	26	5-10	.500	3-5	.600	1-1	1.000	0	2	2	1.7	4-0	1	3	0	2	14	4.8
#3 Ohio State*	18-10	1/14	23	1-6	.167	0-3	.000	0-0	.000	1	0	1	1.7	2-0	1	0	0	1	2	4.7
at Purdue*	19-10	1/18	28	6-11	.545	1-4	.250	2-2	1.000	1	2	3	1.7	0-0	1	1	0	2	15	5.2
#11 Maryland*	20-11	1/22	23	2-7	.286	1-5	.200	2-2	1.000	1	1	2	1.8	4-0	2	2	0	1	7	5.3
at #10 lowa*	21-12	1/28	31	5-9	.556	3-5	.600	0-0	.000	0	4	4	1.9	2-0	3	1	0	0	13	5.7
Michigan State*	22-13	2/2	35	1-3	.333	1-3	.333	2-2	1.000	0	2	2	1.9	3-0	5	3	0	2	5	5.6
at Northwestern*	23-14	2/6	28	1-3	.333	1-2	.500	2-2	1.000	0	2	2	1.9	1-0	0	3	0	0	5	5.6
Illinois*	24-15	2/9	22	2-4	.500	1-2	.500	2-3	.667	0	4	4	2.0	3-0	0	2	0	1	7	5.7
at #12 Michigan*	25-16	2/12	25	2-2	1.000	1-1	1.000	0-0	.000	0	2	2	2.0	3-0	0	1	0	0	5	5.6
at Minnesota*	26-17	2/15	37	4-5	.800	1-2	.500	4-4	1.000	1	4	5	2.1	4-0	3	0	0	0	13	5.9
#7 lowa*	27-18	2/18	32	2-5	.400	1-3	.333	0-0	.000	0	2	2	2.1	0-0	2	1	0	0	5	5.9
at #25 Illinois*	28-19	2/22	31	5-9	.556	1-4	.250	0-0	.000	Ĭ	1	2	2.1	3-0	1	1	Õ	Ĭ	11	6.1
Northwestern*	29-20	2/26	29	4-6	.667	1-1	1.000	0-0	.000	1	1	2	2.1	0-0	1	4	0	1	9	6.2
vs. Michigan State#	30-21	3/2	38	1-6	.167	1-5	.200	0-0	.000	0	0	0	2.0	1-0	0	1	0	1	3	6.1
vs. Missouri State\$	31-22		26	2-5	.400	0-1	.000	2-3	.667	Õ	Ĭ	ī	2.0	2-0	ī	Ó	Õ	Ó	6	6.1
vs. Northern Iowa\$	32-23		31	3-9	.333	1-4	.250	3-4	.750	Õ	3	3	2.0	0-0	1	1	Õ	Õ	10	6.2
at Kansas\$	33-24		35	2-6	.333	0-2	.000	0-0	.000	0	2	2	2.0	2-0	2	2	Ō	2	4	6.1
Totals	33-24		920	70-175	.400	29-90	.322	33-41	.805	9	57	66	2.0	59-0	59	47	3	28	202	6.1



MADDIE KRULL conference statistics (summit league, 2020-22 / big ten, 2022-24)

Year	G-GS	Min	FG-FGA	Pct.	3P-3PA	Pct.	FT-FTA	Pct.	Off-Def I	RebAvg.	PF-D	Α	TO	Blk	ST	Pts-Avg.
2020-21	14-14	409	56-134	.418	6-28	.214	25-34	.735	9-40	49-3.5	29-1	33	21	4	16	143-10.2
2021-22	18-18	551	47-120	.392	10-39	.256	21-25	.840	10-49	59-3.3	38-1	40	20	8	24	125-6.9
2022-23	18-17	517	46-105	.438	18-53	.340	25-28	.893	9-36	45-2.5	39-0	34	30	1	17	135-7.5
2023-24	1-1	13	1-2	.500	1-2	.500	0-0	.000	0-1	1-1.0	4-0	1	0	0	0	3-3.0
Career	51-50	1,490	150-361	.416	35-122	.287	71-87	.816	28-126	154-3.0	110-2	108	71	13	57	406-8.0

27). She also put up 15 points on three other occasions during Summit League action.

Krull made an instant impact by scoring 12 points on 6-of-9 shooting in her first collegiate game in a loss to No. 1 South Carolina (Nov. 28). She had 14 points and a season-best eight rebounds in a win over Oral Roberts (Feb. 21). She also went viral with an ankle-breaker highlight that was twice featured in NCAA's Top 5 plays. She ranked second among the Coyotes with 59 assists, including a season-high six against Denver (Jan. 3).

Off the court, Krull earned a spot on the Summit League Academic Honor Roll.

HIGH SCHOOL

A top-100 recruit in the ESPN rankings, Krull was ranked No. 67 overall in the high school senior class of 2020.

A four-time all-state honoree, Krull was All-Metro Conference and was on the All-Metro Conference Tournament team

Krull finished her career at Millard South ranked No. 2 in school history with 1,312 points. She also set the Millard South record with 430 career assists and 304 steals.

She averaged 15 points, 4.5 rebounds, 5.5 assists and 5.0 steals per game as a senior for the Patriots in 2019-20. She averaged a high school career-best 15.5 points per contest as a junior.

As a sophomore in 2018, Krull scored 30 points in a Class A state semifinal win over Lincoln East.

Krull also powered the All-Nebraska Attack to a fifth-place finish at the 2019 Under Armor National Tournament.

A standout in the classroom as well, Krull was an Academic All-State selection and a National Honor Society member. She was also a two-time recipient of Millard South's all-around student award.

Krull also accumulated enough college credit to earn an associate degree along with her high school diploma.

PERSONAL

The daughter of Keven and Brenda Krull, Maddie earned her bachelor's degree as a child, youth and family studies major at Nebraska in August of 2023. She is pursuing a master's degree in the same field. She earned spots on the Nebraska Scholar-Athlete Honor Roll in both the fall and spring semesters of 2022-23. She was also a member of the 2023 Tom Osborne Citizenship Team.

Krull earned spots on the Summit League Honor Roll in 2021 and 2022, and was a member of the Summit League Commissioner's List of Academic Excellence in 2022.

She was also recruited by Colorado State, Drake and Wichita State out of Millard South High School.

KRULL'S 2021-22 GAME-BY-GAME STATISTICS (SOUTH DAKOTA)

				Total		3-Pts	-			Re	boun	ds								
Opponent	G-GS	Date	Min	FG-FGA	Рct.	3FG-FGA	Pct.	FT-FTA	Pct.	Off	Def	Tot	Avg	.PF-FC) A	TO	Blk	Stl	Pts	Avg.
Oklahoma	1-1	11/9	37	1-13	.077	0-1	.000	2-2	1.000	3	6	9	9.0	2-0	3	2	0	1	4	4.0
vs. South Carolina	2-2	11/13	24	0-4	.000	0-0	.000	0-2	.000	0	1	1	5.0	2-0	0	1	0	3	0	2.0
at Drake	3-3	11/15	33	2-5	.400	1-3	.333	0-0	.000	0	3	3	4.3	2-0	2	3	0	1	5	3.0
at Briar Cliff	4-4	11/18	23	4-5	.800	3-3	1.000	2-2	1.000	0	3	3	4.0	0-0	4	3	2	1	13	5.5
vs. Northwestern	5-5	11/25	38	1-6	.167	0-2	.000	0-0	.000	0	5	5	4.2	3-0	3	2	0	1	2	4.8
vs. Texas A&M	6-6	11/26	33	2-8	.250	1-1	1.000	0-0	.000	3	4	7	4.7	1-0	0	1	0	0	5	4.8
vs. Pittsburgh	7-7	11/27	33	3-8	.375	1-4	.250	5-8	.625	4	7	11	5.6	2-0	0	1	0	2	12	5.9
Wichita State	8-8	12/4	37	2-8	.250	0-2	.000	0-0	.000	1	4	5	5.5	2-0	4	3	0	2	4	5.6
Bradley	9-9	12/6	30	2-9	.222	1-5	.200	1-1	1.000	0	4	4	5.3	1-0	3	0	1	2	6	5.7
Valparáiso	10-10	12/10	36	3-7	.429	0-1	.000	2-2	1.000	0	3	3	5.1	3-0	0	1	0	2	8	5.9
at Creighton	11-11	12/16	37	6-9	.667	4-5	.800	0-0	.000	0	2	2	4.8	3-0	4	1	2	1	16	6.8
at Oral Robers	12-12	12/20	25	4-7	.571	0-1	.000	2-2	1.000	1	3	4	4.8	4-0	4	0	1	1	10	7.1
at Kansas City	13-13	12/22	38	2-9	.222	0-2	.000	1-1	1.000	1	1	2	4.5	2-0	1	2	0	2	5	6.9
North Dakotá	14-14	12/30	31	3-4	.750	1-2	.500	0-0	.000	1	5	6	4.6	2-0	2	0	0	2	7	6.9
North Dakota St.	15-15	1/1	30	1-4	.250	0-3	.000	0-0	.000	0	3	3	4.5	0-0	0	0	1	1	2	6.6
South Dakota St.	16-16	1/8	27	0-2	.000	0-2	.000	0-0	.000	0	1	1	4.3	3-0	4	4	1	0	0	6.2
at Denver	17-17	1/13	25	5-8	.625	2-4	.500	2-2	1.000	1	2	3	4.2	1-0	2	1	0	2	14	6.6
at Omaha	18-18	1/15	35	2-7	.286	1-3	.333	2-2	1.000	1	0	1	4.1	3-0	0	1	0	3	7	6.7
Western Illinois	19-19	1/20	33	4-9	.444	1-3	.333	4-6	.667	1	3	4	4.1	2-0	2	1	1	3	13	7.0
St. Thomas	20-20	1/22	34	5-9	.556	1-2	.500	4-4	1.000	0	1	1	3.9	2-0	2	2	1	1	15	7.4
at North Dakota St.	21-21	1/27	37	4-10	.400	2-4	.500	2-3	.667	1	3	4	3.9	1-0	4	1	1	2	12	7.6
at North Dakota	22-22	1/29	38	3-7	.429	1-1	1.000	3-4	.750	0	4	4	3.9	2-0	5	3	1	1	10	7.7
at South Dakota St.	23-23	2/5	33	2-7	.286	1-1	1.000	0-0	.000	0	3	3	3.9	2-0	2	1	0	1	5	7.6
Omaha	24-24	2/10	36	4-9	.444	0-3	.000	0-0	.000	1	4	5	3.9	1-0	0	3	1	2	8	7.6
Denver	25-25	2/12	32	4-11	.364	0-1	.000	1-1	1.000	0	6	6	4.0	1-0	5	0	0	2	9	7.7
at St. Thomas	26-26	2/17	21	0-2	.000	0-1	.000	0-0	.000	0	2	2	3.9	5-1	3	0	0	0	0	7.4
Kansas City	27-27		30	3-7	.429	0-1	.000	0-0	.000	1	4	5	4.0	0-0	2	0	0	1	6	7.3
Oral Roberts	28-28		29	1-5	.200	0-2	.000	0-0	.000	1	4	5	4.0	4-0	0	1	0	0	2	7.1
at Western Illinois	29-29	2/28	18	0-3	.000	0-3	.000	0-0	.000	0	0	0	3.9	3-0	2	0	0	0	0	6.9
vs. Western Illinois	30-30	3/5	27	3-7	.429	0-2	.000	0-0	.000	3	1	4	3.9	2-0	2	2	0	1	6	6.9
vs. Kansas City	31-31	3/7	28	2-5	.400	1-2	.500	0-0	.000	0	2	2	3.8	4-0	2	1	0	0	5	6.8
vs. South Dakota St.	32-32	3/8	36	0-3	.000	0-0	.000	2-4	.500	2	4	6	3.9	4-0	1	2	0	0	2	6.7
vs. Ole Miss\$	33-33	3/18	40	5-12	.417	1-3	.333	2-3	.667	0	3	3	3.8	1-0	4	0	0	1	13	6.8
at Baylor\$	34-34	3/20	26	1-4	.250	0-1	.000	4-5	.800	0	7	7	3.9	3-0	2	2	0	3	6	6.8
vs. Michigan\$	35-35	3/26	32	1-4	.250	1-4	.250	2-4	.500	1	6	7	4.0	2-0	1	3	0	0	5	6.8
Totals	35-35		1,102	85-237	.359	24-78	.308	43-58	.741	27	114	141	4.0	75-1	75	48	13	46	237	6.8

KRULL'S 2020-21 GAME-BY-GAME STATISTICS (SOUTH DAKOTA)

				lotal-		3-Pts				Re	boun	ıds								
Opponent	G-GS	Date	Min	FG-FGA	Р́ct.	3FG-FGA	Pct.	FT-FTA	Pct.	Off	Def	Tot	Avg	.PF-FO	Α	TO	Blk	Stl	Pts .	Avg.
vs. South Carolina	1-1	11/28	31	6-9	.667	0-2	.000	0-1	.000	0	1	1	1.0	4-0	2	2	0	1	12	12.0
vs. Gonzaga	2-2	11/30	33	2-6	.333	0-1	.000	1-2	.500	0	2	2	1.5	3-0	0	2	1	1	5	8.5
Lipscomb	3-3	12/6	23	4-7	.571	2-3	.667	1-3	.333	0	6	6	3.0	0-0	1	0	0	0	11	9.3
at Wichita State	4-4	12/10	34	0-5	.000	0-1	.000	2-2	1.000	0	3	3	3.0	3-0	2	0	0	1	2	7.5
at Bradley	5-5	12/17	39	0-9	.000	0-2	.000	1-2	.500	0	3	3	3.0	3-0	5	2	0	0	1	6.2
at Oklahóma	6-6	12/20	38	2-6	.333	0-1	.000	2-5	.400	2	3	5	3.3	3-0	4	2	0	2	6	6.2
Midland	7-7	12/30	27	3-9	.333	0-1	.000	4-4	1.000	1	6	7	3.9	1-0	1	1	1	1	10	6.7
Denver	8-8	1/2	23	1-5	.200	0-2	.000	0-0	.000	0	1	1	3.5	1-0	3	3	2	1	2	6.1
Denver	9-9	1/3	25	1-7	.143	0-2	.000	0-0	.000	0	1	1	3.2	2-0	6	0	0	1	2	5.7
at Kansas City	10-10	1/8	24	3-7	.429	0-0	.000	0-0	.000	0	1	1	3.0	0-0	2	0	0	1	6	5.7
at Kansas City	11-11	1/9	32	5-8	.625	0-1	.000	5-9	.556	0	1	1	2.8	3-0	0	0	0	0	15	6.5
at Western Illinois	12-12	1/22	29	7-11	.636	0-0	.000	1-1	1.000	1	4	5	3.0	2-0	4	2	0	1	15	7.3
at Western Illinois	13-13	1/23	39	2-9	.222	0-1	.000	1-2	.500	0	3	3	3.0	1-0	2	4	0	1	5	7.1
at South Dakota St.	14-14	2/5	33	4-9	.444	0-2	.000	0-0	.000	1	6	7	3.3	0-0	0	1	0	2	8	7.1
at South Dakota St.	15-15	2/6	34	4-7	.571	1-3	.333	0-0	.000	1	3	4	3.3	4-0	5	2	1	0	9	7.3
at North Dakota	16-16	2/13	28	5-12	.417	1-3	.333	4-4	1.000	0	4	4	3.4	2-0	0	2	0	2	15	7.8
at North Dakota	17-17	2/14	38	3-11	.273	0-3	.000	5-6	.833	2	1	3	3.4	2-0	3	5	1	1	11	7.9
Oral Roberts	18-18	2/20	31	4-11	.364	0-2	.000	2-2	1.000	1	3	4	3.4	2-0	3	1	0	2	10	8.1
Oral Roberts	19-19	2/21	30	5-13	.385	0-2	.000	4-4	1.000	1	7	8	3.6	3-0	2	1	0	2	14	8.4
North Dakota St.	20-20	2/27	26	8-15	.533	1-3	.333	3-5	.600	0	3	3	3.6	2-0	1	0	0	2	20	9.0
North Dakota St.	21-21	2/28	18	4-9	.444	3-4	.750	0-1	.000	2	2	4	3.6	5-1	2	0	0	0	11	9.0
vs. Oral Roberts	22-22	3/6	33	4-16	.250	0-3	.000	4-4	1.000	1	4	5	3.7	4-0	2	1	0	0	12	9.2
vs. North Dakota St.	23-23	3/8	35	4-10	.400	1-2	.500	4-4	1.000	0	5	5	3.7	1-0	2	2	0	1	13	9.3
vs. Omaha	24-24	3/9	36	3-10	.300	1-1	1.000	1-2	.500	0	4	4	3.8	3-0	3	0	0	1	8	9.3
vs. Oregon\$	25-25	3/22	36	3-14	.214	1-4	.250	0-0	.000	1	3	4	3.8	2-0	4	2	0	2	7	9.2
Totals			775	87-235	.370	11-49	.224	45-63	.714	14	80	94	3.8	56-1	59	35	6	26	230	9.2



- Nebraska Scholar-Athlete Honor Roll (Fall 2022; Spring 2023)
- Tom Osborne Citizenship Team (2023)
- U.S. Under 16 National Basketball Team (FIBA Americas Championship, August 2021)
- No. 32 Basketball Recruit in the Nation (ESPN, 2022)
- U.S. Under 19 National Volleyball Team (Pan American Cup, Gold, July 2022)
- U.S. Under 18 National Volleyball Team (FIVB U18 World Championships, September 2021)
- No. 2 Volleyball Recruit in the Nation (Prep Volleyball, 2023)
- AVCA High School All-American (Third Team, 2021)
- Utah High School Player of the Year (2021)
- AVCA Phenom List (2020, 2021)

SOPHOMORE (2023-24)

Maggie Mendelson plans to rejoin the Nebraska women's basketball team following the completion of the 2023 volleyball season.

The 6-5 center/forward from Ogden, Utah has helped the Husker volleyball program to a Big Ten championship, a No. 1 overall seed in the NCAA Tournament and a trip to the NCAA Sweet Sixteen.

She had two kills in the win over Omaha in Volleyball Day at Nebraska inside Memorial Stadium, which drew a women's sports record 92,003 fans on Aug. 30.

Mendelson practiced with the women's basketball team until July before switching her focus full time to volleyball. She did not make the trip with the Husker basketball team to Greece in early August. She did travel with the volleyball team to Brazil earlier in the summer.

FRESHMAN (2022-23)

Mendelson joined the Nebraska basketball team on the court prior to semester break in December, after competing for the Husker volleyball team during the fall. Mendelson made an instant impact in her college basketball debut by scoring nine points on perfect shooting while

MAGGIE MENDELSON 44

6-5 Sophomore Center/Forward Ogden, Utah (Fremont)

adding three blocks in a 66-39 win over eventual Mountain West Conference runner-up and WNIT qualifier Wyoming (Dec. 18).

She played an even bigger role in her second game, just missing a double-double with nine points, nine rebounds and two blocks in 17 minutes off the bench in Nebraska's 85-79 3OT win over No. 20 Kansas (Dec. 21), which went on to win the Postseason WNIT championship.

Over 22 games as a true freshman, Mendelson averaged 2.0 points and 2.2 rebounds per game while adding 14 total blocked shots on the season. She contributed four points and three rebounds in Nebraska's Big Ten win over Penn State (Jan. 11). Mendelson also had four points, a rebound and a blocked shot in a Big Ten road win at Northwestern (Feb. 6).

Mendelson capped the regular season with one of her best efforts, scoring four points to go with six rebounds, a block and a steal in just nine minutes in a Husker victory over Northwestern (Feb. 26). She closed the year with two points, three rebounds and a pair of steals at Kansas in the WNIT Super 16.

Mendelson, who spent the fall with the Husker volleyball team, won gold medals for U.S. age group national teams in both basketball and volleyball before competing as a Husker. She spent time training with the Nebraska basketball team in the summer of 2022 after graduating from Fremont High School in Utah a year early. She won gold for the U.S. Under 19 National Volleyball Team at the Pan American Cup.

In the summer of 2021, Mendelson won gold on the U.S. Under 16 National Basketball Team at the FIBA Americas Championship.

HIGH SCHOOL

As a basketball player at Fremont High School, Mendelson led the Silverwolves to the 2021 state championship with a perfect 26-0 record as a sophomore in 2021. She averaged 14.3 points, 8.9 rebounds, 1.6 assists, 1.5 steals and 1.9 blocks. She collected 15 points and 14 rebounds in the state title game.

In her final high school season, Mendelson led the Silverwolves to the 2022 UHSAA/

MENDELSON'S CAREER BESTS

Category Total Game Kansas (12/21/22) Points Wyoming (12/18/22) Kansas (12/21/22) Rebounds Assists lowa (1/28/23) Steals Kansas (3/23/23) Iowa (1/28/23) Wyoming (12/18/22) **Blocks** 3 **FGA** Northwestern (2/6/23) FGM Five Times, most recent Northwestern (2/26/23) FTA 8 Kansas (12/21/22) FTM Kansas (12/21/22) Wyoming (12/18/22) 3-PT FGA Three Times, most recent Northwestern (2/26/23) 3-PT FGM Ω None

Mountain America Girls Basketball State Championship game by averaging 17.5 points and 9.1 rebounds over 26 games. In the state title game, Mendelson had 25 points and six steals in a 67-65 double-overtime loss to Lone Peak at BYU (March 5). Fremont finished 24-3.

Mendelson had 14 points and seven boards in a state semifinal win over Westlake (March 3), after putting up 19 points and 15 rebounds in a victory over Bingham (March 1).

As a freshman, Mendelson averaged 8.0 points, 5.6 rebounds, 0.7 assists, 0.3 steals and 1.6 blocks per game.

She was also a three-time letterwinner in volleyball and passed the 1,000 career kills milestone in two and a half years. In 2021, Mendelson had 407 kills on .294 hitting with 59 aces and earned third-team AVCA All-America and first-team All-Region 1 honors. She was the Utah Gatorade High School Player of the Year.

As a sophomore, Mendelson was an outside hitter who helped Fremont to third place at the state tournament and a Region 1 championship. She had 417 kills on .312 hitting and earned 6A first-team all-state recognition by the Deseret News, Region 1 Most Valuable Player and All-Area MVP by the Standard-Examiner.

Opponent	G-GS Date	Min	FG-FGA	Pct.	3FG-FGA	Pct.	FT-FTA	Pct.	Off I	Def Tot	Avg. Pl	F-FO A	TO	Blk	Stl P	ts Ava.
Northwestern St.	Did Not Play	 Nebras 	ka Volleyl	oall							_					_
at Wyoming	Did Not Play	 Nebras 	ka Volleýl	oall												
Alcorn State	Did Not Play	- Nebras	ka Volleýl	oall												
#22 Creighton	Did Not Play															
vs. Lamar	Did Not Play															
vs. TCU	Did Not Play															
Florida Atlantic	Did Not Play	 Nebras 	ka Volleýl	oall												
Georgia Tech	Did Not Play	 Nebras 	ka Volleýl	oall												
UNCW	Did Not Play	 Nebras 	ka Volleyl	oall												
at Michigan State*	Did Not Play															
Totals	0-0	0	0-0	000	0-0	000	0-0	000	0 () ()	0.0 0-	0 0	0	0	0 0	0.0

MAGGIE MENDELSON career statistics

Year	G-GS	Min	FG-FGA	Pct.	3P-3PA	Pct.	FT-FTA	Pct.	Off-Def R	ebAvg.	PF-D	Α	TO	Blk	ST	Pts-Avg.
2022-23	22-0	161	16-42	.381	0-3	.000	11-22	.500	9-39	48-2.2	30-1	4	18	14	8	43-2.0
2023-24	0-0	0	0-0	.000	0-0	.000	0-0	.000	0-0	0-0.0	0-0	0	0	0	0	0-0.0
Career	22-0	161	16-42	.381	0-3	.000	11-22	.500	9-39	48-2.2	30-1	4	18	14	8	43-2.0

Category Ic	otal	Game
Points	0	None
Rebounds	0	None
Assists	0	None
Steals	0	None
Blocks	0	None
FGA	0	None
FGM	0	None
FTA	0	None
FTM	0	None
3-PT FGA	0	None
3-PT FGM	0	None

She hit .387 as a freshman for the Region 1 champion Silverwolves while finishing with 369 kills and 101 blocks. She was a top-20 finalist for Prep Volleyball's National Freshman of the Year and earned a spot on the special mention list for high school All-Americans. In July 2020, Prep Volleyball slotted her No. 2 on its Top 150 list.

Mendelson was named to the 25 Underclassmen to Watch List (2021) by Volleyball Magazine, the AVCA's Phenom List (2020, 2021) and Prep Volleyball's Frosh 59. She played club volleyball for the Utah Hive, which won the Triple Crown SLC tournament and took third at the Red Rock Rave.

"When recruiting opened back up after a year and a half, Maggie's club tournament in Salt Lake City was the first place I went," Nebraska Volleyball Coach John Cook said. "Maggie is a special talent, an elite competitor and a multisport athlete, which we love here at Nebraska. Coach Williams and I presented a great plan for her to succeed in both sports, and that's one of the reasons she decided to come here.'

PERSONAL

The daughter of Phil and Jenny Mendelson, Maggie carried a 4.0 grade-point average while taking a full load of AP and honors classes at Fremont High School. She was a member of the honor society and academic all-state. She is majoring in environmental science and earned spots on the Nebraska Scholar-Athlete Roll in the fall and spring semesters of 2022-23.

She was also a member of the 2023 Tom Osborne Citizenship Team.

Phil and Jenny Mendelson were both basketball players at Weber State. Maggie has an older brother and an older sister.

"I chose Nebraska because of the relationship I have built with the coaches," Mendelson said. "They believe I can play both sports, and I appreciate the tradition of those programs at Nebraska."

Since 2000, four student-athletes -- Greichaly Cepero, Laura Pilakowski, Alicia Ostrander and Allie Havers -- have been on the rosters for both volleyball and basketball at Nebraska. Volleyball All-Americans Cepero and Pilakowski were starters in both sports in the same season (2002-03). Havers, a two-year starter on the basketball team (2015-16, 2016-17) later played for the volleyball team in its indoor (2017) and beach (2018) seasons.

MENDELSON'S 2023-24 SEASON BESTS MENDELSON'S 2022-23 GAME-BY-GAME STATISTICS (NEBRASKA)

				IULa		3-1 13					venor									
Opponent	G-GS	Date	Min	FG-FGA	Pct.	3FG-FGA	Pct.	FT-FTA	Pct.	Off	Def :	Tot	Ávq	.PF-FO	Α	TO	Blk	Stl	Pts	Avg.
Omaha		11/7	0	0-0	.000	0-0	.000	0-0	.000	0	0 (0	0.0	0-0	0	0	0	0	0	0.0
Houston Christian		11/11	0	0.0	.000	0-0	.000	0-0	.000	0	0 (0	0.0	0-0	0	0	0	0	0	0.0
at #20 Creighton		11/15	0	0.0	.000	0-0	.000	0-0	.000	0	0 (0	0.0	0-0	0	0	0	0	0	0.0
at Drake		11/19	0	0.0	.000	0-0	.000	0-0	.000	0	0 (0	0.0	0-0	0	0	0	0	0	0.0
Tarleton		11/22	0	0.0	.000	0-0	.000	0-0	.000	0	0 (0	0.0	0-0	0	0	0	0	0	0.0
vs. TAMUCC		11/25	Ó	0.0	.000	0-0	.000	0-0	.000	Ó	0 (Ó	0.0	0-0	Ó	0	Ó	Ó	Ó	0.0
vs. Mississippi State		11/26	Ó	0.0	.000	0-0	.000	0-0	.000	Ó	0 (Ó	0.0	0-0	Ó	0	Ó	Ó	Ó	0.0
at #9 Virginia Tech		12/1	0	0.0	.000	0-0	.000	0-0	.000	0	0 (0	0.0	0-0	0	0	0	0	0	0.0
at #20 Maryland		12/4	0	0.0	.000	0-0	.000	0-0	.000	0	0 (0	0.0	0-0	0	0	0	0	0	0.0
Wisconsin '		12/7	0	0-0	.000	0-0	.000	0-0	.000	0	0 (0	0.0	0-0	0	0	0	0	0	0.0
Samford		12/10	0	0-0	.000	0-0	.000	0-0	.000	0	0 (0	0.0	0-0	0	0	0	0	0	0.0
Wyoming	1-0	12/18	10	2-2	1.000	0-0	.000	5-5	1.000	0	3 :	3	3.0	1-0	0	2	3	0	9	9.0
#20 Kansas	2-0	12/21	17	2-4	.500	0-0	.000	5-8	.625	2	7 '	9	6.0	2-0	0	1	2	0	9	9.0
#14 Michigan	3-0	12/28	10	1-3	.333	0-1	.000	0-1	.000	0	1 '	1	4.3	5-1	0	2	2	0	2	6.7
at #4 Indiana	4-0	1/1	8	1-1	1.000	0-0	.000	0-0	.000	1	2 :	3	4.0	2-0	0	2	1	0	2	5.5
at Rutgers	5-0	1/7	12	2-4	.500	0-0	.000	0-2	.000	0	2	2	3.6	4-0	0	1	1	0	4	5.2
Penn State	6-0	1/11	12	2-5	.400	0-0	.000	0-0	.000	0	3 :	3	3.5	1-0	1	1	0	0	4	5.0
#3 Ohio State	7-0	1/14	5	1-4	.250	0-1	.000	0-0	.000	0	1 '	1	3.1	0-0	1	0	0	1	2	4.6
at Purdue	8-0	1/18	7	0-2	.000	0-0	.000	0-0	.000	0	1	1	2.9	1-0	0	1	0	0	0	4.0
#11 Maryland	9-0	1/22	10	0-0	.000	0-0	.000	0-2	.000	0	2 :	2	2.8	1-0	0	2	0	0	0	3.6
at #10 lowa	10-0	1/28	4	0-0	.000	0-0	.000	0-0	.000	Ŏ	1	1	2.6	2-0	2	0	0	2	0	3.2
Michigan State	11-0	2/2	3	0-1	.000	0-0	.000	0-0	.000	0	0 (0	2.4	0-0	Ŏ	Õ	0	0	Ó	2.9
at Northwestern	12-0	2/6	8	2-6	.333	0-0	.000	0-0	.000	1	Ď,	1	2.3	2-0	Ŏ	0	Ŏ	1	4	3.0
Illinois	13-0	2/9	4	0-0	.000	0-0	.000	0-0-	.000	Ŏ	0 (0	2.1	1-0	Ŏ	1	Ü	0	0	2.8
at #12 Michigan	14-0	2/12	4	0-1	.000	0-0	.000	0-0	.000	Ŭ	1 ,	ı	2.0	1-0	0	2	0	0	0	2.6
at Minnesota	15-0 16-0	2/15 2/18	ļ	0-0 0-0	.000	0-0 0-0	.000	0-0 0-2	.000	U		0 2	1.9	1-0 0-0	0	Ů.	1	0	0	2.4
#7 lowa at #25 Illinois	17-0	2/10	2	0-0	.000	0-0	.000	1-2	.000	١		3	1.9	0-0	0	Ŭ	2	0	1	2.2
	18-0	2/26	9	2-4	.000 .500	0-0	.000	0-0	.500	2		ა 6	1.9	2-0	0	1	1	1	4	2.2
Northwestern	19-0	3/2	0+	0-0	.000	0-1	.000	0-0	.000	0		0	2.2	1-0	0	1	ľ	0	0	2.2
vs. Michigan State vs. Missouri State	20-0	3/15	7	0-0	.000	0-0	.000	0-0	.000	0		4	2.1	3-0	0	1	1	0	0	2.2
vs. Northern Iowa	21-0	3/15	10	0-0	.000	0-0	.000	0-0	.000	0		2	2.2	0-0	ň	Ų	0	1	ñ	2.0
at Kansas	22-0	3/19	11	1-3	.333	0-0	.000	0-0	.000	2		2	2.1	0-0	0	0	0	2	2	2.0
Totals	22-0	3123	161	16-42	.381	0-0	.000	11-22	.500	9		3 48	2.2	30-1	4	18	14	8	43	2.0
TOTAL	22-0		101	10 72	.001	0 0	.000	11.72	.500	,	٠,		2.2	00-1		. 0	17	J		2.0



MAGGIE MENDELSON big ten conference statistics

Year	G-GS	Min	FG-FGA	Pct.	3P-3PA	Pct.	FT-FTA	Pct.	Off-Def R	ebAvg.	PF-D	Α	TO	Blk	ST	Pts-Avg.
2022-23	16-0	107	11-32	.344	0-3	.000	1-9	.111	5-22	27-1.7	23-1	4	13	8	5	23-1.4
2023-24	0-0	0	0-0	.000	0-0	.000	0-0	.000	0-0	0-0.0	0-0	0	0	0	0	0-0.0
Career	16-0	107	11-32	.344	0-3	.000	1-9	.111	5-22	27-1.7	23-1	4	13	8	5	23-1.4



2023-24 Nebraska Women's Basketball Combined Team Statistics All games

Page 1/1 **as of Dec 10, 2023**

Game Records

Record	Overall	Home	Away	Neutral
ALL GAMES	8-2	5-1	2-0	1-1
CONFERENCE	1-0	0-0	1-0	0-0
NON-CONFERENCE	7-2	5-1	1-0	1-1

Score by Periods

Team	1st	2nd	3rd	4th	ОТ	тот
Nebraska	205	188	214	208	0	815
Opponents	149	141	147	151	0	588

Team Box Score

N.a	o. Player			Tota	ı	3-Poi	nt	F-Thr	ow		Rebo	unds										
NO.	Player	GP-GS	MIN	AVG	FG-FGA	FG%	3FG-3FGA	3FG%	FT-FTA	FT%	OFF	DEF	TOT	AVG	PF	DQ	Α	то	BLK	STL	PTS	AVG
40	MARKOWSKI, Alexis	10-10	272:06	27.2	63-118	.534	4-23	.174	38-53	.717	34	69	103	10.3	19	0	7	17	3	8	168	16.8
1	SHELLEY, Jaz	10-9	278:45	27.9	42-107	.393	20-60	.333	33-39	.846	7	31	38	3.8	18	0	49	19	3	17	137	13.7
22	POTTS, Natalie	10-10	236:13	23.6	49-75	.653	6-19	.316	18-23	.783	21	33	54	5.4	29	0	6	14	10	7	122	12.2
0	WHITE, Darian	10-10	279:28	27.9	34-78	.436	3-13	.231	25-41	.610	19	40	59	5.9	17	0	44	22	1	10	96	9.6
21	STEWART, Annika	2-0	31:21	15.7	5-15	.333	3-9	.333	5-6	.833	1	9	10	5.0	7	0	0	4	2	0	18	9.0
14	HAKE, Callin	10-1	167:52	16.8	23-52	.442	14-29	.483	11-12	.917	2	30	32	3.2	13	0	22	15	1	6	71	7.1
2	NISSLEY, Logan	10-0	161:16	16.1	22-51	.431	15-40	.375	6-7	.857	6	16	22	2.2	13	0	9	6	1	5	65	6.5
12	PETRIE, Jessica	10-0	125:13	12.5	24-40	.600	4-13	.308	10-18	.556	5	15	20	2.0	11	0	4	6	1	2	62	6.2
32	COLEY, Kendall	10-0	163:05	16.3	11-18	.611	6-10	.600	3-4	.750	8	16	24	2.4	17	0	12	9	4	4	31	3.1
42	KRULL, Maddie	7-6	137:13	19.6	6-22	.273	5-19	.263	2-4	.500	2	10	12	1.7	12	0	8	6	1	5	19	2.7
15	MORIARTY, Kendall	10-4	147:27	14.7	11-31	.355	2-12	.167	2-2	1.000	4	9	13	1.3	17	0	17	9	1	3	26	2.6
Tea	am										21	23	44					2				
Tot	tal	10	2000		290-607	.478	82-247	.332	153-209	.732	130	301	431	43.1	173	0	178	129	28	67	815	81.5
Op	ponents	10	2000		210-589	.357	54-224	.241	114-159	.717	101	217	318	31.8	188	6	103	138	27	53	588	58.8

Team Statistics

	NEBR	OPI
Scoring	815	588
Points per game	81.5	58.8
Scoring margin	+22.7	-
Field goals-att	290-607	210-589
Field goal pct	.478	.357
3 point fg-att	82-247	54-224
3-point FG pct	.332	.241
3-pt FG made per game	8.2	5.4
Free throws-att	153-209	114-159
Free throw pct	.732	.717
F-Throws made per game	15.3	11.4
Rebounds	431	318
Rebounds per game	43.1	31.8
Rebounding margin	+11.3	-
Assists	178	103
Assists per game	17.8	10.3
Turnovers	129	138
Turnovers per game	12.9	13.8
Turnover margin	+0.9	
Assist/turnover ratio	1.4	0.7
Steals	67	53
Steals per game	6.7	5.3
Blocks	28	27
Blocks per game	2.8	2.7
Winning streak	4	-
Home win streak	3	-
Attendance	30011	6654
Home games-Avg/Game	6-5002	2-3327
Neutral site-Avg/Game	-	2-268

Team Results

eam Results				
Date	Opponent		Score	Att.
11/06/2023	Northwestern St.	W	90-42	7065
11/10/2023	at Wyoming	W	71-52	3460
11/14/2023	Alcorn	w	79-32	3917
11/19/2023	Creighton	L	74-79	6604
11/23/2023	vs Lamar University	w	75-61	283
11/25/2023	vs TCU	L	81-88	252
11/29/2023	Fla. Atlantic	W	77-53	3897
12/02/2023	Georgia Tech	W	80-72	4578
12/05/2023	UNCW	W	108-35	3950
12/09/2023	at Michigan St.	W	80-74	3194





2023-24 Nebraska Women's Basketball Combined Team Statistics In Conference games

Page 1/1 as of Dec 10, 2023

Game Records

Record	Overall	Home	Away	Neutral
ALL GAMES	1-0	0-0	1-0	0-0
CONFERENCE	1-0	0-0	1-0	0-0
NON-CONFERENCE	0-0	0-0	0-0	0-0

Score by Periods

Team	1st	2nd	3rd	4th	ОТ	тот
Nebraska	21	22	17	20	0	80
Opponents	19	20	13	22	0	74

Team Box Score

NI.	Diaman				Tot	al	3-Poi	nt	F-Th	row		Rebo	ound	s								
NO.	Player	GP-GS	MIN	AVG	FG-FGA	FG%	3FG-3FGA	3FG%	FT-FTA	FT%	OFF	DEF	тот	AVG	PF	DQ	Α	то	BLK	STL	PTS	AVG
40	MARKOWSKI, Alexis	1-1	28:22	28.4	6-11	.545	0-0	.000	1-2	.500	4	13	17	17.0	2	0	1	3	0	3	13	13.0
1	SHELLEY, Jaz	1-1	34:40	34.7	2-10	.200	1-7	.143	6-6	1.000	1	6	7	7.0	3	0	9	4	0	0	11	11.0
12	PETRIE, Jessica	1-0	11:38	11.6	5-7	.714	1-2	.500	0-0	.000	0	0	0	0.0	0	0	0	1	0	0	11	11.0
22	POTTS, Natalie	1-1	24:48	24.8	4-8	.500	0-1	.000	2-3	.667	2	3	5	5.0	3	0	1	3	2	0	10	10.0
14	HAKE, Callin	1-0	15:56	15.9	3-6	.500	3-5	.600	0-0	.000	0	0	0	0.0	2	0	2	0	0	0	9	9.0
0	WHITE, Darian	1-1	32:46	32.8	3-9	.333	0-1	.000	3-6	.500	1	5	6	6.0	4	0	5	5	1	0	9	9.0
32	COLEY, Kendall	1-0	17:37	17.6	3-3	1.000	2-2	1.000	0-0	.000	1	2	3	3.0	1	0	1	3	0	1	8	8.0
2	NISSLEY, Logan	1-0	12:01	12.0	1-2	.500	1-1	1.000	0-0	.000	1	1	2	2.0	0	0	0	1	0	0	3	3.0
42	KRULL, Maddie	1-1	12:30	12.5	1-2	.500	1-2	.500	0-0	.000	0	1	1	1.0	4	0	0	1	0	0	3	3.0
15	MORIARTY, Kendall	1-0	09:42	9.7	1-3	.333	1-2	.500	0-0	.000	1	0	1	1.0	1	0	1	2	0	1	3	3.0
Tea	m										3	1	4					1				
Tot	al	1	200		29-61	.475	10-23	.435	12-17	.706	14	32	46	46.0	20	0	20	24	3	5	80	80.0
Op	ponents	1	200		27-67	.403	4-27	.148	16-22	.727	10	20	30	30.0	15	0	16	12	5	12	74	74.0

Team Statistics

	NEBR	OPF
Scoring	80	74
Points per game	80.0	74.0
Scoring margin	+6.0	-
Field goals-att	29-61	27-67
Field goal pct	.475	.403
3 point fg-att	10-23	4-27
3-point FG pct	.435	.148
3-pt FG made per game	10.0	4.0
Free throws-att	12-17	16-22
Free throw pct	.706	.727
F-Throws made per game	12.0	16.0
Rebounds	46	30
Rebounds per game	46.0	30.0
Rebounding margin	+16.0	-
Assists	20	16
Assists per game	20.0	16.0
Turnovers	24	12
Turnovers per game	24.0	12.0
Turnover margin	-12.0	-
Assist/turnover ratio	0.8	1.3
Steals	5	12
Steals per game	5.0	12.0
Blocks	3	5
Blocks per game	3.0	5.0
Winning streak	1	-
Home win streak	0	-
Attendance	0	3194
Home games-Avg/Game	0-0	1-3194
Neutral site-Avg/Game	-	0-0

Team Results

Date	Opponent		Score	Att.
12/09/2023	at Michigan St.	W	80-74	3194





2023-24 Nebraska Women's Basketball Category Leaders All games

Page 1/3 as of Dec 10, 2023

Points

##	Player	G	Pts	Pts/G
40	Markowski, Alexis	10	168	16.8
1	Shelley, Jaz	10	137	13.7
22	Potts, Natalie	10	122	12.2
0	White, Darian	10	96	9.6
14	Hake, Callin	10	71	7.1
2	Nissley, Logan	10	65	6.5
12	Petrie, Jessica	10	62	6.2
32	Coley, Kendall	10	31	3.1
15	Moriarty, Kendall	10	26	2.6
42	Krull, Maddie	7	19	2.7
21	Stewart, Annika	2	18	9.0

Field Goal Percentage

i ici	leid doar Fercentage							
##	Player	FG	Att	Pct				
22	Potts, Natalie	49	75	.653				
32	Coley, Kendall	11	18	.611				
12	Petrie, Jessica	24	40	.600				
40	Markowski, Alexis	63	118	.534				
14	Hake, Callin	23	52	.442				
0	White, Darian	34	78	.436				
2	Nissley, Logan	22	51	.431				
1	Shelley, Jaz	42	107	.393				
15	Moriarty, Kendall	11	31	.355				
21	Stewart, Annika	5	15	.333				
42	Krull, Maddie	6	22	.273				

3-Point FG Percentage

##	Player	3FG	Att	Pct
32	Coley, Kendall	6	10	.600
14	Hake, Callin	14	29	.483
2	Nissley, Logan	15	40	.375
1	Shelley, Jaz	20	60	.333
21	Stewart, Annika	3	9	.333
22	Potts, Natalie	6	19	.316
12	Petrie, Jessica	4	13	.308
42	Krull, Maddie	5	19	.263
0	White, Darian	3	13	.231
40	Markowski, Alexis	4	23	.174
15	Moriarty, Kendall	2	12	.167

Scoring Average

##	Player	G	Pts	Pts/G
40	Markowski, Alexis	10	168	16.8
1	Shelley, Jaz	10	137	13.7
22	Potts, Natalie	10	122	12.2
0	White, Darian	10	96	9.6
21	Stewart, Annika	2	18	9.0
14	Hake, Callin	10	71	7.1
2	Nissley, Logan	10	65	6.5
12	Petrie, Jessica	10	62	6.2
32	Coley, Kendall	10	31	3.1
42	Krull, Maddie	7	19	2.7
15	Moriarty, Kendall	10	26	2.6

Field Goal Attempts

##	Player	G	Att	Att/G
40	Markowski, Alexis	10	118	11.8
1	Shelley, Jaz	10	107	10.7
0	White, Darian	10	78	7.8
22	Potts, Natalie	10	75	7.5
14	Hake, Callin	10	52	5.2

Field Goals Made

##	Player	G	Made	Made/G
40	Markowski, Alexis	10	63	6.3
22	Potts, Natalie	10	49	4.9
1	Shelley, Jaz	10	42	4.2
0	White, Darian	10	34	3.4
12	Petrie, Jessica	10	24	2.4

3-Point FG Attempts

##	Player	G	Att	Att/G
1	Shelley, Jaz	10	60	6.0
2	Nissley, Logan	10	40	4.0
14	Hake, Callin	10	29	2.9
40	Markowski, Alexis	10	23	2.3
22	Potts, Natalie	10	19	1.9

3-Point FG Made

##	Player	G	Made	Made/G
1	Shelley, Jaz	10	20	2.0
2	Nissley, Logan	10	15	1.5
14	Hake, Callin	10	14	1.4
22	Potts, Natalie	10	6	0.6
32	Coley, Kendall	10	6	0.6



2023-24 Nebraska Women's Basketball Points-rebounds-assists All games



1	7	9,00		0	-	7	12	14	15	21	22	32	40	42
Opponent		ם ס	×	ITE, DARI S	WHITE, DARI SHELLEY, JA!	NISSLEY,LO P	ETRIE, JES	HAKE, CALLI	MORIARTY,K	STEWART, AN	POTTS,NATA	COLEY, KEND	MARKOWSKI,	KRULL, MADD
Northwestern St.	11/06/2023 90-42)-42	×	13-9-4	17-5-6	3-4-0	7-3-0	12-4-3	2-2-3	13-7-0	10-5-1	0-2-2	13-8-2	DNP
at Wyoming	11/10/2023 7.	71-52 \	*	11-4-2	15-4-7	0-1-0	2-3-1	6-1-0	0-1-3	2-3-0	15-2-0	0-3-1	17-13-0	DNP
Alcorn	11/14/2023 79	79-32	≥	6-5-3	3-0-0	10-1-1	8-6-1	14-7-2	6-1-3	DNP	7-11-0	5-7-3	20-9-0	DNP
Creighton	11/19/2023 74	74-79		13-10-2	7-1-5	3-1-1	2-3-1	2-9-2	2-1-1	DNP	16-4-1	0-1-0	24-5-1	5-4-0
vs Lamar University	11/23/2023 7	75-61	>	8-9-5	17-4-1	3-3-1	2-0-0	5-1-1	2-2-1	DNP	22-3-0	0-1-2	16-5-0	0-2-1
vs TCU	11/25/2023 8:	81-88		16-7-2	17-4-0	11-1-2	2-0-0	0-1-1	2-1-1	DNP	0-0-9	8-1-0	14-14-1	2-2-2
Fla. Atlantic	11/29/2023 7	77-53	*	5-2-8	9-2-2	3-2-0	0-0-6	11-3-4	5-1-2	DNP	12-12-0	2-3-2	18-10-1	3-1-1
Georgia Tech	12/02/2023 80	80-72	>	4-3-7	22-1-8	11-2-0	5-1-0	2-4-3	0-0-0	DNP	13-4-2	5-1-0	15-10-1	3-1-2
UNCW	12/05/2023 10	108-35 \		11-4-6	19-10-11	18-5-4	11-4-1	10-5-4	4-3-2	DNP	11-8-1	3-2-1	18-12-0	3-1-2
at Michigan St.	12/09/2023 80	80-74	×	9-6-5	11-7-9	3-2-0	11-0-0	9-0-5	3-1-1	DNP	10-2-1	8-3-1	13-17-1	3-1-0



NEBRASKA RADIO & TV ROSTER



Darian White 5-6, Graduate, Guard Boise, Idaho



Jaz Shelley 5-9, Graduate, Guard Moe, Australia



Logan Nissley 6-0, Freshman, Guard Bismarck, North Dakota



Allison Weidner 5-10, Junior, Guard Humphrey, Nebraska



Jessica Petrie 6-2, Freshman, Forward Gold Coast, Australia



Callin Hake 5-8, Sophomore, Guard Victoria, Minnesota



Kendall Moriarty 6-1, Junior, Guard Wheaton, Illinois



Annika Stewart 6-3, Senior, Forward Minneapolis, Minnesota



Natalie Potts 6-2, Freshman, Forward O'Fallon, Missouri



Kendall Coley 6-2, Junior, Forward Minneapolis, Minnesota



Alexis Markowski 6-3, Junior, Center Lincoln, Nebraska



Maddie Krull 5-9, Graduate, Guard Omaha, Nebraska



Maggie Mendelson 6-5, Sophomore, Center Ogden, Utah



Jace Henderson Director of Player Development Second Season



Amanda Hart Director of Operations Eighth Season



Eddie Praley Video Coordinator First Season



Julian Assibey Assistant Coach First Season



Tandem Mays Assistant Coach Eighth Season



Jessica Keller Assistant Coach Second Season



Amy Williams Head Coach Eighth Season