

NEBRASKA BASKETBALL 2023-24 GAME NOTES

Huskers Radio Network

GAME 23

 OPPONENT:
 AT NO. 14/14 ILLINOIS

 DATE:
 SUNDAY, FEB. 4

 TIPOFF:
 5:31 P.M.

 LOCATION:
 CHAMPAIGN, ILL.

 ARENA:
 STATE FARM CENTER

GAME AT A GLANCE



Illinois Fighting Illini





Big Ten Network

Play-by-Play: Dave Revsine NETWORK Analyst:..... Robbie Hummel

Kent Pavelka

... Jake Muhleisen

2023-24 SCHEDULE

Date	AP Rk.	Opponent	TV/Online	Time
Nov. 6		Lindenwood	B1G+	W 84-52
Nov. 9		Florida A&M	B1G+	W, 81-54
Nov. 13		Rider (Cornhusker Classic)	BTN	W, 64-50
Nov. 15		Stony Brook (Cornhusker Classic)	B1G+	W, 84-63
Nov. 18		vs. Oregon State	Peacock	W, 84-63
Nov. 22		Duquesne (Cornhusker Classic)	BTN	W, 89-79
Nov. 26		Cal State Fullerton	B1G+	W, 85-72
Dec. 3		No. 15 Creighton	FS1	L, 60-89
Dec. 6		at Minnesota *	BTN	L, 65-76
Dec. 10		Michigan State *	BTN	W, 77-70
Dec. 17		at Kansas State	Big 12 Now (ESPN	l+) W, 62-46
Dec. 20		North Dakota	B1G+	W, 83-75
Dec. 29		South Carolina State	B1G+	W, 91-62
Jan. 3		Indiana *	BTN	W, 86-70
Jan. 6		at No. 21 Wisconsin *	BTN	L, 72-88
Jan. 9		No. 1 Purdue *	Peacock	W, 88-72
Jan. 12		at Iowa *	BTN	L, 76-94
Jan. 17		at Rutgers*	BTN	L, 82-87 (OT)
Jan. 20		Northwestern *	BTN	W, 75-69
Jan. 23		Ohio State *	Peacock	W, 83-69
Jan. 27		at Maryland *	BTN	L, 51-73
Feb. 1		No. 6 Wisconsin *	BTN	W, 80-72 (OT)
Feb. 4		at No. 14 Illinois *	BTN	5:30 p.m.
Feb. 7		at Northwestern *	BTN	8 p.m.
Feb. 10		Michigan *	BTN	5:30 p.m.
Feb. 17		Penn State *	BTN	11 a.m.
Feb. 21		at Indiana *	BTN	7:30 p.m.
Feb. 25		Minnesota *	BTN	5:30 p.m.
Feb. 29		at Ohio State *	FS1	5:30 p.m.
March 3		Rutgers *	BTN	5:30 p.m.
March 10		at Michigan *	BTN	11 a.m.
March 13-1		at Big Ten Tournament	TBA	TBA
*-Big Ten Cor	nference (Game; Home games are in red and bold		

ON THE AIR

Radio: Sunday's game will be carried on the Huskers Radio Network with Kent Pavelka and Jake Muhleisen on the call, including KLIN (1400 AM) in Lincoln, KXSP (590 AM) in Omaha and KRVN (880 AM) in Lexington and will also be available on Huskers.com and the Huskers app. The pregame show begins an hour before tipoff.

TV/Online: Sunday's game will be on BTN with Dave Revsine and Robbie Hummel on the call. It will also be available online on the Fox Sports app.

HUSKERS LOOK FOR BACK-TO-BACK WINS OVER RANKED TEAMS

The Nebraska men's basketball team has a golden opportunity to make a push up the Big Ten standings this weekend, as the Huskers travel to No. 14/14 (AP/ Coaches) Illinois on Sunday. The tipoff from the State Farm Center in Champaign is set for 5:30 p.m. and the game will be televised on BTN and available on the Huskers Radio Network.

Nebraska (16-6, 6-5 Big Ten) comes off an 80-72 overtime win over No. 6 Wisconsin on Thursday. The Huskers rallied from a 19-point deficit to force overtime and then outscored the Badgers, 13-5, in the extra period. C.J. Wilcher scored 16 of his career-high 22 points in the second half, while Rienk Mast and Brice Williams combined for 10 points in the overtime period.

The win was NU's second over a top-10 team in the last month, as the Huskers knocked off then No. 1 Purdue on Jan. 9. It marks the first time since 2013-14 that Nebraska has knocked off two top-10 teams in the same season.

Wilcher has emerged as a frontrunner for Big Ten Sixth Man of the Year, averaging 9.7 points per game while shooting over 52 percent from the field and 48 percent from 3-point range. Over the last five contests, he is averaging 14.8 points per game while shooting 58 percent from both the field and 3-point line. He has reached double figures in each of the last five contests.

Nebraska enters the weekend in fifth place in the Big Ten race, just a half game between fourth-place Northwestern, which hosts the Huskers on Wednesday night in Evanston. Sunday's game is a Quad 1 opportunity for the Huskers and a chance to pick up their first Big Ten road win.

Illinois (16-5, 7-3 Big Ten) comes off an 87-75 win over Ohio State on Tuesday evening. Terrance Shannon Jr. and Marcus Domask had 23 points apiece as the Illini shot 51 percent, including 7-of-17 from 3-point range. Ty Rodgers also added a double-double with 13 points and 10 rebounds.



Prior to Thursday's comeback win over No. 6 Wisconsin, AP Top 10 teams had won 1,458 consecutive games when leading by 16+ points at halftime. The last such loss by an AP Top 10 team before Thursday was by No. 6 Kentucky at Mississippi State on Jan. 5, 2002. (h/t OptaSTATS)

2023-24 ROSTER AT A GLANCE

No	Name	Pos.	Ht.	Wt.	Yr.	Hometown	GP/GS	MPG	PPG	RPG	APG	BPG	SPG
0	C.J. Wilcher	G	6-5	214	Jr.	Plainfield, N.J.	22/2	18.7	9.7	1.7	1.09	0.3	0.6
1	Sam Hoiberg	G	6-0	183	So.	Lincoln, Neb.	22/0	19.5	3.9	3.0	1.59	0.1	1.1
2	Ramel Lloyd Jr.	G	6-6	210	RFr.	Woodland Hills, Calif.	-/-						
3	Brice Williams	G	6-7	213	Jr.	Huntersville, N.C.	22/22	28.7	13.3	5.6	2.64	0.7	1.1
4	Juwan Gary	F	6-6	221	Jr.	Columbia, S.C.	16/9	25.2	11.5	5.7	1.19	0.9	1.1
5	Ahron Ulis	G	6-3	190	Jr.	Chicago, Ill.	-/-						
9	Jarron Coleman	G	6-5	213	Sr.	Indianapolis, Ind.	11/0	12.6	2.5	1.8	2.4	0.1	0.3
10	Jamarques Lawrence	G	6-3	182	So.	Plainfield, N.J.	22/22	24.6	5.9	3.5	2.8	0.00	0.8
11	Eli Rice	G	6-8	213	Fr.	Gallatin, Tenn.	17/0	9.9	4.2	1.6	0.4	0.2	0.2
15	Blaise Keita	F	6-11	257	Jr.	Bamako, Republic of Mali	-/-						
21	Matar Diop	F	6-10	213	Fr.	Dakar, Senegal	12/0	4.5	0.8	0.9	0.3	0.2	0.2
24	Jeff Grace	G	6-3	197	So.	Elmhurst, III.	7/0	2.1	0.9	0.3	0.1	0.0	0.0
30	Keisei Tominaga	G	6-2	179	Sr.	Moriyama Nagoya Aichi, Japan	20/20	24.9	13.1	2.0	1.1	0.0	1.0
31	Cale Jacobsen	G	6-4	200	Fr.	Ashland, Neb.	12/0	3.6	0.8	0.3	0.3	0.0	0.1
35	Henry Burt	F	6-7	217	Fr.	Omaha, Neb.	4/0	1.8	0.5	0.5	0.0	0.0	0.0
51	Rienk Mast	F	6-10	248	Jr.	Groningen, Netherlands	20/20	31.0	13.6	8.4	3.1	0.4	0.4
53	Josiah Allick	F	6-8	231	Sr.	Lincoln, Neb.	21/15	23.4	6.8	4.9	1.3	0.4	0.6

2023-24 NEBRASKA BASKETBALL ROSTER

No.	VL	Name	Pos.	Ht.	Wt.	Yr.	Hometown	Previous School	X/Twitter	Instagram
0	**	C.J. Wilcher	G	6-5	214	Jr.	Plainfield, N.J.	Xavier	@CJWilcher	cj_wilcher
1	*	Sam Hoiberg	G	6-0	183	So.	Lincoln, Neb.	Pius X	@samhoiberg	samhoiberg
2		Ramel Lloyd Jr.	G	6-6	204	RFr.	Woodland Hills, Calif.	Sierra Canyon	@ramellloyd22	ramellloydd
3		Brice Williams	G	6-7	213	Jr.	Huntersville, N.C.	Charlotte	@ bgotit_	blavissh
4	*	Juwan Gary	F	6-6	215	Jr.	Columbia, S.C.	Alabama	@takflight24	wanwitdabutter
5		Ahron Ulis	G	6-3	190	Jr.	Chicago, Ill.	lowa	@AhronUlis	ahron1_
9		Jarron Coleman	G	6-5	213	Sr.	Indianapolis, Ind.	Ball State	@jarron_coleman	frontl1neboog
10	*	Jamarques Lawrence	G	6-3	183	So.	Plainfield, N.J.	Roselle Catholic	@JLawrence10_	rf.jaymar
11		Eli Rice	G	6-8	213	Fr.	Gallatin, Tenn.	IMG Academy	@iamelirice	iamelirice
15	*	Blaise Keita	F	6-11	257	Jr.	Bamako, Republic of Mali	Coffeyville Community College	@Blaisekeita15	blaise.keita
21		Matar Diop	F	6-10	213	Fr.	Dakar, Senegal	Keystone Athletic Academy	@dmatar832	deerfam_21
24	*	Jeffrey Grace III	G	6-3	197	So.	Elmhurst, Ill.	Arizona State	@JeffreyGracell1	jg3is23
30	**	Keisei Tominaga	G	6-2	179	Sr.	Moriyama Nagoya Aichi, Japan	Ranger College	@KeiseiTominaga	keisei.kbz30
31		Cale Jacobsen	G	6-4	200	RFr.	Ashland, Neb.	Ashland-Greenwood	<pre>@calejacobsen_</pre>	calejacobsen_
35		Henry Burt	F	6-7	216	RFr.	Omaha, Neb.	Elkhorn South	@HenryBurt15	henryburt0
51		Rienk Mast	F	6-10	248	Jr.	Groningen, Netherlands	Bradley		rienk_mast
53		Josiah Allick	F	6-8	231	Sr.	Lincoln, Neb.	New Mexico	@allick_josiah	josiahallick

2023-24 NEBRASKA BASKETBALL COACHING STAFF

PRONUNCIATION GUIDE

Name	Pronunciation
Josiah Allick	AL-ick
Matar Diop	MA-tar JOPE (as in hope)
Blaise Keita	Blaze KAY-ta
Juwan Gary	Juh-WAHN
Rienk Mast	
Keisei Tominaga	Kay-say Toe-me-nawga
Ahron Ulis	
C.J. Wilcher	WILL-chur

Fred Hoiberg, fifth season (Iowa State, 1995) Assistant Coaches Adam Howard, second season (Western Kentucky, 2008)

Nate Loenser, third season (lowa State, 2002) Ernie Zeigler, second season (Cleary, 1994)

Support Staff

Head Coach

Director of Men's Basketball Strength & Conditioning:Kurt JosephDir. of Basketball Strategies & Business Operations:Luca VirgilioAssistant Director of Basketball Operations:Sheryl BurbaDirector of Player Development:Emmanuel TVideo Coordinator:Michael BanRecruiting Coordinator:Padyn BordaGraduate Managers:Nihilo Ibarra

Athletic Trainer: Team Nutritionist: Sports Psychologist: NAPL Director: Equipment Manager: Kurt Joseph Luca Virgilio Sheryl Burbach Emmanuel Tommy Michael Bania Padyn Borders Nihilo Ibarra, Justin Moore, Joey St. Pierre Andrew McCabe Jake Blattner Heather Kiefer Matt Thome Pat Norris

HUSKERS RADIO NETWORK



KENT PAVELKA

- Is in his 37th season of calling Husker men's basketball
 Called NU basketball for two stretches from 1974-1996
- before returning to play-by-play duties full time in 2006-07 • Called his 1,000th Husker basketball game in 2018-19
- Six-time Nebraska Sportscaster of the Year who was inducted into the Nebraska Broadcasters Hall of Fame in 2019



JAKE MUHLEISEN

- Is in his sixth season as full-time color analyst after serving in a part-time basis for five seasons
- Was a four-year starter at guard for Nebraska from 2002-05
- Three-year team captain and started 98 games in his career
- Served as a graduate assistant at Creighton from 2005-07

City	Station	Frequency
Ainsworth	KBRB	1400 AM
Alliance	KCOW	1400 AM
Beatrice	KWBE	1450 AM
Broken Bow	KBBN	95.3 FM
Chadron	KCSR	610 AM
Columbus	KJSK	
Cozad	KAMI	1580 AM
Fairbury	KGMT	1310 AM
Falls City	KTNC	1230 AM
Fremont	KFMT	105.5 FM
Grand Island	KRGI	1430 AM
Hastings	KHAS	1230 AM
Hastings	KLIQ	94.5 FM
Holdrege	KUVR	1380 AM
Imperial	KADL	102.9 FM
Kearney	KGFW	1340 AM
Lexington	KRVN	880 AM
Lincoln	KLIN	1400 AM
Lincoln	KLIN	99.3 FM
McCook	KSWN	93.9 FM

McCook	KZMC	102.1 FM
Nebraska City	KNCY	1600 AM
Norfolk	KNEN	94.7 FM
North Platte	KODY	1240 AM
Omaha	KXSP	590 AM
Scottsbluff	KNEB	
Scottsbluff	KNEB	
Sidney	KSID	1340 AM
		1600 AM
		103.9 FM

Also available nationwide on Huskers.com and the Huskers App.

PROBABLE STARTERS VS. ILLINOIS (BASED ON LAST GAME)



#10 JAMARQUES LAWRENCE | G | SO. | 6-3 | 185 | PLAINFIELD, N.J.

2023-24 Averages: PPG: 5.9 | RPG: 3.5 | APG: 2.8

Worth Noting: Finished with four points and four assists in 18 minutes vs. Wisconsin...Tied his career high with six assists vs. OSU...Finished with 10 points, five boards and three assists vs. Northwestern...Totaled 12 points, three assists and four steals vs. Indiana...Totaled 14 points and three assists in NU's win over North Dakota... Scored a career-high 16 points and grabbed seven boards at Minnesota...Finished with 11 points and a career-high six assists vs. Cal State Fullerton...Started last 12 games in 2022-23 season...Starred at Roselle (N.J.) Catholic, helping the school to a 29-3 record, a state title and a top-10 national finish in 2021-22...Earned first-team all-state honors as a senior, averaging 15.9 points, 5.0 rebounds and 3.5 assists per game.

Career Bests: Pts: 16 | Reb: 9 | Ast: 6 (2x) | Bl: 1 (4x) | St: 4




#30 KEISEI TOMINAGA | G | JR. | 6-2 | 179 | MORIYAMA NAGOYA AICHI, JAPAN

2023-24 Averages: PPG: 13.1 | **RPG**: 2.0 | **APG**: 1.1 | **SPG**: 1.0

Worth Noting: Held to just two points against No. 6 Wisconsin...Finished with 14 points, including seven in the final three minutes, and a career-high six boards vs. Northwestern...41 career double-figure games and 13 20+ games...Totaled 19 points, including five 3-pointers, and four assists vs. No. 1 Purdue..Scored a season-high 28 points vs. Indiana...Totaled 17 points on five FG attempts (5-5 FG, 3-3 from 3pt, 4-4 FT) against Cal St. Fullerton... Preseason All-Big Ten selection...Averaged 13.1 ppg while shooting 50% from the field and 40% from 3-point range in 2022-23...Posted a career-high 30 points vs. Penn State..Saw action in 30 games in 2021-22, averaging 5.7 points per game...Averaged 16.3 ppg at Ranger College, helping the school to the NJCAA semifinals in 2021.

Career Bests: Pts: 30 | Reb: 6 | Ast: 4 (2x) | Stl: 5



#3 BRICE WILLIAMS | G | JR. | 6-7 | 213 | HUNTERSVILLE, N.C.

2023-24 Averages: PPG: 13.3 | **RPG**: 5.6 | **APG**: 2.6

Worth Noting: Grad transfer who reached double figures 17 times in 2023-24...Totaled 17 points and nine boards vs. Wisconsin...Led NU with 22 points along with six boards at Rutgers...Dished out a career high nine assists along with 11 rebounds and nine points vs. No. 1 Purdue...Totaled 15 points, six rebounds and four steals vs. Indiana...Scored a season-high 25 points vs. Oregon State...Was a second-team Conference USA pick in 2022-23, averaging 13.8 ppg and 5.3 rpg...MVP of the CBI (16.3 ppg, 7.8 rpg, 3.0 apg)...Two-time all-district pick who averaged 21.2 ppg as a senior at Hopewell (N.C.) High School...Father (Henry) scored a school-record 2,382 points at Charlotte and is a member of the school's Hall of Fame.

Career Bests (includes Charlotte): Pts: 32 | Reb: 13 | Ast: 9 | Stl: 4



#53 JOSIAH ALLICK | F | SR. | 6-8 | 231 | LINCOLN, NEB.

2023-24 Averages: PPG: 6.8 | RPG: 4.9 | APG: 1.2

Worth Noting: Seven double-figure games this season...Had three points and four boards vs. Wisconsin... Scored a season-high 15 points vs. Northwestern...Led NU with 14 points on 5-of-6 shooting at Iowa... Tallied 12 points, seven boards and five assists vs. Duquesne...Spent 2022-23 at New Mexico, where he averaged 8.4 ppg and 7.3 rpg and was 2nd in the Mountain West in rebounding....Played three years at UMKC, earning honorable-mention all-Summit League honors in 2020-21...Lincoln native played at North Star High School...His mother (Colleen Ziegelbein), father (Melvin Allick) and stepfather (Bill Ziegelbein) were collegiate athletes...younger sister (Bekka) is the starting middle blocker for the NU volleyball team.

Career Bests (includes UMKC/UNM): Pts: 29 | Reb: 18 | Ast: 5 (3x) | Stl: 3 | Bl: 3 (2x)



#51 RIENK MAST | F | JR. | 6-10 | 248 | GRONINGEN, NETHERLANDS

2023-24 Averages: PPG: 13.6 | **RPG**: 8.4 | **APG**: 3.1

Worth Noting: Totaled 20 points and eight boards vs. No. 6 Wisconsin...Three 20-point games and 13 double-figure efforts in 2023-24...Leads NU with five double-doubles...Scored a career-high 34 points, including 6-of-8 from 3-point range, and 10 boards vs. OSU...Tallied 18 points vs. No. 1 Purdue...Shined at K-State with 19 points and 12 caroms...Posted 20 points and a season-high 16 rebounds against FAMU... Spent the summer with the Netherlands National Team...Earned All-Missouri Valley Conference honors in '22 & '23 at Bradley...Earned first-team All-MVC honors in '22-23, leading Bradley in both scoring (13.8 ppg) and rebounding (8.0 rpg)...Led the MVC in rebounding in 2021-22 at 8.4 rpg and chipped in 11.6 ppg.

Career Bests (includes Bradley): Pts: 34 | Reb: 17 | Ast: 6 (2x) | Stl: 3 (3x) | Bl: 3 (2x)

NEBRASKA BASKETBALL

NATIONAL POLLS

ASS	SOCIATED PRE	ESS (JAN.	29)	
No	Team (1st)	Record	Points	Prev.
1	UConn (48)	18-2	1559	1
2	Purdue (14)	19-2	1517	2
3	North Carolina	17-3	1441	3
4	Houston (1)	18-2	1396	4
5	Tennessee	15-4	1328	5
6	Wisconsin	16-4	1135	13
7	Duke	15-4	1066	12
8	Kansas	16-4	1051	7
9	Marquette	15-5	1025	14
10	Kentucky	15-4	1018	6
11	Arizona	15-5	915	9
12	Iowa State	16-4	869	23
13	Creighton	16-5	741	17
14	Illinois	15-5	717	10
15	Texas Tech	16-3	713	20
16	Auburn	16-4	631	8
17	Utah State	18-2	596	18
18	Baylor	14-5	404	15
19	New Mexico	18-3	387	25
20	Florida Atlantic	17-4	321	22
21	Dayton	16-3	294	16
22	BYU	15-5	283	21
23	Oklahoma	15-5	247	11
24	Alabama	14-6	240	NR
25	TCU	15-5	215	NR

Others receiving votes: South Carolina 108, San Diego St. 95, Memphis 48, Northwestern 32, Mississippi 30, Texas 10, Colorado St. 10, Saint Mary's 9, Indiana St 5, Boise St. 5, Richmond 4, Gonzaga 4, Virginia 3, McNeese St. 2, Appalachian St 1.

USA TODAY COACHES (JAN. 29)

No	Team (1st)	Record	Points	Prev.
1	UConn (23)	18-2	766	1
2	Purdue (8)	19-2	746	2
3	North Carolina	17-3	710	3
4	Houston	18-2	680	4
5	Tennessee	15-4	658	5
6	Wisconsin	16-4	593	10
7	Duke	15-4	512	12
8	Kentucky	15-4	510	6
9	Kansas	16-4	503	8
10	Marquette	15-5	454	15
11	Iowa State	16-4	408	18
12	Arizona	15-5	405	9
13	Creighton	16-5	367	16
14	Illinois	15-5	359	11
15	Texas Tech	16-3	340	21
16	Auburn	16-4	331	6
17	Utah State	18-2	258	20
18	Baylor	14-5	188	14
19	Dayton	16-3	166	17
20	New Mexico	18-3	162	25
21	BYU	15-5	159	19
22	Alabama	14-6	147	NR
23	Florida Atlantic	17-4	122	24
24	Oklahoma	15-5	106	13
25	TCU	15-5	99	NR

Others receiving votes: San Diego State 67; Ole Miss 57; South Carolina 46; Gonzaga 38; Memphis 26; Northwestern 23; Colorado State 14; Indiana State 13; Texas 11; Grand Canyon 9; Saint Mary's 5; Virginia 4; McNeese State 4; App State 4; Seton Hall 2; Cornell 2; Princeton 1;

BIG TEN STANDINGS (AS OF FEB. 3) B1G Pct. Overall Pct. Team Purdue 9-2 .818 20-2 .909 Wisconsin 8-2 .800 16-5 .762 7-3 .700 .762 Illinois 16-5 Northwestern 6-4 .600 15-6 .714 Nebraska 6-5 .545 16-6 .727 5-5 .500 13-8 .619 Indiana Maryland 5-5 .500 13-8 .619 Michigan State 5-5 .500 13-8 .619 Minnesota 4-5 .444 13-7 .650 4-6 .400 12-9 .571 lowa Penn State 4-6 .400 10-11 .476 Ohio State 3-7 .300 13-8 .619 Rutgers 2-7 .222 10-10 .500

2-8

.200

7-14

.333

Time

This Week in the Big Ten Contest

Michigan

Date

Jan. 28	Purdue 68, Rutgers 60	
Jan. 30	Illinois 87, Ohio State 75 Michigan State 81, Michigan 62 Indiana 74, Iowa 68	
Jan. 31	Illinois 87, Ohio State 75 Michigan State 81, Michigan 62	
Feb. 1	Nebraska 80, Wisconsin 72	
Feb. 2	Ohio State at Iowa	6 p.m.
Feb. 3	Penn State at Indiana	11 a.m
	Northwestern at Minnesota	1 p.m.
	Rutgers at Michigan	3 p.m.
	Maryland at Michigan State	4:30 p.m.
Feb. 4	Purdue at Wisconsin	Noon
	Nebraka at Illinois	5:30 p.m.
Feb. 6	Rutgers at Maryland	5:30 p.m.
	Indiana at Ohio State	6 p.m.
	Michigan State at Minnesota	8 p.m.
Feb. 7	Wisconsin at Michigan	6 p.m.
	Nebraska at Northwestern	8 p.m.
Feb. 8	Iowa at Penn State	6 p.m.
Feb. 10	Wisconsin at Rutgers	11 a.m.
	Illinois at Michigan State	1 p.m.
	Maryland at Ohio State	3 p.m.
	Michigan at Nebraska	5:30 p.m.
	Indiana at Purdue	7 p.m.
Feb. 11	Penn State at Northwestern	Noon
	Minnesota at Iowa	2 p.m.
Feb. 13	Michigan at Illiois	7 p.m.
	Ohio State at Wisconsin	8 p.m.
Feb. 14	Michigan State at Penn State	5:30 p.m.
	Iowa at Maryland	7:30 p.m.
Feb. 15	Northwestern at Rutgers	5:30 p.m.
	Minnesota at Purdue	7:30 p.m.

Nebraska Cornhuskers 2023-24 Team Statistics (Record: 16-6, 6-5 Big Ten) Category Nebraska OPP SCORING 1702 1545 774 Points per game 70.2 +7.1 Scoring margin FIELD GOALS-ATT 579-1286 558-1384 Field goal pct .450 .403 3 POINT FG-ATT 210-579 193-583 3-point FG pct .363 .331 9.5 8.8 3-pt FG made per game FREE THROWS-ATT 334-445 236-342 Free throw pct .751 .690 10.7 F-Throws made per game 15.2 REBOUNDS 841 806 Rebounds per game 38.2 36.6 Rebounding margin +1.6 ASSISTS 347 294 15.8 Assists per game 13.4 TURNOVERS 251 252 11.4 11.5 Turnovers per game +0.0Turnover margin Assist/turnover ratio 1.4 1.2 STEALS 144 143 Steals per game 6.5 6.5 BLOCKS 62 78 Blocks per game 2.8 3.5

ABOUT ILLINOIS

Brad Underwood is in his seventh year at Illinois after previous coaching stops at Oklahoma State and Stephen F. Austin. Underwood guided the Illini to three straight NCAA Tournament appearance and look to be on track for another NCAA bid in 2024. The Illini returned three starters from a team that won 20 games last year, including All-Big Ten performer Terrence Shannon Jr.

Illinois went 9-2 in non-conference action, including a neutral-site win over Florida Atlantic, and enters the weekend in third place in the Big Ten standings, one game behind Wisconsin for second in the conference race.

Illinois averages 82.3 points per game and has four players averaging double-figures. Shannon paces the Illini with 20.1 ppg while transfer Marcus Domask is at 15.5 ppg while dishing out a team-high 3.4 assists per game. As a team, the Illini hit 8.3 points per game and have six players with at least 20 3-pointers. Illinois also excels on the glass, out-rebounding opponents by 9.4 rebounds per game to rank second in the Big Ten.

Series History: Illinois leads the all-time series, 21-8, over Nebraska in a series that dates back to 1921. Nebraska is 6-14 against Illinois since joining the Big Ten, and the Illini have won seven straight meetings. Nebraska has won once in Champaign since joining the Big Ten, a 76-67 win on Jan. 16, 2016. Prior to Nebraska joining the conference in 2011-12, the Huskers and Illini had played only once since 1976 - a 100-73 Husker victory in the 1990 San Juan Shootout.

Last Meeting: Sam Griesel had a game-high 21 points, but a second-half cold spell proved costly in Nebraska's 72-56 loss at Illinois on Jan. 31, 2023. Nebraska used a 9-0 run to take a 50-48 lead after a 3-pointer from Keisei Tominaga with 11:57 remaining but hit two field goals the rest of the way. Griesel finished with 21 points and six rebounds while Keisei Tominaga added 11 points off the bench, including 3-of-4 from 3-point range. Nebraska shot just 28 percent

in the second half after shooting 52 percent in the opening 20 minutes. Matthew Mayer led four Illinois players in double figures with 16 points, while Terrence Shannon Jr. (13) and Jayden Epps (12) combined for 25 points.

BY THE NUMBERS

Illinois Fighting Illini		
2023-24 Team Statistics (Record Category	l: 16-5, 7-3 Big ⁻ III.	Ten) OPP
Scoring	1729	1448
Points per game	82.3	69.0
Scoring margin	+13.4	-
Field goals-att	611-1319	556-1359
Field goal pct	.463	.409
3 point fg-att	175-509	119-378
3-point FG pct	.344	.315
3-pt FG made per game	8.3	5.7
Free throws-att	332-457	217-317
Free throw pct	.726	.685
F-Throws made per game	15.8	10.3
Rebounds	900	702
Rebounds per game	42.9	33.4
Rebounding margin	+9.4	-
Assists	268	225
Assists per game	12.8	10.7
Turnovers	233	197
Turnovers per game	11.1	9.4
Turnover margin	-1.7	-
Assist/turnover ratio	1.2	1.1
Steals	97	120
Steals per game	4.6	5.7
Blocks	88	67
Blocks per game	4.2	3.2

SERIES AT A GLANCE

All-time: Illinois leads 21-8

• In Lincoln: Illinois leads, 6-5

- At Pinnacle Bank Arena: Nebraska leads, 4-3
- In Champaign: Illinois leads, 13-2
- At State Farm Center: Illinois leads, 9-1
- San Juan Shootout: Nebraska leads, 1-0 In Big Ten Conference games: Illinois leads, 14-6

Husker-Illini Superlatives

 Most consecutive wins (year ended): Nebraska 1 (1921, 1990, 2012, 2014, 2015, 2016, 2018, 2018); Illinois 7 (1921-76; 2019-present

• Most points scored: Nebraska, 100, at San Juan, P.R., Nov. 24, 1990; Illinois 86, at Champaign, Ill., Feb. 25, 2021

• Highest combined score: 173, Nebraska, 100, Illinois, 73, at San Juan, P.R., Nov. 24, 1990

 Biggest winning margin: Nebraska, 27, at San Juan, P.R., Nov. 24, 1990; Illinois, 42, at Champaign, Ill., Dec. 12, 1942

RECENT MEETINGS (SINCE NU JOINED BIG TEN)

Date	Site	Rankings	Result	Neb.	Ш.
1-7-12	A	-/-	L	54	59
2-18-12	Н	-/-	Ŵ	80	57
1-22-13	Н	-/-	L	51	71
3-2-13	A	-/-	L	65	72
2-12-14	Н	-/-	W	67	58
2-26-14	А	-/-	L	49	60
1-11-15	Н	-/-	W	53	43
3-4-15	А	-/-	L	57	69
1-16-16	А	-/-	W	78	67
2-26-17	Н	-/-	L	57	73
1-15-18	Н	-/-	W	64	63
2-18-18	А	-/-	L	66	72
12-2-18	Н	-/-	W	75	60
2-2-19	А	-/-	L	64	71
2-24-20	А	-/-	L	59	71
2-12-21	Н	-/6	L (OT)	72	77
2-25-21	А	-/5	L	70	86
1-11-22	Н	-/25	L	71	81
1-10-23	Н	-/-	L	50	76
1-31-23	А	-/-	L	56	72

NEBRASKA CAREER TOTALS VS. ILLINOIS

Player	GP-GS	Min-Avg	FG-FGA	Pct	3FG-FGA	Pct	FT-FTA	Pct	Off	Def	Tot	Avg	PF-F	0 A	TO	Blk	Stl	Pts	Avg
Coleman-!	1-0	26-26.0	7-9	.777	1-2	.500	1-1	1.000	0	2	2	2.0	2-0	0	1	0	1	16	16.0
Tominaga	3-1	80-26.7	10-18	.556	5-8	.625	0-0	.000	0	2	2	0.7	2-0	2	1	0	5	25	8.3
Wilcher	3-1	80-26.7	9-20	.450	3-8	.375	1-2	.500	4	3	7	2.3	4-0	1	7	0	2	22	7.3
Lawrence	2-1	39-19.5	3-10	.300	2-8	.250	0-0	.000	1	2	3	1.5	6-0	1	3	0	0	8	4.0
Gary	1-1	16-16.0	1-3	.333	1-2	.500	0-0	.000	0	3	3	3.0	1-0	0	2	2	0	3	3.0
Keita	2-0	15-7.5	0-2	.000	0-0	.000	1-2	.500	0	5	5	2.5	1-0	1	0	1	0	1	0.5
Grace	1-0	1-1.0	0-0	.000	0-0	.000	0-0	.000	0	0	0	0.0	0-0	0	0	0	0	0	0.0
Hoiberg	2-1	12-6.0	0-1	.000	0-0	.000	0-0	.000	0	1	1	0.5	0-0	0	1	0	0	0	0.0
!- at Missou	uri																		

Illinois Probable Starters

minois Probable Starters			2025-24 Stats					
Name	Pos.	Ht.	Wt.	Yr.	G/GS	PPG	RPG	Other
Terrence Shannon Jr.	G	6-6	225	5th	15/14	20.1	4.2	2.5 apg
Ty Rodgers	G/F	6-6	210	So.	21/21	6.9	5.3	2.3 apg
Marcus Domask	G/F	6-6	215	Gr	21/21	15.5	4.7	3.4 apg
Quincy Guerrier	G/F	6-8	230	Gr.	21/21	11.0	7.6	0.5 bpg
Coleman Hawkins	F	6-10	230	Sr.	18/18	11.6	6.3	1.3 bpg
	Name Terrence Shannon Jr. Ty Rodgers Marcus Domask Quincy Guerrier	Name Pos. Terrence Shannon Jr. G Ty Rodgers G/F Marcus Domask G/F Quincy Guerrier G/F	Name Pos. Ht. Terrence Shannon Jr. G 6-6 Ty Rodgers G/F 6-6 Marcus Domask G/F 6-6 Quincy Guerrier G/F 6-8	Name Pos. Ht. Wt. Terrence Shannon Jr. G 6-6 225 Ty Rodgers G/F 6-6 210 Marcus Domask G/F 6-6 215 Quincy Guerrier G/F 6-8 230	Name Pos. Ht. Wt. Yr. Terrence Shannon Jr. G 6-6 225 5th Ty Rodgers G/F 6-6 210 So. Marcus Domask G/F 6-6 215 Gr Quincy Guerrier G/F 6-8 230 Gr.	Name Pos. Ht. Wt. Yr. G/GS Terrence Shannon Jr. G 6-6 225 5th 15/14 Ty Rodgers G/F 6-6 210 So. 21/21 Marcus Domask G/F 6-6 215 Gr 21/21 Quincy Guerrier G/F 6-8 230 Gr. 21/21	Name Pos. Ht. Wt. Yr. G/GS PPG Terrence Shannon Jr. G 6-6 225 5th 15/14 20.1 Ty Rodgers G/F 6-6 210 So. 21/21 6.9 Marcus Domask G/F 6-6 215 Gr 21/21 15.5 Quincy Guerrier G/F 6-8 230 Gr. 21/21 11.0	Name Pos. Ht. Wt. Yr. G/GS PPG RPG Terrence Shannon Jr. G 6-6 225 5th 15/14 20.1 4.2 Ty Rodgers G/F 6-6 210 So. 21/21 6.9 5.3 Marcus Domask G/F 6-6 215 Gr 21/21 15.5 4.7 Quincy Guerrier G/F 6-8 230 Gr. 21/21 11.0 7.6

WORTH NOTING

 Nebraska matched its 2022-23 win total with 16 with Thursday's win over Wisconsin, and a win against Illinois on Sunday would mark the first time since the mid-1960s (1963-64 to 1965-66) that the Huskers increased their win total for three straight years.

• Nebraska enters the weekend with three Quad 1 wins (Michigan State, Purdue, Wisconsin). Currently, only 16 programs have more Quad 1 wins than Nebraska as of Feb. 2. Sunday's game is a Quad 1 contest for the Huskers, as Illinois is No. 12 in the NET.

• Nebraska enters Sunday's game with a 16-6 record, matching the program's best mark after 22 games since opening the 1990-91 season

with an 18-4 mark. NU was also 16-6 in 1994-95 and 1991-92. With a win on Sunday, NU would be 17-6 for the first time since 1991-92.

• The Huskers will be looking for their third consecutive win over a ranked team when they take on No. 14 Illinois on Sunday. A win Sunday would mark only the sixth time in program history that NU has won three straight vs. ranked foes. Nebraska won three straight against ranked teams spanning the 2021-22 and 2022-23 seasons (No 22 OSU, No. 10 Wisconsin, No. 7 Creighton).

• With Thursday's win over No. 6 Wisconsin, Nebraska has two top-10

wins for the first time since 2013-14 and the sixth time in school history (2023-24, 2013-14, 1993-94, 1991-92, 1990-91 and 1957-58)

• NU has an opportunity to end another long losing streak on Sunday. The Huskers have lost seven straight games to Illinois dating back to 2019. NU has already snapped four other streaks of at least seven games this season: Michigan State (11 games); Kansas State (seven games); Indiana (seven games) and Northwestern (seven games). Offensive Numbers (22 Game Totals)

• Nebraska enters the Illinois game averaging 77.4 points per game to rank fifth in the Big Ten in scoring offense. It is NU's highest points per game average since the 1995-96 season (80.2 ppg). NU has climbed from 149th to 35th nationally in offensive efficiency in KenPom as of Feb. 2. NU's highest average since joining the Big Ten was 73.3 points per game in 2021-22.

• Nebraska leads the Big Ten with 9.5 3-pointers per game as of Feb. 2. NU has 210 3-pointers this season and is seven 3-pointers away from cracking the program's top-10 chart (217, 2009-10). NU could climb quickly, as ninth (220, 2015-16), eighth (221, 2005-06) and seventh (224, 2021-22) place are all within striking distance.

• The Huskers are 22-9 over the last 31 games dating back to Feb. 1, 2023, which ranks second in the Big Ten in winning percentage as of Jan. 29.

• Keisei Tominaga enters the Illinois game needing one 3-pointer to break into NU's top-10 career chart. Tominaga has 144 3-pointers for his career. He is one 3-pointer behind Tyronn Lue (145, 1996-98) for 10th place and two behind Cookie Belcher (146, 1997-01). Both Lue (Head Coach) and Belcher (Player Development/Video Coach) are on the Los Angeles Clippers coaching staff.

NU leads the Big Ten with 9.5 3-pointers per game as of Feb. 2, an average which is on pace to challenge the single-season school record for 3-pointers per game (9.5/gm, 2001-02). The Huskers are 9-3 this season when hitting at least 10 3-pointers.

Season Highlights at a Glance

2022 24 5+-+-

First win over AP No. 1 team since 1982

• Two wins over top-10 teams for 6th time in school history (No. 1 Purdue; No. 6 Wisconsin)

10-1 mark in non-con. for first time since 2018-19

- 7-game win streak, longest since 2010-11
- First win over Michigan State since 2016
- First win over Kansas State since 2009
- First road win over K-State since 2006
- First win over Indiana since 2019 • First win over Northwestern since 2019

Longest Win Streak vs. Ranked Foes

No.	Gm	Dates
1.	4	Jan. 20-Feb. 10, 1999
2.	3	March 1, 2022-Dec. 4, 2022
	3	Feb. 22, 1958- Dec. 8, 1958
	3	March 11-Dec. 10, 1994
	3	Feb. 24, 1969-Dec. 30, 1969

22-23

10-12

65.9

.444

306

.629

6.2

Best Records in B1G since Feb. 1. 2023

Record

28-7

22-9

24-12

22-12

20-12

23-24

16-6

77.4

.450

.363

.751

9.5

Pct.

.800

.710

.667

.647

625

3-Pt

158

146

145

NEBRASKA BASKETBALL **TOP-10 PBA CROWDS**

<u>No.</u>	Attend.	Opponent	Date
1.	15,998	Wisconsin	March 9, 2014
2.	15,991	Penn State	Feb. 25, 2018
3.	15,987	Tennessee-Martin	Nov. 28, 2014
4.	15,978	Northwestern	March 1, 2014
5.	15,960	lowa	Feb. 25, 2022
6.	15,952	lowa	Jan. 27, 2018
7.	15,950	Creighton	Dec. 8, 2018
8.	15,949	Arkansas State	Dec. 14, 2013
9.	15,946	South Dakota State	Nov. 15, 2019
10	15,945	Minnesota	Jan. 26, 2014
DE		T PINNACLE E	
	GORD A		
<u>Season</u>	Wins	Losses	Pct.
2013-14	Wins 15		<u>Pct.</u> .938
		Losses	
2013-14	15	Losses 1	.938
2013-14 2014-15	15 10	Losses 1 6	.938 .625
2013-14 2014-15 2015-16	15 10 10	Losses 1 6 8	.938 .625 .556
2013-14 2014-15 2015-16 2016-17	15 10 10 8	Losses 1 6 8 8	.938 .625 .556 .500
2013-14 2014-15 2015-16 2016-17 2017-18	15 10 10 8 16	Losses 1 6 8 8 1	.938 .625 .556 .500 .941
2013-14 2014-15 2015-16 2016-17 2017-18 2018-19	15 10 10 8 16 13	Losses 1 6 8 8 1 5	.938 .625 .556 .500 .941 .722
2013-14 2014-15 2015-16 2016-17 2017-18 2018-19 2019-20	15 10 10 8 16 13 5	Losses 1 6 8 8 1 5 11	.938 .625 .556 .500 .941 .722 .313
2013-14 2014-15 2015-16 2016-17 2017-18 2018-19 2019-20 2020-21	15 10 10 8 16 13 5 6	Losses 1 6 8 8 1 5 11 9	.938 .625 .556 .500 .941 .722 .313 .400
2013-14 2014-15 2015-16 2016-17 2017-18 2018-19 2019-20 2020-21 2021-22	15 10 10 8 16 13 5 6 7	Losses 1 6 8 8 1 5 11 9 11	.938 .625 .556 .500 .941 .722 .313 .400 .368

2023-24 MISC. STATS

TEAM LEADERS

Double-Figure Scoring Games: ... Williams (17); Mast (13); Tominaga (12); Wilcher (12); Gary (9) Allick (7); Lawrence (4); Rice (3); Hoiberg (1)

10+ Rebounding Games:	Mast (6); Gary (3); Williams (2)
10+ Assist Games:	N/A
Double-Doubles:	Mast (5); Gary (3)
Triple-Doubles:	N/A
20-Point Games: Williams (2); Wilcher (1)	Tominaga (3); Gary (2); Mast (3);
30-Point Games:	Mast (1)
	* Taulana (E) Mart (E)

Games Leading NU in Scoring:* Tominaga (5), Mast (5); Wilcher (5); Gary (2); Williams (3); Hoiberg (1); Allick (2)

Games Leading NU in Rebounding:* Mast (11); Allick (4); Gary (2); Williams (5); Hoiberg (3); Lawrence (1);

Games Leading NU in Assists:*..... Lawrence (9); Williams (5); Coleman (3); Mast (4); Allick (1); Tominaga (1); Hoiberg (2)

Games Leading NU in Blocks* Williams (7): Gary (6); Wilcher (3); Mast (4); Hoiberg (2); Allick (3); Coleman (1); Diop (1); Rice (2); None (3)

Games Leading NU in Steals Williams (5): Hoiberg (5) Tominaga (3); Gary (3); Lawrence (4); Wilcher (4); Allick (2);, Mast (1): Rice (1)

HUSKER DOUBLE-DOUBLES IN 2023-24

Player	Opponent	Totals
Mast	Florida A&M	20 pts./16 reb.
Mast	Rider	12 pts./13 reb.
Mast	vs. Oregon State	15 pts./13 reb.
Gary	vs. Oregon State	12 pts./10 reb.
Mast	at Kansas State	19 pts/12 reb.
Gary	at Kansas State	13 pts./18 reb.
Gary	North Dakota	12 pts./12 reb.

HUSKER DOUBLE-DOUBLES BOARD

Player	2023-24	at Neb	Career*
Mast	5	5	25
Allick	0	0	11
Gary	3	4	6
Williams	0	0	4
Keita	0	1	1
Coleman	0	0	2
Totals	8	10	49

Category

Points per Game

Record

FG Pct.

3-Pt Pct.

FT Pct.

3 Pt/Gam

No. Team

2

3

4 Illinois

8

10.

Purdue

Nebraska

Wisconsin

No. Name (Years)

Northwestern

H/T - barttorvik.com (as of Feb. 2)

Ray Gallegos (2010-14)

Tyronn Lue (1996-98)

Cookie Belcher (1997-2001)

Keisei Tominaga (2022-pres.) 144

NU Career 3-Point Chart

NEBRASKA BASKETBALL 2023-24 MBB QUICK FACTS

Location	Lincoln, Neb.
Founded	1869
Enrollment	23,600 (Fall 2023)
Nickname	. Cornhuskers, Huskers
Colors	Scarlet & Cream
Affiliation	NCAA Division I
Conference	Big Ten Conference
Home Arena	
Capacity/Year Opened	15,000/2013
Chancellor	
Faculty Rep	Scott M. Fuess Jr.
Vice Chancellor, Director of Athletics	Trev Alberts
Athletic Dept. Phone	(402) 472-4224
Assistant A.D./Ticketing	Holly Adam
Ticket Office Phone(402) 472-3	111 or 1-800-8BIGRED
Website	Huskers.com

BASKETBALL HISTORY

First year of basketball	
Regular-season conference titles (last)	7 (1950)
Postseason conference titles (last)	1 (1994)
All-time postseason appearances	
All-time postseason record	
NCAA Appearances (last)	7 (2014)
NIT Appearances (last)	19 (2019)

BASKETBALL STAFF

Head Coach Fred Hoib	erg (5th season)
Alma Mater (Year)Ic	wa State (1995)
Assistant Coaches Adam Howa	ard (2nd season)
Nate Loen	ser (3rd season)
Ernie Zeig	ler (2nd season)
Director of Men's Basketball Strength and Cond	ditioning
	Kurt Joseph
Director of Basketball Strategies & Business Op	erations
	Luca Virgilio
Asst. Director of Operations	.Sheryl Burbach
Director of Player Development Em	nmanuel Tommy
Video Coordinator	Michael Bania
Recruiting Coordinator	Padyn Borders
Graduate Managers Nihilo Ibarra	a, Justin Moore,
	. Joey St. Pierre
Athletic Trainer	Andrew McCabe
Equipment Manager	Pat Norris

2023-24 TEAM INFORMATION

2022-23 Record	16-16 (11-4 H, 4-9 A, 1-3 N)
Big Ten Record (Finish)	9-11 (t-11th)
Big Ten Championship	0-1, lost to Minnesota, 78-75
Postseason	None
Starters Returning/Lost	
Lettermen Returning/Lost	7/6
Scholarship Newcomers	7

COMMUNICATIONS INFORMATION

Associate A.D./Communications	Keith Mann
Office Phone	(402) 472-2263
Sr. Assoc. Director/MBB Contact	Shamus McKnight
Office/Cell Phone(402) 4	72-7772/ (402) 540-0268
E-Mail	smcknight@huskers.com
Press Row Phone	(402) 904-5925
Communications Mailing Address	P.O. Box 880123,
	e, Lincoln, NE 68588-0123

MEDIA WEBSITE

Media can access Nebraska's media site for headshots, the digital media guide, press conference videos and more.

Huskers.com/media



Nebraska has won its 15 games dating back to last season when holding an opponent to 70 points or less. This season, NU is 11-0 following the win over Ohio State on Jan. 24.

• Nebraska enters Sunday's game ranked fourth in the Big Ten in free throw shooting at 75.1 percent. It is on pace to be one of NU's highest season percentages. NU has not shot over 74 percent from the foul line since the 2011-12 season when NU shot a school-record 76.6 percent.

• One strength of the Huskers has been getting to the free throw line. NU has shot more free throws in 16 of 22 games in 2023-24 and its +103 differential is fourth in the Big Ten as of Feb. 2. Nebraska has made nearly as many free throws (334) as opponents have had attempts (342).

• NU ranks third in the Big Ten in 30th nationally in fewest fouls per game (14.8 per game. The Huskers allow just 15.5 free throw attempts per game to rank fourth in the Big Ten as of Feb. 2. Illinois also excels in that area, committing just 14.2 fouls per game to rank second in the Big Ten.

• The Huskers are now 24-5 under Fred Hoiberg when scoring at least 80 points, including 19-2 over the last three seasons. Both losses have come in overtime (104-100 in 4OT at NC State on Dec. 1, 2021; 87-82 in OT at Rutgers on Jan. 17, 2024). NU had won its last 17 games when reaching the 80-point plateau before the OT loss at Rutgers.

• Nebraska's bench has provided a spark, averaging 24.0 points per game. The Huskers' leading scorer has come from the bench eight times (Hoiberg-Lindenwood; Wilcher-five times; Gary-Stony Brook; Allick-Iowa) and NU has had 21 double-figure efforts from its bench in 2023-24.

• The Huskers finished non-conference action with a 10-1 mark, matching their best non-conference record since joining the Big Ten (also 2018-19).

LAST TIME OUT

C.J. Wilcher had a career night, as Nebraska overcame a 19-point deficit to stun No. 6 Wisconsin, 80-72, in overtime on Feb. 1.

Wilcher matched his career high with 22 points, including five 3-pointers, as the junior guard rallied NU back in the final 20 minutes. Wilcher had 12 of his 16 second-half points in a 20-3 spurt, helping Nebraska nearly erase a 47-29 deficit. The Badgers led 65-59 with 3:33 left before the Huskers made another push. NU scored six straight points to tie it at 65-all on a Rienk Mast 3-pointer with 1:03 remaining. The Huskers got a stop on the defensive end and Brice Williams capped the 8-0 run with a pair of free throws with 30.4 seconds left. AJ Storr basket tied it at 67 to get the game to OT

Nebraska, which led for less than 10 seconds in regulation, finally took control in overtime. NU trailed 68-67 before Mast's basket gave NU the lead and the junior forward found Juwan Gary for a 3-point play to make it 72-68 with 3:54 left in overtime.

Postgame Notes

· ····Barrie · ·····
• The 80-72 OT win over Wisconsin marks the first time that Nebraska has knocked off two top-10 teams since the
2013-14 season.
 Nebraska erased a 19-point deficit in the game to tie for
its largest comeback of the Big Ten era (also vs. Iowa on
2/23/13)
 According to CBB Sports Reference, Wisconsin had been
120-0 since 2000 when leading by 15 or more points at
halftime. UW led 43-27 at the break.
• C.J. Wilcher tied his career high with 22 points, including
16 points in the second half. It marked his third career
20-point game and first since his 22-point effort at Indiana
on Dec. 4, 2022. Wilcher also tied a career high with five
3-pointers, originally set at Rutgers on Feb. 14, 2023.
• Rienk Mast joined Wilcher with a 20-point game, as Mast
had 20 points for the third time this season and for the
11th time in his career.
Nebraska's defense forced Wisconsin into committing a

Best Season-Season FT Pct.

Pct.

.766

765

.751

.750

Margin

+241

+140

+124

+103

Year

2011-12

1967-68

2023-24

1980-81

Free Throw Differential

School

Purdue

Illinois

Maryland

Nebraska

No.

1. 2

3

No.

1

2.

3.

4.

 Nebraska's defense forced Wisconsin into committing a season-high 16 turnovers and turned those into 18 points.

Storr, who finished with a game-high 28 points for Wisconsin made it a one-point game before Williams' basket pushed the margin back to three, at 74-71. The Huskers held Wisconsin to 1-of-7 shooting in the extra period and put the game away as a basket by Mast and four Williams free throws provided the final margin. Mast added 20 points and eight rebounds, while Williams had 17 points and nine rebounds.

FINDING BALANCE

Nebraska has relied on its depth and a balanced attack with four players averaging double figures and three others averaging at least 5.9 points per contest.

- Nebraska does not have a player in the top 20 of the Big Ten in scoring, but have four players averaging between 11.5 and 13.6 points per game.
- Nine different players reached double figures this season, and the Huskers have had seven different leading scorers.
- Eight players are averaging at least 15 minutes per game while no player ranks in the top 20 in minutes per game.
- NU has gotten at least one double-figure effort from its bench in 19 of 22 contests.

• The Huskers had a season-best six players in double figures in the win over North Dakota on Dec. 20 and four other games with five double-figure scorers.

• Only four Huskers - Brice Williams, Jamarques Lawrence, Sam Hoiberg and C.J. Wilcher - have played in all 22 games this season.

Fred Hoiberg has 11 career wins against top-10 teams and 28 wins over ranked opponents in his collegiate coaching career.

A RED LETTER DAY: HUSKERS KNOCK OFF NO. 1 PURDUE

Date

3/3/1958

2/6/1982

1/9/2024

12/12/1964

Program Wins vs. No. 1

Opponent

Michigan

Purdue

at Missouri

Kansas State

Score

W. 55-48

W. 74-73

W. 67-51

W, 88-72

The 88-72 win over No. 1 Purdue on Jan. 9 marked Nebraska's fourth all-time win against a No. 1 team and first since a 67-51 win at Missouri on Feb. 6. 1982.

6, 1982. The Huskers' other wins against

No. 1 teams came in 1958 (Kansas State) and Michigan (1964).

• Nebraska snapped an 11-game losing streak against AP No. 1 teams dating back to 1982.

• Of Nebraska's four all-time wins against No. 1 teams, Fred Hoiberg's family has been part of two of them. His grandfather, Jerry Bush, coached the Huskers to their 1958 win over No.1 Kansas State.

• The win over Purdue was NU's 25th all-time win against a top-10 team in program history.

• Nebraska has now beaten at least one top-10 team in each of the past three seasons, the first time that has happened since NU knocked off top-10 teams in four consecutive seasons (1990-91 to 1993-94) under Danny Nee.

TOMINAGA RETURNS TO ALL-BIG TEN FORM

Nebraska returns one of college basketball's top shooters in fifth-year senior Keisei Tominaga, who is third on the team in scoring at 13.1 points per game. He ranks second on the team in 3-pointers (42) while shooting 36 percent from beyond the arc.

• Tominaga finished with 14 points, including seven points in the final 2:45, and a career-high six rebounds as Nebraska closed the game on a 10-4 run in the win over Northwestern.

• Against No. 1 Purdue, Tominaga hit a season-high five 3-pointers as part of a 19-point outburst. It was the most three-pointers by a Husker this season. He had six points in a 13-0 run that gave Nebraska the lead for good. In addition, he matched a career high with four assists.

• He led NU with 17 points on 7-of-10 shooting against No. 21 Wisconsin on Jan. 6.

• Tominaga had a season-high 28-point effort against Indiana on Jan. 4, hitting 9-of-15 shots from the field and scoring 18 of his 28 points after halftime. It marked his 13th 20-point game of his career.

• He led NU's comeback against North Dakota on Dec. 20, scoring seven of his 11 second-half points in a 12-0 run that helped erase a 14-point deficit. He finished with 15 points, his sixth double-figure effort of the season.

• Tominaga had nine points and set career highs in both assists (four) and steals (five) at Kansas State on Dec. 17. The five steals were the most by a Husker since Sam Griesel had five steals at Penn State last January.

• He topped NU with 20 points on 8-of-16 shooting in the loss to No. 13 Creighton on Dec. 3.

• He had a perfect shooting performance against Cal State Fullerton on Nov. 26, as he went 5-of-5 from the field, including 3-of-3 from 3-point range, and 4-of-4 from the foul line. Prior to Tominaga, the last player to have at least 15 points on a perfect shooting night was David Rivers at Michigan State on Jan. 13, 2013 (8-8 FG, 1-1 3Pt, 1-1 FT).

• After missing the first two games with a sprained ankle, Tominaga went 0-for-3 from the foul line against Stony Brook. Since then, he is 41-of-44 from the line (.931).

Tominaga was named to the preseason All-Big Ten team, becoming just the third Husker to receive the honor since Nebraska joined the conference in the 2011-12 season. Last season, he averaged 13.1 points per game on 53 percent shooting, including 40 percent from 3-point range. Tominaga led the Huskers in 3-pointers with 66 and was one of only six players nationally to average double figures and shoot 50 percent from the field, 40 percent from 3-point range and 85 percent from the foul line.

MAST ANCHORS HUSKER POST

Rienk Mast has been one of the Big Ten's top transfers this season and comes into the Illinois contest averaging 13.6 points, 8.4 rebounds and 3.1 assists per game.

Mast has more than filled the void of Derrick Walker, a second-team All-Big Ten pick in 2022-23 who led NU in scoring, rebounding

and assists last season. Mast currently tops NU in all three categories.

 According to sports-reference.com, Mast is one of 12 Division I players nationally to average at least 10 points, eight rebounds and three assists per game as of Feb. 2.

• Mast's 8.4 rebounds per game rank fifth in the Big Ten and is on pace to be the most rebounds per game by a Husker since 2007-08 (Aleks Maric).

• Mast has been in double figures 13 times and has six games with at least 10 rebounds this season. He also leads NU with five double-doubles.

Rie wi

Rienk Mast became only the second Husker in the last 25 years to post a 30-point, 10-rebound game with his performance against Ohio State on Jan. 24. He joined Aleks Maric, who accomplished the feat four times in his career from 2005 to 2008.

HUSKERS IN THE PROS

A total of 23 former Huskers are playing professionally around the world during the 2023-24 season.

NBA/G LEAGUE

Player (Years at NU)	Team
Dalano Banton (2020-21)	Boston Celtics
Bryce McGowens (2022)	Charlotte Hornets
Isaiah Roby (2017-19)	Westchester Knicks/G League
Trey McGowens (2020-22) .	College Park Skyhawks
	/G League

HUSKERS PLAYING OVERSEAS

Player (Years at NU)	Country
Sek Henry (2007-10)	Turkey
Caleb Walker (2011-12)	France
Jorge Brian Diaz (2010-12)	Puerto Rico
Ray Gallegos (2010-14)	Mexico
Shavon Shields (2013-16)	Italy
Leslee Smith (2014-15)	England
Tai Webster (2014-17)	Australia
Jack McVeigh (2016-18)	Australia
Anton Gill (2017-18)	Colombia
Glynn Watson Jr. (2016-19)	Germany
James Palmer Jr. (2018-19)	Turkey
Isaac Copeland Jr. (2018-19)	Saudi Arabia
Dachon Burke Jr. (2019-20)	Lithuania
Matej Kavas (2020)	Austria
Thorir Thorbjarnarson (2018-21)	Iceland
Shamiel Stevenson (2010-21)	Croatia
Kobe Webster (2021-22)	Serbia
Lat Mayen (2021-22)	Australia
Alonzo Verge Jr. (2022)	Qatar
Sam Griesel (2023)	Germany
Emmanuel Bandoumel	Denmark



MCGOWENS HELPS USA TO GOLD

Former Nebraska men's basketball player Trey McGowens earned a gold medal this past October, leading Team USA to a gold medal in the FIBA 3x3 U23 World Cup in Lublin, Poland.

McGowens, who played at Nebraska for two seasons (2020-22), was named MVP of the Tournament and named to the Team of the Tournament, as the United States went 7-0. McGowens, who played for the Long Island Nets in the NBA G League last season, led all tournament players with 54 points during the competition.

At Nebraska, McGowens was a two-year starter for the Huskers (2020-22). He averaged 9.2 points, 4.0 rebounds, 2.0 assists and 1.5 steals per game at NU while he was often assigned to the opponent's top perimeter scoring threat.



Filling Walker's Void

Walker (2022-23)

Mast (2023-24)

PPG

13.6

13.6

APG

3.9

3.1

RPG

7.1

8.4

Plaver

HUSKER MBB RADIO SHOW The Husker Basketball Radio Show airs throughout the 2023-24 season across the Huskers Radio Network. Join hosts Greg Sharpe and Jessica Coody with Head Coach Fred Hoiberg or a member of the Husker Basketball Coaching staff each week. The show typically airs on Monday nights during the

season. A complete schedule is below.

The show can be heard across Huskers Radio Network stations and for free on Huskers.com. Fans are encouraged to text their questions to (402) 413-2400 and join the discussion. Fans can also watch for free on the internet at YouTube.com/Huskers.

Date	Time
Monday, February 5	6 p.m.*
Monday, February 12	6 p.m.
Monday, February 19	6 p.m.
Monday, February 26	6 p.m.
Monday, March 4	6 p.m.
Monday, March 11	6 p.m.
*-Taped segments	

LARGEST COMEBACKS (BIG ERA

Nebraska matche its largest comeback of the Big Ten era against Wisconsin on Feb. 1, overcoming a 19-point deficit. Here are NU's largest comebacks since joining the Big Ten in 2011-12.

Year	Opponent	Deficit
2012-13	Iowa	19
2023-24	Wisconsin	19
2022-23	Wisconsin	17
2018-19	Iowa	16
2013-14	Indiana	16
2014-15	Omaha	16

HOIBERG'S HUSKER TIES

While Fred Hoiberg grew up in Ames and played his high school (Ames High School) and college basketball (Iowa State) there, he was born in Lincoln and has numerous ties to the city and to the University of Nebraska.

• Fred's father (Eric) and mother (Karen) both earned their undergraduate degrees from Nebraska in 1966. In fact, Eric earned his undergraduate degree, Master's degree, and Ph.D. in sociology from the university.

• His maternal grandfather was former Husker basketball coach Jerry Bush. Known as the "Big Bear of the Coliseum," Bush guided NU from 1955 to 1963, and directed two of the greatest upsets ever – a 43-41 victory over No. 4 Kansas and Wilt Chamberlain, and a 55-48 victory over No. 1 Kansas State and Olympian Bob Boozer during the 1957-58 campaign.

• His paternal grandfather (Otto) received his Master's Degree and Ph.D from Nebraska. He joined the faculty of the University of Nebraska in 1948, where he taught sociology and served as director of the community development program in the University of Nebraska Extension Division.

• Fred's son (Sam) is in his third season on the Husker basketball team after walking on. Fred and Sam are one of 22 father-son duos in Division I this season.

• His effort keyed the win over No. 6 Wisconsin, finishing with 20 points - his third 20-point game of the year - and eight rebounds.

• He had the best game of his career against Ohio State on Jan. 23, setting highs in points (34), field goals (13) and 3-pointers (six) while adding 10 rebounds, four assists and two blocked shots.

• His performance against OSU was the first 30-point, 10-rebound game was the first by a Husker since 2008. Mast, Maric and Eric Piatkowski are the only Huskers with 30-point, 10-rebound games in the last 30 years.

• According to CBB Reference, only seven players have had a game with 30 points, 10 rebounds and at least five 3-pointers this year. Since 2019, only one other Big Ten player had a 30-point, 10-rebound game with at least five 3-pointers and that was Rutgers' Ron Harper Jr. against Purdue on Dec. 9, 2021.

• He keyed Nebraska's upset of No. 1 Purdue with 18 points, including 14 in the first half while helping limit Zach Edey to 15 points.

• He missed two games because of a knee procedure on Dec. 18 before returning to the lineup on Jan. 3 against Indiana.

• He put together one of his best performances in the win at Kansas State on Dec. 17 with 19 points and 12 rebounds.

• Against Florida A&M on Nov. 9, he posted season bests of 20 points and 16 rebounds, becoming the first Husker in the Big Ten era (2011-12 to present) to have a game with at least 20 points and 15 rebounds, and the first Husker to do so since All-Big 12 performer Aleks Maric in 2008.

• Since 1990, only six Huskers have had games with at least 20 points and 15 rebounds. That list includes Aleks Maric, Kimani Ffriend, Venson Hamilton, Mikki Moore and Eric Piatkowski.

• Mast's 16 rebounds vs. FAMU were the most by a Husker since Yvan Ouedraogo had 19 rebounds against Northwestern on March 1, 2020.

STEADY WILLIAMS SHOWS ALL-AROUND GAME

Junior Brice Williams has been a rock for the Huskers this season. The 6-foot-7 guard is second on the team in scoring at 13.3 points per game. He is second on the team in scoring and blocked shots (0.7 bpg) and third in assists (2.6 apg) and rebounding (5.6 rpg)

• He comes into the Illinois game shooting 44 percent from the field, 40 percent from 3-point range and 85 percent from the foul line. He tops NU in both free throws made (74) and attempted (87) and is fourth in the Big Ten in free throw percentage.

• He has a team-high 17 double-figure games, most recently a 17-point, nine-rebound effort against Ohio State. In that game, Williams had 13 of his 17 in the second half and overtime.

• Williams had his second 20-point game at Rutgers on Jan. 17 with 22 points, six rebounds and three steals.

• His effort against No. 1 Purdue may have been Williams' best all-round effort of the season as he had season bests in assists (nine), rebounds (11) and blocked shots (two). He finished one point and one rebound shy of just the third triple-double in school history.

• His best offensive performance of the year came in NU's win over Oregon State when he had 25 points on 9-of-17 shooting.

• Williams nearly posted his first double-double of the year with 10 points and nine rebounds in the win at Kansas State on Dec. 17.

• He tallied 18 points, six rebounds, four assists and three steals before fouling out at Minnesota on Dec. 6 and had 16 points, six boards and a career-high four steals in the win over Indiana on Jan. 3.

GARY RETURNS BETTER THAN EVER

After his 2022-23 season was cut short with a left shoulder injury that required surgery, Juwan Gary is playing the best basketball of his career this season. During his rehab, Gary spent extensive time working on his shooting mechanics and the work has paid off.

• He is averaging 11.5 points per game on .518 shooting. Gary is second on the team in rebounding (5.7 rpg) and tops the Huskers in both steals (1.1 spg) and blocked shots (0.9 bpg).

• Gary returned to action against No. 6 Wisconsin after missing three games with a calf injury. He finished with nine points and four rebounds, as NU was +21 in his 33 minutes of work.

• Gary has nine double-figure games which matches the most he has had in a season. Entering this season, Gary had just 20 double-figure games in 75 career contests.

- He tied or eclipsed his career high in points three times this season.
- Gary had 12 points, five rebounds and a pair of steals in the win over No. 1 Purdue.

• He has three double-doubles this year, most recently a 12-point, 12-rebound effort against North Dakota on Dec. 20.

• Gary was dominant in NU's win at Kansas State on Dec. 17 with 13 points and a career-high 18 rebounds, including 11 offensive rebounds. His 18 rebounds broke his previous career high of 11, while his 11 offensive boards were the second-highest total by a Division I player this season as of Jan. 15.

• He recorded his second career 20-point game against Michigan State, hitting 8-of-11 shots from the field and adding three rebounds and three steals in NU's win over the Spartans.



Nebraska has held 20 of 22 opponents under 50 percent shooting. Dating back to last season, NU has held 25 of its last 29 opponents to under 50 percent shooting from the field.

WILCHER SUPPLIES BENCH PUNCH

One of the most experienced players in the program, C.J. Wilcher has become one of the Big Ten's best scoring threats off the bench this season. He is averaging 9.7 points per game while shooting 52 percent from the field and 48 percent from 3-point range. He comes into Sunday's game at Illinois with five straight double-figure efforts.

• Wilcher leads the Huskers in both 3-points (44) and 3-point percentage (.483) while averaging less than 20 minutes per game

• Wilcher has 11 of his 12 double-figure efforts off the bench, which is the most by any Big Ten player (10, John Blackwell of Wisconsin).

• In Big Ten play, he is at nearly 12 points per game while shooting 56 percent from the field and from 3-point range.

• Wilcher is one of only two Division I players averaging double figures while being a member of the 50/40/90 club in conference games (Jamison Battle, Ohio State).

• He single-handedly led NU back against Wisconsin, scoring 12 of his 16 second-half points in a 20-3 run which nearly wiped out an 18-point deficit. He finished with a career-high 22 points, including five 3-pointers.

• Wilcher has led NU in scoring five times from the bench, including each of the last two contests.

TOMINAGA, MAST SPEND SUMMERS WITH NATIONAL TEAMS

A pair of Huskers spent the summer representing their national teams in international events. Rienk Mast represented the Netherlands in the FIBA Olympic Pre-Qualifying Tournament in Turkey, while Keisei Tominaga played for Japan in the FIBA World Cup.

• Mast played in all three games for the Netherlands, averaging 6.0 points, 6.0 rebounds and 1.3 assists per game as the team posted a 1-2 record.

• Tominaga played in all five games for Japan, averaging 11.4 points per game in helping the team qualify for the 2024 Paris Olympics as the highest finishing team from Asia. He was named player of the game in the win over Cape Verde, finishing with 22 points on 8-of-11 shooting from the field, including 6-of-8 from 3-point range.

FAMILY TIES

Several members of the 2023-24 Huskers have family members who have played basketball at the college or professional levels. The list is led by Fred Hoiberg, who played in the NBA for a decade after a standout career at lowa State. In addition, Ramel Lloyd was a Parade All-American who scored over 1,600 points at the college level at Syracuse and Long Beach State, while Henry Williams scored a school-record 2,383 points at Charlotte and his number 34 jersey was retired by the school.

Player	Relative	College (Sport)
Josiah Allick	Bekka (Sister)	Nebraska (VB)
	Bill Ziegelbein (Stepfather)	Nebraska (FB)
	Colleen Ziegelbein (Mother)	Northwest Missouri State (WBB)
	Melvin (Father)	UNLV (Swimming)
Sam Hoiberg	Fred (Father)	Iowa State/NBA (MBB)
	Jack (Brother)	Michigan State/UT-Arlington (MBB)
Keisei Tominaga	Hiroyuki (Father)	Played Internationally for Japan (MBB)
Ramel Lloyd Jr.	Ramel Sr. (Father)	Syracuse/Long Beach State (MBB)
Ahron Ulis	Tyler (Brother)	Kentucky/NBA (MBB)
C.J. Wilcher	Sergio (Father)	Morgan State (MBB)
	Simeon (Brother)	St. John's (MBB)
Brice Williams	Henry (Father)	Charlotte (MBB)

INTERNATIONAL HUSKERS

NU's roster has had an international flavor in recent seasons and that trend will continue in 2023-24. Four Huskers hail from overseas, including Keisei Tominaga (Moriyama Nagoya Aichi, Japan), Matar Diop (Dakar, Senegal), Blaise Keita (Bamako, Mali), and Rienk Mast (Groningen, Netherlands).

In five seasons under Hoiberg, NU has had players on its roster from a host of countries, including Australia, Canada, England, France, Iceland, Lithuania, and Slovenia.

NBA COACHES: BACK TO SCHOOL

Fred Hoiberg is one of eight active NCAA coaches to have coached in the NBA, as he spent three-plus seasons with the Chicago Bulls from 2015 to 2018. Hoiberg's 270 regular-season NBA games rank third among the eight former NBA coaches in the collegiate ranks.

Division I Coaches with NBA Head Coaching Experience

Coach, School	
John Calipari, Kentucky	
Leonard Hamilton, Florida State	
Fred Hoiberg, Nebraska	
Eric Musselman, Arkansas	Golden State
Rick Pitino, St. John's	New Yo
Reggie Theus, Bethune-Cookman	
Darrell Walker, Arkansas Little Rock	Toronto, 1
Mike Woodson, Indiana	Atlanta

NBA Head Coach, Years New Jersey, 1996-99 Washington, 2000-01 Chicago, 2015-18 Golden State, 2002-04; Sacramento, 2006-07 New York, 1987-89; Boston, 1997-2001 Sacramento, 2007-09 Toronto, 1996-98; Washington, 1999-2000 Atlanta 2004-2010; New York, 2011-14

NEBRASKA BASKETBALL

DOUBLE-DIGIT RUNS IN 2023-24

Nebraska has totaled 16 double-figure runs this season, including a 20-0 run against Oregon State on Nov. 18. NU had two double-figure runs in the win over No. 1 Purdue on Jan. 9

Run	Opponent	Time (Half)
20-0	vs. Oregon State	10:54-2:51 (1st)
17-0	Rider	10:19-1:30 (2nd)
13-0	Duquesne	13:14-9:38 (2nd)
13-0	Purdue	3:17 (1st) -18:21 (2nd)
12-0	at Kansas State	14:45-5:06 (2nd)
12-0	Florida A&M	15:20-11:31 (1st)
12-0	North Dakota	19:00-15:13 (2nd)
12-0	South Carolina State	20:00-14:03 (1st)
12-0	Wisconsin	12:24-10:48 (2nd)
11-0	Purdue	13:11-11:22 (2nd)
11-0	South Carolina State	13:46-9:34 (1st)
10-0	at Rutgers	14:49-12:25 (1st)
10-0	Lindenwood	6:29-4:07 (1st)
10-0	Florida A&M	6:29-4:27 (1st)
10-0	Florida A&M	0:47 (1st)-16:02 (2nd)
10-0	South Carolina State	6:20-2:37 (1st)

HUSKER COACHING STAFF RETURNS INTACT

Nebraska's full-time coaching staff remains the same as it was during the 2022-23 season with Nate Loenser, Adam Howard and Ernie Zeigler joining Head Coach Fred Hoiberg on the Husker bench.

• Loenser begins his third season on the Husker staff. He joined the Husker program after spending five seasons with the Chicago Bulls organization. Loenser was an assistant coach for the Bulls under both Fred Hoiberg and Jim Boylan for three seasons. He also served as the Bulls' video coordinator and head coach of the Windy City Bulls. Loenser worked with Hoiberg at Iowa State for two seasons.

• Howard is in his second year on the coaching staff. He was selected to participate in the 2023 TopConnect Basketball Symposium, an event featuring some of the nation's top assistant coaches. Prior to joining the NU staff, he spent four years at South Alabama, helping the program to 75 wins in that span after the program had seven straight losing seasons. In 2021-22, South Alabama won 21 games, the school's highest total since 2008. Howard also coached at Troy, Tennessee, Southern Miss and Morehead State after playing collegiately at Western Kentucky.

• Zeigler is also in his second year at Nebraska. He joined the NU staff in August of 2022 after spending six years on Ben Howland's staff at Mississippi State. The Bulldogs had four postseason appearances between 2018-22. Zeiger spent six seasons as the head coach at Central Michigan (2007-12) and previously served stints at UCLA, Pittsburgh, Kansas State, Detroit, and Bowling Green.

OVERTIME NOTES

• Nebraska is now 67-55 all-time in overtime games following the Feb. 1 win over Wisconsin.

• Of the 122 overtime games in program history, 22 games have been at least two overtimes, including a trio of 3 OT games and a pair of quadruple overtime contests.

NEBRASKA BASKETBALL RADIO/TV ROSTER



0 | C.J. WILCHER Jr. | G | 6-5 | 214



1 | SAM HOIBERG So. | G | 6-0 | 183



2 | RAMEL LLOYD JR. RFr. | G | 6-6 | 210



3 | BRICE WILLIAMS Jr. | G | 6-7 | 213



4 | JUWAN GARY Jr. | F | 6-6 | 221



ULIS

Jr. | G | 6-3 | 190



9 | JARRON COLEMAN Sr. | G | 6-5 | 213



10 | JAMARQUES LAWRENCE So. | G | 6-3 | 182



11 | ELI RICE Fr. | G | 6-8 | 213



15 | BLAISE KEITA



21 | MATAR DIOP Fr. | F | 6-10 | 213



24 | JEFFREY **GRACE III** So. | G | 6-3 | 197





31 | CALE JACOBSEN RFr. | G | 6-4 | 20



35 | HENRY BURT RFr. | F | 6-7 | 216



51 | RIENK MAST Jr. | F | 6-10 | 248



53 | JOSIAH ALLICK Sr. | F | 6-8 | 231



FRED HOIBERG Head Coach



ADAM HOWARD Assistant Coach



NATE LOENSER Assistant Coach



ERNIE ZEIGLER Assistant Coach



KURT JOSEPH Director of Men's Basketball Strength & Conditioning



PAT NORRIS Equipment Manager



LUCA VIRGILIO Director of Basketball Strategies & Business Operations



JAKE BLATTNER Performance Nutrition Coordinator



EMMANUEL TOMMY Director of Player Development



MATT THOME NAPL Director



MICHAEL BANIA Video Coordinator



Recruiting



NIHILO IBARRA Graduate Manager

10 | NEBRASKA BASKETBALL | AT ILLINOIS



JUSTIN MOORE Graduate Manager



SHERYL BURBACH



Graduate Manager



ANDREW MCCABE Athletic Trainer



2023-24 Nebraska Roster



JOEY ST. PIERRE

















╲╘┓┍┛	C.J. WILCHER (WILL-CHU	JR)			G / 6-5 ;	/ 214 / Ji	r. / Plainfield, N.J.	Last Game: Tied career highs in points (22) and 3-pointers (5) vs. No. 6 Wis; 16 second-half points	¥ ^{Pts.}	22, Two times
		GP/GS	PPG F	RPG APG	SPG	FG%	3PT% FT%	Had 16 points on 4-of-5 shooting (3-of-4 from 3) in 19 minutes vs. No. 1 Purdue	₽ Reb.	6, Three times
	Seaso	son 22/2	9.7 1	l.7 1.1	0.6	.526	.483 .933	Finished with 18 points on 7-of-9 shooting vs South Carolina State	🖀 Asst.	4, Three times
	B1G	11/0	11.9 1	L.5 1.4	0.6	.562	.569 1.000	Led NU with 16 points and four rebounds in 18 minutes vs. North Dakota	₩ Stis.	3, Two times
\ h	O Care	er 100/29	7.7 2	2.0 1.0			.390 .728	Graduated with his degree in child, youth & family studies in December of 2023	ຽ _{Bl.}	2, Two times
	SAM HOIBERG				6/60	/ 183 / 5	io. / Lincoln, Neb.	Last Game: Totaled three points, four rebounds, three steals and two assists vs. No. 6 Wisconsin_	တ္ Pts.	15, Two times
TES	CANTIOIDERO	00/00						Had seven points in a 13-0 1st-half run; added three assists and three steals vs. No. 1 Purdue	Seb.	7, vs. SCSU (12/29/23)
JIES							<u>3PT% FT%</u>	Led NU with a career-high 15 points and added five rebounds and two assists vs. Lindenwood	Asst.	4, Two Times
	Seaso			3.0 1.6			.394 .625	Had a career-high 16 points, including 3-of-3 from 3-point range, at Maryland on Jan. 28, 2023		
	BIG			3.1 2.0			.417 .750	Sports media and communications major who hosts his own radio show during the season	S	l, vs. Florida A&M (11/9/23)
	Care	er 43/1	4.0 2	2.4 1.0	0.9	.475	.400 .731	Sports media and communications major who hosts his own radio show during the season	Ο _{BL}	1, Three times
	RAMEL LLOYD JR.			G/	6-6/210	/ RFr. / I	Long Beach, Calif.	Last Game: Has not played in 2023-24	₽ Pts.	N/A
		GP/GS	DDG F		500	EC%	3PT% FT%	Redshirt freshman who has battled several injuries and has not played in 2023-24	ම් _{Reb.}	N/A
OT)	Contraction of Contraction							Played in all three games in Spain, averaging 5.7 ppg, 8.0 rpg, and 4.0 apg	Asst.	N/A
	Seaso	,		0.0 0.0			.000 .000	Top-100 recruit averaged 11.6 ppg, 4.0 rpg and 1.9 apg at Sierra Canyon HS in 2021-22	E Stls.	N/A
	2 BIG		0.0 0).0 0.0).0 0.0			.000. 000. .000. 000.	Co-hosts his own radio show with his father during the season	BI.	N/A
	ACCOR AND	.er 0/0	0.0 0	0.0 0.0	0.0	.000	.000 .000	ů	О Ы.	N/A
	BRICE WILLIAMS			0	i / 6-7 / 21	l3 / Jr. /	Huntersville, N.C.	Last Game: Had six of 17 points in OT and added nine boards vs. No. 6 Wisconsin	£ Pts.	32, vs. UAB (3/4/23)
		GP/GS	PPG F	RPG APG	SPG	FG%	3PT% FT%	Nearly posted a triple double vs. Purdue w/nine points, 11 rebounds and a career-high nine assists	₽ Reb.	13, vs. Rice (2/25/23)
	Seaso			5.6 2.6		.436		Finished with a season-high 25 points, two assists and two steals vs. Oregon State	Asst.	9, Purdue (1/9/24)
	B1G			5.7 3.0			.462 .800	2nd-team All C-USA pick who averaged 13.8 ppg and 5.3 rpg in helping Charlotte to 2023 CBI title	Handler Stls.	4, vs. Indiana (1/3/24)
L		er 110/49				.376		Father (Henry) scored 2,383 points at Charlotte and his No. 34 was retired by the school in 1992	BI.	3, Four times
L			5.5	1.2	0.0	.370	.555 .000		- 01	
1	JUWAN GARY (JUH-WAH	IN)			F / 6-6 /	221 / Jr	r. / Columbia, S.C.	Last Game: Tallied nine points and four rebounds off the bench vs. No. 6 Wisconsin	 ^{Pts.}	20, Two times
l		GP/GS	PPG F	RPG APG	SPG	FG%	3PT% FT%	Posted second-double-double of 2023-24 with 13 points and a career-high 18 boards at KSU	₽ Reb.	18, at K-State (12/17/23)
	Seaso		-		1.1			Matched career high with 20 points (8-of-11 FG) and had three steals vs. Michigan State	Asst.	3, vs. Florida St. (11/27/22)
	B1G			3.6 0.9			.222 .600	Returns after suffering season-ending injury in January after averaging 9.5 ppg and 6.5 rpg in 17 games	Hand Stils.	4, at Kansas St. (12/17/22)
	4 Care			1.2 0.5			.222 .600	Played two seasons at Alabama, helping Crimson Tide to SEC title and NCAA Sweet 16 in 2020-21	BI.	3, Two times
	-								- 01	
	JARRON "BOOGIE" C	COLEMAN	N	G	/ 6-5 / 21	.3 / Sr. /	Indianapolis, Ind.	Last Game: Did not play vs. No. 6 Wisconsin	St Pts.	33, vs. Toledo (3/11/21)
L		GP/GS	PPG F	RPG APG	SPG	FG%	3PT% FT%	Tallied eight points and six assists in the win over South Carolina State	€ ^{Reb.}	13, at Ole Miss (1/18/22)
	Seaso	son 11/0	2.5 1	L.8 2.4	0.3	.235	.190 .636	Earned second-team All-MAC honors in 2022-23, averaging 14.3 ppg, 4.9 rpg and 3.8 apg	X Asst.	8, Four times
	B1G			0.0 0.0			.000 .000	Started 21 games at Missouri in 2021-22, averaging 8.6 ppg with a team-high 86 assists	Stls.	4, Two times
				1.2 3.1			.337 .728	Was 2019-20 MAC Freshman of the Year (9.3 ppg, 4.8 rpg, 2.9 apg)	ວັ _{Bl.}	2, Three times
									(D. D.	
	JAMARQUES LAWRE	INCE			G/6-3/	182 / So	o. / Plainfield, N.J.	Last Game: Totaled four points, four assists and two steals vs. No. 6 Wisconsin	St Pts.	16, at Minnesota (12/6/23)
L		GP/GS	PPG F	RPG APG	i SPG	FG%	3PT% FT%	Had 12 points, a career high four steals, three assists and three boards vs. Indiana	€ ^{Reb.}	9, vs. Penn St. (2/5/23)
	Seaso	son 22/22	5.9 3	3.5 2.8	0.8	.357	.277 .724	Had a career high 16 points and seven rebounds at Minnesota	🛱 Asst.	6, Two times
	B1G	11/11	5.8 3	3.5 2.7	0.9	.397	.345 .800	Totaled 11 points and dished out a career-high six assists against Cal State Fullerton	Stls.	4, vs. Indiana (1/3/24)
	10 Care	er 50/34	5.4 2	2.8 1.8	0.6	.382	.329 .550	Played in 28 games, including 12 starts as a freshman, averaging 5.0 points, 2.2 rebounds per game	ටී _{Bl.}	1, Four times
	ELI RICE				E / 6-8 /	213 / Er	r. / Gallatin, Tenn.	Last Game: Did not play vs. No. 6 Wisconsin	0 Pts 1	5, vs. Florida A&M (11/9/23)
L		/						Came off the bench for 11 points on 4-of-7 shooting and four boards at Iowa	*	5, vs. Lindenwood (11/6/23)
							<u>3PT% FT%</u>	Finished with 16 points, including 3-of-6 from 3-point range, and four boards against FAMU	Asst.	
9	Seaso			L.6 0.4		.413		Played at IMG Academy in '22-23, averaging 19 points and seven rebounds per game		1, Two times
i I	BIG			<u>l.9 0.4</u>			.429 .833	 Was an all-state pick at Beech (Tenn.) High School in 2021-22, averaging 17.2 ppg and 7.1 rpg 	Stls.	2, vs. SCSU (12/29/23)
	11 Care	er 17/0	4.2 1	L.6 0.4	0.2	.413	.370 .719		ΟBL	1, Two times
5							/ Dakar Sonogal			vs. Lindenwood (11/6/23)
ч.		PE LAS IN HODE	:1)		F/6-10/	213 / Fr		Last Game: Did not play vs. No. 6 Wisconsin	약 Pts. 3.	
	MATAR DIOP (MA-TAR JOP				F/6-10/			Last Game: Did not play vs. No. 6 Wisconsin Grabbed four rebounds and had two steals in 20 minutes vs. South Carolina State		
	fort -	GP/GS	PPG R	RPG APG	G SPG	FG%	3PT% FT%	Grabbed four rebounds and had two steals in 20 minutes vs. South Carolina State	PReb.	4, vs. SCSU (12/29/23)
	Seaso	GP/GS	PPG R	RPG APC).9 0.3	S SPG 0.2	FG% .429	<u>3PT% FT%</u> .000 .333	 Grabbed four rebounds and had two steals in 20 minutes vs. South Carolina State Has a 7-foot-2 wingspan and provides the Huskers with interior size and athleticism 	아 Reb. Asst.	4, vs. SCSU (12/29/23) 1, Three times
	Seaso B1G	GP/GS son 12/0 5/0	PPG R 0.8 0 0.4 0	RPG APG 0.9 0.3 0.2 0.4	5 SPG 0.2 0.0	FG% .429 .500	3PT% FT% .000 .333 .000 .000	 Grabbed four rebounds and had two steals in 20 minutes vs. South Carolina State Has a 7-foot-2 wingspan and provides the Huskers with interior size and athleticism Played at Keystone Athletic Academy in 2022-23, averaging 13 points and 13 rebounds per game 	HOH Reb. Asst. St.	4, vs. SCSU (12/29/23) 1, Three times 4, vs. SCSU (12/29/23)
	21 Seaso BIG Caree	GP/GS 500 12/0 5/0 eer 12/0	PPG R 0.8 0 0.4 0 0.8 0	RPG APG 0.9 0.3 0.2 0.4 0.9 0.3	5 SPG 0.2 0.0 0.2	FG% .429 .500 .429	3PT% FT% .000 .333 .000 .000 .000 .333	 Grabbed four rebounds and had two steals in 20 minutes vs. South Carolina State Has a 7-foot-2 wingspan and provides the Huskers with interior size and athleticism Played at Keystone Athletic Academy in 2022-23, averaging 13 points and 13 rebounds per game Product of NBA Academy Africa who picked up the sport as a teenager 	아 Reb. Asst.	4, vs. SCSU (12/29/23) 1, Three times
	21 Seaso BIG Caree	GP/GS 500 12/0 5/0 eer 12/0	PPG R 0.8 0 0.4 0 0.8 0	RPG APG 0.9 0.3 0.2 0.4 0.9 0.3	5 SPG 0.2 0.0 0.2	FG% .429 .500 .429	3PT% FT% .000 .333 .000 .000 .000 .333	 Grabbed four rebounds and had two steals in 20 minutes vs. South Carolina State Has a 7-foot-2 wingspan and provides the Huskers with interior size and athleticism Played at Keystone Athletic Academy in 2022-23, averaging 13 points and 13 rebounds per game Product of NBA Academy Africa who picked up the sport as a teenager n Last Game: Finished with two points and three rebounds vs. No. 6 Wisconsin 	HOH Reb. Asst. St.	4, vs. SCSU (12/29/23) 1, Three times 4, vs. SCSU (12/29/23) 1, Two times 30, vs. Penn St. (2/5/23)
	21 Seaso BIG Caree	GP/GS son 12/0 5/0 eer 12/0 AY-SAY TOE-ME-N.	PPG R 0.8 0 0.4 0 0.8 0 0.8 0	RPG APC 0.9 0.3 0.2 0.4 0.9 0.3 0.9 0.3 0.9 0.3 0.9 0.3	5 SPG 0.2 0.0 0.2 179 / Sr. / M	FG% .429 .500 .429 .429	3PT% FT% .000 .333 .000 .000 .000 .333 .000 .333 Nagoya Aichi, Japa	 Grabbed four rebounds and had two steals in 20 minutes vs. South Carolina State Has a 7-foot-2 wingspan and provides the Huskers with interior size and athleticism Played at Keystone Athletic Academy in 2022-23, averaging 13 points and 13 rebounds per game Product of NBA Academy Africa who picked up the sport as a teenager 	Reb. Asst. St. Bl.	4, vs. SCSU (12/29/23) 1, Three times 4, vs. SCSU (12/29/23) 1, Two times
	21 Seaso BIG Careet KEISEI TOMINAGA (KA	GP/GS 5/0 5/0 2er 12/0 AV-SAY TOE-ME-N. GP/GS	PPG R 0.8 0 0.4 0 0.8 0 0.8 0 NAWGA) PPG R	RPG APC 0.9 0.3 0.2 0.4 0.9 0.3 G/6-2/1 RPG APC	G SPG 0.2 0.0 0.2 179 / Sr. / M G SPG	FG% .429 .500 .429 foriyama FG%	3PT% FT% .000 .333 .000 .000 .000 .333 Nagoya Aichi, Japa 3PT% FT%	 Grabbed four rebounds and had two steals in 20 minutes vs. South Carolina State Has a 7-foot-2 wingspan and provides the Huskers with interior size and athleticism Played at Keystone Athletic Academy in 2022-23, averaging 13 points and 13 rebounds per game Product of NBA Academy Africa who picked up the sport as a teenager n Last Game: Finished with two points and three rebounds vs. No. 6 Wisconsin Led all scorers with 28 points on 9-of-16 shooting vs. Indiana Led NU with 20 points on 8-of-16 shooting vs. Creighton 	Reb. Asst. St. Bl. Pts.	4, vs. SCSU (12/29/23) 1, Three times 4, vs. SCSU (12/29/23) 1, Two times 30, vs. Penn St. (2/5/23)
	21 Seaso BIG Caree KEISEI TOMINAGA (KA)	GP/GS son 12/0 5/0 5/0 eer 12/0 AY-SAY TOE-ME-N. GP/GS son 20/20	PPG R 0.8 0 0.4 0 0.8 0 0.8 0 NAWGA) PPG PPG R 13.1 2	RPG APG 0.9 0.3 0.2 0.4 0.9 0.3 G/6-2/1 RPG APG 2.0 1.1	G SPG 0.2 0.0 0.2 0.0 0.2 0.0 0.2 0.0 0.2 0.0 0.2 0.0 0.2 0.0 0.2 0.0 0.5 SPG 1.0 1.0	FG% .429 .500 .429 foriyama FG% .441	3PT% FT% .000 .333 .000 .000 .000 .333 Nagoya Aichi, Japa 3PT% FT% .359 .872	 Grabbed four rebounds and had two steals in 20 minutes vs. South Carolina State Has a 7-foot-2 wingspan and provides the Huskers with interior size and athleticism Played at Keystone Athletic Academy in 2022-23, averaging 13 points and 13 rebounds per game Product of NBA Academy Africa who picked up the sport as a teenager n Last Game: Finished with two points and three rebounds vs. No. 6 Wisconsin Led all scorers with 28 points on 9-of-16 shooting vs. Indiana 	Reb. Asst. St. Bl. CYCEER HICH Bl. Reb. Asst.	4, vs. SCSU [12/29/23] 1, Three times 4, vs. SCSU [12/29/23] 1, Two times 30, vs. Penn St. (2/5/23] 6, vs. N'Western [1/20/24] 4, Two times
	21 Seaso BIG Caree KEISEI TOMINAGA (KA)	GP/GS son 12/0 5/0 eer 12/0 AY-SAY TOE-ME-N GP/GS son 20/20 11/11	PPG R 0.8 0 0.4 0 0.8 0 0.8 0 0.8 0 0.8 0 0.8 0 0.8 0 NAWGA) PPG PPG R 13.1 2 12.7 1	RPG APG 0.9 0.3 0.2 0.4 0.9 0.3 G/6-2/1 RPG APG 2.0 1.1 1.3 1.0	SPG 0.2 0.0 0.2 0.0 0.2 0.0 0.2 0.0 0.2 0.0 0.2 0.0 0.2 0.0 0.2 0.0 0.2 0.0 0.6	FG% .429 .500 .429 foriyama FG% .441 .429	3PT% FT% .000 .333 .000 .000 .000 .333 Nagoya Aichi, Japa 3PT% FT% .359 .872 .369 .952	 Grabbed four rebounds and had two steals in 20 minutes vs. South Carolina State Has a 7-foot-2 wingspan and provides the Huskers with interior size and athleticism Played at Keystone Athletic Academy in 2022-23, averaging 13 points and 13 rebounds per game Product of NBA Academy Africa who picked up the sport as a teenager n Last Game: Finished with two points and three rebounds vs. No. 6 Wisconsin Led all scorers with 28 points on 9-of-16 shooting vs. Indiana Led NU with 20 points on 8-of-16 shooting vs. Creighton 	Reb. Asst. Bl. CYCEEK HICH Bl. Reb. Reb. Asst. Stls.	4, vs. SCSU (12/29/23) 1, Three times 4, vs. SCSU (12/29/23) 1, Two times 30, vs. Penn St. (2/5/23) 6, vs. N'Western (1/20/24) 4, Two times 5, at K-State (12/17/23)
	21 Seasc BIG Caree KEISEI TOMINAGA (KA KEISEI TOMINAGA (KA BIG Caree	GP/GS son 12/0 5/0 5/0 eer 12/0 AY-SAY TOE-ME-N. GP/GS son 20/20	PPG R 0.8 0 0.4 0 0.8 0 0.8 0 0.8 0 0.8 0 0.8 0 0.8 0 NAWGA) PPG PPG R 13.1 2 12.7 1	RPG APG 0.9 0.3 0.2 0.4 0.9 0.3 G/6-2/1 RPG APG 2.0 1.1 1.3 1.0	S SPG 0.2 0.0 0.2 0.0 1.79 / Sr. / N SPG 1.0 0.6 0.7 0.7	FG% .429 .500 .429 foriyama FG% .441 .429 .453	3PT% FT% .000 .333 .000 .000 .000 .333 Nagoya Aichi, Japa 3PT% FT% .359 .872 .369 .952 .368 .866	 Grabbed four rebounds and had two steals in 20 minutes vs. South Carolina State Has a 7-foot-2 wingspan and provides the Huskers with interior size and athleticism Played at Keystone Athletic Academy in 2022-23, averaging 13 points and 13 rebounds per game Product of NBA Academy Africa who picked up the sport as a teenager I ast Game: Finished with two points and three rebounds vs. No. 6 Wisconsin Led all scorers with 28 points on 9-of-16 shooting vs. Indiana Led NU with 20 points on 8-of-16 shooting vs. Creighton Played for Japanese National Team, averaging 11 4 ppg in helping Japan qualify for the 2024 Olympics Has 12 career 20-point games, including a career-high 30 points against Penn State on Feb. 5, 2023 	CYAREEK HICH Asst. BI. CYAREEK HICH Reb. Asst. Stls. BI.	4, vs. SCSU [12/29/23] 1, Three times 4, vs. SCSU [12/29/23] 1, Two times 30, vs. Penn St. [2/5/23] 6, vs. NWesten [1/20/24] 4, Two times 5, at K-State [12/17/23] 1, Three times
	21 Seaso BIG Caree KEISEI TOMINAGA (KA)	GP/GS son 12/0 5/0 eer 12/0 AY-SAY TOE-ME-N GP/GS son 20/20 11/11	PPG R 0.8 0 0.4 0 0.8 0 0.8 0 0.8 0 0.8 0 0.8 0 0.8 0 NAWGA) PPG PPG R 13.1 2 12.7 1	RPG APG 0.9 0.3 0.2 0.4 0.9 0.3 G/6-2/1 RPG APG 2.0 1.1 1.3 1.0	S SPG 0.2 0.0 0.2 0.0 1.79 / Sr. / N SPG 1.0 0.6 0.7 0.7	FG% .429 .500 .429 foriyama FG% .441 .429 .453	3PT% FT% .000 .333 .000 .000 .000 .333 Nagoya Aichi, Japa 3PT% FT% .359 .872 .369 .952	 Grabbed four rebounds and had two steals in 20 minutes vs. South Carolina State Has a 7-foot-2 wingspan and provides the Huskers with interior size and athleticism Played at Keystone Athletic Academy in 2022-23, averaging 13 points and 13 rebounds per game Product of NBA Academy Africa who picked up the sport as a teenager n Last Game: Finished with two points and three rebounds vs. No. 6 Wisconsin Led all scorers with 28 points on 9-of-16 shooting vs. Indiana Led Nu with 20 points on 8-of-16 shooting vs. Creighton Played for Japanese National Team, averaging 11.4 ppg in helping Japan qualify for the 2024 Olympics Has 12 career 20-point games, including a career-high 30 points against Penn State on Feb. 5, 2023 Last Game: Did not play vs. No. 6 Wisconsin 	HOIN Reb. Asst. St. BI. VOIN Reb. Asst. Stls. BI. Stls. Stls. Stls. Stls. Stls.	4, vs. SCSU (12/29/23) 1, Three times 4, vs. SCSU (12/29/23) 1, Two times 30, vs. Penn St. (2/5/23) 6, vs. N'Western (1/20/24) 4, Two times 5, at K-State (12/17/23) 1, Three times 4, vs. SCSU (12/29/23)
	21 Seasc BIG Caree KEISEI TOMINAGA (KA KEISEI TOMINAGA (KA BIG Caree	GP/GS son 12/0 5/0 erer 12/0 AY-SAY TOE-ME-N. GP/GS son 20/20 11/11 erer 82/45	PPG R 0.8 0 0.4 0 0.8 0 0.8 0 0.8 0 0.8 0 13.1 2 12.7 1 10.4 1	RPG APC 0.9 0.3 0.2 0.4 0.9 0.3 G/6-2/13 RPG APC 2.0 1.1 1.3 1.0 1.6 0.7	SPG 0.2 0.0 0.2 1.79 / Sr. / N SPG 1.0 0.6 0.7 G / 6-4	FG% .429 .500 .429 toriyama FG% .441 .429 .453 / 200 / R	3PT% FT% .000 .333 .000 .000 .000 .333 Nagoya Aichi, Japa 3PT% FT% .359 .872 .369 .952 .368 .866	 Grabbed four rebounds and had two steals in 20 minutes vs. South Carolina State Has a 7-foot-2 wingspan and provides the Huskers with interior size and athleticism Played at Keystone Athletic Academy in 2022-23, averaging 13 points and 13 rebounds per game Product of NBA Academy Africa who picked up the sport as a teenager I ats Game: Finished with two points and three rebounds vs. No. 6 Wisconsin Led all scorers with 28 points on 9-of-16 shooting vs. Indiana Led Nu with 20 points on 8-of-16 shooting vs. Creighton Played for Japanese National Team, averaging 11.4 ppg in helping Japan qualify for the 2024 Olympics Has 12 career 20-point games, including a career-high 30 points against Penn State on Feb. 5, 2023 Last Game: Did not play vs. No. 6 Wisconsin Set career bests in points (four) and rebounds (two) vs. South Carolina State 	CYAREEK HICH Asst. BI. CYAREEK HICH Reb. Asst. Stls. BI.	4, vs. SCSU [12/29/23] 1, Three times 4, vs. SCSU [12/29/23] 1, Two times 30, vs. Penn St. [2/5/23] 6, vs. NWesten [1/20/24] 4, Two times 5, at K-State [12/17/23] 1, Three times
	21 Seasc BIG Caree KEISEI TOMINAGA (KA KEISEI TOMINAGA (KA BIG Caree	GP/GS son 12/0 5/0 eer 12/0 AY-SAY TOE-ME-N. GP/GS Son 20/20 11/11 eer 82/45 GP/GS	PPG R 0.8 0 0.4 0 0.8 0 0.8 0 0.8 0 13.1 2 12.7 1 10.4 1 PPG R PPG R	RPG APC 0.9 0.3 0.2 0.4 0.9 0.3 G/6-2/13 RPG APC 2.0 1.1 1.3 1.0 1.6 0.7	SPG 0.2 0.0 0.2 1.0 0.6 0.7 G / 6-4 SPG	FG% .429 .500 .429 toriyama FG% .441 .429 .453 / 200 / R FG%	3PT% FT% .000 .333 .000 .000 .000 .333 Nagoya Aichi, Japa 3PT% FT% .359 .872 .369 .952 .368 .866 KFr. / Ashland, Neb.	 Grabbed four rebounds and had two steals in 20 minutes vs. South Carolina State Has a 7-foot-2 wingspan and provides the Huskers with interior size and athleticism Played at Keystone Athletic Academy in 2022-23, averaging 13 points and 13 rebounds per game Product of NBA Academy Africa who picked up the sport as a teenager I last Game: Finished with two points and three rebounds vs. No. 6 Wisconsin Led all scorers with 28 points on 9-of-16 shooting vs. Indiana Led NU with 20 points on 8-of-16 shooting vs. Creighton Played for Japanese National Team, averaging 11.4 ppg in helping Japan qualify for the 2024 Olympics Has 12 career 20-point games, including a career-high 30 points against Penn State on Feb. 5, 2023 Last Game: Did not play vs. No. 6 Wisconsin Set career bests in points (four) and rebounds (two) vs. South Carolina State Walk-on who had first three career points and an assist in five minutes vs. FAMU 	HOIN Reb. Asst. St. BI. VOIN Reb. Asst. Stls. BI. Stls. Stls. Stls. Stls. Stls.	4, vs. SCSU (12/29/23) 1, Three times 4, vs. SCSU (12/29/23) 1, Two times 30, vs. Penn St. (2/5/23) 6, vs. N'Western (1/20/24) 4, Two times 5, at K-State (12/17/23) 1, Three times 4, vs. SCSU (12/29/23)
	21 XEISEI TOMINAGA (KA Seasc BIG Caree Seasc BIG Caree Seasc BIG Caree Care	GP/GS son 12/0 5/0 eer 12/0 AY-SAY TOE-ME-N. GP/GS son 20/20 11/11 ser 82/45 GP/GS son 12/0	PPG R 0.8 0 0.4 0 0.8 0 0.8 0 NAWGA 0 PPG R 13.1 2 12.7 1 10.4 1 PPG R 0.8 0	RPG APC 0.9 0.3 0.2 0.4 0.9 0.3 G/6-2/1 RPG APC 2.0 1.1 1.3 1.0 1.6 0.7	S SPG 0.2 0.0 0.2 0.0 0.2 0.0 1.0 0.6 0.7 G / 6-4 5 SPG 0.1 0.1	FG% .429 .500 .429 foriyama FG% .441 .429 .441 .429 / 200 / R FG% .500	3PT% FT% .000 .333 .000 .000 .000 .333 Nagoya Aichi, Japa 3PT% FT% .359 .872 .369 .952 .368 .866 Fr. / Ashland, Neb. .3PT% 3PT% FT%	 Grabbed four rebounds and had two steals in 20 minutes vs. South Carolina State Has a 7-foot-2 wingspan and provides the Huskers with interior size and athleticism Played at Keystone Athletic Academy in 2022-23, averaging 13 points and 13 rebounds per game Product of NBA Academy Africa who picked up the sport as a teenager n Last Game: Finished with two points and three rebounds vs. No. 6 Wisconsin Led all scorers with 28 points on 9-of-16 shooting vs. Indiana Led NU with 20 points on 8-of-16 shooting vs. Indiana Led NU with 20 points on 8-of-16 shooting vs. Creighton Played for Japanees National Team, averaging 11.4 ppg in helping Japan qualify for the 2024 Olympics Has 12 career 20-point games, including a career-high 30 points against Penn State on Feb. 5, 2023 Last Game: Did not play vs. No. 6. Wisconsin Set career bests in points (four) and rebounds (two) vs. South Carolina State Walk-on who had first three career points and an assist in five minutes vs. FAMU Averaged 17.9 ppg, 6.1 apg, 5.8 rpg as a senior in leading Ashland-Greenwood to a state title 	KEEN HIGHS CAREER HIGH Asst. Bl. Asst. Bl. Pts. Asst. Bl. Pts. Reb. Bl. Pts. Stis. Bl. Stis. Bl. Stis. Bl. Stis. Bl. Stis. Stis. Bl. Stist	4, vs. SCSU (12/29/23) 1, Three times 4, vs. SCSU (12/29/23) 1, Two times 30, vs. Penn St. (2/5/23) 6, vs. N'Western (1/20/24) 4, Two times 5, at K-State (12/17/23) 1, Three times 4, vs. SCSU (12/29/23) 2, vs. SCSU (12/29/23)
	21 Caree KEISEI TOMINAGA (KA) 30 CALE JACOBSEN Seasc BIG Caree Seasc BIG Caree Seasc BIG Caree CALE JACOBSEN BIG Caree BIG Caree BIG Caree BIG Caree BIG Caree BIG Caree BIG Caree BIG Caree BIG Caree BIG Caree BIG Caree BIG Caree BIG BIG Caree BIG BIG Caree BIG BIG Caree BIG BIG Caree BIG	GP/GS son 12/0 5/0 er 12/0 Son 20/20 11/11 er 82/45 GP/GS son 12/0 5/0	PPG R 0.8 0 0.4 0 0.8 0 0.8 0 NAWGA 0 PPG R 13.1 2 12.7 1 10.4 1 PPG R 0.8 0 0.8 0 0.0 0	RPG APC 0.9 0.3 0.2 0.4 0.9 0.3 0.9 0.3 0.9 0.3 0.9 0.3 0.9 0.3 0.7 0.4 0.9 0.3 0.6 0.7 RPG APC 0.3 0.3 0.0 0.2	SPG 0.2 0.0 0.2 1.79 / Sr. / № 5 SPG 1.0 0.6 0.7 G / 6-4 5 0.1 0.0	FG% .429 .500 .429 toriyama FG% .441 .429 .453 / 200 / R FG% .500 .000	3PT% FT% .000 .333 .000 .000 .000 .333 Nagoya Aichi, Japa 3PT% FT% .359 .952 .368 .866 FFr. / Ashland, Neb. 3PT% FT% .000 .500 .000 .000	 Grabbed four rebounds and had two steals in 20 minutes vs. South Carolina State Has a 7-foot-2 wingspan and provides the Huskers with interior size and athleticism Played at Keystone Athletic Academy in 2022-23, averaging 13 points and 13 rebounds per game Product of NBA Academy Africa who picked up the sport as a teenager I last Game: Finished with two points and three rebounds vs. No. 6 Wisconsin Led all scorers with 28 points on 9-of-16 shooting vs. Indiana Led NU with 20 points on 8-of-16 shooting vs. Creighton Played for Japanese National Team, averaging 11.4 ppg in helping Japan qualify for the 2024 Olympics Has 12 career 20-point games, including a career-high 30 points against Penn State on Feb. 5, 2023 Last Game: Did not play vs. No. 6 Wisconsin Set career bests in points (four) and rebounds (two) vs. South Carolina State Walk-on who had first three career points and an assist in five minutes vs. FAMU 	Reb. Asst. St. Bl. CYNEEK HIGHS CYNEEK HIGHS CYNEEK HIGHS St. Bl. Reb. Asst. Stls. Reb. Asst. St. St. St. St. St. St. St. St. St. S	4, vs. SCSU [12/29/23] 1, Three times 4, vs. SCSU [12/29/23] 1, Two times 30, vs. Penn St. [2/5/23] 6, vs. Western (1/20/24] 4, Two times 5, at K-State [12/17/23] 1, Three times 4, vs. SCSU [12/29/23] 2, vs. SCSU [12/29/23] 1, Three times
	21 Care KEISEI TOMINAGA (KA) 30 Care CALE JACOBSEN Care CALE JACOBSEN 31 Seasc BIG Care	GP/GS son 12/0 5/0 er 12/0 Son 20/20 11/11 er 82/45 GP/GS son 12/0 5/0	PPG R 0.8 0 0.4 0 0.8 0 0.8 0 NAWGA 0 PPG R 13.1 2 12.7 1 10.4 1 PPG R 0.8 0 0.8 0 0.0 0	RPG APC 0.9 0.3 0.2 0.4 0.9 0.3 G/6-2/1 RPG RPG APC 2.0 1.1 1.3 1.0 I.6 0.7 RPG APC 0.3 0.3 0.0 0.2 0.3 0.3	SPG 0.2 0.0 0.2 179 / Sr. / N SPG 1.0 0.6 0.7 G / 6-4 SPG 0.1 0.0 0.1 0.0 0.1	FG% .429 .500 .429 foriyama FG% .441 .429 .453 / 200 / R FG% .500 .000 .500	3PT% FT% .000 .333 .000 .000 .000 .333 Nagoya Aichi, Japa 3PT% FT% .359 .872 .369 .952 .368 .866 Kr. / Ashland, Neb. .877% .000 .500 .000 .500	 Grabbed four rebounds and had two steals in 20 minutes vs. South Carolina State Has a 7-foot-2 wingspan and provides the Huskers with interior size and athleticism Played at Keystone Athletic Academy in 2022-23, averaging 13 points and 13 rebounds per game Product of NBA Academy Africa who picked up the sport as a teenager I ata Game: Finished with two points and three rebounds vs. No. 6 Wisconsin Led all scorers with 28 points on 9-of-16 shooting vs. Indiana Led Nu with 20 points on 8-of-16 shooting vs. Creighton Played for Japanese National Team, averaging 11.4 ppg in helping Japan qualify for the 2024 Olympics Has 12 career 20-point games, including a career-high 30 points against Penn State on Feb. 5, 2023 Last Game: Did not play vs. No. 6 Wisconsin Set career bests in points (four) and rebounds (two) vs. South Carolina State Walk-on who had first three career points and an assist in five minutes vs. FAMU Averaged 17.9 ppg, 6.1 apg, 5.8 rpg as a senior in leading Ashland-Greenwood to a state title Multi-sport athlete who also played quarterback and wide receiver during high school career 	CAREER HIGHS CAREER HIGH Asst. St. BI. Pts. Asst. BI. Pts. Asst. BI. Pts. Reb. BI. Pts. Reb. BI. Pts. St. BI. BI. BI. BI. BI. BI. BI. BI. BI. BI	4, vs. SCSU [12/29/23] 1, Three times 4, vs. SCSU [12/29/23] 1, Two times 30, vs. Penn St. [2/5/23] 6, vs. N'Western [1/20/24] 4, Two times 5, at K-State [12/17/23] 1, Three times 4, vs. SCSU [12/29/23] 2, vs. SCSU [12/29/23] 1, Three times 1, vs. Lindenwood [11/6/23] N/A
	21 Caree KEISEI TOMINAGA (KA) 30 CALE JACOBSEN Seasc BIG Caree Seasc BIG Caree Seasc BIG Caree CALE JACOBSEN BIG Caree BIG Caree BIG Caree BIG Caree BIG Caree BIG Caree BIG Caree BIG Caree BIG Caree BIG Caree BIG Caree BIG Caree BIG BIG Caree BIG BIG Caree BIG BIG Caree BIG BIG Caree BIG	GP/GS son 12/0 5/0 er 12/0 Son 20/20 11/11 er 82/45 GP/GS son 12/0 5/0	PPG R 0.8 0 0.4 0 0.8 0 0.8 0 NAWGA 0 PPG R 13.1 2 12.7 1 10.4 1 PPG R 0.8 0 0.8 0 0.0 0	RPG APC 0.9 0.3 0.2 0.4 0.9 0.3 G/6-2/1 RPG RPG APC 2.0 1.1 1.3 1.0 I.6 0.7 RPG APC 0.3 0.3 0.0 0.2 0.3 0.3	SPG 0.2 0.0 0.2 179 / Sr. / N SPG 1.0 0.6 0.7 G / 6-4 SPG 0.1 0.0 0.1 0.0 0.1	FG% .429 .500 .429 foriyama FG% .441 .429 .453 / 200 / R FG% .500 .000 .500	3PT% FT% .000 .333 .000 .000 .000 .333 Nagoya Aichi, Japa 3PT% FT% .359 .952 .368 .866 FFr. / Ashland, Neb. 3PT% FT% .000 .500 .000 .000	 Grabbed four rebounds and had two steals in 20 minutes vs. South Carolina State Has a 7-foot-2 wingspan and provides the Huskers with interior size and athleticism Played at Keystone Athletic Academy in 2022-23, averaging 13 points and 13 rebounds per game Product of NBA Academy Africa who picked up the sport as a teenager In Last Game: Finished with two points and three rebounds vs. No. 6 Wisconsin Led all scorers with 28 points on 9-of-16 shooting vs. Indiana Led All scorers with 28 points on 8-of-16 shooting vs. Indiana Led NU with 20 points on 8-of-16 shooting vs. Indiana Led NU with 20 points on 8-of-16 shooting vs. Creighton Played for Japanese National Team, averaging 11.4 ppg in helping Japan qualify for the 2024 Olympics Hast 12 career 20-point games, including a career-high 30 points against Penn State on Feb. 5, 2023 Last Game: Did not play vs. No. 6 Wisconsin Set career bests in points (frour) and rebounds (two) vs. South Carolina State Walk-on who had first three career points and an assist in five minutes vs. FAMU Averaged 17.9 ppg, 6.1 apg, 5.8 rpg as a senior in leading Ashland-Greenwood to a state title Multi-sport athlete who also played quarterback and wide receiver during high school career Last Game: Posted 3rd 20-point game of 2023-24 w/ 20 points, eight boards vs. No. 6 Wisconsin 	Reb. Asst. St. Bl. Pts. Asst. Bl. Pts. Asst. Bl. Reb. Asst. Bl. Pts. Asst. Bl. Asst. St. Bl. Pts. Asst. Bl. Pts. Pts. Pts. Pts. Pts. Pts. Pts. Pts	4, vs. SCSU [12/29/23] 1, Three times 4, vs. SCSU [12/29/23] 1, Two times 30, vs. Penn St. [2/5/23] 6, vs. N'Western [1/20/24] 4, Two times 5, at K-State (12/17/23) 1, Three times 4, vs. SCSU [12/29/23] 2, vs. SCSU [12/29/23] 1, Three times 1, vs. Lindenwood (11/6/23] N/A 34, vs. OSU [1/23/24
	21 Care KEISEI TOMINAGA (KA) 30 Care CALE JACOBSEN Care CALE JACOBSEN 31 Seasc BIG Care	GP/GS son 12/0 5/0 ever 12/0 GP/GS son 20/20 GP/GS GP/GS GP/GS GP/GS GP/GS	PPG R 0.8 0 0.4 0 0.8 0 0.8 0 NAWGA) PPG PI3.1 2 12.7 1 10.4 1 PPG R 0.8 0 0.8 0 0.8 0 0.8 0 0.8 0 0.8 0 0.8 0 0.8 0 0.8 0 0.8 0 0.8 0 0.8 0	RPG APC 0.9 0.3 0.2 0.4 0.9 0.3 G/6-2/1 RPG APC 1.0 1.1 1.3 1.0 I.6 0.7 RPG APC 0.3 0.3 0.0 0.2 0.3 0.3 F/6-10, RPG RPG APC	S SPG 0.2 0.0 0.2 0.0 0.2 0.0 0.79 / Sr. / N SPG 1.0 0.6 0.7 G / 6-4 5 SPG 0.1 0.0 0.1 0.0 0.1 0.0 0.1 0.5 SPG SPG	FG% .429 .500 .429 .500 .429 .441 .429 .441 .429 .653 / 200 / R FG% .500 .000 .500 .600 .500	3PT% FT% .000 .333 .000 .000 .000 .333 Nagoya Aichi, Japa 3PT% FT% .359 .872 .369 .952 .368 .866 Kr. / Ashland, Neb. .877% .000 .500 .000 .500	 Grabbed four rebounds and had two steals in 20 minutes vs. South Carolina State Has a 7-foot-2 wingspan and provides the Huskers with interior size and athleticism Played at Keystone Athletic Academy in 2022-23, averaging 13 points and 13 rebounds per game Product of NBA Academy Africa who picked up the sport as a teenager In Last Game: Finished with two points and three rebounds vs. No. 6 Wisconsin Led all scorers with 28 points on 9-of-16 shooting vs. Indiana Led NU with 20 points on 8-of-16 shooting vs. Indiana Led NU with 20 points on 8-of-16 shooting vs. Creighton Played for Japanese National Team, averaging 11.4 pog in helping Japan qualify for the 2024 Olympics Has 12 career 20-point games, including a career-high 30 points against Penn State on Feb. 5, 2023 Last Game: Did not play vs. No. 6 Wisconsin Set career bests in points (four) and rebounds (two) vs. South Carolina State Walk-on who had first three career points and an asist in five minutes vs. FAMU Averaged 17.9 ppg, 6.1 apg, 5.8 rpg as a senior in leading Ashland-Greenwood to a state title Multi-sport athlete who also played quarterback and wide receiver during high school career Last Game: Posted 3rd 20-point game of 2023-24 w/ 20 points, eight boards vs. No. 6 Wisconsin Career high 34 points (13-of-17; 6-8 from 3), 10 boards and four assists vs. OSU 	Reb. CAREER HIGHS CAREER HIGHS CAREER HIGHS CAREER HIGHS CAREER HIGHS CAREER HIGHS CAREER HIGHS Reb. Asst. Stis. Bl. Stis. Bl. Pres. Rest. Stis. Bl. Pres. Bl. Pres. Bl. Pres. Bl. Pres. Bl.	4, vs. SCSU [12/29/23] 1, Three times 4, vs. SCSU [12/29/23] 1, Two times 30, vs. Penn St. [2/5/23] 6, vs. N'Western (1/20/24) 4, Two times 5, at K-State [12/17/23] 1, Three times 4, vs. SCSU [12/29/23] 2, vs. SCSU [12/29/23] 1, Three times 1, vs. Lindenwood (11/6/23) N/A 34, vs. OSU (1/23/24 17, vs. UIC [12/31/22]
	21 Care KEISEI TOMINAGA (KA) 30 Care CALE JACOBSEN Care CALE JACOBSEN 31 Seasc BIG Care	GP/GS son 12/0 5/0 ever 12/0 GP/GS son 20/20 GP/GS GP/GS GP/GS GP/GS GP/GS	PPG R 0.8 0 0.4 0 0.8 0 0.8 0 NAWGA) PPG PI3.1 2 12.7 1 10.4 1 PPG R 0.8 0 0.8 0 0.8 0 0.8 0 0.8 0 0.8 0 0.8 0 0.8 0 0.8 0 0.8 0 0.8 0 0.8 0	RPG APC 0.9 0.3 0.9 0.3 0.9 0.3 G/6-2/1 RPG APC 2.0 1.1 1.3 1.0 1.6 0.7 RPG APC 0.3 0.3 0.3 0.3 0.0 0.2 0.3 0.3 F/6-10 F/6-10	S SPG 0.2 0.0 0.2 0.0 0.2 0.0 0.79 / Sr. / N SPG 1.00 0.6 0.7 G / 6-4 5 SPG 0.1 0.0 0.1 0.0 0.1 0.0 0.1 0.5 SPG SPG	FG% .429 .500 .429 toriyama FG% .441 .429 .453 / 200 / R FG% .500 .000 .500 .600 .500 .600 .500 .600 .500 .600 .500	3PT% FT% .000 .333 .000 .000 .000 .333 Nagoya Aichi, Japa 3PT% FT% .359 .872 .369 .952 .368 .866 NFr. / Ashland, Neb. .377% .000 .500 .000 .500 .000 .500 .000 .500	 Grabbed four rebounds and had two steals in 20 minutes vs. South Carolina State Has a 7-foot-2 wingspan and provides the Huskers with interior size and athleticism Played at Keystone Athletic Academy in 2022-23, averaging 13 points and 13 rebounds per game Product of NBA Academy Africa who picked up the sport as a teenager In Last Game: Finished with two points and three rebounds vs. No. 6 Wisconsin Led all scorers with 28 points on 9-of-16 shooting vs. Indiana Led NU with 20 points on 8-of-16 shooting vs. Indiana Led NU with 20 points on 8-of-16 shooting vs. Indiana Led NU with 20 points on 8-of-16 shooting vs. Creighton Played for Japanese National Team, averaging 11.4 ppg in helping Japan qualify for the 2024 Olympics Has 12 career 20-point games, including a career-high 30 points against Penn State on Feb. 5, 2023 Last Game: Did not play vs. No. 6 Wisconsin Set career bests in points (four) and rebounds (two) vs. South Carolina State Walk-on who had first three career points and an assist in five minutes vs. FAMU Averaged 17.9 ppg. 6.1 apg, 5.8 rpg as a senior in leading Ashland-Greenwood to a state title Multi-sport athlete who also played quarterback and wide receiver during high school career Last Game: Posted 3rd 20-point game of 2023-24 w/ 20 points, eight boards vs. No. 6 Wisconsin Career high 34 points (13-of-17; 6-8 from 3), 10 boards and four assist vs. OSU Keyed win over No. 1 Purdue with 18 points, four rebounds and thure assist 	Reb. Asst. Bl. CYNEEK HIGHS CAREEK AREEK HIGHS CAREEK HIG	4, vs. SCSU [12/29/23] 1, Three times 4, vs. SCSU [12/29/23] 1, Two times 30, vs. Penn St. [2/5/23] 6, vs. N'Western (1/20/24) 4, Two times 5, at K-State [12/17/23] 1, Three times 4, vs. SCSU [12/29/23] 2, vs. SCSU [12/29/23] 1, Three times 1, vs. Lindenwood (11/6/23) N/A 34, vs. OSU [1/23/22 6, Two Times
	21 21 Care REISEI TOMINAGA (AA Seaso 30 Carel	GP/GS son 12/0 5/0 5/0 eer 12/0 syrsar Tot-MerN GP/GS son 20/20 int/in 11/11 GP/GS 5/0 son 20/20 er 12/0 Son 20/20 GP/GS 5/0 son 5/0 er 12/0 Son 5/0 son 20/20	PPG R 0.8 0 0.4 0 0.8 0 0.8 0 NAWGA 1 PPG R 13.1 2 12.7 1 10.4 1 PPG R 0.8 0 0.8 0 0.8 0 PPG R 13.6 8	RPG APC 0.9 0.3 0.2 0.4 0.9 0.3 G/6-2/1 RPG APC 1.0 1.1 1.3 1.0 I.6 0.7 RPG APC 0.3 0.3 0.0 0.2 0.3 0.3 F/6-10, RPG RPG APC	S SPG 0.2 0.0 0.2 0.0 0.2 0.0 0.2 0.0 0.2 0.0 0.0 0.2 0.0 0.7 0.6 0.7 0.6 0.7 0.6 0.1 0.0 0.1 0.0 0.1 / 248 / Jr. / 5 0.4 0.4	FG% .429 .500 .429 Moriyama FG% .441 .429 .441 .429 .453 / 200 / R .500 .500 .500 .600 .500 .600 .500 .600 .500 .600 .500 .600 .600 .600 .600 .600 .600 .600 .600 .600 .600 .600 .600 .600 .600 .600 .600 .460	3PT% FT% .000 .333 .000 .000 .000 .333 Nagoya Aichi, Japa 3PT% FT% .359 .872 .369 .952 .368 .866 Fr. / Ashland, Neb. .300 .000 .500 .000 .500 .000 .500 gen, Netherlands .500 gen, Netherlands .500	 Grabbed four rebounds and had two steals in 20 minutes vs. South Carolina State Has a 7-foot-2 wingspan and provides the Huskers with interior size and athleticism Played at Keystone Athletic Academy in 2022-23, averaging 13 points and 13 rebounds per game Product of NBA Academy Africa who picked up the sport as a teenager I ata Game: Finished with two points and three rebounds vs. No. 6 Wisconsin Led all scorers with 28 points on 9-of-16 shooting vs. Indiana Led Nu with 20 points on 8-of-16 shooting vs. Indiana Led Nu with 20 points on 8-of-16 shooting vs. Creighton Played for Japanese National Team, averaging 11.4 ppg in helping Japan qualify for the 2024 Olympics Has 12 career 20-point games, including a career-high 30 points against Penn State on Feb. 5, 2023 Lat Game: Did not play vs. No. 6 Wisconsin Set career bests in points (four) and rebounds (two) vs. South Carolina State Walk-on who had first three career points and an assist in five minutes vs. FAMU Averaged 17.9 ppg, 6.1 apg, 5.8 rpg as a senior in leading Ashland-Greenwood to a state title Multi-sport athlete who also played quarterback and wide receiver during high school career Last Game: Posted 3rd 20-point game of 2023-24 w/ 20 points, eight boards vs. No. 6 Wisconsin Career high 4 points (13-of-17; 6-8 from 3), 10 boards and four assists vs. OSU Keyed win over No. 1 Purdue with 18 points, four rebounds and three assists Was first Husker with 20/15 game since '08 with 20 points and 16 rebounds vs. FAMU 	Reb. Asst. Bl. Pts. Reb. Asst. Stis. Bl. Pts. Asst. Stis. Bl. Stis. Stis	4, vs. SCSU [12/29/23] 1, Three times 4, vs. SCSU [12/29/23] 1, Two times 30, vs. Penn St. [2/5/23] 6, vs. N'Western (1/20/24) 4, Two times 5, at K-State [12/17/23] 1, Three times 4, vs. SCSU [12/29/23] 2, vs. SCSU [12/29/23] 1, Three times 1, vs. Lindenwood (11/6/23) N/A 34, vs. OSU (1/23/24 17, vs. UIC [12/31/22]
	EISEI TOMINAGA (KA KEISEI TOMINAGA (KA Seasc B1G Caree Seasc B1G Caree CALE JACOBSEN CALE JACOBSEN Seasc B1G Caree CALE JACOBSEN Caree CALE JACOBSEN Caree Caree CALE JACOBSEN Caree Caree Seasc Caree Seasc Caree Seasc Caree Seasc Caree Seasc Caree Seasc Seasc Caree Seasc	GP/GS Son 12/0 5/0 erer 12/0 MY-SAY TOE-ME-N GP/GS Son 20/20 11/11 GP/GS Son 12/0 5/0 GP/GS Son 20/20 GP/GS Son 20/20 GP/GS	PPG R 0.8 0 0.4 0 0.4 0 0.8 0 0.8 0 PPG R 13.1 2 12.7 1 10.4 1 PPG R 0.8 0 0.0 0 0.8 0 0.8 0 0.8 0 10.4 1 PPG R 13.6 8 13.6 8 12.7 7	RPG APC 0.9 0.3 0.2 0.4 0.9 0.3 0.9 0.3 0.9 0.3 0.9 0.3 0.9 0.3 0.7 0.3 0.0 0.2 0.3 0.3 0.0 0.2 0.3 0.3 0.7 0.3 0.8 0.9 0.9 0.3 0.0 0.2 0.3 0.3 0.4 0.3 0.7 0.3 0.8 0.9 0.3 0.3 0.4 3.1 7.0 3.4	5 SPG 0.2 0.0 0.2 179 / Sr. / N 5 SPG 1.0 0.6 0.7 6 / 64 5 SPG 0.1 0.0 0.1 / 248 / Jr. / 5 SPG 0.4 0.7	FG% .429 .500 .429 Moriyama FG% .441 .429 .441 .429 .453 / 200 / R FG% .500 .000 .500 / Gronin, FG% .460 .450	3PT% FT% .000 .333 .000 .000 .000 .333 Nagoya Alchi, Japa 3PT% FT% .359 .872 .369 .952 .368 .866 Fr. / Ashland, Neb. .300 .000 .500 gen, Netherlands .390 .320 .500 321% FT% .347 .822	 Grabbed four rebounds and had two steals in 20 minutes vs. South Carolina State Has a 7-foot-2 wingspan and provides the Huskers with interior size and athleticism Played at Keystone Athletic Academy in 2022-23, averaging 13 points and 13 rebounds per game Product of NBA Academy Africa who picked up the sport as a teenager In Last Game: Finished with two points and three rebounds vs. No. 6 Wisconsin Led all scorers with 28 points on 9-of-16 shooting vs. Indiana Led NU with 20 points on 8-of-16 shooting vs. Indiana Led NU with 20 points on 8-of-16 shooting vs. Indiana Led NU with 20 points on 8-of-16 shooting vs. Creighton Played for Japanese National Team, averaging 11.4 ppg in helping Japan qualify for the 2024 Olympics Has 12 career 20-point games, including a career-high 30 points against Penn State on Feb. 5, 2023 Last Game: Did not play vs. No. 6 Wisconsin Set career bests in points (four) and rebounds (two) vs. South Carolina State Walk-on who had first three career points and an assist in five minutes vs. FAMU Averaged 17.9 ppg. 6.1 apg, 5.8 rpg as a senior in leading Ashland-Greenwood to a state title Multi-sport athlete who also played quarterback and wide receiver during high school career Last Game: Posted 3rd 20-point game of 2023-24 w/ 20 points, eight boards vs. No. 6 Wisconsin Career high 34 points (13-of-17; 6-8 from 3), 10 boards and four assist vs. OSU Keyed win over No. 1 Purdue with 18 points, four rebounds and thure assist 	Reb. Asst. Bl. CYNEEK HIGHS CAREEK AREEK HIGHS CAREEK HIG	4, vs. SCSU [12/29/23] 1, Three times 4, vs. SCSU [12/29/23] 1, Two times 30, vs. Penn St. [2/5/23] 6, vs. N'Western (1/20/24) 4, Two times 5, at K-State [12/17/23] 1, Three times 4, vs. SCSU [12/29/23] 2, vs. SCSU [12/29/23] 1, Three times 1, vs. Lindenwood (11/6/23) N/A 34, vs. OSU [1/23/22 6, Two Times
	21 21 Carel KEISEI TOMINAGA (AA Seasc 30 CALE JACOBSEN CALE JACOBSEN 31 CALE JACOBSEN Seasc BIG Carel RIENK MAST (RINK) Seasc BIG Carel Seasc BIG Carel Seasc BIG Carel Carel Seasc BIG Carel Carel Seasc BIG Carel Seasc Seasc BIG Carel Seasc	GP/GS Son 12/0 5/0 erer 12/0 MY-SAY TOE-ME-N GP/GS Son 20/20 11/11 erer 82/45 GP/GS Son 12/0 5/0 erer 12/0 GP/GS Son 20/20 11/11 erer 108/99	PPG R 0.8 0 0.4 0 0.4 0 0.8 0 0.8 0 PPG R 13.1 2 12.7 1 10.4 1 PPG R 0.8 0 0.0 0 0.8 0 0.8 0 0.8 0 10.4 1 PPG R 13.6 8 13.6 8 12.7 7	RPG APC 0.9 0.3 0.2 0.4 0.9 0.3 0.9 0.3 0.9 0.3 0.9 0.3 0.9 0.3 0.7 0.3 0.0 0.2 0.3 0.3 0.0 0.2 0.3 0.3 0.7 0.3 0.8 0.9 0.9 0.3 0.0 0.2 0.3 0.3 0.4 0.3 0.7 0.3 0.8 0.9 0.3 0.3 0.4 3.1 7.0 3.4	SPG 0.2 0.0 0.2 0.779 / Sr. / M SPG 1.0 0.6 0.7 G / 64 5 SPG 0.1 0.0 0.2 0.1 0.0 0.1 0.1 0.0 0.1 0.0 0.1 0.0 0.1 0.0 0.1 0.0 0.1 0.0 0.1 0.0 0.1 0.0 0.1 0.0 0.1 0.0 0.1 0.0 0.1 0.0 0.1 0.0 0.1 0.0 0.1 0.0 0.5 SPG	FG% .429 .500 .429 Moriyama FG% .441 .429 .453 / 200 / R FG% .500 .000 .500 .600 .500 .600 .500 .600 .500 .600 .500 .600 .600 .600 .600 .600 .600 .600 .600 .600 .600 .600 .600 .600 .460 .450 .487	3PT% FT% .000 .333 .000 .000 .000 .333 Nagoya Aichi, Japa 3PT% FT% .359 .872 .369 .952 .368 .866 Wr. / Ashland, Neb. .39T% 3PT% FT% .000 .500 gen, Netherlands .347 .347 .822 .326 .714 .333 .737	 Grabbed four rebounds and had two steals in 20 minutes vs. South Carolina State Has a 7-foot-2 wingspan and provides the Huskers with interior size and athleticism Played at Keystone Athletic Academy in 2022-23, averaging 13 points and 13 rebounds per game Product of NBA Academy Africa who picked up the sport as a teenager In Last Game: Finished with two points and three rebounds vs. No. 6 Wisconsin Led all scorers with 28 points on 9-of-16 shooting vs. Indiana Led NU with 20 points on 8-of-16 shooting vs. Indiana Led NU with 20 points on 8-of-16 shooting vs. Greighton Played for Japanese National Team, averaging 11.4 ppg in helping Japan qualify for the 2024 Olympics Has 12 career 20-point games, including a career-high 30 points against Penn State on Feb. 5, 2023 Last Game: Did not play vs. No. 6 Wisconsin Set career bests in points (four) and rebounds (two) vs. South Carolina State Walk-on who had first three career points and an assist in five minutes vs. FAMU Averaged 17.9 ppg. 6.1 agg. 5.8 rpg as a senior in leading Ashland-Greenwood to a state title Multi-sport athlete who also played quarterback and wide receiver during high school career Last Game: Posted 3rd 20-point game of 2023-24 w/ 20 points, eight boards vs. No. 6 Wisconsin Career high 34 points (13-of-17; 6-8 from 3), 10 boards and four assists vs. OSU Keyed win over No. 1 Purdue with 18 points, four rebounds and three assists Was first Husker with 20/15 game since '08 with 20 points and 16 rebounds vs. FAMU Transfer who was a two-time All-Missouri Valley Conference selection (2022 & 2023) 	CAREER HIGHS CAREE	4, vs. SCSU [12/29/23] 1, Three times 4, vs. SCSU [12/29/23] 1, Two times 30, vs. Penn St. [2/5/23] 6, vs. N'Western (1/20/24) 4, Two times 5, at K-State [12/17/23] 1, Three times 4, vs. SCSU [12/29/23] 2, vs. SCSU [12/29/23] 1, Three times 1, vs. Lindenwood (11/6/23) N/A 34, vs. OSU [1/23/22 6, Two Times 3, Four times 3, Two times
	21 21 Care REISEI TOMINAGA (AA Seaso 30 Carel	GP/GS Son 12/0 5/0 eer 12/0 MY-SAY TOE-ME-N. GP/GS Son 20/20 11/11 SOD GP/GS Son 20/20 GP/GS Son 20/20 GP/GS Son 20/20 Son 20/20	PPG R 0.8 0 0.4 0 0.8 0 0.8 0 NAWGA) 1 PPG R 13.1 2 12.7 1 10.4 1 PPG R 0.8 0 0.0 0 0.8 0 0.0 0 0.8 0 PPG R 13.6 8 12.7 7 13.6 8 12.7 7 13.8 7 13.8 7	RPG APC 0.9 0.3 0.2 0.4 1.9 0.3 6/6-2/1 1 RPG APC AL 3 1.0 0.5 3 1.0 0.6 0.7 APG APC APG APC APG APC APG APC APG APC APC APC	SPG 0.2 0.0 0.2 0.79 / Sr. / N SPG 1.0 0.6 0.7 G / 64 0.6 0.7 6 / 55 SPG 0.1 0.0 0.1 0.1 /248 / Jr. / J. 0.4 0.7 0.5 F / 6-8 F / 6-8	FG%	3PT% FT% .000 .333 .000 .000 .000 .333 Nagoya Alchi, Japa 3PT% FT% .359 .872 .369 .952 .368 .866 Fr. / Ashland, Neb. .300 .000 .500 gen, Netherlands .30750 .3747 .822 .326 .714 .333 .737	 Grabbed four rebounds and had two steals in 20 minutes vs. South Carolina State Has a 7-foot-2 wingspan and provides the Huskers with interior size and athleticism Played at Keystone Athletic Academy in 2022-23, averaging 13 points and 13 rebounds per game Product of NBA Academy Africa who picked up the sport as a teenager In Last Game: Finished with two points and three rebounds vs. No. 6 Wisconsin Led all scorers with 28 points on 9-of-16 shooting vs. Indiana Led Nu with 20 points on 8-of-16 shooting vs. Indiana Led NU with 20 points on 8-of-16 shooting vs. Creighton Played for Japanese National Team, averaging 11.4 ppg in helping Japan qualify for the 2024 Olympics Has 12 career 20-point games, including a career-high 30 points against Penn State on Feb. 5, 2023 Last Game: Did not play vs. No. 6 Wisconsin Set career bests in points (four) and rebounds (two) vs. South Carolina State Walk-on who had first three career points and an assist in five minutes vs. FAMU Averaged 17.9 ppg. 6.1 apg, 5.8 rpg as a senior in leading Ashland-Greenwood to a state title Multi-sport athlete who also played quarterback and wide receiver during high school career Last Game: Posted 3rd 20-point game of 2023-24 w/ 20 points, eight boards vs. No. 6 Wisconsin Career high 34 points (13-of-17; 6-8 from 3), 10 boards and four assist vs. OSU Keyed win over No. 1 Purdue with 18 points, four rebounds and three assists Was first Husker with 20/15 game since '08 with 20 points and 16 rebounds vs. FAMU Transfer who was a two-time All-Missouri Valley Conference selection (2022 & 2023) Last Game: Totaled three points and four boards vs. No. 6 Wisconsin 	Reb. Asst. Bl. Pts. Reb. Asst. Stis. Bl. Pts. Reb. Asst. Stis. Bl. Pts. Reb. Asst. Stis. Bl. Pts. Reb. Asst. Stis. Bl. Pts. Pts. Pts. Pts. Pts. Pts. Pts. Pts	4, vs. SCSU [12/29/23] 1, Three times 4, vs. SCSU [12/29/23] 1, Two times 30, vs. Penn St. [2/5/23] 6, vs. N'Western (1/20/24) 4, Two times 5, vs. SCSU [12/29/23] 1, Three times 4, vs. SCSU [12/29/23] 1, Three times 1, vs. Lindenwood (11)6/32] 8, vs. SCSU [12/29/23] 1, Three times 1, vs. Lindenwood (11)6/32] 6, Two Times 3, Four times 3, Two times 9, vs. Greenville (11/27/20]
	21 21 21 20 20 20 20 20 20 20 20 20 20	GP/GS Son 12/0 5/0 erer 12/0 GP/GS Son 20/20 11/11 erer 82/45 GP/GS GP/GS GP/GS Son 20/20 11/11 erer 108/99 () GP/GS	PPG R 0.8 0 0.4 0 0.8 0 0.8 0 NAWGA) PPG P13.1 2 12.7 1 10.4 1 PPG R 0.8 0.0 0.8 0 0.8 0 13.6 8 12.7 1 13.6 8 12.7 7 13.6 8 12.7 7 13.6 8 12.7 7 13.6 8 12.7 7 13.6 8 12.7 7 13.6 8 12.7 7 13.6 8 12.7 7 13.8 7 13.8 7 14.8 7 15.8 7 16.8 7 <t< td=""><td>RPG APPC 0.9 0.3 0.2 0.4 1.9 0.3 6/62/1 1.1 1.3 1.0 1.6 0.7 RPG APC AD3 0.3 0.3 0.3 1.0 0.2 1.3 1.0 1.4 1.0 1.5 0.7 APC APC 3.0 0.2 3.3 0.3 4.4 3.1 7.0 3.4 7.0 3.4 7.6 2.0</td><td>3 SPG 0.2 0.0 0.2 0.0 0.2 0.0 0.2 0.0 0.2 0.0 0.2 0.0 0.2 0.0 0.2 0.0 0.2 0.0 0.2 0.0 0.6 0.6 0.7 0.6 0.1 0.0 0.1 0.1 0.7 0.5 SPG 0.4 0.7 0.5 F/6-8 SPG</td><td>FG% </td><td>3PT% FT% .000 .333 .000 .000 .000 .333 Nagoya Aichi, Japa 3PT% FT% .359 .872 .369 .952 .368 .866 Wr. / Ashland, Neb. .300 .000 .500 .000 .500 .000 .500 .000 .500 .000 .500 .000 .500 .000 .500 .000 .500 .001 .500 .002 .500 .003 .500 .004 .500 .005 .500 .005 .500 .333 .737 Sr. / Lincoln, Neb. .337 .337 .757</td><td> Grabbed four rebounds and had two steals in 20 minutes vs. South Carolina State Has a 7-foot-2 wingspan and provides the Huskers with interior size and athleticism Played at Keystone Athletic Academy in 2022-23, averaging 13 points and 13 rebounds per game Product of NBA Academy Africa who picked up the sport as a teenager In Last Game: Finished with two points and three rebounds vs. No. 6 Wisconsin Led all scorers with 28 points on 9-of-16 shooting vs. Indiana Led Nu with 20 points on 8-of-16 shooting vs. Indiana Led Nu with 20 points on 8-of-16 shooting vs. Creighton Played for Japanese National Team, averaging 11.4 ppg in helping Japan qualify for the 2024 Olympics Has 12 career 20-point games, including a career-high 30 points against Penn State on Feb. 5, 2023 Last Game: Did not play vs. No. 6 Wisconsin Set career bests in points (four) and rebounds (two) vs. South Carolina State Walk-on who had first three career points and an assist in five minutes vs. FAMU Averaged 17.9 ppg, 6.1 apg, 5.8 rpg as a senior in leading Ashland-Greenwood to a state title Multi-sport athlete who also played quarterback and wide receiver during high school career Last Game: Posted 3rd 20-point game of 2023-24 w/ 20 points, eight boards vs. No. 6 Wisconsin Career high 34 points (13-of-17; 6-8 from 3), 10 boards and four assists vs. OSU Keyed win over No. 1 Purdue with 18 points, four rebounds and three assists Was first Husker with 20/15 game since '08 with 20 points and 16 rebounds vs. FAMU Transfer who was a two-time All-Missouri Valley Conference selection (2022 & 2023) Last Game: Totaled three points and four boards vs. No. 6 Wisconsin Seven double-figure games in 23-24, including 15 points and five boards vs. Northwestern </td><td>Reb. St. Bl. Pts. Reb. Stis. Bl. Pts. Reb. Stis. Bl. Pts. Pts. Reb. Asst. Stis. Bl. Pts. Reb. Asst. Stis. Bl. Pts. Reb. Stis. Bl. Pts. Reb. Stis. Bl. Pts. Reb. Stis. Bl. Pts. Reb. Stis. Pts. Reb. Stis. Pts. Reb. Stis. Pts. Reb. Stis. Pts. Reb. Stis. Pts. Reb. Stis. Pts. Reb. Stis. Pts. Reb. Stis. Pts. Reb. Stis. Pts. Reb. Stis. Pts. Reb. Stis. Pts. Reb. Stis. Pts. Reb. Stis. Pts. Reb. Stis. Pts. Reb. Stis. Pts. Reb. Stis. Reb. Stis. Pts. Reb. Stis. Pts. Reb. Stis. Pts. Reb. Stis. Pts. Reb. Stis. Reb. Reb. Stis. Pts. Reb. Reb. Stis. Reb. Stis. Reb. Stis. Reb. Stis. Reb. Reb. Stis. Reb. Stis. Reb. Reb. Stis. Reb. Reb. Reb. Reb. Reb. Reb. Reb. Reb</td><td>4, vs. SCSU [12/29/23] 1, Three times 4, vs. SCSU [12/29/23] 1, Two times 30, vs. Penn St. [2/5/23] 6, vs. N'Western (1/20/24) 4, Two times 5, at K-State [12/17/23] 1, Three times 4, vs. SCSU [12/29/23] 2, vs. SCSU [12/29/23] 1, Three times 4, vs. SCSU [12/29/23] 1, Three times 4, vs. SCSU [12/21/22] 6, Two Times 3, Four times 3, Four times 3, Four times 3, Two times 9, vs. Greenville (11/27/20] 18, vs. Boise St. (1/20/23]</td></t<>	RPG APPC 0.9 0.3 0.2 0.4 1.9 0.3 6/62/1 1.1 1.3 1.0 1.6 0.7 RPG APC AD3 0.3 0.3 0.3 1.0 0.2 1.3 1.0 1.4 1.0 1.5 0.7 APC APC 3.0 0.2 3.3 0.3 4.4 3.1 7.0 3.4 7.0 3.4 7.6 2.0	3 SPG 0.2 0.0 0.2 0.0 0.2 0.0 0.2 0.0 0.2 0.0 0.2 0.0 0.2 0.0 0.2 0.0 0.2 0.0 0.2 0.0 0.6 0.6 0.7 0.6 0.1 0.0 0.1 0.1 0.7 0.5 SPG 0.4 0.7 0.5 F/6-8 SPG	FG%	3PT% FT% .000 .333 .000 .000 .000 .333 Nagoya Aichi, Japa 3PT% FT% .359 .872 .369 .952 .368 .866 Wr. / Ashland, Neb. .300 .000 .500 .000 .500 .000 .500 .000 .500 .000 .500 .000 .500 .000 .500 .000 .500 .001 .500 .002 .500 .003 .500 .004 .500 .005 .500 .005 .500 .333 .737 Sr. / Lincoln, Neb. .337 .337 .757	 Grabbed four rebounds and had two steals in 20 minutes vs. South Carolina State Has a 7-foot-2 wingspan and provides the Huskers with interior size and athleticism Played at Keystone Athletic Academy in 2022-23, averaging 13 points and 13 rebounds per game Product of NBA Academy Africa who picked up the sport as a teenager In Last Game: Finished with two points and three rebounds vs. No. 6 Wisconsin Led all scorers with 28 points on 9-of-16 shooting vs. Indiana Led Nu with 20 points on 8-of-16 shooting vs. Indiana Led Nu with 20 points on 8-of-16 shooting vs. Creighton Played for Japanese National Team, averaging 11.4 ppg in helping Japan qualify for the 2024 Olympics Has 12 career 20-point games, including a career-high 30 points against Penn State on Feb. 5, 2023 Last Game: Did not play vs. No. 6 Wisconsin Set career bests in points (four) and rebounds (two) vs. South Carolina State Walk-on who had first three career points and an assist in five minutes vs. FAMU Averaged 17.9 ppg, 6.1 apg, 5.8 rpg as a senior in leading Ashland-Greenwood to a state title Multi-sport athlete who also played quarterback and wide receiver during high school career Last Game: Posted 3rd 20-point game of 2023-24 w/ 20 points, eight boards vs. No. 6 Wisconsin Career high 34 points (13-of-17; 6-8 from 3), 10 boards and four assists vs. OSU Keyed win over No. 1 Purdue with 18 points, four rebounds and three assists Was first Husker with 20/15 game since '08 with 20 points and 16 rebounds vs. FAMU Transfer who was a two-time All-Missouri Valley Conference selection (2022 & 2023) Last Game: Totaled three points and four boards vs. No. 6 Wisconsin Seven double-figure games in 23-24, including 15 points and five boards vs. Northwestern 	Reb. St. Bl. Pts. Reb. Stis. Bl. Pts. Reb. Stis. Bl. Pts. Pts. Reb. Asst. Stis. Bl. Pts. Reb. Asst. Stis. Bl. Pts. Reb. Stis. Bl. Pts. Reb. Stis. Bl. Pts. Reb. Stis. Bl. Pts. Reb. Stis. Pts. Reb. Stis. Pts. Reb. Stis. Pts. Reb. Stis. Pts. Reb. Stis. Pts. Reb. Stis. Pts. Reb. Stis. Pts. Reb. Stis. Pts. Reb. Stis. Pts. Reb. Stis. Pts. Reb. Stis. Pts. Reb. Stis. Pts. Reb. Stis. Pts. Reb. Stis. Pts. Reb. Stis. Pts. Reb. Stis. Reb. Stis. Pts. Reb. Stis. Pts. Reb. Stis. Pts. Reb. Stis. Pts. Reb. Stis. Reb. Reb. Stis. Pts. Reb. Reb. Stis. Reb. Stis. Reb. Stis. Reb. Stis. Reb. Reb. Stis. Reb. Stis. Reb. Reb. Stis. Reb. Reb. Reb. Reb. Reb. Reb. Reb. Reb	4, vs. SCSU [12/29/23] 1, Three times 4, vs. SCSU [12/29/23] 1, Two times 30, vs. Penn St. [2/5/23] 6, vs. N'Western (1/20/24) 4, Two times 5, at K-State [12/17/23] 1, Three times 4, vs. SCSU [12/29/23] 2, vs. SCSU [12/29/23] 1, Three times 4, vs. SCSU [12/29/23] 1, Three times 4, vs. SCSU [12/21/22] 6, Two Times 3, Four times 3, Four times 3, Four times 3, Two times 9, vs. Greenville (11/27/20] 18, vs. Boise St. (1/20/23]
	21 21 Care KEISEI TOMINAGA (AA Seaso 30 Care CALE JACOBSEN Care CALE JACOBSEN Seaso BIG Care Seaso BIG Care Care Seaso BIG Care Ca	GP/GS Son 12/0 5/0 Erer 12/0 GP/GS Son 20/20 11/11 Erer 82/45 GP/GS Son 12/0 5/0 Erer 12/0 GP/GS Son 20/20 11/11 Erer 82/45 GP/GS Son 12/0 S/0 CP/GS Son 20/20 11/11 Erer 82/45 GP/GS Son 20/20 11/11 Erer 82/45 Son 12/0 S/0 Son 20/20 S/0 Son 20/20 Son 20/2	PPG R 0.8 0 0.8 0 0.8 0 0.8 0 NAWGA) R PPG R 13.1 22 11.1 22.7 10.4 1 PPG R 0.0 0 0.0 0 0.0 0 0.8 0 0.8 0 0.8 0 0.8 0 0.8 0 0.8 0 0.8 0 0.8 0 0.8 0 0.8 0 0.8 0 0.7 11.8 7 11.8 7 11.8 6.8 4	RPG APC 0.9 0.3 0.2 0.4 0.39 0.3 0.4 0.3 0.6 6.7 10 0.6 10 0.7 10 0.1 10 0.2 10 0.2 10.0 0.2 10.0 0.2 10.0 0.2 10.0 0.2 10.0 0.2 10.0 0.2 10.0 0.2 10.0 0.2 10.0 0.2 10.0 0.2 10.0 0.4 10.0 3.4 10.0 3.4 10.0 3.4 11.0 3.1	3 SPG 0.2 0.0 0.2 0.0 0.2 0.0 0.2 0.0 0.2 0.0 0.3 SPG 1.0 0.6 0.7 6/64 0.1 0.0 0.1 0.1 248 / Jr. / J. 0.7 0.5 SPG 0.7 0.5 F/6-8 SPG 0.6 0.6	FG% .429 .500 .429 Moriyama FG% .441 .429 .441 .429 .453 / 200 / R .500 .000 .500 .600 .500 .600 .500 .600 .500 .600 .500 .600 .500 .460 .450 .487 / 231 / S .506	3PT% FT% .000 .333 .000 .000 .000 .333 Nagoya Alchi, Japa 3PT% FT% .359 .872 .369 .952 .368 .866 Fr. / Ashland, Neb. .3000 .000 .500 .000 .500 gen, Netherlands .327 .347 .822 .326 .714 .333 .737 Sr. / Lincoln, Neb. .347 .827 .714 .333 .679	 Grabbed four rebounds and had two steals in 20 minutes vs. South Carolina State Has a 7-foot-2 wingspan and provides the Huskers with interior size and athleticism Played at Keystone Athletic Academy in 2022-23, averaging 13 points and 13 rebounds per game Product of NBA Academy Africa who picked up the sport as a teenager n Last Game: Finished with two points and three rebounds vs. No. 6 Wisconsin Led all scorers with 28 points on 9-of-16 shooting vs. Indiana Led NU with 20 points on 8-of-16 shooting vs. Indiana Led NU with 20 points on 8-of-16 shooting vs. Indiana Led NU with 20 points on 8-of-16 shooting vs. Indiana Led NU with 20 points on 8-of-16 shooting vs. Creighton Played for Japanese National Team, averaging 11.4 ppg in helping Japan qualify for the 2024 Olympics Has 12 career 20-point games, including a career-high 30 points against Penn State on Feb. 5, 2023 Last Game: Did not play vs. No. 6 Wisconsin Set career bests in points (four) and rebounds (two) vs. South Carolina State Walk-on woh had first three career points and an assist in five minutes vs. FAMU Averaged 17.9 ppg. 6.1 apg, 5.8 rpg as a senior in leading Ashland-Greenwood to a state title Multi-sport athlete who also played quarterback and wide receiver during high school career Last Game: Posted 3rd 20-point game of 2023-24 w/ 20 points, eight boards vs. No. 6 Wisconsin Career high 34 points (13-of-17; 6-8 from 3), 10 boards and four assists vs. OSU Kweyd win over No. 1 Purdue with 18 points, four rebounds and three assist Was first Husker with 20/15 game since '08 with 20 points and 16 rebounds vs. FAMU Transfer who was a two-time All-Missouri Valley Conference selection (2022 & 2023) Last Game: Totaled three points and four boards vs. No. 6 Wisconsin Seven double-figure games in 23-24, including 15 points and five boards	REKHICHS CAREER HIGHS CAREER HI	4, vs. SCSU [12/29/23] 1, Three times 4, vs. SCSU [12/29/23] 1, Two times 30, vs. Penn St. [2/5/23] 6, vs. IWesten [1/20/24] 4, Two times 5, at K-State [12/17/23] 1, Three times 4, vs. SCSU [12/29/23] 2, vs. SCSU [12/29/23] 1, Three times 1, vs. SCSU [12/29/23] 1, Three times 1, vs. SCSU [12/29/23] 1, Three times 3, Four times 3, Four times 3, Two times 9, vs. Greenville [11/27/20] 18, vs. Boise St. (1/20/23] 5, Three times
75 62 70 88 72 94 17) 69 69 69 73 73 77	21 21 21 20 20 20 20 20 20 20 20 20 20	GP/GS son 12/0 5/0 5/0 ser 12/0 synsav ToF-ME-N GP/GS son 20/20 11/11 11/11 ser 12/0 GP/GS 5/0 son 20/20 11/11 5/0 ser 12/0 GP/GS 5/0 son 20/20 11/11 11/1 ser 108/99 (c) GP/GS GP/GS 10/5	PPG R 0.8 0 0.8 0 0.8 0 0.8 0 NAWGA) PPG R 13.1 13.1 2 13.1 1 0.8 0 0.8 0 0.8 0 0.8 0 0.8 0 0.8 0 0.8 0 0.8 0 0.8 0 0.8 0 0.8 0 0.8 0 0.8 0 0.8 0 0.8 0 0.8 0 0.8 0 0.8 0 0.8 0 0.9 0 0.8 0 0.8 0 0.8 0 0.8 0 0.8 0 0.8	RPG APC 0.9 0.3 0.2 0.4 0.3 0.3 6/6/2/11 0.4 RPG APC APC 0.0 1.3 1.0 0.3 0.3 0.0 0.2 1.3 0.0 0.3.3 0.3 0.0 0.2 1.3 0.3 0.0 0.2 1.3 0.3 0.0 0.2 1.3 0.3 0.4.4 3.1 1.6 2.0 2.4 3.1 1.6 2.0 2.9 1.3	3 SPG 0.2 0.0 0.2 0.0 0.2 0.0 0.2 0.0 0.2 0.0 0.3 SPG 1.0 0.6 0.7 6/64 0.1 0.0 0.1 0.1 248 / Jr. / J. 0.7 0.5 SPG 0.7 0.5 F/6-8 SPG 0.6 0.6	FG% .429 .500 .429 toriyama FG% .441 .429 .445 .500 .000 .500 / Gronin, FG% .460 .450 .487 / 231 / 5 FG\$.506 .533	3PT% FT% .000 .333 .000 .000 .000 .333 Nagoya Aichi, Japa 3PT% FT% .359 .872 .369 .952 .368 .866 Wr. / Ashland, Neb. .300 .000 .500 .000 .500 .000 .500 .000 .500 .000 .500 .000 .500 .000 .500 .000 .500 .001 .500 .002 .500 .003 .500 .004 .500 .005 .500 .005 .500 .333 .737 Sr. / Lincoln, Neb. .337 .337 .757	 Grabbed four rebounds and had two steals in 20 minutes vs. South Carolina State Has a 7-foot-2 wingspan and provides the Huskers with interior size and athleticism Played at Keystone Athletic Academy in 2022-23, averaging 13 points and 13 rebounds per game Product of NBA Academy Africa who picked up the sport as a teenager In Last Game: Finished with two points and three rebounds vs. No. 6 Wisconsin Led all scorers with 28 points on 9-of-16 shooting vs. Indiana Led Nu with 20 points on 8-of-16 shooting vs. Indiana Led Nu with 20 points on 8-of-16 shooting vs. Creighton Played for Japanese National Team, averaging 11.4 ppg in helping Japan qualify for the 2024 Olympics Has 12 career 20-point games, including a career-high 30 points against Penn State on Feb. 5, 2023 Last Game: Did not play vs. No. 6 Wisconsin Set career bests in points (four) and rebounds (two) vs. South Carolina State Walk-on who had first three career points and an assist in five minutes vs. FAMU Averaged 17.9 ppg, 6.1 apg, 5.8 rpg as a senior in leading Ashland-Greenwood to a state title Multi-sport athlete who also played quarterback and wide receiver during high school career Last Game: Posted 3rd 20-point game of 2023-24 w/ 20 points, eight boards vs. No. 6 Wisconsin Career high 34 points (13-of-17; 6-8 from 3), 10 boards and four assists vs. OSU Keyed win over No. 1 Purdue with 18 points, four rebounds and three assists Was first Husker with 20/15 game since '08 with 20 points and 16 rebounds vs. FAMU Transfer who was a two-time All-Missouri Valley Conference selection (2022 & 2023) Last Game: Totaled three points and four boards vs. No. 6 Wisconsin Seven double-figure games in 23-24, including 15 points and five boards vs. Northwestern 	REKHICHS CAREER HIGHS CAREER HI	4, vs. SCSU [12/29/23] 1, Three times 4, vs. SCSU [12/29/23] 1, Two times 30, vs. Penn St. [2/5/23] 6, vs. N'Western (1/20/24) 4, Two times 5, at K-State [12/17/23] 1, Three times 4, vs. SCSU [12/29/23] 2, vs. SCSU [12/29/23] 1, Three times 4, vs. SCSU [12/29/23] 1, Three times 4, vs. SCSU [12/21/22] 6, Two Times 3, Four times 3, Four times 3, Four times 3, Two times 9, vs. Greenville (11/27/20] 18, vs. Boise St. (1/20/23]



1.10



BLAISE KEITA (B 15

1.10

е кау-та)		F/6	-11 / 2	57 / Jr. ,	/ Bamak	to, Repu	olic of Ma
	GP/GS	PPG	RPG	APG	SPG	FG%	3PT%	FT%
Season	0/0	0.0	0.0	0.0	0.0	.000	.000	.000
<u>B1G</u>	0/0	0.0	0.0	0.0	0.0	.000	.000	.000
Career	21/5	2.0	3.5	0.5	0.3	.551	.000	.409

 Dressed the last two games as he recovers from ankle surgery
 Averaged 2.0 ppg on 51 percent shooting and 3.5 rpg while grabbing 10+ rebounds three times Iowa transfer who spent last 3 years with the Hawkeyes and posted better than 2-to-1 asst.-to-TO ratio

G / 6-3 / 197 / So. / Elmhurst, Ill.

Started 27 games at point guard in 2022-23, averaging 6.1 ppg, 2.1 spg
 Scored a career-high 17 points on 8-of-10 shooting at Michigan State on 1/26/2023


JEFFREYGRACE III



5

GP/GS PPG RPG APG SPG FG% 3PT% FT%
 Season
 7/0
 0.9
 0.3
 0.1
 0.0
 .667
 .000
 .667

 B1G
 1/0
 0.0
 0.0
 0.0
 0.0
 .000
 .000
 .000
 Career 18/0 0.6 0.3 0.1 0.1 .600 .000 .571 Walk-on who played in 11 games in 2022-23 (4 pts/3 reb)
 Averaged 11.0 ppg, 5.0 rpg and 3.0 apg at York (III.) HS in 2020-21



					F/0-/	/ 210 / 1	11.701	idiid, ive
	GP/GS	PPG	RPG	APG	SPG	FG%	3PT%	FT%
Season	4/0	0.5	0.5	0.0	0.0	1.000	.000	.000
B1G	0/0	0.0	0.0	0.0	0.0	.000	.000	.000
Career	4/0	0.5	0.5	0.0	0.0	1.000	.000	.000

NEBRASKA HEAD COACH FRED HOIBERG

NEBRASKA (2019-PRESENT)

- Hired as Nebraska's 28th men's basketball coach on March 30, 2019, a position his grandfather (Jerry Bush) held for nine seasons from 1954 to 1963.
- Is the only coach in school history with two road wins against top-10 teams
- Led Nebraska to its fourth win over a No. 1 team in school history and first time since 1982 (1/9/24 vs. No. 1 Purdue)
- Guided Nebraska to three consecutive road wins over ranked opponents (No. 23 Ohio State and No. 10 Wisconsin in 2021-22 and No. 7 Creighton in 2022-23) for the first time in school history
- Brought in the highest-ranked recruiting class in school history, as his 2021 class was ranked 13th by ESPN.com
- Had NBA Draft Picks in both 2021 (Dalano Banton) and 2022 (Bryce McGowens) and has produced 12 players who have reached the NBA

CHICAGO BULLS (2015-18)

- Coached the Chicago Bulls for three-plus seasons, posting a 115-155 record.
- Became just the fifth coach in franchise history to post a winning record in his debut season.
- Took the Bulls to the 2017 NBA Playoffs where they won the first two games against the top-seeded Boston
- Celtics, as the Bulls were the first No. 8 seed to take a 2-0 lead against a No. 1 seed since 1993.
- Was the fifth coach in NBA history to have each of his first two career playoff victories come on the road.

IOWA STATE (2010-15)

- Served as head coach at his alma mater for five seasons, posting a 115-56 record, which is the top winning percentage in school history (.673).
- Led the Cyclones to four straight NCAA Tournament appearances a program record while his 115 wins were the most in a five-year stretch in school history.
- Guided Iowa State to back-to-back Big 12 Tournament titles in 2014 and 2015.
- Produced four All-Americans, 12 All-Big 12 honorees and 10 players who played in the NBA.
- Named Big 12 Coach of the Year in 2012, as the Cyclones went from three conference wins to 12 in one season.
- Won 28 games and reached the NCAA Sweet 16 in 2014.
- Led the Big 12 in scoring offense in two of his last four seasons and topped the conference in 3-pointers four times in five years.

MINNESOTA TIMBERWOLVES (2005-10)

- Served as Vice President of Basketball Operations in 2009-10, overseeing the day-today operations of basketball programs including college and pro scouting, salary cap management and NBA Draft preparations.
- Was the Assistant General Manager for three seasons, helping the Timberwolves orchestrate a draft-day trade for five-time all-star Kevin Love in 2008.

AS AN NBA PLAYER (1995-2005)

- Spent 10 years in the NBA with the Indiana Pacers (four seasons), Chicago Bulls (four seasons) and Minnesota Timberwolves (two seasons) after being selected in the second round of the 1995 NBA Draft.
- Was a member of three NBA Playoff Teams, including a Timberwolves team that reached the 2004 Western Conference Finals.
- Shot 40 percent from 3-point range during his career and led the NBA in 3-point shooting in his final season (48.3, 2004-05).
- Ended his NBA career abruptly at the age of 33 after undergoing open-heart surgery to repair an aneurysm in his aortic root.

AS A PLAYER AT IOWA STATE (1991-95)

- Started all four seasons at Iowa State, averaging 15.8 points, 6.9 rebounds, 2.8 assists and 1.6 steals per game in his collegiate career.
- His No. 32 was retired by Iowa State in 1997 and Hoiberg is a member of the Iowa State Hall of Fame.
- Garnered third-team All-America honors as a senior in 1994-95, averaging 19.9 points per game to help the Cyclones win a then-schoolrecord 23 games and was named Big Eight Co-Male Athlete of the Year in 1995.
- Two-time Academic All-American who was inducted into the CSC Academic Hall of Fame in 2016.

FRED HOIBERG'S COLLEGIATE COACHING RECORD

Year	School	Overall Record	Pct.	Conf. Record	Pct	Conf. Finish	Postseason	
2010-11	Iowa State	16-16	.500	3-13	.188	12th	None	
2011-12	Iowa State	23-11	.676	12-6	.677	T-3rd	NCAA Third Round	
2012-13	Iowa State	23-12	.657	11-7	.611	T-4th	NCAA Third Round	
2013-14	Iowa State	28-8	.778	11-7	.611	T-3rd	NCAA Sweet 16	
2014-15	Iowa State	25-9	.735	12-6	.677	T-2nd	NCAA Second Round	
2019-20	Nebraska	7-25	.219	2-18	.100	14th	None	
2020-21	Nebraska	7-20	.259	3-16	.158	14th	None	
2021-22	Nebraska	10-22	.313	4-16	.200	T-13th	None	
2022-23	Nebraska	16-16	.500	9-11	.450	T-11th	None	
2023-24	Nebraska	16-6	.727	6-5	.545			
Totals		171-145	.541	72-106	.410			

THE LAST TIME...

Nebraska Team	
Ranked in the top 5 (AP Poll)	Never Happened
Ranked in the top 10 (AP Poll)	March 1, 1966
	Jan. 2, 1995
	Dec. 31, 2018 (No. 24)
Ranked in the top 25 (USA Today Coaches Poll).	Dec. 31, 2018 (No. 23)
Played AP Poll No. 1 ranked team	def. No. 1 Purdue (88-72), 1/9/2024
	def. No. 1 Purdue (88-72), 1/9/2024
	lost at No. 2 Michigan (47-62), 1/9/13
	vs. No. 2 Oklahoma State (85-69), 2/5/1992
	def. No. 1 Purdue (88-72), 1/9/2024
	def. No. 1 Purdue (88-72), 1/9/2024
	won vs. No. 6 Wisconsin (80-72, OT), 2/1/2023
	vs. No. 6 Wisconsin (80-72, OT), 2/1/2023
	at No. 23 Ohio State (78-70), 3/1/2022 at No. 7 Creighton (63-53), 12/4/2022
	at No. 7 Creighton (65-63), 12/4/2022
•	
	80; vs. Wisconsin, 2/1/2024
•	
	Neverland
•	
•	
Shot 95% from the foul line (min 10 att.)	950; vs. Cal State Fullerton (19-20), 11/26/2023
	950; vs. Cal State Fullerton (19-20), 11/26/20233
Shot 90% from the foul line (min 20 att.)	950; vs. Cal State Fullerton (19-20), 11/26/2023
Made 20 or more 3-pointers	Never Happened
Made 10 or more 3-pointers	
Made 0 3-pointers	0; vs. Jacksonville State (0-5), 12/18/2012
	0; Southeastern Louisiana, 11/22/2015
	41; vs. Nevada (9-41), 11/26/2020 \$
	.750, vs. UT-Pan American (9-12), 12/2/2009 - \$
Shot 60% from 3-point range (min. 20 att)	
	25; vs. Doane, 12/17/2020
Had 15 or more assists	15; vs. Wisconsin, 2/1/2024
Had 20 or more staals	
	20,
Had 15 or more blocked shots	
Had 20 or more turnovers	

Had 5 or less turnovers.....

Nebraska	Play	/er

lebraska Player	
	.22; C.J. Wilcher and 20; Rienk Mast vs. Wisconsin, 2/1/24
-	
•	
Had 20 or more points in a half:	
Had No Player in Double Figures:	vs. Ohio State, 1/21/2012
	Northwestern, 11/20/2024
Allick (15	5); Tominaga (14); Williams (12); Wilcher (10); Lawrence (10)
	North Dakota, 12/20/2023
Wilcher (16); Lawre	ence (14); Tominaga (14); Williams (12); Gary (12); Allick (10)
Two Huskers with 20 or more points, same	e game:vs. Wiscosnin, 2/1/2024
	C.J. Wilcher (22); Rienk Mast (20)
Two Huskers with 25 or more points, same	e game:vs. Western Illinois, 11/9/21
	Alonzo Verge Jr. (26), Bryce McGowens (25)
	ne game:lowa, 3/10/2019
Jame	es Palmer Jr. (30), Glynn Watson Jr. (23), Isaiah Roby (23)
	e game:vs. Oregon, 11/25/1995
Tyronn l	Lue (30) & Jaron Boone (30) - only time in school history
Had 10 or more rebounds:	
	ame game:at Kansas State, 12/17/2023
	(Juwan Gary-18; Rienk Mast-12)
	same game: vs. Texas Tech, 1/19/2000
	teffon Bradford 16; Kimani Ffriend 12; Louis Truscott 11)
	6; Rienk Mast vs. Ohio State (6-8), 1/23/2024
Had 8 or more 3-pointers:	
Had 5 or more assists:	6; Jamarques Lawrence vs. Ohio State, 1/23/2024
Had 10 or more assists:	
	15; Charles Richardson vs. Rutgers, 12/2/2006
Had 18 or more assists:	
Had 5 or more blocked shots:	
	Never Happened
Had E or more steals	
	6; Glynn Watson Jr. vs. Long Beach State, 11/26/2017
	sts): Dalano Banton vs. Doane, 12/17/2020, 13/11/10
Used Daughta Daughta (Datuta (Asstata))	Alonzo Verge Jr. at NC State (25/11), 12/1/2021
	Diank Masture Ohio State (24/10) 1/22/2024
Had Double-Double (Points/Rebounds):	
Had Double-Double (Points/Rebounds): Had Double-Double (Points/Steals):	Never Happened
Had Double-Double (Points/Rebounds): Had Double-Double (Points/Steals): Had Double-Double (Points/Blocks):	

\$ - School Record - #- Tied School record As of 2/3/2024

				2	023-24	GAME E	BY GAM	=							
<u>Team</u> Lindenwood	FG-FGA 22-68	Pct.	3FG-3FGA 3-16	Pct.	FT-FTA 5-9	Pct.	<u>О-</u> 13-27	Reb. 40	PF 21	A 2	TO 12	<u>В</u> 2	S 4	Pts. 52	W/L
at Nebraska	22-68	.324 .482	3-16 11-30	.188 .367	5-9 19-29	.655	8-36	40 44	12	19	9	2 7	4 5	52 84	W
Florida A&M	20-66	.303	4-20	.200	10-17	.588	11-24	35	26	10	14	3	8	54	W
at Nebraska	23-56	.411	10-28	.357	25-36	.694	16-39	55	17	15	18	5	7	81	
Rider	17-56	.304	6-25	.240	10-12	.833	7-27	34	18	8	11	5	10	50	W
at Nebraska	19-57	.333	9-32	.281	17-22	.773	14-33	47	9	13	11	0	3	64	
Stony Brook	25-66	.379	7-30	.233	6-10	.600	9-19	28	17	6	9	2	10	63	W
at Nebraska	33-60	.500	8-26	.308	10-17	.588	12-33	45	13	19	14	1	3	84	
Oregon State	19-54	.352	6-22	.273	19-21	.905	9-22	31	23	11	9	3	4	63	W
vs. Nebraska	30-65	.462	8-24	.333	16-26	.615	17-27	44	18	16	6	3	3	84	
Duquesne	28-63	.444	8-29	.276	15-17	.882	14-23	37	24	8	6	3	1	79	W
at Nebraska	26-53	.491	9-24	.375	28-31	.903	7-22	29	13	18	2	2	1	89	
Cal State Fullerton at Nebraska	28-67 27-58	.418	9-22 12-30	.409	7-9 19-20	.778	15-20 11-25	35 36	17 9	9 18	12 9	5 3	8	72 85	W
No. 15 Creighton at Nebraska	32-69 24-71	.464 .338	14-40 2-22	.350 .091	11-13 10-14	.846 .714	14-34 14-23	48 37	14 10	17 6	12 8	4	5	89 60	L
at Minnesota	25-53	.472	8-25	.320	18-29	.621	13-19	32	9	18	16	7	10	76	L
Nebraska	24-53	.453	5-18	.278	12-15	.800	10-22	32	21	15	18	1	7	65	
Michigan State at Nebraska	27-61 27-54	.443 .500	8-17 10-23	.471 .435	8-9 13-15	.889 .867	8-23 5-26	31 31	13 11	14 16	9	2 4	5 5	70 77	W
at Kansas State	16-60	.267	4-30	.133	10-18	.556	13-27	40	11	11	12	9	6	46	W
Nebraska	25-72	.347	11-31	.355	1-4	.250	22-35	57	17	14	14	4	7	62	
North Dakota	26-67	.388	11-32	.344	12-17	.706	19-23	42	14	11	11	2	6	75	W
at Nebraska	29-63	.460	11-32	.344	14-19	.737	13-25	38	11	14	9	0	7	82	
South Carolina State	23-74	.311	5-23	.217	11-15	.733	13-27	40	21	9	19	3	9	62	W
at Nebraska	29-61	.475	9-30	.300	24-32	.750	10-40	50	18	22	20	7	16	91	
Indiana	24-51	.471	9-18	.500	13-19	.684	9-27	36	19	19	19	2	5	70	W
at Nebraska	27-59	.458	12-32	.375	20-26	.769	9-20	29	20	16	8	0	15	86	
at No. 21 Wisconsin	33-60	.550	13-26	.500	9-13	.692	7-25	32	13	18	8	0	6	88	L
Nebraska	26-53	.491	12-26	.462	8-11	.727	3-23	26	16	16	12	4	4	72	
No. 1 Purdue	24-57	.421	13-33	.394	11-15	.733	11-23	34	16	17	14	2	1	72	W
at Nebraska	29-57	.509	14-23	.609	16-19	.842	5-25	30	17	22	9	3	9	88	
at lowa	35-67	.522	15-35	.429	9-14	.643	9-27	36	13	30	6	0	5	94	L
Nebraska	30-63	.476	4-26	.154	12-15	.800	8-26	34	14	14	8	1	5	76	
at Rutgers	30-78	.385	11-29	.379	16-30	.533	25-31	56	18	16	13	5	6	87	L (OT)
Nebraska	25-66	.379	13-35	.371	19-24	.792	11-31	42	24	13	13	6	8	82	
Northwestern	24-63	.381	10-31	.323	11-17	.647	11-15	26	14	17	7	5	13	69	W
at Nebraska	26-47	.553	7-13	.538	16-20	.800	8-32	40	16	18	18	3	5	75	
Ohio State	27-56	.482	8-23	.348	7-12	.583	6-22	28	13	17	9	6	2	69	W
at Nebraska	30-61	.492	14-26	.538	9-12	.750	9-26	35	11	19	6	2	5	83	
at Maryland	26-64	.406	11-26	.423	10-14	.714	17-26	43	13	16	8	5	11	72	L
Nebraska	17-43	.395	10-21	.476	7-12	.583	3-22	25	14	10	18	3	5	51	
No. 6 Wisconsin	27-64	.422	10-31	.323	8-12	.667	11-31	42	18	8	16	2	8	72	W (OT)
at Nebraska	26-58	.448	9-27	.333	19-26	.731	7-28	35	13	15	12	2	9	89	

GAME BY GAME STARTERS

Opponent	Date	Result	Guard	Guard	Guard/Forward	Forward	Forward
indenwood	11/6	W, 84-52	Lawrence	Wilcher	Williams	Allick	Mast
lorida A&M	11/9	W, 81-54	Lawrence	Wilcher	Williams	Allick	Mast
Rider	11/13	W, 64-50	Lawrence	Tominaga	Williams	Allick	Mast
itony Brook	11/15	W, 84-63	Lawrence	Tominaga	Williams	Allick	Mast
s. Oregon State	11/18	W, 84-63	Lawrence	Tominaga	Williams	Allick	Mast
uquesne	11/22	W, 89-79	Lawrence	Tominaga	Williams	Allick	Mast
al State Fullerton	11/26	W, 85-72	Lawrence	Tominaga	Williams	Allick	Mast
lo. 15 Creighton	12/3	L, 60-89	Lawrence	Tominaga	Williams	Allick	Mast
t Minnesota	12/6	L, 65-76	Lawrence	Tominaga	Williams	Allick	Mast
1ichigan State	12/10	W, 77-70	Lawrence	Tominaga	Williams	Gary	Mast
t Kansas State	12/17	W, 62-46	Lawrence	Tominaga	Williams	Gary	Mast
orth Dakota	12/20	W, 82-75	Lawrence	Tominaga	Williams	Gary	Allick
outh Carolina State	12/29	W, 91-62	Lawrence	Tominaga	Williams	Gary	Allick
ndiana	1/3	W, 86-70	Lawrence	Tominaga	Williams	Gary	Mast
t No. 21 Wisconsin	1/6	L, 72-88	Lawrence	Tominaga	Williams	Gary	Mast
lo. 1 Purdue	1/9	W, 88-72	Lawrence	Tominaga	Williams	Gary	Mast
t Iowa	1/12	L, 76-94	Lawrence	Tominaga	Williams	Gary	Mast
t Rutgers	1/17	L, 82-87 (OT)	Lawrence	Tominaga	Williams	Gary	Mast
orthwestern	1/20	W, 75-69	Lawrence	Tominaga	Williams	Allick	Mast
hio State	1/23	W, 83-69	Lawrence	Tominaga	Williams	Allick	Mast
Maryland	1/27	L, 51-73	Lawrence	Tominaga	Williams	Allick	Mast
o. 6 Wisconsin	2/1	W, 80-72 (OT)	Lawrence	Tominaga	Williams	Allick	Mast

2023-24 SUPERLATIVES

OPPO	NENT TEAM GA	ME HIGHS
POINTS	94	at Iowa (01/12/24)
	89	CREIGHTON (12/03/23)
FIELD GOALS MADE	35	at Iowa (01/12/24)
	33	at Wisconsin (01/06/24)
FIELD GOAL ATTEMPTS	78	at Rutgers (01/17/24)
	74	SOUTH CAROLINA ST. (12/29/23)
FIELD GOAL PERCENTAGE	.550 (33-60)	at Wisconsin (01/06/24)
	.522 (35-67)	at Iowa (01/12/24)
3 PT FIELD GOALS MADE	15	at Iowa (01/12/24)
	14	CREIGHTON (12/03/23)
3 PT FG ATTEMPTS	40	CREIGHTON (12/03/23)
	35	at Iowa (01/12/24)
3 PT FG PERCENTAGE	.500 (13-26)	at Wisconsin (01/06/24)
	.500 (9-18)	INDIANA (01/03/24)
FREE THROWS MADE	19	vs Oregon St. (11/18/23)
	18	at Minnesota (12/06/23)
FREE THROW ATTEMPTS	30	at Rutgers (01/17/24)
	29	at Minnesota (12/06/23)
FREE THROW PERCENTAGE	.905 (19-21)	vs Oregon St. (11/18/23)
	.889 (8-9)	MICHIGAN ST. (12/10/23)
REBOUNDS	56	at Rutgers (01/17/24)
	48	CREIGHTON (12/03/23)
ASSISTS	30	at Iowa (01/12/24)
	19	OHIO ST. (01/23/24)
	19	INDIANA (01/03/24)
STEALS	13	NORTHWESTERN (01/20/24)
	11	at Maryland (01/27/24)
BLOCKED SHOTS	9	at Kansas St. (12/17/23)
	7	OHIO ST. (01/23/24)
	7	at Minnesota (12/06/23)
TURNOVERS	19	INDIANA (01/03/24)
	19	SOUTH CAROLINA ST. (12/29/23)
FOULS	26	FLORIDA A&M (11/09/23)

NEBRA	SKA TEAM GA	ME HIGHS
POINTS	91	SOUTH CAROLINA ST. (12/29/23)
	89	DUQUESNE (11/22/23)
FIELD GOALS MADE	33	STONY BROOK (11/15/23)
	30	OHIO ST. (01/23/24)
	30	at Iowa (01/12/24)
	30	vs Oregon St. (11/18/23)
FIELD GOAL ATTEMPTS	72	at Kansas St. (12/17/23)
	71	CREIGHTON (12/03/23)
FIELD GOAL PERCENTAGE	.553 (26-47)	NORTHWESTERN (01/20/24)
	.550 (33-60)	STONY BROOK (11/15/23)
3 PT FIELD GOALS MADE	14	OHIO ST. (01/23/24)
	14	PURDUE (01/09/24)
3 PT FG ATTEMPTS	35	at Rutgers (01/17/24)
	32	INDIANA (01/03/24)
	32	NORTH DAKOTA (12/20/23)
	32	RIDER (11/13/23)
3 PT FG PERCENTAGE	.609 (14-23)	PURDUE (01/09/24)
	.538 (14-26)	OHIO ST. (01/23/24)
	.538 (7-13)	NORTHWESTERN (01/20/24)
FREE THROWS MADE	28	DUQUESNE (11/22/23)
	25	FLORIDA A&M (11/09/23)
FREE THROW ATTEMPTS	36	FLORIDA A&M (11/09/23)
	32	SOUTH CAROLINA ST. (12/29/23)
FREE THROW PERCENTAGE	.950 (19-20)	CAL ST. FULLERTON (11/26/23)
	.903 (28-31)	DUQUESNE (11/22/23)
REBOUNDS	57	at Kansas St. (12/17/23)
	55	FLORIDA A&M (11/09/23)
ASSISTS	22	PURDUE (01/09/24)
	22	SOUTH CAROLINA ST. (12/29/23)
STEALS	16	SOUTH CAROLINA ST. (12/29/23)
	15	INDIANA (01/03/24)
BLOCKED SHOTS	7	SOUTH CAROLINA ST. (12/29/23)
	7	LINDENWOOD (11/06/23)
TURNOVERS	20	SOUTH CAROLINA ST. (12/29/23)
FOULS	24	at Rutgers (01/17/24)

46	+ Kanasa (+ /42/47/22)
	at Kansas St. (12/17/23)
50	RIDER (11/13/23)
16	at Kansas St. (12/17/23)
17	RIDER (11/13/23)
51	INDIANA (01/03/24)
53	at Minnesota (12/06/23)
.267 (16-60)	at Kansas St. (12/17/23)
.303 (20-66)	FLORIDA A&M (11/09/23)
3	LINDENWOOD (11/06/23)
4	FLORIDA A&M (11/09/23)
4	at Kansas St. (12/17/23)
16	LINDENWOOD (11/06/23)
17	MICHIGAN ST. (12/10/23)
.133 (4-30)	at Kansas St. (12/17/23)
.188 (3-16)	LINDENWOOD (11/06/23)
5	LINDENWOOD (11/06/23)
6	STONY BROOK (11/15/23)
9	LINDENWOOD (11/06/23)
9	CAL ST. FULLERTON (11/26/23)
9	MICHIGAN ST. (12/10/23)
.533 (16-30)	at Rutgers (01/17/24)
.556 (5-9)	LINDENWOOD (11/06/23)
.556 (10-18)	at Kansas St. (12/17/23)
26	NORTHWESTERN (01/20/24)
28	STONY BROOK (11/15/23)
28	OHIO ST. (01/23/24)
2	LINDENWOOD (11/06/23)
6	STONY BROOK (11/15/23)
1	DUQUESNE (11/22/23)
1	PURDUE (01/09/24)
0	at Wisconsin (01/06/24)
0	at Iowa (01/12/24)
6	DUQUESNE (11/22/23)
6	at Iowa (01/12/24)
9	at Minnesota (12/06/23)
	$\begin{array}{c} 17\\ 51\\ 53\\ .267(16-60)\\ .303(20-66)\\ 3\\ 4\\ 4\\ 16\\ 17\\ .133(4-30)\\ .188(3-16)\\ 5\\ 6\\ 9\\ 9\\ 9\\ 9\\ 9\\ .533(16-30)\\ .556(5-9)\\ .556(5-9)\\ .556(5-9)\\ .556(10-18)\\ 26\\ 28\\ 28\\ 2\\ 8\\ 2\\ 6\\ 1\\ 1\\ 1\\ 0\\ 0\\ 6\\ 6\\ 6\\ \end{array}$

NEBR	ASKA TEAM GAI	MELOWS
POINTS	51	at Maryland (01/27/24)
	60	CREIGHTON (12/03/23)
FIELD GOALS MADE	17	at Maryland (01/27/24)
	19	RIDER (11/13/23)
FIELD GOAL ATTEMPTS	43	at Maryland (01/27/24)
	47	NORTHWESTERN (01/20/24)
FIELD GOAL PERCENTAGE	.333 (19-57)	RIDER (11/13/23)
	.338 (24-71)	CREIGHTON (12/03/23)
3 PT FIELD GOALS MADE	2	CREIGHTON (12/03/23)
	4	at Iowa (01/12/24)
3 PT FG ATTEMPTS	13	NORTHWESTERN (01/20/24)
	18	at Minnesota (12/06/23)
3 PT FG PERCENTAGE	.091 (2-22)	CREIGHTON (12/03/23)
	.154 (4-26)	at Iowa (01/12/24)
FREE THROWS MADE	1	at Kansas St. (12/17/23)
	7	at Maryland (01/27/24)
FREE THROW ATTEMPTS	4	at Kansas St. (12/17/23)
	11	at Wisconsin (01/06/24)
FREE THROW PERCENTAGE	.250 (1-4)	at Kansas St. (12/17/23)
DED OLIVIDO	.583 (7-12)	at Maryland (01/27/24)
REBOUNDS	25 26	at Maryland (01/27/24)
A CC1CTC	26 6	at Wisconsin (01/06/24)
ASSISTS	10	CREIGHTON (12/03/23)
STEALS	10	at Maryland (01/27/24) DUQUESNE (11/22/23)
STEALS	3	RIDER (11/13/23)
	3	STONY BROOK (11/15/23)
	3	CAL ST. FULLERTON (11/26/23)
BLOCKED SHOTS	0	RIDER (11/13/23)
BLOCKED SHOTS	0	NORTH DAKOTA (12/20/23)
	0	INDIANA (01/03/24)
TURNOVERS	2	DUQUESNE (11/22/23)
FOULS	9	RIDER (11/13/23)
	9	CAL ST. FULLERTON (11/26/23)
	5	CAL 31. 1 OLLENION (11/20/23)

2023-24 SUPERLATIVES

									WO	N/LOS	S MAR	GIN									
	1	2	3	4	5	6	7	8	9	10	11	12	2 13	14	15	16	17	18	19	20	+20
Husker Wins	0	0	0	0	0	1	1	2	0	1	0	0	1	2	0	3	0	0	0	0	5
Husker Losses	0	0	0	0	1	0	0	0	0	0	1	0	0	0	0	1	0	1	0	0	2

		IVIDUAL GAME HIGHS	2023-24	OPPONEN	IT INDIVIDUAL GAME HIGHS		
Points	34	Rienk Mast vs Ohio St. (01/23/24)					
	28	Keisei Tominaga vs Indiana (01/03/24)	Points	30	Max Jones vs Cal St. Fullerton (11/26/23)		
Field Goals Made	13	Rienk Mast vs Ohio St. (01/23/24)		28	AJ Storr vs Wisconsin (02/01/24)		
	9	Keisei Tominaga vs Indiana (01/03/24)	Field Goals Made	11	AJ Storr vs Wisconsin (02/01/24)		
	9	Brice Williams vs Oregon St. (11/18/23)		11	Owen Freeman at Iowa (01/12/24)		
Field Goal Att.	18	Rienk Mast vs Wisconsin (02/01/24)	Field Goal Att.	22	AJ Storr vs Wisconsin (02/01/24)		
	17	Rienk Mast vs Ohio St. (01/23/24)		22	Baylor Scheierman vs Creighton (12/03/23)		
	17	Rienk Mast vs Purdue (01/09/24)	FG Pct (min 5 made)	.846 (11-13)	Owen Freeman at Iowa (01/12/24)		
	17	Brice Williams vs Oregon St. (11/18/23)		.833 (5-6)	Pharrel Payne at Minnesota (12/06/23)		
FG Pct (min 5 made)	1.000 (5-5)	Keisei Tominaga vs Cal St. Fullerton (11/26/23)	3-Point FG Made	6	Baylor Scheierman vs Creighton (12/03/23)		
	.833 (5-6)	Josiah Allick at Iowa (01/12/24)		5	AJ Storr vs Wisconsin (02/01/24)		
3-Point FG Made	6	Rienk Mast vs Ohio St. (01/23/24)		5	Payton Sandfort at Iowa (01/12/24)		
	5	C.J. Wilcher vs Wisconsin (02/01/24)		5	Josh Dix at Iowa (01/12/24)		
	5	Keisei Tominaga vs Purdue (01/09/24)		5	Mason Gillis vs Purdue (01/09/24)		
-Point FG Att.	11	Keisei Tominaga vs Rider (11/13/23)		5	Tyree Ihenacho vs North Dakota (12/20/23)		
	10	Keisei Tominaga vs Indiana (01/03/24)		5	Max Jones vs Cal St. Fullerton (11/26/23)		
3-Pt FG Pct (min 2 made)	1.000 (3-3)	Keisei Tominaga vs Cal St. Fullerton (11/26/23)	3-Point FG Att.	19	Baylor Scheierman vs Creighton (12/03/23)		
· · · · ·	1.000 (3-3)	Rienk Mast vs Cal St. Fullerton (11/26/23)		12	Payton Sandfort at Iowa (01/12/24)		
Free Throws Made	9	Keisei Tominaga vs Duquesne (11/22/23)	3-Pt FG Pct (min 2 made)	1.000 (2-2)	Gavin Griffiths at Rutgers (01/17/24)		
	7	Brice Williams vs Wisconsin (02/01/24)		1.000 (2-2)	Ben Krikke at Iowa (01/12/24)		
	7	Allick, Josiah vs Northwestern (01/20/24)		1.000 (2-2)	Mason Miller vs Creighton (12/03/23)		
	7	Brice Williams vs Florida A&M (11/09/23)	Free Throws Made	9	Dae Dae Grant vs Duguesne (11/22/23)		
Free Throw Att.	10	Keisei Tominaga vs Duquesne (11/22/23)	Thee filliows made	7	Malik Hall vs Michigan St. (12/10/23)		
	8	Brice Williams vs Wisconsin (02/01/24)		7	Tyler Bilodeau vs Oregon St. (11/18/23)		
	8	Allick, Josiah vs Northwestern (01/20/24)	Free Throw Att.	10	Elijah Hawkins at Minnesota (12/06/23)		
	8	Brice Williams at Rutgers (01/17/24)	Thee throw Att.	9	B.J. Omot vs North Dakota (12/20/23)		
	8	Eli Rice vs Florida A&M (11/09/23)		9			
ET Bct (min (mada)	o 1.000 (7-7)	Brice Williams vs Florida A&M (11/09/23)	FT Pct (min 4 made)	9 1.000 (9-9)	Dae Dae Grant vs Duquesne (11/22/23) Dae Dae Grant vs Duquesne (11/22/23)		
FT Pct (min 4 made)	1.000 (7-7)	Rienk Mast vs Duquesne (11/22/23)	FT PCt (IIIII 4 IIIade)	· · /	Malik Hall vs Michigan St. (12/10/23)		
	1.000 (6-6)			1.000 (7-7)	8 () , ,		
	()	Rienk Mast vs Florida A&M (11/09/23)		1.000 (7-7)	Tyler Bilodeau vs Oregon St. (11/18/23)		
	1.000 (5-5)	C.J. Wilcher vs Purdue (01/09/24)		1.000 (6-6)	Jordan Pope vs Oregon St. (11/18/23)		
	1.000 (5-5)	Brice Williams vs South Carolina St. (12/29/23)		1.000 (4-4)	Brooks Barnhizer vs Northwestern (01/20/24)		
Dohoundo	1.000 (5-5)	Keisei Tominaga vs North Dakota (12/20/23)		1.000 (4-4)	Fletcher Loyer vs Purdue (01/09/24)		
Rebounds	18	Juwan Gary at Kansas St. (12/17/23)		1.000 (4-4)	Malik Reneau vs Indiana (01/03/24)		
	16	Rienk Mast vs Florida A&M (11/09/23)		1.000 (4-4)	Jimmy Clark III vs Duquesne (11/22/23)		
Assists	9	Brice Williams vs Purdue (01/09/24)		1.000 (4-4)	Keenon Cole vs Lindenwood (11/06/23)		
	6	Jamarques Lawrence vs Ohio St. (01/23/24)	Rebounds	16	Julian Reese at Maryland (01/27/24)		
	6	Mast, Rienk vs Northwestern (01/20/24)		15	Clifford Omoruyi at Rutgers (01/17/24)		
	6	Brice Williams at Wisconsin (01/06/24)	Assists	15	Tony Perkins at Iowa (01/12/24)		
	6	Jarron Coleman vs South Carolina St. (12/29/23)		11	Elijah Hawkins at Minnesota (12/06/23)		
	6	Rienk Mast vs Michigan St. (12/10/23)	Steals	5	Mike Mitchell Jr. at Minnesota (12/06/23)		
	6	Jamarques Lawrence vs Cal St. Fullerton (11/26/23)		4	Chucky Hepburn vs Wisconsin (02/01/24)		
Steals	5	Keisei Tominaga at Kansas St. (12/17/23)		4	Ryan Langborg vs Northwestern (01/20/24)		
	4	Brice Williams vs Indiana (01/03/24)		4	Brooks Barnhizer vs Northwestern (01/20/24)		
	4	Jamarques Lawrence vs Indiana (01/03/24)		4	Max Jones vs Cal St. Fullerton (11/26/23)		
	4	Sam Hoiberg vs Florida A&M (11/09/23)	Blocked Shots	4	Clifford Omoruyi at Rutgers (01/17/24)		
Blocked Shots	4	Juwan Gary vs South Carolina St. (12/29/23)		4	Will McNair Jr. at Kansas St. (12/17/23)		
	3	Josiah Allick at Rutgers (01/17/24)	Turnovers	5	AJ Storr vs Wisconsin (02/01/24)		
Turnovers	7	Jamarques Lawrence at Minnesota (12/06/23)		4	Max Klesmit vs Wisconsin (02/01/24)		
Fouls	5	Rienk Mast at Rutgers (01/17/24)		4	Lance Jones vs Purdue (01/09/24)		
	5	Josiah Allick at Rutgers (01/17/24)		4	Kel'el Ware vs Indiana (01/03/24)		
	5	Brice Williams at Minnesota (12/06/23)		4	Xavier Johnson vs Indiana (01/03/24)		
Vinutes	39	Brice Williams vs Wisconsin (02/01/24)		4	Malik Reneau vs Indiana (01/03/24)		
	39	Brice Williams at Rutgers (01/17/24)		4	Michael Teal vs South Carolina St. (12/29/23)		
				4	Mitchell Taylor vs South Carolina St. (12/29/23)		
	2023-24	HUSKER LINEUPS		4	Elijah Hawkins at Minnesota (12/06/23)		
No. Starting Lineup		Record		4	Corey McKeithan vs Rider (11/13/23)		
		lliams	Fouls	5	David Dixon vs Duquesne (11/22/23)		
 Allick, Lawrence, Mast, Tominaga, Williams							
		Villiams		5	Justin Rochelin vs Oregon St. (11/18/23)		
,, ,	, 0,			5	Mervin James vs Rider (11/13/23)		
4. Allick, Gary, Lawre	nce, Iominaga, V	Villiams 2-0		5	Shannon Grant vs Florida A&M (11/09/23)		
				5	Chase Barrs vs Florida A&M (11/09/23)		

Shannon Grant vs Florida A&M (11/09/23) Chase Barrs vs Florida A&M (11/09/23)

5

2023-24 GAME RECAPS

					() ()								
Date	Opponent	Result	Record (B1G)	Attend.	Points	Rebounds	Assists	Steals					
11/6	Lindenwood	W, 84-52	1-0 (0-0)	13,478	Hoiberg (15)	Allick (8)	Coleman (4)	Allick (2)					
11/9	Florida A&M	W, 81-54	2-0 (0-0)	13,766	Mast (20)	Mast (16)	Lawrence (4)	Hoiberg (4)					
11/13	Rider	W, 64-50	3-0 (0-0)	13,478	Wilcher (13)	Mast (13)	Williams (3)	Lawrence (2)					
11/15	Stony Brook	W, 84-63	4-0 (0-0)	13,614	Gary (19)	Williams (9)	Mast (5)	Tominaga (2)					
11/18	vs. Oregon State	W, 84-63	5-0 (0-0)	2,938	Williams (25)	Mast (13)	Lawrence (3)	Allick, Williams, Tominaga (2)					
11/22	Duquesne	W, 89-70	6-0 (0-0)	14,426	Tominaga (24)	Allick (7)	Allick (5)	Wilcher (1)					
11/26	Cal State Fullerton	W, 85-72	7-0 (0-0)	14,171	Mast (19)	Mast (9)	Lawrence (5)	Gary (2)					
12/3	No. 15 Creighton	L, 60-89	7-1 (0-0)	15,838	Tominaga (20)	Tominaga (20) Mast, Williams (7)		Gary (3)					
12/6	at Minnesota *	L, 65-76	7-2 (0-1)	6,899	Williams (18)	Lawrence (7)	Williams (4)	Williams (3)					
12/10	Michigan State *	W, 77-70	8-2 (1-1)	14,585	Gary (20)	ry (20) Mast (14)		Gary (3)					
12/17	at Kansas State	W, 62-46	9-2 (1-1)	10,206	Mast (19)	Gary (18)	Tominaga (4)	Tominaga (5)					
12/20	North Dakota	W, 82-75	10-2 (1-1)	13,387	Wilcher (16)	Gary (12)	Williams, Lawrence (3)	Gary (2)					
12/29	South Carolina State	W, 91-62	11-2 (1-1)	14,987	Wilcher (18)	Allick, Williams, Hoiberg (6)	Coleman (6)	Tominaga, Wilcher (3)					
1/3	Indiana *	W, 86-70	12-2 (2-1)	13,446	Tominaga (28)	Allick (8)	Hoiberg (4)	Lawrence, Williams (4)					
1/6	at No. 21 Wisconsin *	L, 72-88	12-3 (2-2)	15,055	Tominaga (17)	Mast, Hoiberg (6)	Williams (6)	4 Players (1)					
1/9	No. 1 Purdue *	W, 88-72	13-3 (3-2)	14,106	Tominaga (19)	Williams (11)	Williams (9)	Hoiberg (3)					
1/12	at lowa *	L, 76-94	13-4 (3-3)	9,670	Allick, Mast (14)	Hoiberg (6)	Hoiberg (4)	Hoiberg (2)					
1/17	at Rutgers *	L, 82-87	13-5 (3-4)	8,000	Williams (22)	Mast (8)	Lawrence (5)	Williams (3)					
1/20	Northwestern *	W, 75-69	14-5 (4-4)	14,977	Allick (15)	Mast (8)	Mast (6)	Lawrence, Wilcher (2)					
1/23	Ohio State *	W, 83-69	15-5 (5-4)	14,408	Mast (34)	Mast (10)	Lawrence (6)	Hoiberg (2)					
1/27	at Maryland *	L, 51-73	15-6 (5-5)	15,481	Wilcher (14)	Mast (6)	Mast (3)	Williams (2)					
2/1	No. 6 Wisconsin	W, 80-72 (OT)	16-6 (6-5)	15,318	Wilcher (22)	Williams (9)	Lawrence (4)	Hoiberg (3)					

THE LAST TIME...

	Nebraska	A Nebraska Opponent
Scored 100 or more points	100; at NC State, 12/1/21	102; Michigan, 12/7/21
Scored 90 or more points	91, South Carolina State, 12/29/23	94; at Iowa, 1/23/24
Scored 41 to 50 points	50; Illinois, 1/10/23	46, at Kansas State, 12/17/23
Scored 40 or fewer points		38; Southwest Minnesota State, 12/28/18
Shot 70% from the field		.723; Kansas, 2/2/85 (34-47)
Shot 60% from the field	616; vs. Boston College, 11/30/22 (32-52)	.630; Michigan, 3/5/17 (34-54)
Shot 90% from the free throw line (Min 10 attempts)		.905; vs. Oregon State, 11/18/23 (19-21)
Made 10, 3-Point Field Goals	10; at Maryland, 1/27/2024 (10-21)	10, Wisconsin, 2/1/24 (11-31)
Had 60 rebounds	60; vs. Oral Roberts, 12/22/99	70; at NC State, 12/1/21
Had 50 rebounds	50; South Carolina State, 12/29/23	56; at Rutgers, 1/17/24
Had 30 assists		30; at Iowa, 1/12/24
Had 15 steals	15, Indiana, 1/3/24	16; at Creighton, 12/11/2020
Had 10 blocked shots	14; at Northwestern, 1/2/18	11; at NC State, 12/1/21
Had 10 or fewer turnovers	6; Ohio State, 1/23/24	6; Northwestern, 1/20/24
Had 20 or more turnovers		21; Kennesaw State, 12/22/21
Had three players with 20 points	vs. Iowa, 3/10/19	Michigan, 1/14/17
	(Palmer Jr. 27; Watson Jr. 23; Roby 23)	(Wagner 23, Irvin 21, Walton 20)
Had three players with 10 rebounds	vs. Texas Tech, 1/19/00	at Kansas, 1/9/02
	(Bradford 16, Ffriend 12, Truscott 11)	(Collison 13, Gooden 12, Simien 10)
Had five players reach double-figure points	vs. Northwestern, 1/20/24	at Rutgers, 1/17/24
	(Allick-15; Tominaga-14; Williams-10, Lawrence-10; Wilcher-10)	(Hyatt-17; Mag-16; Omoruyi-14; Simpson-14; Williams-11)
Had a player score 40 points		41; Marcus Carr, Minnesota, 2/27/21
Had a player score 30 points		30; Max Jones, Cal State Fullerton, 11/26/23
Had a player grab 15 rebounds	18; Juwan Gary at Kansas State, 12/17/2023	16; Julian Reese, Maryland, 1/27/24
Had a player dish out 10 assists		14; Tony Perkins, Iowa, 1/12/24
Had a player collect five steals	5; Keisei Tominaga at Kansas State, 12/17/2023	6; Jamhir Young, at Maryland, 1/28/23
Had a player block five shots	5; Isaiah Roby vs. Maryland, 2/6/18	7; Zach Edey, Purdue, 12/10/2022
Had a player with a triple double	13 pt/11 reb/10 asst.; Dalano Banton vs. Doane, 12/17/20	12 pt/11 reb./10 asst.; Trayce Jackson-Davis, Indiana, 12/7/22

17 | NEBRASKA BASKETBALL | AT ILLINOIS

SPECALITY STATS

						M	SC
Nebraska Record When:	All (W)	All(L)	H(W)	H(L)	A (W)	A (L)	
Ahead at Halftime	11	1	10	1	1	0	
Behind at Halftime	5	4	4	1	1	3	
Tied at Halftime	0	1	0	0	0	1	
Bench Outscores Opponent's	11	2	10	0	1	2	
Opponent Bench Outscores NU	4	4	3	2	1	2	
Bench scoring is even	1	0	1	0	0	0	
Shooting 50% or Better	4	0	4	0	0	0	
Shooting Under 50%	12	6	10	2	2	4	
Opp. Shoots 50% or Better	0	2	0	0	0	2	
Opp. Shoots Under 50%	16	4	14	2	2	2	
Outshooting Opponent (pct.)	15	0	13	0	2	0	
Outshot by Opponent (pct.)	1	6	1	1	0	5	
Shooting is even	0	0	0	0	0	0	
Outrebounding Opponent	10	0	8	0	2	0	
Outrebounded by Opponent	5	5	5	1	0	4	

C. REVIEW							
Rebounds are Even	1	1	1	0	0	1	
Committing More TOs than Opp	5	4	4	0	1	4	
Committing Fewer TOs than Opp	9	1	8	1	1	0	
Turnovers are Even	2	1	2	0	0	1	
Leading with 5:00 left	14	1	12	0	2	1	
Trailing with 5:00 left	2	5	2	1	0	4	
Tied with 5:00 left	0	0	0	0	0	0	
In Overtime	1	1	1	0	0	1	
Scoring 80 or more points	12	1	11	0	1	1	
Scoring 61 to 79 points	4	3	3	1	1	2	
Scoring 60 or fewer points	0	2	0	1	0	1	
Allowing 80 or more points	0	4	0	1	0	3	
Allowing 61 to 79 points	12	2	11	0	1	2	
Allowing 60 or fewer points	4	0	3	0	1	0	

MISC. TOTALS

Biggest margin of victory	
Biggest margin of defeat	
Largest deficit overcome in win	
Largest halftime deficit overcome in win	
Largest lead surrendered in loss	

Largest halftime lead surrendered in loss	15, at Minnesota (12/6)
Largest lead at any time	49, Sourth Carolina State (12/29)
Largest deficit at any time	
Largest runs without opponent scoring	20 vs. Oregon State (9:26-2:51, 1st)
Largest opponent run without NU scoring	15 at Iowa (18:10-14:09, 1st)

				SPECIALI	TY STATS			
Opponent	NU-Opp Paint	NU-Opp off TO	NU-Opp 2nd Ch.	NU-Opp Bench	Largest Lead	Largest Deficit	Tip	1st Sub(s)
Lindenwood	32-32	8-4	11-9	27-21	36 (2nd, 5:34)	2 (1st, 19:36)	L	Hoiberg
Florida A&M	24-26	11-9	18-9	30-24	29 (2nd, 12:39)	1 (1st. 15:38)	L	Hoiberg, Coleman, Rice
Rider	18-16	9-4	13-10	26-14	17 (2nd, 1;44)	-	W	Hoiberg, Coleman
Stony Brook	42-18	7-19	12-9	29-14	23 (2nd, 1:47)	2 (1st. 17:59)	W	Gary
vs. Oregon State	38-16	14-5	22-6	25-17	31 (2nd, 14:06)	6 (1st, 18:12)	L	Gary
Duquesne	32-34	7-3	8-16	27-19	17 (2nd, 6:57)	6 (1st, 12:37)	L	Wilcher, Hoiberg, Gary, Coleman
Cal State Fullerton	28-32	11-7	8-14	18-18	19 (2nd, 4:51)	3 (1st, 18:43)	L	Coleman
Creighton	34-36	13-5	10-16	18-20	3 (1st, 14:56)	31 (2nd, 1:44)	L	Gary
at Minnesota	32-24	21-24	8-14	20-27	17 (1st, 1:13)	11 (2nd, 0:32)	L	Wilcher, Gary
Michigan State	30-28	8-4	4-8	18-9	7 (2nd, 0:25)	7 (1st, 12:19)	L	Wilcher, Hoiberg
at Kansas State	28-22	8-4	16-12	9-11	19 (2nd, 4:22)	6 (1st, 3:12)	L	Allick
North Dakota	30-28	20-7	17-15	21-28	10 (2nd, 0:46)	14 (2nd, 19:16)	W	Wilcher
South Carolina State	34-26	19-13	8-9	47-46	49 (2nd, 8:39)	-	W	Hoiberg
Indiana	24-26	27-6	11-10	18-20	22 (2nd, 5:23)	5 (1st, 17:27)	L	Allick
at Wisconsin	18-36	12-17	6-7	18-36	-	21 (2nd, 1:40)	L	Hoiberg
Purdue	28-20	18-7	7-11	30-24	16 (2nd, 0:47)	6 (1st, 5:33)	L	Hoiberg
at Iowa	46-32	7-8	10-12	34-18	1 (2nd, 17:13)	21 (2nd, 2:21)	L	Hoiberg
at Rutgers	24-34	16-17	11-20	24-15	12 (1st, 8:51)	5 (OT, 2:19)	L	Wilcher, Allick
Northwesrern	34-28	3-17	6-7	16-15	(11, 2nd, 17:37)	5 (1st, 15:19)	W	Wilcher, Hoiberg
Ohio State	24-32	10-8	16-2	21-22	18 (2nd, 6:51)	9 (1st, 11:36)	L	Wilcher
at Maryland	12-30	8-25	5-18	19-25	10 (1st, 15:30)	25 (2nd, 14:07)	W	Wilcher
Wisconsin	24-18	18-18	6-7	34-10	8 (OT, 0:49)	19 (1st, 9:51)	W	Wilcher, Hoiberg, Gary

2023-24 HONORS

C.J. WILCHER

JUNIOR · GUARD · 6-5 · 214 · PLAINFIELD, N.J. · ROSELLE CATHOLIC

- Emerged as one of the Big Ten's best sixth men and has 12 double-figure efforts this season
- Is averaging 13.3 ppg over his last 11 games dating back to Dec. 20 with splits of .593/.582/1.000
- Tied his career high with 22 points on 7-of-10 shooting, including a career-high five 3-pointers, and three assists in the OT win over No. 6
- Wisconsin..had 12 points in a 20-3 run that brought NU back from a second-half deficit • Led NU with 14 points, including 4-of-6 from 3-point range, in the loss at Maryland
- Came off the bench and had 16 points and three assists against Ohio State, including consecutive 3-pointers after OSU cut a 10-point lead to 46-43
- Totaled 12 points and a pair of assists in the loss at Rutgers
- Had 16 points off the bench on 4-of-5 shooting, as he had eight points in a 11-0 second-half run after No. 1 Purdue pulled with 54-52
- Finished with 11 first-half points against Indiana before missing the second half because of back spasms
- Scored 18 points on 7-of-9 shooting against South Carolina State while adding three steals
- Totaled 16 points, including four 3-pointers, and added four rebounds vs. North Dakota on Dec. 20
- Totaled 13 points and five rebounds in the win over Rider and 13 points agaist Lindenwood
- Played in all 32 games, including 24 starts, in 2022-23 and averaged 8.0 points per game while ranking second on the team with 42 3-pointers
- Totaled 10 double-figure efforts as a sophomore, including a career-high 22 points at No. 14 Indiana on Dec. 7, 2022
- Played in all 32 games in 2021-22, averaging 8.1 points and 2.3 rebounds per game as the Huskers' sixth man
- Paced NU in 3-pointers (52) and 3-point percentage (.406), while he also shot 43 percent from long range in Big Ten play
- Spent the 2020-21 season at Xavier, playing in 15 games and averaging 3.3 points and 1.1 rebounds per game
- Was a four-star recruit who ranked No. 81 by ESPN in the class of 2021
- Playing for Dave Boff at Roselle Catholic, averaging 18.8 points, 4.5 rebounds and 2.8 assists per game to earn first-team all-state honors
- Younger brother (Simeon) is a freshman guard at St. John's in 2023-24

MI	SC. STAT	ſS
Category	2023-24	Career*
10+ Points	12	36
20+ Points	1	3
30+ Points	0	0
40+ Points	0	0
Double-Doubles	0	0
10+ Rebounds	0	0
10+ Assists	0	0
Led NU in Scoring	5	9
Led NU in Reb.	0	0
Led NU in Assists	0	1
*Includes Xavier		

054000000	
SEASON/CARE	ERHIGHS
Points	22 Wissensin (2/1
Season:	22, Wisconsin (2/1/
College Career:	22, Two times (last, 2/1/
Rebounds	5 5 1 44 40
Season:	5, Rider (11/13/
College Career:	6, Three times (last, 2/25/
Field Goals	
Season:	7, Two times (last, 2/1/
College Career:	8, vs. Omaha (11/10/
3-Point Field Goals	5.45
Season:	5, Wisconsin (2/1/
College Career:	5, Two times (last, 2/1/
Free Throws	
Season:	5, Purdue (1/9/
College Career:	6, at Indiana (12/7/
Free Throw Attempts	
Season:	5, Purdue (1/9/
College Career:	6, at Indiana (12/7/
Assists	
Season:	3, Wisconsin (2/1/
College Career:	4, Three times (last, 2/14/
Steals	
Season:	3, South Carolina State (12/29/
College Career:	3, Two times (last, 12/29/
Blocks	
Season:	2, Lindenwood (11/6/
College Career:	2, Two times (last, 11/6/
Minutes Played	
Season:	28, Wisconsin (2/1/
College Career:	38, Two times (last, 1/7/

						CAR	EER	R STA	TS											
				Field G	oals	3-Poi	nt	F-Thr	ows		Rebo	ounds							Sco	ring
SEASON	TEAM	GP-GS	MIN/AVG	FG-FGA	FG%	3FG-3FGA	3FG%	FT-FTA	FT%	OFF	DEF	тот	AVG	PF-FO	Α	то	BLK	STL	PTS	AVG
2020-21	XU	15-1	151/10.1	18-45	.400	10-29	.345	4-4	1.000	7	9	16	1.1	11-0	5	7	1	5	50	3.3
2021-22	Nebr	32-2	791/24.7	92-199	.462	52-128	.406	22-35	.629	17	56	73	2.3	42-1	26	31	3	25	258	8.1
2022-23	Nebr	32-24	870/27.2	95-238	.399	42-134	.313	23-36	.639	17	61	78	2.4	52-1	44	47	6	18	255	8.0
2023-24	Nebr	22-2	412/18.7	71-135	.526	43-89	.483	28-30	.933	11	27	38	1.7	25-0	24	19	6	13	213	9.7
TOTAL FO	R Nebr	86-28	2074/24.1	258-572	.451	137-351	.390	73-101	.723	45	144	189	2.2	119-2	94	97	15	56	726	8.4
тот	AL	101-29	2225/22.0	276-617	.447	147-380	.387	77-105	.733	52	153	205	2.0	130-2	99	104	16	61	776	7.7
-					-															<u>.</u>

				2	023	-24 GA	ME	E BY C	GAN	ΙE										
	-			Tota	al	3-Point	ers	Free t	hrows		Rebo	unds	5							
Opponent	Date	GS	MIN	FG-FGA	РСТ	3FG-3FGA	РСТ	FT-FTA	РСТ	OFF	DEF	тот	AVG	PF	Α	то	BLK	STL	PTS	AVG
Lindenwood	11/06/2023	*	22:08	4-8	.500	2-5	.400	3-4	.750	0	1	1	1.0	0	2	0	2	0	13	13.0
Florida A&M	11/09/2023	*	19:51	2-6	.333	1-4	.250	1-2	.500	0	1	1	1.0	4	2	0	1	0	6	9.5
Rider	11/13/2023		22:51	4-8	.500	3-5	.600	2-2	1.000	4	1	5	2.3	2	1	3	0	0	13	10.7
Stony Brook	11/15/2023		14:23	1-3	.333	0-2	.000	0-0	.000	0	0	0	1.8	0	0	0	0	1	2	8.5
vs Oregon St.	11/18/2023		12:44	1-2	.500	1-2	.500	0-0	.000	0	0	0	1.4	0	1	0	0	0	3	7.4
Duquesne	11/22/2023		16:17	1-2	.500	0-1	.000	0-0	.000	0	2	2	1.5	1	1	0	0	1	2	6.5
Cal St. Fullerton	11/26/2023		16:37	2-6	.333	1-5	.200	0-0	.000	1	2	3	1.7	1	1	0	0	0	5	6.3
Creighton	12/03/2023		14:56	2-4	.500	0-2	.000	0-0	.000	0	0	0	1.5	0	0	0	0	0	4	6.0
at Minnesota	12/06/2023		18:07	3-6	.500	1-2	.500	2-2	1.000	1	2	3	1.7	2	2	1	0	0	9	6.3
Michigan St.	12/10/2023		15:00	3-5	.600	2-4	.500	2-2	1.000	1	1	2	1.7	0	1	0	0	0	10	6.7
at Kansas St.	12/17/2023		08:15	0-4	.000	0-2	.000	0-0	.000	1	2	3	1.8	1	0	1	1	0	0	6.1
North Dakota	12/20/2023		18:22	6-10	.600	4-6	.667	0-0	.000	1	3	4	2.0	1	1	1	0	1	16	6.9
South Carolina St.	12/29/2023		18:31	7-9	.778	2-4	.500	2-2	1.000	0	2	2	2.0	0	0	2	0	3	18	7.8
Indiana	01/03/2024		13:45	3-6	.500	3-6	.500	2-2	1.000	1	1	2	2.0	1	0	0	0	2	11	8.0
at Wisconsin	01/06/2024		16:33	2-4	.500	2-3	.667	0-0	.000	0	1	1	1.9	2	0	3	1	1	6	7.9
Purdue	01/09/2024		19:22	4-5	.800	3-4	.750	5-5	1.000	0	0	0	1.8	1	0	0	0	0	16	8.4
at Iowa	01/12/2024		19:01	1-4	.250	1-3	.333	2-2	1.000	1	3	4	1.9	1	2	0	0	0	5	8.2
at Rutgers	01/17/2024		18:28	3-6	.500	2-5	.400	4-4	1.000	0	2	2	1.9	3	2	3	1	0	12	8.4
Northwestern	01/20/2024		26:13	4-8	.500	2-4	.500	0-0	.000	0	1	1	1.9	3	1	3	0	2	10	8.5
Ohio St.	01/23/2024		30:02	6-12	.500	4-7	.571	0-0	.000	0	1	1	1.9	0	3	0	0	1	16	8.9
at Maryland	01/27/2024		23:18	5-7	.714	4-6	.667	0-0	.000	0	0	0	1.8	0	1	2	0	0	14	9.1
Wisconsin	02/01/2024		27:29	7-10	.700	5-7	.714	3-3	1.000	0	1	1	1.7	2	3	0	0	1	22	9.7
Totals		2	412:11	71-135	.526	43-89	.483	28-30	.933	11	27	38	1.7	25	24	19	6	13	213	9.7

Player Averages

Games Played	Minutes/ game	Points/ game	FG Pct	3FG Pct	FT Pct	Rebounds/ game	Assists/ game	Turnovers/ game	Assist/Turnover ratio	Steals/ game	Blocks/ game
22	18.7	9.7	52.6	48.3	93.3	1.7	1.1	0.9	1.3	0.6	0.3

19 | NEBRASKA BASKETBALL | AT ILLINOIS



2023-24 HONORS

SAM HOIBERG

SOPHOMORE · GUARD · 6-0 · 183 · LINCOLN, NEB. · PIUS X

- Savvy performer who brings a spark off the bench and has a 2-to-1 assist-to turnover ratio and averages a steal per game
- Totaled three points, four rebounds and three steals in the overtime win over No. 6 Wisconsin
- Totaled four rebounds and two steals in a season-high 26 minutes against Ohio State
- Grabbed six rebounds and dished out three assists in the win over Northwestern
- Led NU in rebounds (six), assists (four) and steals (two) off the bench at Iowa
- Had nine points, including seven points in a 13-0 run to close the first half, three assists and three steals in the win over No. 1 Purdue
- Finished with five points, a team-high six boards and a pair of assists against No. 21 Wisconsin
- Totaled five points and a career-high four assists in 23 minutes against Indiana
- Set career bests in rebounds (seven) and assists (three) while adding five points in 16 minutes against South Dakota State
 - Finished with five points, three rebounds and two assists in the win over Michigan State
 - Topped NU against Lindenwood in the season opener, matching his career high with 15 points, along with five rebounds and two assists
 - Played in 21 contests, including one start, in 2022-23 and was one of NU's top guards off the bench as he averaged 4.1 points per game on 55 percent shooting
 - Provided an offensive spark down the stretch, averaging 6.6 ppg on 58 percent shooting and 2.9 rpg over the final 12 contests of 2022-23
 - Poured in a career-high 15 points on 6-of-8 shooting in 26 minutes at Maryland on Jan. 27, 2023
 - Garnered honorable-mention all-state honors as a senior, averaging 14.9 points, 4.2 rebounds and 3.8 assists at Lincoln Pius X High School in 2020-
 - 21, helping the school to an 18-4 record and a berth in the Class A (largest class) state tournament
 - · Sports and Media Communications major who hosts his own weekly radio show

• Is the son of NU Head Coach Fred Hoiberg, who played collegiately at Iowa State and in the NBA for a decade, while his oldest brother, Jack, played at both Michigan State (2017-21) and Texas Arlington (2021-22) and works in the San Antonio Spurs organization in the video department

	÷					CA	REE	R ST	ATS											
				Field G	oals	3-Poir	nt	F-Thr	ows		Rebo	ounds	5						Sco	ring
SEASON	TEAM	GP-GS	MIN/AVG	FG-FGA	FG%	3FG-3FGA	3FG%	FT-FTA	FT%	OFF	DEF	тот	AVG	PF-FO	Α	то	BLK	STL	PTS	AVG
2022-23	Nebr	21-1	267/12.7	27-49	.551	9-22	.409	23-28	.821	8	30	38	1.8	19-0	7	8	1	13	86	4.1
2023-24	Nebr	22-0	427/19.4	29-69	.420	13-33	.394	15-24	.625	11	54	65	3.0	40-0	37	19	3	24	86	3.9
тот	AL	43-1	695/16.2	56-118	.475	22-55	.400	38-52	.731	19	84	103	2.4	59-0	44	27	4	37	172	4.0

OA CALAF DV CALA

MI	SC. STAT	rs 👘	
Category	2023-24	Career	
10+ Points	11	35	
20+ Points	0	2	
30+ Points	0	0	
40+ Points	0	0	
Double-Doubles	0	0	
10+ Rebounds	0	0	
10+ Assists	0	0	
Led NU in Scoring	4	8	
Led NU in Reb.	0	0	
Led NU in Assists	0	1	

SEASON/CAREE	R HIGHS
Points	
Season:	15, Lindenwood (11/6/23)
College Career:	15, Two times (1/28/23)
Rebounds	
Season:	7, South Carolina State (12/29/23)
College Career:	Same
Field Goals	
Season:	5, Lindenwood (11/6/23)
College Career:	6, at Maryland (1/28/23)
3-Point Field Goals	
Season:	2, Two times (last, 1/17/24)
College Career:	3, at Maryland (1/28/23)
Free Throws	
Season:	3, Two times (last, 1/3/24)
College Career:	5, Two times (last, 2/28/23)
Free Throw Attempts	E Lindonwood (11/C/22)
Season:	5, Lindenwood (11/6/23)
College Career: Assists	6, Michigan State (2/28/23)
Season:	4, Two times (last, 1/12/24)
College Career:	4, Two times (last, 1/12/24) Same
Steals	Jane
Season:	4, Florida A&M (11/9/23)
College Career:	Same
Blocks	
Season:	1, Three times (last, 1/6/24)
College Career:	1, Four times (last, 1/6/24)
Minutes Played	
Season:	26, Ohio State (1/23/24)
College Career:	37, Maryland (2/19/23)

				2	023	-24 GA	ME	BA C	AM	E										
				Tot	al	3-Point	ers	Free t	hrows	F	Rebo	und	5							
Opponent	Date	GS	MIN	FG-FGA	РСТ	3FG-3FGA	РСТ	FT-FTA	РСТ	OFF	DEF	тот	AVG	PF	A	то	BLK	STL	PTS	AVG
Lindenwood	11/06/2023		25:14	5-7	.714	2-4	.500	3-5	.600	0	5	5	5.0	1	2	0	1	1	15	15.0
Florida A&M	11/09/2023		22:37	1-3	.333	1-3	.333	0-0	.000	1	2	3	4.0	1	1	2	0	4	3	9.0
Rider	11/13/2023		22:04	2-4	.500	1-3	.333	2-2	1.000	2	2	4	4.0	2	1	1	0	0	7	8.3
Stony Brook	11/15/2023		12:41	1-2	.500	0-1	.000	0-0	.000	0	0	0	3.0	3	1	1	0	0	2	6.8
vs Oregon St.	11/18/2023		11:48	2-4	.500	1-3	.333	0-1	.000	0	0	0	2.4	3	0	1	0	0	5	6.4
Duquesne	11/22/2023		14:43	1-3	.333	1-1	1.000	0-0	.000	0	0	0	2.0	0	0	0	1	0	3	5.8
Cal St. Fullerton	11/26/2023		15:20	0-1	.000	0-0	.000	0-0	.000	0	2	2	2.0	3	1	0	0	0	0	5.0
Creighton	12/03/2023		11:12	0-3	.000	0-0	.000	0-2	.000	2	3	5	2.4	0	0	0	0	1	0	4.4
at Minnesota	12/06/2023		08:28	0-0	.000	0-0	.000	0-0	.000	0	0	0	2.1	0	2	0	0	0	0	3.9
Michigan St.	12/10/2023		16:38	1-4	.250	1-2	.500	2-2	1.000	0	3	3	2.2	1	2	0	0	1	5	4.0
at Kansas St.	12/17/2023		25:33	1-3	.333	1-2	.500	0-0	.000	0	3	3	2.3	1	2	0	0	2	3	3.9
North Dakota	12/20/2023		23:46	2-4	.500	1-2	.500	0-0	.000	0	2	2	2.3	4	2	3	0	1	5	4.0
South Carolina St.	12/29/2023		16:34	2-6	.333	0-2	.000	1-2	.500	3	4	7	2.6	3	3	2	0	2	5	4.1
Indiana	01/03/2024		22:53	1-3	.333	0-1	.000	3-3	1.000	0	0	0	2.4	3	4	1	0	1	5	4.1
at Wisconsin	01/06/2024		19:52	1-4	.250	1-2	.500	2-2	1.000	0	6	6	2.7	2	2	1	1	0	5	4.2
Purdue	01/09/2024		23:54	4-5	.800	1-2	.500	0-0	.000	0	2	2	2.6	2	3	0	0	3	9	4.5
at Iowa	01/12/2024		25:07	1-5	.200	0-2	.000	0-0	.000	0	6	6	2.8	1	4	2	0	2	2	4.4
at Rutgers	01/17/2024		18:58	2-2	1.000	2-2	1.000	0-0	.000	0	1	1	2.7	2	1	2	0	0	6	4.4
Northwestern	01/20/2024		21:52	1-1	1.000	0-0	.000	0-1	.000	1	5	6	2.9	1	3	0	0	0	2	4.3
Ohio St.	01/23/2024		26:47	0-2	.000	0-0	.000	1-2	.500	1	3	4	3.0	2	0	1	0	2	1	4.2
at Maryland	01/27/2024		19:17	0-1	.000	0-1	.000	0-0	.000	0	2	2	2.9	2	1	2	0	1	0	4.0
Wisconsin	02/01/2024		22:04	1-2	.500	0-0	.000	1-2	.500	1	3	4	3.0	3	2	0	0	3	3	3.9
Totals		0	427:21	29-69	.420	13-33	.394	15-24	.625	11	54	65	3.0	40	37	19	3	24	86	3.9

Player Averages

Games Played	Minutes/ game	Points/ game	FG Pct	3FG Pct	FT Pct	Rebounds/ game	Assists/ game	Turnovers/ game	Assist/Turnover ratio	Steals/ game	Blocks/ game
22	19.4	3.9	42.0	39.4	62.5	3.0	1.7	0.9	1.9	1.1	0.1



2023-24 HONORS

BRICE WILLIAMS

JUNIOR • GUARD • 6-7 • 213 • HUNTERSVILLE, N.C. • CHARLOTTE

- Three-level scorer who is a career 40 percent shooter from 3-point range and has the ability to guard multiple positions
- Has been in double figures a team-high 17 times, including a season-high 25-point effort in the win over Oregon State
- Nearly posted a double-double with 17 points, including six points in OT, and nine rebounds in the win over No. 6 Wisconsin
 - \bullet Finished with 14 points, seven rebounds and four assists in the win over Ohio State
 - \bullet Led NU with 22 points and had six rebounds and three steals at Rutgers
 - Played his best all-around game of the year vs. No. 1 Purdue with nine points, a career-high nine assists, 11 rebounds and two blocked shots
- Totaled 15 points, six rebounds and a career-high four steals in the win over Indiana
- Nearly posted a double-double at Kansas State with 10 points and nine rebounds
- Scored all 14 of his points in the second half against Michigan State, including a go-ahead 3-pointer with 2:10 remaining.
- Finished with 18 points, six boards, four assists and three steals before fouling out at Minnesota
- Scored 16 of his 17 points in the second half and added a season-high nine rebounds against Stony Brook

• Returned from a knee injury to earn second-team All-Conference USA honors in 2022-23, averaging 13.8 points and 5.8 rebounds per game while shooting almost 40 percent from 3-point range.

• MVP of the 2023 College Basketball Invitational, averaging 16.3 points, 7.8 rebounds and 3.0 assists per game and posting two double-doubles in four games

- Two-time C-USA Player of the Week who earned USBWA National Player of the Week after averaging 31.0 points on 78 percent shooting, 5.5 rebounds and 1.5 assists per game
- Graduated from Charlotte with a degree in mass communications in July of 2023 and is in NU's graduate program

• His father (Henry) is Charlotte's all-time leading scorer with 2,383 points and was a second-round pick of the San Antonio Spurs in 1992 before playing in Europe for a decade

						CA	REE	R ST/	TS											
	-			Field G	oals	3-Poir	nt	F-Thro	ws		Rebo	unds							Scor	ring
SEASON	TEAM	GP-GS	MIN/AVG	FG-FGA	FG%	3FG-3FGA	3FG%	FT-FTA	FT%	OFF	DEF	тот	AVG	PF-FO	Α	то	BLK	STL	PTS	AVG
2019-20	CLT	27-0	244/9.0	23-62	.371	9-30	.300	8-12	.667	5	35	40	1.5	18-0	4	11	7	6	63	2.3
2020-21	CLT	25-14	738/29.5	86-182	.473	31-72	.431	40-57	.702	20	79	99	4.0	54-0	25	27	11	19	243	9.7
2022-23	CLT	36-13	976/27.1	170-355	.479	58-146	.397	97-115	.843	28	162	190	5.3	48-1	43	46	13	20	495	13.8
2023-24	Nebr	22-22	629/28.6	92-211	.436	34-86	.395	74-87	.851	23	100	123	5.6	52-1	58	43	15	23	292	13.3
TOTAL FO	R Nebr	22-22	629/28.6	92-211	.436	34-86	.395	74-87	.851	23	100	123	5.6	52-1	58	43	15	23	292	13.3
тоти	۱L	110-49	2588/23.5	371-810	.458	132-334	.395	219-271	.808	76	376	452	4.1	172-2	130	127	46	68	1093	9.9

				2	023	5-24 G/	AME	E BY (GAN	1E										
	-			Tota	al	3-Point	ers	Free t	hrows		Rebo	unds	;							
Opponent	Date	GS	MIN	FG-FGA	РСТ	3FG-3FGA	PCT	FT-FTA	PCT	OFF	DEF	тот	AVG	PF	A	то	BLK	STL	PTS	AVG
Lindenwood	11/06/2023	*	23:15	4-11	.364	2-6	.333	3-4	.750	0	1	1	1.0	1	2	1	1	0	13	13.0
Florida A&M	11/09/2023	*	22:19	3-9	.333	2-4	.500	7-7	1.000	2	4	6	3.5	3	2	1	1	0	15	14.0
Rider	11/13/2023	*	28:01	1-6	.167	1-3	.333	4-5	.800	0	8	8	5.0	1	3	1	0	1	7	11.7
Stony Brook	11/15/2023	*	23:26	6-9	.667	2-3	.667	3-4	.750	2	7	9	6.0	3	4	3	0	0	17	13.0
vs Oregon St.	11/18/2023	*	28:21	9-17	.529	3-7	.429	4-4	1.000	3	0	3	5.4	0	2	0	1	2	25	15.4
Duquesne	11/22/2023	*	30:06	3-6	.500	1-3	.333	4-4	1.000	0	1	1	4.7	3	1	0	0	0	11	14.7
Cal St. Fullerton	11/26/2023	*	29:48	4-9	.444	2-5	.400	4-4	1.000	0	2	2	4.3	3	3	1	2	0	14	14.6
Creighton	12/03/2023	*	21:19	3-7	.429	0-0	.000	0-0	.000	2	5	7	4.6	1	2	1	0	1	6	13.5
at Minnesota	12/06/2023	*	30:28	8-16	.500	1-3	.333	1-2	.500	3	3	6	4.8	5	4	4	1	3	18	14.0
Michigan St.	12/10/2023	*	30:02	4-7	.571	1-2	.500	5-6	.833	0	3	3	4.6	2	0	2	1	0	14	14.0
at Kansas St.	12/17/2023	*	31:59	4-12	.333	2-7	.286	0-1	.000	1	8	9	5.0	3	2	2	2	0	10	13.6
North Dakota	12/20/2023	*	30:02	4-12	.333	0-5	.000	4-4	1.000	3	4	7	5.2	2	3	2	0	1	12	13.5
South Carolina St.	12/29/2023	*	20:08	5-10	.500	1-4	.250	5-5	1.000	0	7	7	5.3	2	1	3	2	0	16	13.7
Indiana	01/03/2024	*	23:32	5-10	.500	3-4	.750	2-3	.667	3	3	6	5.4	2	1	3	0	4	15	13.8
at Wisconsin	01/06/2024	*	31:48	3-9	.333	1-3	.333	3-3	1.000	0	4	4	5.3	1	6	1	0	0	10	13.5
Purdue	01/09/2024	*	29:39	2-6	.333	1-1	1.000	4-4	1.000	0	11	11	5.6	3	9	2	2	2	9	13.3
at Iowa	01/12/2024	*	30:20	3-11	.273	0-6	.000	0-0	.000	0	4	4	5.5	2	2	2	0	1	6	12.8
at Rutgers	01/17/2024	*	39:12	6-13	.462	4-8	.500	6-8	.750	0	6	6	5.6	4	2	2	0	3	22	13.3
Northwestern	01/20/2024	*	31:24	4-6	.667	1-2	.500	3-5	.600	0	4	4	5.5	3	2	3	0	0	12	13.3
Ohio St.	01/23/2024	*	27:08	5-9	.556	2-4	.500	2-2	1.000	2	5	7	5.6	1	4	2	0	1	14	13.3
at Maryland	01/27/2024	*	28:03	2-7	.286	2-3	.667	3-4	.750	0	3	3	5.4	3	1	2	1	2	9	13.1
Wisconsin	02/01/2024	*	38:39	4-9	.444	2-3	.667	7-8	.875	2	7	9	5.6	4	2	5	1	2	17	13.3
Totals		22	628:59	92-211	.436	34-86	.395	74-87	.851	23	100	123	5.6	52	58	43	15	23	292	13.3

Player Averages


Games Played	Minutes/ game	Points/ game	FG Pct	3FG Pct	FT Pct	Rebounds/ game	Assists/ game	Turnovers/ game	Assist/Turnover ratio	Steals/ game	Blocks/ game
22	28.6	13.3	43.6	39.5	85.1	5.6	2.6	2.0	1.3	1.0	0.7

MISC. STATS 2023-24 Career* Category 10+ Points 17 56 20+ Points 2 14 30+ Points 0 2 40+ Points 0 0 Double-Doubles 0 4 10+ Rebounds 1 5 10+ Assists 0 0 Led NU in Scoring 3 3 Led NU in Reb. 5 5 Led NU in Assists 6 6 *Includes Charlotte

SEASON/CAREE	R HIGHS
Points	
Season:	25, vs. Oregon State (11/18/23)
College Career:	32, UAB (3/4/23)
Rebounds	
Season:	11, Purdue (1/9/24)
College Career:	13, Rice (2/25/23)
Field Goals	
Season:	9, vs. Oregon State (11/18/23)
College Career:	12, UAB (3/4/23)
3-Point Field Goals	
Season:	4, at Rutgers (1/17/24)
College Career:	4, Two times (last, 1/17/24)
Free Throws	
Season:	7, Two times (last, 2/1/24)
College Career:	11, Middle Tenn. St. (12/29/22)
Free Throw Attempts	
Season:	8, Two times (last, 2/1/24)
College Career:	14, Louisiana Tech (12/31/22)
Assists	
Season:	9, Purdue (1/9/24)
College Career:	4, Three times (last, 12/6/23)
Steals	
Season:	4, Indiana (1/3/24)
College Career:	Same
Blocks	
Season:	2, Four times (last, 1/9/24)
College Career:	3, Two times (last, 3/20/23)
Minutes Played	
Season:	39, Two times (last, 2/1/24)

46, UAB (3/4/23)

College Career:



2023-24 HONORS

JUWAN GARY

JUNIOR · GUARD/FORWARD · 6-6 · 215 · COLUMBIA, S.C. · ALABAMA

- Returning starter at forward who returned after season-ending shoulder surgery in January of 2023
- Gives the Huskers toughness and athleticism and has worked to significantly improve his shooting
- Has been in double figures nine times, tying or setting career highs in scoring three times in 2023-24
 - Returned to action against No. 6 Wisconsin on Feb. 1 with nine points and four boards off the bench
- Had nine points and six boards in 22 minutes at Rutgers before suffering a calf strain which sidelined him for three contests
 - Finished with 13 points, five rebounds and two steals in the win over No. 1 Purdue
 - Played just 16 minutes against South Carolina State, finishing with career highs in blocks (four) and assists (four) with five points and thee boards
 - Posted his second straight double-double with 12 points and 12 boards vs. North Dakota
 - Grabbed a career-high 18 rebounds, including 11 offensive boards, and had 13 points in the win at Kansas State
 - Made his first start of the season against Michigan State and finished with 20 points on 8-of-11 shooting, three rebounds and three steals
 - Totaled a career-high 20 points on 7-of-10 shooting against Duquesne
 - Recorded a double-double in the win over Oregon State with 12 points and a season-high 10 rebounds, marking his fourth career double-double
 - Starting forward who played in 17 games before suffering a season-ending left shoulder injury on Jan. 10, 2023
 - Had a season-high 18 points, including the go-ahead basket with 55 seconds left in OT, and six boards at Minnesota
 - Played in 29 games at Alabama in 2021-22, averaging 6.5 points per game on 51 percent shooting and 3.4 rebounds per game
 - Totaled eight double-figure efforts, including a career-high 19 points in wins over both Houston and at Florida, and two double-doubles
 - Helped Alabama to an SEC title and an NCAA Sweet 16 berth in 2020-21, playing in 30 games, including two starts, as Alabama went 26-7
 Suffered a torn right ACL in October of 2019 and missed the entire season
 - Ranked No. 64 overall by ESPN and was No. 82 in the RSCI Composite after averaging 25 points, seven rebounds and two blocks per game for Liberty Heights Charter School

MIS	SC. STAT	ſS
Category	2023-24	Career*
10+ Points	9	29
20+ Points	2	2
30+ Points	0	0
40+ Points	0	0
Double-Doubles	3	6
10+ Rebounds	3	8
10+ Assists	0	0
Led NU in Scoring	2	5
Led NU in Reb.	2	6
Led NU in Assists	0	0
*Includes Alabama		

SEASON/CAREE	R HIGHS
Points	
Season:	20, Two times (last, 12/10/23)
College Career:	Same
Rebounds	
Season:	18, at Kansas State (12/17/23)
College Career:	Same
Field Goals	
Season:	8, Two times (last, 12/10/23)
College Career:	Same
3-Point Field Goals	
Season:	3, North Dakota (12/20/23)
College Career:	3, Two times (last, 12/20/23)
Free Throws	
Season:	5, Cal State Fullerton (11/26/23)
College Career:	6 vs. Houston (12/11/21)
Free Throw Attempts	
Season:	6, Cal State Fullerton (11/26/23)
College Career:	9 vs. Houston (12/11/21)
Assists	
Season:	4, South Carolina State (12/29/23)
College Career:	Same
Steals	
Season:	3, Two times (last, 12/10/23)
College Career:	4, at Kansas State (12/17/22)
Blocks	
Season:	4,, South Carolina State (12/29/23)
College Career:	Same
Minutes Played	
Season:	36, Michigan State (12/10/23)
College Concern	27 Januar (12/20/22)

37, Iowa (12/29/22)

College Career:

							193	<u> STA</u>	TS											
				Field G	oals	3-Poir	nt	F-Thro	ows		Rebo	unds							Sco	ring
SEASON	TEAM	GP-GS	MIN/AVG	FG-FGA	FG%	3FG-3FGA	3FG%	FT-FTA	FT%	OFF	DEF	тот	AVG	PF-FO	Α	то	BLK	STL	PTS	AVG
2020-21	Bama	30-2	284/9.5	48-89	.539	1-9	.111	18-34	.529	40	45	85	2.8	40-1	5	13	12	14	115	3.8
2021-22	Bama	29-16	450/15.5	73-142	.514	9-41	.220	33-54	.611	49	50	99	3.4	61-1	9	18	16	17	188	6.5
2022-23	Nebr	17-17	502/29.6	64-147	.435	15-57	.263	18-29	.621	35	75	110	6.5	32-0	14	15	9	24	161	9.5
2023-24	Nebr	16-9	403/25.2	71-137	.518	15-48	.313	27-42	.643	41	50	91	5.7	30-0	19	11	15	18	184	11.5
TOTAL FO	R Nebr	33-26	906/27.5	135-284	.475	30-105	.286	45-71	.634	76	125	201	6.1	62-0	33	26	24	42	345	10.5
тот	AL	92-44	1640/17.8	256-515	.497	40-155	.258	96-159	.604	165	220	385	4.2	163-2	47	57	52	73	648	7.0

2	n	2	5	-24	GΔ	М	RV	GA	M	
	-		-						114	

	Total 2 Deinters Free th																			
				Tota	al	3-Point	ers	Free th	nrows	1	Rebo	unds	5							
Opponent	Date	GS	MIN	FG-FGA	PCT	3FG-3FGA	PCT	FT-FTA	PCT	OFF	DEF	тот	AVG	PF	Α	то	BLK	STL	PTS	AVG
Stony Brook	11/15/2023		23:18	8-11	.727	2-4	.500	1-4	.250	2	5	7	7.0	0	0	0	0	0	19	19.0
vs Oregon St.	11/18/2023		20:58	5-10	.500	1-4	.250	1-2	.500	4	6	10	8.5	3	2	2	2	1	12	15.5
Duquesne	11/22/2023		22:03	7-10	.700	2-4	.500	4-4	1.000	2	3	5	7.3	3	1	0	0	0	20	17.0
Cal St. Fullerton	11/26/2023		24:46	3-10	.300	2-7	.286	5-6	.833	2	4	6	7.0	0	1	0	0	2	13	16.0
Creighton	12/03/2023		24:11	4-9	.444	0-2	.000	0-0	.000	1	0	1	5.8	0	1	0	1	3	8	14.4
at Minnesota	12/06/2023		30:54	5-7	.714	0-1	.000	1-1	1.000	2	2	4	5.5	3	2	2	0	2	11	13.8
Michigan St.	12/10/2023	*	35:59	8-11	.727	2-4	.500	2-3	.667	0	3	3	5.1	2	1	1	2	3	20	14.7
at Kansas St.	12/17/2023	*	30:39	6-16	.375	1-2	.500	0-0	.000	11	7	18	6.8	3	1	3	1	0	13	14.5
North Dakota	12/20/2023	*	34:01	4-8	.500	3-5	.600	1-2	.500	4	8	12	7.3	1	2	0	0	2	12	14.2
South Carolina St.	12/29/2023	*	15:42	1-3	.333	0-2	.000	3-4	.750	2	1	3	6.9	0	4	0	4	1	5	13.3
Indiana	01/03/2024	*	20:32	2-7	.286	0-2	.000	0-0	.000	2	0	2	6.5	4	2	0	0	1	4	12.5
at Wisconsin	01/06/2024	*	17:50	4-5	.800	0-1	.000	0-0	.000	0	0	0	5.9	4	0	0	1	0	8	12.1
Purdue	01/09/2024	*	33:13	4-8	.500	1-1	1.000	3-6	.500	3	2	5	5.8	2	1	1	1	2	12	12.1
at Iowa	01/12/2024	*	13:41	3-8	.375	0-3	.000	3-4	.750	2	3	5	5.8	4	0	0	1	0	9	11.9
at Rutgers	01/17/2024	*	22:32	4-8	.500	1-3	.333	0-0	.000	3	3	6	5.8	0	0	0	1	1	9	11.7
Wisconsin	02/01/2024		33:05	3-6	.500	0-3	.000	3-6	.500	1	3	4	5.7	1	1	2	1	0	9	11.5
Totals		9	403:25	71-137	.518	15-48	.313	27-42	.643	41	50	91	5.7	30	19	11	15	18	184	11.5

Player Averages

Gan Play		Minutes/ game	Points/ game	FG Pct	3FG Pct	FT Pct	Rebounds/ game	Assists/ game	Turnovers/ game	Assist/Turnover ratio	Steals/ game	Blocks/ game
	16	25.2	11.5	51.8	31.3	64.3	5.7	1.2	0.7	1.7	1.1	0.9



2023-24 HONORS

JARRON COLEMAN

SENIOR · GUARD · 6-5 · 213 · INDIANAPOLIS, IND, · BALL STATE

- Grad transfer from Ball State who comes off the bench to give the Husker backcourt size and leadership
- Has recorded multiple assists seven times in 2023-24, including a season-high six assists against South Carolina State
- Saw his first action since Dec. 6 against SCSU, finishing with eight points, including a pair of 3-pointers, and six assists in 19 minutes
 Totaled five points, six boards and four assists in the win over Lindenwood
- Was a second-team All-Mid-American Conference pick in 2022-23, topping Ball State in scoring (14.6 ppg), assists (3.8 apg) and steals (1.3 spg), as he finished eighth in the MAC in assists and 3-pointers per game
- Spent the 2021-22 season at Missouri, where he averaged 8.6 points, 3.4 rebounds and 2.8 assists per game, leading the Tigers in assists and 3-pointers (46) while totaling 14 double-figure efforts
- Was the MAC Freshman of the Year in 2019-20 at Ball State, leading all MAC Freshmen in scoring, assists and rebounding in conference action
- Played at Cathedral High School in Indianapolis, where he averaged 17.2 points, 6.3 rebounds and 4.1 assists per game to garner IBCA Senior All-State Supreme 15 honors
- Received his undergraduate degree from Ball State in July of 2023, becoming the first college graduate in his family, and is currently studying
 sports communications at Nebraska

					CA	RE	ER ST	AT	5										
			Field Go	als	3-Poir	nt	F-Thro	ws		Rebo	unds							Scol	ring
TEAM	GP-GS	MIN/AVG	FG-FGA	FG%	3FG-3FGA	3FG%	FT-FTA	FT%	OFF	DEF	тот	AVG	PF-FO	Α	то	BLK	STL	PTS	AVG
BSU	31-25	791/25.5	109-239	.456	26-80	.325	44-67	.657	25	123	148	4.8	56-1	91	83	8	27	288	9.3
BSU	13-10	351/27.0	62-130	.477	31-73	.425	25-32	.781	15	53	68	5.2	25-0	42	41	6	9	180	13.8
MIZ	31-21	888/28.6	97-269	.361	46-152	.303	27-42	.643	15	90	105	3.4	64-2	86	85	7	28	267	8.6
BSU	30-30	1026/34.2	143-380	.376	68-193	.352	76-98	.776	17	129	146	4.9	76-1	115	75	10	40	430	14.3
Nebr	11-0	140/12.7	8-34	.235	4-21	.190	7-11	.636	1	19	20	1.8	11-0	26	17	1	3	27	2.5
R Nebr	11-0	140/12.7	8-34	.235	4-21	.190	7-11	.636	1	19	20	1.8	11-0	26	17	1	3	27	2.5
TOTAL 116-86 3195/27.5			419-1052	.398	175-519	.337	179-250	.716	73	414	487	4.2	232-4	360	301	32	107	1192	10.3
	BSU BSU MIZ BSU Nebr	BSU 31-25 BSU 13-10 MIZ 31-21 BSU 30-30 Nebr 11-0 R Nebr 11-0	BSU 31-25 791/25.5 BSU 13-10 351/27.0 MIZ 31-21 888/28.6 BSU 30-30 1026/34.2 Nebr 11-0 140/12.7 R Nebr 11-0 140/12.7	TEAM GP-GS MIN/AVG FG-FGA BSU 31-25 791/25.5 109-239 BSU 13-10 351/27.0 62-130 MIZ 31-21 888/28.6 97-269 BSU 30.0 1026/34.2 143-380 Nebr 11-0 140/12.7 8-34	BSU 31-25 791/25.5 109-239 456 BSU 13-10 351/27.0 62-130 477 MIZ 31-21 888/28.6 97-269 361 BSU 30-30 1026/34.2 143-380 376 Nebr 11-0 140/12.7 8-34 235 R Nebr 11-0 140/12.7 8-34 235	Field Go-Is 3-Poin TEAM GP-GS MIN/AVG FG-FGA FG% 3FG-3FGA BSU 31-25 791/25.5 109-239 .456 26-80 BSU 13-10 351/27.0 62-130 .477 31-73 MIZ 31-21 888/28.6 97-269 .361 46-152 BSU 30-30 1026/34.2 143-380 .376 68-193 Nebr 11-0 140/12.7 8-34 .235 4-21	Field Goal Sa-Point TEAM GP-GS MIN/AVG FG-FGA FG% SFG-SFGA SFG% BSU 31-25 791/25.5 109-239 456 26-80 325 BSU 13-10 351/27.0 62-130 4.77 31-73 425 MIZ 31-21 888/286 97-269 361 46-152 .303 BSU 30-30 1026/34.2 143-380 .376 68-193 .352 Nebr 11-0 140/12.7 8-34 .235 4-21 .190 R Nebr 11-0 140/12.7 8-34 .235 4-21 .190	Field Sum 3-Point F-Thro TEAM GP-GS MIN/AVG FG-FGA FG% 3FG-3FGA FG BSU 31-25 791/25.5 109-239 .456 26-80 .325 44-67 BSU 13-10 351/27.0 62-130 .477 31-73 .425 25-32 MIZ 31-21 888/28.6 97-269 .361 66-193 .352 76-98 BSU 30-30 1020/34.2 14-380 .376 68-193 .352 76-98 Net 11-0 140/12.7 8-34 .235 4-21 .190 711	Field G-Jack 3.9-jut F-Thu TEAM GP-GS MIN/AVG FG-FGA FG% 3FG-3FGA SFG FT-FTA FT% BSU 31-25 791/25.5 109-239 A56 26.90 .325 44.67 .657 BSU 13-10 351/27.0 62-130 .477 31.73 .425 25.24 .781 MIZ 31-21 880/28.6 97.690 .361 46.152 .303 27.42 .643 BSU 30.03 102/63.42 143.830 .376 68-193 .352 76-98 .776 Nebr 11.0 140/12.7 8.34 .235 4.21 .190 7.11 .636	TEAM GP-GS IMINAVG FG-FGA FG% 3FG-3FG-3FG% FT-FTA FT% OFF BSU 31-25 791/25.5 109-239 4.56 26-80 .325 44-67 .557 25 BSU 13-10 351/27.0 62-130 .477 31.73 .425 25-32 .781 15 MIZ 31-21 886/28.6 97-69 .361 46-152 .303 27-42 .643 15 SUS 30.0 102/03/42 143-80 .376 68-139 .352 76-98 .76 17 Net 11.0 140/12.7 83-44 .255 4-21 .190 7.11 .636 1 R Net/ 11.0 140/12.7 83-44 .255 4-21 .190 7.11 .636 1	Field Solution S-Point F-Throw Rebor TEAM GP-GS MIN/AVG FG-FGA FG% 3FG-3FGA FG% FT-FTA FT% OFF DEF BSU 31-25 791/25.5 109-239 .456 26-80 .325 44-67 .657 25 123 BSU 131-0 351/27.0 62-130 .477 31-73 .425 25-32 .781 15 53 MIZ 31-21 888/28.6 97-269 .361 46-103 .332 27-42 .643 15 90 BSU 30-30 1026/34.2 14.380 .376 68-193 .352 76-98 .776 17 129 Net 11-0 140/12.7 8-34 .235 4-21 .190 7-11 .636 1 19 RNet 11-0 140/12.7 8-34 .235 4-21 .190 7-11 .636 1 19	Field 300 FG-FGA FG-	Field G>-1 3-Poirt F-Thrve R-R-Ve Net TEAM GP-GS MINAVG FG-FGA FG% 3FG-3FGA SFG FT-FTA FT% OFF DE TOT AVG BSU 31-25 791/25.5 109-239 456 26-80 .325 44-67 .657 25 12.3 148 4.8 BSU 131-0 351/27.0 62-130 .477 .31-73 .425 25-20.7 .781 15 36 5.3 68 5.2 MIZ 31-21 888/28.6 97-690 .361 46-152 .303 27-42 .643 15 9.0 15 3.4 BSU 30.03 102/63.42 143-380 .376 68-193 .352 76-98 .769 7.76 17 129 146 4.9 Nebr 11-0 140/12.7 8-34 .235 4-21 .190 7-11 .636 1 19 20 1.8 8	Field Sub 3-Point F-Thrus Results Results	Field Ost 3.9 Ost F-Thrus Res Res	Field 3-Point F-Thrue Ref Ref Ref Ref Second Ref Ref	Field Out 3-Point F-Throw Reg Reg Reg Reg Second Second	Field Sub 3-Point F-Thrue Ref Ref Second Second </td <td>Field S-P F</td>	Field S-P F

2023-24 GAME BY GAME

	-			Tota	al	3-Pointe	ers	Free t	hrows		Rebo	unds	5							
Opponent	Date	GS	MIN	FG-FGA	РСТ	3FG-3FGA	РСТ	FT-FTA	РСТ	OFF	DEF	тот	AVG	PF	Α	то	BLK	STL	PTS	AVG
Lindenwood	11/06/2023		19:47	1-3	.333	1-2	.500	2-2	1.000	0	6	6	6.0	1	4	2	0	1	5	5.0
Florida A&M	11/09/2023		17:54	1-3	.333	1-3	.333	1-3	.333	0	3	3	4.5	0	3	3	1	0	4	4.5
Rider	11/13/2023		18:46	1-5	.200	0-3	.000	1-2	.500	0	3	3	4.0	1	2	0	0	0	3	4.0
Stony Brook	11/15/2023		10:47	1-2	.500	0-1	.000	2-2	1.000	0	1	1	3.3	1	2	2	0	0	4	4.0
vs Oregon St.	11/18/2023		14:50	0-2	.000	0-2	.000	1-2	.500	0	2	2	3.0	1	3	0	0	1	1	3.4
Duquesne	11/22/2023		13:38	1-5	.200	0-1	.000	0-0	.000	1	1	2	2.8	1	4	0	0	0	2	3.2
Cal St. Fullerton	11/26/2023		08:31	0-2	.000	0-1	.000	0-0	.000	0	2	2	2.7	1	2	4	0	0	0	2.7
Creighton	12/03/2023		10:36	0-4	.000	0-2	.000	0-0	.000	0	1	1	2.5	2	0	0	0	0	0	2.4
at Minnesota	12/06/2023		03:25	0-1	.000	0-1	.000	0-0	.000	0	0	0	2.2	2	0	0	0	0	0	2.1
South Carolina St.	12/29/2023		19:30	3-7	.429	2-5	.400	0-0	.000	0	0	0	2.0	1	6	6	0	1	8	2.7
at Maryland	01/27/2024		02:01	0-0	.000	0-0	.000	0-0	.000	0	0	0	1.8	0	0	0	0	0	0	2.5
Totals		0	139:45	8-34	.235	4-21	.190	7-11	.636	1	19	20	1.8	11	26	17	1	3	27	2.5

Player Averages

mes yed	Minutes/ game	Points/ game	FG Pct	3FG Pct	FT Pct	Rebounds/ game	Assists/ game	Turnovers/ game	Assist/Turnover ratio	Steals/ game	Blocks/ game
11	12.7	2.5	23.5	19.0	63.6	1.8	2.4	1.5	1.5	0.3	0.1

MI	SC. STAT	ſS
Category	2023-24	Career*
10+ Points	0	51
20+ Points	0	9
30+ Points	0	0
40+ Points	0	0
Double-Doubles	0	11
10+ Rebounds	0	13
10+ Assists	0	0
Led NU in Scoring	0	0
Led NU in Reb.	0	0
Led NU in Assists	3	3

*Includes Ball State/Missouri

SEASON/CAREER HIGHS

Points	
Season:	8, South Carolina State (12/29/23)
College Career:	33, Toledo (3/11/21)
Rebounds	
Season:	6, Lindenwood (11/6/23)
College Career:	13, at Ole Miss (1/18/22)
Field Goals	
Season:	3,, South Carolina State (12/29/23)
College Career:	12, Toledo (3/11/21)
3-Point Field Goals	
Season:	2, , South Carolina State (12/29/23)
College Career:	7, Two times (last, 1/24/23)
Free Throws	
Season:	2, Two times (last, 11/15/23)
College Career:	9, Kent State (2/21/23)
Free Throw Attempts	
Season:	3, Florida A&M (11/9/23)
College Career:	10, Kent State (2/21/23)
Assists	
Season:	6, South Carolina State (12/29/23)
College Career:	8, Four times (last, 2/21/23)
Steals	4 Thurst Hart 42/20/22)
Season:	1, Three times (last, 12/29/23)
College Career:	4, Two times (last, 1/17/23)
Blocks	1 Florido ARNA (11/0/22)
Season:	1, Florida A&M (11/9/23)
College Career:	2, Three times (last, 12/10/22)
Minutes Played	

Season: College Career:

20, Two times (last, 12/29/23)

43, Eastern Michigan (2/3/23)



JAMARQUES LAWRENCE

SOPHOMORE · GUARD · 6-3 · 182 · PLAINFIELD, N.J. · ROSELLE CATHOLIC

- Is the Huskers starting point guard after playing more of an off the ball role in 2022-23 and has doubled his assist total from last season
 Matched his career high with six assists and added four rebounds againt Ohio State
- Reached double figures for the fourth time this season with 10 points, five rebounds and three assists against Northwestern
- Totaled seven points, six rebounds and five assists in the loss at Rutgers
- Finished with 12 points, three assists and a career-high four steals in the win over Indiana
- Finished with 14 points and three assists in the win over North Dakota, including eight points in an 11-2 stretch after UND got within one point
- Tallied a career-high 16 points and seven rebounds in the loss at Minnesota
- Had 11 points and a career-high six assists in the win over Cal State Fullerton on Nov. 26.
- Played in 28 games, including 12 starts, as a true freshman, averaging 5.7 points per game while shooting 37 percent from 3-point range.
- Started NU's final 12 games of 2022-23, averaging 9.0 points, 3.5 rebounds and 1.9 assists per game and totaling seven double-figure efforts.
- Starred at Roselle (N.J.) Catholic, helping the school to a 29-3 record, a state title and a top-10 national finish in 2021-22
- Earned first-team all-state honors as a senior, averaging 15.9 points, 5.0 rebounds and 3.5 assists per game
- Attended the same high school as C.J. Wilcher, although their tenures at the school did not overlap
- Totaled 1,447 points, including over 200 3-pointers, as well as 280 rebounds and 250 assists during his high school career

2023-24 HONORS

						CA	REE	R ST/	ATS											
				Field G	oals	3-Poir	nt	F-Thr	ows		Rebo	unds							Sco	ring
SEASON	TEAM	GP-GS	MIN/AVG	FG-FGA	FG%	3FG-3FGA	3FG%	FT-FTA	FT%	OFF	DEF	тот	AVG	PF-FO	Α	то	BLK	STL	PTS	AVG
2022-23	Nebr	28-12	506/18.1	50-123	.407	28-75	.373	12-31	.387	8	53	61	2.2	41-0	28	30	4	11	140	5.0
2023-24	Nebr	22-22	540/24.6	45-126	.357	18-65	.277	21-29	.724	8	70	78	3.5	46-0	61	47	0	17	129	5.9
тоти	AL	50-34	1046/20.9	95-249	.382	46-140	.329	33-60	.550	16	123	139	2.8	87-0	89	77	4	28	269	5.4

2023-24 GAME BY GAME

				Tota	ıl	3-Point	ers	Free t	nrows		Rebo	unds	;							
Opponent	Date	GS	MIN	FG-FGA	РСТ	3FG-3FGA	РСТ	FT-FTA	РСТ	OFF	DEF	тот	AVG	PF	Α	то	BLK	STL	PTS	AVG
Lindenwood	11/06/2023	*	18:22	2-8	.250	2-6	.333	1-2	.500	2	4	6	6.0	3	1	2	0	0	7	7.0
Florida A&M	11/09/2023	*	24:40	2-6	.333	0-3	.000	1-2	.500	0	5	5	5.5	1	4	4	0	3	5	6.0
Rider	11/13/2023	*	24:48	0-5	.000	0-2	.000	0-0	.000	0	3	3	4.7	2	2	1	0	2	0	4.0
Stony Brook	11/15/2023	*	27:26	4-8	.500	0-2	.000	0-0	.000	1	4	5	4.8	3	4	3	0	0	8	5.0
vs Oregon St.	11/18/2023	*	22:45	1-3	.333	0-0	.000	1-1	1.000	0	5	5	4.8	2	3	0	0	0	3	4.6
Duquesne	11/22/2023	*	26:22	2-4	.500	2-4	.500	0-0	.000	0	2	2	4.3	1	3	0	0	0	6	4.8
Cal St. Fullerton	11/26/2023	*	27:25	4-10	.400	1-5	.200	2-2	1.000	1	1	2	4.0	1	6	0	0	1	11	5.7
Creighton	12/03/2023	*	29:09	0-3	.000	0-3	.000	1-2	.500	0	4	4	4.0	2	2	2	0	0	1	5.1
at Minnesota	12/06/2023	*	32:56	5-9	.556	3-5	.600	3-4	.750	1	6	7	4.3	3	1	7	0	1	16	6.3
Michigan St.	12/10/2023	*	25:54	1-5	.200	0-1	.000	0-0	.000	0	3	3	4.2	2	4	2	0	0	2	5.9
at Kansas St.	12/17/2023	*	24:23	1-6	.167	0-3	.000	0-0	.000	1	3	4	4.2	2	2	4	0	0	2	5.5
North Dakota	12/20/2023	*	31:19	4-10	.400	2-6	.333	4-6	.667	1	0	1	3.9	0	3	1	0	1	14	6.3
South Carolina St.	12/29/2023	*	12:51	2-5	.400	1-2	.500	3-4	.750	0	3	3	3.8	3	1	4	0	0	8	6.4
Indiana	01/03/2024	*	30:36	4-8	.500	2-6	.333	2-2	1.000	0	3	3	3.8	3	3	1	0	4	12	6.8
at Wisconsin	01/06/2024	*	16:35	1-3	.333	1-2	.500	0-0	.000	0	2	2	3.7	3	0	3	0	1	3	6.5
Purdue	01/09/2024	*	18:24	0-2	.000	0-0	.000	0-0	.000	0	4	4	3.7	3	1	1	0	0	0	6.1
at Iowa	01/12/2024	*	09:31	0-2	.000	0-2	.000	0-0	.000	0	1	1	3.5	2	1	0	0	0	0	5.8
at Rutgers	01/17/2024	*	34:03	2-8	.250	0-5	.000	3-3	1.000	0	6	6	3.7	3	5	2	0	0	7	5.8
Northwestern	01/20/2024	*	28:10	4-5	.800	2-2	1.000	0-0	.000	0	5	5	3.7	3	3	4	0	2	10	6.1
Ohio St.	01/23/2024	*	30:49	1-6	.167	0-1	.000	0-0	.000	1	3	4	3.8	3	6	1	0	0	2	5.9
at Maryland	01/27/2024	*	25:32	3-5	.600	2-3	.667	0-0	.000	0	2	2	3.7	1	2	4	0	0	8	6.0
Wisconsin	02/01/2024	*	18:23	2-5	.400	0-2	.000	0-1	.000	0	1	1	3.5	0	4	1	0	2	4	5.9
Totals		22	540:22	45-126	.357	18-65	.277	21-29	.724	8	70	78	3.5	46	61	47	0	17	129	5.9

Player Averages

· · · · , · · · ·											
Games Played	Minutes/ game	Points/ game	FG Pct	3FG Pct	FT Pct	Rebounds/ game	Assists/ game	Turnovers/ game	Assist/Turnover ratio	Steals/ game	Blocks/ game
22	24.6	5.9	35.7	27.7	72.4	3.5	2.8	2.1	1.3	0.8	0.0

MI	SC. STAT	S
Category	2023-24	Career
10+ Points	4	11
20+ Points	0	0
30+ Points	0	0
40+ Points	0	0
Double-Doubles	0	0
10+ Rebounds	0	0
10+ Assists	0	0
Led NU in Scoring	0	0
Led NU in Reb.	1	2
Led NU in Assists	7	7

SEASON/CAREER	HIGHS
Points	
Season:	16, at Minnesota (12/6/23)
College Career:	same
Rebounds	
Season:	7, at Minnesota (12/6/23)
College Career:	9, Penn State (2/5/23)
Field Goals	
Season:	5, at Minnesota (12/6/23)
College Career:	7, vs. Michigan State (2/28/23)
3-Point Field Goals	
Season:	3, at Minnesota (12/6/23)
College Career:	5, at Iowa (3/5/23)
Free Throws	
Season:	4, North Dakota (12/20/23)
College Career:	same
Free Throw Attempts	
Season:	6, North Dakota (12/20/23)
College Career:	6, Rwo times (last, 12/20/23)
Assists	
Season:	6, Two times (last, 1/23/24)
College Career:	Same
Steals	
Season:	3, Florida A&M (11/9/23)
College Career:	Same
Blocks	
Season:	None
College Career:	1, Four times (last, 2/14/23)
Minutes Played	
Season:	34, at Rutgers (1/17/24)
College Career:	35, vs. Wisconsin (2/11/23)



2023-24 HONORS

Led NU in Assists

Preseason All-Big Ten

Japan Senior National Team

• FIBA World Cup Player of the Game vs. Cape Verde

KEISEI TOMINAGA

SENIOR • GUARD • 6-2 • 179 • MORIYAMA NAGOYA AICHI, JAPAN • RANGER COLLEGE

- Senior guard who is a preseason All-Big Ten selection and one of the best shooters in college basketball
- Scored seven of his 14 points in the final thee minutes in the win over Northwestern while grabbing a career-high six boards
- Totaled 16 points, including four 3-pointers, at Rutgers
- Matched his career high with five 3-pointers on his way to a 19-point, four-assist performance in the win over No. 1 Purdue
- Topped NU with 17 points on 7-of-10 shooting at No. 21 Wisconsin
- Led NU with a season-high 28 points on 9-of-15 shooting against Indiana
- Totaled 14 points, including seven in a key 13-1 second-half run, against North Dakota
- Led NU with 20 points and grabbed three rebounds in the loss to No. 15 Creighton
- Finished with 17 points without missing a shot (5-5 FG, 3-3 3pt, 4-4 FT) and tied a career-high with four rebounds vs. Cal State Fullerton
- Led NU with 23 points in the win over Duquesne, going 9-of-10 from the line
- Missed NU's first two games with an ankle injury suffered in the first half of NU's exhibition game against Doane
- Played for Japanese National Team over the summer, helping his nation qualify for the 2024 Olympics
- Averaged 11.4 points per game, including 38 percent from 3-point range, as Japan went 3-2 in its most successful World Cup appearance
- Earned honorable-mention All-Big Ten honors, averaging 13.1 points on 50 percent shooting, including 40 percent 3-point shooting.
- One of six players in Division I to average double figures on 50% shooting from the field, 40% from 3-point range and 85% from the line
- Moved into the starting lineup in late January and averaged 17.4 ppg over Nebraska's final 14 games
- Totaled nine 20-point games in 2022-23, highlighted by a career-high 30-point effort against Penn State on Feb. 5, 2023
- Represented Japan in 3x3 Basketball in the 2020 Tokyo Olympics

• Spent two seasons at Ranger (Texas) College, earning second-team NJCAA All-America honors in 2020-21, averaging 16.3 points per game on 51 percent shooting, ranking ninth in 3-pointers per game (3.4/gm) and 19th in 3-point percentage (48.7)

• His father (Hiroyuki) was a center on the Japan national team and played in the 1998 FIBA World Championship (precursor to FIBA World Cup)

						CA	REE	R STA	TS											
	Field Goals 3-Point F-Throws Rebounds ASON TEAM GP-GS MIN/AVG FG-FGA FG% 3FG-3FGA SFG% FT-FTA FT% OFF DEF TO BLK STL F															Sco	ring			
SEASON	TEAM	GP-GS	MIN/AVG	FG-FGA	FG%	3FG-3FGA	3FG%	FT-FTA	FT%	OFF	DEF	тот	AVG	PF-FO	Α	то	BLK	STL	PTS	AVG
2021-22	Nebr	30-11	493/16.4	59-158	.373	36-109	.330	16-19	.842	8	37	45	1.5	20-0	18	10	1	23	170	5.7
2022-23	Nebr	32-14	803/25.1	154-306	.503	66-165	.400	46-53	.868	10	41	51	1.6	31-0	22	27	2	18	420	13.1
2023-24	Nebr	20-20	500/25.0	89-202	.441	42-117	.359	41-47	.872	4	35	39	2.0	21-0	21	18	0	20	261	13.1
тот	AL	82-45	1797/21.9	302-666	.453	144-391	.368	103-119	.866	22	113	135	1.6	72-0	61	55	3	61	851	10.4

2023-24 GAME BY GAME

				Tot	al	3-Point	ers	Free t	hrows		Rebo	und	5							
Opponent	Date	GS	MIN	FG-FGA	PCT	3FG-3FGA	PCT	FT-FTA	PCT	OFF	DEF	тот	AVG	PF	Α	то	BLK	STL	PTS	AVG
Rider	11/13/2023	*	22:07	3-13	.231	3-11	.273	0-0	.000	0	1	1	1.0	0	1	0	0	0	9	9.0
Stony Brook	11/15/2023	*	25:48	7-11	.636	2-6	.333	0-3	.000	0	3	3	2.0	0	2	2	0	2	16	12.5
vs Oregon St.	11/18/2023	*	25:09	3-6	.500	2-3	.667	0-0	.000	0	2	2	2.0	2	2	2	0	2	8	11.0
Duquesne	11/22/2023	*	23:15	6-12	.500	2-7	.286	9-10	.900	0	2	2	2.0	1	0	0	0	0	23	14.0
Cal St. Fullerton	11/26/2023	*	25:22	5-5	1.000	3-3	1.000	4-4	1.000	1	3	4	2.4	0	0	1	0	0	17	14.6
Creighton	12/03/2023	*	24:48	8-16	.500	1-4	.250	3-4	.750	0	3	3	2.5	1	0	1	0	1	20	15.5
at Minnesota	12/06/2023	*	24:04	0-5	.000	0-4	.000	4-4	1.000	0	0	0	2.1	2	0	1	0	0	4	13.9
Michigan St.	12/10/2023	*	29:48	5-12	.417	3-7	.429	2-2	1.000	0	0	0	1.9	1	1	0	0	1	15	14.0
at Kansas St.	12/17/2023	*	26:30	3-11	.273	3-9	.333	0-0	.000	1	2	3	2.0	2	4	0	0	5	9	13.4
North Dakota	12/20/2023	*	20:33	4-11	.364	1-6	.167	5-5	1.000	0	2	2	2.0	1	0	0	0	0	14	13.5
South Carolina St.	12/29/2023	*	16:26	2-5	.400	1-3	.333	0-0	.000	1	4	5	2.3	1	1	0	0	3	5	12.7
Indiana	01/03/2024	*	26:46	9-15	.600	4-10	.400	6-7	.857	0	1	1	2.2	1	1	0	0	0	28	14.0
at Wisconsin	01/06/2024	*	31:51	7-10	.700	3-6	.500	0-0	.000	0	0	0	2.0	1	2	2	0	0	17	14.2
Purdue	01/09/2024	*	32:12	5-12	.417	5-9	.556	4-4	1.000	0	1	1	1.9	1	4	2	0	1	19	14.6
at Iowa	01/12/2024	*	30:55	6-10	.600	1-5	.200	0-0	.000	0	0	0	1.8	2	1	3	0	0	13	14.5
at Rutgers	01/17/2024	*	32:45	5-14	.357	4-8	.500	2-2	1.000	0	1	1	1.8	2	0	0	0	2	16	14.6
Northwestern	01/20/2024	*	27:21	5-11	.455	2-4	.500	2-2	1.000	1	5	6	2.0	1	0	1	0	1	14	14.5
Ohio St.	01/23/2024	*	14:10	2-6	.333	1-3	.333	0-0	.000	0	1	1	1.9	2	2	0	0	1	5	14.0
at Maryland	01/27/2024	*	21:36	3-10	.300	1-5	.200	0-0	.000	0	1	1	1.9	0	0	2	0	1	7	13.6
Wisconsin	02/01/2024	*	19:01	1-7	.143	0-4	.000	0-0	.000	0	3	3	2.0	0	0	1	0	0	2	13.1
Totals		20	500:29	89-202	.441	42-117	.359	41-47	.872	4	35	39	2.0	21	21	18	0	20	261	13.1

Player Averages

	Games Played	Minutes/ game	Points/ game	FG Pct	3FG Pct	FT Pct	Rebounds/ game	Assists/ game	Turnovers/ game	Assist/Turnover ratio	Steals/ game	Blocks/ game
Γ	20	25.0	13.1	44.1	35.9	87.2	2.0	1.1	0.9	1.2	1.0	0.0

Category	2023-24	Career	
10+ Points	12	41	
20+ Points	3	13	
30+ Points	0	1	
40+ Points	0	0	
Double-Doubles	0	0	
10+ Rebounds	0	0	
10+ Assists	0	0	
Led NU in Scoring	5	18	
Led NU in Reb.	0	0	

1

1

MISC. STATS

SEASON/CAREEI	PHIGHS
Points	
Season:	28, Indiana (1/3/2
College Career:	30, Penn State (2/5/2
Rebounds	, , , , , , , , , , , , , , , , , , , ,
Season:	6, Northwestern (1/20/2
College Career:	San
Field Goals	
Season:	9, Indiana (1/3/2
College Career:	12, Penn State (2/5/2
3-Point Field Goals	
Season:	5, Purdue (1/9/2
College Career:	5, Five Times (last, 2/9/2
Free Throws	
Season:	9, Duquesne (11/22/2
College Career:	San
Free Throw Attempts	
Season:	10, Duquesne (11/22/2
College Career:	San
Assists	
Season:	4, Two times (last, 1/9/2
College Career:	San
Steals	
Season:	5, at Kansas State (12/17/2
College Career:	San
Blocks	
Season:	Nor
College Career:	1, Three times (last, 2/14/2
Minutes Played	
Season:	33, Two times (last, 1/17/2
College Career:	43, Two times (2/18/2



2023-24 HONORS• Netherlands Senior National Team

RIENK MAST

JUNIOR · FORWARD · 6-10 · 248 · GRONINGEN, NETHERLANDS · BRADLEY

- Experience post player who is comfortable on the block or stepping out to 3-point range and plays a significant role as a playmaker
- Grad transfer has become one of the team's leaders as a newcomer to the program
- Has been in double figures 13 times and leads NU in scoring, rebounds and assists
- Totaled 20 points and eight rebounds in the win over No. 6 Wisconsin

• Was dominant in the win over Ohio State with a career best 34 points on 13-of-17 shooting, including six 3-pointer, along with 10 rebounds, four assists and two blocked shots

- Shined vs. No. 1 Purdue with 18 points including 14 in the first half four rebounds and three assists while holding Zach Edey to 15 points
- Finished with 16 points, six rebounds and a pair of assists at No. 21 Wisconsin
- Missed the North Dakota and South Carolina State games following a procedure on his knee on Dec. 18
- Totaled 19 points and 12 boards in the 62-46 win at Kansas State
- Grabbed 14 rebounds, dished out a career-high six assists and had eight points in the win over Michigan State
- Totaled 19 points on 8-of-12 shooting and nine rebounds against Cal State Fullerton
- Recorded his third double-double of the year against Oregon State with 15 points and 13 rebounds
- Became the first Husker since Aleks Maric in 2008 to have a game with at least 20 points and 15 rebounds when he finished with 20 points and 16 rebounds against Florida A&M
- Spent the summer playing for the Netherlands National Team as they tried to qualify for the 2024 Olympics. He averaged 6.0 points, 6.0 rebounds and 1.3 assists in the 2023 FIBA Olympic Pre-Qualifying Tournament and was second on the team in rebounds per game
- Played three seasons at Bradley, totaling 1,001 points and 657 rebounds after missing the 2019-20 season because of injury

• Earned first-team All-Missouri Valley Conference honors in 2022-23, leading Bradley in scoring (13.8 ppg) and rebounding (8.0 rpg) while shooting 51 percent from the floor and 35 percent from 3-point range.

• Graduated from Bradley with a degree in physics in May of 2023 and is working on a master's degree in applied science

CAREER STATS																				
Field Goals 3-Point F-Throws Rebounds										Sco	ring									
SEASON	TEAM	GP-GS	MIN/AVG	FG-FGA	FG%	3FG-3FGA	3FG%	FT-FTA	FT%	OFF	DEF	тот	AVG	PF-FO	Α	то	BLK	STL	PTS	AVG
2020-21	BRAD	28-19	657/23.4	93-192	.484	33-92	.359	21-29	.724	46	118	164	5.9	43-0	37	33	13	8	240	8.6
2021-22	BRAD	31-31	852/27.5	138-290	.476	27-95	.284	57-82	.695	81	180	261	8.4	54-0	44	49	29	17	360	11.6
2022-23	BRAD	29-29	834/28.8	162-313	.518	24-68	.353	53-72	.736	64	168	232	8.0	62-0	70	52	15	18	401	13.8
2023-24	Nebr	20-20	616/30.8	104-226	.460	26-75	.347	37-45	.822	44	123	167	8.4	38-1	61	34	8	8	271	13.6
TOTAL FO	R Nebr	20-20	616/30.8	104-226	.460	26-75	.347	37-45	.822	44	123	167	8.4	38-1	61	34	8	8	271	13.6
тоти	AL.	108-99	2959/27.4	497-1021	.487	110-330	.333	168-228	.737	235	589	824	7.6	197-1	212	168	65	51	1272	11.8

				Tota	1	3-Point	ers	Free t	hrows		Rebo	ounds								
Opponent	Date	GS	MIN	FG-FGA	РСТ	3FG-3FGA	PCT	FT-FTA	РСТ	OFF	DEF	тот	AVG	PF	Α	то	BLK	STL	PTS	AVO
Lindenwood	11/06/2023	*	25:18	5-7	.714	1-3	.333	2-3	.667	1	5	6	6.0	1	3	2	0	0	13	13.
Florida A&M	11/09/2023	*	27:21	6-14	.429	2-5	.400	6-6	1.000	5	11	16	11.0	2	2	2	0	0	20	16.
Rider	11/13/2023	*	27:48	4-12	.333	0-4	.000	4-5	.800	2	11	13	11.7	0	2	1	0	0	12	15.
Stony Brook	11/15/2023	*	27:33	5-8	.625	2-4	.500	2-2	1.000	1	7	8	10.8	2	5	2	0	0	14	14.
vs Oregon St.	11/18/2023	*	28:53	5-12	.417	0-2	.000	5-6	.833	6	7	13	11.2	2	2	0	0	0	15	14.
Duquesne	11/22/2023	*	30:39	2-6	.333	0-2	.000	6-6	1.000	2	4	6	10.3	3	3	2	1	0	10	14.
Cal St. Fullerton	11/26/2023	*	28:54	8-12	.667	3-3	1.000	0-0	.000	4	5	9	10.1	0	3	2	0	0	19	14.
Creighton	12/03/2023	*	25:14	3-11	.273	1-5	.200	2-2	1.000	3	4	7	9.8	3	1	0	0	0	9	14.
at Minnesota	12/06/2023	*	30:05	2-7	.286	0-2	.000	0-0	.000	2	3	5	9.2	3	3	1	0	1	4	12.
Michigan St.	12/10/2023	*	34:25	4-9	.444	0-2	.000	0-0	.000	3	11	14	9.7	3	6	3	1	0	8	12.
at Kansas St.	12/17/2023	*	36:23	8-15	.533	3-4	.750	0-1	.000	4	8	12	9.9	1	3	3	0	0	19	13.
Indiana	01/03/2024	*	29:47	3-10	.300	0-3	.000	3-4	.750	0	3	3	9.3	3	3	2	0	1	9	12.
at Wisconsin	01/06/2024	*	32:06	6-14	.429	2-7	.286	2-4	.500	1	5	6	9.1	1	2	0	1	1	16	12.
Purdue	01/09/2024	*	32:20	8-17	.471	2-5	.400	0-0	.000	1	3	4	8.7	1	3	1	0	1	18	13.
at Iowa	01/12/2024	*	27:39	6-9	.667	1-2	.500	1-1	1.000	1	4	5	8.5	1	2	1	0	1	14	13.
at Rutgers	01/17/2024	*	36:15	2-12	.167	0-3	.000	0-1	.000	3	5	8	8.4	5	2	2	1	2	4	12.
Northwestern	01/20/2024	*	32:03	4-11	.364	0-1	.000	0-0	.000	2	6	8	8.4	1	6	5	1	0	8	12.
Ohio St.	01/23/2024	*	32:39	13-17	.765	6-8	.750	2-2	1.000	1	9	10	8.5	1	4	1	2	0	34	13.
at Maryland	01/27/2024	*	31:39	2-5	.400	1-2	.500	0-0	.000	1	5	6	8.4	3	3	3	1	1	5	13.
Wisconsin	02/01/2024	*	38:32	8-18	.444	2-8	.250	2-2	1.000	1	7	8	8.4	2	3	1	0	0	20	13.
Totals		20	615:34	104-226	.460	26-75	.347	37-45	.822	44	123	167	8.4	38	61	34	8	8	271	13.

Player Averages

1	i layer r	Telages										
	Games Played	Minutes/ game	Points/ game	FG Pct	3FG Pct	FT Pct	Rebounds/ game	Assists/ game	Turnovers/ game	Assist/Turnover ratio	Steals/ game	Blocks/ game
ĺ	20	30.8	13.6	46.0	34.7	82.2	8.4	3.1	1.7	1.8	0.4	0.4

MI	MISC. STATS										
Category	2023-24	Career*									
10+ Points	13	69									
20+ Points	3	11									
30+ Points	1	2									
40+ Points	0	0									
Double-Doubles	5	25									
10+ Rebounds	6	29									
10+ Assists	0	0									
Led NU in Scoring	5	5									
Led NU in Reb.	11	11									
Led NU in Assists	4	4									

*Includes Bradlev

SEASON/CAREE	R HIGHS
Points	
Season:	34, Ohio State (1/23/24)
College Career:	Same
Rebounds	
Season:	16, Florida A&M (11/9/23)
College Career:	17, UIC (12/31/22)
Field Goals	
Season:	13, Ohio State (1/23/24)
College Career:	same
3-Point Field Goals	
Season:	6, Ohio State (1/23/24)
College Career:	same
Free Throws	
Season:	6, Two times (last, 11/22/23)
College Career:	7, Two times (last, 12/17/22)
Free Throw Attempts	
Season:	6, Three times (last, 11/22/23)
College Career:	9, Two times (last, 12/17/22)
Assists	
Season:	6, Two times (last, 1/20/24)
College Career:	Same
Steals	
Season:	2, at Rutgers 1/17/24)
College Career:	3, Two times (last, 12/22/22)
Blocks	
Season:	2, Ohio State (1/23/24)
College Career:	3, Two times (last, 3/3/23)
Minutes Played	
Season:	38, Wisconsin (2/1/24)
College Career:	38, Three times (last, 2/1/24)

26 | NEBRASKA BASKETBALL | AT ILLINOIS

Scoring

170 5.7

330 15.0

219 12.9

91-3 10 31 18 16

66-5 27 44 7 20

53-2 19 39 8 9

95-1 48 53 28 17 286 8.4

34-1 26 26 8 12 142 6.8

34-1 26 26 8 12 142 6.8



2023-24 HONORS

JOSIAH ALLICK

SENIOR · FORWARD · 6-8 · 231 · LINCOLN, NEB. · NEW MEXICO

NOTING ALLICK

- Graduate transfer from New Mexico who is a high-energy player and is active on the glass and helps impact winning
- Had seven points and three rebounds in the win over Ohio State
- Started in place of Juwan Gary against Northwestern and finished with a season- high 15 points, five boards and two assists
- Scored a season-high 14 points on 5-of-6 shooting at Iowa and added five rebounds
- Grabbed a season-high eight boards and dished out two assists in the win over Indiana
- Finished with 10 points on 4-of-4 shooting, seven rebounds and four assists in 19 minutes against South Carolina State
- Reached double figures for the fourth time this season with 10 points and six boards in the win over North Dakota
 - Missed the Michigan State game because of an injury but returned to action in the win at Kansas State
 - Played his best game of the season in the win over Duquesne with 12 points, seven rebounds and a season-high five assists
 - Nearly recorded a double-double in his Husker debut with 11 points and eight rebounds in 23 minutes vs. Lindenwood
 - Started all 34 games at New Mexico in 2022-23, averaging 8.4 points on 56 percent shooting and 7.3 rebounds per game.

3-Point

8-31

16-45

13-36

6-38

5-15

5-15

48-165

- Ranked second in the Mountain West in rebounding and 12th in blocked shots in his lone season at New Mexico.
- Played three years at Missouri-Kansas City, averaging 12.9 points per game on 55 percent shooting and 6.1 rebounds per game, as the Roos won 19 games in 2021-22, the highest total in 30 years.
- Earned honorable-mention All-Summit League honors in 2020-21, averaging 15.0 ppg and 6.0 rpg.
- Lincoln native who played at Lincoln North Star High School and is the first product of the school to receive a basketball scholarship at Nebraska

CAREER STATS

SEASON TEAM GP-GS MIN/AVG FG-FGA FG% 3FG-3FGA 3FG% FT-FTA FT% OFF DEF TOT AVG PF-FO A TO BLK STL PTS AVG

2023-24 GAME BY GAME

.258 44-67

.356 48-74

361 42-56

.158 54-81

.333 53-78

F-Throws

.657

.649

750 23

.667

.679

.333 53-78 .679 38 64 102 4.9

Rebounds

37 81 118 3.9

41 91 132 6.0

89 159 248 7.3

38 64 102 4.9

81 104 6.1

.291 241-356 .677 228 476 704 5.7 339-12 130 193 69 74 1147 9.3

.333 53-78 .679 38 64 102 4.9 34 26 26 8 12 142 6.8

- Wears #53 in honor of his stepfather (Bill Ziegelbein) who played football at Nebraska from 1987-91
- Working on his master's degree in business analytics after graduating from New Mexico in May

.500

550

.557

.506

Field Goals

490/16.3 59-118

461/27.1 82-149

1086/31.9 113-203

491/23.4 42-83

124-99 3121/25.2 429-785 .546

491/23.4 42-83 .506

592/26.9 133-232 .573

MISC. STATS								
Category	2023-24	Career*						
10+ Points	7	58						
20+ Points	0	9						
30+ Points	0	0						
40+ Points	0	0						
Double-Doubles	0	11						
10+ Rebounds	0	13						
10+ Assists	0	0						
Led NU in Scoring	2	2						
Led NU in Reb.	4	4						
Led NU in Assists	1	1						
*Includes UMKC/New	Mexico							

SEASON/CAREER	HIGHS
Points	
Season:	15, Northwestern (1/20/24)
College Career:	29, Greenville (11/27/20)
Rebounds	
Season:	8, Two times (last, 1/3/24)
College Career:	18, Boise State (1/20/23)
Field Goals	
Season:	5, Two times (1/12/24)
College Career:	12, Greenville (11/27/20)
3-Point Field Goals	
Season:	1, Four times (last, 1/9/24)
College Career:	3, South Dakota (1/8/21)
Free Throws	
Season:	7, Northwestern (1/20/24)
College Career:	8, Kansas Christian (11/17/21)
Free Throw Attempts	
Season:	8, Northwestern (1/20/24)
College Career:	9, Two times (last, 3/13/21)
Assists	
Season:	5, Duquesne (11/22/23)
College Career:	5, Three times (last, 11/23/23)
Steals	
Season:	2, Four times (last, 1/3/24)
College Career:	3, South Dakota (2/24/22)
Blocks	
Season:	3, at Rutgers (1/17/24)
College Career:	3, Two times last, 1/17/24)
Minutes Played	
Season:	32, North Dakota (12/20/23)
College Career:	47, at Nevada (1/23/23)

27 | NEBRASKA BASKETBALL | AT ILLINOIS

				Tot	al	3-Point	ers	Free t	nrows		Rebo	ounds								
Opponent	Date	GS	MIN	FG-FGA	PCT	3FG-3FGA	PCT	FT-FTA	PCT	OFF	DEF	тот	AVG	PF	Α	то	BLK	STL	PTS	AVG
Lindenwood	11/06/2023	*	23:30	4-5	.800	1-1	1.000	2-2	1.000	2	6	8	8.0	1	2	0	1	2	11	11.0
Florida A&M	11/09/2023	*	28:38	1-3	.333	0-0	.000	3-4	.750	3	2	5	6.5	1	0	2	1	0	5	8.0
Rider	11/13/2023	*	30:18	3-3	1.000	0-0	.000	4-6	.667	4	2	6	6.3	1	0	3	0	0	10	8.7
Stony Brook	11/15/2023	*	24:16	0-5	.000	0-2	.000	0-0	.000	4	3	7	6.5	1	1	0	0	0	0	6.5
vs Oregon St.	11/18/2023	*	24:59	2-6	.333	0-0	.000	4-6	.667	2	2	4	6.0	3	0	1	0	2	8	6.8
Duquesne	11/22/2023	*	22:57	3-5	.600	1-1	1.000	5-7	.714	2	5	7	6.2	0	5	0	0	0	12	7.7
Cal St. Fullerton	11/26/2023	*	23:17	1-3	.333	0-1	.000	4-4	1.000	1	3	4	5.9	0	1	1	1	0	6	7.4
Creighton	12/03/2023	*	25:00	2-10	.200	0-4	.000	2-2	1.000	4	2	6	5.9	1	0	4	0	1	6	7.3
at Minnesota	12/06/2023	*	21:30	1-2	.500	0-0	.000	1-2	.500	0	3	3	5.6	0	1	2	0	0	3	6.8
at Kansas St.	12/17/2023		10:50	1-2	.500	0-0	.000	1-2	.500	0	0	0	5.0	3	0	0	0	0	3	6.4
North Dakota	12/20/2023	*	32:32	5-7	.714	0-1	.000	0-2	.000	2	4	6	5.1	1	2	2	0	1	10	6.7
South Carolina St.	12/29/2023	*	18:35	4-4	1.000	0-0	.000	2-2	1.000	1	6	7	5.3	1	4	1	1	2	10	7.0
Indiana	01/03/2024		28:43	0-0	.000	0-0	.000	2-5	.400	1	7	8	5.5	3	2	1	0	2	2	6.6
at Wisconsin	01/06/2024		22:30	1-3	.333	1-1	1.000	1-2	.500	2	3	5	5.4	1	2	2	0	0	4	6.4
Purdue	01/09/2024		10:56	2-2	1.000	1-1	1.000	0-0	.000	0	0	0	5.1	4	1	1	0	0	5	6.3
at Iowa	01/12/2024		20:44	5-6	.833	0-0	.000	4-6	.667	3	2	5	5.1	1	1	0	0	1	14	6.8
at Rutgers	01/17/2024		20:04	1-3	.333	0-1	.000	3-4	.750	1	4	5	5.1	5	0	1	3	0	5	6.7
Northwestern	01/20/2024	*	24:31	4-5	.800	0-0	.000	7-8	.875	2	3	5	5.1	2	2	1	0	0	15	7.2
Ohio St.	01/23/2024	*	23:52	2-6	.333	1-2	.500	2-4	.500	1	2	3	4.9	1	0	1	0	0	7	7.2
at Maryland	01/27/2024	*	25:14	0-2	.000	0-0	.000	3-6	.500	1	3	4	4.9	3	2	1	1	0	3	7.0
Wisconsin	02/01/2024	*	27:47	0-1	.000	0-0	.000	3-4	.750	2	2	4	4.9	1	0	2	0	1	3	6.8

Player Averages

Totals

2019-20

2020-21

2021-22

2022-23

2023-24

TOTAL FOR Nebr

TOTAL

KC

KC

кс

UNM

Nebr

30-12

22-22

17-16

34-34

21-15

21-15

Games Played	Minutes/ game	Points/ game	FG Pct	3FG Pct	FT Pct	Rebounds/ game	Assists/ game	Turnovers/ game	Assist/Turnover ratio	Steals/ game	Blocks/ game
21	23.4	6.8	50.6	33.3	67.9	4.9	1.2	1.2	1.0	0.6	0.4

5-15

15 490:43 42-83 .506

LLOYD'S SEASON	/CAREER HIGHS	ULIS' SEASON	I/CAREER HIGHS	RICE'S SEAS	ON/CAREER HIGHS	KEITA'S SE	ASON/CAREER HIGHS
Points		Points		Points		Points	
Season:	None	Season:	None	Season:	16, Florida A&M (11/9/23)	Season:	None
College Career:	Same	College Career:	17, at Michigan State (1/26/23)	College Career:	Same	College Career:	14, vs. Arkansas-Pine Bluff (11/20/22)
Rebounds		Rebounds		Rebounds		Rebounds	
Season:	None	Season:	None	Season:	5, Lindenwood (11/6/23)	Season:	None
College Career:	Same	College Career:	7, Iowa State (12/8/22)	College Career:	Same	College Career:	12, vs. Omaha (11/10/22)
Field Goals		Field Goals		Field Goals		Field Goals	
Season:	None	Season:	None	Season:	4, Florida A&M (11/9/23)	Season:	None
College Career:	Same	College Career:	8, at Michigan State (1/26/23)	College Career:	Same	College Career:	6, vs. Arkansas-Pine Bluff (11/20/22)
3-Point Field Goals		3-Point Field Goals		3-Point Field Goals		3-Point Field Goa	ls
Season:	None	Season:	None	Season:	3, Florida A&M (11/9/23)	Season:	None
College Career:	Same	College Career:	2, Four times (last, 1/29/23)	College Career:	Same	College Career:	Same
Free Throws		Free Throws		Free Throws		Free Throws	
Season:	None	Season:	None	Season:	5, Florida A&M (11/9/23)	Season:	None
College Career:	Same	College Career:	7, Two times (last, 1/31/22)	College Career:	Same	College Career:	2, vs. Arkansas-Pine Bluff (11/20/22)
Free Throw Attempts		Free Throw Attempts		Free Throw Attempts	5	Free Throw Atten	
Season:	None	Season:	None	Season:	8, Florida A&M (11/9/23)	Season:	None
College Career:	Same	College Career:	8, Two times (last, 1/31/22)	College Career:	Same	College Career:	5, vs. Arkansas-Pine Bluff (11/20/22)
Assists		Assists		Assists		Assists	
Season:	None	Season:	None	Season:	1, Six times (last, 1/20/24)	Season:	None
College Career:	Same	College Career:	8, Western Michigan (11/22/21)	College Career:	Same	College Career:	2, Three times (last, 11/30/22)
Steals		Steals		Steals		Steals	
Season:	None	Season:	None	Season:	2, South Carolina State (12/29/23)	Season:	None
College Career:	Same	College Career:	3, Illinois (12/6/21)	College Career:	Same	College Career:	2, Wisconsin (2/11/23)
Blocks		Blocks		Blocks		Blocks	
Season:	None	Season:	None	Season:	1, Two times (last, 1/15/23)	Season:	None
College Career:	Same	College Career:	1, Five times (last, 2/12/23)	College Career:	Same	College Career:	2, vs. Oklahoma (11/24/22)
Minutes Played		Minutes Played		Minutes Played		Minutes Played	
Season:	None	Season:	None	Season:	24, South Carolina State (12/29/23)	Season:	None
College Career:	Same	College Career:	36, Iowa State (12/8/22)	College Career:	Same	College Career:	27, vs. Omaha (11/10/22)

Points		Points	
Season:	3, Lindenwood (11/6/23)	Season:	2, Three times (last, 12/29/23)
College Career:	Same	College Career:	2, Four times (last, 12/29/23
Rebounds		Rebounds	
Season:	4, South Carolina State (12/29/23)	Season:	1, Two times (last, 12/29/23)
College Career:	Same	College Career:	1, Four times (last, 12/29/23
Field Goals		Field Goals	
Season:	1, Three times (last, 1/12/24)	Season:	2, Two times (last, 11/9/23
College Career:	Same	College Career:	2, Three times (last, 11/9/23)
3-Point Field Goals		3-Point Field Goals	
Season:	None	Season:	None
College Career:	Same	College Career:	Same
Free Throws		Free Throws	
Season:	2, Stony Brook (11/15/23)	Season:	2, South Carolina State (12/29/23)
College Career:	Same	College Career:	2, Two times (last, 12/29/23)
Free Throw Attempts	5	Free Throw Attempts	
Season:	3, South Carolina State (12/29/23)	Season:	2, South Carolina State (12/29/23)
College Career:	Same	College Career:	2, Three times (last, 12/29/23)
Assists		Assists	
Season:	1, Four times (last 1/17/24)	Season:	1, Lindenwood (11/6/23)
College Career:	Same	College Career:	Same
Steals		Steals	
Season:	2, South Carolina State (12/29/23)	Season:	None
College Career:	Same	College Career:	1 at Maryland (1/28/23)
Blocks		Blocks	
Season:	1, Two times (last, 11/9/23)	Season:	None
College Career:	Same	College Career:	Same
Minutes Played		Minutes Played	
Season:	20, South Carolina State (12/29/23)	Season:	4, Two times (last, 12/29/23)
College Career:	Same	College Career:	Same

	CON OAKEEK HIGHO	0,-
		Poi
	2, Three times (last, 12/29/23)	Sea
Career:	2, Four times (last, 12/29/23)	Col
ds		Reb
	1, Two times (last, 12/29/23)	Sea
Career:	1, Four times (last, 12/29/23)	Col
als		Fiel
	2, Two times (last, 11/9/23)	Sea
Career:	2, Three times (last, 11/9/23)	Col
Field Goals		3-P
	None	Sea
Career:	Same	Col
rows		Fre
	2, South Carolina State (12/29/23)	Sea
Career:	2, Two times (last, 12/29/23)	Col
row Attempts		Fre
	2, South Carolina State (12/29/23)	Sea
Career:	2, Three times (last, 12/29/23)	Col
		Ass
	1, Lindenwood (11/6/23)	Sea
Career:	Same	Col
		Ste
	None	Sea
Career:	1 at Maryland (1/28/23)	Col
		Blo
	None	Sea
Career:	Same	Col
s Played		Mir
	4, Two times (last, 12/29/23)	Sea
Career:	Same	Col

IACOBSEN'S S	EASON/CAREER HIGHS	BURT'S SEASO	N/CAREER HIGHS
oints		Points	
eason:	4, South Carolina State (12/29/23)	Season:	2, Florida A&M (11/9/23)
ollege Career:	Same	College Career:	Same
ebounds		Rebounds	
eason:	2, South Carolina State (12/29/23)	Season:	1, Two times (last, 11/15/23)
ollege Career:	Same	College Career:	Same
ield Goals		Field Goals	
eason:	1, Three times (last, 12/29/23)	Season:	1, Florida A&M (11/9/23)
ollege Career:	Same	College Career:	Same
-Point Field Goals		3-Point Field Goals	
eason:	None	Season:	None
ollege Career:	Same	College Career:	Same
ree Throws		Free Throws	
eason:	2, South Carolina State (12/29/23)	Season:	None
ollege Career:	Same	College Career:	Same
ree Throw Attempts		Free Throw Attempts	
eason:	2, Two times (12/29/23)	Season:	2, Florida A&M (11/9/23)
ollege Career:	Same	College Career:	Same
ssists		Assists	
eason:	1, Four times (last, 1/6/24)	Season:	None
ollege Career:	Same	College Career:	Same
teals		Steals	
eason:	1, Lindenwood (11/6/23)	Season:	None
ollege Career:	Same	College Career:	Same
locks		Blocks	
eason:	None	Season:	None
ollege Career:	Same	College Career:	Same
Ainutes Played		Minutes Played	
eason:	13, South Carolina State (12/29/23)	Season:	3, Lindenwood (11/6/23)
ollege Career:	Same	College Career:	Same



MISC. STATS

Category	2023-24	Career
10+ Points	0	0
20+ Points	0	0
30+ Points	0	0
40+ Points	0	0
Double-Doubles	0	0
10+ Rebounds	0	0
10+ Assists	0	0
Led NU in Scoring	0	0
Led NU in Reb.	0	0
Led NU in Assists	0	0

BIG adid

MISC. STATS 2023-24

Category	2023-24	Career
10+ Points	0	7
20+ Points	0	0
30+ Points	0	0
40+ Points	0	0
Double-Doubles	0	0
10+ Rebounds	0	0
10+ Assists	0	0
Led NU in Scoring	0	4
Led NU in Reb.	0	0
Led NU in Assists	0	1
*-Includes Iowa		

RAMEL LLOYD JR.

REDSHIRT FRESHMAN · GUARD · 6-6 · 210 · LONG BEACH, CALIF. · SIERRA CANYON

CAREER STATS

2023-24 GAME BY GAME

JUNIOR · GUARD · 6-3 · 190 · CHICAGO, ILL. · IOWA

CAREER STATS																				
Field Goals					3-Poir	3-Point F-Throws			Rebounds									Sco	ring	
SEASON	TEAM	GP-GS	MIN/AVG	FG-FGA	FG%	3FG-3FGA	3FG%	FT-FTA	FT%	OFF	DEF	тот	AVG	PF-FO	Α	то	BLK	STL	PTS	AVG
2020-21	lowa	17-0	120/7.0	5-15	.333	0-3	.000	18-20	.900	6	9	15	0.9	8-0	20	6	1	1	28	1.6
2021-22	lowa	35-0	486/13.9	34-100	.340	4-12	.333	38-48	.792	19	50	69	2.0	41-0	73	32	0	19	110	3.1
2022-23	lowa	32-27	722/22.6	72-182	.396	22-69	.319	29-41	.707	6	44	50	1.6	42-0	67	35	4	17	195	6.1
TOTAL FO	R Nebr	0-0	0/0.0	0-0	.000	0-0	.000	0-0	.000	0	0	0	0.0	0-0	0	0	0	0	0	0.0
TOTA	AL	84-27	1328/15.8	111-297	.374	26-84	.310	85-109	.780	31	103	134	1.6	91-0	160	73	5	37	333	4.0

2023-24 GAME BY GAME



1411		v	
Category	2023-24	Career	
10+ Points	3	3	
20+ Points	0	0	
30+ Points	0	0	
40+ Points	0	0	
Double-Doubles	0	0	
10+ Rebounds	0	0	
10+ Assists	0	0	
Led NU in Scoring	0	0	
Led NU in Reb.	0	0	
Led NU in Assists	0	0	

ELI RICE

FRESHMAN · GUARD · 6-8 · 213 · GALLATIN, TENN. · IMG ACADEMY

CAREER STATS SEASON TEAM GP-GS MIN/AVG FG-FGA FG% 3FG-3FGA 3FG% FT-FTA FT% OFF DEF TOT AVG PF-F0 A TO BLK STL PTS AVG Scoring 2023-24 Nebr 17-0 171/10.0 19-46 .413 10-27 .370 23-32 .719 4 23 27 1.6 14-0 6 4 4 3 71 4.23 TOTAL 171/10.0 19-46 .413 .370 23-22 .716 1.6 1.6 4 4 4 4 .4 .2 Scoring 2023-24 Nebr 17-0 171/10.0 19-46 .413 10-27 .370 23-32 .719 4 23 27 1.6 14-0 6 4 4 3 71 4.23

	2023-24 GAME BY GAME																			
				Tot	al	3-Point	ers	Free th	nrows	Rebounds										
Opponent	Date	GS	MIN	FG-FGA	PCT	3FG-3FGA	РСТ	FT-FTA	РСТ	OFF	DEF	тот	AVG	PF	A	то	BLK	STL	PTS	AVG
Lindenwood	11/06/2023		19:08	0-3	.000	0-2	.000	2-4	.500	2	3	5	5.0	2	1	2	1	0	2	2.0
Florida A&M	11/09/2023		22:18	4-9	.444	3-6	.500	5-8	.625	0	4	4	4.5	1	0	0	0	0	16	9.0
Rider	11/13/2023		03:17	1-1	1.000	1-1	1.000	0-0	.000	0	0	0	3.0	0	1	0	0	0	3	7.0
Stony Brook	11/15/2023		04:08	0-1	.000	0-1	.000	0-0	.000	0	0	0	2.3	0	0	0	1	0	0	5.3
vs Oregon St.	11/18/2023		02:25	0-1	.000	0-1	.000	0-0	.000	0	0	0	1.8	1	0	0	0	0	0	4.2
Creighton	12/03/2023		05:14	2-2	1.000	0-0	.000	2-2	1.000	0	0	0	1.5	0	0	0	0	0	6	4.5
Michigan St.	12/10/2023		06:39	1-1	1.000	1-1	1.000	0-0	.000	0	0	0	1.3	0	0	0	0	0	3	4.3
at Kansas St.	12/17/2023		05:28	1-3	.333	1-2	.500	0-0	.000	0	0	0	1.1	1	0	0	0	0	3	4.1
North Dakota	12/20/2023		03:54	0-1	.000	0-1	.000	0-0	.000	0	1	1	1.1	0	0	0	0	0	0	3.7
South Carolina St.	12/29/2023		24:18	2-8	.250	2-6	.333	4-6	.667	0	2	2	1.2	4	1	0	0	2	10	4.3
Indiana	01/03/2024		03:26	0-0	.000	0-0	.000	0-0	.000	0	1	1	1.2	0	0	0	0	0	0	3.9
at Wisconsin	01/06/2024		08:25	1-1	1.000	1-1	1.000	0-0	.000	0	1	1	1.2	1	1	0	0	1	3	3.8
at Iowa	01/12/2024		18:46	4-7	.571	1-3	.333	2-2	1.000	1	3	4	1.4	0	1	0	0	0	11	4.4
at Rutgers	01/17/2024		02:13	0-0	.000	0-0	.000	1-2	.500	0	1	1	1.4	0	0	1	0	0	1	4.1
Northwestern	01/20/2024		08:26	0-0	.000	0-0	.000	4-4	1.000	0	1	1	1.3	2	1	0	2	0	4	4.1
Ohio St.	01/23/2024		14:33	1-3	.333	0-1	.000	2-2	1.000	1	2	3	1.4	1	0	0	0	0	4	4.1
at Maryland	01/27/2024		17:55	2-5	.400	0-1	.000	1-2	.500	0	4	4	1.6	1	0	1	0	0	5	4.2
Totals		0	170:33	19-46	.413	10-27	.370	23-32	.719	4	23	27	1.6	14	6	4	4	3	71	4.2

Player Averages

Games Played	Minutes/ game	Points/ game	FG Pct	3FG Pct	FT Pct	Rebounds/ game	Assists/ game	Turnovers/ game	Assist/Turnover ratio	Steals/ game	Blocks/ game
17	10.0	4.2	41.3	37.0	71.9	1.6	0.4	0.2	1.5	0.2	0.2

BLAISE KEITA

JUNIOR · FORWARD · 6-11 · 257 · BAMAKO, REPUBLIC OF MALI · COFFEYVILLE CC

						CA	REE	R ST/	NTS											
	Field Goals 3-Point F-Throws Rebounds S EASON TEAM GP-GS MIN/AVG FG-FGA FG% 3FG-3FGA 3FG% FT-FTA FT% OFF DEF TO AVG FT BLK STL P														Sco	ring				
SEASON	TEAM	GP-GS	MIN/AVG	FG-FGA	FG%	3FG-3FGA	3FG%	FT-FTA	FT%	OFF	DEF	тот	AVG	PF-FO	A	то	BLK	STL	PTS	AVG
2022-23	Nebr	21-5	212/10.1	18-35	.514	0-0	.000	6-17	.353	22	52	74	3.5	22-0	11	10	5	5	42	2.0
тот	AL	21-5	212/10.1	18-35	.514	0-0	.000	6-17	.353	22	52	74	3.5	22-0	11	10	5	5	42	2.0

2023-24 GAME BY GAME



Category	2023-24	Career
10+ Points	0	1
20+ Points	0	0
30+ Points	0	0
40+ Points	0	0
Double-Doubles	0	1
10+ Rebounds	0	3
10+ Assists	0	0
Led NU in Scoring	0	0
Led NU in Reb.	0	5
Led NU in Assists	0	0



MIS	SC. STAI	5	
Category	2023-24	Career	
10+ Points	0	0	
20+ Points	0	0	
30+ Points	0	0	
40+ Points	0	0	
Double-Doubles	0	0	
10+ Rebounds	0	0	
10+ Assists	0	0	
Led NU in Scoring	0	0	
Led NU in Reb.	0	0	
Led NU in Assists	0	0	

MATAR DIOP


FRESHMAN · FORWARD · 6-10 · 213 · DAKAR, SENEGAL · KEYSTONE ATHLETIC ACADEMY

					CAI	REEF	R STA	TS											
			Field G	ioals	3-Poir	nt	F-Thr	ows		Rebo	unds	5						Sco	ring
SEASON TEAM	GP-GS	MIN/AVG	FG-FGA	FG%	3FG-3FGA	3FG%	FT-FTA	FT%	OFF	DEF	тот	AVG	PF-FO	A	то	BLK	STL	PTS	AVG
2023-24 Nebr	12-0	56/4.7	3-7	.429	0-1	.000	3-9	.333	2	9	11	0.9	10-0	4	5	2	2	9	0.8
TOTAL	12-0	56/4.7	3-7	.429	0-1	.000	3-9	.333	2	9	11	0.9	10-0	4	5	2	2	9	0.8

				2	023	-24 GA	ME	BY G	AM	=										
				Tot	al	3-Point	ers	Free th	hrows		Rebo	unds	5							
Opponent	Date	GS	MIN	FG-FGA	PCT	3FG-3FGA	PCT	FT-FTA	РСТ	OFF	DEF	тот	AVG	PF	Α	то	BLK	STL	PTS	AVG
Lindenwood	11/06/2023		05:34	1-2	.500	0-1	.000	1-2	.500	0	1	1	1.0	1	0	0	1	0	3	3.0
Florida A&M	11/09/2023		05:17	0-0	.000	0-0	.000	0-0	.000	0	1	1	1.0	4	0	3	1	0	0	1.5
Stony Brook	11/15/2023		01:47	0-0	.000	0-0	.000	2-2	1.000	0	1	1	1.0	0	0	1	0	0	2	1.7
vs Oregon St.	11/18/2023		02:25	1-1	1.000	0-0	.000	0-2	.000	0	2	2	1.3	0	1	0	0	0	2	1.8
Creighton	12/03/2023		03:58	0-1	.000	0-0	.000	0-0	.000	1	0	1	1.2	0	0	0	0	0	0	1.4
Michigan St.	12/10/2023		05:35	0-0	.000	0-0	.000	0-0	.000	0	0	0	1.0	0	1	0	0	0	0	1.2
North Dakota	12/20/2023		05:02	0-0	.000	0-0	.000	0-0	.000	0	0	0	0.9	1	1	0	0	0	0	1.0
South Carolina St.	12/29/2023		20:20	0-1	.000	0-0	.000	0-3	.000	1	3	4	1.3	3	0	1	0	2	0	0.9
at Wisconsin	01/06/2024		01:15	0-0	.000	0-0	.000	0-0	.000	0	0	0	1.1	0	0	0	0	0	0	0.8
at Iowa	01/12/2024		02:08	1-1	1.000	0-0	.000	0-0	.000	0	0	0	1.0	0	0	0	0	0	2	0.9
at Rutgers	01/17/2024		00:27	0-0	.000	0-0	.000	0-0	.000	0	0	0	0.9	0	1	0	0	0	0	0.8
at Maryland	01/27/2024		02:01	0-1	.000	0-0	.000	0-0	.000	0	1	1	0.9	1	0	0	0	0	0	0.8
Totals		0	55:49	3-7	.429	0-1	.000	3-9	.333	2	9	11	0.9	10	4	5	2	2	9	0.8

Player Averages

Games Played	Minutes/ game	Points/ game	FG Pct	3FG Pct	FT Pct	Rebounds/ game	Assists/ game	Turnovers/ game	Assist/Turnover ratio	Steals/ game	Blocks/ game
12	4.7	0.8	42.9	0.0	33.3	0.9	0.3	0.4	0.8	0.2	0.2



V.I	\sim	QТ		
VЦ	U .	ST	A.	

Category	2023-24	Career
10+ Points	0	0
20+ Points	0	0
30+ Points	0	0
40+ Points	0	0
Double-Doubles	0	0
10+ Rebounds	0	0
10+ Assists	0	0
Led NU in Scoring	0	0
Led NU in Reb.	0	0
Led NU in Assists	0	0

JEFFREY GRACE III

SOPHOMORE · GUARD · 6-3 · 197 · ELMHURST, ILL. · ARIZONA STATE

						CA	REE	R STA	TS											
				Field G	ioals	3-Poir	nt	F-Thr	ows	1	Rebo	und	5						Sco	ring
SEASON	TEAM	GP-GS	MIN/AVG	FG-FGA	FG%	3FG-3FGA	3FG%	FT-FTA	FT%	OFF	DEF	тот	AVG	PF-FO	A	то	BLK	STL	PTS	AVG
2022-23	Nebr	11-0	12/1.1	1-2	.500	0-1	.000	2-4	.500	2	1	3	0.3	0-0	1	2	0	1	4	0.4
2023-24	Nebr	7-0	15/2.2	2-3	.667	0-0	.000	2-3	.667	2	0	2	0.3	0-0	1	0	0	0	6	0.9
тот	AL	18-0	27/1.5	3-5	.600	0-1	.000	4-7	.571	4	1	5	0.3	0-0	2	2	0	1	10	0.6

. .				20	023-	24 GA	ME	BY G	AME											
· •				Tot	al	3-Point	ers	Free t	hrows		Rebo	unds	5							
Opponent	Date	GS	MIN	FG-FGA	PCT	3FG-3FGA	РСТ	FT-FTA	PCT	OFF	DEF	тот	AVG	PF	A	то	BLK	STL	PTS	S AVG
Lindenwood	11/06/2023		04:00	1-2	.500	0-0	.000	0-1	.000	0	0	0	0.0	0	1	0	0	0	2	2.0
Florida A&M	11/09/2023		02:20	1-1	1.000	0-0	.000	0-0	.000	1	0	1	0.5	0	0	0	0	0	2	2.0
Stony Brook	11/15/2023		01:47	0-0	.000	0-0	.000	0-0	.000	0	0	0	0.3	0	0	0	0	0	0	1.3
vs Oregon St.	11/18/2023		01:09	0-0	.000	0-0	.000	0-0	.000	0	0	0	0.3	0	0	0	0	0	0	1.0
Creighton	12/03/2023		00:56	0-0	.000	0-0	.000	0-0	.000	0	0	0	0.2	0	0	0	0	0	0	0.8
South Carolina St.	12/29/2023		03:52	0-0	.000	0-0	.000	2-2	1.000	1	0	1	0.3	0	0	0	0	0	2	1.0
at Maryland	01/27/2024		01:23	0-0	.000	0-0	.000	0-0	.000	0	0	0	0.3	0	0	0	0	0	0	0.9
Totals		0	15:26	2-3	.667	0-0	.000	2-3	.667	2	0	2	0.3	0	1	0	0	0	6	0.9

Player Averages

Games Played	Minutes/ game	Points/ game	FG Pct	3FG Pct	FT Pct	Rebounds/ game	Assists/ game	Turnovers/ game	Assist/Turnover ratio	Steals/ game	Blocks/ game
7	2.2	0.9	66.7	0.0	66.7	0.3	0.1	0.0	1.0	0.0	0.0



MI	SC. STAT	S	
Category	2023-24	Career	
10+ Points	0	0	
20+ Points	0	0	
30+ Points	0	0	
40+ Points	0	0	
Double-Doubles	0	0	
10+ Rebounds	0	0	
10+ Assists	0	0	
Led NU in Scoring	0	0	
Led NU in Reb.	0	0	
Led NU in Assists	0	0	

CALE JACOBSEN

REDSHIRT FRESHMAN · GUARD · 6-4 · 200 · ASHLAND, NEB. · ASHLAND-GREENWOOD

					CA	REEF	R STA	TS											
			Field G	ioals	3-Poir	nt	F-Thr	ows		Rebo	und	5						Sco	ring
SEASON TEAM	GP-GS	MIN/AVG	FG-FGA	FG%	3FG-3FGA	3FG%	FT-FTA	FT%	OFF	DEF	тот	AVG	PF-FO	A	то	BLK	STL	PTS	AVG
2023-24 Nebr	12-0	43/3.6	3-6	.500	0-2	.000	3-6	.500	0	3	3	0.3	4-0	4	2	0	1	9	0.8
TOTAL	12-0	43/3.6	3-6	.500	0-2	.000	3-6	.500	0	3	3	0.3	4-0	4	2	0	1	9	0.8

2023-24 GAME BY GAME Total **3-Pointers** Free throws Rebounds GS MIN FG-FGA PCT 3FG-3FGA PCT FT-FTA PCT OFF DEF TOT AVG PF A TO BLK STL PTS AVG Opponent Date Lindenwood 11/06/2023 11:07 0-0 .000 0-0 .000 0-0 .000 0 1 1 1.0 1 1 0 0 1 0 0.0 Florida A&M 11/09/2023 05:05 1-1 1.000 0-0 .000 1-2 .500 0 0 0 0.5 0 1 1 0 0 3 1.5 Stony Brook 11/15/2023 01:47 0-0 .000 0-0 .000 0-0 .000 0 0.3 0 0 0 0 0 0 1.0 0 0 vs Oregon St. 11/18/2023 02:25 1-1 1.000 0-0 .000 0-2 .000 0 0 0.3 2 0 0 0 0 2 1.3 0 12/03/2023 03:27 Creiahton .000 0-0 .000 0-0 .000 0 0.2 0 0 0 0 1.0 0-1 0 0 0 0 at Minnesota 12/06/2023 00:03 0-0 .000 0 0 0.2 1 0 0 0 0.8 0-0 .000 0-0 .000 0 0 0 North Dakota 12/20/2023 00:29 0-0 .000 0-0 000 0-0 .000 0 0 0 0.1 0 0 0 0 0 0 0.7 South Carolina St. 12/29/2023 13:13 1-3 .333 0-2 .000 2-2 1.000 0 2 2 0.4 0 1 1 0 0 4 1.1 at Wisconsin 01/06/2024 01:15 0-0 .000 0-0 .000 0-0 .000 0 0 0 0.3 0 1 0 0 0 0 1.0 at lowa 01/12/2024 02:08 0-0 .000 0-0 .000 0-0 .000 0 0 0 0.3 0 0 0 0 0 0 0.9 at Rutgers 01/17/2024 00:02 0-0 .000 0-0 .000 0-0 .000 0 0 0 0.3 0 0 0 0 0 0 0.8 at Maryland 01/27/2024 02:01 0-0 .000 0-0 .000 0-0 .000 0 0 0 0.3 0 0 0 0 0 0.8 Totals 0 43:02 3-6 .500 0-2 .000 3-6 .500 0 3 3 0.3 4 4 2 0 1 9 0.8

Player Averages Games | Minutes/ Points/ 3FG Pct Rebounds/ Assists/ Turnovers/ Assist/Turnover Steals/ Blocks/ FG Pct FT Pct Played game game game game game ratio game game 50.0 50.0 0.2 2.0 12 3.6 0.8 0.0 0.3 0.3 0.1 0.0



HENRY	BURT
--------------	------

REDSHIRT FRESHMAN · FORWARD · 6-7 · 216 · OMAHA, NEB. · ELKHORN SOUTH

						CAR	REER	STA	TS											
Field Goals 3-Point F-Throws Rebounds So										Sco	ring									
SEASON	TEAM	GP-GS	MIN/AVG	FG-FGA	FG%	3FG-3FGA	3FG%	FT-FTA	FT%	OFF	DEF	тот	AVG	PF-FO	A	то	BLK	STL	PTS	AVG
2023-24	Nebr	4-0	6/1.6	1-1	1.000	0-0	.000	0-2	.000	0	2	2	0.5	0-0	0	0	0	0	2	0.5
тот	AL	4-0	6/1.6	1-1	1.000	0-0	.000	0-2	.000	0	2	2	0.5	0-0	0	0	0	0	2	0.5

	-				2023	3-24 GA	ME	BY G	AM	E										
	-			Tot	al	3-Point	ers	Free th	rows		Rebo	und	5							
Opponent	Date	GS	MIN	FG-FGA	РСТ	3FG-3FGA	РСТ	FT-FTA	РСТ	OFF	DEF	тот	AVG	PF	A	то	BLK	STL	PTS	AVG
Lindenwood	11/06/2023		02:37	0-0	.000	0-0	.000	0-0	.000	0	0	0	0.0	0	0	0	0	0	0	0.0
Florida A&M	11/09/2023		01:40	1-1	1.000	0-0	.000	0-2	.000	0	1	1	0.5	0	0	0	0	0	2	1.0
Stony Brook	11/15/2023		00:53	0-0	.000	0-0	.000	0-0	.000	0	1	1	0.7	0	0	0	0	0	0	0.7
vs Oregon St.	11/18/2023		01:09	0-0	.000	0-0	.000	0-0	.000	0	0	0	0.5	0	0	0	0	0	0	0.5
Totals		0	06:19	1-1	1.000	0-0	.000	0-2	.000	0	2	2	0.5	0	0	0	0	0	2	0.5

Player Averages

	weitages										
Games Played	Minutes/ game	Points/ game	FG Pct	3FG Pct	FT Pct	Rebounds/ game	Assists/ game	Turnovers/ game	Assist/Turnover ratio	Steals/ game	Blocks/ game
4	1.6	0.5	100.0	0.0	0.0	0.5	0.0	0.0	0.0	0.0	0.0

2023-24 Career 0 0 0 0 0 0

30+ Points	0	0
40+ Points	0	0
Double-Doubles	0	0
10+ Rebounds	0	0
10+ Assists	0	0
Led NU in Scoring	0	0
Led NU in Reb.	0	0
Led NU in Assists	0	0

Category

10+ Points

20+ Points

2023-24 BOXSCORES

NEBRASKA 84, LINDENWOOD 52

10	44.						Line	den 5/23 P	woo Innacle	all Box d at 1 Bank A s. Linde	Veb	rasi , Linc	ka					Officia	als: Tin	nComer. A	Game I Atten	Time: 7:01 Duration: 1: dance: 13,4 en, Mason S
Linde	nwood - 52		Re	ecord: 0	-1																	
				FG	3P	FT	Re	bou	nds	Fou	ls .	TD	AS	то	ST	Blo	cks			Shooti	ng By Pe	eriod
NO.	Name		Min	M-A	M-A	M-A	OR	DR	тот	PF F	Ð	TP	AS	10	51	BS	BA	+/-	1 st	t FG%	10-33	30.3%
0	David Ware	F	19:42	0-3	0-1	0-0	2	5	7	2	1	0	0	0	2	0	1	-14		3PT%	1-5	20.0%
5	Jaylon McDan	niel F	22:27	3-7	0-0	0-3	1	5	6	4	2	6	0	2	0	1	1	-19		FT%	3-3	100%
24	Keenon Cole	F	31:26	5-16	0-1	4-4	2	2	4	2	3	14	0	3	0	0	2	-31	2 nd	d FG%	12-35	34.3%
15	Nathan Johns	on Jr. G	25:45	2-5	0-1	1-1	1	1	2		1	5	0	2	1	0	1	-25		3PT%	2-11	18.2%
25	Darius Beane	G	20:24	3-8	0-0	0-1	2	2	4	4	2	6	0	1	0	0	0	-10		FT%	2-6	33.3%
3	Tommie Willia	ams	19:35	1-5	0-1	0-0	1	2	3	2	1	2	2	2	0	0	0	-9	GN	AFG%	22-68	32.4%
23	Jeremiah Talt	on	20:00	4-11	2-5	0-0	1	2	3	1	0	10	0	0	1	0	2	-14		3PT% FT%	3-16 5-9	18.8% 55.6%
1	Colin Ruffin		20:14	4-8	1-3	0-0	0	5	5	3	1	9	0	0	0	0	0	-20				
22	Isaac Ondeka	ne	10:07	0-0	0-0	0-0	0	1	1	0	0	0	0	0	0	1	0	-13		Dead	Ball Rebo	ounds: 1, (
11	Amoro Lado		10:20	0-5	0-4	0-0	0	0	0	2	1	0	0	1	0	0	0	-5				
Tean	n						3	2	5			0		1								
Tota	ls			22-68	3-16	5-9	13	27	40	21 1	2	52	2	12	4	2	7	-32				
													Т	echr	nical	l Fou	ıls: N	IONE				
lebra	ıska - 84		R	ecord: 1	-0																	
				FG	3P	FT	F	Reb	ound	s Fo	uls	ТР	AS	то	ST	Ble	ocks	+/-		Shooti	ng By Pe	eriod
	Name		Min	M-A	M-A	M-4			RTO	T PF	FD	11P	AC		31	BS	BA	T/-	-81	t FG%	17-30	56.7%
NU.				111-24	141-24	10.00	۰ I C		R IU	I PT	rυ					60	BA		1	10/6	17-50	
	Rienk Mast	F	25:18	5-7	1-3	2-3				1 1	3	13	3	2	0	0	BA	11	1	3PT%	9-19	47.4%
51	Rienk Mast Josiah Allick	F					3 .	_	6			13 11	3 2	2	0			11 34	Ĺ	3PT% FT%	9-19 8-11	47.4% 72.7%
51 53			25:18	5-7	1-3	2-3	2 1	1 5	6	1	3					0	0		Ĺ	3PT% FT% d FG%	9-19 8-11 10-26	47.4% 72.7% 38.5%
51 53 0	Josiah Allick	F	25:18 23:30	5-7 4-5	1-3 1-1	2-3	3 · 2 1	1 5 2 6 0 1	6 8	1	3	11	2	0	2	0	0	34	Ĺ	3PT% FT% d FG% 3PT%	9-19 8-11 10-26 2-11	47.4% 72.7% 38.5% 18.2%
51 53 0 3	Josiah Allick C.J. Wilcher	F G G	25:18 23:30 22:08	5-7 4-5 4-8	1-3 1-1 2-5	2-3 2-2 3-4	2 1 1 (1 5 2 6 0 1	5 6 5 8 1	1 1 0 1 3	3 4 2	11 13	2 2 2 1	0 0	2 0	0 1 2	0	34 26 30 16	2 ^{ne}	3PT% FT% d FG% 3PT% FT%	9-19 8-11 10-26 2-11 11-18	47.4% 72.7% 38.5% 18.2% 61.1%
51 53 0 3 10	Josiah Allick C.J. Wilcher Brice Williams	F G G	25:18 23:30 22:08 23:15	5-7 4-5 4-8 4-11	1-3 1-1 2-5 2-6	2-3 2-2 3-4 3-4		1 5 2 6 0 1 0 1	6 6 8 1 1 6	1 1 0 1	3 4 2 2	11 13 13	2 2 2	0 0 1	2 0 0	0 1 2 1	0 0 0 1	34 26 30	2 ^{ne}	3PT% FT% d FG% 3PT% FT% M FG%	9-19 8-11 10-26 2-11 11-18 27-56	47.4% 72.7% 38.5% 18.2% 61.1% 48.2%
51 53 0 3 10 1	Josiah Allick C.J. Wilcher Brice Williams Jamarques La	F G s G wrence G	25:18 23:30 22:08 23:15 18:22	5-7 4-5 4-8 4-11 2-8	1-3 1-1 2-5 2-6 2-6	2-3 2-2 3-4 3-4 1-2	3 · · · · · · · · · · · · · · · · · · ·	1 5 2 6 0 1 0 1 2 4	i 6 i 8 1 1 6 5	1 1 0 1 3	3 4 2 2 1	11 13 13 7	2 2 2 1	0 0 1 2	2 0 0	0 1 2 1 0	0 0 0 1	34 26 30 16	2 ^{ne}	3PT% FT% d FG% 3PT% FT% M FG% 3PT%	9-19 8-11 10-26 2-11 11-18 27-56 11-30	47.4% 72.7% 38.5% 18.2% 61.1% 48.2% 36.7%
51 53 0 3 10 1 9	Josiah Allick C.J. Wilcher Brice Williams Jamarques La Sam Holberg	F G s G wrence G	25:18 23:30 22:08 23:15 18:22 25:14	5-7 4-5 4-8 4-11 2-8 5-7	1-3 1-1 2-5 2-6 2-6 2-4	2-3 2-2 3-4 3-4 1-2 3-5	3 · 2 2 2 4 () 4 () 2 2 5 () 2 ()	1 5 2 6 0 1 0 1 2 4 0 5	6 6 8 8 1 1 6 5 6 6	1 1 0 1 3 1	3 4 2 2 1 3	11 13 13 7 15	2 2 1 2	0 0 1 2 0	2 0 0 0	0 1 2 1 0 1	0 0 1 0 0	34 26 30 16 30	2 ^{ne}	3PT% FT% d FG% 3PT% FT% M FG% 3PT% FT%	9-19 8-11 10-26 2-11 11-18 27-56 11-30 19-29	47.4% 72.7% 38.5% 18.2% 61.1% 48.2% 36.7% 65.5%
51 53 0 3 10 1 9 11	Josiah Allick C.J. Wilcher Brice Williams Jamarques La Sam Hoiberg Jarron Colema	F G s G wrence G an	25:18 23:30 22:08 23:15 18:22 25:14 19:47	5-7 4-5 4-8 4-11 2-8 5-7 1-3	1-3 1-1 2-5 2-6 2-6 2-4 1-2	2-3 2-2 3-4 3-4 1-2 3-5 2-2	3 · · · · · · · · · · · · · · · · · · ·	1 5 2 6 0 1 0 1 2 4 0 5 0 6	6 6 6 8 1 1 6 5 6 5 6 5	1 1 0 1 3 1 1	3 4 2 2 1 3 2	11 13 13 7 15 5 2 0	2 2 2 1 2 4	0 0 1 2 0 2	2 0 0 1 1	0 1 2 1 0 1 0	0 0 1 0 0	34 26 30 16 30 19	2 ^{ne}	3PT% FT% d FG% 3PT% FT% M FG% 3PT% FT%	9-19 8-11 10-26 2-11 11-18 27-56 11-30 19-29	47.4% 72.7% 38.5% 18.2% 61.1% 48.2% 36.7% 65.5%
51 53 0 3 10 1 9 11 31	Josiah Allick C.J. Wilcher Brice Williams Jamarques La Sam Hoiberg Jarron Colema Eli Rice	F G s G wrence G an	25:18 23:30 22:08 23:15 18:22 25:14 19:47 19:08	5-7 4-5 4-8 4-11 2-8 5-7 1-3 0-3	1-3 1-1 2-5 2-6 2-6 2-4 1-2 0-2	2-3 2-2 3-4 3-4 1-2 3-5 2-2 2-4	3 · · · · · · · · · · · · · · · · · · ·	1 5 2 6 0 1 0 1 2 4 0 5 0 6 2 3	6 6 6 8 1 1 6 5 6 6 8 5 1	1 1 0 1 3 1 1 2	3 4 2 1 3 2 2 2	11 13 13 7 15 5 2	2 2 1 2 4 1	0 1 2 0 2 2	2 0 0 1 1 0	0 1 2 1 0 1 0 1 0	0 0 1 0 0 0 0	34 26 30 16 30 19 3	2 ^{ne}	3PT% FT% d FG% 3PT% FT% M FG% 3PT% FT%	9-19 8-11 10-26 2-11 11-18 27-56 11-30 19-29	47.4% 72.7% 38.5% 18.2% 61.1% 48.2% 36.7% 65.5%
51 53 0 3 10 1 9 11 31 21	Josiah Allick C.J. Wilcher Brice Williams Jamarques La Sam Hoiberg Jarron Colema Eli Rice Cale Jacobsei	F G s G wrence G an	25:18 23:30 22:08 23:15 18:22 25:14 19:47 19:08 11:07	5-7 4-5 4-8 4-11 2-8 5-7 1-3 0-3 0-0	1-3 1-1 2-5 2-6 2-6 2-4 1-2 0-2 0-0	2-3 2-2 3-4 3-4 1-2 3-5 2-2 2-4 0-0	3 · · · · · · · · · · · · · · · · · · ·	1 5 2 6 0 1 0 1 2 4 0 5 0 6 2 3 0 1	6 6 8 1 1 1 6 5 6 6 5 5 1 1 1 1 1 1 1 1 1 1 1	1 1 0 1 3 1 1 2 1	3 4 2 1 3 2 2 0	11 13 13 7 15 5 2 0	2 2 1 2 4 1 1	0 0 1 2 0 2 2 0	2 0 0 1 1 0 1	0 1 2 1 0 1 0 1 0 1 0	0 0 1 0 0 0 0 1 0	34 26 30 16 30 19 3 1	2 ^{ne}	3PT% FT% d FG% 3PT% FT% M FG% 3PT% FT%	9-19 8-11 10-26 2-11 11-18 27-56 11-30 19-29	47.4% 72.7% 38.5% 18.2% 61.1% 48.2% 36.7% 65.5%
51 53 0 3 10 1 9 11 31 21 24	Josiah Allick C.J. Wilcher Brice Williams Jamarques La Sam Hoiberg Jarron Colema Eli Rice Cale Jacobsen Matar Diop	F G s G wrence G an	25:18 23:30 22:08 23:15 18:22 25:14 19:47 19:08 11:07 05:34	5-7 4-5 4-8 4-11 2-8 5-7 1-3 0-3 0-0 1-2	1-3 1-1 2-5 2-6 2-6 2-4 1-2 0-2 0-0 0-1	2-3 2-2 3-4 3-4 1-2 3-5 2-2 2-4 0-0 1-2	3 - 3 - 2 2 4 0 2 2 5 0 2 0 4 0 2 0 4 0 2 0 4 0 2 0 1 0	1 5 2 6 0 1 0 1 2 4 0 5 0 6 2 3 0 1 0 1	6 6 8 1 1 1 6 5 6 6 5 5 6 6 5 1 1 1 1 1 1 1 1	1 1 0 1 3 1 1 2 1 1	3 4 2 1 3 2 2 0 1	11 13 13 7 15 5 2 0 3	2 2 1 2 4 1 1 0	0 1 2 0 2 2 0 0 0	2 0 0 1 1 0 1 0	0 1 2 1 0 1 0 1 0 1 0 1	0 0 1 0 0 0 1 0 0 1 0 0	34 26 30 16 30 19 3 1 -3	2 ^{ne}	3PT% FT% d FG% 3PT% FT% M FG% 3PT% FT%	9-19 8-11 10-26 2-11 11-18 27-56 11-30 19-29	47.4% 72.7% 38.5% 18.2% 61.1% 48.2% 36.7% 65.5%
51 53 0 3 10 1 9 11 31 21 24	Josiah Allick C.J. Wilcher Brice Williams Jamarques La Sam Hoiberg Jarron Colema Eli Rice Cale Jacobsei Matar Diop Jeff Grace Henry Burt	F G s G wrence G an	25:18 23:30 22:08 23:15 18:22 25:14 19:47 19:08 11:07 05:34 04:00	5-7 4-5 4-8 4-11 2-8 5-7 1-3 0-3 0-0 1-2 1-2	1-3 1-1 2-5 2-6 2-6 2-4 1-2 0-2 0-0 0-1 0-0	2-3 2-2 3-4 1-2 3-5 2-2 2-4 0-0 1-2 0-1	3 - 3 - 2 2 4 0 2 2 5 0 2 0 4 0 2 0 4 0 2 0 4 0 2 0 1 0	1 5 2 6 0 1 0 1 2 4 0 5 0 6 2 3 0 1 0 1 0 1 0 0 0 0	6 6 8 1 1 1 6 5 5 6 6 5 5 6 6 5 5 1 1 1 1 1 1	1 1 0 1 3 1 1 2 1 1 0	3 4 2 2 1 3 2 2 0 1 1	11 13 13 7 15 5 2 0 3 2	2 2 1 2 4 1 1 0 1	0 1 2 0 2 2 0 0 0 0 0	2 0 0 1 1 0 1 0 0 0	0 1 2 1 0 1 0 1 0 1 0 1 0	0 0 1 0 0 0 1 0 0 0 0	34 26 30 16 30 19 3 1 -3 -3	2 ^{ne}	3PT% FT% d FG% 3PT% FT% M FG% 3PT% FT%	9-19 8-11 10-26 2-11 11-18 27-56 11-30 19-29	47.4% 72.7% 38.5% 18.2% 61.1% 48.2% 36.7% 65.5%
51 53 0 3 10 1 9 11 31 21 24 35	Josiah Allick C.J. Wilcher Brice Williams Jamarques La Sam Holberg Jarron Colema Eli Rice Cale Jacobsen Matar Diop Jeff Grace Henry Burt	F G s G wrence G an	25:18 23:30 22:08 23:15 18:22 25:14 19:47 19:08 11:07 05:34 04:00	5-7 4-5 4-8 4-11 2-8 5-7 1-3 0-3 0-0 1-2 1-2	1-3 1-1 2-5 2-6 2-6 2-4 1-2 0-2 0-0 0-1 0-0	2-3 2-2 3-4 1-2 3-5 2-2 2-4 0-0 1-2 0-1 0-0	3 - 33 - 4 0 4 0 2 2 4 0 2 2 4 0 2 2 4 0 2 2 4 0 2 2 4 1 5 0 2 0 1 0 1 0 1 0 1 0	1 5 1 5 2 6 0 1 0 1 0 5 0 6 0 5 0 6 0 7 0 1 0 0 0 0 0 0	6 6 8 1 1 1 1 6 6 5 6 6 6 5 1 1 1 1 1 1 1 1 1	1 1 0 1 3 1 1 2 1 1 0 0	3 4 2 2 1 3 2 2 0 1 1	11 13 13 7 15 5 2 0 3 2 0 3 2 0	2 2 1 2 4 1 1 0 1	0 0 1 2 2 0 0 0 0 0 0 0 0 0	2 0 0 1 1 0 1 0 0 0	0 1 2 1 0 1 0 1 0 1 0 1 0	0 0 1 0 0 0 1 0 0 0 0	34 26 30 16 30 19 3 1 -3 -3	2 ^{ne}	3PT% FT% d FG% 3PT% FT% M FG% 3PT% FT%	9-19 8-11 10-26 2-11 11-18 27-56 11-30 19-29	47.4% 72.7% 38.5% 18.2% 61.1% 48.2% 36.7%
51 53 0 3 10 1 9 11 31 21 24 35 Tean	Josiah Allick C.J. Wilcher Brice Williams Jamarques La Sam Holberg Jarron Colema Eli Rice Cale Jacobsen Matar Diop Jeff Grace Henry Burt	F G s G wrence G an	25:18 23:30 22:08 23:15 18:22 25:14 19:47 19:08 11:07 05:34 04:00	5-7 4-5 4-8 4-11 2-8 5-7 1-3 0-3 0-0 1-2 1-2 1-2 0-0	1-3 1-1 2-5 2-6 2-6 2-4 1-2 0-2 0-0 0-1 0-0 0-1 0-0 0-0	2-3 2-2 3-4 1-2 3-5 2-2 2-4 0-0 1-2 0-1 0-0	3 - 33 - 4 0 4 0 2 2 4 0 2 2 4 0 2 2 4 0 2 2 4 0 2 2 4 1 5 0 2 0 1 0 1 0 1 0 1 0	1 5 1 5 2 6 0 1 0 1 0 5 0 6 0 5 0 6 0 7 0 1 0 0 0 0 0 0	6 6 8 1 1 1 1 6 6 5 6 6 6 5 1 1 1 1 1 1 1 1 1	1 1 0 1 3 1 1 2 1 1 0 0	3 4 2 2 1 3 2 2 0 1 1 0	11 13 13 7 15 5 2 0 3 2 0 3 2 0 0	2 2 2 1 2 4 1 1 0 1 0 1 9	0 0 1 2 0 2 2 0 0 0 0 0 0 0 9	2 0 0 1 1 1 0 0 0 0 0 5	0 1 2 1 0 1 0 1 0 1 0 1 0 0 7	0 0 1 0 0 0 0 1 0 0 0 0 0 0 2	34 26 30 16 30 19 3 1 -3 -3 -3 -4	2 ^{nc}	3PT% FT% d FG% 3PT% FT% M FG% 3PT% FT%	9-19 8-11 10-26 2-11 11-18 27-56 11-30 19-29	47.4% 72.7% 38.5% 18.2% 61.1% 48.2% 36.7% 65.5%
51 53 0 3 10 1 9 11 31 21 24 35 Tean	Josiah Allick C.J. Wilcher Brice Williams Jamarques La Sam Holberg Jarron Colema Eli Rice Cale Jacobsen Matar Diop Jeff Grace Henry Burt	F G s G wrence G an	25:18 23:30 22:08 23:15 18:22 25:14 19:47 19:08 11:07 05:34 04:00	5-7 4-5 4-8 4-11 2-8 5-7 1-3 0-3 0-0 1-2 1-2 0-0 27-56	1-3 1-1 2-5 2-6 2-4 1-2 0-2 0-0 0-1 0-0 0-1 0-0 0-0 11-30	2-3 2-2 3-4 3-4 1-2 3-5 2-2 2-4 0-0 1-2 0-1 0-0	2 2 2 2 2 2 2 2 2 2 2 2 2 2 2 2 2 2 2	1 5 1 5 2 6 0 1 0 1 0 5 0 6 0 5 0 6 0 7 0 1 0 0 0 0 0 0	i i i 6 i 1 i 6 i 5 i 6 i 1 i 6 i 1 i 0 i 0 i 4	1 1 0 1 3 1 1 1 2 1 1 0 0 0	3 4 2 2 1 3 2 2 0 1 1 0 21	111 13 13 7 15 5 2 0 3 2 0 0 84	2 2 2 4 1 1 1 0 1 0 1 9 7	0 0 1 2 0 0 0 0 0 0 0 0 0 0 0 0 0 0 0 0	2 0 0 1 1 0 1 0 0 0 5 5	0 1 2 1 0 1 0 1 0 1 0 1 0 1 0 1 0 7	0 0 1 0 0 0 0 0 0 0 0 0 0 0 0 0 0 0 0	34 26 30 16 30 19 3 1 -3 -3 -3 -4 32 IONE	2 ^{nc}	3PT% FT% d FG% 3PT% FT% M FG% 3PT% FT%	9-19 8-11 10-26 2-11 11-18 27-56 11-30 19-29	47.4% 72.7% 38.5% 18.2% 61.1% 48.2% 36.7% 65.5%
51 53 0 3 10 1 1 9 11 31 21 24 35 Tean Tota	Josiah Allick C.J. Wilcher Brice Williams Jamarques La Sam Holberg Jarron Colema Eli Rice Cale Jacobsen Matar Diop Jeff Grace Henry Burt	F G G G G G G G G G A D C MU	25:18 23:30 22:08 23:15 18:22 25:14 19:47 19:08 11:07 05:34 04:00 02:37	5-7 4-5 4-8 4-11 2-8 5-7 1-3 0-3 0-0 1-2 1-2 0-0 27-56	1-3 1-1 2-5 2-6 2-4 1-2 0-2 0-0 0-1 0-0 0-1 0-0 0-0 11-30	2.3 2.2 3.4 3.4 1.2 3.5 2.2 2.4 0.0 1.2 0.1 0.0 19.2	2 2 2 4 () 4 () 4 () 2 2 2 () 4 () 2 2 2 () 4 () 2 2 2 () 4 () 4 () 4 () 2 2 () 4 ()	1 5 1 5 2 6 0 1 0 1 0 5 0 6 0 5 0 6 0 7 0 1 0 0 0 0 0 0	5 6 5 8 1 1 1 6 5 5 5 6 5 6 5 6 5 7 6 7 7 7 7 7 7 7 7 7 7 7 7 7 7 7 7 7 7	1 1 1 1 3 1 1 1 2 1 1 1 0 0	3 4 2 2 1 3 2 2 0 1 1 0 21	111 13 13 7 15 5 2 0 3 2 0 0 84	2 2 2 4 1 1 1 0 1 0 1 9 7	0 0 1 2 2 0 0 0 0 0 0 0 0 0 0 0 0 0 0 0	2 0 0 1 1 1 0 1 0 0 0 0 0 0 0 0 0 0 0 0	0 1 2 1 0 1 0 1 0 1 0 1 0 1 0 1 0 1 0 1	0 0 0 1 0 0 0 0 0 0 0 0 0 0 0 0 0 0 0 0	34 26 30 16 30 19 3 1 -3 -3 -3 -4 32 IONE	2 ^{nc}	3PT% FT% d FG% 3PT% FT% M FG% 3PT% FT%	9-19 8-11 10-26 2-11 11-18 27-56 11-30 19-29	47.4% 72.7% 38.5% 18.2% 61.1% 48.2% 36.7% 65.5%
51 53 0 3 10 1 1 9 11 31 21 24 35 Tean Tota Bigg	Josiah Allick C.J. Wilcher Brice Williams Sam Holberg Jarron Colema Eli Rice Cale Jacobser Matar Diop Jeff Grace Henry Burt n Is est lead	F G G wwrence G an n LWU 2 (1 st 19:36)	25:18 23:30 22:08 23:15 18:22 25:14 19:47 19:08 11:07 05:34 04:00 02:37 NE 36 (2 ^m	5-7 4-5 4-8 4-11 2-8 5-7 1-3 0-3 0-0 1-2 1-2 0-0 1-2 1-2 0-0 27-56 B	1-3 1-1 2-5 2-6 2-6 2-4 1-2 0-2 0-0 0-1 0-0 0-1 0-0 0-0 11-30 Poin Tur	2-3 2-2 3-4 3-4 1-2 3-5 2-2 2-4 0-0 1-2 0-1 0-0 19-2 19-2	2 2 2 4 () 4 () 4 () 2 2 2 () 4 () 2 2 2 () 4 () 2 2 2 () 4 () 4 () 4 () 2 2 () 4 ()	1 5 1 5 2 6 0 1 0 1 0 5 0 6 0 5 0 6 0 7 0 1 0 0 0 0 0 0	6 6 6 6 6 6 6 6 6 6 6 6 6 6 6 6 6 6 6	1 1 1 3 1 1 2 1 1 1 0 0 0 0 1 8	3 4 2 2 1 3 2 2 0 1 1 0 21 8	111 13 13 7 15 5 2 0 3 2 0 0 84	2 2 2 4 1 1 1 0 1 0 1 9 7	0 0 1 2 0 0 0 0 0 0 0 0 0 0 0 0 0 0 0 0	2 0 0 1 1 0 1 0 0 0 5 5	0 1 2 1 0 1 0 1 0 1 0 1 0 1 0 1 0 1 0 1	0 0 1 0 0 0 0 0 0 0 0 0 0 0 0 0 0 0 0	34 26 30 16 30 19 3 1 -3 -3 -3 -4 32 IONE	2 ^{nc}	3PT% FT% d FG% 3PT% FT% M FG% 3PT% FT%	9-19 8-11 10-26 2-11 11-18 27-56 11-30 19-29	47.4% 72.7% 38.5% 18.2% 61.1% 48.2% 36.7% 65.5%
51 53 0 3 10 1 9 11 31 21 24 35 Tean Tota Bigg Best	Josiah Allick C.J. Wicher Brice Willes Jamarques La Sam Hoiberg Jarron Colema Eli Rice Cale Jacobser Matar Diop Jeff Grace Henry Burt n Is est lead Scoring Run	F G S G S G S G S G S G S S G S S G S S G S S G S S G S S G S S G S S G S S G S S G S S G S S G S S G S S G S S G S S G S S S G S S G S S S G S	25:18 23:30 22:08 23:15 18:22 25:14 19:47 19:08 11:07 05:34 04:00 02:37 NE 36 (2 ⁿ 10 (1 ^s	5-7 4-5 4-8 4-11 2-8 5-7 1-3 0-3 0-0 1-2 1-2 0-0 1-2 1-2 0-0 27-56 B	1-3 1-3 1-1 2-5 2-6 2-6 2-6 2-6 2-6 2-6 2-6 2-6 2-6 2-6	2-3 2-2 3-4 3-4 1-2 3-5 2-2 2-4 0-0 1-2 0-1 0-0 19-2 19-2 nts fn nove		1 5 2 6 0 1 0 1 2 4 0 5 0 6 2 3 0 1 0 1 0 5 0 6 2 3 0 1 0 1 0 5 0 6 0 0 0 0 0 0 0 0 0 1 0 1 0 1 0 1	6 6 6 8 8 8 1 1 1 1 1 6 6 5 5 6 6 6 1 1 1 1 6 6 5 5 6 6 6 1 1 1 1	1 1 1 1 1 3 1 1 2 1 1 2 1 1 0 0 0 1 1 2 1 1 1 2 1 1 1 2 1 1 1 2 1 1 1 2 1 1 1 2 1 1 1 2 1 1 1 2 1 1 1 2 1 1 1 2 1 1 1 2 1 1 1 2 1 1 1 1 1 2 1 1 1 1 1 1 1 1 1 1 1 1 1	3 4 2 2 1 3 2 2 0 1 1 0 21 8	111 13 13 7 15 5 2 0 3 2 0 0 84	2 2 1 2 4 1 1 0 1 0 1 9 7 T	0 0 1 2 2 0 0 0 0 0 0 0 0 0 0 0 0 0 0 0	2 0 0 1 1 1 0 1 0 0 0 0 0 0 0 0 0 0 0 0	0 1 2 1 0 1 0 1 0 1 0 1 0 1 0 0 1 7 I Fou d Sco nd	0 0 0 1 0 0 0 0 0 0 0 0 0 0 0 0 0 0 0 0	34 26 30 16 30 19 3 1 -3 -3 -3 -4 32 IONE	2 ^{nc}	3PT% FT% d FG% 3PT% FT% M FG% 3PT% FT%	9-19 8-11 10-26 2-11 11-18 27-56 11-30 19-29	47.4% 72.7% 38.5% 18.2% 61.1% 48.2% 36.7% 65.5%
51 53 0 3 10 1 9 11 31 21 24 35 Tean Tota Bigg Best Lead	Josiah Allick C.J. Wilcher Brice Williams Sam Holberg Jarron Colema Eli Rice Cale Jacobser Matar Diop Jeff Grace Henry Burt n Is est lead	F G G wwrence G an n LWU 2 (1 st 19:36)	25:18 23:30 22:08 23:15 18:22 25:14 19:08 11:07 05:34 04:00 02:37 NE 36 (2 ^m 10 (1 ^s	5-7 4-5 4-8 4-11 2-8 5-7 1-3 0-3 0-0 1-2 1-2 0-0 1-2 1-2 0-0 27-56 B	1-3 1-3 1-1 2-5 2-6 2-6 2-6 2-4 1-2 0-2 0-0 0-1 0-0 0-0 11-30 Poin Tur Pain Sec	2-3 2-2 3-4 3-4 1-2 3-5 2-2 2-4 0-0 1-2 0-1 0-0 19-2 19-2	2 2 2 4 () 4 () 2 2 2 5 () 2 () 4 2 () 2 () 4 () 2 () 4 () () 2 () () 2 () () 2 () () 2 () () 2 () () 2 () () 2 () () () () () () () () () ()	1 5 2 6 0 1 0 1 2 4 0 5 0 6 2 3 0 1 0 1 0 5 0 6 2 3 0 1 0 1 0 5 0 6 0 0 0 0 0 0 0 0 0 1 0 1 0 1 0 1	6 6 6 6 6 6 6 6 6 6 6 6 6 6 6 6 6 6 6	1 1 1 3 1 1 2 1 1 1 0 0 0 0 1 8	3 4 2 2 1 3 2 2 0 1 1 0 21 8	11 13 13 7 15 5 2 0 3 2 0 0 84 Per	2 2 1 2 4 1 1 0 1 0 1 9 T T iod	0 0 1 2 0 2 2 0 0 0 0 0 0 0 0 0 0 0 0 0	2 0 0 1 1 0 1 0 0 0 0 0 0 0 0 0 0 0 0 0	0 1 2 1 0 1 0 1 0 1 0 1 0 1 0 1 0 0 1 7 1 Fou 8	0 0 1 0 0 0 0 0 0 0 0 0 0 0 0 0 0 0 0 0	34 26 30 16 30 19 3 1 -3 -3 -3 -4 32 IONE	2 ^{nc}	3PT% FT% d FG% 3PT% FT% M FG% 3PT% FT%	9-19 8-11 10-26 2-11 11-18 27-56 11-30 19-29	47.4% 72.7% 38.5% 18.2% 61.1% 48.2% 36.7% 65.5%

			NE	BR	AS	KA	81	I, F	LC	DR	210	٥A	A	8	M	5	4					
k	44.					F		Baski da A 23 Pinn Nebrasi	&M acle Ba	at N	ebr	ask Linco	a					000			Game I Atten	Time: 7:01 Duration: 2 dance: 13,7
lorid	ia A&M - 54		R	ecord: 0	-2													Unicia	IS: H	aul Szelc, Ed	win Youn	g, iony Me
				FG	3P			bour		Fou		TΡ	AS	то	ST	Blo	CKS BA	+/-		Shootir st FG%	9-31	eriod 29.0%
	Name Keith Lamar	F	Min 22:51	M-A 2-8	M-A 0-1			2	3	••	FD	-			-	BS	BA	10	1	3PT%	2.9	29.0%
	Shannon Gran		22:51	2-8	0-1	1-2	1	2	3	3 5	2	5 4	2	1	1	0	0	-18 -10		FT%	5-6	83.3%
2	Jordan Chatm		19:46	0-3	0-0	0-0	0	0	0		0	4	0	3	2	0	1	- 10	2	nd FG%	11-35	31.4%
	Hantz Louis-Je			3-7	1-3	1-2	0	5	5		2	8	0	0	1	2	2	-21	ŕ	3PT%	2-11	18.2%
	K'Jei Parker	sune G	36:54	5-20	1-5	2-2	1	5	6	1	2	13	3	2	0	2	2	-21		FT%	5-11	45.5%
	Roderick Coffe		20:38	0-6	0-4	2-2	1	5	2	1	3	2	2	1	0	0	1	-25	G	M FG%	20-66	30.3%
			20:36	3-7	0-4	2-4	3	1	4	2	3	2	2	2		1	1	-4	1	3PT%	4-20	20.0%
	Ja'Derryus Ea Chase Barrs	umon	18:21	0-1	0-0	1-2	3	1	4	2	3	8	1	2	1	1	1	-15	1	FT%	10-17	58.8%
												3		0			-			Dead E	Ball Rebo	unds: 3, 0
	Miles Hall Morrell Schran		13:40	1-3 4-7	0-0	1-2 0-1	0	3	3		1	3	1		1	0	0	-14				
-			22:05		2-4		1	-	-	-			1	2		0	-	-8				
	Richard Mathe	WS	01:52	0-1	0-1	0-0	0	0	0	0	0	0	0	0	0	0	0	-3				
Tean							1	1	2			0		1								
Tota	als			20-66	4-20	10-17	11	24	35	26	17	54	10	14	8	3	5	-27				
													Т	echr	nical	Fou	ls: N	IONE				
lebra	aska - 81		R	ecord: 2	-0 3P	FT		ebou		F - 1			-		-			-		Shootir		and and
NO.	Name		Min	M-A	M-A	M-A		DOU		For PF		TΡ	AS	то	ST	BS	BA	+/-	1	st FG%	14-33	42.4%
51	Rienk Mast	F	27:21	6-14	2-5	6-6	5	11	16	2	4	20	2	2	0	0	0	26		3PT%	6-14	42.9%
53	Josiah Allick	F	28:38	1-3	0-0	3-4	3	2	5	1	4	5	0	2	0	1	0	27		FT%	7-10	70%
0	C.J. Wilcher	G	19:51	2-6	1-4	1-2	0	1	1	4	1	6	2	0	0	1	1	19	2	nd FG%	9-23	39.1%
3	Brice Williams	G	22:19	3-9	2-4	7-7	2	4	6	3	4	15	2	1	0	1	1	20		3PT%	4-14	28.6%
10	Jamarques La	wrence G	24:40	2-6	0-3	1-2	0	5	5		1									FT%	18-26	69.2%
	Sam Hoiberg		22:37	1-3						1	1	5	4	4	3	0	0	10				03.270
	Jarron Colema				1-3	0-0	1	2	3	1	1	5 3	4	4	3 4	0	0	10 14	G	M FG%	23-56	41.1%
		an	17:54	1-3	1-3	0-0	1 0	-	-			-			-	-	-		G	3PT%	10-28	41.1% 35.7%
9	Eli Rice	an	17:54 22:18					2	3	1	2	3	1	2	4	0	0	14	G	3PT% FT%	10-28 25-36	41.1% 35.7% 69.4%
9 11		in		1-3	1-3	1-3	0	2	3 3	1 0	2	3 4	1	2	4	0	0	14 11	G	3PT% FT%	10-28 25-36	41.1% 35.7% 69.4%
9 11 21	Matar Diop		22:18	1-3 4-9	1-3 3-6	1-3 5-8	0	2 3 4	3 3 4	1 0 1	2 3 5	3 4 16	1 3 0	2 3 0	4 0 0	0 1 0	0 0 1	14 11 11	G	3PT% FT%	10-28 25-36	41.1% 35.7% 69.4%
9 11 21 31	Matar Diop		22:18 05:17	1-3 4-9 0-0	1-3 3-6 0-0	1-3 5-8 0-0	000000000000000000000000000000000000000	2 3 4 1	3 3 4 1	1 0 1 4	2 3 5 0	3 4 16 0	1 3 0 0	2 3 0 3	4 0 0	0 1 0 1	0 0 1 0	14 11 11 -6	G	3PT% FT%	10-28 25-36	41.1% 35.7% 69.4%
9 11 21 31 24	Matar Diop Cale Jacobser Jeff Grace		22:18 05:17 05:05	1-3 4-9 0-0 1-1	1-3 3-6 0-0 0-0	1-3 5-8 0-0 1-2	000000000000000000000000000000000000000	2 3 4 1 0	3 3 4 1 0	1 0 1 4 0	2 3 5 0	3 4 16 0 3	1 3 0 0	2 3 0 3 1	4 0 0 0	0 1 0 1 0	0 0 1 0 0	14 11 11 -6 0	G	3PT% FT%	10-28 25-36	41.1% 35.7% 69.4%
9 11 21 31 24 35	Matar Diop Cale Jacobser Jeff Grace Henry Burt		22:18 05:17 05:05 02:20	1-3 4-9 0-0 1-1 1-1	1-3 3-6 0-0 0-0 0-0	1-3 5-8 0-0 1-2 0-0	0 0 0 0	2 3 4 1 0 0	3 3 4 1 0	1 0 1 4 0 0	2 3 5 0 1 0	3 4 16 0 3 2	1 3 0 0 1 0	2 3 0 3 1 0	4 0 0 0 0 0	0 1 0 1 0 0 0	0 0 1 0 0 0	14 11 11 -6 0 1	G	3PT% FT%	10-28 25-36	41.1% 35.7% 69.4%
9 11 21 31 24 35 Tean	Matar Diop Cale Jacobser Jeff Grace Henry Burt n		22:18 05:17 05:05 02:20	1-3 4-9 0-0 1-1 1-1	1-3 3-6 0-0 0-0 0-0 0-0	1-3 5-8 0-0 1-2 0-0 0-2	0 0 0 1 0 4	2 3 4 1 0 0 1 5	3 3 4 1 0 1 1 9	1 0 1 4 0 0 0	2 3 5 0 1 0 1	3 4 16 0 3 2 2 0	1 3 0 1 0 0	2 3 0 3 1 0 0	4 0 0 0 0 0	0 1 0 1 0 0 0 0	0 0 1 0 0 0 0	14 11 11 -6 0 1	G	3PT% FT%	10-28 25-36	41.1% 35.7% 69.4%
9 11 21 31 24 35	Matar Diop Cale Jacobser Jeff Grace Henry Burt n		22:18 05:17 05:05 02:20	1-3 4-9 0-0 1-1 1-1 1-1	1-3 3-6 0-0 0-0 0-0 0-0	1-3 5-8 0-0 1-2 0-0	0 0 0 1 0 4	2 3 4 1 0 0 1	3 3 4 1 0 1 1	1 0 1 4 0 0	2 3 5 0 1 0 1	3 4 16 0 3 2 2	1 3 0 1 0 0 1 0 0	2 3 0 3 1 0 0 0 0	4 0 0 0 0 0 0 7	0 1 0 1 0 0 0 5	0 0 1 0 0 0 0 3	14 11 11 -6 0 1 2	G	3PT% FT%	10-28 25-36	41.1% 35.7% 69.4%
9 11 21 31 24 35 Tean	Matar Diop Cale Jacobser Jeff Grace Henry Burt n		22:18 05:17 05:05 02:20 01:40	1-3 4-9 0-0 1-1 1-1 1-1	1-3 3-6 0-0 0-0 0-0 0-0 10-28	1-3 5-8 0-0 1-2 0-0 0-2 25-36	0 0 0 1 0 4 16	2 3 4 1 0 0 1 5 39	3 3 4 1 0 1 1 9 55	1 0 1 4 0 0 0 17	2 3 5 0 1 0 1 26	3 4 16 0 3 2 2 0 81	1 3 0 1 0 1 0 1 5 T	2 3 0 3 1 0 0 0 18	4 0 0 0 0 0 0 7	0 1 0 1 0 0 0 5 Fou	0 0 1 0 0 0 0 3 Is: N	14 11 11 -6 0 1 2 27 IONE	G	3PT% FT%	10-28 25-36	41.1% 35.7% 69.4%
9 11 21 24 35 Tean Tota	Matar Diop Cale Jacobser Jeff Grace Henry Burt n	FAMU	22:18 05:17 05:05 02:20 01:40	1-3 4-9 0-0 1-1 1-1 1-1 23-56	1-3 3-6 0-0 0-0 0-0 10-28	1-3 5-8 0-0 1-2 0-0 0-2	0 0 0 1 0 4 16	2 3 4 1 0 0 1 5 39	3 3 4 1 0 1 1 9	1 0 1 4 0 0 0 17	2 3 5 0 1 0 1 26	3 4 16 0 3 2 2 0 81	1 3 0 1 0 1 0 1 5 T	2 3 0 3 1 0 0 0 18 chr	4 0 0 0 0 0 7 nical	0 1 0 1 0 0 5 Fou	0 0 1 0 0 0 0 3 is: N	14 11 11 -6 0 1 2 27 IONE	G	3PT% FT%	10-28 25-36	41.1% 35.7% 69.4%
9 11 21 31 24 35 Tean Tota	Matar Diop Cale Jacobser Jeff Grace Henry Burt m als gest lead	FAMU 1 (1 st 15:38)	22:18 05:17 05:05 02:20 01:40 N 29 (2 ^r	1-3 4-9 0-0 1-1 1-1 1-1 23-56	1-3 3-6 0-0 0-0 0-0 10-28	1-3 5-8 0-0 1-2 0-0 0-2 25-36	0 0 0 1 0 4 16	2 3 4 1 0 0 1 5 39	3 3 4 1 0 1 1 9 55	1 0 1 4 0 0 0 17	2 3 5 0 1 0 1 26 EB	3 4 16 0 3 2 2 0 81	1 3 0 1 0 1 0 15 Te	2 3 0 3 1 0 0 0 18 echr	4 0 0 0 0 0 0 0 0 0 0 0 0 0 0 0 0 0 0 0	0 1 0 1 0 0 0 5 Fou iod \$ 2nd	0 0 1 0 0 0 0 3 is: N Scor	14 11 -6 0 1 2 27 IONE ing	G	3PT% FT%	10-28 25-36	41.1% 35.7% 69.4%
9 11 21 31 24 35 Tean Tota Bigg	Matar Diop Cale Jacobser Jeff Grace Henry Burt m als gest lead	FAMU 1 (1 st 15:38) 5 (2 nd 10:54)	22:18 05:17 05:05 02:20 01:40 N 29 (2 ^r	1-3 4-9 0-0 1-1 1-1 1-1 23-56 EB id 12:39	1-3 3-6 0-0 0-0 0-0 10-28	1-3 5-8 0-0 1-2 0-0 0-2 25-36	0 0 0 1 0 4 16	2 3 4 1 0 0 1 5 39	3 3 4 1 0 1 1 9 55	1 0 1 4 0 0 0 0 17 17 17	2 3 5 0 1 0 1 26 EB	3 4 16 0 3 2 2 0 81	1 3 0 1 0 1 0 1 5 T	2 3 0 3 1 0 0 0 18 echr	4 0 0 0 0 0 7 nical	0 1 0 1 0 0 5 Fou	0 0 1 0 0 0 0 3 is: N Scor	14 11 11 -6 0 1 2 27 IONE	G	3PT% FT%	10-28 25-36	41.1% 35.7% 69.4%
9 11 21 31 24 35 Tean Tota Bigg Best	Matar Diop Cale Jacobser Jeff Grace Henry Burt m als gest lead t Scoring Run	FAMU 1 (1 st 15:38) 5 (2 nd 10:54)	22:18 05:17 05:05 02:20 01:40 N 29 (2 ^r 12 (1 ^s	1-3 4-9 0-0 1-1 1-1 1-1 23-56 EB id 12:39	1-3 3-6 0-0 0-0 0-0 0-0 10-28 10-28	1-3 5-8 0-0 1-2 0-0 0-2 25-36	0 0 0 1 0 4 16 7 8	2 3 4 1 0 0 1 5 39	3 3 4 1 0 1 1 9 55 FAML 9 26	1 0 1 4 0 0 0 0 17 17 17	2 3 5 0 1 0 1 26 EB 1 44 8	3 4 16 0 3 2 2 0 81	1 3 0 1 0 1 0 15 Te	2 3 0 3 1 0 0 18 echr 1 U	4 0 0 0 0 0 0 0 0 0 0 0 0 0 0 0 0 0 0 0	0 1 0 1 0 0 0 5 Fou iod \$ 2nd	0 0 1 0 0 0 0 0 3 is: N Scor	14 11 -6 0 1 2 27 IONE ing	G	3PT% FT%	10-28 25-36	41.1% 35.7%

				NE	B	-	fficial Ba Ric	isketba I er at	II Box Sc Nebra	ore - F ska	inal	25	U						Game	Time: 7:05 Duration: 1: dance: 13.4
C	44					1			Bank Are a vs. Ride		oln								Allen	uance. 13,4
														c	Afficials	s:Keiti	n Kimbl	e, Amy Bo	onner, Mar	ques Pettigre
Rider	- 50		R	ecord: 1	-2 3P	FT	Daha	unds	Fouls		-		_	Blo			_	Cheet	ng By P	ariad
NO	Name		Min	M-A	M-A	M-A		R TOT	PEF		AS	то	ST	BS	BA	+/-	₁st	FG%	11-30	36.7%
	JT Langston Jr	r. F	23:50	1-4	0-1	1-2	1 3	4	1 1	3	0	0	2	3	0	-8	Ľ.	3PT%	5-15	33.3%
	Tarig Ingraham		33:30	1-6	0-0	2-2	1 7		3 1	4	2	0	3	1	0	-10		FT%	2-3	66.7%
	Allen Powell	G	35:16	2-13	1-8	0-0	0 2	2	2 1	5	3	0	2	0	0	-8	2 ^{nc}	FG%	6-26	23.1%
	Corev McKeith		34:19	6-14	2-6	4-5	0 5	5	1 2		2	4	0	1	0	-14		3PT%	1-10	10.0%
35	T.J. Weeks Jr.	G	28:56	2-9	1-5	1-1	1 4	5	4 1	6	0	1	2	0	0	-12		FT%	8-9	88.9%
5	Mervin James		19:44	4-7	2-3	0-0	2 3	5	5 1	10	1	2	1	0	0	-8	GN	IFG%	17-56	30.4%
0	DJ Dudley		14:41	1-3	0-2	2-2	0 3	3	0 1	4	0	2	0	0	0	-1		3PT%	6-25	24.0%
31	Tyriek Weeks		01:52	0-0	0-0	0-0	0 0	0	0 0	0	0	0	0	0	0	-4		FT%	10-12	83.3%
23	Anthony McCal	dl	07:52	0-0	0-0	0-0	1 0	1	2 1	0	0	2	0	0	0	-5		Dead	Ball Reb	ounds: 1, 0
Tean	n						1 0	1		0		0								
Tota	ls			17-56	6-25	10-12	7 2	7 34	18 9	50	8	11	10	5	0	-14				
									Те	chni	cal F	ouls	: Jan	nes :	2 nd 1					
lebra	nska - 64		R	ecord: 3							cal F	ouls	: Jan							
				FG	3P	FT		ounds	Foul	Ъ			: Jan	Blo	ocks		Г		ng By P	
NO.	Name		Min	FG M-A	3P M-A	M-A	ORD	R TOT	Foul: PF FE	ς ΤΡ	AS	то	ST	Blo	BA	13:21 +/-	1 st	FG%	12-31	38.7%
NO . 51	Name Rienk Mast	F	Min 27:48	FG M-A 4-12	3P M-A 0-4	M-A 4-5	0R D	к тот 1 13	Fouls PF FE	5 TP	AS 2	TO 1	ST 0	Blc BS 0	BA 1	+/- 8	1 st	FG% 3PT%	12-31 7-18	38.7% 38.9%
NO. 51 53	Name Rienk Mast Josiah Allick	F	Min 27:48 30:18	FG M-A 4-12 3-3	3P M-A 0-4 0-0	M-A 4-5 4-6	OR D	к тот 1 13 6	Fouls PF FL 0 4 1 6	5 TP	AS 2 0	TO 1 3	ST 0	Blc BS 0	BA 1 0	3:21 +/- 8 14	Ĺ	FG% 3PT% FT%	12-31 7-18 7-9	38.7% 38.9% 77.8%
NO. 51 53 3	Name Rienk Mast Josiah Allick Brice Williams	F	Min 27:48 30:18 28:01	FG M-A 4-12 3-3 1-6	3P M-A 0-4 0-0 1-3	M-A 4-5 4-6 4-5	OR D	tor 1 13 6 8	Foul: PF FE 0 4 1 6 1 3	5 TP 12 10 7	AS 2 0 3	TO 1 3 1	ST 0 1	Blc BS 0 0 0	BA 1 0 0	*/- 8 14 12	Ĺ	FG% 3PT% FT% FG%	12-31 7-18 7-9 7-26	38.7% 38.9% 77.8% 26.9%
NO. 51 53 3 10	Name Rienk Mast Josiah Allick Brice Williams Jamarques Lar	F G wrence G	Min 27:48 30:18 28:01 24:48	FG M-A 4-12 3-3 1-6 0-5	3P M-A 0-4 0-0 1-3 0-2	M-A 4-5 4-6 4-5 0-0	OR D 2 1 4 2 0 8 0 3	tor 1 13 6 8 3	Fouls PF FE 0 4 1 6 1 3 2 0	TP 12 10 7 0	AS 2 0 3 2	TO 1 3 1 1	ST 0 1 2	Blc BS 0 0 0 0	BA 1 0 0 2	*/- 8 14 12 18	Ĺ	FG% 3PT% FT%	12-31 7-18 7-9	38.7% 38.9% 77.8%
NO. 51 53 3 10 30	Name Rienk Mast Josiah Allick Brice Williams Jamarques Lan Keisei Tomina	F G wrence G	Min 27:48 30:18 28:01 24:48 22:07	FG M-A 4-12 3-3 1-6 0-5 3-13	3P M-A 0-4 0-0 1-3 0-2 3-11	M-A 4-5 4-6 4-5 0-0 0-0	OR D 2 1 4 2 0 8 0 3 0 1	tor 1 13 6 8 3 1	Foul: PF FL 0 4 1 6 1 3 2 0 0 0	5 TP 12 10 7 0 9	AS 2 0 3 2 1	TO 1 3 1 1 0	ST 0 1 2 0	Blc BS 0 0 0 0 0 0	BA 1 0 0 2 1	3:21 +/- 8 14 12 18 8	2 ^{nc}	FG% 3PT% FT% FG% 3PT% FT%	12-31 7-18 7-9 7-26 2-14	38.7% 38.9% 77.8% 26.9% 14.3% 76.9%
NO. 51 53 3 10 30 0	Name Rienk Mast Josiah Allick Brice Williams Jamarques Lan Keisei Tominan C.J. Wilcher	F G wrence G	Min 27:48 30:18 28:01 24:48 22:07 22:51	FG M-A 4-12 3-3 1-6 0-5 3-13 4-8	3P M-A 0-4 0-0 1-3 0-2 3-11 3-5	M-A 4-5 4-6 4-5 0-0 0-0 2-2	OR D 2 1 4 2 0 8 0 3 0 1 4 1	TOT 1 13 6 8 3 1 5	Foul: PF FI 0 4 1 6 1 3 2 0 0 0 2 2	TP 12 10 7 0 9 13	AS 2 0 3 2 1 1	TO 1 3 1 1 0 3	ST 0 1 2 0 0	Blc BS 0 0 0 0 0 0	BA 1 0 0 2 1 0	*/- 8 14 12 18 8 13	2 ^{nc}	FG% 3PT% FT% FG% 3PT%	12-31 7-18 7-9 7-26 2-14 10-13	38.7% 38.9% 77.8% 26.9% 14.3%
NO. 51 53 3 10 30 0 1	Name Rienk Mast Josiah Allick Brice Williams Jamarques Lan Keisei Tominan C.J. Wilcher Sam Hoiberg	F G wrence G ga G	Min 27:48 30:18 28:01 24:48 22:07 22:51 22:04	FG M-A 4-12 3-3 1-6 0-5 3-13 4-8 2-4	3P M-A 0-4 1-3 0-2 3-11 3-5 1-3	M-A 4-5 4-6 4-5 0-0 0-0 2-2 2-2	OR D 2 1 4 2 0 8 0 3 0 1 4 1 2 2	R TOT 1 13 6 8 3 1 5 4	Foul: PF FL 0 4 1 6 1 3 2 0 0 0 2 2 2 0	TP 12 10 7 0 9 13 7	AS 2 0 3 2 1 1 1	TO 1 3 1 1 0 3 1	ST 0 1 2 0 0 0	Blc BS 0 0 0 0 0 0 0 0	0 0 0 0 0 0 0 0 0 0 0 0 0 0 0 0 0 0 0	13:21 +/- 8 14 12 18 8 13 0	2 ^{nc}	FG% 3PT% FT% FG% 3PT% FT%	12-31 7-18 7-9 7-26 2-14 10-13 19-57	38.7% 38.9% 77.8% 26.9% 14.3% 76.9% 33.3%
NO. 51 53 3 10 30 0 1 9	Name Rienk Mast Josiah Allick Brice Williams Jamarques Lar Keisei Tominar C.J. Wilcher Sam Hoiberg Jarron Colema	F G wrence G ga G	Min 27:48 30:18 28:01 24:48 22:07 22:51 22:04 18:46	FG M-A 4-12 3-3 1-6 0-5 3-13 4-8 2-4 1-5	3P M-A 0-4 0-0 1-3 0-2 3-11 3-5 1-3 0-3	M-A 4-5 4-6 4-5 0-0 0-0 2-2 2-2 2-2 1-2	OR D 2 1 4 2 0 8 0 3 0 1 4 1 2 2 0 3 0 1 4 1 2 2 0 3	R TOT 1 13 6 8 3 1 5 4 3	Foul: PF FL 0 4 1 6 1 3 2 0 0 0 2 2 2 0 1 2	TP 12 10 7 0 9 13 7 3	AS 2 0 3 2 1 1 1 2	TO 1 3 1 1 0 3 1 0	ST 0 1 2 0 0 0 0	Blc BS 0 0 0 0 0 0 0 0 0 0	00000000000000000000000000000000000000	*/- 8 14 12 18 8 13 0 -4	2 ^{nc}	FG% 3PT% FT% 3PT% FT% FG% 3PT% FT%	12-31 7-18 7-9 7-26 2-14 10-13 19-57 9-32 17-22	38.7% 38.9% 77.8% 26.9% 14.3% 76.9% 33.3% 28.1%
NO. 51 53 3 10 30 0 1 9 11	Name Rienk Mast Josiah Allick Brice Williams Jamarques La Keisei Tominaț C.J. Wilcher Sam Hoiberg Jarron Colema Eli Rice	F G wrence G ga G	Min 27:48 30:18 28:01 24:48 22:07 22:51 22:04	FG M-A 4-12 3-3 1-6 0-5 3-13 4-8 2-4	3P M-A 0-4 1-3 0-2 3-11 3-5 1-3	M-A 4-5 4-6 4-5 0-0 0-0 2-2 2-2	OR D 2 1 4 2 0 8 0 3 0 1 4 1 2 2 0 3 0 3 0 3 0 3 0 3	R TOT 1 13 6 8 3 1 5 4 3 0	Foul: PF FL 0 4 1 6 1 3 2 0 0 0 2 2 2 0	TP 12 10 7 0 9 13 7 3 3 3	AS 2 0 3 2 1 1 1	TO 1 3 1 1 0 3 1 0 0	ST 0 1 2 0 0 0	Blc BS 0 0 0 0 0 0 0 0	0 0 0 0 0 0 0 0 0 0 0 0 0 0 0 0 0 0 0	13:21 +/- 8 14 12 18 8 13 0	2 ^{nc}	FG% 3PT% FT% 3PT% FT% FG% 3PT% FT%	12-31 7-18 7-9 7-26 2-14 10-13 19-57 9-32 17-22	38.7% 38.9% 77.8% 26.9% 14.3% 76.9% 33.3% 28.1% 77.3%
NO. 51 53 3 10 30 0 1 9 11 Tean	Name Rienk Mast Josiah Allick Brice Williams Jamarques La Keisei Tomina C.J. Wilcher Sam Hoiberg Jarron Colema Eli Rice n	F G wrence G ga G	Min 27:48 30:18 28:01 24:48 22:07 22:51 22:04 18:46	FG M-A 4-12 3-3 1-6 0-5 3-13 4-8 2-4 1-5 1-1	3P M-A 0-4 0-0 1-3 0-2 3-11 3-5 1-3 0-3 1-1	M-A 4-5 4-6 4-5 0-0 0-0 2-2 2-2 2-2 1-2 0-0	OR DI 2 1 4 2 0 8 0 3 0 1 4 1 2 2 0 3 0 1 4 1 2 2 0 3 0 0 2 2	R TOT 1 13 6 8 3 1 5 4 3 0 4 4 3 0 4	Fouls PF FL 0 4 1 6 1 3 2 0 0 0 2 2 2 0 1 2 2 0 1 2 2 0 1 2 2 0 1 2	 TP 12 10 7 9 13 7 3 3 0 	AS 2 0 3 2 1 1 1 2 1	TO 1 3 1 1 0 3 1 0 0 0	ST 0 1 2 0 0 0 0 0 0 0	Bic BS 0 0 0 0 0 0 0 0 0 0 0	BA 1 0 2 1 0 0 1 0 1 0	+/- 8 14 12 18 8 13 0 -4 1	2 ^{nc}	FG% 3PT% FT% 3PT% FT% FG% 3PT% FT%	12-31 7-18 7-9 7-26 2-14 10-13 19-57 9-32 17-22	38.7% 38.9% 77.8% 26.9% 14.3% 76.9% 33.3% 28.1% 77.3%
NO. 51 53 3 10 30 0 1 9 11	Name Rienk Mast Josiah Allick Brice Williams Jamarques La Keisei Tomina C.J. Wilcher Sam Hoiberg Jarron Colema Eli Rice n	F G wrence G ga G	Min 27:48 30:18 28:01 24:48 22:07 22:51 22:04 18:46	FG M-A 4-12 3-3 1-6 0-5 3-13 4-8 2-4 1-5	3P M-A 0-4 0-0 1-3 0-2 3-11 3-5 1-3 0-3 1-1	M-A 4-5 4-6 4-5 0-0 0-0 2-2 2-2 2-2 1-2	OR D 2 1 4 2 0 8 0 3 0 1 4 1 2 2 0 3 0 3 0 3 0 3 0 3	R TOT 1 13 6 8 3 1 5 4 3 0 4 4 3 0 4	Foul: PF FL 0 4 1 6 1 3 2 0 0 0 2 2 2 0 1 2	 TP 12 10 7 9 13 7 3 3 0 	AS 2 0 3 2 1 1 1 1 2 1 1 1 3	TO 1 3 1 1 0 3 1 0 0 1 11 11	ST 0 1 2 0 0 0 0 0 0 0 3	Bic BS 0 0 0 0 0 0 0 0 0 0	bcks BA 1 0 2 1 0 0 1 0 1 0 5	+/- 8 14 12 18 8 13 0 -4 1 1	2 ^{nc}	FG% 3PT% FT% 3PT% FT% FG% 3PT% FT%	12-31 7-18 7-9 7-26 2-14 10-13 19-57 9-32 17-22	38.7% 38.9% 77.8% 26.9% 14.3% 76.9% 33.3% 28.1% 77.3%
NO. 51 53 3 10 30 0 1 9 11 Tean	Name Rienk Mast Josiah Allick Brice Williams Jamarques La Keisei Tomina C.J. Wilcher Sam Hoiberg Jarron Colema Eli Rice n	G Wrence G ga G	Min 27:48 30:18 28:01 24:48 22:07 22:51 22:04 18:46 03:17	FG M-A 4-12 3-3 1-6 0-5 3-13 4-8 2-4 1-5 1-1 19-57	3P M-A 0-4 0-0 1-3 0-2 3-11 3-5 1-3 0-3 1-1 9-32	M-A 4-5 4-6 4-5 0-0 0-0 2-2 2-2 1-2 0-0 17-22	OR DI 2 1 4 2 0 8 0 3 0 1 4 1 2 2 0 3 0 0 2 2 14 3	R TOT 1 13 6 8 3 1 5 4 3 0 4 3 47	Foul: PF Ff 0 4 1 6 1 3 2 0 0 2 2 0 1 2 0 0 2 2 0 0 1 2 0 0 1 2 0 0 9 17	 TP 12 10 7 9 13 7 3 3 0 	AS 2 0 3 2 1 1 1 1 2 1 1 1 3	TO 1 3 1 1 0 3 1 0 0 0	ST 0 1 2 0 0 0 0 0 0 0 3	Bic BS 0 0 0 0 0 0 0 0 0 0	bcks BA 1 0 2 1 0 0 1 0 1 0 5	+/- 8 14 12 18 8 13 0 -4 1 1	2 ^{nc}	FG% 3PT% FT% 3PT% FT% FG% 3PT% FT%	12-31 7-18 7-9 7-26 2-14 10-13 19-57 9-32 17-22	38.7% 38.9% 77.8% 26.9% 14.3% 76.9% 33.3% 28.1% 77.3%
NO. 51 53 3 10 30 0 1 9 11 Tean Tota	Name Rienk Mast Josiah Allick Brice Williams Jamarques La Keisei Tomina, C.J. Wilcher Sam Hoiberg Jarron Colema Eli Rice n Is	G wrence G ga G an RID	Min 27:48 30:18 28:01 24:48 22:07 22:51 22:04 18:46 03:17	FG M-A 4-12 3-3 1-6 0-5 3-13 4-8 2-4 1-5 1-1 19-57 B	3P M-A 0-4 0-0 1-3 0-2 3-11 3-5 1-3 0-3 1-1 9-32 Po	M-A 4-5 4-6 4-5 0-0 0-0 2-2 2-2 1-2 0-0 17-22 ints from	OR D 2 1 4 2 0 8 0 3 0 1 4 1 2 2 0 3 0 0 2 2 14 3 m	R TOT 1 13 6 8 3 1 5 4 3 4 3 4 7 RID	Foul: PF FC 0 4 1 6 1 3 2 0 0 0 2 2 2 0 1 2 0 0 1 2 0 0 1 2 0 0 1 2 0 0 1 8 NEB	 TP 12 10 7 0 9 13 7 3 3 0 7 64 	AS 2 0 3 2 1 1 1 2 1 1 1 3 T	TO 1 3 1 1 0 3 1 0 0 1 11 11	ST 0 1 2 0 0 0 0 0 0 0 0 0 0 0 0 0	Bic BS 0 0 0 0 0 0 0 0 0 Four	BA 1 0 2 1 0 0 1 0 5 N	*/- 8 14 12 18 8 13 0 -4 1 14 ONE	2 ^{nc}	FG% 3PT% FT% 3PT% FT% FG% 3PT% FT%	12-31 7-18 7-9 7-26 2-14 10-13 19-57 9-32 17-22	38.7% 38.9% 77.8% 26.9% 14.3% 76.9% 33.3% 28.1% 77.3%
NO. 51 53 3 10 30 0 1 9 11 Tean Tota Bigg	Name Rienk Mast Josiah Allick Brice Williams Jamarques La Kelsei Tomina, C.J. Wilcher Sam Hoiberg Jarron Colema Eli Rice n Is sest lead	RID 0 (1 st 20:00)	Min 27:48 30:18 28:01 24:48 22:07 22:51 22:04 18:46 03:17 NI 18 (2 1	FG M-A 4-12 3-3 1-6 0-5 3-13 4-8 2-4 1-5 1-1 19-57 B B	3P M-A 0-4 0-0 1-3 0-2 3-11 3-5 1-3 0-3 1-1 9-32 Po Tu	M-A 4-5 4-6 4-5 0-0 0-0 2-2 2-2 1-2 0-0 17-22 ints from	OR D 2 1 4 2 0 8 0 3 0 1 4 1 2 2 0 3 0 0 2 2 14 3 m	R TOT 1 13 6 8 3 1 5 4 3 4 3 4 3 47 RID 4	Foul: PF FC 0 4 1 6 1 3 2 0 0 0 2 2 2 0 1 2 0 0 9 17 NEB 9	 TP 12 10 7 0 9 13 7 3 3 0 7 64 	AS 2 0 3 2 1 1 1 2 1 1 1 3 T	TO 1 3 1 1 0 0 1 1 11 rechr	ST 0 1 2 0 0 0 0 0 0 0 0 0 0 0 0 0	Blc BS 0 0 0 0 0 0 0 0 Four d Sc	BA 1 0 2 1 0 0 1 0 5 N	*/- 8 14 12 18 8 13 0 -4 1 14 ONE	2 ^{nc}	FG% 3PT% FT% 3PT% FT% FG% 3PT% FT%	12-31 7-18 7-9 7-26 2-14 10-13 19-57 9-32 17-22	38.7% 38.9% 77.8% 26.9% 14.3% 76.9% 33.3% 28.1% 77.3%
NO. 51 53 3 10 30 0 1 9 11 Tean Tota Bigg Best	Name Rienk Mast Josiah Allick Brice Williams Keisei Tomina C.J. Wilcher Sam Holber Jarron Colema Eli Rice n n est lead Scoring Run	RID 0 (1 st 20:00) 8 (2 nd 10:41)	Min 27:48 30:18 28:01 24:48 22:07 22:51 22:04 18:46 03:17 18:(2 ^r 17:(2 ^r	FG M-A 4-12 3-3 1-6 0-5 3-13 4-8 2-4 1-5 1-1 19-57 B B	3P M-A 0-4 0-0 1-3 0-2 3-11 3-5 1-3 0-3 1-1 9-32 Po Tu Pai	M-A 4-5 4-6 4-5 0-0 0-0 2-2 2-2 1-2 0-0 17-22 17-22	OR D 2 1 4 2 0 8 0 3 0 1 4 1 2 2 0 3 0 0 2 2 14 3 m s	TOT 1 13 6 8 3 1 5 4 3 0 4 3 0 4 3 47 RID 4 16 16	Foul: PF FL 0 4 1 6 1 3 2 0 0 0 2 2 2 0 1 2 0 0 9 17 NEB 9 18	 TP 12 10 7 9 13 7 3 3 0 7 64 	AS 2 0 3 2 1 1 1 2 1 1 1 3 T	TO 1 3 1 1 0 3 1 0 0 1 1 1 1 echr by Pe	ST 0 1 2 0 0 0 0 0 0 3 iical	Blc BS 0 0 0 0 0 0 0 0 0 0 0 0 0	000 ks BA 1 0 2 1 0 0 1 0 1 0 5 s: N oring	*/- 8 14 12 18 8 13 0 -4 1 14 ONE	2 ^{nc}	FG% 3PT% FT% 3PT% FT% FG% 3PT% FT%	12-31 7-18 7-9 7-26 2-14 10-13 19-57 9-32 17-22	38.7% 38.9% 77.8% 26.9% 14.3% 76.9% 33.3% 28.1% 77.3%
NO. 51 53 3 10 30 0 1 9 11 Tean Tota Bigg Best Lead	Name Rienk Mast Josiah Allick Brice Williams Jamarques La Keisei Tomina, C.J. Wilcher Sam Hoiberg Jarron Colema Eli Rice n Is Section 2000 Is Scoring Run I Changes	RID 0 (1 st 20:00) 8 (2 nd 10:41)	Min 27:48 30:18 28:01 24:48 22:07 22:51 22:04 18:46 03:17 NI 18 (2 ^r) 17 (2 ^r)	FG M-A 4-12 3-3 1-6 0-5 3-13 4-8 2-4 1-5 1-1 19-57 B B	3P M-A 0-4 0-0 1-3 0-2 3-11 3-5 1-3 0-3 1-1 9-32 Po Tu Pai Se	M-A 4-5 4-6 4-5 0-0 2-2 2-2 1-2 0-0 17-22 17-22	OR D 2 1 4 2 0 8 0 3 0 1 4 1 2 2 0 3 0 0 2 2 14 3 m s thance	R TOT 1 13 2 6 3 1 5 2 4 3 3 47 RID 4 16 10	Fouls PF FL 0 4 1 6 1 3 2 0 0 0 2 2 0 0 1 2 0 0 2 2 0 0 1 2 9 1 9 1 13 1	 TP 12 10 7 9 13 7 3 3 0 7 64 	AS 2 0 3 2 1 1 1 1 1 1 1 1 1 1 1 1 1	TO 1 3 1 0 3 1 0 0 1 11 11 echr by Pe	ST 0 1 2 0 0 0 0 0 0 0 0 0 0 0 0 0 0 0 0 0	Blc BS 0 0 0 0 0 0 0 0 0 0 0 0 0	BA 1 0 2 1 0 2 1 0 1 0 1 0 1 0 1 0 1 0 1 0 1 0 1 0 1 0 1 0 5 alls: N oring TOT	*/- 8 14 12 18 8 13 0 -4 1 14 ONE	2 ^{nc}	FG% 3PT% FT% 3PT% FT% FG% 3PT% FT%	12-31 7-18 7-9 7-26 2-14 10-13 19-57 9-32 17-22	38.7% 38.9% 77.8% 26.9% 14.3% 76.9% 33.3% 28.1% 77.3%
NO. 51 53 3 10 30 0 1 9 11 Tean Tota Bigg Best Leac Time	Name Rienk Mast Josiah Allick Brice Williams Keisei Tomina C.J. Wilcher Sam Holber Jarron Colema Eli Rice n n est lead Scoring Run	RID 0 (1 st 20:00) 8 (2 nd 10:41)	Min 27:48 30:18 28:01 24:48 22:07 22:51 18:46 03:17 NI 18:(2 ^r 17:(2 ^r) 2	FG M-A 4-12 3-3 1-6 0-5 3-13 4-8 2-4 1-5 1-1 19-57 B B	3P M-A 0-4 0-0 1-3 0-2 3-11 3-5 1-3 0-3 1-1 9-32 9-32 Po Tu Pai Se Fas	M-A 4-5 4-6 4-5 0-0 0-0 2-2 2-2 1-2 0-0 17-22 17-22	OR D 2 1 4 2 0 8 0 3 0 1 4 1 2 2 0 3 0 0 2 2 14 3 m s thance	TOT 1 13 6 8 3 1 5 4 3 0 4 3 0 4 3 47 RID 4 16 16	Foul: PF FL 0 4 1 6 1 3 2 0 0 0 2 2 2 0 1 2 0 0 9 17 NEB 9 18	 TP 12 10 7 9 13 7 3 0 7 64 	AS 2 0 3 2 1 1 1 1 1 1 1 1 1 1 1 1 1	TO 1 3 1 0 3 1 0 0 1 11 11 echr by Pe	ST 0 1 2 0 0 0 0 0 0 0 0 0 0 0 0 0 0 0 0 0	Blc BS 0 0 0 0 0 0 0 0 0 0 0 0 0 0 0 0 0 0	BA 1 0 2 1 0 2 1 0 1 0 1 0 1 0 1 0 1 0 1 0 1 0 1 0 1 0 1 0 5 alls: N oring TOT	*/- 8 14 12 18 8 13 0 -4 1 14 ONE	2 ^{nc}	FG% 3PT% FT% 3PT% FT% FG% 3PT% FT%	12-31 7-18 7-9 7-26 2-14 10-13 19-57 9-32 17-22	38.7% 38.9% 77.8% 26.9% 14.3% 76.9% 33.3% 28.1% 77.3%

		_	NE	BR/	AS	KA	84	4,	ST	0	N	Y	BI	RC	00	K	63	5				_
NC	14.					s	Ston	y B 23 Pr	sketbal Irool Inacle I Iska vs.	at Bank	Net Arena	oras a, Linc	ka				0	fficial	s: Kelly	Pfeifer, Ta	Game Atten	Time: 7:01 PM Duration: 1:50 dance: 13,614
Stony	Brook - 63		R	cord: 1	-3																	
				FG	3P	FT	Rel	bou	nds	Fo	uls	TP	AS	то	ST	Blo	cks	+/-	1 🗆	Shooti	ng By P	eriod
NO.	Name		Min	M-A	M-A	M-A	OR	DR	TOT	PF	FD	IP	AS	10	51	BS	BA	T /-	1 ^s	t FG%	10-31	32.3%
4	Chris Maidoh	F	21:12	4-5	0-0	1-1	3	5	8	3	2	9	2	0	1	1	0	1	11	3PT%	3-17	17.6%
5	Aaron Clarke	G	32:37	3-11	1-7	0-2		5	5	0	3	7	2	1	1	0	0	-15		FT%	5-6	83.3%
13	Dean Noll	G	29:01	6-14	2-5	0-0		2	3	4	3	14	0	1	3	0	0	-15	2 ⁿ	d FG%	15-35	42.9%
21	Andre Snoddy	G	25:06	1-4	0-1	2-3	0	3	3	2	2	4	0	1	0	0	0	-23		3PT%	4-13	30.8%
24	Jared Frey	G	28:02	6-14	3-8	0-0	0	0	0	1	1	15	1	0	3	0	0	-14		FT%	1-4	25%
3	Toby Onyekor	wu	27:50	3-11	1-7	0-0	0	1	1	1	0	7	1	1	2	0	0	-14	G	M FG% 3PT%	25-66 7-30	37.9%
32	Keenan Fitzm	orris	23:05	1-3	0-2	3-4	3	3	6	3	2	5	0	2	0	1	0	-26		3PT% FT%	7-30 6-10	23.3% 60.0%
1	Sabry Philip		07:46	0-1	0-0	0-0	1	0	1	2	0	0	0	1	0	0	0	-5				
11	Ra'Sean Fred	erick	01:47	0-1	0-0	0-0	0	0	0	0	0	0	0	0	0	0	0	2		Dead	Ball Reb	ounds: 3, 0
23	Kaiden Space		01:47	1-1	0-0	0-0	0	0	0	0	0	2	0	0	0	0	0	2				
34	Rocco Murato	ri	01:47	0-1	0-0	0-0	0	0	0	1	0	0	0	0	0	0	1	2				
Tean	n						1	0	1			0		2								
Tota	ls			25-66	7-30	6-10	9	19	28	17	13	63	6	9	10	2	1	-21	1			
													Т	ech	nical	Fou	ls: N	ONE				
Nebra	ıska - 84		R	cord: 4	-0																	
				FG	3P	FT	Re	bou	unds	Fo	uls	ΤР	AS	то	ST	Blo	icks	+/-			ng By P	eriod
NO.	Name		Min	M-A	M-A	M-A	OR	DR	TOT	PF	FD	IP	AS	10	51	BS	BA	Ŧ/-	1 ^s	t FG%	14-31	45.2%
51	Rienk Mast	F	27:33	5-8	2-4	2-2	1	7	8	2	1	14	5	2	0	0	0	17	11	3PT%	3-17	17.6%
53	Josiah Allick	F	24:16	0-5	0-2	0-0	4	3	7	1	4	0	1	0	0	0	2	18		FT%	5-9	55.6%
3	Brice Williams	G	23:26	6-9	2-3	3-4	2	7	9	3	3	17	4	3	0	0	0	14	2 ⁿ	d FG%	19-29	65.5%
10	Jamarques La	wrence G	27:26	4-8	0-2	0-0	1	4	5	3	0	8	4	3	0	0	0	31		3PT%	5-9	55.6%
30	Keisei Tomina	ga G	25:49	7-11	2-6	0-3	0	3	3	0	4	16	2	2	2	0	0	29		FT%	5-8	62.5%
4	Juwan Gary		23:18	8-11	2-4	1-4	2	5	7	0	3	19	0	0	0	0	0	16	G	IFG%	33-60	55.0%
0	C.J. Wilcher		14:23	1-3	0-2	0-0	0	0	0	0	0	2	0	0	1	0	0	-7		3PT% FT%	8-26 10-17	30.8% 58.8%
1	Sam Hoiberg		12:40	1-2	0-1	0-0	0	0	0	3	0	2	1	1	0	0	0	3				
9	Jarron Colema	an	10:47	1-2	0-1	2-2	0	1	1	1	1	4	2	2	0	0	0	-8		Dead	Ball Reb	ounds: 3, 0
11	Eli Rice		04:08	0-1	0-1	0-0	0	0	0	0	0	0	0	0	0	1	0	-2				
21	Matar Diop		01:47	0-0	0-0	2-2	0	1	1	0	1	2	0	1	0	0	0	-2				
24	Jeff Grace		01:47	0-0	0-0	0-0	0	0	0	0	0	0	0	0	0	0	0	-2				
31	Cale Jacobser	n	01:47	0-0	0-0	0-0	0	0	0	0	0	0	0	0	0	0	0	-2				
35	Henry Burt		00:53	0-0	0-0	0-0	0	1	1	0	0	0	0	0	0	0	0	0				
Tean	n						2	1	3			0		0								
Tota	ls			33-60	8-26	10-17	12	33	45	13	17	84	19	14	3	1	2	21	1			
													Т	ech	nical	Fou	ls: N	ONE				
		SBS	N	в							_	_						-				
Bigg	est lead	2 (1 st 17:59)	23 (2 ⁿ	d 4. 47)		ints fro			SBS	NE	в	Per	riod	by P				9				
		= ((-	,		rnover	S	_	19	7				1st	2n	d '	тот					
	Scoring Run	8 (2 ^{nu} 12:03)	8 (2 ^{no}	19:47)	Pai				18	42	-	61	BS	28	35	. Г	63					
II oor																						
	l Changes		4			cond C		ce	9	12						-						
Time	I Changes Is Tied with Lead		4 3 34		Fas	cond C st Brea nch		ce	9 0 14	12		N	EB	36	48		84	-				

2023-24 BOXSCORES

NEBRASKA 84, OREGON STATE 63

NC	AA,						Ore	egoi 23 Se	n St	. at I Penta	Nel igon,	ore - oras Sioux stball	ka				Offici	als:Ki	ally Pfeiffer, Rot	Game E Atten	Time: 3:00 FM Juration: 1:56 Idance: 2,938 In, Nate Harris
Oreg	on St 63		R	ecord:		_	_			-			_	_				_			
				FG	3P	FT			Inds			ΤР	AS	то	ST	Blo		+/-		ng By P	
NO.	Name		Min	M-A	M-A	M-A		DR			FD					BS	BA		1 st FG%	9-30	30.0%
34	Tyler Bilodeau		32:53	4-10	0-2	7-7	0	7	7	4	4	15	1	2	1	1	1	-18	3PT%	1-12 5-5	8.3% 100%
15	Chol Marial	С	05:35	0-1	0-1	0-0	0	1	1	1	0	0	0	0	0	0	0	-4	FT%		
0	Jordan Pope	G	35:41	8-12	3-5	6-6	2	1	3	1	5	25	3	3	0	0	1	-21	2 nd FG%	10-24	41.7%
1	Christian Wrig	ht G	19:40	2-5	1-2	1-2	0	1	1	3	2	6	2	2	0	0	0	-4	3PT%	5-10 14-16	50.0% 87.5%
4	Dexter Akanno) G	14:42	0-7	0-4	0-0	0	1	1	2	2	0	0	0	1	0	1	-15	FT%	14-16	
24	KC lbekwe		10:34	1-4	0-0	0-0	4	1	5	1	1	2	0	0	0	1	0	-22	GMFG% 3PT%	19-54 6-22	35.2% 27.3%
5	Justin Rocheli	n	13:25	2-8	2-6	2-2	2	1	3	5	1	8	0	0	1	0	0	2	SP1%	19-22	27.3%
11	DaJohn Craig		17:37	1-3	0-1	1-2	0	2	2	2	1	3	2	1	0	0	0	-18			unds: 0. 1
22	Thomas Ndon	9	11:02	0-0	0-0	0-0	0	1	1	2	2	0	1	0	1	0	0	10	Dead E	sali Rebo	unds: 0, 1
12	Michael Rataj		09:39	0-3	0-1	0-0	1	1	2	0	0	0	1	0	0	1	0	-4			
3	Gavin Marrs		12:51	1-1	0-0	0-0	0	1	1	1	0	2	0	1	0	0	0	-3			
2	Josiah Lake II		13:31	0-0	0-0	2-2	0	1	1	1	1	2	1	0	0	0	0	1			
14	Jayden Steven	ıs	02:50	0-0	0-0	0-0	0	1	1	0	0	0	0	0	0	0	0	-9			
Tea	n						0	2	2			0		0							
Tota	als			19-54	6-22	19-21	9	22	31	23	19	63	11	9	4	3	3	-21			
													Te	chn	ical	Fou	s: N	ONE			
Nehr	aska - 84		R	ecord:	5.0																
				FG	3P	FT	Re	bou	Inds	Fo	uls					Blo	ocks		Shooti	ng By P	eriod
NO.	Name		Min	M-A	M-A	M-A	OR	DR	TOT	PF	FD	TP	AS	то	ST	BS	BA	+/-	1st FG%	16-36	44.4%
51	Rienk Mast	F	28:53	5-12	0-2	5-6	6	7	13	2	5	15	2	0	0	0	0	22	3PT%	5-15	33.3%
53	Josiah Allick	F	24:59	2-6	0-0	4-6	2	2	4	3	5	8	0	1	2	0	1	17	FT%	7-13	53.8%
3	Brice Williams	G	28:21	9-17	3-7	4-4	3	0	3	0	4	25	2	0	2	1	1	25	2nd FG%	14-29	48.3%
10	Jamarques La	wrence G	22:45	1-3	0-0	1-1	0	5	5	2	1	3	3	0	0	0	0	14	3PT%	3-9	33.3%
30	Keisei Tomina		25:09	3-6	2-3	0-0	0	2	2	2	0	8	2	2	2	0	0	19	FT%	9-13	69.2%
4	Juwan Garv		20:58	5-10	1-4	1-2	4	6	10	3	2	12	2	2	1	2	1	7	GMFG%	30-65	46.2%
0	C.J. Wilcher		12:44	1-2	1-2	0-0	0	0	0	0	1	3	1	0	0	0	0	0	3PT%	8-24	33.3%
1	Sam Hoiberg		11:48	2-4	1-3	0-1	0	0	0	3	1	5	0	1	0	0	0	6	FT%	16-26	61.5%
9	Jarron Colema	an	14:50	0-2	0-2	1-2	0	2	2	1	2	1	3	0	1	0	0	10	Dead E	all Rebo	unds: 5, 1
11	Eli Rice		02:25	0-1	0-1	0-0	0	0	0	1	0	0	0	0	0	0	0	-3			
21	Matar Diop		02:25	1-1	0-0	0-2	0	2	2	0	1	2	1	0	0	0	0	-3			
31	Cale Jacobser	n	02.25	1-1	0-0	0-2	0	0	0	2	1	2	0	0	0	0	0	-3			
24	Jeff Grace		01:09	0-0	0-0	0-0	0	0	0	0	0	0	0	0	0	0	0	-3			
35	Henry Burt		01:09	0-0	0-0	0-0	0	0	0	0	0	0	0	0	0	0	0	-3			
Tea			01.00	00	00	00	2	1	3	Ŭ		0	Ŭ	0	Ŭ	v	-	I v			
Tota				30-65	8-24	16-26	17	27	44	10	23	84	16	6	8	3	3	21			
100	113			00-00	0-24	10-20	17	21		13	20	04		-		-	-	ONE			
			_		_								Te	crin	icai	rou	IS: N	UNE			
_		OSU		NEB		Points	fro	m	(osu	N	EB	Pe	erioc	d bv	Peri	od S	Scori	na		
Bigg	jest lead	6 (1 st 18:12	2) 31 (2	2 nd 14:	06)	Turno	ver	s		5	1	4	-		1	_	2nd	TC			
Bes	t Scoring Run	7 (2 nd 11:15	5) 20 (1 st 3:2	1)	Paint	-			16	-	38	\vdash		-	-			-		
Lea	d Changes		1		-	Secon	nd C	han	ice	6	-	22	0	DSU	2	4	39	63	3		
	es Tied		0			Fast B				5	-	21	\vdash		+	+			-		
	e with Lead	06:21		33:14	-	Bench				17		25	N	NEB	4	4	40	84	4		
1.011	- mui Load	00.21	1	JJ. 14		Jene	•			17	14	J			_			I			

							monu	Duanc		0x 50	ore - F	mai								Game Ti	
								ques												Game Du	ince: 14.4
м	24.4					1	1/22/	23 Pinn				oln								Attende	
	a a							Nebras	ka vs.	Duques	sne				-						
	esne - 79			cord: 4-											01	ficials	: Hob H	uenemar	I, WIH	loward, Le	wis Garri
Juque	esne - 79		ne	FG	-2 3P	FT	Re	boun	de F	ouls	1				Blo	rks		S	hooti	ng By Pe	ariod
NO.	Name		Min	M-A	M-A	M-A		DR T		F FD	TP	AS	то	ST	BS	BA	+/-		G%	14-33	42.49
5	Halil Barre	F	21:54	1-3	0-0	0-0	1	2	3 2	2 0	2	0	0	0	3	0	-11	3	PT%	4-15	26.79
23	Andrei Savras	sov F	14:05	1-3	1-2	0-0	0	3	3 2	2 1	3	0	1	0	0	0	-18	F	Т%	7-8	87.5
1	Jimmy Clark	III G	24:44	5-13	1-5	4-4	1	3	4 5	5 2	15	2	1	0	0	0	-8	2nd Fi	G%	14-30	46.7
3	Dae Dae Gra		38:04	7-16	1-8	9-9	1	2	3 1	6	24	3	0	0	0	0	-7	- 3	PT%	4-14	28.6
32	Kareem Rozie	er G	30:10	6-10	4-8	0-0	1	0	1 4	1 0	16	1	1	1	0	1	-7	F	Т%	8-9	88.9
33	Hassan Dram	ne	14:22	0-5	0-2	0-0	2	4	6 2	2 1	0	1	0	0	0	1	-4	GM F	G%	28-63	44.49
34	Fousseyni Dr	ame	29:33	5-7	1-2	1-2	2	6	8 1	1	12	0	2	0	0	0	-2	3	РТ%	8-29	27.69
2	David Dixon		11:48	3-3	0-0	1-2	4	2	6 5	5 1	7	0	0	0	1	0	14	F	Г%	15-17	88.25
55	Kailon Nicholl	s	06:10	0-1	0-0	0-0	0	1	1 1	1	0	0	0	0	0	0	0		Dead	Ball Rebo	unds: 1
7	Jakub Necas		09:10	0-2	0-2	0-0	1	0	1 1	0	0	1	1	0	0	0	-7				
Tean	n						1	0	1		0		0								
	lo.			28-63	8-29	15-17	14	23 3	37 2	4 13	79	8	6	1	4	2	-10				
Tota Nebra	ns Iska - 89		Re	cord: 6-	-0			Tech	nical	Fou	ls:Cl	ark II	I 2 nd	2:10		n 2 nd					
Nebra	iska - 89			cord: 6- FG	-0 3P	FT	Re	Tech	nical	Fou	Is:Cl	ark II	I 2 nd		Blo	n 2 nd	¹ 0:17			ng By Pe	
NO.	nska - 89 Name		Min	Cord: 6- FG M-A	-0 3P M-A	FT M-A	Re	Tech boun	ds F	Fouls	Is:Cl	AS	то	ST	Blo	n 2 nd cks BA	¹ 0:17 +/-	1 st F	G%	13-28	46.4
NO.	Name Rienk Mast	F	Min 30:39	FG M-A 2-6	0 3P M-A 0-2	FT M-A 6-6	Re OR 2	Tech boun DR 1	ds F ot F	Fouls	IS:Cl	AS 3	TO 2	ST	Blo BS	n 2 nd cks BA 0	+/- -5	1 ^{st Fi} 31	G% PT%	13-28 4-13	46.49 30.89
NO. 51	Name Rienk Mast Josiah Allick	F	Min 30:39 22:57	Cord: 6- FG M-A 2-6 3-5	0 3P M-A 0-2 1-1	FT M-A 6-6 5-7	Re or 2	Tech boun DR 1 4 5	ds F ot F 6 3 7 (Fouls	Is:Cl	AS 3 5	TO 2 0	ST 0	Blo BS 1	n 2 nd cks BA 0 1	+/- -5 14	1 st Fi 3i F	G% PT% T%	13-28 4-13 7-9	46.4 30.8 77.8
NO. 51 53 3	Name Rienk Mast Josiah Allick Brice Williams	F s G	Min 30:39 22:57 30:06	cord: 6- FG M-A 2-6 3-5 3-6	0 3P M-A 0-2 1-1 1-3	FT M-A 6-6 5-7 4-4	Re or 2 2 0	Tech boun DR 1 4 5 1	ds F or F 6 3 7 0	Fouls Fouls F FD 3 3 0 6 3 4	Is:Cl	AS 3 5 1	TO 2 0 0	ST 0 0	Blo BS 1 0 0	n 2 nd BA 0 1 0	+/- -5 14 0	1 st F 31 F 2 nd F	G% PT% T% G%	13-28 4-13 7-9 13-25	46.49 30.89 77.89 52.09
NO. 51 53 3 10	Name Rienk Mast Josiah Allick Brice Williams Jamarques Li	F S G awrence G	Min 30:39 22:57 30:06 26:22	FG M-A 2-6 3-5 3-6 2-4	0 3P M-A 0-2 1-1 1-3 2-4	FT M-A 6-6 5-7 4-4 0-0	Re oR 2 2 0 0	Tech boun DR 1 4 5 1 2	ds F ot F 6 3 7 0 1 3	Fouls Fouls F FD 3 3 0 6 3 4 1 0	Is:Cli TP 10 12 11 6	AS 3 5 1 3	TO 2 0 0 0	ST 0 0 0	Blc BS 1 0 0 0	n 2 nd BA 0 1 0 0	+/- -5 14 0 -2	1 st F ¹ 31 F ² 2 nd F ¹ 31	G% PT% T% G% PT%	13-28 4-13 7-9 13-25 5-11	46.49 30.89 77.89 52.09 45.59
NO. 51 53 3 10 30	Name Rienk Mast Josiah Allick Brice Williams Jamarques La Keisei Tomina	F S G awrence G	Min 30:39 22:57 30:06 26:22 23:15	cord: 6- FG M-A 2-6 3-5 3-6 2-4 6-12	0 3P M-A 0-2 1-1 1-3 2-4 2-7	FT M-A 6-6 5-7 4-4 0-0 9-10	Re or 2 2 0 0 0	Tech boun DR 1 4 5 1 2 2	ds F or F 6 3 7 1 2	Fouls Fouls F FD 3 3 0 6 3 4 1 0 1 6	IS:Cli TP 10 12 11 6 23	AS 3 5 1 3 0	TO 2 0 0 0 0	ST 0 0 0 0 0	Blo BS 1 0 0 0 0	n 2 nd BA 0 1 0 0 0	+/- -5 14 0 -2 -3	1 st F ¹ 31 F ² 2 nd F ¹ 31 F ²	G% PT% T% G% PT% T%	13-28 4-13 7-9 13-25 5-11 21-22	46.49 30.89 77.89 52.09 45.59 95.59
NO. 51 53 3 10 30 0	Name Rienk Mast Josiah Allick Brice Williams Jamarques La Keisei Tomina C.J. Wilcher	F S G awrence G	Min 30:39 22:57 30:06 26:22 23:15 16:17	cord: 6- FG M-A 2-6 3-5 3-6 2-4 6-12 1-2	0 3P M-A 0-2 1-1 1-3 2-4 2-7 0-1	FT M-A 6-6 5-7 4-4 0-0 9-10 0-0	Re oR 2 2 0 0 0 0	Tech boun DR 1 4 5 1 2 2 2	ds F or F 6 3 7 0 1 3 2 2	Fouls Fouls Fouls F FD 3 3 0 6 3 4 1 0 1 6 1 1	10 10 12 11 6 23 2	AS 3 5 1 3 0 1	TO 2 0 0 0 0 0 0	ST 0 0 0 0 0 1	Blc BS 1 0 0 0 0 0	m 2 nd BA 0 1 0 0 0 0 0	+/- -5 14 0 -2 -3 14	1 st F ¹ 31 F ² 2 nd F ¹ 31 F ¹ GM F ¹	G% PT% F% G% PT% F% G%	13-28 4-13 7-9 13-25 5-11 21-22 26-53	46.49 30.89 77.89 52.09 45.59 95.59 49.19
NO. 51 53 3 10 30 0 1	Name Name Rienk Mast Josiah Allick Brice Williams Jamarques La Keisei Tomicher Sam Hoiberg	F S G awrence G	Min 30:39 22:57 30:06 26:22 23:15 16:17 14:43	Cord: 6- FG M-A 2-6 3-5 3-6 2-4 6-12 1-2 1-3	0 3P M-A 0-2 1-1 1-3 2-4 2-7 0-1 1-1	FT M-A 6-6 5-7 4-4 0-0 9-10 0-0 0-0 0-0	Re 0R 2 2 0 0 0 0 0 0	Tech boun DR 1 4 5 1 2 2 2 0	ds F or F 6 3 7 0 1 3 2 2 2 2 0 0	Fouls Fouls FFD 3 3 0 6 3 4 1 0 1 6 1 1 0 0	IS:Cli TP 10 12 11 6 23 2 3	AS 3 5 1 3 0 1 0	TO 2 0 0 0 0 0 0 0	ST 0 0 0 0 0 1 0	Blc BS 1 0 0 0 0 0 1	n 2 nd BA 0 1 0 0 0 0 2	+/- -5 14 0 -2 -3 14 10	1 st Fi 31 F [*] 2 nd Fi 31 F [*] GM Fi 31	G% PT% T% G% PT% G% PT%	13-28 4-13 7-9 13-25 5-11 21-22 26-53 9-24	46.4 30.8 77.8 52.0 45.5 95.5 49.1 37.5
NO. 51 53 3 10 30 0 1 4	Name Name Rienk Mast Josiah Allick Brice Williams Jamarques La Keisei Tomina C.J. Wilcher Sam Holberg Juwan Gary	F S G awrence G aga G	Min 30:39 22:57 30:06 26:22 23:15 16:17 14:43 22:03	Cord: 6- FG M-A 2-6 3-5 3-6 2-4 6-12 1-2 1-3 7-10	0 3P M-A 0-2 1-1 1-3 2-4 2-7 0-1 1-1 2-4	FT M-A 6-6 5-7 4-4 0-0 9-10 0-0 0-0 0-0 4-4	Re or 2 2 0 0 0 0 0 0 2	Tech boun DR 1 4 5 1 2 2 2	ds F or F 6 3 7 1 1 3 2 2 2 2 2 0 0 0 5 3	Fouls Fouls Fouls FFD 3 3 3 3 0 6 3 4 1 0 1 6 1 1 0 0 3 2	IS:Cl TP 10 12 11 6 23 2 3 20	AS 3 5 1 3 0 1	TO 2 0 0 0 0 0 0 0 0	ST 0 0 0 0 0 1 0 0	Blc BS 1 0 0 0 0 0 1 0	m 2 nd BA 0 1 0 0 0 0 0	+/- -5 14 0 -2 -3 14 10 10	1 st F 31 2 nd F 31 F GM F 31 F	G% PT% F% G% PT% G% PT% F%	13-28 4-13 7-9 13-25 5-11 21-22 26-53 9-24 28-31	46.4' 30.8' 77.8' 52.0' 45.5' 95.5' 49.1' 37.5' 90.3'
NO. 51 53 3 10 30 0 1 4 9	Name Name Nienk Mast Josiah Allick Brice Williams Jamarques La Keisei Tomina C.J. Wilcher Sam Holberg Juwan Gary Jarron Colem	F S G awrence G aga G	Min 30:39 22:57 30:06 26:22 23:15 16:17 14:43	Cord: 6- FG M-A 2-6 3-5 3-6 2-4 6-12 1-2 1-3	0 3P M-A 0-2 1-1 1-3 2-4 2-7 0-1 1-1	FT M-A 6-6 5-7 4-4 0-0 9-10 0-0 0-0 0-0	Re 0R 2 2 0 0 0 0 0 0	Tech boun DR 1 4 5 1 2 2 2 0 3	ds F or F 6 3 7 1 1 3 2 2 2 0 0 0 5 3	Fouls Fouls F FD 3 3 0 6 3 4 1 0 1 6 1 1 0 0 3 2	IS:Cli TP 10 12 11 6 23 2 3	AS 3 5 1 3 0 1 0 1	TO 2 0 0 0 0 0 0 0	ST 0 0 0 0 0 1 0	Blc BS 1 0 0 0 0 0 1	m 2 nd BA 0 1 0 0 0 0 2 0	+/- -5 14 0 -2 -3 14 10	1 st F 31 2 nd F 31 F GM F 31 F	G% PT% F% G% PT% G% PT% F%	13-28 4-13 7-9 13-25 5-11 21-22 26-53 9-24	46.4' 30.8' 77.8' 52.0' 45.5' 95.5' 49.1' 37.5' 90.3'
NO. 51 53 3 10 30 0 1 4 9 Tean	Iska - 89 Name Rienk Mast Josiah Allick Brice Williams Jamarques La Keisei Tomina C.J. Wilcher Sam Hoiberg Juwan Gary Jarron Colem n	F S G awrence G aga G	Min 30:39 22:57 30:06 26:22 23:15 16:17 14:43 22:03	cord: 6- FG M-A 2-6 3-5 3-6 2-4 6-12 1-2 1-3 7-10 1-5	0 3P M-A 0-2 1-1 1-3 2-4 2-7 0-1 1-1 2-4 0-1	FT M-A 6-6 5-7 4-4 0-0 9-10 0-0 9-10 0-0 0-0 4-4 0-0	Re or 2 2 0 0 0 0 0 0 2 1	Tech boun DR 1 4 5 1 2 2 2 0 3 1 2 2 0 3 1 2	ds F or F 6 3 7 1 2 2 0 0 5 3 2 2 2 3 2 3 2 3 2 3 2 3 2 3 2 3 2 3 2 3 2 3 2 3	Fouls Fouls F FD 3 3 3 0 6 3 4 1 0 1 6 1 1 0 0 3 2 1 1	Is:Cli TP 10 12 11 6 23 2 3 20 2 0	AS 3 5 1 3 0 1 0 1 4	TO 2 0 0 0 0 0 0 0 0 0 0 0 0	ST 0 0 0 0 0 1 0 0 0 0 0	Blo BS 1 0 0 0 0 0 1 0 0	n 2 ^{nc} ks BA 0 1 0 0 0 0 2 0 1	+/- -5 14 0 -2 -3 14 10 10 12	1 st F 31 2 nd F 31 F GM F 31 F	G% PT% F% G% PT% G% PT% F%	13-28 4-13 7-9 13-25 5-11 21-22 26-53 9-24 28-31	46.4' 30.8' 77.8' 52.0' 45.5' 95.5' 49.1' 37.5' 90.3'
NO. 51 53 3 10 30 0 1 4 9	Iska - 89 Name Rienk Mast Josiah Allick Brice Williams Jamarques La Keisei Tomina C.J. Wilcher Sam Hoiberg Juwan Gary Jarron Colem n	F S G awrence G aga G	Min 30:39 22:57 30:06 26:22 23:15 16:17 14:43 22:03	Cord: 6- FG M-A 2-6 3-5 3-6 2-4 6-12 1-2 1-3 7-10	0 3P M-A 0-2 1-1 1-3 2-4 2-7 0-1 1-1 2-4 0-1	FT M-A 6-6 5-7 4-4 0-0 9-10 0-0 0-0 0-0 4-4	Re or 2 2 0 0 0 0 0 0 2 1	Tech boun DR 1 4 5 1 2 2 2 0 3 1 2 2 0 3 1 2	ds F or F 6 3 7 1 2 2 0 0 5 3 2 2 2 3 2 3 2 3 2 3 2 3 2 3 2 3 2 3 2 3 2 3 2 3	Fouls Fouls Fouls FFD 3 3 3 3 0 6 3 4 1 0 1 6 1 1 0 0 3 2	Is:Cli TP 10 12 11 6 23 2 3 20 2 0	AS 3 5 1 3 0 1 0 1 4 18	TO 2 0 0 0 0 0 0 0 0 0 0 0 0 2	ST 0 0 0 0 0 1 0 0 0 0 0 1 1 0 0 0	Blo BS 1 0 0 0 0 0 1 0 0 1 2	n 2 ^{nc} ks BA 0 1 0 0 0 0 2 0 1 4	+/- -5 14 0 -2 -3 14 10 10 12	1 st F 31 2 nd F 31 F GM F 31 F	G% PT% F% G% PT% G% PT% F%	13-28 4-13 7-9 13-25 5-11 21-22 26-53 9-24 28-31	46.49 30.89 77.89 52.09 45.59 95.59 49.19 37.59 90.39
NO. 51 53 3 10 30 0 1 4 9 Tean	Iska - 89 Name Rienk Mast Josiah Allick Brice Williams Jamarques La Keisei Tomina C.J. Wilcher Sam Hoiberg Juwan Gary Jarron Colem n	s G awrence G aga G an	Min 30:39 22:57 30:06 26:22 23:15 16:17 14:43 22:03 13:38	cord: 6- FG 3-5 3-6 2-4 6-12 1-2 1-3 7-10 1-5 26-53	0 3P M-A 0-2 1-1 1-3 2-4 2-7 0-1 1-1 2-4 0-1	FT M-A 6-6 5-7 4-4 0-0 9-10 0-0 9-10 0-0 0-0 4-4 0-0	Re or 2 2 0 0 0 0 0 0 2 1	Tech boun DR 1 4 5 1 2 2 2 0 3 1 2 2 0 3 1 2	ds F or F 6 3 7 1 2 2 0 0 5 3 2 2 2 3 2 3 2 3 2 3 2 3 2 3 2 3 2 3 2 3 2 3 2 3	Fouls Fouls F FD 3 3 3 0 6 3 4 1 0 1 6 1 1 0 0 3 2 1 1	Is:Cli TP 10 12 11 6 23 2 3 20 2 0	AS 3 5 1 3 0 1 0 1 4 18	TO 2 0 0 0 0 0 0 0 0 0 0 0 0 2	ST 0 0 0 0 0 1 0 0 0 0 0 1 1 0 0 0	Blo BS 1 0 0 0 0 0 1 0 0 1 2	n 2 ^{nc} ks BA 0 1 0 0 0 0 2 0 1 4	+/- -5 14 0 -2 -3 14 10 10 12	1 st F 31 2 nd F 31 F GM F 31 F	G% PT% F% G% PT% G% PT% F%	13-28 4-13 7-9 13-25 5-11 21-22 26-53 9-24 28-31	46.49 30.89 77.89 52.09 45.59 95.59 49.19 37.59 90.39
NO. 51 53 3 10 30 0 1 4 9 9 Tean Tota	Name Rienk Mast Josiah Allick Brice Williams Jamarques Li Keisei Tomina C.J. Wilcher Sam Hoiberg Juwan Gary Jarron Colem n Is	an DUQ	Min 30:39 22:57 30:06 26:22 23:15 16:17 14:43 22:03 13:38	Cord: 6- FG M-A 2-6 3-5 3-6 2-4 6-12 1-2 1-3 7-10 1-5 26-53 B	0 3P M-A 0-2 1-1 1-3 2-4 2-7 0-1 1-1 2-4 0-1 9-24	FT M-A 6-6 5-7 4-4 0-0 9-10 0-0 9-10 0-0 0-0 4-4 0-0	Re or 2 2 0 0 0 0 0 0 2 1 1 0 7	Tech boun DR 1 4 5 1 2 2 2 0 3 1 2 2 0 3 1 2	ds F ot F 6 : 7 1 1 : 2 2 2 2 2 2 2 2 2 2 2 2 2 2 2 2 2 2 2	Fouls Fouls F FD 3 3 3 0 6 3 4 1 0 1 6 1 1 0 0 3 2 1 1 3 23	Is:Cli TP 10 12 11 6 23 2 3 20 2 0	AS 3 5 1 3 0 1 0 1 4 18 Te	TO 2 0 0 0 0 0 0 0 0 2 chn	ST 0 0 0 0 1 0 0 0 0 1 0 0 0 1 1 ical	Blo BS 1 0 0 0 0 0 1 0 0 0 2 Foul	n 2 ^{nc} base BA 0 1 0 0 0 0 1 0 0 1 0 0 1 0 0 1 0 0 0 1 0 0 0 1 0 0 0 1 0 0 0 1 0 0 0 0 0 0 0 0 0 0 0 0 0	+/- -5 14 0 -2 -3 14 10 10 12	1 st F 31 2 nd F 31 F GM F 31 F	G% PT% F% G% PT% G% PT% F%	13-28 4-13 7-9 13-25 5-11 21-22 26-53 9-24 28-31	46.49 30.89 77.89 52.09 45.59 95.59 49.19 37.59 90.39
NO. 51 53 3 10 30 0 1 4 9 Tean Tota Bigg	Name Rienk Mast Josiah Allick Brice Willams Jamarques Li Keisei Tomini C.J. Wilcher Sam Holberg Juwan Gary Juron Colem n Is est lead	an bUQ 6 (1 st 12:37)	Min 30:39 22:57 30:06 26:22 23:15 16:17 14:43 22:03 13:38 NEI 17 (2 nd	Cord: 6- FG M-A 2-6 3-5 3-6 2-4 6-12 1-2 1-3 7-10 1-5 26-53 8 6:57)	0 3P M-A 0-2 1-1 1-3 2-4 2-7 0-1 1-1 2-4 0-1 9-24 Point	FT M-A 6-6 5-7 4-4 0-0 9-10 0-0 0-0 4-4 0-0 28-31	Re or 2 2 0 0 0 0 0 0 2 1 1 0 7	Tech boun DR 1 4 5 1 2 2 2 0 3 1 2 2 2 0 3 1 2 2 2 2	ds F ot F 6 : 7 1 1 : 2 2 2 2 2 2 2 2 2 2 2 2 2 2 2 2 2 2 2	Fouls Fouls F FD 3 3 3 0 6 3 4 1 0 1 6 1 1 0 0 3 2 1 1 3 23	Is:Cli TP 10 12 11 6 23 2 3 20 2 0 0 89	AS 3 5 1 3 0 1 0 1 4 18 Te	TO 2 0 0 0 0 0 0 0 0 0 2 echn	ST 0 0 0 0 1 0 0 0 0 1 0 0 0 1 1 ical	Blo BS 1 0 0 0 0 0 1 0 0 0 2 Foul	n 2 ^{nc} cks BA 0 1 0 0 0 0 1 4 s::N	+/- -5 14 0 -2 -3 14 10 10 12	1 st F 31 2 nd F 31 F GM F 31 F	G% PT% F% G% PT% G% PT% F%	13-28 4-13 7-9 13-25 5-11 21-22 26-53 9-24 28-31	46.49 30.89 77.89 52.09 45.59 95.59 49.19 37.59 90.39
NO. 51 53 3 10 30 0 1 4 9 Tean Tota Bigg Best	Iska - 89 Name Rienk Mast Josiah Allick Brice Williams Jamarques Li Keisel Tominia C.J. Wilcher Sam Holberg Jarron Colem n Is Is Scoring Run	s G awrence G aga G an 6 (1 st 12:37) 10(2 nd 4:31)	Min 30:39 22:57 30:06 26:22 23:15 16:17 14:43 22:03 13:38 NEI 17 (2 nd 13(2 nd	Cord: 6- FG M-A 2-6 3-5 3-6 2-4 6-12 1-2 1-3 7-10 1-5 26-53 8 6:57)	0 3P M-A 0-2 1-1 1-3 2-4 2-7 0-1 1-1 2-4 0-1 9-24 Point Turn Paint	FT M-A 6-6 5-7 4-4 0-0 9-10 0-0 0-0 4-4 0-0 28-31 28-31	Re OR 2 2 0 0 0 0 2 1 0 7	Tech bound DB 1 4 5 1 2 2 2 0 3 1 2 22 0 3 1 2 22 0 3 1 2 22 0 3 1 2 22 2 0 3 1 2 22 2 3 3 3 4	ds F F or F F F 6 : 7 1 1 1 : 2 2 2 0 0 0 5 : 2 2 : 2 : 2 : 2 2 : <td:< td=""> : : :</td:<>	Fouls Fouls FF FD 3 3 3 3 0 6 3 4 1 0 1 6 1 1 0 0 3 2 1 1 3 23 8 P	Is:Cl TP 10 12 11 6 23 2 3 20 2 0 0 89	AS 3 5 1 3 0 1 0 1 4 18 Te 18 18 18	TO 2 0 0 0 0 0 0 0 0 0 0 0 0 2 0 0 0 2 0 0 0 1 2 0 0 0 1 2 0 0 0 0	ST 0 0 0 0 1 0 0 0 0 1 0 0 0 0 1 1 ical	Blo BS 1 0 0 0 0 0 1 0 0 1 0 0 2 Foul TO	n 2 ^{nc} BA 0 1 0 0 0 0 2 0 1 4 (s::N 1 5	+/- -5 14 0 -2 -3 14 10 10 12	1 st F 31 2 nd F 31 F GM F 31 F	G% PT% F% G% PT% G% PT% F%	13-28 4-13 7-9 13-25 5-11 21-22 26-53 9-24 28-31	46.49 30.89 77.89 52.09 45.59 95.59 49.19 37.59 90.39
NO. 51 53 3 10 30 0 1 4 9 Tean Tota Bigg Best Lead	Name Name Rienk Mast Joslah Allick Brice Willame Jamarques Li Ketseit Toming CJ. Wilcher Sam Hobberg Jarron Colem n Is Secting Run I Changes	an DUQ 6 (1 st 12:37) 10(2 nd 4:31)	Min 30:39 22:57 30:06 26:22 23:15 16:17 14:43 22:03 13:38 NEI 17 (2 nd 13(2 nd 1	Cord: 6- FG M-A 2-6 3-5 3-6 2-4 6-12 1-2 1-3 7-10 1-5 26-53 8 6:57)	0 3P M-A 0-2 1-1 1-3 2-4 2-7 0-1 1-1 2-4 0-1 9-24 Point Turn Paint Seco	FT M-A 6-6 5-7 4-4 0-0 9-10 0-0 0-0 0-0 4-4 0-0 28-31 28-31 28-31 1 1 1 1 1 1 1 1 1 1 1 1 1 1 1 1 1 1	Re or 2 2 0 0 0 0 0 2 1 1 0 7	Tech bounn DR 1 2 2 2 2 3 1 2 2 3 1 2 3 1 2 2 3 1 2 2 0 3 1 2 2 0 3 1 2 2 0 3 1 2 2 3 34 16	Imical ds F or F 6 3 7 1 2 2 2 2 2 2 2 2 2 2 2 2 2 2 2 2 2 32 32 8	Fouls Fouls FF FD 3 3 3 3 0 6 3 4 1 0 1 6 1 1 0 0 3 2 1 1 3 23 8 P	Is:Cli TP 10 12 11 6 23 2 3 20 2 0 0 89	AS 3 5 1 3 0 1 0 1 4 18 Te	TO 2 0 0 0 0 0 0 0 0 0 0 0 0 2 0 0 0 2 0 0 0 1 2 0 0 0 1 2 0 0 0 0	ST 0 0 0 0 0 1 0 0 0 0 1 1 0 0 0 1 1 ical	Blc BS 1 0 0 0 0 0 0 1 0 0 0 2 Foul	n 2 ^{nc} BA 0 1 0 0 0 0 2 0 1 4 (s::N 1 5	+/- -5 14 0 -2 -3 14 10 10 12	1 st F 31 2 nd F 31 F GM F 31 F	G% PT% F% G% PT% G% PT% F%	13-28 4-13 7-9 13-25 5-11 21-22 26-53 9-24 28-31	46.49 30.89 77.89 52.09 45.59 95.59 49.19 37.59 90.39
NO. 51 53 3 10 30 0 1 4 9 Tean Tota Bigg Best Lead	Iska - 89 Name Rienk Mast Jasiah Alike. Brice William: Jasiah Alike. Keisel Tomia: C.J. Wilcher Sam Holberg Jarron Colem n Is Is Scoring Run	s G awrence G aga G an 6 (1 st 12:37) 10(2 nd 4:31)	Min 30:39 22:57 30:06 26:22 23:15 16:17 14:43 22:03 13:38 NEI 17 (2 nd 13(2 nd 1	Cord: 6- FG M-A 2-6 3-5 3-6 2-4 6-12 1-2 1-3 7-10 1-5 26-53 8 6:57)	0 3P M-A 0-2 1-1 1-3 2-4 2-7 0-1 1-1 2-4 0-1 9-24 Point Turn Paint Seco	FT M-A 6-6 5-7 4-4 0-0 9-10 0-0 0-0 4-4 0-0 28-31 28-31	Re or 2 2 0 0 0 0 0 2 1 1 0 7	Tech bound DB 1 4 5 1 2 2 2 0 3 1 2 22 0 3 1 2 22 0 3 1 2 22 0 3 1 2 22 2 0 3 1 2 22 2 3 3 3 4	ds F F or F F F 6 : 7 1 1 1 : 2 2 2 0 0 0 5 : 2 2 : 2 : 2 : 2 2 : <td:< td=""> : : :</td:<>	Fouls Fouls FFFD 3 3 3 0 6 3 4 1 0 1 6 1 1 0 0 3 2 1 1 3 23	Is:Cl TP 10 12 11 6 23 2 3 20 2 0 0 89	AS 3 5 1 3 0 1 0 1 4 18 Te 18 18 18	TO 2 0 0 0 0 0 0 0 0 0 0 0 0 0	ST 0 0 0 0 1 0 0 0 0 1 0 0 0 0 1 1 ical	Blo BS 1 0 0 0 0 0 1 0 0 1 0 0 2 Foul TO	n 2 ^{nc} BA 0 1 0 0 0 0 1 4 s::N 1 5	+/- -5 14 0 -2 -3 14 10 10 12	1 st F 31 2 nd F 31 F GM F 31 F	G% PT% F% G% PT% G% PT% F%	13-28 4-13 7-9 13-25 5-11 21-22 26-53 9-24 28-31	46.49 30.89 77.89 52.09 45.59 95.59 49.19 37.59 90.39

NEBRASKA 89, DUQUESNE 79

		NEB	RA	SK/	\ 8 5	5, 0	CAI	LS	TA	T k		U		E	RT	0	N Z	72	2			
NC	44						al St. 11/26/2	Basketb Fuller 3 Pinack raska vs.	ton a Bank/	t N Aren	ebra a, Lino	iska								Game	Time: 1:01 PM Duration: 1:51 dance: 14,171	1
Call S	t. Fullerton - 72			ecord: 2													Official	ls:B	aret Smith, Alf	red Smith	Jourdan Love	÷
Caro	L Fullenton - 72			FG	3P	FT	Rebo	ounds	Fou	ls	тр	AS	то	ST	Blo	cks	+/-	Г	Shootir	ng By P	eriod	
NO.	Name		Min	M-A	M-A	M-A	ORD	R TOT	PF	FD	TP .	AS	10	ST	BS	BA	+/-	1	st FG%	14-33	42.4%	
3	Beril Kabamba	a F	20:44	0-2	0-0	0-0	2 4	16	3	0	0	2	3	0	0	1	-13		3PT%	4-11	36.4%	
13	Vincent Lee	F	16:39	3-5	0-0	2-2	1 0) 1	0	1	8	0	0	1	2	1	5		FT%	4-6	66.7%	
2	Max Jones	G	31:10	10-19	5-7	5-7	0 3	3 3	1	6	30	3	1	4	1	0	-8	2	nd FG%	14-34	41.2%	
7	Dominic Brew	ton G	31:41	5-16	0-3	0-0	1 4	1 5	1	1	10	1	2	2	0	1	-20		3PT%	5-11	45.5%	
21	Grayson Carp	er G	36:15	2-8	2-8	0-0	3 4	4 7	2	0	6	1	1	0	1	0	-8		FT%	3-3	100%	
24	Kendrick De L	una	12:47	0-2	0-0	0-0	1 () 1	2	0	0	0	1	0	1	0	-16	G	GM FG%	28-67	41.8%	
0	Jalen Cooper		15:12	1-2	0-0	0-0	1 2	2 3	3	0	2	1	1	0	0	0	-5		3PT%	9-22	40.9%	
5	Donovan Oda	v	27:21	7-13	2-4	0-0	1 2	2 3	4	0	16	1	2	1	0	0	0	L	FT%	7-9	77.8%	
12	Zachary Visen	tin	08:11	0-0	0-0	0-0	2 0) 2	1	1	0	0	1	0	0	0	0		Dead B	Ball Rebo	ounds: 1, 0	
Tean	n						3 1	14			0		0									
Tota	ls			28-67	9-22	7-9	15 2	0 35	17	9	72	9	12	8	5	3	-13					
												T	echr	nical	Fou	ils: N	ONE					
Nebra	nska - 85		R	ecord: 7	-0																	
				FG	3P	FT	Re	bound	ls Fo	ouls	⁸ тр	AS	то	ST	Blo	ocks	+/-		Shootir	ng By P	eriod	
	Name		Min																			
			Min	M-A	M-A	M-A	OR	DR TO	DT PF	FE		AS		SI	BS	BA	Ŧ/-	1	st FG%	16-33	48.5%	
	Rienk Mast	F	28:54	8-12	3-3	0-0) 4	5 9	0	1	19	3	2	0	0	1	10	1	3PT%	7-17	41.2%	
53	Josiah Allick	F	28:54 23:17	8-12 1-3	3-3 0-1	0-0 4-4) 4 1	5 9	0	1	19	3	2	0	0	1	10 14	ľ	3PT% FT%	7-17 8-8	41.2% 100%	
53 3	Josiah Allick Brice Williams	F	28:54 23:17 29:48	8-12 1-3 4-9	3-3 0-1 2-5	0-0 4-4 4-4) 4 1 0	5 9 3 4 2 2	0 1 0 2 3	1 3 4	19 6 14	3 1 3	2 1 1	0 0 0	0 1 2	1 1 1	10 14 12	ľ	3PT% FT% nd FG%	7-17 8-8 11-25	41.2% 100% 44.0%	
53 3 10	Josiah Allick Brice Williams Jamarques La	F G wrence G	28:54 23:17 29:48 27:25	8-12 1-3 4-9 4-10	3-3 0-1 2-5 1-5	0-0 4-4 4-4 2-2	0 4 1 1 0 2 1	5 9 3 4 2 2 1 2	9 0 1 0 2 3 2 1	1 3 4 1	19 6 14 11	3 1 3 6	2 1 1 0	0 0 0 1	0 1 2 0	1 1 1 0	10 14 12 6	ľ	3PT% FT% P nd FG% 3PT%	7-17 8-8 11-25 5-13	41.2% 100% 44.0% 38.5%	
53 3 10	Josiah Allick Brice Williams	F G wrence G	28:54 23:17 29:48 27:25	8-12 1-3 4-9 4-10 5-5	3-3 0-1 2-5 1-5 3-3	0-0 4-4 4-4 2-2 4-4) 4 1 0 1 1 1	5 9 3 4 2 2 1 2 3 4	0 0 1 0 2 3 2 1 1 0	1 3 4 1 4	19 6 14 11 17	3 1 3 6 0	2 1 1	0 0 0 1	0 1 2 0 0	1 1 1 0 0	10 14 12 6 15	2	3PT% FT% PM FG% 3PT% FT%	7-17 8-8 11-25 5-13 11-12	41.2% 100% 44.0% 38.5% 91.7%	
53 3 10	Josiah Allick Brice Williams Jamarques La	F G wrence G	28:54 23:17 29:48 27:25	8-12 1-3 4-9 4-10	3-3 0-1 2-5 1-5	0-0 4-4 4-4 2-2) 4 1 0 1 1 1	5 9 3 4 2 2 1 2	0 0 1 0 2 3 2 1 1 0	1 3 4 1	19 6 14 11 17	3 1 3 6 0	2 1 1 0	0 0 1 0 2	0 1 2 0	1 1 1 0	10 14 12 6	2	3PT% FT% 9 nd FG% 3PT% FT% GM FG%	7-17 8-8 11-25 5-13 11-12 27-58	41.2% 100% 44.0% 38.5% 91.7% 46.6%	
53 3 10 30	Josiah Allick Brice Williams Jamarques La Keisei Tomina	F G wrence G ga G	28:54 23:17 29:48 27:25 25:22	8-12 1-3 4-9 4-10 5-5	3-3 0-1 2-5 1-5 3-3	0-0 4-4 4-4 2-2 4-4	0 4 4 1 4 0 2 1 4 1 5 2	5 9 3 4 2 2 1 2 3 4	0 0 1 0 2 3 2 1 1 0 6 0	1 3 4 1 4	19 6 14 11 17 13 0	3 1 3 6 0	2 1 1 0 1	0 0 0 1	0 1 2 0 0	1 1 1 0 0	10 14 12 6 15	2	3PT% FT% 3PT% FT% SM FG% 3PT%	7-17 8-8 11-25 5-13 11-12 27-58 12-30	41.2% 100% 44.0% 38.5% 91.7% 46.6% 40.0%	
53 3 10 30 4 9	Josiah Allick Brice Williams Jamarques La Keisei Tomina Juwan Gary	F G wrence G ga G	28:54 23:17 29:48 27:25 25:22 24:46	8-12 1-3 4-9 4-10 5-5 3-10	3-3 0-1 2-5 1-5 3-3 2-7	0-0 4-4 4-4 2-2 4-4 5-6	0 4 4 1 4 0 2 1 4 1 5 2 0 0	5 9 3 4 2 2 1 2 3 4 4 6	9 0 4 0 2 3 2 1 4 0 3 0 2 1	1 3 4 1 4 4	19 6 14 11 17 13 0	3 1 3 6 0	2 1 1 0 1 0	0 0 1 0 2	0 1 2 0 0 0 0	1 1 1 0 0	10 14 12 6 15 6	2	3PT% FT% 3PT% FT% GM FG% 3PT% FT%	7-17 8-8 11-25 5-13 11-12 27-58 12-30 19-20	41.2% 100% 44.0% 38.5% 91.7% 46.6% 40.0% 95.0%	
53 3 10 30 4 9 0	Josiah Allick Brice Williams Jamarques La Keisei Tomina Juwan Gary Jarron Colema	F G wrence G ga G	28:54 23:17 29:48 27:25 25:22 24:46 08:31	8-12 1-3 4-9 4-10 5-5 3-10 0-2	3-3 0-1 2-5 1-5 3-3 2-7 0-1	0-0 4-4 4-4 2-2 4-4 5-6 0-0	1 4 1 0 1 0 1 1 0 1 1 0 1	5 9 3 4 2 2 1 2 3 4 4 6 2 2 2 2 2 2 2 2	0 0 0 0 2 3 2 1 4 0 3 0 2 1 3 1 2 3	1 3 4 1 4 4 0	19 6 14 11 17 13 0 5 0	3 1 3 6 0 1 2	2 1 1 0 1 0 4 0 0	0 0 1 0 2 0	0 1 2 0 0 0 0 0	1 1 1 0 0 1 0	10 14 12 6 15 6 8	2	3PT% FT% 3PT% FT% GM FG% 3PT% FT%	7-17 8-8 11-25 5-13 11-12 27-58 12-30 19-20	41.2% 100% 44.0% 38.5% 91.7% 46.6% 40.0%	
53 3 10 30 4 9 0	Josiah Allick Brice Williams Jamarques La Keisei Tomina Juwan Gary Jarron Colema C.J. Wilcher Sam Hoiberg	F G wrence G ga G	28:54 23:17 29:48 27:25 25:22 24:46 08:31 16:37	8-12 1-3 4-9 4-10 5-5 3-10 0-2 2-6	3-3 0-1 2-5 1-5 3-3 2-7 0-1 1-5	0-0 4-4 4-4 2-2 4-4 5-6 0-0 0-0	1 4 1 0 1 0 1 1 0 1 1 0 1	5 9 3 4 2 2 1 2 3 4 4 6 2 2 2 3	0 0 0 0 2 3 2 1 4 0 3 0 2 1 3 1 2 3	1 3 4 1 4 4 0 0	19 6 14 11 17 13 0 5	3 1 3 6 0 1 2 1	2 1 1 0 1 0 4 0	0 0 1 0 2 0 0	0 1 2 0 0 0 0 0 0 0 0	1 1 1 0 0 1 0 0	10 14 12 6 15 6 8 -3	2	3PT% FT% 3PT% FT% GM FG% 3PT% FT%	7-17 8-8 11-25 5-13 11-12 27-58 12-30 19-20	41.2% 100% 44.0% 38.5% 91.7% 46.6% 40.0% 95.0%	
53 3 10 30 4 9 0 1	Josiah Allick Brice Williams Jamarques La Keisei Tomina Juwan Gary Jarron Colema C.J. Wilcher Sam Hoiberg n	F G wrence G ga G	28:54 23:17 29:48 27:25 25:22 24:46 08:31 16:37	8-12 1-3 4-9 4-10 5-5 3-10 0-2 2-6	3-3 0-1 2-5 1-5 3-3 2-7 0-1 1-5	0-0 4-4 2-2 4-4 5-6 0-0 0-0 0-0	1 4 1 0 1 0 1 0 1 0 1 0 1 0 0 1 0 1 0 1 0 1 0 1	5 9 3 4 2 2 1 2 3 4 4 6 2 2 2 2 2 2 2 2	9 0 9 0 9 0 2 3 2 1 9 0 2 3 2 1 9 0 2 3 2 1 9 0 1 0 2 3 2 1 9 0 9 0 9 0 9 0 9 0 9 0 9 0 9 0	1 3 4 1 4 4 0 0	19 6 14 11 17 13 0 5 0 0	3 1 3 6 0 1 2 1	2 1 1 0 1 0 4 0 0 0 0	0 0 1 0 2 0 0	0 1 2 0 0 0 0 0 0 0 0	1 1 1 0 0 1 0 0	10 14 12 6 15 6 8 -3	2	3PT% FT% 3PT% FT% GM FG% 3PT% FT%	7-17 8-8 11-25 5-13 11-12 27-58 12-30 19-20	41.2% 100% 44.0% 38.5% 91.7% 46.6% 40.0% 95.0%	
53 3 10 30 4 9 0 1 Tean	Josiah Allick Brice Williams Jamarques La Keisei Tomina Juwan Gary Jarron Colema C.J. Wilcher Sam Hoiberg n	F G wrence G ga G	28:54 23:17 29:48 27:25 25:22 24:46 08:31 16:37	8-12 1-3 4-9 4-10 5-5 3-10 0-2 2-6 0-1	3-3 0-1 2-5 1-5 3-3 2-7 0-1 1-5 0-0	0-0 4-4 2-2 4-4 5-6 0-0 0-0 0-0	1 4 1 0 1 0 1 1 2 0 1 0 1 0 1 0 1 0 1 0 1 0 1	5 9 3 4 2 2 1 2 3 4 4 6 2 2 2 3 2 2 1 2	9 0 9 0 9 0 2 3 2 1 9 0 2 3 2 1 9 0 2 3 2 1 9 0 1 0 2 3 2 1 9 0 9 0 9 0 9 0 9 0 9 0 9 0 9 0	1 3 4 1 4 4 0 0 0	19 6 14 11 17 13 0 5 0 0	3 1 3 6 0 1 2 1 1 1 1 8	2 1 1 0 1 0 4 0 0 0 9	0 0 1 0 2 0 0 0 0 0 3	0 1 2 0 0 0 0 0 0 0 0 0 0 3	1 1 1 0 0 1 0 1 5	10 14 12 6 15 6 8 -3 -3 -3	g	3PT% FT% 3PT% FT% GM FG% 3PT% FT%	7-17 8-8 11-25 5-13 11-12 27-58 12-30 19-20	41.2% 100% 44.0% 38.5% 91.7% 46.6% 40.0% 95.0%	
53 3 10 30 4 9 0 1 Tean	Josiah Allick Brice Williams Jamarques La Keisei Tomina Juwan Gary Jarron Colema C.J. Wilcher Sam Hoiberg n	F G wrence G ga G	28:54 23:17 29:48 27:25 25:22 24:46 08:31 16:37	8-12 1-3 4-9 4-10 5-5 3-10 0-2 2-6 0-1 27-58	3-3 0-1 2-5 1-5 3-3 2-7 0-1 1-5 0-0 12-30	0-0 4-4 2-2 4-4 5-6 0-0 0-0 0-0 19-2	1 4 1 0 1 0 1 2 1 2 0 1 2 0 1 0 1 1 1 1 1 1 1 1 1 1 1 1	5 9 3 4 2 2 1 2 3 4 4 6 2 2 2 2 2 2 2 2 2 2 2 2 2 2 2 2 2 2 2	0 1 0 1 0 2 3 2 1 1 0 3 0 2 1 1 0 3 0 2 1 1 0 3 0 2 1 1 0 3 0 2 1 1 0 3 0 2 1 1 0 3 0 2 1 1 0 3 0 2 1 1 0 3 0 1 0 3 0 1 0 3 0 1 0 0 2 1 1 0 0 3 0 0 0 0 0 0 0 0 0 0 0 0 0	1 3 4 1 4 4 0 0 0 0	19 6 14 11 17 13 0 5 0 0 7 85	3 1 3 6 0 1 2 1 1 1 1 8 T	2 1 1 0 1 0 4 0 0 0 9 echr	0 0 1 0 2 0 0 0 0 0 0 0 0	0 1 2 0 0 0 0 0 0 0 0 0 0 0 0 0 0 0 0 0	1 1 0 0 1 0 1 5	10 14 12 6 15 6 8 -3 -3 -3 13 IONE	g	3PT% FT% 3PT% FT% GM FG% 3PT% FT%	7-17 8-8 11-25 5-13 11-12 27-58 12-30 19-20	41.2% 100% 44.0% 38.5% 91.7% 46.6% 40.0% 95.0%	
53 3 10 30 4 9 0 1 Tean Tota	Josiah Allick Brice Williams Jamarques La Keisei Tomina Juwan Gary Jarron Colema C.J. Wilcher Sam Hoiberg n	ga G an CAL	28:54 23:17 29:48 27:25 25:22 24:46 08:31 16:37 15:20	8-12 1-3 4-9 4-10 5-5 3-10 0-2 2-6 0-1 27-58	3-3 0-1 2-5 1-5 3-3 2-7 0-1 1-5 0-0 12-30	0-0 4-4 2-2 4-4 5-6 0-0 0-0 0-0 19-2	1 4 1 0 1 0 1 1 2 1 2 0 1 2 0 1 0 1 0 1 0 1 1 0 1 1 0 1 1 0 1 1 0 1 0 1 0 1 0 1 0 1 0 1 0 0 1 0 0 1 0 0 0 1 0 0 1 0 1 0 0 1 0 0 0 0 0 0 <t< td=""><td>5 9 3 4 2 2 1 2 3 4 4 6 2 2 2 3 2 4 2 3 2 4 2 3 4 4 6 6 7 4 7 4 7 4 7 4 7 4 7 4 7 4 7 4 7 4 7 4</td><td>0 0 0 0 0 0 0 2 3 2 1 0 0 2 1 0 0 2 1 0 0 2 1 0 0 2 1 1 0 0 2 1 1 0 0 2 1 0 0 2 1 0 0 2 1 0 0 2 1 0 0 2 1 0 0 2 1 0 0 0 2 1 0 0 0 0 0 0 0 0 0 0 0 0 0</td><td>1 3 4 1 4 4 0 0 0 0</td><td>19 6 14 11 17 13 0 5 0 0 7 85</td><td>3 1 3 6 0 1 2 1 1 1 1 8 T</td><td>2 1 1 0 1 0 4 0 0 9 9 echr</td><td>0 0 1 0 2 0 0 0 0 3 nical</td><td>0 1 2 0 0 0 0 0 0 0 0 0 0 0 0 0 5 0 0 0 0 0</td><td>1 1 1 0 0 1 0 1 5 sils: N</td><td>10 14 12 6 15 6 8 -3 -3 -3 13 IONE</td><td>g</td><td>3PT% FT% 3PT% FT% GM FG% 3PT% FT%</td><td>7-17 8-8 11-25 5-13 11-12 27-58 12-30 19-20</td><td>41.2% 100% 44.0% 38.5% 91.7% 46.6% 40.0% 95.0%</td><td></td></t<>	5 9 3 4 2 2 1 2 3 4 4 6 2 2 2 3 2 4 2 3 2 4 2 3 4 4 6 6 7 4 7 4 7 4 7 4 7 4 7 4 7 4 7 4 7 4 7 4	0 0 0 0 0 0 0 2 3 2 1 0 0 2 1 0 0 2 1 0 0 2 1 0 0 2 1 1 0 0 2 1 1 0 0 2 1 0 0 2 1 0 0 2 1 0 0 2 1 0 0 2 1 0 0 2 1 0 0 0 2 1 0 0 0 0 0 0 0 0 0 0 0 0 0	1 3 4 1 4 4 0 0 0 0	19 6 14 11 17 13 0 5 0 0 7 85	3 1 3 6 0 1 2 1 1 1 1 8 T	2 1 1 0 1 0 4 0 0 9 9 echr	0 0 1 0 2 0 0 0 0 3 nical	0 1 2 0 0 0 0 0 0 0 0 0 0 0 0 0 5 0 0 0 0 0	1 1 1 0 0 1 0 1 5 sils: N	10 14 12 6 15 6 8 -3 -3 -3 13 IONE	g	3PT% FT% 3PT% FT% GM FG% 3PT% FT%	7-17 8-8 11-25 5-13 11-12 27-58 12-30 19-20	41.2% 100% 44.0% 38.5% 91.7% 46.6% 40.0% 95.0%	
53 3 10 30 4 9 0 1 Tean Tota	Josiah Allick Brice Williams Jamarques La Keisei Tomina Juwan Gary Jarron Colema C.J. Wilcher Sam Hoiberg n Is Is	G wrence G ga G an CAL 3 (1 st 18:43)	28:54 23:17 29:48 27:25 25:22 24:46 08:31 16:37 15:20 NE	8-12 1-3 4-9 4-10 5-5 3-10 0-2 2-6 0-1 27-58 B ^d 4:51)	3-3 0-1 2-5 1-5 3-3 2-7 0-1 1-5 0-0 12-30	0-0 4-4 2-2 4-4 5-6 0-0 0-0 0-0 19-2	1 4 1 0 1 0 1 1 2 1 2 0 1 2 0 1 0 1 0 1 0 1 1 0 1 1 0 1 1 0 1 1 0 1 0 1 0 1 0 1 0 1 0 1 0 0 1 0 0 1 0 0 0 1 0 0 1 0 1 0 0 1 0 0 0 0 0 0 <t< td=""><td>5 9 3 4 2 2 1 2 3 4 4 6 2 3 2 2 2 3 2 2 2 3 2 2 2 3 2 2 2 3 2 3</td><td>0 0 1 0 2 3 2 1 1 0 3 0 2 1 1 0 3 0 2 1 3 1 2 3 2 1 4 0 6 9 NEE</td><td>1 3 4 1 4 4 0 0 0 0</td><td>19 6 14 11 17 13 0 5 0 0 7 85</td><td>3 1 3 6 0 1 2 1 1 1 1 8 T</td><td>2 1 1 0 1 0 4 0 0 0 9 echr</td><td>0 0 1 0 2 0 0 0 0 0 0 0 0</td><td>0 1 2 0 0 0 0 0 0 0 0 0 0 0 0 0 5 0 0 0 0 0</td><td>1 1 0 0 1 0 1 5</td><td>10 14 12 6 15 6 8 -3 -3 -3 13 IONE</td><td>g</td><td>3PT% FT% 3PT% FT% GM FG% 3PT% FT%</td><td>7-17 8-8 11-25 5-13 11-12 27-58 12-30 19-20</td><td>41.2% 100% 44.0% 38.5% 91.7% 46.6% 40.0% 95.0%</td><td></td></t<>	5 9 3 4 2 2 1 2 3 4 4 6 2 3 2 2 2 3 2 2 2 3 2 2 2 3 2 2 2 3 2 3	0 0 1 0 2 3 2 1 1 0 3 0 2 1 1 0 3 0 2 1 3 1 2 3 2 1 4 0 6 9 NEE	1 3 4 1 4 4 0 0 0 0	19 6 14 11 17 13 0 5 0 0 7 85	3 1 3 6 0 1 2 1 1 1 1 8 T	2 1 1 0 1 0 4 0 0 0 9 echr	0 0 1 0 2 0 0 0 0 0 0 0 0	0 1 2 0 0 0 0 0 0 0 0 0 0 0 0 0 5 0 0 0 0 0	1 1 0 0 1 0 1 5	10 14 12 6 15 6 8 -3 -3 -3 13 IONE	g	3PT% FT% 3PT% FT% GM FG% 3PT% FT%	7-17 8-8 11-25 5-13 11-12 27-58 12-30 19-20	41.2% 100% 44.0% 38.5% 91.7% 46.6% 40.0% 95.0%	
53 3 10 30 4 9 0 1 Tean Tota Bigg	Josiah Allick Brice Williams Jamarques La Keisei Tomina Juwan Gary Jarron Colema C.J. Wilcher Sam Hoiberg n Is est lead Scoring Run	G wrence G ga G an CAL 3 (1 st 18:43)	28:54 23:17 29:48 27:25 25:22 24:46 08:31 16:37 15:20 NE 19 (2 ^m 8 (1 st	8-12 1-3 4-9 4-10 5-5 3-10 0-2 2-6 0-1 27-58 B ^d 4:51)	3-3 0-1 2-5 1-5 3-3 2-7 0-1 1-5 0-0 12-30 12-30 Poin Turr Pain	0-0 4-4 4-4 2-2 4-4 5-6 0-0 0-0 0-0 0-0 0-0 0-0 0-0 0-0 0-0 0	1 4 1 0 1 0 1 1 2 1 2 0 1 2 0 1 0 1 0 1 0 1 1 0 1 1 0 1 1 0 1 1 0 1 0 1 0 1 0 1 0 1 0 1 0 0 1 0 0 1 0 0 0 1 0 0 1 0 1 0 0 1 0 0 0 0 0 0 <t< td=""><td>5 9 3 4 2 2 1 2 3 4 4 6 2 2 2 2 2 2 2 2 2 2 2 2 2 3 2 2 2 2 2 3 2 2 2 3 2 2 2 3 2 2 2 3 2 2 2 3 2 2 2 3 3 4 4 6 6 7 3 7 3 2 5 7 7 1 2 2 3 7 2 3 7 7 7 7 7 7 7 7 7 7 7 7 7 7 7 7 7 7 7</td><td>0 0 0 0 4 0 2 3 2 1 4 0 2 3 2 1 3 1 2 3 2 6 9 0 0 11 28</td><td>1 3 4 1 4 4 0 0 0 0</td><td>19 6 14 11 17 13 0 5 0 0 7 85</td><td>3 1 3 6 0 1 2 1 1 1 1 8 T iod I</td><td>2 1 1 0 1 0 4 0 0 9 9 echr</td><td>0 0 1 0 2 0 0 0 0 3 nical</td><td>0 1 2 0 0 0 0 0 0 0 0 0 0 0 0 0 0 0 0 0</td><td>1 1 1 0 0 1 0 1 5 sils: N</td><td>10 14 12 6 15 6 8 -3 -3 -3 13 IONE</td><td>g</td><td>3PT% FT% 3PT% FT% GM FG% 3PT% FT%</td><td>7-17 8-8 11-25 5-13 11-12 27-58 12-30 19-20</td><td>41.2% 100% 44.0% 38.5% 91.7% 46.6% 40.0% 95.0%</td><td></td></t<>	5 9 3 4 2 2 1 2 3 4 4 6 2 2 2 2 2 2 2 2 2 2 2 2 2 3 2 2 2 2 2 3 2 2 2 3 2 2 2 3 2 2 2 3 2 2 2 3 2 2 2 3 3 4 4 6 6 7 3 7 3 2 5 7 7 1 2 2 3 7 2 3 7 7 7 7 7 7 7 7 7 7 7 7 7 7 7 7 7 7 7	0 0 0 0 4 0 2 3 2 1 4 0 2 3 2 1 3 1 2 3 2 6 9 0 0 11 28	1 3 4 1 4 4 0 0 0 0	19 6 14 11 17 13 0 5 0 0 7 85	3 1 3 6 0 1 2 1 1 1 1 8 T iod I	2 1 1 0 1 0 4 0 0 9 9 echr	0 0 1 0 2 0 0 0 0 3 nical	0 1 2 0 0 0 0 0 0 0 0 0 0 0 0 0 0 0 0 0	1 1 1 0 0 1 0 1 5 sils: N	10 14 12 6 15 6 8 -3 -3 -3 13 IONE	g	3PT% FT% 3PT% FT% GM FG% 3PT% FT%	7-17 8-8 11-25 5-13 11-12 27-58 12-30 19-20	41.2% 100% 44.0% 38.5% 91.7% 46.6% 40.0% 95.0%	
53 3 10 30 4 9 0 1 Tean Tota Bigg Best Leac	Josiah Allick Brice Williams Jamarques La Keisei Tomina Juwan Gary Jarron Colema C.J. Wilcher Sam Hoiberg n Is Is	CAL 3 (1 st 18:43) 7 (2 nd 2:26)	28:54 23:17 29:48 27:25 25:22 24:46 08:31 16:37 15:20 NE 19 (2 ⁿ 8 (1 st 1	8-12 1-3 4-9 4-10 5-5 3-10 0-2 2-6 0-1 27-58 B ^d 4:51)	3-3 0-1 2-5 1-5 3-3 2-7 0-1 1-5 0-0 12-30 12-30 Poin Turr Pain Sec	0-0 4-4 4-4 2-2 4-4 5-6 0-0 0-0 0-0 0-0 0-0 0-0 0-0 0-0 0-0 0	0 4 1 1 4 1 4 1 4 1 4 1 4 1 4 1 4 1 4 1 4 1 4 1 4 1 4 1 4 1 4 1 5 2 0 0 1 1 0 0 1 1 10 1 10 1 11 1 00 1 11 1 00 1 11 1 11 1	5 9 3 4 2 2 1 2 3 4 4 6 2 2 2 2 2 2 2 2 2 2 2 5 3 7 32	0 0 1 0 2 3 2 1 1 0 3 0 2 1 1 0 3 0 2 1 3 1 2 3 2 1 4 0 6 9 NEE	1 3 4 1 4 4 0 0 0 0	19 6 14 11 17 13 0 5 0 0 7 85 Peri CA	3 1 3 6 0 1 2 1 1 1 1 1 8 T iod I	2 1 1 0 1 0 4 0 0 0 9 9 ecchr 5 5 7 8 5 3 6	0 0 1 0 2 0 0 0 0 0 0 0 0 0 0 0 0 0 0 0	0 1 2 0 0 0 0 0 0 0 0 0 0 0 0 0 0 0 0 0	1 1 1 1 0 0 1 0 1 1 5 5 1 1 5 72	10 14 12 6 15 6 8 -3 -3 -3 13 IONE	g	3PT% FT% 3PT% FT% GM FG% 3PT% FT%	7-17 8-8 11-25 5-13 11-12 27-58 12-30 19-20	41.2% 100% 44.0% 38.5% 91.7% 46.6% 40.0% 95.0%	
53 3 10 30 4 9 0 1 Tean Tota Bigg Best Leac Time	Josiah Allick Brice Williams Jamarques La Keisei Tomina Juwan Gary Jarron Colema C.J. Wilcher Sam Hoiberg n Is est lead Scoring Run I Changes	G wrence G ga G an <u>CAL</u> <u>3 (1 st 18:43)</u> 7 (2 nd 2:26)	28:54 23:17 29:48 27:25 25:22 24:46 08:31 16:37 15:20 NE 19 (2 ⁿ 8 (1 st 1	8-12 1-3 4-9 4-10 5-5 3-10 0-2 2-6 0-1 27-58 B ^d 4:51) 16:30)	3-3 0-1 2-5 1-5 3-3 2-7 0-1 1-5 0-0 12-30 12-30 Poin Turr Pain Sec	0-0 4-4 4-4 2-2 4-4 5-6 0-0 0-0 0-0 0-0 0-0 0-0 0-0 0-0 0-0 0	0 4 1 1 4 1 4 1 4 1 4 1 4 1 4 1 4 1 4 1 4 1 4 1 4 1 4 1 4 1 4 1 5 2 0 0 1 1 0 0 1 1 10 1 10 1 11 1 00 1 11 1 00 1 11 1 11 1	5 9 3 4 2 2 1 2 3 4 4 6 2 2 2 3 2 4 2 2 2 4 3 4 4 6 6 2 2 2 3 2 4 2 2 2 4 4 6 6 2 4 6 4 6 4 6 4 6 4 6 4 7	0 7 0 0 4 0 2 3 2 1 4 0 2 1 4 0 2 1 3 1 2 3 2 1 3 1 2 3 2 3 2 3 2 3 2 3 2 3 3 1 2 3 2 3 3 1 2 3 3 1 2 3 4 1 2 3 3 1 1 1 2 3 3 1 1 1 2 3	1 3 4 1 4 4 0 0 0 0	19 6 14 11 17 13 0 5 0 0 0 7 85	3 1 3 6 0 1 2 1 1 1 1 1 8 T iod I	2 1 1 0 1 0 4 0 0 0 9 echr by Pe 1 st	0 0 1 0 2 0 0 0 0 0 0 0 0 0 0 0 0 0 0 0	0 1 2 0 0 0 0 0 0 0 0 0 0 0 0 0 0 0 0 0	1 1 1 1 0 0 1 0 1 0 1 5 1 1 5 5 1 1 5 7 0 7	10 14 12 6 15 6 8 -3 -3 -3 13 IONE	g	3PT% FT% 3PT% FT% GM FG% 3PT% FT%	7-17 8-8 11-25 5-13 11-12 27-58 12-30 19-20	41.2% 100% 44.0% 38.5% 91.7% 46.6% 40.0% 95.0%	

		N	10.1	15 C	RE	IGł	ΗT	0	N	89),	NE	В	R/	١S	K	A	60				
	14						Crei 2/03/23	ghto	n a de B	It Ne Iank A	br	re - Fir aska a, Linco n	í .								Game Atter	Time: 3:01 F Duration: 1: ndance: 15,8
miat	nton - 89			ecord: 7	я													Offic	als: F	aul Szeic,	Kelly Pfeif	er, Earl Wats
reigi	11011 - 09			FG	-1 3P	FT	Re	bour	Ids	Fo	uls					Blo	cks	1.1		Shooti	ng By P	eriod
NO.	Name		Min	M-A	M-A	M-A	OR	DR	гот	PF	FD	TP	AS	то	ST	BS	BA	+/-	1 ^s	t FG%	17-36	47.2%
13	Mason Miller	F	13:53	2-2	2-2	0-0	1	0	1	0	0	6	1	0	0	0	0	7		3PT%	10-23	43.5%
11	Rvan Kalkbren	ner C	28:23	4-5	0-0	5-6	5	7	12	2	3	13	1	1	0	3	0	24		FT%	8-9	88.9%
1	Steven Ashwo	rth G	32:31	3-9	3-7	4-5	0	3	3	2	3	13	2	3	0	0	0	25	2 ⁿ	d FG%	15-33	45.5%
23	Trey Alexande	r G	32:29	6-17	1-6	0-0	0	5	5	2	0	13	5	3	2	1	1	25		3PT%	4-17	23.5%
55	Baylor Scheier	man G	32:32	8-22	6-19	2-2	1	9	10	2	2	24	3	3	0	0	0	19		FT%	3-4	75%
41	Isaac Traudt		09:42	2-4	0-2	0-0	2	4	6	2	0	4	1	0	0	0	0	11	GI	MFG%	32-69	46.4%
5	Francisco Fara	abello	28:01	3-4	2-3	0-0	0	1	1	2	0	8	3	0	3	0	0	25		3PT% FT%	14-40 11-13	35.0%
33	Fredrick King		11:37	3-4	0-0	0-0	2	4	6	1	1	6	0	0	0	0	0	5				84.6%
15	Josiah Dotzler		03:58	1-2	0-1	0-0	0	0	0	0	0	2	0	0	0	0	0	0		Dead	Ball Reb	ounds: 2, 0
0	Jasen Green		03:27	0-0	0-0	0-0	1	0	1	1	0	0	0	0	0	0	0	2				
2	Johnathan Lav	vson	03:27	0-0	0-0	0-0	0	1	1	0	0	0	1	0	0	0	0	2				
Team	n						2	0	2			0		2								
Fotal	ls			32-69	14-40	11-13	14	34	48	14	9	89	17	12	5	4	1	29				
	-								-	+			Te	chr	ical	Fou	le · N	ONE				
lebra	ska - 60		R	ecord: 7	4													0.42				
			1	FG	3P	FT	Reb	oun	ds	Fou	ls					Blo	cks			Shooti	na By P	eriod
NO.	Name		Min	M-A	M-A	M-A	OR	DRT	от	PF	FD	TP	AS	то	SI	BS	BA	+/-	1 ^s	t FG%	14-36	38.9%
51	Rienk Mast	F	25:14	3-11	1-5	2-2	3	4	7	3	1	9	1	0	0	0	0	-18		3PT%	1-10	10.0%
53	Josiah Allick	F	25:00	2-10	0-4	2-2	4	2	6	1	3	6	0	4	1	0	2	-24		FT%	8-10	80%
3	Brice Williams	G	21:19	3-7	0-0	0-0	2	5	7	1	1	6	2	1	1	0	0	-20	2 ⁿ	d FG%	10-35	28.6%
10	Jamarques La	wrence G	29:09	0-3	0-3	1-2	0	4	4	2	2	1	2	2	0	0	0	-22		3PT%	1-12	8.3%
30	Keisei Tomina	ga G	24:48	8-16	1-4	3-4	0	3	3	1	2	20	0	1	1	0	2	-19		FT%	2-4	50%
4	Juwan Gary		24:11	4-9	0-2	0-0	1	0	1	0	0	8	1	0	3	1	0	-19	GI	M FG%	24-71	33.8%
0	C.J. Wilcher		14:56	2-4	0-2	0-0	0	0	0	0	0	4	0	0	0	0	0	-9		3PT%	2-22	9.1%
1	Sam Hoiberg		11:12	0-3	0-0	0-2	2	3	5	0	2	0	0	0	1	0	0	-7		FT%	10-14	71.4%
9	Jarron Colema	in	10:36	0-4	0-2	0-0	0	1	1	2	1	0	0	0	0	0	0	-5		Dead	Ball Reb	ounds: 3, 0
11	Eli Rice		05:14	2-2	0-0	2-2	0	0	0	0	2	6	0	0	0	0	0	-1				
21	Matar Diop		03:58	0-1	0-0	0-0	1	0	1	0	0	0	0	0	0	0	0	0				
31	Cale Jacobser	ı	03:27	0-1	0-0	0-0	0	0	0	0	0	0	0	0	0	0	0	-2				
24	Jeff Grace		00:56	0-0	0-0	0-0	0	0	0	0	0	0	0	0	0	0	0	1				
-	ı						1	1	2			0		0								
Team					0.00	10-14	14	23 1	37	10	14	60	6	8	7	1	4	-29				
	ls			24-71	2-22	10-14																
	ls			24-71	2-22	10-14	14 .			-	ech	nnica	l Foi	uls: '	Tom	inaga	a 1 st	0:00				
	ls	CRE	NE							Т	ech											
Total		CRE 31 (2 nd 1:44)			Poir	nts fror	n	CR		To	ech	nica Peri	od b	y Pe	riod	Sco	ring					
Total Bigge	est lead	31 (2 nd 1:44)	3 (1 st	EB 14:56)	Poir	nts from	n	CR 5	EI	Te NEB 13	ech		od b			Sco						
Total Bigge Best	est lead Scoring Run	31 (2 nd 1:44) 11 (2 nd 6:26)	3 (1 st 7 (1 st	EB 14:56)	Poir Tur Pair	nts from novers	n	CR 5	EI	Te NEB 13 36	ech		od b	y Pe	riod	I Sco	ring					
Total Bigge Best Lead	est lead	31 (2 nd 1:44) 11 (2 nd 6:26)	3 (1 st	EB 14:56)	Poir Tur Pair Sec	nts from	n	CR 5	EI	Te NEB 13	ech	Peri	od b	y Pe 1st	riod 2nd	I Sco	ring OT					

2023-24 BOXSCORES

MINNESOTA 76, NEBRASKA 65

NC	ZAA.						Ne	bra:	iketba ska a /iliams -24 Me	t M Arens	inn a, Mir	eso	ta			0	fficial	E D.J.	Carstensen, Ten	Game Du Attend	ne: 8:00 PM ration: 2:06 ance: 6,899
Nebra	iska - 65		Re	cord: 7-	2 (0-1)															,,	
				FG	3P	FT	Re	bou	nds	Fo	uls	тр	AS	то	ST	Blo	ocks		Shooti	ng By Pe	riod
NO.	Name		Min	M-A	M-A	M-A	OR	DR	тот	PF	FD	IP	AS	10	SI	BS	BA	+/-	1 st FG%	17-29	58.6%
51	Rienk Mast	F	30:05	2-7	0-2	0-0	2	3	5	3	0	4	3	1	1	0	1	-11	3PT%	3-6	50.0%
53	Josiah Allick	F	21:30	1-2	0-0	1-2	0	3	3	0	1	3	1	2	0	0	1	-7	FT%	2-2	100%
3	Brice Williams	G	30:28	8-16	1-3	1-2	3	3	6	5	1	18	4	4	3	1	1	-8	2 nd FG%	7-24	29.2%
10	Jamarques Lawrence	G	32:56	5-9	3-5	3-4	1	6	7	3	2	16	1	7	1	0	1	-10	3PT%	2-12	16.7%
30	Keisei Tominaga	G	24:04	0-5	0-4	4-4	0	0	0	2	1	4	0	1	0	0	1	-11	FT%	10-13	76.9%
0	C.J. Wilcher		18:07	3-6	1-2	2-2	1	2	3	2	2	9	2	1	0	0	1	2	GM FG%	24-53	45.3%
4	Juwan Gary		30:54	5-7	0-1	1-1	2	2	4	3	1	11	2	2	2	0	1	-4	3PT%	5-18	27.8%
1	Sam Hoiberg		08:28	0-0	0-0	0-0	0	0	0	0	0	0	2	0	0	0	0	-9	FT%	12-15	80.0%
9	Jarron Coleman		03:25	0-1	0-1	0-0	0	0	0	2	0	0	0	0	0	0	0	4	Dead	Ball Rebo	unds: 3.0
31	Cale Jacobsen		00:03	0-0	0-0	0-0	0	0	0	1	0	0	0	0	0	0	0	-1			
Tear	n						1	3	4			0		0							
Tota	ls			24-53	5-18	12-15	10	22	32	21	8	65	15	18	7	1	7	-11			
													Te	echn	ical	Fou	ls::N	ONE			
Minne	esota - 76		Re	cord: 6-	3 (1-1)																
				FG	3P	FT	Re	bou	nds	Fo	uls	ΤР	AS	то	ST	Blo	ocks		Shooti	ng By Pe	riod
NO.	Name		Min	M-A	M-A	M-A	OR	DR	тот	PF	FD	IP	AS	10	51	BS	BA	+/-	1 st FG%	9-26	34.6%
1	Joshua Ola-Joseph	F	22:40	6-8	1-1	2-2	5	0	5	0	1	15	2	2	0	1	0	7	3PT%	3-14	21.4%
3	Dawson Garcia	F	06:45	0-0	0-0	0-0	0	2	2	0	0	0	0	0	0	0	0	1	FT%	3-5	60%
0	Elijah Hawkins	G	34:50	2-4	2-3	6-10	1	5	6	2	6	12	11	4	1	1	0	22	2 nd FG%	16-27	59.3%
4	Braeden Carrington	G	32:23	4-10	1-4	4-5	1	4	5	3	6	13	2	2	3	1	0	7	3PT%	5-11	45.5%
24	Cam Christie	G	25:04	3-8	2-7	1-2	0	3	3	1	1	9	1	1	0	1	0	4	FT%	15-24	62.5%
21	Pharrel Payne		35:19	5-6	0-0	2-6	1	3	4	2	4	12	1	3	1	2	1	11	GM FG%	25-53	47.2%
2	Mike Mitchell Jr.		23:28	5-14	2-8	0-0	0	0	0	1	0	12	0	2	5	0	0	5	3PT%	8-25	32.0%
5	Isaiah Ihnen		09:29	0-2	0-2	1-2	2	1	3	0	2	1	0	0	0	0	0	-11	FT%	18-29	62.1%
23	Parker Fox		10:02	0-1	0-0	2-2	0	0	0	0	1	2	1	2	0	1	0	9	Dead	Ball Rebo	unds: 4, 0
Tear	n						3	1	4			0		0							
Tota	ls			25-53	8-25	18-29	13	19	32	9	21	76	18	16	10	7	1	11			
										. 1	Tect	nic	al Fo	ulei	Mitch	nell .	lr 2 ⁿ	^d 7:42			
	NEB		UM																		

			Points from	NER	UMN	Period	here De	unia al C	
Biggest lead	47 (4514.40)	11 (2 nd 0:32)				Perioa	Dy Pe	rioa s	coring
55	1 -7	()	Turnovers	21	24		1st	2nd	TOT
Best Scoring Run	9(1 st 3:37)	13(2nd 13:14)	Paint	32	24				05
Lead Changes		9	Second Chance	8	14	NEB	39	26	65
Times Tied		5	Fast Breaks	8	11	UMN	24	52	76
Time with Lead	19:42	16:55	Bench	20	27	UMIN	24	52	76

																	Offic	ials:E	rian Dorse	ay, TimCai	ner, Bret
/ ichi	gan St 70		Re	cord: 4		-		<u> </u>	-		_	_						_			
NO	Name		Min	FG M-A	3P M-A	FT M-A		ounds R TOT	PF	uls FD	ΤР	AS	то	ST	Blo	BA	+/-	151	FG%	ng By Pe 14-29	eriod 48.3
25	Malik Hall	F	33:51	7-14	1-2	7-7	2 1	5 7	2	4	22	3	0	1	2	0	-8		3PT%	4-8	50.0
22	Mady Sissoko	Ċ	12:59	0-0	0-0	0-0		2 3	2	1	0	1	0	0	0	0	-4		FT%	2-2	100
2	Tyson Walker	G		7-18	3-8	0-0		1 4	2	2	17	2	2	1	0	0	-7	200	FG%	13-32	40.6
3	Jaden Akins	G		4-7	2-4	0-0	1 3		2	0	10	0	1	0	0	0	-7	-	3PT%	4-9	44.4
11	A.J. Hoggard	G		5-10	1-1	1-2		1 5	1	2	12	3	1	2	0	3	-11		FT%	6-7	85.7
15	Carson Cooper	0	12:01	1-2	0-0	0-0		0	0	1	2	0	1	0	0	0	0	GN	IFG%	27-61	44.3
1	Jeremy Fears Jr.		09:58	0-2	0-0	0-0	-	0	2	0	0	2	3	0	0	0	3		3PT%	8-17	47.1
5	Tre Holloman		19:21	1-5	1-2	0-0	0		0	1	3	2	0	0	0	0	1		FT%	8-9	88.9
55	Coen Carr		20:39	2-3	0-0	0-0	1 3		2	0	4	1	1	1	0	1	-2	-	Dead	Ball Rebo	ounds: 1
55 Tear			20:39	2-3	0-0	0-0	2 3		12	0	4	-	0	- 1	0	-	-2				
rear																					
Tota	ale	_		27-61	8-17	8.0		3 31	13	11	-	14	-	5	2	4	-7				
Tota	als			27-61	8-17	8-9	8 2	3 31	13	11	-	14	9	5	2	4	-7				
Tota lebra	als aska - 77		Re	27-61		8-9		3 31	13	11	-		9				-7 ONE				
			Re			8-9 FT	8 2	3 31 eboun		11 Fouls	70	Т	9 echi	nical	Fou		ONE	. –	Shooti	ng By Pe	eriod
lebra			Re	cord: 8	-2 (1-1)		8 2		ds		70	Т	9	nical	Fou	ils: N		1 ⁵¹	Shootin FG%	ng By Po 11-29	
lebra	aska - 77	F		cord: 8	-2 (1-1) 3P	FT	8 2	eboun	dis I ot I	Fouls	70	AS	9 echi	nical	Fou	ils: N	ONE	1 ⁵¹			37.9
NO.	aska - 77 Name	F	Min	FG M-A	-2 (1-1) 3P M-A	FT M-A	8 2 R 0F	eboun DR 1 3	dis I or I 3	Fouls	70	AS	9 echi TO	nical ST	Fou Blo BS	IS: N OCKS BA	ONE +/-	1 ⁵¹	FG%	11-29	37.9 43.8
NO.	aska - 77 Name Juwan Gary		Min 35:59	FG M-A 8-11	-2 (1-1) 3P M-A 2-4	FT M-A 2-3	8 2 R 0F	eboun DR 1	ds or 3	Fouls	70 70 20	AS	9 echi TO	sT 3	Fou Blo BS 2	DCKS BA	ONE +/- 10		FG% 3PT%	11-29 7-16	37.9 43.8 100
NO. 4 51 3	aska - 77 Name Juwan Gary Rienk Mast Brice Williams	F	Min 35:59 34:25 30:02	FG M-A 8-11 4-9	-2 (1-1) 3P M-A 2-4 0-2	FT M-A 2-3 0-0	8 2 R 0F 0 3	eboun DR 1 3 11	ds or 3 4 3	Fouls FFF	70 70 20 8 14	T AS 1 6 0	9 echi 1 3 2	ST 3 0 0	Fou Blo BS 2 1 1	BA 0 0 0	+/- 10 8 9		FG% 3PT% FT%	11-29 7-16 2-2	ariod 37.9 43.8 100 64.0 42.9
NO. 4 51 3 10	aska - 77 Name Juwan Gary Rienk Mast	F G G	Min 35:59 34:25 30:02 25:54	FG M-A 8-11 4-9 4-7	-2 (1-1) 3P M-A 2-4 0-2 1-2	FT M-A 2-3 0-0 5-6	8 2 8 2 0F 0 0 0 0 0 0 0	eboun DR 1 3 11 3 3	ds or 3 4 3 3	Foul: 7F FL 2 3 3 0 2 4	70 70 20 8 14	T AS 1 6 0 4	9 echi 1 3	ST 3 0	Fou Blo BS 2 1	BA 0	+/- 10 8		FG% 3PT% FT% FG%	11-29 7-16 2-2 16-25 3-7 11-13	37.9 43.8 100 64.0 42.9 84.6
NO. 4 51 3 10 30	Aska - 77 Name Juwan Gary Rienk Mast Brice Williams Jamarques Lawrence	F G G	Min 35:59 34:25 30:02 25:54 29:48	FG M-A 8-11 4-9 4-7 1-5	-2 (1-1) 3P M-A 2-4 0-2 1-2 0-1	FT M-A 2-3 0-0 5-6 0-0	8 2 8 2 0F 0 0 0 0 0 0 0 0	2000 1 3 11 3 3	dis or 3 4 3 3 0	Foul: 7F FI 2 3 3 0 2 4 2 0 1 2	70 70 20 8 14 2 15	T AS 1 6 0 4 1	9 echi 1 3 2 2 0	ST 3 0 0 1	Fou BS 2 1 1 0 0	0 0 0 0 0 0 0 0 0	+/- 10 8 9 0 4	2 ^{nr}	FG% 3PT% FT% FG% 3PT% FT%	11-29 7-16 2-2 16-25 3-7 11-13 27-54	37.9 43.8 100 64.0 42.9 84.6 50.0
NO. 4 51 3 10 30	Aska - 77 Name Juwan Gary Rienk Mast Brice Williams Jamarques Lawrence Keisei Tominaga C.J. Wilcher	F G G	Min 35:59 34:25 30:02 25:54 29:48 15:00	ecord: 8 FG M-A 8-11 4-9 4-7 1-5 5-12	-2 (1-1) 3P M-A 2-4 0-2 1-2 0-1 3-7 2-4	FT M-A 2-3 0-0 5-6 0-0 2-2	8 2 8 2 0 0 0 0 0 0 0 0 0 0	eboun 3 11 3 3 0	ds or 3 4 3 3 2	Fouls 2 3 3 0 2 4 2 0	70 70 20 8 14 20 14 15 10	T AS 1 6 0 4 1 1	9 echi 1 3 2 2 0 0	ST 3 0 0 0	Fou Blo BS 2 1 1 0 0 0	0 0 0 0 0 0 0 0 0 0 0 0	+/- 10 8 9 0 4 -3	2 ^{nr}	FG% 3PT% FT% FG% 3PT% FT% FG% 3PT%	11-29 7-16 2-2 16-25 3-7 11-13 27-54 10-23	37.9 43.8 100 64.0 42.9 84.6 50.0 43.5
NO. 4 51 3 10 30 0 1	Aska - 77 Name Juwan Gary Rienk Mast Brice Williams Jamarques Lawrence Keisel Torninaga C.J. Wilcher Sam Holberg	F G G	Min 35:59 34:25 30:02 25:54 29:48	FG M-A 8-11 4-9 4-7 1-5 5-12 3-5	-2 (1-1) 3P M-A 2-4 0-2 1-2 0-1 3-7	FT M-A 2-3 0-0 5-6 0-0 2-2 2-2	8 2 8 2 0F 0 0 0 0 0 0 1	2 DR 1 3 11 3 3 0 1	dis or 3 4 3 3 2 2 3	Fouls 7F FL 2 3 3 0 2 4 2 0 1 2 0 2	70 70 20 8 14 2 15	T AS 1 6 0 4 1 1 2	9 echi 1 3 2 0 0 0	ST 3 0 0 1 0 1 0	Fou Blo BS 2 1 1 1 0 0 0 0 0	0 0 0 0 0 0 0 0 0 0 0 0 0 2	+/- 10 8 9 0 4	2 ^{nr}	FG% 3PT% FT% FG% 3PT% FT% SPT% FT%	11-29 7-16 2-2 16-25 3-7 11-13 27-54 10-23 13-15	37.9 43.8 100 64.0 42.9 84.6 50.0 43.5 86.7
NO. 4 51 3 10 30 0 1 21	Aska - 77 Name Juwan Gary Rienk Mast Brice Williams Jamarques Lawrence Keisei Tominaga C.J. Wilcher	F G G	Min 35:59 34:25 30:02 25:54 29:48 15:00 16:38	FG M-A 8-11 4-9 4-7 1-5 5-12 3-5 1-4	-2 (1-1) 3P M-A 2-4 0-2 1-2 0-1 3-7 2-4 1-2	FT M-A 2-3 0-0 5-6 0-0 2-2 2-2 2-2	8 2 8 2 0F 0 0 0 0 0 0 0 0 0 0 0 0 0	eboun <u>DR 1</u> 3 11 3 3 0 1 3 0 1 3 0 1 3 0	ds or 3 4 3 3 4 3 2 2 3 0	Foul: 2 3 3 0 2 4 2 0 1 2 0 2 1 1	70 70 70 8 14 20 8 14 2 15 10 5 0	T AS 1 6 0 4 1 1	9 echi 1 3 2 2 0 0	ST 3 0 0 1 0	Fou Blo BS 2 1 1 0 0 0	0 0 0 0 0 0 0 0 0 0 0 0	+/- 10 8 9 0 4 -3 8	2 ^{nr}	FG% 3PT% FT% FG% 3PT% FT% SPT% FT%	11-29 7-16 2-2 16-25 3-7 11-13 27-54 10-23	37.9 43.8 100 64.0 42.9 84.6 50.0 43.5 86.7
NO. 4 51 3 10 30 0 1 21	aska - 77 Name Juwan Gary Rienk Mast Brice Williams Jamarques Lawrence Keisei Tominaga C.J. Witcher Sam Hoiberg Matar Diop El Rice	F G G	Min 35:59 34:25 30:02 25:54 29:48 15:00 16:38 05:35	FG M-A 8-11 4-9 4-7 1-5 5-12 3-5 1-4 0-0	-2 (1-1) 3P M-A 2-4 0-2 1-2 0-1 3-7 2-4 1-2 0-0	FT M-A 2-3 0-0 5-6 0-0 2-2 2-2 2-2 2-2 0-0	R 0F 0F 0 0 0 0 0 0 0 0 0 0 0 0 0 0 0 0	eboun 2 DR 1 3 11 3 3 0 1 3 0 1 3 0 0 0 0	ds or 3 4 3 3 4 3 2 2 3 0	Fouls 7 F FI 2 3 3 0 2 4 2 0 1 2 0 2 1 1 0 1	70 70 70 8 14 20 8 14 2 15 10 5 0	T AS 1 6 0 4 1 1 2 1	9 echi 1 3 2 2 0 0 0 0 0	ST 3 0 0 1 0 1 0	Fou Blc BS 2 1 1 0 0 0 0 0 0 0		+/- 10 8 9 0 4 -3 8 -1	2 ^{nr}	FG% 3PT% FT% FG% 3PT% FT% SPT% FT%	11-29 7-16 2-2 16-25 3-7 11-13 27-54 10-23 13-15	37.9 43.8 100 64.0 42.9 84.6 50.0 43.5 86.7

NEBRASKA 77, MICHIGAN STATE 70

	1000	NED	Points from	MSU	NEB	Deni		D.	dia di C	corina
Biggest lead		7 (2 nd 0:25)		11100	NED	Peri	oui	Dy Pe	mou a	coring
00			Turnovers	4	8			1st	2nd	TOT
Best Scoring Run	7 (1 st 12:19)	8 (1 st 10:23)	Paint	28	30					
Lead Changes	1	5	Second Chance	8	4	MS	υ	34	36	70
Times Tied	6	6	Fast Breaks	5	8	NE	-	31	46	77
Time with Lead	17:33	17:55	Bench	9	18	NE	в	31	46	"

			NE	BR/	ASk	(A)	62	2, k	(A	N	s/	18	5 S	T/	١	E	46)				
NC	744						Nel 2/17/2	I Bask Drask 3 Bram 2023-2	ta at ilage C	Ka	nsa um, M	s S Ianha	t.								Game Du	me: 2:01 PM aration: 1:57 ance: 10,206
	uska - 62			cord: 9-												Off	icials:	Kipp H	üssing	er, Paul Sz	elc, Marqu	es Pettigrew
Nebra	ISKA - 62		не	FG	2 3P	FT	Re	boun	de	Fou	le					Blo	cks			Shooti	ng By Pe	ariod
NO.	Name		Min	M-A	M-A	M-A		DR T			FD -	TP	AS	то	ST	BS	BA	+/-	15	t FG%	12-34	35.3%
4	Juwan Garv	F	30:39	6-16	1-2	0-0	11	7	18	3	0	13	1	3	0	1	2	17	Ľ	3PT%	7-18	38.9%
51	Rienk Mast	F	36:23	8-15	3-4	0-1	4	8	12	1	2	19	3	3	0	0	3	18		FT%	0-0	0%
3	Brice Williams	G	31:59	4-12	2-7	0-1	1	8	9	3	1	10	2	2	0	2	2	12	2 ⁿ	d FG%	13-38	34.2%
10	Jamarques La	awrence G	24:23	1-6	0-3	0-0	1	3	4	2	1	2	2	4	0	0	1	13	- T	3PT%	4-13	30.8%
30	Keisei Tomina	iga G	26:30	3-11	3-9	0-0	1	2	3	2	2	9	4	0	5	0	1	20		FT%	1-4	25%
53	Josiah Allick		10:50	1-2	0-0	1-2	0	0	0	3	3	3	0	0	0	0	0	-3	GI	M FG%	25-72	34.7%
1	Sam Hoiberg		25:33	1-3	1-2	0-0	0	3	3	1	0	3	2	0	2	0	0	8		3PT%	11-31	35.5%
0	C.J. Wilcher		08:15	0-4	0-2	0-0	1	2	3	1	1	0	0	1	0	1	0	-6		FT%	1-4	25.0%
11	Eli Rice		05:28	1-3	1-2	0-0	0	0		1	1	3	0	0	0	0	0	1		Dead	Ball Rebo	ounds: 1,0
Tear	n						3	2	5			0		1								
Tota	ls			25-72	11-31	1 1-4	22	35	57	17	11 (62	14	14	7	4	9	16				
													Te	echn	ical	Fou	ls::N	ONE				
Kansi	as St 46		Re	cord: 8-	3								Te	echn	ical	Fou	ls::N	ONE				
(ansi	as St 46		Re	cord: 8 FG	3 3P	FT	Re	bour	ids	Fou	ıls .	тр				Fou Blo	-	-		Shooti	ng By Pe	eriod
	Name		Min	FG M-A	3P M-A	M-A	OR	DR 1	гот	PF	FD	TP	AS		ST	Blo BS	cks BA	+/-	1 ⁵	Shooti [†] FG%	ng By Pe 12-35	eriod 34.3%
NO.	Name David N'Gues		Min 30:14	FG M-A 2-6	3P M-A 0-2	M-A 0-2		DR 1 3	гот 6	PF 3	FD 2	4		TO	ST 3	Blo	cks	-	1 ⁵	FG% 3PT%	12-35 4-18	34.3% 22.2%
NO. 1 24	Name David N'Gues Arthur Kaluma	ı F	Min 30:14 37:06	FG M-A 2-6 2-10	3P M-A 0-2 0-5	M-A 0-2 4-7	OR 3 1	DR 1 3 4	гот 6 5	PF 3 1	FD 2 7	4 8	AS 0	TO 1 3	ST 3	Blo BS 0	cks BA 1	+/- -7 -14	Ċ	FG% 3PT% FT%	12-35	34.3%
NO. 1 24 13	Name David N'Gues Arthur Kaluma Will McNair Jr	F. C	Min 30:14 37:06 21:23	FG M-A 2-6 2-10 0-5	3P M-A 0-2 0-5 0-1	M-A 0-2 4-7 0-0	OR 3 1	DR 1 3 4 5	гот 6 5 6	PF 3 1	FD 2 7 0	4 8 0	AS 0 0 1	TO 1 3 1	ST 3 1	Blo BS 0 0 4	cks BA 1 1 0	+/- -7 -14 -21	Ċ	FG% 3PT%	12-35 4-18	34.3% 22.2%
NO. 1 24 13 2	Name David N'Gues Arthur Kaluma Will McNair Jr Tylor Perry	i F C G	Min 30:14 37:06 21:23 35:59	FG M-A 2-6 2-10 0-5 3-11	3P M-A 0-2 0-5 0-1 3-10	M-A 0-2 4-7 0-0 2-2	OR 3 1 1 0	DR 1 3 4 5 2	гот 6 5 6 2	PF 3 1 1 3	FD 2 7 0 2	4 8 0 11	AS 0 0 1 6	TO 1 3 1 2	ST 3 1 1 0	Blo BS 0 0 4 1	cks BA 1 1 0 0	+/- -7 -14 -21 -15	Ċ	FG% 3PT% FT%	12-35 4-18 6-9	34.3% 22.2% 66.7%
NO. 1 24 13 2 5	Name David N'Gues Arthur Kaluma Will McNair Jr Tylor Perry Cam Carter	F. C	Min 30:14 37:06 21:23 35:59 36:59	FG M-A 2-6 2-10 0-5 3-11 4-17	3P M-A 0-2 0-5 0-1 3-10 1-8	M-A 0-2 4-7 0-0 2-2 3-4	OR 3 1 1 0 0	DR 1 3 4 5 2 2	FOT 6 5 6 2 2 2	PF 3 1 1 3 2	FD 2 7 0 2 3	4 8 0 11 12	AS 0 1 6 2	TO 1 3 1 2 2	ST 3 1 1 0 0	Blo BS 0 0 4 1 3	cks BA 1 1 0 0 2	+/- -7 -14 -21 -15 -22	2 ⁿ	^t FG% 3PT% FT% ^d FG% 3PT% FT%	12-35 4-18 6-9 4-25	34.3% 22.2% 66.7% 16.0%
NO. 1 24 13 2 5 4	Name David N'Gues Arthur Kaluma Will McNair Jr Tylor Perry Cam Carter Dai Dai Ames	i F C G	Min 30:14 37:06 21:23 35:59 36:59 16:48	FG M-A 2-6 2-10 0-5 3-11 4-17 2-5	3P M-A 0-2 0-5 0-1 3-10 1-8 0-2	M-A 0-2 4-7 0-0 2-2 3-4 0-1	OR 3 1 1 0 0 1	DR 1 3 4 5 2 2 0	тот 6 5 6 2 2 1	PF 3 1 1 3 2 0	FD 2 7 0 2 3 1	4 8 0 11 12 4	AS 0 1 6 2 1	TO 1 3 1 2 2 3	ST 3 1 1 0 0	Blo BS 0 4 1 3 0	cks BA 1 1 0 0 2 0	+/- -7 -14 -21 -15 -22 -2	2 ⁿ	^t FG% 3PT% FT% ^d FG% 3PT% FT% W FG%	12-35 4-18 6-9 4-25 0-12 4-9 16-60	34.3% 22.2% 66.7% 16.0% 0.0% 44.4% 26.7%
NO. 1 24 13 2 5 4 8	Name David N'Gues Arthur Kaluma Will McNair Jr Tylor Perry Cam Carter Dai Dai Ames RJ Jones	a F C C G	Min 30:14 37:06 21:23 35:59 36:59 16:48 04:59	FG M-A 2-6 2-10 0-5 3-11 4-17 2-5 0-2	3P M-A 0-2 0-5 0-1 3-10 1-8 0-2 0-2	M-A 0-2 4-7 0-0 2-2 3-4 0-1 0-0	OR 3 1 1 0 0 1 0	DR 1 3 4 5 2 2 0 0	тот 6 5 6 2 2 1 0	PF 3 1 1 3 2 0 0	FD 2 7 0 2 3 1 0	4 8 0 11 12 4 0	AS 0 1 6 2 1 1	TO 1 3 1 2 2 3 0	ST 3 1 1 0 0 0 0	Blo BS 0 0 4 1 3 0 0	cks BA 1 1 0 0 2 0 0	+/- -7 -14 -21 -15 -22 -2 4	2 ⁿ	* FG% 3PT% FT% d FG% 3PT% FT% W FG% 3PT%	12-35 4-18 6-9 4-25 0-12 4-9 16-60 4-30	34.3% 22.2% 66.7% 16.0% 0.0% 44.4% 26.7% 13.3%
NO. 1 24 13 2 5 4 8 23	Name David N'Gues Arthur Kaluma Will McNair Jr Tylor Perry Cam Carter Dai Dai Ames RJ Jones Macaleab Ricl	a F C C G	Min 30:14 37:06 21:23 35:59 36:59 16:48	FG M-A 2-6 2-10 0-5 3-11 4-17 2-5	3P M-A 0-2 0-5 0-1 3-10 1-8 0-2	M-A 0-2 4-7 0-0 2-2 3-4 0-1	OR 3 1 1 0 0 1 0 4	DR 1 3 4 5 2 2 0 0 5	6 5 6 2 2 1 0 9	PF 3 1 1 3 2 0 0	FD 2 7 0 2 3 1 0 2	4 8 0 11 12 4 0 7	AS 0 1 6 2 1	TO 1 3 1 2 2 3 0 0	ST 3 1 1 0 0	Blo BS 0 4 1 3 0	cks BA 1 1 0 0 2 0	+/- -7 -14 -21 -15 -22 -2	2 ⁿ	* FG% 3PT% FT% d FG% 3PT% FT% M FG% 3PT% FT%	12-35 4-18 6-9 4-25 0-12 4-9 16-60 4-30 10-18	34.3% 22.2% 66.7% 16.0% 0.0% 44.4% 26.7% 13.3% 55.6%
NO. 1 24 13 2 5 4 8 23 Tear	Name David N'Gues Arthur Kaluma Will McNair Jr Tylor Perry Cam Carter Dai Dai Ames RJ Jones Macaleab Rich	a F C C G	Min 30:14 37:06 21:23 35:59 36:59 16:48 04:59	FG M-A 2-6 2-10 0-5 3-11 4-17 2-5 0-2 3-4	3P M-A 0-2 0-5 0-1 3-10 1-8 0-2 0-2 0-2 0-0	M-A 0-2 4-7 0-0 2-2 3-4 0-1 0-0 1-2	OR 3 1 1 0 0 1 0 4 3	DR 1 3 4 5 2 2 0 0 5 6	FOT 6 5 6 2 2 1 0 9 9	PF 3 1 3 2 0 0 1	FD 2 7 0 2 3 1 0 2	4 8 0 11 12 4 0 7 0	AS 0 1 6 2 1 1 0	TO 1 3 1 2 2 3 0 0 0	ST 3 1 1 0 0 0 0 1	Blo BS 0 4 1 3 0 0 1	cks BA 1 1 0 0 2 0 0 0 0	+/- -7 -14 -21 -15 -22 -2 4 -3	2 ⁿ	* FG% 3PT% FT% d FG% 3PT% FT% M FG% 3PT% FT%	12-35 4-18 6-9 4-25 0-12 4-9 16-60 4-30 10-18	34.3% 22.2% 66.7% 16.0% 0.0% 44.4% 26.7% 13.3%
NO. 1 24 13 2 5 4 8 23	Name David N'Gues Arthur Kaluma Will McNair Jr Tylor Perry Cam Carter Dai Dai Ames RJ Jones Macaleab Rich	a F C C G	Min 30:14 37:06 21:23 35:59 36:59 16:48 04:59	FG M-A 2-6 2-10 0-5 3-11 4-17 2-5 0-2	3P M-A 0-2 0-5 0-1 3-10 1-8 0-2 0-2 0-2 0-0	M-A 0-2 4-7 0-0 2-2 3-4 0-1 0-0	OR 3 1 1 0 0 1 0 4	DR 1 3 4 5 2 2 0 0 5 6	FOT 6 5 6 2 2 1 0 9 9	PF 3 1 3 2 0 0 1	FD 2 7 0 2 3 1 0 2	4 8 0 11 12 4 0 7	AS 0 0 1 6 2 1 1 1 0 11	TO 1 3 1 2 3 0 0 0 12	ST 3 1 1 0 0 0 0 1	Blo BS 0 0 4 1 3 0 0 0 1 9	cks BA 1 1 0 0 2 0 0 0 0 0	+/- -7 -14 -21 -15 -22 -2 4 -3 -16	2 ⁿ	* FG% 3PT% FT% d FG% 3PT% FT% M FG% 3PT% FT%	12-35 4-18 6-9 4-25 0-12 4-9 16-60 4-30 10-18	34.3% 22.2% 66.7% 16.0% 0.0% 44.4% 26.7% 13.3% 55.6%
NO. 1 24 13 2 5 4 8 23 Tear	Name David N'Gues Arthur Kaluma Will McNair Jr Tylor Perry Cam Carter Dai Dai Ames RJ Jones Macaleab Rich	a F C C G	Min 30:14 37:06 21:23 35:59 36:59 16:48 04:59	FG M-A 2-6 2-10 0-5 3-11 4-17 2-5 0-2 3-4	3P M-A 0-2 0-5 0-1 3-10 1-8 0-2 0-2 0-2 0-0	M-A 0-2 4-7 0-0 2-2 3-4 0-1 0-0 1-2	OR 3 1 1 0 0 1 0 4 3	DR 1 3 4 5 2 2 0 0 5 6	FOT 6 5 6 2 2 1 0 9 9	PF 3 1 3 2 0 0 1	FD 2 7 0 2 3 1 0 2	4 8 0 11 12 4 0 7 0	AS 0 0 1 6 2 1 1 1 0 11	TO 1 3 1 2 3 0 0 0 12	ST 3 1 1 0 0 0 0 1	Blo BS 0 0 4 1 3 0 0 0 1 9	cks BA 1 1 0 0 2 0 0 0 0	+/- -7 -14 -21 -15 -22 -2 4 -3 -16	2 ⁿ	* FG% 3PT% FT% d FG% 3PT% FT% M FG% 3PT% FT%	12-35 4-18 6-9 4-25 0-12 4-9 16-60 4-30 10-18	34.3% 22.2% 66.7% 16.0% 0.0% 44.4% 26.7% 13.3% 55.6%
NO. 1 24 13 2 5 4 8 23 Tear	Name David N'Gues Arthur Kaluma Will McNair Jr Tylor Perry Cam Carter Dai Dai Ames RJ Jones Macaleab Rich	a F C C G	Min 30:14 37:06 21:23 35:59 36:59 16:48 04:59	FG M-A 2-6 2-10 0-5 3-11 4-17 2-5 0-2 3-4 16-60	3P M-A 0-2 0-5 0-1 3-10 1-8 0-2 0-2 0-0 4-30	M-A 0-2 4-7 0-0 2-2 3-4 0-1 0-0 1-2 10-18	OR 3 1 1 0 0 1 0 4 3 13	DR 1 3 4 5 2 2 0 0 5 6 27	тот 6 5 6 2 2 1 0 9 9 40	PF 3 1 1 3 2 0 0 1 11 11	FD 2 7 0 2 3 1 0 2 17 7	4 8 0 11 12 4 0 7 0 46	AS 0 0 1 6 2 1 1 1 0 11 11 11	TO 1 3 1 2 2 3 0 0 0 12 schn	ST 3 1 1 0 0 0 1 6 ical	Blo BS 0 4 1 3 0 0 1 9 Fou	cks BA 1 1 0 0 2 0 0 0 0 0 0 4	+/- -7 -14 -21 -15 -22 -2 4 -3 -16	2 ⁿ	* FG% 3PT% FT% d FG% 3PT% FT% M FG% 3PT% FT%	12-35 4-18 6-9 4-25 0-12 4-9 16-60 4-30 10-18	34.3% 22.2% 66.7% 16.0% 0.0% 44.4% 26.7% 13.3% 55.6%
NO. 1 24 13 2 5 4 8 23 Tear Tota	Name David N'Gues Arthur Kaluma Will McNair Jr Tylor Perry Cam Carter Dai Dai Ames RJ Jones Macaleab Ricl m Is	h	Min 30:14 37:06 21:23 35:59 36:59 16:48 04:59 16:32 KStat	FG M-A 2-6 2-10 0-5 3-11 4-17 2-5 0-2 3-4 16-60	3P M-A 0-2 0-5 0-1 3-10 1-8 0-2 0-2 0-2 0-0 4-30	M-A 0-2 4-7 0-0 2-2 3-4 0-1 0-0 1-2 10-18	OR 3 1 1 0 0 1 0 4 3 13	DR 1 3 4 5 2 2 0 0 5 6 27 NU	rot 6 5 6 2 2 1 0 9 9 9 40	PF 3 1 1 3 2 0 0 1 11 11	FD 2 7 0 2 3 1 0 2 17 7	4 8 0 11 12 4 0 7 0 46	AS 0 0 1 6 2 1 1 0 11 1 0 11	TO 1 3 1 2 2 3 0 0 0 12 echn	ST 3 1 1 0 0 0 0 1 6 ical od S	Blo BS 0 4 1 3 0 0 1 9 Fou	cks BA 1 1 0 0 2 0 0 0 0 0 4 Is::N	+/- -7 -14 -21 -15 -22 -2 4 -3 -16	2 ⁿ	* FG% 3PT% FT% d FG% 3PT% FT% M FG% 3PT% FT%	12-35 4-18 6-9 4-25 0-12 4-9 16-60 4-30 10-18	34.3% 22.2% 66.7% 16.0% 0.0% 44.4% 26.7% 13.3% 55.6%
NO. 1 24 13 2 5 4 8 23 Tear Tota Bigg	Name David N'Gues Arthur Kaluma Will McNair Jr Tylor Perry Cam Carter Dai Dai Ames RJ Jones Macaleab Ricl m Is est lead	A F C G G M 19 (2 nd 4:22)	Min 30:14 37:06 21:23 35:59 36:59 16:48 04:59 16:32 KStat 6 (1 st 3:	FG M-A 2-6 2-10 0-5 3-11 4-17 2-5 0-2 3-4 16-60 12 T	3P M-A 0-2 0-5 0-1 3-10 1-8 0-2 0-2 0-0 4-30 4-30	M-A 0-2 4-7 0-0 2-2 3-4 0-1 0-0 1-2 10-18	OR 3 1 1 0 0 1 0 4 3 13	DR 3 3 4 5 2 2 2 0 0 5 6 27 NU 8	rot 6 5 6 2 2 2 1 0 9 9 9 9 40 KSta 4	PF 3 1 1 3 2 0 0 1 11 11 11 11 11 11 11 1	FD 2 7 0 2 3 1 0 2 17 7	4 8 0 11 12 4 0 7 0 46	AS 0 0 1 6 2 1 1 0 11 1 0 11	TO 1 3 1 2 2 3 0 0 0 12 echn	ST 3 1 1 0 0 0 1 6 ical	Blo BS 0 4 1 3 0 0 1 9 Fou	cks BA 1 1 0 0 2 0 0 0 0 0 4 Is::N	+/- -7 -14 -21 -15 -22 -2 4 -3 -16	2 ⁿ	* FG% 3PT% FT% d FG% 3PT% FT% M FG% 3PT% FT%	12-35 4-18 6-9 4-25 0-12 4-9 16-60 4-30 10-18	34.3% 22.2% 66.7% 16.0% 0.0% 44.4% 26.7% 13.3% 55.6%
NO. 1 24 13 2 5 4 8 23 Tear Tota Bigg Best	Name David N'Gues Arthur Kaluma Will McNair Jr Tylor Perry Cam Carter Dai Dai Ames RJ Jones Macaleab Ricl m Is Is est lead Scoring Run	A F C G G h 19 (2 nd 4:22) 12(2 nd 5:34)	Min 30:14 37:06 21:23 35:59 36:59 16:48 04:59 16:32 KStat	FG M-A 2-6 2-10 0-5 3-11 4-17 2-5 0-2 3-4 16-60 12) T 12) P	3P M-A 0-2 0-5 0-1 3-10 1-8 0-2 0-2 0-2 0-0 4-30 4-30	M-A 0-2 4-7 0-0 2-2 3-4 0-1 0-0 1-2 10-18 from ers	08 3 1 1 0 0 1 0 4 3 13	DR 3 4 5 2 2 0 0 5 6 27 NU 8 28	rot 6 5 6 2 2 1 0 9 9 9 9 40 KSta 4 22	PF 3 1 1 3 2 0 0 1 11 11 11 11 11 11 11 1	FD 2 7 0 2 3 1 0 2 1 1 7 1 1 1 1 1 1 1 1 1 1 1 1 1 1 1 1	4 8 0 11 12 4 0 7 0 46	AS 0 0 1 6 2 1 1 0 11 Te by F	TO 1 3 1 2 2 3 0 0 0 12 echn	ST 3 1 1 0 0 0 0 1 6 ical od S	Blo BS 0 4 1 3 0 0 1 9 Fou	cks BA 1 1 0 0 2 0 0 0 0 0 0 0 1 5::N	+/- -7 -14 -21 -15 -22 -2 4 -3 -16	2 ⁿ	* FG% 3PT% FT% d FG% 3PT% FT% M FG% 3PT% FT%	12-35 4-18 6-9 4-25 0-12 4-9 16-60 4-30 10-18	34.3% 22.2% 66.7% 16.0% 0.0% 44.4% 26.7% 13.3% 55.6%
NO. 1 24 13 2 5 4 8 23 Tear Tota Bigg Best Leac	Name David N'Gues Arthur Kaluma Will McNair Jr Tylor Perry Cam Carter Dai Dai Ames Macaleab Rict n Is est lead Scoring Run I Changes	A F C G G h 19 (2 nd 4:22) 12(2 nd 5:34) 13	Min 30:14 37:06 21:23 35:59 36:59 16:48 04:59 16:32 KStat 6 (1 st 3:	FG M-A 2-6 2-10 0-5 3-11 4-17 2-5 0-2 3-4 16-60 P T 12) F S	3P M-A 0-2 0-5 0-1 3-10 1-8 0-2 0-2 0-2 0-0 4-30 4-30	M-A 0-2 4-7 0-0 2-2 3-4 0-1 0-0 1-2 10-18 from ers	OR 3 1 1 0 0 1 0 4 3 13	DR 3 3 4 5 2 2 2 0 0 5 5 6 27 NU 8 28 16	rot 6 5 6 2 2 1 0 9 9 9 9 9 9 9 40 KSta 4 22 12	PF 3 1 1 3 2 0 0 1 11 11 11 11 11 11 11 1	FD 2 7 0 2 3 1 0 2 1 7 0 2 1 1 0 2 1 1 0 1 0 2 1 1 1 1 1 1 1 1 1 1 1 1 1 1 1 1 1 1 1	4 8 0 11 12 4 0 7 0 46 riod	AS 0 0 1 6 2 1 1 0 11 Te 1 3	TO 1 3 1 2 2 3 0 0 0 12 echn Perio st 3 1	ST 3 1 1 0 0 0 0 1 6 ical od S 2nd 31	Blo BS 0 4 1 3 0 0 1 9 Fou Fou	cks BA 1 1 0 0 2 0 0 0 0 4 Is::N	+/- -7 -14 -21 -15 -22 -2 4 -3 -16	2 ⁿ	* FG% 3PT% FT% d FG% 3PT% FT% M FG% 3PT% FT%	12-35 4-18 6-9 4-25 0-12 4-9 16-60 4-30 10-18	34.3% 22.2% 66.7% 16.0% 0.0% 44.4% 26.7% 13.3% 55.6%
NO. 1 24 13 2 5 4 8 23 Tear Tota Bigg Best Leac Time	Name David N'Gues Arthur Kaluma Will McNair Jr Tylor Perry Cam Carter Dai Dai Ames RJ Jones Macaleab Ricl m Is Is est lead Scoring Run	A F C G G h 19 (2 nd 4:22) 12(2 nd 5:34)	Min 30:14 37:06 21:23 35:59 36:59 16:48 04:59 16:32 KStat 6 (1 st 3:	FG M-A 2-6 2-10 0-5 3-11 4-17 2-5 0-2 3-4 16-60 12) F F F F F F F	3P M-A 0-2 0-5 0-1 3-10 1-8 0-2 0-2 0-2 0-0 4-30 4-30	M-A 0-2 4-7 0-0 2-2 3-4 0-1 0-0 1-2 10-18 from ers	OR 3 1 1 0 0 1 0 4 3 13	DR 3 4 5 2 2 0 0 5 6 27 NU 8 28	rot 6 5 6 2 2 1 0 9 9 9 9 40 KSta 4 22	PF 3 1 1 3 2 0 0 1 11 11 11 11 11 11 11 1	FD 2 7 0 2 3 1 0 2 1 7 0 2 1 1 0 2 1 1 0 1 0 2 1 1 1 1 1 1 1 1 1 1 1 1 1 1 1 1 1 1 1	4 8 0 11 12 4 0 7 0 46	AS 0 0 1 6 2 1 1 0 11 Te 1 3	TO 1 3 1 2 2 3 0 0 0 12 echn Perio st 1	ST 3 1 1 0 0 0 1 6 ical od S 2nd	Blo BS 0 4 1 3 0 0 1 9 Fou	cks BA 1 1 0 0 2 0 0 0 0 4 Is::N	+/- -7 -14 -21 -15 -22 -2 4 -3 -16	2 ⁿ	* FG% 3PT% FT% d FG% 3PT% FT% M FG% 3PT% FT%	12-35 4-18 6-9 4-25 0-12 4-9 16-60 4-30 10-18	34.3% 22.2% 66.7% 16.0% 0.0% 44.4% 26.7% 13.3% 55.6%

			NE	BR/	ASK	(A 8	33	, N	0	R	Tŀ	1	DA	K	01	ΓA	7	5				
NC	AA					No	orth /20/2	Baske Dal 3 Pinna ebrask	ota acle B	at I ank A	Neb	rasl Linco	ka				Offic	ials: B	rian Mcl	Nutt, Keith	Game I Atten	Time: 6:31 PM Duration: 1:55 Jance: 13,387 , Chad Barlow
North	Dakota - 75		R	ecord: 8																		
				FG	3P	FT		bour		Fo		ΤР	AS	то	ST	Blo		+/-			ng By Pe	
	Name		Min	M-A	M-A	M-A		DR			FD					BS	BA		1 st	FG%	15-37	40.5%
10	Tsotne Tsartsio			1-4	1-4	0-0	4	2	6	2	1	3	1	2	0	1	0	-9		3PT% FT%	6-16 6-8	37.5% 75%
	Brady Danielso			2-6	0-3	2-2	0	0	0	2	1	6	0	1	0	0	0	1		FG%	11-30	36.7%
	B.J. Omot	F		7-16	2-5	5-9	3	5	8	2	5	21	1	1	1	1	0	-8	2	3PT%	5-16	30.7%
3	Amar Kuljuhovi			1-3	0-0	2-2	1	0	1	0	1	4	0	2	0	0	0	-13		SP1%	5-16 6-9	66.7%
	Treysen Eagles			5-14	3-10	0-0	1	2	3	1	0	13	1	1	2	0	0	-15		FG%	26-67	38.8%
4	Tyree Ihenacho	0	28:09	8-17	5-9	1-2	1	4	5	3	1	22	2	1	2	0	0	2	Givi	3PT%	11-32	34.4%
1	Elijah Brooks		16:50	2-2	0-0	0-0	1	3	4	0	0	4	1	0	0	0	0	1		FT%	12-17	70.6%
2	Eli King		20:31	0-5	0-1	2-2	2	2	4	3	2	2	4	2	1	0	0	-5		Dead	Rall Robo	unds:2.0
	Brian Mathews		10:53	0-0	0-0	0-0	2	1	3	1	0	0	1	0	0	0	0	2		Doudi		
5	Deng Mayar		02:24	0-0	0-0	0-0	0	1	1	0	0	0	0	0	0	0	0	4				
Tear	m						4	3	7			0		1								
Tota	als			26-67	11-32	12-17	19	23	42	14	11	75	11	11	6	2	0	-8				
													Те	echn	ical	Fou	ls: N	IONE				
Nebra	aska - 83		R	ecord: 1			-			-			-	-	-	-			-			
20	Name		Min	FG	3P	FT		bou DR		PF	uls FD	ΤР	AS	то	ST		BA	+/-		FG%	ng By Pe 10-30	33.3%
-		-		M-A 4-8	M-A 3-5	M-A 1-2		8		1		10		0		BS		45	191	3PT%	6-17	35.3%
4	Juwan Gary	F					4	-	12	· ·	2	12	2		2	0	0	15		FT%	6-9	66.7%
53	Josiah Allick Brice Williams	F		5-7 4-12	0-1	0-2	2	4	6 7	1	3	10 12	2	2	1	0	0	8	ond	FG%	19-33	57.6%
-		-			0-5	4-4	3															
10	Jamarques Lav	wrence G								-	-		-	-	· ·	0	0		~	2010/	E 1E	
30	Keisei Tominad			4-10	2-6	4-6	1	0	1	0	4	14	3	1	1	0	1	5	ĩ	3PT%	5-15 8-10	33.3% 80%
0		ga G	20:33	4-11	1-6	5-5	0	2	1	0 1	4	14 14	-	1 0	1 0	0	1 0	5 13	_	FT%	8-10	80%
	C.J. Wilcher	ga G	20:33 18:22	4-11 6-10	1-6 4-6	5-5 0-0	0	2 3	1 2 4	0 1 1	4 2 0	14 14 16	3 0 1	1 0 1	1 0 1	0 0 0	1 0 1	5 13 -3	_			80% 46.0%
1	C.J. Wilcher Sam Hoiberg	ga G	20:33 18:22 23:46	4-11 6-10 2-4	1-6 4-6 1-2	5-5 0-0 0-0	0 1 0	2 3 2	1 2 4 2	0 1 1 4	4 2 0 1	14 14 16 5	3 0 1 2	1 0 1 3	1 0 1	0 0 0 0	1 0 1 0	5 13 -3 9	_	FT% FG%	8-10 29-63	80%
21	C.J. Wilcher Sam Hoiberg Matar Diop	ga G	20:33 18:22 23:46 05:02	4-11 6-10 2-4 0-0	1-6 4-6 1-2 0-0	5-5 0-0 0-0 0-0	0 1 0 0	2 3 2 0	1 2 4 2 0	0 1 1 4 1	4 2 0 1	14 14 16 5 0	3 0 1 2 1	1 0 1 3 0	1 0 1 1 0	0 0 0 0 0 0	1 0 1 0 0	5 13 -3 9 -6	_	FT% FG% 3PT% FT%	8-10 29-63 11-32 14-19	80% 46.0% 34.4%
21 11	C.J. Wilcher Sam Hoiberg Matar Diop Eli Rice		20:33 18:22 23:46 05:02 03:54	4-11 6-10 2-4 0-0 0-1	1-6 4-6 1-2 0-0 0-1	5-5 0-0 0-0 0-0 0-0	0 1 0 0 0	2 3 2 0 1	1 2 4 2 0 1	0 1 1 4 1 0	4 2 0 1 0 0	14 14 16 5 0 0	3 0 1 2 1 0	1 0 1 3 0 0	1 0 1 1 0 0	0 0 0 0 0 0	1 0 1 0 0 0	5 13 -3 9 -6 4	_	FT% FG% 3PT% FT%	8-10 29-63 11-32 14-19	80% 46.0% 34.4% 73.7%
21 11 31	C.J. Wilcher Sam Hoiberg Matar Diop Eli Rice Cale Jacobsen		20:33 18:22 23:46 05:02	4-11 6-10 2-4 0-0	1-6 4-6 1-2 0-0	5-5 0-0 0-0 0-0	0 1 0 0 0 0	2 3 2 0 1	1 2 4 2 0 1 0	0 1 1 4 1	4 2 0 1	14 14 16 5 0 0 0	3 0 1 2 1	1 0 1 3 0 0 0 0	1 0 1 1 0	0 0 0 0 0 0	1 0 1 0 0	5 13 -3 9 -6	_	FT% FG% 3PT% FT%	8-10 29-63 11-32 14-19	80% 46.0% 34.4% 73.7%
21 11 31 Tear	C.J. Wilcher Sam Hoiberg Matar Diop Eli Rice Cale Jacobsen m		20:33 18:22 23:46 05:02 03:54	4-11 6-10 2-4 0-0 0-1 0-0	1-6 4-6 1-2 0-0 0-1 0-0	5-5 0-0 0-0 0-0 0-0 0-0 0-0	0 1 0 0 0 0 2	2 3 2 0 1 0 1	1 2 4 2 0 1 0 3	0 1 1 4 1 0 0	4 2 0 1 0 0 0	14 14 16 5 0 0 0 0 0	3 0 1 2 1 0 0	1 0 1 3 0 0 0 0 0	1 0 1 1 0 0 0	0 0 0 0 0 0 0 0	1 0 1 0 0 0 0	5 13 -3 9 -6 -4 1	_	FT% FG% 3PT% FT%	8-10 29-63 11-32 14-19	80% 46.0% 34.4% 73.7%
21 11 31	C.J. Wilcher Sam Hoiberg Matar Diop Eli Rice Cale Jacobsen m		20:33 18:22 23:46 05:02 03:54	4-11 6-10 2-4 0-0 0-1	1-6 4-6 1-2 0-0 0-1	5-5 0-0 0-0 0-0 0-0	0 1 0 0 0 0 2	2 3 2 0 1 0 1	1 2 4 2 0 1 0	0 1 1 4 1 0 0	4 2 0 1 0 0	14 14 16 5 0 0 0	3 0 1 2 1 0 0 14	1 0 1 3 0 0 0 0 0 9	1 0 1 1 0 0 0 0 7	0 0 0 0 0 0 0 0	1 0 1 0 0 0 0 2	5 13 -3 9 -6 -4 1 8	_	FT% FG% 3PT% FT%	8-10 29-63 11-32 14-19	80% 46.0% 34.4% 73.7%
21 11 31 Tear	C.J. Wilcher Sam Hoiberg Matar Diop Eli Rice Cale Jacobsen m	I	20:33 18:22 23:46 05:02 03:54 00:29	4-11 6-10 2-4 0-0 0-1 0-0 29-63	1-6 4-6 1-2 0-0 0-1 0-0	5-5 0-0 0-0 0-0 0-0 0-0 0-0	0 1 0 0 0 0 2	2 3 2 0 1 0 1	1 2 4 2 0 1 0 3	0 1 1 4 1 0 0	4 2 0 1 0 0 0	14 14 16 5 0 0 0 0 0	3 0 1 2 1 0 0 14	1 0 1 3 0 0 0 0 0 9	1 0 1 1 0 0 0 0 7	0 0 0 0 0 0 0 0	1 0 1 0 0 0 0 2	5 13 -3 9 -6 -4 1	_	FT% FG% 3PT% FT%	8-10 29-63 11-32 14-19	80% 46.0% 34.4% 73.7%
21 11 31 Tear Tota	C.J. Wilcher Sam Hoiberg Matar Diop Eli Rice Cale Jacobsen m als	UND	20:33 18:22 23:46 05:02 03:54 00:29	4-11 6-10 2-4 0-0 0-1 0-0 29-63	1-6 4-6 1-2 0-0 0-1 0-0 11-32	5-5 0-0 0-0 0-0 0-0 0-0 0-0	0 1 0 0 0 2 13	2 3 2 0 1 0 1	1 2 4 2 0 1 0 3	0 1 1 4 1 0 0	4 2 0 1 0 0 0	14 14 16 5 0 0 0 0 83	3 0 1 2 1 0 0 14 Te	1 0 1 3 0 0 0 9 echn	1 0 1 1 0 0 0 7	0 0 0 0 0 0 0 0 0 0 0 0 0 0	1 0 1 0 0 0 2 Is: N	5 13 -3 9 -6 -4 1 8 0NE	_	FT% FG% 3PT% FT%	8-10 29-63 11-32 14-19	80% 46.0% 34.4% 73.7%
21 11 31 Tear Tota	C.J. Wilcher Sam Hoiberg Matar Diop Eli Rice Cale Jacobsen m als	I	20:33 18:22 23:46 05:02 03:54 00:29	4-11 6-10 2-4 0-0 0-1 0-0 29-63	1-6 4-6 1-2 0-0 0-1 0-0 11-32	5-5 0-0 0-0 0-0 0-0 0-0 14-19	0 1 0 0 0 2 13	2 3 2 0 1 0 1	1 2 4 2 0 1 0 3 38	0 1 1 4 1 0 0	4 2 0 1 0 0 0 14	14 14 16 5 0 0 0 0 83	3 0 1 2 1 0 0 14 Te	1 1 3 0 0 0 9 9 echn	1 0 1 1 0 0 0 7 ical	0 0 0 0 0 0 0 0 0 0 0 0 0 0 0 0 0 0 0	1 0 1 0 0 0 2 Is: N	5 13 -3 9 -6 -4 1 8 IONE	_	FT% FG% 3PT% FT%	8-10 29-63 11-32 14-19	80% 46.0% 34.4% 73.7%
21 11 31 Tear Tota	C.J. Wilcher Sam Hoiberg Matar Diop Eli Rice Cale Jacobsen m als	UND	20:33 18:22 23:46 05:02 03:54 00:29	4-11 6-10 2-4 0-0 0-1 0-0 29-63	1-6 4-6 1-2 0-0 0-1 0-0 11-32 6) P	5-5 0-0 0-0 0-0 0-0 0-0 14-19	0 1 0 0 0 2 13	2 3 2 0 1 0 1	1 2 4 2 0 1 0 3 38	0 1 1 4 1 0 0 11	4 2 0 1 0 0 0 0 14	14 14 16 5 0 0 0 0 83	3 0 1 2 1 0 0 14 Te	1 0 1 3 0 0 0 0 9 9 echn	1 0 1 1 0 0 0 7 iical Per st	0 0 0 0 0 0 0 0 0 0 0 0 0 0 0 0 0 0 0	1 0 1 0 0 0 0 2 Is: N	5 13 -3 9 -6 -4 1 8 IONE ing DT	_	FT% FG% 3PT% FT%	8-10 29-63 11-32 14-19	80% 46.0% 34.4% 73.7%
21 11 31 Tear Tota Bigg Bes	C.J. Wilcher Sam Hoiberg Matar Diop Eli Rice Cale Jacobsen m als	UND 14 (2 nd 19:16	20:33 18:22 23:46 05:02 03:54 00:29	4-11 6-10 2-4 0-0 0-1 0-0 29-63 29-63	1-6 4-6 1-2 0-0 0-1 0-0 11-32 6) P T P T P	5-5 0-0 0-0 0-0 0-0 0-0 14-19	0 1 0 0 0 2 13	2 3 2 0 1 0 1 25	1 2 4 2 0 1 0 3 3 8 UNI 7	0 1 1 4 1 0 0	4 2 0 1 0 0 0 0 1 4 14	14 14 16 5 0 0 0 0 83	3 0 1 2 1 0 0 14 Te	1 0 1 3 0 0 0 0 9 9 echn	1 0 1 1 0 0 0 7 iical Per st	0 0 0 0 0 0 0 0 0 0 0 0 0 0 0 0 0 0 0	1 0 1 0 0 0 2 Is: N	5 13 -3 9 -6 -4 1 8 IONE ing DT	_	FT% FG% 3PT% FT%	8-10 29-63 11-32 14-19	80% 46.0% 34.4% 73.7%
21 11 31 Tear Tota Bigg Bes	C.J. Wilcher Sam Hoiberg Matar Diop Eli Rice Cale Jacobsen m als gest lead t Scoring Run	UND 14 (2 nd 19:16	20:33 18:22 23:46 05:02 03:54 00:29	4-11 6-10 2-4 0-0 0-1 0-0 29-63 29-63	1-6 4-6 1-2 0-0 0-1 0-0 11-32 11-32 6) P F 8) S	5-5 0-0 0-0 0-0 0-0 14-19 vints fr urnove	0 1 0 0 0 0 2 13	2 3 2 0 1 0 1 25	1 2 4 2 0 1 0 3 3 8 UNI 7 28	0 1 1 4 1 0 0 1 11	4 2 0 1 0 0 0 0 1 4 14 EB 20 30	14 14 16 5 0 0 0 0 83	3 0 1 2 1 0 0 14 Te	1 0 1 3 0 0 0 0 9 9 echn 1 1 1 1 1 1	1 0 1 1 0 0 0 7 iical Per st 2	0 0 0 0 0 0 0 0 0 0 0 0 0 0 0 0 0 0 0	1 0 1 0 0 0 0 2 Is: N	5 13 -3 9 -6 -4 1 1 NONE ing DT 5	_	FT% FG% 3PT% FT%	8-10 29-63 11-32 14-19	80% 46.0% 34.4% 73.7%

2023-24 BOXSCORES

NEBRASKA 91, SOUTH CAROLINA STATE 62

N	-					Sou	12/29/3	Carc 23 Pin	ketbal blina nacle 24 Mer	St. Bank	at I Aren	Neb	rask	a		Off	icials	: Bret S	mith. F	Rob Kuene	Game Du Attenda	me: 6:31 PN iration: 2:0 ince: 14,98 e McJunkin:
Sout	h Carolina St 6	62	Re	cord: 4-	11																	
				FG	3P	FT	Re	bou	nds	Fo	uls					Blo	cks			Shooti	ng By Pe	eriod
NO.	. Name		Min	M-A	M-A	M-A	OR	DR	тот	PF	FD	TP	AS	то	ST	BS	BA	+/-	1 st	FG%	5-42	11.9%
4	Caleb McCart	ty F	16:18	0-2	0-0	0-2	2	4	6	4	1	0	0	1	0	1	1	-30		3PT%	1-13	7.7%
13	Drayton Jone:	s F	18:46	0-3	0-0	2-4	1	1	2	3	2	2	0	0	1	0	1	-16		FT%	0-2	0%
00	Omar Croske	y G	18:20	2-9	0-1	2-2	2	1	3	2	3	6	0	0	2	0	2	-21	2nd	FG%	18-32	56.3%
12	Mitchell Taylo	r G	21:21	3-7	0-0	0-0	0	3	3	3	0	6	2	4	0	0	0	-2		3PT%	4-10	40.0%
24	Shaman Alsto	on G	15:48	0-4	0-1	2-2	0	2	2	0	3	2	1	3	1	1	0	-6		FT%	11-13	84.6%
2	Jordan Simps	on	15:42	7-11	1-1	2-2	1	2	3	3	3	17	1	1	2	0	0	10	GN	IFG%	23-74	31.1%
3	Michael Teal		20:58	4-9	2-6	1-1	1	1	2	0	2	11	0	4	1	0	0	-32		3PT%	5-23	21.7%
55	Davion Evere	tt	09:48	3-6	0-1	0-0	2	6	8	1	0	6	0	2	0	0	0	-17		FT%	11-15	73.3%
42	Dallas James		09:15	1-1	0-0	0-0	0	0	0	0	1	2	0	0	0	1	0	4	-	Dead	Ball Rebo	ounds: 2.0
1	Atiba Taylor		11:40	0-6	0-1	0-0	0	0	0	1	0	0	1	1	1	0	2	-15				
11	Wilson Dubins	sky	21:54	0-9	0-7	0-0	0	0	0	1	1	0	2	2	1	0	1	-19				
5	Raguan Brow	n	20:10	3-7	2-5	2-2	2	5	7	3	2	10	2	0	0	0	0	-1				
Tear	m						2	2	4			0		1								
				23-74	5-23	11-15	13	27	40	21	18	62	9	19	9	3	7	-29				
Tota	a15			-					40	21	10		_									
									40	21	10	Tec	hnic	al Fo	uls	Tear	n 2 ⁿ	^d 9:10				
	ais aska - 91		Re	cord: 11		FT	Re						-					^d 9:10	_	Shooti	na By Pe	ariod
Nebra			Re	cord: 11 FG M-A	1-2 3P M-A	FT M-A	Re	bou		Fo		Tec TP	hnic AS	al Fo	uls: ST	Tear Blo BS		^d 9:10 +/-	151	Shooti FG%	ng By Pe 16-29	eriod 55.2%
Nebra	aska - 91	F	Min	FG	3P			bou	nds	Fo	uls		-			Blo	cks		1 st			
Nebra	aska - 91 . Name	F	Min 15:42	FG M-A	3P M-A	M-A	OR	bou DR	nds TOT	Fo	uls FD	ТР	AS	то	ST	Blo BS	CKS BA	+/-	1 st	FG%	16-29	55.2%
Nebra NO.	aska - 91 . Name Juwan Gary	F	Min 15:42 18:35	FG M-A 1-3	3P M-A 0-2	M-A 3-4	0R 2	bou DR 1	nds TOT 3	Fo PF 0	uls FD 2	TP	AS 4	то 0	ST	Blo BS	CKS BA 0	+/- 24	Ĺ	FG% 3PT%	16-29 5-15	55.2% 33.3% 65%
Nebra NO. 4 53	aska - 91 . Name Juwan Gary Josiah Allick	F G	Min 15:42 18:35 20:08	FG M-A 1-3 4-4	3P M-A 0-2 0-0	M-A 3-4 2-2	OR 2 1	bou DR 1 6	nds TOT 3 7	For PF 0 1	uls FD 2 2	TP 5 10	AS 4 4	TO 0 1	ST 1 2	Blo BS 4 1	Cks BA 0	+/- 24 30	Ĺ	FG% 3PT% FT%	16-29 5-15 13-20	55.2% 33.3% 65% 40.6%
NO. 4 53 3	aska - 91 . Name Juwan Gary Josiah Allick Brice Williams	F G awrence G	Min 15:42 18:35 20:08 12:51	FG M-A 1-3 4-4 5-10	3P M-A 0-2 0-0 1-4	M-A 3-4 2-2 5-5	OR 2 1 0	bou DR 1 6 7	nds TOT 3 7 7	Fo PF 0 1 2	uls FD 2 2 4	TP 5 10 16	AS 4 4 1	TO 0 1 3	ST	Blo BS 4 1 2	cks BA 0 0 0	+/- 24 30 27	Ĺ	FG% 3PT% FT% FG%	16-29 5-15 13-20 13-32	55.2% 33.3% 65%
NO. 4 53 3 10	aska - 91 . Name Juwan Gary Josiah Allick Brice Williams Jamarques La	F G awrence G	Min 15:42 18:35 20:08 12:51	FG M-A 1-3 4-4 5-10 2-5	3P M-A 0-2 0-0 1-4 1-2	M-A 3-4 2-2 5-5 3-4	OR 2 1 0 0	bou DR 1 6 7 3	nds ToT 3 7 7 3	Fo PF 0 1 2 3	uls FD 2 4 2	TP 5 10 16 8	AS 4 4 1 1	TO 0 1 3 4	ST 1 2 0 0	Blo BS 4 1 2 0	cks BA 0 0 0 0	+/- 24 30 27 19	2 ^{nc}	FG% 3PT% FT% FG% 3PT%	16-29 5-15 13-20 13-32 4-15	55.2% 33.3% 65% 40.6% 26.7%
Nebra 4 53 3 10 30	aska - 91 . Name Juwan Gary Josiah Allick Brice Williams Jamarques La Keisei Tomina	F G awrence G	Min 15:42 18:35 20:08 12:51 16:26	FG M-A 1-3 4-4 5-10 2-5 2-5	3P M-A 0-2 0-0 1-4 1-2 1-3	M-A 3-4 2-2 5-5 3-4 0-0	OR 2 1 0 0 1	bou DR 1 6 7 3 4	nds <u>TOT</u> 3 7 3 5	For PF 0 1 2 3 1	uls FD 2 2 4 2 0	TP 5 10 16 8 5	AS 4 1 1	TO 0 1 3 4 0	ST 1 2 0 3	Blo BS 4 1 2 0 0	Cks BA 0 0 0 0 1	+/- 24 30 27 19 27	2 ^{nc}	FG% 3PT% FT% ^d FG% 3PT% FT%	16-29 5-15 13-20 13-32 4-15 11-12	55.2% 33.3% 65% 40.6% 26.7% 91.7%
Nebra 4 53 3 10 30 1	aska - 91 Juwan Gary Josiah Allick Brice Williams Jamarques La Keisei Tomina Sam Hoiberg	F G awrence G	Min 15:42 18:35 20:08 12:51 16:26 16:34	FG M-A 1-3 4-4 5-10 2-5 2-5 2-5 2-6	3P M-A 0-2 0-0 1-4 1-2 1-3 0-2	M-A 3-4 2-2 5-5 3-4 0-0 1-2	OR 2 1 0 0 1 3	bou DR 1 6 7 3 4 4	nds TOT 3 7 3 5 7	Fo PF 0 1 2 3 1 3	UIS FD 2 4 2 4 2 0	TP 5 10 16 8 5 5	AS 4 1 1 1 3	TO 0 1 3 4 0 2	ST 1 2 0 3 2	Blo BS 4 1 2 0 0 0	Cks BA 0 0 0 0 1 1	+/- 24 30 27 19 27 14	2 ^{nc}	FG% 3PT% FT% FG% 3PT% FT%	16-29 5-15 13-20 13-32 4-15 11-12 29-61	55.2% 33.3% 65% 40.6% 26.7% 91.7% 47.5%
NO. 4 53 3 10 30 1 0	aska - 91 Juwan Gary Josiah Allick Brice Williams Jamarques La Keisei Tomina Sam Hoiberg C.J. Wilcher	F G awrence G	Min 15:42 18:35 20:08 12:51 16:26 16:34 18:31	FG M-A 1-3 4-4 5-10 2-5 2-5 2-5 2-6 7-9	3P M-A 0-2 0-0 1-4 1-2 1-3 0-2 2-4	M-A 3-4 2-2 5-5 3-4 0-0 1-2 2-2	OR 2 1 0 0 1 3 0	bou DR 1 6 7 3 4 4 2	nds TOT 3 7 3 5 7 2	Fo PF 0 1 2 3 1 3 0	uls FD 2 2 4 2 4 2 0 1	TP 5 10 16 8 5 5 18	AS 4 1 1 1 3 0	TO 0 1 3 4 0 2 2	ST 1 2 0 3 2 3	Blo BS 4 1 2 0 0 0 0 0	BA 0 0 0 0 1 1 0	+/- 24 30 27 19 27 14 24	2 ^{nc}	FG% 3PT% FT% 3PT% FT% FG% 3PT% FT%	16-29 5-15 13-20 13-32 4-15 11-12 29-61 9-30 24-32	55.2% 33.3% 65% 40.6% 26.7% 91.7% 47.5% 30.0%
NO. 4 53 3 10 30 1 0 11	Aska - 91 Juwan Gary Josiah Allick Brice Williams Jamarques La Keisei Tomina Sam Hoiberg Sam Hoiberg C.J. Wilcher Eli Rice	F G awrence G aga G	Min 15:42 18:35 20:08 12:51 16:26 16:34 18:31 24:18	FG M-A 1-3 4-4 5-10 2-5 2-5 2-5 2-6 7-9 2-8	3P M-A 0-2 0-0 1-4 1-2 1-3 0-2 2-4 2-6	M-A 3-4 2-2 5-5 3-4 0-0 1-2 2-2 4-6	OR 2 1 0 1 3 0 0 0	bou DR 1 6 7 3 4 4 2 2	nds TOT 3 7 3 5 7 2 2	For PF 0 1 2 3 1 3 0 4	uls FD 2 2 4 2 4 2 0 1 1 4	TP 5 10 16 8 5 5 18 10	AS 4 1 1 1 3 0 1	TO 0 1 3 4 0 2 2 0	ST 1 2 0 3 2 3 2	Blo BS 4 1 2 0 0 0 0 0 0 0 0	Cks BA 0 0 0 1 1 1 0 1	+/- 24 30 27 19 27 14 24 5	2 ^{nc}	FG% 3PT% FT% 3PT% FT% FG% 3PT% FT%	16-29 5-15 13-20 13-32 4-15 11-12 29-61 9-30 24-32	55.2% 33.3% 65% 40.6% 26.7% 91.7% 47.5% 30.0% 75.0%
NO. 4 53 3 10 30 1 0 11 21	ska - 91 Juwan Gary Josiah Allick Brice Williams Jamarques La Keisei Tomina Sam Holberg C.J. Wilcher Eli Rice Matar Diop	awrence G aga G aga G	Min 15:42 18:35 20:08 12:51 16:26 16:34 18:31 24:18 20:20	FG M-A 1-3 4-4 5-10 2-5 2-5 2-5 2-6 7-9 2-8 0-1	3P M-A 0-2 0-0 1-4 1-2 1-3 0-2 2-4 2-6 0-0	M-A 3-4 2-2 5-5 3-4 0-0 1-2 2-2 4-6 0-3	OR 2 1 0 0 1 3 0 0 1	bou DR 1 6 7 3 4 4 2 2 3	nds TOT 3 7 3 7 3 5 7 2 2 4	Fo PF 0 1 2 3 1 3 0 4 3	UIS FD 2 2 4 2 0 1 1 4 2	TP 5 10 16 8 5 5 18 10 0	AS 4 1 1 1 3 0 1 0	TO 0 1 3 4 0 2 2 0 1	ST 1 2 0 0 3 2 3 2 2 2 2	Blo BS 4 1 2 0 0 0 0 0 0 0 0 0	cks BA 0 0 0 0 1 1 0 1 1 0 1 0	+/- 24 30 27 19 27 14 24 5 -4	2 ^{nc}	FG% 3PT% FT% 3PT% FT% FG% 3PT% FT%	16-29 5-15 13-20 13-32 4-15 11-12 29-61 9-30 24-32	55.2% 33.3% 65% 40.6% 26.7% 91.7% 47.5% 30.0% 75.0%
Nebra 4 53 3 10 30 1 0 11 21 9	Aska - 91 Juwan Gary Josiah Allick Brice Williams Jamarques La Keisei Tomina Sam Holberg C.J. Wilcher Eli Rice Matar Diop Jarron Colem	awrence G aga G aga G	Min 15:42 18:35 20:08 12:51 16:26 16:34 18:31 24:18 20:20 19:30	FG M-A 1-3 4-4 5-10 2-5 2-5 2-6 7-9 2-8 0-1 3-7	3P M-A 0-2 0-0 1-4 1-2 1-3 0-2 2-4 2-6 0-0 2-5	M-A 3-4 2-2 5-5 3-4 0-0 1-2 2-2 4-6 0-3 0-0	OR 2 1 0 0 1 3 0 0 1 0 1 0	bou DR 1 6 7 3 4 4 2 2 3 0	nds <u>TOT</u> 3 7 3 5 7 2 2 4 0	Fo PF 0 1 2 3 1 3 0 4 3 1	uls FD 2 2 4 2 4 2 0 1 1 4 2 1	TP 5 10 16 8 5 5 18 10 0 8	AS 4 1 1 1 3 0 1 0 6	TO 0 1 3 4 0 2 2 0 1 6	ST 1 2 0 3 2 3 2 2 1	Blo BS 4 1 2 0 0 0 0 0 0 0 0 0 0 0 0	cks BA 0 0 0 1 1 0 1 0 0 0	+/- 24 30 27 19 27 14 24 5 -4 4	2 ^{nc}	FG% 3PT% FT% 3PT% FT% FG% 3PT% FT%	16-29 5-15 13-20 13-32 4-15 11-12 29-61 9-30 24-32	55.2% 33.3% 65% 40.6% 26.7% 91.7% 47.5% 30.0% 75.0%
NO. 4 53 3 10 30 1 0 11 21 9 31	Aska - 91 Juwan Gary Josiah Allick Brice Williams Jamarques La Keisei Tomina Sam Hoiberg C.J. Wilcher Eli Rice Matar Diop Jarron Colem. Cale Jacobse Jeff Grace	awrence G aga G aga G	Min 15:42 18:35 20:08 12:51 16:26 16:34 18:31 24:18 20:20 19:30 13:13	FG M-A 1-3 4-4 5-10 2-5 2-5 2-5 2-6 7-9 2-8 0-1 3-7 1-3	3P M-A 0-2 0-0 1-4 1-2 1-3 0-2 2-4 2-6 0-0 2-5 0-2	M-A 3-4 2-2 5-5 3-4 0-0 1-2 2-2 4-6 0-3 0-0 2-2	OR 2 1 0 1 3 0 1 3 0 1 0 1 0 0	bou DR 1 6 7 3 4 4 2 2 3 0 2	nds <u>TOT</u> 3 7 3 5 7 2 2 4 0 2	Fo PF 0 1 2 3 1 3 0 4 3 1 0 4 3 1 0	UIS FD 2 2 4 2 0 1 1 4 2 1 1 1	TP 5 10 16 8 5 5 18 10 0 8 4	AS 4 1 1 1 3 0 1 0 6 1	TO 0 1 3 4 0 2 2 0 1 6 1	ST 1 2 0 0 3 2 3 2 2 1 0	Blo BS 4 1 2 0 0 0 0 0 0 0 0 0 0 0 0 0 0 0 0 0 0	cks BA 0 0 0 0 1 1 0 1 0 0 0 0	+/- 24 30 27 19 27 14 24 5 -4 4 -12	2 ^{nc}	FG% 3PT% FT% 3PT% FT% FG% 3PT% FT%	16-29 5-15 13-20 13-32 4-15 11-12 29-61 9-30 24-32	55.2% 33.3% 65% 40.6% 26.7% 91.7% 47.5% 30.0% 75.0%
Nebra 4 53 3 10 30 1 0 11 21 9 31 24	Aska - 91 Juwan Gary Josiah Allick Brice Williams Jamarques La Keisei Tomina Sam Hoiberg C.J. Wilcher Eli Rice Matar Diop Jarron Colem. Cale Jacobse Jeff Grace m	awrence G aga G aga G	Min 15:42 18:35 20:08 12:51 16:26 16:34 18:31 24:18 20:20 19:30 13:13	FG M-A 1-3 4-4 5-10 2-5 2-5 2-5 2-6 7-9 2-8 0-1 3-7 1-3	3P M-A 0-2 0-0 1-4 1-2 1-3 0-2 2-4 2-6 0-0 2-5 0-2	M-A 3-4 2-2 5-5 3-4 0-0 1-2 2-2 4-6 0-3 0-0 2-2	OR 2 1 0 0 1 3 0 0 1 0 0 1 0 0 1	bou DR 1 6 7 3 4 4 2 3 0 2 0	nds TOT 3 7 3 5 7 2 2 4 0 2 1	F0 PF 0 1 2 3 1 3 0 4 3 1 0 4 3 0 0 0 0 0	UIS FD 2 2 4 2 0 1 1 4 2 1 1 1	TP 5 10 16 8 5 5 18 10 0 8 4 2	AS 4 1 1 1 3 0 1 0 6 1	TO 0 1 3 4 0 2 2 0 1 6 1 0	ST 1 2 0 0 3 2 3 2 2 1 0	Blo BS 4 1 2 0 0 0 0 0 0 0 0 0 0 0 0 0 0 0 0 0 0	cks BA 0 0 0 0 1 1 0 1 0 0 0 0	+/- 24 30 27 19 27 14 24 5 -4 4 -12	2 ^{nc}	FG% 3PT% FT% 3PT% FT% FG% 3PT% FT%	16-29 5-15 13-20 13-32 4-15 11-12 29-61 9-30 24-32	55.2% 33.3% 65% 40.6% 26.7% 91.7% 47.5% 30.0% 75.0%
Nebra 4 53 3 10 30 1 1 21 21 9 31 24 Tear	Aska - 91 Juwan Gary Josiah Allick Brice Williams Jamarques La Keisei Tomina Sam Hoiberg C.J. Wilcher Eli Rice Matar Diop Jarron Colem. Cale Jacobse Jeff Grace m	awrence G aga G aga G	Min 15:42 18:35 20:08 12:51 16:26 16:34 18:31 24:18 20:20 19:30 13:13	FG M-A 1-3 4-4 5-10 2-5 2-5 2-5 2-6 7-9 2-8 0-1 3-7 1-3 0-0	3P M-A 0-2 0-0 1-4 1-2 1-3 0-2 2-4 2-6 0-0 2-5 0-2 0-0	M-A 3-4 2-2 5-5 3-4 0-0 1-2 2-2 4-6 0-3 0-0 2-2 2-2 2-2	0R 2 1 0 0 1 3 0 0 0 1 0 0 1 0 0 1 1 0 0 1 1	bou DR 1 6 7 3 4 4 2 2 3 0 2 0 6 6	nds <u>ror</u> 3 7 3 5 7 2 2 4 0 2 1 7	F0 PF 0 1 2 3 1 3 0 4 3 1 0 4 3 0 0 0 0 0	UIS FD 2 2 4 2 0 1 1 4 2 1 1 1 1	TP 5 10 16 8 5 5 18 10 0 8 4 2 0	AS 4 4 1 1 1 3 0 1 0 6 1 0 22	TO 0 1 3 4 0 2 2 0 1 6 1 0 20 20	ST 1 2 0 0 3 2 2 1 0 0 16	Blo BS 4 1 2 0 0 0 0 0 0 0 0 0 0 0 7	Cks BA 0 0 0 1 1 1 0 1 0 0 0 0 0 0 3	+/- 24 30 27 19 27 14 24 5 -4 4 -12 -13	2 ^{nc}	FG% 3PT% FT% 3PT% FT% FG% 3PT% FT%	16-29 5-15 13-20 13-32 4-15 11-12 29-61 9-30 24-32	55.2% 33.3% 65% 40.6% 26.7% 91.7% 47.5% 30.0% 75.0%
Nebra 4 53 3 10 30 1 1 21 21 9 31 24 Tear	Aska - 91 Juwan Gary Josiah Allick Brice Williams Jamarques La Keisei Tomina Sam Hoiberg C.J. Wilcher Eli Rice Matar Diop Jarron Colem. Cale Jacobse Jeff Grace m	awrence G aga G aga G	Min 15:42 18:35 20:08 12:51 16:26 16:34 18:31 24:18 20:20 19:30 13:13	FG M-A 1-3 4-4 5-10 2-5 2-5 2-6 7-9 2-8 0-1 3-7 1-3 0-0 29-61	3P M-A 0-2 0-0 1-4 1-2 1-3 0-2 2-4 2-6 0-0 2-5 0-2 0-0 2-5 0-2 0-0 9-30	M-A 3-4 2-2 5-5 3-4 0-0 1-2 2-2 4-6 0-3 0-0 2-2 2-2 2-2 2-2	0R 2 1 0 0 1 3 0 0 0 1 0 0 1 0 0 1 1 0 0 1 1	bou DR 1 6 7 3 4 4 2 3 0 2 0 6 40	nds TOT 3 7 3 5 7 2 2 4 0 2 1 7 50	Fo PF 0 1 2 3 1 3 0 4 3 1 0 0 1 1 1 1 1 3 1 1 3 1 1 3 1 1 3 1 1 3 1 1 1 1 1 1 1 1 1 1 1 1 1	uls FD 2 2 4 2 0 1 1 4 2 1 1 1 1 2 1 2 1	TP 5 10 16 8 5 5 18 10 0 8 4 2 0 91	AS 4 4 1 1 1 3 0 1 0 6 1 0 22 Te	TO 0 1 3 4 0 2 2 0 1 6 1 0 20 echn	ST 1 2 0 0 3 2 2 2 1 0 0 16 ical	Blo BS 4 1 2 0 0 0 0 0 0 0 0 0 0 7 Foul	Cks BA 0 0 0 1 1 0 0 0 0 0 0 0 0 0 3 s::N	+/- 24 30 27 19 27 14 24 5 -4 4 -12 -13 29	2 ^{nc}	FG% 3PT% FT% 3PT% FT% FG% 3PT% FT%	16-29 5-15 13-20 13-32 4-15 11-12 29-61 9-30 24-32	55.2% 33.3% 65% 40.6% 26.7% 91.7% 47.5% 30.0% 75.0%
Nebra 4 53 3 10 30 1 1 21 9 31 24 Tear Tota	Aska - 91 Juwan Gary Josiah Allick Brice Williams Jamarques La Keisei Tomina Sam Hoiberg C.J. Wilcher Eli Rice Matar Diop Jarron Colem. Cale Jacobse Jeff Grace m	F S G awrence G uga G an n	Min 15:42 18:35 20:08 12:51 16:26 16:34 18:31 24:18 20:20 19:30 13:13 03:52	FG M-A 1-3 4-4 5-10 2-5 2-5 2-6 7-9 2-8 0-1 3-7 1-3 0-0 29-61	3P M-A 0-2 0-0 1-4 1-2 1-3 0-2 2-4 2-6 0-0 2-5 0-2 0-0 9-30 9-30	M-A 3-4 2-2 5-5 3-4 0-0 1-2 2-2 4-6 0-3 0-0 2-2 2-2 2-2 2-2 2-2 24-32 s from	0R 2 1 0 0 1 3 0 0 0 1 0 0 1 0 0 1 1 0 0 1 1	bour DR 1 6 7 3 4 4 2 3 0 2 0 6 40 SCS	nds TOT 3 7 3 5 7 2 2 4 0 2 1 7 50 8 NE	PF 0 1 2 3 1 3 0 4 3 1 0 4 3 1 0 0 1 8 8	uls FD 2 2 4 2 0 1 1 4 2 1 1 1 1 2 1 2 1	TP 5 10 16 8 5 5 18 10 0 8 4 2 0 91	AS 4 4 1 1 1 3 0 1 0 6 1 0 22 Te by F	TO 0 1 3 4 0 2 2 0 1 6 1 0 20 20 Perio	ST 1 2 0 0 3 2 2 2 1 0 0 16 ical	Blo BS 4 1 2 0 0 0 0 0 0 0 0 0 0 0 7 Foul	Cks BA 0 0 0 1 1 0 1 0 0 0 0 0 0 3 5::N	+/- 24 30 27 19 27 14 24 5 -4 4 -12 -13 29	2 ^{nc}	FG% 3PT% FT% 3PT% FT% FG% 3PT% FT%	16-29 5-15 13-20 13-32 4-15 11-12 29-61 9-30 24-32	55.2% 33.3% 65% 40.6% 26.7% 91.7% 47.5% 30.0% 75.0%
Nebra 4 53 3 10 30 10 30 11 21 9 31 24 Tear Tota Bigg	ska - 91 . Name Juwan Gary Josiah Allick Brice Williams Jamarques La Kelsei Tomia Sam Holberg C.J. Wilcher Hi Rice Matar Diop Jarron Colem Cale Jacobse Jarron Colem m als	an n SCS 0 (1 st 20:00)	Min 15:42 18:35 20:08 12:51 16:26 16:34 18:31 24:18 20:20 19:30 13:13 03:52	FG M-A 1-3 4-4 5-10 2-5 2-5 2-5 2-6 7-9 2-8 0-1 3-7 1-3 0-0 29-61 8:39)	3P M-A 0-2 0-0 1-4 1-2 1-3 0-2 2-4 2-6 0-0 2-5 0-2 0-0 2-5 0-2 0-0 9-30	M-A 3-4 2-2 5-5 3-4 0-0 1-2 2-2 4-6 0-3 0-0 2-2 2-2 2-2 2-2 2-2 24-32 s from	0R 2 1 0 0 1 3 0 0 0 1 0 0 1 0 0 1 1 0 0 1 1	bou DR 1 6 7 3 4 4 2 3 0 2 0 6 40	nds TOT 3 7 3 5 7 2 2 4 0 2 1 7 50	PF 0 1 2 3 1 3 0 4 3 1 0 4 3 1 0 0 1 8 9	uls FD 2 2 4 2 0 1 1 4 2 1 1 1 1 21	TP 5 10 16 8 5 5 18 10 0 8 4 2 0 91 eriod	AS 4 4 1 1 1 1 0 1 0 6 1 0 22 To by F	TO 0 1 3 4 0 2 2 0 1 6 1 0 0 20 20 20 20 20 20 20 20	ST 1 2 0 0 3 2 2 2 1 0 0 16 ical d So nd	Blo BS 4 1 2 0 0 0 0 0 0 0 0 0 0 0 0 0 7 Foul TOT	Cks BA 0 0 0 1 1 0 1 0 0 0 0 0 0 3 5::N	+/- 24 30 27 19 27 14 24 5 -4 4 -12 -13 29	2 ^{nc}	FG% 3PT% FT% 3PT% FT% FG% 3PT% FT%	16-29 5-15 13-20 13-32 4-15 11-12 29-61 9-30 24-32	55.2% 33.3% 65% 40.6% 26.7% 91.7% 47.5% 30.0% 75.0%
Nebra 4 53 3 10 30 1 1 21 9 31 24 Tear Tota Bigg Bes	ska - 91 Juwan Gary Josiah Allick Brice Williams Jamarques L Sam Holberg C.J. Wilcher Eli Rice Matar Diop Jarron Colem Cale Jacobes Jeff Grace m als gest lead t Scoring Run	an n SCS 0 (1 st 20:00)	Min 15:42 18:35 20:08 12:51 16:26 16:34 18:31 24:18 20:20 19:30 13:13 03:52 NEE 49 (2 nd) 12(1 st 1-	FG M-A 1-3 4-4 5-10 2-5 2-5 2-6 2-6 0-1 3-7 9 2-8 0-1 3-7 1-3 0-0 29-61 8:39) 4:21)	3P M-A 0-2 0-0 1-4 1-2 1-3 0-2 2-4 2-6 0-0 2-5 0-2 0-0 9-30 9-30 Point Turno Paint	M-A 3-4 2-2 5-5 3-4 0-0 1-2 2-2 4-6 0-3 0-0 2-2 2-2 2-2 2-2 2-2 24-32 s from	OR 2 1 0 0 1 3 0 0 1 3 0 0 1 1 0 0 1 1 1 10	bour DR 1 6 7 3 4 4 2 2 3 0 2 0 6 40 SCS 13	nds TOT 3 7 3 5 7 2 2 4 0 2 1 7 50 NE	For PF 0 1 2 3 1 3 0 4 3 1 0 4 3 1 0 1 8 9 4 1 8 9 4 1 1 1 1 1 1 1 1 1 1 1 1 1	uls FD 2 2 4 2 0 1 1 4 2 1 1 1 1 21	TP 5 10 16 8 5 5 18 10 0 8 4 2 0 91	AS 4 4 1 1 1 3 0 1 0 6 1 0 22 Te by F	TO 0 1 3 4 0 2 2 0 1 6 1 0 20 20 Perio	ST 1 2 0 0 3 2 2 2 1 0 0 16 ical d So nd	Blo BS 4 1 2 0 0 0 0 0 0 0 0 0 0 0 7 Foul	Cks BA 0 0 0 1 1 0 1 0 0 0 0 0 0 3 5::N	+/- 24 30 27 19 27 14 24 5 -4 4 -12 -13 29	2 ^{nc}	FG% 3PT% FT% 3PT% FT% FG% 3PT% FT%	16-29 5-15 13-20 13-32 4-15 11-12 29-61 9-30 24-32	55.2% 33.3% 65% 40.6% 26.7% 91.7% 47.5% 30.0% 75.0%
Nebra 4 53 3 10 30 1 1 21 9 31 24 Tear Tota Bigg Bess Leas	Aska - 91 Juwan Gary Jusiah Alikok Brice Williams Jamarques L Kelsei Tomina Sam Hoiberg C.J. Wilcher Eli Rice Matar Diop Jarron Colem Cale Jacobes Jeff Grace m m als Sest lead	F C C C C C C C C C C C C C C C C C C C	Min 15:42 18:35 20:08 12:51 16:26 16:34 18:31 24:18 20:20 19:30 19:30 03:52 NEE 49 (2 nd 1 12(1 st 1)	FG M-A 1-3 4-4 5-10 2-5 2-5 2-5 2-5 2-5 2-5 2-5 2-5	3P M-A 0-2 0-0 1-4 1-2 1-3 0-2 2-4 2-4 2-6 0-2 2-5 0-2 0-0 9-30 9-30 Point Turno Paint Secon	M-A 3-4 2-2 5-5 3-4 0-0 1-2 2-2 4-6 0-3 0-0 2-2 2-2 2-2 2-2 2-2 2-2 2-2	OR 2 1 0 0 1 3 0 0 1 3 0 0 1 1 0 0 1 1 1 10	bou DR 1 6 7 3 4 4 2 2 3 0 2 0 6 40 SCS 13 26	nds TOT 3 7 3 5 7 2 2 4 0 2 4 0 2 1 7 50 NE 5 1 3 3 5 7 2 4 0 2 1 7 5 5 7 2 4 0 2 1 5 5 7 5 7 3 5 7 2 2 4 0 5 5 7 5 7 5 5 7 5 5 7 5 5 7 5 7 5 7 5 5 7 5 7 5 7 5 5 7 5 5 7 5 5 7 5 5 7 5 5 7 5 5 7 5 5 7 5 5 7 5 5 7 7 7 7 7 7 7 7 7 7 7 7 7	For PF 0 1 2 3 1 3 0 4 3 1 0 4 3 1 0 1 8 9 4 3 1 8 9 4 3 1 1 1 1 1 1 1 1 1 1 1 1 1	uls FD 2 2 4 2 0 1 1 4 2 1 1 1 1 21	TP 5 10 16 8 5 5 18 10 0 8 4 2 0 91 eriod	AS 4 4 1 1 1 1 0 1 0 6 1 0 22 To by F	TO 0 1 3 4 0 2 2 0 1 6 1 0 0 20 20 20 20 20 20 20 20	ST 1 2 0 3 2 2 1 0 0 16 ical d S nd 1 1 1 1 1 1 1 1 1 1 1 1 1	Blo BS 4 1 2 0 0 0 0 0 0 0 0 0 0 0 0 0 7 Foul TOT	Cks BA 0 0 0 1 1 0 1 0 0 0 0 0 0 3 5::N	+/- 24 30 27 19 27 14 24 5 -4 4 -12 -13 29	2 ^{nc}	FG% 3PT% FT% 3PT% FT% FG% 3PT% FT%	16-29 5-15 13-20 13-32 4-15 11-12 29-61 9-30 24-32	55.2% 33.3% 65% 40.6% 26.7% 91.7% 47.5% 30.0% 75.0%

					-114		<u> </u>		~			-		1							
							In	dia 24 Pi	ketba na a macle	t N Bani	ebr k Are	ask na, Li	a							Game D	'ime: 8:07 P luration: 2:0 lance: 13,44
								Ne	oraska	avs.	India	na					Offic	ials: Te	arry Oglesby, K	eith Kimble	Kelly Pfeifi
India	ina - 70		R	ecord:	10-4 (2	-1)) -g),		,,
				FG	3P	FT	Re	bou	nds	Fo	uls	TD	**	TO	OT	Blo	cks		Shootin	ng By Po	eriod
NO.	. Name		Min	M-A	M-A	M-A	OR	DR	тот	PF	FD	TΡ	AS	то	SI	BS	BA	+/-	1 st FG%	13-28	46.4%
5	Malik Reneau	F	29:25	4-9	2-3	4-4	1	5	6	2	5	14	5	4	0	0	0	1	3PT%	2-8	25.0%
21	Mackenzie Mgt	oako F	20:28	2-8	2-4	0-0	0	1	1	3	1	6	3	1	0	0	0	-9	FT%	5-7	71.4%
1	Kel'el Ware	С	33:36	9-12	0-1	2-4	4	6	10	3	2	20	2	4	2	2	0	-15	2 nd FG%	11-23	47.8%
0	Xavier Johnson	n G	14:31	0-3	0-0	0-0	1	1	2	3	2	0	3	4	1	0	0	-15	3PT%	7-10	70.0%
32	Trey Galloway	G	30:40	4-10	2-6	0-0	0	1	1	1	1	10	2	3	1	0	0	-10	FT%	8-12	66.7%
2	Gabe Cupps		26:06	2-3	1-2	0-0	0	5	5	2	1	5	3	0	0	0	0	-1	GMFG%	24-51	47.1%
10	Kaleb Banks		10:28	0-0	0-0	1-2	0	2	2	2	1	1	0	1	0	0	0	-7	3PT% FT%	9-18 13-19	50.0% 68.4%
4	Anthony Walke	er	16:59	1-2	0-0	6-8	1	0	1	1	5	8	1	2	0	0	0	-18			
3	Anthony Leal		11:50	1-1	1-1	0-1	0	3	3	0	2	3	0	0	0	0	0	-7	Dead E	all Rebo	unds: 4, 0
11	CJ Gunn		05:57	1-3	1-1	0-0	0	0	0	2	0	3	0	0	1	0	0	1			
Tea	m						2	3	5			0		0							
Tota	als			24-51	9-18	13-19	9	27	36	19	20	70	19	19	5	2	0	-16			
													Te	chn	ical	Foul	s: N	ONF			
Nebr	aska - 86		R	ecord:	12-2 (2	-1)															
				FG	3P	FT	Re	bou	Inds	Fc	uls			-		Blo	cks		Shootin	ng By Po	eriod
NO.	Name		Min	M-A	M-A	M-A	OR	DR	TOT	PF	FD	TP	AS	то	ST	BS	BA	+/-	1 st FG%	13-27	48.1%
4	Juwan Gary	F	20:32	2-7	0-2	0-0	2	0	2	4	0	4	2	0	1	0	1	7	3PT%	4-16	25.0%
51	Rienk Mast	F	29:47	3-10	0-3	3-4	0	3	3	3	2	9	3	2	1	0	1	17	FT%	11-15	73.3%
3	Brice Williams	G	23:32	5-10	3-4	2-3	3	3	6	2	3	15	1	3	4	0	0	7	2nd FG%	14-32	43.8%
10	Jamarques Lav	wrence G	30:36	4-8	2-6	2-2	0	3	3	3	3	12	3	1	4	0	0	19	3PT%	8-16	50.0%
30	Keisei Tominag	ga G	26:46	9-15	4-10	6-7	0	1	1	1	4	28	1	0	0	0	0	13	FT%	9-11	81.8%
53	Josiah Allick		28:43	0-0	0-0	2-5	1	7	8	3	5	2	2	1	2	0	0	7	GMFG%	27-59	45.8%
1	Sam Hoiberg		22:53	1-3	0-1	3-3	0	0	0	3	1	5	4	1	1	0	0	4	3PT% FT%	12-32	37.5%
								U	0	3	- L	э	4								
0	C.J. Wilcher		13:45	3-6	3-6	2-2	1	1	2	1	1	5 11	0	0	2	0	0	2		20-26	76.9%
-	C.J. Wilcher Eli Rice			3-6 0-0	3-6 0-0	2-2 0-0	-	-							2	0	0	2 4			76.9% unds: 2, 0
-	Eli Rice		13:45				1	1	2	1	1	11	0	0							
11	Eli Rice m		13:45			0-0	1 0 2	1	2	1	1	11 0	0	0							
11 Tea	Eli Rice m		13:45	0-0	0-0	0-0	1 0 2	1 1 1	2 1 3	1	1	11 0 0	0 0 16	0 0 0 8	0 15	0	0	4			
11 Tea	Eli Rice m	IND	13:45 03:26	0-0 27-59	0-0	0-0	1 0 2 9	1 1 1 20	2 1 3 29	1 0 20	1 0 19	11 0 0 86	0 0 16 Te	0 0 8 chn	0 15 ical	0 Foul	0 2 s: N	4 16 ONE	Dead B		
11 Tear Tota	Eli Rice m als	IND	13:45 03:26	0-0 27-59 NEB	0-0 12-32	0-0 20-26	1 0 2 9	1 1 1 20	2 1 3 29	1 0 20	1 0 19	11 0 0 86	0 0 16 Te	0 0 8 chn	0 15 ical	0 Foul	0 2 s: N	4	Dead B		
11 Tear Tota	Eli Rice m als gest lead	5 (1 st 17:27	13:45 03:26	0-0 27-59 NEB nd 5:23	0-0 12-32 3) P	0-0 20-26 coints f	1 0 2 9	1 1 1 20	2 1 3 29 IN 6	1 0 20 D	1 0 19 NEE 27	11 0 0 86	0 0 16 Te	0 0 8 chn	0 15 ical	0 Foul	0 2 s: N	4 16 ONE	Dead B		
11 Tear Tota Bigg Bes	Eli Rice m als gest lead t Scoring Run		13:45 03:26	0-0 27-59 NEB	0-0 12-32 3) P) P	20-26 20-26 20-26 20-26 20-26	1 0 2 9	1 1 20	2 1 3 29 IN 6 20	1 0 20 0 6	1 0 19 NEE 27 24	11 0 0 86	0 0 16 Te	0 0 8 chn	0 15 ical	0 Foul eriod	0 2 s: N 1 Sc	4 16 ONE	Dead B		
11 Tear Tota Bigg Bes Lear	Eli Rice m als gest lead t Scoring Run d Changes	5 (1 st 17:27	13:45 03:26 7) 22 (2) 9 (2 3	0-0 27-59 NEB nd 5:23	0-0 12-32 3) T) P	0-0 20-26 coints f urnove aint second	1 0 2 9 rom	1 1 20	2 1 3 29 IN 6 20 20	1 0 20 0 6 0	1 0 19 19 NEE 27 24 11	11 0 0 86	0 0 16 Te	0 0 8 chn	0 15 ical by Po	0 Foul erioo 2n	0 2 s: N 1 Sc	4 16 ONE	Dead B		
11 Tear Tota Bigg Bes Lear Tim	Eli Rice m als gest lead t Scoring Run	5 (1 st 17:27	13:45 03:26 7) 22 (2) 9 (2 3 5	0-0 27-59 NEB nd 5:23	0-0 12-32 3) P 3) F	20-26 20-26 20-26 20-26 20-26	1 0 2 9 rom	1 1 20	2 1 3 29 IN 6 20	1 0 20 0 6 0	1 0 19 NEE 27 24	11 0 0 86	0 0 16 Te	0 0 8 chn iod I	0 15 ical by Po	0 Foul erioo 2n	0 2 5: N 1 Sc	4 16 ONE	Dead B		

NEBRASKA 86, INDIANA 70

NC	CAA,						Ne	bras	ketbal ka a Kohl (24 Mer	t W Cente	isco ar, Ma	onsi								Game Tii Game Du Attenda	
lobra	aska - 72		Po	cord: 12	2 (2.2)											Offic	cials:	D.J. Ca	rstensen, Earl V	Valton, Cou	irtney Gr
ebia	15Kd - 72		ne	FG	3P	FT	Re	bou	nds	Fo	uls					Blo	cks		Shooti	na By Pe	riod
NO.	Name		Min	M-A	M-A	M-A	OR	DR	тот	PF	FD	TP	AS	то	ST	BS	BA	+/-	1 st FG%	14-26	53.8
4	Juwan Gary	F	17:50	4-5	0-1	0-0	0	0	0	4	0	8	0	0	0	1	0	-11	3PT%	6-12	50.04
51	Rienk Mast	Ē	32:06	6-14	2-7	2-4	1	5	6	1	5	16	2	0	1	1	0	-17	FT%	4-7	57.1
3	Brice Williams	G	31:48	3-9	1-3	3-3	0	4	4	1	3	10	6	1	0	0	õ	-10	and FG%	12-27	44.4
10	Jamarques Lawrence	G	16:35	1-3	1-2	0-0	0	2	2	3	0	3	0	3	1	0	0	-15	2 3PT%	6-14	42.9
	Keisei Tominaga	G	31:51	7-10	3-6	0-0	0	0	0	1	1	17	2	2	0	0	0	-8	FT%	4-4	100
1	Sam Hoiberg	ŭ	19:52	1-4	1-2	2-2	0	6	6	2	2	5	2	1	0	1	0	-4	GM EG%	26-53	49.1
	Josiah Allick		22:30	1-3	1-1	1-2	2	3	5	1	2	4	2	2	0	0	Ő	-14	3PT%	12-26	46.2
0	C.J. Wilcher		16:33	2-4	2-3	0-0	0	1	1	2	0	6	0	3	1	1	0	-11	FT%	8-11	72.7
11	Eli Bice		08:25	1-1	1-1	0-0	0	1	1	1	0	3	1	0	1	0	0	0		Ball Rebo	
21	Matar Diop		01:15	0-0	0-0	0-0	0	0	0	0	0	0	0	0	0	0	0	5	Dead	ball neoc	unus: 2
			01.15		0.0		0	0	0		-		1	0							
	Colo Jacobson		01-15	0.0	0.0		0	0	0												
31	Cale Jacobsen		01:15	0-0	0-0	0-0	0	0	0	0	0	0			0	0	0	5			
31 Tear	n		01:15				0	1	1			0		0							
31 Tear	n		01:15	0-0 26-53	0-0	0-0 8-11	-				0		16	0 12	4	4	0	5 -16 ONE			
31 Tear Tota	n			26-53	12-26	8-11	0	1 23	1 26	16	13	0	16	0 12	4	4 Foul	0 I s: :N	-16			
31 Tear Tota Visco	m Ils onsin - 88		Re	26-53 cord: 11 FG	12-26 -3 (3-0) 3P	8-11 FT	0 3 Re	1 23	1 26 nds	16 Fo	13 uls	0	16	0 12	4	4 Foul Blo	0 Is::N	-16		ng By Pe	
31 Tear Tota Visco NO.	n Ils onsin - 88 Name		Re	26-53 cord: 11 FG M-A	12-26 -3 (3-0) 3P M-A	8-11 FT M-A	0 3 Re OR	1 23 ebou	1 26 nds TOT	16 Fo	13 uls FD	0 72 TP	16 Te	0 12 echn	4 ical ST	4 Foul Blo BS	0 Is::N DCks BA	-16 ONE +/-	1 st FG%	19-32	59.4
31 Tear Tota Visco NO. 5	n Is onsin - 88 Name Tyler Wahl	F	Re Min 31:02	26-53 cord: 11 FG M-A 6-10	12-26 -3 (3-0) 3P M-A 1-1	8-11 FT M-A 4-6	0 3 Re 0R 4	1 23 bou DR 4	1 26 nds TOT 8	16 Fo PF 2	13 uls FD 5	0 72 TP 17	16 Te AS 4	0 12 echn TO 1	4 ical ST	4 Foul Blo BS 0	0 s::N bcks BA 2	-16 ONE +/- 23	1 st FG% 3PT%	19-32 7-13	59.4 53.8
31 Tear Tota Visco NO. 5 22	n Ils Sonsin - 88 Name Tyler Wahl Steven Crowl	F	Re Min 31:02 30:08	26-53 FG M-A 6-10 4-5	12-26 -3 (3-0) 3P M-A 1-1 1-2	8-11 FT M-A 4-6 0-0	0 3 Re 0R 4 1	1 23 bou DR 4 6	1 26 nds TOT 8 7	16 PF 2 1	13 FD 5 1	0 72 TP 17 9	16 Te AS 4 4	0 12 echn TO 1 1	4 ical ST 1 0	4 Foul Blo BS 0 0	0 Is::N BA 2 0	-16 ONE +/- 23 10	1 st FG% 3PT% FT%	19-32 7-13 6-10	59.4 53.8 60
31 Tear Tota Visco NO. 5 22 2	n Ils onsin - 88 Name Tyler Wahl Steven Crowl AJ Storr	F	Re Min 31:02 30:08 19:59	26-53 cord: 11 FG M-A 6-10 4-5 3-8	12-26 -3 (3-0) 3P M-A 1-1 1-2 1-3	8-11 FT M-A 4-6 0-0 3-5	0 3 Re 0R 4 1 2	1 23 bou DR 4 6 3	1 26 nds TOT 8 7 5	16 PF 2 1	13 FD 5 1 3	0 72 TP 17 9 10	16 Te AS 4 4 3	0 12 echn 1 1 2	4 ical ST 1 0 1	4 Foul BS 0 0 0	0 s::N BA 2 0 0	-16 ONE +/- 23 10 7	1 st FG% 3PT% FT% 2 nd FG%	19-32 7-13 6-10 14-28	59.4 53.8 60 50.0
31 Tear Tota Wisco NO. 5 22 2 11	m Ils onsin - 88 Name Tyler Wahl Steven Crowl AJ Storr Max Klesmit	F G G	Rev Min 31:02 30:08 19:59 25:27	26-53 cord: 11 FG M-A 6-10 4-5 3-8 1-2	12-26 -3 (3-0) 3P M-A 1-1 1-2 1-3 1-2	8-11 FT M-A 4-6 0-0 3-5 0-0	0 3 8 0 7 4 1 2 0	1 23 bou DR 4 6 3 3	1 26 nds ToT 8 7 5 3	16 PF 2 1 1 2	13 FD 5 1 3 2	0 72 17 17 9 10 3	16 Te AS 4 4 3 0	0 12 chn 1 1 2 1	4 ical 5T 1 0 1 0	4 Foul BS 0 0 0 0	0 s::N BA 2 0 0 0	-16 ONE +/- 23 10 7 5	1 st FG% 3PT% FT% 2 nd FG% 3PT%	19-32 7-13 6-10 14-28 6-13	59.4 53.8 60 50.0 46.2
31 Tear Tota Visco 5 22 2 11 23	n IIS onsin - 88 Name Tyler Wahl Steven Crowl AJ Storr Max Klesmit Chucky Hepburn	F	Rev Min 31:02 30:08 19:59 25:27 32:51	26-53 FG M-A 6-10 4-5 3-8 1-2 5-8	12-26 -3 (3-0) 3P M-A 1-1 1-2 1-3 1-2 3-5	8-11 FT 4-6 0-0 3-5 0-0 0-0	0 3 Re 0R 4 1 2 0 0	1 23 bou DR 4 6 3 3 2	1 26 nds TOT 8 7 5 3 2	16 PF 2 1 1 2 1	13 FD 5 1 3 2 0	0 72 17 17 9 10 3 13	16 Te 4 4 3 0 6	0 12 echn 1 1 2 1 1	4 ical 5T 1 0 1 3	4 Foul BIO BS 0 0 0 0 0 0	0 s::N bcks BA 2 0 0 0 1	-16 ONE +/- 23 10 7 5 10	1 st FG% 3PT% FT% 2 nd FG% 3PT% FT%	19-32 7-13 6-10 14-28 6-13 3-3	59.4 53.8 60 50.0 46.2 100
31 Tear Tota Visco 5 22 2 11 23 14	m is consin - 88 Name Tyler Wahl Steven Crowl AJ Storr Max Klesmit Chucky Hepburn Carter Gilmore	F G G	Rev 31:02 30:08 19:59 25:27 32:51 06:52	26-53 FG M-A 6-10 4-5 3-8 1-2 5-8 1-1	12-26 -3 (3-0) 3P M-A 1-1 1-2 1-3 1-2 3-5 0-0	8-11 FT M-A 4-6 0-0 3-5 0-0 0-0 0-0 0-0	0 3 Re 0 R 4 1 2 0 0 0 0	1 23 DR 4 6 3 3 2 0	1 26 nds TOT 8 7 5 3 2 0	16 PF 2 1 1 2 1 1	13 FD 5 1 3 2 0 0	0 72 17 17 9 10 3 13 2	16 Te 4 4 3 0 6	0 12 chn 1 1 2 1 1 1 0	4 ical ST 1 0 1 0 3 0	4 Foul BS 0 0 0 0 0 0 0	0 ls::N BA 2 0 0 0 1 0	-16 ONE 23 10 7 5 10 -4	1 st FG% 3PT% FT% 2 nd FG% 3PT% FT% GM FG%	19-32 7-13 6-10 14-28 6-13 3-3 33-60	59.4 53.8 60 50.0 46.2 100 55.0
31 Tear Tota Visco 5 22 2 11 23 14 25	m Is onsin - 88 Name Tyler Wahl Steven Crowl AJ Storr Max Klesmit Chucky Hepburn Carter Gilmore John Blackwell	F G G	Rev 31:02 30:08 19:59 25:27 32:51 06:52 18:46	26-53 cord: 11 FG M-A 6-10 4-5 3-8 1-2 5-8 1-1 5-8	12-26 -3 (3-0) 3P M-A 1-1 1-2 1-3 1-2 3-5 0-0 1-2	8-11 FT M-A 4-6 0-0 3-5 0-0 0-0 0-0 1-1	0 3 8 6 0 7 4 1 2 0 0 0 0 0 0 0	1 23 bou 4 6 3 3 2 0 3	1 26 nds ToT 8 7 5 3 2 0 3	16 PF 2 1 1 2 1 1 0	13 FD 5 1 3 2 0 0 1	0 72 17 17 9 10 3 13 2 12	16 Te 4 4 3 0 6 1 0	0 12 echn 1 1 1 2 1 1 1 0 2	4 ical ST 1 0 1 0 3 0 0 0	4 Foul Blo BS 0 0 0 0 0 0 0 0 0 0 0 0 0	0 bcks BA 2 0 0 0 1 0 0	-16 ONE 23 10 7 5 10 -4 14	1 st FG% 3PT% FT% 2 nd FG% 3PT% FT% GM FG% 3PT%	19-32 7-13 6-10 14-28 6-13 3-3 33-60 13-26	59.4 53.8 60 50.0 46.2 100 55.0 50.0
31 Tear Tota Wisco 5 22 2 11 23 14 25 3	n is onsin - 88 Name Tyler Wahl Steven Crowl A J Storr Max Klesmit Chucky Hepburn Catter Gilmore John Blackwell Connor Essegian	F G G	Rev 31:02 30:08 19:59 25:27 32:51 06:52 18:46 12:27	26-53 cord: 11 FG M-A 6-10 4-5 3-8 1-2 5-8 1-1 5-8 4-9	12-26 -3 (3-0) 3P M-A 1-1 1-2 1-3 1-2 3-5 0-0 1-2 4-7	8-11 FT M-A 4-6 0-0 3-5 0-0 0-0 0-0 1-1 0-0	0 3 8 6 0 7 4 1 2 0 0 0 0 0 0 0 0 0	1 23 bbou DR 4 6 3 3 2 0 3 1	1 26 nds TOT 8 7 5 3 2 0 3 1	16 PF 2 1 1 2 1 1 0 0	13 FD 5 1 3 2 0 0 1 2	0 72 17 17 9 10 3 13 2 12 12 12	16 Te 4 4 3 0 6 1 0 0 0	0 12 echn 1 1 2 1 1 1 0 2 0	4 ical ST 1 0 1 0 3 0 0 0 0	4 Foul Blo Bs 0 0 0 0 0 0 0 0 0 0 0 0 0 0	0 bcks BA 2 0 0 0 0 1 0 0 0 0	-16 ONE 23 10 7 5 10 -4 14 14	1 st FG% 3PT% FT% 2 nd FG% 3PT% FT% GM FG% 3PT% FT%	19-32 7-13 6-10 14-28 6-13 3-3 33-60 13-26 9-13	59.4 53.8 60 50.0 46.2 100 55.0 55.0 69.2
31 Tear Tota Wisco 5 22 2 11 23 14 25 3 4	n Is Is Name Tyler Wahl Steven Crowi AJ Storr Max Klesmit Chucky Hepburn Carter Gilmore John Blackweil Connor Essegian Kamari McGee	F G G	Rev 31:02 30:08 19:59 25:27 32:51 06:52 18:46 12:27 05:54	26-53 cord: 11 FG M-A 6-10 4-5 3-8 1-2 5-8 1-1 5-8 4-9 2-2	12-26 -3 (3-0) 3P M-A 1-1 1-2 1-3 1-2 3-5 0-0 1-2 4-7 1-1	8-11 FT M-A 4-6 0-0 3-5 0-0 0-0 0-0 1-1 0-0 0-0 0-0	0 3 8 6 0 7 4 1 2 0 0 0 0 0 0 0 0 0 0 0 0	1 23 bbou DR 4 6 3 2 0 3 2 0 3 1 1	1 26 nds TOT 8 7 5 3 2 0 3 1 1	16 PF 2 1 1 2 1 1 0 0 2	13 FD 5 1 3 2 0 0 1 2 0	0 72 17 17 9 10 3 13 2 12 12 12 5	16 Te 4 4 3 0 6 1 0 0 0 0 0	0 12 echn 1 1 2 1 1 2 1 1 0 2 0 0	4 ical ST 1 0 1 0 3 0 0 0 0 1	4 Foul BIO BS 0 0 0 0 0 0 0 0 0 0 0 0 0 0 0 0 0 0	0 bcks BA 2 0 0 0 1 0 0 0 0 0 0 0 0	-16 ONE +/- 23 10 7 5 10 -4 14 14 11	1 st FG% 3PT% FT% 2 nd FG% 3PT% FT% GM FG% 3PT% FT%	19-32 7-13 6-10 14-28 6-13 3-3 33-60 13-26	59.4 53.8 60 50.0 46.2 100 55.0 55.0 69.2
31 Tear Tota Wisco 5 22 2 11 23 14 25 3 4 31	n is Name Tyler Wahl Steven Growl AJ Storr Max Klesmit Chucky Hepburn Carter Gimore John Blackweil Connor Essegian Kamari McGee Nolan Winter	F G G	Rev 31:02 30:08 19:59 25:27 32:51 06:52 18:46 12:27 05:54 08:37	26-53 cord: 11 FG M-A 6-10 4-5 3-8 1-2 5-8 1-1 5-8 4-9 2-2 2-5	12-26 -3 (3-0) 3P M-A 1-1 1-2 1-3 1-2 3-5 0-0 1-2 4-7 1-1 0-2	8-11 FT 4-6 0-0 3-5 0-0 0-0 0-0 0-0 1-1 1-1	0 3 Re 0 R 4 1 2 0 0 0 0 0 0 0 0 0 0 0	1 23 2 2 2 2 3 3 2 0 3 1 1 1 1	1 26 nds TOT 8 7 5 3 2 0 3 1 1 1 1 1	16 PF 2 1 1 2 1 1 0 0 2 2	13 FD 5 1 3 2 0 0 1 2 0 2	0 72 17 9 10 3 13 2 12 12 5 5	16 Te 4 4 3 0 6 1 0 0 0 0 0 0 0	0 12 echn 1 1 2 1 1 1 0 2 0 0 0 0	4 ical ST 1 0 1 0 3 0 0 0 0 1 0 0	4 Foul BIC BS 0 0 0 0 0 0 0 0 0 0 0 0 0 0 0 0 0 0	0 bcks BA 2 0 0 0 0 1 0 0 0 0 0 0 0 0 0 0 0 0	-16 ONE +/- 23 10 7 5 10 -4 14 14 11 11	1 st FG% 3PT% FT% 2 nd FG% 3PT% FT% GM FG% 3PT% FT%	19-32 7-13 6-10 14-28 6-13 3-3 33-60 13-26 9-13	59.4 53.8 60 50.0 46.2 100 55.0 55.0 69.2
31 Tear Tota Wisco 5 22 2 11 23 14 25 3 4 31 10	n Is Name Tyler Wahl Steven Crowl AJ Storr Max Klesmit Chucky Hepburn Carter Gilmore John Blackwell Connor Essegian Kamari McGee Nolan Winter Isaac Lindsey	F G G	Rev 31:02 30:08 19:59 25:27 32:51 06:52 18:46 12:27 05:54 08:37 02:06	26-53 FG M-A 6-10 4-5 3-8 1-2 5-8 1-1 5-8 4-9 2-2 2-5 0-1	12-26 -3 (3-0) 3P M-A 1-1 1-2 1-3 1-2 3-5 0-0 1-2 4-7 1-1 0-2 0-1	8-11 FT 4-6 0-0 3-5 0-0 0-0 1-1 0-0 0-0 1-1 0-0	0 3 8 6 0 7 4 1 2 0 0 0 0 0 0 0 0 0 0 0 0 0 0 0 0 0 0	1 23 bbou DR 4 6 3 3 2 0 3 1 1 1 1 0	1 26 nds TOT 8 7 5 3 2 0 3 1 1 1 1 0	16 PF 2 1 1 2 1 1 0 0 2 2 0	13 FD 5 1 3 2 0 0 1 2 0 0 1 2 0 0 2 0	0 72 17 17 9 10 3 13 2 12 12 5 5 0	16 Te 4 4 3 0 6 1 0 0 0 0 0 0 0 0 0	0 12 echn 1 1 2 1 1 1 0 2 0 0 0 0 0 0 0	4 ical 5T 1 0 1 0 0 0 0 0 0 1 0 0 0 0 0 0 0	4 Foul BIO BS 0 0 0 0 0 0 0 0 0 0 0 0 0 0 0 0 0 0	0 bcks BA 2 0 0 0 0 1 0 0 0 0 0 0 0 0 0 0 0 0 0	-16 ONE +/- 23 10 7 5 10 -4 14 14 11 11 -3	1 st FG% 3PT% FT% 2 nd FG% 3PT% FT% GM FG% 3PT% FT%	19-32 7-13 6-10 14-28 6-13 3-3 33-60 13-26 9-13	59.4 53.8 60 50.0 46.2 100 55.0 55.0 69.2
31 Tear Tota NO. 5 22 2 11 23 14 25 3 4 31 10 35	n is Name Tyler Wahl Steven Growl AJ Storr Max Klesmit Chucky Hepburn Carter Gimore John Blackwell Connor Essegian Kamari McGee Nolan Winter Isaac Lindsey Markus liver	F G G	Rev 31:02 30:08 19:59 25:27 32:51 06:52 18:46 12:27 05:54 08:37 02:06 02:06	26-53 FG M-A 6-10 4-5 3-8 1-2 5-8 1-1 5-8 4-9 2-2 2-5 0-1 0-0	12-26 -3 (3-0) 3P M-A 1-1 1-2 1-3 1-2 3-5 0-0 1-2 4-7 1-1 0-2 0-1 0-0	8-11 FT 4-6 0-0 3-5 0-0 0-0 0-0 1-1 0-0 0-0 1-1 0-0 0-0	0 3 8 6 0 7 4 1 2 0 0 0 0 0 0 0 0 0 0 0 0 0 0 0 0 0 0	1 23 bbou 4 6 3 2 0 3 2 0 3 1 1 1 1 0 0	1 26 nds TOT 8 7 5 3 2 0 3 2 0 3 1 1 1 1 0 0 0	16 PF 2 1 1 2 1 1 0 0 2 2 0 0 0	13 FD 5 1 3 2 0 0 1 2 0 2 0 0 0	0 72 17 17 9 10 3 13 2 12 12 12 5 5 0 0	16 Te 4 4 3 0 6 1 0 0 0 0 0 0 0 0 0 0	0 12 echn 1 1 2 1 1 1 0 2 0 0 0 0 0 0 0 0 0 0	4 ical 5T 1 0 1 0 3 0 0 0 0 0 1 0 0 0 0 0 0 0 0 0	4 Foul BIC BS 0 0 0 0 0 0 0 0 0 0 0 0 0	0 bcks BA 2 0 0 0 0 0 0 0 0 0 0 0 0 0 0 0 0 0 0	-16 ONE +/- 23 10 7 5 10 -4 14 14 11 11 -3 -3	1 st FG% 3PT% FT% 2 nd FG% 3PT% FT% GM FG% 3PT% FT%	19-32 7-13 6-10 14-28 6-13 3-3 33-60 13-26 9-13	59.4 53.8 60 50.0 46.2 100 55.0 55.0 69.2
31 Tear Tota NO. 5 22 2 11 23 14 25 3 4 31 10 35 12	n Is Is Name Tyler Wahl Steven Crowl AJ Storr Max Klesmit Chucky Hepburn Carter Gilmore John Blackwell Connor Essegian Kamari McGee Nolan Winter Isaac Lindsey Markus Ilver Luke Haertle	F G G	Rev 31:02 30:08 19:59 25:27 32:51 06:52 18:46 12:27 05:54 08:37 02:06 02:06 02:06 01:15	26-53 FG M-A 6-10 4-5 3-8 1-2 5-8 1-1 5-8 4-9 2-2 2-5 0-1 0-0 0-1	12-26 -3 (3-0) 3P M-A 1-1 1-2 1-3 1-2 3-5 0-0 1-2 4-7 1-1 0-2 0-1 0-0 0-0 0-0	8-11 FT M-A 4-6 0-0 3-5 0-0 0-0 0-0 1-1 0-0 0-0 1-1 0-0 0-0	0 3 8 6 0 7 4 1 2 0 0 0 0 0 0 0 0 0 0 0 0 0 0 0 0 0 0	1 23 bbou 4 6 3 3 2 0 3 1 1 1 1 0 0 0 0	1 26 nds TOT 8 7 5 3 2 0 3 2 0 3 1 1 1 1 0 0 0 0 0	16 PF 2 1 1 2 1 1 2 1 1 0 0 2 2 0 0 0 0 0	13 FD 5 1 3 2 0 0 1 2 0 0 2 0 0 0 0 0 0 0 0	0 72 17 17 9 10 3 13 2 12 12 5 5 0 0 0 0	16 Te 4 4 3 0 6 1 0 0 0 0 0 0 0 0 0 0 0 0 0	0 12 echn 1 1 2 1 1 1 0 2 0 0 0 0 0 0 0 0 0 0 0 0	4 ical ST 1 0 1 0 0 0 0 0 0 0 0 0 0 0 0 0 0 0 0	4 Foul BIO BS 0 0 0 0 0 0 0 0 0 0 0 0 0	0 ocks BA 2 0 0 0 0 0 0 0 0 0 0 0 0 0	-16 ONE +/- 23 10 7 5 10 -4 14 14 11 11 -3 -3 -5	1 st FG% 3PT% FT% 2 nd FG% 3PT% FT% GM FG% 3PT% FT%	19-32 7-13 6-10 14-28 6-13 3-3 33-60 13-26 9-13	59.4 53.8 60 50.0 46.2 100 55.0 55.0 69.2
31 Tear Tota NO. 5 22 2 11 23 14 25 3 4 31 10 35 12 15	n is Samain - 88 Name Tyler Wahl Steven Crowl AJ Storr Max Klesmit Chucky Hepburn Carter Gilmore John Blackwell Connor Essegian Kamari McGee Nolan Winter Isaac Lindsey Markus liver Luke Haertle Isaac Gard	F G G	Rev 31:02 30:08 19:59 25:27 32:51 06:52 18:46 12:27 05:54 08:37 02:06 02:06 02:06 02:06 01:15 01:15	26-53 FG M-A 6-10 4-5 3-8 1-2 5-8 1-1 5-8 4-9 2-2 5-8 1-1 5-8 4-9 2-2 0-1 0-0 0-1 0-0	12-26 -3 (3-0) 3P M-A 1-1 1-2 1-3 1-2 3-5 0-0 1-2 4-7 1-1 0-2 0-1 0-0 0-0 0-0 0-0	8-11 FT M-A 4-6 0-0 3-5 0-0 0-0 0-0 1-1 0-0 0-0 1-1 0-0 0-0	0 3 Re 0R 4 1 2 0 0 0 0 0 0 0 0 0 0 0 0 0 0 0 0 0 0	1 23 bbou 4 6 3 3 2 0 3 1 1 1 1 0 0 0 0 0 0	1 26 nds Tot 8 7 5 3 2 0 3 1 1 1 1 0 0 0 0 0 0	16 PF 2 1 1 2 1 1 2 1 1 0 0 2 2 0 0 0 1	13 FD 5 1 3 2 0 0 1 2 0 0 1 2 0 0 0 0 0 0 0 0 0 0 0	0 72 17 10 3 13 2 12 12 5 5 0 0 0 0 0 0 0	16 Te 4 4 4 3 0 6 1 0 0 0 0 0 0 0 0 0 0 0 0 0 0 0 0	0 12 echn 1 1 1 2 1 1 1 0 2 0 0 0 0 0 0 0 0 0 0 0	4 ical 5T 1 0 1 0 0 0 0 0 0 0 0 0 0 0 0 0 0 0 0	4 Foul BIO BS 0 0 0 0 0 0 0 0 0 0 0 0 0	0 bcks BA 2 0 0 0 0 1 0 0 0 0 0 0 0 0 0 0 0 0 0	-16 ONE +/- 23 10 7 5 10 -4 14 14 11 11 -3 -3 -5 -5	1 st FG% 3PT% FT% 2 nd FG% 3PT% FT% GM FG% 3PT% FT%	19-32 7-13 6-10 14-28 6-13 3-3 33-60 13-26 9-13	59.4 53.8 60 50.0 46.2 100 55.0 55.0 69.2
31 Tear Tota NO. 5 22 2 11 23 14 25 3 4 31 10 35 12	n Is Is Name Tyler Wahl Steven Crowl AJ Storr Max Klesmit Chucky Hepburn Carter Gilmore John Blackwell Connor Essegian Kamari McGee Nolan Winter Isaac Lindsey Markus Ilver Luke Haertle	F G G	Rev 31:02 30:08 19:59 25:27 32:51 06:52 18:46 12:27 05:54 08:37 02:06 02:06 02:06 01:15	26-53 FG M-A 6-10 4-5 3-8 1-2 5-8 1-1 5-8 4-9 2-2 2-5 0-1 0-0 0-1	12-26 -3 (3-0) 3P M-A 1-1 1-2 1-3 1-2 3-5 0-0 1-2 4-7 1-1 0-2 0-1 0-0 0-0 0-0	8-11 FT M-A 4-6 0-0 3-5 0-0 0-0 0-0 1-1 0-0 0-0 1-1 0-0 0-0	0 3 Re 0 R 4 1 2 0 0 0 0 0 0 0 0 0 0 0 0 0 0 0 0 0 0	1 23 bbou 4 6 3 3 2 0 3 1 1 1 1 0 0 0 0	1 26 nds TOT 8 7 5 3 2 0 3 1 1 1 1 0 0 0 0 0 0 0 0 0	16 PF 2 1 1 2 1 1 2 1 1 0 0 2 2 0 0 0 0 0	13 FD 5 1 3 2 0 0 1 2 0 0 2 0 0 0 0 0 0 0 0	0 72 17 9 10 3 13 2 12 12 5 5 0 0 0 0 0 0 0 0	16 Te 4 4 3 0 6 1 0 0 0 0 0 0 0 0 0 0 0 0 0	0 12 echn 1 1 2 1 1 1 0 2 0 0 0 0 0 0 0 0 0 0 0 0	4 ical ST 1 0 1 0 0 0 0 0 0 0 0 0 0 0 0 0 0 0 0	4 Foul BIO BS 0 0 0 0 0 0 0 0 0 0 0 0 0	0 ocks BA 2 0 0 0 0 0 0 0 0 0 0 0 0 0	-16 ONE +/- 23 10 7 5 10 -4 14 14 11 11 -3 -3 -5	1 st FG% 3PT% FT% 2 nd FG% 3PT% FT% GM FG% 3PT% FT%	19-32 7-13 6-10 14-28 6-13 3-3 33-60 13-26 9-13	59.4' 53.8' 60' 50.0' 46.2' 100' 55.0' 50.0' 69.2'
31 Tear Tota NO. 5 22 2 11 23 14 25 3 4 31 10 35 12 15	n Is Sansin - 88 Name Tyler Wahl Steven Crowl AJ Storr Max Klesmit Chucky Hepburn Carter Gilmore John Blackwell Connor Essegian Kamari McGee Nolan Winter Isaac Lindsey Markus Ilver Lucke Haertle Isaac Gard Chris Hodges	F G G	Rev 31:02 30:08 19:59 25:27 32:51 06:52 18:46 12:27 05:54 08:37 02:06 02:06 02:06 02:06 01:15 01:15	26-53 FG M-A 6-10 4-5 3-8 1-2 5-8 1-1 5-8 4-9 2-2 5-8 1-1 5-8 4-9 2-2 0-1 0-0 0-1 0-0	12-26 -3 (3-0) 3P M-A 1-1 1-2 1-3 1-2 3-5 0-0 1-2 4-7 1-1 0-2 0-1 0-0 0-0 0-0 0-0	8-11 FT M-A 4-6 0-0 3-5 0-0 0-0 0-0 1-1 0-0 0-0 1-1 0-0 0-0	0 3 Re 0R 4 1 2 0 0 0 0 0 0 0 0 0 0 0 0 0 0 0 0 0 0	1 23 bbou 4 6 3 3 2 0 3 1 1 1 1 0 0 0 0 0 0	1 26 nds Tot 8 7 5 3 2 0 3 1 1 1 1 0 0 0 0 0 0	16 PF 2 1 1 2 1 1 2 1 1 0 0 2 2 0 0 0 1	13 FD 5 1 3 2 0 0 1 2 0 0 1 2 0 0 0 0 0 0 0 0 0 0 0	0 72 17 10 3 13 2 12 12 5 5 0 0 0 0 0 0 0	16 Te 4 4 4 3 0 6 1 0 0 0 0 0 0 0 0 0 0 0 0 0 0 0 0	0 12 echn 1 1 1 2 1 1 1 0 2 0 0 0 0 0 0 0 0 0 0 0	4 ical 5T 1 0 1 0 0 0 0 0 0 0 0 0 0 0 0 0 0 0 0	4 Foul BIO BS 0 0 0 0 0 0 0 0 0 0 0 0 0	0 bcks BA 2 0 0 0 0 1 0 0 0 0 0 0 0 0 0 0 0 0 0	-16 ONE +/- 23 10 7 5 10 -4 14 14 11 11 -3 -3 -5 -5	1 st FG% 3PT% FT% 2 nd FG% 3PT% FT% GM FG% 3PT% FT%	19-32 7-13 6-10 14-28 6-13 3-3 33-60 13-26 9-13	59.4' 53.8' 60' 50.0' 46.2' 100' 55.0' 50.0' 69.2'

	NED	1113	Points from	NEB	14/10	-			
Biggest lead	a (481 aa aa)	21 (2 nd 1:40)		NED	WIS	Period	by P	eriod S	Scoring
		· · · ·	Turnovers	12	17		1st	2nd	TOT
Best Scoring Run	7(2nd 11:30)	8(1st 11:00)	Paint	18	36				
Lead Changes		0	Second Chance	6	7	NEB	38	34	72
Times Tied		2	Fast Breaks	11	4	WIS	54	37	88
Time with Lead	00:00	38:26	Bench	18	36	WIS	51	3/	00

			N	EBR	RAS				N					2D	Ū	27	2			Game	Time: 8:02
ĸ	44					-	Pu	urdu 24 Pin	ie at nacle E raska v	Nel lank /	bra Arena	ska a, Linca								Game	Duration: 14
Dunal	e - 72				14-2 (3-2	n					2000							Offi	cials: Rob Riley	, Tim Come	r, Andy OE
uru	ue - 72		N	FG	3P	FT	Re	bou	inds	Fo	uls					Blo	cks		Shoot	ting By P	eriod
NO.	Name		Min	M-A	M-A	M-A	OR	DR	тот	PF	FD	TP	AS	то	ST	BS	BA	+/-	1 st FG%	9-28	32.1%
4	Trey Kaufman-	-Renn F	15:28	0-0	0-0	0-1	2	3	5	1	1	0	0	1	0	0	0	-25	3PT%	6-18	33.3%
15	Zach Edey	C	29:45	6-10	0-0	3-5	2	5	7	3	7	15	1	3	0	2	1	-8	FT%	6-9	66.7%
2	Fletcher Loyer	G	21:01	3-9	3-6	4-4	0	1	1	0	3	13	2	3	1	0	0	-25	2nd FG%	15-29	51.7%
3	Braden Smith	G	34:37	3-8	2-5	2-2	2	2	4	2	2	10	7	2	0	0	0	-22	3PT%		46.7%
55	Lance Jones	G	28:31	4-12	2-8	0-0	1	3	4	1	1	10	3	4	0	0	2	-10	FT%	5-6	83.3%
0	Mason Gillis		28:16	5-12	5-10	1-2	0	1	1	3	1	16	1	0	0	0	0	-3	GM FG%	24-57	42.1%
25	Ethan Morton		09:47	0-2	0-2	0-0	0	0	0	2	0	0	2	0	0	0	0	-5	3PT% FT%	13-33	39.4% 73.3%
23	Camden Heide	e	22:27	2-3	1-2	0-0	1	5	6	4	1	5	1	0	0	0	0	10			
1	Caleb Furst		06:31	1-1	0-0	1-1	1	2	3	0	1	3	0	0	0	0	0	4	Dead	1 Ball Reb	ounds: 1,
5	Myles Colvin		03:37	0-0	0-0	0-0	0	0	0	0	0	0	0	0	0	0	0	4			
Tear	n		. —	. —		. —	2	1	3			0		1		_					
rear												0									
Tota				24-57	13-33	11-15	11	23	34	16	17	72	17	14	1	2	3	-16			
				24-57	13-33	11-15	11	23	-	16	17	-					-	-16 ONE			
Tota			R	ecord: '	13-3 (3-2		11	23	-	16	17	-					-				
Tota	als aska - 88			ecord: 7	13-3 (3-2 3P	2) FT	R	ebou	34 unds	Fo	ouls	72	Т	echi	nical	Fou	ls: N ocks	ONE		ting By P	
Tota	als aska - 88 Name		Min	ecord: 7 FG M-A	13-3 (3-2 3P M-A	P) FT M-A	R	ebou R DR	34 unds TOT	Fo	ouls FD	72 TP		echr TO	nical ST	Fou Blo BS	IS: N ocks BA	ONE +/-	1 st FG%	15-28	53.6%
Tota Nebra NO. 4	als aska - 88 Name Juwan Gary	F	Min 33:13	FG M-A 4-8	13-3 (3-2 3P M-A 1-1	5) FT M-A 3-6	Ri OF	ebou R DR 2	34 unds TOT 5	Fc PF 2	ouls	72 TP 12	T AS 1	TO 1	sT 2	Fou Blo BS	IS: N DCKS BA 0	ONE +/- 5	1 st FG% 3PT%	15-28 7-10	53.6% 70.0%
NO. 4	als aska - 88 Name Juwan Gary Rienk Mast	F	Min 33:13 32:20	FG M-A 4-8 8-17	13-3 (3-2 3P M-A 1-1 2-5	FT M-A 3-6 0-0	R 05 3	ebou 2 3	34 unds TOT 5 4	Fc PF 2	FD 4	72 TP 12 18	T AS 1 3	echr TO	sT 2 1	Fou Blo BS 1 0	Is: N ocks BA 0 2	ONE +/- 5 15	1 st FG% 3PT% FT%	15-28 7-10 4-5	53.6% 70.0% 80%
NO . 4 51 3	als aska - 88 Name Juwan Gary Rienk Mast Brice Williams	F	Min 33:13 32:20 29:39	FG M-A 4-8 8-17 2-6	13-3 (3-2 3P M-A 1-1 2-5 1-1	FT M-A 3-6 0-0 4-4	R 0F 3 1 0	ebou 2 2 3 11	34 unds TOT 5 4 11	Fc PF 2 1 3	FD FD 4 1 4	72 72 12 18 9	T AS 1 3 9	TO 1 2	ST 2 1 2	Fou Blo BS 1 0 2	Is: N BA 0 2 0	+/- 5 15 9	1 st FG% 3PT% FT% 2 nd FG%	15-28 7-10 4-5 14-29	53.6% 70.0% 80% 48.3%
NO. 4 51 3 10	als aska - 88 Name Juwan Gary Rienk Mast Brice Williams Jamarques Lav	F G wrence G	Min 33:13 32:20 29:39 18:24	FG M-A 4-8 8-17 2-6 0-2	13-3 (3-2 3P M-A 1-1 2-5 1-1 0-0	FT M-A 3-6 0-0 4-4 0-0	R 0F 3 1 0 0	ebou 2 3 11 4	34 unds TOT 5 4 11 4	Fc PF 2 1 3 3	FD 4 1 4	72 72 12 18 9 0	T AS 1 3 9 1	echr 1 1 2 1	ST 2 1 2 0	Fou Blc BS 1 0 2 0	Is: N BA 0 2 0 0 0	+/- 5 15 9 8	1 st FG% 3PT% FT% 2 nd FG% 3PT%	15-28 7-10 4-5 14-29 7-13	53.6% 70.0% 80% 48.3% 53.8%
NO. 4 51 3 10 30	als aska - 88 Name Juwan Gary Rienk Mast Brice Williams Jamarques La Keisei Tomina	F G wrence G	Min 33:13 32:20 29:39 18:24 32:12	ecord: * FG M-A 4-8 8-17 2-6 0-2 5-12	13-3 (3-2 3P M-A 1-1 2-5 1-1 0-0 5-9	FT M-A 3-6 0-0 4-4 0-0 4-4	R 0F 3 1 0 0	ebou 2 3 11 4	34 unds TOT 5 4 11 4 1	Fc PF 2 1 3 3 1	FD 4 1 4 1 3	72 72 12 18 9 0 19	T AS 1 3 9 1 4	TO	ST 2 1 2 0 1	Fou Blc BS 1 0 2 0 0	Is: N BA 0 2 0 0 0	ONE +/- 5 15 9 8 18	1 st FG% 3PT% FT% 2 nd FG% 3PT% FT%	15-28 7-10 4-5 14-29 7-13 12-14	53.6% 70.0% 80% 48.3% 53.8% 85.7%
NO. 4 51 3 10 30 1	als aska - 88 Name Juwan Gary Rienk Mast Brice Williams Jamarques La Keisei Tomina Sam Hoiberg	F G wrence G	Min 33:13 32:20 29:39 18:24 32:12 23:54	ecord: 7 FG M-A 4-8 8-17 2-6 0-2 5-12 4-5	13-3 (3-2 3P M-A 1-1 2-5 1-1 0-0 5-9 1-2	FT M-A 3-6 0-0 4-4 0-0 4-4 0-0	Ri 0F 3 1 0 0 0 0	ebou 2 3 11 4 1 2	34 unds TOT 5 4 11 4 1 2	Fc PF 2 1 3 3 1 2	FD 4 1 4 1 3 1	72 72 12 18 9 0 19 9	T AS 1 3 9 1 4 3	TO	ST 2 1 2 0 1 3	Fou Blc BS 1 0 2 0 0 0 0	BA 0 2 0 0 0 0 0 0 0	ONE 5 15 9 8 18 12	1 st FG% 3PT% FT% 2 nd FG% 3PT% FT% GM FG%	15-28 7-10 4-5 14-29 7-13 12-14 29-57	53.6% 70.0% 80% 48.3% 53.8% 85.7% 50.9%
NO. 4 51 3 10 30 1 0	alsa - 88 Name Juwan Gary Rienk Mast Brice Williams Jamarques La Keisei Tomina; Sam Hoiberg C.J. Wilcher	F G wrence G	Min 33:13 32:20 29:39 18:24 32:12 23:54 19:22	ecord: 7 FG M-A 4-8 8-17 2-6 0-2 5-12 4-5 4-5	13-3 (3-2 3P M-A 1-1 2-5 1-1 0-0 5-9 1-2 3-4	FT M-A 3-6 0-0 4-4 0-0 4-4 0-0 5-5	R (0R 3 1 0 0 0 0 0 0	ebou 2 3 11 4 1 2 0	34 TOT 5 4 11 4 1 2 0	Fc PF 2 1 3 3 1 2 1	FD 4 1 4 1 3 1 2	72 72 12 18 9 0 19 9 16	T AS 1 3 9 1 4 3 0	TO 1 1 2 1 2 0 0	ST 2 1 2 1 3 0	Fou Blc BS 1 0 2 0 0 0 0 0 0	BA 0 2 0 0 0 0 0 0 0 0	ONE 5 15 9 8 18 12 13	1 st FG% 3PT% FT% 2 nd FG% 3PT% FT%	15-28 7-10 4-5 14-29 7-13 12-14 29-57	53.6% 70.0% 80% 48.3% 53.8% 85.7%
NO. 4 51 3 10 30 1 0 53	als aska - 88 Name Juwan Gary Rienk Mast Brice Williams Jamarques La Keisei Tomina Sam Hoiberg Sam Hoiberg C.J. Wilcher Josiah Allick	F G wrence G	Min 33:13 32:20 29:39 18:24 32:12 23:54	ecord: 7 FG M-A 4-8 8-17 2-6 0-2 5-12 4-5 4-5	13-3 (3-2 3P M-A 1-1 2-5 1-1 0-0 5-9 1-2	FT M-A 3-6 0-0 4-4 0-0 4-4 0-0	R 0F 3 1 0 0 0 0 0 0 0	ebou 2 3 11 4 1 2 0 0	34 TOT 5 4 11 4 1 2 0 0	Fc PF 2 1 3 3 1 2	FD 4 1 4 1 3 1	72 72 12 18 9 0 19 9 16 5	T AS 1 3 9 1 4 3	TO 1 1 2 1 2 0 0 1	ST 2 1 2 0 1 3	Fou Blc BS 1 0 2 0 0 0 0	BA 0 2 0 0 0 0 0 0 0	ONE 5 15 9 8 18 12	1 st FG% 3PT% FT% 2 nd FG% 3PT% FT% GM FG% 3PT% FT%	15-28 7-10 4-5 14-29 7-13 12-14 29-57 14-23 16-19	53.6% 70.0% 80% 48.3% 53.8% 85.7% 50.9% 60.9%
NO. 4 51 3 10 30 1 0 53 Tear	als Aaska - 88 Name Juwan Gary Rienk Mast Brice Williams Jamarques La Keisei Tomina Sam Hoiberg C.J. Wilcher Josiah Allick m	F G wrence G	Min 33:13 32:20 29:39 18:24 32:12 23:54 19:22	ecord: 7 FG M-A 4-8 8-17 2-6 0-2 5-12 4-5 4-5 4-5 2-2	13-3 (3-2 3P M-A 1-1 2-5 1-1 0-0 5-9 1-2 3-4 1-1	FT M-A 3-6 0-0 4-4 0-0 4-4 0-0 5-5 0-0	Ri OF 3 1 0 0 0 0 0 0 1	ebou 2 DR 2 3 11 4 1 2 0 0 0 2	34 TOT 5 4 11 4 1 2 0 0 3	Fc PF 2 1 3 3 1 2 1 4	FD 4 1 4 1 3 1 2 0	72 72 12 18 9 0 19 9 16 5 0	AS 1 3 9 1 4 3 0 1	TO 1 1 2 1 2 0 0 1 1	5T 2 1 2 0 1 3 0 0	Bic Bic Bic Bic Bic Bic Bic Bic Bic Bic Bic Bic Bic Bic Bic Bic Bic Bic Bic Bic Bic Bic Bic Bic Bic Bic Bic Bic Bic Bic Bic Bic Bic Bic Bic Bic Bic Bic Bic Bic Bic Bic Bic Bic Bic Bic Bic Bic Bic Bic Bic Bic Bic Bic Bic Bic Bic Bic Bic Bic Bic Bic Bic Bic Bic Bic Bic Bic Bic Bic Bic Bic Bic Bic Bic Bic Bic Bic Bic Bic Bic Bic Bic Bic Bic Bic Bic Bic Bic Bic Bic Bic Bic Bic Bic Bic Bic Bic Bic Bic Bic Bic Bic Bic Bic Bic Bic Bic Bic Bic Bic Bic Bic Bic Bic Bic Bic Bic Bic Bic Bic Bic Bic Bic Bic Bic Bic Bic Bic Bic Bic Bic Bic Bic Bic Bic Bic Bic Bic Bic Bic Bic Bic Bic Bic Bic Bic Bic Bic Bic Bic Bic Bic Bic Bic Bic Bic Bic Bic Bic Bic Bic Bic Bic Bic Bic Bic Bic Bic Bic Bic Bic Bic Bic Bic Bic Bic Bic Bic Bic Bic Bic Bic Bic Bic Bic Bic Bic Bic Bic Bic Bic Bic Bic Bic Bic Bic Bic Bic Bic Bic Bic Bic Bic Bic Bic Bic Bic Bic Bic Bic Bic Bic Bic Bic Bic Bic Bic Bic Bic Bic Bic Bic Bic Bic Bic Bic Bic Bic Bic Bic Bic Bic Bic Bic Bic Bic Bic Bic Bic Bic Bic Bic Bic Bic Bic Bic Bic Bic Bic Bic Bic Bic Bic Bic Bic Bic Bic Bic Bic Bic Bic Bic Bic Bic Bic Bic Bic Bic Bic Bic Bic Bic Bic Bic Bic Bic Bic Bic Bic Bic Bic Bic Bic Bic Bic Bic Bic Bic Bic Bic Bic B	Is: N BA 0 2 0 0 0 0 0 0 0 0 0 0	ONE +/- 5 15 9 8 18 12 13 0	1 st FG% 3PT% FT% 2 nd FG% 3PT% FT% GM FG% 3PT% FT%	15-28 7-10 4-5 14-29 7-13 12-14 29-57 14-23 16-19	53.6% 70.0% 80% 48.3% 53.8% 85.7% 50.9% 60.9% 84.2%
NO. 4 51 3 10 30 1 0 53	als Aaska - 88 Name Juwan Gary Rienk Mast Brice Williams Jamarques La Keisei Tomina Sam Hoiberg C.J. Wilcher Josiah Allick m	F G wrence G	Min 33:13 32:20 29:39 18:24 32:12 23:54 19:22	ecord: 7 FG M-A 4-8 8-17 2-6 0-2 5-12 4-5 4-5	13-3 (3-2 3P M-A 1-1 2-5 1-1 0-0 5-9 1-2 3-4	FT M-A 3-6 0-0 4-4 0-0 4-4 0-0 5-5 0-0	R 0F 3 1 0 0 0 0 0 0 0	ebou 2 DR 2 3 11 4 1 2 0 0 0 2	34 TOT 5 4 11 4 1 2 0 0	Fc PF 2 1 3 3 1 2 1 4	PUIS FD 4 1 4 1 3 1 2	72 72 12 18 9 0 19 9 16 5 0	T AS 1 3 9 1 4 3 0 1 22	TO 1 1 2 1 2 0 0 1 1 9	5 ST 2 1 2 1 2 0 1 3 0 0 0 9	Bic Bic Bic Bic Bic C C C C C C C C	Is: N BA 0 2 0 0 0 0 0 0 0 2 2	<pre>•/- 5 15 9 8 18 12 13 0</pre>	1 st FG% 3PT% FT% 2 nd FG% 3PT% FT% GM FG% 3PT% FT%	15-28 7-10 4-5 14-29 7-13 12-14 29-57 14-23 16-19	53.6% 70.0% 80% 48.3% 53.8% 85.7% 50.9% 60.9% 84.2%
NO. 4 51 3 10 30 1 0 53 Tear	als Aaska - 88 Name Juwan Gary Rienk Mast Brice Williams Jamarques La Keisei Tomina Sam Hoiberg C.J. Wilcher Josiah Allick m	F G wrence G	Min 33:13 32:20 29:39 18:24 32:12 23:54 19:22	ecord: 7 FG M-A 4-8 8-17 2-6 0-2 5-12 4-5 4-5 4-5 2-2	13-3 (3-2 3P M-A 1-1 2-5 1-1 0-0 5-9 1-2 3-4 1-1	FT M-A 3-6 0-0 4-4 0-0 4-4 0-0 5-5 0-0	Ri OF 3 1 0 0 0 0 0 0 1	ebou 2 DR 2 3 11 4 1 2 0 0 0 2	34 TOT 5 4 11 4 1 2 0 0 3	Fc PF 2 1 3 3 1 2 1 4	FD 4 1 4 1 3 1 2 0	72 72 12 18 9 0 19 9 16 5 0	T AS 1 3 9 1 4 3 0 1 22	TO 1 1 2 1 2 0 0 1 1 9	5 ST 2 1 2 1 2 0 1 3 0 0 0 9	Bic Bic Bic Bic Bic C C C C C C C C	Is: N BA 0 2 0 0 0 0 0 0 0 2 2	ONE +/- 5 15 9 8 18 12 13 0	1 st FG% 3PT% FT% 2 nd FG% 3PT% FT% GM FG% 3PT% FT%	15-28 7-10 4-5 14-29 7-13 12-14 29-57 14-23 16-19	53.6% 70.0% 80% 48.3% 53.8% 85.7% 50.9% 60.9% 84.2%
NO. 4 51 3 10 30 1 0 53 Tear	als Aaska - 88 Name Juwan Gary Rienk Mast Brice Williams Jamarques La Keisei Tomina Sam Hoiberg C.J. Wilcher Josiah Allick m	F G wrence G	Min 33:13 32:20 29:39 18:24 32:12 23:54 19:22	FG M-A 4-8 8-17 2-6 0-2 5-12 4-5 4-5 2-2 29-57	13-3 (3-2 3P M-A 1-1 2-5 1-1 0-0 5-9 1-2 3-4 1-1 14-23	FT M-A 3-6 0-0 4-4 0-0 4-4 0-0 5-5 0-0 16-19	Ri 0F 3 1 0 0 0 0 0 0 0 1 5	ebou 2 DR 3 11 4 1 2 0 0 2 25	34 TOT 5 4 11 4 1 2 0 0 3 30	Fc PF 2 1 3 3 1 2 1 4 4	PDUIS FD 4 1 4 1 3 1 2 0 16	72 72 12 18 9 0 19 9 16 5 0 88	AS 1 3 9 1 4 3 0 1 22 T	TO 1 1 2 1 2 0 0 1 1 9 echr	5T 2 1 2 1 2 0 1 3 0 0 0 9 mical	Bid Bid S 1 0 2 0 0 0 0 0 0 0 S Four	Is: N BA 0 2 0 0 0 0 0 0 0 0 1 5 N	+/- 5 15 9 8 18 12 13 0 0 0 0 0	1 st FG% 3PT% FT% 2 nd FG% 3PT% FT% GM FG% 3PT% FT%	15-28 7-10 4-5 14-29 7-13 12-14 29-57 14-23 16-19	53.6% 70.0% 80% 48.3% 53.8% 85.7% 50.9% 60.9% 84.2%
NO. 4 51 3 10 30 1 0 53 Tear Tota	als Aaska - 88 Name Juwan Gary Rienk Mast Brice Williams Jamarques La Keisei Tomina Sam Hoiberg C.J. Wilcher Josiah Allick m	ga G PUR	Min 33:13 32:20 29:39 18:24 32:12 23:54 19:22 10:56	FG M-A 4-8 8-17 2-6 0-2 5-12 4-5 4-5 2-2 29-57 B	13-3 (3-2 3P M-A 1-1 2-5 1-1 0-0 5-9 1-2 3-4 1-1 14-23 Poin	FT M-A 3-6 0-0 4-4 0-0 4-4 0-0 5-5 0-0 16-19 ts from	Ri 0F 3 1 0 0 0 0 0 0 0 1 5	ebou 2 pr 2 3 11 4 1 2 0 0 2 25	34 unds TOT 5 4 111 4 1 2 0 0 3 30 UR	Fc PF 2 1 3 3 1 2 1 4 17	PDUIS FD 4 1 4 1 3 1 2 0 16	72 72 12 18 9 0 19 9 16 5 0	AS 1 3 9 1 4 3 0 1 22 T	TO 1 1 1 2 1 2 0 0 1 1 1 9 9 echr	ST 2 1 2 1 3 0 9 nical	Fou Blc BS 1 0 2 0 0 0 0 0 0 0 3 Fou	Is: N BA 0 2 0 0 0 0 0 0 0 0 0 0 1 5: N pring	+/- 5 15 9 8 18 12 13 0 0 0 0 0	1 st FG% 3PT% FT% 2 nd FG% 3PT% FT% GM FG% 3PT% FT%	15-28 7-10 4-5 14-29 7-13 12-14 29-57 14-23 16-19	53.6% 70.0% 80% 48.3% 53.8% 85.7% 50.9% 60.9% 84.2%
NO. 4 51 3 10 30 1 0 53 Tear Tota Bigg	als Name Juwan Gary Rienk Mast Brice Williams Jamarques La Keisei Tominas Sam Hoiberg C.J. Wilcher Josiah Allick m als gest lead	ga G PUR 6 (1 st 5:33)	Min 33:13 32:20 29:39 18:24 32:12 23:54 19:22 10:56 NE 16 (2 ⁿ	FG M-A 4-8 8-17 2-6 0-2 5-12 4-5 4-5 2-2 29-57 29-57	13-3 (3-2 3P M-A 1-1 2-5 1-1 0-0 5-9 1-2 3-4 1-1 14-23 Poin Turr	FT M-A 3-6 0-0 4-4 0-0 4-4 0-0 5-5 0-0 16-19 16-19	Ri 0F 3 1 0 0 0 0 0 0 0 1 5	ebou 2 pr 2 3 11 4 1 2 0 0 2 25	34 unds Tor 5 4 11 4 1 2 0 0 3 30 UR I 7	Fc PF 2 1 3 3 1 2 1 4 17 17 NEE	PDUIS FD 4 1 4 1 3 1 2 0 16	72 72 12 18 9 0 19 9 16 5 0 88	AS 1 3 9 1 4 3 0 1 22 T	TO 1 1 2 1 2 0 0 1 1 9 echr	5T 2 1 2 1 2 0 1 3 0 0 0 9 mical	Fou Blc BS 1 0 2 0 0 0 0 0 0 0 3 Fou	Is: N BA 0 2 0 0 0 0 0 0 0 0 1 5 N	+/- 5 15 9 8 18 12 13 0 0 0 0 0	1 st FG% 3PT% FT% 2 nd FG% 3PT% FT% GM FG% 3PT% FT%	15-28 7-10 4-5 14-29 7-13 12-14 29-57 14-23 16-19	53.6% 70.0% 80% 48.3% 53.8% 85.7% 50.9% 60.9% 84.2%
NO. 4 51 3 10 30 1 0 53 Tear Tota Bigg	aska - 88 Name Juwan Gary Rienk Mast Brice Williams Jamarques La Jamarques La Jamar	PUR 6 (1 st 5:33) 8 (1 st 10:20)	Min 33:13 32:20 29:39 18:24 32:12 23:54 19:22 10:56 NE 16 (2 ⁿ 13 (1 ^s	FG M-A 4-8 8-17 2-6 0-2 5-12 4-5 4-5 2-2 29-57 29-57	13-3 (3-2 3P M-A 1-1 2-5 1-1 0-0 5-9 1-2 3-4 1-1 14-23 Poin Turr Pain	FT M-A 3-6 0-0 4-4 0-0 4-4 0-0 5-5 0-0 16-19 ats from hovers	R 06 3 1 0 0 0 0 0 0 0 1 5	ebou 2 DR 2 3 11 4 1 2 2 5 25	34 unds Tor 5 4 11 4 1 2 0 0 3 30 UR I 7 20	Fc PF 2 1 3 3 1 2 1 4 1 7 1 7 1 7 1 7 1 7 1 7 1 7 1 7 1 7	PDUIS FD 4 1 4 1 3 1 2 0 16	72 72 12 18 9 0 19 9 16 5 0 88	AS 1 3 9 1 4 3 0 1 22 T od b	TO 1 1 1 2 1 2 0 0 1 1 1 9 9 echr	ST 2 1 2 1 3 0 9 nical	Bic Bic Bic 0 </td <td>Is: N BA 0 2 0 0 0 0 0 0 0 0 0 0 1 5: N pring</td> <td>+/- 5 15 9 8 18 12 13 0 0 0 0 0</td> <td>1st FG% 3PT% FT% 2nd FG% 3PT% FT% GM FG% 3PT% FT%</td> <td>15-28 7-10 4-5 14-29 7-13 12-14 29-57 14-23 16-19</td> <td>53.6% 70.0% 80% 48.3% 53.8% 85.7% 50.9% 60.9% 84.2%</td>	Is: N BA 0 2 0 0 0 0 0 0 0 0 0 0 1 5: N pring	+/- 5 15 9 8 18 12 13 0 0 0 0 0	1 st FG% 3PT% FT% 2 nd FG% 3PT% FT% GM FG% 3PT% FT%	15-28 7-10 4-5 14-29 7-13 12-14 29-57 14-23 16-19	53.6% 70.0% 80% 48.3% 53.8% 85.7% 50.9% 60.9% 84.2%
NO. 4 51 3 10 30 1 0 53 Tear Tota Bigg	aska - 88 Aska - 88 Name Juwan Gary Rienk Mast Brice Willams Jamarques La Keisei Tomina, Sam Hoiberg Josiah Allick m Iss Sest lead I Ghanges I Ghanges I Ghanges	F G wrence G ga G 6 (1 st 5:33) 8 (1 st 10:20) 2	Min 33:13 32:20 29:39 18:24 32:12 23:54 19:22 10:56 NE 16 (2 ^m 13 (1 ^s)	FG M-A 4-8 8-17 2-6 0-2 5-12 4-5 4-5 2-2 29-57 29-57	13-3 (3-2 3P M-A 1-1 2-5 1-1 0-0 5-9 1-2 3-4 1-1 14-23 Poin Turr Pain Seco	FT M-A 3-6 0-0 4-4 0-0 4-4 0-0 4-4 0-0 5-5 0-0 16-19 16-19 ts from novers t	Ri OR 3 1 0 0 0 0 0 0 1 5	ebou 2 DR 2 3 111 4 1 2 0 0 2 25 25	34 unds TOT 5 4 11 4 1 2 0 0 3 30 UR I 7 20 11	Fc PF 2 1 3 3 1 2 1 4 17 17 17 18 28 7	PDUIS FD 4 1 4 1 3 1 2 0 16	72 72 12 18 9 0 19 9 16 5 0 88 Peri	AS 1 3 9 1 4 3 0 1 22 T od b	TO 1 1 2 1 2 0 1 1 2 0 1 1 9 echr	ST 2 1 2 1 2 0 1 3 0 0 1 3 0 0 9 9 nical	Bic Bic Bic 0 </td <td>Is: N BA 0 2 0 0 0 0 0 0 0 0 0 0 0 0 0 0 0 0 0</td> <td>+/- 5 15 9 8 18 12 13 0 0 0 0 0</td> <td>1st FG% 3PT% FT% 2nd FG% 3PT% FT% GM FG% 3PT% FT%</td> <td>15-28 7-10 4-5 14-29 7-13 12-14 29-57 14-23 16-19</td> <td>53.6% 70.0% 80% 48.3% 53.8% 85.7% 50.9% 60.9% 84.2%</td>	Is: N BA 0 2 0 0 0 0 0 0 0 0 0 0 0 0 0 0 0 0 0	+/- 5 15 9 8 18 12 13 0 0 0 0 0	1 st FG% 3PT% FT% 2 nd FG% 3PT% FT% GM FG% 3PT% FT%	15-28 7-10 4-5 14-29 7-13 12-14 29-57 14-23 16-19	53.6% 70.0% 80% 48.3% 53.8% 85.7% 50.9% 60.9% 84.2%
NO. 4 51 3 10 30 1 0 53 Tear Tota Bigg Best	aska - 88 Name Juwan Gary Rienk Mast Brice Williams Jamarques La Jamarques La Jamar	PUR 6 (1 st 5:33) 8 (1 st 10:20)	Min 33:13 32:20 29:39 18:24 32:12 23:54 19:22 10:56 NE 16 (2 ^m 13 (1 ^s)	ecord: 1 FG M-A 4-8 8-17 2-6 0-2 5-12 4-5 4-5 2-2 29-57 29-57 EB d 0:47) t ^{it} 1:04)	13-3 (3-2 3P M-A 1-1 2-5 1-1 0-0 5-9 1-2 3-4 1-1 14-23 Poin Turr Pain Seco	P FT M-A 3-6 0-0 4-4 0-0 5-5 0-0 16-19 ts from rovers t brock Break	Ri OR 3 1 0 0 0 0 0 0 1 5	ebou 2 DR 2 3 11 4 1 2 2 5 25	34 unds Tor 5 4 11 4 1 2 0 0 3 30 UR I 7 20	Fc PF 2 1 3 3 1 2 1 4 1 7 1 7 1 7 1 7 1 7 1 7 1 7 1 7 1 7	PDUIS FD 4 1 4 1 3 1 2 0 16	72 72 12 18 9 0 19 9 16 5 0 88 Peri	AS 1 3 9 1 4 3 0 1 222 T od b	TO 1 1 2 1 2 0 1 1 2 0 1 1 9 echr	ST 2 1 2 1 2 0 1 3 0 0 1 3 0 0 9 9 nical	Bic BS 1 0 0 0 0 0 0 0 0 0 0 0 0	Is: N BA 0 2 0 0 0 0 0 0 0 0 0 0 0 0 0 0 0 0 0	+/- 5 15 9 8 18 12 13 0 0 0 0 0	1 st FG% 3PT% FT% 2 nd FG% 3PT% FT% GM FG% 3PT% FT%	15-28 7-10 4-5 14-29 7-13 12-14 29-57 14-23 16-19	53.6° 70.0° 80° 48.3° 53.8° 85.7° 50.9° 60.9° 84.2°

2023-24 BOXSCORES

NC	CAA				W/		fficia 24 Ca	I Bas Neb	ketbal rask	Box a a re Ar	: Scor t Iov	re - F va lowa (inal							Game Tin Game Du Attend	
Vebra	aska - 76		Ber	ord: 13	-4 (3-3)			2023	24 MG	15 D	ISKOL	Aas				Offic	ials: I	Ronald	Groover, Kipp K	üssinger, D	oug Sirr
				FG	3P	FT	Re	bou	nds	Fo	uls	ΤР	AS	то	ST	Blo	cks		Shooti	ng By Pe	riod
NO.	. Name		Min	M-A	M-A	M-A	OR	DR	тот	PF	FD	IP	AS	10	SI	BS	BA	+/-	1 st FG%	16-32	50.
4	Juwan Gary	F	13:41	3-8	0-3	3-4	2	3	5	4	2	9	0	0	0	1	0	-13	3PT%	1-10	10.
51	Rienk Mast	F	27:39	6-9	1-2	1-1	1	4	5	1	2	14	2	1	1	0	0	-23	FT%	3-5	6
3	Brice Williams	G	30:20	3-11	0-6	0-0	0	4	4	2	0	6	2	2	1	0	0	-31	2nd FG%	14-31	45.
10	Jamarques Lawrence	G	09:31	0-2	0-2	0-0	0	1	1	2	1	0	1	0	0	0	0	0	3PT%	3-16	18.
30	Keisei Tominaga	G	30:55	6-10	1-5	0-0	0	0	0	2	1	13	1	3	0	0	0	-10	FT%	9-10	9
1	Sam Hoiberg		25:07	1-5	0-2	0-0	0	6	6	1	0	2	4	2	2	0	0	-17	GM FG%	30-63	47.
53	Josiah Allick		20:44	5-6	0-0	4-6	3	2	5	1	5	14	1	0	1	0	0	-3	3PT%	4-26	15.
0	C.J. Wilcher		19:01	1-4	1-3	2-2	1	3	4	1	1	5	2	0	0	0	0	-1	FT%	12-15	80.
11	Eli Rice		18:46	4-7	1-3	2-2	1	3	4	0	1	11	1	0	0	0	0	2	Dead	Ball Rebo	unds
21	Matar Diop		02:08	1-1	0-0	0-0	0	0	0	0	0	2	0	0	0	0	0	3			
31	Cale Jacobsen		02:08	0-0	0-0	0-0	0	0	0	0	0	0	0	0	0	0	0	3			
Tear	m						0	0	0			0		0							
Tota	als			30-63	4-26	12-15	8	26	34	14	13	76	14	8	5	1	0	-18			
													Te	echn	ical	Foul	s::N	ONE			
owa	- 94		Ree	ord: 10	-6 (2-3)																
				FG	3P	FT	Re	ebou	nds	Fo	uls	тр	AS	то	ST	Blo	cks	+/-		ng By Pe	riod
															۰.	BS	BA		1 st FG%	16-35	45.
	. Name		Min	M-A	M-A	M-A	OR	DR	TOT	PF	FD		-							10 00	
22	Patrick McCaffery	F	Min 24:49	4-7	1-4	3-4	1	DR 4	5	PF 1	3	12	2	2	1	0	0	19	3PT%	7-20	35.
22 23	Patrick McCaffery Ben Krikke	F	24:49 22:10	4-7 5-7	1-4 2-2	3-4 0-0	1 2	4	5 3	1 4	3 2	12 12	2	0	0	0	0	16	3PT% FT%		35.
22 23	Patrick McCaffery	F	24:49	4-7	1-4 2-2 0-0	3-4 0-0 0-2	1	4	5 3 10	1 4 1	3 2 2	12	2	0 0	0	0	0			7-20	35. 66.
22 23 32 11	Patrick McCaffery Ben Krikke Owen Freeman Tony Perkins	F F G	24:49 22:10 32:18 37:17	4-7 5-7 11-13 3-12	1-4 2-2 0-0 2-8	3-4 0-0 0-2 3-3	1 2 2 1	4 1 8 1	5 3 10 2	1 4 1 3	3 2 2 3	12 12 22 11	2 2 15	0 0 2	01	0 0 0	0 0 1	16 18 24	FT%	7-20 2-3	35. 66. 59.
22 23 32 11 20	Patrick McCaffery Ben Krikke Owen Freeman Tony Perkins Payton Sandfort	F	24:49 22:10 32:18 37:17 35:22	4-7 5-7 11-13 3-12 6-15	1-4 2-2 0-0 2-8 5-12	3-4 0-0 0-2 3-3 2-2	1 2 2 1	4 1 8 1 9	5 3 10 2 10	1 4 1 3 1	3 2 2 3 2	12 12 22 11 19	2 2 15 5	0 0 2 1	0 1 1 0	0 0 0 0	0 0 1 0 0	16 18 24 21	FT% 2 nd FG%	7-20 2-3 19-32	35. 66. 59. 53.
22 23 32 11 20 4	Patrick McCaffery Ben Krikke Owen Freeman Tony Perkins Payton Sandfort Josh Dix	F F G	24:49 22:10 32:18 37:17 35:22 27:01	4-7 5-7 11-13 3-12 6-15 5-8	1-4 2-2 0-0 2-8 5-12 5-7	3-4 0-0 0-2 3-3 2-2 1-2	1 2 1 1 2	4 1 8 1 9 0	5 3 10 2 10 2	1 4 1 3 1 0	3 2 2 3 2 1	12 12 22 11 19 16	2 2 15 5 2	0 0 2 1 0	0 1 1 0 2	0 0 0 0 0 0	0 0 1 0 0 0	16 18 24 21 7	FT% 2 nd FG% 3PT%	7-20 2-3 19-32 8-15	35. 66. 59. 53. 63.
22 23 32 11 20 4 13	Patrick McCaffery Ben Krikke Owen Freeman Tony Perkins Payton Sandfort Josh Dix Ladji Dembele	F F G	24:49 22:10 32:18 37:17 35:22 27:01 04:26	4-7 5-7 11-13 3-12 6-15 5-8 0-0	1-4 2-2 0-0 2-8 5-12 5-7 0-0	3-4 0-0 0-2 3-3 2-2 1-2 0-0	1 2 1 1 2 0	4 1 8 1 9 0 0	5 3 10 2 10 2 0	1 4 1 3 1 0 2	3 2 3 2 1 0	12 12 22 11 19 16 0	2 2 15 5 2 0	0 2 1 0	0 1 1 0 2 0	0 0 0 0 0 0 0	0 1 0 0 0 0	16 18 24 21 7 -7	FT% 2 nd FG% 3PT% FT% GM FG% 3PT%	7-20 2-3 19-32 8-15 7-11 35-67 15-35	35. 66. 59. 53. 63. 52. 42.
22 23 32 11 20 4 13 5	Patrick McCaffery Ben Krikke Owen Freeman Tony Perkins Payton Sandfort Josh Dix Ladji Dembele Dasonte Bowen	F F G	24:49 22:10 32:18 37:17 35:22 27:01 04:26 02:43	4-7 5-7 11-13 3-12 6-15 5-8 0-0 0-1	1-4 2-2 0-0 2-8 5-12 5-7 0-0 0-1	3-4 0-0 3-3 2-2 1-2 0-0 0-0	1 2 1 1 2 0 0	4 1 8 1 9 0 0 0	5 3 10 2 10 2 0 0	1 4 1 3 1 0 2 0	3 2 3 2 1 0 0	12 12 22 11 19 16 0 0	2 2 15 5 2 0 0	0 2 1 0 1 0	0 1 1 0 2 0 0	0 0 0 0 0 0 0 0	0 1 0 0 0 0 0	16 18 24 21 7 -7 -6	FT% 2 nd FG% 3PT% FT% GM FG%	7-20 2-3 19-32 8-15 7-11 35-67	35. 66. 59. 53. 63. 52. 42.
22 23 32 11 20 4 13 5 2	Patrick McCaffery Ben Krikke Owen Freeman Tony Perkins Payton Sandfort Josh Dix Ladji Dembele Dasonte Bowen Brock Harding	F F G	24:49 22:10 32:18 37:17 35:22 27:01 04:26 02:43 10:38	4-7 5-7 11-13 3-12 6-15 5-8 0-0 0-1 1-4	1-4 2-2 0-0 2-8 5-12 5-7 0-0 0-1 0-1	3-4 0-0 3-3 2-2 1-2 0-0 0-0 0-1	1 2 1 1 2 0 0 0	4 1 9 0 0 0 0	5 3 10 2 10 2 0 0 0 0	1 4 1 3 1 0 2 0 0	3 2 3 2 1 0 0	12 12 22 11 19 16 0 2	2 2 15 5 2 0 0 2	0 2 1 0 1 0 0	0 1 1 0 2 0 0 0 0	0 0 0 0 0 0 0 0 0	0 0 1 0 0 0 0 0 0 0	16 18 24 21 7 -7 -6 -3	FT% 2 nd FG% 3PT% FT% GM FG% 3PT% FT%	7-20 2-3 19-32 8-15 7-11 35-67 15-35	35. 66. 59. 53. 63. 52. 42. 64.
22 23 32 11 20 4 13 5	Patrick McCaffery Ben Krikke Owen Freeman Tony Perkins Payton Sandfort Josh Dix Ladji Dembele Dasonte Bowen	F F G	24:49 22:10 32:18 37:17 35:22 27:01 04:26 02:43	4-7 5-7 11-13 3-12 6-15 5-8 0-0 0-1	1-4 2-2 0-0 2-8 5-12 5-7 0-0 0-1	3-4 0-0 3-3 2-2 1-2 0-0 0-0	1 2 1 1 2 0 0 0 0 0	4 1 9 0 0 0 0 2	5 3 10 2 10 2 0 0 0 0 0 2	1 4 1 3 1 0 2 0	3 2 3 2 1 0 0	12 12 22 11 19 16 0 2 0	2 2 15 5 2 0 0	0 2 1 0 1 0 0 0 0	0 1 1 0 2 0 0	0 0 0 0 0 0 0 0	0 1 0 0 0 0 0	16 18 24 21 7 -7 -6	FT% 2 nd FG% 3PT% FT% GM FG% 3PT% FT%	7-20 2-3 19-32 8-15 7-11 35-67 15-35 9-14	35. 66. 59. 53. 63. 52. 42. 64.
22 23 32 11 20 4 13 5 2	Patrick McCaffery Ben Krikke Owen Freeman Tony Perkins Payton Sandfort Josh Dix Ladji Dembele Dasonte Bowen Brock Harding Even Brauns	F F G	24:49 22:10 32:18 37:17 35:22 27:01 04:26 02:43 10:38	4-7 5-7 11-13 3-12 6-15 5-8 0-0 0-1 1-4	1-4 2-2 0-0 2-8 5-12 5-7 0-0 0-1 0-1	3-4 0-0 3-3 2-2 1-2 0-0 0-0 0-1	1 2 1 1 2 0 0 0	4 1 9 0 0 0 0	5 3 10 2 10 2 0 0 0 0	1 4 1 3 1 0 2 0 0 1	3 2 3 2 1 0 0	12 12 22 11 19 16 0 2	2 2 15 5 2 0 0 2	0 2 1 0 1 0 0	0 1 1 0 2 0 0 0 0	0 0 0 0 0 0 0 0 0	0 0 1 0 0 0 0 0 0 0	16 18 24 21 7 -7 -6 -3	FT% 2 nd FG% 3PT% FT% GM FG% 3PT% FT%	7-20 2-3 19-32 8-15 7-11 35-67 15-35 9-14	35. 66. 59. 53. 63. 52. 42. 64.

	NEB	IOWA	-						
Discussion of Land				NEB	IOWA	Period b	y Pe	riod S	coring
Biggest lead	1	21 (2 nd 2:21)	Turnovers	7	8		1st	2nd	TOT
Best Scoring Run	6(1st 13:08)	15(1st 14:26)	Paint	46	32				
Lead Changes		4	Second Chance	10	12	NEB	36	40	76
Times Tied	:	3	Fast Breaks	6	16	IOWA	41	53	94
Time with Lead	00:22	36:24	Bench	34	18	IOWA	41	53	94

NC	CAA						Ne 17/24	bra Jerse	ketball I SKA Ity Mike 24 Mer	at F	Ruto ena,	jers Piscat								Game Ti Game Du Attend	uratio
																		Offic	ials: Eric Curry,	Rob Riley	, Kelly
Nebra	aska - 82		Re	FG	3-5 (3-4) 3P	FT	Be	bou	Inds	Fo	uls					Blo	cks		Shooti	ing By Pe	eriod
NO.	Name		Min	M-A	M-A	M-A		DR	тот	PF		ΤР	AS	то	ST	BS	BA	+/-	1 st FG%	13-31	41
4	Juwan Garv	F	22:32	4-8	1-3	0-0	3	3	6	0	0	9	0	0	1	1	1	13	3PT%	5-14	35
51		F	36:15	2-12	0-3	0-1	3	5	8	5	2	4	2	2	2	1	2	-15	FT%	5-7	71
3	Brice Williams	G	39:12	6-13	4-8	6-8	0	6	6	4	4	22	2	2	3	0	1	-7	and EG%	8-25	32
10	Jamarques La	wrence G	34:03	2-8	0-5	3-3	0	6	6	3	2	7	5	2	0	0	0	-7	3PT%	5-16	31
30	Keisei Tomina		32:45	5-14	4-8	2-2	0	1	1	2	2	16	0	0	2	0	1	-12	FT%	12-15	
0	C.J. Wilcher		18:28	3-6	2-5	4-4	0	2	2	3	2	12	2	3	0	1	0	2	OT FG%	4-10	40
1	Sam Hoiberg		18:58	2-2	2-2	0-0	0	1	1	2	1	6	1	2	0	0	0	0	3PT%	3-5	60
53	Josiah Allick		20:05	1-3	0-1	3-4	1	4	5	5	3	5	0	1	0	3	0	13	FT%	2-2	1
11	Eli Rice		02:13	0-0	0-0	1-2	0	1	1	0	1	1	0	1	0	0	0	-8	GM FG%	25-66	37
21	Matar Diop		00:27	0-0	0-0	0-0	0	0	0	0	0	0	1	0	0	0	0	-2	3PT%	13-35	37
31	Cale Jacobser	n	00:02	0-0	0-0	0-0	0	0	0	0	0	0	0	0	0	0	0	-2	FT%	19-24	79
Tear	m						4	2	6		-	0		0					Dead	Ball Reb	ound
	ale.			25-66	13-35	19-24	11	31	42	24	17	82	13	13	8	6	5	-5			
Tota																					
Tota	15												Te	chn	ical	Foul	ls::N	ONE			
	ers - 87		Re		0-7 (2-4)								Te	chn	ical			ONE			
Rutge	ers - 87			FG	3P	FT			inds	-	uls	тр				Blo	cks			ing By Pe	
Rutge NO.	ers - 87 Name		Min	FG M-A	3P M-A	FT M-A	OR	DR	тот	PF	FD	ТР	AS	то	ST	Blo	cks BA	+/-	1 st FG%	13-34	38
Rutge NO. 3	ers - 87 Name Mawot Mag	F	Min 38:48	FG M-A 7-14	3P M-A 1-5	FT M-A 1-2	оя 2	DR 3	тот 5	PF 2	FD	16	AS 1	то 2	ST	Blo BS	BA 1	+/- 12	1 st FG% 3PT%	13-34 5-14	38 35
NO.	ers - 87 Name Mawot Mag Aundre Hyatt	F	Min 38:48 30:12	FG M-A 7-14 5-15	3P M-A 1-5 4-11	FT M-A 1-2 3-4	0R 2 2	DR 3 2	тот 5 4	PF 2 3	FD 1 3	16 17	AS 1 2	TO 2 1	ST	Blo BS 1	BA 1 0	+/- 12 5	1 st FG% 3PT% FT%	13-34 5-14 5-11	38 35 45
NO. 3 5 11	Name Mawot Mag Aundre Hyatt Clifford Omoru	луі С	Min 38:48 30:12 31:18	FG M-A 7-14 5-15 6-11	3P M-A 1-5 4-11 0-0	FT M-A 1-2 3-4 2-7	0R 2 2 6	DR 3 2 9	тот 5 4 15	PF 2 3 3	FD 1 3 7	16 17 14	AS 1 2 0	TO 2 1 3	ST 2 1 0	Blo BS 1 0 4	Cks BA 1 0 1	+/- 12 5 -5	1 st FG% 3PT%	13-34 5-14	38 35 45
NO. 3 5 11 0	Aundre Hyatt Clifford Omoru Derek Simpso	Jyi C In G	Min 38:48 30:12 31:18 35:22	FG M-A 7-14 5-15 6-11 3-13	3P M-A 1-5 4-11 0-0 2-6	FT M-A 1-2 3-4 2-7 6-7	0R 2 6 3	DR 3 2 9 5	тот 5 4 15 8	PF 2 3 3	FD 1 3 7 6	16 17 14 14	AS 1 2 0 8	TO 2 1 3 1	ST 2 1 0	Blo BS 1 0 4 0	Cks BA 1 0 1	+/- 12 5 -5 17	1 st FG% 3PT% FT% 2 nd FG% 3PT%	13-34 5-14 5-11 13-37 4-12	38 35 45 35 33
NO. 3 5 11 0 24	Aundre Hyatt Clifford Omoru Derek Simpso Austin William	r Jyi C In G s G	Min 38:48 30:12 31:18 35:22 35:09	FG M-A 7-14 5-15 6-11 3-13 5-11	3P M-A 1-5 4-11 0-0 2-6 1-2	FT M-A 1-2 3-4 2-7 6-7 0-6	OR 2 6 3 3	DR 3 2 9 5 3	тот 5 4 15 8 6	PF 2 3 3 1 3	FD 1 3 7 6 4	16 17 14 14 11	AS 1 2 0 8 2	TO 2 1 3 1 2	ST 2 1 0 1	Blo BS 1 0 4 0 0	Cks BA 1 0 1 1 2	+/- 12 5 -5 17 15	1 st FG% 3PT% FT% 2 nd FG% 3PT% FT%	13-34 5-14 5-11 13-37 4-12 3-8	38 35 45 35 33 37
Rutge NO. 3 5 11 0 24 9	Aundre Hyatt Clifford Omoru Derek Simpso Austin William Oskar Palmqu	F Jyi C In G s G Jist	Min 38:48 30:12 31:18 35:22 35:09 04:19	FG M-A 7-14 5-15 6-11 3-13 5-11 0-1	3P M-A 1-5 4-11 0-0 2-6 1-2 0-1	FT M-A 1-2 3-4 2-7 6-7 0-6 0-0	0R 2 6 3 3 0	DR 3 2 9 5 3 0	тот 5 4 15 8 6 0	PF 2 3 3 1 3 1 3	FD 1 3 7 6 4 0	16 17 14 14 11 0	AS 1 2 0 8 2 0	TO 2 1 3 1 2 0	ST 2 1 0 1 1 0	Blo BS 1 0 4 0 0 0	Cks BA 1 0 1 1 2 0	+/- 12 5 -5 17 15 -9	1 st FG% 3PT% FT% 2 nd FG% 3PT% FT% :OT FG%	13-34 5-14 5-11 13-37 4-12 3-8 4-7	38 35 45 35 33 37 57
NO. 3 5 11 0 24 9 1	Ars - 87 Name Mawot Mag Aundre Hyatt Clifford Omor. Derek Simpso Austin William Oskar Palmqu Jamichael Dav	F uyi C un G s G uist vis	Min 38:48 30:12 31:18 35:22 35:09 04:19 09:20	FG M-A 7-14 5-15 6-11 3-13 5-11 0-1 0-1	3P M-A 1-5 4-11 0-0 2-6 1-2 0-1 0-0	FT M-A 1-2 3-4 2-7 6-7 0-6 0-0 0-0 0-0	0R 2 6 3 3 0 0	DR 3 2 9 5 3 0 2	TOT 5 4 15 8 6 0 2	PF 2 3 3 1 3 1 1 1	FD 1 3 7 6 4 0 0	16 17 14 14 11 0 0	AS 1 2 0 8 2 0 0	TO 2 1 3 1 2 0 0	ST 2 1 0 1 1 0 0 0	Blo BS 1 0 4 0 0 0 0 0	Cks BA 1 0 1 1 2 0 0	+/- 12 5 -5 17 15 -9 -10	1 st FG% 3PT% FT% 2 nd FG% 3PT% FT% :OT FG% 3PT%	13-34 5-14 5-11 13-37 4-12 3-8 4-7 2-3	38 35 45 33 37 57 66
NO. 3 5 11 0 24 9 1 2	Name Mawot Mag Aundre Hyatt Clifford Omoru Derek Simpso Austin William Oskar Palmqu Jamichael Dav Noah Fernand	F uyi C un G s G uist vis les	Min 38:48 30:12 31:18 35:22 35:09 04:19 09:20 19:28	FG M-A 7-14 5-15 6-11 3-13 5-11 0-1 0-1 0-1 2-6	3P M-A 1-5 4-11 0-0 2-6 1-2 0-1 0-0 1-2	FT M-A 1-2 3-4 2-7 6-7 0-6 0-0 0-0 0-0 2-2	0R 2 6 3 3 0 0 1	DR 3 2 9 5 3 0 2 1	TOT 5 4 15 8 6 0 2 2 2	PF 2 3 3 1 3 1 1 1 1 1	FD 1 3 7 6 4 0 0 1	16 17 14 14 11 0 0 7	AS 1 2 0 8 2 0 0 2	TO 2 1 3 1 2 0 0 0	ST 2 1 0 1 1 0 0 1 1	Blo BS 1 0 4 0 0 0 0 0 0	Cks BA 1 0 1 1 2 0 0 0	+/- 12 5 -5 17 15 -9 -10 -8	1 st FG% 3PT% FT% 2 nd FG% 3PT% FT% 3PT% FT%	13-34 5-14 5-11 13-37 4-12 3-8 4-7 2-3 8-11	38 35 45 33 37 57 66 72
NO. 3 5 11 0 24 9 1 2 13	Name Mawot Mag Aundre Hyatt Clifford Omor. Derek Simpso Austin William Oskar Palmqu Jamichael Dav Noah Fernand Antwone Wool	F uyi C on G s G uist vis les les lfolk	Min 38:48 30:12 31:18 35:22 35:09 04:19 09:20 19:28 13:42	FG M-A 7-14 5-15 6-11 3-13 5-11 0-1 0-1 2-6 0-1	3P M-A 1-5 4-11 0-0 2-6 1-2 0-1 0-0 1-2 0-0	FT M-A 1-2 3-4 2-7 6-7 0-6 0-0 0-0 0-0 2-2 2-2	OR 2 6 3 3 0 0 1 3	DR 3 2 9 5 3 0 2 1 1	TOT 5 4 15 8 6 0 2 2 2 4	PF 2 3 1 3 1 3 1 1 1 1 2	FD 1 3 7 6 4 0 0 1 1 1	16 17 14 14 11 0 0 7 2	AS 1 2 0 8 2 0 2 1	TO 2 1 3 1 2 0 0 0 2	ST 2 1 0 1 1 0 0 1 0 1 0	Blo BS 1 0 4 0 0 0 0 0 0 0 0 0	Cks BA 1 0 1 1 2 0 0 0 1 0	+/- 12 5 -5 17 15 -9 -10 -8 10	1 st FG% 3P7% FT% 2 nd FG% 3PT% FT% 3PT% FT% GM FG%	13-34 5-14 5-11 13-37 4-12 3-8 4-7 2-3 8-11 30-78	38 35 45 33 37 57 66 72 38
NO. 3 5 11 0 24 9 1 2 13 10	Name Mawot Mag Aundre Hyatt Clifford Omor. Derek Simpso Austin William Oskar Palmqu Jamichael Dav Noah Fernand Antwone Wool Gavin Griffiths	F uyi C on G s G uist vis les les lfolk	Min 38:48 30:12 31:18 35:22 35:09 04:19 09:20 19:28	FG M-A 7-14 5-15 6-11 3-13 5-11 0-1 0-1 0-1 2-6	3P M-A 1-5 4-11 0-0 2-6 1-2 0-1 0-0 1-2	FT M-A 1-2 3-4 2-7 6-7 0-6 0-0 0-0 0-0 2-2	OR 2 6 3 0 0 1 3 0 0	DR 3 2 9 5 3 0 2 1 1 0	TOT 5 4 15 8 6 0 2 2 2 4 0	PF 2 3 3 1 3 1 1 1 1 1	FD 1 3 7 6 4 0 0 1	16 17 14 14 11 0 0 7 2 6	AS 1 2 0 8 2 0 0 2	TO 2 1 3 1 2 0 0 0 0 2 1	ST 2 1 0 1 1 0 0 1 1	Blo BS 1 0 4 0 0 0 0 0 0 0	Cks BA 1 0 1 1 2 0 0 0	+/- 12 5 -5 17 15 -9 -10 -8	1 st FG% 3P7% FT% 2 nd FG% 3PT% FT% 3PT% FT% GM FG% 3PT%	13-34 5-14 5-11 13-37 4-12 3-8 4-7 2-3 8-11 30-78 11-29	36 35 45 33 37 57 66 72 38 37
NO. 3 5 11 0 24 9 1 2 13 10 Tear	Name Mawot Mag Aundre Hyatt Cifford Omoru, Derek Simpso Austin William Oskar Palmqu Jamichael Dav Noah Fernand Antwone Wool Gavin Griffiths m	F uyi C on G s G uist vis les les lfolk	Min 38:48 30:12 31:18 35:22 35:09 04:19 09:20 19:28 13:42	FG M-A 7-14 5-15 6-11 3-13 5-11 0-1 0-1 2-6 0-1 2-5	3P M-A 1-5 4-11 0-0 2-6 1-2 0-1 0-0 1-2 0-0 2-2	FT M-A 1-2 3-4 2-7 6-7 0-6 0-0 0-0 2-2 2-2 2-2 0-0	OR 2 6 3 0 0 1 3 0 1 3 0 5	DR 3 2 9 5 3 0 2 1 1 0 5 5	TOT 5 4 15 8 6 0 2 2 4 0 10	PF 2 3 1 3 1 1 1 1 2 0	FD 1 3 7 6 4 0 0 1 1 1 1	16 17 14 11 0 7 2 6 0	AS 1 2 0 8 2 0 0 2 1 0	TO 2 1 3 1 2 0 0 0 2 1 1	ST 2 1 0 1 1 0 0 1 0 0 0	Blo BS 1 0 4 0 0 0 0 0 0 0 0 0 0 0 0	BA 1 0 1 2 0 1 0 1 0 0 0 0 0 0 0 0 0	+/- 12 5 -5 17 15 -9 -10 -8 10 -2	1 st FG% 3PT% FT% 2 nd FG% 3PT% FT% 3PT% GM FG% 3PT% FT%	13-34 5-14 5-11 13-37 4-12 3-8 4-7 2-3 8-11 30-78 11-29 16-30	38 35 45 33 37 57 66 72 38 37 37 53
NO. 3 5 11 0 24 9 1 2 13 10	Name Mawot Mag Aundre Hyatt Cifford Omoru, Derek Simpso Austin William Oskar Palmqu Jamichael Dav Noah Fernand Antwone Wool Gavin Griffiths m	F uyi C on G s G uist vis les les lfolk	Min 38:48 30:12 31:18 35:22 35:09 04:19 09:20 19:28 13:42	FG M-A 7-14 5-15 6-11 3-13 5-11 0-1 0-1 2-6 0-1	3P M-A 1-5 4-11 0-0 2-6 1-2 0-1 0-0 1-2 0-0 2-2	FT M-A 1-2 3-4 2-7 6-7 0-6 0-0 0-0 0-0 2-2 2-2	OR 2 6 3 0 0 1 3 0 1 3 0 5	DR 3 2 9 5 3 0 2 1 1 0	TOT 5 4 15 8 6 0 2 2 2 4 0	PF 2 3 1 3 1 1 1 1 2 0	FD 1 3 7 6 4 0 0 1 1 1	16 17 14 14 11 0 0 7 2 6	AS 1 2 0 8 2 0 2 1	TO 2 1 3 1 2 0 0 0 0 2 1	ST 2 1 0 1 1 0 0 1 0 1 0	Blo BS 1 0 4 0 0 0 0 0 0 0 0 0	Cks BA 1 0 1 1 2 0 0 0 1 0	+/- 12 5 -5 17 15 -9 -10 -8 10	1 st FG% 3PT% FT% 2 nd FG% 3PT% FT% 3PT% GM FG% 3PT% FT%	13-34 5-14 5-11 13-37 4-12 3-8 4-7 2-3 8-11 30-78 11-29	38 35 45 33 37 57 66 72 38 37 53
NO. 3 5 11 0 24 9 1 2 13 10 Tear	Name Mawot Mag Aundre Hyatt Cifford Omoru, Derek Simpso Austin William Oskar Palmqu Jamichael Dav Noah Fernand Antwone Wool Gavin Griffiths m	F uyi C on G s G uist vis les les lfolk	Min 38:48 30:12 31:18 35:22 35:09 04:19 09:20 19:28 13:42	FG M-A 7-14 5-15 6-11 3-13 5-11 0-1 0-1 2-6 0-1 2-5	3P M-A 1-5 4-11 0-0 2-6 1-2 0-1 0-0 1-2 0-0 2-2	FT M-A 1-2 3-4 2-7 6-7 0-6 0-0 0-0 2-2 2-2 2-2 0-0	OR 2 6 3 0 0 1 3 0 1 3 0 5	DR 3 2 9 5 3 0 2 1 1 0 5 5	TOT 5 4 15 8 6 0 2 2 4 0 10	PF 2 3 1 3 1 1 1 1 2 0	FD 1 3 7 6 4 0 0 1 1 1 24	16 17 14 11 0 0 7 2 6 0 87	AS 1 2 0 8 2 0 0 2 1 0 16	TO 2 1 3 1 2 0 0 0 2 1 1 1 3	ST 2 1 0 1 1 0 0 1 0 0 6	Blo BS 1 0 4 0 0 0 0 0 0 0 0 0 0 5	BA 1 0 1 2 0 1 0 1 0 0 1 0 0 1 0 0 0 6	+/- 12 5 -5 17 15 -9 -10 -8 10 -2	1 st FG% 3PT% FT% 2 nd FG% 3PT% FT% 3PT% GM FG% 3PT% FT%	13-34 5-14 5-11 13-37 4-12 3-8 4-7 2-3 8-11 30-78 11-29 16-30	38 35 45 33 37 57 66 72 38 37 37 53
NO. 3 5 11 0 24 9 1 2 13 10 Tear	Name Mawot Mag Aundre Hyatt Cifford Omoru, Derek Simpso Austin William Oskar Palmqu Jamichael Dav Noah Fernand Antwone Wool Gavin Griffiths m	F uyi C on G s G uist vis les les lfolk	Min 38:48 30:12 31:18 35:22 35:09 04:19 09:20 19:28 13:42	FG M-A 7-14 5-15 6-11 3-13 5-11 0-1 0-1 2-6 0-1 2-5 30-78	3P M-A 1-5 4-11 0-0 2-6 1-2 0-1 0-0 1-2 0-0 2-2 11-29	FT M-A 1-2 3-4 2-7 6-7 0-6 0-0 0-0 2-2 2-2 0-0 16-30	OR 2 6 3 0 0 1 3 0 1 3 0 5	DR 3 2 9 5 3 0 2 1 1 0 5 31	TOT 5 4 15 8 6 0 2 2 4 0 2 2 4 0 10 56	PF 2 3 1 3 1 1 1 1 2 0 18	FD 1 3 7 6 4 0 0 1 1 1 24 Te	16 17 14 14 11 0 7 2 6 0 7 87 87	AS 1 2 0 8 2 0 0 2 1 0 16 ical	TO 2 1 3 1 2 0 0 0 2 1 1 13 Foul	ST 2 1 0 1 1 0 0 1 0 0 0 5:Ce	Blo BS 1 0 4 0 0 0 0 0 0 0 0 0 0 5 5	bcks BA 1 0 1 1 2 0 0 1 1 2 0 0 1 0 0 0 6 12 nd	+/- 12 5 -5 17 15 -9 -10 -8 10 -2 5	1 st FG% 3PT% FT% 2 nd FG% 3PT% FT% 3PT% GM FG% 3PT% FT%	13-34 5-14 5-11 13-37 4-12 3-8 4-7 2-3 8-11 30-78 11-29 16-30	38 45 33 37 57 66 72 38 37 37
NO. 3 5 11 0 24 9 1 2 13 10 Tear Tota	Name Mawot Mag Aundre Hyatt Cifford Omoru, Derek Simpso Austin William Oskar Palmqu Jamichael Dav Noah Fernand Antwone Wool Gavin Griffiths m	yi C n G s G list vis les lfolk	Min 38:48 30:12 31:18 35:22 35:09 04:19 09:20 19:28 13:42 07:22	FG M-A 7-14 5-15 6-11 3-13 5-11 0-1 0-1 2-6 0-1 2-5 30-78 T	3P M-A 1-5 4-11 0-0 2-6 1-2 0-1 0-0 1-2 0-0 2-2 11-29 Point	FT M-A 1-2 3-4 2-7 6-7 0-6 0-0 0-0 2-2 2-2 2-2 0-0 16-30 s from	OR 2 6 3 0 0 1 3 0 1 3 0 5	DR 3 2 9 5 3 0 2 1 1 0 5 31	TOT 5 4 15 8 6 0 2 2 4 0 2 2 4 0 10 56 B R	PF 2 3 3 1 1 1 1 2 0 18 UT	FD 1 3 7 6 4 0 0 1 1 1 24 Te	16 17 14 14 11 0 7 2 6 0 7 87 87	AS 1 2 0 8 2 0 0 2 1 0 16 ical	TO 2 1 3 1 2 0 0 0 2 1 1 13 Foul Peri	ST 2 1 0 1 1 0 0 1 0 0 1 0 0 5 C od S	Blo BS 1 0 4 0 0 0 0 0 0 0 0 0 0 5 5 00ach	bcks BA 1 0 1 1 2 0 0 1 1 0 0 0 1 0 0 0 6 12 nd	+/- 12 5 -5 17 15 -9 -10 -8 10 -2 5	1 st FG% 3PT% FT% 2 nd FG% 3PT% FT% 3PT% GM FG% 3PT% FT%	13-34 5-14 5-11 13-37 4-12 3-8 4-7 2-3 8-11 30-78 11-29 16-30	38 35 45 33 37 57 66 72 38 37 37 53
Rutge NO. 3 5 11 0 24 9 1 2 13 10 Tear Tota Bigg	Ars - 87 Nawot Mag Aundre Hyatt Clifford Omoro, Derek Simpso Austin Willaw Oskar Palmqu Jamichael Da Austin Wolf Gavin Griffiths m als pest lead	yi C n G s G iist iist ifolk <u>NEB</u> 12 (1 st 8:51)	Min 38:48 30:12 31:18 35:22 35:09 04:19 09:20 19:28 13:42 07:22 RU 5 (1 ^{st O}	FG M-A 7-14 5-15 6-11 3-13 5-11 0-1 0-1 2-6 0-1 2-5 30-78 T 2:19)	3P M-A 1-5 4-11 0-0 2-6 1-2 0-1 0-0 1-2 0-0 2-2 11-29 Point Turno	FT M-A 1-2 3-4 2-7 6-7 0-6 0-0 0-0 2-2 2-2 0-0 16-30 sfrom	OR 2 6 3 0 0 1 3 0 1 3 0 5	DR 3 2 9 5 3 0 2 1 1 0 5 31 31 NE	τοτ 5 4 15 8 6 0 2 4 0 10 56	PF 2 3 3 1 3 1 1 1 2 0 18 UT 7	FD 1 3 7 6 4 0 0 1 1 1 24 Te	16 17 14 14 11 0 7 2 6 0 7 87 87	AS 1 2 0 8 2 0 0 2 1 0 16 ical	TO 2 1 3 1 2 0 0 0 2 1 1 13 Foul	ST 2 1 0 1 1 0 0 1 0 0 0 5:Ce	Blo BS 1 0 4 0 0 0 0 0 0 0 0 0 0 5 5 00ach	bcks BA 1 0 1 1 2 0 0 1 1 2 0 0 1 0 0 0 6 12 nd	+/- 12 5 -5 17 15 -9 -10 -8 10 -2 5	1 st FG% 3PT% FT% 2 nd FG% 3PT% FT% 3PT% GM FG% 3PT% FT%	13-34 5-14 5-11 13-37 4-12 3-8 4-7 2-3 8-11 30-78 11-29 16-30	38 35 45 33 37 57 66 72 38 37 37 53
Rutge NO. 3 5 11 0 24 9 1 2 13 10 Tear Tota Bigg Bes	Ars - 87 Name Mavot Mag Aundre Hyatt Cifford Omor. Derek Simgso Austin William Oskar Palmqu Jamichael Da Jamichael Da Jamichael Da Jamichael Da Antwore Wool Gavin Griffiths m Is gest lead t Scoring Run	yi C yi C in G sist G vis G ifolk 10(1 st 8:51) 10(1 st 12:42) 12:42)	Min 38:48 30:12 31:18 35:22 35:09 04:19 09:20 19:28 13:42 07:22 07:22 RU 5 (1 ^{st O} 9(1 st 2	FG M-A 7-14 5-15 6-11 3-13 5-11 0-1 0-1 2-6 0-1 2-5 30-78 T 2:19)	3P M-A 1-5 4-11 0-0 2-6 1-2 0-1 0-0 1-2 0-0 1-2 0-0 2-2 11-29 Point Turno Paint	FT M-A 1-2 3-4 2-7 6-7 0-6 0-0 0-0 2-2 2-2 0-0 16-30 s from	OR 2 2 6 3 3 0 0 1 3 0 0 1 3 0 5 25	DR 3 2 9 5 3 0 2 1 1 0 5 31 NE 24 24 24 24 24 24 24 24 24 24	TOT 5 4 15 8 6 0 2 2 4 0 10 56 B R 6 7 10 56 B R 6 7 10 10 10 10 10 10 10 10 10 10	PF 2 3 1 1 1 1 1 2 0 18 UT 7 34	FD 1 3 7 6 4 0 0 1 1 1 24 Fe Pe	16 17 14 14 11 0 7 2 6 0 7 87 87	AS 1 2 0 8 2 0 0 2 1 0 16 ical	TO 2 1 3 1 2 0 0 0 2 1 1 13 Foul Peri	ST 2 1 0 1 1 0 0 1 0 0 1 0 0 5 C od S	Blo BS 1 0 4 0 0 0 0 0 0 0 0 0 0 0 0 0 0 0 0 0	bcks BA 1 0 1 1 2 0 0 1 1 0 0 0 1 0 0 0 6 12 nd	+/- 12 5 -5 17 15 -9 -10 -8 10 -2 5	1 st FG% 3PT% FT% 2 nd FG% 3PT% FT% 3PT% GM FG% 3PT% FT%	13-34 5-14 5-11 13-37 4-12 3-8 4-7 2-3 8-11 30-78 11-29 16-30	38 35 45 33 37 57 66 72 38 37 37 53
NO. 3 5 11 0 24 9 1 2 13 10 Tear Bigg Bess Lead	Ars - 87 Nawot Mag Aundre Hyatt Clifford Omoro, Derek Simpso Austin Willaw Oskar Palmqu Jamichael Da Austin Wolf Gavin Griffiths m als pest lead	yi C n G s G iist iist ifolk <u>NEB</u> 12 (1 st 8:51)	Min 38:48 30:12 31:18 35:22 35:09 04:19 09:20 13:42 07:22 RU RU 9(1 st 2 4	FG M-A 7-14 5-15 6-11 3-13 5-11 0-1 0-1 2-6 0-1 2-5 30-78 T 2:19)	3P M-A 1-5 4-11 0-0 2-6 1-2 0-0 1-2 0-0 2-2 11-29 Point Turno Paint Second	FT M-A 1-2 3-4 2-7 6-7 0-6 0-0 0-0 2-2 2-2 0-0 16-30 sfrom	OR 2 2 6 3 3 0 0 1 3 0 0 1 3 0 5 25	DR 3 2 9 5 3 0 2 1 1 0 5 31 NE 24 24 24 24 24 24 24 24 24 24	TOT 5 4 15 8 6 0 2 2 4 0 10 56 8 8 8 8 8 8 6 0 2 2 4 0 15 8 6 0 2 2 4 0 15 8 8 6 0 2 2 4 0 10 10 10 10 10 10 10 10 10	PF 2 3 3 1 3 1 1 1 2 0 18 UT 7	FD 1 3 7 6 4 0 0 1 1 1 24 Fe Pe	16 17 14 14 11 0 7 2 6 0 87 87 echr	AS 1 2 0 8 2 0 0 2 1 0 16 ical 1st	TO 2 1 3 1 2 0 0 2 1 1 13 Foul Perii 2nd	ST 2 1 0 1 1 0 0 1 0 0 1 0 0 0 0 0 0 0 0 0 0 0 0 0	Blo BS 1 0 4 0 0 0 0 0 0 0 0 5 0 0 0 0 0 0 0 0 0	BA I 0 1 1 2 0 0 1 2 0 0 1 0 0 0 1 0 0 0 0 0 0 0 0 0 0 0 0 0 0 0 0 0 0 0	+/- 12 5 -5 17 15 -9 -10 -8 10 -2 5	1 st FG% 3PT% FT% 2 nd FG% 3PT% FT% 3PT% GM FG% 3PT% FT%	13-34 5-14 5-11 13-37 4-12 3-8 4-7 2-3 8-11 30-78 11-29 16-30	38 35 45 33 37 57 66 72 38 37 37 53

RUTGERS 87, NEBRASKA 82 (OT)

		N	EB	RA	SK/	A 75	5,	N	OR	2	H	W	E	T	目;	2N	6	9			
0						N 0	orth	1We 24 Pir	ketball sterr macle E 24 Mer	n at Bank	Nel Arena	bras	ka				0	fficials	: Earl Walton,	Game E Attend	ime: 1:16 PN luration: 2:0 lance: 14,97 Andy O'Brier
North	western - 69		Re	FG	3-5 (4-3 3P	FT	D,	hou	inds	Fo	uls					Blo	rke		Sho	otina By F	lariad
NO	Name		Min	M-A	M-A	M-A			TOT	PF	FD	TP	AS	то	ST	BS	BA	+/-	1st FG%		41.4%
33	Luke Hunger	F	12:46	0-1	0-0	0-0	2	0	2	1	3	0	0	1	1	0	0	-8	3PT		46.7%
0	Boo Buie		37:26	2-15	1-6	4-5	0	0	0	2	4	9	7	2	2	0	0	1	FT%		44.4%
3	Ty Berry		28:23	2-10	2-8	0-0	1	2	3	1	0	6	1	1	0	0	0	-13	2nd FG%	12-34	35.3%
5	Rvan Langborg	G	37:53	5-14	4-10	1-2	3	2	5	3	1	15	2	1	4	1	1	-5	2 1 G /		18.8%
13	Brooks Barnhizer	G	37:01	9-15	2-5	4-4	1	6	7	4	4	24	4	1	4	2	1	-4	FT%		87.5%
34	Matthew Nicholson		27:14	4-4	0-0	1-4	2	3	5	3	3	9	2	0	1	2	0	2	GM FG%	24-63	38.1%
2	Nick Martinelli		17:29	2-4	1-2	1-2	2	2	4	0	1	6	1	1	1	0	1	-1	3PT	6 10-31	32.3%
11	Jordan Clayton		01:48	0-0	0-0	0-0	0	0	0	0	0	0	0	0	0	0	0	-2	FT%	11-17	64.7%
Tear	n						0	0	0			0		0					De	ad Ball Reb	ounds: 2.0
Tota	lls			24-63	10-31	11-17	11	15	26	14	16	69	17	7	13	5	3	-6			
													Te	chn	ical	Foul	s::N	ONE			
Nebra	aska - 75		Re	cord: 14	1-5 (4-4))															
				FG	3P	FT	Re	bou	nds	Fo	uls	ΤР	AS	70	ST	Blo	cks	+/-	Sho	oting By F	Period
NO.	Name		Min	M-A	M-A	M-A	OR	DR	тот	PF	FD	IP	AS	10	51	BS	BA	+/-	1 st FG%	16-23	69.6%
51	Rienk Mast	F	32:04	4-11	0-1	0-0	2	6	8	1	0	8	6	5	0	1	2	3	3PT	% 3-7	42.9%
53	Josiah Allick	F	24:31	4-5	0-0	7-8	2	3	5	2	6	15	2	1	0	0	0	-6	FT%	4-5	80%
3	Brice Williams	G	31:24	4-6	1-2	3-5	0	4	4	3	3	12	2	3	0	0	0	9	2 nd FG%	10-24	41.7%
10	Jamarques Lawrence	G	28:10	4-5	2-2	0-0	0	5	5	3	1	10	3	4	2	0	0	8	3PT	% 4-6	66.7%
30	Keisei Tominaga	G	27:21	5-11	2-4	2-2	1	5	6	1	1	14	0	1	1	0	1	3	FT%	12-15	80%
0	C.J. Wilcher		26:13	4-8	2-4	0-0	0	1	1	3	0	10	1	3	2	0	2	7	GM FG%	26-47	55.3%
1	Sam Hoiberg		21:52	1-1	0-0	0-1	1	5	6	1	1	2	3	0	0	0	0	0	3PT		53.8%
11	Eli Rice		08:26	0-0	0-0	4-4	0	1	1	2	2	4	1	0	0	2	0	6	FT%	16-20	80.0%
Tear	n						2	2	4			0		1					De	ad Ball Ret	ounds: 2, 0
Tota	lls			26-47	7-13	16-20	8	32	40	16	14	75	18	18	5	3	5	6			
													Te	chn	ical	Foul	s::N	ONE			

	NWU	NEB							
			Points from	NWU	NEB	Period	by Pe	riod S	Scoring
Biggest lead	5 (1 st 15:19)	11 (2 nd 17:37)	Turnovers	17	3			2nd	
Best Scoring Run	11(2 nd 3:57)	9(1 st 11:02)	Paint	28	34				
Lead Changes		4	Second Chance	7	6	NWU	35	34	69
Times Tied		4	Fast Breaks	3	11	NEB	39	36	75
Time with Lead	03:11	33:21	Bench	15	16	NED	39	30	/5

٦

							(Dhio 13/24 F	sketb St. a Innacle oraska	at N Bar	lebi k Are	rask ina, Li	a				Offic	ials: Bri	ian Dorsey, Ba	Game I Attend	Time: 6:02 FM Duration: 1:50 Jance: 14,408 Terry Oglesby
Ohio	St 69		R	ecord:	13-6 (3	-5)															
				FG	3P	FT	Re	bou	nds	Fo	uls	TP	AS	то	ST	Bloc	ks		Shooti	ng By P	eriod
NO	Name		Min	M-A	M-A	M-A	OR	DR	тот	PF	FD	IP	AS	10	SI	BS	BA	+/-	1 st FG%	13-29	44.8%
10	Jamison Battle	F	27:41	4-8	3-4	0-0	2	5	7	2	1	11	0	3	0	1	0	-4	3PT%	2-8	25.0%
34	Felix Okpara	С	16:16	3-5	0-0	0-0	1	0	1	3	0	6	0	1	0	2	1	-4	FT%	7-11	63.6%
1	Roddy Gayle Jr.	G	30:12	3-9	0-2	0-0	0	4	4	1	0	6	8	1	0	0	0	-3	2nd FG%	14-27	51.9%
2	Bruce Thornton	G	34:06	5-9	2-4	4-5	1	2	3	1	5	16	6	0	2	0	1	-9	3PT%	6-15	40.0%
12	Evan Mahaffey	G	30:27	4-4	0-0	0-0	0	5	5	2	0	8	4	0	0	1	0	2	FT%	0-1	0%
23	Zed Kev		18:49	2-6	0-1	3-4	1	5	6	2	3	7	1	1	0	2	0	-10	GMFG%	27-56	48.2%
4	Dale Bonner		19:14	1-3	0-2	0-3	0	1	1	1	2	2	0	1	0	0	0	-25	3PT%	8-23	34.8%
0	Scotty Middleton		14:11	1-4	0-3	0-0	0	0	0	0	0	2	0	0	0	1	0	-15	FT%	7-12	58.3%
21	Devin Roval		01:29	0-0	0-0	0-0	1	0	1	1	0	0	0	1	0	0	0	-4	Dead E	Ball Rebo	unds:2,0
15	Bowen Hardman		07:35	4-8	3-7	0-0	0	0	0	0	0	11	0	0	0	0	0	2			
Tea	m						0	0	0	-	-	0	-	1	-	-	-	-			
Tot				27-56	8-23	7-12	6	22	28	13	11	69	19	9	2	7	2	-14			
	alo			21 00	0 20	1 12	Ū		20			00			-	Foul	-				
Nobr	aska - 83		D,	ecord:	15.5 (5	-10									icai	i oui.	0.14				
				FG	3P	FT	R	ebo	unds	Fo	uls			1	1	Blo	cks		Shooti	ng By P	eriod
NO	Name		Min									TP	AS		ST						
-				M-A	M-A	M-A	OF	₹DR	TOT	PF	FD			1.0		BS	BA	+/-	1st FG%	15-34	44.1%
51	Rienk Mast	F	32:39	M-A 13-17	M-A 6-8	M-A		9 R	тот 10	PF 1	FD 3	34	4	1	0	BS	BA	+/- 23	1 st FG% 3PT%	15-34 7-16	44.1% 43.8%
51 53	Rienk Mast Josiah Allick		32:39		6-8	2-2	1	9	10	1	3	34	4	1	0	2	0	23			
		F	32:39 23:52	13-17			1	9 2		-				1	-			23 -2	3PT%	7-16	43.8%
53 3	Josiah Allick Brice Williams	F G	32:39 23:52 27:08	13-17 2-6 5-9	6-8 1-2	2-2 2-4	1	9 2 5	10 3	1 1 1	3 3 3	34 7 14	4 0 4	1	0 0 1	2 0 0	0 2 0	23 -2 2	3PT% FT%	7-16 6-8	43.8% 75%
53	Josiah Allick Brice Williams Jamarques Lawrence	F	32:39 23:52	13-17 2-6	6-8 1-2 2-4	2-2 2-4 2-2	1 1 2 1	9 2 5 3	10 3 7	1 1	3 3	34 7	4	1 1 2	0	2 0	0 2	23 -2	3PT% FT% 2 nd FG%	7-16 6-8 15-27	43.8% 75% 55.6%
53 3 10	Josiah Allick Brice Williams	F G G	32:39 23:52 27:08 30:49	13-17 2-6 5-9 1-6	6-8 1-2 2-4 0-1	2-2 2-4 2-2 0-0	1 2 1 0	9 2 5 3 1	10 3 7 4	1 1 3 2	3 3 3 1	34 7 14 2 5	4 0 4 6	1 1 2 1	0 0 1 0	2 0 0 0 0	0 2 0	23 -2 2 3 -9	3PT% FT% 2 nd FG% 3PT%	7-16 6-8 15-27 7-10 3-4 30-61	43.8% 75% 55.6% 70.0% 75% 49.2%
53 3 10 30	Josiah Allick Brice Williams Jamarques Lawrence Keisei Tominaga C.J. Wilcher	F G G	32:39 23:52 27:08 30:49 14:10	13-17 2-6 5-9 1-6 2-6	6-8 1-2 2-4 0-1 1-3	2-2 2-4 2-2 0-0 0-0	1 1 2 1 0	9 2 5 3 1	10 3 7 4 1	1 1 3 2 0	3 3 3 1 0	34 7 14 2	4 0 4 6 2	1 1 2 1 0	0 0 1 0 1 1 1	2 0 0	0 2 0 0	23 -2 2 3 -9 20	3PT% FT% 2 nd FG% 3PT% FT% GMFG% 3PT%	7-16 6-8 15-27 7-10 3-4 30-61 14-26	43.8% 75% 55.6% 70.0% 75% 49.2% 53.8%
53 3 10 30 0	Josiah Allick Brice Williams Jamarques Lawrence Keisei Tominaga C.J. Wilcher Sam Hoiberg	F G G	32:39 23:52 27:08 30:49 14:10 30:02	13-17 2-6 5-9 1-6 2-6 6-12	6-8 1-2 2-4 0-1 1-3 4-7	2-2 2-4 2-2 0-0 0-0 0-0	1 2 1 0 0	9 2 5 3 1	10 3 7 4 1	1 1 3 2	3 3 1 0 1	34 7 14 2 5 16	4 0 4 6 2 3	1 1 2 1 0 0	0 0 1 0 1	2 0 0 0 0 0	0 2 0 0 0 3	23 -2 2 3 -9	3PT% FT% 2 nd FG% 3PT% FT% GM FG% 3PT% FT%	7-16 6-8 15-27 7-10 3-4 30-61 14-26 9-12	43.8% 75% 55.6% 70.0% 75% 49.2% 53.8% 75.0%
53 3 10 30 0 1	Josiah Allick Brice Williams Jamarques Lawrence Keisei Tominaga C.J. Wilcher Sam Hoiberg Eli Rice	F G G	32:39 23:52 27:08 30:49 14:10 30:02 26:47	13-17 2-6 5-9 1-6 2-6 6-12 0-2	6-8 1-2 2-4 0-1 1-3 4-7 0-0	2-2 2-4 2-2 0-0 0-0 0-0 1-2	1 2 1 0 0	9 2 5 3 1 1 3	10 3 7 4 1 1 4	1 1 3 2 0 2	3 3 1 0 1 1	34 7 14 2 5 16 1	4 0 4 6 2 3 0	1 1 2 1 0 0 1	0 0 1 0 1 1 1 1 2	2 0 0 0 0 0 0 0	0 2 0 0 0 3 1	23 -2 2 3 -9 20 23	3PT% FT% 2 nd FG% 3PT% FT% GM FG% 3PT% FT%	7-16 6-8 15-27 7-10 3-4 30-61 14-26 9-12	43.8% 75% 55.6% 70.0% 75% 49.2% 53.8%
53 3 10 30 0 1 11	Josiah Allick Brice Williams Jamarques Lawrence Keisei Tominaga C.J. Wilcher Sam Hoiberg Eli Rice m	F G G	32:39 23:52 27:08 30:49 14:10 30:02 26:47	13-17 2-6 5-9 1-6 2-6 6-12 0-2	6-8 1-2 2-4 0-1 1-3 4-7 0-0 0-1	2-2 2-4 2-2 0-0 0-0 0-0 1-2 2-2	1 2 1 0 0 1 1 2 2	9 2 5 3 1 1 3 2 0	10 3 7 4 1 1 4 3	1 1 3 2 0 2	3 3 1 0 1 1 1	34 7 14 2 5 16 1 4	4 0 4 6 2 3 0	1 1 2 1 0 0 1 0 0 0	0 0 1 0 1 1 1 1 2	2 0 0 0 0 0 0 0	0 2 0 0 0 3 1	23 -2 2 3 -9 20 23	3PT% FT% 2 nd FG% 3PT% FT% GM FG% 3PT% FT%	7-16 6-8 15-27 7-10 3-4 30-61 14-26 9-12	43.8% 75% 55.6% 70.0% 75% 49.2% 53.8% 75.0%
53 3 10 30 0 1 11 Tea	Josiah Allick Brice Williams Jamarques Lawrence Keisei Tominaga C.J. Wilcher Sam Hoiberg Eli Rice m	F G G	32:39 23:52 27:08 30:49 14:10 30:02 26:47	13-17 2-6 5-9 1-6 2-6 6-12 0-2 1-3	6-8 1-2 2-4 0-1 1-3 4-7 0-0 0-1	2-2 2-4 2-2 0-0 0-0 0-0 1-2 2-2	1 2 1 0 0 1 1 2 2	9 2 5 3 1 1 3 2 0	10 3 7 4 1 1 4 3 2	1 1 3 2 0 2 1	3 3 1 0 1 1 1	34 7 14 2 5 16 1 4 0	4 0 4 6 2 3 0 0 19	1 1 2 1 0 0 1 0 0 0 0 6	0 0 1 0 1 1 2 0 5	2 0 0 0 0 0 0 0 0	0 2 0 0 3 1 1 7	23 -2 2 3 -9 20 23 10 14	3PT% FT% 2 nd FG% 3PT% FT% GM FG% 3PT% FT%	7-16 6-8 15-27 7-10 3-4 30-61 14-26 9-12	43.8% 75% 55.6% 70.0% 75% 49.2% 53.8% 75.0%
53 3 10 30 0 1 11 Tea	Josiah Allick Brice Williams Jamarques Lawrence Keisei Tominaga C.J. Wilcher Sam Hoiberg Eli Rice m als	F G G	32:39 23:52 27:08 30:49 14:10 30:02 26:47 14:33	13-17 2-6 5-9 1-6 2-6 6-12 0-2 1-3 30-61	6-8 1-2 2-4 0-1 1-3 4-7 0-0 0-1 14-26	2-2 2-4 2-2 0-0 0-0 1-2 2-2 3 9-12	1 1 2 2 1 1 1 0 1 0 1 0 1 1 2 2 9	9 2 5 3 1 1 3 2 0 26	10 3 7 4 1 1 4 3 2 35	1 1 3 2 0 2 1	3 3 1 0 1 1 1 1 13	34 7 14 2 5 16 1 4 0 83	4 0 4 6 2 3 0 0 19	1 1 2 1 0 0 1 0 0 0 0 6	0 0 1 0 1 1 2 0 5	2 0 0 0 0 0 0 0	0 2 0 0 3 1 1 7	23 -2 2 3 -9 20 23 10 14	3PT% FT% 2 nd FG% 3PT% FT% GM FG% 3PT% FT%	7-16 6-8 15-27 7-10 3-4 30-61 14-26 9-12	43.8% 75% 55.6% 70.0% 75% 49.2% 53.8% 75.0%
53 3 10 30 0 1 11 Tea Tot	Josiah Allick Brice Williams Jamarques Lawrence Keisei Tominaga C.J. Wilcher Sam Holberg Eli Rice m als	F G G	32:39 23:52 27:08 30:49 14:10 30:02 26:47 14:33	13-17 2-6 5-9 1-6 2-6 6-12 0-2 1-3 30-61	6-8 1-2 2-4 0-1 1-3 4-7 0-0 0-1 14-26	2-2 2-4 2-2 0-0 0-0 0-0 1-2 2-2	1 1 2 2 1 1 1 0 1 0 1 0 1 1 2 2 9	9 2 5 3 1 1 3 2 0 26	10 3 7 4 1 1 4 3 2 35	1 1 3 2 0 2 1	3 3 1 0 1 1 1	34 7 14 2 5 16 1 4 0 83	4 0 4 6 2 3 0 0 19 Te	1 1 2 1 0 0 1 0 0 6 echn	0 0 1 0 1 1 2 0 5 5	2 0 0 0 0 0 0 0 2 Foul:	0 2 0 0 3 1 1 7 5: N	23 -2 2 3 -9 20 23 10 14	3PT% FT% 2 nd FG% 3PT% FT% GM FG% 3PT% FT%	7-16 6-8 15-27 7-10 3-4 30-61 14-26 9-12	43.8% 75% 55.6% 70.0% 75% 49.2% 53.8% 75.0%
53 3 10 30 0 1 11 Tea Tot	Josiah Allick Brice Williams Jamarques Lawrence Keisei Tominaga C.J. Wilcher Sam Hoiberg Eli Rice m als OSL gest lead 9 (1 st 1:	F G G G	32:39 23:52 27:08 30:49 14:10 30:02 26:47 14:33	13-17 2-6 5-9 1-6 2-6 6-12 0-2 1-3 30-61 NEB	6-8 1-2 2-4 0-1 1-3 4-7 0-0 0-1 14-26	2-2 2-4 2-2 0-0 0-0 1-2 2-2 3 9-12 0ints urnov	1 1 2 2 1 1 0 0 1 0 1 2 1 1 2 2 9	9 2 5 3 1 1 3 2 0 26 m	10 3 7 4 1 1 4 3 2 35	1 1 3 2 0 2 1 1 11 5U	3 3 1 0 1 1 1 1 3 NE 10	34 7 14 2 5 16 1 4 0 83 B	4 0 4 6 2 3 0 0 19 T e	1 1 2 1 0 0 1 0 0 6 echn	0 0 1 0 1 1 2 0 5 5	2 0 0 0 0 0 0 2 Foul:	0 2 0 0 3 1 1 7 5: N	23 -2 2 3 -9 20 23 10 14	3PT% FT% 2 nd FG% 3PT% FT% GM FG% 3PT% FT%	7-16 6-8 15-27 7-10 3-4 30-61 14-26 9-12	43.8% 75% 55.6% 70.0% 75% 49.2% 53.8% 75.0%
53 3 10 30 0 1 11 Tea Tot Bigg Bes	Josiah Allick Brice Williams Jamarques Lawrence Keisei Tominaga C.J. Wilcher Sam Holberg Eli Rice m als Qest lead 9 (1 st 1) t Scoring Run 9 (1 st 1)	F G G G	32:39 23:52 27:08 30:49 14:10 30:02 26:47 14:33 (14:33) (14:34) (14:33) (14:34) (14:34) (14:34) (14:34) (14:34) (14:34) (14:34) (14:34) (14:35) (14:34) (14:35	13-17 2-6 5-9 1-6 2-6 6-12 0-2 1-3 30-61	6-8 1-2 2-4 0-1 1-3 4-7 0-0 0-1 14-20	2-2 2-4 2-2 0-0 0-0 1-2 2-2 5 9-12 0ints urnov aint	1 1 2 2 1 1 0 0 1 0 1 1 2 9 fro	9 2 5 3 1 1 3 2 0 26 m	10 3 7 4 1 1 4 3 2 35 0 9 6 1 3 35	1 1 3 2 0 2 1 1 11 5 U 3 2	3 3 1 0 1 1 1 1 13 NE 10 24	34 7 14 2 5 16 1 4 0 83 8	4 0 4 6 2 3 0 0 19 19 Te	1 1 2 1 0 0 1 0 0 6 echn	0 0 1 0 1 1 2 0 5 ical by P 1st	2 0 0 0 0 0 0 0 0 0 0 0 0 0 0 0 0 0 0 0	0 2 0 0 3 1 1 7 5: N 5: N	23 -2 2 3 -9 20 23 10 14 ONE coring	3PT% FT% 2 nd FG% 3PT% FT% GM FG% 3PT% FT%	7-16 6-8 15-27 7-10 3-4 30-61 14-26 9-12	43.8% 75% 55.6% 70.0% 75% 49.2% 53.8% 75.0%
53 3 10 30 0 1 11 Tea Tot Bigg Bess Lea	Joslah Allick Brice Williams Jamarques Lawrence Keisei Tominaga C.J. Wilcher Sam Holberg Eli Rice m als Vest lead 9(1 st.) t Scoring Run 9(1 st.) 4 Changes	F G G G	32:39 23:52 27:08 30:49 14:10 30:02 26:47 14:33 (14:33) (14:33	13-17 2-6 5-9 1-6 2-6 6-12 0-2 1-3 30-61 NEB	6-8 1-2 2-4 0-1 1-3 4-7 0-0 0-1 14-20 14-20	2-2 2-4 2-2 0-0 0-0 0-0 0-0 0-0 0-0 0-0 0-0 0-0	1 1 1 2 1 2 1 0 1 0 1 0 1 1 2 9 from vers d C	9 2 5 3 1 1 3 2 0 26 m 5 m	10 3 7 4 1 1 4 3 2 35 0 9 8 3 3 9 8 8 3 3 9 8 8 3 8 8 3 3 8 8 8 3 3 8 8 8 3 8	1 1 3 2 0 2 1 11 11 3 2 2	3 3 1 0 1 1 1 1 1 3 NE 10 24 16	34 7 14 2 5 16 1 4 0 83 8	4 0 4 6 2 3 0 0 19 T e	1 1 2 1 0 0 1 0 0 6 echn	0 0 1 0 1 1 2 0 5 ical	2 0 0 0 0 0 0 0 2 Foul:	0 2 0 0 3 1 1 7 5: N 5: N	23 -2 2 3 -9 20 23 10 14 ONE	3PT% FT% 2 nd FG% 3PT% FT% GM FG% 3PT% FT%	7-16 6-8 15-27 7-10 3-4 30-61 14-26 9-12	43.8% 75% 55.6% 70.0% 75% 49.2% 53.8% 75.0%
53 3 10 30 0 1 11 Tea Tot Bigg Bes Lea Tim	Josiah Allick Brice Williams Jamarques Lawrence Keisei Tominaga C.J. Wilcher Sam Holberg Eli Rice m als Qest lead 9 (1 st 1) t Scoring Run 9 (1 st 1)	F G G I :36	32:39 23:52 27:08 30:49 14:10 30:02 26:47 14:33 (14:33) 18 (2) 8 (1 3 4	13-17 2-6 5-9 1-6 2-6 6-12 0-2 1-3 30-61 NEB	6-8 1-2 2-4 0-1 1-3 4-7 0-0 0-1 14-20 14-20 P S S F	2-2 2-4 2-2 0-0 0-0 1-2 2-2 5 9-12 0ints urnov aint	1 1 2 2 1 1 0 0 1 0 1 2 1 1 2 9 from vers	9 2 5 3 1 1 3 2 0 26 m 5 m	10 3 7 4 1 1 4 3 2 35 0 0 1 3 2 35 0 0 1 1 1 1 1 1 1 1 1 1 1 1 1	1 1 3 2 0 2 1 1 11 5 U 3 2	3 3 1 0 1 1 1 1 13 NE 10 24	34 7 14 2 5 16 1 4 0 83 8	4 0 4 6 2 3 0 0 19 19 Te	1 1 2 1 0 0 1 0 0 6 6 chn iod I 5U	0 0 1 0 1 1 2 0 5 ical by P 1st	2 0 0 0 0 0 0 0 0 0 0 0 0 7 0 0 0 0 0 0	0 2 0 0 3 1 1 7 5: N 5: N 5 5: N	23 -2 2 3 -9 20 23 10 14 ONE coring	3PT% FT% 2 nd FG% 3PT% FT% GM FG% 3PT% FT%	7-16 6-8 15-27 7-10 3-4 30-61 14-26 9-12	43.8% 75% 55.6% 70.0% 75% 49.2% 53.8% 75.0%

NEBRASKA 83. OHIO STATE 69

2023-24 BOXSCORES

MARYLAND 73, NEBRASKA 51

NC	AA.						Ne	bras 4 XFI	etball ska a NITY C 24 Mer	t M	ary , Col	lanc ege P					0.00			Attenda	ance: 15,4
Nebra	ska - 51		Re	cord: 15	5-6 (5-5)												Offic	ials: K	lly Pfeifer, Rob H	weneman,	, Deldre C
				FG	3P	FT	Re	bour	nds	For	ıls	TP	AS	то	ST	Blo	cks	+/-	Shooti	ng By Pe	eriod
NO.	Name		Min	M-A	M-A	M-A	OR	DR	тот	PF	FD	IP	AS	10	51	BS	BA	+/-	1 st FG%	9-22	40.99
51	Rienk Mast	F	31:39	2-5	1-2	0-0	1	5	6	3	0	5	3	3	1	1	1	-8	3PT%	7-13	53.89
53	Josiah Allick	F	25:14	0-2	0-0	3-6	1	3	4	3	3	3	2	1	0	1	1	-16	FT%	2-4	50%
3	Brice Williams	G	28:03	2-7	2-3	3-4	0	3	3	3	3	9	1	2	2	1	2	-11	2 nd FG%	8-21	38.19
10	Jamarques Lawrence	G	25:32	3-5	2-3	0-0	0	2	2	1	1	8	2	4	0	0	0	-6	- 3PT%	3-8	37.5%
30	Keisei Tominaga	G	21:36	3-10	1-5	0-0	0	1	1	0	0	7	0	2	1	0	0	-17	FT%	5-8	62.59
0	C.J. Wilcher		23:18	5-7	4-6	0-0	0	0	0	0	4	14	1	2	0	0	0	-23	GM FG%	17-43	39.5%
1	Sam Hoiberg		19:17	0-1	0-1	0-0	0	2	2	2	1	0	1	2	1	0	0	-22	3PT%	10-21	47.69
11	Eli Rice		17:55	2-5	0-1	1-2	0	4	4	1	1	5	0	1	0	0	1	-17	FT%	7-12	58.39
9	Jarron Coleman		02:01	0-0	0-0	0-0	0	0	0	0	0	0	0	0	0	0	0	3	Dead	Ball Rebo	ounds: 2.
21	Matar Diop		02:01	0-1	0-0	0-0	0	1	1	1	0	0	0	0	0	0	0	3			
31	Cale Jacobsen		02:01	0-0	0-0	0-0	0	0	0	0	0	0	0	0	0	0	0	3			
	Jeff Grace		01:23	0-0	0-0	0-0	0	0	0	0	0	0	0	0	0	0	0	1			
24																					
24 Tean		-	01.20	00			1	1	2	-		0		1							
Tean	n		01.20	17-43	10-21	7-12			2 25	14	13	0 51	10	18	5	3	5	-22			
Tean Tota	n			17-43	3-8 (5-5)		3	1 22	25					18		Foul	s::N	-22 ONE			
Tean Tota Maryl	n Is and - 73		Re	17-43 cord: 13	3-8 (5-5) 3P	FT	3 R	1 22 ebou	25 Inds	Fo	uls		Te	18 echn	ical	Foul	s::N	ONE		ng By Pe	
Tean Tota Maryl NO.	n Is and - 73 Name		Re	17-43 cord: 13 FG M-A	3-8 (5-5) 3P M-A	FT M-A	3 Re OR	1 22 ebou DR	25 Inds TOT	FC	uls FD	51 TP	Te	18 echn	ical ST	Foul	S::N	ONE +/-	1 st FG%	16-36	44.49
Tean Tota Maryl NO. 10	n Is and - 73 Name Julian Reese	F	Re Min 32:25	17-43 cord: 13 FG M-A 5-11	3-8 (5-5) 3P M-A 0-0	FT M-A 5-8	3 8 0 8 3	1 22 bou DR 13	25 Inds TOT 16	Fc PF	uls FD 4	51 TP 15	Te AS 1	18 echn TO	ST 3	Blc BS	s::N ocks BA 1	ONE +/- 21	1 st FG% 3PT%	16-36 7-17	44.49 41.29
Tean Tota Maryl NO. 10 22	n Is and - 73 Name Julian Reese Jordan Geronimo	F	Re Min 32:25 33:31	17-43 cord: 13 FG M-A 5-11 1-7	3-8 (5-5) 3P M-A 0-0 1-3	FT M-A 5-8 0-0	3 8 0 7 3 5	1 22 bou 13 3	25 Inds TOT 16 8	Fc PF 1 3	uls FD 4 2	51 TP 15 3	Te AS 1 0	18 echn 1 0	ST 3 3	Blc BS 1 2	s::N BA 1 1	+/- 21 15	1 st FG% 3PT% FT%	16-36 7-17 5-5	44.49 41.29 1009
Tean Tota Maryl NO. 10 22 24	n Is and - 73 Name Julian Reese Jordan Geronimo Donta Scott	F	Re Min 32:25 33:31 30:35	17-43 cord: 13 FG M-A 5-11 1-7 3-11	3-8 (5-5) 3P M-A 0-0 1-3 0-5	FT M-A 5-8 0-0 3-3	3 8 0 7 3 5 2	1 22 bou 13 3 2	25 Inds TOT 16 8 4	Fc PF 1 3 2	uls FD 4 2 5	51 15 3 9	AS 1 5	18 echn 1 1 0 1	ST 3 3 1	Blc BS 1 2 1	s::N BA 1 1 0	+/- 21 15 28	1 st FG% 3PT%	16-36 7-17	44.49 41.29 1009
Tean Tota Maryl NO. 10 22 24 1	n Is and - 73 Name Julian Reese Jordan Geronimo Donta Scott Jahmir Young	F G	Re Min 32:25 33:31 30:35 33:26	17-43 cord: 13 FG M-A 5-11 1-7 3-11 5-15	3-8 (5-5) 3P M-A 0-0 1-3 0-5 2-7	FT M-A 5-8 0-0 3-3 0-0	3 0R 3 5 2 5	1 22 bbou 13 3 2 4	25 Inds TOT 16 8 4 9	Fc PF 1 3 2 0	uls FD 4 2 5 0	51 51 15 3 9 12	AS 1 0 5 6	18 echn 1 0 1 2	ST 3 1 2	Blo BS 1 2 1 0	s::N BA 1 1 0 1	+/- 21 15 28 17	1 st FG% 3PT% FT%	16-36 7-17 5-5	44.49 41.29 1009 35.79
NO. 10 22 5	n Is and - 73 Name Julian Reese Jordan Geronimo Donta Scott Jahmir Young DeShawn Harris-Smith	F G	Re Min 32:25 33:31 30:35 33:26 26:05	17-43 FG M-A 5-11 1-7 3-11 5-15 4-6	3-8 (5-5) 3P M-A 0-0 1-3 0-5 2-7 1-2	FT M-A 5-8 0-0 3-3	3 8 0 7 3 5 2	1 22 bbou 13 3 2	25 Inds TOT 16 8 4	Fc PF 1 3 2 0 2	uls FD 4 2 5	51 15 3 9 12 9	Te AS 1 0 5 6 2	18 echn 1 0 1 2 2	ST 3 3 1	Blc BS 1 2 1	s::N BA 1 1 0	+/- 21 15 28 17 17	1 st FG% 3PT% FT% 2 nd FG%	16-36 7-17 5-5 10-28	44.49 41.29 1009 35.79 44.49
Tean Tota Maryl NO. 10 22 24 1	n Is and - 73 Name Julian Reese Jordan Geronimo Donta Scott Jahmir Young	F G	Re 32:25 33:31 30:35 33:26 26:05 18:28	17-43 FG M-A 5-11 1-7 3-11 5-15 4-6 4-5	3-8 (5-5) 3P M-A 0-0 1-3 0-5 2-7	FT M-A 5-8 0-0 3-3 0-0	3 R 0 7 3 5 2 5	1 22 bbou 13 3 2 4	25 Inds TOT 16 8 4 9	Fc PF 1 3 2 0	uls FD 4 2 5 0	51 51 15 3 9 12	AS 1 0 5 6	18 echn 1 0 1 2 2 2	ST 3 1 2	Blo BS 1 2 1 0	s::N BA 1 1 0 1 0 0 0	+/- 21 15 28 17	1 st FG% 3PT% FT% 2 nd FG% 3PT%	16-36 7-17 5-5 10-28 4-9	44.49 41.29 1009 35.79 44.49 55.69
Tean Tota Maryl 10 22 24 1 5 2	n Is and - 73 Name Julian Reese Jordan Geronimo Donta Scott Jahmir Young DeShawn Harris-Smith	F G	Re Min 32:25 33:31 30:35 33:26 26:05	17-43 FG M-A 5-11 1-7 3-11 5-15 4-6	3-8 (5-5) 3P M-A 0-0 1-3 0-5 2-7 1-2	FT M-A 5-8 0-0 3-3 0-0 0-0	3 0F 3 5 2 5 0	1 22 bou 13 3 2 4 1	25 Inds TOT 16 8 4 9 1	Fc PF 1 3 2 0 2	UIS FD 4 2 5 0 0	51 15 3 9 12 9	Te AS 1 0 5 6 2	18 echn 1 0 1 2 2	ical 3 3 1 2 0	Blc BS 1 2 1 0 0	s::N ocks BA 1 1 0 1 0	+/- 21 15 28 17 17	1 st FG% 3PT% FT% 2 nd FG% 3PT% FT%	16-36 7-17 5-5 10-28 4-9 5-9	44.49 41.29 1009 35.79 44.49 55.69 40.69
Tean Tota Maryl NO. 10 22 24 1 5 2	n Is and - 73 Name Julian Reese Jordan Geronimo Donta Scott Jahrain Young DeShawn Harris-Smith Jahari Long Jamie Kaiser, Jr. Jahnathan Lamothe	F G	Re 32:25 33:31 30:35 33:26 26:05 18:28 17:50 02:01	17-43 FG M-A 5-11 1-7 3-11 5-15 4-6 4-5	3-8 (5-5) 3P M-A 0-0 1-3 0-5 2-7 1-2 3-4	FT M-A 5-8 0-0 3-3 0-0 0-0 0-0	3 R OF 3 5 2 5 0 0 0 0 0 0 0	1 22 bou 13 3 2 4 1 1	25 Inds TOT 16 8 4 9 1 1 1 1 0	Fc PF 1 3 2 0 2 3 0 0 0	FD 4 2 5 0 0 1	51 51 51 15 3 9 12 9 11 14 0	AS 1 0 5 6 2 1 1 0	18 chn 1 0 1 2 2 0 0 0	ST 3 1 2 0 1	Bic BS 1 2 1 0 0 0	s::N BA 1 1 0 1 0 0 0 0 0	+/- 21 15 28 17 17 13 11 -3	1 st FG% 3PT% FT% 2 nd FG% 3PT% FT% GM FG%	16-36 7-17 5-5 10-28 4-9 5-9 26-64	44.49 41.29 1009 35.79 44.49 55.69 40.69 42.39
Tean Tota Maryl NO. 10 22 24 1 5 2 12	n is and - 73 Name Julian Reese Jordan Geronimo Donta Scott Jahnir Young DeShawn Harris-Smith Jahnie Kaiser, Jr.	F G	Re 32:25 33:31 30:35 33:26 26:05 18:28 17:50	17-43 cord: 13 FG M-A 5-11 1-7 3-11 5-15 4-6 4-5 4-7	3-8 (5-5) 3P M-A 0-0 1-3 0-5 2-7 1-2 3-4 4-5	FT M-A 5-8 0-0 3-3 0-0 0-0 0-0 2-2	3 Ri OR 3 5 2 5 0 0 0 0	1 22 bbou 13 3 2 4 1 1 1	25 Inds TOT 16 8 4 9 1 1 1	Fc PF 1 3 2 0 2 3 0	FD 4 2 5 0 0 1 1	51 15 3 9 12 9 11 14	Te AS 1 0 5 6 2 1 1	18 echn 1 1 0 1 2 2 2 0	ST 3 3 1 2 0 1 1	Blc BS 1 2 1 0 0 0 1	s::N bcks BA 1 1 0 1 0 0 0 0 0	+/- 21 15 28 17 17 13 11	1 st FG% 3PT% FT% 2 nd FG% 3PT% FT% GM FG% 3PT% FT%	16-36 7-17 5-5 10-28 4-9 5-9 26-64 11-26	44.49 41.29 1009 35.79 44.49 55.69 40.69 42.39 71.49
Tean Tota Maryl 10 22 24 1 5 2 12 0	n Is and - 73 Name Julian Reese Jordan Geronimo Donta Scott Jahrain Young DeShawn Harris-Smith Jahari Long Jamie Kaiser, Jr. Jahnathan Lamothe	F G G	Re 32:25 33:31 30:35 33:26 26:05 18:28 17:50 02:01	17-43 cord: 13 FG M-A 5-11 1-7 3-11 5-15 4-6 4-5 4-7 0-0	3-8 (5-5) 3P M-A 0-0 1-3 0-5 2-7 1-2 3-4 4-5 0-0	FT M-A 5-8 0-0 3-3 0-0 0-0 0-0 0-0 2-2 0-0	3 R OF 3 5 2 5 0 0 0 0 0 0 0	1 22 ebou 13 3 2 4 1 1 1 1 0	25 Inds TOT 16 8 4 9 1 1 1 1 0	Fc PF 1 3 2 0 2 3 0 0 0	FD 4 2 5 0 0 1 1 0	51 51 51 15 3 9 12 9 11 14 0	AS 1 0 5 6 2 1 1 0	18 chn 1 0 1 2 2 0 0 0	ST 3 3 1 2 0 1 1 0	Blc BS 1 2 1 0 0 0 1 0	s::N BA 1 1 0 1 0 0 0 0 0	+/- 21 15 28 17 17 13 11 -3	1 st FG% 3PT% FT% 2 nd FG% 3PT% FT% GM FG% 3PT% FT%	16-36 7-17 5-5 10-28 4-9 5-9 26-64 11-26 10-14	44.49 41.29 1009 35.79 44.49 55.69 40.69 42.39 71.49
Maryl NO. 10 22 24 1 5 2 12 0 11 35	n Is Name Julian Reese Jordan Geronimo Donta Scott Jahmir Young DeShawn Harris-Smith Jahari Long Jamie Kaiser, Jr. Jahne Kaiser, Jr. Jahne Handhan Lamothe	F G G	Re 32:25 33:31 30:35 33:26 26:05 18:28 17:50 02:01 02:01	17-43 FG M-A 5-11 1-7 3-11 5-15 4-6 4-5 4-7 0-0 0-1	3-8 (5-5) 3P M-A 0-0 1-3 0-5 2-7 1-2 3-4 4-5 0-0 0-0 0-0	FT M-A 5-8 0-0 3-3 0-0 0-0 0-0 2-2 0-0 0-0 0-0	3 R 0 7 3 5 2 5 0 0 0 0 0 0 0 0 0 0 0	1 22 bbou 13 3 2 4 1 1 1 1 0 0	25 inds tor 16 8 4 9 1 1 1 0 0	Fc PF 1 3 2 0 2 3 0 0 0 0 0 0	FD 4 2 5 0 0 1 1 0 0 0	51 51 51 15 3 9 12 9 11 14 0 0	AS 1 0 5 6 2 1 1 0 0	18 echn 1 0 1 2 2 0 0 0 0	ST 3 3 1 2 0 1 1 1 0 0	Blc BS 1 2 1 0 0 0 1 0 0 0	BA 1 1 0 1 0 0 0 0 0 0 0 0 0	+/- 21 15 28 17 17 13 11 -3 -3	1 st FG% 3PT% FT% 2 nd FG% 3PT% FT% GM FG% 3PT% FT%	16-36 7-17 5-5 10-28 4-9 5-9 26-64 11-26 10-14	44.49 41.29 1009 35.79 44.49 55.69 40.69 42.39 71.49
Tean Tota Maryl NO. 10 22 24 1 5 2 12 0 11 35 14	n sand - 73 Julian Reese Jurdan Geronimo Donta Scott Jahmir Young DeShawn Harris-Smith Jahari Long Jahari Kaiser, Jr. Jaharita Hanothe Noah Batchelor Caelum Swanton-Rodge Mady Traore	F G G	Re Min 32:25 33:31 30:35 33:26 26:05 18:28 17:50 02:01 02:01 02:01	17-43 FG M-A 5-11 1-7 3-11 5-15 4-6 4-5 4-7 0-0 0-1 0-0	3-8 (5-5) 3P M-A 0-0 1-3 0-5 2-7 1-2 3-4 4-5 0-0 0-0 0-0 0-0 0-0	FT M-A 5-8 0-0 3-3 0-0 0-0 0-0 0-0 0-0 0-0 0-0 0-1	3 Ref 0R 3 5 2 5 0 0 0 0 0 0 0 0 0 0	1 22 bbou 13 3 2 4 1 1 1 1 0 0 0	25 Inds ToT 16 8 4 9 1 1 1 1 0 0 0	Fc PF 1 3 2 0 2 3 0 0 0 0 0 1	FD 4 2 5 0 0 1 1 0 0 1 1 0 0	51 51 51 15 3 9 12 9 11 14 0 0 0	AS 1 0 5 6 2 1 1 1 0 0 0	18 echn 1 0 1 2 2 0 0 0 0 0 0 0	ST 3 3 1 2 0 1 1 1 0 0 0 0	Blc BS 1 2 1 0 0 0 1 0 0 0 0 0 0	s::N bocks BA 1 1 1 0 0 0 0 0 0 0 0 0 0	+/- 21 15 28 17 17 13 11 -3 -3 -3	1 st FG% 3PT% FT% 2 nd FG% 3PT% FT% GM FG% 3PT% FT%	16-36 7-17 5-5 10-28 4-9 5-9 26-64 11-26 10-14	44.49 41.29 1009 35.79 44.49 55.69 40.69 42.39 71.49
Tean Tota Maryl 10 22 24 1 5 2 12 0 11 35 14 Tean	n Is Name Jordan Geronimo Donta Scott Jahonir Young DeShawn Harris-Smith Jahne Kaiser, Jr. Jahnathan Lamothe Ncah Batchelor Ncah Batchelor Caelum Swantor-Rodge Mady Traore n	F G G	Re Min 32:25 33:31 30:35 33:26 26:05 18:28 17:50 02:01 02:01 02:01	17-43 FG M-A 5-11 1-7 3-11 5-15 4-6 4-5 4-7 0-0 0-1 0-0	3-8 (5-5) 3P M-A 0-0 1-3 0-5 2-7 1-2 3-4 4-5 0-0 0-0 0-0 0-0 0-0	FT M-A 5-8 0-0 3-3 0-0 0-0 0-0 0-0 0-0 0-0 0-0 0-1	3 R 0 7 3 5 2 5 0 0 0 0 0 0 0 0 0 2 2	1 22 DR 13 3 2 4 1 1 1 0 0 0 0 1	25 inds tot 16 8 4 9 1 1 1 0 0 0 0 0	Fc PF 1 3 2 0 2 3 0 0 0 1 1	FD 4 2 5 0 0 1 1 0 0 1 1 0 0	51 51 15 3 9 12 9 11 14 0 0 0 0	AS 1 0 5 6 2 1 1 1 0 0 0	18 echn 1 0 1 2 2 0 0 0 0 0 0 0 0 0	ST 3 3 1 2 0 1 1 1 0 0 0 0	Blc BS 1 2 1 0 0 0 1 0 0 0 0 0 0	s::N bocks BA 1 1 1 0 0 0 0 0 0 0 0 0 0	+/- 21 15 28 17 17 13 11 -3 -3 -3	1 st FG% 3PT% FT% 2 nd FG% 3PT% FT% GM FG% 3PT% FT%	16-36 7-17 5-5 10-28 4-9 5-9 26-64 11-26 10-14	44.49 41.29 1009 35.79 44.49 55.69 40.69 42.39 71.49
Tean Tota Maryl NO. 10 22 24 1 5 2 2 12 0 11 35 14	n Is Name Jordan Geronimo Donta Scott Jahonir Young DeShawn Harris-Smith Jahne Kaiser, Jr. Jahnathan Lamothe Ncah Batchelor Ncah Batchelor Caelum Swantor-Rodge Mady Traore n	F G G	Re Min 32:25 33:31 30:35 33:26 26:05 18:28 17:50 02:01 02:01 02:01	17-43 FG M-A 5-11 1-7 3-11 5-15 4-6 4-5 4-7 0-0 0-1 0-0 0-1	3-8 (5-5) 3P M-A 0-0 1-3 0-5 2-7 1-2 3-4 4-5 0-0 0-0 0-0 0-0 0-0 0-0	FT M-A 5-8 0-0 3-3 0-0 0-0 0-0 0-0 0-0 0-0 0-0 0-1 0-0	3 R 0 7 3 5 2 5 0 0 0 0 0 0 0 0 0 2 2	1 22 DR 13 3 2 4 1 1 1 0 0 0 0 1	25 inds Tot 16 8 4 9 1 1 1 0 0 0 0 3	Fc PF 1 3 2 0 2 3 0 0 0 1 1	FD 4 2 5 0 1 1 0 0 1 0 0 1 0 0 1 0 0 1 0 0 1 0 0 0 0 0 0 0 0 0 0 0 0 0	51 51 15 3 9 12 9 11 14 0 0 0 0 0	AS 1 0 5 6 2 1 1 0 0 0 0 16	18 chn 1 0 1 2 2 0 0 0 0 0 0 0 0 0 0 8	ST 3 3 1 2 0 1 1 1 0 0 0 0 0 0 1 1	Blc BS 1 2 1 0 0 0 0 1 0 0 0 0 0 0 0 0	s::N bcks BA 1 1 1 0 0 0 0 0 0 0 0 0 0 0 0 0	+/- 21 15 28 17 17 13 11 -3 -3 -3 -3 22	1 st FG% 3PT% FT% 2 nd FG% 3PT% FT% GM FG% 3PT% FT%	16-36 7-17 5-5 10-28 4-9 5-9 26-64 11-26 10-14	44.4% 41.2% 100% 35.7% 44.4% 55.6% 40.6% 42.3% 71.4%

Visco	onsin - 72		Re	cord: 16	6-5 (8-2)																
				FG	3P	FT	R	ebou	nds	Fo	ouls	ΤР		то		Blo	ocks			Shooti	ng By Pe	eriod
NO.	Name		Min	M-A	M-A	M-A	OR	DR	тот	PF	FD	IP	AS	10	SI	BS	BA	+/-	15	st FG%	16-29	55.
5	Tyler Wahl	F	32:40	2-5	0-0	3-5	1	7	8	4	3	7	3	1	3	1	0	2		3PT%	5-14	35
22	Steven Crowl	F	36:31	0-2	0-2	1-2	3	10	13	4	2	1	0	2	1	0	0	-3		FT%	6-7	85
2	AJ Storr	G	34:33	11-22	5-11	1-2	1	2	3	3	2	28	0	5	0	0	2	-8	2	nd FG%	10-28	35
11	Max Klesmit	G	37:23	5-11	3-7	0-0	0	4	4	2	1	13	1	4	0	0	0	-7	ΙF	3PT%	4-14	28
23	Chucky Hepburn	G	40:44	6-12	0-5	1-1	1	2	3	2	4	13	3	2	4	0	0	-9		FT%	0-1	
14	Carter Gilmore		11:31	0-3	0-1	2-2	2	1	3	0	1	2	0	0	0	1	0	-9	:0	DTFG%	1-7	14
25	John Blackwell		18:20	1-2	1-1	0-0	0	3	3	1	0	3	1	2	0	0	0	-4		3PT%	1-3	33
31	Nolan Winter		09:18	1-6	0-3	0-0	1	1	2	2	0	2	0	0	0	0	0	-6		FT%	2-4	5
3	Connor Essegian		04:00	1-1	1-1	0-0	0	0	0	0	0	3	0	0	0	0	0	4	G	M FG%	27-64	42
Tear	n						2	1	3			0		0						3PT%	10-31	32
	le			27.64	10.2	1 8-12	11	21	42	40	13	72	8	16	8	2	2	-8		ET%	8-12	66
Tota	-						1	31	42	10	13	12		_	-	Fou				Dead	Ball Rebo	
	aska - 80		Re	cord: 16	6-6 (6-5)							Te	chn	ical	Fou	ls::N	ONE			Ball Rebo	ounds
Nebra	-		Re Min				Re	boui	nds	Fo	uls	TP	Te	_	ical	_	ls::N					ounds
Nebra	iska - 80	F		cord: 16 FG	-6 (6-5 3P) FT	Re	bou	nds	Fo	uls FD		Te	chn	ical ST	Fou Blo BS	ls::N cks	ONE		Shooti	Ball Rebo	ounds eriod
Nebra	ıska - 80 Name	F	Min	FG M-A	6-6 (6-5 3P M-A) FT M-A	Re	boui	nds TOT	Fo	uls	тр	Te AS	TO	ical	Fou	IS::N cks BA	ONE +/-		Shooti st FG%	ng By Pe	eriod 38 27
Nebra NO.	nska - 80 Name Rienk Mast		Min 38:32	FG M-A 8-18	6-6 (6-5 3P M-A 2-8) FT M-A 2-2	Re OR	boui DR 7	nds TOT 8	Fo PF 2	uls FD 2	TP 20	Te AS 3	TO 1	ST 0 1	Fou Blo BS 0	CKS BA 0	ONE +/- 2	14	Shooti st FG% 3PT% FT%	ng By Pr 10-26 3-11 4-8	eriod 38 27
Nebra NO. 51 53	iska - 80 Name Rienk Mast Josiah Allick Brice Williams	F	Min 38:32 27:47	FG M-A 8-18 0-1	6-6 (6-5 3P M-A 2-8 0-0	FT M-A 2-2 3-4	Re 0R 1 2	bour DR 7 2	nds TOT 8 4	Fo PF 2 1 4	uls FD 2 2	TP 20 3	AS 3 0	TO	0 1 2	Fou Blo BS 0 0	CKS BA 0 0	+/- 2 0	14	Shooti FG% 3PT% FT%	Ball Rebo ng By Po 10-26 3-11 4-8 12-27	eriod 38 27 5 44
NO. 51 53 3	uska - 80 Name Rienk Mast Josiah Allick	F	Min 38:32 27:47 38:39	FG M-A 8-18 0-1 4-9	-6 (6-5 3P M-A 2-8 0-0 2-3	FT M-A 2-2 3-4 7-8	Re 0R 1 2 2	bour DR 7 2 7	nds TOT 8 4 9	Fo PF 2	uls FD 2 2 4	TP 20 3 17	AS 3 0 2	TO 1 2 5	ST 0 1	Blo BS 0 1	cks BA 0 1	+/- 2 0 20	14	Shooti st FG% 3PT% FT%	ng By Pr 10-26 3-11 4-8	eriod 38 27 5 44 40
Nebra 51 53 3 10	ska - 80 Name Rienk Mast Josiah Allick Brice Williams Jamarques Lawrence	F G G	Min 38:32 27:47 38:39 18:23	FG M-A 8-18 0-1 4-9 2-5	3P M-A 2-8 0-0 2-3 0-2	FT M-A 2-2 3-4 7-8 0-1	Re or 1 2 2 0	DR 7 2 7 1	nds TOT 8 4 9	Fo PF 2 1 4 0	uls FD 2 4 2	TP 20 3 17 4	AS 3 0 2 4	TO 1 2 5 1	ST 0 1 2 2	Foul Blo BS 0 0 1 0	cks BA 0 1 0	+/- 2 0 20 -17	1 ¹	Shooti FG% 3PT% FT% nd FG% 3PT%	ng By Pr 10-26 3-11 4-8 12-27 6-15	eriod 38 27
Nebra 51 53 3 10 30	Name Rienk Mast Josiah Allick Brice Williams Jamarques Lawrence Keisei Tominaga	F G G	Min 38:32 27:47 38:39 18:23 19:01	Cord: 16 FG M-A 8-18 0-1 4-9 2-5 1-7	→6 (6-5 3P M-A 2-8 0-0 2-3 0-2 0-2 0-4	FT M-A 2-2 3-4 7-8 0-1 0-0	Re or 1 2 0 0	bour DR 7 2 7 1 3	nds TOT 8 4 9 1 3	F0 PF 2 1 4 0 0	uls FD 2 4 2 0	TP 20 3 17 4 2	AS 3 0 2 4 0	TO 1 2 5 1 1	ST 0 1 2 2 0	Fou BIO BS 0 1 0 0	cks BA 0 1 0 0	+/- 2 0 20 -17 -16	1 ¹	Shootii 3PT% FT% FG% 3PT% FT%	ng By Pr 10-26 3-11 4-8 12-27 6-15 10-13	eriod 38 27 44 40 76
Nebra 51 53 3 10 30	Iska - 80 Name Rienk Mast Josiah Allick Brice Williams Jamarques Lawrence Keisei Tominaga C.J. Wilcher	F G G	Min 38:32 27:47 38:39 18:23 19:01 27:29	Cord: 16 FG M-A 8-18 0-1 4-9 2-5 1-7 7-10	3P M-A 2-8 0-0 2-3 0-2 0-4 5-7	FT M-A 2-2 3-4 7-8 0-1 0-0 3-3	Re OR 1 2 0 0 0 0	DR 7 2 7 1 3 1	nds TOT 8 4 9 1 3 1	F0 PF 2 1 4 0 2	uls FD 2 4 2 0	TP 20 3 17 4 2 22	AS 3 0 2 4 0 3	TO 1 2 5 1 1 0	ST 0 1 2 0 1	Blo BS 0 0 1 0 0 0 0	cks BA 0 1 0 0	+/- 2 0 20 -17 -16	1 ¹	Shootii st FG% 3PT% FT% ad FG% 3PT% FT% DT FG%	ng By Pe 10-26 3-11 4-8 12-27 6-15 10-13 4-5	eriod 38 27 44 40 76 80
Nebra 51 53 3 10 30 0 1	ska - 80 Name Rienk Mast Josiah Allick Brice Williams Jamarques Lawrence Keisei Tominaga C.J. Wilcher Sam Holberg Juwan Gary	F G G	Min 38:32 27:47 38:39 18:23 19:01 27:29 22:04	FG M-A 8-18 0-1 4-9 2-5 1-7 7-10 1-2	6 (6-5 3P M-A 2-8 0-0 2-3 0-2 0-4 5-7 0-0	FT M-A 2-2 3-4 7-8 0-1 0-0 3-3 1-2	Re or 1 2 2 0 0 0 1	boui DR 7 2 7 1 3 1 3	nds TOT 8 4 9 1 3 1 4	F0 PF 2 1 4 0 2 3	uls FD 2 4 2 4 2 1	TP 20 3 17 4 2 22 3	AS 3 0 2 4 0 3	TO 1 2 5 1 1 0 0	ST 0 1 2 0 1 3	Blo BS 0 0 1 0 0 0 0 0 0 0	cks BA 0 1 0 0 1 0 0 1	+/- 2 0 20 -17 -16 16 14	1 ¹ 2 ¹	Shooti FG% 3PT% FT% d FG% 3PT% FT% DT FG% 3PT%	ng By Pe 10-26 3-11 4-8 12-27 6-15 10-13 4-5 0-1	eriod 38 27 44 40 76 80 0

NEBRASKA 80, NO. 6 WISCONSIN 72 (OT) Oficial Baskebal Box Score - Final Wisconsin at Nebraska Gold Afronacia Bar Area, Linoh

Game Time: 7:31 PM Game Duration: 2:07 Attendance: 15:318

	WIS	NEB	-							
	-		Points from	WIS	NEB	Perio	d hv	Peri	od Sc	oring
Biggest lead	- ()	8 (1 ^{st OT} 0:49)	Turnovers	18	18					TOT
Best Scoring Run	9(1 st 9:51)	12(2 nd 10:48)	Paint	18	24				_	
Lead Changes		3	Second Chance	7	6	WIS	43	24	5	72
Times Tied		3	Fast Breaks	5	5	NEB	27	40	40	80
Time with Lead	35:26	04:29	Bench	10	34	NED	21	40	13	80

	NEB	UMD							
		-	Points from	NEB	UMD	Period	hy Pe	priod S	coring
	- ()	25 (2 nd 14:07)	Turnovers	8	25	i ciida	1st	2nd	TOT
Best Scoring Run	7(2nd 11:57)	9(1st 3:51)	Paint	12	30				
Lead Changes		3	Second Chance	5	18	NEB	27	24	51
Times Tied		1	Fast Breaks	5	6	UMD	44	29	73
Time with Lead	08:31	30:05	Bench	19	25	OWD	44	29	13



2023-24 Nebraska Men's Basketball Combined Team Statistics In Conference games

Game Records					Score by Periods				
Record	Overall	Home	Away	Neutral	Team	1st	2nd	ОТ	тот
ALL GAMES	6-5	6-0	0-5	0-0		398	411	26	835
CONFERENCE	6-5	6-0	0-5	0-0	Nebraska			-	
NON-CONFERENCE	0-0	0-0	0-0	0-0	Opponents	406	411	23	840

Team Box Score

No	Player				Tota	ıl	3-Poi	nt	F-Thr	ow		Rebo	ounds	;								
NO.	Player	GP-GS	MIN	AVG	FG-FGA	FG%	3FG-3FGA	3FG%	FT-FTA	FT%	OFF	DEF	тот	AVG	PF	DQ	Α	то	BLK	STL	PTS	AVG
3	WILLIAMS, Brice	11-11	340:15	30.9	46-103	.447	18-39	.462	36-45	.800	10	53	63	5.7	30	1	33	28	6	18	146	13.3
30	TOMINAGA, Keisei	11-11	290:30	26.4	48-112	.429	24-65	.369	20-21	.952	1	13	14	1.3	13	0	11	12	0	7	140	12.7
51	MAST, Rienk	11-11	357:31	32.5	58-129	.450	14-43	.326	10-14	.714	16	61	77	7.0	24	1	37	20	7	8	140	12.7
0	WILCHER, C.J.	11-0	227:17	20.7	41-73	.562	29-51	.569	20-20	1.000	4	13	17	1.5	15	0	15	12	2	7	131	11.9
4	GARY, Juwan	8-6	207:46	26.0	33-60	.550	4-18	.222	12-20	.600	13	16	29	3.6	20	0	7	6	7	9	82	10.3
53	ALLICK, Josiah	10-5	225:51	22.6	16-30	.533	3-5	.600	26-41	.634	13	29	42	4.2	21	1	11	12	4	4	61	6.1
10	LAWRENCE, Jamarques	11-11	270:53	24.6	23-58	.397	10-29	.345	8-10	.800	2	36	38	3.5	26	0	30	26	0	10	64	5.8
11	RICE, Eli	8-0	80:23	10.0	9-17	.529	3-7	.429	10-12	.833	2	13	15	1.9	5	0	3	2	2	1	31	3.9
1	HOIBERG, Sam	11-0	225:50	20.5	12-29	.414	5-12	.417	9-12	.750	3	31	34	3.1	19	0	24	9	1	13	38	3.5
21	DIOP, Matar	5-0	11:26	2.3	1-2	.500	0-0	.000	0-0	.000	0	1	1	0.2	1	0	2	0	0	0	2	0.4
9	COLEMAN, Jarron	2-0	05:26	2.7	0-1	.000	0-1	.000	0-0	.000	0	0	0	0.0	2	0	0	0	0	0	0	0.0
31	JACOBSEN, Cale	5-0	05:29	1.1	0-0	.000	0-0	.000	0-0	.000	0	0	0	0.0	1	0	1	0	0	0	0	0.0
24	GRACE, Jeff	1-0	01:23	1.4	0-0	.000	0-0	.000	0-0	.000	0	0	0	0.0	0	0	0	0	0	0	0	0.0
Tea	im					-					14	15	29					4				
Tot	al	11	2250		287-614	.467	110-270	.407	151-195	.774	78	281	359	32.6	177	3	174	131	29	77	835	75.9
Op	ponents	11	2250		302-674	.448	116-294	.395	120-184	.652	127	269	396	36.0	158	0	192	125	37	72	840	76.4

	NEBR	OPF
Scoring	835	840
Points per game	75.9	76.4
Scoring margin	-0.5	-
Field goals-att	287-614	302-674
Field goal pct	.467	.448
3 point fg-att	110-270	116-294
3-point FG pct	.407	.395
3-pt FG made per game	10.0	10.5
Free throws-att	151-195	120-184
Free throw pct	.774	.652
F-Throws made per game	13.7	10.9
Rebounds	359	396
Rebounds per game	32.6	36.0
Rebounding margin	-3.4	-
Assists	174	192
Assists per game	15.8	17.5
Turnovers	131	125
Turnovers per game	11.9	11.4
Turnover margin	-0.5	-
Assist/turnover ratio	1.3	1.5
Steals	77	72
Steals per game	7.0	6.5
Blocks	29	37
Blocks per game	2.6	3.4
Winning streak	1	-
Home win streak	6	-
Attendance	86840	55105
Home games-Avg/Game	6-14473	5-11021
Neutral site-Avg/Game		0-0

Team Results				
Date	Opponent		Score	Att.
12/06/2023	at Minnesota	L	65-76	6899
12/10/2023	Michigan St.	w	77-70	14585
01/03/2024	Indiana	W	86-70	13446
01/06/2024	at Wisconsin	L	72-88	15055
01/09/2024	Purdue	w	88-72	14106
01/12/2024	at Iowa	L	76-94	9670
01/17/2024	at Rutgers	Lot	82-87	8000
01/20/2024	Northwestern	w	75-69	14977
01/23/2024	Ohio St.	w	83-69	14408
01/27/2024	at Maryland	L	51-73	15481
02/01/2024	Wisconsin	Wot	80-72	15318





2023-24 Nebraska Men's Basketball **Combined Team Statistics** All games

Game Records					Score by Periods				
Record	Overall	Home	Away	Neutral	Team	1st	2nd	ОТ	тот
ALL GAMES	16-6	14-1	1-5	1-0	Nebraska	842	834	26	1702
CONFERENCE	6-5	6-0	0-5	0-0		-		20	
NON-CONFERENCE	10-1	8-1	1-0	1-0	Opponents	750	772	23	1545

Team Box Score

No	Player				Tota	I	3-Poir	nt	F-Thre	ow		Rebo	ounds	5								
NO.	Player	GP-GS	MIN	AVG	FG-FGA	FG%	3FG-3FGA	3FG%	FT-FTA	FT%	OFF	DEF	тот	AVG	PF	DQ	Α	то	BLK	STL	PTS	AVG
51	MAST, Rienk	20-20	615:34	30.8	104-226	.460	26-75	.347	37-45	.822	44	123	167	8.4	38	1	61	34	8	8	271	13.6
3	WILLIAMS, Brice	22-22	628:59	28.6	92-211	.436	34-86	.395	74-87	.851	23	100	123	5.6	52	1	58	43	15	23	292	13.3
30	TOMINAGA, Keisei	20-20	500:29	25.0	89-202	.441	42-117	.359	41-47	.872	4	35	39	2.0	21	0	21	18	0	20	261	13.1
4	GARY, Juwan	16-9	403:25	25.2	71-137	.518	15-48	.313	27-42	.643	41	50	91	5.7	30	0	19	11	15	18	184	11.5
0	WILCHER, C.J.	22-2	412:11	18.7	71-135	.526	43-89	.483	28-30	.933	11	27	38	1.7	25	0	24	19	6	13	213	9.7
53	ALLICK, Josiah	21-15	490:43	23.4	42-83	.506	5-15	.333	53-78	.679	38	64	102	4.9	34	1	26	26	8	12	142	6.8
10	LAWRENCE, Jamarques	22-22	540:22	24.6	45-126	.357	18-65	.277	21-29	.724	8	70	78	3.5	46	0	61	47	0	17	129	5.9
11	RICE, Eli	17-0	170:33	10.0	19-46	.413	10-27	.370	23-32	.719	4	23	27	1.6	14	0	6	4	4	3	71	4.2
1	HOIBERG, Sam	22-0	427:21	19.4	29-69	.420	13-33	.394	15-24	.625	11	54	65	3.0	40	0	37	19	3	24	86	3.9
9	COLEMAN, Jarron	11-0	139:45	12.7	8-34	.235	4-21	.190	7-11	.636	1	19	20	1.8	11	0	26	17	1	3	27	2.5
24	GRACE, Jeff	7-0	15:26	2.2	2-3	.667	0-0	.000	2-3	.667	2	0	2	0.3	0	0	1	0	0	0	6	0.9
21	DIOP, Matar	12-0	55:49	4.7	3-7	.429	0-1	.000	3-9	.333	2	9	11	0.9	10	0	4	5	2	2	9	0.8
31	JACOBSEN, Cale	12-0	43:02	3.6	3-6	.500	0-2	.000	3-6	.500	0	3	3	0.3	4	0	4	2	0	1	9	0.8
35	BURT, Henry	4-0	06:19	1.6	1-1	1.000	0-0	.000	0-2	.000	0	2	2	0.5	0	0	0	0	0	0	2	0.5
Теа	am										33	40	73					6				
Tot	tal	22	4450		579-1286	.450	210-579	.363	334-445	.751	222	619	841	38.2	325	3	348	251	62	144	1702	77.4
Op	ponents	22	4450		558-1384	.403	193-583	.331	236-342	.690	264	542	806	36.6	364	6	294	252	79	143	1545	70.2

	NEBR	OPI
Scoring	1702	1545
Points per game	77.4	70.2
Scoring margin	+7.1	
Field goals-att	579-1286	558-1384
Field goal pct	.450	.403
3 point fg-att	210-579	193-583
3-point FG pct	.363	.331
3-pt FG made per game	9.5	8.8
Free throws-att	334-445	236-342
Free throw pct	.751	.690
F-Throws made per game	15.2	10.7
Rebounds	841	806
Rebounds per game	38.2	36.6
Rebounding margin	+1.6	-
Assists	348	294
Assists per game	15.8	13.4
Turnovers	251	252
Turnovers per game	11.4	11.5
Turnover margin	+0.0	-
Assist/turnover ratio	1.4	1.2
Steals	144	143
Steals per game	6.5	6.5
Blocks	62	79
Blocks per game	2.8	3.6
Winning streak	1	-
Home win streak	8	-
Attendance	213985	65311
Home games-Avg/Game	15-14266	6-10885
Neutral site-Avg/Game	-	1-2938

Date	Opponent		Score	Att.
11/06/2023	Lindenwood	W	84-52	13478
11/09/2023	Florida A&M	W	81-54	13766
11/13/2023	Rider	W	64-50	13478
11/15/2023	Stony Brook	W	84-63	13614
11/18/2023	vs Oregon St.	W	84-63	2938
11/22/2023	Duquesne	W	89-79	14426
11/26/2023	Cal St. Fullerton	W	85-72	14171
12/03/2023	Creighton	L	60-89	15838
12/06/2023	at Minnesota	L	65-76	6899
12/10/2023	Michigan St.	W	77-70	14585
12/17/2023	at Kansas St.	W	62-46	10206
12/20/2023	North Dakota	W	83-75	13387
12/29/2023	South Carolina St.	W	91-62	14987
01/03/2024	Indiana	w	86-70	13446
01/06/2024	at Wisconsin	L	72-88	15055
01/09/2024	Purdue	W	88-72	14106
01/12/2024	at Iowa	L	76-94	9670
01/17/2024	at Rutgers	Lot	82-87	8000
01/20/2024	Northwestern	W	75-69	14977
01/23/2024	Ohio St.	W	83-69	14408
01/27/2024	at Maryland	L	51-73	15481
02/01/2024	Wisconsin	Wot	80-72	15318

