NEBRASKA

WOMEN'S BASKETBALL GAME NOTES

NCAA SECOND ROUND, MARCH 24, 2024

2023-24 SCHEDULE (23-11, 11-7 BIG TEN)

Date	Opponent T	ime/Result
Oct. 29	Dakota Wesleyan (exh.) [B1G+]	W, 83-47
Nov. 6	Northwestern State [B1G+]	W, 90-42
Nov. 10	at Wyoming [MW]	W, 71-52
Nov. 14	Alcorn State [B1G+]	W, 79-32
Nov. 19	22/24 Creighton [BTN]	L, 74-79
Nov. 23-25	at St. Pete Classic (St. Petersburg	, Fla.)
Nov. 23	vs. Lamar [BeTheBeast]	W, 75-61
Nov. 25	vs. TCU [BeTheBeast]	L, 81-88
Nov. 29	Florida Atlantic [B1G+]	W, 77-53
Dec. 2	Georgia Tech [B1G+]	W, 80-72
Dec. 5	UNC Wilmington [B1G+]	W, 108-35
Dec. 9	at Michigan State^ [BTN]	W, 80-74
Dec. 17	Southern [NPM/B1G+]	W, 76-51
Dec. 20	at Kansas [ESPN+]	L, 52-69
Dec. 31	Maryland^ [BTN]	W, 87-81
Jan. 4	at Wisconsin^ [BTN]	W, 69-57
Jan. 7	14/14 Indiana^ [BTN]	L, 69-91
Jan. 11	Illinois^ [BTN]	W, 56-48
Jan. 14	at Minnesota^ [B1G+]	L, 58-62
Jan. 17	Michigan^ [B1G+] (Red Out)	W, 62-43
Jan. 21	at Penn State^ [B1G+]	L, 73-82
Jan. 27	at 5/5 Iowa^ [BTN]	L, 73-92
Jan. 31	Purdue^ [NPM World/B1G+]	W, 68-54
Feb. 3	Rutgers^ [NPM/B1G+]	L, 70-71
Feb. 6	at Michigan^ [B1G+]	W, 65-59
Feb. 11	2/2 Iowa^ [FOX]	W, 82-79
Feb. 14	at 2/2 Ohio State^ [Peacock]	L, 47-80
Feb. 17	at Purdue^ [B1G+]	W, 77-65
Feb. 20	Northwestern^ [BTN]	W, 75-50
Feb. 24	Minnesota^ [B1G+]	W, 70-51
March 3	at Illinois^ [BTN]	L, 73-74
March 6-10) at TIAA Big Ten Tournament (Min	ineapolis)
March 7	vs. Purdue (#12) [BTN]	W, 64-56
March 8	vs. Michigan State (#4) [BTN]	W, 73-61
March 9	vs. Maryland (#8) [BTN]	W, 78-68
March 10		, 89-94 OT
March 22	vs. Texas A&M (#11) [ESPNU]	W, 61-59
March 24	at 12/15 Oregon State (#3) [ESPN	I] 3 p.m.
March 29	NCAA Albany 1 Regional	TBA
April 5-7	NCAA Women's Final Four (Clevel	and, Ohio)

All times listed are Central. Home games in bold at Pinnacle Bank Arena. ^- Denotes Big Ten game. All of Nebraska's games can be heard live on the Huskers Radio Network, including B107.3 FM in Lincoln and ESPN 590 AM (or CD105.9 FM) in Omaha, and free on Huskers.com. [BTN] - Big Ten Network; [B1G+] - Live Video Streams of BTN and B1G+ games.





#6 NEBRASKA CORNHUSKERS AT #3 OREGON STATE BEAVERS

Sunday, March 24, 2024, 3 p.m. (CT)/1 p.m. (PT) Gill Coliseum - Corvallis, Oregon Television: ESPN (Live Stream ESPN+) Jason Ross Jr. (PBP), Aja Ellison (Analyst) Live Radio: Huskers Radio Network (2:30 p.m.) Matt Coatney (PBP), Jeff Griesch (Analyst) B107.3 FM (Lincoln), 590 AM (Omaha) Huskers.com, Huskers App Live Stats: Huskers.com



25-7 (#3) 12-6 PAC-12

HUSKERS SHOOT FOR SWEET 16 AT NO. 12 OREGON STATE

• The No. 6 seed Nebraska women's basketball team hunts for the third NCAA Sweet Sixteen bid in school history when the Huskers square off with No. 3 seed Oregon State in the second round of the NCAA Tournament on Sunday in Corvallis, Ore.

• Tip-off between the Huskers (23-11, 11-7 Big Ten) and the Beavers (25-7, 12-6 Pac-12) is set for 3 p.m. (CT)/1 p.m. (PT) at Gill Coliseum.

• The game will be televised live by ESPN with Jason Ross Jr. and Aja Ellison on the call.

• Fans also can listen across the Huskers Radio Network, including 107.3 FM in Lincoln and 590 AM in Omaha along with free live audio on Huskers.com and the Huskers App with Matt Coatney and Jeff Griesch calling the action. Pregame will start at 2:30 p.m. (CT).

• The Huskers notched their first NCAA Tournament win since 2014 (Fresno State at UCLA) with a 61-59 victory over 11th-seeded Texas A&M on Friday. The Big Red built a 47-30 third-quarter advantage but had to rally in the final 15 seconds after the Aggies stormed back to take a 59-58 lead. Freshman **Logan Nissley**, who led the Huskers with a Nebraska NCAA Tournament-freshman record 16 points, hit a pair of free throws with 14 seconds left to give Amy Williams her first career NCAA Tournament victory as a head coach.

• Jaz Shelley, who helped Oregon to the 2021 NCAA Sweet Sixteen, added a steal with three seconds left before giving Nebraska its final point at the free throw line. Shelley managed five points, five rebounds and six assists to give the Huskers their ninth all-time NCAA Tournament victory.

• First-team All-Big Ten center **Alexis Markowski** matched Nissley with a team-high 16 points to go with a team-high six rebounds, while graduate guard **Darian White** pitched in eight points, four rebounds and two assists off the bench for the Big Red.

• Nebraska is 9-3 over its last 12 games with six wins over NCAA Tournament teams, including an 82-79 win over then-AP No. 2 and NCAA No. 1 seed Iowa (Feb. 11). Nebraska's losses during the last 12 games came at No. 2 Ohio State, No. 3 Iowa in overtime in the Big Ten Championship Game at Minneapolis and a one-point loss at NET Top 50 Illinois to end the regular season.

• In 2013, Nebraska competed as the No. 6 seed and defeated No. 11 Chattanooga in the first round before upsetting No. 3 seed and AP No. 9 Texas A&M at Reed Arena in College Station to advance to the NCAA Sweet Sixteen.

• Nebraska advanced to its first NCAA Sweet Sixteen as a No. 1 seed in 2010.

2023-24 NEBRASKA ROSTER

No.	Player	Ht.	Cl.	Pos.	G-GS	PPG	RPG	APG	SPG	BPG
0	Darian White	5-6	Gr.	G	33-23	6.6	3.5	2.5	0.6	0.1
1	Jaz Shelley**	5-9	Gr.	G	34-33	13.5	4.3	5.6	1.6	0.3
2	Logan Nissley	6-0	Fr.	G	34-9	7.0	2.1	1.1	0.5	0.0
3	Allison Weidner**	5-10	Jr.	G	Out for s	eason - leg	injury			
12	Jessica Petrie	6-2	Fr.	F	34-0	3.9	2.1	0.4	0.1	0.1
14	Callin Hake*	5-8	So.	G	34-5	6.1	2.8	1.9	0.6	0.0
15	Kendall Moriarty**	6-1	Jr.	G	34-16	3.2	1.3	1.1	0.5	0.0
21	Annika Stewart***	6-3	Sr.	F	24-0	3.6	1.5	0.2	0.2	0.1
22	Natalie Potts	6-2	Fr.	F	34-34	10.4	5.6	0.8	0.9	0.8
32	Kendall Coley***	6-2	Jr.	F/G	34-0	2.2	1.7	0.8	0.2	0.3
40	Alexis Markowski**	6-3	Jr.	C/F	34-34	15.9	10.6	1.3	0.8	0.3
42	Maddie Krull*	5-9	Gr.	G	31-16	2.1	1.6	1.2	0.5	0.1

UNIVERSITY OF NEBRASKA COMMUNICATIONS • ONE MEMORIAL STADIUM, P.O. BOX 880123, LINCOLN, NE, 68588-0123 JEFF GRIESCH • OFFICE (402): 472-7775 • CELL: 540-0279 • FAX: 472-2005 • E-MAIL: JGRIESCH@HUSKERS.COM • TWITTER: @JEFFGRIESCH

FOLLOW: @HUSKERSWBB · #HUSKERS · FACEBOOK.COM/HUSKERSWBB · HUSKERS.COM

NEBRASKA CORNHUSKERS

(23-11, 11-7 BIG TEN - NCAA NET 25)									
No.	Player	Ht.	Yr.	Pos.	PPG	RPG			
22	Natalie Potts	6-2	Fr.	F/G	10.4	5.6			
40	Alexis Markowski	6-3	Jr.	C/F	15.9	10.6			
1	Jaz Shelley	5-9	Gr.	G	13.5	4.3			
2	Logan Nissley	6-0	Fr.	G	7.0	2.1			
15	Kendall Moriarty	6-1	Jr.	G	3.2	1.3			
Off th	ne Bench								
0	Darian White	5-6	Gr.	G	6.6	3.5			
14	Callin Hake	5-9	So.	G	6.1	2.8			
12	Jessica Petrie	6-2	Fr.	F	3.9	2.1			
21	Annika Stewart	6-3	Sr.	F	3.6	1.5			
32	Kendall Coley	6-2	Jr.	F	2.2	1.7			
42 Maddie Krull 5-9 Gr. G 2.1 1.6									
Head Coach: Amy Williams (Nebraska, 1998)									
Eight	h Season at Nebra	ska (1	37-1	10)					
17th	Season Overall (33	0-219	2)						

12/15 OREGON STATE BEAVERS

(25-7, 12-6 PAC-12 - NCAA NET 17)									
No.	Player	Ht.			PPG	RPG			
15	Raegan Beers	6-4	So.	F	17.8	10.4			
30		6-3	Fr.	F	11.2	6.7			
4	Donovyn Hunter	6-0	Fr.	G	6.8	2.3			
11	AJ Marotte	6-1	Jr.	G	5.4	1.9			
22	Talia von Oelhoffen	5-11	Jr.	G	10.7	4.1			
Off t	he Bench								
3	Dominika Paurova	6-1	Fr.	G	5.6	2.1			
53	Kelsey Rees	6-5	Jr.	F	5.4	4.5			
2	Lily Hansford	6-2	So.	G	4.8	1.7			
24	Adlee Blacklock	6-0	So.	G	3.7	0.9			
1	Kennedie Shuler	5-10	Fr.	G	1.7	1.0			
Head	Coach: Scott Ruec	k (Ore	gon	State	e, 199	21)			
14th	Season at Oregon 9	tate	296	.153)					

28th Season Overall (584-241)

HUSKER NUGGETS

• Natalie Potts earned eight Big Ten Freshmanof-the-Week awards in 2023-24. No other league freshman won more than three awards. Potts won conference honors Nov. 13, Nov. 27, Dec. 11, Jan. 8, Jan. 15, Feb. 12, Feb. 26 and March 3.

• Alexis Markowski was named to the Big Ten Weekly Honor Roll seven times in 2023-24, and was a member of the Big Ten All-Tournament Team. She ranks second in the Big Ten in rebounding (10.6 rpg) and seventh in scoring (15.9 ppg).

 The Huskers had seven players produce double figures in points against UNCW, which is believed to be the first time that has been accomplished in school history. It is the second time this season the Huskers have had six players score in double figures in a game (Northwestern State, Nov. 6).

 Three Huskers (Alexis Markowski, Natalie Potts, Jaz Shelley) recorded double-doubles in the win over Maryland (Dec. 31), which is the first time a Husker trio notched doubles in the same game since Jordan Hooper (23 points, 11 rebounds), Emily Cady (15 points, 11 rebounds) and Rachel Theriot (10 points, 12 assists) did it in an NCAA first-round win over Fresno State in Los Angeles on March 22, 2014.

• The Huskers have hit at least one three in 498 straight games dating back to a loss at UTEP on Dec. 20, 2008. Nebraska has hit at least two threes in 377 consecutive games.

• Nebraska has hit 10 or more threes 40 times in the last 106 games, including 12 times in 2023-24. The Huskers hit a season-high 16 threes against UNCW (Dec. 5). Most recently, NU drained 14 threes against lowa (March 10), after hitting 13 threes in a win over Maryland (March 9). The Huskers sank 12 triples vs. Southern (Dec. 17), 11 threes vs. Minnesota (Feb. 24), and 10 threes vs. Northwestern State (Nov. 6), Florida Atlantic (Nov. 29), Georgia Tech (Dec. 2), Michigan State (Dec. 9), Maryland (Dec. 31) and both games vs. Iowa (Jan. 27/Feb. 11).

SCOUTING THE OREGON STATE BEAVERS

• Coach Scott Rueck leads No. 3 seed Oregon State into Sunday's NCAA Tournament second-round game after a 73-51 win over No. 14 seed Eastern Washington in Friday's first game in Corvallis.

• Rueck is trying to lead the AP No. 12 Beavers (25-7) to their fifth NCAA Sweet Sixteen since 2016, and their sixth overall in program history.

• Oregon State's seven losses this season have all come to top-25 opponents from the Pac-12, while the Beavers notched five wins over top-25 Pac-12 foes, including regular-season sweeps of Colorado (No. 3/4) and Utah (Nos. 16/20) and a home win over No. 9 UCLA.

• The Beavers are 12-0 against non-conference opponents this season.

• Oregon State prides itself on its defense, holding 11 Pac-12 foes to 10 or more points below their season scoring averages, including four season lows in 2023-24. The Beavers have allowed just 59.5 points per game, while scoring 71.7 points per contest.

• Oregon State is led by All-Pac-12 forward Raegan Beers. The 6-4 sophomore is averaging team bests of 17.8 points and 10.4 rebounds per game, including 19 points and nine rebounds in 22 minutes in the win over Eastern Washington. Beers rolled her right ankle in the final seconds of the third quarter against the Eagles and did not play in the fourth quarter. She has hit 66.2 percent of her field goal attempts. She also leads the Beavers with 34 blocked shots and 36 steals on the season.

• Beers leads the youngest lineup Nebraska has faced this season. OSU starts two juniors in Talia von Oelhoffen (10.7 ppg, 4.1 rpg, 4.8 apg) and AJ Marotte (5.4 ppg, 1.9 rpg) alongside the sophomore Beers and true freshmen Donovyn Hunter (6.8 ppg, 2.3 rpg, 3.6 apg) and Pac-12 Sixth Player-of-the-Year Timea Gardiner (11.2 ppg, 6.7 rpg). Gardiner contributed 12 points, seven rebounds and three assists in the victory over Eastern Washington.

• Oregon State's top scorer off the bench is freshman Dominika Pourova (5.6 ppg, 2.1 rpg), who pumped in a career-high 17 points on 3-of-4 three-pointers in Friday's win over Eastern Washington. Junior Kelsey Rees (5.4 ppg, 4.5 rpg) has moved to a key reserve the past six games after starting 26 contests. The 6-5 forward can spell Beers in the post or provide the Beavers with twin towers alongside Beers to create match-up problems for opponents.

• Sophomores Lily Hansford (4.8 ppg) and Adlee Blacklock (3.7 ppg) round out the top nine players in the OSU rotation.

• von Oelhoffen is an excellent decision maker with a 2.1-to-1 assist-to-turnover ratio, while backcourt mate Hunter has been even better in that category with a 2.4-to-1 assist-to-turnover ratio. Their choices have helped lead an efficient OSU offense that is shooting 46.4 percent from the field, including 36 percent from three-point range.

• Gardiner is the most active three-point shooter for the Beavers, connecting on 61-of-151 threes (.404) off the bench as OSU's No. 2 scorer. The 6-3 forward also hits 88.7 percent of her free throws.

• Hansford is even more accurate from long range, connecting on 46.5 percent (40-86) of her three-point attempts.

• Rees is a solid 37.7 percent (23-61) from long range, while providing size and defensive stability inside. Marotte, a 6-1 guard, is also a capable shooter from beyond the arc (24-74, .324) while going a perfect 14-for-14 at the free throw line this season.

• Overall, Oregon State features eight shooters who have hit double-digit threes on the season. The balanced shooting and strength inside allows the Beavers to spread the floor. It also has helped OSU become a dominant rebounding team with a plus-7.6 margin (40.1-32.5) on the glass, even though opponents average nearly one more offensive rebound per game.

The Beavers also carry a minus-4.1 turnover margin, forcing just 9.2 turnovers per contest.

NEBRASKA VS. OREGON STATE SERIES HISTORY

• Sunday's game will be the first between Nebraska and Oregon State in 20 years, dating back to a 75-67 loss to the Beavers in the second round of the Postseason WNIT at the Bob Devaney Sports Center on March 22, 2004.

 SERIES VS. OREGON ST.

 Game (Date)
 Result

 vs. Oregon St. (3/22/04)
 L, 67-75

 ©Oregon St. (12/2/95)
 L, 65-89

 vs. Oregon St. (12/5/80)
 L, 71-84

Nebraska is 0-3 all-time against Oregon State, dating back to an 84-71
 loss to the Beavers at the California Invitational (Dec. 5, 1980) in Berkeley.
 Nebraska made its only trip in history to Corvallis in 1995-96, when

the Huskers lost at No. 17 Oregon State, 89-65, on Dec. 2, 1995 in the Gazette Times Classic. Current Nebraska Head Coach **Amy Williams** was on the Husker roster but did not play in the game.

• Nebraska has not played a Pac-12 opponent since facing USC at the South Point Shootout in Las Vegas (Nov. 29). Texas A&M's Endyia Rogers was a guard on that USC roster. That win snapped a six-game losing streak to Pac-12 teams for the Huskers. Prior to that six-game losing streak, the Huskers had won 11 of 12 games against the Pac-12.

• The Huskers have not played a Pac-12 opponent in a true road game since falling 87-84 in doubleovertime at Washington State on Nov. 16, 2018.

NEBRASKA IN THE NCAA TOURNAMENT

• The Nebraska men's and women's basketball teams both won at least 23 games in the same season for the first time in school history, as both teams advanced to March Madness for the first time together since 2014. The Husker men (23-11) earned the No. 8 seed but lost in the first round to Texas A&M at the FedEx Forum in Memphis, Tenn..

• Nebraska and Texas A&M were two of just 22 schools to place both their men's and women's teams in the 2024 NCAA Basketball Tournaments and the only schools to play each other in both the men's and women's tournaments. The only other Big Ten school with both teams in the field was Michigan State. The Spartan women lost to North Carolina in the opening round, while the MSU men advanced to the second round. Both Michigan State teams were No. 9 seeds.

• The 2024 season marks the fourth time in school history that both the Husker men's and women's teams have made the NCAA fields together, joining the 1993, 1998 and 2014 seasons. The Husker women won NCAA Tournament games in each of those four seasons.

• The Husker women are making their second NCAA Tournament appearance in the last three years, joining a trip as a No. 8 seed in 2022. The Huskers lost 68-55 to No. 9 seed Gonzaga in Louisville, Ky. (March 18, 2022).

• Before notching a 61-59 win over Texas A&M on Friday in Corvallis, Nebraska's most recent NCAA Tournament win came exactly 10 years earlier against Fresno State (74-55, March 22, 2014) at UCLA in the 2014 NCAA First Round.

• The Huskers have advanced to a pair of NCAA Sweet Sixteens in school history, with the most recent coming in 2013 as a No. 6 seed through No. 3 seed Texas A&M in College Station. Nebraska advanced to its first-ever NCAA Sweet Sixteen in 2010, when the Huskers earned a No. 1 seed.

• Nebraska is making its 16th all-time NCAA Tournament appearance and its fourth as a No. 6 seed. The Huskers are 9-15 all-time in the Big Dance and 4-3 as a No. 6 seed. The Huskers won their first-ever NCAA Tournament game as a No. 6 seed with an 81-58 win over San Diego in Lincoln (March 17, 1993). The 1993 Huskers followed with a loss at No. 3 seed USC in Los Angeles.

• The No. 6 Huskers lost to No. 11 Kansas in 2012 in Little Rock, before advancing to the 2013 NCAA Sweet Sixteen as a No. 6 seed with wins over No. 11 Chattanooga and No. 3 Texas A&M in College Station, Texas.

HUSKERS MAKE RARE TRIP TO OREGON

• Nebraska made its only previous trip in history to Corvallis in 1995-96, when the Huskers lost at No. 17 Oregon State, 89-65, on Dec. 2, 1995 in the Gazette Times Classic. Current Nebraska Head Coach **Amy Williams** was on the Husker roster but did not play in the game.

• The only other trip to Oregon the Huskers have ever made came with a 73-67 loss at Oregon in Eugene on Jan. 3, 1985 - the only meeting in history with the Ducks.

• Nebraska is 0-3 all-time against Oregon State, dating back to an 84-71 loss to the Beavers at the California Invitational (Dec. 5, 1980). NU's most recent meeting with Oregon State ended with a 75-67 loss to OSU in the WNIT on March 22, 2004 at the Devaney Center in Lincoln.

• Jaz Shelley, who spent her first two collegiate seasons (2019-20, 2020-21) at Oregon, is averaging 13.5 points, 4.3 rebounds and team bests of 5.6 assists and 1.6 steals for Nebraska.

MARKOWSKI CLIMBS TO TOP OF DOUBLE-DOUBLE LIST

• Nebraska's **Alexis Markowski** is making history as the top double-double producer in the history of Husker basketball. Markowski has notched 19 double-doubles in 34 games this season to join first-team All-Americans Kelsey Griffin (2006-10) and Jordan Hooper (2011-14) atop the Husker career double-doubles list with 40. Griffin and Hooper both produced their school records in four full seasons of starting every game for the Big Red, while Markowski is closing her third season.

• Markowski's next double-double will put her alone atop Nebraska's career double-doubles list and will give her 20 on the season, matching Griffin's school-record 20 as a first-team All-American and National Player of the Year finalist in 2009-10.

• A first-team All-Big Ten selection, Markowski produced her most recent double-double with 23 points and 13 rebounds in Nebraska's Big Ten Championship Game overtime loss to No. 3 Iowa in Minneapolis (March 10).

• The Big Ten All-Tournament choice also posted a double-double with 22 points and 12 rebounds in a Big Ten Tournament quarterfinal win over Michigan State (March 8).

ROSTER IN-DEPTH

HUSKER PRONUNCIATION GUIDE

Julian Assibey	Ah-SEE-bay
Kendall Coley	COAL-ee
Callin Hake	CAL-in HAKE
Jace Henderson	JASE
Ben Huver	HOOV-er
Alex Jardine	JAR-deen
Alexis Markowski	MAR-cow-skee
Kendall Moriarty	MORE-ee-ARE-tee
Logan Nissley	NISS-lee
Jessica Petrie	PEE-tree
Annika Stewart	AH-nick-uh
Allison Weidner	WIDE-ner

HUSKER HOMES

Idaho (1): Darian White Illinois (1): Kendall Moriarty Minnesota (3): Kendall Coley, Callin Hake, Annika Stewart Missouri (1): Natalie Potts Nebraska (3): Maddie Krull, Alexis Markowski, Allison Weidner North Dakota (1): Logan Nissley Australia (2): Jessica Petrie, Jaz Shelley

HUSKERS BY YEAR

5th (2): Jaz Shelley, Darian White 4th (3): Kendall Coley, Maddie Krull, Annika Stewart 3rd (3): Alexis Markowski, Kendall Moriarty Allison Weidner 2nd (1): Callin Hake 1st (3): Logan Nissley, Jessica Petrie, Natalie Potts

HUSKERS BY MAJOR

Graduate Majors

Child, Youth & Family Studies: Maddie Krull Journalism & Mass Communications: Jaz Shelley Youth Development (certificate): Darian White

Undergraduate Majors

Advertising & PR: Kendall Coley, Kendall Moriarty Business Admin.: Alexis Markowski, Natalie Potts Child, Youth & Family Studies: Allison Weidner Communication Studies: Jessica Petrie Marketing: Callin Hake

Nutrition & Health Sciences: Annika Stewart Sports Media & Communication: Kendall Moriarty Undeclared: Logan Nissley

2023-24 NEBRASKA CORNHUSKERS

No.	Name	Pos.	Ht.	Cl.	Hometown (High School/Other School) Worth Noti	ng
0	Darian White	G	5-6	Gr.	Boise, Idaho (Mountain View/Montana State) 1st Team All	-Big Sky (2021, 2022, 2023); Big Sky Defensive POY (2021, 2022)
1	Jaz Shelley**	G	5-9	Gr.	Moe, Australia (Berwick College/Oregon) 1st Team All-B	ig Ten (2023); 2nd Team All-Big Ten (2022, 2024); Big Ten All-Tournament Team
2	Logan Nissley	G	6-0	Fr.	Bismarck, N.D. (Bismarck Century) Big Ten All-Fr	eshman; North Dakota HS POY (2021-22-23); 12 games in double digits
3	Allison Weidner**	G	5-10	Jr.	Humphrey, Neb. (Humphrey St. Francis) 10.2 ppg, 6.2	rpg in 13 games as starter (2022-23); Out for Season (leg injury)
12	Jessica Petrie	F	6-2	Fr.	Gold Coast, Australia (Centre of Excellence) Australia U19	National Team (2023); 11 points vs. UNCW (12/5/23) & MSU (12/9/23)
14	Callin Hake*	G	5-8	So.	Victoria, Minn. (Chanhassen) Career-high 1	6 pts in win over Maryland (12/31/23); 7 games in double figures in 23-24
15	Kendall Moriarty**	G	6-1	Jr.	Wheaton, Ill. (Benet Academy) Career-high	11 points in home wins over Michigan (1/17) & Purdue (1/31)
21	Annika Stewart***	F	6-3	Sr.	Plymouth, Minn. (Wayzata) No. 35 Post	n Nation (ESPN, 2020); 13 pts, 5 reb, 15 min vs. Northwestern (2/20)
22	Natalie Potts	F/G	6-2	Fr.	O'Fallon, Mo. (Incarnate Word Academy) 2024 Big Ten F	reshman of the Year; All-Big Ten (HM, 2024) 8-Time Freshman of the Week
32	Kendall Coley***	F/G	6-2	Jr.	Minneapolis, Minn. (St. Louis Park) Top-50 Recru	it (2021); Early enrollee (2020-21); 8 pts on 3-of-3 shooting at MSU (12/9)
40	Alexis Markowski**	C/F	6-3	Jr.	Lincoln, Neb. (Lincoln Pius X) 1st Team All-Big	Ten (2024); 2nd Team All-Big Ten (2022, 2023); Big Ten All-Tournament Team (2024)
42	Maddie Krull*	G	5-9	Gr.	Omaha, Neb. (Millard South/South Dakota) Started 60 g	ames in 2 seasons at USD; 2022 NCAA Sweet 16; 40 starts for NU
*den	otes letters earned at l	Nehrasl	ka		-	

*denotes letters earned at Nebraska

Head Coach: Amy Williams (Nebraska, 1998), 330-219 (17th season overall) 137-110 (Eighth season at Nebraska)

Assistant Coaches: Tandem Mays, Eighth Season (Tulsa, 2007); Jessica Keller, Second Season (Quincy, 2009); Julian Assibey, First Season (William Penn, 2005) Director of Operations: Amanda Hart, Eighth Season (Dakota Wesleyan, 2014)

Director of Player Personnel, Development & Influence: Jace Henderson, Second Season (Montana, 2019)

Video & Creative Content Coordinator: Eddie Praley, First Season (Guilford College, 2015)

Strength Coach: Alex Jardine, Third Season (Colorado, 2012)

Athletic Trainer: Ben Huver, Third Season (Colorado Mesa, 2015)

Graduate Assistant Manager: Taylor Edwards, First Season (Montana State-Billings, 2019)

AMY WILLIAMS (NEBRASKA, 1998)

(137-110, Eighth Season at Nebraska) (330-219, 17th Season Overall)

Big Ten Coach of the Year (2018) Summit League Coach of the Year (2015, 2016) WNIT Championship Team (2016)



NAIA				
Season	School	Won	Lost	Pct.
2007-08	Rogers State	13	18	.419
2008-09	Rogers State	18	14	.563
2009-10	Rogers State	21	11	.656
2010-11	Rogers State	23	10	.697
2011-12	Rogers State	22	12	.647
Total	5 seasons	97	65	.599
NCAA Divi	tion I			
2012-13	South Dakota	19	16	.543
2012-13	South Dakota	19	14	
				.576
2014-15	South Dakota	26	8	.765
2015-16	South Dakota	32	6	.842
2016-17	Nebraska	7	22	.241
2017-18	Nebraska	21	11	.656
2018-19	Nebraska	14	16	.467
2019-20	Nebraska	17	13	.567
2020-21	Nebraska	13	13	.500
2021-22	Nebraska	24	9	.727
2022-23	Nebraska	18	15	.545
<u>2023-24</u>	Nebraska	23	11	<u>.676</u>
Div. I Total	12 seasons	233	154	.602
Overall	17 seasons	330	210	601

WILLIAMS IN POSTSEASON

Year (Tournament)	<u>Results</u>
2024 (NCAA)	First Round
2023 (WNIT)	Round of 16
2022 (NCAÁ)	First Round
2021 (WNIT)	Round of 16
2018 (NCAÁ)	First Round
2016 (WNIT)	Champion
2015 (WNIT)	Second Round
2014 (NCAÁ)	First Round
2013 (WBI)	Semifinals
2012 (NAIÁ)	Elite Eight
2011 (NAIA)	First Round

NOTING COACH WILLIAMS

NCAA Tournament (Nebraska, 2018, 2022, 2024) Summit League Regular-Season Champions (South Dakota, 2015, 2016) NCAA Tournament (South Dakota, 2014) Summit League Tournament Champions (2014) Four Summit League Championship Game Appearances Assistant Coach, Tulsa (2006-07) Assistant Coach, Oklahoma State (2002-05) Assistant Coach, Texas-San Antonio (2001) Graduate Assistant, Nebraska-Kearney (1999-2000) Four-Year Letterwinner Nebraska (1995-98)

2023-24 NCAA NET RANKINGS

17)
cord
29-4
24-5
24-5
22-8
25-5
2-11
9-12
9-13
9-12
9-12
9-11
20-13
4-15
6-15
7-15
3-18
5-14
22-6
3-16
8-24
9-21
0-19
4-15
9-19
1-20
4-25

• Markowski, who earned her second appearance on the Lisa Leslie Award Watch List, ranks second in the Big Ten in rebounding at 10.6 boards per game, including 11.5 in conference play. She also ranks seventh in the league in scoring at 15.9 points per game.

• She produced the biggest double-double of her career with 20 points and 21 rebounds in a 77-65 road win at Purdue (Feb. 17). It was just the fifth 20-point, 20-rebound performance in Husker history. She added 12 points and 10 boards in a win over Northwestern (Feb. 20), before contributing 10 points and 12 boards in a win over Minnesota (Feb. 24).

• Markowski has scored in double figures 32 times in 34 games this season, including eight 20-point performances. She was held to nine points and 16 rebounds at No. 2 Ohio State (Feb. 14) and had nine points and 13 rebounds in a Big Ten semifinal win over Maryland (March 9).

• The 2022 Big Ten Freshman of the Year, Markowski earned her second straight appearance on the Lisa Leslie Award Watch List this year. Last season, as the only sophomore on the list, she advanced to the Midseason Top 10 for the award.

• Markowski ranks sixth on the Nebraska career rebound list with 948.

MARKOWSKI PILING ON REBOUNDS

• With six rebounds in Nebraska's first-round NCAA Tournament win over Texas A&M (March 22), Alexis Markowski pushed her season total to 361 to hold the No. 3 spot on Nebraska's single-season rebounding list.

• Markowski's 361 rebounds are the second-highest total by a junior in school history, trailing only 417 boards by Janet Smith (1980-81).

• Markowski also set Nebraska's Big Ten Tournament rebounding record with 45 boards in four tournament games in 2024, including three straight double-figure rebound games to close the tournament. She has pulled down double-figure boards in eight of Nebraska's last 11 contests.

• She has averaged 11.7 rebounds over the last 11 games to help the Huskers to an 8-3 record down the stretch, including five wins over NCAA Tournament teams, beginning with a win over then-No. 2 Iowa (Feb. 11).

• Markowski, who owns 21 double-digit rebound performances on the season, owns 948 career rebounds in three seasons to rank No. 6 in Husker history.

SHELLEY, MARKOWSKI NAMED TO BIG ALL-TOURNEY TEAM

• Jaz Shelley and Alexis Markowski produced two of the best individual performances by Huskers in conference tournament history to earn spots on the Big Ten All-Tournament Team following Nebraska's appearance in the championship game (March 10) at the Target Center in Minneapolis.

 BIG ALL-TOURNAMENT

 Player, School (Yr.)
 Pos.

 Jaz Shelley, NEB (Gr.)
 G

 Alexis Markowski, NEB (Jr.)
 C

 Laila Phelia, MICH (Jr.)
 G

 Sydney Affolter, IOWA (Jr.)
 G

 Caitlin Clark, IOWA (Sr.) MVP
 G

• Shelley set the Nebraska conference (Big Ten, Big 12, Big Eight) tournament scoring record with 82 points (20.5 ppg), breaking the mark set by first-team All-American and 2014 Big Ten Player of the Year Jordan Hooper who scored 79 points in leading the Huskers to

a championship game appearance in 2012. Shelley also broke NU's tournament assist record with 34 (8.0 apg), breaking the mark of 30 set by 2014 Big Ten Tournament MVP Rachel Theriot. Shelley also smashed Nebraska's conference tournament season (16) and career (35) three-point records. The previous conference tournament three-point mark was held by Hooper, who hit 20. Hooper hit her 20 threes in four seasons as a starter, while Shelley has played just three seasons at Nebraska.

• Shelley set the Big Ten Tournament single-game three-point record with nine threes against Illinois on her way to 32 points in a win over Illinois in 2022. The nine threes are also an overall Nebraska individual three-point record.

• Markowski added a record performance of her own with 45 rebounds (11.3 rpg) over four conference tournament games. Her 45 boards were not only a Nebraska record but the second-highest total by any player in Big Ten Tournament history. Markowsk's 66 points were the fifth-most ever scored by a Husker in a conference tournament, while her 15 assists were also the fifth-most by a Husker in a conference tournament. The only players with more assists in conference tournament history than Markowski are the three best point guards in school history (Lindsey Moore, Jaz Shelley and Rachel Theriot).

MARKOWSKI NAMED FIRST-TEAM ALL-BIG TEN

• Alexis Markowski led an impressive hardware haul by the Huskers when All-Big Ten teams were announced on Tuesday, March 5. The 6-3 center from Lincoln, Neb., captured first-team all-conference honors for the first time after claiming second-team accolades in 2023 and 2022, when she was also the Big Ten Freshman of the Year.

• Markowski, who ranks second in the Big Ten in rebounding (10.6 rpg) and seventh in scoring (15.9 ppg), has produced 19 double-doubles during the season, including 11 in Big Ten play and two more in the Big Ten Tournament. She was named to the Big Ten Weekly Honor Roll seven times in 2023-24.

• Jaz Shelley, a 2023 first-team All-Big Ten selection, claimed second-team All-Big Ten honors for the second time in three seasons at Nebraska. The 5-9 guard from Moe, Australia (pronounced MOee) was a second-team All-Big Ten choice in 2022, when she was also a member of the media's Big Ten All-Defensive Team.

NU CAREER DOUBLES

Player (Years) Ca	reer
Jordan Hooper (2011-14)	40
Kelsey Griffin (2006-10)	40
Alexis Markowski (2022-24)	40
Karen Jennings (1989-92)	36

NU SEASON DOUBLE	S
Player (Years) Ca	reer
Kelsey Griffin (2009-10)	20
Alexis Markowski (2023-24)	19
Nafeesah Brown (1993-94)	16
Alexis Markowski (2022-23)	15

• Shelley ranks second among the Huskers in scoring (13.5 ppg), while leading the team in assists

(5.6 apg), steals (1.6 spg) and made three-pointers (82). She has added 4.3 rebounds per game.
Shelley and Markowski were both preseason first-team All-Big Ten heading into the 2023-24

season, and Markowski was also preseason first-team All-Big Ten in 2022-23.

POTTS EARNS BIG TEN FRESHMAN OF THE YEAR AWARD

• Natalie Potts capped an outstanding first season at Nebraska by being named the Big Ten Freshman of the Year by the conference coaches on Tuesday, March 5.

• The 6-2 forward from O'Fallon, Mo., claimed her eighth Big Ten Freshman-of-the-Week award (March 4), before earning NU's third Big Ten Freshman-of-the-Year honor in the last eight years.

• The Big Ten's most consistent freshman from start to finish since earning the league's first freshman-of-the-week honor (Nov. 13), Potts claimed at least one weekly award in all five months of the campaign. Her eight weekly honors matched teammate Alexis Markowski's award total from her 2022 Big Ten Freshman-of-the-Year campaign.

• A two-time Missouri MaxPreps High School Player of the Year, **Potts** averaged 14.7 points, 7.3 rebounds, 1.7 assists and 1.3 steals over the last two weeks of the regular season.

• She added 11.5 points, 7.5 rebounds and 2.3 blocks in helping the Huskers to the Big Ten Championship Game, where she finished with 21 points and nine rebounds against No. 3 lowa.

• For the season, she led all Big Ten freshmen in rebounding (5.6 rpg) and field goal percentage (.500), while ranking second in scoring (10.4 ppg). She also ranked among freshman leaders in free throw percentage (.829).

• A unanimous choice by the coaches to the Big Ten All-Freshman Team, Potts has produced five double-doubles, including 15 points and 11 rebounds in a Big Ten Tournament quarterfinal win over Michigan State (March 8). She also had game highs of 18 points and 10 rebounds in a win over Northwestern (Feb. 20), on her way to her seventh Big Ten weekly freshman honor.

• Potts, who has started all 34 games for the Big Red, was named the No. 14 impact freshman in the nation by ESPN on Dec. 22.

 Potts is just the 10th freshman in school history to start every game of her first season, and she will set the Husker record for consecutive starts by a freshman currently shared with 2013 WNBA first-round draft pick Lindsey Moore (34, 2009-10).

 Potts managed four points while matching Alexis Markowski for the team high with six rebounds in Nebraska's first-round NCAA Tournament win over Texas A&M (March 22).

• Potts owns 20 double-figure scoring games on the season, including her second 20-point effort of the year with 21 points in the Big Ten Championship Game against No. 3 Iowa. She scored a season-high 22 points against Lamar (Nov. 23).

• She earned her sixth Big Ten Freshman-of-the-Week award with 14 points and six rebounds in Nebraska's 82-79 upset of No. 2 Iowa (Feb. 11). She produced eight points and five rebounds in helping the Huskers outscore the Hawkeyes 27-10 in the decisive fourth quarter. It followed a 12-point performance in a huge road win at Michigan (Feb. 6).

• Potts had 11 points, six rebounds and a career-high four steals in a win over Purdue (Jan. 31).

• Potts produced her third career double-double with game highs of 13 points and 10 rebounds in a win over Michigan (Jan. 17).

• She posted her second double-double with 17 points and a career-high 13 rebounds in NU's win over Maryland (Dec. 31), including 13 points and 12 boards in the second half.

• Potts scored all 16 of her points in the second half in a win at Wisconsin (Jan. 4). She opened league play with 10 points, five boards and two blocks in a win at Michigan State (Dec. 9).

• Potts had 11 points, eight rebounds and two blocks in 21 minutes in a win over UNCW (Dec. 5).

• Potts won her second Big Ten Freshman award (Nov. 22) after averaging 14.0 points in two games at the St. Pete Showcase. She opened the week with a career-high 22 points on 9-of-10 shooting from the field, including a three-pointer, in a 75-61 win over Lamar.

• She opened another strong week by notching her first double-double with 12 points and 12 rebounds in a win over Florida Atlantic (Nov. 29). She followed with 13 points, four rebounds, two assists and a steal in a win over Georgia Tech (Dec. 2).

• Potts averaged 12.5 points, 3.5 rebounds, 2.0 steals and 1.0 block to earn her first Big Ten Freshman-of-the-Week award (Nov. 13).

• She backed up her opening week with 11.5 points, 7.5 rebounds and 2.0 blocks in her second week, including 16 points on 6-of-9 shooting against No. 22 Creighton (Nov. 19). She had seven points, 11 rebounds and a career-high three blocks in a win over Alcorn State (Nov. 14).

NISSLEY JOINS POTTS ON BIG TEN ALL-FRESHMAN TEAM

• Nebraska freshman **Logan Nissley** made a late-season push to earn Big Ten All-Freshman honors from both the coaches and media (March 5). The 6-0 guard from Bismarck, N.D., played a major role in NU's success in February, averaging 9.4 points, 2.4 rebounds and 2.1 assists over seven games, helping NU to a 5-2 record in the month.

• Nissley has joined the starting lineup the past nine games, helping the Huskers to a 7-2 record. She has scored in double figures five times as a starter, including a team-high 16 points with four three-pointers in Nebraska's NCAA Tournament win over Oregon State (March 22).

N	Ξ	B	R	A	S	K	Δ
20	23-	24	Qા	JIC	ΚF		TS

Linivarcity of Nebracka
Institution University of Nebraska Location Lincoln, Neb.
Location Lincoln, Neb.
Population
Enrollment
Founded1869
NicknameCornhuskers, Huskers
Colors Scarlet and Cream
President (Interim)Chris Kabourek
ChancellorRodney Bennett Home ArenaPinnacle Bank Arena
Home ArenaPinnacle Bank Arena
Capacity15,000
Capacity
2023-24 Overall Record
Home Record13-3
Away Record5-6
Neutral Record
Big Ten Record
2022-23 Overall Record
2022-23 Overall Record
Big Ten Record8-10
Head CoachAmy Williams
Alma Mater/YearNebraska/1998
Record at Nebraska137-110 (Eighth season)
Career Record
NCAA Div. I Record233-154 (12th season)
Williams' Nebraska Home Record
Big Ten Conference Record
Big Ten Home Record
Big Ton Pood Pocord
Big Ten Road Record26-45 Big Ten Tournament Record
Big len lournament Record
NCAA Tournament Record1-3
Last NCAA Tournament Appearance2022
Assistant Coaches: Julian Assibey,
Assistant Coaches:Julian Assibey, Julian Assibey, Director of OperationsAmanda Hart
Director of Operations Amanda Hart
Director of Player Personnel.
Development & InfluenceJace Henderson
Video & Creative Content CoordinatorEddie Praley
Strength Coach Alex Jardine
Athletic TrainerBen Huver
Conducts Assistant Management Tadas Education
Graduate Assistant Manager Taylor Edwards
Basketball Office Phone(402) 472-6462
Basketball Office Fax(402) 472-0849
Women's Basketball Contact Jeff Griesch
Communications Office Phone (402) 472-2263
Griesch's Direct Line(402) 472-7775
Griesch's Cell Phone
Griesch's E-mailigriesch@huskers.com
Communications Fax(402) 472-2005
Communications Fax(402) 472-2005 Best Way to Contact Williams Through Griesch
Starters Returning/Lost
Letterwinners Returning/Lost
Letterwinners Returning/Lost8/4
Letterwinners Returning/Lost

BIG FRESHMAN BESTS SCORING . Grace Grochalski (MINN) 11.1 2. Natalie Potts (NEB) 10.4 3. Mary Ashley Stevenson (PUR) 9.7 REBOUNDING 1. Natalie Potts (NEB) 5.6 2. Mary Ashley Stevenson (PUR) 3. Grace Grochalski (MINN) 4.8 4.3 **FG PERCENTAGE** Natalie Potts (NEB) 500 2. Jessica Petrie (NEB) 486 3. Niamya Holloway (MINN) .458 **3FG PERCENTAGE** 1. Sophie Swanson (PUR) 404 2. Logan Nissley (NEB) 401 3. Moriah Murray (PSU) .354 **FT PERCENTAGE** 1. Moriah Murray (PSU) .882 2. Natalie Potts (NEB) .829 3. Logan Nissley (NEB) .818

HUSKER CAREER HIGHS

5	CO	KIN	G
-			

Player (Game, Date)	Points
Jaz Shelley (at Minnesota, 2/15/23)	37
Alexis Markowski (at Iowa, 1/16/22)	27
Annika Stewart (vs. TAMUCC, 11/25/22)	23
Allison Weidner (vs. Minnesota, 2/20/22)	23
Natalie Potts (vs. Lamar, 11/23/23)	22
Maddie Krull (vs. Omaha, 11/7/22)	18
Logan Nissley at Purdue, 2/17/24; vs. UNCW, 12/5/2	23) 18
Callin Hake (vs. Maryland, 12/31/23; vs. Penn St., 1/11/2	23) 16
Darian White (vs. TCU, 11/25/23)	16
Kendall Coley (vs. NC Central, 11/20/21)	11
Kendall Moriarty (vs. Michigan, 1/17/24; vs. Samford, 12/10	/22) 11
Jessica Petrie (at MSU, 12/9/23; vs. UNCW, 12/5/2	3) 11
DEDOUNDING	

REBOUNDING

Player (Game, Date) Reboui	<u>nds</u>
Alexis Markowski (at Purdue, 2/17/24)	21
Allison Weidner (at Maryland, 12/4/22)	15
Natalie Potts (vs. Maryland, 12/31/23)	13
Jaz Shelley (vs. Northwestern, 2/26/23)	13
Darian White (vs. Creighton, 11/19/23)	10
Annika Stewart (vs. Maryland, 1/22/23)	9
Callin Hake (at Illinois, 3/3/24)	8
Kendall Coley (Three Times, vs. Alcorn State, 11/14/23)	7
Logan Nissley (vs. Iowa, 2/11/24)	7
Jessica Petrie (Three Times, vs. Purdue, 1/31/24)	6
Maddie Krull (at Minnesota, 2/15/23; at Rutgers, 1/7/23)	5
Kendall Moriarty (vs. Miss. St., 11/26/22; vs. HCU, 11/11/22	2) 5

ASSISTS

<u>Player (Game, Date)</u>	<u>Assists</u>
Jaz Shelley (vs. Iowa, 3/10/24)	13
Allison Weidner (vs. NC Central, 11/20/21)	8
Darian White (vs. Florida Atlantic, 11/29/23)	8
Alexis Markowski (vs. Purdue, 3/7/24)	6
Logan Nissley (vs. Northwestern, 2/20/24)	6
Maddie Krull (Five Times, vs. Mich. St., 2/2/23)	5
Kendall Coley (vs. Omaha, 11/7/22)	4
Callin Hake (vs. UNCW, 12/5/23; vs. FAU, 11/29/	23) 4
Kendall Moriarty (vs. TAMUCC, 11/25/22; at Iowa, 1/16	5/22) 4
Natalie Potts (at Illinois, 3/3/24)	4
Annika Stewart (Six Times, vs. Penn State, 1/11/	23) 2
Jessica Petrie (vs. Purdue, 1/31/24; vs. Southern, 12/17	7/23) 2

STEALS

Player (Game, Date)	Steals
Jaz Shelley (at Penn State, 1/21/24)	6
Allison Weidner (vs. Samford, 12/10/22)	5
Alexis Markowski (vs. Mississippi State, 11/26/22)) 4
Natalie Potts (vs. Purdue, 1/31/24)	4
Kendall Coley (vs. Alcorn State, 11/14/23)	3
Callin Hake (vs. Alcorn State, 11/14/23)	3
Maddie Krull (at Michigan, 2/6/24; at Rutgers, 1/7/2	3) 3
Kendall Moriarty (Three Times, at Kansas, 12/20/23)	3
Logan Nissley (vs. UNCW, 12/5/23)	3 23) 3
Darian White (at KU, 12/20/23; vs. NSU, 11/6/2	23) 3
Annika Stewart (vs. NU, 2/20/24; vs. ORU, 12/4/2	2) 2
Jessica Petrie (Three Times, vs. Purdue, 1/31/2	4) 1

BLOCKED SHOTS

 Player (Game, Date)
 Blocks

 Jaz Shelley (at Northwestern, 2/6/23; vs. Drexel, 11/26/21)
 4

 Kendall Coley (vs. Samford, 12/10/22)
 3

 Alexis Markowski (Six Times, vs. Missouri St., 3/15/23)
 3

 Natalie Potts (Three Times, vs. Missouri St., 3/8/24)
 3

 Annika Stewart (vs. Wyoming, 12/22/21)
 3

 Kendall Moriarty (vs. Wyoming, 12/22/21)
 2

 Allison Weidner (vs. Kansas, 12/21/22)
 2

 Callin Hake (vs. UNCW, 12/5/23)
 1

 Maddie Krull (Five Times, vs. Maryland, 12/31/23)
 1

 Logan Nissley (vs. Northwestern State, 11/6/23)
 1

 Jessica Petrie (Three Times, vs. Mich. St., 3/8/24)
 1

 Jarian White (vs. lowa, 3/10/24; at Mich. St., 12/9/23)
 1

MINUTES PLAYED

Player (Game, Date)	Minutes
Jaz Shelley (vs. Kansas, 12/21/22)	51
Maddie Krull (vs. Kansas, 12/21/22)	42
Alexis Markowski (vs. Kansas, 12/21/22)	42
Natalie Potts (vs. Michigan State, 3/8/24)	36
Darian White (vs. Lamar, 11/23/23)	34
Logan Nissley (vs. Iowa, 3/10/24)	34
Allison Weidner (vs. Michigan, 3/4/22)	33
Callin Hake (vs. Iowa, 3/10/24)	31
Kendall Moriarty (at Kansas, 3/23/23)	28
Kendall Coley (vs. Wisconsin, 12/7/22)	26
Jessica Petrie (vs. Alcorn State, 11/14/23)	24
Annika Stewart (vs. Wyoming, 12/18/22; TAMUCC, 11/25	/22) 23

 Nissley had 13 points and five assists in a career-high 34 minutes against No. 3 lowa in the Big Ten Tournament Championship Game (March 10). She also had 11 points - all in the third quarter - in Nebraska's Big Ten Tournament quarterfinal win over Michigan State (March 8).

• She is averaging 9.4 points, 2.1 rebounds and 2.1 assists, while hitting 21-of-48 three-pointers (.438) as a starter.

• In her first career start, Nissley tied a career high with 18 points to help the Huskers to a road win at Purdue (Feb. 17). She helped NU rally from a 10-point first-quarter deficit by scoring 11 first-half points and the first six points of the second half.

• She added 12 points in her second start by tying her career high with four three-pointers while dishing out a career-high six assists in a win over Northwestern (Feb. 20).

 Nissley's efforts in her first two starts followed a breakout performance with 15 points and a career-high seven rebounds in Nebraska's 82-79 win over No. 2 Iowa (Feb. 11).

• She owns 12 double-figure scoring efforts on the season, including

six in the past 11 games. For the season, Nissley is averaging 7.0 points, 2.1 rebounds and 1.1 assists while playing in all 34 games.

 Nissley, who has hit 59-of-147 three-pointers, ranks No. 2 in Nebraska history in made threes by a freshman. Nissley's .401 three-point percentage also ranks fourth among freshmen in Husker history.

NEBRASKA'S 20-WIN SEASONS

• Nebraska has produced its third 20-win season under Coach Amy Williams and its second in the past three years behind three wins at the Big Ten Tournament.

• The Huskers own 19 20-win seasons in school history, including a top victory total of 32 in 2009-10. Nebraska owns eight 20-win campaigns from 2009-10 to 2023-24.

• The Nebraska men's basketball program also owns a 20-win season in 2023-24, giving the two teams 20-win seasons in the same year for the first time since 2017-18, when the men finished 22-11, and the women went 21-11.

20-WIN SEASONS (MBB & WBB Same Season) M-23-10; W-23-11 2023-24 M-20-11; W-21-11 2017-18 M-20-13; W-21-12 2007-08 M-20-13; W-21-12 1998-99 M-20-12; W-23-10 1997-98 M-20-11; W-23-8 1992-93 (WBB First Varsity Season, 1975-76)

BIG RED BASKETBALL

• The Husker men's and women's teams had never achieved 22 wins

in the same season before 2023-24. Both teams (men, 23-11) and women (23-11) have recorded 23 wins this season.

SHELLEY NAMED AP NATIONAL PLAYER OF THE WEEK

• Jaz Shelley was named the Associated Press National Player of the Week (Feb. 13) following Nebraska's 82-79 upset of No. 2 Iowa at Pinnacle Bank Arena (Feb. 11). Shelley scored a team-high 23 points, including 10 in Nebraska's decisive 27-10 fourth quarter, to help the Huskers rally from a 14-point fourth-quarter deficit over the Hawkeyes.

• Shelley's three-pointer with 31 seconds gave Nebraska its first lead of the game against Iowa. Her fifth three-pointer preceeded four straight free throws in the final 20 seconds to seal the win that matched the highest-ranked opponent the Huskers had ever defeated (Baylor, 103-99 3OT, Jan. 12, 2005).

• Shelley, who became Nebraska's first-ever AP National Player of the Week, also earned the first Big Ten Player-of-the-Week award of her career (Feb. 12).

MARKOWSKI MAKES MARK WITH 20-20 GAME AT PURDUE

• Alexis Markowski earned her seventh spot on the Big Ten Weekly Honor Roll this season with her monster 20-point, 21-rebound performance in a win at Purdue (Feb. 17).

• The 21 rebounds were not only a career high, but matched the fourth-highest total by a Husker in history. They were the most rebounds in a game by a Nebraska player since Kelly Hubert pulled down 23 boards against Wisconsin on Dec. 7, 1990. It was just the 11th 20-rebound performance in Husker women's basketball history.

HUSKER 20-20 GAMES	
Player (Game)	Pts-Reb
Pyra Aarden (BGSU, 12/10/94)	36-20
Jess Shepard (@MICH, 1/24/16)	35-20
Kathy Hagerstrom (vs. ISU, 1/16/81)	27-20
Janet Smith (UNO, 12/19/80)	21-25
Alexis Markowski (@Purdue, 2/17/24)	20-21

• Markowski's effort at Purdue was just the fifth 20-point, 20-rebound game by a women's basketball player in Husker history.

WHITE SHINES IN VARIOUS ROLES FOR HUSKERS

• Nebraska has received a boost in the backcourt from three-time first-team All-Big Sky guard Darian White, who is averaging 6.6 points, 3.5 rebounds and 2.5 assists with 23 starts in 33 games.

• White played a major role in Nebraska's first-round NCAA Tournament win over Texas A&M with eight points, four rebounds and two assists off the bench against the Aggies. They were highest scoring, rebounding and assist totals since suffering a leg injury in the closing seconds of a loss to Rutgers (Feb. 3).

• She missed Nebraska's win at Michigan (Feb. 6) with a leg injury, but returned to score four points off the bench in NU's 82-79 win over No. 2 Iowa (Feb. 11).

• She aggravated the injury in practice Friday, Feb. 23, and the Huskers held her out of the first 39 minutes on Senior Day against Minnesota (Feb. 24). White entered the game with a minute left. She returned to play eight minutes in the regular-season finale at Illinois (March 3).

TOP HUSKER FRESHMEN 3FGM

1. Jordan Hooper (2010-11)	67
2. Logan Nissley (2023-24)	59
3. Hannah Whitish (2016-17)	57
3FG PERCENTAGE	
1. Alexis Markowski (2021-22)	.500
2. Annika Stewart (2020-21)	.446
3. Hannah Whitish (2016-17)	.407
4. Logan Nissley (2023-24)	.401
FT PERCENTAGE	
1. Laura Tietjen (1976-77)	.861
2. Cathy Owen (1981-82)	.849
3. Kiera Hardy (2003-04)	.837
4. Natalie Potts (2023-24)	.829

• White played significant minutes in both of Nebraska's Big Ten Tournament wins over Purdue and Michigan State, totaling 10 points, seven rebounds and four assists in 47 minutes.

• White had 14 points, four rebounds and four assists in a win over Purdue (Jan. 31). It was her eighth double-figure scoring effort of the season.

• She scored a season-high 16 points against TCU (Nov. 25).

• White had 13 points and five rebounds in a win over Michigan (Jan. 17). She added 12 points and three assists at Penn State (Jan. 21), before getting seven points, four rebounds and three assists in just 14 minutes at No. 5 Iowa (Jan. 27).

• The 5-6 graduate student transferred into the Husker program during the summer after averaging 14.3 points, 5.1 rebounds, 3.7 assists and 2.2 steals over 120 starts in four seasons at Montana State.

• The No. 2 scorer in Montana State history, White finished with 1,716 points, 612 rebounds, 449 assists and 260 steals.

• White was the 2022 Big Sky Tournament MVP, leading the Bobcats to the conference title and a trip to the 2022 NCAA Tournament.

• She was also a two-time Big Sky Defensive Player of the Year (2021, 2022) and the 2020 Big Sky Freshman of the Year.

• White was the 2019 Idaho Gatorade High School Player of the Year and joins three-time North Dakota Gatorade Player of the Year Logan Nissley, two-time Missouri MaxPreps Player of the Year Natalie Potts and Australian National Program forward Jessica Petrie in Nebraska's group of four newcomers for 2023-24.

• White produced her first Husker double-double with season highs of 13 points and 10 rebounds against No. 22 Creighton (Nov. 19).

• In her Nebraska regular-season debut, White scored 13 points, including six in a 16-0 run to start the game, while adding game highs of nine rebounds and three steals to go along with four assists in Nebraska's 90-42 win over Northwestern State (Nov. 6).

• She was strong in all phases of her first road game as a Husker, contributing 11 points, four rebounds and two assists in a 71-52 victory at Wyoming.

• White had 11 points, four rebounds, six assists and two steals in 20 minutes in the win over UNCW (Dec. 5). She made her Big Ten debut with nine points, six rebounds, five assists and her first blocked shot of the season in an 80-74 win at NCAA NET No. 8 Michigan State (Dec. 9).

HUSKER NUMBERS TO WATCH

• Natalie Potts will set the Nebraska school record for starts by a freshman held by Lindsey Moore (34, 2009-10) with a start against Oregon State. Potts has started all 34 games, matching the consecutive starts by Moore. Only 10 freshmen in Nebraska history have started every game during a season.

• Alexis Markowski will tie the Nebraska single-season double-double record (20) with her next double-double and break the Nebraska career record (40). Markowski owns 19 double-doubles in 2023-24 and 40 double-doubles in her three-year career.

• Jaz Shelley (558) needs five assists to match Husker great Nicole Kubik for No. 5 on Nebraska's career assist list with 563. Shelley is nine assists away from catching Jina Johansen (567) at No. 4 on that same list.

• **Shelley** (192) is eight assists shy of becoming the first Husker in history to record a pair of 200-assist seasons. She notched 206 assists in 2022-23.

• Markowski needs 11 rebounds to match the No. 2 single-season total (372) in school history. She enters the game with 361 boards on the season.

• **Nebraska** has set the school record with 288 three-pointers on the year and needs 12 more triples to become the first Husker team in school history with 300 threes in a season. The Huskers have produced the top five three-point totals in school history in the past seven seasons under Coach Amy Williams.

NEBRASKA NOTABLES

• Jaz Shelley has become the most prolific three-point shooter in conference tournament history for NU. She owns a school-record 32 triples in seven Big Ten Tournament games, surpassing the 20 career threes by first-team All-American Jordan Hooper in Big Ten and Big 12 Tournament games.

• **Shelley** climbed to No. 2 on Nebraska's Big Ten Tournament career scoring list with 165 points. All-American Jordan Hooper (184) sits atop Nebraska's Big Ten Tournament scoring list.

• Shelley (650) and Darian White (532) both own 500 assists in their college careers. Only five previous Huskers in history had totaled 500 collegiate assists (Lindsey Moore, Meggan Yedsena, Rachel Theriot, Jina Johansen, Nicole Kubik).

• Darian White has scored in double figures 105 times in her college career (97, Montana State; 8, Nebraska). She scored a season-high 16 points against TCU (Nov. 25).

• Nebraska features one of the Big Ten's best freshman classes with **Natalie Potts** (354/192), **Logan Nissley** (237/70) and **Jessica Petrie** (133/70) combining for 724 points and 332 rebounds. All three freshmen have played in all 34 games for the Big Red and all three are averaging double-figure minutes.

• Nebraska, which owns 14 wins this season over NET Top 75 teams including eight since Feb. 1, is 7-2 the last nine games with Big Ten All-Freshman Team pick **Logan Nissley** as a starter.

HUSKERS BY THE NUMBERS

NEB leads after 1st quarter	15-3
NEB trails after 1st quarter NEB tied after 1st quarter	6-8 2-1
NEB leads at the half	19-1
NEB trails at the half NEB is tied at the half	3-9 1-1
NEB leads after 3rd quarter	22-0
NEB trails after 3rd quarter	1-10
NEB tied after 3rd quarter NEB in overtime	0-1 0-1
NEB attempts more FG than opponent	11-8
NEB attempts fewer FG than opponent	12-2
NEB attempts same FG as opponent NEB makes more FG than opponent	0-1 20-0
NEB makes fewer FG than opponent	3-11
NEB makes same FG as opponent	0-0
NEB has better FG Pct. than opponent	18-1
NEB has worse FG Pct. than opponent NEB has same FG Pct. as opponent	5-10 0-0
NEB shoots 50 percent or better FG	4-0
NEB shoots less than 50 percent FG	19-11
NEB shoots 40 percent or better FG	19-4
NEB shoots less than 40 percent FG	4-7 16-4
NEB shoots more FT than opponent NEB shoots fewer FT than opponent	5-7
NEB shoots same FT as opponent	2-0
NEB makes more FT than opponent	17-2
NEB makes fewer FT than opponent NEB makes same FT as opponent	5-9 1-0
NEB has more rebounds than opponent	19-7
NEB has fewer rebounds than opponent	4-4
NEB has same rebounds as opponent NEB has more O-rebounds than opponent	0-0 17-9
NEB has fewer O-rebounds than opponent NEB has fewer O-rebounds than opponent	5-1
NEB has same O-rebounds as opponent	1-1
NEB has more assists than opponent	18-3
NEB has fewer assists than opponent NEB has same assists as opponent	3-7 2-1
NEB has more turnovers than opponent	8-6
NEB has fewer turnovers than opponent	14-4
NEB has same turnovers as opponent NEB has more steals than opponent	1-1 12-7
NEB has fewer steals than opponent	7-4
NEB has same steals as opponent	4-0
NEB has more blocks than opponent	6-2
NEB has fewer blocks than opponent NEB has same blocks as opponent	12-8 5-1
NEB commits more fouls than opponent	8-6
NEB commits fewer fouls than opponent	13-4
NEB commits same fouls as opponent Games are decided by 20 or more points	2-1 6-2
Games are decided by 10 or more points	15-4
Games are decided by 9 or fewer points	8-7
Games are decided by 5 or fewer points Games are decided by 3 or fewer points	2-5 2-2
Overtime Games	0-1
Playing on Monday	1-0
Playing on Tuesday Playing on Wednesday	4-0 3-2
Playing on Thursday	4-0
Playing on Friday Playing on Saturday	3-0 5-3
Playing on Sunday	3-6
Playing in November	5-2
Playing in December Playing in January	5-1 4-4
Playing in January Playing in February	4-4 5-2
Playing in March	4-2

ASSOCIATED PRESS TOP 25

(MONDAY, MARCH 18, 2024)

1-South Carolina (32-0) [35] 875 (1)
2-lowa (29-4)
3-USC (26-5)
4-Texas (30-4)
5-Stanford (28-5)
6-UCLA (25-6)
7-Ohio State (25-5) 644 (7)
8-LSU (28-5)
9-Notre Dame (26-6) 606 (9)
10-UConn (29-5) 604 (10)
11-NC State (27-6) 521 (11)
12-Oregon State (24-7) 476 (13)
13-Virginia Tech (24-7) 444 (13)
14-Indiana (24-5) 411 (15)
15-Kansas State (25-7) 365 (16)
16-Gonzaga (30-3)
17-Colorado (22-9) 275 (18)
18-Oklahoma (22-9) 268 (17)
19-Baylor (24-7)
20-UNLV (30-2)
21-Utah (22-10)
22-Syracuse (23-7) 154 (22)
23-Louisville (24-9)
24-Creighton (25-5) 87 (23)
25-Fairfield (31-1)
Note: Nebraska 2023-24 opponents in italics.
Receiving Votes:

27-Nebraska (23); 36-Kansas (2)

USA TODAY/WBCA TOP 25

(MONDAY, MARCH 18, 2024)

1-South Carolina (32-0) [32] 750 (1)
2-lowa (29-4)
3-USC (26-5)
4-Texas (30-4)
5-Stanford (28-5) 620 (5)
6-LSU (28-5) 583 (6)
7-UConn (29-5) 578 (7)
8-UCLA (25-6) 520 (8)
9-Ohio State (25-5) 518 (9)
10-Notre Dame (26-6) 494 (10)
11-NC State (27-6) 453 (11)
12-Virginia Tech (24-7) 391 (13)
13-Gonzaga (30-3) 354 (12)
14-Indiana (24-5) 352 (15)
15-Oregon State (24-7) 351 (14)
16-Kansas State (25-7) 312 (16)
17-Colorado (22-9) 257 (17)
18-Baylor (24-7) 224 (18)
19-UNLV (30-2) 216 (19)
20-Creighton (25-5) 164 (21)
21-Oklahoma (22-9) 149 (20)
22-Utah (22-10) 113 (22)
23-Syracuse (23-7) 88 (23)
24-Princeton (25-4) 67 (24)
25-Louisville (24-9) 65 (25)
Note: Nebraska 2023-24 opponents in italics.
Receiving Votes:

31-Nebraska (5)

HUSKERS SET ATTENDANCE MARK IN WIN OVER NO. 2 IOWA

• Nebraska set the school record with a sellout crowd of 15,042 in an 82-79 victory over No. 2 Iowa at Pinnacle Bank Arena (Feb. 11, 2024). The game also came in front of a FOX national TV audience on Super Bowl Sunday in Lincoln. The game was sold out six weeks in advance with no promotion.

• The attendance eclipsed the previous record of 14,289 fans for Pack PBA on Play4Kay Day at Pinnacle Bank Arena (Feb. 18, 2023) vs. No. 7 Iowa.

• Nebraska's 2023 Pack PBA crowd eclipsed its previous women's basketball attendance mark of 13,595 fans (sellout) against Missouri at the Devaney Center on Feb. 27, 2010. NU drew 10 straight crowds of more than 10,000 fans at the Devaney Center in 2009-10.

• Nebraska drew 9,750 fans to open its stay in Pinnacle Bank Arena with a win over UCLA on Nov. 8, 2013. The home-opening crowd at PBA is a Nebraska non-conference record.

• The Huskers averaged 6,088 fans over 16 games at PBA, which ranks No. 3 in school history behind only 7,390 fans per game (2009-10) and 6,161 fans per game (2013-14).

• Nebraska ranked No. 13 nationally in average home attendance (5,761) over 17 games in 2022-23. It was an increase of 1,282 fans per contest at Pinnacle Bank Arena over 2021-22, when Nebraska averaged 4,489 fans while going 16-1 at home.

• The Huskers have ranked among the top 25 nationally in attendance for 14 consecutive seasons (not including 2020-21 when no fans were allowed at Pinnacle Bank Arena).

• In 165 games with attendance allowed (excludes 11 games during COVID pandemic in 2020-21), the Huskers have averaged 5,171 fans per game (853,278 total fans/165 games).

• Nebraska produced its top attendance season in school history by ranking No. 7 nationally with a record 7,390 fans per game at the Bob Devaney Sports Center in 2009-10. The Huskers went 16-0 at the Devaney Center on their way to a perfect 29-0 record, a Big 12 title and a No. 1 seed in the NCAA Tournament.

HUSKER TRIO EARNED ENDOWED SCHOLARSHIPS

• Nebraska Athletics announced the recipients of three endowed scholarships for women's basketball at three home games from Jan. 31 to Feb. 11 at Pinnacle Bank Arena.

• The first scholarship announcement came when Nebraska defeated Purdue (Jan. 31), as the Huskers presented the first Stephanie Bolli #34 Women's Basketball Scholarship to sophomore guard Allison Weidner.

• Bolli was a four-time women's basketball letterwinner (1985-88) as a 5-10 forward from Burwell, Neb. She served as a senior captain on Nebraska's 1988 Big Eight championship team that advanced to the school's first NCAA Tournament. Bolli was also a two-time Academic All-American, including Nebraska's first College Sports Communicators First-Team Academic All-American for women's basketball in 1988. She earned her bachelor's degree from Nebraska in 1989.

• Preference for the awarding of the Stephanie Bolli #34 Women's Basketball Scholarship is given to a graduate of a Nebraska high school outside the Lincoln and Omaha metro areas who displays a Nebraska work ethic, prioritizes team goals over personal goals, and meets or exceeds current Academic All-Big Ten standards/demonstrates a high level of academic achievement.

 Another new endowed scholarship was presented during Nebraska's win over No. 2 Iowa (Feb. 11) with the inaugural announcement of the Stone Family Women's Basketball Scholarship. The scholarship, which was presented by Joe and Chris Stone to Darian White, requires high character and values, along with grit and an outstanding work ethic.

• The Huskers announced the winner of their first endowed scholarship for women's basketball at the home game against Rutgers (Feb. 3). The Latimer Family Women's Basketball Scholarship was presented to Maddie Krull after generous donations from Gary and Janet Latimer. It was the third time the Latimer Family Women's Basketball Scholarship has been awarded, after presenting its inaugural scholarship to Isabelle Bourne in 2021-22 and 2022-23.

• The Latimer Family Women's Basketball Scholarship is presented to a Husker who demonstrates a high level of academic and athletic achievement, effective leadership skills, integrity and a commitment to excellence in all endeavors.

RETURNING STARTER WEIDNER OUT FOR SEASON

• Allison Weidner suffered a right leg injury in practice on Friday, Oct. 13, and will miss the 2023-24 season. She underwent surgery on Oct. 25.

• Weidner, a 5-10 junior from Humphrey, Neb., averaged 10.2 points and 6.2 rebounds through 13 games as a starter in 2022-23 before suffering a season-ending left leg injury in the fourth quarter of an 85-79 triple-overtime victory over No. 20 Kansas at Pinnacle Bank Arena on Dec. 21. Weidner's recovery and rehabilitation on her left leg since surgery on Jan. 10, 2023, had gone well, and she was expecting to return to action for the start of this season before suffering the right leg injury.

• Weidner averaged 13.0 points, 10.6 rebounds and 6.0 assists in two wins over Big Ten opponents Maryland and Wisconsin in December of 2022. Nebraska was 10-3 overall with Weidner in the starting lineup.

• As a true freshman, Weidner played in all 33 games, including nine starts, helping Nebraska to the 2022 NCAA Tournament. She averaged 7.2 points, 3.7 rebounds and 2.2 assists as a freshman.

8

Purdue

14. Rutgers

13. Northwestern

HUSKER ROSTER FILLED WITH STATE PLAYERS OF THE YEAR

• The 2023-24 Nebraska women's basketball roster features four state players of the year in basketball, who won their respective awards from their home states from 2019 to 2023. The group of five combined for eight state basketball player-of-the-year honors, while adding two state volleyball player-of-the-year awards. Nebraska's group does not include Allison Weidner, who was the state of Nebraska's overall girls athlete of the year across all sports in 2021.

• Freshman Logan Nissley carries the most state player-of-the-year honors with her to Lincoln. The

6-0 guard from Bismarck was a three-time North Dakota Gatorade High School Player of the Year in basketball. She led Bismarck Century to three straight state championship game appearances, including a title in 2022. Nissley was also the North Dakota Volleyball Player of the Year as a junior (2021) and senior (2022).

• Fellow freshman Natalie Potts added a pair of Missouri MaxPreps High School Player of the Year honors in 2021 and 2023. She was also the Gatorade Player of the Year in 2021. Potts, a 6-2 forward from O'Fallon, Mo., led Incarnate Word Academy to a 100-game winning streak to close her career. She finished her high school career with

2,108 points and 1,008 rebounds - just the third player in Missouri high school history to achieve that combined milestone.

• Junior center Alexis Markowski was the 2021 Nebraska Gatorade and MaxPreps High School Player of the Year at Lincoln Pius X. One of 10 semifinalists for the Lisa Leslie Center of the Year Award in 2023, Markowski was the 2022 Big Ten Freshman of the Year at Nebraska. She is a two-time preseason All-Big Ten selection and a two-time second-team All-Big Ten choice. Before arriving at Nebraska, Markowski led Pius X to back-to-back Class A state titles in 2020 and 2021 as the captain of the Class A All-Tournament team.

• Graduate transfer Darian White was the 2019 Idaho Gatorade Player of the Year at Mountain View High School. The 5-6 point guard averaged 15.2 points, 5.7 rebounds, 3.2 assists and 3.4 steals on her way to All-Idaho Player-of-the-Year honors. She led Mountain View to a 25-1 record and a state runner-up finish as a senior, before earning 2020 Big Sky Freshman-of-the-Year accolades at Montana State. She went on to be a three-time first-team All-Big Sky selection at Montana State (2021, 2022, 2023) and a two-time Big Sky Defensive Player of the Year (2021, 2022). She was also the Big Sky Tournament MVP in 2022.

• Junior Allison Weidner was not a state basketball player of the year, but she was Nebraska's overall Girls High School Athlete of the Year in 2021. The two-time first-team all-class all-state pick in basketball was a two-time Class D2 first-team all-state volleyball player and an eight-time Nebraska state track and field champion at Humphrey St. Francis.

HUSKERS PLAYED 15 GAMES ON BIG NETWORKS

 Nebraska played its 15th game of 2023-24 on conference-affiliated networks, when the Huskers faced No. 3 Iowa in the Big Ten Championship Game on Sunday, March 11 at 11 a.m. (CT) on CBS. It will also be Nebraska's first-ever women's basketball appearance on CBS. The game drew a maximum viewership of over 4.77 million in overtime - the largest audience for a women's basketball game on CBS since 1999.

• The Huskers made their 12th appearance of the season on the Big Ten Network with their Big Ten semifinal win over Maryland (March 9).

• The television appearances have come early and often for the Big Red, beginning with a Nov. 19 clash with Creighton at Pinnacle Bank Arena that was televised by the Big Ten Network. It was the first of nine regular-season Husker games to be televised by BTN, and each of Nebraska's first four televised home games during the stretch came against 2023 NCAA Tournament qualifiers (Creighton, Maryland, Indiana, Illinois).

• Nebraska's Big Ten Conference opener at Michigan State on Dec. 9 also was televised by BTN. In fact, each of NU's first five Big Ten contests were carried by BTN, including its Big Ten home opener with Maryland (Dec. 31), which drew nearly 8,800 fans. The Huskers were back on BTN at Wisconsin (Jan. 4).

• Nebraska faced Indiana at Pinnacle Bank Arena on BTN (Jan. 7), attracting more than 9,000 fans for Alumni Day and the retirement of Jordan Hooper's No. 35 jersey.

• The Huskers played their fifth consecutive Big Ten game on BTN with a win over Illinois at Pinnacle Bank Arena (Jan. 11).

• The Big Red were back on BTN when the Huskers traveled to Iowa City to battle the Hawkeyes (Jan. 27). The rematch between Nebraska and Iowa featured a school-record, sellout crowd of 15,042 and a FOX national TV audience on Super Bowl Sunday. The Huskers knocked off the No. 2 Hawkeyes, 82-79 on Play4Kay Day.

• The Huskers made their first-ever appearance on Peacock at Ohio State (Feb. 14).

• Nebraska made its eighth BTN appearance against Northwestern in Lincoln (Feb. 20).

• The Big Red made its ninth regular-season BTN appearance at Illinois (March 3), before playing for the 10th time on Big Ten Network in a second-round win over Purdue at the Big Ten Tournament on Thursday, March 7.

• The Huskers appeared on BTN for the 11th time on Friday, March 8, when they worked their way to a 73-61 win over fourth-seeded Michigan State in the Big Ten guarterfinals.

State Missouri Idaho

2023-24 BIG TEN STAN	DINGS
Team (AP/Coaches Ranking)	Big Ten (Overall)
1. \$[2] Ohio State (7/9)	16-2 (26-5)
2. \$[1] Iowa (2/2)	15-3 (29-4)
3. \$[4] Indiana (14/14)	15-3 (24-5)
4. \$[9] Michigan State	12-6 (22-9)
5. \$[6] Nebraska (RV/RV)	11-7 (23-11)
6. \$[9] Michigan	9-9 (20-13)
&[1] Penn State	9-9 (20-12)
\$[10] Maryland	9-9 (19-14)
9. &[4] Illinois	8-10 (15-15)
10. Wisconsin	6-12 (13-16)
11. Minnesota	5-13 (16-15)

BIG TEN PRESEASON TOP 5

Coaches	Media
1. Iowa	1. Iowa
2. Ohio State	2. Indiana
3. Indiana	3. Ohio State
4. Maryland	4. Maryland
5. Illinois	5. Michigan

PRESEASON ALL-BIG TEN (COACHES)

Makira Cook, Sr., G, Illinois Mackenzie Holmes, Gr., F, Indiana Caitlin Clark, Sr., G, Iowa Shyanne Sellers, Jr., G, Maryland Laila Phelia, Jr., G, Michigan Mara Braun, So., G, Minnesota Alexis Markowski, Jr., C/F, Nebraska Jaz Shelley, Gr., G, Nebraska Cotie McMahon, So., F, Ohio State Jacy Sheldon, Gr., G, Ohio State Makenna Marisa, Sr., G. Penn State

PRESEASON ALL-BIG TEN (MEDIA)

Makira Cook, Sr., G, Illinois Mackenzie Holmes, Gr., F, Indiana Caitlin Clark, Sr., G, Iowa Shyanne Sellers, Jr., G, Maryland Laila Phelia, Jr., G, Michigan Alexis Markowski, Jr., C/F, Nebraska Jaz Shelley, Gr., G, Nebraska Cotie McMahon, So., F, Ohio State Jacy Sheldon, Gr., G, Ohio State Makenna Marisa, Sr., G, Penn State Preseason Player of the Year: Caitlin Clark, Iowa

NEBRASKA BIG TEN HONORS

Player of the Week: Jaz Shelley (Feb. 12) Freshman of the Week (8): Natalie Potts (Nov. 13, Nov. 27, Dec. 11, Jan. 8, Jan. 15, Feb. 12, Feb. 26, March 3) Weekly Honor Roll (7): Alexis Markowski (Nov. 13, Nov. 20, Dec. 4, Jan. 2, Jan. 8, Jan. 15, Feb. 19) Weekly Honor Roll: Jaz Shelley (Dec. 11)

Big Ten All-Tournament Team Jaz Shelley, Gr. G Alexis Markowski, Jr., C

BIG TEN NCAA SCHEDULE Friday, March 22

9 Michigan St. vs. 8 No. Carolina, 10:30 a.m. (ESPN2) 15 Maine at 2 Ohio State, 11 a.m. (ESPN)

10 Maryland vs. 7 Iowa State, 6:30 p.m. (ESPN2)


11 Texas A&M vs. 6 Nebraska, 9:30 p.m. (ESPNU)

- Saturday, March 23 13 Fairfield at 4 Indiana, 12:30 p.m. (ESPN2)
- 9 Michigan vs. 8 Kansas, 1 p.m. (ESPNN)
- 16 Holy Cross/UT Martin at 1 Iowa, 2 p.m. (ABC)

18

4-14 (9-21)

2-16 (8-24



<u>es</u> 10

0

.0

63

NU CAREER 20-POINT GAMES	
Jaz Shelley (17) at Minnesota (2/15/23)	37
vs. Mississippi State (11/26/22) vs. Illinois (3/3/22)	32 32
Wisconsin (12/7/22) vs. Maryland (3/9/24)	31 30
vs. Drexel (11/26/21) at Maryland (12/4/22)	30 29
at Illinois (2/22/23) vs. Michigan State (3/2/23)	26 24
Kansas (12/21/22) at Illinois (3/3/24)	24 23
Iowa (2/11/24) Georgia Tech (12/2/23) Decisio Visco ADM (44 (44 (24)	23 22
Prairie View A&M (11/11/21) vs. Michigan (12/28/22) at Illinois (2/12/22)	22 21 21
at Wisconsin (2/23/22)	20
Alexis Markowski (17) at Iowa (1/16/22)	27
Creighton (11/19/23) Tarleton (11/22/22)	24 24
vs. Iowa (3/10/24) at Penn State (2/17/22)	23 23
at Ohio State (2/10/22) Purdue (1/30/22)	23 23 22
vs. Michigan State (3/28/24) vs. Wyoming (12/18/22) vs. Illinois (3/3/22)	22 22 22
Indiana (1/7/24) Southern (12/17/23)	21 21
at Drake (11/19/22) at Purdue (2/17/24)	21 20
Maryland (12/31/23) Alcorn State (11/14/23)	20 20
Michigan (1/4/22)	20
Natalie Potts (2) vs. Lamar (11/23/23) vs. Iowa (3/10/24)	22 21
Annika Stewart (2)	
vs. Texas A&M-Corpus Christi (11/25/22) Wyoming (12/22/21)	23 21
Allison Weidner (2) Minnesota (2/20/22)	23
Houston Christian (11/11/22)	20
NU CAREER DOUBLE FIGURE GAM Player (Years) Gai	<u>nes</u>
 Alexis Markowski (2021-present) Jaz Shelley (2021-present) Natalie Potts (2024-present) 	75 66 20
Annika Stewart (2021-present) 5. Allison Weidner (2021-present)	20 20 14
 Logan Nissley (2024-present) Callin Hake (2023-present) 	12 10
8. Maddie Krull (2023-present) Darian White (2024-present)	8 8
10.Kendall Moriarty (2022-present) 11.Kendall Coley (2021-present)	8 8 4 2 2
Jessica Petrie (2024-present) HUSKER DOUBLE-DOUBLES	2
<u>Player (Years)</u> 1. Alexis Markowski (2022-present)	40
 Jaz Shelley (2021-present) Natalie Potts (2024-present) 	13 5 2 1
 Allison Weidner (2021-present) Darian White (2024-present) 	2 1
NU CAREER DOUBLE-DOUBLES	3

Player (Years)	Double-Double
1. Álexis Markowski (2022-pres	ent) 4
Jordan Hooper (2011-14)	4
Kelsey Griffin (2006-10)	4
4. Karen Jennings (1990-93)	3
5. Emily Cady (2012-15)	3
NU SEASON DOUBLE.	

Player (Years)	Double-Doubles
1. Kelsey Griffin (2009-10)	20
2. Alexis Markowski (2023-24)	19
3. Nafeesah Brown (1993-94)	16
T4. Alexis Markowski (2022-23)	15
T4. Jessica Shepard (2016-17)	15

HUSKER BACKCOURT PLAYING WITH DEGREES IN HAND

• Nebraska's 2023-24 roster features a starting backcourt of graduate students, including two-time Ann Meyers-Drysdale Shooting Guard of the Year candidate Jaz Shelley, three-time first-team All-Big Sky point guard Darian White and three-year Division I starter Maddie Krull.

• Shelley, a 5-9 guard from Moe, Australia, earned her bachelor's degree from Nebraska in May of 2023 as an advertising and public relations major. She is pursuing a master's degree in journalism and mass communications.

• White, a 5-6 guard from Boise, Idaho, earned her bachelor's degree from Montana State in May of 2023 as a community health major. The four-year starting guard for the Bobcats came to Nebraska as a graduate transfer and is seeking a graduate certificate in youth development from UNL.

• Krull, a 5-9 guard from Omaha, Neb., claimed her bachelor's degree from Nebraska in August of 2023 in just three years. Krull, who spent her first two college seasons at South Dakota, was a child, youth and family studies major as an undergraduate. She is pursuing a master's degree in the same field. Krull has two years of basketball eligibility remaining.

NEBRASKA POSTS 19TH STRAIGHT PERFECT GSR

• In the eyes of the NCAA's Division I Graduation Success Rate (GSR), the Husker women's basketball program has been perfect for 19 consecutive years. Nebraska is the only program among the 14 Big Ten Conference schools to accomplish the perfect score for 19 straight seasons.

• The NCAA announced the release of its annual Graduation Success Rate report Dec. 6, 2023, and Nebraska was a national leader in women's basketball for the 19th straight season, dating back to the initial public tracking of the GSR since 2004-05.

 The Nebraska women's basketball program joins the Husker women's tennis and volleyball programs as Husker teams that have produced perfect 100 percent rates each of the last 19 years.

• Overall, the Nebraska Athletic Department produced a GSR of 94 percent. In all, 11 Husker sports posted perfect 100 percent GSR last season, including softball, soccer, swimming and diving, women's gymnastics, women's golf, bowling, rifle and men's tennis.

• Nebraska continues to lead NCAA Division I in Academic All-Americans across all sports (351) and NCAA Today Top Ten Award winners (18). More than 100 Huskers have also earned NCAA Postgraduate Scholarships in history.

HUSKERS ADD TALENTED TRIO FOR 2024-25

• Five-star recruit and two-time Nebraska Gatorade High School Player of the Year Britt Prince headlines a three-player signing class announced by Coach Amy Williams on Nov. 8.

• Prince, a senior at Elkhorn North High School and the No. 28 ranked prospect in the nation by ESPN, joins Amiah Hargrove (Christopher, Illinois) and Lincoln Southwest High School guard Kennadi Williams in Nebraska's trio of 2024-25 newcomers who made their college plans official.


• "Today is an exciting day for Nebraska Women's Basketball with the addition of these three outstanding student-athletes," Williams said. "They are winners who want to be a part of something special. They are committed to developing as people and as basketball players and will fit in perfectly with our team's culture."

BRITT PRINCE, 5-11, G, OMAHA, NEB. (ELKHORN NORTH)

• Britt Prince, who finished as the No. 2 scorer in the history of Nebraska girls basketball with 2,491 points, led Elkhorn North to its fourth straight Class B state championship in 2024.

• Through her first three high school seasons, Prince totaled 1,790 points, 574 rebounds, 362 assists and 276 steals. The Gatorade and Max Preps Nebraska Player of the Year in 2023 and 2024, Prince averaged 24.2 points, 8.6 rebounds and 6.2 assists while hitting 59 percent of her shots from the floor, including 46 percent of her three-pointers, and 92 percent of her free throws while playing for her mother and coach Ann Prince at Elkhorn North as a junior.

• One of 50 candidates nationally for the 2024 Naismith Trophy High School Girl's Player of the Year Award, Prince was a 2023 adidas All-American and a Max Preps Junior Second-Team All-American. She is a three-time Super State and All-Nebraska selection who led the Wolves to three consecutive Class B state championships. At the 2023 state tournament, Prince totaled 84 points on 29-of-40 shooting, including 10-of-14



from long range. She was also a perfect 16-for-16 at the free throw line. During the regular season, Prince recorded a triple-double with 33 points, 11 rebounds and 10 assists in a win over Hastings.

• "Britt is an extremely gifted athlete and when you partner that with an intense passion for basketball, a work ethic that is unmatched, high character, and a winning mindset, the result is something special," Williams said. "It has been amazing to watch Britt utilize her unique talents to accomplish so much already in her basketball journey, and we cannot wait for that to continue into her college career here as a Husker. Britt's decision to stay home and represent her home state says a lot about Husker Nation and how special it is to play for Nebraska."

10

• A talented all-around athlete, the 5-11 Prince finished fifth at the state cross country championships as a freshman, before winning state titles as a member of the 4x400 relay team on the track as both a freshman and sophomore. She also won state gold in the 800-meter run as a sophomore, after taking silver in the event as a freshman. She added another relay gold in the 4x800 relay as a sophomore after taking silver as a freshman.

 An Academic All-State selection in both cross country and basketball in 2023, Prince is a member of National Honor Society and the Honor Roll at Elkhorn North.

• "I chose Nebraska because I have grown up a Husker fan and I have dreamed about playing for Nebraska ever since I was a little kid," Prince said. "I believe the program is headed in a great direction and I have developed great relationships with both the players and coaches."

AMIAH HARGROVE, 6-2, G/F, CHRISTOPHER, ILL. (CHRISTOPHER)

• Hargrove, a 6-2 wing at Christopher High School in Illinois, averaged 24.7 points, 9.7 rebounds, 1.4 assists, 2.2 steals and 1.3 blocks while hitting 62.8 percent of her shots from the field and 85 percent of her free throws as a junior in 2022-23. The three-time Illinois Class 1A all-state selection was the 2023 Associated Press Illinois Class 1A Player of the Year and a two-time Southern Illinois Girls Basketball Player of the Year. She was also a three-time conference MVP and three-time all-conference selection.

• An explosive all-around athlete, Hargrove erupted for a career-high 55 points against Salem and 51 points against Cobden. She led Christopher High School to a state runner-up finish after capturing sectional and super-sectional titles. She has also fueled the Bearcats to a trio of conference championships and two regional crowns.

• Over the past two high school seasons, Hargrove has totaled 1,408 points, 550 rebounds and 146 steals. Her father, Anthony, was an NFL defensive end from 2004 to 2013. He was drafted out of Georgia Tech by the St. Louis Rams and

was a member of seven NFL teams, including the Super Bowl champion New Orleans Saints. • "Amiah is a high achiever in everything she pursues, and we could not be more thrilled to be welcoming her to the Husker family," Williams said. "Her size and athleticism combined with her versatile skill set make her the perfect fit for our team on the court. Her high character, work ethic and drive make her the perfect fit off the court. She has a bright, bright future, and we are so excited it will be while wearing Husker red."

 Hargrove also has competed in volleyball, softball and track and field, while earning third-team Academic All-America honors. She was a member of the High Honor Roll and National Honor Society at Christopher and plans to major in marine biology at Nebraska.

• Hargrove chose Nebraska over Creighton, Missouri, Illinois and Marquette.

• "I chose Nebraska because it was the perfect fit for me," Hargrove said. "From the Lincoln community to the coaching staff, it instantly reminded me of home. I know that sounds cliche, but it is so true. I cannot wait to be a Husker!"


KENNADI WILLIAMS, 5-4, G, LINCOLN, NEB. (LINCOLN SOUTHWEST)

• Williams will become a Husker after an outstanding career as a multi-sport star at Lincoln Southwest. The daughter of Husker Head Coach Amy Williams, Kennadi was the 2022 Lincoln Journal Star High School Female Athlete of the Year and the Girls Basketball Player of the Year as a sophomore. She helped the Silver Hawks to a state runner-up finish as a sophomore, scoring 24 points in the Class A state guarterfinal game. During her sophomore season, she averaged 11.9 points, 3.2 assists and 3.0 steals per game while earning second-team Super State honors.

 She missed much of her junior year after suffering a knee injury in June of 2022, but returned to the court in mid-February to lead Southwest back to the state tournament, scoring 23 points in the state quarterfinals as a junior.

• "It is a special day for us to be officially adding Kennadi to the Husker women's basketball family. She has been passionate about this program since we came to Lincoln, and it is her dream to represent the Huskers and help push this program to national

prominence," Williams said. "She is a tough competitor, a gifted athlete, and an amazing teammate who will do whatever it takes to help her team win. I am really looking forward to sharing this experience with her."





NEBRASKA IN BIG TEN STATISTICS TEAM (2023-24) - Entering NCAA Tournament 1st - Rebound Margin - +8.5 rpg 1st - Offensive Rebounds - 13.4 rpg 1st - Oriensive Rebounds - 13:4 pg 2nd - Total Rebounds - 41.4 rpg 2nd - Opponent 3FG Pct. - .302 2nd - Defensive Rebounds - 28.0 rpg 3rd - Opponent Rebounds - 32.9 rpg 4th - Scoring Defense - 64.4 ppg 4th - Opponent FG Pct. - .407 4th - 3FG Made - 8.5 pg 5th - Attendance - 6,088 6th - Scoring Margin - +8.9 ppg 6th - Assist-to-Turnover Ratio - 1.17 7th - Assists - 16.9 apg 8th - Scoring Offense - 73.4 ppg 9th - Field Ğoal Pct. - .425 9th - 3FG Pct. - .337 9th - Free Throw Pct. - .730 11th - Turnover Margin - -0.2 pg 11th - Opponent FT Pct. - .724 13th - Steals - 6.4 spg 13th - Blocked Shots - 2.1 bpg INDIVIDUAL (2023-24) Scoring - Alexis Markowski - 7th (15.9 ppg) Jaz Shelley - 18th (13.7 ppg) Rebounding - Alexis Markowski - 2nd (10.8 rpg) Natalie Potts - 19th (5.6 rpg)

Natalie Potts - 19th (5.6 rpg) Assists - Jaz Shelley - 3rd (5.6 apg) Darian White - 24th (2.4 apg) Assist-to-Turnover - Jaz Shelley - 4th (2.0) FT Pct. - Jaz Shelley - 2nd (.882) Alexis Markowski - 17th (.698) FG Pct. - Alexis Markowski - 9th (.474) 3FG Pct. - Jaz Shelley - 9th (.349) 3FGM Per Game - Jaz Shelley - 4th (2.5) Logan Nissley - 18th (1.7) Steals - Jaz Shelley - 10th (1.7 spg) Blocks - Natalie Potts - 11th (0.8 bpg)



NEBRASKA IN NCAA RANKINGS

- TEAM (2023-24) (Top 100 rankings)
- 14th Rebound Margin +8.5 15th Attendance 6,088 19th 3FG Made Per Game 8.5
- 22nd Rebounds Per Game 41.4
- 22nd 3FG Attempts Per Game 25.3
- 27th Assists Per Game 16.9 33rd - Assist-to-Turnover - 1.17
- 36th Defensive Rebounds Per Game 28.0
- 49th Bench Points 22.7 ppg 53rd Scoring Offense 73.4 ppg
- 56th Offensive Rebounds Per Game 13.4
- 66th 3FG Pct. .337 68th - Scoring Margin - 8.9 ppg
- 76th Winning Pct. .667
- 83rd Turnovers Per Game 14.3
- 84th FT Made Per Game 13.2 98th FG Pct. .425
- 100th Turnovers Per Game 14.4

INDIVIDUAL (Top 100 rankings) Triple-Doubles - Jaz Shelley - 7th (1) Double-Doubles - Alexis Markowski - 8th (19) Points - Alexis Markowski - 80th (525) Rebounds - Alexis Markowski - 8th (355 Rebounds Per Game - Alexis Markowski - 13th (10.8 rpg) Defensive Rebounds - Alexis Markowski - 17th (7.5 rpg) Defensive Rebounds - Alexis Markowski - 17th (7.5 rpg) Assists - Jaz Shelley - 15th (186) Assists Per Game - Jaz Shelley - 18th (5.6 apg) Assist-to-Turnover - Jaz Shelley - 18th (2.0) FG Made - Alexis Markowski - 46th (207) FG Attempts - Alexis Markowski - 70th (438) 3FG Attempts - Jaz Shelley - 16th (235) 3FG Made - Jaz Shelley - 22nd (82) 3FG Made Per Game - Jaz Shelley - 37th (2.48) FT Pct. - Jaz Shelley - 18th (.882)

NEBRASKATRIPLE-DOUBLES (5)

Player	
Jaz Shelley (vs. UNCW, Dec. 5, 2023)	2
19 points, 10 rebounds, 11 assists	
Jaz Shelley (vs. NC Central, Nov. 20, 2021)	
14 points, 10 rebounds, 10 assists	
Kate Cain (vs. FAU, Dec. 19, 2017)	1
22 points, 14 rebounds, 11 blocked shots	
Natalie Romeo (vs. Northwestern, Feb. 28, 2016)	1
12 points, 10 rebounds, 10 assists	
Lindsey Moore (vs. Florida A&M, Jan. 2, 2011)	1
12 points, 10 rebounds, 11 assists	
NEBRASKA CAREER ASSISTS	
Player (Years) A	eciete
1. Lindsev Moore (2010-13)	400
	077

ridyer (redis)	ASSIST
1. Lindsey Moore (2010-13)	699
2. Meggan Yedsena (1991-94)	696
3. Rachel Theriot (2013-16)	626
4. Jina Johansen (2002-05)	567
5. Nicole Kubik (1997-00)	563
6. Jaz Shelley (2022-present)	558
7. Sam Haiby (2019-23)	477
8. Hannah Whitish (2017-20)	470
9. Amy Stephens (1986-89)	444
10. Stacy Imming (1984-87)	402

HUSKER 30-POINT QUARTERS

Game, Quarter	Points
1. vs. San Jose St., Dec. 8, 2018 (4th)	34
at Iowa, Jan. 28, 2018 (2nd)	34
vs. FAU, Dec. 19, 2017 (4th)	34
4. vs. Georgia Tech, Dec. 2, 2023 (3rd)	33
at Minnesota, Feb. 15, 2023 (3rd)	33
vs. Omaha, Nov. 7, 2022 (3rd)	33
vs. NC Central, Nov. 20, 2021 (2nd)	33
vs. Prairie View A&M, Nov. 11, 2021 (3rd)	33
vs. Michigan, Dec. 28, 2018 (4th)	33
10.vs. NC Central, Nov. 21, 2015 (4th)	32
11. vs. UNCW, Dec. 5, 2023 (2nd)	31
vs. UNCW, Dec. 5, 2023 (1st)	31
vs. TCU, Nov. 25, 2023 (3rd)	31
at Northwestern, Feb. 17, 2021 (4th)	31
vs. Denver, Dec. 15, 2018 (1st)	31
16. vs. Northwestern, Feb. 26, 2023 (3rd)	30
at Northwestern, Feb. 6, 2023 (1st)	30
at Maryland, Dec. 4, 2022 (4th)	30
vs. Minnesota, Feb. 20, 2022 (3rd)	30
at Iowa, Jan. 16, 2022 (1st)	30
vs. Maine, Nov. 9, 2021 (3rd)	30
vs. Alabama A&M, Nov. 14, 2021 (3rd)	30
vs. Penn State, Feb. 21, 2021 (3rd)	30

NEBRASKA NCAA APPEARANCES

16 Appearances, 24 Games (9-15)			
Season	Opponent	Site	Result
2024 (6)	at (3) Oregon St.	Corvallis, Ore.	
2024 (6)	vs. (11) Texas A&M	Corvallis, Ore.	W, 61-59
2022 (8)	vs. (9) Gonzaga	Louisville, Ky.	L, 55-68
2018 (10)	vs. (7) Arizona St.	Austin, Texas	L, 62-73
2015 (9)	vs. (8) Syracuse	Columbia, S.C.	L, 69-72
2014 (4)	vs. (12) BYU	Los Angeles, Calif.	L, 76-80
2014 (4)	vs. (13) Fresno St.	Los Angeles, Calif.	W, 74-55
2013 (6)	vs. (2) Duke	Norfolk, Va.	L, 45-53
2013 (6)	at (3) Texas A&M	College Station, Texas	W, 74-63
2013 (6)	vs. (11) Chattanooga	College Station, Texas	W, 73-59
2012 (6)	vs. (11) Kansas	Little Rock	L, 49-57
2010 (1)	vs. (4) Kentucky	Kansas City	L, 67-76
2010 (1)	vs. (8) UCLA	Minneapolis	W, 83-70
2010 (1)	vs. (16) Northern Iowa	Minneapolis	W, 83-44
2008 (8)	at (1) Maryland	College Park, Md.	L, 64-76
2008 (8)	vs. (9) Xavier	College Park, Md.	W, 61-58
2007 (9)	vs. (8) Temple	Raleigh, N.C.	L, 61-64
2000 (12)	vs. (5) Boston College	Charlottesville, Va.	L, 76-93
1999 (11)	vs. (6) Kentucky	Los Angeles	L, 92-98
1998 (9)	at (1) Old Dominion	Norfolk, Va.	L, 60-75
1998 (9)	vs. (8) New Mexico	Norfolk, Va.	W, 76-59
1996 (9)	vs. (8) Colo. St.	Stanford, Calif.	L, 62-66
1993 (6)	at (3) USC	Los Angeles	L, 60-78
1993 (6)	vs. (11) San Diego	Lincoln	W, 81-58
1988 (5)	at (4) USC	Los Angeles	L, 82-100

• A four-year varsity letter winner in basketball and softball while also starring in soccer at Lincoln Southwest, the 5-4 Williams was a Class A all-state selection and a member of the Nebraska Class A All-Tournament Team in 2022. She was also an honorable-mention all-state choice in 2023. She plans to play both basketball and softball as a Husker. She led Southwest to a Class A state semifinal appearance as senior a in softball, leading Class A in runs scored. She missed her junior year with injury. As a sophomore, Williams batted .362 with six home runs, seven doubles and 29 RBIs as a shortstop and center fielder while helping the Silver Hawks to a Class A state championship. She also helped the Southwest soccer team to the state tournament.

• "I chose Nebraska because I love the culture and team chemistry between all of the girls," Williams said. "It's also close to home."

NEBRASKA AGAINST 2024 POSTSEASON FIELDS

• Nebraska went 8-6 against the 2024 NCAA Tournament field, including a win over No. 1 seed Iowa (82-79, Feb. 11), two wins over No. 9 seed Michigan State (both away from Lincoln), two wins over No. 9 seed Michigan, two wins over No. 10 seed Maryland and a win over No. 11 seed Texas A&M in the NCAA first round. The Huskers suffered two losses away from home to No. 1 seed lowa, a road loss at No. 2 seed Ohio State, a home loss to No. 4 seed Indiana, a home loss to No. 7 Creighton, and a road loss at No. 8 seed Kansas.

 Nebraska was 3-3 against the inaugural 2024 Women's Basketball Invitation Tournament field, including wins over Illinois, Georgia Tech and Lamar along with losses away from home to Penn State, Illinois and TCU.

HUSKER OPENER FEATURED LIFE SKILLS PEP RALLY

 Nebraska's regular-season opener with Northwestern State (Nov. 6, **SEASON-OPENING** noon) included the annual Life Skills Sportsmanship Pep Rally.

• The 2023 Nebraska Life Skills Sportsmanship Pep Rally, which was cosponsored by the Nebraska High School Hall of Fame, featured messages from Husker student-athletes and coaches. This year, the Huskers welcomed 2,966 students and 348 accompanying staff members from 62 schools across the state of Nebraska.

ATTENDANCE Nebraska's Best Crowds for Home Openers Game (Year) Crowd 1. UCLA (2013) 9,750 2. NSU (2023) 7,065 2. Omaha (2022) 6,233 3. NC A&T (2012) 5,584 4. Ala. A&M (2019) 5,250

• The 2023 opener marked the fifth time (2013, 2019, 2021, 2022) Pinnacle Bank Arena and Nebraska women's basketball have teamed with the Nebraska High School Hall of Fame to host the Pep Rally for middle grades students. The students and accompanying staff were provided complimentary water from Pepsi and pizza from Nebraska Athletics.

• The Sportsmanship Pep Rally began at 9:30 a.m. on the main court at Pinnacle Bank Arena and featured messages from Nebraska Head Coach Amy Williams and Husker women's basketball players Annika Stewart and Callin Hake, along with appearances by Olympian Jordan Larson and Husker Bekka Allick (volleyball) and All-American men's gymnast Taylor Christopulos. World champion jump roper Tori Boggs also performed at both the rally and at halftime of the men's and women's games. The Sportsmanship Pep Rally concluded at 10:45 a.m.

• A group of Valentine Middle School students traveled nearly five hours and just over 300 miles, making the longest journey to the pep rally for the second consecutive year. A strong representation of Northeast, Southeast and Central Nebraska community schools are also attending, including 160 from Raymond Central and well over 100 each from Centennial, Fort Calhoun, Freeman, Malcolm, North Bend Central and Seward public schools.

BIG RED DOMINANCE AT PINNACLE BANK ARENA

• In 16 regular-season games in 2023-24, Nebraska finished 13-3 and ranked No. 16 nationally in average home attendance (6,088) for an increase of 327 fans per game over 2022-23 (5,761). The Huskers are 13-3 at PBA in 2023-24.

• Nebraska tied a school record by winning 16 home games at Pinnacle Bank Arena in 2021-22. The Huskers finished 16-1, matching the 1997-98 (16-0), 2009-10 (16-0) and 2013-14 (16-2) teams for most home wins. Coach Amy Williams was a senior guard on Nebraska's 1997-98 team coached by 2022 Women's Basketball Hall of Fame inductee Paul Sanderford.

• Nebraska's 16 home wins matched UNLV for the most regular-season home wins in NCAA Division I women's basketball in 2021-22.

 The Huskers didn't just win at home, they won big, posting the largest home combined cumulative margin of victory in school history despite losing a game to Big Ten co-champion Iowa (Jan. 9). The 2021-22 Huskers produced a total home victory margin of 429 points (25.2 ppg). The 2009-10 Huskers that earned a No. 1 seed in the NCAA Tournament and finished No. 3 in the AP final regular-season poll won their 16 games by a total of 388 points (24.3 ppg).

• Nebraska delivered double-digit margins in 15 of 16 home wins, including wins over top-10 Michigan (79-58) and Indiana (72-57) teams, with only 2022 NCAA Elite Eight qualifier Creighton falling by single digits (67-62).

 The Huskers also ranked No. 14 nationally in total attendance (76,317) and 18th in average home attendance (4,489).

• Over 17 games in 2022-23, Nebraska ranked No. 13 nationally in average home attendance (5,761) for an increase of 1,272 fans per game. The Huskers went 12-5 at Pinnacle Bank Arena in 2022-23.

NEBRASKA'S HISTORY OF HOME SUCCESS

• The Huskers are 519-175 (.748) all-time at home, including 13-3 in 2023-24.

• Nebraska tied the school record for home victories by going 16-1 at Pinnacle Bank Arena in 2021-22. NU has posted double-figure home victory totals 18 times in the last 21 seasons.

• The Huskers were 15-4 at Pinnacle Bank Arena in 2015-16 after going 12-3 (13-3 at home) in 2014-15. The Huskers are 130-46 (.739) all-time at PBA since the building opened in 2013-14. The Big Red went 16-2 at home in 2013-14, suffering its only Big Ten loss to Purdue, 77-75, on Jan. 19, 2014. NU's 16 home wins in 2013-14 tied the school record for single-season home victories.

• The Huskers played the first regular-season game in arena history against USA Today No. 25 UCLA (Nov. 8, 2013) and rolled to a 77-49 win over the Bruins. NU's first win over an AP Top 25 team came with a 76-56 win over No. 24 Michigan State on Feb. 8, 2014. The Huskers added their first-ever win over an AP Top 10 team at the arena with a 94-74 victory over No. 8 Penn State on Feb. 24, 2014.

• NU won its first Big Ten home game at Pinnacle Bank Arena with a 66-65 thriller over Northwestern Jan. 2, 2014, before an 88-85 win over Minnesota on Jan. 16, 2014, marked the first overtime game.

• NU suffered its first loss at the arena to Washington State (76-72) on Nov. 30, 2013.

• Nebraska notched its first postseason home victory at Pinnacle Bank Arena with its 74-65 win over Missouri State (March 15, 2023), before adding a 77-57 win over Northern Iowa in the second round (March 19, 2023). It marked the first time Nebraska had ever won two home games in the same postseason tournament (NCAA or WNIT). NU's only other postseason home game at PBA came with a 64-62 loss to Northern Iowa (March 17, 2016). The Huskers are 4-3 all-time in Lincoln in Postseason WNIT games, including 4-1 against Missouri Valley Conference opponents.

• The Huskers are 47-3 all-time in home season openers, following a 90-42 win over Northwestern State on Nov. 6, 2023. Nebraska has won 17 of its last 18 season openers.

• Nebraska played in the Devaney Center from 1976-77 through 2012-13, and added one appearance at Devaney against Utah on Nov. 23, 2014. The Huskers own a 389-130 record at the Devaney Center, including 146-88 (.624) mark in conference play.

HUSKERS RADIO NETWORK COVERS WORLD

• The Huskers Radio Network is in its second season of producing and marketing the live broadcasts of Nebraska women's basketball in 2023-24, but play-by-play announcer Matt Coatney and color commentator Jeff Griesch team up for their 23rd season as the Husker broadcast team.

• The Huskers Radio Network will carry every game, home and away, around the world for free on Huskers.com, marking the 23rd year that all of Nebraska's women's basketball games have been free and available to fans. In addition to carrying every women's basketball game free on Huskers.com, the Huskers Radio Network flagship stations B107.3 FM-KBBK (Lincoln) and ESPN 590 AM-KXSP (Omaha) provide strong signals for Husker women's basketball. When a network conflict occurs in Omaha, the Huskers also can be heard on CD105.9 FM-KKCD. 880-AM-KRVN (Lexington) also provides a huge AM signal statewide in central Nebraska, while more than 20 stations carry the Huskers Radio Network's women's basketball coverage across the state and the Midwest.

• Inside Pinnacle Bank Arena, fans can access the direct radio call of the game at 87.7 FM.

• NU's first game in the NCAA Tournament will be Coatney and Griesch's 768th women's basketball broadcast together, more than any other Husker radio broadcast team across all sports in history.

• Griesch also has an active streak of 727 consecutive Husker games called dating back to Jan. 5, 2003. The last game he missed came against Penn State on Dec. 30, 2002 at the Surf & Slam in San Diego, following the birth of he and his wife Emily's first child, Hollan (21). She is now a junior at the University of Nebraska and has three younger brothers, Jackson (19), Brennan (15) and Isaac (10).

• Griesch continued his streak in 2022-23 despite undergoing open heart surgery on Sept. 28, 2022 to replace his aortic valve. Less than five weeks later, he was on air with Coatney for Nebraska's exhibition game with Washburn. Griesch also had open heart surgery as a junior in high school on May 1, 1990.

NEBRASKA OVERTIME FACTS

• Nebraska is 25-27 all-time in overtime games, including 13-12 at home, 8-11 in true road games and 4-4 on neutral courts in overtime.

• The Huskers played their first and only overtime game of 2023-24 in a 94-89 OT loss to No. 3 lowa in the Big Ten Championship Game (March 10, 2024).

The Huskers were 2-1 in OT in 2022-23, following a 74-62 OT loss at No. 4 Indiana (Jan. 1, 2023).
Nebraska notched an 85-79 3OT win over No. 20 Kansas at Pinnacle Bank Arena (Dec. 21, 2022).
It matched the longest game in school history and was the first triple-overtime game in women's basketball at Pinnacle Bank Arena.

• The Huskers defeated Mississippi State 73-65 in OT at the Puerto Rico Clasico at Roberto Clemente Coliseum in San Juan (Nov. 26, 2022). It marked Nebraska's first overtime game since 2019-20.

• The Huskers, who did not play an overtime game in 2020-21 or 2021-22, were 1-2 in OT in 2019-20 with an 80-74 OT loss to Ohio State (Feb. 2) and a 78-70 OT loss at Michigan State (Dec. 31, 2019). The Huskers opened non-conference road action with a 90-85 OT win at Missouri (Nov. 10, 2019).

• The 2019-20 season marked the first time that Nebraska played three overtime games in the same season since 2011-12 - NU's first season in the Big Ten. In 2011-12, the Huskers played a total of seven OT periods in those three games.

• Nebraska has never played four overtime games in the same season.

• Nebraska's lone overtime game of 2018-19 also came in the Huskers' first road game of the season, but NU suffered an 87-84 double-overtime loss at Washington State (Nov. 16, 2019). It marked the second straight season that Nebraska played a multi-overtime game (also at Drake, Dec. 9, 2017).

NEBRASKA 1,000-POINT CLU	JB
Player (Years)	Points
1. Karen Jennings (1990-93)	2,405
2. Jordan Hooper (2011-14)	2,357
3. Maurtice Ivy (1985-88)	2,131
4. Kelsey Griffin (2006-10)	2,033
5. Amy Štephens (1986-89)	1,976
6. Kiera Hardy (2004-07)	1,930
7. Nicole Kubik (1997-00)	1,867
8. Anna DeForge (1995-98)	1,859
9. Debra Powell (1982-85)	1,843
10. Kathy Hagerstrom (1980-83)	1,778
11. Lindsey Moore (2010-13)	1,673
12. Sam Haiby (2019-23)	1,618
13. Angie Miller (1984-87)	1,541
14. Emily Cady (2012-15)	1,461
15. Diane DelVigna (1979-80)	1,433
16. Alexis Markowski (2022-present)	1,355
17. Jaz Shelley (2022-present) (1,650)	1,354
17. Cory Montgomery (2007-10)	1,348
19. Rachel Theriot (2013-16)	1,288
20. Janet Smith (1979-82)	1,284
21. Brooke Schwartz (1997-00)	1,243
22. Hannah Whitish (2017-20)	1,228
23. Isabelle Bourne (2020-23)	1,218
24. Jan Crouch (1976-79)	1,183
25. Tear'a Laudermill (2012-15)	1,133
26. Meggan Yedsena (1991-94)	1,116
27. Jessica Shepard (2016-17)	1,112
28. Dominique Kelley (2008-11)	1,107
29. Yvonne Turner (2007-10)	1,101
30. Ann Halsne (1988-91)	1,096
31. Nafeesah Brown (1992-94)	1,089
32. Kate Cain (2018-21)	1,085
33. Tina McClain (1994-97)	1,074
34. Kate Galligan (1993-96)	1,069
35. Cathy Owen (1982-85)	1,048
36. Stacy Imming (1984-87)	1,036
37. Alexa Johnson (2001-04)	1,035
38. Charlie Rogers (1997-00)	1,001

NEBRASKA SEASON 3FG MADE

Season	3FGM
1. 2023-24	288
2. 2021-22	279
3. 2022-23	271
4. 2017-18	250
5. 2018-19	235
6. 2013-14	231
7. 2011-12	230
8. 2009-10	225
9. 2010-11	218
10. 2012-13	214

NEBRASKA CAREER 3FGM

Player (Years)	3FGM
1. Jordan Hooper (2011-14)	295
2. Kiera Hardy (2004-07)	267
3. Hannah Whitish (2107-20)	258
4. Jaz Shelley (2022-present,) 241
5. Yvonne Turner (2007-10)	183
6. Lindsey Moore (2010-13)	173
7. Tear'a Laudermill (2012-15)	157
8. Natalie Romeo (2015-16)	155
Anna DeForge (1995-98)	155
10. Kate Galligan (1993-96)	145
NU INDIVIDUAL SEASO	N 3EG PCT
Player (Season)	3FGM
1. Kate Galligan (1995-96)	.456 (52-114)
Taylor Kissinger (2018-19)	
3. Chelsea Aubry (2006-07)	.434 (33-76)
4. Rachel Theriot (2013-14)	.430 (40-93)
5 Natalia Roman (2015-16)	121 (101 215)

4. Rachel Theriot (2013-14)	.430 (40-93)
5. Natalie Romeo (2015-16)	.424 (104-245)
6. Emily Wood (2017-18)	.423 (33-78)
7. Ashley Scoggin (2021-22)	.420 (55-131)
7. Amy Štephens (1987-88)	.411 (44-107)
8. Jina Johansen (2003-04)	.411 (30-73)
9. Hannah Whitish (2016-17)	.407 (57-140)
Kate Galligan (1993-94)	.407 (50-123)
11 Jaz Shallov (2021-22)	406 (82-202)

G.5 .4 .6 .5 .4 .4

.4

0

NU CAREER REBOUNDS

Player (Years)	Rebounds
1. Janet Smith (1979-82)	1,280
2. Emily Cady (2012-15)	1,114
3. Jordan Hooper (2011-14)	1,110
4. Kelsey Griffin (2006-10)	1,019
5. Karen Jennings (1990-93)	1,000
6. Alexis Markowski (2022-preser	nt) 948
7. Kathy Hagerstrom (1980-83)	874
8. Anna DeForge (1995-98)	804
9. Kate Cain (2018-21)	780
10. Maurtice Ivy (1985-88)	778

NU CAREER REBOUNDS PER GAME

Player (Years)	RP
1. Alexis Markowski (2022-24)	9
2. Janet Smith (1979-82)	9
3. Jessica Shepard (2016-17)	9
4. Nafeesah Brown (1992-94)	8
Carol Garey (1979-80)	8
6. Jordan Hooper (2011-14)	8
7. Emily Cady (2012-15)	8
Keasha Cannon-Johnson (2002-04)	8
Karen Jennings (1990-93)	8
10.Kelsey Griffin (2006-10)	8

NU SEASON REBOUNDS

Player (Year)	Rebound
1. Janet Smith (1980-81)	41
2. Janet Smith (1979-80)	37.
2. Janet Smith (1979-80) 3. Alexis Markowski (2023-24)	36
4. Kelsey Griffin (2009-10)	35
5. Emily Cady (2014-15)	32
6. Alexis Markowski (2022-23)	32.
7. Karen Jennings (1991-92)	31
8. Carol Garey (1978-79)	31
9. Jordan Hooper (2011-12)	30
10. Emily Cady (2013-14)	30
11. Nafeesah Brown (1993-94)	30
Carol Garey (1979-80)	30
13. Jordan Hooper (2012-13)	30
NU SEASON REBOUNDS PE	R GAME
Player (Year)	RPO
1. Janet Smith (1980-81)	13.
2. Alexis Markowski (2023-24)	10.
3. Kelsey Griffin (2009-10)	10.
4. Emily Cady (2013-14)	10.
5. Nafeesah Brown (1993-94)	10.
6. Karen Jennings (1991-92)	10.

NU JUNIOR SEASON REBOUNDS

Player (Year)	Rebounds
1. Janet Smith (1980-81)	417
2. Alexis Markowski (2023-24)	361
3. Karen Jennings (1991-92)	319
4. Emily Cady (2013-14)	304
5. Carol Garey (1979-80)	303

NU GAME REBOUNDS

 Rebounds

 25

 23

 22

 7/24)
 21

 81)
 21

 /81)
 21
 Player (Game) 1. Janet Smith (UNO, 12/19/80) Kelly Hubert (Wisconsin, 12/7/90) Angie Miller (UMKC, 12/7/83) Alexis Markowski (at Purdue, 2/17/24) Janet Smith (South Dakota, 1/30/81) 3. 4 Kathy Hagerstrom (Iowa St., 1/16/81)

NU FRESHMAN 3FG MADE

 Hannah Whitish (2016-17) Natalie Romeo (2014-15) Taylor Kissinger (2017-18) Taylor Kissinger (2017-18) NU GAME 3FG MADE Game Game Game Second Stress Vermont, Nov. 13, 2010 vs. Vermont, Nov. 13, 2010 vs. UNCW, Dec. 5, 2023 vs. Penn State, Feb. 24, 2014 vs. Illinois, March 3, 2022 vs. Iowa, March 10, 2024 vs. Omaha, Nov. 7, 2022 towa, Jan. 16, 2022 vs. NC Central, Nov. 20, 2021 	Player (Year)	3FGN
NU GAME 3FG MADE Game 3FGI 1. vs. Vermont, Nov. 13, 2010 1 2. vs. UNCW, Dec. 5, 2023 1 vs. Penn State, Feb. 24, 2014 1 4. vs. Illinois, March 3, 2022 1 5. vs. Iowa, March 10, 2024 1 vs. Omaha, Nov. 7, 2022 1 at Iowa, Jan. 16, 2022 1 vs. NC Central, Nov. 20, 2021 1	 Jordan Hooper (2010-11) Logan Nissley (2023-24) Hannah Whitish (2016-17) Natalie Romeo (2014-15) 	6 5 5 5 5
Game 3FGI 1. vs. Vermont, Nov. 13, 2010 1 2. vs. UNCW, Dec. 5, 2023 1 vs. Penn State, Feb. 24, 2014 1 4. vs. Illinois, March 3, 2022 1 5. vs. lowa, March 10, 2024 1 vs. Omaha, Nov. 7, 2022 1 at Iowa, Jan. 16, 2022 1 vs. NC Central, Nov. 20, 2021 1		
2. vs. UNCW, Dec. 5, 2023 1 vs. Penn State, Feb. 24, 2014 1 4. vs. Illinois, March 3, 2022 1 5. vs. Iowa, March 10, 2024 1 vs. Omaha, Nov. 7, 2022 1 at Iowa, Jan. 16, 2022 1 vs. NC Central, Nov. 20, 2021 1		3FGN
2. vs. UNCW, Dec. 5, 2023 1 vs. Penn State, Feb. 24, 2014 1 4. vs. Illinois, March 3, 2022 1 5. vs. Iowa, March 10, 2024 1 vs. Omaha, Nov. 7, 2022 1 at Iowa, Jan. 16, 2022 1 vs. NC Central, Nov. 20, 2021 1	1. vs. Vermont, Nov. 13, 2010	17
vs. Penn State, Feb. 24, 2014 1 4. vs. Illinois, March 3, 2022 1 5. vs. Iowa, March 10, 2024 1 vs. Omaha, Nov. 7, 2022 1 at Iowa, Jan. 16, 2022 1 vs. NC Central, Nov. 20, 2021 1		10
4. vs. Illinois, March 3, 2022 1 5. vs. lowa, March 10, 2024 1 vs. Omaha, Nov. 7, 2022 1 at lowa, Jan. 16, 2022 1 vs. NC Central, Nov. 20, 2021 1		10
5. vs. Iowa, March 10, 2024 1 vs. Omaha, Nov. 7, 2022 1 at Iowa, Jan. 16, 2022 1 vs. NC Central, Nov. 20, 2021 1		1!
vs. Omaha, Nov. 7, 2022 1 at Iowa, Jan. 16, 2022 1 vs. NC Central, Nov. 20, 2021 1		14
at Iowa, Jan. 16, 2022 1 vs. NC Central, Nov. 20, 2021 1		14
vs. NC Central, Nov. 20, 2021 1		14
		14
		14

• The Huskers went 1-1 in overtime in 2017-18, including a 69-64 overtime loss to No. 23 Michigan at Pinnacle Bank Arena (Jan. 13). The Huskers won their first overtime game of 2017-18 with an 89-85 double-overtime win at Drake (Dec. 9).

• Nebraska was 1-1 in overtime in 2016-17, including a 76-74 win over Michigan State at Pinnacle Bank Arena to close the regular season (Feb. 26, 2017). The Huskers lost 79-69 in OT to Minnesota at the arena (Feb. 4, 2017).

- The Huskers are 5-7 in overtime games under Coach Amy Williams.
- Nebraska is 3-3 in overtime games at Pinnacle Bank Arena.

• Nebraska is 6-2 in multi-overtime games with its most recent contest coming with an 85-79 3OT win over No. 20 Kansas in Lincoln (Dec. 21, 2022). The most recent loss in a multi-overtime game came with an 87-84 2OT setback at Washington State (Nov. 16, 2018) in Pullman. NU's only other loss in a multi-overtime game came to Purdue in the 2012 Big Ten Championship Game, 74-70 in doubleovertime in Indianapolis.

• The Huskers defeated Minnesota 88-85 in overtime on Jan. 16, 2014. It marked the first overtime game in the history of Pinnacle Bank Arena. Nebraska's first overtime game in the history of the Bob Devaney Sports Center also came against Minnesota - a 68-67 win for the Huskers on Dec. 30, 1977.

• The Huskers have played 17 all-time overtime games against Big Ten opponents and own a 5-12 record. NU is 4-9 against Big Ten opponents in OT since joining the conference in 2011-12.

 Nebraska played its fourth OT game in 73 meetings with Missouri in a 90-85 OT win at Mizzou Arena (Nov. 10, 2019). All four OT games against the Tigers were settled in a single overtime period.

• Nebraska's next most frequent overtime opponents are Big Ten foes Purdue, Minnesota and Wisconsin and former Big 12 foe Kansas. The Huskers and Purdue have played three overtime games in 20 all-time meetings. NU's six total OTs Purdue are the most against any team in school history.

 The Huskers also have played three overtime games against Minnesota (31 games), including two of the six overtime games in Pinnacle Bank Arena history.

• Nebraska played its third overtime game in history against its most frequest all-time rival, Kansas. The Huskers defeated Kansas 85-79 in 3OT (Dec. 21, 2022). It marked the third overtime game in 86 all-time contests with the Jayhawks. Nebraska improved to 2-1 in OT against KU with all three games coming in Lincoln.

• In 23 all-time games with Wisconsin the Huskers have played three overtime contests.

• Nebraska has never played back-to-back overtime games at home. The Huskers have played back-to-back overtime games only once in school history, an 83-81 loss to Texas A&M in College Station on Dec. 30, 1985, before returning to Lincoln for an 80-75 win over Eastern Kentucky at the Devaney Center on Jan. 2, 1986.

NEBRASKA'S WINS OVER AP TOP 25 FOES SINCE 1997-98

- 59 Wins Over AP Top 25 Teams at Game Time (Last 26 Seasons)
- 37 Wins Over AP Top 20 Teams at Game Time
- 27 Wins Over AP Top 15 Teams at Game Time
- 13 Wins Over AP Top 10 Teams at Game Time
- 4 Wins Over AP Top 5 Teams at Game Time

Head Coach Amy Williams (8 Seasons) (16 Top 25 Wins; 10 Top 20 Wins; 6 Top 15 Wins; 4 Top 10 Wins; 2 Top 5 Wins) (11 Top 25 Home Wins; 4 Top 25 Road Wins; 1 Top 25 Neutral Win) #2 Iowa (Feb. 11, 2024) - 82-79 - Pinnacle Bank Arena #25 Illinois (Feb. 22, 2023) - 90-57 - Champaign, Ill. #20 Kansas (Dec. 21, 2022) - 85-79 3OT - Pinnacle Bank Arena #20 Maryland (Dec. 4, 2022) - 90-67 - College Park, Md. #10 Michigan (March 4, 2022) - 76-73 - Indianapolis, Ind. #5 Indiana (Feb. 14, 2022) - 72-55 - Pinnacle Bank Arena #8 Michigan (Jan. 4, 2022) - 79-58 - Pinnacle Bank Arena #24 Northwestern (Feb. 17, 2021) - 71-64 - Evanston, III. #15 Ohio State (Jan. 16, 2021) - 63-55 - Pinnacle Bank Arena #23 Michigan State (Jan. 10, 2021) - 68-64 - East Lansing, Mich. #15 Northwestern (Dec. 31, 2020) - 65-63 - Pinnacle Bank Arena #24 Minnesota (Jan. 4, 2020) - 72-58 - Pinnacle Bank Arena #24 Michigan State (Feb. 17, 2019) - 82-71 - Pinnacle Bank Arena #23 Minnesota (Jan. 20, 2019) - 63-57 - Pinnacle Bank Arena Amy Williams) #20 Iowa (Jan. 16, 2018) - 74-65 - Pinnacle Bank Arena (Amy Williams) #17 Michigan State (Feb. 14, 2016) - 73-66 - Pinnacle Bank Arena

Head Coach Connie Yori (14 Seasons)	
(33 Top 25 Wins; 23 Top 20 Wins; 18 Top 15 Wins; 9 Top 10 Wins; 2 Top 5 Wins)	NU NCAA TOURNAMENT RECORDS
(23 Top 25 Home Wins; 5 Top 25 Road Wins; 5 Top 25 Neutral Wins)	POINTS
#9 Duke (Dec. 3, 2014) 60-54 Pinnacle Bank Arena	Player (Opponent, Year)Points1. Nicole Kubik (Kentucky, 1999)32
#23 Iowa (March 9, 2014) 72-65 Indianapolis, Ind.	2. Kelsev Griffin (Xavier, 2008) 26
#19 Michigan State (March 8, 2014) 86-58 Indianapolis, Ind. #9 Roam State (Eab. 24, 2014) 94-74 Bingada Book Arona	Nafeesah Brown (San Diego, 1993) 26 4. Jordan Hooper (Fresno State, 2014) 23
#8 Penn State (Feb. 24, 2014) 94-74 Pinnacle Bank Arena #24 Michigan State (Feb. 8, 2014) 76-56 Pinnacle Bank Arena	Nafeesah Brown (San Diego, 1993)264. Jordan Hooper (Fresno State, 2014)23Yvonne Turner (Maryland, 2008)23Kiera Hardy (Temple, 2017)23
#9 Texas A&M (March 25, 2013) 74-53 College Station, Texas	Kiera Hardy (Temple, 2017) 23
#25 Michigan State (Jan. 24, 2013) 59-54 Devaney Center	REBOUNDS
#24 Florida State (Dec. 8, 2012) 78-77 Devaney Center	Player (Opponent, Year) Rebounds
#14 Ohio State (March 3, 2012) 77-62 Indianapolis, Ind.	1. Anna DeForge (New Mexico, 1998)152. Kelsey Griffin (UCLA, 2010)14
#8 Ohio State (Feb. 26, 2012) 71-57 Devaney Center	3. Catheryn Redmon (Northern Iowa, 2010) 13
#15 Purdue (Feb. 2, 2012) 93-89 3OT West Lafayette, Ind. #16 Penn State (Dec. 30, 2011) 71-63 University Park, Pa.	Karen Jennings (USC, 1993) 13 Nafeesah Brown (San Diego, 1993) 13
#101 emilistate (Dec. 30, 2011) 71-03 Oniversity Fark, Fa. #23 USC (Nov. 18, 2011) 68-50 Devaney Center	
#22 UCLA (March 23, 2010) 83-70 Minneapolis	ASSISTS
#11 Oklahoma (Feb. 24, 2010) 80-64 Norman, Okla.	Player (Opponent, Year)Assists1. Rachel Theriot (Fresno State, 2014)12
#13 Iowa State (Feb. 17, 2010) 60-50 Devaney Center	2. Lindsey Moore (UCLA, 2010) 11
#12 Texas A&M (Feb. 6, 2010) 71-60 Devaney Center	3. Lindsey Moore (Texas A&M, 2013) 10 4. Rachel Theriot (BYU, 2014) 9
#10 Oklahoma State (Feb. 3, 2010) 88-67 Devaney Center #0 Paulor (Jap. 17, 2010) 65 56 Wasa, Taylor	5. Lindsey Moore (Chattanooga, 2013) 7
#9 Baylor (Jan. 17, 2010) 65-56 Waco, Texas #19 Texas (Jan. 12, 2010) 91-79 Devaney Center	Meggan Yedsena (San Diego, 1993) 7
#5 LSU (Dec. 20, 2009) 77-63 Devaney Center	STEALS
#20 Kansas State (Feb. 25, 2009) 52-47 Devaney Center	Player (Opponent, Year) Steals 1. Nafeesah Brown (San Diego, 1993) 6
#24 Arizona State (Dec. 28, 2008) 62-58 Devaney Center	
#21 Texas A&M (Jan. 23, 2008) 73-60 Devaney Center	 Rachel Theriot (BYU, 2014) Brooke Schwartz (Kentucky, 1999) Nicole Kubik (New Mexico, 1998) Jami Kubik (New Mexico, 1998)
#15 Texas (Jan. 9, 2008) 56-45 Devaney Center #12 Paylor (Feb. 2, 2007) 76 67 Devaney Center	Jami Kubik (New Mexico, 1998) 5
#13 Baylor (Feb. 3, 2007) 76-67 Devaney Center #25 Kansas State (Jan. 17, 2007) 70-63 Devaney Center	BLOCKS
#18 New Mexico (Nov. 13, 2006) 66-59 Tempe, Ariz.	Player (Opponent, Year) Blocks
#14 Iowa State (Feb. 12, 2005) 88-59 Devaney Center	1. Danielle Page (Xavier, 2008) 5
#2 Baylor (Jan. 12, 2005) 103-99 3OT Devaney Center	Danielle Page (Temple, 2007) 5 3. Nicea Eliely (Arizona State, 2018) 3
#9 Kansas State (Jan. 24, 2004) 81-63 Devaney Center	Emily Cady (Duke, 2013) 3
#13 Ohio State (Dec. 12, 2003) 60-55 Devaney Center #25 Cincipanti (Dec. 15, 2003) 45 55 Devaney Center	Catheryn Ředmon (Northern Iowa, 2010) 3
#25 Cincinnati (Dec. 15, 2002) 65-55 Devaney Center	FIELD GOALS MADE
Head Coach Paul Sanderford (5 Seasons)	Player (Opponent, Year)FGM1. Nafeesah Brown (San Diego, 1993)12
(10 Top 25 Wins; 4 Top 20 Wins; 3 Top 15 Wins; 0 Top 10 Wins; 0 Top 5 Win)	2. Kelsey Griffin (Xavier, 2008) 10
(8 Top 25 Home Wins; 1 Top 25 Road Win; 1 Top 25 Neutral Win)	2. Kelsey Griffin (Xavier, 2008)103. Jordan Hooper (Fresno State, 2014)9Maurtice Ivy (USC, 1988)95. Five Tied, most recently8
#11 Kansas State (Feb. 10, 2002) - 67-52 - Devaney Center	5. Five Tied, most recently 8
#25 UC Santa Barbara (Nov. 19, 2000) - 69-61 - Devaney Center	Dominique Kelley (Kentucky, 2010) 8
#23 Kansas (Feb. 13, 2000) - 75-72 - Devaney Center	3FG MADE
#21 Kansas (Jan. 11, 2000) - 81-69 - Lawrence, Kan. #15 Iowa State (Feb. 7, 1999) - 68-67 - Devaney Center	Player (Opponent, Year) 3FGM
#13 lowa state (195.7, 1777) - 00-07 - Devaney Center #23 Kansas (Jan. 16, 1999) - 82-62 - Devaney Center	1. Natalie Romeo (Syracuse, 2015) 5 Yvonne Turner (Maryland, 2008) 5
#21 Arizona (Nov. 15, 1998) - 72-48 - Devaney Center	3. Logan Nissley (Texas A&M, 2024) 4
#22 Iowa State (Feb. 28, 1998) - 68-60 - Devaney Center	Jordan Hooper (Chattanooga, 2013) 4 Amy Stephens (USC, 1988) 4
#16 Western Kentucky (Nov. 20, 1997) - 84-70 - Storrs, Conn.	
#11 Alabama (Nov. 16, 1997) - 74-66 - Devaney Center	FREE THROWS MADE Player (Opponent, Year) FTM
	1. Nicole Kubik (Kentucky, 1999) 13
	2. Dominique Kelley (UCLA, 2010) 9 3. Kelsey Griffin (UCLA, 2010) 8 Kelsey Griffin (Northern Iowa, 2010) 8 5. Tear'a Laudermill (BYU, 2014) 7
	Kelsey Griffin (Northern Iowa, 2010) 8
	5. Tear'a Laudermill (BYU, 2014) 7
	TEAM RECORDS
	Most Points vs. Kentucky, 1999 92
	Fewest Points
	vs. Kentucky, 1999 45
	Most Point Allowed
	at USC, 1988 100 Fewest Points Allowed
	vs. Northern Iowa, 2010 44
	Rebound Margin
	vs. New Mexico, 1998 +28
	<u>Assists</u> vs. UCLA, 2010 21
	<u>Steals</u>
	vs. New Mexico, 1998 14
	Blocks vs. Syracuse, 2015 7
	vs. Xavier, 2008 7
	vs. Temple, 2007 7

2023-24 OVERALL SEASON STATISTICS

OVERALL REG	RECORD: 23-11 HOME: 13-3								AWAY: 5-6 N					EUTRAL: 5-2				
									Rel	oounds								
Player	G-GS	Min-Avg.	FG-FGA	Pct.	3P-3PA	Pct.	FT-FTA	Pct.	Off-Def	Tot/Avg.	PF-D	Α	то	ΒК	ST	TP/Avg.		
40-Alexis Markowski	34-34	985-29.0	212-446	.475	21-67	.313	96-135	.711	108-253	361/10.6	84-3	45	63	11	26	541/15.9		
1-Jaz Shelley	34-33	1,124-33.1	139-359	.387	82-241	.340	98-112	.875	33-112	145/4.3	69-1	192	96	9	56	458/13.5		
22-Natalie Potts	34-34	840-24.7	137-274	.500	17-66	.258	63-76	.829	81-111	192/5.6	98-2	27	53	26	32	354/10.4		
2-Logan Nissley	34-9	596-17.5	80-197	.406	59-147	.401	18-22	.818	25-45	70/2.1	41-0	39	33	1	16	237/7.0		
0-Darian White	33-23	693-21.0	73-196	.372	8-35	.229	64-104	.615	35-80	115/3.5	44-0	83	50	2	19	218/6.6		
14-Callin Hake	34-5	637-18.7	66-182	.363	39-101	.386	36-49	.735	18-78	96/2.8	47-0	65	46	1	21	207/6.1		
12-Jessica Petrie	34-0	360-10.6	53-110	.482	9-38	.237	18-30	.600	13-57	70/2.1	36-1	13	28	3	3	133/3.9		
21-Annika Stewart	24-0	163-6.8	32-70	.457	13-36	.361	9-10	.900	11-25	36/1.5	34-0	4	18	3	5	86/3.6		
15-Kendall Moriarty	34-16	506-14.9	38-97	.392	9-39	.231	24-34	.706	12-32	44/1.3	39-0	38	33	1	17	109/3.2		
32-Kendall Coley	34-0	408-12.0	27-60	.450	16-38	.421	5-10	.500	20-37	57/1.7	42-1	27	22	10	7	75/2.2		
42-Maddie Krull	31-16	515-16.6	21-83	.253	15-49	.306	7-14	.500	7-44	51/1.6	34-0	37	25	3	16	64/2.1		
Team									84-74	158/4.6			21					
Total	34	6,825 8	378-2,074	.423	288-857	.336	438-596	.735	447-948	1,395/41.0	568-8	570	488	70 :	218 2	2,482/73.0		
Opponents	34	6,825 8	310-1,999	.405	219-729	.300	346-476	.727	301-822	1,123/33.00	502-16	456	486	105 :	213 2	2,185/64.3		
Score by Periods		1 :	2 3	3 4 C		от			То	Total			De	adba	ll Re	bounds		
Nebraska	5	582 58	4 647	647 657		12			2,4	482		88						
Opponents	5	503 53	0 582		553	17		2,185			68							



Jaz Shelley was Nebraska's first AP National Player of the Week (Feb. 12) after earning Big Ten Player-of-the-Week honors following her 23-point performance in NU's win over No. 2 Iowa (Feb. 11). Earlier in the season, Shelley became the first Husker to produce two career triple-doubles with her 19 points, 10 rebounds and 11 assists in a 108-35 win over UNCW (Dec. 5). A member of the Ann Meyers-Drysdale Award watch list for the second straight year, Shelley was named to the Naismith Trophy and Wooden Award Preseason Watch Lists alongside teammate Alexis Markowski. Shelley and Markowski were also a preseason All-Big Ten selections. A first-team All-Big Ten choice in 2022-23, Shelley is a two-time second-team all-conference pick and a member of the media's All-Defensive Team in 2021-22. She was the only player in the Big Ten to rank among the top 20 in the conference in scoring, rebounding, assists, steals and blocked shots in 2021-22. She earned a spot on the 2024 Big Ten All-Tournament Team is averaging 20.5 points, 4.5 rebounds and 8.5 assists.

2023-24 BIG TEN-ONLY STATISTICS

BIG TEN RECO	HOI	IOME: 7-2 AWAY: 4-5						N	NEUTRAL: 0-0								
									Reb	ounds							
Player	G-GS	Min-Avg.	FG-FGA	Pct.	3P-3PA	Pct.	FT-FTA	Pct.	Off-Def	Tot/Avg.	PF-D	Α	то	ВК	ST	TP/Avg.	
40-Alexis Markowski	18-18	542-30.1	108-236	.458	13-32	.406	35-52	.673	53-156	209/11.6	46-2	22	39	6	17	264/14.7	
1-Jaz Shelley	18-18	622-34.5	64-180	.356	43-130	.331	54-59	.915	19-63	82/4.6	36-1	105	56	3	30	225/12.5	
22-Natalie Potts	18-18	439-24.4	70-155	.452	7-37	.189	37-42	.881	45-49	94/5.2	46-0	14	31	9	18	184/10.2	
2-Logan Nissley	18-4	302-16.8	36-94	.383	27-69	.391	9-11	.818	18-20	38/2.1	17-0	21	20	0	7	108/6.0	
0-Darian White	17-12	336-19.7	34-96	.354	4-19	.211	29-48	.604	13-31	44/2.6	24-0	33	22	1	5	101/5.9	
14-Callin Hake	18-4	334-18.5	33-100	.330	19-54	.352	12-21	.571	12-35	47/2.6	25-0	35	24	0	12	97/5.4	
15-Kendall Moriarty	18-7	267-14.9	24-57	.421	7-23	.304	22-30	.733	7-17	24/1.3	14-0	16	16	0	9	77/4.3	
12-Jessica Petrie	18-0	194-10.8	31-65	.477	5-21	.238	5-8	.625	5-33	38/2.1	16-0	6	18	1	1	72/4.0	
21-Annika Stewart	16-0	88-5.5	20-37	.541	7-19	.368	2-2	1.000	7-9	16/1.0	21-0	4	10	1	4	49/3.1	
42-Maddie Krull	18-9	297-16.5	14-54	.259	10-30	.333	4-8	.500	4-28	32/1.8	21-0	22	14	2	11	42/2.3	
32-Kendall Coley	18-0	180-10.0	13-31	.419	7-18	.389	2-4	.500	11-17	28/1.6	13-0	12	8	2	2	35/1.9	
Team									43-34	77/4.3			17				
Total	18	3,600 4	447-1,105	.405	149-452	.330	211-285	.740	237-492	729/40.5	279-3	290	275	25	116	1,254/69.7	
Opponents	18	3,600 4	458-1,060	.432	125-392	.319	172-241	.714	141-448	589/32.7	294-8	271	248	53	122	1,213/67.4	
Score by Periods		1 :	2 3		4	ОТ			То	tal		Deadball Rebounds					
Nebraska	2	80 29	5 329		350	0			1,2	54		50					
Opponents	2	81 303	3 331		298	0		1,213			35	35					



First-team All-Big Ten center Alexis Markowski owns 19 double-doubles after going for 23 points and 13 rebounds in the Big Ten Championship Game against No. 3 lowa (March 10) and 22 points and 12 boards in a quarterfinal win over Michigan State (March 8). The two-time Lisa Leslie Award candidate earned a spot on the 2024 Big Ten All-Tournament Team by averaging 16.5 points, 11.3 rebounds and 3.8 assists over four games. She had a huge 20-point, 21-rebound effort in a road win at Purdue (Feb. 17). Markowski, who shares the Nebraska career record with 40 double-doubles, opened league play with 13 points and 17 rebounds in a road win at Michigan State (Dec. 9). She had 13 points and 15 rebounds in the second half alone. She had 15 points and 11 rebounds in a win over No. 2 lowa (Feb. 11). She also had 15 points and 11 boards in the first meeting at lowa (Jan. 27). Markowski had 16 points and 19 rebounds at Penn State (Jan. 21), and 17 points and 14 rebounds at Minnesota (Jan. 14). She ranks No. 6 in Husker history with 948 rebounds.

2023-24 GAME RESULTS

OVERALL RECORD: 23-11 BIG TEN: 11-7 HOME: 13-3 AWAY: 5-6 NEUTRAL: 5-2

Date	Opponent	W/I	Score	Home	Away	Neutral	Total	Big Ten	Att.	High Points	High Rebounds	High Assists		
11/6	Northwestern St. (B1G+)	w	90-42	1-0	0-0	0-0	1-0	0-0	7,065	(17) Shelley	(9) White	(6) Shelley		
11/10	at Wyoming (M/W)	W	71-52	1-0	1-0	0-0	2-0	0-0	3,460	(17) Markowski	(13) Markowski	(7) Shelley		
11/14	Alcorn State (B1G+)	w	79-32	2-0	1-0	0-0	3-0	0-0	3,917	(20) Markowski	(11) Potts	(3) Coley		
												(3) Hake		
												(3) White		
11/19	22/24 Creighton (BTN)	L	74-79	2-1	1-0	0-0	3-1	0-0	6,604	(24) Markowski	(10) White	(5) Shelley		
11/23	vs. Lamar^ (BeTheBeast)	W	75-61	2-1	1-0	1-0	4-1	0-0	283	(22) Potts	(9) White	(5) White		
11/25	vs. TCU^ (BeTheBeast)	L	81-88	2-1	1-0	1-1	4-2	0-0	252	(17) Shelley	(14) Markowski	(2) White		
												(2) Krull		
												(2) Nissley		
11/29	Florida Atlantic (B1G+)	W	77-53	3-1	1-0	1-1	5-2	0-0	3,897	(18) Markowski	(12) Potts	(8) White		
12/2	Georgia Tech (B1G+)	W	80-72	4-1	1-0	1-1	6-2	0-0	4,578	(22) Shelley	(10) Markowski	(8) Shelley		
12/5	UNCW (B1G+)	w	108-35	5-1	1-0	1-1	7-2	0-0	3,950	(19) Shelley	(12) Markowski	(11) Shelley		
											(10) Shelley			
12/9	at Michigan State* (BTN)	W	80-74	5-1	2-0	1-1	8-2	1-0	3,194	(13) Markowski	(17) Markowski	(9) Shelley		
12/17	Southern (B1G+)	W	76-51	6-1	2-0	1-1	9-2	1-0	4,488	(21) Markowski	(9) Potts	(5) Shelley		
												(5) White		
12/20	at Kansas (ESPN+)	L	52-69	6-1	2-1	1-1	9-3	1-0	3,194	(19) Markowski	(11) Markowski	(2) Hake		
												(2) Potts		
												(2) Shelley		
12/31	Maryland* (BTN)	W	87-81	7-1	2-1	1-1	10-3	2-0	8,795	(20) Markowski	(13) Potts	(11) Shelley		
1/4	at Wisconsin* (BTN)	W	69-57	7-1	3-1	1-1	11-3	3-0	2,852	(16) Potts	(11) Markowski	(6) Shelley		
1/7	14/14 Indiana* (BTN)	L	59-91	7-2	3-1	1-1	11-4	3-1	9,059	(21) Markowski	(6) Markowski	(5) White		
1/11	Illinois* (BTN)	W	56-48	8-2	3-1	1-1	12-4	4-1	4,040	(17) Shelley	(15) Markowski	(6) Shelley		
1/14	at Minnesota* (B1G+)	L	58-62	8-2	3-2	1-1	12-5	4-2	5,958	(17) Markowski	(14) Markowski	(8) Shelley		
1/17	Michigan* (B1G+)	W	62-43	9-2	3-2	1-1	13-5	5-2	4,398	(13) Potts	(10) Potts	(6) Shelley		
										(13) White				
1/21	at Penn State* (B1G+)	L	73-82	9-2	3-3	1-1	13-6	5-3	2,608	(16) Markowski	(19) Markowski	(3) Hake		
												(3) Shelley		
												(3) White		
1/27	at 5/5 Iowa* (BTN)	L	73-92	9-2	3-4	1-1	13-7	5-4	14,998	(19) Shelley	(11) Markowski	(5) Shelley		
1/31	Purdue* (B1G+)	W	68-54	10-2	3-4	1-1	14-7	6-4	4,408	(14) Markowski	(9) Shelley	(4) Shelley		
a /a										(14) White		(4) White		
2/3	Rutgers* (B1G+)	L	70-71	10-3	3-4	1-1	14-8	6-5	5,831	(13) Markowski	(5) Markowski	(5) Shelley		
211			/F F0	10.0			45.0	- -	0.440	(40) M	(5) Potts			
2/6	at Michigan* (B1G+)	W	65-59	10-3	4-4	1-1	15-8	7-5	2,113	(18) Markowski	(9) Markowski	(4) Shelley		
2/11	2/2 Iowa* (FOX)	W	82-79	11-3	4-4	1-1	16-8	8-5	15,042	(23) Shelley	(11) Markowski	(5) Shelley		
2/14	at 2/2 Ohio State* (Peacock)) L	47-80	11-3	4-5	1-1	16-9	8-6	7,115	(9) Markowski	(16) Markowski	(2) Shelley		
												(2) Hake		
2/17	at Purdue* (B1G+)	14/	77-65	11-3	5-5	1-1	17-9	9-6	5,205	(20) Markowski	(21) Markowski	(2) Moriarty (6) Shelley		
2/1/ 2/20	Northwestern* (BTN)	w	75-50	12-3	5-5 5-5	1-1	17-7 18-9	⁷⁻⁰ 10-6	4,238	(18) Potts	(10) Potts	(6) Shelley		
2/20	Northwestern (DTN)	**	75-50	12-5	5-5	1-1	10-7	10-0	4,230	(10)10(15	(10) Markowski	(6) Nissley		
2/24	Minnesota* (B1G+)	w	70-51	13-3	5-5	1-1	19-9	11_6	7,101	(16) Shelley	(12) Markowski	(7) Shelley		
3/3	at Illinois* (BTN)	L	73-74	13-3	5-6	1-1	19-10		4,311	(23) Shelley	(8) Markowski	(8) Shelley		
5/5		L	/ J-/ 4	13-5	5-0	1-1	17-10	11-7	т,511	(23) Shelley	(8) Hake	(0) Sheney		
3/7	vs. Purdue# (BTN)	W	64-56	13-3	5-6	2-1	20-10	11_7	18,392	(19) Shelley	(7) Markowski	(7) Shelley		
5/7		vv	04-30	13-3	5-0	2-1	20-10	11-7	10,372	(17) Shelley	(7) Shelley	(7) Sheney		
3/8	vs. Michigan State# (BTN)	\ \ /	73-61	13-3	5-6	3-1	21-10	11_7	18,481	(22) Markowski	(12) Markowski	(5) Shelley		
3/9	vs. Maryland# (BTN)	W	78-68	13-3	5-6	4-1	22-10		18,746	(30) Shelley	(12) Markowski (13) Markowski	(9) Shelley		
3/10	vs. 3/3 Iowa# (CBS)	L	89-94 OT		5-6	4-2	22-10		18,534	(23) Markowski	(13) Markowski	(13) Shelley		
3/22	vs. Texas A&M (ESPNU)	W	61-59	13-3	5-6	4-2 5-2	23-11		6,923	(16) Markowski	(6) Markowski	(13) Shelley (6) Shelley		
0,22		••	51.07	10 0	0.0	~ _	20 11	,	5,,20	(16) Nissley	(6) Potts	(5) 5116110 y		
										()	(0) 1 0 1 0			

AP Ranking at game time listed before team

^ St. Pete Classic (St. Petersburg, Fla.)

* Big Ten Conference game

Big Ten Tournament game (Target Center, Minneapolis, Minn.)

\$ NCAA First & Second Rounds (Corvallis, Ore.

Home Attendance (Avg.) -- 97,411 (6,088) Road Attendance (Avg.) -- 55,008 (5,001)

Neutral Attendance (Avg.) -- 55,008 (5,001) Neutral Attendance (Avg.) -- 74,688 (12,448) Total Attendance (Avg.) -- 227,107 (6,882)

2023-24 GAME-BY-GAME LINESCORES

<u>Game</u>	FG	FGA	PCT	<u>3FGM</u>	3FGA	PCT	<u>FTM</u>	<u>FTA</u>	PCT	<u>OR</u>	<u>DR</u>	<u>TOT</u>	PF	A	<u>то</u>	<u>BS</u>	<u>ST</u>	<u>TP</u>
RV/RV Nebraska	26	61	.426	10	32	.313	28	33	.848	12	39	51	22	21	14	6	12	90
Northwestern State	12	55	.218	5	20	.250	13	33 19	.684	8	25	33	22	5	21	4	5	42
RV/RV Nebraska	26	52	.500	3	17	.176	16	23	.696	6	34	40	23	14	16	2	5	71
at Wyoming	16	54	.296	5	21	.238	15	18	.833	6	24	30	20	10	12	1	7	52
Nebraska	24	49	.490	6	19	.316	25	36	.694	16	36	52	10	13	17	4	8	79
Alcorn State	12	61	.197	2	15	.133	<u>6</u>	8	.750	14	17	31	31	5	17	1	8	32
Nebraska	26	58	.448	3	21	.143	19	28	.679	14	27	41	16	14	12	3	4	74
22/24 Creighton	28	66	.424	9	28	.321	14	16	.875	13	24	37	22	19	10	4	3	79
Nebraska	26	51	.510	7	23	.304	16	17	.941	12	26	38	19	12	15	0	5	75
vs. Lamar	23	53	.434	5	22	.227	10	17	.588	9	14	23	18	12	10	0	2	61
Nebraska	29	69	.420	7	25	.280	16	21	.762	17	21	38	20	9	7		4	81
vs. TCU	30	63	.476	10	32	.313	18	23	.783	14	25	39	18	12	7	6	3	88
Nebraska	29	71	.408	10	26	.385	9	11	.818	17	22	39	17	20	9	1	7	77
Florida Atlantic	19	46	.413	4	15	.267	11	18	.611	6	25	31	16	5	18	3	7	53
Nebraska	32	61	.525	10	26	.385	6	13	.462	3	26	29	13	23	5	1	5	80
Georgia Tech	29	53	.460	8	26	.308	6	9	.667	10	29	39	16	12	13	0	2	72
Nebraska	43	74	.581	16	35	.457	6	10 9	.600	19	38	57	13	32	11	8	12	108
UNC Wilmington	14	61	.230	2	18	.111	5	<u> </u>	.556	11	14	25	10	7	18	3	4	35
Nebraska	29	61	.475	10	23	.435	12		. 706	14	32	46	20	20	24	3	5	80
at RV/RV Michigan State	27	67	.403	4	27	.148	16	22	.727	10	20	30	15	16	12	5	12	74
Nebraska	22	50	.440	12	27	.444	20	27	.741	14	30	44	24	18	23	0	3	76
Southern	18	54	.333	1	11	.091	14	21	.667	9	17	26	26	8	19	2	12	51
Nebraska	18	63	.286	5	24	.208	11	15	.733	19	24	43	21	10	14	2	9	52
at Kansas	24	55	.436	6	21	.286	15	17	.882	9	27	36	17	10	15	6	7	69
Nebraska	27	<u>69</u>	.430 .391	10	32	.313	23	26	.885	20	28	48	17	22	16	3	7	87
/RV Maryland	32	64	.500	7	23	.304	10	16	.625	8	22	30	26	18	14	6	6	81
Nebraska	25	57	.439	9	27	.333	10	18	.556	12	24	36	13	15	11	0	7	69
at Wisconsin	22	61	.361	7	33	.212	6	8	.750	14	24	38	16	15	14	4	4	57
Nebraska	27	61	.443	9	22	.409	6	8	.750	10	19	29	15	19	19	2	3	69
14/14 Indiana	34	56	.607	14	23	.609	9	14	.643	5	25	30	15	22	14	2	7	91
Nebraska	20	59 49	.339	6 9	18	.333	10	12	.833	12	33	45	11	12	16	1	9 7	56
Illinois Nebraska	17 22	49 64	.347 .344	9 9	25 30	.360 .300	<u>5</u>	8 7	.625 .714	1 17	28 25	29 42	17 18	13 16	17 14	3 1	/ 8	48 58
at Minnesota	24	59	.407	5	17	.294	9	10	.900	11	25	36	10	15	13	2	5	62
Nebraska	23	59	.390	3	17	.176	13	18	.722	21	25	46	16	15	15	0	8	62
Michigan	15	46	.326	4	15	.267	9	13	.692	8	20	28	18	6	18	1	6	43
Nebraska	25	68	.368	9	29	.310	14	20	.700	17	27	44	22	12	18	1	8	73
at Penn State	29	62	.468	7	25	.280	<u>17</u>	22	.773	8	29	37	23	17	14	3	10	82
Nebraska	23	59	. 390	10	29	.345	17	25	.680	13	27	40	18	15	20	0	5	73
at 5/5 lowa	31	59	.525	12	29	.414	18	22	.818	4	27	31	19	20	11	2	12	92
Nebraska	25	59	.424	7	22	.318	11	17	.647	11	33	44	12	15	13	2	7	68
Purdue	22	61	.361	4	21	.190	6	8	.750	7	25	32	17	13	12	4	7	54
Nebraska	23	68	.338	7	26	.269	17	20	.850	13	17	30	17	17	8	1	9	70
Rutgers	28	47	.496	7	15	.467	8	12	.667	4	32	36	16	18	23	4	3	71
Nebraska	23	49	.469	5	19	.263	14	23	.609	6	25	31	17	9	14	0	4	65
at Michigan	24	62	.367		20	.250	6	10	.600	12	23	35	21	10	15	0	5	59
Nebraska	31	73	.425	10	31	.323	10	14	.714	14	31	45	17	16	13	1	8	82
2/2 Iowa	30	66	.455	10	32	.313	9	15	.667	8	30	38	14	18	16	5	7	79
Nebraska	18	50	.360	8	23	.348	3	3	1.000	6	31	37	13	11	30	4	4	47
at 2/2 Ohio State Nebraska	32	66	.485	9	21	.429	7	13	.538	8	26	34	10	19	12	2	15	80
	25	56	.446	8	23	.348	19	23	.826	10	32	42	22	19	12	2	1	77
at Purdue	22	59	.373	6	19	.316	15	19	.789	5	21	26	18	16	7	2	4	65
Nebraska	28	63	.444	9	24	.375	10	13	.769	13	34	47	10	20	12	1	6	75
Northwestern	17	57	.298	5	14	.357	11	16	.688	9	24	33	15	9	13	6	2	50
Nebraska	25	58	.431	11	27	.407	9	10	.900	13	25	38	10	18	13	1	10	70
Minnesota	23	57	.404	3	17	.176	2	3	.667	10	20	30	11	9	15	2	7	51
Nebraska	28	72	.389	9	30	.300	8	11	.727	15	24	39	11	19	7	2	7	73
at Illinois	29	62	.468	7	16	.438	9	10	.900	9	27	36	13	17	8	0	3	74
Nebraska	23	56	.411	8	22	.364	10	15		10	31	41	17	16	19	4	5	64
vs. Purdue	23 22	50 61	. 411 .361	8 7	22 20	. 364 .350	5	1 5	.667 1.000	8	3 1 28	36	21	13	17	4 4	э 11	64 56
Nebraska	29	66	.439	9	25	.360	6	12	.500	18	26	44	17	19	11	5	3	73
vs. RV/RV Michigan State	24	55	.436	6	16	.375	7	12	.583	8	22	30	15	16	13	7	3	61
Nebraska	28	62	.452	13	28	.464	9	14	.643	12	24	36	18	18	15	3	5	78
vs. Maryland	26	57	.456	4	13	.308	12	15	.800	8	24	32	17	15	16	2	4	68
Nebraska	32	77	.416	14	34	.412	11	14	.786	15	28	43	23	28	14	6	9	89
vs. 3/3 lowa	33	74	.446	13	13	.394	15	19	.789	15	33	48	16	25	15	7	6	94
RV/RV Nebraska	18	49	.367	6	21	.286	19	22	.864	6	24	30	16	13	12	0	6	61
vs. Texas A&M	22	61	.361	7	26	.269	8	9	.889	12	26	38	23	11	17	2	7	59

2023-24 TEAM HIGHS & LOWS

HUSKER TEAM SEASON HIGHS

Points	108	UNCW, 12/5/23
First Quarter Points	31	UNCW, 12/5/23
Second Quarter Points	31	UNCW, 12/5/23
First Half Points	62 (NU record).UNCW, 12/5/23
Third Quarter Points		Georgia Tech, 12/2/23
Fourth Quarter Points		
Second Half Points		
Overtime Points	12	vs. lowa, 3/10/24
Field Goals Made	43	UNCW, 12/5/23
Field Goals Att	77	vs. lowa, 3/10/24
Field Goal Pct	581 (43-74)	UNCW, 12/5/23
Three-Pt. FG Made	16	UNCW, 12/5/23
Three-Pt. FG Att		
Three-Pt. FG Pct		
Free Throws Made	28	Northwestern St., 11/6/23
		Alcorn State, 11/14/23
Free Throw Pct	1.000 (3-3)	at Ohio State, 2/14/24
Rebounds		
Offensive Rebounds	21	Michigan, 1/17/24
Defensive Rebounds		Northwestern St., 11/6/23
Rebound Margin	+32 (57-25)	UNCW, 12/5/23
Assists	32	UNCW, 12/5/23
Steals	12	UNCW, 12/5/23
	12	Northwestern St., 11/6/23
Blocked Shots		
Turnovers	30	at Ohio State, 2/14/24
Fouls	24	Southern, 12/17/23

OPPONENT TEAM SEASON LOWS

Points		Alcorn State, 11/14/23
First Quarter Points		
	6	Southern, 12/17/23
Second Quarter Points	5	UNCW, 12/5/23
	5	Northwestern St., 11/6/23
First Half Points	12	UNCW, 12/5/23
		Northwestern St., 11/6/23
Third Quarter Points	10	Illinois, 1/11/24
	10	UNCW, 12/5/23
	10	Florida Atlantic, 11/29/23
	10	Northwestern St., 11/6/23
Fourth Quarter Points	5	Alcorn State, 11/14/23
Second Half Points	17	Alcorn State, 11/14/23
Overtime Points	17	vs. Iowa, 3/10/24
Field Goals Made	12	Alcorn State, 11/14/23
	12	Northwestern St., 11/6/23
Field Goals Att	46	Michigan, 1/17/24
	46	Florida Atlantic, 11/29/23
Field Goal Pct	197 (12-61)	Alcorn State, 11/14/23
Three-Pt. FG Made		
Three-Pt. FG Att		
Three-Pt. FG Pct		
Free Throws Made	2	Minnesota, 2/24/24
Free Throws Att	3	Minnesota, 2/24/24
Free Throw Pct		
Rebounds		
Offensive Rebounds	1	Illinois, 1/11/24
Defensive Rebounds		
Rebound Margin	32 (25-57)	UNCW, 12/5/23
		Florida Atlantic, 11/29/23
		Northwestern St., 11/6/23
Steals		
Blocked Shots		
	0	at Michigan, 2/0/24
	0	Georgia lech, 12/2/23
Turnovers		
Turnovers		
Fouls	, 10	2.100, 11/23/23
1 Ouis	10	at Minnesota 1/11/24
••••••		

HUSKER TEAM SEASON LOWS

HUSKER I EAM S	EASUN LU	WS
Points	47	at Ohio State, 2/14/24
First Quarter Points	7	vs. Purdue, 3/7/24
	7	at Ohio State, 2/14/24
Second Quarter Points	6	Georgia Tech, 12/2/23
First Half Points	17	at Kansas, 12/20/23
Third Quarter Points	11	Rutgers, 2/3/24
	11	at Wisconsin, 1/4/24
Fourth Quarter Points		
Second Half Points	26	Illinois, 1/11/24
Overtime Points	12	vs. Iowa, 3/10/24
Field Goals Made	18	vs. Texas A&M, 3/22/24
	18	at Ohio State, 2/14/24
	18	at Kansas, 12/20/23
Field Goals Att	49	vs. Texas A&M, 3/22/24
	49	at Michigan, 2/6/24
	49	Alcorn State, 11/14/23
Field Goal Pct		
Three-Pt. FG Made		
	3	Creighton, 11/19/23
	3	at Wyoming, 11/10/23
Three-Pt. FG Att	17	Michigan, 1/17/2024
	17	at Wyoming, 11/10/23
Three-Pt. FG Pct	143 (3-21)	Creighton, 11/19/23
Free Throws Made	3	at Ohio State, 2/14/24
Free Throws Att	3	at Ohio State, 2/14/24
Free Throw Pct	462 (6-13)	Georgia Tech, 12/2/23
Rebounds	29	Indiana, 1/7/24
	29	Georgia Tech, 12/2/23
Offensive Rebounds	3	Georgia Tech, 12/2/23
Defensive Rebounds	17	Rutgers, 2/3/24
Rebound Margin	10 (29-39)	Georgia Tech, 12/2/23
Assists	9	at Michigan, 2/6/24
	9	vs. TCU, 11/25/23
Steals	1	at Purdue, 2/17/24
Blocked Shots	0	Eight Times, most recent
	0	vs. Texas A&M, 3/22/24
Turnovers	5	Georgia Tech, 12/2/23
Fouls	10	Minnesota, 2/24/24
	10	Northwestern, 2/20/24
	10	Alcorn State, 11/14/23

OPPONENT TEAM SEASON HIGHS

Points	94	vs. lowa, 3/10/24
First Quarter Points		Creighton, 11/19/23
Second Quarter Points		vs. Maryland, 3/9/24
First Half Points		Creighton, 11/19/23
Third Quarter Points		
Fourth Quarter Points		
Second Half Points		
Overtime Points		
Field Goals Made		Indiana. 1/7/24
Field Goals Att		
Field Goal Pct		
Three-Pt. FG Made		
Three-Pt. FG Att		
		at Wisconsin, 1/4/24
Three-Pt. FG Pct		
Free Throws Made		
		vs. TCU, 11/25/23
Free Throws Att		vs. TCU, 11/25/23
Free Throw Pct		
Rebounds		
Offensive Rebounds		
Defensive Rebounds		vs. Iowa, 3/10/24
Rebound Margin		
Assists		vs. Iowa, 3/10/24
Steals		
Blocked Shots		
		vs. Michigan State, 3/8/24
Turnovers		
Fouls		
		•

THE LAST TIME...

A HUSKER

Had 20 or more points 23 Alexis Markowski vs. Iowa (March 10, 2024) 21 Natalie Potts vs. Iowa (March 10, 2024) Had 25 or more points 30 Jaz Shelley vs. Maryland (March 9, 2024) Had 30 or more points 30 Jaz Shelley vs. Maryland (March 9, 2024) Had 40 or more points 48 Karen Jennings vs. Kansas State (Jan. 21, 1992) Had 10 or more rebounds 13 Alexis Markowski vs. Iowa (March 10, 2024)	
Had 25 or more points30Jaz Shelley vs. Maryland (March 9, 2024)Had 30 or more points30Jaz Shelley vs. Maryland (March 9, 2024)Had 40 or more points48Karen Jennings vs. Kansas State (Jan. 21, 1992)Had 10 or more rebounds13Alexis Markowski vs. Iowa (March 10, 2024)	Had 20 or more points
Had 30 or more points	
Had 30 or more points	Had 25 or more points
Had 10 or more rebounds	Had 30 or more points
	Had 40 or more points
Had 15 or more rebounds	
Had 20 or more rebounds	Had 20 or more rebounds
Had 25 or more rebounds	Had 25 or more rebounds
Had 5 or more 3FG6	Had 5 or more 3FG
Had 6 or more 3FG	Had 6 or more 3FG
Had 7 or more 3FG	Had 7 or more 3FG
Had 8 or more 3FG	Had 8 or more 3FG
Had 9 or more 3FG	Had 9 or more 3FG
Had 5 or more assists	Had 5 or more assists
Had 10 or more assists	
Had 15 or more assists	
Had 18 or more assists	Had 18 or more assists
Had 5 or more blocks	Had 5 or more blocks
Had 6 or more blocks	
Had 7 or more blocks	Had 7 or more blocks
Had 8 or more blocks	Had 8 or more blocks
Had 9 or more blocks	Had 9 or more blocks
Had 10 or more blocks	Had 10 or more blocks
Had 5 or more steals6	Had 5 or more steals
Had 6 or more steals	Had 6 or more steals
Had 7 or more steals	Had 7 or more steals
Had 8 or more steals	Had 8 or more steals
Had 10 or more steals	Had 10 or more steals
Had a Triple-Double (Points, Rebounds, Blocks)	
Had a Triple-Double (Points, Rebounds, Assists)Jaz Shelley (19 points, 10 rebounds, 11 assists vs. UNCW, Dec. 5, 2023)	
Had a Double-Double (Points, Rebounds)Alexis Markowski (23 points, 13 rebounds vs. Iowa, March 10, 2024)	
Had a Double-Double (Points, Assists)Jaz Shelley (16 points, 13 assists vs. Iowa, March 10, 2024)	
Had a Double-Double (Points, Blocks)	Had a Double-Double (Points, Block
Had a Double-Double (Points, Steals)	Had a Double-Double (Points, Steal
Had a Double-Double (Rebounds, Assists)Jaz Shelley (19 points, 10 rebounds, 11 assists vs. UNCW, Dec. 5, 2023)	Had a Double-Double (Rebounds, A

NEBRASKA

Had Seven Players Score in Double Figures	vs. UNCW (Dec. 5, 2023)
(Jaz Shelley, 19; Alexis Markowski, 18; Logan Nissley, 18; Jessica Petrie,	11; Natalie Potts, 11; Darian White, 11; Callin Hake, 10)
Had Six Players Score in Double Figures	
(Jaz Shelley, 19; Alexis Markowski, 18; Logan Nissley, 18; Jessica Petrie,	11; Natalie Potts, 11; Darian White, 11; Callin Hake, 10)
Had Five Players Score in Double Figures	
(Alexis Markowski, 14; Darian White, 14	4; Kendall Moriarty 11; Natalie Potts, 11; Jaz Shelley, 10)
Had No Players in Double Figures	at Ohio State (Feb. 14, 2024)
Had No Players in Double Figures Had Two Players with 20 or More Points	vs. Iowa (March 10, 2024)
	(Alexis Markowski, 23; Natalie Potts, 21)
Had Three Players with 20 or More Points	vs. Miami (Nov. 17, 2010)
	nique Kelley, 25; Jordan Hooper, 22; Lindsey Moore, 22)
Had Two Players with 30 or More Points	at Northern Arizona (Dec. 10, 2011)
Had Three Players with 20 or More Points	(Jordan Hooper, 32; Lindsey Moore, 31)
Had Three Players with Double-Doubles	vs. Maryland (Dec. 31, 2023)
(Alexis Markowski, 20 points, 10 rebounds; Natalie Potts, 1	
Had Two Players with Double-Doubles	vs. Iowa (March 10, 2024)
	3 points, 13 rebounds; Jaz Shelley, 16 points, 13 assists)
Had Two Players with 10 or More Rebounds	vs. Michigan State (March 8, 2024)
	(Alexis Markowski, 12; Natalie Potts, 11)
Had Three Players with 10 or More Rebounds	vs. Iowa (March 9, 2014)
	(Hailie Sample, 15; Emily Cady 11; Jordan Hooper, 10)

NEBRASKA 90					
NORTHWESTERN STATE 42					
LINCOLN, NEB., NOV. 6, 2023					

NW State	Min	FG	FT	RB	PF	Α	ST	TP
Dixon*	20	1-1	0-0	1	5	0	0	2
Woodson*	30	3-13	0-0	3	3	0	2	9
Miljanic*	16	0-3	0-0	0	1	0	1	0
Celaya*	23	0-4	0-0	3	2	0	0	0
Ayres*	34	3-14	3-6	7	2	1	0	11
Dean	22	3-8	7-8	4	1	2	1	13
Ntambwe	9	1-4	1-2	3	2	0	0	3
Brown	7	0-1	0-0	1	0	0	0	0
Todd	17	0-0	2-2	4	5	1	0	2
Hardison	8	1-5	0-1	1	0	0	1	2
Ervin	12	0-2	0-0	3	0	1	0	0
McLemore		0-0	0-0	0	1	0	0	0
Team Rebo				3				
Totals	200	12-55	13-19	33	22	5	5	42
<u>Nebraska</u>	Min	FG	FT	RB	PF	Α	ST	TP
Potts*	19	5-7	0-0	5	2	1	2	10
Markowski*	[°] 20	3-8	7-7	8	2	2	1	13
White*	25	3-5	7-8	9	2	4	3	13
Shelley*	28	5-10	4-4	5	2	6	3	17
Moriarty*	21	1-5	0-0	2	2	3	0	2
Hake	17	4-6	0-0	4	4	3	2	12
Nissley	21	1-8	0-0	4	2	0	1	3
Petrie	13	1-2	5-8	3	1	0	0	7
Stewart	20	3-9	5-6	7	4	0	0	13
Coley	16	0-1	0-0	2	1	2	0	0
Team Rebo				2				
Totals	200	26-61	28-33	51	22	21	12	90
		1st	2nd	3rd	4th	I	Fina	I
Northwest	ern S	t. 7	5	10	20		42	
Nebraska		21	25	20	24		90	

3FG: Northwestern State 5-20 (Woodson 3-6, Ayres 2-9, Brown 0-1, Celaya 0-1, Dean 0-1, Ervin 0-1, Ntambwe 0-1). Nebraska 10-32 (Hake 4-4, Shelley 3-6, Stewart 2-5, Nissley 1-8, Petrie 0-1, Potts 0-1, White 0-1, Markowski 0-3, Moriarty 0-3). 3FG%: Northwestern State 25.0; Nebraska 31.3. FG%: Northwestern State 25.0; Nebraska 42.6. FT%: Northwestern State 21.8; Nebraska 42.6. FT%: Northwestern State 5 (Woodson 2); Nebraska 12 (Shelley, White 3). Blocked Shots: Northwestern State 4 (Dean 2); Nebraska 6 (Stewart 2). Turnovers: Northwestern State 21; Nebraska 14. Technical Fouls: None. Officials: Berger, Brown, Maxey. Attendance: 7.065.

Game Highlights: Six Huskers produced double figures for the first time since 2020, and Nebraska played outstanding defense for three quarters on its way to a 90-42 season-opening win over Northwestern State in front of the second-largest season-opening crowd in school history. The Huskers opened the game with a 16-0 run and never looked back, pushing the lead to 46-12 at the half. The 12 points allowed by NU in the first 20 minutes tied for the second-fewest points allowed in a first half in school history. Jaz Shelley led Nebraska with game highs of 17 points, six assists and three steals, while Darian White added 13 points and a game-high nine rebounds to go with four assists and three steals. Alexis Markowski contributed 13 points and eight boards, while Annika Stewart added 13 points and seven rebounds off the bench. Callin Hake pitched in 12 points on 4-of-4 three-point shooting, while Natalie Potts rounded out the Huskers in double figures with 10 points and five boards in her first career start.

NEBRASKA 71 WYOMING 52 LARAMIE, WYO., NOV. 10, 2023

<u>Nebraska</u>	Min	FG	FT	RB	PF	Α	ST	TP
Potts*	23	6-7	2-4	2	2	0	2	15
Markowski*	29	7-11	3-5	13	2	0	0	17
White*	30	4-6	2-3	4	2	2	0	11
Shelley*	32	5-12	5-7	4	2	7	3	15
Moriarty*	22	0-3	0-0	1	4	3	0	0
Nissley	18	0-3	0-0	1	2	0	0	0
Hake	15	1-2	4-4	1	3	0	0	6
Coley	11	0-1	0-0	3	2	1	0	0
Stewart	11	2-6	0-0	3	3	0	0	5
Petrie	9	1-1	0-0	3	1	1	0	2
Team Rebo	bund	S		5				
Totals	200	26-52	16-23	40	23	14	5	71
Wyoming		FG	FT	RB	PF	<u>A</u>	ST	TP
Barnes*	24	2-7	0-0	2	2	1	1	4
Fertig*	26	5-10	1-2	4	3	0	0	11
Mellema*	17	1-5	0-0	1	2	0	0	2
Pedersen*	28	2-9	8-10	7	2	3	2	13
Dickerson*		0-4	0-0	1	2	0	0	0
Ustowska	28	2-5	0-0	5	1	3	1	6
Ollilainen	24	1-5	2-2	2	3	2	0	5
Savic	14	1-5	0-0	4	2	0	0	2
Symons	16	0-1	0-0	1	1	0	2	0
Moyers	0	0-0	0-0	0	0	0	0	0
McKenna	13	2-3	4-4	0	2	1	1	9
Team Rebo				3				
Totals	200	16-54	15-18	30	20	10	7	52
		1st	2nd	3rd	4th		- ina	ı I
Nebraska		15	17	22	17	-	71	
Wyoming		15	13	16	8		52	

3FG: Nebraska 3-17 (White 1-1, Potts 1-2, Stewart 1-4, Coley 0-1, Moriarty 0-1, Markowski 0-2, Shelley 0-4). Wyoming 5-21 (Ustowska 2-4, McKenna 1-1, Ollilainen 1-3, Pedersen 1-4, Savic 0-1, Dickerson 0-1, Mellema 0-2, Barnes 0-4). **3FG%:** Nebraska 17.6; Wyoming 23.8. **FG%:** Nebraska 50.0; Wyoming 29.6. **FT%:** Nebraska 69.6; Wyoming 83.3. **Steals:** Nebraska 5 (Shelley 3); Wyoming 7 (Pedersen, Symons 2). **Blocked Shots:** Nebraska 2 (Petrie, Potts 1); Wyoming 14. **Technical Fouls:** None. **Officials:** Krommenhoek, Hall, Luna. **Attendance:** 3,460.

Game Highlights: Alexis Markowski scored 10 straight points to open a decisive 19-2 secondhalf surge and power Nebraska to a 71-52 win at Wyoming. Markowski produced her first doubledouble of the season with game highs of 17 points and 13 rebounds to lead the Huskers, while Jaz Shelley and Natalie Potts each contributed 15 points. Darian White rounded out the four Huskers in double figures with 11 points, as the quartet combined for all 19 points during Nebraska's game-clinching outburst. The Huskers, who were held scoreless for the game's first 4:30, overcame a slow start to tie the score at 15 at the end of the first quarter. The Big Red scored the final five points of the first period and the first 13 points of the second quarter to cap an 18-0 run and take a 28-15 lead with four minutes left in the first half. Wyoming closed the half strong to cut the margin to 32-28 and kept the NU edge at four points until the final minute of the third quarter, when Markowski took over. The All-Big Ten center scored the final six points of the third quarter and the first four points of the fourth to give NU a 58-44 lead.

NEBRASKA 79 ALCORN STATE 32 LINCOLN, NEB., NOV. 14, 2023

Alcorn St.	Min	FG	FT	RB	PF	Α	ST	TP
Cheatham	*32	2-11	0-0	9	3	0	2	5
Brown*	26	2-8	5-7	2	5	0	1	9
Backus*	18	0-3	0-0	0	0	2	0	0
White*	22	2-13	0-0	5	2	0	1	4
Henderson'	۲21 ۲	2-7	0-0	4	4	1	1	4
Jackson	17	1-5	0-0	0	2	0	0	2
Anderson	4	0-1	0-0	0	0	1	0	0
Gibson	12	2-4	1-1	1	2	0	2	5
Watkins	6	0-0	0-0	0	5	0	0	0
Ford	6	0-0	0-0	0	4	0	0	0
McCalphia	a 20	0-6	0-0	0	1	1	1	0
lyekekpolo	r 16	1-3	0-0	4	3	0	0	3
Team Reb	ound	5		6				
Totals	200	12-61	6-8	31	31	5	8	32
<u>Nebraska</u>	Min	FG	FT	RB	PF	Α	ST	TP
<u>Nebraska</u> Potts*	<u>Min</u> 24	FG 2-3	FT 2-4	RB 11	PF 4	A 0	<u>SТ</u> 0	<u>TP</u> 7
	24							
Potts*	24	2-3	2-4	11	4	0	0	7
Potts* Markowski ³	24 * 20	2-3 6-11	2-4 8-10	11 9	4 1	0 0	0 1	7 20
Potts* Markowski ^a White*	24 * 20 29	2-3 6-11 2-7	2-4 8-10 2-4	11 9 5	4 1 3	0 0 3	0 1 1	7 20 6
Potts* Markowski ³ White* Shelley*	24 * 20 29 3	2-3 6-11 2-7 1-1	2-4 8-10 2-4 0-0	11 9 5 0	4 1 3 0	0 0 3 0	0 1 1 0	7 20 6 3
Potts* Markowski ³ White* Shelley* Moriarty*	24 * 20 29 3 27	2-3 6-11 2-7 1-1 2-6	2-4 8-10 2-4 0-0 2-2	11 9 5 0 1	4 1 3 0 0	0 0 3 0 3	0 1 1 0 1	7 20 6 3 6
Potts* Markowski White* Shelley* Moriarty* Hake	24 * 20 29 3 27 25	2-3 6-11 2-7 1-1 2-6 5-12	2-4 8-10 2-4 0-0 2-2 3-4	11 9 5 0 1 7	4 1 3 0 0 0	0 0 3 0 3 2	0 1 1 0 1 3	7 20 6 3 6 14
Potts* Markowski ³ White* Shelley* Moriarty* Hake Coley	24 * 20 29 3 27 25 25	2-3 6-11 2-7 1-1 2-6 5-12 1-1	2-4 8-10 2-4 0-0 2-2 3-4 2-2	11 9 5 0 1 7 7	4 1 3 0 0 0 0	0 0 3 0 3 2 3	0 1 1 0 1 3 1	7 20 6 3 6 14 5
Potts* Markowski ³ White* Shelley* Moriarty* Hake Coley Nissley	24 * 20 29 3 27 25 25 23 24	2-3 6-11 2-7 1-1 2-6 5-12 1-1 3-5 2-3	2-4 8-10 2-4 0-0 2-2 3-4 2-2 2-2	11 9 5 0 1 7 7 1	4 1 3 0 0 0 0 1	0 0 3 0 3 2 3 1	0 1 1 0 1 3 1 1	7 20 6 3 6 14 5 10
Potts* Markowski White* Shelley* Moriarty* Hake Coley Nissley Petrie	24 * 20 29 3 27 25 25 23 24 50und	2-3 6-11 2-7 1-1 2-6 5-12 1-1 3-5 2-3	2-4 8-10 2-4 0-0 2-2 3-4 2-2 2-2 4-8	11 9 5 0 1 7 7 1 6 5	4 1 3 0 0 0 0 1	0 0 3 0 3 2 3 1	0 1 1 0 1 3 1 1	7 20 6 3 6 14 5 10
Potts* Markowskii White* Shelley* Moriarty* Hake Coley Nissley Petrie Team Rebo	24 * 20 29 3 27 25 25 23 24 50und	2-3 6-11 2-7 1-1 2-6 5-12 1-1 3-5 2-3	2-4 8-10 2-4 0-0 2-2 3-4 2-2 2-2 4-8	11 9 5 0 1 7 7 1 6 5	4 1 3 0 0 0 1 1	0 0 3 0 3 2 3 1 1 1 13	0 1 0 1 3 1 1 0	7 20 6 3 6 14 5 10 8 79
Potts* Markowskii White* Shelley* Moriarty* Hake Coley Nissley Petrie Team Rebo	24 * 20 29 3 27 25 25 23 24 200	2-3 6-11 2-7 1-1 2-6 5-12 1-1 3-5 2-3 5 24-49	2-4 8-10 2-4 0-0 2-2 3-4 2-2 2-2 4-8 25-36	11 9 5 0 1 7 7 1 6 5 52	4 1 3 0 0 0 1 1 1 10	0 0 3 0 3 2 3 1 1 1 13	0 1 0 1 3 1 1 0 8	7 20 6 3 6 14 5 10 8 79

3FG: Alcorn State 2-15 (lyekekpolor 1-1, Cheatham 1-3, Anderson 0-1, Backus 0-2, Jackson 0-3, McCalphia 0-5). Nebraska 6-19 (Nissley 2-4, Coley 1-1, Shelley 1-1, Potts 1-2, Hake 1-4, Petrie 0-1, White 0-1, Markowski 0-2, Moriarty 0-3). **3FG%:** Alcorn State 13.3; Nebraska 31.6. **FG%:** Alcorn State 19.7; Nebraska 49.0. **FT%:** Alcorn State 75.0; Nebraska 69.4. **Steals:** Alcorn State 8 (Cheatham, Gibson 2); Nebraska 8 (Hake 3). **Blocked Shots:** Alcorn State 1 (Brown 1); Nebraska 4 (Potts 3). **Turnovers:** Alcorn State 17; Nebraska 17. **Technical Fouls:** None. **Officials:** Camy, Garland, Brooks. **Attendance:** 3,917.

Game Highlights: Alexis Markowski led a shorthanded group of Huskers with 20 points and nine rebounds, as Nebraska used outstanding defense in a 79-32 win over Alcorn State. Only nine Huskers were available for the start of the game, and All-Big Ten guard Jaz Shelley left less than three minutes into the game with a lower leg injury and did not return to action. The Huskers were unphased, using back-to-back 16-0 runs to take a 49-15 halftime lead. Callin Hake stepped up her production in Shelley's absence, putting up 14 points and career highs of seven rebounds and three steals. Logan Nissley put three Huskers in double figures with 10 points off the bench, while Jessica Petrie added eight points and six boards. Natalie Potts, who was named Big Ten Freshman of the Week for her performance in the opening week, contributed seven points and game highs of 11 rebounds and three blocked shots. The 32 points allowed by Nebraska tied for the eighth-fewest by an opponent in school history and NU's lowest total in eight seasons under Coach Amy Williams. The Big Red drew 31 fouls on the Lady Braves.

22/24 CREIGHTON 79 NEBRASKA 74 LINCOLN, NEB., NOV. 19, 2023

Creighton	Min	FG	FT	RB	PF	Α	ST	TP
Brake*	35	4-7	0-1	10	4	3	2	8
Ronsiek*	36	9-17	3-3	6	3	3	0	21
Jensen*	37	4-16	4-4	6	4	2	1	14
Mogensen	* 26	2-5	0-0	2	5	3	0	5
Maly*	33	7-15	4-4	3	2	3	0	23
Lockett	18	1-3	1-2	4	2	1	0	4
Horan	4	0-1	0-0	1	0	1	0	0
Townsend	9	1-1	2-2	0	1	2	0	4
Harshaw	2	0-1	0-0	0	1	1	0	0
Team Rebo	ound	s		5				
Totals	200	28-66	14-16	37	22	19	3	79
<u>Nebraska</u>		FG	FT	RB	PF	Α	ST	TP
Potts*	28	6-9	3-3	4	2	1	1	16
Markowski ³		9-15	6-8	5	1	1	0	24
White*	31	4-9	5-9	10	1	2	1	13
Hake*	13	1-4	0-0	6	1	2	0	2
Moriarty*	12	1-2	0-0	1	3	1	0	2
Shelley	32	2-11	2-4	1	1	5	1	7
Krull	21	1-2	2-2	4	4	0	1	5
Petrie	6	1-2	0-0	3	0	1	0	2
Coley	12	0-1	0-0	1	1	0	0	0
Nissley	11	1-3	1-2	1	2	1	0	3
Team Reb	ound	s		5				
Totals	200	26-58	19-28	41	16	14	4	74
		1.4	2	2	4-6			
Croighter		1st 28	2nd 19	3rd 18	4th 14		Fina 79	I
Creighton		20	17	10	14		17	

3FG: Creighton 9-28 (Maly 5-9, Jensen 2-8, Lockett 1-2, Mogensen 1-3, Brake 0-1, Harshaw 0-1, Horan 0-1, Ronsiek 0-3). Nebraska 3-21 (Krull 1-2, Potts 1-3, Shelley 1-8, Coley 0-1, Markowski 0-1, Hake 0-2, Nissley 0-2, White 0-2). **3FG%:** Creighton 32.1; Nebraska 14.3. **FG%:** Creighton 42.4; Nebraska 44.8. **FT%:** Creighton 87.5; Nebraska 67.9. **Steals:** Creighton 4 (Brake 2); Nebraska 5 (Krull, Potts, Shelley, White 1). **Blocked Shots:** Creighton 4 (Brake 2); Nebraska 3 (Markowski, Potts, Shelley 1). **Turnovers:** Creighton 10; Nebraska 12. **Technical Fouls:** None. **Officials:** Jones, Knight, Reynolds. **Attendance:** 6,604.

17 16 18

74

23

Nebraska

Game Highlights: Alexis Markowski scored a game-high 24 points and Darian White added her first Husker double-double, but No. 22 Creighton escaped from Lincoln with a 79-74 win. Markowski played big from start to finish, hitting 9-of-15 shots from the field and 6-of-8 free throws. White added 13 points and 10 rebounds, while helping the Huskers with six fourth-quarter points to turn a double-digit third-quarter deficit into a threepoint game with just over three minutes left. With Nebraska trailing 72-69, White worked her way to the foul line with a chance to cut the CU lead. However, she missed both free throws. She grabbed the offensive rebound on the second miss, but Nebraska was unable to cash in on the possession and Creighton held on for the win. Natalie Potts added another solid effort with 16 points on 6-of-9 shooting, while Jaz Shelley managed seven off the bench despite battling a lower leg injury. Maddie Krull also came off the bench in her first regularseason appearance of the year while working through a foot injury. Morgan Maly led Creighton with 23 points, including four first-quarter threepointers, as Creighton went 8-for-13 from long range in the period.

NEBRASKA 75 LAMAR 61 ST. PETERSBURG, FLA., NOV. 23, 2023 Nebraska Min FG RB PF FT Α ST TP Potts* 24 9-10 3-3 3 0 0 22 4 Markowski* 30 5-6 5 4 0 0 5-6 16 9 White* 34 4-8 0-0 1 5 1 8 Shelley* 28 4-9 6-6 4 3 1 3 17 Krull* 0 0-0 2 0 0 18 0-6 1 Coley 0-0 2 0 16 0-1 1 1 1 Hake 1-3 2-2 1 0 5 11 1 1 Moriarty 11 1-1 0-0 2 4 1 0 2 Nissley 18 1-5 0-0 3 0 1 0 3 Petrie 10 1-2 0-0 0 1 0 0 2 Team Rebounds 8 200 26-51 16-17 38 19 12 5 75 Totals Min FG FT RB PF ST TP Lamar Α Hill* 12 1-2 0-0 0 2 0 0 2 3 Davis* 37 3-6 5-10 8 2 0 11 Denley* 3-8 0-1 0 2 23 1 7 1 Dean* 29 7-11 4-4 3 4 19 1 1 Mitchell* 15 1-4 0-0 1 3 0 3 1 3 Miner 27 5-7 1-2 2 0 0 11

29 0-0 0 2 Tavlor 1-8 5 0 1 Weems 0-0 0-0 0 0 0 3 1 0 Team Rebounds 3 Totals 200 23-53 10-17 23 18 12 2 61

0-0 6

McQueen

24

2-7

0

1 0 6

	1st	2nd	3rd	4th	Final
Nebraska	14	23	19	19	75
Lamar	20	11	17	13	61

3FG: Nebraska 7-23 (Shelley 3-7, Hake 1-2, Markowski 1-3, Potts 1-2, Nissley 1-5, Coley 0-1, White 0-1, Krull 0-2). Lamar 5-22 (McQueen 2-7, Mitchell 1-3, Dean 1-4, Denley 1-4, Taylor 0-4). 3FG%: Nebraska 30.4; Lamar 22.7. FG%: Nebraska 51.0; Lamar 43.4. FT%: Nebraska 94.1; Lamar 58.8. Steals: Nebraska 5 (Shelley 3); Lamar 2 (Dean, Denley 1). Blocked Shots: Nebraska 0; Lamar 0. Turnovers: Nebraska 15; Lamar 10. Technical Fouls: None. Officials: Caldwell, Fortner, Perez. Attendance: 283.

Game Highlights: Natalie Potts scored a gamehigh 22 points on 9-of-10 shooting from the field to power Nebraska to a 75-61 win over Lamar at the St. Pete Showcase on Thanksgiving Day. Jaz Shelley added 17 points on 3-of-6 three-point shooting, while Alexis Markowski pitched in 16 points on 5-of-6 shooting from the floor to help the Huskers. Potts and Shelley combined for the first 12 points of a 21-3 second-quarter surge that turned a 25-14 deficit into a 37-31 halftime lead for the Huskers. The duo joined forced for 10 consecutive points in the fourth quarter as well to seal the victory for Nebraska. Darian White added a solid performance for the Big Red with eight points and game highs of nine rebounds and five assists. As a team, the Huskers connected on 51 percent of their shots, including Potts and Markowski combining to go 12-for-12 from two-point range. Nebraska also hit 16-of-17 free throws while out-rebounding the Cardinals 38-23 on the day. Lamar opened the game by hitting 11-of-13 field goals, before the Huskers held LU to 12-of-40 shooting the rest of the game. Sabria Dean led Lamar with 19 points, while Akasha Davis and T'Aliyah Miner each contributed 11 points.

TCU 88 NEBRASKA 81 ST. PETERSBURG, FLA., NOV. 25, 2023

TCU	Min	FG	FT	RB	PF	Α	ST	TP
Prince*	39	6-12	11-13	11	4	1	0	23
Owens*	40	2-7	2-4	4	3	6	1	6
Conner*	39	5-15	2-2	5	3	3	1	13
Jovanovic ³	* 16	2-5	0-0	0	2	1	1	5
Emma-Nnopu	*37	9-13	2-2	7	5	0	0	26
Roberson	27	6-11	1-2	4	1	0	0	15
Manumaleug	a 1	0-0	0-0	0	0	1	0	0
Turner	1	0-0	0-0	0	0	0	0	0
Team Reb	ound	s		8				
Totals	200	30-63	18-23	39	18	12	3	88
Nebraska	Min	FG	FT	RB	PF	Α	ST	TP
Potts*	19	3-6	0-0	0	3	0	0	6
Markowski*	31	5-16	3-3	14	4	1	1	14
White*	30	5-11	5-7	7	1	2	1	16
Shelley*	35	6-17	5-6	4	3	0	1	17
Krull*	20	1-3	0-2	2	0	2	1	2
Hake	11	0-0	0-0	1	0	1	0	0
Coley	21	3-3	0-0	1	4	0	0	8
Moriarty	12	1-3	0-0	1	0	1	0	2
Petrie	9	2-4	0-0	0	3	0	0	5
Nissley	12	3-6	3-3	1	2	2	0	11
Team Reb	ound	s		7				
Totals	200	29-69	16-21	38	20	9	4	81
		1st	2nd	3rd	4th		Fina	
TCU		23	22	19	24		88	•
Nebraska		16	9	31	25		81	

3FG: TCU 10-32 (Emma-Nnopu 6-10, Roberson 2-6, Jovanovic 1-4, Conner 1-8, Prince 0-1, Owens 0-3). Nebraska 7-25 (Coley 2-2, Nissley 2-5, Petrie 1-2, White 1-2, Markowski 1-6, Moriarty 0-1, Krull 0-2, Potts 0-2, Shelley 0-3). 3FG%: TCU 31.3; Nebraska 28.0. FG%: TCU 47.6; Nebraska 42.0. FT%: TCU 78.3; Nebraska 76.2. Steals: TCU 3 (Conner, Jovanovic, Owens 1); Nebraska 4 (Krull, Markowski, Shelley, White 1). Blocked Shots: TCU 6 (Prince 3); Nebraska 0. Turnovers: TCU 7; Nebraska 7. Technical Fouls: None. Officials: Caldwell, Anderson, Brooks. Attendance: 253.

Game Highlights: Nebraska produced a huge second-half rally to cut a 21-point deficit early in the third quarter down to four points, but unbeaten TCU held on for an 88-81 win in the championship game of the St. Pete Showcase. The Huskers trailed 45-25 at halftime before erupting for 31 points in the third guarter to cut the lead to 64-56 entering the fourth. TCU pushed the margin back to 13 points before Nebraska rallied again, cutting the Horned Frog lead to 80-76 with 37.1 seconds left. However Sedona Prince and Madison Conner sank free throws down the stretch to secure the win for TCU. Prince was named the tournament MVP after producing 23 points, 11 rebounds and three blocks. But it was Agnes Emma-Nnopu that set the tone for the Horned Frogs by scoring 20 of her careerhigh 26 points in the first half. Emma-Nnopu hit all of her career-high six three-pointers in the first 20 minutes to account for the halftime margin. Jaz Shelley led Nebraska with 17 points, while Darian White contributed 16 points and seven rebounds. Alexis Markowski pitched in her second doubledouble of the year with 14 points and 14 rebounds to earn a spot on the all-tournament team. Logan Nissley put four Huskers in double figures with 11 points in just 12 minutes off the bench.

NEBRASKA 77
FLORIDA ATLANTIC 53
LINCOLN, NEB., NOV. 29, 2023

FAU	Min	FG	FT	RB	PF	Α	ST	TP
Rozentale	* 23	3-6	0-0	6	1	1	1	7
Van Der Woude	* 16	2-3	1-2	2	2	0	1	5
Hubbard*	14	3-4	1-2	1	4	1	2	8
Perry*	20	2-7	0-0	3	1	0	1	5
Caverly*	32	2-5	5-6	3	1	1	1	9
Moore	27	2-8	1-2	2	3	2	1	5
Hanna	23	2-2	0-2	7	3	0	0	4
Scott	23	3-9	1-2	2	0	0	0	8
Tylka	11	0-1	0-0	1	0	0	0	0
Zaph	4	0-1	0-0	0	0	0	0	0
Myklebust	7	0-0	2-2	1	1	0	0	2
Team Reb	ounds	5		3				
Totals	200	19-46	11-18	31	16	5	7	53
Nebraska	Min	FG	FT	RB	PF	А	SТ	ΤР
Potts*	23	3-9	6-6	12	3	0	0	12
Markowsk		8-16	1-1	10	2	1	0	18
White*	22	2-7	1-2	2	0	8	1	5
Shelley*	26	3-8	0-0	2	2	2	3	9
Krull*	23	1-4	0-0	1	1	1	1	3
Coley	17	1-4	0-0	3	1	2	0	2
Petrie	14	4-8	1-2	Ő	3	0	1	9
Hake	21	4-8	0-0	3	2	4	0	11
Moriarty	15	2-4	0-0	1	2	2	1	5
Nissley	13	1-3	0-0	2	1	0	0	3
Team Reb			00	3	•	Ũ	Ũ	0
Totals		29-71	9-11	39	17	20	7	77
		4	0	.	4.1		-•	
Elsuista Att		1st	2nd	3rd	4th 14	1	Fina	I
Florida Atl	antic	10 19	19 18	10 17	14 23		53 77	
Nebraska		17	18	17	15		11	

3FG: Florida Atlantic 4-15 (Hubbard 1-2, Rozenthale 1-2, Scott 1-3, Perry 1-4, Tylka 0-1, Zaph 0-1, Caverly 0-2). Nebraska 10-26 (Hake 3-4, Shelley 3-6, Moriarty 1-1, Nissley 1-2, Markowski 1-3, Krull 1-4, Coley 0-1, Potts 0-1, Petrie 0-2, White 0-2). **3FG%:** Florida Atlantic 26.7; Nebraska 38.5. **FG%:** Florida Atlantic 41.3; Nebraska 40.8. **FT%:** Florida Atlantic 61.1; Nebraska 81.8. **Steals:** Florida Atlantic 7 (Hubbard 2); Nebraska 7 (Shelley 3). **Blocked Shots:** Florida Atlantic 3 (Hanna, Rozenthale, Van Der Woude 1); Nebraska 1 (Markowski 1). **Turnovers:** Florida Atlantic 18; Nebraska 9. **Technical Fouls:** None. **Officials:** Dickerson, Br. Enterline, Paris. **Attendance:** 3,897.

Game Highlights: Alexis Markowski and Natalie Potts both notched double-doubles to power Nebraska to a 77-53 victory over Florida Atlantic at Pinnacle Bank Arena. Markowski led all scorers with 18 points, including the first nine Husker points in the fourth guarter, while adding 10 rebounds for her third double-double of the season and 24th of her career. Potts added her first career double-double with 12 points and 12 rebounds in another impressive effort. Callin Hake put three Huskers in double figures with 11 points on 3-of-4 three-point shooting off the bench. She added four assists and three rebounds. Jaz Shelley also knocked down a trio of three-pointers as Nebraska connected on 10 triples on the night. The Huskers dominated the possession game, attempting 71 field goals compared to just 46 for the Owls. NU was plus-nine (18-9) in the turnover department and outscored FAU 17-2 in points off turnovers. The Big Red added 17 offensive rebounds and turned them into 17 points.

NEBRASKA 80 GEORGIA TECH 72 LINCOLN, NEB., DEC. 2, 2023

<u>Ga. Tech</u>	Min	FG	FT	RB	PF	Α	ST	TP
Wone Aranaz	* 20	2-2	0-0	1	4	3	1	4
Blackshear*	33	3-9	0-2	7	2	1	0	6
Morgan*	33	9-14	1-2	5	2	6	1	20
Noguero*	23	3-6	4-4	4	4	1	0	11
Augustinaite	* 32	2-9	0-0	5	1	0	0	6
Dunn	30	9-19	1-1	5	2	0	0	22
Johnson	18	0-3	0-0	6	1	1	0	0
Termis	11	1-1	0-0	0	0	0	0	3
Team Reb	ounds	5		6				
Totals	200	29-63	6-9	39	16	12	2	72
Nebraska	Min	FG	FT	RB	PF	А	ST	тр
Potts*	30	<u>-6-9</u>	<u> </u>	<u>ко</u> 4	<u>- </u>	2	1	13
Markowski*		7-14	1-5	10	0	2	2	15
White*	27	2-7	0-2	3	1	7	0	4
Shelley*	35	2-7 8-16	3-4	1	1	8	0	22
Krull*	25	1-2	0-0	1	3	2	1	3
Hake	18	0-3	2-2	4	0	3	1	2
Coley	9	2-2	0-0	1	3	0	0	5
Moriarty	2	0-0	0-0	0	0	0	0	0
Petrie	7	2-2	0-0	1	0	0	0	5
Nissley	, 13	4-6	0-0	2	2	Õ	Õ	11
Team Reb			00	2	-	0	Ũ	
Totals		32-61	6-13	29	13	23	5	80
		4	2	2	411			
Coordia T	مام	1st	2nd	3rd	4th		Fina	I
Georgia Te Nebraska	ecn	12 16	20 6	22 33	18 25		72 80	
inepraska		16	Ó	33	25		δÛ	

3FG: Georgia Tech 8-26 (Dunn 3-8, Augustinaite 2-9, Termis 1-1, Morgan 1-2, Noguero 1-4, Johnson 0-2). Nebraska 10-26 (Nissley 3-5, Shelley 3-9, Coley 1-1, Petrie 1-1, Krull 1-2, Potts 1-3, White 0-1, Hake 0-2, Markowski 0-2). 3FG%: Georgia Tech 30.8; Nebraska 38.5. FG%: Georgia Tech 46.0; Nebraska 52.5. FT%: Georgia Tech 66.7; Nebraska 46.2. Steals: Georgia Tech 2 (Morgan, Wone Aranaz 1); Nebraska 5 (Markowski 2). Blocked Shots: Georgia Tech 0; Nebraska 1 (Krull 1). Turnovers: Georgia Tech 0; Nebraska 4.5. Technical Fouls: None. Officials: Tieman, Cruse, Resch. Attendance: 4,578.

Game Highlights: Jaz Shelley erupted for game highs of 22 points and eight assists, while Alexis Markowski added her third straight double-double to help the Huskers to a huge second half in an 80-72 win over Georgia Tech. Nebraska led 16-12 after one guarter before going 3-for-19 from the field in the second quarter. Georgia Tech scored seven straight points to close the second period, including a half-court buzzer beater from Kara Dunn, who led the Yellow Jackets with 22 points. Tech took a 32-22 lead to halftime, then guickly pushed the lead to 15 points early in the third. Kendall Coley ignited the Huskers with five points in 25 seconds, and Nebraska went on to hit 13-of-15 shots in the guarter to take a 55-54 lead to the fourth. Ines Noquero hit a three-pointer for Georgia Tech to regain the lead, before Logan Nissley hit back-to-back threes to to give Nebraska the lead for good at 61-57. Natalie Potts, who finished with 13 points, Shelley and Markowski capped a 12-0 run that pushed NU's lead to 67-57, flipping the lead 25 points in 12 minutes. Nissley, who finished with 11 points on 3-of-5 three-point shooting, helped the Huskers go 8-for-12 from long range in the half. NU hit 22-of-29 shots overall after halftime. Jaz Shelley reached 1,000 points as a Husker while climbing into the top five on the NU career three-point list.

NEBRASKA 108 UNC WILMINGTON 35 LINCOLN, NEB., DEC. 5, 2023

Min	FG	FT	RB	PF	Α	ST	TP
* 15	1-2	0-0	1	1	0	0	2
27	1-6	0-2	7	1	1	1	2
30	1-7	1-2	1	1	1	0	3
* 30	4-14	1-2		1	4	1	9
29	2-13	0-0	3	1	0	2	5
26	3-11	3-3	0	2	0	0	9
18	1-3	0-0	3	0	1	0	3
e 15	1-5	0-0	3	1	0	0	2
10	0-0	0-0	2	2	0	0	0
ound	s		2				
200	14-61	5-9	25	10	7	4	35
Min		FT	RB	PF	Α	ST	TP
	5-7	0-0		3	1	1	11
⁻ 19	7-10	3-6	12	1	0	0	18
20	5-9	0-0	4		6		11
25	6-13	2-2	10	1	11	3	19
17	1-3	0-0	1	0	2	1	3
20	7-10	4-6	5	1	4	3	18
21	5-9	0-0	4	1	1	1	11
21	4-8	0-0	5	0	4	0	10
19	1-1	1-2	2	3	1	1	3
17	2-4	0-0		1	2	0	4
ound	S		3				
200	43-74	6-10	57	13	32	12	108
	1st	2nd	3rd	4th	I	Fina	I
	7	5	10	13		35	
	31	31	21	25		108	
	* 15 27 30 * 30 29 26 18 e 15 10 oound 200 Min 21 * 19 20 25 17 20 25 17 20 21 17 20 17 20	* 15 1-2 27 1-6 30 1-7 * 30 4-14 29 2-13 26 3-11 18 1-3 e 15 1-5 10 0-0 ounds 200 14-61 Min FG 21 5-7 20 14-61 Min FG 21 5-7 25 6-13 17 1-3 20 7-10 21 5-9 25 6-13 17 1-3 20 7-10 21 5-9 21 4-8 19 1-1 17 2-4 ounds 200 43-74 Xarra Xara Xara Xarra X Xarra Xarra Xarra Xara X X X X		* 15 1-2 0-0 1 27 1-6 0-2 7 30 1-7 1-2 1 * 30 4-14 1-2 3 29 2-13 0-0 3 26 3-11 3-3 0 18 1-3 0-0 3 e 15 1-5 0-0 3 10 0-0 0-0 2 ounds 2 200 14-61 5-9 25 Min FG FT RB 21 5-7 0-0 8 * 19 7-10 3-6 12 20 5-9 0-0 4 25 6-13 2-2 10 17 1-3 0-0 1 20 7-10 4-6 5 21 5-9 0-0 4 25 6-13 2-2 10 17 1-3 0-0 1 20 7-10 4-6 5 21 5-9 0-0 4 21 4-8 0-0 5 19 1-1 1-2 2 17 2-4 0-0 3 ounds 3 200 43-74 6-10 57 10	* 15 1-2 0-0 1 1 27 1-6 0-2 7 1 30 1-7 1-2 1 1 *30 4-14 1-2 3 1 29 2-13 0-0 3 1 26 3-11 3-3 0 2 18 1-3 0-0 3 1 26 3-11 3-3 0 2 18 1-3 0-0 3 1 26 3-15 0-0 3 1 10 0-0 0-0 2 2 ounds 2 2 10 1 20 14-61 5-9 25 10 Min FG FT RB PF 21 5-7 0-0 8 3 31 7-7 0-0 8 3 419 7-10 3-6 12 1 20 7-10 4-6 5 1 21 5-9 <td< td=""><td>* 15 1-2 0-0 1 1 0 27 1-6 0-2 7 1 1 30 1-7 1-2 1 1 1 *30 4-14 1-2 3 1 4 29 2-13 0-0 3 1 0 26 3-11 3-3 0 2 0 18 1-3 0-0 3 0 1 0 16 5 1-6 3 0 1 0 10 0-0 0-0 2 2 0 0 00 0-0 0 2 2 0 0 00 0-0 0 2 2 0 0 00 0-0 0 2 2 0 0 00 0-0 0 2 2 0 0 00 0-0 0 2 5 10 7 20 7-10 3-6 12 1 0</td><td>* 15 1-2 0-0 1 1 0 0 27 1-6 0-2 7 1 1 1 30 1-7 1-2 1 1 1 0 * 30 4-14 1-2 3 1 4 1 29 2-13 0-0 3 1 0 2 26 3-11 3-3 0 2 0 0 18 1-3 0-0 3 1 0 0 e15 1-5 0-0 3 1 0 0 10 0-0 0-2 2 0 0 10 0-0 0-0 2 2 0 0 10 0-0 0-0 2 2 0 0 11 5 0-0 3 1 0 0 10 0-0 0 2 5 1 4 3 11 5-7 0-0 8 3 1 1 3</td></td<>	* 15 1-2 0-0 1 1 0 27 1-6 0-2 7 1 1 30 1-7 1-2 1 1 1 *30 4-14 1-2 3 1 4 29 2-13 0-0 3 1 0 26 3-11 3-3 0 2 0 18 1-3 0-0 3 0 1 0 16 5 1-6 3 0 1 0 10 0-0 0-0 2 2 0 0 00 0-0 0 2 2 0 0 00 0-0 0 2 2 0 0 00 0-0 0 2 2 0 0 00 0-0 0 2 2 0 0 00 0-0 0 2 5 10 7 20 7-10 3-6 12 1 0	* 15 1-2 0-0 1 1 0 0 27 1-6 0-2 7 1 1 1 30 1-7 1-2 1 1 1 0 * 30 4-14 1-2 3 1 4 1 29 2-13 0-0 3 1 0 2 26 3-11 3-3 0 2 0 0 18 1-3 0-0 3 1 0 0 e15 1-5 0-0 3 1 0 0 10 0-0 0-2 2 0 0 10 0-0 0-0 2 2 0 0 10 0-0 0-0 2 2 0 0 11 5 0-0 3 1 0 0 10 0-0 0 2 5 1 4 3 11 5-7 0-0 8 3 1 1 3

3FG: UNCW 2-18 (King 1-2, Miller 1-5, Silver 0-1, Urmuleviciute 0-1, Henderson 0-2, Ferrito 0-3, Range 0-4). Nebraska 16-35 (Shelley 5-10, Nissley 4-6, Hake 2-6, White 1-1, Markowski 1-2, Potts 1-2, Krull 1-3, Petrie 1-4, Moriarty 0-1). 3FG%: UNCW 11.1; Nebraska 45.7. FG%: UNCW 23.0; Nebraska 58.1. FT%: UNCW 55.6; Nebraska 60.0. Steals: UNCW 4 (Miller 2); Nebraska 12 (Nissley, Shelley 3). Blocked Shots: UNCW 3 (Ackles, Ferrito, Silver 1); Nebraska 8 (Coley, Potts 2). Turnovers: UNCW 18; Nebraska 11. Technical Fouls: None. Officials: McConnell, Suffren, Parker. Attendance: 3,950.

Game Highlights: Jaz Shelley became the first Husker in history to record two career doubledoubles, producing game highs of 19 points and 11 assists to go with 10 rebounds in a 108-35 win over UNC Wilmington at Pinnacle Bank Arena. Shelley nearly notched her triple-double in 13 first-half minutes, posting eight points, eight rebounds and 10 assists in sparking NU to a 62-12 halftime lead. The 62 points tied the most first-half points by the Huskers in school history, while the 12 points allowed tied for the second-fewest by an opponent in the NU record book. In the end, Nebraska's 73-point margin was the largest against an NCAA Division I team in school history. Alexis Markowski added her fourth straight double-double with 18 points and a game-high 12 rebounds in just 19 minutes, while Logan Nissley erupted for 18 points, five rebounds, four assists and three steals off the bench. Natalie Potts, Jessica Petrie and Darian White all contributed 11 points, while Callin Hake rounded out seven Huskers in double figures with 10 points. Nebraska also knocked down the second-most three-pointers in school history with 16, including 10 in the first half. The Big Red dominated in every phase of the game, including a plus-32 rebound margin.

NEBRASKA 80 MICHIGAN STATE 74 EAST LANSING, MICH., DEC. 9, 2023

<u>Nebraska</u>	Min	FG	FT	RB	PF	Α	ST	TP
Potts*	25	4-8	2-3	5	3	1	0	10
Markowski*	28	6-11	1-2	17	2	1	3	13
White*	33	3-9	3-6	6	4	5	0	9
Shelley*	35	2-10	6-6	7	3	9	0	11
Krull*	12	1-2	0-0	1	4	0	0	3
Hake	16	3-6	0-0	0	2	2	0	9
Coley	17	3-3	0-0	3	1	1	1	8
Petrie	12	5-7	0-0	0	0	0	0	11
Nissley	12	1-2	0-0	2	0	0	0	3
Moriarty	10	1-3	0-0	1	1	1	1	3
Team Reb	ound	S		4				
Totals	200	29-61	12-17	46	20	20	5	80
Mich. St.	Min	FG	FT	RB	PF	Α	SТ	ТР
Tate*	23	3-6	0-1	6	<u> </u>	1	3	6
Hagemann		3-7	1-2	0	2	2	0	8
Kimball*	24	2-8	2-2	3	2	2	0	7
Joiner*	39	2-0 5-14	Z-Z 7-8	4	2	2	3	, 18
Ayrault*	24	3-10	3-4	6	2	5	0	9
Ozment	25	4-9	0-0	3	3	1	2	9
Hallock	32	7-12	3-5	3	0	4	4	17
Ross	1	0-1	0-0	0	õ	0	0	0
Meng	1	0-0	0-0	Ő	0	0	0	0
Team Reb			00	5	0	0	0	0
Totals		27-67	16-22		15	16	12	74
			<u> </u>	• •				
		1st	2nd	3rd	4th	I	Fina	I
Nebraska	c	21	22	17	20		80	
Michigan 3	State	19	20	13	22		74	

3FG: Nebraska 10-23 (Hake 3-5, Coley 2-2, Nissley 1-1, Krull 1-2, Moriarty 1-2, Petrie 1-2, Shelley 1-7, Potts 0-1, White 0-1); Michigan State 4-27 (Hagemann 1-2, Ozment 1-3, Kimball 1-7, Joiner 1-8, Tate 0-1, Hallock 0-2, Ayrault 0-4). 3FG%: Nebraska 43.5; Michigan State 14.8. FG%: Nebraska 47.5; Michigan State 40.3. FT%: Nebraska 70.6; Michigan State 72.7. Steals: Nebraska 5 (Markowski 3); Michigan State 12 (Hallock 4). Blocked Shots: Nebraska 3 (Potts 2); Michigan State 5 (Ayrault 2). Turnovers: Nebraska 24; Michigan State 12. Technical Fouls: None. Officials: Gulbeyan, Camy, K. Enterline. Attendance: 3,194.

Game Highlights: Alexis Markowski erupted for 13 points and 15 rebounds in the second half to help power Nebraska to a 17-point fourth-quarter lead on its way to an 80-74 road win at Michigan State in the Big Ten Conference opener for both teams. Markowski, who finished with 13 points, a game-high 17 rebounds and three steals in the game, was strapped with foul trouble in the first half. Freshman Jessica Petrie stepped up in a big way for the Huskers, pumping in 11 first-half points on 5-of-7 shooting. Kendall Coley was also huge in the first half, going 3-for-3 with two three-pointers. Coley beat the first-quarter buzzer with a threepointer, before beating the halftime buzzer with a layup. Those five points helped the Huskers to a 43-39 halftime lead. Jaz Shelley nearly notched a double-double of her own, finishing with 11 points, nine assists and seven rebounds. Natalie Potts put four Huskers in double figures with 10 points and five rebounds. Darian White and Callin Hake both contributed nine points, while all 10 Huskers who played in the game scored at least three points. Nebraska dominated the glass, 46-30, and hit 10of-23 threes compared to just 4-for-27 shooting for the Spartans.

NEBRASKA 76 SOUTHERN 51 LINCOLN, NEB., DEC. 17, 2023

Min	FG	FT	RB	PF	Α	ST	TP
					-		8
							2
							5
					-		8
					-	-	0
					-		6
	4-6				-		10
15	0-2	0-0	1	0	1	0	0
11	0-2	3-4	1	3	2	3	3
18	1-11	2-4	1	1	0	0	4
14	2-5	1-2	3	3	0	1	5
ounds	5		2				
200	18-54	14-21	26	26	8	12	51
Min	FG	FT	RB	PF	А	SТ	ΤР
18	1-2	0-0	9	2	1	0	2
* 23	7-13	5-9	4	0	0	0	21
22	1-6	5-6	5	3	5	1	8
25	5-8	2-2	5	3	5	1	15
19	0-1	1-2	4	1	2	0	1
19	1-3	0-0	2	2	0	0	3
24	1-3	5-6	3	2	3	0	8
12	0-1	2-2	6	5	2	0	2
14	1-2	0-0	0	3	0	0	2
16	5-7	0-0	0	2	0	1	14
8	0-4	0-0	2	1	0	0	0
ounds	5		4				
200	22-50	20-27	44	24	18	3	76
	1et	2nd	3rd	4th		Fina	I
	6	11	18	16		51	•
	18 27 29 28 8 19 13 15 11 18 14 200 Min 18 23 22 25 19 24 12 14 12 14 12 14 12 12 13 15 11 18 14 20 20 20 20 20 20 20 20 20 20	18 3-6 27 1-2 29 2-6 28 3-6 8 0-2 19 2-6 13 4-6 15 0-2 18 1-11 14 2-5 counds 200 18 1-21 23 7-13 22 1-6 25 5-8 19 0-1 19 1-3 24 1-3 12 0-1 19 1-3 24 1-3 12 0-1 19 1-3 24 1-3 12 0-1 14 1-2 16 5-7 8 0-4 counds 0-4	18 $3-6$ $2-3$ 27 $1-2$ $0-0$ 29 $2-6$ $0-0$ 28 $3-6$ 2.4 8 $0-2$ $0-0$ 19 $2-6$ $2-2$ 13 $4-6$ $2-2$ 15 $0-2$ $0-0$ 19 $2-6$ $2-2$ 13 $4-6$ $2-2$ 15 $0-2$ $0-1$ 10 $0-2$ $3-4$ 18 $1-11$ $2-4$ 14 $2-5$ $1-2$ poinds FG FT 18 $1-2$ $0-0$ 23 $7-13$ $5-9$ 22 $1-6$ $5-6$ 25 $5-8$ $2-2$ 19 $0-1$ $1-2$ 19 $1-3$ $0-0$ 24 $1-3$ $5-6$ 12 $0-1$ $2-2$ 14 $1-2$ $0-0$ 16 $5-7$ $0-0$ 8 $0-4$ <t< td=""><td>18 $3-6$ $2-3$ 1 27 $1-2$ $0-0$ 1 29 $2-6$ $0-0$ 3 28 $3-6$ $2-4$ 4 8 $0-2$ $0-0$ 2 19 $2-6$ $2-2$ 4 13 $4-6$ $2-2$ 3 15 $0-2$ $0-0$ 1 11 $0-2$ $3-4$ 1 18 $1-11$ $2-4$ 1 14 $2-5$ $1-2$ 3 pounds 2 2 2 200 $18-54$ $14-21$ 26 Min FG FT RB 18 $1-2$ $0-0$ 9 23 $7-13$ $5-9$ 4 22 $1-6$ $5-6$ 5 25 $5-8$ $2-2$ 5 19 $0-1$ $1-2$ 4 19 $1-3$ $0-0$ 2 24 $1-3$ $5-6$<</td><td>18 $3-6$ $2-3$ 1 2 27 $1-2$ $0-0$ 1 4 29 $2-6$ $0-0$ 3 2 28 $3-6$ $2-4$ 4 3 8 $0-2$ $0-0$ 2 0 19 $2-6$ $2-2$ 4 4 13 $4-6$ $2-2$ 3 4 15 $0-2$ $0-0$ 1 0 11 $0-2$ $3-4$ 1 3 18 $1-11$ $2-4$ 1 1 14 $2-5$ $1-2$ 3 3 pounds 2 2 2 2 200 $18-54$ $14-21$ 26 26 Min FG FT RB PF 18 $1-2$ $0-0$ 9 2 23 $7-13$ $5-9$ 4 0 22 $1-6$ $5-6$ 3 2 24 $1-3$ $5-6$ 3</td><td>18 $3-6$ $2-3$ 1 2 1 27 $1-2$ $0-0$ 1 4 0 29 $2-6$ $0-0$ 3 2 0 28 $3-6$ $2-4$ 4 3 4 8 $0-2$ $0-0$ 2 0 0 19 $2-6$ $2-2$ 4 4 0 13 $4-6$ $2-2$ 3 4 0 15 $0-2$ $0-0$ 1 0 1 11 $0-2$ $3-4$ 1 3 2 18 $1-11$ $2-4$ 1 1 0 14 $2-5$ $1-2$ 3 3 0 pounds 2 2 3 0 0 22 $1-5$ $1-2$ 3 5 5 25 $5-8$ $2-2$ 5 3 5 19 $0-1$ $1-2$ 4 1 2 19 $1-3$</td><td>18 $3-6$ $2-3$ 1 2 1 0 27 $1-2$ $0-0$ 1 4 0 1 29 $2-6$ $0-0$ 3 2 0 1 28 $3-6$ $2-4$ 4 3 4 3 8 $0-2$ $0-0$ 2 0 0 0 19 $2-6$ $2-2$ 4 4 0 2 13 $4-6$ $2-2$ 3 4 0 2 13 $4-6$ $2-2$ 3 4 0 2 13 $4-6$ $2-2$ 3 4 0 2 11 $0-2$ $0-0$ 1 0 0 1 0 14 $2-5$ $1-2$ 3 3 0 1 0 23 $7-13$ $5-9$ 4 0 0 0 0 $21-6$ $5-6$ 5 3 5 1 0</td></t<>	18 $3-6$ $2-3$ 1 27 $1-2$ $0-0$ 1 29 $2-6$ $0-0$ 3 28 $3-6$ $2-4$ 4 8 $0-2$ $0-0$ 2 19 $2-6$ $2-2$ 4 13 $4-6$ $2-2$ 3 15 $0-2$ $0-0$ 1 11 $0-2$ $3-4$ 1 18 $1-11$ $2-4$ 1 14 $2-5$ $1-2$ 3 pounds 2 2 2 200 $18-54$ $14-21$ 26 Min FG FT RB 18 $1-2$ $0-0$ 9 23 $7-13$ $5-9$ 4 22 $1-6$ $5-6$ 5 25 $5-8$ $2-2$ 5 19 $0-1$ $1-2$ 4 19 $1-3$ $0-0$ 2 24 $1-3$ $5-6$ <	18 $3-6$ $2-3$ 1 2 27 $1-2$ $0-0$ 1 4 29 $2-6$ $0-0$ 3 2 28 $3-6$ $2-4$ 4 3 8 $0-2$ $0-0$ 2 0 19 $2-6$ $2-2$ 4 4 13 $4-6$ $2-2$ 3 4 15 $0-2$ $0-0$ 1 0 11 $0-2$ $3-4$ 1 3 18 $1-11$ $2-4$ 1 1 14 $2-5$ $1-2$ 3 3 pounds 2 2 2 2 200 $18-54$ $14-21$ 26 26 Min FG FT RB PF 18 $1-2$ $0-0$ 9 2 23 $7-13$ $5-9$ 4 0 22 $1-6$ $5-6$ 3 2 24 $1-3$ $5-6$ 3	18 $3-6$ $2-3$ 1 2 1 27 $1-2$ $0-0$ 1 4 0 29 $2-6$ $0-0$ 3 2 0 28 $3-6$ $2-4$ 4 3 4 8 $0-2$ $0-0$ 2 0 0 19 $2-6$ $2-2$ 4 4 0 13 $4-6$ $2-2$ 3 4 0 15 $0-2$ $0-0$ 1 0 1 11 $0-2$ $3-4$ 1 3 2 18 $1-11$ $2-4$ 1 1 0 14 $2-5$ $1-2$ 3 3 0 pounds 2 2 3 0 0 22 $1-5$ $1-2$ 3 5 5 25 $5-8$ $2-2$ 5 3 5 19 $0-1$ $1-2$ 4 1 2 19 $1-3$	18 $3-6$ $2-3$ 1 2 1 0 27 $1-2$ $0-0$ 1 4 0 1 29 $2-6$ $0-0$ 3 2 0 1 28 $3-6$ $2-4$ 4 3 4 3 8 $0-2$ $0-0$ 2 0 0 0 19 $2-6$ $2-2$ 4 4 0 2 13 $4-6$ $2-2$ 3 4 0 2 13 $4-6$ $2-2$ 3 4 0 2 13 $4-6$ $2-2$ 3 4 0 2 11 $0-2$ $0-0$ 1 0 0 1 0 14 $2-5$ $1-2$ 3 3 0 1 0 23 $7-13$ $5-9$ 4 0 0 0 0 $21-6$ $5-6$ 5 3 5 1 0

3FG: Southern 1-11 (Fontenot 1-4, Fleming 0-1, Legions 0-1, Morgan 0-1, Obillo 0-2, Reed 0-2). Nebraska 12-27 (Nissley 4-5, Shelley 3-6, Markowski 2-3, Hake 1-2, White 1-2, Coley 1-3, Krull 0-1, Moriarty 0-1, Petrie 0-1). **3FG%:** Southern 9.1; Nebraska 44.4. **FG%:** Southern 33.3; Nebraska 44.0. **FT%:** Southern 66.7; Nebraska 74.1. **Steals:** Southern 12 (Fleming, Obillo 3); Nebraska 3 (Nissley, Shelley, White 1). **Blocked Shots:** Southern 2 (Lidge 2); Nebraska 0. **Turnovers:** Southern 19; Nebraska 23. **Technical Fouls:** None. **Officials:** Gulbeyan, Howell, Seales. **Attendance:** 4,488.

Game Highlights: Alexis Markowski scored a game-high 21 points on her way to becoming the 38th Husker in history to score 1,000 career points, as Nebraska rolled to a 76-51 win over 2023 SWAC Champion Southern at Pinnacle Bank Arena. Markowski scored 11 points in the first quarter, including a pair of threes, to shoot Nebraska to a 19-6 lead after the first 10 minutes. In the second quarter, the Huskers buried seven three-pointers, including three from Jaz Shellev and a pair from Logan Nissley to take a 43-17 halftime lead. Shelley finished with 15 points, five rebounds and five assists, while Nissley put three Huskers in double figures with 14 points on 4-of-5 three-point shooting. Nebraska built a 32-point lead early in the third quarter and finished the day with 12 three-pointers. The Huskers dominated the glass, out-rebounding the Jaguars 44-26, including a game-high nine boards from Natalie Potts. Darian White contributed eight points, five rebounds and five assists, while Callin Hake added eight points, three boards and three assists.

KANSAS 69 NEBRASKA 52 LAWRENCE, KAN., DEC. 20, 2023

Nebraska	Min	FG	FT	RB	PF	Α	SТ	ΤР
Potts*	20	2-3	2-2	4	5	2	1	6
Markowski	* 28	7-19	5-7	11	3	0	0	19
White*	21	2-8	0-0	2	2	0	3	4
Shelley*	36	1-9	2-2	4	3	2	1	5
Krull*	20	2-6	0-0	1	1	1	0	5
Coley	17	1-4	0-0	3	0	1	0	2
Hake	15	1-5	2-4	1	2	2	1	5
Petrie	5	0-1	0-0	0	0	0	0	0
Moriarty	15	0-0	0-0	2	4	1	3	0
Nissley	16	1-4	0-0	3	1	1	0	3
Stewart	7	1-4	0-0	2	0	0	0	3
Team Reb				10				
Totals	200	18-63	11-15	43	21	10	9	52
Kansas	Min	FG	FT	RB	PF	А	sт	ΤР
Jackson*	33	6-11	0-2	9	4	0	2	12
Mayberry*	30	4-8	2-2	2	4	2	0	12
Nichols*	30	3-10	7-7	4	2	3	2	13
Kersgieter	34	3-8	0-0	8	3	2	0	7
Franklin	34	5-9	4-4	0	2	3	0	16
Cobbins	16	1-3	0-0	5	1	0	3	3
Conesa	8	1-2	2-2	2	0	0	0	4
Papadopoulo		0-1	0-0	2	0	0	0	0
Gill	9	1-3	0-0	2	1	0	0	2
Team Reb				2				
Totals	200	24-55	15-17	36	17	10	7	69
		1st	2nd	3rd	4th		Fina	I
Nebraska		9	8	17	18		52	
			0	17	10		52	

3FG: Nebraska 5-24 (Krull 1-2, Nissley 1-3, Stewart 1-3, Hake 1-4, Shelley 1-5, Petrie 0-1, Coley 0-2, Markowski 0-4); Kansas 6-21 (Mayberry 2-4, Franklin 2-6, Cobbins 1-3, Kersgieter 1-4, Gill 0-1, Jackson 0-1, Nichols 0-2). 3FG%: Nebraska 20.8; Kansas 28.6. FG%: Nebraska 28.6; Kansas 43.6. FT%: Nebraska 73.3; Kansas 88.2. Steals: Nebraska 7 (Moriarty, White 3); Kansas 7 (Cobbins 7). Blocked Shots: Nebraska 2 (Markowski 2); Kansas 6 (Gill, Jackson 3). Turnovers: Nebraska 14; Kansas 15. Technical Fouls: None. Officials: Grinter, Hall, Cruse. Attendance: 3,194.

Game Highlights: Alexis Markowski produced her seventh double-double of the season with 19 points and 11 rebounds, but Nebraska struggled offensively in a 69-52 loss at Kansas. Markowski was the only Husker to reach double figures in points on a night when NU hit just 28.6 percent (18-63) of its shots from the field, including just 5-of-24 threepointers. She was the only Husker to hit more than two field goals in the game. Natalie Potts managed six points and four rebounds, while Jaz Shelley, Maddie Krull and Callin Hake each contributed five points. The Huskers trailed 11-9 at the end of the first quarter, before tying the game at 14 on an Annika Stewart three-pointer two minutes into the second period. But KU answered with an 11-0 run to take control, outscoring Nebraska 18-3 the rest of the half to take a 32-17 lead to the locker room. The Huskers were unable to get closer than 10 points the rest of the way. Nebraska lost despite posting a plus-15 rebound margin in the second half alone, while pulling down 19 offensive boards for the game. The Huskers also won the turnover battle 15-14. Zakiyah Franklin led four Jayhawks in double figures with 16 points, while Taiyanna Jackson added 12 points and nine rebounds.

NEBRASKA 87
MARYLAND 81
LINCOLN, NEB., DEC, 31, 2023

Maryland Min FG FT RB PF A ST 1	ГР
Alexander*31 2-5 0-0 2 0 1 0	6
Kubek* 26 4-8 1-2 5 3 1 0 1	10
Sellers* 22 1-7 2-2 4 5 3 0	4
Brown-Turner* 22 4-8 1-3 4 5 2 0	9
McDaniel* 29 3-9 2-4 3 5 5 3	8
Briggs 32 11-17 0-0 4 2 2 1 2	25
	8
Fisher 7 0-2 0-0 0 1 0 1	0
Nelson 10 3-4 4-5 1 3 0 1 1	11
Team Rebounds 5	
Totals 200 32-64 10-16 30 26 18 6 8	31
	ΓP
	17
	20
	8
	13
	5
	16
Nissley 12 2-6 0-0 1 2 0 1	6
	0
	0
	0
Stewart 5 1-1 0-0 1 1 0 0	2
Team Rebounds 6	
Totals 200 27-69 23-26 48 17 22 7 8	37
1st 2nd 3rd 4th Final	
Maryland 20 18 16 27 81	
Nebraska 20 19 24 24 87	

3FG: Maryland 7-23 (Briggs 3-6, Alexander 2-5, Nelson 1-2, Kubek 1-3, Fisher 0-1, McDaniel 0-1, Sellers 0-2, Brown-Turner 0-3). Nebraska 10-32 (Hake 4-7, Shelley 3-9, Nissley 2-5, Krull 1-4, Markowski 0-1, Coley 0-3, Potts 0-3). 3FG%: Maryland 30.4; Nebraska 31.3. FG%: Maryland 50.0; Nebraska 39.1. FT%: Maryland 62.5; Nebraska 88.5. Steals: Maryland 6 (McDaniel 3); Nebraska 7 (Krull, Potts 2). Blocked Shots: Maryland 6 (Sellers 3); Nebraska 3 (Krull, Potts, Stewart 1). Turnovers: Maryland 14; Nebraska 16. Technical Fouls: None. Officials: McConnell, Krommenhoek, Camy. Attendance: 8,795.

Game Highlights: Alexis Markowski, Natalie Potts and Jaz Shelley all produced double-doubles to power Nebraska to its first-ever home win over Maryland with an 87-81 run past the Terrapins on New Year's Eve at Pinnacle Bank Arena. Playing in front of nearly 8,800 fans, Markowski notched her eighth double-double of the season by producing 20 points and 10 rebounds. Markowski was consistent from start to finish, registering 10 points in each half to secure her fourth 20-point performance of the year. Potts recorded her second career double-double with 17 points and 13 rebounds. She dominated the second half with 13 points, 12 rebounds, two steals and a block in the final 20 minutes. She also went 4-for-4 at the free throw line in the final 45 seconds to help seal the victory. Shelley added her second double-double of the season with 13 points and a game-high 11 assists. Callin Hake also provided a huge game off the bench with 16 points on 4-of-7 three-point shooting, while Darian White pitched in eight points with clutch free throw shooting down the stretch. Lavender Briggs pumped in a game-high 25 points for Maryland.

NEBRASKA 69 WISCONSIN 57 **MADISON, WIS., JAN. 4, 2024**

<u>Nebraska Min</u>	FG	FT	RB	PF	Α	ST	TP
Potts* 24	7-10	2-3	5	3	1	3	16
Markowski* 32	4-10	3-6	11	4	0	1	13
White* 28	2-5	2-5	4	0	0	1	6
Shelley* 37	1-3	2-2	4	2	6	2	5
Krull* 16	1-4	0-0	2	1	3	0	3
Hake 19	3-8	1-2	4	1	2	0	8
Petrie 6	2-3	0-0	1	0	0	0	4
Coley 13	2-5	0-0	1	0	1	0	6
Nissley 11	1-3	0-0	0	2	1	0	3
Stewart 5	1-4	0-0	0	0	0	0	2
Moriarty 9	1-2	0-0	1	0	1	0	3
Team Rebounds			3				
Totals 200	25-57	10-18	36	13	15	7	69
Wisconsin Min	FG	FT	RB	PF	А	SТ	ΤР
Williams* 34	6-14	4-4	<u>к</u> 9	<u> </u>	1	0	<u>16</u>
Schramek* 32	4-11	2-2	3	4	3	0	12
Porter* 35	5-11	0-0	9	3	7	0	10
Copeland* 34	1-10	0-2	4	2	1	3	3
Jimenez* 11	0-1	0-2	4	1	0	0	0
Douglass 9	1-4	0-0	3	0	1	0	3
Leuzinger 35	5-8	0-0	3	2	2	1	13
Grady 10	0-2	0-0	Ő	0	0	0	0
Team Rebounds		00	3	0	0	0	0
	22-61	6-8	38	16	15	4	57
	_						
	1st	2nd	3rd	4th		Fina	
Nebraska Wisconsin	20 15	18 12	11 20	20 10		69 57	

3FG: Nebraska 9-27 (Coley 2-3, Markowski 2-5, Hake 1-2, Moriarty 1-2, Nissley 1-3, Shelley 1-3, Krull 1-4, Petrie 0-1, Stewart 0-1, White 0-1, Potts 0-2); Wisconsin 7-33 (Leuzinger 3-6, Schramek 2-8, Douglass 1-3, Copeland 1-7, Grady 0-2, Williams 0-2, Porter 0-5). 3FG%: Nebraska 33.3; Wisconsin 21.2. FG%: Nebraska 43.9; Wisconsin 36.1. FT%: Nebraska 55.6; Wisconsin 75.0. Steals: Nebraska 7 (Potts 3); Wisconsin 4 (Copeland 3). Blocked Shots: Nebraska 0; Wisconsin 4 (Williams 3). Turnovers: Nebraska 11; Wisconsin 14. Technical Fouls: None. Officials: Resch, Seales, Goode. Attendance: 2.852.

Game Highlights: Natalie Potts scored all of her game-high 16 points in the second half to help Nebraska work its way to a 69-57 win at Wisconsin to improve to 3-0 in the Big Ten. Alexis Markowski added her ninth double-double of the year and 30th of her career with 13 points and a game-high 11 rebounds to help the Huskers build a 38-27 halftime lead at the Kohl Center. However, Wisconsin rallied to cut the deficit to 49-47 heading to the fourth quarter. Potts, who scored NU's first eight points of the second half, answered with eight more points in the final period, including two free throws to close the scoring and seal the win with 20 seconds left. She added five rebounds and a game-high three steals in an outstanding all-around effort. Callin Hake continued her strong play for Nebraska with eight points, while Darian White and Kendall Coley each contributed six points. Jaz Shelley struggled to get going offensively but still affected the game in big ways with five points, four rebounds, six assists and two steals, as all 11 Huskers found the scoring column on the night. Serah Williams led Wisconsin with 16 points and nine rebounds, while Natalie Leuzinger added 13 points and a trio of threepointers off the bench for the Badgers.

14/14 INDIANA 91 **NEBRASKA 69** LINCOLN, NEB., JAN. 7, 2024

Indiana	Min	FG	FT	RB	PF	Α	ST	TP
Holmes*	27	10-14	2-4	6	2	1	2	22
Garzon*	27	1-6	0-0	2	2	4	0	3
Scalia*	33	5-10	4-6	6	2	7	2	19
Moore-McNei	* 34	6-7	2-2	3	1	3	1	16
Parrish*	28	7-11	0-0	6	2	1	1	20
Meister	13	2-2	1-2	0	2	1	1	5
Bargesser	21	1-3	0-0	4	3	4	0	2
LaMendol	a 9	1-2	0-0	0	0	1	0	2
Beaumont	t 5	1-1	0-0	0	1	0	0	2
Sandvik	3	0-0	0-0	1	0	0	0	0
Team Reb	ound	s		2				
Totals	200	34-56	9-14	30	15	22	7	91
Nebraska	Min	FG	FT	RB	PF	А	ST	ΤР
Potts*	<u>11111</u> 31	4-10	 1-2	<u>ко</u> 4	2	<u> </u>	<u> </u>	9
Markowski		4-10 9-14	0-0	4	2 4	4	0	9 21
White*	23	9-14 1-4	0-0	0 1	4	5	0	2 I 3
Shelley*	23 30	1-4	0-0 4-4	3	2	5 4	0	3 6
Krull*	30 12	1-7	4-4 0-0	3 1	2	4	1	o 2
Hake	26	2-6	0-0	0	1	3	0	2 4
Coley	20 9	2-0 1-1	0-0	1	1	3 1	0	4
Nissley	9 24	5-9	0-0	0	1	0	1	2 13
Petrie	24 11	5-9 1-5	0-0 1-2	3	1	1	0	3
Moriarty	5	0-0	0-0	3 1	0	1	0	3 0
,	5	0-0 2-3	0-0	1	1	0	0	6
Stewart Team Reb			0-0	8	1	0	0	0
Totals		s 27-61	6-8	。 29	15	19	3	69
lotais	200	27-01	0-0	29	15	19	3	09
		1st	2nd	3rd	4th	I	Fina	
Indiana		20	22	27	22		91	
Nebraska		15	14	20	20		69	

3FG: Indiana 14-23 (Parrish 6-7, Scalia 5-10, Moore-McNeil 2-2, Garzon 1-4). Nebraska 9-22 (Markowski 3-3, Nissley 3-6, Stewart 2-3, White 1-1, Hake 0-1, Petrie 0-1, Potts 0-3, Shelley 0-4). 3FG%: Indiana 60.9; Nebraska 40.9. FG%: Indiana 60.7; Nebraska 44.3. FT%: Indiana 64.3; Nebraska 75.0. Steals: Indiana 7 (Holmes, Scalia 2); Nebraska 3 (Krull, Nissley, Potts 1). Blocked Shots: Indiana 2 (Holmes, Parrish 1); Nebraska 2 (Potts, Shelley 1). Turnovers: Indiana 14; Nebraska 19. Technical Fouls: None. Officials: Knight, Br. Enterline, Reynolds. Attendance: 9,059.

Game Highlights: Alexis Markowski scored a teamhigh 21 points but No. 14 Indiana shot lights out for a 91-69 win on Alumni Day in Lincoln. More than 9,000 Husker fans on hand to see the pregame jersey retirement of NU All-American Jordan Hooper watched Indiana hit 34-of-56 shots (.607) from the floor, including 14-of-23 threes (.609). Prior to the game, no Husker opponent had hit 33 percent of their shots from long range against the Big Red. Sydney Parrish did the most damage early, connecting on 6-of-7 threes, including her first five from beyond the arc in the first half. Parrish finished with 21 points, while Sara Scalia added 19 points on 5-of-10 three-point shooting. Mackenzie Holmes led IU with a game-high 22 points. Markowski kept the Huskers within striking distance early with 11 firstquarter points, as NU trailed 20-15 at the end of one period. Indiana pushed its lead to 42-29 at the half, before extending the margin to 17 early in the third. Nebraska rallied behind the three-point shooting of Logan Nissley, who finished with 13 points, and Annika Stewart to cut the margin to 55-48 late in the third. But Indiana closed the quarter on a 14-1 surge to take a 20-point lead to the fourth.

NEBRASKA 56 ILLINOIS 48 LINCOLN, NEB., JAN. 11, 2024

Illinois	Min	FG	FT	RB	PF	Α	ST	TP
Bostic*	35	3-6	2-2	7	2	1	0	8
Hobby*	9	1-1	0-0	2	1	0	0	2
Bryant*	37	3-15	0-0	3	4	2	1	9
Cook*	34	3-10	2-2	0	3	3	4	8
McKenzie		0-3	1-4	4	0	2	0	1
Shoup-Hil	34	5-8	0-0	6	4	1	0	14
Peebles	25	2-5	0-0	2	3	3	2	6
Bollin	2	0-1	0-0	1	0	0	0	0
Dolan	9	0-0	0-0	1	0	1	0	0
Team Reb				3				
Totals	200	17-49	5-8	29	17	13	7	48
		50					ст	-
Nebraska		FG	<u>FT</u>	<u>RB</u>	<u>PF</u>	<u>A</u>	<u>ST</u>	TP
Potts*	28	3-10	2-2 0-0	3	4 1	0 1	3 1	8 14
Markowski		7-17		15	1	1		
White*	30 37	3-8 4-7	0-0 5-6	4 5	0	6	0 5	6 17
Shelley* Krull*			5-6 2-2	э 4	1	o 2	5 0	
	25 5	2-7 0-1		4	2	2	0	7 0
Petrie Hake	5 10	0-1	0-0 1-2	1	2		0	1
	10	0-2 0-2	1-2 0-0	2	0	2 0	0	0
Coley Nissley	14	0-2 1-4	0-0 0-0	2 5	1	0	0	3
Stewart	3	0-1	0-0 0-0	5 1	1	0	0	о 0
Moriarty	3 3	0-1	0-0 0-0	0	0	0	0	0
Team Reb			0-0	4	0	0	0	0
Totals		5 20-59	10 12		11	12	9	56
Totals	200	20-37	10-12	45		12	7	50
		1st	2nd	3rd	4th	I	Fina	I
Illinois		13	16	10	9		48	
Nebraska		18	12	19	7		56	

3FG: Illinois 9-25 (Shoup-Hill 4-7, Bryant 3-10, Peebles 2-4, Bollin 0-1, Cook 0-3). Nebraska 6-18 (Shelley 4-7, Krull 1-1, Nissley 1-3, Coley 0-1, Hake 0-1, Stewart 0-1, Markowski 0-2, Potts 0-2). 3FG%: Illinois 36.0; Nebraska 33.3. FG%: Illinois 34.7; Nebraska 33.9. FT%: Illinois 62.5; Nebraska 83.3. Steals: Illinois 7 (Cook 4); Nebraska 9 (Shelley 5). Blocked Shots: Illinois 3 (Shoup-Hill 3); Nebraska 1 (Petrie 1). Turnovers: Illinois 17; Nebraska 16. Technical Fouls: None. Officials: Thompson, Enlund, Berger. Attendance: 4,040.

Game Highlights: Jaz Shelley scored a game-high 17 points on 4-of-7 three-point shooting, while Alexis Markowski added her 10th double-double of the season to help power Nebraska to a 56-48 win over Illinois at Pinnacle Bank Arena. In a game dominated by the defenses, Nebraska built an 18-4 lead in the game's first 7:30, only to see Illinois hit three straight three-pointers to close the first guarter and cut NU's margin to 18-13. Illinois stayed hot from long range in the second quarter, cutting the margin to 30-29 at the half. The Huskers missed 14-of-15 shots to end the first half, but never relinguished the lead thanks to tremendous defense and outstanding rebounding. Nebraska rebuilt the margin to 12 points late in the third guarter after a Shelley three-pointer with 45 seconds left. However, the Huskers went 10 minutes without a field goal before Markowski got a layup off an assist from Shelley with 45 seconds left in the game. That basket and five free throws in the final 2:33 of the game were enough to hold off the Illini, as NU's defense allowed just a Makira Cook jumper in the game's final 5:45. Markowski finished with 14 points and 15 rebounds, while Natalie Potts added eight points. Brynn Shoup-Hill led Illinois with 14 points on 4-of-7 three-point shooting.

MINNESOTA 62 NEBRASKA 58 MINNEAPOLIS, MINN., JAN. 14, 2024 Nebraska Min EG ET RB PE A ST TP

<u>Nebraska</u>	Win	FG	<u> </u>	<u>RB</u>	<u>PF</u>	<u>A</u>	<u>ST</u>	<u></u>
Potts*	27	5-9	0-0	6	3	0	1	10
Markowski ³	* 32	6-18	4-4	14	2	1	1	17
White*	18	2-4	1-3	2	2	0	0	5
Shelley*	39	4-13	0-0	5	1	8	2	12
Krull*	28	0-1	0-0	3	2	4	1	0
Stewart	4	0-0	0-0	0	2	0	1	0
Coley	13	1-3	0-0	1	2	0	0	3
Hake	11	3-9	0-0	2	1	2	1	8
Nissley	12	1-4	0-0	0	2	0	0	3
Petrie	4	0-1	0-0	1	0	0	0	0
Moriarty	12	0-2	0-0	1	1	1	1	0
Team Reb				7				
Totals	200	22-64	5-7	42	18	16	8	58
<u>Minnesota</u>	Min	FG	FT	RB	PF	Α	ST	TP
Heyer*	37	7-13	0-0	7	0	0	0	16
Heyer* Hart*	21	4-7	0-0	7 1	3	1	0 0	16 8
	21 22	4-7 5-9	0-0 0-0	1 4	3 2	1 5	0 0	8 11
Hart* Battle* Braun*	21 22 40	4-7 5-9 2-17	0-0 0-0 4-4	1 4 5	3 2 1	1 5 3	0 0 4	8 11 9
Hart* Battle* Braun* Grocholski*	21 22 40 34	4-7 5-9 2-17 0-3	0-0 0-0 4-4 0-0	1 4 5 2	3 2 1 1	1 5 3 3	0 0 4 0	8 11 9 0
Hart* Battle* Braun* Grocholski* Sanders	21 22 40 34 18	4-7 5-9 2-17 0-3 4-8	0-0 0-0 4-4 0-0 3-4	1 4 5 2 4	3 2 1 1 0	1 5 3 3 2	0 0 4 0 1	8 11 9 0 11
Hart* Battle* Braun* Grocholski* Sanders Holloway	21 22 40 34 18 7	4-7 5-9 2-17 0-3 4-8 0-0	0-0 0-0 4-4 0-0 3-4 0-0	1 4 5 2 4 4	3 2 1 1 0 1	1 5 3 2 1	0 0 4 0 1 0	8 11 9 0 11 0
Hart* Battle* Braun* Grocholski* Sanders Holloway Czinano	21 22 40 34 18 7 9	4-7 5-9 2-17 0-3 4-8 0-0 1-1	0-0 0-0 4-4 0-0 3-4 0-0 2-2	1 4 5 2 4 4 2	3 2 1 1 0 1 0	1 5 3 3 2 1 0	0 0 4 0 1 0 0	8 11 9 0 11 0 5
Hart* Battle* Braun* Grocholski* Sanders Holloway Czinano Johnson	21 22 40 34 18 7 9 12	4-7 5-9 2-17 0-3 4-8 0-0 1-1 1-1	0-0 0-0 4-4 0-0 3-4 0-0	1 4 5 2 4 4 2 1	3 2 1 1 0 1	1 5 3 2 1	0 0 4 0 1 0	8 11 9 0 11 0
Hart* Battle* Braun* Grocholski* Sanders Holloway Czinano Johnson Team Rebo	21 22 40 34 18 7 9 12 cound	4-7 5-9 2-17 0-3 4-8 0-0 1-1 1-1 s	0-0 0-0 4-4 0-0 3-4 0-0 2-2 0-0	1 4 5 2 4 4 2 1 6	3 2 1 1 0 1 0 2	1 5 3 2 1 0	0 0 4 0 1 0 0 0	8 11 9 0 11 0 5 2
Hart* Battle* Braun* Grocholski* Sanders Holloway Czinano Johnson	21 22 40 34 18 7 9 12 cound	4-7 5-9 2-17 0-3 4-8 0-0 1-1 1-1	0-0 0-0 4-4 0-0 3-4 0-0 2-2 0-0	1 4 5 2 4 4 2 1	3 2 1 1 0 1 0	1 5 3 3 2 1 0	0 0 4 0 1 0 0	8 11 9 0 11 0 5
Hart* Battle* Braun* Grocholski* Sanders Holloway Czinano Johnson Team Rebo	21 22 40 34 18 7 9 12 cound	4-7 5-9 2-17 0-3 4-8 0-0 1-1 1-1 s 24-59	0-0 0-0 4-4 0-0 3-4 0-0 2-2 0-0 9-10	1 4 5 2 4 4 2 1 6 36	3 2 1 1 0 1 0 2 10	1 5 3 2 1 0 0 15	0 0 4 0 1 0 0 0 5	8 11 9 0 11 0 5 2 62
Hart* Battle* Braun* Grocholski* Sanders Holloway Czinano Johnson Team Rebo Totals	21 22 40 34 18 7 9 12 cound	4-7 5-9 2-17 0-3 4-8 0-0 1-1 1-1 s 24-59 24-59 1st	0-0 0-0 4-4 0-0 3-4 0-0 2-2 0-0 9-10 2nd	1 4 5 2 4 4 2 1 6 36 3rd	3 2 1 1 0 1 0 2 10 4th	1 5 3 2 1 0 0 15	0 4 0 1 0 0 5	8 11 9 0 11 0 5 2 62
Hart* Battle* Braun* Grocholski* Sanders Holloway Czinano Johnson Team Rebo	21 22 40 34 18 7 9 12 500 200	4-7 5-9 2-17 0-3 4-8 0-0 1-1 1-1 s 24-59	0-0 0-0 4-4 0-0 3-4 0-0 2-2 0-0 9-10	1 4 5 2 4 4 2 1 6 36	3 2 1 1 0 1 0 2 10	1 5 3 2 1 0 0 15	0 0 4 0 1 0 0 0 5	8 11 9 0 11 0 5 2 62

3FG: Nebraska 9-30 (Shelley 4-12, Hake 2-4, Coley 1-2, Nissley 1-3, Markowski 1-5, Krull 0-1, Moriarty 0-1, Potts 0-1, White 0-1); Minnesota 5-17 (Heyer 2-6, Battle 1-1, Czinano 1-1, Braun 1-6, Grocholski 0-3). **3FG%:** Nebraska 30.0; Minnesota 29.4. **FG%:** Nebraska 34.4; Minnesota 40.7. **FT%:** Nebraska 71.4; Minnesota 90.0. **Steals:** Nebraska 8 (Shelley 2); Minnesota 5 (Braun 4). **Blocked Shots:** Nebraska 1 (Potts 1); Minnesota 2 (Braun, Heyer 1). **Turnovers:** Nebraska 14; Minnesota 13. **Technical Fouls:** None. **Officials:** Dickerson, Krommenhoek, Cruse. **Attendance:** 5,958.

Game Highlights: Nebraska erupted on a 17-0 third-quarter run to take a four-point lead after trailing by 13 at the half, but the Huskers could not complete the comeback with a victory in a 62-58 loss at Minnesota. NU trailed 32-19 at the half before outscoring the Gophers 19-2 to open the third quarter to take a 38-34 lead with 4:45 left. Minnesota responded with a 12-0 run to close the quarter, including five points in the final five seconds, to take a 46-38 lead to the fourth. Minnesota stretched the margin to 10 points at 57-47 with just over three minutes left before Nebraska made a final push. Callin Hake scored all eight of her points in the game and Jaz Shelley added a three-pointer for an 11-2 surge that cut Minnesota's lead to 59-58 with 50 seconds left. Amaya Battle sealed the Gopher win with a dagger three with eight seconds left. Alexis Markowski led NU with 17 points and 14 rebounds for her 11th double-double of the season, while Shelley added 12 points and eight assists. Natalie Potts put three Huskers in double figures with 10 points and six rebounds. Mallory Heyer led Minnesota with 16 points and seven rebounds, while Battle and Janay Sanders each scored 11 for the Gophers.

NEBRASKA 62 MICHIGAN 43 LINCOLN, NEB., JAN. 17, 2024

Michigan	Min	FG	FT	RB	PF	А	SТ	ΤР
Evans*	24	3-4	0-0	3	3	2	3	7
C. Williams ³	* 21	1-3	0-0	6	4	1	0	2
Hansen*	29	4-8	2-3	1	0	0	0	12
Phelia*	33	1-8	6-6	3	3	0	1	8
Hobbs*	30	3-9	1-2	4	2	1	1	8
Woodson	9	0-2	0-0	1	1	0	0	0
T. Williams	12	1-2	0-2	2	1	1	0	2
Crockett	1	0-1	0-0	0	0	0	0	0
Stuck	14	1-4	0-0	1	3	0	0	2
Kampschroede	r 23	1-4	0-0	2	0	1	1	2
Brown	1	0-0	0-0	1	1	0	0	0
Sollom	3	0-1	0-0	1	0	0	0	0
Team Rebo	ound	s		3				
Totals	200	15-46	9-13	28	18	6	6	43
Nebraska	Min	FG	FT	RB	PF	А	ѕт	TP
Potts*	26	4-6	5-5	10	2	1	0	13
Markowski ³	* 29	5-14	0-1	7	4	1	2	10
White*	29	6-14	0-0	5	0	1	1	13
Shelley*	35	1-5	5-6	7	2	6	0	8
Krull*	18	1-4	0-0	1	1	1	1	2
Hake	16	1-3	0-0	2	2	3	2	2
Moriarty	18	4-7	2-3	1	1	1	2	11
Petrie	11	1-3	0-1	3	1	0	0	2
Coley	8	0-0	1-2	3	2	1	0	1
Nissley	4	0-1	0-0	1	0	0	0	0
Stewart	6	0-2	0-0	1	1	0	0	0
Team Rebo	ound	s		5				
Totals	200	23-59	13-18	46	16	15	8	62
		1st	2nd	2	4th		Fina	

	1st	2nd	3rd	4th	Final
Michigan	8	11	12	12	43
Nebraska	17	11	18	16	62

3FG: Michigan 4-15 (Hansen 2-5, Evans 1-2, Hobbs 1-5, Phelia 0-1, Kampschroeder 0-2). Nebraska 3-17 (Moriarty 1-3, Shelley 1-4, White 1-4, Hake 0-1, Krull 0-1, Nissley 0-1, Petrie 0-1, Potts 0-1, Stewart 0-1). 3FG%: Michigan 26.7; Nebraska 17.6. FG%: Michigan 32.6; Nebraska 39.0. FT%: Michigan 69.2; Nebraska 72.2. Steals: Michigan 6 (Evans 3); Nebraska 8 (Markowski, Moriarty 2). Blocked Shots: Michigan 1 (Stuck 1); Nebraska 0. Turnovers: Michigan 18; Nebraska 15. Technical Fouls: Markowski. Officials: Grinter, Hall, Steratore. Attendance: 4,398.

Game Highlights: Natalie Potts produced her third double-double of the season with game highs of 13 points and 10 rebounds to lead four Huskers in double figures, as Nebraska worked its way to a 62-43 win over Michigan. Potts hit 4-of-6 shots from the field and all five of her free throw attempts, while helping Nebraska dominate the boards, 46-28, against the Wolverines. Darian White matched Potts with 13 points, helping Nebraska lead from start to finish for the second straight home game against a 2023 NCAA Tournament team. Kendall Moriarty matched her career high with 11 points off the bench, while Alexis Markowski contributed 10 points and seven rebounds. Jaz Shelley also played a solid all-around game with eight points, seven rebounds and six assists while playing stellar defense in holding Michigan star Laila Phelia to just one field goal on the night. The Huskers jumped to a 12-3 lead in the first five minutes and maintained their nine-point lead at the half (28-19) before extending the margin to 20 points late in the fourth quarter.

PENN STATE 82 NEBRASKA 73

UNIVERSITY PARK, PA., JAN. 21, 2024

Nebraska N	∕lin	FG	FT	RB	PF	А	SТ	ΤР
Potts*	20	1-5	0-0	1	3	0	0	3
Markowski* 3	31	5-13	5-6	19	1	1	0	16
White*	24	5-11	1-2	2	4	3	0	12
Shelley*	36	4-12	2-3	5	5	3	6	12
Krull*	11	0-3	0-0	1	2	1	1	0
Hake 2	25	1-7	3-4	3	2	3	1	6
Moriarty	17	3-4	1-3	1	1	1	0	7
Petrie	17	3-6	0-0	1	0	0	0	7
Nissley	7	0-2	0-0	2	1	0	0	0
Coley	7	1-2	0-0	3	1	0	0	3
Stewart	5	2-3	2-2	1	2	0	0	7
Team Rebou	unds	;		5				
Totals 2	200	25-68	14-20	44	22	12	8	73
Dawn Ct. A	1:	FG	FT	пр	PF	•	ST	тр
	<u>/lin</u> 18	<u></u>	<u>F1</u>	<u>RB</u> 5	4	<u>A</u>	<u> </u>	<u>TP</u> 7
5		3-6 8-13	1-1 2-4		4 2	1	1	20
	27 31	2-13	2-4 1-2	6 3	2	1	0	20 5
	31 30	2-5 4-7		3 4	2 4	2	2	э 17
	30 31	4-7 5-9	6-6 3-5	4	4 3	2 5	2 4	17
	31 19	5-9 3-9	3-5 0-0	4 5	3 2	5 4	4	7
	20	3-9 2-4	0-0	5 2	2	4	0	5
	20 17	2-4 2-6	0-0 4-4	2	з З	2	2	5 8
		2-0	4-4	/	3		~	0
	2	03	0.0	Ο	0	Δ	0	Δ
Oden	3 1	0-3	0-0	0	0	0	0	0
Murray	1	0-0	0-0	0	0	0	0	0
Murray Hall	1 3	0-0 0-0		0	-	-	-	
Murray Hall Team Rebou	1 3 unds	0-0 0-0	0-0 0-0	0 0 1	0 0	0	0	0 0
Murray Hall Team Rebou	1 3 unds	0-0 0-0	0-0 0-0	0 0 1	0	0	0	0 0
Murray Hall Team Rebou	1 3 unds	0-0 0-0	0-0 0-0	0 0 1	0 0	0 0 17	0	0 0 82
Murray Hall Team Rebou	1 3 unds	0-0 0-0 29-62	0-0 0-0 17-22	0 0 1 37	0 0 23	0 0 17	0 0 10	0 0 82

3FG: Nebraska 9-29 (Shelley 2-8, Coley 1-1, Potts 1-2, Stewart 1-2, White 1-2, Petrie 1-3, Markowski 1-3, Hake 1-4, Krull 0-1, Moriarty 0-1, Nissley 0-2); Penn State 7-25 (Ciezki 3-6, Owusu 2-5, Campbell 1-3, Marisa 1-4, Brigham 0-1, Kapinus 0-1, Valladay 0-1, Oden 0-2, Pinto 0-2). **3FG%:** Nebraska 31.0; Penn State 28.0. **FG%:** Nebraska 36.8; Penn State 46.8. **FT%:** Nebraska 70.0; Penn State 77.3. **Steals:** Nebraska 8 (Shelley 6); Penn State 10 (Kapinus 4). **Blocked Shots:** Nebraska 1 (Coley 1); Penn State 3 (Kapinus 2). **Turnovers:** Nebraska 18; Penn State 14. **Technical Fouls:** None. **Officials:** McConnell, Garland, Hobbs. **Attendance:** 2,608.

Game Highlights: Nebraska cut a 21-point fourthquarter deficit to five points with 2:26 left, but the Huskers were unable to complete the comeback in an 82-73 loss at Penn State. Alexis Markowski produced her 12th double-double of the season and 33rd of her career with 16 points and a careerhigh 19 rebounds. She scored the game's first seven points to shoot the Huskers to a 7-0 lead, but the two teams ended the first quarter tied at 12. Penn State took control in the second guarter, building a 36-26 lead after a buzzer-beater from Shay Ciezki to end the period. Ciezki scored 10 of her 17 points in the opening half. Ashley Owusu, who made her first start in her third game in the PSU lineup, led all scorers with 20 points. She helped build the Lady Lion lead to 62-43 at the end of the third guarter, before Ali Brigham scored the first two points of the fourth to push the margin to 21. Jaz Shelley, Darian White and Kendall Moriarty then ignited the NU rally, combining for 25 points in the fourth guarter. But Penn State made the plays down the stretch to secure the win.

5/5 IOWA 92 NEBRASKA 73 IOWA CITY, IOWA, JAN. 27, 2024

<u>Nebraska</u>	Min	FG	FT	RB	PF	Α	ST	TP
Potts*	15	2-6	0-0	2	1	0	0	5
Markowski	* 32	5-11	5-6	11	3	0	0	15
White*	14	1-2	5-8	4	1	3	0	7
Shelley*	38	7-17	0-0	4	2	5	2	19
Krull*	14	0-3	0-0	2	0	1	2	0
Coley	18	1-2	0-0	2	0	0	0	2
Hake	24	3-6	3-5	4	3	1	1	11
Stewart	4	0-1	0-0	0	1	0	0	0
Nissley	19	2-4	1-2	3	3	4	0	7
Moriarty	11	1-4	2-2	2	2	1	0	4
Petrie	11	1-3	1-2	2	2	0	0	3
Team Reb	ound	S		4				
Totals	200	23-59	17-25	40	18	15	5	73
lowa	Min	FG	FT	RB	PF	А	sт	ΤР
Stuelke*	24	2-4	2-2	4	4	0	3	7
Davis*	27	1-2	0-0	3	1	6	1	2
Martin*	32	6-11	4-6	5	2	4	1	16
Clark*	35	12-22	6-7	10	3	6	2	38
Marshall*	28	2-6	0-0	0	1	1	2	4
Affolter	20	4-6	3-3	4	1	1	1	12
Feuerbach	12	0-1	0-0	2	3	1	1	0
O'Grady	8	1-3	1-2	0	2	0	0	3
McCabe	5	2-3	0-0	1	2	0	0	6
Goodman	7	1-1	0-0	1	0	1	1	2
Ediger	2	0-0	2-2	1	0	0	0	2
Team Reb	ound	S		0				
Totals	200	31-59	18-22	31	19	20	12	92
		1st	2nd	3rd	4th		Fina	I
Nebraska		11	20	18	24	-	73	-
lowa		14	22	27	29		92	
2EC. Not		10.00			- 44			<u></u>

3FG: Nebraska 10-29 (Shelley 5-11, Hake 2-3, Nissley 2-4, Potts 1-5, Krull 0-1, Markowski 0-1, Moriarty 0-1, Stewart 0-1, Petrie 0-2); Iowa 12-29 (Clark 8-15, McCabe 2-3, Stuelke 1-1, Affolter 1-2, Feuerbach 0-1, Martin 0-3, Marshall 0-4). **3FG%:** Nebraska 34.5; Iowa 41.4. **FG%:** Nebraska 39.0; Iowa 52.5. **FT%:** Nebraska 68.0; Iowa 81.8. **Steals:** Nebraska 5 (Shelley, Krull 2); Iowa 12 (Stuelke 3). **Blocked Shots:** Nebraska 0; Iowa 2 (Affolter, O'Grady 1). **Turnovers:** Nebraska 20; Iowa 11. **Technical Fouls:** None. **Officials:** Hall, Gulbeyan, Tiemann. **Attendance:** 14,998.

Game Highlights: Jaz Shelley had 19 points and Alexis Markowski added her 13th double-double of the season with 15 points and 11 rebounds, but it was not enough to overcome 38 points from Iowa's Caitlin Clark in a 92-73 loss at Carver-Hawkeye Arena. The Huskers fell behind 9-0 early but rallied to trim the margin to 14-11 heading to the second quarter. The Big Red took a 15-14 lead early in the period and the two teams exchanged the lead until Nebraska took a 31-27 lead with 1:54 left on a Callin Hake three-pointer. Hake, who finished with 11 points, forced an Iowa timeout with the shot to quiet the 14,998 in attendance. But Iowa responded with a 9-0 run to end the half capped by a Clark three-pointer to take a 36-31 lead to halftime. Clark added a pair of threes early in the third to push the lead to double digits and the Huskers were never able to recover. Clark hit 6-of-8 threes in the second half as Iowa put up 56 points in the final 20 minutes. Kate Martin added 16 points, while Sydney Affolter pitched in 12 points off the bench for the Hawkeyes. Logan Nissley contributed seven points and a season-high four assists off the bench for NU.

NEBRASKA 68 PURDUE 54 LINCOLN, NEB., JAN. 31, 2024

Purdue	Min	FG	FT	RB	PF	Α	ST	TP
Stevenson'	21	1-3	0-0	1	5	1	0	2
C. Harper*	24	5-11	0-0	4	0	0	1	10
Terry* .	12	0-2	2-2	2	3	2	1	2
Ellis*	34	6-12	2-2	6	1	1	1	15
Ma. Layden*	30	2-8	2-2	3	2	3	1	7
Jones	24	2-8	0-2	5	2	2	1	4
Reynolds	13	3-8	0-0	1	0	1	2	7
Mc. Layder	า 15	0-2	0-0	1	3	2	0	0
Smith	12	2-4	0-0	1	0	1	0	4
Swanson	6	1-3	0-0	2	1	0	0	3
A. Harper	8	0-0	0-0	3	0	0	0	0
Monson	1	0-0	0-0	0	0	0	0	0
Team Rebo	ound	S		3				
Totals	200	22-61	6-8	32	17	13	7	54
<u>Nebraska</u>	Min	FG	FT	RB	PF	Α	ST	TP
Nebraska Potts*	<u>Min</u> 27	FG 5-10	FT 0-0	RB 6	PF	A 0	ST 4	TP 11
	27							
Potts*	27	5-10	0-0	6	1	0	4	11
Potts* Markowski ³	27 * 34	5-10 6-13	0-0 1-1	6 7	1 2 0 2	0 3	4 0	11 14
Potts* Markowski ³ White*	27 * 34 27	5-10 6-13 4-7	0-0 1-1 5-8	6 7 4	1 2 0	0 3 4	4 0 0	11 14 14
Potts* Markowski' White* Shelley*	27 * 34 27 36	5-10 6-13 4-7 4-10	0-0 1-1 5-8 0-0	6 7 4 9	1 2 0 2 2 1	0 3 4 4	4 0 0 2	11 14 14 10
Potts* Markowski' White* Shelley* Hake*	27 * 34 27 36 18	5-10 6-13 4-7 4-10 1-4	0-0 1-1 5-8 0-0 1-2	6 7 4 9 2	1 2 0 2 2	0 3 4 4 1	4 0 0 2 0	11 14 14 10 4
Potts* Markowski ³ White* Shelley* Hake* Moriarty	27 * 34 27 36 18 16	5-10 6-13 4-7 4-10 1-4 3-4	0-0 1-1 5-8 0-0 1-2 4-4	6 7 4 9 2 1	1 2 0 2 2 1	0 3 4 4 1 0	4 0 2 0 0	11 14 14 10 4 11
Potts* Markowski ³ White* Shelley* Hake* Moriarty Petrie	27 34 27 36 18 16 14	5-10 6-13 4-7 4-10 1-4 3-4 1-3	0-0 1-1 5-8 0-0 1-2 4-4 0-0	6 7 4 9 2 1 6	1 2 0 2 2 1 2	0 3 4 1 0 2	4 0 2 0 0 1	11 14 14 10 4 11 2
Potts* Markowski ³ White* Shelley* Hake* Moriarty Petrie Stewart	27 34 27 36 18 16 14 3	5-10 6-13 4-7 4-10 1-4 3-4 1-3 1-2	0-0 1-1 5-8 0-0 1-2 4-4 0-0 0-0	6 7 4 9 2 1 6 1	1 2 2 2 1 2 2	0 3 4 1 0 2 0	4 0 2 0 0 1 0	11 14 14 10 4 11 2 2
Potts* Markowski ³ White* Shelley* Hake* Moriarty Petrie Stewart Krull	27 34 27 36 18 16 14 3 10	5-10 6-13 4-7 4-10 1-4 3-4 1-3 1-2 0-3	0-0 1-1 5-8 0-0 1-2 4-4 0-0 0-0 0-0 0-2	6 7 4 9 2 1 6 1	1 2 2 1 2 2 0	0 3 4 1 0 2 0 0	4 0 2 0 0 1 0 0	11 14 14 10 4 11 2 2 0
Potts* Markowski ⁷ White* Shelley* Hake* Moriarty Petrie Stewart Krull Nissley	27 34 27 36 18 16 14 3 10 13 2	5-10 6-13 4-7 4-10 1-4 3-4 1-3 1-2 0-3 0-3 0-0	0-0 1-1 5-8 0-0 1-2 4-4 0-0 0-0 0-0 0-2 0-0	6 7 4 9 2 1 6 1 1 3	1 2 2 1 2 2 0 0	0 3 4 1 0 2 0 0 1	4 0 2 0 0 1 0 0 0	11 14 14 10 4 11 2 0 0
Potts* Markowski ⁷ White* Shelley* Hake* Moriarty Petrie Stewart Krull Nissley Coley	27 34 27 36 18 16 14 3 10 13 2 cound	5-10 6-13 4-7 4-10 1-4 3-4 1-3 1-2 0-3 0-3 0-0	0-0 1-1 5-8 0-0 1-2 4-4 0-0 0-0 0-0 0-2 0-0 0-0	6 7 4 9 2 1 6 1 3 1 3	1 2 2 1 2 2 0 0	0 3 4 1 0 2 0 0 1	4 0 2 0 0 1 0 0 0	11 14 14 10 4 11 2 0 0

	1st	2nd	3rd	4th	Final
Purdue	17	12	14	11	54
Nebraska	19	13	22	14	68

3FG: Purdue 4-21 (Ellis 1-3, Swanson 1-3, Ma. Layden 1-5, Reynolds 1-5, Jones 0-1, C. Harper 0-2, Mc. Layden 0-2). Nebraska 7-22 (Shelley 2-7, Hake 1-1, Moriarty 1-1, Markowski 1-3, Potts 1-3, White 1-4, Stewart 0-1, Krull 0-2). 3FG%: Purdue 19.0; Nebraska 31.8. FG%: Purdue 36.1; Nebraska 42.4. FT%: Purdue 75.0; Nebraska 64.7. Steals: Purdue (Reynolds 2); Nebraska 7 (Potts 4). Blocked Shots: Purdue 4 (Ellis, A. Harper, Ma. Layden, Smith 1); Nebraska 2 (Markowski, Potts 1). Turnovers: Purdue 12; Nebraska 13. Technical Fouls: None. Officials: Cross, McConnell, Dickerson. Attendance: 4,408.

Game Highlights: Alexis Markowski and Darian White each scored 14 points to lead five Huskers in double figures, as Nebraska worked its way to a 68-54 win over Purdue. Markowski scored all 14 of her points in the game's first 12 minutes, while White scored 13 of her 14 in the second half to help the Huskers pull away. Natalie Potts and Moriarty each scored seven second-half points on their way to 11-point performances. Jaz Shelley was consistent from start to finish, scoring five points in each half to close with 10 points, while pulling down a gamehigh nine rebounds. She and White also dished out game highs of four assists. Markowski carried Nebraska to a 19-17 lead at the end of the first quarter and a 32-29 edge at halftime. NU pulled away in the third, outscoring Purdue 22-14, to push the margin to 54-43. The Husker lead grew to 61-45 early in the fourth, and Purdue never mounted a serious threat down the stretch. Abbey Ellis led Purdue with 15 points and six rebounds, but NU's 13-rebound edge in the second half was too much for the Boilers to overcome.

RUTGERS 71 NEBRASKA 70 LINCOLN, NEB., FEB. 3, 2024

<u>Rutgers</u>	Min	FG	FT	RB	PF	Α	ST	TP
Adams*	33	5-11	1-4	6	4	3	0	11
Bates*	36	3-3	0-0	4	2	7	1	7
Cornwell*	25	3-5	1-1	8	1	1	0	7
Huerter*	35	3-10	0-1	7	2	1	1	7
Thompson	* 13	2-3	0-0	2	2	1	1	5
Petticord	21	2-3	1-1	2	1	1	0	5
Brown	23	7-9	5-5	5	4	4	0	21
Lafayette	14	3-3	0-0	1	0	0	0	8
Team Reb	ound	S		1				
Totals	200	28-47	8-12	36	16	18	3	71
<u>Nebraska</u>	Min	FG	FT	RB	PF	Α	ST	TP
Potts*	22	1-6	4-4	5	4	0	0	6
Markowsk	i*33	4-14	5-8	5	3	1	1	13
White*	24	2-8	2-2	2	0	4	1	6
Shelley*	34	3-13	4-4	1	1	5	4	11
Hake*	17	2-7	0-0	3	0	2	1	4
Nissley	19	3-8	0-0	0	1	3	0	8
Stewart	5	1-1	0-0	2	2	0	1	2
Krull	9	1-2	0-0	1	1	0	0	3
Petrie	20	4-7	0-0	2	3	1	0	9
Moriarty	17	2-2	2-2	3	1	1	1	8
Coley	0+	0-0	0-0	0	1	0	0	0
Team Reb	ound	S		6				
Totals	200	23-68	17-20	30	17	17	9	70
		1st	2nd	3rd	4th	I	Fina	I
Rutgers		20	18	22	11		71	
Nebraska		21	17	11	21		70	

3FG: Rutgers 7-15 (Lafayette 2-2, Brown 2-3, Bates 1-1, Thompson 1-1, Huerter 1-6, Adams 0-1, Petticord 0-1). Nebraska 7-26 (Moriarty 2-2, Nissley 2-7, Krull 1-2, Petrie 1-3, Shelley 1-8, Potts 0-1, White 0-1, Hake 0-2). 3FG%: Rutgers 46.7; Nebraska 26.9, FG%: Rutgers 59.6; Nebraska 33.8. FT%: Rutgers 66.7; Nebraska 85.0. Steals: Rutgers 3 (Bates, Huerter, Thompson 1); Nebraska 9 (Shelley 4). Blocked Shots: Rutgers 4 (Bates 3); Nebraska 8. 1 (Potts 1). Turnovers: Rutgers 23; Nebraska 8. Technical Fouls: None. Officials: Camy, Jones, Maxey. Attendance: 5,831.

Game Highlights: Nebraska rallied from a 13-point fourth-quarter deficit to cut the lead to one and had three open shots to win on three separate possessions in the final 10 seconds, but Rutgers escaped from Pinnacle Bank Arena with a 71-70 victory. Nebraska's final missed opportunity came with 0.6 seconds left on a right sideline out-ofbounds lob pass from Jaz Shelley to the left side of the rim to Alexis Markowski who got a clean catch and uncontested shot, but it would not fall. Six seconds earlier, Shelley got a wide open look at a three-pointer. With nine seconds left, Darian White got a running left-handed shot at the rim from the block. Rutgers earned its first Big Ten win and snapped a 12-game losing streak by hitting 59.6 percent (28-47) of its shots from the field, including 46.7 percent (7-15) of its threes. Nebraska was ice cold, hitting just 33.8 percent (23-68) from the floor, including 26.9 percent (7-26) from beyond the arc. However, the Huskers were plus-15 (23-8) in turnovers and turned the Rutgers mistakes into 25 points. Nebraska also held a 13-4 edge on the offensive glass and got 15 second-chance points. Markowski led Nebraska with 13 points, while Shelley managed 11. Kassondra Brown led all scorers with 21 points on 7-of-9 shooting.

NEBRASKA 65 MICHIGAN 59 ANN ARBOR, MICH., FEB. 6, 2024

<u>Nebraska</u>	Min	FG	FT	RB	PF	Α	ST	TP
Potts*	27	4-9	3-4	3	4	0	0	12
Markowski ³	* 32	8-11	2-4	9	3	2	1	18
Shelley*	37	4-8	0-1	6	1	4	0	10
Hake*	15	0-5	0-0	2	3	1	0	0
Moriarty*	21	0-0	3-6	3	1	2	0	3
Nissley	16	1-3	3-3	2	0	0	0	6
Stewart	1	0-0	0-0	0	2	0	0	0
Krull	30	1-3	2-4	3	2	0	3	5
Petrie	10	3-7	1-1	1	1	0	0	7
Coley	11	2-3	0-0	2	0	0	0	4
Team Rebo		-		0				
Totals	200	23-49	14-23	31	17	9	4	65
NA: 1 ·		50					сŦ	-
<u>Michigan</u>	<u>Min</u> 84	FG 1-4	<u>FT</u> 0-0	<u>RB</u>	F	A	ST	<u>TP</u>
Evans*			0-0 1-2	3	5	2	0 0	2 3
Brett*	33 37	1-6 4-13	1-2 0-0	6 1	5 2	2 0		3 11
Hansen* Phelia*	37 38	4-13 4-11	0-0 2-5	6	2	1	2 3	10
Phella [*] Hobbs*	38 32	4-11 6-14	2-5 3-3	о 2	2	4	3 0	16
C. William		0-14 7-11	3-3 0-0	2 5	2 4	4	0	10
		0-0	0-0	5	4	1	0	0
Kampschroede Stuck	10	0-0 1-2	0-0	1	1	0	0	3
Woodson	4	0-0	0-0	1	1	0	0	0
T. Williams		0-0	0-0	0	0	0	0	0
Team Reb			0-0	9	0	0	0	0
Totals		。 24-62	6-10	35	21	10	5	59
locals	200	24-02	0-10	55	21	10	5	57
		1st	2nd	3rd	4th	I	Fina	I
Nebraska		8	20	18	19		65	
Michigan		15	14	14	16		59	

3FG: Nebraska 5-19 (Shelley 2-5, Krull 1-2, Nissley 1-3, Potts 1-4, Coley 0-1, Petrie 0-1); Michigan 5-20 (Hansen 3-7, Stuck 1-2, Hobbs 1-6, Evans 0-1, Brett 0-4). 3FG%: Nebraska 26.3; Michigan 25.0. FG%: Nebraska 46.9; Michigan 38.7. FT%: Nebraska 60.9; Michigan 60.0. Steals: Nebraska 4 (Krull 3); Michigan 5 (Phelia 3). Blocked Shots: Nebraska 0; Michigan 0. Turnovers: Nebraska 14; Michigan 15. Technical Fouls: None. Officials: Kantner, Enlund, Garland. Attendance: 2.113.

Game Highlights: Alexis Markowski produced game highs of 18 points and nine rebounds to lead Nebraska in a hard-fought 65-59 win to complete a season sweep of Michigan at the Crisler Center. Markowski hit 8-of-11 shots from the field and made the two biggest plays of the game on offensive rebounds on missed free throws in the fourth quarter. Michigan led 50-48 before Jaz Shelley hit a shot inside and was fouled to tie the game. Shelley missed the and-one free throw, but Markowski rose above the Wolverines and tapped the ball in to complete a four-point possession and give Nebraska the lead for good at 52-50 with 6:51 left. Six different Huskers combined for Nebraska's final 13 points, before Markowski pulled down another offensive board on a missed Husker free throw in the closing seconds to end any hopes of a Michigan comeback. Nebraska trailed by seven at the end of the first quarter after scoring a season-low eight points. Michigan's lead grew to 20-11 before Maddie Krull and Shelley hit back-to-back threes to spark the NU offense. The Big Red cut the margin to 29-28 at the half, before taking a 46-43 lead to the fourth. Natalie Potts finished with 12 points, while Shelley closed with 10 points, six rebounds and four assists. The Huskers prevailed without Darian White, who missed the game with injury.

NEBRASKA 82 2/2 IOWA 79 LINCOLN, NEB., FEB. 11, 2024

lowa	Min	FG	FT	RB	PF	А	ѕт	ΤР
Stuelke*	34	7-11	1-4	6	4	1	2	15
Affolter*	34	3-6	0-0	6	3	2	0	7
Martin*	37	7-13	2-2	6	4	4	0	20
Clark*	39	10-25	6-9	8	1	10	4	31
Marshall*	34	1-6	0-0	1	1	1	1	2
Feuerbach	า 14	0-0	0-0	1	1	0	0	0
O'Grady	6	2-4	0-0	2	0	0	0	4
Davis	2	0-1	0-0	0	0	0	0	0
Team Reb	ound	S		8				
Totals	200	30-66	9-15	38	14	18	7	79
Nebraska	Min	FG	FT	RB	PF	А	ST	ΤР
Potts*	26	6-13	2-3	6	3	2	0	14
Markowski		6-13	1-1	11	4	4	3	15
Shelley*	35	7-14	4-4	3	3	5	1	23
Hake*	17	0-3	0-0	1	2	1	1	0
Moriarty*	23	3-7	1-3	2	2	1	1	7
Coley	14	0-1	0-0	1	2	0	1	0
Krull	12	0-2	0-0	3	1	1	0	0
Nissley	24	5-12	2-3	7	0	0	1	15
Petrie	8	2-3	0-0	0	0	1	0	4
White	10	2-5	0-0	1	0	1	0	4
Team Reb	ound	s		10				
Totals	200	31-73	10-14	45	17	16	8	82
		1st	2nd	3rd	4th	1	Fina	ı
lowa		16	23	30	10		79	•
Nebraska		13	22	20	27		82	

3FG: Iowa 10-32 (Clark 5-15, Martin 4-8, Affolter 1-3, Stuelke 0-1, Marshall 0-5). Nebraska 10-31 (Shelley 5-10, Nissley 3-7, Markowski 2-2, Petrie 0-1, Hake 0-2, Krull 0-2, Potts 0-2, White 0-2, Moriarty 0-3). 3FG%: Iowa 31.3; Nebraska 32.3. FG%: Iowa 45.5; Nebraska 42.5. FT%: Iowa 66.7; Nebraska 71.4. Steals: Iowa 7 (Clark 4); Nebraska 8 (Markowski 3). Blocked Shots: Iowa 5 (Clark, Stuelke 2); Nebraska 1 (Markowski 1). Turnovers: Iowa 16; Nebraska 13. Technical Fouls: Nebraska-Coach. Officials: Cross, Dickerson, Resch. Attendance: 15,042.

Game Highlights: Jaz Shelley scored 10 of her 23 points to help Nebraska rally from a 14-point fourthquarter deficit for an 82-79 win over No. 2 Iowa. Playing in front of the first sellout for a women's basketball game at Pinnacle Bank Arena with a school-record 15,042 fans and a FOX national TV audience on Super Bowl Sunday, the Huskers got a 10-0 run with five points each from Shelley and Logan Nissley late in the fourth quarter to turn a 77-70 deficit into an 80-77 lead. Shelley's fifth threepointer with 31 seconds left gave Nebraska its first lead of the game at 78-77, before she sank a pair of free throws with 19 seconds left to push the margin to 80-77. She closed out the scoring with two more free throws to seal the win. The victory matched the highest-ranked foe the Huskers had ever beaten, joining a 103-99 3OT win over No. 2 and eventual NCAA champion Baylor on Jan. 12, 2005 in Lincoln. Nissley finished with 15 points and seven rebounds, while Natalie Potts added eight of her 14 points and five of her six rebounds in the decisive fourth quarter to spark the Husker rally. Alexis Markowski added her 14th double-double of the season with 15 points and a game-high 11 rebounds to keep the Huskers within striking distance early in the contest. Caitlin Clark led Iowa with 31 points, 10 assists and eight rebounds but failed to score in the fourth quarter for the first time in her career.

2023-24 GAME-BY-GAME BOX SCORES

2/2 OHIO STATE 80 NEBRASKA 47 COLUMBUS, OHIO, FEB. 14, 2024

NUCDIUS KU	Min	FG	FT	RB	PF	Α	ST	TP
Potts*	16	2-8	2-2	2	3	0	0	6
Markowski	* 32	4-8	0-0	16	1	1	1	9
White*	13	0-1	0-0	2	4	1	0	0
Shelley*	31	2-9	0-0	5	2	2	2	6
Moriarty*	18	2-6	1-1	1	0	2	0	5
Hake	23	3-5	0-0	2	0	2	0	7
Petrie	16	1-2	0-0	2	0	0	0	3
Nissley	22	2-5	0-0	2	1	1	1	6
Stewart	8	1-3	0-0	1	1	1	0	2 3
Krull	13	1-2	0-0	1	0	0	0	
Coley	8	0-1	0-0	1	1	1	0	0
Team Reb	ounds	5		2				
Totals	200	18-50	3-3	37	13	11	4	47
<u>Ohio St.</u>	Min	FG	FT	RB	PF	Α	ST	TP
Mikulasikova		2-8	0-0	2	0	2	0	4
McMahon		9-17	2-5	10	1	3	4	20
This was it	20	1-3	~ ~	1	2	1	2	2
Thierry*			0-0				3	
Sheldon*	29	9-15	0-0	6	2	6	0	23
Sheldon* Taylor*	29 21	9-15 2-4	0-0 0-0	6 3	2 1	6 4	0 2	23 5
Sheldon*	29 21 17	9-15 2-4 3-4	0-0 0-0 2-2	6 3 3	2 1 0	6 4 1	0 2 1	23 5 11
Sheldon* Taylor* Harris Greene	29 21 17 20	9-15 2-4 3-4 2-5	0-0 0-0 2-2 3-4	6 3 3 1	2 1 0 1	6 4 1 1	0 2 1 2	23 5 11 7
Sheldon* Taylor* Harris Greene Walker	29 21 17 20 8	9-15 2-4 3-4 2-5 0-0	0-0 0-0 2-2 3-4 0-0	6 3 3 1 0	2 1 0 1 1	6 4 1 1	0 2 1 2 1	23 5 11 7 0
Sheldon* Taylor* Harris Greene Walker Parks	29 21 17 20 8 14	9-15 2-4 3-4 2-5 0-0 3-6	0-0 0-0 2-2 3-4 0-0 0-2	6 3 3 1 0 3	2 1 0 1 1	6 4 1 1 1 0	0 2 1 2 1 2	23 5 11 7 0 6
Sheldon* Taylor* Harris Greene Walker Parks Shumate	29 21 17 20 8 14 10	9-15 2-4 3-4 2-5 0-0 3-6 0-1	0-0 0-0 2-2 3-4 0-0 0-2 0-0	6 3 1 0 3 1	2 1 1 1 1 1	6 4 1 1 1 0 0	0 2 1 2 1 2 0	23 5 11 7 0 6 0
Sheldon* Taylor* Harris Greene Walker Parks Shumate Collins	29 21 17 20 8 14 10 5	9-15 2-4 3-4 2-5 0-0 3-6 0-1 0-0	0-0 0-0 2-2 3-4 0-0 0-2 0-0 0-0	6 3 1 0 3 1 0	2 1 1 1 1 1 0	6 4 1 1 1 0 0	0 2 1 2 1 2 0 0	23 5 11 7 0 6 0 0
Sheldon* Taylor* Harris Greene Walker Parks Shumate Collins Henderso	29 21 17 20 8 14 10 5 n 2	9-15 2-4 3-4 2-5 0-0 3-6 0-1 0-0 0-1	0-0 0-0 2-2 3-4 0-0 0-2 0-0 0-0 0-0	6 3 1 0 3 1 0 0	2 1 1 1 1 1 0 0	6 4 1 1 0 0 0 0	0 2 1 2 1 2 0 0 0	23 5 11 7 0 6 0 0 0
Sheldon* Taylor* Harris Greene Walker Parks Shumate Collins Henderso Carson	29 21 17 20 8 14 10 5 n 2 2	9-15 2-4 3-4 2-5 0-0 3-6 0-1 0-0 0-1 1-2	0-0 0-0 2-2 3-4 0-0 0-2 0-0 0-0	6 3 1 0 3 1 0 0 0	2 1 1 1 1 1 0	6 4 1 1 1 0 0	0 2 1 2 1 2 0 0	23 5 11 7 0 6 0 0
Sheldon* Taylor* Harris Greene Walker Parks Shumate Collins Henderso Carson Team Reb	29 21 17 20 8 14 10 5 n 2 2 ounds	9-15 2-4 3-4 2-5 0-0 3-6 0-1 0-0 0-1 1-2	0-0 0-0 2-2 3-4 0-0 0-2 0-0 0-0 0-0 0-0	6 3 1 0 3 1 0 0 0 4	2 1 1 1 1 0 0	6 4 1 1 1 0 0 0 0	0 2 1 2 1 2 0 0 0	23 5 11 7 0 6 0 0 0 2
Sheldon* Taylor* Harris Greene Walker Parks Shumate Collins Henderso Carson	29 21 17 20 8 14 10 5 n 2 2 ounds	9-15 2-4 3-4 2-5 0-0 3-6 0-1 0-0 0-1 1-2	0-0 0-0 2-2 3-4 0-0 0-2 0-0 0-0 0-0 0-0	6 3 1 0 3 1 0 0 0	2 1 1 1 1 1 0 0	6 4 1 1 0 0 0 0	0 2 1 2 1 2 0 0 0	23 5 11 7 0 6 0 0 0
Sheldon* Taylor* Harris Greene Walker Parks Shumate Collins Henderso Carson Team Reb	29 21 17 20 8 14 10 5 n 2 2 ounds	9-15 2-4 3-4 2-5 0-0 3-6 0-1 0-0 0-1 1-2	0-0 0-0 2-2 3-4 0-0 0-2 0-0 0-0 0-0 0-0	6 3 1 0 3 1 0 0 0 4	2 1 1 1 1 0 0	6 4 1 1 0 0 0 0 0 0 19	0 2 1 2 1 2 0 0 0	23 5 11 7 0 6 0 0 0 2 80
Sheldon* Taylor* Harris Greene Walker Parks Shumate Collins Henderso Carson Team Reb	29 21 17 20 8 14 10 5 n 2 2 ounds	9-15 2-4 3-4 2-5 0-0 3-6 0-1 0-0 0-1 1-2 32-66	0-0 0-0 2-2 3-4 0-0 0-2 0-0 0-0 0-0 0-0 0-0 7-13	6 3 1 0 3 1 0 3 1 0 0 4 34	2 1 1 1 1 1 0 0 0 10	6 4 1 1 0 0 0 0 0 0 19	0 2 1 2 1 2 0 0 0 0 0 15	23 5 11 7 0 6 0 0 0 2 80
Sheldon* Taylor* Harris Greene Walker Parks Shumate Collins Henderso Carson Team Reb Totals	29 21 17 20 8 14 10 5 n 2 2 ounds 200	9-15 2-4 3-4 2-5 0-0 3-6 0-1 0-0 0-1 1-2 5 32-66 1st	0-0 0-0 2-2 3-4 0-0 0-2 0-0 0-0 0-0 0-0 0-0 7-13 2nd	6 3 1 0 3 1 0 0 0 4 34 3rd	2 1 0 1 1 1 1 0 0 0 0 10 4th	6 4 1 1 0 0 0 0 0 0 19	0 2 1 2 1 2 0 0 0 0 0 5 T5	23 5 11 7 0 6 0 0 0 2 80

3FG: Nebraska 8-23 (Nissley 2-5, Shelley 2-6, Markowski 1-1, Petrie 1-1, Krull 1-2, Hake 1-3, Coley 0-1, Moriarty 0-1, Potts 0-1, Stewart 0-2); Ohio State 9-21 (Sheldon 5-8, Harris 3-4, Taylor 1-3, McMahon 0-1, Mikulasikova 0-1, Shumate 0-1, Thierry 0-1, Greene 0-2). **3FG%:** Nebraska 34.8; Ohio State 42.9. **FG%:** Nebraska 36.0; Ohio State 48.5. **FT%:** Nebraska 100.0; Ohio State 53.8. **Steals:** Nebraska 4 (Shelley 2); Ohio State 15 (McMahon 4). **Blocked Shots:** Nebraska 4 (Markowski 2); Ohio State 2 (Thierry 2). **Turnovers:** Nebraska 30; Ohio State 12. **Technical Fouls:** None. **Officials:** Kantner, Hall, Knight. **Attendance:** 7,115.

Game Highlights: Nebraska was held to a seasonlow point total while committing a season-high 30 turnovers in an 80-47 loss at No. 2 Ohio State. Alexis Markowski led Nebraska with nine points and a game-high 16 rebounds, as the Buckeyes held the Huskers without a double-figure scorer for the first time in 226 games (No. 1 UConn, Dec. 21, 2016). Ohio State's defense was key in building a 14-7 lead after one guarter, before expanding to 33-19 at halftime. The Buckeyes put the game away with a 13-0 run to open the second half, building a 46-19 edge just over three minutes into the third quarter. Jacy Sheldon led Ohio State with 23 points on 5-of-8 three-point shooting, while adding six rebounds and six assists. Cotie McMahon contributed a double-double with 20 points and 10 rebounds, while pitching in three assists and a game-high four steals. Rikki Harris put three Buckeyes in double figures with 11 points off the bench on 3-of-4 threepoint shooting.

NEBRASKA 77 PURDUE 65 WEST LAFAYETTE, IND., FEB. 17, 2024

<u>Nebraska</u>	Min	FG	FT	RB	PF	Α	ST	TP
Potts*	14	0-2	0-0	1	4	0	0	0
Markowski ³	* 32	9-18	1-2	21	5	2	0	20
Shelley*	36	3-6	10-10	8	2	6	0	18
Nissley*	24	6-10	3-3	1	1	1	1	18
Moriarty*	27	1-3	4-4	2	1	1	0	6
Petrie	13	1-2	0-0	4	4	0	0	2
Hake	11	0-2	0-0	1	0	3	0	0
Krull	12	1-2	0-0	1	2	1	0	3
White	10	0-4	0-2	0	3	1	0	0
Coley	17	2-4	1-2	2	0	3	0	6
Stewart	4	2-3	0-0	0	0	1	0	4
Team Rebo	ound	S		1				
Totals	200	25-56	19-23	42	22	19	1	77
Purdue	Min	FG	FT	RB	PF	А	SТ	ТР
Stevenson*	32	4-10	8-8	4	2	0	0	16
C. Harper*		2-6	0-0	2	2	2	0	4
Terry*	28	1-4	0-0	6	5	11	3	2
Fllic*	3/	5-1/	5_8	Λ	2	Ο	1	16

	Terry*	28	1-4	0-0	6	5	11	3	2		
	Ellis*	34	5-14	5-8	4	2	0	1	16		
	Layden*	38	4-10	0-0	5	2	1	0	11		
	Jones	15	2-7	1-1	0	5	1	0	5		
	Smith	14	1-4	1-2	2	0	1	0	4		
	Reynolds	1	0-0	0-0	0	0	0	0	0		
	Swanson	7	2-3	0-0	0	0	0	0	5		
	A. Harper	2	1-1	0-0	0	0	0	0	2		
	Monson	1	0-0	0-0	0	0	0	0	0		
	Team Reb	ound	s		3						
	Totals	200	22-59	15-19	26	18	16	4	65		
			1st	2nd	3rd	4th	F	l I			
Nebraska 12			12	24	19	22	77				
	Durduc		22	10	12	21		45			

Purdue	22	10	12	21	65
3FG: Nebraska 1-2, Markowski 0-1, Stewart 0-1 (Layden 3-8, Sr Harper 0-1, Terr 34.8; Purdue 3	1-2, 0 , Hake nith 1-1 y 0-1, J	Coley 0-2, W I, Swai Iones (1-3, hite nson)-2). :	Petrie 0-2); P 1-2, I 3FG%	0-1, Potts Purdue 6-19 Ellis 1-4, C. Nebraska
37.3 FT% · Ne					

37.3. FT%: Nebraska 82.6; Purdue 78.9. Steals: Nebraska 1 (Nissley 1); Purdue 4 (Terry 3). Blocked Shots: Nebraska 1 (Krull 1); Purdue 2 (Layden, Stevenson 1). Turnovers: Nebraska 12; Purdue 7. Technical Fouls: None. Officials: Suffren, Steratore, Garland. Attendance: 5,205.

Game Highlights: Alexis Markowski produced a huge double-double with 20 points and a careerhigh 21 rebounds to power Nebraska to a 77-65 road win at Mackey Arena. Markowski had nine points and 10 rebounds in the first half to help Nebraska rally from a 22-12 first-guarter deficit for a 36-32 halftime lead. Logan Nissley, who made her first career start, and Jaz Shelley also played big in the first half. Nissley led NU with 11 points, while Shelley added nine. Purdue cut the lead to one on the first possession of the second half, before Nissley buried back-to-back threes to spark a 12-0 Nebraska run. The Huskers never surrendered their double-figure lead, as they completed a season series sweep of the Boilermakers. Markowski had 11 points and 11 rebounds in the second half. Her 21 rebounds tied the fourth-highest total in Husker history and marked NU's first 20-rebound game since Kate Cain had 20 against Penn State in 2018. Shelley finished with 18 points, eight rebounds and six assists, while Nissley closed with 18 points of her own. Mary Ashley Stevenson and Abbey Ellis each scored 16 points to lead Purdue.

NEBRASKA 75 NORTHWESTERN 50 LINCOLN, NEB., FEB. 20, 2024

Northwestern	Min	FG	FT	RB	PF	А	sт	ΤР
Walsh*	19	3-8	3-3	4	3	1	0	9
Mott*	30	2-8	4-5	3	2	1	0	8
Lau*	26	1-4	1-2	5	2	4	0	3
Pina*	32	4-8	1-2	1	0	1	0	12
Daley*	30	3-13	0-0	5	3	1	1	6
Ademusayo	o 10	0-1	1-2	5	2	0	0	1
McWilliam	1s12	0-3	0-0	2	1	0	1	0
Weaver	24	4-10	1-2	2	0	1	0	11
Harter	9	0-1	0-0	0	0	0	0	0
Wang	7	0-1	0-0	0	2	0	0	0
Goodchild	1 1	0-0	0-0	1	0	0	0	0
Team Reb				5				
Totals	200	17-57	11-16	33	15	9	2	50
<u>Nebraska</u>	Min	FG	FT	RB	PF	Α	ST	TP
Potts*	23	6-8	5-5	10	1	1	3	18
Markowski	* 21	6-10	0-2	10	2	1	0	12
Shelley*	28	2-6	0-0	1	0	6	0	5
Nissley*	20	4-9	0-0	4	2	6	0	12
Moriarty*	20	0-3	0-0	0	0	1	1	0
White	20	1-6	4-4	3	1	2	0	6
Petrie	11	1-3	0-0	4	0	0	0	2
Hake	20	2-6	1-2	3	0	1	0	7
Stewart	15	6-9	0-0	5	1	1	2	13
Stewart Krull	15 12	6-9 0-3	0-0 0-0	5 3	1 1	1 0	2 0	13 0
Stewart Krull Coley	15 12 10	6-9 0-3 0-0	0-0	5 3 1	1	1	2	13
Stewart Krull Coley Team Reb	15 12 10 ound	6-9 0-3 0-0 s	0-0 0-0 0-0	5 3 1 3	1 1 2	1 0 1	2 0 0	13 0 0
Stewart Krull Coley	15 12 10 ound	6-9 0-3 0-0	0-0 0-0 0-0	5 3 1 3	1 1	1 0	2 0	13 0
Stewart Krull Coley Team Reb	15 12 10 ound	6-9 0-3 0-0 s	0-0 0-0 0-0	5 3 1 3	1 1 2	1 0 1 20	2 0 0	13 0 0 75
Stewart Krull Coley Team Reb	15 12 10 ound 200	6-9 0-3 0-0 s 28-63	0-0 0-0 0-0 10-13	5 3 1 3 47	1 1 2 10	1 0 1 20	2 0 0 6	13 0 0 75

3FG: Northwestern 5-14 (Pina 3-5, Weaver 2-5, Lau 0-2, Walsh 0-2). Nebraska 9-24 (Nissley 4-6, Hake 2-6, Potts 1-1, Stewart 1-2, Shelley 1-4, Krull 0-1, Petrie 0-1, Moriarty 0-3). **3FG%:** Northwestern 35.7; Nebraska 37.5. **FG%:** Northwestern 29.8; Nebraska 44.4. **FT%:** Northwestern 68.8; Nebraska 76.9. **Steals:** Northwestern 2 (Daley, McWilliams 1); Nebraska 6 (Potts 3). **Blocked Shots:** Northwestern 6 (Mott 2); Nebraska 1 (Shelley 1). **Turnovers:** Northwestern 13; Nebraska 12. **Technical Fouls:** None. **Officials:** Gulbeyan, Enlund, Seales. **Attendance:** 4,238.

Game Highlights: Natalie Potts and Alexis Markowski both recorded double-doubles to lead four Huskers in double figures, as Nebraska cruised to its 10th Big Ten Conference win of the season with a 75-50 victory over Northwestern. Potts scored 13 of her game-high 18 points in the third quarter to help the Huskers pull away. She added 10 rebounds for her fourth double-double of the year. Markowski added her 16th double-double of the season and 37th of her career with 12 points and 10 boards in just 21 minutes. Annika Stewart added to Nebraska's dominance inside with a seasonhigh-tying 13 points, including eight straight in the fourth quarter. Logan Nissley got the Huskers off to a strong start with back-to-back three-pointers to start a 16-0 run after Northwestern opened with a three from Maggie Pina to take its only lead of the game at 3-0. The Huskers built a 20-6 edge after one quarter, holding the Wildcats to just a pair of Pina threes in the opening period. Nebraska led 35-23 at the half and pushed the margin to 56-38 at the end of three quarters, after the Husker post players combined for all 21 points.

Nahwalka Min EC

2023-24 GAME-BY-GAME BOX SCORES

NEBRASKA 70 MINNESOTA 51 LINCOLN, NEB., FEB. 24, 2024

<u>Minnesota</u>	Min	FG	FT	RB	PF	Α	ST	TP
Johnson*	21	2-3	0-0	1	1	0	0	4
Heyer*	39	6-12	2-3	10	0	1	1	15
Grocholski	* 38	4-12	0-0	3	2	0	1	10
Battle*	35	6-18	0-0	6	2	4	0	12
Sanders*	23	2-6	0-0	0	1	2	1	4
Czinano	23	1-2	0-0	3	1	1	3	2
Holloway	14	2-3	0-0	2	4	0	1	4
Senden	5	0-1	0-0	1	0	1	0	0
Dalan	1	0-0	0-0	1	0	0	0	0
Zie	1	0-0	0-0	0	0	0	0	0
Team Reb	ound	S		3				
Totals	200	23-57	2-3	30	11	9	7	51
<u>Nebraska</u>		FG	FT	RB	PF	Α	ST	TP
Potts*	25	5-8	2-2	7	0	0	1	12
Markowski		4-8	1-2	12	2	1	2	10
Shelley*	28	5-12	2-2	1	3	7	2	16
Nissley*	23	1-5	0-0	1	0	4	2	2
Moriarty*	21	2-6	2-2	2	1	0	1	6
Krull	24	2-5	0-0	0	0	1	0	6
Hake	23	2-7	0-0	4	1	2	2	6
Petrie	14	2-3	2-2	3	0	1	0	6
Coley	10	0-1	0-0	3	0	1	0	0
Stewart	9	2-3	0-0	2	3	1	0	6
White	1	0-0	0-0	0	0	0	0	0
Team Reb				3				
Totals	200	25-58	9-10	38	10	18	10	70
		1-+	2nd	3rd	4th		Fina	
Minnesota		1st 8	2na 13	3ra	4τη 19		51	•
	1	0	13	11	17		51	
Nebraska		20	14	16	20		70	

3FG: Minnesota 3-17 (Grocholski 2-8, Heyer 1-4, Holloway 0-1, Sanders 0-1, Senden 0-1, Battle 0-2). Nebraska 11-27 (Shelley 4-9, Stewart 2-3, Krull 2-4, Hake 2-5, Markowski 1-2, Coley 0-1, Moriarty 0-1, Nissley 0-2). 3FG%: Minnesota 17.6; Nebraska 40.7. FG%: Minnesota 40.4; Nebraska 43.1. FT%: Minnesota 66.7; Nebraska 90.0. Steals: Minnesota 7 (Czinano 3); Nebraska 10 (Hake, Markowski, Nissley, Shelley 2). Blocked Shots: Minnesota 2 (Grocholski, Johnson 1); Nebraska 1 (Potts 1). Turnovers: Minnesota 15; Nebraska 13. Technical Fouls: None. Officials: McConnell, Kantner, Berger. Attendance: 7,101.

Game Highlights: Jaz Shelley led three Huskers in double figures with game highs of 16 points and seven assists, and Alexis Markowski added her 17th double-double of the year with 10 points and 12 boards, as Nebraska rolled to a 70-51 win over Minnesota on Senior Day at Pinnacle Bank Arena. Markowski powered Nebraska to a strong start with seven points and 10 rebounds in the first half, as the Huskers surged to a 34-21 halftime lead. Nebraska pushed the lead to 18 points at 50-32 after three quarters, before Shelley pumped in eight points early the fourth quarter as Nebraska's lead ballooned to 70-41 with just over three minutes left. Natalie Potts continued her impressive play with 12 points and seven rebounds. The Huskers also received balanced contributions from five players who each had six points, including Annika Stewart who hit back-to-back threes late in the game. Kendall Moriarty, Callin Hake, Maddie Krull and Jessica Petrie all pitched in six points, while Logan Nissley rounded out the scoring with two points to go along with four assists. Mallory Heyer led Minnesota with 15 points and 10 rebounds.

ILLINOIS 74 NEBRASKA 73 CHAMPAIGN, ILL., MARCH 3, 2024

<u>Nebraska</u>	Min	FG	FT	RB	PF	Α	ST	TP
Potts*	32	6-14	0-0	5	3	4	0	14
Markowski	* 34	6-16	2-2	8	2	1	1	14
Shelley*	39	7-19	6-7	5	1	8	2	23
Nissley*	26	1-4	0-0	4	0	0	0	3
Moriarty*	16	1-3	0-0	2	1	0	1	3
White	8	1-3	0-0	2	0	0	1	2
Stewart	4	1-1	0-0	0	1	0	0	3
Krull	11	0-1	0-0	0	1	3	0	0
Hake	20	2-5	0-2	8	2	3	2	4
Coley	1	0-0	0-0	0	0	0	0	0
Petrie	9	3-6	0-0	2	0	0	0	7
Team Reb	ound	S		3				
Totals	200	28-72	8-11	39	11	19	7	73
Illinois	Min	FG	FT	RB	PF	Α	ST	TP
Bostic*	40	6-10	0-0	10	2	4	1	12
Hobby*	22	4-6	0-0	2	3	0	0	9
Bryant*	40	6-14	3-3	4	3	4	1	17
Cook*	38	6-16	5-6	6	3	5	0	20
McKenzie ³		0-4	0-0	4	1	4	0	0
Dolan	22	3-6	1-1	4	0	0	1	7
Bollin	15	4-6	0-0	2	1	0	0	9
Rhodes	0+	0-0	0-0	0	0	0	0	0
Team Reb				4				
Totals	200	29-62	9-10	36	13	17	3	74
		1st	2nd	3rd	4th		Fina	
Nebraska		1 st 16	2na 19	3ra 22	4τη 16		-ina 73	1
Illinois		23	19	22 17	10		74	
minois		23	17	17	15		74	

3FG: Nebraska 9-30 (Shelley 3-12, Potts 2-4, Stewart 1-1, Moriarty 1-2, Petrie 1-3, Nissley 1-4, Hake 0-2, Markowski 0-2); Illinois 7-16 (Cook 3-5, Bryant 2-7, Hobby 1-1, Bollin 1-3). 3FG%: Nebraska 30.0; Illinois 43.8. FG%: Nebraska 38.9; Illinois 46.8. FT%: Nebraska 72.7; Illinois 90.0. Steals: Nebraska 7 (Hake, Shelley 2); Illinois 3 (Bostic, Bryant, Dolan 1). Blocked Shots: Nebraska 2 (Markowski, Shelley 1); Illinois 0. Turnovers: Nebraska 7; Illinois 8. Technical Fouls: None. Officials: Br. Enterline, Cruse, Steratore. Attendance: 4,311.

Game Highlights: Nebraska rallied from a sevenpoint halftime deficit to take a seven-point lead with five minutes left, but the Huskers could not hit the game-winning shot in a 74-73 loss at Illinois to end the Big Ten regular season. Jess Petrie's layup with five minutes left put Nebraska up 71-64, but the Huskers missed their final nine field goal attempts and a pair of free throws with 25 seconds left. The only points Nebraska got in the final minutes came on a pair of Alexis Markowski free throws with 2:32 to play. Illinois got its only point in the final minute from Makira Cook, who made 1-of-2 free throws to give the Illini a 74-73 lead with 34 seconds left. From that point, Nebraska missed three three-pointers and two free throws, and Illinois never got the ball back. Cook led Illinois with 20 points, while Jaz Shelley matched her season high with 23 points to go along with eight assists for the Big Red. Alexis Markowski and Natalie Potts each contributed 14 points for the Huskers, while Petrie added a solid effort with seven points off the bench. Nebraska won the war on the boards (39-36) and the turnover battle (8-7) in a well-played game by both teams. The Huskers turned the extra possessions into 10 more field goal attempts and one more free throw, but the Illini made one more field goal and one more free throw than Nebraska.

NEBRASKA 64 PURDUE 56 MINNEAPOLIS, MINN., MARCH 7, 2024

Purdue	Min	FG	FT	RB	PF	А	ѕт	ΤР	
Stevenson'	25	2-6	4-4	5	3	2	0	8	
A. Harper	* 22	0-3	0-0	1	0	0	1	0	
Terry*	31	2-4	0-0	11	5	3	3	4	
Ellis*	35	5-16	1-1	4	4	4	2	11	
Layden*	28	1-9	0-0	3	3	0	0	2	
Jones	23	2-6	0-0	2	3	4	3	4	
Reynolds	10	1-4	0-0	1	3	0	0	2	
Swanson	23	9-13	0-0	2	0	0	2	25	
Smith	3	0-0	0-0	0	0	0	0	0	
Monson	0+	0-0	0-0	0	0	0	0	0	
Team Reb				7					
Totals	200	22-61	5-5	36	21	13	11	56	
Nebraska	N/1:m	FG	FT	RB	PF	А	SТ	ΤР	
Potts*	32	<u></u>	1-2	<u> </u>	<u>- </u>	<u> </u>	<u> </u>	6	
Markowski		2-4 5-11	2-2	7	2	6	1	12	
Shelley*	20 38	6-12	2-2 3-4	7	2	7	2	12	
Nissley*	38 18	2-5	0-0	2	1	1	2	4	
Moriarty*	9	2-3 0-3	0-0	2	1	0	0	0	
White	22	2-6	1-3	2	1	0	0	5	
Stewart	4	0-1	0-0	1	0	0	0	0	
Krull	13	0-1	0-0	2	0	0	0	Ő	
Coley	8	0-0	0-0	1	2	0	1	0	
Petrie	8	1-5	1-2	2	1	0	0	3	
Hake	20	5-8	2-2	2	2	1	0	15	
Team Reb				7	-	•	0	10	
Totals		23-56	10-15	41	17	16	5	64	
	_,,,						-		
		1st	2nd	3rd	4th	I	inal		
Purdue		12	13	12	19		56		
Nebraska		7	18	15	24		64		

3FG: Purdue 7-20 (Swanson 7-9, 0-1 A. Harper, Reynolds 0-1, Ellis 0-3, Layden 0-6). Nebraska 8-22 (Shelley 4-9, Hake 3-6, Potts 1-1, Moriarty 0-2, Nissley 0-2, Petrie 0-2). 3FG%: Purdue 35.0; Nebraska 36.4. FG%: Purdue 36.1; Nebraska 41.1. FT%: Purdue 100.0; Nebraska 66.7. Steals: Purdue 11 (Jones, Terry 3); Nebraska 5 (Shelley 2). Blocked Shots: Purdue 4 (Terry 3); Nebraska 4 (Potts 3). Turnovers: Purdue 17; Nebraska 19. Technical Fouls: None. Officials: McConnell, Camy, Resch. Attendance: 18,392.

Game Highlights: Jaz Shelley put up 19 points, seven rebounds and seven assists, while Callin Hake added 15 big points to help Nebraska pull away down the stretch in a 64-56 win over Purdue in the second round of the Big Ten Tournament at the Target Center in Minneapolis. Alexis Markowski gave Nebraska three players in double figures with 12 points to go along with seven rebounds and a career-high six assists for the Huskers, who overcame a slow start to notch the victory. Hake scored 12 points in the second half, including nine in the fourth quarter for the Huskers. With the game tied at 40 with nine minutes left, Hake scored five straight points to put the Big Red in the lead for good. Shelley, who scored 10 points in the second half, added five points in Nebraska's decisive 14-0 run that pushed NU's lead to 59-43 with four minutes left. Markowski, Hake and Darian White also contributed to that scoring surge, while Jessica Petrie added three points down the stretch to help close out Nebraska's 20th victory of the season. Natalie Potts helped the Huskers with six points, six rebounds and a career-high-tying three blocked shots. Sophie Swanson led Purdue with a careerhigh 25 points on 7-of-9 three-point shooting.

NEBRASKA 73 MICHIGAN STATE 61 MINNEAPOLIS, MINN., MARCH 8, 2024

<u>Nebraska</u>	Min	FG	FT	RB	PF	Α	ST	TP
Potts*	36	6-12	1-2	11	2	1	2	15
Markowski'	* 29	11-20	0-0	12	4	4	0	22
Shelley*	38	6-13	2-2	1	3	5	0	17
Nissley*	19	4-9	0-0	2	2	1	0	11
Moriarty*	10	1-1	0-0	1	0	3	0	2
White	17	0-4	3-6	4	1	2	0	3
Hake	20	1-5	0-0	3	2	0	1	3
Coley	4	0-0	0-2	1	0	0	0	0
Petrie	11	0-0	0-0	3	1	1	0	0
Krull	16	0-2	0-0	0	2	2	0	0
Team Rebo	ound	s		6				
Totals	200	29-66	6-12	44	17	19	3	73
MSU	Min	FG	FT	RB	PF	Α	ST	TP
Tate*	35	4-9	0-2	4	2	3	2	8
Hagemann*		2-5	0-0	1	0	6	0	6
Kimball*	15	0-0	0-0	2	2	1	0	0
Kimball* Joiner*		0-0 3-9	0-0 0-0	2 1	2 2	1 3	0 0	0 8
Kimball*	15 34 32	0-0 3-9 9-19	0-0 0-0 5-8	2 1 5	2 2 3	1	0 0 0	0
Kimball* Joiner* Ayrault* Ozment	15 34 32 18	0-0 3-9 9-19 2-7	0-0 0-0	2 1 5 2	2 2 3 2	1 3 0 0	0 0 0 0	0 8 25 6
Kimball* Joiner* Ayrault*	15 34 32	0-0 3-9 9-19	0-0 0-0 5-8	2 1 5 2 2	2 2 3	1 3 0	0 0 0	0 8 25
Kimball* Joiner* Ayrault* Ozment	15 34 32 18 29	0-0 3-9 9-19 2-7 4-6	0-0 0-0 5-8 2-2	2 1 5 2	2 2 3 2	1 3 0 0	0 0 0 0	0 8 25 6
Kimball* Joiner* Ayrault* Ozment Hallock	15 34 32 18 29 ound	0-0 3-9 9-19 2-7 4-6	0-0 0-0 5-8 2-2	2 1 5 2 2	2 2 3 2	1 3 0 0	0 0 0 0	0 8 25 6
Kimball* Joiner* Ayrault* Ozment Hallock Team Rebo	15 34 32 18 29 ound	0-0 3-9 9-19 2-7 4-6 s 24-55	0-0 0-0 5-8 2-2 0-0 7-12	2 1 5 2 13 30	2 2 3 2 4 15	1 3 0 3 16	0 0 0 1 3	0 8 25 6 8 61
Kimball* Joiner* Ayrault* Ozment Hallock Team Rebo	15 34 32 18 29 ound	0-0 3-9 9-19 2-7 4-6 s	0-0 0-0 5-8 2-2 0-0	2 1 5 2 2 13	2 2 3 2 4 15	1 3 0 3 16	0 0 0 0 1	0 8 25 6 8 61
Kimball* Joiner* Ayrault* Ozment Hallock Team Rebo	15 34 32 18 29 ound	0-0 3-9 9-19 2-7 4-6 s 24-55	0-0 0-0 5-8 2-2 0-0 7-12	2 1 5 2 13 30	2 2 3 2 4 15	1 3 0 3 16	0 0 0 1 3	0 8 25 6 8 61

3FG: Nebraska 9-25 (Nissley 3-7, Shelley 3-9, Potts 2-2, Hake 1-3, Krull 0-1, Markowski 0-1, White 0-2); Michigan State 6-16 (Hagemann 2-3, Joiner 2-3, Ayrault 2-7, Tate 0-1, Ozment 0-2). **3FG%:** Nebraska 36.0; Michigan State 37.5. **FG%:** Nebraska 43.9; Michigan State 43.6. **FT%:** Nebraska 50.0; Michigan State 58.3. **Steals:** Nebraska 3 (Potts 2); Michigan State 3 (Tate 2). **Blocked Shots:** Nebraska 5 (Potts 3); Michigan State 7 (Ayrault, Tate 3). **Turnovers:** Nebraska 11; Michigan State 13. **Technical Fouls:** None. **Officials:** Enlund, Inouye, Resch. **Attendance:** 18,481.

Game Highlights: Alexis Markowski produced her 18th double-double of the season with 22 points and 12 rebounds to help lead the Huskers into the Big Ten semifinals with a 73-61 win over Michigan State at the Target Center. The fourth-seeded Huskers also got 17 points and five assists from Jaz Shelley to move into the semifinals for the second time in the past three seasons. Big Ten Freshman of the Year Natalie Potts added her fifth doubledouble of the year with 15 points and 11 rebounds while notching three blocks for the second straight game. Fellow Big Ten All-Freshman Team member Logan Nissley added 11 points - all in Nebraska's decisive 26-13 third quarter to help the Huskers to victory. NU trailed 16-10 midway through the first quarter, before trimming the margin to 22-21 at the end of the period. Markowski carried the Huskers to the lead with 12 second-quarter points to help the Big Red take a 36-29 lead to halftime. Nissley and Potts then put the Huskers in complete control by combining for 17 third-quarter points to push Nebraska to a 62-42 lead heading to the fourth. Julia Ayrault tried to keep Michigan State within striking distance by scoring a game-high 25 points, but no other Spartan managed double figures against a stingy Husker defense. Nebraska dominated the boards, 44-30, including a combined 12 offensive rebounds by Potts and Markowski.

NEBRASKA 78 MARYLAND 68 MINNEAPOLIS, MINN., MARCH 9, 2024

Maryland Min	FG	FT	RB	PF	Α	ST	TP
Alexander* 32	4-6	0-0	3	2	1	0	10
Masonius* 39	5-11	4-4	9	3	5	1	14
Sellers* 39	6-14	2-2	6	3	7	0	15
Brown-Turner* 36	3-15	2-3	3	3	2	0	8
McDaniel* 16	3-4	4-4	3	5	0	2	10
Kubek 28	5-7	0-2	3	0	0	0	11
Fisher 10	0-0	0-0	0	1	0	1	0
Team Rebounds	5		5				
Totals 200	26-57	12-15	32	17	15	4	68
Nebraska Min	FG	FT	RB	PF	Α	ST	ΤР
Potts* 25	2-7	0-2	4	4	1	0	4
Markowski* 25	3-10	3-4	13	5	0	0	9
Shelley* 40	10-16	4-4	4	3	9	2	30
Nissley* 18	2-8	0-0	0	0	1	0	6
Moriarty* 22	0-3	0-2	1	õ	1	1	0
Hake 26	2-5	2-2	5	õ	2	1	7
White 7	1-1	0-0	1	0	2	0	2
Petrie 8	2-4	0-0	1	2	0	0	5
Stewart 13	4-6	0-0	3	2	Ō	1	9
Krull 7	0-0	0-0	0	0	2	0	0
Coley 9	2-2	0-0	0	2	0	0	6
Team Rebounds	5		4				
Totals 200	28-62	9-14	36	18	18	5	78
	1st	2nd	3rd	4th	1	Fina	ı
Maryland	12	28	19	9		68	•
Nebraska	25	22	13	, 18		78	

3FG: Maryland 4-13 (Alexander 2-3, Sellers 1-1, Kubek 1-2, Masonius 0-1, McDaniel 0-1, Brown-Turner 0-5). Nebraska 13-28 (Shelley 6-12, Coley 2-2, Nissley 2-6, Stewart 1-1, Hake 1-2, Petrie 1-2, Moriarty 0-1, Potts 0-2). 3FG%: Maryland 30.8; Nebraska 46.4. FG%: Maryland 45.6; Nebraska 45.2. FT%: Maryland 80.0; Nebraska 64.3. Steals: Maryland 4 (McDaniel 2); Nebraska 5 (Shelley 2). Blocked Shots: Maryland 2 (Sellers, Brown-Turner 1); Nebraska 3 (Potts 2). Turnovers: Maryland 16; Nebraska 15. Technical Fouls: None. Officials: McConnell, Camy, Tieman. Attendance: 18,746.

Game Highlights: Jaz Shelley shot Nebraska into the Big Ten Tournament championship game by erupting for a season-high 30 points to go along with nine assists, leading the fifth-seeded Huskers to a 78-68 semifinal victory over No. 8 seed Maryland at the Target Center. Shelley, who produced her sixth career 30-point performance and her second in Big Ten Tournament play, drained 6-of-12 threepointers in a spectacular performance. Shelley scored 11 straight points in a 90-second span to close the first quarter on an 11-0 Husker run that gave Nebraska a 25-12 lead. Maryland rallied in the second and third, tying the score at 51. The Huskers led just 60-59 heading to the fourth before Shelley put up 11 more points in the final period. Alexis Markowski added another strong effort with nine points and a game-high 13 rebounds despite battling foul trouble. Annika Stewart was big off the bench with nine points behind Markowski, while Jessica Petrie added five more points at the center spot. Natalie Potts was also limited by foul trouble, managing four points and four rebounds, but Kendall Coley contributed two huge threepointers off the bench. Callin Hake added seven points, five rebounds, two assists and two charges drawn, while Logan Nissley contributed six points. Nebraska drained 13 threes as a team.

3/3 IOWA 94 NEBRASKA 89 OT MINNEAPOLIS, MINN., MARCH 10, 2024

				_			
							TP
			-				21
			13				23
							16
				3		1	13
19	1-2	0-0	0		1	1	2
31	3-7	0-0	3		1	0	8
10	1-2	0-0	0		3	1	3
4	1-2	0-0	1	1	0	0	3
7	0-1	0-0	1	1	0	0	0
1	0-0	0-0	0	0	0	0	0
3	0-1	0-0	0	0	0	0	0
ound	S		8				
225	32-77	11-14	43	23	28	9	89
Min	FG	FT	RB	PF	Α	ST	TP
40	11-18	3-5	9	4	2	1	25
39	2-10	6-6	11	3	3	1	11
35	4-6	1-2	7	1	4	0	13
44	12-29	5-6	7	3	12	3	34
40	2-8	0-0	1	3	3	0	6
5	1-1	0-0	1	1	0	0	2
19	0-1	0-0	0	1	1	1	0
3	1-1	0-0	0	0	0	0	3
ound	S		12				
225	33-74	15-19	48	16	25	6	94
1st	2nd	3rd	4th	от	1	Fina	I
		12	19	12		89	
17	18	23	19	17		94	
	10 4 7 1 3 225 Min 40 39 35 44 40 5 19 3 5 225 1st 23	34 8-17 40 9-21 42 5-12 34 4-12 19 1-2 31 3-7 10 1-2 4 1-2 7 0-1 1 0-0 3 0-1 bunds 225 225 32-77 Min FG 40 11-18 39 2-10 35 4-6 44 12-29 40 2-8 5 1-1 19 0-1 3 1-1 vounds 225 225 33-74 1st 2nd 23 23	34 8-17 4-4 40 9-21 3-4 42 5-12 3-4 34 4-12 1-2 19 1-2 0-0 31 3-7 0-0 10 1-2 0-0 4 1-2 0-0 10 1-2 0-0 4 1-2 0-0 1 0-0 0-0 3 0-1 0-0 1 0-0 0-0 3 0-1 0-0 5 32-77 11-14 Min FG FT 40 11-18 3-5 39 2-10 6-6 35 4-6 1-2 40 2-8 0-0 5 1-1 0-0 3 1-1 0-0 3 1-1 0-0 3 1-1 0-0 3 1-1 0-0 3 1-1 0-0 3 1-1 0-0	34 8-17 4-4 9 40 9-21 3-4 13 42 5-12 3-4 6 34 4-12 1-2 2 19 1-2 0-0 0 31 3-7 0-0 3 10 1-2 0-0 1 7 0-1 0-0 1 1 0-0 0-0 0 3 0-1 0-0 0 3 0-1 0-0 0 3 0-1 0-0 0 3 0-1 0-0 0 3 0-1 0-0 0 40 11-18 3-5 9 39 2-10 6-6 11 35 4-6 1-2 7 44 12-29 5-6 7 40 2-8 0-0 1 5 1-1 0-0 0 3 1-1 0-0 0 3 1-1 0-0 12	34 8-17 4-4 9 5 40 9-21 3-4 13 4 42 5-12 3-4 6 2 34 4-12 1-2 2 3 19 1-2 0-0 0 0 31 3-7 0-0 3 2 10 1-2 0-0 1 1 7 0-1 0-0 1 1 7 0-1 0-0 0 0 3 0-1 0-0 0 0 3 0-1 0-0 0 0 9 2-10 6-6 11 3 9 2-10 6-6 11 3 35 4-6 1-2 7 1 44 12-29 5-6 7 3 40 2-8 0-0 1 3 5 1-1 0-0 0 1 3 1-1 0-0 0 1 3 1-1 0-0 1 1 19 0-1 0-0 0 1 3 1-1 0-0 0 0 0-0 1 3	34 8-17 4-4 9 5 0 40 9-21 3-4 13 4 5 42 5-12 3-4 6 2 13 34 4-12 1-2 2 3 5 19 1-2 0-0 0 0 1 31 3-7 0-0 3 2 1 10 1-2 0-0 0 5 3 4 1-2 0-0 1 1 0 7 0-1 0-0 1 1 0 7 0-1 0-0 0 0 0 3 0-1 0-0 0 0 0 3 0-1 0-0 0 0 0 5 32 32 28 23 28 Min FG FT RB PF A 40 11-18 3-5 9 4 2 39 2-10 6-6 11 3 3 3	34 8-17 4-4 9 5 0 2 40 9-21 3-4 13 4 5 2 42 5-12 3-4 6 2 13 2 34 4-12 1-2 2 3 5 1 19 1-2 0-0 0 0 1 1 31 3-7 0-0 3 2 1 0 10 1-2 0-0 1 1 0 0 10 1-2 0-0 1 1 0 0 7 0-1 0-0 1 1 0 0 7 0-1 0-0 0 0 0 0 1 0-0 0 0 0 0 0 3 0-1 0-0 0 0 0 0 3 0-1 0-0 0 0 0 0 3 0-1 0-0 0 0 0 1 3 1

3FG: Nebraska 14-34 (Nissley 4-10, Shelley 3-10, Markowski 2-2, Hake 2-4, Stewart 1-1, Coley 1-2, Potts 1-14, Moriarty 0-1); Iowa 13-33 (Clark 5-17, Martin 4-5, Marshall 2-7, McCabe 1-1, Affolter 1-2, Feuerbach 0-1). 3FG%: Nebraska 41.2; Iowa 39.4. FG%: Nebraska 41.6; Iowa 44.6. FT%: Nebraska 78.6; Iowa 44.6. Steals: Nebraska 9 (Markowski, Potts, Shelley 2); Iowa 6 (Clark 3). Blocked Shots: Nebraska 6 (Coley, Shelley 2); Iowa 7 (Martin, Stuelke 2). Turnovers: Nebraska 14; Iowa 15. Technical Fouls: None. Officials: Grinter, Cross, McConnell. Attendance: 18,534.

Game Highlights: Nebraska pushed No. 3 Iowa to the limit, forcing overtime before falling 94-89 in the Big Ten Championship Game at the Target Center. Alexis Markowski and Jaz Shelley capped two of the best performances by Huskers in conference tournament history to earn spots on the alltournament team. Markowski erupted for 23 points, 13 rebounds, five assists and two steals. It was her 40th career double-double, matching All-Americans Kelsey Griffin and Jordan Hooper for the most in school history. Shelley added a double-double with 16 points and a career-high 13 assists to go with six rebounds, two steals and two blocks. Natalie Potts just missed a double-double of her own with 21 points and nine rebounds, while fellow freshman Logan Nissley pitched in 13 points and five assists. The Huskers controlled the first half, leading 23-17 after the first quarter before taking a 46-35 lead at the half. Iowa's Caitlin Clark caught fire in the second half, going 9-for-13 from the field, after opening the game 2-for-13 in the first half. The teams went to the fourth tied at 58, before the Huskers rebuilt a 75-67 lead with 2:38 left. NU's offense stalled down the stretch and the game went to overtime tied at 77. Kate Martin scored seven of her 13 points in OT to give the Hawkeyes their third straight title.

NEBRASKA 61 TEXAS A&M 59 CORVALLIS, ORE., MARCH 22, 2024

Texas A&MMir	ו FG	FT	RB	PF	Α	ST	TP
Barker* 30	4-11	1-1	5	3	1	1	11
Rogers* 24	1-8	2-2	2	3	2	0	5
Green* 30	3-7	2-2	1	4	4	1	9
Coulibaly* 38	11-17	2-2	10	2	2	2	26
Jones* 21	0-4	0-0	9	3	1	0	0
Johnson 29	2-4	1-2	2	4	0	0	5
Hylton 7	0-3	0-0	1	2	1	3	0
Bowles 5	0-2	0-0	3	1	0	0	0
Williams 16	1-5	0-0	1	1	0	0	3
Team Rebound			4				
Totals 200	22-61	8-9	38	23	11	7	59
Nebraska Mir	ו FG	FT	RB	PF	А	ST	ΤР
Potts* 25	<u>1-7</u>	2-2	6	4	2	1	4
Markowski* 25		6-6	6	3	2	1	16
Shelley* 38		1-2	5	1	6	1	5
Nissley* 24		2-2	3	2	Ō	2	16
Moriarty* 12		0-0	2	1	0	1	3
Petrie 7	0-1	0-0	0	0	0	0	0
Hake 16	0-3	2-2	0	1	1	0	2
White 19	2-5	4-6	4	0	2	0	8
Coley 15	1-3	0-0	1	2	0	0	3
Stewart 8	1-1	2-2	1	2	0	0	4
Krull 11	0-0	0-0	0	0	0	0	0
Team Rebound	ds		2				
Totals 200) 18-49	19-22	30	16	13	6	61
	1st	2nd	3rd	4th	1	Fina	
Texas A&M	12	8	18	21		59	

3FG: Texas A&M 7-26 (Coulibaly 2-3, Barker 2-4, Green 1-3, Williams 1-5, Rogers 1-7, Bowles 0-1, Hylton 0-1, Jones 0-2). Nebraska 6-21 (Nissley 4-6, Moriarty 1-1, Coley 1-3, Markowski 0-1, Hake 0-2, Potts 0-2, Shelley 0-6). 3FG%: Texas A&M 26.9; Nebraska 28.6. FG%: Texas A&M 36.1; Nebraska 36.7. FT%: Texas A&M 88.9; Nebraska 86.4. Steals: Texas A&M 7 (Hylton 3); Nebraska 6 (Nissley 2). Blocked Shots: Texas A&M 2 (Barker, Coulibaly 1); Nebraska 0. Turnovers: Texas A&M 17; Nebraska 12. Technical Fouls: None. Officials: Tieman, Daley, Fountain. Attendance: 6,923.

Game Highlights: Alexis Markowski and Logan Nissley both scored 16 points to lead Nebraska to its first NCAA Tournament win since 2014 in a 61-59 victory over Texas A&M at Gill Coliseum. Nissley drained four three-pointers to help the sixth-seeded Huskers build a 17-point lead midway through the third quarter. Nebraska led 47-30 by outscoring 11th-seeded A&M 20-10 early in third, before Aicha Coulibaly took over the game. The Aggie scored 14 consecutive points for Texas A&M to close the third and open the fourth. She finished with all 26 of her points in the second half to help the Aggies take a 59-58 lead with her three-point play with 17 seconds left. Three seconds later, Nissley was fouled and sank a pair of free throws to put Nebraska back in front at 60-59. Jaz Shelley, who finished with five points, five rebounds and six assists, then came up with her only steal of the game with three seconds left. She was fouled after calling a timeout and sank the first free throw to push the lead to 61-59. A&M's desperation three from Endyia Rogers as time expired missed everything to give Nebraska its ninth all-time NCAA Tournament victory. Darian White added eight points, four rebounds and two assists off the bench to help the Big Red.



HONORS & AWARDS

- All-Big Sky Conference
- (First Team, 2021, 2022, 2023; HM, 2020)
- Big Sky Tournament MVP (2022)
- Big Sky Defensive Player of the Year (2021, 2022)
- Big Sky Freshman of the Year (2020)
- No. 2 Scorer in Montana State History (1,716 Points, 2020-23)
- 143 Career Collegiate Starts
- 105 Career Double-Figure Scoring Games
- Academic All-Big Sky (2021, 2022)
- Nebraska Scholar-Athlete Honor Roll (Fall 2023)
 Idaho Gatorade High School Player of the Year
- (2019)

GRADUATE (2023-24)

Darian White has made an immediate impact on Nebraska's backcourt as a graduate student in 2023-24. She opened her Husker career with 13 points, a game-high nine rebounds, four assists and three steals in a win over Northwestern State (Nov. 6), before adding 11 points, four rebounds and two assists in a win at Wyoming (Nov. 10).

She notched her first Husker double-double while recording her 100th career game scoring in double figures with 13 points and 10 rebounds against No. 22 Creighton (Nov. 19).

White played a major role in Nebraska's firstround NCAA Tournament win over Texas A&M (March 22), getting eight points, four rebounds and two assists off the bench in NU's 61-59 victory.

White had a season-high 16 points to go with seven rebounds against TCU (Nov. 25). She added her best Big Ten effort with 14 points, four rebounds and four assists in a win over Purdue (Jan. 31), after getting 13 points and five rebounds in a win over Michigan (Jan. 17). She also had 12 points and three assists at Penn State (Jan. 21). She is averaging 6.6 points, 3.5 rebounds and 2.5 assists.

She opened Big Ten play with nine points, six rebounds and five assists in a win at NET $% \left({{{\rm{NF}}} \right) = 0} \right)$

Career 153-143 4,339 654-1,617 .404

DARIAN WHITE

5-6 Graduate Guard Boise, Idaho (Mountain View/Montana State)

No. 8 Michigan State (Dec. 9). It followed an 11-point, four-rebound, six-assist effort in a win over UNCW (Dec. 5).

White added eight big points, including five clutch free throws in the closing minutes, to help Nebraska to its first-ever home win over Maryland (Dec. 31). She also reached 500 career assists in the victory over the Terps.

A four-year starter at Montana State, White became the first player in Big Sky Conference history to total more than 1,700 points, 600 rebounds, 400 assists and 200 steals in a career. A unanimous first-team All-Big Sky selection for the third consecutive season in 2022-23, the 5-6 guard closed her Bobcat career at No. 2 on the school's all-time scoring list with 1,716 points in 120 career starts. She added 612 rebounds, 449 assists and 260 steals to help Montana State to 84 victories over four seasons, including a trip to the 2022 NCAA Tournament.

SENIOR (MONTANA STATE, 2022-23)

White started all 31 games as a senior at Montana State in 2022-23, averaging team bests of 14.3 points, 5.6 rebounds and 3.6 assists while adding 1.1 steals per game. She hit 41.7 percent (151-362) of her shots from the field and 75.7 percent (131-173) of her free throws for the 20-11 Bobcats, who finished 13-5 in the Big Sky.

White scored in double figures 20 times as a senior, pushing her career total to 97 games in double digits. She put up 10 or more points in each of her last eight games as a Bobcat,

Category T	otal	Game
Points	32	Northern Colorado (3/4/22)
	32	Idaho (2/7/22)
Rebounds	12	Montana State-Billings (12/9/21)
Assists	11	Sacramento State (2/27/22)
Steals	7	Eastern Washington (2/11/22)
	7	North Dakota (11/20/21)
Blocks	2	Weber State (2/5/22)
FGA	23	Montana State-Billings (12/9/21)
FGM	13	Northern Colorado (3/4/22)
	13	Idaho (2/7/22)
FTA	14	Three Times, most recent
	14	Weber State (1/14/23)
FTM	12	Montana (1/30/21)
3-PT FGA	7	Weber State (12/30/21)
3-PT FGM	3	North Texas (11/26/21)

WHITE'S CAREER BESTS

including a season-high 27 against Eastern Washington (Feb. 27). She added 26 points, five rebounds and five assists at Sacramento State (Feb. 23), after beginning the eight-game stretch with 25 points, eight boards and six assists at Northern Colorado (Feb. 4). She also had 25 points, five rebounds and five assists at Eastern Washington (Dec. 31). She finished the season with seven 20-point games. White also notched a double-double with 18 points and a seasonhigh 11 rebounds against Idaho (Jan. 16), which marked her ninth career double-double and eighth career double-digit rebound effort.

ST

76

65

84

35

19

15

Pts-Avg.

394-12.7

350-14.6

530-15.6

442-14.3

279 1,934-12.6

218-6.6

WHITE'S 2023-24 GAME-BY-GAME STATISTICS (NEBRASKA)

				Tota		3-Pts.						ounds								
Opponent	G-GS	Date	Min	FG-FGA	Pct.	3FG-FGA	Pct.	FT-FTA		Off	Def	Tot	Åvg	.PF-FO	Α	TO	Blk	Stl	Pts	Avg.
Northwestern St.		11/6	25	3-5	.600	0-1	.000	7-8	.875	4	5	9	9.0	2-0	4	3	0	3	13	13.0
at Wyoming		11/10	30	4-6	.667	1-1	1.000	2-3	.667	1	3	4	6.5	2-0	2	3	0	0	11	12.0
Alcorn State		11/14	28	2-7	.286	0-1	.000	2-4	.500	2	3	5	6.0	3-0	3	3	0	1	6	10.0
#22 Creighton		11/19	31	4-9	.444	0-2	.000	5-9	.556	3	7	10	7.0	1-0	2	4	0	1	13	10.8
vs. Lamar		11/23	34	4-8	.500	0-1	.000	0-0	.000	4	5	9	7.4	1-0	5	2	0	1	8	10.2
vs. TCU		11/25	30	5-11	.455	1-2	.500	5-7	.714	2	5	7	7.3	1-0	2	1	0	1	16	11.2
Florida Atlantic		11/29	22	2-7	.286	0-2	.000	1-2	.500	1	1	2	6.6	0-0	8	1	0	1	5	10.3
Georgia Tech		12/2	27	2-7	.286	0-1	.000	0-2	.000	0	3	3	6.1	1-0	7	0	0	0	4	9.5
UNCŴ		12/5	21	5-9	.556	1-1	1.000	0-0	.000	1	3	4	5.9	2-0	6	0	0	2	11	9.7
at Michigan State*	10-10		33	3-9	.333	0-1	.000	3-6	.500	1	5	6	5.9	4-0	5	5	1	0	9	9.6
Southern	11-11	12/17	22	1-6	.167	1-2	.500	5-6	.833	1	4	5	5.8	3-0	5	3	0	1	8	9.5
at Kansas	12-12	12/20	21	2-8	.250	0-0	.000	0-0	.000	0	2	2	5.5	2-0	0	1	0	3	4	9.0
Maryland*	13-13	12/31	24	1-5	.200	0-0	.000	6-8	.750	1	1	2	5.2	2-0	2	1	0	1	8	8.9
at Wisconsin*	14-14	1/4	28	2-5	.400	0-1	.000	2-5	.400	2	2	4	5.1	0-0	0	0	0	1	6	8.7
#14 Indiana*	15-15	1/7	23	1-4	.250	1-1	1.000	0-0	.000	0	1	1	4.9	2-0	5	2	0	0	3	8.3
Illinois*	16-16	1/11	30	3-8	.375	0-0	.000	0-0	.000	0	4	4	4.8	1-0	1	2	0	0	6	8.2
at Minnesota*	17-17	1/14	18	2-4	.500	0-1	.000	1-3	.333	0	2	2	4.6	2-0	0	1	0	0	5	8.0
Michigan*	18-18	1/17	29	6-14	.429	1-4	.250	0-0	.000	0	5	5	4.7	0-0	1	1	0	1	13	8.3
at Penn State*	19-19	1/21	24	5-11	.455	1-2	.500	1-2	.500	1	1	2	4.5	4-0	3	0	0	0	12	8.5
at #5 lowa*	20-20	1/27	14	1-2	.500	0-0	.000	5-8	.625	2	2	4	4.5	1-0	3	2	0	0	7	8.4
Purdue*	21-21	1/31	27	4-7	.571	1-4	.250	5-8	.625	1	3	4	4.5	0-0	4	2	0	0	14	8.7
Rutgers*	22-22	2/3	24	2-8	.250	0-1	.000	2-2	1.000	2	0	2	4.4	0-0	4	0	0	1	6	8.5
at Michigan*		2/6	Did N	lot Play - L	eg Injur	y														
#2 lowa [×]	23-22	2/11	10	2-5	.400	0-2	.000	0-0	.000	0	1	1	4.2	0-0	1	1	0	0	4	8.3
at #2 Ohio State*	24-23	2/14	13	0-1	.000	0-0	.000	0-0	.000	0	2	2	4.1	4-0	1	2	0	0	0	8.0
at Purdue*	25-23	2/17	10	0-4	.000	0-2	.000	0-2	.000	0	0	0	4.0	3-0	1	1	0	0	0	7.7
Northwestern*	26-23	2/20	20	1-6	.167	0-0	.000	4-4	1.000	1	2	3	3.9	1-0	2	1	0	0	6	7.6
Minnesota*	27-23	2/24	1	0-0	.000	0-0	.000	0-0	.000	0	0	0	3.8	0-0	0	0	0	0	0	7.3
at Illinois*	28-23	3/3	8	1-3	.333	0-0	.000	0-0	.000	2	0	2	3.7	0-0	0	1	0	1	2	7.1
vs. Purdue	29-23	3/7	22	2-6	.333	0-0	.000	1-3	.333	0	2	2	3.7	1-0	0	2	0	0	5	7.1
vs. Michigan State	30-23	3/8	17	0-4	.000	0-2	.000	3-6	.500	1	3	4	3.7	1-0	2	3	0	0	3	6.9
vs. Maryland	31-23	3/9	7	1-1	1.000	0-0	.000	0-0	.000	1	0	1	3.6	0-0	2	1	0	0	2	6.8
vs. #3 lówa	32-23	3/10	3	0-1	.000	0-0	.000	0-0	.000	0	0	0	3.5	0-0	0	0	1	0	0	6.6
vs. Texas A&M	33-23	3/22	19	2-5	.400	0-0	.000	4-6	.667	1	3	4	3.5	0-0	2	1	0	0	8	6.6
Totals	33-23		693	73-196	.372	8-35	.229	64-104	.615	35	80	115	3.5	44-0	83	50	2	19	218	6.6

727-4.8 253-0

532

317

DARIAN WHITE career statistics (montana state 2019-23 / nebraska 2023-24) Off-Def Reb.-Avg. FG-FGA Pct. 3P-3PA FT-FTA Year G-GS Min Pct. Pct. PF-D Α то Blk 38-112 63-0 2019-20 31-31 936 133-289 .460 19-60 .317 109-135 .807 150-4.8 104 68 2 101-133 2020-21 24-24 691 118-282 .418 13-44 .295 .759 46-76 122-5.1 49-0 91 57 6 2021-22 34-34 1.073 179-488 .367 20-78 .256 152-200 .760 51-115 166-4.9 54-0 143 83 4 946 151-362 41-133 174-5.6 59 31-31 .417 9-37 .243 131-173 .757 43-0 2022-23 111 1 693 73-196 .372 8-35 .229 64-104 35-80 115-3.5 44-0 83 50 2023-24 33-23 .615

.272 557-745

69-254

211-516

.748

34 -

CAREER GAME-BY-GAME STATS

WHITE'S 2023-24 SEASON BESTS

Category To	otal	Game
Points	16	TCU (11/25/23)
Rebounds	10	Creighton (11/19/23)
Assists	8	Florida Atlantic (11/29/23)
Steals	3	Kansas (12/20/23)
	3	Northwestern State (11/6/23)
Blocks	1	lowa (3/10/24)
	1	Michigan State (12/9/23)
FGA	14	Michigan (1/17/24)
FGM	6	Michigan (1/17/24)
FTA	9	Creighton (11/19/23)
FTM	7	Northwestern State (11/6/23)
3-PT FGA	4	Purdue (1/31/24)
	4	Michigan (1/17/24)
3-PT FGM	1	Eight Times, most recent
	1	Purdue (1/31/24)

JUNIOR (MONTANA STATE, 2021-22)

White was the MVP of the 2022 Big Sky Tournament after averaging 18.3 points, 5.0 assists, 2.7 rebounds and 2.0 steals over three games to lead the Bobcats to the tournament title and a trip to the NCAA Tournament to face Stanford. She also captured Big Sky Defensive Player of the Year honors for the second straight season in 2021-22, after leading the conference with 84 steals to rank 15th in the NCAA. She led Montana State with team bests of 15.6 points, 4.4 assists and 2.5 steals while adding 4.9 rebounds over 34 starts as a first-team All-Big Sky pick. She also ranked 15th nationally in free throws made (162) and attempted (200), while hitting 76 percent of her free throws.

White produced an outstanding season with 30 games in double figures, including each of the first 22 contests to extend a streak of 36 consecutive games in double digits. She capped the streak with a career-high 32 points to go with six rebounds and eight assists at Idaho (Feb. 7). She matched that scoring performance with 32 points on 13-of-18 shooting to go with eight rebounds and five steals at Northern Colorado (March 4). White also put up 29 points, six rebounds and five steals at Weber State (Dec. 30). Overall, White finished with seven 20-point efforts on the year.

White also notched a trio of double-doubles as a junior, including 22 points and 12 rebounds in a career-high 46 minutes against Montana State-Billings (Dec. 9). She added 16 points and 10 assists to go with seven rebounds against North Texas (Nov. 26). White posted her third double-double with 13 points and 10 boards against BYU (Dec. 21).

SOPHOMORE (MONTANA STATE, 2020-21)

The 2021 Big Sky Defensive Player of the Year, White earned first-team all-conference honors after leading Montana State in scoring (14.6 ppg), rebounding (5.1 rpg), assists (3.8 apg) and steals (2.7 spg). She scored in double figures 22 times, including each of the final 14 games of 2020-21.

WHITE'S 2022-23 GAME-BY-GAME STATISTICS (MONTANA STATE)

						3-Pts.														
Opponent	G-GS	Date	Min		Pct.	3FG-FGA	Pct.	FT-FTA	Pct.	Off	Def	Tot	Ávg	.PF-FO	Α	TO	Blk	Stl	Pts	Avg.
Providence (MT)	1-1	11/7	21	5-6	.833	0-0	.000	2-5	.400	1	3	4	4.0	0-0	4	1	0	3	12	12.0
at BYU	2-2	11/12	35	5-11	.455	1-2	.500	5-6	.833	2	6	8	6.0	1-0	4	1	0	2	16	14.0
Arizona State	3-3	11/15	29	1-7	.143	0-0	.000	6-8	.750	1	4	5	5.7	3-0	1	0	0	0	8	12.0
North Dakota	4-4	11/18	29	4-8	.500	1-2	.500	8-12	.667	2	2	4	5.3	2-0	5	1	0	1	17	13.3
at San Jose St.	5-5	11/22	35	2-9	.222	0-3	.000	0-1	.000	4	6	10	6.2	2-0	2	4	0	1	4	11.4
vs. Abilene Christian	n 6-6	11/25	35	8-17	.471	0-5	.000	4-7	.571	3	5	8	6.5	2-0	1	2	0	1	20	12.8
at North Texas	7-7	11/27	33	3-8	.375	0-0	.000	6-8	.750	3	1	4	6.1	1-0	1	1	0	0	12	12.7
South Dakota St.	8-8	11/30	34	3-10	.300	0-1	.000	10-12	.833	1	6	7	6.3	1-0	8	1	0	2	16	13.1
at Wyoming	9-9	12/2	33	3-8	.375	0-0	.000	2-2	1.000		5	7	6.3	1-0	4	3	0	0	8	12.6
Saint Mary's (CA)	10-10	12/12	25	2-9	.222	1-2	.500	2-2	1.000	1	0	1	5.8	0-0	5	1	0	2	7	12.0
vs. LSU	11-11	12/17	24	1-7	.143	0-0	.000	4-4	1.000	2	2	4	5.6	1-0	2	1	0	0	6	11.5
vs. Nevada	12-12	12/18	28	3-8	.375	0-1	.000	2-3	.667	0	3	3	5.4	1-0	7	6	0	1	8	11.2
at Idaho	13-13	12/29	26	4-13	.308	1-2	.500	0-0	.000	0	4	4	5.3	0-0	5	1	0	0	9	11.0
at E. Washington	14-14		35	10-15	.667	0-2	.000	5-6	.833	2	3	5	5.3	0-0	5	0	0	3	25	12.0
Northern Colorado	15-15	1/5	24	3-9	.333	1-2	.500	0-0	.000	0	2	2	5.1	1-0	7	2	0	0	7	11.7
Northern Arizona	16-16	1/7	34	6-11	.545	0-0	.000	2-5	.400	2	4	6	5.1	1-0	4	3	0	3	14	11.8
at Idaho State	17-17		29	1-11	.091	0-1	.000	0-0	.000	0	7	7	5.2	1-0	2	3	0	1	2	11.2
at Weber State	18-18		33	4-11	.364	0-1	.000	9-14	.643	2	6	8	5.4	1-0	2	3	0	1	17	11.6
Idaho	19-19		32	6-14	.429	0-2	.000	6-7	.857	3	8	11	5.7	3-0	2	2	0	1	18	11.9
at Montana	20-20		33	9-16	.563	1-1	1.000	3-4	.750	0	7	7	5.8	0-0	2	3	0	1	22	12.4
Portland State	21-21		31	2-10	.200	0-0	.000	4-4	1.000		3	3	5.6	3-0	3	2	1	1	8	12.2
Sacramento State	22-22		35	5-10	.500	0-1	.000	3-3	1.000		5	5	5.6	2-0	4	3	0	3	13	12.2
at Northern Arizona			22	3-9	.333	0-0	.000	2-2	1.000		2	3	5.5	2-0	3	4	0	0	8	12.0
at Northern Colorado	24-24		31	12-19	.632	0-0	.000	1-1	1.000	0	8	8	5.6	1-0	6	1	0	0	25	12.6
Weber State	25-25		31	7-15	.467	0-0	.000	9-13	.692	1	3	4	5.5	1-0	2	1	0	1	23	13.0
Idaho State	26-26		27	5-15	.333	1-3	.333	8-8	1.000		4	4	5.5	4-0	1	1	0	1	19	13.2
Montana	27-27		34	6-16	.375	1-2	.500	6-8	.750	2	6	8	5.6	1-0	6	3	0	0	19	13.4
at Sacramento St.	28-28		34	9-15	.600	1-2	.500	7-10	.700	1	4	5	5.5	2-0	5	1	0	4	26	13.9
at Portland State	29-29		27	6-12	.500	0-0	.000	0-0	.000	1	4	5	5.5	0-0	4	1	0	0	12	13.8
E. Washington	30-30		33	8-17	.471	0-0	.000	11-13	.846	1	6	7	5.6	2-0	1	1	0	1	27	14.3
vs. Portland State	31-31	3/5	34	5-16	.313	0-2	.000	4-5	.800	3	4	7	5.6	3-0	3	2	0	1	14	14.3
Totals	31-31		946	151-362	.417	9-37	.243	131-173	3.757	41	133	174	5.6	43-0	111	59	1	35	442	14.3

WHITE'S 2021-22 GAME-BY-GAME STATISTICS (MONTANA STATE)

				Tota		3-Pts.					Rebo	ound	s							
Opponent	G-GS	Date	Min	FG-FGA	Pct.	3FG-FGA	Pct.	FT-FTA	Pct.	Off	Def	Tot	Ávg	.PF-FO	Α	то	Blk	Stl	Pts	Avg.
Carroll (MT)	1-1	11/9	29	5-16	.313	1-3	.333	0-0	.000	2	3	5	5.0	3-0	2	1	0	3	11	11.0
at Gonzaga	2-2	11/11	29	5-14	.357	1-2	.500	4-4	1.000	4	4	8	6.5	3-0	2	3	1	1	15	13.0
at UNLV	3-3	11/13	31	5-13	.385	1-3	.333	1-2	.500	2	3	5	6.0	1-0	4	3	0	0	12	12.7
at South Dakota St.	4-4	11/18	28	5-15	.333	0-4	.000	2-2	1.000	0	2	2	5.0	1-0	1	2	0	2	12	12.5
at North Dakota	5-5	11/20	34	5-15	.333	2-2	1.000	2-5	.400	1	2	3	4.6	4-0	7	4	0	7	14	12.8
vs. North Texas	6-6	11/26	38	6-16	.375	3-4	.750	1-1	1.000	2	5	7	5.0	4-0	10	2	0	3	16	13.3
at Cal Poly	7-7	11/27	35	6-14	.429	1-1	1.000	6-7	.857	0	5	5	5.0	0-0	6	7	0	3	19	14.1
Northern Colorado	8-8	12/2	34	3-10	.300	0-1	.000	4-6	.667	0	3	3	4.8	2-0	3	3	0	3	10	13.6
Sacramento State	9-9	12/4	34	5-13	.385	0-4	.000	9-14	.643	1	4	5	4.8	2-0	5	1	0	2	19	14.2
Montana StBillings	10-10	12/9	46	6-23	.261	0-3	.000	10-12	.833	5	7	12	5.5	3-0	5	3	0	2	22	15.0
Utah Valley	11-11	12/11	35	4-14	.286	1-3	.333	5-6	.833	0	2	2	5.2	0-0	6	2	0	1	14	14.9
Seattle U	12-12	12/18	29	8-17	.471	1-4	.250	4-5	.800	2	1	3	5.0	3-0	4	3	0	6	21	15.4
BYU	13-13	12/21	31	5-18	.278	0-3	.000	3-4	.750	5	5	10	5.4	1-0	3	3	0	3	13	15.2
at Weber State	14-14	12/30	36	11-22	.500	2-7	.286	5-5	1.000	4	2	6	5.4	2-0	3	3	0	5	29	16.2
Idaho	15-15	1/17	34	7-16	.438	0-2	.000	7-9	.778	1	3	4	5.3	0-0	4	1	0	1	21	16.5
Northern Arizona	16-16	1/20	29	5-14	.357	1-2	.500	5-6	.833	2	5	7	5.4	1-0	3	6	0	0	16	16.5
Portland State	17-17	1/22	24	3-10	.300	0-3	.000	4-4	1.000	2	2	4	5.4	1-0	7	2	0	1	10	16.1
Montana	18-18	1/24	30	4-14	.286	0-3	.000	5-6	.833	0	2	2	5.2	1-0	5	0	0	2	13	15.9
at E. Washington	19-19	1/27	32	6-15	.400	0-1	.000	5-6	.833	1	2	3	5.1	1-0	2	2	0	6	17	16.0
Idaho State	20-20	2/3	24	2-10	.200	1-3	.333	9-10	.900	1	3	4	5.0	3-0	3	1	0	2	14	15.9
Weber State	21-21	2/5	34	6-17	.353	1-2	.500	6-10	.600	4	2	6	5.0	3-0	2	1	2	4	19	16.0
at Idaho	22-22	2/7	32	13-21	.619	1-2	.500	5-7	.714	2	4	6	5.1	2-0	8	1	1	3	32	16.8
at Southern Utah	23-23	2/10	33	1-13	.077	0-3	.000	6-8	.750	0	5	5	5.1	4-0	3	2	0	0	8	16.4
at Northern Arizona	24-24	2/12	29	3-10	.300	0-1	.000	5-7	.714	1	2	3	5.0	0-0	4	3	0	2	11	16.2
E. Washington	25-25	2/17	35	3-13	.231	0-1	.000	4-6	.667	1	5	6	5.0	0-0	8	2	0	3	10	15.9
Southern Ŭtah	26-26	2/19	23	3-11	.273	0-0	.000	4-8	.500	2	4	6	5.1	0-0	5	2	0	3	10	15.7
at Portland State	27-27	2/21	25	3-8	.375	1-1	1.000	1-2	.500	0	3	3	5.0	2-0	4	6	0	2	8	15.4
at Montana	28-28	2/26	30	3-12	.250	0-2	.000	3-5	.600	1	5	6	5.0	3-0	2	2	0	2	9	15.2
at Sacramento St.	29-29	3/2	30	2-10	.200	0-1	.000	8-12	.667	0	5	5	5.0	2-0	4	0	0	1	12	15.1
at Northern Colorado	30-30	3/4	36	13-18	.722	1-2	.500	5-5	1.000	2	6	8	5.1	1-0	2	2	0	5	32	15.6
vs. Weber State	31-31	3/8	28	8-17	.471	0-1	.000	6-8	.750	0	0	0	5.0	0-0	6	2	0	4	22	15.8
vs. Idaho	32-32	3/9	36	7-19	.368	1-2	.500	1-1	1.000	2	3	5	5.0	1-0	4	1	0	2	16	15.8
vs. Northern Arizona	33-33	3/11	32	6-10	.600	0-1	.000	5-5	1.000	0	3	3	4.9	0-0	5	1	0	0	17	15.9
at Stanford	34-34	3/18	28	2-10	.200	0-1	.000	2-2	1.000	1	3	4	4.9	0-0	1	6	0	0	6	15.6
Totals			1073	179-488	.367	20-78	.256	152-200).760	51	115	166	4.9	54-0	143	8 83	4	84	530	15.6

DARIA	N WF	IITE (confere	nces	statistic	cs (b	ig sky, 2	019-2	23 / big	ten, 202	3-24)					
Year	G-GS	Min	FG-FGA	Pct.	3P-3PA	Pct.	FT-FTA	Pct.	Off-Def	RebAvg.	PF-D	Α	то	Blk	ST	Pts-Avg.
2019-20	20-20	622	93-195	.477	12-38	.316	66-86	.767	26-79	105-5.3	41-0	74	38	2	55	290-14.5
2020-21	16-16	448	73-180	.406	9-30	.300	68-85	.800	32-49	81-5.1	35-0	57	34	2	44	223-13.9
2021-22	19-19	584	96-257	.374	8-41	.195	100-136	.735	25-67	92-4.8	30-0	77	40	3	47	300-15.8
2022-23	18-18	551	106-238	.445	6-19	.316	76-98	.776	16-86	102-5.7	25-0	64	35	1	21	294-16.3
<u>2023-24</u>	18-12	343	35-99	.354	4-19	.211	29-48	.604	15-31	47-2.6	24-0	33	22	1	5	101-5.6
Career	91-85	2,568	403-969	.416	39-147	.265	339-453	.748	114-312	426-4.7	155-0	305	169	9	172	1,208-13.3

CAREER GAME-BY-GAME STATS



White opened the season with 22 points against North Dakota (Dec. 6), before scoring a then-career high 24 points at Portland, when she also pulled down 11 rebounds and dished out nine assists. She also snagged five steals against the Pilots (Dec. 17). It was her third 20-point effort in the first four games as a sophomore, joining a 21-point performance at Utah (Dec. 11).

She closed the season with three 20-point efforts and three double-doubles, including 16 points and 10 rebounds at Eastern Washington (Feb. 11) and 10 points and 10 boards against Northern Colorado (Jan. 9).

FRESHMAN (MONTANA STATE, 2019-20)

White put together arguably the best freshman season in Montana State history by ranking second on the team in scoring (12.7 ppg) and third in rebounding (4.8 ppg), while leading the Bobcats in both assists (3.4 apg) and steals (2.5 spg). She was named the Big Sky Freshman of the Year and was an honorable-mention All-Big Sky choice. Playing alongside Big Sky Player of the Year Fallyn Freije (13.7 ppg, 7.7 rpg), White helped Montana State to the conference regular-season title and a trip to the Big Sky WHITE'S 2020-21 GAME-BY-GAME STATISTICS (MONTANA STATE)

				Tota	Total 3-		s			Rebounds										
Opponent	G-GS	Date	Min	FG-FGA	Pct.	3FG-FGA	Pct.	FT-FTA	Pct.	Off	Def	Tot	Ávg	.PF-FO	Α	TO	Blk	Stl	Pts	Avg.
North Dakota	1-1	12/6	31	7-12	.583	1-2	.500	7-12	.583	3	2	5	5.0	1-0	6	5	0	4	22	22.0
at BYU	2-2	12/10	24	4-7	.571	1-2	.500	7-7	1.000	0	3	3	4.0	1-0	0	2	0	4	16	19.0
at Utah	3-3	12/11	36	10-19	.526	1-1	1.000	0-0	.000	0	3	3	3.7	2-0	3	3	0	3	21	19.7
at Portland	4-4	12/17	32	8-15	.533	1-2	.500	7-9	.778	5	6	11	5.5	1-0	9	4	1	5	24	20.8
South Dakota St.	5-5	12/21	28	6-14	.429	0-2	.000	2-3	.667	2	3	5	5.4	2-0	5	1	1	2	14	19.4
at Utah Valley	6-6	1/2	28	1-9	.111	0-1	.000	3-4	.750	0	4	4	5.2	2-0	5	4	1	2	5	17.0
Northern Colorado	7-7	1/7	30	4-9	.444	1-1	1.000	7-7	1.000	1	3	4	5.0	1-0	1	0	0	2	16	16.9
Northern Colorado	8-8	1/9	30	3-19	.158	0-4	.000	4-5	.800	6	4	10	5.6	3-0	4	3	1	3	10	16.0
at Portland State	9-9	1/14	32	6-11	.545	1-1	1.000	4-5	.800	1	4	5	5.6	0-0	3	2	0	2	17	16.1
at Portland State	10-10	1/16	35	0-6	.000	0-1	.000	2-2	1.000	5	2	7	5.7	3-0	8	4	0	2	2	14.7
Northern Arizona	11-11	1/21	27	5-12	.417	0-2	.000	5-6	.833	0	1	1	5.3	1-0	5	3	0	3	15	14.7
Northern Arizona	12-12	1/23	25	3-10	.300	0-2	.000	6-9	.667	3	6	9	5.6	2-0	6	3	0	2	12	14.5
Montana	13-13	1/28	31	5-11	.455	0-1	.000	3-4	.750	2	2	4	5.5	2-0	4	3	0	3	13	14.4
at Montana	14-14	1/30	30	3-11	.273	1-3	.333	12-14	.857	2	2	4	5.4	4-0	1	4	0	1	19	14.7
Weber State	15-15	2/4	18	6-10	.600	2-4	.500	3-4	.750	1	1	2	5.1	1-0	2	2	0	1	17	14.9
Weber State	16-16	2/6	20	4-6	.667	2-2	1.000	4-5	.800	2	3	5	5.1	3-0	2	3	0	2	14	14.8
at E. Washington	17-17	2/11	22	7-13	.538	0-0	.000	2-2	1.000		6	10	5.4	1-0	4	1	0	7	16	14.9
at E. Washington	18-18	2/13	21	4-12	.333	0-1	.000	2-2	1.000	0	5	5	5.4	2-0	2	0	0	2	10	14.6
at Idaho State	19-19	2/18	33	6-12	.500	0-1	.000	4-7	.571	1	3	4	5.3	2-0	1	1	0	4	16	14.7
Idaho State	20-20	2/20	36	4-13	.308	1-3	.333	3-4	.750	0	2	2	5.2	4-0	3	2	0	3	12	14.6
at Sacramento St.	21-21	3/3	32	7-14	.500	0-2	.000	3-5	.600	1	4	5	5.1	4-0	4	1	1	2	17	14.7
at Sacramento St.	22-22	3/5	26	6-11	.545	1-2	.500	4-4	1.000	3	1	4	5.1	2-0	7	2	0	5	17	14.8
vs. Sacramento St.	23-23	3/9	30	4-15	.267	0-3	.000	2-6	.333	2	2	4	5.0	3-0	2	2	0	0	10	14.6
<u>vs. Idaho</u>	24-24	3/10	34	5-11	.455	0-1	.000	5-7	.714	2	4	6	5.1	2-0	4	2	1	1	15	14.6
Totals	24-24		691	118-282	.418	13-44	.295	101-13	3.759	46	76	122	5.1	49-0	91	57	6	65	350	14.6

WHITE'S 2019-20 GAME-BY-GAME STATISTICS (MONTANA STATE)

				Tota		3-Pts.						ounds			-1					
Opponent	G-GS	Date	Min			3FG-FGA	Pct.	FT-FTA	Pct.	Off	Def	Tot	Ávq	.PF-FO	Α	то	Blk	Stl	Pts	Avg.
UC Davis	1-1	11/8	31	5-10	.500	2-3	.667	3-4	.750	3	3	6	6.0	1-0	4	4	0	3	15	15.0
Carroll (MT)	2-2	11/11	17	0-3	.000	0-0	.000	2-2	1.000	0	2	2	4.0	2-0	1	1	0	0	2	8.5
Mont. StNorthern	3-3	11/17	21	4-9	.444	2-4	.500	4-5	.800	1	2	3	3.7	3-0	3	2	0	1	14	10.3
at South Dakota St.	4-4	11/21	23	2-6	.333	0-1	.000	5-5	1.000	1	6	7	4.5	2-0	3	6	0	1	9	10.0
at Minnesota	5-5	11/23	34	3-14	.214	0-3	.000	6-6	1.000	1	2	3	4.2	4-0	3	2	0	2	12	10.4
at Seattle U	6-6	11/30	29	4-6	.667	1-1	1.000	2-2	1.000	3	1	4	4.2	1-0	1	2	0	2	11	10.5
Gonzaga	7-7	12/5	22	2-6	.333	0-0	.000	2-2	1.000	1	2	3	4.0	3-0	1	3	0	1	6	9.9
vs. Wichita State	8-8	12/20	36	4-9	.444	0-3	.000	4-5	.800	0	4	4	4.0	1-0	6	3	0	5	12	10.1
vs. Texas A&M	9-9	12/21	31	5-8	.625	0-1	.000	1-2	.500	2	2	4	4.0	2-0	4	2	0	1	11	10.2
at Sacramento St.	10-10	12/28	29	4-8	.500	0-1	.000	4-4	1.000	2	8	10	4.6	2-0	1	2	0	4	12	10.4
at Northern Arizona	11-11	12/30	35	5-11	.455	0-2	.000	5-8	.625	2	2	4	4.5	1-0	2	1	0	5	15	10.8
Northern Colorado	12-12	1/2	24	5-8	.625	0-0	.000	0-0	.000	1	4	5	4.6	2-0	2	1	0	3	10	10.8
Southern Utah	13-13	1/4	25	3-9	.333	1-1	1.000	6-6	1.000	2	3	5	4.6	2-0	4	2	0	1	13	10.9
Idaho	14-14	1/9	43	1-14	.071	0-2	.000	0-0	.000	1	2	3	4.5	1-0	4	1	0	2	2	10.3
at Portland State	15-15	1/11	35	9-12	.750	0-2	.000	1-2	.500	1	5	6	4.6	4-0	5	3	0	4	19	10.9
at E. Washington	16-16	1/18	45	8-15	.533	1-3	.333	6-6	1.000	3	6	9	4.9	1-0	7	4	0	5	23	11.6
Weber State	17-17	1/23	24	2-7	.286	0-0	.000	3-4	.750	1	2	3	4.8	3-0	3	2	0	3	7	11.4
Idaho State	18-18	1/25	31	3-10	.300	0-1	.000	6-8	.750	2	3	5	4.8	3-0	0	1	0	1	12	11.4
at Montana	19-19	2/1	42	3-9	.333	0-3	.000	7-9	.778	3	2	5	4.8	0-0	3	1	0	4	13	11.5
at Idaho	20-20	2/6	26	5-8	.625	2-3	.667	0-0	.000	3	4	7	4.9	4-0	2	2	0	2	12	11.5
E. Washington	21-21	2/8	27	4-10	.400	1-2	.500	0-0	.000	1	4	5	4.9	2-0	3	1	0	3	9	11.4
at Idaho State	22-22	2/13	31	4-8	.500	0-1	.000	4-6	.667	0	6	6	5.0	3-0	3	4	0	5	12	11.4
at Weber State	23-23	2/15	28	4-5	.800	1-1	1.000	6-8	.750	0	3	3	4.9	0-0	3	2	1	5	15	11.6
Portland State	24-24	2/20	26	8-12	.667	2-4	.500	0-1	.000	1	8	9	5.0	2-0	3	1	0	1	18	11.8
Montana	25-25	2/22	29	5-11	.455	1-4	.250	4-4	1.000	1	1	2	4.9	3-0	4	1	1	1	15	12.0
Sacramento State	26-26	2/27	25	6-10	.600	1-1	1.000	0-2	.000	1	5	6	5.0	2-0	11	1	0	0	13	12.0
Northern Arizona	27-27	2/29	33	3-10	.300	0-4	.000	9-10	.900	0	5	5	5.0	1-0	4	2	0	2	15	12.1
at Southern Utah	28-28	3/4	33	6-9	.667	1-2	.500	4-4	1.000	0	2	2	4.9	1-0	7	1	0	3	17	12.3
at Northern Colorado	29-29	3/6	31	5-9	.556	1-1	1.000	1-4	.250	1	4	5	4.9	4-0	3	5	0	1	12	12.3
vs. Northern Colorado	30-30	3/10	37	4-9	.444	1-3	.333	10-11	.909	0	6	6	4.9	1-0	3	4	0	2	19	12.5
vs. Northern Arizona	31-31	3/11	33	7-14	.500	1-3	.333	4-5	.800	0	3	3	4.8	2-0	1	1	0	3	19	12.7
Totals			936	133-289	.460	19-60	.317	109-135	5.807	38	112	150	4.8	63-0	104	68	2	76	394	12.7

Tournament Championship Game. However, the tournament title game was canceled by the onset of COVID-19, as the Bobcats finished with a 25-6 overall record and a 19-1 Big Sky mark. She averaged 19.0 points, 4.5 rebounds, 2.5 steals and 2.0 assists in two Big Sky Tournament games.

White scored in double figures 25 times, including each of the final 10 contests of the year. She scored a season-high 23 points to go with nine rebounds, seven assists and five steals in 45 minutes at Eastern Washington (Jan. 18). White produced a pair of double-doubles on the year, including 13 points and a career-high 11 assists against Sacramento State (Feb. 27). She notched her first career double-double with 12 points and 10 boards against Sacramento State (Dec. 28).

HIGH SCHOOL

A native of Boise, White was the 2019 Idaho Gatorade Player of the Year at Mountain View High School. The Idaho Press Player of the Year, White averaged 15.2 points, 5.7 rebounds, 3.2 assists and 3.4 steals on her way to 5A All-Idaho Player of the Year honors. She was also named the 5A Southern Idaho Conference Player of the Year. She led Mountain View to a 25-1 record and a state runner-up finish as a senior in 2018-19. As a junior, White was second-team 5A All-Idaho after averaging 12.1 points, 5.5 rebounds, 2.5 assists and 3.5 steals. She played her club basketball for Idaho Hoop Dreams.

PERSONAL

The daughter of Derrick White and Amy Myers, Darian earned Academic All-Big Sky Conference honors in 2021 and 2022 as a community health major. She earned her bachelor's degree from Montana State in May of 2023. She is pursuing a graduate certificate in youth development at Nebraska.



- Naismith Trophy Watch List (2023, 2024)
- Wooden Award Preseason Top 50 (2024)
- Ann Meyers-Drysdale Watch List (2023, 2024)
- Women's College All-Star Game Watch List (2024)
- Big Ten All-Tournament Team (2024)
- All-Big Ten (First Team, 2023; Second Team, 2022, 2024) • Big Ten All-Defensive Team (Media, 2022)
- Nebraska Team MVP (2023)
- Nebraska 3FGM Game Record (9 vs. Illinois, March 3, 2022)
- Big Ten Tournament 3FGM Game Record
- (9 vs. Illinois, March 3, 2022) Triple-Double vs. UNC Wilmington (19 pts, 10 rebs, 11 asts, Dec. 5, 2023)
- Triple-Double vs. North Carolina Central (14 pts, 10 rebs, 10 asts, Nov. 21, 2021)
- 13 Double-Doubles (3, 2023-24)
- AP National Player of the Week (Feb. 13, 2024)
- Big Ten Player of the Week (Feb. 11, 2024)
- Big Ten Weekly Honor Roll (6 Times) (Nov. 22, Nov. 29, 2021; Dec. 12, Dec. 27, 2022; Feb. 27, Dec. 11, 2023)
- NBA Student-Athlete Summit (Summer 2022 & 2023)
- CSC Academic All-District VII (2023, 2024)
- Academic All-Big Ten (2023, 2024)
- Nebraska Scholar-Athlete Honor Roll (Fall 2021, 2022, 2023; Spring 2022, 2023)
- Tom Osborne Citizenship Team (2022, 2023)
- Australian National Team (2020-present)
- FIBA Asia Cup (Bronze, 2021)
- Australian U19 National Team (2017)
- FIBA U17 World Championship (Gold, 2016)
- Australian U18 National Team (2016)
- Australian U17 National Team (2016)
- Australian U16 National Team (2015)
- Pac-12 Freshman of the Week (Oregon, Dec. 23, 2019)

GRADUATE (2023-24)

Jaz Shelley returned for her fifth college season and third at Nebraska hoping to lead the Huskers to the 2024 NCAA Tournament.

JAZ SHELL

5-9 Graduate Guard Moe, Australia (Berwick College/Oregon)

The preseason All-Big Ten selection was one of 20 shooting guards on the Ann Meyers-Drysdale Watch List for the second straight year.

The Australian National Team member captured first-team All-Big Ten honors last season after averaging 14.5 points, 4.8 rebounds and 6.2 assists while also ranking among the Big Ten's best three-point shooters.

The 5-9 guard from Moe, Australia (pronounced MO-ee) became the first Husker in history to record two career triple-doubles, producing 19 points, 10 rebounds and 11 assists against UNCW (Dec. 5). She notched her first triple-double with 14 points, 10 rebounds and 10 assists against NC Central (Nov. 20, 2021).

Shelley erupted for a season-high 30 points to go with nine assists in a Big Ten Tournament semifinal win over Maryland (March 9). It eclipsed a 23-point effort that included 10 in the fourth quarter to lead NU back from a 14-point fourth-quarter deficit in an 82-79 win over No. 2 Iowa (Feb. 11). She was named Nebraska's first AP National Player of the Week and the Big Ten Player of the Week (Feb. 12).

She also had 23 points at Illinois (March 3), when she added five rebounds and eight assists.

Shelley followed with 19 points, seven rebounds and seven assists in a Big Ten Tournament win over Purdue (March 7). She added 17 points and five assists in a quarterfinal win over Michigan State (March 8). She closed the Big Ten Tournament with her third double-double of the season with 16 points and 13 assists against No. 3 Iowa (March 10).

SHELLEY	'S C	AREER BESTS
Category To	otal	Game
Points	37	Minnesota (2/15/23)
Rebounds	13	Northwestern (2/26/23)
Assists	13	lowa (3/10/24)
Steals	6	Penn State (1/21/24)
Blocks	4	Northwestern (2/6/23)
	4	Drexel (11/26/21)
FGA	21	Minnesota (2/15/23)
FGM	12	Wisconsin (12/7/22)
FTA	11	Michigan State (3/2/23)
FTM	10	Purdue (2/17/24)
	10	Illinois (2/9/23)
3-PT FGA	14	UC Riverside (12/16/19)
3-PT FGM	10	UC Riverside (12/16/19)

Shelley had an 18-point, eight-rebound, sixassist effort in Nebraska's win at Purdue (Feb. 17). She had game highs of 16 points and seven assists in NU's win over Minnesota (Feb. 24).

She had 22 points and eight assists in a win over Georgia Tech (Dec. 2). She scored her 1,000th point as a Husker on a bank, three-point hook shot as the shot clock expired late in the fourth quarter.

Shelley notched her second double-double of the year with 13 points and 11 assists in NU's firstever home win over Maryland (Dec. 31).

She added a game-high 17 points, five rebounds, six assists and five steals in a win over Illinois (Jan. 11). Shelley contributed 12 points and eight assists at Minnesota (Jan. 14), before getting 10 points and a game-high nine rebounds in a win over Purdue (Jan. 31).

SHELLEY'S 2023-24 GAME-BY-GAME STATISTICS (NEBRASKA)

	0 20	20-2		Tota		3-Pts.						ound								
Opponent	G-GS	Date	Min	FG-FGA		3FG-FGA	Pct.	FT-FTA	Pct.					. PF-FO	Α	то	Blk	Stl	Pts	Avg.
Northwestern St.	1-1	11/6	28	5-10	.500	3-6	.500	4-4	1.000	1	4	5	5.0	2-0	6	4	1	3	17	17.0
at Wyoming	2-2	11/10	32	5-12	.417	0-4	.000	5-7	.714	0	4	4	4.5	2-0	7	0	0	3	15	16.0
Alcorn State	3-3	11/14	3	1-1	1.000	1-1	1.000	0-0	.000	0	0	0	3.0	0-0	0	0	0	0	3	11.7
#22 Creighton	4-3	11/19	32	2-11	.182	1-8	.125	2-4	.500	0	1	1	2.5	1-0	5	1	1	1	7	10.5
vs. Lamar	5-4	11/23	28	4-10	.400	3-7	.429	6-6	1.000	3	1	4	2.8	3-0	1	4	0	3	17	11.8
vs. TCU	6-5	11/25	35	6-17	.353	0-3	.000	5-6	.833	1	3	4	3.0	3-0	0	2	0	1	17	12.7
Florida Atlantic	7-6	11/29	26	3-8	.375	3-6	.500	0-0	.000	0	2	2	2.9	2-0	2	2	0	3	9	12.1
Georgia Tech	8-7	12/2	35	8-16	.500	3-9	.333	3-4	.750	0	1	1	2.6	1-0	8	1	0	0	22	13.4
UNCŴ	9-8	12/5	25	6-13	.462	5-10	.500	2-2	1.000		9	10	3.4	1-0	11	1	1	3	19	14.0
at Michigan State*	10-9	12/9	35	2-10	.200	1-7	.143	6-6	1.000		6	7	3.8	3-0	9	4	0	0	11	13.7
Southern	11-10		25	5-8	.625	3-6	.500	2-2	1.000		4	5	3.9	3-0	5	2	0	1	15	13.8
at Kansas		12/20	36	1-9	.111	1-5	.200	2-2	1.000		1	4	3.9	3-0	2	3	0	1	5	13.1
Maryland*		12/31	31	3-9	.333	3-9	.333	4-4	1.000		3	3	3.8	4-0	11	2	0	0	13	13.1
at Wisconsin*	14-13		37	1-3	.333	1-3	.333	2-2		3	1	4	3.9	2-0	6	2	0	2	5	12.5
#14 Indiana*	15-14	1/7	30	1-7	.143	0-4	.000	4-4	1.000	1	2	3	3.8	2-0	4	4	1	0	6	12.1
Illinois*	16-15		37	4-7	.571	4-7	.571	5-6	.833	1	4	5	3.9	0-0	6	3	0	5	17	12.4
at Minnesota*	17-16		39	4-13	.308	4-12	.333	0-0	.000	2	3	5	3.9	1-0	8	4	0	2	12	12.4
Michigan*	18-17		35	1-5	.200	1-4	.250	5-6	.833	3	4	7	4.1	2-0	6	2	0	0	8	12.1
at Penn State*	19-18		36	4-12	.333	2-8	.250	2-3	.667	3	2	5	4.2	5-1	3	4	0	6	12	12.1
at #5 lowa*	20-19		37	7-17	.412	5-11	.455	0-0	.000	2	2	4	4.2	2-0	5	3	0	2	19	12.5
Purdue*	21-20		36	4-10	.400	2-7	.286	0-0	.000	0	9	9	4.4	2-0	4	1	0	2	10	12.3
Rutgers*	22-21		34	3-13	.231	1-8	.125	4-4		0	1	1	4.2	1-0	5	1	0	4	11	12.3
at Michigan*	23-22		37	4-8	.500	2-5	.400	0-1	.000	1	5	6	4.3	1-0	4	4	0	0	10	12.2
#2 lowa [*]	24-23		35	7-14	.500	5-10	.500	4-4	1.000	1	2	3	4.3	3-0	5	3	0	1	23	12.6
at #2 Ohio State*	25-24		31	2-9	.222	2-6	.333	0-0	.000	0	5	5	4.3	2-0	2	7	0	2	6	12.4
at Purdue*	26-25		36	3-6	.500	2-4	.500	10-10	1.000		7	8	4.4	2-0	6	3	0	0	18	12.6
Northwestern*	27-26		28	2-6	.333	1-4	.250	0-0	.000	0	1	1	4.3	0-0	6	1	1	0	5	12.3
Minnesota*	28-27		29	5-12	.417	4-9	.444	2-2		0	1	1	4.2	3-0	7	4	0	2	16	12.4
at Illinois*	29-28		39	7-19	.368	3-12	.250	6-7	.857	0	5	5	4.2	1-0	8	4	1	2	23	12.8
vs. Purdue	30-29		38	6-12	.500	4-9	.444	3-4	.750	1	6	7	4.3	3-0	7	5	0	2	19	13.0
vs. Michigan State	31-30		38	6-13	.462	3-9	.333	2-2	1.000	0	1	1	4.2	3-0	5	1	1	0	17	13.1
vs. Maryland	32-31		40	10-16	.625	6-12	.500	4-4	1.000	1	3	4	4.2	3-0	9	5	0	2	30	13.7
vs. #3 lowa	33-32		42	5-12	.417	3-10	.300	3-4	.750	2	4	6	4.2	2-0	13	5	2	2	16	13.7
<u>vs. Texas A&M</u>	34-33	3/22	38	2-11	.182	0-6	.000	1-2	.500	0	5	5	4.3	1-0	6	4	0	1	5	13.5
Totals	34-33		1,123	139-359	.387	82-241	.340	98-112	.875	33	112	145	4.3	69-1	192	96	9	56	458	3 13.5

JAZ SI	HELLI	EY co	areer sto	atist	ics (ore	gon	2019-20	8 20)20-21/	nebrask	(a 202	21-22	, 202	2-23	, 20 2	23-24)
Year	G-GS	Min	FG-FGA	Pct.	3P-3PA	Pct.	FT-FTA	Pct.	Off-Def	RebAvg.	PF-D	Α	то	Blk	ST	Pts-Avg.
2019-20	33-1	584	71-167	.425	47-112	.420	20-32	.625	12-21	33-1.0	24-0	50	24	2	23	209-6.3
2020-21	22-11	387	35-99	.354	14-46	.304	3-8	.375	11-26	37-1.7	28-0	42	26	4	22	87-4.0
2021-22	32-32	987	139-327	.425	82-202	.406	58-75	.773	54-147	201-6.3	55-0	160	82	30	56	418-13.1
2022-23	33-33	1,187	154-396	.389	79-219	.361	91-111	.820	37-123	160-4.8	49-1	206	115	22	57	478-14.5
<u>2023-24</u>	34-33	1,123	139-359	.387	82-241	.340	98-112	.875	33-112	145-4.3	69-1	192	96	9	56	<u>458-13.5</u>
Career 1	54-110	4,268	538-1,348	.399	304-820	.371	270-338	.799	147-429	576-3.7	225-2	650	343	67	214	1,650-10.7

SHELLEY'S 2023-24 SEASON BESTS SHELLEY'S 2022-23 GAME-BY-GAME STATISTICS (NEBRASKA)

Category To	otal	Game
Points	30	Maryland (3/9/24)
Rebounds	10	UNČW (12/5/23)
Assists	13	lowa (3/10/24)
Steals	6	Penn State (1/21/24)
Blocks	1	Seven Times, most recent
	1	Michigan State (3/8/24)
FGA	19	Illinois (3/3/24)
FGM	10	Maryland (3/3/24)
FTA	10	Purdue (2/17/24)
FTM	10	Purdue (2/17/24)
3-PT FGA	12	Three Times, most recent
	12	Maryland (3/9/24)
3-PT FGM	6	Maryland (3/9/24)

Through 34 games, Shelley is averaging 13.5 points, 4.3 rebounds and team bests of 5.6 assists and 1.6 steals.

Since hitting 4-of-7 threes in a win over Illinois (Jan. 11), Shelley had hit at least one three in 18 consecutive games, including 10 games with three or more triples, before going 0-for-6 in the NCAA first-round win over Texas A&M (March 22). She had hit at least three threes in six consecutive games entering the NCAA Tournament, including a season-high six threes in a Big Ten Tournament win over Maryland (March 9).

She opened Big Ten play with 11 points, seven rebounds and nine assists in a win over Michigan State (Dec. 9).

Shelley tipped the 2023-24 season with game highs of 17 points, six assists and three steals, while adding five rebounds in a win over Northwestern State (Nov. 6). She added 15 points and game highs of seven assists and three steals in a win at Wyoming (Nov. 10).

She played less than three minutes in a win over Alcorn State (Nov. 14), before suffering a lower leg injury and leaving the game. Shelley did not start because of the injury against No. 22 Creighton, but she did play 32 minutes against the Jays, managing seven points and five assists.

SENIOR (NEBRASKA, 2022-23)

Shelley became NU's first first-team All-Big Ten pick under Coach Amy Williams in 2023. Shelley led NU with 14.5 points, 6.2 assists and 1.7 steals per game, while adding 4.8 rebounds.

Shelley earned her third spot on the Big Ten Weekly Honor Roll after notching her 10th career double-double and fourth of the year with 19 points and a career-high 13 rebounds to go with six assists in a win over Northwestern (Feb. 26). It followed 26 points and six assists in a 90-57 win at No. 25 Illinois (Feb. 22) - Nebraska's largest victory margin ever over a top-25 team. She added a 24-point effort against Michigan State in the Big Ten Tournament (March 2) - her eighth 20-point performance of the season.

Shelley erupted for a career-high 37 points at Minnesota (Feb. 15). She matched her previous career high with 32 points while adding eight assists in an overtime win over Mississippi State in Puerto Rico (Nov. 26). She hit a season-high seven threes

				Total		3-Pts.						ounds								
Opponent	G-GS	Date	Min	FG-FGA	Pct.	3FG-FGA	Pct.	FT-FTA	Pct.	Off	Def	Tot	Ávg	.PF-FO	Α	TO	Blk	Stl	Pts	Avg.
Omaha	1-1	11/7	27	2-7	.286	1-6	.167	0-0	.000	0	2	2	2.0	2-0	10	2	1	4	5	5.0
Houston Christian	2-2	11/11	29	4-9	.444	2-6	.333	1-1	1.000		3	4	3.0	0-0	8	1	0	5	11	8.0
at #20 Creighton	3-3	11/15	35	4-14	.286	2-8	.250	4-4	1.000	0	2	2	2.7	3-0	4	2	0	1	14	10.0
at Drake	4-4	11/19	32	2-10	.200	0-5	.000	5-5	1.000	0	1	1	2.3	1-0	6	3	0	2	9	9.8
Tarleton	5-5	11/22	34	3-9	.333	0-2	.000	2-3	.667	2	4	6	3.0	1-0	12	5	0	1	8	9.4
vs. TAMUCC	6-6	11/25	26	4-8	.500	2-3	.667	1-1	1.000	2	2	4	3.2	1-0	5	4	0	1	11	9.7
vs. Mississippi State	7-7	11/26	42	11-19	.579	7-12	.583	3-3	1.000	0	3	3	3.1	0-0	8	6	0	0	32	12.9
at #9 Virginia Tech	8-8	12/1	33	2-10	.200	0-4	.000	0-0	.000	0	3	3	3.1	0-0	6	1	0	0	4	11.8
at #20 Maryland*	9-9	12/4	39	10-17	.588	6-10	.600	3-3	1.000	0	3	3	3.1	0-0	5	2	1	3	29	13.7
Wisconsin*	10-10	12/7	34	12-19	.632	7-12	.583	0-0	.000	0	5	5	3.3	0-0	4	2	0	0	31	15.4
Samford	11-11	12/10	34	6-14	.429	2-4	.500	1-2	.500	1	2	3	3.3	1-0	6	3	1	1	15	15.4
Wyoming	12-12	12/18	26	4-8	.500	1-1	1.000	0-0	.000	0	7	7	3.6	1-0	5	7	0	0	9	14.8
#20 Kansas	13-13	12/21	51	9-19	.474	4-9	.444	2-3	.667	1	5	6	3.8	1-0	6	6	1	1	24	15.5
#14 Michigan*	14-14	12/28	38	6-12	.500	2-4	.500	7-9	.778	1	1	2	3.6	0-0	5	2	0	1	21	15.9
at #4 Indiana*	15-15	1/1	42	2-11	.182	1-4	.250	0-0	.000	1	6	7	3.9	1-0	6	6	0	4	5	15.2
at Rutgers*	16-16	1/7	35	0-10	.000	0-8	.000	0-2	.000	0	2	2	3.8	2-0	6	1	1	0	0	14.2
Penn Štate*	17-17	1/11	33	4-9	.444	2-3	.667	0-0	.000	2	6	8	4.0	1-0	10	6	2	3	10	14.0
#3 Ohio State*	18-18	1/14	36	2-12	.167	1-6	.167	1-1	1.000	3	1	4	4.0	1-0	6	5	1	5	6	13.6
at Purdue*	19-19	1/18	38	0-3	.000	0-2	.000	4-4	1.000	3	2	5	4.1	2-0	3	2	0	0	4	13.1
#11 Maryland*	20-20	1/22	34	4-12	.333	2-6	.333	0-0	.000	1	5	6	4.2	1-0	4	5	0	0	10	12.9
at #10 lowa*	21-21		39	4-13	.308	1-7	.143	1-1	1.000	1	4	5	4.2	3-0	11	3	2	2	10	12.8
Michigan State*	22-22		37	2-10	.200	2-9	.222	2-2	1.000	1	4	5	4.2	2-0	6	6	2	1	8	12.5
at Northwestern*	23-23	2/6	37	2-9	.222	2-6	.333	6-8	.750	1	7	8	4.4	0-0	7	5	4	2	12	12.5
Illinois*	24-24	2/9	36	1-6	.167	0-3	.000	10-10	1.000		8	8	4.5	4-0	2	3	2	1	12	12.5
at #12 Michigan*	25-25		37	5-12	.417	2-6	.333	2-2	1.000		1	2	4.4	5-1	10	5	0	3	14	12.6
at Minnesota*	26-26	2/15	39	11-21	.524	7-13	.538	8-8	1.000	0	2	2	4.3	4-0	5	2	0	0	37	13.5
#7 lowa*	27-27	2/18	38	6-13	.462	3-9	.333	4-5	.800	4	5	9	4.5	2-0	4	4	1	1	19	13.7
at #25 Illinois*	28-28		38	8-14	.571	6-11	.545	4-4		0	5	5	4.5	2-0	6	2	0	1	26	14.1
Northwestern*	29-29	2/26	38	5-14	.357	2-8	.250	7-8	.875	0	13	13	4.8	1-0	6	4	0	3	19	14.3
vs. Michigan State#	30-30	3/2	37	6-15	.400	5-10	.500	7-11	.636	4	1	5	4.8	2-0	2	5	0	2	24	14.6
vs. Missouri State\$	31-31	3/15	38	3-8	.375	3-6	.500	2-2	1.000	2	0	2	4.7	1-0	6	1	2	3	11	14.5
vs. Northern Iowa\$	32-32		36	5-14	.357	3-9	.333	3-4	.750	3	5	8	4.8	1-0	7	3	1	3	16	14.6
<u>at Kansas\$</u>	33-33	3/23	40	5-15	.333	1-7	.143	1-5	.200	2	3	5	4.8	3-0	9	1	0	3	12	14.5
Totals	33-33		1,187	154-396	.389	79-219	.361	91-111	.820	37	123	160	4.8	49-1	206	115	22	57	478	14.5

SHELLEY'S 2021-22 GAME-BY-GAME STATISTICS (NEBRASKA)

				Tota		3-Pts.					Rebo	ound	s							
Opponent	G-GS	Date	Min	FG-FGA	Pct.	3FG-FGA	Pct.	FT-FTA	Pct.	Off	Def	Tot	Ávg	. PF-FC	A	ΤO	Blk	Stl	Pts	Avg.
Maine	1-1	11/9	21	3-3	1.000	2-2	1.000	0-0	.000	0	1	1	1.0	1-0	5	0	2	2	8	8.0
Prairie View A&M	2-2	11/11	25	8-12	.667	6-9	.667	0-0	.000	2	9	11	6.0	0-0	3	2	2	2	22	15.0
Alabama A&M	3-3	11/14	18	2-8	.250	0-4	.000	4-6	.667	6	6	12	8.0	2-0	6	1	1	2	8	12.7
Creighton	4-4	11/17	32	1-6	.167	0-2	.000	2-4	.500	2	7	9	8.3	2-0	3	1	0	1	4	10.5
NC Čentral	5-5	11/20	20	5-6	.833	4-5	.800	0-0	.000	1	9	10	8.6	1-0	10	1	3	0	14	11.2
vs. Drexel	6-6	11/26	31	8-9	.889	6-7	.857	8-9	.889	1	6	7	8.3	2-0	2	2	4	0	30	14.3
at San Diego	7-7	11/27	34	5-12	.417	5-8	.625	1-2	.500	0	2	2	7.4	1-0	3	5	0	4	16	14.6
at Wake Forest	8-8	12/1	31	5-10	.500	4-8	.500	4-4	1.000		5	6	7.3	1-0	6	2	0	0	18	15.0
at Minnesota*	9-9	12/6	35	5-12	.417	3-9	.333	2-2	1.000		3	4	6.9	2-0	5	2	3	3	15	15.0
Indiana State		12/11	25	6-9	.667	1-4	.250	4-5	.800	0	3	3	6.5	0-0	4	3	0	2	17	15.2
Drake		12/19	23	2-7	.286	1-3	.333	2-2	1.000		1	3	6.2	0-0	3	2	0	2	7	14.5
Wyoming		12/22	30	5-9	.556	2-4	.500	0-0	.000	2	9	11	6.6	1-0	7	1	0	1	12	14.3
at Michigan State*		12/30	35	3-16	.188	2-12	.167	0-0	.000	5	4	9	6.8	4-0	5	1	0	3	8	13.8
#8 Michigan*	14-14		32	5-9	.556	2-5	.400	0-0	.000	3	9	12	7.1	3-0	3	6	2	2	12	13.6
#22 lowa*	15-15		33	6-17	.353	1-8	.125	1-3	.333	5	6	11	7.4	1-0	3	0	2	3	14	13.7
at #6 Indiana*	16-16		37	5-11	.455	1-2	.500	4-5	.800	3	6	9	7.5	3-0	3	6	0	2	15	13.8
at lowa*		1/16		lot Play - Il							_								_	
Wisconsin*	17-17		30	2-6	.333	1-4	.250	0-0	.000	2	7	9	7.6	1-0	9	3	1	2	5	13.2
Purdue*	18-18		30	3-6	.500	1-4	.250	1-2	.500	1	6	7	7.6	2-0	6	4	3	3	8	12.9
Rutgers*	19-19		31	3-7	.429	1-4	.250	1-2	.500	3	2	5	7.4	0-0	5	3	1	1	8	12.7
Penn State*	20-20		31	2-6	.333	2-6	.333	0-0	.000	3	9	12	7.7	3-0	11	2	3	1	6	12.4
at #17 Maryland*	21-21		22	0-10	.000	0-5	.000	0-0	.000	1	4	5	7.5	1-0	2	3	0	0	0	11.8
at #21 Ohio State*	22-22		35	3-12	.250	1-5	.200	7-8	.875	2	1	3	7.3	2-0	5	3	1	1	14	11.9
at Illinois*	23-23		36	8-17	.471	5-13	.385	0-0	.000	1	5	6	7.3	2-0	2	4	1	2	21	12.3
#5 Indiana*	24-24		35	4-13	.308	3-7	.429	3-4	.750	1	5	6	7.2	2-0	3	2	1	3	14	12.3
at Penn State*	25-25		37	3-11	.273	3-9	.333	1-2	.500	2	3	5	7.1	2-0	5	4	0	2	10	12.2
Minnesota*	26-26		31	1-9	.111	1-4	.250	2-2	1.000		5	5	7.0	3-0	12	3	0	3	5	12.0
at Wisconsin*	27-27		36	7-14	.500	4-8	.500	2-3	.667	2	3	5	7.0	3-0	4	3	0	1	20	12.3
Northwestern*	28-28		35	6-11	.545	3-6	.500	2-2	1.000		3	3	6.8	2-0	5	2	0	2	17	12.4
vs. Illinois#	29-29		29	11-16	.688	9-13	.692	1-1	1.000		4	5	6.8	1-0	7	2	0	2	32	13.1
vs. #10 Michigan#	30-30		38	3-7	.429	2-5	.400	4-4	1.000		2	2	6.6	3-0	4	3	0	2	12	13.1
vs. #12 lowa#	31-31		38	5-15	.333	3-9	.333	2-3	.667	1	1	2	6.5	0-0	5	4	0	2	15	13.1
vs. Gonzaga\$	32-32		31	4-11	.364	3-8	.375	0-0	.000	0	1	1	6.3	4-0	4	2	0	0	11	13.1
Totals	32-32		987	139-327	.425	82-202	.406	58-75	.773	54	147	201	6.3	55-0	160	82	30	56	418	13.1

in both games, and matched that number with 7-of-12 shooting in a Big Ten win over Wisconsin (Dec. 7), when she scored 31 points. Shelley added a big effort in NU's first-ever win over Maryland (Dec. 4). She scored 22 of her game-high 29 points in an 11-minute span in the second and third quarters to turn a 10-point Nebraska deficit into a 60-56 lead heading to the fourth. The Huskers pulled away for a 90-67 win over the No. 20 Terrapins in College Park. Shelley hit 6-of-10 threes at Maryland.

JAZ SHELLEY conference statistics (pac-12, 2019-21 / big ten, 2021-24)

Year	G-GS	Min	FG-FGA	Pct.	3P-3PA	Pct.	FT-FTA	Pct.	Off-Def I	RebAvg.	PF-D	Α	то	Blk	ST	Pts-Avg.	
2019-20	18-0	333	30-79	.380	19-50	.380	14-25	.560	4-13	17-0.9	13-0	22	8	0	13	93-5.2	
2020-21	17-9	321	34-84	.405	14-37	.378	1-6	.167	10-20	30-1.8	22-0	31	21	4	20	83-4.9	
2021-22	17-17	568	66-187	.353	34-111	.306	26-35	.743	35-81	116-6.8	36-0	88	51	18	34	192-11.3	
2022-23	18-18	669	84-217	.387	46-127	.362	59-67	.881	19-80	99-5.5	31-1	106	65	16	30	273-15.2	
<u>2023-24</u>	18-18	622	64-180	.356	43-130	.331	54-59	.915	19-63	82-4.6	36-1	105	56	3	30	225-12.5	
Career	87-61	2,513	278-747	.372	156-455	.343	154-192	.802	87-257	344-4.0	138-2	352	201	41	127	866-10.0	

Shelley came through huge in another win over a ranked foe, scoring a team-high 24 points while adding six rebounds and six assists against No. 20 Kansas (Dec. 21). Shelley scored 22 points after halftime, including 10 in overtime against the unbeaten Jayhawks. Her two threes in triple overtime shot the Huskers to their fifth consecutive win.

Shelley nearly notched a triple-double with 10 points, 10 assists and eight rebounds in a win over Penn State (Jan. 11). It was her first double-double of the season. She added her second double-double of the year with 10 points and 11 assists at No. 10 lowa (Jan. 28), before getting a third double-double with 14 points and 10 assists at No. 12 Michigan (Feb. 12).

After earning her second spot of the month on the Big Ten Weekly Honor Roll (Dec. 12, Dec. 27), Shelley led NU with 21 points against No. 14 Michigan (Dec. 28). She also had five assists.

JUNIOR (NEBRASKA, 2021-22)

Shelley led Nebraska in scoring (13.1 ppg), assists (5.0 apg), steals (1.8 spg) and blocks (0.9 bpg) while ranking second in rebounding (6.3 rpg). She was the only Big Ten player to rank among the top 20 in all five statistical categories in 2021-22.

She erupted for a season-high 32 points (11-16 FG) with a Nebraska and Big Ten Tournament record-tying nine threes in a win over Illinois (March 3). She added seven assists. It was her second 30-point and fifth 20-point effort of the year. Shelley poured in 30 points in a 65-53 win over Drexel (Nov. 26). She added seven boards and a career-high four blocks. She added 16 points and a season-high four steals in a win at San Diego (Nov. 27).

Shelley had 21 points and five threes at Illinois (Feb. 12). She scored 20 in a win at Wisconsin (Feb. 23) and led NU with 18 points, six rebounds and six assists in a win at Wake Forest (Dec. 1). She closed Big Ten play with 17 points in a win over Northwestern (Feb. 27). She added 15 points, five assists, three blocks and three steals in a win at Minnesota (Dec. 6) and 17 points in a win over Indiana State (Dec. 11).

Shelley produced her first triple-double with 14 points, 10 rebounds and 10 assists in 20 minutes in a win over NC Central (Nov. 20). She had her first career double-double with 22 points and 11 boards against Prairie View A&M (Nov. 11), when she connected on 6-of-9 threes. Shelley added points-rebounds double-doubles vs. Wyoming (12-11), No. 8 Michigan (12-12) and No. 22 Iowa (14-11).

Shelley had a double-double with 12 points and a career-high-tying 12 boards in a 79-58 win over No. 8 Michigan (Jan. 4), before getting a double-double with 12 rebounds and 11 assists in a win over Penn State (Feb. 3). She also had 15 points and nine boards at No. 6 Indiana (Jan. 13).

Shelley and Isabelle Bourne were teammates for the silver-medal winning Gems at the 2019 FIBA U19 World Championships.

SOPHOMORE (OREGON, 2020-21)

Shelley played 22 games with 11 starts. She missed Oregon's first two NCAA Tourney games with injury before facing No. 8 Louisville. She had an assist and a steal in five minutes.

Shelley averaged 4.0 points, 1.7 rebounds and 1.9 assists. She had a season-high 13 points in a win over USC (Jan. 1) when she tied a then-career high with five assists. She added 11 points vs. Utah (Dec. 6) and Washington State (Dec. 21).

SHELLEY'S 2020-21 GAME-BY-GAME STATISTICS (OREGON)

				Total		3-Pts						ound								
Opponent	G-GS	Date	Min	FG-FGA	Pct.	3FG-FGA	Pct.	FT-FTA	Pct.	Off	Def	Tot	Avg	.PF-FO	Α	TO	Blk	Stl	Pts	Avg.
Seattle	1-1	11/28	14	0-5	.000	0-5	.000	0-0	.000	1	2	3	3.0	1-0	5	0	0	0	0	0.0
at Portland	2-1	11/30	14	0-2	.000	0-2	.000	2-2	1.000	0	1	1	2.0	2-0	2	3	0	1	2	1.0
Colorado	3-1	12/4	14	2-4	.500	0-2	.000	0-2	.000	1	2	3	2.3	1-0	2	3	0	1	4	2.0
Utah	4-1	12/6	22	5-7	.714	1-2	.500	0-1	.000	1	3	4	2.8	1-0	2	0	0	2	11	4.3
at Oregon State	5-1	12/13	22	2-8	.250	1-3	.333	0-0	.000	2	2	4	3.0	0-0	3	1	0	2	5	4.4
at Washington	6-2	12/19	18	1-4	.250	0-1	.000	0-0	.000	0	3	3	3.0	1-0	4	1	1	3	2	4.0
at Washington St.	7-2	12/21	15	4-9	.444	3-4	.750	0-0	.000	1	1	2	2.9	2-0	1	2	0	0	11	5.0
USC	8-3	1/1	30	5-8	.625	2-4	.500	1-3	.333	2	1	3	2.9	2-0	5	0	0	2	13	6.0
UCLA	9-4	1/3	24	1-3	.333	1-3	.333	0-0	.000	0	0	0	2.6	1-0	2	2	1	1	3	5.7
at Stanford	10-5	1/8	21	0-3	.000	0-1	.000	0-0	.000	0	1	1	2.4	2-0	2	1	0	1	0	5.1
at California	11-6	1/10	18	3-6	.500	0-1	.000	0-0	.000	0	0	0	2.2	2-0	2	0	0	3	6	5.2
at Arizona	12-7	1/14	13	2-3	.667	1-1	1.000	0-0	.000	1	2	3	2.3	3-0	0	3	0	0	5	5.2
Washington St.	13-7	1/22	20	2-3	.667	0-0	.000	0-0	.000	0	1	1	2.2	2-0	2	1	0	0	4	5.1
Washington	14-8	1/24	25	1-4	.250	1-4	.250	0-0	.000	0	0	0	2.0	2-0	2	2	0	1	3	4.9
UC Davis	15-9	2/6	23	1-4	.250	0-1	.000	0-0	.000	0	1	1	1.9	0-0	3	1	0	0	2	4.7
Arizona	16-10	2/8	14	0-6	.000	0-1	.000	0-0	.000	1	2	3	2.0	1-0	0	0	0	1	0	4.4
Stanford	17-10	2/15	24	2-5	.400	2-5	.400	0-0	.000	0	0	0	1.9	0-0	2	2	0	2	6	4.5
at UCLA	18-10	2/19	19	3-8	.375	1-3	.333	0-0	.000	1	2	3	1.9	2-0	1	3	1	1	7	4.7
at USC	19-10	2/21	13	1-2	.500	1-2	.500	0-0	.000	0	0	0	1.8	0-0	0	0	0	0	3	4.6
Oregon State	20-11	2/28	9	0-1	.000	0-0	.000	0-0	.000	0	0	0	1.8	0-0	1	0	1	0	0	4.4
vs. Öregon State	21-11	3/4	10	0-2	.000	0-0	.000	0-0	.000	0	2	2	1.8	3-0	0	0	0	0	0	4.1
vs. Louisville	22-11	3/28	5	0-2	.000	0-1	.000	0-0	.000	0	0	0	1.7	0-0	1	1	0	1	0	4.0
Totals	22-11		387	35-99	.354	14-46	.304	3-8	.375	11	26	37	1.7	28-0	42	26	4	22	87	4.0

SHELLEY'S 2019-20 GAME-BY-GAME STATISTICS (OREGON)

Opponent G-GS Date Min FG-FGA Pct. 3FG-FGA Pct. PFTA Pct. Performation Avg. Notheaster Northeaster 2-0 11/11 16 5-7 .714 3-4 .750 2-2 1.000 0 0 0 2-0 3 1 0 1 6 6.0 Texas Southern 3-0 11/16 23 2-6 .333 1-3 .333 0-0 0.00 1 1 0.0 0 0 0 0 0 0 1 1.0 0-0 0 0 0 0 0 0 0 0 1 0 0 1 0 0 1 0 0 1 0 0 1 0 0 1 0 0 1 0 0 1 0 0 1 0 0 1 0 0 1 0 0 1 0 </th <th></th> <th></th> <th></th> <th></th> <th> Iotal</th> <th></th> <th></th> <th></th> <th></th> <th></th> <th></th> <th></th> <th>ounas</th> <th></th> <th></th> <th></th> <th></th> <th></th> <th></th> <th></th> <th></th>					Iotal								ounas								
Northeastern 1-0 11/11 17 2-9 222 2-7 286 0-0 0.00 0 0.0 2-0 3 1 0 1 6 6 0 Urah State 2-0 11/13 16 5-7 .714 3.4 .750 2-2 1.000 0 1 1 0.5 1-0 3 2 0 3 5 8.7 at Syracuse 4-0 11/24 7 1.4 .250 0-2 1.000 1 1 0 0 0 0 5 6.6 vs. Oklahoma St. 5-0 11/28 1.2 2.0 1.4 2.50 2.2 1.000 0 0 0 0 1 5 6.7 vs. Louisville 7-0 11/30 5 0.00 0-0 0.000 0 0 0 1 0 1 5 5.6 South Askats 8.0 12/8 1.3	Opponent	G-GS	Date	Min	FG-FGA	Pct.	3FG-FGA	Pct.	FT-FTA	Pct.	Off	De	f Tot	Ávq	.PF-FC) A	TO	Blk	St	Pts	Ava.
$ \begin{array}{c c c c c c c c c c c c c c c c c c c $	Northeastern	1-0	11/11	17	2-9	.222	2-7	.286	0-0	.000	0	0	0	0.0	2-0	3	1	0	1	6	6.0
at Syracuse 4-0 11/24 7 1-4 250 0-2 .000 0-1 0.0 1 1.0 0-0 0 0 1 2 7.0 vs. UT Afrington 6-0 11/28 11 1-5 .200 1-4 .250 2-2 0.000 0 0 0 0 0 0 0 0 0 0 0 1 7.0 vs. UT Afrington 6-0 11/29 0 3.3 1-6 .167 0-0 .000 0 0 0 0 1 0 0 0 1 7.6 .7 South Dakota St. 8-0 12/8 18 2-5 .400 1-3 .333 0-0 .000 0 0 0 1 0 0 1 5.6 .607 .600 .625 0-0 .000 1 1 1.0 0 1 1 0 0 1 7.3 .667 0-1 .000 1 1 1.0 0 1 7.7 K .600 1.1	Utah State	2-0	11/13	16	5-7	.714	3-4	.750	2-2	1.000	0	1	1	0.5	1-0	3	2	0	0	15	10.5
vs. Oklahoma St. 5-0 11/28 11 1-5 .200 1-4 .250 2-2 1.000 0 1 1 1.0 0-0 0 0 0 5 6.6 vs. UT Arlington 6-0 11/29 20 3-9 .333 1-6 .167 0-0 0 1 1.0 1-0 3 1 0 1 7 6.7 vs. Louisville 7-0 11/30 5 0-0 0.00 0-0 0.00 0 0 0 9.1 0 0 1 0 5.7 South Dakota St. 8-0 12/8 18 2-5 .400 1-3 .333 0-0 .000 0 0 0 0 0 1 1 0 0 1 7 6.7 5.6 at Long Beach St. 9-0 12/11 3 0 1 1.1 1.1 0.0 1 3 1.2 0.0 1 1.2 0.0 0 0 0 1 3.1 2.0 2 0 0	Texas Southern	3-0	11/16	23	2-6	.333	1-3	.333	0-0	.000	1	1	2	1.0	1-0	3	2	0	3	5	8.7
ws. UT Arlington 6-0 11/29 20 3-9 1.333 1.6 1.60 0-0 0.000 1 1 1.0 1-0 3 1 0 1 7.0 7.0 7.7 7.7 vs. Louisville 7-0 11/30 5 0-0 0.000 0-0 0.000 0 0 0 0 1 1.0 0 0 1 0 0 1 0 0 1 0 0 1 0 0 1 0 0 1 0 0 1 0 0 1 0 0 1 0 0 1 0 0 1 0 1 0 0 1 0 0 1 0 0 1 0 1 0 1 0 1 0 1 0 1 1 0 0 1 0 1 1 0 1 1 0 0 1 1 1 0 1 1 1 0 0 1 1	at Svracuse	4-0	11/24	7	1-4	.250	0-2	.000	0-1	.000	1	0	1	1.0	0-0	Ó	0	Ó	1	2	7.0
vs. Louisville 7-0 11/30 5 0-0 000 0-0 000 0-0 000 0 0 0 0 1 0 0 5.7 South Dakota St. at Long Beach St. UCR Riverside 8-0 12/18 18 2-5 .400 1-3 .333 0-0 0 0 1 5 5.6 UCR Riverside 10-1 12/16 30 10-16 .625 10.14 .714 2-2 1.0 1.0 0 2 2 0 1 3.2 9.4 Calorado 12-1 1/2 3 .333 0-2 .000 0 1 1 1.0 0 1 7 6.7 Colorado 12-1 1/3 .333 0-1 .000 0 1 1 1.2 2.0 0 0 0 1 7 8.6 at Arizona 15-1 1/12 22 2.5 .400 0 .000 <td< td=""><td>vs. Óklahoma St.</td><td>5-0</td><td>11/28</td><td>11</td><td>1-5</td><td>.200</td><td>1-4</td><td>.250</td><td>2-2</td><td>1.000</td><td>0</td><td>1</td><td>1</td><td>1.0</td><td>0-0</td><td>0</td><td>0</td><td>0</td><td>0</td><td>5</td><td>6.6</td></td<>	vs. Óklahoma St.	5-0	11/28	11	1-5	.200	1-4	.250	2-2	1.000	0	1	1	1.0	0-0	0	0	0	0	5	6.6
vs. Louisville 7-0 11/30 5 0-0 000 0-0 000 0-0 000 0 0 0 0 1 0 0 5.7 South Dakota St. at Long Beach St. UCR Riverside 8-0 12/18 18 2-5 .400 1-3 .333 0-0 0 0 1 5 5.6 UCR Riverside 10-1 12/16 30 10-16 .625 10.14 .714 2-2 1.0 1.0 0 2 2 0 1 3.2 9.4 Calorado 12-1 1/2 3 .333 0-2 .000 0 1 1 1.0 0 1 7 6.7 Colorado 12-1 1/3 .333 0-1 .000 0 1 1 1.2 2.0 0 0 0 1 7 8.6 at Arizona 15-1 1/12 22 2.5 .400 0 .000 <td< td=""><td>vs. UT Arlington</td><td>6-0</td><td>11/29</td><td>20</td><td>3-9</td><td>.333</td><td>1-6</td><td>.167</td><td>0-0</td><td>.000</td><td>1</td><td>0</td><td>1</td><td>1.0</td><td>1-0</td><td>3</td><td>1</td><td>0</td><td>1</td><td>7</td><td>6.7</td></td<>	vs. UT Arlington	6-0	11/29	20	3-9	.333	1-6	.167	0-0	.000	1	0	1	1.0	1-0	3	1	0	1	7	6.7
South Dakota St. 8-0 12/8 18 2-5 .400 1-3 .333 0-0 .000 0 2 2 1.0 1-0 3 0 0 1 5 5.6 at Long Beach St. 9-0 12/14 3- 6-10 .600 5-8 .625 0-0 0.00 1 0.0 0 2 2 1.0 0-0 3 4 0 1 1.2 2 2 0.0 0 0 0 1 1 1.1 0.0 1 3 3 0-2 .000 0-0 .000 1 1 1.1 0.0 0 2 8.7 Colorado 12-1 17 1-3 .333 0-1 .000 0-0 1 1 1.2 0-0 0 1 7 8.6 Stanford 16-1 1/16 1-3 .333 0-1 .000 0-0 .000 0 1 1.0		7-0		5					0-0		Ó		Ó		1-0	õ	Ó	1	Ó	Ó	
at Long Beach St. 9-0 12/14 3- 6-10 .600 5-8 .625 0-0 .100 1 1.0 0-0 3 4 0 1 1.7 6.9 UC Riverside 10-1 12/16 30 10-16 .625 10-14 .714 2-2 1.0 0-0 3 4 0 1 1.7 6.9 Kanasa State 11-1 12/21 17.3 22 4-7 5.71 2-3 .667 0-1 0.00 0 1 1 1.0 0 0 0 0 0 0 0 0 0 0 1 1 2.2 0 0 0 0 0 0 0 0 0 0 0 0 0 0 0 0 0 0 0 1 1 1.2 0.0 0		8-0		18	2-5	.400	1-3		0-0		Ō	2	2	1.0	1-0	3	Ō	Ó	1	5	
UC Riverside 10-1 12/16 30 10-16 .625 10-14 .714 2-2 1.000 2 1.1 1.0-0 2 2 0 1 312 9.4 Kansas State 11-1 12/21 17 1-3 .333 0-2 .000 0-1 1 1 1 1 1 0 0 2 8.7 Colorado 12-1 1/3 22 4-7 571 2.3 .667 0-1 .000 0 1 1 1.1 0.0 0 1 8.8 thrizona State 14.1 1/10 14 3-5 .600 1-2 .500 0-0 0.00 0 1 1 1.2 0-0 0 0 1 7 8.6 at Arizona 15-1 1/12 22 2.5 .400 2.4 .500 0-0 .000 0 1 1 1.2 1.0 0 0 0 0 0 0 0 0 0 0 0 0 2 <	at Long Beach St.	9-0	12/14	3-	6-10	.600	5-8	.625	0-0	.000	1	0	1	1.0	0-0	3	4	0	1	17	6.9
Kansas State 11.1 12/21 17 1.3 .333 0.2 .000 0.0 .1 1 1.1 0.0 1 1 1.0 0 0 2 8.7 Colorado 12-1 173 22 4.7 .571 2.3 .667 0.1 0.00 1 1 1.1 0.0 1 1 0.0 0 10 8.7 at Arizona 15-1 1/10 14 3.5 .600 1.2 .500 0.2 .000 0 1 1 1.2 0.0 0 1 7 8.6 Stanford 16-1 1/16 1.3 3.33 0.1 .000 0.0 0 1 1 1.2 0.0 1 1.0 1.0 1.0 1.0 1.0 0 0 2 0 0 2 </td <td></td> <td>10-1</td> <td>12/16</td> <td>30</td> <td>10-16</td> <td>.625</td> <td>10-14</td> <td></td> <td>2-2</td> <td></td> <td>2</td> <td>Ō</td> <td>2</td> <td>1.1</td> <td>0-0</td> <td>2</td> <td>2</td> <td>õ</td> <td>1</td> <td>32</td> <td></td>		10-1	12/16	30	10-16	.625	10-14		2-2		2	Ō	2	1.1	0-0	2	2	õ	1	32	
Colorado 12-1 1/3 22 4-7 .571 2-3 .667 0-1 .000 1 2 3 1.3 2-0 2 0 0 0 10 8.8 Utah 13-1 175 24 3-8 .375 1-5 .200 0-0 0 1 1 1.2 0-0 1 0 1 7 8.7 at Arizona 151-1 1/12 22 2.5 .400 2.4 500 0-0 0.00 0 1 1 1.2 2.00 0 0 0 1 0 3 1 0 3 3 0 0 0 0 1 1.2 2.00 1 0 0 1 7 8.6 Stanford 16-1 1/12 17 1.43 1.35 2.00 0.00 0 0 1 1.0 0 0 0 0 0 2 1.1					1-3		0-2					1	1	1.1	0-0	1	1		Ó		
Utah 13-1 1/5 24 3-8 .375 1-5 .200 0.0 .000 0 1 1 1.2 0-0 1 0 0 1 7 8.7 at Arizona State 14-1 1/10 14 3-5 .600 1-2 .500 0-0 .000 0 1 1 1.2 2-0 0 0 0 1 7 8.6 st Arizona 15-1 1/12 22 2.5 .400 2-4 .500 0-0 0 0 1 1 1.2 1-0 0 0 0 3 6 8.4 Stanford 16-1 1/16 19 1-3 .333 0-1 .000 0-0 0.00 1 1 1.0 0 0 0 2 8.6 California 17-1 1/19 17 .43 1.5 .200 0-0 .000 0 0 1.0 0 0 0 3 7.2 at Corgon State 19-1 1/1 2/2		12-1		22					0-1		1	2	3	1.3	2-0	2	Ó	Ō	õ	10	
at Arizona State 141 1/10 14 3-5 .600 1-2 .500 0-2 .000 0 1 1 1.2 2-0 0 0 0 1 7 8.6 at Arizona 15-1 1/12 22 2-5 .400 2-4 .500 0-0 0.00 0 1 1 1.2 2-0 0 0 0 0 0 0 0 0 0 0 0 1 1 1.2 1.00 3 1 0 3 6 8.4 California 17-1 1/19 17 1.44 .250 0-1 .000 0-0 0.00 0 0 1.1 1.0-0 3 0 0 0 2 7.6 at Gregon State 18-1 1/24 17 1.42 .500 2.4 .500 0-0 .000 0 0 1.0 0 0 3 7.2 at Clorado 21-1 2/1 20 2.4 .500 1-2 .500 0 <t< td=""><td></td><td></td><td></td><td></td><td></td><td></td><td></td><td></td><td></td><td></td><td>ò</td><td>1</td><td>ĭ</td><td></td><td></td><td>ī</td><td></td><td></td><td>ĭ</td><td>7</td><td></td></t<>											ò	1	ĭ			ī			ĭ	7	
at Arizona 15-1 1/12 22 2-5 .400 2-4 .500 0-0 .000 0 1 1 1.2 1-0 3 1 0 3 6 8.4 Stanford 16-1 1/16 19 1-3 .333 0-1 .000 0-0 0 0 1.1 0-0 1 0 0 0 2 8.0 California 17-1 1/19 1-7 1.42 .250 0-1 .000 0-0 0 0 1.1 0-0 0 2 2 0.0 3 7.4 at Oregon State 19-1 1/26 19 1-7 .143 1-5 .200 0-0 0.00 0 0 1.0 0 0 0 3 7.2 at Clorado 21-1 1/13 18 1-7 .143 1-4 .250 5-6 .833 0 1 1 1.0 1.0 1 0 1 7.2 at Clorado 21-1 1/3 3.3 0.00 0.00 <td< td=""><td>at Arizona State</td><td>14-1</td><td>1/10</td><td>14</td><td>3-5</td><td>.600</td><td>1-2</td><td></td><td>0-2</td><td></td><td>Ō</td><td>1</td><td>1</td><td>1.2</td><td>2-0</td><td>Ó</td><td>Ō</td><td>õ</td><td>1</td><td>7</td><td>8.6</td></td<>	at Arizona State	14-1	1/10	14	3-5	.600	1-2		0-2		Ō	1	1	1.2	2-0	Ó	Ō	õ	1	7	8.6
Stanford 16-1 1/16 19 1-3 .333 0-1 .000 0-0 .000 0 0 1.1 0-0 1 0 0 0 2 8.0 California 17-1 1/19 17 1.4 .250 0-1 .000 0-0 1.000 1 1.0-0 1 0 0 0 2 8.0 Oregon State 18+1 1/24 17 1.42 .500 1.2 .500 0.0 0.000 0 0 0 1 1.0-0 3 0		15-1	1/12	22	2-5	.400	2-4		0-0		Ō	1	1		1-0	3	1	Ō	3	6	
California 17.1 1/19 17 1.4 .250 0.1 .000 0.0 1 0 1 1.1 0.0 3 0 0 2 7.6 Oregon State 18-1 1/24 17 1-2 .500 1-2 .500 0.0 0 0 1 1.0 0 2 0 0 3 7.4 at Oregon State 19-1 1/26 19 1.7 .143 1.4 .250 5.6 0.00 0 0 0 1.0 0.0 1 0.0 0 1.0			1/16	19		.333			0-0		Ō	Ó	Ó		0-0	1	Ó	õ	õ	2	
at Oregon State 191 1/26 19 1-7 .143 1-5 .200 0-0 .000 0 0 1.0 0-0 1 0 0 0 3 7.2 at Utah 20-1 1/30 18 1-7 .143 1-4 .250 5-6 .833 0 1 1 1.0 0 0 0 1 8 7.2 at Colorado 21-1 2/1 20 2.4 .500 2.4 .500 1.2 .500 0 1 1 1.0 1-0 0 1 8 7.2 at Uconn 22-1 2/3 5 0-0 .000 0-0 .000 0 1 1 1.0 1-0 1 0 0 6.9 Arizona 23-1 2/7 17 0-3 .000 0-4 1.000 0 1 1 1.0 1 0 0 0 0 0 1 4 6.9 Arizona 333 1-3 .333 1-1 1.000<			1/19	17	1-4		0-1		0-0		1	Ō	1		0-0	3	Õ	Ō	Õ	2	
at Oregon State 191 1/26 19 1-7 .143 1-5 .200 0-0 .000 0 0 1.0 0-0 1 0 0 0 3 7.2 at Utah 20-1 1/30 18 1-7 .143 1-4 .250 5-6 .833 0 1 1 1.0 0 0 0 1 8 7.2 at Colorado 21-1 2/1 20 2.4 .500 2.4 .500 1.2 .500 0 1 1 1.0 1-0 0 1 8 7.2 at Uconn 22-1 2/3 5 0-0 .000 0-0 .000 0 1 1 1.0 1-0 1 0 0 6.9 Arizona 23-1 2/7 17 0-3 .000 0-4 1.000 0 1 1 1.0 1 0 0 0 0 0 1 4 6.9 Arizona 333 1-3 .333 1-1 1.000<	Oregon State	18-1	1/24	17	1-2	.500	1-2		0-0		0	Ō	Ó	1.1	0-0		2	Ō	õ	3	
at Utah 20-1 1/30 18 1-7 .143 1-4 .250 5-6 .833 0 1 1 1.0 1-0 0 1 8 7.2 at Colorado 21-1 2/1 20 2.4 .500 2.4 .500 1-2 1 1.0 1-0 0 2 0 1 7 7.2 at UConn 22-1 2/3 5 0-0 .000 0-0 .000 0 0 0 0 1 1.0 1-0 0 2 0 1 7 7.2 Arizona 23-1 2/7 17 0-3 .000 0-2 .000 0 1 1 1.0 1-0 1 0 0 6.9 Arizona State 24-1 2/9 20 5-5 1.000 4-4 1.000 0 0 0 0 0 0 0 1 4.69 at USC 26-1 2/14 2 1-3 .333 1-3 .333 0-0 .000 0 </td <td></td> <td>19-1</td> <td>1/26</td> <td>19</td> <td>1-7</td> <td>.143</td> <td>1-5</td> <td></td> <td>0-0</td> <td></td> <td>Ō</td> <td>Ō</td> <td>Õ</td> <td>1.0</td> <td>0-0</td> <td>1</td> <td></td> <td>õ</td> <td>õ</td> <td>3</td> <td></td>		19-1	1/26	19	1-7	.143	1-5		0-0		Ō	Ō	Õ	1.0	0-0	1		õ	õ	3	
at Colorado 21-1 2/1 20 2.4 .500 2.4 .500 1.2 .500 0 1 1 1.0 1.0 0 2 0 1 7 7.2 at UConn 22-1 2/3 5 0.00 0.00 0.00 0.00 0 0 1.0 1.0 0 1 1 0 0 6.6 Arizona 23-1 2/7 17 0.3 0.000 0.2 .000 0 1 1 1.0 1.0 1.0 1.0 0 0 1 1 0.00 0.4 1.000 0.00 0.00 0 1 1 1.0 1.0 0 0 1 1 0 0 1 4 6.9 Arizona State 24-1 2/9 20 5.5 1.000 4.4 1.000 0.00 0 <td></td> <td>1</td> <td>1</td> <td></td> <td>1-0</td> <td>Ó</td> <td>1</td> <td></td> <td>1</td> <td></td> <td></td>												1	1		1-0	Ó	1		1		
at UConn 22-1 2/3 5 0-0 .000 0-0 .000 0 0 0 0 0 0 0 0 0 0 1 1 0 0 6.9 Arizona 23-1 2/7 17 0 3 000 0-2 .000 0 1 1 1.0 1 0 0 3 0 6.6 Arizona State 24-1 2/9 5-5 1.000 4-4 1.000 0 0 0 0 0 0 1 1 0 0 3 0 6.6 at USC 26-1 2/14 12 1-1 1.000 1-1 1.000 0 0 0 0 0 0 0 0 3 6.7 at USC 26-1 2/16 22 1-3 .333 1-3 .333 0-0 .000 0 0 0 0 0 3 6.6 at California 27-1 2/21 18 3-7 .429 1-3	at Colorado	21-1	2/1	20	2-4	.500	2-4	.500	1-2	.500	0	1	1	1.0	1-0	0	2	0	1	7	7.2
Arizona 23-1 2/7 17 0-3 .000 0-2 .000 0-2 .000 0 1 1 1.0 1-0 1 0 0 3 0 6.6 Arizona State 24-1 2/9 20 5-5 1.000 4.4 1.000 0-0 0.000 0 1 1 1.0 1-0 1 0 0 3 0.6 6.6 Arizona State 24-1 2/14 1 1 1.000 1-1 1.000 0 0 0 0 0 0 0 0 0 0 0 0 0 1 1.4 6.9 at USL 26-1 2/16 22 1-3 .333 1-3 .333 0-0 0.00 0 0 0 0 0 0 0 0 0 0 0 0 0 3 6.6 at Stanford 28-1 2/21 18 3.7 .429 1.3 .333 0-3 .000 0 0 0 0		22-1	2/3	5	0-0	.000	0-0		0-0		Ō	Ó	Ó		0-0	õ	1	1	Ó	Ó	
at UCLA 25-1 2/14 12 1-1 1.000 1-1 1.000 0.0 0 <td< td=""><td>Arizona</td><td>23-1</td><td>2/7</td><td>17</td><td>0-3</td><td>.000</td><td>0-2</td><td>.000</td><td>0-2</td><td>.000</td><td>Ó</td><td>1</td><td>1</td><td>1.0</td><td>1-0</td><td>1</td><td>0</td><td>0</td><td>3</td><td>Ó</td><td>6.6</td></td<>	Arizona	23-1	2/7	17	0-3	.000	0-2	.000	0-2	.000	Ó	1	1	1.0	1-0	1	0	0	3	Ó	6.6
at USC 26-1 2/16 22 1-3 .333 1-3 .333 0-0 .000 0 <td< td=""><td>Arizona State</td><td>24-1</td><td>2/9</td><td>20</td><td>5-5</td><td>1.000</td><td>4-4</td><td>1.000</td><td>0-0</td><td>.000</td><td>Ó</td><td>1</td><td>1</td><td>1.0</td><td>1-0</td><td>1</td><td>Ó</td><td>Ó</td><td>1</td><td>14</td><td>6.9</td></td<>	Arizona State	24-1	2/9	20	5-5	1.000	4-4	1.000	0-0	.000	Ó	1	1	1.0	1-0	1	Ó	Ó	1	14	6.9
at California 27-1 2/21 18 3-7 .429 1-3 .333 0-0 .000 1 0 1 0.9 1-0 4 0 0 0 7 6.6 at Stanford 28-1 2/24 25 1-3 .333 1-2 .500 3-4 .750 0 1 1 0.9 1-0 1 0 0 0 6 6.6 Washington State 29-1 2/28 13 0-3 .000 0-2 .000 0-2 .000 1 1 2 0.9 0-0 1 1 0 0 0 6.3 Washington 30-1 3/1 14 0-2 .000 0-2 .000 5-6 .833 0 2 2 1.0 0-0 2 1 0 2 5 6.3 vs. Utah 31-1 3/6 23 4-5 .800 2-3 .667 0-0 .000 0 1 1 1 0.0 3-0 2 1 0 0 10 6.4 vs. Arizona 32-1 3/7 13 2-5 .400 1-4 .250 0-0 .000 0 1 1 1 0.0 3 1 0 1 5 6.4	at UCLA	25-1	2/14	12	1-1	1.000	1-1	1.000	0-0	.000	Ó	0	0	0.9	2-0	0	Ó	Ó	0	3	6.7
at Stanford 28-1 2/24 25 1.3 .333 1-2 .500 3-4 .750 0 1 1 0 0 0 6 6.6 Washington State 29-1 2/24 25 1.3 .000 0-2 .000 0-2 .000 1 1 0.9 1.0 1 0 0 6 6.6 Washington 30-1 3/1 14 0-2 .000 0-2 .000 1 1 2.9 0-0 1 1 0 0 6.3 ws. Utah 31-1 3/6 23 4-5 .800 2-3 .667 0-0 .000 0 1 1.0 3-0 2 1 0 0 6.4 vs. Utah 31-1 3/6 23 4-5 .800 2-3 .667 0-0 .000 0 1 1 0 0 0 1 6.4 vs. Stanford 32-1 3/7 13 2-5 .400 1-4 .250 0-0 2 2<	at USC	26-1	2/16	22	1-3	.333	1-3	.333	0-0	.000	0	0	0	0.9	0-0	1	Ó	Ó	Ó	3	6.6
Washington State 29-1 2/28 13 0-3 .000 0-2 .000 1 1 2 0.9 0-0 1 1 0 0 0 6.3 Washington 30-1 3/1 14 0-2 .000 0-2 .000 5-6 .833 0 2 2 1.0 0-0 2 5 6.3 vs. Utah 31-1 3/6 23 4-5 .800 2-3 .667 0-0 0.00 0 1 1 0.0 0 0 6.3 vs. Utah 31-1 3/6 23 4-5 .800 2-3 .667 0-0 .000 0 1 1 0.0 0 6.3 vs. Arizona 32-1 3/7 13 2-5 .400 1-4 .250 0-0 .000 0 1 1 0 0 0 5 6.4 vs. Stanford 33-1 3/8 16	at California	27-1	2/21	18	3-7	.429	1-3	.333	0-0	.000	1	0	1	0.9	1-0	4	0	0	0	7	6.6
Washington 30-1 3/1 14 0-2 .000 0-2 .000 5-6 .833 0 2 2 1.0 0-0 2 1 0 2 5 6.3 vs. Utah 31-1 3/6 23 4-5 .800 2-3 .667 0-0 .000 0 1 1 1.0 3-0 2 1 0 0 1 6.4 vs. Arizona 32-1 3/7 13 2-5 .400 1-4 .250 0-0 .000 2 1 0 1 5 6.4 vs. Stanford 33-1 3/8 16 2-4 .500 1-2 .500 0-0 1 1 1.0 1-0 2 0 0 5 6.3	at Stanford	28-1	2/24	25	1-3	.333	1-2	.500	3-4	.750	0	1	1	0.9	1-0	1	Ó	Ó	Ó	6	6.6
Washington 30-1 3/1 14 0-2 .000 0-2 .000 5-6 .833 0 2 2 1.0 0-0 2 1 0 2 5 6.3 vs. Utah 31-1 3/6 23 4-5 .800 2-3 .667 0-0 .000 0 1 1 1.0 3-0 2 1 0 0 10 6.4 vs. Arizona 32-1 3/7 13 2-5 .400 1-4 .250 0-0 .000 2 1 0 1 5 6.4 vs. Stanford 33-1 3/8 16 2-4 .500 1-2 .500 0-0 1 1 1.0 1-0 2 0 0 5 6.3	Washington State	29-1	2/28	13	0-3	.000	0-2	.000	0-2	.000	1	1	2	0.9	0-0	1	1	Ó	Ó	Ó	6.3
vs. Utaĥ 31-1 3/6 23 4-5 .800 2-3 .667 0-0 .000 0 1 1 1.0 3-0 2 1 0 0 10 6.4 vs. Arizona 32-1 3/7 13 2-5 .400 1-4 .250 0-0 .000 2 0 2 1.0 0-0 3 1 0 1 5 6.4 vs. Stanford 33-1 3/8 16 2-4 .500 1-2 .500 0-0 .000 0 1 1 1.0 1-0 2 0 0 0 5 6.3	Washington	30-1	3/1	14	0-2	.000	0-2	.000	5-6	.833	0	2	2	1.0	0-0	2	1	0	2	5	6.3
vs. Stanford 33-1 3/8 16 2-4 .500 1-2 .500 0-0 .000 0 1 1 1.0 1-0 2 0 0 0 5 6.3		31-1	3/6	23	4-5	.800	2-3	.667	0-0	.000	Ó	1	1	1.0	3-0	2	1	Ó	0	10	6.4
	vs. Arizona	32-1	3/7	13	2-5	.400	1-4	.250	0-0	.000	2	0	2	1.0	0-0	3	1	0	1	5	6.4
	vs. Stanford	33-1	3/8	16	2-4	.500	1-2	.500	0-0	.000	0	1	1	1.0	1-0	2	0	0	0	5	6.3
		33-1		584	71-167	.425	47-112	.420	20-32	.625	12	21	33	1.0	24-0	50	24	2	23	209	

FRESHMAN (OREGON, 2019-20)

Shelley averaged 6.3 points, 1.5 assists and 1.0 rebound over 33 games to help Oregon to a pair of Pac-12 titles. In her only start, Shelley had 32 points and set the Oregon record by going 10-for-14 from three-point range in a win over UC Riverside (Dec. 16, 2019). She was the Pac-12 Freshman of the Week. She scored double figures six times, including 17 points (5-8 3FG) at Long Beach State. She added 14 points (4-4 3FG) in a win over Arizona State (Feb. 9), and had 10 points in a Pac-12 Tourney win over Utah (March 6).

HIGH SCHOOL

Shelley was chosen to the 23-player Australian Senior National Team (Opals) in 2020. She played at the 2017 FIBA U19 Women's World Cup, averaging 10.6 points and 3.6 assists, including a tournamentbest 26 points on 9-of-18 shooting with five threes in a win over Russia. She led Australia to a semifinal upset of the USA at the 2016 FIBA U17 World Championship with a game-high 23 points, eight rebounds and five assists. Australia won gold at the 2016 FIBA U17 World Championship for the first time in history. She also played for Australia at the 2016 FIBA U18 Oceania Championship and the 2015 FIBA U16 Oceania Championship.

PERSONAL

The daughter of Phil and Carolyn (Caz) Shelley, Jaz has a sister, Sam, and two brothers, Luke and Austin. Jaz was born May 13, 2000.

Both her parents played basketball competitively in Australia and Jaz's father was her shooting coach. Her older brother, Luke, played basketball at NCAA Div. II Kentucky Wesleyan, where he was a senior in 2013-14. Her younger brother, Austin, was a freshman guard at West Texas A&M in 2021-22.

An advertising and public relations major, Shelley earned her bachelor's degree from Nebraska in May 2023. She is seeking a master's degree in journalism and mass communications. Shelley was a CSC Academic All-District honoree and claimed Academic All-Big Ten honors in 2023. She is a five-time Nebraska Scholar-Athlete Honor Roll selection. She was a member of the Tom Osborne Citizenship Team in 2022 and 2023. She attended the NBA Student-Athlete Summit during the summers of both 2022 and 2023.



- Big Ten All-Freshman Team (2024)
- North Dakota Gatorade Player of the Year (2021, 2022, 2023)
- North Dakota MaxPreps Player of the Year (2021, 2023)
- No. 91 Player in the Nation (ESPN, 2022)
- North Dakota State Basketball Champion (2021)
 North Dakota State Basketball Runner-Up
- (2022, 2023) • North Dakota Volleyball Player of the Year
- (2021, 2022)
- North Dakota State Volleyball Runner-Up (2022)

FRESHMAN (2023-24)

A member of the Big Ten All-Freshman Team by both the coaches and the media in 2024, Logan Nissley has increased her production throughout the season and joined Nebraska's starting lineup down the stretch.

A three-time North Dakota Gatorade Player of the Year, Nissley joined the Huskers after a tremendous career at Bismarck Century High School. The 6-0 guard averaged 20.8 points, 7.4 rebounds, 2.5 assists and 3.9 steals as a senior in 2022-23, on her way to finishing her career for the Patriots with 1,664 points.

One of the top 100 recruits in the nation according to ESPN, Nissley signed her National Letter of Intent in November of 2022.

She played a huge role in Nebraska's firstround NCAA Tournament win over Texas A&M (March 22), scoring 16 points on 4-of-6 threepoint shooting. Nissley knocked down a pair of free throws in the final 20 seconds to give Nebraska the lead in a 61-59 victory. She added three rebounds and a pair of steals.

Nissley produced a career-high-tying 18 points in her first career start in Nebraska's road win at Purdue (Feb. 17). Nissley helped Nebraska rally from a 10-point first-quarter deficit by scoring 11 first-half points and NU's first six points of the second half.

She added 12 points in her second start by tying a career high with four three-pointers and setting a career best with six assists in Nebraska's 75-50 win over Northwestern (Feb. 20).

LOGAN NISSLEY

6-0 Freshman Guard Bismarck, N.D. (Bismarck Century)

She matched her career best with four more three-pointers to finish with 13 points and five assists against No. 3 Iowa in the Big Ten Championship Game (March 10). She also played a career-high 34 minutes against the Hawkeyes.

Nissley erupted for one of her best efforts of the season with 15 points and a career-high seven rebounds in 24 minutes in Nebraska's 82-79 upset of No. 2 Iowa (Feb. 11).

She owns 12 double-figure scoring efforts on the season, including 11 points - all in the third quarter - of Nebraska's 73-61 Big Ten quarterfinal win over Michigan State (March 8). She has six double-figure efforts in the past 11 games. Nissley is averaging 9.4 points, 2.1 rebounds and 2.1 assists in nine games as a starter.

For the season, she is averaging 7.0 points, 2.1 rebounds and 1.1 assists while playing in all 34 games.

She established career highs of 18 points, four assists and three steals to go with five rebounds in a win over UNCW (Dec. 5). She hit a career-best four threes against the Seahawks.

Nissley added 13 points, including 3-of-6 three-point shooting, against No. 14 Indiana (Jan. 7). She tied a career best-with four threes in a win over Southern (Dec. 17) on her way to 14 points against the Jaguars.

Nissley notched her first double-figure effort with 10 points in a win over Alcorn State (Nov. 14). She added 11 points in 12 minutes against TCU (Nov. 25), before pumping in 11 points in 13 minutes in a win over Georgia Tech (Dec. 2). Nissley hit three threes against the Yellow

NISSLEY'S CAREER BESTS

Category T	otal	Game
Points	18	Purdue (2/17/24)
	18	UNCW (12/5/23)
Rebounds	7	lowa (2/11/24)
Assists	6	Northwestern (2/20/24)
Steals	3	UNCW (12/5/23)
Blocks	1	Northwestern St. (11/6/23)
FGA	12	lowa (3/10/24)
	12	lowa (2/11/24)
FGM	7	UNCW (12/5/23)
FTA	3	Four Times, most recent
	3	Purdue (2/17/24)
FTM	3	Three Times, most recent
	3	Purdue (2/17/24)
3-PT FGA	10	lowa (3/10/24)
3-PT FGM	4	Five Times, most recent
	4	Texas A&M (3/22/24)

Jackets, including back-to-back fourth-quarter threes to turn a two-point NU deficit into a four-point lead the Huskers never relinquished.

She added six big points off the bench to help Nebraska rally from a nine-point first-half deficit for a 65-59 road win at Michigan (Feb. 6).

"Logan is a prolific shooter and has an incredible feel for the game," Nebraska Coach Amy Williams said. "Her skill-set translates perfectly to our team and system, and she is a great match for our team's culture. Her experience in winning multiple state championships will add to our winning culture."

During Nebraska's three-game tour of Greece in early August, Nissley averaged 11.3 points, 4.3 rebounds, 2.0 assists and a team-best 3.7 steals.

NISSLEY'S 2023-24 GAME-BY-GAME STATISTICS (NEBRASKA)

NISSELIS	201	23-2-		Tota		3-Pts.		1311	00			ound		~/						
Opponent	G-GS	Date	Min	FG-FGA		3FG-FGA	Pct.	FT-FTA	Pct.					. PF-FC	A	то	Blk	Stl F	Pts A	va.
Northwestern St.	1-0	11/6	21	1-8	.125	1-8	.125	0-0	.000	1	3	4	4.0	2-0	0	1	1	1 3		3.0
at Wyoming	2-0	11/10	18	0-3	.000	0-2	.000	0-0	.000	0	1	1	2.5	2-0	0	0	0	0 0		1.5
Alcorn State	3-0	11/14	23	3-5	.600	2-4	.500	2-2	1.000		1	1	2.0	1-0	1	1	0			4.3
#22 Creighton	4-0	11/19	11	1-3	.333	0-2	.000	1-2	.500	0	1	1	1.8	2-0	1	0	0	0 3		4.0
vs. Lamar	5-0	11/23	18	1-5	.200	1-5	.200	0-0	.000	Q	3	3	2.0	0-0	1	1	0	0 3		3.8
vs. TCU	6-0	11/25	12	3-6	.500	2-5	.400	3-3	1.000		Ő	1	1.8	2-0	2	Ő	0			5.0
Florida Atlantic	7-0	11/29	13	1-3	.333	1-2	.500	0-0	.000	2	0	2	1.9	1-0	0	0	0	0 3		4.7
Georgia Tech	8-0	12/2	13 20	4-6 7-10	.667 .700	3-5	.600	0-0 0-0	.000	0	2 4	2 5	1.9 2.2	2-0 1-0	0	0 2	0 0			5.5
UNCW	9-0 10-0	12/5 12/9	20 12	7-10 1-2	.700	4-6 1-1	.667 1.000		.000 .000	1	4	5 2	2.2	0-0	4 0	2	0	0 3		6.9
at Michigan State*	11-0	12/9	16	5-7	.500	4-5	.800	0-0	.000	0	0	0	2.2	2-0	0	1	0			6.5 7.2
Southern at Kansas	12-0	12/17	16	5-7 1-4	.250	4-5 1-3	.800	0-0	.000	1	2	3	2.0	2-0	1	2	0	0 3		7.Z 6.8
Maryland*	12-0	12/20	12	2-6	.250	2-5	.333	0-0	.000	1	0	1	2.1	2-0	0	2	0	1 6		o.o 6.8
at Wisconsin*	14-0	1/4	11	1-3	.333	2-3 1-3	.400	0-0	.000	ó	ő	ó	1.9	2-0	1	õ	ŏ	0 3		6.5
#14 Indiana*	15-0	1/7	24	5-9	.556	3-6	.500	0-0	.000	ŏ	Ő	Ő	1.7	1-0	ó	õ	ŏ			6.9
Illinois*	16-0	1/11	14	1-4	.250	1-3	.333	0-0	.000	2	3	5	1.9	1-0	Ő	1	ŏ	0 3		6.7
at Minnesota*	17-0	1/14	12	1-4	.250	1-3	.333	0-0	.000	Ō	õ	õ	1.8	2-0	ŏ	1	ŏ	0 3		6.5
Michigan*	18-0	1/17	4	0-1	.000	0-1	.000	0-0	.000	1	ŏ	1	1.8	0-0	ŏ	1	ŏ	ŏ č		6.1
at Penn State*	19-0	1/21	ż	0-2	.000	0-2	.000	0-0	.000	i	ĭ	ż	1.8	1-0	ŏ	ż	ŏ	ŏč		5.8
at #5 lowa*	20-0	1/27	19	2-4	.500	2-4	.500	1-2	.500	Ó	3	3	1.9	3-0	4	2	Ō	0 7		5.9
Purdue*	21-0	1/31	13	0-3	.000	0-2	.000	0-0	.000	1	2	3	1.9	0-0	1	1	Ō	ÕĊ		5.6
Rutgers*	22-0	2/3	19	3-8	.375	2-7	.286	0-0	.000	Ó	ō	Õ	1.8	1-0	3	1	Ō	0 8		5.7
at Michigan*	23-0	2/6	16	1-3	.333	1-3	.333	3-3	1.000	1	1	2	1.8	0-0	Ó	1	Ó	0 6		5.7
#2 lowa*	24-0	2/11	24	5-12	.417	3-7	.429	2-3	.667	3	4	7	2.0	0-0	Ó	1	Ó	1 1	5	6.1
at #2 Ohio State*	25-0	2/14	22	2-5	.400	2-5	.400	0-0	.000	0	2	2	2.0	1-0	1	1	0	1 6		6.1
at Purdue*	26-1	2/17	24	6-10	.600	3-5	.600	3-3	1.000	0	1	1	2.0	1-0	1	0	0			6.5
Northwestern*	27-2	2/20	20	4-9	.444	4-6	.667	0-0	.000	3	1	4	2.1	2-0	6	1	0		2	6.7
Minnesota*	28-3	2/24	23	1-5	.200	0-2	.000	0-0	.000	1	0	1	2.0	0-0	4	0	0	2 2		6.6
at Illinois*	29-4	3/3	26	1-4	.250	1-4	.250	0-0	.000	3	1	4	2.1	0-0	0	1	0	0 3		6.4
vs. Purdue	30-5	3/7	18	2-5	.400	0-2	.000	0-0	.000	0	2	2	2.1	1-0	1	1	0	0 4		6.4
vs. Michigan State	31-6	3/8	19	4-9	.444	3-7	.429	0-0	.000	0	2	2	2.1	2-0	1	2	0			6.5
vs. Maryland	32-7	3/9	18	2-8	.250	2-6	.333	0-0	.000	0	0	0	2.0	0-0	1	0	0	0 6		6.5
vs. #3 lowa	33-8	3/10	34	4-12	.333	4-10	.400	1-2	.500	0	2	2	2.0	3-0	5	1	0			6.7
vs. Texas A&M	34-9	3/22	24	5-9	.556	4-6	.667	2-2	1.000	1	2	3	2.1	2-0	0	1	0			<u>7.0</u>
Totals	34-9		596	80-197	.406	59-147	.401	18-22	.818	25	45	70	2.1	41-0	39	33	I	16 2	237	7.0

LOGA	N NISS	SLEY	' career	stat	istics											
Year	G-GS	Min	FG-FGA	Pct.	3P-3PA	Pct.	FT-FTA	Pct.	Off-Def R	lebAvg.	PF-D	Α	то	Blk	ST	Pts-Avg.
2023-24	34-9	596	80-197	.406	59-147	.401	18-22	.818	25-45	70-2.1	41-0	39	33	1	16	237-7.0
Career	34-9	596	80-197	.406	59-147	.401	18-22	.818	25-45	70-2.1	41-0	39	33	1	16	237-7.0

NISSLEY'S SEASON BESTS

Category T	otal	Game
Points	18	Purdue (2/17/24)
	18	UNCW (12/5/23)
Rebounds	7	lowa (2/11/24)
Assists	6	Northwestern (2/20/24)
Steals	3	UNCW (12/5/23)
Blocks	1	Northwestern St. (11/6/23)
FGA	12	lowa (3/10/24)
	12	lowa (2/11/24)
FGM	7	UNCW (12/5/23)
FTA	3	Four Times, most recent
	3	Purdue (2/17/24)
FTM	3	Three Times, most recent
	3	Purdue (2/17/24)
3-PT FGA	10	lowa (3/10/24)
3-PT FGM	4	Five Times, most recent
	4	Texas A&M (3/22/24)

HIGH SCHOOL

A three-time North Dakota basketball state player of the year, Nissley averaged 20.8 points, 7.4 rebounds, 2.5 assists and 3.9 steals as a senior in 2022-23. She helped the Patriots to a state runner-up finish for the second straight year, while closing her career with 1,664 points.

Nissley was ranked as the No. 91 player in the Class of 2023 by ESPN after averaging more than 21 points and three steals while hitting 47 percent of her three-pointers as a junior in 2021-22. She led Bismarck Century to a 50-game winning streak over two seasons before claiming a state runner-up finish in 2022. In the 2022 Class A state championship game, Nissley put up 32 points, 11 rebounds and four assists.

As a sophomore in 2020-21, Nissley powered Bismarck Century to a state title to win Gatorade and MaxPreps North Dakota Player of the Year honors after producing school records with 556 points (21.4 ppg), 100 assists and 93 steals while hitting 46.4 percent of her three-point attempts.

A four-time volleyball letterwinner, Nissley captured back-to-back North Dakota Volleyball Player of the Year awards in 2021 and 2022. She finished her career with more than 1,000 career kills and 1,000 career digs. As a senior, she recorded 361 digs, 357 kills, 34 blocks and 19 service aces while leading the Patriots to their second straight volleyball state championship.

Nissley played her club basketball for North Tartan - the same program as current teammate Annika Stewart and former Husker Sam Haiby.

PERSONAL

The daughter of Brad and Ashley Nissley, Logan was born Oct. 3, 2004 in Bismarck, N.D. She has a younger brother, Garrett. Logan has not declared a major at Nebraska. She selected Nebraska over Gonzaga, Minnesota, Utah and Iowa.

"I chose Nebraska because of the family culture the girls brought to me when I visited," Nissley said. "The program itself and the facilities are amazing, but it felt like my second home and I knew it was meant for me. The coaches were unmatched and were by far my favorite because they cared about me as a person not just an athlete."



LOGA	N NISS	SLEY	big ten	con	ference	e stat	tistics									
Year	G-GS	Min	FG-FGA	Pct.	3P-3PA	Pct.	FT-FTA	Pct.	Off-Def F	RebAvg.	PF-D	Α	то	Blk	ST	Pts-Avg.
<u>2023-24</u>	18-4	302	36-94	.383	27-69	.391	9-11	.818	18-20	38-2.1	17-0	21	20	0	7	108-6.0
Career	18-4	302	36-94	.383	27-69	.391	9-11	.818	18-20	38-2.1	17-0	21	20	0	7	108-6.0



- Academic All-Big Ten (2023, 2024)
- Nebraska Scholar-Athlete Honor Roll
- (Fall 2021, 2022, 2023; Spring 2023)
- Tom Osborne Citizenship Team (2022, 2023)
- No. 80 Player in the Nation (ESPN, 2021)
- No. 32 Guard in the Nation (ESPN, 2021)
- Nebraska State Girls High School Athlete of the Year (All Sports, Lincoln Journal Star, 2021)
- Nebraska Super-State First Team
 (Linearly Linearly State 2020, 2021)
- (Lincoln Journal Star, 2020, 2021)
- All-Nebraska First Team
 (Ometa World Hereld 2)
- (Omaha World-Herald, 2020, 2021) • Nebraska Class D2 Basketball All-State
- (2018, 2019-Captain, 2020-Captain, 2021-Captain) • Nebraska Class D2 Basketball All-Tournament
- (2018, 2020, 2021) • Nebraska Class D2 Volleyball All-State
- (First Team, 2019, 2020; HM, 2018)
- Nebraska Class D2 Volleyball All-Tournament (2019, 2020)
- Eight-Time Nebraska State Track & Field Champion

REDSHIRT (2023-24)

Allison Weidner (pronounced WIDE-ner) joins fellow junior Alexis Markowski and graduate student Maddie Krull as native Nebraskans on the Husker roster in 2023-24.

Weidner, a 5-10 guard from the small town of Humphrey (pop. 832) in Northeast Nebraska, was producing a breakout season as a sophomore before suffering a season-ending left knee injury in NU's final non-conference game against Kansas (Dec. 21).

Her recovery and rehab went well, and she entered 2023-24 ready to regain her starting role. However, she suffered a season-ending injury to her right knee in practice Oct. 13 and underwent surgery on Oct. 25. She has been with the Huskers on the sideline all season as she works for a return to the lineup next year after taking a redshirt season in 2023-24.

SOPHOMORE (2022-23)

Weidner showed major improvements to her all-around game while taking on a greater

ALLISON WEIDNER

5-10 Junior Guard Humphrey, Nebraska (Humphrey St. Francis)

leadership role in her second season. She averaged 10.2 points, 6.2 rebounds and 2.4 assists while starting each of Nebraska's first 13 games of 2022-23. She scored in double figures in four consecutive games before suffering a season-ending leg injury early in the fourth quarter of NU's triple-overtime win over No. 20 Kansas (Dec. 21). She underwent successful surgery on Jan. 10, 2023.

Weidner had 13 points, seven rebounds and three assists in a win over Wyoming (Dec. 18). It followed her second double-double of the season with 15 points, 11 rebounds and a careerhigh five steals in a win over Samford (Dec. 10).

She notched her first career double-double with 13 points and a career-high 15 rebounds in Nebraska's upset of No. 20 Maryland in College Park (Dec. 4). Weidner, who added five assists against the Terps, scored all 13 of her points and grabbed eight of her rebounds in the second half alone, as NU outscored Maryland 59-31 in the second half. Weidner's effort helped the Huskers secure their first-ever win over Maryland, which went on to advance to the NCAA Elite Eight.

Weidner added 13 points, five rebounds and seven assists in an 82-54 win over Wisconsin (Dec. 7) to help the Huskers improve to 2-0 in Big Ten play despite the absence of starters Isabelle Bourne, Trinity Brady and Sam Haiby - who all missed the game with injuries.

Weidner opened the season with 19 points and a then-career-high nine rebounds in a win over Omaha (Nov. 7). She made a career-high nine field goals in just 11 attempts against the Mavs. She added her second career 20-point performance with 20 points and seven boards in a win over Houston Christian (Nov. 11).

She was injured on an offensive rebound on the first possession of the game against Tarleton (Nov. 22), but still finished the play with a bucket in the opening minute before she left the court. Weidner, who played 59 seconds, did not return to the game after suffering an eye injury. She did return to the starting lineup three days later in NU's win over Texas A&M-Corpus Christi at the Puerto Rico Clasico (Nov. 25). She had 13 points and five rebounds against the Islanders.

FRESHMAN (2021-22)

Weidner joined Alexis Markowski as freshman starters in Nebraska's lineup down the stretch in 2021-22. Weidner averaged 7.2 points, 3.7 rebounds and 2.2 assists while playing in all 33 games for the 24-9 Huskers in 2021-22.

She moved into Nebraska's starting five for the final eight games of the season and started nine contests overall for the Huskers, who finished No. 23 in the NET rankings and advanced to the 2022 NCAA Tournament.

WEIDNER'S CAREER BESTS

Category I	otal	Game
Points	23	Minnesota (2/20/22)
Rebounds	15	Maryland (12/4/22)
Assists	8	NC Central (11/20/21)
Steals	5	Samford (12/10/22)
Blocks	2	Kansas (12/21/22)
FGA	13	Houston Christian (11/11/22)
FGM	9	Omaha (11/7/22)
FTA	8	Three Times, most recent
	8	Maryland (12/4/22)
FTM	6	Maryland (12/4/22)
	6	Drake (12/19/21)
3-PT FGA	4	Samford (12/10/22)
3-PT FGM	3	Minnesota (2/20/22)

She produced the most memorable performance of her young career with a teamhigh 16 points, including two free throws with 5.5 seconds left to seal Nebraska's 76-73 victory over No. 10 Michigan in the Big Ten Tournament quarterfinals in Indianapolis (March 4). Weidner added three rebounds, two assists and two steals against the Wolverines to give Nebraska two wins over the eventual 2022 NCAA Elite Eight qualifiers.

Weidner put together her best game with a career-high 23 points and a career-best three threes in a 93-70 win over Minnesota (Feb. 20). She hit 8-of-10 shots from the field, including all three of her long-range attempts, while also going 4-for-4 from the free throw line against the Gophers. She added five rebounds.

She scored in double figures seven times on the season, including 11 points, eight rebounds and five assists in just 18 minutes off the bench in a win over Prairie View A&M (Nov. 11). She added 10 points, five boards and three assists in a victory over Drake (Dec. 19), before producing her first double-digit effort in Big Ten play with 14 points and five rebounds off the bench in a win over Purdue (Jan. 30). She scored all 14 points in the first half against the Boilermakers.

Weidner matched that performance with 14 points, four rebounds, two assists and two steals in a win over Penn State (Feb. 3). She scored 10 points in the fourth quarter to help the Huskers turn a one-point lead into a 15-point win. Weidner also had 11 points, four rebounds, two assists and a steal in Nebraska's 72-55 run past No. 5 Indiana (Feb. 14). She hit 5-of-7 shots from the field, including her lone three-point attempt, to help the Huskers to their largest victory margin ever against a top-five team. The win over Indiana marked Weidner's last game off the bench in 2021-22.

In nine starts on the season, Weidner averaged 9.3 points, 4.4 rebounds and 3.0 $\,$

WEIDNER'S 2023-24 GAME-BY-GAME STATISTICS (NEBRASKA)

Opponent G-GS Date Min FG-FGA Pct. 3FG-FGA Pct. FT-FTA Pct. Off Def Tot Avg.PF-FO A TO Blk Stl Pts Avg. Out for Season

ALLIS	ON W	EIDN	ER care	er si	tatistic	S										
Year	G-GS	Min	FG-FGA	Pct.	3P-3PA	Pct.	FT-FTA	Pct.	Off-Def	RebAvg.	PF-D	Α	то	Blk	ST	Pts-Avg.
2021-22	33-9	626	90-196	.459	12-43	.279	47-59	.797	34-87	121-3.7	48-0	73	40	3	24	239-7.2
2022-23	13-13	325	46-85	.541	8-22	.364	32-43	.744	23-57	80-6.2	28-0	31	29	5	14	132-10.2
<u>2023-24</u>	C	out for S	<u>Season - Re</u>	<u>edshirt</u>	(Leg injury	·)										
Career	46-22	951	136-281	.484	20-65	.308	79-102	.775	57-144	201-4.4	76-0	104	69	8	38	371-8.1

WEIDNER'S 2022-23 SEASON BESTS

Category To	otal	Game
Points	20	Houston Christian (11/11/22)
Rebounds	15	Maryland (12/4/22)
Assists	7	Wisconsin (12/7/22)
Steals	5	Samford (12/10/22)
Blocks	2	Kansas (12/21/22)
FGA	13	Houston Christian (11/11/22)
FGM	9	Omaha (11/7/22)
FTA	8	Maryland (12/4/22)
	8	Mississippi State (11/26/22)
FTM	6	Maryland (12/4/22)
3-PT FGA	4	Samford (12/10/22)
3-PT FGM	2	Samford (12/10/22)

assists. She made her first career start in place of an injured Sam Haiby at Iowa (Jan. 16), in a game the Huskers also played without starting guard Jaz Shelley (COVID protocols). Weidner finished with eight points, three rebounds, five assists and a block against the Hawkeyes.

Weidner made a solid debut with nine points in a win over Maine (Nov. 9) and threatened a triple-double with eight points, eight rebounds and eight assists in just 18 minutes off the bench in a win over North Carolina Central (Nov. 20). Her eight rebounds and eight assists were both season highs.

HIGH SCHOOL

One of the top small-school players in Nebraska history, Weidner finished her four-year high school career with 2,282 points, 741 assists and 629 steals. Her career point total ranked No. 3 across all classes in Nebraska girls basketball history, while she became just the 13th player in state history to score 2,000 career points. The star from Humphrey St. Francis High School was a four-time first-team Class D2 All-State selection for Coach Bryan Reichmuth. A first-team all-class, all-state pick by both the Omaha World-Herald and the Lincoln Journal Star as both a junior and senior, Weidner led the state in scoring with 25.0 points per game as a senior, while also leading the state with 6.4 assists per game. Her 6.4 steals per game also ranked second in the state across all classes, while she added 7.0 rebounds per contest. Weidner scored 71 points over three state tournament wins to lead Humphrey St. Francis to the state title.

As a junior, Weidner averaged 25.2 points, 6.1 rebounds, 6.5 assists and a whopping 7.3 steals per game as a junior in 2020. She also led the Flyers to a state runner-up finish while earning a spot on the Class D2 All-Tournament team. She scored a state tournament-best 83 points over three games as a junior. She led St. Francis to a Class D2 state runner-up finish as a freshman and claimed her first selection to the all-tournament team. Weidner also guided the Flyers to a state tournament bid as a sophomore in 2019.

As a junior in 2020, Weidner nearly notched a quadruple-double with 28 points, 10 assists, 10 steals and 9 rebounds against Elkhorn Valley. She also produced a triple-double with 29 points, 12 rebounds and 10 steals against Fullerton. In the 2020 state tournament, she erupted for a career-

WEIDNER'S 2022-23 GAME-BY-GAME STATISTICS (NEBRASKA)

				Iota		3-PTS.					ĸebo	ounas	5								
Opponent	G-GS	Date	Min	FG-FGA	Pct.	3FG-FGA	Pct.	FT-FTA	Pct.	Off	Def	Tot	Ávq	.PF-FO	Α	TO	Blk	Stl	Pts	Avg.	
Omaha	1-1	11/7	19	9-11	.818	1-2	.500	0-0	.000	3	6	9	9.0	3-0	3	1	0	1	19	19.0	
Houston Christian	2-2	11/11	27	8-13	.615	1-2	.500	3-3	1.000	3	4	7	8.0	1-0	1	0	0	1	20	19.5	
at #20 Creighton	3-3	11/15	28	1-3	.333	0-0	.000	3-4	.750	2	5	7	7.7	1-0	2	4	0	0	5	14.7	
at Drake	4-4	11/19	26	2-6	.333	1-2	.500	3-4	.750	1	2	3	6.5	4-0	1	4	0	0	8	13.0	
Tarleton	5-5	11/22	1	1-2	.500	0-1	.000	0-0	.000	1	0	1	5.4	0-0	0	0	0	0	2	10.8	
vs. TAMUCC	6-6	11/25	23	5-6	.833	1-2	.500	2-2	1.000	1	4	5	5.3	2-0	1	0	1	2	13	11.2	
vs. Mississippi State	7-7	11/26	32	0-3	.000	0-2	.000	3-8	.375	2	3	5	5.3	4-0	2	6	1	1	3	10.0	
at #9 Virginia Tech	8-8	12/1	27	1-5	.200	0-1	.000	2-2	1.000	2	0	2	4.9	3-0	3	4	0	0	4	9.3	
at #20 Maryland*	9-9	12/4	29	3-5	.600	1-2	.500	6-8	.750	3	12	15	6.0	4-0	5	2	0	0	13	9.7	
Wisconsin*	10-10	12/7	30	5-7	.714	1-2	.500	2-2	1.000	1	4	5	5.9	2-0	7	4	1	1	13	10.0	
Samford	11-11	12/10	31	5-10	.500	2-4	.500	3-4	.750	3	8	11	6.4	3-0	1	1	0	5	15	10.5	
Wyoming	12-12	12/18	30	5-9	.556	0-1	.000	3-4	.750	1	6	7	6.4	1-0	3	2	0	2	13	10.7	
#20 Kansas	13-13	12/21	22	1-5	.200	0-1	.000	2-2	1.000	0	3	3	6.2	0-0	2	1	2	1	4	10.2	
Totals	13-13		325	46-85	.541	8-22	.364	32-43	.744	23	57	80	6.2	28-0	31	29	5	14	132	10.2	

WEIDNER'S 2021-22 GAME-BY-GAME STATISTICS (NEBRASKA)

				Tota		3-Pts					Reb	ound							
Opponent	G-GS	Date	Min	FG-FGA	Pct.	3FG-FGA	Pct.	FT-FTA		Off	Det	f Tot	Ávg	.PF-FC) A	TO	Blk	Stl Pts	Avg.
Maine	1-0	11/9	16	4-6	.667	0-0	.000	1-3	.333	0	4	4	4.0	0-0	2	0	0	09	9.0
Prairie View A&M	2-0	11/11	19	3-5	.600	1-2	.500	4-6	.667	0	8	8	6.0	2-0	5	1	1	1 11	10.0
Alabama A&M	3-0	11/14	19	0-3	.000	0-0	.000	3-6	.500	1	2	3	5.0	0-0	4	2	0	03	7.7
Creighton	4-0	11/17	13	1-3	.333	0-1	.000	2-2	1.000	2	1	3	4.5	2-0	2	1	0	0 4	6.8
NC Čentral	5-0	11/20	18	2-6	.333	0-1	.000	4-4	1.000	1	7	8	5.2	3-0	8	0	0	08	7.0
vs. Drexel	6-0	11/26	9	1-2	.500	0-1	.000	0-0	.000	0	2	2	4.7	0-0	1	0	0	0 2	6.2
at San Diego	7-0	11/27	11	0-3	.000	0-1	.000	0-0	.000	0	3	3	4.4	0-0	1	0	0	0 0	5.3
at Wake Forest	8-0	12/1	12	2-4	.500	0-1	.000	2-2	1.000	Ó	1	1	4.0	3-0	1	Ó	Ó	0 6	5.4
at Minnesota*	9-0	12/6	13	1-2	.500	0-0	.000	0-0	.000	3	0	3	3.9	1-0	1	2	0	0 2	5.0
Indiana State	10-0	12/11	17	3-5	.600	0-1	.000	0-0	.000	0	2	2	3.7	2-0	3	2	0	36	5.1
Drake	11-0	12/19	18	2-6	.333	0-1	.000	6-8	.750	3	2	5	3.8	1-0	3	1	Ó	2 10	5.5
Wyoming	12-0	12/22	10	0-0	.000	0-0	.000	0-0	.000	0	3	3	3.8	1-0	3	1	0	0 0	5.1
at Michigan State*	13-0	12/30	9	1-2	.500	0-0	.000	0-0	.000	1	2	3	3.7	2-0	0	1	0	0 2	4.8
#8 Michigan*	14-0	1/4	20	3-6	.500	0-2	.000	1-1	1.000	2	0	2	3.6	0-0	2	1	Ó	1 7	5.0
#22 lowa*	15-0	1/9	16	3-5	.600	1-3	.333	2-2	1.000	1	3	4	3.6	3-0	2	2	0	19	5.3
at #6 Indiana*	16-0	1/13	16	1-2	.500	0-0	.000	5-6	.833	1	4	5	3.7	2-0	0	3	0	0 7	5.4
at lowa*	17-1	1/16	21	4-10	.400	0-1	.000	0-1	.000	0	3	3	3.6	3-0	5	2	1	08	5.5
Wisconsin*	18-1	1/27	13	3-6	.500	0-0	.000	0-0	.000	1	0	1	3.5	0-0	1	0	0	26	5.6
Purdue*	19-1	1/30	17	5-7	.714	1-2	.500	3-3	1.000	0	5	5	3.6	2-0	1	2	0	1 14	6.0
Rutgers*	20-1	2/1	16	1-5	.200	0-1	.000	0-0	.000	1	2	3	3.6	1-0	0	1	0	22	5.8
Penn State*	21-1	2/3	20	5-9	.556	0-2	.000	4-4	1.000	1	3	4	3.6	1-0	2	0	0	2 14	6.2
at #17 Maryland*	22-1	2/6	16	4-9	.444	0-0	.000	0-0	.000	1	1	2	3.5	2-0	0	4	1	08	6.3
at #21 Ohio State*	23-1	2/10	21	3-7	.429	2-2	1.000		.000	2	1	3	3.5	3-0	1	1	0	08	6.3
at Illinois*	24-1	2/12	15	2-4	.500	0-1	.000	2-2	1.000	0	0	0	3.3	1-0	1	0	0	06	6.3
#5 Indiana*	25-1	2/14	28	5-7	.714	1-1	1.000		.000	2	2	4	3.4	3-0	2	2	0	1 11	6.5
at Penn State*	26-2	2/17	30	3-10	.300	0-1	.000	1-1	1.000	4	4	8	3.5	1-0	6	4	0	27	6.5
Minnesota*	27-3	2/20	25	8-10	.800	3-3	1.000	4-4	1.000	2	3	5	3.6	2-0	1	0	0	0 23	7.1
at Wisconsin*	28-4	2/23	24	4-8	.500	0-1	.000	0-0	.000	0	3	3	3.6	1-0	3	0	0	28	7.2
Northwestern*	29-5	2/27	30	3-8	.375	1-3	.333	1-2	.500	1	4	5	3.6	1-0	2	1	0	08	7.2
vs. Illinois#	30-6	3/3	24	3-7	.429	0-2	.000	0-0	.000	1	3	4	3.6	1-0	3	2	0	06	7.2
vs. #10 Michigan#	31-7	3/4	33	6-14	.429	2-5	.400	2-2	.000	0	3	3	3.6	2-0	3	2	0	2 16	7.5
vs. #12 lowa#	32-8	3/5	28	3-8	.375	0-3	.000	0-0	.000	2	1	3	3.6	2-0	1	0	0	16	7.4
<u>vs. Gonzaga\$</u>	33-9	3/18	29	1-7	.143	0-1	.000	0-0	.000	1	5	6	3.7	0-0	3	2	0	1 2	7.2
Totals	33-9		626	90-196	.459	12-43	.279	47-59	.797	34	87	121	3.7	48-0	73	40	3	24 239	7.2

high 39 points against Mullen. She had 38 points against Howells/Dodge.

She also led the state in assists in both 2018 and 2019, and steals in 2019.

Weidner played club basketball for the Nebraska Attack and Coach Zach Isherwood. She led the Attack to the championship of the Nike Tournament of Champions Session 2, Gold Division. The Nebraska Attack also finished fifth at Under Armour Nationals and won the Midwest Basketball Showcase.

Chosen as one of the top multi-sport athletes in the state by the Lincoln Journal Star in 2018-19, 2019-20 and 2020-21, Weidner was also a first-team all-stater in volleyball while leading St. Francis to a state runner-up finish as a junior in 2019. She was also an honorable-mention Class D2 all-state choice and led the Flyers to a third-place finish as a sophomore in 2018. She guided Humphrey St. Francis back to the state tournament as a senior in 2020.

On the track, Weidner swept the Class D2 state titles in the 400 and 800-meter runs in 2018, 2019 and 2021. She added two more state titles as a member of the 3,200-meter relay team as a sophomore and senior, after helping

the 1,600-meter relay to a state runner-up finish as a freshman. Weidner also finished sixth in the triple jump as a senior. No state track and field championships were held in 2020 because of COVID-19.

She earned 11 letters across basketball, volleyball and track at St. Francis, capturing a total of 10 individual or team state championships.

Weidner was also a leader in the classroom at Humphrey St. Francis. She earned Academic All-State honors in basketball as a senior (winter 2021) and volleyball as a junior (fall 2019). She was a two-year member of the National Honor Society, serving as the group's treasurer as a senior. She was also a member in the Big Sisters Program at Humphrey St. Francis.

PERSONAL

The daughter of Dan and Cathy Weidner, Allison was born April 29, 2003, in Norfolk, Neb. She has two older brothers, Brandon and Nathan. A child, youth and family studies major, Allison earned Academic All-Big Ten recognition in 2023. She is a four-time Nebraska Scholar-Athlete Honor Roll selection and a two-time member of the Tom Osborne Citizenship Team.

ALLIS	ALLISON WEIDNER big ten conference statistics															
Year	G-GS	Min	FG-FGA	Pct.	3P-3PA	Pct.	FT-FTA	Pct.	Off-Def	RebAvg.	PF-D	Α	то	Blk	ST	Pts-Avg.
2021-22	18-5	350	59-117	.504	9-23	.391	23-26	.885	23-40	63-3.5	29-0	30	26	2	14	150-8.3
<u>2022-23</u>	2-2	59	8-12	.667	2-4	.500	8-10	.800	4-16	20-10.0	6-0	12	6	1	1	26-13.0
Career	20-7	409	67-129	.519	11-27	.407	31-36	.861	27-56	83-4.2	35-0	42	32	3	15	176-8.8



- Australian U19 National Team
- (FIBA World Cup, Spain, 2023) • Australian U18 National Team
- (FIBA Asian Championships, India, 2022) Australian U17 National Team
- (FIBA World Cup, Hungary, 2022) Australian U16 National Team
- (FIBA Asian Championships, Jordan, 2022)
- Nebraska Scholar-Athlete Honor Roll (Fall 2023)
- Australian Schools Championship Defensive MVP (2022)
- Australian Schools Championship All-Star Five (2022)

FRESHMAN (2023-24)

Australian National Program member Jessica Petrie joined the Nebraska women's basketball team for the 2023-24 season, after the 6-2 power forward signed with Head Coach Amy Williams and the Huskers on the opening day of the spring signing period on April 12, 2023.

career-Petrie produced back-to-back high 11-point efforts in wins over UNCW and Michigan State. She scored 11 points on 5-of-7 shooting in 12 first-half minutes in a win at MSU (Dec. 9). Petrie's production came in place of All-Big Ten post Alexis Markowski, who missed much of the first half with foul trouble.

Petrie established her career high with 11 points on 5-of-9 shooting, while adding four rebounds, an assist and a steal in a win over UNCW (Dec. 5).

Petrie had nine points and her first career steal in a win over Florida Atlantic (Nov. 29). She added eight points and a career-best six rebounds in a win over Alcorn State (Nov. 14), after tipping the season with seven points and three boards in a win over Northwestern State.

She is averaging 3.9 points and 2.1 rebounds in 11 minutes per game. She had a strong sevenpoint effort in a road win at Michigan (Feb. 6). It came after a solid nine-point performance against Rutgers (Feb. 3).

Petrie closed the regular season with a solid seven-point performance at Illinois (March 3.

Petrie competed for Australia in three different age divisions (U16, U17, U18) in the

CICA DETDIE

ESSICA PETRIE

Freshman Forward Gold Coast, Australia (Centre of Excellence)

summer of 2022 and at the U19 World Cup in **PETRIE'S CAREER BESTS** Madrid, Spain (July 15-23, 2023). Petrie, from Gold Coast, Queensland,

averaged 17.6 points, 9.1 rebounds, 3.0 assists and 1.1 steals through seven games for the Basketball Centre of Excellence in Australia's semi-professional NBL1 East Division in 2023.

'Husker fans are going to love watching this exciting young woman grow in her time here in the United States. She is one of the most talented and promising women's basketball players in Australia, and we are very excited to have her joining the Huskers," Williams said. "She has already played with and against some of the best in the world. She has a tremendous work ethic, and she matches the competitive desires we have in this program."

HIGH SCHOOL

Petrie averaged 6.1 points, 3.9 rebounds and 1.9 assists in 14.5 minutes per game in her first appearance with the Australian U19 National Team at the 2023 FIBA U19 World Cup in Spain in July. She helped the Australians to a 4-3 record.

She starred at three levels for the Australian National Team in the summer of 2022. She averaged 7.0 points, 5.0 rebounds and 2.0 assists over five games for the Australian U18 National Team at the FIBA Asian Championship in Bengaluru, India in September. She helped the Australia Gems to a gold medal with a championship game win over China. In a semifinal victory over Taipei, Petrie produced 11 points and three rebounds, after getting eight points, eight rebounds and three assists in a win over Korea.

Her performance at the U18 level followed a seven-game stint with the Australian U17

DETDIE'S 2023-24 GAME-BY-GAME STATISTICS (NEBDASKA)

Category T	otal	Game
Points	11	Michigan State (12/9/23)
	11	UNCŴ (12/5/23)
Rebounds	6	Three Times, most recent
	6	Purdue (1/31/24)
Assists	2	Purdue (1/31/24)
	2	Southern (12/17/23)
Steals	1	Three Times, most recent
	1	Purdue (1/31/24)
Blocks	1	Three Times, most recent
	1	Michigan State (3/8/24)
FGA	9	UNCW (12/5/23)
FGM	5	Michigan State (12/9/23)
	5	UNCW (12/5/23)
FTA	8	Alcorn State (11/14/23)
	8	Northwestern St. (11/6/23)
FTM	5	Northwestern St. (11/6/23)
3-PT FGA	4	UNCW (12/5/23)
3-PT FGM	1	Nine Times, most recent
	1	Maryland (3/9/24)

National Team at the World Cup in Debrecen, Hungary, July 9-17, 2022. She averaged 12.3 points, 8.1 rebounds and 2.4 assists, posting double-doubles against both Belgium and Spain before capping the World Cup with 15 points and nine rebounds in a win over Hungary.

At the 2022 FIBA U16 Asian Championship in Amman, Jordan, June 24-30, Petrie averaged eight points, five rebounds and four assists. In the championship game against Japan, Petrie finished with 12 points, six rebounds and a game-high six assists to help the Sapphires to a 59-58 victory. Her performance against Japan followed a near triple-double in a semifinal win over Korea, when she produced 13 points, nine rebounds and 10 assists.

$ \begin{array}{ c c c c c c c c c c c c c c c c c c c$	PETRIE 5 4	2023	-24	GAR					5110	5 ()						
Northwestem St. 1-0 11/16 13 1-2 500 0-1 000 5-8 6.25 1 2 3 0 1-0 0 1 0 0 7 7 at Wyoming 20 11/10 10 1 1 1000 0.00 0.000 0.3 3 3.0 1-0 1 0 2 4.5 ws. Lamar 5-0 11/12 10 1-2 500 0-0 0.000 0	Opponent	G-GS	Date	Min		Pct.			FT-FTA	Pct.					PF-FC		то	Blk	Stl	Pts	Ava.
$ \begin{array}{c} Alcom State^{\star} & 3.0 & 11/14 & 24 & 2.3 & 6.67 & 0.1 & .000 & 4.8 & .500 & 3 & 3 & 6 & 4.0 & 1.0 & 1 & 1 & 0 & 0 & 8 & 5.7 \\ \#22 Creighton & 4.0 & 11/19 & 5 & 1.2 & .500 & 0.0 & .000 & 0.0 & .000 & 1 & 2 & 3 & 3.8 & 0.0 & 1 & 1 & 0 & 0 & 2 & 4.8 \\ \text{ws. Lamar } & 5.0 & 11/23 & 10 & 1.2 & .500 & 0.0 & .000 & 0.0 & .000 & 0 & 0 & 0$	Northwestern St.	1-0	11/6	13	1-2	.500	0-1	.000	5-8	.625	1	2	3	3.0	1-0		1		0	7	7.0
#22 Creighton 4-0 11/19 5 1-2 500 0-0 .000 0-0 .000 1 2 3 3.8 0-0 1 1 0 0 2 4.8 vs. Lamar 5-0 11/25 9 2.4 500 1-2 .500 0-0 .000 1 1 1																1	0	1			4.5
vs. Lamar 5-0 11/23 10 1-2 500 0-0 .000 0-0 0 3.0 1-0 0 0 0 2 4.2 Vs. TCU 6-0 11/25 9 2.4 500 0-2 500 0 0 0 0 1.2 5.0 0 0 0 0 0 1.2 3.0 0 0 0 0 5 5.0 Georgia Tech 8-0 12/2 7 2.2 1.000 1.4 2.000 0 0 0 1 2.0 0 1 1.5 5.5 5.0 UNCW 9-0 12/5 2.1 5.7 7.14 1.2 5.00 0.0 0.00 0 0 0 1.0 0 1 1.6 0 0 0 0 0 0 0 0 0 0 0 0 0 0 0 0 0 0	#22 Croighton															1	1				
vs. TCU 6-0 11/25 9 2-4 500 1-2 500 0-0 0 2 3-0 0 0 0 0 5 4.3 Florida Atlantic 7-0 11/29 14 4-8 .500 0-2 .500 0 0 0 2.1 3-0 0 0 0 5 5.3 UNCW 9-0 12/2 7 2-2 1.556 1-4 2.50 0-0 0.00 0 1 1 2.0 0.1 1 6.0 0.11 5.6 2.4 5.1 2 0 0 0 0 0 0 0 0 0 0 0 0 0 0 0 0 0 0 0 1 1 2.0 0 0 0 0 0 0 0 0 0 0 0 0 0 0 0 0 0 0 1 <td< td=""><td>vs. Lamar</td><td></td><td></td><td></td><td></td><td></td><td></td><td></td><td></td><td></td><td></td><td></td><td></td><td></td><td></td><td></td><td></td><td></td><td></td><td></td><td></td></td<>	vs. Lamar																				
Georgia Tech 80 12/2 7 2.2 1.000 1-1 1.000 0-0 0.000 0 1 2.0 0.0 0	vs. TCU		11/25		2-4	.500		.500		.000				2.5					Õ	5	4.3
$ \begin{array}{cccccccccccccccccccccccccccccccccccc$																			1		
at Michigan State* 10-0 12/9 12 5-7 .714 1-2 .500 0.0 0																					
Souther Souther 11.0 12/17 13 0.1 .000 0.7 .000 2.2 1.000 1 5 6 2.4 5.1 2 3 0 0 2 5.8 at Kansas 12/0 12/20 5 0.1 .000 0.0 0.00 0 0 2.2 0.0 0																					
Maryland* 13.0 12/31 2 0.0 0.00 0.0 0.000 0.0 2 2 2 2.0 0 0 0 0 4.9 at Wisconsin* 14.0 1/4 6 2.3 .667 0-1 .000 0.0 1 1 2.1 1.0 0 0 0 0 4 4.9 #14 Incliana* 15.0 17.7 10 1.5 .200 0.1 .000 0.0 1 1 2.1 1.0 1 1 0 0 3 4.7 Illinois* 16.0 1/11 5 0.1 .000 0.0 .000 0.1 1 2.1 1.0 0 0 4.4 Michigan* 18.0 1/17 11 1.3 .333 0.1 .000 0.0 1 1 2.0 0.0 0 0 0 2.4 1 1.4 1.4 3 .333 0.0 .000 0.1 1 2.0 0 0 0 0 0 0 </td <td></td>																					
at Wisconsin* 14.0 1/4 6 2-3 .667 0-1 .000 0.0 0 1 1 2.1 1.0 0 0 0 0 4 4.9 #14 Indiana* 15-0 1/7 10 1.5 .200 0-1 .000 1.2 3 2.1 1.0 1 1 0 0 4 4.9 #tMinesota* 16-0 1/11 5 0-1 0.00 0-0 .000 0-1 1 2.1 2.0 0 1 1 0 0 4.4 at Minesota* 17.0 1/14 4 0-1 .000 0-0 .000 0.1 1 2.0 0-0 0 0 0 4.4 at Penn State* 19-0 1/21 17 3-6 .500 1-3 .333 0-0 .000 0 1 1 2.0 0 0 0 0 0 0 0 0 0 0 0 0 0 0 0 0 0 0																					
#14 Indiana* 15.0 1/7 10 1-5 .200 0-1 .000 1-2 .500 1 2 3 2.1 1-0 1 1 0 0 3 4.7 Illinois* 16-0 1/11 5 0-1 .000 0-0 .000 0-1 1 1 1 1 0 0 3 4.7 Michigan* 18-0 1/17 11 4 0-1 .000 0-0 .000 0-1 1 2.1 2.0 0 1 1 0 0 4.2 Michigan* 18-0 1/17 11 1-3 .333 0-1 .000 0 2 3 2.1 1-0 0 0 0 2 4.1 at Penn State* 19-0 1/21 17 3-6 .500 1-2 .500 2 2 0 0 0 0 7 4.2 Purdue* 21-0 1/31 14 1-3 .333 0-0 .000 0 1 1 0																					
Illinois* 16-0 1/11 5 0-1 .000 0-0 .000 0-0 1 1 2.1 2-0 0 1 1 0 0 4.4 at Minnesota* 17-0 1/14 4 0-1 .000 0-0 .000 0 1 1 2.0 0 0 1 0 0 4.4 at Minnesota* 18-0 1/17 11 1-3 .333 0-1 .000 0 1 1 2.0 0-0 0 0 0 2 4.1 at Penn State* 19-0 1/21 17 3-6 .500 1-3 .333 0-0 0.00 0 2 2 0 0 0 0 3 4.2 Purdue* 21-0 1/31 14 1-3 .333 0-0 .000 0 6 6 2.2 2.0 0 0 1 2 0 0 7 <t< td=""><td></td><td></td><td></td><td></td><td></td><td></td><td></td><td></td><td></td><td></td><td></td><td></td><td></td><td></td><td></td><td></td><td>1</td><td></td><td></td><td></td><td></td></t<>																	1				
at Minnesota* 17.0 1/14 4 0-1 .000 0-0 .000 0-1 1 2.0 0-0 0 1 0 0 0 4.2 Michigan* 18-0 1/17 11 1-3 .333 0-1 .000 0-1 2.0 3 2.1 1-0 0 0 0 2 4.1 at Penn State* 19-0 1/21 17 3-6 .500 1-3 .333 0-0 .000 0 1 1 2.0 0-0 0 0 0 0 3 4.2 at #Silowa* 20-0 1/27 11 1-3 .333 0-2 .000 1-0 .000 0 6 6 2.2 2.0 0 0 0 3 4.2 Rutgers* 23-0 2/3 20 4-7 .571 1-3 .333 0-0 .000 0 0 0 1 0 0 7 4.4 #21 lowa* 24-0 2/11 1 6/7 1 .000 <td></td> <td>1</td> <td>1</td> <td></td> <td></td> <td></td>																	1	1			
at Perin State* 19-0 1/21 17 3-6 .500 1-3 .333 0-0 .000 0 1 1 2.0 0-0 0 0 0 7 4.2 at #5 lowa* 20-0 1/27 11 1-3 .333 0-0 .000 1-2 .200 0 0 0 0 0 3 4.2 Purdue* 21-0 1/31 14 1-3 .333 0-0 .000 0-0 0.00 6 6 2.2 2.0 0 0 0 3 4.2 Rutgers* 22-0 2/3 20 4-7 .571 1-3 .333 0-0 .000 0 1 2.1 1-0 0 1 0 0 7 4.4 #2 lowa* 24-0 2/11 9 2.3 .667 0-1 .000 0.0 0.00 0 2.0 0.0 1 0 0 4.4 4.4 at Purdue 26-0 2/14 16 1-2 .500 1.4 .												1	1				1	ò			
at #5 lowa* 20-0 1/27 11 1-3 .333 0-2 .000 1-2 .500 0 2 2 2.0 0 0 0 3 4.2 Purdue* 21-0 1/31 14 1-3 .333 0-0 .000 0-0 0 0 0 1 2 4.0 Rutgers* 22-0 2/0 2/1 2/0 2/1 1 0 0 1 2 4.0 at Michigan* 23-0 2/6 10 3-7 .429 0-1 .000 0-0 0 0 0 0 0 7 4.4 #2 lowa* 24-0 2/11 9 2-3 .667 0-1 .000 0-0 0.00 0 0 0 0 7 4.4 #2 lowa* 24-0 2/11 14 1-2 .500 1-1 1.000 0-0 0 0 0 0 0 0 3 4.3 at #2 Urdue 26-0 2/17 13 1-2 .500																					
Purdue* 21.0 1/31 14 1-3 .333 0.0 .000 0.0 .6 6 2.2 2.0 2 0 0 1 2 4.0 Rutgers* 22-0 2/3 20 4.7 .571 1-3 .333 0-0 .000 0 2 2 2.0 2 0 0 1 2 0 0 9 4.3 at Michigan* 23.0 2/6 10 3.7 429 0 1-1 1.000 1 0 1 0 0 7 4.4 #2 lowa* 24.0 2/14 16 1-2 .500 1-1 1.000 0.0 0 0 2.0 0.0 0 3 4.4 at Purdue 26-0 2/14 16 1-2 .500 0-1 .000 0-0 .000 4 4 2.1 4-0 0 2 0 0 2 4.2 Northwestern* 27-0 2/20 11 1-3 .333 0-1 .000																					
Rutgers* 22.0 2/3 20 4.7 .571 1.3 .333 0.0 0.00 0 2 2 2.3 0 1 2 0 0 9 4.3 at Michigan* 23.0 2/3 20 4.7 .571 1.3 .333 0.0 0.000 0 2 2 2.2 3.0 1 2 0 0 9 4.3 at Michigan* 24.0 2/4 10 3.7 .429 0-1 .000 1 1 1.1 0 0 1 0 0 7 4.4 #2 lowa* 24-0 2/11 16 1-2 .500 1-1 1.000 0-0 .000 0 2 2.0 0 0 2 4.2 Northwestern* 27-0 2/20 11 1-3 .333 0-1 .000 0 2 2 0 0 2 4.2 Northwestern*																			0		
at Michigan* 23-0 2/6 10 3-7 .429 0-1 .000 1-1 1.000 0 1 1 2.1 1-0 0 1 0 0 7 4.4 #2 lowa* 24-0 2/11 9 2-3 .667 0-1 .000 0-0 0 0 2.0 0-0 1 1 0 0 4 4.4 #12 Ohio State 25-0 2/14 16 1-2 .500 1-1 1.000 0-0 0.00 0 2.0 0-0 1 1 0 0 4 4.3 at Purdue 26-0 2/17 13 1-2 .500 0-1 .000 0-0 .000 2 2 0-0 0 1 0 0 2 4.2 Northwestern* 27-0 2/20 11 1-3 .333 0-1 .000 0-0 .000 2 2 0-0 0 0 2 4.1 Minnesota* 28-0 2/24 1-5 .000 0-2 <																1			0		
#2 lowa* 24.0 2/11 9 2-3 .667 0-1 .000 0.0 0.0 0.0 0.0 1 1 0 0 4 4.4 at #2 Ohio State 25-0 2/14 16 1-2 .500 1-1 1.000 0-0 .000 0 2 2.0 0.0 0 5 0 0 3 4.3 at Purdue 26-0 2/17 13 1-2 .500 0-1 .000 0-0 .000 4 4 2.1 4-0 0 2 0 0 2 0 0 1 0 0 2 4.2 Northwestern* 27-0 2/20 11 1-3 .333 0-1 .000 0-0 .000 2 2 4 2.2 0-0 0 1 0 0 4 4.2 Minnesota* 28-0 2/24 14 2-3 .667 0-0 .000 2 2 2.0 0 0 0 7 4.3 vs. Purdue																ò		Õ		ź	
at Purdue 26-0 2/17 13 1-2 .500 0-1 .000 0-0 .000 0 4 4 2.1 4-0 0 2 0 0 2 4.2 Northwestern* 27-0 2/20 11 1-3 .333 0-1 .000 0-0 2 4 2.2 0-0 0 1 0 0 2 4.1 Minnesota* 28.0 2/24 14 2-3 .667 0-0 .000 2 2 4 2.2 0-0 0 1 0 0 4 4.2 tillinois* 29-0 3/3 9 3-6 .500 1-3 .333 0-0 .000 0 2 2.2 0-0 0 0 0 7 4.3 vs. Purdue 30-0 3/7 8 1-5 .200 0-2 .000 1 2 2.2 0-0 0 0 0 3 4.3 vs. Micigan State 31-0 3/8 10 0-0 .000 0-0 <td>#2 lowa[*]</td> <td></td> <td>1</td> <td></td> <td></td> <td></td> <td></td> <td>4.4</td>	#2 lowa [*]															1					4.4
Northwestern* 27.0 2/20 11 1-3 .333 0-1 .000 0-0 .000 2 2 4 2.2 0-0 0 1 0 0 2 4.1 Minnesota* 28-0 2/24 14 2.3 .667 0-0 .000 2 2 3 2.2 0-0 0 1 0 0 4 4.2 at Illinois* 29-0 3/3 9 3-6 .500 1-3 .333 0-0 .000 2 2 2.0 0 0 0 7 4.3 vs. Purdue 30-0 3/7 8 1-5 .200 0-2 .000 1-2 .500 2 2 2.0 0 0 0 7 4.3 vs. Minigan State 31-0 3/8 0 0-0 .000 0-0 .200 0 0 0 0 4.1 vs. Maryland 32-0 3/9																					
Minnesota* 28-0 2/24 14 2.3 .667 0-0 .000 2-2 1.000 1 2 0 1 2 0 6 4.2 at Illinois* 29-0 3/3 9 3-6 .500 1-3 .333 0-0 000 0 2 2.2 0-0 1 2 0 0 6 4.2 sy. Purdue 30-0 3/7 8 1-5 .200 0-2 .000 0 2 2.2 1-0 0 0 3 4.3 vs. Michigan State 31-0 3/8 10 0-0 .000 0-0 0.00 0 3 3.2 1-0 1 1 0 0 4.3 vs. Michigan State 31-0 3/8 10 0-0 .000 0-0 .000 0 3 3.2 1-0 1 1 0 0 4.1 vs. Maryland 32-0 3/9 8 <td></td>																					
at Illinois* 29.0 3/3 9 3.6 .500 1.3 .333 0.0 .000 0 2 2 2.0 0 0 0 7 4.3 vs. Purdue 30-0 3/7 8 1.5 .200 0.2 .000 1-2 .500 2 2 2.2 0.0 0 0 0 7 4.3 vs. Michigan State 31-0 3/8 10 0-0 .000 0-2 .000 1.2 .500 0 3.2 2.2 1.0 0 1 0 4.1 vs. Michigan State 31-0 3/9 8 2.4 .500 1-2 .500 0.0 0 0 0 0 0 4.1 vs. Maryland 32-0 3/9 8 2.4 .500 1-2 .500 0.0 0.00 0 0 0 0 5 4.2 vs. Texas A&M 34-0 3/2 7 0-1 .000 0 0 0 0 0 0 0 0																					
vs. Michigan State 31-0 3/8 10 0-0 .000 0-0 .000 0-0 .000 0 3 3 2.2 1-0 1 1 1 0 0 4.1 vs. Maryland 32-0 3/9 8 2-4 .500 1-2 .500 0-0 .000 0 1 1 2.2 2-0 0 0 0 0 5 4.2 vs. #3 Iowa 33-0 3/10 1 0-0 .000 0-0 .000 0-0 .000 0 0 2.1 0-0 0 0 0 0 4.0 vs. Texas A&M 34-0 3/2 7 0-1 .000 0-0 .000 0-0 .000 0 0 0 2.1 0-0 0 0 0 0 3.9													2							7	4.3
vs. Maryland 32-0 3/9 8 2-4 .500 1-2 .500 0-0 .000 0 1 1 2.2 2-0 0 0 0 0 5 4.2 vs. #3 lowa 33-0 3/10 1 0-0 .000 0-0 .000 0-0 .000 0 0 2.1 0-0 0 0 0 0 0 4.0 vs. Texas A&M 34-0 3/22 7 0-1 .000 0-0 .000 0-0 .000 0 0 0 2.1 0-0 0 0 0 0 3.9																	1	0			
vs. #3 lowa 33-0 3/10 1 0-0 .000 0-0 .000 0-0 .000 0 0 2.1 0-0 0 0 0 0 4.0 vs. Texas A&M 34-0 3/22 7 0-1 .000 0-0 .000 0-0 .000 0 0 2.1 0-0 0 0 0 0 3.9																	1	1			
vs. Texas A&M 34-0 3/22 7 0-1 .000 0-0 .000 0-0 .000 0 0 2.1 0-0 0 0 0 0 3.9																					
				7													ŏ			õ	
			0, 22	359		.482		.237									28		3	133	3.9

JESSI		IRE	career	siai	istics											
Year	G-GS	Min	FG-FGA	Pct.	3P-3PA	Pct.	FT-FTA	Pct.	Off-Def R	lebAvg.	PF-D	А	то	Blk	ST	Pts-Avg.
<u>2023-24</u>	34-0	359	53-110	.482	9-38	.237	18-30	.600	13-57	70-2.1	36-1	13	28	3	3	133-3.9
Career	34-0	359	53-110	.482	9-38	.237	18-30	.600	13-57	70-2.1	36-1	13	28	3	3	133-3.9

PETRIE'S CAREER BESTS

Category To	otal	Game
Points	11	Michigan State (12/9/23)
	11	UNCW (12/5/23)
Rebounds	6	Three Times, most recent
	6	Purdue (1/31/24)
Assists	2	Purdue (1/31/24)
	2	Southern (12/17/23)
Steals	1	Three Times, most recent
	1	Purdue (1/31/24)
Blocks	1	Three Times, most recent
	1	Michigan State (3/8/24)
FGA	9	UNCŴ (12/5/23)
FGM	5	Michigan State (12/9/23)
	5	UNCŴ (12/5/23)
FTA	8	Alcorn State (11/14/23)
	8	Northwestern St. (11/6/23)
FTM	5	Northwestern St. (11/6/23)
3-PT FGA	4	UNCW (12/5/23)
3-PT FGM	1	Nine Times, most recent
	1	Maryland (3/9/24)

Petrie also starred at Lake Ginninderra College, leading the Lakers to the Australian Schools Championship at Gold Coast in December of 2022. Petrie was named to the tournament's all-star five and was the Defensive MVP of the tournament. She averaged 23.8 points, 16.8 rebounds and 6.4 assists at the tournament.

PERSONAL

The daughter of Anthony and Sarah (Berry) Petrie, Jessica was born May 17, 2005. Her father was a long-time forward (2007-18) in Australia's NBL, helping the Adelaide 36ers to NBL Grand Final appearances in both 2014 and 2016. In 2009-10, he was second-team All-NBL and was named the NBL's Most Improved Player. He is currently coaching for the Gold Coast Rollers in NBL1. Her mother, Sarah, was a two-time WNBL champion with the Canberra Capitals. Jess has younger sisters, Emma and Holly, and a younger brother, William.

Jess is majoring in communication studies and earned a spot on the Nebraska Scholar-Athlete Honor Roll in the fall of 2023.

LIKE2	CAI	KEEK BESIS		
Category To	otal	Game		
Points	11 11	Michigan State (12/9/23) UNCW (12/5/23)	Fals	
Rebounds	6	Three Times, most recent		
Assists	6 2	Purdue (1/31/24) Purdue (1/31/24)		
Steals	2	Southern (12/17/23) Three Times, most recent		
Blocks	1 1	Purdue (1/31/24) Three Times, most recent	terre a	
	1	Michigan State (3/8/24)		
GA	9	UNCW (12/5/23)		
FGM	5 5	Michigan State (12/9/23) UNCW (12/5/23)		
-TA	8	Alcorn State (11/14/23)		
	8	Northwestern St. (11/6/23)		
-TM	5	Northwestern St. (11/6/23)		
B-PT FGA	4	UNCW (12/5/23)		
3-PT FGM	1			
	1	Maryland (3/9/24)		4
bllege, lead hools Cha acember o urnament's VP of the bints, 16.8 urnament. ERSONAI The daug etrie, Jessica as a long-ti BL, helping hal appear. 009-10, he BL1. Her ma ampion wir unger siste other, Willia	ding amp f 20. all-s tou rebo L ghter a was me f y the ance was vBL's ching othe th th ers, E am.	starred at Lake Ginninderra the Lakers to the Australian ionship at Gold Coast in 22. Petrie was named to the tar five and was the Defensive rnament. She averaged 23.8 bunds and 6.4 assists at the or of Anthony and Sarah (Berry) s born May 17, 2005. Her father forward (2007-18) in Australia's Adelaide 36ers to NBL Grand s in both 2014 and 2016. In second-team All-NBL and was Most Improved Player. He is g for the Gold Coast Rollers in r, Sarah, was a two-time WNBL e Canberra Capitals. Jess has mma and Holly, and a younger ing in communication studies	nebraska 12	
		oot on the Nebraska Scholar- Il in the fall of 2023.	And the second s	
JESSI	CA	PETRIE big ten confere	rence statistics	

Year	G-GS	Min	FG-FGA	Pct.	3P-3PA	Pct.	FT-FTA	Pct.	Off-Def	RebAvg.	PF-D	Α	то	Blk	ST	Pts-Avg.
2023-24	18-0	194	31-65	.477	5-21	.238	5-8	.625	5-33	38-2.1	16-0	6	18	1	1	72-4.0
Career	18-0	194	31-65	.477	5-21	.238	5-8	.625	5-33	38-2.1	16-0	6	18	1	1	72-4.0



- Nebraska Women's Basketball Lifter of the Year (2023)
- CSC Academic All-District VII (2024)
- Academic All-Big Ten (2024)
- Nebraska Scholar-Athlete Honor Roll (Fall 2022, 2023; Spring 2023)
- Tom Osborne Citizenship Team (2023)
- Metro West Conference Player of the Year (2022)
- Four-Time Metro West All-Conference
- (First Team, 2019, 2020, 2021, 2022)
- Metro West All-Defensive Team (2022)
- MGBCA All-Star Series Three-Point Champion (2022)
- All-Metro Honorable Mention (Minneapolis Star-Tribune, 2022)
- Four-Time Chanhassen Most Valuable Player (2019, 2020, 2021, 2022)

SOPHOMORE (2023-24)

Callin Hake (pronounced CAL-in HAKE) is making greater contributions to Nebraska's lineup in her second season as a Husker. One of the Big Ten's most improved players, the 5-8 guard from Victoria, Minn., is averaging 6.1 points, 2.8 rebounds and 1.9 assists.

Hake owns more points (+73), rebounds (+57), assists (+47), steals (+15) and blocks (+1) than all of last season. She has also hit 38.6 percent (39-101) of her three-point attempts.

She produced her seventh double-figure scoring performance with 15 points, including 12 in the second half, in Nebraska's 64-56 win over Purdue at the Big Ten Tournament (March 7). Hake averaged 8.3 points and 3.3 rebounds, while hitting 7-of-15 threes (.467) in Nebraska's run to a Big Ten Tournament runner-up finish.

Hake had 11 points and four rebounds at No. 5 Iowa (Jan. 27). She had a career-high-tying 16 points on 4-of-7 three-point shooting in NU's first-ever home win over Maryland (Dec. 31).

Hake scored 14 points and notched seven rebounds and three steals in a win over Alcorn State (Nov. 14). She opened the season with 12 points on perfect 4-for-4 three-point shooting in a win over Northwestern State (Nov. 6). She

CALLIN HAKE career statistics

CALLIN HAKE



contributed 11 points and a career-high four assists in a win over Florida Atlantic (Nov. 29), before pitching in 10 points, five boards a careerhigh-tying four assists and her first career block in a win over UNCW (Dec. 5). Hake added nine big points on 3-of-5 three-point shooting in a Big Ten-opening win at Michigan State (Dec. 9).

Hake, who averaged 4.3 points while playing in 31 games as a true freshman, has stepped up after a season-ending leg injury to returning starter Allison Weidner. Hake also saw increased time with an early season injury to returning starter Maddie Krull. Hake made her second career start in place of Jaz Shelley against No. 22 Creighton (Nov. 19).

"Callin is a versatile guard that can bring a lot of things to our team on the basketball court," Nebraska Coach Amy Williams said. "I love that she is committed to playing hard on both ends of the court. Not only is Callin the perfect fit for us on the court, but she fits our family. She is not afraid to work and understands how to be a great teammate."

FRESHMAN (2022-23)

Hake was a regular contributor for the Huskers as a true freshman in 2022-23.

She appeared in 31 of Nebraska's 33 games, while making her first career start in a win at Purdue (Jan. 18). She scored eight points in place of Maddie Krull in NU's 71-64 win over the Boilermakers. Hake, who averaged 4.3 points and 1.3 rebounds, had four double-figure efforts in a five-game span early in Big Ten play.

Hake put up a career-high 16 points on 4-of-6 three-point shooting in Nebraska's run past Penn State (Jan. 11). She opened the stretch

HAKE'S CAREER BESTS

Category T	otal	Game
Points	16	Maryland (12/31/23)
	16	Penn State (1/11/23)
Rebounds	8	Illinois (3/3/24)
Assists	4	UNCW (12/5/23)
	4	Florida Atlantic (11/29/23)
Steals	3	Alcorn State (11/14/23)
Blocks	1	UNCW (12/5/23)
FGA	12	Alcorn State (11/14/23)
	12	Indiana (1/1/23)
FGM	6	Penn State (1/11/23)
FTA	6	Southern (12/17/23)
FTM	5	Southern (12/17/23)
3-PT FGA	7	Maryland (12/31/23)
	7	Maryland (1/22/23)
3-PT FGM	4	Three Times, most recent
	4	Maryland (12/31/23)

with 11 points on 3-of-4 three-point shooting against No. 14 Michigan (Dec. 28), before capping the group of double-digit efforts with 11 more points on 3-of-6 three-point shooting against No. 3 Ohio State. She added 10 points on a pair of threes in an overtime setback at No. 4 Indiana (Jan. 1).

In Nebraska's second-round WNIT win over Northern Iowa (March 19), Hake stepped up with six points, three rebounds and two assists off the bench after starter Sam Haiby suffered a lower leg injury that knocked her out for the rest of the game.

Hake scored six points on a pair of threes in wins over Houston Christian (Nov. 11) and Texas A&M-Corpus Christi (Nov. 25). She opened her career with three points, three rebounds, an assist and a steal in a win over Omaha (Nov. 7).

HAKE'S 2023-24 GAME-BY-GAME STATISTICS (NEBRASKA)

HAKE'S 20	123-	24 G		Tota		VIE 3 14 3-Pts		1103				ound								
Opponent	G-GS	Date	Min	FG-FGA		3FG-FGA		FT-FTA	Pct.			f Tot	Åvq	.PF-FO	A	то	Blk	Stl	Pts	Avg.
Northwestern St.	1-0	11/6	17	4-6	.667	4-4	1.000	0-0	.000	0	4	4	4.0	4-0	3	0	0	2	12	12.0
at Wyoming	2-0	11/10	15	1-2	.500	0-0	.000	4-4	1.000		1	1	2.5	3-0	0	3	Ő	0	6	9.0
Alcorn State	3-0	11/14 11/19	25 13	5-12 1-4	.417 .250	1-4 0-2	.250 .000	3-4	.750 .000	0	7 5	1	4.0	0-0 1-0	2 2	3	0	3	14	10.7 8.5
#22 Creighton vs. Lamar	4-1 5-1	11/19	13	1-4	.250	0-2 1-2	.000	0-0 2-2	1.000		с 1	6	4.5 3.8	1-0	2	4	0	0	2 5	8.5 7.8
vs. TCU	6-1	11/25	11	0-0	.000	0-0	.000	0-0	.000	ő	1	1	3.3	0-0	1	1	ŏ	ő	0	6.5
Florida Atlantic	7-1	11/29	21	4-8	.500	3-4	.750	0-0	.000	ŏ	3	3	3.3	2-0	4	1	ŏ	ŏ	11	7.1
Georgia Tech	8-1	12/2	18	0-3	.000	0-2	.000	Ž-Ž	1.000		3	4	3.4	0-0	ġ.	ò	ŏ	ĭ	2	6.5
UNCW	9-1	12/5	21	4-8	.500	2-6	.333	0-0	.000	Ó	5	5	3.6	0-0	4	2	1	Ó	10	6.9
at Michigan State*	10-1	12/9	16	3-6	.500	3-5	.600	0-0	.000	0	0	0	3.2	2-0	2	0	0	0	9	7.1
Southern	11-1	12/17	24	1-3	.333	1-2	.500	5-6	.833	1	2	3	3.2	2-0	3	3	0	0	8	7.2
at Kansas	12-1	12/20	14	1-5	.200	1-4	.250	2-4	.500	0	1	1	3.0	2-0	2	0	0	1	5	7.0
Maryland*	13-1	12/31	23	5-9	.556	4-7	.571	2-2	1.000	2	3	5	3.2	3-0	1	3	0	1	16	7.7
at Wisconsin*	14-1	1/4	19	3-8	.375	1-2	.500	1-2	.500	1	3	4	3.2	1-0	2	3	0	0	8	7.7
#14 Indiana*	15-1	1/7	26	2-6	.333	0-1	.000	0-0	.000	0	0	0	3.0	1-0	3	4	0	0	4	7.5
Illinois*	16-1	1/11	10	0-2	.000	0-1	.000	1-2	.500	0	1	1	2.9	0-0	2	0	0	0	1	7.1
at Minnesota*	17-1	1/14	11	3-9	.333	2-4	.500	0-0	.000	1	1	2	2.8	1-0	2 3	0	0		8	7.1
Michigan*	18-1 19-1	1/17 1/21	16	1-3	.333	0-1	.000	0-0 3-4	.000	0 0	2 3	2	2.8	2-0 2-0	3 3	0 3	0	2	2	6.8
at Penn State* at #5 Iowa*	20-1	1/21	25 24	1-7 3-6	.143 .500	1-4 2-3	.250 .667	3-4 3-5	.750 .600	0	3	3 4	2.8 2.9	2-0 3-0	3 1	3	0 0	1	o 11	6.8 7.2
Purdue*	20-1	1/2/	18	3-0 1-4	.250	2-3 1-1	1.000	3-5 1-2	.600	1	ა 1	2	2.9	2-0	1	2	0	0	4	6.9
Rutgers*	22-3	2/3	17	2-7	.230	0-2	.000	0-0	.000	0	3	3	2.8	0-0	2	1	Ő	1	4	6.7
at Michigan*	23-4	2/6	15	0-5	.200	0-3	.000	0-0	.000	ŏ	2	2	2.8	3-0	1	1	ŏ	ά	ō	6.4
#2 lowa*	24-5	2/11	17	0-3	.000	0-2	.000	0-0	.000	ŏ	1	1	2.7	2-0	i	2	ŏ	1	ŏ	6.2
at #2 Ohio State*	25-5	2/14	23	3-5	.600	1-3	.333	0-0	.000	ž	ò	2	2.7	0-0	ż	2	ŏ	ò	7	6.2
at Purdue*	26-5	2/17	11	0-2	.000	0-2	.000	0-0	.000	ō	1	1	2.6	0-0	3	ō	Õ	Õ	Ó	6.0
Northwestern*	27-5	2/20	20	2-6	.333	2-6	.333	1-2	.500	0	3	3	2.6	0-0	1	0	0	0	7	6.0
Minnesota*	28-5	2/24	23	2-7	.286	2-5	.400	0-0	.000	Ó	4	4	2.7	1-0	2	2	Ó	2	6	6.0
at Illinois*	29-5	3/3	19	2-5	.400	0-2	.000	0-2	.000	4	4	8	2.9	2-0	3	0	0	2	4	5.9
vs. Purdue	30-5	3/7	20	5-8	.625	3-6	.500	2-2	1.000		2	2	2.8	2-0	1	2	0	0	15	6.2
vs. Michigan State	31-5	3/8	20	1-5	.200	1-3	.333	0-0	.000	0	3	3	2.8	2-0	0	0	0	1	3	6.1
vs. Maryland	32-5	3/9	26	2-5	.400	1-2	.500	2-2	1.000	2	3	5	2.9	0-0	2	1	0	1	7	6.2
vs. #3 lówa	33-5	3/10	31	3-7	.429	2-4	.500	0-0	.000	1	2	3	2.9	2-0	1	1	0	0	8	6.2
<u>vs. Texas A&M</u> Totals	<u>34-5</u> 34-5	3/22	<u>16</u> 637	0-3 66-182	.000	<u>0-2</u> 39-101	<u>.000</u> .386	<u>2-2</u> 36-49	1.000	18	78	96	2.8	<u>1-0</u> 47-0	65	46	0	21	2 207	<u>6.1</u>
IULdIS	54-5		037	00-102	.303	37-101	.300	30-49	./35	10	10	70	2.0	47-0	05	40	1	21	207	0.1

Year	G-GS	Min	FG-FGA	Pct.	3P-3PA	Pct.	FT-FTA	Pct.	Off-Def I	RebAvg.	PF-D	А	то	Blk	ST	Pts-Avg.
2022-23	31-1	397	45-136	.331	33-98	.337	11-14	.786	13-26	39-1.3	30-0	18	24	0	6	134-4.3
<u>2023-24</u>	34-5	637	66-182	.363	39-101	.386	36-49	.735	18-78	96-2.8	47-0	65	46	1	21	207-6.1
Career	65-6 ⁻	1,034	111-318	.349	72-199	.362	47-63	.746	31-104	135-2.1	77-0	83	70	1	27	341-5.2



HAKE'S 2023-24 SEASON BESTS

al	Game
6	Maryland (12/31/23)
8	Illinois (3/3/24)
4	UNCW (12/5/23)
4	Florida Atlantic (11/29/23)
3	Alcorn State (11/14/23)
1	UNCW (12/5/23)
12	Alcorn State (11/14/23)
5	Alcorn State (11/14/23)
6	Southern (12/17/23)
5	Southern (12/17/23)
7	Maryland (12/31/23)
4	Maryland (12/31/23)
4	Northwestern St. (11/6/23)
	6 4 4 3 1 2 5 6 5 7 4

She also knocked down a three-pointer at No. 20 Creighton (Nov. 15).

Overall, Hake connected on at least one three-pointer in 20 games, including nine games with multiple threes.

HIGH SCHOOL

A four-time first-team All-Metro West Conference selection for the Storm, Hake was also a four-time Chanhassen team most valuable player. She captured Metro West Player-ofthe-Year honors as a senior in 2021-22 after averaging 22.2 points per game. She became Chanhassen's first career 2,000-point scorer after a 26-point, 12-rebound performance against Cooper on Jan. 31, 2022. That performance followed a then-career-high and Chanhassenrecord 37-point effort in a win over Waconia (Jan. 30). She topped that mark with 38 points in a win over New Prague (Feb. 18).

A McDonald's All-America Midwest nominee, Hake earned honorable-mention All-Metro accolades from the Minneapolis Star-Tribune as a senior. She was also named to the Metro West Conference All-Defensive Team before capping her high school career by playing in the Minnesota Girls Basketball Coaches Association All-Star Series. She claimed the MGBCA Three-Point Championship by draining 14 threepointers in 45 seconds.

As a junior in a COVID-shortened 2020-21 season, Hake averaged 21.5 points per game. She averaged 22.2 points per game as a sophomore and 20.4 points per contest as a freshman at Class 4A Chanhassen.

She scored 2,232 career points, including 599 as a senior.

Hake spent six years competing for the UAA Minnesota Fury, helping the team to a national runner-up finish. She was a first-team Minnesota AAU all-state selection in 2021.

She also earned three letters in track and field at Chanhassen. She was also involved as the DECA President and won the DECA Outstanding Student Award in 2021-22. She was also a twoyear National Honor Society member and a fouryear Key Club member.

PERSONAL

The daughter of Chad and Jill Hake, Callin was born Feb. 25, 2004 in Waconia, Minn. She has an older brother, Carson, who is a senior

CALLIN HAKE big ten conference statistics

HAKE'S 2022-23 GAME-BY-GAME STATISTICS (NEBRASKA)

				Tota	al	3-Pts			-	-Reb	ound	s								
Opponent	G-GS	Date	Min	FG-FGA	Pct.	3FG-FGA		FT-FTA	Pct.	Off	De	f Tot	Ávg	.PF-FC) A	то	Blk	St	Pts	Avg.
Omaha	1-0	11/7	16	1-5	.200	1-4	.250	0-0	.000	1	2	3	3.0	2-0	1	0	0	1	3	3.0
Houston Christian	2-0	11/11	10	2-3	.667	2-3	.667	0-0	.000	0	1	1	2.0	1-0	0	1	0	0	6	4.5
at #20 Creighton	3-0	11/15	7	1-2	.500	1-1	1.000		.000	0	0	0	1.3	1-0	0	0	0	0	3	4.0
at Drake	4-0	11/19	13	0-5	.000	0-2	.000	0-0	.000	1	0	1	1.3	0-0	2	0	0	0	0	3.0
Tarleton	5-0	11/22	9	1-9	.111	0-6	.000	0-0	.000	4	0	4	1.8	0-0	0	2	0	0	2	2.8
vs. TAMUCC	6-0	11/25	12	2-5	.400	2-4	.500	0-0	.000	1	0	1	1.7	1-0	0	0	0	0	6	3.3
vs. Mississippi State		11/26	0	0-0	.000	0-0	.000	0-0	.000	0	0	0	1.7	0-0	0	0	0	0	0	3.3
at #9 Virginia Tech	7-0	12/1	12	2-3	.667	1-2	.500	0-0	.000	1	2	3	1.9	2-0	0	2	0	0	5	3.6
at #20 Maryland*	8-0	12/4	7	0-1	.000	0-1	.000	0-0	.000	0	0	0	1.6	1-0	0	0	0	0	0	3.1
Wisconsin*	9-0	12/7	9	1-4	.250	1-3	.333	0-0	.000	0	0	0	1.4	3-0	0	0	0	0	3	3.1
Samford	10-0	12/10	12	1-5	.200	1-5	.200	0-0	.000	1	1	2	1.5	0-0	0	0	0	0	3	3.1
Wyoming	11-0	12/18	14	1-3	.333	0-1	.000	1-2	.500	0	0	0	1.4	0-0	1	1	0	1	3	3.1
#20 Kansas		12/21	0	0-0	.000	0-0	.000	0-0	.000	0	0	0	1.4	0-0	0	0	0	0	0	3.1
#14 Michigan*	12-0	12/28	19	3-5	.600	3-4	.750	2-2	1.000		0	1	1.3	0-0	0	1	0	0	11	3.8
at #4 Indiana*	13-0	1/1	21	4-12	.333	2-6	.333	0-1	.000	0	3	3	1.5	1-0	0	2	0	0	10	4.2
at Rutgers*	14-0	1/7	14	0-4	.000	0-4	.000	0-0	.000	1	0	1	1.4	2-0	1	1	0	0	0	3.9
Penn State*	15-0	1/11	18	6-9	.667	4-6	.667	0-0	.000	0	1	1	1.4	1-0	1	2	0	1	16	4.7
#3 Ohio State*	16-0	1/14	21	4-9	.444	3-6	.500	0-0	.000	0	2	2	1.4	3-0	3	0	0	1	11	5.1
at Purdue*	17-1	1/18	21	2-6	.333	1-5	.200	3-4	.750	0	3	3	1.5	1-0	1	1	0	0	8	5.3
#11 Maryland*	18-1	1/22	17	2-10	.200	2-7	.286	0-0	.000	0	3	3	1.6	2-0	0	2	0	0	6	5.3
at #10 lowa*	19-1	1/28	11	2-5	.400	2-5	.400	0-0	.000	0	0	0	1.5	0-0	1	1	0	0	6	5.4
Michigan State*	20-1	2/2	14	3-4	.750	2-3	.667	0-0	.000	1	0	1	1.5	1-0	1	2	0	0	8	5.5
at Northwestern*	21-1	2/6	11	0-0	.000	0-0	.000	0-0	.000	0	0	0	1.4	1-0	1	0	0	0	0	5.2
Illinois*	22-1	2/9	22	1-4	.250	1-3	.333	0-0	.000	0	0	0	1.4	1-0	1	1	0	1	3	5.1
at #12 Michigan*	23-1	2/12	10	1-4	.250	1-3	.333	2-2	1.000		0	0	1.3	0-0	1	0	0	0	5	5.1
at Minnesota*	24-1	2/15	8	0-0	.000	0-0	.000	0-0	.000	0	0	0	1.3	1-0		0	•	~	0	4.9
#7 lowa*	25-1	2/18	11	0-4	.000	0-4	.000	0-0	.000	0	2	2	1.3	0-0	0	0	0	0	0	4.7
at #25 Illinois*	26-1	2/22	6	1-1	1.000	1-1	1.000		.000	0	0	0	1.2	1-0	0	1	0	0	3	4.7
Northwestern*	27-1	2/26	9	1-3	.333	0-2	.000	2-2	1.000		1	2	1.3	1-0	0	2		0	4	4.6
vs. Michigan State#	28-1	3/2	4	0-1	.000	0-1	.000	0-0	.000	0	0	0	1.2	1-0	0	0	0	0	0	4.5
vs. Missouri State\$	29-1	3/15	10	0-2	.000	0-1	.000	0-0	.000	0	1	3	1.2	0-0	0	1	0	0	ò	4.3
vs. Northern Iowa\$	30-1	3/19	18	2-5	.400	1-3	.333	1-1	1.000		3	3	1.3	2-0	2	1	0	0	6	4.4
at Kansas\$	<u>31-1</u> 31-1	3/23	<u>12</u> 397	<u>1-3</u> 45-136	<u>.333</u> .331	<u>1-2</u> 33-98	<u>.500</u> .337	0-0	.000	0	26	39	<u>1.3</u> 1.3	<u>0-0</u> 30-0	0	0 24	0	1	<u>3</u> 134	4.3
Totals	21-1		341	40-130	.331	22-40	.337	11-14	.786	13	20	37	1.5	30-0	18	Z4	U	6	134	4.3

infielder for the North Dakota State baseball team in 2024. Callin is double-majoring in management/marketing. She earned Academic All-Big Ten honors in 2024, and has claimed three spots on the Nebraska Scholar-Athlete Honor Roll. She was also a member of the 2023 Tom Osborne Citizenship Team.

"I chose Nebraska because of the endless opportunities the University has to offer, the coaching staff and their visions and goals, and the tight bond the girls have on and off the court," Hake said.

Year	G-GS	Min	FG-FGA	Pct.	3P-3PA	Pct.	FT-FTA	Pct.	Off-Def F	RebAvg.	PF-D	Α	то	Blk	ST	Pts-Avg.
2022-23	18-1	249	31-85	.365	23-63	.365	9-11	.818	4-15	19-1.1	20-0	12	16	0	3	94-5.2
<u>2023-24</u>	18-4	333	33-100	.330	19-54	.352	12-21	.571	12-35	47-2.6	25-0	35	24	0	12	97-5.4
Career	36-5	582	64-185	.346	42-117	.359	21-32	.656	16-50	66-1.8	45-0	47	40	0	15	191-5.3



- "Best Thing I Saw Today" (SVP, ESPN, Half-court Shot, Jan. 11, 2023)
- Academic All-Big Ten (2023, 2024)
- Nebraska Scholar-Athlete Honor Roll (Fall 2021, 2022, 2023; Spring 2023)
- Tom Osborne Citizenship Team (2022, 2023)
- U.S. U16 National Team Trials Participant (2019)
- No. 74 Player in the Nation (Prospects Nation, 2021)
- No. 77 Player in the Nation (All-Star Girls Report, 2021)
- No. 100 Player in the Nation (Prep Girls Hoops, 2021)
- No. 6 Player in Illinois (Prep Girls Hoops, 2021)
- Illinois Class 4A All-State (Second-Team, 2020, 2021)

JUNIOR (2023-24)

Kendall Moriarty opened 2023-24 by starting NU's first four games, before returning starter Maddie Krull came back to action after suffering a foot injury in preseason practice.

Moriarty has returned to the starting lineup the last 12 games. Nebraska is 12-4 with her in the starting lineup on the year. She is averaging 3.2 points, 1.3 rebounds and 1.1 assists through 34 games.

She matched her career high with 11 points in a win over Purdue (Jan. 31) after establishing her season high with 11 points in a win over Michigan (Jan. 17). She had eight points on perfect shooting against Rutgers (Feb. 3), after getting seven points at Penn State (Jan. 21).

Her previous season high came with six points against Alcorn State (Nov. 14). She also had five points against Florida Atlantic (Nov. 29). She pitched in four points, three rebounds and two assists in a win over UNCW (Dec. 5)

The 6-1 guard from Wheaton, III., averaged 3.4 points and 1.6 rebounds while playing all 33 games in 2022-23. She made her first start in NU's WNIT Super 16 game at Kansas (March 23, 2023), scoring 10 points on 4-of-6 shooting.

"Kendall fits perfectly into all aspects of our program," Nebraska Coach Amy Williams said. "She is a long, tough, gritty player with great versatility. She is a talented scorer, but her willingness to do all the dirty work on the court is what separates her."

KENDALL MORIARTY 15

6-1 Junior Guard Wheaton, Illinois (Benet Academy)

SOPHOMORE (2022-23)

Moriarty played a greater role for the Huskers in her second season, more than doubling her points (111-45), knocking down more than six times as many threes (19-3), snagging more than seven times the steals (22-3) and more than four times the rebounds (54-12) in 2022-23 than she did as a freshman.

She played in all 33 of NU's games, making her first career start in Nebraska's WNIT Super 16 appearance at Kansas (March 23). Moriarty produced the second double-digit scoring performance of her career with 10 points on 4-of-6 shooting, including a pair of threes, against the eventual WNIT champion Jayhawks at Allen Fieldhouse. She added two steals in a career-high 28 minutes.

Moriarty ended her sophomore season by averaging 3.4 points and 1.6 rebounds, while adding 27 assists and 22 steals on the season.

She produced the best week of her career by averaging 10.0 points, 2.5 rebounds and 1.5 assists in 24 minutes per game off the bench in wins over Wisconsin (Dec. 7) and Samford (Dec. 10). She hit 5-of-8 threes, including a career-best 3-for-3 from beyond the arc in the second half to finish with a career-high 11 points in the win over Samford. It followed a thencareer-high nine points in the win over Wisconsin.

Moriarty added eight big points off the bench in Nebraska's road rally to a 71-64 win at Purdue (Jan. 18). She also scored eight big points while adding a career-high five rebounds in NU's overtime win over eventual NCAA Tournament qualifier Mississippi State in Puerto Rico (Nov. 26). She also had eight points in Nebraska's win over Tarleton (Nov. 22) helping ease the loss of starter Allison Weidner, who suffered an eye injury in the opening minute and did not return.

Moriarty also provided one of the most memorable moments of the 2022-23 season for the

MORIARTY'S CAREER BESTS

:
22)
/22)
:
12

Huskers when she drained an unlikely, running halfa-hook shot from beyond half court on a baseline inbounds play as the shot clock expired in the closing seconds of Nebraska's win over Penn State (Jan. 11). The shot provided Moriarty with her only points of the night, while earning recognition as Scott Van Pelt's "Best Thing I Saw Today" on ESPN.

Moriarty's efforts helped Nebraska overcome the absences of starters Isabelle Bourne, Sam Haiby, Trinity Brady and Weidner at different points in 2022-23. In three Postseason WNIT games, Moriarty averaged 6.7 points, 1.3 rebounds and 2.3 steals, while hitting 8-of-11 field goal attempts, including 4-of-7 threes.

FRESHMAN (2021-22)

Moriarty competed in 30 of Nebraska's 33 games as a true freshman, averaging 1.5 points and shooting

MORIARTY'S 2023-24 GAME-BY-GAME STATISTICS (NEBRASKA)																				
Opponent	G-GS	Date	Min	FG-FGA	Pct.	3FG-FGA		FT-FTA	Pct.	Off	Def	Tot	Ava	. PF-FC) A	то	Blk	Stl	Pts	Ava.
Northwestern St.	1-1	11/6	21	1-5	.200	0-3	.000	0-0	.000	0	2	2	2.0	2-0	3	0	0	0	2	2.0
at Wyoming	2-2	11/10	22	0-3	.000	0-1	.000	0-0	.000	0	1	1	1.5	4-0	3	2	0	0	ò	1.0
Alcorn State		11/14	27	2-6	.333	0-3	.000	2-2	1.000		1	1	1.3	0-0	3	3	0	1	6	2.7
#22 Creighton		11/19	12	1-2	.500	0-0	.000	0-0	.000	Õ	1	1	1.3	3-0	1	0	0	Ő	2	2.5
rs. Lamar		11/23	11	1-1	1.000	0-0	.000	0-0	.000	0	2	2	1.4	4-0	1	2	0	0	2	2.4
s. TCU	6-4	11/25	12	1-3	.333	0-1	.000	0-0	.000		0	1	1.3	0-0	ļ	0	0	0	2	2.3
lorida Atlantic	7-4	11/29	15	2-4	.500	1-1	1.000		.000	0	1	1	1.3	2-0	2	Ő	0	1	5	2.7
Georgia Tech	8-4	12/2	2	0-0	.000	0-0	.000	0-0	.000		0	0	1.1	0-0	0	0	0	0	0	2.4
JNCŴ	9-4	12/5	17	2-4	.500	0-1	.000	0-0	.000	2	1	3	1.3	1-0	2	0	1	0	4	2.6
at Michigan State*		12/9	10	1-3	.333	1-2	.500	0-0	.000		0	1	1.3	1-0	1	2	0		3	2.6
Southern		12/17	2	1-2	.500	0-1	.000	0-0	.000	0	0	0	1.2	3-0	0	5	0	0	2	2.5
at Kansas	12-4	12/20	15	0-0	.000	0-0	.000	0-0	.000	ļ		2	1.3	4-0		2	0	3	0	2.3
Maryland*	13-4	12/31	3	0-1	.000	0-0	.000	0-0	.000		0	0	1.2	0-0		0	0	0	0	2.2
at Wisconsin*	14-4	1/4	9	1-2	.500	1-2 0-0	.500	0-0	.000	0	1	1	1.1	0-0	1		0	0	3 0	2.2
#14 Indiana*	15-4 16-4	1/7 1/11	5 3	0-0 0-0	.000 .000	0-0	.000 .000	0-0 0-0	.000	0	0	0	1.1 1.1	0-0 0-0	1 0	0	0	0	0	2.1 1.9
Illinois*	10-4 17-4	1/14	3 12	0-0		0-0		0-0	.000	0	1	0		1-0	0	0	0	0	0	1.9
at Minnesota*	17-4	1/14	12	0-2 4-7	.000 .571	1-3	.000 .333	2-3	.000 .667	0	1	1	1.1 1.1	1-0	1	2	0	2	11	2.3
Michigan*		1/21	17	3-4	.750	0-1	.000	2-3 1-3	.007	0	1	1	1.1	1-0	1	2	ő	0	7	2.5
at Penn State* at #5 Iowa*		1/21	11	3-4 1-4	.250	0-1	.000	2-2	.333	1	1	2	1.1	2-0	1	1	ő	0	4	2.0
Purdue*	20-4	1/2/	16	3-4	.250	1-1	1.000		1.000		1	2	1.1	2-0	ó	1	ő	0	4 11	3.0
Rutaers*	21-4	2/3	17	2-2	1.000	2-2	1.000		1.000		1	3	1.2	1-0	1	1	ő	1	8	3.3
at Michigan*		2/6	22	0-0	.000	0-0	.000	3-6	.500	ő	3	3	1.3	1-0	2	2	ő	0	3	3.3
#2 lowa*		2/11	23	3-7	.429	0-0	.000	1-3	.333	1	1	2	1.3	2-0	1	õ	õ	1	7	3.4
at #2 Ohio State*		2/14	18	2-6	.427	0-3	.000	1-3	1.000	6	1	1	1.3	0-0	2	Ő	ŏ	ΰ	5	3.5
at Purdue*		2/17	27	1-3	.333	0-0	.000	4-4	1.000		2	2	1.3	1-0	1	1	ŏ	ŏ	6	3.6
Northwestern*		2/20	20	0-3	.000	0-3	.000	0-0			ō	ō	1.3	0-0	1	2	ŏ	1	õ	3.4
Minnesota*	28-10		21	2-6	.333	0-1	.000	2-2		1	1	2	1.3	1-0	ó	1	ŏ	1	6	3.5
at Illinois*	29-11		16	1-3	.333	1-2	.500	0-0	.000	i	1	2	1.3	1-0	ŏ	ò	ŏ	1	3	3.5
vs. Purdue	30-12		9	0-3	.000	0-2	.000	0-0	.000	ò	2	2	1.3	1-0	ŏ	ŏ	ŏ	ó	ŏ	3.4
vs. Michigan State	31-13		10	1-1	1.000	0-0	.000	0-0	.000	1	ō	1	1.3	0-0	3	ŏ	ŏ	ŏ	2	3.4
vs. Maryland	32-14		22	0-3	.000	0-1	.000	0-2	.000	ò	1	1	1.3	0-0	1	ĭ	ŏ	1	ō	3.3
vs. #3 lowa	33-15		19	1-2	.500	0-1	.000	0-0	.000		ò	ό	1.3	0-0	1	1	ŏ	1	2	3.2
vs. Texas A&M	34-16		12	1-1	1.000	1-1	1.000		.000	õ	2	ž	1.3	1-0	ó	1	ŏ	1	3	3.2
Totals	34-16	<u></u>	506	38-97	.392	9-39	.231	24-34	.706		32	44	1.3	39-0	38	33	1	17	109	3.2
	0.10		000	00 //	.072			2.01	., 50		02			0,0	50	00	•	.,	,	0.2

KENDALL MORIARTY career statistics G-GS Min FG-FGA Pct. 3P-3PA Pct. FT-FTA Pct. Off-Def Reb.-Avg. PF-D то Blk Pts-Avg. Year Α ST 3-9 30-0 17 2021-22 30-0 266 20-41 .488 3-18 .167 2-8 .250 12-0.4 3 3 45-1.5 16 33-1 40-106 .377 19-61 12-17 .706 12-42 54-1.6 54-0 27 34 5 22 111-3.4 2022-23 527 .311 2023-24 34-15 506 38-97 .392 9-39 .231 24-34 .706 12-32 44-1.3 39-0 38 <u>33</u> 17 109-3.2 97-16 1,299 98-244 .401 31-118 .263 38-59 .644 27-83 110-1.1 123-0 82 83 9 42 265-2.7 Career

MORIARTY'S 2023-24 SEASON BESTS MORIARTY'S 2022-23 GAME-BY-GAME STATISTICS (NEBRASKA)

Category Te	otal	Game
Points	11	Purdue (1/31/24)
	11	Michigan (1/17/24)
Rebounds	3	Three Times, most recent
		Michigan (2/6/24)
Assists	3	Three Times, most recent
	3	Alcorn State (11/14/23)
Steals	3	Kansas (12/20/23)
Blocks	1	UNCW (12/5/23)
FGA	7	lowa (2/11/24)
	7	Michigan (1/17/24)
FGM	4	Michigan (1/17/24)
FTA	6	Michigan (2/6/24)
FTM	4	Purdue (2/17/24)
	4	Purdue (1/31/24)
3-PT FGA	3	Five Times, most recent
	3	Northwestern (2/20/24)
3-PT FGM	2	Rutgers (2/3/24)

48.8 percent (20-41) from the field in 2021-22. She matched her season high with six points on 3-of-3 shooting from the field in Nebraska's 77-44 win over Wisconsin (Jan. 27). She added two rebounds, an assist and a steal.

Her performance against Wisconsin followed five points and a career-high four assists at Iowa (Jan. 16), when the Huskers played without starting guards Jaz Shelley (COVID protocols) and Sam Haiby (injury). She also had five points and a steal in a win over Minnesota (Feb. 20), and she scored five points with an assist in a win over Alabama A&M (Nov. 14).

Moriarty had six points and two rebounds in a win over North Carolina Central (Nov. 20). She hit her first career three-pointer in NU's win over Creighton (Nov. 17), before adding three-pointers against Minnesota (Feb. 20) and Gonzaga in the NCAA Tournament. She finished with three points against the Bulldogs.

HIGH SCHOOL

Moriarty was ranked among the nation's top 100 players by Prospects Nation (74), All-Star Girls Report (77) and Prep Girls Hoops (100).

She earned second-team Illinois Class 4A all-state honors for the second straight season in 2021, after leading Benet to a fourth consecutive ESCC league title. Moriarty was Benet's leading scorer as a senior, averaging 13 points per game. She led Benet to a final No. 2 ranking in Illinois by both the AP and MaxPreps.

Moriarty earned second-team IBCA Class 4A All-State honors as a junior and senior at Benet Academy. She also claimed All-Area honors from the Naperville Sun and the Daily Herald DuPage County, while leading Benet to four consecutive ESCC titles and earning all-conference honors.

Moriarty averaged 11 points while hitting 43.1 percent of her threes in 2019-20. She led Benet Academy in three-point percentage and field goal percentage (.458). An elite defender, she also led the team in steals and deflections as a junior and senior.

She led Benet to a No. 1 ranking in Illinois and a No. 23 team rank nationally at one point as a junior. In 2019, Moriarty was invited to the USA 16U National Team trials, advancing to the top 68. She also played volleyball and soccer as a freshman at Benet Academy.

Moriarty played club for M14 Bluestar. She was a top scorer and rebounder while helping the team to a

					I	3-Pts					Reb	ound	s							
Opponent	G-GS	Date	Min	FG-FGA		3FG-FGA		FT-FTA	Pct.	Off	De	f Tot	Ávg	.PF-FO	Α	TO	Blk	St	Pts	Avg.
Omaha	1-0	11/7	17	1-4	.250	1-3	.333	0-0	.000	0	2	2	2.0	2-0	2	0	0	0	3	3.0
Houston Christian	2-0	11/11	20	2-3	.667	1-1	1.000	0-0	.000	0	5	5	3.5	2-0	1	1	0	1	5	4.0
at #20 Creighton	3-0	11/15	18	2-6	.333	0-1	.000	0-0	.000	0	1	1	2.7	4-0	2	2	1	1	4	4.0
at Drake	4-0	11/19	15	1-3	.333	0-1	.000	0-1	.000	1	1	2	2.5	3-0	0	1	0	1	2	3.5
Tarleton	5-0	11/22	14	3-4	.750	0-1	.000	2-2	1.000		1	1	2.2	0-0	0	3	0	0	8	4.4
vs. TAMUCC	6-0	11/25	23	0-4	.000	0-3	.000	2-2	1.000		4	4	2.5	0-0	4	1	0	0	2	4.0
vs. Mississippi State		11/26	21	3-5	.600	2-4	.500	0-0	.000	2	3	5	2.9	2-0	1	1	0	1	8	4.6
at #9 Virginia Tech	8-0	12/1	18	1-2	.500	0-0	.000	0-0	.000	0	2	2	2.8	2-0	1	1	0	0	2	4.3
at #20 Maryland*	9-0	12/4	9	0-2	.000	0-1	.000	2-2	1.000	2	0	2	2.7	2-0	0	2	1	0	2	4.0
Wisconsin*	10-0	12/7	23	3-6	.500	2-5	.400	1-2	.500	1	2	3	2.7	0-0	2	1	0	0	9	4.5
Samford	11-0	12/10	25	3-5	.600	3-3	1.000	2-2	1.000		1	2	2.6	3-0	1	1	0	0	11	5.1
Wyoming	12-0	12/18	21	1-5	.200	0-3	.000	0-0	.000	0	1	1	2.5	3-0	0	2	1	1	2	4.8
#20 Kansas	13-0	12/21	24	0-1	.000	0-1	.000	0-0	.000	0	1	1	2.4	2-0	2	2	0	1	0	4.5
#14 Michigan*	14-0	12/28	20	0-5	.000	0-3	.000	0-0	.000	0	1	1	2.3	1-0	2	0	0	3	0	4.1
at #4 Indiana*	15-0	1/1	19	2-3	.667	1-2	.500	0-0	.000	0	1	1	2.2	3-0	0	2	0	0	5	4.2
at Rutgers*	16-0	1/7 1/11	11 14	0-2 1-4	.000	0-2 1-3	.000	0-0 0-0	.000	0	0	0 2	2.1 2.1	0-0 1-0	0 2	0 2	0	0 2	0 3	3.9 3.9
Penn State*	17-0				.250		.333		.000										-	
#3 Ohio State* at Purdue*	18-0 19-0	1/14 1/18	10 15	0-1 2-3	.000 .667	0-1 1-2	.000 .500	0-0 3-4	.000 .750	0 0	0	0 0	1.9 1.8	0-0 1-0	2 0	0	0	0	0 8	3.7 3.9
	20-0	1/10	16	2-3 1-5	.007	0-0	.000	0-0	.000	2	2	4	2.0	4-0	0	1	0	0	2	3.8
#11 Maryland* at #10 lowa*	20-0	1/22	9	0-2	.200	0-0	.000	0-0	.000	2	2	4	2.0	4-0 1-0	0	0	0	0	2	3.0 3.6
	21-0	2/2	9	1-2	.500	1-2	.500	0-0	.000	0	0	0	1.9	1-0	0	0	0	1	3	3.0 3.6
Michigan State* at Northwestern*	23-0	2/2	7 14	1-2	.300	1-2	.300	0-0	.000	0	2	2	1.8	2-0	2	3	1	0	3	3.6
Illinois*	24-0	2/9	6	0-1	.000	0-1	.000	0-0	.000	0	0	0	1.8	0-0	0	1	ò	Ő	0	3.4
at #12 Michigan*	25-0	2/12	12	1-1	1.000	1-1	1.000	0-2	.000	0	1	1	1.7	2-0	0	ò	ŏ	0	3	3.4
at Minnesota*	26-0	2/15	5	0-1	.000	0-0	.000	0-2	.000	ŏ	ò	ò	1.7	1-0	õ	õ	õ	õ	õ	3.4
#7 lowa*	27-0	2/18	14	2-8	.250	0-0	.000	0-0	.000	õ	3	3	1.7	2-0	Ő	2	ŏ	1	4	3.3
at #25 Illinois*	28-0	2/22	15	0-1	.000	0-1	.000	0-0	.000	ŏ	1	1	1.7	0-0	ŏ	1	ŏ	ò	Ō	3.2
Northwestern*	29-0	2/26	16	1-3	.333	0-2	.000	0-0	.000	ŏ	3	3	1.7	2-0	ŏ	ò	ŏ	2	2	3.1
vs. Michigan State#	30-0	3/2	5	0-0	.000	0-0	.000	0-0	.000	õ	ñ	õ	1.7	1-0	õ	2	õ	0	0	3.0
vs. Missouri State\$	31-0	3/15	14	1-1	1.000	0-0	.000	0-0	.000	ŏ	ĭ	ĭ	1.6	1-0	ŏ	1	ŏ	2	2	3.0
vs. Northern Iowa\$	32-0	3/19	25	3-4	.750	2-3	.667	0-0	.000	ĭ	1	2	1.7	2-0	ĭ	ò	ŏ	3	8	3.2
at Kansas\$	33-1	3/23	28	4-6	.667	2-4	.500	0-0	.000	1	0	1	1.6	4-0	1	1	1	2	10	3.4
Totals	33-1		527	40-106	.377	19-61	.311	12-17	.706	12	42	54	1.6	54-0	27	34	5	22	111	3.4

MORIARTY'S 2021-22 GAME-BY-GAME STATISTICS (NEBRASKA)

				Tota		3-Pts.				ŀ	-Reb	ound	s							
Opponent	G-GS	Date	Min	FG-FGA		3FG-FGA		FT-FTA		Off	De	f Tot		.PF-FC) A	TO	Blk	St	Pts	<u>Avg.</u>
Maine	1-0	11/9	15	1-2	.500	0-0	.000	0-0	.000	1	1	2	2.0	1-0	0	0	0	0	2	2.0
Prairie View A&M	2-0	11/11	16	2-4	.500	0-1	.000	0-0	.000	0	0	0	1.0	3-0	1	1	0	0	4	3.0
Alabama A&M	3-0	11/14	13	2-2	1.000	0-0	.000	1-2	.500	0	0	0	0.7	1-0	1	1	0	0	5	3.7
Creighton	4-0	11/17	7	1-1	1.000	1-1	1.000		.000	0	0	0	0.5	1-0	0	0	0	0	3	3.5
NC Čentral	5-0	11/20	18	3-6	.500	0-2	.000	0-1	.000	0	2	2	0.8	2-0	2	3	0	0	6	4.0
vs. Drexel	6-0	11/26	6	0-0	.000	0-0	.000	0-0	.000	0	0	0	0.7	0-0	2	0	0	0	0	3.3
at San Diego	7-0	11/27	4	0-0	.000	0-0	.000	0-0	.000	0	0	0	0.6	1-0	0	1	0	0	0	2.9
at Wake Forest	8-0	12/1	13	1-2	.500	0-1	.000	0-0	.000	0	0	0	0.5	1-0	1	0	0	0	2	2.8
at Minnesota*	9-0	12/6	3	0-0	.000	0-0	.000	0-0	.000	0	0	0	0.4	1-0	0	1	0	0	0	2.4
Indiana State	10-0	12/11	12	0-2	.000	0-1	.000	0-0	.000	0	0	0	0.4	1-0	1	1	0	0	0	2.2
Drake	11-0	12/19	10	0-1	.000	0-1	.000	0-2	.000	0	1	1	0.5	0-0	0	0	0	0	0	2.0
Wyoming	12-0	12/22	11	0-0	.000	0-0	.000	0-0	.000	1	0	1	0.5	1-0	0	0	2	0	0	1.8
at Michigan State*	13-0	12/30	12	0-2	.000	0-2	.000	0-0	.000	0	0	0	0.5	1-0	0	0	0	0	0	1.7
#8 Michigan*	14-0	1/4	6	0-1	.000	0-1	.000	0-0	.000	0	0	0	0.4	1-0	1	0	0	0	0	1.6
#22 lowa*		1/9	Did N	lot Play																
at #6 Indiana*	15-0	1/13	1	0-0	.000	0-0	.000	0-0	.000	0	0	0	0.4	2-0	0	0	0	0	0	1.5
at lowa*	16-0	1/16	20	2-3	.667	0-1	.000	1-2	.500	0	0	0	0.4	4-0	4	2	0	0	5	1.7
Wisconsin*	17-0	1/27	12	3-3	1.000	0-0	.000	0-1	.000	1	1	2	0.5	2-0	1	1	0	1	6	1.9
Purdue*	18-0	1/30	11	0-2	.000	0-1	.000	0-0	.000	0	2	2	0.6	0-0	0	1	0	0	0	1.8
Rutgers*	19-0	2/1	11	0-2	.000	0-2	.000	0-0	.000	0	0	0	0.5	1-0	0	0	0	0	0	1.7
Penn State*		2/3		lot Play																
at #17 Maryland*	20-0	2/6	6	0-0	.000	0-0	.000	0-0	.000	0	0	0	0.5	1-0	0	0	0	0	0	1.7
at #21 Ohio State*	21-0	2/10	5	1-1	1.000	0-0	.000	0-0	.000	0	1	1	0.5	1-0	0	1	0	0	2	1.7
at Illinois*	22-0	2/12	4	0-1	.000	0-1	.000	0-0	.000	0	0	0	0.5	1-0	0	0	0	0	0	1.6
#5 Indiana*	~~ ~	2/14		lot Play						~	~	~	0 F	~ ~	~	~	~	~	~	
at Penn State*	23-0	2/17	1	0-0	.000	0-0	.000	0-0	.000	0	0	0	0.5	0-0	0	0	0	0	0	1.5
Minnesota*	24-0	2/20	11	2-2	1.000	1-1	1.000		.000	0	0	0	0.5	0-0	2	0	0	1	5	1.7
at Wisconsin*	25-0	2/23	9	1-1	1.000	0-0	.000	0-0	.000	0	0	0	0.4	1-0	0	0	0	0	2	1.7
Northwestern*	26-0	2/27	3	0-0	.000	0-0	.000	0-0	.000	0	1	1	0.5	0-0	0	1	0	0	0	1.6
vs. Illinois#	27-0	3/3	12	0-1	.000	0-0	.000	0-0	.000	0	0	0	0.4	1-0	1	0	1	0	0	1.6
vs. #10 Michigan#	28-0	3/4	2	0-0	.000	0-0	.000	0-0	.000	0	0	0	0.4	0-0	0	0	0	0	0	1.5
vs. #12 lowa#	29-0	3/5	3	0-1	.000	0-1	.000	0-0	.000	0	0	0	0.4	0-0	0	0	0	1	0	1.4
<u>vs. Gonzaga\$</u>	30-0	3/18	8	1-1	1.000	1-1	1.000		.000	0	0	0	0.4	1-0	0	2	0	0	3	1.5
Totals	30-0		267	20-41	.488	3-18	.167	2-8	.250	3	9	12	0.4	30-0	17	16	3	3	45	1.5

2019 Run 4 Roses championship. She was named to the all-tournament team at Run 4 Roses and the USJN All-Star Team at the Windy City Classic.

PERSONAL

The daughter of Margaret Moriarty and Sean Moriarty, Kendall has an older brother, Peyton, and an older sister, Lexi. Kendall is majoring in advertising and public relations/sports media and communication and earned Academic All-Big Ten honors in 2023 and 2024. She is also a four-time Nebraska Scholar-Athlete Honor Roll selection and a two-time member of the Tom Osborne Citizenship Team.

She chose NU over lowa, Wisconsin, Penn State, Illinois, Marquette, Northwestern and DePaul.

"I chose Nebraska because of the family atmosphere and the culture the coaches and players create," Moriarty said. "Nebraska has amazing fan support for their athletic programs, which I love. All of the coaches are great people who will push me to become a great player and even a better person. Visiting Nebraska just made me feel at home."

KENDALL MORIARTY big ten conference statistics

				9												
Year	G-GS	Min	FG-FGA	Pct.	3P-3PA	Pct.	FT-FTA	Pct.	Off-Def	RebAvg.	PF-D	Α	то	Blk	ST	Pts-Avg.
2021-22	15-0	117	9-18	.500	1-9	.111	1-3	.333	1-5	6-0.4	16-0	8	7	0	2	20-1.3
2022-23	18-0	239	15-53	.283	8-33	.242	6-10	.600	6-18	24-1.3	23-0	11	15	2	9	44-2.4
<u>2023-24</u>	18-7	267	24-57	.421	7-23	.304	22-30	.733	7-17	24-1.3	14-0	16	16	0	9	77-4.3
Career	51-7	623	48-128	.375	16-65	.246	29-43	.674	14-40	54-1.1	53-0	35	38	2	20	141-2.8



- Nebraska Women's Basketball Lifter of the Year (2022)
- Big Ten Weekly Honor Roll (Dec. 27, 2021)
- Big Ten Distinguished Scholar (2023)
- Academic All-Big Ten (2022, 2023, 2024)
- Nebraska Scholar-Athlete Honor Roll
- (Fall 2020, 2021, 2022, 2023; Spring 2021, 2023)
- Tom Osborne Citizenship Team (2021, 2022, 2023)
- No. 35 Post in the Nation (ESPN, 2020)
- Minnesota Class 4A All-State (First Team, 2020)
- Minneapolis All-Metro (2019, 2020)
- All-Lake Conference (2018, 2019, 2020)

SENIOR (2023-24)

Annika (pronounced AH-nick-ah) Stewart hopes to continue to be a major contributor inside as a fourth-year Husker in 2023-24.

Stewart has provided a reliable presence inside throughout her career and has proven herself as a dangerous three-point shooter.

Also a standout in the classroom, Stewart is a 2023 Big Ten Distinguished Scholar and a threetime Academic All-Big Ten selection.

Stewart had 12 points and five rebounds in 21 minutes over three games at the Big Ten Tournament. Over her last seven games, she has totaled 38 points and 13 rebounds in 57 minutes while going 6-for-8 from three-point range. She is averaging 26.7 points and 9.1 rebounds per 40 minutes during that stretch.

She scored four big points and added a rebound in Nebraska's 61-59 win over Texas A&M in the first round of the NCAA Tournament (March 22).

The 6-3 post player erupted for a seasonhigh-tying 13 points to go with five rebounds, an assist and a season-high two steals in just 15 minutes in a win over Northwestern (Feb. 20).

Stewart opened the season with 13 points, seven rebounds and two blocks in 20 minutes off in Nebraska's victory over Northwestern State (Nov. 6). She matched a pair of career highs by going 5-for-6 at the free throw line against the Lady Demons.

ANNIKA STEWART career statistics

Year	G-GS	Min	FG-FGA	Pct.	3P-3PA	Pct.	FT-FTA	Pct.	Off-Def I	RebAvg.	PF-D	Α	то	Blk	ST	Pts-Avg.
2020-21	26-0	340	62-128	.484	29-65	.446	13-16	.813	19-58	77-3.0	42-0	17	21	11	5	166-6.4
2021-22	27-0	240	53-114	.465	22-64	.344	10-13	.769	13-44	57-2.1	24-0	7	15	7	5	138-5.1
2022-23	33-4	415	65-152	.428	21-74	.284	23-30	.767	31-64	95-2.9	50-1	12	27	6	10	174-5.3
<u>2023-24</u>	24-0	162	32-70	.457	13-36	.361	9-10	.900	11-25	36-1.5	34-0	4	18	3	5	86-3.6
Career	110-4	1,157	212-464	.457	85-239	.356	55-69	.797	74-191	266-2.4	150-1	40	81	27	25	564-5.1

ANNIKA STEWART

6-3 Senior Forward Plymouth, Minnesota (Wayzata)

She missed NU's next eight games with a right leg injury suffered in practice (Nov. 13), before returning to the court in a win over Southern (Dec. 17).

She hit a three-pointer at Kansas (Dec. 20), before scoring her 500th career point in Nebraska's first-ever home win against Maryland (Dec. 31). Stewart hit a pair of three-pointers against Indiana (Jan. 7).

JUNIOR (2022-23)

Stewart continued to make significant contributions for the Huskers in her third season at Nebraska in 2022-23. She played all 33 games while making the first four starts of her career. She averaged 5.4 points and 2.9 rebounds.

Stewart was 4-0 as a starter, including 3-0 in place of an injured Isabelle Bourne (Wisconsin, Samford, Wyoming) in early December, and 1-0 in place of Alexis Markowski in a win over Northwestern (Feb. 26).

Stewart produced double figures four times in 2022-23, including career highs of 23 points and eight rebounds in a season-high 23 minutes off the bench in Nebraska's win over Texas A&M-Corpus Christi in Puerto Rico (Nov. 25). She went 8-for-10 from the field, including 3-of-5 from three-point range, and 4-for-4 at the free throw line in the 73-44 win over the Islanders, who advanced to the 2023 Postseason WNIT.

She opened the year with 10 points and seven boards in 15 minutes in a run past Omaha (Nov. 7), before adding 10 points at No. 9 Virginia Tech (Dec. 1), which advanced to the NCAA Women's Final Four as the ACC champion.

Stewart added 10 points and six rebounds

STEWART'S CAREER BEST	ΓS
Cata wa wa Tatal Cama	

Category T	otal	Game
Points	23	TAMUCC (11/25/22)
Rebounds	9	Maryland (1/22/23)
Assists	2	Six Times, most recent
	2	Penn State (1/11/23)
Steals	3	Wyoming (12/18/22)
Blocks	3	Wyoming (12/22/21)
FGA	13	Wyoming (12/22/21)
FGM	8	TAMUCC (11/25/22)
	8	Wyoming (12/22/21)
FTA	6	Northwestern St. (11/6/23)
	6	Idaho State (12/6/20)
FTM	5	Northwestern St. (11/6/23)
	5	Idaho State (12/6/20)
3-PT FGA	7	Wyoming (12/22/21)
3-PT FGM	3	Five Times, most recent
	3	TAMUCC (11/25/22)

in her first career start in NU's Big Ten win over Wisconsin (Dec. 7). She contributed eight points and five rebounds in a second straight start in a win over Samford (Dec. 10). She made her third start in a win over eventual WNIT qualifier Wyoming (Dec. 18).

She scored eight points and grabbed six rebounds against No. 14 Michigan (Dec. 28), before just missing a double-double with nine points on 4-of-5 shooting and a career-high nine rebounds against No. 11 Maryland (Jan. 22). The Terps advanced to the NCAA Elite Eight.

Stewart added eight points and a pair of three-pointers in Nebraska's win at Northwestern (Feb. 6). She scored in each of Nebraska's final 14 games and 31 of NU's 33 games on the season.

STEWART'S 2023-24 GAME-BY-GAME STATISTICS (NEBRASKA)

Opponent	G-GS	Date	Min	Total FG-FGA		3-Pts. 3FG-FGA		FT-FTA	Pct			ound: F Tot		.PF-FO	Δ	то	Blk	Stl	Pts	Avg.
Northwestern St.	1-0	11/6	20	3-9	.333	2-5	.400	5-6	.833	1	6	7	7.0	4-0	0	1	2	0	13	13.0
at Wyoming	2-0	11/10	īĭ	2-6	.333	1-4	.250	0-0	.000	Ó	3	3	5.0	3-0	ŏ	ġ.	ō	ŏ	5	9.0
Alcorn State	Did N		- Lower	Leg Injury																
#22 Creighton				Leg Injury																
vs. Lamar				Leg Injury																
vs. TCU				Leg Injury																
Florida Atlantic				Leg Injury																
Georgia Tech	Did N	ot Play -	- Lower	Leg Injury																
UNCŴ	Did N	ot Play -	- Lower	Leg Injury																
at Michigan State*	Did N	ot Play -	- Lower	Leg Injury																
Southern	3-0	12/17	7	0-4	.000	0-3	.000	0-0	.000	2	0	2	4.0	1-0	0	0	0	0	0	6.0
at Kansas	4-0	12/20	7	1-4	.250	1-3	.333	0-0	.000	0	2	2	3.5	0-0	0	0	0	0	3	5.3
Maryland*	5-0	12/31	5	1-1	1.000	0-0	.000	0-0	.000	0	1	1	3.0	1-0	0	1	1	0	2	4.6
at Wisconsin*	6-0	1/4	6	1-4	.250	0-1	.000	0-0	.000	0	0	0	2.5	0-0	0	0	0	0	2	4.2
#14 Indiana*	7-0	1/7	7	2-3	.667	2-3	.667	0-0	.000	1	0	1	2.3	1-0	0	1	0	0	6	4.4
Illinois*	8-0	1/11	3	0-1	.000	0-1	.000	0-0	.000	1	0	1	2.1	1-0	0	0	0	0	0	3.9
at Minnesota*	9-0	1/14	4	0-0	.000	0-0	.000	0-0	.000	0	0	0	1.9	2-0	0	0	0	1	0	3.4
Michigan*	10-0	1/17	6	0-2	.000	0-1	.000	0-0	.000	0	1	1	1.8	1-0	0	0	0	0	0	3.1
at Penn State*	11-0	1/21	5	2-3	.667	1-2	.500	2-2	1.000		0	1	1.7	2-0	0	0	0	0	7	3.5
at #5 lowa*	12-0	1/27	3	0-1	.000	0-1	.000	0-0	.000	0	0	0	1.6	1-0	0	0	0	0	0	3.2
Purdue*	13-0	1/31	3	1-2	.500	0-1	.000	0-0	.000	0	1	1	1.5	2-0	0	2	0	0	2	3.1
Rutgers*	14-0	2/3	5	1-1	1.000	0-0	.000	0-0	.000	2	0	2	1.6	2-0	0	0	0	1	2	3.0
at Michigan*		2/6	1	0-0	.000	0-0	.000	0-0	.000	0	0	0	1.5	2-0	0	1	0	0	0	2.8
#2 lowa [*]		ot Play																		
at #2 Ohio State*		2/14	8	1-3	.333	0-2	.000	0-0	.000	0	1	1	1.4	1-0	1	3	0	0	2	2.8
at Purdue*	17-0	2/17	4	2-3	.667	0-1	.000	0-0	.000	0	0	0	1.4	0-0	1	0	0	0	4	2.8
Northwestern*	18-0	2/20	15	6-9	.667	1-2	.500	0-0	.000	1	4	5	1.6	1-0	1	1	0	2	13	3.4
Minnesota*	19-0	2/24	9	2-3	.667	2-3	.667	0-0	.000	1	1	2	1.6	3-0	1	1	0	0	6	3.5
at Illinois*	20-0	3/3	4	1-1	1.000	1-1	1.000		.000	0	0	0	1.5	1-0	0	0	0	0	3	3.5
vs. Purdue	21-0	3/7	4	0-1	.000	0-0	.000	0-0	.000	0	1	1	1.5	0-0	0	1	0	0	0	3.3
vs. Michigan State		ot Play																		
vs. Maryland	22-0	3/9	13	4-6	.667	1-1	1.000		.000	1	2	3	1.5	2-0	0	1	0	1	9	3.6
vs. #3 lowa	23-0	3/10	4	1-2	.500	1-1	1.000		.000	0	1	1	1.5	1-0	0	1	0	0	3	3.6
vs. Texas A&M	24-0	3/22	8	1-1	1.000	0-0	.000	2-2	1.000		1	1	1.5	2-0	0	1	0	0	4	3.6
Totals	24-0		162	32-70	.457	13-36	.361	9-10	.900	11	25	36	1.5	34-0	4	18	3	5	86	3.6

STEWART'S 2023-24 SEASON BESTS

Category T	otal	Game
Points	13	Northwestern (2/20/24)
	13	Northwestern St. (11/6/23)
Rebounds	7	Northwestern St. (11/6/23)
Assists	1	Four Times, most recent
	1	Minnesota (2/24/24)
Steals	2	Northwestern (2/20/24)
Blocks	2	Northwestern St. (11/6/23)
FGA	9	Northwestern (2/20/24)
	9	Northwestern St. (11/6/23)
FGM	6	Northwestern (2/20/24)
FTA	6	Northwestern St. (11/6/23)
FTM	5	Northwestern St. (11/6/23)
3-PT FGA	5	Northwestern St. (11/6/23)
3-PT FGM	2	Three Times, most recent
	2	Minnesota (2/24/24)

SOPHOMORE (2021-22)

Stewart continued to be a key contributor in her second season at Nebraska. She averaged 5.1 points and 2.1 rebounds in nine minutes per game over 27 contests.

Stewart scored in double figures five times, including a career-high 21 points on 8-of-13 shooting from the field in just 15 minutes off the bench in a victory over Wyoming (Dec. 22). She knocked down a trio of three-pointers and blocked a career-high three shots against the Cowgirls. It followed a 10-point, five-rebound performance in just 12 minutes off the bench in a win over Drake (Dec. 19). For her efforts in those two games, Stewart earned a spot on the Big Ten Weekly Honor Roll (Dec. 27).

She produced a huge 12-point effort in 10 minutes off the bench in a Big Ten quarterfinal win over No. 10 Michigan (March 4). She opened the season with 12 points, five rebounds, a block and a steal in a win over 2021 America East champion Maine (Nov. 9), before pouring in 15 points in just over 12 minutes in a win over North Carolina Central (Nov. 20).

Stewart scored six points on a pair of threepointers in Nebraska's 79-58 win over No. 8 Michigan (Jan. 4). She missed six games during the season while battling a nagging injury.

Overall, Stewart averaged 22.7 points and 9.4 rebounds per 40 minutes. She hit 34.4 percent (22-64) of her three-pointers on the year.

FRESHMAN (2020-21)

Stewart played in all 26 games and averaged 6.4 points and 3.0 rebounds as a true freshman for the Huskers. She scored in double figures nine times, including 13 points on 5-of-6 shooting at Minnesota (Feb. 24) and 11 points on 4-of-6 shooting with a trio of three-pointers against Colorado in the Postseason WNIT (March 20).

Over her final seven games of 2020-21, Stewart hit 65.6 percent (21-32) of her field goals, including 63.2 percent (12-19) of her threepointers. She had 55 points and 16 rebounds in 71 total minutes during the seven contests. Stewart opened the stretch with 10 points on 4-of-5 shooting with a pair of threes in a win over Penn State (Feb. 21).

STEWART'S 2022-23	GAME-BY	-GAME STAT	FISTICS (NEBRASKA)
	ITotal	3 Ptc	Pabounda

				IOTa	I	3-PTS					кер	ouna	S							
Opponent	G-GS	Date	Min	FG-FGA	Pct.	3FG-FGA	Pct.	FT-FTA	Pct.	Off	De	f Tot	Ávg	.PF-FC) A (ΤO	Blk	Stl	Pts	Avg.
Omaha	1-0	11/7	15	4-8	.500	2-3	.667	0-0	.000	3	4	7	7.0	2-0	1	1	1	1	10	10.0
Houston Christian	2-0	11/11	13	3-7	.429	0-3	.000	1-1	1.000	0	2	2	4.5	3-0	0	2	0	0	7	8.5
at #20 Creighton	3-0	11/15	12	2-7	.286	0-2	.000	0-0	.000	1	5	6	5.0	0-0	0	0	0	0	4	7.0
at Drake	4-0	11/19	13	4-9	.444	1-3	.333	0-0	.000	2	4	6	5.3	0-0	0	2	0	1	9	7.5
Tarleton	5-0	11/22	11	0-2	.000	0-1	.000	0-0	.000	0	1	1	4.4	1-0	1	0	1	0	0	6.0
vs. TAMUCC	6-0	11/25	23	8-10	.800	3-5	.600	4-4	1.000	2	6	8	5.0	3-0	0	1	0	1	23	8.8
vs. Mississippi State	7-0	11/26	12	1-1	1.000	1-1	1.000	0-0	.000	1	4	5	5.0	1-0	0	2	0	0	3	8.0
at #9 Virginia Tech	8-0	12/1	18	3-10	.300	2-5	.400	2-2	1.000	0	1	1	4.5	3-0	1	1	0	0	10	8.3
at #20 Maryland*	9-0	12/4	12	2-4	.500	1-2	.500	1-1	1.000	0	0	0	4.0	2-0	0	1	0	0	6	8.0
Wisconsin*	10-1	12/7	22	4-5	.800	1-1	1.000	1-2	.500	3	3	6	4.2	2-0	0	2	0	1	10	8.2
Samford	11-2	12/10	19	3-11	.273	1-5	.200	1-1	1.000	3	2	5	4.3	2-0	1	1	0	0	8	8.2
Wyoming	12-3	12/18	23	1-5	.200	0-4	.000	0-0	.000	1	1	2	4.1	1-0	1	1	0	3	2	7.7
#20 Kansas	13-3	12/21	7	0-4	.000	0-3	.000	2-2	1.000	0	0	0	3.8	0-0	0	0	0	0	2	7.2
#14 Michigan*	14-3	12/28	18	3-10	.300	1-5	.200	1-2	.500	3	3	6	3.9	3-0	1	0	0	0	8	7.3
at #4 Indiana*	15-3	1/1	8	1-4	.250	0-2	.000	0-0	.000	1	0	1	3.7	1-0	1	1	0	0	2	6.9
at Rutgers*	16-3	1/7	8	1-3	.333	0-2	.000	1-2	.500	0	1	1	3.6	0-0	0	0	0	0	3	6.7
Penn State*	17-3	1/11	10	2-3	.667	1-1	1.000		.000	0	1	1	3.4	0-0	2	2	2	0	5	6.6
#3 Ohio State*	18-3	1/14	10	1-3	.333	0-2	.000	0-0	.000	1	0	1	3.3	0-0	0	0	0	1	2	6.3
at Purdue*	19-3	1/18	4	0-0	.000	0-0	.000	0-0	.000	0	1	1	3.2	1-0	0	1	0	0	0	6.0
#11 Maryland*	20-3	1/22	19	4-5	.800	0-1	.000	1-3	.333	4	5	9	3.5	1-0	0	2	1	0	9	6.2
at #10 Iowa*	21-3	1/28	11	2-3	.667	1-2	.500	0-0	.000	0	1	1	3.3	2-0	0	0	0	0	5	6.1
Michigan State*	22-3	2/2	10	1-3	.333	1-3	.333	2-2	1.000		2	2	3.3	4-0	0	1	1	0	5	6.0
at Northwestern*	23-3	2/6	11	2-3	.667	2-3	.667	2-2	1.000		2	2	3.2	4-0	0	1	0	0	8	6.1
Illinois*	24-3	2/9	9	0-3	.000	0-2	.000	2-2	1.000	0	2	2	3.2	2-0	0	1	0	0	2	6.0
at #12 Michigan*	25-3	2/12	10	1-4	.250	0-2	.000	0-0	.000	0	1	1	3.1	3-0	1	0	0	0	2	5.8
at Minnesota*	26-3	2/15	9	1-2	.500	0-0	.000	1-2	.500	1	1	2	3.0	5-1	Q	2	0	0	3	5.7
#7 lowa*	27-3	2/18	12	1-5	.200	0-2	.000	1-2	.500	2	1	3	3.0	1-0	1	1	0	1	3	5.6
at #25 Illinois*	28-3	2/22	13	2-2	1.000	0-0	.000	0-0	.000	0	2	2	3.0	1-0-	0	0	0	1	4	5.5
Northwestern*	29-4	2/26	6	1-1	1.000	0-0	.000	0-0	.000	0	0	0	2.9	2-0	0	0	0	0	2	5.4
vs. Michigan State#	30-4	3/2	6	1-1	1.000	1-1	1.000		.000	0	0	0	2.8	0-0	0	0	0	0	3	5.3
vs. Missouri State\$	31-4	3/15	14	3-8	.375	1-5	.200	0-0	.000	1	2	3	2.8	0-0	0	0	0	Ő	/	5.4
vs. Northern Iowa\$	32-4	3/19	13	1-3	.333	0-1	.000	0-0	.000	2	3	5	2.9	0-0	1	0	0	0	2	5.3
at Kansas\$	33-4	3/23	13	2-3	.667	1-2	.500	0-0	.000	0	3	<u>3</u>	2.9	0-0	0	1	<u> </u>	0	5	5.3
Totals	33-4		415	65-152	.428	21-74	.284	23-30	.767	31	64	95	2.9	50-1	12	27	6	10	174	5.3

STEWART'S 2021-22 GAME-BY-GAME STATISTICS (NEBRASKA)

				Tota	I	3-Pts.						ound								
Opponent	G-GS		Min	FG-FGA		3FG-FGA		FT-FTA			Det	f Tot		.PF-FC	A	TO	Blk	St	Pts	
Maine	1-0	11/9	15	5-8	.625	1-3	.333	1-1	1.000	0	5	5	5.0	0-0	0	2	1	1	12	12.0
Prairie View A&M	2-0	11/11	10	1-4	.250	0-1	.000	1-2	.500	1	1	2	3.5	1-0	0	1	1	0	3	7.5
Alabama A&M	3-0	11/14	11	2-4	.500	1-3	.333	1-2	.500	1	3	4	3.7	2-0	0	1	0	1	6	7.0
Creighton	4-0	11/17	2	0-0	.000	0-0	.000	0-0	.000	0	0	0	2.8	0-0	0	0	0	0	0	5.3
NC Čentral	5-0	11/20	12	5-8	.625	2-3	.667	3-3	1.000		1	3	2.8	1-0	1	1	0	0	15	7.2
vs. Drexel	6-0	11/26	5	2-5	.400	1-2	.500	1-1	1.000		1	1	2.5	0-0	0	1	0	0	6	7.0
at San Diego	7-0	11/27	7	2-2	1.000	1-1	1.000		.000	0	2	2	2.4	0-0	0	1	0	0	5	6.7
at Wake Forest	8-0	12/1	12	2-3	.667	0-1	.000	1-1	1.000		2	3	2.5	0-0	0	0	0	0	5	6.5
at Minnesota*	9-0	12/6	3	0-1	.000	0-1	.000	0-0	.000	0	0	0	2.2	0-0	0	1	0	0	0	5.8
Indiana State	10-0	12/11	10	1-4	.250	1-4	.250	0-0	.000	0	5	5	2.5	0-0	1	0	0	0	3	5.5
Drake	11-0	12/19	12	4-7	.571	2-3	.667	0-0	.000	1	4	5	2.7	2-0	1	0	0	0	10	5.9
Wyoming	12-0	12/22	15	8-13	.615	3-7	.429	2-3	.667	0	1	1	2.6	2-0	0	0	3	1	21	7.2
at Michigan State*	13-0	12/30	9	2-5	.400	1-4	.250	0-0	.000	2	1	3	2.6	1-0	0	2	0	0	5	7.0
#8 Michigan*	14-0	1/4	17	2-6	.333	2-5	.400	0-0	.000	1	1	2	2.6	2-0	0	1	0	1	6	6.9
#22 lowa*	15-0	1/9	14	1-5	.200	0-2	.000	0-0	.000	0	1	1	2.5	1-0	0	0	0	0	2	6.6
at #6 Indiana*	16-0	1/13	16	2-6	.333	2-5	.400	0-0	.000	0	3	3	2.5	1-0	0	1	1	0	6	6.6
at lowa*	17-0	1/16	12	1-1	1.000	1-1	1.000		.000	0	5	5	2.6	3-0	0	1	1	0	3	6.4
Wisconsin*	18-0	1/27	10	2-2	1.000	0-0	.000	0-0	.000	2	Ő	2	2.6	3-0	2	0	0	0	4	6.2
Purdue*	19-0	1/30	2	1-2	.500	1-1	1.000		.000	0	0	0	2.5	0-0	1	0	0	0	3	6.1
Rutgers*	20-0	2/1	/	1-6	.167	0-4	.000	0-0	.000	1	1	2	2.5	0-0	1	1	0	0	2	5.9
Penn State*	21-0	2/3	6	1-5	.200	0-3	.000	0-0	.000	1	1	2	2.4	0-0	0	1	0	0	2	5.7
at #17 Maryland*	22-0	2/6	12	2-3	.667	1-2	.500	0-0	.000	0	1	1	2.4	1-0	0	0	0	0	5	5.6
at #21 Ohio State*		2/10		lot Play																
at Illinois*		2/12		lot Play																
#5 Indiana*		2/14		lot Play																
at Penn State*	00.0	2/17		lot Play	000	0.4	000	0.0	000	~			0.0	0.0	~	•	~	~	~	0.0
Minnesota*	23-0	2/20	2	0-2	.000	0-1	.000	0-0	.000	0	1	1	2.3	0-0	0	0	0	0	0	0.0
at Wisconsin*		2/23	Did N	lot Play																
Northwestern*		2/27		lot Play	050	0.0	000	0.0	000	~			0.0	4.0	~	~	~	~	~	F 0
vs. Illinois#	24-0	3/3	5	1-4	.250	0-2	.000	0-0	.000	0	1	1	2.3	1-0	0	0	0	0	2	5.3
vs. #10 Michigan#	25-0	3/4	10	5-6	.833	2-3	.667	0-0	.000	0	3	3	2.3	2-0	0	0	0	1	12	5.5
vs. #12 lowa#	26-0	3/5	6	0-1	.000	0-1	.000	0-0	.000	0	0	0	2.2	1-0	0	0	0	0	0	5.3
vs. Gonzaga\$	<u>27-0</u> 27-0	3/18	243	<u>0-1</u> 53-114	.000	<u>0-1</u> 22-64	.000	0-0	.000	0	0 44	0 57	2.1	<u>0-0</u> 24-0	0	0 15	0	0	0 138	<u>5.1</u> 5.1
Totals	27-0		243	55-114	.405	ZZ-04	.344	10-13	./09	13	44	5/	Z. I	Z4-0	/	15	/	э	138	5.1

In her collegiate debut, Stewart got off to an impressive start with 12 points, seven rebounds, an assist, a block and two steals in 16 minutes of action in a 90-61 win over Oral Roberts (Dec. 4). Stewart hit her first five shots, including a pair of three-pointers, against the Golden Eagles to help shoot NU to victory.

She starred again off the bench with 15 points and two threes in just nine minutes in a 64-51 win over Idaho State (Dec. 6).

Stewart finished with 13 points, five rebounds, two assists and a block in a win over Wisconsin (Jan. 28), after pumping in 12 points on a career-high three threes at Illinois (Jan. 25). Stewart hit back-to-back threes in a one-minute span midway through the fourth quarter to give the Big Red the lead for good.

She scored 12 points on 5-of-6 shooting, including 2-of-3 threes at Rutgers (Feb. 7). She had 10 points, six rebounds and an assist at

ANNIKA STEWART big ten conference statistics

Year	G-GS	Min	FG-FGA	Pct.	3P-3PA	Pct.	FT-FTA	Pct.	Off-Def I	RebAvg.	PF-D	Α	то	Blk	ST	Pts-Avg.	
2020-21	19-0	260	39-91	.429	18-46	.391	6-8	.750	11-39	50-2.6	32-0	12	16	9	2	102-5.4	
2021-22	12-0	109	15-44	.341	8-29	.276	0-0	.000	7-15	22-1.8	12-0	4	8	2	1	38-3.2	
2022-23	18-2	202	29-63	.460	8-30	.267	13-20	.650	15-26	41-2.3	34-1	5	15	5	4	79-4.4	
<u>2023-24</u>	16-0	87	20-37	.541	7-19	.368	2-2	1.000	7-9	16-1.0	21-0	4	10	1	4	49-3.1	
Career	65-2	658	103-235	.438	41-124	.331	21-30	.700	40-89	129-2.0	99-1	25	49	17	11	268-4.1	

Creighton (Dec. 14).

Stewart supplied seven big points off the bench, including a clutch fourth-quarter threepointer in NU's upset of No. 15 Northwestern (Dec. 31). She contributed five points, three rebounds and two blocks to help Nebraska complete a season sweep at No. 24 Northwestern (Feb. 17). In Nebraska's first-round Postseason WNIT win over Ohio Valley Conference regularseason champion UT Martin (March 19), Stewart scored eight points and grabbed six rebounds while adding an assist, a steal and a block for the Big Red.

BEFORE NEBRASKA

Stewart scored 27 points in her final game against Hopkins and Gatorade National High School Player of the Year Paige Bueckers in the 6-4A sectional championship game.

Stewart averaged approximately 20.0 points, 8.1 rebounds and 1.8 assists while hitting 65.6 percent of her two-point field goal attempts, 41.5 percent (39-94) of her threes and 89.5 percent (51-57) of her free throws as a senior. She led Wayzata to a 24-5 record with three of its losses coming to national No. 1 Hopkins.

Over the final 12 games of the season, Stewart turned up her production to 25 points per contest. Stewart opened the 4A playoffs with 27 points in a win over Armstrong, before erupting for a season-high 36 points in a sectional semifinal win over St. Louis Park. Wayzata finished with a final No. 3 ranking in the state.

Stewart earned first-team Class 4A All-State honors from the Minnesota Girls Coaches Association, while also earning first-team All-Lake Conference honors. She was also an All-Metro selection.

Stewart averaged 12.2 points and 7.0 rebounds as a junior for 26-3 Wayzata, while earning All-Lake Conference and All-Metro honors. She produced 10.0 points and 6.0 rebounds per game as a sophomore for the 25-3 Trojans to earn All-Lake Conference honors in her first season at the school. She played her eighth grade and freshman seasons in North Dakota at Minot's Bishop Ryan High School, before her family moved to Minneapolis. Wayzata was the No. 2 ranked team in Class 4A in Minnesota in both 2018 and 2019.

After coming off the bench as an eighth grader, Stewart averaged 15.2 points and 7.1 rebounds as a freshman for Bishop Ryan. She earned all-region and all-conference honors while helping Bishop Ryan to a 20-5 record on the season. She totaled 1,675 points, 836 rebounds, 130 blocks and 119 three-pointers in her five high school seasons combined.

Stewart played her summer club basketball for North Tartan - the same program that produced Husker Sam Haiby (Moorhead). In the summer of 2019, Stewart earned an alltournament selection at the Nike Boo Williams in Hampton, Va.

PERSONAL

The daughter of Peter and Julie Stewart, Annika was born April 17, 2002, in Minot, N.D. She has an older sister, Hannah, who was a starting forward as a senior at Iowa in 2018-19. Annika also has an older brother, Elijah, is a U.S. Naval Academy graduate.



STEWART'S 2020-21 GAME-BY-GAME STATISTICS (NEBRASKA)

				Tota		3-Pts.						ound								
Opponent		Date	Min	FG-FGA		3FG-FGA		FT-FTA		Off	Def	Tot		.PF-FO	A	TO	Blk	St	Pts	Avg.
Oral Roberts	1-0	12/4	16	5-7	.714	2-2	1.000	0-0	.000	0	7	7	7.0	3-0	1	0	1	2	12	12.0
Idaho State	2-0	12/6	9	4-8	.500	2-5	.400	5-6	.833	0	2	2	4.5	2-0	1	1	0	0	15	13.5
Illinois*	3-0	12/10	16	1-4	.250	1-1	1.000	1-2	.500	1	2	3	4.0	1-0	0	1	0	0	4	10.3
at Creighton	4-0	12/14	19	4-5	.800	1-2	.500	1-1	1.000	1	5	6	4.5	2-0	1	1	0	0	10	10.3
at #15 Īndiana*	5-0	12/20	22	1-6	.167	1-6	.167	0-0	.000	0	6	6	4.8	3-0	1	0	2	0	3	8.8
at Purdue*	6-0	12/23	14	0-3	.000	0-2	.000	0-0	.000	1	2	3	4.5	2-0	2	4	0	0	0	7.3
#15 Northwestern*	7-0	12/31	13	3-5	.600	1-3	.333	0-0	.000	1	2	3	4.3	3-0	0	3	0	0	7	7.3
Rutgers*	8-0	1/3	6	0-1	.000	0-1	.000	0-0	.000	0	2	2	4.0	0-0	0	1	1	0	0	6.4
at #15 Michigan*	9-0	1/7	16	1-4	.250	0-2	.000	0-0	.000	0	2	2	3.8	3-0	0	0	0	0	2	5.9
at #23 Michigan St.*		1/10	16	1-7	.143	0-2	.000	0-0	.000	0	1	1	3.5	1-0	2	0	0	0	2	5.5
#15 Ohio State*	11-0	1/16	13	0-5	.000	0-3	.000	0-0	.000	0	3	3	3.5	1-0	2	3	1	0	0	5.0
Minnesota*	12-0	1/19	10	2-2	1.000	1-1	1.000		.000	1	1	2	3.3	1-0	0	0	0	0	5	5.0
at Illinois*	13-0	1/25	19	3-9	.333	3-5	.600	3-4	.750	1	3	4	3.4	1-0	0	2	0	1	12	5.5
Wisconsin*	14-0	1/28	19	6-11	.545	1-2	.500	0-0	.000	1	4	5	3.5	4-0	2	0	1	0	13	6.1
at Penn State*	15-0	2/4	1	0-0	.000	0-0	.000	0-0	.000	0	0	0	3.3	0-0	0	0	0	0	0	5.7
at Rutgers*	16-0	2/7	22	5-6	.833	2-3	.667	0-0	.000	1	1	2	3.2	3-0	0	1	1	0	12	6.1
lowa*	17-0	2/11	13	1-6	.167	0-2	.000	2-2	1.000	4	3	7	3.4	3-0	1	1	0	1	4	5.9
#9 Maryland*	18-0	2/14	13	2-3	.667	1-2	.500	0-0	.000	0	0	0	3.2	1-0	1	0	1	0	5	5.9
at #24 Northwestern*		2/17	12	2-4	.500	1-2	.500	0-0	.000	0	3	3	3.2	0-0	0	0	2	0	5	5.8
Penn State*	20-0	2/21	7	4-5	.800	2-3	.667	0-0	.000	0	1	1	3.1	0-0	0	0	0	0	10	6.1
at Minnesota*	21-0	2/24	17	5-6	.833	3-4	.750	0-0	.000	0	2	2	3.0	2-0	1	0	0	0	13	6.4
at lowa*	22-0	3/6	8	2-4	.500	1-2	.500	0-0	.000	0	1	1	3.0	3-0	0	0	0	0	5	6.3
vs. Minnesota#	23-0	3/10	7	1-1	1.000	1-1	1.000	0-0	.000	1	1	2	2.9	0-0	0	1	0	0	3	6.2
vs. #7 Maryland#	24-0	3/11	5	2-4	.500	1-2	.500	0-0	.000	2	0	2	2.9	0-0	1	0	0	0	5	6.1
vs. UT Martin\$	25-0	3/19	16	3-6	.500	1-3	.333	1-1	1.000	2	4	6	3.0	2-0	1	1	1	1	8	6.2
vs. Colorado\$	26-0	3/20	11	4-6	.667	3-4	.750	0-0	.000	2	0	2	3.0	1-0	0	1	0	0	11	6.4
Totals	26-0		340	62-128	.484	29-65	.446	13-16	.813	19	58	77	3.0	42-0	17	21	11	5	166	6.4

A nutrition and health sciences major, Annika was a Big Ten Distinguished Scholar in 2023. The three-time Academic All-Big Ten selection is also a six-time Nebraska Scholar-Athlete Honor Roll choice. She is also a three-time member of the Tom Osborne Citizenship Team. Stewart chose Nebraska over Minnesota and Iowa. "I really like the coaching staff and the family atmosphere," Stewart said. "I believe it is a special place with great support to thrive as a student-athlete. I'm excited to be a Husker!"



- Big Ten Freshman of the Year (2024, Coache)
- Big Ten All-Freshman Team (2024)
- All-Big Ten (HM, 2024, Media)
- Eight-Time Big Ten Freshman of the Week (Nov. 13, Nov. 27, Dec. 11, Jan. 8, Jan. 15, Feb. 11, Feb. 25, March 3)
- NU Big Ten Tournament Record (9 Blocks, 2024)
- Nebraska Scholar-Athlete Honor Roll (Fall 2023)
- Missouri MaxPreps Player of the Year (2021, 2023)
- Missouri Gatorade Player of the Year (2021)
- St. Louis Metro Area Player of the Year (2021, 2023)
- Missouri Class 6 All-State (2021, 2022, 2023)
- Three Consecutive High School Team Titles
- 100 Consecutive High School Victories

FRESHMAN (2023-24)

The 2024 Big Ten Freshman of the Year as voted by the conference coaches, Natalie Potts was a unanimous choice on the Big Ten All-Freshman Team and claimed honorable-mention All-Big Ten accolades from the league media.

The eight-time Big Ten Freshman of the Week ranks among the top freshman scorers (10.4 ppg) and rebounders (5.6 rpg) in the conference. She owns five double-doubles, including 15 points, 11 rebounds and three blocks in a Big Ten guarterfinal win over Michigan State (March 8).

Potts, who tied the Nebraska Big Ten Tournament record with nine blocks over four games, followed with her second career 20-point performance, just missing a double-double with 21 points and nine rebounds in the Big Ten Championship Game against No. 3 Iowa (March 10). It was her 20th game scoring in double figures this season.

The 6-2 forward produced game highs of 18 points, including 13 in the third quarter, and 10 rebounds in Nebraska's win over Northwestern (Feb. 20).

She led the Huskers with game highs of 13 points and 10 boards in a win over Michigan (Jan. 17). Potts produced 17 points and a career-high 13 rebounds in NU's first-ever win over Maryland (Dec. 31). She had 13 points and 12 boards in the second half alone against the Terps. She also went 7-for-7 at the line, including 4-for-4 in the final 45 seconds to seal the win.

NATALIE POTTS

6-2 Freshman Forward O'Fallon, Mo. (Incarnate Word Academy)

She followed with 16 points - all in the second half - in NU's win at Wisconsin (Jan. 4). She had an 11-point, six-rebound effort that included a career-high four steals in a win over Purdue (Jan. 31), before adding 12 big points in a win at Michigan (Feb. 6).

Potts produced a 14-point, six-rebound effort in Nebraska's upset of No. 2 Iowa (Feb. 11) when she had eight points and five rebounds to spark a comeback from a 14-point fourth-quarter deficit. She earned her sixth Big Ten freshman honor on Feb. 12.

She claimed her seventh freshman award by averaging 15.0 points, 8.5 rebounds and 2.0 steals in wins over Northwestern (Feb. 20) and Minnesota (Feb. 24) to close out Nebraska's home schedule with a pair of wins.

Potts, who owns 20 double-figure scoring performances and six double-digit rebound efforts, leads Nebraska and all Big Ten freshmen with her .500 field goal percentage. She also ranks among Big Ten freshman leaders with her 82.9 free throw percentage (63-76).

She produced 11 double-digit scoring games in Big Ten play and two more in the Big Ten Tournament.

She notched her first career double-double with 12 points and 12 boards in a win over FAU (Nov. 29), before adding 13 points in a win over Georgia Tech (Dec. 2). She closed NU's threegame stand with 11 points and eight rebounds in a win over UNCW (Dec. 5).

Potts opened her college career with 10 points, five rebounds, an assist, a block and two steals in a win over Northwestern State (Nov.

POTTS' CAREER BESTS

Category T	otal	Game
Points	22	Lamar (11/23/23)
Rebounds	13	Maryland (12/31/23)
Assists	4	Illinois (3/3/24)
	4	Indiana (1/7/24)
Steals	4	Purdue (1/31/24)
Blocks	3	Three Times, most recent
	3	Michigan State (3/8/24)
FGA	17	lowa (3/10/24)
FGM	9	Lamar (11/23/23)
FTA	7	Maryland (12/31/23)
FTM	7	Maryland (12/31/23)
3-PT FGA	5	lowa (1/27/24)
3-PT FGM	2	Michigan State (3/8/24)
	2	Illinois (3/3/24)

6). She was even better in her first road game, going for 15 points on 6-of-7 shooting, including a three-pointer, while adding two more steals and a block in a win at Wyoming (Nov. 10) to capture the inaugural Big Ten Freshman-of-the-Week award of 2023-24 (Nov. 13).

After getting seven points, 11 rebounds and a career-high three blocks against Alcorn State (Nov. 14), she pumped in 16 points against No. 22 Creighton (Nov. 19).

Potts led NU to a win over Lamar with a career-high 22 points on 9-of-10 shooting at the St. Pete Showcase. Potts earned her second Big Ten Freshman of the Week (Nov. 27).

Potts pitched in 10 points, five boards and two blocks in a win at Michigan State (Dec. 9) on her way to her third Big Ten Freshman of the Week honor (Dec. 11).

POTTS' 2023-24 GAME-BY-GAME STATISTICS (NEBRASKA)

PU115 20	23-24 G	AIVI	Tota		/IE 31/	113	1103			Rebo									
Opponent	G-GS Date	Min	FG-FGA	Pct.	3FG-FGA		FT-FTA	Pct.		Def			. PF-FO	Α	то	Blk	Stl	Pts	Avg.
Northwestern St.	1-1 11/6	19	5-7	.714	0-1	.000	0-0	.000	3	2	5	5.0	2-0	1	2	1	2	10	10.0
at Wyoming	2-2 11/10	24	6-7	.857	1-2	.500	2-4	.500	1	1	2	3.5	2-0	0	0	1		15	12.5
Alcorn State	3-3 11/14	23	2-3	.667	1-2	.500	2-4	.500	2	9	11	6.0	4-0	0	3	3	0	1	10.7
#22 Creighton	4-4 11/19 5-5 11/23	28 24	6-9 9-10	.667 .900	1-3 1-2	.333	3-3	1.000	2	2	4	5.5	2-0 4-0		0	0		16	12.0
vs. Lamar vs. TCU	5-5 11/23 6-6 11/25	24 19	9-10 3-6	.900	0-2	.500 .000	3-3 0-0	.000	0	2	3	5.0 4.2	4-0 3-0	0	1	0		22 6	14.0 12.7
Florida Atlantic	7-7 11/29	23	3-0	.300	0-2	.000	6-6	1.000		6	12	5.3	3-0	ŏ	1	ŏ		12	12.6
Georgia Tech	8-8 12/2	30	6-9	.667	1-3	.333	0-0	.000	õ	4	4	5.1	3-0	2	2	õ		13	12.6
UNCW	9-9 12/5	21	5-7	.714	1-2	.500	0-0	.000	4	4	8	5.4	3-0	1	2	2	1	11	12.4
at Michigan State*	10-10 12/9	25	4-8	.500	0-1	.000	2-3	.667	2	3	5	5.4	3-0	1	3	2	Ó	10	12.2
Southern	11-11 12/17	18	1-2	.500	0-0	.000	0-0	.000	1	8	9	5.7	2-0	1	3	ō		2	11.3
at Kansas	12-12 12/20	20	2-3	.667	0-0	.000	2-2	1.000	2	2	4	5.6	5-1	2	2	0	1	6	10.8
Maryland*	13-13 12/31	32	5-13	.385	0-3	.000	7-7	1.000	7	6	13	6.2	2-0	0	0	1		17	11.3
at Wisconsin*	14-14 1/4	24	7-10	.700	0-2	.000	2-3	.667	3	2	5	6.1	3-0	1	0	0		16	11.6
#14 Indiana*	15-15 1/7	31	4-10	.400	0-3	.000	1-2	.500	2	2	4	5.9	2-0	4	1	1		9	11.5
Illinois*	16-16 1/11	28	3-10	.300	0-2	.000	2-2	1.000	1	2	3	5.8	4-0	0	3	0	•	8	11.3
at Minnesota*	17-17 1/14	27	5-9	.556	0-1	.000	0-0	.000	4	2	6	5.8	3-0	0	3	1		10	11.2
Michigan*	18-18 1/17	26	4-6	.667	0-1	.000	5-5	1.000	6	4	10	6.0	2-0	1	3	0		13	11.3
at Penn State*	19-19 1/21	20	1-5	.200	1-2	.500	0-0 0-0	.000	1	0 2	2	5.7	3-0 1-0	0	3 3	0		3 5	10.8
at #5 Iowa* Purdue*	20-20 1/27 21-21 1/31	15 27	2-6 5-10	.333 .500	1-5 1-3	.200 .333	0-0	.000. .000	0 5	2 1	-	5.6 5.6	1-0	0 0	3	1		э 11	10.6 10.6
Rutgers*	22-22 2/3	22	1-6	.167	0-1	.000	0-0 4-4	1.000	5 4	1	6 5	5.0 5.5	4-0	0	3 1	1		6	10.6
at Michigan*	23-23 2/6	27	4-9	.444	1-4	.250	3-4	.750	4	2	3	5.4	4-0	Ő	0	ó		12	10.4
#2 lowa	24-24 2/11	26	6-13	.444	0-2	.000	2-3	.667	1	5	6	5.5	3-0	2	1	ŏ		14	10.4
at #2 Ohio State*	25-25 2/14	16	2-8	.250	0-1	.000	2-2	1.000	i	1	2	5.3	3-0	ō	4	1		6	10.4
at Purdue*	26-26 2/17	14	0-2	.000	0-1	.000	0-0	.000	ò	1	1	5.2	4-0	ŏ	1	ò		õ	10.0
Northwestern*	27-27 2/20	23	6-8	.750	1-1	1.000	5-5	1.000		8	10	5.3	1-0	1	Ó	Ō		18	10.3
Minnesota*	28-28 2/24	25	5-8	.625	0-0	.000	2-2	1.000	3	4	7	5.4	0-0	0	1	1	1	12	10.4
at Illinois*	29-29 3/3	32	6-14	.429	2-4	.500	0-0	.000	2	3	5	5.4	3-0	4	1	0	0	14	10.5
vs. Purdue	30-30 3/7	32	2-4	.500	1-1	1.000		.500	1	5	6	5.4	4-0	1	2	3		6	10.3
vs. Michigan State	31-31 3/8	36	6-12	.500	2-2	1.000		.500	6	5	11	5.6	2-0	1	2	3		15	10.5
vs. Maryland	32-32 3/9	25	2-7	.286	0-2	.000	0-2	.000	1	3	4	5.5	4-0	1	2	2		4	10.3
vs. #3 lowa	33-33 3/10	34	8-17	.471	1-4	.250	4-4	1.000		6	9	5.6	5-2	0	0	1		21	10.6
vs. Texas A&M	34-34 3/22	25	1-7	.143	0-2	.000	2-2	1.000	3	3	6	5.6	4-0	2	0	0 26		4	10.4
Totals	34-34	840	137-274	.500	17-66	.258	63-76	.829	81	111	192	5.6	98-2	27	53	26	32	354	10.4

NATAL	-IE PO	TTS	career s	stati	stics											
Year	G-GS	Min	FG-FGA	Pct.	3P-3PA	Pct.	FT-FTA	Pct.	Off-Def	RebAvg.	PF-D	Α	то	Blk	ST	Pts-Avg.
<u>2023-24</u>	34-34	840	137-274	.500	17-66	.258	63-76	.829	81-111	192-5.6	98-2	27	53	26	32	354-10.4
Career	34-34	840	137-274	.500	17-66	.258	63-76	.829	81-111	192-5.6	98-2	27	53	26	32	354-10.4

POTTS' SEASON BESTS

Category T	otal	Game
Points	22	Lamar (11/23/23)
Rebounds	13	Maryland (12/31/23)
Assists	4	Illinois (3/3/24)
	4	Indiana (1/7/24)
Steals	4	Purdue (1/31/24)
Blocks	3	Three Times, most recent
	3	Michigan State (3/8/24)
FGA	17	lowa (3/10/24)
FGM	9	Lamar (11/23/23)
FTA	7	Maryland (12/31/23)
FTM	7	Maryland (12/31/23)
3-PT FGA	5	lowa (1/27/24)
3-PT FGM	2	Michigan State (3/8/24)
	2	Illinois (3/3/24)

She claimed her fourth Big Ten honor (Jan. 8) after averaging 12.5 points, 4.5 rebounds, 2.5 assists and 2.0 steals against Wisconsin at No. 14 Indiana. Potts added a fifth weekly honor (Jan. 15) by averaging 9.0 points, 4.5 rebounds and 2.0 steals against Illinois and Minnesota.

The two-time Missouri High School Player of the Year, Potts brings explosive all-around ability, while providing a winning attitude.

Potts led Incarnate Word Academy to three consecutive Missouri state championships (no 2020 state tournament because of COVID-19) and a nation's best 100-game winning streak to close her prep career. She led the Red Knights to a 117-4 record during her four high school seasons, including a 32-0 mark in Class 6, as Incarnate Word finished No. 6 nationally by MaxPreps and No. 10 in the final ESPN SCNext national rankings in 2022-23.

Potts captured Missouri MaxPreps Player of the Year honors in both 2021 and 2023, while adding a Gatorade Player of the Year award as a sophomore in 2021. She was also the St. Louis Post-Dispatch Metro Player of the Year in both 2021 and 2023.

Potts closed her high school career with 2,108 points and 1,008 rebounds in four seasons - just the third player in Missouri high school history to reach the combined milestones of 2,000 points and 1,000 boards.

"We are so excited to add Natalie to our Husker women's basketball family," Williams said. "She is a great fit for us both on and off the basketball court. She has an incredible motor, and her competitive spirit matches the values we have for our team. She is versatile and a proven winner from one of the most successful high school programs in the country."

HIGH SCHOOL

Potts averaged 18.7 points, 7.4 rebounds and 2.9 assists per game as a senior for Incarnate Word Academy in Bel Nor, Mo., which won its sixth consecutive Missouri state championship. She capped her career with a 32-0 record, a third straight Class 6 state title and a No. 6 final national ranking from MaxPreps.

She produced 19.3 points, 8.6 rebounds, 3.3 assists and 1.5 blocks per game while hitting 61.9 percent of her shots as a junior to lead Missouri Hall of Fame Head Coach Dan Rolfes' team to a 32-0 record, another Class 6 state



championship and recognition as the Blue Star Media 25 national champion in 2021-22.

Potts averaged 20.7 points and 9.3 rebounds as a sophomore to earn Gatorade and MaxPreps Missouri Player-of-the-Year honors after leading Incarnate Word Academy to a Class 6 state championship in 2021. She was also the St. Louis Metro Area Player of the Year. Incarnate Word Academy finished No. 20 in the final espnW national rankings with a perfect 29-0 record.

She also broke the Incarnate Word Academy single-game scoring record with 40 points on 19-of-21 shooting in a win over Ladue on Feb. 3, 2021. The previous record was held by twotime UConn first-team All-American Napheesa Collier. Potts finished her career with four 30-point games and 36 career double-doubles.

Potts opened her high school career with averages of 10.1 points and 8.3 rebounds as a freshman in 2019-20.

Potts, who played AAU basketball for Phee Elite, was ranked as the No. 1 recruit in the state of Missouri by Prep Girls Hoops.

PERSONAL

The daughter of Eric and Sharon Potts, Natalie was born Nov. 7, 2004, in St. Louis, Mo. She has an older brother, Kyle, and a sister, Sarah. Natalie is majoring in business administration and earned a spot on the Nebraska Scholar-Athlete Honor Roll with a perfect 4.0 GPA in the fall semester of 2023. She selected Nebraska over Gonzaga.

"I chose Nebraska because I loved the community and the family feel. Everything about the campus and the town was what I wanted," Potts said. "The coaching staff and the team are just super sweet and welcoming and just a good group of people to be around."

NATALIE POTTS big ten conference statistics

Year	G-GS	Min	FG-FGA	Pct.	3P-3PA	Pct.	FT-FTA	Pct.	Off-Def	RebAvg.	PF-D	Α	то	Blk	ST	Pts-Avg.
<u>2023-24</u>	18-18	439	70-155	.452	7-37	.189	37-42	.881	45-49	94-5.2	46-0	14	31	9	18	184-10.2
Career	18-18	439	70-155	.452	7-37	.189	37-42	.881	45-49	94-5.2	46-0	14	31	9	18	184-10.2



- Arthur Ashe Jr. Sports Scholar (Third Team, 2022)
- Academic All-Big Ten (2022, 2023, 2024)
 Nebraska Scholar-Athlete Honor Roll
- Nebraska Scholar-Athlete Honor Roll (Fall 2021, 2022, 2023; Spring 2021, 2022, 2023)
- Tom Osborne Citizenship Team (2022, 2023)
- No. 36 Player in the Nation (All-Star Girls Report, 2021)
- No. 39 Player in the Nation (Prospects Nation, 2021)
- No. 49 Player in the Nation (ESPN, 2021)
- No. 52 Player in the Nation (Blue Star, 2021)
- No. 9 Wing in the Nation (ESPN, 2021)
- All-Minnesota (Honorable Mention, 2020)
- All-Metro West Conference (2020)

JUNIOR (2023-24)

Kendall Coley provides versatility in her fourth season in Nebraska's lineup. The 6-2 forward from Minneapolis has appeared in 104 games after enrolling early at Nebraska in January of 2021.

She played a huge role in Nebraska's 80-74 win at NCAA NET No. 8 Michigan State, hitting all three of her field goal attempts, including two three-pointers, to match her season high with eight points. Two of her hits were buzzer beaters at the end of the first and second quarters to give Nebraska wins in both quarters to take a 43-39 lead to the half.

Coley added two more threes in Nebraska's Big Ten road win at Wisconsin (Jan. 4). She added six points, two rebounds and a season-high three assists in another Big Ten road win at Purdue (Feb. 17).

She also scored six points on a pair of threes in a Big Ten semifinal win over Maryland (March 9). She is averaging 2.2 points and 1.7 rebounds on the season.

She established her season high with eight points on 3-of-3 shooting against TCU (Nov. 25). She added five straight points to start NU's rally from a 15-point thirdquarter deficit that turned into an 80-72 win over Georgia Tech (Dec. 2). Coley notched five points, a career-hightying seven rebounds, three assists, a block and a steal in a win over Alcorn State (Nov. 14).

SOPHOMORE (2022-23)

Coley opened her third season at Nebraska strong with five points, three rebounds, a career-high four assists and a block in a win over Omaha (Nov. 7). She added a season-high eight points, two boards, a career-high two

KENDALL COLEY career statistics

Year	G-GS	Min	FG-FGA	Pct.	3P-3PA	Pct.	FT-FTA	Pct.	Off-Def I	RebAvg.	PF-D	Α	то	Blk	ST	Pts-Avg.
2020-21	12-0	92	8-27	.296	7-22	.318	0-2	.000	3-9	12-1.0	11-0	5	3	2	1	23-1.9
2021-22	27-0	302	22-49	.449	9-22	.409	12-14	.857	17-30	47-1.7	38-0	10	13	10	6	65-2.4
2022-23	31-0	280	19-54	.352	9-28	.321	1-1	1.000	10-25	35-1.1	42-0	22	12	11	6	48-1.5
<u>2023-24</u>	34-0	407	27-60	.450	16-38	.421	5-10	.500	20-37	57-1.7	42-1	27	22	10	7	75-2.2
Career	104-0	1,091	76-190	.400	41-110	.373	18-27	.667	50-101	151-1.5	133-1	64	50	33	20	211-2.0

KENDALL COLEY

6-2 Junior Guard/Forward Minneapolis, Minnesota (St. Louis Park)

steals and another block in a win over Houston Christian (Nov. 11).

Coley pitched in six points, two rebounds, two assists and a block in a career-high 26 minutes in Nebraska's Big Ten win over Wisconsin (Dec. 7), before getting six points on 2-for-2 three-point shooting in a 90-57 win at No. 25 Illinois (Feb. 22) - Nebraska's largest road victory margin over an AP Top 25 opponent in school history.

She added four points, a season-high six rebounds and two assists in 10 minutes off the bench against No. 11 Maryland (Jan. 22).

For the season, Coley averaged 1.5 points and 1.1 rebounds. She also added 11 blocks.

FRESHMAN (2021-22)

Coley was a consistent contributor in her second season at Nebraska, averaging 2.4 points and 1.7 rebounds in 11 minutes per game off the bench. Coley, who enrolled early at Nebraska in January of 2021 after signing with the Huskers in November of 2020, put up career highs of 11 points, seven rebounds and two blocked shots in a win over North Carolina Central (Nov. 20).

She produced her first career double-figure scoring effort with 10 points and seven rebounds in a seasonhigh 19 minutes in a win over Prairie View A&M (Nov. 11). She added eight big points to go with two rebounds, an assist and a block in NU's 86-60 win at Wake Forest in the Big Ten/ACC Challenge (Dec. 1). Coley was outstanding with seven points on perfect shooting to go along with two rebounds and a steal in NU's 79-58 win over No. 8 Michigan (Jan. 4).

She opened the season with six points, a rebound and an assist in a win over Maine (Nov. 9), before adding three points and four boards in a win over Alabama A&M (Nov. 14). Coley hit 9-of-22 threes (.409) and 85.7 percent (12-14) of her free throws.

COLEY'S CAREER BESTS Category Total Game

Category	otai	Game
Points	11	NC Central (11/20/21)
Rebounds	7	Three Times, most recent
	7	Alcorn State (11/14/23)
Assists	4	Omaha (11/7/22)
Steals	2	Samford (12/10/22)
	2	Houston Christian (11/11/22)
Blocks	3	Samford (12/10/22)
FGA	7	Drake (11/19/22)
FGM	4	NC Central (11/20/21)
FTA	4	Prairie View A&M (11/11/21)
FTM	3	Prairie View A&M (11/11/21)
3-PT FGA	4	Wake Forest (12/1/21)
	4	Minnesota (3/10/21)
3-PT FGM	2	Nine Times, most recent
	2	Maryland (3/9/24)

FRESHMAN (2020-21)

Coley chose to graduate from high school in mid-January of 2021 and enroll early at Nebraska after the high school basketball season in Minnesota was delayed by the pandemic for nearly two months.

Coley joined the Huskers on Jan. 19. She went through her first practice on Jan. 21, and was in uniform for NU's win at Illinois (Jan. 25), but did not play in the game. She made her first appearance in Nebraska's win over Wisconsin in Lincoln (Jan. 28) and also saw game action at Rutgers (Feb. 7) and against Iowa (Feb. 11).

She finished with two points, a rebound and an assist in 10 minutes against No. 9 Maryland (Feb. 14).

Coley hit her first three-pointer, grabbed two rebounds and added a block in NU's win over Penn State (Feb. 21). She followed with a season-high six points on 2-for-2 three-point shooting at Minnesota (Feb. 24). She added six more points on a pair of threes while grabbing

			Tota	31	3-Pts					Rep	ound	5							
		Min					FT-FTA									Blk	Stl I	Pts Av	g.
														2		1			0.0
											3			1		0			0.0
									3		/				2	1			1.7
									1	0	1				1				1.3
										1	1								0.1
										1	1					0			2.2
										1	3								2.1
									0	1	1			0	0				2.5
									1	1	2			1	1				2.6
									1	2				1					3.1
									1	1				0					3.1
									1		3			1	0				3.0
									1	0	1			2	1				2.8
14-0	1/4	13	2-5	.400		.667		.000	0	1	1	2.2	0-0	1	0				3.0
15-0	1/7	9	1-1	1.000	0-0	.000	0-0	.000	0	1	1	2.1	1-0	1	0				2.9
16-0	1/11	12	0-2	.000	0-1	.000	0-0	.000	1	1	2	2.1	0-0	0	0	0	0 () 2	2.8
17-0	1/14	13	1-3	.333	1-2	.500	0-0	.000	0	1	1	2.1	2-0	0	1	0	0 3	32	2.8
18-0	1/17	8	0-0	.000	0-0	.000	1-2	.500	2	1	3	2.1	2-0	1	2	0	0 '		2.7
19-0	1/21	7	1-2	.500	1-1	1.000	0-0	.000	1	2	3	2.2	1-0	0	0	1	0 3	32	2.7
20-0	1/27	18	1-2	.500	0-0	.000	0-0	.000	2	0	2	2.2	0-0	0	0	0	0 2	2 2	2.7
21-0	1/31	2	0-0	.000	0-0	.000	0-0	.000	0	1	1	2.1	0-0	0	0	0	0 () 2	2.5
22-0	2/3	0+	0-0	.000	0-0	.000	0-0	.000	Ó	0	0	2.0	1-0	Ó	Ó	Ó	0 () 2	2.4
23-0	2/6	11	2-3	.667	0-1	.000	0-0	.000	Ó	2	2	2.0	0-0	Ó	0	Ó	0 4	1 2	2.5
24-0	2/11	14	0-1	.000	0-0	.000	0-0	.000	Ó	1	1	2.0	2-0	Ó	Ó	Ó	1 () 2	2.4
25-0	2/14	8	0-1	.000	0-1	.000	0-0	.000	Ó	1	1	1.9	1-0	1	Ó	1	0 () 2	2.3
26-0	2/17	17	2-4	.500	1-3	.333	1-2	.500	1	1	2	1.9	0-0	3	1	0	0 6	5 2	2.4
27-0	2/20	10	0-0	.000	0-0	.000	0-0	.000	1	0	1	1.9	2-0	1	0	Ó	0 0) 2	2.3
28-0	2/24	10	0-1		0-1		0-0		1	2	3		0-0	1	Ō		Õ (2.3
29-0	3/3	1	0-0	.000	0-0	.000	Õ-Õ	.000	Ó	ō	Õ	1.9	Õ-Õ	Ó	Ō	Õ			2.2
30-0	3/7	8	0-0	.000	0-0	.000	0-0	.000	Õ	1	1	1.8	2-0	Õ		1			2.1
		4	0-0				0-2		õ	1	1		0-0		1				2.0
		9								Ó	Ó				2	ĭ			2.2
																			2.2
										ĭ	ĭ						o i	ã ž	22
34-0	0, 22	407		.450						37	57			27	22			75 2	2.2 2.2
	1-0 2-0 4-0 5-0 6-0 7-0 8-0 9-0 10-0 11-0 12-0 11-0 12-0 11-0 12-0 12	$\begin{array}{cccccccccccccccccccccccccccccccccccc$	$\begin{array}{cccccccccccccccccccccccccccccccccccc$	$\begin{array}{cccccccccccccccccccccccccccccccccccc$	$\begin{array}{c c c c c c c c c c c c c c c c c c c $							G-GS Date Min FÖ-FGA Pct. SF-FGA Pct. PT-FTA Pct. Off Def Tot 1-0 11/6 16 0-1 0.000 0.0 0.00 1.1 1.00 0.00 0.00 0.00 0.00 1.1 1.00 0.00 0.00 0.00 1.1 1.00 0.00 0.00 0.00 1.1 1.2 1.00 1.1 1.00 0.00 0.00 0.00 1.1 1.2 1.00 1.00 0.00 0.00 0.00 0.00 </td <td>$\begin{array}{c c c c c c c c c c c c c c c c c c c$</td> <td></td> <td></td> <td>G-GS Date Min Fb:FGA Pt:C. TF:FTA Pt:C. Off. Def Tot Aug.PF:OA TO 1-0 116 16 0-1 000 0.0 0.00 0.0 1.0 0.0 1.1 1.25 1.1 0.00 0.1 0.00 0.0 0.0 1.1 1.25 1.0 0.0 1.1 1.25 1.0 0.0 0.0 0.00 0.1 1.2 2.8 1.0 2.2 2.0 0.0 0.0 0.00 0.0 1.1 1.25 4.0 0.0 0.0 0.0 0.0 0.0 0.0 0.0 1.1 1.2 2.3 3.0 1.1 1.1 1.0</td> <td>G-GS Date Min FG-FGA Pct. 3FG-FGA Pct. 3FG-FGA Pct. Off Def Tot Åvg. PF-FO A TO Blk 1-0 11/6 16 0-1 0.00 0.0 0.00 0 2 0 1 0 0 0 2.0 11/10 11 0-1 0.00 0.1 0.000 3 3 2.5 2.0 1 0 0 3-0 11/14 25 1-1 1.000 0-1 0.000 0 1 1 2.8 1.0 0</td> <td>G-GS Date Min FG-FGA Ptc. 3FG-FGA Ptc. TFFA Ptc. Off Def Tot Avg. PF-FO A TO Bik Stl 1-0 11/6 16 0.1 0.00 0.0 0.00 0.2 2 2 0 1.0 2 0 1.0 0</td> <td>G-GS Date Min FG-FGA Pct. 3FG-FGA Pct. PT-TA Pct. Off Def Tot. Avg. FF-O A TO Bik Stl Pts Avg. 1-0 11/6 1-1 0.00 0-1 0.00 0-2 2 10 1-0 0</td>	$ \begin{array}{c c c c c c c c c c c c c c c c c c c $			G-GS Date Min Fb:FGA Pt:C. TF:FTA Pt:C. Off. Def Tot Aug.PF:OA TO 1-0 116 16 0-1 000 0.0 0.00 0.0 1.0 0.0 1.1 1.25 1.1 0.00 0.1 0.00 0.0 0.0 1.1 1.25 1.0 0.0 1.1 1.25 1.0 0.0 0.0 0.00 0.1 1.2 2.8 1.0 2.2 2.0 0.0 0.0 0.00 0.0 1.1 1.25 4.0 0.0 0.0 0.0 0.0 0.0 0.0 0.0 1.1 1.2 2.3 3.0 1.1 1.1 1.0	G-GS Date Min FG-FGA Pct. 3FG-FGA Pct. 3FG-FGA Pct. Off Def Tot Åvg. PF-FO A TO Blk 1-0 11/6 16 0-1 0.00 0.0 0.00 0 2 0 1 0 0 0 2.0 11/10 11 0-1 0.00 0.1 0.000 3 3 2.5 2.0 1 0 0 3-0 11/14 25 1-1 1.000 0-1 0.000 0 1 1 2.8 1.0 0	G-GS Date Min FG-FGA Ptc. 3FG-FGA Ptc. TFFA Ptc. Off Def Tot Avg. PF-FO A TO Bik Stl 1-0 11/6 16 0.1 0.00 0.0 0.00 0.2 2 2 0 1.0 2 0 1.0 0	G-GS Date Min FG-FGA Pct. 3FG-FGA Pct. PT-TA Pct. Off Def Tot. Avg. FF-O A TO Bik Stl Pts Avg. 1-0 11/6 1-1 0.00 0-1 0.00 0-2 2 10 1-0 0

COLEY'S 2023-24 SEASON BESTS

Category Total	Game
Points 8	Michigan State (12/9/23)
8	TCU (11/25/23)
Rebounds 7	Alcorn State (11/14/23)
Assists 3	Purdue (2/17/24)
3	Alcorn State (11/14/23)
Steals 1	Four Times, most recent
1	Michigan State (12/9/23)
Blocks 2	UNCŴ (12/5/23)
FGA 5	Wisconsin (1/4/24)
FGM 3	Michigan State (12/9/23)
3	TCU (11/25/23)
FTA 2	Four Times, most recent
2	Purdue (2/17/24)
FTM 2	Alcorn State (11/14/23)
3-PT FGA 3	Three Times, most recent
3	Wisconsin (1/4/24)
3-PT FGM 2	Four Times, most recent
2	Maryland (3/9/24)

a season-high four rebounds against the Golden Gophers in the Big Ten Tournament in Indianapolis (March 10). Coley hit both of her threes in an 18-3 Husker surge midway through the first half to take control of the game. She continued to contribute with three points in 13 minutes of a win over UT Martin in the Postseason WNIT (March 19). She added a pair of rebounds against Colorado in the WNIT.

Coley played double-figure minutes in each of Nebraska's four postseason games in the Big Ten and WNIT tournaments. For the season, she averaged 1.9 points and 1.0 rebound in just under eight minutes per game over 12 contests.

HIGH SCHOOL

Coley averaged 15.5 points, 7.4 rebounds and 3.7 assists as a junior at St. Louis Park High School to earn All-Metro West Conference honors. The honorable-mention All-Minnesota selection was named her team's MVP and Most Improved Player, while also winning the team's Oriole Award for her outstanding team spirit. A multi-sport athlete, Coley earned four letters in basketball and four letters in volleyball at St. Louis Park.She played AAU for FBC North.

PERSONAL

The daughter of Tylor Coley and the late-Kelli Jo Behrens-Coley, Kendall was born Nov. 3, 2002, in Minneapolis. Kendall has an older sister, Chase, who was a starting forward at lowa. Their mother lettered as a basketball player at Minnesota in 1983 and 1984 before playing professionally in France and Australia. She was also Minnesota Miss Basketball runner-up in 1982. Tylor Coley was a basketball player at Grace College (NAIA) in Indiana and played professionally in Germany and Australia. Kendall has a younger brother, Khaysen, and a younger sister, Cade. Kendall's best friend since preschool, Kennadi Orr, was a setter on the U.S. Youth National Team and was the 2019 Gatorade Minnesota Volleyball Player of the Year. Orr is a member of the Nebraska volleyball team.

An advertising and public relations major, Coley is a three-time Academic All-Big Ten selection. She has earned six spots on the Nebraska Scholar-Athlete Honor Roll and is a two-time member of the Tom Osborne Citizenship Team. COLEY'S 2022-23 GAME-BY-GAME STATISTICS (NEBRASKA)

-		-		101a					-			Junu							-	
Opponent	G-GS	Date	Min	FG-FGA		<u>3FG-FGA</u>		FT-FTA		Off	Det	Tot	Ávg	. PF-FC) <u>A</u>	TO	Blk	Stl	Pts	Avg.
Omaha	1-0	11/7	19	2-3	.667	1-1	1.000	0-0	.000	0	3	3	3.0	1-0	4	0	1	0	5	5.0
Houston Christian	2-0	11/11	18	3-4	.750	2-3	.667	0-0	.000	1	1	2	2.5	3-0	1	2	1	2	8	6.5
at #20 Creighton	3-0	11/15	16	0-3	.000	0-3	.000	0-0	.000	1	2	3	2.7	3-0	1	1	0	1	0	4.3
at Drake	4-0	11/19	16	2-7	.286	0-2	.000	0-0	.000	1	1	2	2.5	2-0	0	0	Ó	0	4	4.3
Tarleton	5-0	11/22	10	0-2	.000	0-1	.000	0-0	.000	2	0	2	2.4	0-0	1	Ó	1	Ó	0	3.4
vs. TAMUCC	6-0	11/25	17	2-4	.500	1-1	1.000	Ō-Ō	.000	1	ž	3	2.5	3-Õ	1	Õ	Ó	Õ	5	3.7
vs. Mississippi State	7-0	11/26	3	0-0	.000	0-0	.000	0-0	.000	0	0	0	2.1	2-0	1	Ó	Ó	Ó	Ô	3.1
at #9 Virginia Tech	8-0	12/1	7	0-0	.000	0-0	.000	0-0	.000	Õ	Ĩ.	1	2.0	1-0	1	õ	Õ	Õ	Õ	2.8
at #20 Maryland*	9-0	12/4	10	1-3	.333	0-1	.000	0-0	.000	Õ	1	1	1.9	0-0	1	ĩ	Ō	Õ	2	2.7
Wisconsin*	10-0	12/7	26	2-4	.500	1-1	1.000	1-1	1.000		ż	ż	1.9	3-0	ż	1	ĭ	ŏ	6	3.0
Samford	11-0	12/10	17	0-2	.000	0-1	.000	0-0	.000	õ	1	1	1.8	4-0	1	ò	ż	ž	õ	2.7
Wyoming	12-0	12/18	11	0-0	.000	0-0	.000	0-0	.000	ŏ	2	2	1.8	4-0	1	ž	ŏ	ō	ŏ	2.5
#20 Kansas	13-0	12/21	11	1-2	.500	1-1	1.000	0-0	.000	ŏ	ĩ	ĩ	1.8	0-0	ò	ŏ	ĭ	ŏ	3	2.5
#14 Michigan*	14-0	12/28	9	0-2	.000	0-1	.000	0-0	.000	ĭ	ò	i	1.7	2-0	1	ň	1	ŏ	õ	2.4
at #4 Indiana*	15-0	1/1	6	0-1	.000	0-0	.000	0-0	.000	ó	ŏ	ò	1.6	1-0	ò	ŏ	ó	ŏ	ŏ	2.2
at Rutgers*	16-0	1/7	7	1-2	.500	1-1			.000	ŏ	ĭ	1	1.6	1-0	1	ň	ň	ň	ž	2.3
Penn State*	17-0	1/11	6	0-0	.000	0-0	.000	0-0	.000	ŏ	ż	2	1.6	1-0	1	ĭ	ŏ	ŏ	ŏ	2.1
#3 Ohio State*	18-0	1/14	š	0-0	.000	0-0	.000	0-0	.000	õ	ō	ō	1.5	1-0	ò	ò	õ	õ	õ	2.0
at Purdue*	18-0	1/18	ŏ	0-0	.000	0-0	.000	0-0	.000	ŏ	ŏ	ŏ	1.5	0-0	ŏ	ŏ	ŏ	ŏ	ŏ	2.0
#11 Maryland*	19-0	1/22	10	2-4	.500	0-2	.000	0-0	.000	ž	ž	6	1.7	2-0	2	1	ň	ŏ	4	2.1
at #10 lowa*	20-0	1/28	à	0-2	.000	0-2	.000	0-0	.000	ŏ	ŏ	ŏ	1.7	1-0	ō	ó	ŏ	ŏ	ò	2.0
Michigan State*	21-0	2/2	2	0-0	.000	0-0	.000	0-0	.000	õ	ŏ	õ	1.6	1-0	ŏ	õ	õ	õ	õ	1.9
at Northwestern*	21-0	2/6	ō	0-0	.000	0-0	.000	0-0	.000	ŏ	ŏ	ŏ	1.6	0-0	ŏ	ŏ	ŏ	ŏ	ŏ	1.9
Illinois*	22-0	2/9	ĕ	0-2	.000	0-2	.000	0-0	.000	õ	ŏ	õ	1.5	1-0	ŏ	1	ŏ	1	õ	1.8
at #12 Michigan*	23-0	2/12	š	0-0	.000	0-0	.000	0-0	.000	ŏ	ŏ	ŏ	1.4	1-0	ŏ	ó	ŏ	ò	ŏ	1.7
at Minnesota*	24-0	2/15	Ă	0-1	.000	0-0	.000	0-0	.000	õ	ŏ	ň	1.4	0-0	ŏ	ň	ŏ	ň	õ	1.7
#7 lowa*	25-0	2/18	1	0-0	.000	0-0	.000	0-0	.000	ŏ	ŏ	ŏ	1.3	0-0	ŏ	ň	ň	ň	ŏ	1.6
at #25 Illinois*	26-0	2/22	Ś	2-2	1.000	2-2	1.000	0-0	.000	ŏ	ŏ	ŏ	1.3	0-0	ŏ	ŏ	ŏ	ŏ	6	1.8
Northwestern*	27-0	2/26	ž	0-1	.000	0-1	.000	0-0	.000	ŏ	ŏ	ŏ	1.2	0-0	1	ň	ŏ	ŏ	õ	1.7
vs. Michigan State#	28-0	3/2	õ	0-1	.000	0-1	.000	0-0	.000	ŏ	ŏ	ŏ	1.2	1-0	i	ň	ň	ŏ	ŏ	1.6
vs. Missouri State\$	29-0	3/15	í	0-0	.000	0-0	.000	0-0	.000	õ	õ	õ	1.1	0-0	ò	ñ	ň	ŏ	õ	1.6
vs. Northern Iowa\$	30-0	3/19	11	1-1	1.000	0-0	.000	0-0	.000	ŏ	1	1	1.1	2-0	ŏ	1	1	ŏ	2	1.6
at Kansas\$	31-0	3/23	5	0-1	.000	0-0	.000	0-0	.000	ň	1	1	11	1-0	ñ	ó	1	ň	ñ	1.5
Totals	31-0	5125	280	19-54	.352	9-28	.321	1-1	1.000	10	25	35	11	42-0	22	12	11	6	48	1.5
101013	51-0		200	17-34	.552	1-20	.521	1-1	1.000	10	20	55	1.1	72=0	22	12		0	-0	1.5

COLEY'S 2021-22 GAME-BY-GAME STATISTICS (NEBRASKA)

				Tota		3-Pts.					Rebo	ound	;							
Opponent		Date	Min	FG-FGA		3FG-FGA		FT-FTA			Def	Tot	Ávg	.PF-FO	Α	TO	Blk	St	l Pts	Avg.
Maine	1-0	11/9	16	2-2	1.000	0-0	.000	2-2	1.000		1	1	1.0	1-0	1	0	0	0	6	6.0
Prairie View A&M	2-0	11/11	19	3-4	.750	1-2	.500	3-4	.750	3	4	7	4.0	3-0	1	1	0	0	10	8.0
Alabama A&M	3-0	11/14	11	1-3	.333	1-1	1.000		.000	1	3	4	4.0	1-0	0	1	0	1	3	6.3
Creighton	4-0	11/17	18	1-4	.250	1-2	.500	0-0	.000	2	1	3	3.8	3-0	0	0	2	1	3	5.5
NC Čentral	5-0	11/20	18	4-5	.800	1-1	1.000		1.000	3	4	7	4.4	1-0	0	0	2	0	11	6.6
vs. Drexel	6-0	11/26	12	0-1	.000	0-0	.000	0-0	.000	1	1	2	4.0	0-0	2	0	0	0	0	5. <u>5</u>
at San Diego	7-0	11/27	8	0-0	.000	0-0	.000	0-0	.000	0	0	0	3.4	3-0	0	0	0	0	0	4.7
at Wake Forest	8-0	12/1	19	2-5	.400	2-4	.500	2-2	1.000	0	2	2	3.3	1-0	1	2	1	0	8	5.1
at Minnesota*	9-0	12/6	10	0-1	.000	0-1	.000	0-0	.000	0	0	0	2.9	1-0	1	0	0	0	0	4.6
Indiana State	10-0	12/11	15	2-3	.667	0-1	.000	1-2	.500	1	3	4	3.0	3-0	0	2	1	1	5	4.6
Drake	11-0	12/19	10	1-3	.333	0-1	.000	0-0	.000	1	0	1	2.8	1-0	1	0	2	1	2	4.4
Wyoming	12-0	12/22	16	0-3	.000	0-2	.000	0-0	.000	0	2	2	2.8	1-0	0	1	0	0	0	4.0
at Michigan State*	13-0	12/30	9	0-2	.000	0-1	.000	0-0	.000	1	0	1	2.6	1-0	0	0	0	0	0	3.7
#8 Michigan*	14-0	1/4	14	2-2	1.000	1-1	1.000	2-2	1.000	0	2	2	2.6	4-0	0	1	0	1	7	3.9
#22 lowa*	15-0	1/9	21	1-4	.250	1-3	.333	0-0	.000	2	0	2	2.5	1-0	0	0	1	0	3	3.9
at #6 Indiana*	16-0	1/13	18	0-1	.000	0-1	.000	0-0	.000	0	3	3	2.6	3-0	0	0	1	1	0	3.6
at lowa*	17-0	1/16	8	0-2	.000	0-0	.000	0-0	.000	0	2	2	2.5	3-0	0	2	0	0	0	3.4
Wisconsin*	18-0	1/27	12	0-1	.000	0-0	.000	0-0	.000	0	0	0	2.4	1-0	1	0	0	0	0	3.2
Purdue*	19-0	1/30	10	0-0	.000	0-0	.000	0-0	.000	0	0	0	2.3	0-0	1	1	0	0	0	3.1
Rutgers*		2/1	Did N	lot Play																
Penn State*	20-0	2/3	2	0-0	.000	0-0	.000	0-0	.000	0	0	0	2.2	0-0	0	1	0	0	0	2.9
at #17 Maryland*	21-0	2/6	10	1-1	1.000	0-0	.000	0-0	.000	1	0	1	2.1	1-0	0	0	0	0	2	2.9
at #21 Ohio State*	22-0	2/10	7	0-0	.000	0-0	.000	0-0	.000	0	0	0	2.0	2-0	0	0	0	0	0	2.7
at Illinois*	23-0	2/12	4	1-1	1.000	0-0	.000	0-0	.000	0	1	1	2.0	1-0	1	1	0	0	2	2.7
#5 Indiana*	24-0	2/14	2	0-0	.000	0-0	.000	0-0	.000	0	0	0	1.9	0-0	0	0	0	0	0	2.6
at Penn State*	25-0	2/17	2	0-0	.000	0-0	.000	0-0	.000	0	0	0	1.9	0-0	0	0	0	0	0	2.6
Minnesota*	26-0	2/20	5	1-1	1.000	1-1	1.000	0-0	.000	0	0	0	1.8	2-0	0	0	0	0	3	2.6
at Wisconsin*		2/23		lot Play																
Northwestern*	27-0	2/27	2	0-0	.000	0-0	.000	0-0	.000	0	1	1	1.8	0-0	0	0	0	0	0	2.5
vs. Illinois#	28-0	3/3	5	0-0	.000	0-0	.000	0-0	.000	1	0	1	1.7	0-0	0	0	0	0	0	2.4
vs. #10 Michigan#				lot Play																
vs. #12 lowa#				lot Play																
<u>vs. Gonzaga\$</u>				lot Play																
Totals	28-0		302	22-49	.449	9-22	.409	12-14	.857	17	30	47	1.7	38-0	10	13	10	6	65	2.4

COLEY'S 2020-21 GAME-BY-GAME STATISTICS (NEBRASKA)

				Total		3-Pts.					Rebo	ound	s							
Opponent	G-GS	Date	Min	FG-FGA	Pct.	3FG-FGA	P'ct.	FT-FTA	Pct.	Off	Def	Tot	Ávg	.PF-FO	Α	TO	Blk	Stl	Pts /	Avg.
Wisconsin*	1-0	1/28	2	0-1	.000	0-1	.000	0-0	.000	0	0	0	0.0	0-0	0	0	0	0	0	0.0
at Penn State*	Did N	ot Play																		
at Rutgers*	2-0	2/7	1	0-0	.000	0-0	.000	0-2	.000	1	0	0	0.5	0-0	0	0	0	0	0	0.0
lowa*	3-0	2/11	4	0-1	.000	0-1	.000	0-0	.000	0	0	0	0.3	0-0	0	0	0	0	0	0.0
#9 Maryland*	4-0	2/14	10	1-3	.333	0-2	.000	0-0	.000	0	1	1	0.5	1-0	1	0	1	0	2	0.5
at #24 Northwestern*		2/17	3	0-0	.000	0-0	.000	0-0	.000	0	1	1	0.6	0-0	0	0	0	0	0	0.4
Penn State*	6-0	2/21	8	1-3	.333	1-3	.333	0-0	.000	0	2	2	0.8	1-0	0	0	1	0	3	0.8
at Minnesota*	7-0	2/24	7	2-2	1.000	2-2	1.000	0-0	.000	0	0	0	0.7	0-0	1	1	0	0	6	1.6
at lowa*	8-0	3/6	4	0-1	.000	0-0	.000	0-0	.000	0	0	0	0.6	1-0	0	0	0	0	0	1.4
vs. Minnesota#	9-0	3/10	15	2-5	.400	2-4	.500	0-0	.000	1	3	4	1.0	3-0	1	0	0	0	6	1.9
vs. #7 Maryland#	10-0	3/11	16	1-4	.250	1-3	.333	0-0	.000	1	0	1	1.0	2-0	2	1	0	1	3	2.0
vs. UT Martin\$	11-0	3/19	13	1-4	.250	1-4	.250	0-0	.000	0	0	0	0.9	0-0	0	0	0	0	3	2.1
<u>vs. Colorado\$</u>	12-0	3/20	11	0-3	.000	0-2	.000	0-0	.000	0	2	2	1.0	3-0	0	1	0	0	0	1.9
Totals	12-0		94	8-27	.296	7-22	.318	0-2	.000	3	9	12	1.0	11-0	5	3	2	1	23	1.9

KENDALL COLEY big ten conference statistics

Year	G-GS	Min	FG-FGA	Pct.	3P-3PA	Pct.	FT-FTA	Pct.	Off-Def R	RebAvg.	PF-D	Α	то	Blk	ST	Pts-Avg.
2020-21	8-0	38	4-11	.364	3-9	.333	0-2	.000	1-4	5-0.6	3-0	2	1	2	0	11-1.4
2021-22	15-0	135	6-16	.375	3-8	.375	2-2	1.000	4-9	13-0.9	20-0	4	6	2	2	17-1.1
2022-23	16-0	110	8-24	.333	4-13	.308	1-1	1.000	4-9	13-0.8	15-0	9	5	2	1	21-1.3
<u>2023-24</u>	18-0	180	13-31	.419	7-18	.389	2-4	.500	11-17	28-1.6	13-0	12	8	2	2	35-1.9
Career	57-0	463	31-82	.378	17-48	.354	5-9	.556	20-39	59-1.0	51-0	27	20	8	5	84-1.5



- Naismith Trophy Watch List (2023, 2024)
- Lisa Leslie Award Midseason Top 10 (2023)
- Lisa Leslie Award Watch List (2023, 2024)
- All-Big Ten (First Team, 2024)
- (Second Team, 2022, 2023)
- Big Ten All-Tournament Team (2024)
- Big Ten Leader Total Rebounds (2023, 2024)
- Big Ten Player of the Week (Dec. 19, 2022)
- Preseason All-Big Ten (First Team, 2023, 2024)
- Tied No. 1 at Nebraska, Career Double-Doubles (40)
 No. 2 at Nebraska, Season Double-Doubles (19)
- No. 3 at Nebraska, Season Double-Doubles (17)
- No. 6 at Nebraska, Career Rebounds (948)
- No. 16 at Nebraska, Career Points (1,355)
- Big Ten Freshman of the Year (2022)
- Big Ten All-Freshman Team (2022)
- USBWA Freshman of the Week (Jan. 11, 2022)
- Eight-Time Big Ten Freshman of the Week
 (Nov. 29, Dec. 20, 2021; Jan. 10, Jan. 17, Jan. 31, Feb. 7, Feb. 21, Feb. 28, 2022)
- Nebraska Offensive MVP (2022)
- Academic All-Big Ten (2023, 2024)
- Nebraska Scholar-Athlete Honor Roll (Fall 2021, 2022; Spring 2023)
- Tom Osborne Citizenship Team (2022, 2023)
- No. 76 Player in the Nation (World Exposure, 2021)
- Nebraska Gatorade Player of the Year (2021)
- Nebraska MaxPreps Player of the Year (2021)
- Nebraska Super-State (First Team, 2020, 2021)
- All-Nebraska (First Team, 2020, 2021)
- Nebraska Class A All-State Captain (2020, 2021)
- Nebraska Class A All-Tournament Team (2019, 2020, 2021)

JUNIOR (2023-24)

Alexis Markowski captured first-team All-Big Ten honors as one of the nation's top centers in 2023-24. The 6-3 junior from Lincoln added a spot on the Big Ten All-Tournament Team after a monster effort in leading the Huskers to three wins before pushing No. 3 lowa to overtime in the Big Ten Championship Game.

Markowski was a Lisa Leslie Award contender after leading all Big Ten post players with 15 double-doubles a year ago. She was the only Big Ten player to average a double-double (12.4

ALEXIS MARKOWSKI career statistics

Year	G-GS	Min	FG-FGA	Pct.	3P-3PA	Pct.	FT-FTA	Pct.	Off-Def	RebAvg.	PF-D	Α	то	Blk	ST	Pts-Avg.
2021-22	33-20	711	146-297	.492	21-42	.500	108-164	.659	97-168	265-8.0	84-0	18	48	21	26	421-12.8
2022-23	33-32	890	145-335	.433	26-79	.329	77-126	.611	108-214	322-9.8	92-2	35	71	31	29	393-11.9
<u>2023-24</u>	34-34	985	212-446	.475	21-67	.313	96-135	.711	108-253	361-10.6	84-2	45	63	11	26	541-15.9
Career	100-86	2,586 5	503-1,078	.467	68-188	.362	281-425	.661	313-635	948-9.5	260-4	98	182	63	81	1,355-13.6

6-3 Junior Center/Forward Lincoln, Nebraska (Lincoln Pius X)

ppg, 10.2 rpg) during regular-season conference action and has provided an even bigger presence this season.

She is averaging 15.9 points and 10.6 rebounds with 19 double-doubles, after getting 16 points and six rebounds in an NCAA Tournament first-round win over Texas A&M (March 22).

It followed 23 points, 13 rebounds and five assists in the Big Ten Championship Game against No. 3 Iowa (March 10). In four games at the 2024 TIAA Big Ten Tournament at the Target Center in Minneapolis, Markowski averaged 16.5 points, 11.3 rebounds and 3.8 assists to earn a spot on the Big Ten All-Tournament Team.

Markowski's 45 rebounds at the 2024 Big Ten Tournament were nine more than any other Husker in a single conference tournament in school history. Her 66 points tied for the fourthmost by a Husker in any conference tournament, and her 15 assists rank fifth by a Husker in a conference tournament - trailing only the three best point guards in NU history - Lindsey Moore (19, 2012), Jaz Shelley (34, 2024; 16, 2022), and Rachel Theriot (30, 2014, Tournament MVP).

In a Big Ten quarterfinal win over Michigan State (March 8), Markowski produced 22 points, 12 boards and four assists.

She shares Nebraska's career double-double record (40) with first-team All-Americans Kelsey Griffin (2006-10) and Jordan Hooper (2011-14). Markowski's next double-double this season will tie the school season record set by Griffin (2010).

MARKOWSKI'S CAREER BESTS

Category T	otal	Game
Points	27	lowa (1/16/22)
Rebounds	21	Purdue (2/17/24)
Assists	6	Purdue (3/7/24)
Steals	4	Mississippi State (11/26/22)
Blocks	3	Five Times, most recent
	3	Missouri State (3/15/23)
FGA	21	lowa (3/10/24)
FGM	11	Michigan State (3/8/24)
	11	Tarleton (11/22/22)
FTA	11	Northwestern (2/26/23)
	11	Penn State (2/3/22)
FTM	9	Northwestern (2/26/23)
3-PT FGA	7	lowa (1/16/22)
3-PT FGM	6	lowa (1/16/22)

Markowski, who owns eight 20-point games this season, had 20 points and a career-high 21 rebounds in a win at Purdue (Feb. 17). It tied for the fourth-best rebounding total in Husker history.

Markowski's 361 rebounds in 2023-24 mark the third-highest total in school history trailing only career rebound leader Janet Smith (1,280), who had 417 (1980-81) and 372 (2979-80) in back-to-back seasons.

Markowski is just 52 rebounds away from becoming the sixth player in school history with 1,000 career rebounds.

Markowski opened Big Ten play with 13 points and 17 rebounds in a win at Michigan

MARKOWSKI'S 2023-24 GAME-BY-GAME STATISTICS (NEBRASKA)

				Tota		3-Pts.					Rebo	ound	5						
Opponent	G-GS	Date	Min	FG-FGA		3FG-FGA	Pct.	FT-FTA	Pct.	Off	Def	Tot	Avg. PF-FC) A	то	Blk	St	Pts	Avg.
Northwestern St.	1-1	11/6	20	3-8	.375	0-3	.000	7-7	1.000	0	8	8	8.0 2-0	2	2	0	1	13	13.0
at Wyoming	2-2	11/10	29	7-11	.636	0-2	.000	3-5	.600	3	10	13	10.5 2-0	0	4	0	0	17	15.0
Alcorn State	3-3	11/14	20	6-11	.545	0-2	.000	8-10	.800	5	4	9	10.0 1-0	0	1	0	1	20	16.7
#22 Creighton	4-4	11/19	34	9-15	.600	0-1	.000	6-8	.750	2	3	5	8.8 1-0	1	1	1	0	24	18.5
vs. Lamar	5-5	11/23	30	5-7	.714	1-3	.333	5-6	.833	1	4	5	8.0 4-0	0	2	0	0	16	18.0
vs. TCU	6-6	11/25	31	5-16	.313	1-6	.167	3-3	1.000	6	8	14	9.0 4-0	1	1	0	1	14	17.3
Florida Atlantic	7-7	11/29	26	8-16	.500	1-3	.333	1-1	1.000	4	6	10	9.1 2-0	1	2	1	0	18	17.4
Georgia Tech	8-8	12/2	34	7-14	.500	0-2	.000	1-5	.200	2	8	10	9.3 0-0	1	1	0	2	15	17.1
UNCW	9-9	12/5	19	7-10	.700	1-2	.500	3-6	.500	7	5	12	9.6 1-0	0	0	1	0	18	17.2
at Michigan State*	10-10		28	6-11	.545	0-0	.000	1-2	.500	4	13	17	10.3 2-0	1	3	0	3	13	16.8
Southern		12/17	23	7-13	.538	2-3	.667	5-9	.556	2	2	4	9.7 0-0	0	0	0	0	21	17.2
at Kansas	12-12	12/20	28	7-19	.368	0-4	.000	5-7	.714	3	8	11	9.8 3-0	0	1	2	0	19	17.3
Maryland*	13-13	12/31	33	8-17	.471	0-1	.000	4-5	.800	3	7	10	9.8 1-0	1	1	0	0	20	17.5
at Wisconsin*	14-14	1/4	31	4-10	.400	2-5	.400	3-6	.500	1	10	11	9.9 4-0	0	3	0	1	13	17.2
#14 Indiana*	15-15	1/7	23	9-14	.643	3-3	1.000	0-0	.000	0	6	6	9.7 4-0	0	2	0	0	21	17.5
Illinois*	16-16	1/11	33	7-17	.412	0-2	.000	0-0	.000	4	11	15	10.0 1-0	1	3	0	1	14	17.3
at Minnesota*	17-17	1/14	32	6-18	.333	1-5	.200	4-4	1.000	5	9	14	10.2 2-0	1	1	0	1	17	17.2
Michigan*	18-18	1/17	29	5-14	.357	0-0	.000	0-1	.000	3	4	7	10.1 4-0	1	2	0	2	10	16.8
at Penn State*	19-19	1/21	31	5-13	.385	1-3	.333	5-6	.833	5	14	19	10.5 1-0	1	2	0	0	16	16.8
at #5 lowa*	20-20	1/27	32	5-11	.455	0-1	.000	5-6	.833	3	8	11	10.6 3-0	0	7	0	0	15	16.7
Purdue*	21-21		34	6-13	.462	1-3	.333	1-1	1.000	2	5	7	10.4 2-0	3	1	1	0	14	16.6
Rutgers*	22-22	2/3	33	4-14	.286	0-0	.000	5-8	.625	2	3	5	10.1 3-0	1	1	0	1	13	16.4
at Michigan*	23-23	2/6	32	8-11	.727	0-0	.000	2-4	.500	3	6	9	10.1 3-0	2	1	0	1	18	16.5
#2 lowa*	24-24		32	6-13	.462	2-2	1.000	1-1	1.000	2	9	11	10.1 4-0	4	2	1	3	15	16.4
at #2 Ohio State*	25-25	2/14	32	4-8	.500	1-1	1.000		.000	1	15	16	10.4 1-0	1	3	2	1	9	16.1
at Purdue*	26-26		32	9-18	.500	1-2	.500	1-2	.500	7	14	21	10.8 5-1	2	3	1	0	20	16.3
Northwestern*	27-27	2/20	21	6-10	.600	0-0	.000	0-2	.000	3	7	10	10.7 2-0	1	4	0	0	12	16.1
Minnesota*	28-28	2/24	22	4-8	.500	1-2	.500	1-2	.500	3	9	12	10.8 2-0	1	0	0	2	10	15.9
at Illinois*	29-29	3/3	34	6-16	.375	0-2	.000	2-2	1.000	2	6	8	10.7 2-0	1	0	1	1	14	15.8
vs. Purdue	30-30	3/7	28	5-11	.455	0-0	.000	2-2	1.000	3	4	7	10.6 2-0	6	1	0	1	12	15.7
vs. Michigan State	31-31	3/8	29	11-20	.550	0-1	.000	0-0	.000	6	6	12	10.6 4-0	4	1	0	0	22	15.9
vs. Maryland	32-32	3/9	25	3-10	.300	0-0	.000	3-4	.750	5	8	13	10.7 5-2	0	1	0	0	9	15.7
vs. Iowa	33-33	3/10	40	9-21	.429	2-2	1.000	3-4	.750	6	7	13	10.8 4-0	5	3	0	2	23	15.9
vs. Texas A&M	34-34	3/22	25	5-8	.625	0-1	.000	6-6	1.000		6	6	10.6 3-0	2	3	0	1	16	15.9
Totals	34-34		985	212-446	.475	21-67	.313	96-135	.711	108	253	361	10.6 84-2	45	63	11	26	541	15.9

MARKOWSKI'S 2023-24 SEASON BESTS MARKOWSKI'S 2022-23 GAME-BY-GAME STATISTICS (NEBRASKA)

Category To	otal	Game
Points	24	Creighton (11/19/23)
Rebounds	21	Purdue (2/17/24)
Assists	6	Purdue (3/7/24)
Steals	3	lowa (2/11/24)
	3	Michigan State (12/9/23)
Blocks	2	Ohio Štate (2/14/24)
	2	Kansas (12/20/23)
FGA	21	lowa (3/10/24)
FGM	11	Michigan State (3/8/24)
FTA	10	Alcorn State (11/14/23)
FTM	8	Alcorn State (11/14/23)
3-PT FGA	6	TCU (11/25/23)
3-PT FGM	3	Indiana (1/7/24)

State (Dec. 9, before getting 20 points and 10 boards in a win over Maryland (Dec. 31). In between she had a game-high 21 points in a win over Southern (Dec. 17) and game highs of 19 points and 11 boards at Kansas (Dec. 20).

Markowski had 15 points, 11 rebounds, four assists and three steals in a win over No. 2 Iowa (Feb. 11). She also had 15 points and 11 boards at No. 5 Iowa (Jan. 27), after going for 16 points and 19 boards at Penn State (Jan. 21). She had 17 points and 14 rebounds at Minnesota (Jan. 14). It followed 14 points and 15 rebounds in a win over Illinois (Jan. 11), and 13 points and 11 boards at Wisconsin (Jan. 4). She had 21 points, including a season-high three threes against No. 14 Indiana (Jan. 7).

She had 18 points and 12 rebounds in a win over UNCW (Dec. 5). It followed 15 points and 10 boards in a win over Georgia Tech (Dec. 2) and an 18-point, 10-board effort in a win over FAU (Nov. 29). She also had 14 points and 14 rebounds against TCU (Nov. 25). She notched her first double-double of the season with game highs of 17 points and 13 rebounds in a win at Wyoming (Nov. 10).

Markowski erupted for a season-high 24 points against No. 22 Creighton (Nov. 19), after putting up 20 points and nine boards in a win over Alcorn State (Nov. 14). She had 16 points on 5-of-6 shooting in a win over Lamar (Nov. 23). She had 18 points and nine rebounds in a Big Ten road win at Michigan (Feb. 6). She had 12 points and 10 boards in a win over Northwestern (Feb. 20). It followed 10 points and 12 rebounds in a win over Minnesota (Feb. 24).

She ranks second in the Big Ten in rebounding (10.8 rpg) and seventh in scoring (15.9 ppg).

SOPHOMORE (2022-23)

Markowski advanced to the 2023 Lisa Leslie Award Midseason list of the top 10 centers in the nation and claimed second-team All-Big Ten honors after averaging 11.9 points and 9.8 rebounds as a sophomore. She led the Big Ten with 322 rebounds and her 15 double-doubles led league posts.

She closed the regular season with 16 points and 14 rebounds in a win over Northwestern (Feb. 26), before getting 12 points, 13 rebounds and a career-high-tying four assists against

				lota		3-Pts.					Kebc									
Opponent	G-GS	Date	Min	FG-FGA	Pct.	3FG-FGA	Pct.	FT-FTA	Pct.	Off	Def	Tot	Áva	. PF-FC	A	то	Blk	Stl	Pts	Avg.
Omaha	1-1	11/7	24	6-8	.750	1-2	.500	0-0	.000	1	7	8	8.0	1-0	1	1	1	1	13	13.0
Houston Christian	2-2	11/11	22	2-9	.222	0-3	.000	4-5	.800	2	4	6	7.0	1-0	1	0	0	2	8	10.5
at #20 Creighton	3-3	11/15	28	4-8	.500	1-2	.500	3-7	.429	4	7	11	8.3	3-0	1	Ã.	1	ō	12	11.0
at Drake	4-4	11/19	28	8-18	.444	2-5	.400	3-3	1.000		2	5	7.5	3-0	Ó	ż	ò	3	21	13.5
Tarleton	5-5	11/22	29	11-15	.733	1-1	1.000	1-1	1.000		11	Ĭ8	9.6	2-0	ž	5	ž	3	24	15.6
vs. TAMUCC	6-6	11/25	22	4-7	.571	1-1	1.000	1-3	.333	4	6	10	9.7	4-0	1	Ă	ŏ	ŏ	10	14.7
vs. Mississippi State	7-7	11/26	36	2-8	.250	0-2	.000	2-6	.333	2	13	15	10.4		3	2	ň	4	6	13.4
at #9 Virginia Tech	8-8	12/1	26	3-10	.300	1-3	.333	0-0	.000	ō	1	1	9.3	4-0	ŏ	2	2	ō	7	12.6
at #20 Maryland*	9-9	12/4	24	5-9	.556	0-0	.000	4-6	.667	3	3	6	8.9	4-0	1	5	ō	ŏ	, 14	12.8
Wisconsin*	10-10		27	3-10	.300	0-0	.000	0-0	.000	3	9	12	9.2	2-0	ó	1	ŏ	2	6	12.0
Samford		12/10	31	7-12	.583	1-3	.333	1-2	.500	4	11	15	9.7	3-0	ŏ	2	3	0	16	12.5
		12/18	30	9-12 9-14	.643	4-5	.800	0-0	.000	3	+	10	7./ 9.8	2-0	1	5	3	ŏ	22	13.3
Wyoming		12/10	42	6-15	.043	4-5 2-5	.400	4-6		2	8	10	9.0 9.8	2-0 5-1	2	2	2	2	18	13.6
#20 Kansas									.667		0	8			2	2	4			
#14 Michigan*		12/28	24	2-5	.400	0-0	.000	1-4	.250	4	4		9.6	3-0	0	2		Ő	5	13.0
at #4 Indiana*	15-15		30	3-7	.429	1-1	1.000	3-3	1.000		6	6	9.4	3-0	0	2	0	0	10	12.8
at Rutgers*	16-16		23	1-8	.167	0-1	.000	3-4	.750	2	1	3	9.0	1-0	0	1	3		5	12.3
Penn State*	17-17		26	4-8	.500	0-2	.000	3-4	.750	6	9	15	9.4	2-0	ļ	2	0	ļ	11	12.2
#3 Ohio State*	18-18		33	7-15	.467	0-3	.000	1-3	.333	4	4	8	9.3	2-0	0	0	1	0	15	12.4
at Purdue*	19-19		25	8-14	.571	1-3	.333	2-3	.667	5	5	10	9.3	3-0	2	1	1	Q	19	12.7
#11 Maryland*	20-20		16	0-3	.000	0-2	.000	2-4	.500	3	/	10	9.4	4-0	0	4	1	0	2	12.2
at #10 lowa*	21-21	1/28	28	4-10	.400	1-5	.200	3-4	.750	3	8	11	9.4	4-0	0	4	0	2	12	12.2
Michigan State*	22-22		27	3-7	.429	0-0	.000	5-8	.625	5	8	13	9.6	2-0	1	7	0	1	11	12.1
at Northwestern*	23-23		23	4-7	.571	1-1	1.000	2-5	.400	1	9	10	9.6	5-2	1	1	1	0	11	12.1
Illinois*	24-24		30	6-12	.500	1-2	.500	1-6	.167	4	7	11	9.7	2-0	1	0	0	1	14	12.2
at #12 Michigan*	25-25	2/12	38	5-14	.357	3-4	.750	5-7	.714	4	14	18		4-0	0	5	0	0	18	12.4
at Minnesota*	26-26	2/15	30	3-14	.214	1-5	.200	2-2	1.000	4	10	14	10.2	2-0	2	2	0	0	9	12.3
#7 lowa*	27-27	2/18	28	5-10	.500	1-3	.333	4-6	.667	6	3	9	10.1	1-0	0	2	0	1	15	12.4
at #25 Illinois*	28-28	2/22	23	5-8	.625	0-0	.000	1-2	.500	3	4	7	10.0	4-0	4	0	1	0	11	12.3
Northwestern*	29-28	2/26	24	3-6	.500	1-1	1.000	9-11	.818	6	8	14	10.1	4-0	1	1	0	2	16	12.4
vs. Michigan State#	30-29		33	4-14	.286	1-4	.250	3-4	.750	Š	8	13	10.2	0-0	4	1	ī	ō	12	12.4
vs. Missouri State\$	31-30		28	3-9	.333	0-3	.000	1-4	.250	2	5	7	10.1		Ó	3	Ś.	ž	7	12.3
vs. Northern Iowa\$	32-31		19	4-11	.364	0-2	.000	3-3	1.000	3	1	4	9.9	3-0	ž	ĭ	ĭ	ō	11	12.2
at Kansas\$	33-32		24	1-10	.100	0-4	.000	0-0	.000	ŏ	ġ.	4	9.8	3-0	2	i	ż	ĭ	2	11.9
Totals	33-32	0,20	900	145-335	.433	26-79	.329	77-126	.611	108	214	322	9.8	92-2	35	71	31	29	393	11.9
						/									50			- '	- / 0	

MARKOWSKI'S 2021-22 GAME-BY-GAME STATISTICS (NEBRASKA)

			Tota		3-Pts					Rebo	ound	s							
Opponent	G-GS Date	Min	FG-FGA	Pct.	3FG-FGA		FT-FTA			Def	Tot	Ávq	.PF-FC	A	TO	Blk	Stl	Pts /	Avg.
Maine	1-0 11/9	15	2-9	.222	0-0	.000	4-4	1.000		4	7	7.0	2-0	0	0	0		8	8.0
Prairie View A&M	2-0 11/11	16	4-8	.500	0-0	.000	6-7	.857	3	3	6	6.5	0-0	0	1	0		14	11.0
Alabama A&M	3-0 11/14	15	2-4	.500	0-0	.000	3-3	1.000	1	5	6	6.3	2-0	0	2	1	0	7	9.7
Creighton	4-0 11/17	12	4-7	.571	0-1	.000	3-5	.600	1	3	4	5.8	4-0	0	3	1		11	10.0
NC Čentral	5-0 11/20	15	2-9	.222	0-0	.000	4-6	.667	3	2	5	5.6	2-0	0	1	0		8	9.6
vs. Drexel	6-0 11/26	15	2-2	1.000	0-0	.000	1-2	.500	1	8	9	6.2	0-0	0	3	1		5	8.8
at San Diego	7-0 11/27	14	3-5	.600	0-0	.000	1-6	.167	5	2	7	6.3	4-0	1	2	1	0	7	8.6
at Wake Forest	8-0 12/1	10	1-3	.333	0-0	.000	1-2	.500	1	4	5	6.1	2-0	0	1	0		3	7.9
at Minnesota*	9-0 12/6	11	1-4	.250	0-0	.000	2-4	.500	1	1	2	5.7	2-0	0	1	0		4	7.4
Indiana State	10-0 12/11	17	5-6	.833	2-2	1.000		.500	6	4	10	6.1	2-0	0	4	1		17	8.4
Drake	11-0 12/19	16	6-8	.750	0-0	.000	3-3	1.000	5	5	10	6.5	3-0	0	1	0		15	9.0
Wyoming	12-0 12/22	12	1-8	.125	0-1	.000	1-2	.500	2	4	6	6.4	3-0	0	1	0		3	8.5
at Michigan State*	13-0 12/30	14	3-8	.375	0-0	.000	5-6	.833	3	3	6	6.4	2-0	1	Q	0		11	8.7
#8 Michigan*	14-1 1/4	27	7-10	.700	1-1	1.000		.625	3	4	7	6.4	2-0	0	1	1		20	9.5
#22 lowa*	15-2 1/9	18	6-9_	.667	0-0	.000	2-3	.667	5	3	8	6.5	4-0	0	1	0		14	9.8
at #6 Indiana*	16-3 1/13	26	8-15	.533	1-2	.500	0-3	.000	4	3	/	6.6	4-0	0	0	0		17	10.3
at lowa*	17-4 1/16	26	10-12	.833	6-7	.857	1-2	.500	2	2	4	6.4	4-0	1	1	0		27	11.2
Wisconsin*	18-5 1/27	18	6-12	.500	1-2	.500	2-4	.500	3	5	8	6.5	2-0	ļ	0	0			11.4
Purdue*	19-6 1/30	28	8-14	.571	3-3	1.000		.667	1	6	/	6.5	2-0	2	1	1		23	12.1
Rutgers*	20-7 2/1	29	5-12	.417	0-4	.000	6-6	1.000		10	15	7.0	0-0	0	1	0		16	12.3
Penn State*	21-8 2/3 22-9 2/6	28	6-14	.429	0-0	.000	6-11	.545	2	2	4	6.8	3-0		0	0			12.5
at #17 Maryland*		24	3-6	.500	0-1	.000	2-2	1.000		8	12	7.0	4-0	1	3	2		8	12.3
at #21 Ohió State* at Illinois*	23-10 2/10 24-11 2/12	24 23	9-17 2-2	.529 1.000	0-1 0-0	.000. .000	5-5 5-6	1.000	8 2	7 5	15	7.4 7.4	4-0 4-0	1	3	0 0		23 9	12.8 12.6
#5 Indiana*	24-11 2/12 25-12 2/14	23 31	2-2 3-7	.429	0-0	.000	5-6 4-9	.033	2	5 13	15	7.7	2-0	1	2	2	1	9 10	12.0
at Penn State*	26-12 2/14	31	3-7 10-15	.429	0-0	.000.	4-9 3-5	.444	3	4	15	7.7	2-0	0	3	0		23	12.5
Minnesota*	27-14 2/20	28	5-10	.007	1-3	.000	3-5 4-6	.600	3	8	9	7.7	3-0	ő	1	1		23 15	13.0
at Wisconsin*	28-15 2/23	20 31	3-10 4-12	.333	0-0	.000	4-0 3-3	1.000	3	6	9	7.8	3-0 1-0	2	2	1	0	13	12.9
Northwestern*	29-16 2/27	30	6-10	.600	2-3	.667	2-4	.500	1	11	12	7.9	4-0	1	2	2		16	13.0
vs. Illinois#	30-17 3/3	26	7-17	.412	2-3 3-6	.500	2-4 5-7	.714	5	4	9	7.9	1-0	1	4	2		22	13.3
vs. #10 Michigan#	31-18 3/4	30	0-3	.000	0-0	.000	4-4	1.000		8	9	8.0	4-0	2	1	0		4	13.0
vs. #10 Michigan# vs. #12 lowa#	32-19 3/5	26	2-9	.000	0-0	.000.	4-4 3-4	.750	2	7	9	8.0	4-0 3-0	2	4	1	3	7	12.8
vs. Gonzaga\$	33-20 3/18	20	3-10	.300	1-2	.500	3-4	.750	5	4	9	8.0	4-0	Ó	ó	2		, 10	12.8
Totals	33-20 3/10	711	146-297	.492	21-42	.500	108-164		97	168	/	8.0	84-0	18	48	21			12.8

Michigan State in the Big Ten Tournament (March 2).

She posted her fifth straight double-double with 18 points and 18 rebounds at No. 12 Michigan (Feb. 12). It followed 14 points and 11 rebounds against Illinois (Feb. 9), and 11 points and 10 boards in a win at Northwestern (Feb. 6). She had 11 points and 13 boards in a win over Michigan State (Feb. 2), and 12 points and 11 boards at No. 10 Iowa (Jan. 28). She had 19 points and 10 rebounds at Purdue (Jan. 18).

Markowski produced her largest doubledouble of the year with 24 points and 18 rebounds in a win over Tarleton (Nov. 22). She

also tied a career best with three blocks, while adding three steals.

She added a double-double with 11 points and 15 boards in a win over Penn State (Jan. 11).

Markowski notched a double-double with 18 points and 10 rebounds in Nebraska's 30T win over No. 20 Kansas (Dec. 21). She added three assists, two blocks and two steals against the Javhawks.

She added a double-double with 22 points, 10 rebounds and three blocks in a win over Wyoming (Dec. 18) to earn the first Big Ten Player-of-the-Week award of her career (Dec. 19). Her double-double against Wyoming

ALEXIS MARKOWSKI big ten conference statistics

Year	G-GS	Min	FG-FGA	Pct.	3P-3PA	Pct.	FT-FTA	Pct.	Off-Def	RebAvg.	PF-D	Α	то	Blk	ST	Pts-Avg.
2021-22	18-16	444	102-189	.540	15-28	.536	61-93	.656	53-101	154-8.6	48-0	13	23	10	17	280-15.6
2022-23	18-17	478	71-167	.425	11-34	.324	51-82	.622	66-119	185-10.3	52-1	14	40	9	11	204-11.3
<u>2023-24</u>	18-18	542	108-236	.458	13-32	.406	35-52	.673	53-156	209-11.6	46-1	22	39	6	17	265-14.7
Career	54-53 1	1,464	281-590	.476	39-94	.415	147-227	.648	172-376	548-10.1	146-2	49	102	25	45	748-13.9

followed a 16-point, 15-rebound effort in a win over Samford (Dec. 10).

Markowski posted her first double-double with 12 points and 11 rebounds at No. 20 Creighton (Nov. 15). She added a doubledouble with 10 points and 10 boards in a win over Texas A&M-Corpus Christi in Puerto Rico (Nov. 25). It followed a 21-point effort at Drake (Nov. 19) when she also tied a career high with three steals. She opened with 13 points and eight rebounds in a win over Omaha (Nov. 7).

She had 15 points and eight boards against No. 3 Ohio State (Jan. 14). Markowski averaged 11.9 points and 9.8 rebounds. She also led NU with 31 blocks.

FRESHMAN (2021-22)

Markowski was the Big Ten Freshman of the Year and the only unanimous choice by the league coaches to the Big Ten All-Freshman Team. She was also a second-team All-Big Ten selection after winning eight Big Ten Freshmanof-the-Week awards.

The only Power Five freshman to average 12.0 points (12.8 ppg) and 6.0 rebounds (8.0 rpg) Markowski averaged 15.4 points, 9.1 rebounds, 1.3 steals and 0.8 blocks in 20 games as a starter. She was the USBWA National Freshman of the Week (Jan. 11) after averaging 17.0 points and 7.5 rebounds while making her first career starts against top-25 Michigan and lowa teams. Markowski posted six 20-point games including 22 in a Big Ten Tournament win over Illinois (March 3), and had six double-doubles.

She had 16 points and 12 rebounds in a win over Northwestern (Feb. 27). She had 10 points and a season-high 15 rebounds in a win over No. 5 Indiana (Feb. 14). She had 23 points and 15 boards at No. 21 Ohio State (Feb. 10). Markowski had her first career 20-point game and seven rebounds in a 79-58 win over No. 8 Michigan in her first career start (Jan. 4). She added 23 points and seven boards at Penn State (Feb. 17). She had 15 points and nine boards in a win over Minnesota (Feb. 20) and 14 points and eight boards vs. No. 22 Iowa (Jan. 9).

She erupted for a career-high 27 points on 10-of-12 shooting (6-of-7 3FG) at Iowa (Jan. 16). She had 16 first-quarter points, outscoring the Hawkeyes 16-14 to help NU to a 30-14 lead. She had 23 points, including 20 in the second half, in a win over Purdue (Jan. 30).

She led NU with 17 points, seven rebounds and and three steals at No. 6 Indiana (Jan. 13), before getting 16 points and 15 boards in a win over Rutgers (Feb. 1). She led NU with 18 points in a win over Penn State (Feb. 3). She scored double figures in 18 of NU's last 21 games, including 10 points and nine boards against Gonzaga in the NCAA Tournament (March 18).

Markowski notched her first double-double with 17 points and 10 boards in a run past Indiana State (Dec. 11). She added a doubledouble with 15 points and 10 rebounds in a win over Drake (Dec. 19). She had 15 points in a win over Wisconsin (Jan. 27) and 14 in a win over Prairie View A&M (Nov. 11). She added 11 points in 12 minutes in a win over Creighton (Nov. 17) and 11 points at Michigan State (Dec. 30).

HIGH SCHOOL

Markowski was the Nebraska Gatorade and MaxPreps State High School Player of the Year after averaging 23.3 points, 13 rebounds and two blocks while leading Lincoln Pius X to a second straight Class A state title in 2021. She averaged 23.7 points and 19.3 rebounds in three tournament wins for the 25-0 Thunderbolts. Markowski scored a Pius X school-record 42 in a win over Fremont (Jan. 2, 2021). The state's leading rebounder, she had 16 double-doubles and pulled down 20 or more boards four times. In a state semifinal win over Omaha Central, she had 30 points and 27 rebounds in a 47-38 win. She added 27 points and 19 boards in a title game win over Fremont. As a junior, she averaged 21.5 points and 12.1 rebounds. She tied the Class A tournament record with 80 points in leading Pius X to the 2020 title. She earned Class A All-Tournament honors for the second time and was the captain of the All-Nebraska and Super-State teams. She finished with school records of 1,484 and 867 rebounds over 76 games (19.5 ppg, 11.4 rpg). She missed her freshman season (2017-18) with a foot injury. She played for the Nebraska Lasers and was coached by her father Andy.

PERSONAL

The daughter of Andy and Jaime Markowski, Alexis was born July 13, 2003, in Toledo, Ohio. Alexis has two younger sisters, Adison and Ava, and a younger brother, Jake. Alexis' father, Andy, was a 6-8 forward for the Husker men's basketball team from 1994-95 to 1998-99. He was a two-time team captain (1998, 1999) and was a member of four Nebraska postseason teams, helping the Huskers to the 1998 NCAA Tournament and the 1996 NIT championship.

A business administration major, Alexis is a three-time Nebraska Scholar-Athlete Honor Roll selection and a two-time member of the Tom Osborne Citizenship Team.





- Nebraska Defensive MVP (2023)
- Big Ten Sportsmanship Award (2024)
- CSC Academic All-District VII (2024)
- Academic All-Big Ten (2024)
- Nebraska Scholar-Athlete Honor Roll (Fall 2022, 2023; Spring 2023)
- Tom Osborne Citizenship Team (2023)
- 100 Collegiate Starts (60, USD; 40, Nebraska)
- Two NCAĂ Tournament Appearances
- NCAA Sweet Sixteen (South Dakota, 2022)
- Summit League All-Newcomer Team (2021)
- Summit League Commissioner's List of Academic Excellence (2022) Summit League Academic Honor Roll
- (2021, 2022)
- No. 67 Player in the Nation (ESPN, 2020)
- No. 19 Guard in the Nation (ESPN, 2020)
- Nebraska Super-State, Lincoln Journal Star (Second Team, 2019, 2020) (Third Team, 2018)
- Nebraska Class A All-State, Lincoln Journal Star First Team (2018, 2019, 2020) Honorable Mention (2017)
- Class A All-Tournament Team (2018)

GRADUATE (2023-24)

Maddie Krull returned for her second season as a Husker and fourth year of college basketball in 2023-24. The 5-9 guard from Omaha joined Alexis Markowski and Allison Weidner as Nebraska natives on the NU roster.

Krull missed Nebraska's first three regularseason games after suffering a foot injury in practice Nov. 4. She returned to score five points and grab four rebounds in 21 minutes off the bench against No. 22 Creighton (Nov. 19).

She added her a strong performance in NU's first-ever home win over Maryland (Dec. 31) with five points, four rebounds, four assists, two steals and a block. Krull then contributed a seasonhigh seven points to go with four rebounds and two assists in a win over Illinois (Jan. 11).

Krull is averaging 2.1 points, 1.6 rebounds and 1.2 assists on the season.

ADDIE KRULL

Graduate Guard Omaha, Nebraska (Millard South/South Dakota)

She earned her bachelor's degree from KRULL'S CAREER BESTS Nebraska in August of 2023.

JUNIOR (NEBRASKA, 2022-23)

Krull started 24 of Nebraska's final 25 games and helped the Huskers advance to the Postseason WNIT Super 16. She averaged 6.1 points, 2.0 rebounds and 1.8 assists in her first season as a Husker, joining the starting lineup for the first time in Nebraska's first-ever win at No. 20 Maryland (Dec. 4) after Trinity Brady was lost for the season to an injury at No. 9 Virginia Tech (Dec. 1). Krull remained in the starting five throughout the season following a tripleovertime win over No. 20 Kansas (Dec. 21) that included a season-ending injury to starting guard Allison Weidner.

Krull provided a stabilizing presence throughout the season that allowed the Huskers to overcome injuries in the backcourt to Brady, Weidner and fifth-year starter Sam Haiby.

Krull averaged 7.5 points and 2.5 boards in Big Ten play.

Krull opened her Husker career with 18 points, including a career-high-tying four threepointers, in a win over Omaha (Nov. 7). She hit 7-of-9 shots overall and added two assists in her first college game as a non-starter. She produced her second-highest scoring total of the year with 15 points in a win at Purdue (Jan. 18), when she came off the bench (illness) for the only time in the final 25 games. Krull's three-pointer with 2:47 left helped seal Nebraska's come-from-behind road win.

Category T	otal	Game
Points	20	North Dakota St. (2/27/21)
Rebounds	11	Pittsburgh (11/27/21)
Assists	6	Denver (1/3/21)
Steals	3	Six Times, most recent
	3	Michigan (2/6/24)
Blocks	2	Three Times, most recent
	2	Creighton (12/16/21)
FGA	16	Oral Roberts (3/6/21)
FGM	8	North Dakota St. (2/27/21)
FTA	9	Kansas City (1/9/21)
FTM	5	Three Times, most recent
	5	Pittsburgh (11/27/21)
3-PT FGA	6	Omaha (11/7/22)
3-PT FGM	4	Omaha (11/7/22)
	4	Creighton (12/16/21)

She put up 14 points on 3-of-5 three-point shooting in Nebraska's run past Penn State (Jan. 11), before adding an impressive effort with 11 points on 5-of-9 shooting in Nebraska's 33-point win at No. 25 Illinois (Feb. 22). It marked NU's largest road victory margin in history over an AP Top 25 opponent. She had 13 points, a seasonhigh five rebounds and three assists at Minnesota (Feb. 15). Krull produced double figures for the first time in Big Ten play with 11 points, a seasonhigh five rebounds and a career-high-tying three steals at Rutgers (Jan. 7).

Krull finished the season with eight doublefigure scoring efforts, including 10 points in Nebraska's second-round WNIT win over Northern Iowa (March 19).

KRULL'S 2023-24 GAME-BY-GAME STATISTICS (NEBRASKA)

			Tota		3-Pts.			-		Rebo	ounds	s						_	
Opponent	G-GS Date		FG-FGA	Pct.	3FG-FGA	Pct.	FT-FTA	Pct.	Off	Def	Tot	Avg.	PF-FO	A	то	Blk	Stl	Pts /	<u>Avg.</u>
Northwestern St.	Did Not Pla																		
at Wyoming Alcorn State	Did Not Pla																		
	Did Not Pla 1-0 11/1		1Jury 1-2	.500	1-2	.500	2-2	1.000	1	3	л	10	4-0	0	0	0	1	5	5.0
#22 Creighton				.000	0-4	.000	2-2	.000	0	2	4 2		4-0 0-0	0 1	0 3	0		0	2.5
vs. Lamar vs. TCU	2-1 11/2 3-2 11/2		0-6 1-3	.000	0-4 0-2	.000	0-0	.000	1	2	2		0-0	2	3 1	0 0	0 1	2	2.5 2.3
/s. TCU Florida Atlantic	4-3 11/2		1-3	.333	0-2 1-4	.000	0-2	.000	0	2	2		0-0 2-0	2	0	0	1	2	2.3
	5-4 12/2		1-4	.250	1-4	.250	0-0	.000	0	2	2		2-0 3-0	2	1	1	1	3	2.6
Georgia Tech UNCW	6-5 12/2		1-2	.333	1-2	.333	0-0	.000	0	1	1		3-0 0-0	2	0	0	1	3	2.0
at Michigan State*	7-6 12/9		1-3	.500	1-3	.500	0-0	.000	0	1	1		0-0 4-0	0	1	0	0	3	2.7
Southern	8-7 12/1		0-1	.000	0-1	.000	1-2	.500	õ	4	4		4-0 1-0	2	3	õ	ŏ	1	2.5
at Kansas	9-8 12/2		2-6	.333	1-2	.500	0-0	.000	1	0	1		1-0	1	1	õ	Ő	5	2.8
Maryland*	10-9 12/3		2-5	.400	1-4	.250	0-0	.000	ò	4	4		2-0	4	3	1	2	5	3.0
at Wisconsin*	11-10 1/4	17	1-4	.250	1-4	.250	0-0	.000	ŏ	2	2		1-0	3	1	ò	ō	3	3.0
#14 Indiana*	12-11 1/7	12	1-2	.500	0-0	.000	0-0	.000	ŏ	1	1		0-0	ŏ	3	ŏ	1	2	2.9
Illinois*	13-12 1/11		2-7	.286	1-1	1.000	2-2	1.000		4	4		1-0	ž	ŏ	ŏ	ò	7	3.2
at Minnesota*	14-13 1/14		0-1	.000	0-1	.000	0-0	.000	ĭ	2	3		2-0	4	ĭ	ŏ	ĭ	0	3.0
Michigan*	15-14 1/17		1-4	.250	0-1	.000	0-0	.000	1	ō	1		1-0	1	Ó	Õ	1	2	2.9
at Penn State*	16-15 1/21		0-3	.000	0-1	.000	0-0	.000	1	Ō	1		2-0	1	1	Õ	1	ō	2.8
at #5 lowa*	17-16 1/27	7 14	0-3	.000	0-1	.000	0-0	.000	1	1	2	2.1	0-0	1	1	Ó	2	0	2.6
Purdue*	18-16 1/31	1 10	0-3	.000	0-0	.000	0-2	.000	0	1	1	2.0	0-0	0	0	Ó	0	Ó	2.4
Rutgers*	19-16 2/3	9	1-2	.500	1-2	.500	0-0	.000	0	1	1		1-0	0	0	0	0	3	2.5
at Michigan*	20-16 2/6	30	1-3	.333	1-2	.500	2-4	.500	0	3	3		2-0	0	0	0	3	5	2.6
#2 lowa [×]	21-16 2/11		0-2	.000	0-2	.000	0-0	.000	0	3	3		1-0	1	2	0	0	0	2.5
at #2 Ohio State*	22-16 2/14		1-2	.500	1-2	.500	0-0	.000	0	1	1		0-0	0	0	0	0	3	2.5
at Purdue*	23-16 2/17		1-2	.500	1-2	.500	0-0	.000	0	1	1		2-0	1	0	1	0	3	2.5
Northwestern*	24-16 2/20		0-3	.000	0-1	.000	0-0	.000	0	3	3		1-0	0	0	0	0	0	2.4
Minnesota*	25-16 2/24		2-5	.400	2-4	.500	0-0	.000	0	0	0		0-0	1	1	0	0	6	2.6
at Illinois*	26-16 3/3	11	0-1	.000	0-0	.000	0-0	.000	0	0	0		1-0	3	0	0	Õ	0	2.5
vs. Purdue	27-16 3/7	13	0-1	.000	0-0	.000	0-0	.000	0	2	2		0-0	0	1	0	0	0	2.4
vs. Michigan State	28-16 3/8	16	0-2	.000	0-1	.000	0-0	.000	0	0	0		2-0	2	0	0	0	0	2.3
vs. Maryland	29-16 3/9	· /	0-0	.000	0-0	.000	0-0	.000	0	0	0		0-0	2	0	0	0	0	2.2
vs. #3 lowa	30-16 3/10		0-1	.000	0-0	.000	0-0	.000	0		1		1-0	0	0	0	0	0	2.1
<u>vs. Texas A&M</u> Totals	<u>31-16 3/22</u> 31-16	<u>2 11</u> 515	<u>0-0</u> 21-83	<u>.000</u> .253	0-0	.000	<u>0-0</u> 7-14	.000	0 7	44	0 51		<u>0-0</u> 34-0	0 37	25	3		0 64	2.1
IUIdis	31-10	212	21-03	.233	13-47	.300	7-14	.500	/	44	JI	1.0	34-0	57	20	J	10	04	2.1

MADDIE KRULL career statistics (south dakota 2020-21 & 2021-22 / nebraska 2022-23, 2023-24)

Year	G-GS	Min	FG-FGA	Pct.	3P-3PA	Pct.	FT-FTA	Pct.	Off-Def F	RebAvg.	PF-D	Α	то	Blk	ST	Pts-Avg.
2020-21	25-25	775	87-235	.370	11-49	.224	45-63	.714	14-80	94-3.8	56-1	59	35	6	26	230-9.2
2021-22	35-35	1,102	85-237	.359	24-78	.308	43-58	.741	27-114	141-4.0	75-1	75	48	13	46	237-6.8
2022-23	33-24	920	70-175	.400	29-90	.322	33-41	.805	9-57	66-2.0	59-0	59	47	3	28	202-6.1
<u>2023-24</u>	31-16	515	21-83	.253	15-49	.306	7-14	.500	7-44	51-1.6	34-0	37	25	3	16	64-2.1
Career 1	24-100	3,312	263-732	.359	79-266	.297	128-176	.727	57-95	352-2.8	224-2	230	155	25	116	733-5.9

KRULL'S 2023-24 SEASON BESTS

Category To	tal	Game
Points	7	Illinois (1/11/24)
Rebounds	4	Four Times, most recent
	4	Illinois (1/11/24)
Assists	4	Minnesota (1/14/24)
	4	Maryland (12/31/23)
Steals	3	Michigan (2/6/24)
Blocks	1	Three Times, most recent
	1	Purdue (2/17/24)
FGA	7	Illinois (1/11/24)
FGM	2	Three Times, most recent
	2	Illinois (1/11/24)
FTA	4	Michigan (2/6/24)
FTM	2	Three Times, most recent
	2	Michigan (2/6/24)
3-PT FGA	4	Four Times, most recent
	4	Minnesota (2/24/24)
3-PT FGM	2	Minnesota (2/24/24)
		· ·

SOPHOMORE (SOUTH DAKOTA, 2021-22)

Krull started all 35 games for a South Dakota team that advanced to the NCAA Sweet Sixteen. For the season, Krull averaged 6.8 points, 4.0 rebounds, 2.1 assists and 1.3 steals in 31.5 minutes per game.

A tough, talented and versatile guard all over the court, Krull had 13 points, three rebounds and four assists while playing the full 40 minutes in USD's first-round NCAA Tournament victory over Ole Miss.

She added six points, seven rebounds, two assists and three steals to help the Coyotes to a 61-47 upset of No. 7 Baylor (March 20) to propel them to the Sweet Sixteen.

For the season, Krull scored in double figures 10 times, including her first career double-double with 12 points and a career-high 11 rebounds in an overtime win over Pittsburgh (Nov. 27) at the Paradise Jam in the Virgin Islands.

She put up a season-high 16 points to go along with four assists, two rebounds and a career-high two blocked shots in a 73-71 win at Creighton (Dec. 16). Krull also knocked down a career-best four three-pointers on just five attempts against the eventual NCAA Elite Eightqualifying Jays.

She closed her USD career with five points, seven rebounds and an assist in a low-scoring 52-49 loss to No. 12 Michigan in Wichita (March 26).

Off the court, Krull earned a spot on the Summit League Commissioner's List of Academic Excellence, which recognizes student-athletes for having a 3.5 GPA or better in at least their third academic semester. She also claimed her second spot on the Summit League Academic Honor Roll.

FRESHMAN (SOUTH DAKOTA, 2020-21)

A member of the Summit League All-Newcomer Team as a true freshman at South Dakota, Krull helped the Coyotes win the Summit League Tournament title and advance to the 2021 NCAA Tournament. KRULL'S 2022-23 GAME-BY-GAME STATISTICS (NEBRASKA)

				Tota		3-Pts.					-Reb	ound	s							
Opponent	G-GS	Date	Min	FG-FGA	Pct.	3FG-FGA	Pct.	FT-FTA	Pct.	Off	Def	Tot	Ávg	.PF-FC) A	TO	Blk	Stl	Pts	Avg.
Omaha	1-0	11/7	21	7-9	.778	4-6	.667	0-0	.000	0	0	0	0.0	2-0	2	1	0	1	18	18.0
Houston Christian	2-0	11/11	16	0-3	.000	0-1	.000	1-2	.500	0	0	0	0.0	3-0	3	1	0	1	1	9.5
at #20 Creighton	3-0	11/15	22	1-2	.500	0-0	.000	0-0	.000	0	2	2	0.7	1-0	2	1	1	1	2	7.0
at Drake	4-0	11/19	20	0-3	.000	0-1	.000	0-0	.000	0	1	1	0.8	1-0	1	1	0	0	0	5.3
Tarleton	5-0	11/22	25	2-5	.400	1-3	.333	0-0	.000	0	0	0	0.6	0-0	1	1	1	0	5	5.2
vs. TAMUCC	6-0	11/25	23	0-4	.000	0-4	.000	0-0	.000	0	3	3	1.0	2-0	5	1	0	0	0	4.3
vs. Mississippi State	7-0	11/26	26	1-2	.500	1-2	.500	0-2	.000	0	1	1	1.0	2-0	0	1	0	0	3	4.1
at #9 Virginia Tech	8-0	12/1	22	2-6	.333	1-2	.500	2-2	1.000		3	3	1.3	1-0	1	0	0	1	7	4.5
at #20 Maryland*	9-1	12/4	35	2-8	.250	0-3	.000	2-2	1.000		2	2	1.3	1-0	5	1	0	0	6	4.7
Wisconsin*	10-2	12/7	29	0-5	.000	0-3	.000	4-4	1.000	0	2	2	1.4	2-0	5	3	1	2	4	4.6
Samford	11-3	12/10	29	1-6	.167	1-4	.250	0-0	.000	0	0	0	1.3	1-0	5	2	0	1	3	4.5
Wyoming	12-4	12/18	26	1-2	.500	0-0	.000	0-0	.000	0	2	2	1.3	0-0	0	0	0	1	2	4.3
#20 Kansas	13-5	12/21	42	1-2	.500	1-2	.500	0-0	.000	0	3	3	1.5	2-0	1	4	0	2	3	4.2
#14 Michigan*	14-6	12/28	22	0-4	.000	0-3	.000	0-0	.000	1	1	2	1.5	2-0	2	1	0	0	0	3.9
at #4 Indiana*	15-7	1/1	28	1-2	.500	1-1	1.000	0-2	.000	0	1	1	1.5	2-0	1	1	0	1	3	3.8
at Rutgers*	16-8	1/7	33	3-6	.500	1-3	.333	4-4	1.000		3	5	1.7	3-0	1	2	0	3	11	4.3
Penn State*	17-9	1/11	26	5-10	.500	3-5	.600	1-1	1.000	0	2	2	1.7	4-0	1	3	0	2	14	4.8
#3 Ohio State*	18-10		23	1-6	.167	0-3	.000	0-0	.000	1	0	1	1.7	2-0	1	0	0	1	2	4.7
at Purdue*	19-10		28	6-11	.545	1-4	.250	2-2	1.000	1	2	3	1.7	0-0	1	1	0	2	15	5.2
#11 Maryland*	20-11		23	2-7	.286	1-5	.200	2-2	1.000	1	1	2	1.8	4-0	2	2	0	1	7	5.3
at #10 lowa*	21-12		31	5-9	.556	3-5	.600	0-0	.000	0	4	4	1.9	2-0	3	1	0	0	13	5.7
Michigan State*	22-13		35	1-3	.333	1-3	.333	2-2	1.000		2	2	1.9	3-0	5	3	0	2	5	5.6
at Northwestern*	23-14		28	1-3	.333	1-2	.500	2-2	1.000	0	2	2	1.9	1-0	0	3	0	0	5	5.6
Illinois*	24-15		22	2-4	.500	1-2	.500	2-3	.667	0	4	4	2.0	3-0	0	2	0	1	7	5.7
at #12 Michigan*	25-16		25	2-2	1.000	1-1	1.000		.000	0	2	2	2.0	3-0	0	1	0	0	5	5.6
at Minnesota*	26-17		37	4-5	.800	1-2	.500	4-4	1.000	1	4	5	2.1	4-0	3	0	0	0	13	5.9
#7 lowa*	27-18		32	2-5	.400	1-3	.333	0-0	.000	0	2	2	2.1	0-0	2	1	0	0	5	5.9
at #25 Illinois*	28-19		31	5-9	.556	1-4	.250	0-0	.000	1	1	2	2.1	3-0	1	1	0	1	11	6.1
Northwestern*	29-20		29	4-6	.667	1-1	1.000	0-0	.000	1	1	2	2.1	0-0	1	4	0	1	9	6.2
vs. Michigan State#	30-21		38	1-6	.167	1-5	.200	0-0	.000	0	0	0	2.0	1-0	0	1	0	1	3	6.1
vs. Missouri State\$	31-22		26	2-5	.400	0-1	.000	2-3	.667	0	1	1	2.0	2-0	1	0	0	0	6	6.1
vs. Northern Iowa\$			31	3-9	.333	1-4	.250	3-4	.750	0	3	3	2.0	0-0	1	1	0	0	10	6.2
<u>at Kansas\$</u>	33-24	3/23	35	2-6	.333	0-2	.000	0-0	.000	0	2	2	2.0	2-0	2	2	0	2	4	6.1
Totals	33-24		920	70-175	.400	29-90	.322	33-41	.805	9	57	66	2.0	59-0	59	47	3	28	202	6.1



MADDIE KRULL conference statistics (summit league, 2020-22 / big ten, 2022-24)

Year	G-GS	Min	FG-FGA	Pct.	3P-3PA	Pct.	FT-FTA	Pct.	Off-Def F	RebAvg.	PF-D	А	то	Blk	ST	Pts-Avg.
2020-21	14-14	409	56-134	.418	6-28	.214	25-34	.735	9-40	49-3.5	29-1	33	21	4	16	143-10.2
2021-22	18-18	551	47-120	.392	10-39	.256	21-25	.840	10-49	59-3.3	38-1	40	20	8	24	125-6.9
2022-23	18-17	517	46-105	.438	18-53	.340	25-28	.893	9-36	45-2.5	39-0	34	30	1	17	135-7.5
<u>2023-24</u>	18-9	297	14-54	.259	10-30	.333	4-8	.500	4-28	32-1.8	21-0	22	14	2	11	42-2.3
Career	68-58	1,774	163-413	.395	44-150	.293	75-95	.789	32-153	185-2.7	127-2	129	85	15	68	445-6.5

One of five Coyotes to play in all 25 games, she became the first freshman starter at USD since 2016. Along the way, she ranked fourth on the team by averaging 9.2 points per game, while adding 3.8 rebounds and 2.4 assists per game.

She scored in double figures 13 times, including her first career 20-point game with 20 points in a win over North Dakota State (Feb. 27). She also put up 15 points on three other occasions during Summit League action.

Krull made an instant impact by scoring 12 points on 6-of-9 shooting in her first collegiate game in a loss to No. 1 South Carolina (Nov. 28). She had 14 points and a season-best eight rebounds in a win over Oral Roberts (Feb. 21). She also went viral with an ankle-breaker highlight that was twice featured in NCAA's Top 5 plays. She ranked second among the Coyotes with 59 assists, including a season-high six against Denver (Jan. 3).

Off the court, Krull earned a spot on the Summit League Academic Honor Roll.

HIGH SCHOOL

A top-100 recruit in the ESPN rankings, Krull was ranked No. 67 overall in the high school senior class of 2020.

A four-time all-state honoree, Krull was All-Metro Conference and was on the All-Metro Conference Tournament team

Krull finished her career at Millard South ranked No. 2 in school history with 1,312 points. She also set the Millard South record with 430 career assists and 304 steals.

She averaged 15 points, 4.5 rebounds, 5.5 assists and 5.0 steals per game as a senior for the Patriots in 2019-20. She averaged a high school career-best 15.5 points per contest as a junior.

As a sophomore in 2018, Krull scored 30 points in a Class A state semifinal win over Lincoln East.

Krull also powered the All-Nebraska Attack to a fifth-place finish at the 2019 Under Armor National Tournament.

A standout in the classroom as well, Krull was an Academic All-State selection and a National Honor Society member. She was also a two-time recipient of Millard South's all-around student award.

Krull also accumulated enough college credit to earn an associate degree along with her high school diploma.

PERSONAL

The daughter of Keven and Brenda Krull, Maddie earned her bachelor's degree as a child, youth and family studies major at Nebraska in August of 2023. She is pursuing a master's degree in the same field. She has earned three spots on the Nebraska Scholar-Athlete Honor Roll. She was also a member of the 2023 Tom Osborne Citizenship Team.

Krull earned spots on the Summit League Honor Roll in 2021 and 2022, and was a member of the Summit League Commissioner's List of Academic Excellence in 2022.

She was also recruited by Colorado State, Drake and Wichita State out of Millard South High School.

KRULL'S 2021-22 GAME-BY-GAME STATISTIC	S (SOUTH DAKOTA)

				Total-		3-Pts	-		-	Re	bour	nds								
Opponent	G-GS	Date	Min	FG-FGA	Pct.	3FG-FGA	Pct.	FT-FTA	Pct.		De	f Tot	Avg	. PF-FC	Α	TO	Blk	Stl	Pts	Avg.
Oklahoma	1-1	11/9	37	1-13	.077	0-1	.000	2-2	1.000	3	6	9	9.0	2-0	3	2	0	1	4	4.0
vs. South Carolina	2-2	11/13	24	0-4	.000	0-0	.000	0-2	.000	0	1	1	5.0	2-0	0	1	0	3	0	2.0
at Drake	3-3	11/15	33	2-5	.400	1-3	.333	0-0	.000	0	3	3	4.3	2-0	2	3	0	1	5	3.0
at Briar Cliff	4-4	11/18	23	4-5	.800	3-3	1.000		1.000	0	3	3	4.0	0-0	4	3	2	1	13	5.5
vs. Northwestern	5-5	11/25	38	1-6	.167	0-2	.000	0-0	.000	0	5	5	4.2	3-0	3	2	0	1	2	4.8
vs. Texas A&M	6-6	11/26	33	2-8	.250	1-1	1.000		.000	3	4	7	4.7	1-0	0	1	0	0	5	4.8
vs. Pittsburgh	7-7	11/27	33	3-8	.375	1-4	.250	5-8	.625	4	7	11	5.6	2-0	0	1	0	2	12	5.9
Wichita State	8-8	12/4	37	2-8	.250	0-2	.000	0-0	.000	1	4	5	5.5	2-0	4	3	0	2	4	5.6
Bradley	9-9	12/6	30	2-9	.222	1-5	.200	1-1	1.000		4	4	5.3	1-0	3	0	1	2	6	5.7
Valparaiso		12/10	36	3-7	.429	0-1	.000	2-2	1.000	0	3	3	5.1	3-0	0	1	0	2	8	5.9
at Creighton		12/16	37	6-9	.667	4-5	.800	0-0	.000	0	2	2	4.8	3-0	4	1	2	1	16	6.8
at Oral Robers		12/20	25	4-7	.571	0-1	.000	2-2	1.000		3	4	4.8	4-0	4	0	1	1	10	7.1
at Kansas City		12/22	38	2-9	.222	0-2	.000	1-1	1.000	1	1	2	4.5	2-0	1	2	0	2	5	6.9
North Dakota		12/30	31	3-4	.750	1-2	.500	0-0	.000	1	5	6	4.6	2-0	2	0	0	2	7	6.9
North Dakota St.	15-15		30	1-4	.250	0-3	.000	0-0	.000	0	3	3	4.5	0-0	0	0	1	1	2	6.6
South Dakota St.	16-16		27	0-2	.000	0-2	.000	0-0	.000	0	1	1	4.3	3-0	4	4	1	0	0	6.2
at Denver	17-17		25	5-8	.625	2-4	.500	2-2	1.000		2	3	4.2	1-0	2	1	0	2	14	6.6
at Omaha	18-18		35	2-7	.286	1-3	.333	2-2	1.000	1	0	1	4.1	3-0	0	1	0	3	7	6.7
Western Illinois	19-19		33	4-9	.444	1-3	.333	4-6	.667	1	3	4	4.1	2-0	2	1	1	3	13	7.0
St. Thomas	20-20		34	5-9	.556	1-2	.500	4-4	1.000	0	1	1	3.9	2-0	2	2	1	1	15	7.4
at North Dakota St.	21-21		37	4-10	.400	2-4	.500	2-3	.667	1	3	4	3.9	1-0	4	1	1	2	12	7.6
at North Dakota	22-22		38	3-7	.429	1-1	1.000		.750	0	4	4	3.9	2-0	5	3	1	1	10	7.7
at South Dakota St.			33	2-7	.286	1-1	1.000		.000	0	3	3	3.9	2-0	2	1	0	1	5	7.6
Omaha	24-24		36	4-9	.444	0-3	.000	0-0	.000	1	4	5	3.9	1-0	0	3	1	2	8	7.6
Denver	25-25		32	4-11	.364	0-1	.000	1-1	1.000		6	6	4.0	1-0	5	0	0	2	9	7.7
at St. Thomas	26-26		21	0-2	.000	0-1	.000	0-0	.000	0	2	2	3.9	5-1	3	0	0	0	0	7.4
Kansas City	27-27		30	3-7	.429	0-1	.000	0-0	.000	1	4	5	4.0	0-0	2	0	0	1	6	7.3
Oral Roberts	28-28		29	1-5	.200	0-2	.000	0-0	.000	1	4	5	4.0	4-0	0	1	0	0	2	7.1
at Western Illinois	29-29		18	0-3	.000	0-3	.000	0-0	.000	0	0	0	3.9	3-0	2	0	0	0	0	6.9
vs. Western Illinois	30-30		27	3-7	.429	0-2	.000	0-0	.000	3	1	4	3.9	2-0	2	2	0	1	6	6.9
vs. Kansas City	31-31		28	2-5	.400	1-2	.500	0-0	.000	0	2	2	3.8	4-0	2	1	0	0	5	6.8
vs. South Dakota St.			36	0-3	.000	0-0	.000	2-4	.500	2	4	6	3.9	4-0	1	2	0	0	2	6.7
vs. Ole Miss\$	33-33		40	5-12	.417	1-3	.333	2-3	.667	0	3	3	3.8	1-0	4	0	0	1	13	6.8
at Baylor\$	34-34		26	1-4	.250	0-1	.000	4-5	.800	0	7	7	3.9	3-0	2	2	0	3	6	6.8
vs. Michigan\$	35-35	3/26	32	1-4	.250	1-4	.250	2-4	.500	1	6	7	4.0	2-0	1	3	0	0	5	6.8
Totals	35-35		1,102	85-237	.359	24-78	.308	43-58	.741	27	114	141	4.0	75-1	75	48	13	46	237	6.8

KRULL'S 2020-21 GAME-BY-GAME STATISTICS (SOUTH DAKOTA)

				Total-		3-Pts					boun									
Opponent	G-GS	Date	Min	FG-FGA	Pct.	3FG-FGA	Pct.	FT-FTA	Pct.	Off	Def	Tot	Avg	.PF-FO	Α	TO	Blk	Stl	Pts	Avg.
vs. South Carolina	1-1	11/28	31	6-9	.667	0-2	.000	0-1	.000	0	1	1	1.0	4-0	2	2	0	1	12	12.0
vs. Gonzaga	2-2	11/30	33	2-6	.333	0-1	.000	1-2	.500	0	2	2	1.5	3-0	0	2	1	1	5	8.5
Lipscomb	3-3	12/6	23	4-7	.571	2-3	.667	1-3	.333	0	6	6	3.0	0-0	1	0	0	0	11	9.3
at Wichita State	4-4	12/10	34	0-5	.000	0-1	.000	2-2		0	3	3	3.0	3-0	2	0	0	1	2	7.5
at Bradley	5-5	12/17	39	0-9	.000	0-2	.000	1-2	.500	0	3	3	3.0	3-0	5	2	0	0	1	6.2
at Oklahoma	6-6	12/20	38	2-6	.333	0-1	.000	2-5	.400	2	3	5	3.3	3-0	4	2	0	2	6	6.2
Midland	7-7	12/30	27	3-9	.333	0-1	.000	4-4	1.000	1	6	7	3.9	1-0	1	1	1	1	10	6.7
Denver	8-8	1/2	23	1-5	.200	0-2	.000	0-0	.000	0	1	1	3.5	1-0	3	3	2	1	2	6.1
Denver	9-9	1/3	25	1-7	.143	0-2	.000	0-0	.000	0	1	1	3.2	2-0	6	0	0	1	2	5.7
at Kansas City	10-10		24	3-7	.429	0-0	.000	0-0	.000	0	1	1	3.0	0-0	2	0	0	1	6	5.7
at Kansas City	11-11		32	5-8	.625	0-1	.000	5-9	.556	0	1	1	2.8	3-0	0	0	0	0	15	6.5
at Western Illinois	12-12		29	7-11	.636	0-0	.000	1-1	1.000		4	5	3.0	2-0	4	2	0	1	15	7.3
at Western Illinois	13-13		39	2-9	.222	0-1	.000	1-2	.500	0	3	3	3.0	1-0	2	4	0	1	5	7.1
at South Dakota St.	14-14		33	4-9	.444	0-2	.000	0-0	.000	1	6	7	3.3	0-0	0	1	0	2	8	7.1
at South Dakota St.	15-15		34	4-7	.571	1-3	.333	0-0	.000	1	3	4	3.3	4-0	5	2	1	0	9	7.3
at North Dakota	16-16		28	5-12	.417	1-3	.333	4-4			4	4	3.4	2-0	0	2	0	2	15	7.8
at North Dakota	17-17		38	3-11	.273	0-3	.000	5-6	.833	2	1	3	3.4	2-0	3	5	1	1	11	7.9
Oral Roberts	18-18		31	4-11	.364	0-2	.000	2-2	1.000		3	4	3.4	2-0	3	1	0	2	10	8.1
Oral Roberts	19-19		30	5-13	.385	0-2	.000	4-4	1.000		7	8	3.6	3-0	2	1	0	2	14	8.4
North Dakota St.	20-20		26	8-15	.533	1-3	.333	3-5	.600	0	3	3	3.6	2-0	1	0	0	2	20	9.0
North Dakota St.	21-21		18	4-9	.444	3-4	.750	0-1	.000	2	2	4	3.6	5-1	2	0	0	0	11	9.0
vs. Oral Roberts	22-22		33	4-16	.250	0-3	.000	4-4	1.000		4	5	3.7	4-0	2	1	0	0	12	9.2
vs. North Dakota St.			35	4-10	.400	1-2	.500	4-4			5	5	3.7	1-0	2	2	0	1	13	9.3
vs. Omaha	24-24		36	3-10	.300	1-1	1.000		.500	0	4	4	3.8	3-0	3	0	0	1	8	9.3
vs. Oregon\$	25-25	3/22	36	3-14	.214	1-4	.250	0-0	.000	1	3	4	3.8	2-0	4	2	<u> </u>	2	/	9.2
Totals			775	87-235	.370	11-49	.224	45-63	.714	14	80	94	3.8	56-1	59	35	6	26	230	9.2



2023-24 Nebraska Women's Basketball Combined Team Statistics All games

Game Records					Score by Periods						
Record	Overall	Home	Away	Neutral	Team	1st	2nd	3rd	4th	ОТ	тот
ALL GAMES	23-11	13-3	5-6	5-2	Nebraska	582	584	647	657	12	2482
CONFERENCE	11-7	7-2	4-5	0-0							-
NON-CONFERENCE	12-4	6-1	1-1	5-2	Opponents	503	530	582	553	17	2185

Team Box Score

N -	Diawan				Tota	l	3-Poir	nt	F-Thr	w		Reb	ounds									
NO.	Player	GP-GS	MIN	AVG	FG-FGA	FG%	3FG-3FGA	3FG%	FT-FTA	FT%	OFF	DEF	тот	AVG	PF	DQ	Α	то	BLK	STL	PTS	AVG
40	MARKOWSKI, Alexis	34-34	984:38	29.0	212-446	.475	21-67	.313	96-135	.711	108	253	361	10.6	84	3	45	63	11	26	541	15.9
1	SHELLEY, Jaz	34-33	1123:43	33.1	139-359	.387	82-241	.340	98-112	.875	33	112	145	4.3	69	1	192	96	9	56	458	13.5
22	POTTS, Natalie	34-34	840:09	24.7	137-274	.500	17-66	.258	63-76	.829	81	111	192	5.6	98	2	27	53	26	32	354	10.4
2	NISSLEY, Logan	34-9	595:37	17.5	80-197	.406	59-147	.401	18-22	.818	25	45	70	2.1	41	0	39	33	1	16	237	7.0
0	WHITE, Darian	33-23	693:14	21.0	73-196	.372	8-35	.229	64-104	.615	35	80	115	3.5	44	0	83	50	2	19	218	6.6
14	HAKE, Callin	34-5	636:36	18.7	66-182	.363	39-101	.386	36-49	.735	18	78	96	2.8	47	0	65	46	1	21	207	6.1
12	PETRIE, Jessica	34-0	360:05	10.6	53-110	.482	9-38	.237	18-30	.600	13	57	70	2.1	36	1	13	28	3	3	133	3.9
21	STEWART, Annika	24-0	162:33	6.8	32-70	.457	13-36	.361	9-10	.900	11	25	36	1.5	34	0	4	18	3	5	86	3.6
15	MORIARTY, Kendall	34-16	505:40	14.9	38-97	.392	9-39	.231	24-34	.706	12	32	44	1.3	39	0	38	33	1	17	109	3.2
32	COLEY, Kendall	34-0	407:31	12.0	27-60	.450	16-38	.421	5-10	.500	20	37	57	1.7	42	1	27	22	10	7	75	2.2
42	KRULL, Maddie	31-16	515:14	16.6	21-83	.253	15-49	.306	7-14	.500	7	44	51	1.6	34	0	37	25	3	16	64	2.1
Tea	am										84	74	158					21				
Tot	tal	34	6825		878-2074	.423	288-857	.336	438-596	.735	447	948	1395	41.0	568	8	570	488	70	218	2482	73.0
Op	ponents	34	6825		810-1999	.405	219-729	.300	346-476	.727	301	822	1123	33.0	602	16	456	486	105	213	2185	64.3

OPP

NEBR

Team Statistics Scoring

Scoring	2482	2185
Points per game	73.0	64.3
Scoring margin	+8.7	-
Field goals-att	878-2074	810-1999
Field goal pct	.423	.405
3 point fg-att	288-857	219-729
3-point FG pct	.336	.300
3-pt FG made per game	8.5	6.4
Free throws-att	438-596	346-476
Free throw pct	.735	.727
F-Throws made per game	12.9	10.2
Rebounds	1395	1123
Rebounds per game	41.0	33.0
Rebounding margin	+8.0	-
Assists	570	456
Assists per game	16.8	13.4
Turnovers	488	486
Turnovers per game	14.4	14.3
Turnover margin	-0.1	-
Assist/turnover ratio	1.2	0.9
Steals	218	213
Steals per game	6.4	6.3
Blocks	70	105
Blocks per game	2.1	3.1
Winning streak	1	-
Home win streak	3	-
Attendance	97411	55008
Home games-Avg/Game	16-6088	11-5001
Neutral site-Avg/Game	-	7-11659

Team Results Date Att. Opponent Score 11/06/2023 90-42 7065 Northwestern St. W 11/10/2023 at Wyoming W 71-52 3460 11/14/2023 Alcorn W 79-32 3917 11/19/2023 Creighton 74-79 L 6604 11/23/2023 vs Lamar University W 75-61 283 vs TCU 11/25/2023 L 81-88 252 11/29/2023 Fla. Atlantic W 77-53 3897 W 80-72 12/02/2023 Georgia Tech 4578 12/05/2023 UNCW W 108-35 3950 at Michigan St. 80-74 W 12/09/2023 3194 12/17/2023 Southern U. W 76-51 4488 12/20/2023 at Kansas L. 52-69 3194 12/31/2023 Maryland W 87-81 8795 at Wisconsin 01/04/2024 W 69-57 2852 01/07/2024 Indiana 69-91 9059 Illinois 56-48 01/11/2024 W 4040 01/14/2024 at Minnesota L. 58-62 5958 01/17/2024 Michigan W 62-43 4398 01/21/2024 at Penn St. L 73-82 2608 01/27/2024 at Iowa L 73-92 14998 01/31/2024 Purdue w 68-54 4408 02/03/2024 Rutgers L 70-71 5831 at Michigan w 65-59 2113 02/06/2024 02/11/2024 lowa W 82-79 15042 7115 02/14/2024 at Ohio St. 47-80 L 02/17/2024 at Purdue W 77-65 5205 02/20/2024 Northwestern 75-50 4238 w 02/24/2024 Minnesota W 70-51 7101 at Illinois 73-74 4311 03/03/2024 L 03/07/2024 vs Purdue W 64-56 18392 vs Michigan St. 03/08/2024 W 73-61 18481 W 03/09/2024 vs Maryland 78-68 18746 03/10/2024 vs Iowa Lot 89-94 18534 61-59 03/22/2024 vs Texas A&M W 6923





2023-24 Nebraska Women's Basketball Combined Team Statistics In Conference games



Game Records					Score by Periods						
Record	Overall	Home	Away	Neutral	Team	1st	2nd	3rd	4th	ОТ	тот
ALL GAMES	11-7	7-2	4-5	0-0	Nebraska	280	295	329	350	0	1254
CONFERENCE	11-7	7-2	4-5	0-0						-	
NON-CONFERENCE	0-0	0-0	0-0	0-0	Opponents	281	303	331	298	0	1213

Team Box Score

	Diawar				Tota	I	3-Poi	nt	F-Thr	ow		Rebo	ounds	;								
NO.	Player	GP-GS	MIN	AVG	FG-FGA	FG%	3FG-3FGA	3FG%	FT-FTA	FT%	OFF	DEF	тот	AVG	PF	DQ	Α	то	BLK	STL	PTS	AVG
40	MARKOWSKI, Alexis	18-18	541:59	30.1	108-236	.458	13-32	.406	35-52	.673	53	156	209	11.6	46	2	22	39	6	17	264	14.7
1	SHELLEY, Jaz	18-18	621:40	34.5	64-180	.356	43-130	.331	54-59	.915	19	63	82	4.6	36	1	105	56	3	30	225	12.5
22	POTTS, Natalie	18-18	438:38	24.4	70-155	.452	7-37	.189	37-42	.881	45	49	94	5.2	46	0	14	31	9	18	184	10.2
2	NISSLEY, Logan	18-4	301:40	16.8	36-94	.383	27-69	.391	9-11	.818	18	20	38	2.1	17	0	21	20	0	7	108	6.0
0	WHITE, Darian	17-12	335:34	19.7	34-96	.354	4-19	.211	29-48	.604	13	31	44	2.6	24	0	33	22	1	5	101	5.9
14	HAKE, Callin	18-4	333:45	18.5	33-100	.330	19-54	.352	12-21	.571	12	35	47	2.6	25	0	35	24	0	12	97	5.4
15	MORIARTY, Kendall	18-7	267:22	14.9	24-57	.421	7-23	.304	22-30	.733	7	17	24	1.3	14	0	16	16	0	9	77	4.3
12	PETRIE, Jessica	18-0	194:26	10.8	31-65	.477	5-21	.238	5-8	.625	5	33	38	2.1	16	0	6	18	1	1	72	4.0
21	STEWART, Annika	16-0	87:55	5.5	20-37	.541	7-19	.368	2-2	1.000	7	9	16	1.0	21	0	4	10	1	4	49	3.1
42	KRULL, Maddie	18-9	297:22	16.5	14-54	.259	10-30	.333	4-8	.500	4	28	32	1.8	21	0	22	14	2	11	42	2.3
32	COLEY, Kendall	18-0	179:39	10.0	13-31	.419	7-18	.389	2-4	.500	11	17	28	1.6	13	0	12	8	2	2	35	1.9
Tea	am										43	34	77					17				
Tot	tal	18	3600		447-1105	.405	149-452	.330	211-285	.740	237	492	729	40.5	279	3	290	275	25	116	1254	69.7
Op	ponents	18	3600		458-1060	.432	125-392	.319	172-241	.714	141	448	589	32.7	294	8	271	248	53	122	1213	67.4

	NEBR	OPF
Scoring	1254	1213
Points per game	69.7	67.4
Scoring margin	+2.3	-
Field goals-att	447-1105	458-1060
Field goal pct	.405	.432
3 point fg-att	149-452	125-392
3-point FG pct	.330	.319
3-pt FG made per game	8.3	6.9
Free throws-att	211-285	172-241
Free throw pct	.740	.714
F-Throws made per game	11.7	9.6
Rebounds	729	589
Rebounds per game	40.5	32.7
Rebounding margin	+7.8	-
Assists	290	271
Assists per game	16.1	15.1
Turnovers	275	248
Turnovers per game	15.3	13.8
Turnover margin	-1.5	-
Assist/turnover ratio	1.1	1.1
Steals	116	122
Steals per game	6.4	6.8
Blocks	25	53
Blocks per game	1.4	2.9
Winning streak	0	-
Home win streak	3	-
Attendance	62912	48354
Home games-Avg/Game	9-6990	9-5373
Neutral site-Avg/Game	-	0-0

Date	Opponent		Score	Att.
12/09/2023	at Michigan St.	W	80-74	3194
12/31/2023	Maryland	w	87-81	8795
01/04/2024	at Wisconsin	W	69-57	2852
01/07/2024	Indiana	L	69-91	9059
01/11/2024	Illinois	w	56-48	4040
01/14/2024	at Minnesota	L	58-62	5958
01/17/2024	Michigan	w	62-43	4398
01/21/2024	at Penn St.	L	73-82	2608
01/27/2024	at Iowa	L	73-92	14998
01/31/2024	Purdue	W	68-54	4408
02/03/2024	Rutgers	L	70-71	5831
02/06/2024	at Michigan	W	65-59	2113
02/11/2024	Iowa	W	82-79	15042
02/14/2024	at Ohio St.	L	47-80	7115
02/17/2024	at Purdue	w	77-65	5205
02/20/2024	Northwestern	w	75-50	4238
02/24/2024	Minnesota	w	70-51	7101
03/03/2024	at Illinois	L	73-74	4311





2023-24 Nebraska Women's Basketball Combined Team Statistics Specific games

Game Records	_ Score by Periods										
Record	Overall	Home	Away	Neutral	Team	1st	2nd	3rd	4th	ОТ	тот
ALL GAMES	1-0	0-0	0-0	1-0		-	10	21	10	0	61
CONFERENCE	0-0	0-0	0-0	0-0	Nebraska	14	13	21	13	0	01
NON-CONFERENCE	1-0	0-0	0-0	1-0	Opponents	12	8	18	21	0	59

Team Box Score

No	Player				Tot	al	3-Poi	nt	F-Th	row		Rebo	ounds	5								
NO.	Flayer	GP-GS	MIN	AVG	FG-FGA	FG%	3FG-3FGA	3FG%	FT-FTA	FT%	OFF	DEF	тот	AVG	PF	DQ	Α	то	BLK	STL	PTS	AVG
40	MARKOWSKI, Alexis	1-1	25:00	25.0	5-8	.625	0-1	.000	6-6	1.000	0	6	6	6.0	3	0	2	3	0	1	16	16.0
2	NISSLEY, Logan	1-1	24:01	24.0	5-9	.556	4-6	.667	2-2	1.000	1	2	3	3.0	2	0	0	1	0	2	16	16.0
0	WHITE, Darian	1-0	18:43	18.7	2-5	.400	0-0	.000	4-6	.667	1	3	4	4.0	0	0	2	1	0	0	8	8.0
1	SHELLEY, Jaz	1-1	38:25	38.4	2-11	.182	0-6	.000	1-2	.500	0	5	5	5.0	1	0	6	4	0	1	5	5.0
21	STEWART, Annika	1-0	07:43	7.7	1-1	1.000	0-0	.000	2-2	1.000	0	1	1	1.0	2	0	0	1	0	0	4	4.0
22	POTTS, Natalie	1-1	25:15	25.2	1-7	.143	0-2	.000	2-2	1.000	3	3	6	6.0	4	0	2	0	0	1	4	4.0
32	COLEY, Kendall	1-0	14:45	14.8	1-3	.333	1-3	.333	0-0	.000	0	1	1	1.0	2	0	0	0	0	0	3	3.0
15	MORIARTY, Kendall	1-1	11:48	11.8	1-1	1.000	1-1	1.000	0-0	.000	0	2	2	2.0	1	0	0	1	0	1	3	3.0
14	HAKE, Callin	1-0	15:35	15.6	0-3	.000	0-2	.000	2-2	1.000	0	0	0	0.0	1	0	1	0	0	0	2	2.0
12	PETRIE, Jessica	1-0	07:17	7.3	0-1	.000	0-0	.000	0-0	.000	0	0	0	0.0	0	0	0	0	0	0	0	0.0
42	KRULL, Maddie	1-0	11:28	11.5	0-0	.000	0-0	.000	0-0	.000	0	0	0	0.0	0	0	0	1	0	0	0	0.0
Теа	im										1	1	2									
Tot	tal	1	200		18-49	.367	6-21	.286	19-22	.864	6	24	30	30.0	16	0	13	12	0	6	61	61.0
Op	ponents	1	200		22-61	.361	7-26	.269	8-9	.889	12	26	38	38.0	23	0	11	17	2	7	59	59.0

Team Statistics

	NEBR	OPP
Scoring	61	59
Points per game	61.0	59.0
Scoring margin	+2.0	-
Field goals-att	18-49	22-61
Field goal pct	.367	.361
3 point fg-att	6-21	7-26
3-point FG pct	.286	.269
3-pt FG made per game	6.0	7.0
Free throws-att	19-22	8-9
Free throw pct	.864	.889
F-Throws made per game	19.0	8.0
Rebounds	30	38
Rebounds per game	30.0	38.0
Rebounding margin	-8.0	-
Assists	13	11
Assists per game	13.0	11.0
Turnovers	12	17
Turnovers per game	12.0	17.0
Turnover margin	+5.0	-
Assist/turnover ratio	1.1	0.6
Steals	6	7
Steals per game	6.0	7.0
Blocks	0	2
Blocks per game	0.0	2.0
Winning streak	1	-
Home win streak	0	-
Attendance	0	0
Home games-Avg/Game	0-0	0-0
Neutral site-Avg/Game		1-6923

Team Results

Date	Opponent		Score	Att.
03/22/2024	vs Texas A&M	W	61-59	6923





2023-24 Nebraska Women's Basketball Combined Team Statistics Specific games

Game Records					Score by Periods						
Record	Overall	Home	Away	Neutral	Team	1st	2nd	3rd	4th	ОТ	тот
ALL GAMES	3-1	0-0	0-0	3-1	Nebraska	76	78		72	12	304
CONFERENCE	0-0	0-0	0-0	0-0	Nebraska				12		
NON-CONFERENCE	3-1	0-0	0-0	3-1	Opponents	63	66	67	66	17	279

Team Box Score

No	Player				Tota	I	3-Poi	nt	F-Th	row		Rebo	ounds	5								
NO.	Player	GP-GS	MIN	AVG	FG-FGA	FG%	3FG-3FGA	3FG%	FT-FTA	FT%	OFF	DEF	тот	AVG	PF	DQ	Α	то	BLK	STL	PTS	AVG
1	SHELLEY, Jaz	4-4	157:56	39.5	27-53	.509	16-40	.400	12-14	.857	4	14	18	4.5	11	0	34	16	3	6	82	20.5
40	MARKOWSKI, Alexis	4-4	122:19	30.6	28-62	.452	2-3	.667	8-10	.800	20	25	45	11.3	15	1	15	6	0	3	66	16.5
22	POTTS, Natalie	4-4	126:55	31.7	18-40	.450	4-9	.444	6-10	.600	11	19	30	7.5	15	1	3	6	9	5	46	11.5
2	NISSLEY, Logan	4-4	89:07	22.3	12-34	.353	9-25	.360	1-2	.500	0	6	6	1.5	6	0	8	4	0	1	34	8.5
14	HAKE, Callin	4-0	96:51	24.2	11-25	.440	7-15	.467	4-4	1.000	3	10	13	3.3	6	0	4	4	0	2	33	8.3
21	STEWART, Annika	3-0	21:13	7.1	5-9	.556	2-2	1.000	0-0	.000	1	4	5	1.7	3	0	0	3	0	1	12	4.0
0	WHITE, Darian	4-0	49:31	12.4	3-12	.250	0-2	.000	4-9	.444	2	5	7	1.8	2	0	4	6	1	0	10	2.5
32	COLEY, Kendall	4-0	31:16	7.8	3-4	.750	3-4	.750	0-2	.000	0	2	2	0.5	9	1	3	8	4	2	9	2.3
12	PETRIE, Jessica	4-0	27:40	6.9	3-9	.333	1-4	.250	1-2	.500	2	4	6	1.5	4	0	1	2	1	0	8	2.0
15	MORIARTY, Kendall	4-4	59:15	14.8	2-9	.222	0-4	.000	0-2	.000	1	3	4	1.0	1	0	5	2	0	2	4	1.0
42	KRULL, Maddie	4-0	42:57	10.7	0-4	.000	0-1	.000	0-0	.000	0	3	3	0.8	3	0	4	1	0	0	0	0.0
Tea	am										11	14	25					1				
Tot	al	4	825		112-261	.429	44-109	.404	36-55	.655	55	109	164	41.0	75	3	81	59	18	22	304	76.0
Op	ponents	4	825		105-247	.425	30-82	.366	39-51	.765	39	107	146	36.5	69	2	69	61	20	24	279	69.8

Team Statistics			Team Results				
	NEBR	OPP	Date	Opponent		Score	At
Scoring	304	279	03/07/2024	vs Purdue	W	64-56	1839
Points per game	76.0	69.8	03/08/2024	vs Michigan St.	W	73-61	184
Scoring margin	+6.3	-	03/09/2024	vs Maryland	W	78-68	1874
Field goals-att	112-261	105-247	03/10/2024	vs Iowa	Lot	89-94	1853
Field goal pct	.429	.425					
3 point fg-att	44-109	30-82					
3-point FG pct	.404	.366					
3-pt FG made per game	11.0	7.5					
Free throws-att	36-55	39-51					
Free throw pct	.655	.765					
F-Throws made per game	9.0	9.8					
Rebounds	164	146					
Rebounds per game	41.0	36.5					
Rebounding margin	+4.5	-					
Assists	81	69					
Assists per game	20.3	17.3					
Turnovers	59	61					
Turnovers per game	14.8	15.3					
Turnover margin	+0.5	-					
Assist/turnover ratio	1.4	1.1					
Steals	22	24					
Steals per game	5.5	6.0					
Blocks	18	20					
Blocks per game	4.5	5.0					
Winning streak	0	-					
Home win streak	0	-					
Attendance	0	0					
Home games-Avg/Game	0-0	0-0					
Neutral site-Avg/Game	-	4-18538					





2023-24 Nebraska Women's Basketball Category Leaders All games

Poir	nts			
##	Player	G	Pts	Pts/G
40	Markowski, Alexis	34	541	15.9
1	Shelley, Jaz	34	458	13.5
22	Potts, Natalie	34	354	10.4
2	Nissley, Logan	34	237	7.0
0	White, Darian	33	218	6.6
14	Hake, Callin	34	207	6.1
12	Petrie, Jessica	34	133	3.9
15	Moriarty, Kendall	34	109	3.2
21	Stewart, Annika	24	86	3.6
32	Coley, Kendall	34	75	2.2
42	Krull, Maddie	31	64	2.1

Field Goal Percentage

##	Player	FG	Att	Pct
22	Potts, Natalie	137	274	.500
12	Petrie, Jessica	53	110	.482
40	Markowski, Alexis	212	446	.475
21	Stewart, Annika	32	70	.457
32	Coley, Kendall	27	60	.450
2	Nissley, Logan	80	197	.406
15	Moriarty, Kendall	38	97	.392
1	Shelley, Jaz	139	359	.387
0	White, Darian	73	196	.372
14	Hake, Callin	66	182	.363
42	Krull, Maddie	21	83	.253

3-Point FG Percentage

##	Player	3FG	Att	Pct
32	Coley, Kendall	16	38	.421
2	Nissley, Logan	59	147	.401
14	Hake, Callin	39	101	.386
21	Stewart, Annika	13	36	.361
1	Shelley, Jaz	82	241	.340
40	Markowski, Alexis	21	67	.313
42	Krull, Maddie	15	49	.306
22	Potts, Natalie	17	66	.258
12	Petrie, Jessica	9	38	.237
15	Moriarty, Kendall	9	39	.231
0	White, Darian	8	35	.229

Sco	ring Average			
##	Player	G	Pts	Pts/G
40	Markowski, Alexis	34	541	15.9
1	Shelley, Jaz	34	458	13.5
22	Potts, Natalie	34	354	10.4
2	Nissley, Logan	34	237	7.0
0	White, Darian	33	218	6.6
14	Hake, Callin	34	207	6.1
12	Petrie, Jessica	34	133	3.9
21	Stewart, Annika	24	86	3.6
15	Moriarty, Kendall	34	109	3.2
32	Coley, Kendall	34	75	2.2
42	Krull, Maddie	31	64	2.1

Field Goal Attempts

##	Player	G	Att	Att/G
40	Markowski, Alexis	34	446	13.1
1	Shelley, Jaz	34	359	10.6
22	Potts, Natalie	34	274	8.1
2	Nissley, Logan	34	197	5.8
0	White, Darian	33	196	5.9

Field Goals Made

##	Player	G	Made	Made/G
40	Markowski, Alexis	34	212	6.2
1	Shelley, Jaz	34	139	4.1
22	Potts, Natalie	34	137	4.0
2	Nissley, Logan	34	80	2.4
0	White, Darian	33	73	2.2

3-Point FG Attempts

##	Player	G	Att	Att/G
1	Shelley, Jaz	34	241	7.1
2	Nissley, Logan	34	147	4.3
14	Hake, Callin	34	101	3.0
40	Markowski, Alexis	34	67	2.0
22	Potts, Natalie	34	66	1.9

3-Point FG Made

##	Player	G	Made	Made/G
1	Shelley, Jaz	34	82	2.4
2	Nissley, Logan	34	59	1.7
14	Hake, Callin	34	39	1.1
40	Markowski, Alexis	34	21	0.6
22	Potts, Natalie	34	17	0.5





2023-24 Nebraska Women's Basketball Category Leaders All games

Free Throw Percentage

##	Player	Made	Att	Pct
21	Stewart, Annika	9	10	.900
1	Shelley, Jaz	98	112	.875
22	Potts, Natalie	63	76	.829
2	Nissley, Logan	18	22	.818
14	Hake, Callin	36	49	.735
40	Markowski, Alexis	96	135	.711
15	Moriarty, Kendall	24	34	.706
0	White, Darian	64	104	.615
12	Petrie, Jessica	18	30	.600
32	Coley, Kendall	5	10	.500
42	Krull, Maddie	7	14	.500

Rebounds ## Player G Reb Reb/G 40 Markowski, Alexis 34 361 10.6 22 Potts, Natalie 34 192 5.6 Shelley, Jaz 34 145 4.3 1 White, Darian 0 33 115 3.5 34 14 Hake, Callin 96 2.8

Rebounds Average

##	Player	G	Reb	Reb/G
40	Markowski, Alexis	34	361	10.6
22	Potts, Natalie	34	192	5.6
1	Shelley, Jaz	34	145	4.3
0	White, Darian	33	115	3.5
14	Hake, Callin	34	96	2.8

Offensive Rebounds

##	Player	G	OReb	OReb/G
40	Markowski, Alexis	34	108	3.2
22	Potts, Natalie	34	81	2.4
0	White, Darian	33	35	1.1
1	Shelley, Jaz	34	33	1.0
2	Nissley, Logan	34	25	0.7

Defensive Rebounds

##	Player	G	DReb	DReb/G
40	Markowski, Alexis	34	253	7.4
1	Shelley, Jaz	34	112	3.3
22	Potts, Natalie	34	111	3.3
0	White, Darian	33	80	2.4
14	Hake, Callin	34	78	2.3



Free Throw Attempts

##	Player	G	Att	Att/G
40	Markowski, Alexis	34	135	4.0
1	Shelley, Jaz	34	112	3.3
0	White, Darian	33	104	3.2
22	Potts, Natalie	34	76	2.2
14	Hake, Callin	34	49	1.4

Free Throws Made

##	Player	G	Made	Made/G
1	Shelley, Jaz	34	98	2.9
40	Markowski, Alexis	34	96	2.8
0	White, Darian	33	64	1.9
22	Potts, Natalie	34	63	1.9
14	Hake, Callin	34	36	1.1

Assi	sts			
##	Player	G	Ast	Ast/G
1	Shelley, Jaz	34	192	5.6
0	White, Darian	33	83	2.5
14	Hake, Callin	34	65	1.9
40	Markowski, Alexis	34	45	1.3
2	Nissley, Logan	34	39	1.1

Steals

##	Player	G	Stl	Stl/G
1	Shelley, Jaz	34	56	1.6
22	Potts, Natalie	34	32	0.9
40	Markowski, Alexis	34	26	0.8
14	Hake, Callin	34	21	0.6
0	White, Darian	33	19	0.6

Blocked Shots

##	Player	G	Blk	Blk/G
22	Potts, Natalie	34	26	0.8
40	Markowski, Alexis	34	11	0.3
32	Coley, Kendall	34	10	0.3
1	Shelley, Jaz	34	9	0.3
12	Petrie, Jessica	34	3	0.1

Minutes

##	Player	G	Min	Min/G
1	Shelley, Jaz	34	1124	33:03
40	Markowski, Alexis	34	985	28:58
22	Potts, Natalie	34	840	24:43
0	White, Darian	33	693	21:00
14	Hake, Callin	34	637	18:43



2023-24 Nebraska Women's Basketball Category Leaders All games

Fouls

##	Player	G	PF	PF/G
22	Potts, Natalie	34	98	2.9
40	Markowski, Alexis	34	84	2.5
1	Shelley, Jaz	34	69	2.0
14	Hake, Callin	34	47	1.4
0	White, Darian	33	44	1.3

Turi	Turnovers			
##	Player	G	то	TO/G
1	Shelley, Jaz	34	96	2.8
40	Markowski, Alexis	34	63	1.9
22	Potts, Natalie	34	53	1.6
0	White, Darian	33	50	1.5
14	Hake, Callin	34	46	1.4

Foul Outs

##	Player	G	FO
40	Markowski, Alexis	34	2
22	Potts, Natalie	34	2
1	Shelley, Jaz	34	1
12	Petrie, Jessica	34	1
32	Coley, Kendall	34	1



F
3
3

2023-24 Nebraska Women's Basketball Points-rebounds-assists All games

Opponent	Date	Score	0			7	12	14		21	22	32	40	42
			WHITE,	WHITE, DARI SHELLEY, JA		NISSLEY,LO PETRIE,JES HAKE,CALL	ETRIE, JES	HAKE,CALL		STEWART,AN	POTTS,NATA	COLEY, KEND	MARKOWSKI,	MORIARTY, KISTEWART, AN POTTS, NATA COLEY, KEND MARKOWSKI, KRULL, MADD
Northwestern St.	11/06/2023	90-42	W 13-9-4		17-5-6	3-4-0	7-3-0	12-4-3	2-2-3	13-7-0	10-5-1	0-2-2	13-8-2	DNP
at Wyoming	11/10/2023	71-52	W 11-4-2		15-4-7	0-1-0	2-3-1	6-1-0	0-1-3	5-3-0	15-2-0	0-3-1	17-13-0	DNP
Alcorn	11/14/2023	79-32	W 6-5-3	ņ	3-0-0	10-1-1	8-6-1	14-7-2	6-1-3	DNP	7-11-0	5-7-3	20-9-0	DNP
Creighton	11/19/2023	74-79	L 13-10-2	0-2	7-1-5	3-1-1	2-3-1	2-6-2	2-1-1	DNP	16-4-1	0-1-0	24-5-1	5-4-0
vs Lamar University	11/23/2023	75-61	W 8-9-5	ч	17-4-1	3-3-1	2-0-0	5-1-1	2-2-1	DNP	22-3-0	0-1-2	16-5-0	0-2-1
vs TCU	11/25/2023	81-88	L 16-7-2	-2	17-4-0	11-1-2	5-0-0	0-1-1	2-1-1	DNP	0-0-9	8-1-0	14-14-1	2-2-2
Fla. Atlantic	11/29/2023	77-53	W 5-2-8	œ	9-2-2	3-2-0	0-0-6	11-3-4	5-1-2	DNP	12-12-0	2-3-2	18-10-1	3-1-1
Georgia Tech	12/02/2023	80-72	W 4-3-7		22-1-8	11-2-0	5-1-0	2-4-3	0-0-0	DNP	13-4-2	5-1-0	15-10-1	3-1-2
UNCW	12/05/2023	108-35	W 11-4-6		11-01-61	18-5-4	11-4-1	10-5-4	4-3-2	DNP	11-8-1	3-2-1	18-12-0	3-1-2
at Michigan St.	12/09/2023	80-74	W 9-6-5		11-7-9	3-2-0	11-0-0	9-0-2	3-1-1	DNP	10-5-1	8-3-1	13-17-1	3-1-0
Southern U.	12/17/2023	76-51	W 8-5-5		15-5-5	14-0-0	2-6-2	8-3-3	2-0-0	0-2-0	2-9-1	3-2-0	21-4-0	1-4-2
at Kansas	12/20/2023	52-69	L 4-2-0	ọ	5-4-2	3-3-1	0-0-0	5-1-2	0-2-1	3-2-0	6-4-2	2-3-1	19-11-0	5-1-1
Maryland	12/31/2023	87-81	W 8-2-2		13-3-11	6-1-0	0-2-0	16-5-1	0-0-1	2-1-0	17-13-0	0-1-2	20-10-1	5-4-4
at Wisconsin	01/04/2024	69-57	W 6-4-0	ọ	5-4-6	3-0-1	4-1-0	8-4-2	3-1-1	2-0-0	16-5-1	6-1-1	13-11-0	3-2-3
Indiana	01/07/2024	69-91	L 3-1-5	ч	6-3-4	13-0-0	3-3-1	4-0-3	0-1-1	6-1-0	9-4-4	2-1-1	21-6-0	2-1-0
Illinois	01/11/2024	56-48	W 6-4-1		17-5-6	3-5-0	0-1-0	1-1-2	0-0-0	0-1-0	8-3-0	0-2-0	14-15-1	7-4-2
at Minnesota	01/14/2024	58-62	L 5-2-0		12-5-8	3-0-0	0-1-0	8-2-2	0-1-1	0-0-0	10-6-0	3-1-0	17-14-1	0-3-4
Michigan	01/17/2024	62-43	W 13-5-1		8-7-6	0-1-0	2-3-0	2-2-3	11-1-1	0-1-0	13-10-1	1-3-1	10-7-1	2-1-1
at Penn St.	01/21/2024	73-82	L 12-2-3		12-5-3	0-2-0	7-1-0	6-3-3	7-1-1	7-1-0	3-1-0	3-3-0	16-19-1	0-1-1
at lowa	01/27/2024	73-92	L 7-4-3		19-4-5	7-3-4	3-2-0	11-4-1	4-2-1	0-0-0	5-2-0	2-2-0	15-11-0	0-2-1
Purdue	01/31/2024	68-54	W 14-4-4		10-9-4	0-3-1	2-6-2	4-2-1	11-1-0	2-1-0	11-6-0	0-1-0	14-7-3	0-1-0
Rutgers	02/03/2024	70-71	L 6-2-4		11-1-5	8-0-3	9-2-1	4-3-2	8-3-1	2-2-0	6-5-0	0-0-0	13-5-1	3-1-0
at Michigan	02/06/2024	65-59	W DNP		10-6-4	6-2-0	7-1-0	0-2-1	3-3-2	0-0-0	12-3-0	4-2-0	18-9-2	5-3-0
lowa	02/11/2024	82-79	W 4-1-1		23-3-5	15-7-0	4-0-1	0-1-1	7-2-1	DNP	14-6-2	0-1-0	15-11-4	0-3-1
at Ohio St.	02/14/2024	47-80	L 0-2-1		6-5-2	6-2-1	3-2-0	7-2-2	5-1-2	2-1-1	6-2-0	0-1-1	9-16-1	3-1-0
at Purdue	02/17/2024	77-65	W 0-0-1		18-8-6	18-1-1	2-4-0	0-1-3	6-2-1	4-0-1	0-1-0	6-2-3	20-21-2	3-1-1
Northwestern	02/20/2024	75-50	W 6-3-2	-2	5-1-6	12-4-6	2-4-0	7-3-1	0-0-1	13-5-1	18-10-1	0-1-1	12-10-1	0-3-0
Minnesota	02/24/2024	70-51	0-0-0 M		16-1-7	2-1-4	6-3-1	6-4-2	6-2-0	6-2-1	12-7-0	0-3-1	10-12-1	6-0-1
at Illinois	03/03/2024	73-74	L 2-2-0		23-5-8	3-4-0	7-2-0	4-8-3	3-2-0	3-0-0	14-5-4	0-0-0	14-8-1	0-0-3
vs Purdue	03/07/2024	64-56	W 5-2-0		19-7-7	4-2-1	3-2-0	15-2-1	0-2-0	0-1-0	6-6-1	0-1-0	12-7-6	0-2-0
vs Michigan St.	03/08/2024	73-61	W 3-4-2		17-1-5	11-2-1	0-3-1	3-3-0	2-1-3	DNP	15-11-1	0-1-0	22-12-4	0-0-2
vs Maryland	03/09/2024	78-68	W 2-1-2		30-4-9	6-0-1	5-1-0	7-5-2	0-1-1	9-3-0	4-4-1	0-0-9	9-13-0	0-0-2
vs lowa	03/10/2024	89-94	Lot 0-0-0		16-6-13	13-2-5	0-0-0	8-3-1	2-0-1	3-1-0	21-9-0	3-0-3	23-13-5	0-1-0
vs Texas A&M	03/22/2024	61-59	W 8-4-2	-2	5-5-6	16-3-0	0-0-0	2-0-1	3-2-0	4-1-0	4-6-2	3-1-0	16-6-2	0-0-0



2024 BIG TEN SEASON REVIEW

BIG TEN CONFERENCE STANDINGS

Team	Big Ten	Pct.	Big Ten Tournament	Overall	Pct.
\$Ohio State%#	16-2	.889	0-1, Lost in Quarterfinals	26-5	.839
\$lowa#	15-3	.833	3-0, Champion	29-4	.879
\$Indiana#	15-3	.833	0-1, Lost in Quarterfinals	24-5	.828
\$Michigan State#	12-6	.667	0-1, Lost in Quarterfinals	22-9	.710
&Nebraska#	11-7	.611	3-1, Runner-up	23-11	.676
&Michigan#	9-9	.500	2-1, Lost in Semifinals	20-13	.606
&Penn State!	9-9	.500	1-1, Lost in Quarterfinals	20-12	.625
&Maryland#	9-9	.500	2-1, Lost in Semifinals	19-14	.576
&Illinois!	8-10	.444	0-1, Lost in Second Round	15-15	.500
&Wisconsin	6-12	.333	0-1, Lost in Second Round	13-16	.448
Minnesota	5-13	.278	1-1, Lost in Second Round	16-15	.516
Purdue	5-13	.278	1-1, Lost in Second Round	13-18	.419
Northwestern	4-14	.222	0-1, Lost in First Round	9-21	.300
Rutgers	2-16	.111	0-1, Lost in First Round	8-24	.250

\$-Top four seeds in Big Ten Tournament earned first- and second-round byes &-5-10 seeds earned first-round byes; %-Big Ten regular-season champion

NCAA Tournament Team (#). WBIT Team (!).

2024 BIG TEN TOURNAMENT MINNEAPOLIS, MINNESOTA TARGET CENTER (MARCH 6-10)

First Round, Wednesday, March 6 #12 Purdue 78, #13 Northwestern 72 #11 Minnesota 77, #14 Rutgers 69

Second Round, Thursday, March 7 #8 Maryland 75, #9 Illinois 65 #5 Nebraska 64, #12 Purdue 56 #7 Penn State 80, #10 Wisconsin 56 #6 Michigan 76, #11 Minnesota 57

Quarterfinals, Friday, March 8

#8 Maryland 82, #1 Ohio State 61 #5 Nebraska 73, #4 Michigan State 61 #2 Iowa 95, #7 Penn State 62 #6 Michigan 69, #3 Indiana 56

Semifinals, Saturday, March 9

#5 Nebraska 78, #8 Maryland 68 #1 Iowa 95, #6 Michigan 68

Championship Game, Sunday, March 10 #1 Iowa 94, #5 Nebraska 89 OT

ALL-BIG TEN TEAMS (COACHES)

Coach of the Year: Kevin McGuff, Ohio State Player of the Year: Caitlin Clark, Iowa Defensive Player of the Year: Celeste Taylor, Ohio State Serah Williams, Wisconsin (Media) Freshman of the Year: Natalie Potts, Nebraska Mary Ashley Stevenson, Purdue (Media) Sixth Player of the Year: Theryn Hallock, Michigan State

FIRST TEAM (COACHES)

Player, School, Year	Position
Alexis Markowski, Nebraska, Jr.	Center
Mackenzie Holmes, Indiana, Gr.	Forward
Sara Scalia, Indiana, Sr.	Guard
Caitlin Clark, Iowa, Sr.	Guard
Shyanne Sellers, Maryland, Jr.	Guard
Laila Phelia, Michigan, Jr.	Guard
Julia Ayrault, Michigan State, Gr.	Guard
Cotie McMahon, Ohio State, So.	Forward
Jacy Sheldon, Ohio State, Gr.	Guard
Serah Williams, Wisconsin, So.	Center

SECOND TEAM (COACHES)

Player, School, Year	Position
Jaz Shelley, Nebraska, Gr.	Guard
Kendall Bostic, Illinois, Sr. (Media)	Forward
Makira Cook, Illinois, Sr.	Guard
Chloe Moore-McNeil, Indiana, Sr.	Guard
Kate Martin, Iowa, Gr.	Guard
Hannah Stuelke, Iowa, So.	Forward
Jakia Brown-Turner, Maryland, Gr.	Guard
DeeDee Hagemann, Michigan State,	Jr. Guard
Moira Joiner, Michigan State, Gr.	Guard
Celeste Taylor, Ohio State, Gr.	Guard
Taylor Thierry, Ohio State, Jr. O	juard/Forward
Makenna Marisa, Penn State, Sr. (Mec	lia) Guard
Ashley Owusu, Penn State, Gr.	Guard
Destiny Adams, Rutgers, Jr. G	juard/Forward

HONORABLE MENTION (COACHES)

Player, School, Year	Position
Natalie Potts, Nebraska, Fr. (Media)	Forward
Kendall Bostic, Illinois, Sr.	Forward
Genesis Bryant, Illinois, Sr.	Guard
Yarden Garzon, Indiana, So.	Guard
Jakia Brown-Turner, Maryland, Gr. (Media)	Guard
Bri McDaniel, Maryland, So.	Guard



Natalie Potts captured 2024 Big Ten Freshman-ofthe-Year honors. The 6-2 forward from O'Fallon, Mo., is averaging 10.4 points and 5.6 rebounds in 34 starts this season.



Alexis Markowski claimed first-team All-Big Ten honors after averaging a double-double with team highs of 15.9 points and 10.6 rebounds on the season. Markowski produced 19 double-doubles, including a 20-point, 21-rebound effort at Purdue (Feb. 17).

Lauren Hansen, Michigan, Gr.	Guard
DeeDee Hagemann, Michigan St., Jr. (Media)	Guard
Amaya Battle, Minnesota, So. (Media)	Guard
Mara Braun, Minnesota, So.	Guard
Rebeka Mikulasikova, Ohio State, Gr. (Media)	Forward
Shay Ciezki, Penn State, So. (Media)	Guard
Leilani Kapinus, Penn State, RJr. (Media)	Guard
Makenna Marisa, Penn State, Sr.	Guard
Ashley Owusu, Penn State, Gr. (Media)	Guard
Tay Valladay, Penn State, Gr. (Media)	Guard
Caitlyn Harper, Purdue, Gr.	Forward
Mary Ashley Stevenson, Purdue, Fr. (Media)	Forward
Jeanae Terry, Purdue, Sr.	Guard
Destiny Adams, Rutgers, Jr. (Media) Guar	d/Forward
Ronnie Porter, Wisconsin, So. (Media)	Guard

ALL-FRESHMAN TEAM (COACHES)

Player, School	Position
Natalie Potts, Nebraska	Forward
Logan Nissley, Nebraska	Guard
Grace Grocholski, Minnesota	Guard
Rashunda Jones, Purdue (Media)	Guard
Mary Ashley Stevenson, Purdue	Forward
Gretchen Dolan, Illinois	Guard

ALL-DEFENSIVE TEAM (COACHES)

Player, School, Year	Position
Mackenzie Holmes, Indiana, Gr.	Forward
Chloe Moore-McNeil, Indiana, Sr.	Guard
Jacy Sheldon, Ohio State, Gr. (Media)	Guard
Celeste Taylor, Ohio State, Gr.	Guard
Leilani Kapinus, Penn State, RJr.	Guard
Serah Williams, Wisconsin, So.	Center

SPORTSMANSHIP AWARDS

Player, School, Year	Position
Maddie Krull, Nebraska, Gr.	Guard
Kendall Bostic, Illinois, Sr.	Forward
Lexus Bargesser, Indiana, So.	Guard
Kate Martin, Iowa, Gr.	Guard
Riley Nelson, Maryland, Fr.	Guard
Cameron Williams, Michigan, Sr.	Forward
Moira Joiner, Michigan State, Gr.	Guard
Maggie Czinano, Minnesota, Jr.	Guard
Crystal Fuqu Wang, Fr.	Guard
Jacy Sheldon, Ohio State, Gr.	Guard
Tay Valladay, Penn State, Gr.	Guard
Caitlyn Harper, Purdue, Gr.	Forward
Kassondra Brown, Rutgers, Gr.	Forward
Natalie Leuzinger, Wisconsin, Sr.	Guard

NEBRASKA NCAA TOURNAMENT RECORDS

INDIVIDUAL GAME RECORDS

Single-game records in NCAA Tournament games by Nebraska players. The Huskers have earned trips to 15 NCAA Tournaments (1988, 1993, 1996, 1998, 1999, 2000, 2007, 2008, 2010, 2012, 2013, 2014, 2015, 2018, 2022) and appeared in 23 NCAA Tournament games.

POINTS

- 2.
- 4.
- 7. Maurtice Ivy (USC, 1988) 22

FIELD GOALS MADE

- Nafeesah Brown (San Diego, 1993)..... 12 1.
- 2 Kelsey Griffin (Xavier, 2008) 10 3.
- Maurtice Ivy (USC, 1988)9 5. Five Tied, most recently...... 8 Dominique Kelley (Kentucky, 2010) 8

FIELD GOALS ATTEMPTED

- 1.
- 3.
- 4. Lindsey Moore (Kansas, 2012) 21

FIELD GOAL PERCENTAGE

(minimum 5 made)

- 2.
- 3.
- 5.

3-POINT FIELD GOALS MADE

-		
1.	Natalie Romeo (Syracuse, 2015)	5
	Yvonne Turner (Maryland, 2008)	5
3.		
	Amy Stephens (USC, 1988)	4
5.		
	Janay Morton (Arizona State, 2018)	3
	Jordan Hooper (BYU, 2014)	3
	Tear'a Laudermill (BYU, 2014)	3
	Jordan Hooper (Fresno State, 2014)	3
	Tear'a Laudermill (Fresno State, 2014)	
	Jordan Hooper (Texas A&M, 2013)	3
	Yvonne Turner (UCLA, 2010)	3
	Kiera Hardy (Temple, 2007)	
	Nicole Kubik (Kentucky, 1999)	

3-POINT FIELD GOALS ATTEMPTED

- Natalie Romeo (Syracuse, 2015)...... 13
- Tear'a Laudermill (Fresno State, 2014)...... 10 2.

3.	Jordan Hooper (BYU, 2014)	9
	Tear'a Laudermill (BYU, 2014)	9
	Yvonne Turner (Maryland, 2008)	9

3-POINT FIELD GOAL PERCENTAGE

1	Jordan Hooper (Fresno State, 2014) 1.000 (3-3	١
1.	Jordan Hooper (Fresho State, 2014) 1.000 (3-3)
2.	Amanda Went (Kentucky, 1999) 1.000 (2-2)
3.	13 times, most recently 1.000 (1-1)

Kendall Moriarty (Gonzaga, 2022).. 1.000 (1-1)

FREE THROWS MADE

1.	Nicole Kubik (Kentucky, 1999)	13
	Dominique Kelley (UCLA, 2010)	
	Kelsey Griffin (UCLA, 2010)	
	Kelsey Griffin (Northern Iowa, 2010)	
5	Tear'a Laudermill (BYU 2014)	

Iear'a Laudermill (BYU, 2014)...... /

FREE THROWS ATTEMPTED

- Kelsey Griffin (UCLA, 2010) 14 1.
- 3.
- 4
- 5. Dominique Kelley (Kentucky, 2010) 8

Kelsey Griffin (Xavier, 2008) 8

FREE THROW PERCENTAGE

(minimum 5 made)

- Kelsey Griffin (Northern Iowa, 2010) .. 1.000 (8-8) 1.
- Tear'a Laudermill (BYU, 2014)...... 1.000 (7-7) 2.
- Jordan Hooper (Texas A&M, 2013) 1.000 (6-6) 3.
- Brooke Schwartz (New Mexico, 1998)... 1.000 (6-6)
- 7

REBOUNDS

- 1.
- 2.
- 3. Karen Jennings (USC, 1993) 13 Nafeesah Brown (San Diego, 1993)...... 13
- Jordan Hooper (Chattanooga, 2013)...... 12 6.

ΔSSISTS

Rachel Theriot (Fresno State, 2014)..... 12 1. 2. 4. 5. Meggan Yedsena (San Diego, 1993)7

STEALS

3.

1.	Nafeesah Brown (San Diego, 1993)	6
2.	Rachel Theriot (BYU, 2014)	
	Brooke Schwartz (Kentucky, 1999)	5
	Nicole Kubik (New Mexico, 1998)	
	Jami Kubik (New Mexico, 1998)	

BLOCKED SHOTS

1.	Danielle Page (Xavier, 2008)	5
	Danielle Page (Temple, 2007)	5
3.	Nicea Eliely (Arizona State, 2018)	
	Emily Cady (Duke, 2013)	3
	Catheryn Redmon (Northern Iowa, 2010)	

TEAM RECORDS

N

	EAIVI RECORDS
1. 2.	OST POINTS vs. Kentucky, 1999 92 vs. UCLA, 2010 83 vs. Northern Iowa, 2010 83
1.	VS. Duke, 2013
1. 2.	OST POINTS ALLOWED vs. USC, 1988
1. 2.	Swest Points Allowed vs. Northern Iowa, 2010 44 vs. Duke, 2013 53
1. 2.	ELD GOALS MADE vs. San Diego, 1993
1. 2.	ELD GOALS ATTEMPTED vs. New Mexico, 1998 71 vs. Fresno State, 2014 68
3- 1. 2.	POINT FIELD GOALS MADE vs. Northern Iowa, 2010
1. 2.	POINT FIELD GOALS ATTEMPTED vs. Arizona State, 2018
1. 2.	vs. Arizona State, 2018 25
1. 2. FF 1. 2.	vs. Arizona State, 2018
1. 2. FF 1. 2. FF 1. 2.	vs. Arizona State, 2018
1. 2. FF 1. 2. FF 1. 2. RI 1. 2.	vs. Arizona State, 2018
1. 2. FF 1. 2. FF 1. 2. RI 1. 2. RI 1. 2. X. 1. 2.	vs. Arizona State, 2018

vs. Syracuse, 2015	7
vs. Xavier, 2008	7
vs. Temple, 2007	7

Kelsey Griffin (Kentucky, 2010) 1.000 (5-5) Kelsey Griffin (Temple, 2007) 1.000 (5-5) Nicole Kubik (Kentucky, 1999) 929 (13-14) Anna DeForge (New Mexico, 1998) 15

Kelsey Griffin (Kentucky, 2010) 12 Emily Cady (Fresno State, 2014)..... 11



Anna DeForge set the Nebraska NCAA Tournament mark with 15 rebounds in a win over New Mexico in 1998. DeForge, a two-time WNBA All-Star, added nine boards against Old Dominion to finish with 24 rebounds in two NCAA Tournament games.

NEBRASKA NCAA TOURNAMENT RECOR

INDIVIDUAL SEASON RECORDS

NCAA Tournament single-season records for all tournament games in each year.

POINTS

Kelsey Griffin, 2010 (3 games)	55
Dominique Kelley, 2010 (3 games)	55
Jordan Hooper, 2013 (3 games)	48
Lindsey Moore, 2013 (3 games)	
Jordan Hooper, 2014 (2 games)	43
Nafeesah Brown, 1993 (2 games)	38
Tear'a Laudermill, 2014 (2 games)	35
Kelsey Griffin, 2008 (2 games)	35
Cory Montgomery, 2010 (3 games)	
	Dominique Kelley, 2010 (3 games) Jordan Hooper, 2013 (3 games) Lindsey Moore, 2013 (3 games) Jordan Hooper, 2014 (2 games) Nafeesah Brown, 1993 (2 games) Fear'a Laudermill, 2014 (2 games) Kelsey Griffin, 2008 (2 games)

Nicole Kubik, 1999 (1 game) 32

FIELD GOALS MADE

1.	Dominique Kelley, 2010 (3 games)
	Nafeesah Brown, 1993 (2 games)
3.	Kelsey Griffin, 2010 (3 games) 17
4.	Jordan Hooper, 2013 (3 games) 16
5.	Jordan Hooper, 2014 (2 games) 15
	Lindsey Moore, 2013 (3 games) 15

FIELD GOALS ATTEMPTED

1.	Anna DeForge,	1998 (2 games)	46
2	Jordan Hoopor	2013 (3 march)	/11

- 2. 3.
- 4.
- 5.

3-POINT FIELD GOALS MADE

1.	Jordan Hooper, 2013 (3 games)	7
2.	Jordan Hooper, 2014 (2 games)	<i>6</i>
	Tear'a Laudermill, 2014 (2 games)	6
	Yvonne Turner, 2010 (3 games)	6
5.		
	Lindsey Moore, 2010 (3 games)	
	Yvonne Turner, 2008 (2 games)	

3-POINT FIELD GOALS ATTEMPTED

1.	Jordan Hooper, 2013 (3 games)	20
2.	Tear'a Laudermill, 2014 (2 games)	19
	Yvonne Turner, 2010 (3 games)	19

4. Lindsey Moore, 2013 (3 games)...... 14 Anna DeForge, 1998 (2 games)...... 14

FREE THROWS MADE

1.	Kelsey Griffin, 2010 (3 games)	21
2.	Dominique Kelley, 2010 (3 games)	16
3	Nicole Kubik, 1999 (1 game)	13

<u>.</u>	i de la cara	
4.	Lindsey Moore, 2013 (3 games)	11
5.	Brooke Schwartz, 1998 (2 games)	10

FREE THROWS ATTEMPTED

- Kelsey Griffin, 2010 (3 games)...... 27 1. 2.
- 3.
- Lindsey Moore, 2013 (3 games)...... 13 4. Nicole Kubik, 1998 (2 games)...... 13

REBOUNDS

- Kelsey Griffin, 2010 (3 games) 35
- 2.
- 3. 4 Hailie Sample, 2013 (3 games) 21

ASSISTS

- Lindsey Moore, 2013 (3 games)...... 23 1. Rachel Theriot, 2014 (2 games) 21 2. 4 Yvonne Turner, 2008 (2 games)...... 9



Dominique Kelley matched All-American Kelsey Griffin with 55 points scored in three 2010 NCAA Tournament games. Kelley also tied the Husker record with 18 made field goals.

STEALS

- 1.
- 2 3.
- 5. Brooke Schwartz, 1999 (1 game) 5

BLOCKED SHOTS

- Danielle Page, 2008 (2 games)7
- 4
- Nicea Eliely, 2018 (1 game) 3 5. Catheryn Redmon, 2010 (3 games) 3 Rissa Taylor, 1993 (2 games) 3

INDIVIDUAL CAREER RECORDS

Individual records for all NCAA Tournament games during a player's career.

POINTS

- Jordan Hooper, 2012-13-14 (6 games)...... 102 Kelsey Griffin, 2007-08-10 (6 games)....... 101 1.
- 2.
- Lindsey Moore, 2010-12-13 (7 games) 85 3.
- 4.

73

- 6. 7.
- Cory Montgomery, 2007-08-10 (6 games).... 57 Brooke Schwartz, 1998-99-00 (4 games) 55 8. 9.

FIELD GOALS MADE

- 1.
- 2
- 3.
- Lindsey Moore, 2010-12-13 (7 games) 29 4.
- **FIELD GOALS ATTEMPTED**
- Jordan Hooper, 2012-13-14 (6 games)...... 90 1
- Lindsey Moore, 2010-12-13 (7 games) 74 2.
- 3.
- 4.

3-POINT FIELD GOALS MADE

- Jordan Hooper, 2012-13-14 (6 games)...... 13 1.
- 2. Yvonne Turner, 2007-08-10 (6 games) 11
- Tear'a Laudermill, 2012-13-14-15 (7 games)......9 3.
- 4.
- 5 Cory Montgomery, 2007-08-10 (6 games)..... 6

3-POINT FIELD GOALS ATTEMPTED

- Jordan Hooper, 2012-13-14 (6 games)...... 40 1. Tear'a Laudermill, 2012-13-14-15 (7 games) 31 2
- Lindsey Moore, 2010-12-13 (7 games) 28 4
- Anna DeForge, 1996-98 (3 games)...... 18 5.

FREE THROWS MADE

- 1.
- 2.
- 3.
- 5. Dominique Kelley, 2008-10 (5 games)...... 18

FREE THROWS ATTEMPTED

- 1.
- 2
- 3. 4.
- Lindsey Moore, 2010-12-13 (7 games) 22 5. Jordan Hooper, 2012-13-14 (6 games)...... 20
- Brooke Schwartz, 1998-99-00 (4 games) 20

REBOUNDS

- Emily Cady, 2012-13-14-15 (7 games) 59 1.
- Jordan Hooper, 2012-13-14 (6 games)....... 55 2
- 3.
- 4.
- Anna DeForge, 1996-98 (3 games)...... 26 5.

ASSISTS

EALS

BLOCKED SHOTS

ST

1.

3.

1

2.

3.

5

- Lindsey Moore, 2010-12-13 (7 games) 43 1.
- 2.
- 3. Nicole Kubik, 1998-99-00 (4 games) 19
- Yvonne Turner, 2007-08-10 (6 games) 15 4 Emily Cady, 2012-13-14-15 (7 games) 12 5.

Jami Kubik, 1998 (3 games)..... 12

Kelsey Griffin, 2007-08-10 (6 games)...... 10

Nicole Kubik, 1998-99-00 (4 games) 9

Danielle Page, 2007-08 (3 games)..... 12

Emily Cady, 2012-13-14-15 (7 games) 10

Rissa Taylor, 1993 (2 games) 3

NEBRASKA BIG TEN TOURNAMENT RECORDS

INDIVIDUAL GAME RECORDS

Big Ten Tournament single-game records (2012-present)

POINTS

2	las Challow (Manuland 2024)	20
2.	Jaz Shelley (Illinois, 2022)	32
1.	Jordan Hooper (Minnesota, 2014)	33

- 4.
- Jaz Shelley (Maryland, 2024)
 30

 Lindsey Moore (Purdue, 2012)
 27

 Natalie Romeo (Illinois, 2015)
 26

 Lindsey Moore (lowa, 2012)
 26
 5.

FIELD GOALS MADE

1.	Jordan Hooper (Minnesota, 2014)	14
2.	Alexis Markowski (Michigan State, 2024)	11
	Jaz Shelley (Illinois, 2022)	11

4.	Jaz Shelley (Maryland, 2024)	10
	Jordan Hooper (Iowa, 2013)	
	Lindsey Moore (lowa, 2012)	

FIELD GOALS ATTEMPTED

1.	Sam Haiby (Maryland, 2021)	24
2.	Tear'a Laudermill (Iowa, 2015)	22

- 4
- 5.

FIELD GOAL PERCENTAGE

(minimum 5 made)

- Kate Cain (Michigan, 2020)...... 1.000 (6-6) Allie Havers (Michigan State, 2014)...857 (6-7) 1
- 2 3.
- 4.
- 5.

3-POINT FIELD GOALS MADE

1.	Jaz Shelley (Illinois, 2022)	9
2.	Natalie Romeo (Rutgers, 2016)	7
	Natalie Romeo (Illinois, 2015)	7

Jaz Shelley (Maryland, 2024)......6 Δ. Jaz Shelley (Michigan State, 2023) 5 5. Taylor Kissinger (Purdue, 2019)......5

3-POINT FIELD GOALS ATTEMPTED

- Jaz Shelley (Illinois, 2022)
 13

 Jaz Shelley (Maryland, 2024)
 12

 Natalie Romeo (Iowa, 2015)
 11

 Natalie Romeo (Illinois, 2015)
 11
 1.
- 2. 3

5.	Jaz Shelley (Iowa, 2024)	10
	Logan Nissley (Iowa, 2024)	10
	Jaz Shelley (Michigan State, 2023)	10
	Taylor Kissinger (Purdue, 2019)	10
	Hannah Whitish (Michigan, 2018)	10
	Natalie Romeo (Rutgers, 2016)	
	Tear'a Laudermill (Iowa, 2014)	10

3-POINT FIELD GOAL PERCENTAGE

- Alexis Markowski (Iowa, 2024) ... 1.000 (2-2) Kendall Coley (Maryland, 2024) 1.000 (2-2) Natalie Potts (Michigan State, 2024)1.000 (2-2) Isabelle Bourne (Minnesota, 2021) 1.000 (2-2) Lindsey Moore (Northwestern, 2012) 1.000 (2-2)
- 5. 14 Tied..... 1.000 (1-1)

FREE THROWS MADE

- Lindsey Moore (Purdue, 2012)......13 1. 2.
- Jordan Hooper (lowa, 2012)
 12

 Jordan Hooper (lowa, 2014)
 12

 Jardan Hooper (Purdue, 2012)
 12

 Jaz Shelley (Michigan State, 2023)
 7

 Emily Cady (lowa, 2015)
 7
 4

- 3.
- 4.
- 5.

FREE THROW PERCENTAGE

- (minimum 5 made)
- 2.
- Jordan Hooper (Purdue, 2012) ... 1.000 (12-12) Emily Cady (Iowa, 2015) 1.000 (7-7) Hailie Sample (Illinois, 2015) 1.000 (6-6) Lindsey Moore (Ohio State, 2012) .. 1.000 (6-6) 3. Lindsey Moore (Northwestern, 2012) 1.000 (6-6) Three Tied...... 1.000 (5-5)



Rachel Theriot (left) set a Big Ten Tournament record with 18 assists, while Jordan Hooper scored a Nebraska Big Ten Tournament record with 33 points in a guarterfinal win over Minnesota on March 7, 2014. The duo earned all-tournament honors while leading the Big Red to their first Big Ten title.

REBOUNDS

- Alexis Markowski (Maryland, 2024)13 Alexis Markowski (Michigan State, 2023)..... 13 Alexis Markowski (Michigan State, 2024).12
- 5.

ASSISTS

- 2.
- 3.
- Aachel Theriot (Minnesota, 2014)
 18

 Jaz Shelley (Iowa, 2024)
 13

 Jaz Shelley (Maryland, 2024)
 9

 Hannah Whitish (Illinois, 2017)
 9

 Brandi Jeffery (Illinois, 2015)
 8

 Rachel Theriot (Michigan State, 2014)
 8

 Hannah Whitish (Illinois, 2015)
 8

 Rachel Theriot (Michigan State, 2014)
 8

 5. Lindsey Moore (Purdue, 2013)...... 8

STEALS

- Emily Cady (Ohio State, 2012)...... 6
- Brandi Jeffery (Northwestern, 2012)...... 3

BLOCKED SHOTS

- 1.
- 2 3.
- Allie Havers (Michigan State, 2014)...... 3

TEAM RECORDS

MOST POINTS

١.	vs. Illinois, 2022	92
	vs. Iowa, 2024 (OT)	89

FEWEST POINTS

1.	vs. Maryland, 20185	3
2.	vs. Michigan, 2018 6	1

MOST POINTS ALLOWED 1. vs. lowa, 2024 (OT)
FEWEST POINTS ALLOWED 1. vs. Michigan, 2018
FIELD GOALS MADE 1. vs. Illinois, 2022 33 vs. Michigan State, 2014 33 vs. Minnesota, 2014 33
FIELD GOALS ATTEMPTED 1. vs. lowa, 2024 (OT)
3-POINT FIELD GOALS MADE 1. vs. Illinois, 2022 15 2. vs. Iowa, 2024 (OT) 14
3-POINT FIELD GOALS ATTEMPTED 1. vs. lowa, 2024 (OT)
FREE THROWS MADE 1. vs. lowa, 2014 30 2. vs. Purdue, 2012 26
FREE THROWS ATTEMPTED 1. vs. lowa, 2014 36 2. vs. Northwestern, 2012 32
REBOUND MARGIN 1. vs. lowa, 2014
ASSISTS

STEALS 1. vs. Northwestern, 2012...... 11 vs. lowa, 2015...... 10

BLOCKED SHOTS

00

1.	vs. Michigan,	2020	12
	vs. Michigan,	2018	12

NEBRASKA BIG TEN TOURNAMENT RECORDS

INDIVIDUAL SEASON RECORDS

Big Ten single-season tournament records (2012-present)

POINTS

1.	Jaz Shelley, 2024 (4 games)	82
2	lordan Hooper, 2012 (4 games)	79

۷.	Jordan nooper,	2012 (7	games/	//
3.	Lindsev Moore.	2012 (4	games)	75

- Alexis Markowski, 2024 (4 games)66 4.
- 5. Jordan Hooper, 2014 (3 games) 66

FIELD GOALS MADE

1.	Alexis Markowski, 2024 (4	games)28
		· ·

Jaz Shelley, 2024 (4 games)......27 2. 3. Jordan Hooper, 2012 (4 games) 24

4.	Jordan Hooper, 2014 (3 games)	22
	Rachel Theriot, 2014 (3 games)	22

FIELD GOALS ATTEMPTED

Alexis Markowski, 2024 (4 games)62 Jaz Shelley, 2024 (4 games)53
Jordan Hooper, 2014 (3 games)

Jordan Hooper, 2012 (4 games) 50 4 Lindsey Moore, 2012 (4 games)...... 46 5.

3-POINT FIELD GOALS MADE

1.	Jaz Shelley, 2024 (4 games)	
2	laz Shelley, 2022 (3 games)	

- 3.
- 4.
- 5.
- 5

3-POINT FIELD GOALS ATTEMPTED 40

1.	Jaz Shelley, 2024 (4 games)
2	laz Challow 2022 (2 compa)

Ζ.	Jaz Shelley, ZUZZ (S games)
3	l ogan Nissley, 2024 (4 games)

2.	Jaz Shelley, 2022 (3 games)	27
	Logan Nissley, 2024 (4 games)	
3.	Natalie Romeo, 2015 (2 games)	
	Tear'a Laudermill, 2014 (3 games)	
5.	Jordan Hooper, 2012 (4 games)	

FREE THROWS MADE

- Lindsey Moore, 2012 (4 games)...... 27
- Lindsey Mooper, 2012 (4 games)
 27

 Jordan Hooper, 2012 (4 games)
 24

 Jordan Hooper, 2014 (3 games)
 18

 Alexis Markowski, 2022 (3 games)
 12

 Emily Cady, 2015 (2 games)
 10

 Freily Cady, 2015 (2 games)
 10
 2. 3.
- 5.
- Emily Cady, 2014 (3 games)..... 10

FREE THROWS ATTEMPTED

1.	Lindsey Moore, 2012 (4 games) 30)
2.	Jordan Hooper, 2012 (4 games)	5
3.		
4.	Alexis Markowski, 2022 (3 games) 15)
5.	Jaz Shelley, 2023 (1 game)	

Emily Cady, 2015 (2 games)...... 11

REBOUNDS

- 1. Alexis Markowski, 2024 (4 games)45
- 2.

ASSISTS

1.	Jaz Shelley, 2024 (4 games)	34
2.	Rachel Theriot, 2014 (3 games)	. 30
3.	Lindsey Moore, 2012 (4 games)	
4	In- Challey, 2022 (2 manual)	1/

- 5.

ST	EALS	
1.	Emily Cady, 2012 (4 games)	10
	Lindsey Moore, 2012 (4 games)	
3.	Alexis Markowski, 2022 (3 games)	7
	Jaz Shelley, 2024 (4 games)	
	Jaz Shelley, 2022 (3 games)	

Tear'a Laudermill, 2014 (3 games)	

BLOCKED SHOTS

1.	Natalie Potts, 2024 (4 games)	.9
	Kate Cain, 2018 (2 games)	
3.	Isabelle Bourne, 2020 (1 game)	5

- JA	
25	LEBRASE C

Hailie Sample averaged 10.0 rebounds per game in Nebraska's three victories on the way to the 2014 Big Ten Tournament title. Sample's 15 boards in the championship game win over lowa helped the Huskers produce a plus-31 (58-27) rebound margin against the Hawkeyes.

Kendall Coley, 2024 (4 games)4 4. Emily Cady, 2013 (2 games)...... 4

INDIVIDUAL CAREER RECORDS

Big Ten Tournament career records (2012-present) POINTS

- 1.
- 2.
- 3. 4.
- 5.
- 6. 7. Tear'a Laudermill, 2012-15 (11 games)...... 92

FIELD GOALS MADE

- Jordan Hooper, 2012-14 (9 games) 62
- 2.
- 3.
- 4.
- 5.

FIELD GOALS ATTEMPTED

- 1.
- 2.
- 3.
- **4**. 5.

3. **POINT FIELD GOALS MADE**

- 1. 2.
- 3.
- Lindsey Moore, 2012-13 (6 games) 12

3-POINT FIELD GOALS ATTEMPTED

- 1. 2.
- 3.
- 4.
- 5.

FREE THROWS MADE

- Jordan Hooper, 2012-14 (9 games) 43 1. 2.
 - Joidan Hobper, 2012-14 (9 games)
 43

 Lindsey Moore, 2012-13 (6 games)
 30

 Emily Cady, 2012-15 (11 games)
 30

 Jaz Shelley, 2022-24 (8 games)
 26

 Sam Haiby, 2019-23 (8 games)
 24
- 4.
- 5.
- Alexis Markowski, 2022-24 (8 games)23 6.

FREE THROWS ATTEMPTED

- Jordan Hooper, 2012-14 (9 games)
 51

 Lindsey Moore, 2012-13 (6 games)
 34

 Emily Cady, 2012-15 (11 games)
 34

 Jaz Shelley, 2022-24 (8 games)
 33

 Sam Haiby, 2019-23 (8 games)
 30

 Alexis Markowski, 2022-24 (8 games)
 30
 1. 2.

- 6.

REBOUNDS

١.	Emily Cady, 2012-15 (11 games)	92
2.	Alexis Markowski, 2022-24 (8 games)	85

- 3.
- 4. 5.
 - Sam Haiby, 2019-23 (8 games) 44

ASSISTS

ST

1. **2.**

3.

4

5.

RI

1.

2.

5.

.OCKED SHOTS

1.	Jaz Shelley, 2022-24 (8 games)	52
2.	Rachel Theriot, 2013-14 (5 games)	
3.	Sam Haiby, 2019-23 (8 games)	
	Lindsey Moore, 2012-13 (6 games)	33
-	Emily Cody 2012 1E (11 momon)	2/

5. 6.

Brandi Jeffery, 2012-15 (11 games) 10

 Kate Cain, 2018-21 (6 games)
 17

 Natalie Potts, 2024 (4 games)
 9

 Allie Havers, 2014-17 (7 games)
 9

 Emily Cady, 2012-15 (11 games)
 9

 Hailie Sample, 2012-15 (11 games)
 8

 Alexis Markowski, 2022-24 (8 games)
 5

Isabelle Bourne, 2020-23 (7 games) 5

Jordan Hooper, 2012-14 (9 games)...... 5

NEBRASKA CONFERENCE TOURNAMENT RECORDS

INDIVIDUAL GAME RECORDS

Big Eight, Big 12 & Big Ten Tournament Game Records

D	\frown	IN		Г	2
			Υ.	•	9

1.	Maurtice Ivy	(Kansas, 1987,	B8)

- 2. 3.
- 5
- Anna DeForge (Oklahoma State, 1998, B12).. 29 7.
- 9.
- Nicole Kubik (Texas, 1999, B12) 28

FIELD GOALS MADE

- Jordan Hooper (Minnesota, 2014, B10)...... 14 2.
- Δ. Maurtice Ivy (Kansas, 1988, B8) 11 Amy Stephens (Oklahoma State, 1987, B8) 11 Maurtice Ivy (Colorado, 1986, B8) 11

- FIELD GOALS ATTEMPTED 1. Sam Haiby (Maryland, 2021, B10)......24
 Sain Halby (Maryland, 2021, 510)
 24

 Kiera Hardy (Texas, A&M, 2006, B12)
 24

 Nicole Kubik (Texas, 1999, B12)
 24

 Anna DeForge (Missouri, 1997, B12)
 23

 Tear'a Laudermill (lowa, 2015, B10)
 22
- Amy Stephens (Kansas State, 1989, B8) 22

FIELD GOAL PERCENTAGE

(minimum 5 made)

- Kate Cain (Michigan, 2020, B10) 1.000 (6-6) Monique Whitfield (Texas A&M, 1999, B12) ...1.000 (5-5) Kelli Benson (Kansas, 1983, B8)...... 1.000 (5-5) 2
- 4
- Allie Havers (Michigan St., 2014, B10)857 (6-7) 5.

3-POINT FIELD GOALS MADE

- Jaz Shelley (Illinois, 2022, B10)......9 2.
- Natalie Romeo (Rutgers, 2016, B10)
 7

 Natalie Romeo (Illinois, 2015, B10)
 7

 Jaz Shelley (Maryland, 2024, B10)
 6
- Jaz Shelley (Michigan State, 2023, B10)....... 5 Taylor Kissinger (Purdue, 2019, B10)....... 5 5

3-POINT FIELD GOALS ATTEMPTED

- 1.
- 3. 4 Kiera Hardy (Texas A&M, 2006, B12)...... 11

3-POINT FIELD GOAL PERCENTAGE

Kate Galligan (Oklahoma, 1994, B8)..... 1.000 (3-3) 2. Alexis Markowski (Iowa, 2024, B10)1.000 (2-2) Kendall Coley (Maryland, 2024, B10) 1.000 (2-2) Natalie Potts (Michigan State, 2024, B10). 1.000 (2-2) Isabelle Bourne (Minnesota, 2021, B10) ... 1.000 (2-2) Lindsey Moore (Northwestern, 2012, B10) ... 1.000 (2-2) Kaitlyn Burke (Kansas, 2008, B12)... 1.000 (2-2) 8. 26 Tied...... 1.000 (1-1)

FREE THROWS MADE

- 1. 2. Jordan Hooper (Iowa, 2014, B10)...... 12
- 5

FREE THROWS ATTEMPTED

- Lindsey Moore (Purdue, 2012, B10)..... 15 2.
- Nicole Kubik (Texas A&M, 1999, B12) 14
- Maurtice Ivy (Kansas, 1987, B8) 13 5.



Catheryn Redmon blocked a then-Nebraska conference-tournament record six shots against Iowa State in the 2011 Big 12 Tournament in Kansas City. Redmon held Nebraska's career conference tournament record with 14 blocks until Kate Cain broke the mark with 17 (2018-21).

2

2

FREE THROW PERCENTAGE

(minimum 5 made)

- Jordan Hooper (Purdue, 2012, B10) .. 1.000 (12-12)
- 2. Tina McClain (Missouri, 1996, B8) 1.000 (11-11) 3.
- 4.
- 5
- Hailie Sample (Illinois, 2015, B10)... 1.000 (6-6) BOUNDS

R

- Shelly Block (Oklahoma State, 1987, B8)..... 16 1. 2.
- Karen Jennings (Kansas, 1991, B8)...... 13

ASSISTS

- Rachel Theriot (Minnesota, 2014, B10)...... 18 1.
- 2.
- Bachel Iheriot (Minnesota, 2014, B10).......
 Io

 Jaz Shelley (lowa, 2024, B10)
 13

 Jaz Shelley (Maryland, 2024, B10)
 9

 Hannah Whitish (Illinois, 2017, B10)
 9
 3.

STEALS

Belinda Bynum (Iowa State, 1993, B8).......7 Emily Cady (Ohio State, 2012, B10)...........6 Yvonne Turner (Kansas, 2009, B12)............6 1. 2. Amy Stephens (Kansas State, 1989, B8) 6

BLOCKED SHOTS

- 1.
- 2. 3.
- 5. Catheryn Redmon (Texas A&M, 2010, B12) .. 4 Danielle Page (Colorado, 2006, B12) 4 Maurtice Ivy (Kansas, 1987, B8) 4 Maurtice Ivy (Oklahoma State, 1987, B8) 4

TEAM RECORDS MOST POINTS

vs. Illinois, 2022, B10 92 at Colorado, 1986, B8 90

FEWEST POINTS

vs. Kansas State, 2005, B12 vs. Iowa State, 2000, B12	
OST POINTS ALLOWED	100

at Kansas, 1985, B8	100
at Colorado, 1986, B8	. 96

FEWEST POINTS ALLOWED

1.	vs. Iowa State, 1993, B8	39
2.	vs. Oklahoma State, 2005, B12	45

FIELD GOALS MADE

at Colorado, 1985, B8	39
vs. Kansas, 1983, B8	39

FIELD GOALS ATTEMPTED

1.	vs. Kansas, 1983, B87	8
2.	vs. Iowa, 2024, B10 (OT)7	7

3-POINT FIELD GOALS MADE

1.	vs. Illinois, 2022, B10	15
2.	vs. Iowa, 2024, B10 (OT)	14

3-POINT FIELD GOALS ATTEMPTED

vs. Iowa, 2024, B10 (OT)	4
vs. Illinois, 2022, B10	2

FREE THROWS MADE

	vs. Oklahoma State, 1987, B8	31
2.	vs. Iowa, 2014, B10	30

FREE THROWS ATTEMPTED

1.	vs. Oklahoma State, 1987, B8 43	
2.	vs. Iowa, 2014, B10 36	

REBOUND MARGIN

AS	SSISTS	
	vs. Iowa, 2014, B10	

1.	at Colorado, 1986, B8 29
2.	vs. Iowa, 2024, B10 (OT)

STEALS

•		
1.	vs. Baylor, 2000, B12	18
	vs. Iowa State, 1993, B8	18

BLOCKED SHOTS

1.	vs. Michigan,	2020	B10	12
	vs. Michigan,	2018	, B10	12

NEBRASKA CONFERENCE TOURNAMENT RECORDS

INDIVIDUAL SEASON RECORDS

Big Eight, Big 12 & Big Ten Tournament Season Records

POINTS

- 1.
- 2 3.
- 4
- 5. Alexis Markowski, 2024, B10 (4 games) ...66
- Jordan Hooper, 2014, B10 (3 games) 66

FIELD GOALS MADE

- 1. Alexis Markowski, 2024, B10 (4 games) ...28
- 2. 3.
- 4.

FIELD GOALS ATTEMPTED

- 1.
- 2
- 3
- 4.
- 5. Jordan Hooper, 2012, B10 (4 games) 50

3-POINT FIELD GOALS MADE

1.	Jaz Shelley,	2024,	B10 (4	games)1	l

- Jaz Shelley, 2022, B10 (3 games)...... 14 Natalie Romeo, 2015, B10 (2 games)........ 11 2.
- 3.
- Logan Nissley, 2024, B10 (4 games)9 4. 5.

- **3-POINT FIELD GOALS ATTEMPTED**
- 1.
- 2
- 3. 4.

FREE THROWS MADE

- Lindsey Moore, 2012, B10 (4 games) 27 1.
- 2. 3.
- 4.
- Maurtice Ivy, 1987, B8 (2 games)...... 15 5.

FREE THROWS ATTEMPTED

1.	Nicole Kubik, 1999, B12 (3 games)
2.	Lindsey Moore, 2012, B10 (4 games)
3.	Jordan Hooper, 2012, B10 (4 games)

- mes)..... Maurtice Ivy, 1987, B8 (2 games)...... 23 Δ
- 5.

REBOUNDS

- Alexis Markowski, 2024, B10 (4 games) ...45 2.
- Δ.

ASSISTS

- 1.
- 2.
- 3.
- Jaz Shelley, 2022, B10 (3 games)..... 16 4
- 5. Alexis Markowski, 2024, B10 (4 games) ...15

STEALS

1.	Nicole K	ubik, 2000,	B12 (3	games)	13

- 2. Nicole Kubik, 1999, B12 (3 games)...... 11
- Emily Cady, 2012, B10 (4 games) 10 3.
- 4. Brooke Schwartz, 1999, B12 (3 games) 9

BLOCKED SHOTS

- Natalie Potts, 2024, B10 (4 games)9 Kate Cain, 2018, B10 (2 games)9 1.
- 4.
- 5



Emily Cady (left) and Jordan Hooper (right) each pulled down a Nebraska all-time conference-tournament record 36 rebounds in the 2012 Big Ten Tournament. Cady (1,114) and Hooper (1,110) both rank among the top 15 all-time rebounders in Big Ten history.

INDIVIDUAL CAREER RECORDS

Big Eight, Big 12 & Big Ten Tournament Career Records

POINTS

1.	Jordan Hooper (2011-14)	200
2.	Jaz Shelley (2022-24)	
3.	Nicole Kubik (1997-00)	
4.	Maurtice Ivy (1985-88)	138
5.	Karen Jennings (1990-93)	123
6.	Sam Haiby (2019-23)	120
7.	Anna DeForge (1995-98)	112
8.	Alexis Markowski (2022-24)	111
9.	Lindsey Moore (2010-13)	110
10.	Kelsey Griffin (2006-10)	
	Kelsey Griffin (2006-10)	
FIE	Kelsey Griffin (2006-10)	101
FIE 1.	Kelsey Griffin (2006-10)	101

F

1.	Jordan Hooper (2011-14)	00
2.	Nicole Kubik (1997-00)	53
3.	Jaz Shelley (2022-24)	.52
	Maurtice Ivy (1985-88)	
	Karen Jennings (1990-93)	

FIELD GOALS ATTEMPTED

••	••= ••, (=•== = :,	
4.	Jaz Shelley (2022-24)	106
	Sam Haiby (2019-23)	
2.	Nicole Kubik (1997-00)	135
1.	Jordan Hooper (2011-14)	159

5. Alexis Markowski (2022-24).....105

3-POINT FIELD GOALS MADE

1.	Jaz Shelley (2022-24)	35
2.	Jordan Hooper (2011-14)	20
3.	Natalie Romeo (2015-16)	18
	Lindsey Moore (2010-13)	
5.	Sam Haiby (2019-23)	12
	Hannah Whitish (2017-20)	12

3-POINT FIELD GOALS ATTEMPTED

1.	Jaz Shelley (2022-24)	.77
	Jordan Hooper (2011-14)	
3.	Tear'a Laudermill (2012-15)	
4.	Kiera Hardy (2004-07)	
5.	Lindsey Moore (2010-13)	34

FREE THROWS MADE

1.	Jordan Hooper (2011-14)	44
2.	Nicole Kubik (1997-00)	42
3.	Lindsey Moore (2010-13)	40
	Maurtice Ivy (1985-88)	
	Emily Cady (2012-15)	

FREE THROWS ATTEMPTED

1	Jordan Hooper (2011-14)	55
•••	Nicole Kubik (1997-00)	
3.	Lindsey Moore (2010-13)	46
4.	Maurtice Ivy (1985-88)	44
5.	Kelsey Griffin (2006-10)	37

REBOUNDS

1.	Emily Cady (2012-15) 9	2
2.	Alexis Markowski (2022-24)8	5
3.	Jordan Hooper (2011-14)	2
4.	Hailie Sample (2012-15)7	2
	Karen Jennings (1990-93) 5	

ASSISTS

	Jaz Shelley (2022-24)	.52
	Lindsey Moore (2010-13)	
3.	Rachel Theriot (2013-16)	35
4.	Sam Haiby (2019-23)	33
	Meggan Yedsena (1991-94)	33

CTEAL C

31	EALS	
1.	Nicole Kubik (1997-00) 31	
2.	Brooke Schwartz (1997-00) 18	
3.	Emily Cady (2012-15) 17	
	Lindsey Moore (2010-13) 17	
5.	Amy Stephens (1986-89) 16	
BL	OCKED SHOTS	
1.	Kate Cain (2018-21) 17	
2.	Catheryn Redmon (2008-11) 14	
3.	Maurtice Ivy (1985-88) 11	
	N.+. B. D. H. (2024)	

Nate Cain (2010-21)	17
Catheryn Redmon (2008-11)	
Maurtice Ivy (1985-88)	11
Natalie Potts (2024)	9
Allie Havers (2014-17)	. 9
Danielle Page (2005-08)	
	Catheryn Redmon (2008-11) Maurtice Ivy (1985-88) Natalie Potts (2024) Allie Havers (2014-17) Emily Cady (2012-15)

HUSKER BIG TEN TOURNAMENT STATISTICS

#0 Darian White Career Big Ten Tournament Statistics

				Total-		3-Pts					Reb	ound	ds							
Opponent	G-GS	Date	Min	FG-FGA	Pct.	3FG-FGA	Pct.	FT-FTA	Pct.	Of	Def	Tot	Avg	.PF-FC	λC	TO	Blk	St	Pts	Avg.
Purdue (2024)	1-0	3/7	22	2-6	.333	0-0	.000	1-3	.333	0	2	2	2.0	1-0	0	2	0	0	5	5.0
Michigan St. (2024)	2-0	3/8	17	0-4	.000	0-2	.000	3-6	.500	1	3	4	3.0	1-0	2	3	0	0	3	4.0
Maryland (2024)	3-0	3/9	7	1-1	1.000	0-0	.000	0-0	.000	1	0	1	2.3	0-0	2	1	0	0	2	3.3
#3 lowa (2024)	4-0	3/10	3	0-1	.000	0-0	.000	0-0	.000	0	0	0	1.8	0-0	0	0	1	0	0	2.5
4 Games	4-0		49	3-12	.250	0-2	.000	4-9	.444	2	5	7	1.8	2-0	4	6	1	0	10	2.5

#1 Jaz Shelley Career Big Ten Tournament Statistics

			Total-		3-Pts	-			- I-	-Reb	ound	s								
Opponent	G-GS	Date	Min	FG-FGA	Pct.	3FG-FGA	Pct.	FT-FTA	Pct.	Off	Def	Tot	Avg	. PF-FO	Α	TO	Blk	Stl	Pts	Avg.
Illinois (2022)	1-1	3/3	29	11-16	.688	9-13	.692	1-1	1.000	1	4	5	5.0	1-0	7	2	0	2	32	32.0
Michigan (2022)	2-2	3/4	38	3-7	.429	2-5	.400	4-4	1.000	0	2	2	3.5	3-0	4	3	0	2	12	22.0
#12 lowa (2022)	3-3	3/5	38	5-15	.333	3-9	.333	2-3	.667	1	1	2	3.0	0-0	5	4	0	2	15	19.7
Michigan St. (2023)	4-4	3/2	37	6-15	.400	5-10	.500	7-11	.636	4	1	5	3.5	2-0	2	5	0	2	24	20.8
Purdue (2024)	5-5	3/7	38	6-12	.500	4-9	.444	3-4	.750	1	6	7	4.2	3-0	7	5	0	2	19	20.4
Michigan St. (2024)	6-6	3/8	38	6-13	.462	3-9	.333	2-2	1.000	0	1	1	3.7	3-0	5	1	1	0	17	19.8
Maryland (2024)	7-7	3/9	40	10-16	.625	6-12	.500	4-4	1.000	1	3	4	3.7	3-0	9	5	0	2	30	21.3
#3 lowa (2024)	8-8	3/10	42	5-12	.417	3-10	.300	3-4	.750	2	4	6	4.0	2-0	13	5	2	2	16	20.6
8 Games	8-8		300	52-106	.491	35-77	.455	26-33	.788	10	22	32	4.0	17-0	52	30	3	14	165	20.6

#2 Logan Nissley Career Big Ten Tournament Statistics

				Tota		3-Pts.					Reb	ound	ds							
Opponent	G-GS	Date	Min	FG-FGA	Ýct.	3FG-FGA	Pct.	FT-FTA	Pct.	Of	F Def	Tot	Avg	.PF-FC) A (TO	Blk	St	Pts	Avg.
Purdue (2024)	1-1	3/7	18	2-5	.400	0-2	.000	0-0	.000	0	2	2	2.0	1-0	1	1	0	0	4	4.0
Michigan St. (2024)	2-2	3/8	19	4-9	.444	3-7	.429	0-0	.000	0	2	2	2.0	2-0	1	2	0	0	11	7.5
Maryland (2024)	3-3	3/9	18	2-8	.250	2-6	.333	0-0	.000	0	0	0	1.3	0-0	1	0	0	0	6	7.0
#3 lowa (2024)	4-4	3/10	34	4-12	.333	4-10	.400	1-2	.000	0	2	2	1.5	3-0	5	1	0	1	13	8.5
4 Games	4-4		89	12-34	.353	9-23	.391	1-2	.500	0	6	6	1.5	6-0	8	4	0	1	34	8.5

#3 Allison Weidner Career Big Ten Tournament Statistics

					lotal		3-Pts					Keb	ounc	1S							
0	pponent	G-GS	Date	Min	FG-FGA	Pct.	3FG-FGA	Pct.	FT-FTA	Pct.	Off	Def	Tot	Avg	.PF-FC) A (TO	Blk	Stl	Pts	Avg.
- 111	inois (2022)	1-1	3/3	24	3-7	.429	0-2	.000	0-0	.000	1	3	4	4.0	1-0	3	2	0	0	6	7.2
Ν	lichigan (2022)	2-2	3/4	33	6-14	.429	2-5	.400	2-2	1.000	0	3	3	3.5	2-0	3	2	0	2	16	11.0
#	12 Iowa (2022)	3-3	3/5	29	3-8	.375	0-3	.000	0-0	.000	2	1	3	3.3	2-0	1	0	0	1	6	9.3
3	Games	3-3		86	12-29	.414	2-10	.200	2-2	1.000	3	7	10	3.3	5-0	7	4	0	3	28	9.3

#12 Jessica Petrie Career Big Ten Tournament Statistics

				10ta							rei	Jound	1261							
Opponent	G-GS	Date	Min	FG-FG/	A Pct.	3FG-FGA	Pct.	FT-FTA	Pct.	Of	f De	f Tot	Ava	.PF-F	ΟA	TO	Blk	St	Pts	Ava.
Purdue (2024)	1-0	3/7	8	1-5	.200	0-2	.000	1-2	.500	2	0	2	2.0	1-0	0	1	0	0	3	3.0
Michigan St. (2024)	2-0	3/8	11	0-0	.000	0-0	.000	0-0	.000	0	3	3	2.5	1-0	1	1	1	0	0	1.5
Maryland (2024)	3-0	3/9	8	2-4	.500	1-2	.500	0-0	.000	0	1	1	2.0	2-0	0	0	0	0	5	2.7
#3 lowa (2024)	4-0	3/10	1	0-0	.000	0-0	.000	0-0	.000	0	0	0	1.5	0-0	0	0	0	0	0	2.0
4 Games	4-0		28	3-9	.333	1-4	.250	1-2	.500	2	3	6	1.5	4-0	1	2	1	0	8	2.0

#14 Callin Hake Career Big Ten Tournament Statistics

				Total-		3-Pts	-			ŀ	-Reb	ounc	IS							
Opponent	G-GS	Date	Min	FG-FGA	Pct.	3FG-FGA	Pct.	FT-FTA	Pct.	Off	Def	Tot	Avg	.PF-FC) A (TO	Blk	Stl	Pts /	Avg.
Michigan St. (2023)	1-0	3/2	4	0-1	.000	0-1	.000	0-0	.000	0	0	0	0.0	1-0	0	0	0	0	0	0.0
Purdue (2024)	2-0	3/7	20	5-8	.625	3-6	.500	2-2	1.000	0	2	2	1.0	2-0	1	2	0	0	15	7.5
Michigan St. (2024)	3-0	3/8	20	1-5	.200	1-3	.333	0-0	.000	0	3	3	1.7	2-0	0	0	0	1	3	6.0
Maryland (2024)	4-0	3/9	26	2-5	.400	1-2	.500	2-2	1.000	2	3	5	2.5	0-0	2	1	0	1	7	6.3
#3 lowa (2024)	5-0	3/10	31	3-7	.429	2-4	.500	0-0	.000	1	2	3	2.6	2-0	1	1	0	0	8	6.6
5 Games	5-0		101	11-26	.423	7-16	.438	4-4	1.000	3	10	13	2.6	7-0	4	4	0	2	33	6.6

#15 Kendall Moriarty Career Big Ten Tournament Statistics

				lotal-		3-Pts				ŀ	Kep	ounc	S							
Opponent	G-GS	Date	Min	FG-FGA	Þct.	3FG-FGA	Pct.	FT-FTA	Pct.	Off	Def	Tot	Avg	.PF-FO	Α	то	Blk	Stl	Pts	Avg.
Illinois (2022)	1-0	3/3	12	0-1	.000	0-0	.000	0-0	.000	0	0	0	0.0	1-0	1	0	1	0	0	0.0
Michigan (2022)	2-0	3/4	2	0-0	.000	0-0	.000	0-0	.000	0	0	0	0.0	0-0	0	0	0	0	0	0.0
#12 lowa (2022)	3-0	3/5	3	0-1	.000	0-1	.000	0-0	.000	0	0	0	0.0	0-0	0	0	0	1	0	0.0
Michigan St. (2023)	4-0	3/2	4	0-0	.000	0-0	.000	0-0	.000	0	0	0	0.0	1-0	0	2	0	0	0	0.0
Purdue (2024)	5-1	3/7	9	0-3	.000	0-2	.000	0-0	.000	0	2	2	0.4	1-0	0	0	0	0	0	0.0
Michigan St. (2024)	6-2	3/8	10	1-1	1.000	0-0	.000	0-0	.000	1	0	1	0.5	0-0	3	0	0	0	2	0.3
Maryland (2024)	7-3	3/9	22	0-3	.000	0-1	.000	0-2	.000	0	1	1	0.6	0-0	1	1	0	1	0	0.3
#3 lowa (2024)	8-4	3/10	19	1-2	.500	0-1	.000	0-0	.000	0	0	0	0.5	0-0	1	1	0	1	2	0.5
8 Games	8-4		81	2-11	.182	0-5	.000	0-2	.000	1	3	4	0.5	3-0	6	4	1	3	4	0.5

#21 Annika Stewart Career Big Ten Tournament Statistics

				Total-	[3-Pts	-					ound								
Opponent	G-GS	Date	Min	FG-FGA	Pct.	3FG-FGA	Pct.	FT-FTA	Pct.	Off	Def	Tot	Avg	.PF-FO	Α	TO	Blk	St	Pts	Avg.
Minnesota (2021)	1-0	3/10	7	1-1	1.000	1-1	1.000	0-0	.000	1	1	2	2.0	0-0	0	1	0	0	3	3.0
#7 Maryland (2021)	2-0	3/11	5	2-4	.500	1-2	.500	0-0	.000	2	0	2	2.0	0-0	1	0	0	1	5	4.0
Illinois (2022)	3-0	3/3	5	1-4	.250	0-2	.000	0-0	.000	0	1	1	1.7	1-0	0	0	0	0	2	3.3
Michigan (2022)	4-0	3/4	10	5-6	.833	2-3	.667	0-0	.000	0	3	3	2.3	2-0	0	0	0	1	12	5.5
#12 Iowa (2022)	5-0	3/5	6	0-1	.000	0-1	.000	0-0	.000	0	0	0	1.6	1-0	0	0	0	0	0	4.4
Michigan St. (2023)	6-0	3/2	6	1-1	1.000	1-1	1.000	0-0	.000	0	0	0	1.3	0-0	0	2	0	0	3	4.2
Purdue (2024)	7-0	3/7	4	0-1	.000	0-0	.000	0-0	.000	0	1	1	1.3	0-0	0	1	0	0	0	3.6
Maryland (2024)	8-0	3/9	13	4-6	.667	1-1	1.000	0-0	.000	1	2	3	1.5	2-0	0	1	0	1	9	4.3
#3 lowa (2024)	9-0	3/10	4	1-2	.500	1-1	1.000	0-0	.000	0	1	1	1.4	1-0	0	1	0	0	3	4.1
9 Games	9-0		60	15-26	.577	7-12	.583	0-0	.000	4	9	13	1.4	7-0	1	4	0	3	37	4.1



Jaz Shelley averaged 20.6 points, 4.0 rebounds, 6.5 assists and 1.8 steals over eight career Big Ten Tournament games.



Alexis Markowski has averaged 13.9 points, 10.6 rebounds, 2.9 assists and 1.3 steals over eight career Big Ten Tournament games.

HUSKER BIG TEN TOURNAMENT STATISTICS

#22 Natalie Potts Career Big Ten Tournament Statistics Image: Image

8 Games	8-0		76	6-14	.429	6-12	.500	0-2	.000	3	5	8	1.0	15-1	7	11	4	3	18	2.3
#3 lowa (2024)	8-0	3/10	10	1-2	.500	1-2	.500	0-0	.000	0	0	0	1.0	5-1	3	2	2	1	3	2.3
Maryland (2024)	7-0	3/9	9	2-2	1.000	2-2	1.000	0-0	.000	0	0	0	1.1	2-0	0	2	1	0	6	2.1
Michigan St. (2024	l) 6-0	3/8	4	0-0	.000	0-0	.000	0-2	.000	0	1	1	1.3	0-0	0	1	0	0	0	1.5
Purdue (2024)	5-0	3/7	8	0-0	.000	0-0	.000	0-0	.000	0	1	1	1.4	2-0	0	3	1	1	0	1.8
Michigan St. (2023	3) 4-0	3/2	9	0-1	.000	0-1	.000	0-0	.000	0	0	0	1.5	1-0	1	2	0	0	0	2.3
Illinois (2022)	3-0	3/3	5	0-0	.000	0-0	.000	0-0	.000	1	0	1	2.0	0-0	0	0	0	0	0	3.0

#40 Alexis Markowski Career Big Ten Tournament Statistics

				lotal-		3-Pts				ŀ	Reb	ounc	IS						
Opponent	G-GS	Date	Min	FG-FGA	Pct.	3FG-FGA	Pct.	FT-FTA	Pct.	Off	Def	Tot	Avg. PF-FO	Α	TO	Blk	St	Pts	Avg.
Illinois (2022)	1-1	3/3	26	7-17	.412	3-6	.500	5-7	.714	5	4	9	9.0 1-0	1	1	3	1	22	22.0
Michigan (2022)	2-2	3/4	30	0-3	.000	0-0	.000	4-4	1.000	1	8	9	9.0 4-0	2	4	0	3	4	13.0
#12 lowa (2022)	3-3	3/5	25	2-9	.222	0-2	.000	3-4	.750	2	7	9	9.0 3-0	1	1	1	3	7	11.0
Michigan St. (2023)	4-4	3/2	33	4-14	.286	1-4	.250	3-4	.750	5	8	13	10.0 0-0	4	3	1	0	12	11.3
Purdue (2024)	5-5	3/7	28	5-11	.455	0-0	.000	2-2	1.000	3	4	7	9.4 2-0	6	1	0	1	12	11.4
Michigan St. (2024)	6-6	3/8	29	11-20	.550	0-1	.000	0-0	.000	6	6	12	9.8 4-0	4	1	0	0	22	13.2
Maryland (2024)	7-7	3/9	25	3-10	.300	0-0	.000	3-4	.750	5	8	13	10.3 5-1	0	1	0	0	9	12.6
#3 lowa (2024)	8-8	3/10	40	9-21	.429	2-2	1.000	3-4	.750	6	7	13	10.6 4-0	5	3	0	2	23	13.9
8 Games	8-8		236	41-105	.390	6-15	.400	23-29	.793	33	52	85	10.6 23-1	23	13	5	10	111	13.9

#42 Maddie Krull Career Big Ten Tournament Statistics

					Total		3-Pts					Ret	oound	ds							
Op	ponent	G-GS	Date	Min	FG-FGA	Pct.	3FG-FGA	Pct.	FT-FTA	Pct.	Of	f Det	f Tot	Avg	.PF-FO	Α	TO	Blk	Stl	Pts .	Avg.
Mio	chigan St. (2023)	1-1	3/2	38	1-6	.167	1-5	.200	0-0	.000	0	0	0	0.0	1-0	0	1	0	1	3	3.0
Pur	due (2024)	2-1	3/7	13	0-1	.000	0-0	.000	0-0	.000	0	2	2	1.0	0-0	0	1	0	0	0	1.5
Mic	chigan St. (2024)	3-1	3/8	16	0-2	.000	0-1	.000	0-0	.000	0	0	0	0.7	2-0	2	0	0	0	0	1.0
Ma	ryland (2024)	4-1	3/9	7	0-0	.000	0-0	.000	0-0	.000	0	0	0	0.5	0-0	2	0	0	0	0	0.8
#3	lowa (2024)	5-1	3/10	7	0-1	.000	0-0	.000	0-0	.000	0	1	1	0.6	1-0	0	0	0	0	0	0.6
5 0	Sames	5-1		81	1-10	.100	1-6	.167	0-0	.000	0	3	3	0.6	4-0	4	2	0	1	3	0.6

Corvallis Schedule of Events All times local

Open Team Locker Rooms, Game/Practice Days. Health and safety protocols permitting, all student-athletes not participating in the formal news conference on the dais in the interview room shall be made available to covering media at specific times. On practice days, open team locker room media access periods will occur simultaneously with the formal interview room news conference times for the student-athletes and head coach. On game days, media access will be permitted for 30 minutes following the cooling-off period. Availability can take place in the respective team locker room, locker room hallway or other adjacent available space location that can provide increased spacing between student-athletes and the media. Participating institutions have the option of extending the media access time beyond the provided 30-minute availability, while they must receive approval by the on-site NCAA representative to shorten media access periods if no media are present.

Thursday, March 21, Day prior to first round

*The court will be open to members of the media for the first **15 minutes** of practice after which the court will be cleared and practice closed. Mini-camera operators may videotape practice from the baseline, behind the courtside media area or from the public seating area.

8:30 a.m. – 4 p.m.	Credential Distribution
8:30 a.m. – 7 p.m.	Media Workroom Hours
9 – 10 a.m.	Administrative / SID Meeting
10 a.m.	Team Entrance and Training Room Open
10:45 – 11 a.m.	Oregon St. News Conference – Players
10:45 – 11:15 a.m.	Oregon St. – Open Locker Room Media Availability
11:05 – 11:20 a.m.	Oregon St. News Conference - Coach
11:30 a.m. – 1 p.m.	Oregon St. Practice* (90 minutes)
Noon – 2 p.m.	Media Meal
12:25 – 12:40 p.m.	Nebraska News Conference – Players
12:25 – 12:55 p.m.	Nebraska – Open Locker Room Media Availability
12:45 – 1 p.m.	Nebraska News Conference - Coach
1:10 – 2:40 p.m.	Nebraska Practice* (90 minutes)
2:05 – 2:20 p.m.	Eastern Wash. News Conference – Players
2:05 – 2:35 p.m.	Eastern Wash. – Open Locker Room Media Availability
2:25 – 2:40 p.m.	Eastern Wash. News Conference - Coach
2:50 – 4:20 p.m.	Eastern Wash. Practice* (90 minutes)
3:45 – 4 p.m.	Texas A&M News Conference – Players
3:45 – 4:15 p.m.	Texas A&M – Open Locker Room Media Availability
4:05 – 4:20 p.m.	Texas A&M News Conference - Coach
4:30 – 6 p.m.	Texas A&M Practice* (90 minutes)

Corvallis Schedule of Events All times local

Friday, March 22, First-round game day

^The higher-seeded team of each game shall choose their practice time slot first, then the lower-seeded team of that same game will be assigned the remaining practice time slot. The higher seeded team must select their time slot before their First Practice Day practice time ends or the committee representative on site will assign practice time slots for the following day.

**If the team entrance and training room will close after practices, both should re-open 2 hours prior to tipoff of the first game.

9:00 AM	Team Entrance Opens and Training Room Open
10:00 AM	Game No. 1 Practice Time Slot 1 (one hour)^
11:10 AM	Game No. 1 Practice Time Slot 2 (one hour)^
12:20 PM	Game No. 2 Practice Time Slot 1 (one hour)^
2:00 PM	Media Workroom Hours
2:00 PM	Credential Distribution
1:30 PM	Game No. 2 Practice Time Slot 2 (one hour)^
3:00 PM	Media Buffet Open
3:30 PM	Playing Floor Open to Teams
4:00 PM	Facility Doors Open to Public
5:00 PM	Oregon St. vs. Eastern Wash.
Approx. 30 min. after Game No. 1 ends	Nebraska vs. Texas A&M

Saturday, March 23, Day prior to second round

10:30 a.m. – 3:30 p.m.	Credential Distribution
10:30 a.m. – 5 p.m.	Media Workroom Hours
11 a.m.	Team Entrance and Training Room Open
Noon – 2 p.m.	Game No. 1 Winner Practice (2 hours)
1:25 – 1:40 p.m.	Game No. 2 Winner News Conference – Players
1:25 – 1:55 p.m.	Game No. 2 Winner – Open Locker Room Media Availability
1:45 – 2 p.m.	Game No. 2 Winner News Conference – Coach
2:15 – 4:15 p.m.	Game No. 2 Winner Practice (2 hours)
2:15 - 2:30 p.m.	Game No. 1 Winner Team News Conference – Players
2:15 – 2:45 p.m.	Game No. 1 Winner – Open Locker Room Media Availability
2:35 – 2:50 p.m.	Game No. 1 Winner News Conference – Coach

Corvallis Schedule of Events All times local

Sunday, March 24, Second-round game day

[^]The higher-seeded team of each game shall choose their practice time slot first, then the lower-seeded team of that same game will be assigned the remaining practice time slot. The higher seeded team must select their time slot before their First Practice Day practice time ends or the committee representative on site will assign practice time slots for the following day.

**If the team entrance and training room will close after practices, both should re-open 2 hours prior to tip-off of the game.

Note: Second round game times will be announced after all first-round games conclude.

1 hour prior to first practice	Team Entrance and Training Room Open**
1 hour, 10 minutes prior to next practice	Practice Time Slot 1 [^] (one hour)
Concludes 3 or 5 hours prior to tipoff	Practice Time Slot 2 [^] (one hour)
3 hrs prior to tipoff until 3 hrs after game	Media Workroom Hours
3 hrs prior to tipoff until halftime	Credential Distribution
2 hours prior to tipoff up to tipoff	Media Meal
90 minutes prior to tipoff	Playing Floor Opens to Teams
1 hour prior to tipoff	Facility Doors Open to Public
TBD	Second-Round Game



HUSKERS.COM @HUSKERSWBB #HUSKERS

NEBRASKA RADIO & TV ROSTER



84

Darian White 5-6, Graduate, Guard Boise, Idaho



Jaz Shelley 5-9, Graduate, Guard Moe, Australia



Logan Nissley 6-0, Freshman, Guard Bismarck, North Dakota



Allison Weidner 5-10, Junior, Guard Humphrey, Nebraska



Jessica Petrie 6-2, Freshman, Forward Gold Coast, Australia



Callin Hake 5-8, Sophomore, Guard Victoria, Minnesota



Kendall Moriarty 6-1, Junior, Guard Wheaton, Illinois



Annika Stewart 6-3, Senior, Forward Minneapolis, Minnesota



Natalie Potts 6-2, Freshman, Forward O'Fallon, Missouri





Alexis Markowski 6-3, Junior, Center Lincoln, Nebraska



Maddie Krull 5-9, Graduate, Guard Omaha, Nebraska



Taylor Edwards Graduate Manager **First Season**



Jace Henderson **Director of Player Development** Second Season



Amy Williams Head Coach **Eighth Season**



Eddie Praley Video Coordinator **First Season**



Julian Assibey Assistant Coach **First Season**



Tandem Mays Assistant Coach **Eighth Season**



Jessica Keller Assistant Coach Second Season





Amanda Hart **Director of Operations Eighth Season**

