NEBRASKA

NEBRASKA CORNHUSKERS

(5-2, 2-2 BIG)





OHIO STATE BUCKEYES

(5-1, 2-1 BIG)

SATURDAY, OCT. 26 • 11 A.M. CT • COLUMBUS, OHIO • OHIO STADIUM • FIELDTURF

Nebraska continues a difficult two-game road trip, taking on a second straight ranked opponent away from Lincoln on Saturday. The Huskers will travel to Columbus, Ohio, to take on Ohio State, with game time at Ohio Stadium set for 11 a.m. CT (Noon ET). FOX will provide the television coverage of the contest, and Saturday's game can also be heard on the Huskers Radio Network and the Huskers App.

The Huskers stand at 5-2 on the season and 2-2 in Big Ten play following a 56-7 loss at No. 16 Indiana on Saturday afternoon. Nebraska cut the Indiana lead to 14-7 midway through the second quarter of Saturday's game, however two touchdowns in the final four minutes of the first half gave Indiana full control. The Hoosiers did not look back in the second half en route to the victory. Nebraska had been very strong in the turnover margin department in the first half of the season, but a -4 turnover difference at Indiana played a big part in the result.

Ohio State will come into Saturday's game with a 5-1 overall record and a 2-1 mark in Big Ten Conference play. The Buckeyes are ranked No. 4 in both the Associated Press Poll and coaches poll heading into the second half of their season. Ohio State was off last week following a one-point loss at third-ranked Oregon on Oct. 12.

Coach Ryan Day's team features one of the nation's most potent offenses, as the Buckeyes average 43.5 points and 503.0 total yards per game to rank among the top 10 nationally in both categories. Ohio State's defense is also among the nation's best, allowing 11.0 points and 254.3 yards per game to lead the Big Ten and rank in the top five nationally in both categories.

THIS WEEK'S NUMBERS

2

Nebraska is facing its second straight ranked opponent in No. 4 Ohio State. It marks the first time Nebraska has played back-to-back ranked opponents since late in the 2021 season (Ohio State, at Wisconsin). It is the first time NU has had consecutive road games against ranked teams since early in the 2021 season (at Oklahoma, at Michigan State).

200

Nebraska senior rover Isaac Gifford increased his career tackle total to 207 with eight tackles at Indiana. Gifford is one of just 10 defensive backs and 43 players overall in school history to top 200 career tackles.

900

Saturday's game pits two of college football's winningest programs, as Ohio State (969) and Nebraska (922) are two of just eight schools with more than 900 wins in school history.

ൗഥ	19A B	VIEDD V	SV A EO	TDALL (SCHEDULE
40	74-31	VEDRA	SNA FU	JIDALL	JUNEDULE

Aug. 31	UTEP	FOX	W, 40-7	Huskers top 500 yards and 40 points in opener
Sept. 7	Colorado	NBC	W, 28-10	Defense dominates with six sacks, INT for TD
Sept. 14	Northern Iowa	BTN	W, 34-3	Offense averages 8.8 yards per play
Sept. 20	#24 Illinois*	FOX	L, 24-31 (ot)	Huskers fall in OT in 400th consecutive sellout
Sept. 28	at Purdue*	Peacock	W, 28-10	Huskers explode for 28 points in final 18 minutes
Oct. 5	Rutgers*	FS1	W, 14-7	D records 4 sacks, 2 INT, allows just 78 rushing yards
Oct. 19	at #16 Indiana*	FOX	L, 7-56	No. 16 IU scores 21 in 2nd quarter to pull away
Oct. 26	at #4 Ohio State*	FOX	11 a.m.	2 of the last 4 meetings decided by 9 points or less
Nov. 2	UCLA*	BTN	2:30 p.m.	NU ranked in 10 of the 13 all-time meetings
Nov. 16	at USC*	TBA	TBA	Only team NU has played more than once & not beaten
Nov. 23	Wisconsin*	TBA	TBA	Last 3 matchups all decided by 7 or fewer points
Nov. 29	at lowa*	NBC	6:30 p.m.	Huskers' 35th straight "Black Friday" game

All times Central; Home games in **bold**; *Big Ten Conference game

NEBRASKA

- 2024 Record: 5-2, 2-2 in Big Ten
- Last Game: lost to No. 16 Indiana, 56-7
- Streak: Lost 1
- AP Rank: Receiving Votes
- Coaches Rank: Receiving Votes
- Head Coach: Matt Rhule
- Nebraska Record: 10-9 (2nd year)
- Collegiate Record: 57-52 (9th year)
- Record vs. Ohio State: first meeting

OHIO STATE

- **2024 Record:** 5-1, 2-1 in Big Ten
- Last Game: lost at Oregon, 32-31
- Streak: Lost 1
- AP Rank: 4
- Coaches Rank: 4
- **Head Coach:** Ryan Day
- Ohio State Record: 61-9 (7th season)
- Career Record: same
- Record vs. Nebraska: 3-0

SERIES HISTORY

- All-Time Series: Ohio State leads, 9-1
- At Columbus: Ohio State leads, 6-0
- Last Game: Ohio State, 26-17, 2021
- Win Streak: Ohio State, 7 games

TV INFORMATION



Play-by-Play: Gus Johnson Analyst: Joel Klatt Sidelines: Jenny Taft Fox Sports App

HUSKERS RADIO NETWORK



Play-by-Play: Greg Sharpe Analysis: Damon Benning Sidelines: Jessica Coody Pre/Post-Game: Matt Coatney, Jessica Coody, Ben McLaughlin & Tommy Armstrong Jr.

Huskers.com & Huskers App



NEBRASKA VS. OHIO STATE-LAST FIVE MEETINGS				
DATE	SITE	NU/IND Rank	RESULT	SCORE
10/14/2017	Lincoln	NR/9	Loss	14-56
11/3/2018	Columbus	NR/8	Loss	31-36
9/28/2019	Lincoln	NR/5	Loss	7-48
10/24/2020	Columbus	NR/5	Loss	17-52
11/6/2021	Lincoln	NR/6	Loss	17-26

SERIES HISTORY: NEBRASKA VS. OHIO STATE

Nebraska and Ohio State will meet for the 11th time overall on Saturday, and the first time since 2021. The Buckeyes own a 9-1 advantage in the series, including winning the past seven meetings.

- Nebraska and Ohio State met for six straight seasons between 2016 and 2021 with the Buckeyes ranked in the top 10 in each of those matchups.
- At least one of the teams has been ranked in all 11 matchups, including this week's game. In 10
 of the 11 matchups Nebraska has faced an Ohio State team ranked 12th or higher in the AP poll,
 including nine Buckeye teams ranked in the top 10.
- Nebraska was ranked in three straight matchups between 2011 and 2016, including 2011 when
 the No. 14 Huskers picked up their lone win in the series, a 34-27 comeback victory in Lincoln. The
 Huskers rallied from a 21-point third-quarter deficit in that game to mark the largest comeback in
 school history.

HUSKERS FACE ANOTHER RANKED ROAD TEST

Saturday's game against the fourth-ranked Buckeyes marks Nebraska second straight game against a ranked foe.

- The matchup in Columbus will be Nebraska's third overall game against a ranked opponent this season, including matchups with No. 24 Ilinois and at No. 16 Indiana.
- With Ohio State ranked No. 4 this week, Saturday's game will mark the sixth straight season Nebraska has faced a top-five opponent.

HUSKERS POST BEST FIRST HALF OF SEASON SINCE 2016

Nebraska opened the season with three consecutive non-conference victories, marking its first 3-0 start to the season since 2016. It was also the first time Nebraska was unblemished in non-conference play since 2016. The Huskers' 5-1 mark at the midpoint of the season was also NU's best six-game record since 2016, when Nebraska began the season with seven wins.

- The 5-2 start through seven games marks only the second time in the past 10 seasons Nebraska has had five or more wins through seven games.
- The Huskers' 5-1 first half of the season marked the 10th time since 2000 Nebraska has been 5-1 or better through six games.
- Nebraska was ranked in both national polls for two consecutive weeks (Sept. 8, Sept. 15). Nebraska
 rose as high as 22nd in both polls. The No. 22 AP ranking was Nebraska's highest since being
 ranked 17th entering the 2016 regular-season finale at lowa.
- The Sept. 20 game with Illinois was the first matchup of two AP ranked teams at Memorial Stadium since 2013 (vs. UCLA) and the first Big Ten games between two ranked teams since 2011 when 13th-ranked Nebraska defeated No. 9 Michigan State.

NEBRASKA SHOWS ABILITY TO CONTROL GAMES

In posting its best start to a season since 2016, Nebraska has shown the ability to control games in the first half of the season. The Huskers did not trail in their first three games, and out-scored the opposition by a total of 102-20 in non-conference play. Nebraska trailed for less than 16 minutes of game action prior to last Saturday's loss at Indiana.

- Nebraska won each of its first three games by at least 18 points. It marked the first time NU won three straight games by at least 18 points since the middle of the 2014 season, when the Huskers defeated Northwestern (21), Rutgers (18) and Purdue (21). The Huskers added a fourth win by at least 18 points with its 28-10 win at Purdue.
- Nebraska's early-season success was largely a result of fast starts. Nebraska out-scored its first six
 opponents in the second quarter by a total of 65-3, before Indiana had a 21-7 edge in the second
 quarter last week. In 2023, Nebraska was out-scored 81-66 in the second quarter. Nebraska has
 pitched three first-half shutouts through seven games (Colorado, Purdue, Rutgers).
- Dating back to 2023, Nebraska has allowed just three first-quarter touchdowns in its past 14 games. Indiana was just the third opponent in the past 20 games to score a touchdown on its opening drive.

BIG TEN STANDINGS

Place	Team	Big Ten	Overall
1.	Indiana	4-0	7-0
	Oregon	4-0	7-0
3.	Penn State	3-0	6-0
4.	Illinois	3-1	6-1
	Wisconsin	3-1	5-2
6.	Ohio State	2-1	5-1
7.	Nebraska	2-2	5-2
	lowa	2-2	4-3
	Michigan	2-2	4-3
	Michigan State	2-2	4-3
	Minnesota	2-2	4-3
	Washington	2-2	4-3
13.	Northwestern	1-3	3-4
	Maryland	1-3	4-3
	Rutgers	1-3	4-3
16.	USČ	1-4	3-4
	UCLA	1-4	2-5
18.	Purdue	0-4	1-6

PLAYER OF THE WEEK NOMINEES

OPP.	OFF.	DEF.	SPEC.	FROSH
UTEP	Neyor	Robinson		Raiola
CU	R.Johnson	Hill	Buschini	Raiola
UNI	Raiola	Bullock		Nelson
ILL				
PUR	Banks	Bullock		Barney Jr.
RUT		Buford	Buschini	
IND				
OSU				
UCLA				
USC				
WIS				
IOWA				

Bold indicates winner

2024 HUSKER HONORS

JACORY BARNEY JR., WR

- The Jet Award Watch List
- On3 Mid-Season Freshman All-American (All-Purpose)

BRYCE BENHART, OL

• Outland Trophy Watch List

BRIAN BUSCHINI, P

- Ray Guy Award Watch List
- Big Ten Special Teams POW vs. Rutgers

THOMAS FIDONE II, TE

• Mackey Award Watch List

ISAAC GIFFORD, DB

- Wuerffel Trophy Watch List
- Campbell Trophy Semifinalist
- Jason Witten Man of the Year Watch List

NASH HUTMACHER, DL

• Bednarik Award Watch List

ISAIAH NEYOR, WR

• Earl Campbell Tyler Rose Award Watch List

DYLAN RAIOLA, QB

- Polynesian Player of the Year Watch List
- Shaun Alexander Award Watch List
- Big Ten Freshman of the Week (vs. UTEP)
- On3 Mid-Season Freshman All-American (QB)

BEN SCOTT, OL

• Rimington Trophy Watch List



LAST GAME

#16 INDIANA 56,	NEBRASK	4 7
TEAM STATS	NU	IU
First Downs	20	24
Rushes-Yards	29-70	33-215
Passes	28-46-3	24-30-1
Passing Yards	234	280
Total Offense	304	495
3rd Downs	7-of-16	5-of-9
Turnovers	5	1
Penalties	6-47	4-46
Time of Possession	32:08	27:52

NU RUSHING LEADERS

Emmett Johnson–8 rushes, 24 yards Jacory Barney Jr.–7-yard rushing touchdown Heinrich Haarberg–5 carries, 32 yards

NU PASSING LEADER

Dylan Raiola-28-44-3, 234 yards

NU RECEIVING LEADERS

Thomas Fidone–6 catches, 91 yards Jacory Barney Jr.–8 catches, 32 yards Jaylen Lloyd–3 catches, 36 yards

NU DEFENSIVE LEADERS

Isaac Gifford–8 tackles Ceyair Wright–6 tackles, PBU Mikai Gbayor–4 tackles, 2 TFL, 1-9 sack

NU SPECIAL TEAMS LEADER

Brian Buschini-3 punts, 41.0 average

NOTING LAST GAME

- Tight end Thomas Fidone II set career highs in receptions (6) and receiving yards (91), bettering his previous highs of four catches and 46 receiving yards.
- True freshman receiver Jacory Barney Jr.
 had a career-high eight receptions. He also
 had his third rushing touchdown of the
 season.
- Linebacker Mikai Gbayor set a career high with two tackles for loss, including a nineyard sack.
- Senior rover Isaac Gifford had eight tackles to push his career total to 207 tackles. He is the 10th defensive back in school history to top 200 tackles.
- Indiana totaled 495 yards to end a Husker streak of 13 straight games holding the opponent to 400 or fewer yards. The Hoosiers were also the first team to score a rushing touchdown against the Huskers this season.

BLACKSHIRT DEFENSE STRONG AGAIN IN 2024

The Nebraska defense was one of the nation's most improved units in 2023. The Blackshirts have been strong again in 2024, ranking among the Big Ten leaders in several categories.

- Nebraska allowed just 20 combined points in its first three games, the fewest through three games since NU allowed 16 points in the first three games in 2005. Nebraska is allowing 17.7 points per game to rank 19th nationally.
- Nebraska has held five opponents to 10 or fewer points this season. The five opponents held to 10 or fewer points is already the most by Nebraska in a season since the 2009 Blackshirts held eight of 14 opponents to 10 or fewer points.
- With an overtime touchdown, Illinois ended a streak of 10 straight opponents Nebraska had held to 24 or fewer points. It was the longest stretch Nebraska had limited the opposition to 24 points or less since a 14-game stretch spanning the 2009 and 2010 seasons.
- Nebraska's defense has been very dominant at home. Since the start of the 2023 season, just two of 12 opponents at Memorial Stadium have scored more than 14 points.
- Before last week's game at Indiana, Nebraska had held 13 straight opponents to less than 400 total yards dating back to last season. The last time Nebraska held more than 13 straight opponents to less than 400 yards was part of a 14-game stretch spanning the final three games of 2008 and first 11 contests of 2009. Nebraska has held four opponents to less than 300 yards.
- Nebraska is allowing 304.3 yards of total offense per game which ranks 18th nationally.
- The Husker defense has allowed 19 plays of 20+ yards through seven games (5 rush, 14 pass), which is the ninth-fewest in the country.

SHUTTING DOWN THE RUN

Nebraska's defense has been strong against the run over the past two seasons. Indiana was the first team to score a rushing touchdown against Nebraska this season. The Huskers rank 16th nationally in rushing defense at 102.7 yards per game.

- Nebraska held its first six opponents without a rushing touchdown, tying for the longest seasonopening streak in FBS without allowing a rushing touchdown in the past 10 seasons. Prior to this year, the last team to not allow a rushing touchdown through its first six games was Georgia in 2019. The last Big Ten team to not allow a rushing touchdown in its first six games was lowa in 2013.
- Dating back to last season, the Huskers have not allowed a rushing touchdown in 11 of their past 14 games.
- Nebraska held Colorado to just 16 rushing yards, the fewest rushing yards by an opponent since Purdue had -2 rushing yards in 2020. Nebraska has also held UTEP (56), Purdue (5) and Rutgers (78) to less than 80 rushing yards. In 19 games under Head Coach Matt Rhule, the Huskers have held the opponent to less than 100 rushing yards 12 times, including eight games with 75 yards or less.
- Nebraska has allowed just two individual 100-yard rushers in 19 games over the past two seasons.
- The rush defense is assisted by Nebraska's strong sack numbers. The Huskers have 21 sacks, which is 13th nationally. The Huskers have three games with four or more sacks. Nebraska had 32 sacks in 2023 which marked the most sacks by Nebraska since recording 39 in 2013.

WINNING THE TURNOVER MARGIN

Nebraska's 5-1 start was fueled in part by a +6 turnover differential through the first half of the season, with Nebraska owning a positive or even TO margin in each of the first six games. At Indiana, Nebraska was a -4 in turnover margin. The Huskers remain at +2 in turnover margin after finishing last season at -17 in turnover margin.

- Nebraska's defense has posted multiple takeaways four times in 2024 (UTEP, Colorado, Illinois, Rutgers), and single takeaways against UNI, Purdue and Indiana.
- The Huskers have a takeaway in all seven games, Nebraska's longest streak since a nine-game stretch spanning the 2021 (final game) and 2022 (first eight games) seasons.
- The multiple takeaways in consecutive games (UTEP, Colorado) marked the first time the Husker defense accomplished that since 2020 when Nebraska had multiple takeaways against Northwestern and Penn State.
- Nebraska has had a positive turnover margin five times in 2024. The Huskers were positive in turnover margin in their first three Big Ten games, marking the first time Nebraska has had a positive turnover margin in three straight games since late in the 2018 season.
- The Huskers did not allow the opposition to score a point off turnovers through the first six games. However, Indiana scored 28 points off Husker turnovers in the loss in Bloomington. Nebraska has outscored opponents 38-28 in points off turnovers this season, including a pair of interception returns for touchdowns.



BLACKS	HIRT DEFENS	SE AT HOME UN	DER HEAD CC	ACH MATT	RHULE
OPPONENT	POINTS	RUSH D	PASS D	TOTAL D	RESULT
2023					
NIU	11	26	123	149	W, 35-11
LA TECH	14	46	292	338	W, 28-14
MICH	45	249	187	436	L, 45-7
NW	9	81	176	257	W, 17-9
PURDUE	14	96	99	195	W, 31-14
MARYLAND	13	101	283	384	L, 13-10
IOWA	13	163	94	257	L, 13-10
2024					
UTEP	7	56	149	205	W, 40-7
COLORADO	10	16	244	260	W, 28-10
UNI	3	139	162	301	W, 34-3
ILLINOIS	31	166	215	381	L,31-24(OT)
RUTGERS	7	78	186	264	W, 14-7
AVERAGES	14.8	101.4	184.2	285.6	

DEFENSE PUTTING POINTS ON THE BOARD

Nebraska's 38 points off turnovers include the defense doing some of its own work in that category. In the season opener against UTEP, NU recorded a safety and followed up with a pick-six by **Tommi Hill** against Colorado. **John Bullock** added an interception for a touchdown at Purdue.

- The interception for a touchdown by Hill against the Buffs was Nebraska's first pick-six since Cam Taylor-Britt had a 38-yard interception for a touchdown against lowa in 2019. It was Nebraska's first defensive touchdown of any kind since Deontai Williams returned a fumble for a score against Penn State in 2020.
- With Nebraska adding a second pick-six at Purdue it marks the first time Nebraska has had a pair of interception returns for touchdowns in the same season since 2019.
- In the 40-7 win over UTEP in the opener, defensive lineman **Ty Robinson** had a tackle for loss for a safety. It was Nebraska's first defensive safety since 2015.
- With scores in back-to-back games to open the year, it marked the first time the defense scored in consecutive games since 2015, when Joshua Kalu had an interception return for a touchdown at Minnesota, and a week later the Huskers had a safety against Northwestern in Lincoln.

ROBINSON ANCHORS POWERFUL DEFENSIVE FRONT

The Nebraska defense is full of veteran performers who have been fixtures for the Husker defense for multiple seasons. That veteran group is headlined by sixth-year senior defensive lineman **Ty Robinson**. Robinson has played in 54 career games at Nebraska with 40 career starts, and he is just two games from tying the Nebraska school record.

- Robinson has paced the Nebraska defense in disruptive plays in 2024. The Gilbert, Ariz., native has 16 tackles, including six tackles for loss and four sacks. His six TFL leads the Huskers and his four sacks are tied for the team lead. He has added three PBU and a blocked field goal.
- Robinson's first TFL this season resulted in a safety against UTEP, and he also recorded a sack in the win over the Miners.
- The Nebraska defense and Robinson set the tone early against Colorado. On a CU three-and-out to start the game, Robinson had a PBU on the game's opening snap, and a nine-yard sack two plays later to set the tone. Robinson added a blocked field goal in the second quarter against the Buffs, as NU held Colorado scoreless in the first half.
- Robinson has recorded at least one sack and one TFL in four of seven games this season.

NEBRASKA SHOWS ABILITY TO START STRONG

The Nebraska offense has flashed its explosiveness throughout the season, and through the first half of the year was particularly strong before halftime.

- Nebraska's 40 points against UTEP were its most since scoring 42 against Georgia Southern in 2022, while the 33-point margin of victory was Nebraska's largest since a 56-7 victory over Northwestern in 2021. It was the Huskers' largest margin of victory in a season opener since a 43-10 win over Fresno State to open the 2016 season.
- Nebraska scored at least 24 points in its first five games, the first time NU has had five straight games with 24 or more points since a five-game streak spanning the 2018 and 2019 seasons. It was the first time the Huskers have scored at least 24 points in their first five games since 2016.
- Nebraska has scored more than 14 points in the first half in five of seven games, and has outscored opponents 117-48 in the first half. Nebraska's 30 points in the first half against UTEP were its most in a first half since scoring 35 in the first half against Northwestern in 2021.
- Nebraska did flip the script at Purdue with 28 second-half points after being held scoreless in the first half. The 28 second-half points were Nebraska's most since scoring 31 against North Dakota in the second half of a 2022 win.

2024	OFFENSE	GAN	1Е-В	Y-G	AME
RUSHIN	NG				
GAME	ATT.	YDS.	Т	D	LONG
UTEP	47	223		3	42
CU	35	149		2	21
UNI	22	142		2	38
ILL	33	48		0	14
PUR	32	161		2	31
RUT	42	97		2	18
IND	29	70		1	13
OSU					
UCLA					
USC					
WISC					
IOWA					
DACCIN	10				
PASSIN	_	VDC			CACKE
GAME	COM-ATT-INT		TD		SACKS
UTEP	25-36-0	284	2	59	1-6
CU	23-30-0	185	1	36	0-0
UNI	20-26-1	281	2	59 44	0-0
PUR	24-35-1	297 257	3 1	27	5-46 1-8
	17-27-0	257 164	0	36	
RUT	14-28-1 28-46-3	234	0	36 28	4-33 2-11
OSU	20-40-3	234	U	20	Z-11
UCLA					
USC					
WISC					
VVISC					

2024 DEFENSE GAME-BY-GAME

RUSHING DEFENSE						
GAME	ATT.	YDS.	TD	LONG		
UTEP	24	56	0	13		
CU	22	16	0	17		
UNI	39	139	0	11		
ILL	39	166	0	21		
PUR	31	50	0	13		
RUT	32	78	0	17		
IND	33	215	5	43		
OSU						
UCLA						
USC						
WISC						
IOWA						

PASSING DEFENSE GAME COM-ATT-INT YDS TD LG SACKS UTFP 16-26-2 149 38 2-9 1 CU 23-40-1 244 1 30 6-41 UNI 16-32-1 162 0 21 1-1 215 29 II I 21-27-0 4 2-7 **PUR** 18-25-1 174 19 5-35 1 15-37-2 43 4-29 RUT 186 IND 24-30-1 280 3 1-9 OSU

USC WISC IOWA

UCLA

IOWA

SACKS/TFL						
GAME	SACKS	YARDS	TFL	YARDS		
UTEP	2	9	9	28		
CU	6	41	10	49		
UNI	1	1	3	4		
ILL	2	7	2	7		
PUR	5	35	9	51		
RUT	4	29	9	36		
IND	1	9	4	14		
OSU						
UCLA						
USC						
WISC						
IOWA						



NATIONAL RANKINGS

ASSOCIATED PRESS (OCT. 20)						
RK.	TEAM (1ST)	RECORD	POINTS			
1.	Oregon (59)	7-0	1,523			
2.	Georgia (2)	6-1	1,434			
3.	Penn State	6-0	1,375			
4.	Ohio State	5-1	1,353			
5.	Texas	6-1	1,257			
6.	Miami	7-0	1,242			
7.	Tennessee	6-1	1,075			
8.	LSU	6-1	1,049			
9.	Clemson	6-1	984			
10.	Iowa State	7-0	927			
11.	BYU	7-0	910			
12.	Notre Dame	6-1	891			
13.	Indiana	7-0	830			
14.	Texas A&M	6-1	748			
15.	Alabama	5-2	643			
16.	Kansas State	6-1	576			
17.	Boise State	5-1	573			
18.	Ole Miss	5-2	408			
19.	Pittsburgh	6-0	396			
20.	Illinois	6-1	392			
21.	Missouri	6-1	359			
22.	SMU	6-1	313			
23.	Army	7-0	193			
24.	Navy	6-0	166			
25.	Vanderbilt	5-2	92			

USA TODAY COACHES (OCT. 20)

USA TODAT COACHES (OCT. 20)					
RK.	TEAM (1ST)	RECORD	POINTS		
1.	Oregon (51)	7-0	1,323		
2.	Georgia (2)	6-1	1,238		
3.	Penn State	6-0	1,197		
4.	Ohio State	5-1	1,107		
5.	Miami	7-0	1,087		
6.	Texas	6-1	1,082		
7.	LSU	6-1	946		
8.	Tennessee	6-1	916		
9.	Clemson	6-1	907		
10.	Iowa State	7-0	829		
11.	Notre Dame	6-1	809		
12.	BYU	7-0	740		
13.	Indiana	7-0	651		
14.	Texas A&M	6-1	641		
15.	Alabama	5-2	554		
16.	Kansas State	6-1	488		
17.	Missouri	6-1	486		
18.	Ole Miss	5-2	444		
19.	Boise State	5-1	379		
20.	Pittsburgh	6-0	359		
21.	Illinois	6-1	347		
22.	SMU	6-1	249		
23.	Army	7-0	185		
24.	Navy	6-0	115		
25.	Vanderbilt	5-2	37		

HUSKERS IN THE 2024 POLLS

DATE	AP	С	CFP	RESULT
Pre.	RV	RV		Def. UTEP, 40-7
9-3	RV	RV		Def. Colorado, 28-10
9-8	23	24		Def. UNI, 34-3
9-15	22	22		Lost to Illinois, 31-24
9-22	RV	RV		Def. Purdue, 28-10
9-29	RV	RV		Def. Rutgers, 14-7
10-6	RV	RV		Bye
10-13	RV	25		Lost to Indiana, 56-7
10-20	RV	RV		

- The Huskers gained 507 yards of total offense against UTEP, the most by Nebraska since gaining 575 yards against Georgia Southern in 2022. The Huskers reached 339 yards before halftime, which was just 80 yards shy of last year's season high for total offense for a full game (419 vs. Louisiana Tech).
- Nebraska's 284 passing yards against UTEP were its most since throwing for 354 yards at Purdue in 2022. Nebraska's season high in passing yards in 2023 was 199 vs. Michigan. Nebraska has added passing outputs of 281 yards vs. UNI, 297 yards against Illinois and 257 yards at Purdue. The Huskers average 243.1 yards per game through the air.
- Nebraska added 223 rushing yards against UTEP with 11 players having at least one carry. The win over UTEP marked the first time Nebraska topped 200 yards in both rushing and passing since 2022 against Georgia Southern.
- The first half of the season has showcased Nebraska's many offensive weapons. Sixteen players have carried the ball, while 16 Huskers have caught a pass. In the opener, Nebraska had 11 ball carriers and 11 receivers, the most in both categories in a single game since 2021.

RAIOLA GUIDING HUSKER OFFENSE

True freshman quarterback **Dylan Raiola** has been impressive in leading Nebraska to a 5-2 start. Raiola has thrown for better than 200 yards five times, including a career-high 297 yards and three touchdowns against Illinois. Overall, Raiola has thrown for 1,592 yards and nine touchdowns. His passing yardage leads FBS true freshmen and he is one of only three freshmen (true or redshirt) with more than 1,500 passing yards.

- Raiola is on pace to break the Nebraska freshman single-season passing yardage record, held by Adrian Martinez who threw for 2,617 yards in 2018 as a true freshman, which is the only 2,000yard passing season by a Husker freshman.
- Raiola has completed 66.2 percent of his passes to rank 29th nationally and third among freshmen. He connected on at least 70 percent in each of the first three games. He was the first Husker quarterback to complete at least 70 percent of his passes in three straight games since Jeff Quinn in 1980.
- On a national level, Raiola was the first true freshman since Marcus Mariota (2012, Oregon) to complete at least 70 percent of his passes in each of his first three games.
- Raiola's three touchdown passes against Illinois marked the first time a Nebraska quarterback had three touchdown passes since Casey Thompson at Iowa in 2022.
- In the season opener against UTEP, Raiola completed 19-of-27 passes for 238 yards and two touchdowns, while playing just one series after halftime. Raiola became just the second true freshman Husker quarterback since World War II to start a season opener, joining Adrian Martinez in 2018. Raiola earned Big Ten Freshman of the Week honors for his play in the opener.
- Raiola was the first Husker freshman (redshirt or true) quarterback to win his first start since Taylor Martinez guided Nebraska to a victory over Western Kentucky in the 2010 season opener. Martinez won his first five starts of the 2010 season.
- The 232 yards of total offense by Raiola against UTEP compared favorably to the starting debuts of other Husker freshman quarterbacks over the past three decades.

Quarterback	Year	Opp./Result	Passing	Rushing
Tommie Frazier			9-20, 157 yards	14-77-3 TD
Eric Crouch	1998	def. UAB, 38-7	11-17, 127 yards, TD	7-69-2 TD
Taylor Martinez	2010	def. W. Kentucky, 49-10	9-15, 136 yards	7-127-3 TD
Tommy Armstrong Jr.	2013	def. SDSU, 59-20	12-15, 169 yards, TD	5-38
Adrian Martinez	2018	lost to Colorado, 33-28	15-20, 187 yards, TD	15-117-2 TD
Dylan Raiola	2024	def. UTEP, 40-7	19-27, 238 yards, 2 TD	1-(-6)

RAIOLA, BARNEY JR. EARN NATIONAL RECOGNITION

Raiola's play through the first half of the season was recognized on a national level last week when he was named to the On3 Midseason True Freshman All-America team. Raiola was joined on the team by receiver **Jacory Barney Jr.**, who was selected as an all-purpose player.

- Barney has made his impact felt as a receiver, runner and return threat. A Miami native, Barney leads the team with 27 receptions, totaling 181 yards. He has rushed eight times for 111 yards and three touchdowns, averaging an impressive 13.9 yards per rush. Barney is also Nebraska's top kickoff returner and has nine returns for 164 yards in 2024. Barney had a career-best eight catches at Indiana, while adding a touchdown run.
- Nebraska was one of six schools with a pair of players on the midseason frosh All-America team, joining Alabama, Texas, Miami, Notre Dame and South Carolina. Nebraska was the only team with two offensive players on the squad.



VETERAN RECEIVERS MAKING QUICK IMPACT

Nebraska added a pair of veteran receivers through the transfer portal in the offseason. **Jahmal Banks** joined the Huskers from Wake Forest, while **Isaiah Neyor** came to Nebraska after previously playing at Texas and Wyoming. The two seniors each check in at 6-4 and 220 pounds, and have shown an immediate connection with quarterback Dylan Raiola.

- The duo has combined for 42 receptions for 620 yards and six touchdowns. Neyor has 19 catches for 304 yards and four touchdowns, while Banks has 23 catches for 316 yards and two touchdowns.
- Neyor posted his fourth career 100-yard receiving game and first since 2021 with six receptions for 121 yards and a 59-yard touchdown against UTEP. Neyor's six catches matched his career high and his 121 yards were just five yards shy of a career high. He added four catches for 31 yards against Colorado, had a TD catch against UNI, and a pair of touchdowns against Illinois.
- Banks also made his mark in the opener against UTEP with four catches for 61 yards, including
 a 21-yard touchdown catch just two seconds before halftime. He tied his career high with eight
 receptions for 94 yards against Illinois, then led Nebraska with five catches for 82 yards and a
 touchdown at Purdue.
- Both players have had productive careers before joining the Huskers. Banks now has 130 career catches for 1,720 yards and 15 career touchdowns. Neyor has 72 catches for 1,444 yards and 16 touchdowns in his career. Neyor averages an impressive 20.1 yards per catch in his career.

HUSKERS POSSESS VETERAN OFFENSIVE LINE

The most experienced unit on the Nebraska team entering 2024 was the offensive line. Husker offensive linemen combined to play in 224 career games with 153 career starts entering this season.

- According to research compiled by West Virginia's Mike Montoro, Nebraska's 189 combined offensive line starts ranks as the fifth most in the country.
- Bryce Benhart, a member of the Outland Trophy watch list, leads the way with 48 career starts, starting 48 of Nebraska's 51 games at right tackle the past four seasons. Benhart's 48 career starts are the most starts by an offensive lineman in program history, and he is four starts from the school record for a position player. Benhart has played in 54 career games, two from the Nebraska school record.
- Turner Corcoran has started 35 games for the Huskers with 30 starts at left tackle, three starts at left guard and two starts at right tackle. Corcoran had started 30 consecutive games before suffering a season-ending injury against Northwestern last season. He was injured early in the Illinois game on Sept. 20 and has missed Nebraska's past three games.
- Ben Scott is in his second season as Nebraska's starting center. A member of the Rimington Trophy watch list, Scott started 11 games for the Huskers last season and all seven games this season. He has made 46 career starts including his three seasons at Arizona State.
- Transfer **Micah Mazzccua** joined the Huskers this season and has started 24 games in his career, including 11 starts at right guard for Florida in 2023, 10 starts at Baylor in 2022, and three games for the Huskers this season.
- Justin Evans (12 starts), Henry Lutovsky (9 starts), Gunnar Gottula (3 starts) and Joey Mancino (1 start) have also started at least one game on the Nebraska offensive line. Evans has been in the starting lineup for all seven games this season, with Lutovsky starting the past five contests. Gottula has filled in for the injured Corcoran and started the past three games.
- Teddy Prochazka has started 11 games for Nebraska, but he will miss the 2024 campaign after suffering an injury during fall camp. The injury marked the third time in four seasons that Prochazka has suffered a season-ending injury.

TRANSFERS ADD EXPERIENCE TO NEBRASKA ROSTER

Nebraska added 60 newcomers to its roster in 2024. That number includes a large freshman class of 48, but adding experience to the roster are 12 first-year transfers, including six FBS transfers.

- The group of six FBS transfers all came from Power Conference programs. The six players have combined for 198 games played and 101 starts in their careers.
- Stefon Thompson played in 38 games with 21 starts at linebacker for Syracuse. He entered the 2024 season with 169 career tackles, 20.0 tackles for loss and 10.5 sacks. Thompson owns the most tackles, TFLs and sacks of any Husker on the 2024 roster. He made his first career start at Nebraska against UNI and had six tackles and added five against Illinois.
- Micah Mazzccua started 21 games on the offensive lines at Baylor and Florida. In 2022 at Baylor, PFF ranked Mazzccua as the best run-blocker in the Big 12 and the nation's 15th-best run blocker.
- Ceyair Wright made 15 starts at cornerback for USC in 2022 and 2023, and started this season
 against Rutgers and Purdue. He totaled 41 tackles as a Trojan with 1.0 tackle for loss, one
 interception and five pass breakups. Wright has responded to his increased role the past four
 weeks with six tackles, his first career sack and a fumble caused against Illinois. He added a
 team-high five tackles and two PBU at Purdue, and had his first Nebraska interception, four
 tackles and two breakups against Rutgers. He added six tackles and a PBU at Indiana.

2024 GAME CAPTAINS

UTEP

OT Turner Corcoran, LS Camden Witucki, S DeShon Singleton, S Derek Branch

COLORADO

OT Bryce Benhart, WR Jahmal Banks, DL Ty Robinson, CB Marques Buford Jr.

IINII

RB Rahmir Johnson, JACK M.J. Sherman, LB John Bullock, P Brian Buschini

ILLINOIS

C Ben Scott, Rover Isaac Gifford, CB Tommi Hill, NT Nash Hutmacher

PURDUE

TE Thomas Fidone, WR Isaiah Garcia-Castaneda, LB Javin Wright, DB Malcolm Hartzog

RUTGERS

RB Rahmir Johnson, OG Justin Evans LB Mikai Gbayor, DL Elijah Jeudy

INDIANA

QB Heinrich Haarberg, OG Henry Lutovsky, DL Ty Robinson, CB Tommi Hill

CAREER DEFENSIVE BACK TACKLES

Player	Years	Tackles
Mike Brown	1996-99	287
Nate Gerry	2013-16	273
Daniel Bullocks	2002-05	226
Larry Asante	2007-09	224
Joshua Kalu	2014-17	215
Tyrone Byrd	1989-92	209
JoJo Domann	2016-21	209
Isaac Gifford	2020-present	207
Aaron Williams	2015-18	204
Marquel Dismuke	2017-21	204

NEBRASKA CAREER GAMES PLAYED

Player, Pos.	Years	GP
Cam Meredith, DE	2008-12	56
P.J. Mangieri. LS	2009-12	55
Ty Robinson, DL	2019-present	54
Bryce Benhart, OT	2019-present	54
Isaac Gifford DB	2020-present	51

NEBRASKA CAREER STARTS

t Of title Lit.	317 (1113
Years	GS
2007-10	53
1996-99	52
1995-98	51
2014-17	51
	2007-10 1996-99 1995-98

· _ .

Bryce Benhart, OT 2019-present 48



RB

Dante Dowdell

6 FBS transfers

NEBRASKA UNDER RHULF

Overall	
vs. AP Ranked Teams	0-5
vs. AP Top-10 Teams	0-1
vs. Unranked Teams	10-4
Home	8-4
Road	2-5
Neutral	0-0
In August	1-1
In September	
In October	
In November	
In December	
In January	0-0
Individual Has 100+ Rushing Yards	
Individual Has 100+ Receiving Yards	
When Rushing for 200 or More Yards	
When Rushing for 300 or More Yards	
When Passing for 200 or More Yards	
When Passing for 300 or More Yards	
When Scoring 30 or More Points	
When Scoring 40 or More Points	
When Allowing 10 or Fewer Points	
When Allowing 20 or Fewer Points	
When Committing Zero Turnovers	
When Winning Turnover Margin	
When Scoring First	
When Leading at Halftime	
When Trailing at Halftime	
When Tied at Halftime	
Games Decided by 11 Points or More	
Games Decided by 10 Points or Less	
Games Decided by 7 Points or Less	
Games Decided by 3 Points or Less	
Overtime Games	0-2

RHULE'S COLLEGE CAREER

Overall	57-52
vs. AP Ranked Teams	3-21
vs. AP Top-10 Teams	0-10
vs. Unranked Teams	54-31
Home	33-22
Road	22-26
Neutral	2-4
In August	3-2
In September	18-16
In October	19-13
In November	14-17
In December	3-3
In January	0-1
Individual Has 100+ Rushing Yards	21-3
Individual Has 100+ Receiving Yards	
When Rushing for 200 or More Yards	24-6
When Rushing for 300 or More Yards	
When Passing for 200 or More Yards	
When Passing for 300 or More Yards	
When Scoring 30 or More Points	
When Scoring 40 or More Points	
When Allowing 10 or Fewer Points	
When Allowing 20 or Fewer Points	
When Committing Zero Turnovers	
When Winning Turnover Margin	33-6
When Scoring First	
When Leading at Halftime	
When Trailing at Halftime	
When Tied at Halftime	
Games Decided by 11 Points or More.	
Games Decided by 10 Points or Less	
Games Decided by 7 Points or Less	
Games Decided by 3 Points or Less	
Overtime Games	2-3

2024 NEBRASKA FIRST-YEAR TRANSFERS WITH FBS EXPERIENCE **PLAYER** POS. **GAMES** SCHOOL(S) **STARTS** Stefon Thompson LB Syracuse 42 22 Micah Mazzccua Baylor/Florida 35 24 OL Ceyair Wright DB USC 30 17 Isaiah Neyor WR 28 18 Wyoming/Texas Jahmal Banks WR Wake Forest 50 16

13

4

101

Isaiah Neyor has started 18 games in his career. He was a second-team All-Mountain West
Conference selection in 2021 at Wyoming before spending two seasons at Texas. Neyor is
second to fellow first-year transfer Jahmal Banks in career receptions, yards and touchdowns
among Huskers.

Oregon

- Jahmal Banks played in 43 games with 11 starts at Wake Forest before transferring to Nebraska.
 Banks totaled 107 receptions for 1,404 yards and 13 touchdowns as a Demon Deacon. He owns the most career receptions, receiving yards and receiving touchdowns of any current Husker.
- Dante Dowdell spent one season at Oregon before transferring to Nebraska. Dowdell had 17 carries for 90 yards and one touchdown in 2023 for a Duck team that ranked second nationally in total offense and scoring offense. Dowdell leads Nebraska with 350 rushing yards and five touchdowns, including a career-high 74 yards against Colorado and 72 yards against Illinois.

NEBRASKA CELEBRATES 400TH CONSECUTIVE SELLOUT

Nebraska celebrated its 400th consecutive sellout at Memorial Stadium on Sept. 20 against Illinois. The Huskers have sold out every game at Memorial Stadium for more than six decades, beginning with a game against Missouri on Nov. 3, 1962. Nebraska added sellout No. 401 against Rutgers (Oct. 5) and has sold out its final two home games of the 2024 season–Nov. 2 vs. UCLA and Nov. 23 vs. Wisconsin, which will stretch the sellout streak to 403 games by season's end.

- During the sellout streak, Memorial Stadium has expanded several times and capacity has grown from 31,080 in 1962 to the current capacity of 82,841. Over 31 million fans have watched the Huskers at Memorial Stadium during the streak.
- Nebraska has a record of 325-76 during the sellout streak. The game against No. 24 Illinois was the 87th matchup against a ranked opponent during the sellout streak, with Nebraska owning a 47-40 mark in those games.

NINE HUSKERS EARN SPOTS ON PRESEASON WATCH LISTS

Nine Nebraska Cornhuskers made a preseason watch list for a major national award this summer.

- True freshman Jacory Barney Jr. was named to the watch list for The Jet Award, presented to the
 nation's top returner. The award is named after Husker Heisman Trophy winner Johnny Rodgers.
- Bryce Benhart was one of 75 linemen named to the preseason watch list for the Outland Trophy. Benhart was an honorable-mention All-Big Ten selection as Nebraska's starting right tackle in 2023. The Outland Trophy is presented annually to the nation's best interior lineman.
- Brian Buschini, the 2021 FCS Punter of the Year, was one of 33 punters named to the preseason watch list for the Ray Guy Award, which is presented annually to the nation's best punter.
- Thomas Fidone II was one of 48 tight ends named to the preseason watch list for the John Mackey Award, presented annually to the nation's best tight end. Fidone led Nebraska with four touchdown catches in 2024, the most by a Husker tight end since 2010.
- Isaac Gifford was honored for his work on the field and in the community with an appointment to the Allstate Wuerffel Trophy Watch List. Gifford led Nebraska with 86 tackles while earning honorable-mention All-Big Ten accolades. Off the field, he earned a Sam Foltz 27 Hero Leadership Award in 2024 and was named to both the Brook Berringer and Tom Osborne Citizenship teams. In September, Gifford was named a semifinalist for the Campbell Trophy and was placed on the watch list for the Jason Witten College Man of the Yar.
- Nash Hutmacher was one of 90 players and 37 defensive linemen named to the preseason watch list for the Chuck Bednarik Award, presented annually to the outstanding defensive player in college football. Hutmacher was an honorable-mention All-Big Ten selection last season.
- Dylan Raiola was named to the Polynesian College Football Player of the Year watch list and the Shaun Alexander Award Watch list.
- Isaiah Neyor was one of 93 players named to the Earl Campbell Tyler Rose Award watch list. The award is presented to the top offensive player who played high school or college football in Texas.
- Ben Scott, an honorable-mention All-Big Ten selection in 2023, was one of 40 centers named to the Rimington Trophy watch list. The Rimington Trophy named after former Husker center Dave Rimington is presented annually to the nation's top center.



NINE HUSKERS NAMED TO SENIOR BOWL WATCH LIST

A total of nine Huskers made the preseason watch list for the Reese's Senior Bowl. The Reese's Senior Bowl is widely regarded as the preeminent college football all-star game and the first stage in the NFL Draft process. The 2025 game will be played on Feb. 1 in Mobile, Ala.

- Five offensive players made the Senior Bowl watch list: wide receivers Jahmal Banks and Isaiah Neyor, tight end Thomas Fidone II and offensive linemen Micah Mazzccua and Ben Scott.
- Four defenders also made the Senior Bowl watch list: defensive linemen Nash Hutmacher and Ty Robinson and defensive backs Tommi Hill and DeShon Singleton.

SINGLE-DIGIT NUMBERS AWARDED TO 'TOUGHEST' HUSKERS

For the second straight season, single-digit jersey numbers were awarded to the team's "toughest" players. The single-digit honorees were chosen through a players-only vote and the players then got to choose which single-digit number they wanted.

• The tradition of single-digit numbers being reserved for the chosen few dates back to Rhule's time at Temple.

"I got really tired of having a guy in my program who had spent three years at like No. 47... wanted to wear No. 1 or No. 3, and he had earned it and we would give it to a recruit," Rhule said prior to the 2023 season. "What we decided was (numbers) 1-9, now 0-9, would go to the nine or now 10 'toughest' guys on the team. When I say 'toughest', we define that for the guys, but really the guys who best exemplify what it means to be a Cornhusker. To be accountable, to be dependable, to be tough, hard-working, competitive every single day."

• The 10 players listed below were selected by their teammates to be worthy of having a single-digit number this season.

NEBRASKA SINGLE-DIGIT JERSEY PLAYERS

EDIO IDIO I DI TOLLE DI GLI GENGEI I EN IL ENG	
» No. 0 Nash Hutmacher, DL*	» No. 5 John Bullock, LB*
» No. 1 Jimari Butler, DL#	» No. 6 Tommi Hill, DB
» No. 2 Isaac Gifford, DB*	» No. 7 Malcolm Hartzog Jr., DB
» No. 3 Marques Buford Jr., DB	» No. 8 DeShon Singleton, DB*
» No. 4 Jahmal Banks, WR	» No. 9 Ty Robinson, DL*

^{*}also wore a single-digit jersey during the 2023 season

#wore #1 for first five games, before choosing to switch back to #10 from previous seasons

RHULE LOOKS FOR ANOTHER STRONG SECOND SEASON

Nebraska went 5-7 in Matt Rhule's first season. The Huskers aim to increase their win total this season, something Rhule has done at each of his previous two collegiate head coaching stops. Through seven games in 2024, Nebraska has matched its 2023 win total.

- In his first head coaching job at Temple, Rhule helped the Owls to a four-win improvement from his first season to his second. Then at Baylor, Rhule guided the Bears to a six-win improvement from year one to year two. That improvement ranked third nationally and was the largest win improvement of any Power Conference program that season.
- Rhule took on rebuilding jobs at Temple, Baylor and Nebraska, which contributed to an 8-28 combined record in his first season at each school. But excluding his first season at Temple, Baylor and Nebraska, Rhule boasts a 49-24 record with three 10-win seasons in six seasons.
- Rhule has a proven record as a program builder. He led both Temple and Baylor to the highest win totals in program history in his third season at each school.
- Rhule guided Temple to a pair of trips to the American Athletic Conference title game, the first two appearances in the league title game in school history. His 2016 Owl team won the school's first conference title in nearly 40 years.
- Rhule led Temple to back-to-back bowl appearances for the first time in school history in 2015 and 2016.
- At Baylor, Rhule became the first head coach at a Power Conference school to take a team from 11 losses (1-11 in 2017) to 11 victories (11-3 in 2019) in two or fewer seasons.
- The 2019 Baylor team set a school record for wins with 11 and the Bears' 9-0 start was the best in school history.

NEBRASKA FOOTBALL FACTS

HISTORY

11131 01(1	
Season of Football	.135th
All-Time Games Played	.1,388
National Ranking in All-Time Wins	8th
All-Time Bowl Appearances	53
National Ranking in Bowl Appearances	

CHAMPIONSHIPS

National Championships 5
Back-to-Back National Championships2
Undefeated Seasons11
Perfect Seasons9
Conference Championships46

RECORD BREAKDOWN

RECORD BREAKDOWN	
All-Time Record	. 922-426-40
All-Time Bowl Record	26-27
Home Games	. 559-171-20
Memorial Stadium	. 436-151-13
Record in August	15-3-0
Record in September	187-56-6
Record in October	
Record in November	. 310-178-15
Record in December	
Record in January	14-21-0
Record in February	1-0-0
In Overtime	8-9
At Night	107-49-3
When Scoring 35+ Points	378-11
When Allowing 10 Points or Less	585-47-29
vs. Big Ten Teams	
» In Big Ten Play (since 2011)	52-64
» Home	28-29
» Away	24-33
» Neutral	0-2
vs. Ranked Teams	106-147-3
» Home	52-50-0
» Away	28-69-3
» Neutral	26-28-0
» vs. No. 1 Team	1-10-0
» as No. 1 Team	46-7-1

STREAKS

Consecutive Games Scoring a Point	.358
Consecutive Home Games Scoring a Point	. 370
Consecutive Home Sellouts	.401
Record in Sellout Streak32	5-76
» vs. Ranked Teams4	7-40

INDIVIDUAL HONORS

College Football Hall of Fame Players	20
College Football Hall of Fame Coaches	7
First-Team All-Americans	.110
Unanimous All-Americans	54
Academic All-Americans*	.108
NCAA Top Ten Award Winners*	9
Heisman Trophy Winners	
Walter Camp Award Winners	
Maxwell Trophy Winners	1
Outland Trophy Winners*	9
Lombardi Trophy Winners	5
Butkus Award Winners	1
Johnny Unitas Golden Arm Award Winners	s 1
Davey O'Brien Award Winners	1
Rimington Award Winners	
Bednarik Award Winners	1
Nagurski Trophy Winners	1
Retired Jerseys	
First-Team All-Conference Selections	.520

^{*}Total leads the nation



CHARTING THE HUSKERS

ALL-TIME WINS		
RK.	SCHOOL	WINS
1.	Michigan	1,008
2.	Alabama	970
3.	Ohio State	969
4.	Texas	954
	Notre Dame	954
6.	Oklahoma	948
7.	Penn State	936
8.	Nebraska	922

CONFERENCE TITLES

RK.	SCHOOL	TITLES
1.	Oklahoma	50
2.	Nebraska	46
3.	Michigan	45

AP NATIONAL TITLES

RK.	SCHOOL	TITLES
1.	Alabama	12
2.	Notre Dame	8
3.	Oklahoma	7
4.	Miami	5
	Ohio State	5
	USC	5
t-7.	Nebraska	4

COACHES POLL NATIONAL TITLES

RK.	SCHOOL	TITLES
1.	Alabama	11
2.	Oklahoma	6
3.	USC	5
t-4.	Nebraska	4

BOWL APPEARANCES

RK.	SCHOOL	APP.
1.	Alabama	71
2.	Texas	59
3.	Georgia	58
4.	Oklahoma	57
	Tennessee	57
6.	USC	56
7.	LSU	54
t-8.	Nebraska	53

HEISMAN TROPHY WINNERS

RK.	SCHOOL	WINNERS
1.	Notre Dame	7
	Ohio State	7
	Oklahoma	7
	USC	7
5.	Alabama	4
t-6.	Nebraska	3

NFL DRAFT PICKS

111 2 2 10 11 1 1 10110			
RK.	SCHOOL	PICKS	
1.	Notre Dame	532	
2.	USC	530	
3.	Ohio State	489	
4.	Oklahoma	417	
5.	Michigan	415	
6.	Alabama	411	
7.	Penn State	389	
8.	LSU	381	
9.	Georgia	379	
10.	Florida	373	
11.	Nebraska	368	

MAJORITY OF STAFF RETURNS & RULE CHANGE BOLSTERS STAFF

The Huskers returned eight of their 10 full-time assistants from last season, welcoming two new full-time assistants to the coaching staff. In addition to the two new assistants, an NCAA rule change has permitted additional staff members to provide on-field coaching.

- **Donovan Raiola** is in his third season at Nebraska in 2024 after being the lone assistant coach retained by Matt Rhule following the 2022 season.
- Other returning coaches on the offensive staff include offensive coordinator Marcus Satterfield (second season), running backs coach E.J. Barthel (second season) and wide receivers coach Garret McGuire (second season). The four returning offensive assistants helped the Huskers rank second in the Big Ten in rushing last season.
- Glenn Thomas is the lone new addition to the offensive staff, serving as Nebraska's quarterbacks coach and co-offensive coordinator. He came to Lincoln after one season as an offensive assistant with the Pittsburgh Steelers, helping the Steelers to a berth in the AFC playoffs in 2023.
- Thomas spent five seasons on Matt Rhule's coaching staffs at Temple and Baylor, serving as the
 offensive coordinator for the Owls in 2016 and as the co-offensive coordinator at Baylor from 2017
 to 2019. Thomas also has recent experience as a quarterbacks coach and offensive coordinator at
 Arizona State (2022) and UNLV (2020-21).
- On defense, coordinator Tony White (second season) returns as does linebackers coach Rob Dvoracek (second season) and defensive line coach Terrance Knighton (second season). Last year, that trio helped Nebraska post its best scoring defense, total defense and rushing defense since the Huskers joined the Big Ten in 2011.
- John Butler is the only new defensive assistant, serving as the Huskers' secondary coach and pass game coordinator. Butler came to Nebraska after spending the previous six seasons as the defensive backs coach for the Buffalo Bills. Buffalo had a top-five pass defense rating in five of his six seasons, helping the Bills win four AFC North titles and make five playoff appearances.
- Special teams coordinator **Ed Foley** also returns for his second season in 2024. He helped Nebraska rank third nationally in blocked kicks in his first season last fall.
- With the removal of the NCAA rule limiting the number of on-field coaches, Matt Rhule has announced 10 more staff members who will provide additional on-field coaching this fall.

ADDITIONAL COACHING RESPONSIBILITIES

- Josh Bringuel (assistant linebackers)
- Ron Brown (fullbacks and returners)
- Aaron Coeling (assistant offensive line)
- Adam DiMichele (assistant secondary/safeties)
- Josh Martin (assistant special teams)
- Kevin McGarry (senior defensive analyst)
- Rashaan Melvin (assistant secondary/cornerbacks)
- Jamar Mozee (senior football assistant)
- Jack Potenza (JACK linebackers)
- Keith Williams (tight ends)

19 PLAYING 2024 SEASON AS COLLEGE GRADUATES

Nineteen Huskers are playing this season as college graduates, including 15 players who earned their degrees from Nebraska and four players who joined the Husker program as graduate transfers. In addition to the 19 players who have already graduated, 11 Huskers are on track to earn their degrees in December.

NEBRASKA FOOTBALL RECENT ACADEMIC HIGHLIGHTS

- » 19 college graduates on the 2024 roster
- » 3.241 team grade-point average in 2024 spring semester (highest in team history)
- » 50 Academic All-Big Ten selections in 2023
- » 196 honor roll selections in the 2023-24 fall and spring semesters

COLLEGE GRADUATES ON NEBRASKA'S ROSTER

- Jahmal Banks
- Bryce Benhart
- Nate Boerkircher
- John Bullock
- Brian Buschini
- Turner Corcoran
- Gabe Ervin Jr.
- Isaiah Garcia-Castaneda
- Isaac Gifford
- Jalyn Gramstad

- Heinrich Haarberg
- Nash Hutmacher
- Rahmir Johnson
- Maurice Mazzccua
- Teddy Prochazka
- Ty Robinson
- Ben Scott
- Camden Witucki
- Javin Wright



NOTES FROM NEBRASKA'S 2023 SEASON

Nebraska entered 2024 with a goal of making significant progress in Matt Rhule's second season. Despite finishing 5-7 in 2023, Nebraska made strides in many areas. Four of the seven losses were by three points with a fifth loss by a touchdown in overtime. In Rhule's first season, Nebraska's accomplishments included:

- Nebraska had the program's fewest penalty yards per game (42.8) since 1998.
- The Huskers ranked among the nation's 15 most-improved teams in rushing offense, rushing defense, total defense and scoring defense. NU had the nation's No. 2 most-improved rush defense, the No. 3 most-improved total defense and the No. 10 most-improved scoring defense. Offensively, the Huskers had the 14th most-improved rushing attack from 2022 to 2023.
- Nebraska posted its best statistical rushing defense, total defense and scoring defense since joining the Big Ten in 2011. The Huskers allowed their fewest points per game (18.3) since 2010, their fewest yards per game (303.5) since 2009 and their fewest rushing yards per game (92.9) since 1999.
- NU ranked eighth nationally in rushing defense, 11th nationally in total defense and 13th nationally in scoring defense in 2023. The Huskers posted their highest national ranking in rushing defense since 1999 and best national ranking in total and scoring defense since 2010.
- Nebraska held eight opponents to 14 or fewer points in 2023, a first for the program since the 2009 season, when the Huskers led the nation in scoring defense.
- The Huskers held six of their 12 opponents in 2023 to fewer than 300 total yards, while also limiting eight of 12 opponents to fewer than 100 rushing yards.
- Nebraska totaled its most sacks (32) since 2013 and most tackles for loss (76) since 2016.
- Offensively, the Huskers ranked second in the Big Ten in rushing in 2023 (176.8 ypg).
- Nebraska also had one of the best big-play offenses in the Big Ten. The Huskers ranked second in the Big Ten with eight plays of 50 yards or longer in 2023 while leading the league in rushes of 40 yards or longer, 60 yards or longer and 70 yards or longer.
- From a special teams standpoint, Nebraska ranked third nationally with four blocked kicks in 2023. The Huskers recorded their most blocked kicks since 2014.

NEBRASKA AMONG TOP ALL-TIME PROGRAMS

Nebraska is playing its 135th football season this fall, and the Huskers have historically been one of the top programs in college football history.

- Nebraska ranks eighth in NCAA history with 922 wins and 53 all-time bowl game appearances.
- The Huskers have won five national titles. Nebraska's four Associated Press national championships (1970, 1971, 1994, 1995) rank seventh all-time and NU's four coaches poll titles (1971, 1994, 1995, 1997) rank fourth.
- Nebraska's 46 conference titles rank second in NCAA history.
- The success extends to the classroom as well. Nebraska football has produced more Academic All-Americans (108) and more NCAA Top 10 Award winners (9) than any other team in any sport in NCAA history.

CHARTING THE HUSKERS

CONSECUTIVE HOME SELLOUTS			
RK.	SCHOOL	SELLOUTS	
1.	Nebraska	401	
2.	Oklahoma	157	

NATIONAL TITLES SINCE 1970			
RK.	SCHOOL	TITLES	
1.	Alabama	12	
2.	Nebraska	5	
	Miami	5	

WINS SINCE 1970		
RK.	SCHOOL	WINS
1.	Ohio State	516
2.	Oklahoma	513
3.	Alabama	507
4.	Michigan	491
5.	Georgia	490
6.	Nebraska	488

9-WIN SEASONS			
RK.	SCHOOL	SEASONS	
1.	Alabama	54	
2.	Nebraska	50	
	Oklahoma	50	

10-WIN SEASONS				
RK.	SCHOOL	SEASONS		
1.	Alabama	43		
	Oklahoma	43		
3.	Michigan	32		
4.	Ohio State	31		
5.	Nebraska	27		


O MUNICE A CONT

WEEKS RANKED IN AP POLL					
RK.	SCHOOL	WEEKS			
1.	Ohio State	990			
2.	Michigan	926			
3.	Oklahoma	904			
4.	Alabama	881			
	Notre Dame	881			
6.	USC	818			
7.	Texas	781			
8.	Nebraska	732			
9.	Penn State	703			

WEEKS RANKED NO. 1 IN AP POLL				
RK.	SCHOOL	WEEKS		
1.	Alabama	141		
2.	Ohio State	105		
3.	Oklahoma	101		
4.	Notre Dame	98		
5.	USC	91		
6.	Florida State	72		
7.	Nebraska	70		
8.	Miami	68		



HOME OF THE HUSKERS



Memorial Stadium celebrated its 100th year in 2023. In the fall of 1922, a drive for \$430,000 in stadium construction funds was undertaken by faculty, students, alumni and friends of the University.

The stadium was named Memorial Stadium to honor all Nebraskans who served in the Civil and Spanish-American Wars; the 751 Nebraskans who died in World War I; the 3,839 in World War II; the 225 in Korea; the 422 in Vietnam; and those in Iraq.

Construction was completed in a few more than 90 working days and Memorial Stadium was dedicated on Oct. 20, 1923, at the Homecoming game in which Nebraska was held to a scoreless tie by Kansas.

The field at Memorial Stadium was named Tom Osborne Field - after the Huskers' legendary Hall-of-Fame coach - in 1998, one year after Osborne's retirement following 25 years and 255 victories as head coach.

TOP 10 HOME CROWDS

RK.	DATE	OPPONENT	ATT.
1.	Sept. 20, 2014	Miami	91,585
2.	Sept. 14, 2013	UCLA	91,471
3.	Aug. 30, 2014	Fla. Atlantic	91,441
4.	Nov. 29, 2013	lowa	91,260
5.	Sept. 27, 2014	Illinois	91,225
6.	Nov. 22, 2014	Minnesota	91,186
7.	Aug. 31, 2013	Wyoming	91,185
8.	Nov. 2, 2013	Northwestern	91,140
9.	Nov. 1, 2014	Purdue	91,107
10.	Oct. 25, 2014	Rutgers	91,088

TOP 5 SEASON ATTENDANCE

RK.	YEAR	GAMES	TOTAL	AVG.
1.	2014	7	638,744	91,249
2.	2013	8	727,466	90,933
3.	2016	7	631,402	90,200
4.	2015	7	629,986	89,998
5.	2017	7	628,583	89,798

LONGEST HOME WIN STREAKS

RK.	BEGAN	ENDED	WINS
1.	Oct. 19, 1991	Oct. 31, 1998	47
2.	Sept. 28, 1901	Oct. 20, 1906	33
3.	Nov. 27, 1998	Nov. 2, 2002	26
4.	Sept. 27, 1969	Nov. 23, 1972	23
5.	Oct. 3, 1981	Nov. 17, 1984	21

All streaks at Memorial Stadium, except for the 33-game streak from 1901 to 1906.

2024 NEBRASKA SEASON NOTEBOOK

SCHEDULE NOTES

- Nebraska completed non-league play at 3-0 and is in the middle of a nine-game conference schedule. The Big Ten slate includes games against UCLA and USC, both in their first season as a Big Ten member. The 2024 season marks the first time since Nebraska joined the conference in 2011 that the Big Ten will not utilize a divisional format.
- NU plays Illinois, Indiana, Iowa, Ohio State, Purdue, Rutgers, UCLA, USC and Wisconsin. The Huskers will not play Maryland, Michigan, Michigan State, Minnesota, Northwestern, Oregon, Penn State or Washington.
- Nebraska opened the 2024 season at home against UTEP, marking the first season since 2019 that Nebraska played its first game of the season at home. It was also the first time since 2019 that the Huskers opened the season against a non-conference opponent.
- Nebraska played its first four games at home, marking the longest season-opening homestand since 2013 (five games).
- The Huskers played three straight September night games. This is only the third time in program history (2002, 2008) that NU had three straight night home games.
- The Big Ten opener against Illinois was the 400th sellout at Memorial Stadium. It also marked the first Friday night home game in school history while being the first weekday home game (excluding Black Friday) since 2001, when Nebraska played Rice on Thursday, Sept. 20, in a game postponed five days due to the Sept. 11 attacks.
- The Huskers played their opener in August for the fourth straight year and the fifth time in the past five full seasons (2020 excluded).

COACHING STAFF NOTES

- Matt Rhule is in his second season at Nebraska in 2024. Rhule is in his 12th season as a head coach after previously leading programs at Temple (2013-16) and Baylor (2017-19) along with an NFL stint as head coach of the Carolina Panthers (2020-22).
- Rhule owns a career record of 57-52 in his eight seasons as a college head coach. He has a proven record as a program builder after taking on rebuilding projects at Temple, Baylor and Nebraska.
- Rhule's college teams have taken a step forward in his second season at each school. Temple improved by four wins in Rhule's second season in 2014 and Baylor improved by six wins in his second season in 2018, an improvement that led all power conference teams and ranked third in the FBS.
- Rhule then guided both the Owls and Bears to a school-record win total in his third season, when both teams also played in the conference championship game.
- Eight Husker assistants return from last season: Marcus Satterfield (offensive coordinator/tight ends), Tony White (defensive coordinator), Ed Foley (special teams coordinator), E.J. Barthel

(running backs), Rob Dvoracek (linebackers), Terrance Knighton (defensive line), Garret McGuire (wide receivers) and Donovan Raiola (offensive line).

• John Butler (secondary/pass game coordinator) and Glenn Thomas (co-offensive coordinator/ quarterbacks) are in their first season at NU.

ROSTER NOTES

• Nebraska's roster features 152 players. A player's class reflects the fact that the 2020 season did not count as a year of eligibility.

HUSKER ROSTER CLASS BREAKDOWN CLASS TOTAL % OF ROSTER True Freshmen 48 32% Redshirt Freshmen 22% 34 Total Freshmen 81 54% Sophomores 25 17% Juniors 26 17% Seniors 19 13%

- The roster features 91 returning players and 61 newcomers. Nebraska returns a total of 20 starters and 39 letterwinners.
- NU added 13 transfers and 48 true freshmen to its roster in 2024. Among the 13 transfers are seven FBS transfers, three JUCO players, two FCS transfers and one NAIA transfer.
- All six of Nebraska's FBS transfers came from Power Conference programs (Florida, Oregon, Syracuse, Texas, USC and Wake Forest).
- The roster features players from 29 states and one foreign country (Germany).
- Nebraska has had a letterwinner from 47 of the 50 states in its history, missing only Idaho, New Hampshire and Rhode Island.
- States with multiple players on the Huskers' 2024 roster include: Nebraska (53), Texas (12), Iowa (8), Florida (7), Pennsylvania (7), California (6), New Jersey (5), Arizona (4), Colorado (4), Georgia (4), Missouri (4) Illinois (3), Louisiana (3), Maryland (3), Minnesota (3), New York (3), Tennessee (3), Hawaii (2), Kansas (2), Michigan (2), Mississippi (2), Montana (2) and South Dakota (2).
- The states of Alabama, North Carolina, Nevada, Utah, Washington and Wisconsin are each represented with one player on Nebraska's 2024 roster.
- The players who are wearing a single-digit jersey number (0-9) earned the right to wear that number through a team vote.

ACADEMIC NOTES

• A total of 19 Huskers are playing the 2024 season as graduates, including players who earned their degree at another institution before transferring to Nebraska.

HUSKERS WHO HAVE EARNED DEGREES

- » Jahmal Banks » Bryce Benhart
- » Heinrich Haarberg » Nash Hutmacher
- » Nate Boerkircher
- » John Bullock
- » Brian Buschini
- » Turner Corcoran
- » Gabe Ervin Jr. » Isaiah Garcia-Castaneda
- » Isaac Gifford
- » Camden Witucki » Javin Wright

» Ty Robinson

» Ben Scott

» Rahmir Johnson

» Maurice Mazzccua

» Teddy Prochazka

» Jalyn Gramstad



SCOUTING THE OHIO STATE BUCKEYES



Ohio State has started the 2024 campaign with a 5-1 mark and holds a No. 4 ranking in this week's AP Top 25 poll.

The Buckeyes are averaging 45.2 points and 521.2 yards per game, with 311.4 yards per game through the air and 209.8 yards per game on the ground. Will Howard has completed 100-of-140 passes for 1,365 yards, 10 touchdowns and two interceptions. Jeremiah Smith leads OSU with 28 receptions for 464 yards and six touchdowns, followed by Emeka Egbuka with 31 grabs for 455 yards and three scores. Quinshon Judkins leads the Buckeye

8/31	Akron	W, 52-6
9/7	Western Michigan	W, 56-0
9/21	Marshall	W, 49-14
9/28	at Michigan State	W, 38-7
10/5	lowa	W, 35-7
10/12	at Oregon	L, 32-31
10/26	Nebraska	11 AM
11/2	at Penn State	TBD
11/9	Purdue	TBD
11/16	at Northwestern	TBD
11/23	Indiana	TBD
11/30	Michigan	11 AM

rushing attack with 58 carries for 413 yards and six touchdowns, while TreVeyon Henderson has carried the ball 41 times for 363 yards and four touchdowns.

Defensively, the Buckeyes are allowing 11.8 points per game and 256.4 yards per game this season. Sonny Styles leads the OSU defense with a team-high 32 tackles, followed by Lathan Ransom with 26 stops. JT Tuimoloau leads the Buckeyes with 4.5 tackles for loss and 2.5 sacks on the year, while Denzel Burke has hauled in a team-high two interceptions.

2024 OHIO STATE STAT LEADERS

RUSHING	A	TT. Y	/DS	YPC	YPG	TD
Quinshon Judkii	ns 5	8	413	7.1	82.6	6
TreVeyon Hende	erson 4	1 :	363	8.9	72.6	4
James Peoples	3	32	141	4.4	35.3	2
PASSING	CMP.	ATT-INT	PCT	YDS	YPG	TD
Will Howard		140-2	71.4	1,365		10
vviii i iowaid	100-	140-2	/ 1. 4	1,303	2/3.0	10
RECEIVING	RE	C. Y	/DS	YPC	YPG	TD
RECEIVING Jeremiah Smith			/DS 464	YPC 16.5	YPG 92.8	TD 6
	2	28 4				
Jeremiah Smith	2	28 4	464	16.5	92.8	6
Jeremiah Smith Emeka Egbuka	2 3 1	28 4	464 455	16.5 14.6	92.8 91.0	6
Jeremiah Smith Emeka Egbuka Carnell Tate Quinshon Judkin	2 3 1	28 4 31 4 5 2	464 455 232 69	16.5 14.6 15.4 11.5	92.8 91.0 46.4 13.8	6 3 1 0
Jeremiah Smith Emeka Egbuka Carnell Tate	2 3 1 ns (28 4 51 4 5 2	464 455 232	16.5 14.6 15.4	92.8 91.0 46.4	6 3 1

PUNT RET.	NO.	YDS	AVG	TD
Brandon Inniss	11	106	9.6	0

KICK RET.	NO.	YDS	AVG	TD
Jayden Ballard	2	23	11.5	0

FIELD GOALS	FG-ATT	PCT	LG
Jayden Fielding	3-3	100.0	40

TACKLES	TACK	TFL	SCK
Sonny Styles	32	1.0	1.0
Lathan Ransom	26	3.0	
Caleb Downs	2	2.5	0.5
Cody Simon	19	1.0	1.0
Denzel Burke	18		
Jordan Hancock	17	1.0	
Ty Hamilton	16	1.5	0.5

N	2024	STATIS'	TICAL RANKING CO	OMPARI	SON	
NEB	NAT.	B1G	CATEGORY	B1G	NAT.	OSU
127.1	99th	14th	Rushing Offense	2nd	20th	208.7
243.1	57th	8th	Passing Offense	5th	18th	294.3
370.3	88th	10th	Total Offense	2nd	6th	503.0
25.0	90th	11th	Scoring Offense	2nd	6th	43.5
102.9	16th	7th	Rushing Defense	2nd	6th	86.3
201.4	42nd	10th	Pass Defense	5th	15th	168.0
304.3	18th	8th	Total Defense	1st	2nd	254.3
17.7	19th	8th	Scoring Defense	1st	3rd	11.0
43.6%	41st	8th	3rd-Down Offense	3rd	16th	48.6%
37.4%	59th	10th	3rd-Down Defense	4th	28th	32.1%
71.4%	125th	18th	Red Zone Offense	1st	1st	100.0%
80.0%	40th	7th	Red Zone Defense	1st	10th	70.0%
33.42	133rd	18th	Net Punting	13th	70th	38.83
5.7	95th	15th	Punt Returns	11th	64th	8.38
11.54	108th	13th	Punt Return Defense	2nd	24th	3.50
17.67	101st	14th	Kickoff Returns	18th	133rd	9.25
20.69	87th	13th	Kick Return Defense	6th	31st	17.25
7.57	106th	17th	Penalties	6th	29th	5.17
64.43	100th	13th	Penalty Yards	8th	33rd	46.17
11	40th	8th	Turnovers Gained	9th	62nd	9
9	57th	11th	Turnovers Lost	7th	37th	7
+0.29	51st	10th	Turnover Margin	8th	47th	+0.33

HEAD COACH INFORMATION



HEAD COACH RYAN DAY

- 7th Season at Ohio State (61-9 Record)
- 7th Career Season (61-9 Record)

Ryan Day is in his seventh season at the helm of Ohio State and his ninth year with the Buckeyes. He boasts a career record of 61-9.

Day has won two Big Ten Championships as a head coach and has made it to the College Football Playoff in 2019, 2020 and 2022. Day led the Buckeyes to the CFP final in 2020, where Ohio State fell to the No. 1 Alabama Crimson Tide, 52-24. The Buckeyes fell 29-23 to Clemson in the CFP semifinal in 2019 and dropped a 42-41 heartbreaker to Georgia in the 2022 CFP semifinal.

Prior to being named head coach, Day served as Ohio State's offensive coordinator and quarterback coach for the 2017 and 2018 years. During this time, the Buckeyes went 25-3 and won two Big Ten Championships.

Day served stints at New Hampshire, Boston College, Florida, Temple, the Philadelphia Eagles and the San Francisco 49ers as a tight ends coach, wide receivers coach, quarterback coach and offensive coordinator.

DAY VS. NEBRASKA

Day faces Nebraska for the fourth time as a head coach on Saturday. Day holds a 3-0 record against the Huskers after the Buckeyes won 26-17 in Lincoln in 2021.

OHIO STATE INFORMATION

Ohio State has been one of the winningest programs in the country, and began their storied football tradition in 1890. A founding member of the Big Ten Conference (originally the Intercollegiate Conference of Faculty Representatives), Ohio State has totaled 39 league championships. The most recent Big Ten title came in 2020.

The Buckeyes have gone undefeated 10 times and hold a winning record in every season under Day. The Buckeyes have played in 55 bowl games in their history, posting a 26-29 all-time bowl record. Ohio State appeared in the Cotton Bowl last season, suffering a 14-3 defeat to Missouri.

• First Year: 1890

• All-Time Record: 969-334-53

• Bowl Record: 26-29

• Conference Titles: 39

National Titles: 8Stadium: Ohio Stadium

• Capacity: 102,780

• Playing Surface: Shaw Sports Turf

Location: Columbus, Ohio
Enrollment: 60,540

• Colors: Scarlet and Gray

COACHING LEDGER

NEBRASKA (2023-24)

Head Coach

CAROLINA PANTHERS (2020-22)

• Head Coach

BAYLOR (2017-2019)

• Head Coach

TEMPLE (2013-16)

• Head Coach

NEW YORK GIANTS (2012)

• Assistant Coach (Assistant OL)

TEMPLE (2006-11)

- Offensive Coordinator (TE)/ Recruiting Coordinator (2011)
- Offensive Coordinator (QB) (2008-10)
- Assistant Coach (QB)/ Recruiting Coordinator (2007)
- Assistant Coach (DL) (2006)

WESTERN CAROLINA (2002-05)

- Assistant Head Coach (OL)/ Running Game Coordinator/ Special Teams (2005)
- Assistant Head Coach (Special Teams/LB) (2003-04)
- Assistant Coach (Special Teams/LB) (2002)

UCLA (2001)

• Assistant Coach (Assistant DL)

BUFFALO (1999-2000)

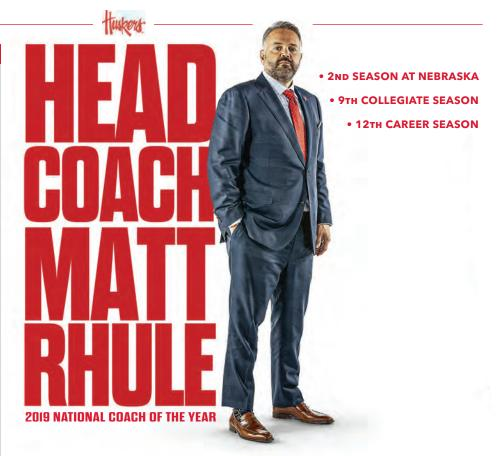
- Assistant Coach (DL) (2000)
- Assistant Coach (Assistant DL) (1999)

ALBRIGHT [PA.] COLLEGE (1998)

• Assistant Coach (LB)

HEAD COACHING RECORDS

YEAR 2013 2014 2015 2016 4 SEASO	TEAM (ROLE) Temple Temple Temple Temple Temple ONS	2-10 6-6 10-4 10-3 28-23
2017	Baylor	1-11
2018	Baylor	7-6
2019	Baylor	11-3
3 SEASO	DNS	19-20
2020	Carolina Panthers	5-11
2021	Carolina Panthers	5-12
2022	Carolina Panthers	1-4
2+ SEAS	SONS	11-27
2023	Nebraska	5-7
2024	Nebraska	5-2
2 SEAS	DNS	10-9
12 CARE	68-79	
9 COLLE	57-52	



Matt Rhule has a proven track record as a program builder. In his first two collegiate head coaching jobs at Temple (2013-16) and Baylor (2017-19), Rhule led both the Owls and the Bears to their most victories in school history in just his third season. He also took both teams to the conference championship game in year three.

Rhule took Temple from two wins in his first season to a school-record 10 victories in both his third and fourth seasons with an appearance in the conference championship game both seasons. He then took Baylor from one win in his first season to a school-record 11 victories in his third season and an appearance in the Big 12 Championship Game and the Sugar Bowl.

Before taking the Nebraska job, Rhule one won conference title, three division titles and produced three seasons with double-digit wins in a five-season span (2015-19).

TAKING TEMPLE TO NEW HEIGHTS

In his tenure at Temple from 2013 to 2016, Rhule took the Owls to new heights.

- In Rhule's second season in 2014, Temple posted the program's first win over an SEC team since 1938, its first win over a ranked opponent in 16 seasons and the program's largest margin of victory in nearly 50 years.
- Rhule won 10 games in both 2015 and 2016.
 He is responsible for two of the three 10-win seasons in Temple's 124-year history.
- He also took the Owls to back-to-back bowl games in 2015 and 2016, the first time Temple played in a bowl in consecutive seasons.
- In 2015, Rhule led Temple to the American Athletic Conference Championship Game, the first conference title game in program history.
- The next season, Rhule guided the Owls to their second conference title in program history and the first in nearly 40 years.
- Temple has spent a total of 16 weeks ranked in the 88-year history of the Associated Press top-25 poll. More than half of those top-25 rankings (9) came under Rhule in 2015 and 2016.

AN ENCORE AT BAYLOR

At Temple, Rhule led the Owls to their highest season win total in program history, their first conference championship game appearance and an impressive run in the national rankings. He produced an encore by repeating each of those same feats in three seasons at Baylor.

- Baylor finished with 11 losses in Rhule's first season in 2017 but two years later, he guided the Bears to 11 wins in 2019. Baylor became the first Power Conference program to go from 11 losses to 11 wins in two or fewer seasons
- Baylor won its final two games of the 2018 season and its first nine games of the 2019 campaign. The 11 straight victories marked the second-longest winning streak in school history, while Baylor's 9-0 start in 2019 was the best start in program history.
- In 2019, Rhule led Baylor to its most wins (11) in school history, the Bears advanced to their first Big 12 Championship Game and played in the Sugar Bowl for only the second time in program history.
- Baylor finished with a No. 13 ranking in 2019, the Bears' second-highest final ranking since 1951



NEBRASKA COACHING STAFF



2ND YEAR

MARCUS SATTERFIELD OFFENSIVE COORDINATOR / TIGHT ENDS

- 13th season as an offensive coordinator, plus two seasons as a collegiate head coach
- South Carolina had the 4th-highest scoring offense in school history in 2022



2ND VEAD

TONY WHITEASSOC. HEAD COACH / DEFENSIVE COORD.

- 2022 and 2023 Broyles Award Nominee (Nation's Top Assistant Coach)
- Nebraska ranked in the top 15 nationally in rushing, scoring and total defense in 2023



2ND YEAR

E.J. BARTHEL RUNNING BACKS

- Helped Nebraska rank 2nd in the Big Ten in rushing in 2023
- Boasts Big Ten experience at Nebraska, Penn State and Rutgers



IST YEAR

JOHN BUTLER PASS GAME COORDINATOR / CORNERBACKS

- Came to Nebraska after 10 seasons as an NFL assistant coach
- The Buffalo Bills had a top-5 pass defense in five of his six seasons



2ND YEAR

GARRET McGUIRE WIDE RECEIVERS

- 84 percent of Nebraska's receiving yards in 2023 came from first-year Huskers
- Spent two seasons in the NFL prior to joining Nebraska



2ND YEAR

ROB DVORACEK LINEBACKERS

- Seven of his eight coaching seasons have been spent at a Power Conference team or in the NFL
- Helped Nebraska post its best statistical defense of the Big Ten era in 2023



3RD YEAR

DONOVAN RAIOLA OFFENSIVE LINE

- Helped Nebraska rank 2nd in the Big Ten in rushing in 2023
- Has coached the offensive lines at Nebraska,
 Notre Dame and with the Chicago Bears



2ND YEAR

TERRANCE KNIGHTON DEFENSIVE LINE

- Helped Nebraska rank 8th nationally in rushing defense in 2023
- Two seasons of NFL assistant coaching experience plus a 7-year NFL playing career



IST YEAR

GLENN THOMAS CO-OFFENSIVE COORD. / QUARTERBACKS

- Has been an offensive coordinator at Nebraska, Arizona State and Baylor
- Boasts eight years of experience as an NFL assistant coach



2ND YEAR

ED FOLEY SPECIAL TEAMS COORDINATOR

- Nebraska ranked 3rd nationally in blocked kicks in 2023
- His special teams have ranked in the top 25 nationally in four of his last six collegiate seasons



JOSH BRINGUEL
Assistant Linebackers



RON BROWN
Fullbacks & Returners



AARON COELING Asst. Offensive Line



ADAM DIMICHELE Safeties



JOSH MARTIN
Asst. Special Teams



KEVIN McGARRYSr. Defensive Analyst



RASHAAN MELVIN
Cornerbacks



JAMAR MOZEE
Sr. Football Assistant



JACK POTENZA

JACK Linebackers



KEITH WILIAMS Tight Ends



THE LAST TIME AN INDIVIDUAL...

OFFENSE

100 YARDS RUSHING

Nebraska: Chubba Purdy (105) at Wisconsin (Nov. 18, 2023) **Opponent:** Justice Ellison (105) at Indiana (Oct. 19, 2024)

200 YARDS RUSHING

Nebraska: Ameer Abdullah (225), vs. Rutgers (Oct. 25, 2014) **Opponent:** Braelon Allen (228), at Wisconsin (Nov. 20, 2021)

300 YARDS RUSHING

Nebraska: Roy Helu Jr. (307), vs. Missouri (Oct. 30, 2010) Opponent: Melvin Gordon (408), at Wisconsin (Nov. 15, 2014)

4 RUSHING TOUCHDOWNS

Nebraska: Ameer Abdullah (4), at Northwestern (Oct. 18, 2014) Opponent: Melvin Gordon (4), at Wisconsin (Nov. 15, 2014)

MORE THAN 4 RUSHING TOUCHDOWNS

Nebraska: Calvin Jones (6), at Kansas (Nov. 9, 1991) Opponent: Chris Brown (6), at Colorado (Nov. 23, 2001)

300 YARDS PASSING

Nebraska: Casey Thompson (354), at Purdue (Oct. 15, 2022) Opponent: Shedeur Sanders (393), at Colorado (Sept. 9, 2023)

400 YARDS PASSING

Nebraska: Tanner Lee (431), at Purdue (Oct. 28, 2017)

Opponent: Kyle Vantrease (409), Georgia Southern (Sept. 10, 2022)

500 YARDS PASSING

Nebraska: Joe Ganz (510), vs. Kansas State (Nov. 10, 2007) Opponent: Tim Rattay (590), vs. Louisiana Tech (Aug. 29, 1998)

30 COMPLETIONS

Nebraska: Tanner Lee (32), at Purdue (Oct. 28, 2017) Opponent: Shedeur Sanders (31), at Colorado (Sept. 9, 2023)

40 COMPLETIONS

Nebraska: Never Happened

Opponent: Clayton Thorson (41), at Northwestern (Oct. 13, 2018)

4 PASSING TOUCHDOWNS

Nebraska: Ryker Fyfe (4), at Purdue (Oct. 31, 2015) Opponent: Luke Altmyer (4), vs. Illinois (Sept. 20, 2024)

MORE THAN 4 PASSING TOUCHDOWNS

Nebraska: Joe Ganz (7), vs. Kansas St. (Nov. 10, 2007) **Opponent:** J.T. Barrett (5), vs. Ohio State (Oct. 14, 2017)

TD PASS BY A NON-QUARTERBACK

Nebraska: De'Mornay Pierson-El (WR), at Northwestern (Oct. 18, 2014) **Opponent:** Brayden Willis (TE), vs. Oklahoma (Sept. 17, 2022)

10 RECEPTIONS

Nebraska: Trey Palmer (10), vs. Oklahoma (Sept. 17, 2022) Opponent: Travis Hunter (10), vs. Colorado (Sept. 7, 2024)

100 RECEIVING YARDS

Nebraska: Isaiah Neyor (121), vs. UTEP (Aug. 31, 2024) Opponent: Travis Hunter (110), vs. Colorado (Sept. 7, 2024)

200 RECEIVING YARDS

Nebraska: Trey Palmer (237), at Purdue (Oct. 15, 2022)

Opponent: Jaxon Smith-Njigba (240), vs. Ohio State (Nov. 6, 2021)

3 RECEIVING TOUCHDOWNS

Nebraska: Brandon Kinnie (3), at Oklahoma State (Oct. 23, 2010) Opponent: Dezmon Briscoe (3), at Kansas (Nov. 3, 2007)

500 TOTAL OFFENSE YARDS

Nebraska: Joe Ganz (521), at Colorado (Nov. 23, 2007) Opponent: Tim Rattay (568), vs. Louisiana Tech (Aug. 29, 1998)

LONG OFFENSIVE PLAYS

60-69 YARD RUN

Nebraska: Trey Palmer (60), at Purdue (Oct. 15, 2022) Opponent: Dillon Gabriel (61), vs. Oklahoma (Sept. 17, 2022)

70-79 YARD RUN

Nebraska: Josh Fleeks (74, TD), vs. Michigan (Sept. 30, 2023) **Opponent:** Braelon Allen (71, TD), at Wisconsin (Nov. 20, 2021)

80-89 YARD RUN

Nebraska: Zavier Betts (83, TD), vs. Northwestern (Oct. 2, 2021) **Opponent:** Jonathan Taylor (88, TD), at Wisconsin (Oct. 6, 2018)

90-99 YARD RUN

Nebraska: Taylor Martinez (92, TD), at UCLA (Sept. 8, 2012) Opponent: Ell Roberson (91, TD), vs. Kansas St. (Nov. 16, 2002)

60-69 YARD PASS

Nebraska: Thompson to Palmer (64), at Purdue (Oct. 15, 2022) **Opponent:** Sullivan to Kirtz (66), vs. Northwestern (Oct. 21, 2023)

70-79 YARD PASS

Nebraska: Haarberg to Lloyd (73, TD), vs. Purdue (Oct. 28, 2023) Opponent: Stroud to Smith-Njigba (75), vs. Ohio St. (Nov. 6, 2021)

80-89 YARD PASS

Nebraska: Thompson to Palmer (87, TD), at Iowa (Nov. 25, 2022) **Opponent:** Plummer to Bell (89, TD), at Purdue (Dec. 5, 2020)

90-99 YARD PASS

Nebraska: Armstrong Jr. to Enunwa (99, TD), vs. Georgia (Jan. 1, 2014) **Opponent:** Montez to Nixon (96, TD), at Colorado (Sept. 7, 2019)

DEFENSE

15 TACKLES

Nebraska: Luke Reimer (15), vs. Northwestern (Aug. 27, 2022) Opponent: Dorian Hopkins (16), UTEP (Aug. 31, 2024)

20 TACKLES

Nebraska: Lee Kunz (23), at Oklahoma (Nov. 25, 1977)
Opponent: Ryan Greenhagen (31), Fordham (Sept. 4, 2021)*
*-opponent school record

3.0 OR MORE SACKS

Nebraska: Randy Gregory (3.0), at Michigan (Nov. 9, 2013)

Opponent: Mustaf Johnson (3.0), at Colorado (Sept. 7, 2019)

5 OR MORE TFLs

Nebraska: Ciante Evans (5), vs. Northwestern (Nov. 2, 2013) Opponent: A.J. Epenesa (5), Iowa (Nov. 29, 2019)

5 PASS BREAKUPS

Nebraska: Dicaprio Bootle (5), at Michigan (Sept. 22, 2018)

Opponent: Never Happened

2 INTERCEPTIONS

Nebraska: Tommi Hill (2), vs. Purdue (Oct. 28, 2023)

Opponent: Tarheed Still (2), and Dante Trader Jr. (2) vs. Maryland (Nov. 11, 2023)

MORE THAN 2 INTERCEPTIONS

Nebraska: Matt O'Hanlon (3), vs. Oklahoma (Nov. 7, 2009) Opponent: Anthony Brown (3), at Purdue (Oct. 31, 2015)

RETURNED AN INTERCEPTION FOR A TOUCHDOWN

Nebraska: John Bullock (35 yards), at Purdue (Sept. 28, 2024) Opponent: Jalen Graham (45 yards), Purdue (Oct. 30, 2021)

RETURNED A FUMBLE FOR A TOUCHDOWN

Nebraska: Deontai Williams (26 yards) vs. Penn State (Nov. 14, 2020) **Opponent:** Kyrdran Jenkins (55 yards) vs. Purdue (Oct. 28, 2023)



SPECIAL TEAMS

PUNT RETURN TOUCHDOWN

Nebraska: JD Spielman (76 yds), vs. South Alabama (Aug. 31, 2019) **Opponent:** Jayden Reed (62 yards), at Michigan State (Sept. 25, 2021)

KICKOFF RETURN TOUCHDOWN

Nebraska: JD Spielman (99 yds), vs. Arkansas St. (Sept. 2, 2017) Opponent: Stephen Bracey (91 yards), at Wisconsin (Nov. 20, 2021)

BLOCKED PUNT

Nebraska: Blaise Gunnerson (1), at Illinois (Oct. 6, 2022)

Opponent: Flip Dixon (1), Jamier Wright-Collins (1) vs. Rutgers (Oct. 5, 2024)

BLOCKED PUNT RETURNED FOR TOUCHDOWN

Nebraska: Malcolm Hartzog (30 yards), vs. Indiana (Oct. 1, 2022) Opponent: Kyler Fisher (14 yds), vs. Iowa (Nov. 26, 2021)

BLOCKED PUNT FOR A SAFETY

Nebraska: Marquel Dismuke (1), vs. Illinois (Nov. 10, 2018) Opponent: Keandre Jones (1), vs. Ohio St. (Nov. 3, 2018)

BLOCKED FIELD GOAL

Nebraska: Ty Robinson (1) vs. Colorado (Sept. 7, 2024)

Opponent: Joe Anderson (1) and Damarjhe Lewis (1) at Purdue (Sept. 28, 2024)

BLOCKED FG RETURNED FOR TOUCHDOWN

Nebraska: Quinton Newsome (68 yards), vs. Purdue (Oct. 28, 2023)

Opponent: Never Happened

THE LAST TIME A TEAM...

OFFENSE

300 YARDS RUSHING

Nebraska: vs. Louisiana Tech, Sept. 23, 2023 (312) **Opponent:** vs. Oklahoma, Sept. 17, 2022 (312)

400 YARDS RUSHING

Nebraska: vs. Northwestern, Oct. 2, 2021 (427) Opponent: at Minnesota, Nov. 11, 2017 (409)

500 YARDS RUSHING

Nebraska: at Baylor, Oct. 13, 2001 (641) **Opponent:** at Wisconsin, Nov. 15, 2014 (581)

300 YARDS PASSING

Nebraska: at Purdue, Oct. 15, 2022 (354)
Opponent: at Colorado, Sept. 9, 2023 (396)

400 YARDS PASSING

Nebraska: at Wisconsin, Oct. 6, 2018 (407)

Opponent: Georgia Southern, Sept. 10, 2022 (409)

500 YARDS PASSING

Nebraska: vs. Kansas State, Nov. 10, 2007 (519) Opponent: Louisiana Tech, Aug. 29, 1998 (590)

600 YARDS OF OFFENSE

Nebraska: vs. Northwestern, Oct. 2, 2021 (657) **Opponent:** at Purdue, Oct. 15, 2022 (606)

700 YARDS OF OFFENSE

Nebraska: vs. Florida Atlantic, Aug. 30, 2014 (784 yards)

Opponent: Never accomplished

50 POINTS

Nebraska: vs. Northwestern, Oct. 2, 2021 (Nebraska won, 56-7) **Opponent:** at Indiana, Oct. 19, 2024 (Indiana won, 56-7)

60 POINTS

Nebraska: vs. Idaho State, Sept. 22, 2012 (Nebraska won, 73-7) Opponent: at Ohio State, Nov. 5, 2016 (Ohio State won 62-3)

TWO 100-YARD RUSHERS

Nebraska: vs. Louisiana Tech, Sept. 23, 2023 (Haarberg, Grant) Opponent: Illinois, Nov. 21, 2020 (Epstein, Brown)

THREE 100-YARD RUSHERS

Nebraska: vs. Minnesota, Oct. 20, 2018 (Ozigbo, Martinez, Washington) Opponent: Wisconsin, Dec. 1, 2012 (Gordon, Ball, White)

TWO 100-YARD RECEIVERS

Nebraska: at Wisconsin, Nov. 20, 2021 (Allen, Toure) Opponent: at Ohio State, Oct. 24, 2020 (Wilson, Olave)

DEFENSE

POSTED A SHUTOUT

Nebraska: vs. Arizona, Dec. 30, 2009 (33-0) **Opponent:** at Arizona State, Sept. 21, 1996 (19-0)

RECORDED A DEFENSIVE SAFETY

Nebraska: vs. UTEP, Aug. 31, 2024 (40-7) Opponent: at Minnesota, Oct. 16, 2021 (23-30)

2 DEFENSIVE TOUCHDOWNS

Nebraska: vs. South Alabama, Aug. 31, 2019 (1 IR, 1 fumble return) Opponent: Northern Illinois, Sept. 16, 2017 (2 interception returns)

4 INTERCEPTIONS

Nebraska: vs. Wyoming, Sept. 10, 2016 (5) Opponent: Maryland, Nov. 11, 2023 (4)

15 TFLs

Nebraska: at Michigan, Nov. 9, 2013 (16) Opponent: at Michigan, Sept. 22, 2018 (15)

7 OR MORE SACKS

Nebraska: vs. Northwestern, Oct. 21, 2023 (8) Opponent: at Michigan State, Sept. 25, 2021 (7)

15 PASS BREAKUPS

Nebraska: Kansas, Oct. 2, 2004 (17) Opponent: Never Happened

MISCELLANEOUS

SAFETY OF ANY KIND

Nebraska: TFL in End Zone vs. UTEP (Aug. 31, 2024) Opponent: Sack in End Zone by Minnesota (Oct. 16, 2021)

WAS NOT PENALIZED

Nebraska: at Michigan State, Nov. 4, 2023 **Opponent:** Michigan, Sept. 30, 2023

OVERCAME A HALFTIME DEFICIT TO WIN

Nebraska: at Rutgers, Oct. 7, 2022 (trailed 13-0, won 14-13) **Opponent:** Illinois, Sept. 20, 2024 (trailed 17-10, won 31-24 in OT)

WON WHEN TRAILING AFTER 3 QUARTERS

Nebraska: at Rutgers, Oct. 7, 2022 (trailed 13-7, won 14-13)
Opponent: vs. Maryland, Nov. 11, 2023 (trailed 10-7, won 13-10)

OVERTIME GAME

vs. Illinois, Sept. 20, 2024 (Illinois won 31-24)

NEBRASKA OVERTIME WIN

at Iowa, Nov. 28, 2014 (Nebraska won 37-34)



NUMERICAL ROSTER 2024 NEBRASKA FOOTBALL ROSTER

	NOWERICAL ROSTE	`	202	4 NEDRAS				ALL ROSTER
NO.	NAME	POS.	NO.	NAME	POS.	HT. WT	. YR.	HOMETOWN (HIGH SCHOOL/COLLEGE)
0	Nash Hutmacher	DL	30 *	Alvano, Tristan	PK	6-1 205		Omaha, Neb. (Westside)
			4	Banks, Jahmal	WR	6-4 220		Washington, D.C.
1	Vincent Shavers Jr.	LB	•					(St. Frances Academy [Md.]/Wake Forest)
2	Isaac Gifford	DB	35	Barnes, D'Andre	DB	6-0 195	RFr.	Aurora, Colo. (Regis Jesuit)
3	Marques Buford Jr.	DB	35 17	Barney Jr., Jacory	WR	6-0 170	Fr.	Florida City, Fla. (Palmetto)
4	Jahmal Banks	WR	40	Bauer, Rowdy	RB	5-11 195	Fr.	Nortolk, Neb. (Nortolk)
5	John Bullock	LB	11	Bell, Demitrius	WR	6-0 185	RFr.	Nashville, Tenn. (McGavock)
6	Tommi Hill	DB	54 ****	Benhart, Bryce	OL	6-9 315	Sr.	Lakeville, Minn. (Lakeville North)
			28	Benning, Caleb	DB	5-11 200	Fr.	Omaha, Neb. (Westside)
7	Malcolm Hartzog Jr.	DB	96 87 **	Black, Leslie	DL	6-6 270		Statesboro, Ga. (Statesboro)
8	DeShon Singleton	DB	87 **	Boerkircher, Nate	TE	6-5 250		Aurora, Neb. (Aurora)
9	Ty Robinson	DL	16 * 43 *	Bonner, Janiran	WR	6-2 220	So.	Ellenwood, Ga. (Cedar Grove)
10	Jimari Butler	DL		Booker III, Michael	LB	6-1 225		Grand Prairie, Texas (South Grand Prairie)
10	Heinrich Haarberg	QB	21 73	Bootle II, Dwight	DB	5-10 180	RFr.	Miami, Fla. (Palmetto)
11	Demitrius Bell	WR	73 54	Borchers, David	DL LB	6-4 300 6-1 220		Eldridge, Iowa (North Scott)
			34	Bower, Jacob	LD	0-1 220	RFr.	Rancho Santa Margarita, Calif.
11	Cameron Lenhardt	DL	24	Branch, Derek	DB	5-11 195	Jr.	(Santa Margarita Catholic) Lincoln, Neb. (Southeast)
11	Bode Soukup	QB	78	Brandl, Jacob	OL	6-3 305	RFr.	Omaha Neh (Creighton Pren)
12	Jaidyn Doss	DB	26 *	Bretz, Koby	ĎΒ	6-3 305 6-2 205	Jr.	Omaha, Neb. (Creighton Prep) Omaha, Neb. (Westside)
12	Daniel Kaelin	QB	63	Brix, Grant	ŌĹ	6-6 310		Logan, Iowa (Logan-Magnolia)
13	Brian Buschini	Р	63 41	Brown, Elliott	WR	6-6 310 5-11 185	Jr.	Logan, Iowa (Logan-Magnolia) Omaha, Neb. (Elkhorn South)
13	Isaiah Garcia-Castaneda	WR	59	Buda, Grant	LB	6-0 225	Jr.	Lincoln, Neb. (Southwest)
			59 31	Buford, Mario	DB	6-0 175	Fr.	Chicago, Ill. (DeSoto [Texas[)
14	Rahmir Johnson	RB	3 **		DB	5-11 190	Jr.	Chicago, III.
14	Kahmir Prescott	DB		•				(TrinityChristian/St.ThomasMore[Conn.]Prep)
14	Amare Sanders	DB	84 *	Bullock, Alex	WR	6-2 205	Jr.	Omaha, Neb. (Creighton Prep)
15	Dylan Raiola	QB	5 ***	Bullock, John	LB	6-0 230	Sr.	Omaha, Neb. (Creighton Prep)
15	Ceyair Wright	DB	13 **	Buschiņi, Brian	P	6-1 225 6-1 225	Sr.	Helena, Mont. (Capital/Montana) Omaha, Neb. (Elkhorn South)
	Janiran Bonner		50	Bustard, Noah	LB	6-1 225	RFr.	Omaha, Neb. (Elkhorn South)
16		WR	10 **	Butler, Jimari	DL	6-5 260) <u>Jr.</u>	Mobile, Ala. (Murphy) Fort Worth, Texas (Arlington Martin)
16	Elijah Jeudy	DL	25 89	Charles, Jeremiah	DB	6-0 170		Fort Worth, Texas (Arlington Martin)
17	Jacory Barney Jr.	WR	89	Clark, Quinn	WR	6-5 205	Fr.	Bozeman, Mont. (Gallatin)
17	Luke Longval	QB	36 80 *	Closman, Blake	DB WR	5-9 195 6-5 21 0	Jr. So.	Elkhorn, Neb. (Millard North)
17	Willis McGahee IV	LB	98	Coleman, Malachi			30.	Lincoln, Neb. (East)
18		WR	69 ***	Connealy, Conor Corcoran, Turner	OL OL	6-4 265 6-6 310	RFr. Sr.	Elkhorn, Neb. (Mount Michael Benedictine) Lawrence, Kan. (Free State)
	Isaiah Neyor		50	Davidson, Landen	OL OL	6-4 310		Broomfield, Colo. (Broomfield)
18	Princewill Umanmielen	LB	97	Davis, Keona	DL	6 5 255	Fr.	Tuccon Ariz (Salpointo Catholic)
19	Jalyn Gramstad	QB	97 45	Dickey, Izaac	FB	6-5 255 5-10 215	Fr.	Tucson, Ariz. (Salpointe Catholic) Stromsburg, Neb. (Cross County)
19	Jaylen Lloyd	WR	46	D'Onofrio, Thomas	DB	6-1 185	Fr.	Middleton, Wis. (Middleton)
21	Dwight Bootle II	DB	12	Doss, Jaidyn	DB	6-0 195	RFr.	Kansas City Mo (Raymore-Peculiar)
21	Emmett Johnson	RB	12 23 95 48 22 *	Dowdell, Dante	RB	6-2 225	So.	Picayune, Miss. (Picayune/Oregon) Omaha, Neb. (Elkhorn South) Bennington, Neb. (Bellevue West) Buford, Ga. (Buford)
22	Gabe Ervin Jr.	RB	95	Duda, Ethan	I B	6-5 230	Fr.	Omaha, Neb. (Elkhorn South)
			48	Echternach, Cayden	TE	6-4 250	RFr.	Bennington, Neb. (Bellevue West)
22	Maverick Noonan	LB	22 *	Ervin Jr., Gabe	RB	6-1 220) Jr.	Buford, Ga. (Buford)
23	Dante Dowdell	RB	51 * 31	Evans, Justin	OL	6-1 315	So.	East Orange, N.J. (Irvington) Elwood, Neb. (Hi-Line)
23	Blye Hill	DB	31	Evans, Ryker	WR	5-11 180	Fr.	Elwood, Neb. (Hi-Line)
24	Derek Branch	DB	70 24 *	Fennessy, <u>N</u> olan	<u>O</u> L	6-4 280	Fr.	Norfolk, Neb. (Norfolk Catholic)
24	Thomas Fidone II	TE		Fidone II, Thomas	TE	6-6 255	Jr.	Council Bluffs, Iowa (Lewis Central)
25	Jeremiah Charles	DB	94	Flege, Aidan	LS	6-2 215	Jr.	Lincoln, Neb. (Southeast/Iowa Western CC)
			47 13	Flynt, Ian Garcia-Castaneda, Isaiah	TE	6-4 255 6-1 200	Fr.	Katy, Texas (Taylor)
25	Kenneth Williams	RB	13	Garcia-Castaneda, Isalan	71 V V	6-1 200	Sr.	Twentynine Palms, Calif. (Twentynine Palms/ Saddleback College/New Mexico State)
26	Koby Bretz	DB	42 *	Gbayor, Mikai	LB	6-2 230) Jr.	Irvington N. I. (Irvington)
26	Roman Mangini	WR	30	Genatone, Vincent	LB	6-0 225	So.	Irvington, N.J. (Irvington) North Platte, Neb. (North Platte/Montana) Lincoln, Neb. (Southeast)
28	Caleb Benning	DB	30 2 ****	Gifford, Isaac	DB	6-0 225 6-1 205	Sr.	Lincoln Neb. (Southeast)
28	Kwinten Ives	RB	<u>-</u>	Goldman, Mason	DĹ	6-5 260	RFr.	Gretna, Neb. (Gretna)
29	Carter Nelson	WR	77	Gottula, Gunnar	OL	6-6 305	RFr.	Lincoln, Neb. (Southeast)
			45	Gradney, Roger	LB	6-0 205	Fr.	Lake Charles, La. (Rice Consolidated ITexasl)
29	Braylen Prude	DB	19 49	Gramstad, Jalyn	QB	6-0 200 6-1 200	Sr.	Lester, Iowa (West Lyon/Northwestern College)
30	Tristan Alvano	PK		Guthrie, Rex	DB	6-1 200	Fr.	Littleton, Colo. (Heritage)
30	Vincent Genatone	LB	10 *	Haarberg, Heinrich	QB	6-5 225		Kearney, Neb. (Catholic)
30	DJ Singleton	WR	83 7 **	Hall, Dae ⁷ vonn	WR	6-2 190		Plattsmouth, Neb. (Bellevue West)
31	Mario Buford	DB	,	Hartzog Jr., Malcolm		5-9 180		Silver Creek, Miss. (Jefferson Davis County)
31	Ryker Evans	WR	88 23	Hausmann, Cooper	WR DB	5-11 195 6-4 190	So. So.	Roca, Neb. (Norris) Baltimore, Md. (Mount St. Joseph/St. Francis)
32	Rahmir Stewart	DB	دے 6 **	Hill, Blye Hill, Tommi	DB DB	6-4 190 6-1 20 5	50. Sr.	Orlando, Fla. (Edgewater/Arizona State)
32	Trent Uhlir	FB	6 ** 53	Hoffken, David	DL	6-1 205 6-7 255	Fr.	Kiel, Germany
			90	Hohl, John	PK	6-0 180	RFr.	Lincoln, Neb. (Southwest/Iowa Western CC)
33	Maurice Mazzccua Jr.	RB	71	Hood, Jacob	ÖĹ	6-8 350		Nashville, Tenn. (Hillsboro/Georgia)
33	Javin Wright	LB	0 ***	Hutmacher, Nash	ĎĒ	6-4 310		Oacoma, S.D. (Chamberlain)
34	Barret Liebentritt	FB	82	Ingwerson, Eric	TE	6-6 250	Fr.	Papillion, Neb. (Papillion-La Vista)
34	Preston Okafor	DB	28	Ives. Kwinten	RB	6-3 210	RFr.	Beverly, N.J. (Palmyra)
34	Larry Tarver Jr.	DB	28 55	Jackson, Vincent	DL	6-3 210 6-5 290	RFr.	Harrisburg, Pa. (Central Dauphin East)
			16 *	Jeudy, Elijah	DL	6-3 285		Philadelphia, Pa. (Northeast/Texas A&M)
34	Gage Wager	DB	21 *	Johnson, Emmett	RB	5-11 200		Philadelphia, Pa. (Northeast/Texas A&M) Minneapolis, Minn. (Academy of Holy Angels)
35	D'Andre Barnes	DB	14 ****	Johnson, Rahmir	RB	5-10 200	Sr.	Harlem, New York City, N.Y.
35	Mekhi Nelson	RB	27	Inna Davis	DB	/ 1 105	г.	(Bergen Catholic [N.J.])
36	Blake Closman	DB	37 45	Jones, Donovan	DB DB	6-1 195	Fr.	Omaha, Neb. (North)
37	Donovan Jones	DB	45 12	Jones, Mason	DB QB	5-11 200 6-3 220	RFr.	Omaha, Neb. (Burke)
37	Kamdyn Koch	P	12 49	Kaelin, Daniel	TE	6-3 220	Fr. Fr.	Elkhorn, Neb. (Bellevue West)
		DB	49 75 *	King, Danny	OL		FI.	Bloomington, Minn. (Jefferson)
37	Evan Taylor		75 ^ 74	Knaak, Tyler Knutson, Brock	OL	6-6 325 6-7 305	So. RFr.	Cottonwood Heights, Utah (Brighton/Utah) Scottsbluff Neb (Scottsbluff)
38	Cooper Wilson	DB	7 . 37	Koch, Kamdyn	P	6-2 205	Fr.	Scottsbluff, Neb. (Scottsbluff) Westminster, Md. (Winters Mill)
39	Taveon Thompson	DB	37 92	Lefotu, Sua	DL	6-2 205 6-3 295	RFr.	Bellflower, Calif. (St. John Bosco)
40	Rowdy Bauer	RB	11 *	Lenhardt, Cameron	DL	6-3 260		Bellflower, Calif. (St. John Bosco) Staten Island, N.Y. (IMG [Fla.] Academy)
40	Trevor Ruth	FB	34 *	Liebentritt, Barret	FB	6-0 235	Jr.	Omaha, Neb. (Skutt Catholic/Notre Dame)
40	Brice Turner	DB	44 *	Lindenmeyer, Luke	TE	6-3 250	So.	La Vista, Neb. (Papillion-La Vista)
41	Elliott Brown	WR	19 *	Llovd. Javlen	WR	5-10 180	So.	Omaha, Neb. (Westside)
42			<u>17</u>	Longval, Luke	QB	6-2 210		Sioux City, Iowa (East/Iowa Western CC)
42	Mikai Gbayor	LB	59 **	Lutovsky, Henry	OL	6-6 320		Crawfordsville, Iowa (Mount Pleasant)
			76	Maciejczak, Jason	OL	6-2 305	RFr.	Pierre, S.D. (T.F. Riggs)



67 26 89 33		Mancino, Joey Mangini, Roman Markway, Mac Mazzccua Jr., Maurice	OL WR TE RB	6-1 5-10 6-4 5-8	305 170 260 200	Jr. So. So. Sr.	Holmdel, N.J. (Holmdel) Mesa, Ariz. (Desert Ridge) St. Louis, Mo. (De Smet Jesuit/LSU) Philadelphia, Pa.
56		Mazzccua, Micah	OL	6-5	325	Sr.	(Neumann-Goretti/West Chester University) Philadelphia, Pa. (St. Frances Academy [Md.]/
17 88 81 57 29 35		McGahee IV, Willis McMorris, Isaiah Miller, Hayes Murphy, Ashton Nelson, Carter Nelson, Mekhi	LB WR WR DL WR RB	6-1 5-10 6-0 6-5 6-5 5-10	235 170 180 265 230 185	Fr. Fr. So. Fr. Fr. Fr.	Baylor/Florida) Miami, Fla. (Christopher Columbus) Omaha, Neb. (Bellevue West) Shawnee, Kan. (Mill Valley/Coffeyville CC) Elkhorn, Neb. (South) Ainsworth, Neb. (Ainsworth) Wilkes-Barre, Pa.
18 22 94 34 91		Neyor, Isaiah Noonan, Maverick Ochoa, Jordan Okafor, Preston Ottomanelli, Nico	WR LB LB DB PK	6-4 6-4 6-2 6-2	220 240 250 180 185	Sr. RFr. Fr. Fr. Fr.	(Wilkes-Barre/St. Thomas More [Conn.] Prep) FortWorth, Texas (Arlington Lamar/Wyoming/Texas) Omaha, Neb. (Elkhorn South) Castle Rock, Colo. (Castle View) Omaha, Neb. (Westside) Harrington Park, N.J. (Northern Volley, Old Tappan)
99 51 58 14 65 29 72 15 9 52 86 73 40 44 66 79 1	** *** * *	Parrott, Dylan Pasko, Danny Peters, Jake Prescott, Kahmir Prochazka, Teddy Prude, Braylen Pyle, Gibson Raiola, Dylan Robinson, Ty Rogers, Dylan Rollins, AJ Ruggeroli, Xander Ruth, Trevor Sanders, Amare Schutt, Connor Scott, Ben Seagren, Grant Shavers Jr., Vincent Sherman, MJ	DL LB OL DB DB OL BE DE DE OL OL BB DE OL BB DE OL BB DE OL BB DE DE DE DE DE DE DE DE DE DE DE DE DE	6-5-1-0 6-1-1-0 6-1-1-0 6-3-5-6 6-3-5-6 6-1-6-5-6 6-1-6-1-6-3	315 225 285 200 315 200 295 230 310 240 255 285 215 215 310 305 225 245	So. RFr. Fr. Jr. Fr. Sr.	(Northern Valley - Old Tappan) Eldridge, lowa (North Scott) Chicago, Ill. (Lyons Township) Cedar Falls, lowa (Cedar Falls) Philadelphia, Pa. (Neumann Goretti) Elkhorn, Neb. (South) Pearland, Texas (Shadow Creek) Houston, Texas (Klein Cain) Buford, Ga. (Buford) Gilbert, Ariz. (Higley) Cypress, Texas (Cypress Woods) Omaha, Neb. (Creighton Prep) Las Vegas, Nev. (Bishop Gorman) Seward, Neb. (Seward/Nebraska-Kearney) Miami, Fla. (Gulliver Prep) Wahoo, Neb. (Bishop Neumann) Honolulu, Hawaii (St. Louis/Arizona State) Oakland, Neb. (Oakland-Craig) Miami, Fla. (Miami Central) Baltimore, Md.
8	**	Singleton, DeShon	DB	6-3	210	Sr.	(St. John's College [D.C.]/Georgia) Greensburg, La. (St. Helena/Hutchinson [Kan.] CC)
30 85 81 11 32 87 34 83 75 63 90 90 90 13 89 13 13 13 13 13 14 14 15 16 16 16 16 16 16 16 16 16 16 16 16 16	* *	Singleton, DJ Sledge, Sam Smith, Keelan Smith Flores, Ismael Soukup, Bode Stenger, Gage Stewart, Rahmir Tagaloa, Brodie Tarver Jr., Larry Taumua, Preston Taylor, Evan Thompson, Stefon Thompson, Taveon Turner, Brice Uhlir, Trent Umanmielen, Princewill Van Poppel, Riley Wacker, Derek Wager, Gage Wallin, Kai Williams, James Williams, Kenneth Wilson, Cooper Witucki, Camden Wright, Ceyair Wright, Javin	WR OL WR LOB LB DDL DB DB DB DB LB DL LBB DL DB BB BB LBB DL DB BB BB BB BB BB BB BB BB BB BB BB BB	5-10 6-3 6-221 5-15 6-3 6-21 1-5 1-5 1-5 1-5 1-5 1-5 1-5 1-5 1-5 1-	155 295 210 245 1220 210 270 175 325 185 2215 1830 2290 250 180 195 230 180 180 230	Fr.Fr. Fr. SRF. SFF. F. F. F. F. S. SFF. F. S. S. F. F. S. S. F. F. S. S. S. S. F. F. S. S. S. S. F. F. S. S. S. S. F. F. S. S. S. F. F. S. S. S. F. F. S. S. S. S. S. F. F. S. S. S. F. F. S. S. S. S. S. F. F. S. S. S. S. S. S. F. F. S.	(St. Helena/Hutchinson (Kan.) CC) Greensburg, La. (St. Helena/Lincoln [Neb.] East) Omaha, Neb. (Creighton Prep) Liberty, Mo. (Liberty North) Crowley, Texas (Arlington Martin) Blair, Neb. (Blair) Omaha, Neb. (Millard South) Philadelphia, Pa. (Imhotep Institute) Pittsburg, Calif. (De La Salle) Miami, Fla. (Norland) Waipahu, Hawaii (Waipahu) Waxhaw, N.C. (Cuthbertson) Long Island, N.Y. (Zebulon B. Vance/Syracuse) Lincoln, Neb. (Southeast) Bay City, Texas (Bay City) Battle Creek, Neb. (Battle Creek) Austin, Texas (Manor) Argyle, Texas (Argyle) Yutan, Neb. (Yutan) Arlington, Texas (Arlington Martin) Sacramento, Calif. (Jesuit/American River CC) Parkville, Mo. (Park Hill South/lowa Central CC) Detroit, Mich. (Lincoln [Neb.] High) Bonney Lake, Wash. (Bonney Lake) Grand Blanc, Mich. (Grand Blanc Community) Los Angeles, Calif. (Loyola/USC) Chandler, Ariz. (Hamilton)

Lettermen in Bold; *Indicates Letters Earned

PRONUNCIATION GUIDE

FROMUNICIATION	OIDE
Nate Boerkircher	juh-NIGH-run marr-KEESEboo-SHEEN-eejih-MAR-ee CLOSS-men MAL-uh-kie kuh-KNEEL-ee uh-NOFF-ree-ohfuh-DOAN-ee AST-uh-NAY-duh GINN-uh-tone meh-KYE BAY-er guh-TOO-luh -rick HARR-burg HOUZ-munn HOLE HUT-make-urr
Nash Hutmacher	HUT-make-urr
Eric Ingwerson Elijah Jeudy	JUDY
Daniel Kaelin	KAY-linn
Tyler Knaak	kun-NOCK

NUMERICAL ROSTER Michael Booker III

Luke Lindenmeyer

Riley Van Poppel Izaac Dickey Roger Gradney Mason Jones

Thomas D'Onofrio Connor Schutt Derek Wacker

Ian Flynt

Gage Stenger

LB

TE

DL FB

LB DB

DB

TE

LB

TE

LB

43

44

44 45

45 45

46

46

46

47

47

51 51 51 52 53 54 55 56 56 57 58 58 59 59 62 63 65 66 67 68 69 70 71 72 73 73 74 75 76 77 77 80 81 82 83 84 85 86 87 87 88 88 88 88 88 88 88 88	Landen Davidson Justin Evans Danny Pasko Dylan Rogers David Hoffken Jacob Bower Bryce Benhart Vincent Jackson Micah Mazzccua Stefon Thompson Ashton Murphy Mason Goldman Jake Peters Grant Buda Henry Lutovsky Sam Sledge Grant Brix Teddy Prochazka Ben Scott Joey Mancino Preston Taumua Turner Corcoran Nolan Fennessy Jacob Hood Gibson Pyle David Borchers Xander Ruggeroli Brock Knutson Tyler Knaak Jason Maciejczak Gunnar Gottula Jacob Brandl Grant Seagren Malachi Coleman Hayes Miller Ismael Smith Flores Eric Ingwerson Dae'vonn Hall Alex Bullock Keelan Smith AJ Rollins Nate Boerkircher Brodie Tagaloa Cooper Hausmann Isaiah McMorris Quinn Clark Mac Markway John Hohl James Williams Nico Ottomanelli Sua Lefotu Kai Wallin Aidan Flege Jordan Ochoa Ethan Duda Leslie Black Camden Witucki Keona Davis Conor Connealy Dylan Parrott	OL OLB LB DLB OLOL BLOOLOLOLOLOLOLOLOLOLOLOLOLOLOLO



CAREER STARTS - OFFENSE

PLAYER	'19	'20	'21	'22	'23	124	ALL
Benhart	0	8	10	11	12	24	48
					11		
Scott	0~	4~	13~	11~		7	46
Corcoran	-	1	11	12	7	4	35
Mi. Mazzccu		0+	0+	10+	11#	3	24
Neyor	0\$	1\$	12\$	0\$	80	5	18
Banks	-	0*	0*	1*	10*	5	16
Fidone II	-	-	0	0	8	6	14
Boerkircher	-	0	0	4	7	3	14
Evans	-	-	-	0	5	7	12
Prochazka	-	-	2	3	6	0	11
R. Johnson	0	0	7	0	1	2	10
Lutovsky	-	-	0	2	2	5	9
A. Bullock	-	-	0	0	8	1	9
Haarberg	-	-	0	0	8	0	8
Raiola	-	-	-	-	-	7	7
E. Johnson	-	-	-	0	6	1	7
GCastaneo	la -	0^	7^	0	0	0	7
Coleman	-	-	-	-	6	0	<u>6</u> 5
Bonner	-	-	-	0	3	2	5
Lindenmeye	er -	-	-	0	5	0	5
Ervin Jr.	-	-	2	0	2	0	4
Dowdell	-	-	-	-	0	4	4
Lloyd	-	-	-	-	1	2	3
Gottula	-	-	-	-	0	3	3
Barney	-	-	-	-	-	2	3 3 2 1
Liebentritt	-	-	-	-	0	1	1
Mancino	-	-	0	0	1	0	1

~at Arizona State; ^at New Mexico State; *at Wake Forest; +at Baylor; #at Florida; \$at Wyoming; &at Texas

CAREER STARTS - DEFENSE

PLAYER	'19	'20	'21	'22	'23	'24	ALL
Robinson	0	7	4	12	10	7	40
Gifford	-	0	0	10	12	7	29
Hartzog	-	-	-	8	10	7	25
Thompson	-	7^	12^	1^	1^	1	22
Hutmacher	-	0	0	2	12	7	21
Buford Jr.	-	-	0	11	2	7	20
Hill	-	-	0*	5	8	5	18
C. Wright	-	-	0#	11#	4#	2	17
J. Bullock	0	0	0	0	10	7	17
Singleton	-	-	-	0	5	7	12
Butler	-	-	0	0	6	6	12
Sherman	-	0	0	0	5	6	11
Gbayor	-	-	0	0	4	6	10
Lenhardt	-	-	-	-	4	1	5
J. Wright	-	0	0	1	1	0	2
Umanmieler	۱ -	-	-	-	1	0	1
Shavers Jr.	-	-	-	-	-	1	1

*at Arizona State; ^at Syracuse; #at USC

CAREER STARTS - SPECIAL TEAMS

PLAYER	'20	'21	'22	'23	'24	ALL
Buschini	2*	13*	12	12	7	46
Alvano	-	-	-	12	3	15
Hohl	-	-	-	-	4	4

*at FCS Montana

OFFE	NSI	VE DEPTH CHART				
LT	77	Gunnar Gottula	6-6	305	RFr.	Lincoln, Neb.
	79	Grant Seagren	6-6	305	RFr.	Oakland, Neb.
LG	51	Justin Evans	6-1	315	So.	East Orange, N.J.
	75	Tyler Knaak	6-6	325	So.	Cottonwood Heights, Utah
	76	Jason Maciejczak	6-2	305	RFr.	Pierre, S.D.
С	66	Ben Scott	6-5	310	Sr.	Honolulu, Hawaii
	62	Sam Sledge	6-4	295	RFr.	Omaha, Neb.
RG	59	Henry Lutovsky	6-6	320	Jr.	Crawfordsville, Iowa
	56	Micah Mazzccua	6-5	325	Sr.	Philadelphia, Pa.
RT	54	Bryce Benhart	6-9	315	Sr.	Lakeville, Minn.
	74	Brock Knutson	6-7	305	RFr.	Scottsbluff, Neb.
TE	24	Thomas Fidone II	6-6	255	Jr.	Council Bluffs, Iowa
	87	Nate Boerkircher	6-5	250	Jr.	Aurora, Neb.
	44	Luke Lindenmeyer	6-3	250	So.	La Vista, Neb.
	34	Barrett Liebentritt (Fullback)	6-0	235	Jr.	Omaha, Neb.
SLOT	16	Janiran Bonner	6-2	220	So.	Ellenwood, Ga.
	29	Carter Nelson	6-5	230	Fr.	Ainsworth, Neb.
	13	Isaiah Garcia-Castaneda	6-1	200	Sr.	Twentynine Palms, Calif.
WR	4	Jahmal Banks	6-4	220	Sr.	Washington, D.C.
	19	Jaylen Lloyd	5-10	180	So.	Omaha, Neb.
	80	Malachi Coleman	6-5	210	So.	Lincoln, Neb.
WR	18	Isaiah Neyor	6-4	220	Sr.	Fort Worth, Texas
	17	Jacory Barney Jr.	6-0	170	Fr.	Florida City, Fla.
	84	Alex Bullock	6-2	205	Jr.	Omaha, Neb.
QB	15	Dylan Raiola	6-3	230	Fr.	Buford, Ga.
	10	Heinrich Haarberg	6-5	225	Jr.	Kearney, Neb.
	12	Daniel Kaelin	6-3	220	Fr.	Elkhorn, Neb.
RB	14	Rahmir Johnson	5-10	200	Sr.	Harlem (NYC), N.YOR-
	23	Dante Dowdell	6-2	225	So.	Picayune, MissOR-
	21	Emmett Johnson	5-11	200	So.	Minneapolis, Minn.
	22	Gabe Ervin Jr.	6-1	220	Jr.	Buford, Ga.
DEFE		/E DEPTH CHART				
DE	9	Ty Robinson	6-6	310	Sr.	Gilbert, Ariz.
	93	Kai Wallin	6-5	250	So.	Sacramento, Calif.
	97	Keona Davis	6-5	255	Fr.	Tucson, Ariz.
	0	Nash Hutmacher	6-4	310	Sr.	Oacoma, S.D.

	9	Ty Robinson	6-6	310	Sr.	Gilbert, Ariz.
DE	93	Kai Wallin	6-5	250	So.	Sacramento, Calif.
	97	Keona Davis	6-5	255	Fr.	Tucson, Ariz.
	0	Nash Hutmacher	6-4	310	Sr.	Oacoma, S.D.
NT	16	Elijah Jeudy	6-3	285	Jr.	Philadelphia, PaOR-
	55	Vincent Jackson	6-5	290	RFr.	Harrisburg, Pa.
	10	Jimari Butler	6-5	260	Jr.	Mobile, Ala.
DE	11	Cameron Lenhardt	6-3	260	So.	Staten Island, N.Y.
	90	James Williams	6-6	250	So.	Parkville, Mo.
LB	5	John Bullock	6-0	230	Sr.	Omaha, Neb.
LD	1	Vincent Shavers Jr.	6-1	225	Fr.	Miami, Fla.
	42	Mikai Gbayor	6-2	230	Jr.	Irvington, N.J.
LB	33	Javin Wright	6-5	230	Sr.	Chandler, Ariz.
	56	Stefon Thompson	6-1	240	Jr.	Long Island, N.Y.
JACK	48	MJ Sherman	6-3	245	Sr.	Baltimore, Md.
0, 10.1	18	Princewill Umanmielen	6-5	245	So.	Austin, Texas
СВ	6	Tommi Hill	6-0	205	Sr.	Orlando, Fla.
СВ	15	Ceyair Wright	6-0	180	Jr.	Los Angeles, Calif.
ROV	2	Isaac Gifford	6-1	205	Sr.	Lincoln, Neb.
KOV	32	Rahmir Stewart	5-11	210	RFr.	Philadelphia, Pa.
c	7	Malcolm Hartzog Jr.	5-9	180	Jr.	Silver Creek, Miss.
S	24	Derek Branch	5-11	195	Jr.	Lincoln, Neb.
S	8	DeShon Singleton	6-3	210	Sr.	Greensburg, La.
3	26	Koby Bretz	6-2	205	Jr.	Omaha, Neb.
<u> </u>	3	Marques Buford Jr.	5-11	190	Jr.	Chicago, III.
CB	25	Jeremiah Charles	6-0	170	RFr.	Arlington, Texas
	14	Amare Sanders	6-1	175	Fr.	Miami, Fla.
CDEC	LAI	TEAMS DEDTH C	LADT			

SPECIAL TEAMS DEPTH CHART

00						
PK	30 90	Tristan Alvano John Hohl	6-1 6-0	205 180	So. RFr.	Omaha, NebOR- Lincoln, Neb.
P/H	13 37	Brian Buschini Kamdyn Koch	6-1 6-2	225 205	Sr. Fr.	Helena, Mont. Westminster, Md.
-	13	Brian Buschini	6-1	225	Sr.	Helena, MontOR-
KO	90	John Hohl	6-0	180	RFr.	Lincoln, Neb.
LS	96	Camden Witucki	6-2	230	Jr.	Grand Blanc, MichOR-
LS	94	Aidan Flege	6-2	215	Jr.	Lincoln, Neb.
KR	17	Jacory Barney Jr.	6-0	170	Fr.	Florida City, Fla. -OR-
NΚ	14	Rahmir Johnson	5-10	200	Sr.	Harlem (NYC), N.Y.
PR	13	Isaiah Garcia-Castaneda	6-1	200	Sr.	Twentynine Palms, Calif.
	17	Jacory Barney Jr.	6-0	170	Fr.	Florida City, Fla.



2024 NEBRASKA GAME-BY-GAME STARTERS

OFFENSIVE STARTING LINEUPS

OPPONENT	WR	WR	WR	TE	RT	RG	С	LG	LT	QB	RB	PK
UTEP	Banks	Bonner	Neyor	Fidone II	Benhart	Mi. Mazzccua	Scott	Evans	Corcoran	Raiola	R. Johnson	Alvano
Colorado	Banks	Boerkircher*	Neyor	Fidone II	Benhart	Mi. Mazzccua	Scott	Evans	Corcoran	Raiola	R. Johnson	Alvano
UNI	Banks	Bonner	Neyor	Fidone II	Benhart	Lutovsky	Scott	Evans	Corcoran	Raiola	Dowdell	Alvano
Illinois	Banks	Lloyd	Neyor	Fidone II	Benhart	Lutovsky	Scott	Evans	Corcoran	Raiola	Dowdell	Hohl
Purdue	Bullock	Boerkircher*	Lloyd	Fidone II	Benhart	Lutovsky	Scott	Evans	Gottula	Raiola	Dowdell	Hohl
Rutgers	Banks	Barney Jr.	Neyor	Fidone II	Benhart	Lutovsky	Scott	Evans	Gottula	Raiola	E. Johnson	Hohl
Indiana	Barney Jr.	Mi. Mazzccua^	Liebentritt^	Boerkircher	Benhart	Lutovsky	Scott	Evans	Gottula	Raiola	Dowdell	Hohl
Ohio St.												
UCLA												
USC												
Wisconsin												
lowa												

^{*}opened with two tight ends; ^opened with six offensive linemen and a fullback

DEFENSIVE STARTING LINEUPS

OPPONENT	DE	NT	DE	LB	LB	JACK	СВ	ROV	S	S	СВ	Р
UTEP	Robinson	Hutmacher	Butler	Gbayor	Bullock	Sherman	Hill	Gifford	Hartzog Jr.	Singleton	Buford Jr.	Buschini
Colorado	Robinson	Hutmacher	Butler	Gbayor	Bullock	Sherman	Hill	Gifford	Hartzog Jr.	Singleton	Buford Jr.	Buschini
UNI	Robinson	Hutmacher	Lenhardt	Thompson	Bullock	Sherman	Hill	Gifford	Hartzog Jr.	Singleton	Buford Jr.	Buschini
Illinois	Robinson	Hutmacher	Butler	Gbayor	Bullock	Sherman	Hill	Gifford	Hartzog Jr.	Singleton	Buford Jr.	Buschini
Purdue	Robinson	Hutmacher	Butler	Gbayor	Bullock	Sherman	C. Wright	Gifford	Hartzog Jr.	Singleton	Buford Jr.	Buschini
Rutgers	Robinson	Hutmacher	Butler	Gbayor	Bullock	Sherman	C. Wright	Gifford	Hartzog Jr.	Singleton	Buford Jr.	Buschini
Indiana	Robinson	Hutmacher	Butler	Gbayor	Bullock	Shavers Jr.	Hill	Gifford	Hartzog Jr.	Singleton	Buford Jr.	Buschini
Ohio St.												
UCLA												
USC												
Wisconsin												
lowa												

2024 NEBRASKA PLAYER PARTICIPATION

PLAYER, POS.	GP	GS
Tristan Alvano, PK	3	
Jahmal Banks, WR	7	5
Jacory Barney Jr., WR	7	2
D'Andre Barnes, DB	1	3 5 0 0 7 0 3 2 0 0 0 0 0 0 0 0 0 0 0 0 0 0 0 0 0
Rowdy Bauer, RB	1	0
Bryce Benhart, OL	7	7
Leslie Black, DL	1	0
Nate Boerkircher, TE	7	3
Janiran Bonner, WR	7	2
Dwight Bootle II, DB	3	0
Jacob Bower, LB	6	0
Derek Branch, DB	6	0
Koby Bretz, DB	5	0
Grant Brix, OL	1	0
Elliott Brown, WR	3	0
Grant Buda, LB	1	0
Mario Buford, DB	6	0
Margues Buford Jr., DB	7	7
Alex Bullock, WR	7	1
John Bullock, LB	7	7
Brian Buschini, P	7	7
Noah Bustard, LB	1	0
Jimari Butler, DL	6	6
Jeremiah Charles, DB	7	0
Quinn Clark, WR	1	0
Blake Closman, DB	1	0
Blake Closman, DB Malachi Coleman, WR	1	0
Turner Corcoran, OL	4	4
Landen Davidson, OL	1	0
Keona Davis, DL	7	0
Jaidyn Doss, DB	1	0
Dante Dowdell, RB	7	4
Cayden Echternach, TE	2	0
Gabe Ervin Jr., RB	6	0
Justin Evans, OL	7	7
Nolan Fennessy, OL	1	0 6 0 0 0 0 4 0 0 0 0 0 0 0 0 0 0 0 0 0
Thomas Fidone II, TE	7	6
Aidan Flege, LS	5	0

PLAYER, POS.	GP	GS
lan Flynt, TE	11	0
Isaiah Garcia-Castaneda, WR	7	0
Mikai Gbayor, DL	7	6
Vincent Genatone, LB	7	0
Isaac Gifford, DB	7	7
Mason Goldman, DL	<u>3</u> 5	0 7 0 3 0
Gunnar Gottula, OL	5	3
Jalyn Gramstad, QB	1	0
Heinrich Haarberg, QB	6	0
Malcolm Hartzog Jr., DB	7	7
Tommi Hill, DB	5 2 7	5
David Hoffken, DL	2	0
John Hohl, PK	7	4
Jacob Hood, OL	1	0
Nash Hutmacher, DL	7	7
Eric Ingwerson, TE	1	0
Kwinten Ives, RB	3	0
Vincent Jackson, DL	7	0
Elijah Jeudy, DB	7	0 1 2 0
Emmett Johnson, RB	7	1
Rahmir Johnson, RB	7	2
Donovan Jones, DB	1	0
Tyler Knaak, OL	6	0
Brock Knutson, OL	1	0
Danny King, TE	1	0
Sua Lefotu, DL	2 7	<u> </u>
Cameron Lenhardt, DL	7	1
Barret Liebentritt, FB	7	1
Luke Lindenmeyer, TE	7	0
Jaylen Lloyd, WR	7	2
Henry Lutovsky, OL	6	<u>2</u> <u>5</u>
Jason Maciejczak, OL	3	0
Joey Mancino, OL	2	0
Roman Mangini, WR	3	0
Maurice Mazzccua Jr., RB	2	0
Micah Mazzccua, OL	2 3 2 5	0 3 0
Willis McGahee IV, LB	6	0
Isaiah McMorris, WR	1	0

PLAYER, POS.	GP	GS
Hayes Miller, WR	1	0
Ashton Murphy, DL	1	Ö
Carter Nelson, WR	7	0
Mekhi Nelson, RB	1	0
Isaiah Neyor, WR	7	5
Maverick Noonan, LB	<u>2</u> 7	0 0 5 0
Dylan Parrott, DL	7	
Gibson Pyle, OL	1	0
Dylan Raiola, QB	7	7
Ty Robinson, DL		<u>0</u> <u>7</u> 7
ÁJ Rollins, TE	2	0
Dylan Rogers, LB	4	0
Xander Ruggeroli, OL	1	0
Amare Sanders, DB	3	0
Connor Schutt, TE	3 1 7	0
Ben Scott, OL	7	7
Grant Seagren, OL	5 7	0
Vincent Shavers Jr., LB	7	1
MJ Sherman, LB	7	0 0 7 0 1 6 7
DeShon Singleton, DB	7	7
Sam Sledge, OL Keelan Smith, WR	3 1 2	0
Keelan Smith, WR	1	0
Ismael Smith Flores, LB	2	0 0
Gage Stenger, LB	6	0
Rahmir Stewart, DB	4	0
Brodie Tagaloa, DL	1	0
Larry Tarver Jr., DB	2	0
Larry Tarver Jr., DB Stefon Thompson, LB	1 2 6 2 1 7 3 7 7	0 0 1 0 0
Taveon Thompson, DB	2	0
Brice Turner, DB	1	
Princewill Umanmielen, DL	7	0
Riley Van Poppel, DL	3	0
Kai Wallin, DL James Williams, DL	7	0 0
James Williams, DL	7	0
Kenneth Williams, RB	1	0
Camden Witucki, LS	5	0
Ceyair Wright, DB	7	<u>0</u> <u>2</u> 0
Javin Wright, LB	3	0
		_





TRISTAN **ALVANO**

***30**

6-1 | 205 | SO. | PK OMAHA, NEB.

CAREER HONORS

• 2-Time Nebraska Scholar-Athlete Honor Roll

NEBRASKA RECORD

 Longest Field Goal by a Freshman: 55 yards vs. Purdue (2023)

CAREER NOTES

- Set Nebraska high school all-class records for field goals in a game (5 in 2022 state championship game) and in a season (16 in 2022)
- Made 27 field goals in his career, a Nebraska Class A state record
- Made five field goals in the 2022 state final, including a game-winning walk-off 50-yarder

SEASON HIGHLIGHTS

- Started the first three games at place-kicker
- Made a 20-yard field goal and was perfect on all five PATs against UTEP
- Tied his career high with two field goals against Northern Iowa while setting a career high with nine points
- Missed the Illinois, Purdue, Rutgers and Indiana games

GAME-BY-GAME

OPPONENT	XP-ATT	FG-ATT	LG	вк	PTS	
UTEP	5-5	1-1	20	0	8	
Colorado	4-4	0-1	-	-	4	
Northern Iowa	3-3	2-2	31	0	9	
Illinois	-Did Not Play-					
@ Purdue	-Did Not Play-					
Rutgers	-Did Not Play-					
@ Indiana	-D	id Not Pla	ay-			
@ Ohio St.						
UCLA						
@ USC						
Wisconsin						
@ lowa						

	CAREER STATS						
YEAR	G/S	PAT	FG	PCT.	PTS	LG	
2023	12/12	27-27	9-15	60.0	54	55	
2024	3/3	12-12	3-4	75.0	21	31	
TOTAL	. 15/15	39-39	12-19	63.2	75	55	

KICKOFFS: 32 att., 14 touchbacks

CAREER HIGHS					
Field Goal Attempts	3 at Illinois (2023)				
Field Goals Made	2 twice				
Long Field Goal	55 vs. Purdue (2023)				
Points	9 vs. UNI (2024)				
PATs	5 twice				



JAHMAL **BANKS**

6-4 | 220 | SR. | WR WASHINGTON, D.C.

CAREER HONORS

- Honorable-Mention All-ACC
 All-ACC
 - (2022 at Wake Forest)
- Nebraska Scholar-Athlete Honor Roll (Spring 2024)

2024 WATCH LIST

• Senior Bowl

PERSONAL NOTES

• Earned his degree from Wake Forest in 2023

CAREER NOTES

• Had 107 catches for 1,404 yards and 13 touchdowns in four seasons at Wake Forest (2020-23) before transferring to Nebraska

CAREER SUPERLATIVES

- 100-Yard Receiving Games: 2
- Games with 2+ TD catches: 3

SEASON HIGHLIGHTS

- One of 10 Huskers to earn a single-digit number as one of the team's "toughest" players
- Has played in every game with five starts
- Leads Nebraska with 316 receiving yards and ranks second with 23 receptions and two receiving touchdowns
- Caught four passes for 61 yards in his debut against UTEP, including a 21-yard touchdown
- Had a pair of catches against Colorado
- Made a 13-yard grab against Northern Iowa
- Had a career-high eight receptions for 94 yards against Illinois
- Led Nebraska with five catches, 82 receiving yards and one touchdown at Purdue
- Had a season-long 31-yard reception against Rutgers
- Caught two passes for 33 yards at Indiana

GAME-BY-GAME

GAIVIE-DI-GA	IAIL			
OPPONENT	REC.	YDS	TD	LONG
UTEP	4	61	1	21
Colorado	2	2	0	4
Northern Iowa	1	13	0	13
Illinois	8	94	0	27
@ Purdue	5	82	1	27
Rutgers	1	31	0	31
@ Indiana	2	33	0	19
@ Ohio St.				
UCLA				
@ USC				
Wisconsin				
@ lowa				

CAREER RECEIVING STATS						
YEAR	G/S	REC.	YDS	Y/R	Y/G	TD
2020*	5/0	1	17	17.0	2.8	0
2021*	14/0	5	98	19.6	7.0	0
2022*	12/1	42	636	15.1	53.0	9
2023*	12/10	59	653	11.1	54.4	4
2024	7/5	23	316	13.7	45.1	2
TOTAL	50/16	130	1,720	13.2	34.4	15

*at Wake Forest

RUSHNG: 1 att., 7 yds vs. Pittsburgh (2023)

PASSING: 1-of-1, 17 yds, 0 TDs

CAREER HIGHS					
Receptions	8 vs. Illinois (2024				
Receiving Yards	141 vs. Clemson (2022)				
Receiving Touchdow	vns 2 three times				
Long Reception	48 vs. Missouri (2022)				

*at Wake Forest





JACORY BARNEY JR. #17

6-0 | 170 | FR. | WR FLORIDA CITY, FLA.

CAREER HONORS

• Midseason Freshman All-American (On3)

2024 WATCH LIST

• The Jet Award

SEASON HIGHLIGHTS

- Has played in every game with two starts as a true freshman
- Leads Nebraska with 27 receptions, 456 allpurpose yards (111 rushing, 181 receiving and 164 kickoff return yards) and 164 kickoff return yards
- Ranks 2nd on the team with three rushing touchdowns
- Had a 10-yard reception in his debut against UTEP and returned three kickoffs for 75 yards, including a long return of 35 yards
- Had six catches for 29 yards vs. Colorado with two carries for 28 yards and two kickoff returns for 35 yards
- Totaled 92 all-purpose yards against the Buffs
- Had 39 yards from scrimmage against UNI with three catches for 29 yards and a 10-yard rush for his first career touchdown
- Caught four passes for 25 yards against Illinois and had a 26-yard kickoff return
- Totaled a team-high 102 all-purpose yards at Purdue
- Had four carries for a team-high 66 yards with a 25-yard touchdown run
- Added two catches for 28 yards and an eightyard kickoff return on a squib kick
- Made the first start of his career against Rutgers and caught three passes for 28 yards
- Started again at Indiana and had a career-high eight receptions for 32 yards
- Also had a 7-yard touchdown run for Nebraska's lone score and returned two kickoffs for 20 yards

RECEIVING GAME-BY-GAME

OPPONENT	REC.	YDS	TD	LONG
UTEP	1	10	0	10
Colorado	6	29	0	9
Northern Iowa	3	29	0	14
Illinois	4	25	0	21
@ Purdue	2	28	0	16
Rutgers	3	28	0	28
@ Indiana	8	32	0	6
@ Ohio St.				
UCLA				
@ USC				
Wisconsin				
@ lowa				

RUSHING GAME-BY-GAME

OPPONENT	ATT.	YDS	TD	LONG
UTEP	0	0	0	-
Colorado	2	28	0	21
Northern Iowa	1	10	1	10
Illinois	0	0	0	-
@ Purdue	4	66	1	31
Rutgers	0	0	0	-
@ Indiana	1	7	1	7
@ Ohio St.				
UCLA				
@ USC				
Wisconsin				
@ lowa				

CAREER RECEIVING STATS

YEAR G/S REC. YDS Y/R Y/G TD 2024 7/2 27 181 6.7 25.6 0

KICK RETURNS: 9 ret., 164 yards, 0 TDs **RUSHING:** 8 att., 111 yards, 3 TDs

CAREER HIGHS

Receptions	8 at Indiana (2024)
Receiving Yards	32 at Indiana (2024)
Receiving Touchdowns	none
Long Reception	28 vs. Rutgers (2024)
Rushes	4 at Purdue (2024)
Rushing Yards	66 at Purdue (2024)
Rushing Touchdowns	1 three times
Long Rush	31 at Purdue (2024)
Kickoff Returns	3 vs. UTEP (2024)
Kickoff Return Yards	75 vs. UTEP (2024)
Kickoff Return Touchdo	wns none
Long Kickoff Return	35 vs. UTEP (2024)



BRYCE BENHART

***54**

6-9 | 315 | SR. | OL LAKEVILLE, MINN.

CAREER HONORS

- Honorable-Mention All-Big Ten (2023)
- Big Ten Distinguished Scholar (2022)
- 4-Time Academic All-Big Ten
- 10-Time Nebraska Scholar-Athlete Honor Roll

NEBRASKA RECORDS

- Most Career Starts by an Offensive Lineman: 48
- Most Career Starts at Right Tackle: 48

2024 WATCH LISTS

- Outland Trophy
- Senior Bowl

PERSONAL NOTES

• Earned his degree in criminal justice

CAREER NOTES

- Was the 12th true freshman offensive lineman to play in a game in Nebraska history
- Has made 48 career starts at right tackle, the most starts by an offensive lineman in NU history

SEASON HIGHLIGHTS

- Has started every game at right tackle
- Started at right tackle against UTEP, breaking a tie for the most starts (42) by an offensive lineman in Nebraska history

CAREER STATS

• **Games:** 54

(3 in 2019; 8 in 2020; 12 in 2021; 12 in 2022, 12 in 2023; 7 in 2024)

• **Starts:** 48

(8 in 2020; 10 in 2021; 11 in 2022; 12 in 2023; 7 in 2024)

STARTS BY AN OFFENSIVE LINEMAN

RK.	PLAYER	STARTS
1.	Bryce Benhart	48
2.	Jeremiah Sirles	41

STARTS BY A HUSKER RIGHT TACKLE

	PLAYER	START
1.	Bryce Benhart	48
2.	Dan Vili Waldrop	39





NATE **BOERKIRCHER *87**

6-5 | 250 | JR. | TE AURORA, NEB.

CAREER HONORS

- 3-Time Academic All-Big Ten
- 7-Time Nebraska Scholar-Athlete Honor Roll

PERSONAL NOTES

• Earned his degree in finance

CAREER NOTES

• Former walk-on who was placed on scholarship in the spring of 2023

SEASON HIGHLIGHTS

- Has played in every game with three starts
- Started and had a career-long 25-yard reception against Colorado
- Made his second start of the season at Purdue
- Started his third game of the season at Indiana

GAME-BY-GAME

OPPONENT	REC.	YDS	TD	LONG
UTEP	0	0	0	-
Colorado	1	25	0	25
Northern Iowa	0	0	0	_
Illinois	0	0	0	-
@ Purdue	0	0	0	-
Rutgers	0	0	0	_
@ Indiana	0	0	0	-
@ Ohio St.				
UCLA				
@ USC				
Wisconsin				
@ lowa				

CAREER RECEIVING STATS							
YEAR	G/S	REC.	YDS	Y/R	Y/G	TD	
2020		Cov	ıid Sea	son			
2021*	3/0	2	14	7.0	4.7	0	
2022	12/4	6	52	8.7	4.3	1	
2023	12/7	5	51	10.2	4.3	0	
2024	7/3	1	25	25.0	3.6	0	
TOTAL	34/14	14	142	10.1	4.2	1	

*Redshirt season

RUSHING: 1 att., 11 yds, 0 TDs

CAREER HIGHS					
Receptions	2 twice				
Receiving Yards	33 at Colorado (2023)				
Receiving Touchdowns	1 vs. No. Dakota (2022)				
Long Reception	25 vs. Colorado (2024)				



JANIRAN BONNER

6-2 | 220 | SO. | WR ELLENWOOD, GA.

CAREER HONORS

- Academic All-Big Ten (2023)
- 2-Time Nebraska Scholar-Athlete Honor Roll

CAREER NOTES

 Switched from tight end to fullback prior to 2023 and then from fullback to wide receiver prior to 2024

SEASON HIGHLIGHTS

- Has played in every game with two starts
- Has caught five passes for 32 yards and one touchdown while rushing twice for 11 yards and one touchdown
- Is the only Husker with both a rushing and receiving touchdown
- Started against UTEP and set career highs with three catches, 26 receiving yards and a careerlong 14-yard reception
- Had a five-yard reception against Northern Iowa
- Caught a one-yard touchdown pass against Illinois for his first career touchdown catch
- Had an 11-yard rushing touchdown against Rutgers for his second career rushing TD

GAME-BY-GAME

OPPONENT	ATT.	YDS	TD	LONG
UTEP	3	26	0	14
Colorado	0	0	0	_
Northern Iowa	1	5	0	5
Illinois	1	1	1	1
@ Purdue	0	0	0	-
Rutgers	0	0	0	-
@ Indiana	0	0	0	-
@ Ohio St.				
UCLA				
@ USC				
Wisconsin				
@ lowa				

CAREER RECEIVING STATS REC. YDS YEAR G/S Y/R Y/G TD 2022 Redshirt 2023 12/3 5 5.0 0.4 0 2024 7/2 5 32 6.4 4.6 1

37

6.2

1.9

RUSHING: 6 att., 20 yds, 2 TDs

6

TOTAL 19/5

CAREER HIGHS					
Receptions	3 vs. UTEP (2024)				
Receiving Yards	26 vs. UTEP (2024)				
Receiving Touchdowns	1 vs. Illinois (2024)				
Long Reception	14 vs. UTEP (2024)				



DEREK Branch

#24

5-11 | 195 | JR. | DB LINCOLN, NEB.

CAREER HONORS

- 2-Time Academic All-Big Ten
- 5-Time Nebraska Scholar-Athlete Honor Roll

SEASON HIGHLIGHTS

- Has played in six games and set career highs with four tackles and 0.5 TFLs
- Played in the second game of his career against UTEP, recording his second career tackle
- Made a career-high two tackles against Northern lowa, including a half tackle for loss for his first career TFL
- Also had his first career pass breakup vs. UNI
- Recorded one tackle at Indiana

OPPONENT	UT-AT-TT	TFL-YD	PBU	INT
UTEP	1-0-1	0.0-0	0	0
Colorado	-D	id Not Pla	ay-	
Northern Iowa	0-2-2	0.5-1	1	0
Illinois	0-0-0	0.0-0	0	0
@ Purdue	0-0-0	0.0-0	0	0
Rutgers	0-0-0	0.0-0	0	0
@ Indiana	0-1-1	0.0-0	0	0
@ Ohio St.				
UCLA				
@ USC				
Wisconsin				
@ lowa				

CAREER TACKLE STATS						
YEAR	G/S	UT	ΑT	TT	TFL-YD	SCK-YD
2021 Redshirt						
2022		Did Not Play				
2023	1/0	1	0	1	0.0-0	0.0-0
2024	6/0	1	3	4	0.5-1	0.0-0
TOTAL	7/0	2	3	5	0.5-1	0.0-0

CAREER MISCELLANEOUS STATS						
YEAR	FF	FR	PBU	INT	QBH	BLK
2021	0	0	0	0	0	0
2022	0	0	0	0	0	0
2023	0	0	0	0	0	0
2024	0	0	1	0	0	0
TOTAL	0	0	1	0	0	0

CARE	ER HIGHS
Tackles	2 vs. UNI (2024)
TFLs	0.5 vs. UNI (2024)
Sacks	none
Breakups	none
Interceptions	none





MARIO BUFORD

***3**1

6-0 | 175 | FR. | DB CHICAGO, ILL.

CAREER HONORS

Nebraska Scholar-Athlete Honor Roll (Spring 2024)

PERSONAL NOTES

• His brother, Marques, is a junior defensive back for the Huskers

SEASON HIGHLIGHTS

- Has played in six games as a true freshman and recorded five tackles
- Made the first three tackles of his career against Northern Iowa
- Had two solo tackles at Purdue
- Recorded two more tackles at Indiana while posting his first career pass breakup

GAME-BY-GAME

OPPONENT	UT-AT-TT	TFL-YD	PBU	INT
UTEP	0-0-0	0.0-0	0	0
Colorado	0-0-0	0.0-0	0	0
Northern Iowa	2-1-3	0.0-0	0	0
Illinois	-Did Not Play-			
@ Purdue	2-0-2	0.0-0	0	0
Rutgers	0-0-0	0.0-0	0	0
@ Indiana	1-1-2	0.0-0	1	0
@ Ohio St.				
UCLA				
@ USC				
Wisconsin				
@ lowa				

CAREER TACKLE STATS

YEAR G/S UT AT TT TFL-YD SCK-YD 2024 6/0 5 2 7 0.0-0 0.0-0

CAREER MISCELLANEOUS STATS

YEAR FF FR PBU INT QBH BLK 2024 0 0 1 0 0

	CAREER HIGHS
Tackles	3 vs. Northern Iowa (2024)
TFLs	none
Sacks	none
Breakups	1 at Indiana (2024)



MARQUES **BUFORD JR.**

5-11 | 190 | JR. | DB CHICAGO, ILL.

CAREER HONORS

- 2-Time Academic All-Big Ten
- 5-Time Nebraska Scholar-Athlete Honor Roll

PERSONAL NOTES

 His brother, Mario, is a freshman defensive back for the Huskers

CAREER NOTES

- Suffered a major knee injury in November of 2022 that kept him out for nearly one year
- Began his career at safety before moving to cornerback this season

CAREER SUPERLATIVES

• Double-Digit Tackle Games: 1

SEASON HIGHLIGHTS

- One of 10 Huskers to earn a single-digit number as one of the team's "toughest" players
- Has started every game at cornerback
- Has totaled 17 tackles and is tied for the team lead with a career-high five pass breakups
- Had three tackles and one pass breakup against UTEP
- Made three solo tackles against Colorado
- Had four tackles and broke up a pass against Northern Iowa
- Totaled three tackles against Illinois
- Had one tackle in the win at Purdue
- Had an interception against Rutgers while setting a career high with three pass breakups
- Recorded two solo tackles at Indiana

OPPONENT	UT-AT-TT	TFL-YD	PBU	INT
UTEP	1-2-3	0.0-0	1	0
Colorado	3-0-3	0.0-0	0	0
Northern Iowa	2-2-4	0.0-0	1	0
Illinois	2-1-3	0.0-0	0	0
@ Purdue	0-1-1	0.0-0	0	0
Rutgers	0-1-1	0.0-0	3	1
@ Indiana	2-0-2	0.0-0	0	0
@ Ohio St.				
UCLA				
@ USC				
Wisconsin				
@ lowa		-		



CAREER MISCELLANEOUS STATS						
YEAR	FF	FR	PBU	INT	QBH	BLK
2021	0	0	0	0	0	0
2022	1	0	3	2	1	0
2023	0	0	0	0	0	0
2024	0	0	5	1	0	0
TOTAL	1	0	8	3	1	0

^{*}Redshirt season

	CAREER HIGHS
Tackles	10 at Wisconsin (2023)
TFLs	1.5 twice
Sacks	1.0 vs. Maryland (2023)
Breakups	3 vs. Rutgers (2024)
Interception	is 2 vs. Georgia Southern (2022)





ALEX BULLOCK *84

6-2 | 205 | JR. | WR OMAHA, NEB.

CAREER HONORS

- 2-TimeAcademic All-Big Ten (2022)
- 5-Time Nebraska Scholar-Athlete Honor Roll

CAREER NOTES

 Former walk-on who was placed on scholarship during the fall of 2023

PERSONAL NOTES

- His brother John is a Husker linebacker who also went from walk-on to scholarship player
- He and his brother both started at Colorado in 2023, marking the first time since 1987 that Nebraska had brothers start the same game on different sides of the ball

SEASON HIGHLIGHTS

- Has played in every game with one start
- Had a 12-yard reception against UTEP
- Made his first start of the season and ninth of his career at Purdue
- Has added excellent perimeter blocking, including taking out two defenders on a 25yard touchdown run by receiver Jacory Barney Jr. at Purdue

GAME-BY-GAME

OPPONENT	REC.	YDS	TD	LONG
UTEP	1	12	0	12
Colorado	0	0	0	-
Northern Iowa	0	0	0	-
Illinois	0	0	0	-
@ Purdue	0	0	0	-
Rutgers	0	0	0	-
@ Indiana	0	0	0	-
@ Ohio St.				
UCLA				
@ USC				
Wisconsin				
@ lowa				

CAREER RECEIVING STATS							
YEAR	G/S	REC.	YDS	Y/R	Y/G	TD	
2021	Redshirt						
2022	2/0	0	0	0.0	0.0	0	
2023	12/8	15	221	14.7	18.4	1	
2024	7/1	1	12	12.0	1.7	0	
TOTAL	21/9	16	233	14.6	11.1	1	

KICK RETURNS: 1 ret., 22 yds, 0 TDs PUNT RETURNS: 2 ret., 0 yds, 0 TDs

CAREER HIGHS					
Receptions	3 twice				
Receiving Yards	56 at Minnesota (2023				
Receiving Touchdo	owns 1 at Minnesota (2023				
Long Reception	34 at Minnesota [TD] (2023				



JOHN **BULLOCK**

6-0 | 230 | SR. | LB OMAHA, NEB.

CAREER HONORS

• 5-Time Nebraska Scholar-Athlete Honor Roll

CAREER NOTES

• Former walk-on who was placed on scholarship in the 2023 spring season

PERSONAL NOTES

- His brother Alex is a Husker wide receiver who also went from walk-on to scholarship player
- He and his brother both started at Colorado in 2023, marking the first time since 1987 that Nebraska had brothers start the same game on different sides of the ball
- Earned his degree in psychology

SEASON HIGHLIGHTS

- One of 10 Huskers to earn a single-digit number as one of the team's "toughest" players
- Has started every game and ranks 2nd on the team with 36 tackles
- Tied for the team lead with one forced fumble
- Ranks 2nd on the team in TFLs (5.0), pass breakups (3) and interceptions (1)
- Made two tackles against UTEP
- Had five tackles, a career-high 2.0 TFLs, one pass breakup and one hurry against Colorado
- Had a career-high nine tackles against Northern lowa with a sack and a pass breakup
- Made nine tackles again the next game against Illinois with a two-yard sack and a pass breakup
- Also forced a fumble against the Illini that resulted in a takeaway that led to a Husker touchdown
- Had four tackles at Purdue including a threeyard tackle for loss
- Also recorded his first career interception, which he returned 35 yards for a fourth-quarter TD
- Totaled four tackles against Rutgers
- Finished with three tackles at Indiana

OPPONENT	UT-AT-TT	TFL-YD	SACK-YD
UTEP	0-2-2	0.0-0	0.0-0
Colorado	4-1-5	2.0-5	0.0-0
Northern Iowa	2-7-9	1.0-1	1.0-1
Illinois	6-3-9	1.0-2	1.0-2
@ Purdue	3-1-4	1.0-3	0.0-0
Rutgers	2-2-4	0.0-0	0.0-0
@ Indiana	1-2-3	0.0-0	0.0-0
@ Ohio St.			
UCLA			
@ USC			
Wisconsin			
@ lowa			

	CAF	SEER	AT S	CKL	E STATS	
YEAR	G/S	UT	ΑT	TT	TFL-YD	SCK-YD
2019			Re	edsh	irt	
2020			Di	d No	t Play	
2021	12/0	2	3	5	0.0-0	0.0-0
2022	10/0	1	0	1	0.0-0	0.0-0
2023	12/10	27	23	50	2.5-9	1.5-7
2024	7/7	18	18	36	5.0-11	2.0-3
TOTAL	41/17	48	44	92	7.5-20	3.5-10

CAI	REER	MISC	CELLA	NEOL	JS STAT	rs
YEAR	FF	FR	PBU	INT	QBH	BLK
2020	0	0	0	0	0	0
2021	0	0	0	0	0	0
2022	0	0	0	0	0	0
2023	1	0	2	0	1	0
2024	1	0	3	1	2	0
TOTAL	2	0	5	1	3	0

CAREEI	R HIGHS
Tackles	9 twice
TFLs 2	2.0 vs. Colorado (2024)
Sacks	1.0 three times
Breakups	1 five times
Interceptions	1 at Purdue (2024)
Interception Return T	Ds 1 at Purdue (2024)





BRIAN **Buschini**

HELENA, MONT.

6-1 | 225 | SR. | P

CAREER HONORS

- FCS Punter of the Year (2021 at Montana)
- FCS First-Team All-American (2021 at Montana)
- First-Team All-Big Sky (2021 at Montana)
- Big Ten Special Teams Player of the Week (Oct. 7, 2024)
- Campbell Trophy Semifinalist (2023)
- Academic All-Big Ten (2023)
- 5-Time Nebraska Scholar-Athlete Honor Roll

2024 WATCH LIST

• Ray Guy Award

PERSONAL NOTES

- Married his wife Kellie in 2021
- Is NU's fourth all-time letterwinner from Montana
- Earned his bachelor's degree in criminal justice and his master's degree on engineering and management

CAREER NOTES

- Spent three seasons at Montana (2019-21), where he was the 2021 FCS Punter of the Year
- Ranked 3rd in the FCS in punting average in 2021 with a school-record average of 46.0
- His 44.0-yard average in 2022 was the eighthhighest average in Nebraska history

SEASON HIGHLIGHTS

- Has started every game at punter and is averaging 46.6 yards per punt with eight of his 21 punts inside the opponent's 20-yard line
- Is challenging the Nebraska season record for punting average (46.5 by Sam Koch in 2005)
- Averaged 48.5 yards on two punts against UTEP
- Averaged 50.8 yards on five punts vs. Colorado
- Averaged 50.3 yards on three punts against Illinois
- Has also kicked off 12 times with five touchbacks
- Saw two of his three punts downed inside the 10-yard line at Purdue with four touchbacks on five kickoffs
- Was named the Big Ten Special Teams Player of the Week following an outstanding performance against Rutgers
- Averaged 50.2 yards on five punts with two punts longer than 60 yards, including a 69-yard punt that flipped the field and forced Rutgers to start its final drive on its own 11-yard line
- Also had a 30-yard completion on a successful fake punt on his first career pass attempt
- Had a 52-yard punt at Indiana while averaging 41.0 yards on three punts

GAME-BY-GAME

OPPONENT	NO.	AVG	120	LONG
UTEP	2	48.5	1	53
Colorado	5	50.8	3	60
Northern Iowa	0	0.0	0	_
Illinois	3	50.3	0	53
@ Purdue	3	34.3	2	29
Rutgers	5	50.2	2	69
@ Indiana	3	41.0	0	52
@ Ohio St.				
UCLA				
@ USC				
Wisconsin				
@ lowa				

CAREER PUNTING STATS

YEAR	NO.	AVG	LG	ТВ	120	50+	BLK
2019*		R	edshi	rt			
2020*	6	43.3	52	0	5	5	0
2021*	69	46.0	62	4	30	28	0
2022	68	44.0	74	6	14	16	0
2023	57	40.7	60	1	20	7	0
2024	21	46.6	69	0	8	8	0
TOTAL	221	44.0	74	11	77	64	0

*at FCS Montana (2020 played in spring of 2021)

KICKOFFS: 121 att., 48 touchbacks

CAREER HIGHS

8 vs. Indiana (2022)
55.5 vs. Minnesota (2022)
5 vs. Louisiana Tech (2023)
5 vs. Minnesota (2022)
74 vs. Wisconsin (2022)

NU SEASON RECORD WATCH

PUNTING AVERAGE

RK.	PLAYER	YEAR	AVG.
1.	Brian Buschini	2024	46.62
2.	Sam Koch	2005	46.51
3.	Kyle Larson	2003	45.12
4.	Dan Hadenfeldt	1999	44.98
5.	Bill Lafleur	1998	44.94



JIMARI **Butler**

#10

6-5 | 245 | JR. | DL MOBILE. ALA.

CAREER HONORS

- Honorable-Mention All-Big Ten (2023)
- 3-Time Nebraska Scholar-Athlete Honor Roll

CAREER NOTES

Played only one season of high school football

 his senior year - after focusing on basketball
 beginning in the seventh grade

SEASON HIGHLIGHTS

- Was selected as one of 10 Huskers to earn a single-digit number as one of the team's "toughest" players before deciding to switch back to his old number (No. 10) prior to the Rutgers game
- Has started all six games he has played and has nine tackles, 2.5 TFLs, 1.0 sack and one fumble recovery
- Had one tackle against UTEP
- Posted two tackles against Colorado with a fumble recovery, a two-yard sack and two quarterback hurries
- Missed the Northern Iowa game
- Returned with three tackles and a quarterback hurry against Illinois
- Recorded two solo tackles at Purdue, including a five-yard TFL
- Had a half tackle for loss against Rutgers

BUTLER GAME-BY-GAME

OPPONENT	UT-AT-TT	TFL-YD	SACK-YD
UTEP	1-0-1	0.0-0	0.0-0
Colorado	1-1-2	1.0-2	1.0-2
Northern Iowa	-D	id Not Pla	ay-
Illinois	1-2-3	0.0-0	0.0-0
@ Purdue	2-0-2	1.0-5	0.0-0
Rutgers	0-1-1	0.5-0	0.0-0
@ Indiana	0-0-0	0.0-0	0.0-0
@ Ohio St.			
UCLA			
@ USC			
Wisconsin			
@ lowa			



BUTLER'S CAREER TACKLE STATS G/S UT AT TT TFL-YD SCK-YD YEAR 2020 Covid Season 2021* 2/0 0 0 0 0.0-0 0.0 - 02022 12/0 4 9 1.5-1 0.0-0 5 5.5-40 2023 11/6 17 17 34 8.5-52 6/6 5 4 9 2.5-71.0-2

TOTAL 31/12 27 25 52 12.5-60 6.5-42

^{*}Redshirt season

CAI	REER	MISC	CELLA	NEOL	JS STAT	ΓS
YEAR	FF	FR	PBU	INT	QBH	BLK
2020	0	0	0	0	0	0
2021*	0	0	0	0	0	0
2022	0	0	1	0	0	0
2023	1	0	2	0	1	0
2024	0	1	0	0	3	0
TOTAL	1	1	3	0	4	0

^{*}Redshirt season

	CAREER HIGHS
Tackles	6 vs. Northwestern (2023)
TFLs	1.5 three times
Sacks	1.0 five times
Breakups	1 three times



TURNER 69

6-6 | 310 | SR. | OL LAWRENCE, KAN.

CAREER HONORS

- Big Ten Distinguished Scholar (2024)
- 2-Time Academic All-Big Ten
- 6-Time Nebraska Scholar-Athlete Honor Roll

PERSONAL NOTES

• Earned his degree in criminal justice

CAREER NOTES

- Started the 2020 season finale at Rutgers at left tackle, becoming the first Husker true freshman to ever start a game at left tackle
- Became just the sixth true freshman offensive lineman to start a game in Nebraska history
- Played in three games total in 2020, becoming the 15th true freshman offensive lineman to play in a game in Nebraska history

SEASON HIGHLIGHTS

- Started the first four games at left tackle
- Returned from a 2023 season-ending injury to start at left tackle against UTEP
- Started against Illinois but suffered an injury in the first quarter and missed the rest of the game
- Missed the Purdue, Rutgers and Indiana games

CAREER STATS

• Games: 38

(3 in 2020; 12 in 2021; 12 in 2022; 7 in 2023; 4 in 2024)

• **Starts:** 35

(1 in 2020; 11 in 2021; 12 in 2022; 7 in 2023; 4 in 2024)



DANTE **23**

6-2 | 225 | SO. | RB PICAYUNE, MISS.

CAREER HONORS

• Nebraska Scholar-Athlete Honor Roll (Spring 2024)

CAREER NOTES

• Spent his freshman season at Oregon in 2023, rushing 17 times for 90 yards and one TD

SEASON HIGHLIGHTS

- Has played in every game with four starts
- Leads Nebraska with 81 carries, 350 rushing yards and five touchdowns, all of which are career highs
- Had eight carries for 55 yards and one touchdown in his debut against UTEP, matching his then-career highs in carries, yards and TDs
- Set a then-career highs with 17 carries for a career-high 74 rushing yards and two rushing touchdowns against Colorado, leading the Huskers in each of those categories
- Led NU with six carries and 55 rushing yards against Northern Iowa, including a career-long 38-yard rush
- Had a career-high 20 carries for 72 yards against Illinois
- Also caught the first two catches of his career against Illinois, totaling 10 yards
- Started and had nine carries for 21 yards and one touchdown at Purdue
- Had 14 carries for 57 yards with a one-yard fourth-down touchdown run against Rutgers
- Started at Indiana and rushed seven times for 16 yards while adding a 4-yard catch

GAME-BY-GAME

OPPONENT	ATT.	YDS	TD	LONG
UTEP	8	55	1	12
Colorado	17	74	2	14
Northern Iowa	6	55	0	38
Illinois	20	72	0	14
@ Purdue	9	21	1	6
Rutgers	14	57	1	12
@ Indiana	7	16	0	9
@ Ohio St.				
UCLA				
@ USC				
Wisconsin				
@ lowa				

CAREER RUSHING STATS						
YEAR	G/S	ATT.	NET	Y/A	Y/G	TD
2023*	6/0	17	90	5.3	15.0	1
2024	7/4	81	350	4.3	50.0	5
TOTAL	13/4	98	440	4.5	33.8	6

RECEIVING: 4 rec., 13 yds, 0 TDs

*at Oregon

CAR	EER HIGHS
Attempts	20 vs. Illinois (2024)
Yards	74 vs. Colorado (2024)
Touchdowns	2 vs. Colorado (2024)
Long Rush	38 vs. UNI (2024)





GABE ***22 ERVIN JR.**

6-0 | 220 | JR. | RB BUFORD, GA.

CAREER HONORS

• 2-Time Nebraska Scholar-Athlete Honor Roll

CAREER NOTES

- Started as a true freshmanin 2021 before suffering a season-ending knee injury
- Started the 2021 season opener at Illinois, becoming the first Nebraska true freshman running back to start a season opener in the modern era

CAREER SUPERLATIVES

• Games with Multiple Rushing Touchdowns: 2

SEASON HIGHLIGHTS

- Has played in five games, rushing 13 times for 40 yards and two touchdowns
- Had six carries for 24 yards against UTEP and tied his career high with two touchdowns
- Carried twice for six yards against Colorado
- Had three carries for three yards against UNI
- Had one carry for four yards at Purdue
- Had a 2-yard carry at Indiana

GAME-BY-GAME

OPPONENT	ATT.	YDS	TD	LONG
UTEP	6	24	2	11
Colorado	2	6	0	5
Northern Iowa	3	3	0	4
Illinois	-Di	id Not P	lay-	
@ Purdue	1	4	0	4
Rutgers	0	0	0	-
@ Indiana	1	2	0	2
@ Ohio St.				
UCLA				
@ USC				
Wisconsin				
@ lowa				

CAREER RUSHING STATS						
YEAR	G/S	ATT.	NET	Y/A	Y/G	TD
2021*	4/2	37	124	3.4	31.0	2
2022	8/0	20	94	4.7	11.8	0
2023	3/2	38	196	5.2	65.3	1
2024	6/0	13	39	3.0	6.5	2
TOTAL	21/4	108	453	4.2	21.6	5

*Redshirt season

RECEIVING: 5 rec., 34 yds, 0 TDs

EER HIGHS
17 at Colorado (2023)
74 at Colorado (2023)
2 twice
27 at Minnesota (2023)
2 twice
20 vs. No. Illinois (2023)
wns none
12 vs. No. Illinois (2023)



JUSTIN **EVANS**

6-1 | 315 | SO. | OL EAST ORANGE, N.J.

CAREER HONORS

- Academic All-Big Ten (2023)
- 2-Time Nebraska Scholar-Athlete Honor Roll

SEASON HIGHLIGHTS

• Has started every game at left guard

CAREER STATS

• Games: 19 (12 in 2023; 7 in 2024) • Starts: 12 (5 in 2023; 7 in 2024)



THOMAS **FIDONE II**

***24**

6-6 I 255 I JR. I TE COUNCIL BLUFFS, IOWA

CAREER HONORS

- 2-Time Academic All-Big Ten
- 7-Time Nebraska Scholar-Athlete Honor Roll

2024 WATCH LISTS

- Mackey Award
- Senior Bowl

CAREER NOTES

 Has suffered two major knee injuries which limited his availability in his first two seasons at Nebraska after he was the nation's No. 1 tight end in the 2021 recruiting class

SEASON HIGHLIGHTS

- Has started every game at tight end and recorded 20 catches for 218 yards
- Has multiple receptions in six of seven games
- Had three catches against UTEP
- Made a 13-yard reception against Colorado
- Had two receptions for 13 yards against UNI
- Had a then-career-high 46 receiving yards on two catches against Illinois, including tying his career-long reception (29 yards)
- Recorded three catches for 39 yards at Purdue
- Had three receptions for 15 yards vs. Rutgers
- Set career highs with six receptions and 91 receiving yards at Indiana

GAME-BY-GAME

OPPONENT	REC.	YDS	TD	LONG
UTEP	3	1	0	2
Colorado	1	13	0	13
Northern Iowa	2	13	0	7
Illinois	2	46	0	29
@ Purdue	3	39	0	20
Rutgers	3	15	0	7
@ Indiana	6	91	0	28
@ Ohio St.				
UCLA				
@ USC				
Wisconsin				
@ Iowa				

	CARE	ER RE	CEIVII	NG ST	ATS	
YEAR	G/S	REC.	YDS	Y/R	Y/G	TD
2021*	1/0	0	0	0.0	0.0	0
2022		Dic	d Not P	lay		
2023	12/8	25	260	10.4	21.7	4
2024	7/6	20	218	10.9	31.1	0
TOTAL	20/14	45	478	10.6	23.9	4

*Redshirt season

CAREER HIGHS						
Receptions	6 at Indiana (2024)					
Receiving Yards	91 at Indiana (2024)					
Receiving Touchdowns	1 four times					
Long Reception	29 twice					





ISAIAH GARCIA CASTANEDA

#13

6-1 I 200 I SR. I WR TWENTYNINE PALMS, CALIF.

CAREER HONORS

- Academic All-Big Ten (2023)
- 2-Time Nebraska Scholar-Athlete Honor Roll

PERSONAL NOTES

• Earned his degree in child, youth and family studies

CAREER NOTES

- New Mexico State transfer in his third year at NU
- Played in 12 games with six starts for the Aggies (2020-21), totaling 42 catches for 639 yards and four touchdowns

CAREER SUPERLATIVES

- 100-Yard Receiving Games: 2
- Games with 2+ TD Catches: 1

SEASON HIGHLIGHTS

- Has played in every game and leads Nebraska with 10 punt returns for 57 yards
- Returned the first three punts of his career against UTEP for 25 yards
- Had two punt returns for 16 yards vs. Colorado
- Returned three punts for nine yards at Purdue
- Had a 5-yard punt return at Indiana

PUNT RETURN GAME-BY-GAME

OPPONENT	RET.	YDS	TD	LONG
UTEP	3	25	0	13
Colorado	2	16	0	12
Northern Iowa	1	2	0	2
Illinois	0	0	0	-
@ Purdue	3	9	0	8
Rutgers	0	0	0	-
@ Indiana	1	5	0	-
@ Ohio St.				
UCLA				
@ USC				
Wisconsin				
@ lowa				

	CAREER RECEIVING STATS						
YEAR	G/S	REC.	YDS	Y/R	Y/G	TD	
2020*	2/0	5	61	12.2	30.5	0	
2021*	10/6	37	578	15.6	57.8	4	
2022	4/0	5	120	24.2	30.3	1	
2023	1/0	1	7	7.0	7.0	0	
2024	7/0	0	0	0.0	0.0	0	
TOTAL	24/6	48	767	16.0	32.0	5	

*at New Mexico State

Note: 2020 season played in the spring of 2021

PUNT RETURNS: 10 ret. 57 yds, 0 TDs KICKOFF RETURNS: 3 ret. 31 yds, 0 TDs RUSHING: 1 att., 6 yds, 0 TDs PASSING: 1-for-2, 11 yards, 1 TD

CAREER HIGHS

Receptions	7 at San Jose St. (2021)*
Receiving Yards 120	0 vs. Northwestern (2022)
Receiving Touchdowns	2 at San Jose St. (2021)*
Long Reception 75 [T	D] at New Mexico (2021)*
Punt Returns	3 twice
Punt Return Yards	25 vs. UTEP (2024)
Long Punt Return	13 vs. UTEP (2024)

*New Mexico State



MIKAI **Gbayo**r

#42

6-2 | 230 | JR. | LB | IRVINGTON, N.J.

CAREER HONORS

- Academic All-Big Ten (2023)
- 4-Time Nebraska Scholar-Athlete Honor Roll

SEASON HIGHLIGHTS

- Has played in every game with six starts, missing a start against Northern Iowa due to a first-half targeting suspension
- Ranks 3rd on the team with career highs of 34 tackles and 4.5 tackles for loss while adding 1.0 sack
- Tied for the team lead and matched his career high with six tackles against Colorado
- Also added his first career pass breakup and a two-yard tackle for loss against the Buffs
- Played only the second half against Northern lowa and recorded four tackles
- Returned to the starting lineup and tied his career high with six tackles against Illinois
- Tied for the team lead with five tackles at Purdue
- Totaled four tackles against Rutgers
- Had four tackles at Indiana, with a career-high 2.0 TFLs and a career-high 1.0 sack

OPPONENT	UT-AT-TT	TFL-YD	SACK-YD
UTEP	2-3-5	1.5-2	0.0-0
Colorado	3-3-6	1.0-2	0.0-0
Northern Iowa	0-4-4	0.0-0	0.0-0
Illinois	3-3-6	0.0-0	0.0-0
@ Purdue	2-3-5	0.0-0	0.0-0
Rutgers	1-3-4	0.0-0	0.0-0
@ Indiana	3-1-4	2.0-19	1.0-9
@ Ohio St.			
UCLA			
@ USC			
Wisconsin			
@ lowa			

	CAREER TACKLE STATS							
YEAR	G/S	UT	ΑT	TT	TFL-YD	SCK-YD		
2021	Redshirt							
2022		Did Not Play						
2023	12/4	11	13	24	3.0-17	0.5-3		
2024	7/6	14	20	34	4.5-23	1.0-9		
TOTAL	19/10	25	33	58	7.5-40	1.5-12		

CA	KEEK	MIS	SELLA	NEOL	JS S IAI	S
YEAR	FF	FR	PBU	INT	QBH	BLK
2021			Redshir	t		
2022		Di	d Not F	lay		
2023	0	0	0	0	1	0
2024	0	1	1	0	2	0
TOTAL	0	1	1	0	3	0

CAREER HIGHS					
Tackles	6 three times				
TFLs	2.0 at Indiana (2024)				
Sacks	1.0 at Indiana (2024)				
Breakups	1 vs. Colorado (2024)				





ISAAC **GIFFORD**

LINCOLN, NEB.

6-1 | 205 | SR. | DB

CAREER HONORS

- Honorable-Mention All-Big Ten (2023)
- 3-Time Academic All-Big Ten
- 9-Time Nebraska Scholar-Athlete Honor Roll

2024 WATCH LIST

Wuerffel Trophy

PERSONAL NOTES

- His brother Luke was a Husker linebacker (2014-18) who currently plays for the Tennessee Titans
- Earned his degree in management

CAREER SUPERLATIVES

• Double-Digit Tackle Games: 4

SEASON HIGHLIGHTS

- One of 10 Huskers to earn a single-digit number as one of the team's "toughest" players
- Has started every game at rover
- Leads the team with 40 tackles and has added 3.0 tackles for loss and one pass breakup
- Had one tackle against UTEP
- Tied for the team lead with six tackles vs. Colorado
- Led Nebraska with 10 tackles against Northern lowa, his fourth career game with double-digit tackles
- Added 1.5 TFLs against the Panthers
- Totaled five tackles against Illinois
- Made two tackles at Purdue
- Led Nebraska with eight tackles against Rutgers, including 1.5 TFLs
- Also broke up a pass against the Scarlet Knights
- Recorded a team-high eight tackles at Indiana, posting the 200th tackle of his career
- Became the 10th defensive back in program history to reach the 200-tackle milestone

GAME-BY-GAME

OPPONENT	UT-AT-TT	TFL-YD	PBU	INT
UTEP	0-1-1	0.0-0	0	0
Colorado	2-4-6	0.0-0	0	0
Northern Iowa	4-6-10	1.5-2	0	0
Illinois	2-3-5	0.0-0	0	0
@ Purdue	0-2-2	0.0-0	0	0
Rutgers	4-4-8	1.5-4	1	0
@ Indiana	5-3-8	0.0-0	0	0
@ Ohio St.				
UCLA				
@ USC				
Wisconsin				
@ lowa				



CAREER TACKLE STATS							
YEAR	G/S	UT	ΑT	TT	TFL-YD	SCK-YD	
2020	8/0	2	2	4	0.0-0	0.0-0	
2021	12/0	4	3	7	0.0-0	0.0-0	
2022	12/10	43	27	70	5.0-18	1.0-7	
2023	12/12	44	42	86	6.5-17	0.5-1	
2024	7/7	17	23	40	3.0-6	0.0-0	
ΤΟΤΔΙ	51/29	110	97	207	14 5-41	1 5-8	

CAREER MISCELLANEOUS STATS						
YEAR	FF	FR	PBU	INT	QBH	BLK
2020	0	0	0	0	0	0
2021	0	0	1	0	0	0
2022	0	0	3	0	2	0
2023	0	0	8	1	0	0
2024	0	0	1	0	1	0
TOTAL	0	0	13	1	3	0

CAR	EER HIGHS
Tackles	11 twice
TFLs	2.0 twice
Sacks	1.0 vs. Illinois (2022)
Breakups	3 at Illinois (2023)
Interceptions	1 vs. La. Tech (2023)

NU CAREER RECORD WATCH

IAC	IACKLES BY A DEFENSIVE BACK					
RK.	PLAYER	YEARS	TOTAL			
1.	Mike Brown	1996-99	287			
2.	Nathan Gerry	2013-16	273			
3.	Daniel Bullocks	2002-05	226			
4.	Larry Asante	2007-09	224			
5.	Joshua Kalu	2014-17	215			
6.	Tyrone Byrd	1989-92	209			
	JoJo Domann	2016-21	209			
8.	Isaac Gifford	2020-pres.	207			



GUNNAR **"7**" **Gottula** "7"

6-6 | 305 | R-FR. | OL LINCOLN, NEB.

CAREER HONORS

• 2-Time Nebraska Scholar-Athlete Honor Roll

PERSONAL NOTES

• His father, Ryan, is the head coach of Lincoln Southeast High School

SEASON HIGHLIGHTS

- Has played in five games with three starts
- Made the first start of his career with a start at left tackle at Purdue
- Has started the past three games at left tackle

CAREER STATS

• Games: 9 (4 in 2023; 5 in 2024)

• **Starts:** 3 (3 in 2024)





HEINRICH #10 HAARBERG

6-5 | 225 | JR. | QB KEARNEY, NEB.

CAREER HONORS

- 2-Time Academic All-Big Ten
- 4-Time Nebraska Scholar-Athlete Honor Roll

PERSONAL NOTES

- His father, Rod, was a walk-on fullback at Nebraska in the early 1990s
- Earned his degree in finance

SEASON HIGHLIGHTS

- Has played in six games, seeing action at quarterback, running back and as a receiver
- Has completed 8-of-10 for 69 yards while rushing 12 mes for 65 yards and catching one pass for eight yards
- Saw action as the No. 2 quarterback against UTEP, completing all five of his passes for 35 yards while rushing for eight yards
- Completed 3-of-3 passes for 34 yards against Northern Iowa while also rushing three times for seven yards and catching an eight-yard pass
- Had two carries for 18 yards at quarterback on Nebraska's final drive at Purdue
- Was Nebraska's leading rusher at Indiana with 32 yards on five carries

GAME-BY-GAME

OPPONENT	COMP-ATT	YDS	TD	INT	
UTEP	5-5	35	0	0	
Colorado	-Did Not Play-				
Northern Iowa	3-3	34	0	0	
Illinois	0-0	0	0	0	
@ Purdue	0-0	0	0	0	
Rutgers	0-0	0	0	0	
@ Indiana	0-2	0	0	0	
@ Ohio St.					
UCLA					
@ USC					
Wisconsin					
@ lowa					



YEAR	G/S	CMP-ATT	PCT	YDS	TD	INT
2021		F	Redshi	rt		
2022		Dic	Not I	Play		
2023	10/8	77-157	49.0	967	7	7
2024	6/0	8-10	80.0	69	0	0
TOTAL	16/8	85-167	50.0	1 036	7	7

RECEIVING: 3 rec., 20 yds, 0 TDs

TOTAL OFFENSE: 299 att., 1,568 yds, 12 TDs

	CAREER RUSHING STATS						
YEAR	G/S	ATT.	NET	Y/A	Y/G	TD	
2021		F	Redshir	t			
2022		Die	d Not P	lay			
2023	10/8	120	477	4.0	47.7	5	
2024	6/0	12	65	5.4	10.8	0	
TOTAL	16/8	132	542	4.1	33.9	5	

CAREER PASSING HIGHS					
Attempts 28 at Michigan St. (202					
Completions	14 twice				
Yards	199 vs. Michigan (2023)				
Touchdowns	2 twice				
Long Pass	73 [TD] vs. Purdue (2023)				

CARE	ER RUSHING HIGHS
Attempts	21 vs. Northern Illinois (2023)
Yards	157 vs. Louisiana Tech (2023)
Touchdowns	1 five times
Long Rush	72 [TD] vs. La. Tech (2023)



MALCOLM **HARTZOG JR.**

5-9 | 180 | JR. | DB SILVER CREEK, MISS.

CAREER HONORS

- B1G Freshman of the Week (10/3/22)
- Academic All-Big Ten (2023)
- 2-Time Nebraska Scholar-Athlete Honor Roll

PERSONAL NOTES

• Was the first Mississippi native to sign with Nebraska out of high school since 2004

CAREER NOTES

• Switched from cornerback to safety this season

2024 FBS TOP-25 RANKING

• Interceptions: 9th (3)

SEASON HIGHLIGHTS

- One of 10 Huskers to earn a single-digit number as one of the team's "toughest" players
- Has started every game and totaled 25 tackles while leading the team with a career-high-tying three interceptions
- Has also added three pass breakups, ranking 3rd on the team in that category
- Tied for the team lead with five tackles vs. UTEP and had an interception
- Had three tackles and a breakup vs. Colorado
- Had two tackles and an interception against UNI
- Totaled four tackles against Illinois
- Recorded four tackles and one pass breakup at Purdue
- Finished with four tackles against Rutgers, including teaming with Ceyair Wright on a tackle for no gain on a fake field goal attempt
- Had three tackles at Indiana with one pass breakup and one interception, which he returned 26 yards

OPPONENT	UT-AT-TT	TFL-YD	PBU	INT
UTEP	5-0-5	0.0-0	0	1
Colorado	2-1-3	0.0-0	1	0
Northern Iowa	0-2-2	0.0-0	0	1
Illinois	2-2-4	0.0-0	0	0
@ Purdue	4-0-4	0.0-0	1	0
Rutgers	3-1-4	0.0-0	0	0
@ Indiana	2-1-3	0.0-0	1	1
@ Ohio St.				
UCLA				
@ USC				
Wisconsin				
@ Iowa				



HARTZOG'S CAREER TACKLE STATS

YEAR	G/S	UT	ΑT	TT	TFL-YD	SCK-YD
2022	12/8	12	10	22	1.0-2	0.0-0
2023	12/10	26	14	40	1.5-3	0.0-0
2024	7/7	18	7	25	0.0-0	0.0-0
TOTAL	31/25	56	31	87	2.5-5	0.0-0

CAREER MISCELLANEOUS STAT	CAR	EER	MISCEL	LANEOU	JS STATS
---------------------------	-----	-----	--------	--------	----------

YEAR	FF	FR	PBU	INT	QBH	BLK
2022	0	0	2	3	0	0
2023	0	0	6	0	0	0
2024	0	0	3	3	0	0
TOTAL	0	0	11	6	0	0

CAREER HIGHS

Tackles	6 at Colorado (2023)
TFLs	1.0 twice
Sacks	none
Breakups	1 11 times
Interceptions	1 six times
Punt Return TD	1 vs. Indiana [blocked] (2022)



6-0 | 205 | SR. | DB ORLANDO, FLA.

CAREER HONORS

- Honorable-Mention All-Big Ten (2023)
- Nebraska Scholar-Athlete Honor Roll (Spring 2023)

2024 WATCH LIST

• Senior Bowl

CAREER NOTES

- Spent his freshman year (2021) at Arizona State
- Started the first five games of Nebraska's 2022 season at cornerback before switching to wide receiver
- Switched back to defensive back in 2023

SEASON HIGHLIGHTS

- $\bullet \ \mathsf{One} \ \mathsf{of} \ \mathsf{10} \ \mathsf{Huskers} \ \mathsf{to} \ \mathsf{earn} \ \mathsf{a} \ \mathsf{single-digit} \ \mathsf{number}$ as one of the team's "toughest" players
- Has started five games at cornerback, recording 16 tackles and one interception
- Had one tackle against UTEP
- Made six tackles against Colorado and added a seven-yard interception return for a touchdown
- His pick-six was the first for Nebraska since the 2019 season
- Totaled five tackles against Northern Iowa
- Made two tackles against Illinois but suffered an injury in the first half and did not return
- Missed the Purdue and Rutgers games
- Returned to the starting lineup at Indiana and recorded two tackles

GAME-BY-GAME

PONENT UT-AT-	TT TF	L-YD	PBU	INT
EP 0-1-1	0	.0-0	0	0
lorado 4-2-6	0	.0-0	0	1
rthern Iowa 2-3-5	0	.0-0	0	0
nois 2-0-2	. 0	.0-0	0	0
Purdue	-Did N	Not Pl	ay-	
gers	-Did N	Not Pl	ay-	
ndiana 1-1-2	0	.0-0	0	0
Ohio St.				
LA				
JSC				
sconsin				
owa				

CAREER TACKLE STATS							
YEAR	G/S	UT	ΑT	TT	TFL-YD	SCK-YD	
2021*	11/1	7	2	9	0.0-0	0.0-0	
2022	11/5	10	7	17	0.0-0	0.0-0	
2023	12/8	17	9	26	0.5-0	0.0-0	
2024	5/5	9	7	16	0.0-0	0.0-0	
TOTAL	39/19	43	25	68	0.5-0	0.0-0	

^{*}redshirt season

Note: Played WR in final 6 games of 2022 KICKOFF RETURNS: 22 att., 444 yds, 0 TD

CAI	REER	MISC	CELLA	NEOL	JS STAT	rs
YEAR	FF	FR	PBU	INT	QBH	BLK
2021*	0	0	0	0	0	0
2022	0	0	4	0	0	0
2023	0	1	9	4	0	0
2024	0	0	0	1	0	0
TOTAL	0	1	13	5	0	0

^{*}redshirt season

	CAREER HIGHS
Tackles	8 vs. Georgia Southern (2022)
TFLs	0.5 vs. Maryland (2023)
Sacks	none
Breakups	3 vs. Iowa (2023)
Interceptions	2 vs. Purdue (2023)





JOHN **HOHL**

"90

6-0 I 180 I R-FR. I PK LINCOLN, NEB.

CAREER HONORS

• Nebraska Scholar-Athlete Honor Roll (Spring 2024)

CAREER NOTES

- Transferred to Nebraska after spending one season and redshirting at lowa Western in 2023
- His brother, Jacob, was a punter at Nebraska in 2022 and 2023

SEASON HIGHLIGHTS

- Has played in every game with four starts at place-kicker
- Posted two touchbacks on seven kickoffs against UTEP while limiting the Miners to an average of just 16.0 yards on three kickoff returns
- Kicked off twice against Colorado and made one tackle
- Kicked off three times against Northern Iowa with one touchback while the two returns gained a total of only 10 yards
- Also attempted and made the first extra point of his Husker career against UNI
- Started at place-kicker against Illinois and made his first career field goal
- Also started at Purdue and Rutgers
- Had two touchbacks on three kickoffs vs. Rutgers
- Made his lone extra point at Indiana and kicked off twice

GAME-BY-GAME

OPPONENT	XP-ATT	FG-ATT	LG	вк	PTS
UTEP	0-0	0-0	-	-	0
Colorado	0-0	0-0	-	-	0
Northern Iowa	1-1	0-0	-	-	1
Illinois	3-3	1-2	21	0	6
@ Purdue	4-4	0-3	-	2	4
Rutgers	2-2	0-0	-	-	2
@ Indiana	1-1	0-0	-	-	1
@ Ohio St.					
UCLA					
@ USC					
Wisconsin					
@ lowa					

CAREER STATS

YEAR G/S PAT FG PCT. PTS LG 2024 7/4 11-11 1-5 20.0 13 21

KICKOFFS: 17 att., 5 touchbacks

CAREER	HIGHS
Field Goal Attempts	3 at Purdue (2024)
Field Goals Made	1 vs. Illinois (2024)
Long Field Goal	21 vs. Illinois (2024)
Points	6 vs. Illinois (2024)
PATs	4 at Purdue (2024)



NASH Hutmacher [#](

6-4 | 310 | SR. | DL OACOMA, S.D.

CAREER HONORS

- Honorable-Mention All-Big Ten (2023)
- 3-Time Academic All-Big Ten
- 9-Time Nebraska Scholar-Athlete Honor Roll

2024 WATCH LISTS

- Bednarik Award
- Senior Bowl

PERSONAL NOTES

• Earned his degree in management

CAREER NOTES

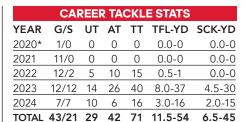
- Wrestled for Nebraska in 2023-24, finishing sixth at the Big Ten Championships and qualifying for the NCAA Championships as a heavyweight
- Was a four-time state champion wrestler with a 166-0 record at Chamberlain High School
- Won each of his final 73 matches by pin, the second-longest pin streak in the history of high school wrestling

SEASON HIGHLIGHTS

- One of 10 Huskers to earn a single-digit number as one of the team's "toughest" players
- Has started every game and recorded 16 tackles, 3.0 TFLs and 2.0 sacks
- Had three tackles against UTEP, including a 1-yard tackle for loss
- Recorded three solo tackles against Colorado with an 11-yard sack
- Had four tackles against Illinois
- Recorded three tackles at Purdue
- Totaled three tackles against Rutgers, including a 4-yard sack

GAME-BY-GAME

OPPONENT	UT-AT-TT	TFL-YD	SACK-YD
UTEP	1-2-3	1.0-1	0.0-0
Colorado	3-0-3	1.0-11	1.0-11
Northern Iowa	0-0-0	0.0-0	0.0-0
Illinois	2-2-4	0.0-0	0.0-0
@ Purdue	2-1-3	0.0-0	0.0-0
Rutgers	2-1-3	1.0-4	1.0-4
@ Indiana	0-0-0	0.0-0	0.0-0
@ Ohio St.			
UCLA			
@ USC			
Wisconsin			
@ lowa			



*redshirt season

CA	REER	MISC	CELLA	NEOL	JS STAT	rs
YEAR	FF	FR	PBU	INT	QBH	BLK
2020*	0	0	0	0	0	0
2021	0	0	0	0	0	0
2022	0	0	0	0	0	0
2023	0	0	2	0	4	1
2024	0	0	0	0	1	0
TOTAL	0	0	2	0	5	1

*redshirt season

CAREER HIGHS						
Tackles	7 vs. No	orthwestern (2023)				
TFLs		2.5 twice				
Sacks	2.5 vs. No	orthwestern (2023)				
Breakups		1 twice				
Blocked Field G	oals	1 vs. lowa (2023)				





EMMETT # **Johnson**

5-11 I 200 I SO. I RB MINNEAPOLIS, MINN.

CAREER HONORS

- Academic All-Big Ten (2023)
- 3-Time Nebraska Scholar-Athlete Honor Roll

SEASON HIGHLIGHTS

- Has played in every game with one start
- Ranks 2nd on the team with 43 carries and 231 rushing yards
- Leads Nebraska's running backs with an average of 5.4 yards per cardry
- Has also caught 11 passes for 109 yards, setting career highs in both categories
- Has gained 340 yards on 54 offensive touches, averaging 6.3 yards every time he touches the ball
- Had eight carries for 71 yards against UTEP, including a career-long 42-yard carry
- Also had a five-yard catch against the Miners
- Had one carry for three yards against Colorado
- Totaled 93 yards from scrimmage vs. UNI
- Had four carries for 50 yards, including a 36yard touchdown run
- Added three catches for 43 yards
- Had eight carries for 50 yards at Purdue
- Also added three catches for 48 yards, setting career highs in both categories with a careerlong 27-yard reception
- Started against Rutgers and had 14 carries for 33 yards with a seven-yard reception
- Rushed eight times for 24 yards at Indiana
- Also caught three passes for six yards and had two kickoff returns for 24 yards

RUSHING GAME-BY-GAME OPPONENT ATT. YDS TD LONG UTEP 8 71 0 42 Colorado 1 3 0 3

UTEP	8	71	0	42
Colorado	1	3	0	3
Northern Iowa	4	50	1	36
Illinois	0	0	0	-
@ Purdue	8	50	0	16
Rutgers	14	33	0	9
@ Indiana	8	24	0	11
@ Ohio St.				
UCLA				
@ USC				
Wisconsin				

RECEIVING GAME-BY-GAME

@ lowa

OPPONENT	REC.	YDS	TD	LONG
UTEP	1	5	0	5
Colorado	0	0	0	-
Northern Iowa	3	43	0	24
Illinois	0	0	0	-
@ Purdue	3	48	0	27
Rutgers	1	7	0	7
@ Indiana	3	6	0	3
@ Ohio St.				
UCLA				
@ USC				
Wisconsin				
@ lowa				

CAREER RUSHING STATS						
YEAR	G/S	ATT.	NET	Y/A	Y/G	TD
2022*	4/0	0	0	0.0	0.0	0
2023	12/6	90	411	4.6	34.3	2
2024	7/1	43	231	5.4	33.0	1
TOTAL	23/7	133	642	4.8	27.9	3

*redshirt season

RECEIVING: 18 rec., 157 yds, 0 TDs KICKOFF RETURNS: 3 ret., 39 yds, 0 TDs

CAREER HIGHS					
Rushing Attempts	17 vs. Maryland (2023)				
Rushing Yards	84 vs. Maryland (2023)				
Rushing TDs	1 three times				
Long Rush	42 vs. UTEP (2024)				
Receptions	3 three times				
Receiving Yards	48 at Purdue (2024)				
Receiving TDs	none				
Long Reception	27 at Purdue (2024)				



RAHMIR **Johnson**

5-10 | 200 | SR. | RB HARLEM (NYC), N.Y.

CAREER HONORS

• 4-Time Nebraska Scholar-Athlete Honor Roll

PERSONAL NOTES

Earned his degree in advertising and public relations

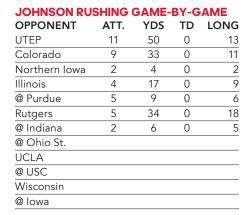
CAREER SUPERLATIVES

- Games with Multiple Rushing Touchdowns: 2
- 100-Yard Receiving Games: 1

SEASON HIGHLIGHTS

- Has played in every game with two starts
- Ranks 3rd on the team with 38 carries and 153 rushing yards
- Has also caught 19 passes for 165 yards and one touchdown
- Had 11 carries for 50 yards against UTEP
- Rushed nine times for 33 yards against Colorado and led Nebraska with eight catches and 49 receiving yards
- Totaled 82 yards from scrimmage against the Buffs and had an 18-yard touchdown reception
- Had four yards rushing and two catches for 28 yards against Northern Iowa
- Rushed four times for 17 yards against Illinois with two catches for 14 yards
- Had five carries for nine yards and a 15-yard reception at Purdue
- Rushed five times for 34 yards against Rutgers and had three catches for 40 yards
- Had two carries for six yards and three receptions for 19 yards at Indiana





JOHNSON RECOPPONENT	CEIVING REC.	G GAMI YDS	E-BY TD	-GAME LONG
UTEP	0	0	0	-
Colorado	8	49	1	18
Northern Iowa	2	28	0	17
Illinois	2	14	0	11
@ Purdue	1	15	0	15
Rutgers	3	40	0	36
@ Indiana	3	19	0	9
@ Ohio St.				
UCLA				
@ USC				
Wisconsin				
@ lowa				

JOH	NSON'	S CA	REER F	RUSHII	NG ST	ATS
YEAR	G/S	ATT.	NET	Y/A	Y/G	TD
2019*	4/0	21	64	3.0	16.3	1
2020	6/0	8	30	3.8	5.0	1
2021	10/7	112	495	4.4	49.5	4
2022	10/0	19	85	4.5	8.5	0
2023	3/1	12	65	5.4	21.7	0
2024	7/2	38	153	4.0	21.9	0
TOTAL	40/10	210	888	4.2	22.2	6

^{*}redshirt season

KICKOFF RETURNS: 9 ret., 194 yds, 0 TD

	CAREER RECEIVING STATS							
YEAR	G/S	REC.	YDS	Y/R	Y/G	TD		
2019*	4/0	1	12	12.0	3.0	0		
2020	6/0	6	33	5.5	5.5	0		
2021	10/7	16	197	12.3	19.7	2		
2022	10/0	1	7	7.0	0.8	0		
2023	3/1	3	9	3.0	3.0	0		
2024	7/2	19	165	8.7	23.6	1		
TOTAL	40/10	46	425	9.2	10.6	3		

^{*}redshirt season

CAREER HIGHS							
9 at Michigan St. (2021)							
83 at Minnesota (2021)							
2 twice							
44 at Colorado (2023)							
8 vs. Colorado (2024)							
105 vs. Michigan (2021)							
ns 1 three times							
43 vs. Michigan (2021)							
3 at Ohio St. (2020)							
63 at Minnesota (2023)							
63 at Minnesota (2023)							



CAMERON LENHARDT

6-3 | 260 | SO. | DL STATEN ISLAND, N.Y.

CAREER HONORS

- Honorable-Mention Freshman All-American (2023)
- Nebraska Scholar-Athlete Honor Roll (Fall 2023)

CAREER NOTES

- First true freshman defensive lineman to start a Nebraska season opener in the modern era
- Just the 2nd true freshman defensive lineman to start a game for Nebraska in the modern era (Maliek Collins started the 2014 Gator Bowl at the end of his true freshman season)
- Started 4 games as a true freshman, more than all other true freshman defensive linemen at Nebraska combined in the modern era
- 1 of 9 true freshmen to start a season opener for Nebraska in the modern era (not counting punters and kickers)

SEASON HIGHLIGHTS

- Has played in every game with one start, recording 12 tackles, 2.5 TFLs and 0.5 sacks
- Had a half tackle for loss against UTEP
- Tied his career high with four tackles against Colorado and added 1.5 tackles for loss and a half sack
- Started and made three tackles against UNI
- Had one solo tackle against Illinois
- Made two tackles at Purdue
- Had a quarterback hurry vs. Rutgers

OPPONENT	UT-AT-TT	TFL-YD	SACK-YD
UTEP	0-1-1	0.5-1	0.0-0
Colorado	2-2-4	1.5-1	0.5-0
Northern Iowa	0-3-3	0.0-0	0.0-0
Illinois	1-0-1	0.0-0	0.0-0
@ Purdue	1-1-2	0.0-0	0.0-0
Rutgers	0-0-0	0.0-0	0.0-0
@ Indiana	0-0-0	0.0-0	0.0-0
@ Ohio St.			
UCLA			
@ USC			
Wisconsin			
@ lowa			

CAREER TACKLE STATS							
YEAR	G/S	UT	ΑT	TT	TFL-YD	SCK-YD	
2023	10/4	9	7	16	5.0-22	3.0-17	
2024	7/1	4	7	11	2.0-2	0.5-0	
TOTAL	17/5	13	14	27	7.0-24	3.5-17	

CAI	CAREER MISCELLANEOUS STATS						
YEAR	FF	FR	PBU	INT	QBH	BLK	
2023	0	0	0	0	1	0	
2024	0	0	0	0	2	0	
TOTAL	0	0	0	0	3	0	

CAREER HIGHS		
Tackles	4 twice	
TFLs	2.0 at Colorado (2023)	
Sacks	2.0 at Colorado (2023)	
Breakups	none	





JAYLEN **LLOYD**

***19**

5-10 | 180 | SO. | WR OMAHA, NEB.

CAREER NOTES

- Averaged 39.5 yards per catch as a true freshman in 2024 with three touchdown catches of at least 58 yards
- Competed in track and field for Nebraska in 2024, finishing fifth at the Big Ten Indoor Championships in the long jump and seventh in the triple jump
- Finished fourth in the long jump at the 2024 Big Ten Outdoor Championships and 12th in the triple jump

SEASON HIGHLIGHTS

- Has played in every game with two starts
- Has a career-high nine receptions for 204 yards, averaging 24.1 yards per catch
- Caught a 36-yard pass against Colorado
- Had a 59-yard reception against Northern Iowa
- Caught a 17-yard pass against Illinois
- Started and made a 25-yard catch at Purdue
- Had his first career multi-catch game with two catches for 44 yards against Rutgers, including a 30-yard catch for a first down on a fake punt
- Caught a career-high three passes for 36 yards at Indiana

GAME-BY-GAME

OPPONENT	REC.	YDS	TD	LONG
UTEP	0	0	0	-
Colorado	1	36	0	36
Northern Iowa	1	59	0	59
Illinois	1	17	0	17
@ Purdue	1	25	0	25
Rutgers	2	44	0	30
@ Indiana	3	36	0	17
@ Ohio St.				
UCLA				
@ USC				
Wisconsin				
@ lowa				

CAREER RECEIVING STATS						
YEAR	G/S	REC.	YDS	Y/R	Y/G	TD
2023	10/1	6	237	39.5	23.7	3
2024	7/2	9	217	24.1	31.0	0
TOTAL	17/3	15	454	30.3	26.7	3

RUSHING: 5 att., 12 yds, 0 TDs

CAREER HIGHS		
Receptions	3 at Indiana (2024)	
Receiving Yards	73 vs. Purdue (2023)	
Receiving Touchdo	wns 1 three times	
Long Reception	73 [TD] vs. Purdue (2023)	
Rushing Attempts	1 five times	
Rushing Yards	9 at Minnesota (2023)	
Rushing Touchdow	ns none	
Long Rush	9 at Minnesota (2023)	



HENRY LUTOVSKY *59

6-6 | 320 | JR. | OL CRAWFORDSVILLE, IOWA

CAREER HONORS

- Academic All-Big Ten (2023)
- 5-Time Nebraska Scholar-Athlete Honor Roll

CAREER NOTES

 Played in two games in 2021, becoming the 17th true freshman offensive lineman to play in a game in Nebraska history

SEASON HIGHLIGHTS

- Has played in six games games with a careerhigh five starts
- Started at right guard against Northern Iowa, Illinois, Purdue and Indiana

CAREER STATS

• **Games:** 32

(2 in 2021; 12 in 2022; 12 in 2023; 6 in 2024)

• Starts: 9 (2 in 2022; 2 in 2023; 5 in 2024)



MICAH #56

6-5 | 325 | SR. | OL PHILADELPHIA, PA.

2024 WATCH LIST

• Senior Bowl

CAREER NOTES

 His brother, Maurice, is a senior running back for the Huskers

CAREER NOTES

- Played at Baylor and Florida before transferring to Nebraska
- Played in 20 games at Baylor in 2021 and 2022 with 10 starts
- Played and started 11 games at Florida in 2022

SEASON HIGHLIGHTS

- Has played in five games with three starts
- Started the first two games at right guard
- Also started at Indiana when Nebraska opened with six offensive linemen

CAREER STATS

• **Games:** 36 (9 in 2021*; 11 in 2022*; 11 in 2023^; 5 in 2024)

• Starts: 24 (10 in 2022*; 11 in 2023^; 3 in 2024)

*at Baylor; ^at Florida



WILLIS McGAHEE IV #17

6-1 | 235 | FR. | LB MIAMI, FLA.

CAREER HONORS

• Nebraska Scholar-Athlete Honor Roll (Spring 2024)

SEASON HIGHLIGHTS

- Has played in three games as a true freshman, totaling five tackles including 1.0 sack
- Recorded two solo tackles in the season opener against UTEP
- Had an eight-yard strip sack against Colorado resulting in a Husker takeaway
- Had a quarterback hurry against Northern Iowa
- Totaled two tackles at Purdue

GAME-BY-GAME

OPPONENT	UT-AT-TT	TFL-YD	SACK-YD
UTEP	2-0-2	0.0-0	0.0-0
Colorado	1-0-1	1.0-8	1.0-8
Northern Iowa	0-0-0	0.0-0	0.0-0
Illinois	-D	id Not Pl	ay-
@ Purdue	0-2-2	0.0-0	0.0-0
Rutgers	0-0-0	0.0-0	0.0-0
@ Indiana	0-0-0	0.0-0	0.0-0
@ Ohio St.			
UCLA			
@ USC			
Wisconsin			
@ lowa			

CAREER TACKLE STATS

YEAR G/S UT AT TT TFL-YD SCK-YD 2024 6/0 3 2 5 1.0-8 1.0-8

CAREER MISCELLANEOUS STATS

YEAR FF FR PBU INT QBH BLK 2024 1 0 0 0 1 0

C	AREER HIGHS
Tackles	2 twice
TFLs	1.0 vs. Colorado (2024)
Sacks	1.0 vs. Colorado (2024)
Breakups	none





CARTER **NELSON**

***29**

6-5 | 230 | FR. | WR AINSWORTH, NEB.

CAREER NOTES

- Was ranked as the No. 41 prospect in the country by On3
- In high school, was a state champion in the high jump and long jump

SEASON HIGHLIGHTS

- Has played in every game as a true freshman despite not joining the team until the summer
- Has caught eight passes for 75 yards and one touchdown
- Caught three passes for 21 yards in his debut against UTEP
- Set career highs with four receptions, 48 receiving yards and one touchdown against Northern Iowa
- Opened the scoring with a career-long 24yard touchdown grab on NU's opening drive against UNI
- Made a six-yard catch at Purdue

GAME-BY-GAME

REC.	YDS	TD	LONG
3	21	0	14
0	0	0	_
4	48	1	24
0	0	0	_
1	6	0	6
0	0	0	-
0	0	0	-
	3 0 4 0 1	3 21 0 0 4 48 0 0 1 6 0 0	3 21 0 0 0 0 4 48 1 0 0 0 1 6 0 0 0 0

CAREER RECEIVING STATS

 YEAR
 G/S
 REC.
 YDS
 Y/R
 Y/G
 TD

 2024
 7/0
 8
 75
 9.4
 10.7
 1

RUSHING: 1 att., 0 yds, 0 TDs

CAREER HIGHS				
Receptions	4 vs. UNI (2024)			
Receiving Yards	48 vs. UNI (2024)			
Receiving Touchdowns	1 vs. UNI (2024)			
Long Reception	29 [TD] vs. UNI (2024)			



NEYOR

6-4 | 220 | SR. | WR FORT WORTH, TEXAS

CAREER HONORS

 Second-Team All-Mountain West (2021 at Wyoming)

2024 WATCH LISTS

- Earl Campbell Tyler Rose Award
- Senior Bowl

CAREER SUPERLATIVES

- 100-Yard Receiving Games: 4
- Games with 2+ TD catches: 4

SEASON HIGHLIGHTS

- Has played in every game with five starts
- Leads NU with four receiving touchdowns
- Ranks 2nd on the team with 304 receiving yards
- Caught six passes for 121 yards against UTEP, including a 59-yard touchdown
- Tied his career high with six catches while posting his fourth career 100-yard receiving game
- Made four catches for 31 yards vs. Colorado
- Had two catches for 35 yards against Northern lowa, including an 18-yard touchdown
- Caught four passes for 90 yards against Illinois with a pair of touchdowns
- Also had a 13-yard rush against the Illini
- Had a 14-yard catch at Purdue
- Caught two passes for 13 yards at Indiana

LONG

GAME-BY-GAME

OPPONENT	KEC.	נטז	טו	LONG
UTEP	6	121	1	59
Colorado	4	31	0	16
Northern Iowa	2	35	1	18
Illinois	4	90	2	44
@ Purdue	1	14	0	14
Rutgers	0	0	0	_
@ Indiana	2	13	0	12
@ Ohio St.				
UCLA				
@ USC				
Wisconsin				
@ lowa				

	CARE	ER RE	CEIVIN	IG ST	ATS	
YEAR	G/S	REC.	YDS	Y/R	Y/G	TD
2019*^	1/0	0	0	0.0	0.0	0
2020^	6/1	8	248	31.0	41.3	0
2021^	13/12	44	878	20.0	67.5	12
2022^		Die	d Not P	lay		
2023+	1/0	1	14	14.0	14.0	0
2024	7/5	19	304	16.0	43.4	4
TOTAL	28/18	72	1.445	20.1	51.6	16

RUSHING: 15 att., 87 yds, 1 TD

*redshirt season; ^at Wyoming; +at Texas

CAREER HIGHS				
Receptions	6 twic			
Receiving Yards	126 at Boise St. (2021)			
Receiving Toucho	owns 2 four time			
Long Reception	74 [TD] at Boise St. (2021)			

*at Wyoming



DYLAN RAIOLA

6-3 | 230 | FR. | QB BUFORD, GA.

CAREER HONORS

• Big Ten Freshman of the Week (Sept. 2)

2024 WATCH LIST

- Polynesian Player of the Year
- Shaun Alexander Freshman of the Year

PERSONAL NOTES

- His father, Dominic, was an All-America center at $Ne braska\,who\,went\,on\,to\,play\,in\,219\,games\,with$ 203 starts over 14 seasons for the Detroit Lions
- His godfather is NFL quarterback Matthew Stafford

CAREER NOTES

• 1 of 2 true freshmen quarterbacks (along with Adrian Martinez in 2018) to start a season opener for Nebraska since World War II

SEASON HIGHLIGHTS

- Has started every game at quarterback
- Has completed 113-of-69 passes for 1,358 yards, nine touchdowns and three interceptions
- Is completing 66.2 percent of his passes
- Ranks 2nd among FBS freshmen in passing yards, 3rd in completion percentage and 4th in touchdown passes
- Completed 19-of-27 passes for 238 yards and two touchdowns against UTEP while playing only three quarters
- Had a 59-yard touchdown pass and a 21-yard touchdown pass with two seconds remaining in the first half
- Led NU to five touchdowns in eight drives, including each of his final four drives
- Was honored as Big Ten Freshman of the Week
- Completed 23-of-30 passes for 185 yards and one touchdown against Colorado
- Completed 17-of-23 passes for a career-high 247 yards against Northern Iowa with two TDs
- Also added 13 rushing yards
- Led NU to points on five of his seven drives
- By completing 73.9 percent of his passes against UNI, became the first Husker quarterback since 1980 to have a 70 percent completion rate in three consecutive starts
- Set a career high with 297 passing yards and three touchdowns against Illinois, completing 24-of-35 passses
- Completed 17-of-27 passes and threw for 257 yards and one touchdown in the first road game of his career at Purdue
- Threw for 134 yards against Rutgers
- Attempted a career-high 44 passes at Indiana and threw for 234 yards



PASSING GAME-BY-GAME

OPPONENT	COMP-ATT	YDS	TD	INT
UTEP	19-27	238	2	0
Colorado	23-30	185	1	0
Northern Iowa	17-23	247	2	1
Illinois	24-35	297	3	1
@ Purdue	17-27	257	1	0
Rutgers	13-27	134	0	1
@ Indiana	28-44	234	0	3
@ Ohio St.				
UCLA				
@ USC				
Wisconsin				
@ lowa				

TOTAL OFFENSE GAME-BY-GAME

OPPONENT	ATT.	PASS	RUSH	TOT.
UTEP	28	238	-6	232
Colorado	33	185	7	192
Northern Iowa	25	247	13	260
Illinois	42	297	-52	245
@ Purdue	28	257	-8	249
Rutgers	32	134	-32	102
@ Indiana	46	234	-11	223
@ Ohio St.				
UCLA				
@ USC				
Wisconsin				
@ Iowa				

CAREER SUPERLATIVES 250-Yard Passing Games

300-Yard Total Offense Games	0
Games with 2+ TD Passes	3
Games with 3+ TD Passes	1
Games with 4+ TD Passes	0

3

CAREER PASSING STATS

G/S CMP-ATT PCT YDS TD INT YEAR 2024 141-213 66.2 1,592 9

CAREER PASSING HIGHS

Attempts	44 at Indiana (2024)
Completions	23 vs. Colorado (2024)
Yards	297 vs Illinois (2024)
Touchdowns	3 vs. Illinois (2024)
Long Pass	59 twice

2024 FBS FRESHMAN RANKINGS

PASSING YARDS

. ,	01110 17110		
RK.	PLAYER	SCHOOL	YDS
1.	Eli Holstein	Pittsburgh	1,700
2.	Dylan Raiola	Nebraska	1,592
3.	Kadin Semonza	Ball State	1.538

COMPLETION PERCENTAGE

RK.	PLAYER	SCHOOL	PCT.
1.	Kadin Semonza	Ball State	67.1
2.	CJ Bailey	NC State	67.1
3.	Dylan Raiola	Nebraska	66.2

PASSING TOUCHDOWNS					
RK.	PLAYER	SCHOOL	TDs		
1.	Eli Holstein	Pittsburgh	15		
2.	Gio Lopez	South Alabama	13		
	Kadin Semonza	Ball St.	13		
4.	Dylan Raiola	Nebraska	9		
	Arch Manning	Texas	9		





TY **ROBINSON**



6-6 | 310 | SR. | DL GILBERT, ARIZ.

CAREER HONORS

- Honorable-Mention All-Big Ten (2023)
- 5-Time Nebraska Scholar-Athlete Honor Roll

2024 WATCH LIST

• Senior Bowl

PERSONAL NOTES

Earned his degree in nutrition and health sciences

SEASON HIGHLIGHTS

- One of 10 Huskers to earn a single-digit number as one of the team's "toughest" players
- Has started every game and has recorded 16 tackles while leading NU with one blocked kick and one safety
- Also leads NU with 6.0 tackles for loss, is tied for the team lead with 4.0 sacks and ranks 3rd with three pass breakups
- Started the 35th game of his career against UTEP and had 1.0 sack and 2.0 TFLs
- Had a 3-yard tackle for loss in the second quarter for a safety that marked Nebraska's first defensive safety since the 2009 season
- Added a five-yard sack in the third quarter
- Made two solo tackles with a nine-yard sack and a pass breakup against Colorado
- Also blocked a field goal against the Buffs, his second career blocked field goal
- Recorded two tackles against Northern Iowa with a pass breakup
- Totaled three tackles against Illinois
- Had two tackles with an eight-yard sack at Purdue
- Had three tackles against Rutgers, including 2.0 TFLs and a 9-yard sack
- Also broke up a pass against the Scarlet Knights
- Recorded two solo tackles at Indiana

GAME-BY-GAME

OPPONENT	UT-AT-TT	TFL-YD	SACK-YD
UTEP	2-0-2	2.0-8	1.0-5
Colorado	2-0-2	1.0-9	1.0-9
Northern Iowa	0-2-2	0.0-0	0.0-0
Illinois	2-1-3	0.0-0	0.0-0
@ Purdue	1-1-2	1.0-8	1.0-8
Rutgers	2-1-3	2.0-10	1.0-9
@ Indiana	2-0-2	0.0-0	0.0-0
@ Ohio St.			
UCLA			
@ USC			
Wisconsin			
@ Iowa			

CAREER TACKLE STATS							
YEAR	G/S	UT	ΑT	TT	TFL-YD	SCK-YD	
2019*	3/0	0	0	0	0-0	0.0-0	
2020	8/7	5	12	17	2.0-3	0.0-0	
2021	12/4	13	14	27	4.0-23	2.0-20	
2022	12/12	14	10	24	4.0-17	2.0-14	
2023	12/11	7	22	29	4.0-21	1.0-12	
2024	7/7	11	5	16	6.0-35	4.0-31	
TOTAL	54/41	50	63	113	20.0-99	9.0-77	

^{*}redshirt season

CAREER MISCELLANEOUS STATS							
YEAR	FF	FR	PBU	INT	QBH	BLK	
2019*	0	0	0	0	0	0	
2020	0	0	0	0	2	0	
2021	0	0	1	0	1	0	
2022	0	0	0	0	0	0	
2023	0	1	6	0	11	1	
2024	0	0	3	0	2	1	
TOTAL	0	1	10	0	16	2	

^{*}redshirt season

CAREE	R HIGHS
Tackles	7 vs. Maryland (2023)
TFLs	2.0 vs. UTEP (2024)
Sacks	1.0 seven times
Breakups	2 twice
Blocked Field Goals	1 twice
Safety	1 vs. UTEP (2024)



BEN SCOTI

#66

6-5 | 310 | SR. | OL HONOLULU, HAWAII

CAREER HONORS

- Honorable-Mention All-Big Ten (2023)
- 3-Time Nebraska Scholar-Athlete Honor Roll

2024 WATCH LISTS

- Rimington Trophy
- Senior Bowl

PERSONAL NOTES

• Earned his degree in biological sciences at Arizona State

CAREER NOTES

- First-year transfer who started 28 games at Arizona State from 2020-22
- Started 17 games at right tackle at ASU before his final 11 starts were at center

SEASON HIGHLIGHTS

- Has started every game at center
- Started against UTEP to mark his 40th career start

CAREER STATS

• Games: 47

(4 in 2020*; 13 in 2021*; 11 in 2022*; 12 in 2023; 7 in 2024)

• Starts: 46

(4 in 2020*; 13 in 2021*; 11 in 2022*; 11 in 2023; 7 in 2024)

*at Arizona State





VINCENT **SHAVERS JR.**

6-1 | 225 | FR. | LB MIAMI, FLA.

CAREER HONORS

• Nebraska Scholar-Athlete Honor Roll (Spring 2024)

SEASON HIGHLIGHTS

- Has played in every game with one start as a true freshman
- Has recorded 10 tackles
- Recorded three tackles in the season opener against UTEP
- Made two solo tackles against Northern Iowa
- Had a solo tackle on kickoff coverage against Illinois
- Recorded one tackle at Purdue
- Made one tackle against Rutgers
- Made his first career start at Indiana and finished with two solo tackles

GAME-BY-GAME

OPPONENT	UT-AT-TT	TFL-YD	SACK-YD
UTEP	2-1-3	0.0-0	0.0-0
Colorado	0-0-0	0.0-0	0.0-0
Northern Iowa	2-0-2	0.0-0	0.0-0
Illinois	1-0-1	0.0-0	0.0-0
@ Purdue	0-1-1	0.0-0	0.0-0
Rutgers	0-1-1	0.0-0	0.0-0
@ Indiana	2-0-2	0.0-0	0.0-0
@ Ohio St.			
UCLA			
@ USC			
Wisconsin			
@ lowa			

CAREER TACKLE STATS

3 10

CAREER MISCELLANEOUS STATS

PBU

CAREER HIGHS

TT TFL-YD SCK-YD

QBH

3 vs. UTEP (2024)

BLK

none

none

0.0-0

INT

UT AT

FR

YEAR

2024

YEAR

2024

Tackles TFLs

Sacks Breakups

G/S



SHERMAN *4

6-3 | 245 | SR. | LB BALTIMORE, MD.

CAREER HONORS

• Nebraska Scholar-Athlete Honor Roll (Spring 2023)

PERSONAL NOTES

 $\bullet \, \mathsf{Earned} \, \mathsf{his} \, \mathsf{degree} \, \mathsf{in} \, \mathsf{child}, \mathsf{youth} \, \mathsf{and} \, \mathsf{family} \, \mathsf{studies}$

CAREER NOTES

- Transfer who played in 39 games at Georgia, recording 15 tackles, 1.0 TFL and 0.5 sacks
- Played in every game of Georgia's 2021 & 2022 national championship seasons

SEASON HIGHLIGHTS

- Has played in every game with six starts and totaled 14 tackles with 2.5 tackles for loss and 2.5 sacks
- Has set career highs in TFLs and sacks
- Recorded a pair of solo tackles vs. UTEP
- Had a five-yard sack against Colorado and was also credited with three quarterback hurries
- Made one tackle and had a quarterback hurry against Northern Iowa
- Had a career-high six tackles against Illinois
- Recorded three tackles at Purdue and set career highs with 1.5 TFLs and 1.5 sacks
- Made one solo tackle against Rutgers

GAME-BY-GAME

0-2	0.0-0 1.0-5	0.0-0
	1.0-5	1.0-5
4 4		1.0-5
1-1	0.0-0	0.0-0
4-6	0.0-0	0.0-0
1-3	1.5-14	1.5-14
0-1	0.0-0	0.0-0
0-0	0.0-0	0.0-0

CAREER TACKLE STATS								
YEAR	G/S	UT	ΑT	TT	TFL-YD	SCK-YD		
2020*	9/0	2	0	2	0.0-0	0.0-0		
2021*	15/0	1	6	7	0.5-3	0.0-0		
2022*	15/0	4	1	5	0.5-5	0.5-5		
2023	12/5	7	9	16	1.5-14	1.5-14		
2024	7/6	8	6	14	2.5-19	2.5-19		
ΤΟΤΔΙ	58/11	22	22	44	5.0-40	4 5-38		

*at Georgia

CA	CAREER MISCELLANEOUS STATS							
YEAR	FF	FR	PBU	INT	QBH	BLK		
2020*	0	0	0	0	0	0		
2021*	0	0	0	0	0	0		
2022*	0	0	0	0	0	0		
2023	0	0	0	0	1	0		
2024	0	0	0	0	4	0		
TOTAL	0	0	0	0	5	0		

*at Georgia

CAREER HIGHS					
Tackles	6 vs. Illinois (2024)				
TFLs	1.5 at Purdue (2024)				
Sacks	1.5 at Purdue (2024)				
Breakups	none				





DESHON SINGLETON

6-3 | 210 | SR. | DB

CAREER HONORS

• 2-Time Nebraska Scholar-Athlete Honor Roll

AMITE, LA.

2024 WATCH LIST

• Senior Bowl

CAREER NOTES

• In his third season at Nebraska after spending the 2021 season at Hutchinson (Kan.) CC

SEASON HIGHLIGHTS

- One of 10 Huskers to earn a single-digit number as one of the team's "toughest" players
- Has started every game and has recorded 32 tackles with 1.0 tackle for loss and one breakup
- Returned from a season-ending injury in 2023 to start the season opener against UTEP and record two tackles
- Tied for the team lead with six tackles against Colorado
- Added six more tackles against Northern Iowa
- Had six tackles for the third straight game against Illinois and recovered a fumble that set up a Husker touchdown
- Totaled four tackles at Purdue
- Had five tackles and a pass breakup vs. Rutgers
- Recorded three solo tackles at Indiana

GAME-BY-GAME

OPPONENT	UT-AT-TT	TFL-YD	PBU	INT
UTEP	1-1-2	0.0-0	0	0
Colorado	5-1-6	0.0-0	0	0
Northern Iowa	2-4-6	0.0-0	0	0
Illinois	3-3-6	0.0-0	0	0
@ Purdue	3-1-4	0.0-0	0	0
Rutgers	4-1-5	1.0-1	1	0
@ Indiana	3-0-3	0.0-0	0	0
@ Ohio St.				
UCLA				
@ USC				
Wisconsin				
@ lowa				

CAREER TACKLE STATS							
YEAR	G/S	UT	ΑT	TT	TFL-YD	SCK-YD	
2022	12/0	1	2	3	0.0-0	0.0-0	
2023	5/5	8	11	19	2.5-3	0.0-0	
2024	7/7	21	11	32	1.0-1	0.0-0	
TOTAL	24/12	30	24	54	3.5-4	0.0-0	

CAREER MISCELLANEOUS STATS							
YEAR	FF	FR	PBU	INT	QBH	BLK	
2022	0	0	0	0	0	0	
2023	0	0	1	0	0	0	
2024	0	1	1	0	0	0	
TOTAL	0	1	2	0	0	0	

	CAREER HIGHS
Tackles	7 twice
TFLs	1.5 vs. Louisiana Tech (2023)
Sacks	none
Breakups	1 twice



STEFON *56

6-1 | 240 | JR. | LB LONG | ISLAND. N.Y.

CAREER HONORS

• Nebraska Scholar-Athlete Honor Roll (Spring 2024)

CAREER NOTES

• Earned his degree in nutrition and health sciences

CAREER SUPERLATIVES

• Double-Digit Tackle Games: 1

SEASON HIGHLIGHTS

- Has played in six games, totaling 17 tackles and one pass breakup
- Made two tackles and recorded his first career pass breakup in his Husker debut vs. UTEP
- Totaled six tackles in a start vs. Northern Iowa
- Had five tackles against Illinois
- Missed the Purdue game
- Returned against Rutgers and had one tackle
- Had three tackles at Indiana

GAME-BY-GAME

OPPONENT	UT-AT-TT	TFL-YD	SACK-YD			
UTEP	1-1-2	0.0-0	0.0-0			
Colorado	0-0-0	0.0-0	0.0-0			
Northern Iowa	0-6-6	0.0-0	0.0-0			
Illinois	1-4-5	0.0-0	0.0-0			
@ Purdue	-Did Not Play-					
Rutgers	1-0-1	0.0-0	0.0-0			
@ Indiana	0-3-3	0.0-0	0.0-0			
@ Ohio St.						
UCLA						
@ USC						
Wisconsin						
@ lowa						

CAREER TACKLE STATS								
YEAR	G/S	UT	ΑT	TT	TFL-YD	SCK-YD		
2020*	10/7	25	12	37	7.5-31	3.0-18		
2021*	12/12	48	31	79	8.0-40	6.0-34		
2022*	1/1	1	2	3	0.5-2	0.0-0		
2023*	13/1	27	26	53	4.0-22	1.5-15		
2024	6/1	3	14	17	0.0-0	0.0-0		
TOTAL	42/22	104	85	189	20.0-95	10.5-67		

*at Syracuse

CAREER MISCELLANEOUS STATS

YEAR	FF	FR	PBU	INT	QBH	BLK
2020*	0	1	0	0	2	0
2021*	0	2	0	0	5	0
2022*	0	0	0	0	1	0
2023*	0	1	0	0	3	0
2024	0	0	1	0	0	0
TOTAL	0	4	1	0	11	0

*at Syracuse

1	CAREER HIGHS
Tackles	10 vs. Pittsburgh (2021)*
TFLs	4.0 at Louisville (2020)*
Sacks	2.0 vs. Albany (2021)*
Breakups	1 vs. UTEP (2024)

*at Syracuse



PRINCEWILL #**18** Umanmielen

6-5 | 245 | SO. | LB AUSTIN, TEXAS

CAREER HONORS

- Second-Team Freshman All-American (2023)
- 2-Time Nebraska Scholar-Athlete Honor Roll

PERSONAL NOTES

 Has a brother, Princely, who is a defensive linemen at Ole Miss, and a brother, Prince, who was a defensive lineman at Tarleton State

SEASON HIGHLIGHTS

- Has played in every game and recorded nine tackles, 2.5 TFLs and 0.5 sacks
- Recorded two tackles with a half tackle for loss in the season opener against UTEP
- Had a half sack for a five-yard loss against Colorado
- Had two solo tackles against Illinois
- Had a seven-yard tackle for loss at Purdue
- Recorded two tackles against Rutgers with his first career pass breakup
- Had a half TFL at Indiana

GAME-BY-GAME

OPPONENT	UT-AT-TT	TFL-YD	SACK-YD
UTEP	1-1-2	0.5-1	0.0-0
Colorado	0-1-1	0.5-6	0.5-6
Northern Iowa	0-0-0	0.0-0	0.0-0
Illinois	2-0-2	0.0-0	0.0-0
@ Purdue	1-0-1	1.0-7	0.0-0
Rutgers	1-1-2	0.0-0	0.0-0
@ Indiana	0-1-1	0.5-1	0.0-0
@ Ohio St.			
UCLA			
@ USC			
Wisconsin			
@ lowa			

CAREER TACKLE STATS G/S UT ΑT TT TFL-YD SCK-YD YEAR 2023 11/1 12 22 4.5-12 1.0-5 10 2024 7/0 4 2.5-12 0.5-3 TOTAL 18/1 15 16 31 7.0-24 1.5-8

CAREER MISCELLANEOUS STATS							
YEAR	FF	FR	PBU	INT	QBH	BLK	
2023	0	0	0	0	4	0	
2024	0	0	1	0	2	0	
TOTAL	0	0	1	0	6	0	

	CAREER HIGHS
Tackles	7 vs. Northwestern (2023)
TFLs	2.0 vs. Northwestern (2023)
Sacks	1.0 vs. Northwestern (2023)
Breakups	1 vs. Rutgers (2024)





KAI **Wallin**

***93**

6-5 | 250 | SO. | DL SACRAMENTO, CALIF.

CAREER HONORS

• 2-Time Nebraska Scholar-Athlete Honor Roll

CAREER NOTES

• Spent one season at American River Community College in 2022 before joining Nebraska

SEASON HIGHLIGHTS

- Has played in every game and totaled four tackles with 0.5 tackles for loss and a half sack
- Set a career high with two tackles against Northern Iowa
- Had a half sack at Purdue for his first career sack and TFL
- Recorded one tackle at Indiana

GAME-BY-GAME

OPPONENT	UT-AT-TT	TFL-YD	SACK-YD
UTEP	0-0-0	0.0-0	0.0-0
Colorado	0-0-0	0.0-0	0.0-0
Northern Iowa	0-2-2	0.0-0	0.0-0
Illinois	0-0-0	0.0-0	0.0-0
@ Purdue	0-1-1	0.5-6	0.5-6
Rutgers	0-0-0	0.0-0	0.0-0
@ Indiana	0-1-1	0.0-0	0.0-0
@ Ohio St.			
UCLA			
@ USC			
Wisconsin			
@ Iowa			

CAREER TACKLE STATS								
YEAR	G/S	UT	ΑT	TT	TFL-YD	SCK-YD		
2023*	4/0	1	0	1	0.0-0	0.0-0		
2024	7/0	0	4	4	0.5-6	0.5-6		
TOTAL	11/0	1	4	5	0.5-6	0.5-6		

^{*}redshirt season

	CAR	REER	MISC	ELLA	NEOU	S STAT	S
·-	4.0			DDII	18.17	0.011	Б.

YEAR	FF	FR	PBU	INT	QBH	BLK
2023*	0	0	0	0	0	0
2024	0	0	0	0	0	0
TOTAL	0	0	0	0	0	0

^{*}redshirt season

	CAREER HIGHS
Tackles	2 vs. Northern Iowa (2024)
TFLs	0.5 at Purdue (2024)
Sacks	0.5 at Purdue (2024)
Breakups	none



JAMES *90

6-6 | 250 | SO. | DL PARKVILLE, MO.

CAREER NOTES

• Spent one season at Iowa Western Community College before transferring to Nebraska

SEASON HIGHLIGHTS

- Has played in every game and totaled 11 tackles with 4.5 tackles for loss and 4.0 sacks
- Is tied for the team lead with 4.0 sacks and ranks 3rd with 4.5 TFLs
- Tied his then-career high with two tackles vs. Northern Iowa
- Had a career-high 2.0 sacks at Purdue
- Added 2.0 more sacks the next week against Rutgers
- Finished with a career-high five tackles vs. Rutgers with two quarterback hurries
- Recorded a half TFL at Indiana

GAME-BY-GAME

OPPONENT	UT-AT-TT	TFL-YD	SACK-YD
UTEP	0-0-0	0.0-0	0.0-0
Colorado	0-0-0	0.0-0	0.0-0
Northern Iowa	1-1-2	0.0-0	0.0-0
Illinois	0-1-1	0.0-0	0.0-0
@ Purdue	2-0-2	2.0-7	2.0-7
Rutgers	4-1-5	2.0-16	2.0-16
@ Indiana	0-1-1	0.5-2	0.0-0
@ Ohio St.			
UCLA			
@ USC			
Wisconsin			
@ lowa			

														_	
•	•	Λ.	n	=	⊏	n	-	-//	\sim	v	_	o.		м.	S
	~	Δ١	κ	-	Е.	κ		V۵	v	N	ш.	Э.	14	- 11	

2023*	4/0	3	1	4	2.0-12	2.0-12
						4.0-23
TOTAL	11/0	10	5	15	6.5-47	6.0-45

^{*}redshirt season

CAREER MISCELLANEOUS STATS

YEAR	FF	FR	PBU	INT	QBH	BLK
2023*	0	0	0	0	1	0
2024	0	0	0	0	4	0
TOTAL	^		0	^	-	

^{*}redshirt season

CAREER HIGHS

Tackles	5 vs. Rutgers (2024)
TFLs	2.0 twice
Sacks	2.0 twice
Breakups	none



CAMDEN WITUCKI

***96**

6-2 | 230 | JR. | LS GRAND BLANC, MICH.

CAREER HONORS

- Big Ten Distinguished Scholar (2023)
- 3-Time Academic All-Big Ten
- 7-Time Nebraska Scholar-Athlete Honor Roll

PERSONAL NOTES

• Earned his degree in management

SEASON HIGHLIGHTS

- Has played in six games
- Has handled the long snapping duties for the punt unit in every game this seaon, although Nebraska did not punt against Northern Iowa
- Has also seen action as the long snapper for the field goal and PAT units at different times throughout the season

CAREER STATS

• Games: 6 (6 in 2024)





6-0 | 185 | JR. | DB LOS ANGELES, CALIF.

PESONAL NOTES

• Is also an actor, having starred in such movies and TV shows as Space Jam: A New Legacy, Training Day 2, Broke GIrls and Grown-ish

CAREER NOTES

- Spent three seasons USC before transferring to Nebraska
- Played in 22 games with 15 starts at USC, totaling 40 tackles, six pass breakups and one interception

SEASON HIGHLIGHTS

- Has played in every game with two starts
- Has totaled 22 tackles, 1.0 TFL, 1.0 sack, one interception, five pass breakups and one forced fumble
- Tied for the team lead in pass breakups
- Made a solo tackle against Colorado
- Saw extensive action following an injury to Tommi Hill against Illinois
- Recorded six tackles with a five-yard strip sack that resulted in a Husker takeaway
- Made his first start as a Husker at Purdue. tying for the team lead with five tackles and adding two pass breakups, setting a career high in breakups
- Started again vs. Rutgers and had four tackles, including teaming with Malcolm Hartzog Jr. on a tackle for no gain on a fake field goal attempt
- Also had an interception and two pass breakups against the Scarlet Knights
- Had six solo tackles and one pass breakup at Indiana, tying his career high in tackles

GAME-BY-GAME

OPPONENT	UT-AT-TT	TFL-YD	PBU	INT
UTEP	0-0-0	0.0-0	0	0
Colorado	1-0-1	0.0-0	0	0
Northern Iowa	0-0-0	0.0-0	0	0
Illinois	4-2-6	1.0-5	0	0
@ Purdue	5-0-5	0.0-0	2	0
Rutgers	2-2-4	0.0-0	2	1
@ Indiana	6-0-6	0.0-0	1	0
@ Ohio St.				
UCLA				
@ USC				
Wisconsin				
@ lowa				

CAREER TACKLE STATS

YEAR	G/S	UΙ	ΑI	11	IFL-YD	SCK-YD
2021^*	1/0	0	1	1	0.0-0	0.0-0
2022^	14/11	21	7	28	0.0-0	0.0-0
2023^	7/4	8	3	11	1.0-1	0.0-0
2024	7/2	18	4	22	1.0-5	1.0-5
TOTAL	29/17	47	15	62	2.0-6	1.0-5

^at USC; *redshirt season

CAREER MISCELLANEOUS STATS

YEAR	FF	FR	PBU	INT	QBH	BLK
2021^*	0	0	0	0	0	0
2022^	0	0	2	1	0	0
2023^	0	0	3	0	0	0
2024	1	0	5	1	1	0
TOTAL	1	0	10	2	1	0

^at USC; *redshirt season

CAREER HIGHS								
6 twice								
1.0 twice								
1.0 vs. Illinois (2024)								
2 twice								
1 twice								



6-5 | 230 | SR. | LB **CHANDLER, ARIZ.**

PERSONAL NOTES

- His father Toby was a two-year letterwinner for Nebraska (1992-93) before playing six seasons in the NFL
- Earned his degree in sports media and communication

SEASON HIGHLIGHTS

- Missed the first four games of the season while dealing with blood clots and other health issues
- Has played in three games and made 11 tackles
- Made his season debut with three tackles at Purdue
- Recorded four tackles against Rutgers
- Also had four tackles at Indiana

GAME-BY-GAME

OPPONENT	UT-AT-TT	TFL-YD	SACK-YD			
UTEP	-[Did Not Pl	ay-			
olorado	-[-Did Not Play-				
Northern Iowa	-[Did Not Pl	ay-			
Illinois	-Did Not Play-					
@ Purdue	1-2-3	0.0-0	0.0-0			
Rutgers	2-2-4	0.0-0	0.0-0			
@ Ohio St.	3-1-4	0.0-0	0.0-0			
UCLA						
@ USC						
Wisconsin						
@ lowa						

CAREER TACKLE STATS									
YEAR	G/S	UT	ΑT	TT	TFL-YD	SCK-YD			
2019*	1/0	0	0	0	0.0-0	0.0-0			
2020	2020 Did Not Play								
2021	2/0	0	1	1	0.0-0	0.0-0			
2022	10/1	4	4	8	0.0-0	0.0-0			
2023	12/1	20	31	51	1.5-2	0.5-1			
2024	3/0	6	5	11	0.0-0	0.0-0			
TOTAL	28/2	30	41	71	1.52	0.5-1			

^{*}redshirt season

CAREER MISCELLANEOUS STATS YEAR FR PBU INT QBH **BLK** 2019* 0 0 0 0

TOTAL	1	0	2	2	0	1
2024	0	0	0	0	0	0
2023	1	0	2	2	0	0
2022	0	0	0	0	0	1
2021	0	0	0	0	0	0
2020		Dio	d Not F	Play		
2019*	0	0	0	0	0	0

^{*}redshirt season

CA	AREER HIGHS
Tackles	8 vs. Maryland (2023)
TFLs	0.5 three times
Sacks	0.5 vs. lowa (2023)
Breakups	1 twice
Interceptions	1 twice
Blocked Punts	1 vs. North Dakota (2022)



2024 NEBRASKA SCHEDULE AND RESULTS

DATE	OPPONENT	RESULT	SCORE	RECORD	CONFERENCE	TIME	ATTEND.
8/31/24	UTEP	W	40-7	1-0	0-0	3:18	86,072
9/7/24	Colorado	W	28-10	2-0	0-0	3:34	86,906
9/14/24	UNI	W	34-3	3-0	0-0	3:16	86,546
9/20/24	Illinois*	L (OT)	24-31	3-1	0-1	3:40	86,936
9/28/24	at Purdue*	W	28-10	4-1	1-1	3:19	61,441
10/5/24	Rutgers*	W	14-7	5-1	2-1	3:34	87,464
10/19/24	at Indiana*	L	7-56	5-2	2-2	3:20	53,082

^{*}Big Ten Conference game

SCORE BY QUARTERS	1ST	2ND	3RD	4TH	ОТ	TOTAL
Nebraska	45	72	20	38	0	175
Opponents	24	24	27	42	7	124

TEAM STATISTICS NU OPP Scoring 175 124 Points per game 25.0 17.7 Points Off Turnovers 38 28 First Downs 155 124 Rushing 59 42 Rushing 59 42 Passing 74 67 Penalty 22 15 Rushing Yardage 890 720 Yards gained rushing 1048 913 Yards deverage per game 127.1 1029 Average per game	TEAM STATIS	TICS	
Points per game 25.0 17.7 Points Off Turnovers 38 28 First Downs 155 124 Rushing 59 42 Passing 74 67 Penalty 22 15 Rushing Yardage 890 720 Yards gained rushing 1048 913 Yards lost rushing 158 193 Rushing attempts 240 220 Average per game 127.1 102.9 Tushing 12 5 Average per game 127.1 102.9 TDs Rushing 12 5 Passing Yardage 1702 1410 Comp-Att-Int 151-228-6 133-217 Average per game 243.1 201.4 Average per game 243.1 201.4 Average per game 243.1 201.4 TDs Passing 9 11 Total offense 2592 2130 Total plays 468 437			
Points Off Turnovers 38 28 First Downs 155 124 Rushing 59 42 Passing 74 67 Penalty 22 15 Rushing Yardage 890 720 Yards gained rushing 1048 913 Yards lost rushing 158 193 Rushing attempts 240 220 Average per rush 3.7 3.3 Average per game 127.1 102.9 TDs Rushing 12 5 Passing Yardage 1702 1410 Comp-Att-Int 151-228-6 133-217 Average per pass 7.5 6.5 Average per game 243.1 201.4 TDs Passing 9 11 Total offense 2592 2130 Total plays 468 437 Average per game 370.3 304.3 Kick returns: #-Yards 15-265 13-265 Punt returns: #-Yards 10-57			
First Downs 155 124 Rushing 59 42 Passing 74 67 Penalty 22 15 Rushing Yardage 890 720 Yards gained rushing 1048 913 Yards lost rushing 158 193 Rushing attempts 240 220 Average per rush 3.7 3.3 Average per game 127.1 102.9 TDs Rushing 12 5 Passing Yardage 1702 1410 Comp-Att-Int 151-228-6 133-217 Average per pass 7.5 6.5 Average per pass 7.5 6.5 Average per game 243.1 201.4 TDs Passing 9 11 Total offense 2592 2130 Total plays 468 437 Average per play 5.5 4.9 Average per play 5.5 4.9 Average per game 370.3 304.3			
Rushing 59 42 Passing 74 67 Penalty 22 15 Rushing Yardage 890 720 Yards gained rushing 1048 913 Yards lost rushing 158 193 Rushing attempts 240 220 Average per rush 3.7 3.3 Average per game 127.1 102.9 TDs Rushing 12 5 Passing Yardage 1702 1410 Comp-Att-Int 151-228-6 133-217 Average per pass 7.5 6.5 Average per game 243.1 201.4 TDs Passing 9 11 Total offense 2592 2130 Total plays 468 437 Average per game 370.3 304.3 Kick returns: #-Yards 15-265 13-266 Punt returns: #-Yards 15-265 13-266 Punt returns: #-Yards 10-57 13-150 Int return average			
Passing 74 67 Penalty 22 15 Rushing Yardage 890 720 Yards gained rushing 1048 913 Yards lost rushing 158 193 Rushing attempts 240 220 Average per rush 3.7 3.3 Average per game 127.1 102.9 TDs Rushing 12 5 Passing Yardage 1702 1410 Comp-Att-Int 151-228-6 133-217 Average per pass 7.5 6.5 Average per game 243.1 201.4 TDs Passing 9 11 Total offense 2592 2130 Total plays 468 437 Average per game 370.3 304.3 Kick returns: #-Yards 15-265 13-265 Punt returns: #-Yards 10-57 13-150 Int returns: #-Yards 8-105 6-107 Kick return average 17.7 20.7 Punt return a			
Penalty 22 15 Rushing Yardage 890 720 Yards gained rushing 1048 913 Yards lost rushing 158 193 Rushing attempts 240 220 Average per rush 3.7 3.3 Average per game 127.1 102.9 TDs Rushing 12 5 Passing Yardage 1702 1410 Comp-Att-Int 151-228-6 133-217 Average per pass 7.5 6.5 Average per game 243.1 201.4 TDs Passing 9 11 Total offense 2592 2130 Total plays 468 437 Average per game 370.3 304.3 Kick returns: #-Yards 15-265 13-265 Punt returns: #-Yards 10-57 13-150 Int returns: #-Yards 10-57 13-150 Int return average 17.7 20.7 Punt return average 5.7 11.5 <t< td=""><td>•</td><td></td><td></td></t<>	•		
Rushing Yardage 890 720 Yards gained rushing 1048 913 Yards lost rushing 158 193 Rushing attempts 240 220 Average per rush 3.7 3.3 Average per game 127.1 102.9 TDs Rushing 12 5 Passing Yardage 1702 1410 Comp-Att-Int 151-228-6 133-217 Average per pass 7.5 6.5 Average per game 243.1 201.4 TDs Passing 9 11 Total offense 2592 2130 Total plays 468 437 Average per game 370.3 304.3 Kick returns: #-Yards 15-265 13-265 Punt returns: #-Yards 10-57 13-150 Int returns: #-Yards 8-105 6-107 Kick return average 17.7 20.7 Punt return average 13.1 17.8 Fumbles-Lost 7-3 6-3	-		
Yards gained rushing 1048 913 Yards lost rushing 158 193 Rushing attempts 240 220 Average per rush 3.7 3.3 Average per game 127.1 102.9 TDs Rushing 12 5 Passing Yardage 1702 1410 Comp-Att-Int 151-228-6 133-217 Average per pass 7.5 6.5 Average per game 243.1 201.4 TDs Passing 9 11 Total offense 2592 2130 Total plays 468 437 Average per game 370.3 304.3 Kick returns: #-Yards 15-265 13-265 Punt returns: #-Yards 10-57 13-150 Int returns: #-Yards 8-105 6-107 Kick return average 17.7 20.7 Punt return average 17.7 20.7 Punt return average 13.1 17.8 Fumbles-Lost 7-3 6-3 <			
Yards lost rushing 158 193 Rushing attempts 240 220 Average per rush 3.7 3.3 Average per game 127.1 102.9 TDs Rushing 12 5 Passing Yardage 1702 1410 Comp-Att-Int 151-228-6 133-217 Average per pass 7.5 6.5 Average per game 243.1 201.4 TDs Passing 9 11 Total offense 2592 2130 Total offense 2592 2130 Total plays 468 437 Average per game 370.3 304.3 Kick returns: #-Yards 15-265 13-265 Punt returns: #-Yards 10-57 13-150 Int returns: #-Yards 8-105 6-107 Kick return average 17.7 20.7 Punt return average 5.7 11.5 Int return average 13.1 17.8 Funt peturn average 13.1 17.8			
Rushing attempts 240 220 Average per rush 3.7 3.3 Average per game 127.1 102.9 TDs Rushing 12 5 Passing Yardage 1702 1410 Comp-Att-Int 151-228-6 133-217 Average per pass 7.5 6.5 Average per game 243.1 201.4 TDs Passing 9 11 Total offense 2592 2130 Total plays 468 437 Average per game 370.3 304.3 Kick returns: #-Yards 15-265 13-265 Punt returns: #-Yards 10-57 13-150 Int returns: #-Yards 8-105 6-107 Kick return average 17.7 20.7 Punt return average 17.7 20.7 Punt return average 13.1 17.8 Fumbles-Lost 7-3 6-3 Penalties-Yards 53-451 51-534 Average per game 64.4 76.3 <			
Average per rush Average per game 127.1 102.9 TDs Rushing 12 Passing Yardage 1702 1410 Comp-Att-Int 151-228-6 133-217 Average per pass 7.5 6.5 Average per catch 11.3 10.6 Average per game 243.1 201.4 TDs Passing 9 11 Total offense 2592 2130 Total plays 468 437 Average per play 5.5 4.9 Average per game 370.3 304.3 Kick returns: #-Yards Int returns: #-Yards Int returns: #-Yards Int returns: #-Yards Int return average 17.7 Punt return average 17			
Average per game 127.1 102.9 TDs Rushing 12 5 Passing Yardage 1702 1410 Comp-Att-Int 151-228-6 133-217 Average per pass 7.5 6.5 Average per catch 11.3 10.6 Average per game 243.1 201.4 TDs Passing 9 11 Total offense 2592 2130 Total plays 468 437 Average per game 370.3 304.3 Kick returns: #-Yards 15-265 13-265 Punt returns: #-Yards 10-57 13-150 Int returns: #-Yards 10-57 13-150 Int return average 17.7 20.7 Punt return average 5.7 11.5 Int return average 13.1 17.8 Fumbles-Lost 7-3 6-3 Average per game 64.4 76.3 Average per game 64.4 76.3 Average per game 64.4 76.3 <			
TDs Rushing 12 5 Passing Yardage 1702 1410 Comp-Att-Int 151-228-6 133-217 Average per pass 7.5 6.5 Average per catch 11.3 10.6 Average per game 243.1 201.4 TDs Passing 9 11 Total offense 2592 2130 Total plays 468 437 Average per play 5.5 4.9 Average per game 370.3 304.3 Kick returns: #-Yards 15-265 13-265 Punt returns: #-Yards 10-57 13-150 Int returns: #-Yards 8-105 6-107 Kick return average 17.7 20.7 Punt return average 13.1 17.8 Fumbles-Lost 7-3 6-3 Penalties-Yards 53-451 51-534 Average per game 64.4 76.3 Punts-Yards 26-1059 28-112 Average per punt 40.7 40.2 <tr< td=""><td></td><td></td><td></td></tr<>			
Passing Yardage 1702 1410 Comp-Att-Int 151-228-6 133-217 Average per pass 7.5 6.5 Average per catch 11.3 10.6 Average per game 243.1 201.4 TDs Passing 9 11 Total offense 2592 2130 Total plays 468 437 Average per play 5.5 4.9 Average per game 370.3 304.3 Kick returns: #-Yards 15-265 13-265 Punt returns: #-Yards 10-57 13-150 Int returns: #-Yards 8-105 6-107 Kick return average 17.7 20.7 Punt return average 5.7 11.5 Int return average 13.1 17.8 Fumbles-Lost 7-3 6-3 Penalties-Yards 26-1059 28-112 Average per game 64.4 76.3 Average per punt 40.7 40.2 Average per kick 61.3 57.8 <			
Comp-Att-Int 151-228-6 133-217 Average per pass 7.5 6.5 Average per catch 11.3 10.6 Average per game 243.1 201.4 TDs Passing 9 11 Total offense 2592 2130 Total plays 468 437 Average per play 5.5 4.9 Average per game 370.3 304.3 Kick returns: #-Yards 10-57 13-150 Punt returns: #-Yards 8-105 6-107 Kick return average 17.7 20.7 Punt return average 5.7 11.5 Int return average 13.1 17.8 Fumbles-Lost 7-3 6-3 Penalties-Yards 53-451 51-534 Average per game 64.4 76.3 Punt return average 33.6 37.0 Punt return average 13.1 17.8 Fumbles-Lost 7-3 6-3 Penalties-Yards 36-451 51-534			
Average per pass 7.5 6.5 Average per catch 11.3 10.6 Average per game 243.1 201.4 TDs Passing 9 11 Total offense 2592 2130 Total plays 468 437 Average per play 5.5 4.9 Average per game 370.3 304.3 Kick returns: #-Yards 15-265 13-265 Punt returns: #-Yards 10-57 13-150 Int returns: #-Yards 8-105 6-107 Kick return average 17.7 20.7 Punt return average 5.7 11.5 Int return average 13.1 17.8 Fumbles-Lost 7-3 6-3 Penalties-Yards 26-1059 28-112 Average per game 64.4 76.3 Punts-Yards 26-1059 28-112 Average per punt 40.7 40.2 Average per kick 61.3 57.8 Net kick average 39.6 38.2 <td></td> <td></td> <td></td>			
Average per catch 11.3 10.6 Average per game 243.1 201.4 TDs Passing 9 11 Total offense 2592 2130 Total plays 468 437 Average per play 5.5 4,9 Average per game 370.3 304.3 Kick returns: #-Yards 15-265 13-265 Punt returns: #-Yards 10-57 13-150 Int returns: #-Yards 8-105 6-107 Kick return average 17.7 20.7 Punt return average 5.7 11.5 Int return average 13.1 17.8 Fumbles-Lost 7-3 6-3 Penalties-Yards 53-451 51-534 Average per game 64.4 76.3 Punts-Yards 26-1059 28-112 Average per punt 40.7 40.2 Average per kick 34-2084 28-101 Average per kick 61.3 57.8 Net kick average 39.6 38.2			
Average per game 243.1 201.4 TDs Passing 9 11 Total offense 2592 2130 Total offense 2592 2130 Average per play 468 437 Average per play 5.5 4.9 Average per game 370.3 304.3 Kick returns: #-Yards 15-265 13-265 Punt returns: #-Yards 8-105 6-107 Kick return average 17.7 20.7 Punt return average 17.7 20.7 Punt return average 13.1 17.8 Funbles-Lost 7-3 6-3 Penalties-Yards 53-451 51-534 Average per game 64.4 76.3 Penuts-Yards 26-1059 28-112 Average per punt 40.7 40.2 Average per punt 40.7 40.2 Net punt average 33.6 37.0 Kickoffs-Yards 34-2084 28-161 Average per kick 61.3 57.8 Net kick average 39.6 38.2 Time of possession / game 31:27 28:33 3rd-down conversion 41/94 34/91 3rd-down pct 44% 37% 44% Sacks by-Yards 0 0 0 Touchdowns scored 23 16			
TDs Passing 9 11 Total offense 2592 2130 Total plays 468 437 Average per play 5.5 4.9 Average per game 370.3 304.3 Kick returns: #-Yards 15-265 13-265 Punt returns: #-Yards 10-57 13-150 Int returns: #-Yards 8-105 6-107 Kick return average 17.7 20.7 Punt return average 5.7 11.5 Int return average 13.1 17.8 Fumbles-Lost 7-3 6-3 Penalties-Yards 53-451 51-534 Average per game 64.4 76.3 Average per punt 40.7 40.2 Average per punt 40.7 40.2 Net punt average 33.6 37.0 Kickoffs-Yards 34-2084 28-161 Average per kick 61.3 57.8 Net kick average 39.6 38.2 Time of possession / game 31:27 28:33 </td <td></td> <td></td> <td></td>			
Total offense 2592 2130 Total plays 468 437 Average per play 5.5 4.9 Average per game 370.3 304.3 Kick returns: #-Yards 15-265 13-265 Punt returns: #-Yards 10-57 13-150 Int returns: #-Yards 8-105 6-107 Kick return average 17.7 20.7 Punt return average 5.7 11.5 Int return average 13.1 17.8 Fumbles-Lost 7-3 6-3 Penalties-Yards 53-451 51-534 Average per game 64.4 76.3 Punts-Yards 26-1059 28-112 Average per punt 40.7 40.2 Net punt average 33.6 37.0 Kickoffs-Yards 34-2084 28-161 Average per kick 61.3 57.8 Net kick average 39.6 38.2 Time of possession / game 31:27 28:33 3rd-down conversion 41/94			
Total plays 468 437 Average per play 5.5 4.9 Average per game 370.3 304.3 Kick returns: #-Yards 15-265 13-265 Punt returns: #-Yards 10-57 13-150 Int returns: #-Yards 8-105 6-107 Kick return average 17.7 20.7 Punt return average 5.7 11.5 Int return average 13.1 17.8 Fumbles-Lost 7-3 6-3 Penalties-Yards 53-451 51-534 Average per game 64.4 76.3 Punts-Yards 26-1059 28-112 Average per punt 40.7 40.2 Average per punt average 33.6 37.0 Kickoffs-Yards 34-2084 28-161 Average per kick 61.3 57.8 Net kick average 39.6 38.2 Time of possession / game 31:27 28:33 3rd-down conversion 41/94 34/91 3rd-down conversion <td< td=""><td></td><td></td><td></td></td<>			
Average per play 5.5 4.9 Average per game 370.3 304.3 Kick returns: #-Yards 15-265 13-265 Punt returns: #-Yards 10-57 13-150 Int returns: #-Yards 8-105 6-107 Kick return average 17.7 20.7 Punt return average 5.7 11.5 Int return average 13.1 17.8 Fumbles-Lost 7-3 6-3 Penalties-Yards 53-451 51-534 Average per game 64.4 76.3 Punts-Yards 26-1059 28-112 Average per punt 40.7 40.2 Average per punt 40.7 40.2 Kickoffs-Yards 34-2084 28-161 Average per kick 61.3 57.8 Net kick average 39.6 38.2 Time of possession / game 31:27 28:33 3rd-down pct 44% 37% 44th-down conversion 4/13 8/18 44th-down pct 31% Sacks by-Yards 0 0 Touchdowns scored 23 16			
Average per game 370.3 304.3 Kick returns: #-Yards 15-265 13-265 Punt returns: #-Yards 10-57 13-150 Int returns: #-Yards 8-105 6-107 Kick return average 17.7 20.7 Punt return average 5.7 11.5 Int return average 13.1 17.8 Fumbles-Lost 7-3 6-3 Penalties-Yards 53-451 51-534 Average per game 64.4 76.3 Average per punt 40.7 40.2 Average per punt 40.7 40.2 Average per punt 40.7 40.2 Kickoffs-Yards 34-2084 28-161 Average per kick 61.3 57.8 Net kick average 39.6 38.2 Time of possession / game 31:27 28:33 3rd-down conversion 41/94 34/91 3rd-down conversion 4/13 37/8 4th-down pct 44% 37% 4th-down pct 31% 44% Sacks by-Yards 0 0 Touchdowns scored 23 16			
Kick returns: #-Yards 15-265 13-265 Punt returns: #-Yards 10-57 13-150 Int returns: #-Yards 8-105 6-107 Kick return average 17.7 20.7 Punt return average 5.7 11.5 Int return average 13.1 17.8 Fumbles-Lost 7-3 6-3 Penalties-Yards 53-451 51-534 Average per game 64.4 76.3 Punts-Yards 26-1059 28-112 Average per punt 40.7 40.2 Net punt average 33.6 37.0 Kickoffs-Yards 34-2084 28-104 Average per kick 61.3 57.8 Net kick average 39.6 38.2 Time of possession / game 31:27 28:33 3rd-down conversion 41/94 34/91 3rd-down conversion 41/94 34/91 4th-down conversion 4/13 8/18 4th-down pct 31% 44% 4th-down pct 31% </td <td></td> <td></td> <td></td>			
Punt returns: #-Yards 10-57 13-150 1nt returns: #-Yards 8-105 6-107 Kick return average 17.7 20.7 Punt return average 5.7 11.5 Int return average 13.1 17.8 Fundles-Lost 7-3 6-3 Penalties-Yards 53-451 51-534 Average per game 64.4 76.3 Punts-Yards 26-1059 28-112 Average per punt 40.7 40.2 Average per punt 40.7 40.2 Average per punt 40.7 40.2 Average per kick 61.3 57.8 Net kick average 39.6 38.2 Time of possession / game 31:27 28:33 3rd-down conversion 41/94 34/91 3rd-down pct 44% 37% 44h-down pct 31% 44% Sacks by-Yards 0 0 0 Touchdowns scored 23 16			
Int returns: #-Yards 8-105 6-107 Kick return average 17.7 20.7 Punt return average 5.7 11.5 Int return average 13.1 17.8 Fumbles-Lost 7-3 6-3 Penalties-Yards 53-451 51-534 Average per game 64.4 76.3 Punts-Yards 26-1059 28-112 Average per punt 40.7 40.2 Average per punt 40.7 40.2 Kickoffs-Yards 34-2084 28-161 Average per kick 61.3 57.8 Net kick average 39.6 38.2 Time of possession / game 31:27 28:33 3rd-down conversion 41/94 34/91 3rd-down pct 44% 37% 4th-down pct 31% 44% Sacks by-Yards 0 0 Touchdowns scored 23 16			
Kick return average 17.7 20.7 Punt return average 5.7 11.5 Int return average 13.1 17.8 Fumbles-Lost 7-3 6-3 Penalties-Yards 53-451 51-534 Average per game 64.4 76.3 Punts-Yards 26-1059 28-112 Average per punt 40.7 40.2 Net punt average 33.6 37.0 Kickoffs-Yards 34-2084 28-161 Average per kick 61.3 57.8 Net kick average 39.6 38.2 Time of possession / game 31:27 28:33 3rd-down conversion 41/94 34/91 3rd-down conversion 4/13 8/18 4th-down pct 31% 44% Sacks by-Yards 21-131 14-113 Misc Yards 0 0 Touchdowns scored 23 16			
Punt return average 5.7 11.5 Int return average 13.1 17.8 Fumbles-Lost 7-3 6-3 Penalties-Yards 53-451 51-534 Average per game 64.4 76.3 Punts-Yards 26-1059 28-112 Average per punt 40.7 40.2 Net punt average 33.6 37.0 Kickoffs-Yards 34-2084 28-161 Average per kick 61.3 57.8 Net kick average 39.6 38.2 Time of possession / game 31:27 28:33 3rd-down conversion 41/94 34/91 3rd-down pct 44% 37% 44h-down pct 31% 44% Sacks by-Yards 0 0 0 Touchdowns scored 23 16			
Int return average 13.1 17.8 Fumbles-Lost 7-3 6-3 Penalties-Yards 53-451 51-534 Average per game 64.4 76.3 Punts-Yards 26-1059 28-112 Average per punt 40.7 40.2 Net punt average 33.6 37.0 Kickoffs-Yards 34-2084 28-161 Average per kick 61.3 57.8 Net kick average 39.6 38.2 Time of possession / game 31:27 28:33 3rd-down conversion 41/94 34/91 3rd-down pct 44% 37% 4th-down conversion 4/13 8/18 4th-down pct 31% 44% Sacks by-Yards 21-131 14-113 Misc Yards 0 0 Touchdowns scored 23 16	_		
Fumbles-Lost 7-3 6-3 Penalties-Yards 53-451 51-534 Average per game 64.4 76.3 Punts-Yards 26-1059 28-112 Average per punt 40.7 40.2 Net punt average 33.6 37.0 Kickoffs-Yards 34-2084 28-161 Average per kick 61.3 57.8 Net kick average 39.6 38.2 Time of possession / game 31:27 28:33 3rd-down conversion 41/94 34/91 3rd-down conversion 4/13 8/18 4th-down conversion 4/13 8/18 4th-down pct 31% 44% Sacks by-Yards 21-131 14-113 Misc Yards 0 0 Touchdowns scored 23 16	_		
Penalties-Yards 53-451 51-534 Average per game 64.4 76.3 Punts-Yards 26-1059 28-112 Average per punt 40.7 40.2 Net punt average 33.6 37.0 Kickoffs-Yards 34-2084 28-161 Average per kick 61.3 57.8 Net kick average 39.6 38.2 Time of possession / game 31:27 28:33 3rd-down conversion 41/94 34/91 3rd-down pct 44% 37% 4th-down pct 31% 44% Sacks by-Yards 21-131 14-113 Misc Yards 0 0 Touchdowns scored 23 16	ě .		
Average per game 64.4 76.3 Punts-Yards 26-1059 28-112 Average per punt 40.7 40.2 Net punt average 33.6 37.0 Kickoffs-Yards 34-2084 28-161 Average per kick 61.3 57.8 Net kick average 39.6 38.2 Time of possession / game 31:27 28:33 3rd-down conversion 41/94 34/91 3rd-down pct 44% 37% 4th-down pct 31% 44% Sacks by-Yards 21-131 14-113 Misc Yards 0 0 Touchdowns scored 23 16			
Punts-Yards 26-1059 28-112 Average per punt 40.7 40.2 Net punt average 33.6 37.0 Kickoffs-Yards 34-2084 28-161 Average per kick 61.3 57.8 Net kick average 39.6 38.2 Time of possession / game 31:27 28:33 3rd-down conversion 41/94 34/91 3rd-down pct 44% 37% 4th-down conversion 4/13 8/18 4th-down pct 31% 44% Sacks by-Yards 21-131 14-113 Misc Yards 0 0 Touchdowns scored 23 16			
Average per punt 40.7 40.2 Net punt average 33.6 37.0 Kickoffs-Yards 34-2084 28-161 Average per kick 61.3 57.8 Net kick average 39.6 38.2 Time of possession / game 31:27 28:33 3rd-down conversion 41/94 34/91 3rd-down pct 44% 37% 4th-down conversion 4/13 8/18 4th-down pct 31% 44% Sacks by-Yards 21-131 14-113 Misc Yards 0 0 Touchdowns scored 23 16			
Net punt average 33.6 37.0 Kickoffs-Yards 34-2084 28-161 Average per kick 61.3 57.8 Net kick average 39.6 38.2 Time of possession / game 31:27 28:33 3rd-down conversion 41/94 34/91 3rd-down pct 44% 37% 4th-down conversion 4/13 8/18 4th-down pct 31% 44% Sacks by-Yards 21-131 14-113 Misc Yards 0 0 Touchdowns scored 23 16			
Kickoffs-Yards 34-2084 28-161 Average per kick 61.3 57.8 Net kick average 39.6 38.2 Time of possession / game 31:27 28:33 3rd-down conversion 41/94 34/91 3rd-down pct 44% 37% 4th-down pct 31% 44% Sacks by-Yards 21-131 14-113 Misc Yards 0 0 Touchdowns scored 23 16			
Average per kick 61.3 57.8 Net kick average 39.6 38.2 Time of possession / game 31:27 28:33 3rd-down conversion 41/94 34/91 3rd-down pct 44% 37% 4th-down conversion 4/13 8/18 4th-down pct 31% 44% Sacks by-Yards 21-131 14-113 Misc Yards 0 0 Touchdowns scored 23 16			
Net kick average 39.6 38.2 Time of possession / game 31:27 28:33 3rd-down conversion 41/94 34/91 3rd-down pct 44% 37% 4th-down conversion 4/13 8/18 4th-down pct 31% 44% Sacks by-Yards 21-131 14-113 Misc Yards 0 0 Touchdowns scored 23 16			
Time of possession / game 31:27 28:33 3rd-down conversion 41/94 34/91 3rd-down pct 44% 37% 4th-down conversion 4/13 8/18 4th-down pct 31% 44% Sacks by-Yards 21-131 14-113 Misc Yards 0 0 Touchdowns scored 23 16			
3rd-down conversion 41/94 34/91 3rd-down pct 44% 37% 4th-down conversion 4/13 8/18 4th-down pct 31% 44% Sacks by-Yards 21-131 14-113 Misc Yards 0 0 Touchdowns scored 23 16			
3rd-down pct 44% 37% 4th-down conversion 4/13 8/18 4th-down pct 31% 44% Sacks by-Yards 21-131 14-113 Misc Yards 0 0 Touchdowns scored 23 16			
4th-down conversion 4/13 8/18 4th-down pct 31% 44% Sacks by-Yards 21-131 14-113 Misc Yards 0 0 Touchdowns scored 23 16			
4th-down pct 31% 44% Sacks by-Yards 21-131 14-113 Misc Yards 0 0 Touchdowns scored 23 16			
Sacks by-Yards 21-131 14-113 Misc Yards 0 0 Touchdowns scored 23 16			
Misc Yards 0 0 Touchdowns scored 23 16			
Touchdowns scored 23 16			
Field goals - attempts 4-9 4-8			
On-Side kicks 0-0 0-0			
			(16-20) 80%
			(13-20) 65%
			(16-16) 100%
			(0-0) 0%
			114,523
	Games / Avg per game		2/57,262
Neutral site games 0/0	Neutral site games	0/0	

INDIVIDUA	L O	FFEN	SIVE	STA	ΓΙSΤΙ	CS			
RUSHING	G	ATT	GAIN	LOSS	NET	AVG	TD	LONG	AVG/G
Dante Dowdell	7	81	358	8	350	4.3	5	38	50.0
Emmett Johnson	7	43	236	5	231	5.4	1	42	33.0
Rahmir Johnson	7	38	156	3	153	4.0	0	18	21.9
Jacory Barney Jr.	7	8	111	0	111	13.9	3	31	15.9
Heinrich Haarberg	6	12	66	1	65	5.4	0	13	10.8
Gabe Ervin Jr.	6	13	40	1	39	3.0	2	11	6.5
Janiran Bonner	7	2	11	0	11	5.5	1	11	1.6
Maurice Mazzccua Jr.	2	5	9	1	8	1.6	0	5	4.0
Isaiah Neyor	7	2	13	7	6	3.0	0	13	0.9
Kwinten Ives	3	5	7	2	5	1.0	0	5	1.7
Kenneth Williams	1	1	5	0	5	5.0	0	5	5.0
Mekhi Nelson	1	1	2	0	2	2.0	0	2	2.0
Jalyn Gramstad	1	1	2	0	2	2.0	0	2	2.0
Jaylen Lloyd	7	1	1	0	1	1.0	0	1	0.1
Carter Nelson	7	1	0	0	0	0.0	0	0	0.0
Dylan Raiola	7	21	31	120	-89	-4.2	0	15	-12.7
Team	7	5	0	10	-10	-2.0	0	0	-1.4
Total	7	240	1048	158	890	3.7	12	42	127.1
Opponents	7	220	913	193	720	3.3	5	43	102.9

PASSING	G	EFFIC	COMP-ATT-INT	PCT	YDS	TD	LNG	AVG/G
Dylan Raiola	7	137.3	141-213-6	66.2	1592	9	59	227.4
Heinrich Haarberg	6	138.0	8-10-0	80.0	69	0	24	11.5
Jalyn Gramstad	1	64.1	1-3-0	33.3	11	0	11	11.0
Brian Buschini	7	352.0	1-1-0	100.0	30	0	30	4.3
Team	7	0.0	0-1-0	0.0	0	0	0	0.0
Total	7	136.7	151-228-6	66.2	1702	9	59	243.1
Opponents	7	125.2	133-217-8	61.3	1410	11	43	201.4

RECEIVING	G	NO.	YDS	AVG	TD	LONG	AVG/G
Jacory Barney Jr.	7	27	181	6.7	0	28	25.9
Jahmal Banks	7	23	316	13.7	2	31	45.1
Thomas Fidone II	7	20	218	10.9	0	29	31.1
Rahmir Johnson	7	19	165	8.7	1	36	23.6
Isaiah Neyor	7	19	304	16.0	4	59	43.4
Emmett Johnson	7	11	109	9.9	0	27	15.6
Jaylen Lloyd	7	9	217	24.1	0	59	31.0
Carter Nelson	7	8	75	9.4	1	24	10.7
Janiran Bonner	7	5	32	6.4	1	14	4.6
Dante Dowdell	7	4	13	3.3	0	6	1.9
Nate Boerkircher	7	1	25	25.0	0	25	3.6
Alex Bullock	7	1	12	12.0	0	12	1.7
Heinrich Haarberg	6	1	8	8.0	0	8	1.3
Luke Lindenmeyer	7	1	12	12.0	0	12	1.7
Roman Mangini	3	1	11	11.0	0	11	3.7
Keelan Smith	1	1	4	4.0	0	4	4.0
Total	7	151	1702	11.3	9	59	243.1
Opponents	7	133	1410	10.6	11	43	201.4



2024 INDIVIDUAL STATISTICS

PUNT RETURNS	NO.	YDS	AVG	TD	LONG
Isaiah Garcia-Castaneda	10	57	5.7	0	13
Total	10	57	5.7	0	13
Opponents	13	150	11.5	0	37

KICK RETURNS	NO.	YDS	AVG	TD	LONG
Jacory Barney Jr.	9	164	18.2	0	35
Rahmir Johnson	2	29	14.5	0	17
Emmett Johnson	2	24	12.0	0	17
Barret Liebentritt	1	8	8.0	0	8
Kwinten Ives	1	40	40.0	0	40
Total	15	265	17.7	0	40
Opponents	13	269	20.7	0	61

INTERCEPTIONS	NO.	YDS	AVG	TD	LONG
Malcolm Hartzog Jr.	3	41	13.7	0	26
Ceyair Wright	1	0	0.0	0	0
Marques Buford Jr.	1	4	4.0	0	4
John Bullock	1	35	35.0	1	35
Tommi Hill	1	7	7.0	1	7
Rahmir Stewart	1	18	18.0	0	18
Total	8	105	13.1	2	35
Opponents	6	107	17.8	0	78

FUMBLE RETURNS	NO.	YDS	AVG	TD	LONG
Jimari Butler	1	0	0.0	0	0
Mikai Gbayor	1	0	0.0	0	0
DeShon Singleton	1	0	0.0	0	0
Total	3	0	0.0	0	0
Opponents	3	0	0.0	0	0

FIELD GOALS	FGM-FGA	PCT	1-19	20-29	30-39	40-49	50-59	LG	BLK
Tristan Alvano	3-4	75.0	0-0	2-2	1-2	0-0	0-0	31	0
John Hohl	1-5	20.0	0-0	1-1	0-2	0-2	0-0	21	2
Total	4-9	44.4	0-0	3-3	1-4	0-2	0-0	31	0
Opponents	4-8	50.0	0-0	2-3	1-2	1-1	0-2	45	1

FG SEQUENCE	NEBRASKA	OPPONENTS
UTEP	(20)	-
Colorado	32	29,61,(27)
UNI	(31),(21)	(31)
Illinois	(21),39	(26)
Purdue	42,44,32	39,(45)
Rutgers	-	52
Indiana	-	-

Numbers in (parenthesis) indicate field goal was made

PUNTING	NO.	YDS	AVG	LONG	ТВ	FC	120	50+	BLK
Brian Buschini	21	979	46.6	69	1	4	8	8	0
Dylan Raiola	2	69	34.5	40	1	0	0	0	0
Team	3	11	3.7	0	0	0	0	0	3
Total	26	1059	40.7	69	2	4	8	8	3
Opponents	28	1125	40.2	54	2	6	8	1	0

KICKOFFS	NO.	YDS	AVG	ТВ	ОВ	RET.	NET	YDLN
Brian Buschini	17	1044	61.4	9	0			
John Hohl	17	1040	61.2	5	1			
Total	34	2084	61.3	14	1	12	39.6	25
Opponents	28	1617	57.8	10	1	15	38.2	26

			_	PA	Te	-			
SCORING	TD	FGs	Kick	Rush	Rcv	Pass	DXP	Saf	Pts
Dante Dowdell	5	-	-	-	-	-	-	-	30
Isaiah Neyor	4	-	-	-	-	-	-	-	24
Tristan Alvano	-	3-4	12-12	-	-	-	-	-	21
Jacory Barney Jr.	3	-	-	-	-	-	-	-	18
John Hohl	-	1-5	11-11	-	-	-	-	-	14
Jahmal Banks	2	-	-	-	-	-	-	-	12
Gabe Ervin Jr.	2	-	-	-	-	-	-	-	12
Janiran Bonner	2	-	-	-	-	-	-	-	12
Rahmir Johnson	1	-	-	-	-	-	-	-	6
John Bullock	1	-	-	-	-	-	-	-	6
Tommi Hill	1	-	-	-	-	-	-	-	6
Emmett Johnson	1	-	-	-	-	-	-	-	6
Carter Nelson	1	-	-	-	-	-	-	-	6
Ty Robinson	-	-	-	-	-	-	-	1	2
Total	23	4-9	23-23	0	0	0	0	1	175
Opponents	16	4-8	16-16	0	0	0	0	0	124

TOTAL OFFENSE	G	PLAYS	RUSH	PASS	TOTAL	AVG/G
Dylan Raiola	7	234	-89	1592	1503	214.7
Dante Dowdell	7	81	350	0	350	50.0
Emmett Johnson	7	43	231	0	231	33.0
Rahmir Johnson	7	38	153	0	153	21.9
Heinrich Haarberg	6	22	65	69	134	22.3
Jacory Barney Jr.	7	8	111	0	111	15.9
Gabe Ervin Jr.	6	13	39	0	39	6.5
Brian Buschini	7	1	0	30	30	4.3
Jalyn Gramstad	1	4	2	11	13	13.0
Janiran Bonner	7	2	11	0	11	1.6
Maurice Mazzccua Jr.	2	5	8	0	8	4.0
Isaiah Neyor	7	2	6	0	6	0.9
Kwinten Ives	3	5	5	0	5	1.7
Kenneth Williams	1	1	5	0	5	5.0
Mekhi Nelson	1	1	2	0	2	2.0
Jaylen Lloyd	7	1	1	0	1	0.1
Team	7	0	-10	0	-10	-1.4
Total	7	468	890	1702	2592	370.3
Opponents	7	437	720	1410	2130	304.3

ALL BURBOSE	-	BUGIT	550		1605	10-		11/6/6
ALL PURPOSE	G	RUSH	REC	PR	KOR	IR	TOT	AVG/G
Jacory Barney Jr.	7	111	181	0	164	0	456	65.1
Emmett Johnson	7	231	109	0	24	0	364	52.0
Dante Dowdell	7	350	13	0	0	0	363	51.9
Rahmir Johnson	7	153	165	0	29	0	347	49.6
Jahmal Banks	7	0	316	0	0	0	316	45.1
Isaiah Neyor	7	6	304	0	0	0	310	44.3
Thomas Fidone II	7	0	218	0	0	0	218	31.1
Jaylen Lloyd	7	1	217	0	0	0	218	31.1
Carter Nelson	7	0	75	0	0	0	75	10.7
Heinrich Haarberg	6	65	8	0	0	0	73	12.2
Isaiah Garcia-Castaneda	7	0	0	57	0	0	57	8.1
Kwinten Ives	3	5	0	0	40	0	45	15.0
Janiran Bonner	7	11	32	0	0	0	43	6.1
Malcolm Hartzog Jr.	7	0	0	0	0	41	41	5.9
Gabe Ervin Jr.	6	39	0	0	0	0	39	6.5
John Bullock	7	0	0	0	0	35	35	5.0
Nate Boerkircher	7	0	25	0	0	0	25	3.6
Rahmir Stewart	4	0	0	0	0	18	18	4.5
Alex Bullock	7	0	12	0	0	0	12	1.7
Luke Lindenmeyer	7	0	12	0	0	0	12	1.7
Roman Mangini	3	0	11	0	0	0	11	3.7
Maurice Mazzccua Jr.	2	8	0	0	0	0	8	4.0
Barret Liebentritt	7	0	0	0	8	0	8	1.1
Tommi Hill	5	0	0	0	0	7	7	1.4
Kenneth Williams	1	5	0	0	0	0	5	5.0
Marques Buford Jr.	7	0	0	0	0	4	4	0.6
Keelan Smith	1	0	4	0	0	0	4	4.0
Mekhi Nelson	1	2	0	0	0	0	2	2.0
Jalyn Gramstad	1	2	0	0	0	0	2	2.0
Dylan Raiola	7	-89	0	0	0	0	-89	-12.7
Team	7	-10	0	0	0	0	-10	-1.4
Total	7	890	1702	57	265	105	3019	431.3
Opponents	7	720	1410	150	269	107	2656	379.4



INDIVIDUAL OFFENSE GAME BY GAM OSU UCLA USC WIS IOWA No-Yds/TD UTEP COLO UNI **PUR** RUT IND Dante Dowdell 81-350/5 17-74/2 6-55/0 20-72/0 9-21/1 14-57/1 7-16/0 Emmett Johnson 43-231/1 8-71/0 1-3/0 4-50/1 8-50/0 14-33/0 8-24/0 38-153/0 11-50/0 9-33/0 2-4/0 4-17/0 5-9/0 5-34/0 2-6/0 Rahmir Johnson Dylan Raiola 21--89/0 1--6/0 3-7/0 2-13/0 7--52/0 1--8/0 5--32/0 2--11/0 Gabe Ervin Jr. 13-39/2 DNP 1-4/0 6-24/2 2-6/0 3-3/0 1-2/0 2-18/0 Heinrich Haarberg 12-65/0 2-8/0 DNP 3-7/0 5-32/0 Jacory Barney Jr. 8-111/3 2-28/0 1-10/1 4-66/1 1-7/1 DNP 5-8/0 DNP DNP DNP DNP Maurice Mazzccua Jr. 5-8/0 5-5/0 3-4/0 DNP DNP DNP DNP 2-1/0 Kwinten Ives 2-11/1 1-11/1 Janiran Bonner 1-0/0 Isaiah Neyor 2-6/0 1-13/0 1--7/0 1-5/0 DNP DNP DNP DNP Kenneth Williams 1-5/0 DNP DNP 1-2/0 1-2/0 DNP DNP DNP DNP DNP DNP Jalyn Gramstad DNP DNP DNP DNP DNP DNP Mekhi Nelson 1-2/0 1-2/0 1-1/0 1-1/0 Jaylen Lloyd Carter Nelson 1-0/0 1-0/0 No-Yds/TD UTEP UCLA USC RECEIVING COLO UNI ILL **PUR** RUT IND OSU WIS IOWA B1G BOWL 2-28/0 Jacory Barney Jr. 27-181/0 1-10/0 6-29/0 4-25/0 8-32/0 3-29/0 3-28/0 Jahmal Banks 23-316/2 4-61/1 2-2/0 1-13/0 8-94/0 5-82/1 1-31/0 2-33/0 Thomas Fidone II 20-218/0 3-1/0 1-13/0 2-13/0 2-46/0 3-39/0 3-15/0 6-91/0 19-304/4 6-121/1 4-31/0 2-35/1 4-90/2 1-14/0 2-13/0 Isaiah Neyor 19-165/1 8-49/1 2-28/0 2-14/0 1-15/0 3-40/0 3-19/0 Rahmir Johnson 1-5/0 Emmett Johnson 11-109/0 3-43/0 3-48/0 1-7/0 3-6/0 9-217/0 1-36/0 1-59/0 1-17/0 1-25/0 2-44/0 Jaylen Lloyd 3-36/0 8-75/1 3-21/0 4-48/1 1-6/0 Carter Nelson 1-1/1 5-32/1 3-26/0 1-5/0 Janiran Bonner Dante Dowdell 4-13/0 2-10/0 1--1/0 1-4/0 Nate Boerkircher 1-25/0 1-25/0 Luke Lindenmeyer 1-12/0 1-12/0 1-12/0 Alex Bullock 1-12/0 1-11/0 1-11/0 DNP DNP DNP DNP Roman Mangini Heinrich Haarberg 1-8/0 DNP 1-8/0 1-4/0 1-4/0 DNP DNP DNP DNP DNP DNP Keelan Smith **PASSING** Effic. #15 Dylan Raiola Comp Att Int Pct Yards TD Long Sacked **UTEP** 19 27 0 70.4 238 59 168.9 1-6 23 139.5 Colorado 30 0 76.7 185 1 36 0-0 UNI 17 23 73.9 247 2 59 0-0 184.1 24 35 297 Illinois 68.6 3 44 5-46 162.4 <u>Purdue</u> 17 27 0 63.0 257 27 1-8 155.1 13 27 48.1 134 0 36 4-33 82.4 Rutgers 44 2-11 947 <u>Indiana</u> 28 63.6 234 0 28 **Totals** 141 213 66.2 1592 9 59 14-113 137.3 #10 Heinrich Haarberg Comp Att Int Pct Yards TD Long Sacked Effic. UTEP 0 100.0 35 0 0-0 158.8 5 12 UNI 3 3 0 100.0 34 0 24 0-0 195.2 Indiana 0 0 0.0 0 0 0 0-0 0.0 69 8 10 n 80.0 0 24 0-0 138.0 Totals #19 Jalyn Gramstad Comp Pct Yards TD Sacked Effic. Int Long Att UTEP 3 0 33.3 11 0 11 0-0 64.1 **Totals** 3 0 33.3 11 0 11 0-0 64.1 #13 Brian Buschini Comp Att Int Pct Yards TD Long Sacked Effc. 100.0 352.0 30 0 30 0-0 Rutgers 0 **Totals** 100.0 30 n 30 0-0 352.0 **PUNT RETURNS** No-Yds/TD UTEP COLO UNI **PUR RUT** IND OSU UCLA USC WIS IOWA B1G BOWL Isaiah Garcia-Castaneda 10-57 3-25 2-16 3-9

lo-Yds/TD	UTEP	COLO	UNI	ILL	PUR	RUT	IND	OSU	UCLA	USC	WIS	IOWA	B1G	BOWL
9-164	3-75	2-35	-	1-26	1-8	-	2-20							
2-29	-	-	-	-	-	2-29	-							
2-24	-	-	-	-	-	-	2-24							
1-40	-	DNP	DNP	DNP	DNP	-	1-40							
1-8	-	-	-	-	-	-	1-8							
	9-164 2-29 2-24 1-40	2-29 - 2-24 - 1-40 -	9-164 3-75 2-35 2-29 2-24 1-40 - DNP	9-164 3-75 2-35 - 2-29 2-24 1-40 - DNP DNP	9-164 3-75 2-35 - 1-26 2-29 2-24 1-40 - DNP DNP DNP	9-164 3-75 2-35 - 1-26 1-8 2-29 2-24 1-40 - DNP DNP DNP DNP	9-164 3-75 2-35 - 1-26 1-8 - 2-29 2-29 2-24	9-164 3-75 2-35 - 1-26 1-8 - 2-20 2-29 2-29 - 2-24 2-24 1-40 - DNP DNP DNP DNP - 1-40	9-164 3-75 2-35 - 1-26 1-8 - 2-20 2-29 2-29 - 2-24 2-24 1-40 - DNP DNP DNP DNP - 1-40	9-164 3-75 2-35 - 1-26 1-8 - 2-20 2-29 2-29 - 2-24 2-24 1-40 - DNP DNP DNP DNP - 1-40	9-164 3-75 2-35 - 1-26 1-8 - 2-20 2-29 2-29 - 2-24 2-24 1-40 - DNP DNP DNP DNP - 1-40	9-164 3-75 2-35 - 1-26 1-8 - 2-20 2-29 2-29 - 2-24 2-24 1-40 - DNP DNP DNP DNP - 1-40	9-164 3-75 2-35 - 1-26 1-8 - 2-20 2-29 2-29 - 2-24 2-24 1-40 - DNP DNP DNP DNP - 1-40	9-164 3-75 2-35 - 1-26 1-8 - 2-20 2-29 2-29 - 2-24 2-24 1-40 - DNP DNP DNP DNP - 1-40



DEFENSIVE STATISTICS

		l	TACKLE	:SI		-SACKS-	PASS	DEEI		lFUIN	IBLES	BLKD	
NAME	GP	SOLO		TOTAL	TFL-YDS	NO-YARDS		BRUP	QBH	RCV-YI		KICK	SAF
2 Isaac Gifford	7	17	23	40	3-6			1	1				
5 John Bullock	7	18	18	36	5-11	2-3	1-35	3	2		1		_
42 Mikai Gbayor	7	14	20	34	4.5-14	1-9		1	2	1-0			
8 DeShon Singleton	7	21	11	32	1-1			1	-	1-0			
7 Malcolm Hartzog Jr.	7	18	7	25		· ·	3-41	3	<u> </u>		<u> </u>	•	
15 Ceyair Wright	7	18	4	22	1-5	1-5	1-0	5	1	· ·	1		
56 Stefon Thompson	6	3	14	17				1			· ·	· · ·	-
3 Marques Buford Jr.	7	10	7	17	<u> </u>		1-4	5	<u> </u>		· ·	· ·	<u> </u>
9 Ty Robinson	7	11	5	16	6-35	4-31		3	2		<u> </u>	1	<u></u>
0 Nash Hutmacher	7	10	6	16	3-16	2-15	•		1	· .	•	•	
6 Tommi Hill	5	9	7	16	3 10	2 13	1-7			· ·	•	·	<u> </u>
48 MJ Sherman	7	8	6	14	2.5-19	2.5-19		· .	4		•	•	-
33 Javin Wright	3	6	5	11	Z.J-17	2.3-17			- +		•	•	-
11 Cameron Lenhardt	7	4		11	2-5	0.5-3	•	•	2	•	•	•	-
90 James Williams		7	4	11	4.5-25	4-23	•	•	4	•	•	•	<u>.</u>
1 Vincent Shavers Jr.	7	7	3	10	4.3-23				•		•	<u>·</u>	-
10 Jimari Butler	6	5	4	9	2.5-7	1-2	•	•	3	1-0	•	<u>·</u>	<u>-</u>
18 Princewill Umanmielen	7	5	4	9				 1	2				<u>.</u>
		5		7	2.5-12	0.5-3		1			•		<u>.</u>
31 Mario Buford	6		2				•						<u>-</u>
97 Keona Davis	7	4	2	6	1-1				•	•			<u>-</u> :
16 Elijah Jeudy	7	3	2	5	1.5-3			1	•				<u>.</u>
25 Jeremiah Charles	7	1	4	5	•	•		1	•	•	•		<u>.</u>
32 Rahmir Stewart	4	3	2	5			1-18					·	<u>.</u>
17 Willis McGahee IV	6	3	2	5	1-8	1-8	•		1		1		<u>.</u>
24 Derek Branch	6	1	3	4	0.5-1	·		1					<u>.</u>
58 Mason Goldman	3	3	1	4	1-4	1-4	•						<u>.</u> :
93 Kai Wallin	7		4	4	0.5-6	0.5-6							<u>.</u>
13 Brian Buschini	7	3		3	•					•			<u>.</u>
26 Koby Bretz	5	3		3	1-1	•	•						_
47 Gage Stenger	6	2	1	3									
99 Dylan Parrott	7	1	1	2									<u>.</u>
50 Noah Bustard	1		2	2									
14 Amare Sanders	3	1	1	2				1					
14 Rahmir Johnson	7	1		1			•						
87 Nate Boerkircher	7	1		1									
59 Grant Buda	1		1	1									
39 Taveon Thompson	2	1		1									_
21 Emmett Johnson	7	1		1									_
54 Jacob Bower	6		1	1									_
55 Vincent Jackson	7		1	1									_
92 Sua Lefotu	2		1	1									_
22 Maverick Noonan	2	1		1	1-5								_
52 Dylan Rogers	4		1	1									_
81 Ismael Smith Flores	2	1		1	1-4								_
44 Riley Van Poppel	3	1		1									-
17 Jacory Barney Jr.	7	1		1									_
94 Aidan Flege	5	1		1									_
90 John Hohl	7	1		1									<u> </u>
37 Donovan Jones	1		1	1									<u> </u>
Totals	7	234	188	422	46-189	21-131	8-105	28	25	3-0	3	1	
Opponents	7	282	180	462	36-158	14-113	6-107	20	17	3-0	6	5	0

SPECIAL TEAM TACKLES	UA-A	UTEP	COLO	UNI	ILL	PUR	RUT	IND	OSU	UCLA	USC	WIS IOWA	В1
Ceyair Wright	4-1/5	-	1-0/1	-	1-1/2	-	0-1/1	2-0/2					
Vincent Shavers Jr.	4-0/4	1-0/1	-	2-0/2	1-0/1	-	-	-					
Brian Buschini	3-1/4				1-1/2	2-0/2	-	-					
Gage Stenger	2-1/3	1-0/1	-	-	1-1/2	-	-	-					
Isaac Gifford	0-3/3	-	0-2/2	-	-	-	0-1/1	_					
Mikai Gbayor	1-1/2	-	1-0/1	-	-	-	0-1/1	_					
Taveon Thompson	1-0/1	1-0/1	-	-	-	-	-	_					
Aidan Flege	1-0/1	1-0/1	-	-	-	-	-	_					
DeShon Singleton	1-0/1	-	1-0/1	-	-	-	-	_					
John Hohl	1-0/1	-	1-0/1	-	-	-	-	-					
Koby Bretz	1-0/1	-	-	1-0/1	-	-	-	-					
Jeremiah Charles	0-1/1	-	0-1/1	-	-	-	-	_					
Dylan Rogers	0-1/1	-	0-1/1	-	-	-	-	-					
Nate Boerkircher	1-0/1	-	-	-	-	-	1-0/1	-					
Malcolm Hartzog Jr.	0-1/1	-	-	-	-	-	0-1/1	_					



INDIVIDUAL DEFENSE GAME BY GAME

PLAYER MAX TOTAL UTEP COLO UNIDAD LA LA LA LA LA LA LA LA	INDIVIDUAL	DLI	LIND	LU	-VIVII	_ DI	Ur	41VIE	-										
John Bullock 18-18 36 0-2 4-1 2-7 6-3 3-1 2-2 Mikal Gabyor 14-20 34 2-3 34 2-3 33 0-4 3-1 2-2 DaShon Singleton 21-11 32 1-1 5-1 2-4 3-3 3-1 4-1 3-0 Malcolm Hartzog Jr. 18-7 25 5-0 2-1 0-2 2-2 4-0 3-1 2-1 Marques Buford Jr. 10-7 17 1-2 3-0 2-2 2-1 0-1 0-1 2-0 Stefon Thompson 3-14 17 1-1 - 0-6 1-4 DNP 1-0 0-3 Ty Robinson 11-5 16 2-0 2-0 0-2 2-1 1-1 2-1 2-0 Ty Robinson 11-5 16 2-0 2-0 0-2 2-1 1-1 2-1 2-0 Ty Robinson 11-5 16 2-0 2-0 0-2 2-1 1-1 2-1 2-0 Nash Hutmacher 10-6 16 1-2 3-0 0-2 2-2 1-1 0-1 Tormi Hill 9-7 16 0-1 4-2 2-3 2-0 DNP DNP 1-1 Musherman 8-6 14 2-0 1-0 0-1 2-2 2-1 1-1 0-1 James Williams 7-4 11 - 1-1 1-0 1-1 2-0 0-1 James Williams 7-4 11 0-1 2-2 0-3 1-0 1-1 2-2 James Williams 7-4 11 0-1 1-2 2-0 1-1 1-2 James Williams 7-4 11 0-1 1-2 2-0 1-1 1-2 James Williams 7-4 11 0-1 1-2 2-0 1-1 1-2 James Williams 7-4 1-1 0-1 1-2 2-0 1-1 1-2 James Williams 7-4 1-1 0-1 1-2 2-0 1-1 1-2 James Willia	PLAYER	UA-A	TOTAL	UTEP	COLO	UNI	ILL	PUR	RUT	IND	OSL	UCLA	USC	WIS	IOWA	B1G	POST	POST	POST
Mikal Gabyor 14-20 34 2-3 3-3 0-4 3-3 2-3 1-3 3-1 DaShon Singleton 21-11 32 1-1 5-1 2-4 3-3 3-1 4 3-0 DaShon Singleton 21-11 32 1-1 5-1 2-4 3-3 3-1 4 1 3-0 DaShon Singleton 21-11 32 1-1 5-1 2-4 3-3 3-1 4 1 3-0 DaShon Singleton Interpretation of the properties of t	Isaac Gifford	17-23	40	0-1	2-4	4-6	2-3	0-2	4-4	5-3									
Mikal Gabyor 14-10 34 2-3 3-3 0.4 3-3 2-3 1-3 3-1 DeShon Singleton 21-11 32 1-1 5-1 2-4 3-3 3-1 4 3-0 DeShon Singleton 21-11 32 1-1 5-1 2-4 3-3 3-1 4 1 3-0 DeShon Singleton 21-11 32 1-1 5-1 2-4 3-3 3-1 4 1 3-0 DeShon Singleton 21-11 32 1-1 5-1 2-4 3-3 3-1 4 1 3-0 DeShon Singleton 21-11 32 1-1 5-1 2-4 2-1 DeShon Singleton 21-11 32 1-1 2-1 2-1 DeShon Singleton 21-1 32 1-1 2-1 2-1 DeShon Singleton 21-1 3-1 1-1 1-1 2-1 2-1 2-1 DeShon Singleton 21-1 3-1 1-1 1-1 2-1 2-1 2-1 DeShon Singleton 21-1 3-1 1-1 1-1 2-1 2-1 2-1 DeShon Singleton 21-1 3-1 1-1 1-1 2-1 2-1 2-1 DeShon Singleton 21-1 3-1 1-1 1-1 2-1 2-1 2-1 DeShon Singleton 21-1 2-1 2-1 DeShon Singleton 21-1 2-1 2-1 DeShon Singleton 21-1 2-1 2-1 2-1 DeShon Singleton 21-1 DeShon	John Bullock	18-18	36	0-2	4-1	2-7	6-3	3-1	2-2	1-2									
DeShon Singleton 21-11 32 1-1 5-1 2-4 3-3 3-1 4-1 3-0 Maclom Hartog Jr. 18-4 25 5-0 2-1 0-2 2-2 4-0 A-1 2-1 Copyair Wright 18-4 22 - 1-0 - 4-2 5-0 2-2 6-0 Marques Buford Jr. 10-7 17 1-2 3-0 2-2 2-1 0-1 2-0 Stefon Thompson 3-14 17 1-1 - 0-6 1-4 DNP 1-0 0-3 Thoms Thompson 3-14 17 1-1 - 0-6 1-4 DNP 1-0 0-3 3-1 2-1 2-0 Nank Mark 1-1 0-1 0-2 2-2 2-1 1-1 0-3 2-2 2-1 1-1 0-3 3-2 3-1 1-1 0-1 2-2 2-1 1-1 0-1 2-2 2-1 1-1 0-1 2-2 2-2 1-1 1-0 1-1 0	Mikai Gbayor	14-20	34	2-3	3-3	0-4	3-3	2-3	1-3	3-1									
Malcolm Hartzog Jr. 18-7 25 5-0 2-1 0-2 2-2 4-0 3-1 2-1 Coparit Wingh 18-4 22 1-0 1-2 2-1 0-1 2-2 2-0 Margues Buford Jr. 10-7 17 1-2 3-0 2-2 2-1 0-1 0-1 2-0 Ty Robinson 11-5 16 2-0 2-0 2-2 2-1 1-1 2-0 Nash Hutmacher 10-6 16 1-2 3-0 - 2-2 2-1 1-1 2-1 MJ Sherman 8-6 14 2-0 1-0 0-1 2-4 2-3 2-0 NP DNP 1-1 MJ Sherman 8-6 14 2-0 1-0 0-1 2-4 1-1 0-1 2-0 1-1 0-1 2-0 1-1 0-1 2-0 1-1 0-1 2-0 1-1 0-1 2-0 1-1 0-1 2-0 1-1 0-1 2-0			32	1-1	5-1	2-4	3-3	3-1	4-1	3-0									
Ceyair Wright 18-4 22 - 1-0 - 4-2 5-0 2-2 6-0 Marques Buford Ir. 10-7 17 1-2 3-0 2-2 2-1 0-1 1-2 0-3 Tly Robinson 11-5 16 2-0 2-0 0-2 2-1 1-1 2-0 0-3 Tly Robinson 11-5 16 2-0 2-0 0-2 2-1 1-1 2-1 2-1 Tommi Hill 9-7 16 0-1 4-2 2-3 2-0 DNP		18-7	25	5-0	2-1	0-2	2-2	4-0	3-1	2-1									
Marques Buford Jr. 10-7 17 1.2 3.0 2.2 2.1 0-1 0-1 2.0 Stefon Thompson 3.14 17 1.1 - 0.6 1.4 DNP 1.0 - 0.3 Ty Robinson 11.5 16 2.0 2.0 2.2 2.1 1.2 2.0 Nash Humacher 10-6 16 1.2 3.0 - 2 2.1 1.1 2.1 2.0 Tommi Hill 9.7 16 0.1 4.2 2.3 2.0 DNP 1.1 MJ Sherman 8.6 14 2.0 1.0 0.1 2.2 2.1 1.0 0.1 Jawin Wright 6-5 11 DNP DNP DNP DNP 1.2 2.2 3.1 0.1		18-4	22	-	1-0	-	4-2	5-0	2-2	6-0									
Stefon Thompson 3-14 17			17	1-2	3-0	2-2	2-1	0-1	0-1	2-0									
Ty Robinson	Stefon Thompson	3-14	17	1-1	-	0-6	1-4	DNP	1-0	0-3									
Tommi Hill 9-7 16 0-1 4-2 2-3 2-0 DNP DNP 1-1 MJ Sherman 8-6 14 2-0 1-0 0-1 2-0 4-1 1-0 -1 1-0 1-1 2-0 4-1 1-0 1-1 1-0 1-1 2-0 4-1 1-0 1-1 1-0 1-1 1-0 1-1 1-0 1-1 1-0 1-1 1-0 1-1 1-0 1-1 1-0 1-1 1-0 1-1 1-0 1-1 1-0 1-1 1-0 1-1 1-0 1-1 1-0 1-1 1-0 1-1 1-0 1-1 1-0 1-1 1-1	Ty Robinson	11-5	16	2-0	2-0	0-2	2-1	1-1	2-1	2-0									
MJ Sherman 8-6 14 2-0 1-0 0-1 2-4 2-1 1-0 - James Williams 7-4 11 1-1 0-1 2-0 4-1 0-1 Jawin Winght 6-5 11 DNP DNP DNP DNP DNP 1-2 2-2 3-1 Cameron Lenhardt 4-7 11 0-1 2-2 0-3 1-0 1-1 - 2-0 Vincent Shavers Jr. 7-3 10 2-1 - 2-0 1-0 1-1 2-0 Jimari Butler 5-4 9 1-0 1-1 DNP 1-2 2-0 0-1 - 2-0 Jimari Butler 5-4 9 1-0 1-1 DNP 1-2 2-0 0-1 - 2-0 Jimari Butler 5-4 9 1-0 1-1 DNP 1-2 2-0 0-1 - 2-0 Jimari Butler 5-4 9 1-0 1-1 DNP 1-2 2-0 0-1 - 2-0 Jimari Butler 5-4 9 1-0 1-1 DNP 1-2 2-0 0-1 - 2-0 Jimari Butler 5-4 9 1-0 1-1 DNP 1-2 2-0 0-1 - 2-0 Jimari Butler 5-4 9 1-0 1-1 DNP 1-2 2-0 0-1 - 2-0 Jimari Butler 5-4 9 1-0 1-1 DNP 1-2 2-0 0-1 - 2-0 Jimari Butler 5-4 9 1-0 1-1 DNP 1-2 2-0 0-1 - 2-0 Jimari Butler 5-4 9 1-0 1-1 DNP 1-2 2-0 0-1 - 2-0 Jimari Butler 5-4 9 1-0 1-1 DNP 1-2 2-0 0-1 - 2-0 Jimari Butler 5-4 9 1-0 1-1 DNP 1-2 2-0 0-1 - 2-0 Jimari Butler 5-4 9 1-0 1-1 DNP 1-2 2-0 0-1 - 2-0 Jimari Butler 5-4 9 1-0 1-1 DNP 1-2 2-0 0-1 - 2-0 Jimari Butler 5-4 9 1-0 1-1 DNP 1-2 2-0 0-1 - 2-0 Jimari Butler 5-4 9 1-0 1-1 DNP 1-2 2-0 0-1 - 2-0 Jimari Butler 5-4 9 1-0 1-1 DNP 1-2 2-0 0-1 - 2-0 Jimari Butler 5-4 9 1-0 1-1 DNP 1-1 DN	Nash Hutmacher	10-6	16	1-2	3-0	-	2-2	2-1	2-1	-									
James Williams	Tommi Hill	9-7	16	0-1	4-2	2-3	2-0	DNP	DNP	1-1									
Javin Wright 6-5 11 DNP DNP DNP 1-2 2-2 3-1 Cameron Lenhardt 4-7 11 0-1 2-2 0-3 1-0 1-1 - - Vincent Shavers Jr. 7-3 10 2-1 2-0 1-0 0-1 0-1 2-0 DIAD PI 1-0 1-1 0-1 2-0 0-1 - Pirocewill Umanmielen 5-4 9 1-0 1-1 DINP 1-2 2-0 0-1 - Pirocewill Umanmielen 5-4 9 1-1 0-1 2-0 1-1 0-1 - 1-1 0-1 1-1 0-1 0-1 0-1 1-1 0-1	MJ Sherman	8-6	14	2-0	1-0	0-1	2-4	2-1	1-0	-									
Cameron Lenhardt 4.7 11 0.1 2.2 0.3 1-0 0.1 - - Vincent Shavers Jr. 7.3 10 2:1 - 2:0 1-0 0.1 0.0 0.1 0.1 0.0 0.1 0.1 0.0 0.1 0.1 0.0 0.1 0.0 <td>James Williams</td> <td>7-4</td> <td>11</td> <td>-</td> <td>-</td> <td>1-1</td> <td>0-1</td> <td>2-0</td> <td>4-1</td> <td>0-1</td> <td></td> <td></td> <td></td> <td></td> <td></td> <td></td> <td></td> <td></td> <td></td>	James Williams	7-4	11	-	-	1-1	0-1	2-0	4-1	0-1									
Vincent Shavers Jr. 7-3 10 2-1 - 2-0 1-0 0-1 0-1 2-0 Jimari Butler 5-4 9 1-0 0-1 DNP 1-2 2-0 0-1 - - Princewill Umammielen 5-4 9 1-1 0-1 - 2-0 1-0 1-1 0-1 - Princewill Umammielen 5-4 9 1-1 0-1 - 2-0 0-1 1-1 - 2-0 0-1 - 1-1 - 2-0 0-1 - 1-1 - 2-0 0-1 - 1-1 - <td< td=""><td>Javin Wright</td><td>6-5</td><td>11</td><td>DNP</td><td>DNP</td><td>DNP</td><td>DNP</td><td>1-2</td><td>2-2</td><td>3-1</td><td></td><td></td><td></td><td></td><td></td><td></td><td></td><td></td><td></td></td<>	Javin Wright	6-5	11	DNP	DNP	DNP	DNP	1-2	2-2	3-1									
Vincent Shavers Jr. 7-3 10 2-1 - 2-0 1-0 0-1 0-1 2-0 Jimari Butler 5-4 9 1-0 0-1 DNP 1-2 2-0 0-1 - - Princewill Umammielen 5-4 9 1-1 0-1 - 2-0 1-0 1-1 0-1 - Princewill Umammielen 5-4 9 1-1 0-1 - 2-0 0-1 1-1 - 2-0 0-1 - 1-1 - 2-0 0-1 - 1-1 - 2-0 0-1 - 1-1 - <td< td=""><td>Cameron Lenhardt</td><td>4-7</td><td>11</td><td>0-1</td><td>2-2</td><td>0-3</td><td>1-0</td><td>1-1</td><td>_</td><td>-</td><td></td><td></td><td></td><td></td><td></td><td></td><td></td><td></td><td></td></td<>	Cameron Lenhardt	4-7	11	0-1	2-2	0-3	1-0	1-1	_	-									
Princewill Umanmielen 5-4 9 1-1 0-1 - 2-0 1-0 1-1 0-1 Amio Buford 5-2 7 - - 2-1 DNP 2-0 - 1-1 Keona Davis 4-2 6 - 1-0 1-1 - 2-0 0-1 - 1-0 1-1 - 2-0 1-0 1-1 - 2-0 1-0 1-1 - 2-0 1-0 1-1 - - Ellijah Judy 3-2 5 0-1 - 1-0 - DNP 0-2 - - NP DNP 0-1 - - NP DNP 0-2 - - - 0-1 0-1 - 0-1 - 0-1 MB DNP - 1-0 - 0-1 - 0-1 MB DNP - 0-1 - 0-1 MB MB - - 0-1 DNP DNP DNP DNP - <t< td=""><td></td><td></td><td>10</td><td>2-1</td><td></td><td>2-0</td><td>1-0</td><td>0-1</td><td>0-1</td><td>2-0</td><td></td><td></td><td></td><td></td><td></td><td></td><td></td><td></td><td></td></t<>			10	2-1		2-0	1-0	0-1	0-1	2-0									
Princewill Umanmielen 5-4 9 1-1 0-1 - 2-0 1-0 1-1 0-1 Amio Buford 5-2 7 - - 2-1 DNP 2-0 - 1-1 Keona Davis 4-2 6 - 1-0 1-1 - 2-0 0-1 - 1-0 1-1 - 2-0 1-0 1-1 - 2-0 1-0 1-1 - 2-0 1-0 1-1 - - Ellijah Judy 3-2 5 0-1 - 1-0 - DNP 0-2 - - NP DNP 0-1 - - NP DNP 0-2 - - - 0-1 0-1 - 0-1 - 0-1 MB DNP - 1-0 - 0-1 - 0-1 MB DNP - 0-1 - 0-1 MB MB - - 0-1 DNP DNP DNP DNP - <t< td=""><td>Jimari Butler</td><td>5-4</td><td>9</td><td>1-0</td><td>1-1</td><td>DNP</td><td>1-2</td><td>2-0</td><td>0-1</td><td>-</td><td>_</td><td></td><td></td><td></td><td></td><td></td><td></td><td></td><td></td></t<>	Jimari Butler	5-4	9	1-0	1-1	DNP	1-2	2-0	0-1	-	_								
Keona Davis 4-2 6 - 1-0 1-1 - 2-0 0-1 - Elijah Jeudy 3-2 5 0-1 - 1-0 1-10 1-1 - Elijah Jeudy 3-2 5 2-0 DNP 0-2 DNP 0-2 - - Rahmir Stewart 3-2 5 2-0 DNP 0-2 DNP DNP - 1-0 John 0-1 1-0 0-1 1-0 0-1 1-0 0-1 1-0 0-1 1-0 0-1		5-4		1-1	0-1	-	2-0		1-1	0-1									
Keona Davis 4-2 6 - 1-0 1-1 - 2-0 0-1 - Elijah Jeudy 3-2 5 0-1 - 1-0 1-10 1-1 - Elijah Jeudy 3-2 5 2-0 DNP 0-2 DNP 0-2 - - Rahmir Stewart 3-2 5 2-0 DNP 0-2 DNP DNP - 1-0 John 0-1 1-0 0-1 1-0 0-1 1-0 0-1 1-0 0-1 1-0 0-1	Mario Buford	5-2	7	-	-	2-1	DNP	2-0	-	1-1									
Elijah Jeudy 3-2 5 0-1 - 1-0 - 1-0 1-1 - 1-0 Willis McGahee IV 3-2 5 2-0 1-0 - DNP 0-2 - DNP	Keona Davis		6	-	1-0	1-1	-		0-1	-	_								
Willis McGahee IV 3-2 5 2-0 1-0 - DNP 0-2 - - Rabmir Stewart 3-2 5 2-0 DNP 0-2 DNP DNP - 1-0 Jeremiah Charles 1-4 5 0-1 0-1 1-0 0-1 - 0-1 0-1 - 0-1	Eliiah Jeudv		5	0-1	-	1-0	-	1-0	1-1	-									
Jeremiah Charles				2-0	1-0	-	DNP	0-2	-	-									
Mason Goldman 3-1 4 2-0 DNP 1-1 DNP DNP DNP - Derek Branch 1-3 4 1-0 DNP 0-2 - - 0-1 Kai Wallin 0-4 4 - - 0-2 - 0-1 - Brian Buschini 3-0 3 - - 1-0 2-0 - - Koby Bretz 3-0 3 - - 1-0 DNP - DNP 2-0 Gage Stenger 2-1 3 1-0 - - 1-1 DNP DNP DNP DNP Amare Sanders 1-1 2 - - 1-1 DNP DNP <t< td=""><td>Rahmir Stewart</td><td>3-2</td><td>5</td><td>2-0</td><td>DNP</td><td>0-2</td><td>DNP</td><td>DNP</td><td>-</td><td>1-0</td><td>_</td><td></td><td></td><td></td><td></td><td></td><td></td><td></td><td></td></t<>	Rahmir Stewart	3-2	5	2-0	DNP	0-2	DNP	DNP	-	1-0	_								
Mason Goldman 3-1 4 2-0 DNP 1-1 DNP DNP DNP - Derek Branch 1-3 4 1-0 DNP 0-2 - - 0-1 Kai Wallin 0-4 4 - - 0-2 - 0-1 Brian Buschini 3-0 3 - - 1-0 DNP - DNP Koby Bretz 3-0 3 - - 1-0 DNP - DNP 2-0 Gage Stenger 2-1 3 1-0 - - 1-1 DNP DNP DNP DNP Amare Sanders 1-1 2 - - 1-1 DNP DN	Jeremiah Charles	1-4	5	0-1	0-1	1-0	-	0-1	-	0-1									
Kai Wallin 0-4 4 - - 0-2 - 0-1 - 0-1 Brian Buschini 3-0 3 - - 1-0 2-0 - - Koby Bretz 3-0 3 - - 1-0 DNP DNP 2-0 Gage Stenger 2-1 3 1-0 - 1-1 DNP DNP </td <td>Mason Goldman</td> <td>3-1</td> <td></td> <td>2-0</td> <td>DNP</td> <td>1-1</td> <td>DNP</td> <td>DNP</td> <td>DNP</td> <td>-</td> <td></td> <td></td> <td></td> <td></td> <td></td> <td></td> <td></td> <td></td> <td></td>	Mason Goldman	3-1		2-0	DNP	1-1	DNP	DNP	DNP	-									
Kai Wallin 0-4 4 - - 0-2 - 0-1 - 0-1 Brian Buschini 3-0 3 - - 1-0 2-0 - - Koby Bretz 3-0 3 - - 1-0 DNP	Derek Branch	1-3	4	1-0	DNP	0-2	-	-	-	0-1									
Koby Bretz 3-0 3 - - 1-0 DNP - DNP 2-0 Gage Stenger 2-1 3 1-0 - - 1-1 - - DNP Amare Sanders 1-1 2 - - 1-1 DNP DNP DNP DNP Dylan Parrott 1-1 2 - - 1-0 - - 0-1 NP DNP	Kai Wallin			-	-	0-2	-	0-1	-	0-1									
Gage Stenger 2-1 3 1-0 - - 1-1 - - DNP Amare Sanders 1-1 2 - - 1-1 DNP DNP DNP Dylan Parrott 1-1 2 - - 1-0 - - 0-1 Noah Bustard 0-2 2 0-2 DNP DNP DNP DNP DNP Rahmir Johnson 1-0 1 - - - - 1-0 DNP Jacory Barney Jr. 1-0 1 - - - - - 1-0 DNP Jacory Barney Jr. 1-0 1 - - - - 1-0 DNP DN	Brian Buschini	3-0	3	-	-	-	1-0	2-0	-	-									
Gage Stenger 2-1 3 1-0 - - 1-1 - - DNP Amare Sanders 1-1 2 - - 1-1 DNP DNP DNP DNP Dylan Parrott 1-1 2 - - 1-0 - - 0-1 Noah Bustard 0-2 2 0-2 DNP D	Koby Bretz	3-0	3	-	-	1-0	DNP	-	DNP	2-0	_								
Amare Sanders 1-1 2 - 1-1 DNP DNP DNP DNP Dylan Parrott 1-1 2 - - 1-0 - - 0-1 Noah Bustard 0-2 2 0-2 DNP DNP DNP DNP DNP Rahmir Johnson 1-0 1 - - - - - 1-0 Jacory Barney Jr. 1-0 1 - - - - - 1-0 Jacory Barney Jr. 1-0 1 - - - - - 1-0 Jacory Barney Jr. 1-0 1 - - - - - 1-0 Jacory Barney Jr. 1-0 1 1-0 1 - - - 1-0 - - - 1-0 - - - - - - - - - - - - - - -		2-1	3	1-0	-	-	1-1	-	-	DNP									
Dylan Parrott 1-1 2 - 1-0 - - 0-1 Noah Bustard 0-2 2 0-2 DNP DNP DNP DNP DNP Rahmir Johnson 1-0 1 - - - - 1-0 DNP D				-	-	1-1	DNP	DNP	DNP										
Noah Bustard 0-2 2 0-2 DNP DNP DNP DNP DNP Rahmir Johnson 1-0 1 - - - - 1-0 Jacory Barney Jr. 1-0 1 - - - - 1-0 Emmett Johnson 1-0 1 - - - - 1-0 Maverick Noonan 1-0 1 1-0 DNP - DNP DNP DNP Taveon Thompson 1-0 1 1-0 - DNP DNP DNP DNP DNP Riley Van Poppel 1-0 1 - - DNP DNP<	Dylan Parrott	1-1		-	-	1-0	-	-	-	0-1	_								
Jacory Barney Jr. 1-0 1 - - - - 1-0 1 - - - 1-0 1 - - - 1-0 - 1-0 - - 1-0 - - 1-0 - - 1-0 - - - 1-0 -	,	0-2		0-2	DNP	DNP	DNP	DNP	DNP										
Jacory Barney Jr. 1-0 1 - - - - 1-0 1 - - - 1-0 1 - - - 1-0 - 1-0 - - 1-0 - - 1-0 - - - 1-0 - - - 1-0 - - DNP	Rahmir Johnson	1-0	1	-	-	-	-	-	-	1-0									
Emmett Johnson 1-0 1 - - - - 1-0 - 1-0 - 1-0 - DNP DNP DNP DNP Taveon Thompson 1-0 1 1-0 - DNP DNP DNP DNP DNP Riley Van Poppel 1-0 1 - - DNP DNP DNP DNP DNP Ismael Smith Flores 1-0 1 1-0 DNP - DNP	Jacory Barney Jr.		1	-	-	-	-	_	-	1-0									
Maverick Noonan 1-0 1 1-0 DNP - DNP DNP DNP Taveon Thompson 1-0 1 1-0 - DNP DNP DNP DNP Riley Van Poppel 1-0 1 - - DNP DNP DNP DNP Ismael Smith Flores 1-0 1 1-0 DNP - DNP DNP DNP Nate Boerkircher 1-0 1 - - - - 1-0 - <				_	-	-	-	_	1-0										
Taveon Thompson 1-0 1 1-0 - DNP DNP DNP DNP Riley Van Poppel 1-0 1 - - DNP DNP DNP DNP Ismael Smith Flores 1-0 1 1-0 DNP - DNP DNP DNP Nate Boerkircher 1-0 1 - - - - 1-0 - <td></td> <td></td> <td></td> <td></td> <td>DNP</td> <td></td>					DNP														
Riley Van Poppel 1-0 1 - - DNP DNP DNP DNP Ismael Smith Flores 1-0 1 1-0 DNP - DNP DNP DNP Nate Boerkircher 1-0 1 -																			
Ismael Smith Flores 1-0 1 1-0 DNP - DNP DNP DNP Nate Boerkircher 1-0 1 - - - - 1-0 - John Hohl 1-0 1 - 1-0 - - - - Aidan Flege 1-0 1 1-0 DNP - - DNP - Donovan Jones 0-1 1 0-1 DNP DNP DNP DNP Dylan Rogers 0-1 1 - 0-1 - - - DNP Jacob Bower 0-1 1 - - 0-1 - - - DNP Vincent Jackson 0-1 1 - - 0-1 -																			
Nate Boerkircher 1-0 1 - - - - - 1-0 -																			
John Hohl 1-0 1 - 1-0 - <																			
Aidan Flege 1-0 1 1-0 DNP - - - DNP - Donovan Jones 0-1 1 0-1 DNP DNP DNP DNP DNP Dylan Rogers 0-1 1 - 0-1 - DNP - DNP Jacob Bower 0-1 1 - - 0-1 - - DNP Vincent Jackson 0-1 1 - - 0-1 - - -					1-0	_													
Donovan Jones 0-1 1 0-1 DNP DNP DNP DNP DNP Dylan Rogers 0-1 1 - 0-1 - DNP - DNP DNP Jacob Bower 0-1 1 - - 0-1 - - DNP Vincent Jackson 0-1 1 - - 0-1 - - -																			
Dylan Rogers 0-1 1 - 0-1 - DNP DNP Jacob Bower 0-1 1 - - 0-1 - - DNP Vincent Jackson 0-1 1 - - 0-1 - -																			
Jacob Bower 0-1 1 - - 0-1 - - DNP Vincent Jackson 0-1 1 - - - 0-1 -																			
Vincent Jackson 0-1 1 0-1																			
			-																
Sua Lefotu 0-1 1 DNP DNP DNP DNP - 0-1																			



INDIVIDUAL DEFENSE GAME BY GAME

Figure																
John Bullock 5-0 5.0 - 2.0-5 1.0-1 1.0-2 1.0-3 - - Mikai Gbayor 4-1 4.5 1.5-2 1.0-2 - - - 2.0-10 James Williams 4-1 4.5 - - - - 2.0-7 2.0-16 0.5-2 Nash Hutmacher 3-0 3.0 1.0-1 1.0-11 - - - 1.0-4 - saac Gi⊠ord 2-2 3.0 - - 1.5-2 - - 1.0-4 - Jimari Butler 2-1 2.5 - 1.0-2 DNP - 1.0-5 0.5-0 - MJ Sherman 2-1 2.5 - 1.0-5 - - 1.5-14 - - Princewill Umanmielen 1-3 2.5 0.5-1 0.5-3 - - 1.0-7 - 0.5-1 Cameron Lenhardt 1-2 2.0 0.5-1 1.5-4 -	TACKLES FOR LOSS	UA-A	TOTAL	UTEP	COLO	UNI	ILL	PUR	RUT	IND	OSU	OSU UCLA	OSU UCLA USC WIS	OSU UCLA USC WIS IOWA	OSU UCLA USC WIS IOWA B1G POST	OSU UCLA USC WIS IOWA B1G POST POST
Mikai Gbayor 4-1 4.5 1.5-2 1.0-2 - - - 2.0-10 James Williams 4-1 4.5 - - - - 2.0-7 2.0-16 0.5-2 Nash Hutmacher 3-0 3.0 1.0-1 1.0-11 - - 1.0-4 - saac Gi⊠ord 2-2 3.0 - - 1.5-2 - 1.0-4 - Jimari Butler 2-1 2.5 - 1.0-2 DNP - 1.0-5 0.5-0 - MJ Sherman 2-1 2.5 - 1.0-5 - - 1.5-14 - - Princewill Umanmielen 1-3 2.5 0.5-1 0.5-3 - - 1.0-7 - 0.5-1 Cameron Lenhardt 1-2 2.0 0.5-1 1.5-4 - - - 1.0-7 - 0.5-1 Cameron Lenhardt 1-2 2.0 0.5-2 - - -	Ty Robinson	6-0	6.0	2.0-8	1.0-9	-	-	1.0-8	2.0-10							
Names Williams	John Bullock	5-0	5.0	-	2.0-5	1.0-1	1.0-2	1.0-3	-	_						
Nash Hutmacher 3-0 3.0 1.0-1 1.0-11 - - - 1.0-4 - saac Gi⊠ord 2-2 3.0 - - 1.5-2 - 1.0-4 - Jimari Butler 2-1 2.5 - 1.0-2 DNP - 1.0-5 0.5-0 - MJ Sherman 2-1 2.5 - 1.0-5 - - 1.5-14 - - Princewill Umanmielen 1-3 2.5 0.5-1 0.5-3 - - 1.0-7 - 0.5-1 Cameron Lenhardt 1-2 2.0 0.5-1 1.5-4 -	Mikai Gbayor	4-1	4.5	1.5-2	1.0-2	-	-	-	-	2.0-10						
saac Gi⊠ord 2-2 3.0 - - 1.5-2 - - 1.5-4 - dimari Butler 2-1 2.5 - 1.0-2 DNP - 1.0-5 0.5-0 - MJ Sherman 2-1 2.5 - 1.0-5 - - 1.5-14 - - Princewill Umanmielen 1-3 2.5 0.5-1 0.5-3 - - 1.0-7 - 0.5-1 Cameron Lenhardt 1-2 2.0 0.5-1 1.5-4 - - - - 0.5-1 Cameron Lenhardt 1-2 2.0 0.5-1 1.5-4 - - - - 0.5-1 Cameron Lenhardt 1-2 2.0 0.5-1 1.5-4 - - - 0.5-1 Cameron Lenhardt 1-2 2.0 0.5-2 - - - 1.0-1 - - - 1.0-1 - - - 1.0-1 - -	James Williams	4-1	4.5	-	-	-	-	2.0-7	2.0-16	0.5-2						
Second Davis Colored Research Colored Researc	Nash Hutmacher	3-0	3.0	1.0-1	1.0-11	-	-	-	1.0-4							
MJ Sherman 2-1 2.5 - 1.0-5 1.5-14 Princewill Umanmielen 1-3 2.5 0.5-1 0.5-3 1.0-7 - 0.5-1 0.5-1 0.5-3 1.0-7 - 0.5-1 0.5-1 0.5-3 1.0-7 - 0.5-1 0.5-1 0.5-3 1.0-7 - 0.5-1 0.5-1 0.5-3 1.0-7 - 0.5-1 0.5-1 0.5-2 1.0-1 - 0.5-1 0.5-2 1.0-1 - 0.5-1 0.5-2 1.0-1 - 0.5-1 0.5-2 1.0-1 - 0.5-1 0.5-2 1.0-1 - 0.5-1 0.5-2 1.0-1 - 0.5-1 0.5-2 1.0-1 0.5-1 0.5-2 1.0-1 0.5-1 0.5-2 1.0-1 0.5-1 0.5-2 1.0-1 0.5-1 0.5-2	Isaac Gi⊠ord	2-2	3.0	-	-	1.5-2	-	-	1.5-4							
Princewill Umanmielen 1-3 2.5 0.5-1 0.5-3 1.0-7 - 0.5-1 Cameron Lenhardt 1-2 2.0 0.5-1 1.5-4 Elijah Jeudy 1-1 1.5 0.5-2 1.0-1 - DeShon Singleton 1-0 1.0 1.0-5 1.0-1 - Ceyair Wright 1-0 1.0 1.0-5	Jimari Butler	2-1	2.5	-	1.0-2	DNP	-	1.0-5	0.5-0							
Cameron Lenhardt 1-2 2.0 0.5-1 1.5-4 -	MJ Sherman	2-1	2.5	-	1.0-5	-	-	1.5-14	-							
1-1	Princewill Umanmielen	1-3	2.5	0.5-1	0.5-3	-	-	1.0-7	-	0.5-1						
DeShon Singleton 1-0 1.0 1.0-1 - Ceyair Wright 1-0 1.0 1.0-5	Cameron Lenhardt	1-2	2.0	0.5-1	1.5-4	-	-	-	-							
Ceyair Wright 1-0 1.0 - - - 1.0-5 - DNP DNP DNP DNP DNP DNP - DNP DNP <td>Elijah Jeudy</td> <td>1-1</td> <td>1.5</td> <td>0.5-2</td> <td>-</td> <td>-</td> <td>-</td> <td>-</td> <td>1.0-1</td> <td></td> <td></td> <td></td> <td></td> <td></td> <td></td> <td></td>	Elijah Jeudy	1-1	1.5	0.5-2	-	-	-	-	1.0-1							
Willis McGahee IV 1-0 1.0 - 1.0-8 - DNP - - - Maverick Noonan 1-0 1.0 1.0-5 DNP - DNP DNP DNP DNP Koby Bretz 1-0 1.0 - - - DNP - DNP 1.0-1 Mason Goldman 1-0 1.0 1.0-4 DNP - DNP DNP DNP - smael Smith Flores 1-0 1.0 1.0-4 DNP - DNP DNP DNP DNP Geona Davis 1-0 1.0 - - - - 1.0-1 -	DeShon Singleton	1-0	1.0	-	-	-	-	-	1.0-1							
Maverick Noonan 1-0 1.0 1.0-5 DNP - DNP 1.0-1 Mason Goldman 1-0 1.0 1.0-4 DNP - DNP DNP DNP - DNP DNP <td>Ceyair Wright</td> <td>1-0</td> <td>1.0</td> <td>-</td> <td>-</td> <td>-</td> <td>1.0-5</td> <td>-</td> <td>-</td> <td></td> <td></td> <td></td> <td></td> <td></td> <td></td> <td></td>	Ceyair Wright	1-0	1.0	-	-	-	1.0-5	-	-							
Koby Bretz 1-0 1.0 - - - DNP - DNP 1.0-1 Mason Goldman 1-0 1.0 1.0-4 DNP - DNP DNP DNP - smael Smith Flores 1-0 1.0 1.0-4 DNP - DNP DNP DNP DNP Keona Davis 1-0 1.0 - - - - 1.0-1 - - Derek Branch 0-1 0.5 - DNP 0.5-1 -	Willis McGahee IV	1-0	1.0	-	1.0-8	-	DNP	-	-							
Mason Goldman 1-0 1.0 1.0-4 DNP - DNP DNP DNP - smael Smith Flores 1-0 1.0 1.0-4 DNP - DNP DNP DNP DNP Keona Davis 1-0 1.0 - - - - 1.0-1 - - Derek Branch 0-1 0.5 - DNP 0.5-1 - - - -	Maverick Noonan	1-0	1.0	1.0-5	DNP	-	DNP	DNP	DNP	DNP						
smael Smith Flores 1-0 1.0 1.0-4 DNP - DNP DNP DNP DNP Keona Davis 1-0 1.0 - - - - 1.0-1 - - Derek Branch 0-1 0.5 - DNP 0.5-1 - - - -	Koby Bretz	1-0	1.0	-	-	-	DNP	-	DNP	1.0-1						
Keona Davis 1-0 1.0 - - - 1.0-1 - Derek Branch 0-1 0.5 - DNP 0.5-1 - - -	Mason Goldman	1-0	1.0	1.0-4	DNP	-	DNP	DNP	DNP							
Derek Branch 0-1 0.5 - DNP 0.5-1	Ismael Smith Flores	1-0	1.0	1.0-4	DNP	-	DNP	DNP	DNP	DNP						
	Keona Davis	1-0	1.0	-	-	-	-	1.0-1	-							
Kai Wallin 0-1 0.5 0.5-6	Derek Branch	0-1	0.5	-	DNP	0.5-1	-	-	-							
	Kai Wallin	0-1	0.5	-	-	-	-	0.5-6	-							

SACKS	UA-A	TOTAL	UTEP	COLO	UNI	ILL	PUR	RUT	IND
Ty Robinson	4-0	4	1-5	1-9	-	-	1-8	1-9	-
James Williams	4-0	4	-	-	-	-	2-7	2-16	_
MJ Sherman	2-1	2.5	-	1-5	-	-	1.5-14	-	_
Nash Hutmacher	2-0	2	-	1-11	-	-	-	1-4	_
John Bullock	2-0	2	-	-	1-1	1-2	-	-	_
Jimari Butler	1-0	1	-	1-2	DNP	-	-	-	-
Ceyair Wright	1-0	1	-	-	-	1-5	-	-	
Willis McGahee IV	1-0	1	-	1-8	-	DNP	-	-	-
Mikai Gbayor	1-0	1	-	-	-	-	-	-	1-9
Mason Goldman	1-0	1	1-4	DNP	-	DNP	DNP	DNP	
Cameron Lenhardt	0-1	0.5	-	0.5-3	-	-	-	-	_
Princewill Umanmielen	0-1	0.5	-	0.5-3	-	-	-	-	-
Kai Wallin	0-1	0.5	-	-	-	-	0.5-6	-	_

INT RETURNS	NO-YDS	UTEP	COLO	UNI	ILL	PUR	RUT	IND	OSU	UCLA	USC	WIS	IOWA	B1G	POST POST	PC
Malcolm Hartzog Jr.	3-41	1-0	-	1-15	-	-	-	1-26								
John Bullock	1-35	-	-	-	-	1-35	-	-								
Rahmir Stewart	1-18	1-18	DNP	-	DNP	DNP	-	-								
Tommi Hill	1-7	-	1-7	-	-	DNP	DNP	_								
Marques Buford Jr.	1-4	-	-	-	-	-	1-4	-								
Ceyair Wright	1-0	-	-	-	-	-	1-0	_								

FORCED FUMBLES	NO	UTEP	COLO	UNI	ILL	PUR	RUT	IND	OSU	UCLA	USC WI	S IOWA	B1G POST	POST	POST	POST
John Bullock	1	-	-	-	1	-	-	-								
Ceyair Wright	1	-	-	-	1	-	-	_								
Willis McGahee IV	1	-	1	-	DNP	-	-	_								

OSU UCLA USC WIS IOWA B1G POST POST POST

FUMBLE RETURNS	NO-YDS	UTEP	COLO	UNI	ILL	PUR	RUT	IND	OSU	UCLA	USC	WIS IOWA	B1G	POST POST	POST	
Jimari Butler	1-0	-	1-0	DNP	-	-	-	-								
DeShon Singleton	1-0	-	-	-	1-0	-	-	_								
Mikai Gbayor	1-0	-	-	-	1-0	-	-									



TEAM	GAME B	Υ (GAI	MI	E																	
DATE	OPPONENT	F NO.	RUSHII YDS		 LG	R NO.	ECEIVII YDS	NG TD	 LG	PAS CMP-ATT-IN		TD	 LG	 NO	KICK YDS				PUNT YDS		 LG	TOTAL OFF.
8/31/24	UTEP	47	223	3	42	25	284	2	59	25-36-0	284	2	59	3	75	0	35	3	25	0	13	507
9/7/24	Colorado	35	149	2	21	23	185	1	36	23-30-0	185	1	36	2	35	0	19	2	16	0	12	334
9/14/24	UNI	22	142	2	38	20	281	2	59	20-26-1	281	2	59	0	0	0	0	1	2	0	2	423
9/20/24	Illinois	33	48	0	14	24	297	3	44	24-35-1	297	3	44	1	26	0	26	0	0	0	0	345
9/28/24	at Purdue	32	161	2	31	17	257	1	27	17-27-0	257	1	27	1	8	0	8	3	9	0	8	418
10/5/24	Rutgers	42	97	2	18	14	164	0	36	14-28-1	164	0	36	2	29	0	17	0	0	0	0	261
10/19/24	at Indiana	29	70	1	13	28	234	0	28	28-46-3	234	0	28	6	92	0	40	1	5	0	5	304
	Nebraska	240	890	12	42	151	1702	9	59	151-228-6	1702	9	59	15	265	0	40	10	57	0	13	2592
	Opponents	220	720	5	43	133	1410	11	43	133-217-8	1410	11	43	13	269	0	61	13	150	0	37	2130

			TA	CKLES	5	-SACKS-	FL	MBLE				BLKD	KICKS	XPTS		PTS	OFF
DATE	OPPONENT	SOL	AST	TOT	TFL-YDS	NO-YDS	FF	FR-YDS	INT-YDS	QBH	PBU	KICK	ATT-MAD	RUN	RCV	SAF	TO
8/31/24	UTEP	31	22	53	9.0-28	2-9	0	0-0	2-18	0	2	0	5-5	0	0	1	7
9/7/24	Colorado	37	16	53	10.0-49	6-41	1	1-0	1-7	10	4	1	4-4	0	0	0	7
9/14/24	UNI	24	52	76	3.0-4	1-1	0	0-0	1-15	6	6	0	4-4	0	0	0	3
9/20/24	Illinois	38	32	70	2.0-7	2-7	2	2-0	0-0	2	1	0	3-3	0	0	0	7
9/28/24	at Purdue	37	18	55	9.0-51	5-35	0	0-0	1-35	0	3	0	4-4	0	0	0	7
10/5/24	Rutgers	33	24	57	9.0-36	4-29	0	0-0	2-4	7	9	0	2-2	0	0	0	7
10/19/24	at Indiana	36	20	56	4.0-14	1-9	0	0-0	1-26	0	3	0	1-1	0	0	0	0
	Nebraska	234	188	422	46.0-189	21-131	3	3-0	8-105	25	28	1	23-23	0	0	1	38
	Opponents	282	180	462	36.0-158	14-113	6	3-0	6-107	17	20	5	16-16	0	0	0	28

				F	ITAUS	NG				1		FIELD GO	DAL	S		K	ICKOFFS-		
DATE	OPPONENT	NO	YDS	AVG	LG	BLK	ТВ	FC	50+	120	ATT	MADE L	LG	BLKD	NO	YDS	AVG	ТВ	ОВ
8/31/24	UTEP	2	97	48.5	53	0	0	1	1	1	1-1	2	20	0	7	424	60.6	2	1
9/7/24	Colorado	7	295	42.1	60	1	1	1	2	3	0-1	(С	0	5	286	57.2	1	0
9/14/24	UNI	0	0	0.0	0	0	0	0	0	0	2-2	3	31	0	7	430	61.4	3	0
9/20/24	Illinois	3	151	50.3	53	0	0	0	2	0	1-2	2	21	0	5	310	62.0	2	0
9/28/24	at Purdue	3	103	34.3	39	0	1	1	0	2	0-3	(С	2	5	324	64.8	4	0
10/5/24	Rutgers	8	290	36.3	69	2	0	1	2	2	0-0	(0	0	3	193	64.3	2	0
10/19/24	at Indiana	3	123	41.0	52	0	0	0	1	0	0-0	(С	0	2	117	58.5	0	0
	Nebraska	26	1059	40.7	69	3	2	4	8	8	4-9	3	31	2	34	2084	61.3	14	1
	Opponents	28	1125	40.2	54	0	2	6	1	8	4-8	4	45	1	28	1617	57.8	10	1



OPPO	NENT GA	MI	ΕВ	Y	GAI	ME																
			RUSHII	NG		R	ECEIVI	NG		PAS	SING				KICK	RET-			PUNT	RET		TOTAL
DATE	OPPONENT	NO.	YDS	TD	LG	NO.	YDS	TD	ĹĠ	CMP-ATT-IN	T YDS	TD	ĹG	NO	YDS	TD	LĠ	NO	YDS	TD	ĹĠ	OFF.
8/31/24	UTEP	24	56	0	13	16	149	1	38	16-26-2	149	1	38	3	48	0	18	1	29	0	29	205
9/7/24	Colorado	22	16	0	17	23	244	1	30	23-40-1	244	1	30	3	99	0	61	3	14	0	14	260
9/14/24	UNI	39	139	0	11	16	162	0	21	16-32-1	162	0	21	3	36	0	26	0	0	0	0	301
9/20/24	Illinois	39	166	0	21	21	215	4	29	21-27-0	215	4	29	3	59	0	24	3	60	0	37	381
9/28/24	at Purdue	31	50	0	13	18	174	1	19	18-25-1	174	1	19	1	27	0	22	0	0	0	0	224
10/5/24	Rutgers	32	78	0	17	15	186	1	43	15-37-2	186	1	43	0	0	0	0	3	27	0	15	264
10/19/24	at Indiana	33	215	5	43	24	280	3	36	24-30-1	280	3	36	0	0	0	0	2	20	0	20	495
	Opponents	220	720	5	43	133	1410	11	43	133-217-8	1410	11	43	13	269	0	61	13	150	0	37	2130
	Nebraska	240	890	12	42	151	1702	9	59	151-228-6	1702	9	59	15	265	0	40	10	57	0	13	2592

			TA	CKLES	S	-SACKS-	FU	JMBLE				BLKD	KICKS	XPTS		PTS	OFF
DATE	OPPONENT	SOL	AST	TOT	TFL-YDS	NO-YDS	FF	FR-YDS	INT-YDS	QBH	PBU	KICK	ATT-MAD	RUN	RCV	SAF	TO
8/31/24	UTEP	52	42	94	3.0-8	1-6	1	1-0	0-0	2	2	0	1-1	0	0	0	0
9/7/24	Colorado	45	18	63	7.0-18	0-0	0	0-0	0-0	4	2	1	1-1	0	0	0	0
9/14/24	UNI	29	14	43	2.0-4	0-0	0	0-0	1-0	1	2	0	0-0	0	0	0	0
9/20/24	Illinois	35	30	65	8.0-58	6-55	3	0-0	1-0	2	4	0	4-4	0	0	0	0
9/28/24	at Purdue	34	26	60	2.0-10	1-8	0	0-0	0-0	3	3	2	1-1	0	0	0	0
10/05/24	Rutgers	42	20	62	7.0-36	4-33	0	0-0	1-23	3	5	2	1-1	0	0	0	0
10/19/24	at Indiana	45	30	75	7.0-24	2-11	2	2-0	3-84	2	2	0	8-8	0	0	0	28
	Opponents	282	180	462	36.0-158	14-113	6	3-0	6-107	17	20	5	16-16	0	0	0	28
	Nebraska	234	188	422	46.0-189	21-131	3	3-0	8-105	25	28	1	23-23	0	0	1	38

					PUNTI	NG				-	FIELD (GOAL	_S		K	ICKOFFS-		
DATE	OPPONENT	ю	YDS	AVG	LG	BLK	ТВ	FC	50+	['] 120	ATT-MADE	LG	BLKD	'nО	YDS	AVG	TB	ов
8/31/24	UTEP	2	97	48.5	53	0	0	1	1	1	1-1	20	0	7	424	60.6	2	1
9/7/24	Colorado	5	220	44.0	54	0	0	1	1	2	1-3	27	1	3	169	56.3	0	0
9/14/24	UNI	4	134	33.5	36	0	0	1	0	1	1-1	31	0	2	130	65.0	2	0
9/20/24	Illinois	2	74	37.0	41	0	0	1	0	2	1-1	26	0	5	323	64.6	4	0
9/28/24	at Purdue	6	258	43.0	49	0	0	1	0	0	1-2	45	0	3	165	55.0	1	0
10/05/24	Rutgers	4	172	43.0	44	0	2	0	0	2	0-1	0	0	2	118	59.0	0	0
10/19/24	at Indiana	1	32	32.0	32	0	0	0	0	0	0-0	0	0	9	531	59.0	2	1
	Opponents	28	1125	40.2	54	0	2	6	1	8	4-8	45	1	28	1617	57.8	10	1
	Nebraska	26	1059	40.7	69	3	2	4	8	8	4-9	31	2	34	2084	61.3	14	1



TEAM (COMPAR	RISON						
OPPONENT	SCORE	1ST DNS (RUN/PASS/PEN.)	RUSHING	PASSING	PASS YDS	TOTAL OFFENSE	RET YDS	T/O
UTEP	40-7	30/12 (11/5; 14/7; 5/0)	47-223/24-56	25-36-0 /16-26-2	284/149	83-507/50-205	118/77	1/2
Colorado	28-10	22/15 (10/3; 7/11; 5/1)	35-149/22-16	23-30-0/23-40-1	185/244	65-334/62-260	58/113	0/2
UNI	34-3	22/18 (7/6; 13/9; 2/3)	22-142/39-139	20-26-1/16-32-1	281/162	48-423/71-301	17/36	1/1
Illinois	24-31	20/25 (7/9; 13/11; 0/5)	33-48/39-166	24-35-1/21-27-0	297/215	68-345/66-381	26/119	1/2
at Purdue	28-10	26/12 (6/4; 12/8; 8/0)	32-161/31-50	17-27-0/18-25-1	257/174	59-418/56-224	52/27	0/1
Rutgers	14-7	15/18 (10/6; 5/9; 0/3)	42-97/32-78	14-28-1/15-37-2	164/186	70-261/69-264	33/50	1/2
Indiana	7-56	20/24 (8/9; 10/12; 2/3	29-70/33-215	28-46-3/24-30-1	234/280	75-304/63-495	123/104	5/1
Totals	175-124	155/124 (59/42; 74/67; 22/15)	240-890/220-720	151-228-6/133-217-8	1702/1410	468-2592/437-2130	427/526	9/11

Note: Game totals are displayed in the format NEBRASKA/OPPONENT for each category

OPPONENT	3RD DOWN	4TH DOWN	TIME POSS	MARGIN	YDS/RUSH	YDS/PASS	YDS/PLAY	PUNTING	PENALTIES	SACKS
UTEP	11-17/3-10	0-2/0-0	38:32/21:28	17:04	4.7/2.3	7.9/5.7	6.1/4.1	2-48.5/6-39.2	3-35.0/9-76.0	2/1
Colorado	3-12/4-14	0-0/1-3	35:21/24:39	10:42	4.3/0.7	6.2/6.1	5.1/4.2	7-42.1/5-44.0	12-105.0/9-104.0	6/0
UNI	4-7/6-16	0-1/2-4	21:53/38:07	-16:14	6.5/3.6	10.8/5.1	8.8/4.2	0-0.0/4-33.5	4-44.0/9-95.0	1/0
Illinois	8-15/7-13	0-1/2-3	30:21/29:39	00:42	1.5/4.3	8.5/8.0	5.1/5.8	3-50.3/2-37.0	10-89.0/3-20.0	2/6
at Purdue	1-8/7-15	1-1/0-0	30:18/29:42	00:36	5.0/1.6	9.5/7.0	7.1/4.0	3-34.3/6-43.0	11-94.0/13-165.0	5/1
Rutgers	7-19/2-14	3-3/2-6	31:35/28:25	03:10	2.3/2.4	5.9/5.0	3.7/3.8	8-36.3/4-43.0	7-37.0/4-28.0	4/4
Indiana	7-16/5-9	0-5/1-2	32:08/27:52	04:16	2.4/6.5	5.1/9.3	4.1/7.9	3-41.0/1-32.0	6-47.0/4-46.0	1/2
Totals	41-94/34-91	4-13/8-18	220:08/199:52	20:16	3.7/3.3	7.5/6.5	5.5/4.9	26-40.7/28-40.2	53-451.0 /51-534.0	21/14

Note: Game totals are displayed in the format NEBRASKA/OPPONENT for each category

NEBRASKA RED ZONE CHART

NEBRASKA INSIDE OPPONENT RED-ZONE

			TIMES	TIMES		TOTAL	. RUSH	PASS	FG	is	FAILI	ED TO	O SCORE	INSIDE	RZ
DATE	OPPONENT	SCORE	IN RZ	SCORED	PTS	TDS	TDS	TDS	MADE	MISS	DOWNS	INT	FUMB	HALF	GAME
8/31/24	UTEP	W, 40-7	5	4	24	3	3	0	1	1	0	0	1	0	0
9/7/24	Colorado	W, 28-10	5	3	21	3	2	1	0	1	0	0	0	0	1
9/14/24	UNI	W, 34-3	4	4	20	2	1	1	2	2	0	0	0	0	0
9/20/24	Illinois	L, 24-31	4	4	24	3	0	3	1	1	0	0	0	0	0
9/28/24	at Purdue	W, 28-10	4	2	14	2	1	1	0	2	0	0	0	0	0
10/5/24	Rutgers	W, 14-7	2	2	14	2	2	0	0	0	0	0	0	0	0
10/19/24	at Indiana	L, 7-56	4	1	7	1	1	0	0	0	0	1	2	0	0
	Totals 20 of 28	8 (71.4%)	28	20	124	16	10	6	4	7	0	1	3	0	1

OPPONENT INSIDE NEBRASKA RED-ZONE

	11111111111111		131171												
			TIMES	TIMES		TOTAL	RUSH	PASS	FG	s	FAILE	D TC	SCORE	INSIDE	RZ
DATE	OPPONENT	SCORE	IN RZ	SCORED	PTS	TDS	TDS	TDS	MADE	MISS	DOWNS	INT	FUMB	HALF	GAME
8/31/24	UTEP	W, 40-7	0	0	0	0	0	0	0	0	0	0	0	0	0
9/7/24	Colorado	W, 28-10	3	2	10	1	0	1	1	2	0	0	0	0	0
9/14/24	UNI	W, 34-3	2	1	3	0	0	0	1	1	1	0	0	0	0
9/20/24	Illinois	L, 24-31	4	4	24	3	0	3	1	1	0	0	0	0	0
9/28/24	Purdue	W, 28-10	2	1	7	1	0	1	0	1	0	0	0	0	0
10/5/24	Rutgers	W, 14-7	2	1	7	1	0	1	0	0	1	0	0	0	0
10/19/24	Indiana	L, 7-56	7	7	49	7	4	3	0	0	0	0	0	0	0
	Totals 16 of 2	0 (80.0%)	20	16	100	13	4	9	3	5	2	0	0	0	0



NEBRASKA & OPPONENT LONG PLAYS & DRIVE INFORMATION

LONG SEASON	I PLAYS	(20 OR	MORE	YARDS)						
	[NEBR	ASKA-]	[[OPPONENT				
	RUSH	PASS	RET	TOT	RUSH	PASS	RET	TOT		
UTEP	1	2	2	5	0	2	1	3		
Colorado	1	2	0	3	0	4	2	6		
Northern Iowa	2	3	0	5	0	1	1	2		
Illinois	0	5	1	6	2	2	2	6		
at Purdue	2	5	1	8	0	0	1	1		
Rutgers	0	4	0	4	0	1	1	2		
Indiana	0	3	3	6	4	3	2	9		
TOTALS	6	24	7	37	6	13	10	29		

LONG DRIVE SUPERLATIVES

Most Yards (Result)

Most Plays (Result) Most Time (Result)
 NEBRASKA
 OPPONENT

 86 vs. Colorado (TD)
 88 at Indiana (TD)

 19 vs. Illinois (FG)
 16 vs. UNI (FG)

 9:26 vs. UTEP (FG)
 10:08 vs. UNI (FG)

NEB <u>R</u>	ASKA LONG <u>PLA</u> Y	/S (37; 6 RUNS; 24 PASSES; 7 R	ETURNS)
YDS	OPPONENT	PLAY	RESULT
59	UTEP	Pass (Raiola-Neyor)	Touchdown
59	UNI	Pass (Raiola-Lloyd)	1st-10
44	Illinois	Pass (Raiola-Neyor)	1st-10
42	UTEP	Rush (E. Johnson)	1st-Goal
40	Indiana	KOR (Ives)	1st-10
38	UNI	Rush (Dowdell)	1st-10
36	UNI	Rush (E. Johnson)	Touchdown
36	Colorado	Pass (Raiola-Lloyd)	1st-Goal
36	Rutgers	Pass (Raiola-R. Johnson)	1st-10
35	UTEP	KOR (Barney Jr.)	1st-10
35	Purdue	IR (Bullock)	Touchdown
31	Purdue	Rush (Barney Jr.)	1st-10
31	Rutgers	Pass (Raiola-Banks)	1st-10
30	Rutgers	Pass (Buschini-Lloyd)	1st-10
29	Illinois	Pass (Raiola-Fidone)	1st-Goal
29	Illinois	Pass (Raiola-Neyor)	1st-10
28	Rutgers	Pass (Raiola-Barney)	1st-10
28	Indiana	Pass (Raiola-Fidone)	1st-10
27	Purdue	Pass (Raiola-Banks)	1st-10
27	Illinois	Pass (Raiola-Banks)	1st-10
27	Purdue	Pass (Raiola-E. Johnson)	1st-10
26	Illinois	KOR (Barney)	1st-10
26	Purdue	Pass (Raiola-Banks)	1st-10
26	Indiana	IR (Hartzog)	1st-10
25	Indiana	Pass (Raiola-Fidone)	1st-10
25	Purdue	Pass (Raiola-Lloyd)	1st-10
25	Purdue	Rush (Barney Jr.)	Touchdown
25	Colorado	Pass (Raiola-Boerkircher)	1st-10
24	UNI	Pass (Raiola-Nelson)	Touchdown
24	UNI	Pass (Haarberg-E. Johnson)	1st-10
23	Indiana	Pass (Raiola-Fidone)	1st-10
21	UTEP	Pass (Raiola-Banks)	Touchdown
21	UTEP	KOR (Barney Jr.)	1st-10
21	Colorado	Rush (Barney Jr.)	1st-10
21	Illinois	Pass (Raiola-Barney)	1st-10
20	Purdue	Pass (Raiola-Fidone)	1st-10
20	Indiana	KOR (Barney)	1st-10

OPPONENT LONG PLAYS (29: 6 RUNS; 13 PASSES; 10 RETURNS) YDS OPPONENT PLAY RESULT 78 Indiana IR (Asbury) 1st-10 61 Colorado KOR (Horn Jr.) 1st-10 43 Indiana Rush (Ellison) 1st-10 43 Rutgers Pass (Kaliakmanis-Black) 1st-10 43 UTEP Pass (Locklear-Thomas) Touchdown 37 Illinois PR (Beaty) 1st-10 36 Indiana Pass (Rourke-Cooper Jr.) 1st-Goal 35 Indiana Pass (Rourke-Cooper Jr.) 1st-10 31 Indiana Pass (Jackson-Lawson) 1st-10 31 Indiana Pass (Jackson-Lawson) 1st-10 32 UNI KOR (Pettinger) 1st-10 31 Indiana Pass (Jackson) 1st-10 30 Colorado Pass (Sanders-Sheppard) 1st-10 29 UTEP PR (Thomas) 1st-10 29 UTEP PR (Thomas) 1st-10	<u> </u>			
78 Indiana IR (Asbury) 1st-10 61 Colorado KOR (Horn Jr.) 1st-10 43 Indiana Rush (Ellison) 1st-10 43 Rutgers Pass (Kaliakmanis-Black) 1st-10 38 UTEP Pass (Locklear-Thomas) Touchdown 37 Illinois PR (Beaty) 1st-10 36 Indiana Pass (Rourke-Cooper Jr.) 1st-Goal 35 Indiana Pass (Rourke-Cooper Jr.) 1st-10 32 UNI KOR (Pettinger) 1st-10 31 Indiana Pass (Jackson-Lawson) 1st-10 31 Indiana Rush (Ellison) Touchdown 30 Colorado Pass (Sanders-Sheppard) 1st-10 29 Purdue KOR (Jackson) 1st-10 29 Purdue KOR (Jackson) 1st-10 29 UTEP PR (Thomas) 1st-10 29 Illinois Pass (Altmyer-Arkin) 1st-10 29 Indiana Rush (Law	OPPO	DNENT LONG PL	AYS (29: 6 RUNS; 13 PASSES; 10 RI	ETURNS)
61 Colorado KOR (Horn Jr.) 1st-10 43 Indiana Rush (Ellison) 1st-10 43 Rutgers Pass (Kaliakmanis-Black) 1st-10 38 UTEP Pass (Locklear-Thomas) Touchdown 37 Illinois PR (Beaty) 1st-10 36 Indiana Pass (Rourke-Cooper Jr.) 1st-10 35 Indiana Pass (Jackson-Lawson) 1st-10 31 Indiana Rush (Ellison) Touchdown 30 Colorado Pass (Sanders-Sheppard) 1st-10 29 Purdue KOR (Jackson) 1st-10 29 Purdue KOR (Jackson) 1st-10 29 UTEP PR (Thomas) 1st-10 29 Illinois Pass (Altmyer-Arkin) 1st-10 29 Indiana Rush (Lawson) 1st-10 29 Indiana Pass (Rourke-Sarrat) 1st-10 28 Indiana Pass (Sanders-Hunter) 1st-10 28 Indiana Pas	YDS	OPPONENT	PLAY	RESULT
43 Indiana Rush (Ellison) 1st-10 43 Rutgers Pass (Kaliakmanis-Black) 1st-10 38 UTEP Pass (Locklear-Thomas) Touchdown 37 Illinois PR (Beaty) 1st-10 36 Indiana Pass (Rourke-Cooper Jr.) 1st-10 35 Indiana Pass (Jackson-Lawson) 1st-10 32 UNI KOR (Pettinger) 1st-10 31 Indiana Rush (Ellison) Touchdown 30 Colorado Pass (Sanders-Sheppard) 1st-0al 29 Purdue KOR (Jackson) 1st-10 29 UTEP PR (Thomas) 1st-10 29 UTEP PR (Thomas) 1st-10 29 Illinois Pass (Altmyer-Arkin) 1st-10 29 Indiana Rush (Lawson) 1st-10 28 Indiana Pass (Rourke-Sarrat) 1st-10 28 Indiana Pass (Sanders-Hunter) 1st-10 28 Illinois KOR (Wilc	78	Indiana	IR (Asbury)	1st-10
43 Rutgers Pass (Kaliakmanis-Black) 1st-10 38 UTEP Pass (Locklear-Thomas) Touchdown 37 Illinois PR (Beaty) 1st-10 36 Indiana Pass (Rourke-Cooper Jr.) 1st-Goal 35 Indiana Pass (Jackson-Lawson) 1st-10 32 UNI KOR (Pettinger) 1st-10 31 Indiana Rush (Ellison) Touchdown 30 Colorado Pass (Sanders-Sheppard) 1st-Goal 29 Purdue KOR (Jackson) 1st-10 29 Purdue KOR (Jackson) 1st-10 29 Illinois Pass (Altmyer-Arkin) 1st-10 29 Indiana Rush (Lawson) 1st-10 29 Indiana Rush (Lawson) 1st-10 28 Colorado Pass (Rourke-Sarrat) 1st-10 28 Colorado Pass (Sanders-Hunter) 1st-10 27 Illinois Pass (Micher) 1st-10 24 Illinois	61	Colorado	KOR (Horn Jr.)	1st-10
38 UTEP Pass (Locklear-Thomas) Touchdown 37 Illinois PR (Beaty) 1st-10 36 Indiana Pass (Rourke-Cooper Jr.) 1st-10 35 Indiana Pass (Jackson-Lawson) 1st-10 32 UNI KOR (Pettinger) 1st-10 31 Indiana Rush (Ellison) Touchdown 30 Colorado Pass (Sanders-Sheppard) 1st-Goal 29 Purdue KOR (Jackson) 1st-10 29 UTEP PR (Thomas) 1st-10 29 Illinois Pass (Altmyer-Arkin) 1st-10 29 Indiana Rush (Lawson) 1st-10 29 Indiana Pass (Altmyer-Arkin) 1st-10 29 Indiana Pass (Rourke-Sarrat) 1st-10 28 Colorado Pass (Sanders-Hunter) 1st-10 28 Colorado Pass (Altmyer-Bryant) Touchdown 24 Illinois KOR (Wilcher) 1st-10 23 Rutgers	43	Indiana	Rush (Ellison)	1st-10
37 Illinois PR (Beaty) 1st-10 36 Indiana Pass (Rourke-Cooper Jr.) 1st-10 35 Indiana Pass (Jackson-Lawson) 1st-10 32 UNI KOR (Pettinger) 1st-10 31 Indiana Rush (Ellison) Touchdown 30 Colorado Pass (Sanders-Sheppard) 1st-60al 29 Purdue KOR (Jackson) 1st-10 29 UTEP PR (Thomas) 1st-10 29 Illinois Pass (Altmyer-Arkin) 1st-10 29 Indiana Rush (Lawson) 1st-10 29 Indiana Pass (Rourke-Sarrat) 1st-10 28 Indiana Pass (Sanders-Hunter) 1st-10 28 Colorado Pass (Sanders-Hunter) 1st-10 27 Illinois Pass (Altmyer-Bryant) Touchdown 24 Illinois KOR (Wilcher) 1st-10 23 Rutgers INT (Dixon) 1st-10 21 UTEP Pass (Ro	43	Rutgers	Pass (Kaliakmanis-Black)	1st-10
36 Indiana Pass (Rourke-Cooper Jr.) 1st-Goal 35 Indiana Pass (Jackson-Lawson) 1st-10 32 UNI KOR (Pettinger) 1st-10 31 Indiana Rush (Ellison) Touchdown 30 Colorado Pass (Sanders-Sheppard) 1st-Goal 29 Purdue KOR (Jackson) 1st-10 29 UTEP PR (Thomas) 1st-10 29 Illinois Pass (Altmyer-Arkin) 1st-10 29 Indiana Rush (Lawson) 1st-10 28 Indiana Pass (Rourke-Sarrat) 1st-10 28 Indiana Pass (Sourke-Sarrat) 1st-10 27 Illinois Pass (Altmyer-Bryant) Touchdown 24 Illinois KOR (Wilcher) 1st-10 23 Rutgers INT (Dixon) 1st-10 21 UTEP Pass (Rourke-Sarratt) 1st-10 21 UTEP Pass (Sanders-Hayden) 1st-10 21 Colorado	38	UTEP	Pass (Locklear-Thomas)	Touchdown
35 Indiana Pass (Jackson-Lawson) 1st-10 32 UNI KOR (Pettinger) 1st-10 31 Indiana Rush (Ellison) Touchdown 30 Colorado Pass (Sanders-Sheppard) 1st-Goal 29 Purdue KOR (Jackson) 1st-10 29 UTEP PR (Thomas) 1st-10 29 Illinois Pass (Altmyer-Arkin) 1st-10 29 Indiana Rush (Lawson) 1st-10 28 Indiana Pass (Rourke-Sarrat) 1st-10 28 Colorado Pass (Sanders-Hunter) 1st-10 27 Illinois Pass (Altmyer-Bryant) Touchdown 24 Illinois KOR (Wilcher) 1st-10 23 Rutgers INT (Dixon) 1st-10 21 Indiana Pass (Rourke-Sarratt) 1st-10 21 UTEP Pass (Locklear-Smith) 1st-10 21 Colorado Pass (Sanders-Handen) 1st-10 21 Colorado <td< td=""><td>37</td><td>Illinois</td><td>PR (Beaty)</td><td>1st-10</td></td<>	37	Illinois	PR (Beaty)	1st-10
32 UNI KOR (Pettinger) 1st-10 31 Indiana Rush (Ellison) Touchdown 30 Colorado Pass (Sanders-Sheppard) 1st-Goal 29 Purdue KOR (Jackson) 1st-10 29 UTEP PR (Thomas) 1st-10 29 Illinois Pass (Altmyer-Arkin) 1st-10 29 Indiana Rush (Lawson) 1st-10 29 Indiana Pass (Rourke-Sarrat) 1st-10 28 Indiana Pass (Rourke-Sarrat) 1st-10 28 Colorado Pass (Sanders-Hunter) 1st-10 27 Illinois Pass (Altmyer-Bryant) Touchdown 24 Illinois KOR (Wilcher) 1st-10 23 Rutgers INT (Dixon) 1st-10 21 Indiana Pass (Rourke-Sarratt) 1st-10 21 UTEP Pass (Rourke-Sarriatt) 1st-10 21 UTEP Pass (Carcker-Smith) 1st-10 21 Colorado Pass	36	Indiana	Pass (Rourke-Cooper Jr.)	1st-Goal
31 Indiana Rush (Ellison) Touchdown 30 Colorado Pass (Sanders-Sheppard) 1st-Goal 29 Purdue KOR (Jackson) 1st-10 29 UTEP PR (Thomas) 1st-10 29 Illinois Pass (Altmyer-Arkin) 1st-10 29 Indiana Rush (Lawson) 1st-10 28 Indiana Pass (Rourke-Sarrat) 1st-10 28 Colorado Pass (Sunders-Hunter) 1st-10 27 Illinois Pass (Sanders-Hunter) Touchdown 24 Illinois KOR (Wilcher) 1st-10 23 Rutgers INT (Dixon) 1st-10 22 Indiana Pass (Rourke-Sarratt) 1st-10 21 UTEP Pass (Genders-Hayden) 1st-10 21 Colorado Pass (Sanders-Hayden) 1st-10 21 UNI Pass (Sanders-Hunter) 1st-10 21 UNI Pass (Schecklman-Morancy) 1st-10 21 UNI <t< td=""><td>35</td><td>Indiana</td><td>Pass (Jackson-Lawson)</td><td>1st-10</td></t<>	35	Indiana	Pass (Jackson-Lawson)	1st-10
30 Colorado Pass (Sanders-Sheppard) 1st-Goal 29 Purdue KOR (Jackson) 1st-10 29 UTEP PR (Thomas) 1st-10 29 Illinois Pass (Altmyer-Arkin) 1st-10 29 Indiana Rush (Lawson) 1st-10 28 Indiana Pass (Rourke-Sarrat) 1st-10 28 Colorado Pass (Sanders-Hunter) 1st-10 27 Illinois Pass (Altmyer-Bryant) Touchdown 24 Illinois KOR (Wilcher) 1st-10 23 Rutgers INT (Dixon) 1st-10 22 Indiana Pass (Rourke-Sarratt) 1st-10 21 UTEP Pass (Locklear-Smith) 1st-10 21 Colorado Pass (Sanders-Hayden) 1st-10 21 UNI Pass (Sanders-Hunter) 1st-10 21 UNI Pass (Schecklman-Morancy) 1st-10 21 UNI Pass (Schecklman-Morancy) 1st-10 21 Illinois	32	UNI	KOR (Pettinger)	1st-10
29 Purdue KOR (Jackson) 1st-10 29 UTEP PR (Thomas) 1st-10 29 Illinois Pass (Altmyer-Arkin) 1st-10 29 Indiana Rush (Lawson) 1st-10 28 Indiana Pass (Rourke-Sarrat) 1st-10 28 Colorado Pass (Sanders-Hunter) 1st-10 27 Illinois Pass (Altmyer-Bryant) Touchdown 24 Illinois KOR (Wilcher) 1st-10 23 Rutgers INT (Dixon) 1st-10 22 Indiana Pass (Rourke-Sarratt) 1st-10 21 UTEP Pass (Cocklear-Smith) 1st-10 21 Colorado Pass (Sanders-Hayden) 1st-10 21 Colorado Pass (Sanders-Hander) 1st-10 21 UNI Pass (31	Indiana	Rush (Ellison)	Touchdown
29 UTEP PR (Thomas) 1st-10 29 Illinois Pass (Altmyer-Arkin) 1st-10 29 Indiana Rush (Lawson) 1st-10 28 Indiana Pass (Rourke-Sarrat) 1st-10 28 Colorado Pass (Sanders-Hunter) 1st-10 27 Illinois Pass (Altmyer-Bryant) Touchdown 24 Illinois KOR (Wilcher) 1st-10 23 Rutgers INT (Dixon) 1st-10 22 Indiana Pass (Rourke-Sarratt) 1st-10 21 UTEP Pass (Gurke-Sarratt) 1st-10 21 Colorado Pass (Sanders-Hayden) 1st-10 21 Colorado Pass (Sanders-Hunter) 1st-10 21 UNI Pass (Schecklman-Morancy) 1st-10 21 UNI Pass (Schecklman-Morancy) 1st-10 21 Illinois Rush (Laughery) 1st-10 21 Illinois Rush (Feagin) 1st-Goal	30	Colorado	Pass (Sanders-Sheppard)	1st-Goal
29 Illinois Pass (Altmyer-Arkin) 1st-10 29 Indiana Rush (Lawson) 1st-10 28 Indiana Pass (Rourke-Sarrat) 1st-10 28 Colorado Pass (Sanders-Hunter) 1st-10 27 Illinois Pass (Altmyer-Bryant) Touchdown 24 Illinois KOR (Wilcher) 1st-10 23 Rutgers INT (Dixon) 1st-10 22 Indiana Pass (Rourke-Sarratt) 1st-10 21 UTEP Pass (Locklear-Smith) 1st-10 21 Colorado Pass (Sanders-Hayden) 1st-10 21 UNI Pass (Sanders-Hunter) 1st-10 21 UNI Pass (Schecklman-Morancy) 1st-10 20 Colorado KOR (Horn Jr.) 1st-10 21 Illinois Rush (Laughery) 1st-10 21 Illinois Rush (Feagin) 1st-Goal	29	Purdue	KOR (Jackson)	1st-10
29 Indiana Rush (Lawson) 1st-10 28 Indiana Pass (Rourke-Sarrat) 1st-10 28 Colorado Pass (Sanders-Hunter) 1st-10 27 Illinois Pass (Altmyer-Bryant) Touchdown 24 Illinois KOR (Wilcher) 1st-10 23 Rutgers INT (Dixon) 1st-10 22 Indiana Pass (Rourke-Sarratt) 1st-10 21 UTEP Pass (Locklear-Smith) 1st-10 21 Colorado Pass (Sanders-Hayden) 1st-10 21 Colorado Pass (Sanders-Hunter) 1st-10 21 UNI Pass (Schecklman-Morancy) 1st-10 20 Colorado KOR (Horn Jr.) 1st-10 21 Illinois Rush (Laughery) 1st-10 21 Illinois Rush (Feagin) 1st-Goal	29	UTEP	PR (Thomas)	1st-10
28 Indiana Pass (Rourke-Sarrat) 1st-10 28 Colorado Pass (Sanders-Hunter) 1st-10 27 Illinois Pass (Altmyer-Bryant) Touchdown 24 Illinois KOR (Wilcher) 1st-10 23 Rutgers INT (Dixon) 1st-10 22 Indiana Pass (Rourke-Sarratt) 1st-10 21 UTEP Pass (Locklear-Smith) 1st-10 21 Colorado Pass (Sanders-Hayden) 1st-10 21 Colorado Pass (Sanders-Hunter) 1st-10 21 UNI Pass (Schecklman-Morancy) 1st-10 20 Colorado KOR (Horn Jr.) 1st-10 21 Illinois Rush (Laughery) 1st-10 21 Illinois Rush (Feagin) 1st-Goal	29	Illinois	Pass (Altmyer-Arkin)	1st-10
28 Colorado Pass (Sanders-Hunter) 1st-10 27 Illinois Pass (Altmyer-Bryant) Touchdown 24 Illinois KOR (Wilcher) 1st-10 23 Rutgers INT (Dixon) 1st-10 22 Indiana Pass (Rourke-Sarratt) 1st-10 21 UTEP Pass (Locklear-Smith) 1st-10 21 Colorado Pass (Sanders-Hayden) 1st-10 21 Colorado Pass (Sanders-Hunter) 1st-10 21 UNI Pass (Schecklman-Morancy) 1st-10 20 Colorado KOR (Hom Jr.) 1st-10 21 Illinois Rush (Laughery) 1st-10 21 Illinois Rush (Feagin) 1st-Goal	29	Indiana	Rush (Lawson)	1st-10
27 Illinois Pass (Altmyer-Bryant) Touchdown 24 Illinois KOR (Wilcher) 1st-10 23 Rutgers INT (Dixon) 1st-10 22 Indiana Pass (Rourke-Sarratt) 1st-10 21 UTEP Pass (Locklear-Smith) 1st-10 21 Colorado Pass (Sanders-Hayden) 1st-10 21 Colorado Pass (Sanders-Hunter) 1st-10 21 UNI Pass (Schecklman-Morancy) 1st-10 20 Colorado KOR (Horn Jr.) 1st-10 21 Illinois Rush (Laughery) 1st-10 21 Illinois Rush (Feagin) 1st-Goal	28	Indiana	Pass (Rourke-Sarrat)	1st-10
24 Illinois KOR (Wilcher) 1st-10 23 Rutgers INT (Dixon) 1st-10 22 Indiana Pass (Rourke-Sarratt) 1st-10 21 UTEP Pass (Locklear-Smith) 1st-10 21 Colorado Pass (Sanders-Hayden) 1st-10 21 Colorado Pass (Sanders-Hunter) 1st-10 21 UNI Pass (Schecklman-Morancy) 1st-10 20 Colorado KOR (Horn Jr.) 1st-10 21 Illinois Rush (Laughery) 1st-10 21 Illinois Rush (Feagin) 1st-Goal	28	Colorado	Pass (Sanders-Hunter)	1st-10
23 Rutgers INT (Dixon) 1st-10 22 Indiana Pass (Rourke-Sarratt) 1st-10 21 UTEP Pass (Locklear-Smith) 1st-10 21 Colorado Pass (Sanders-Hayden) 1st-10 21 Colorado Pass (Sanders-Hunter) 1st-10 21 UNI Pass (Schecklman-Morancy) 1st-10 20 Colorado KOR (Horn Jr.) 1st-10 21 Illinois Rush (Laughery) 1st-10 21 Illinois Rush (Feagin) 1st-Goal	27	Illinois	Pass (Altmyer-Bryant)	Touchdown
22 Indiana Pass (Rourke-Sarratt) 1st-10 21 UTEP Pass (Locklear-Smith) 1st-10 21 Colorado Pass (Sanders-Hayden) 1st-10 21 Colorado Pass (Sanders-Hunter) 1st-10 21 UNI Pass (Schecklman-Morancy) 1st-10 20 Colorado KOR (Horn Jr.) 1st-10 21 Illinois Rush (Laughery) 1st-10 21 Illinois Rush (Feagin) 1st-Goal	24	Illinois	KOR (Wilcher)	1st-10
21 UTEP Pass (Locklear-Smith) 1st-10 21 Colorado Pass (Sanders-Hayden) 1st-10 21 Colorado Pass (Sanders-Hunter) 1st-10 21 UNI Pass (Schecklman-Morancy) 1st-10 20 Colorado KOR (Horn Jr.) 1st-10 21 Illinois Rush (Laughery) 1st-10 21 Illinois Rush (Feagin) 1st-Goal	23	Rutgers	INT (Dixon)	1st-10
21 UTEP Pass (Locklear-Smith) 1st-10 21 Colorado Pass (Sanders-Hayden) 1st-10 21 Colorado Pass (Sanders-Hunter) 1st-10 21 UNI Pass (Schecklman-Morancy) 1st-10 20 Colorado KOR (Horn Jr.) 1st-10 21 Illinois Rush (Laughery) 1st-10 21 Illinois Rush (Feagin) 1st-Goal	22	Indiana	Pass (Rourke-Sarratt)	1st-10
21 Colorado Pass (Sanders-Hunter) 1st-10 21 UNI Pass (ScheckIman-Morancy) 1st-10 20 Colorado KOR (Horr Jr.) 1st-10 21 Illinois Rush (Laughery) 1st-10 21 Illinois Rush (Feagin) 1st-Goal	21	UTEP		1st-10
21 UNI Pass (ScheckIman-Morancy) 1 st-10 20 Colorado KOR (Horn Jr.) 1 st-10 21 Illinois Rush (Laughery) 1 st-10 21 Illinois Rush (Feagin) 1 st-Goal	21	Colorado	Pass (Sanders-Hayden)	1st-10
20 Colorado KOR (Horn Jr.) 1st-10 21 Illinois Rush (Laughery) 1st-10 21 Illinois Rush (Feagin) 1st-Goal	21	Colorado	Pass (Sanders-Hunter)	1st-10
21 Illinois Rush (Laughery) 1st-10 21 Illinois Rush (Feagin) 1st-Goal	21	UNI	Pass (Schecklman-Morancy)	1st-10
21 Illinois Rush (Feagin) 1st-Goal	20	Colorado	KOR (Horn Jr.)	1st-10
	21	Illinois	Rush (Laughery)	1st-10
20 Indiana PR (Price) 1st-10	21	Illinois	Rush (Feagin)	1st-Goal
	20	Indiana	PR (Price)	1st-10

GAME-OPENIN	IG DRIVE	S				
	[-NEBRASKA]	[OPPONENT:]
OPPONENT	PTS.	1ST DWN	YDS	PTS.	1ST DWN	YDS
UTEP	7	5	72	0	0	9
Colorado	7	4	49	0	0	-9
UNI	7	5	75	3	4	62
Illinois	0	1	20	7	3	78
at Purdue	0	2	41	0	0	2
Rutgers	0	2	29	0	2	41
at Indiana	0	1	12	7	2	75

SECOND-HALF									
	[-NEBRASKA]	[[OPPONENT]				
OPPONENT	PTS.	1ST DWN	YDS	PTS.	1ST DWN	YDS			
UTEP	7	6	73	0	2	16			
Colorado	0	0	6	3	2	49			
UNI	3	3	68	0	3	46			
Illinois	0	1	29	0	2	37			
at Purdue	7	4	70	3	3	55			
Rutgers	0	2	26	0	2	30			
at Indiana	0	4	60	7	1	19			



NEBRASKA & OPPONENT SCORING DRIVES, MISCELLANEOUS STATS

SCORING DE	RIVES						
	SCORING	[TIN	/IE]	[PL	AYS]		
GAME	DRIVES	TOT	AVG.	TOT	AVG.	5 OR LESS	1 OR 0
UTEP	6	26:30	4:25	59	9.8	1	0
Colorado	4	3:22	0:50	19	4.8	2	1
Northern Iowa	6	20:08	3:21	42	7.0	1	0
Illinois	4	15:52	3:58	36	9.0	2	0
at Purdue	4	12:20	3:05	25	6.3	1	1
Rutgers	2	6:00	3:00	14	7.0	0	0
at Indiana	1	5:57	5:57	13	13.0	0	0
TOTAL	27	95:40	3:32	208	7.7	7	2
OPPONENTS	20	63:16	3:09	148	7.4	7	0

NEBRASKA P	OINTS OFF TURNO	VER	S		
GAME	TOs GAINED	TD	FG-FGA	PTS.	(NU FUM./LOST, INT)
UTEP	2 (0/0 F/L, 2 INT)	1	0-0	7	1 (1/1 F/L, 0 INT)
Colorado	2 (2/1 F/L, 1 INT)	1	0-0	7	0 (0/0 F/L, 0 INT)
Northern Iowa	1 (2/0 F/L, 1 INT)	0	1-1	3	1 (0/0 F/L. 1 INT)
Illinois	2 (2/2 F/L, 0 INT)	1	0-1	7	1 (3/0 F/L, 1 INT)
at Purdue	1 (0/0, F/L, 1 INT)	1	0-0	7	0 (0/0, F/L, 0 INT)
Rutgers	2 (0/0, F/L, 2 INT)	1	0-0	7	1 (0/0, F/L. 1 INT)
at Indiana	1 (0/0 F/L, 1 INT)	0	0-0	0	5 (3/2 F/L, 3 INT)
TOTAL	11 (6/3 F/L, 8 INT)	5	1-2	38	9 (7/3 F/L, 6 INT)
OPPONENTS	9 (3/2 F/L, 6 INT)	4	0-0	28	11 (6/3 F/L, 8 INT)

PENALTY NUMBERS	NU PENYDS.	OPP. PENYDS
UTEP	3-35	9-76
Colorado	12-105	9-104
Northern Iowa	4-44	9-95
Illinois	10-89	3-20
at Purdue	11-94	13-165
Rutgers	7-37	4-28
at Indiana	6-47	4-46
TOTALS (AVG/PENALTY)	53-451 (8.5)	51-534 (10.5)
AVG/GAME	7.6-64.4	7.3-76.3

GAME	NU AVG. START	OPP. AVG. START	NU DIFF.
	(yards/drives/in 20/past 50)	(yards/drives/in 20/past 50)	
UTEP	35.4 (389/11/1/3)	24.5 (270/11/3/0)	10.9
Colorado	33.8 (406/12/3/3)	26.2 (340/13/2/1)	7.6
Northern Iowa	24.4 (220/9/3/1)	24.8 (223/9/1/0)	-0.4
Illinois	27.8 (278/10/1/1)	27.6 (276/10/1/0	0.2
at Purdue	31.4 (314/10/0/0)	23.3 (256/11/3/ 0)	8.1
Rutgers	26.5 (315/12/3/2)	38.7 (426/11/2/2)	-12.2
at Indiana	25.7 (283/11/2/0)	43.3 (520/12/2/5)	-17.6
TOTAL	29.4 (2205/75/13/10)	30.0 (2311/77/14/8)	-0.6

*does not include drives with time of 0.00 (i.e. defensive and special teams touchdowns, end or half turnovers, overtime, etc.)

NEBRASK	A SCO	KIN	3 DRI	VES		
	[DRI	VE]				
OPPONENT	PLAYS	YDS	TIME	SCORE	QTR./TIME	PLAY
UTEP	12	72	5:54	7-0	1st/9:00	Dowdell 5-yd rush
UTEP	0	0	0:00	9-7	2nd/10:29	Robinson safety
UTEP	2	59	0:18	16-7	2nd/10:04	Neyer 59-yd pass from Raiola
UTEP	8	63	3:45	23-7	2nd/5:34	Ervin 2-yd rush
UTEP	9	59	2.03	30-7	2nd/0:02	Banks 21-yd pass from Raiola
UTEP	11	73	5:04	37-7	3rd/5:04	Ervin 1-yd rush
UTEP	17	87	9:22	40-7	4th/9:22	Alvano 20-yd FG
Colorado	7	49	3:22	7-0	1st/10:34	Dowdell 12-yd rush
Colorado	0	0	0:00	14-0	1st/5:46	Hill 7-yd interception return
Colorado	9	86	4:46	21-0	2nd/6:44	Dowdell 1-yd rush
Colorado	3	70	0:45	28-0	2nd/0:40	Johnson 18-yd pass from Raiola
UNI	8	75	3:20	7-0	1st/11:40	Nelson 24-yd pass from Raiola
UNI	7	75	3:08	14-3	2nd/13:04	Neyor 18-yd pass from Raiola
UNI	4	80	2:05	21-3	2nd/6:51	Barney Jr. 10-yd rush
UNI	9	68	3:31	24-3	3rd/6:17	Alvano 32-yd FG
UNI	6	33	3:11	27-3	3rd/0:43	Alvano 21-yd FG
UNI	8	80	4:33	34-3	4th/4:31	E. Johnson 36-yd rush
Illinois	18	72	8:39	3-7	1st/3:15	Hohl 21-yd FG
Illinois	4	37	2:09	10-3	1at/0:32	Neyor 6-yd pass from Raiola
Illinois	8	70	3:06	17-10	2nd/0:15	Neyor 11-yd pass from Raiola
Illinois	5	75	1:58	24-17	4th/14:57	Bonner 1-yd pass from Raiola
Purdue	9	70	3:53	7-3	3rd/2:49	Banks 6-yd pass from Raiola
Purdue	10	63	5:30	14-3	4th/10:34	Dowdell 1-yd rush
Purdue	6	57	2:57	21-3	4th/6:13	Barney Jr. 25-yd rush
Purdue	0	0	0:00	28-3	4th/5:38	J. Bullock 35-yd interception return
Rutgers	7	75	3:28	7-0	1st/3:09	Dowdell 1-yd rush
Rutgers	7	72	2:32	14-0	2nd/1:48	Bonner 11-yd rush
Indiana	13	75	5:57	7-13	2nd/7:40	Barney 7-yd rush

OPPONE	NT SC	DRIN	G DR	IVES		
	[DRI	IVE]				
OPPONENT	PLAYS	YDS	TIME	SCORE	QTR./TIME	PLAY
UTEP	3	63	0:42	7-7	1st/2:24	Thomas 38-yd pass from Locklear
Colorado	8	49	2:46	3-28	3rd/10:38	Mata 27-yd FG
Colorado	6	58	2:04	10-28	4th/8:45	Wester 5-yd pass from Sanders
UNI	16	62	10:08	3-7	1st/1:32	Palmer 31-yd FG
Illinois	6	78	2:08	0-7	1st/11:54	Bryant 27-yd pass from Altmyer
Illinois	8	62	3:48	10-10	2nd/11:37	Olano 26-yd FG
Illinois	11	57	5:00	17-17	3rd/1:55	Arkin 3-yd pass from Altmyer
Illinois	8	75	4:21	24-24	4th/10:36	Henderson 6-yd pass from Altmyer
Illinois	2	25	0:00	31-24	OT	Bryant 4-yd pass from Altmyer
Purdue	13	55	8:08	3-0	3rd/6:42	Porath 45-yd FG
Purdue	12	75	4:09	10-28	4th/1:29	Smith 12-yd pass from Card
Rutgers	9	50	3:40	7-14	4th/4:08	Black 11-yd pass from Kaliakmanis
Indiana	8	75	5:25	7-0	1st/9:05	Ellison 5-yd rush
Indiana	6	88	2:19	14-0	2nd/13:37	Price 7-yd pass from Roarke
Indiana	10	75	3:53	21-7	2nd/3:47	Lawton 1-yd rush
Indiana	4	74	1:17	28-7	2nd/1:09	Ellison 31-yd rush
Indiana	3	19	1:10	35-7	3rd/6:25	Cross 2-yd pass from Jackson
Indiana	4	51	1:14	42-7	3nd/1:46	Sarratt 15-yd pass from Jackson
Indiana	4	43	13:01	49-7	4th/13:01	Black 10-yd rush
Indiana	5	19	2:28	56-7	4th/3:45	Green 1-yd rush



INDIVIDUAL CAREER/SEASON SUPERLATIVES

SEASON AND CAR	EER, MOST PASSING YA	SEASON AND CAR	SEASON AND CAREER, LONGEST PASS		
PLAYER	2024	CAREER	2024	CAREER	
Brian Buschini	30 vs. Rutgers	Same	30 vs. Rutgers (Lloyd)	Same	
Heinrich Haarberg	35 vs. UTEP	199 vs. Michigan, 2023	24 vs. UTEP (E. Johnson)	72* vs. Purdue, '23 (Lloyd)	
Jalyn Gramstad	11 vs. UTEP	397-% at Mount Mary '23	11 vs. UTEP (Mangini)	69 vs. Keiser, '22	
Dylan Rajola	297 vs. Illinois	Same	59* 59 vs. LITEP (Nevor), LINI (I	lovd) Same	

^{*-}Indicates touchdown pass; %-at Northwestern (Iowa)

SEASON AND CAREE	R, MOST RECEIVING	SEASON AND CAR	SEASON AND CAREER, LONGEST CATCH		
PLAYER	2024	CAREER	2024	CAREER	
Jahmal Banks	94 vs. Illinois	141-@, vs Clemson	31 vs. Rutgers (Raiola)	48-@, vs. Missouri, '22	
Jacory Barney Jr.	32 at Indiana	Same	28 vs. Rutgers (Raiola)	Same	
Alex Bullock	12 vs. UTEP	56 at Minnesota, '23	12 vs. UTEP (Haarberg)	34 * at Minnesota (Sims)	
Nate Boerkircher	25 vs Colorado	33 at Colorado, '23	25 vs Colorado (Raiola)	Same	
Janiran Bonner	26 vs. UTEP	Same	14 vs. UTEP (Raiola)	Same	
Malachi Coleman		44 vs. Northwestern, '23		44* vs. Northwestern (Haarberg)	
Jaidyn Doss		16 vs. Purdue, '23		16 vs. Purdue (Haarberg)	
Dante Dowdell	10 vs. Illinois	same	6 vs. Illinois (Raiola)	Same	
Isaiah Garcia-Castaneda		120 at Northwestern, '22		75-& at New Mexico, 21	
Gabe Ervin Jr.		20 vs. Northern Illinois, '23		12 vs. Northern Illinois (Haarberg)	
Thomas Fidone III	91 at Indiana	Same	29 vs. Illinois (Raiola)	29 * vs. La Tech (Haarberg); vs. Illinois (Raiola)	
Heinrich Haarberg	8 vs. UNI	10 at Minnesota, '23	8 vs. UNI (Raiola)	Same	
Rahmir Johnson	49 vs. Colorado	105 Michigan, '21	36 vs. Rutgers (Raiola)	43 Michigan, '21 (Martinez)	
Emmett Johnson	48 at Purdue	Same	27 at Purdue (Raiola)	Same	
Luke Lindenmeyer	12 vs. UTEP	Same	12 vs. UTEP (Haarberg)	Same	
Jaylen Lloyd	59 vs. UNI	73 vs. Purdue, '23	59 vs. UNI (Raiola)	73* vs. Purdue (Haarberg)	
Roman Mangini	11 vs. UTEP	Same	11 vs. UTEP (Gramstad)	Same	
Maurice Mazzccua		13-! vs. Bloomsburg, '21		18-! vs. Bloomsburg, '21	
Carter Nelson	48 vs. UNI	Same	24* vs. UNI (Raiola)	Same	
Isaiah Neyor	121 vs. UTEP	126-^ vs. Boise State '21	59* vs. UTEP (Raiola)	74-^ vs. Boise State '21	
Keelan Smith	4 vs. UTEP	Same	4 vs. UTEP (Haarberg)	Same	

^{*-}Indicates touchdown scored &-at New Mexico State; @-Wake Forest; ^-Wyoming; #-Oregon; !-at Mercyhurst

SEASON AND CARE	ER, MOST RUSHING YA	RDS	SEASON AND C	AREER, LONGEST RUN
PLAYER	2024	CAREER	2024	CAREER
Jahmal Banks		7-@ Pittburgh, '23		7-@ Pittburgh, '23
Jacory Barney Jr.	66 at Purdue	Same	31at Purdue	Same
Janiran Bonner	11 vs. Rutgers	Same	11* vs. Rutgers	Same
Dante Dowdell	74 vs. Colorado	Same	38 vs. UNI	Same
Gabe Ervin Jr.	24 vs. UTEP	74 at Colorado, '23	11 vs. UTEP	27 at Minnesota, '23
Isaiah Garcia-Castaneda		6 vs. Kentucky, '21		6 & vs. Kentucky, '21
Jalyn Gramstad	2 vs. UTEP	184 at Concordia, '22	2 vs. UTEP	71 at Concordia, '22
Heinrich Haarberg	32 at Indiana	157 vs. Louisiana Tech, '23	13 at Indiana	72 * vs. Louisiana Tech, '23
Tommi Hill		-5 vs. Northern Illinois, '23		-5 vs. Northern Illinois, '23
Kwinten Ives	4 vs. UTEP		5 vs. UTEP	Same
Emmett Johnson	71 vs. UTEP	84 vs. Maryland, '23	42 vs. UTEP	Same
Rahmir Johnson	50 vs. UTEP	83 at Minnesota, '21	18 vs. Rutgers	44 at Colorado, '23
Daniel Kaelin				
Luke Lindenmeyer		-2 at Colorado, '23		-1 at Colorado, '23
Maurice Mazzccua	8 vs. UTEP	58-! at Mercyhurst, '21	5 vs. UTEP	51-! at Mercyhurst, '21
Jaylen Lloyd		9 at Minnesota, '23		9 at Minnesota, '23
Carter Nelson				
Mekhi Nelson	2 vs. UTEP	Same	2 vs. UTEP	Same
Isaiah Neyor	13 vs. Illinois	58-^ vs. New Mexico, '20	13 vs. Illinois	58-^ vs. New Mexico, '20
Dylan Raiola	13 vs. UNI	Same	15 vs. UNI	Same
Kenneth Williams	5 vs. UTEP		5 vs. UTEP	

^{*-}Indicates touchdown scored

 $[\]hbox{\&-New Mexico State; @-Wake Forest; $$^-$ Wyoming; \#-Oregon ; $$'-$ at Northwestern (lowa); $$!-$ at Mercyhurst $$$ $$$



INDIVIDUAL CAREER/SEASON SUPERLATIVES

Noveline Bootele	SEASON AND	CAREER, MOST	TACKLES, TFLS AND S.	ACKS			
	PLAYER	TACKLES (2024)	CAREER	TFL (2024)	CAREER	SACKS (2024)	CAREER
Dende Branch 2 vs. UNI Same	Dwight Bootle		2 vs. No. Illinois, '23		none		none
Cody Perf 2	Jacob Bower	1 vs. UNI	Same		none		none
Same	Derek Branch	2 vs. UNI	Same	0.5 vs. UNI	none		none
Mario Buford 3 xx UNI Same	Kody Bretz	2 at Indiana	2 vs. Michigan, '23; at Indiana	1.0 at Indiana	none		none
Marques Buford Jr. 4 vs. UNI 0 at Wisconnir, '23 1.5 at Wisconnir, '23 1.0 vs. Maryland, '23	Grant Buda	1 vs. UTEP	Same		none		none
John Bullock 9,s, UN; vs. Illinois Same 2,0 vs. Colorado Same 1,0 vs. UN; vs. Illinois 1,0 3s., Lost vs. Illinois 2 vs. UTEP Same 1,0 vs. UTEP Same 1,0 vs. UTEP Same 1,0 vs. UTEP Same 1,0 vs. Colo; at Purdue 1,5 3s. last vs. Manyland, '23 1,0 5s. last vs. Wis, '23 1,0 5s. Lost vs. Wis, '23 1,0 5s. Lost vs. Wis, '24 1,0 st. Indiana Same 1,0 vs. UTEP Same 1,0 vs. Colorado 2,3 vs. Colorado 3,3 vs. Colorado 3,3 vs. Colorado 3,3 vs. Colorado 3,3	Mario Buford	3 vs. UNI	Same		none		none
	Marques Buford Jr.	4 vs. UNI	10 at Wisconsin, '23		1.5 at Wisconsin, '23		1.0 vs. Maryland, '23
Noah Bustard 2 vs. UTEP Same	John Bullock	9 vs. UNI; vs. Illinois	Same	2.0 vs. Colorado	Same	1.0 vs. UNI; vs. Illinois	1.0 3x, last vs. Illinois
Ilman Buller 3 vs. Illinois 6 vs. Northwestern, '23 1.0 vs. Colo; at Purdue 1.5 x last vs. Maryland, '23 1.0 x last vs. Wis, '23	Brian Buschini	2 vs. Purdue	2^-at Idaho, '21; Purdue		none		none
International Charles 1.5 k, last at Inclaina Same	Noah Bustard	2 vs. UTEP	Same		none		none
	Jimari Butler	3 vs. Illinois	6 vs. Northwestern, '23	1.0 vs. Colo.; at Purdue	1.5 3x last vs. Maryland, '23		1.0 5x last vs. Wis, '23
William Gray	Jeremiah Charles	1 5x, last at Indiana	Same		none		none
Average Aver	Keona Davis	2 vs. UNI; at Purdue	Same	1.0 at Purdue	none		none
1.0 vs. UNI	Mikai Gbayor	6 vs. Colorado; vs. Illinoi	s 6 3x, last vs. Illinois	2.0 at Indiana	Same	1.0 at Indiana	0.5 at Mich St., '23
Mason Goldman 2 vs. UTEP, vs. UNI Same 1.0 vs. UTEP Same 1.0 vs. Wis., '22; at Minn., '23 none	Vincent Genatone		1-^ vs. Butler, '23		none		none
Malcolm Hartzog 5 vs. UTEP	Isaac Gifford	10 vs. UNI	11 vs. Ga. So., '22; vs Iowa, 23	1.5 vs. UNI; Rutgers	2.0 vs. Indiana, '22; Purdue '23		1.0 vs. Illinois, '22
Bye Hill	Mason Goldman	2 vs. UTEP; vs. UNI	Same	1.0 vs. UTEP	Same	1.0 vs. UTEP	Same
Tomin Hill	Malcolm Hartzog	5 vs. UTEP	6 at Colorado, '23		1.0 vs. Wis., '22; at Minn., '23		none
Nash Hutmacher	Blye Hill		4 vs. Duquesne, '23				none
2 vs. Rutgers 2 vs. La Tech; NW, '23 1.0 vs. Rutgers 1.0 vs. Northwestern, '23 none none	Tommi Hill	6 vs. Colorado	8 vs. Ga. Southern, '22		none		0.5 vs. Maryland, '23
2 vs. Rutgers 2 vs. La Tech; NW, '23 1.0 vs. Rutgers 1.0 vs. Northwestern, '23 none	Nash Hutmacher	4 vs. Illinois	7 vs. Northwestern, '23	1.0 3x, last vs. Rutgers	2.5 vs. No. Illinois '23; NW '23	1 vs. Colorado; Rutgers	2.5 vs. Northwestern, '23
Donovan Jones 1 vs. UTEP	Elijah Jeudy	2 vs. Rutgers	2 vs. La Tech; NW, '23	1.0 vs. Rutgers	1.0 vs. Northwestern, '23		none
Cameron Lenhardt 3 vs. Colorado; vs. UNI 4 at Michigan State, '23 1.5 vs. Colorado 2.0 at Colorado, '23 0.5 vs. Colorado 2.0 at Colorado, '23 none none none none none none none non	Donovan Jones		Same		none		none
Willis McGahee IV 3 vs. UTEP none 1.0 vs. Colorado Same 1.0 vs. Colorado Same none 1.0 vs. UTEP none 1.0 vs. UTEP Same none none none none none none none no	Sua Lefotu	1 at Indiana	2 vs. Michigan, '23		none		none
Millis McGahee IV 3 vs. UTEP none 1.0 vs. Colorado Same 1.0 vs. Colorado Same 1.0 vs. Colorado Same 1.0 vs. UTEP none 1.0 vs. UTEP Same none	Cameron Lenhardt	3 vs. Colorado; vs. UNI	4 at Michigan State, '23	1.5 vs. Colorado	2.0 at Colorado, '23	0.5 vs. Colorado	2.0 at Colorado, '23
Maverick Noonan	Vincent Jackson		none		none		none
Dylan Parrott 1 vs. UNI; at Indiana Same	Willis McGahee IV	3 vs. UTEP	none	1.0 vs. Colorado	Same	1.0 vs. Colorado	Same
Ty Robinson 3 vs. Illinois; vs. Rutgers 7 vs. Maryland, '23 2.0 vs. UTEP; Rutgers Same 1.0 4x, last vs. Rutgers none none AJ. Rollins 4 vs. No. Illinois, '23 none none Amare Sanders 2 vs. UNI none none Same none none Amare Sanders 2 vs. UNI none none Same none none Sage Stenger 2 vs. UTEP; vs. UNI Same none none Sage Stenger 1 vs. UTEP Same none none Stefon Thompson 6 vs. UNI 10-@ vs. Pittsburgh, '21 4.0-@ at Louisville, '20 2.0-@ vs. Albany, '21 Fraveon Thompson 1 vs. UTEP Same none Stefon Thompson 1 vs. UTEP Same none Stefon Thompson 2 vs. UTEP Same none none Stefon Thompson 2 vs. UTEP Same none Stefon Thompson 2 vs. UTEP Same none none Stefon Thompson 3 vs. UTEP Same none none Stefon Thompson 4 vs. UTEP Same none none Stefon Thompson 5 vs. UNI 10-@ vs. Pittsburgh, '21 4.0-@ at Louisville, '20 2.0-@ vs. Albany, '21 none Stefon Thompson 5 vs. UTEP Same none none none Stefon Thompson 6 vs. UNI 10-@ vs. Pittsburgh, '21 Same none none none Stefon Thompson 1 vs. UTEP Same none none none Stefon Thompson 1 vs. UTEP Same none none none none Stefon Thompson 1 vs. UTEP Same none none none none none none none no	Maverick Noonan	1 vs. UTEP	none	1.0 vs. UTEP	Same		none
Ty Robinson 3 vs. Illinois; vs. Rutgers 7 vs. Maryland, '23 2.0 vs. UTEP; Rutgers Same 1.0 4x, last vs. Rutgers none none AJ. Rollins 4 vs. No. Illinois, '23 none none Amare Sanders 2 vs. UNI none none Same none none Amare Sanders 2 vs. UNI none none Same none none Sage Stenger 2 vs. UTEP; vs. UNI Same none none Sage Stenger 1 vs. UTEP Same none none Stefon Thompson 6 vs. UNI 10-@ vs. Pittsburgh, '21 4.0-@ at Louisville, '20 2.0-@ vs. Albany, '21 Fraveon Thompson 1 vs. UTEP Same none Stefon Thompson 1 vs. UTEP Same none Stefon Thompson 2 vs. UTEP Same none none Stefon Thompson 2 vs. UTEP Same none Stefon Thompson 2 vs. UTEP Same none none Stefon Thompson 3 vs. UTEP Same none none Stefon Thompson 4 vs. UTEP Same none none Stefon Thompson 5 vs. UNI 10-@ vs. Pittsburgh, '21 4.0-@ at Louisville, '20 2.0-@ vs. Albany, '21 none Stefon Thompson 5 vs. UTEP Same none none none Stefon Thompson 6 vs. UNI 10-@ vs. Pittsburgh, '21 Same none none none Stefon Thompson 1 vs. UTEP Same none none none Stefon Thompson 1 vs. UTEP Same none none none none Stefon Thompson 1 vs. UTEP Same none none none none none none none no	Dylan Parrott	1 vs. UNI; at Indiana	Same		none		none
A.J. Rollins 4 vs. No. Illinois, '23 none none none smael Smith Flores 1 vs. UTEP Same none none none samel Smith Flores 1 vs. UTEP Same none none none none samel Smith Flores 2 vs. Illinois Same none none none none none none none no	Ty Robinson	3 vs. Illinois; vs. Rutgers	7 vs. Maryland, '23	2.0 vs. UTEP; Rutgers	Same	1.0 4x, last vs. Rutgers	1 8x, last vs. Rutgers
A.J. Rollins 4 vs. No. Illinois, '23 none none none smael Smith Flores 1 vs. UTEP Same none none none samel Smith Flores 1 vs. UTEP Same none none none none samel Smith Flores 2 vs. Illinois Same none none none none none none none no	Dylan Rogers	1 vs. Colorado	Same		none		none
Amare Sanders 2 vs. UNI none none none none none none none smael Smith Flores 1 vs. UTEP Same none none none none same Sange Stenger 2 vs. Illinois Same none none none none none none none no	A.J. Rollins		4 vs. No. Illinois, '23				
smael Smith Flores 1 vs. UTEP Same none none Rahmir Stewart 2 vs. UITEP; vs. UNI Same none none MJ Sherman 6 vs. Illinois Same 1.5 at Purdue Same 1.5 at Purdue Same MJ Sherman 6 vs. Illinois Same 1.5 at Purdue Same 1.5 at Purdue Same MJ Sherman 6 vs. Illinois Same 1.5 at Purdue Same none none DeShon Singleton 6, 3x last vs. Illinois 7 at Minn., '23; La Tech, '23 1.0 vs. Rutgers 1.5 vs. Louisiana Tech, '23 none Gage Stenger 1 vs. UTEP Same none none Stefon Thompson 6 vs. UNI 10-@ vs. Pittsburgh, '21 4.0-@ at Louisville, '20 2.0-@ vs. Albany, '21 1.0 at Purdue 2.0 vs. Northwestern, '23 0.5 vs. Colorado 1.0 NW, '23 1.0 at Purdue 2.0 vs. Northwestern, '23 0.5 vs. Colorado 1.0 NW, '23 1.0 at Purdue 2.0 vs. Northwestern, '23 0.5 at Colorado, '23 0.5 at Purdue Same 0.5 at Purdue Same 0.5 at Purdue Same 2.0 at Purdue; vs. Rutgers Same	Amare Sanders	2 vs. UNI	none				none
Gage Stenger 2 vs. Illinois Same none none Rahmir Stewart 2 vs. UTEP; vs. UNI Same none none MJ Sherman 6 vs. Illinois Same 1.5 at Purdue Same 1.5 at Purdue Same Vincent Shavers 3 vs. UTEP Same none none DeShon Singleton 6, 3x last vs. Illinois 7 at Minn., '23; La Tech, '23 1.0 vs. Rutgers 1.5 vs. Louisiana Tech, '23 none Sage Stenger 1 vs. UTEP Same none none Stefon Thompson 6 vs. UNI 10-@ vs. Pittsburgh, '21 4.0-@ at Louisville, '20 2.0-@ vs. Albany, '21 fraveon Thompson 1 vs. UTEP Same none none Princewell Umanmeilen 2 3x, last vs. Rutgers 7 vs. Northwestern, '23 1.0 at Purdue 2.0 vs. Northwestern, '23 0.5 vs. Colorado 1.0 NW, '23 Riley Van Poppel 1 vs. Rutgers 1 4x, last vs, Maryland, '23 0.5 at Colorado, '23 0.5 at Colorado, '23 Kai Wallen 2 vs. UNI Same 0.5 at Purdue Same 0.5 at Purdue Same 2.0 at Purdue; vs. Rutgers Same Ceyair Wright 6 vs. Illinois; at Indiana Same 1.0 vs. Illinois 1.0 vs. Illinois Same	Ismael Smith Flores	1 vs. UTEP	Same				
Rahmir Stewart 2 vs. UTEP; vs. UNI Same none none MJ Sherman 6 vs. Illinois Same 1.5 at Purdue Same 1.5 at Purdue Same Vincent Shavers 3 vs. UTEP Same none none DeShon Singleton 6, 3x last vs. Illinois 7 at Minn., '23; La Tech, '23 1.0 vs. Rutgers 1.5 vs. Louisiana Tech, '23 none Sage Stenger 1 vs. UTEP Same none none Stefon Thompson 6 vs. UNI 10-@ vs. Pittsburgh, '21 4.0-@ at Louisville, '20 2.0-@ vs. Albany, '21 1.0 vs. Mutter none none Princewell Umanmeilen 2 3x, last vs. Rutgers 7 vs. Northwestern, '23 1.0 at Purdue 2.0 vs. Northwestern, '23 0.5 vs. Colorado 1.0 NW, '23 1.0 at Purdue 2 vs. UNI Same 0.5 at Colorado, '23 0.	Gage Stenger						
MJ Sherman 6 vs. Illinois Same 1.5 at Purdue Same 1.5 at Purdue Same none none DeShon Singleton 6, 3x last vs. Illinois 7 at Minn., '23; La Tech, '23 1.0 vs. Rutgers 1.5 vs. Louisiana Tech, '23 none Stefon Thompson 6 vs. UNI 10-@ vs. Pittsburgh, '21 4.0-@ at Louisville, '20 2.0-@ vs. Albany, '21 Traveon Thompson 1 vs. UTEP Same none none Princewell Umanmeilen 2 3x, last vs. Rutgers 7 vs. Northwestern, '23 1.0 at Purdue 2.0 vs. Northwestern, '23 0.5 vs. Colorado 1.0 NW, '23 Riley Van Poppel 1 vs. Rutgers 1 4x, last vs., Maryland, '23 0.5 at Colorado, '23 Kai Wallen 2 vs. UNI Same 0.5 at Purdue Same 2.0 at Purdue; vs. Rutgers Same Same Same Same Same Same Same							
Vincent Shavers 3 vs. UTEP Same none none DeShon Singleton 6, 3x last vs. Illinois 7 at Minn., '23; La Tech, '23 1.0 vs. Rutgers 1.5 vs. Louisiana Tech, '23 none Stefon Thompson 6 vs. UNI 10-@ vs. Pittsburgh, '21 4.0-@ at Louisville, '20 2.0-@ vs. Albany, '21 none Traveon Thompson 1 vs. UTEP Same none none Traveon Thompson 1 vs. UTEP Same none none Traveon Thompson 2 vs. UTEP Same none none Traveon Thompson 1 vs. UTEP Same none none Traveon Thompson 1 vs. UTEP Same none none Traveon Thompson 1 vs. UTEP Same none none Traveon Thompson 2 vs. UTEP Same none none To vs. UTEP Same none none To vs. UTEP Same none none To vs. VITEP Same none none To vs. Albany, '21 To vs. Northwestern, '23 0.5 vs. Colorado 1.0 NW, '23 To vs. Rutgers 1 vs. Rutgers none To vs. VITEP Same none none To vs. VITEP Same none To vs. Albany, '21 To vs. Northwestern, '23 0.5 vs. Colorado 1.0 NW, '23 To vs. Viter vs. V	MJ Sherman			1.5 at Purdue		1.5 at Purdue	
Gage Stenger 1 vs. UTEP Same none none Stefon Thompson 6 vs. UNI 10-@ vs. Pittsburgh, '21 4.0-@ at Louisville, '20 2.0-@ vs. Albany, '21 Fraveon Thompson 1 vs. UTEP Same none none Princewell Umanmeilen 2 3x, last vs. Rutgers 7 vs. Northwestern, '23 1.0 at Purdue 2.0 vs. Northwestern, '23 0.5 vs. Colorado 1.0 NW, '23 Riley Van Poppel 1 vs. Rutgers 1 4x, last vs, Maryland, '23 0.5 at Colorado, '23 0.5 at Colorado, '23 Kai Wallen 2 vs. UNI Same 0.5 at Purdue Same 0.5 at Purdue Same James Williams 5 vs. Rutgers Same 2.0 at Purdue; vs. Rutgers Same Ceyair Wright 6 vs. Illinois; at Indiana Same 1.0 vs. Illinois 1.0 vs. Illinois 1.0 vs. Illinois Same	Vincent Shavers		Same		none		none
Gage Stenger 1 vs. UTEP Same none none Stefon Thompson 6 vs. UNI 10-@ vs. Pittsburgh, '21 4.0-@ at Louisville, '20 2.0-@ vs. Albany, '21 Fraveon Thompson 1 vs. UTEP Same none none Princewell Umanmeilen 2 3x, last vs. Rutgers 7 vs. Northwestern, '23 1.0 at Purdue 2.0 vs. Northwestern, '23 0.5 vs. Colorado 1.0 NW, '23 Riley Van Poppel 1 vs. Rutgers 1 4x, last vs, Maryland, '23 0.5 at Colorado, '23 0.5 at Colorado, '23 Kai Wallen 2 vs. UNI Same 0.5 at Purdue Same 0.5 at Purdue Same James Williams 5 vs. Rutgers Same 2.0 at Purdue; vs. Rutgers Same Ceyair Wright 6 vs. Illinois; at Indiana Same 1.0 vs. Illinois 1.0 vs. Illinois 1.0 vs. Illinois Same	DeShon Singleton	6. 3x last vs. Illinois	7 at Minn., '23: La Tech. '23	1.0 vs. Rutaers	1.5 vs. Louisiana Tech. '23		none
Stefon Thompson 6 vs. UNI 10-@ vs. Pittsburgh, '21 4.0-@ at Louisville, '20 2.0-@ vs. Albany, '21 Fraveon Thompson 1 vs. UTEP Same none none Princewell Umanmeilen 2 3x, last vs. Rutgers 7 vs. Northwestern, '23 1.0 at Purdue 2.0 vs. Northwestern, '23 0.5 vs. Colorado 1.0 NW, '23 Riley Van Poppel 1 vs. Rutgers 1 4x, last vs, Maryland, '23 0.5 at Colorado, '23 0.5 at Colorado, '23 Kai Wallen 2 vs. UNI Same 0.5 at Purdue Same 0.5 at Purdue Same James Williams 5 vs. Rutgers Same 2.0 at Purdue; vs. Rutgers Same Ceyair Wright 6 vs. Illinois; at Indiana Same 1.0 vs. Illinois 1.0 vs. Illinois 1.0 vs. Illinois Same	Gage Stenger			.,,	·		
Traveon Thompson 1 vs. UTEP Same none none Princewell Umanmeilen 2 3x, last vs. Rutgers 7 vs. Northwestern, '23 1.0 at Purdue 2.0 vs. Northwestern, '23 0.5 vs. Colorado 1.0 NW, '23 Riley Van Poppel 1 vs. Rutgers 1 4x, last vs, Maryland, '23 0.5 at Colorado, '23 0.5 at Colorado, '23 Kai Wallen 2 vs. UNI Same 0.5 at Purdue Same 0.5 at Purdue Same James Williams 5 vs. Rutgers Same 2.0 at Purdue; vs. Rutgers Same Ceyair Wright 6 vs. Illinois; at Indiana Same 1.0 vs. Illinois 1.0 vs. SJSU, '23; vs. Illinois 1.0 vs. Illinois Same							
Princewell Umanmeilen 2 3x, last vs. Rutgers 7 vs. Northwestern, '23 1.0 at Purdue 2.0 vs. Northwestern, '23 0.5 vs. Colorado 1.0 NW, '23 0.5 at Colorado, '23 0.5 at Purdue 0.5 at Purdue; vs. Rutgers 0.5 at Purdue; vs. Rutg	Traveon Thompson						
Riley Van Poppel 1 vs. Rutgers 1 4x, last vs, Maryland, '23 0.5 at Colorado, '23 0.5 at Colorado, '23 Cai Wallen 2 vs. UNI Same 0.5 at Purdue Same 0.5 at Purdue Same 0.5 at Purdue Same 0.5 at Purdue; vs. Rutgers Same 2.0 at Purdue; vs. Rutgers Same 2.0 at Purdue; vs. Rutgers Same Ceyair Wright 6 vs. Illinois; at Indiana Same 1.0 vs. Illinois 1.0 vs. SJSU, '23; vs. Illinois 1.0 vs. Illinois Same	Princewell Umanmeilen			1.0 at Purdue		0.5 vs. Colorado	
Kai Wallen 2 vs. UNI Same 0.5 at Purdue Same 0.5 at Purdue Same James Williams 5 vs. Rutgers Same 2.0 at Purdue; vs. Rutgers Same 2.0 at Purdue; vs. Rutgers Same Ceyair Wright 6 vs. Illinois; at Indiana Same 1.0 vs. Illinois 1.0 s.		, ,	, , , , , , , , , , , , , , , , , , ,		,		· · · · · · · · · · · · · · · · · · ·
James Williams 5 vs. Rutgers Same 2.0 at Purdue; vs. Rutgers Same 2.0 at Purdue; vs. Rutgers Same Ceyair Wright 6 vs. Illinois; at Indiana Same 1.0 vs. Illinois 1.0 s.	Kai Wallen			0.5 at Purdue		0.5 at Purdue	
Ceyair Wright 6 vs. Illinois; at Indiana Same 1.0 vs. Illinois 1.0-\$ vs. SJSU, '23; vs. Illinois 1.0 vs. Illinois Same							
, ,							
	Javin Wright	4 vs. Rutgers	8 vs. Maryland, '23		0.5 at Michigan State, '23		0.5 vs. lowa, '23

^{%-}Arizona State; #-Georgia @-Syracuse; \$-USC; ^-Montana



NEBRASKA STATISTICAL HIGHS AND LOWS NEBRASKA TOTALS HIGHS LOWS 40 vs. UTEP 14 vs. Rutgers Points Scored 30 vs. UTEP First Downs 15 vs. Rutgers 47 vs. UTEP Rushing Attempts 22 vs. UNI Rushing Yards 223 vs. UTEP 70 at Indiana 26 vs. UNI; at Purdue Passes Attempted 46 at Indiana Passes Completed 28 at Indiana 14 vs. Rutgers Had Intercepted 3 at Indiana 0 vs. UTEP; vs. Colo.; at Purdue 297 vs. Illinois 164 vs. Rutgers Passing Yards Total Plays 83 vs. UTEP 48 vs. UNI. 507 vs. UTEP Total Yards 261 vs. Rutgers Possession Time 38:32 vs. UTEP 21:53 vs. UNI Fumbles 0 vs. Colo.; vs. UNI; at Purdue; vs. Rutgers 3 vs. Illinois; at Indiana 0 vs. Colo.; vs. UNI; vs. Illinois; at Purdue; vs. Rutgers Fumbles Lost 2 at Indiana 5 at Indiana 0 vs. Colo.; at Purdue Turnovers Turnover Margin -4 at Indiana +2 vs. Colo. Penalties 12 vs. Colo. 3 vs. UTEP 35 vs. UTEP Yards Penalized 104 vs. Colo. 1-1 vs. UNI; 1-9 at Indiana Sacks By-Yards Lost 6-41 vs. Colo. Team Tackles for Loss-Yards 10-49 vs. Colo. 2.0-7 vs. Illinois

NEBRASKA INDIVIDUAL OFFENSIVE HIGHS	
Most Rushing Attempts	20; Donte Dowdell vs. Illinois
Most Net Rushing Yards	74; Donte Dowdell vs. Colo.
Most Rushing TDs	2; Gabe Ervin Jr. vs. UTEP; Donte Dowdell vs. Colo.
Longest TD Run	36; Emmett Johnson vs. UNI
Longest Run, No TD	42; Emmett Johnson vs. UTEP
Most Pass Attempts	44; Dylan Raiola at Indiana
Most Completed Passes	28; Dylan Raiola at Indiana
Most Passing Yards	297; Dylan Raiola vs. Illinois
Most Passing TDs	3; Dylan Raiola vs. Illinois
Longest TD Pass	59; Dylan Raiola to Isaiah Neyor vs. UTEP
Longest Pass, No TD	59; Dylan Raiola to Jaylen Lloyd vs. UNI
Most Pass Receptions	8; Rahmir Johson vs. Colo.; Jahmal Banks vs. Illinois; Jacory Barney Jr. at Indiana
Most Receiving Yards	121; Isaiah Neyor vs. UTEP
Most TD Receptions	2; Isaiah Neyor vs. Illinois
Most Total Offense Attempts	46; Dylan Raiola vs. Colo. (44 pass, 2 rush)
Most Total Offense Yards	260; Dylan Raiola vs. UNI (13 rush, 247 passing)
Most All-Purpose Attempts	22; Donte Dowdell vs. Illinois
Most All-Purpose Yards	121; Isaiah Neyor vs. UTEP
Most Touchdowns Scored	2; Gabe Ervin Jr. vs. UTEP; Donte Dowdell vs. Colo.; Isaiah Neyor vs. Illinois

NEBRASKA INDIVIDUAL SPECIAL TEAMS HIGHS	
Most Field Goals Attempted	3; John Hohl at Purdue
Most Field Goals Made	2; Tristan Alvano vs. UNI
Longest Field Goal Made	31; Tristan Alvano vs. UNI
Longest Field Goal Attempted	44; John Hohl at Purdue
Longest Punt Return, TD	None
Longest Punt Return, No TD	13; Isaiah Garcia-Castaneda vs. UTEP
Most Punt Return Yardage	25; Isaiah Garcia-Castaneda vs. UTEP
Longest Kickoff Return, TD	None
Longest Kickoff Return, No TD	40; Kwinten Ives at Indiana
Most Kickoff Return Yardage	75; Jacory Barney Jr. vs. UTEP
Longest Blocked Punt, TD	None
Longest Blocked Field Goal Return	None
Most Punts	5; Brian Buschini vs. Colo. (50.8 avg). vs. Rutgers (50.2 avg)
Highest Punting Average	50.8; Brian Buschini vs. Colo. (5 punts)
Longest Punt	69; Brian Buschini vs. Rutgers
Most Blocked Field Goals	1; Ty Robinson vs. Colorado
Most Blocked Punts	None
Most Blocked PAT	None

NEBRASKA INDIVIDUAL DEFENSIVE HIGHS	
Most Total Tackles	10; Isaac Gifford. vs. UNI
Most Solo Tackles	6; John Bullock vs. Illinois
Most Tackles for Loss	2.0; Ty Robinson vs. UTEP, vs. Rutgers; John Bullock vs. Colo.; James Williams at Purdue; vs. Rutgers
Most Yards Lost	16; James Williams vs. Rutgers (2.0 TFL)
Most Quarterback Sacks	2.0; James Williams at Purdue; vs. Rutgers
Most Yards Lost	16; James Williams vs. Rutgers (2.0 sacks)
Most Pass Breakups	3; Marques Buford vs. Rutgers
Most Interceptions	1; Six times
Longest Interception TD Return	35; John Bullock at Purdue
Longest Interception Return, No TD	18; Rahmir Stewart vs. UTEP
Longest Fumble TD Return	None
Longest Fumble Return, No TD	None



OPPONENT STATISTICAL HIGHS AND LOWS OPPONENT TOTALS HIGHS LOWS Points Scored 31 vs. Illinois 3 vs. UNI First Downs 25 vs. Illinois 12 vs. UTEP; at Purdue Rushing Attempts 39 vs. UNI; vs. Illinois 22 vs. Colorado 175 vs. Illinois 16 vs. Colorado Rushing Yards Passes Attempted 40 vs. Colorado 25 at Purdue Passes Completed 23 vs. Colorado 15 vs. Rutgers Had Intercepted 2 vs. UTEP; vs. Rutgers 0 vs. Illinois Passing Yards 244 vs. Colorado 149 vs. UTEP 71 vs. UNI 50 vs. UTEP Total Plays Total Yards 381 vs. Illinois 205 vs. UTEP Possession Time 38:07 vs. UNI 21:28 vs. UTEP Fumbles 2 vs. Colorado; vs. UNI; vs. Illinois 0 vs. UTEP; at Purdue; vs. Rutgers Fumbles Lost 2 vs. Illinois 0 vs. UTEP; vs. UNI; at Purdue; vs. Rutgers 2 vs. UTEP; vs. Colorado; vs. Rutgers 2 vs. UTEP; vs. Colo.

-2 vs. Colo.

3 vs. Illinois

20 vs. Illinois

0-0 vs. Colo.; vs. UNI

0 vs. UNI

13 at Purdue

165 at Purdue

5-46 vs. Illinois

OPPONENT INDIVIDUAL HIGH	IS	
Most Yards Rushing	105; Justice Ellison (Indiana)	
Most Rushing Attempts	19; Kyle Monangai (Rutgers)	
Most Yards Passing	244; Shadeur Sanders (Colorado)	
Most Passing Attempts	38; Shadeur Sanders (Colorado)	
Most Pass Completions	23; Shadeur Sanders (Colorado)	
Most Pass Receptions	10; Travis Hunter (Colorado)	
Most Yards Receiving	110; Travis Hunter (Colorado)	

7-18 vs. Colorado.; 7-49 vs. Illinois; 7-36 vs. Rutgers 2-4 vs. UNI; 2-10 at Purdue

OPPONENT INDIVIDUAL LO	ONGEST PLAYS
Rush	43; Justice Ellison (Indiana)
Pass	43; Athan Kaliakmanis to Ben Black (Rutgers)
Field Goal	45; Spencer Porath (Purdue)
Punt Return	37; Hank Beatty (Illinois)
Kickoff Return	61; Jimmy Horn Jr. (Colo.)
Fumble Return	None
Interception Return	78; Shawn Asbury II (Indiana)
Punt	54; Mark Vassett (Colo.)

^{*-}Indicates touchdown scored

Turnovers

Penalties

Turnover Margin

Yards Penalized

Sacks By-Yards Lost

Team Tackles for Loss-Yards





GAME 1

Aug. 31, 2024 Memorial Stadium Lincoln, Neb. **Attend**: 86,072 **TV**: FOX

UTEP (0-1)	7
NEBRASKA (1-0)	40

SCORING BY QUARTERS

Team	1st	2nd	3rd	4th	<u>Total</u>
UTEP	7	0	0	0	7
Nebraska	7	23	7	3	40

SCORING SUMMARY

Qtr.	Time	Team	Scoring Play	
1st	09:00	NEB	Dowdell 5 yd rush (Alvano kick 12-72, 05:54	UTEP 0, NEB 7
1st	02:24	UTEP	Thomas 38 yd pass from Lockle 3-63, 00:42	ar (Flabiano kick) UTEP 7, NEB 7
2nd	10:29	NEB	Robinson SAFETY	UTEP 7, NEB 9
2nd	10:04	NEB	Neyor 59 yd pass from Raiola (2-59, 00:18	Alvano kick) UTEP 7, NEB 16
2nd	05:34	NEB	Ervin Jr. 3 yd rush (Alvano kick 8-63, 03:45	UTEP 7, NEB 23
2nd	00:02	NEB	Banks 21 yd pass from Raiola (9-59, 02:03	Alvano kick) UTEP 7, NEB 30
3rd	05:34	NEB	Ervin Jr. 1 yd rush (Alvano kick) 11-73, 05:04	UTEP 7, NEB 37
4th	09:22	NEB	Alvano 20 yd FG 17-87, 09:26	UTEP 7, NEB 40

TEAM STATISTICS

UTEP	NEB
12	30
24-56	47-223
149	284
23-16-0	25-14-1
16-26-2	25-36-0
1-0	0-0
1-29	3-25
3-48	3-75
0-0	2-18
6-39.2	6-48.5
0-0	1-0
9-76	3-35
21:28	38:32
3-10	11-17
0-0	2-2
1-6	2-9
	12 24-56 149 23-16-0 16-26-2 1-0 1-29 3-48 0-0 6-39.2 0-0 9-76 21:28 3-10 0-0

INDIVIDUAL STATISTICS

RUSHING: UTEP: Jevon Jackson 10-32; Skyler Locklear 4-15; Cade McConnell 2-12; Corey Wren 4-2; Kam Thomas 1-2; Jaden Smith 1--1; Shay Smith 2--6. NEB: Emmett Johnson 8-71; Dante Dowdell 8-55; Rahmir Johnson 11-50; Gabe Ervin Jr. 6-24; Heinrich Haarberg 2-8; Maurice Mazzccua Jr. 5-8; Kenneth Williams 1-5; Kwinten Ives 3-4; Jalyn Gramstad 1-2; Mekhi Nelson 1-2; Dylan Raiola 1--6

PASSING: UTEP: Skyler Locklear 11-17-1-115-1; Cade McConnell 3-7-1-20-0; Shay Smith 2-2-0-14-0. **NEB**: Dylan Raiola 19-27-0-238-2; Heinrich Haarberg 5-5-0-35-0; Jalyn Gramstad 1-3-0-11-0; TEAM 0-1-0-0-0.

RECEIVING:UTEP: Kam Thomas 7-71; Jaden Smith 4-33; Trey Goodman 2-26; Joshua Dye 1-11; Marcus Vinson 1-5; Ashton Nickelberry 1-3. NEB: Isaiah Neyor 6-121; Jahmal Banks 4-61; Janiran Bonner 3-26; Carter Nelson 3-21; Thomas Fidone II 3-1; Luke Lindenmeyer 1-12; Alex Bullock 1-12; Roman Mangini 1-11; Jacory Barney Jr. 1-10; Emmett Johnson 1-5; Keelan Smith 1-4.

INTERCEPTIONS: UTEP: None. **NEB** Malcolm Hartzog Jr. 1-0; Rahmir Stewart 1-18.

FUMBLES: UTEP: None. NEB Dante Dowdell 1-1

TACKLE LEADERS: UTEP: Dorian Hopkins 6-10. **NEB** Malcolm Hartzog Jr. 5-0; Mikai Gbayor 2-3



GAME 2

Sept. 7, 2024 Memorial Stadium Lincoln, Neb. **Attend**: 86,906 **TV**: NBC

COLORADO (1-1)	10
NEBRASKA (2-0)	28

SCORING BY QUARTERS

Team	1st	2nd	3rd	4th	Total
Colorado	0	0	3	7	10
Nebraska	14	14	0	0	28

SCORING SUMMARY

Qtr.	Time	Team	Scoring Play	
1st	10:34	NEB	Dowdell 12 yd rush (Alvano kick 7-49, 03:22	CU 0, NEB 7
1st	05:46	NEB	Hill 7 yd interception return (Alv	ano kick) CU 0, NEB 14
2nd	06:44	NEB	Dowdell 1 yd rush (Alvano kick), 9-86, 04:46	CU 0, NEB 21
2nd	00:40	NEB	R. Johnson 18 yd pass from Raio 3-70, 00:45	a (Alvano kick) CU 0, NEB 28
3rd	10:38	CU	Mata 27 yd FG 8-49, 02:46	CU 3, NEB 28
4th	08:45	CU	Wester 5 yd pass from Sanders 6-58, 02:04	(Mata kick) CU 10, NEB 28

TEAM STATISTICS

	CU	NER
FIRST DOWNS	15	22
RUSHES-YARDS (NET)	22-16	35-149
PASSING-YARDS (NET)	244	185
Passes Att-Comp-Int	40-23-1	30-23-0
TOTAL OFFENSE PLAYS-YARDS	62-260	65-334
Fumble Returns-Yards	0-0	1-0
Punt Returns-Yards	3-14	2-16
Kickoff Returns-Yards	3-99	2-35
Interception Returns-Yards	0-0	1-7
Punts (Number-Avg)	5-44.0	5-42.1
Fumbles-Lost	2-1	0-0
Penalties-Yards	9-104	12-105
Possession Time	24:39	35:21
Third-Down Conversions	4-14	3-12
Fourth-Down Conversions	1-3	0-0
Red-Zone Scores-Chances	2-3	3-5
Sacks By: Number-Yards	0-0	6-41

~ . .

NIED

INDIVIDUAL STATISTICS

RUSHING: CU: Dallan Hayden 5-32; Isaiah Augustave 2-6; Charlie Offerdahl 4-4; Ryan Staub 3-4; Shedeur Sanders 8--30. NEB: Dante Dowdell 17-74; Rahmir Johnson 9-33; Jacory Barney Jr. 2-28; Dylan Raiola 3-7; Gabe Ervin Jr. 2-6; Emmett Johnson 1-3; TEAM 1--2

PASSING: CU: Shedeur Sanders 23-38-1-244-1; Ryan Staub 0-2-0-0. **NEB:** Dylan Raiola 23-30-0-185-1.

RECEIVING: CU: Travis Hunter 10-110; LaJohntay Wester 4-20; Will Sheppard 3-59; Jimmy Horn Jr. 3-26; Dallan Hayden 2-27; Sav'ell Smalls 1-2. NEB: Rahmir Johnson 8-49; Jaylen Lloyd 1-36; Nate Boerkircher 1-25; Thomas Fidone II 1-13

INTERCEPTIONS: CU: None. NEB: Tommi HIII 1-0.

FUMBLES: CU: Jimmy Horn Jr. 1-0; Ryan Staub 1-1 . **NEB** None

TACKLE LEADERS: CU: Cam'Ron Silmon-Craig 11-0. NEB: DeShon Singleton 5-1; Tommi Hill 4-2; Mikai Gbayor 3-3; Isaac Gifford 2-4



GAME 3

Sept. 14, 2024 Memorial Stadium Lincoln, Neb. **Attend**: 86,546 **TV**: BTN

NORTHERN IOWA (2-1)	3
NEBRASKA (3-0)	34

SCORING BY QUARTERS

Team	1st	2nd	3rd	4th	Tota
Northern Iowa	3	0	0	0	3
Nebraska	7	14	6	7	34

SCORING SUMMARY

SCORING SOMMARY						
Qtr.	Time	Team	Scoring Play			
1st	11:40	NEB	Nelson 24 yd pass from Raiola (8-75, 03:20	Alvano kick) UNI 0, NEB 7		
1st	01:32	UNI	Palmer 31 yd FG 16-62, 10:08	UNI 3, NEB 7		
2nd	13:04	NEB	Neyor 18 yd pass from Raiola (A 7-75, 03:28	lvano kick) UNI 3, NEB 14		
2nd	06:51	NEB	Barney Jr. 10 yd rush (Alvano kid 4-80, 02:05	ck) UNI 3, NEB 21		
3rd	06:17	NEB	Alvano 31 yd FG 9-68, 03:31	UNI 3, NEB 24		
3rd	00:43	NEB	Alvano 21 yd FG 6-33, 03:11	UNI 3, NEB 27		
4th	04:31	NEB	E. Johnson 36 yd rush (Hohl kick 8-80, 04:33	() UNI 3, NEB 34		

TEAM STATISTICS

	UNI	NEB
FIRST DOWNS	18	22
RUSHES-YARDS (NET)	39-139	22-142
PASSING-YARDS (NET)	162	281
Passes Att-Comp-Int	32-16-1	26-20-1
TOTAL OFFENSE PLAYS-YARDS	71-301	48-423
Fumble Returns-Yards	0-0	0-0
Punt Returns-Yards	0-0	1-2
Kickoff Returns-Yards	3-36	0-0
Interception Returns-Yards	1-0	1-15
Punts (Number-Avg)	4-33.5	4-0
Fumbles-Lost	2-0	0-0
Penalties-Yards	9-95	4-44
Possession Time	38:07	21:53
Third-Down Conversions	6-16	4-7
Fourth-Down Conversions	2-4	0-1
Red-Zone Scores-Chances	1-2	4-4
Sacks By: Number-Yards	0-0	1-1

INDIVIDUAL STATISTICS

RUSHING: UNI: Aidan Dunne 11-49; Amauri Pesek-Hickson 11-39; Tye Edwards 10-37; Matthew Schecklman 2-10; Sergio Morancy 1-6; Harrison Bey-Buie 2-4; TEAM 2-6. NEB: Dante Dowdell 6-55; Emmett Johnson 4-50; Dylan Raiola 2-13; Jacory Barney Jr. 1-10; Heinrich Haarberg 3-7 Rahmir Johnson 2-4; Gabe Ervin Jr. 3-3; Janiran Bonner 1-0

PASSING: UNI: Aidan Dunne 13-25-1-117-0; Matthew Schecklman 3-7-0-45-0. **NEB**: Dylan Raiola17-23-1-247-2; Heinrich Haarberg 3-3-0-34-0.

RECEIVING: UNI: Amauri Pesek-Hickson 3-25; Desmond Hutson 3-24; Sergio Morancy 2-30; Jaiden Ellis-Lahey 2-29; Derek Anderson 2-24; Layne Pryor 2-10; JC Roque Jr. 1-16; Tye Edwards 1-4. NEB: Carter Nelson 4-48; Emmett Johnson 3-43; Jacory Barney Jr. 3-29; Isaiah Neyor 2-35; Rahmir Johnson 2-28; Thomas Fidone II 2-13; Jaylen Lloyd 1-59; Jahmal Banks 1-13; Heinrich Haarberg 1-8; Janiran Bonner 1-5

INTERCEPTIONS: UNI: Fletcher Marshall Jr. 1-0. NEB: Malcolm Hartzog Jr. 1-15

FUMBLES: UNI: Sergio Morancy 1-0. Team 1-0. NEB None

TACKLE LEADERS: UNI: Tucker Langenberg 5-1; JJ Dervil 3-3 **NEB:** Isaac Gifford 4-6



GAME 4

Sept. 20, 2024 Memorial Stadium Lincoln, Neb. **Attend**: 86,936 **TV**: FOX

ILLINOIS (4-0, 1-0)	31
NEBRASKA (3-1, 1-1)	24

SCORING BY QUARTERS

Team	1st	2nd	3rd	4th	OT	Total
Illinois	7	3	7	7	7	31
Nebraska	10	7	0	7	0	24

SCORING SUMMARY

Qtr.	Time	Team	Scoring Play	
1st	11:54	ILL	Bryant 27 yd pass from Altmyer 6-78, 02:08	(Olano kick), ILL 7, NEB 0
1st	03:15	NEB	Hohl 21 yd FG 18-72, 08:39	ILL 7, NEB 3
1st	00:32	NEB	Neyor 6 yd pass from Raiola (Ho 4-37, 02:09	hl kick) ILL 7, NEB 10
2nd	11:37	ILL	Olano 26 yd FG 8-62, 03:48	ILL 10, NEB 10
2nd	00:16	NEB	Neyor 11 yd pass from Raiola (H 9-70, 03:06	ohl kick) ILL 10, NEB 17
3rd	01:55	ILL	Arkin 3 yd pass from Altmyer (O 11-57, 05:00	lano kick) ILL 17, NEB 17
4th	14:57	NEB	Bonner 1 yd pass from Raiola (H 5-75, 01:58	ohl kick) ILL 17, NEB 24
4th	10:36	ILL	Henderson 6 yd pass from Altmy 9-75, 04:21	yer (Olano kick) ILL 24, NEB 24
OT1	00:00	ILL	Bryant 4 yd pass from Altmyer (0 2-25,	Olano kick), ILL 31, NEB 24

TEAM STATISTICS

	ILL	NEB
FIRST DOWNS	25	20
RUSHES-YARDS (NET)	39-166	33-48
PASSING-YARDS (NET)	215	297
Passes Att-Comp-Int	27-21-0	35-24-1
TOTAL OFFENSE PLAYS-YARDS	66-381	68-345
Fumble Returns-Yards	0-0	2-0
Punt Returns-Yards	3-60	0-0
Kickoff Returns-Yards	3-59	1-26
Interception Returns-Yards	1-0	0-0
Punts (Number-Avg)	2-37.0	2-50.3
Fumbles-Lost	2-2	3-0
Penalties-Yards	3-20	9-89
Possession Time	29:39	30:21
Third-Down Conversions	7-13	8-15
Fourth-Down Conversions	2-3	0-1
Red-Zone Scores-Chances	4-4	4-4
Sacks By: Number-Yards	5-46	2-7

INDIVIDUAL STATISTICS

RUSHING: ILL: Kaden Feagin 12-69; Josh McCray 9-38; Aidan Laughery 4-30; Luke Altmyer 10-21; Ca'Lil Valentine 3-10; TEAM 1--2. NEB: Dante Dowdell 20-72; Rahmir Johnson 4-17; Isaiah Neyor 1-13; TEAM 1--2; Dylan Raiola 7--52

PASSING: **ILL:** Luke Altmyer 21-27-0-215-4. **NEB**: Dylan Raiola 24-35-1-297-3

RECEIVING: ILL: Pat Bryant 5-74; Zakhari Franklin 5-50; Tanner Arkin 4-28; Collin Dixon 2-25; Malik Elzy 1-15; Hank Beatty 1-14; Josh McCray 1-6; Brandon Henderson 1-6; Aidan Laughery 1--3. NEB: Jahmal Banks 8-94; Isaiah Neyor 4-90; Jacory Barney Jr. 4-25; Thomas Fidone II 2-46; Rahmir Johnson 2-14; Dante Dowdell 2-10; Jaylen Lloyd 1-17; Janiran Bonner 1-1.

INTERCEPTIONS: ILL: Torrie Cox Jr. 1-0. NEB: None

FUMBLES: ILL: Hank Beatty 1-1,Luke Altmyer 1-1. NEB Rahmir Johnson 1-0, Dylan Raiola 2-0

TACKLE LEADERS: ILL: Dylan Rosiek 4-5; NEB: John Bullock 6-3



GAME 5

Ross-Ade Stadium West Lafayette, Ind. **Attend**: 61,441 **Streaming**: Peacock

NEBRASKA (4-1, 1-1)	28
PURDUE (1-3, 0-1)	10

SCORING BY QUARTERS

Team	1st	2nd	3rd	4th	<u>Total</u>
Nebraska	0	0	7	21	28
Purdue	0	0	3	7	10

SCORING SUMMARY

Qtr.	Time	Team	Scoring Play	
3rd	06:42	PUR	Porath 45 yd FG, 3-55, 08:08	NEB 0, PUR 3
3rd	02:49	NEB	Banks 6 yd pass from Raiola (H 9-70, 03:53	ohl kick) NEB 7, PUR 3
4th	10:34	NEB	Dowdell 1 yd rush (Hohl kick) 10-63, 05:30	NEB 14, PUR 3
4th	6:13	NEB	Barney Jr. 25 yd rush (Hohl kid 6-57, 02:57	k) NEB 21, PUR 3
4th	05:38	NEB	Bullock 35 yd interception retu 0-0, 00:35	rn (Hohl kick), NEB 28, PUR 3
4th	01:29	PUR	Smith 15 yd pass from Card (Po 12-75, 04:09	orath kick) NEB 28, PUR 10

TEAM STATISTICS

	NEB	PUR
FIRST DOWNS	25	12
RUSHES-YARDS (NET)	32-161	31-50
PASSING-YARDS (NET)	257	174
Passes Att-Comp-Int	27-17-0	25-18-1
TOTAL OFFENSE PLAYS-YARDS	59-418	56-224
Fumble Returns-Yards	0-0	0-0
Punt Returns-Yards	3-9	0-0
Kickoff Returns-Yards	1-8	1-29
Interception Returns-Yards	1-35	0-0
Punts (Number-Avg)	3-34.3	3-43.0
Fumbles-Lost	0-0	0-0
Penalties-Yards	11-94	13-165
Possession Time	30:18	29:42
Third-Down Conversions	1-8	7-15
Fourth-Down Conversions	1-1	0-0
Red-Zone Scores-Chances	2-3	1-2
Sacks By: Number-Yards	1-8	5-35

INDIVIDUAL STATISTICS

RUSHING: PUR: Devin Mockobee 13-41; Reggie Love III 10-33; TEAM 1--2; Hudson Card 7---22, **NEB:** Jacory Barney Jr. 4-66; Emmett Johnson 8-50; Dante Dowdell 9-21; Heinrich Haarberg 2-18; Rahmir Johnson 5-9; Gabe Ervin Jr. 1-4; Jaylen Lloyd 1-1; Carter Nelson 1-0; Dylan Raiola 1--8

PASSING: PUR: Hudson Card18-25-1-174-1. **NEB**: Dylan Raiola 17-27-0-257-1

RECEIVING: PUR: Jaron Tibbs 5-46; Max Klare 3-40 Drew Biber 3-24; Kam Brown 1-16; Leland Smith 1-15; De'Nylon Morrissette 1-14; Devin Mockobee 1-14; Shamar Rigby 1-7; Reggie Love III 1-5; Hudson Card 1--7. NEB: Jahmal Banks 5-82; Thomas Fidone II 3-39; Emmett Johnson 3-48; Jacory Barney Jr. 2-28; Jaylen Lloyd 1-25 Rahmir Johnson 1-15; Isaiah Neyor 1-14; Carter Nelson 1-6

INTERCEPTIONS:PUR: None. NEB: John Bullock 1-35

FUMBLES: PUR: None. NEB None

TACKLE LEADERS: ILL: Joseph Jefferson II 7-2; Dillon Thieneman 6-3; NEB: Ceyair Wright 5-0; Mikai Gbayor 2-3



GAME 6

Oct. 5, 2024 Memorial Stadium Lincoln, Neb. **Attend**: 87,464 **TV**: FS1

RUTGERS (4-1, 1-1)	7
NEBRASKA (5-1, 2-1)	14

SCORING BY QUARTERS

Team	1st	2nd	3rd	4th	OT	Tota
Rutgers	0	0	0	7		7
Nebraska	7	7	0	0		14

SCORING SUMMARY

SCOKING SOMMAKT								
Qtr.	Time	Team	Scoring Play					
1st	03:09	NEB	Dowdell 1 yd rush (Hohl kick) 7-75, 03:28	RUT 0, NEB 7				
2nd	01:48	NEB	Bonner 11 yd rush (Hohl kick) 7-72, 02:32	RUT 0, NEB 14				
4th	04:08	RUT	Black 11 yd pass from Kaliakma 9-50, 03:40	inis (Patel kick) RUT 7, NEB 14				

TEAM STATISTICS

	RUT	NEB
FIRST DOWNS	18	15
RUSHES-YARDS (NET)	32-78	42-97
PASSING-YARDS (NET)	186	164
Passes Att-Comp-Int	37-15-2	28-14-1
TOTAL OFFENSE PLAYS-YARD	S 69-264	70-261
Fumble Returns-Yards	0-0	0-0
Punt Returns-Yards	2-38	0-0
Kickoff Returns-Yards	0-0	2-29
Interception Returns-Yards	1-23	2-4
Punts (Number-Avg)	4-43.0	4-36.3
Fumbles-Lost	0-0	0-0
Penalties-Yards	4-28	7-37
Possession Time	28:25	31:35
Third-Down Conversions	2-14	7-19
Fourth-Down Conversions	2-6	3-3
Red-Zone Scores-Chances	1-2	2-2
Sacks By: Number-Yards	4-33	4-29

INDIVIDUAL STATISTICS

RUSHING: RUT: Kyle Monangai 19-78; Samuel Brown V 3-12; Timmy Ward 1-0; Athan Kaliakmanis 9--12. NEB: Dante Dowdell 14-57; Rahmir Johnson 5-34; Emmett Johnson 14-33; Janiran Bonner 1-11; TEAM 3--6; Dylan Raiola 5--32.

PASSING: **RUT**: Athan Kaliakmanis 15-37-2-186-1. **NEB**: Dylan Raiola 13-27-1-134-0; Brian Buschini 1-1-0-30-0.

RECEIVING: RUT: KJ Duff 3-43; Kenny Fletcher 3-8; Ben Black 2-54; Dymere Miller 2-35; Chris Long 2-18; Kyle Monangai 2-18; Ian Strong 1-10. NEB: Rahmir Johnson 3-40; Jacory Barney Jr. 3-28; Thomas Fidone II 3-15; Jaylen Lloyd 2-44; Jahmal Banks 1-31; Emmett Johnson 1-7; Dante Dowdell 1--1

INTERCEPTIONS: RUT: Flip Dixon 1-23. NEB: Marques Buford Jr. 1-4; Ceyair Wright 1-0.

FUMBLES: RUT: None. NEB None.

TACKLE LEADERS: RUT:Dariel Djabome 7-1; NEB: Isaac Gifford 4-4



GAME 7

Memorial Stadium Bloomington, Ind. **Attend**: 53, 082 TV: FOX

NEBRASKA (5-2, 2-2)	7
NO. 16 INDIANA (7-0, 4-0)	56

SCORING BY QUARTERS

Team	1st 2nd 3rd 4th	Tota			
Nebraska	0	7	0	0	7
No. 16 Indiana	7	21	14	14	56

SCORING SUMMARY

Qtr.	Time	Team	Scoring Play	
1st	09:35	IND	Ellison 5 yd rush (Radicic kick) 8-75, 05:25	NEB 0, IND 7
2nd	13:37	IND	Price 7 yd pass from Rourke (Ra 6-88, 02:19	dicic kick) NEB 0, IND 14
2nd	07:40	NEB	Barney Jr. 7 yd rush (Hohl kick) 13-75, 05:57	NEB 7, IND 14
2nd	03:47	IND	Lawton 1 yd rush (Radicic kick) 10-75, 03:53	NEB 7, IND 21
2nd	01:09	IND	Ellison 31 yd rush (Radicic kick) 4-74, 01:17	NEB 7, IND 28
3rd	06:25	IND	Cross 2 yd pass fromJackson (Ra 3-19, 01:10	adicic kick), NEB 7, IND 35
3rd	01:46	IND	Sarratt 15 yd pass from Jackson 4-51, 01:14	(Radicic kick), NEB 7, IND 42
4th	13:01	IND	Black 10 yd rush (Radicic kick) 4-43, 01:55	NEB 7, IND 49
4th	03:45	IND	Green 1 yd rush (Radicic kick) 5-19, 02:28	NEB 7, IND 56

TEAM STATISTICS

NEB	IND
20	24
29-70	33-215
234	280
46-28-3	30-24-1
75-304	63-495
0-0	2-0
1-5	2-20
6-92	0-0
1-26	3-84
3-41.0	3-32.0
3-2	0-0
6-46	4-46
32:08	27:52
7-16	5-9
0-5	1-2
1-4	7-7
1-9	2-11
	20 29-70 234 46-28-3 75-304 0-0 1-5 6-92 1-26 3-41.0 3-2 6-46 32:08 7-16 0-5 1-4

INDIVIDUAL STATISTICS

RUSHING: IND: Justice Ellison 9-105; Ty Son Lawton 8-64; Kaelon Black 4-22; Tayven Jackson 2-21; Elijah Green 4-11; Kurtis Rourke 3-1; TEAM 3--9. NEB: Heinrich Haarberg 5-32; Emmett Johnson 8-24; Dante Dowdell 7-16; Jacory Barney Jr. 1-7; Rahmir Johnson 2-6; Gabe Ervin Jr. 1-2; Kwinten Ives 2-1; Isaiah Neyor 1--7; Dylan Raiola 2--11.

PASSING: IND: Kurtis Rourke 17-21-1-189-1; Tayven Jackson 7-8-0-91-2; Justice Ellison 0-1-0-0-0. **NEB**: Dylan Raiola 28-44-3-234-0; Heinrich Haarberg 0-2-0-0-0.

RECEIVING: IND: Miles Cross 7-65; Zach Horton 4-21; Elijah Sarratt 3-65; Myles Price 3-23; Justice Ellison 2-16; Omar Cooper Jr. 1-36; Ty Son Lawton 1-35; E.J. Williams Jr. 1-12 Andison Coby 1-8; Ke'Shawn Williams 1--1. NEB: Jacory Barney Jr. 8-32; Thomas Fidone II 6-91; Jaylen Lloyd 3-36; Rahmir Johnson 3-19; Emmett Johnson 3-6; Jahmal Banks 2-32; Jasich Navor 2-13; Danta Dowdoll 1-4. 2-33; Isaiah Neyor 2-13; Dante Dowdell 1-4.

INTERCEPTIONS:IND: Shawn Asbury II 1-78; Rolijah Hardy 1-6; Jamier Johnson 1-0. NEB: Malcolm Hartzog Jr. 1-27

FUMBLES: IND: None. NEB Dante Dowdell 1-1; Emmett Johnson 1-0; Dylan Raiola 1-1

TACKLE LEADERS: IND: Aiden Fisher 4-7 NEB: Isaac Gifford