

FEBRUARY 2016 SOLAR MARKET REPORT

AVERAGE SALE'S PRICE \$432,018 \$400,000 \$380,000 \$360,000 \$340,000 \$320,000 \$270,846 \$255,946 \$300,000 \$280,000 \$260,000 \$240,000 \$220,000 \$200,000 ■ Non-solar ■ Leased Solar Owned Solar Information Provided By:


TARA RUTKOWSKI

REALTOR®, GREEN, w/ SOLAR Expertise Realty ONE Group

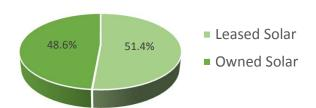
623-640-6546

Tara@RutkowskiHomes.com www.RutkowskiHomes.com

CURRENT SOLAR LISTINGS

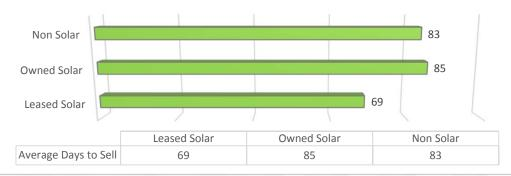


LEASED SOLAR VS. OWNED SOLAR



Solar Homes were 1.8% of total market share.

AVERAGE DAYS ON MARKET



IINFORMATION ABOUT TARA:

Tara has extensive knowledge and background in the solar industry, having spent five years assisting homeowners with the purchasing and leasing of solar photovoltaic systems. She has a full understanding of the benefits that solar systems provide to homeowners and understands how to market the advantages of solar homes to potential buyers. With her previous experience in the solar industry as well as being a licensed REALTOR® with her GREEN designation from the National Association of Realtors, you can be sure you have a competent and qualified person working for you. She has a passion for both solar and real estate and wants to help sell your home for the best price, in the shortest amount of time, with the least amount of hassle. Contact her any time to request more information: 623-640-6546.