Local Market Update – June 2017

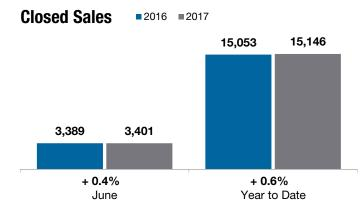
A RESEARCH TOOL PROVIDED BY THE **COLUMBUS REALTORS®** BASED ON RESIDENTIAL LISTING DATA ONLY



Entire MLS

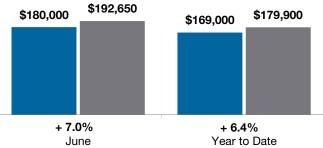
June Year to Date Includes all of Franklin, Delaware, Fayette, Licking, Madison, Morrow, Pickaway and Union Counties, and parts of Athens, Champagne, Clark, Clinton, Fairfield, Hocking, Knox, Logan, Marion, Muskingum, Perry and Ross Counties 2016 2016 2017 +/-2017 +/-**Closed Sales** 3,389 3,401 + 0.4% 15,053 15,146 + 0.6% In Contracts 4,137 17,873 --------Average Sales Price \$215,060 + 5.1% \$200,990 \$212,939 + 5.9% \$226,050 Median Sales Price** \$180,000 \$192,650 + 7.0% \$169,000 \$179,900 + 6.4% Average Price per Square Foot** \$120.99 \$106.45 \$113.15 + 7.1% \$114.50 + 8.5% Percent of Original List Price Received** 97.5% 98.4% + 0.9% 96.1% 97.3% + 1.2% Percent of Last List Price Received** 98.5% 99.1% + 0.6% 97.9% 98.6% + 0.7% Days on Market Until Sale 36 29 - 19.4% 50 - 20.0% 40 New Listings 4.035 4,201 +4.1%20.199 19,943 - 1.3% Median List Price of New Listings \$179,900 \$199,900 + 11.1% \$178,000 \$192,400 + 8.1% Median List Price at Time of Sale \$179,950 \$194,250 + 7.9% \$169,900 \$179,900 + 5.9% Inventory of Homes for Sale 5,077 --Months Supply of Inventory --1.9 --------

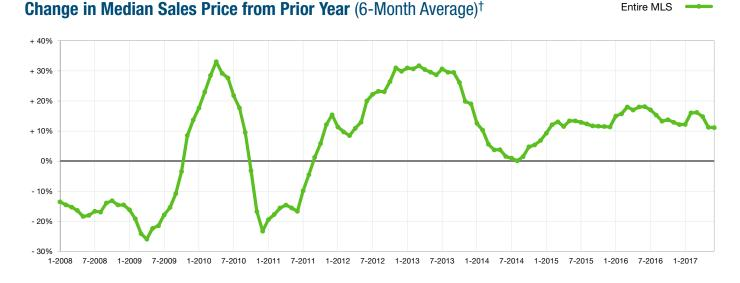
** Does not account for seller concessions











Each dot represents the change in median sales price from the prior year using a 6-month weighted average. This means that each of the 6 months used in a dot are proportioned according to their share of sales during that
period. | Current as of July 12, 2017. All data from Columbus REALTORS® Multiple Listing Service (MLS). | Report © 2017 ShowingTime. | Page 1 of 2

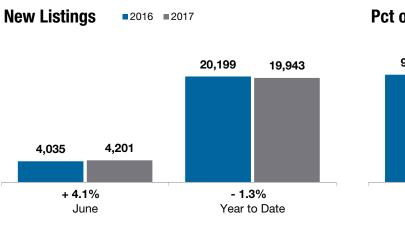
Local Market Update – June 2017

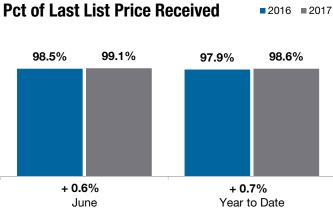
A RESEARCH TOOL PROVIDED BY THE **COLUMBUS REALTORS®** BASED ON RESIDENTIAL LISTING DATA ONLY



Entire MLS

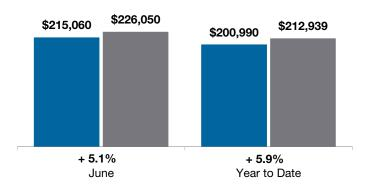
Includes all of Franklin, Delaware, Fayette, Licking, Madison, Morrow, Pickaway and Union Counties, and parts of Athens, Champagne, Clark, Clinton, Fairfield, Hocking, Knox, Logan, Marion, Muskingum, Perry and Ross Counties





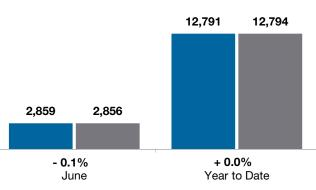
Average Sales Price

■2016 ■2017



Single Family Sales



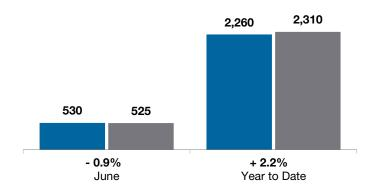


Pct. of Orig. List Price Received





■2016 ■2017



98.4%

