MARKETBEAT BERLIN

Investment Q1 2024



12-Mo.

Forecast

YoY Change

SUBDUED START TO THE YEAR ON BERLIN'S REAL ESTATE INVESTMENT MARKET

For Q1 2024, a transaction volume of €525 million was noted in Berlin's commercial real estate market, which is 9% below the previous quarter's figure and 55% below that of Q1 2023 (€580 million). This is 74% below the Q1 5-year average and thus remains at a low level.

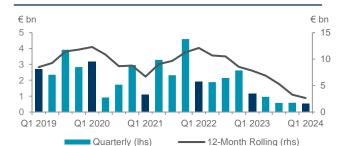
The largest deal was the sale of "Hotel de Rome" for around €145 million by the Singaporean sovereign wealth fund to the Italian Gruppo Statuto. The contribution of international capital to total transaction volume was 42%, which is in line with the 5-year average (41%).

The office real estate transaction volume amounted to €145 million in the first quarter. This represents a decrease of 9% compared to Q1 2023 and is 87% below the Q1 5-year average. Hotel properties also contributed €145 million, but this was only due to a single transaction.

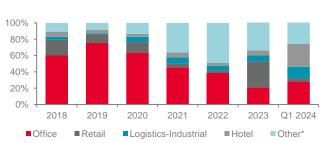
Land contributed €97 million, and mixed-use properties €40 million. At €20 million, C&W recorded a decline of 88% in retail real estate transaction volume compared to the previous quarter. Only two quarters have been weaker in the past ten years (Q3 2022 and Q2 2021).

In Q1, C&W recorded a logistics and industrial real estate transaction volume of €75 million, an increase of 25% compared to Q1 2023. This is largely contributed to Shurgard's acquisition of Pickens Self-Storage. This acquisition included three properties in the Berlin market area. Nevertheless, this property segment still fell 22% short of the Q1 5-year average.

COMMERCIAL TRANSACTION VOLUME*



SHARE OF TRANSACTION VOLUME BY ASSET CLASS



CUSHMAN &

EFIELD

ECONOMIC INDICATORS

9.6% Berlin Unemployment Rate (Mar 2024)



Berlin Office Employees (Mar 2024)



2.33% 10-Year Government Bond Yield (Q1 2024)

*Office, Retail, Logistics-Industrial, Hotel, Other (Leisure, Health Care, Mixed Use, Development Plots)

MARKETBEAT BERLIN Investment Q1 2024

NO CORE TRANSACTIONS

The distribution of the transaction volume by risk class is predominantly characterised by value-add properties with a proportion of 39%. Core-plus properties are almost as strongly represented, accounting for 36% of the transaction volume. Opportunistic properties account for around 18%. Overall, the distribution of risk classes was strongly characterised by individual transactions, as there were still only a few deals on the Berlin investment market.

ALMOST ALL TRANSACTIONS UNDER €50 MILLION

Four transactions accounted for half of the volume on Berlin's CRE investment market in the 1st quarter. The sale of the "Hotel de Rome" is the only one over €100 million. There was also only one transaction in the €50-100 million range. Overall, the transactions are often related to insolvencies: For example, of the seven largest deals, the Austrian company Signa was on the seller side three times with a total transaction volume of almost €130 million.

PRIME YIELD REMAINS CONSTANT

The prime yield for office properties has remained unchanged at 4.60% since the final quarter of 2023 (+80 basis points compared to Q1 2023). Within only two years, the cumulative increase amounts to 200 basis points, following the rapid rise in bond yields.

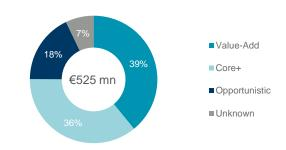
The prime yield for high-street retail properties also remained constant at 4.35% (+55 basis points compared to Q1 2023). For logistics properties, the prime yield is currently 4.50%, unchanged from the previous quarter and 35 basis points above the level of Q1 2023.

Outlook

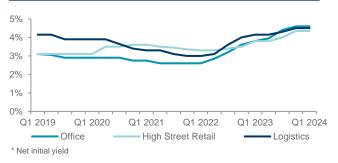
- Long-term bonds have been trading at a similarly high level since the end of 2022. This shows
 that the bond market does not (yet) expect long-term interest rates to fall significantly.
- The risk premium between the yield on the 10-year German government bond and the prime yield is still not high enough to persuade the majority of institutional investors to invest in real estate.
- With vacancy rates continuing to rise to over 1.5 million m² at present, owners need to take the vacancy risk of their properties more seriously than they did a few years ago.
- The continuing wave of insolvencies among property developers is likely to lead to further distress sales in the course of the year.

TRANSACTION VOLUME BY RISK CATEGORY Q1 2024

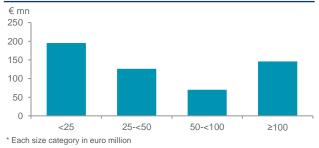
CUSHMAN &



PRIME YIELD BY ASSET CLASS*



TRANSACTION VOLUME BY SIZE CATEGORY Q1 2024*



MARKETBEAT BERLIN Investment Q1 2024

MARKET STATISTICS Q1 2024

MARKET	Transaction Volume (€ bn)	Share of Office Volume	Share of Retail Volume	Share of Logistics- Industrial Volume	Share of International Capital	Office Prime Yield*	Retail High Street Prime Yield*	Logistics Prime Yield*
Berlin	0.53	28%	4%	14%	42%	4.60%	4.35%	4.50%
YoY Change	-55%	-14 pp	-59 pp	9 pp	-30 pp	80 bp	55 bp	35 bp
Top-7 Markets	2.79	25%	2%	14%	20%	4.78%	4.49%	4.50%
YoY Change	6%	2 pp	-30 pp	-5 pp	-33 pp	95 bp	50 bp	35 bp
Germany	5.61	17%	14%	29%	34%	-	-	-
YoY Change	10%	-4 pp	-17 pp	13 pp	0 pp	-	-	-

*Prime yield is net initial yield, displaying achievable values. Prime yield Germany = Average of Top-7 Markets pp = percentage points; bp = basis points

SELECTED TRANSACTIONS 2024

Property / Address	Quarter	Type of Use	City	Vendor / Buyer	Price (€ million)
Hotel de Rome, Behrenstraße 37	Q1	Hotel	Berlin	GIC / Gruppo Statuto	~ 145
Karstadt, Müllerstraße 25	Q1	Development plot	Berlin	Signa / Versicherungskammer Bayern	~ 70
F210, Friedrichstraße 210	Q1	Office	Berlin	Signa / Ehret+Klein	~ 36
Rankestraße 8	Q1	Mixed use	Berlin	Signa / confidential	~ 23

Clemens von Arnim Head of Capital Markets Berlin Tel: +49 30 72 62 18 241 clemens.arnim@cushwake.com

Karl Klaffke Research Analyst Tel: +49 30 726 214 66 karl.klaffke@cushwake.com Helge Zahrnt, MRICS

Head of Research & Insight Germany Tel: +49 40 300 88 11 50 helge.zahrnt@cushwake.com

Robert Schmidt

Senior Research Analyst Tel: +49 30 72 62 18 280 robert.schmidt@cushwake.com

A CUSHMAN & WAKEFIELD RESEARCH PUBLICATION

Cushman & Wakefield (NYSE: CWK) is a leading global commercial real estate services firm for property owners and occupiers with approximately 52,000 employees in nearly 400 offices and 60 countries. In 2023, the firm reported revenue of \$9.5 billion across its core services of property, facilities and project management, leasing, capital markets, and valuation and other services. It also receives numerous industry and business accolades for its award-winning culture and commitment to Diversity, Equity and Inclusion (DEI), sustainability and more. For additional information, visit <u>www.cushmanwakefield.com</u>.

CUSHMAN &

©2024 Cushman & Wakefield. All rights reserved. The information contained within this report is gathered from multiple sources believed to be reliable. The information may contain errors or omissions and is presented without any warranty or representations as to its accuracy.

cushmanwakefield.com