

EUROPEAN JOURNAL OF PHARMACEUTICAL AND MEDICAL RESEARCH

www.ejpmr.com

Research Article ISSN 2394-3211 EJPMR

DESIGN, DEVELOPMENT OF PROBIOTIC GUMMIES AND DETERMINING THE STABILITY OF GUMMIES

Salman M.*, Venkatesh, Nagendra R., Mohammed Swaleh, Irfanulla Sharieff and Hanumanthachar Joshi

Department of Pharmaceutics, Sarada Vilas College of Pharmacy, Mysore, Karnataka, India.

*Corresponding Author: Salman M.

Department of Pharmaceutics, Sarada Vilas College of Pharmacy, Mysore, Karnataka, India.

Article Received on 16/09/2023

Article Revised on 06/10/2023

Article Accepted on 27/10/2023

ABSTRACT

Probiotics have been said to assist healthy immunological and digestive systems. *B.coagulans* hasbecome a focus of research due to its high temperature stable, highly viable, economical and Versatile in nature. The ultimate objective of the present research work is to incorporate *B.coagulans* strain into the gummies, whichwill benefit the human health. Gummies are formulated by Trio method. Optimization studies for ingredients was carried out to determine the concentration which is ideal for the preparation. Two different formulations were prepared with the help of Optimization data using sucrose, gelatin and pectin as the base for the preparation of gummies. All the prepared probiotic gummies were subjected to various evaluation parameters like pre- formulation studies, microbial analysis, nutritional facts and Stability data. The results of microbial analysis shows that viability of probiotic in gummy is not less than 500 million spores /gummy, total yeast and mold countis < 10 Cfu /gummy and Pathogen are absent in the formulations. Nutritional facts determines the content like Carbohydrate and Total Sugar content varied from 75.1% to 82.76% w/w and 65.4% to 79.91% w/w. Fat and protein in gummies with *B.coagulans* varied from 0.03 % to 0.78 % and 9.9 % to < 1%, respectively. The energy value of gummies varied from 338 kcal/100 g to 340 kcal/100gm. Short-term stability Studies indicate that thereare no significant changes in physical characteristics, viable count, traces of yeast & mold and pathogens after 180 days of storage at 25 ± 2^0 C with $60\pm5\%$ RH.

KEYWORDS: B.coagulans, Viability, Nutritional facts, Stability studies.

INTRODUCTION

Probiotics are live microorganisms that are meant to improve one's health whether taken orally or topically. They can be discovered in yoghurt and other fermented foods, nutritional supplements and cosmetics. Numerous bacteria could be present in probiotics. The most prevalent bacteria come from the families *Lactobacillus*, *Bifidobacterium and Weizmannia coagulans*. Yeasts like, *Saccharomyces boulardii* and other microorganisms can both be employed as probiotics.^[1]

Probiotics helps in Optimal digestion, Vitamin Production, Supports Immunity, Decrease Cholesterol level and weight loss therapy.^[2] *Bacillus coagulans (Weizmannia coagulans)* was initially discovered and reported in 1915 by B.W. Hammer at the Iowa Agricultural Experiment Station as the root of a coagulation epidemic in evaporated milk packaged byan Iowa condensary. *Bacillus coagulans* is a spore- forming, motile, gram-positive, and catalase-positive and measures roughly 0.9 µm by 3.0 µm to 5.0 µm When the growth cycle enters the stagnant phase, it could appear Gram negative. The range of temperatures permitted is $30-55^{\circ}$ C (86-131°F), with 50 °C (122 °F) being the ideal temperature for growth.^[3] *Bacillus coagulans* or *Lactobacillus sporogeneses* is a kind of probiotic bacteria and it has tolerance to high temperatures. Because of this, it does not require refrigeration and is shelf-stable. *B.coagulans* balance the micro-organism in the gut, controls the blood pressure, relieves depression, anxiety, insomnia and improves sleeping pattern.^[4]

Manufacturers consider *B.coagulans* because it is economical, highly temperature stable, never arrive dead, and versatile in nature. Traditional supplements are ones that are swallowed whole in the form of a capsule or tablets. Probiotic Gummies can be chewed rather than consumed whole. Most of gummies taste good, which makes it simpler to remember to take them every day. Gummy supplements are manufactured using substances like gelatin, corn syrup, pectin fiber, sugar, flavors and coloring in addition to probiotics. Probiotic gummies provide the same overall health advantages as probiotic capsules, primarily support for digestive health, immune systemfunction and Gut health. Advantages of Gummies when compared with Tablets and Capsule is serving size is small, taste better, safeguard is better and the pace of work is efficient.^[5]

RESEARCH INTENTION

The World Health Organization defines probiotics as "live bacteria that, when administered in sufficient proportions, impart a health benefit on the host."

Many people in India have bad dietary habits, which have a variety of negative repercussions on our bodies. In India, the majority of people eat tainted food, which disturbs the body's digestive system. Invasive infections are a significant cause of increased morbidity and mortality in this population.^[6] B.coagulans as probiotic in humans and animals has a long history and is well documented. Because B.coagulans can form spores, it can withstand high temperatures and the harsh conditions of the human stomach, which allows it to provide probiotic advantage Due to this Probiotic strains like Bacillus coagulans has nutritional value, research from all over the world has been focused on developing methods and products that treat irritable bowel syndrome, boost immunity, and aid in digesting.^[7] By 2023, it is anticipated that the probiotic market would

grow to 15 USD billion. A market study revealed that probiotic supplements took advantage of emerging trends to promote probiotics.^[8] The market for dietary supplements is anticipated to experience the greatest CAGR of 15.0% between 2015 and 2021. During the review period, the Asia - Pacific region is anticipated to have the quickest market growth. The rising consumer demand for probiotic components infood is what fuels this increase.^[9] In terms of *B. coagulans* stability throughout the preparation and storage of functional foods, there is a dearth of scientific evidence. Determining B. coagulans survivability during the production process and storage conditions of functional food in the form of gummies is therefore necessary.^[10] Bacillus coagulans has often been used in adults in doses of 1-2 billion (Cfu's) by oral route daily for 4 - 12 weeks.^[11]

The study goal was to ascertain how *B. coagulans* viability would be affected by the manufacture and storing processes for probiotic gummy preserves. (Fig.1)

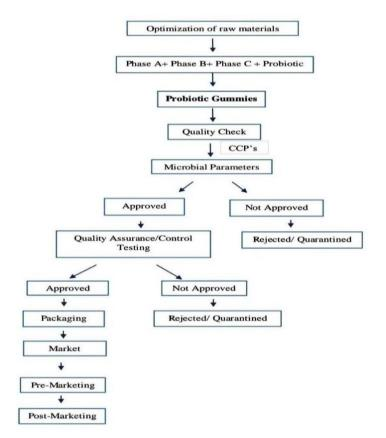


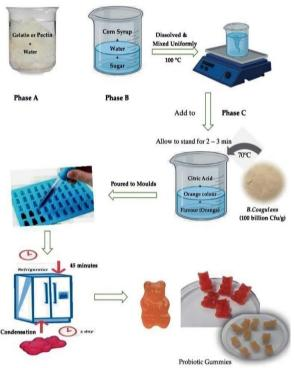
Fig. 1: Work Plan for Design & Development of ProbioticGummies.

MATERIALS AND METHODS

Bacillus coagulans samples used in the study were manufactured by Unique Biotech (Bangalore, India) Pure *B. coagulans* spores were spray-dried and standardized with food grade maltodextrin to achieve the desired concentration. Optimization Studies of Ingredient's were carried out to determine the Firmness, Strength and Hardness required to design the probiotic gummies. Two different formulations were designed using different gelling agents like Gelatin (Baker's Colors & Flavors) and Pectin (Maple which give the soft texture to the gummies for the formulation (F1 & F2). B. *coagulans*, a probiotic, is incorporated into gummies. (100 billion Cfu/g), wherein Sucrose (Madhur Sugar, Shree Renuka Sugar Limited, Mumbai)contributes 40% of the weight of the gummies, Corn Syrup (Karo, Light Corn Syrup Superme Traders, Mumbai), acts as a humectant and gives sweetness to the gummies, Citric Acid (Blue Bird

www.ejpmr.com	Vol 10, Issue 11, 2023.	ISO 9001:2015 Certified Journal	321
---------------	-------------------------	---------------------------------	-----

Food India Pvt.Ltd, Mumbai) acts as a preservative; and Flavoring & Coloring Agent (Bush, International Flavors & Fragrance India Pvt.Ltd, Chennai) give the gummies an attractive look and a pleasant taste while consuming them. Each Probiotic gummy weighs about 2.0g ±0.25g and contains NLT 500 million spores/gummy. Physical & Chemical Parameters of Gummies were determined. (Fig.2)



After every time interval for the stability studies, 1.0 g of sample (Probiotic Gummies containing *B. coagulans*) was thoroughly mixed in sterile saline (0.9% NaCl, w/v) and then incubated in water bath for 30 min at 75 °C, followed by immediate cooling to below 45 °C. This suspension was further serially diluted in sterile saline and the viable count was enumerated by plating on glucose yeast extract agar (HiMedia, Mumbai, India) by pour plate method.^[12] The plates were incubated at 37 °C for 48–72 h. Total Yeast & Mold count was determined each analysis was performed in triplicate. Average mean of spore viable counts are expressed in log^[10] Cfu. (Fig.3 & 4)

Fig. 2: Schematic Representation for Preparation of **Probioticgummies.**

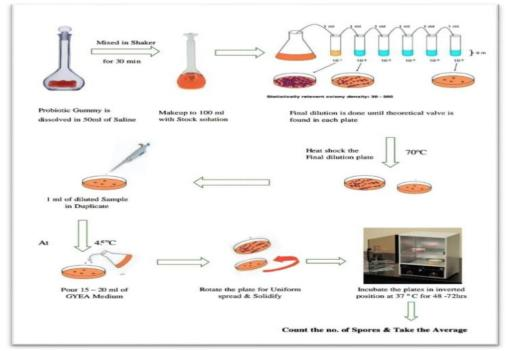


Fig.3: Schematic Representation of TVSC Plate for Probioticgummies.

www.ejpmr.com	Vol 10, Issue 11, 2023.	ISO 9001:2015 Certified Journal	322
---------------	-------------------------	---------------------------------	-----

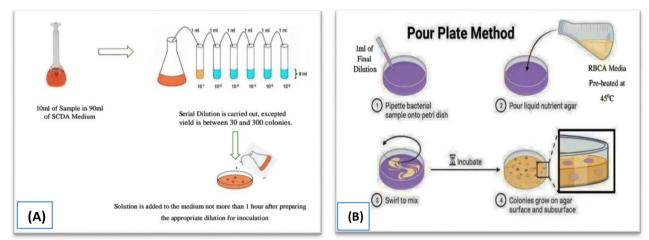


Fig.4(A): Preparation of TYMC Plates for Probiotic Gummies(B). Preparation of TYMC Plates by Pour plate Method for Probiotic Gummies.

The Proximal composition of Gummy supplements with *B.coagulans* was analyzed by the following official method of the Association of Official Analytical Chemists (AOAC).^[13] The stability studies were carried out for the Probiotic Gummies F1 and F2 formulations at $25 \pm 2^{\circ}$ C, 60 % ± 5 % RH for six months.^[14]

RESULTS AND DISCUSSIONS

Two different formulations were designed using different gelling agents with the help of optimization studies of the ingredients. *B. coagulans*, a probiotic, is incorporated into gummies. (100 billion Cfu/g), wherein Sugar (Sucrose) contributes 40% of the weight of the gummies, Gelatin and Pectinwere used as gelling agents, (F1 & F2). Corn syrup gives sweetness to the gummies Citric acid acts as a preservative; and coloring & flavoring agents give the gummies an attractive look and a pleasant taste while consuming them. Each Probiotic gummy weighs about 2.0g $\pm 0.25g$ and contains NLT 500 million spores/gummy (Fig.5)




Fig. 5: Probiotic gummies (F1 & F2).

Evaluation Parameters for Probiotic Gummies a. Determination of Physical & Chemical

Parameters Physical & Chemical Parameters for probiotic gummies

were evaluated. Odour and colour of Probiotic Gummies was evaluated. It was found that Gummies has Orange colored, Pleasant Orange Odour and Orange flavored and also the gummies arewater soluble in nature. (Table.1)

Table 1: Organoleptic Properties of Probiotic Gummies.

Product Name: Probiotic Gummies containing Bacillus coagulans -100 Billion Cfu/g						
Sl.no	Sl.no Parameters Specification Results					
	Colour	Orange Colour	Complies			
А	Odour	Pleasant OrangeOdour	Complies			
	Taste	Orange Flavour	Complies			
В	Water Solubility Test	NLT 50%	80%			

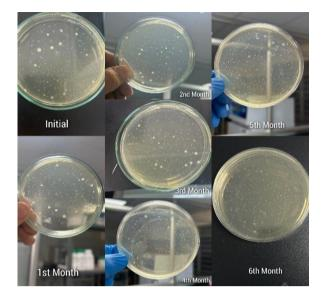
b. Determination of Microbial Parameters

i. Total Viable Spore Count

TVSC is calculated with GYEA medium and the results are noted down with the help of microbial platecounts of 10^6 and 10^7 and it's expressed in Cfu /gummy using the

formula. (Fig.6)

Viable Spore per gummy = Average number of colonies formed X dilution factor X 100



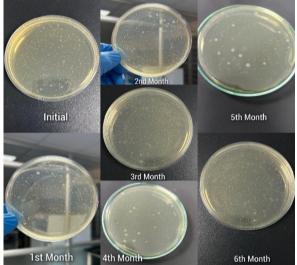


Fig. 6: TVSC Plate of Probiotic Gummies (F1 & F2).

Table 2: TVSC	Calculation	for	Probiotic	Gummies
(F1 & F2).				

Time	Log ₁₀ Cfu	ı /gummy	Viability (%)		
(month)	F1 F2		F1	F2	
0	8.7323	8.7160	100	100	
1	8.7160	8.7160	99.8	100	
2	8.7160	8.7075	99.8	99.9	
3	8.7242	8.7075	99.9	99.9	
4	8.7242	8.6989	99.9	99.8	
5	8.7075	8.7075	99.7	99.9	
6	8.7160	8.6989	99.8	99.7	

ii. Total Yeast & Mold Count

TYMC is calculated with GYEA medium and the results are noted down with the help of microbial plate counts of 10^1 and 10^2 and it's expressed in Cfu/gummy using the formula.

(**TYMC**) = Average number of colonies x DF (Cfu/g)

Table 3: TYMC Calculation for Probiotic Gummies(F1).

Time (month)	Dilution		No. of Colonies		Cfu /gummy	
0	10 ⁻¹	10 ⁻²	00	00	< 10	
1	10 ⁻¹	10 ⁻²	00	00	< 10	
2	10 ⁻¹	10 ⁻²	00	00	< 10	
3	10 ⁻¹	10 ⁻²	00	00	< 10	
4	10 ⁻¹	10^{-2}	00	00	< 10	
5	10 ⁻¹	10^{-2}	00	00	< 10	
6	10 ⁻¹	10^{-2}	00	00	< 10	

Table 4: TYMC Calculation for Probiotic Gummies(F2).

Time (month)	Dilution		No. of Colonies		Cfu /gummy	
0	10-1	10-2	00	00	< 10	
1	10-1	10-2	00	00	< 10	
2	10-1	10-2	00	00	< 10	
3	10-1	10-2	00	00	< 10	
4	10-1	10-2	00	00	< 10	
5	10-1	10-2	00	00	< 10	
6	10-1	10-2	00	00	< 10	

c. Nutritional Fact of Probiotic Gummies

The Proximal composition of Gummy supplements with *B.coagulans* was analyzed by the following official method of the Association of Official Analytical Chemists (AOAC). The results of the Nutritional Facts of Probiotic Gummies.

The presence of moisture in the gummies was analyzed by the moisture-vacuum oven method and the results varied by 14.6% to 16.28% within the formulations (F1 and F2). Similarly, the Carbohydrate and Total Sugar content in the formulations F1 and F2 varied b/w 75.1% to 82.76% w/w and 65.4% to 79.91% w/w. The content of fat & protein in the probiotic gummies with *B.coagulans* varied from 0.03% to 0.78% and 9.9% to < 1% respectively The energy valve of gummies varied from 338 kcal/100gm to 340 kcal/100gm. The data of the nutritional study suggested that *B.coagulans* was found to be stable in the gummies with different nutritional profiles. (Table.5)

 Table 5: Nutritional Study Data of Probiotic

 Gummies.

Sl.no	Tests Uni		Re	sults
			F1	F2
1.1	Moisture- Vacuumoven method	% w/w	14.6	16.28
1.2	Fat	% w/w	0.03	0.78
1.3	Protein	% w/w	9.9	< 1
1.4	Carbohydrates	% w/w	75.1	82.76
1.5	Energy	Kcal	340	338.1
1.6	Total Sugar	% w/w	65.4	79.91

d. Stability Studies on Probiotic Gummies

The stability studies were carried out for the Probiotic Gummies F1 and F2 formulations at $25 \pm 2^{\circ}$ C, $60 \% \pm 5\%$ RH for six months (Table 6) Initially, the viability of gummies of F1 & F2 was found to be 100%, respectively, in both formulations. During the study period, the probiotic content in the formulations F1 & F2 was found to be99.8% and 100% at the end of 1st month, respectively. The Probiotic content in the formulations F1 & F2 was found to be 99.8% & 99.9%, respectively, at the end of the 2nd month. During the study period, the Probiotic content in the formulations F1 & F2 was found to be 99.8% at the end of the 2nd month. At the end of the study, the Probiotic content in F1 & F2 was found to be 99.9% respectively, at the end of the 3rd month. At the end of the study, the Probiotic content in F1 & F2 was

found to be 99.8% and 98.8%, respectively, in both formulations. On average, the content of probiotics in gummies in the formulations F1 & F2 was found to be 100% initially; at the 6th month, the probiotic content was found to be 99.8% stable in the formulated gummies.

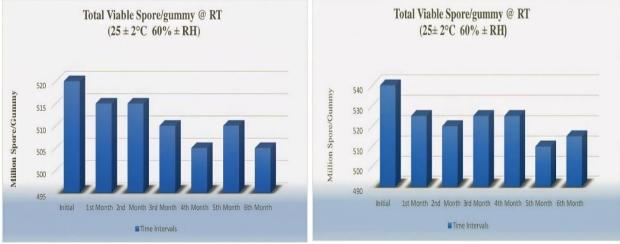
There were no significant differences found in the probiotic content during the stability study. This indicates that Probiotic Gummies are stable under storage conditions. Gummies were stored in an airtight container and there were no significant changes in colour or appearance found during the stability study period (Table 7) (Fig.7)

Table 6: Criteria required to carry out Stability St	Studies forProbiotic Gummies.
--	-------------------------------

Product : Probiotic Gummy Strain: Bacillus coagulans (F1 & F2) Batch no: PZ /PG-BC/501 PZ/PG-BC/502 Mfg. Date: 20/12/2022	Sample Pack: Kept in self -sealing doublepolythene bag enclosed. Storage: $25 \pm 2^{\circ}$ C, $60 \% \pm 5\%$ RH Quantity: About 16 g peranalysis or 8 gummies
Test Performed 1. Colour 2. Flavour 3.Assay: A. Total Viable Spore Count B. Total Yeast & Mold Count C. Viability %	Frequency of Testing At intervals of 1,2,3,4,5& 6months

Table 7: Stability Data of Probiotic Gummies (F1 & F2).

Daviad of Tasting			Assay							
Period of Testing	Colour	Colour Flavour		Α		В				
(months)			F1	F2	F1	F2	F1	F2		
Initial	Orange	Orange	540	520	< 10	< 10	100	100		
1 st Month	Orange	Orange	525	515	< 10	< 10	99.8	100		
2 nd Month	Orange	Orange	520	515	< 10	< 10	99.8	99.9		
3 rd Month	Orange	Orange	525	510	< 10	< 10	99.9	99.9		
4 th Month	Orange	Orange	525	505	< 10	< 10	99.9	99.8		
5 th Month	Orange	Orange	510	510	< 10	< 10	99.7	99.9		
6 th Month	Orange	Orange	515	505	< 10	< 10	99.8	99.8		
LIMITS	Orange	Orange	NLT 500 MillionSpore/gummy					T 100 fu/g	NLT	98 %





CONCLUSION

Probiotic Gummies were successfully prepared by using B.coagulans as a Probiotic with the help of different gelling agents like Gelatin and Pectin. Two different formulations were prepared with the help of Optimization data using sucrose, gelatin and pectin as the base for the preparation of gummies. All the prepared probiotic gummies were subjected to various evaluation parameters like pre-formulation studies, microbial analysis, nutritional facts and Stability data. Microbial parameters, including Total Viable Spore Count (TVSC), Total Yeast & Mold count (TYMC) and Pathogen testing, were carried out and they comply within the limits. Nutritional content in the formulation was analysed and the results were determined and depicted for various constituents likeCarbohydrate and Total Sugar content in the formulations, which varied from 75.1% to 82.76% and 65.4% to 79.91% w/w. Fat and protein in the probiotic gummies with coagulans varied from 0.03 % to 0.78 % and 9.9% to < 1%, respectively. The energy value of gummies varied from 338 kcal /100 g to 340 kcal/100gm. Short-term stability Studies of the formulations indicate that there are no significant changes in physical characteristics, viable count, traces of yeast & molds and pathogens after 180 days of storage at $25\pm2^{\circ}$ C with $60\pm5\%$ RH.

ACKNOWLEDGEMENT

My sincere gratitude to Principal, and Management of Sarada Vilas College of Pharmacy Mysuru and Managing Director & Staffs of ProZye Healthcare, Hebbal, Mysuru for their continuous support and guidance.

Conflict of interests

The author(s) disclose that finical support for theresearch described manuscript was provided by ProZye Healthcare, Plot no 123 8th Cross Hebbal Industrial Area, Hebbal Mysore, Karnataka, India. Mr. Mohammed Swaleh is the founder and Managing Director of ProZye Healthcare. All authors approved the final version of the manuscript.

REFERENCES

- 1. FAO/WHO. Evaluation of health and nutritional properties of *B.coagulans* and live lactic acid bacteria; Food and Agriculture Organization of the United Nations and World Health Organization Expert Consultation Report, 2001.
- 2. Maathuis A, Keller D, Farmer S. Survival and metabolic activity of the GanedenBC30 strain of *Bacillus coagulans* in a dynamic in vitro model of the stomach and small intestine. Beneficial microbes, Mar. 1, 2010; 1(1): 31-6.
- Cao J, Yu Z, Liu W, Zhao J, Zhang H, Zhai Q, Chen W. Probiotic characteristics of *Bacillus coagulans* and associated implications for human health and diseases. Journal of Functional Foods, Jan. 1, 2020; 64: 103643.
- 4. Nicholson WL, Munakata N, Horneck G, MeloshHJ,

Setlow P. Resistance of *Bacillus* endospores to extreme terrestrial and extraterrestrial environments. Microbiology and molecularbiology reviews, Sep. 1, 2000; 64(3): 548-72.

- 5. Fenster K, Freeburg B, Hollard C, Wong C, Rønhave Laursen R, Ouwehand AC. The production and delivery of probiotics: A review of a practical approach. Microorganisms, Mar. 17, 2019; 7(3): 83.
- Bora, P. S. Physicochemical Properties and Excipient Compatibility Studies of Probiotic *Bacillus coagulans* Spores. Scientia Pharmaceutica, 2009; 77(3): 625–637.
- Adibpour N, Hosseininezhad M, Pahlevanlo A, Hussain MA. A review *on Bacillus coagulans* as a Spore-Forming Probiotic. Appl Food Biotechnol, Jan. 1, 2019; 6(2): 91-100.
- 8. Konuray G, Erginkaya Z. Potential use of *Bacillus* coagulans in the food industry. Foods, Jun. 13, 2018; 7(6): 92.
- Bressuire-Isoard, C., Broussolle, V., & Carlin, F. Probiotic Gummies Benefits and Best Types. Microbiology Reviews, 2018; 42(5): 614–626.
- 10. Ohye DF, Murrell WG. Formation and structure of the spore of *Bacillus coagulans*. The Journal of Cell Biology, Jul 1, 1962; 14(1): 111-23.
- 11. Mazkour S, Shekarforoush SS, Basiri S. Theeffects of supplementation of Bacillus subtilis and Bacillus coagulans spores on the intestinal microflora and growth performance in rat. Iranian journal of microbiology, Jun, 2019; 11(3): 260.
- 12. Maathuis, A.J.H., Keller, D. & Farmer, S. Survival andmetabolic activity of the GanedenBC30 strain of *Bacillus coagulans* in a dynamic in vitro model of the stomach and smallintestine. Beneficial Microbes, 2010; 1: 31–36.
- AOAC International. Official Methods of Analysis of AOAC International. 17th edition. 2nd revision. Chapter 4, 2003; 33. Gaithersburg, MD, USA: Association of Analytical Communities. Cencic, A. & Chingwaru, W. The role of functional foods, nutraceuticals, and food supplements in intestinal health. Nutrients, 2010; 2: 611–625.
- 14. International conference on harmonisation of tehnical requirements for registration of pharmaceuticals for human use ich harmonised tripartite guideline stability testing of new drug substances and products; (2003): Pharmaguideline.net.