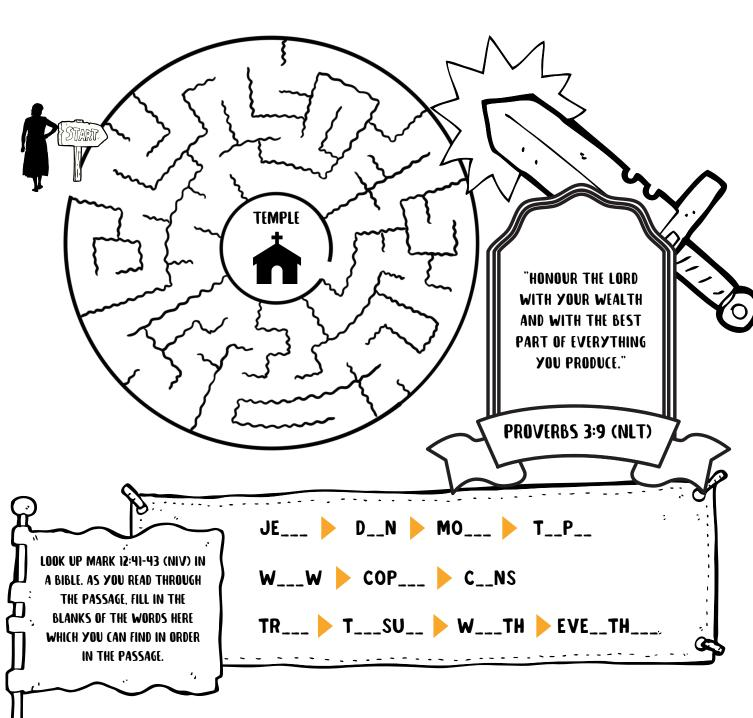


OFFERING MAZE

HELP THE WIDOW WITH TWO MITES GET TO THE TEMPLE TO GIVE HER BEST OFFERING TO GOD. THEN. COMPLETE THE BIBLE STORY ACTIVITY BELOW.




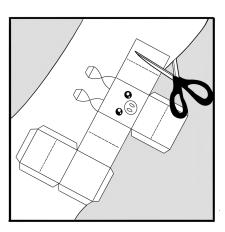


TITHING IS ONE OF THE BEST WAYS WE CAN HONOUR GOD WITH OUR BEST! MAKE A PIGGY BANK WHERE YOU CAN KEEP YOUR TITHES EACH WEEK, READY TO GIVE TO GOD!

YOU WILL NEED:

- SCISSORS
- PRINT OUT OF PIGGY BANK TEMPLATE
- GLUE
- COLOUR PENCILS OR PAINTS





STEPS:

- 1. COLOUR AND DECORATE THE PIGGY BANK TEMPLATE BELOW.
- 2. WHEN YOU'RE DONE, CAREFULLY CUT THE PIGGY BANK OUT BY FOLLOWING THE LINES. ASK AN ADULT OR GUARDIAN TO HELP CREATE A SMALL LINE-SHAPED HOLE ON THE TOP OF THE BOX.
- 3. FOLD THE SIDES OF THE BOX AS SHOWN IN THE PICTURE BELOW.
- 4. ONCE FOLDED, APPLY A LIGHT AMOUNT OF GLUE ON THE FLAPS BEFORE JOINING THE FOLDED SIDES TOGETHER. YOU CAN ALSO FOLD THE EARS IN TO CREATE TRIANGULAR EARS FOR THE PIGGY.
- 5. ALLOW FOR GLUE TO DRY, AND PUT IN YOUR TITHE!

