

# COVIDSafe

# **COMMITTEE SHOW APPLICATION**


Updated 23.2.21

#### 1. SHOW DETAILS

Ensure Show date is applied for and approved in iCompete before submitting this form.

Return this form and/or any relevant state requirement documentation eg. COVID event plan, State event application

Committee Name:		
Show Date:		
Show Location:		
Is the Show's main activity	<ul><li>Indoor (indoor includes any facility</li><li>Outdoor</li></ul>	ty with a roof)
Show Type	<ul> <li>□ TRAINING DAY</li> <li>□ CAMPDRAFT</li> <li>□ RODEO</li> <li>□ RANCH SORTING</li> <li>□ OTHER (please provide detail)</li> </ul>	
COVIDSafe Enforcement	Name:	Phone:
Officer		
Estimated number of total Show Attendees:		
Will your show feature (Tick all applicable)	□ CANTEEN □ BAR	
State Approval Requirements	Detail any state requirements for the ope attendance register, COVID Plan submissi	
	All State Govt components completed/su	bmitted? Y / N



# COVIDSafe

**COMMITTEE SHOW APPLICATION** 

Jpdated 23.2.21


## 2. RISK ASSESSMENT & CONTROL CHECKLIST

### 2.1 GENERAL BEHAVIOUR OF SHOW ATTENDEE

AREA	CONTROL	NAME OF PERSON RESPONSIBLE FOR IMPLEMENTATION
To achieve positive behaviour outcomes, ensure the Health and	□ Record and report breaches to Head Office	
Safety of all Show attendees a Committee needs to:	<ul> <li>Ensure all relevant signage is displayed</li> <li>Ensure Physical distancing and barriers are being adhered to</li> <li>Ensure hand sanitising stations are in working order, cleaned and refilled regularly</li> </ul>	

### 2.2 Entry & Exit points (tick)

AREA	CONTROL	NAME OF PERSON RESPONSIBLE FOR IMPLEMENTATION
Main Gate entry  Calculated total number of attendees allowed at	<ul> <li>Marked physical distancing points maintaining state required densities and distancing</li> <li>separated entry and exit points</li> </ul>	
the facility:	<ul> <li>Rejection of entry to any persons displaying physical illness</li> <li>Ensure health declaration is complete</li> <li>Record of all Show attendees including contact details</li> <li>Describe how you will ensure the maximum number of attendees will not be exceeded:</li> </ul>	



# COVIDSafe

**COMMITTEE SHOW APPLICATION** 

Updated 23.2.21

### 2.3 Committee Office

AREA	CONTROL	NAME OF PERSON RESPONSIBLE FOR IMPLEMENTATION
Committee Office Calculated density of allowed persons (per state guidelines) in	<ul> <li>Only Committee to enter</li> <li>Custom Signage advising limits of persons allowed</li> </ul>	
office area:	<ul> <li>□ General Office Cleaning as per protocol</li> <li>□ Shared item cleaning eg. Pens,</li> <li>keyboards other equipment</li> </ul>	

#### 2.4 Canteen & Bar

AREA	CONTROL	NAME OF PERSON RESPONSIBLE FOR IMPLEMENTATION
Canteen Calculated density of allowed persons (per state guidelines) in canteen area:	<ul> <li>Marked physical distancing points maintaining required state density distancing separated entry and exit points</li> <li>floor markers</li> <li>Set up of eating or gathering areas that comply with physical distancing and required state density</li> </ul>	
Bar Calculated density of allowed	<ul><li>☐ Hand sanitising station</li><li>☐ Handwashing technique signage</li></ul>	
persons (per state guidelines) in bar area:	<ul> <li>□ Custom Signage advising limits of persons allowed</li> <li>□ Keep your distance signage</li> </ul>	
Committees to ensure they comply with state government food	<ul> <li>□ Effective Cleaning of canteen as per state guidelines</li> <li>□ Cleaning of Bar as per state guidelines</li> </ul>	
handling COVID requirements	<ul> <li>Monitor of physical distancing &amp; capacity</li> <li>Patrons must be seated whilst consuming alcohol</li> </ul>	



# COVIDSafe

## **COMMITTEE SHOW APPLICATION**

Updated 23.2.21

#### 2.5 Toilet / Bathroom facilities

AREA	CONTROL	NAME OF PERSON RESPONSIBLE FOR IMPLEMENTATION
Ladies bathroom / toilet Calculated density of allowed persons (per state guidelines) in toilet/bathroom area:	<ul> <li>Marked physical distancing points maintaining (per state guidelines) distancing separated entry and exit points</li> <li>floor markers</li> </ul>	
Mens bathroom / toilet Calculated density of allowed persons (per state guidelines) in	<ul> <li>Hand sanitising station</li> <li>Hand washing technique signage</li> <li>Stop the spread signage</li> </ul>	
toilet/bathroom area:	<ul> <li>Custom Signage advising limits of persons allowed in the bathroom/toilet at any one time</li> <li>Keep your distance signage</li> </ul>	
	<ul> <li>Effective Cleaning of toilet / bathroom as State requirements</li> </ul>	

## 2.6 Parking & Camping areas

AREA	CONTROL	NAME OF PERSON RESPONSIBLE FOR IMPLEMENTATION
PARKING & CAMPING	<ul><li>□ Stop the spread signage</li><li>□ Keep your distance signage</li><li>□ Display Camping signage</li></ul>	
	<ul> <li>Monitor campsite number</li> <li>Monitor mingling between campsites</li> <li>Cleaning of taps and hoses as per protocol</li> </ul>	



# COVIDSafe

# **COMMITTEE SHOW APPLICATION**

Updated 23.2.21

## 2.7 Arena facility

AREA	CONTROL	NAME OF PERSON
AREA	CONTROL	
		RESPONSIBLE FOR
		IMPLEMENTATION
Arena entry point	<ul> <li>Marked physical distancing barriers</li> </ul>	
Calculated density of allowed	maintaining state guideline density &	
persons (per state guidelines) at	distancing	
arena entry point:	□ separated entry and exit points	
archa chtry point.	<ul> <li>1.5m markers at arena/camp</li> <li>Custom signage of allowed number of</li> </ul>	
	<ul> <li>Custom signage of allowed number of persons in the area</li> </ul>	
	persons in the area	
	☐ Stop the spread signage	
	☐ Keep your distance signage	
	☐ Monitor of distancing and capacity	
Main Arena	☐ Custom Signage advising limits of	
Calculated density of total allowed	persons allowed in the main arena at	
persons (per state guidelines) in	any one time  □ Custom signage no more than 'x'	
arena:	turnback riders in the arena must	
	maintain a physical distance as per	
	state requirements	
	·	
	<ul> <li>Cleaning of frequently touched</li> </ul>	Each individual user must clean before
	surfaces between users as per protocol	use, ideal for committees to supply
	eg. Arena gates, time event box	cleaning items
	handles, clipboards, stopwatches, pens	
	☐ Limited use of shared equipment eg.	Each individual user must clean before
	Reins, vests, helmets etc	use
	☐ Monitor of distancing, capacity and	
	sanitisation of shared equipment	



# COVIDSafe

# **COMMITTEE SHOW APPLICATION**


Updated 23.2.21

## 2.7 Spectators

AREA	CONTROL	NAME OF PERSON RESPONSIBLE FOR IMPLEMENTATION
Grandstands / seating areas  Capacity of persons whilst adhering to state density guidelines	<ul> <li>□ Marked physical distancing barriers maintaining state guideline density &amp; distancing</li> <li>□ separated entry and exit points</li> <li>□ markers for seating complying with distancing</li> <li>□ Custom signage of allowed number of persons in the area</li> </ul>	
	<ul> <li>□ Stop the spread signage</li> <li>□ Keep your distance signage</li> </ul>	
Other External Arena viewing areas Location of area:  Capacity of persons whilst adhering to state guidelines for density and	<ul> <li>Physical distancing barriers where appropriate maintaining state guidelines</li> <li>separated entry and exit points</li> <li>Physical Distancing markers</li> <li>Monitor of spectator physical</li> </ul>	
distance	distancing and capacity	

### 2.8 Show equipment, Machinery & Transport items

AREA	CONTROL	NAME OF PERSON RESPONSIBLE FOR IMPLEMENTATION
Machinery & Show equipment	<ul> <li>Cleaning between users where necessary</li> </ul>	
All Contractors & Cattle truck drivers entering the facility These persons are to enter facility under same requirements as all other show attendees	<ul> <li>Use of Hand sanitising station</li> <li>Rejection of entry to any persons displaying physical illness</li> <li>Register of attendance as per state guidelines</li> </ul>	



# COVIDSafe

# **COMMITTEE SHOW APPLICATION**

Updated 23.2.21

AREA	CONTROL	RESPO	OF PERSON NSIBLE FOR MENTATION
	and agree to abide by the ABCRA COVI	DSafe:	
- II	and agree to abide by the ABCRA COVI	DSafe:	
<ul><li>Policy</li><li>Policy Summary</li><li>Communication p</li></ul>	rocedures	DSafe:	
<ul><li>Policy</li><li>Policy Summary</li><li>Communication p</li><li>Show Attendee Ho</li></ul>	rocedures ygiene protocol		
<ul> <li>Policy</li> <li>Policy Summary</li> <li>Communication p</li> <li>Show Attendee H</li> <li>Committee Facility</li> </ul>	rocedures	1	
<ul> <li>Policy</li> <li>Policy Summary</li> <li>Communication p</li> <li>Show Attendee H</li> <li>Committee Facility</li> </ul>	rocedures ygiene protocol y Cleaning supplementary information	1	