Thermo Scientific Orbitrap Fusion Tribrid Mass Spectrometer

Unmatched analytical performance, revolutionary MS architecture

The Thermo Scientific[™] Orbitrap Fusion[™] mass spectrometer combines the best of quadrupole, Orbitrap, and linear ion trap mass analysis in a revolutionary Thermo Scientific[™] Tribrid[™] architecture that delivers unprecedented depth of analysis. It enables life scientists working with even the most challenging samples—samples of low abundance, high complexity, or difficult-to-analyze chemical structure—to identify more compounds faster, quantify them more accurately, and elucidate molecular composition more thoroughly.



- Tribrid architecture combines quadrupole, linear ion trap, and Orbitrap mass analyzers
- Multiple fragmentation techniques—CID, HCD, and optional ETD and EThCD—are available at any stage of MS^a, with subsequent mass analysis in either the ion trap or Orbitrap mass analyzer
- Parallelization of MS and MS^{*n*} acquisition to maximize the amount of high-quality data acquired
- Next-generation ion sources and ion optics increase system ease of operation and robustness
- Innovative instrument control software makes setup easier, methods more powerful, and operation more intuitive

The Orbitrap Fusion Tribrid MS can perform a wide variety of analyses, from in-depth discovery experiments to characterization of complex PTMs to comprehensive qual/quan workflows. The availability of multiple fragmentation techniques—CID, HCD, ETD, and EThCD—at any stage of MSⁿ, with fragment ion detection in either the ion trap or Orbitrap mass analyzer, offers a new level of versatility and performance for the most challenging applications. Users can perform complex MSⁿ experiments such as HCD followed by ETD or EThCD for glycopeptide characterization or HCD followed by CID for small-molecule structural analysis.

The ultrahigh resolution of the Orbitrap mass analyzer increases certainty of analytical results, enabling molecular-weight determination for intact proteins and confident resolution of isobaric species. The unsurpassed scan rate and resolution of the system are especially useful when dealing with complex and low-abundance samples in proteomics, metabolomics, glycomics, lipidomics, and similar applications.

The intuitive user interface of the tune editor and method editor makes instrument calibration and method development easier. The method editor also contains a comprehensive library of application-specific templates for commonly performed analyses.



The optional Thermo Scientific[™] EASY-ETD[™] ion source uses Townsend discharge ionization to generate a highly stable reagent ion flux. The source is very compact, fitting inside the mass spectrometer. Intelligent, automated precursor ion sorting routines, reagent filtering using the quadrupole mass filter, and charge-state-specific calibration of ETD reaction time maximize the quality of ETD spectra.

Hardware Specifications

Ion Source

Thermo Scientific[™] EASY-Max NG[™] Ion Source

- Outstanding performance without adjustments
- Automatic gas and electrical connections on installation
- Enhanced exhaust port efficiently removes solvent vapor, improving uptime and reducing chemical noise

Ion Optics

S-Lens

- Progressively spaced stacked-ring ion guide (S-Lens) captures and efficiently focuses ions in a tight beam
- Large variable spacing between electrodes provides better pumping efficiency and improved ruggedness
- Automatic tuning program optimizes transmission

Active Beam Guide

- Reduces noise by preventing neutrals and high-velocity clusters from entering the quadrupole mass filter
- Axial field along the length of the rods improves ion transfer robustness

Quadrupole Mass Filter

- MS/MS precursor ion selection with high ion transmission from 50 to 3000 m/z
- Precursor ion isolation window widths from 0.4 amu to 1200 amu

Ion-Routing Multipole

- Higher-energy collisional dissociation (HCD) cell
- Ion storage with or without fragmentation
- Efficient and stable ion transfer between the ion-routing multipole and the Orbitrap and linear ion trap mass analyzers

Orbitrap Mass Analyzer

- Nitrogen-filled C-Trap
- Ultra-high-field Orbitrap mass analyzer with resolving power up to 500,000 FWHM and isotopic fidelity up to 240,000 FWHM at *m/z* 200

Dual-Pressure Linear Ion Trap

- High-pressure cell for MSⁿ precursor ion isolation from 0.2 amu to 600 amu
- Collision-induced dissociation (CID) and electron-transfer dissociation (ETD)
- Low-pressure cell for improved scan speed, resolving power, and mass accuracy
- Dual-dynode detector with high linear dynamic range for improved quantitation and a large surface area for increased lifespan and robustness

Vacuum System

- Split-flow turbomolecular pump controlling vacuum in multiple regions
- Precise and accurate low mTorr pressure control in the ion-routing multipole
- Differentially pumped to $\sim 3 \times 10^{-4}$ Torr in the ion trap chamber
- Differentially pumped to $<2 \times 10^{-10}$ Torr in Orbitrap mass analyzer

Options

Thermo Scientific™ Ion Max NG™ Ion Source

- Adjustable heated electrospray ionization (HESI) probe for ultimate sensitivity
 Flow rates from 1 µL/min up to
- <2,000 µL/min
- APCI probe compatible with liquid flow rates of 50 µL/min to 2 mL/min without splitting

Thermo Scientific[™] NanoSpray Flex NG[™] Ion Source

- Supports static packed-tip and dynamic nanoelectrospray experiments
- Compatible with liquid flow rates of 50 nL/min to 2 μ L/min

Thermo Scientific™ EASY-Spray™ Ion Source

 Maximum nanoelectrospray performance with no need for adjustments

Thermo Scientific™ EASY-ETD™ Ion Source

- Generates fluoranthene anions for electron transfer dissociation (ETD)
- Townsend discharge ionization is extremely stable and robust
- Compact size, located entirely within the footprint of the instrument
- Active reagent ion filtering using mass-resolving quadrupole

Thermo Scientific™ EASY-IC™ Ion Source

- Generates internal calibrant ions for real-time mass calibration on every spectrum
- Provides <1 ppm RMS mass accuracy

Performance Characteristics

Linear Ion Trap Mass Range

Standard – *m/z* 50–2,000 High Mass – *m/z* 200–4,000

Orbitrap Mass Range

Up to m/z 6000 without precursor ion selection

Resolution

15,000-500,000 (FWHM) at m/z 200

Scan Rate (under defined conditions)

Orbitrap MSⁿ up to 20 Hz lon trap MSⁿ up to 20 Hz

Mass Accuracy (under defined conditions)

<3 ppm RMS using external calibration

<1 ppm RMS using internal calibration

MS/MS Electrospray Ionization (ESI) Ion Trap Sensitivity

2 µL of a 50 fg/µL solution of reserpine (100 fg total) injected at a flow of 500 µL/min will produce a minimum signal-to-noise ratio of 100:1 for the transition of the isolated protonated molecular ions at m/z 609 to the largest two product ions, m/z 397 and m/z 448, when the mass spectrometer is operated at unit resolution in the full-scan MS/MS mode, m/z 165–615. The test requires the HESI probe.

Dynamic Range

>5,000 within a single scan

MS Scan Power

 MS^n , for n = 1 through 10

Synchronous Precursor Selection

Up to 20 precursors per MS^2 scan, for MS^3 analysis only

Multiplexing Using Ion-Routing Multipole

Up to 10 precursors per scan using quadrupole mass filter

Polarity Switching

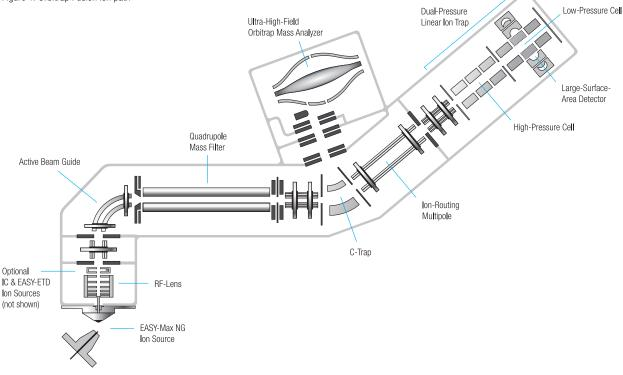
One full cycle in 1.1 sec (one full scan in positive mode and one full scan in negative mode at resolution setting of 30,000)

ETD Option

ETD fragmentation efficiency of >15% (infusion of 1 pmol/ μ L angiotensin at 3 μ L/min)

Analog Inputs

One (1) analog input (0–1 V), One (1) analog (0–10 V)



Software Features

Data System

- High-performance PC with Intel[®] microprocessor
- High-resolution LCD color monitor
- Microsoft® Windows® 7 operating system
- Microsoft Office 2010 software
- Thermo Scientific[™] Xcalibur[™] processing and instrument control software
- Tune editor for system calibration, diagnostics, and manual data acquisition
- Method editor with comprehensive application-specific template library and drag-and-drop user interface to facilitate method development

Operation Modes

- Top-speed mode maximizes the number of high-quality MSⁿ spectra from each cycle by intelligently scheduling MS and data-dependant MSⁿ scans based on a user-definable time between adjacent survey scans
- Synchronous MS³ precursor selection significantly increases the number of peptides accurately quantified in isobaric mass tagging experiments
- Quanfirmation experiment uses synchronous high-resolution, accurate-mass (HR/AM) selected-ion monitoring (SIM) for quantitation and sensitive full-scan MS/MS in the ion trap for precursor identity confirmation
- Parallelization maximizes the amount of high-quality data acquired by synchronizing operation of the quadrupole mass filter, ion-routing multipole, and ion trap and Orbitrap mass analyzers

Exclusive Technologies

- Dynamic Scan Management allows for intelligent, real-time scheduling, parallelization, and prioritization of the scan
- events. It also enables selection, sorting, and routing of precursors to different fragmentation modes and analyzers based on user-selected parameters, including precursor *m/z*, intensity, and/or charge.
- Precursor fragmentation can take place in the ion-routing multipole (HCD), in the ion trap (CID, ETD) or both (EThCD) with fragment detection in the linear ion trap or Orbitrap mass analyzers at any stage of MSⁿ analysis
- Dynamic exclusion allows acquisition of MS/MS and MSⁿ spectra from lower-intensity ion species
- Automatic gain control (AGC) ensures that the ion trap is always filled with the optimum number of ions for any scan type
- Normalized collision energy for both CID and HCD fragmentation techniques ensures reproducible data from instrument to instrument

Advanced Data-Dependent Experiments

- Dynamic Scan Management facilitates a wide range of data-dependent experiments with real-time selection, prioritization, and routing of precursors to different fragmentation modes and analyzers based on user-selected parameters including precursor *m/z*, intensity, and/or charge
- Fragment ion or neutral-loss-triggered MSⁿ experiments including at the same MSⁿ level
- Synchronous MS³ precursor selection significantly increases the number of peptides accurately quantified in isobaric mass tagging experiments

- Data-dependent neutral-loss experiment triggers MS³ scans on only MS/MS product ions with a predefined neutral loss
- Isolation window offset allows for custom centering of the isolation window when working with broad isotopic distributions
- Quanfirmation experiment uses synchronous HR/AM SIM for quantitation with full-scan MS/MS in the ion trap for precursor identity confirmation

Optional Application-Specific Software

- Thermo Scientific[™] Compound Discoverer[™] software – integrated solution for small-molecule structural identification
- Thermo Scientific[™] Mass Frontier[™] software – predictive fragmentation software for spectral interpretation and classification software to identify unknowns
- Thermo Scientific[™] Pinpoint[™] software comprehensive targeted protein quantitation platform
- Thermo Scientific[™] ProSightPC[™] software stand-alone software for analyzing top-down intact-protein data, but also middle-down and bottom-up data
- Thermo Scientific[™] Protein Deconvolution software – intact-protein analysis platform
- Thermo Scientific[™] Proteome Discoverer[™] software – flexible, expandable platform for the analysis of qualitative and quantitative proteomics data
- Thermo Scientific[™] SIEVE[™] software label-free, semi-quantitative differential analysis of highly complex data sets

Installation Requirements

Power

- Instrument $-230 \text{ Vac} \pm 10\%$ single phase, 15 Ampere, 50/60 Hz, with earth ground
- Data system 120 or 230 Vac single phase, 50/60 Hz, with earth ground

Gas

- Ultra-high-purity helium (99.999%) with less than 1 ppm each of water, oxygen, and total hydrocarbons
- High-purity nitrogen (99.5% pure, flow rate 15 L/min) nitrogen gas supply for the ion source
- Ultra-high-purity nitrogen (UHP, 99.999%) with less than one ppm each of water and oxygen for the ion-routing multipole and ETD/IC

Size

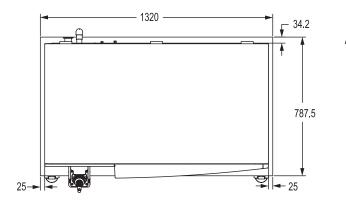
 $1270 \times 767 \times 703$ mm (w. d. h). The system comes mounted on a 1320 \times 788 \times 726 mm (w, d, h) table, similar to a standard lab bench

Weight

318 kg (700 pounds) with table but without data system, vacuum rough pumps, and optional items

Environment

- System averages 2,800 W (10,000 Btu/hr) output
- Operating environment must be 16–26 °C (59–78 °F) and relative humidity must be 50-80% with no condensation
- Optimum operating temperature is 18–21 °C (65-70 °F)



All dimensions in millimeters

474

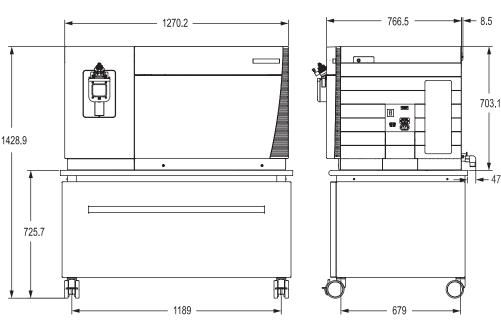


Figure 2. Orbitrap Fusion MS dimensions

For Research Use Only. Not for use in diagnostic procedures.

www.thermoscientific.com

©2016 Thermo Fisher Scientific Inc. All rights reserved. ISO is a trademark of the International Standards Organization. Intel is a registered trademark of Intel Corporation. Microsoft and Windows are registered trademarks of Microsoft Corporation. All other trademarks are the property of Thermo Fisher Scientific Inc. and its subsidiaries. Specifications, terms and pricing are subject to change. Not all products are available in all countries. Please consult your local sales representative for details.

Africa +43 1 333 50 34 0 Australia +61 3 9757 4300 Austria +43 810 282 206 Belgium +32 53 73 42 41 Canada +1 800 530 8447 China 800 810 5118 (free call domestic) 400 650 5118

Denmark +45 70 23 62 60 Europe-Other +43 1 333 50 34 0 Finland +358 10 3292 200 France +33 1 60 92 48 00 **Germany** +49 6103 408 1014 **India** +91 22 6742 9494 Italy +39 02 950 591

Japan +81 45 453 9100 Korea +82 2 3420 8600 Latin America +1 561 688 8700 Middle East +43 1 333 50 34 0 Netherlands +31 76 579 55 55 New Zealand +64 9 980 6700 Norway +46 8 556 468 00



Russia/CIS +43 1 333 50 34 0 Singapore +65 6289 1190 **Spain** +34 914 845 965 Sweden +46 8 556 468 00 Switzerland +41 61 716 77 00 **UK** +44 1442 233555 USA +1 800 532 4752



A Thermo Fisher Scientific Brand

PS63844-EN 0216S