thermoscientific



Designed for MS

Thermo Scientific Chromeleon 7.2 Chromatography Data System

Thermo Scientific™ Chromeleon™ 7.2 Chromatography Data System (CDS) is the first CDS that supports Mass Spectrometry (MS) instrument control and data processing with all main front-end separation techniques (GC, IC, LC) in an enterprise (client/server) environment. Chromeleon 7.2 CDS delivers full control for many Thermo Scientific™ MS systems, including tuning and instrument calibration.



Thermo Scientific™ ISQ™ Series GC-MS systems



Thermo Scientific™ TSQ™ 8000 Series GC-MS systems



Thermo Scientific™ ISQ™ EC Single Quadrupole Mass Spectrometer



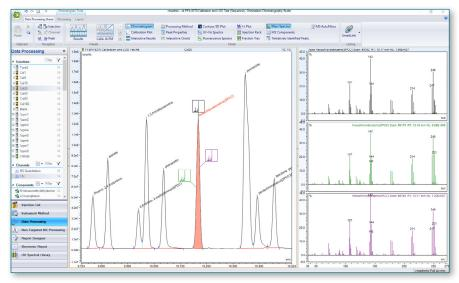
Thermo Scientific™ TSQ™ Triple Quadrupole LC-MS systems



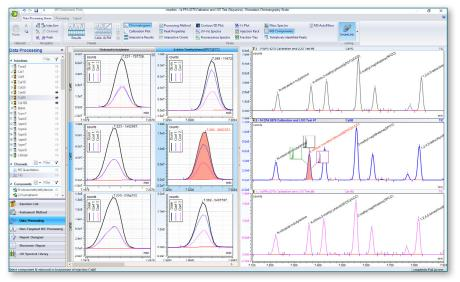
Thermo Scientific™ Exactive™ Series Orbitrap™ LC-MS systems



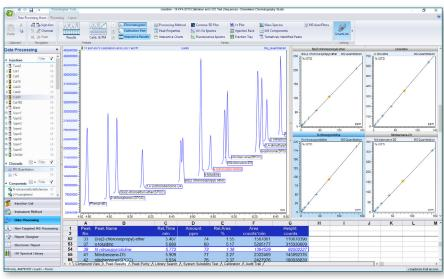
Chromeleon 7.2 CDS contains the necessary MS-specific data views, data processing, and reporting capabilities to streamline your chromatography and MS quantitation workflows in one application.



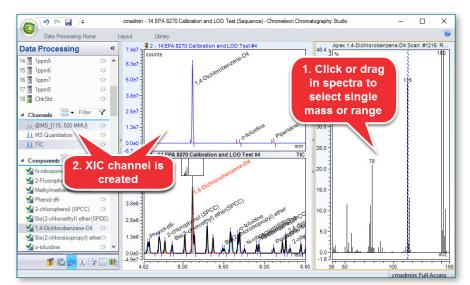
Chromatography Studio display of the Total Ion Chromatogram (TIC) and Mass Spectra plots.



Component-centric views with simultaneous visualization of both quantitation and confirmation ions (injections in rows, components in columns).

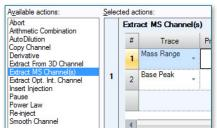


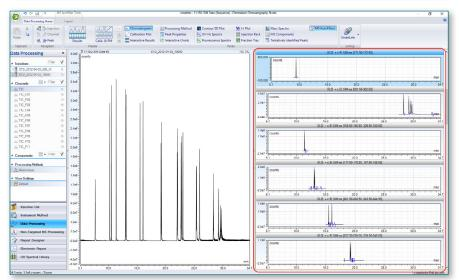
The MS Quantitation channel provides an overlaid view of all Extracted Ion Chromatograms (XICs) with easy manual or automatic extraction of XICs.



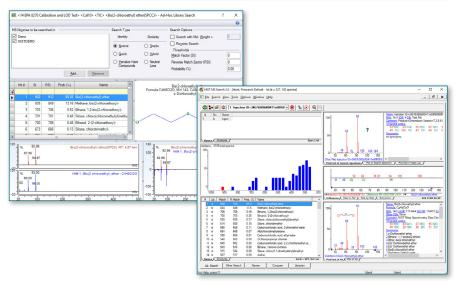
> Simple graphical extraction of XICs is done by selecting a mass or dragging a range in the spectra plot. The temporary XIC channel can be retained, altered or discarded as required.

Intelligent run control can automatically extract unlimited XICs either unconditionally or based on the results of the just-acquired injection.



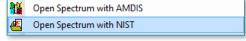


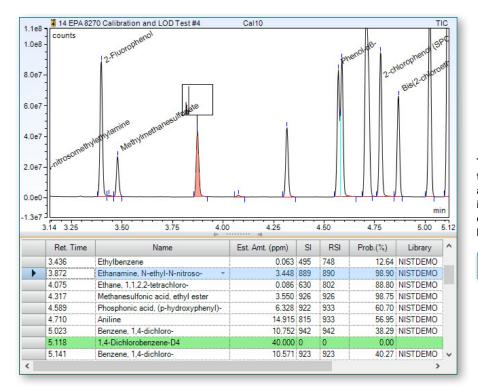
The AutoFilters Pane automatically previews all filters acquired for the selected injection(s) in a tiled, scrollable pane. A simple right click quickly creates a new channel for the selected filter.



To aid compound identification, you can use NIST (National Institute of Standards and Technology) libraries for spectral library screening and ad-hoc library searches.

You can export raw data or spectra directly to the NIST and AMDIS (Automated Mass Spectral Deconvolution and Identification System) applications for compound identification.





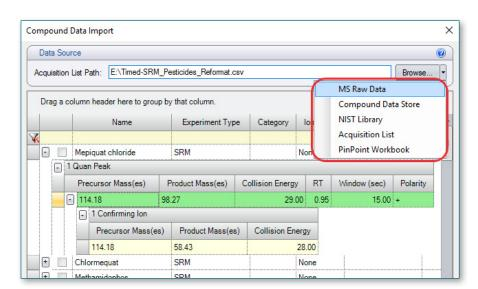
To further help with unidentified peaks, the Tentatively Identified Peaks function automatically names unidentified peaks in the injection based on library search results. The concentration of these peaks is estimated based on the nearest internal standard peak.

Tentatively Identified Peaks

Chromeleon 7.2 CDS streamlines analysis setup, simplifying processing method creation while ensuring synchronization with the instrument method.



Easily import and export component scan events in both the instrument method and the processing method to ensure synchronization of names, retention times and windows and scan event information.

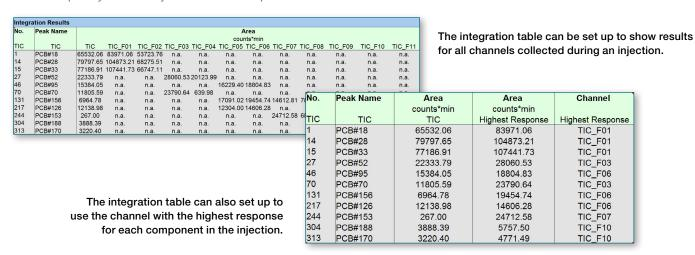


Directly import information into your component table including component name, retention time and window, quantitation and confirming ions, CAS number and chemical formula.

Import from predefined compound data stores (e.g., Thermo Scientific™ TraceFinder™ software), Thermo Scientific™ PinPoint™ software workbooks, MS raw data headers, NIST library searches or acquisition lists (.csv format).

Chromeleon CDS also supports both AutoSIM and AutoSRM for GC-MS method setup. These are standalone applications for optimizing either ISQ series SIM (Selected Ion Monitoring), or TSQ 8000 series SRM (Selected Reaction Monitoring), scan filters for a collection of compounds to achieve the best overall selectivity and signal-to-noise response.

MS-based reporting objects and consolidated report tables catering for multiple traces and large data sets allow users to quickly and easily evaluate and report MS data.



By extending Chromeleon CDS beyond chromatography into MS, it is now possible to streamline chromatography and MS quantitation workflows within a single software package and use your MS like any other routine detector.

Find out more at thermofisher.com/chromeleon

