

## ASMS 2011 MP122

Kiyomi Arakawa, Toshikazu Minohata, Natsuyo Asano, Jun Watanabe SHIMADZU CORPORATION, Nishinokyo-kuwabaracho, Nakagyo-ku, Kyoto 604-8511, Japan

## Introduction

Polymer additives include those materials used to make and modify polymers and are used in a highly diverse range of applications such as plastics, synthetic fibers, elastomers, adhesives, polyols, polyurethanes and lubricating oils and greases. As innovation expands polymer types and uses, formulations become increasingly complex and as a result identifying additives in polymer formulations is critical to

## Materials and Methods

### A mixture of representative polymer additives (a standard sample):

A sample solution was prepared by mixing the following polymer additives' standard in methanol; Irganox 245, Irganox MD 1024, Irganox 1098, Tinuvin P, Cyanox 2246, Cyanox 425, Irganox 1035, Tinuvin 120, Tinuvin 328, Irganox 1330, Irganox 565, Irganox 1076.

### A sample of plastic laminates preparation:

Polymer additives were extracted from 100mg sample material of plastic laminates using 1mL of tetrahydrofuran (THF) with ultra-sonication for 1 minute. The THF supernatant was then transferred to a clean vial and 5mM ammonium acetate (1mL) was added and resulted supernatant was collected, and filtered with 0.45um filter. These samples were applied to LC-MS/MS to screen additives by multi-polarity simultaneous scanning (survey scan) and automatic product ion scanning (dependent scan).

### LC-MS/MS:

Samples were analyzed using a Nexera UHPLC system coupled to a LCMS-8030 triple quadrupole mass spectrometer (Shimadzu Corporation, Japan). Polymer additives were separated using a Shim-pack XR-ODS II (2.0 mml.D. x 75 mm, 2.2um) using a gradient elution with formic acid and methanol.

### Key features of Nexera UHPLC system

pressure range up to 130 MPa high-speed injection, overlap injection highly-efficient gradient mixing precise solvent delivery, excellent reproducibility near-zero carryover product formulation for performance, health, safety and cost of manufacture. It also allows for analysis of competitive products and investigation of alternative technologies.

A fast polarity switching method with high speed data acquisition has been developed for MS/MS analysis to identify unknown additives in polymer formulations.

## Key features of LCMS-8030 triple quadrupole mass spectrometer

ultra fast polarity switching of 15msec & ultra fast scan speed of up to 15,000 u/sec

UFsweeper® technology dramatically minimizes cross talk

excellent linearity with wide dynamic range



Fig. 1 Nexera UHPLC system & LCMS-8030 triple quadrupole mass spectrometer

## Experimental & Results

### LC-MS/MS screening method

Identifying additives in polymer formulations is a critical step for both molecular ion and fragment ion formulation. In this study, sample acquisitions were performed using auto MS/MS Synchronized Survey Scan function on the following condition;

### Analytical Conditions

#### HPLC (Nexera UHPLC system)

Column: Shim-pack XR-ODS (75 x 2.0 mml.D., 2.2um) Mobile phase A: 0.1% formic acid Mobile phase B: Methanol Gradient program: 25%B (0 min) - 100%B (2.5-7.5min) - 25%B (7.51-10min) Flow rate: 0.5 mL/min Column temperature: 40 °C

#### Mass (LCMS-8030 triple quadrupole mass spectrometry)

Ionization: ESI Polarity: positive & negative Scan mode:

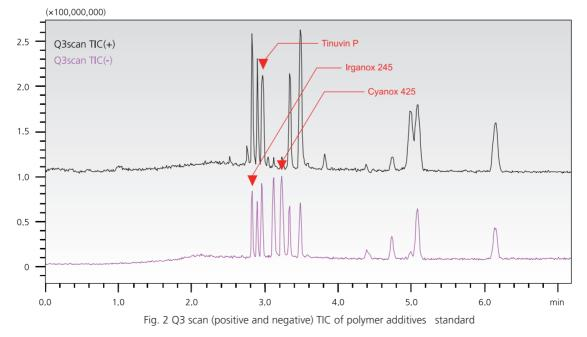
#	type	polarity	range ( <i>m/z</i> )	CE
1	Q3 scan	+	200-800	-
2	I- Product ion scan	+	100-800	20 V
3	I- Product ion scan	+	100-800	40 V
4	Q3 scan	-	200-800	-
5	I- Product ion scan	-	100-800	20 V
6	I- Product ion scan	-	100-800	40 V

Synchronized Survey Scanning refers to the execution of MS/MS scanning triggered by survey scan signals (in this case, Q3 scan). Thus, during the elution of a peak in Q3 scan analysis, a full product ion mass spectrum can also be obtained. By applying both fast polarity switching (15msec switching speed) and high speed data acquisition (15,000u/sec) resulted in high information product ion

### Analysis of polymer additives samples

At first, a mixture of representative polymer additives (a standard sample) was acquired. All of the 12 polymer additives standard in the sample were clearly detected in spectra. This approach generated a sequence of 6 scan modes in less than 400msec. The sequence included 3 positive ion acquisitions scanning, #1 Q3 scan mode; #2 product ion scan mode at a low collision energy (20V) and #3 at a high collision energy (40V); this sequence was then repeated in negative ion mode to complete a cycle of 6 full scan modes in less than 400msecs.

Q3 scan and dependent product ion scan (spectra data of all compounds at two collision energies) at positive and/or negative polarity.



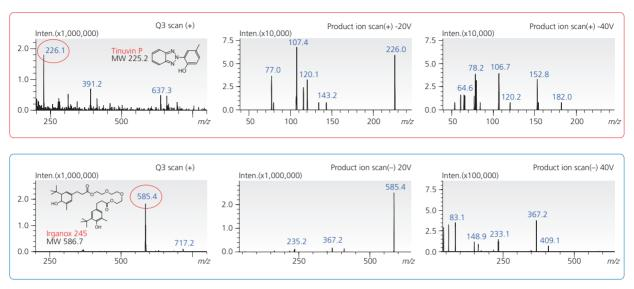


Fig. 3 Q3 scan spectra and Product ion scan spectra of polyme additives standard (a) Tinuvin P and (b) Irganox 245

Next, a sample of plastic laminates was acquired. The polymer additives in the sample were clearly identified using polarity and Q3 scan and product ion spectra data at differing collision energies. Confirming the presence of 12 known additives in a commercial product, three of them were detected, Tinuvin P, Irganox 245, Cyanox 425. Several peaks except for the 12 kinds of additive standard

had been detected, so the existence of other additives was suggested.

As a consequence of the high speed of data acquisition this method can be applied to a diverse range of polymer additive analysis with a high degree of confidence in component identification.

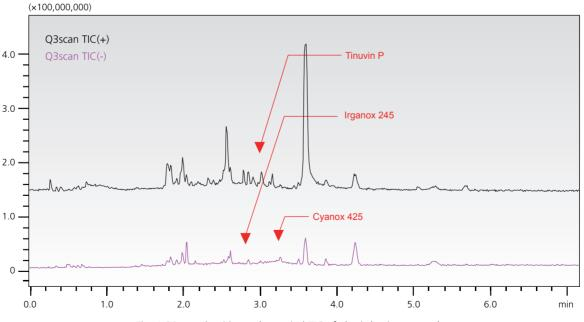


Fig. 4 Q3 scan (positive and negative) TIC of plastic laminate sample

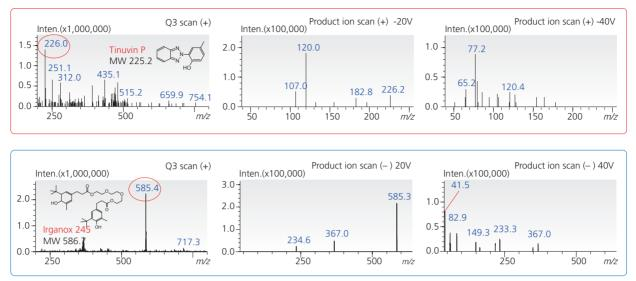


Fig. 5 Q3 scan spectra and Product ion scan spectra of plastic laminate sample (a) Tinuvin P and (b) Irganox 245

#	Polymer additives	Standard			Plastic laminate	
		R.T.	Detection		R.T.	Detection
1	lrganox 245	2.82	0	-	2.81	О
2	lrganoxMD 1024	2.89	0	-	-	х
3	lrganox1098	2.96	0	+/-	-	х
4	Tinuvin P	2.98	0	+	2.98	0
5	Cyanox 2246	3.12	0	-	-	х
6	Cyanox 425	3.23	0	-	3.25	0
7	lrganox 1035	3.33	0	-	-	х
8	Tinuvin 120	3.48	0	+/-	-	х
9	Tinuvin 328	4.40	0	+	-	х
10	lrganox 1330	4.73	0	-	-	х
11	lrganox 565	5.07	0	+/-	-	х
12	lrganox 1076	6.15	0	-	-	х

Table 1 Screening results of polymer additives

## Conclusion

- Data acquisition using Synchronized Survey Scan function with ultra fast polarity switching & ultra fast scan speed enabled to detect all MS and MS/MS spectra of the 12 kinds of polymer additives standard at one run.
- It was confirmed that at least three kinds of polymer additives were contained in plastic laminates by this screening method.
- Lots of qualitative information was obtained from MS spectra and MS/MS spectra in two collision energies at multi polarity acquired by ultra fast polarity switching & ultra high speed scanning function.

Founded in 1875, Shimadzu Corporation, a leader in the development of advanced technologies, has a distinguished history of innovation built on the foundation of contributing to society through science and technology. We maintain a global network of sales, service, technical support and applications centers on six continents, and have established long-term relationships with a host of highly trained distributors located in over 100 countries. For information about Shimadzu, and to contact your local office, please visit our Web site at **www.shimadzu.com** 



SHIMADZU CORPORATION. International Marketing Division 3. Kanda-Nishikicho 1-chome, Chiyoda-ku, Tokyo 101-8448, Japan Phone: 81(3)3219-5641 Fax. 81(3)3219-5710 URL http://www.shimadzu.com

For Research Use Only. Not for use in diagnostic procedures. Shimadzu Corporation ("Shimadzu") reserves all rights including copyright in this publication. The content of this publication shall not be reproduced, altered or sold for any commercial purpose without the written approval of Shimadzu. The information contained herein is provided to you "as is" without warranty of any kind including without limitation warranties as to its accuracy or completeness. Shimadzu does not assume any responsibility or liability for any damage, whether direct or indirect, relating to, or arising out of the use of this publication. This publication is based upon the information available to Shimadzu on or before the date of publication, and subject to change without notice.