Helium Carrier Gas Conserving Inlet for Gas Chromatography

Edward B. McCauley, P. Magni, M. Santoro, S. Pelagatti Thermo Fisher Scientific, Milan, Italy



Overview

Purpose: We introduce a new, innovative injector, which allows conservation of helium carrier gas. While preserving the analytical GC column flow with helium, it maintains the septum purge and the split flows with another inert gas like nitrogen—even during the analytical run. The analytical performance of the injector is in line with that of the common split/splitless injector module.

Introduction

The helium supply chain crisis has negative implications on research and laboratory operations worldwide. Helium rationing, delayed deliveries and price increases still cause difficulty in production planning and uncertainty in instrument productive uptime.

Although the GC and GC-MS segment consumes less than one percent of global helium usage per year, the shortages and delivery interruptions have wide-spread consequences for many industries utilizing varied analytical techniques.

There are different ways to tackle this problem. One alternative is reducing the split ratio during the split time of the injection. Another is to switch to another carrier gas, such as hydrogen, or to switch gases only when the GC or GC/MS are not running.

All of these solutions have downsides. Reducing the split flow is not suitable for splitless injections and can affect accuracy for smaller volume injections. Hydrogen presents some safety concerns and requires translation and optimization of the methods of use. Switching gases when the instrument is not running is not applicable to routine labs and requires some time to switch back to helium before resuming operations.

The Thermo Scientific™ Instant Connect Helium Saver Injector Module offers a massive reduction in helium consumption while working with the usual split/splitless injector. The Helium Saver module benefits from the modularity concept of all of the injectors and detectors for the Thermo Scientific™ TRACE™ 1300 Series GC. It is easily installed and quickly operative, maximizing instrument uptime. The Helium Saver module can also be mounted on pre-existing TRACE 1300 Series GC systems, without modifications.

FIGURE 1. TRACE 1300 Series GC modularity with userinstallable modules.

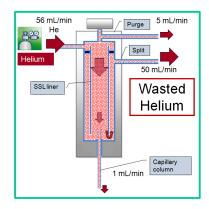


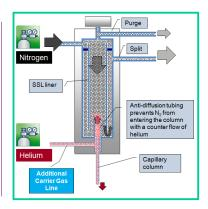
Previously, split/splitless injectors used a single gas as a carrier, for septum purge, and for sample split. Usually, only ~1/10th-1/50th of the total gas flow entered the column.

Purge and split flows cannot be reduced beyond a certain limit without introducing contamination into the column/detector (due to sample matrix and septa particles accumulated in the liner and lines) or air diffusing from septa seals.

The Helium Saver injector uses two different gases: nitrogen is used for septum purge and sample split flows while helium feeds only the analytical column, drastically reducing helium consumption.

FIGURE 2. Differences between the standard SSL injector and the Helium Saver injector.

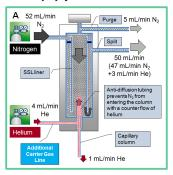


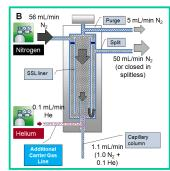


How the Helium Saver Injector Works

During all "non-injection" periods, the helium flow is slightly higher than the column flow, drastically reducing helium consumption compared to a standard split/splitless injector (Figure 3A).

FIGURE 3. Helium flow during non-injection (A) and injection (B) phases.





During the injection period, nitrogen flows into the column for sample introduction. Helium is supplied at 0.1 mL/min to keep the connection swept and to avoid dead volumes (Figure 3B).

When the GC is in stand-by, it consumes no helium. Separation is always done using helium carrier gas.

Benefits of the Helium Saver Injector

The Helium Saver injector significantly decrease helium use. A standard helium tank can last up to 3.5 years when used 24/7, 365 days of the year for GC-MS analysis and up to 14.6 years when shutting the helium off or switching to N_2 on weekends and overnight. This means that a single helium cylinder could potentially last for the lifetime of the instrument.

The Instant Connect Helium Saver module is operated exactly like an SSL injector, allowing pain-free translation of any method that involves split/splitless-type injection.

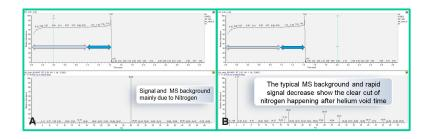
As an example, we chose the GC-MS analysis of semivolatile compounds performed following the guidelines of U.S. EPA Method 8270.

The method dictates using a carrier flow of 1 mL/min with a split flow of 60 mL/min. The gas saver is turned on after 3 minutes and reduces the split flow to 20 mL/min. The GC run time is 25 minutes, and we estimate, for a routine lab, a total of 57 analyses per day for round-the-clock operations. The daily helium consumption would be 45.56 liters. Assuming a helium tank with a capacity of 7300 liters, this supply would guarantee a tank duration of 157 days for continuous uninterrupted use. The helium consumption using the Helium Saver injector would be reduced to 5.76 liters per day, extending the tank duration to 1267 days with a significant cost savings.

Helium Saver Module Performance

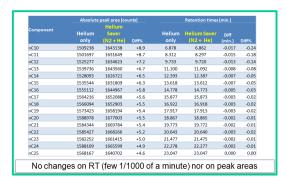
The main concern users may have about the injector is whether its double-gas configuration negatively influences the analysis or that its performance differs from that of the regular split/splitless injector. The switch between the two gases is rapid and efficient due to the minimum volume of the injector area (Figure 3).

FIGURE 4. Nitrogen/Helium Switch. Splitless injection, 1 min. Chromatogram on top.



- A.) During the injection phase, only nitrogen flows into the column. The chromatographic signal (see top) and the MS spectrum reflect the large amount of nitrogen reaching the MS quadrupole.
- B.) After the 1-minute splitless, helium starts flowing into the column. We observe a high nitrogen signal for approximately 30 seconds more, corresponding to the column void time. Immediately after helium reaches the end of the column and the MS detector, the chromatographic signal drops and the MS baseline spectrum becomes the typical background observed in MS with helium carrier gas. The proper water-nitrogen ratio in the spectrum and the sharp signal drop clearly show how quickly the system switches from nitrogen to helium.

FIGURE 6. Areas and retention time comparison between SSL and Helium Saver Module.



Repeatability has been tested in both split and splitless mode, along with the linearity of the split ratio. The results confirm the excellent analytical performance of the module.

FIGURE 7. Area and retention time repeatability for splitless mode.

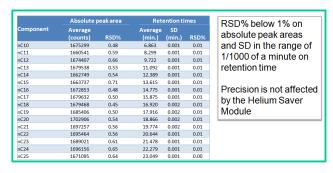
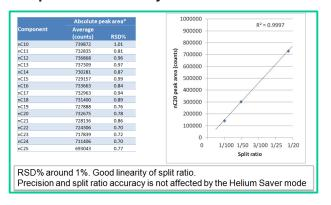


FIGURE 8. Area and retention time repeatability for split mode and split ratio linearity.



The injector module has been tested for high-boiling compounds discrimination and activity towards labile compounds, always with excellent results.

FIGURE 9. Discrimination results on a C10-C40 hydrocarbon mix.

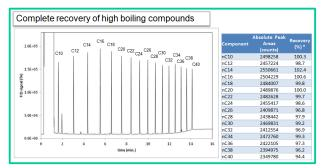



FIGURE 10. Endrin and DDT breakdown.



Conclusion

The Instant Connect Helium Saver Module is an innovative injector whose revolutionary concept benefits users with significant and continuous helium gas savings, without influencing operator routine. It guarantees analytical performance comparable to that of the most widely used split/splitless injectors. The injector is compatible with all TRACE 1300 Series GC systems and does not require the intervention of a service engineer for installation, allowing immediate savings in cost and productivity.

www.thermoscientific.com

©2014 Thermo Fisher Scientific Inc. All rights reserved. ISO is a trademark of the International Standards Organization. All other trademarks are the property of Thermo Fisher Scientific Inc. and its subsidiaries. This information is presented as an example of the capabilities of Thermo Fisher Scientific products. It is not intended to encourage use of these products in any manners that might infringe the intellectual property rights of others. Specifications, terms and pricing are subject to change. Not all products are available in all countries. Please consult your local sales representative for details.



Thermo Fisher Scientific, Austin, TX USA is ISO 9001:2008 Certified

Africa +43 1 333 50 34 0 Australia +61 3 9757 4300 Austria +43 810 282 206 Belgium +32 53 73 42 41 Canada +1 800 530 8447

Canada +1 800 530 8447 **China** 800 810 5118 (free call domestic)

400 650 5118

Denmark +45 70 23 62 60 Europe-Other +43 1 333 50 34 0 Finland +358 9 3291 0200 France +33 1 60 92 48 00 Germany +49 6103 408 1014 India +91 22 6742 9494 Italy +39 02 950 591 Japan +81 45 453 9100 Latin America +1 561 688 8700 Middle East +43 1 333 50 34 0 Netherlands +31 76 579 55 55 New Zealand +64 9 980 6700 Norway +46 8 556 468 00 Russia/CIS +43 1 333 50 34 0 Singapore +65 6289 1190 Spain +34 914 845 965 Sweden +46 8 556 468 00 Switzerland +41 61 716 77 00 UK +44 1442 233555 USA +1 800 532 4752

