

Application News

No. **G310**

Gas Chromatography

Testing the Dilution Rate of Diesel in Engine Oil in Accordance with ASTM D3524

If gasoline or diesel mixes into the engine oil, it decreases the oil viscosity and prevents achievement of the proper performance as a lubricating oil. Measuring the fuel dilution rate serves as a key indicator during oil replacement, because it can determine the degradation status of the engine oil. The test methods used to measure the fuel dilution rate are specified in standards such as U.S. ASTM D3524, D3525, and D7593. Diesel dilution rate testing methods are specified in ASTM D3524 and JPI-5S-23. This article describes an example of measuring the dilution rate of diesel in engine oil in accordance with ASTM standards.

A. Miyamoto, R. Kubota, T. Wada

Preparing Samples

SAE 10W-30 engine oil was used as the diluent solvent. Six standard samples were prepared with concentrations ranging from 0.5 to 12 %. Then 0.1 g of the internal standard substance $n-C_{10}^{*1}$ was added to 1 g of each standard sample. However, the samples were not diluted with CS₂.

Samples for measuring column resolution were prepared by adding 1 % n-C₁₆ *3 and n-C₁₈ *4 , by volume, to n-C₈ *2 .

A standard mixture sample for deciding the end point for the diesel portion was prepared by adding 1 % n- C_{19}^{*5} , by volume, to n- C_8 .

Chromatogram of Engine Oil Containing Diesel

Analytical Conditions

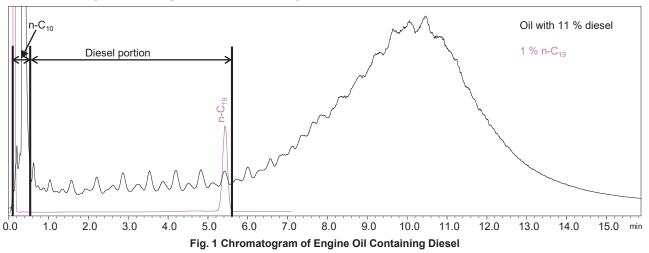
The analytical conditions set with reference to the various standards are indicated in Table 1. The column resolution between $n-C_{16}$ and $n-C_{18}$ must be at least 3 and not more than 8 (USP).

Table 1 Analytical Conditions

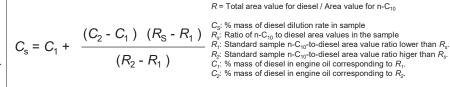
Model: Column: Column Temp.:	Nexis [™] GC-2030 AF/AOC-20i SH-Rtx [™] -1 (5 m × 0.53 mm l.D., df = 1.00 μm) 70 °C (0 min) - 16 °C/min - 325 °C (0 min) Total: 15.94 min			
Injection Temp.:	300 °C			
Carrier Gas:	N ₂ , 30 mL/min			
Purge Flow:	3 mL/min			
Injection Method:	Split 1:5			
Carrier Gas Controller: Constant linear velocity mode				
Detector:	FID			
Detector Temp.:	350 °C			
Injection Volume:	0.1 µL *6			

- *1: Tokyo Chemical Industry Co., Ltd., 99.0 % or higher
- *2: FUJIFILM Wako Pure Chemical Corporation, 98.0 % or higher
- *3: Tokyo Chemical Industry Co., Ltd., 98.0 % or higher
- *4: Tokyo Chemical Industry Co., Ltd., 98.0 % or higher
- *5: Tokyo Chemical Industry Co., Ltd., 97.0 % or higher
- *6: A 0.5 μL volume syringe (P/N 000445) was used. CS₂ was used as a rinsing solvent, instead of using samples for rinsing. Plunger aspiration speed was slow. Pumping was performed zero times.

The insert wool was positioned 18 mm from the top.



Results are shown for the diesel portion indicated in Fig. 1. To differentiate the diesel portion, samples were eluted for a retention time equivalent to $n-C_{19}$. The formula used to calculate the dilution rate is shown to the right.

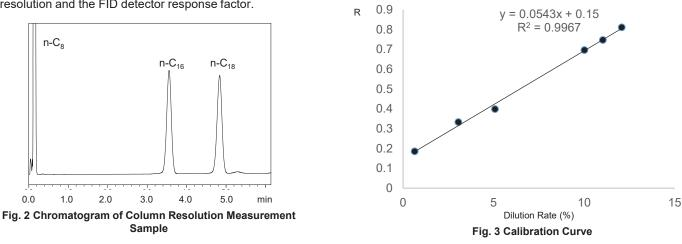


Confirming System Performance

Results from analyzing column resolution measurement samples are shown in Fig. 2. The column resolution between $n-C_{16}$ and $n-C_{18}$ was 5.7. This confirmed that the system satisfies ASTM requirements for column resolution and the FID detector response factor.

Calibration Curve

The calibration curve in Fig. 3 was prepared based on results from using the analytical conditions in Table 1 to analyze six standard samples.



Repeatability of Diesel Dilution Rates

The repeatability of diesel dilution rates is shown in Table 2. Excellent results were obtained for repeatability %RSD (n = 10). The results also confirm that within-laboratory accuracy values satisfy tolerances required by ASTM standards.

	()	Dilution Rates (78)	
Sample 1	Sample 2	Sample 3	Sample 4
3.70	4.44	10.28	10.87
3.80	4.35	10.43	10.68
3.62	4.38	10.42	10.56
3.85	4.34	10.30	10.93
3.71	4.33	10.34	11.06
3.75	4.36	10.57	10.87
3.81	4.43	10.28	11.05
3.84	4.38	10.28	10.71
3.61	4.39	10.33	10.96
3.70	4.35	10.41	10.68
3.74	4.38	10.36	10.84
2.29	0.84	0.90	1.58
	3.70 3.80 3.62 3.85 3.71 3.75 3.81 3.84 3.61 3.70 3.74	3.70 4.44 3.80 4.35 3.62 4.38 3.85 4.34 3.71 4.33 3.75 4.36 3.81 4.43 3.84 4.38 3.61 4.39 3.70 4.35 3.74 4.38	3.70 4.44 10.28 3.80 4.35 10.43 3.62 4.38 10.42 3.85 4.34 10.30 3.71 4.33 10.34 3.75 4.36 10.57 3.81 4.43 10.28 3.84 4.38 10.28 3.61 4.39 10.33 3.70 4.35 10.41 3.74 4.38 10.36

Table 2 Repeatability %RSD (n = 10) of Diesel Dilution Rates (%)

Summary

This analysis achieved the accuracy levels required by ASTM D3524 using the indicated analytical conditions and a nitrogen carrier gas, without involving dilution with a solvent or other pretreatment steps. Diesel dilution rate testing is governed by ASTM D7593, which describes high-throughput analysis using the backflush method. For more details, refer to Application News No. G314.

Other Application News bulletins related to fuel dilution rates are indicated in the list of references.

List of References						
Standard	Item Analyzed	Application News No.				
D3524	Diesel	G310				
JPI-5S-23	Diesel	G311				
D3525	Gasoline	G312				
JPI-5S-24	Gasoline	G312				
D7593	Gasoline	G313				
07593	Diesel and biodiesel	G314				

Reference Documents ASTM D3524-14 ASTM D4626-95 JPI-5S-23-2017

Nexis is a trademark of Shimadzu Corporation in Japan and/or other countries. Rtx is either a trademark or a registered trademark of Restek Corporation in the United States and/or other countries.



Shimadzu Corporation

www.shimadzu.com/an/

For Research Use Only. Not for use in diagnostic procedure.

This publication may contain references to products that are not available in your country. Please contact us to check the availability of these products in your country.

The content of this publication shall not be reproduced, altered or sold for any commercial purpose without the written approval of Shimadzu. Shimadzu disclaims any proprietary interest in trademarks and trade names used in this publication other than its own. See http://www.shimadzu.com/about/trademarks/index.html for details.

The information contained herein is provided to you "as is" without warranty of any kind including without limitation warranties as to its accuracy or completeness. Shimadzu does not assume any responsibility or liability for any damage, whether direct or indirect, relating to the use of this publication. This publication is based upon the information available to Shimadzu on or before the date of publication, and subject to change without notice.

First Edition : Nov. 2019