

## Ammachi's Amazing Machines Rajiv Eipe Rajiv Eipe







"Ammachi! Ammachi! Could we make coconut barfi today?" Sooraj asked his grandmother. "
PLEEEEAASE?"



"Hee hee hee! Only if you help me make it, eh?" replied Ammachi. "YAY!"



"Ready?" shouted Sooraj. "Ready!" said Ammachi.



"We'll only pick the ripe ones, okay?
The ones that are brown all over...
Watch out! Here they come!"
WHOOOSH... WHUMP!



"Now to get the husk off..."
POTCH! CRAANKK!



Sooraj's stomach went: "GRRRRRR!" Ammachi giggled.



"Then we crack the shell... like THIS!" KHATAK!



"And grrrrraaaaate the frrrrrrruuuit!"



"Toss it into the pan with all the other ingredients..." "It smells SO good, Ammachi!"



"Then we pour it all out on to a tray... Wait for it to cool, baba!"

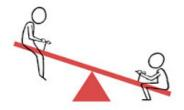


"Now cut it into neat little slices..." SQUEAK SQUEAK



"YIPPEE! Our coconut barfi is ready to be eaten!" "YUM YUM YUM!"

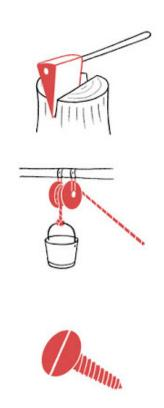






Ammachi's barfi was made using SIMPLE MACHINES! Simple machines make it easier to do work. There are six kinds of simple machines:

- 1. Inclined plane
- 2. Lever
- 3. Wheel and Axle



- 4. Wedge
  - 5. Pulley
- 6. Screw Can you identify the simple machines that Sooraj and Ammachi used in the process of making coconut barfi?

## Brought to you by



## The Asia Foundation

Let's Read is an initiative of The Asia Foundation's Books for Asia program that fosters young readers in Asia and the Pacific.

booksforasia.org

To read more books like this and get further information about this book, visit letsreadasia.org

## **Original Story**

Ammachi's Amazing Machines. Author: Rajiv Eipe. Illustrator: Rajiv Eipe.

Published by Pratham Books, © Pratham Books. Released under CC-BY-4.0.

This work is a modified version of the original story. @ The Asia Foundation, 2017. Some rights reserved. Released under CC-BY-4.0.



For full terms of use and attribution, http://creativecommons.org/licenses/by/4.0/