



UL-Monroe

7

#14/15 LSU

49

F



August 30, 2003 Tiger Stadium Baton Rouge, La. 89,148



"Well we are obviously disappointed with the way we started the game. I think our readiness was affected by the delay or whatever it might have been. When I say readiness, I'm not talking about lack of being prepared because you saw as the game went on we actually got better and executed better and played a little bit better."

- LSU HEAD COACH NICK SABAN

"It was raining pretty hard at first and the field was pretty slippery, but I think as the game went on everybody on the whole team got more comfortable."

- LSU QB MATT MAUCK

"I've been dreaming of that play (interception return for a touchdown) all week. I always thought - think of what you want to do, always dream what you'll do, and, I've been dreaming all week. It finally happened. I was happy to make the play."

- LSU SS JACK HUNT

What they did...

- Louisiana Offensive Player of the Week
 MICHAEL CLAYTON
- Louisiana Defensive Player of the Week
- JACK HUNT



Melvin Oliver's fumble recovery helped hold ULM to one touchdown.

LSU Rolls Past UL-Monroe in Season Opener

Matt Mauck threw three touchdown passes, Joseph Addai rushed for 81 yards and Michael Clayton caught six passes for 152 yards and a pair of TD passes as LSU rolled to a 49-7 win over UL-Monroe in the season-opener for both teams. The game was only four-minutes-old when a thunderstorm rolled into Baton Rouge and caused a 39-minute delay because of lightning. After a scoreless first quarter, Mauck threw three TD passes over the final seven minutes of the second quarter to put the Tigers up 21-0 at halftime. Shyrone Carey added a 1-yard TD run

midway through the third quarter to give LSU a 28-0 advantage. The Tigers stretched the margin to 35-0 with a 31-yard interception return for the TD by Jack Hunt just 16 seconds later. UL-Monroe scored its only points of the contest on a 12-yard run by Kevin Payne early in the fourth quarter. Freshman **Alley Broussard** capped the scoring for the Tigers with a 1-yard run with 10:39 left in the contest. For the game, the Tigers racked up 474 yards of offense (306 passing, 168 rushing) compared to just 240 yards for the Indians (59 rushing, 181 passing).

- LSU had six first-time starters in the game: Offense Nate Livings; Defense Eric Alexander,
 Adrian Mayes, Ronnie Prude, Jessie Daniels and Travis Daniels.
- Play was suspended at 7:08 p.m. due to lightning. There was 11:09 left in the first quarter and LSU had the ball, fourth down and four yards to play from the ULM 12-yard line. Play resumed at 7:47 p.m., a delay of 39 minutes.
- LSU's eight straight quarters of holding an opponent from Louisiana without a point was snapped when ULM scored a touchdown with 14:10 left in the fourth quarter. Tulane scored in the third quarter of the game in 2001 and UL-Lafayette was held scoreless in 2002.
- Matt Mauck threw three touchdown passes in the second quarter, marking the second time
 in his career he has thrown three touchdowns in one quarter (in the first quarter vs. ULLafayette in 2002). He is the only QB in LSU history to throw three touchdown passes in
 the same quarter.
- Michael Clayton recorded a career high with 152 yards receiving, topping the 126 yards receiving he had against Alabama in 2001. It was the fourth 100-yard receiving game of his career and his first since a 120-yard game against Illinois in the 2002 Sugar Bowl.
- Joseph Addai's touchdown reception was the first receiving touchdown of his career.
- Alley Broussard's touchdown run was the first of his career.
- Jack Hunt grabbed his first career interception in the third quarter and returned it 31 yards for his first career touchdown.

Individual Statistics

FIELD GOALS

Ryan Gaudet

LSU							
RUSHING	ATT.	GAIN	LOST	NET	TD	LON	G
Joseph Addai	15	81	0	81	0	19	
Justin Vincent	8	40	0	40	0	10	
Michael Clayton	1	17	0	17	0	17	
Alley Broussard	7	11	0	11	1	6	
Shyrone Carey	3	11	0	11	1	7	
Matt Mauck	7	22	12	10	0	8	
Marcus Randall	1	0	1	-1	0	0	
Devery Henderson	1	0	1	-1	0	0	
PASSING	ATT.	COMP	INT	YDS	TD	LONG	SACKS
Matt Mauck	28	13	1	153	3	40	0
Marcus Randall	7	5	0	153	1	66	0
RECEIVING	NO.	YDS.	TD	LONG			
Michael Clayton	6	152	2	66			
Devery Henderson	4	32	1	15			
Dwayne Bowe	2	39	0	24			
Joseph Addai	2	21	1	17			
Skyler Green	2	14	0	8			
David Jones	1	33	0	33			
Demetri Robinson	1	15	0	15			
PUNTING	NO.	YDS.	AVG.	LONG	120		
Donnie Jones	4	158	39.5	53	2		

	PUNTS			KICKOFFS			INTERCEPTED		
ALL RETURNS	NO.	YDS	LP	NO.	YDS	LP	NO.	YDS	LP
Skyler Green	0	0	1	32	32	0	0	0	0
Jack Hunt	0	0	0	0	0	0	1	31	31
Shyrone Carey	4	82	33	0	0	0	0	0	0
Ronnie Prude	1	0	0	0	0	0	0	0	0
Bennie Brazell	5	82	33	2	72	40	1	31	31

ATT. MADE LONG

0

KICKS

blocked - 34

UL-Monroe	ATT.	GAIN	LOST	NET	TD	LON	G
Kevin Payne	16	72	8	64	1	18	
Jason Schule	3	10	0	10	0	7	
Steven Jyles	4	0	15	-15	0	0	
PASSING	ATT.	СОМР	INT	YDS	TD	LONG	SACKS
Steven Jyles	30	14	1	180	0	34	2
Daniel DaPrato	4	1	0	1	0	1	0
RECEIVING	NO.	YDS.	TD	LONG	i		
Kevin Payne	5	40	0	14			
Mack Vincent	2	46	0	30			
Floyd Smith	2	43	0	34			
L. Davenport	2	12	0	8			
Jason Schule	1	20	0	20			
H.J. Adams	1	10	0	10			
PUNTING	NO.	YDS.	AVG.		LON	G	
Tyler Kuecker	1	31	31.0		31		
Joel Stelly	7	268	38.3		56		
Nick Bascle	2	69	34.5		36		
FIELD GOALS	ATT.	MADE	LONG	KICK	(S		
None	0	0	0	0			
ALL RETURNS	PUN NO	ITS Yds Li		KICKOFF NO. YDS			CEPTED (DS LP
Chris Harris	0	0 0	-	0 0	0	1 (
Joe Merritt	0	0 0		1 24	24	0 (
Charles Estes	0	0 0		4 69	22	0 (
	-					- '	-

Scoring Summary									
ULM	0		0	0	7	-7			
LSU	0		21	21	7	-49			
LSU	6:37	2Q		Henderso		from Mauck			
LSU	4:55	2Q		Addai 17 pass from Mauck (Gaudet kick)					
LSU	0:07	2Q			10 pass fro	om Mauck			
LSU	7:16	3Q		`	un (Gaud	let kick)			
LSU	7:00	3Q		Hunt 31 interception return (Jackson kick)					
LSU	2:52	3Q		Clayton 66 pass from Randall (Jackson kick)					
ULM	14:10	4Q		Payne 12	run (Kue	cker kick)			
LSU	10:39	4Q		Broussard	d 1 run (Ja	ackson kick)			

	ULM	LSU
FIRST DOWNS	11	23
RUSHING	4	10
PASSING	6	12
PENALTY	1	1
RUSHING ATTEMPTS	26	43
YARDS GAINED RUSHING	87	182
YARDS LOST RUSHING	28	14
NET YARDS RUSHING	59	168
NET YARDS PASSING	181	306
PASSES ATTEMPTED	34	35
PASSES COMPLETED	15	18
HAD INTERCEPTED	1	1
TOTAL OFFENSIVE PLAYS	60	78
TOTAL NET YARDS	240	474
AVERAGE GAIN PER PLAY	4.0	6.1
FUMBLES/LOST	1-1	2-0
PENALTIES/YARDS	10-52	7-48
INTERCEPTIONS/YARDS	1-0	1-31
PUNTS/YARDS	10-368	4-158
AVERAGE PER PUNT	36.8	39.5
PUNT RETURNS/YARDS	0-0	5-82
KICKOFF RETURNS/YARDS	6-98	2-72
POSSESSION TIME	24:45	35:15
THIRD-DOWN CONVERSIONS	2 of 15	6 of 16
FOURTH-DOWN CONVERSIONS	2 of 3	2 of 3
SACKS BY	0-0	2-15



A

#13 LSU

3 L3U 9

Arizona 13

F



September 6, 2003 Arizona Stadium Tuscon, Ariz. 46,110

What they said...

"I think we answered some questions tonight about being ranked so high and if we could play on the road. We came into someone's house and played dominant football."

- LSU HEAD COACH NICK SABAN

"(LSU) capitalized on every field opportunity. They had a terrific return game. They just thoroughly whipped us."

- ARIZONA HEAD COACH JOHN MACKOVIC

"If this offense executes and does the things we're coached to do, we should be able to do that every game."

- LSU QB MATT MAUCK



Freshman Barrington Edwards had nine carries for 40 yards to help the LSU offensive outburst.

LSU Storms Past Arizona in the Desert

LSU scored on its first seven possessions, including a 15-play, 80-yard drive to open the contest, as the Tigers had little trouble with Arizona, posting a 59-13 win over the Wildcats in Tucson, Ariz. Quarterbacks <code>Matt Mauck</code> and <code>Marcus Randall</code> combined to connect on 19-of-25 passes for 299 yards and two TDs, and <code>Joseph Addai</code> rushed for 86 yards and a pair of scores to lead the Tigers. <code>Michael Clayton</code> led all receivers with six catches for 109 yards and a 48-yard TD reception. Addai opened the scoring for LSU with a 1-yard run midway through the first quarter. <code>Ryan Gaudet</code> nailed

a 47-yard field goal three minutes later and then Addai added an 8-yard TD run less than a minute after Gaudet's field goal to give the Tigers a 17-0 lead. LSU stretched the advantage to 38-0 at halftime, as the Tigers were never threatened in the contest. In all, the Tigers had five rushing TDs, two passing TDs, and **Skyler Green** returned a punt 65 yards for a TD. Arizona scored its first points with 10 minutes left in the contest on a 1-yard fumble return. Defensively, LSU limited the Wildcats to only 182 yards of offense.

- LSU's 59-13 victory was the largest win on the road since a 47-0 victory at Mississippi State (in Jackson) in 1986, and the largest in an opponent's home stadium since a 62-0 victory over Tulane at Tulane Stadium in 1958.
- LSU's 38 points in the first half were the most scored in a half since the Tigers posted 41 in the opening half against UL-Lafayette last season and the most on the road in a half since LSU scored 43 in the second half at Kentucky in 1997. LSU went on to defeat ULL, 48-0, and Kentucky, 63-28.
- Joseph Addai's two rushing touchdowns in the first quater made him the first running back to score two rushing touchdowns in one quarter since Domanick Davis scored twice in the third quarter against UL-Lafayette in 2002.
- Skyler Green returned a punt 62 yards for the first return touchdown of his career and LSU's
 first since Domanick Davis ran a punt back 78 yards for a score against Mississippi State
 on Sept. 28, 2002.
- Michael Clayton finished the game with 109 receiving yards, his second 100-yard receiving game in 2003, which moved him into a tie for seventh-place in career 100-yard receiving games with five
- Clayton played on defense for the first time this season on the third-down play of Arizona's opening drive of the game.
- Shyrone Carey's 5-yard punt return in the third quarter gave him over 100 all-purpose yards for a game for the second time in his career, finishing the game with 107. In 2002, he had 148 all-purpose yards against UL-Lafayette.
- Freshman Justin Vincent's touchdown run in the fourth quarter was the first of his career.
- Ryan Gaudet's 47-yard field goal in the first quarter was the first of his career.
- Ronnie Prude's interception in the fourth quarter was the first of his career.



LJU

RUSHING	ATT.	GAIN	LOST	NET	TD	LONG	G
Joseph Addai	18	86	0	86	2	11	
Shyrone Carey	10	50	1	49	1	11	
Barrington Edwards	9	40	6	34	0	22	
Justin Vincent	6	18	0	18	1	7	
Devery Henderson	1	12	0	12	0	12	
Michael Clayton	1	5	0	5	0	5	
Alley Broussard	4	6	9	-3	0	4	
Marcus Randall	3	5	14	-9	0	5	
Matt Mauck	4	5	15	-10	1	4	
PASSING	ATT.	COMP	INT	YDS	TD	LONG	SACKS
Matt Mauck	11	10	1	150	1	48	2

Matt Mauck	11	10	1	150	1	48	2	
Marcus Randall	14	9	1	149	1	55	1	
RECEIVING	NO.	YDS.	TD	LONG				
Michael Clayton	6	109	1	48				
Devery Henderson	3	75	1	55				
Dwayne Bowe	3	32	0	14				
Skyler Green	2	28	0	19				
Justin Vincent	2	26	0	13				
David Jones	1	21	0	21				
Keith Zinger	1	9	0	9				
Joseph Addai	1	-1	0	0				
PUNTING	NO.	YDS.	AVG.	LONG	120			

	PUNTS		KICKOFFS			INTERCEPTED			
ALL RETURNS	NO.	YDS	LP	NO.	YDS	LP	NO.	YDS	LP
Skyler Green	1	62	62	2	41	26	0	0	0
Shyrone Carey	5	58	35	0	0	0	0	0	0
Ronnie Prude	0	0	0	0	0	0	1	0	0
Travis Daniels	0	0	0	0	0	0	1	0	0

LONG

KICKS

Made 47

ATT. MADE

Arizona

ATT.	GAIN	LOST	NET	TD	LON
8	66	5	61	1	28
13	49	8	41	0	16
4	7	12	-5	0	5
2	0	6	-6	0	0
	8	8 66 13 49 4 7	8 66 5 13 49 8 4 7 12	8 66 5 61 13 49 8 41 4 7 12 -5	8 66 5 61 1 13 49 8 41 0 4 7 12 -5 0

PASSING	ATT.	COMP	INT	YDS	TD	LONG	SACKS
Ryan O'Hara	20	7	1	70	0	19	1
Nic Costa	11	3	0	21	0	8	1

RECEIVING	NO.	YDS.	TD	LONG
Sean Jones	3	27	0	11
C. Farmer	2	23	0	15
Steve Fleming	1	19	0	19
Biren Early	1	7	0	7
Gilbert Harris	1	6	0	6

PUNTING	NO.	YDS.	AVG.	LONG	120
Danny Baugher	2	79	39.5	44	0
James Molina	8	321	40.1	53	0

FIELD GOALS	ATT.	MADE	LONG	KICKS
None	0	0	0	0

	PUNTS			KICKOFFS			INTERCEPTED		
ALL RETURNS	NO.	YDS	LP	NO.	YDS	LP	NO.	YDS	LP
Darrell Brooks	0	0	0	0	0	0	1	0	0
Mike Jefferson	1	6	6	0	0	0	0	0	0
S. Steptoe	1	-2	0	4	79	34	0	0	0

Scoring Summary

Donnie Jones
FIELD GOALS

Ryan Gaudet

LSU		17	21	7	14	-59
Arizona		0	0	0	13	-13
LSU	8:35	1Q		Addai 1	run (Gaud	et kick)
LSU	5:21	1Q		Gaudet	47 FG	
LSU	4:23	1Q		Addai 8	run (Gaud	et kick)
LSU	13:52	2Q		Mauck 4	run (Gaud	det kick)
LSU	9:32	2Q		Clayton	48 pass fro	m Mauck
				(Gaudet		
LSU	5:20	2Q		Henders	son 55 pass	from Randall
				(Gaudet	kick)	
LSU	10:41	3Q		Carey 1	run (Jackso	on kick)
LSU	12:49	4Q		Vincent	1 run (Jack	son kick)
ΑZ	10:49	4Q		Shermai	n 1 fumble	return (Gill
				kick)		
LSU	5:40	4Q		Green 6	2 punt retu	ırn (Jackson
				kick)		-
ΑZ	4:01	4Q		Farmer 1	11 run (kicl	k failed)

	LSU	Arizona
FIRST DOWNS	28	10
RUSHING	12	6
PASSING	13	2
PENALTY	3	2
RUSHING ATTEMPTS	56	27
YARDS GAINED RUSHING	227	122
YARDS LOST RUSHING	45	31
NET YARDS RUSHING	182	91
NET YARDS PASSING	299	91
PASSES ATTEMPTED	25	32
PASSES COMPLETED	19	10
HAD INTERCEPTED	1	2
TOTAL OFFENSIVE PLAYS	81	59
TOTAL NET YARDS	481	182
AVERAGE GAIN PER PLAY	5.9	3.1
FUMBLES/LOST	4-3	4-1
PENALTIES/YARDS	7-60	11-91
INTERCEPTIONS/YARDS	2-0	1-0
PUNTS/YARDS	2-94	10-400
AVERAGE PER PUNT	47.0	40.0
PUNT RETURNS/YARDS	7-120	2-4
KICKOFF RETURNS/YARDS	2-41	4-79
POSSESSION TIME	36:13	23:47
THIRD-DOWN CONVERSIONS	7 of 12	1 of 13
FOURTH-DOWN CONVERSIONS	1 of 1	0 of 1
SACKS BY	2-14	3-26



Game 3

Western Illinois

#12/11 LSU

35



September 13, 2003 **Tiger Stadium** Baton Rouge, La. 87,164

What they said...

"I told our team that we won't play anyone that will want to beat us any worse than these guys wanted to. Not only are they 1-AA, with dreams of playing Division I and wanting to go to a place like LSU. They want to prove that they belong and they are representing everyone in Division 1-AA when they do it."

- LSU HEAD COACH NICK SABAN

"That's as hard as anyone has ever played against us. That's as physical as anyone has ever played against us."

- LSU HEAD COACH NICK SABAN

"We threw everything we could at them to try to find a way to turn the game in our favor. Their skilled players are simply too good for us to be able to contain over 60 minutes. I hope they win the rest of them."

- WESTERN ILLINOIS HEAD COACH DON PATTERSON

On his blocked field goal

"Usually when you line up for field goal protection, you want to get real tight. They were a pretty good width, they had a big gap right there and I was like, 'Are they going to step out and is this a fake?' I just thought, we are going to get this one."

- LSU DT CHAD LAVALAIS



Michael Clayton pulls down one of his career-high II receptions for a career-best 162 yards against the Leathernecks.

Mauck Passes Tigers Past Western Illinois

LSU QB Matt Mauck connected on 23of-32 passes for a career-best 305 yards and four TDs as the Tigers overcame a slow start to post a 35-7 win over Western Illinois in Tiger Stadium. Shyrone Carey rushed for a career-best 124 yards and a TD to lead the Tiger ground attack, while Michael Clayton hauled in 11 receptions for 162 yards and a score. Defensively, Corey Webster intercepted two passes for the Tigers. On its first possession, LSU marched 58 yards on 10 plays and took a 6-0 lead on a 10-yard pass from Mauck to Clayton. The Tigers, who fumbled twice inside the Western Illinois

15-vard line in the first quarter, led 13-0 at halftime after a 1-yard TD run by Carey. After an on side kick to start the second half, the Leathernecks cut the deficit to 13-7 on a 3-yard TD pass from Russ Michna to Terrence Hall at the 10:08 mark in the third quarter. It was all LSU from there as Mauck threw TD passes of 8 and 40 yards to Skyler Green to stretch the advantage to 28-7. The Tigers added a final score on a 16-yard TD pass from Mauck to Devery Henderson midway through the fourth quarter.

- LSU had a 100-yard rusher (Shyrone Carey) and a 100-yard receiver (Michael Clayton) in a game for the first time since the 2002 Sugar Bowl against Illinois when Domanick Davis ran for 122 yards and Josh Reed (239) and Clayton (120) both went over 100-yards receiving.
- Matt Mauck tied the school record by completing 17 straight pass attempts (the final 10 of the Arizona game and the first seven against Western Illinois). The record is also held by Rohan Davey (11 vs. Western Carolina and 6 vs. Arkansas in 1999).
- Mauck's 16-yard touchdown pass to Devery Henderson in the fourth quarter was his fourth of the game and gave him over 300 yards passing, tying the school record for touchdowns in a game. He became the first LSU QB to throw four touchdowns since Josh Booty threw four against Alabama on Nov. 4, 2000, and the first to toss for over 300 yards since Rohan Davey passed for 444 yards in the 2002 Sugar Bowl against Illinois.
- Michael Clayton had a career-high 11 receptions for a career-best 162 yards, giving him three-straight 100yard receiving games and six for his career. He surpassed his previous career-high of nine catches set against Kentucky on Oct. 13, 2001, and his previous high of 152 yards set against UL-Monroe earlier in the year.
- Shyrone Carey recorded his first 100-yard game and was the first 100-yard rusher for LSU since Domanick Davis rushed for 113 against South Carolina on Oct. 19, 2002. Carey finished the game with 21 carries for a career-best 124 yards, topping his previous high of 68 yards against South Carolina on Oct. 19, 2002.
- With two interceptions, Corey Webster recorded the third multiple-interception game of his career. He also picked off two passes against Mississippi State in 2002 and had three picks at Florida in 2002.
- Matt Mauck's 40-yard touchdown pass to Skyler Green in the third quarter was LSU's fifth touchdown pass of the season of 40 yards or more.
- · Mauck's scramble to convert the two-point conversion after Green's touchdown catch was the first successful two-point conversion for LSU since Marcus Randall hit Michael Clayton in the third quarter against South Carolina on Oct. 19, 2002.
- Travis Daniels' blocked punt in the first quarter was the first by an LSU player since Clarence LeBlanc blocked a Mississippi State punt on Oct. 23, 1999, in Starkville.
- Chad Lavalais blocked WIU's 30-yard FG attempt in the second quarter, to become the first LSU player to block a FG attempt since Arnold Miller blocked a 42-yard attempt by Notre Dame on Nov. 21, 1998, in
- Western Illinois recovered their own on-side kick to open the second half. They were the first opponent to do so since Alabama on Nov. 7, 1998.



CI
∟oι

RUSHING	ATT.	GAIN	LOST	NET	TD	LON	G
Shyrone Carey	21	129	5	124	1	32	
Joseph Addai	8	37	8	29	0	15	
Devery Henderson	1	13	0	13	0	13	
Justin Vincent	6	8	2	6	0	3	
Marcus Randall	1	6	1	5	0	0	
Matt Mauck	5	9	7	2	0	6	
Team	1	0	27	27	0	0	
PASSING	ATT.	COMP	INT	YDS	TD	LONG	SA
3.6 (1.3.6 1	20	0.0	0	205	4	40	0

ATT.	COMP	INT	YDS	TD	LONG	SACKS	
32	23	0	305	4	40	2	
NO.	YDS.	TD	LON	G			
11	162	1	27				
6	65	1	17				
3	54	2	40				
1	10	0	10				
1	9	0	9				
1	5	0	5				
	32 NO. 11 6 3 1	NO. YDS. 11 162 6 65 3 54 1 10 1 9	NO. YDS. TD 11 162 1 6 65 1 3 54 2 1 10 0 1 9 0	NO. YDS. TD LONI 11 162 1 27 6 65 1 17 3 54 2 40 1 10 0 10 1 9 0 9	NO. YDS. TD LONG 11 162 1 27 6 65 1 17 3 54 2 40 1 10 0 10 1 9 0 9	NO. YDS. TD LONG 11 162 1 27 6 65 1 17 3 54 2 40 1 10 0 10 1 9 0 9	32 23 0 305 4 40 2 NO. YDS. TD LONG 11 162 1 27 6 65 1 17 3 54 2 40 1 10 0 10 1 9 0 9

PUNTING	NO.	YDS.	AVG.	LONG	120
None					

FIELD GOALS	ATT.	MADE	LONG	KICKS
Ryan Gaudet	1	0	0	Missed 45
Chris Jackson	1	0	0	Missed 34

	PUNTS			KICKOFFS			INTERCEPTED			
ALL RETURNS	NO.	YDS	LP	NO.	YDS	LP	NO.	YDS	LP	
Devery Henderson	0	0	0	1	33	33	0	0	0	
Shyrone Carey	3	27	16	0	0	0	0	0	0	
Corey Webster	0	0	0	0	0	0	2	13	13	
LaRon Landry	0	0	0	0	0	0	1	0	0	
Travis Daniels	1	10	0	0	0	0	0	0	0	

Western Illinois

RUSHING Travis Glasfrod	ATT. 16	GAIN 32	LOST 11	NET 21	TD 0	LON	G
Attley Lawson	4	21	3	18	0	12	
Reggie Gray	1	0	7	-7	0	0	
Russ Michna	4	0	19	-19	0	0	
PASSING	ATT.	СОМР	INT	YDS	TD	LONG	SACKS
Russ Michna	39	17	3	195	1	43	2
RECEIVING	NO.	YDS.	TD	LONG			
Terrence Hall	5	36	1	21			
Travis Glasford	4	43	0	23			
Reggie Gray	3	40	0	27			
Attley Lawson	3	27	0	13			
Jermaine High	1	43	0	43			
David Williams	1	6	0	6			
PUNTING	NO.	YDS.	AVG.	LONG	i 120		
Aaron Kimpton	2	79	39.5	43	0		
Kris Coffee	3	92	30.7	32	0		
Team	1	0	0.0	0	0		
FIELD GOALS	ATT.	MADE	LONG	KICK	s		
Justin Langan	1	0	0	Bloc	ked 30		
	PUN	TS		KICKOFF	s	INTER	CEPTED

ALL RETURNS	NO.	YDS	LP	NO.	YDS	LP	NO.	YDS	LP
Reggie Gray	0	0	0	2	39	24	0	0	0
Charles Hayden	0	0	0	1	20	20	0	0	0
James Norris	0	0	0	1	21	21	0	0	0

Scoring Summary

W. Illinois LSU	0 6		0 7	7 15	0 7	-7 -35				
LSU	8:18	1Q		Clayton 1 (kick faile		rom Mauck				
LSU	0:42	2Q		Carey 1 run (Jackson kick)						
WIU	10:08	3Q		Hall 3 pass from Michna						
LSU	5:00	3Q		(Langan kick) Green 8 pass from Mauck (Mauck rush)						
LSU	2:26	3Q		Green 40	pass fro	om Mauck				
LSU	8:29	4Q		(Jackson le Henderson le (Jackson le	n 16 pa	ss from Mauck				

	WIU	LSU
FIRST DOWNS	12	31
RUSHING	3	12
PASSING	8	16
PENALTY	1	3
RUSHING ATTEMPTS	25	43
YARDS GAINED RUSHING	53	202
YARDS LOST RUSHING	40	50
NET YARDS RUSHING	13	152
NET YARDS PASSING	195	305
PASSES ATTEMPTED	39	32
PASSES COMPLETED	18	23
HAD INTERCEPTED	3	0
TOTAL OFFENSIVE PLAYS	64	75
TOTAL NET YARDS	208	457
TOTAL NET YARDS AVERAGE GAIN PER PLAY	208 3.3	457 6.0
AVERAGE GAIN PER PLAY	3.3	6.0
AVERAGE GAIN PER PLAY FUMBLES/LOST	3.3 0-0	6.0 5-3
AVERAGE GAIN PER PLAY FUMBLES/LOST PENALTIES/YARDS	3.3 0-0 12-75	6.0 5-3 3-35
AVERAGE GAIN PER PLAY FUMBLES/LOST PENALTIES/YARDS INTERCEPTIONS/YARDS	3.3 0-0 12-75 0-0	6.0 5-3 3-35 3-13
AVERAGE GAIN PER PLAY FUMBLES/LOST PENALTIES/YARDS INTERCEPTIONS/YARDS PUNTS/YARDS	3.3 0-0 12-75 0-0 6-171	6.0 5-3 3-35 3-13 0-0
AVERAGE GAIN PER PLAY FUMBLES/LOST PENALTIES/YARDS INTERCEPTIONS/YARDS PUNTS/YARDS AVERAGE PER PUNT	3.3 0-0 12-75 0-0 6-171 28.5	6.0 5-3 3-35 3-13 0-0 0.0
AVERAGE GAIN PER PLAY FUMBLES/LOST PENALTIES/YARDS INTERCEPTIONS/YARDS PUNTS/YARDS AVERAGE PER PUNT PUNT RETURNS/YARDS	3.3 0-0 12-75 0-0 6-171 28.5 0-0	6.0 5-3 3-35 3-13 0-0 0.0 4-37
AVERAGE GAIN PER PLAY FUMBLES/LOST PENALTIES/YARDS INTERCEPTIONS/YARDS PUNTS/YARDS AVERAGE PER PUNT PUNT RETURNS/YARDS KICKOFF RETURNS/YARDS	3.3 0-0 12-75 0-0 6-171 28.5 0-0 4-80	6.0 5-3 3-35 3-13 0-0 0.0 4-37 1-33
AVERAGE GAIN PER PLAY FUMBLES/LOST PENALTIES/YARDS INTERCEPTIONS/YARDS PUNTS/YARDS AVERAGE PER PUNT PUNT RETURNS/YARDS KICKOFF RETURNS/YARDS POSSESSION TIME	3.3 0-0 12-75 0-0 6-171 28.5 0-0 4-80 27:59	6.0 5-3 3-35 3-13 0-0 0.0 4-37 1-33 32:01
AVERAGE GAIN PER PLAY FUMBLES/LOST PENALTIES/YARDS INTERCEPTIONS/YARDS PUNTS/YARDS AVERAGE PER PUNT PUNT RETURNS/YARDS KICKOFF RETURNS/YARDS POSSESSION TIME THIRD-DOWN CONVERSIONS	3.3 0-0 12-75 0-0 6-171 28.5 0-0 4-80 27:59 4 of 16	6.0 5-3 3-35 3-13 0-0 0.0 4-37 1-33 32:01 6 of 9






#7 Georgia

10

#11/10 LSU

-



September 20, 2003 Tiger Stadium Baton Rouge, La. 92,251 (Largest crowd in LSU history)

What they said...

"Well you can't really say enough about both football teams, the way they competed out there, a heavyweight fight, a real street fight. Both teams competed their hearts out. It was about a physical a football game as I've seen in a long time and I'm proud of the way our players competed in the game."

- LSU HEAD COACH NICK SABAN

"The team needed a big play, so we had to come through, we had to get over a lot of things. The dropped passes I had at the beginning, I had to get over that and come through just this one time and make a play."

- LSU WR SKYLER GREEN

"I want to say thank you to the fans because it was such a lift for us. We could feel the vibrations running through our bodies when they started hollering."

- LSU DE MARCUS SPEARS

What they did...

- Bronko Nagurski National Defensive Player of the Week
- SEC Defensive Player of the Week
- Louisiana Defensive Player of the Week
- COREY WEBSTER



Skyler Green pulls in a 34-yard touchdown with I:22 on the clock to win the game.

Mauck-to-Green Leads LSU Past Georgia

Matt Mauck connected with Skyler Green for a 34-yard touchdown pass with 1:22 left in the contest as 10th-ranked LSU knocked off seventh-ranked Georgia, 17-10, before a record crowd of 92,251 in Tiger Stadium. The win marked the first Tiger victory over a top 10 team in Tiger Stadium since a 28-21 win over No. 1 Florida in 1997. The Tigers led 7-3 at halftime thanks in part to an outstanding defensive effort by LSU over the first 30 minutes. In the first half alone, Georgia got inside the LSU 30-yard line five times and came up with only three points. Trailing 3-0, the Tigers took a 7-3 lead on a 21-yard run by Shyrone Carey with 3:10 left in the first half. The Tigers extended their margin to 10-3 on a

47-yard field goal by Ryan Gaudet at the 6:23 mark in the third quarter. LSU appeared to have the game in hand, but a fumble by Mauck at the Georgia 15-yard line with less than five minutes left gave the Bulldogs another chance. Two plays later Georgia's David Greene hit Tyson Browning on a screen pass, which he took 93 yards for a touchdown to tie the score at 10-10. Devery Henderson returned the ensuing kickoff 48 yards to the LSU 49yard line to setup the game-winning touchdown for the Tigers. Georgia got into LSU territory in the final minute, but an interception by Corey Webster at the 22-yard line sealed the Tiger victory.

- With an announced attendance of 92,251, it marked the largest crowd in Tiger Stadium history. The previous record of 92,141 was set on Dec. 1, 2001, against Auburn. This was the fourth time in LSU history the attendance at Tiger Stadium exceeded 92,000 and the 11th time over 91,000.
- Shyrone Carey's 21-yard touchdown run in the second half was his fourth of the season, giving him one rushing touchdown in each of LSU's first four games.
- Eric Edwards' three receptions was a career-high, topping his career best, which was set twice. The last time came against Alabama on Nov. 16, 2002.
- Marcus Spears' forced fumble and fumble recovery late in the first quarter were the first of his career.
- Ryan Gaudet's 47-yard FG in the third quarter tied his career long, hit earlier this season against Arizona.



Individual Statistics

LSU							
RUSHING	ATT.	GAIN	LOST	NET	TD	LON	G
Shyrone Carey	18	76	3	73	1	21	
Joseph Addai	15	66	1	65	0	16	
Devery Henderson	1	0	1	-1	0	0	
Matt Mauck	5	7	10	-3	0	4	
Team	4	0	29	-29	0	0	
PASSING	ATT.	COMP	INT	YDS	TD	LONG	SACKS
Matt Mauck	29	14	1	180	1	34	1
RECEIVING	NO.	YDS.	TD	LONG			
Skyler Green	4	78	1	34			
Eric Edwards	3	41	0	18			
Michael Clayton	2	23	0	21			
Devery Henderson	2	16	0	10			
Joseph Addai	2	9	0	10			
Dwayne Bowe	1	13	0	13			
PUNTING	NO.	YDS.	AVG.	LONG	120		
Donnie Jones	8	322	40.3	60	3		
FIELD GOALS Ryan Gaudet	ATT. 2	MADE 1	LONG 47			locked	48

	PUNTS			KICKOFFS			INTERCEPTED		
ALL RETURNS	NO.	YDS	LP	NO.	YDS	LP	NO.	YDS	LP
Devery Henderson	0	0	0	2	70	48	0	0	0
Skyler Green	0	0	0	1	16	16	0	0	0
Corey Webster	0	0	0	0	0	0	1	10	10
Shyrone Carey	1	-2	0	0	0	0	0	0	0
Lionel Turner	0	0	0	0	0	0	1	3	3

	Georgia							
l	RUSHING	ATT.	GAIN	LOST	NET	TD	LON	G
ı	Michael Cooper	18	74	1	73	0	14	
ı	Tyson Browning	3	20	0	20	0	13	
l	Reggie Brown	1	12	0	12	0	12	
l	Jamario Smith	1	5	0	5	0	5	
ı	David Greene	3	10	7	3	0	10	
	D.J. Shockley	2	0	20	-20	0	0	
	PASSING	ATT.	СОМР	INT	YDS	TD	LONG	SACKS
ı	David Greene	44	20	2	314	1	93	2
	D.J. Shockley	2	0	0	0	0	0	2
	RECEIVING	No.	Yds.	TD	Long	g		
ı	Damien Gary	7	80	0	24			
ı	Reggie Brown	7	78	0	20			
ı	Tyson Browning	2	104	1	93			
ı	Robert Brannon	1	19	0	19			
ı	Martrez Milner	1	15	0	15			
ı	Sean Bailey	1	11	0	11			
	Michael Johnson	1	7	0	7			
	PUNTING	NO.	YDS.	AVG.	LONG	1		
	G. Ely-Kelson	6	248	41.3	51			
	FIELD GOALS	ATT.	MADE	LONG	KICK	(S		
	Billy Bennett	4	1	33	Mad	de 33; I	Missed 4	13, 42, 36
		PUN	ITS		KICKOFF	s	INTER	CEPTED
ı	ALL RETURNS	NO.	YDS L	P	NO. YDS	S LP	NO. Y	DS LP
ı	Damien Gary	3	24 1	9	0 0	0	0 (0 (
ı	Decory Bryant	0	0 0		1 21	21	0 (0 (
	Sean Jones	0	0 0		0 0	0	1 (0 (
	Reggie Gray	0	0 0		2 39		0 (0 (
	Charles Hayden	0	0 0		1 20		0 (
l	James Norris	0	0 0		1 21	21	0 (0

Scoring Summary												
GEORGIA		3		0	0	7	-10					
LSU		0		7	3	7	-17					
UGA LSU LSU UGA LSU	6:20 3:10 6:23 4:25		1Q 2Q 3Q 4Q		Gaudet 4 Brownin (Bennett	run (0 47 FG g 93 pa kick) 4 pass	Gaudet kick) ass from Green from Mauck					

	UGA	LSU
FIRST DOWNS	23	16
RUSHING	9	6
PASSING	13	8
PENALTY	1	2
RUSHING ATTEMPTS	31	43
YARDS GAINED RUSHING	125	149
YARDS LOST RUSHING	28	44
NET YARDS RUSHING	97	105
NET YARDS PASSING	314	180
PASSES ATTEMPTED	46	29
PASSES COMPLETED	20	14
HAD INTERCEPTED	2	1
TOTAL OFFENSIVE PLAYS	77	72
TOTAL NET YARDS	411	285
AVERAGE GAIN PER PLAY	5.3	4.0
FUMBLES/LOST	1-1	2-1
PENALTIES/YARDS	7-48	9-63
INTERCEPTIONS/YARDS	1-0	2-13
PUNTS/YARDS	6-248	8-322
AVERAGE PER PUNT	41.3	40.3
PUNT RETURNS/YARDS	3-24	1-(-2)
KICKOFF RETURNS/YARDS	2-34	3-86
POSSESSION TIME	26:43	33:17
THIRD-DOWN CONVERSIONS	5 of 16	5 of 18
FOURTH-DOWN CONVERSIONS	0 of 1	0 of 0
SACKS BY	1-9	4-27





#7LSU

41

Mississippi State

ַם ס





September 27, 2003 Davis-Wade Stadium Starkville, Miss. 45,835

What they said...

"LSU is balanced. From top to bottom, this is the best balanced LSU team ever."


- MISSISSIPPI STATE HEAD COACH JACKIE SHERILL

"I'm not surprised that we're undefeated at this point because we know that good things will happen if we go out and play hard."

- LSU QB MATT MAUCK

"We wanted to come in here and dominate this game, and we knew we were going to have to play for 60 minutes to do that. This was the most important game of the season so far because it was a division game, and we came in with the mentality to dominate from start to finish."

- LSU WR MICHAEL CLAYTON



Travis Daniels drops MSU's Keven Fant for one of the Tigers' five sacks for the game

Opportunistic Tigers Feast on Mississippi State

LSU turned three Mississippi State turnovers into 21 points and the Tiger defense limited the Bulldogs to only 31 yards rushing as LSU rolled to a 41-6 win in Starkville. After a slow start, LSU took a 7-0 lead late in the first quarter on a 1-yard TD run by Shyrone Carey. Leading 10-0 after a Ryan Gaudet field goal, the Tigers stretched the margin to 17-0 midway through the second quarter on another 1-yard TD run by Carey. Carey's second TD was setup by an interception by Jack Hunt, who returned the pick to the MSU 1-yard line. The Tigers led 24-0 at halftime after Travis Daniels returned an interception 48-yards for a TD with less than a minute remaining in the first half. MSU then fumbled on its third

play of the second half and the Tigers struck again one play later, this time Matt Mauck connected with Devery Henderson for a 36-yard TD pass to stretch the lead to 31-0. LSU led 34-0 before MSU finally scored with just over 10 minutes left in the contest. For the game, Mauck completed 12-of-19 passes for 171 yards and 1 TD, while Justin Vincent led the Tigers with 58 yards rushing and 1 TD on six carries. Carey added 50 yards rushing and 2 TDs on 13 carries. Henderson led all receivers with a career-best seven receptions for 114 yards and a score. Defensively, the Tigers sacked MSU quarterback Kevin Fant five times and limited the Bulldogs to only 239 yards of offense.

- LSU moved to 5-0 for the first time since the 1973 season when LSU began the season 9-0. The Tigers also moved to 2-0 in the SEC for the second-straight year, marking the first time LSU has been 2-0 in back-to-back seasons since 1995-1996.
- With two rushing touchdowns, **Shyrone Carey** recorded the first multi-touchdown game of his career and marked the fifth-straight game he scored, giving him a rushing touchdown in each of LSU's first five games.
- **Devery Henderson**'s 36-yard touchdown reception in the third quarter put the receiver over 100 yards receiving for the game, the second 100-yard receiving game of his career.
- With **Matt Mauck**'s 36-yard touchdown pass to Henderson in the third quarter, the junior QB extended his streak to nine-straight games with a touchdown pass. The last time Mauck did not throw a touchdown pass was against The Citadel on Sept. 7, 2002.
- Travis Daniels' 48-yard interception return for a touchdown in the second quarter was the first returned for a touchdown of his career. It was the second time LSU returned an interception for a touchdown as **Jack Hunt** returned one 31-yards for a score against UL-Monroe
- Donnie Jones' 58-yard punt late in the fourth quarter broke Chad Kessler's career record for punts at LSU with 187.



Individual Statistics

SI
-00

LUU							
RUSHING	ATT.	GAIN	LOST	NET	TD	LON	G
Justin Vincent	6	59	1	58	1	38	
Shyrone Carey	13	60	10	50	2	35	
Joseph Addai	10	28	3	25	0	11	
Skyler Green	1	15	0	15	0	15	
Barrington Edwards	2	13	0	13	0	6	
Matt Mauck	1	5	0	5	0	5	
Marcus Randall	2	6	9	-3	0	6	
PASSING	ATT.	COMP	INT	YDS	TD	LONG	SACKS
Matt Mauck	19	12	1	171	1	36	0
Marcus Randall	6	2	0	20	0	11	1
RECEIVING	NO.	YDS.	TD	LONG	.		
Devery Henderson	7	114	1	36	•		
Michael Clayton	3	31	0	15			
Skyler Green	2	28	0	15			
Dwayne Bowe	2	18	0	11			
,							
PUNTING	NO.	YDS.	AVG.	LON	G 120		
Donnie Jones	5	220	44.0	58	3		
FIELD GOALS	ATT.	MADE	LONG	KICH	(9		
Ryan Gaudet	2	2	37		de 32, 3	7	

	PUNTS			KIC	KOFFS	;	INTERCEPTED		
ALL RETURNS	NO.	YDS	LP	NO.	YDS	LP	NO.	YDS	LP
Devery Henderson	0	0	0	2	49	28	0	0	0
Skyler Green	1	15	15	0	0	0	0	0	0
Shyrone Carey	4	26	9	0	0	0	0	0	0
Jack Hunt	0	0	0	0	0	0	1	34	34
Travis Daniels	0	0	0	0	0	0	1	48	48

Mississippi State

RUSHING Fred Reid Nick Turner Ray Ray Bivenes J. Norwood Kevin Fant	ATT. 6 10 1 4 8	GAIN 29 24 5 0 27	0 1 0 11 41	NET 29 23 5 -11	TD 0 0 0 0 0 0	13 8 5 0 23	G
Team	1	0	1	-1	0	0	
PASSING	ATT.	COMP	INT	YDS	TD	LONG	SACKS
Kevin Fant	30	19	2	191	1	19	5
Kyle York	9	2	0	17	0	15	0
RECEIVING	NO.	YDS.	TD	LONG	ì		
Ray Ray Bivenes	6	53	0	15			
Justin Jenkins	5	61	1	15			
McKinley Scott	4	40	0	15			
Byrson Davis	2	16	0	10			
Omarr Conner	1	19	0	19			
Tee Milons	1	15	0	15			
PUNTING	NO.	YDS.	AVG.	LON	G 120		
Robert Wallis	6	260	43.3	2	0		
Team	1	25	25.0	25	0		
FIELD GOALS None	ATT.	MADE	LONG	KIC	(S		

	PUNTS			KIC	KOFFS	;	INTERCEPTED		
ALL RETURNS	NO.	YDS	LP	NO.	YDS	LP	NO.	YDS	LP
Fred Reid	0	0	0	5	106	35	0	0	0
Odell Bradley	0	0	0	0	0	0	1	14	14

Scoring Summary

LSU		7	17	10	7	-41						
Miss. State		0	0	0	6	-6						
LSU	0:16	1Q	Carey 1run	Carey 1run (Gaudet kick)								
LSU	10:40	2Q	Gaudet 32 FG									
LSU	9:48	2Q	Carey 1 run (Gaudet kick)									
LSU	0:54	2Q	Daniels 48	intercep	tion ret	urn (Gaudet kick)						
LSU	13:48	3Q	Henderson	36 pass	from N	lauck						
			(Gaudet ki	ck)								
LSU	9:00	3Q	Gaudet 37	FG								
MSU	10:12	4Q	Jenkins 15	pass fro	m Fant	(pass failed)						
LSU	5:49	4Q	Vincent 3 run (Gaudet kick)									

	LSU	MSU
FIRST DOWNS	17	18
RUSHING	9	3
PASSING	8	12
PENALTY	0	3
RUSHING ATTEMPTS	35	30
YARDS GAINED RUSHING	186	85
YARDS LOST RUSHING	23	54
NET YARDS RUSHING	163	31
NET YARDS PASSING	191	208
PASSES ATTEMPTED	25	39
PASSES COMPLETED	14	21
HAD INTERCEPTED	1	2
TOTAL OFFENSIVE PLAYS	60	69
TOTAL NET YARDS	354	239
AVERAGE GAIN PER PLAY	5.9	3.5
FUMBLES/LOST	1-1	3-2
PENALTIES/YARDS	6-66	9-70
INTERCEPTIONS/YARDS	2-82	1-14
PUNTS/YARDS	5-220	7-285
AVERAGE PER PUNT	44.0	40.7
PUNT RETURNS/YARDS	5-41	3-13
KICKOFF RETURNS/YARDS	2-49	5-106
POSSESSION TIME	27:06	32:54
THIRD-DOWN CONVERSIONS	4 of 11	4 of 15
SACKS BY	5-41	1-9



Game 6



Florida

19

#6 LSU

F



October 11, 2003 Tiger Stadium Baton Rouge, La. 92,077

What they said...

"We knew we were playing a very dangerous team, like playing a caged animal in terms of what was on the line for their season, so you have to give them a lot of credit for the intensity they played with and the way they played."

- LSU HEAD COACH NICK SABAN

"Coach Fisher and Coach Saban always say we should be motivated when we win. You don't want a loss to motivate you, but unfortunately, in that situation, that's what we had happen. Now we're going to have to go back and refocus and really concentrate on executing and getting better in practice."

- LSU QB MATT MAUCK

"Anytime you lose, you feel like everything you did wasn't good enough. So we'll just have to come back and refocus and try to get better."

- LSU DE MARCUS SPEARS

"We just happened to beat a good football team today."

- FLORIDA HEAD COACH RON ZOOK

"This is a great win. We came in here to win. LSU is a great team, an awesome team, but we just came in here and played our hearts out and had fun."

- FLORIDA QB CHRIS LEAK



Skyler Green's first quarter punt return was the Tigers' bright spot.

Flat Tigers Fall to Florida

A flat LSU football team couldn't overcome a series of penalties and a key injury to starting running back Joseph Addai as the Tigers dropped their only game of the season to Florida, 19-7, in Tiger Stadium. The Tigers actually scored the first points of the game as Skyler Green, subbing for an injured Shyrone Carey, returned a first quarter punt 80-yards for a touchdown and a 7-0 LSU lead. Florida responded with a 13-play drive to tie the game at 7-7 on a 22-yard pass from Chris Leak to Ran Carthon. The Gators took the lead for good at 10-7 on a 29-yard field goal by Matt Leach at the 3:17 mark in the first quarter. The Gators led 13-7 at halftime after another field goal by Leach. Florida extended its lead to 19-7 on a 35yard pass from Leak to Ciatric Fason with

5:21 left in the third quarter. The Tigers had a couple of chances to get back in the game negated, one by a penalty and another on a fumble. A penalty wiped out a 42-yard pass from Matt Mauck to Michael Clayton in the third quarter that would have given the Tigers the ball at the Florida 28yard line. Late in the fourth quarter, with the game still in doubt, Mauck hit Devery Henderson in stride with a pass to the Florida 31-yard line, which he then fumbled away at the UF 14-yard line. For the game, the Tigers sacked Leak six times and forced another Florida turnover on the LSU 1-yard line. Mauck completed 19-of-33 passes for 231 yards and a pair of interceptions, while Leak led Florida with 18-of-30 passing for 229 yards and 2 TDs.

- With Florida's touchdown with 6:51 remaining in the first quarter, the Gators snapped LSU's regular-season first half scoreless streak. The Tigers had held opponents scoreless in 13 straight first half quarters of regular season games, including 10 straight first half quarters in 2003. The last time the Tigers had allowed an opponent to score in the first half during a regular season (non bowl) game was with 1:02 left in the first quarter against Ole Miss on Nov. 23, 2002.
- Holding Florida to 81 rushing yards in the game, LSU held an opponent to under 100 yards rushing for the sixth time in 2003, but snapped Nick Saban's 19-game win streak when holding opponents to fewer than 100 yards on the ground.
- In just the third punt return of his career, **Skyler Green** returned a punt 80-yards for a touchdown in the first quarter. It was his second punt return for a touchdown in 2003, making him the first LSU player to return two punts for touchdowns in the same season since Todd Kinchen did so in 1991. Green also returned a punt 62 yards for a touchdown against Arizona.
- Michael Clayton's 25-yard reception in the first quater moved the junior receiver over 2,000
 receiving yards for his career, making him the fifth player in LSU history to reach the
 milestone.
- Donnie Jones' third punt of the game, a 43-yarder in the second quarter, moved the senior past Chad Kessler into first place on LSU's career punting yardage list, giving him 7,989 career punt yards
- Brandon Washington forced his first career fumble in the second quarter that led to Adrian Mayes' first fumble recovery of the the season and third of the senior's career.



PUNTING

Donnie Jones

FIELD GOALS

LSU							
RUSHING	ATT.	GAIN	LOST	NET	TD	LON	G
Joseph Addai	10	41	2	39	0	17	
Justin Vincent	4	10	0	10	0	5	
Matt Mauck	10	25	18	7	0	7	
PASSING	ATT.	СОМР	INT	YDS	TD	LONG	SACKS
Matt Mauck	33	19	2	231	0	41	3
RECEIVING	NO.	YDS.	TD	LONG			
Devery Henderson	5	109	0	41			
Michael Clayton	5	60	0	25			
Skyler Green	3	29	0	19			
Joseph Addai	2	8	0	8			
Justin Vincent	2	8	0	7			
Demetri Robinson	1	9	0	9			
Eric Edwards	1	8	0	8			

None									
	PUNTS		KICKOFFS			INTERCEPTED			
ALL RETURNS	NO.	YDS	LP	NO.	YDS	LP	NO.	YDS	LP
Devery Henderson	0	0	0	2	36	19	0	0	0
Skyler Green	4	123	80	0	0	0	0	0	0

ATT. MADE LONG

LONG 120

60

KICKS

YDS.

388

Florida							
RUSHING	ATT.	GAIN	LOST	NET	TD	LON	G
Ciatrick Fason	7	92	0	92	0	62	
Ran Carthon	7	37	0	35	0	13	
DeShawn Wynn	10	25	5	20	0	5	
Jimtrvis Walker	3	7	0	7	0	5	
Chris Leak	11	12	78	-66	0	7	
Team	2	0	7	-7	0	0	
PASSING	ATT.	СОМР	INT	YDS	TD	LONG	SACKS
Chris Leak	30	18	0	229	2	47	6
RECEIVING	NO.	YDS.	TD	LONG			
O.J. Small	7	50	0	17			
Carlos Perez	3	58	0	47			
Ran Carthon	3	37	1	22			
Kelvin Kight	2	31	0	22			
Ciatrick Fason	1	35	1	35			
Ben Trouple	1	16	0	16			
DeShawn Wynn	1	2	0	2			
PUNTING	NO.	YDS.	AVG.	LONG	120		
Eric Wilbur	7	355	50.7	66			
FIELD GOALS	ATT.	MADE	LONG	KICK	s		
Matt Leach	2	2	50	Mad	le 29, 50)	
	PUN	TS		KICKOFF	S	INTER	CEPTED
ALL RETURNS	NO.	YDS LP		NO. YDS	LP	NO. Y	DS LP
Keiwan Ratliff	3	43 23		0 0	0	2 4	15 44

Sco	Scoring Summary										
Florida LSU	ı	10 7	3	6 0	0	-19 -0					
LSU UF UF UF	11:51 6:51 3:17 5:37	1Q 1Q	Green 80 Carthon 2 Leach 29 I Leach 50 I	2 pass fr FG	•	let kick) (Leach kick)					
UF	5:21	3Q	Fason 35 p	Fason 35 pass from Leak (pass failed)							

•		
	UF	LSU
FIRST DOWNS	18	14
RUSHING	4	6
PASSING	10	6
PENALTY	4	2
RUSHING ATTEMPTS	40	24
YARDS GAINED RUSHING	173	76
YARDS LOST RUSHING	92	20
NET YARDS RUSHING	81	56
NET YARDS PASSING	229	231
PASSES ATTEMPTED	30	33
PASSES COMPLETED	18	19
HAD INTERCEPTED	0	2
TOTAL OFFENSIVE PLAYS	70	57
TOTAL NET YARDS	310	287
AVERAGE GAIN PER PLAY	4.4	5.0
FUMBLES/LOST	2-1	2-1
PENALTIES/YARDS	5-41	13-99
INTERCEPTIONS/YARDS	2-45	0-0
PUNTS/YARDS	7-355	8-388
AVERAGE PER PUNT	50.7	48.5
PUNT RETURNS/YARDS	3-43	4-123
KICKOFF RETURNS/YARDS	0-0	2-36
POSSESSION TIME	30:20	29:40
THIRD-DOWN CONVERSIONS	7 of 18	
FOURTH-DOWN CONVERSIONS	0 of 0	1 of 2
SACKS BY	3-18	6-56





#10 LSU

33

South Carolina

7

F



October 18, 2003 Williams Brice Stadium Columbia, S.C. 82,525

What they said...

"There is no reason this shouldn't have been a competitive game, and it wasn't. We got beat soundly. We got outcoached, outhit, out-enthusiasmed."

- SOUTH CAROLINA HEAD COACH LOU HOLTZ

"I'm really proud of the team. They bounced back after last week at a tough place to play. We controlled both sides of the ball and ran well. The offensive line did the best job of the year today. They were the most physical and played the best start to finish. All three running backs did a good job."

- LSU HEAD COACH NICK SABAN

"We wanted to re-establish our ability to run. We didn't come out to show anyone except ourselves that we could dominate the line. We are very proud of ourselves."

- LSU C BEN WILKERSON



Chad Lavalais and the LSU defense held South Carolina to zero rushing yards.

Freshman Running Backs Lead LSU over South Carolina

True freshmen running backs Justin Vincent, Alley Broussard and Barrington Edwards combined to rush for 222 yards and 2 TDs and quarterback Matt Mauck connected on 24-of-30 passes for 199 yards and 2 scores as 10th-ranked LSU rolled past South Carolina, 33-7, in Columbia. Playing without its two starting running backs, Joseph Addai and Shyrone Carey, who were both out with knee injuries, the Tigers rushed for a season-high 263 yards on 52 carries. LSU finished with 482 yards of offense, while holding South Carolina to only 254 yards of offense, including zero rushing yards. LSU jumped out to a 19-0 first half lead and never looked back in cruising to the victory. LSU had first half

drives of 21-plays and 97 yards and 14plays and 91 yards that both culminated in touchdowns, the second of which gave LSU a 19-0 lead on a 1-yard run by Vincent just before halftime. South Carolina pulled to within 19-7 after a 77-yard TD early in the third quarter before LSU linebacker Jason LeDoux put the game out of reach with a 15-yard fumble return for a touchdown later in the quarter. Vincent added another 1-yard TD run midway through the fourth quarter for LSU's final points. Broussard led LSU with 108 yards rushing on 19 attempts, while Vincent had 77 yards and 2 TDs rushing and added another 46 yards receiving on four receptions.

- LSU had two first-time starters in the game: **Justin Vincent** and **Kyle Williams**. Vincent became the first true freshman to start at running back for LSU since Kevin Faulk started against Mississippi State on Sept. 9, 1996.
- Freshman **Alley Broussard** recorded his first career 100-yard rushing game with 108 yards on 19 carries
- **Devery Henderson's** touchdown reception in the first quarter was the 13th of his career, moving him into 10th place on LSU's career list for receiving touchdowns.
- Eric Edwards' 4-yard touchdown reception in the second quarter was his first of the season and fifth of the senior's career.
- **Jason LeDoux** scored the first touchdown of his career on a 15-yard fumble return in the third quarter. It was the first time the Tigers returned a fumble for a touchdown since Gabe Northern returned one 37 yards against Michigan State in the Independence Bowl on Dec. 29, 1995. The fumble was forced by **Kirston Pittman**, the first of the freshman's career.



Individual Statistics

LSU							
RUSHING	ATT.	GAIN	LOST	NET	TD	LON	G
Alley Broussard	19	110	2	108	0	33	-
Justin Vincent	16	79	2	77	2	19	
Matt Mauck	4	40	0	40	0	14	
Barrington Edwards	8	40	3	37	0	14	
Skyler Green	1	9	0	9	0	9	
Devery Henderson	1	1	0	1	0	0	
Team	3	0	-9	-9	0	0	
PASSING	ATT.	COMP	INT	YDS	TD	LONG	SACKS
Matt Mauck	30	24	1	199	2	19) ()
Marcus Randall	2	2	0	20	0	15	0
RECEIVING	NO.	YDS.	TD	LONG	ì		
Skyler Green	6	44	0	10			
Eric Edwards	5	37	1	10			
Justin Vincent	4	46	0	19			
David Jones	3	25	0	17			
Devery Henderson	3	18	1	15			
Michael Clayton	2	24	0	15			
Keith Zinger	1	15	0	15			
Gino Giambelluca	1	5	0	5			
Alley Broussard	1	5	0	5			
PUNTING	NO.	YDS.	AVG.	LON	G 120		
Donnie Jones	3	108	36.0	40	1		
FIELD GOALS None	ATT.	MADE	LONG	KIC	(S		
None							

PUNTS

NO. YDS LP0 0 0

ALL RETURNSDevery Henderson

KICKOFFS NO. YDS LP1 18 18

INTERCEPTED

NO. YDS LP 0 0

South Carolina										
RUSHING	ATT.	GAIN	ı	LOST		NET	TD	LO	NG	i
D. Summers	8	22		6	1	16	0	10)	
Matthew Thomas	1	5		0	5	5	0	5		
Cory Boyd	2	3		0	3	3	0	3		
T. Williamson	2	3		2	1	1	0	1		
Daccus Turman	1	1		0	1	1	0	1		
D. Pinkins	3	3		29	-	-26	0	3		
PASSING	ATT.	COM	IP	INT	YD		TD	LONG	3	SACKS
D. Pinkins	32	15		0	25	4	1	77		0
RECEIVING	NO.	YDS		TD		ONG				
Matthew Thomas	4	102		1	7	77				
Syvelle Newton	3	85		0	4	14				
Hart Turner	2	28		0	1	17				
T. Williamson	2	23		0	1	14				
Daccus Turman	1	6		0	6	5				
Mikal Goodman	1	6		0	6	5				
PUNTING	NO.	YDS		AVG.		LONG	i 120			
Joey Bowers	2	66		33.0		36				
Josh Brown	5	205		41.0		45				
FIELD GOALS None	ATT.	MAD	E	LONG		KICK	s			
	PUN	ITS			KIC	KOFF	s	INTE	RC	EPTED
ALL RETURNS	NO.	YDS	LP		NO.	YDS	LP	NO.	ΥI	OS LP
Matthew Thomas	0	0	0		4	58	27	0	0	0
T. Williamson	0	0	0		1	9	9	0	0	0
Tremaine Tyler	0	0	0		0	0	0	1	0	0
Brian Brownlee	0	0	0		6	67	27	0	0	0

Scoring Summary									
LSU 6		13	7	7	-33				
South	Carolina	0	0	7	0	-7			
LSU LSU LSU USC LSU LSU	8:54 10:29 0:55 10:23 1:27 6:56	2Q 2Q 3Q 3Q	Edwards 4 Vincent 1 Thomas 7	pass fro run (rus 7 pass fr 5 fumble	om Mauck h failed) om Pinkir e return (C	uck (kick failed) k (Gaudet kick) ns (Weaver kick) Gaudet kick)			

	LSU	USC	
FIRST DOWNS	27	11	
RUSHING	15	3	
PASSING	12	7	
PENALTY	0	1	
RUSHING ATTEMPTS	52	17	
YARDS GAINED RUSHING	279	37	
YARDS LOST RUSHING	16	37	
NET YARDS RUSHING	263	0	
NET YARDS PASSING	219	254	
PASSES ATTEMPTED	32	32	
PASSES COMPLETED	26	15	
HAD INTERCEPTED	1	0	
TOTAL OFFENSIVE PLAYS	84	49	
TOTAL NET YARDS	482	254	
AVERAGE GAIN PER PLAY	5.7	5.2	
FUMBLES/LOST	0-0	1-1	
PENALTIES/YARDS	7-64	4-22	
INTERCEPTIONS/YARDS	0-0	1-0	
PUNTS/YARDS	3-108	7-271	
AVERAGE PER PUNT	36.0	38.7	
PUNT RETURNS/YARDS	0-0	0-0	
KICKOFF RETURNS/YARDS	1-18	6-67	
POSSESSION TIME	41:43	18:17	
THIRD-DOWN CONVERSIONS	11of 17	5 of 14	
FOURTH-DOWN CONVERSIONS	2 of 3	1 of 1	
SACKS BY	1-12	0-0	





Game 8



#17/21 Auburn

7

#9 LSU

31

F



October 25, 2003 Tiger Stadium Baton Rouge, La. 92,085

What they said...

"It was a great win for all Tigers. I'm proud of the way our players played in the game. It was a total team win. It was a great atmosphere to play a football game in. Our fans were tremendous."

- LSU HEAD COACH NICK SABAN

"We were already confident but it's an even bigger confidence booster, especially beating a team as good as Auburn. Mainly all the hype was about Auburn, but we came in and showed them that we can play, too, and that we're a dominant team in the SEC."

- LSU LB ERIC ALEXANDER

"We have got no excuses. They lined up and whipped us on both sides and we couldn't tackle in the first quarter. Offensively we didn't make anything work. We tried it all, both sides, weak, strong, tried to run it, they were the better team today."

- AUBURN HEAD COACH TOMMY TUBERVILLE

What they did...

- \bullet Louisiana Offensive Player of the Week
- MATT MAUCK
- Louisiana Defensive Player of the Week
- CHAD LAVALAIS



Kyle Williams (95) stuffed the Auburn attack in the highly anticipated matchup.

LSU Shuts Down Cadillac, Auburn in 31-7 Win

In a game that featured the nation's top rushing defense in LSU against one of the best at running the football in Auburn, LSU came out on top, limiting Auburn to 50 yards rushing in a 31-7 win in Tiger Stadium. LSU struck early and often in the game as the Tigers rolled up 21 first-half points and never looked back in posting its biggest win over Auburn since a 35-7 victory in 1972. Matt Mauck connected with **Devery Henderson** on a 64-yard scoring pass on the sixth play of the game for a 7-0 LSU lead. After the LSU defense stopped Auburn on a fourth-and-one at the 48yard line, the Tigers needed only six more plays for a 14-0 advantage as Mauck found Michael Clayton for an 18-yard TD. Alley Broussard capped the first quarter scoring with a 5-yard TD run for a 21-0 LSU lead, which is where the game stood at halftime. Ryan Gaudet kicked a 33-yard field goal before Mauck hit Henderson for another TD pass to give the Tigers a 31-0 lead in the third quarter. Auburn, which was held to only 193 yards of offense, scored its only points late in the fourth quarter. For the game, Justin Vincent led the Tigers with 127 yards rushing, while Mauck completed 17of-28 passes for 224 yards and 3 TDs. Henderson caught 6 passes for 101 yards and 2 TDs, while Clayton had 6 catches for 59 yards and 1 score. The LSU defense limited Cadillac Williams, who was considered a Heisman Trophy candidate, to 61 yards on 20 carries.

- The field was cleared due to a weather delay at 6:10 p.m. during pre game warm-ups. The delay lasted 30 minutes and warm-ups resumed at 6:40 p.m.
- LSU's 21-first quarter points against Auburn marks the first time the Tigers have scored at least 21 points in the first quarter against an SEC opponent since Oct. 12, 1985, when LSU scored 21 in the first at Vanderbilt and went on to defeat the Commodores, 49-7.
- Rudy Niswanger made his first career start in the game in place of the injured Nate Livings.
- Matt Mauck threw three touchdown passes, the fifth time in his career he threw three touchdowns in one game.
- **Devery Henderson** recorded 101 yards receiving for the fourth 100-yard game in his career, moving him into a tie for ninth on LSU's career 100-yard receiving games with four former Tigers. In addition, he had the third multi-touchdown game of his career with two TDs.
- Justin Vincent's 5-yard carry which ended the third quarter put the freshman over 100 yards rushing for the first time in his career. He finished the game with 14 carries for 127 yards.
- Henderson and Vincent gained over 100 yards receiving and rushing, respectively, marking
 the first time LSU has accomplished the feat since Michael Clayton had 162 yards receiving and
 Shyrone Carey gained 124 yards on the ground against Western Illinois earlier in the year.
- Matt Mauck to Devery Henderson's 64-yard touchdown pass in the first quarter was LSU's sixth touchdown pass of the season of 40 yards or more.
- The muffed punt by Auburn in the second quarter was recovered by **Chad White**, the first fumble recovery of his career.
- Eric Alexander's fumble recovery with less than a minute to play in the second half was the first of his career. Adrian Mayes caused the fumble, the third forced fumble of his career and first of the season.

Individual Statistics

LS	iU	

RUSHING	ATT.	GAIN	LOST	NET	TD	LONG	3
Justin Vincent	14	127	0	127	0	33	
Alley Broussard	13	35	4	31	1	14	
Barrington Edwards	2	5	0	5	0	4	
Matt Mauck	3	2	5	-3	0	2	
Team	1	0	3	-3	0	0	
PASSING	ATT.	СОМР	INT	YDS	TD	LONG	SI
Matt Mauck	28	17	1	224	3	64	0

PASSING Matt Mauck	ATT. 28	COMP 17	INT 1		TD 3	LONG 64	SACKS 0
RECEIVING	NO.	YDS.	TD	LONG			
Devery Henderson	6	101	2	64			
Michael Clayton	6	59	1	19			
Eric Edwards	2	31	0	23			
Skyler Green	2	18	0	10			
David Jones	1	15	0	15			
PUNTING Donnie Jones	NO. 5	YDS . 217	AVG. 43.4	LONG 67	120		
Domine Jones	3	41/	45.4	07	U		

FIELD GOALS	ATT.	MADE	LONG	KICKS
Rvan Gaudet	2	1	33	Missed 50, Made 33

	PUNTS			KICKOFFS			INTE	INTERCEPTED		
ALL RETURNS	NO.	YDS	LP	NO.	YDS	LP	NO.	YDS	LP	
Skyler Green	5	87	44	0	0	0	0	0	0	

Auburn

RUSHING Cadillac Williams Ronnie Brown Brandon Jacobs Jason Campbell Team	20 7 1 5	GAIN 73 34 3 4 0	12 4 0 47 1	NET 61 30 3 -43 -1	TD 0 0 0 0 0 0 0 0 0	10 12 3 4 0	G
PASSING Jason Campbell	ATT. 27	COMP 19	INT 0	YDS 143	TD 1	LONG 17	SACKS
RECEIVING Anthony Mix Cooper Wallace Ben Obomanu Jeris McIntyre Cadillac Williams Ronnie Brown Courtney Taylor	NO. 5 4 4 3 1 1	YDS. 47 35 24 23 7 6 1	TD 1 0 0 0 0 0 0 0 0	14 17 10 16 7 6	i		
PUNTING Kody Bliss	NO. 7	YDS . 329	AVG. 47.0	LON 55	G 120		
FIELD GOALS Philip Yost	ATT. 1	MADE 0	LONG O		(S sed 35		
PUNTS				KICKOFF	S	INTER	CEPTED

	PUNTS			KICKOFFS			INTERCEPTED		
ALL RETURNS	NO.	YDS	LP	NO.	YDS	LP	NO.	YDS	LP
Cadillac Williams	0	0	0	2	37	21	0	0	0
Tre Smith	2	1	0	0	0	0	0	0	0
DeMarco McNeil	0	0	0	0	0	0	1	0	0

Scoring Summary

AUBUKN		U	Ü	U	7	-7					
LSU		21	0	10	0	-31					
	LSU	13:01	1Q	Henderson 64 pass from Mauck (Gaudet kick)							
	LSU	7:43	1Q	Clayton 18 pass from Mauck (Gaudet kick)							
	LSU	2:58	1Q	Broussard	5 run (G	audet ki	ick)				
	LSU	8:28	3Q	Gaudet 33	3 FG						
	LSU	3:46	3Q	Henderso	n 16 pass	from M	lauck				
				(Gaudet k	ick)						
	Aub	6:10	4Q	Mix 6 pass from Campbell (Yost kick)							

	AUBURN	LSU
FIRST DOWNS	15	15
RUSHING	8	7
PASSING	6	8
PENALTY	1	0
RUSHING ATTEMPTS	34	33
YARDS GAINED RUSHING	114	169
YARDS LOST RUSHING	64	12
NET YARDS RUSHING	50	157
NET YARDS PASSING	143	224
PASSES ATTEMPTED	27	28
PASSES COMPLETED	19	17
HAD INTERCEPTED	0	1
TOTAL OFFENSIVE PLAYS	61	61
TOTAL NET YARDS	193	381
AVERAGE GAIN PER PLAY	3.2	381 6.2
AVERAGE GAIN PER PLAY FUMBLES/LOST PENALTIES/YARDS	3.2 2-2 4-15	6.2 1-0 4-40
AVERAGE GAIN PER PLAY FUMBLES/LOST PENALTIES/YARDS INTERCEPTIONS/YARDS	3.2 2-2 4-15 1-0	6.2 1-0 4-40 0-0
AVERAGE GAIN PER PLAY FUMBLES/LOST PENALTIES/YARDS INTERCEPTIONS/YARDS PUNTS/YARDS	3.2 2-2 4-15	6.2 1-0 4-40
AVERAGE GAIN PER PLAY FUMBLES/LOST PENALTIES/YARDS INTERCEPTIONS/YARDS PUNTS/YARDS AVERAGE PER PUNT	3.2 2-2 4-15 1-0 7-329 47.0	6.2 1-0 4-40 0-0 5-217 43.4
AVERAGE GAIN PER PLAY FUMBLES/LOST PENALTIES/YARDS INTERCEPTIONS/YARDS PUNTS/YARDS AVERAGE PER PUNT PUNT RETURNS/YARDS	3.2 2-2 4-15 1-0 7-329	6.2 1-0 4-40 0-0 5-217
AVERAGE GAIN PER PLAY FUMBLES/LOST PENALTIES/YARDS INTERCEPTIONS/YARDS PUNTS/YARDS AVERAGE PER PUNT PUNT RETURNS/YARDS KICKOFF RETURNS/YARDS	3.2 2-2 4-15 1-0 7-329 47.0	6.2 1-0 4-40 0-0 5-217 43.4
AVERAGE GAIN PER PLAY FUMBLES/LOST PENALTIES/YARDS INTERCEPTIONS/YARDS PUNTS/YARDS AVERAGE PER PUNT PUNT RETURNS/YARDS KICKOFF RETURNS/YARDS POSSESSION TIME	3.2 2-2 4-15 1-0 7-329 47.0 2-1 2-37 33:41	6.2 1-0 4-40 0-0 5-217 43.4 5-87 0-0 26:19
AVERAGE GAIN PER PLAY FUMBLES/LOST PENALTIES/YARDS INTERCEPTIONS/YARDS PUNTS/YARDS AVERAGE PER PUNT PUNT RETURNS/YARDS KICKOFF RETURNS/YARDS POSSESSION TIME THIRD-DOWN CONVERSIONS	3.2 2-2 4-15 1-0 7-329 47.0 2-1 2-37 33:41 4 of 15	6.2 1-0 4-40 0-0 5-217 43.4 5-87 0-0 26:19 5 of 14
AVERAGE GAIN PER PLAY FUMBLES/LOST PENALTIES/YARDS INTERCEPTIONS/YARDS PUNTS/YARDS AVERAGE PER PUNT PUNT RETURNS/YARDS KICKOFF RETURNS/YARDS POSSESSION TIME THIRD-DOWN CONVERSIONS FOURTH-DOWN CONVERSIONS	3.2 2-2 4-15 1-0 7-329 47.0 2-1 2-37 33:41	6.2 1-0 4-40 0-0 5-217 43.4 5-87 0-0 26:19 5 of 14 2 of 2
AVERAGE GAIN PER PLAY FUMBLES/LOST PENALTIES/YARDS INTERCEPTIONS/YARDS PUNTS/YARDS AVERAGE PER PUNT PUNT RETURNS/YARDS KICKOFF RETURNS/YARDS POSSESSION TIME THIRD-DOWN CONVERSIONS	3.2 2-2 4-15 1-0 7-329 47.0 2-1 2-37 33:41 4 of 15	6.2 1-0 4-40 0-0 5-217 43.4 5-87 0-0 26:19 5 of 14





Louisiana Tech

10

#7/8 LSU

49

F



November 1, 2003 Tiger Stadium Baton Rouge, La. 91,879

What they said...

"These last three weeks we've had really good practices. Going into tonight the seniors only had two more home games so we want to go out with a good taste in our mouths. We've got three more games and we've just got to take them one game at a time now, so it's just a one game season and we control our own destiny."

- LSU OT RODNEY REED

"I was actually telling my mom the other day that it would have been nice if the first one (interception) I caught against ULM, it would be nice to get that one against Tech and score a touchdown against my hometown team. It worked out well."

- LSU SS JACK HUNT

"That was just a fantastic football team we played, and if they are not the best team in the country, I'd be shocked. I just feel like the speed out there was unbelievable, big players. We played Miami and I promise you I feel like they are better than Miami."

- LOUISIANA TECH HEAD COACH JACK BICKNELL

What they did...

- Louisiana Offensive Player of the Week
- MATT MAUCK



Matt Mauck (18) and Devery Henderson connected on two second quarter touchdown strikes against the Bulldogs.

LSU Dominates Louisiana Tech on Homecoming

LSU quarterback Matt Mauck completed his first 14 passes, four of which went for touchdowns, as the seventh-ranked Tigers dominated Louisiana Tech in every phase of the game in a 49-10 win over the Bulldogs. For the game, the Tigers racked up a season-high 653 yards of offense -372 passing, 281 rushing, while holding Tech's high-powered passing attack to only 220 yards. The contest was never in doubt as LSU scored on five of its first six offensive possessions to take a 49-3 lead at halftime. The Tigers led 28-0 after 15 minutes and then tacked on another score just seconds into the second quarter for a 35-0 advantage. Josh Scobee finally got Tech on the board with a 29-yard field goal early

in the second quarter. LSU followed that with scoring plays of 50 yards on a Mauck to Devery Henderson pass and then a 22-yard TD run by Alley Broussard. For the game, Mauck tied an LSU single-game record by completing 14 straight passes and he set the school-record for completion percentage as he connected on 18-of-20 passes for 311 yards. Broussard led the Tiger ground game with 106 yards and 1 TD on 16 carries, while Barrington Edwards added 66 yards on 11 attempts. Skyler Green led all LSU receivers with nine catches for 103 yards and 1 TD. Defensively, Tiger safety Jack Hunt scored on a 29-yard interception return.

- LSU's 28 first-quarter points were the most scored by the Tigers in a quarter since scoring 35 in the third quarter against Rice on Sept. 24, 1977, in a 77-0 win in Tiger Stadium. LSU's 49 first-half points were the most the Tigers have scored in a half since scoring 56 in the second half at Tulane on Nov. 22, 1958, in a 66-0 victory
- LSU's total offense of 653 yards was the highest since Sept. 2, 2000, when the Tigers had 680 against Western Carolina. The 653 yards were also the highest against a Division I-A opponent since LSU had 664 versus Rice on Sept. 19, 1987, in Tiger Stadium.
- LSU's 365 total passing yards were the most since the Tigers had 444 against Illinois in the 2002 Sugar Bowl.

 The Tigers had 444 against Illinois in the 2002 Sugar Bowl.
- The Tigers did not return a kickoff or a punt and recorded no kickoff or punt return yardage for the first time since Nov. 18, 1995, against Arkansas in Tiger Stadium.
- Matt Mauck tied the LSU record for consecutive pass completions in a single game by hitting 14 straight to begin the game, tying Chad Loup against Arkansas on Nov. 27, 1993.
- Mauck threw for a career-high 311 yards and four touchdowns, tying the school record and marking the second time this season he has tossed four TDs. He also threw four against Western Illinois.
- For the game, Mauck completed 18-of-20 passes for a .900 completion percentage, which ranks first among LSU quarterbacks having thrown at least 20 attempts in a single game, breaking the previous record held by Alan Risher (.818, 21-26, at Ole Miss on Oct. 31, 1981).
- Matt Mauck connected with Devery Henderson for a 46-yard touchdown and a 50-yard touchdown in the second quarter for LSU's seventh and eighth touchdown passes of 40 or more yards in 2003.
- Skyler Green recorded a career-high nine receptions for a career-best 103 yards, giving him the first 100-yard receiving game of his career.
- Kyle Williams, a Ruston, La., native, recorded his first career interception in the first quarter on a tipped pass.
- Jack Hunt, also a Ruston native, scored his second career touchdown on a 29-yard interception return. It was
 Hunt's third interception (vs. ULM, vs. Mississippi State and vs. Louisiana Tech) and second returned for a
 touchdown (vs. ULM and vs. Louisiana Tech) this season, making him the first player to return two
 interceptions for touchdowns in a season since Cedrick Donaldson in 1997.
- LSU improved to 51-25-3 all-time in homecoming games.



1 0 0 0 0 0 0 0 0

Individual Statistics

r20	
RUSHI	
Josep!	

RUSHING	ATT.	GAIN	LOST	NET	TD	LONG	3
Joseph Addai	15	81	0	81	0	19	
Justin Vincent	8	40	0	40	0	10	
Michael Clayton	1	17	0	17	0	17	
Alley Broussard	7	11	0	11	1	6	
Shyrone Carey	3	11	0	11	1	7	
Matt Mauck	7	22	12	10	0	8	
Marcus Randall	1	0	1	-1	0	0	
Devery Henderson	1	0	1	-1	0	0	
PASSING	ATT.	СОМР	INT	YDS	TD	LONG	SI

ATT.	COMP	INT	YDS	TD	LONG	SACKS
28	13	1	153	3	40	0
7	5	0	153	1	66	0
NO.	YDS.	TD	LON	G		
6	152	2	66			
4	32	1	15			
2	39	0	24			
2	21	1	17			
2	14	0	8			
1	33	0	33			
1	15	0	15			
	28 7 NO. 6 4 2 2	28 13 7 5 NO. YDS. 6 152 4 32 2 39 2 21 2 14 1 33	28 13 1 7 5 0 NO. YDS. TD 6 152 2 4 32 1 2 39 0 2 21 1 2 14 0 1 33 0	28 13 1 153 7 5 0 153 NO. YDS. TD LON 6 152 2 66 4 32 1 15 2 39 0 24 2 21 1 17 2 14 0 8 1 33 0 33	28 13 1 153 3 7 5 0 153 1 NO. YDS. TD LONG 6 152 2 66 4 32 1 15 2 39 0 24 2 21 1 17 2 14 0 8 1 33 0 33	28 13 1 153 3 40 7 5 0 153 1 66 NO. YDS. TD LONG 6 152 2 66 4 32 1 15 2 39 0 24 2 21 1 17 2 14 0 8 1 33 0 33

PUNTING	NO.	YDS.	AVG.	LONG	120
Donnie Jones	4	158	39.5	53	2

FIELD GOALS	ATT.	MADE	LONG	KICKS
Ryan Gaudet	1	0	0	34 - blocked

	PUN	ITS		KIC	KOFFS	;	INTE	RCEP	TED
ALL RETURNS	NO.	YDS	LP	NO.	YDS	LP	NO.	YDS	LP
Skyler Green	0	0	1	32	32	0	0	0	0
Jack Hunt	0	0	0	0	0	0	1	31	31
Shyrone Carey	4	82	33	0	0	0	0	0	0
Ronnie Prude	1	0	0	0	0	0	0	0	0
Bennie Brazell	5	82	33	2	72	40	1	31	31

Louisiana Tech

RUSHING	AI I.	GAIN	LUST	NEI	עו	LUN	li
Kevin Payne	16	72	8	64	1	18	
Jason Schule	3	10	0	10	0	7	
Steven Jyles	4	0	15	-15	0	0	
PASSING	ATT.	COMP	INT	YDS	TD	LONG	SACKS
Steven Jyles	30	14	1	180	0	34	2
Daniel DaPrato	4	1	0	1	0	1	0
RECEIVING	NO.	YDS.	TD	LONG			
Kevin Payne	5	40	0	14			
Mack Vincent	2	46	0	30			
Floyd Smith	2	43	0	34			
L. Davenport	2	12	0	8			
Jason Schule	1	20	0	20			
H.J. Adams	1	10	0	10			
PUNTING	NO.	YDS.	AVG.		LONG		
Tyler Kuecker	1	31	31.0		31		
Joel Stelly	7	268	38.3		56		
Nick Bascle	2	69	34.5		36		
	PUN	ITS		KICKOFF	s	INTER	CEPTED
ALL RETURNS	NO.	YDS LI	•	NO. YDS	LP	NO. Y	DS LP

ALL RETURNS	NU.	เทอ	LP	NU.	t no	LP	
Chris Harris	0	0	0	0	0	0	
Joe Merritt	0	0	0	1	24	24	
Charles Estes	0	0	0	4	69	22	

Scoring Summary

La. Tec	h	0	3	7	0	-10			
LSU		28	21	21 0 0					
LSU	11:17	1Q	Clayton 34	l pass fr	om Mauc	k (Gaudet kick)			
LSU	5:04	1Q	Vincent 7	run (Ga	udet kick)			
LSU	3:19	1Q	Green 8 pass from Mauck (Gaudet kick)						
LSU	2:58	1Q	Hunt 29 interception return (Gaudet kick)						
LSU	14:47	2Q	Henderson 46 pass from Mauck						
			(Gaudet k	ick)					
Tech	11:57	2Q	Scobee 29	FG					
LSU	9:28	2Q	Henderson	n 50 pas	s from M	auck			
			(Gaudet k	ick)					
LSU	5:57	2Q	Broussard	22 run (Gaudet k	cick)			
Tech	4:11	3Q	Newman 4	49 pass f	from McC	Cown			
			(Scobee ki	ck)					

	Tech	LSU
FIRST DOWNS	13	27
RUSHING	6	12
PASSING	5	15
PENALTY	2	0
RUSHING ATTEMPTS	25	41
YARDS GAINED RUSHING	148	289
YARDS LOST RUSHING	27	8
NET YARDS RUSHING	121	281
NET YARDS PASSING	220	372
PASSES ATTEMPTED	39	31
PASSES COMPLETED	16	25
HAD INTERCEPTED	2	0
TOTAL OFFENSIVE PLAYS	64	72
TOTAL NET YARDS	341	653
AVERAGE GAIN PER PLAY	5.3	9.1
FUMBLES/LOST	0-0	1-1
PENALTIES/YARDS	8-61	11-83
INTERCEPTIONS/YARDS	0-0	2-29
PUNTS/YARDS	7-262	3-122
AVERAGE PER PUNT	37.4	40.7
PUNT RETURNS/YARDS	2-11	0-0
KICKOFF RETURNS/YARDS	8-141	0-0
POSSESSION TIME	27:17	32:43
THIRD-DOWN CONVERSIONS	2 of 13	6 of 12
FOURTH-DOWN CONVERSIONS	0 of 1	0 of 2
SACKS BY	0-0	3-20





Game 10



Alabama

#3 LSU

27 F



November 15, 2003 **Bryant-Denny Stadium** Tuscaloosa, Ala. 83,818

What they said...

"They are real good and very deserving of their high ranking. We played Oklahoma early in the year so we can compare them to the top teams in the country. If Oklahoma is No. 1, they are definitely right behind them."


- ALABAMA HEAD COACH MIKE SHULA

"I'm obviously very pleased with the effort my team put out today. I'm proud of the way we competed. I'm proud of the way the players responded in critical situations on both sides of the ball. Alabama is a great football team and they compete well."

- LSU HEAD COACH NICK SABAN

"Alabama is a really good SEC team and everytime you play a team like them on the road it is tough. We did just enough tonight to win. We left some opportunities on the field, but we played with the type of intensity it took to win."

- LSU OL RODNEY REED



Michael Clayton recorded the sixth IOO-yard receiving game of his career against the Tide.

Tiger Defense Shuts Down Alabama, 27-3

Matt Mauck threw for 251 yards and 2 TDs and LSU's defense limited Alabama to only 65 yards rushing as the thirdranked Tigers dominated the Crimson Tide, 27-3. The Tigers jumped on Alabama early, taking a 10-0 lead on a 23-yard TD pass from Mauck to Michael Clayton. The Tigers, who held the Crimson Tide without a first down in the first quarter, took a 17-0 lead late in the second quarter on a 3yard TD pass from Mauck to Eric Edwards. The Tigers tacked on another score to run the margin to 24-0 on a 4-yard run by Alley Broussard midway through the third quarter. Chris Jackson added a 33-yard field

goal for a 27-0 LSU lead before Alabama's Brian Bostick put the Crimson Tide's only points on the scoreboard with a 27-yard field goal with 6:39 left in the contest. For the game, LSU held Shaud Williams, the SEC's top rusher, to only 29 yards (85 yards below his season average of 114.0 per game). Clayton led all LSU receivers with a career-best 12 catches for 130 yards and 1 score, while the Tigers got a balanced rushing attack with freshmen Justin Vincent rushing for 83 yards on 16 carries and Broussard rushing for 79 yards and 1 TD on 11 attempts.

- LSU improved to 9-1 on the season. The last time the Tigers began the season with a 9-1 record was 30 years ago during the 1973 season.
- With LSU's win, it marked the 21st time in school history that the Tigers have recorded at least nine wins in a season. The Tigers now have 15 nine-win seasons, five 10-win seasons and one 11-win season.
- LSU won by 24 points or more for the fourth game in a row. It marks the first time LSU has won by 24 points or more in four consecutive games since the Tigers won the first four games of the 1911 season by scores of 42-0 over Southwestern Louisiana, 46-0 over Louisiana Normal, 40-0 over Louisiana College and 40-0 over Meteor AC.
- Michael Clayton finished the game with 130 receiving yards, his sixth career 100-yard game, moving him into a six-way tie for seventh place in career 100-yard receiving games.
- Chris Jackson's 20-yard field goal in the first quarter was the first of his career.
- Chad Lavalais' interception late in the second quarter was the first of his career.

LSU							
RUSHING	ATT.	GAIN	LOST	NET	TD	LON	G
Justin Vincent	16	85	2	83	0	16	
Alley Broussard	11	79	0	79	1	23	
Joseph Addai	5	36	5	31	0	17	
Matt Mauck	1	16	0	16	0	4	
Shyrone Carey	5	10	1	9	0	4	
Devery Henderson	1	4	0	4	0	4	
Team	1	0	3	-3	0	0	
PASSING Matt Mauck	ATT. 36	COMP 24	INT 1	YDS 251	TD 2	LONG 27	SACKS 0
RECEIVING	NO.	YDS.	TD	LONG	ì		
Michael Clayton	12	130	1	23			
Devery Henderson	5	68	0	26			
Skyler Green	4	41	0	27			
Joseph Addai	2	9	0	5			
Eric Edwards	1	3	0	3			
PUNTING Donnie Jones	NO .	YDS . 131	AVG. 32.8	LON 36	G 120 3		
FIELD GOALS Chris Jackson	ATT. 3	MADE 2	LONG 33			3; Misse	ed 46
ALL RETURNS	PUN NO.	ITS YDS LF	.	KICKOFF NO. YD:	-		EPTED 'DS LP
Devery Henderson	0	0 0		1 4	4	0 0	0
Skyler Green	4	69 34	1	1 15	15	0 0	0
Chad Lavalais	0	0 0		0 0	0	1 -	5 0

Alabama							
RUSHING	ATT.	GAIN	LOST	NET	TD	LON	G
Kenneth Darby	10	44	3	41	0	16	
Shaud Williams	11	39	10	29	0	13	
Brodie Croyle	5	10	15	-5	0	5	
PASSING	ATT.	COMP	INT	YDS	TD	LONG	SACKS
Brodie Croyle	33	12	1	154	0	35	2
RECEIVING	NO.	YDS.	TD	LONG	ì		
Triandos Luke	4	60	0	34			
Tyrone Prothro	3	41	0	35			
Dre Fulgham	2	13	0	11			
Tim Castille	1	21	0	21			
Zach Fletcher	1	17	0	17			
Shaud Williams	1	2	0	2			
PUNTING	NO.	YDS.	AVG.	LON	G 120		
Bo Freeland	9	327	36.3		49		
FIELD GOALS	ATT.	MADE	LONG	KICI	(S		
Brian Bostick	2	1	27	Ma	de 27;	Missed	45
	PUN	ITS		KICKOFI	s	INTER	CEPTED
ALL RETURNS	NO.	YDS LE	•	NO. YD:	S LP	NO. Y	/DS LP
Tyrone Prothro	0	0 0		2 63	42	0 (0 (
Charlie Peprah	0	0 0		0 0	0	1 3	36 36
Brandon Brooks	2	2 2		1 15	15	0 (0 0

Sco	Scoring Summary									
LSU		10	7	7	3	-27				
Alaban	1a	0	0	0	3	-3				
LSU LSU LSU LSU LSU ALA	10:34 9:16 2:03 9:15 10:11 6:39	1Q 1Q 2Q 3Q 4Q 4Q	-	3 pass fr 3 pass fro 1 4 run (J 3 FG	om Maucl	k (Jackson kick) k (Jackson kick) ck)				

	LSU	Bama
FIRST DOWNS	28	10
RUSHING	12	4
PASSING	15	6
PENALTY	1	0
RUSHING ATTEMPTS	40	26
YARDS GAINED RUSHING	230	93
YARDS LOST RUSHING	11	28
NET YARDS RUSHING	219	65
NET YARDS PASSING	251	154
PASSES ATTEMPTED	36	33
PASSES COMPLETED	24	12
HAD INTERCEPTED	1	1
TOTAL OFFENSIVE PLAYS	76	59
TOTAL NET YARDS	470	219
AVERAGE GAIN PER PLAY	6.2	3.7
FUMBLES/LOST	2-1	1-0
PENALTIES/YARDS	4-42	5-35
INTERCEPTIONS/YARDS	1-(-5)	1-36
PUNTS/YARDS	4-69	9-327
AVERAGE PER PUNT	32.8	
PUNT RETURNS/YARDS	4-69	
KICKOFF RETURNS/YARDS	2-19	
POSSESSION TIME	34:30	
THIRD-DOWN CONVERSIONS		
FOURTH-DOWN CONVERSIONS		
SACKS BY	2-15	0-0



Ols


#3 LSU

17

15 Ole Miss

14

F



November 22, 2003 Vaught-Hemingway Stadium Oxford, Miss. 62,552

What they said...

"Our defense played like gangbusters. We fought through the turnovers and the bad field position. We could have melted down, but they showed a lot of character. It wasn't always pretty, but they showed a lot of maturity."

- LSU HEAD COACH NICK SABAN

"I wouldn't like to say it was personal, but everybody said it was all about Eli (coming into the game). Everybody said he could win the Heisman off of us. We weren't going to let that happen."

- LSU CB COREY WEBSTER

"They are definitely the best defense we've seen this year. They are as good as anyone in the country in my mind. The Southeastern Conference always has two or three people that just play at that level of defense. I don't know if I could specifically compare them to anybody but they are as good as I've played against."

OLE MISS HEAD COACH DAVID CUTCLIFFE

What they did...

- SEC Defensive Player of the Week
- Louisiana Defensive Player of the Week
- CHAD LAVALAIS



Marcus Spears and the LSU defense held Eli Manning in check to win in Oxford.

Defense Shuts Down Ole Miss and Eli in Win

LSU's defense lived up to its billing as one of the nation's best as the Tigers shut down Eli Manning and Ole Miss in a 17-14 win over the 15th-ranked Rebels in Oxford. For the game, the Tigers held the Rebels to only 227 yards of offense and 22 points below their season average. Ole Miss' defense struck first in the contest, picking off a Matt Mauck pass on LSU's first play from scrimmage and returning it 6yards for a TD and a 7-0 lead just one minute into the contest. LSU pulled to within 7-3 on a 45-yard field goal by Chris Jackson midway through the first quarter and then took the lead for good on a 9yard TD pass from Mauck to Michael Clayton just before halftime. The Tigers stretched the lead to 17-7 early in the fourth quarter on a 53-yard TD pass from Mauck to Devery

Henderson. Manning then directed the Rebels on a 9-play, 76-yard scoring drive culminating on a 10-yard TD pass from Brandon Jacobs to pull to within 17-14 with 10:51 left. After Ole Miss missed a 36yard field goal that would have tied the game with 4:15 left, the Tigers went threeand-out on their next possession, turning the ball back over to the Rebels. The Tiger defense came up big again, forcing three incomplete passes by Manning before a blitz tripped up the Rebel quarterback on fourth-and-10, turning the ball back over to the Tigers with 1:50 to go. The Tigers ran the clock down to nine seconds before giving Ole Miss one more shot. Manning's desperation pass was knocked down at midfield as time expired.

- LSU won all of its regular season road games for the first time since 1997 and LSU's defense did not allow a point on the road in the first half during the regular season. Ole Miss scored on an interception return.
- Nick Saban became the second coach in LSU history to record two 10-win seasons, going 10-1 through 11 games in 2003 and 10-3 in 2001. Paul Dietzel won at least 10 games in the 1958 (11-0) and 1961 (10-1) seasons.
- LSU improved to 10-1 for the first time since 1961.
- Holding Ole Miss to 27 rushing yards in the game, LSU held an opponent to under 100 yards rushing for the 10th time in 2003.
- Matt Mauck's 9-yard touchdown pass to Michael Clayton in the second half tied both for LSU records. Clayton caught the 19th touchdown pass of his career, tying the junior with Wendell Davis. Mauck's pass was his 22nd of the season, tying the junior with Tommy Hodson (1989) for the single-season record. Mauck later broke the record with his 53-yard pass to Devery Henderson in the fourth quarter.
- Henderson's 53-yard touchdown reception was the 18th of his career and 10th of the season, moving him into a tie for third in LSU's career record book and a tie for second on the season record list.
- Mauck to Henderson's 53-yard touchdown pass in the fourth quarter also was LSU's ninth touchdown pass of the season of 40 yards or more and Henderson's fifth of the year.
- **Justin Vincent**'s 44-yard run late in the second quarter was the freshman's longest of his career, topping his previous best of 38-yards against Mississippi State on Sept. 27.
- Corey Webster intercepted his fourth pass of the season in the third quarter. It was the junior's 11th of his career, moving him into a tie for fourth on LSU's career interceptions list.
- \bullet Chris Jackson's 45-yard field goal in the first quarter was the freshman's career long.
- The LSU Defense was named "Player of the Game" by CBS Sports.



LSU	
-----	--

RUSHING	ATT.	GAIN	LOST	NET	TD	LONG
Justin Vincent	22	111	6	105	0	44
Joseph Addai	6	38	2	36	0	17
Shyrone Carey	6	19	8	11	0	12
Alley Broussard	2	4	0	4	0	2
Matt Mauck	11	34	38	-4	0	13

PASSING Matt Mauck	ATT. 29	COMP 16	INT 3	YDS 189	TD 2	LONG 53	SACKS 3
RECEIVING Michael Clayton Devery Henderson Skyler Green Craig Davis	NO. 9 3 2 1	YDS. 83 74 20 12	TD 1 1 0 0	20 53 11 12	G		

Joseph Addai	1	0	0	0	
PUNTING	NO.	YDS.	AVG.	LONG	120
Donnie Jones	7	351	50.1	58	2

FIELD GOALS	Att.	Made	Long	KICKS
Chris Jackson	1	1	45	Made 45

				INIO.		,		IIOLI	LLD
ALL RETURNS	NO.	YDS	LP	NO.	YDS	LP	NO.	YDS	LP
Devery Henderson	0	0	0	1	16	16	0	0	0
Skyler Green	2	22	16	1	29	29	0	0	0
Corey Webster	0	0	0	0	0	0	1	0	0
Shyrone Carey	1	4	4	0	0	0	0	0	0

INTERCEPTED

Ole Miss

RUSHING	ATT.	GAIN	LOST	NET	TD	LONG
Tremaine Turner	7	29	2	27	0	15
Vashon Pearson	9	27	3	24	0	12
L. Townsend	1	0	-1	-1	0	0
Eli Manning	4	0	23	-23	0	0

PASSING	ATT.	COMP	INT	YDS	TD	LONG	SACKS
Eli Manning	36	16	1	200	1	43	3
RECEIVING	NO.	YDS.	TD	LONG	ì		
Chris Collins	3	39	0	31			
Bill Flowers	2	74	0	43			
Mike Espy	2	28	0	18			
Brandon Jacobs	2	19	1	10			
Kerry Johnson	2	11	0	9			
Taye Biddle	1	12	0	12			
Rick Razzano	1	9	0	9			
Vashon Pearson	1	6	0	6			
Mario Hill	1	5	0	5			

PUNTING	NO.	YDS.	AVG.	LONG	120
Cody Ridgeway	7	334	47.7	57	

FIELD GOALS	Att.	Made	Long	KICKS
Jonathan Nichols	2	0	0	Missed 47, 36

	PUN	13		KIU	VOLLS	•	INIE	NUEP	IED
ALL RETURNS	NO.	YDS	LP	NO.	YDS	LP	NO.	YDS	LP
Chris Collins	0	0	0	2	25	14	0	0	0
Mike Espy	4	37	16	0	0	0	0	0	0
Travis Johnson	0	0	0	0	0	0	1	6	6
Jayme Mitchell	0	0	0	0	0	0	1	0	0
Von Hutchins	0	0	0	0	0	0	1	3	3
Bryan Brown	0	0	0	2	47	27	0	0	0

Scoring Summary

LSU		3	7	0	7	-17
Ole Mi	ss	7	0	0	7	-14
UM	13:54	1Q	Johnson 6	intercep	otion retu	ırn (Nichols kick)
LSU	6:44	1Q	Jackson 45	5 FG		
LSU	2:42	2Q	Clayton 9	pass fro	m Maucl	k (Jackson kick)
LSU	14:50	4Q	Henderso	n 53 pas	s from M	ſauck
			(Jackson k	ick)		
UM	10:51	40	Tacobs 10	pass froi	n Manni	ng (Nichols kick)

	LSU	Ole Miss
FIRST DOWNS	18	10
RUSHING	9	2
PASSING	7	7
PENALTY	2	1
RUSHING ATTEMPTS	47	21
YARDS GAINED RUSHING	206	56
YARDS LOST RUSHING	54	29
NET YARDS RUSHING	152	27
NET YARDS PASSING	189	200
PASSES ATTEMPTED	29	36
PASSES COMPLETED	16	16
HAD INTERCEPTED	1	1
TOTAL OFFENSIVE PLAYS	76	57
TOTAL NET YARDS	341	227
AVERAGE GAIN PER PLAY	4.5	4.0
FUMBLES/LOST	0-0	0-0
PENALTIES/YARDS	10-70	4-30
INTERCEPTIONS/YARDS	1-0	3-9
PUNTS/YARDS	7-351	8-347
AVERAGE PER PUNT	50.1	43.4
PUNT RETURNS/YARDS	3-26	4-37
KICKOFF RETURNS/YARDS	2-45	4-72
POSSESSION TIME	35:49	24:11
THIRD-DOWN CONVERSIONS	7 of 17	4 of 15
FOURTH-DOWN CONVERSIONS	0 of 1	0 of 1
SACKS BY	3-18	3-37







Arkansas

#3 LSU

55



November 28, 2003 **Tiger Stadium** Baton Rouge, La. 92,213

What they said...

"This victory is for everyone in Louisiana who cares about LSU football. This is for everyone who has supported this team."

- LSU HEAD COACH NICK SABAN

"First of all, as a senior, it's really important for us to go out as winners. That was the main thing, with this game coming with such high stakes, being for the SEC West Championship. It was just a great win, a total team effort, probably the best total team effort that we've had all year as far as defense, offense and special teams. Everybody played great."

- LSU OT RODNEY REED

"We set out to get in it (SEC Champinoship Game) at the beginning of the season and we finally accomplished that. We've got one more game to make it a dream come true. I feel like we've got what it takes to win an SEC Championship, because I've won one before and it was one of the best moments of my life. That's why we go out and play hard. That's why you've got the old guys trying to get back.

- LSU WR MICHAEL CLAYTON

What they did...

- SEC Offensive Player of the Week
- The Sporting News National Player of the Week
- MATT MAUCK



Eric Alexander's fumble recovery for a TD helped seal the SEC West for the Tigers.

Tigers Clinch Berth in SEC Title Game

Justin Vincent rushed for 112 yards and a pair of touchdowns and Matt Mauck tied a school record with 4 TD passes as thirdranked LSU clinched a berth in the SEC Championship game with a 55-24 win over Arkansas. The win was LSU's 11th of the season, tying the school record set in 1958. After spotting Arkansas an early 7-0 lead, the Tigers battled back, getting a 38yard field goal from Chris Jackson and then taking a 10-7 lead on a 25-yard fumble return for a TD by Eric Alexander. The Razorbacks tied the game at 10-10 before LSU regained the lead at 17-10 on a 10yard pass from Mauck to Clayton, which

gave him a school-record 20 TD receptions. The Hogs tied the game two plays later at 17-17 on a 20-yard TD run by Cedric Cobbs. From there, it was all LSU as the Tigers closed the half with a 17-0 run to take a 34-17 lead on a 22-yard TD pass from Mauck to Devery Henderson. The Tigers stretched the margin to 41-17 early in the third quarter on a 37-yard pass from Mauck to David Jones and then increased it once again to 48-17 on a 23-yard run by Vincent. The Tigers got their final points on a 2-yard run by Vincent to stretch the lead to 55-17 late in the third quarter.

- With an announced attendance of 92,213, it marked the second-largest crowd in Tiger Stadium history. The record of 92,251 was set earlier in the season against Georgia. It was the sixth time in LSU history (and fourth time in 2003) the attendance at Tiger Stadium exceeded 92,000.
- LSU set the single-season scoring mark with a touchdown with 14:09 left in the second quarter, scoring its 382nd point of the year and breaking the mark of 375 points set by the 1977 team. LSU finished the game with 420 season points.
- LSU set the single-season touchdown scoring mark with its second touchdown of the second quarter on a pass from Matt Mauck to Skyler Green. It was the 52nd touchdown of the year, breaking the previous record of 51 set by the 1977 team. LSU finished the game with 58 touchdowns for the season.
- Michael Clayton's 10-yard touchdown reception in the second quarter gave the junior WR the career record for touchdown catches with 20.
- For the third time this season and the third time in his career, Matt Mauck's four touchdown passes tied the school single-game record. He also tossed four TDs against Western Illinois and Louisiana Tech.
- Devery Henderson's touchdown reception in the second quarter gave him the 11th receiving touchdown of the season, moving him into a tie for LSU's single-season record. It also gave the senior the 19th touchdown of his career, moving him into a tie for second place on LSU's career list, one behind teammate Michael Clayton.
- David Jones touchdown reception in the third quarter was the first of his career.
- Corey Webster intercepted two passes, one in the second quarter and one in the third quarter, the 12th and 13th of his career, moving him into second place on LSU's career list. The two were also Webster's fifth and sixth of the season, moving him into a tie for sixth on LSU's single-season interceptions list.
- Eric Alexander recovered a fumble and ran 25 yards for a touchdown in the first quarter, the first touchdown of his career and LSU's fifth defensive touchdown of the season.
- Chris Jackson's 47-yard FG in the second quarter was the freshman's career long, besting the 45-yarder he kicked against Ole Miss.

LSI	

PUNTING

Donnie Jones

FIELD GOALS

Chris Jackson

LUU							
RUSHING	ATT.	GAIN	LOST	NET	TD	LONG	G
Justin Vincent	18	119	7	112	2	23	
Skyler Green	3	47	3	44	0	17	
Matt Mauck	6	32	1	31	0	12	
Joseph Addai	9	27	2	25	0	9	
Barrington Edwards	9	23	9	14	0	10	
Shyrone Carey	2	11	0	11	0	6	
Marcus Randall	1	8	0	8	0	8	
Devery Henderson	1	3	0	3	0	3	
Blain Bech	1	2	0	2	0	2	
PASSING	ATT.	COMP	INT	YDS	TD	LONG	SACKS
PASSING Matt Mauck	ATT. 19	COMP 12	INT 0	YDS 186	TD 4	LONG 37	SACKS 0
Matt Mauck Marcus Randall	19 1	12	0	186 0	4 0	37	0
Matt Mauck Marcus Randall	19 1 NO .	12 0 YDS.	0 0 TD	186 0	4 0	37	0
Matt Mauck Marcus Randall RECEIVING Skyler Green	19 1 NO . 4	12	0 0 TD 1	186 0	4 0	37	0
Matt Mauck Marcus Randall	19 1 NO .	12 0 YDS.	0 0 TD	186 0	4 0	37	0
Matt Mauck Marcus Randall RECEIVING Skyler Green	19 1 NO . 4	12 0 YDS . 28	0 0 TD 1	186 0 LONG 15	4 0	37	0
Matt Mauck Marcus Randall RECEIVING Skyler Green Michael Clayton	19 1 NO. 4 3	12 0 YDS. 28 42	0 0 TD 1	186 0 LONG 15 16	4 0	37	0
Matt Mauck Marcus Randall RECEIVING Skyler Green Michael Clayton David Jones Joseph Addai	19 1 NO. 4 3 2	12 0 YDS. 28 42 57	0 0 TD 1 1	186 0 LONG 15 16 37	4 0	37	0
Matt Mauck Marcus Randall RECEIVING Skyler Green Michael Clayton David Jones	19 1 NO. 4 3 2	12 0 YDS. 28 42 57 25	0 0 TD 1 1 1 0	186 0 LONG 15 16 37 25	4 0	37	0

	PUNTS			KICKOFFS			INTERCEPTED		
ALL RETURNS	NO.	YDS	LP	NO.	YDS	LP	NO.	YDS	LP
Devery Henderson	0	0	0	3	60	27	0	0	0
Skyler Green	2	25	23	0	0	0	0	0	0
Corey Webster	0	0	0	0	0	0	2	19	16

AVG.

39.3

LONG

LONG 120

Made 38, 47

44 0

KICKS

NO. YDS.

118

ATT. MADE

Arkansas

C. Washington K. Dickerson

RUSHING	ATT.	GAIN	LOST	NET	TD	LON	G
Cedric Cobbs	21	172	3	169	1	61	
D. Birmingham	6	52	1	51	0	25	
Carlos Ousley	1	8	0	8	0	8	
Mark Pierce	1	5	0	5	0	5	
Matt Jones	7	10	30	-20	0	7	
PASSING	ATT.	СОМР	INT	YDS	TD	LONG	SACKS
Matt Jones	12	4	2	100	2	53	1
RECEIVING	No.	Yds.	TD	Lon	g		
D. Birmingham	2	69	2	53			
Steven Harris	1	25	0	25			
Jason Peters	1	6	0	6			
PUNTING	NO.	YDS.	AVG.	LON	G 120		
Jacob Skinner	4	172	43.0	51	0		
FIELD GOALS	ATT.	MADE	LONG	KICI	(S		
Chris Balseiro	1	1	40	Ma	de 40		
	PUN	TS		KICKOFF	s	INTER	CEPTED
ALL RETURNS	NO.	YDS LE	•	NO. YD:	S LP	NO. Y	DS LP
D. Birmingham	2	14 7		3 44	22	0 0	0 (

0 0 0 0 0 0 0 0

4 45 23 1 14 14

	1 01110			MONOTIO			INTERIOR TED		
ALL RETURNS	NO.	YDS	LP	NO.	YDS	LP	NO.	YDS	LP
Devery Henderson	0	0	0	3	60	27	0	0	0
Skyler Green	2	25	23	0	0	0	0	0	0
Corey Webster	0	0	0	0	0	0	2	19	16

Scoring Summary

Arkans	as	10	7	7 0 7		-24				
LSU		10	24	21	0	-55				
ARK	11:37	1Q	Birmingha (Balseiro k	1	ss from J	ones				
LSU	6:26	1Q	Jackson 38 FG							
LSU	5:30	1Q	Alexander	25 fumb	le return	(Jackson kick)				
ARK	2:01	1Q	Balseiro 40 FG							
LSU	14:09	2Q	Clayton 10 pass from Mauck (Jackson kick)							
ARK	13:40	2Q	Cobbs 20 run (Balseiro kick)							
LSU	6:35	2Q	Green 2 pa	ass from	Mauck (Jackson kick)				
LSU	1:42	2Q	Jackson 47	'FG						
LSU	0:51	2Q	Henderson	n 22 pass	from M	auck				
			(Jackson k	ick)						
LSU	12:56	3Q	D. Jones 3	7 pass fro	om Mau	ck (Jackson kick)				
LSU	4:16	3Q	Vincent 23	run (Jac	kson kic	k)				
LSU	0:41	3Q	Vincent 2	run (Jack	son kick					
ARK	2:53	4Q	Birmingha	m 16 pas	ss from J	ones				
			(Balseiro k	ick)						

	ARK	LSU
FIRST DOWNS	14	24
RUSHING	11	12
PASSING	3	9
PENALTY	0	3
RUSHING ATTEMPTS	40	50
YARDS GAINED RUSHING	251	272
YARDS LOST RUSHING	50	22
NET YARDS RUSHING	201	250
NET YARDS PASSING	100	186
PASSES ATTEMPTED	12	20
PASSES COMPLETED	4	12
HAD INTERCEPTED	2	0
TOTAL OFFENSIVE PLAYS	52	70
TOTAL NET YARDS	301	436
AVERAGE GAIN PER PLAY	5.8	6.2
FUMBLES/LOST	6-3	4-1
PENALTIES/YARDS	5-42	8-65
INTERCEPTIONS/YARDS	0-0	2-19
PUNTS/YARDS	4-172	3-118
AVERAGE PER PUNT	43.0	39.3
PUNT RETURNS/YARDS	2-14	2-25
KICKOFF RETURNS/YARDS	8-103	3-60
POSSESSION TIME	23:07	36:53
THIRD-DOWN CONVERSIONS	2 of 9	7 of 14
FOURTH-DOWN CONVERSIONS	0 of 1	1 of 2
SACKS BY	0-0	1-18

SEC Championship Game





5 Georgia

13

3 LSU

34 F



December 6, 2003 Georgia Dome Atlanta, Ga. 74,913

What they said...

"There's not much to say. We just got whipped. They can beat anybody they play. I vote for them to get in (the National Championship Game)"

- GEORGIA HEAD COACH MARK RICHT

"This is the best football team I've coached in terms of special teams, team chemistry, and such. We have great people, and great people eliminate problems. This has been the most fun year I've had coaching with the fewest problems and the best individual effort and responsibility of the players."

- LSU HEAD COACH NICK SABAN

"This was a dream come true. We set out to win at the beginning of the year and we faced a lot of adversity. We stayed together, we fought all year, we put it all together tonight and brought our A-game."

- LSU WR MICHAEL CLAYTON

"There's no question -- that's probably the best defense I have faced and best defense I will face. They do some things that no other team in the country does."

- GEORGIA OB DAVID GREENE

What they did...

- SEC Championship Game MVP
- JUSTIN VINCENT



LSU's Overwhelms Georgia to Claim SEC Title

Freshman **Justin Vincent** rushed for an SEC Championship game record 201 yards and two TDs and the LSU defense dominated fifth-ranked Georgia in every phase of the game in a 34-13 win over the Bulldogs. Vincent opened the scoring for the Tigers with an 87-yard run, the longest in SEC title game history, late in the first quarter for a 6-0 LSU lead. The Tigers tackled Georgia's punter in the endzone less than two minutes later for a safety and an 8-0 LSU lead. LSU stretched the margin to 14-0 on a 43-yard TD pass from **Matt Mauck** to **Michael Clayton** and then

extended the lead to 17-0 on a 35-yard field goal by **Ryan Gaudet**. The Tigers led 17-3 at halftime. Georgia pulled to within 17-6 midway through the third quarter before LSU's **Lionel Turner** picked off a David Greene pass and returned it 18-yards for a TD and a 24-6 Tiger lead. Vincent added a 3-yard TD run and Gaudet a field goal for the final margin of victory. For the game, LSU's offense racked up 444 yards, including a whopping 293 on the ground. The Tigers held the Dogs to 249 yards of offense, and only 50 rushing yards.

- With the victory, LSU won its second SEC title in three years.
- The Tigers became the first team in school history to win 12 games
- LSU improved to 5-0 in the Georgia Dome and won its ninth-straight game in a domed stadium.
- Justin Vincent's 87-yard touchdown run in the first quarter was the freshman's longest run of his
 career, the longest run from scrimmage by an LSU player in 2003, and the third longest rushing
 touchdown in school history (longest since a 86-yard run by Jeff Burkett against Georgia Navy
 on Nov. 24, 1942).
- Vincent finished the game with a career-high 201 yards on 18 carries, his fourth 100-yard rushing game and third straight, giving him 884 yards this season and moving him into second place on the freshman rushing record list. He is also the first LSU player to rush for over 200 yards in a game since Kevin Faulk ran for 201 yards against Alabama on Nov. 3, 1998.
- With a three-yard touchdown run in the fourth quarter, Vincent recorded his third two-touchdown game of the season and his career.
- Michael Clayton's 11-yard reception at the end of the first quarter extended his consecutive games with a reception streak to 39 games, every game of his career.
- Clayton's 43-yard touchdown reception in the second quarter was the junior's 10th touchdown of the season, moving him into a tie for third place on LSU's single-season receiving touchdown list. Clayton's touchdown reception also put the receiver over 1,000 yards for the season, making it the fifth 1,000 yard receiving season in school history.
- With 151 yards passing, Matt Mauck moved into second-place in single-season passing yards in LSU history.
- Alley Broussard's tackle of Georgia punter Gordon Ely-Kelso in the endzone in the first quarter was LSU's first safety since a holding call in the endzone at Kentucky on Oct. 13, 2001.
- With **LaRon Landry's** interception in the first quarter, LSU has intercepted at least one pass in its last five games. The Tigers' victory over Auburn on Oct. 25 was the last game without a pick.
- **Lionel Turner's** interception return for a touchdown in the third quarter was the junior's second interception of the season and his career. As a defense unit, LSU scored six defensive touchdowns (four interceptions returned for scores and two fumbles returned for TDs).
- Chad Lavalais recorded a tackle early in the second quarter to extend his streak of recording at least one tackle to 42 games.



LaRon Landry Lionel Turner Jack Hunt

LSU

7:12

LSU							
RUSHING	ATT.	GAIN	LOST	NET	TD	LON	G
Justin Vincent	18	202	1	201	2	87	_
Joseph Addai	8	61	1	60	0	16	
Alley Broussard	11	47	0	47	0	8	
Devery Henderson	1	6	0	6	0	6	
Matt Mauck	8	16	37	-21	0	8	
PASSING	ATT.	СОМР	INT	YDS	TD	LONG	SACKS
Matt Mauck	22	14	1	151	1	43	4
RECEIVING	NO.	YDS.	TD	LONG	ì		
Michael Clayton	5	81	1	43			
Devery Henderson	4	47	0	33			
Skyler Green	3	11	0	8			
David Jones	1	9	0	9			
Joseph Addai	1	3	0	3			
PUNTING	NO.	YDS.	AVG.	LON	G 120		
Donnie Jones	6	256	42.7	47	4		
FIELD GOALS	ATT.	MADE	LONG	KIC	(S		
Chris Jackson	1	0	0	49 -	- blocke	ed	
Ryan Gaudet	2	2	35	35 -	made;	: 22- ma	.de
	PUN	ITS		KICKOFF	s	INTER	CEPTED
ALL RETURNS	NO.	YDS LI	•	NO. YD:	S LP	NO. Y	DS LP
Skyler Green	3	33 12	2	3 55	24	0 0	0 (

0 0 0 0 0 0

1 18 18 1 0 0

Georgia							
RUSHING	ATT.	GAIN	LOST	NET	TD	LON	G
Kregg Lumpkin	7	54	0	54	0	21	
Reggie Brown	1	35	0	35	0	35	
Michael Cooper	9	21	7	14	0	7	
Tyson Browning	2	11	0	11	0	7	
David Greene	5	0	49	-49	0	0	
PASSING	ATT.	СОМР	INT	YDS	TD	LONG	SACKS
David Greene	41	17	3	199	1	39	5
RECEIVING	NO.	YDS.	TD	LONG	ì		
Ben Watson	4	86	1	39			
Fred Gibson	3	19	0	9			
Reggie Brown	2	55	0	29			
Michael Johnson	2	19	0	10			
Kregg Lumpkin	2	2	0	2			
Sean Bailey	1	10	0	10			
Michael Cooper	1	5	0	5			
Damien Gary	1	4	0	4			
Jeremy Thomas	1	-1	0	0			
PUNTING	NO.	YDS.	AVG.	LON	G 120		
Gordon Kelson	6	232	38.7	47	0		
FIELD GOALS	ATT.	MADE	LONG	KICI	(S		
Billy Bennett	2	2	51				
	PUN	ITS		KICKOFF	s	INTER	CEPTED
ALL RETURNS	NO.	YDS LF		NO. YD:			DS LP
Kregg Lumpkin	0	0 0		1 21	21	0 0	-
Damien Gary	3	-1 4		0 0	0	0 0	-
Bruce Thornton	0	0 0		0 0	0	1 0	-
Tyson Browning	0	0 0		4 38	14	0 0	0

SEC Championship Game

Scor	ring Su	ımm	ary						
Georgi	a	0	3	10	3	-13			
LSU		8	9	7	10	-34			
LSU	4:47	1Q	Vincent 87	run (Jacks	on kick faile	d)			
LSU	3:11	1Q	Team safety	- tackled I	JGA punter	in endzone			
LSU	14:51	2Q	Clayton 43	pass from	Mauck (kick	k blocked)			
LSU	9:37	2Q	Gaudet 35	FG					
UGA	6:38	2Q	Bennett 51	FG					
UGA	7:46	3Q	Bennett 49	FG					
LSU	4:17	3Q	Turner 18 ir	nterception	n return (Ga	udet kick)			
UGA	3:40	3Q	Watson 18	pass from	Greene (Ber	nnett kick)			
LSU	14:54	4Q	Vincent 3 r	Vincent 3 run (Gaudet kick)					

4Q Gaudet 22 FG

	UGA	LSU
FIRST DOWNS	14	17
RUSHING	4	11
PASSING	9	6
PENALTY	1	0
RUSHING ATTEMPTS	25	46
YARDS GAINED RUSHING	121	332
YARDS LOST RUSHING	71	33 <u>2</u> 39
NETYARDS RUSHING	50	293
NET YARDS PASSING		293 151
PASSES ATTEMPTED	199 41	151 22
PASSES COMPLETED	17	14
HAD INTERCEPTED	3	1
TOTAL OFFENSIVE PLAYS	66	68
TOTAL NETYARDS	249	444
AVERAGE GAIN PER PLAY	3.8	6.5
FUMBLES/LOST	0-0	1-0
PENALTIES/YARDS	3-24	5-45
INTERCEPTIONS/YARDS	1-0	3-18
PUNTS/YARDS	6-232	6-256
AVERAGE PER PUNT	38.7	42.7
PUNT RETURNS/YARDS	3-(-1)	3-33
KICKOFF RETURNS/YARDS	5-59	3-55
POSSESSION TIME	24:22	35:38
THIRD-DOWN CONVERSIONS	3 of 14	6 of 17
FOURTH-DOWN CONVERSIONS	0 of 3	1 of 1
SACKS BY	4-35	6-53



Suger Bow

Q

I Oklahoma

14

2 LSU

21

F



January 4, 2004 Louisiana Superdome New Orleans, La. 79,342

What they said...

"This is the best team character-wise that I've ever been associated with. I can't tell you how pleased I am that our football team can do something the entire state of Louisiana can be truly proud of."

- LSU COACH NICK SABAN

"This was the most incredible game I've ever played in. It was the most high intensity game we've ever played in. We played hard on every play and came out on top."

- LSU WIDE RECEIVER SKYLER GREEN

"We played a great team tonight in LSU. They made the plays and we didn't. We came in prepared and we didn't execute tonight. We got beat.

-- OKLAHOMA QUARTERBACK JASON WHITE

What they did...

- Nokia Sugar Bowl MVP
- JUSTIN VINCENT



LSU Wins First National Title in 45 Years

Behind a suffocating defense that limited the nation's top scoring offense to only 154 vards, the Tigers claimed their second national title in football with a 21-14 win over Oklahoma in the Sugar Bowl. The victory in the BCS National Championship contest marked LSU's first national title since 1958 and also sent the Tigers, champions of the Southeastern Conference, to a final overall record of 13-1. Running back Justin Vincent earned MVP honors for the game, rushing for 117 yards and one touchdown in leading the Tigers to the victory. Vincent opened the contest with a 64-yard run on the game's first play, opening the door for what appeared to be an early LSU TD. However, quarterback Matt Mauck fumbled the snap on first-and-goal at the 1-yard line to halt the Tiger drive. The Tigers did score on their next possession, which was setup by a Corey Webster interception that gave LSU the ball at the OU 32-yard line. Three plays later, Skyler Green went 24-yards on an end-around, giving the Tigers a 7-0 advantage. The Sooners tied the game at 7-7 midway through the second quarter on a 1-yard plunge by Kejuan Jones, which was setup by a blocked punt. The Tigers led 14-7 at halftime following an 18-yard

run by Vincent. LSU struck again early in the second half as Marcus Spears returned an interception 20 yards for a TD just 47 seconds into the third quarter, giving the Tigers a 21-7 advantage. A defensive struggle continued for most of the second half before the Sooners pulled to within 21-14 on another 1-yard run by Jones with just over 11 minutes left in the contest. The teams traded possessions for the next five minutes before the Sooners mounted a drive deep inside LSU territory. OU had firstand-10 at the LSU 12-yard line before the Tigers turned the Sooners away on four straight plays. including a fourth-and-10 situation with 2:52 to play. After another three-and-out for the Tigers on offense, the Sooners had one final chance. However, the Tigers held the Sooners at bay, sacking quarterback Jason White on fourthand-10 to secure the victory and the school's first national title in football in 45 years. Defensively, linebacker Lionel Turner led LSU with nine tackles, including a pair of sacks, one of which came on the last offensive play of the game for the Sooners. In all, LSU recorded five sacks in the contest and held the Sooners to only 54 yards rushing.

- LSU won its second national title and first since the 1958 season.
- The Tigers finished the season with 13 victories, surpassing the school mark by two victories.
- LSU's **Justin Vincent** rushed for 117 yards to become the first freshman to win the Miller-Digby Award since Georgia's Herschel Walker in 1981. Since freshmen were once again ruled eligible to play by the NCAA in 1972, Walker and Vincent are the only freshmen to win the award.
- OT Rodney Reed (48 straight), DT Chad Lavalais (35 straight), OG Stephen Peterman (33 straight),
 OT Andrew Whitworth (27 straight), WR Michael Clayton (27 straight) and DE Marcus Spears (19
 straight) all extended their consecutive games started streak.
- Matt Mauck capped his LSU career with an 18-2 overall mark. With 28 TD passes in 2003, Mauck set the school's single-season record.
- With 117 yards rushing, Vincent broke the LSU freshman record for single-season rushing yards with 1,001 surpassing the previous mark of 884 held by Dalton Hilliard.
- Corey Webster's first quarter interception was his seventh in 2003. It ran his career total to 14, which ranks second in LSU history.
- Marcus Spears' 20-yard return of an interception for a touchdown marked the seventh time in 2003 that the Tiger defensive scored a touchdown, which marked a school record.
- LSU's sack by Marquise Hill with 2:46 left in the second quarter was the team's 41st of the season, breaking the single-season school record of 40 set by the 1994 team. The Tigers finished the season with 44 sacks.
- LSU becomes the fourth team in the SEC championship game era (since 1992) to win national title joining Alabama (1992), Florida (1996) and Tennessee (1998).



FIELD GOALS

OU

LSU							
RUSHING	ATT.	GAIN	LOST	NET	TD	LON	G
Justin Vincent	16	124	7	117	1	64	
Matt Mauck	14	40	13	27	0	11	
Skyler Green	3	28	6	22	1	24	
Alley Broussard	2	6	0	6	0	6	
Joseph Addai	2	1	2	-1	0	1	
PASSING	ATT.	COMP	INT	YDS	TD	LONG	SACKS
Matt Mauck	22	13	2	124	0	23	5
Blain Bech	1	1	0	29	0	29	0
RECEIVING	NO.	YDS.	TD	LONG			
Michael Clayton	4	38	0	18			
David Jones	3	54	0	29			
D. Henderson	2	24	0	21			
Skyler Green	2	23	0	23			
Joseph Addai	2	12	0	13			
Eric Edwards	1	2	0	2			
PUNTING	NO.	YDS.	AVG.	LONG	i 120		
Donnie Jones	7	272	38.9	45	1		

	PUN	TS		KIC	KOFFS	;	INTERCEPTED			
ALL RETURNS	NO.	YDS	LP	NO.	YDS	LP	NO.	YDS	LP	
Skyler Green	3	26	28	0	0	0	0	0	0	
Corey Webster	0	0	0	0	0	0	1	18	18	
Marcus Spears	0	0	0	0	0	0	1	20	20	

ATT. MADE LONG

KICKS

O klahoma							
RUSHING	ATT.	GAIN	LOST	NET	TD	LON	NG .
Kejuan Jones	20	62	3	59	2	9	
Mark Clayton	4	38	0	38	0	15	
Renaldo Works	1	2	0	2	0	2	
Jason White	7	4	50	-46	0	4	
PASSING	ATT.	COMP	INT	YDS	TD	LONG	SACKS
Jason White	37	13	2	102	0	33	5
RECEIVING	NO.	YDS.	TD	LONG	i		
Mark Clayton	4	32	0	19			
Travis Wilson	3	31	0	33			
J.D. Runnels	2	19	0	13			
Kejuan Jones	2	6	0	6			
PUNTING	NO.	YDS.	AVG.	LON	G		
Blake Ferguson	8	367	45.9	59			
FIELD GOALS	ATT.	MADE	LONG	KICK	(S		
None							
	PUN	ITS		KICKOFF	s	INTER	CEPTED
ALL RETURNS	NO.	YDS LE	•	NO. YDS	S LP	NO.	YDS LP
Mark Clayton	0	0 0		2 24	15	0	0 0
Brandon Shelby	1	17 17	7	0 0	0	0	0 0
Brodney Pool	0	0 0		0 0	0	1	49 49
Antonio Perkins	3	10 7		0 0	0	1	13 13

Sco	ring Su	ımm	ary			
LSU		7	7	7	0	-21
Oklaho	oma	0	7	0	7	-21
LSU OU LSU LSU	11:38 7:31 4:21 14:13	1Q 2Q 2Q 3Q	Green 24 ru Jones 1 run Vincent 18 Spears 20 i	(Dicarlo run (Gau	kick) det kick)	audet kick)

4Q Jones 1 run (Dicarlo kick)

	LSU	OU
FIRST DOWNS	13	12
RUSHING	6	5
PASSING	6	5
PENALTY	1	2
RUSHING ATTEMPTS	40	33
YARDS GAINED RUSHING	199	106
YARDS LOST RUSHING	40	54
NETYARDS RUSHING	159	52
NETYARDS PASSING	153	102
PASSES ATTEMPTED	24	37
PASSES COMPLETED	14	13
HAD INTERCEPTED	2	2
TOTAL OFFENSIVE PLAYS	64	70
TOTAL NETYARDS	312	154
AVERAGE GAIN PER PLAY	4.9	2.2
FUMBLES/LOST	1-1	2-0
PENALTIES/YARDS	8-65	11-70
INTERCEPTIONS/YARDS	2-38	2-62
PUNTS/YARDS	8-272	8-367
AVERAGE PER PUNT	34.0	45.9
PUNT RETURNS/YARDS	3-26	5-36
KICKOFF RETURNS/YARDS	0-0	2-24
POSSESSION TIME	31:19	28:41
THIRD-DOWN CONVERSIONS	6 of 17	4 of 15
FOURTH-DOWN CONVERSIONS	0 of 1	2 of 3
SACKS BY	5-46	5-12



2003 SEC Standings/Individual Statistics



Eastern Division

SEC	PCT.	PF	PA	OVER/	LLPCT.	PF	PA	2002	номе	AWAY	NEUTI	RAL	VS. DIV.	VS. TOP 25	STREAK
*#Georgia	6-2	.750	215	102	11-3	.786	371	203	13-1	6-0	4-1	1-2	4-1	3-3	W I
*Tennessee	6-2	.750	260	170	10-3	.769	365	239	8-5	6-I	4-1	0-1	4-1	2-1	L1
*Florida	6-2	.750	178	152	8-5	.615	390	271	8-5	3-3	4-1	1-1	4-1	3-4	L 2
S. Carolina	2-6	.250	164	227	5-7	.417	268	314	5-7	5-3	0-4	0-0	2-3	1-5	L 4
Vanderbilt	1-7	.125	126	261	2-10	.167	235	358	2-10	2-5	0-5	0-0	1-4	0-4	LI
Kentucky	1-7	.125	198	244	4-8	.333	328	321	7-5	3-4	1-4	0-0	0-5	0-3	L 4
*Eastern Division C	o-Cham	pions / a	#SEC C	hampio	nship Gam	e Represent	ative								

Western Division

l		SEC	PCT.	PF	PA	OVERALL	PCT.	PF	PA	2002	HOME	AWAY	NEUTRAL	VS. DIV.	VS. TOP 25	STREAK
l	*#^@LSU	7-1	.875	228	90	13-1	.929	475	154	8-5	6-1	5-0	2-0	5-0	5-0	W8
l	*Ole Miss	7-1	.875	218	150	10-3	.769	442	285	7-6	5-2	4-1	1-0	4-1	3-1	W 2
l	Auburn	5-3	.625	190	148	8-5	.615	342	212	9-4	5-2	2-3	1-0	3-2	2-4	W 2
l	Arkansas	4-4	.500	247	223	9-4	.692	436	305	9-5	5-2	3-2	1-0	2-3	1-1	WΙ
l	Miss. State	1-7	.125	93	329	2-10	.167	225	471	3-9	2-4	0-6	0-0	0-5	0-4	L 6
l	#Alabama	2-6	.250	216	237	4-9	.308	331	333	10-3	3-5	1-4	0-0	1-4	0-5	L3
l	*Western Division Co	-Cham	pions /	#SEC (Champion	ship Game F	lepresen	tative / ^	SEC C	hampio	n / @ - N	ational C	hampion			

NOTE: 2002 - Final 2002 Record; Teams listed in alphabetical order unless tie-breaker applicable. # - Not eligible for conference title.

Individual Statistics (National Ranking)

Individual	Statis	STIC	CS	(Nat	ional	Ranki	ng)			
RUSHING	TEAM	CL	G	ATT	YDS	AVG	TD	YDS/G		
Cedric Cobbs	AR	SR	12	227	1320	5.8	10	110.0		
Shaud Williams	UA	SR	13	280	1367	4.9	14	105.2		
Carnell Williams	AU	JR	13	241	1307	5.4	17	100.5		
Justin Vincent	LS	FR	14	154	1001	6.5	10	71.5		
Tremaine Turner	UM	SR	13	173	809	4.7	4	62.2		
Cedric Houston	UT	JR	12	149	744	5.0	2	62.0		
PASSING AVG/GAME	TEAM	CL	G	ATT	СМР	INT	PCT.	YDS	TD	AVG/G
Eli Manning	UM	SR	13	441	275	10	62.4	3600	29	276.9
David Greene	UG	JR	14	438	264	11	60.3	3307	13	236.2
Casey Clausen	UT	SR	13	412	233	9	56.6	2968	27	228.3
Matt Mauck	LS	JR	14	358	229	14	64.0	2825	28	201.8
Jay Cutler	VU	SO	12	327	187	13	57.2	2347	18	195.6
Brodie Croyle	UA	SO	12	341	182	13	53.4	2303	16	191.9
TOTAL OFFENSE	TEAM	CL	G	RUSH	PASS		TOTAL	YDS/G		
Eli Manning	UM	SR	13	-28	3600	489	3572	274.8		
Casey Clausen	UT	SR	13	-45	2968	476	2923	224.8		
David Greene	UG	JR	14	-180	3307	507	3127	223.4		
Jay Cutler	VU	SO	12	299	2347	442	2646	220.5		
Matt Mauck	LS	JR	14	97	2825	437	2922			
Matt Jones	AR	JR	13	707	1917	326	2624	201.8		
RECEPTIONS/GAME	TEAM	CL	G	REC	YDS	TD	AVG/C	REC/G		
Chris Collins	UM	SR	13	77	949	7	12.3	5.92		
Michael Clayton	LS	JR	14	78	1079	10	13.8	5.57		
Justin Jenkins	MS	SR	12	62	880	9	14.2	5.17		
Derek Abney	UK	SR	12	51	616	5	12.1	4.25		
George Wilson	AR	SR	13	50	900	6	18.0	3.85		
Devery Henderson	LS	SR	14	53	861	11	16.2	3.79		
Reggie Brown	UG	JR	13	49	662	3	13.5	3.77		
Skyler Green	LS	SO	14	48	519	5	10.8	3.43		
RECEIVE YDS/GAME	TEAM	CL	G	REC	YDS	TD	AVG/C	YDS/G		
Michael Clayton	LS	JR	14	78	1079	10	13.8	77.1		
Justin Jenkins	MS	SR	12	62	880	9	14.2	73.3		
Chris Collins	UM	SR	13	77	949	7	12.3	73.0		
George Wilson	AR	SR	13	50	900	6	18.0	69.2		
Devery Henderson	LS	SR	14	53	861	11	16.2	61.5		
Erik Davis	VU	SO	12	41	638	8	15.6	53.2		
ALL PURPOSE	TEAM	CL	G	RUSH	RCV	PR	KR	YDS	AVG/0	
Derek Abney	UK	SR	12	148	616	285	772	1821	151.	
Nick Turner	MS	SO	12	696	93	310	565	1664	138.	
Shaud Williams	UA	SR	13	1367		133	63	1724	132.	
Carnell Williams	AU	JR	13	1307		51	269	1647	126.	
Cedric Cobbs	AR	SR	12	1320		0	0	1354	112.	
Kwane Doster	VU	SO	11	386	82	0	568	1036	94.2	
Skyler Green	LS	SO	14	90	519	462	188	1259	89.9	
Devery Henderson	LS	SR	14	37	861	0	286	1184	84.6	i
INTERCEPTIONS	TEAM	CL	9		INT 9	YDS	TD	INT/G		
Keiwan Ratliff	UF	SR		.3	-	182	2	0.69		
Corey Webster	LS	JR		4	7	60	0	0.50		
Sean Jones Travis Johnson	UG UM	JR SO		1	5 4	42 62	0	0.42		
Muhammad Abdulla		SO		2	4	6	0	0.36		
Jack Hunt	LS	SR		3	4	94	2	0.33		
Jack Hulli	LJ	on			-	34	-	0.31		

PASS EFFICIENCY	TEAM	CL	G ATT	СМР	INT	PCT.	YDS	6	TD	EFF.
Matt Mauck	LS	JR	14 358	229	14	64.0	2825	i	28	148.2
Eli Manning	UM	SR	13 441		10		3600		29	148.1
Matt Jones	AR	JR	13 230		7	57.4	1917		18	147.1
Casey Clausen	UT	SR	13 412		9	56.6	2968		27	134.3
Chris Leak	UF	FR	13 320		11	59.4	2435		16	132.9
Jason Campbell	AU	JR	13 293	3 181	8	61.8	2267	,	10	132.6
PUNT RETURN AVG	TEAM	CL	G	RET	YDS	TD	AVG			
Skyler Green	LS	SO	14	25	462	2	18.			
Mark Jones	UT	SR	13	20	303	1	15.			
Marvin Jackson Nick Turner	AR MS	SR SO	13 12	26 28	329 310	1	12. 11.			
Keiwan Ratliff	UF	SR		31	343	0	11.			
Derek Abney	UK	SR	12	29	285	1	9.8			
KIOK BETURN AND	TEAM			RET	YDS	TD	AVG			
KICK RETURN AVG Derek Abney	UK	CL SR	G 12	32	772	0	24.			
Nick Turner	MS	SO		24	565	0	23.			
Fred Reid	MS	JR	12	25	577	1	23.			
Kwane Doster	VU	SO		26	568	0	21.			
Andre Caldwell	UF	FR	12	22	454	0	20.			
Corey Larkins	UT	JR	13	19	387	0	20.	.4		
PUNTING	TEAM	CL	G PUN	TS YDS	AVG					
Dustin Colquitt	UT	JR	13 68	3081	45.3					
Wilbur, E.	UF	FR	13 57	2553	3 44.8					
Cody Ridgeway	UM	JR	13 58	2561						
Kody Bliss	ΑU	FR	13 64	2748						
Donnie Jones	LS	SR	13 65	2757						
A. Thornton	UK	JR	11 65	2715						
Jared Cook	MS	JR	9 41	1701	41.5					
SCORING	TEAM	CL	G TD	XPT 40	FG	PTS	PTS			
J. Nichols	UM UG	JR	13 0 14 0	49	25	124 131	9.5 9.4			
Billy Bennett Matt Leach	UF	SR JR	14 0 13 0	38 41	31 21	104	8.0			
C. Williams	AU	JR	13 17	0	0	102	7.8			
Shaud Williams	UA	SR	13 16	0	0	96	7.4			
James Wilhoit	UT	FR	13 0	41	17	92	7.1			
•										
SCORING (TDS)	TEAM	CL	G 12		RUSH	PASS	RET	PTS	PTS	PTS/G
C. Williams	AU	JR SR	13 13		17 14	0 1	0 1	0	102 96	7.8 7.4
Shaud Williams Cedric Cobbs	UA AR	SR	12		10	0	0	0	60	5.0
Arliss Beach	UK	SO			8	0	0	0	48	4.8
Devery Henderson	LS	SR	14		0	II	0	0	66	4.7
Justin Jenkins	MS	SR	12		0	9	0	1	56	4.7
Justin Vincent	LS	FR	14		10	Ó	Ö	Ò	60	4.3
Michael Clayton	LS	JR	14		0	10	0	Ö	60	4.3
SCORING (KICK)	TEAM	CL	G	PATS		FGS	PI	re	PTS/G	
J. Nichols	UM	IR	13	49-		25-29		24	9.5	•
Billy Bennett	UG	SR		38-		31-38		31	9.4	
Matt Leach	UF	JR	13	41-		21-27		04	8.0	
James Wilhoit	UT	FR	13	41-	41	17-24	9:	2	7.1	
Chris Balseiro	AR	SC) 11	40-	41	11-15	73	3	6.6	
Brian Bostick	UA	JR	13	33-	37	16-24	8	1	6.2	
Ryan Gaudet	LS	FR	11	36-	38	7-12	5	7	5.2	

FIELD GOALS	TEAM	CL	G	FG	FG/	A PO	CT.	FG/G	1	KICKOFF RETURNS	G	RET	YDS	TD	AVG	ì			
Billy Bennett	UG	SR	14	31	38		1.6	2.21		Ole Miss	13	36	853	0	23.				
J. Nichols	UM	JR	13	25	29		6.2	1.92		Mississippi State	12	50	1159	1	23.				
Matt Leach	UF	JR	13	21	27	7	7.8	1.62		Kentucky	12	46	1052	0	22.	.9			
James Wilhoit	UT	FR	13	17	24		0.8	1.31		Alabama	13	34	766	1	22.	.5			
Brian Bostick	UA	JR	13	16	24		6.7	1.23		LSU	14	23	514	0	22.				
Chris Balseiro	AR	SO	11	11	15		3.3	1.00		Florida	13	32	687	0	21.				
Weaver, Daniel	SC	SR	11	8	13		1.5	0.73		Tennessee	13	27	558	0	20.				
Brent Smith	MS	SR	12	8	10		0.0	0.67		Auburn	13	36	697	0	19.				
Ryan Gaudet	LS	FR	11	7	12		B.3	0.64		Arkansas	13	37	714	0	19.				
nyan daudet	LJ	rn	"	,	12		0.0	0.04		Vanderbilt	12	43	815	0	19.				
FIELD GOAL PCT	TEAM	CL	G	FG	FG/		LONG	PCT.		South Carolina	12	41	775	0	18.				
I. Nichols	UM	JR	13	25	29		54	86.2			14	29	529	1					
Billy Bennett	UG	SR	14	31	38		52	81.6		Georgia	14	29	329	1	18.	.∠			
Matt Leach	UF	IR	13	21	27		50	77.8			_			****		_			
Matt Leath	OI.	JIX	13	21	21		30	77.0		PUNTING Ole Mise	G 12	NO	YARDS	AVG	RE		YDS	AVG	NET/P
			_							Ole Miss	13	60	2574	42.9	23		233	3.9	39.0
PAT KICKING PCT		CL	G 12	MADE	ATT		PCT.			LSU	14	66	2757	41.8	31		184	2.8	39.0
J. Nichols		JR	13	49	49		100.0			Tennessee	13	71	3180	44.8	40		420	5.9	38.9
Matt Leach		JR	13	41	41		100.0			Auburn	13	68	2879	42.3	28		256	3.8	38.6
James Wilhoit		FR	13	41	41		100.0			South Carolina	12	68	2695	39.6	26			1.6	38.0
Taylor Begley		SO	12	40	40		100.0			Arkansas	13	54	2121	39.3	21		137	2.5	36.7
John Vaughn		FR	10	27	27		100.0			Florida	13	69	3011	43.6	34	4	500	7.2	36.4
Weaver, Daniel		SR	11	25	25		100.0			Georgia	14	66	2571	39.0	31	1	230	3.5	35.5
Tolga Ertugrul		SO	9	20	20		100.0			Alabama	13	75	2976	39.7	40	0	376	5.0	34.7
Chris Balseiro	AR	SO	11	40	41		97.6			Mississippi State	12	74	3058	41.3	48	8	561	7.6	33.7
Billy Bennett	UG	SR	14	38	39		97.4			Vanderbilt	12	69	2743	39.8	38	8	416	6.0	33.7
Ryan Gaudet	LS	FR	11	36	38	1	94.7			Kentucky	12	70	2793	39.9	35	5	450	6.4	33.5
Team Statis	tice	/AL . e		n								GAI	NED		LOST	-1			
icaiii Statis	เเษอ	(Natio	onal	Kank	ing)					TURNOVER MARGIN	G	FUM	INT TOT	FUN			TOT	MAR	PER/G
SCORING OFFENSE	G TI	D 2	XP :	2XP	DXP	FG	SAF	PTS	AVG	Arkansas	13	16	17 33	13	9		22	+11	0.85
Ole Miss	13 5	2 -	49	1	0	25	2	442	34.0	Georgia	14	12	17 29	6	12		18	+11	0.79
LSU	14 6	3 :	57	1	0	12	1	475	33.9	South Carolina	12	15	9 24	5	12		17	+7	0.58
Arkansas	13 5	6 !	50 -	4	0	14	0	436	33.5				20 31				24		
Florida	13 4			2	0	21	0	390	30.0	Florida	13	11		10	14			+7	0.54
Tennessee	13 4			1	0	17	0	365	28.1	Ole Miss	13	10	15 25	9	10		19	+6	0.46
Kentucky	12 4			2	0	6	1	328	27.3	LSU	14	12	21 33	13	15		28	+5	0.36
Georgia	14 4			0	0	31	0	371	26.5	Tennessee	13	7	15 22	10	9		19	+3	0.23
Auburn	13 4			1	0	11	0	342	26.3	Alabama	13	11	12 23	7	15		22	+1	0.08
Alabama	13 4			1	0	16	1	331	25.5	Auburn	13	10	11 21	11	9		20	+1	0.08
South Carolina	12 3			1	0	8	1	268	22.3	Kentucky	12	6	11 17	8	10	0	18	-1	-0.08
				0	0		1	235	19.6	Vanderbilt	12	8	10 18	13	15	5	28	-10	-0.83
Vanderbilt	12 3 12 2					6				Mississippi State	12	13	6 19	15	25	5	40	-21	-1.75
Mississippi State																			
1.1		.,	21	3	0	8	0	225	18.8	* *									
* *										RUSHING OFFENSE	G	ATT		VG TE		OS/G			
SCORING DEFENSE	G TI	ם מ	XP :	2XP	DXP	FG	SAF	PTS	AVG	**		ATT 626		VG TE		OS/G 41.9			
SCORING DEFENSE	G TI	D 1	XP :	2XP O	DXP O	FG 8 0	SAF 15	PTS 4	AVG 11.0	RUSHING OFFENSE	G		3145 5		4 24				
SCORING DEFENSE LSU Georgia	G TI	D 1	XP :	2XP 0	DXP 0 0	FG 8 0 14	SAF 15 2	PTS 4 203	AVG 11.0 14.5	RUSHING OFFENSE Arkansas LSU	G 13 14	626 593	3145 5 2600 4	.0 34 .4 24	4 24 4 18	41.9 35.7			
SCORING DEFENSE LSU Georgia Auburn	G TI 14 IS 14 2 13 2	9 1	XP : 16 19	2XP 0 0	DXP 0 0 0	FG 8 0 14 12	SAF 15 2 1	PTS 4 203 212	AVG 11.0 14.5 16.3	RUSHING OFFENSE Arkansas LSU Auburn	G 13 I4 13	626 593 541	3145 5 2600 4 2392 4	.4 2 4	4 24 4 18 2 18	41.9 35.7 84.0			
scoring defense LSU Georgia Auburn Tennessee	G TI 14 IS 14 2 13 2 13 2	D 1 9 1 3 1 5 2	XP : 16 19 22 24	2XP 0 0 1	DXP 0 0 0 0 0	FG 8 0 14 12 15	SAF 15 2 1 0	PTS 4 203 212 239	AVG 11.0 14.5 16.3 18.4	RUSHING OFFENSE Arkansas LSU Auburn South Carolina	G 13 14 13 12	626 593 541 463	3145 5 2600 4 2392 4 1937 4	.4 24 .4 32 .2 2	4 24 4 18 2 18 1 16	41.9 35.7 84.0 61.4			
SCORING DEFENSE LSU Georgia Auburn Tennessee Florida	G TI 14 IS 14 2 13 2 13 2 13 3	9 1 3 : 5 : 8 :	XP : 16 19 22 24 30	2XP 0 0 1 1	DXP 0 0 0 0 0	FG 8 0 14 12 15 13	\$AF 15 2 1 0	PTS 4 203 212 239 271	AVG 11.0 14.5 16.3 18.4 20.8	Arkansas LSU Auburn South Carolina Alabama	G 13 14 13 12 13	626 593 541 463 516	3145 5 2600 4 2392 4 1937 4 2067 4	i.0 34 i.4 24 i.4 31 i.2 21 i.0 1!	4 24 4 18 2 18 1 16 7 15	41.9 35.7 84.0 61.4 59.0			
scoring defense LSU Georgia Auburn Tennessee	G TI 14 IS 14 2 13 2 13 2 13 3 13 3	D 1 9 1 3 3 5 3 8 3 8 3	XP : 16 : 19 : 22 : 24 : 30 : 31	2XP 0 0 1 1 1	DXP 0 0 0 0 0 0 0	FG 8 0 14 12 15 13 8	\$AF 15 2 1 0 1	PTS 4 203 212 239 271 285	AVG II.0 14.5 16.3 18.4 20.8 21.9	RUSHING OFFENSE Arkansas LSU Auburn South Carolina Alabama Ole Miss	G 13 I4 13 12 13 13	626 593 541 463 516 491	3145 5 2600 4 2392 4 1937 4 2067 4 1913 3	i.0 34 i.4 24 i.4 31 i.2 21 i.0 11	4 24 4 18 2 18 1 16 7 15 8 14	41.9 35.7 84.0 61.4 59.0 47.2			
SCORING DEFENSE LSU Georgia Auburn Tennessee Florida	G TI 14 IS 14 2 13 2 13 2 13 3 13 3 13 3	9 1 3 3 5 2 8 3 8 3 5 3	XP : 16 : 19 : 22 : 24 : 30 : 31 : : 31 : :	2XP 0 0 1 1 1 1 2	DXP 0 0 0 0 0 0 0	FG 8 0 14 12 15 13 8 20	\$AF 15 2 1 0 1 0	PTS 4 203 212 239 271 285 305	AVG 11.0 14.5 16.3 18.4 20.8 21.9 23.5	Arkansas LSU Auburn South Carolina Alabama Ole Miss Florida	13 14 13 12 13 13 13	626 593 541 463 516 491 454	3145 5 2600 4 2392 4 1937 4 2067 4 1913 3 1898 4	i.0 34 i.4 24 i.4 32 i.2 22 i.0 11 i.9 18 i.2 22	4 24 4 18 2 18 1 16 7 15 8 14 1 14	41.9 35.7 84.0 61.4 59.0 47.2 46.0			
SCORING DEFENSE LSU Georgia Auburn Tennessee Florida Ole Miss	G TI 14 IS 14 2 13 2 13 2 13 3 13 3	9 1 3 3 5 2 8 3 8 3 5 3	XP : 16 : 19 : 22 : 24 : 30 : 31 : 33 : : 33	2XP 0 0 1 1 1 1 2 3	DXP 0 0 0 0 0 0 0 0 1	FG 8 0 14 12 15 13 8	SAF 15 2 1 0 1 0 0 2	PTS 4 203 212 239 271 285	AVG II.0 14.5 16.3 18.4 20.8 21.9	RUSHING OFFENSE Arkansas LSU Auburn South Carolina Alabama Ole Miss Florida Vanderbilt	13 14 13 12 13 13 13 12	626 593 541 463 516 491 454 477	3145 5 2600 4 2392 4 1937 4 2067 4 1913 3 1898 4 1740 3	i.0 34 i.4 26 i.4 35 i.2 25 i.0 15 i.9 18 i.2 25 i.6 10	4 24 4 18 2 18 1 16 7 15 8 14 1 14 0 14	41.9 85.7 84.0 61.4 59.0 47.2 46.0 45.0			
SCORING DEFENSE LSU Georgia Auburn Tennessee Florida Ole Miss Arkansas	G TI 14 IS 14 2 13 2 13 3 13 3 13 3 13 3 12 4	D 19 9 13 3 5 5 5 5 5 5 5 5 5 5 5 5 5 5 5 5 5 5	XP : 16 : 19 : 22 : 24 : 30 : 31 : 33 : 33 : 39	2XP 0 0 1 1 1 1 2	DXP 0 0 0 0 0 0 0	FG 8 0 14 12 15 13 8 20	SAF 15 2 1 0 1 0 0 2 1	PTS 4 203 212 239 271 285 305	AVG 11.0 14.5 16.3 18.4 20.8 21.9 23.5	RUSHING OFFENSE Arkansas LSU Auburn South Carolina Alabama Ole Miss Florida Vanderbilt Tennessee	13 14 13 12 13 13 13 12 13	626 593 541 463 516 491 454 477 463	3145 5 2600 4 2392 4 1937 4 2067 4 1913 3 1898 4 1740 3 1800 3	3.4 24 3.4 33 3.2 23 3.0 13 3.9 14 3.2 23 3.6 10	4 24 4 18 2 18 1 16 7 15 8 14 1 14 0 14 6 13	41.9 85.7 84.0 61.4 59.0 47.2 46.0 45.0 38.5			
SCORING DEFENSE LSU Georgia Auburn Tennessee Florida Ole Miss Arkansas Alabama	G TI 14 IS 14 2 13 2 13 2 13 3 13 3 13 3	D 19 9 13 3 5 5 5 5 5 5 5 5 5 5 5 5 5 5 5 5 5 5	XP : 16 : 19 : 22 : 24 : 30 : 31 : 33 : 33 : 39	2XP 0 0 1 1 1 1 2 3	DXP 0 0 0 0 0 0 0 0 1	FG 8 0 14 12 15 13 8 20 20	SAF 15 2 1 0 1 0 0 2 1 1	PTS 4 203 212 239 271 285 305 333	AVG 11.0 14.5 16.3 18.4 20.8 21.9 23.5 25.6	RUSHING OFFENSE Arkansas LSU Auburn South Carolina Alabama Ole Miss Florida Vanderbilt Tennessee Georgia	G 13 14 13 12 13 13 13 12 13 14	526 593 541 463 516 491 454 477 463 562	3145 5 2600 4 2392 4 1937 4 2067 4 1913 3 1898 4 1740 3 1889 3	3.4 2. 4 3.2 2:0 1:0	4 24 4 18 2 18 1 16 7 15 8 14 1 14 0 14 6 13 2 13	41.9 85.7 84.0 61.4 59.0 47.2 46.0 45.0 38.5 34.9			
SCORING DEFENSE LSU Georgia Auburn Tennessee Florida Ole Miss Arkansas Alabama South Carolina	G TI 14 IS 14 2 13 2 13 3 13 3 13 3 13 3 12 4	D 13 3 3 5 5 5 5 5 5 5 5 5 5 5 5 5 5 5 5 5	XP : 16 : 19 : 22 : 24 : 30 : 31 : 33 : 39 : 32 : 32	2XP 0 0 1 1 1 1 2 3 0	DXP 0 0 0 0 0 0 0 0 1 0	FG 8 0 14 12 15 13 8 20 20 5	SAF 15 2 1 0 1 0 0 2 1	PTS 4 203 212 239 271 285 305 333 314	AVG II.0 14.5 16.3 18.4 20.8 21.9 23.5 25.6 26.2	Auburn South Carolina Alabama Ole Miss Florida Vanderbilt Tennessee Georgia Kentucky	13 14 13 12 13 13 13 12 13 14 14 12	593 541 463 516 491 454 477 463 562 434	3145 5 2600 4 2392 4 1937 4 2067 4 1913 3 1898 4 1740 3 1800 3 1889 3 1501 3	3.4.4 24 3.4.4 33 3.2 22 3.0 11 3.9 18 3.2 22 3.6 10 3.9 16 3.9 16 3.4 22 3.5 24	44 244 188 22 181 1 167 158 8 144 1 140 144 1 122 133 1 134 1 144 1 144	41.9 85.7 84.0 61.4 59.0 47.2 46.0 45.0 38.5 34.9 25.1			
SCORING DEFENSE LSU Georgia Auburn Tennessee Florida Ole Miss Arkansas Alabama South Carolina Kentucky	G TI 14 IS 14 2 13 2 13 3 13 3 13 3 13 3 12 4 12 3	D 29 3 3 5 5 5 5 5 5 5 5 5 5 5 5 5 5 5 5 5 5	XP : 16 : 19 : 22 : 24 : 30 : 31 : 33 : 33 : 39 : 32 : 41	2XP 0 0 1 1 1 1 2 3 0 4	DXP 0 0 0 0 0 0 0 0 0 1 0	FG 8 0 14 12 15 13 8 20 20 5 15	SAF 15 2 1 0 1 0 0 2 1 1	PTS 4 203 212 239 271 285 305 333 314 321	AVG II.0 14.5 16.3 18.4 20.8 21.9 23.5 25.6 26.2 26.8	RUSHING OFFENSE Arkansas LSU Auburn South Carolina Alabama Ole Miss Florida Vanderbilt Tennessee Georgia	G 13 14 13 12 13 13 13 12 13 14	526 593 541 463 516 491 454 477 463 562	3145 5 2600 4 2392 4 1937 4 2067 4 1913 3 1898 4 1740 3 1800 3 1889 3 1501 3	3.4 2. 4 3.2 2:0 1:0	44 244 188 22 181 1 167 158 8 144 1 140 144 1 122 133 1 134 1 144 1 144	41.9 85.7 84.0 61.4 59.0 47.2 46.0 45.0 38.5 34.9			
SCORING DEFENSE LSU Georgia Auburn Tennessee Florida Ole Miss Arkansas Alabama South Carolina Kentucky Vanderbilt	G TI I4 II 14 2 13 2 13 3 13 3 13 3 13 3 12 4 12 3 12 4	D 29 3 3 5 5 5 5 5 5 5 5 5 5 5 5 5 5 5 5 5 5	XP : 16 : 19 : 22 : 24 : 30 : 31 : 33 : 33 : 39 : 32 : 41	2XP 0 0 1 1 1 1 2 3 0 4 1	DXP 0 0 0 0 0 0 0 0 0 1 0 0 0 0 0 0 0 0 0	FG 8 0 14 12 15 13 8 20 20 5 15 19	SAF 15 2 1 0 1 0 0 2 1 1 0	PTS 4 203 212 239 271 285 305 333 314 321 358	NVE 11.0 14.5 16.3 18.4 20.8 21.9 23.5 25.6 26.2 26.8 29.8	RUSHING OFFENSE Arkansas LSU Auburn South Carolina Alabama Ole Miss Florida Vanderbilt Tennessee Georgia Kentucky Mississippi State	13 14 13 12 13 13 13 12 13 14 12 12	626 593 541 463 516 491 454 477 463 562 434 371	3145 5 2600 4 2392 4 1937 4 2067 4 1913 3 1898 4 1740 3 1800 3 1889 3 1501 3 1424 3	3.0 34 3.4 24 3.2 25 3.0 15 3.9 18 3.9 2 3.6 10 3.9 10 3.9 10 3.5 24 3.5 24 3.8 13	4 24 4 18 2 18 1 16 7 15 8 14 1 14 0 14 6 13 2 13 1 12	41.9 35.7 84.0 61.4 59.0 47.2 46.0 45.0 38.5 34.9 25.1 18.7	VDQ (0.		
SCORING DEFENSE LSU Georgia Auburn Tennessee Florida Ole Miss Arkansas Alabama South Carolina Kentucky Vanderbilt	G TI I4 IS 14 2 13 2 13 2 13 3 13 3 13 3 12 4 12 3 12 4 12 6	D 199 133 55 58 58 55 58 58 58 58 58 58 58 58 58	XP : 16 : 19 : 22 : 24 : 30 : 31 : 33 : 33 : 39 : 32 : 41	2XP 0 0 1 1 1 1 2 3 0 4 1	DXP 0 0 0 0 0 0 0 0 0 1 0 0 0 0 0 0 0 0 0	FG 8 0 14 12 15 13 8 20 20 5 15 19	SAF 15 2 1 0 1 0 0 2 1 1 0	PTS 4 203 212 239 271 285 305 333 314 321 358	NVE 11.0 14.5 16.3 18.4 20.8 21.9 23.5 25.6 26.2 26.8 29.8	RUSHING OFFENSE Arkansas LSU Auburn South Carolina Alabama Ole Miss Florida Vanderbilt Tennessee Georgia Kentucky Mississippi State RUSHING DEFENSE	G 13 14 13 13 13 13 14 12 13 14 12 12 G	626 593 541 463 516 491 454 477 463 562 434 371 RUSHES	3145 5 2600 4 2392 4 1937 4 2067 4 1913 3 1898 4 1740 3 1809 3 1809 3 1501 3 1424 3	3.0 34.4 24.4 33.4.2 27.4.0 11	4 24 18 2 18 1 16 7 15 8 14 1 14 0 14 6 13 2 13 1 10 1	41.9 35.7 84.0 61.4 59.0 47.2 46.0 45.0 38.5 34.9 25.1 18.7	YDS/G		
SCORING DEFENSE LSU Georgia Auburn Tennessee Florida Ole Miss Arkansas Alabama South Carolina Kentucky Vanderbilt Mississippi State PASS OFFENSE Ole Miss	G TI 14 !! 14 2 13 2 13 3 13 3 13 3 12 4 12 3 12 4 12 6	D 13 13 13 15 15 15 15 15 15 15 15 15 15 15 15 15	166 19 19 19 19 19 19 19 19 19 19 19 19 19	2XP 0 0 1 1 1 1 2 3 0 4 1 0	DXP 0 0 0 0 0 0 0 0 0 0 0 0 0 0 0 0 0 0 0	FG 8 0 14 12 15 13 8 20 20 5 15 19 10 YDS 3718	SAF 15 2 1 0 1 0 0 2 1 1 0 0 0 2 1 0 0 0 2 1 0 0 0 0	PTS 4 203 212 239 271 285 305 333 314 321 358 471 TD 31	14.5 16.3 18.4 20.8 21.9 23.5 25.6 26.2 26.8 29.8 39.2 YBS/B 286.0	RUSHING OFFENSE Arkansas LSU Auburn South Carolina Alabama Ole Miss Florida Vanderbilt Tennessee Georgia Kentucky Mississippi State RUSHING DEFENSE LSU	G 13 14 13 12 13 13 13 12 13 14 12 12	626 593 541 463 516 491 454 477 463 562 434 371 RUSHES 400	3145 5 2600 4 2392 4 1937 4 2067 4 1913 3 1898 4 1740 3 1800 3 1889 3 1501 3 1424 3	3.0 34.4 24.4 33.4.2 25.0 11.3 11.3 11.3 11.3 11.3 11.3 11.3 11	4 24 4 18 2 18 1 16 7 15 8 14 1 14 0 14 6 13 2 13 4 12 5	41.9 35.7 84.0 61.4 59.0 47.2 46.0 45.0 38.5 34.9 25.1 18.7	67.0		
SCORING DEFENSE LSU Georgia Auburn Tennessee Florida Ole Miss Arkansas Alabama South Carolina Kentucky Vanderbilt Mississippi State PASS OFFENSE	G TI 14 !! 14 2 13 2 13 3 13 3 13 3 12 4 12 3 12 4 12 6	D 2 9 3 3 5 5 2 8 3 8 3 8 3 8 3 8 3 9 3 3 4 49 2 49 2 006 2	166 119 1222 1224	2XP 0 0 1 1 1 1 2 3 0 4 1 0 IN 10 14	DXP 0 0 0 0 0 0 0 0 0 0 0 0 0 0 0 0 0 0 0	FG 8 0 14 12 15 13 8 20 20 5 15 19 10 YDS 3718 3190	SAF 15 2 1 0 1 0 0 2 1 1 0 0 0 2 1 1 0 0 8 8 8 9 9 9 9 9 9 9 9 9 9 9 9 9 9 9	PTS 4 203 212 239 271 285 305 333 314 321 358 471 TD 31 20	11.0 14.5 16.3 18.4 20.8 21.9 23.5 25.6 26.2 26.8 29.8 39.2 YOS/B 286.0 245.4	RUSHING OFFENSE Arkansas LSU Auburn South Carolina Alabama Ole Miss Florida Vanderbilt Tennessee Georgia Kentucky Mississippi State RUSHING DEFENSE LSU Auburn	G 13 14 13 12 13 13 13 12 13 14 12 12 12	626 593 541 463 516 491 454 477 463 562 434 371 RUSHES 400 440	3145 5 2600 4 2392 4 1937 4 2067 4 1913 3 1898 4 1740 3 1800 3 1889 3 1501 3 1424 3	3.0 34 4.4 24 3.4 33 3.2 22 3.0 11 3.9 14 3.2 22 3.6 10 3.9 16 3.9 16 3.4 22 3.5 24 3.8 13 4 AVG 2.3	4 24 18 18 18 18 18 18 18 18 18 18 18 18 18	41.9 35.7 84.0 61.4 59.0 47.2 46.0 45.0 38.5 34.9 25.1 18.7	67.0 92.6		
SCORING DEFENSE LSU Georgia Auburn Tennessee Florida Ole Miss Arkansas Alabama South Carolina Kentucky Vanderbilt Mississippi State PASS OFFENSE Ole Miss	G TI 14 !! 14 2 13 2 13 3 13 3 13 3 13 3 12 4 12 3 12 4 12 6 G A 13 4 13 4	99 33 55 55 55 55 55 55	166 119 1222 1224 1331 1331 1333 1333 1333 1333 141 143	2XP 0 0 1 1 1 1 2 3 0 4 1 0	DXP 0 0 0 0 0 0 0 0 0 0 0 0 0 0 0 0 0 0 0	FG 8 0 14 12 15 13 8 20 20 5 15 19 10 YDS 3718	SAF 15 2 1 0 1 0 0 2 1 1 0 0 0 2 1 0 0 0 2 1 0 0 0 0	PTS 4 203 212 239 271 285 305 333 314 321 358 471 TD 31	14.5 16.3 18.4 20.8 21.9 23.5 25.6 26.2 26.8 29.8 39.2 YBS/B 286.0	RUSHING OFFENSE Arkansas LSU Auburn South Carolina Alabama Ole Miss Florida Vanderbilt Tennessee Georgia Kentucky Mississippi State RUSHING DEFENSE LSU Auburn Georgia	G 13 I4 13 12 13 13 12 13 14 12 12 12 12	626 593 541 463 516 491 454 477 463 562 434 371 RUSHES 400 440 468	3145 5 2600 4 2392 4 1937 4 2067 4 1913 3 1898 4 1740 3 1809 3 1809 3 1424 3 5 YARDS 938 1204 1433	3.0 34 4.4 24 3.4 33 3.2 22 3.0 11 3.9 14 3.2 22 3.6 10 3.9 16 3.9 16 3.9 16 3.4 22 3.5 24 3.8 13 4 AVG 2.3 2.7 3.1	24 24 24 18 24 18 24 18 24 18 24 18 25 18 25 25 25 25 25 25 25 2	41.9 35.7 84.0 61.4 59.0 47.2 46.0 45.0 38.5 34.9 25.1 18.7	67.0 92.6 102.4		
SCORING DEFENSE LSU Georgia Auburn Tennessee Florida Ole Miss Arkansas Alabama South Carolina Kentucky Vanderbilt Mississippi State PASS OFFENSE Ole Miss Florida	G TI 14 19 13 2 13 2 13 3 13 3 13 3 12 4 12 6 G A 13 4 14 4	99 33 55 55 55 55 55 55	166 119 1222 1224	2XP 0 0 1 1 1 1 2 3 0 4 1 0 IN 10 14	DXP 0 0 0 0 0 0 0 0 0 0 0 0 0 0 0 0 0 0 0	FG 8 0 14 12 15 13 8 20 20 5 15 19 10 YDS 3718 3190	SAF 15 2 1 0 1 0 0 2 1 1 0 0 0 2 1 1 0 0 8 8 8 9 9 9 9 9 9 9 9 9 9 9 9 9 9 9	PTS 4 203 212 239 271 285 305 333 314 321 358 471 TD 31 20	NE 11.0 14.5 16.3 18.4 20.8 21.9 23.5 25.6 26.2 26.8 29.8 39.2 VDS/6 286.0 245.4 233.4	RUSHING OFFENSE Arkansas LSU Auburn South Carolina Alabama Ole Miss Florida Vanderbilt Tennessee Georgia Kentucky Mississippi State RUSHING DEFENSE LSU Auburn Georgia Ole Miss	G 13 14 13 12 13 13 14 12 12 12 G 14 13 14 13	626 593 541 463 516 491 454 477 463 562 434 371 RUSHES 400 440 468 417	3145 5 2600 4 2392 4 1937 4 1913 3 1898 4 1740 3 1889 3 1501 3 1424 3 YARDS 938 1204 1433 1332	3.0 34 3.4 24 3.4 33 3.2 25 3.0 11 3.9 18 3.2 25 3.6 10 3.9 10 3.0 2 3.0 3 3.0	14 24 18 18 18 18 18 18 18 18 18 18 18 18 18	41.9 85.7 84.0 661.4 45.9 447.2 46.0 38.5 34.9 25.1 18.7	67.0 92.6 102.4 102.5		
SCORING DEFENSE LSU Georgia Auburn Tennessee Florida Ole Miss Arkansas Alabama South Carolina Kentucky Vanderbilt Mississippi State PASS OFFENSE Ole Miss Florida Georgia	G TI 14 19 13 2 13 2 13 3 13 3 13 3 12 4 12 6 G A 13 4 13 4 13 4 13 4	D : 3	166 119 1222 1224 1331 1331 1333 1333 1333 1333 141 143	2XP 0 0 1 1 1 1 1 2 3 0 4 4 1 1 0 1 1 1 1 1 1 1 1 1 1 1 1 1	DXP 0 0 0 0 0 0 0 0 0 0 0 0 0 0 0 0 0 0 0	FG 8 0 14 12 15 13 8 20 20 5 15 19 10 YDS 3718 3190 3435	\$\frac{\text{SAF}}{\text{15}} = 2 \\ 1 \\ 0 \\ 0 \\ 2 \\ 1 \\ 0 \\ 0 \\ 2 \\ 1 \\ 1 \\ 0 \\ 0 \\ \$\text{40}\$ \$\text{40}\$ \$\text{8.3} \\ 7.9 \\ 7.5	PTS 4 203 212 239 271 285 305 333 314 321 358 471 TD 31 20 14	AVE 11.0 14.5 16.3 18.4 20.8 21.9 23.5 25.6 26.2 26.8 29.8 39.2 VBS/B 286.0 245.4 245.4	RUSHING OFFENSE Arkansas LSU Auburn South Carolina Alabama Ole Miss Florida Vanderbilt Tennessee Georgia Kentucky Mississippi State RUSHING DEFENSE LSU Auburn Georgia Ole Miss Alabama	6 13 14 13 12 13 13 13 12 13 14 12 12 12 6 14 13 14	526 593 541 463 516 491 454 477 463 562 434 371 RUSHES 400 440 448 417 465	3145 5 2600 4 2392 4 1937 4 2067 4 1913 3 1898 4 1740 3 1889 3 1501 3 1424 3 S YARDS 938 1204 1433 1332 1722	3.0 34 3.4 24 3.2 25 3.0 11 3.9 18 3.2 25 3.6 10 3.9 10 3.0 2 3.0 2 3.0 3 3.0	14 24 18 18 18 18 18 18 18 18 18 18 18 18 18	41.9 85.7 84.0 661.4 45.9 447.2 46.0 38.5 34.9 25.1 18.7	67.0 92.6 102.4 102.5 132.5	i i	
SCORING DEFENSE LSU Georgia Auburn Tennessee Florida Ole Miss Arkansas Alabama South Carolina Kentucky Vanderbilt Mississippi State PASS OFFENSE Ole Miss Florida Georgia Tennessee	G TI 14 !! 13 2 13 2 13 3 13 3 13 3 13 3 12 4 12 4 12 6 G A 13 4 14 4 13 4 14 4 14 4 14 4	D 1 3 3 3 3 5 5 5 5 5 5 5 5 5 5 5 5 5 5 5	166 19 19 19 19 19 19 19	2XP 0 0 0 1 1 1 1 1 1 1 1 2 2 3 3 0 0 4 4 1 1 0 0 1 1 4 1 1 2 9	DXP 0 0 0 0 0 0 0 0 0 0 0 0 0 0 0 0 0 0 0	FG 8 0 14 12 15 13 8 20 20 5 15 19 10 YDS 3718 3190 3435 3034	SAF 15 2 1 0 1 0 0 2 1 1 0 0 0 2 1 1 0 0 0 2 1 0 0 0 0 0 0 0 0 0 0 0 0 0	PTS 4 203 212 239 271 285 305 333 314 321 358 471 TD 31 20 14 28	NE 11.0 14.5 16.3 18.4 20.8 21.9 23.5 25.6 26.2 26.8 29.8 39.2 VDS/6 286.0 245.4 233.4	RUSHING OFFENSE Arkansas LSU Auburn South Carolina Alabama Ole Miss Florida Vanderbilt Tennessee Georgia Kentucky Mississippi State RUSHING DEFENSE LSU Auburn Georgia Ole Miss Alabama Tennessee	6 13 14 13 12 13 13 13 12 13 14 12 12 12 6 14 13 14 13 14 13 14 13	626 593 541 463 516 491 454 477 463 562 434 371 RUSHES 400 440 4465 490	3145 5 2600 4 2392 4 1937 4 2067 4 1913 3 1898 4 1740 3 1800 3 1899 3 1501 3 1424 3 1322 1722 1798	3.0 34 3.4 24 3.2 25 3.0 11 3.9 11 3.9 12 3.6 10 3.9 14 3.9 25 3.6 10 3.8 13 3.7 3.7 3.7	14	41.9 85.7 84.0 61.4 559.0 47.2 46.0 45.0 38.5 34.9 25.1 118.7	67.0 92.6 102.4 102.5 132.5 138.3	; ;	
SCORING DEFENSE LSU Georgia Auburn Tennessee Florida Ole Miss Arkansas Alabama South Carolina Kentucky Vanderbilt Mississippi State PASS OFFENSE Ole Miss Florida Georgia Tennessee LSU Vanderbilt	G TI 14 !! 14 2 13 2 2 13 2 2 13 3 3 13 3 3 13 3 4 12 4 4 12 3 13 4 4 14 4 4 13 4 14 4 12 3	D 1 3 3 3 3 5 5 5 5 5 5 5 5 5 5 5 5 5 5 5	NAP :: 166 119 1222 1224 1333 1333 1333 1333 1333 141	2XP 0 0 0 0 1 1 1 1 1 1 1 1 2 2 2 3 3 0 0 4 4 1 1 0 0 1 1 4 1 1 2 9 15 15	DXP 0 0 0 0 0 0 0 0 0 0 0 0 0 0 0 0 0 0 0	FG 8 0 14 12 15 13 8 20 20 5 15 19 10 YDS 3718 3190 3435 3034 3257 2485	SAF 15 2 1 0 0 2 1 1 0 0 0 0 0 0 0 0 0 0 0 0 0	PTS 4 203 212 239 271 285 305 333 314 321 358 471 TD 31 20 14 28 30 20	NC 11.0 14.5 16.3 18.4 20.8 21.9 23.5 25.6 26.2 26.8 29.8 39.2 YDS/6 286.0 245.4 245.4 232.4 232.6 207.1	RUSHING OFFENSE Arkansas LSU Auburn South Carolina Alabama Ole Miss Florida Vanderbilt Tennessee Georgia Kentucky Mississippi State RUSHING DEFENSE LSU Auburn Georgia Ole Miss Alabama Tennessee Arkansas	G 13 14 13 13 13 14 12 12 12 12 13 14 13 14 13 13 13 13 13 13 13 13 13 13	526 593 541 463 516 491 454 477 463 562 434 371 RUSHES 400 440 468 417 465 490 505	3145 5 2600 4 2392 4 1913 3 1898 4 1740 3 1800 3 1889 3 1424 3 VARDS 938 1204 1433 1332 1722 1798 2041	1.00 34.4 24.4 3.5	14	41.9 85.7 84.0 61.4 559.0 47.2 46.0 45.0 38.5 34.9 25.1 118.7	92.6 102.4 102.5 132.5 138.3 157.0	i i i	
SCORING DEFENSE LSU Georgia Auburn Tennessee Florida Ole Miss Arkansas Alabama South Carolina Kentucky Vanderbilt Mississippi State PASS OFFENSE Ole Miss Florida Georgia Tennessee LSU Vanderbilt Kentucky	G TI 14 !! 13 2 13 2 13 3 13 3 13 3 13 3 12 4 12 3 12 4 12 6 G A 13 4 14 4 13 4 14 4 13 4 14 4 13 3 12 3 12 3	D 1 1 3 3 3 3 3 3 3 3 3 3 3 3 4 4 9 2 2 2 2 2 2 2 2 2 2 2 2 0 0 2 2 4 7 1 8 8 1 2 2	166 119 122 122 123	2XP 0 0 0 0 1 1 1 1 1 1 1 2 2 3 3 0 0 4 4 4 1 1 0 0 1 1 1 1 1 1 1 1 1 1 1	DXP 0 0 0 0 0 0 0 0 0 0 0 0 0 0 0 0 0 0 0	FG 8 0 14 12 15 13 8 20 20 5 5 15 19 10 YDS 3718 3190 3435 3034 3257 2485 2426	SAF 15 2 1 0 0 1 0 0 2 1 1 0 0 0 0 AVG 8.3 7.9 7.5 7.2 8.1 7.2 6.4	PTS 4 203 212 239 271 285 305 333 314 321 358 471 TD 31 20 14 28 30 18	NVE 11.0 14.5 16.3 18.4 20.8 21.9 23.5 25.6 26.2 26.8 29.8 39.2 VIS/IC 286.0 245.4 245.4 233.4 232.6 207.1 202.2	RUSHING OFFENSE Arkansas LSU Auburn South Carolina Alabama Ole Miss Florida Vanderbilt Tennessee Georgia Kentucky Mississippi State RUSHING DEFENSE LSU Auburn Georgia Ole Miss Alabama Tennessee Arkansas Florida	6 13 14 13 12 13 13 13 12 13 14 12 12 12 6 14 13 14 13 14 13 13 13 13 13 13 13 13 13 14 13 14 15 16 17 18 18 18 18 18 18 18 18 18 18 18 18 18	626 593 541 463 516 491 454 477 463 562 434 371 RUSHES 400 440 468 490 505 525	3145 5 2600 4 2392 4 1937 4 2067 4 1913 3 1800 3 1809 3 1424 3 YARDS 938 1204 1433 1332 1722 1798 2041 2061	1.00 34.4 24.4 35.4 24.2 2 2 2 2 2 2 2 2 2 2 2 2 2 2 2 2	14	41.9 85.7 84.0 661.4 559.0 447.2 446.0 38.5 34.9 225.1 118.7	92.6 102.4 102.5 132.5 138.3 157.0 158.5		
SCORING DEFENSE LSU Georgia Auburn Tennessee Florida Ole Miss Arkansas Alabama South Carolina Kentucky Vanderbilt Mississippi State PASS OFFENSE Ole Miss Florida Georgia Tennessee LSU Vanderbilt Kentucky Mississippi State	G III 14 2 13 2 13 3 13 3 13 3 13 3 12 4 12 4 12 6 G A 1 13 4 14 4 13 4 14 4 12 3 12 3 12 3 13 3	D 1 1 3 3 3 3 3 3 3 3 3 3 3 3 3 3 3 3 3	NAP :: 16 19 22 24 33 33 33 33 33 34 34	2XP 0 0 0 0 1 1 1 1 1 1 1 1 2 2 3 3 0 0 4 4 4 4 1 1 1 0 0 1 1 1 1 1 1 1 1 1	DXP 0 0 0 0 0 0 0 0 0 0 0 0 0 0 0 0 0 0 0	F6 8 0 14 12 15 13 8 8 20 20 5 15 15 19 10 YDS 3435 3034 3257 24826 2424 424	SAF 15 2 1 0 0 1 0 0 2 1 1 0 0 0 0 8.3 7.9 7.5 7.2 8.1 7.2 6.4 6.1	PTS 4 203 203 212 239 271 285 305 313 331 321 358 471 TD 31 20 14 28 30 18 15	NE II.0 14.5 16.3 18.4 20.8 21.9 23.5 25.6 26.2 26.8 29.8 39.2 VBS(C 245.4 245.4 245.4 233.4 232.6 207.1 202.2 202.0	RUSHING OFFENSE Arkansas LSU Auburn South Carolina Alabama Ole Miss Florida Vanderbilt Tennessee Georgia Kentucky Mississippi State RUSHING DEFENSE LSU Auburn Georgia Ole Miss Alabama Tennessee Arkansas Florida South Carolina	6 13 14 13 12 13 13 14 12 12 12 12 13 13 13 13 13 13 13 13 13 13 13 13 13	626 593 541 463 491 454 477 463 400 440 468 417 465 490 505 525 458	3145 5 2600 4 2392 4 1937 4 2067 4 1913 3 1898 4 1740 3 1800 3 1424 3 3 3 3 3 3 3 3 3 3 3 3 3 3 3 3 3 3 3	1.00 34.4 24.4 3.5 2.2 2.2 2.2 2.0 11.2 2.2 2.2 2.2 2.0 12.2 2.2 2.2 2.2 2.2 2.2 2.2 2.2 2.2 2.	14	41.9 85.7 84.0 61.4 45.9 47.2 46.0 445.0 38.5 34.9 25.1 118.7	92.6 102.4 102.5 132.5 138.3 157.0 158.5 165.6		
SCORING DEFENSE LSU Georgia Auburn Tennessee Florida Ole Miss Arkansas Alabama South Carolina Kentucky Vanderbilt Mississippi State PASS OFFENSE Ole Miss Florida Georgia Tennessee LSU Vanderbilt Kentucky Mississippi State South Carolina	G TI 14 19 11 11 11 11 11 11 11 11 11 11 11 11	D : 1	NP :: 16 :: 19 ::	2XP 0 0 0 0 1 1 1 1 1 1 1 1 1 2 2 3 3 3 0 0 4 4 1 1 0 0 1 1 4 1 1 2 9 9 1 5 1 1 5 1 1 0 2 5 1 1 2	DXP 0 0 0 0 0 0 0 0 0 0 0 0 0 0 0 0 0 0 0	F6 8 0 14 12 15 13 8 8 20 20 5 15 19 10 VDS 3718 3190 3435 3034 3257 2485 2426 2424 2324	SAF 15 2 1 0 0 1 0 0 0 2 1 1 0 0 0 0 0 0 0 0 0	PTS 4 203 212 239 271 285 305 333 314 321 358 471 T0 14 28 30 20 18 15 12	11.0 14.5 16.3 18.4 20.8 21.9 23.5 25.6 26.2 26.8 29.8 39.2 YBS/B 245.4 245.	RUSHING OFFENSE Arkansas LSU Auburn South Carolina Alabama Ole Miss Florida Vanderbilt Tennessee Georgia Kentucky Mississippi State RUSHING DEFENSE LSU Auburn Georgia Ole Miss Alabama Tennessee Arkansas Florida South Carolina Vanderbilt	6 13 14 13 13 13 14 12 12 12 6 14 13 13 13 13 13 14 12 12 12 12 12 12 12 12 12 12 12 12 12	626 593 541 463 516 491 454 447 463 562 434 371 808 809 440 440 440 440 445 490 505 525 458 506	3145 5 2600 4 2392 4 1937 4 1913 3 1800 3 1800 3 1501 3 1424 3 3 3 3 3 3 3 3 3 3 3 3 3 3 3 3 3 3 3	1.00 34.4 2.44 33.44.45 34.44	14	41.9 85.7 84.0 661.4 459.0 47.2 46.0 45.0 38.5 34.9 25.1 18.7	92.6 102.4 102.5 132.5 138.3 157.0 158.5 165.6		
SCORING DEFENSE LSU Georgia Auburn Tennessee Florida Ole Miss Arkansas Alabama South Carolina Kentucky Vanderbilt Mississippi State PASS OFFENSE Ole Miss Florida Georgia Tennessee LSU Vanderbilt Kentucky Mississippi State South Carolina Auburn	G TI II	D 1 1 1 1 1 1 1 1 1 1 1 1 1 1 1 1 1 1 1	XP :: 16 :: 19 ::	2XP 0 0 0 0 1 1 1 1 1 1 1 1 1 1 1 1 1 1 1 1	DXP 0 0 0 0 0 0 0 0 0 0 0 0 0 0 0 0 0 0 0	FG 8 0 14 12 15 13 8 20 20 5 15 19 10 YDS 3718 3190 3435 2426 2424 2429	SAF 15 2 1 0 0 1 0 0 2 2 1 1 0 0 0 0 0 0 0 0 0	203 212 239 271 285 305 333 314 358 471 T0 31 20 18 15 12 10	NC II.0 14.5 16.3 18.4 20.8 21.9 23.5 25.6 26.2 26.8 39.2 YDS/6 286.0 245.4 245.4 233.6 207.1 202.2 202.0 193.7 192.2	RUSHING OFFENSE Arkansas LSU Auburn South Carolina Alabama Ole Miss Florida Vanderbilt Tennessee Georgia Kentucky Mississippi State RUSHING DEFENSE LSU Auburn Georgia Ole Miss Alabama Tennessee Arkansas Florida South Carolina Vanderbilt Kentucky	G 13 14 13 13 13 14 12 12 12 12 13 13 13 13 13 13 13 13 13 13 13 13 13	626 593 541 463 516 491 454 477 463 371 RUSHESS 400 440 440 440 445 490 505 525 458 506 536 536	3145 5 2600 4 2392 4 1937 4 1913 3 1809 3 1809 3 11501 3 1424 3 YARDS 938 1204 1433 1332 1722 1798 2041 2061 1987 2169 2240	1.00 3.4.4 2.4.4 3.3.4.4.2 2.4.4.4 3.3.4.4.2 2.4.4.4 3.3.4.4.4.4 3.3.4.4.4.4 3.3.4.4.4.4	14	41.9 35.7 84.0 61.4 59.2 44.0 45.0 38.5 34.9 25.1 18.7	92.6 102.4 102.5 132.5 138.3 157.0 158.5 165.6 180.8		
SCORING DEFENSE LSU Georgia Auburn Tennessee Florida Ole Miss Arkansas Alabama South Carolina Kentucky Vanderbilt Mississippi State PASS OFFENSE Ole Miss Florida Georgia Tennessee LSU Vanderbilt Kentucky Mississippi State South Carolina Auburn Alabama	G III 14 2 13 2 13 3 13 3 13 3 13 3 12 4 12 6 G A A 13 4 14 4 12 3 12 3 12 3 12 3 13 3 13 3 13 3 13 3 14 4 15 3 16 3 17 3 18 3 18 3 19 3 10 3	D : 1	XP :: 16 :: 19 :: 224 :: 330 :: 331 :: 333 :	2XP 0 0 0 0 1 1 1 1 1 1 1 1 1 1 1 1 1 1 1 1	DXP 0 0 0 0 0 0 0 0 0 0 0 0 0 0 0 0 0 0 0	FG 8 0 14 12 15 13 8 20 20 5 15 19 10 YOS 3718 3190 3435 2426 2424 2324 2429 2491	SAF 15 2 1 0 1 0 0 2 1 1 1 0 0 0 8.3 7.9 7.5 7.2 8.1 7.2 6.4 4 6.1 6.5 7.7 6.5	PTS 4 203 212 239 271 285 305 333 314 321 358 471 TD 31 20 14 28 30 20 18 15 12 10 17	VISIGE 286.0 245.4 233.4 232.6 207.1 202.0 193.7 192.2 191.6	RUSHING OFFENSE Arkansas LSU Auburn South Carolina Alabama Ole Miss Florida Vanderbilt Tennessee Georgia Kentucky Mississippi State RUSHING DEFENSE LSU Auburn Georgia Ole Miss Alabama Tennessee Arkansas Florida South Carolina Vanderbilt	6 13 14 13 13 13 14 12 12 12 6 14 13 13 13 13 13 14 12 12 12 12 12 12 12 12 12 12 12 12 12	626 593 541 463 516 491 454 447 463 562 434 371 808 809 440 440 440 440 445 490 505 525 458 506	3145 5 2600 4 2392 4 1937 4 1913 3 1800 3 1800 3 1501 3 1424 3 3 3 3 3 3 3 3 3 3 3 3 3 3 3 3 3 3 3	1.00 3.4.4 2.4.4 3.3.4.4.2 2.4.4.4 3.3.4.4.2 2.4.4.4 3.3.4.4.4.4 3.3.4.4.4.4 3.3.4.4.4.4	14	41.9 35.7 84.0 61.4 59.2 44.0 45.0 38.5 34.9 25.1 18.7	92.6 102.4 102.5 132.5 138.3 157.0 158.5 165.6		
SCORING DEFENSE LSU Georgia Auburn Tennessee Florida Ole Miss Arkansas Alabama South Carolina Kentucky Vanderbilt Mississippi State PASS OFFENSE Ole Miss Florida Georgia Tennessee LSU Vanderbilt Kentucky Mississippi State South Carolina Auburn	G III 14 2 13 2 13 3 13 3 13 3 13 3 12 4 12 6 G A A 13 4 14 4 12 3 12 3 12 3 12 3 13 3 13 3 13 3 13 3 14 4 15 3 16 3 17 3 18 3 18 3 19 3 10 3	D : 1	XP :: 16 :: 19 ::	2XP 0 0 0 0 1 1 1 1 1 1 1 1 1 1 1 1 1 1 1 1	DXP 0 0 0 0 0 0 0 0 0 0 0 0 0 0 0 0 0 0 0	FG 8 0 14 12 15 13 8 20 20 5 15 19 10 YDS 3718 3190 3435 2426 2424 2429	SAF 15 2 1 0 0 1 0 0 2 2 1 1 0 0 0 0 0 0 0 0 0	203 212 239 271 285 305 333 314 358 471 T0 31 20 18 15 12 10	NC II.0 14.5 16.3 18.4 20.8 21.9 23.5 25.6 26.2 26.8 39.2 YDS/6 286.0 245.4 245.4 233.6 207.1 202.2 202.0 193.7 192.2	RUSHING OFFENSE Arkansas LSU Auburn South Carolina Alabama Ole Miss Florida Vanderbilt Tennessee Georgia Kentucky Mississippi State RUSHING DEFENSE LSU Auburn Georgia Ole Miss Alabama Tennessee Arkansas Florida South Carolina Vanderbilt Kentucky Mississippi State	c 13 14 13 13 14 12 12 12 12 12 12	626 593 463 516 491 454 477 463 562 434 371 RUSHES 400 440 468 490 505 452 454 454 454 454 454 454 45	3145 5 2600 4 2392 4 1937 4 1913 3 1800 3 1800 3 1501 3 1424 3 3 3 3 3 3 3 3 3 3 3 3 3 3 3 3 3 3 3	1.00 3.4.4 2.4.4 3.3.4.4.2 2.5.5 2.2.7.3.1.7.3.7.4.0.0 4.3.4.2.4.3.3.2.4.3.3.4.3.4.2.2.4.3.3.3.3	14	41.9 441.9 441.9 484.0 447.2 446.0 445.0 38.5 34.9 225.1 118.7 3 1 4 4 6 6 6 7 7 6 6 6 6 3 8 0	92.6 102.4 102.5 132.5 138.3 157.0 158.5 165.6 180.8 186.7		
SCORING DEFENSE LSU Georgia Auburn Tennessee Florida Ole Miss Arkansas Alabama South Carolina Kentucky Vanderbilt Mississippi State PASS OFFENSE Ole Miss Florida Georgia Tennessee LSU Vanderbilt Kentucky Mississippi State South Carolina Auburn Alabama Arkansas	G TI 14 !! 14 2! 13 2 2 13 3 3 13 3 3 13 3 3 12 4 12 6 G A' 13 4 14 4 12 3 12 3 12 3 12 3 13 3 13 3 13 3 13 3	D	XP :: 19 ::	22XP 0 0 0 1 1 1 1 1 1 1 1 1 1 1 1 1 1 1 1	DXP 0 0 0 0 0 0 0 0 0 0 0 0 0 0 0 0 0 0 0	88 0 14 12 15 13 8 20 20 5 15 19 10 YOS 33718 3190 3435 33718 2426 2424 2499 2491 2462	SAF 15 2 1 0 0 1 0 0 0 2 1 1 1 0 0 0 0 0 0 0 0	203 212 239 271 285 305 333 321 358 471 TD 31 20 20 88 15 12 10 17 20 20	NC II.0 14.5 16.3 18.4 20.8 21.9 23.5 25.6 26.2 26.8 29.8 39.2 YOS/G 286.0 245.4 245.4 233.4 233.4 232.6 207.1 202.2 202.0 193.7 192.2 191.6 189.4	RUSHING OFFENSE Arkansas LSU Auburn South Carolina Alabama Ole Miss Florida Vanderbilt Tennessee Georgia Kentucky Mississippi State RUSHING DEFENSE LSU Auburn Georgia Ole Miss Alabama Tennessee Arkansas Florida South Carolina Vanderbilt Kentucky Mississippi State	c 13 14 13 12 12 12 12 12 12 12 12 12 12	626 593 541 463 516 491 454 477 463 562 434 371 805 805 605 605 605 605 605 605 605 6	3145 5 2600 4 2392 4 1937 4 1913 3 1809 3 1809 3 11501 3 1424 3 YARDS 938 1204 1433 1332 1722 1798 2041 2061 1987 2169 2240 2283	1.00 3.4.4 22.4.2 22.2 22.2 22.2 22.2 22.2 2	14	41.9 35.7 84.0 61.4 47.2 446.0 45.0 38.5 34.9 25.1 18.7 3 11 46 66 77 66 63 30 30	92.6 102.4 102.5 132.5 138.3 157.0 158.5 165.6 180.8 186.7	YDS/G	
SCORING DEFENSE LSU Georgia Auburn Tennessee Florida Ole Miss Arkansas Alabama South Carolina Kentucky Vanderbilt Mississippi State PASS OFFENSE Ole Miss Florida Georgia Tennessee LSU Vanderbilt Kentucky Mississippi State South Carolina Auburn Alabama Arkansas	G III 14 2 13 2 13 3 13 3 13 3 12 4 12 6 G A 13 4 14 4 14 4 12 3 12 3 12 3 13 3 13 3 14 3 15 3 16 A 16 A	D	XP :	220 0 0 0 0 1 1 1 1 1 1 1 1 2 2 3 3 0 0 4 4 1 1 0 0 1 1 1 1 1 1 1 1 1 1 1 1	DXP 0 0 0 0 0 0 0 0 0 0 0 0 0 0 0 0 0 0 0	88 0 14 12 15 13 8 20 20 5 5 15 19 10 YDS 3718 3190 3435 3034 257 2426 2424 2324 2499 2491 2462 YDS	SAF 15 2 1 0 0 0 2 1 1 0 0 0 0 0 0 0 0 0 0 0 0	PTS 4 203 212 239 271 285 305 305 314 321 358 471 TD 14 28 30 12 20 14 28 15 10 17 20 TD 17	NE II.0 14.5 16.3 18.4 20.8 21.9 23.5 25.6 26.2 26.8 29.8 39.2 VISS/6 286.0 245.4 233.4 232.6 207.1 202.0 193.7 192.2 191.6 189.4 VISS/6	RUSHING OFFENSE Arkansas LSU Auburn South Carolina Alabama Ole Miss Florida Vanderbilt Tennessee Georgia Kentucky Mississippi State RUSHING DEFENSE LSU Auburn Georgia Ole Miss Alabama Tennessee Arkansas Florida South Carolina Vanderbilt Kentucky Mississippi State	c 13 14 13 13 13 14 12 12 12 12 12 12 12 12 12 12 12 12 12	626 593 4463 516 491 454 454 477 463 562 434 371 8USHES 505 525 458 506 525 RUSH 1913	3145 5 2600 4 2392 4 1913 3 1800 3 1809 3 1501 5 1501 3 1424 3 3424 3 3424 3 3424 3 4433 1332 1722 1798 2041 1987 2169 2240 2283 PASS PL 33718 94	1.00 3.44 2.2 2.2 2.2 2.2 2.2 2.2 2.2 2.2 2.2	24	41.9 35.7 84.0 47.2 46.0 45.0 38.5 33.5 31.4 6 6 7 6 6 3 0 30.0 30.	92.6 102.4 102.5 132.5 138.3 157.0 158.5 165.6 180.8 186.7 190.2	YDS/G 433.2	
SCORING DEFENSE LSU Georgia Auburn Tennessee Florida Ole Miss Arkansas Alabama South Carolina Kentucky Vanderbilt Mississippi State PASS OFFENSE Ole Miss Florida Georgia Tennessee LSU Vanderbilt Kentucky Mississippi State South Carolina Auburn Alabama Arkansas PASS DEFENSE Georgia	G III 14 2 13 2 13 2 13 3 13 3 13 3 12 4 12 3 12 4 12 3 13 4 14 4 14 4 12 3 12 3 12 3 13 3 12 3 14 4 14 4 15 3 16 A A A A A A A A A A A A A A A A A A A	D 3 3 5 5 5 5 5 5 5 5 5 5 5 5 5 5 5 5 5	NP 16 119 222 24 330 331 333 339 32 41 63 882 844 44 44 47 47 47 47 47 47 47 47 47 47 4	220 20 20 20 20 20 20 20 20 20 20 20 20	DXP 0 0 0 0 0 0 0 0 0 0 0 0 0 0 0 0 0 0 0	**B 0 14 12 15 13 8 20 20 5 15 15 19 10 ** **VDS** 3718 3190 3435 2426 2424 2499 2491 2462 ** **PDS** 2443 ** **PDS** 24443 ** **PDS** 24444 *	SAF 15 2 1 0 0 0 2 1 1 0 0 0 2 1 1 0 0 0 8.3 7.5 7.2 8.1 6.5 7.7 6.5 8.1	PTS 4 203 212 239 271 285 305 305 314 321 TD 11 20 14 28 30 12 10 17 20 TD 17	NE II.0 14.5 16.3 18.4 20.8 21.9 23.5 25.6 26.2 26.8 29.8 39.2 VDS/G 286.0 245.4 245.4 245.4 245.4 245.4 202.0 193.7 192.2 202.0 193.7 192.2 191.6 189.4 VDS/G 174.5	RUSHING OFFENSE Arkansas LSU Auburn South Carolina Alabama Ole Miss Florida Vanderbilt Tennessee Georgia Kentucky Mississippi State RUSHING DEFENSE LSU Auburn Georgia Ole Miss Alabama Tennessee Arkansas Florida South Carolina Vanderbilt Kentucky Mississippi State	c 13 14 13 13 14 12 12 12 12 12 12 12 13 13 13 13 13 13 14 13 13 13 13 13 13 13 13 13 13 13 13 13	626 593 541 463 516 491 454 477 463 477 463 400 440 440 440 505 525 525 806 536 525 807 808 808 809 809 809 809 809 809	3145 5 2600 4 2007 4 1913 3 1800 3 1800 3 1501 3 1424 3 3 3 3 3 3 3 3 3 3 3 3 3 3 3 3 3 3 3	1.00 3.4.4 22.4.4.2.4.2.4.2.4.2.4.2.4.2.4.2.4.	24	41.9 35.7 84.0 61.4 559.0 47.2 46.0 45.0 38.5 334.9 25.1 18.7 3 1 4 6 6 7 7 6 6 6 3 3 0	92.6 102.4 102.5 132.5 138.3 157.0 158.5 165.6 180.8 186.7 190.2	YDS/G 433.2 431.3	
SCORING DEFENSE LSU Georgia Auburn Tennessee Florida Ole Miss Arkansas Alabama South Carolina Kentucky Vanderbilt Mississippi State PASS OFFENSE Ole Miss Florida Georgia Tennessee LSU Vanderbilt Kentucky Mississippi State South Carolina Auburn Alabama Arkansas PASS DEFENSE Georgia LSU	G TI 14 !! 14 2 13 2 2 13 3 2 13 3 3 13 3 3 12 4 12 3 3 12 4 12 4 13 4 14 4 12 3 3 12 3 12 3 13 3 13 3 14 4 14 4 14 4 14 4 14 4 16 4 17 3 8 18 8 18 8 18 8 18 8 18 8 18 8 18 8	D	XP : 16 : 19 : 22 : 24 : 330 : 331 : 333 : 339 : 32 : 41 : 44 : 44 : 44 : 44 : 44 : 44 : 4	220 200 0 0 0 1 1 1 1 1 1 2 2 3 3 0 0 4 4 1 1 0 0 IN 10 14 12 9 15 15 15 12 9 15 15 17 17 21	DXP 0 0 0 0 0 0 0 0 0 0 0 0 0 0 0 0 0 0 0	**B **C **C **C **C **C **C **C **C **C	SAF 15 2 1 0 0 0 2 1 1 0 0 0 8.3 7.9 7.5 7.2 8.1 6.4 6.5 7.7 6.5 8.1	PTS 4 203 212 239 271 285 305 305 314 321 358 471 TO 13 12 20 14 28 30 20 18 15 12 10 17 20 TO 17 17 17 18 18 19 19 10 11 11 11 12 11 12 11 12 11 12 11 12 12	NE II.0 14.5 16.3 18.4 20.8 21.9 23.5 25.6 26.2 26.8 29.8 39.2 VIS/IR 245.4 245.4 245.4 245.4 245.4 223.6 207.1 202.2 202.0 193.7 192.2 191.6 189.4 VIS/IR 174.5 185.0	RUSHING OFFENSE Arkansas LSU Auburn South Carolina Alabama Ole Miss Florida Vanderbilt Tennessee Georgia Kentucky Mississippi State RUSHING DEFENSE LSU Auburn Georgia Ole Miss Alabama Tennessee Arkansas Florida South Carolina Vanderbilt Kentucky Mississippi State	c 13 14 13 13 13 14 12 12 12 12 12 12 12 12 12 12 12 12 12	626 593 4463 516 491 454 454 477 463 562 434 371 8USHES 505 525 458 506 525 RUSH 1913	3145 5 2600 4 2392 4 1913 3 1800 3 1809 3 1501 5 1501 3 1424 3 3424 3 3424 3 3424 3 4433 1332 1722 1798 2041 1987 2169 2240 2283 PASS PL 33718 94	1.00 3.4.4 22.4.4.2.4.2.4.2.4.2.4.2.4.2.4.2.4.	24	41.9 35.7 84.0 47.2 46.0 45.0 38.5 33.5 31.4 6 6 7 6 6 3 0 30.0 30.	92.6 102.4 102.5 132.5 138.3 157.0 158.5 165.6 180.8 186.7 190.2	YDS/G 433.2	
SCORING DEFENSE LSU Georgia Auburn Tennessee Florida Ole Miss Arkansas Alabama South Carolina Kentucky Vanderbilt Mississippi State PASS OFFENSE Ole Miss Florida Georgia Tennessee LSU Vanderbilt Kentucky Mississippi State South Carolina Auburn Alabama Arkansas PASS DEFENSE Georgia LSU Tennessee	G III 14 2 13 2 13 3 13 3 13 3 12 4 12 3 12 4 12 6 G A 13 4 14 4 13 4 14 4 14 4 14 4 14 4 14 4 14 4 14 4 14 4 14 4 14 4 14 4 14 4 14 4 14 4 14 4 14 4 14 4 14 4 14 13 3	D	XXP : 14	0 0 0 1 1 1 1 1 2 2 3 0 0 4 4 1 1 0 0 1 1 4 1 1 2 9 1 1 5 1 1 5 1 1 0 2 5 1 5 9 1 1 7 1 7 1 7 1 1 5 1 1 5 1 1 5 1 1 5 1 1 5 1 1 1 1	DXP 0 0 0 0 0 0 0 0 0 0 0 0 0 0 0 0 0 0 0	**B ** 0	SAF 15 2 1 0 1 0 0 0 2 1 1 1 0 0 0 0 2 1 1 1 0 0 0 0	70 PTS 4 203 212 239 271 285 303 314 321 20 14 28 30 17 20 17 20 TD 12 10 10 17 10 10 10 10 10 10 10 10 10 10 10 10 10	VE 11.0 14.5 16.3 18.4 20.8 21.9 23.5 25.6 26.2 29.8 39.2 VIS/6 286.0 245.4 233.4 232.6 207.1 202.2 202.0 193.7 192.2 191.6 189.4 VIS/6 174.5 185.0 186.1	RUSHING OFFENSE Arkansas LSU Auburn South Carolina Alabama Ole Miss Florida Vanderbilt Tennessee Georgia Kentucky Mississippi State RUSHING DEFENSE LSU Auburn Georgia Ole Miss Alabama Tennessee Arkansas Florida South Carolina Vanderbilt Kentucky Mississippi State	c 13 14 13 13 14 12 12 12 12 12 12 12 13 13 13 13 13 13 14 13 13 13 13 13 13 13 13 13 13 13 13 13	626 593 541 463 516 491 454 477 463 477 463 400 440 440 440 505 525 525 806 536 525 807 808 808 809 809 809 809 809 809	3145 5 2600 4 2007 4 1913 3 1800 3 1800 3 1501 3 1424 3 3 3 3 3 3 3 3 3 3 3 3 3 3 3 3 3 3 3	1.00 3.4.4 2.4.4 2.2.4.1.1.1.1.1.1.1.1.1.1.1.1.1.1.1.1.1.	24	41.9 35.7 84.0 61.4 559.0 47.2 46.0 45.0 38.5 334.9 25.1 18.7 3 1 4 6 6 7 7 6 6 6 3 3 0	92.6 102.4 102.5 132.5 138.3 157.0 158.5 165.6 180.8 186.7 190.2	YDS/G 433.2 431.3	
SCORING DEFENSE LSU Georgia Auburn Tennessee Florida Ole Miss Arkansas Alabama South Carolina Kentucky Vanderbilt Mississippi State PASS OFFENSE Ole Miss Florida Georgia Tennessee LSU Vanderbilt Kentucky Mississippi State South Carolina Auburn Alabama Arkansas PASS DEFENSE Georgia LSU Tennessee LSU Tennessee Arkansas	G III 14 2 13 2 13 3 13 3 13 3 13 3 12 4 12 4 12 6 G A 1 13 4 14 4 12 3 12 3 12 3 12 3 13 3 14 4 13 3 14 4 14 4 13 3 13 3	D	119 122 124 133 133 133 133 133 133 133 133 133 13	0 0 0 1 1 1 1 1 1 1 2 2 3 3 0 0 4 4 1 1 1 0 0 1 1 1 1 1 1 1 2 2 3 1 1 1 0 0 1 1 1 1 1 1 1 1 1 1 1 1 1 1	DXP 0 0 0 0 0 0 0 0 0 0 0 0 0 0 0 0 0 0 0	**B 0 14 12 15 13 8 20 20 5 15 15 19 10 ** **YDS 3718 3190 3435 3034 3257 2485 2424 2499 2491 2462 ** **YDS 2443 2590 2443 2590 2431	SAF 15 2 1 0 0 0 2 1 1 0 0 0 2 1 1 0 0 0 8.3 3 7.9 7.5 7.2 6.4 6.5 8.1 4 8.5 8.1 8.1 8.1 8.1 8.1 8.1 8.1 8.1 8.1 8.1	7 TD 12 C 10 17 TD 12 12 12 10 17 TD	NE II.0 14.5 16.3 18.4 20.8 21.9 23.5 25.6 26.2 26.8 29.8 39.2 VISS(B 245.4 245.4 245.4 245.4 220.2 202.0 193.7 192.2 191.6 189.4 VISS(B 174.5 185.0 186.0 187.0	RUSHING OFFENSE Arkansas LSU Auburn South Carolina Alabama Ole Miss Florida Vanderbilt Tennessee Georgia Kentucky Mississippi State RUSHING DEFENSE LSU Auburn Georgia Ole Miss Alabama Tennessee Arkansas Florida South Carolina Vanderbilt Kentucky Mississippi State TOTAL OFFENSE Ole Miss Arkansas LSU	c 13 14 13 13 13 13 13 12 12 12 12 12 12 12 12 12 12 12 12 12	626 593 4463 516 491 454 477 463 4371 805 525 525 805 525 805 526 2600 4400 440 468 417 465 525 805 52	3145 5 2600 4 2392 4 1913 3 1800 3 1800 3 1889 3 1100 3 1424 3 **Transparent of the state of t	1.00 3.4.4 2.4.4 2.2.4.1.1.1.1.1.1.1.1.1.1.1.1.1.1.1.1.1.	24	41.9 35.7 84.0 47.2 46.0 47.2 46.0 38.5 334.9 225.1 18.7 3 1 4 6 6 7 7 6 6 3 0 3 4 9 9 1 9 1 1 1 1 1 1 1 1 1 1	67.0 92.6 102.4 102.5 132.5 138.3 157.0 158.5 165.6 180.8 186.7 190.2 TD 49 54 54	YDS/G 433.2 431.3 418.4	
SCORING DEFENSE LSU Georgia Auburn Tennessee Florida Ole Miss Arkansas Alabama South Carolina Kentucky Vanderbilt Mississippi State PASS OFFENSE Ole Miss Florida Georgia Tennessee LSU Vanderbilt Kentucky Mississippi State South Carolina Auburn Alabama Arkansas PASS DEFENSE Georgia LSU Tennessee LSU Unnessee Arkansas Auburn	G III 14 2 13 2 13 3 13 3 13 3 13 3 12 4 12 3 12 4 12 3 12 4 13 4 14 4 12 3 12 3 12 3 13 3 14 4 14 4 15 3 16 A 17 4 18 4 19 4 10 3 11 3 11 3 12 3 13 3	D	XP : 16 : 19 : 19 : 19 : 19 : 19 : 19 : 19	0 0 0 1 1 1 1 1 1 2 2 3 3 0 0 4 4 1 1 0 0 1 1 1 1 1 1 1 1 1 1 1 1	DXP 0 0 0 0 0 0 0 0 0 0 0 0 0 0 0 0 0 0 0	**B **O **C **C **C **C **C **C **C **C **C	AVG 8.3 7.9 7.5 8.1 6.5 7.7 6.5 8.1 AVG 8.5 9.5 1.6	PTS 4 203 212 239 2771 285 305 305 314 321 20 14 20 18 15 12 10 17 20 TD 17 15	## 1.0 ##	RUSHING OFFENSE Arkansas LSU Auburn South Carolina Alabama Ole Miss Florida Vanderbilt Tennessee Georgia Kentucky Mississippi State RUSHING DEFENSE LSU Auburn Georgia Ole Miss Alabama Tennessee Arkansas Florida South Carolina Vanderbilt Kentucky Mississippi State	c 13 14 13 12 12 12 12 12 12 12 12 14 13 13 14 14 15 12 12 12 12 15 15 16 16 17 17 17 17 17 17 17 17 17 17 17 17 17	626 593 4463 516 491 4454 477 463 5434 371 RUSHESS 400 440 468 417 465 525 525 6536 525 RUSH 1913 3145 2600 1898	3145 5 2600 4 2392 4 1913 3 1800 3 1800 3 1889 3 1100 3 1424 3 **Transparent of the state of t	.00 3.4.4 22.4.3.4.2.2.4.3.2.2.7.3.1.3.2.2.7.3.7.4.0.0 566.00 560	24	41.9 15.7 661.4 45.9.0 447.2 446.0 338.5 34.9 25.1 18.7 1 2 3 4 6 6 6 6 6 7 6 6 6 6 7 6 6 6 6 7 7 6 6 6 6 7 7 6 6 6 6 7 7 8 8 9 9 9 9 9 9 9 9	67.0 92.6 102.4 102.5 132.5 138.3 157.0 158.5 165.6 49 49 54 41	YDS/G 433.2 431.3 418.4 391.4	
SCORING DEFENSE LSU Georgia Auburn Tennessee Florida Ole Miss Arkansas Alabama South Carolina Kentucky Vanderbilt Mississippi State PASS OFFENSE Ole Miss Florida Georgia Tennessee LSU Vanderbilt Kentucky Mississippi State South Carolina Auburn Alabama Arkansas PASS DEFENSE Georgia LSU Tennessee Arkansas Auburn Kentucky	G TI 14 !! 14 2 13 2 2 13 2 2 13 3 3 13 3 3 13 3 3 12 4 12 6 G A' 13 4 14 4 12 3 12 3 12 3 12 3 13 3 13 3 14 3 15 3 16 A' 17 4 18 4 18 4 18 3 19 3 10 3 11 3 11 3 12 3 13 3 13 3 13 3 13 3 13	D	XXP : 161 : 191 :	0 0 0 0 1 1 1 1 1 1 2 2 3 3 0 0 4 4 1 1 0 0 1 1 1 1 1 1 1 1 1 1 1 1	DXP 0 0 0 0 0 0 0 0 0 0 0 0 0 0 0 0 0 0 0	**B **C **C **C **C **C **C **C **C **C	AVG 8.3 7.9 7.5 7.2 6.4 6.5 7.7 6.5 8.1 AVG 8.1 AVG 8.3 7.9 7.5 7.5 7.5 7.5 7.7 6.5 8.1 7.2 6.4 6.7 7.5 7.7 6.5 8.1 7.7 6.5 8.1 7.7 7.7 7.7 7.7 7.7 7.7 7.7 7	PTS 4 203 212 239 271 285 305 314 321 358 471 TD 31 20 14 28 30 17 20 18 15 12 10 17 20 17 10 17 11 15 14	NC II.0 14.5 16.3 18.4 20.8 21.9 23.5 25.6 26.2 26.8 29.8 39.2 YOS/G 286.0 245.4 245.4 233.4 233.4 232.6 207.1 202.2 202.0 193.7 192.2 191.6 189.4 YOS/G 189.4 174.5 185.0 186.1 187.0 195.6	RUSHING OFFENSE Arkansas LSU Auburn South Carolina Alabama Ole Miss Florida Vanderbilt Tennessee Georgia Kentucky Mississippi State RUSHING DEFENSE LSU Auburn Georgia Ole Miss Alabama Tennessee Arkansas Florida South Carolina Vanderbilt Kentucky Mississippi State	c 13 14 13 13 14 12 12 12 12 12 12 12 12 12 12 12 12 12	626 593 463 516 491 454 477 463 562 434 371 RUSHES 400 440 4465 490 505 525 458 506 525 RUSH 1913 3145 2600 1818 1889 1889	3145 5 2600 4 2600 4 2067 4 1913 3 1800 3 1800 3 1501 3 1424 3 3 3 3 3 3 3 3 3 3 3 3 3 3 3 3 3 3 3	.00 3.4.4 22.4.4 32.2.2 2.7.2.1 4.0.0 5.0.0 3.9.4 3.3.2.4 4.2.3 3.7.4 4.0.0 5.	24	41.9 15.7 84.0 61.4 55.0 47.2 46.0 45.0 38.5 34.9 225.1 18.7 3 14 46 66 47 66 63 30 30 30 30 31 40 40 40 40 40 40 40 40 40 40 40 40 40 40 40 40 40 40 40 40 40 40 40 40 40 40 40 40 40 40 40 40 40 40 40 40 40 40 40 40 40 40 40 40 40 40 40 40 40 40 40 40 40 40 40 40 40 40 40 40 40 40 40 40 40 40 40 40 40 40 40 40 40 40 40 40 40 40 40 40 40 40 40 40 40 40 40 40 40 40 40 40 40 40 40 40 40 40 40 40 40 40 40 40 40 40 40 40 40 40 40 40 40 40 40 40 40 40 40 40 40 40 40 40 40 40 40 40 40 40 40 40 40 40 40 40 40 40 40 40 40 40 40 40 40 40 40 40 40 40 40 40 40 40 40 40 40 40 40 40 40 40 40 40 40 40 40 40 40 40 40 40 40 40 40 40 40 40 40 40 40 40 40 40 40 40 40 40 40 40 40 40 40 40 40 40 40 40 40 40 40 40 40 40 40 40 40 40 40 40 40 40 40 40 40 40 40 40 40 40 40 40 40 40 40 40 40 40 40 40 40 40 40 40 40 40 40 40 40 40 40 40 40 40 40 40 40 40 40 40 40 40 40 40 40 40 40 40 40 40 40 40 40 40 40 40 40 40 40 40 40 40 40 40 40 40 40 40 40 40 40 40 40 40 40 40 40 40 40 40 40 40 40 40 40 40 40 40 40 40 40 40 40 40 40 40 40 40 40 40 40 40 40 40 40 40 40 40 40	67.0 92.6 102.4 102.5 132.5 138.3 157.0 158.5 165.6 180.8 186.7 190.2 TD 49 54 41 36	YDS/G 433.2 431.3 418.4 391.4 380.3	
SCORING DEFENSE LSU Georgia Auburn Tennessee Florida Ole Miss Arkansas Alabama South Carolina Kentucky Vanderbilt Mississippi State PASS OFFENSE Ole Miss Florida Georgia Tennessee LSU Vanderbilt Kentucky Mississippi State South Carolina Auburn Alabama Arkansas PASS DEFENSE Georgia LSU Tennessee Arkansas Auburn Kentucky Mississippi State South Carolina Auburn Alabama Arkansas	G III 14 2 13 2 13 3 13 3 13 3 13 3 12 4 12 6 G A A II 13 4 14 4 12 3 12 3 12 3 13 3 14 4 14 4 14 4 15 3 16 A II 17 4 18 4 18 4 19 3 10 3 11 3 11 3 12 3 13 3 13 3 14 4 15 3 16 4 17 4 18 4 18 4 18 4 18 4 18 4 18 4 18 3 18 3 18 3 19 3 10 3 10 3 11 3 12 3 13 3 13 3 14 4 15 4 16 4 17 3 18 3 18 3 19 3 10 3 10 3 11 3 11 3 12 3 12 3 13 3 14 4 15 4 16 4 17 5 18 7	D	NP 166 199 222 244 331 331 333 399 386 884	227 0 0 0 0 1 1 1 1 1 1 1 2 2 3 3 0 0 4 4 4 1 1 0 0 1 1 1 1 1 2 2 5 1 1 5 1 1 1 1 1 1 1 1 1	DXP 0 0 0 0 0 0 0 0 0 0 0 0 0 0 0 0 0 0 0	**B 0 14 12 15 13 8 20 20 5 15 19 10 ** **VDS 3718 3190 3435 3034 3257 2485 2424 2324 424 2324 429 2491 2462 ** **VDS 2443 2590 24431 2457 2347 2393	AVG 8.3 7.9 0 0 0 0 0 0 0 0 0 0 0 0 0 0 0 0 0 0 0	7 To 12 20 To 12 12 12 12 12 12 14 14 14	VISION 189.4 VISION 189.4 VISION 189.4 VISION 189.4 VISION 189.0	RUSHING OFFENSE Arkansas LSU Auburn South Carolina Alabama Ole Miss Florida Vanderbilt Tennessee Georgia Kentucky Mississippi State RUSHING DEFENSE LSU Auburn Georgia Ole Miss Alabama Tennessee Arkansas Florida South Carolina Vanderbilt Kentucky Mississippi State	6 13 14 13 13 13 13 13 13 13 13 14 14 13 13 14 13 14 13 14 15 15 16 16 16 16 16 16 16 16 16 16 16 16 16	626 593 4463 516 491 454 477 463 4371 805 525 525 805 525 805 898 11898 1393 2392	3145 5 2600 4 2392 4 1913 3 1937 4 1913 3 1800 3 1800 3 1424 3 5 YARDS 938 1204 1433 1332 1722 1798 2041 2061 1987 2169 2240 2240 2240 3357 99 3398	.00 3.4.4 22.4.4 32.2.4.0.1 3.2.2 3.2.2 3.2.3.1 3.2.2.3.1 3.2.2.3 3.7.3 3.7.3 3.7.4.0 4.3.3 4.2.4 4.3 4.3 4.2.4 4.3 4.3 4.2.4 4.3 4.3 4.3 4.3 4.3 4.3 4.3 4.3 4.3 4	24	41.9 35.7 38.5 34.9 38.5 34.9 25.1 18.7 38.1 44.6 66.7 76.6 38.0 AVG/P 5.0.0 5.5.9 5.5.2 5.7	67.0 92.6 102.4 102.5 132.5 138.3 157.0 158.5 165.6 180.8 186.7 190.2 TD 49 54 41 36 42	YDS/G 433.2 431.3 418.4 391.4 380.3 376.2	
SCORING DEFENSE LSU Georgia Auburn Tennessee Florida Ole Miss Arkansas Alabama South Carolina Kentucky Vanderbilt Mississippi State PASS OFFENSE Ole Miss Florida Georgia Tennessee LSU Vanderbilt Kentucky Mississippi State South Carolina Auburn Alabama Arkansas PASS DEFENSE Georgia LSU Tennessee Arkansas Auburn Kentucky Mississippi State South Carolina Auburn Alabama Arkansas	G TI 14 2 13 2 13 2 13 3 13 3 13 3 12 4 12 3 12 4 12 6 G A 13 4 14 4 12 3 12 3 12 3 13 3 12 3 14 3 12 3 12 3 13 3 13 3 14 4 14 4 15 3 16 A 17 4 18 4 18 4 19 4 19 3 10 3 11 3 11 3 12 3 13 3 13 3 14 4 15 4 16 4 17 3 18 4 18 4 18 4 18 4 18 4 18 4 18 4 18 4	D	NP : 166 : 199 : 1	0 0 0 1 1 1 1 1 1 2 2 3 3 0 0 4 4 1 1 0 0 1 1 1 1 1 1 1 1 1 1 1 1	DXP 0 0 0 0 0 0 0 0 0 0 0 0 0 0 0 0 0 0 0	**B 0 14 12 15 13 8 20 20 5 15 15 19 10 ** **This is a state of the s	AVG 8.3 7.9 7.5 8.1 7.2 6.4 6.5 7.7 8.1 6.5 8.1 AVG 5.9 5.4 6.1 6.8 7.1 6.8 7.1 7.3	PTS 4 203 212 239 271 285 305 305 314 321 7 TO 12 28 30 14 22 10 17 20 TD 12 12 10 17 15 14 14 23	NE II.0 14.5 16.3 18.4 20.8 21.9 23.5 25.6 26.2 26.8 29.8 39.2 VDS/G 286.0 245.4 245.4 245.4 223.4 232.6 207.1 202.2 202.0 193.7 192.2 191.6 189.4 VDS/G 174.5 185.0 186.1 187.0 189.0 195.6 199.4 202.6	RUSHING OFFENSE Arkansas LSU Auburn South Carolina Alabama Ole Miss Florida Vanderbilt Tennessee Georgia Kentucky Mississippi State RUSHING DEFENSE LSU Auburn Georgia Ole Miss Alabama Tennessee Arkansas Florida South Carolina Vanderbilt Kentucky Mississippi State TOTAL OFFENSE Ole Miss Arkansas LSU Florida Georgia Auburn Tennessee	c 13 14 13 12 12 12 12 12 12 12 12 12 12 12 12 12	626 593 4463 516 491 454 454 477 463 371 805 652 434 4371 65 525 506 536 525 805 805 805 805 805 805 805 805 805 80	3145 5 2600 4 2392 4 1913 3 1800 3 1800 3 1800 3 1800 3 1424 3	.00 3.4.4 22.4.4.2.2.2.2.0.0 11:0.9 11:0.5.5 2.7.3.1.1.3.1.2.2.7.3.1.1.3.1.2.2.7.3.1.1.3.1.2.2.7.3.2.7.4.0.0 56:0.	14	41.9 35.7 38.5 38.5 38.5 38.5 38.7 38.7 38.7 39.8 39.9 39.9 30.	67.0 92.6 102.4 102.5 132.5 138.3 157.0 158.5 165.6 180.8 186.7 190.2 TD 49 54 41 36 42 44	YDS/G 433.2 431.3 418.4 391.4 380.3 376.2 371.8 355.1	
SCORING DEFENSE LSU Georgia Auburn Tennessee Florida Ole Miss Arkansas Alabama South Carolina Kentucky Vanderbilt Mississippi State PASS OFFENSE Ole Miss Florida Georgia Tennessee LSU Vanderbilt Kentucky Mississippi State South Carolina Auburn Alabama Arkansas PASS DEFENSE Georgia LSU Tennessee Arkansas Auburn Kentucky Vanderbilt South Carolina Florida	G TI 14 19 11 11 11 11 11 11 11 11 11 11 11 11	D	XXP : 166 : 119 : 124 : 133 :	0 0 0 1 1 1 1 1 2 2 3 3 0 0 4 4 1 1 0 0 1 1 1 1 1 1 1 1 1 1 1 1	DXP 0 0 0 0 0 0 0 0 0 0 0 0 0 0 0 0 0 0 0	**B ** **O ** **O **O **O **O **O **O **	SAF 15 2 1 0 1 0 0 2 1 1 1 0 0 0 AVG 8.3 7.9 7.5 2 6.4 1 6.5 7.7 6.5 8.1 AVG 5.8 6.1 5.8 6.1 6.6 6.8 7.1 7.3 1 6.6	PTS 4 203 212 239 271 285 305 314 321 358 471 TO 31 20 14 28 30 20 18 15 12 10 17 20 TD 11 21 12 12 12 12 12 13 14 14 14 14 14 14 14 14 14 14 14 14 14	NE II.0 14.5 16.3 18.4 20.8 21.9 23.5 25.6 26.2 26.8 29.8 39.2 VIS/IR 245.4 245.4 245.4 245.4 245.4 223.6 207.1 202.2 193.7 192.2 191.6 189.4 VIS/IR 174.5 185.0 186.1 187.0 189.0 195.6 199.4 202.6 208.9	RUSHING OFFENSE Arkansas LSU Auburn South Carolina Alabama Ole Miss Florida Vanderbilt Tennessee Georgia Kentucky Mississippi State RUSHING DEFENSE LSU Auburn Georgia Ole Miss Alabama Tennessee Arkansas Florida South Carolina Vanderbilt Kentucky Mississippi State TOTAL OFFENSE Ole Miss Arkansas LSU Florida Georgia Auburn Tennessee South Carolina Vanderbilt Kentucky Mississippi State	c 13 14 13 12 12 12 12 12 12 12 12 12 12 12 12 12	626 593 4463 516 491 454 477 463 4371 8454 400 4400 505 525 506 536 525 808 808 808 2392 1800 2392 18740	3145 5 2600 4 2392 4 1913 3 1800 3 1800 3 1800 3 1501 3 1424 3 3 3 3 3 3 3 3 3 3 3 3 3 3 3 3 3 3 3	.00 3.4.4 22.4.4 22.4.4 22.4.4 22.4.4 22.4.4 22.4.4 22.4.4 22.4.6 110.9 110.4 22.4 22.4 22.4 22.4 22.4 22.4 22.4 2	14	41.9 35.7 59.0 61.4 45.0 45.0 45.0 45.0 45.0 45.0 46.0	67.0 92.6 102.4 102.5 132.5 138.3 157.0 158.5 159.0 2 109.2	YDS/Q 433.2 431.3 418.4 391.4 391.4 391.8 355.1 355.1 352.1	
SCORING DEFENSE LSU Georgia Auburn Tennessee Florida Ole Miss Arkansas Alabama South Carolina Kentucky Vanderbilt Mississippi State PASS OFFENSE Ole Miss Florida Georgia Tennessee LSU Vanderbilt Kentucky Mississippi State South Carolina Auburn Alabama Arkansas PASS DEFENSE Georgia LSU Tennessee LSU Vanderbilt Kentucky Mississippi State South Carolina Auburn Alabama Arkansas Auburn Kentucky Vanderbilt South Carolina Florida Alabama	G III 14	D	XXP 166 199 224 330 331 333 333 333 333 333 333 334 341	222P 0 0 0 1 1 1 1 1 2 3 0 0 4 4 1 1 0 IN 10 12 9 15 15 10 25 12 9 15 17 11 10 9 21 11 10 9 12 11 10 11 10 11 11 10 11 11 10 11 11 10 11 11	DXP 0 0 0 0 0 0 0 0 0 0 0 0 0 0 0 0 0 0 0	**B **C **C **C **C **C **C **C **C **C	AVG 8.3 7.9 5.4 6.5 8.1 AVG 5.9 6.6 6.6 6.9	7 TO 12 20 TO 12 23 30 14 4 28 30 20 17 20 TO 12 12 12 12 12 12 12 23 25 26 25 26 26 26 26 26 26 26 26 26 26 26 26 26	VISIGE 245.4 23.4 23.5 245.4 23.4 23.6 245.4 23.3.4 232.6 207.1 202.0 193.7 192.2 191.6 189.4 VISIGE 189.4 VISIGE 245.4 23.4 232.6 207.1 202.0 193.7 192.2 191.6 189.4 VISIGE 245.4 23.4 232.6 207.1 202.0 193.7 192.2 191.6 189.4 VISIGE 245.4 232.6 207.1 202.0 193.7 192.2 191.6 189.4 202.6 202.0	RUSHING OFFENSE Arkansas LSU Auburn South Carolina Alabama Ole Miss Florida Vanderbilt Tennessee Georgia Kentucky Mississippi State RUSHING DEFENSE LSU Auburn Georgia Ole Miss Alabama Tennessee Arkansas Florida South Carolina Vanderbilt Kentucky Mississippi State TOTAL OFFENSE Ole Miss Arkansas LSU Florida Georgia Auburn Tennessee South Carolina Vanderbilt Kentucky Mississippi State	c 13 14 13 13 14 14 13 13 14 14 13 13 14 14 13 13 14 14 13 13 14 15 15 16 16 16 16 16 16 16 16 16 16 16 16 16	626 593 4463 516 491 454 477 463 562 434 371 808 458 417 465 525 806 536 525 808 1889 1889 1889 1889 1800 1937 740 2067	3145 5 2600 4 2392 4 1913 3 1937 4 1913 3 1800 3 1800 3 1424 3 5 31424 3 5 3247 4 2061 1987 2169 2240 2283 PASS PL 3718 9 42462 9 3190 8 3435 10 2449 8 3034 88 2324 81 23249 85 24491 9 6	.0 3.4 22.4 25.4 26.6 10.9 11.6 2.5 22.3 3.7.7 3.7.7 4.3 10.0 56.6 50.0 50.0 50.0 50.0 50.0 50.0 5	44	41.9 35.7 36. 37.	67.0 92.6 102.4 102.5 132.5 138.3 157.0 158.5 159.0 2 109.2	YDS/6 433.2 431.3 418.4 391.4 391.4 355.1 355.1 355.1 350.6	
SCORING DEFENSE LSU Georgia Auburn Tennessee Florida Ole Miss Arkansas Alabama South Carolina Kentucky Vanderbilt Mississippi State PASS OFFENSE Ole Miss Florida Georgia Tennessee LSU Vanderbilt Kentucky Mississippi State South Carolina Auburn Alabama Arkansas PASS DEFENSE Georgia LSU Tennessee Arkansas Auburn Kentucky Mississippi State South Carolina Auburn Alabama Arkansas PASS DEFENSE Georgia LSU Tennessee Arkansas Auburn Kentucky Vanderbilt South Carolina Florida Alabama Ole Miss	G III 14	D	XXP : 166 : 119 : 124 : 133 :	0 0 0 1 1 1 1 1 2 2 3 3 0 0 4 4 1 1 0 0 1 1 1 1 1 1 1 1 1 1 1 1	DXP 0 0 0 0 0 0 0 0 0 0 0 0 0 0 0 0 0 0 0	**B ** **O ** **O **O **O **O **O **O **	SAF 15 2 1 0 1 0 0 2 1 1 1 0 0 0 AVG 8.3 7.9 7.5 2 6.4 1 6.5 7.7 6.5 8.1 AVG 5.8 6.1 5.8 6.1 6.6 6.8 7.1 7.3 1 6.6	PTS 4 203 212 239 271 285 305 314 321 358 471 TO 31 20 14 28 30 20 18 15 12 10 17 20 TD 11 21 12 12 12 12 12 13 14 14 14 14 14 14 14 14 14 14 14 14 14	NE II.0 14.5 16.3 18.4 20.8 21.9 23.5 25.6 26.2 26.8 29.8 39.2 VIS/IR 245.4 245.4 245.4 245.4 245.4 223.6 207.1 202.2 193.7 192.2 191.6 189.4 VIS/IR 174.5 185.0 186.1 187.0 189.0 195.6 199.4 202.6 208.9	RUSHING OFFENSE Arkansas LSU Auburn South Carolina Alabama Ole Miss Florida Vanderbilt Tennessee Georgia Kentucky Mississippi State RUSHING DEFENSE LSU Auburn Georgia Ole Miss Alabama Tennessee Arkansas Florida South Carolina Vanderbilt Kentucky Mississippi State TOTAL OFFENSE Ole Miss Arkansas LSU Florida Georgia Auburn Tennessee South Carolina Vanderbilt Kentucky Mississippi State	G 13 14 13 12 12 12 12 12 12 12 12 12 12 12 12 12	626 593 4463 516 491 454 477 463 562 434 371 805 525 506 536 525 805 805 805 805 805 805 805 805 805 80	3145 5 2600 4 2392 4 1913 3 1800 3 1800 3 1800 3 1800 3 1424 3 VARDS 938 1204 1433 1332 1722 1798 2041 2061 1987 2169 2240 2283 PASS PL 3718 94 2462 93 3435 10 2499 86 3435 11 2499 86 3435 11 2499 86 3435 12 2491 90 2426 81	.00 3.4.4 22.4.4.2.2.4.2.2.2.4.3.3.7.3.7.3.7.3.7.3.7.4.0.0 566.6.0 500.00.2.3 53.3.4.2.4.3.4.2.4.3.4.2.2.4.3.5.4.2.4.3.5.4.2.4.3.5.4.2.4.3.5.4.2.4.3.5.4.2.4.3.5.4.2.4.3.5.4.2.4.3.5.4.2.4.3.5.4.2.4.3.5.4.2.4.3.5.4.2.4.3.5.5.3.5.4.3.5.5.4.3.5.5.5.5	14	41.9 35.7 61.4 65.0 61.4 65.0 63.8 64.6 64.6 64.6 64.6 64.6 64.6 64.6 65.0 66.0	67.0 92.6 102.4 102.5 132.5 132.5 138.3 157.0 158.5 165.6 180.8 186.7 190.2 10 10 10 10 10 10 10 10 10 10 10 10 10	YDS/6 433.2 431.3 418.4 391.4 380.3 376.2 371.8 355.1 355.1 350.6 327.2	
SCORING DEFENSE LSU Georgia Auburn Tennessee Florida Ole Miss Arkansas Alabama South Carolina Kentucky Vanderbilt Mississippi State PASS OFFENSE Ole Miss Florida Georgia Tennessee LSU Vanderbilt Kentucky Mississippi State South Carolina Auburn Alabama Arkansas PASS DEFENSE Georgia LSU Tennessee LSU Vanderbilt Kentucky Mississippi State South Carolina Auburn Alabama Arkansas Auburn Kentucky Vanderbilt South Carolina Florida Alabama	G III 14	D	XXP 166 199 224 330 331 333 333 333 333 333 333 334 341	222P 0 0 0 1 1 1 1 1 2 3 0 0 4 4 1 1 0 IN 10 12 9 15 15 10 25 12 9 15 17 11 10 9 21 11 10 9 12 11 10 11 10 11 11 10 11 11 10 11 11 10 11 11	DXP 0 0 0 0 0 0 0 0 0 0 0 0 0 0 0 0 0 0 0	**B **C **C **C **C **C **C **C **C **C	AVG 8.3 7.9 5.4 6.5 8.1 AVG 5.9 6.6 6.6 6.9	7 TO 12 20 TO 12 23 30 14 4 28 30 20 17 20 TO 12 12 12 12 12 12 12 23 25 25 25 25 25 25 25 25 25 25 25 25 25	VISIGE 245.4 23.4 23.5 245.4 23.4 23.6 245.4 23.3.4 232.6 207.1 202.0 193.7 192.2 191.6 189.4 VISIGE 189.4 VISIGE 245.4 23.4 232.6 207.1 202.0 193.7 192.2 191.6 189.4 VISIGE 245.4 23.4 232.6 207.1 202.0 193.7 192.2 191.6 189.4 VISIGE 245.4 232.6 207.1 202.0 193.7 192.2 191.6 189.4 202.6 202.0	RUSHING OFFENSE Arkansas LSU Auburn South Carolina Alabama Ole Miss Florida Vanderbilt Tennessee Georgia Kentucky Mississippi State RUSHING DEFENSE LSU Auburn Georgia Ole Miss Alabama Tennessee Arkansas Florida South Carolina Vanderbilt Kentucky Mississippi State TOTAL OFFENSE Ole Miss Arkansas LSU Florida Georgia Auburn Tennessee South Carolina Vanderbilt Kentucky Mississippi State	c 13 14 13 13 14 14 13 13 14 14 13 13 14 14 13 13 14 14 13 13 14 15 15 16 16 16 16 16 16 16 16 16 16 16 16 16	626 593 4463 516 491 454 477 463 562 434 371 808 458 417 465 525 806 536 525 808 1889 1889 1889 1889 1800 1937 740 2067	3145 5 2600 4 2392 4 1913 3 1937 4 1913 3 1800 3 1800 3 1424 3 5 31424 3 5 3247 4 2061 1987 2169 2240 2283 PASS PL 3718 9 42462 9 3190 8 3435 10 2449 8 3034 88 2324 81 23249 85 24491 9 6	.00 3.4.4 22.4.4.2.2.4.2.2.2.4.3.3.7.3.7.3.7.3.7.3.7.4.0.0 566.6.0 500.00.2.3 53.3.4.2.4.3.4.2.4.3.4.2.2.4.3.5.4.2.4.3.5.4.2.4.3.5.4.2.4.3.5.4.2.4.3.5.4.2.4.3.5.4.2.4.3.5.4.2.4.3.5.4.2.4.3.5.4.2.4.3.5.4.2.4.3.5.4.2.4.3.5.5.3.5.4.3.5.5.4.3.5.5.5.5	14	41.9 35.7 36. 37.	67.0 92.6 102.4 102.5 132.5 138.3 157.0 158.5 159.0 2 109.2	YDS/6 433.2 431.3 418.4 391.4 391.4 355.1 355.1 355.1 350.6	

PLAYERS

PREVIEW

SEC Statistics

TOTAL DEFENSE LSU	G 14	RUSH 938	PASS 2590	PLYS 877	YARDS 3528	4.0	TD 17	YDS/G 252.0
Georgia	14	1433	2443	880	3876	4.4	20	276.9
Auburn	13	1204	2457	802	3661	4.6	23	281.6
Tennessee Arkansas	13 13	1798 2041	2419 2431	904 904	4217 4472	4.7 4.9	26 31	324.4 344.0
Alabama	13	1722	2961	897	4683	5.2	37	360.2
Florida	13	2061	2716	939	4777	5.1	28	367.5
South Carolina	12	1987	2431	799	4418	5.5	40	368.2
Ole Miss	13	1332	3589	871	4921	5.6	37	378.5
Vanderbilt	12	2169	2393	834	4562	5.5	40	380.2
Kentucky Mississippi State	12 12	2240 2283	2347 3399	866 898	4587 5682	5.3 6.3	37 61	382.2 473.5
PUNT RETURNS	G	RET	YDS	TD	AVG			
LSU	14	46	667	2	14.5			
South Carolina	12	16	230	1	14.4			
Arkansas	13	34	441	2	13.0			
Tennessee Florida	13 13	43 40	531 449	1	12.3 11.2			
Mississippi State	12	30	329	0	11.2			
Kentucky	12	32	325	2	10.2			
Georgia	14	32	321	1	10.0			
Auburn	13	46	460	1	10.0			
Alabama	13	33	288	2	8.7			
Ole Miss	13	49	409	0	8.3			
Vanderbilt	12	36	298	0	8.3			
PASS EFFICIENCY Ole Miss	G 13	ATT 449		РСТ .628	INT 10	YDS 3718	TD 31	EFFIC 150.7
LSU	14	401		636	15	3257	30	149.0
Arkansas	13	304	167 .	.549	9	2462	20	138.8
Florida	13	406	244 .	.601	14	3190	20	135.5
Tennessee	13	422		.564	9	3034	28	134.4
Auburn	13	323		.625	9	2499	10	132.2
Vanderbilt	12	347		.565	15	2485	20	127.0
Georgia Kentucky	14	461		.594	12 10	3435	14 18	126.8
Alabama	12 13	381 386		.541 .521	15	2426 2491	17	117.9 113.0
South Carolina	12	356		.497	12	2324	12	108.9
Mississippi State	12	395		.524	25	2424	15	103.8
			207 .					
	G	ATT	СМР	INT	PCT.	YDS	TD	EFFIC
LSU	14	477	CMP 213	INT 21	РСТ. 44.7	YDS 2590	12	89.8
LSU Tennessee	14 13	477 414	CMP 213 230	INT 21 15	PCT. 44.7 55.6	YDS 2590 2419	12 10	89.8 105.4
LSU Tennessee Georgia	14 13 14	477 414 412	CMP 213 230 224	INT 21 15 17	PCT. 44.7 55.6 54.4	YDS 2590 2419 2443	10 12	89.8 105.4 105.5
LSU Tennessee Georgia Florida	14 13	477 414	CMP 213 230	INT 21 15	PCT. 44.7 55.6	YDS 2590 2419	12 10	89.8 105.4
LSU Tennessee Georgia Florida Arkansas	14 13 14 13	477 414 412 414	CMP 213 230 224 228	INT 21 15 17 20	PCT. 44.7 55.6 54.4 55.1	YDS 2590 2419 2443 2716	10 12 12 12	89.8 105.4 105.5 110.1
LSU Tennessee Georgia Florida Arkansas Auburn	14 13 14 13 13	477 414 412 414 399	CMP 213 230 224 228 213	15 17 20 17	PCT. 44.7 55.6 54.4 55.1 53.4	YDS 2590 2419 2443 2716 2431	10 12 12 12 17	89.8 105.4 105.5 110.1 110.1
LSU Tennessee Georgia Florida Arkansas Auburn Kentucky Vanderbilt	14 13 14 13 13 13 12 12	477 414 412 414 399 362 330 328	CMP 213 230 224 228 213 193 186 184	15 17 20 17 11 11 10	PCT. 44.7 55.6 54.4 55.1 53.4 53.3 56.4 56.1	YDS 2590 2419 2443 2716 2431 2457 2347 2393	10 12 12 17 15 14 14	89.8 105.4 105.5 110.1 110.1 117.9 123.4 125.4
LSU Tennessee Georgia Florida Arkansas Auburn Kentucky Vanderbilt Alabama	14 13 14 13 13 13 12 12 12	477 414 412 414 399 362 330 328 432	CMP 213 230 224 228 213 193 186 184 250	15 17 20 17 11 11 10 12	PCT. 44.7 55.6 54.4 55.1 53.4 53.3 56.4 56.1 57.9	YDS 2590 2419 2443 2716 2431 2457 2347 2393 2961	12 10 12 12 17 15 14 14 23	89.8 105.4 105.5 110.1 110.1 117.9 123.4 125.4 127.5
LSU Tennessee Georgia Florida Arkansas Auburn Kentucky Vanderbilt Alabama Ole Miss	14 13 14 13 13 13 12 12 12 13	414 412 414 399 362 330 328 432 454	CMP 213 230 224 228 213 193 186 184 250 255	1NT 21 15 17 20 17 11 11 10 12 15	PCT. 44.7 55.6 54.4 55.1 53.4 53.3 56.4 56.1 57.9 56.2	YDS 2590 2419 2443 2716 2431 2457 2347 2393 2961 3589	12 10 12 12 17 15 14 14 23 26	89.8 105.4 105.5 110.1 110.1 117.9 123.4 125.4 127.5 134.9
LSU Tennessee Georgia Florida Arkansas Auburn Kentucky Vanderbilt Alabama Ole Miss South Carolina	14 13 14 13 13 13 12 12 13 13 13	414 412 414 399 362 330 328 432 454 341	CMP 213 230 224 228 213 193 186 184 250 255 211	1NT 21 15 17 20 17 11 11 10 12 15 9	PCT. 44.7 55.6 54.4 55.1 53.4 53.3 56.4 56.1 57.9 56.2 61.9	YDS 2590 2419 2443 2716 2431 2457 2347 2393 2961 3589 2431	12 12 12 17 15 14 14 23 26 23	89.8 105.4 105.5 110.1 117.9 123.4 125.4 127.5 134.9 138.7
LSU Tennessee Georgia Glorida Arkansas Auburn Kentucky Vanderbilt Alabama Dle Miss South Carolina Mississisppi State	14 13 14 13 13 13 12 12 12 13	417 414 412 414 399 362 330 328 432 454 341 373	CMP 213 230 224 228 213 193 186 184 250 255 211 232	1NT 21 15 17 20 17 11 11 10 12 15 9 6	PCT. 44.7 55.6 54.4 55.1 53.4 56.4 56.1 57.9 56.2 61.9 62.2	YDS 2590 2419 2443 2716 2431 2457 2347 2393 2961 3589 2431 3399	12 10 12 12 17 15 14 14 23 26 23 31	89.8 105.4 105.5 110.1 110.1 117.9 123.4 125.4 127.5 134.9
LSU Tennessee Georgia Florida Arkansas Auburn Kentucky Vanderbilt Alabama Ole Miss South Carolina Mississippi State	14 13 14 13 13 13 12 12 13 13 13	414 412 414 399 362 330 328 432 454 341	CMP 213 230 224 228 213 193 186 184 250 255 211 232	1NT 21 15 17 20 17 11 11 10 12 15 9 6	PCT. 44.7 55.6 54.4 55.1 53.4 53.3 56.4 56.1 57.9 56.2 61.9	YDS 2590 2419 2443 2716 2431 2457 2347 2393 2961 3589 2431	12 10 12 12 17 15 14 14 23 26 23 31	89.8 105.4 105.5 110.1 117.9 123.4 125.4 127.5 134.9 138.7
LSU Tennessee Georgia Florida Arkansas Auburn Kentucky Vanderbilt Alabama Ole Miss South Carolina Mississippi State	14 13 14 13 13 13 12 12 12 13 13 12 12	477 414 412 414 399 362 330 328 432 454 341 373	CMP 213 230 224 228 213 193 186 184 250 255 211 232	1NT 21 15 17 20 17 11 11 10 12 15 9 6	PCT. 44.7 55.6 54.4 55.1 53.4 53.3 56.4 56.1 57.9 56.2 61.9 62.2 PEN	YDS 2590 2419 2443 2716 2431 2457 2347 2393 2961 3589 2431 3399	12 10 12 12 17 15 14 14 23 26 23 31	89.8 105.4 105.5 110.1 117.9 123.4 125.4 127.5 134.9 138.7
LSU Tennessee Georgia Florida Arkansas Auburn Kentucky Vanderbilt Alabama Ole Miss South Carolina Mississippi State FIRST DOWNS LSU Ole Miss	14 13 14 13 13 13 13 12 12 12 13 13 12 12 12 14	417 414 412 414 399 362 330 328 432 454 341 373 RUSH 139 111	CMP 213 230 224 228 213 193 186 184 250 255 211 232 PF 14	15 17 20 17 11 11 10 12 15 9 6 4 4 5 5 8	PCT. 44.7 55.6 54.4 55.1 53.4 53.3 56.4 56.1 57.9 62.2 PEN 18 20 12	YDS 2590 2419 2443 2716 2431 2457 2347 2393 2961 3589 2431 3399 TOTAL 298 295 283	12 10 12 12 17 15 14 14 23 26 23 31	89.8 105.4 105.5 110.1 117.9 123.4 125.4 127.5 134.9 138.7
LSU Tennessee Georgia Florida Arkansas Auburn Kentucky Vanderbilt Alabama Ole Miss South Carolina Mississippi State FIRST DOWNS LSU Ole Miss Georgia Arkansas	14 13 14 13 13 13 13 12 12 12 13 13 12 12 12 14 13	477 414 412 414 399 362 330 328 432 454 341 373 RUSH 139 111 113 142	CMP 213 230 224 228 213 193 186 184 250 255 211 232 PF 14 19 11 11 11 11 11 11 11 11 11 11 11 11	15 17 20 17 11 11 10 12 15 9 6 6 ASS 41 64 558 117	PCT. 44.7 55.6 54.4 55.1 53.4 56.1 57.9 56.2 61.9 62.2 PEN 18 20 12 14	YDS 2590 2419 2443 2716 2431 2457 2347 2393 2961 3589 2431 3399 TOTA 298 295 283 273	12 10 12 12 17 15 14 14 23 26 23 31	89.8 105.4 105.5 110.1 117.9 123.4 125.4 127.5 134.9 138.7
LSU Tennessee Georgia Florida Arkansas Auburn Kentucky Vanderbilt Alabama Ole Miss South Carolina Mississippi State FIRST DOWNS LSU Ole Miss Georgia Arkansas Tennessee	14 13 14 13 13 13 12 12 12 12 13 13 12 12 12 12 13 13 13 13 13 14 13 13	477 414 412 414 399 362 330 328 432 454 341 373 RUSH 131 113 142 100	CMP 213 230 224 228 213 193 186 184 250 255 211 232	15 17 20 17 11 10 12 15 9 6 6 164 558 117 41	PCT. 44.7 55.6 54.4 55.1 53.4 56.1 57.9 66.2 61.9 62.2 PEN 18 20 12 14 21	YDS 2590 2419 2443 2716 2431 2457 2347 2393 2961 3399 TOTAL 298 295 283 273 262	12 10 12 12 17 15 14 14 23 26 23 31	89.8 105.4 105.5 110.1 117.9 123.4 125.4 127.5 134.9 138.7
LSU Tennessee Georgia Florida Arkansas Auburn Kentucky Vanderbilt Alabama Ole Miss South Carolina Mississippi State FIRST DOWNS LSU Ole Miss Georgia Arkansas Tennessee Florida	14 13 14 13 13 13 12 12 12 13 13 12 12 14 13 14 13 14 13 13 13	477 414 412 414 399 362 330 328 432 454 341 373 RUSH 139 111 113 142 100 98	CMP 213 230 224 224 213 193 186 184 250 255 211 232 Pr [4 1 1 1 1 1 1 1 1 1 1 1 1 1 1 1 1 1 1	15 17 20 17 11 11 10 12 15 9 6 4 41 41 335	PCT. 44.7 55.6 54.4 55.1 53.4 56.1 57.9 66.2 PEN 18 20 12 14 21 20	YDS 2590 2419 2443 24716 2431 2457 2397 32961 3589 TOTA 298 295 283 273 262 253	12 10 12 12 17 15 14 14 23 26 23 31	89.8 105.4 105.5 110.1 117.9 123.4 125.4 127.5 134.9 138.7
LSU Tennessee Georgia Florida Arkansas Auburn Kentucky Vanderbilt Alabama Ole Miss South Carolina Mississippi State FIRST DOWNS LSU Ole Miss Georgia Arkansas Tennessee Florida Auburn	14 13 14 13 13 13 12 12 12 13 13 14 13 13 13 14 13 13 13 13 13	477 414 412 414 399 362 330 328 432 454 341 373 RUSH 139 111 113 142 100 98 125	CMP 213 230 224 228 213 193 186 250 255 211 232 P14 1: 1: 1: 1: 1: 1: 1: 1: 1: 1: 1: 1: 1:	15 17 20 17 11 11 10 12 15 9 6 4 16 6 6 4 6 6 4 17 41 33 5 0 8	PCT. 44.7 44.7 55.6 55.6 55.4 55.1 53.4 55.3 56.4 57.9 62.2 PEN 18 20 12 14 21 20 13	YDS 2590 2419 2443 2716 2431 2457 2347 3399 2431 3399 TOTA 298 295 283 273 262 253 246	12 10 12 12 17 15 14 14 23 26 23 31	89.8 105.4 105.5 110.1 117.9 123.4 125.4 127.5 134.9 138.7
LSU Tennessee Georgia Florida Arkansas Auburn Kentucky Vanderbilt Alabama Ole Miss South Carolina Mississippi State FIRST DOWNS LSU Ole Miss Georgia Arkansas Tennessee Florida Auburn Vanderbilt	14 13 14 13 13 13 12 12 12 13 13 12 12 6 14 13 14 13 13 13 13 13 13 12	477 414 412 414 399 330 328 432 454 341 373 80 111 113 142 100 98 125 109	CMP 213 230 224 228 213 193 186 255 211 232 P 14 10 11 11 11 11 11 11 11 11 11 11 11 11	15 17 20 17 11 11 10 12 15 9 6 6 14 14 1 33 5 08 15	PCT. 44.7 44.7 55.6 55.6 55.6 55.6 55.7 53.4 55.1 57.9 56.2 61.9 62.2 PEN 18 20 12 14 21 20 13 15	YDS 2590 2419 2443 2716 2431 2457 2347 3589 2431 3399 TOTA 298 295 283 273 262 253 246 239	12 10 12 12 17 15 14 14 23 26 23 31	89.8 105.4 105.5 110.1 117.9 123.4 125.4 127.5 134.9 138.7
LSU Tennessee Georgia Florida Arkansas Auburn Kentucky Vanderbilt Alabama Ole Miss South Carolina Mississippi State FIRST DOWNS LSU Ole Miss Georgia Arkansas Tennessee Florida Auburn Vanderbilt Alabama	14 13 14 13 13 13 12 12 12 13 13 14 13 13 12 12 12 13 13 14 13 13 13 13 13 13 13 13 13 13 13 13	477 414 412 414 399 362 330 328 432 454 331 373 8USS 111 113 142 100 98 125 109 110	CMP 213 230 224 228 213 193 186 184 250 255 211 232 P 14 11 11 11 11 11 11 11 11 11 11 11 11	15 17 20 17 11 11 10 12 15 9 6 8 15 17 441 335 008 15 111	PCT. 44.7 44.7 455.6 55.6 55.4 55.1 53.3 56.4 56.1 57.9 62.2 61.9 62.2 PEN 18 20 12 14 21 20 13 13 15 16	YDS 2590 2419 2443 2716 2431 2457 2393 2961 3589 2431 3399 TOTA 295 283 273 262 253 246 239 237	12 10 12 12 17 15 14 14 23 26 23 31	89.8 105.4 105.5 110.1 117.9 123.4 125.4 127.5 134.9 138.7
LSU Tennessee Georgia Florida Arkansas Auburn Kentucky Vanderbilt Alabama Ole Miss South Carolina Mississippi State FIRST DOWNS LSU Ole Miss Georgia Arkansas Tennessee Florida Auburn Vanderbilt Alabama South Carolina	14 13 14 13 13 13 12 12 12 12 14 13 13 13 12 12 12 12 12 13 14 13 13 13 13 13 13 13 13 13 13 13 13 13	477 414 412 414 399 362 330 454 341 373 80 8111 113 142 100 98 125 109 110 117	CMP 213 230 224 228 213 186 184 250 255 211 232 P 14 10 11 11 11 11 11 11 11 11 11 11 11 11	15 17 20 17 11 11 10 12 15 9 6 4 15 17 41 13 35 16 15 11 12 2 15 15 15 15 15 15 15 15 15 15 15 15 15	PCT. 44.7 44.7 455.6 55.6 55.6 53.3 56.4 56.1 57.9 62.2 PEN 18 20 12 14 21 20 13 15 16 16	2590 2419 2443 2716 2431 2347 2393 2961 3589 2431 3399 205 283 273 262 253 246 239 246 239 247 225 248 249 249 249 249 249 249 249 249 249 249	12 10 12 12 17 15 14 14 23 26 23 31	89.8 105.4 105.5 110.1 117.9 123.4 125.4 127.5 134.9 138.7
LSU Tennessee Georgia Florida Arkansas Auburn Kentucky Vanderbilt Alabama Ole Miss South Carolina Mississippi State FIRST DOWNS LSU Ole Miss Georgia Arkansas Tennessee Florida Auburn Vanderbilt Alabama South Carolina Miss	14 13 14 13 13 13 12 12 12 13 13 14 13 13 12 12 12 13 13 14 13 13 13 13 13 13 13 13 13 13 13 13	477 414 412 414 399 362 330 328 432 454 331 373 8USS 111 113 142 100 98 125 109 110	CMP 213 232 230 224 228 213 186 184 250 255 211 232 PF 14 11 11 11 11 11 11 11 11 11 11 11 11	15 17 20 17 11 11 10 12 15 9 6 8 15 17 441 335 008 15 111	PCT. 44.7 44.7 455.6 55.6 55.4 55.1 53.3 56.4 56.1 57.9 62.2 61.9 62.2 PEN 18 20 12 14 21 20 13 13 15 16	YDS 2590 2419 2443 2716 2431 2457 2393 2961 3589 2431 3399 TOTA 295 283 273 262 253 246 239 237	12 10 12 12 17 15 14 14 23 26 23 31	89.8 105.4 105.5 110.1 117.9 123.4 125.4 127.5 134.9 138.7
IESU Tennessee Georgia Georgia Florida Arkansas Auburn Kentucky Vanderbilt Alabama Ole Miss South Carolina Mississippi State FIRST DOWNS LSU Ole Miss Georgia Arkansas Tennessee Florida Auburn Vanderbilt Alabama South Carolina Kentucky Mississippi State	14 13 13 13 13 12 12 12 12 14 13 13 13 13 12 12 12 12 12 12 13 13 13 13 13 13 13 12 12 12 12 12 12 12	417 414 412 414 399 362 433 432 454 341 373 803 111 113 142 100 98 125 109 110 117 99 77	CMP 213 230 224 228 213 193 186 250 255 211 232 P 4 1 1 1 1 1 1 1 1 1 1 1 1 1 1 1 1 1 1	INT 2i 15 17 20 17 11 11 10 12 15 15 16 64 15 18 18 16 64 17 17 11 11 17 17 17 17 17 17 17 17 17	PCT. 44.7 45.6 55.6 54.4 55.1 53.3 56.4 56.1 56.2 61.9 62.2 PEN 18 20 12 14 21 13 15 16 16 11 19 PEN	2590 2419 2443 2716 2431 2457 2393 3589 2431 3399 295 295 295 295 246 239 237 225 217 196	12 10 12 12 17 15 14 14 23 26 23 31	89.8 105.4 105.5 110.1 117.9 123.4 125.4 127.5 134.9 138.7
LSU Tennessee Georgia Florida Arkansas Auburn Kentucky Vanderbilt Alabama Ole Miss South Carolina Mississippi State FIRST DOWNS LSU Ole Miss Georgia Arkansas Tennessee Florida Auburn Vanderbilt Alabama South Carolina Kentucky Mississippi State	14 13 14 13 13 13 12 12 12 12 13 14 13 13 13 13 12 12 12 12 12 12 12 14 16 17 18 18 19 19 19 19 19 19 19 19 19 19 19 19 19	477 414 412 414 399 362 454 333 432 454 373 111 113 142 100 98 125 109 110 117 77	CMP 213 230 224 228 213 193 186 255 211 232 251 1: 1: 1: 1: 1: 1: 1: 1: 1: 1: 1: 1: 1:	11 11 10 12 15 17 16 18 18 18 18 18 18 18 18 18 18 18 18 18	PCT. 44.7 55.6 54.4 53.3 56.4 57.9 56.2 61.9 62.2 PEN 18 20 12 13 15 16 16 16 11 19 PEN 20	VIS 2590 2419 2443 2716 2431 2457 2393 2961 3589 2431 3399 TOTAL 298 295 283 262 253 246 252 217 196 TOTAL 191 TOTAL 191	12 10 12 12 17 15 14 14 23 26 23 31	89.8 105.4 105.5 110.1 117.9 123.4 125.4 127.5 134.9 138.7
LSU Tennessee Georgia Florida Arkansas Auburn Kentucky Vanderbilt Alabama Ole Miss South Carolina Mississippi State FIRST DOWNS LSU Ole Miss Georgia Arkansas Tennessee Florida Auburn Vanderbilt Alabama South Carolina Kentucky Mississippi State Florida Auburn Vanderbilt Alabama South Carolina Kentucky Mississippi State Opponent ist downs LSU Auburn	14 13 13 12 12 12 12 12 12 12 12 12 12 12 12 12	477 414 412 412 413 99 362 330 328 432 454 341 373 RUSH 111 113 142 100 98 125 109 110 117 99 77 RUSH 72 71	CMP 213 230 224 228 213 193 186 255 211 232 PP 14 11 11 11 11 11 11 11 11 11 11 11 11	INT 21 15 17 20 17 11 11 10 12 15 9 6 8 11 17 41 13 35 008 115 111 12 2 007 000 14 15 15 15 16 16 16 16 16 16 16 16 16 16 16 16 16	PCT. 44.7 55.6 54.4 55.3.4 53.3 56.4 57.9 62.2 61.9 62.2 12 14 20 13 15 16 16 11 19 PPN 20 13	708 2590 2419 2443 2716 2431 2457 2393 2961 3589 2431 3399 7071 298 295 283 262 253 246 239 237 225 217 196 7071 191 193	12 10 12 12 17 15 14 14 23 26 23 31	89.8 105.4 105.5 110.1 117.9 123.4 125.4 127.5 134.9 138.7
LSU Tennessee Georgia Tennessee Georgia Florida Arkansas Auburn Kentucky Vanderbilt Alabama Ole Miss South Carolina Mississippi State FIRST DOWNS LSU Ole Miss Georgia Arkansas Tennessee Florida Auburn Vanderbilt Alabama South Carolina Kentucky Mississippi State OPPONENT IST DOWNS LSU Alabama South Carolina Kentucky Mississippi State OPPONENT IST DOWNS LSU Auburn Georgia	14 13 13 13 13 12 12 12 12 12 14 13 13 13 14 13 13 12 12 12 12 12 12 12 13 13 13 14 14 13 13 14 14 15 16 17 18 18 18 19 19 19 19 19 19 19 19 19 19 19 19 19	417 414 412 414 399 362 338 432 454 341 373 8111 113 142 100 98 125 109 110 117 99 77 RUSH 72 72 71 87	CMP 213 230 224 213 193 186 184 250 255 211 232 PF 14 11 1 1 1 1 1 1 1 1 1 1 1 1 1 1 1 1	INT 21 15 17 20 17 11 11 11 10 12 15 9 6 4 15 17 17 11 15 9 6 17 17 17 17 17 17 17 17 17 17 17 17 17	PCT. 44.7 55.6 54.4 53.3 55.1 53.4 56.1 57.9 66.2 PEN 18 20 12 14 21 13 15 16 16 11 19 PEN 20 13 26	VIDS 2590 2419 2443 2451 2457 2397 2596 2431 3589 295 2431 298 295 253 246 239 237 196 TOTA 191 193 210 210 210 210 210 210 210 210 210 210	12 10 12 12 17 15 14 14 23 26 23 31	89.8 105.4 105.5 110.1 117.9 123.4 125.4 127.5 134.9 138.7
LSU Tennessee Georgia Tennessee Georgia Florida Arkansas Auburn Kentucky Vanderbilt Alabama Ole Miss South Carolina Mississippi State FIRST DOWNS LSU Ole Miss Georgia Arkansas Tennessee Florida Auburn Vanderbilt Alabama South Carolina Kentucky Mississippi State Deponent ist downs LSU Auburn Georgia Arkansas Tennessee Florida Auburn Vanderbilt Alabama South Carolina Kentucky Mississippi State Deponent ist downs LSU Auburn Georgia Georgia	14 13 14 13 13 13 12 12 12 12 12 14 13 13 13 14 13 13 12 12 12 12 14 13 14 14 15 16 16 16 17 18 18 18 19 19 19 19 19 19 19 19 19 19 19 19 19	477 414 412 414 399 362 454 333 413 373 843 139 111 113 142 100 98 125 109 110 117 77 80 81 81 87 102 81 87 103 81 81 81 81 81 81 81 81 81 81 81 81 81	230 224 228 213 193 186 4 250 255 1 1 1 1 1 1 1 1 1 1 1 1 1 1 1 1 1 1	15 17 20 17 11 11 10 12 15 9 6 8 14 14 13 35 008 15 15 17 20 07 00 00 9 9 9 7 11 2	PCT. 44.7 55.6 54.4 53.3 56.4 55.1 57.9 56.2 61.9 62.2 12 12 120 13 15 16 16 11 19 PEN 20 13 26 8	2590 2419 2443 2716 2431 2457 2393 2961 3589 2431 3399 295 283 262 253 262 253 246 217 196 193 210 222	12 10 12 12 17 15 14 14 23 26 23 31	89.8 105.4 105.5 110.1 110.1 117.9 123.4 125.4 127.5 134.9 138.7
LSU Tennessee Georgia Florida Arkansas Auburn Kentucky Vanderbilt Alabama Ole Miss South Carolina Mississippi State FIRST DOWNS LSU Ole Miss Georgia Arkansas Tennessee Florida Auburn Vanderbilt Alabama South Carolina Kentucky Mississippi State OPPONENT IST DOWNS LSU OLE Miss Georgia Arkansas Tennessee Florida Auburn Vanderbilt Alabama South Carolina Kentucky Mississippi State OPPONENT IST DOWNS LSU Auburn Georgia South Carolina Alabama	14 13 13 13 13 12 12 12 12 12 14 13 13 13 14 13 13 12 12 12 12 12 12 12 13 13 13 14 14 13 13 14 14 15 16 17 18 18 18 19 19 19 19 19 19 19 19 19 19 19 19 19	477 414 412 414 399 362 454 454 373 111 113 142 100 98 125 109 110 117 99 77	CMP 213 230 224 228 213 193 186 255 211 232 PP 14 11 11 11 11 11 11 11 11 11 11 11 11	INT 21 15 17 20 17 11 11 11 10 12 15 9 6 4 15 17 17 11 15 9 6 17 17 17 17 17 17 17 17 17 17 17 17 17	PCT. 44.7 55.6 54.4 53.3 55.1 53.4 56.1 57.9 66.2 PEN 18 20 12 14 21 13 15 16 16 11 19 PEN 20 13 26	VIDS 2590 2419 2443 2451 2457 2397 2596 2431 3589 295 2431 298 295 253 246 239 237 196 TOTA 191 193 210 210 210 210 210 210 210 210 210 210	12 10 12 12 17 15 14 14 23 26 23 31	89.8 105.4 105.5 110.1 117.9 123.4 125.4 127.5 134.9 138.7
LSU Tennessee Georgia Florida Arkansas Auburn Kentucky Vanderbilt Alabama Ole Miss South Carolina Mississippi State FIRST DOWNS LSU Ole Miss Georgia Arkansas Georgia Arkansas Florida Auburn Vanderbilt Alabama South Carolina Kentucky Mississippi State FIRST DOWNS LSU Ole Miss Georgia Arkansas Georgia Arkansas Florida Auburn Vanderbilt Alabama South Carolina Kentucky Mississippi State DPPONENT IST DOWNS LSU Auburn Georgia South Carolina Alabama Georgia South Carolina Alabama Alabama Vanderbilt	14 13 14 13 13 13 13 12 12 12 12 12 12 12 12 14 13 13 12 12 12 12 12 12 12 13 144 13 13 144 13 13 144 13 13 144 13 13	477 414 412 414 399 362 454 333 413 373 843 139 111 113 142 100 98 125 109 110 117 77 80 81 81 87 102 81 87 103 81 81 81 81 81 81 81 81 81 81 81 81 81	CMP 213 230 224 228 213 193 186 255 211 232 255 211 1 1 1 1 1 1 1 1 1 1 1 1 1 1 1	187 22 1 15 17 20 17 11 11 11 11 12 15 15 16 16 16 16 16 16 16 17 17 17 18 18 18 18 18 18 18 18 18 18 18 18 18	PCT. 44.7 55.6 54.4 55.3.4 53.3 56.4 57.9 66.2 61.9 62.2 PEN 18 20 12 12 14 21 20 13 15 16 16 16 11 19 PEN 20 13 26 8 18	2590 2419 2443 2716 2431 2457 2393 2961 3589 2431 295 283 273 262 253 246 259 237 225 217 196 222 240 222 240	12 10 12 12 17 15 14 14 23 26 23 31	89.8 105.4 105.5 110.1 117.9 123.4 125.4 127.5 134.9 138.7
LSU Tennessee Georgia Tennessee Georgia Florida Arkansas Auburn Kentucky Vanderbilt Alabama Ole Miss South Carolina Mississippi State FIRST DOWNS LSU Ole Miss Georgia Arkansas Tennessee Florida Auburn Vanderbilt Alabama South Carolina Kentucky Mississippi State OPPONENT IST DOWNS LSU Auburn Vanderbilt Alabama South Carolina Kentucky Mississippi State OPPONENT IST DOWNS LSU Auburn Georgia South Carolina Alabama Vanderbilt Tennessee	14 13 13 12 12 12 12 12 12 12 12 12 12 12 12 12	417 414 412 414 399 362 338 432 454 341 373 111 113 142 100 98 98 125 109 77 RUSH 72 77 RUSH 72 77	CMP 213 230 224 228 213 193 186 4 250 255 11 1 1 1 1 1 1 1 1 1 1 1 1 1 1 1 1	187 21 15 17 20 17 11 11 11 10 12 15 9 6 18 18 11 11 12 15 9 16 18 18 18 19 19 19 19 19 19 19 19 19 19 19 19 19	PCT. 44.7 55.6 54.4 55.1 55.3 56.4 57.9 56.2 61.9 62.2 14 20 12 14 20 13 15 16 16 11 19 PEN 20 13 26 8 18	V0S 2590 2419 2443 2716 2431 2457 2347 T0TA 298 295 283 2462 253 246 2399 237 225 217 196 T0TA 191 193 210 222 240 242 2440	12 10 12 12 17 15 14 14 23 26 23 31	89.8 105.4 105.5 110.1 117.9 123.4 125.4 127.5 134.9 138.7
LSU Tennessee Georgia Tennessee Georgia Florida Arkansas Auburn Kentucky Vanderbilt Alabama Ole Miss South Carolina Mississippi State FIRST DOWNS LSU Ole Miss Georgia Arkansas Tennessee Florida Auburn Vanderbilt Alabama South Carolina Kentucky Mississippi State DPPONENT IST DOWNS LSU Auburn Georgia South Carolina Kentucky Mississippi State DPPONENT IST DOWNS LSU Auburn Georgia South Carolina Alabama Vanderbilt Tennessee Ole Miss	14 13 13 12 12 12 12 12 12 12 12 12 12 12 12 12	417 414 412 414 399 362 328 432 454 373 111 113 142 100 98 125 109 110 117 99 77 RUSH 72 71 87 102 97	CMP 213 230 224 228 213 193 186 255 211 232 255 211 1: 1: 1: 1: 1: 1: 1: 1: 1: 1: 1: 1: 1	21 15 17 20 17 11 11 11 10 12 15 9 6 8 11 11 13 35 08 115 117 20 07 000 8 11 12 25 09 9 17 12 25 50 99 116	PCT. 44.7 55.6 54.4 53.3 55.1 55.1 57.9 56.2 61.9 62.2 PEN 18 20 12 14 21 20 13 15 16 11 19 PEN 20 13 26 8 18 18 18 27	2590 2419 2443 2457 2397 2961 3589 295 293 262 253 262 253 262 253 262 253 217 196 219 219 219 227 225 240 219 227 225 240 239 237 245 245 245 245 245 245 245 245 245 245	12 10 12 12 17 15 14 14 23 26 23 31	89.8 105.4 105.5 110.1 117.9 123.4 125.4 127.5 134.9 138.7
LSU Tennessee Georgia Tennessee Georgia Florida Arkansas Auburn Kentucky Vanderbilt Alabama Ole Miss South Carolina Mississippi State FIRST DOWNS LSU Ole Miss Georgia Arkansas Tennessee Florida Auburn Vanderbilt Alabama South Carolina Kentucky Mississippi State OPPONENT IST DOWNS LSU Auburn Georgia South Carolina Kentucky Mississippi State OPPONENT IST DOWNS LSU Auburn Georgia South Carolina Alabama Vanderbilt Tennessee Ole Miss Kentucky Arkansas	14 13 13 12 12 12 12 12 12 12 12 12 12 12 12 12	417 414 412 414 399 362 338 432 454 341 373 111 113 142 100 98 125 109 77 RUSH 72 77 102 97 71 103 100 110 111 113 113 111 113 114 115 117 117 117 118 118 119 119 119 119 119 119 119 119	CMP 213 230 224 228 213 193 186 184 250 255 211 232 211 1.1 1.1 1.1 1.1 1.1 1.1 1.1 1.1 1.	21 15 17 20 17 11 11 10 12 15 9 6	PCT. 44.7 55.6 54.4 53.3 55.1 55.1 57.9 56.2 PEN 18 20 12 14 21 20 13 15 16 11 19 PEN 20 13 26 8 18 18 27 19 13 25	2590 2419 2443 2457 2397 2961 3589 295 2431 3399 295 283 262 253 262 253 246 217 196 222 240 222 240 242 243 243 243 243 243 243 243 243 243	12 10 12 12 17 15 14 14 23 26 23 31	89.8 105.4 105.5 110.1 117.9 123.4 125.4 127.5 134.9 138.7
PASS DEF EFFICIENCY LSU Tennessee Georgia Florida Arkansas Auburn Kentucky Vanderbilt Alabama Ole Miss South Carolina Mississippi State FIRST DOWNS LSU Ole Miss Georgia Arkansas Tennessee Florida Auburn Vanderbilt Alabama South Carolina Kentucky Mississippi State PROPONENT IST DOWNS LSU Auburn Vanderbilt Alabama South Carolina Kentucky Mississippi State OPPONENT IST DOWNS LSU Auburn Georgia South Carolina Alabama Vanderbilt Tennessee Ole Miss Kentucky Arkansas Florida Mississippi State	14 13 13 12 12 12 12 12 12 12 12 12 12 12 12 12	417 414 412 412 413 390 328 432 434 341 373 111 113 142 100 98 98 125 109 77 71 87 102 71 87 102 71 129 71 120 71 120 71 120 71 120 71 120 71 120 71 120 71 120 71 71 71 71 71 71 71 71 71 71 71 71 71	CMP 213 230 224 228 213 193 186 4 250 255 211 1 232 11 1 1 1 1 1 1 1 1 1 1 1 1 1	187 21 15 17 20 17 11 11 11 10 12 15 9 6 17 17 18 18 18 18 18 18 18 18 18 18 18 18 18	PCT. 44.7 55.6 54.4 55.3.4 55.3.4 56.1 57.9 66.2 61.9 62.2 12 14 20 13 15 16 16 11 19 PEN 20 13 26 8 18 13 27 19 13	708 2590 2419 2443 2716 2431 2457 2347 2393 2961 3589 2431 3399 TOTAL 298 295 283 243 243 225 217 196 TOTAL 191 193 210 222 240 242 243 243 243 243 248	12 10 12 12 17 15 14 14 23 26 23 31	89.8 105.4 105.5 110.1 117.9 123.4 125.4 127.5 134.9 138.7



Marcus Spears helped the LSU defense lead the SEC in sacks in 2003.

•	•					
SACKS BY	G	SACKS	YARDS			
LSU	14	44	366			
Auburn	13	34	236			
Georgia	14	30	230			
Kentucky	12	30	205			
Tennessee	13	28	195			
Alabama Ole Miss	13	26 26	188			
Ole Miss Florida	13	25	208 153			
Vanderbilt	12		130			
South Carolina		15	107			
Arkansas	13	14	77			
Mississippi State	12	13	108			
PENALTIES	G	NO	YDS	AVG/G		
Vanderbilt	12	58	473	39.4		
South Carolina	12	66	544	45.3		
Auburn	13	74 79	652	50.2		
Alabama Ole Miss	13 13	81	656 671	50.5 51.6		
Arkansas	13	85	723	55.6		
Kentucky	12	81	672	56.0		
Florida	13	96	771	59.3		
LSU	14	102	845	60.4		
Tennessee	13	94	884	68.0		
Mississippi State	12	106		72.4		
Georgia	14	119	1032	73.7		
SACKS AGAINST	G	Sacks	Yards			
South Carolina	12	11	79			
Arkansas	13	11	106			
Vanderbilt	12	17	124			
Ole Miss	13	19	124			
LSU	14	22	148			
Kentucky	12	25	182			
Auburn	13	26	201			
Florida	13	27	206			
Alabama	13	29	201			
Tennessee	13	31	200			
Mississippi State	12		241			
Georgia	14	47	336			
FIELD GOALS Ole Miss	G 13	Made 25	Att 29	Pct .862		
Georgia	14	31	38	.816		
Mississippi State	12	8	10	.800		
Florida	13	21	27	.778		
Tennessee	13	17	24	.708		
Arkansas	13	14	21	.667		
Alabama	13	16	25	.640		
LSU	14	12	20	.600		
Kentucky	12	6	10	.600		
Auburn	13	11	19	.579		
South Carolina	12	8	15	.533		
Vanderbilt	12	6	12	.500		
KICKOFF COVERAGE		G	No.	Yds	TD	Avg
LSU		14	59	978	0	16.6
Kentucky		12	25	421	0	16.8
Arkansas		13	51	908	0	17.8
Mississippi State		12	21	400	0	19.0
Ole Miss		13	59 68	1128	0	19.1
Georgia		14 13	68 46	1456 994	0	21.4 21.6
Alabama Vanderbilt		13	46 34	757	1	21.6
Florida		13	54 52	1200	1	23.1
Auburn		13	30	715	1	23.1
South Carolina		12	39	960	1	24.6
Tennessee		13	32	807	0	25.2