

\* Mountain West Game

# ITAH STATE FOOTB

12 Conference Championships • 13 Bowl Games • 12 NFL Draft Picks Since 2011 • 72 All-Mountain West Selections (2013-18)

#### /// **2019 SCHEDULE / RESULTS** ///

DATE	OPPONENT	TV TIN	IE/RESULT
A 30	at Wake Forest	ACC Netwo	rk L, 35-38
S 7	STONY BROOK	Facebook	W, 62-7
S 21	at San Diego State*	CBSSN	W, 23-17
S 28	COLORADO STATE*	CBSSN	W, 34-24
0 5	at #5 LSU	SEC Netwo	rk 10 am
O 19	NEVADA*	ESPN Netw	orks TBA
O 26	at Air Force*	ESPN Netw	orks TBA
N 2	BYU	ESPN Netw	orks TBA
N 9	at Fresno State*	CBSSN	5 pm
N 16	WYOMING*	ESPN Netw	orks TBA
N 23	BOISE STATE*	CBSSN	8:30 pm
N 30	at New Mexico*	Facebook	2 pm
D 7	MW Championship	ESPN	2 pm

#### /// GAME 5 INFORMATION ///

All times Mountain. Home games in BOLD CAPS.

TV: SEC NETWORK	
• Play-by-Play	Dave Neal
Analyst	D.J. Shockley
Reporter	Dawn Davenport
Xfinity (Utah)	Ch. 286
• DISH	Ch. 404
DirecTV	Ch. 611
• Other Outlets YouTu	ube TV, PlayStation Vue,
	Hulu Live, Sling TV

#### RADIO: AGGIE SPORTS NETWORK

• Play-by-Play	Scott Garrar	d
· Analyst	Kevin Whit	e
Online	1280thezone.com / Tunein.cor	n
National	Internet 97	3

#### SOCIAL MEDIA: #AGGIESALLTHEWAY

I witter/Instagram	@USUFootball
• Facebook	USUFootball
YouTube	UtahStateFootball

#### · Live Stats ....... UtahState.Statbroadcast.com

#### /// AGGIE RADIO NETWORKS ///

 Every Utah State football game can be heard live on the Aggie Radio Network. Scott Garrard serves as the play-by-play announcer, while former USU quarterback Kevin White (1988-89) will provide color analysis. Games can also be heard on the Internet (www.UtahStateAggies.com) by clicking on the 'Listen Live' link, as well as on the TuneIn App.

Salt Lake City	KZNS (1280 AM/97.5 FM)
• Logan	KBLU-LP (92.3 FM)
• Cache Valley	KACH (1340 AM/105.5 FM)
• Price	KRPX (95.3 FM)
• Green River	KRPX (102.7 FM)
• Moab	KRPX (100.3 FM)
• Orangeville	KRPX (95.9 FM)

#### AGGIES TRAVEL TO SEC COUNTRY TO FACE FIFTH-RANKED LSU

Game will be nationally televised on the SEC Network on Saturday at 10 a.m. (MT).





Junior LB David Woodward (9) was named the Mountain West Defensive Player of the Week, while junior WR Savon Scarver (11) was named the MW Special Teams Player of the Week following their performances against Colorado State last weekend. Woodward leads the nation in forced fumbles (4) and is third in tackles (13.8 pg), while Scarver leads the nation in kickoff returns (41.4 ypr).

#### /// THE MATCHUP ///

**UTAH STATE** (3-1, 2-0 MW) **vs. No. 5 LSU** (4-0, 1-0 SEC)

Saturday, Oct. 5, 2019 • 10 a.m. (MT) • Baton Rouge, La. • Tiger Stadium (102,321)

#### **UTAH STATE AGGIES**

2019 Record: 3-1, 2-0 Mountain West

Last Game: Sept. 28, 2019

• W, 34-24 vs. Colorado State

Head Coach: Gary Andersen

- · School Record: 29-25 (5th year)
- · Career Record: 55-53 (10th year)
- Non-Conference Record: 21-20 (10th year)
- vs. LSU: 0-1

#### Statistical Leaders

- Pass: Jordan Love (105-162, 1,207, 6 TD, 5 INT)
- Rush: Jaylen Warren (50-335, 4 TD)
- Rec.: Siaosi Mariner (22-305, 2 TD)
- Def.: David Woodward (55 TKL, 3.5 TFL, 4 FF)

#### LSU TIGERS

2019 Record: 4-0, 1-0 SEC Last Game: Sept. 21, 2019

• W, 66-38 at Vanderbilt

Head Coach: Ed Orgeron

School Record: 29-9 (4th year)

· Career Record: 45-36 (8th year)

Non-Conference Record: 21-5 (8th year)

· vs. Utah State: 0-0

#### **Statistical Leaders**

- Pass: Joe Burrow (100-124, 1,520, 17 TD, 2 INT)
- Rush: Clyde Edwards-Helaire (51-288, 5 TD)
- Rec.: Justin Jefferson (21-392, 5 TD)
- Def.: Jacob Phillips (35 TKL, 3.0 TFL, 1 FF)

#### /// KICKOFF COVERAGE ///

- Utah State is looking to start its season with a 4-1 record for the second-straight year and for just the third time in the last 41 seasons.
- Utah State is 14-3 (.824) in its last 17 games and 8-4 in its last 12 road games. During those 12 road games, USU is averaging 36.6 points and 431.2 yards of total offense (245.4 passing, 185.8 rushing). USU has also scored at least 30 points seven times and has had at least 500 yards of total offense five times in its last 12 road games.
- Utah State is 19-4 (.826) in its last 23 games under head coach Gary Andersen, which includes an 8-3 road record, and those four losses are by a combined nine points.
- · Utah State has scored 20-or-more points in 21 straight games, which is a school record, and the third-longest active streak in the nation behind Oklahoma (45) and Ohio State (32).
- Junior LB David Woodward currently leads the nation with four forced fumbles and is third in the nation in tackles at 13.8 per game. Woodward began the season by making a career-high 24 tackles at Wake Forest, which is the most in the nation this year.
- Junior WR Savon Scarver leads the nation in kickoff returns with an average of 41.4 yards per return. Scarver also led the nation in kickoff returns last season (33.7 yards per return).
- · Utah State has won 17 of its last 28 games played during the month of October and is 4-5-1 alltime in known games played on Oct. 5.
- Utah State is among the top-40 teams in the nation in 20 statistical categories, including leading the nation in kickoff returns (34.6 yards per return), ranking ninth in total offense (533.0 yards per game) and 19th in scoring (38.5 points per game). USU also ranks sixth in the nation in sacks allowed (0.75 per game), 12th in passing offense (326.3 yards per game), 15th in punt returns (17.5 yards per return), 15th in rushing yards allowed per carry (2.7), 17th in third down conversions (50.0 percent) and 23rd nationally with its four fumble recoveries.











# STATE 2019 UTAH STATE ROSTERS

AL	PHABETICAL		NU	MERICAL						
	Name	Pos.	No.	Name	Pos.	Ht.	Wt.	CI.	Evn	Hometown (High School/Last School)
_	Adams, Ashton	OL.	1	Gerold Bright	RB	5-10	190	Sr.	3L	Pensacola, Fla. (Escambia HS)
	Adams, Terin	CB	2	Terin Adams	CB	5-10	180	Jr.	TR	Kirkland, Wash. (Eastside Catholic HS/Arizona State)
	Ali'ifua, Demytrick	OL	3	Henry Colombi	QB	6-2	205	So.	1L	Hollywood, Fla. (Chaminade Madonna College Prep)
	Andersen, Caden	DT	3	•	S	5-11	190	Jr.	JC	, , , ,
	Anderson, Devon	DT		Troy Lefeged Jr.						Montgomery Village, Md. (Avalon HS/Fullerton JC)
	Anyanwu, Michael	CB	4	Shaq Bond	S	5-10	195	Jr.	1L	Decatur, III. (MacArthur HS/Southwestern JC)
			5	Cash Gilliam	S	5-11	200	Jr.	JC	Dayton, Ohio (Wayne HS/Arizona Western JC)
	Avendano, Heneli	OL	5	Cooper Legas	QB	6-2	205	Fr.	HS	Orem, Utah (Orem HS)
	Baker, Dalton	DE	6	Cameron Haney	СВ	5-10	185	Sr.	3L	Los Angeles, Calif. (Cathedral HS)
	Bannerman, Jaylin	DE	6	Andrew Peasley	QB	6-2	200	Fr.	RS	La Grande, Ore. (La Grande HS)
	Bartolic, Christopher	P	_ 7_	Josh Calvin	QB	6-2	185	Fr.	HS	Bellflower, Calif. (Mayfair HS)
	Boman, Travis	TE	7	DJ Williams	CB	5-9	180	Sr.	1L	Smyrna, Tenn. (Smyrna HS/Independence CC)
	Bond, Shaq	S	8	Braxton Gunther	S	5-10	185	Jr.	1L	Woods Cross, Utah (Woods Cross HS)
	Bowcut, Josh	DT	9	David Woodward	LB	6-2	235	Jr.	2L	Olympia, Wash. (Olympia HS)
	Bowles, Wyatt	OL	10	Tipa Galeai	DE	6-5	235	Sr.	1L	Euless, Texas (Trinity HS/TCU)
61	Bredsguard, Aaron	DE	10	Jordan Love	QB	6-4	225	Jr.	2L	Bakersfield, Calif. (Liberty HS)
1	Bright, Gerold	RB	11	Savon Scarver	WR	5-11	180	Jr.	2L	Las Vegas, Nev. (Centennial HS)
34	Burt, Riley	RB	12	Ajani Carter	WR	6-0	185	Fr.	HS	Houston, Texas (North Shore HS)
49	Callister, Pierce	Р	13	Deven Thompkins	WR	5-7	160	So.	1L	Fort Myers, Fla. (Dunbar HS)
7	Calvin, Josh	QB	14	Zahodri Jackson	СВ	5-10	185	So.	1L	Sarasota, Fla. (Riverview HS)
12	Carter, Ajani	WR	15	Simon Thompson	LB	6-1	205	Fr.	HS	Salem, Ore. (West Salem HS)
	Carter, Sean	WR	16	Jordan Nathan	WR	5-8	180	Jr.	2L	Monrovia, Calif. (Monrovia HS)
	Coles, Connor	PK	17	Taylor Compton	WR	5-8	175	Jr.	1L	Logan, Utah (Logan HS)
	Colombi, Henry	QB	18	Cam Lampkin	CB	5-9	170	Fr.	HS	Mesquite, Texas (Poteet HS)
	Compton, Taylor	WR	19	Sean Carter	WR	6-2	195	Jr.	JC	Westlake Village, Calif. (Westlake HS/Fullerton JC)
	Dalton, Aaron	P	20	Keith Harris	S	5-10	175	Fr.	HS	Lawndale, Calif. (Leuzinger HS)
	Davison, Aric	OL		Jaylen Warren	RB	5-10 5-8		ъг. Jr.	JC	
	Dolphin, Chandler	OL	20	,			215	So.		Salt Lake City, Utah (East HS/Snow College)
/4			21	Andre Grayson	CB	5-8	175		1L	Rancho Cucamonga, Calif. (Etiwanda HS)
40	Duncan, Keegan	LB	22	Michael Anyanwu	CB	5-9	180	Fr.	RS	Covina, Calif. (Charter Oak HS)
	Drews, Jack	TE	23	Dominic Tatum	СВ	6-2	180	Fr.	HS	Culver City, Calif. (Culver City HS)
	Eaton, Kanen	WR	24	Dalton Baker	DE	6-5	245	Sr.	3L	Payson, Utah (Payson HS)
	Eberle, Dominik	PK	25	Jarrod Green	CB	5-11	180	So.	1L	Elk Grove, Calif. (Cosumnes Oaks HS)
	Edwards, Alfred	OL	26	Chase Nelson	RB	5-10	200	Jr.	1L	Logan, Utah (Logan HS)
	Faamafoe, Diamond	DT	27	Enoch Nawahine	RB	6-1	195	Fr.	HS	Kahuku, Hawaii (Kahuku HS)
	Fata, Ritisoni	DT	28	Oakley Hussey	S	6-1	200	Fr.	HS	Idaho Falls, Idaho (Hillcrest HS)
32	Fehoko, Sione	RB	29	Pailate Makakona	RB	5-10	200	So.	TR	West Valley City, Utah (Hunter HS/Colorado Mesa)
10	Galeai, Tipa	DE	30	Patrick Maddox	S	5-10	205	So.	TR	Portland, Ore. (Westview HS/Linfield College)
	Gilliam, Cash	S	32	Sione Fehoko	RB	5-7	195	So.	SQ	Salt Lake City, Utah (Cottonwood HS)
21	Grayson, Andre	CB	32	Matthew Sterzer	S	6-2	225	Fr.	RS	Taylorsville, Utah (Taylorsville HS)
	Green, Jarrod	CB	33	Kevin Meitzenheimer	LB	6-0	230	Jr.	2L	Moreno Valley, Calif. (Moreno Valley HS)
	Gunther, Braxton	S	34	Riley Burt	RB	6-1	215	Gr.	TR	Mantua, Utah (Box Elder HS/BYU)
73	Hack, Kyler	OL	34	Daniel Langi	DE	6-0	230	So.	SQ	South Jordan, Utah (Bingham HS)
	Haney, Cameron	СВ	36	Jared Reed	СВ	6-0	180	So.		Portland, Ore. (Central Catholic HS/Portland State)
	Harris, Braden	DE	37	Sam Lockett	S	6-0	190	Fr.	RS	Spokane, Wash. (Gonzaga Prep)
	Harris, Keith	S	38	Eric Munoz	LB	6-0	230	Jr.		Belvidere, III. (Belvidere HS/San Diego Mesa CC)
	Heninger, Nick	DE	39	Maika Magalei	LB	6-1	235	R-So		Lakewood, Wash. (Lakes HS)
	Hill, Hunter	OL		· ·						Bountiful, Utah (Viewmont HS)
	Hussey, Oakley	S	40	Dustin Mathews	LB	6-1 6-1	225	Fr.	RS	
	Jackson, Zahodri	CB	41	Elijah Shelton	DE	6-1	230	Fr.	RS	Salt Lake City, Utah (Highland HS)
	Koch, Andy	OL	42	Nick Heninger	DE	6-2	245	Jr.	TR	South Jordan, Utah (Bingham HS/Utah)
			43	Jack Drews	TE	6-3	240	Fr.	HS	Ramona, Calif. (Ramona HS)
	Lampkin, Cam	CB	44	Fua Leilua	DT	6-3	295	Sr.	1L	Anaheim, Calif. (Spanish Fork HS/Oklahoma State)
	Langi, Daniel	DE	45	Jaylin Bannerman	DE	6-5	245	Jr.	JC	Pickerington, Ohio (Pickerington Central HS/Arizona Western JC)
	Larsen, Connor	DE	46	Addison Trupp	DE	6-2	230	Fr.	HS	Salt Lake City, Utah (East HS)
	Lasike, Sione	OL	47	Logan Lee	TE	6-4	245	Jr.	2L	Rexburg, Idaho (Madison HS)
	LaValle, Christian	DT	47	Kaleo Neves	DE	6-0	195	Fr.	HS	Provo, Utah (Timpview HS)
	Lee, Logan	TE	48	Connor Larsen	DE	6-5	240	Fr.	HS	American Fork, Utah (American Fork HS)
3	Lefeged Jr., Troy	S	49	Pierce Callister	Р	6-0	170	Fr.	HS	Ogden, Utah (Weber HS)
	Legas, Cooper	QB	50	Jesse Vasquez	LS	5-11	225	Fr.	HS	Thousand Oaks, Calif. (Oaks Christian School)
44	Leilua, Fua	DT	51	Justus Te'i	DE	6-3	240	R-Jr	.2L	Oceanside, Calif. (Mission Hills HS)
37	Lockett, Sam	S	52	Jaymason Willingham	LB	6-1	220	Fr.	HS	Steilacoom, Wash. (Steilacoom HS)
10	Love, Jordan	QB	53	Braden Harris	DE	6-2	230	Sr.	SQ	Gunnison, Utah (Gunnison Valley HS)
_	Maddox, Patrick	S	54	Dean Rice	DT	6-2	310	Fr.	HS	Yuba City, Calif. (River Valley HS)
	Magalei, Maika	LB	54	Noah Young	LB	6-0	220	So.		Gulf Breeze, Fla. (Gulf Breeze HS/Southwestern JC)
	Makakona, Pailate	RB	55	Christian LaValle	DT	5-11	240	Fr.	HS	Mission Viejo, Calif. (Mission Viejo HS)
	Manu, Mosese	TE	56	Ethan Vowles	LB	6-2	190	Fr.	RS	Arvada, Colo. (Ralston Valley HS)
	Mariner, Siaosi	WR	57	Brandon Pada	LS	5-10	210	Jr.	1L	Glendale, Ariz. (Mountain Ridge HS)
	Mathews, Dustin	LB								
40			58 50	Demytrick Ali'ifua	OL DV	6-3	305	Jr.	2L	Hayward, Calif. (San Leandro HS)
70	Meacham, Wade	OL	59	Connor Coles	PK	6-0	190	R-So		Bozeman, Mont. (Bozeman HS)
	Maitman Issies IV	1 0					·vun	L-r	HS	Figure Wisch (Fighland US)
33	Meitzenheimer, Kevin		59	Aric Davison	OL	6-3	290	Fr.		Richland, Wash. (Richland HS)
33 82	Meitzenheimer, Kevin Merrill, Sawyer Mortenson, Bryce	LB WR TE	59 60 61	Wyatt Bowles	OL DE	6-3 6-4 6-3	300 225	Fr. Fr.	RS HS	West Point, Utah (Syracuse HS) Bountiful, Utah (Viewmont HS)

2

#### **2019 UTAH STATE ROSTERS**



NUI	MERICAL							AL	PHABETICAL	
No.	Name	Pos.	Ht.	Wt.	CI.	Ехр.	Hometown (High School/Last School)	No.	Name	Pos
62	Dominik Eberle	PK	6-2	190	Sr.	2L	Nuremberg, Germany (Redondo Union (CA) HS)		Motu'apuaka, Hale	DT
63	Ashton Adams	OL	6-3	305	Fr.	HS	Salem, Ore. (South Salem HS)	38	Munoz, Eric	LB
64	Heneli Avendano	OL	6-3	290	Fr.	RS	Sandy, Utah (Jordan HS)		Nathan, Jordan	WR
65	Karter Shaw	OL	6-4	305	Fr.	RS	South Jordan, Utah (Herriman HS)	27	Nawahine, Enoch	RB
66	Mohelika Uasike	OL	6-1	305	R-Jr	. 2L	Euless, Texas (L.D. Bell HS)	26	Nelson, Chase	RB
67	Sione Lasike	OL	6-1	295	Fr.	HS	Las Vegas, Nev. (Bishop Gorman HS)	47	,	DE
68	Logan Wood	OL	6-1	290	Fr.	HS	Grand Junction, Colo. (Fruita Monument HS)	76	Owens, Jackson	OL
70	Hunter Hill	OL	6-5	285	Fr.	HS	Orem, Utah (Orem HS)	57	Pada, Brandon	LS
72	Alfred Edwards	OL	6-7	310	So.	1L	Redlands, Calif. (Redlands Senior HS)	81	Patrick Jr., Tim	WR
73	Kyler Hack	OL	6-4	300	So.		Las Vegas, Nev. (Palo Verde HS/Orange Coast CC)		Peasley, Andrew	QB
74	Chandler Dolphin	OL	6-3	295	So.		Sandy, Utah (Alta HS)		Pitcher, Jake	DE
75	Ty Shaw	OL	6-4	300	Jr.	1L	South Jordan, Utah (Herriman HS)		Reed, Jared	CB
76	Jackson Owens	OL	6-5	305	Fr.	HS	Sandy, Utah (East HS)	87	Repp, Caleb	TE
77	Andy Koch	OL	6-6	290	Fr.	RS	Eastvale, Calif. (Eleanor Roosevelt HS)		Rice, Dean	DT
78	Jacob South	OL	6-5	295	Fr.	RS	Anacortes, Wash. (Anacortes HS)	11	Scarver, Savon	WR
79	Wade Meacham	OL	6-6	305	Fr	RS	Layton, Utah (Layton HS)	65	Shaw, Karter	OL
80	Siaosi Mariner	WR	6-2	195	Gr.	TR	Tustin, Calif. (Tustin HS/Utah)	75	Shaw, Ty	OL
81	Tim Patrick Jr.	WR	6-0	185	Fr.	RS	San Diego, Calif. (Morse HS)		Shelton, Elijah	DE
82	Sawyer Merrill	WR	6-0	175	Fr.	HS	El Dorado Hills, Calif. (Oak Ridge HS)		South, Jacob	OL
83	Derek Wright	WR	6-1	185	Jr.	JC	Sterling, Utah (Manti HS/Snow College)		Sterzer, Matthew	S
84	Kanen Eaton	WR	6-2	170	Fr.	HS	Vancouver, Wash. (Columbia River HS)		Tatum, Dominic	СВ
84	Kyle Van Leeuwen	WR	5-8	180	Fr.	HS	Provo, Utah (Timpview HS)		Te'i, Justus	DE
85	Mosese Manu	TE	6-3	250	Jr.	JC	West Bountiful, Utah (Bountiful HS/Mt. San Antonio JC)		Terrell, Carson	TE
86	Bryce Mortenson	TE	6-6	240	Fr.	RS	Smithfield, Utah (Sky View HS)	13	Thompkins, Deven	WR
87	Caleb Repp	TE	6-5	225	Gr.	TR	Rancho Cucamonga, Calif. (Los Osos HS/Utah)	15	Thompson, Simon	LB
88	Carson Terrell	TE	6-5	245	Jr.	2L	Lehi, Utah (Lehi HS)		Trupp, Addison	DE
89	Travis Boman	TE	6-4	245	Jr.		Henderson, Nev. (Coronado HS)		Uasike, Mohelika	OL
89	Aaron Dalton	Р	6-4	215	R-Sr	. 3L	Bountiful, Utah (Viewmont HS)		Unga, Christopher	DT
90	Ritisoni Fata	DT	6-1	295	Jr.	2L	Redlands, Calif. (East Valley HS)	84	Van Leeuwen, Kyle	WR
91	Devon Anderson	DT	6-1	295	Sr.		Baltimore, Md. (Overlea HS/Dodge City CC)		Vasquez, Jesse	LS
92	Hale Motu'apuaka	DT	6-2	285	Fr.	RS	Honolulu, Hawaii (Punahou HS)	98	Vongphachanh, AJ	DE
93	Jacoby Wildman	DE	6-2	250	Gr.		Logan, Utah (Logan HS)	56	Vowles, Ethan	LB
94	Caden Andersen	DT	6-2	280	Jr.	1L	Logan, Utah (Logan HS)	20		RB
95	Diamond Faamafoe	DT	6-0	295	Fr.	HS	Draper, Utah (Alta HS)		Wildman, Jacoby	DE
96	Christopher Unga	DT	6-0	295	Sr.	3L	Rochester, Calif. (Rancho Cucamonga HS)	7	Williams, DJ	CB
97	Jake Pitcher	DE	6-3	245	Jr.	SQ	Smithfield, Utah (Sky View HS)	52	Willingham, Jaymason	LB
98	Christopher Bartolic	Р	6-0	195	Jr.	JC	Newport Beach, Calif. (Corona del Mar HS/Orange Coast CC)		Wood, Logan	OL
98	AJ Vongphachanh	DE	6-3	230	Fr.	HS	Pasco, Wash. (Chiawana HS)	9	Woodward, David	LB
99	Josh Bowcut	DT	6-4	280	Fr.	HS	Sherwood, Ore. (Sherwood HS)		Wright, Derek	WR
	Keegan Duncan	LB	6-3	220	Fr.	HS	Declo, Idaho (Declo HS)	54	Young, Noah	LB
							/// COACHING STAFE ///			

#### /// COACHING STAFF ///

Head Coach (Defensive Tackles); Gary Andersen (Utah, 1986), First Season/Fifth Overall; Assistant Head Coach (Tight Ends); Frank Maile (Utah State, 2007), Fourth Season/Ninth Overall; Offensive Coordinator (Quarterbacks): Mike Sanford (Boise State, 2005), First Season; Defensive Coordinator (Inside Linebackers): Justin Ena (BYU, 2001), First Season; Special Teams Coordinator (Running Backs): Stacy Collins (Western Oregon, 1998), Fourth Season; Passing Game Coordinator (Wide Receivers): Jason Phillips (Houston, 2001), First Season; Assistant Coach (Offensive Line): TJ Woods (Azusa Pacific, 2002), First Season/Fifth Overall; Assistant Coach (Defensive Ends): Bojay Filimoeatu (Utah State, 2012), First Season; Assistant Coach (Safeties): Mike Caputo (Wisconsin, 2015), First Season; Assistant Coach (Cornerbacks): Mark Orphey (Texas Southern, 2010), First Season; Offensive Analyst: Mike Favero (Utah State, 1992), First Season; Assistant Athletics Director for Academics & Student-Athlete Development: Waqa Damuni (Utah State, 1998), Seventh Season; Assistant Athletics Director for Football Operations: Zach Nyborg (BYU, 2011), Second Season; Director of Strength & Conditioning for Football: Jordan Hicks (Georgetown (Ky.), 2005), First Season; Assistant Strength & Conditioning Coach: Joe Powell (Central Michigan, 2014), Second Season; Assistant Strength & Conditioning Coach: Connor Gorny (Ball State, 2016), First Season; Strength & Conditioning Graduate Assistant: Dalton Elliott (Siouix Falls, 2018), First Season; Strength & Conditioning Graduate Assistant: Junior Salt (Utah, 2015), First Season; Director of Player Personnel: Keegan Andersen (Utah State, 2013), First Season; Assistant Director of Player Personnel: Trever McFalls (Southern Utah, 2015), First Season; Assistant Director of Recruiting: Trever Mann (Utah State, 2016), First Season; Offensive Graduate Assistant: Jamison Jones (Utah State, 2018), First Season; Offensive Graduate Assistant: Austin Stephens (Utah State, 2015), First Season; Defensive Graduate Assistant: Al Lapuaho (Utah State, 2012), Second Season; Defensive Graduate Assistant: Hayden Mace (Linfield, 2012), First Season; Special Teams Administrative Assistant: Eric Raisbeck (Wisconsin-La Crosse, 2008), First Season; Associate Athletics Director for Sports Medicine: Mike Williams (Utah State, 1996), 21st Season; Assistant Athletics Director for Equipment Operations: Mike Bair (Utah State, 1995), 23rd Season; Assistant Athletics Director for Video Operations: Bill Garren (Idaho State, 2002), 14th Season.



Gary Andersen Head Coach/DT

(Field)



Frank Maile Assistant Head Coach/TE (Field)



Mike Sanford Offensive Coordinator/ QB (Press Box)



Justin Ena Defensive Coordinator ILB (Press Box)



Stacy **Collins** Special Teams Coordinator/ RB



Jason **Phillips** Passing Game Coordinator/ WR

(Field)



Woods Offensive Line

(Field)



Bojay Filimoeatu Defensive **Ends** 

(Field)



Mike Caputo Safeties



Mark Orphey

(Field)

Cornerbacks



#### 2019 UTAH STATE DEPTH CHART

DE

CR

#### /// OFFENSE ///

#### **X-WR** 11 Savon Scarver (5-11, 180, Jr., 2L) Ajani Carter (6-0, 185, Fr., HS)

Tim Patrick Jr. (6-0, 190, Fr., RS)

**H-WR** 16 Jordan Nathan (5-8, 180, Jr., 2L) Taylor Compton (5-8, 175, Jr., 1L) 17

13 Deven Thompkins (5-7, 160, So., 1L)

LT 72 Alfred Edwards (6-7, 310, So., 1L) Jacob South (6-5, 295, Fr., RS)

LG 75 Ty Shaw (6-4, 300, Jr., 1L)

64 Heneli Avendano (6-3, 290, Fr., RS) C

58 Demytrick Ali'fua (6-3, 305, Jr., 2L) 74 Chandler Dolphin (6-3, 295, So., SQ)

RG Karter Shaw (6-4, 305, Fr., RS)

> Mohelika Uasike (6-1, 305, R-Jr., 2L) 66

RT 73 Kyler Hack (6-4, 300, So., RS)

Jacob South (6-5, 295, Fr., RS) Y-TE 87

Caleb Repp (6-5, 225, Sr., TR) Carson Terrell (6-5, 245, Jr., 2L) -or-88

Travis Boman (6-4, 245, Jr., 1L) 89

**Z-WR** 80 Siaosi Mariner (6-2, 195, Sr., TR)

Derek Wright (6-1, 185, Jr., JC) 83 Sean Carter (6-2, 195, Jr., JC)

RB Gerold Bright (5-10, 190, Sr., 3L)

Jaylen Warren (5-8, 215, Jr., JC) 20 34 Riley Burt (6-1, 215, Sr., TR)

QB Jordan Love (6-4, 225, Jr., 2L) 10

> Henry Colombi (6-2, 205, So., 1L) Cooper Legas (6-2, 205, Fr., HS)

#### /// DEFENSE ///

DF 51 Justus Te'i (6-3, 240, R-Jr., 2L)

93 Jacoby Wildman (6-2, 250, Sr., 3L)

97 Jake Pitcher (6-3, 260, Jr., SQ) -or-

DT 91 Devon Anderson (6-1, 295, Sr., 2L)

Caden Andersen (6-3, 285, Jr., 1L)

Hale Motu'apuaka (6-2, 285, Fr., RS)

DT 96 Christopher Unga (6-0, 295, Sr., 3L)

Ritisoni Fata (6-1, 295, Jr., 2L) 90

Tipa Galeai (6-5, 235, Sr., 1L) 10

24 Dalton Baker (6-5, 245, Sr., 3L)

42 Nick Heninger (6-2, 245, Jr., TR) -or-

**ILB** 9 David Woodward (6-2, 235, Jr., 2L)

> Elijah Shelton (6-1, 230, Fr., RS) 41

ILB 33 Kevin Meitzenheimer (6-0, 230, Jr., 2L)

38 Eric Munoz (6-0, 230, Jr., RS)

NKL 21 Andre Grayson (5-8, 175, So., 1L)

25 Jarrod Green (5-11, 180, So., 1L)

7 DJ Williams (5-9, 180, Sr., 1L)

23 Dominic Tatum (6-2, 180, Fr., HS)

Shaq Bond (5-10, 195, Jr., 1L)

Braxton Gunther (5-10, 185, Jr., 1L) 8

3 Troy Lefeged Jr. (5-11, 190, Jr., JC) S

> Cash Gilliam (5-11, 200, Jr., JC) 5

CB 6 Cameron Haney (5-10, 185, Sr., 3L)

18 Cam Lampkin (5-9, 170, Fr., HS)

#### /// SPECIALISTS ///

29 Aaron Dalton (6-4, 215, R-Sr., 3L)

Pierce Callister (6-0, 170, Fr., HS)

PK/K 62 Dominik Eberle (6-2, 190, Sr., 2L)

Connor Coles (6-0, 190, R-So., SQ) 59

LS 57 Brandon Pada (5-10, 210, Jr., 1L)

Jesse Vasquez (5-11, 225, Fr., HS)

HLD 89 Aaron Dalton (6-4, 215, R-Sr., 3L)

Chase Nelson (5-10, 200, Jr., 1L) 26

PR Jordan Nathan (5-8, 180, Jr., 2L)

Deven Thompkins (5-7, 160, So., 1L)

KOR Savon Scarver (5-11, 180, Jr., 2L)

Deven Thompkins (5-7, 160, So., 1L)

Andre Grayson (5-8, 175, So., 1L)

Gerold Bright (5-10, 190, Sr., 3L)

**BOLD = Returning Starter** 

#### /// CAREER GAMES PLAYED / STARTED ///

89	Aaron Dalton, R-Sr., P	42/0
6	Cameron Haney, Sr., CB	39/12
93	Jacoby Wildman, Gr., DE	39/5
1	Gerold Bright, Sr., RB	
24	Dalton Baker, Sr., DE	38/6
62	Dominic Eberle, Sr., PK	34/0
96	Christopher Unga, Sr., DT	32/21
51	Justus Te'i, R-Jr., DE	
58	Demytrick Ali'ifua, Jr., OL	
11	Savon Scarver, Jr., WR	
10	Jordan Love, Jr., QB	
16	Jordan Nathan, Jr., WR	
91	Devon Anderson, Sr., DT	
88	Carson Terrell, Jr., TE	
9	David Woodward, Jr., LB	
66	Mohelika Uasike, R-Jr., OL	24/3
33	Kevin Meitzenheimer, Jr., LB	23/4
47	Logan Lee, Jr., TE	23/3
90	Ritisoni Fata, Jr., DT	20/2
17	Taylor Compton, Jr., WR	
8	Braxton Gunther, Jr., S	
7	DJ Williams, Sr., CB	
10	Tipa Galeai, Sr., DE	
39	Maika Magalei, R-So., LB	
26	Chase Nelson, Jr., RB	
57	Brandon Pada, Jr., LS	17/0
5,	Brandon rada, or., Lo	17/0

21       Andre Grayson, So., CB       16/2         94       Caden Andersen, Jr., DT       16/0         72       Alfred Edwards, So., OL       15/14         44       Fua Leilua, Sr., DT       14/14         89       Travis Boman, Jr., TE       15/0         75       Jarrod Green, So., CB       15/0         75       Ty Shaw, Jr., OL       14/2         44       Zahodri Jackson, So., CB       14/2         45       Shaq Bond, Jr., S       12/12         65       Karter Shaw, R-Fr., OL       8/4         3       Henry Colombi, So., QB       8/0         53       Braden Harris, Sr., DE       8/0         64       Heneli Avendano, R-Fr., OL       7/0         77       Andy Koch, R-Fr., OL       6/3         3       Kyler Hack, R-So., OL       6/2         92       Hale Motu'apuaka, R-Fr., DT       6/0         38       Fitcher, Jr., LB       6/0         74       Chandler Dolphin, So., OL       5/0         79       Wade Meacham, R-Fr., OL       5/0         79       Wade Meacham, R-Fr., OL       5/0         80       Siaosi Mariner, Sr., WR       4/4         81       Cam Lampkin, Fr., C	13	Deven Thompkins, So., WR	17/0
94 Caden Andersen, Jr., DT 16/0 72 Alfred Edwards, So., OL 15/14 44 Fua Leilua, Sr., DT 14/14 89 Travis Boman, Jr., TE 15/0 25 Jarrod Green, So., CB 15/0 75 Ty Shaw, Jr., OL 14/4 24 Andri Jackson, So., CB 14/2 25 Jarrod Green, So., CB 14/2 26 Karter Shaw, R-Fr., OL 8/4 3 Henry Colombi, So., QB 8/0 38 Braden Harris, Sr., DE 8/0 49 Heneli Avendano, R-Fr., OL 7/0 77 Andy Koch, R-Fr., OL 6/3 78 Kyler Hack, R-So., OL 6/2 92 Hale Motu'apuaka, R-Fr., DT 6/0 38 Eric Munoz, R-Jr., LB 6/0 79 Jake Pitcher, Jr., DE 6/0 70 Chandler Dolphin, So., OL 5/0 70 Wade Meacham, R-Fr., OL 5/0 71 Troy Lefeged Jr., S 4/4 80 Siaosi Mariner, Sr., WR 4/4 81 Cam Lampkin, Fr., CB 4/1 82 Caleb Repp, Sr., TE 4/1	21		
72       Alfred Edwards, So., OL       15/14         44       Fua Leilua, Sr., DT       14/14         89       Travis Boman, Jr., TE       15/0         25       Jarrod Green, So., CB       15/0         75       Ty Shaw, Jr., OL       14/4         2ahodri Jackson, So., CB       14/2         4       Shaq Bond, Jr., S       12/12         65       Karter Shaw, R-Fr., OL       8/4         3       Henry Colombi, So., QB       8/0         64       Henel Avendano, R-Fr., OL       7/0         70       Andy Koch, R-Fr., OL       6/3         73       Kyler Hack, R-So., OL       6/2         92       Hale Motu'apuaka, R-Fr., DT       6/0         74       Chandler Dolphin, So., OL       5/0         75       Wade Meacham, R-Fr., OL       5/0         76       Wade Meacham, R-Fr., OL       5/0         77       Troy Lefeged Jr., S       4/4         80       Siaosi Mariner, Sr., WR       4/4         81       Cam Lampkin, Fr., CB       4/1         87       Caleb Repp, Sr., TE       4/1			
44       Fua Leilua, Sr., DT       14/14         89       Travis Boman, Jr., TE       15/0         25       Jarrod Green, So., CB       15/0         75       Ty Shaw, Jr., OL       14/4         4       Zahodri Jackson, So., CB       14/2         4       Shaq Bond, Jr., S       12/12         65       Karter Shaw, R-Fr., OL       8/4         3       Henry Colombi, So., QB       8/0         53       Braden Harris, Sr., DE       8/0         64       Heneli Avendano, R-Fr., OL       7/0         77       Andy Koch, R-Fr., OL       6/3         73       Kyler Hack, R-So., OL       6/2         92       Hale Motu'apuaka, R-Fr., DT       6/0         38       Fict Munoz, R-Jr., LB       6/0         74       Chandler Dolphin, So., OL       5/0         79       Wade Meacham, R-Fr., OL       5/0         70       Wade Meacham, R-Fr., OL       5/0         70       Troy Lefeged Jr., S       4/4         80       Siaosi Mariner, Sr., WR       4/4         81       Cam Lampkin, Fr., CB       4/1         87       Caleb Repp, Sr., TE       4/1	72		
89       Travis Boman, Jr., TE       15/0         25       Jarrod Green, So., CB       15/0         75       Ty Shaw, Jr., OL       14/4         4       Zahodri Jackson, So., CB       14/2         4       Shaq Bond, Jr., S       12/12         65       Karter Shaw, R-Fr., OL       8/4         3       Henry Colombi, So., QB       8/0         64       Heneli Avendano, R-Fr., OL       7/0         77       Andy Koch, R-Fr., OL       6/3         73       Kyler Hack, R-So., OL       6/2         92       Hale Motu'apuaka, R-Fr., DT       6/0         38       Eric Munoz, R-Jr., LB       6/0         74       Chandler Dolphin, So., OL       5/0         79       Wade Meacham, R-Fr., OL       5/0         79       Wade Meacham, R-Fr., OL       5/0         3       Troy Lefeged Jr., S       4/4         80       Siaosi Mariner, Sr., WR       4/4         81       Cam Lampkin, Fr., CB       4/1         87       Caleb Repp, Sr., TE       4/1			
25       Jarrod Green, So., CB       15/0         75       Ty Shaw, Jr., OL       14/4         44       Zahodri Jackson, So., CB       14/2         45       Shaq Bond, Jr., S       12/12         65       Karter Shaw, R-Fr., OL       8/4         3       Henry Colombi, So., QB       8/0         53       Braden Harris, Sr., DE       8/0         64       Heneli Avendano, R-Fr., OL       7/0         77       Andy Koch, R-Fr., OL       6/3         73       Kyler Hack, R-So., OL       6/2         92       Hale Motu'apuaka, R-Fr., DT       6/0         38       Eric Munoz, R-Jr., LB       6/0         74       Chandler Dolphin, So., OL       5/0         79       Wade Meacham, R-Fr., OL       5/0         3       Troy Lefeged Jr., S       4/4         80       Siaosi Mariner, Sr., WR       4/4         80       Cam Lampkin, Fr., CB       4/1         87       Caleb Repp, Sr., TE       4/1		Travis Roman .Ir TF	15/0
75         Ty Shaw, Jr., OL         14/4           14         Zahodri Jackson, So., CB         14/2           4         Shaq Bond, Jr., S         12/12           65         Karter Shaw, R-Fr., OL         8/4           3         Henry Colombi, So., QB         8/0           53         Braden Harris, Sr., DE         8/0           64         Heneli Avendano, R-Fr., OL         7/0           77         Andy Koch, R-Fr., OL         6/2           92         Hale Motu'apuaka, R-Fr., DT         6/0           38         Eric Munoz, R-Jr., LB         6/0           74         Chandler Dolphin, So., OL         5/0           79         Wade Meacham, R-Fr., OL         5/0           79         Wade Meacham, R-Fr., OL         5/0           80         Siaosi Mariner, Sr., WR         4/4           80         Siaosi Mariner, Sr., WR         4/1           87         Caleb Repp, Sr., TE         4/1		Jarrod Green So CB	15/0
14       Záhodri Jackson, So., CB       14/2         4       Shaq Bond, Jr., S       12/12         65       Karter Shaw, R-Fr., OL       8/4         3       Henry Colombi, So., QB       8/0         53       Braden Harris, Sr., DE       8/0         64       Heneli Avendano, R-Fr., OL       7/0         77       Andy Koch, R-Fr., OL       6/3         73       Kyler Hack, R-So., OL       6/2         92       Hale Motu'apuaka, R-Fr., DT       6/0         38       Eric Munoz, R-Jr., LB       6/0         97       Jake Pitcher, Jr., DE       6/0         40       Chandler Dolphin, So., OL       5/0         79       Wade Meacham, R-Fr., OL       5/0         3       Troy Lefeged Jr., S       4/4         80       Siaosi Mariner, Sr., WR       4/4         81       Cam Lampkin, Fr., CB       4/1         87       Caleb Repp, Sr., TE       4/1			
4       Shaq Bond, Jr., S       12/12         65       Karter Shaw, R-Fr., OL       8/4         3       Henry Colombi, So., QB       8/0         53       Braden Harris, Sr., DE       8/0         64       Heneli Avendano, R-Fr., OL       7/0         77       Andy Koch, R-Fr., OL       6/3         73       Kyler Hack, R-So., OL       6/2         92       Hale Motu'apuaka, R-Fr., DT       6/0         97       Jake Pitcher, Jr., DE       6/0         74       Chandler Dolphin, So., OL       5/0         79       Wade Meacham, R-Fr., OL       5/0         3       Troy Lefeged Jr., S       4/4         80       Siaosi Mariner, Sr., WR       4/4         81       Cam Lampkin, Fr., CB       4/1         87       Caleb Repp, Sr., TE       4/1			
65       Karter Shaw, R-Fr., OL       8/4         3       Henry Colombi, So., QB       8/0         53       Braden Harris, Sr., DE       8/0         64       Heneli Avendano, R-Fr., OL       7/0         77       Andy Koch, R-Fr., OL       6/3         73       Kyler Hack, R-So., OL       6/2         92       Hale Motu'apuaka, R-Fr., DT       6/0         38       Eric Munoz, R-Jr., LB       6/0         74       Chandler Dolphin, So., OL       5/0         79       Wade Meacham, R-Fr., OL       5/0         3       Troy Lefeged Jr., S       4/4         80       Siaosi Mariner, Sr., WR       4/4         80       Siaosi Mariner, Sr., WR       4/1         87       Caleb Repp, Sr., TE       4/1			
3       Henry Colombi, So., QB       8/0         53       Braden Harris, Sr., DE       8/0         64       Heneli Avendano, R-Fr., OL       7/0         77       Andy Koch, R-Fr., OL       6/3         73       Kyler Hack, R-So., OL       6/2         92       Hale Motu'apuaka, R-Fr., DT       6/0         38       Eric Munoz, R-Jr., LB       6/0         74       Chandler Dolphin, So., OL       5/0         79       Wade Meacham, R-Fr., OL       5/0         3       Troy Lefeged Jr., S       4/4         80       Siaosi Mariner, Sr., WR       4/4         81       Cam Lampkin, Fr., CB       4/1         87       Caleb Repp, Sr., TE       4/1			
53       Bradén Harris, Śr., ĎE       8/0         64       Heneli Avendano, R-Fr., OL       7/0         77       Andy Koch, R-Fr., OL       6/3         73       Kyler Hack, R-So., OL       6/2         92       Hale Motu'apuaka, R-Fr., DT       6/0         38       Eric Munoz, R-Jr., LB       6/0         74       Chandler Dolphin, So., OL       5/0         79       Wade Meacham, R-Fr., OL       5/0         3       Troy Lefeged Jr., S       4/4         80       Siaosi Mariner, Sr., WR       4/4         8       Cam Lampkin, Fr., CB       4/1         87       Caleb Repp, Sr., TE       4/1			
64       Heneli Avendano, R-Fr., OL       7/0         77       Andy Koch, R-Fr., OL       6/3         73       Kyler Hack, R-So., OL       6/2         92       Hale Motu'apuaka, R-Fr., DT       6/0         38       Eric Munoz, R-Jr., LB       6/0         97       Jake Pitcher, Jr., DE       6/0         74       Chandler Dolphin, So., OL       5/0         79       Wade Meacham, R-Fr., OL       5/0         3       Troy Lefeged Jr., S       4/4         80       Siaosi Mariner, Sr., WR       4/4         81       Cam Lampkin, Fr., CB       4/1         87       Caleb Repp, Sr., TE       4/1			
77       Andy Koch, R-Fr., OL       6/3         73       Kyler Hack, R-So., OL       6/2         92       Hale Motu'apuaka, R-Fr., DT       6/0         38       Eric Munoz, R-Jr., LB       6/0         97       Jake Pitcher, Jr., DE       6/0         74       Chandler Dolphin, So., OL       5/0         79       Wade Meacham, R-Fr., OL       5/0         3       Troy Lefeged Jr., S       4/4         80       Siaosi Mariner, Sr., WR       4/4         81       Cam Lampkin, Fr., CB       4/1         87       Caleb Repp, Sr., TE       4/1			
73       Kyler Hack, R-So., OL       6/2         92       Hale Motu'apuaka, R-Fr., DT       6/0         38       Eric Munoz, R-Jr., LB       6/0         97       Jake Pitcher, Jr., DE       6/0         74       Chandler Dolphin, So., OL       5/0         79       Wade Meacham, R-Fr., OL       5/0         3       Troy Lefeged Jr., S       4/4         80       Siaosi Mariner, Sr., WR       4/4         81       Cam Lampkin, Fr., CB       4/1         87       Caleb Repp, Sr., TE       4/1			
92       Hale Motu apuaka, R-Fr., DT       6/0         38       Eric Munoz, R-Jr., LB       6/0         97       Jake Pitcher, Jr., DE       6/0         74       Chandler Dolphin, So., OL       5/0         79       Wade Meacham, R-Fr., OL       5/0         3       Troy Lefeged Jr., S       4/4         80       Siaosi Mariner, Sr., WR       4/4         18       Cam Lampkin, Fr., CB       4/1         87       Caleb Repp, Sr., TE       4/1			
38       Eric Munoz, R-Jr., LB       6/0         97       Jake Pitcher, Jr., DE       6/0         74       Chandler Dolphin, So., OL       5/0         79       Wade Meacham, R-Fr., OL       5/0         3       Troy Lefeged Jr., S       4/4         80       Siaosi Mariner, Sr., WR       4/4         18       Cam Lampkin, Fr., CB       4/1         87       Caleb Repp, Sr., TE       4/1			
97       Jake Pitcher, Jr., DE       6/0         74       Chandler Dolphin, So., OL       5/0         79       Wade Meacham, R-Fr., OL       5/0         3       Troy Lefeged Jr., S       4/4         80       Siaosi Mariner, Sr., WR       4/4         18       Cam Lampkin, Fr., CB       4/1         87       Caleb Repp, Sr., TE       4/1			
74       Chandler Dolphin, So., OL       5/0         79       Wade Meacham, R-Fr., OL       5/0         3       Troy Lefeged Jr., S       4/4         80       Siaosi Mariner, Sr., WR       4/4         81       Cam Lampkin, Fr., CB       4/1         87       Caleb Repp, Sr., TE       4/1			
79       Wade Meacham, R-Fr., OL       5/0         3       Troy Lefeged Jr., S       4/4         80       Siaosi Mariner, Sr., WR       4/4         18       Cam Lampkin, Fr., CB       4/1         87       Caleb Repp, Sr., TE       4/1			
3       Troy Lefeged Jr., S       4/4         80       Siaosi Mariner, Sr., WR       4/4         18       Cam Lampkin, Fr., CB       4/1         87       Caleb Repp, Sr., TE       4/1			
80       Siaosi Mariner, Sr., WR			
18 Cam Lampkin, Fr., CB			
87 Caleb Repp, Sr., TE 4/1			
22 Wildings / Wilyanwa, 11-11., OD			
		iviionaci / aryaniwa, 11-11., OD	

|--|

#### /// 2019 PRONUNCIATION GUIDE ///

58	Demytrick Ali'ifua Ah-lee-ee-foo-uh
91	Devon Anderson Duh-von
22	Michael Anyanwu Aun-yawn-wu
64	Heneli Avendano Hen-eh-lee Ah-ven-da-no
12	Ajani Carter Ah-jah-knee
3	Henry Colombi Cuh-lum-bee
80	Kanen Eaton Can-un
62	Dominik Eberle Eb-err-lee
95	Diamond Faamafoe Fie-muh-foe
90	Ritisoni Fata Ree-tee-sony Fah-tuh
32	Sione Fehoko See-oh-nay Fay-ho-ko
10	Tipa Galeai Tee-puh Nah-lay-eye
5	Cash Gilliam Gill-ee-um

28	Oakley Hussey Huss-ee
14	Zahodri Jackson Zuh-haad-ree
34	Daniel Langi Lung-ee
67	Sione Lasike See-own-nay Luh-see-kay
55	Christian LaValle Luh-Val
3	Troy Lefeged Jr Lef-ridge
5	Cooper Legas Lay-gah
44	Fua Leilua Foo-uh Lay-loo-uh
39	Maika Magalei Mika Mung-uh-lay
29	Pailate Makakona Pie-la-teh Ma-ka-kona
85	Mosese Manu Mow-seh-seh Mah-new
80	Siaosi Mariner See-oh-say
79	Wade Meacham Me-chum

4



#### **2019 UTAH STATE ROSTER BREAKDOWN**



/// SQUAD BREAKDOWN (109) ///         Freshmen       47         Sophomores       16         Juniors       31         Seniors       11	/// REDSHIRTS RETURNING (21) /// OFFENSE (11) Heneli Avendano (Fr., 6-3, 290, HS) OL Wyatt Bowles (Fr., 6-4, 300, HS) OL Kyler Hack (So., 6-4, 300, JC) OL	/// NEWCOMERS (cont.) ///  DEFENSE (cont.) Addison Trupp (Fr., 6-2, 230, HS) DE AJ Vongphachanh (Fr., 6-3, 230, HS) DE Ethan Vowles (Fr., 6-2, 190, RS) LB Jaymason Willingham (Fr., 6-2, 220, HS) . LB
Graduates	Andy Koch (Fr., 6-6, 290, HS)	Noah Young (So., 6-0, 220, JC)
Gerold Bright (Sr., 5-10, 190, 3L)	Jacob South (Fr., 6-5, 295, HS)	/// LETTERMEN LOST (31) /// OFFENSE (17) Eltoro Allen (Sr., 5-9, 185, 2L)
Jordan Nathan (Jr., 5-8, 180, 2L)	Dustin Mathews (Fr., 6-1, 225, HS) LB Hale Motu'apuaka (6-2, 285, HS) DT Eric Munoz (Jr., 6-0, 230, JC) LB Elijah Shelton (Fr., 6-1, 230, HS) DE Justus Te'i (Jr., 6-3, 240, 2L) DE  SPECIALISTS (2)	Quin Ficklin (Sr., 6-2, 300, 2L)       OL         Jalen Greene (Gr., 6-2, 205, 1L)       WR         Devin Heckstall (Sr., 6-5, 205, 1L)       WR         Justen Hervey (Sr., 5-10, 210, 4L)       RB         Moroni Iniguez (Jr., 6-2, 320, 2L)       OL         D.J. Nelson (Sr., 5-9, 200, 4L)       WR
Caden Andersen (Jr., 6-2, 280, 1L)	Connor Coles (So., 6-0, 190, SQ)	Dax Raymond (Jr., 6-5, 250, 3L)
Tipa Galeai (Sr., 6-5, 235, 1L)	Riley Burt (Gr., 6-1, 215, TR)	Aaren Vaughns (Sr., 5-7, 185, 2L) WR Morian Walker Jr. (Jr., 6-1, 215, 1L) RB <b>DEFENSE (12)</b> Adewale Adeoye (Sr., 6-3, 275, 2L) DE Chase Christiansen (Sr., 6-1, 230, 3L) LB
Kevin Meitzenheimer (Jr., 6-0, 230, 2L) LB Christopher 'Unga (Sr., 6-0, 295, 3L) DT Jacoby Wildman (Gr., 6-2, 250, 3L) DE DJ Williams (Sr., 5-9, 180, 1L) CB David Woodward (Jr., 6-2, 235, 2L) LB	Kanen Eaton (Fr., 6-2, 170, HS)	Gaje Ferguson (Sr., 6-0, 210, 3L)
SPECIALISTS (2)         Dominik Eberle (Sr., 6-2, 190, 2L)	Siaosi Mariner (Gr., 6-2, 195, TR)	Jontrell Rocquemore (Sr., 6-1, 210, 4L) S Gasetoto Schuster (Sr., 6-0, 295, 4L) NG Suli Tamaivena (Sr., 6-0, 230, 2L) LB Aaron Wade (Sr., 6-1, 210, 4L) S SPECIALISTS (2)
Alfred Edwards (So., 6-7, 310, 1L)	Jaylen Warren (Jr., 5-8, 215, JC)	Taylor Hintze (Jr., 6-1, 200, 1L)
Tipa Galeai (Sr., 6-5, 235, 1L)	Aaron Bredsguard (Fr., 6-3, 225, HS) DE Josh Bowcut (Fr., 6-4, 280, HS) DT Keegan Duncan (Fr., 6-3, 220, HS) LB Diamond Faamafoe (Fr., 6-1, 295, HS) DT Cash Gilliam (Jr., 5-11, 200, JC) S Keith Harris (Fr., 5-10, 170, HS) CB	Rob Castaneda (Sr., 6-4, 305, 2L)
OFFENSE (3) Chandler Dolphin (So., 6-3, 295, SQ) OL Sione Fehoko (So., 5-7, 195, SQ) RB Ty Shaw (Jr., 6-4, 300, 1L) OL DEFENSE (4)	Nick Heninger (Jr., 6-2, 245, TR)	Darwin Thompson (Jr., 5-8, 200, 1L)
Braxton Gunther (Jr., 5-10, 185, 1L)	Patrick Maddox (So., 5-10, 205, TR)	Deante Fortenberry (Sr., 5-9, 190, 2L) CB Jontrell Rocquemore (Sr., 6-1, 210, 4L) S



/// COACHING STAFF ///		
Head Coach/DT Gary Andersen		
Alma Mater Utah, 1986		
Career Record 55-53 (10th Season)		
School Record		
Mountain West Record 2-0 (First Season)		
Bowl Record 1-2		
Assistant Head Coach/TE Frank Maile		
Offensive Coordinator/QB Mike Sanford		
Defensive Coordinator/ILB Justin Ena		
• Special Teams Coordinator/RB Stacy Collins		
Passing Game Coordinator/WR Jason Phillips		
Offensive Line TJ Woods		
Defensive Ends Bojay Filimoeatu		
• Safeties Mike Caputo		
Cornerbacks Mark Orphey		
Offensive Analyst Mike Favero		
Assistant AD/Academics Waqa Damuni		
Assistant AD/Football Operations Zach Nyborg		
• Strength and Conditioning Coach Jordan Hicks		
Assistant Strength Coach Joe Powell		
Assistant Strength Coach Connor Gorny		
• Strength & Conditioning GA Dalton Elliott		
• Strength & Conditioning GA Junior Salt		
Director of Player Personnel Keegan Andersen		
Assistant Director of Player Personnel . Trever McFalls		
Assistant Director of Recruiting Trevor Mann		
Offensive Graduate Assistant Jamison Jones		
Offensive Graduate Assistant Austin Stephens		
Defensive Graduate Assistant Al Lapuaho		
Defensive Graduate Assistant Hayden Mace     Special Teases Addising Assistant Frie Beinhard.		
Special Teams Admin. Assistant Eric Raisbeck     Associate AD/Ablatic Trainer		
Associate AD/Athletic Trainer Mike Williams     Assistant AD/Equipment Coordinator Mike Bair		
Assistant AD/Equipment Coordinator Mike Bair     Assistant AD/Video Coordinator Bill Garren		
•		
Administrative Assistant Brandy Saunders		

#### /// TEAM INFORMATION ///

• 2019 Record	3-1
• MW Record (Finish)	2-0
• Ranking (Coaches/AP)	RV/NA
• Lettermen Returning	31 (O-13, D-16, S-2)
Lettermen Lost	31 (O-17, D-12, S-2)
Starters Returning	9 (O-2, D-7)
Starters Lost	13 (O-9, D-4)
Offensive Starters Returning:	2
OL Alfred Edwards; QB Jordan	Love.
Defensive Starters Returning:	7
DT Devon Anderson; S Shaq E	Bond; DE Tipa Galeai;

DT Fua Leilua; DT Christopher 'Unga, CB DJ Wil-

liams, LB David Woodward.

/// IEAM HISTOI	KI ///
First Year of Football:	1892
Record (Years):	554-543-31 (120)
• Mountain West Record (Years):	32-18 (7)
• Conference Championships (Las	st): 12 (2012)
All-Time Bowl Record:	5-8
/// STADIUM INFORM	IATION ///

""	
• Name:	Merlin Olsen Field at Maverik Stadium
<ul><li>Capacity:</li></ul>	25,100
<ul><li>Surface:</li></ul>	AstroTurf
<ul><li>Record:</li></ul>	149-105
<ul> <li>Year Built</li> </ul>	1968

#### **UTAH STATE MEDIA RELATIONS CONTACTS**

· Associate Athletics Director for Media Relations Doug Hoffman (435-797-3714 office, 435-881-8011 cell, doug.hoffman@usu.edu) handles all media requests for the Utah State football program, along with Assistant Media Relations Coordinator Wade Denniston (435-797-1361 office, 435-787-8587 cell, wade.denniston@usu.edu).

#### **WEEKLY PRESS CONFERENCE**

• Utah State head coach Gary Andersen will hold his weekly press conference every Monday during the season at 11:30 a.m. MT. Selected players will also be available. Live streaming of the press conference will be made available at UtahStateAggies.com.

#### **PRACTICE SCHEDULE / INTERVIEW REQUESTS**

· Practices are closed to the media. Requested coaches and players will be available for postpractice interviews on Tuesdays and Wednesdays for Saturday games. There is no media availability following Monday, Thursday and Friday practices. All player and assistant coaching staff interview requests should be directed to Doug Hoffman. Personal phone numbers will not be made available to media. Players have been instructed not to conduct interviews when contacted without prior approval from the media relations staff.

#### **POST-GAME INTERVIEW POLICY**

• The Utah State locker room is closed at all times. Requested players will be available in the Spetman Auditorium on the second floor of the Jim & Carol Laub Athletics-Academics Complex immediately following head coach Gary Andersen's post-game press conference. Live streaming of each post-game press conference will be made available at UtahStateAggies.com. Post-game interviews on the road will be held in accordance with the host school's procedures.

#### **CREDENTIALS AND PARKING**

• Requests for working credentials for the 2019 Utah State football season must be sent to Doug Hoffman. Media parking is located in the C lot on the north side of Maverik Stadium.

#### **PRESS BOX AND GAMEDAY SERVICES**

· Access to the press level (fifth floor) of the West Stadium Center is located on the northwest side of Maverik Stadium. A pregame meal will be served approximately one hour prior to kickoff. Packets with pregame information will be distributed in advance of kickoff on game day. Play-by-play, quarter, halftime and final statistics, along with coach and player quotes, are all regular services on game day. Stat monitors with live, updated statistics are provided for radio and television, while print media can access the same information with their computers utilizing StatBroadcast.

#### **PHOTOGRAPHERS' ACCESS**

· Photographers have access to both the press level (fifth floor) of the West Stadium Center and the Spetman Auditorium on the second floor of the Jim & Carol Laub Athletics-Academics Complex. The Spetman Auditorium is not available until one hour prior to kickoff each game day.

#### **UTAHSTATEAGGIES.COM**

· For updated statistics, rosters, game notes and all Aggie news on the Internet, go to the official Utah State Athletics website at UtahStateAggies.com. For those out of range of the Aggie Sports Network's radio broadcast, live audio of every game is available through Utah-StateAggies.com's All-Access.

· Follow all of the Aggie coaches and the program on Twitter: Frank Maile @coachfrankmaile; Mike Sanford @MikeSanfordUSU; Justin Ena @Justin Ena; TJ Woods @coachtjwoods; Stacy Collins @CoachCollinsUSU; Jason Phillips @CoachPhillips\_; Bojay Filimoeatu @CoachBojay; Mike Caputo @MikeCaputo\_7; Mark Orphey @Mark\_Orphey; and Utah State Football @USUFootball.

/// MEDIA SCHEDULE - LSU WEEK ///				
TUESDAY	WEDNESDAY	THURSDAY	FRIDAY	SATURDAY
Practice	Practice	Practice	Travel Day	vs. LSU
Requested players	Requested players	No Availability	No Availability	Kickoff -
and assistant	and assistant			10 am MT
coaches available	coaches available			SEC Network
after practice.	after practice.			
				Post Game
				Coach Andersen
				and requested
		Gary Andersen		players available
		Radio Show		in the designated
		6 p.m.		media area.
	TUESDAY Practice Requested players and assistant coaches available	TUESDAY Practice Requested players and assistant coaches available  WEDNESDAY Practice Requested players and assistant coaches available	TUESDAY Practice Requested players and assistant coaches available after practice.  WEDNESDAY Practice Requested players and assistant coaches available after practice.  THURSDAY Practice No Availability  Gary Andersen Radio Show	TUESDAY Practice Requested players and assistant coaches available after practice.  Practice Requested players and assistant coaches available after practice.  THURSDAY Practice No Availability No Availability  Gary Andersen Radio Show



#### **UTAH STATE TRAVEL TO SEC COUNTRY TO PLAY LSU**

- Utah State (3-1, 2-0 MW) resumes non-conference play this weekend with a road game at fifth-ranked LSU (4-0, 1-0 SEC) on Saturday, Oct. 5, at 10 a.m. (MT). The game will be televised nationally on the SEC Network (Xfinity Ch. 286, DISH Ch. 404, DirecTV Ch. 661) with Dave Neal (play-by-play), D.J. Shockley (analyst) and Dawn Davenport (reporter) on the call. Live audio of the game is available on www.UtahStateAggies.com.
- Utah State's 10 a.m (MT) kickoff at LSU this weekend will be its earliest since it played at Auburn at 10 a.m. (MT) to open the 2011 season.

#### A LOOK AT UTAH STATE

• Utah State is 3-1 on the season and 2-0 in Mountain West play following its 34-24 home win against Colorado State last weekend. USU began the year with a 38-35 loss at Wake Forest, followed by a 62-7 home win against Stony Brook and a 23-17 MW road win at San Diego State. Offensively, USU is led by junior QB **Jordan Love**, who is 105-of-162 (.648) passing for 1,207 yards (301.8 ypg) with six touchdowns and five interceptions. Junior RB **Jaylen Warren** leads the team in rushing with 335 yards on 50 carries (6.7 ypc/83.8 ypg) with four touchdowns, and senior graduate transfer WR **Siaosi Mariner** has a team-best 22 receptions for 305 yards (13.9 ypr/76.2 ypg) and two touchdowns. Defensively, junior LB **David Woodward** leads the team with 55 tackles, which includes 3.5 tackles for loss, while junior S **Troy Lefeged Jr**. has 27 tackles, which includes 3.0 tackles for loss. As a team, USU is averaging 38.5 points and 533.0 yards of total offense (326.2 passing, 206.8 rushing), and allowing 21.5 points and 377.5 yards (263.5 passing, 114.0 rushing).

#### **UTAH STATE RECEIVING VOTES IN COACHES POLL**

- For the third time this season, Utah State is receiving votes in the coaches poll as it garnered 15 votes this week to rank 36th in the nation. USU began the season by receiving 32 votes in the coaches poll and eight votes in *The Associated Press* poll, to rank 35th and 37th, respectively. Last week, USU garnered nine votes in the coaches poll to rank 36th, along with Minnesota.
- Utah State has been nationally ranked or receiving votes in 13 of the last 16 coaches polls.

#### **UTAH STATE vs. ASSOCIATED PRESS RANKED TEAMS**

- Utah State is 5-57 all-time against Associated Press ranked teams, but has won four of its last 11 meetings against top-25 competition, including its 52-26 home win against No. 21 Boise State in 2015. In 2014, USU notched a 35-20 road win at No. 18 BYU as the Cougars are the highest ranked AP team the Aggies have ever defeated. In 2013, USU posted a 21-14 win against No. 24 Northern Illinois in the San Diego County Credit Union Poinsettia Bowl. In 2012, USU posted a 48-41 overtime win at No. 19 Louisiana Tech. And, in 1991, it defeated No. 25 Fresno State at home, 20-19.
- As the fifth-ranked team in the nation, LSU is the highest-ranked opponent Utah State has faced since the 2007 season, when it played at third-ranked Oklahoma. Overall, this will be the 11th meeting for USU against a top-five team and the Aggies are 0-10 all-time in those games.
- Under head coach Gary Andersen, Utah State is 1-6 versus Associated Press ranked teams.

#### **AGGIES vs. POWER 5 OPPONENTS**

• In **Gary Andersen's** five years as Utah State's head coach, the Aggies have been very competitive against Power 5 opponents. In 2009, USU lost at Texas A&M, 38-30. In 2010, the Aggies lost at No. 7 Oklahoma, 31-24. In 2011, USU lost at defending national champion and No. 19 Auburn, 42-38. In 2012, USU defeated Utah, 27-20, at home in overtime, and lost at No. 22 Wisconsin, 16-14. And this year, USU lost at Wake Forest, 38-35.

#### **UTAH STATE IN FRONT OF LARGE CROWDS**

• Utah State's game at Tiger Stadium (102,321) will be the second-largest venue it has ever played in, behind Tennessee's Neyland Stadium (102,455). Prior to its game at Tennessee in 2014, the largest crowd USU had ever played in front of was at Tiger Stadium (87,756) in Baton Rouge, La., when it lost to No. 13 LSU, 31-14, on Sept. 8, 2001.

#### UTAH STATE PLAYING ON NATURAL GRASS FOR SECOND TIME THIS SEASON

• Utah State will be playing on natural grass for the second time this year, after posting a 23-17 road win at San Diego State on Sept. 21.

#### **UTAH STATE MILESTONES THAT EQUAL SUCCESS**

- Utah State has won 32 of its last 38 games when it has a 100-yard rusher, including a 2-1 record this year, and 35 of its last 38 contests when rushing at least 40 times in a game, including a 2-0 record this year. USU has also won 51 of its last 55 games when scoring at least 30 points, including a 2-1 record this season.
- Utah State has had a 100-yard rusher in 11 of its last 16 games and in 16 of its last 23 contests overall. Between the 2014 and 2016 seasons, USU had a total of nine 100-yard rushers over a 39-game span.

#### **DID YOU KNOW?**

• Utah State head coach **Gary Andersen** ranks sixth all-time in school history with his 29 wins, while his .537 winning percentage (29-25) ranks as the eighth-best. Andersen is also one of just four head coaches in school history to lead the Aggies to multiple bowl games.

#### /// MOUNTAIN WEST STANDINGS ///

MOUNTAIN	MW	Overall
Utah State	2-0	3-1
(#16) Boise State	1-0	4-0
Wyoming	1-0	4-1
Air Force	1-1	3-1
New Mexico	0-0	2-2
Colorado State	0-1	1-4

WEST	MW	Overall
Hawai'i	1-0	4-1
Fresno State	0-0	2-2
San Diego State	0-1	3-1
Nevada	0-1	3-2
San José State	0-1	2-2
UNLV	0-1	1-3

#### THIS WEEK'S GAMES (ALL TIMES MOUNTAIN)

#### Friday, Oct. 4

• New Mexico at San José State (CBSSN) 8 pm

#### Saturday, Oct. 5

Utah State at LSU (SEC)	10 am
Air Force at Navy (CBSSN)	1:30 pm
• San Diego St. at Colorado St. (ESPN2)	8 pm
Boise State at UNLV (CBSSN)	8:30 pm

#### /// MOUNTAIN WEST PRESEASON POLLS ///

Utah State was picked second in the Mountain Division of the 2019 Mountain West preseason polls.

#### **MOUNTAIN DIVISION**

Team (First-Place Votes)	Point
1. Boise State (15)	120
2. UTAH STATE (6)	108
3. Air Force	73
4. Wyoming	66
5. Colorado State	52
6. New Mexico	22

#### **WEST DIVISION**

Team (First-Place Votes	s) Points
1. Fresno State (17)	122
2. San Diego State (3)	106
3. Nevada	74
4. Hawai'i (1)	67
5. UNLV	51
6. San José State	21

- Junior QB Jordan Love was named the Mountain West Preseason Offensive Player of the Year, while senior DE Tipa Galeai, senior CB DJ Williams, junior KR Savon Scarver and junior LB David Woodward all joined Love on the preseason all-MW team.
- Utah State's five players named to the 25-member Mountain West preseason team are tied with Boise State for the most in the league and the most in its seven years in the conference.



#### /// UTAH STATE at LSU ///





#### /// SERIES HISTORY ///

Overall	USU trails 0-2
In Logan	0-0
In Baton Rouge	USU trails 0-2
Neutral Site	0-0
Longest USU Win Streak	NA
Longest LSU Win Streak	2, 1993-2001
Largest USU Margin of Victory	NA
Largest LSU Margin of Victory	(21) 38-17 1993

#### /// GAME-BY-GAME RESULTS ///

10-02-93 17-38 Α 09-08-01 14-31 Α

#### /// TOP AGGIES vs. LSU ///

Rushing	Emmett White (2001)
	108 yards on 22 carries
•	Anthony Calvillo (1993) 261 yards on 25-of-36 passing
	Mike Lee (1993) 110 yards on 9 catches
	Jamar Glasper. 9 (2001)

#### /// DID YOU KNOW? ///

- · Utah State has 38 players in its program from the Beehive State, while LSU has 61 players on its roster from the Pelican State.
- Charles McMillian's 65-yard interception return against LSU in 1993 is the 14th-longest in school history.
- · Both teams have had a 100-yard receiver in each of the previous two meetings as Kevin Curtis had 12 receptions for 100 yards in 2001, and Mike Lee had nine receptions for 110 yards and one touchdown in 1993.

#### **SCOUTING LSU**

· LSU, which is ranked fifth in the nation in The Associated Press Poll and sixth in the Coaches' Polls, is 4-0 on the season and 1-0 in SEC play following its 66-38 road win at Vanderbilt last weekend. The Tigers began the year with a 55-3 home win against Georgia Southern, followed by a 45-38 road win at No. 10 Texas and a 65-14 home win against Northwestern State. LSU is led by senior QB Joe Burrow, who is 100-of-124 (.806) passing for 1,520 yards (380.0 ypg) with 17 touchdowns and two interceptions. Junior RB Clyde Edwards-Helaire leads the team in rushing with 288 yards on 51 carries (5.6 ypc/72.0 ypg) with five touchdowns, and junior WR Justin Jefferson has caught 21 passes for 392 yards (18.7 ypr/98.0 ypg) with five touchdowns. Defensively, junior LB Jacob Phillips has a team-best 35 tackles, which includes 3.0 tackles for loss, while junior S JaCoby Stevens has 22 tackles, which includes 1.5 tackles for loss. As a team, LSU is averaging 57.8 points and 563.5 yards of total offense per game (431.8 passing, 131.8 rushing), and allowing 23.2 points and 320.0 yards of total offense (223.5 passing, 96.5 rushing). LSU returns 17 starters (O-8, D-9) and 45 lettermen (O-21, D-21, S-3) from last year's team that went 10-3 overall and 5-3 in the West Division of the SEC to finish tied for second. The Tigers finished the year ranked sixth in the final AP poll after posting a 40-32 win against No. 7 UCF in the PlayStation Fiesta Bowl, LSU is coached by Ed Orgeron, who is 29-9 in his fourth season at LSU, and 45-36 in his eighth year as a collegiate head coach.

#### **AGGIES AND TIGERS SERIES HISTORY**

· Utah State is 0-2 all-time against LSU with a 38-17 road loss in 1993 and a 31-14 road loss in 2001. Gary Andersen is 0-1 all-time against LSU as a head coach, as he faced the Tigers in 2014 as the head coach at Wisconsin.

#### UTAH STATE VERSUS THE SOUTHEASTERN CONFERENCE

 Utah State is 1-17 all-time against current members of the Southeastern Conference, with its lone win coming at Kentucky on Oct. 10, 1970, by a final score of 35-6. This will be USU's first game against an SEC opponent since it opened the 2014 season at Tennessee. Gary Andersen is 0-3 all-time against SEC schools, with an 0-1 record at USU (vs. Auburn) and an 0-2 record at Wisconsin (vs. South Carolina, vs. LSU).

#### **UTAH STATE VERSUS THE STATE OF LOUISIANA**

• Utah State is 6-11 all-time against teams from the state of Louisiana as it has a 4-6 record against Louisiana Tech, a 1-1 record against Louisiana, a 1-2 record against Louisiana-Monroe and an 0-2 record against LSU. The last time USU played a game in the state of Louisiana was in 2012, when it posted a 48-41 overtime win at No. 19 Louisiana Tech.

#### **COACHING CONNECTIONS BETWEEN UTAH STATE AND LSU**

• Utah State safeties coach Mike Caputo spent two years (2017-18) on staff at LSU as a defensive graduate assistant. LSU associate head coach, defensive coordinator and linebackers coach Dave Aranda was the defensive coordinator and defensive line coach at USU in 2012 under Gary Andersen. Aranda also spent two years (2013-14) on staff at Wisconsin under Andersen. LSU safeties coach Bill Busch spent four years (2009-12) at USU as the associate head coach, defensive coordinator, special teams coordinator and safeties coach under Andersen. Busch also spent two years (2013-14) on staff at Wisconsin under Andersen. Busch and Andersen were also on staff together as assistants for two years (1995-96) at Northern Arizona. LSU cornerbacks coach Corey Raymond spent two years (2009-10) at USU as the cornerbacks coach under Andersen. LSU assistant head coach, recruiting coordinator and running backs coach Tommie Robinson spent two years (1992-93) at USU as the running backs coach.

#### PLAYER CONNECTIONS BETWEEN UTAH STATE AND LSU

• There are eight connections between Utah State and LSU players. USU junior RB Jaylen Warren, freshman OL Jackson Owens and freshman DE Addison Trupp all attended East HS in Salt Lake City, Utah, as did LSU junior LB Soni Fonua and freshman NT Siaki Ika. USU freshman WR Ajani Carter, and LSU junior S Eric Monroe and sophomore LB K'Lavon Chaissson all attended North Shore HS in Houston Texas.

#### **UTAH STATE HAS SIX BOWL TEAMS ON ITS 2019 SCHEDULE**

· Utah State's 2019 schedule features six teams that played in bowl games a year ago as Wake Forest played in the Birmingham Bowl (W, 37-34 vs. Memphis); San Diego State played in the DXL Frisco Bowl (L, 27-0 vs. Ohio); LSU played in the Fiesta Bowl (W, 40-32 vs. UCF); Nevada played in the NOVA Home Loans Arizona Bowl (W, 16-13 OT vs. Arkansas State); BYU played in the Famous Idaho Potato Bowl (W, 49-18 vs. Western Michigan); and Boise State played in the First Responders Bowl (Canceled vs. Boston College). Furthermore, Stony Brook played in the NCAA Division I Football Championship (L, 28-14 vs. Southeast Missouri).

#### /// ON THIS DATE IN AGGIE FOOTBALL HISTORY ///

• Utah State posted a 45-20 road win at BYU on Oct. 5, 2018, marking the first time it had won back-to-back games against the Cougars in 44 years, while its 25-point margin of victory was its fifth-largest in series history and largest since 1968. Sophomore QB Jordan Love accounted for five touchdowns, including four through the air, while junior RB Darwin Thompson rushed for 109 yards on 17 carries. The Aggies also got a defensive touchdown in the game as junior DE Tipa Galeai returned an interception 56 yards for the first points of the game. Overall, USU scored the first 21 points and held a 45-13 lead before BYU added a late score.







Junior QB Jose Fuentes (13) was 30-of-52 passing for 235 yards with one touchdown and two interceptions in Utah State's 31-14 loss at 13th-ranked LSU.

**BATON ROUGE, La.** - Junior QB **Jose Fuentes** was 30-of-52 passing for 235 yards with one touchdown and senior RB **Emmett White** had 201 all-purpose yards in Utah State's 31-14 loss at 13th-ranked LSU on Saturday, Sept. 8, 2001.

Utah State finished the game with 326 yards of total offense and was 6-of-16 on third downs. Fuentes was also intercepted twice and sacked twice. USU possessed the ball for 31:00 minutes.

Junior WR **Kevin Curtis** recorded his second-straight 100-yard receiving game to begin his career as he finished the night with 12 receptions for 100 yards. White added six receptions for 41 yards, while sophomore WR **Chris Stallworth** had three receptions for 51 yards and senior TE **J.R. Suguturaga** finished the game with five receptions for 33 yards.

LaBrandon Toefield rushed for four touchdowns - the second most in LSU history - to lead the Tigers. Toefield gained 183 yards on 27 carries. Rohan Davey completed 13 of 24 passes for 229 yards for LSU. He was sacked once.

LSU finished the game with 504 yards of total offense, but had six fumbles and lost three of them. The Tigers also had seven penalties for 65 yards. They converted nine of 14 third-down chances.

Josh Reed led the Tigers with 124 receiving yards on five receptions, while Robert Royal also had five catches for 72 yards.

Utah State scored first. After LSU went three and out, the Aggies used their first possession to stage a 15 play drive that ate up 70 yards and 5 minutes and 49 seconds. Fuentes hit sophomore TE **Chris Cooley** with a 3-yard touchdown pass and Utah State was up 7-0.

LSU then tied it on Toefield's 1-yard run later in the first guarter.

In the second quarter, Toefield scored from the 5-yard line and sprinted 70 yards for touchdowns. John Corbello added a 34-yard field goal to put LSU up 24-7 at the half.

LSU's Devery Henderson fumbled in the third quarter, setting up Utah State's second touchdown of the game, a 1-yard run by White that cut LSU's lead to 10 points. White had 22 carries for 108 yards.

After being held scoreless in the third quarter, LSU iced the victory on Toefield's final score of the game, a 4-yard run a minute and a half into the fourth quarter.

inal score of the game, a 4-yard run a minute and a half into the fourth quarter. Later in the fourth quarter, Henderson fumbled on the Utah State 30, turning the

ball over to the Aggies. Utah State drove to the LSU 25 before Fuentes was sacked, fumbled the ball and the Tigers recovered.

LSU's Lionel Thomas led all players with 10 tackles in the game as the Tigers defense had 4.0 tackles for loss to go along with its two interceptions and one fumble recovery.

Junior S Jamar Glasper led the Aggies with nine tackles, while adding a forced fumble and fumble recovery. Junior LB Jesse Busta and sophomore S Derrek Shank added seven tackles apiece.



Senior RB Emmett White (32) carried the ball 22 times for 110 yards against the Tigers and finished the game with 201 all-purpose yards.

#### /// LAST MEETING vs. LSU ///





September 8, 2011

#### **TIGER STADIUM**

#### SCORING SUMMARY

	1	2	3	4	FINAL
Utah State	7	0	7	0	14
#13 LSU	7	17	0	7	31

#### First Quarter

USU - Cooley 3 yd pass from Fuentes (Kidman kick, 8:08)

LSU - Toefield 1 yd run (Corbello kick, 5:35)

#### Second Quarter

LSU - Toefield 5 yd run (Corbello kick, 14:53)

LSU - Corbello 34 yd FG (4:16)

LSU - Toefield 70 yd run (Corbello kick, 0:17)

#### Third Quarter

USU - White 1 yd run (Kidman kick, 2:41)

#### Fourth Quarter

LSU - Toefield 4 yd run (Corbello kick, 13:37) Attendance: 87.756

#### **TEAM STATISTICS**

	USU	LSU
First Downs	20	20
Rushing	110	287
Passing	235	229
Total Offense	326	504
Fumbles: Number-Lost	3-2	6-3
Penalties: Number-Yards	6-56	7-65
Punts-Yards/Avg.	6-276/46.0	4-172/43.0
Punt returns: No-Yds-TD/Avg.	2-6-0/3.0	211-0/-5.5
Kickoff Returns: No-Yds-TD/Avg.	5-72-0/14.4	1-35-0/35.0
Interceptions: No-Yds-TD	0-0-0	2-3-0
Fumble Returns: No-Yds-TD	0-0-0	0-0-0
Possession Time	31:00	29:00
Third-Down Conversions	6-of-16	9-of-14

#### INDIVIDUAL RUSHING

USU: White, 22-110, TD; Fuentes, 2-(-17).

**LSU**: Toefield, 27-183, 4 TD; Henderson, 10-76; Davey 5-18; Team, 1-(-2).

#### INDIVIDUAL PASSING (C-A-I, Yds, TD)

USU: Fuentes, 30-52-2, 235, TD.

LSU: Davey, 13-24-0, 229.

#### INDIVIDUAL RECEIVING

**USU:** Curtis, 12-100; White, 6-41; Suguturaga, 5-33; Stallworth, 3-51; Sanders, 1-4; Cooley, 1-3, TD; Deml, 1-3; Coleman, 1-0.

LSU: Reed, 5-124; Royal, 5-72; Myers, 2-16; Clayton, 1-17.

USU Punt Returns: Fernandez, 1-11; White, 1-(-5). USU KO Returns: White, 3-57; Fernandez, 1-15; Tate, 1-0. USU Interception Returns: None.

USU Tackle Leaders: Glasper, 9; Shank, 7, Busta, 7.

#### **UTAH STATE STARTERS**

OFFENSE		DEFENSE	
LT	Newton	DE	Duncan
LG	Schuck	DT	Olsen
С	Powell	DT	Tapia
RG	Walker	DE	Onaindia
RT	Gwilliam	LB	Wilson
WR	Curtis	LB	Newson
WR	Coleman	LB	Busta
FB	Suguturaga	CB	Jimoh
TE	Poppinga	CB	Walker
RB	White	S	Shank
QB	Fuentes	S	Glasper

#### /// GAME 4 RECAP vs. COLORADO STATE ///





#### **SEPTEMBER 28, 2019**

#### MERLIN OLSEN FIELD AT MAVERIK STADIUM

#### SCORING SUMMARY

	1	2	3	4	FINAL
Colorado State	7	14	3	0	24
Utah State	7	17	3	7	34

#### First Quarter

CSU - Thomas 2 yd run (Camper kick, 7:14)

USU - Scarver 100 yd kickoff return (Eberle kick, 7:01)

#### Second Quarter

CSU - Kinsey 1 yd run (Camper kick, 14:24)

USU - Thompkins 37 yd pass from Love (Eberle kick, 13:00)

CSU - Neal 44 yd interception return (Camper kick, 10:03)

USU - Eberle 42 yd field goal (6:41)

USU - Repp 40 yd pass from Love (Eberle kick, 1:08)

#### **Third Quarter**

CSU - Camper 45 yd field goal (13:43)

USU - Eberle 48 yd field goal (2:57)

#### Fourth Quarter

USU - Woodward 8 yd fumble return (Eberle kick, 9:32)

Attendance: 20,017

#### **TEAM STATISTICS**

	CSU	USU
First Downs	11	25
Rushing	79	240
Passing	217	204
Total Offense	296	444
Fumbles: Number-Lost	3-3	2-2
Penalties: Number-Yards	6-41	6-30
Punts-Yards/Avg.	8-351/43.9	7-220/31.4
Punt returns: No-Yds-TD/Avg.	2-15-0/7.5	1-(-2)-0/-2.0
Kickoff Returns: No-Yds-TD/Avg.	1-23-0/23.0	1-100-1/100.0
Interceptions: No-Yds-TD	2-44-1	0-0-0
Fumble Returns: No-Yds-TD	0-0-0	1-8-1
Possession Time	28:59	31:01
Third-Down Conversions	4-of-16	8-of-18

#### INDIVIDUAL RUSHING

**CSU**: Kinsey Jr., 22-70, TD; Wright, 2-19; Thomas, 4-2, TD;

McElroy, 2-1; O'Brien, 5-(-13).

USU: Bright, 36-179; Love, 11-44; Warren, 5-15; Burt, 2-4.

#### INDIVIDUAL PASSING (C-A-I, Yds, TD)

**CSU**: O'Brien, 14-30-0, 217, 0. **USU**: Love, 17-33-2, 204, 2.

#### INDIVIDUAL RECEIVING

**CSU:** Wright, 6-60; Craig-Myers, 3-97; Scott, 2-40; Kinsey Jr., 1-10; McBride, 1-6; McElroy, 1-4.

**USU**: Repp, 3-60, TD; Thompkins, 3-55, TD; Scarver, 3-14; Mariner, 2-40; Bright, 2-19; Nathan, 2-2; Warren, 1-9; Terrell, 1-5.

USU Punt Returns: Nathan, 1-(-2). USU KO Returns: Scarver, 1-100, TD. USU Interception Returns: None.

USU Fumble Returns: Woodward, 1-8, TD.

USU Tackle Leaders: Woodward, 14; Lefeged Jr., 11;

Te'i, 7; Haney, 6; Galeai, 6.

#### UTAH STATE STARTERS

OFFENSE		DEFEIN	)E
LT	Edwards	DE	Galeai
LG	T. Shaw	DT	Wildman
С	Ali'ifua	DT	Baker
RG	K. Shaw	DE	Te'i
RT	Hack	LB	Woodward
WR	Scarver	LB	Meitzenheimer
WR	Nathan	CB	Williams
WR	Mariner	CB	Haney
TE	Terrell	S	Bond
RB	Bright	S	Lefeged Jr.
QB	Love	NK	Grayson

DEEENIGE



Senior RB Gerold Bright (1) carried the ball 36 times for 179 yards - both career highs - in Utah State's 34-24 Mountain West home win against Colorado State. Bright added two receptions for 19 yards to finish with 198 all-purpose yards.

**LOGAN, Utah -** Senior RB **Gerold Bright** rushed for 179 yards on 36 carries, both career highs, and Utah State overcame four turnovers in a 34-24 Mountain West home win against Colorado State on Saturday, Sept. 28, 2019.

Bright finished with 198 all-purpose yards as he also caught two passes for 19 yards in the cold and rain. Utah State (3-1, 2-0 Mountain West) finished with 444 yards of total offense, including 240 on the ground.

Defensively, the Aggies limited the Rams (1-4, 0-1 MW) to 296 yards of total offense, including just 70 yards on the ground from Marvin Kinsey Jr., who racked up 246 yards rushing a week ago against Toledo.

Junior LB **David Woodward** recorded up a game-high 14 tackles for Utah State. He also forced two fumbles and recovered one of them, which he returned for an 8-yard touchdown to essentially seal CSU's fate.

Junior S **Troy Lefeged Jr.** added a career-best 11 tackles, including 1.0 sacks and 3.0 tackles for loss, which were also career highs. Senior DE **Tipa Galeai** tallied six tackles, a career-best four quarterback hurries and his first-career fumble recovery. Senior CB **Cameron Haney** had six tackles, as well, a career-high-tying three pass breakups and his first-career forced fumble.

The game was delayed before the two teams even kicked off because of lightning.

Utah State, which extended its home winning streak to nine, battled back from three separate seven-point deficits in the first half as Colorado State turned a blocked punt and interception into 14 points.

Following a blocked punt, the Rams struck first courtesy of a 2-yard touchdown run to make it 7-0 with 7:14 remaining in the opening quarter.

Just 13 seconds later, the Aggies answered back with a 100-yard kickoff return for touchdown by junior WR **Savon Scarver**. It was Scarver's fourth-career kickoff return for touchdown, which tied the school record previously set by **Kevin Robinson**.

CSU regained the lead early in the second quarter on a 1-yard touchdown by Kinsey, but again, the Aggies answered right back – less than two minutes later.

Junior QB Jordan Love, who was 17-of-33 passing for 204 yards and two touchdowns,

connected with sophomore WR **Deven Thompkins** from 37 yards out to knot the game at 14-apiece.

On Utah State's next possession, CSU returned an interception 44 yards for the score to give them a 21-14 lead.

Following a 42-yard field goal by senior PK **Dominik Eberle**, the Aggies took their first lead of the night on a 40-yard touchdown pass from Love to senior graduate transfer TE **Caleb Repp**. The Aggies went into the break with momentum and a 24-21 lead.

Utah State opened the second half with the ball, but Love's second interception led to a 45-yard field goal that pulled the Rams even at 24-all.

The Aggies regained the lead for good with 2:57 to go in the third quarter on a 48-yard field goal by Eberle. Utah State sealed it with Woodward's fumble return for touchdown with 9:32 to go in the game, giving the Aggies their final margin of victory.



fumble return for touchdown with 9:32

Junior LB David Woodward (9) had 14 tackles to go along to go in the game, giving the Aggies with a career-high-tying two forced fumbles, returning one eight yards for a touchdown against the Rams.





#### SCARVER NAMED MOUNTAIN WEST SPECIAL TEAMS PLAYER OF THE WEEK

- Junior WR **Savon Scarver** was named the Mountain West Special Teams Player of the Week for the first time in his career following his performance in Utah State's 34-24 home win against Colorado State. Against the Rams, Scarver returned a kickoff 100 yards for his fourth-career kickoff return for touchdown to tie the school record set by **Kevin Robinson** (2004-07). Scarver also ranks third all-time in Mountain West history with his four kickoff returns for touchdowns.
- Scarver's 100-yard kickoff return against Colorado State is tied for the third-longest in school history and marks the 22nd time in Mountain West history that a kickoff has been returned 100 yards.
- Of his four kickoff returns for touchdowns, two have been from 100 yards, while the others were from 99 and 96 yards, respectively.

#### **SCARVER NAMED CONSENSUS ALL-AMERICAN IN 2018**

- Utah State junior **Savon Scarver** was named a consensus All-American as a returner/all-purpose player in 2018, joining **Merlin Olsen** (1961) and **Phil Olsen** (1969) as the only consensus All-Americans in school history. Scarver was also just the 16th player in Mountain West history to be named a consensus All-American.
- Scarver also earned the Johnny 'The Jet' Award in 2018 as the nation's most outstanding return specialist as he led the nation in kickoff returns (33.7 ypr) and tied for second in the nation with his two kickoff returns for touchdowns.

#### UTAH STATE HAS SIX SPECIAL TEAMS TOUCHDOWNS IN LAST TWO SEASONS

• Utah State has already scored two special teams touchdowns this season with a kickoff return and punt return for a touchdown. During the 2018 season, USU had four special teams touchdowns to tie for first in the nation, along with New Mexico State.

#### **WOODWARD NAMED MOUNTAIN WEST DEFENSIVE PLAYER OF THE WEEK**

• Junior LB **David Woodward** was named the Mountain West Defensive Player of the Week for the first time in his career following his performance in Utah State's 34-24 home win against Colorado State. Against the Rams, Woodward had 14 tackles, a career-high-tying two forced fumbles and a fumble recovery that he returned eight yards for a touchdown. Overall, it was his third double-digit tackle outing of the season and the 12th of his career. His two forced fumbles against CSU give him four this year and six in his career, and his fumble return for a touchdown was the second of his career.

#### **WOODWARD NAMED FIRST-TEAM ALL-AMERICAN IN 2018**

• Utah State junior LB **David Woodward** was named a first-team All-American by Pro Football Focus (PFF) and a third-team All-American by *The Associated Press* in 2018. Woodward was also named the Mountain West Defensive Player of the Year by PFF.

#### **BRIGHT HAS CAREER GAME AGAINST COLORADO STATE**

- Senior RB Gerold Bright had a career game this past weekend in Utah State's 34-24 Mountain West home win against Colorado State. Against the Rams, Bright carried the ball 36 times for 179 yards both career highs and did not have a single negative rush in the game. Those 36 carries are the most by an Aggie since Emmett White carried the ball 38 times against Weber State in 2001, while the 179 rushing yards are the most by an Aggie since Devante Mays rushed for 208 yards against Weber State in 2016. For Bright, it was his fifth-career 100-yard rushing game and the first this season.

  CAREER RUSHING

  1. Demario Brown
  2. Abu Wilson
  3. Rick Parros
  4. Louie Giammor
  5. Robert Turbin
  6. Emmett White
  7. Kerwynn Willian
  8. Roger Grant
  9. OA thie Taylor
  11. LaJuan Hunt
  12. Maurice Turner
  13. Gerold Bright
  12. Parrois Specielts
  13. Perrois Specielts
  14. Demario Brown
  15. Abu Wilson
  16. Emmett White
  17. Kerwynn Willian
  18. Roger Grant
  19. Adition of the ball 36 times for 179
  19. Abu Wilson
  19. Abu Wi
- With his 179 yards against Colorado State, Bright now ranks 13th all-time in school history with 1,525 career rushing yards. Bright also ranks eighth all-time at USU with a 6.3 yards per carry average.
- Overall, Bright is one of 32 players in school history to rush for 1,000 yards in a career.

#### **AGGIES IN OVERTIME**

• Utah State is 6-6 all-time in overtime, winning three of its last five. All-time, USU is 4-3 in single-overtime games, 2-2 in double-overtime games, and 0-1 in triple-overtime games. USU's last overtime game was a 26-20 loss against New Mexico State in the NOVA Home Loans Arizona Bowl on Dec. 29, 2017.

	NEEN NUSHING	TEARS	<u> 103.</u>
1.	Demario Brown	1996-1999	4,053
2.		1992, 94-96	3,933
3.		1976-79	3,537
4.	Louie Giammona	1973-75	3,499
5.		2007-09,11	3,315
6.		1998-01	2,791
7.	Kerwynn Williams	2009-12	2,515
8.	Roger Grant	1990-91	2,387
9.	Tom Larscheid	1959-61	2,206
10.	Altie Taylor	1966-68	1,959
	LaJuan Hunt	2014-17	1,846
	Maurice Turner	1979-82	1,549
13.	Gerold Bright	2016-pres.	1,525
	Derrvin Speight	2007, 09-10	1,493
	Roy Shivers	1964-65	1,468
16.	Chuckie Keeton	2011-15	1,415
17.	John Strycula	1969-71	1,412
	Kent Myers	2014-17	1,406
	Diondre Borel	2007-10	1,398
20.	Joey DeMartino	2010-13	1,378
	Michael Smith	2009-11	1,313
	Demetrius Brown	1986-89	1,252
23.	Archie Gibson	1972-73	1,235
	Devante Mays	2015-16	1,225
25.	Profail Grier	1993-94	1,194
	David Fiefia	2000-03	1,193
	Jerry Hughes	1971-72	1,144
28.	Marc White	1983-84	1,103
29.	Melvin Blue	1958-59	1,074
30.	Buddy Allen	1958-59	1,068
31.	Joe Hill	2011-14	1,052
32.	Darwin Thompson	2018	1,044

**VFARS** 

VDS

#### **DID YOU KNOW?**

• Utah State has 47 freshman, which includes 16 redshirts, on its 2019 roster. Those 47 freshmen represent 43.12 percent of its total roster, which ranks as the 29th-most in the nation.

## /// UTAH STATE'S RECORD WHEN...

2019	
Overall	3-1
MW	
Non-Conference	
Home	
Away	
Neutral	
Current Streak	
Current Home Streak	
Current Away Streak	W1
Day Cama	0.0
Day Game Night Game	
August	
September	
October	
November	
December	
/s. top-25 teams	
s. non-ranked teams	
/s. FCS (I-AA)	
On natural grass	1-0
On artificial surface	
Scoring first	1-0
Coming-from-behind	
_eading after 1st quarter	
Behind after 1st quarter	
Fied after 1st quarter	1-0
_eading at halftime	
Behind at halftime	0-0
Fied at halftime	0-0
_eading after 3rd quarter	3-0
Behind after 3rd quarter	0-1
Fied after 3rd quarter	
Overtime	0-0
Cooring loss than 20 points	0.0
Scoring less than 20 points	
Scoring 30 + points	
Allowing 20 points or less	
anowing to points of less	1 0
Nith 100-yard rusher	2-1
Allowing 100-yard rusher	
Nith 300-yard passer	
Allowing 300-yard passer	0-1
Outgain opponent	3-1
Fotal offense + 300 yards	3-1
Allowing + 300 yards offense	1-1
N- 4	1.0
No turnovers	1-0
Less than three turnovers	2-0
Three or more turnovers	1-1
No takeaways	0-0
Fhree or more takeaways	1-0
Fewer turnovers	1-0
Equal turnovers	1-0
More turnovers	1-1
Control time of possession	2-0
Opponent controls TOP	1-1



#### /// 2019 SEASON SUPERLATIVES ///

#### **TOP INDIVIDUAL PERFORMANCES**

#### Rushing

1. Gerold Bright 179 vs. Colorado State 2. Jaylen Warren 141 at Wake Forest 3. Jaylen Warren 105 vs. Stony Brook

#### **Passing**

1. Jordan Love 416 at Wake Forest 2. Jordan Love 294 vs. Stony Brook 3. Jordan Love 293 at San Diego State

#### Receiving

118 at Wake Forest 1. Siaosi Mariner 90 at San Diego State 2. Savon Scarver 3. Jordan Nathan 83 at Wake Forest 4. Deven Thompkins 77 vs. Stony Brook

#### **Tackles**

1. David Woodward 24 at Wake Forest 2. David Woodward 14 vs. Colorado State 3. David Woodward 13 at San Diego State

#### **TOP TEAM PERFORMANCES - OFFENSE**

#### Rushing

- 1. 325 vs. Stony Brook
- 2. 240 vs. Colorado State
- 3. 180 at Wake Forest

#### Passing

- 1. 416 at Wake Forest
- 2. 392 vs. Stony Brook
- 3. 293 at San Diego State

#### **Total Offense**

- 1. 717 vs. Stony Brook
- 2. 596 at Wake Forest
- 3. 3444 vs. Colorado State

#### **TOP TEAM PERFORMANCES - DEFENSE**

#### Rushing

- 1. 79 by Colorado State
- 2. 91 by San Diego State
- 3. 108 by Stony Brook

#### **Passing**

- 1. 155 by Stony Brook
- 2. 217 by Colorado State
- 3. 281 by San Diego State

#### **Total Offense**

12

- 1. 263 by Stony Brook
- 2. 296 by Colorado State
- 3. 372 by San Diego State



#### **UTAH STATE'S DEFENSE HOLDS COLORADO STATE TO SEASON LOWS**

· Utah State's defense had its best game of the season, statistically, in its last outing against Colorado State as it held the Rams to 296 yards of total offense, including 79 rushing yards, and just 4.6 yards per play, including 2.3 yards per rush. Colorado State entered the game ranked eighth in the nation in total offense (552.3 ypg) and 10th in passing offense (345.0 ypg). CSU also entered the game averaging 207.3 rushing yards per outing and 5.9 yards per carry.

#### LEFEGED JR. HAS CAREER GAME AGAINST COLORADO STATE

• Junior S Troy Lefeged Jr. had his best game to date as an Aggie as he posted his second double-digit tackle outing of the season with a career-high 11 stops, which included a season-best 1.0 sacks and 3.0 tackles for loss, to go along with his second pass breakup of the year.

#### **DEFENSIVE NOTABLES FROM COLORADO STATE GAME**

· Senior DE Tipa Galeai had a career-high four quarterback hurries, to go along with his firstcareer fumble recovery. Senior CB Cameron Haney tied his career high with three pass breakups and recorded his first-career sack and first-career forced fumble. Senior DE Dalton Baker recovered his first-career fumble and had his second-career pass breakup. Senior CB DJ Williams recorded his fourth pass breakup of the season and the 15th of his career.

#### OFFENSIVE NOTABLES FROM COLORADO STATE GAME

• Senior graduate transfer TE Caleb Repp had three receptions for a career-high 60 yards, including his first-career touchdown from 40 yards. Sophomore WR Deven Thompkins caught his third touchdown pass of the season on a 37-yard reception. Senior graduate transfer WR Siaosi Mariner had a career-long 34-yard reception.

#### SPECIAL TEAMS NOTABLES FROM COLORADO STATE GAME

• Freshman P Pierce Callister punted a season-high six times and had a season-high four punts downed inside the 20-yard line.

#### **TEAM NOTABLES FROM COLORADO STATE GAME**

- Utah State is 3-1 on the season for the second-straight year and for just the fourth time in the last 41 seasons. USU is also 2-0 in Mountain West play for the fourth time in its seven years in the conference.
- Utah State is now 32-18 all-time in Mountain West play, including an 18-7 home record. Overall, USU has won 11 of its last 13 MW games. USU has also now won 13 straight league games under head coach Garv Andersen.
- · Utah State has now won nine straight games inside Maverik Stadium, including six straight Mountain West games and is now 37-9 in its last 46 home games.
- Utah State has scored at least 34 points in each of its last nine home games and has won all nine of those games by double digits.

#### AGGIE OFFENSIVE LINE PLAYING VERY WELL THIS SEASON

- Despite returning only one starter along the offensive line in sophomore Alfred Edwards, and starting four others that had combined to play in just 42 career games with four starts, Utah State's offensive line has played very well this fall, allowing just three sacks through four games, which ranks third in the Mountain West and sixth in the nation.
- Utah State has the only pair of brothers in the nation at the Football Bowl Subdivision (FBS) level to start along the offensive line in junior Ty Shaw and redshirt freshman Karter Shaw.

#### **INSIDE THE NUMBERS WITH UTAH STATE'S OFFENSE**

· Dating back to the beginning of the 2018 season, Utah State has recorded at least 600 yards of total offense five times, at least 500 yards of total offense eight times, and at least 400 passing yards three times. During its last 15 games, USU has scored at least 30 points 13 times, at least 40 points 10 times, at least 50 points eight times and 60-or-more points five times.

#### **DID YOU KNOW?**

· Utah State has six players on its current roster who transferred from Power 5 programs in senior DE Tipa Galeai (TCU), senior DT Fua Leilua (Oklahoma State), graduate CB Terin Adams (Arizona State), graduate WR Siaosi Mariner (Utah), graduate TE Caleb Repp (Utah), and graduate DE Nick Heninger (Utah). USU has two more players on its roster that began their careers at Power 5 programs as junior S Cash Gilliam and junior DE Jaylin Bannerman both began their collegiate careers at Kentucky.





#### **UTAH STATE NINTH IN THE NATION IN TOTAL OFFENSE**

- Utah State is first in the Mountain West and ninth in the nation in total offense (533.0 ypg), first in the MW and 19th in the nation in scoring offense (38.5 ppg), second in the MW and 12th in the nation in passing offense (326.3 ypg), second in the MW and 32nd in the nation in completion percentage (.665), third in the MW and sixth in the nation in sacks allowed with three (0.75 pg), third in the MW and 35th in the nation in rushing offense (206.8 ypg), and fifth in the MW and 67th in the nation in passing efficiency (139.3).
- Utah State's offense also ranks third in the Mountain West and 17th in the nation with a third down conversion percentage of 50.0 (32-64), third in the MW and 24th in the nation in yards per carry (5.3), and fifth in the MW and 24th in the nation in tackles for loss allowed (4.25 pg).

#### AGGIE DEFENSE FIFTH IN THE MOUNTAIN WEST IN POINTS ALLOWED

- Utah State is fifth in the Mountain West and 43rd in the nation in scoring defense (21.5 ppg), fourth in the MW and 34th in the nation in tackles for loss (7.0 pg), fourth in the MW and 46th in the nation in passing efficiency defense (122.7), fifth in the MW and 35th in the nation in rushing defense (114.0 ypg), fifth in the MW and 57th in the nation in total defense (377.5 ypg), fifth in the MW and 74th in the nation in sacks (2.0 pg), and ninth in the MW in passing defense (263.5 ypg).
- Utah State's defense also ranks second in the Mountain West and 23rd in the nation with its four fumble recoveries (1.0 pg), third in the MW and 15th in the nation in yards per carry (2.7), and fourth in the MW and 40th in the nation in red zone defense (.769) as it has allowed 10 scores in 13 trips.

#### UTAH STATE FIRST IN THE NATION IN KICKOFF RETURNS

- Utah State is first in the nation in kickoff returns (34.6 ypr), second in the Mountain West and 15th in the nation in punt returns (17.5 ypr), fourth in the MW and 52nd in the nation in kickoff return defense (19.6 ypr), and 12th in net punting (37.3 ypp).
- Utah State finished last season first in the nation in kickoff returns at 30.3 yards per return. Junior WR **Savon Scarver** highlighted this area as he ranked first nationally in kickoff returns (33.7 ypr) and tied for second nationally with his two kickoff returns for touchdown.

#### AGGIES FORCE THREE TURNOVERS THUS FAR THIS YEAR

• After leading the nation last season with 32 turnovers (22 interceptions, 10 fumbles), Utah State has forced six turnovers (4 fumbles, 2 interceptions) this season to rank sixth in the Mountain West and 62nd in the nation. Overall, USU forced three or more turnovers in 23 of its last 67 games.

#### UTAH STATE FOURTH IN THE NATION WITH ITS TWO DEFENSIVE TOUCHDOWNS

• Utah State has scored two defensive touchdowns this season to rank first in the Mountain West and fourth in the nation. Overall, USU has scored 24 defensive touchdowns in its last 76 games. Last season, USU was second in the MW and third in the nation with its six defensive touchdowns.

#### AGGIES IN THE MOUNTAIN WEST AND NCAA RANKINGS IN 2019

• Junior LB David Woodward leads the nation in forced fumbles with four (1.0 pg), is second in the Mountain West and third in the nation in tackles (13.8 pg), and second in the MW and 25th in the nation in fumbles recovered with one (0.25 pg). Junior WR Savon Scarver leads the nation in kickoff returns (41.4 ypr), is tied for first in the MW and second in the nation with one kickoff return for touchdown (0.25 pg), and ninth in the MW in all-purpose yards (93.8 pg). Sophomore WR Deven Thompkins is tied for first in the nation with his one punt return for touchdown (0.25 pg), is fourth in the MW and 54th in the nation in receiving touchdowns with three (0.75 pg), fifth in the MW and 85th in the nation in yards per reception (16.1), and eighth in the MW and 68th in the nation in total touchdowns with four (1.0 pg). Junior QB Jordan Love is first in the MW and sixth in the nation in completions (26.3 pg), second in the MW and 14th in the nation in passing yards (301.8 ypg), second in the MW and 14th in the nation in total offense (318.8 ypg), second in the MW and 43rd in the nation in completion percentage (.648), fourth in the MW and 68th in the nation in passing touchdowns with six (1.5 pg), and fourth in the MW and 78th in the nation in passing efficiency (133.4). Senior PK Dominik Eberle is second in the MW and 17th in the nation in scoring (10.0 ppg), third in the MW and 16th in the nation in field goals made per game (1.75), and third in the MW and 27th in the nation in field goal percentage (.875) as he is 7-of-8 on the season. Junior RB Jaylen Warren is fourth in the MW and 22nd in the nation in yards per carry (6.7), fourth in the MW and 54th in the nation in rushing touchdowns with four (1.0 pg), sixth in the MW and 44th in the nation in rushing (83.8 ypg), seventh in the MW and 78th in the nation in all-purpose yards (103.0), and eighth in the MW and 68th in the nation in total touchdowns with four (1.0 pg). Senior DE Dalton Baker is second in the MW and 25th in the nation with one fumble recovery (0.25 pg). Senior DE Tipa Galeai is second in the MW and 25th in the nation with one fumble recovery (0.25 pg). Redshirt junior DE Justus Te'i is second in the MW and 25th in the nation with one fumble recovery (0.25 pg). Senior graduate transfer WR Siaosi Mariner is fifth in the MW and 47th in the nation in receiving yards (76.3 ypg), fifth in the MW and 48th in the nation in receptions (65.5 pg), and ninth in the MW in receiving touchdowns with two (0.5 pg). Junior S Cash Gilliam is fifth in the MW and 44th in the nation in fumbles forced with one (0.3 pg). Junior graduate transfer DE Nick Heninger is ninth in the MW in sacks with two (0.5 pg). Junior S Shaq Bond is 10th in the MW and 75th in the nation in interceptions with one (0.25 pg). Sophomore CB Andre Grayson is 10th in the MW and 75th in the nation in interceptions with one (0.25 pg). And, freshman P Pierce Callister is eighth in the MW and 94th in the nation in punting (37.6 ypp).

/// RANKINGS FO	OR 20	19 SEA	SON ///
TEAM			NCAA
Total Offense (533. Scoring Offense (38	0)	1	9
Scoring Offense (38	3.5)	1	19
Passing Offense (32	26.3)	2	12
Completion % (.665) Sacks Allowed (0.7)	5) 5)	Z 3	32 6
Rushina Offense (2	06.8)	3	35
Pass Efficiency (139	9.3)	5	67
Tackles for Loss (7.	0)	4	34
Pass Eff. Defense (1)	22.7)	4	46
Rushing Defense (1	14.0)	5	35
Scoring Defense (2 Total Defense (377.	1.5) 5)	5 5	43 57
· Sacks (2.0)		5	74
Passing Defense (2	63.5) .	9	103
Kickoff Returns (34	.6)	1	1
Punt Returns (17.5)	(40.0)	2	15
Kickoff Return Def. TO Margin (-0.50)	(19.6)	4	52
Net Punting (37.3) .		12	124
_			
	AVG.	MW	NCAA
Dalton Baker (DE)			
Fumbles Rec	. 0.25	2	25
Shaq Bond (S) Interceptions	0.25	10	75
Gerold Bright (RB)	. 0.25	10	7 75
Rushing Yards	. 75.2	8	3 67
All-Purpose	. 96.3	8	3
Pierce Callister (P)			
Punting		8	94
Dominik Eberle (PK		,	17
Scoring Field Goals	1 75	2	3 17 3 16
Field Goal %	875	3	3 27
Tipa Galeai (DE)			
Fumbles Rec	. 0.25	2	25
Cash Gilliam (S)	0.0	_	
Forced Fumbles Andre Grayson (CB)		b	5 44
Interceptions	0.25	10	75
Nick Heninger (DE)			
Sacks	0.5	9	
Jordan Love (QB)			
Completions	26.3	1	6
Passing Yards Total Offense	301.8	2	! 14 14
Completion %			2 43
Passing IDs	1.50	4	
Passing Eff		4	78
Siaosi Mariner (WR		-	. 47
Receiving Yds Receptions			5 47 5 48
Receiving TDs	0.5		
Savon Scarver (WF	R)		
Kickoff Returns			
Kickoff Return TD			2 )
All-Purpose Justus Te'i (DE)	. 93.0	8	·
Fumbles Rec	. 0.25	2	25
Deven Thompkins			
Punt Returns TDs			
Receiving TDs			
Yds. per Rec Total TDs			6 85 6 68
Jaylen Warren (RB)			00
Yards Per Carry	6.7		22
Rushing TDs	1.0	4	33
Rushing Yards			44
All-Purpose Total TDs	103.0		' 78 3 68
		C	, 00
<ul> <li>David Woodward ( Forced Fumbles</li> </ul>		1	1
Tackles			! 3
Fumbles Rec			25





#### /// **2019 NATIONAL POLLS** ///

ASSOCIATED PRESS POLL (Sept. 30, 2019)			
RK.	SCHOOL	RECORD	PTS.
1.	Alabama (29)	5-0	1478
2.	Clemson (18)	5-0	1426
3.	Georgia (4)	4-0	1375
4.	Ohio State (7)	5-0	1324
5.	LSU	4-0	1322
6.	Oklahoma	4-0	1264
7.	Auburn	5-0	1186
8.	Wisconsin	4-0	1046
9.	Notre Dame	3-1	996
10.	Florida	5-0	986
11.	Texas	3-1	919
12.	Penn State	4-0	878
13.	Oregon	3-1	817
14.	lowa	4-0	731
15.	Washington	4-1	603
16.	Boise State	4-0	559
17.	Utah	4-1	534
18.	UCF	4-1	352
19.	Michigan	3-1	350
20.	Arizona State	4-1	249
21.	Oklahoma State	4-1	215
22.	Wake Forest	5-0	190
23.	Virginia	4-1	186
24.	SMU	5-0	151
25.	Texas A&M	3-2	147
25.	Michigan State	4-1	147

Others receiving votes: California 141, Memphis 71, Appalachian State 50, Army 44, Missouri 26, Baylor 19, Colorado 19, Minnesota 15, USC 7, Kansas State 1, Tulane 1.

#### COACHES POLL (Sept. 30, 2019)

ı	907	OTTE OFF	00, 2010,	
	RK.	SCHOOL	RECORD	PTS.
	1.	Alabama (29)	5-0	1562
	2.	Clemson (30)	5-0	1526
	3.	Georgia (1)	4-0	1446
	4.	Oklahoma	4-0	1373
	5.	Ohio State (4)	5-0	1362
	6.	LSU	4-0	1349
	7.	Auburn	5-0	1198
	8.	Florida	5-0	1100
	9.	Wisconsin	4-0	1097
	10.	Notre Dame	3-1	987
	11.	Penn State	4-0	978
	12.	Texas	3-1	912
	13.	Oregon	3-1	813
	14.	lowa	4-0	790
	15.	Boise State	4-0	621
	16.	Washington	4-1	608
	17.	Utah	4-1	532
	18.	Michigan	3-1	417
	19.	UCF	4-1	308
	20.	Wake Forest	5-0	279
	21.	Texas A&M	3-2	251
	22.	Virginia	4-1	202
	23.	Memphis	4-0	167
	23.	Michigan State	4-1	167
ı	25.	Oklahoma State	4-1	158

Others receiving votes: California 125, SMU 118, Arizona State 96, Army 47, Minnesota 34, Baylor 34, Appalachian State 28, Colorado 18, Duke 17, Tulane 16, UTAH STATE 15, Kansas State 13, Hawai'i 10, USC 9, TCU 6, Mississippi State 3, Air Force 3, Washington State 3, Wyoming 2.

#### **10VE FOR HEISMAN**

- Utah State is promoting junior QB Jordan Love for the Heisman Memorial Trophy, which is given annually to the most outstanding college football player utilizing the hashtag #10VEforHeisman.
- Love is 17-6 as Utah State's starting quarterback and is the fourth-winningest quarterback in program history. Tony Adams (1970-72) ranks first all-time with 22 career wins, followed by Chuckie Keeton (2011-15) with 19 wins and John Pappas (1966-68) with 18 wins.
- · Love's 23 career starts ranks eighth in the nation among active quarterbacks trailing Georgia's Jake Fromm (33), North Texas' Mason Fine (32), Iowa's Nate Stanley (31), Louisian Tech's J'Mar Smith (31), Colorado's Steven Montez (29), Ohio's Nathan Rourke (29) and UL-Monroe's Caleb Evans (26).
- Utah State is averaging 41.5 points in Love's 23 career starts and that scoring average ranks second in the nation among active quarterbacks with at least 15 career starts behind Alabama's Tua Tagovailoa (47.2 ppg) and ahead of UCF's McKenzie Milton (40.6 ppg), Oregon's Justin Herbert (38.3 ppg) and Georgia's Jake Fromm (37.5 ppg), among others.

#### LOVE AMONG TOP 10 QUARTERBACKS IN SCHOOL HISTORY IN FIVE CATEGORIES

• Junior QB Jordan Love is 501-of-814 (.615) passing for 6,405 yards and 46 touchdowns with just 17 interceptions during his career. In all, Love ranks third all-time in school history in completion percentage, fourth all-time in touchdown passes and passing yards, fifth all-time in completions and total offense (6,701 yards), and ninth all-time in pass attempts.

#### **LOVE SETS FIVE SCHOOL RECORDS IN 2018**

- Junior QB Jordan Love set five school records in 2018, including 32 touchdown passes (27 by Chuckie Keeton in 2012), 3,567 passing yards (3,373 by Keeton in 2012), seven 300-yard passing games (6 by Anthony Calvillo in 1993), 234 points responsible for (210 by Keeton in 2012) and being named the Mountain West Offensive Player of the Week five times (four by Keeton in 2012). Love also tied the single-season school record with a pair of 400-yard passing games (Tony Adams in 1972 and Jose Fuentes in 2000) and tied the single-game school record for touchdown passes with five against both UNLV and San José State, becoming just the fifth quarterback in school history to accomplish the feat.
- · Love is the fourth quarterback in school history to throw five touchdown passes in multiple games, along with Chuckie Keeton, who did it three times, and Anthony Calvillo and Tony Adams, who both did it twice. Overall, it is the 10th time in school history that an Aggie quarterback has thrown five touchdown passes in a game.
- On the season, Love was 267-of-417 (.640) passing and ranks second all-time at USU for completions in a single season (Keeton, 275 in 2012), while his completion percentage ranks as the fourth-highest in a single season in school history. Love also had 3,630 yards of total offense in 2018 to rank as the second-most at USU in a single season (Keeton, 3,992 in 2012).

#### LOVE DIDN'T FINISH MANY GAMES LAST SEASON

 Junior QB Jordan Love put up some impressive numbers in 2018 and did so without playing entire games. Of his 13 games played, Love did not play in the fourth quarter in six of those contests (New Mexico State, Tennessee Tech, UNLV, New Mexico, Hawai'i, San José State), and did not play in the entire second half twice (Tennessee Tech and Hawai'i). Furthermore, Love played just one series in the third quarter against New Mexico, meaning he sat on the sidelines for over 11 quarters, which translates to nearly three games missed during the season.

#### LOVE NAMED MOUNTAIN WEST PLAYER OF THE WEEK FIVE TIMES LAST YEAR

- Junior QB Jordan Love was named the Mountain West Offensive Player of the Week five times last year and six times in his career. Those five MW Player of the Week honors are tied with two other players for the third-most in a single season in the 20-year history of the conference.
- · Love's five player of the week honors last year are the most by an Aggie in a single season in school history, bettering Chuckie Keeton, who was named the Western Athletic Conference Offensive Player of the Week four times during the 2012 campaign. Love's six player of the week honors overall are tied with Keeton for the third-most in school history, trailing Demario Brown, who was named the Big West Offensive Player of the Week eight times, and Brad Bohn, who was named the Big West Special Teams Player of the Week seven times. In fact, Brown and Bohn rank first and second, respectively, in Big West history for player of the week honors.
- · Overall, Utah State won Mountain West Offensive Player of the Week honors six times last season, as Love won the award five times and Thompson won the award once. In all, USU has now won MW Player of the Week accolades 24 times in its six years in the league.

#### **INTERESTING AGGIE NOTABLE**

· Utah State is returning its starting quarterback for the eighth-straight season this fall. The last time USU did not return its top signal-caller, statistically, from the previous season was the 2011 campaign.

#### **DID YOU KNOW?**

• Utah State only threw six interceptions last season to rank third in the Mountain West and 14th in the nation. Those six interceptions are the fewest by an Aggie team since the 2011 club also threw six.





#### EBERLE NAMED MOUNTAIN WEST SPECIAL TEAMS PLAYER OF THE WEEK

- Senior PK **Dominik Eberle** was named the Mountain West Special Teams Player of the Week following his performance in Utah State's 23-17 Mountain West road win at San Diego State on Sept. 21, 2019. Eberle scored a season-high 11 points in the game as he was 3-of-4 on field goal attempts and 2-for-2 on extra points. Eberle converted field goals from 30, 29 and 32 yards, before missing from 42 yards.
- For Eberle, it is the third time in his career he has been named the Mountain West Special Teams Player of the Week as he won the award twice during the 2018 season.

#### EBERLE THIRD ALL-TIME IN FIELD GOAL PERCENTAGE

- Senior PK **Dominik Eberle** is 50-of-65 on field goals in his career and his 76.9 conversion percentage ranks second all-time in school history. **Russ Moody** (1988-89) holds the school record at 84.6, as he was 22-of-26 all-time on field goal attempts.
- Eberle has now scored 290 career points to rank second all-time in school history, including first among kickers. The school record is 308 career point scored by **Robert Turbin** (2007-09, '11).
- Eberle ranks second all-time in school history in field goals made (50) and attempted (65). **Brad Bohn** (1997-2000) was 59-of-89 on field goals in his career, to rank first all-time in school history in both categories.
- Eberle is 1-of-1 in his career from 10-19 yards, 19-of-22 in his career from 20-29 yards, 13-of-15 in his career from 30-39 yards, 13-of-21 in his career from 40-49 yards, and 4-of-6 in his career from 50+ yards. His three 51-yard field goals against New Mexico State (9/8/18) were season longs and tied for the 18th-longest in school history. In fact, Eberle is the only kicker in school history to have four or more 50-yard field goals in a career as he made a career-long 52-yarder last year.

#### EBERLE SETS SCHOOL RECORD FOR CONSECUTIVE EXTRA POINTS MADE

- Senior PK **Dominik Eberle** is a perfect 140-for-140 on extra points in his career, which is a school record. The previous record for consecutive PATs made was 64 by **Willie Beecher** (1981-84). Overall, Eberle is one of just three kickers in school history with a minimum of 30 PATs made to have never missed an extra point, joining Beecher, who was 64-of-64 all-time on extra points, and **Russ Moody** (1988-89), who was 44-of-44 all-time on extra points. Overall, Eberle ranks first all-time in school history in extra points made and tied for first in attempts with **Nick Diaz** (2010-14).
- Eberle also set the single-season school record for extra points made and attempted last year as he was 75-for-75.
- Eberle is one of just seven kickers in school history to not miss an extra point for an entire season, joining Nick Diaz (2012), Peter Caldwell (2010, 2007), Doug Beach (1990), Willie Beecher (1982), Tom Mayes (1975) and Steve Steinke (1978).

#### EBERLE SETS SINGLE-SEASON SCHOOL RECORD FOR POINTS SCORED

- Senior PK **Dominik Eberle** scored 141 points last season with 75 extra points and 22 field goals, which is a single-season school record. The previous record of 138 points was set by **Robert Turbin** in 2011. Eberle also averaged 10.8 points per game last season to set the school record that was held by **Jack Hill**, who averaged 10.5 points per game in 1956.
- Eberle was 22-of-28 (.786) on field goal attempts last season, ranking second in made field goals and tied for first in field goal attempts for a single season with **Brad Bohn** (1998), while his conversion percentage was eighth. Bohn was 24-of-28 on field goal attempts in 1998 to set the single-season record for made field goals, while **Russ Moody** made 86.7 percent of his field goals in 1988 to set the single-season record in that category.

#### **EBERLE TIES TWO NCAA RECORDS**

- Senior PK **Dominik Eberle** tied two NCAA records in Utah State's 60-13 home win against New Mexico State last year. First, Eberle tied the NCAA record for points scored in a game by a kicker with 24, a record that was set by Western Michigan's Mike Prindle in 1984. Eberle also tied an NCAA record with his three 51-yard field goals, becoming just the sixth player ever to kick three 50-plus yard field goals in a game.
- Eberle also set school and Mountain West records with his six made field goals, while his six field goal attempts tied his own school record that was set in 2017. In all, Eberle made field goals from 44, 32, 51, 21, 51 and 51 yards, as those six made field goals are tied for the third-most in a single-game in NCAA history.

#### EBERLE TOP THREE IN THE NATION IN KICKOFFS AND TOUCHBACKS

• Senior PK **Dominik Eberle** kicked off 108 times last season (62.8 yards per kickoff) with 69 touchbacks. On the season, he was third nationally in both kickoffs and touchbacks.

#### **DID YOU KNOW?**

• Utah State has made 155 straight extra points to rank as the fifth-longest active streak in the nation behind Auburn (277), Georgia (248), Ohio State (179) and UCF (162). The last time USU missed an extra point was against San Diego State on Oct. 28, 2016.

#### /// 2019 PRESEASON HONORS ///

#### Gerold Bright, Sr., RB

- Athlon Sports First-Team All-Mountain West (AP) - Phil Steele's Second-Team All-Mountain West (RB)

#### Dominik Eberle, Sr., PK

- Lou Groza Award Watch List
- Allstate AFCA Good Works Team Nominee
- Wuerffel Trophy Watch List
- Athlon Sports Fourth-Team All-American
- Athlon Sports Second-Team All-Mountain West
- Phil Steele's Second-Team All-Mountain West

#### Alfred Edwards, So., OL

- Athlon Sports Second-Team All-Mountain West
- Phil Steele's Fourth-Team All-Mountain West

#### Tipa Galeai, Sr., DE

- Bednarik Award Watch List
- Polynesian Player of the Year Watch List
- Athlon Sports First-Team All-Mountain West
- Phil Steele's First-Team All-Mountain West
- All-Mountain West Preseason Team

#### Fua Leilua, Sr., DT

- Polynesian Player of the Year Watch List
- Athlon Sports Fourth-Team All-Mountain West
- Phil Steele's Fourth-Team All-Mountain West

#### Jordan Love, Jr., QB

- Manning Award Watch List
- Johnny Unitas Golden Arm Award Watch List
- Walter Camp Player of the Year Watch List
- Maxwell Award Watch List
- Davey O'Brien Award Watch List
- CFPA Perfomer of the Year Watch List
- Athlon Sports First-Team All-Mountain West
- Phil Steele's First-Team All-Mountain West
- Mountain West Preseason Offensive Player of the Year

#### Jordan Nathan, Jr., WR/PR

- Athlon Sports First-Team All-Mountain West (PR)
- Athlon Sports Third-Team All-Mountain West (AP)
- Phil Steele's First-Team All-Mountain West (PR)
- Phil Steele's Fourth-Team All-Mountain West (WR)

#### Brandon Pada, Jr., LS

- Phil Steele's Fourth-Team All-Mountain West

#### Savon Scarver, Jr., KR

- CBSSports.com All-American Team
- Phil Steele's First-Team All-American
- Athlon Sports Second-Team All-American
- Sporting News Second-Team All-American
- Athlon Sports First-Team All-Mountain West - Phil Steele's First-Team All-Mountain West
- All-Mountain West Preseason Team
- CFAY Group of 5 Starting Lineup

#### Christopher Unga, Sr., DT

- Polynesian Player of the Year Watch List
- Phil Steele's Second-Team All-Mountain West
- Athlon Sports Third-Team All-Mountain West

#### DJ Williams, Sr., CB

- Paycom Jim Thorpe Award Watch List
- Athlon Sports First-Team All-Mountain West
- Phil Steele's First-Team All-Mountain West
- All-Mountain West Preseason Team

#### David Woodward, Jr., LB

- The Athletic Second-Team All-American
- Athlon Sports Third-Team All-American
- Phil Steele's Fourth-Team All-American
- CFAY Group of 5 Starting Lineup
- Bednarik Award Watch List
- Bronko Nagurski Award Watch List
- Lott IMPACT Trophy Watch List
- Athles Coast First Tare All Marin
- Athlon Sports First-Team All-Mountain West Phil Steele's First-Team All-Mountain West
- All-Mountain West Preseason Team



Total TDs

#### 2019 UTAH STATE GAME NOTES

OFFENSE	STAT	RETURN	PCT.
Pass Att.	465	465	100.0
Pass Comp.	303	303	100.0
Pass Yds.	3,825	3,825	100.0
Pass TDs	32	32	100.0
Receptions	303	87	28.7
• Rec. Yds.	3,825	969	25.3
• Rec. TDs	32	9	28.1
Rush Att.	480	208	43.3
Rush Yds.	2,641	1,177	44.6
• Rush TDs	37	18	48.6
Total Offense	6,466	5,002	77.4

/// WHAT'S BACK IN 2019 ///

DEFENSE	STAT	RETURN	PCT.
<ul> <li>Tackles</li> </ul>	1,017	570	56.0
<ul> <li>Tackles for Loss</li> </ul>	95.0	64.0	67.4
<ul> <li>Sacks</li> </ul>	32.0	25.5	79.7
<ul> <li>QB Hurries</li> </ul>	38	26	68.4
<ul> <li>Interceptions</li> </ul>	22	11	50.0
<ul> <li>Pass Breakups</li> </ul>	53	34	64.2
<ul> <li>Forced Fumbles</li> </ul>	11	9	81.8
• Fumble Recoverie	es 10	2	20.0
• Blocks	4	3	75.0

79

32

40.5

· Utah State returns nine of its 22 starters from 2018, with two on offense and seven on defense. In addition, the Aggies return two of their specalists from last season with one long snapper and one kicker. USU also returns 31 letterwinners from a year ago, with 13 on offense, 16 on defense and two specialists.

#### /// ROCKY MOUNTAIN HIGH ///

• There are nine Division I schools that are located in cities with an elevation of at least 4,000 feet above sea level and Utah State ranks sixth on the list with an elevation of 4,710 feet. USU is the fifth-highest Mountain West school. During the 2019 season, the Aggies will play at two other locations on the list (Air Force, New Mexico), giving USU neight games this season at 4,000 feet above sea level.

School	Elevation
1. Wyoming	7,220
2. Air Force	6,620
3. Colorado	5,360
4. Colorado State	5,190
5. New Mexico	5,100
6. UTAH STATE	4,710
7. BYU	4,630
8. Nevada	4,610
9. Utah	4,357
9. Utah	4,357



#### **WHAT'S RETURNING IN 2019**

- Utah State returns nine starters (O-2, D-7) as part of 31 letterwinners (O-13, D-16, S-2), including two All-Americans and eight players that earned various all-Mountain West honors, from last year's team that ended the 2018 season ranked 21st in the final Amway Coaches poll and 22nd in the final Associated Press poll as it tied the school record for wins and best record with an 11-2 mark following its 52-13 win against North Texas in the New Mexico Bowl. USU also tied for first place in the Mountain Division of the Mountain West with a 7-1 record.
- · Highlighting Utah State's returners in 2019 are two players who earned All-America honors a season ago in junior WR Savon Scarver and junior LB David Woodward. Scarver, who is just the third consensus All-American in school history, was named a first-team All-American from the Walter Camp Football Foundation, the Football Writers Association of America and Phil Steele's Magazine, and earned second-team All-American honors from the American Football Coaches Association as a kick returner, while Woodward was named a first-team All-American by ProFootballFocus.com and a third-team All-American by The Associated Press. Six other returning Aggies earned various all-Mountain West honors a year ago as senior DE Tipa Galeai and junior QB Jordan Love were both named to the second team, while senior PK Dominik Eberle, senior DT Fua Leilua, senior DT Christopher 'Unga and senior CB DJ Williams all garnered honorable mention honors. Additionally, Utah State returns three other starters in senior DT Devon Anderson, junior S Shaq Bond and sophomore OL Alfred Edwards.

#### **WHAT UTAH STATE MUST REPLACE FROM 2018**

 Utah State must replace 11 starters, including 10 players who earned various all-Mountain West honors in 2018, including OL Quin Ficklin, who earned first-team honors and OL Roman Andrus, S Jontrell Rocquemore and RB Darwin Thompson, who were all named to the second team, while DE Adewale Adeoye, OL Rob Castaneda, S Gaje Ferguson, TE Dax Raymond, WR Ron'quavion Tarver and OL Sean Taylor were all named to the honorable mention team. USU also must replace LB Chase Christiansen to graduation.

#### **FINAL NOTES FROM 2018 SEASON**

- Utah State's 11 wins and 11-2 record tied the 2012 team for the most wins and best record in school history, while its seven conference wins tied the 2013 team for the most league wins ever. Overall, it is just the third time that USU has won 10 or more games, along with the 2014 team that posted a 10-4 record.
- Utah State concluded the 2018 season ranked 21st in the Amway Coaches poll and 22nd in The Associated Press (AP) poll. For USU, it is just the fourth time in school history that it has ended a season nationally ranked, joining the 1961 team that finished its season 10th in the final AP and United Press International (UPI) polls, the 1972 team that ended its year 19th in the final UPI poll, and the 2012 team that finished its year 16th in the AP poll, 17th in the coaches poll and 22nd in the BCS standings.
- Utah State won its fifth bowl game in 13 appearances with its 52-13 victory against North Texas in the 2018 New Mexico Bowl, which was its seventh bowl game in the last eight seasons. USU's other bowl wins are its 42-33 victory against Ball State in the 1993 Las Vegas Bowl II, its 41-15 win against Toledo in the 2012 Famous Idaho Potato Bowl, its 21-14 win against No. 24 Northern Illinois in the 2013 San Diego County Credit Union Poinsettia Bowl, and its 21-6 win against UTEP in the 2014 Gildan New Mexico Bowl.
- Utah State's average margin of victory last year was 25.3 points (618-289), which was the third-highest in the nation behind Clemson at 31.2 points (664-197) and Alabama at 27.5 points (684-271).
- · Utah State was one of just 14 teams in the nation with at least 11 wins last season, joining Alabama (15), Clemson (14), Ohio State (13), Fresno State (12), Oklahoma (12), Notre Dame (12), UCF (12), Appalachian State (11), Army (11), Cincinnati (11), Georgia (11), UAB (11) and Washington State (11).
- Utah State scored 618 points in 13 games during the 2018 season to set the Mountain West record, which was previously held by BYU, which scored 608 points in 14 games in 2001.
- Utah State's 10-1 start to the 2018 season was its best in school history, topping Merlin Olsen's 1961 team that finished with a 9-1-1 record. USU also won 10 straight games for the first time in school history last year, topping Olsen's 1960 team that won its first nine games.
- Utah State finished the 2018 season ranking among the top 20 teams in the nation in 24 statistical categories and led the nation in five of those, including scoring drives under one minute (29), turnovers forced (32), passes intercepted (22), kickoff returns (30.30 yards per return) and three-and-outs forced (5.69 per game). USU was also second in the nation in scoring (47.5 points per game) and non-offensive touchdowns (10), third in average margin of victory (25.3 points per game), turnover margin (+1.08) and defensive touchdowns (6), and fourth in sacks allowed with 10 (0.77 per game).
- Utah State set 36 school records and tied six others during the 2018 season.





#### AGGIES CURRENTLY IN THE NFL

• Utah State currently has 13 players on NFL rosters and has had 12 players drafted into the NFL in the past nine years. Former Aggies currently in the NFL include SS Maurice Alexander (Buffalo Bills), CB Jalen Davis (Arizona Cardinals), LB Kyler Fackrell (Green Bay Packers), OG Tyler Larsen (Carolina Panthers), CB Nevin Lawson (Oakland Raiders), SS Dallin Leavitt (Oakland Raiders), RB Devante Mays (Jacksonville Jaguars), OT Donald Penn (Washington Redskins), TE Dax Raymond (Chicago Bears), LS Patrick Scales (Chicago Bears), RB Darwin Thompson (Kansas City Chiefs), LB Nick Vigil (Cincinnati Bengals) and LB Bobby Wagner (Seattle Seahawks).

#### **AGGIES WHO HAVE SERVED LDS CHURCH MISSIONS**

• Utah State has 17 players on its 2019 roster who have served two-year LDS Church Missions in senior DE **Braden Harris**, redshirt junior OL **Mohelika Uasike**, junior DT **Caden Andersen**, junior WR **Taylor Compton**, junior DT **Ritisoni Fata**, junior TE **Logan Lee**, junior TE **Mosese Manu**, junior RB **Chase Nelson**, sophomore RB **Sione Fehoko**, sophomore LB **Daniel Langi**, sophomore OL **Wade Meacham**, redshirt freshman LB **Dustin Mathews**, redshirt freshman TE **Bryce Mortenson**, freshman DT **Josh Bowcut**, freshman OL **Sione Lasike**, freshman OL **Logan Wood** and freshman WR **Kyle Van Leeuwen**.

#### **AGGIES WHO ARE MARRIED**

• Utah State has seven players on its 2019 roster who are married in senior DE **Dalton Baker**, senior DE **Braden Harris**, senior DT **Fua Leilua**, senior DE **Jacoby Wildman**, redshirt junior OL **Mohelika Uasike**, junior WR **Derek Wright** and sophomore LB **Daniel Langi**.

#### **POSITION CHANGES AND NUMBER CHANGES**

• Utah State had a number of players change positions and/or numbers from last season. Senior RB **Gerold Bright** has changed from No. 8 to No. 1. Bright began his career at No. 25 and was also a wide receiver to begin his collegiate career before moving to running back late in his sophomore season. Redshirt junior **Mohelika Uasike** changed positions from the defensive line to the offensive line and has changed from No. 99 to No. 66. Junior S **Shaq Bond** has changed from No. 25 to No. 4. Junior S **Braxton Gunther** has changed from No. 32 to No. 8. Junior **Logan Lee** changed positions from defensive end to tight end. Junior **Chase Nelson** changed positions from safety to running back. Junior WR **Savon Scarver** has changed from No. 81 to No. 11. Sophomore CB **Andre Grayson** has changed from No. 30 to No. 21. Sophomore CB **Jarrod Green** has changed from No. 37 to No. 25. Sophomore WR **Deven Thompkins** has changed from No. 19 to No. 13. And, redshirt freshman **Sam Lockett** changed positions from wide receiver to safety.

#### **COACHING CHANGES AND HOLDOVERS**

• Utah State's coaching staff this fall has a mixture of coaches who are new to the program and returning to the program for a second stint, along with holdovers from the previous staff. Head coach **Gary Andersen** is on his second tour-of-duty with the Aggies and enters his fifth season overall in charge of the program. Assistant head coach and tight ends coach **Frank Maile** is a holdover from the previous staff and is entering his ninth season with the program. Maile also played at USU (2004-07) and graduated from Utah State in 2007. Special teams coordinator and running backs coach **Stacy Collins** is also a holdover from the previous staff and is entering his fourth season with the program. Offensive line coach **TJ Woods** is also on his second tour-of-duty with the program and enters his fifth season overall as he also coached at USU from 2009-12. Defensive ends coach **Bojay Filimoeatu** is in his first year coaching at USU, but was a two-year letterwinner for the Aggies (2011-12) under Andersen and graduated from USU in 2012.

#### **UTAH STATE BOWL HISTORY**

• Utah State has a 5-8 bowl record all-time as it lost to San José State, 20-0, in the 1946 Raisin Bowl (Fresno, Calif.); lost to Pacific, 35-21, in the 1947 Grape Bowl (Lodi, Calif.); lost to New Mexico State, 20-13, in the 1960 Sun Bowl (El Paso, Texas); lost to Baylor, 24-9, in the 1961 Gotham Bowl (New York City); defeated Ball State, 42-33, in the 1993 Las Vegas Bowl II; lost to Cincinnati, 35-19, in the 1997 Humanitarian Bowl; lost to Ohio, 24-23, in the 2011 Famous Idaho Potato Bowl; defeated Toledo, 41-15, in the 2012 Famous Idaho Potato Bowl; defeated No. 24 Northern Illinois, 21-14, in the 2013 San Diego County Credit Union Poinsettia Bowl; defeated UTEP, 21-6, in the 2014 Gildan New Mexico Bowl; lost to Akron, 23-21, in the 2015 Famous Idaho Potato Bowl; lost to New Mexico State, 26-20 in overtime, in the 2017 NOVA Home Loans Arizona Bowl; and defeated North Texas, 52-13, in the 2018 New Mexico Bowl.

#### /// ACADEMICALLY SPEAKING ///

- Utah State earned the 2018 American Football Coaches Association (AFCA) Academic Achievement Award, which is presented by the Touchdown Club of Memphis.
- Utah State's football team has a Graduation Success Rate (GSR) of 92 percent to rank first in the Mountain West. The Aggies also rank first among the other football programs in the Beehive State.
- Over the past nine seasons, USU has had 184 players earn academic all-league honors and 181 players have graduated from Utah State.
- Utah State has six players on its current roster that have already earned their bachelor's degree in senior DE **Jacoby Wildman** (sociology), and five graduate transfers in CB **Terin Adams** (liberal arts Arizona State), RB **Riley Burt** (exercise and wellness BYU), DE **Nick Heninger** (business Utah), WR **Siaosi Mariner** (sociology Utah) and TE **Caleb Repp** (sociology Utah).

#### /// AGGIES IN THE NFL ///

Buffalo Bills
Arizona Cardinals
Green Bay Packers
Carolina Panthers
Oakland Raiders
Oakland Raiders
Jacksonville Jaquars
Washington Redskins
Chicago Bears
Chicago Bears
Kansas City Chiefs
Cincinnati Bengals
Seattle Seahawks

#### /// AGGIES IN THE NFL DRAFT ///

2011 NFL DRAFT	
Curtis Marsh, Philadelphia	3rd Round
2012 NFL DRAFT	
Bobby Wagner, Seattle	2nd Round
Robert Turbin, Seattle	4th Round
Michael Smith, Tampa Bay	7th Round
2013 NFL DRAFT	
Will Davis, Miami	3rd Round
Kerwynn Williams, Indianapolis	7th Round
2014 NFL DRAFT	
Maurice Alexander, St. Louis	4th Round
Nevin Lawson, Detroit	4th Round
2016 NFL DRAFT	
Nick Vigil, Cincinnati	3rd Round
Kyler Fackrell, Green Bay	3rd Round
2017 NFL DRAFT	
Devante Mays, Green Bay	7th Round
2019 NFL DRAFT	
Darwin Thompson, Kansas City	6th Round







#### **UTAH STATE CAREER RECORDS LIST**

/// PASS		
Passing Yardage 1. Jose Fuentes 2. Chuckie Keeton 3. Diondre Borel 4. Jordan Love 5. Tony Adams 6. Kent Myers 7. Brent Snyder 8. Eric Hipple 9. Anthony Calvillo 10.Matt Sauk	Years 1999-2002 2011-pres. 2007-10 2017-pres. 1970-72 2014-17 1987-88 1976-79 1992-93 1996-97	<b>Yds.</b> 9,168 7,393 6,698 <b>6,405</b> 6,226 6,126 6,105 6,073 5,642 5,385
Passing Completions 1. Jose Fuentes 2. Chuckie Keeton 3. Kent Myers 4. Diondre Borel 5. Jordan Love 6. Brent Snyder 7. Eric Hipple 8. Tony Adams 9. Anthony Calvillo 10.Travis Cox	1999-2002 2011-15 2014-17 2007-10 <b>2017-pres.</b> 1987-88 1976-79 1970-72 1992-93 2001-04	<b>No.</b> 704 672 534 517 <b>501</b> 472 459 456 448 423
Passing Attempts 1. Jose Fuentes 2. Chuckie Keeton 3. Diondre Borel 4. Kent Myers 5. Brent Snyder 6. Tony Adams 7. Eric Hipple 8. Anthony Calvillo 9. Jordan Love 10. Travis Cox	Years 1999-2002 2011-15 2007-10 2014-pres. 1987-88 1970-72 1976-79 1992-93 2017-pres. 2001-04	Att. 1,270 1,068 922 876 874 867 850 829 814 738
Completion Pct. (Minimum 150 Completi 1. Darell Garretson 2. Chuckie Keeton 3. Jordan Love 4. Kent Myers 5. Keith Myers 6. Leon Jackson III 7. Travis Cox 8. Diondre Borel 9. Patrick Mullins 10. Jose Fuentes	Years ons) 2013-14 2011-15 2017-pres. 2014-17 1976-77 2004-07 2001-04 2007-10 1995-96 1998-2002	.631 .629 .615 .610 .607 .582 .573 .561 .555
Touchdown Passes  1. Chuckie Keeton 2. Jose Fuentes 3. Tony Adams 4. Jordan Love 5. Kent Myers Brent Snyder 7. Diondre Borel 8. Anthony Calvillo 9. Eric Hipple 10.Ron Lopez	Years 2011-15 1998-2002 1970-72 2017-pres. 2014-17 1987-88 2007-10 1992-93 1976-79 1990-91	62 60 52 46 39 39 36 35 34

/// TOTAL OFFENSE ///			
Total Offense	Years	Yds.	
<ol> <li>Chuckie Keeton</li> <li>Jose Fuentes</li> </ol>	2011-15 1999-2002	8,808 8.791	
3. Diondre Borel	2007-10	8,096	
4. Kent Myers 5. Jordan Love	2014-17 <b>2017-pres</b> .	7,532 <b>6.701</b>	
6. Tony Adams	1970-72	6,587	
<ul><li>7. Eric Hipple</li><li>8. Brent Snyder</li></ul>	1976-79 1987-88	6,121 5,928	
9. Anthony Calvillo	1992-93	5,838	
10. Matt Sauk	1996-97	5,466	

/// KICKING ///			
Field Goals Made  1. Brad Bohn  2. Dominik Eberle  3. Nick Diaz Micah Knorr  5. Steve Steinke  6. Willie Beecher  7. Dene Garner  8. Peter Caldwell  9. Al Knapp  10. Dane Kidman Doug Beach Russ Moody	Years 1997-2000 2016-pres. 2010-14 1993-96 1977-80 1981-84 1985-87 2007-10 1973-74 1999-02 1990-92 1988-89	No. 59 50 39 39 38 36 35 26 22 22	
Field Goals Att.  1. Brad Bohn  2. Dominik Eberle  3. Micah Knorr  4. Steve Steinke  5. Willie Beecher  6. Nick Diaz Dene Garner  8. Peter Caldwell  9. Al Knapp  10. Michael Doyle	Years 1997-2000 2016-pres. 1993-96 1977-80 1981-84 2010-14 1985-87 2007-10 1973-74 1970-72	Att. 89 65 62 60 54 53 48 42 34	
Field Goal Pct. (Minimum 20 Attempts) 1. Russ Moody 2. Dominik Eberle 3. Doug Beach 4. Nick Diaz 5. Dane Kidman 6. Brock Warren 7. Nathan Morreale 8. Peter Caldwell 9. Willie Beecher 10. Brad Bohn	Years  1988-89 2016-pres. 1990-92 2010-14 1999-2002 2012-16 1993-94 2007-10 1981-84 1997-2000	.846 .769 .759 .736 .710 .708 .704 .688 .667	
Extra Points Made 1. Dominik Eberle 2. Nick Diaz 3. Brad Bohn 4. Steve Steinke 5. Peter Caldwell 6. Micah Knorr 7. Brock Warren 8. Josh Thompson 9. Dane Kidman 10. Willie Beecher	Years 2016-pres. 2010-14 1997-2000 1977-80 2007-10 1993-96 2012-16 2011-13 1999-2002 1981-84	<b>PATs</b> 140 136 107 90 85 80 79 70 68 64	
Extra Points Att.  1. Dominik Eberle Nick Diaz  3. Brad Bohn  4. Steve Steinke  5. Peter Caldwell  6. Brock Warren	Years Att 2016-pres. 2010-2014 1997-2000 1977-80 2007-10 2012-16	140 140 119 95 86 84	

LIST	•
No. 59 50 39 39 38 36 35 33 26 22 22 22	Poi 1. I 2. I 3. I 4. I 5. 6. 7 7. I 8. 3 9. I 10.I
Aft. 89 65 62 60 54 53 53 48 42 34	Rus (Mii 1. I 2. 3. I 4. I 6. I 7. I 8. 0 9. I 10.I
Pct.	
.846 .769 .759 .736 .710 .708 .704 .688 .667 .663 PATs 140 136 107 90 85 80	(Min 1. (1) 2. 3 4. 1 5. 1 6. 1 7. 8 8. (1) 9. 1 10.1 Pun (Min 1. 1 2. 1
79 70 68 64	3. 3. 4. 1 6. 1 7. 1
140 140 119 95 86 84 84 74 72 67	9. ( <b>10</b> . (
Pct.	
1.000 1.000 1.000 .988	

/// SCORING ///			
Points Scored Years Pts.			
<ol> <li>Robert Turbin</li> </ol>	2007-09,11	308	
2. Dominik Eberle	2016-pres.	290	
3. Brad Bohn	1997-2000	284	
<ol><li>Nick Diaz</li></ol>	2010-14	253	
<ol><li>Tom Larscheid</li></ol>	1959-61	248	
6. Abu Wilson	1992, 94-96	246	
7. Demario Brown	1996-99	234	
<ol><li>Steve Steinke</li></ol>	1977-80	204	
<ol><li>Micah Knorr</li></ol>	1993-96	197	
10.Emmett White	1998-01	194	

/// RUSHING ///				
Rushing Average Years Avg.				
(Minimum 150 Attempt	s)			
<ol> <li>Michael Smith</li> </ol>	2009-11	7.1		
2. Tom Larscheid	1959-61	7.0		
3. MacArthur Lane	1965-67	6.9		
4. Darwin Thompson	2018	6.8		
Roy Shivers	1964-65	6.8		
6. Kerwynn Williams	2009-12	6.6		
7. Buddy Allen	1958-59	6.4		
8. Gerold Bright	2016-pres.	6.3		
9. Devante Mays	2015-16	6.1		
10. Robert Turbin	2007-09,11	5.9		

/// RETU	RNS ///	
Kickoff Returns	Years	Avg.
(Minimum 25 returns)  1. Overton Curtis	1957-58	31.0
2. Savon Scarver	2017-pres.	29.7
3. Altie Taylor	1966-68	29.3
4. Dexter Pointer	1990	25.6
5. Kevin Robinson	2004-07	25.2
6. Kerwynn Williams	2009-12	25.1
7. Jerome Dennis	2001-04	24.9
8. Chuck Jacobs	2011-12	24.3
9. Kennedy Williams	2013-16	24.2
10. Floyd Foreman	1990-91	24.1
Punt Returns	Years	Avg.
(Minimum 25 returns)		_
<ol> <li>Tom Larscheid</li> </ol>	1959-61	18.8
2. Kevin Robinson	2004-07	14.1
3. JoJo Natson	2012-2014	11.5
4. Emmett White	1999-01	10.5
John Strycula	1970-71	10.5
6. Fred Fernandes	1981-83	9.7
7. Kendal Smith	1986-88	9.3
Stacy Colbert	1979-80	9.3
9. Cameron Webb 10.Jordan Nathan	2011-12	8.8 <b>8.4</b>
iv. Jordan Nathan	2017-pres.	0.4





18

Micah Knorr

9. Josh Thompson 10. Chris Pella

**PAT Percentage** 

(Minimum 30 Made)

1. Dominik Eberle

Russ Moody

4. Peter Caldwell

8. Dene Garner

9. Steve Steinke

10. Brock Warren

6. Nick Diaz

5. Josh Thompson

Nathan Morreale

Willie Beecher

8. Dane Kidman

1993-96

2011-13 1963-64

**Years** 

2016-pres.

1988-89

1981-84

2007-10

2011-13

2010-14

1993-94

1985-87

1977-80

2012-16

.972

.971 .971

.960

.947

.940

1999-2002

#### UTAH STATE JERSEY COMBINATIONS





**■ NAVY BLUE** HEI MET / NAVY **BLUE JERSEY** / **NAVY BLUE PANTS** 

Games: 17 Wins: 13

2012: vs. Southern Utah (W), vs. Idaho (W) 2013: vs. Weber St. (W), vs. Wyoming (W) 2014: vs. Idaho St. (W), vs. San José St. (W) 2015: vs. Southern Utah (W), vs. BYU (L) 2016: vs. Weber St. (W), vs. SDSU (L), UNM (L) 2017: vs. Idaho St. (W), vs. Hawai'i (W), vs. NMSU (L) 2018: vs. New Mexico St. (W), vs. San José St. (W) 2019: vs. Stony Brook (W)



**■ NAVY BLUE** HELMET / NAVY **BLUE JERSEY** / WHITE **PANTS** 

Games: 7 Wins: 6 Losses: 1

2012: New Mexico St. (W) 2013: vs. Hawai'i (W) 2014: vs. UNLV (W) 2015: vs. Boise St. (W) 2016: vs. Fresno St. (W) 2017: vs. Boise St. (L) 2018: vs. New Mexico (W)



**■ NAVY BLUE** HELMET / PEWTER JERSEY / **NAVY BLUE PANTS** 

Games: 5 Wins: 2 Losses: 3

**⋖** WHITE

PEWTER PANTS

HELMET / WHITE JERSEY /

2012: at Wisconsin (L) 2014: at BYU (W), vs. UTEP (W) 2015: at Utah (L) 2016: at Boise St. (L)



2016: at USC (L)

2018: at Colorado St. (W)

Games: 3 Wins: 1 Losses: 2 2015: at Washington (L)



WHITE HELMET / WHITE JERSEY / WHITE PANTS

Games: 12 Wins: 7 Losses: 5

2013: vs. Boise St. (L) 2014: vs. Wake Forest (W), at Boise St. (L) 2015: vs. Colorado St. (W) 2016: vs. Arkansas St. (W), at BYU (L) 2017: vs. BYU (W), at Air Force (L) 2018: vs. Air Force (W), at Hawai'i (W) 2019: at Wake Forest (L)



**⋖** WHITE HELMET / NAVY **BLUE JERSEY** / WHITE PANTS

Games: 7 Wins: 6 Losses: 1

**■ NAVY BLUE** 

WHITE JERSEY

WHITE PANTS

HELMET /

2012: Texas St. (W) 2013: vs. Colorado St. (W) 2014: vs. New Mexico (W) 2015: vs. Nevada (W), vs. vs. Akron (L) 2018: vs. UNLV (W) 2019: vs. Colorado St. (W)



Games: 4 Wins: 3 Losses: 1

**⋖** WHITE

HELMET /

PEWTER

**PANTS** 

Games: 2

Wins: 1

Losses: 1

JERSEY / WHITE

2012: at UTSA (W) 2014: at Tennessee (L) 2018: at BYU (W), vs. North Texas (W)



2012: at San José State (W) 2013: at USC (L)



**◀ NAVY BLUE** 

JERSEY / NAVY

**BLUE PANTS** 

HELMET / WHITE

Games: 8 Wins: 3 Losses: 5

2012: at BYU (L) 2013: at San José St. (W), vs. No. Illinois (W) 2014: at Wyoming (W) 2015: at New Mexico (L) 2016: at Wyoming (L) 2017: at Wake Forest (L) 2018: at Michigan St. (L)



**■ NAVY BLUE** HELMET / WHITE JERSEY / PEWTER PANTS

Games: 7 Wins: 5 Losses: 2

2013: at Air Force (W), at UNLV (W) 2014: at Arkansas St. (L) 2015: at Air Force (L) 2017: at San José St. (W), at New Mexico (W) 2018: at Wyoming (W)



**■ NAVY BLUE** HELMET / PEWTER JERSEY / PEWTER PANTS

Games: 4 Wins: 2 Losses: 2

2012: at Colorado St. (W), at Louisiana Tech (W) 2013: at Utah (L), at Fresno St. (L)



**⋖** WHITE HELMET / NAVY **BLUE JERSEY** / **NAVY BLUE PANTS** 

Games: 1 Wins: 0 Losses: 1





**■ NAVY BLUE** HELMET / NAVY BLUE JERSEY / **PEWTER PANTS** 

Games: 8 Wins: 5 Losses: 3

2012: vs. Utah (W); vs. Toledo (W) 2013: vs. BYU (L) 2014: vs. Air Force (W) 2015: vs. Wyoming (W) 2016: vs. Air Force (L) 2017: vs. Colorado St. (L) 2018: vs. Tennessee Tech (W)



**⋖** WHITE HELMET / PEWTER JERSEY / **PEWTER PANTS** 

Games: 6 Wins: 4 Losses: 2

2013: at New Mexico (W) 2014: at Hawai'i (W) 2015: at Fresno St. (W) 2016: at Colorado St. (L), at Nevada (L) 2017: at UNLV (W) 2019: at San Diego State (W)



**⋖** WHITE HELMET / WHITE JERSEY / **BLUE PANTS** 

Games: 4 Wins: 0 Losses: 4

2014: at Colorado St. (L) 2015: at San Diego St. (L) 2017: at Wisconsin (L) 2018: at Boise St. (L)









#### /// THE ANDERSEN FILE ///

#### **COACHING EXPERIENCE**

OUAUIIII	G EXI EIIIENGE
2019	Utah State – Head Coach/DT
2018	Utah – Associate Head Coach/DL
2015-17	Oregon State - Head Coach
2013-14	Wisconsin – Head Coach
2009-12	Utah State – Head Coach
2005-08	Utah – Asst. HC/Def. Coordinator/DL
2004	Utah – Defensive Line
2003	Southern Utah – Head Coach
2002	Utah – Asst. HC/ST Coordinator/DL
2001	Utah – Assistant Head Coach/DT
1997-00	Utah – Defensive Tackles
1995-96	Northern Arizona – Asst. HC/DL/ST
1994	Park City (Utah) HS – Head Coach
1992-93	Idaho State – Defensive Line
1989-91	Ricks College – Offensive Line
1988	Southeastern Louisiana – Asst. HC/OC

#### **BOWL GAMES (12)**

Wisconsin (2) - 2014 Outback; 2013 Capital One Utah State (2) - 2012 & 2011 Famous Idaho Potato Utah (8) - 2018 Holiday; 2008 Sugar; 2007 Poinsettia; 2006 Armed Forces; 2005 Emerald; 2004 Fiesta; 2001 & 1999 Las Vegas

#### CONFERENCE/DIVISION CHAMPIONSHIPS (2)

Wisconsin (1) - Big Ten West, 2014 Utah State (1) - WAC, 2012

#### **COACH OF THE YEAR HONORS**

Wisconsin - Maxwell Coach of the Year Semifinalist, 2013; George Munger Coach of the Year Semifinalist, 2013, 2014

Utah State - WAC Coach of the Year, 2012; Eddie Robinson Coach of the Year Finalist, 2012 Utah - Frank Broyles Assistant Coach of the Year Finalist, 2008

#### **PLAYING EXPERIENCE**

1985-86 Utah – Offensive Center1983-84 Ricks College - Offensive Center

#### **EDUCATION**

1986 Utah – Political Science (B.S.)

#### **FAMILY**

Wife, Stacey; Sons, Keegan (Jen), Chasen (Marquelle), Hagen (Kaitlin): Grandchildren, Raylen, Baylor



#### **GARY ANDERSEN**

- · Utah. 1986
- · 10th Season as Division I Head Coach (55-53 Record)
- · Fifth Season at Utah State (29-25 Record)



Gary Andersen (hired on Dec. 9, 2018) makes his return to Utah State after serving as USU's head coach for four seasons (2009-12). Andersen is the first of 27 coaches in USU history to serve as head coach multiple times.

In all, Andersen is entering his 10th season as a Division I head coach, including his fifth at Utah State, and has 30 years of coaching experience. He has been involved in 12 bowl games, including four New Year's Day bowls.

As a head coach, he led Utah State to the 2012 Western Athletic Conference Championship and Wisconsin to the 2014 Big Ten Conference West Division title and has coached 16 NFL Draft picks, including six at USU.

During his career, Andersen was a finalist for the Eddie Robinson Coach of the Year Award at Utah State in 2012, along with being named the WAC Coach of the Year, and a semifinalist for the Maxwell Coach of the Year Award (2013) and George Munger Coach of the Year Award (2013, 2014) as the head coach at Wisconsin. He was also a finalist for the Frank Broyles Award at Utah in 2008, which is given to the top assistant in college football.

Academically, three of Andersen's teams finished in the top-10 nationally in Academic Progress Rate, in addition to 160 academic all-conference honorees.

During his four-year tenure with the Aggies from 2009-12, Andersen posted a 26-24 overall record, including the school's first back-to-back winning seasons (7-6 in 2011 and 11-2 in 2012) since 1979-80. He was also the first head coach since Phil Krueger (1973-75) to notch an overall winning record.

When initially hired by Utah State on Dec. 4, 2008, Andersen inherited a football program that had suffered through 11 straight losing seasons and only had two winning campaigns in 28 years. Fast forward six years since his departure, and Andersen is inheriting a program that has now appeared in seven bowl games in the past eight years after playing in just four bowl games prior to his arrival.

In just his third year at Utah State, Andersen's 2011 club became the first Aggie team to win seven games since 1993 and the first USU team to play in a bowl game in 14 years. The following season, Andersen led USU to its best season ever with a school-record 11 wins, going undefeated in the WAC and capturing its first outright league title since 1936. USU also won just its second-ever bowl game that season with a 41-15 victory against Toledo in the Famous Idaho Potato Bowl. USU finished the 2012 campaign with an 11-2 record and was one of just two teams in school history at the time, along with the 1961 club, to finish the season nationally ranked as it was 16th in the final Associated Press poll, 17th in the final Coaches poll and 23rd in the final BCS standings.

During his four years as Utah State's head coach, Andersen built an Aggie football program that set numerous school records, including wins (11), points scored (454), total offense (6,108 yards) and yards per game (469.8) in 2012, and touchdowns (60), rushing yards (3,675) and rushing touchdowns (37) in 2011. The 282.7 rushing yards per game in 2011 ranked sixth in the nation that year and are the second-most in school history. Furthermore, the 34.9 points per game scored in 2012 were the second-most in school history at the time, while that team's defense allowed just 322.1 yards and 15.4 points per game, its fewest at USU since the 1960s. Furthermore, those 15.4 points allowed per game in 2012 ranked seventh nationally.

During his final two seasons at Utah State, Andersen led the Aggies to an 18-8 record, including an 11-2 conference mark.

While at Utah State, Andersen coached six Aggies who went on to earn All-American honors (Will Davis, Kerwynn Williams, Tyler Larsen, Nevin Lawson, Zach Vigil and Kyler Fackrell) and 10 Aggies who played in the NFL, including current Seattle Seahawks linebacker Bobby Wagner, who was selected in the second round of the 2012 NFL Draft. Furthermore, Andersen coached 27 players that earned various all-conference honors during his time in Logan, including running back Robert Turbin, who was named the WAC's Offensive Player of the Year in 2011 and has spent the past seven seasons in the NFL.

Andersen comes back to Utah State after spending the 2018 season as the associate head coach and defensive line coach at the University of Utah, where the Utes posted a 9-4 record and advanced to the Pac-12 Championship game after winning the Pac-12 South. At Utah, Andersen helped coach 10 defensive starters to all-conference honors, including all three of his starters on the defensive line.

In all, Andersen spent 12 years on staff at Utah during three different stints, including helping the Utes to undefeated seasons in 2004 and 2008 as they played in the Fiesta Bowl and Sugar Bowl, respectively. During his time at Utah, Andersen coached two All-Americans, two conference defensive Most Valuable Players, 22 first-team all-conference honorees and 16 NFL draft picks.

Following his four years as Utah State's head coach, Andersen spent two seasons as the



#### **2019 UTAH STATE HEAD COACH**



head coach at Wisconsin (2013-14) and three years as the head coach at Oregon State (2015-17). At Wisconsin, he led the Badgers to a 19-7 record, a Big Ten divisional championship in 2014 and appearances in the Capital One Bowl and Outback Bowl.


During his two years at Wisconsin, Andersen coached five All-Americans and had seven players selected in the NFL Draft. In 2013, Chris Borland was named a first-team All-American, and the Big Ten Conference Linebacker and Defensive Player of the Year. In 2014, Andersen coached Melvin Gordon, the nation's leading rusher and scorer in 2014, to the Big Ten Conference Offensive Player of the Year Award and a runner-up finish for the Heisman Trophy.

And at Oregon State, Andersen had three players drafted into the NFL in Isaac Seumalo, Sean Harlow and Treston Decoud, and coached two Freshman All-Americans in Xavier Crawford and Gus Lavaka and 12 all-league player.

Andersen's coaching career began in 1988 as the assistant head coach and offensive coordinator at Southeastern Louisiana, where he coached for one season before going to Ricks College from 1989-92 as the offensive line coach. His other coaching stints include Idaho State (1992-94, defensive line), Park City HS (1994-95, head coach) and Northern Arizona (1995-96, assistant head coach/defensive line/special teams). Andersen also spent the 2003 season as the head coach at Southern Utah.

A 1986 graduate of Utah, Andersen earned his bachelor's degree in political science. He played center for Utah from 1985-86 after garnering first-team juco All-America honors in 1984 at Ricks College.

Andersen is married to the former Stacey Lambert, and they have three grown children: Keegan (Jen), and twins Chasen (Marquelle) and Hagen (Kaitlin), one grandson (Raylen), and one granddaughter (Baylor).



#### /// ANDERSEN-ERA STANDOUTS ///

#### **NFL DRAFT PICKS**

<u>Utah</u>	<u>Utah State</u>							
Yr.	Rd.	Pick	Player	Team				
2011	3	90	Curtis Marsh, CB	Philadelphia				
2012	2	47	Bobby Wagner, LB	Seattle				
2012	4	111	Robert Turbin, RB	Seattle				
2012	7	212	Michael Smith, RB	Tampa Bay				
2013	3	93	Will Davis, CB	Miami				
2013	7	230	Kerwynn Williams, RE	B India-				
napo	lis							

#### Wisconsin

AAISC	UHISH	<u></u>		
Yr.	Rd.	Pick	Player	Team
2014	3	68	Dezmen Southward, DB	Atlanta
2014	3	77	Chris Borland, LB	San Francisco
2014	4	130	James White, RB	New England
2014	5	176	Jared Abbrederis, WR	Green Bay
2014	7	224	Beau Allen, DT	Philadelphia
2015	1	15	Melvin Gordon, RB	San Diego
2015	2	57	Rob Havenstein, OT	St. Louis

#### Oregon State

0.09	<u> </u>	LUICO		
Yr.	Rd.	Pick	Player	Team
2016	3	79	Isaac Seumalo, OC	Philadelphia
2017	4	136	Sean Harlow, OL	Atlanta
2017	5	169	Treston Decoud, CB	Houston

#### **ALL-AMERICANS**

<u>Utah State</u>							
2012	Will Davis	Cornerback					
2012	Kerwynn Williams	Running Back					
2012	Kyler Fackrell (Freshman)	Linebacker					

Wisco	nsıı

VVISCO	<u>115111</u>				
2013	Chris Borland	Linebacker			
2013	Ryan Groy	Offensive Line			
2014	Kyle Costigan	Offensive Line			
2014	Melvin Gordon	Running Back			
2014	Rob Havenstein	Offensive Line			
Oregon State					

## 2016 Xavier Crawford (Freshman) Cornerback2016 Gus Lavaka (Freshman) Offensive Line

#### **INDIVIDUAL AWARDS**

#### Utah State

2011 Robert Turbin Running Back WAC Offensive Player of the Year

#### Wisconsin

2014	Melvin Gordon	Running Back
	Heisman Trophy (runner-u	p)
	Doak Walker Award (winner	er)
	Big Ten Offensive Player of	the Year
	Walter Camp (finalist)	
	Maxwell Award (finalist)	

2013 Melvin Gordon Running Back Maxwell Award (semifinalist) Doak Walker Award (semifinalist)

2013 Chris Borland Linebacker Big Ten Defensive Player of the year Chuck Bednarik Award (semifinalist) Butkus Award (semifinalist) Lott IMPACT Trophy (finalist)

2013 Burlsworth Trophy
Jared Abbrederis (winner) Wide Receiver



**Robert Turbin** earned Western Athletic Conference Offensive Player of the Year honors as a junior at Utah State in 2011 under Andersen. Turbin spent six years in the NFL.



**Bobby Wagner** earned first-team all-WAC honors three-straight years at Utah State under Andersen. Wagner is in his eighth season in the NFL and is a four-time first-team All-Pro.



**Will Davis** earned third-team All-American honors following his senior season at Utah State under Andersen. Davis spent six years in the NFL.



**Kerwynn Williams** earned honorable mention All-American honors following his senior season at Utah State under Andersen. Williams is in his seventh season in the NFL.







#### 1 - GEROLD BRIGHT

RB • 5-10 • 190 • SR-3L Pensacola, Fla. (Escambia HS)

CAREER STATS - RUSHING							
Year	G/GS	Rush	Yds	Avg	TD	Long	
2016	9/0	11	87	7.9	1	41	
2017	12/0	29	249	8.6	2	75	
2018	13/4	141	888	6.3	10	70	
2019	4/4	60	301	5.0	2	30	
TOTAL	38/8	241	1,525	6.3	15	75	

#### **CAREER HIGHS - RUSHING**

Rushes: 36, vs. Colorado State (9/28/19) Yards: 179, vs. Colorado State (9/28/19) Rushing TDs: 3, at Hawai'i (11/3/18) Long Rush: 75, at Air Force (11/25/17)

CAREER STATS - RECEIVING					
Year	Rec	Yds	Avg	TD	Long
2016	5	56	11.2	0	18
2017	10	186	18.6	2	77
2018	22	232	10.5	3	83
2019	10	49	4.9	0	19
TOTAL	47	523	11.1	5	83

#### **CAREER HIGHS - RECEIVING**

Receptions: 4, at Wake Forest (8/30/19) Receiving Yards: 83, at Boise State (11/24/18) Receiving TDs: 1, five times

Long Catch: 83, at Boise State (11/24/18)

CAREER STATS - KICKOFF RETURNS						
Year	Ret	Yds	Avg	TD	LG	
2016	9	183	20.0	0	29	
2017	1	21	21.0	0	21	
2018	4	64	16.0	0	22	
2019	2	35	17.5	0	21	
TOTAL	14	268	19.1	0	29	

### CAREER HIGHS - KICKOFF RETURNS

Returns: 4, vs. San Diego State (10/28/16) Yards: 69, vs. San Diego State (10/28/16) Long Return: 29, at Colorado State (10/8/16)

#### CAREER HIGHS - DEFENSE

Tackles: 1, four times FR: 1, at Boise State (10/1/16)

GAME-BY	-GAME	RUS	HING			
2019	G/GS	Att	Yds	Avg	TD	LG
at WF	1/1	9	37	4.1	1	11
SB	1/1	9	67	7.4	1	30
at SDSU	1/1	6	18	3.0	0	12
CSU	1/1	36	179	5.0	0	15
at LSU	0/0	0	0	0	0	0
NEV	0/0	0	0	0	0	0
at AFA	0/0	0	0	0	0	0
BYU	0/0	0	0	0	0	0
at FS	0/0	0	0	0	0	0
WYO	0/0	0	0	0	0	0
BSU	0/0	0	0	0	0	0
at UNM	0/0	0	0	0	0	0
2018	G/GS	Att	Yds	Avg	TD	LG
at MSU	1/1	2	-2	-1.0	0	1
NMSU	1/1	14	134	9.6	1	51
TTU	1/1	13	55	4.2	1	12
AFA	1/1	11	101	9.2	2	70
at BYU	1/0	14	61	4.4	0	11
UNLV	1/0	11	72	6.5	0	28
at WYO	1/0	12	35	2.9	0	14
UNM	1/0	8	57	7.1	0	13
at UH	1/0	16	121	7.6	3	47
SJSU	1/0	6	54	9.0	1	29

at CSU	1/0	13	89	6.8	0	20
at BSU	1/0	5	8	1.6	0	4
vs. UNT	1/0	16	103	6.4	2	26
2017	G/GS	Att	Yds	Avg	TD	LG
at WIS	1/0	0	0	0.0	0	0
ISU	1/0	0	0	0.0	0	0
at WF	1/0	0	0	0.0	0	0
at SJSU	1/0	0	0	0.0	0	0
BYU	1/0	0	0	0.0	0	0
CSU	1/0	0	0	0.0	0	0
WYO	0/0	0	0	0.0	0	0
at UNLV	1/0	1	6	6.0	0	6
BSU	1/0	0	0	0.0	0	0
at UNM	1/0	0	0	0.0	0	0
UH	1/0	8	95	11.6	1	60
at AFA	1/0	9	102	11.3	1	75
at AFA vs NMSU	1/0 1/0	9 11	102 48	11.3 4.4	1	75 16
vs NMSU	1/0	11	48	4.4	0	16
vs NMSU 2016	1/0 <b>G/GS</b>	11 Att	48 Yds	4.4 Avg	0 <b>TD</b>	16 LNG
vs NMSU 2016 WSU	1/0 <b>G/GS</b> 0/0	11 Att 0	48 <b>Yds</b> 0	4.4 Avg 0.0	0 <b>TD</b> 0	16 <b>LNG</b> 0
vs NMSU  2016  WSU at USC	1/0 <b>G/GS</b> 0/0 0/0	11 Att 0 0	48 Yds 0 0	4.4 Avg 0.0 0.0	0 <b>TD</b> 0 0	16 <b>LNG</b> 0 0
vs NMSU  2016  WSU at USC  ASU	1/0 <b>G/GS</b> 0/0 0/0 1/0	11 Att 0 0 3	48 Yds 0 0	4.4 Avg 0.0 0.0 3.3	0 <b>TD</b> 0 0	16 <b>LNG</b> 0 0 4
vs NMSU  2016  WSU at USC  ASU  AFA	1/0 <b>G/GS</b> 0/0 0/0 1/0 1/0	11 Att 0 0 3 0	48 Yds 0 0 10 0	4.4 Avg 0.0 0.0 3.3 0.0	0 TD 0 0 0	16 LNG 0 0 4 0
vs NMSU  2016  WSU at USC ASU AFA at BSU	1/0 <b>G/GS</b> 0/0 0/0 1/0 1/0 1/0	11 Att 0 0 3 0	48 Yds 0 0 10 0	4.4 Avg 0.0 0.0 3.3 0.0	0 TD 0 0 0	16 LNG 0 0 4 0
vs NMSU  2016  WSU at USC  ASU  AFA at BSU at CSU	1/0 G/GS 0/0 0/0 1/0 1/0 1/0 1/0 1/0	11 Att 0 0 0 3 0 0 2	48 Yds 0 0 10 0 40	4.4 Avg 0.0 0.0 3.3 0.0 0.0 20.0	0 TD 0 0 0 0	16 LNG 0 0 4 0 0
vs NMSU  2016  WSU at USC ASU AFA at BSU at CSU FS SDSU at WYO	1/0  G/GS  0/0  0/0  1/0  1/0  1/0  1/0  0/0	11 Att 0 0 3 0 0 2 0 0	48 Yds 0 0 10 0 40 0 0 -2	4.4 Avg 0.0 0.0 3.3 0.0 0.0 20.0 0.0 0.0 -2.0	0 TD 0 0 0 0 0	16 LNG 0 0 4 0 0 41 0 0
vs NMSU  2016  WSU at USC ASU AFA at BSU at CSU FS SDSU at WYO UNM	1/0  G/GS  0/0  0/0  1/0  1/0  1/0  1/0  0/0  1/0  1/0	11 Att 0 0 3 0 0 2 0 0	48 Yds 0 0 10 0 40 0	4.4 Avg 0.0 0.0 3.3 0.0 0.0 20.0 0.0 0.0	0 TD 0 0 0 0 0 1	16 LNG 0 0 4 0 0 41 0 0
vs NMSU  2016  WSU at USC ASU AFA at BSU at CSU FS SDSU at WYO	1/0 G/GS 0/0 0/0 1/0 1/0 1/0 1/0 1/0 1/0 1/0 1/0	11 Att 0 0 3 0 0 2 0 0	48 Yds 0 0 10 0 40 0 0 -2	4.4 Avg 0.0 0.0 3.3 0.0 0.0 20.0 0.0 0.0 -2.0	0 TD 0 0 0 0 0 1 0 0	16 LNG 0 0 4 0 0 41 0 0

GAME-BY-GAME	REC	EIVIN	G		
2019	Rec	Yds	Avg	TD	LG
at WF	4	30	7.5	0	19
SB	3	3	1.0	0	6
at SDSU	1	-3	-3.0	0	0
CSU	2	19	9.5	0	19
at LSU	0	0	0.0	0	0
NEV	0	0	0.0	0	0
at AFA	0	0	0.0	0	0
BYU	0	0	0.0	0	0
at FS	0	0	0.0	0	0
WYO	0	0	0.0	0	0
BSU	0	0	0.0	0	0
at UNM	0	0	0.0	0	0
2018	Rec	Yds	Avg	TD	LG
at MSU	1	8	8.0	0	8
NMSU	0	0	0.0	0	0
TTU	1	7	7.0	0	7
AFA	2	19	9.5	0	13
at BYU	1	2	2.0	1	2
UNLV	1	12	12.0	0	12
at WYO	3	6	2.0	0	7
UNM	1	9	9.0	0	9
at UH	2	13	6.5	0	13
SJSU	3	30	10.0	1	24
at CSU	3	23	7.7	0	12
at BSU	1	83	83.0	1	83
vs. UNT	3	20	6.7	0	13
2017	Rec	Yds	Avg	TD	LG
at WIS	3	23	7.7	0	13
ISU	2	18	9.0	0	12
at WF	1	77	77.0	1	77
at SJSU	1	43	43.0	1	43
BYU	1	8	8.0	0	8
CSU	0	0	0.0	0	0
WYO	0	0	0.0	0	0
at UNLV	0	0	0.0	0	0
BSU	0	0	0.0	0	0
at UNM	0	0	0.0	0	0
UH	1	5	5.0	0	5

at AFA	0	0	0.0	0	0
vs NMSU	1	12	12.0	0	12
2016	Rec	Yds	Avg	TD	LG
WSU	0	0	0.0	0	0
at USC	0	0	0.0	0	0
ASU	0	0	0.0	0	0
AFA	0	0	0.0	0	0
at BSU	0	0	0.0	0	0
at CSU	0	0	0.0	0	0
FS	0	0	0.0	0	0
SDSU	0	0	0.0	0	0
at WYO	0	0	0.0	0	0
UNM	2	13	6.5	0	12
at NEV	3	43	14.3	0	18
at BYU	0	0	0.0	0	0
GAME-BY-GAME	KIC	KOFF	RETU	RNS	

at inev	3	43	14.3	U	18
at BYU	0	0	0.0	0	0
GAME-BY-G	AME KIC	KOFF	RETUR	RNS	
2019	Ret	Yds	Avg	TD	LG
at WF	0	0	0.0	0	0
SB	0	0	0.0	0	0
at SDSU	2	35	17.5	0	21
CSU	0	0	0.0	0	0
at LSU	0	0	0.0	0	0
NEV	0	0	0.0	0	0
at AFA	0	0	0.0	0	0
BYU	0	0	0.0	0	0
at FS	0	0	0.0	0	0
WYO	0	0	0.0	0	0
BSU	0	0	0.0	0	0
at UNM	0	0	0.0	0	0
2018	Ret	Yds	Avg	TD	LG
at MSU	0	0	0.0	0	0
NMSU	0	0	0.0	0	0
TTU	0	0	0.0	0	0
AFA	0	0	0.0	0	0
at BYU	3	57	19.0	0	22
UNLV	0	0	0.0	0	0
at WYO	0	0	0.0	0	0
UNM	0	0	0.0	0	0
at UH	0	0	0.0	0	0
SJSU	0	0	0.0	0	0
at CSU	0	0	0.0	0	0
at BSU	0	0	0.0	0	0
vs. UNT	1	7	7.0	0	7
2017	Ret	Yds	Avg	TD	LG
at WIS	1	21	21.0	0	21
ISU	0	0	0.0	0	0
at WF	0	0	0.0	0	0
at SJSU	0	0	0.0	0	0
BYU	0	0	0.0	0	0
CSU	0	0	0.0	0	0
WYO	0	0	0.0	0	0
at UNLV	0	0	0.0	0	0
BSU	0	0	0.0	0	0
at UNM	0	0	0.0	0	0
UH	0	0	0.0	0	0
at AFA	0	0	0.0	0	0
vs NMSU	0	0	0.0	0	0
2016	Ret	Yds	Avg	TD	LG
WSU	0	0	0.0	0	0
at USC	0	0	0.0	0	0
ASU	0	0	0.0	0	0
AFA	1	20	20.0	0	20
at BSU	0	0	0.0	0	0
at CSU	1	29	29.0	0	29
FS	0	0	0.0	0	0
SDSU	4	69	17.3	0	22
at WYO	2	42	21.0	0	22
UNM	0	0	0.0	0	0
at NIC\/	- 1	22	00.0	^	22

23

23.0

0 23

at NEV

at BYU

22





2 - TERIN ADAMS CB · 5-11 · 180 · JR-TR Kirkland, Wash. (East Catholic HS) (Arizona State)

CAREER STATS - DEFENSE									
Year	G/GS	UA-AT-TT	TFL	Sack	INT F	В	FF	FR	
2019	1/0	1-0-1	0-0	0.0-0	0-0	0	0	0	

GAME	-BY-C	AME	DEFEN	ISE				
2019	G/GS	U-A-T	TFL	Sack	INT	PB	QH	F/R
at WF	1/0	1-0-1	0.0-0	0.0-0	0	0	0	0/0
SB	0/0	0-0-0	0.0-0	0.0-0	0	0	0	0/0
at SDSU	J 0/0	0-0-0	0.0-0	0.0-0	0	0	0	0/0
CSU	0/0	0-0-0	0.0-0	0.0-0	0	0	0	0/0
at LSU	0/0	0-0-0	0.0-0	0.0-0	0	0	0	0/0
NEV	0/0	0-0-0	0.0-0	0.0-0	0	0	0	0/0
at AFA	0/0	0-0-0	0.0-0	0.0-0	0	0	0	0/0
BYU	0/0	0-0-0	0.0-0	0.0-0	0	0	0	0/0
at FS	0/0	0-0-0	0.0-0	0.0-0	0	0	0	0/0
WYO	0/0	0-0-0	0.0-0	0.0-0	0	0	0	0/0
BSU	0/0	0-0-0	0.0-0	0.0-0	0	0	0	0/0
at UNM	0/0	0-0-0	0.0-0	0.0-0	0	0	0	0/0

#### CAREER HIGHS - DEFENSE

Tackles: 1, at Wake Forest (8/30/19)



**3 - HENRY COLOMBI**QB • 6-2 • 205 • SO-1L
Hollywood, Fla.
(Chaminade Madonna Coll. Prep)

CAR	CAREER STATS - PASSING										
Year	G/GS	Cmp	Att	Int	Pct	Yds	TD	LG	EFF		
2018	7/0	33	40	0	.825	239	0	38 ′	132.7		
2019	1/0	8	9	0	.889	93	2	30 2	249.0		
TOTAL	. 8/0	41	49	0	.837	332	2	38 1	154.1		

#### CAREER HIGHS - PASSING

Attempts: 11, at Hawai'i (11/3/18) Completions: 9, two times

Passing Yards: 93, vs. Stony Brook (9/7/19) Passing TDs: 2, vs. Stony Brook (9/7/19) Long Pass: 38, vs. UNLV (10/13/18)

CAREER STATS - RUSHING										
Year	Rush	Yds	Avg	TD	Long					
2018	13	108	8.3	1	37					
2019	3	4	1.3	0	9					
TOTAL	16	112	7.0	1	37					

#### **CAREER HIGHS - RUSHING**

Rushes: 4, vs. New Mexico (10/27/18) Rushing Yards: 41, vs. UNLV (10/13/18) Rushing TD: 1, vs. UNLV (10/13/18) Long Rush: 37, vs. UNLV (10/13/18)

CAREER STATS - TOTAL OFFENSE									
Year	Rush	Pass	Total	Avg/G					
2018	108	239	347	69.4					
2019	4	94	98	98.0					
TOTAL	112	332	445	55/6					

GAME-	BY-G	AME	PAS	SING	i			
2019	G/GS	Cmp	Att	Pct	Yds	TD	INT	LG
at WF	0/0	0	0	.000	0	0	0	0
SB	1/0	8	9	.889	93	2	0	30
at SDSU	0/0	0	0	.000	0	0	0	0
CSU	0/0	0	0	.000	0	0	0	0
at LSU	0/0	0	0	.000	0	0	0	0
NEV	0/0	0	0	.000	0	0	0	0
at AFA	0/0	0	0	.000	0	0	0	0
BYU	0/0	0	0	.000	0	0	0	0
at FS	0/0	0	0	.000	0	0	0	0
WYO	0/0	0	0	.000	0	0	0	0
BSU	0/0	0	0	.000	0	0	0	0
at UNM	0/0	0	0	.000	0	0	0	0

2018	G/GS	Cmp	Att	Pct	Yds	TD	INT	LG
at MSU	0/0	0	0	.000	0	0	0	0
NMSU	1/0	3	4	.750	13	0	0	7
TTU	1/0	9	9	1.000	55	0	0	11
AFA	0/0	0	0	.000	0	0	0	0
at BYU	0/0	0	0	.000	0	0	0	0
UNLV	1/0	5	8	.625	55	0	0	38
at WYO	0/0	0	0	.000	0	0	0	0
UNM	1/0	7	8	.875	68	0	0	30
at UH	1/0	9	11	.818	48	0	0	11
SJSU	0/0	0	0	.000	0	0	0	0
at CSU	0/0	0	0	.000	0	0	0	0
at BSU	1/0	0	0	.000	0	0	0	0
vs. UNT	1/0	0	0	.000	0	0	0	0
CAME	DVC	A B/F	DITE	LUINIC	•			

, ,					
<b>GAME-BY-GAME</b>	RUS	HING			
2019	Att	Yds	Avg	TD	LG
at WF	0	0	0.0	0	0
SB	3	4	1.3	0	9
at SDSU	0	0	0.0	0	0
CSU	0	0	0.0	0	0
at LSU	0	0	0.0	0	0
NEV	0	0	0.0	0	0
at AFA	0	0	0.0	0	0
BYU	0	0	0.0	0	0
at FS	0	0	0.0	0	0
WYO	0	0	0.0	0	0
BSU	0	0	0.0	0	0
at UNM	0	0	0.0	0	0
2018	Att	Yds	Avg	TD	LG
<b>2018</b> at MSU	Att 0	Yds 0	<b>Avg</b> 0.0	<b>TD</b> 0	LG 0
at MSU	0	0	0.0	0	0
at MSU NMSU TTU AFA	0	0 -7	0.0 -7.0	0	0
at MSU NMSU TTU AFA at BYU	0 1 3	0 -7 22	0.0 -7.0 7.3	0 0 0	0 0 13
at MSU NMSU TTU AFA at BYU UNLV	0 1 3 0 0 2	0 -7 22 0 0 41	0.0 -7.0 7.3 0.0 0.0 20.5	0 0 0	0 0 13 0 0 37
at MSU NMSU TTU AFA at BYU UNLV at WYO	0 1 3 0	0 -7 22 0 0	0.0 -7.0 7.3 0.0 0.0	0 0 0 0	0 0 13 0 0 37
at MSU NMSU TTU AFA at BYU UNLV at WYO UNM	0 1 3 0 0 2	0 -7 22 0 0 41	0.0 -7.0 7.3 0.0 0.0 20.5	0 0 0 0 0	0 0 13 0 0 37
at MSU NMSU TTU AFA at BYU UNLV at WYO UNM at UH	0 1 3 0 0 2	0 -7 22 0 0 41	0.0 -7.0 7.3 0.0 0.0 20.5 0.0	0 0 0 0 0 1	0 0 13 0 0 37
at MSU NMSU TTU AFA at BYU UNLV at WYO UNM at UH SJSU	0 1 3 0 0 2 0 4 3 0	0 -7 22 0 0 41 0 18 34	0.0 -7.0 7.3 0.0 0.0 20.5 0.0 4.5 11.3	0 0 0 0 0 1 0 0	0 0 13 0 0 37 0 23 25
at MSU NMSU TTU AFA at BYU UNLV at WYO UNM at UH SJSU at CSU	0 1 3 0 0 2 0 4 3 0	0 -7 22 0 0 41 0 18 34 0	0.0 -7.0 7.3 0.0 0.0 20.5 0.0 4.5 11.3 0.0	0 0 0 0 0 1 0 0 0	0 0 13 0 0 37 0 23 25 0
at MSU NMSU TTU AFA at BYU UNLV at WYO UNM at UH SJSU	0 1 3 0 0 2 0 4 3 0	0 -7 22 0 0 41 0 18 34	0.0 -7.0 7.3 0.0 0.0 20.5 0.0 4.5 11.3	0 0 0 0 0 1 0 0	0 0 13 0 0 37 0 23 25



#### 3 - TROY LEFEGED JR. S • 5-11 • 190 • JR-JC Montgomery Village, Md. (Avalon HS) (Fullerton JC)

#### CAREER STATS - DEFENSE

 Year
 G/GS
 UA-AT-TT
 TFL
 Sack
 INT PB
 FF
 FR

 2019
 4/4
 11-16-27
 3.0-5
 1.0-2
 0-0
 2
 0
 0

#### CAREER HIGHS - DEFENSE

Tackles: 11, vs. Colorado State (9/28/19) Sacks: 1.0, vs. Colorado State (9/28/19) TFL: 3.0, vs. Colorado State (9/28/19) PBU: 1, two times QBH: 1, vs. Stony Brook (9/7/19)

GAME	-BY-C	AME	DEFEN	ISE				
2019	G/GS	U-A-T	TFL	Sack	INT	PB	QH	F/R
at WF	1/1	5-5-10	0.0-0	0.0-0	0	0	0	0/0
SB	1/1	1-2-3	0.0-0	0.0-0	0	1	1	0/0
at SDSL	J 1/1	1-2-3	0.0-0	0.0-0	0	0	0	0/0
CSU	1/1	4-7-11	3.0-5	1.0-2	0	1	0	0/0
at LSU	0/0	0-0-0	0.0-0	0.0-0	0	0	0	0/0
NEV	0/0	0-0-0	0.0-0	0.0-0	0	0	0	0/0
at AFA	0/0	0-0-0	0.0-0	0.0-0	0	0	0	0/0
BYU	0/0	0-0-0	0.0-0	0.0-0	0	0	0	0/0
at FS	0/0	0-0-0	0.0-0	0.0-0	0	0	0	0/0
WYO	0/0	0-0-0	0.0-0	0.0-0	0	0	0	0/0
BSU	0/0	0-0-0	0.0-0	0.0-0	0	0	0	0/0
at UNM	0/0	0-0-0	0.0-0	0.0-0	0	0	0	0/0



4 - SHAQ BOND S·5-10·195·JR-1L Decatur, III. (MacArthur HS) (Southwestern JC)

CARI	EER S	STATS - D	EFE	NSE				
Year	G/GS	UA-AT-TT	TFL	Sack	INT	PB	FF	FR
2018	8/8	25-12-37	3.0-4	0.0-0	1-100	6	0	0
2019	4/4	14-10-24	1.5-2	0.0-0	1/48	3	0	0
TOTAL	.12/12	39-22-61	4.5-6	0.0-0	2-148	9	0	0

#### CAREER HIGHS - DEFENSE

Tackles: 9, at Michigan State (8/31/18) TFL: 1.5, at San Diego State (9/21/19) INT: 1, two times

TD: 1, two times PBU: 2, at Wake Fo

PBU: 2, at Wake Forest (8/30/19) QBH: 1, at Wake Forest (8/30/19)

GAME	-BY-C	AME	DEFEN	ISE				
2019	G/GS	U-A-T	TFL	Sack	INT	PB	QH	F/R
at WF	1/1	5-3-8	0.0-0	0.0-0	0	2	1	0/0
SB	1/1	3-1-4	0.0-0	0.0-0	0	0	0	0/0
at SDSU	, .	6-2-8	1.5-2	0.0-0	1	1	0	0/0
CSU	1/1	0-4-4	0.0-0	0.0-0	0	0	0	0/0
at LSU	0/0	0-0-0	0.0-0	0.0-0	0	0	0	0/0
NEV	0/0	0-0-0	0.0-0	0.0-0	0	0	0	0/0
at AFA	0/0	0-0-0	0.0-0	0.0-0	0	0	0	0/0
BYU	0/0	0-0-0	0.0-0	0.0-0	0	0	0	0/0
at FS	0/0	0-0-0	0.0-0	0.0-0	0	0	0	0/0
WYO	0/0	0-0-0	0.0-0	0.0-0	0	0	0	0/0
BSU	0/0	0-0-0	0.0-0	0.0-0	0	0	0	0/0
at UNM	0/0	0-0-0	0.0-0	0.0-0	0	0	0	0/0
2018	G/GS	U-A-T	TFL	Sack	INT	РΒ	QH	F/R
2018 at MSU	<b>G/GS</b> 1/1	<b>U-A-T</b> 5-4-9	<b>TFL</b> 0.0-0	Sack 0.0-0	INT 0	<b>PB</b>	<b>QH</b> 0	F/R 0/0
at MSU NMSU	1/1 1/1					1		
at MSU NMSU TTU	1/1	5-4-9	0.0-0	0.0-0	0	1	0	0/0
at MSU NMSU TTU AFA	1/1 1/1 1/1 1/1	5-4-9 1-0-1	0.0-0	0.0-0	0	1 1 1	0	0/0
at MSU NMSU TTU AFA at BYU	1/1 1/1 1/1	5-4-9 1-0-1 2-1-3	0.0-0 0.0-0 1.0-2	0.0-0 0.0-0 0.0-0	0 0	1 1 1	0 0 0	0/0 0/0 0/0
at MSU NMSU TTU AFA at BYU UNLV	1/1 1/1 1/1 1/1 1/1 1/1	5-4-9 1-0-1 2-1-3 3-4-7	0.0-0 0.0-0 1.0-2 0.0-0	0.0-0 0.0-0 0.0-0 0.0-0	0 0 0	1 1 1 1 0 0	0 0 0	0/0 0/0 0/0 0/0
at MSU NMSU TTU AFA at BYU UNLV at WYO	1/1 1/1 1/1 1/1 1/1	5-4-9 1-0-1 2-1-3 3-4-7 4-0-4	0.0-0 0.0-0 1.0-2 0.0-0 0.0-0	0.0-0 0.0-0 0.0-0 0.0-0 0.0-0	0 0 0 0 0	1 1 1 1 0 0	0 0 0 0	0/0 0/0 0/0 0/0 0/0
at MSU NMSU TTU AFA at BYU UNLV at WYO UNM	1/1 1/1 1/1 1/1 1/1 1/1	5-4-9 1-0-1 2-1-3 3-4-7 4-0-4 5-1-6	0.0-0 0.0-0 1.0-2 0.0-0 0.0-0 1.0-1	0.0-0 0.0-0 0.0-0 0.0-0 0.0-0 0.0-0	0 0 0 0 0	1 1 1 1 0 0	0 0 0 0 0	0/0 0/0 0/0 0/0 0/0 0/0
at MSU NMSU TTU AFA at BYU UNLV at WYO UNM at UH	1/1 1/1 1/1 1/1 1/1 1/1 1/1 1/1 1/1 0/0	5-4-9 1-0-1 2-1-3 3-4-7 4-0-4 5-1-6 2-2-4	0.0-0 0.0-0 1.0-2 0.0-0 0.0-0 1.0-1 1.0-1	0.0-0 0.0-0 0.0-0 0.0-0 0.0-0 0.0-0	0 0 0 0 0	1 1 1 1 0 0 0 1	0 0 0 0 0	0/0 0/0 0/0 0/0 0/0 0/0 0/0
at MSU NMSU TTU AFA at BYU UNLV at WYO UNM at UH SJSU	1/1 1/1 1/1 1/1 1/1 1/1 1/1 1/1 1/1 0/0 0/0	5-4-9 1-0-1 2-1-3 3-4-7 4-0-4 5-1-6 2-2-4 3-0-3 0-0-0 0-0-0	0.0-0 0.0-0 1.0-2 0.0-0 0.0-0 1.0-1 1.0-1 0.0-0 0.0-0	0.0-0 0.0-0 0.0-0 0.0-0 0.0-0 0.0-0 0.0-0 0.0-0 0.0-0	0 0 0 0 0 0 0 1	1 1 1 0 0 0 1 0	0 0 0 0 0 0	0/0 0/0 0/0 0/0 0/0 0/0 0/0 0/0 0/0 0/0
at MSU NMSU TTU AFA at BYU UNLV at WYO UNM at UH SJSU at CSU	1/1 1/1 1/1 1/1 1/1 1/1 1/1 1/1 0/0 0/0	5-4-9 1-0-1 2-1-3 3-4-7 4-0-4 5-1-6 2-2-4 3-0-3 0-0-0	0.0-0 0.0-0 1.0-2 0.0-0 0.0-0 1.0-1 1.0-1 0.0-0	0.0-0 0.0-0 0.0-0 0.0-0 0.0-0 0.0-0 0.0-0 0.0-0 0.0-0	0 0 0 0 0 0 0	1 1 1 1 0 0 0 1 0 0	0 0 0 0 0 0 0	0/0 0/0 0/0 0/0 0/0 0/0 0/0 0/0 0/0
at MSU NMSU TTU AFA at BYU UNLV at WYO UNM at UH SJSU	1/1 1/1 1/1 1/1 1/1 1/1 1/1 1/1 0/0 0/0	5-4-9 1-0-1 2-1-3 3-4-7 4-0-4 5-1-6 2-2-4 3-0-3 0-0-0 0-0-0	0.0-0 0.0-0 1.0-2 0.0-0 0.0-0 1.0-1 1.0-1 0.0-0 0.0-0	0.0-0 0.0-0 0.0-0 0.0-0 0.0-0 0.0-0 0.0-0 0.0-0 0.0-0	0 0 0 0 0 0 0 1	1 1 1 0 0 0 1 0	0 0 0 0 0 0 0	0/0 0/0 0/0 0/0 0/0 0/0 0/0 0/0 0/0 0/0



#### 5 - CASH GILLIAM S · 5-11 · 200 · JR-JC Dayton, Ohio (Wayne HS) (Arizona Western JC)

#### CAREER STATS - DEFENSE

 Year
 G/GS
 UA-AT-TT
 TFL
 Sack
 INT PB
 FF
 FR

 2019
 3/2
 5-6-11
 1.0-2
 0.0-0
 0-0
 0
 1
 0

#### CAREER HIGHS - DEFENSE

Tackles: 6, vs. Stony Brook (9/7/19)
TFL: 1.0, at San Diego State (9/21/19)
FF: 1, vs. Stony Brook (9/7/19)

GAME	-BY-C	AME	DEFEN	ISE				
2019	G/GS	U-A-T	TFL	Sack	INT	PB	QH	F/R
at WF	1/0	0-1-1	0.0-0	0.0-0	0	0	0	0/0
SB	1/1	3-3-6	0.0-0	0.0-0	0	0	0	1/0
at SDSU	J 1/1	2-2-4	1.0-2	0.0-0	0	0	0	0/0
CSU	0/0	0-0-0	0.0-0	0.0-0	0	0	0	0/0
at LSU	0/0	0-0-0	0.0-0	0.0-0	0	0	0	0/0
NEV	0/0	0-0-0	0.0-0	0.0-0	0	0	0	0/0
at AFA	0/0	0-0-0	0.0-0	0.0-0	0	0	0	0/0
BYU	0/0	0-0-0	0.0-0	0.0-0	0	0	0	0/0
at FS	0/0	0-0-0	0.0-0	0.0-0	0	0	0	0/0
WYO	0/0	0-0-0	0.0-0	0.0-0	0	0	0	0/0
BSU	0/0	0-0-0	0.0-0	0.0-0	0	0	0	0/0
at UNM	0/0	0-0-0	0.0-0	0.0-0	0	0	0	0/0







6 - CAMERON HANEY CB • 5-10 • 185 • SR-3L Los Angeles, Calif. (Cathedral HS)

CAR	EER S	TATS - D	EFEN	ISE				
Year	G/GS	<b>UA-AT-TT</b>	TFL	Sack	INT	PB	FF	FR
2016	12/1	11-5-16	0.0-0	0.0-0	0-0	3	0	0
2017	12/8	18-13-31	2.0-6	0.0-0	0-0	6	0	1
2018	13/1	18-8-26	2.5-8	0.0-0	0-0	7	0	0
2019	2/2	9-1-10	1.0-13	1.0-13	0-0	6	1	0
TOTAL	. 39/12	56-27-83	5.5-27	1.0-13	0-0	19	1	1

#### **CAREER HIGHS - DEFENSE**

Tackles: 8, vs. Fresno State (10/22/16) Sacks: 1.0, vs. Colorado State (9/28/19) TFL: 2.0, at Colorado State (11/17/18)

PBU: 3, three times

FF: 1, vs. Colorado State (9/28/19)

FR: 1, vs. FR: 1, at								
GAME-I								
	/GS	U-A-T	TFL	Sack			QH	F/F
at WF	0/0	0-0-0	0.0-0	0.0-0	0	0	0	0/0
SB	0/0	0-0-0	0.0-0	0.0-0	0	0	0	0/0
at SDSU	1/1	4-0-4	0.0-0	0.0-0	0	3	0	0/0
CSU	1/1	5-1-6	1.0-13	1.0-13	0	3	0	1/0
at LSU	0/0	0-0-0	0.0-0	0.0-0		0	0	0/0
NEV	0/0	0-0-0	0.0-0	0.0-0	0	0	0	0/0
at AFA	0/0	0-0-0	0.0-0	0.0-0	0	0	0	0/0
BYU	0/0	0-0-0	0.0-0	0.0-0	0	0	0	0/0
at FS	0/0	0-0-0	0.0-0	0.0-0	0	0	0	0/0
WYO	0/0	0-0-0	0.0-0	0.0-0	0	0	0	0/0
BSU	0/0	0-0-0	0.0-0	0.0-0	0	0	0	0/0
at UNM	0/0	0-0-0	0.0-0	0.0-0	0	0	0	0/0
2018 G	/GS	U-A-T	TFL	Sack	INT	РВ	QH	F/F
at MSU	1/0	1-2-3	0.0-0	0.0-0	0	0	0	0/0
NMSU	1/0	1-1-2	0.5-2	0.0-0	0	0	0	0/0
TTU	1/0	0-0-0	0.0-0	0.0-0	0	1	0	0/0
AFA	1/0	0-0-0	0.0-0	0.0-0	0	0	0	0/0
at BYU	1/0	1-0-1	0.0-0	0.0-0	0	0	0	0/0
UNLV	1/0	1-1-2	0.0-0	0.0-0	0	0	0	0/0
at WYO	1/0	0-0-0	0.0-0	0.0-0	0	0	0	0/0
UNM	1/0	0-0-0	0.0-0	0.0-0	0	2	0	0/0
at UH	1/0	4-0-4	0.0-0	0.0-0	0	2	0	0/(
SJSU	1/0	0-0-0	0.0-0	0.0-0	0	1	0	0/(
at CSU	1/0	3-1-4	2.0-6	0.0-0	0	0	0	0/(
at BSU	1/1	4-2-6	0.0-0	0.0-0	0	1	0	0/0
vs. UNT	1/0	3-1-4	0.0-0	0.0-0	0	0	0	0/0
	/GS	U-A-T	TFL	Sack			QH	F/F
at WIS	1/0	2-0-2	0.0-0	0.0-0	0	0	0	0/0
ISU	1/1	3-2-5	0.0-0	0.0-0	0	0	0	
at WF		3-1-4				1		0/0
	1/1		1.0-2	0.0-0	0		0	0/0
at SJSU	1/1	2-0-2	0.0-0	0.0-0	0	1	0	0/0
BYU	1/0	0-2-2	0.0-0	0.0-0		0	0	0/0
CSU	1/1	2-1-3	1.0-4	0.0-0	0	0	0	0/0
WYO	1/0	0-2-2	0.0-0	0.0-0	0	0	0	0/0
at UNLV	1/0	1-2-3	0.0-0	0.0-0	0	3	0	0/0
BSU	0/0	0-0-0	0.0-0	0.0-0	0	0	0	0/0
at UNM	1/1	2-1-3	0.0-0	0.0-0	0	0	0	0/
UH	1/1	3-1-4	0.0-0	0.0-0	0	0	0	0/0
at AFA	1/1	0-1-1	0.0-0	0.0-0	0	1	0	0/0
vs NMSU	1/1	0-0-0	0.0-0	0.0-0	0	0	0	0/0
	/GS	U-A-T	TFL	Sack	INT		QH	F/F
WSU	1/0	0-0-0	0.0-0	0.0-0	0	0	0	0/0
at USC	1/0	0-0-0	0.0-0	0.0-0	0	0	0	0/0
ASU	1/0	0-1-1	0.0-0	0.0-0	0	0	0	0/0
AFA	1/0	0-1-1	0.0-0	0.0-0	0	0	0	0/0
at BSU	1/0	0-1-1	0.0-0	0.0-0	0	0	0	0/0
at CSU	1/0	1-0-1	0.0-0	0.0-0	0	0	0	0/0
FS	1/1	6-2-8	0.0-0	0.0-0	0	2	0	0/0
00011								

at WYO	1/0	0-0-0	0.0-0	0.0-0	0	0	0	0/0
UNM	1/0	2-0-2	0.0-0	0.0-0	0	1	0	0/0
at NEV	1/0	0-0-0	0.0-0	0.0-0	0	0	0	0/0
at BYU	1/0	1-0-1	0.0-0	0.0-0	0	0	0	0/0



#### 6 - ANDREW PEASLEY QB • 6-2 • 200 • FR-RS La Grande, Ore. (La Grande HS)

CAR	EER S	TATS	- P	AS.	SING				
Year	G/GS	Cmp	Att	Int	Pct	Yds	TD	LG	EFF
2018	3/0	3	8	0	.375	19	0	10	57.5
2019	1/0	2	2	0	1.000	5	0	5	121.0
TOTAL	. 4/0	5	10	0	.500	24	0	10	70.2

#### **CAREER HIGHS - PASSING**

Attempts: 8, vs. San José State (11/10/18) Completions: 3, vs. San José State (11/10/18) Passing Yards: 19, vs. San José State (11/10/18) Long Pass: 10, vs. San José State (11/10/18)

CAREER S	STATS - RU	JSHIN	G		
Year	Rush	Yds	Avg	TD	Long
2018	7	76	10.8	0	25
2019	3	83	27.7	1	59
TOTAL	10	159	15.9	1	59

#### **CAREER HIGHS - RUSHING**

Rushes: 4, vs. San José State (11/10/18) Rushing Yards: 83, vs. Stony Brook (9/7/19) Rushing TD: 1, vs. Stony Brook (9/7/19) Long Rush: 59, vs. Stony Brook (9/7/19)

CAREER S	TATS - TOT	AL OFF	ENSE	
Year	Rush	Pass	Total	Avg/G
2018	76	19	95	31.7
2019	83	5	88	88.0
TOTAL	159	24	183	45.8

GAME-		AME I	PAS.	SING				
2019	G/GS	Cmp	Att	Pct	Yds	TD	INT	LG
at WF	0/0	0	0	.000	0	0	0	0
SB	1/0	2	2	1.000	5	0	0	5
at SDSU	0/0	0	0	.000	0	0	0	0
CSU	0/0	0	0	.000	0	0	0	0
at LSU	0/0	0	0	.000	0	0	0	0
NEV	0/0	0	0	.000	0	0	0	0
at AFA	0/0	0	0	.000	0	0	0	0
BYU	0/0	0	0	.000	0	0	0	0
at FS	0/0	0	0	.000	0	0	0	0
WYO	0/0	0	0	.000	0	0	0	0
BSU	0/0	0	0	.000	0	0	0	0
at UNM	0/0	0	0	.000	0	0	0	0
				_				
2018	G/GS	Cmp	Att	Pct	Yds	TD	INT	LG
<b>2018</b> at MSU	<b>G/GS</b> 0/0	Cmp 0	Att 0	.000	Yds 0	<b>TD</b> 0	<b>INT</b> 0	<b>LG</b> 0
	-	-						
at MSU	0/0	0	0	.000	0	0	0	0
at MSU NMSU	0/0 1/0	0	0	.000	0	0	0	0
at MSU NMSU TTU	0/0 1/0 1/0	0 0	0 0 0	.000 .000	0 0	0 0	0 0 0	0 0 0
at MSU NMSU TTU AFA	0/0 1/0 1/0 0/0	0 0 0	0 0 0	.000 .000 .000	0 0 0	0 0 0	0 0 0	0 0 0
at MSU NMSU TTU AFA at BYU	0/0 1/0 1/0 0/0 0/0	0 0 0 0	0 0 0 0	.000 .000 .000 .000	0 0 0 0	0 0 0 0	0 0 0 0	0 0 0 0
at MSU NMSU TTU AFA at BYU UNLV	0/0 1/0 1/0 0/0 0/0 0/0	0 0 0 0 0	0 0 0 0 0	.000 .000 .000 .000 .000	0 0 0 0 0	0 0 0 0 0	0 0 0 0 0	0 0 0 0 0
at MSU NMSU TTU AFA at BYU UNLV at WYO	0/0 1/0 1/0 0/0 0/0 0/0 0/0	0 0 0 0 0 0	0 0 0 0 0	.000 .000 .000 .000 .000	0 0 0 0 0	0 0 0 0 0 0	0 0 0 0 0	0 0 0 0 0
at MSU NMSU TTU AFA at BYU UNLV at WYO UNM	0/0 1/0 1/0 0/0 0/0 0/0 0/0 0/0	0 0 0 0 0 0	0 0 0 0 0 0	.000 .000 .000 .000 .000 .000	0 0 0 0 0 0	0 0 0 0 0 0	0 0 0 0 0 0	0 0 0 0 0 0
at MSU NMSU TTU AFA at BYU UNLV at WYO UNM at UH	0/0 1/0 1/0 0/0 0/0 0/0 0/0 0/0 0/0	0 0 0 0 0 0 0 0 0 0 0	0 0 0 0 0 0	.000 .000 .000 .000 .000 .000 .000	0 0 0 0 0 0	0 0 0 0 0 0 0	0 0 0 0 0 0 0	0 0 0 0 0 0
at MSU NMSU TTU AFA at BYU UNLV at WYO UNM at UH SJSU	0/0 1/0 1/0 0/0 0/0 0/0 0/0 0/0 0/0 1/0	0 0 0 0 0 0 0 0	0 0 0 0 0 0 0 0	.000 .000 .000 .000 .000 .000 .000 .00	0 0 0 0 0 0 0 0	0 0 0 0 0 0 0 0	0 0 0 0 0 0 0	0 0 0 0 0 0 0 0

GAME-BY-GA	AME RUS	SHING	;		
2019	Att	Yds	Avg	TD	LG
at WF	0	0	0.0	0	0
SB	3	83	27.7	1	59
at SDSU	0	0	0.0	0	0
CSU	0	0	0.0	0	0
at LSU	0	0	0.0	0	0
NEV	0	0	0.0	0	0

at AFA	0	0	0.0	0	0
BYU	0	0	0.0	0	0
at FS	0	0	0.0	0	0
WYO	0	0	0.0	0	0
BSU	0	0	0.0	0	0
at UNM	0	0	0.0	0	0
2018	Att	Yds	Avg	TD	LG
at MSU	0	0	0.0	0	0
NMSU	2	5	2.5	0	5
TTU	1	4	4.0	0	4
AFA	0	0	0.0	0	0
at BYU	0	0	0.0	0	0
UNLV	0	0	0.0	0	0
at WYO	0	0	0.0	0	0
UNM	0	0	0.0	0	0
at UH	0	0	0.0	0	0
SJSU	4	67	16.8	0	25
at CSU	0	0	0.0	0	0
at BSU	0	0	0.0	0	0



7 - DJ WILLIAMS CB • 5-9 • 180 • SR-1L Smyrna, Tenn. (Smyrna HS) (Independence CC)

CAREER STATS - DEFENSE								
Year	G/GS	UA-AT-TT	TFL	Sack	INT	PB	FF	FR
2018	13/13	33-9-42	3.0-12	1.0-7	4-31	11	1	0
2019	4/4	23-3-26	1.0-1	0.0-0	0-0	4	0	0
ΤΟΤΔΙ	17/17	56-12-68	4 0-13	1 0-7	4-31	15	1	0

#### CAREER HIGHS - DEFENSE

Tackles: 11, at San Diego State (9/21/19) Sacks: 1.0, vs. New Mexico State (9/8/18) TFL: 3.0, vs. New Mexico State (9/8/18) INT: 2, vs. North Texas (12/15/18) PBU: 3, two times FF: 1, vs. Tennessee Tech (9/13/18)

QBH: 1, vs. New Mexico State (9/8/18)

GAME	-BY-(	GAME	DEFEN	ISE	_	_		
2019	G/GS	U-A-T	TFL	Sack	INT	PB	QH	F/R
at WF	1/1	6-0-6	0.0-0	0.0-0	0	0	0	0/0
SB	1/1	4-0-4	0.0-0	0.0-0	0	3	0	0/0
at SDSI	J 1/1	11-1-12	0.0-0	0.0-0	0	0	0	0/0
CSU	1/1	2-2-4	1.0-1	0.0-0	0	1	0	0/0
at LSU	0/0	0-0-0	0.0-0	0.0-0	0	0	0	0/0
NEV	0/0	0-0-0	0.0-0	0.0-0	0	0	0	0/0
at AFA	0/0	0-0-0	0.0-0	0.0-0	0	0	0	0/0
BYU	0/0	0-0-0	0.0-0	0.0-0	0	0	0	0/0
at FS	0/0	0-0-0	0.0-0	0.0-0	0	0	0	0/0
WYO	0/0	0-0-0	0.0-0	0.0-0	0	0	0	0/0
BSU	0/0	0-0-0	0.0-0	0.0-0	0	0	0	0/0
at UNM	0/0	0-0-0	0.0-0	0.0-0	0	0	0	0/0
2018	G/GS	U-A-T	TFL	Sack	INT	РВ	ΩН	F/R
<b>2018</b> at MSU	-	U-A-T 1-1-2	<b>TFL</b> 0.0-0	Sack 0.0-0	INT 0	<b>PB</b>	<b>QH</b> 0	F/R 0/0
	-							
at MSU	1/1	1-1-2	0.0-0	0.0-0	0	1	0	0/0
at MSU NMSU	1/1	1-1-2 6-0-6	0.0-0 3.0-12	0.0-0 1.0-7	0	1	0	0/0
at MSU NMSU TTU	1/1 1/1 1/1	1-1-2 6-0-6 3-0-3	0.0-0 3.0-12 0.0-0	0.0-0 1.0-7 0.0-0	0 0 0	1 0 0	0 1 0	0/0 0/0 1/0
at MSU NMSU TTU AFA	1/1 1/1 1/1 1/1	1-1-2 6-0-6 3-0-3 2-4-6	0.0-0 3.0-12 0.0-0 0.0-0	0.0-0 1.0-7 0.0-0 0.0-0	0 0 0	1 0 0 2	0 1 0 0	0/0 0/0 1/0 0/0
at MSU NMSU TTU AFA at BYU	1/1 1/1 1/1 1/1 1/1 1/1	1-1-2 6-0-6 3-0-3 2-4-6 0-0-0	0.0-0 3.0-12 0.0-0 0.0-0 0.0-0	0.0-0 1.0-7 0.0-0 0.0-0 0.0-0	0 0 0 0	1 0 0 2 2	0 1 0 0	0/0 0/0 1/0 0/0 0/0
at MSU NMSU TTU AFA at BYU UNLV	1/1 1/1 1/1 1/1 1/1 1/1	1-1-2 6-0-6 3-0-3 2-4-6 0-0-0 3-0-3	0.0-0 3.0-12 0.0-0 0.0-0 0.0-0 0.0-0	0.0-0 1.0-7 0.0-0 0.0-0 0.0-0 0.0-0	0 0 0 0	1 0 0 2 2 0	0 1 0 0 0	0/0 0/0 1/0 0/0 0/0 0/0
at MSU NMSU TTU AFA at BYU UNLV at WYO	1/1 1/1 1/1 1/1 1/1 1/1 1/1	1-1-2 6-0-6 3-0-3 2-4-6 0-0-0 3-0-3 5-1-6	0.0-0 3.0-12 0.0-0 0.0-0 0.0-0 0.0-0 0.0-0	0.0-0 1.0-7 0.0-0 0.0-0 0.0-0 0.0-0 0.0-0	0 0 0 0 0	1 0 0 2 2 0 0	0 1 0 0 0 0	0/0 0/0 1/0 0/0 0/0 0/0 0/0
at MSU NMSU TTU AFA at BYU UNLV at WYO UNM at UH SJSU	1/1 1/1 1/1 1/1 1/1 1/1 1/1 1/1	1-1-2 6-0-6 3-0-3 2-4-6 0-0-0 3-0-3 5-1-6 1-0-1	0.0-0 3.0-12 0.0-0 0.0-0 0.0-0 0.0-0 0.0-0 0.0-0	0.0-0 1.0-7 0.0-0 0.0-0 0.0-0 0.0-0 0.0-0 0.0-0	0 0 0 0 0 0 0	1 0 0 2 2 0 0	0 1 0 0 0 0 0	0/0 0/0 1/0 0/0 0/0 0/0 0/0 0/0
at MSU NMSU TTU AFA at BYU UNLV at WYO UNM at UH	1/1 1/1 1/1 1/1 1/1 1/1 1/1 1/1 1/1	1-1-2 6-0-6 3-0-3 2-4-6 0-0-0 3-0-3 5-1-6 1-0-1 2-0-2	0.0-0 3.0-12 0.0-0 0.0-0 0.0-0 0.0-0 0.0-0 0.0-0	0.0-0 1.0-7 0.0-0 0.0-0 0.0-0 0.0-0 0.0-0 0.0-0	0 0 0 0 0 0 0 1 1	1 0 0 2 2 0 0 1 1	0 1 0 0 0 0 0 0	0/0 0/0 1/0 0/0 0/0 0/0 0/0 0/0 0/0
at MSU NMSU TTU AFA at BYU UNLV at WYO UNM at UH SJSU	1/1 1/1 1/1 1/1 1/1 1/1 1/1 1/1 1/1	1-1-2 6-0-6 3-0-3 2-4-6 0-0-0 3-0-3 5-1-6 1-0-1 2-0-2 3-2-5	0.0-0 3.0-12 0.0-0 0.0-0 0.0-0 0.0-0 0.0-0 0.0-0 0.0-0	0.0-0 1.0-7 0.0-0 0.0-0 0.0-0 0.0-0 0.0-0 0.0-0 0.0-0	0 0 0 0 0 0 0 1 1	1 0 0 2 2 0 0 1 1 0	0 1 0 0 0 0 0 0	0/0 0/0 1/0 0/0 0/0 0/0 0/0 0/0 0/0

0 0

1-0-1 0.0-0 0.0-0

0 0/0





### 8 - BRAXTON GUNTHER

**S · 5-10 · 185 · JR-1L** Woods Cross, Utah (Woods Cross HS)

CAR	EER S	STATS - D	EFEN	SE				
Year	G/GS	UA-AT-TT	TFL	Sack	INT	PB	FF	FR
2017	12/0	2-9-11	0.0-0	0.0-0	0-0	0	0	0
2018	3/0	1-0-1	0.0-0	0.0-0	0-0	1	0	0
2019	3/0	0-0-0	0.0-0	0.0-0	0-0	0	0	0
ΤΩΤΔΙ	18/0	3-9-12	0.0-0	0.0-0	0-0	1	0	0

#### CAREER HIGHS - DEFENSE

Tackles: 3, at San José State (9/23/17) PBU: 1, vs. San José State (11/10/18)

		n José S			3)			
GAME-E								
	/GS	U-A-T	TFL	Sack	INT		QH	F/R
at WF	0/0	0-0-0	0.0-0	0.0-0	0	0	0	0/0
SB	1/0	0-0-0	0.0-0	0.0-0	0	0	0	0/0
at SDSU	1/0	0-0-0	0.0-0	0.0-0	0	0	0	0/0
CSU	1/0	0-0-0	0.0-0	0.0-0	0	0	0	0/0
at LSU	0/0	0-0-0	0.0-0	0.0-0	0	0	0	0/0
NEV	0/0	0-0-0	0.0-0	0.0-0	0	0	0	0/0
at AFA	0/0	0-0-0	0.0-0	0.0-0	0	0	0	0/0
BYU	0/0	0-0-0	0.0-0	0.0-0	0	0	0	0/0
at FS	0/0	0-0-0	0.0-0	0.0-0	0	0	0	0/0
WYO	0/0	0-0-0	0.0-0	0.0-0	0	0	0	0/0
BSU	0/0	0-0-0	0.0-0	0.0-0	0	0	0	0/0
at UNM	0/0	0-0-0	0.0-0	0.0-0	0	0	0	0/0
2018 G	/GS	U-A-T	TFL	Sack	INT	РΒ	QH	F/R
at MSU	0/0	0-0-0	0.0-0	0.0-0	0	0	0	0/0
NMSU	0/0	0-0-0	0.0-0	0.0-0	0	0	0	0/0
TTU	0/0	0-0-0	0.0-0	0.0-0	0	0	0	0/0
AFA	0/0	0-0-0	0.0-0	0.0-0	0	0	0	0/0
at BYU	0/0	0-0-0	0.0-0	0.0-0	0	0	0	0/0
UNLV	0/0	0-0-0	0.0-0	0.0-0	0	0	0	0/0
at WYO	0/0	0-0-0	0.0-0	0.0-0	0	0	0	0/0
UNM	0/0	0-0-0	0.0-0	0.0-0	0	0	0	0/0
at UH	1/0	1-0-1	0.0-0	0.0-0	0	0	0	0/0
SJSU	1/0	0-0-0	0.0-0	0.0-0	0	1	0	0/0
at CSU	1/0	0-0-0	0.0-0	0.0-0	0	0	0	0/0
at BSU	0/0	0-0-0	0.0-0	0.0-0	0	0	0	0/0
vs. UNT	0/0	0-0-0	0.0-0	0.0-0	0	0	0	0/0
2017 G	/GS	U-A-T	TFL	Sack	INT	РΒ	QH	F/R
at WIS	1/0	0-0-0	0.0-0	0.0-0	0	0	0	0/0
ISU	1/0	0-1-1	0.0-0	0.0-0	0	0	0	0/0
at WF	1/0	0-1-1	0.0-0	0.0-0	0	0	0	0/0
at SJSU	1/0	0-3-3	0.0-0	0.0-0	0	0	0	0/0
BYU	1/0	0-1-1	0.0-0	0.0-0	0	0	0	0/0
CSU	1/0	0-0-0	0.0-0	0.0-0	0	0	0	0/0
WYO	1/0	0-0-0	0.0-0	0.0-0	0	0	0	0/0
at UNLV	1/0	1-0-1	0.0-0	0.0-0	0	0	0	0/0
BSU	1/0	0-0-0	0.0-0	0.0-0	0	0	0	0/0
at UNM	1/0	1-1-2	0.0-0	0.0-0	0	0	0	0/0
UH	1/0	0-2-2	0.0-0	0.0-0	0	0	0	0/0
at AFA	1/0	0-0-0	0.0-0	0.0-0	0	0	0	0/0
vs NMSU	0/0	0-0-0	0.0-0	0.0-0	0	0	0	0/0
.5111150	0,0		3.0 0	0.00	<u> </u>			0,0



#### 9 - DAVID WOODWARD

**LB · 6-2 · 235 · JR-2L** Olympia, Wash. (Olympia HS)

CARE	Εĸ	S	TAT	<del>s -</del>	DEF	ENSE	1

 Year
 G/GS
 UA-AT-TT
 TFL
 Sack
 INT PB FF FR

 2017
 10/1
 15-14-29
 3.0-7
 1.0-4
 1-27
 3
 0
 1

 2018
 12/12
 52-82-134
 12.5-50
 5.0-39
 2-17
 3
 2
 0

 2019
 4/4
 32-23-55
 3.5-10
 1.0-6
 0-0
 0
 4
 1

 TOTAL 26/17
 99-119-218
 19.0-67
 7.0-49
 3-44
 6
 6
 2



Tackles: 24, at Wake Forest (8/30/19) Sacks: 3.0, vs. UNLV (10/13/18)

TFL: 3.5, two times INT: 1, three times

PBU: 3 vs. New Mexico State (12/29/17)

FF: 2, two times

FR: 1, two times

QBH: 2, at Michigan State (8/31/18)

TD: 1, two times

GAME	-BY-	GAME	DEFEN	ISE				
2019	G/GS	U-A-T	TFL	Sack	INT	РΒ	QH	F/R
at WF	1/1	18-6-24	3.5-10	1.0-6	0	0	0	2/0
SB	1/1	2-2-4	0.0-0	0.0-0	0	0	0	0/0
at SDSL	J 1/1	7-6-13	0.0-0	0.0-0	0	0	0	0/0
CSU	1/1	5-9-14	0.0-0	0.0-0	0	0	0	2/1
at LSU	0/0	0-0-0	0.0-0	0.0-0	0	0	0	0/0
NEV	0/0	0-0-0	0.0-0	0.0-0	0	0	0	0/0
at AFA	0/0	0-0-0	0.0-0	0.0-0	0	0	0	0/0
BYU	0/0	0-0-0	0.0-0	0.0-0	0	0	0	0/0
at FS	0/0	0-0-0	0.0-0	0.0-0	0	0	0	0/0
WYO	0/0	0-0-0	0.0-0	0.0-0	0	0	0	0/0
BSU	0/0	0-0-0	0.0-0	0.0-0	0	0	0	0/0
at UNM	0/0	0-0-0	0.0-0	0.0-0	0	0	0	0/0
2018	G/GS	U-A-T	TFL	Sack	INT	PB	QH	F/R
at MSU	1/1	2-14-16	0.0-0	0.0-0	0	0	2	0/0
NMSU	1/1	3-10-13	1.0-11	1.0-11	0	0	0	0/0
TTU	1/1	1-10-11	0.0-0	0.0-0	0	0	0	0/0
AFA	0/0	0-0-0	0.0-0	0.0-0	0	0	0	0/0
at BYU	1/1	4-2-6	1.0-2	0.0-0	0	1	1	1/0
UNLV	1/1	8-4-12	3.5-24	3.0-23	0	0	0	0/0
at WYO	,	5-11-16	0.0-0	0.0-0	0	1	0	1/0
UNM	1/1	3-2-5	1.0-1	0.0-0	0	0	0	0/0
at UH	1/1	6-1-7	0.0-0	0.0-0	1	0	0	0/0
SJSU	1/1	4-3-7	3.0-4	0.0-0	0	0	0	0/0
at CSU	,	6-14-20	1.5-2	0.0-0	0	1	1	0/0
at BSU	1/1	3-8-11	1.5-6	1.0-5	0	0	0	0/0
vs. UNT	1/1	7-3-10	0.0-0	0.0-0	1	1	0	0/0
2017	G/GS	U-A-T	TFL	Sack	INT	PB	QH	F/R
at WIS	1/0	1-1-2	0.5-0	0.0-0	0	0	0	0/0
ISU	1/0	0-0-0	0.0-0	0.0-0	0	0	0	0/0
at WF	1/0	0-0-0	0.0-0	0.0-0	0	0	0	0/0
at SJSU	, .	0-0-0	0.0-0	0.0-0	0	0	0	0/0
BYU	0/0	0-0-0	0.0-0	0.0-0	0	0	0	0/0
CSU	0/0	0-0-0	0.0-0	0.0-0	0	0	0	0/0
WYO	0/0	0-0-0	0.0-0	0.0-0	0	0	0	0/0
at UNLV		1-0-1	0.0-0	0.0-0	0	0	0	0/0
BSU	1/0	1-1-2	0.0-0	0.0-0	0	0	0	0/0
at UNM	1/0	2-3-5	0.0-0	0.0-0	0	0	0	0/1
UH	1/0	1-1-2	1.5-4	1.0-4	0	0	0	0/0
at AFA	1/1	5-8-13	1.0-3	0.0-0	0	0	0	0/0
vs NMS	U 1/0	4-0-4	0.0-0	0.0-0	1	3	0	0/0
		l				_		



10 - TIPA GALEAI DE • 6-5 • 235 • SR-1L

Euless, Texas (Trinity HS) (TCU)

CAREER STATS - DEFENSE

 Year
 G/GS
 UA-AT-TT
 TFL
 Sack
 INT
 PB
 FF
 FF

 2018
 13/12
 30-34-64
 14.0-66
 10.5-59
 2-56
 3
 3
 0

 2019
 4/4
 10-5-15
 4.0-13
 1.0-5
 0-0
 0
 0
 1

 TOTAL
 17/16
 40-39-79
 18.0-79
 11.5-64
 2-56
 3
 3
 1

#### CAREER HIGHS - DEFENSE

Tackles: 11, vs. Air Force (9/22/18)

Sacks: 2.0, two times TFL: 3.0, two times INT: 1, two times PBU: 1, three times

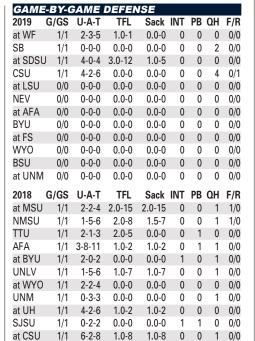
FF: 1, three times

FR: 1, vs. Colorado State (9/28/19)

QBH: 4, vs. Colorado State (9/28/19)

TD: 1, at BYU (10/5/18)

Blocked Kick: 1, vs. Air Force (9/22/18)





1/1

1/0

at BSU

vs. UNT

10 - JORDAN LOVE

OB · 6-4 · 225 · JR-2L

Rakersfield Calif

1 0-4

0 0 0

0 0 0 1/0

0/0

Bakersfield, Calif. (Liberty HS)

1 0-4

4-2-6 2.0-13 3.0-14

CAR	144:	STA	TS -	PAS	SINC	3
-						

2-1-3

Year	G/GS	Cmp	Att	Int	Pct	Yds	TD	LG	EFF
2017	12/6	129	235	6	.549	1,631	8	77	119.3
2018	13/13	267	417	6	.640	3,567	32	88	158.3
2019	4/4	105	162	5	.648	1,207	6	56	133.5
ΤΩΤΔΙ	29/23	501	214	17	615	6 405	46	88	142 1

#### CAREER HIGHS - PASSING

Completions: 33, vs. Wake Forest (8/30/19) Attempts: 48, vs. Wake Forest (8/30/19) Passing Yards: 491, vs. San José State (11/10/18) Passing TDs: 5, two times

Long Pass: 88, vs. San José State (11/10/18)

CAREER S	STATS - RU	JSHIN	G		
Year	Rush	Yds	Avg	TD	Long
2017	46	165	3.6	2	20
2018	43	63	1.5	7	21
2019	20	68	3.4	0	22
TOTAL	109	296	2.7	9	22

#### **CAREER HIGHS - RUSHING**

Rushes: 11, vs New Mexico State (12/29/17) Rushing Yards: 47, vs Hawai'i (11/18/17)

Rushing TDs: 1, nine times

Long Rush: 22, vs. Stony Brook (9/7/19)

CAREER S	TATS - TOT	'AL OFF	ENSE	
Year	Rush	Pass	Total	Avg/G
2017	165	1,631	1,796	149.7
2018	63	3,567	3,630	279.2
2019	68	1,207	1,275	318.8
TOTAL	296	6,405	6,701	231.1

GAME:	BY-G	AME	PAS:	SING				
2019	G/GS	Cmp	Att	Pct	Yds	TD	INT	LG
at WF	1/1	33	48	.688	416	3	3	56
SB	1/1	25	34	.735	294	1	0	45
at SDSU	1/1	30	47	.638	293	0	0	48
CSU	1/1	17	33	.515	204	2	2	40
at LSU	0/0	0	0	.000	0	0	0	0





0/0	0	0	.000	0	0	0	0
0/0	0	0	.000	0	0	0	0
0/0	0	0	.000	0	0	0	0
0/0	0	0	.000	0	0	0	0
0/0	0	0	.000	0	0	0	0
0/0	0	0	.000	0	0	0	0
0/0	0	0	.000	0	0	0	0
G/GS	Cmp	Att	Pct	Yds	TD	INT	LG
1/1	29	44	.659	319	0	2	28
1/1	14	27	.519	159	1	1	36
1/1	21	26	.808	236	2	0	36
1/1	26	38	.684	356	2	0	43
1/1	18	28	.643	165	4	0	40
1/1	17	23	.739	322	5	0	80
1/1	12	28	.428	53	0	1	9
1/1	23	34	.676	448	4	0	55
1/1	10	13	.769	127	1	0	34
1/1	32	42	.762	491	5	0	88
1/1	15	24	.625	169	1	0	33
1/1	29	47	.617	363	3	1	83
1/1	21	43	.488	359	4	1	72
G/GS	Cmp	Att	Pct	Yds	TD	INT	LG
0/0	0	0	.000	0	0	0	0
1/0	3	6	.500	18	0	0	12
1/0	6	13	.462	171	1	0	77
1/0	10	17	.588	90	1	1	23
1/0	0	3	.000	0	0	0	0
1/0	1	5	.200	-3	0	0	0
1/0	8	18	.444	109	0	3	19
1/1	19	27	.704	316	2	0	75
1/1	17	32	.531	168	1	0	57
1/1	13	24	.542	114	0	1	31
1/1	10	16	625	110	1	1	26
	47	30	.567	284	2	0	46
1/1	17	30	.007	204		U	+0
1/1 J 1/1	25	44	.568	254	0	0	41
	0/0 0/0 0/0 0/0 0/0 0/0 0/0 0/0 6/GS 1/1 1/1 1/1 1/1 1/1 1/1 1/1 1/1 1/1 1/	0/0 0 0/0 0 0/0 0 0/0 0 0/0 0 0/0 0 0/0 0 0/0 0 0/0 0 0/0 0  G/GS Cmp 1/1 29 1/1 14 1/1 21 1/1 26 1/1 18 1/1 17 1/1 12 1/1 23 1/1 10 1/1 32 1/1 15 1/1 29 1/1 21  G/GS Cmp 0/0 0 1/0 3 1/0 6 1/0 10 1/0 0 1/0 1 1/0 8 1/1 19 1/1 17 1/1 13 1/1 10	0/0 0 0 0 0/0 0 0 0 0/0 0 0 0 0/0 0 0 0 0/0 0 0 0 0/0 0 0 0 0/0 0 0 0 0/0 0 0 0 0/0 1/1 14 27 1/1 21 26 38 1/1 18 28 1/1 26 38 1/1 17 23 1/1 12 28 1/1 23 34 1/1 12 28 1/1 12 3 34 1/1 12 3 34 1/1 12 3 34 1/1 12 43 1/1 29 47 1/1 21 43  G/GS Cmp Att 0/0 0 0 1/0 3 6 1/0 6 13 1/0 10 17 1/0 0 3 1/0 1 17 1/0 0 3 1/0 1 17 1/0 0 3 1/0 1 17 1/0 0 3 1/0 1 17 1/0 8 18 1/1 19 27 1/1 17 32 1/1 17 32 1/1 17 32 1/1 17 32 1/1 17 32 1/1 17 32 1/1 17 32 1/1 17 32 1/1 13 24 1/1 10 16	0/0         0         0         .000           0/0         0         0         .000           0/0         0         0         .000           0/0         0         0         .000           0/0         0         0         .000           0/0         0         0         .000           0/0         0         0         .000           G/GS         Cmp         Att         Pct           1/1         29         44         .659           1/1         21         26         .808           1/1         26         38         .684           1/1         18         28         .643           1/1         17         23         .739           1/1         12         28         .428           1/1         10         13         .769           1/1         10         13         .769           1/1         29         47         .617           1/1         21         43         .488           G/GS         Cmp         Att         Pct           0/0         0         0         0 <t< td=""><td>0/0         0         0         .000         0           0/0         0         0         .000         0           0/0         0         0         .000         0           0/0         0         0         .000         0           0/0         0         0         .000         0           0/0         0         0         .000         0           0/0         0         0         .000         0           0/0         0         0         .000         0           0/0         0         0         .000         0           0/0         0         0         .000         0           0/0         0         0         .000         0           1/1         14         27         .519         159           1/1         26         .808         236         115           1/1         18         28         .643         165           1/1         18         28         .643         165           1/1         12         28         .428         53           1/1         10         13         .766         448     </td></t<> <td>0/0         0         0         .000         0         0           0/0         0         0         .000         0         0           0/0         0         0         .000         0         0           0/0         0         0         .000         0         0           0/0         0         0         .000         0         0           0/0         0         0         .000         0         0           0/0         0         0         .000         0         0           0/0         0         0         .000         0         0           0/0         0         0         .000         0         0           0/0         0         0         .000         0         0           1/1         12         24         .659         319         0           1/1         14         27         .519         159         1           1/1         21         26         .808         236         2           1/1         18         28         .643         165         4           1/1         17         23         .739</td> <td>0/0         0         0         .000         0         0           0/0         0         0         .000         0         0         0           0/0         0         0         .000         0         0         0         0           0/0         0         0         .000         0         0         0         0           0/0         0         0         .000         0         0         0         0           0/0         0         0         .000         0         0         0         0           0/0         0         0         .000         0         0         0         0           0/0         0         0         .000         0         0         0         0           0/0         0         0         .000         0         0         0         0           0/0         0         0         .000         0         0         0         0           0/1         1         1         2         4         .659         319         0         2           1/1         1         2         6         .808         236         2&lt;</td>	0/0         0         0         .000         0           0/0         0         0         .000         0           0/0         0         0         .000         0           0/0         0         0         .000         0           0/0         0         0         .000         0           0/0         0         0         .000         0           0/0         0         0         .000         0           0/0         0         0         .000         0           0/0         0         0         .000         0           0/0         0         0         .000         0           0/0         0         0         .000         0           1/1         14         27         .519         159           1/1         26         .808         236         115           1/1         18         28         .643         165           1/1         18         28         .643         165           1/1         12         28         .428         53           1/1         10         13         .766         448	0/0         0         0         .000         0         0           0/0         0         0         .000         0         0           0/0         0         0         .000         0         0           0/0         0         0         .000         0         0           0/0         0         0         .000         0         0           0/0         0         0         .000         0         0           0/0         0         0         .000         0         0           0/0         0         0         .000         0         0           0/0         0         0         .000         0         0           0/0         0         0         .000         0         0           1/1         12         24         .659         319         0           1/1         14         27         .519         159         1           1/1         21         26         .808         236         2           1/1         18         28         .643         165         4           1/1         17         23         .739	0/0         0         0         .000         0         0           0/0         0         0         .000         0         0         0           0/0         0         0         .000         0         0         0         0           0/0         0         0         .000         0         0         0         0           0/0         0         0         .000         0         0         0         0           0/0         0         0         .000         0         0         0         0           0/0         0         0         .000         0         0         0         0           0/0         0         0         .000         0         0         0         0           0/0         0         0         .000         0         0         0         0           0/0         0         0         .000         0         0         0         0           0/1         1         1         2         4         .659         319         0         2           1/1         1         2         6         .808         236         2<

vs NMSU	1/1	25	44	.568	254	0 0	41
GAME-B	Y-GAI	ΛE	RUSH	IING	;		
2019			Att	Yds	Avg	TD	LG
at WF			3	2	0.7	0	3
SB			3	31	10.3	0	22
at SDSU			3	-9	-3.0	0	0
CSU			11	44	4.0	0	11
at LSU			0	0	0.0	0	0
NEV			0	0	0.0	0	0
at AFA			0	0	0.0	0	0
BYU			0	0	0.0	0	0
at FS			0	0	0.0	0	0
WYO			0	0	0.0	0	0
BSU			0	0	0.0	0	0
at UNM			0	0	0.0	0	0
2018			Att	Yds	Avg	TD	LG
at MSU			8	-2	-0.2	1	9
NMSU			5	-14	-2.8	0	4
TTU			1	2	2.0	1	2
AFA			5	3	0.6	0	7
at BYU			3	8	2.7	1	3
UNLV			4	39	9.8	0	21
at WYO			2	-4	-2.0	0	2
UNM			4	15	3.8	1	18
at UH			4	13	3.2	1	9
SJSU			2	-1	-0.5	1	1
at CSU			1	8	8.0	0	8
at BSU			2	-7	-3.5	0	0
vs. UNT			2	3	1.5	1	9
2017		Att	Yd	S	Avg	TD	LG
at WIS		0	(	)	0.0	0	0
ISU		3	8	3	2.7	0	17

WYO	2	-8	-4.0	0	2
at UNLV	8	42	5.2	1	12
BSU	4	14	3.5	0	11
at UNM	4	8	2.0	0	6
UH	6	47	7.8	1	17
at AFA	6	32	5.3	0	20
vs NMSU	11	1	0.1	0	11



#### 11 - SAVON SCARVER WR • 5-11 • 180 • JR-2L Las Vegas, Nev. (Centennial HS)

	100 May 18 May 1					
CARE	ER STAT	S - RE	CEIVI	NG		
Year	G/GS	Rec	Yds	Avg	TD	Long
2017	13/0	11	240	21.8	1	70
2018	13/0	9	156	17.3	2	38
2019	4/4	13	168	12.9	0	48
TOTAL	30/4	33	564	17.1	3	70

#### CAREER HIGHS - RECEIVING

Receptions: 5, at San Diego State (9/21/19) Receiving Yards: 90, at San Diego State (9/21/19) Long Catch: 70, at UNLV (10/21/17) TD: 1, three times

CAREER S	TATS - RU	JSHIN	G		
Year	Rush	Yds	Avg	TD	Long
2017	5	14	2.8	0	6
2018	1	14	14.0	0	14
2019	0	0	0.0	0	0
TOTAL	6	28	4.7	0	14

#### CAREER HIGHS - RUSHING

Rushes: 2, at New Mexico (11/4/17) Yards: 14, vs. Tennessee Tech (9/13/18) Long Rush: 14, vs. Tennessee Tech (9/13/18)

CAREER S	TATS - F	(ICKOI	FF RET	URN.	S
Year	Ret	Yds	Avg	TD	LG
2017	26	625	24.0	1	96
2018	22	742	33.7	2	100
2019	5	207	41.4	1	100
TOTAL	53	1,574	29.7	4	100

#### CAREER HIGHS - KICKOFF RETURNS

Returns: 4, two times Yards: 157, at Wyoming (10/20/18) Long Return: 100, two times

TD: 1, four times

GAME-BY	-GAME	REC		G		
2019	G/GS	Rec	Yds	Avg	TD	LG
at WF	1/1	3	49	16.3	0	35
SB	1/1	2	15	7.5	0	11
at SDSU	1/1	5	90	18.0	0	48
CSU	1/1	3	14	4.7	0	6
at LSU	0/0	0	0	0.0	0	0
NEV	0/0	0	0	0.0	0	0
at AFA	0/0	0	0	0.0	0	0
BYU	0/0	0	0	0.0	0	0
at FS	0/0	0	0	0.0	0	0
WYO	0/0	0	0	0.0	0	0
at BSU	0/0	0	0	0.0	0	0
at UNM	0/0	0	0	0.0	0	0
2018	G/GS	Rec	Yds	Avg	TD	LG
at MSU	1/0	0	0	0.0	0	0
NMSU	1/0	1	9	9.0	0	9
TTU	1/0	1	36	36.0	1	36
AFA	1/0	0	0	0.0	0	0
at BYU	1/0	0	0	0.0	0	0
UNLV	1/0	2	64	32.0	1	38
at WYO	1/0	0	0	0.0	0	0
UNM	1/0	2	16	8.0	0	10
at UH	1/0	1	5	5.0	0	5

SJSU	1/0	1	17	17.0	0	17
at CSU	1/0	0	0	0.0	0	0
at BSU	1/0	0	0	0.0	0	0
vs. UNT	1/0	1	9	9.0	0	9
2017	G/GS	Rec	Yds	Avg	TD	LG
at WIS	1/0	1	36	36.0	0	36
ISU	1/0	1	35	35.0	0	35
at WF	1/0	0	0	0.0	0	0
at SJSU	1/0	2	14	7.0	0	9
BYU	1/0	0	0	0.0	0	0
CSU	1/0	0	0	0.0	0	0
WYO	1/0	0	0	0.0	0	0
at UNLV	1/0	2	75	37.5	1	70
BSU	1/0	0	0	0.0	0	0
at UNM	1/0	2	9	4.5	0	11
UH	1/0	1	12	12.0	0	12
at AFA	1/0	2	59	29.5	0	46
vs NMSU	0/0	0	0	0	0	0
CAMERY	CAME	DUG	HING			

GAME-BY-GAME	RUS	HING			
2019	Att	Yds	Avg	TD	LG
at WF	0	0	0	0	0
SB	0	0	0	0	0
at SDSU	0	0	0	0	0
CSU	0	0	0	0	0
at LSU	0	0	0	0	0
NEV	0	0	0	0	0
at AFA	0	0	0	0	0
BYU	0	0	0	0	0
at FS	0	0	0	0	0
WYO	0	0	0	0	0
BSU	0	0	0	0	0
at UNM	0	0	0	0	0
2018	Att	Yds	Avg	TD	LG
at MSU	0	0	0.0	0	0
NMSU	0	0	0.0	0	0
TTU	1	14	14.0	0	14
AFA	0	0	0.0	0	0
at BYU	0	0	0.0	0	0
UNLV	0	0	0.0	0	0
at WYO	0	0	0.0	0	0
UNM	0	0	0.0	0	0
at UH	0	0	0.0	0	0
SJSU	0	0	0.0	0	0
at CSU	0	0	0.0	0	0
at BSU	0	0	0.0	0	0
vs. UNT	0	0	0.0	0	0
2017	Att	Yds	Avg	TD	LG
at WIS	1	4	4.0	0	4
ISU	0	0	0.0	0	0
at WF	0	0	0.0	0	0
at SJSU	0	0	0.0	0	0
BYU	0	0	0.0	0	0
CSU	0	0	0.0	0	0
WYO	1	5	5.0	0	5
at UNLV	1	2	2.0	0	2
BSU	0	0	0.0	0	0
at UNM	2	3	1.5	0	6
UH	0	0	0.0	0	0
at AFA	0	0	0.0	0	0
vs NMSU	0	0	0.0	0	0
GAME-BY-GAME					
2010	Do+	Vdc	Ava	TD	I C

GAME-BY-GA	ME KIC	KOFF	RETU	RNS	
2019	Ret	Yds	Avg	TD	LG
at WF	1	18	18.0	0	18
SB	2	65	32.5	0	44
at SDSU	1	24	24.0	0	24
CSU	1	100	100.0	1	100
at LSU	0	0	0.0	0	0
NEV	0	0	0.0	0	0
at AFA	0	0	0.0	0	0
BYU	0	0	0.0	0	0
at FS	0	0	0.0	0	0



0

0

0

0

10

0

11

0

at WF

BYU

CSU

26

at SJSU

0

10

0

11

0.0

10.0

0.0

11.0



WYO	0	0	0.0	0	0
BSU	0	0	0.0	0	0
at UNM	0	0	0.0	0	0
2018	Ret	Yds	Avg	TD	LG
at MSU	2	48	24.0	0	24
NMSU	2	130	65.0	1	100
TTU	1	23	23.0	0	23
AFA	3	63	21.0	0	27
at BYU	0	0	0.0	0	0
UNLV	0	0	0.0	0	0
at WYO	3	157	52.3	1	99
UNM	2	35	17.5	0	22
at UH	1	66	66.0	0	66
SJSU	3	82	27.3	0	29
at CSU	2	63	31.5	0	51
at BSU	2	52	26.0	0	0
	_	32	20.0	0	•
vs. UNT	1	23	23.0	0	23
				-	
vs. UNT	1	23	23.0	0	23
vs. UNT 2017	1 Ret	23 Yds	23.0 <b>Avg</b>	0 <b>TD</b>	23 LG
vs. UNT 2017 at WIS	1 <b>Ret</b> 0	23 Yds 0	23.0 <b>Avg</b> 0.0	0 <b>TD</b> 0	23 <b>LG</b> 0
vs. UNT 2017 at WIS ISU	1 <b>Ret</b> 0 3	23 Yds 0 55	23.0 Avg 0.0 18.3	0 TD 0 0	23 LG 0 20
vs. UNT  2017 at WIS ISU at WF	1 Ret 0 3 4	23 Yds 0 55 69	23.0 <b>Avg</b> 0.0 18.3 17.3	0 TD 0 0	23 LG 0 20 20
vs. UNT 2017 at WIS ISU at WF at SJSU	1 Ret 0 3 4 1	23 Yds 0 55 69 21	23.0 Avg 0.0 18.3 17.3 21.0	0 TD 0 0 0	23 <b>LG</b> 0 20 20 21
vs. UNT  2017 at WIS ISU at WF at SJSU BYU	1 Ret 0 3 4 1 2	23 Yds 0 55 69 21 31	23.0 Avg 0.0 18.3 17.3 21.0 15.5	0 TD 0 0 0	23 LG 0 20 20 21 22
vs. UNT  2017 at WIS ISU at WF at SJSU BYU CSU	1 Ret 0 3 4 1 2 3	23 Yds 0 55 69 21 31 63	23.0 Avg 0.0 18.3 17.3 21.0 15.5 21.0	0 TD 0 0 0 0	23 LG 0 20 20 21 22 25
vs. UNT 2017 at WIS ISU at WF at SJSU BYU CSU WYO	1 Ret 0 3 4 1 2 3 4	23 Yds 0 55 69 21 31 63 89	23.0 Avg 0.0 18.3 17.3 21.0 15.5 21.0 22.3	0 TD 0 0 0 0 0	23 LG 0 20 20 21 22 25 34
vs. UNT  2017 at WIS ISU at WF at SJSU BYU CSU WYO at UNLV	1 Ret 0 3 4 1 2 3 4 3	23 Yds 0 55 69 21 31 63 89 108	23.0 Avg 0.0 18.3 17.3 21.0 15.5 21.0 22.3 36.0	0 TD 0 0 0 0 0 0	23 LG 0 20 20 21 22 25 34 64
vs. UNT  2017 at WIS ISU at WF at SJSU BYU CSU WYO at UNLV BSU	1 Ret 0 3 4 1 2 3 4 3 2	23 Yds 0 55 69 21 31 63 89 108 52	23.0 Avg 0.0 18.3 17.3 21.0 15.5 21.0 22.3 36.0 26.0	0 TD 0 0 0 0 0 0 0	23 LG 0 20 20 21 22 25 34 6 4 33
vs. UNT  2017 at WIS ISU at WF at SJSU BYU CSU WYO at UNLV BSU at UNM UH at AFA	1 Ret 0 3 4 1 2 3 4 3 2 0 0 2	23 Yds 0 55 69 21 31 63 89 108 52 0 0 38	23.0 Avg 0.0 18.3 17.3 21.0 15.5 21.0 22.3 36.0 26.0 0.0 0.0 19.0	0 TD 0 0 0 0 0 0 0 0 0 0	23 LG 0 20 21 22 25 34 6 4 33 0 0 21
vs. UNT  2017 at WIS ISU at WF at SJSU BYU CSU WYO at UNLV BSU at UNM UH	1 Ret 0 3 4 1 2 3 4 3 2 0 0 0	23  Yds 0 55 69 21 31 63 89 108 52 0 0	23.0 Avg 0.0 18.3 17.3 21.0 15.5 21.0 22.3 36.0 26.0 0.0 0.0	0 TD 0 0 0 0 0 0 0 0	23 LG 0 20 21 22 25 34 64 33 0



**12 - AJANI CARTER** WR • 6-0 • 185 • FR-HS Houston, Texas

CARE	ER STAT	rs - Re	CEIVI	NG		
Year	G/GS	Rec	Yds	Avg	TD	Long
2010	2/0	4	11	11 0	^	11

(North Shore HS)

#### **CAREER HIGHS - RECEIVING**

Receptions: 1, vs. Stony Brook (9/7/19) Receiving Yards: 11, Stony Brook (9/7/19) Long Catch: 11, Stony Brook (9/7/19)

#### CAREER STATS - DEFENSE

 Year
 G UA-AT-TT
 TFL
 Sack
 INT PB
 FF
 FR

 2019
 3
 3-0-3
 0.0-0
 0.0-0
 0-0
 0
 0
 0

#### CAREER HIGHS - DEFENSE

Tackles: 3, at San Diego State (9/21/19)

GAME-BY	<b>Y-GAME</b>	REC	EIVIN	G		
2019	G/GS	Rec	Yds	Avg	TD	LG
at WF	0/0	0	0	0.0	0	0
SB	1/0	1	11	11.0	0	11
at SDSU	1/0	0	0	0.0	0	0
CSU	1/0	0	0	0.0	0	0
at LSU	0/0	0	0	0.0	0	0
NEV	0/0	0	0	0.0	0	0
at AFA	0/0	0	0	0.0	0	0
BYU	0/0	0	0	0.0	0	0
at FS	0/0	0	0	0.0	0	0
WYO	0/0	0	0	0.0	0	0
at BSU	0/0	0	0	0.0	0	0
at UNM	0/0	0	0	0.0	0	0

GAME-E	BY-C	SAME	DEFEN	ISE				
2019	G	U-A-T	TFL	Sack	INT	PB	QH	F/R
at WF	0	0-0-0	0.0-0	0.0-0	0	0	0	0/0
SB	1	0-0-0	0.0-0	0.0-0	0	0	0	0/0
at SDSU	1	3-0-3	0.0-0	0.0-0	0	0	0	0/0
CSU	1	0-0-0	0.0-0	0.0-0	0	0	0	0/0
at LSU	0	0-0-0	0.0-0	0.0-0	0	0	0	0/0

NEV	0	0-0-0	0.0-0	0.0-0	0	0	0	0/0
at AFA	0	0-0-0	0.0-0	0.0-0	0	0	0	0/0
BYU	0	0-0-0	0.0-0	0.0-0	0	0	0	0/0
at FS	0	0-0-0	0.0-0	0.0-0	0	0	0	0/0
WYO	0	0-0-0	0.0-0	0.0-0	0	0	0	0/0
BSU	0	0-0-0	0.0-0	0.0-0	0	0	0	0/0
at UNM	0	0-0-0	0.0-0	0.0-0	0	0	0	0/0



#### 13 - DEVEN THOMPKINS WR • 5-7 • 160 • SO-1L Fort Myers, Fla. (Dunbar HS)

CARE	ER STAT	S - RE	CEIVI	NG		
Year	G/GS	Rec	Yds	Avg	TD	Long
2018	13/0	9	65	7.2	0	12
2019	4/0	12	193	16.1	3	56
TOTAL	17/0	21	258	12.3	3	56

#### CAREER HIGHS - RECEIVING

Receptions: 5, vs. Stony Brook (9/7/19) Yards: 77, vs. Stony Brook (9/7/19) Receiving TD: 1, three times

Long Catch: 56, vs. Stony Brook (9/7/19)

CAREER S	STATS - RU	JSHIN	G		
Year	Rush	Yds	Avg	TD	Long
2018	2	30	15.0	0	27
2019	0	0	0.0	0	0
TOTAL	2	30	15.0	0	27

#### **CAREER HIGHS - RUSHING**

Rushes: 1, two times

Yards: 27, vs. Tennessee Tech (9/13/18) Long Rush: 27, vs. Tennessee Tech (9/13/18)

CAREER S	STATS - P	UNT R	RETUR	NS		
Year	Ret	Yds	Avg	TD	Long	
2018	6	55	9.2	0	17	
2019	1	45	45.0	1	45	
TOTAL	7	100	14.3	1	17	

#### CAREER HIGHS - PUNT RETURNS

Returns: 2, two times

Yards: 45, vs. Stony Brook (9/7/19) TD: 1, vs. Stony Brook (9/7/19)

Long Return: 45, vs. Stony Brook (9/7/19)

CAREER S	STATS - K	ICKO	FF RET	URN	5
Year	Ret	Yds	Avg	TD	LG
2018	1	68	68.0	0	48
2019	0	0	0.0	0	0
TOTAL	1	68	68.0	0	48

#### **CAREER HIGHS - KICKOFF RETURNS**

Returns: 1, vs. Tennessee Tech (9/13/18) Yards: 48, vs. North Texas (12/15/18) Long Return: 48, vs. North Texas (12/15/18)

GAME-BY-	GAME	REC	EIVIN	G		
2019	G/GS	Rec	Yds	Avg	TD	LG
at WF	1/0	2	59	29.5	1	56
SB	1/0	5	77	15.4	1	45
at SDSU	1/0	2	2	1.0	0	2
CSU	1/0	3	55	18.3	1	37
at LSU	0/0	0	0	0.0	0	0
NEV	0/0	0	0	0.0	0	0
at AFA	0/0	0	0	0.0	0	0
BYU	0/0	0	0	0.0	0	0
at FS	0/0	0	0	0.0	0	0
WYO	0/0	0	0	0.0	0	0
at BSU	0/0	0	0	0.0	0	0
at UNM	0/0	0	0	0.0	0	0
2018	G/GS	Rec	Yds	Avg	TD	LG
at MSU	1/0	0	0	0.0	0	0
NMSU	1/0	2	15	7.5	0	8

TTU	1/0	1	7	7.0	0	7
AFA	1/0	1	8	8.0	0	8
at BYU	1/0	0	0	0.0	0	0
UNLV	1/0	1	12	12.0	0	12
at WYO	1/0	0	0	0.0	0	0
UNM	1/0	1	7	7.0	0	7
at UH	1/0	2	11	5.5	0	6
SJSU	1/0	0	0	0.0	0	0
at CSU	1/0	0	0	0.0	0	0
at BSU	1/0	1	5	5.0	0	5
vs. UNT	1/0	0	0	0.0	0	0

GAME-BY-G	AME	RUS	HING			
2019	G	Att	Yds	Avg	TD	LG
at WF	0	0	0	0	0	0
SB	0	0	0	0	0	0
at SDSU	0	0	0	0	0	0
CSU	0	0	0	0	0	0
at LSU	0	0	0	0	0	0
NEV	0	0	0	0	0	0
at AFA	0	0	0	0	0	0
BYU	0	0	0	0	0	0
at FS	0	0	0	0	0	0
WYO	0	0	0	0	0	0
BSU	0	0	0	0	0	0
at UNM	0	0	0	0	0	0
2018	G	Att	Yds	Avg	TD	LG
at MSU	1	0	0	0.0	0	0
NMSU	1	0	0	0.0	0	0
TTU	1	1	27	27.0	0	27
AFA	1	0	0	0.0	0	0
at BYU	1	1	3	3.0	0	3
UNLV	0	0	0	0.0	0	0
at WYO	0	0	0	0.0	0	0
UNM	0	0	0	0.0	0	0
at UH	0	0	0	0.0	0	0
SJSU	0	0	0	0.0	0	0
at CSU	0	0	0	0.0	0	0
at BSU	0	0	0	0.0	0	0
vs. UNT	0	0	0	0.0	0	0
GAME-BY-G	AME	PUN	T RET	URNS	;	

2010	Ret	Yds	Ava	TD	LG
<b>2019</b> at WF	net 0	Y us	<b>Avg</b> 0.0	0	0
	1				
SB		45	45.0	1	45
at SDSU	0	0	0.0	0	0
CSU	0	0	0.0	0	0
at LSU	0	0	0.0	0	0
NEV	0	0	0.0	0	0
at AFA	0	0	0.0	0	0
BYU	0	0	0.0	0	0
at FS	0	0	0.0	0	0
WYO	0	0	0.0	0	0
BSU	0	0	0.0	0	0
at UNM	0	0	0.0	0	0
2018	Ret	Yds	Avg	TD	LG
at MSU	0	0	0.0	0	0
		_		_	_
NMSU	1	2	2.0	0	2
NMSU TTU	1	2 17	2.0 17.0	0	17
		_		-	
TTU	1	17	17.0	0	17
TTU AFA	1 0	17 0	17.0	0	17 0
TTU AFA at BYU	1 0 0	17 0 0	17.0 0.0 0.0	0 0	17 0 0
TTU AFA at BYU UNLV	1 0 0 2	17 0 0 25	17.0 0.0 0.0 12.5	0 0 0	17 0 0
TTU AFA at BYU UNLV at WYO	1 0 0 2	17 0 0 25	17.0 0.0 0.0 12.5 0.0	0 0 0 0	17 0 0 0 0
TTU AFA at BYU UNLV at WYO UNM	1 0 0 2 0 0	17 0 0 25 0	17.0 0.0 0.0 12.5 0.0 0.0	0 0 0 0 0	17 0 0 0 0
TTU AFA at BYU UNLV at WYO UNM at UH	1 0 0 2 0 0	17 0 0 25 0 0	17.0 0.0 0.0 12.5 0.0 0.0	0 0 0 0 0	17 0 0 0 0 0
TTU AFA at BYU UNLV at WYO UNM at UH SJSU	1 0 0 2 0 0 0	17 0 0 25 0 0 0	17.0 0.0 0.0 12.5 0.0 0.0 0.0	0 0 0 0 0 0	17 0 0 0 0 0 0
TTU AFA at BYU UNLV at WYO UNM at UH SJSU at CSU	1 0 0 2 0 0 0 0	17 0 0 25 0 0 0 0	17.0 0.0 0.0 12.5 0.0 0.0 0.0 0.0 5.5	0 0 0 0 0 0 0	17 0 0 0 0 0 0 0





<b>GAME-BY-GAM</b>	E KIC	KOFF	RETU	RNS	
2019	Ret	Yds	Avg	TD	LG
at WF	0	0	0.0	0	0
SB	0	0	0.0	0	0
at SDSU	0	0	0.0	0	0
CSU	0	0	0.0	0	0
at LSU	0	0	0.0	0	0
NEV	0	0	0.0	0	0
at AFA	0	0	0.0	0	0
BYU	0	0	0.0	0	0
at FS	0	0	0.0	0	0
WYO	0	0	0.0	0	0
BSU	0	0	0.0	0	0
at UNM	0	0	0.0	0	0
0040					
2018	Ret	Yds	Avg	TD	LG
at MSU	Ret 0	Yds 0	<b>Avg</b> 0.0	0	LG 0
			•		
at MSU	0	0	0.0	0	0
at MSU NMSU	0	0	0.0	0	0
at MSU NMSU TTU	0 0 1	0 0 20	0.0 0.0 20.0	0 0	0 0 20
at MSU NMSU TTU AFA at BYU UNLV	0 0 1 0	0 0 20 0	0.0 0.0 20.0 0.0	0 0 0	0 0 20 0
at MSU NMSU TTU AFA at BYU	0 0 1 0	0 0 20 0	0.0 0.0 20.0 0.0 0.0	0 0 0 0	0 0 20 0
at MSU NMSU TTU AFA at BYU UNLV	0 0 1 0 0	0 0 20 0 0	0.0 0.0 20.0 0.0 0.0 0.0	0 0 0 0 0	0 0 20 0 0
at MSU NMSU TTU AFA at BYU UNLV at WYO	0 0 1 0 0 0	0 0 20 0 0 0	0.0 0.0 20.0 0.0 0.0 0.0 0.0	0 0 0 0 0 0	0 0 20 0 0 0
at MSU NMSU TTU AFA at BYU UNLV at WYO UNM	0 0 1 0 0 0	0 0 20 0 0 0 0	0.0 0.0 20.0 0.0 0.0 0.0 0.0	0 0 0 0 0 0	0 0 20 0 0 0 0
at MSU NMSU TTU AFA at BYU UNLV at WYO UNM at UH	0 0 1 0 0 0 0	0 0 20 0 0 0 0 0	0.0 0.0 20.0 0.0 0.0 0.0 0.0 0.0	0 0 0 0 0 0 0	0 0 20 0 0 0 0
at MSU NMSU TTU AFA at BYU UNLV at WYO UNM at UH SJSU	0 0 1 0 0 0 0 0	0 0 20 0 0 0 0 0	0.0 0.0 20.0 0.0 0.0 0.0 0.0 0.0 0.0	0 0 0 0 0 0 0	0 0 20 0 0 0 0 0



## **14 - ZAHODRI JACKSON** CB • 5-10 • 185 • SO-1L

Sarasota, Fla. (Riverview HS)

CAREER	STATS	- DEFENS	E

Year	G/GS	UA-AT-TT	TFL	Sack	INT	PB	FF	FR
2018	13/1	5-1-6	0.0-0	0.0-0	0-0	0	0	0
2019	1/1	1-3-4	0.0-0	0.0-0	0-0	1	0	0
ΤΩΤΔΙ	14/2	6-4-10	0.0-0	0.0-0	0-0	1	0	0

#### **CAREER HIGHS - DEFENSE**

Tackles: 4, at Wake Forest (8/30/19) PBU: 1, at Wake Forest (8/30/19)

GAME	-BY-C	AME	DEFEN	ISE	_			
2019	G/GS	U-A-T	TFL	Sack	INT	PB	QH	F/R
at WF	1/1	1-3-4	0.0-0	0.0-0	0	1	0	0/0
SB	0/0	0.0-0	0.0-0	0.0-0	0	0	0	0/0
at SDSL	J 0/0	0-0-0	0.0-0	0.0-0	0	0	0	0/0
CSU	0/0	0-0-0	0.0-0	0.0-0	0	0	0	0/0
at LSU	0/0	0-0-0	0.0-0	0.0-0	0	0	0	0/0
NEV	0/0	0-0-0	0.0-0	0.0-0	0	0	0	0/0
at AFA	0/0	0-0-0	0.0-0	0.0-0	0	0	0	0/0
BYU	0/0	0-0-0	0.0-0	0.0-0	0	0	0	0/0
at FS	0/0	0-0-0	0.0-0	0.0-0	0	0	0	0/0
WYO	0/0	0-0-0	0.0-0	0.0-0	0	0	0	0/0
BSU	0/0	0-0-0	0.0-0	0.0-0	0	0	0	0/0
at UNM	0/0	0-0-0	0.0-0	0.0-0	0	0	0	0/0
2018	G/GS	U-A-T	TFL	Sack	INT	PB	QH	F/R
2018 at MSU	<b>G/GS</b> 1/0	<b>U-A-T</b> 0-0-0	<b>TFL</b> 0.0-0	Sack 0.0-0	INT 0	<b>PB</b> 0	<b>QH</b> 0	F/R 0/0
	-							-
at MSU	1/0	0-0-0	0.0-0	0.0-0	0	0	0	0/0
at MSU NMSU	1/0 1/0	0-0-0 1-0-1	0.0-0	0.0-0	0	0	0	0/0
at MSU NMSU TTU	1/0 1/0 1/0	0-0-0 1-0-1 1-0-1	0.0-0 0.0-0 0.0-0	0.0-0 0.0-0 0.0-0	0 0 0	0 0 0	0 0 0	0/0 0/0 0/0
at MSU NMSU TTU AFA	1/0 1/0 1/0 1/0	0-0-0 1-0-1 1-0-1 0-0-0	0.0-0 0.0-0 0.0-0 0.0-0	0.0-0 0.0-0 0.0-0 0.0-0	0 0 0	0 0 0	0 0 0	0/0 0/0 0/0 0/0
at MSU NMSU TTU AFA at BYU	1/0 1/0 1/0 1/0 1/0	0-0-0 1-0-1 1-0-1 0-0-0 0-0-0	0.0-0 0.0-0 0.0-0 0.0-0 0.0-0	0.0-0 0.0-0 0.0-0 0.0-0 0.0-0	0 0 0 0	0 0 0 0	0 0 0 0	0/0 0/0 0/0 0/0 0/0
at MSU NMSU TTU AFA at BYU UNLV	1/0 1/0 1/0 1/0 1/0 1/0	0-0-0 1-0-1 1-0-1 0-0-0 0-0-0 0-0-0	0.0-0 0.0-0 0.0-0 0.0-0 0.0-0 0.0-0	0.0-0 0.0-0 0.0-0 0.0-0 0.0-0	0 0 0 0 0	0 0 0 0 0	0 0 0 0 0	0/0 0/0 0/0 0/0 0/0 0/0
at MSU NMSU TTU AFA at BYU UNLV at WYO	1/0 1/0 1/0 1/0 1/0 1/0 1/0	0-0-0 1-0-1 1-0-1 0-0-0 0-0-0 0-0-0 0-1-1	0.0-0 0.0-0 0.0-0 0.0-0 0.0-0 0.0-0	0.0-0 0.0-0 0.0-0 0.0-0 0.0-0 0.0-0	0 0 0 0 0	0 0 0 0 0	0 0 0 0 0 0	0/0 0/0 0/0 0/0 0/0 0/0 0/0
at MSU NMSU TTU AFA at BYU UNLV at WYO UNM at UH SJSU	1/0 1/0 1/0 1/0 1/0 1/0 1/0 1/0	0-0-0 1-0-1 1-0-1 0-0-0 0-0-0 0-0-0 0-1-1 0-0-0	0.0-0 0.0-0 0.0-0 0.0-0 0.0-0 0.0-0 0.0-0	0.0-0 0.0-0 0.0-0 0.0-0 0.0-0 0.0-0 0.0-0	0 0 0 0 0 0	0 0 0 0 0 0	0 0 0 0 0 0	0/0 0/0 0/0 0/0 0/0 0/0 0/0 0/0
at MSU NMSU TTU AFA at BYU UNLV at WYO UNM at UH	1/0 1/0 1/0 1/0 1/0 1/0 1/0 1/0 1/0	0-0-0 1-0-1 1-0-1 0-0-0 0-0-0 0-0-0 0-1-1 0-0-0 1-0-1	0.0-0 0.0-0 0.0-0 0.0-0 0.0-0 0.0-0 0.0-0 0.0-0	0.0-0 0.0-0 0.0-0 0.0-0 0.0-0 0.0-0 0.0-0 0.0-0	0 0 0 0 0 0 0	0 0 0 0 0 0 0	0 0 0 0 0 0 0	0/0 0/0 0/0 0/0 0/0 0/0 0/0 0/0
at MSU NMSU TTU AFA at BYU UNLV at WYO UNM at UH SJSU	1/0 1/0 1/0 1/0 1/0 1/0 1/0 1/0 1/0 1/0	0-0-0 1-0-1 1-0-1 0-0-0 0-0-0 0-0-0 0-1-1 0-0-0 1-0-1	0.0-0 0.0-0 0.0-0 0.0-0 0.0-0 0.0-0 0.0-0 0.0-0 0.0-0	0.0-0 0.0-0 0.0-0 0.0-0 0.0-0 0.0-0 0.0-0 0.0-0 0.0-0	0 0 0 0 0 0 0 0	0 0 0 0 0 0 0	0 0 0 0 0 0 0 0	0/0 0/0 0/0 0/0 0/0 0/0 0/0 0/0 0/0



### 16 - JORDAN NATHAN

WR • 5-8 • 180 • JR-2L Monrovia, Calif. (Monrovia HS)

CAREER STATS - RECEIVING						
Year	G/GS	Rec	Yds	Avg	TD	Long
2017	13/12	25	324	13.0	2	75
2018	12/6	28	297	10.6	3	42
2019	4/3	15	138	9.2	1	27
TOTAL	29/21	68	759	11.2	6	75

#### **CAREER HIGHS - RECEIVING**

Receptions: 6, two times Yards: 92, at UNLV (10/21/17) Receiving TDs: 1, six times Long Catch: 75, at UNLV (10/21/17)

CAREER S	TATS - RL	JSHING	3		
Year	Rush	Yds	Avg	TD	Long
2017	7	30	4.3	0	19
2018	1	-2	-2.0	0	0
2019	0	0	0.0	0	0
TOTAL	8	28	3.5	0	19

#### **CAREER HIGHS - RUSHING**

Rushes: 3, at Wisconsin (9/1/17) Rushing Yards: 15, at Wisconsin (9/1/17) Long Rush: 19, at Wisconsin (9/1/17)

CAREER STATS - PUNT RETURNS								
Year	Ret	Yds	Avg	TD	Long			
2017	23	196	8.5	0	70			
2018	20	166	8.3	1	59			
2019	3	25	8.3	0	21			
TOTAL	46	387	8.4	1	70			

#### CAREER HIGHS - PUNT RETURNS

Returns: 6, vs. New Mexico State (12/29/17) Yards: 92, at UNLV (10/21/17) TD: 1, vs. Tennessee Tech (9/13/18) Long Return: 70, at UNLV (10/21/17)

CAREER STATS - KICKOFF RETURNS							
Year	Ret	Yds	Avg	TD	LG		
2018	1	5	5.0	0	5		
2019	0	0	0.0	0	0		
TOTAL	1	5	5.0	0	0		

#### CAREER HIGHS - KICKOFF RETURNS

Returns: 1, vs. UNLV (10/13/18) Yards: 5, vs. UNLV (10/13/18) Long Return: 5, vs. UNLV (10/13/18)

GAME-BY	-GAME	REC	EIVIN	G		
2019	G/GS	Rec	Yds	Avg	TD	LG
at WF	1/0	6	83	13.8	1	27
SB	1/1	3	33	11.0	0	26
at SDSU	1/1	4	20	5.0	0	12
CSU	1/1	2	2	1.0	0	4
at LSU	0/0	0	0	0.0	0	0
NEV	0/0	0	0	0.0	0	0
at AFA	0/0	0	0	0.0	0	0
BYU	0/0	0	0	0.0	0	0
at FS	0/0	0	0	0.0	0	0
WYO	0/0	0	0	0.0	0	0
at BSU	0/0	0	0	0.0	0	0
at UNM	0/0	0	0	0.0	0	0
2018	G/GS	Rec	Yds	Avg	TD	LG
at MSU	1/1	4	64	16.0	0	28
NMSU	1/1	2	17	8.5	0	15
TTU	1/1	3	30	10.0	0	12
AFA	1/1	2	23	11.5	0	15
at BYU	1/1	0	0	0.0	0	0
UNLV	1/0	2	19	9.5	1	24
at WYO	1/0	3	12	4.0	0	7

UNM	1/1	2	39	19.5	1	22
at UH	1/0	2	17	8.5	0	9
SJSU	1/0	3	47	15.7	1	42
at CSU	0/0	0	0	0.0	0	0
at BSU	1/0	3	17	5.7	0	11
vs. UNT	1/0	2	12	6.0	0	10
2017	G/GS	Rec	Yds	Avg	TD	LG
at WIS	1/1	3	23	7.7	0	15
ISU	1/1	6	63	10.5	1	19
at WF	1/1	2	13	6.5	0	8
at SJSU	1/1	5	34	6.8	0	21
BYU	1/1	0	0	0.0	0	0
CSU	1/1	0	10	10.0	0	0
WYO	1/1	0	0	0.0	0	0
at UNLV	1/1	3	92	30.7	1	75
BSU	1/1	2	45	22.5	0	34
at UNM	1/1	2	15	7.5	0	13
UH	1/1	1	14	14.0	0	14
at AFA	1/1	1	15	15.0	0	15
vs NMSU	0/0	0	0	0	0	0
GAME-BY	GAME	RUS	HING			

GAME-BY-GAME		HING			
2019	Att	Yds	Avg	TD	LG
at WF	0	0	0	0	0
SB	0	0	0	0	0
at SDSU	0	0	0	0	0
CSU	0	0	0	0	0
at LSU	0	0	0	0	0
NEV	0	0	0	0	0
at AFA	0	0	0	0	0
BYU	0	0	0	0	0
at FS	0	0	0	0	0
WYO	0	0	0	0	0
BSU	0	0	0	0	0
at UNM	0	0	0	0	0
2018	Att	Yds	Avg	TD	LG
at MSU	0	0	0.0	0	0
NMSU	0	0	0.0	0	0
TTU	0	0	0.0	0	0
AFA	0	0	0.0	0	0
at BYU	0	0	0.0	0	0
UNLV	0	0	0.0	0	0
at WYO	0	0	0.0	0	0
UNM	0	0	0.0	0	0
at UH	0	0	0.0	0	0
SJSU	0	0	0.0	0	0
at CSU	0	0	0.0	0	0
at BSU	0	0	0.0	0	0
vs. UNT	1	-2	-2.0	0	0
2017	Att	Yds	Avg	TD	LG
at WIS	3	15	5.0	0	19
ISU	0	0	0.0	0	0
at WF	1	-2	-2.0	0	0
at SJSU	1	10	10.0	0	10
BYU	1	7	7.0	0	7
CSU	0	0	0.0	0	0
WYO	0	0	0.0	0	0
at UNLV	0	0	0.0	0	0
BSU	0	0	0.0	0	0
at UNM	0	0	0.0	0	0
UH	1	0	0.0	0	0
at AFA	0	0	0.0	0	0
vs NMSU	0	0	0.0	0	0
GAME-BY-GAME			URNS		
2010	Do4	Vda	Aug	TD	1.0

GAME-BY-GAME PUNT RETURNS							
2019	Ret	Yds	Avg	TD	LG		
at WF	0	0	0.0	0	0		
SB	2	27	13.5	0	21		
at SDSU	0	0	0.0	0	0		
CSU	1	-2	-2.0	0	0		
at LSU	0	0	0.0	0	0		
NEV	0	0	0.0	0	0		
at AFA	0	0	0.0	0	0		





DV/LI	•	•	0.0	•	^
BYU	0	0	0.0	0	0
at FS	0	0	0.0	0	0
WYO	0	0	0.0	0	0
BSU	0	0	0.0	0	0
at UNM	0	0	0.0	0	0
2018	Ret	Yds	Avg	TD	LG
at MSU	1	13	13.0	0	13
NMSU	3	45	15.0	0	35
TTU	3	74	24.7	1	59
AFA	1	1	1.0	0	1
at BYU	0	0	0.0	0	0
UNLV	0	0	0.0	0	0
at WYO	0	0	0.0	0	0
UNM	2	4	2.0	0	2
at UH	1	2	2.0	0	2
SJSU	1	-8	-8.0	0	0
at CSU	0	0	0.0	0	0
at BSU	2	21	10.5	0	22
vs. UNT	1	0	0.0	0	0
2017	Ret	Yds	Avg	TD	LG
at WIS	0	0	0.0	0	0
ISU	3	40	13.3	0	20
at WF	1	20	20.0	0	20
at SJSU	0	0	0.0	0	0
BYU	2	1	0.5	0	2
CSU	2	10	5.0	0	7
WYO	1	10	10.0	0	10
at UNLV	2	92	46.0	0	70
BSU	3	-3	-1.0	0	1
at UNM	1	8	8.0	0	8
UH	2	2	1.0	0	6
at AFA	0	0	0.0	0	0
vs NMSU	6	16	0.4	0	5
<b>GAME-BY-GAN</b>	TE KIC		RETU	KNS	

vs NMSU	6	16	0.4	0	5
GAME-BY-GA			RETU		
2019	Ret	Yds	Avg	TD	LG
at WF	0	0	0.0	0	0
SB	0	0	0.0	0	0
at SDSU	0	0	0.0	0	0
CSU	0	0	0.0	0	0
at LSU	0	0	0.0	0	0
NEV	0	0	0.0	0	0
at AFA	0	0	0.0	0	0
BYU	0	0	0.0	0	0
at FS	0	0	0.0	0	0
WYO	0	0	0.0	0	0
BSU	0	0	0.0	0	0
at UNM	0	0	0.0	0	0
2018	Ret	Yds	Avg	TD	LG
					_
at MSU	0	0	0.0	0	0
at MSU NMSU	0	0	0.0	0	0
		-		-	
NMSU TTU AFA	0	0	0.0	0	0
NMSU TTU	0	0	0.0	0	0
NMSU TTU AFA	0 0 0	0 0 0	0.0 0.0 0.0	0 0	0 0 0
NMSU TTU AFA at BYU	0 0 0 0	0 0 0 0	0.0 0.0 0.0 0.0	0 0 0 0	0 0 0
NMSU TTU AFA at BYU UNLV	0 0 0 0	0 0 0 0 0 5	0.0 0.0 0.0 0.0 5.0	0 0 0 0	0 0 0 0 5
NMSU TTU AFA at BYU UNLV at WYO	0 0 0 0 1	0 0 0 0 0 5	0.0 0.0 0.0 0.0 5.0	0 0 0 0 0	0 0 0 0 5
NMSU TTU AFA at BYU UNLV at WYO UNM	0 0 0 0 1 0	0 0 0 0 0 5	0.0 0.0 0.0 0.0 5.0 0.0	0 0 0 0 0 0	0 0 0 0 5 0
NMSU TTU AFA at BYU UNLV at WYO UNM at UH	0 0 0 0 1 0 0	0 0 0 0 0 5 0 0	0.0 0.0 0.0 0.0 5.0 0.0 0.0	0 0 0 0 0 0	0 0 0 0 5 0 0
NMSU TTU AFA at BYU UNLV at WYO UNM at UH SJSU at CSU at BSU	0 0 0 0 1 0 0 0 0	0 0 0 0 5 0 0 0	0.0 0.0 0.0 0.0 5.0 0.0 0.0 0.0 0.0	0 0 0 0 0 0 0 0	0 0 0 0 5 0 0 0
NMSU TTU AFA at BYU UNLV at WYO UNM at UH SJSU at CSU	0 0 0 0 1 1 0 0	0 0 0 0 5 0 0 0	0.0 0.0 0.0 0.0 5.0 0.0 0.0 0.0 0.0	0 0 0 0 0 0 0	0 0 0 0 5 0 0 0



#### 17 - TAYLOR COMPTON WR • 5-8 • 175 • JR-1L

Logan, Utah (Logan HS)

CARE	CAREER STATS - RECEIVING										
Year	G/GS	Rec	Yds	Avg	TD	Long					
2017	2/0	0	0	0.0	0	0					
2018	13/0	8	58	7.2	0	11					
2019	4/0	4	49	11.7	12.2	18					
TOTAL	19/0	12	107	8.9	0	18					

#### **CAREER HIGHS - RECEIVING**

Receptions: 3, vs. San José State (11/10/18) Receiving Yards: 35, vs. Stony Brook (9/7/19) Long Catch: 18, vs. Stony Brook (9/7/19)

GAME-BY-											
2019	G/GS	Rec	Yds	Avg	TD	LG					
at WF	1/0	1	0	0.0	0	0					
SB	1/0	2	35	17.5	0	18					
at SDSU	1/0	1	14	14.0	0	14					
CSU	1/0	0	0	0.0	0	0					
at LSU	0/0	0	0	0.0	0	0					
NEV	0/0	0	0	0.0	0	0					
at AFA	0/0	0	0	0.0	0	0					
BYU	0/0	0	0	0.0	0	0					
at FS	0/0	0	0	0.0	0	0					
WYO	0/0	0	0	0.0	0	0					
at BSU	0/0	0	0	0.0	0	0					
at UNM	0/0	0	0	0.0	0	0					
2018	G/GS	Rec	Yds	Avg	TD	LG					
at MSU	1/0	0	0	0.0	0	0					
NMSU	1/0	0	0	0.0	0	0					
TTU	1/0	0	0	0.0	0	0					
AFA	1/0	1	10	10.0	0	10					
at BYU	1/0	0	0	0.0	0	0					
UNLV	1/0	1	5	5.0	0	5					
at WYO	1/0	0	0	0.0	0	0					
UNM	1/0	2	11	5.5	0	8					
at UH	1/0	1	11	11.0	0	11					
SJSU	1/0	3	21	7.0	0	11					
at CSU	1/0	0	0	0.0	0	0					
at BSU	1/0	0	0	0.0	0	0					
vs. UNT	1/0	0	0	0.0	0	0					
2017	G/GS	Rec	Yds	Avg	TD	LG					
at WIS	0/0	0	0	0.0	0	0					
ISU	1/0	0	0	0.0	0	0					
at WF	0/0	0	0	0.0	0	0					
at SJSU	0/0	0	0	0.0	0	0					
BYU	0/0	0	0	0.0	0	0					
CSU	0/0	0	0	0.0	0	0					
WYO	1/0	0	0	0.0	0	0					
at UNLV	0/0	0	0	0.0	0	0					
BSU	0/0	0	0	0.0	0	0					
at UNM	0/0	0	0	0.0	0	0					
UH	0/0	0	0	0.0	0	0					
at AFA	0/0	0	0	0.0	0	0					
vs NMSU	0/0	0	0	0	0	0					



# **18 - CAM LAMPKIN** CB • 5-9 • 170 • FR-HS

Mesquite, Texas (Poteet HS)

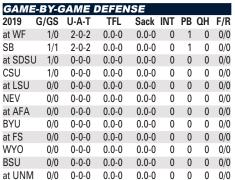
#### CAREER STATS - DEFENSE

 Year
 G/GS
 UA-AT-TT
 TFL
 Sack
 INT
 PB
 FF
 FR

 2019
 4/1
 4-0-4
 0.0-0
 0.0-0
 0-0
 0
 2
 0
 0

#### **CAREER HIGHS - DEFENSE**

Tackles: 2, two times PBU: 1, two times





#### 19 - SEAN CARTER

WR • 6-2 • 195 • JR-JC Westlake Village, Calif. (Westlake HS) (Fullerton JC)

CAREER STATS - RECEIVING									
Year	G/GS	Rec	Yds	Avg	TD	Long			
2019	1/0	0	0	0.0	0	0			

GAME-BY-GAME RECEIVING										
2019	G/GS	Rec	Yds	Avg	TD	LG				
at WF	0/0	0	0	0.0	0	0				
SB	1/0	0	0	0.0	0	0				
at SDSU	0/0	0	0	0.0	0	0				
CSU	0/0	0	0	0.0	0	0				
at LSU	0/0	0	0	0.0	0	0				
NEV	0/0	0	0	0.0	0	0				
at AFA	0/0	0	0	0.0	0	0				
BYU	0/0	0	0	0.0	0	0				
at FS	0/0	0	0	0.0	0	0				
WYO	0/0	0	0	0.0	0	0				
at BSU	0/0	0	0	0.0	0	0				
at UNM	0/0	0	0	0.0	0	0				



# **20 - JAYLEN WARREN** RB · 5-8 · 215 · JR-JC

Salt Lake City, Utah (East HS) (Snow College)

# CAREER STATS - RUSHING Year G/GS Rush Yds Avg TD Long 2019 4/0 50 335 6.7 4 59

#### **CAREER HIGHS - RUSHING**

Rushes: 19, at Wake Forest (8/30/19) Rushing Yards: 141, at Wake Forest (8/30/19) TDs: 2, vs. Stony Brook (9/7/19) Long Rush: 59, at Wake Forest (8/30/19)

CAREER STATS - RECEIVING									
Year	Rec	Yds	Avg	TD	Long				
2019	7	77	11.0	0	30				

#### CAREER HIGHS - RECEIVING

Receptions: 3, at San Diego State (9/21/19) Yards: 40, at San Diego State (9/21/19) Long Catch: 30, at San Diego State (9/21/19)

GAME-BY	Y-GAME	RUS	HING			
2019	G/GS	Att	Yds	Avg	TD	LG
at WF	1/0	19	141	7.4	1	59
SB	1/0	9	105	11.7	2	54
at SDSU	1/0	17	74	4.4	1	12
CSU	1/0	5	15	3.0	0	5
at LSU	0/0	0	0	0	0	0
NEV	0/0	0	0	0	0	0
at AFA	0/0	0	0	0	0	0
BYU	0/0	0	0	0	0	0
at FS	0/0	0	0	0	0	0
WYO	0/0	0	0	0	0	0





BSU

#### **2019 UTAH STATE PLAYER STATS**

at UNIVI	0/0	U	0	U	0	0					
GAME-BY-GAME RECEIVING											
2019		Rec	Yds	Avg	TD	LG					
at WF		1	1	1.0	0	1					
SB		2	27	13.5	0	25					
at SDSU		3	40	13.3	0	30					
CSU		1	9	9.0	0	9					
at LSU		0	0	0.0	0	0					
NEV		0	0	0.0	0	0					
at AFA		0	0	0.0	0	0					
BYU		0	0	0.0	0	0					
at FS		0	0	0.0	0	0					
WYO		0	0	0.0	0	0					
BSU		0	0	0.0	0	0					
at UNM		0	0	0.0	0	0					



21 - ANDRE GRAYSON CB • 5-8 • 175 • SO-1L Rancho Cucamonga, Calif. (Etiwanda HS)

CAR	CAREER STATS - DEFENSE										
Year	G/GS	UA-AT-TT	TFL	Sack	INT	PB	FF	FR			
2018	12/0	1-3-4	0.0-0	0.0-0	0-0	2	0	0			
2019	4/2	4-3-7	0.0-0	0.0-0	1-0	2	0	0			
TOTA	L 16/1	5-6-11	0.0-0	0.0-0	1-0	4	0	0			

#### **CAREER HIGHS - DEFENSE** Tackles: 3, vs. Stony Brook (9/7/19) INT: 1, vs. Stony Brook (9/7/19)

PBU: 2	PBU: 2, at Hawai'i (11/3/18)									
GAM	E-BY-	GAME	DEFE	NSE						
2019	G/GS	U-A-T	TFL	Sack	INT	PB	QH	F/R		
at WF	1/1	1-0-1	0.0-0	0.0-0	0	1	0	0/0		
SB	1/0	2-1-3	0.0-0	0.0-0	1	0	0	0/0		
at SDSI	J 1/0	2-0-2	0.0-0	0.0-0	0	0	0	0/0		
CSU	1/1	0-2-2	0.0-0	0.0-0	0	1	0	0/0		
at LSU	0/0	0-0-0	0.0-0	0.0-0	0	0	0	0/0		
NEV	0/0	0-0-0	0.0-0	0.0-0	0	0	0	0/0		
at AFA	0/0	0-0-0	0.0-0	0.0-0	0	0	0	0/0		
BYU	0/0	0-0-0	0.0-0	0.0-0	0	0	0	0/0		
at FS	0/0	0-0-0	0.0-0	0.0-0	0	0	0	0/0		
WYO	0/0	0-0-0	0.0-0	0.0-0	0	0	0	0/0		
BSU	0/0	0-0-0	0.0-0	0.0-0	0	0	0	0/0		
at UNIV	0/0	0-0-0	0.0-0	0.0-0	0	0	0	0/0		
2018	G/GS	U-A-T	TFL	Sack	INT	PB	QH	F/R		
at MSU	0/0	0-0-0	0.0-0	0.0-0	0	0	0	0/0		
NMSU	1/0	0-1-1	0.0-0	0.0-0	0	0	0	0/0		
TTU	1/0	0-1-1	0.0-0	0.0-0	0	0	0	0/0		

NMSU	1/0	0-1-1	0.0-0	0.0-0	0	0	0	0/0
TTU	1/0	0-1-1	0.0-0	0.0-0	0	0	0	0/0
AFA	1/0	0-0-0	0.0-0	0.0-0	0	0	0	0/0
at BYU	1/0	0-0-0	0.0-0	0.0-0	0	0	0	0/0
UNLV	1/0	0-1-1	0.0-0	0.0-0	0	0	0	0/0
at WYO	1/0	0-0-0	0.0-0	0.0-0	0	0	0	0/0
UNM	1/0	1-0-1	0.0-0	0.0-0	0	0	0	0/0
at UH	1/0	0-0-0	0.0-0	0.0-0	0	2	0	0/0
SJSU	1/0	0-0-0	0.0-0	0.0-0	0	0	0	0/0
at CSU	1/0	0-0-0	0.0-0	0.0-0	0	0	0	0/0
at BSU	1/0	0-0-0	0.0-0	0.0-0	0	0	0	0/0
vs. UNT	1/0	0-0-0	0.0-0	0.0-0	0	0	0	0/0



30

22 - MICHAEL ANYANWU CB • 5-9 • 180 • FR-RS Covina, Calif. (Charter Oak HS)

CAREER STATS - DEFENSE G/GS UA-AT-TT TFL Sack INT PB FF FR Year 2019 1-0-1 0.0-0 0.0-0 0-0 0 0 4/0

CAREER HIGHS - DEFENSE Tackles: 1, at San Diego State (9/21/19)

GAME	E-BY-C	SAME	DEFEI	NSE				
2019	G/GS	U-A-T	TFL	Sack	INT	PB	QH	F/R
at WF	1/0	0-0-0	0.0-0	0.0-0	0	0	0	0/0
SB	1/0	0-0-0	0.0-0	0.0-0	0	0	0	0/0
at SDSI	J 1/0	1-0-1	0.0-0	0.0-0	0	0	0	0/0
CSU	1/0	0-0-0	0.0-0	0.0-0	0	0	0	0/0
at LSU	0/0	0-0-0	0.0-0	0.0-0	0	0	0	0/0
NEV	0/0	0-0-0	0.0-0	0.0-0	0	0	0	0/0
at AFA	0/0	0-0-0	0.0-0	0.0-0	0	0	0	0/0
BYU	0/0	0-0-0	0.0-0	0.0-0	0	0	0	0/0
at FS	0/0	0-0-0	0.0-0	0.0-0	0	0	0	0/0
WYO	0/0	0-0-0	0.0-0	0.0-0	0	0	0	0/0
BSU	0/0	0-0-0	0.0-0	0.0-0	0	0	0	0/0
at UNN	0/0	0-0-0	0.0-0	0.0-0	0	0	0	0/0



23 - DOMINIC TATUM CB • 6-2 • 180 • FR-HS Culver City, Calif. (Culver City HS)

CAREER STATS - DEFENSE											
Year	G/GS	UA-AT-TT	TFL	Sack	INT	PB	FF	FR			
2019	1/0	2-0-2	0.0-0	0.0-0	0-0	1	0	0			

CAREEK HIGHS - DEFENSE
Tackles: 2, vs. Stony Brook (9/7/19
PBU: 1, vs. Stony Brook (9/7/19)

GAME-BY-GAME DEFENSE										
2019	G/GS	U-A-T	TFL	Sack	INT	PB	QH	F/R		
at WF	0/0	0-0-0	0.0-0	0.0-0	0	0	0	0/0		
SB	1/0	2-0-2	0.0-0	0.0-0	0	0	0	0/0		
at SDSU	J 0/0	0-0-0	0.0-0	0.0-0	0	0	0	0/0		
CSU	0/0	0-0-0	0.0-0	0.0-0	0	0	0	0/0		
at LSU	0/0	0-0-0	0.0-0	0.0-0	0	0	0	0/0		
NEV	0/0	0-0-0	0.0-0	0.0-0	0	0	0	0/0		
at AFA	0/0	0-0-0	0.0-0	0.0-0	0	0	0	0/0		
BYU	0/0	0-0-0	0.0-0	0.0-0	0	0	0	0/0		
at FS	0/0	0-0-0	0.0-0	0.0-0	0	0	0	0/0		
WYO	0/0	0-0-0	0.0-0	0.0-0	0	0	0	0/0		
BSU	0/0	0-0-0	0.0-0	0.0-0	0	0	0	0/0		
at UNM	0/0	0-0-0	0.0-0	0.0-0	0	0	0	0/0		



24 - DALTON BAKER DE • 6-5 • 245 • SR-3L Payson, Utah (Payson HS)

CAREER STATS - DEFENSE											
Year	G/GS	UA-AT-TT	TFL	Sack	INT	PB	FF	FR			
2016	8/0	0-0-0	0.0-0	0.0-0	0-0	0	0	0			
2017	13/4	10-20-30	1.0-3	0.0-0	0-0	0	0	0			
2018	13/1	7-20-27	1.0-2	0.0-0	0-0	0	1	0			
2019	4/1	1-6-7	0.5-1	0.0-0	0-0	2	0	1			
<b>TOTAL</b>	38/6	18-46-64	2.5-6	0.0-0	0-0	2	1	1			

CAREER HIGHS - DEFENSE
------------------------

Tackles: 8, vs. Air Force (9/22/18) TFL: 1.0, two times PBU: 1, two times FF: 1, vs. Tennessee Tech (9/13/18)

FR: 1, vs. Colorado State (9/28/19)

QBH: 1, five times

GAME	-BY-C	SAME	DEFEN	ISE				
2019	G/GS	U-A-T	TFL	Sack	INT	PB	QH	F/R
at WF	1/0	0-2-2	0.5-1	0.0-0	0	0	0	0/0
SB	1/0	0-1-1	0.0-0	0.0-0	0	1	1	0/0
at SDSL	J 1/0	1-0-1	0.0-0	0.0-0	0	0	0	0/0
CSU	1/1	0-3-3	0.0-0	0.0-0	0	1	0	0/1
at LSU	0/0	0-0-0	0.0-0	0.0-0	0	0	0	0/0
NEV	0/0	0-0-0	0.0-0	0.0-0	0	0	0	0/0
at AFA	0/0	0-0-0	0.0-0	0.0-0	0	0	0	0/0
BYU	0/0	0-0-0	0.0-0	0.0-0	0	0	0	0/0
at FS	0/0	0-0-0	0.0-0	0.0-0	0	0	0	0/0

WYO	0/0	0-0-0	0.0-0	0.0-0	0	0	0	0/0
BSU	0/0	0-0-0	0.0-0	0.0-0	0	0	0	0/0
at UNM		0-0-0	0.0-0	0.0-0	0	0	0	0/0
2018	G/GS	U-A-T	TFL	Sack	INT	PB	QH	F/R
at MSU	1/0	1-2-3	0.0-0	0.0-0	0	0	0	0/0
NMSU	1/0	0-1-1	0.0-0	0.0-0	0	0	0	0/0
TTU	1/0	1-2-3	0.0-0	0.0-0	0	0	0	1/0
AFA	1/1	2-6-8	1.0-2	0.0-0	0	0	1	0/0
at BYU	1/0	1-0-1	0.0-0	0.0-0	0	0	0	0/0
UNLV	1/0	0-3-3	0.0-0	0.0-0	0	0	0	0/0
at WYO	1/0	1-1-2	0.0-0	0.0-0	0	0	0	0/0
UNM	1/0	0-0-0	0.0-0	0.0-0	0	0	1	0/0
at UH	1/0	0-1-1	0.0-0	0.0-0	0	0	0	0/0
SJSU	1/0	0-1-1	0.0-0	0.0-0	0	0	0	0/0
at CSU	1/0	0-1-1	0.0-0	0.0-0	0	0	1	0/0
at BSU	1/0	1-1-2	0.0-0	0.0-0	0	0	0	0/0
vs. UNT	1/0	0-1-1	0.0-0	0.0-0	0	0	0	0/0
2017	G/GS	U-A-T	TFL	Sack	INT	РΒ	QH	F/R
at WIS	1/0	1-2-3	0.0-0	0.0-0	0	0	0	0/0
ISU	1/1	0-3-3	0.0-0	0.0-0	0	0	1	0/0
at WF	1/0	1-1-2	0.0-0	0.0-0	0	0	0	0/0
at SJSL	J 1/0	1-1-2	0.0-0	0.0-0	0	0	0	0/0
BYU	1/0	0-1-1	0.0-0	0.0-0	0	0	0	0/0
CSU	1/0	1-6-7	0.0-0	0.0-0	0	0	0	0/0
WYO	1/1	0-0-0	0.0-0	0.0-0	0	0	0	0/0
at UNL\	/ 1/1	0-0-0	0.0-0	0.0-0	0	0	0	0/0
BSU	1/1	1-0-1	0.0-0	0.0-0	0	0	0	0/0
at UNM	1/0	2-4-6	0.0-0	0.0-0	0	0	0	0/0
UH	1/0	1-0-1	0.0-0	0.0-0	0	0	0	0/0
at AFA	1/0	1-0-1	0.0-0	0.0-0	0	0	0	0/0
vs NMS	U 1/0	0-0-0	0.0-0	0.0-0	0	0	0	0/0
2016	G/GS	U-A-T	TFL	Sack	INT	PD	QH	F/R
WSU	1/0	0-0-0	0.0-0	0.0-0	0	0	0	0/0
at USC	1/0	0-0-0	0.0-0	0.0-0	0	0	0	0/0
ASU	1/0	0-0-0	0.0-0	0.0-0	0	0	0	0/0
AFA	1/0	0-0-0	0.0-0	0.0-0	0	0	0	0/0
at BSU	1/0	0-0-0	0.0-0	0.0-0	0	0	0	0/0
at CSU	0/0	0-0-0	0.0-0	0.0-0	0	0	0	0/0
FS	0/0	0-0-0	0.0-0	0.0-0	0	0	0	0/0
SDSU	0/0	0-0-0	0.0-0	0.0-0	0	0	0	0/0
at WYO		0-0-0	0.0-0	0.0-0	0	0	0	0/0
UNM	1/0	0-0-0	0.0-0	0.0-0	0	0	0	0/0
at NEV	1/0	0-0-0	0.0-0	0.0-0	0	0	0	0/0
at BYU	1/0	0-0-0	0.0-0	0.0-0	0	0	0	0/0
	Service Control	_						



25 - JARROD GREEN CB • 5-11 • 180 • SO-1L Elk Grove, Calif. (Cosumnes Oaks HS)

CAREER STATS - DEFENSE												
Year	G/GS	UA-AT-TT	TFL	Sack	INT	PB	FF	FR				
2018	11/0	1-3-4	0.0-0	0.0-0	0-0	0	0	0				
2019	4/0	1-0-1	0.0-0	0.0-0	0-0	0	0	0				
ΤΩΤΛΙ	15/0	2-2-5	0.0-0	0.0-0	0-0	Λ	٨	٨				

i cui	0,00	OA AL II		Ouok			• •			
2018	11/0	1-3-4	0.0-0	0.0-0	0-0	0	0	0		
2019	4/0	1-0-1	0.0-0	0.0-0	0-0	0	0	0		
TOTAL	L 15/0	2-3-5	0.0-0	0.0-0	0-0	0	0	0		
CAREER HIGHS - DEFENSE										

Tackles: 2, vs. New Mexico State (9/8/18)

GAME	-BY-C	AME I	DEFEN	ISE				
2019	G/GS	U-A-T	TFL	Sack	INT	PB	QH	F/R
at WF	1/0	1-0-1	0.0-0	0.0-0	0	0	0	0/0
SB	1/0	0-0-0	0.0-0	0.0-0	0	0	0	0/0
at SDSU	J 1/0	0-0-0	0.0-0	0.0-0	0	0	0	0/0
CSU	1/0	0-0-0	0.0-0	0.0-0	0	0	0	0/0
at LSU	0/0	0-0-0	0.0-0	0.0-0	0	0	0	0/0
NEV	0/0	0-0-0	0.0-0	0.0-0	0	0	0	0/0
at AFA	0/0	0-0-0	0.0-0	0.0-0	0	0	0	0/0
BYU	0/0	0-0-0	0.0-0	0.0-0	0	0	0	0/0
at FS	0/0	0-0-0	0.0-0	0.0-0	0	0	0	0/0
WYO	0/0	0-0-0	0.0-0	0.0-0	0	0	0	0/0
BSU	0/0	0-0-0	0.0-0	0.0-0	0	0	0	0/0
at UNM	0/0	0-0-0	0.0-0	0.0-0	0	0	0	0/0





2018 G/GS U-A-T TFL Sack INT PB QH F/R at MSU 1/0 0-0-0 0.0-0 0.0-0 0 1 0 0/0 NMSU 1/0 0-2-2 0.0-0 0.0-0 0 0 0 0/0 TTU 0.0-0 0 0 0 0/0 1/0 0-1-1 0.0-0 AFA 1/0 0-0-0 0.0-0 0.0-0 0 0 0 0/0 at BYU 1/0 0-0-0 0.0-0 0.0-0 0 0 0 0/0 UNLV 0.0-0 1/0 0-0-0 0.0-0 0 0 0 0/0 at WYO 0/0 0-0-0 0.0-0 0.0-0 0 0 0 0/0 UNM 1/0 0-0-0 0.0-0 0.0-0 0 0 0 0/0 at UH 1/0 1-0-1 0.0-0 0.0-0 0 0 0 0/0 SJSU 1/0 0-0-0 0.0-0 0.0-0 0 0 0/0 0 at CSU 1/0 0-0-0 0.0-0 0.0-0 0 0 0 0/0 0-0-0 0.0-0 0 0/0 at BSU 0/0 0.0-0 0 0 vs. UNT 1/0 0-0-0 0.0-0 0.0-0 0 0 0/0



**26 - CHASE NELSON**RB • 5-10 • 200 • JR-1L
Logan, Utah
(Logan HS)

CAREER STATS - RUSHING								
Year	G/GS	Rush	Yds	Avg	TD	Long		
2019	4/0	0	0	0.0	0	0		

CAREER STATS - RECEIVING											
Year		Rec	Yds	Avg	TD	Long					
2019		0	0	0.0	0	0					
GAME-E	Y-GAME	RUS	HING	i							
2019	G/GS	Att	Yds	Avg	TD	LG					
	4 10	•	•	•	•	•					

GAME-B	Y-GAME	RUS	HING			
2019	G/GS	Att	Yds	Avg	TD	LG
at WF	1/0	0	0	0	0	0
SB	1/0	0	0	0	0	0
at SDSU	1/0	0	0	0	0	0
CSU	1/0	0	0	0	0	0
at LSU	0/0	0	0	0	0	0
NEV	0/0	0	0	0	0	0
at AFA	0/0	0	0	0	0	0
BYU	0/0	0	0	0	0	0
at FS	0/0	0	0	0	0	0
WYO	0/0	0	0	0	0	0
BSU	0/0	0	0	0	0	0
at UNM	0/0	0	0	0	0	0

GAME-BY-G	AME REC	EIVIN	G		
2019	Rec	Yds	Avg	TD	LG
at WF	0	0	0.0	0	0
SB	0	0	0.0	0	0
at SDSU	0	0	0.0	0	0
CSU	0	0	0.0	0	0
at LSU	0	0	0.0	0	0
NEV	0	0	0.0	0	0
at AFA	0	0	0.0	0	0
BYU	0	0	0.0	0	0
at FS	0	0	0.0	0	0
WYO	0	0	0.0	0	0
BSU	0	0	0.0	0	0
at UNM	0	0	0.0	0	0

CAR	CAREER STATS - DEFENSE										
Year	G/GS	UA-AT-TT	TFL	Sack	INT	PB	FF	FR			
2018	13/0	10-6-16	1.0-7	1.0-7	0-0	0	1	0			
2019	4/0	1-0-1	0.0-0	0.0-0	0-0	0	0	0			
TOTA	L 27/0	11-6-17	1.0-7	1.0-7	0-0	0	1	0			

#### CAREER HIGHS - DEFENSE

Tackles: 6, vs. Tennessee Tech (9/13/18) Sacks: 1.0, vs. Tennessee Tech (9/13/18) TFL: 1.0, vs. Tennessee Tech (9/13/18) FF: 1, vs. New Mexico (10/27/18)

GAME	-BY-(	SAME.	DEFE	NSE				
2019	G/GS	U-A-T	TFL	Sack	INT	PB	QH	F/R
at WF	1/0	0-0-0	0.0-0	0.0-0	0	0	0	0/0
SB	1/0	1-0-1	0.0-0	0.0-0	0	0	0	0/0
at SDSL	J 1/0	0-0-0	0.0-0	0.0-0	0	0	0	0/0
CSU	1/0	0-0-0	0.0-0	0.0-0	0	0	0	0/0

at LSU	0/0	0-0-0	0.0-0	0.0-0	0	0	0	0/0
NEV	0/0	0-0-0	0.0-0	0.0-0	0	0	0	0/0
at AFA	0/0	0-0-0	0.0-0	0.0-0	0	0	0	0/0
BYU	0/0	0-0-0	0.0-0	0.0-0	0	0	0	0/0
at FS	0/0	0-0-0	0.0-0	0.0-0	0	0	0	0/0
WYO	0/0	0-0-0	0.0-0	0.0-0	0	0	0	0/0
BSU	0/0	0-0-0	0.0-0	0.0-0	0	0	0	0/0
at UNM	0/0	0-0-0	0.0-0	0.0-0	0	0	0	0/0
2018	G/GS	U-A-T	TFL	Sack	INT	PB	QH	F/R
at MSU	1/0	0-0-0	0.0-0	0.0-0	0	0	0	0/0
NMSU	1/0	0-0-0	0.0-0	0.0-0	0	0	0	0/0
TTU	1/0	2-4-6	1.0-7	1.0-7	0	0	0	0/0
AFA	1/0	1-0-1	0.0-0	0.0-0	0	0	0	0/0
at BYU	1/0	2-0-2	0.0-0	0.0-0	0	0	0	0/0
UNLV	1/0	1-0-1	0.0-0	0.0-0	0	0	0	0/0
at WYO	1/0	0-0-0	0.0-0	0.0-0	0	0	0	0/0
UNM	1/0	1-1-2	0.0-0	0.0-0	0	0	0	1/0
at UH	1/0	1-1-2	0.0-0	0.0-0	0	0	0	0/0
SJSU	1/0	1-0-1	0.0-0	0.0-0	0	0	0	0/0
at CSU	1/0	1-0-1	0.0-0	0.0-0	0	0	0	0/0
at BSU	1/0	0-0-0	0.0-0	0.0-0	0	0	0	0/0
vs. UNT	1/0	0-0-0	0.0-0	0.0-0	0	0	0	0/0
-		1						



#### **27 - ENOCH NAWAHINE** RB • 6-1 • 195 • FR-HS Kahuku, Hawaii (Kahuku HS)

CAREER STATS - RUSHING										
Year	G/GS	Rush	Yds	Avg	TD	Long				
2019	2/0	8	24	3.0	0	7				

#### **CAREER HIGHS - RUSHING**

CAREER STATS - RECEIVING

Rushes: 8, vs. Stony Brook (9/7/19) Rushing Yards: 24, vs. Stony Brook (9/7/19) Long Rush: 7, vs. Stony Brook (9/7/19)

Year	I	Rec	Yds	Avg	TD	Long
2019		0	0	0.0	0	0
GAME-B	Y-GAME	RUS	HING			
2019	G/GS	Att	Yds	Avg	TD	LG
at WF	0/0	0	0	0	0	0
SB	1/0	8	24	3.0	0	7
at SDSU	0/0	0	0	0	0	0
CSU	1/0	0	0	0	0	0
at LSU	0/0	0	0	0	0	0
NEV	0/0	0	0	0	0	0
at AFA	0/0	0	0	0	0	0
BYU	0/0	0	0	0	0	0
at FS	0/0	0	0	0	0	0
WYO	0/0	0	0	0	0	0
BSU	0/0	0	0	0	0	0
at UNM	0/0	0	0	0	0	0

<b>GAME-BY-GAN</b>	IE REC	EIVIN	G		
2019	Rec	Yds	Avg	TD	LG
at WF	0	0	0.0	0	0
SB	0	0	0.0	0	0
at SDSU	0	0	0.0	0	0
CSU	0	0	0.0	0	0
at LSU	0	0	0.0	0	0
NEV	0	0	0.0	0	0
at AFA	0	0	0.0	0	0
BYU	0	0	0.0	0	0
at FS	0	0	0.0	0	0
WYO	0	0	0.0	0	0
BSU	0	0	0.0	0	0
at UNM	0	0	0.0	0	0



#### 33 - KEVIN MEITZENHEIMER LB • 6-0 • 230 • JR-2L Moreno Valley, Calif. (Moreno Valley HS)

CAR	CAREER STATS - DEFENSE										
Year	G/GS	UA-AT-TT	TFL	Sack	INT	PB	FF	FR			
2017	10/0	8-11-19	0.0-0	0.0-0	0-0	0	0	0			
2018	9/0	8-5-13	2.0-3	0.0-0	1-0	0	0	0			
2019	4/4	12-11-23	1.0-1	0.0-0	0-0	1	0	0			
TOTAL	23/4	28-27-55	3.0-4	0.0-0	1-0	1	0	0			

#### CAREER HIGHS - DEFENSE

Tackles: 9, two times
TFL: 1.0, three times
INT: 1, vs. New Mexico (10/27/18)
PBU: 1, vs. Stony Brook (9/7/19)
ORH: 1, vs. UNI V (10/13/18)

at WF 1/1 7-2-9 0.0-0 0.0-0 0 0 SB 1/1 1-2-3 0.0-0 0.0-0 0 0 at SDSU 1/1 4-5-9 1.0-1 0.0-0 0 0 0 0 0 0 0 0 0 0 0 0 0 0 0 0 0				0/13/18					
at WF 1/1 7-2-9 0.0-0 0.0-0 0 0 SB 1/1 1-2-3 0.0-0 0.0-0 0 0 at SDSU 1/1 4-5-9 1.0-1 0.0-0 0 0 0 0 0 0 0 0 0 0 0 0 0 0 0 0 0						INIT	DD	OII	E /D
SB 1/1 1-2-3 0.0-0 0.0-0 0 at SDSU 1/1 4-5-9 1.0-1 0.0-0 0 at LSU 0/0 0-0-0 0.0-0 0.0-0 0.0-0 0 at LSU 0/0 0-0-0 0.0-0 0.0-0 0.0-0 0 at LSU 0/0 0-0-0 0.0-0 0.0-0 0.0-0 0 at AFA 0/0 0-0-0 0.0-0 0.0-0 0.0-0 0 at FS 0/0 0-0-0 0.0-0 0.0-0 0.0-0 0 at FS 0/0 0-0-0 0.0-0 0.0-0 0.0-0 0 0.0-0 0.0							PB	ΩH	F/R
at SDSU         1/1         4-5-9         1.0-1         0.0-0         0           CSU         1/1         0-2-2         0.0-0         0.0-0         0         0           CSU         1/1         0-2-2         0.0-0         0.0-0         0         0           at LSU         0/0         0-0-0         0.0-0         0.0-0         0         0           NEV         0/0         0-0-0         0.0-0         0.0-0         0         0         0           BYU         0/0         0-0-0         0.0-0         0.0-0         0         0         0           BYU         0/0         0-0-0         0.0-0         0.0-0         0         0         0         0           WYO         0/0         0-0-0         0.0-0         0.0-0         0							0	0	0/0
CSU 1/1 0-2-2 0.0-0 0.0-0 0   at LSU 0/0 0-0-0 0.0-0 0.0-0 0.0-0   NEV 0/0 0-0-0 0.0-0 0.0-0 0.0-0   O.0-0   O							1	0	0/0
at LSU         0/0         0-0-0         0.0-0         0.0-0         0								0	0/0
NEV 0/0 0-0-0 0.0-0 0.0-0 0 0 0 0 1							0	0	0/0
at AFA         0/0         0-0-0         0.0-0         0.0-0         0.0-0         0           BYU         0/0         0-0-0         0.0-0         0.0-0         0.0-0         0           at FS         0/0         0-0-0         0.0-0         0.0-0         0         0           WYO         0/0         0-0-0         0.0-0         0.0-0         0         0           BSU         0/0         0-0-0         0.0-0         0.0-0         0         0         0           2018         G/GS         U-A-T         TFL         Sack INT PI         at MSU 0/0         0-0-0         0.0-0         0.0-0         0         0           NMSU         0/0         0-0-0         0.0-0         0.0-0         0							0	0	0/0
BYU 0/0 0-0-0 0.0-0 0.0-0 0 0 at FS 0/0 0-0-0 0.0-0 0.0-0 0.0-0 0 0.0-								0	
at FS         0/0         0-0-0         0.0-0         0.0-0         0.0-0         0							0	0	0/0
WYO         0/0         0-0-0         0.0							0	0	0/0
BSU 0/0 0-0-0 0.0-0 0.0-0 0 at UNM 0/0 0-0-0 0.0-0 0.0-0 0.0-0 0 0.0-0 0								0	
at UNM 0/0 0-0-0 0.0-0 0.0-0 0 0  2018 G/GS U-A-T TFL Sack INT PI at MSU 0/0 0-0-0 0.0-0 0.0-0 0.0-0 0  NMSU 0/0 0-0-0 0.0-0 0.0-0 0.0-0 0  TTU 0/0 0-0-0 0.0-0 0.0-0 0.0-0 0  AFA 0/0 0-0-0 0.0-0 0.0-0 0.0-0 0  at BYU 1/0 1-0-1 0.0-0 0.0-0 0  UNLV 1/0 0-1-1 0.0-0 0.0-0 0  at WYO 1/0 1-0-1 0.0-0 0.0-0 0  UNM 1/0 1-1-2 0.0-0 0.0-0 0  at UH 1/0 0-1-1 0.0-0 0.0-0 0  SJSU 1/0 4-0-4 1.0-1 0.0-0 0  at CSU 1/0 0-0-0 0.0-0 0.0-0 0  at WS 1/0 1-2-3 1.0-2 0.0-0 0  ISU 1/0 0-0-0 0.0-0 0.0-0 0  at WF 0/0 0-0-0 0.0-0 0.0-0 0  at WF 0/0 0-0-0 0.0-0 0.0-0 0  BYU 0/0 0-0-0 0.0-0 0.0-0 0  WYO 1/0 0-0-0 0.0-0 0.0-0 0  CSU 1/0 0-0-0 0.0-0 0.0-0 0  WYO 1/0 0-0-0 0.0-0 0.0-0 0  OCSU 1/0 0-0-0 0.0-0 0.0-0 0  OCSU 1/0 0-0-0 0.0-0 0.0-0 0  WYO 1/0 0-0-0 0.0-0 0.0-0 0  OCSU 1/0 0-0-0 0.0-0 0.0-0 0  OCSU 1/0 0-0-0 0.0-0 0.0-0 0  WYO 1/0 0-0-0 0.0-0 0.0-0 0  OCSU 0.0-0 0.0-0 0.0-0 0.0-0 0  WYO 1/0 0-0-0 0.0-0 0.0-0 0.0-0 0							0	0	0/0
2018 G/GS U-A-T TFL Sack INT PI at MSU 0/0 0-0-0 0.0-0 0.0-0 0.0-0 0 NMSU 0/0 0-0-0 0.0-0 0.0-0 0.0-0 0 TTU 0/0 0-0-0 0.0-0 0.0-0 0.0-0 0 AFA 0/0 0-0-0 0.0-0 0.0-0 0.0-0 0 UNLV 1/0 1-0-1 0.0-0 0.0-0 0 at WYO 1/0 1-0-1 0.0-0 0.0-0 0 UNM 1/0 1-1-2 0.0-0 0.0-0 1 at UH 1/0 0-1-1 0.0-0 0.0-0 0 SJSU 1/0 4-0-4 1.0-1 0.0-0 0 At CSU 1/0 0-0-0 0.0-0 0.0-0 0 at BSU 1/0 0-0-0 0.0-0 0.0-0 0 UNT 1/0 1-2-3 1.0-2 0.0-0 0 ISU 1/0 0-0-0 0.0-0 0.0-0 0 ISU 1/0 0-0-0 0.0-0 0.0-0 0 At WF 0/0 0-0-0 0.0-0 0.0-0 0 BYU 0/0 0-0-0 0.0-0 0.0-0 0 BYU 0/0 0-0-0 0.0-0 0.0-0 0 WYO 1/0 0-0-0 0.0-0 0.0-0 0  UNYO 1/0 0-0-0 0.0-0 0.0-0 0  UNT TFL Sack INT PI CSU 1/0 0-0-0 0.0-0 0.0-0 0  UNT TFL SACK INT PI CSU 1/0 0-0-0 0.0-0 0.0-0 0  UNT TFL SACK INT PI CSU 1/0 0-0-0 0.0-0 0.0-0 0  UNT O 0-0-0 0.0-0 0.0-0							0	0	0/0
at MSU 0/0 0-0-0 0.0-0 0.0-0 0 0 0 0 0 0 0 0 0 0	at UNIVI	0/0	0-0-0	0.0-0	0.0-0	U	0	0	0/0
NMSU 0/0 0-0-0 0.0-0 0.0-0 0 0 0 0 0 0 0 0 0 0							PB	QH	F/R
TTU 0/0 0-0-0 0.0-0 0.0-0 0 0 AFA 0/0 0-0-0 0.0-0 0.0-0 0.0-0 0 0 AFA 0/0 0-0-0 0.0-0 0.0-0 0.0-0 0 0 AFA 0/0 0-0-1 0.0-0 0.0-0 0 0 0 AFA 0/0 0-0-1 0.0-0 0.0-0 0 0 0 0 0 0 0 0 0 0 0 0 0 0							0	0	0/0
AFA 0/0 0-0-0 0.0-0 0.0-0 0 0 0 1						0	0	0	0/0
at BYU 1/0 1-0-1 0.0-0 0.0-0 0 0 0 0 0 0 0 0 0 0 0 0 0 0						0	0	0	0/0
UNLV 1/0 0-1-1 0.0-0 0.0-0 0 0 1							0	0	0/0
at WYO 1/0 1-0-1 0.0-0 0.0-0 0 0 0 0 0 0 0 0 0 0 0 0 0 0			1-0-1	0.0-0		0	0	0	0/0
UNM 1/0 1-1-2 0.0-0 0.0-0 1 et UH 1/0 0-1-1 0.0-0 0.0-0 0   SJSU 1/0 4-0-4 1.0-1 0.0-0 0.0-0 0   st CSU 1/0 0-0-0 0.0-0 0.0-0 0   st BSU 1/0 0-0-0 0.0-0 0.0-0 0   st UNT 1/0 1-2-3 1.0-2 0.0-0 0   st WIS 1/0 0-0-0 0.0-0 0.0-0 0   st WF 0/0 0-0-0 0.0-0 0.0-0 0   st WF 0/0 0-0-0 0.0-0 0.0-0 0   st SJSU 0/0 0-0-0 0.0-0 0.0-0 0   st WF 0/0 0-0-0 0.0-0 0.0-0 0   st SJSU 0/0 0-0-0 0.0-0 0.0-0 0.0-0 0				0.0-0	0.0-0		0	1	0/0
at UH 1/0 0-1-1 0.0-0 0.0-0 0   SJSU 1/0 4-0-4 1.0-1 0.0-0 0   at CSU 1/0 0-0-0 0.0-0 0.0-0 0   at BSU 1/0 0-0-0 0.0-0 0.0-0 0   vs. UNT 1/0 1-2-3 1.0-2 0.0-0 0   at WF 0/0 0-0-0 0.0-0 0.0-0 0   at WF 0/0 0-0-0 0.0-0 0.0-0 0   by U 0/0 0-0-0 0.0-0 0.0-0 0.0-0 0		1/0	1-0-1	0.0-0	0.0-0	0	0	0	0/0
SJSU 1/0 4-0-4 1.0-1 0.0-0 0 at CSU 1/0 0-0-0 0.0-0 0.0-0 0.0-0 0 vs. UNT 1/0 1-2-3 1.0-2 0.0-0 0 0.0-0 0 vs. UNT 1/0 0-0-0 0.0-0 0.0-0 0.0-0 0 0.0-0							0	0	0/0
at CSU 1/0 0-0-0 0.0-0 0.0-0 0 0 at BSU 1/0 0-0-0 0.0-0 0.0-0 0 0 0 0 0 0 0 0 0 0			0-1-1			0	0	0	0/0
at BSU 1/0 0-0-0 0.0-0 0.0-0 0 vs. UNT 1/0 1-2-3 1.0-2 0.0-0 0 1 1.0-2    2017 G/GS U-A-T TFL Sack INT PI at WIS 1/0 0-0-0 0.0-0 0.0-0 0.0-0 0 1 1 1/0 0-0-0 0.0-0 0.0-0 0 0.0-0 0 1 1 1/0 0-0-0 0.0-0 0.0-0 0 0.0-0 0 0.0-0 0			4-0-4	1.0-1	0.0-0		0	0	0/0
vs. UNT         1/0         1-2-3         1.0-2         0.0-0         0           2017         G/GS         U-A-T         TFL         Sack INT         PI           at WIS         1/0         0-0-0         0.0-0         0.0-0         0         0           ISU         1/0         0-0-0         0.0-0         0.0-0         0.0-0         0           at WF         0/0         0-0-0         0.0-0         0.0-0         0         0           at SJSU         0/0         0-0-0         0.0-0         0.0-0         0         0           BYU         0/0         0-0-0         0.0-0         0.0-0         0         0           CSU         1/0         0-0-0         0.0-0         0.0-0         0         0           WYO         1/0         0-0-0         0.0-0         0.0-0         0         0							0	0	0/0
2017         G/GS         U-A-T         TFL         Sack         INT         PI           at WIS         1/0         0-0-0         0.0-0         0.0-0         0         0         0           ISU         1/0         0-0-0         0.0-0         0.0-0         0         0         0           at WF         0/0         0-0-0         0.0-0         0.0-0         0         0         0           at SJSU         0/0         0-0-0         0.0-0         0.0-0         0         0         0           BYU         0/0         0-0-0         0.0-0         0.0-0         0         0         0           CSU         1/0         0-0-0         0.0-0         0.0-0         0         0         0           WYO         1/0         0-0-0         0.0-0         0.0-0         0         0         0							0	0	0/0
at WIS 1/0 0-0-0 0.0-0 0.0-0 0 0 0 0 0 0 0 0 0 0	vs. UNT	1/0	1-2-3	1.0-2	0.0-0	0	0	0	0/0
ISU 1/0 0-0-0 0.0-0 0.0-0 0 0 1 at WF 0/0 0-0-0 0.0-0 0.0-0 0 0 1 at SJSU 0/0 0-0-0 0.0-0 0.0-0 0 0 1 BYU 0/0 0-0-0 0.0-0 0.0-0 0 0 0 0 0 0 0 0 0 0		G/GS	U-A-T	TFL	Sack	INT	PB	QH	F/R
at WF 0/0 0-0-0 0.0-0 0.0-0 0 0 at SJSU 0/0 0-0-0 0.0-0 0.0-0 0 0 0 0 0 0 0 0 0 0	at WIS	1/0	0-0-0	0.0-0	0.0-0	0	0	0	0/0
at SJSU 0/0 0-0-0 0.0-0 0.0-0 0 0 0 0 0 0 0 0 0 0	ISU	1/0	0-0-0	0.0-0	0.0-0	0	0	0	0/0
BYU 0/0 0-0-0 0.0-0 0.0-0 0 0 0 0 0 0 0 0 0 0	at WF	0/0	0-0-0	0.0-0	0.0-0	0	0	0	0/0
CSU 1/0 0-0-0 0.0-0 0.0-0 0 WYO 1/0 0-0-0 0.0-0 0.0-0 0	at SJSU	0/0	0-0-0	0.0-0	0.0-0	0	0	0	0/0
WYO 1/0 0-0-0 0.0-0 0.0-0 0	BYU	0/0	0-0-0	0.0-0	0.0-0	0	0	0	0/0
	CSU	1/0	0-0-0	0.0-0	0.0-0	0	0	0	0/0
	WYO	1/0	0-0-0	0.0-0	0.0-0	0	0	0	0/0
at UNLV 1/0 0-1-1 0.0-0 0.0-0 0	at UNLV	1/0	0-1-1	0.0-0	0.0-0	0	0	0	0/0
BSU 1/0 0-3-3 0.0-0 0.0-0 0	BSU	1/0	0-3-3	0.0-0	0.0-0	0	0	0	0/0
at UNM 1/0 5-2-7 0.0-0 0.0-0 0	at UNM	1/0	5-2-7	0.0-0	0.0-0	0	0	0	0/0
UH 1/0 0-4-4 0.0-0 0.0-0 0	UH	1/0	0-4-4	0.0-0	0.0-0	0	0	0	0/0
at AFA 1/0 2-1-3 0.0-0 0.0-0 0	at AFA	1/0	2-1-3	0.0-0	0.0-0	0	0	0	0/0
vs NMSU 1/0 1-0-1 0.0-0 0.0-0 0	vs NMS	U 1/0	1-0-1	0.0-0	0.0-0	0	0	0	0/0







34 - RILEY BURT RB · 6-1 · 215 · GR-TR Mantua, Utah (Box Elder HS) (BYU)

CAREER STATS - RUSHING									
Year	G/GS	Rush	Yds	Avg	TD	Long			
2019	3/0	8	19	2.4	0	8			

#### CAREER HIGHS - RUSHING

Rushes: 6, vs. Stony Brook (9/7/19) Rushing Yards: 15, vs. Stony Brook (9/7/19) Long Rush: 8, vs. Stony Brook (9/7/19)

CAREER STATS - RECEIVING									
Year	Rec	Yds	Avg	TD	Long				
2019	1	11	11.0	0	11				

#### **CAREER HIGHS - RECEIVING**

Receptions: 1, vs. Stony Brook (9/7/19) Yards: 11, vs. Stony Brook (9/7/19) Long Catch: 11, vs. Stony Brook (9/7/19)

GAME-BY	r-GAME	RUS	HING			
2019	G/GS	Att	Yds	Avg	TD	LG
at WF	0/0	0	0	0	0	0
SB	1/0	6	15	2.5	0	8
at SDSU	1/0	0	0	0	0	0
CSU	1/0	2	4	2.0	0	4
at LSU	0/0	0	0	0	0	0
NEV	0/0	0	0	0	0	0
at AFA	0/0	0	0	0	0	0
BYU	0/0	0	0	0	0	0
at FS	0/0	0	0	0	0	0
WYO	0/0	0	0	0	0	0
BSU	0/0	0	0	0	0	0
at UNM	0/0	0	0	0	0	0

GAME-BY-GAME RECEIVING										
2019	Rec	Yds	Avg	TD	LG					
at WF	0	0	0.0	0	0					
SB	1	11	11.0	0	11					
at SDSU	0	0	0.0	0	0					
CSU	0	0	0.0	0	0					
at LSU	0	0	0.0	0	0					
NEV	0	0	0.0	0	0					
at AFA	0	0	0.0	0	0					
BYU	0	0	0.0	0	0					
at FS	0	0	0.0	0	0					
WYO	0	0	0.0	0	0					
BSU	0	0	0.0	0	0					
at UNM	0	0	0.0	0	0					



34 - DANIEL LANGI DE · 6-0 · 230 · SO-SQ South Jordan, Utah (Bingham HS)

CAR	EER S	STATS - D	<u> 1888</u>	NSE				
Year	G/GS	UA-AT-TT	TFL	Sack	INT	PB	FF	FR
2018	1/0	0-2-2	0.5-5	0.0-0	0-0	0	0	0
2019	0/0	0-0-0	0.0-0	0.0-0	0-0	0	0	0
TOTAL	. 1/0	0-2-2	0.5-5	0.0-0	0-0	0	0	0

#### **CAREER HIGHS - DEFENSE**

Tackles: 2, vs. Tennessee Tech (9/13/18) TFLs: 0.5, vs. Tennessee Tech (9/13/18)

GAME-BY-GAME DEFENSE									
2019	G/GS	U-A-T	TFL	Sack	INT	PB	QH	F/R	
at WF	0/0	0-0-0	0.0-0	0.0-0	0	0	0	0/0	
SB	0/0	0-0-0	0.0-0	0.0-0	0	0	0	0/0	
at SDSU	J 0/0	0-0-0	0.0-0	0.0-0	0	0	0	0/0	
CSU	0/0	0-0-0	0.0-0	0.0-0	0	0	0	0/0	
at LSU	0/0	0-0-0	0.0-0	0.0-0	0	0	0	0/0	
NEV	0/0	0-0-0	0.0-0	0.0-0	0	0	0	0/0	

at AFA	0/0	0-0-0	0.0-0	0.0-0	0	0	0	0/0
BYU	0/0	0-0-0	0.0-0	0.0-0	0	0	0	0/0
at FS	0/0	0-0-0	0.0-0	0.0-0	0	0	0	0/0
WYO	0/0	0-0-0	0.0-0	0.0-0	0	0	0	0/0
BSU	0/0	0-0-0	0.0-0	0.0-0	0	0	0	0/0
at UNM	0/0	0-0-0	0.0-0	0.0-0	0	0	0	0/0
2018	G/GS	U-A-T	TFL	Sack	INT	PB	QH	F/R
at MSU	0/0	0-0-0	0.0-0	0.0-0	0	0	0	0/0
NMSU	0/0	0-0-0	0.0-0	0.0-0	0	0	0	0/0
TTU	1/0	0-2-2	0.5-5	0.0-0	0	0	0	0/0
AFA	0/0	0-0-0	0.0-0	0.0-0	0	0	0	0/0
at BYU	0/0	0-0-0	0.0-0	0.0-0	0	0	0	0/0
UNLV	0/0	0-0-0	0.0-0	0.0-0	0	0	0	0/0
at WYO	0/0	0-0-0	0.0-0	0.0-0	0	0	0	0/0
UNM	0/0	0-0-0	0.0-0	0.0-0	0	0	0	0/0
at UH	0/0	0-0-0	0.0-0	0.0-0	0	0	0	0/0
SJSU	0/0	0-0-0	0.0-0	0.0-0	0	0	0	0/0
at CSU	0/0	0-0-0	0.0-0	0.0-0	0	0	0	0/0
at BSU	0/0	0-0-0	0.0-0	0.0-0	0	0	0	0/0
vs. UNT	0/0	0-0-0	0.0-0	0.0-0	0	0	0	0/0



37 - SAM LOCKETT S · 6-0 · 190 · FR-RS Spokane, Wash.

#### CAREER STATS - DEFENSE

 Year
 G/GS
 UA-AT-TT
 TFL
 Sack
 INT
 PB
 FF
 FR

 2019
 4/0
 2-1-3
 0.0-0
 0.0-0
 0-0
 0
 0
 0
 0
 0

(Gonzaga Prep)

#### CAREER HIGHS - DEFENSE

Tackles: 1, three times

GAME	-BY-C	GAME	DEFE	NSE				
2019	G/GS	U-A-T	TFL	Sack	INT	PB	QH	F/R
at WF	1/0	0-0-0	0.0-0	0.0-0	0	0	0	0/0
SB	1/0	0-1-1	0.0-0	0.0-0	0	0	0	0/0
at SDSI	J 1/0	1-0-1	0.0-0	0.0-0	0	0	0	0/0
CSU	1/0	1-0-1	0.0-0	0.0-0	0	0	0	0/0
at LSU	0/0	0-0-0	0.0-0	0.0-0	0	0	0	0/0
NEV	0/0	0-0-0	0.0-0	0.0-0	0	0	0	0/0
at AFA	0/0	0-0-0	0.0-0	0.0-0	0	0	0	0/0
BYU	0/0	0-0-0	0.0-0	0.0-0	0	0	0	0/0
at FS	0/0	0-0-0	0.0-0	0.0-0	0	0	0	0/0
WYO	0/0	0-0-0	0.0-0	0.0-0	0	0	0	0/0
BSU	0/0	0-0-0	0.0-0	0.0-0	0	0	0	0/0
at UNM	0/0	0-0-0	0.0-0	0.0-0	0	0	0	0/0



38 - ERIC MUNOZ LB · 6-0 · 230 · JR-RS Belvidere, III. (Belvidere HS) (San Diego Mesa CC)

CAIN	EEW 6	IAIS - L	7-1-1	13E				
Year	G/GS	UA-AT-TT	TFL	Sack	INT	PB	FF	FR
2018	4/0	1-5-6	0.5-0	0.0-0	0-0	0	0	0
2019	2/0	0-0-0	0.0-0	0.0-0	0-0	0	0	0
TOTAL	. 6/0	1-5-6	0.5-0	0.0-0	0-0	0	0	0

#### CAREER HIGHS - DEFENSE

CAME BY CAME DEFENSE

CAPEER STATS - DEFENSE

Tackles: 5, vs. Tennessee Tech (9/13/18) TFLs: 0.5, vs. Tennessee Tech (9/13/18)

GAME	-BY-0	AME I	JEFER	SE				
2019	G/GS	U-A-T	TFL	Sack	INT	PB	QH	F/R
at WF	1/0	0-0-0	0.0-0	0.0-0	0	0	0	0/0
SB	1/0	0.0-0	0.0-0	0.0-0	0	0	0	0/0
at SDSU	J 0/0	0-0-0	0.0-0	0.0-0	0	0	0	0/0
CSU	0/0	0-0-0	0.0-0	0.0-0	0	0	0	0/0
at LSU	0/0	0-0-0	0.0-0	0.0-0	0	0	0	0/0
NEV	0/0	0-0-0	0.0-0	0.0-0	0	0	0	0/0
at AFA	0/0	0-0-0	0.0-0	0.0-0	0	0	0	0/0
BYU	0/0	0-0-0	0.0-0	0.0-0	0	0	0	0/0
at FS	0/0	0-0-0	0.0-0	0.0-0	0	0	0	0/0
WYO	0/0	0-0-0	0.0-0	0.0-0	0	0	0	0/0

BSU 0/0 0-0-0 0.0-0 0.0-0 0 0 0 0/0 at UNM 0/0 0-0-0 0.0-0 0.0-0 0 0/0 0 0 2018 G/GS U-A-T TFL Sack INT PB QH F/R at MSU 0/0 0-0-0 0.0-0 0.0-0 0 0 0 0/0 NMSU 0/0 0-0-0 0.0-0 0.0-0 0 0 0 0/0 TTU 1/0 0-5-5 0.5-0 0.0-0 0 0 0 0/0 ΔFΔ 0-0-0 0.0-0 0.0-0 0/0 0/0 0 n 0 at BYU 0/0 0-0-0 0.0-0 0.0-0 0 0/0 UNLV 0/0 0-0-0 0.0-0 0.0-00 0 0 0/0 at WYO 0/0 0-0-0 0.0-0 0.0-0 0 0 0 0/0 UNM 0/0 0-0-0 0.0-0 0.0-0 0 0 0/0 0-0-0 at UH 0/0 0.0-0 0.0-0 0 0 0 0/0 SJSU 1-0-1 0.0-0 0.0-0 0 0 0/0 1/0 at CSU 1/0 0-0-0 0.0-0 0.0-0 0 0 0 0/0 at BSU 0-0-0 0.0-0 0.0-0 0 0/0 0/0 0 0 0.0-0 0 0 vs. UNT 1/0 0-0-0 0.0-0



**39 - MAIKA MAGALEI**LB • 6-1 • 235 • RS-SO-1L
Lakewood, Wash.
(Lakes HS)

CAR	EER S	TATS - I	DEFEN	SE	
Year	G/GSU	A-AT-TT	TFL	Sack	INT
2017	13/3	10-6-16	2.5-15	2.5-15	0-0

 2017
 13/3
 10-6-16
 2.5-15
 2.5-15
 0.0
 0
 0
 1

 2018
 4/1
 2-3-5
 0.5-3
 0.5-3
 0.0-0
 0
 0
 1
 0

 2019
 0/0
 0-0-0
 0.0-0
 0.0-0
 0.0-0
 0
 0
 0
 0
 0

 TOTAL
 17/4
 12-9-21
 3.0-18
 3.0-18
 0.0-0
 0
 0
 1
 1

#### CAREER HIGHS - DEFENSE

Tackles: 4, vs. New Mexico State (9/8/18)

Sacks: 1.0, two times TFLs: 1.0, two times

CSU

1/1

0-1-1

0.0-0

0.0-0

0

FF: 1, vs. New Mexico State (9/8/18)

FR: 1, at San José State (9/23/17) TD: 1, at San José State (9/23/17)

QBH: 1, vs. Boise State (10/28/17)										
BY-C	AME	DEFEN	ISE							
G/GS	U-A-T	TFL		INT	PB	QH	F/R			
0/0	0-0-0	0.0-0	0.0-0	0	0	0	0/0			
0/0	0.0-0	0.0-0	0.0-0	0	0	0	0/0			
0/0	0-0-0	0.0-0	0.0-0	0	0	0	0/0			
0/0	0-0-0	0.0-0	0.0-0	0	0	0	0/0			
0/0	0-0-0	0.0-0	0.0-0	0	0	0	0/0			
0/0	0-0-0	0.0-0	0.0-0	0	0	0	0/0			
0/0	0-0-0	0.0-0	0.0-0	0	0	0	0/0			
0/0	0-0-0	0.0-0	0.0-0	0	0	0	0/0			
0/0	0-0-0	0.0-0	0.0-0	0	0	0	0/0			
0/0	0-0-0	0.0-0	0.0-0	0	0	0	0/0			
0/0	0-0-0	0.0-0	0.0-0	0	0	0	0/0			
0/0	0-0-0	0.0-0	0.0-0	0	0	0	0/0			
G/GS	U-A-T	TFL	Sack	INT	PB	QH	F/R			
1/0	0-0-0	0.0-0	0.0-0	0	0	0	0/0			
1/0	2-2-4	0.5-3	0.5-3	0	0	0	1/0			
1/1	0-1-1	0.0-0	0.0-0	0	0	0	0/0			
0/0	0-0-0	0.0-0	0.0-0	0	0	0	0/0			
0/0	0-0-0	0.0-0	0.0-0	0	0	0	0/0			
0/0	0-0-0	0.0-0	0.0-0	0	0	0	0/0			
0/0	0-0-0	0.0-0	0.0-0	0	0	0	0/0			
0/0	0-0-0	0.0-0	0.0-0	0	0	0	0/0			
		0.0-0	0.0-0	0	0	0	0/0			
0/0	0-0-0	0.0-0	0.0-0	0	0	0	0/0			
				0	0	0	0/0			
				0	0	0	0/0			
1/0	0-0-0	0.0-0	0.0-0	0	0	0	0/0			
G/GS	U-A-T	TFL				QH	F/R			
1/0	1-0-1	1.0-11	1.0-11	0	0	0	0/1			
	2-1-3	1.0-1	1.0-1	0	0	0	0/0			
1/0	2-0-2	0.0-0	0.0-0	0	0	0	0/0			
1/1	0-0-0	0.0-0	0.0-0	0	0	0	0/1			
1/0	1-0-1	0.0-0	0.0-0	0	0	0	0/0			
	S. Bo  S. G.	## Staise	S. Boise State (10/2  BY-GAME DEFEN  6/GS U-A-T TFL  0/0 0-0-0 0.0-0  0/0 0-0-0 0.0-0  0/0 0-0-0 0.0-0  0/0 0-0-0 0.0-0  0/0 0-0-0 0.0-0  0/0 0-0-0 0.0-0  0/0 0-0-0 0.0-0  0/0 0-0-0 0.0-0  0/0 0-0-0 0.0-0  0/0 0-0-0 0.0-0  0/0 0-0-0 0.0-0  0/0 0-0-0 0.0-0  1/0 0-0-0 0.0-0  0/0 0-0-0 0.0-0  1/0 0-0-0 0.0-0  0/0 0-0-0 0.0-0  1/0 0-0-0 0.0-0  1/0 0-0-0 0.0-0  1/0 0-0-0 0.0-0  1/0 0-0-0 0.0-0  1/0 0-0-0 0.0-0	## Serial State (10/28/17)  ## BY-GAME DEFENSE    G/GS U-A-T TFL Sack	## S. Boise State (10/28/17)  ## BY-GAMIE DEFENSE  ## G/GS U-A-T TFL Sack INT  0/0 0-0-0 0.0-0 0.0-0 0.0-0 0  0/0 0-0-0 0.0-0 0.0-0 0.0-0 0  0/0 0-0-0 0.0-0 0.0-0 0.0-0 0  0/0 0-0-0 0.0-0 0.0-0 0.0-0 0  0/0 0-0-0 0.0-0 0.0-0 0.0-0 0  0/0 0-0-0 0.0-0 0.0-0 0  0/0 0-0-0 0.0-0 0.0-0 0  0/0 0-0-0 0.0-0 0.0-0 0  0/0 0-0-0 0.0-0 0.0-0 0  0/0 0-0-0 0.0-0 0.0-0 0  0/0 0-0-0 0.0-0 0.0-0 0  0/0 0-0-0 0.0-0 0.0-0 0  0/0 0-0-0 0.0-0 0.0-0 0  8/GS U-A-T TFL Sack INT  1/0 0-0-0 0.0-0 0.0-0 0  0/0 0-0-0 0.0-0 0  0/0 0-0-0 0.0-0 0  0/0 0-0-0 0.0-0 0  0/0 0-0-0 0.0-0 0  0/0 0-0-0 0.0-0 0  0/0 0-0-0 0.0-0 0	## S. Boise State (10/28/17)  ## BY-GAMIE DEFENSE	## Proposition   Proposition			



1/0 0-1-1 0.0-0 0.0-0 0 0 0 0/0 at UNLV 1/0 1-1-2 0.0-0 0.0-0 0 0 0 0/0 RSU 1/0 0-0-0 0.0-00.0-0 0 0 1 0/0 at UNM 1/0 0-0-0 0.0-00.0-0 0 0 0 0/0 UH 1/0 1-1-2 0.5-3 0.5-3 0 0 0 0/0 at AFA 0.0-0 0 0/0 1/0 0-1-1 0.0-0 0 0 vs NMSU 1/0 2-0-2 0.0-0 0.0-0 0 0 0 0/0



41 - ELIJAH SHELTON DE • 6-1 • 230 • FR-RS Salt Lake City, Utah (Highland HS)

CAR	CAREER STATS - DEFENSE											
Year	G/GS	UA-AT-TT	TFL	Sack	INT	PB	FF	FR				
2018	1/0	0-3-3	0.0-0	0.0-0	0-0	0	0	0				
2019	2/0	0-3-3	0.0-0	0.0-0	0-0	0	0	0				
TOTAL	3/0	0-6-6	0.0-0	0.0-0	0-0	0	0	0				

#### **CAREER HIGHS - DEFENSE**

Tackles: 3, two times QBH: 1, vs. Stony Brook (9/7/19)

	.,	, 2.	0011 (0)	,,,				
GAME	E-BY-C	SAME	DEFEN	ISE				
2019	G/GS	U-A-T	TFL	Sack	INT	PB	QH	F/R
at WF	1/0	0-0-0	0.0-0	0.0-0	0	0	0	0/0
SB	1/0	0.0-0	0.0-0	0.0-0	0	0	1	0/0
at SDSI	U 0/0	0-0-0	0.0-0	0.0-0	0	0	0	0/0
CSU	0/0	0-0-0	0.0-0	0.0-0	0	0	0	0/0
at LSU	0/0	0-0-0	0.0-0	0.0-0	0	0	0	0/0
NEV	0/0	0-0-0	0.0-0	0.0-0	0	0	0	0/0
at AFA	0/0	0-0-0	0.0-0	0.0-0	0	0	0	0/0
BYU	0/0	0-0-0	0.0-0	0.0-0	0	0	0	0/0
at FS	0/0	0-0-0	0.0-0	0.0-0	0	0	0	0/0
WYO	0/0	0-0-0	0.0-0	0.0-0	0	0	0	0/0
BSU	0/0	0-0-0	0.0-0	0.0-0	0	0	0	0/0
at UNIV	1 0/0	0-0-0	0.0-0	0.0-0	0	0	0	0/0
2018	G/GS	U-A-T	TFL	Sack	INT	PB	QH	F/R
at MSU	0/0	0-0-0	0.0-0	0.0-0	0	0	0	0/0
NMSU	0/0	0-0-0	0.0-0	0.0-0	0	0	0	0/0
TTU	1/0	0-3-3	0.0-0	0.0-0	0	0	0	0/0
AFA	0/0	0-0-0	0.0-0	0.0-0	0	0	0	0/0
at BYU	0/0	0-0-0	0.0-0	0.0-0	0	0	0	0/0
UNLV	0/0	0-0-0	0.0-0	0.0-0	0	0	0	0/0
at WYO	0/0	0-0-0	0.0-0	0.0-0	0	0	0	0/0
UNM	0/0	0-0-0	0.0-0	0.0-0	0	0	0	0/0



at UH

SJSU

at CSU

at BSU

vs. UNT

42 - NICK HENINGER DE • 6-2 • 245 • JR-TR South Jordan, Utah (Bingham HS) (Utah)

0.0-0 0 0

0.0-0 0 0

0

0 0/0

0 0/0

0 0/0

0 0 0/0

0.0-00 0

0.0-0

0.0-0 0 0

#### CAREER STATS - DEFENSE

0/0 0-0-0 0.0-0

0.0-0

0.0 - 0

0.0-0

0.0-0

0-0-0

0-0-0

0-0-0

0-0-0

0/0

0/0

0/0

0/0

TFL Sack INT PB FF FR Year G/GS UA-AT-TT 4-4-8 3.5-15 2.0-11 0-0 0 0 0 2019 3/0

#### CAREER HIGHS - DEFENSE

Tackles: 4, at Wake Forest (8/30/19) TFL: 2.0, at Wake Forest (8/30/19) Sacks: 1.0, two times QBH: 1, vs. Stony Brook (9/7/19)

GAME-BY-GAME DEFENSE										
2019	G/GS	U-A-T	TFL	Sack	INT	PB	QH	F/R		
at WF	1/0	2-2-4	2.0-5	1.0-2	0	0	0	0/0		
SB	1/0	1-2-3	0.5-1	0.0-0	0	0	1	0/0		

2013	<b>G/G3</b>	0-A-1	ILL	Sack	IIVI	ГЪ	UΠ	r/n	
at WF	1/0	2-2-4	2.0-5	1.0-2	0	0	0	0/0	
SB	1/0	1-2-3	0.5-1	0.0-0	0	0	1	0/0	
at SDS L	J 1/0	1-0-1	1.0-9	1.0-9	0	0	0	0/0	
CSU	1/0	0-0-0	0.0-0	0.0-0	0	0	0	0/0	
at LSU	0/0	0-0-0	0.0-0	0.0-0	0	0	0	0/0	

NEV	0/0	0-0-0	0.0-0	0.0-0	0	0	0	0/0
at AFA	0/0	0-0-0	0.0-0	0.0-0	0	0	0	0/0
BYU	0/0	0-0-0	0.0-0	0.0-0	0	0	0	0/0
at FS	0/0	0-0-0	0.0-0	0.0-0	0	0	0	0/0
WYO	0/0	0-0-0	0.0-0	0.0-0	0	0	0	0/0
BSU	0/0	0-0-0	0.0-0	0.0-0	0	0	0	0/0
at UNM	0/0	0-0-0	0.0-0	0.0-0	0	0	0	0/0



44 - FUA LEILUA DT • 6-3 • 295 • SR-1L Anaheim, Calif. (Spanish Fork HS) (Oklahoma State)

		•		
CARE	EER ST	TATS -	DEFEN	SE

Vear G/GSUA-AT-TT TFL Sack INT PB FF FR 13/13 9-29-38 5.5-20 1.5-11 0-0 1 0 0 2019 1/1 1-2-3 0.0-0 0.0-0 0-0 0 0 TOTAL 14/14 10-31-41 5.5-20 1.5-11 0-0 1 0 0

#### CAREER HIGHS - DEFENSE

Tackles: 6, two times Sacks: 1.0, vs. UNLV (10/13/18) TFL: 3.5, vs. Tennessee Tech (9/13/18) PBU: 1, at BYU (10/5/18)

QBH: 1, six times

_			DEFE					
2019	G/GS	U-A-T	TFL	Sack	INT		QH	F/R
at WF	1/1	1-2-3	0.0-0	0.0-0	0	0	0	0/0
SB	0/0	0.0-0	0.0-0	0.0-0	0	0	0	0/0
at SDS	U 0/0	0-0-0	0.0-0	0.0-0	0	0	0	0/0
CSU	0/0	0-0-0	0.0-0	0.0-0	0	0	0	0/0
at LSU	0/0	0-0-0	0.0-0	0.0-0	0	0	0	0/0
NEV	0/0	0-0-0	0.0-0	0.0-0	0	0	0	0/0
at AFA	0/0	0-0-0	0.0-0	0.0-0	0	0	0	0/0
BYU	0/0	0-0-0	0.0-0	0.0-0	0	0	0	0/0
at FS	0/0	0-0-0	0.0-0	0.0-0	0	0	0	0/0
WYO	0/0	0-0-0	0.0-0	0.0-0	0	0	0	0/0
BSU	0/0	0-0-0	0.0-0	0.0-0	0	0	0	0/0
at UNN	1 0/0	0-0-0	0.0-0	0.0-0	0	0	0	0/0
2018	G/GS	U-A-T	TFL	Sack	INT	PB	QH	F/R
<b>2018</b> at MSU		U-A-T 0-3-3	<b>TFL</b> 0.0-0	Sack 0.0-0	INT 0	<b>PB</b> 0	<b>QH</b> 0	F/R 0/0
	-							
at MSU	1/1	0-3-3	0.0-0	0.0-0	0	0	0	0/0
at MSU NMSU	1/1 1/1	0-3-3 1-5-6	0.0-0 0.5-1	0.0-0 0.0-0	0	0	0	0/0
at MSU NMSU TTU	1/1 1/1 1/1	0-3-3 1-5-6 3-1-4	0.0-0 0.5-1 3.5-8	0.0-0 0.0-0 0.0-0	0 0 0	0 0 0	0 1 0	0/0 0/0 0/0
at MSU NMSU TTU AFA	1/1 1/1 1/1 1/1	0-3-3 1-5-6 3-1-4 0-4-4	0.0-0 0.5-1 3.5-8 0.0-0	0.0-0 0.0-0 0.0-0 0.0-0	0 0 0	0 0 0	0 1 0 1	0/0 0/0 0/0 0/0
at MSU NMSU TTU AFA at BYU	1/1 1/1 1/1 1/1 1/1 1/1	0-3-3 1-5-6 3-1-4 0-4-4 0-1-1	0.0-0 0.5-1 3.5-8 0.0-0 0.0-0	0.0-0 0.0-0 0.0-0 0.0-0 0.0-0	0 0 0 0	0 0 0 0	0 1 0 1	0/0 0/0 0/0 0/0 0/0
at MSU NMSU TTU AFA at BYU UNLV	1/1 1/1 1/1 1/1 1/1 1/1	0-3-3 1-5-6 3-1-4 0-4-4 0-1-1 2-4-6	0.0-0 0.5-1 3.5-8 0.0-0 0.0-0 1.0-10	0.0-0 0.0-0 0.0-0 0.0-0 0.0-0 1.0-10	0 0 0 0	0 0 0 0 1	0 1 0 1 1	0/0 0/0 0/0 0/0 0/0 0/0
at MSU NMSU TTU AFA at BYU UNLV at WYC	1/1 1/1 1/1 1/1 1/1 1/1 1/1 1/1	0-3-3 1-5-6 3-1-4 0-4-4 0-1-1 2-4-6 1-2-3	0.0-0 0.5-1 3.5-8 0.0-0 0.0-0 1.0-10 0.0-0	0.0-0 0.0-0 0.0-0 0.0-0 0.0-0 1.0-10 0.0-0	0 0 0 0 0	0 0 0 0 1 0	0 1 0 1 1 0 0	0/0 0/0 0/0 0/0 0/0 0/0 0/0
at MSU NMSU TTU AFA at BYU UNLV at WYO UNM	1/1 1/1 1/1 1/1 1/1 1/1 1/1 1/1 1/1	0-3-3 1-5-6 3-1-4 0-4-4 0-1-1 2-4-6 1-2-3 0-3-3	0.0-0 0.5-1 3.5-8 0.0-0 0.0-0 1.0-10 0.0-0 0.0-0	0.0-0 0.0-0 0.0-0 0.0-0 1.0-10 0.0-0 0.0-0	0 0 0 0 0 0	0 0 0 0 1 0 0	0 1 0 1 1 0 0	0/0 0/0 0/0 0/0 0/0 0/0 0/0 0/0
at MSU NMSU TTU AFA at BYU UNLV at WYC UNM at UH	1/1 1/1 1/1 1/1 1/1 1/1 1/1 1/1 1/1	0-3-3 1-5-6 3-1-4 0-4-4 0-1-1 2-4-6 1-2-3 0-3-3 0-1-1	0.0-0 0.5-1 3.5-8 0.0-0 0.0-0 1.0-10 0.0-0 0.0-0 0.5-1	0.0-0 0.0-0 0.0-0 0.0-0 1.0-10 0.0-0 0.0-0 0.5-1	0 0 0 0 0 0 0	0 0 0 0 1 0 0 0	0 1 0 1 1 0 0 0	0/0 0/0 0/0 0/0 0/0 0/0 0/0 0/0
at MSU NMSU TTU AFA at BYU UNLV at WYO UNM at UH SJSU	1/1 1/1 1/1 1/1 1/1 1/1 1/1 1/1 1/1 1/1	0-3-3 1-5-6 3-1-4 0-4-4 0-1-1 2-4-6 1-2-3 0-3-3 0-1-1 0-0-0	0.0-0 0.5-1 3.5-8 0.0-0 0.0-0 1.0-10 0.0-0 0.5-1 0.0-0	0.0-0 0.0-0 0.0-0 0.0-0 1.0-10 0.0-0 0.5-1 0.0-0	0 0 0 0 0 0 0	0 0 0 1 0 0 0	0 1 0 1 1 0 0 0 1 1	0/0 0/0 0/0 0/0 0/0 0/0 0/0 0/0
at MSU NMSU TTU AFA at BYU UNLV at WYC UNM at UH SJSU at CSU	1/1 1/1 1/1 1/1 1/1 1/1 1/1 1/1 1/1 1/1	0-3-3 1-5-6 3-1-4 0-4-4 0-1-1 2-4-6 1-2-3 0-3-3 0-1-1 0-0-0 0-1-1	0.0-0 0.5-1 3.5-8 0.0-0 0.0-0 1.0-10 0.0-0 0.5-1 0.0-0 0.0-0	0.0-0 0.0-0 0.0-0 0.0-0 1.0-10 0.0-0 0.0-0 0.5-1 0.0-0	0 0 0 0 0 0 0 0	0 0 0 0 1 0 0 0 0	0 1 0 1 1 0 0 0 1 1 1	0/0 0/0 0/0 0/0 0/0 0/0 0/0 0/0 0/0



45 - JAYLIN BANNERMAN DE • 6-5 • 245 • JR-JC Pickerington, Ohio (Pickerington Central HS) (Arizona Western JC)

#### CAREER STATS - DEFENSE

Year G/GS UA-AT-TT TFL Sack INT PB FF FR 2019 1/0 0-0-0 0.0-0 0.0-0 0-0 1 0 0

#### **CAREER HIGHS - DEFENSE**

PBU: 1, vs. Stony Brook (9/7/19) CAME BY CAME DEFENSE

GAIVIE	-B Y-(	JAIVIE	VEFE	ASE				
2019	G/GS	U-A-T	TFL	Sack	INT	PB	QH	F/R
at WF	0/0	0-0-0	0.0-0	0.0-0	0	0	0	0/0
SB	0/0	0-0-0	0.0-0	0.0-0	0	1	0	0/0
at SDSI	J 0/0	0-0-0	0.0-0	0.0-0	0	0	0	0/0
CSU	0/0	0-0-0	0.0-0	0.0-0	0	0	0	0/0
at LSU	0/0	0-0-0	0.0-0	0.0-0	0	0	0	0/0

NEV	0/0	0-0-0	0.0-0	0.0-0	0	0	0	0/0
at AFA	0/0	0-0-0	0.0-0	0.0-0	0	0	0	0/0
BYU	0/0	0-0-0	0.0-0	0.0-0	0	0	0	0/0
at FS	0/0	0-0-0	0.0-0	0.0-0	0	0	0	0/0
WYO	0/0	0-0-0	0.0-0	0.0-0	0	0	0	0/0
BSU	0/0	0-0-0	0.0-0	0.0-0	0	0	0	0/0
at UNM	0/0	0-0-0	0.0-0	0.0-0	0	0	0	0/0



47 - LOGAN LEE TE • 6-4 • 245 • JR-2L Rexburg, Idaho (Madison HS)

CAREER	STATS - R	ECEIVING
--------	-----------	----------

G/GS Rec Yds Avg TD Year Long 2019 2/0 1

#### CAREER HIGHS - RECEIVING

Receptions: 1, vs. Stony Brook (9/7/19) Yards: 6, vs. Stony Brook (9/7/19) Long Catch: 6, vs. Stony Brook (9/7/19)

CAR	CAREER STATS - DEFENSE										
Year	G/GS	UA-AT-TT	TFL	Sack I	NT	PB	FF	FR			
2017	8/3	5-10-15	1.0-5	0.5-4	0-0	0	0	0			
2018	13/0	5-7-12	2.5-18	1.0-9	1-7	0	0	1			

0/0 0-0-0 0.0-0 0.0-0 0-0 0 0 0 TOTAL 21/3 10-17-27 3.5-23 1.5-13 1-7 0 0

#### CAREER HIGHS - DEFENSE

Tackles: 5, vs. UNLV (10/13/18) TFLs: 1.5, vs. UNLV (10/13/18) Sacks: 1.0, vs. UNLV (10/13/18) INT: 1, vs. New Mexico (10/27/18) FR: 1, vs. San José State (11/10/18)

QBH: 1, two times

GAME-B	Y-GAME	REC	EIVING	G		
2019	G/GS	Rec	Yds	Avg	TD	LG
at WF	0/0	0	0	0.0	0	0
SB	1/0	1	6	6.0	0	6
at SDSU	0/0	0	0	0.0	0	0
CSU	1/0	0	0	0.0	0	0
at LSU	0/0	0	0	0.0	0	0
NEV	0/0	0	0	0.0	0	0
at AFA	0/0	0	0	0.0	0	0
BYU	0/0	0	0	0.0	0	0
at FS	0/0	0	0	0.0	0	0
WYO	0/0	0	0	0.0	0	0
at BSU	0/0	0	0	0.0	0	0
at UNM	0/0	0	0	0.0	0	0

		-, -	-	•			-	-
GAME-	BY-C	AME	DEFEN	ISE				
2019	G	U-A-T	TFL	Sack	INT	PB	QH	F/R
at WF	0	0-0-0	0.0-0	0.0-0	0	0	0	0/0
SB	0	0-0-0	0.0-0	0.0-0	0	0	0	0/0
at SDSU	0	0-0-0	0.0-0	0.0-0	0	0	0	0/0
CSU	0	0-0-0	0.0-0	0.0-0	0	0	0	0/0
at LSU	0	0-0-0	0.0-0	0.0-0	0	0	0	0/0
NEV	0	0-0-0	0.0-0	0.0-0	0	0	0	0/0
at AFA	0	0-0-0	0.0-0	0.0-0	0	0	0	0/0
BYU	0	0-0-0	0.0-0	0.0-0	0	0	0	0/0
at FS	0	0-0-0	0.0-0	0.0-0	0	0	0	0/0
WYO	0	0-0-0	0.0-0	0.0-0	0	0	0	0/0
BSU	0	0-0-0	0.0-0	0.0-0	0	0	0	0/0
at UNM	0	0-0-0	0.0-0	0.0-0	0	0	0	0/0
2018	G/GS	U-A-T	TFL	Sack	INT	РΒ	QH	F/R
at MSU	1/0	0-0-0	0.0-0	0.0-0	0	0	0	0/0
NMSU	1/0	1-1-2	0.0-0	0.0-0	0	0	1	0/0
TTU	1/0	1-2-3	0.0-0	0.0-0	0	0	0	0/0

at MSU	1/0	0-0-0	0.0-0	0.0-0	0	0	0	0/0
NMSU	1/0	1-1-2	0.0-0	0.0-0	0	0	1	0/0
TTU	1/0	1-2-3	0.0-0	0.0-0	0	0	0	0/0
AFA	1/0	0-1-1	0.0-0	0.0-0	0	0	0	0/0
at BYU	1/0	0-0-0	0.0-0	0.0-0	0	0	0	0/0
UNLV	1/0	3-2-5	1.5-9	1.0-9	0	0	0	0/0
at WYO	1/0	0-1-1	0.0-0	0.0-0	0	0	0	0/0
UNM	1/0	0-0-0	0.0-0	0.0-0	1	0	0	0/0





	1/0 1/0	0-0-0 0-0-0	0.0-0	0.0-0	0	0	1	0/1
at CCII		0-0-0			0	U	- 1	0/1
at COU		0 0-0	0.0-0	0.0-0	0	0	0	0/0
at BSU	1/0	0-0-0	0.0-0	0.0-0	0	0	0	0/0
vs. UNT	1/0	0-0-0	0.0-0	0.0-0	0	0	0	0/0
2017 G/0	GS	U-A-T	TFL	Sack	INT	РΒ	ΩН	F/R
at WIS (	0/0	0-0-0	0.0-0	0.0-0	0	0	0	0/0
ISU (	0/0	0-0-0	0.0-0	0.0-0	0	0	0	0/0
at WF	1/0	3-1-4	0.0-0	0.0-0	0	0	0	0/0
at SJSU	1/0	0-2-2	0.0-0	0.0-0	0	0	0	0/0
BYU (	0/0	0-0-0	0.0-0	0.0-0	0	0	0	0/0
CSU	0/0	0-0-0	0.0-0	0.0-0	0	0	0	0/0
WYO (	0/0	0-0-0	0.0-0	0.0-0	0	0	0	0/0
at UNLV	1/0	0-2-2	0.0-0	0.0-0	0	0	0	0/0
BSU	1/1	0-4-4	0.5-1	0.0-0	0	0	0	0/0
at UNM	1/1	0-0-0	0.0-0	0.0-0	0	0	0	0/0
UH '	1/1	1-1-2	0.5-4	0.5-4	0	0	0	0/0
at AFA	1/0	1-0-1	0.0-0	0.0-0	0	0	0	0/0
vs NMSU	1/0	0-0-0	0.0-0	0.0-0	0	0	0	0/0



49 - PIERCE CALLISTER
P · 6-0 · 170 · FR-HS
Orden Utah

Ogden, Utah (Weber HS)

#### CAREER STATS - PUNTS

 Year
 GP
 No.
 Yds
 Avg
 LG
 50+
 120

 2019
 3
 11
 414
 37.6
 52
 1
 6

#### **CAREER HIGHS - PUNTS**

Punts: 6, vs. Colorado State (9/28/19) Avg: 39.8, at San Diego State (9/21/19) Long: 52, at San Diego State (9/21/19) I20: 4, vs. Colorado State (9/28/19)

GAME-BY-GAM	E PUN	ITING			
2019	No.	Yds	Avg	LG	120
at WF	0	0	0.0	0	0
SB	1	35	35.0	35	0
at SDSU	4	159	39.8	52	2
CSU	6	220	36.7	44	4
at LSU	0	0	0.0	0	0
NEV	0	0	0.0	0	0
at AFA	0	0	0.0	0	0
BYU	0	0	0.0	0	0
at FS	0	0	0.0	0	0
WYO	0	0	0.0	0	0
BSU	0	0	0.0	0	0
at UNM	0	0	0.0	0	0



51 - JUSTUS TE'I DE · 6-3 · 240 · RS-JR-2L Oceanside, Calif. (Mission Hills HS)

#### Oceanside, Calif. (Mission Hills HS)

 CAREER STATS - DEFENSE

 Year
 G/GS
 UA-AT-TT
 TFL
 Sack
 INT
 PB
 FF
 FR

 2016
 12/4
 6-9-15
 2.0-9
 1.5-8
 0-0
 1
 0
 0

 2017
 12/5
 12-25-37
 0.5-0
 0.0-0
 0-0
 1
 2
 2

 2018
 4/0
 2-12-14
 2.5-4
 0.0-0
 0-0
 0
 0
 0
 0

 2019
 4/4
 9-13-22
 2.5-40
 1.0-37
 0-0
 0
 0
 1

 TOTAL 32/13
 29-59-88
 7.0-53
 2.5-45
 0-0
 2
 2
 3

#### CAREER HIGHS - DEFENSE

Tackles: 8, at Wake Forest (8/30/19)

Sacks: 1.0, two times TFL: 1.5, two times PBU: 1, twice

FF: 2, at New Mexico (11/4/17)

FR: 1, three times QBH: 1, three times

GAME	-BY-C	AME	DEFE	ISE				
	G/GS	U-A-T	TFL	Sack	INT	PB	QH	F/R
at WF	1/1	4-4-8	0.0-0	0.0-0	0	0	0	0/1
SB	1/1	0-2-2	0.0-0	0.0-0	0	0	1	0/0
at SDSU	1/1	4-1-5	1.5-39	1.0-37	0	0	0	0/0
CSU	1/1	1-6-7	1.0-1	0.0-0	0	0	0	0/0
at LSU	0/0	0-0-0	0.0-0	0.0-0	0	0	0	0/0
NEV	0/0	0-0-0	0.0-0	0.0-0	0	0	0	0/0
at AFA	0/0	0-0-0	0.0-0	0.0-0	0	0	0	0/0
BYU	0/0	0-0-0	0.0-0	0.0-0	0	0	0	0/0
at FS	0/0	0-0-0	0.0-0	0.0-0	0	0	0	0/0
WYO	0/0	0-0-0	0.0-0	0.0-0	0	0	0	0/0
BSU	0/0	0-0-0	0.0-0	0.0-0	0	0	0	0/0
at UNM	0/0	0-0-0	0.0-0	0.0-0	0	0	0	0/0
2018	G/GS	U-A-T	TFL	Sack	INT	РΒ	QH	F/R
at MSU	1/0	0-4-4	0.0-0	0.0-0	0	0	0	0/0
NMSU	0/0	0-0-0	0.0-0	0.0-0	0	0	0	0/0
TTU	0/0	0-0-0	0.0-0	0.0-0	0	0	0	0/0
AFA	1/0	1-5-6	1.5-3	0.0-0	0	0	0	0/0
at BYU	1/0	1-0-1	1.0-1	0.0-0	0	0	0	0/0
UNLV	0/0	0-0-0	0.0-0	0.0-0	0	0	0	0/0
at WYO	0/0	0-0-0	0.0-0	0.0-0	0	0	0	0/0
UNM	0/0	0-0-0	0.0-0	0.0-0	0	0	0	0/0
at UH	0/0	0-0-0	0.0-0	0.0-0	0	0	0	0/0
SJSU	0/0	0-0-0	0.0-0	0.0-0	0	0	0	0/0
at CSU	0/0	0-0-0	0.0-0	0.0-0	0	0	0	0/0
at BSU	1/0	0-3-3	0.0-0	0.0-0	0	0	0	0/0
vs. UNT	0/0	0-0-0	0.0-0	0.0-0	0	0	0	0/0
2017	G/GS	U-A-T	TFL	Sack	INT	PB	QH	F/R
at WIS	0/0	0-0-0	0.0-0	0.0-0	0	0	0	0/0
ISU	1/0	1-1-2	0.0-0	0.0-0	0	0	0	0/0
at WF	1/1	1-4-5	0.0-0	0.0-0	0	0	0	0/0
at SJSU	1/0	0-2-2	0.0-0	0.0-0	0	0	0	0/0
BYU	1/0	2-2-4	0.0-0	0.0-0	0	0	0	0/0
CSU	1/0	2-3-5	0.0-0	0.0-0	0	0	0	0/0
WYO	1/0	0-0-0	0.0-0	0.0-0	0	0	0	0/0
at UNLV		0-1-1	0.0-0	0.0-0	0	0	0	0/0
BSU	1/0	0-4-4	0.0-0	0.0-0	0	0	0	0/0
at UNM	1/1	2-0-2	0.0-0	0.0-0	0	0	0	2/1
UH	1/0	1-2-3	0.5-0	0.0-0	0	0	1	0/1
at AFA	1/1	1-6-7	0.0-0	0.0-0	0	0	0	0/0
vs NMS	U 1/1	2-0-2	0.0-0	0.0-0	0	1	0	0/0

VS INIVIS	0 1/1	2-0-2	0.0-0	0.0-0	U	- 1	0	0/0
2016	G/GS	U-A-T	TFL	Sack	INT	РΒ	QH	F/R
WSU	1/0	2-1-3	1.0-6	1.0-6	0	0	0	0/0
at USC	1/0	1-1-2	0.0-0	0.0-0	0	1	0	0/0
ASU	1/0	0-1-1	0.5-2	0.5-2	0	0	0	0/0
AFA	1/0	0-1-1	0.0-0	0.0-0	0	0	0	0/0
at BSU	1/0	0-0-0	0.0-0	0.0-0	0	0	0	0/0
at CSU	1/0	0-0-0	0.0-0	0.0-0	0	0	1	0/0
FS	1/0	0-0-0	0.0-0	0.0-0	0	0	0	0/0
SDSU	1/0	0-0-0	0.0-0	0.0-0	0	0	0	0/0
at WYO	1/1	0-3-3	0.5-1	0.0-0	0	0	0	0/0
UNM	1/1	0-1-1	0.0-0	0.0-0	0	0	0	0/0
at NEV	1/1	0-1-1	0.0-0	0.0-0	0	0	0	0/0
at BYU	1/1	3-0-3	0.0-0	0.0-0	0	0	0	0/0



53 - BRADEN HARRIS DE · 6-2 · 230 · SR-SQ

Gunnison, Utah (Gunnison Valley HS)

CAR	EER S	STATS - D	EFE	NSE				
Year	G/GS	UA-AT-TT	TFL	Sack	INT	PB	FF	FR
2016	0/0	0-0-0	0.0-0	0.0-0	0-0	0	0	0
2017	3/0	0-2-2	0.0-0	0.0-0	0-0	0	0	0
2018	3/0	2-2-4	0.5-5	0.0-0	0-0	0	0	0
2019	2/0	0-1-1	0.0-0	0.0-0	0-0	0	0	0
TOTAL	8/0	2-5-7	0.5-5	0.0-0	0-0	0	0	0

#### CAREER HIGHS - DEFENSE

Tackles: 2, vs. New Mexico State (9/8/18) TFLs: 0.5, vs. Tennessee Tech (9/13/18)

GAME-BY-GAME DEFENSE									
	/GS	U-A-T	TFL	Sack	INT	PB	QH	F/R	
at WF	0/0	0-0-0	0.0-0	0.0-0	0	0	0	0/0	
SB	1/0	0-1-1	0.0-0	0.0-0	0	0	0	0/0	
at SDSU	1/0	0-0-0	0.0-0	0.0-0	0	0	0	0/0	
CSU	0/0	0-0-0	0.0-0	0.0-0	0	0	0	0/0	
at LSU	0/0	0-0-0	0.0-0	0.0-0	0	0	0	0/0	
NEV	0/0	0-0-0	0.0-0	0.0-0	0	0	0	0/0	
at AFA	0/0	0-0-0	0.0-0	0.0-0	0	0	0	0/0	
BYU	0/0	0-0-0	0.0-0	0.0-0	0	0	0	0/0	
at FS	0/0	0-0-0	0.0-0	0.0-0	0	0	0	0/0	
WYO	0/0	0-0-0	0.0-0	0.0-0	0	0	0	0/0	
BSU	0/0	0-0-0	0.0-0	0.0-0	0	0	0	0/0	
at UNM	0/0	0-0-0	0.0-0	0.0-0	0	0	0	0/0	
2018 G	/GS	U-A-T	TFL	Sack	INT	РΒ	QH	F/R	
at MSU	0/0	0-0-0	0.0-0	0.0-0	0	0	0	0/0	
NMSU	1/0	1-1-2	0.0-0	0.0-0	0	0	0	0/0	
TTU	1/0	0-1-1	0.5-5	0.0-0	0	0	0	0/0	
AFA	0/0	0-0-0	0.0-0	0.0-0	0	0	0	0/0	
at BYU	0/0	0-0-0	0.0-0	0.0-0	0	0	0	0/0	
UNLV	0/0	0-0-0	0.0-0	0.0-0	0	0	0	0/0	
at WYO	0/0	0-0-0	0.0-0	0.0-0	0	0	0	0/0	
UNM	0/0	0-0-0	0.0-0	0.0-0	0	0	0	0/0	
at UH	0/0	0-0-0	0.0-0	0.0-0	0	0	0	0/0	
SJSU	1/0	1-0-1	0.0-0	0.0-0	0	0	0	0/0	
at CSU	0/0	0-0-0	0.0-0	0.0-0	0	0	0	0/0	
at BSU	0/0	0-0-0	0.0-0	0.0-0	0	0	0	0/0	
vs. UNT	0/0	0-0-0	0.0-0	0.0-0	0	0	0	0/0	
2017 G	/GS	U-A-T	TFL	Sack	INT	PB	QH	F/R	
at WIS	0/0	0-0-0	0.0-0	0.0-0	0	0	0	0/0	
ISU	1/0	0-0-0	0.0-0	0.0-0	0	0	0	0/0	
at WF	0/0	0-0-0	0.0-0	0.0-0	0	0	0	0/0	
at SJSU	0/0	0-0-0	0.0-0	0.0-0	0	0	0	0/0	
BYU	0/0	0-0-0	0.0-0	0.0-0	0	0	0	0/0	
CSU	0/0	0-0-0	0.0-0	0.0-0	0	0	0	0/0	
WYO	0/0	0-0-0	0.0-0	0.0-0	0	0	0	0/0	
at UNLV	0/0	0-0-0	0.0-0	0.0-0	0	0	0	0/0	
BSU	1/0	0-1-1	0.0-0	0.0-0	0	0	0	0/0	
at UNM	0/0	0-0-0	0.0-0	0.0-0	0	0	0	0/0	
UH	1/0	0-1-1	0.0-0	0.0-0	0	0	0	0/0	
at AFA	0/0	0-0-0	0.0-0	0.0-0	0	0	0	0/0	
vs NMSU	0/0	0-0-0	0.0-0	0.0-0	0	0	0	0/0	



#### 55 - CHRISTIAN LaVALLE DT · 5-11 · 240 · FR- HS

Mission Viejo, Calif. (Mission Viejo HS)

#### CAREER STATS - DEFENSE

 Year
 G/GS
 UA-AT-TT
 TFL
 Sack
 INT
 PB
 FF
 FR

 2019
 2/0
 0-0-0
 0.0-0
 0.0-0
 0-0
 0
 0
 0
 0
 0

GAME	-BY-C	AME	DEFEI	NSE				
2019	G/GS	U-A-T	TFL	Sack	INT	PB	QH	F/R
at WF	0/0	0-0-0	0.0-0	0.0-0	0	0	0	0/0
SB	1/0	0.0-0	0.0-0	0.0-0	0	0	0	0/0
at SDSI	J 0/0	0-0-0	0.0-0	0.0-0	0	0	0	0/0
CSU	1/0	0-0-0	0.0-0	0.0-0	0	0	0	0/0
at LSU	0/0	0-0-0	0.0-0	0.0-0	0	0	0	0/0
NEV	0/0	0-0-0	0.0-0	0.0-0	0	0	0	0/0
at AFA	0/0	0-0-0	0.0-0	0.0-0	0	0	0	0/0
BYU	0/0	0-0-0	0.0-0	0.0-0	0	0	0	0/0
at FS	0/0	0-0-0	0.0-0	0.0-0	0	0	0	0/0
WYO	0/0	0-0-0	0.0-0	0.0-0	0	0	0	0/0
BSU	0/0	0-0-0	0.0-0	0.0-0	0	0	0	0/0
at UNM	0/0	0-0-0	0.0-0	0.0-0	0	0	0	0/0







**57 - BRANDON PADA**LS • 5-10 • 210 • JR-1L
Glendale, Ariz.
(Mountain Ridge HS)

CAR	CAREER STATS - DEFENSE											
Year	G/GS	UA-AT-TT	TFL	Sack	INT	PB	FF	FR				
2017	0/0	0-0-0	0.0-0	0.0-0	0-0	0	0	0				
2018	13/0	0-0-0	0.0-0	0.0-0	0-0	0	0	0				
2019	4/0	0-0-0	0.0-0	0.0-0	0-0	0	0	0				
TOTA	L 17/0	0-0-0	0.0-0	0.0-0	0-0	0	0	0				

GAME	-BY-C	SAME	DEFEN	ISE				
2019	G/GS	U-A-T	TFL	Sack	INT	PB	QH	F/R
at WF	1/0	0-0-0	0.0-0	0.0-0	0	0	0	0/0
SB	1/0	0.0-0	0.0-0	0.0-0	0	0	0	0/0
at SDSL	J 1/0	0-0-0	0.0-0	0.0-0	0	0	0	0/0
CSU	1/0	0-0-0	0.0-0	0.0-0	0	0	0	0/0
at LSU	0/0	0-0-0	0.0-0	0.0-0	0	0	0	0/0
NEV	0/0	0-0-0	0.0-0	0.0-0	0	0	0	0/0
at AFA	0/0	0-0-0	0.0-0	0.0-0	0	0	0	0/0
BYU	0/0	0-0-0	0.0-0	0.0-0	0	0	0	0/0
at FS	0/0	0-0-0	0.0-0	0.0-0	0	0	0	0/0
WYO	0/0	0-0-0	0.0-0	0.0-0	0	0	0	0/0
BSU	0/0	0-0-0	0.0-0	0.0-0	0	0	0	0/0
at UNM	0/0	0-0-0	0.0-0	0.0-0	0	0	0	0/0
2018	G/GS	U-A-T	TFL	Sack	INT	РΒ	QH	F/R
<b>2018</b> at MSU	<b>G/GS</b> 1/0	<b>U-A-T</b> 0-0-0	<b>TFL</b> 0.0-0	Sack 0.0-0	INT 0	<b>PB</b>	<b>QH</b> 0	F/R 0/0
at MSU	1/0	0-0-0	0.0-0	0.0-0	0	0	0	0/0
at MSU NMSU	1/0 1/0	0-0-0 0-0-0	0.0-0 0.0-0	0.0-0 0.0-0	0	0	0	0/0
at MSU NMSU TTU	1/0 1/0 1/0	0-0-0 0-0-0 0-0-0	0.0-0 0.0-0 0.0-0	0.0-0 0.0-0 0.0-0	0 0 0	0 0	0 0	0/0 0/0 0/0
at MSU NMSU TTU AFA	1/0 1/0 1/0 1/0	0-0-0 0-0-0 0-0-0 0-0-0	0.0-0 0.0-0 0.0-0 0.0-0	0.0-0 0.0-0 0.0-0 0.0-0	0 0 0	0 0 0	0 0 0	0/0 0/0 0/0 0/0
at MSU NMSU TTU AFA at BYU	1/0 1/0 1/0 1/0 1/0	0-0-0 0-0-0 0-0-0 0-0-0 0-0-0	0.0-0 0.0-0 0.0-0 0.0-0 0.0-0	0.0-0 0.0-0 0.0-0 0.0-0 0.0-0	0 0 0 0	0 0 0 0	0 0 0 0	0/0 0/0 0/0 0/0 0/0
at MSU NMSU TTU AFA at BYU UNLV	1/0 1/0 1/0 1/0 1/0 1/0	0-0-0 0-0-0 0-0-0 0-0-0 0-0-0	0.0-0 0.0-0 0.0-0 0.0-0 0.0-0 0.0-0	0.0-0 0.0-0 0.0-0 0.0-0 0.0-0	0 0 0 0 0	0 0 0 0	0 0 0 0 0	0/0 0/0 0/0 0/0 0/0 0/0
at MSU NMSU TTU AFA at BYU UNLV at WYO	1/0 1/0 1/0 1/0 1/0 1/0 1/0	0-0-0 0-0-0 0-0-0 0-0-0 0-0-0 0-0-0	0.0-0 0.0-0 0.0-0 0.0-0 0.0-0 0.0-0 0.0-0	0.0-0 0.0-0 0.0-0 0.0-0 0.0-0 0.0-0	0 0 0 0 0 0	0 0 0 0 0	0 0 0 0 0	0/0 0/0 0/0 0/0 0/0 0/0 0/0
at MSU NMSU TTU AFA at BYU UNLV at WYO UNM	1/0 1/0 1/0 1/0 1/0 1/0 1/0 1/0	0-0-0 0-0-0 0-0-0 0-0-0 0-0-0 0-0-0 0-0-0	0.0-0 0.0-0 0.0-0 0.0-0 0.0-0 0.0-0 0.0-0	0.0-0 0.0-0 0.0-0 0.0-0 0.0-0 0.0-0 0.0-0	0 0 0 0 0 0	0 0 0 0 0 0	0 0 0 0 0 0	0/0 0/0 0/0 0/0 0/0 0/0 0/0 0/0
at MSU NMSU TTU AFA at BYU UNLV at WYO UNM at UH	1/0 1/0 1/0 1/0 1/0 1/0 1/0 1/0 1/0	0-0-0 0-0-0 0-0-0 0-0-0 0-0-0 0-0-0 0-0-0 0-0-0	0.0-0 0.0-0 0.0-0 0.0-0 0.0-0 0.0-0 0.0-0 0.0-0	0.0-0 0.0-0 0.0-0 0.0-0 0.0-0 0.0-0 0.0-0 0.0-0	0 0 0 0 0 0 0	0 0 0 0 0 0 0	0 0 0 0 0 0 0	0/0 0/0 0/0 0/0 0/0 0/0 0/0 0/0 0/0
at MSU NMSU TTU AFA at BYU UNLV at WYO UNM at UH SJSU	1/0 1/0 1/0 1/0 1/0 1/0 1/0 1/0 1/0	0-0-0 0-0-0 0-0-0 0-0-0 0-0-0 0-0-0 0-0-0 0-0-0 0-0-0	0.0-0 0.0-0 0.0-0 0.0-0 0.0-0 0.0-0 0.0-0 0.0-0 0.0-0	0.0-0 0.0-0 0.0-0 0.0-0 0.0-0 0.0-0 0.0-0 0.0-0	0 0 0 0 0 0 0 0	0 0 0 0 0 0 0	0 0 0 0 0 0 0 0	0/0 0/0 0/0 0/0 0/0 0/0 0/0 0/0 0/0
at MSU NMSU TTU AFA at BYU UNLV at WYO UNM at UH SJSU at CSU	1/0 1/0 1/0 1/0 1/0 1/0 1/0 1/0 1/0 1/0	0-0-0 0-0-0 0-0-0 0-0-0 0-0-0 0-0-0 0-0-0 0-0-0 0-0-0	0.0-0 0.0-0 0.0-0 0.0-0 0.0-0 0.0-0 0.0-0 0.0-0 0.0-0 0.0-0	0.0-0 0.0-0 0.0-0 0.0-0 0.0-0 0.0-0 0.0-0 0.0-0 0.0-0	0 0 0 0 0 0 0 0 0	0 0 0 0 0 0 0 0 0	0 0 0 0 0 0 0 0	0/0 0/0 0/0 0/0 0/0 0/0 0/0 0/0 0/0 0/0



2017

2018

G/GS

13/2

13/2

58 - DEMYTRICK ALI'IFUA OL • 6-3 • 305 • JR-2L San Leandro, Calif. (San Leandro HS)

NA NA

Eff.

NA

Ass. KD

NA 20.0

NA 19.0

2019	4/4	155	NA	NA	NA	NA	7.5
TOTAL	30/8	934	NA	NA	NA	NA	46.5
GAME-	BY-GA	ME - (	OFFE	NSIV	E LIN	IE	
2019	G/GS	Snp	Grd	Tch	Eff.	Ass.	KD
at WF	1/1	81	NA	NA	NA	NA	5.5
SB	1/1	74	NA	NA	NA	NA	2
at SDSU	1/1	0	NA	NA	NA	NA	0
CSU	1/1	0	NA	NA	NA	NA	0
at LSU	0/0	0	0	0	0	0	0
NEV	0/0	0	0	0	0	0	0
at AFA	0/0	0	0	0	0	0	0
BYU	0/0	0	0	0	0	0	0
at FS	0/0	0	0	0	0	0	0
WYO	0/0	0	0	0	0	0	0
BSU	0/0	0	0	0	0	0	0
at UNM	0/0	0	0	0	0	0	0
2018	G/GS	Snp	Grd	Tch	Eff.	Ass.	KD
at MSU	1/0	40	NA	NA	NA	NA	2
NMSU	1/0	34	NA	NA	NA	NA	4
TTU	1/0	28	NA	NA	NA	NA	0
AFA	1/0	23	NA	NA	NA	NA	1

CAREER STATS - OFFENSIVE LINE

Grd Tch

NA

NA NA

Snp

399

380

at BYU	1/0	44	NA	NA	NA	NA	4
UNLV	1/1	40	NA	NA	NA	NA	1
at WYO	1/1	55	NA	NA	NA	NA	6
UNM	1/1	31	NA	NA	NA	NA	0
at UH	1/0	24	NA	NA	NA	NA	0
SJSU	1/0	12	NA	NA	NA	NA	0
at CSU	1/0	12	NA	NA	NA	NA	1
at BSU	1/0	10	NA	NA	NA	NA	0
vs. UNT	1/0	17	NA	NA	NA	NA	0
2017	G/GS	Snp	Grd	Tch	Eff.	Ass.	KD
at WIS	1/0	17	NA	NA	NA	NA	2
ISU	1/0	33	NA	NA	NA	NA	2
at WF	1/0	22	NA	NA	NA	NA	0
at SJSU	1/0	25	NA	NA	NA	NA	2
BYU	1/0	16	NA	NA	NA	NA	0
CSU	1/1	62	NA	NA	NA	NA	1
WYO	1/1	80	NA	NA	NA	NA	6
at UNLV	1/0	11	NA	NA	NA	NA	0
BSU	1/0	50	NA	NA	NA	NA	4
at UNM	1/0	15	NA	NA	NA	NA	0
UH	1/0	29	NA	NA	NA	NA	1
at AFA	1/0	9	NA	NA	NA	NA	0
vs NMSU	1/0	30	NA	NA	NA	NA	2



**59 - CONNOR COLES**PK • 6-0 • 190 • RS-SO-SQ
Bozeman, Mont.
(Bozeman HS)

CAREER STATS - SCORING								
Year	PAT	FG	Total	AVG/G				
2018	2	0	2	2.0				
2019	0	0	0	0.0				
TOTAL	2	0	2	2.0				

CARE	14R	S	TAT	rs .	· PC	DIN	TS
D	_		+			1	1 /0/

Points: 2, vs. Tennessee Tech (9/13/18)

CAREER STATS - KICKOFFS								
Year	GP	No.	Yds	Avg	TB			
2017	2	3	165	55.0	0			
2018	1	1	64	64.0	0			
2019	1	3	145	48.3	1			
TOTAL	4	7	374	53.4	1			

CAREER STA	TS - KI	CKOFF	S		
2019	No	Yds	Avg	ТВ	OB
at WF	0	0	0.0	0	0
SB	3	145	48.3	1	0
at SDSU	0	0	0.0	0	0
CSU	0	0	0.0	0	0
at LSU	0	0	0.0	0	0
NEV	0	0	0.0	0	0
at AFA	0	0	0.0	0	0
BYU	0	0	0.0	0	0
at FS	0	0	0.0	0	0
WYO	0	0	0.0	0	0
BSU	0	0	0.0	0	0
at UNM	0	0	0.0	0	0
2018	No	Yds	Avg	ТВ	ОВ
<b>2018</b> at MSU	<b>No</b> 0	Yds 0	<b>Avg</b> 0.0	<b>TB</b> 0	<b>OB</b> 0
at MSU	0	0	0.0	0	0
at MSU NMSU	0	0	0.0	0	0
at MSU NMSU TTU	0 0 1	0 0 64	0.0 0.0 64.0	0 0 0	0 0
at MSU NMSU TTU AFA at BYU UNLV	0 0 1 0	0 0 64 0	0.0 0.0 64.0 0.0	0 0 0 0	0 0 0
at MSU NMSU TTU AFA at BYU	0 0 1 0	0 0 64 0	0.0 0.0 64.0 0.0	0 0 0 0	0 0 0 0
at MSU NMSU TTU AFA at BYU UNLV	0 0 1 0 0	0 0 64 0 0	0.0 0.0 64.0 0.0 0.0	0 0 0 0 0	0 0 0 0 0
at MSU NMSU TTU AFA at BYU UNLV at WYO UNM at UH	0 0 1 0 0 0	0 0 64 0 0 0	0.0 0.0 64.0 0.0 0.0 0.0	0 0 0 0 0	0 0 0 0 0
at MSU NMSU TTU AFA at BYU UNLV at WYO UNM	0 0 1 0 0 0 0	0 0 64 0 0 0	0.0 0.0 64.0 0.0 0.0 0.0 0.0	0 0 0 0 0 0	0 0 0 0 0 0
at MSU NMSU TTU AFA at BYU UNLV at WYO UNM at UH	0 0 1 0 0 0 0 0	0 0 64 0 0 0 0	0.0 0.0 64.0 0.0 0.0 0.0 0.0 0.0	0 0 0 0 0 0 0	0 0 0 0 0 0 0
at MSU NMSU TTU AFA at BYU UNLV at WYO UNM at UH SJSU	0 0 1 0 0 0 0 0	0 0 64 0 0 0 0 0	0.0 0.0 64.0 0.0 0.0 0.0 0.0 0.0 0.0	0 0 0 0 0 0 0 0	0 0 0 0 0 0 0

2017	No	Yds	Avg	TB	OB
at WIS	0	0	0.0	0	0
ISU	2	130	65.0	0	0
at WF	0	0	0.0	0	0
at SJSU	1	35	35.0	0	0
BYU	0	0	0.0	0	0
CSU	0	0	0.0	0	0
WYO	0	0	0.0	0	0
at UNLV	0	0	0.0	0	0
BSU	0	0	0.0	0	0
at UNM	0	0	0.0	0	0
UH	0	0	0.0	0	0
at AFA	0	0	0.0	0	0
vs NMSU	0	0	0.0	0	0
at UNM UH at AFA	0 0 0	0	0.0 0.0 0.0	0 0	



60 - WYATT BOWLES
OL • 6-4 • 300 • FR-RS
West Point, Utah
(Syracuse HS)

TO SHADOW	AUGUA						
CAREE						E	
Year	G/GS	Snp	Grd	Tch	Eff.	Ass.	KD
2018	4/0	47	NA	NA	NA	NA	0
2019	0/0	0	NA	NA	NA	NA	0
TOTAL	4/0	47	NA	NA	NA	NA	0
GAME-	BY-GA		OFFE	NSIV		IE	
2019	G/GS	Snp	Grd	Tch	Eff.	Ass.	KD
at WF	0/0	0	NA	NA	NA	NA	0
SB	0/0	0	NA	NA	NA	NA	0
at SDSU	0/0	0	0	0	0	0	0
CSU	0/0	0	0	0	0	0	0
at LSU	0/0	0	0	0	0	0	0
NEV	0/0	0	0	0	0	0	0
at AFA	0/0	0	0	0	0	0	0
BYU	0/0	0	0	0	0	0	0
at FS	0/0	0	0	0	0	0	0
WYO	0/0	0	0	0	0	0	0
BSU	0/0	0	0	0	0	0	0
at UNM	0/0	0	0	0	0	0	0
2018	G/GS	Snp	Grd	Tch	Eff.	Ass.	KD
at MSU	0/0	0	NA	NA	NA	NA	0
NMSU	1/0	7	NA	NA	NA	NA	0
TTU	1/0	7	NA	NA	NA	NA	0
AFA	0/0	0	NA	NA	NA	NA	0
at BYU	0/0	0	NA	NA	NA	NA	0
UNLV	1/0	9	NA	NA	NA	NA	0
at WYO	0/0	0	NA	NA	NA	NA	0
UNM	0/0	0	NA	NA	NA	NA	0
at UH	0/0	0	NA	NA	NA	NA	0
SJSU	1/0	24	NA	NA	NA	NA	0
at CSU	0/0	0	NA	NA	NA	NA	0
at BSU	0/0	0	NA	NA	NA	NA	0
vs. UNT	0/0	0	NA	NA	NA	NA	0
	A						



**62 - DOMINIK EBERLE** PK • 6-2 • 190 • SR-2L Nuremberg, Germany (Redondo Union (CA) HS)

CARE	ER STA	ATS .	KIC	KING			
Year	FGM-A	PCT	10-19	20-29	30-39	40-49	50+
2016	3-5	.600	0-0	2-2	0-0	1-3	0-0
2017	18-24	.750	0-0	8-9	5-6	4-8	1-1
2018	22-28	.786	1-1	8-10	4-5	6-7	3-5
2019	7-8	.875	0-0	1-1	4-4	2-3	0-0
TOTAL	50-65	.769	1-1	19-22	13-15	13-21	4-6

CAREER HIGHS - KICKING

FG: 6, vs. New Mexico State (9/8/18) FG Att: 6, two times

Long: 52, at San José State (9/23/17)



CAREER STATS - KICKOFFS							
Year	GP	No.	Yds	Avg	TB		
2016	4	1	43	43.0	0		
2017	13	73	4,405	60.3	38		
2018	13	108	6,784	62.8	69		
2019	4	27	1,567	58.0	14		
TOTAL	34	209	12,799	61.2	121		

CAREER STATS - SCORING								
Year	PAT	FG	Total	AVG/G				
2016	0	3	9	3.0				
2017	47	18	101	7.8				
2018	75	22	141	10.8				
2019	19	7	40	10.0				
TOTAL	141	50	291	8.8				

CAREE	ъ ш	cue	800	PING			
Points: 2					(9/8/1	8)	
GAME-	,				, . ,		
	GM-A	PCT	1-19	20-29	30-39	40-49	50+
at WF	0-0	.000	0-0	0-0	0-0	0-0	0-0
SB	2-2		0-0	0-0	2-2	0-0	0-0
at SDSU	3-4	.750	0-0	1-1	2-2	0-1	0-0
CSU	2-2		0-0	0-0	0-0	2-2	0-0
at LSU	0-0	.000	0-0	0-0	0-0	0-0	0-0
NEV	0-0	.000	0-0	0-0	0-0	0-0	0-0
at AFA	0-0	.000	0-0	0-0	0-0	0-0	0-0
BYU	0-0	.000	0-0	0-0	0-0	0-0	0-0
at FS	0-0	.000	0-0	0-0	0-0	0-0	0-0
WYO	0-0	.000	0-0	0-0	0-0	0-0	0-0
BSU	0-0	.000	0-0	0-0	0-0	0-0	0-0
at UNM	0-0	.000	0-0	0-0	0-0	0-0	0-0
<b>2018</b> F at MSU	GM-A	PCT	1-19	<b>20-29</b> 0-0	30-39	<b>40-49</b> 1-1	<b>50+</b> 0-0
	1-1	1.000	0-0		0-0		
NMSU	6-6		0-0	1-1	1-1	1-1	3-3
TTU	1-1	1.000	0-0	0-0	1-1	0-0	0-0
AFA	0-0	.000	0-0	0-0	0-0	0-0	0-0
at BYU	1-1	1.000	0-0	0-0	0-0	1-1	0-0
UNLV	1-3	.333	0-0	1-2	0-1	0-0	0-0
at WYO	1-2		0-0	0-0	0-0	1-1	0-1
UNM		1.000	1-1	2-2	1-1	0-0	0-0
at UH	0-1	.000	0-0	0-1	0-0	0-0	0-0
SJSU	2-3	.667	0-0	2-2	0-0	0-1	0-0
at CSU	3-3		0-0	2-2	1-1	0-0	0-0
at BSU	1-2	.500	0-0	0-0	0-0	1-1	0-1
vs. UNT	1-1	1.000	0-0	0-0	0-0	1-1	0-0
	GM-A	PCT	1-19	20-29	30-39	40-49	50+
at WIS	1-1		0-0	1-1	0-0	0-0	0-0
ISU	2-2		0-0	1-1	0-0	1-1	0-0
at WF	1-1	1.000	0-0	0-0	1-1	0-0	0-0
at SJSU	4-4	1.000	0-0	3-3	0-0	0-0	1-1
BYU	2-3	.667	0-0	0-0	2-3	0-0	0-0
CSU		1.000	0-0	0-0	1-1	2-2	0-0
WY0	0-0	.000	0-0	0-0	0-0	0-0	0-0
at UNLV	1-1	1.000	0-0	1-1	0-0	0-0	0-0
BSU	0-0		0-0	0-0	0-0	0-0	0-0
at UNM	1-1	1.000	0-0	1-1	0-0	0-0	0-0
UH	1-2	.500	0-0	1-1	0-0	0-1	0-0
at AFA	0-0	.000	0-0	0-0	0-0	0-0	0-0
vs NMSU	2-6	.333	0-0	0-1	2-2	0-3	0-0
2016 F	GM-A	PCT	1-19	20-29	30-39	40-49	50+
WSU	0-0	.000	0-0	0-0	0-0	0-0	0-0
at USC	0-0	.000	0-0	0-0	0-0	0-0	0-0
ASU	0-0	.000	0-0	0-0	0-0	0-0	0-0
AFA	0-0	.000	0-0	0-0	0-0	0-0	0-0
at BSU	0-0	.000	0-0	0-0	0-0	0-0	0-0
at CSU	0-0	.000	0-0	0-0	0-0	0-0	0-0
FS	0-0	.000	0-0	0-0	0-0	0-0	0-0
SDSU	0-0	.000	0-0	0-0	0-0	0-0	0-0
at WYO	0-1	.000	0-0	0-0	0-0	0-1	0-0
UNM	0-0	.000	0-0	0-0	0-0	0-0	0-0
at NEV	3-3	1.000	0-0	2-2	0-0	1-1	0-0
	_						

GAME-BY-G	AME -	KICKO	FFS		
2019	No	Yds	Avg	ТВ	OB
at WF	6	356	59.3	3	0
SB	8	455	56.9	6	0
at SDSU	6	351	58.5	1	0
CSU	7	405	57.9	4	0
at LSU	0	0	0.0	0	0
NEV	0	0	0.0	0	0
at AFA	0	0	0.0	0	0
BYU	0	0	0.0	0	0
at FS	0	0	0.0	0	0
WYO	0	0	0.0	0	0
BSU	0	0	0.0	0	0
at UNM	0	0		0	0
at Olvivi	U	U	0.0	U	U
2018	No	Yds	Avg	TB	OB
at MSU	6	372	62.0	2	0
NMSU	12	754	62.8	9	1
TTU	8	519	64.9	7	1
AFA	7	414	59.1	5	0
at BYU	8	525	65.6	4	0
UNLV	10	648	64.8	7	0
at WYO	5	323	64.6	4	1
UNM	12	762	63.5	10	0
at UH	9	556	61.8	3	0
SJSU	11	643	58.5	4	1
at CSU	7	425	60.7	4	0
at BSU		319			
vs. UNT	5		63.8	3	0
VS. UNI	8	524	65.5	7	U
2017	No	Yds	Avg	TB	OB
at WIS	3	195	65.0	1	0
ISU	8	517	64.6	5	0
at WF	3	195	65.0	0	0
at SJSU	10	582	58.2	6	0
BYU	8	463	57.9	3	0
CSU	2	115	57.5	2	0
WYO	6	358	59.7	3	0
at UNLV	9	557	61.9	6	0
BSU	2	130	65.0	2	0
at UNM	5	302	60.4	3	0
UH	7	437	62.4	2	0
at AFA	6	378	63.0	5	0
vs NMSU	4	176	44.0	0	1
VS INIVIOU	7	170	44.0	U	
2016	No	Yds	Avg	TB	OB
WSU	0	0	0.0	0	0
at USC	1	43	43.0	0	0
ASU	0	0	0.0	0	0
AFA	0	0	0.0	0	0
at BSU	0	0	0.0	0	0
at CSU	0	0	0.0	0	0
FS	0	0	0.0	0	0
SDSU	0	0	0.0	0	0
at WYO	0	0	0.0	0	0
UNM	0	0	0.0	0	0
at NEV	0	0	0.0	0	0
at BYU	0	0	0.0	0	0
ar D10	0	0	0.0		U
	64 - I	HENEI	LI AVE	NDA	NO



#### 64 - HENELI AVENDANO OL • 6-3 • 290 • FR-RS Sandy, Utah (Jordan HS)

CARE	ER STA	TS - C	FFEN	ISIVE	LIN	E	
Year	G/GS	Snp	Grd	Tch	Eff.	Ass.	KD
2018	3/0	53	NA	NA	NA	NA	0
2019	4/0	72	NA	NA	NA	NA	2
TOTAL	7/0	125	NA	NA	NA	NA	2

GAME-BY-GAME - OFFENSIVE LINE									
2019	G/GS	Snp	Grd	Tch	Eff.	Ass.	KD		
at WF	1/0	30	NA	NA	NA	NA	1		
SB	1/0	42	NA	NA	NA	NA	1		
at SDSU	1/0	0	NA	NA	NA	NA	0		

CSU	1/0	0	NA	NA	NA	NA	0
at LSU	0/0	0	0	0	0	0	0
NEV	0/0	0	0	0	0	0	0
at AFA	0/0	0	0	0	0	0	0
BYU	0/0	0	0	0	0	0	0
at FS	0/0	0	0	0	0	0	0
WYO	0/0	0	0	0	0	0	0
BSU	0/0	0	0	0	0	0	0
at UNM	0/0	0	0	0	0	0	0
2018	G/GS	Snp	Grd	Tch	Eff.	Ass.	KD
at MSU	0/0	NA	NA	NA	NA	0	
NMSU	1/0	17	NA	NA	NA	NA	0
TTU	1/0	23	NA	NA	NA	NA	0
AFA	0/0	0	NA	NA	NA	NA	0
at BYU	0/0	0	NA	NA	NA	NA	0
UNLV	0/0	0	NA	NA	NA	NA	0
at WYO	0/0	0	NA	NA	NA	NA	0
UNM	0/0	0	NA	NA	NA	NA	0
at UH	0/0	0	NA	NA	NA	NA	0
SJSU	1/0	13	NA	NA	NA	NA	0
at CSU	0/0	0	NA	NA	NA	NA	0
at BSU	0/0	0	NA	NA	NA	NA	0
vs. UNT	0/0	0	NA	NA	NA	NA	0
_							



#### 65 - KARTER SHAW OL • 6-4 • 305 • FR-RS South Jordan, Utah (Herriman HS)

CAREER STATS - OFFENSIVE LINE								
Year	G/GS	Snp	Grd	Tch	Eff.	Ass.	KD	
2018	4/0	69	NA	NA	NA	NA	3	
2019	4/4	153	NA	NA	NA	NA	6	
TOTAL	8/4	222	NA	NA	NA	NA	9	

TOTAL	8/4	222	NA	NA	NA	NA	9	
GAME-BY-GAME - OFFENSIVE LINE								
2019	G/GS	Snp	Grd	Tch	Eff.	Ass.	KD	
at WF	1/1	81	NA	NA	NA	NA	2	
SB	1/1	72	NA	NA	NA	NA	4	
at SDSU	1/1	0	NA	NA	NA	NA	0	
CSU	1/1	0	NA	NA	NA	NA	0	
at LSU	0/0	0	0	0	0	0	0	
NEV	0/0	0	0	0	0	0	0	
at AFA	0/0	0	0	0	0	0	0	
BYU	0/0	0	0	0	0	0	0	
at FS	0/0	0	0	0	0	0	0	
WYO	0/0	0	0	0	0	0	0	
BSU	0/0	0	0	0	0	0	0	
at UNM	0/0	0	0	0	0	0	0	
2018	G/GS	Snp	Grd	Tch	Eff.	Ass.	KD	
at MSU	0/0	0	NA	NA	NA	NA	0	
NMSU	1/0	7	NA	NA	NA	NA	0	
TTU	1/0	20	NA	NA	NA	NA	1	
AFA	0/0	0	NA	NA	NA	NA	0	
at BYU	0/0	0	NA	NA	NA	NA	0	
UNLV	0/0	0	NA	NA	NA	NA	0	
at WYO	0/0	0	NA	NA	NA	NA	0	
UNM	1/0	22	NA	NA	NA	NA	1	
at UH	0/0	0	NA	NA	NA	NA	0	
SJSU	1/0	20	NA	NA	NA	NA	1	
at CSU	0/0	0	NA	NA	NA	NA	0	
at BSU	0/0	0	NA	NA	NA	NA	0	
vs. UNT	0/0	0	NA	NA	NA	NA	0	



## 66 - MOHELIKA UASIKE OL • 6-1 • 305 • RS-JR-2L

Euless, Texas (L.D. Bell HS)

CAREER STATS - OFFENSIVE LINE								
Year	G/GS	Snp	Grd	Tch	Eff.	Ass.	KD	
2019	1/0	17	NA	NA	NA	NA	0	



0-1 0-0

0-0

at BYU



CAR	EER S	STATS - D	EFEN:	SE				
Year	G/GS	UA-AT-TT	TFL	Sack	INT	PB	FF	FR
2016	11/3	2-8-10	0.5-4	0.0-0	0-0	0	0	1
2017	11/0	11-12-23	2.0-8	0.0-0	0-0	0	2	0
2018	1/0	0-0-0	0.0-0	0.0-0	0-0	0	0	0
2019	0/0	0-0-0	0.0-0	0.0-0	0-0	0	0	0
TOTA	L 23/3	13-20-33	2.5-12	0.0-0	0-0	0	2	1

#### CAREER HIGHS - DEFENSE

Tackles: 7, at Air Force (11/25/17)

TFL: 1.0, two times FF: 1, two times

FR: 1, at Nevada (11/19/26)

FR: 1, a	tiveva	ida (11/	19/26)					
		AME -				NE		
2019	G/G		Grd	Tch	Eff.		SS.	KD
at WF	0,		NA	NA	NA		NA	0
SB		0 17	NA	NA	NA		NΑ	0
at SDSU	J 0,	0 0	0	0	0		0	0
CSU	0,	0 0	0	0	0		0	0
at LSU	0,	0 0	0	0	0		0	0
NEV	0,	0 0	0	0	0		0	0
at AFA	0,	0 0	0	0	0		0	0
BYU	0,	0 0	0	0	0		0	0
at FS	0,	0 0	0	0	0		0	0
WYO	0,	0 0	0	0	0		0	0
BSU	0,	0 0	0	0	0		0	0
at UNM	0,	0 0	0	0	0		0	0
GAME	-BY-G	AME -	DEFE	NSE				
2018	G/GS	U-A-T	TFL	Sack	INT	PB	QH	F/R
at MSU	0/0	0-0-0	0.0-0	0.0-0	0	0	0	0/0
NMSU	0/0	0-0-0	0.0-0	0.0-0	0	0	0	0/0
TTU	0/0	0-0-0	0.0-0	0.0-0	0	0	0	0/0
AFA	0/0	0-0-0	0.0-0	0.0-0	0	0	0	0/0
at BYU	1/0	0-0-0	0.0-0	0.0-0	0	0	0	0/0
UNLV	0/0	0-0-0	0.0-0	0.0-0	0	0	0	0/0
at WYO	0/0	0-0-0	0.0-0	0.0-0	0	0	0	0/0
UNM	0/0	0-0-0	0.0-0	0.0-0	0	0	0	0/0
at UH	0/0	0-0-0	0.0-0	0.0-0	0	0	0	0/0
SJSU	0/0	0-0-0	0.0-0	0.0-0	0	0	0	0/0
at CSU	0/0	0-0-0	0.0-0	0.0-0	0	0	0	0/0
at BSU	0/0	0-0-0	0.0-0	0.0-0	0	0	0	0/0
vs. UNT	0/0	0-0-0	0.0-0	0.0-0	0	0	0	0/0
2017	G/GS	U-A-T	TFL	Sack	INT	РΒ	QH	F/R
at WIS	1/0	1-0-1	0.0-0	0.0-0	0	0	0	1/0
ISU	0/0	0-0-0	0.0-0	0.0-0	0	0	0	0/0
at WF	1/0	0-0-0	0.0-0	0.0-0	0	0	0	0/0
at SJSU		1-1-2	0.0-0	0.0-0	0	0	0	0/0
BYU	1/0	1-3-4	0.0-0	0.0-0	0	0	0	0/0
CSU	1/0	1-2-3	0.0-0	0.0-0	0	0	0	0/0
WYO	1/0	2-1-3	1.0-4	0.0-0	0	0	0	0/0
at UNLV		1-0-1	0.0-0	0.0-0	0	0	0	1/0
BSU	1/0	1-0-1	0.0-0	0.0-0	0	0	0	0/0
at UNM	1/0	0-1-1	0.0-0	0.0-0	0	0	0	0/0
UH	1/0	0-0-0	0.0-0	0.0-0	0	0	0	0/0
at AFA	1/0	3-4-7	1.0-4	0.0-0	0	0	0	0/0
vs NMS		0-0-0	0.0-0	0.0-0	0	0	0	0/0
2016	G/GS	U-A-T	TFL	Sack	INT	DR	QH	F/R
WSU	0/0	0-0-0	0.0-0	0.0-0	0	0	0	0/0
at USC	1/0	0-0-0	0.0-0	0.0-0	0	0	0	0/0
ASU	1/0	0-0-0	0.0-0	0.0-0	0	0	0	0/0
AFA	1/0	0-0-0	0.0-0	0.0-0	0	0	0	0/0
at BSU	1/0	0-1-1	0.0-0	0.0-0	0	0	0	0/0
at CSU	1/0	0-1-1	0.0-0	0.0-0	0	0	0	0/0
FS	1/0	0-0-0	0.0-0	0.0-0	0	0	0	0/0
SDSU	1/0	0-0-0	0.0-0	0.0-0	0	0	0	0/0
3030	1/1	0-0-0	0.0-0	0.0-0	U	U	U	0/0

at WYO 1/0 0-0-0 0.0-0

1/1 0-4-4 0.5-1

1/1 1-0-1 0.0-0

at NEV 1/0 1-0-1 0.0-0 0.0-0 0 0 0/1

UNM

at BYU

0.0-0 0 0 0 0/0

0.0-0 0 0 0 0/0

0 0 0/0

0.0-0 0



#### 72 - ALFRED EDWARDS 0L • 6-7 • 310 • SO-1L

Redlands, Calif. (Redlands Senior HS)

CAREER STATS - OFFENSIVE LINE										
Year	G/GS	Snp	Grd	Tch	Eff.	Ass.	KD			
2018	12/11	662	NA	NA	NA	NA	10			
2019	3/3	81	NA	NA	NA	NA	1			
TOTAL	15/14	743	NA	NA	NA	NA	11			

TOTAL	15/14	743	NA	NA	NA	NA	11
GAME-	BY-GA	ME -	OFFE	NSIV	E LIN	IE	
2019	G/GS	Snp	Grd	Tch	Eff.	Ass.	KD
at WF	1/1	81	NA	NA	NA	NA	1
SB	0/0	0	NA	NA	NA	NA	0
at SDSU	1/1	0	NA	NA	NA	NA	0
CSU	1/1	0	NA	NA	NA	NA	0
at LSU	0/0	0	0	0	0	0	0
NEV	0/0	0	0	0	0	0	0
at AFA	0/0	0	0	0	0	0	0
BYU	0/0	0	0	0	0	0	0
at FS	0/0	0	0	0	0	0	0
WYO	0/0	0	0	0	0	0	0
BSU	0/0	0	0	0	0	0	0
at UNM	0/0	0	0	0	0	0	0
2018	G/GS	Snp	Grd	Tch	Eff.	Ass.	KD
at MSU	1/1	68	NA	NA	NA	NA	2
NMSU	1/1	51	NA	NA	NA	NA	1
TTU	1/1	50	NA	NA	NA	NA	0
AFA	1/1	64	NA	NA	NA	NA	1
at BYU	1/1	4	NA	NA	NA	NA	0
UNLV	0/0	0	NA	NA	NA	NA	0
at WYO	1/0	40	NA	NA	NA	NA	1
UNM	1/1	58	NA	NA	NA	NA	1
at UH	1/1	61	NA	NA	NA	NA	0
SJSU	1/1	73	NA	NA	NA	NA	3
at CSU	1/1	54	NA	NA	NA	NA	1
at BSU	1/1	69	NA	NA	NA	NA	1
vs. UNT	1/1	70	NA	NA	NA	NA	1



## 73 - KYLER HACK

OL • 6-4 • 300 • SO-RS Las Vegas, Nev. (Orange Coast CC)

CARE	CAREER STATS - OFFENSIVE LINE										
Year	G/GS	Snp	Grd	Tch	Eff.	Ass.	KD				
2018	3/0	64	NA	NA	NA	NA	3				
2019	3/2	72	NA	NA	NA	NA	3				
TOTAL	6/2	136	NA	NA	NA	NA	6				
CAME BY CAME OFFENSIVE LINE											

IOIAL	0/2	130	IVA	IVA	IVA	IVA	U
GAME-	BY-GA	ME - (	OFFE	NSIV	E LIN	IE	
2019	G/GS	Snp	Grd	Tch	Eff.	Ass.	KD
at WF	0/0	0	NA	NA	NA	NA	0
SB	1/1	72	NA	NA	NA	NA	3
at SDSU	1/0	0	NA	NA	NA	NA	0
CSU	1/0	0	NA	NA	NA	NA	0
at LSU	0/0	0	0	0	0	0	0
NEV	0/0	0	0	0	0	0	0
at AFA	0/0	0	0	0	0	0	0
BYU	0/0	0	0	0	0	0	0
at FS	0/0	0	0	0	0	0	0
WYO	0/0	0	0	0	0	0	0
BSU	0/0	0	0	0	0	0	0
at UNM	0/0	0	0	0	0	0	0
2018	G/GS	Snp	Grd	Tch	Eff.	Ass.	KD
at MSU	0/0	0	NA	NA	NA	NA	0
NMSU	0/0	0	NA	NA	NA	NA	0
TTU	0/0	0	NA	NA	NA	NA	0
AFA	0/0	0	NA	NA	NA	NA	0
at BYU	0/0	0	NA	NA	NA	NA	0
UNLV	0/0	0	NA	NA	NA	NA	0

at WYO	0/0	0	NA	NA	NA	NA	0
UNM	1/0	36	NA	NA	NA	NA	2
at UH	1/0	17	NA	NA	NA	NA	1
SJSU	1/0	11	NA	NA	NA	NA	0
at CSU	0/0	0	NA	NA	NA	NA	0
at BSU	0/0	0	NA	NA	NA	NA	0
vs. UNT	0/0	0	NA	NA	NA	NA	0



**74 - CHANDLER DOLPHIN** OL • 6-3 • 295 • SO-SQ

Sandy, Utah (Alta HS)

CARE	ER STA	TS - C	FFEN	ISIVE	LIN	E	
Year	G/GS	Snp	Grd	Tch	Eff.	Ass.	KD
2018	4/0	26	NA	NA	NA	NA	2
2019	1/0	17	NA	NA	NA	NA	0
TOTAL	5/0	43	NA	NA	NA	NA	2

	5/0	43	IVA	IVA	IVA	IVA	2
GAME-	BY-GA		OFFE	NSIV	E LIN	IE	
2019	G/GS	Snp	Grd	Tch	Eff.	Ass.	KD
at WF	0/0	0	NA	NA	NA	NA	0
SB	1/0	17	NA	NA	NA	NA	0
at SDSU	0/0	0	NA	NA	NA	NA	0
CSU	0/0	0	NA	NA	NA	NA	0
at LSU	0/0	0	0	0	0	0	0
NEV	0/0	0	0	0	0	0	0
at AFA	0/0	0	0	0	0	0	0
BYU	0/0	0	0	0	0	0	0
at FS	0/0	0	0	0	0	0	0
WYO	0/0	0	0	0	0	0	0
BSU	0/0	0	0	0	0	0	0
at UNM	0/0	0	0	0	0	0	0
2018	G/GS	Snp	Grd	Tch	Eff.	Ass.	KD
2018 at MSU	<b>G/GS</b> 0/0	Snp 0	<b>Grd</b> NA	Tch NA	Eff.	Ass.	<b>KD</b>
at MSU	0/0	0	NA	NA	NA	NA	0
at MSU NMSU TTU AFA	0/0 0/0	0	NA NA	NA NA	NA NA	NA NA	0
at MSU NMSU TTU	0/0 0/0 1/0	0 0 8	NA NA NA	NA NA NA	NA NA NA	NA NA NA	0 0 2
at MSU NMSU TTU AFA	0/0 0/0 1/0 0/0	0 0 8 0	NA NA NA	NA NA NA NA NA	NA NA NA NA NA	NA NA NA NA NA	0 0 2 0
at MSU NMSU TTU AFA at BYU	0/0 0/0 1/0 0/0 0/0	0 0 8 0	NA NA NA NA	NA NA NA NA	NA NA NA NA	NA NA NA NA	0 0 2 0
at MSU NMSU TTU AFA at BYU UNLV at WYO UNM	0/0 0/0 1/0 0/0 0/0 1/0	0 0 8 0 0	NA NA NA NA NA	NA NA NA NA NA	NA NA NA NA NA	NA NA NA NA NA	0 0 2 0 0
at MSU NMSU TTU AFA at BYU UNLV at WYO UNM at UH	0/0 0/0 1/0 0/0 0/0 1/0 0/0 1/0 0/0	0 0 8 0 0 11	NA NA NA NA NA NA NA	NA NA NA NA NA NA NA NA	NA NA NA NA NA NA NA	NA NA NA NA NA NA NA	0 0 2 0 0 0
at MSU NMSU TTU AFA at BYU UNLV at WYO UNM	0/0 0/0 1/0 0/0 0/0 1/0 0/0 1/0	0 0 8 0 0 11 0 4	NA NA NA NA NA NA NA	NA NA NA NA NA NA	NA NA NA NA NA NA NA NA	NA NA NA NA NA NA	0 0 2 0 0 0 0
at MSU NMSU TTU AFA at BYU UNLV at WYO UNM at UH SJSU at CSU	0/0 0/0 1/0 0/0 0/0 1/0 0/0 1/0 0/0	0 0 8 0 0 11 0 4	NA NA NA NA NA NA NA NA	NA	NA NA NA NA NA NA NA NA	NA NA NA NA NA NA NA NA	0 0 2 0 0 0 0 0
at MSU NMSU TTU AFA at BYU UNLV at WYO UNM at UH SJSU at CSU at BSU	0/0 0/0 1/0 0/0 0/0 1/0 0/0 1/0 0/0 1/0 0/0 0	0 0 8 0 0 11 0 4 0 6	NA N	NA N	NA N	NA NA NA NA NA NA NA NA	0 0 2 0 0 0 0 0 0 0
at MSU NMSU TTU AFA at BYU UNLV at WYO UNM at UH SJSU at CSU	0/0 0/0 1/0 0/0 0/0 1/0 0/0 1/0 0/0 1/0 0/0	0 0 8 0 0 11 0 4 0 6	NA NA NA NA NA NA NA NA	NA	NA NA NA NA NA NA NA NA	NA NA NA NA NA NA NA NA	0 0 2 0 0 0 0 0 0



75 - TY SHAW OL · 6-4 · 300 · JR-1L South Jordan, Utah

(Herriman HS)

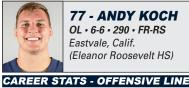
CAREER STATS - OFFENSIVE LINE Year G/GS Snp Grd Tch Eff. Ass. KD 2017 6/0 97 NA NA NA 9 NA 2018 4/0 52 NA NA NA NA 1 2019 4/4 83 NA NA NA NA 0 TOTAL 14/4 NA 10 232 NA NA NA

GAME-	BY-GA	ME - (	OFFEI	NSIVI	E LIN	ΙE	
2019	G/GS	Snp	Grd	Tch	Eff.	Ass.	KD
at WF	1/1	51	NA	NA	NA	NA	0
SB	1/1	32	NA	NA	NA	NA	0
at SDSU	1/1	0	NA	NA	NA	NA	0
CSU	1/1	0	NA	NA	NA	NA	0
at LSU	0/0	0	0	0	0	0	0
NEV	0/0	0	0	0	0	0	0
at AFA	0/0	0	0	0	0	0	0
BYU	0/0	0	0	0	0	0	0
at FS	0/0	0	0	0	0	0	0
WYO	0/0	0	0	0	0	0	0
BSU	0/0	0	0	0	0	0	0
at UNM	0/0	0	0	0	0	0	0





2018	G/GS	Snp	Grd	Tch	Eff.	Ass.	KD
at MSU	0/0	0	NA	NA	NA	NA	0
NMSU	1/0	10	NA	NA	NA	NA	0
TTU	1/0	4	NA	NA	NA	NA	0
AFA	0/0	0	NA	NA	NA	NA	0
at BYU	0/0	0	NA	NA	NA	NA	0
UNLV	1/0	20	NA	NA	NA	NA	0
at WYO	0/0	0	NA	NA	NA	NA	0
UNM	1/0	18	NA	NA	NA	NA	1
at UH	0/0	0	NA	NA	NA	NA	0
SJSU	0/0	0	NA	NA	NA	NA	0
at CSU	0/0	0	NA	NA	NA	NA	0
at BSU	0/0	0	NA	NA	NA	NA	0
vs. UNT	0/0	0	NA	NA	NA	NA	0
2017	G/GS	Snp	Grd	Tch	Eff.	Ass.	KD
<b>2017</b> at WIS	<b>G/GS</b> 1/0	Snp 7	<b>Grd</b> NA	Tch NA	Eff.	Ass.	<b>KD</b> 0
at WIS	1/0	7	NA	NA	NA	NA	0
at WIS ISU	1/0 1/0	7 32	NA NA	NA NA	NA NA	NA NA	0 5
at WIS ISU at WF	1/0 1/0 1/0	7 32 13	NA NA NA	NA NA NA	NA NA NA	NA NA NA	0 5 2
at WIS ISU at WF at SJSU	1/0 1/0 1/0 1/0	7 32 13 33	NA NA NA	NA NA NA	NA NA NA	NA NA NA	0 5 2 0
at WIS ISU at WF at SJSU BYU	1/0 1/0 1/0 1/0 1/0 0/0	7 32 13 33 0	NA NA NA NA	NA NA NA NA	NA NA NA NA	NA NA NA NA	0 5 2 0
at WIS ISU at WF at SJSU BYU CSU	1/0 1/0 1/0 1/0 1/0 0/0 1/0	7 32 13 33 0 6	NA NA NA NA NA	NA NA NA NA NA	NA NA NA NA NA	NA NA NA NA NA	0 5 2 0 0
at WIS ISU at WF at SJSU BYU CSU WYO	1/0 1/0 1/0 1/0 0/0 1/0 0/0	7 32 13 33 0 6	NA NA NA NA NA NA	NA NA NA NA NA NA	NA NA NA NA NA NA	NA NA NA NA NA NA	0 5 2 0 0 1
at WIS ISU at WF at SJSU BYU CSU WYO at UNLV	1/0 1/0 1/0 1/0 1/0 0/0 1/0 0/0 0/0	7 32 13 33 0 6 0	NA NA NA NA NA NA	NA NA NA NA NA NA	NA NA NA NA NA NA	NA NA NA NA NA NA	0 5 2 0 0 1 0
at WIS ISU at WF at SJSU BYU CSU WYO at UNLV BSU	1/0 1/0 1/0 1/0 0/0 1/0 0/0 0/0 0/0	7 32 13 33 0 6 0 0	NA NA NA NA NA NA NA	NA NA NA NA NA NA NA NA	NA NA NA NA NA NA NA	NA NA NA NA NA NA NA	0 5 2 0 0 1 0 0
at WIS ISU at WF at SJSU BYU CSU WYO at UNLV BSU at UNM	1/0 1/0 1/0 1/0 0/0 1/0 0/0 0/0 0/0 0/0	7 32 13 33 0 6 0 0	NA NA NA NA NA NA NA NA	NA NA NA NA NA NA NA NA	NA NA NA NA NA NA NA NA	NA NA NA NA NA NA NA NA	0 5 2 0 0 1 0 0 0



G/GS

77 - ANDY KOCH OL • 6-6 • 290 • FR-RS Eastvale, Calif. (Eleanor Roosevelt HS)

Snp Grd Tch Eff. Ass. KD

rear	u/u3	Silb	Gru	IUII	EII.	M33.	Kυ
2018	3/0	47	NA	NA	NA	NA	4.0
2019	3/3	154	NA	NA	NA	NA	11.5
TOTAL	6/3	201	NA	NA	NA	NA	15.5
GAME-	BY-GA					IE	
2019	G/GS	Snp	Grd	Tch	Eff.	Ass.	KD
at WF	1/1	81	NA	NA	NA	NA	8.5
SB	1/1	73	NA	NA	NA	NA	3
at SDSU	1/1	0	0	0	0	0	0
CSU	0/0	0	NA	NA	NA	NA	0
at LSU	0/0	0	0	0	0	0	0
NEV	0/0	0	0	0	0	0	0
at AFA	0/0	0	0	0	0	0	0
BYU	0/0	0	0	0	0	0	0
at FS	0/0	0	0	0	0	0	0
WYO	0/0	0	0	0	0	0	0
BSU	0/0	0	0	0	0	0	0
at UNM	0/0	0	0	0	0	0	0
2018	G/GS	Snp	Grd	Tch	Eff.	Ass.	KD
at MSU	0/0	0	NA	NA	NA	NA	0
NMSU	1/0	7	NA	NA	NA	NA	0
TTU	1/0	23	NA	NA	NA	NA	3
AFA	0/0	0	NA	NA	NA	NA	0
at BYU	0/0	0	NA	NA	NA	NA	0
UNLV	0/0	0	NA	NA	NA	NA	0
at WYO	0/0	0	NA	NA	NA	NA	0
UNM	0/0	0	NA	NA	NA	NA	0
at UH	1/0	17	NA	NA	NA	NA	1
SJSU	0/0	0	NA	NA	NA	NA	0
at CSU	0/0	0	NA	NA	NA	NA	0
at BSU	0/0	0	NA	NA	NA	NA	0
vs. UNT	0/0	0	NA	NA	NA	NA	0



**76 - JACKSON OWENS** OL • 6-5 • 305 • FR-HS Sandy, Utah (East HS)

CAREER STATS - OFFENSIVE LINE												
Year	G/GS	Snp	Grd	Tch	Eff.	Ass.	KD					
2019	1/0	17	NA	NA	NA	NA	1					
GAM	GAME-BY-GAME - OFFENSIVE LINE											
2019	G/GS	Snp	Grd	Tch	Eff.	Ass.	KD					

GAME-	BY-GA	ME - (	OFFEI	NSIVI	E LIN	IE	
2019	G/GS	Snp	Grd	Tch	Eff.	Ass.	KD
at WF	0/0	0	NA	NA	NA	NA	0
SB	1/0	17	NA	NA	NA	NA	1
at SDSU	0/0	0	NA	NA	NA	NA	0
CSU	0/0	0	NA	NA	NA	NA	0
at LSU	0/0	0	0	0	0	0	0
NEV	0/0	0	0	0	0	0	0
at AFA	0/0	0	0	0	0	0	0
BYU	0/0	0	0	0	0	0	0
at FS	0/0	0	0	0	0	0	0
WYO	0/0	0	0	0	0	0	0
BSU	0/0	0	0	0	0	0	0
at UNM	0/0	0	0	0	0	0	0



78 - JACOB SOUTH OL • 6-5 • 295 • FR-RS Anacortes, Wash. (Anacortes HS)

CAREER STATS- OFFENSIVE LINE										
Year	G/GS	Snp	Grd	Tch	Eff.	Ass.	KD			
2018	2/0	37	NA	NA	NA	NA	1			
2019	2/0	17	NA	NA	NA	NA	0			
TOTAL	4/0	37	NA	NA	NA	NA	1			

GAME-	BY-GA	ME - (	OFFE	NSIV	E LIN	IE	
2019	G/GS	Snp	Grd	Tch	Eff.	Ass.	KD
at WF	0/0	0	NA	NA	NA	NA	0
SB	1/0	17	NA	NA	NA	NA	0
at SDSU	0/0	0	NA	NA	NA	NA	0
CSU	1/0	0	NA	NA	NA	NA	0
at LSU	0/0	0	0	0	0	0	0
NEV	0/0	0	0	0	0	0	0
at AFA	0/0	0	0	0	0	0	0
BYU	0/0	0	0	0	0	0	0
at FS	0/0	0	0	0	0	0	0
WYO	0/0	0	0	0	0	0	0
BSU	0/0	0	0	0	0	0	0
at UNM	0/0	0	0	0	0	0	0
2018	G/GS	Snp	Grd	Tch	Eff.	Ass.	KD
2018 at MSU	<b>G/GS</b> 0/0	Snp 0	<b>Grd</b> NA	Tch NA	Eff.	Ass.	<b>KD</b>
at MSU	0/0	0	NA	NA	NA	NA	0
at MSU NMSU	0/0 1/0	0 14	NA NA	NA NA	NA NA	NA NA	0
at MSU NMSU TTU	0/0 1/0 1/0	0 14 23	NA NA NA	NA NA NA	NA NA NA	NA NA NA	0 0 1
at MSU NMSU TTU AFA	0/0 1/0 1/0 0/0	0 14 23 0	NA NA NA	NA NA NA NA	NA NA NA	NA NA NA	0 0 1 0
at MSU NMSU TTU AFA at BYU	0/0 1/0 1/0 0/0 0/0	0 14 23 0 0	NA NA NA NA	NA NA NA NA	NA NA NA NA	NA NA NA NA	0 0 1 0
at MSU NMSU TTU AFA at BYU UNLV	0/0 1/0 1/0 0/0 0/0 0/0	0 14 23 0 0	NA NA NA NA NA	NA NA NA NA NA	NA NA NA NA NA	NA NA NA NA NA	0 0 1 0 0
at MSU NMSU TTU AFA at BYU UNLV at WYO	0/0 1/0 1/0 0/0 0/0 0/0 0/0	0 14 23 0 0 0	NA NA NA NA NA NA	NA NA NA NA NA NA	NA NA NA NA NA NA	NA NA NA NA NA NA	0 0 1 0 0 0
at MSU NMSU TTU AFA at BYU UNLV at WYO UNM at UH SJSU	0/0 1/0 1/0 0/0 0/0 0/0 0/0 0/0	0 14 23 0 0 0 0	NA NA NA NA NA NA NA NA	NA NA NA NA NA NA NA NA	NA NA NA NA NA NA NA NA	NA NA NA NA NA NA NA NA	0 0 1 0 0 0 0
at MSU NMSU TTU AFA at BYU UNLV at WYO UNM at UH	0/0 1/0 1/0 0/0 0/0 0/0 0/0 0/0 0/0	0 14 23 0 0 0 0 0	NA NA NA NA NA NA NA NA	NA NA NA NA NA NA NA NA	NA NA NA NA NA NA NA	NA NA NA NA NA NA NA	0 0 1 0 0 0 0
at MSU NMSU TTU AFA at BYU UNLV at WYO UNM at UH SJSU	0/0 1/0 1/0 0/0 0/0 0/0 0/0 0/0 0/0 0/0	0 14 23 0 0 0 0 0	NA NA NA NA NA NA NA NA	NA NA NA NA NA NA NA NA	NA NA NA NA NA NA NA NA	NA NA NA NA NA NA NA NA	0 0 1 0 0 0 0 0



79 - WADE MEACHAM OL • 6-6 • 305 • FR-RS Layton, Utah (Layton HS)

CAREER STATS- OFFENSIVE LINE										
Year	G/GS	Snp	Grd	Tch	Eff.	Ass.	KD			
2018	4/0	68	NA	NA	NA	NA	0			
2019	1/0	15	NA	NA	NA	NA	0			
TOTAL	5/0	83	NA	NA	NA	NA	0			

GAME-E	BY-GA	ME -	OFFE	NSIV		IE	
2019	G/GS	Snp	Grd	Tch	Eff.	Ass.	KD
at WF	0/0	0	NA	NA	NA	NA	0
SB	1/0	15	NA	NA	NA	NA	0
at SDSU	0/0	0	NA	NA	NA	NA	0
CSU	0/0	0	NA	NA	NA	NA	0
at LSU	0/0	0	0	0	0	0	0
NEV	0/0	0	0	0	0	0	0
at AFA	0/0	0	0	0	0	0	0
BYU	0/0	0	0	0	0	0	0
at FS	0/0	0	0	0	0	0	0
WYO	0/0	0	0	0	0	0	0
BSU	0/0	0	0	0	0	0	0
at UNM	0/0	0	0	0	0	0	0
2018	G/GS	Snp	Grd	Tch	Eff.	Ass.	KD
2018 at MSU	<b>G/GS</b> 0/0	Snp 0	Grd NA	Tch NA	Eff.	Ass.	<b>KD</b>
at MSU	0/0	0	NA	NA	NA	NA	0
at MSU NMSU	0/0 1/0	0 10	NA NA	NA NA	NA NA	NA NA	0
at MSU NMSU TTU	0/0 1/0 1/0	0 10 8	NA NA NA	NA NA NA	NA NA NA	NA NA NA	0 0 0
at MSU NMSU TTU AFA	0/0 1/0 1/0 0/0	0 10 8 0	NA NA NA NA	NA NA NA	NA NA NA	NA NA NA	0 0 0
at MSU NMSU TTU AFA at BYU	0/0 1/0 1/0 0/0 0/0	0 10 8 0	NA NA NA NA	NA NA NA NA	NA NA NA NA	NA NA NA NA	0 0 0 0
at MSU NMSU TTU AFA at BYU UNLV	0/0 1/0 1/0 0/0 0/0 1/0	0 10 8 0 0 17	NA NA NA NA NA	NA NA NA NA NA	NA NA NA NA NA	NA NA NA NA NA	0 0 0 0 0
at MSU NMSU TTU AFA at BYU UNLV at WYO	0/0 1/0 1/0 0/0 0/0 1/0 0/0	0 10 8 0 0 17	NA NA NA NA NA NA	NA NA NA NA NA NA	NA NA NA NA NA NA	NA NA NA NA NA NA	0 0 0 0 0
at MSU NMSU TTU AFA at BYU UNLV at WYO UNM	0/0 1/0 1/0 0/0 0/0 1/0 0/0 1/0	0 10 8 0 0 17 0 33	NA NA NA NA NA NA	NA NA NA NA NA NA	NA NA NA NA NA NA	NA NA NA NA NA NA	0 0 0 0 0 0
at MSU NMSU TTU AFA at BYU UNLV at WYO UNM at UH	0/0 1/0 1/0 0/0 0/0 1/0 0/0 1/0 0/0	0 10 8 0 0 17 0 33	NA NA NA NA NA NA NA	NA NA NA NA NA NA NA	NA NA NA NA NA NA NA	NA NA NA NA NA NA NA	0 0 0 0 0 0 0
at MSU NMSU TTU AFA at BYU UNLV at WYO UNM at UH SJSU	0/0 1/0 1/0 0/0 0/0 1/0 0/0 1/0 0/0 0/0	0 10 8 0 0 17 0 33 0	NA NA NA NA NA NA NA	NA NA NA NA NA NA NA NA	NA NA NA NA NA NA NA NA	NA NA NA NA NA NA NA NA	0 0 0 0 0 0 0 0



**80 - SIAOSI MARINER** WR • 6-2 • 195 • GR-TR Tustin, Calif. (Tustin HS)

CAREER STATS - RECEIVING										
Year	G/GS	Rec	Yds	Avg	TD	Long				
2019	1/1	22	305	13 9	2	3/				

#### **CAREER HIGHS - RECEIVING** Receptions: 8, at Wake Forest (8/30/19)

(Utah)

Receiving Yards: 118, at Wake Forest (8/30/19) Receiving TDs: 1, two times Long Catch: 34, vs. Colorado State (9/28/19)

GAME-BY	-GAME	REC	EIVIN	G		
2019	G/GS	Rec	Yds	Avg	TD	LG
at WF	1/1	8	118	14.8	1	28
SB	1/1	5	73	14.6	1	29
at SDSU	1/1	7	74	10.6	0	16
CSU	1/1	2	40	20.0	0	34
at LSU	0/0	0	0	0.0	0	0
NEV	0/0	0	0	0.0	0	0
at AFA	0/0	0	0	0.0	0	0
BYU	0/0	0	0	0.0	0	0
at FS	0/0	0	0	0.0	0	0
WYO	0/0	0	0	0.0	0	0
BSU	0/0	0	0	0.0	0	0
at UNM	0/0	0	0	0.0	0	0



81 - TIM PATRICK JR. WR • 6-0 • 185 • FR-RS San Diego, Calif. (Morse HS)

CAREER STATS - RECEIVING										
Year	G/GS	Rec	Yds	Avg	TD	Long				
2018	2/0	0	0	0.0	0	0				
2019	2/0	0	0	0.0	0	0				
TOTAL	4/0	0	0	0.0	0	0				

GAME-BY-GAME RECEIVING									
2019	G/GS	Rec	Yds	Avg	TD	LG			
at WF	0/0	0	0	0.0	0	0			
SB	1/0	0	0	0.0	0	0			







at SDSU	0/0	0	0	0.0	0	0
CSU	1/0	0	0	0.0	0	0
at LSU	0/0	0	0	0.0	0	0
NEV	0/0	0	0	0.0	0	0
at AFA	0/0	0	0	0.0	0	0
BYU	0/0	0	0	0.0	0	0
at FS	0/0	0	0	0.0	0	0
WYO	0/0	0	0	0.0	0	0
BSU	0/0	0	0	0.0	0	0
at UNM	0/0	0	0	0.0	0	0
2018	G/GS	Rec	Yds	Avg	TD	LG
at MSU	0/0	0	0	0.0	0	0
NMSU	0/0	0	0	0.0	0	0
NMSU TTU	0/0 1/0	0	0	0.0	0	0
TTU AFA		-				
TTU	1/0	0	0	0.0	0	0
TTU AFA	1/0 0/0	0	0	0.0	0	0
TTU AFA at BYU UNLV at WYO	1/0 0/0 0/0	0 0	0 0	0.0 0.0 0.0	0 0 0	0 0
TTU AFA at BYU UNLV	1/0 0/0 0/0 1/0	0 0 0 0	0 0 0 0	0.0 0.0 0.0 0.0	0 0 0 0	0 0 0
TTU AFA at BYU UNLV at WYO UNM at UH	1/0 0/0 0/0 1/0 0/0	0 0 0 0	0 0 0 0	0.0 0.0 0.0 0.0 0.0	0 0 0 0	0 0 0 0
TTU AFA at BYU UNLV at WYO UNM at UH SJSU	1/0 0/0 0/0 1/0 0/0 0/0	0 0 0 0 0	0 0 0 0 0	0.0 0.0 0.0 0.0 0.0 0.0	0 0 0 0 0	0 0 0 0 0
TTU AFA at BYU UNLV at WYO UNM at UH SJSU at CSU	1/0 0/0 0/0 1/0 0/0 0/0 0/0	0 0 0 0 0	0 0 0 0 0 0	0.0 0.0 0.0 0.0 0.0 0.0 0.0	0 0 0 0 0 0	0 0 0 0 0
TTU AFA at BYU UNLV at WYO UNM at UH SJSU	1/0 0/0 0/0 1/0 0/0 0/0 0/0 0/0	0 0 0 0 0 0	0 0 0 0 0 0	0.0 0.0 0.0 0.0 0.0 0.0 0.0	0 0 0 0 0 0	0 0 0 0 0 0



#### 83 - DEREK WRIGHT WR • 6-1 • 185 • JR-JC

Sterling, Utah (Manti HS) (Snow College)

**CAREER STATS - RECEIVING** 

Avg Year G/GS Rec Yds TD Long 2019 4/0 2 30 15.0 1 30

#### CAREER HIGHS - RECEIVING

Receptions: 2, vs. Stony Brook (9/7/19) Receiving Yards: 30, vs. Stony Brook (9/7/19) Receiving TDs: 1, vs. Stony Brook (9/7/19) Long Catch: 30, vs. Stony Brook (9/7/19)

GAME-BY	-GAME	REC	EIVIN	G		
2019	G/GS	Rec	Yds	Avg	TD	LG
at WF	1/0	0	0	0.0	0	0
SB	1/0	2	30	15.0	1	30
at SDSU	1/0	0	0	0.0	0	0
CSU	1/0	0	0	0.0	0	0
at LSU	0/0	0	0	0.0	0	0
NEV	0/0	0	0	0.0	0	0
at AFA	0/0	0	0	0.0	0	0
BYU	0/0	0	0	0.0	0	0
at FS	0/0	0	0	0.0	0	0
WYO	0/0	0	0	0.0	0	0
BSU	0/0	0	0	0.0	0	0
at UNM	0/0	0	0	0.0	0	0



#### 85 - MOSESE MANU

TE • 6-3 • 250 • JR-JC West Bountiful, Utah (Bountiful HS) (Mt. San Antonio College)

CAREER STATS - RECEIVING G/GS Rec Yds Avg 2019 1/0 0 0 0.0 0

GAME-BY-GAME RECEIVING									
2019	G/GS	Rec	Yds	Avg	TD	LG			
at WF	0/0	0	0	0.0	0	0			
SB	1/0	0	0	0.0	0	0			
at SDSU	0/0	0	0	0.0	0	0			
CSU	0/0	0	0	0.0	0	0			
at LSU	0/0	0	0	0.0	0	0			
NEV	0/0	0	0	0.0	0	0			
at AFA	0/0	0	0	0.0	0	0			
BYU	0/0	0	0	0.0	0	0			

at FS	0/0	0	0	0.0	0	0
WYO	0/0	0	0	0.0	0	0
BSU	0/0	0	0	0.0	0	0
at UNM	0/0	0	0	0.0	0	0



#### 87 - CALEB REPP

TE • 6-5 • 225 • GR-TR Rancho Cucamonga, Calif. (Los Osos HS) (Utah)

CAREER STATS - RECEIVING						
Year	G/GS	Rec	Yds	Avg	TD	

Long 2019 4/1 16 200 12.5 40

#### **CAREER HIGHS - RECEIVING**

Receptions: 5, two times

Receiving Yards: 60, vs. Colorado State (9/28/19) Receiving TDs: 1, vs. Colorado State (9/28/19) Long Catch: 40, vs. Colorado State (9/28/19)

GAME-BY	Y-GAME	REC	EIVIN	IG		
2019	G/GS	Rec	Yds	Avg	TD	LG
at WF	1/1	5	59	11.8	0	23
SB	1/0	5	58	11.6	0	28
at SDSU	1/0	3	23	7.7	0	9
CSU	1/0	3	60	20.0	1	40
at LSU	0/0	0	0	0.0	0	0
NEV	0/0	0	0	0.0	0	0
at AFA	0/0	0	0	0.0	0	0
BYU	0/0	0	0	0.0	0	0
at FS	0/0	0	0	0.0	0	0
WYO	0/0	0	0	0.0	0	0
BSU	0/0	0	0	0.0	0	0
at UNM	0/0	0	0	0.0	0	0



#### 88 - CARSON TERRELL

TE • 6-5 • 245 • JR-2L Lehi, Utah (Lehi HS)

CAREI	ER STAT	rs - Re	CEIVI	NG		
Year	G/GS	Rec	Yds	Avg	TD	Long
2017	12/0	10	107	10.7	0	22
2018	13/3	10	150	15.0	1	40
2019	4/4	9	61	6.8	0	12
TOTAL	29/7	29	318	10.9	1	40

#### CAREER HIGHS - RECEIVING

Receptions: 4, at San Diego State (9/21/19) Receiving Yards: 42, at BYU (10/5/18) Receiving TDs: 1, vs. New Mexico (10/27/18) Long Catch: 40, at BYU (10/5/18)

GAME-BY	Y-GAME	REC	EIVIN	G		
2019	G/GS	Rec	Yds	Avg	TD	LG
at WF	1/1	3	17	5.7	0	10
SB	1/1	1	6	6.0	0	6
at SDSU	1/1	4	33	8.3	0	12
CSU	1/1	1	5	5.0	0	5
at LSU	0/0	0	0	0.0	0	0
NEV	0/0	0	0	0.0	0	0
at AFA	0/0	0	0	0.0	0	0
BYU	0/0	0	0	0.0	0	0
at FS	0/0	0	0	0.0	0	0
WYO	0/0	0	0	0.0	0	0
at BSU	0/0	0	0	0.0	0	0
at UNM	0/0	0	0	0.0	0	0
2018	G/GS	Rec	Yds	Avg	TD	LG
at MSU	1/0	1	9	9.0	0	9
NMSU	1/0	0	0	0.0	0	0
TTU	1/0	3	37	12.3	0	24
AFA	1/0	1	14	14.0	0	14
at BYU	1/0	2	42	21.0	0	40
UNLV	1/1	1	12	12.0	0	12
at WYO	1/1	1	7	7.0	0	7

					$\overline{}$	
UNM	1/1	1	29	29.0	1	29
at UH	1/0	0	0	0.0	0	0
SJSU	1/0	0	0	0.0	0	0
at CSU	1/0	0	0	0.0	0	0
at BSU	1/0	0	0	0.0	0	0
vs. UNT	1/0	0	0	0.0	0	0
2017	G/GS	Rec	Yds	Avg	TD	LG
at WIS	1/0	2	18	9.0	0	13
ISU	1/0	1	19	19.0	0	19
at WF	1/0	1	6	6.0	0	6
at SJSU	1/0	1	18	18.0	0	18
BYU	1/0	0	0	0.0	0	0
CSU	1/0	1	16	16.0	0	16
WY0	1/0	2	25	12.5	0	22
at UNLV	1/0	1	3	3.0	0	3
BSU	0/0	0	0	0.0	0	0
at UNM	1/0	0	0	0.0	0	0
UH	1/0	1	2	2.0	0	2
at AFA	1/0	0	0	0.0	0	0
vs NMSU	1/0	0	0	0	0	0



#### 89 - TRAVIS BOMAN

TE • 6-4 • 245 • JR-1L Henderson, Nev. (Coronado HS)

CAREER STATS - RECEIVING							
Year	G/GS	Rec	Yds	Avg	TD	Long	
2018	11/0	1	11	11.0	0	11	
2019	4/0	2	7	3.5	0	5	
TOTAL	15/0	3	18	6.0	0	11	

#### **CAREER HIGHS - RECEIVING**

GAME-BY-GAME RECEIVING

Receptions: 2, vs. Stony Brook (9/7/19) Receiving Yards: 11, vs. Tennessee Tech (9/13/18) Long Catch: 11, vs. Tennessee Tech (9/13/18)

G/GS	D				
	Rec	Yds	Avg	TD	LG
1/0	0	0	0.0	0	0
1/0	2	7	3.5	0	5
1/0	0	0	0.0	0	0
1/0	0	0	0.0	0	0
0/0	0	0	0.0	0	0
0/0	0	0	0.0	0	0
0/0	0	0	0.0	0	0
0/0	0	0	0.0	0	0
0/0	0	0	0.0	0	0
0/0	0	0	0.0	0	0
0/0	0	0	0.0	0	0
0/0	0	0	0.0	0	0
G/GS	Rec	Yds	Avg	TD	LG
0/0	0	0	0.0	0	0
1/0	0	0	0.0	0	0
1/0	1	11	11.0	0	11
0/0	0	0	0.0	0	0
1/0	0	0	0.0	0	0
1/0	0	0	0.0	0	0
1/0	0	0	0.0	0	0
0/0	0	0	0.0	0	0
1/0	0	0	0.0	0	0
1/0	0	0	0.0	0	0
1/0	0	0	0.0	0	0
1/0	0	0	0.0	0	0
1/0	•	•		-	
	1/0 1/0 1/0 0/0 0/0 0/0 0/0 0/0 0/0 0/0	1/0 2 1/0 0 1/0 0 0/0 0 0/0 0 0/0 0 0/0 0 0/0 0 0/0 0 0/0 0 0/0 0 0/0 0 0/0 0 0/0 0 1/0 0	1/0 2 7 1/0 0 0 1/0 0 0 1/0 0 0 0/0 0 0 0/0 0 0 0/0 0 0 0/0 0 0 0/0 0 0 0/0 0 0 0/0 0 0 0/0 0 0 0/0 0 0 0/0 0 0 0/0 0 0 1/0 0 0	1/0         2         7         3.5           1/0         0         0         0.0           1/0         0         0         0.0           0/0         0         0         0.0           0/0         0         0         0.0           0/0         0         0         0.0           0/0         0         0         0.0           0/0         0         0         0.0           0/0         0         0         0.0           0/0         0         0         0.0           0/0         0         0         0.0           1/0         0         0         0.0           1/0         0         0         0.0           1/0         0         0         0.0           1/0         0         0         0.0           1/0         0         0         0.0           1/0         0         0         0.0           1/0         0         0         0.0           1/0         0         0         0.0           1/0         0         0         0.0           1/0         0         0 </td <td>1/0         2         7         3.5         0           1/0         0         0         0.0         0           1/0         0         0         0.0         0           0/0         0         0         0.0         0           0/0         0         0         0.0         0           0/0         0         0         0.0         0           0/0         0         0         0.0         0           0/0         0         0         0.0         0           0/0         0         0         0.0         0           0/0         0         0         0.0         0           0/0         0         0         0.0         0           0/0         0         0         0.0         0           0/0         0         0         0.0         0           1/0         0         0         0.0         0           1/0         0         0         0.0         0           1/0         0         0         0.0         0           1/0         0         0         0.0         0           1/0</td>	1/0         2         7         3.5         0           1/0         0         0         0.0         0           1/0         0         0         0.0         0           0/0         0         0         0.0         0           0/0         0         0         0.0         0           0/0         0         0         0.0         0           0/0         0         0         0.0         0           0/0         0         0         0.0         0           0/0         0         0         0.0         0           0/0         0         0         0.0         0           0/0         0         0         0.0         0           0/0         0         0         0.0         0           0/0         0         0         0.0         0           1/0         0         0         0.0         0           1/0         0         0         0.0         0           1/0         0         0         0.0         0           1/0         0         0         0.0         0           1/0





89 - AARON DALTON P · 6-4 · 215 · RS-SR-3L Bountiful, Utah (Viewmont HS)

CAREE	R ST	ATS .	PUNT	S			
Year	GP	No.	Yds	Avg	LG	50+	120
2015	13	72	2,974	41.3	69	9	27
2016	12	62	2,348	37.9	56	8	19
2017	13	76	3,193	42.0	63	10	26
2018	0	0	0	0.0	0	0	0
2019	4	7	273	39.0	49	0	1
TOTAL	42	217	8,788	40.5	69	27	73

#### CAREER HIGHS - PUNTS

Punts: 13, vs. Southern Utah (9/3/15) Avg: 50.3, at Air Force (11/14/15) Long: 69, vs. Akron (12/12/15) I20: 5, vs New Mexico State (12/29/17)

120: 5, vs New Mexico State (12/29/17)								
GAME-BY-GA					100			
2019	No.	Yds	Avg	LG	120			
at WF	7	273	39.0	49	1			
SB	0	0	0.0	0	0			
at SDSU	0	0	0.0	0	0			
CSU	0	0	0.0	0	0			
at LSU	0	0	0.0	0	0			
NEV	0	0	0.0	0	0			
at AFA	0	0	0.0	0	0			
BYU	0	0	0.0	0	0			
at FS	0	0	0.0	0	0			
WYO	0	0	0.0	0	0			
BSU	0	0	0.0	0	0			
at UNM	0	0	0.0	0	0			
2018	No.	Yds	Avg	LG	120			
at MSU	0	0	0.0	0	0			
NMSU	0	0	0.0	0	0			
TTU	0	0	0.0	0	0			
AFA	0	0	0.0	0	0			
at BYU	0	0	0.0	0	0			
UNLV	0	0	0.0	0	0			
at WYO	0	0	0.0	0	0			
UNM	0	0	0.0	0	0			
at UH	0	0	0.0	0	0			
SJSU	0	0	0.0	0	0			
at CSU	0	0	0.0	0	0			
at BSU	0	0	0.0	0	0			
vs. UNT	0	0	0.0	0	0			
2017	No.	Yds	Avg	LG	120			
at WIS	5	218	43.6	55	2			
ISU	2	86	43.0	44	1			
at WF	9	367	40.8	54	4			
at SJSU	4	158	39.5	43	2			
BYU	8	352	44.0	55	1			
CSU	10	429	42.9	54	3			
WYO	2	81	40.5	41	1			
at UNLV	3	123	41.0	44	2			
BSU	9	348	38.7	44	2			
at UNM	6	279	46.5	63	0			
UH	4	155	38.8	44	1			
at AFA	5	196	39.2	47	2			
vs NMSU	9	401	44.6	55	5			
2016	No.	Yds	Avg	LG	120			
WSU	2	39	19.5	22	0			
at USC	5	217	43.4	56	2			
ASU	8	303	37.9	49	2			
AFA	3	100	33.3	38	2			
at BSU	9	352	39.1	51	4			
at CSU	7	268	38.3	54	2			
FS	4	131	32.8	38	2			
SDSU								
	7	310	44.3	52	1			
at WYO	4	137	34.2	54	1			

UNM	4	134	33.5	41	1
at NEV	3	96	32.0	43	0
at BYU	6	261	43.5	56	2
2015	No.	Yds	Avg	LG	120
SUU	13	463	35.6	48	3
at Utah	5	208	41.6	49	1
at Wash	4	139	34.8	42	1
CSU	4	180	45.0	58	1
at FS	6	252	42.0	49	2
BSU	7	282	40.3	51	
at SDSU	6	260	43.3	56	3
WYO	1	38	38.0	38	0
at UNM	6	279	46.5	63	4
at AFA	7	352	50.3	57	2
NEV	3	110	36.7	40	3
BYU	4	144	36.0	44	2
vs. AKR	6	267	44.5	69	3



90 - RITISONI FATA DT · 6-1 · 295 · JR-2L Redlands, Calif. (East Valley HS)

	The second second	/ -									
CAREER STATS - DEFENSE											
Year	G/GS	UA-AT-TT	TFL	Sack	INT	PB	FF	FR			
2017	8/2	1-10-11	1.5-3	0.0-0	0-0	0	0	0			
2018	9/0	4-7-11	2.0-3	0.0-0	0-0	0	0	0			
2019	3/0	2-2-4	0.0-0	0.0-0	0-0	0	0	0			
TOTA	L 20/2	7-19-26	3.5-6	0.0-0	0-0	0	0	0			
CAR	CAREER HIGHS - DEFENSE										

Tackles: 4, two times

TFL: 1.5, vs. New Mexico (10/27/18)

TFL: 1.5, vs. New Mexico (10/27/18)										
GAME	-BY-C	AME	DEFEN	ISE	_	_	_			
2019	G/GS	U-A-T	TFL	Sack	INT	PB	QH	F/R		
at WF	1/0	0-2-2	0.0-0	0.0-0	0	0	0	0/0		
SB	1/0	1-0-1	0.0-0	0.0-0	0	0	0	0/0		
at SDSI	J 1/0	1-0-1	0.0-0	0.0-0	0	0	0	0/0		
CSU	0/0	0-0-0	0.0-0	0.0-0	0	0	0	0/0		
at LSU	0/0	0-0-0	0.0-0	0.0-0	0	0	0	0/0		
NEV	0/0	0-0-0	0.0-0	0.0-0	0	0	0	0/0		
at AFA	0/0	0-0-0	0.0-0	0.0-0	0	0	0	0/0		
BYU	0/0	0-0-0	0.0-0	0.0-0	0	0	0	0/0		
at FS	0/0	0-0-0	0.0-0	0.0-0	0	0	0	0/0		
WYO	0/0	0-0-0	0.0-0	0.0-0	0	0	0	0/0		
BSU	0/0	0-0-0	0.0-0	0.0-0	0	0	0	0/0		
at UNM	0/0	0-0-0	0.0-0	0.0-0	0	0	0	0/0		
2018	G/GS	U-A-T	TFL	Sack	INT	PB	QH	F/R		
at MSU	0/0	0-0-0	0.0-0	0.0-0	0	0	0	0/0		
NMSU	0/0	0-0-0	0.0-0	0.0-0	0	0	0	0/0		
TTU	1/0	1-1-2	0.5-1	0.0-0	0	0	0	0/0		
AFA	1/0	0-1-1	0.0-0	0.0-0	0	0	0	0/0		
at BYU	1/0	0-0-0	0.0-0	0.0-0	0	0	0	0/0		
UNLV	1/0	1-0-1	0.0-0	0.0-0	0	0	0	0/0		
at WYO	1/0	0-0-0	0.0-0	0.0-0	0	0	0	0/0		
UNM	1/0	2-1-3	1.5-2	0.0-0	0	0	0	0/0		
at UH	1/0	0-0-0	0.0-0	0.0-0	0	0	0	0/0		
SJSU	0/0	0-0-0	0.0-0	0.0-0	0	0	0	0/0		
at CSU	0/0	0-0-0	0.0-0	0.0-0	0	0	0	0/0		
at BSU	1/0	0-4-4	0.0-0	0.0-0	0	0	0	0/0		
vs. UN7	1/0	0-0-0	0.0-0	0.0-0	0	0	0	0/0		
2017	G/GS	U-A-T	TFL	Sack	INT	РΒ	QH	F/R		
at WIS	1/1	0-0-0	0.0-0	0.0-0	0	0	0	0/0		
ISU	1/0	0-3-3	0.0-0	0.0-0	0	0	0	0/0		
at WF	1/0	0-0-0	0.0-0	0.0-0	0	0	0	0/0		
at SJSL	J 1/0	1-1-2	1.0-2	0.0-0	0	0	0	0/0		
BYU	1/1	0-2-2	0.0-0	0.0-0	0	0	0	0/0		
CSU	0/0	0-0-0	0.0-0	0.0-0	0	0	0	0/0		
WYO	0/0	0-0-0	0.0-0	0.0-0	0	0	0	0/0		
at UNL\	/ 0/0	0-0-0	0.0-0	0.0-0	0	0	0	0/0		
BSU	1/0	0-0-0	0.0-0	0.0-0	0	0	0	0/0		
at UNM	1/0	0-0-0	0.0-0	0.0-0	0	0	0	0/0		

UH 1/0 0-4-4 0.5-1 0.0-0 0 0 0 0/0 at AFA 0/0 0-0-0 0.0-0 0.0-0 0.0-0 0 0 0 0/0 vs NMSU 0/0 0-0-0 0.0-0 0.0-0 0 0 0 0/0



# **91 - DEVON ANDERSON** DT • 6-1 • 295 • SR-2L

Baltimore, Md. (Overlea HS) (Dodge City CC)

|--|

 Year
 G/GS UA-AT-TT
 TFL
 Sack
 INT
 PB
 FF
 FR

 2017
 12/5
 19-13-32
 3.5-10
 1.0-5
 0-0
 0
 2
 1

 2018
 13/9
 8-26-34
 3.0-10
 1.5-7
 0-0
 0
 0
 0
 1

 2019
 4/3
 7-5-12
 1.0-1
 0.0-0
 0-0
 0
 0
 0
 0

 TOTAL 29/17
 34-44-78
 7.5-21
 2.5-12
 0-0
 0
 2
 2

#### CAREER HIGHS - DEFENSE

Tackles: 7, at New Mexico (11/4/17) TFLs: 1.0, four times Sacks: 1.0, two times FF: 2, at New Mexico (11/4/17)

FR: 1, two times QBH: 1, two times

ZBH: 1, two times										
<b>GAME</b>										
	G/GS	U-A-T	TFL	Sack			QH	F/R		
at WF	1/1	3-1-4	0.0-0	0.0-0	0	0	0	0/0		
SB	1/1	1-2-3	0.0-0	0.0-0	0	0	1	0/0		
at SDSU	1/1	1-0-1	0.0-0	0.0-0	0	0	1	0/0		
CSU	1/0	2-2-4	1.0-1	0.0-0	0	0	0	0/0		
at LSU	0/0	0-0-0	0.0-0	0.0-0	0	0	0	0/0		
NEV	0/0	0-0-0	0.0-0	0.0-0	0	0	0	0/0		
at AFA	0/0	0-0-0	0.0-0	0.0-0	0	0	0	0/0		
BYU	0/0	0-0-0	0.0-0	0.0-0	0	0	0	0/0		
at FS	0/0	0-0-0	0.0-0	0.0-0	0	0	0	0/0		
WYO	0/0	0-0-0	0.0-0	0.0-0	0	0	0	0/0		
BSU	0/0	0-0-0	0.0-0	0.0-0	0	0	0	0/0		
at UNM	0/0	0-0-0	0.0-0	0.0-0	0	0	0	0/0		
2018	G/GS	U-A-T	TFL	Sack	INT	РΒ	ΩН	F/R		
at MSU	1/0	0-0-0	0.0-0	0.0-0	0	0	0	0/1		
NMSU	1/0	1-1-2	0.0-0	0.0-0	0	0	0	0/0		
TTU	1/0	0-4-4	0.5-1	0.0-0	0	0	0	0/0		
AFA	1/0	1-3-4	1.0-6	1.0-6	0	0	0	0/0		
at BYU	1/1	2-0-2	0.0-0	0.0-0	0	0	0	0/0		
UNLV	1/1	0-2-2	0.0-0	0.0-0	0	0	0	0/0		
at WYO	1/1	1-3-4	0.5-1	0.0-0	0	0	0	0/0		
UNM	1/1	0-2-2	0.0-0	0.0-0	0	0	0	0/0		
at UH	1/1	0-2-2	0.5-1	0.5-1	0	0	0	0/0		
SJSU	1/1	0-1-1	0.0-0	0.0-0	0	0	0	0/0		
at CSU	1/1	0-3-3	0.5-1	0.0-0	0	0	0	0/0		
at BSU	1/1	2-4-6	0.0-0	0.0-0	0	0	0	0/0		
vs. UNT	1/1	1-1-2	0.0-0	0.0-0	0	0	0	0/0		
2017	G/GS	U-A-T	TFL	Sack	INT	DR	QH	F/R		
at WIS	1/0	1-0-1	0.0-0	0.0-0	0	0	0	0/0		
ISU	1/0	0-1-1	0.0-0	0.0-0	0	0	0	0/0		
at WF	1/0	2-1-3	1.0-3	0.0-0	0	0	0	0/0		
at SJSU	1/0	0-1-1	0.0-0	0.0-0	0	0	0	0/0		
BYU	0/0	0-0-0	0.0-0	0.0-0	0	0	0	0/0		
CSU	1/0	0-0-0	0.0-0	0.0-0	0	0	0	0/0		
WYO	1/0	0-2-2	0.0-0	0.0-0	0	0	0	0/0		
at UNLV	1/1	2-3-5	1.0-5	1.0-5	0	0	0	0/0		
BSU	1/0	0-1-1	0.0-0	0.0-0	0	0	0	0/0		
at UNM	1/1	6-1-7	0.0-0	0.0-0	0	0	0	2/1		
UH	1/0	2-2-4	0.5-1	0.0-0	0	0	0	0/0		
at AFA	1/1	5-1-6	1.0-1	0.0-0	0	0	0	0/0		
vs NMSI		1-0-1	0.0-0	0.0-0	0	0	0	0/0		

40





92 - HALE MOTU'APUAKA DT • 6-2 • 285 • FR-RS Honolulu, Hawai'i (Punahou HS)

CAR	EER ST	ATS - D	<u>)efen</u>	SE				
Year	G/GS U	A-AT-TT	TFL	Sack	INT	PB	FF	FR
2018	2/0	0-0-0	0.0-0	0.0-0	0-0	0	0	0
2019	4/0	2-4-6	0.0-0	0.0-0	0-0	0	0	0
ΤΩΤΔΙ	6/0	2-4-6	0.0-0	0.0-0	0-0	٥	٥	Λ

#### CAREER HIGHS - DEFENSE

Tackles: 3, vs. Stony Brook (9/7/19)

GAME-	BV.	AME	DEFEN	ISE				
	G/GS	U-A-T	TFL	Sack	INT	PB	QH	F/R
at WF	1/0	1-1-2	0.0-0	0.0-0	0	0	0	0/0
SB	1/0	1-2-3	0.0-0	0.0-0	0	0	0	0/0
at SDSU	1/0	0-0-0	0.0-0	0.0-0	0	0	0	0/0
CSU	1/0	0-1-1	0.0-0	0.0-0	0	0	0	0/0
at LSU	0/0	0-0-0	0.0-0	0.0-0	0	0	0	0/0
NEV	0/0	0-0-0	0.0-0	0.0-0	0	0	0	0/0
at AFA	0/0	0-0-0	0.0-0	0.0-0	0	0	0	0/0
BYU	0/0	0-0-0	0.0-0	0.0-0	0	0	0	0/0
at FS	0/0	0-0-0	0.0-0	0.0-0	0	0	0	0/0
WYO	0/0	0-0-0	0.0-0	0.0-0	0	0	0	0/0
BSU	0/0	0-0-0	0.0-0	0.0-0	0	0	0	0/0
at UNM	0/0	0-0-0	0.0-0	0.0-0	0	0	0	0/0
2018	G/GS	U-A-T	TFL	Sack	INT	РВ	ΩН	F/R
<b>2018</b> (at MSU	G/GS 0/0	<b>U-A-T</b> 0-0-0	<b>TFL</b> 0.0-0	Sack 0.0-0	INT 0	<b>PB</b> 0	<b>QH</b> 0	<b>F/R</b> 0/0
	•		0.0-0 0.0-0					•
at MSU	0/0	0-0-0	0.0-0	0.0-0	0	0	0	0/0
at MSU NMSU	0/0	0-0-0 0-0-0	0.0-0 0.0-0	0.0-0	0	0	0	0/0
at MSU NMSU TTU AFA at BYU	0/0 0/0 0/0	0-0-0 0-0-0 0-0-0	0.0-0 0.0-0 0.0-0	0.0-0 0.0-0 0.0-0	0 0 0	0 0 0	0 0 0	0/0 0/0 0/0
at MSU NMSU TTU AFA	0/0 0/0 0/0 0/0	0-0-0 0-0-0 0-0-0 0-0-0	0.0-0 0.0-0 0.0-0 0.0-0	0.0-0 0.0-0 0.0-0 0.0-0	0 0 0	0 0 0	0 0 0	0/0 0/0 0/0 0/0
at MSU NMSU TTU AFA at BYU	0/0 0/0 0/0 0/0 0/0	0-0-0 0-0-0 0-0-0 0-0-0 0-0-0	0.0-0 0.0-0 0.0-0 0.0-0 0.0-0	0.0-0 0.0-0 0.0-0 0.0-0 0.0-0	0 0 0 0	0 0 0 0	0 0 0 0	0/0 0/0 0/0 0/0 0/0
at MSU NMSU TTU AFA at BYU UNLV	0/0 0/0 0/0 0/0 0/0 0/0	0-0-0 0-0-0 0-0-0 0-0-0 0-0-0 0-0-0	0.0-0 0.0-0 0.0-0 0.0-0 0.0-0 0.0-0	0.0-0 0.0-0 0.0-0 0.0-0 0.0-0 0.0-0	0 0 0 0	0 0 0 0 0	0 0 0 0 0	0/0 0/0 0/0 0/0 0/0 0/0
at MSU NMSU TTU AFA at BYU UNLV at WYO UNM at UH	0/0 0/0 0/0 0/0 0/0 0/0 0/0	0-0-0 0-0-0 0-0-0 0-0-0 0-0-0 0-0-0	0.0-0 0.0-0 0.0-0 0.0-0 0.0-0 0.0-0	0.0-0 0.0-0 0.0-0 0.0-0 0.0-0 0.0-0	0 0 0 0 0 0	0 0 0 0 0	0 0 0 0 0	0/0 0/0 0/0 0/0 0/0 0/0 0/0
at MSU NMSU TTU AFA at BYU UNLV at WYO UNM at UH SJSU	0/0 0/0 0/0 0/0 0/0 0/0 0/0 0/0 1/0	0-0-0 0-0-0 0-0-0 0-0-0 0-0-0 0-0-0 0-0-0 0-0-0 0-0-0	0.0-0 0.0-0 0.0-0 0.0-0 0.0-0 0.0-0 0.0-0 0.0-0 0.0-0	0.0-0 0.0-0 0.0-0 0.0-0 0.0-0 0.0-0 0.0-0 0.0-0 0.0-0	0 0 0 0 0 0 0	0 0 0 0 0 0 0	0 0 0 0 0 0 0	0/0 0/0 0/0 0/0 0/0 0/0 0/0 0/0 0/0
at MSU NMSU TTU AFA at BYU UNLV at WYO UNM at UH SJSU at CSU	0/0 0/0 0/0 0/0 0/0 0/0 0/0 0/0 1/0	0-0-0 0-0-0 0-0-0 0-0-0 0-0-0 0-0-0 0-0-0 0-0-0	0.0-0 0.0-0 0.0-0 0.0-0 0.0-0 0.0-0 0.0-0 0.0-0	0.0-0 0.0-0 0.0-0 0.0-0 0.0-0 0.0-0 0.0-0 0.0-0	0 0 0 0 0 0 0	0 0 0 0 0 0 0	0 0 0 0 0 0 0	0/0 0/0 0/0 0/0 0/0 0/0 0/0 0/0 0/0
at MSU NMSU TTU AFA at BYU UNLV at WYO UNM at UH SJSU	0/0 0/0 0/0 0/0 0/0 0/0 0/0 0/0 1/0	0-0-0 0-0-0 0-0-0 0-0-0 0-0-0 0-0-0 0-0-0 0-0-0 0-0-0	0.0-0 0.0-0 0.0-0 0.0-0 0.0-0 0.0-0 0.0-0 0.0-0 0.0-0	0.0-0 0.0-0 0.0-0 0.0-0 0.0-0 0.0-0 0.0-0 0.0-0 0.0-0	0 0 0 0 0 0 0	0 0 0 0 0 0 0	0 0 0 0 0 0 0	0/0 0/0 0/0 0/0 0/0 0/0 0/0 0/0 0/0



## 93 - JACOBY WILDMAN

**DE • 6-2 • 250 • GR-3L** Logan, Utah (Logan HS)

CA	DEI	ED (	STA	TS -	DΕ	-I-IN	SE

Year	G/GS	UA-AT-TT	TFL	Sack	INT	PB	FF	FR
2016	11/0	0-2-2	0.0-0	0.0-0	0-0	0	0	0
2017	13/4	15-30-45	1.5-3	1.0-2	0-0	0	0	1
2018	11/0	9-6-15	2.0-13	2.0-13	0-0	0	0	0
2019	4/1	8-5-13	3.5.12	1.0-7	0-0	0	0	0
ΤΩΤΔΙ	39/5	32-43-75	7 0-28	4 0-22	0-0	٥	٥	1

#### **CAREER HIGHS - DEFENSE**

Tackles: 9, vs. Boise State (10/28/17)

Sacks: 1.0, four times

TFL: 2.0, at Wake Forest (8/20/19) FR: 1, at San José State (9/23/17)

QBH: 1, fIVE times

Blocked Kick: 1, vs. North Texas (12/15/18)

GAME	-BY-C	AME	DEFEN	ISE				
2019	G/GS	U-A-T	TFL	Sack	INT	PB	QH	F/R
at WF	1/0	5-1-6	2.0-4	0.0-0	0	0	0	0/0
SB	1/0	1-2-3	0.5-1	0.0-0	0	0	0	0/0
at SDSI	J 1/0	2-0-2	1.0-7	1.0-7	0	0	0	0/0
CSU	1/1	0-2-2	0.0-0	0.0-0	0	0	1	0/0
at LSU	0/0	0-0-0	0.0-0	0.0-0	0	0	0	0/0
NEV	0/0	0-0-0	0.0-0	0.0-0	0	0	0	0/0
at AFA	0/0	0-0-0	0.0-0	0.0-0	0	0	0	0/0
BYU	0/0	0-0-0	0.0-0	0.0-0	0	0	0	0/0

at FS	0/0	0-0-0	0.0-0	0.0-0	0	0	0	0/0
WYO	0/0	0-0-0	0.0-0	0.0-0	0	0	0	0/0
BSU	0/0	0-0-0	0.0-0	0.0-0	0	0	0	0/0
at UNM	0/0	0-0-0	0.0-0	0.0-0	0	0	0	0/0
2018	G/GS	U-A-T	TFL	Sack	INT	РΒ	QH	F/R
at MSU	0/0	0-0-0	0.0-0	0.0-0	0	0	0	0/0
NMSU	0/0	0-0-0	0.0-0	0.0-0	0	0	0	0/0
TTU	1/0	0-0-0	0.0-0	0.0-0	0	0	0	0/0
AFA	1/0	2-3-5	0.0-0	0.0-0	0	0	0	0/0
at BYU	1/0	0-0-0	0.0-0	0.0-0	0	0	0	0/0
UNLV	1/0	3-2-5	1.0-5	1.0-5	0	0	1	0/0
at WYO	1/0	2-0-2	1.0-8	1.0-8	0	0	0	0/0
UNM	1/0	2-0-2	0.0-0	0.0-0	0	0	0	0/0
at UH	1/0	0-0-0	0.0-0	0.0-0	0	0	0	0/0
SJSU	1/0	0-0-0	0.0-0	0.0-0	0	0	0	0/0
at CSU	1/0	0-0-0	0.0-0	0.0-0	0	0	0	0/0
at BSU	1/0	0-0-0	0.0-0	0.0-0	0	0	0	0/0
vs. UNT		0-1-1	0.0-0	0.0-0	0	0	0	0/0
2017	G/GS	U-A-T	TFL	Sack	INT	РВ	QΗ	F/R
at WIS	1/1	1-0-1	0.0-0	0.0-0	0	0	0	0/0
ISU	1/1	0-3-3	0.0-0	0.0-0	0	0	1	0/0
at WF	1/0	3-1-4	0.0-0	0.0-0	0	0	0	0/0
at SJSU		3-2-5	1.5-3	1.0-2	0	0	0	0/0
BYU	1/0	1-2-3	0.0-0	0.0-0	0	0	0	0/0
CSU	1/0	3-4-7	0.0-0	0.0-0	0	0	1	0/0
WYO	1/1	0-0-0	0.0-0	0.0-0	0	0	0	0/0
at UNLV		1-4-5	0.0-0	0.0-0	0	0	0	0/0
BSU	1/0	1-8-9	0.0-0	0.0-0	0	0	0	0/0
at UNM	1/0	0-1-1	0.0-0	0.0-0	0	0	0	0/0
UH	1/0	0-2-2	0.0-0	0.0-0	0	0	0	0/0
at AFA	1/0	2-3-5	0.0-0	0.0-0	0	0	0	0/0
vs NMS		0-0-0	0.0-0	0.0-0	0	0	0	0/0
2016	G/GS	U-A-T	TFL	Sack	INT	PB	QH	F/R
WSU	1/0	0-0-0	0.0-0	0.0-0	0	0	1	0/0
at USC	1/0	0-0-0	0.0-0	0.0-0	0	0	0	0/0
ASU	1/0	0-1-1	0.0-0	0.0-0	0	0	0	0/0
AFA	1/0	0-1-1	0.0-0	0.0-0	0	0	0	0/0
at BSU	1/0	0-0-0	0.0-0	0.0-0	0	0	0	0/0
at CSU	1/0	0-0-0	0.0-0	0.0-0	0	0	0	0/0
FS	1/0	0-0-0	0.0-0	0.0-0	0	0	0	0/0
SDSU	0/0	0-0-0	0.0-0	0.0-0	0	0	0	0/0
at WYO	1/0	0-0-0	0.0-0	0.0-0	0	0	0	0/0
UNM	1/0	0-0-0	0.0-0	0.0-0	0	0	0	0/0
at NEV	1/0	0-0-0	0.0-0	0.0-0	0	0	0	0/0
at BYU	1/0	0-0-0	0.0-0	0.0-0	0	0	0	0/0
- A	Carlo							



# **94 - CADEN ANDERSEN** DT • 6-2 • 280 • JR-1L

Logan, Utah (Logan HS)

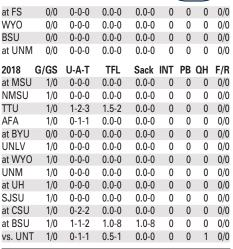
CA	RE	ER	STA	TS -	DE	FEN	SE

Year	G/GS U	JA-AT-TT	TFL	Sack	INT	PB	FF	FR
2018	12/0	2-7-9	3.0-11	1.0-8	0-0	0	0	0
2019	4/0	0-4-4	0.0-0	0.0-0	0-0	0	0	0
TOTA	L 16/0	2-11-13	3.0-11	1.0-8	0-0	0	0	0

#### CAREER HIGHS - DEFENSE

Tackles: 3, vs. Tennessee Tech (9/13/18) TFL: 1.5, vs. Tennessee Tech (9/13/18) Sacks: 1.0, at Boise State (11/24/18) QBH: 1, vs. North Texas (12/15/18)

GAME-BY-GAME DEFENSE									
2019	G/GS	U-A-T	TFL	Sack	INT	PB	QH	F/R	
at WF	1/0	0-0-0	0.0-0	0.0-0	0	0	0	0/0	
SB	1/0	0-2-2	0.0-0	0.0-0	0	0	0	0/0	
at SDSI	J 1/0	0-0-0	0.0-0	0.0-0	0	0	0	0/0	
CSU	1/0	0-2-2	0.0-0	0.0-0	0	0	0	0/0	
at LSU	0/0	0-0-0	0.0-0	0.0-0	0	0	0	0/0	
NEV	0/0	0-0-0	0.0-0	0.0-0	0	0	0	0/0	
at AFA	0/0	0-0-0	0.0-0	0.0-0	0	0	0	0/0	
BYU	0/0	0-0-0	0.0-0	0.0-0	0	0	0	0/0	





#### 96 - CHRISTOPHER UNGA

DT • 6-0 • 295 • SR-3L Rochester, Calif. (Rancho Cucamonga HS)

CAREER STATS - DEFENSE								
Year	G/GS	UA-AT-TT	TFL	Sack	INT	PB	FF	FR
2016	7/0	10-10-20	0.5-1	0.0-0	0-0	2	0	0
2017	9/7	16-16-32	4.5-7	0.0-0	0-0	0	0	0
2018	12/12	6-25-31	2.5-7	0.5-1	0-0	0	0	0
2019	4/2	3-6-9	1.0-11	1.0-11	0-0	1	0	0
TOTAL	32/21	35-57-92	8 5-26	1 5-12	0-0	3	0	0

#### CAREER HIGHS - DEFENSE

Tackles: 9, vs. Air Force (9/22/18) TFL: 1.5, vs. Colorado State (10/7/17) Sacks: 1.0, at Wake Forest (8/30/19)

PBU: 1, three times

		unies						
QBH: 1,								
GAME-				ISE				
2019	G/GS	U-A-T	TFL	Sack	INT	PB	QH	F/R
at WF	1/0	1-1-2	1.0-11	1.0-11	0	0	0	0/0
SB	1/1	0-1-1	0.0-0	0.0-0	0	0	1	0/0
at SDSU	1/1	2-1-3	0.0-0	0.0-0	0	1	0	0/0
CSU	1/0	0-3-3	0.0-0	0.0-0	0	0	0	0/0
at LSU	0/0	0-0-0	0.0-0	0.0-0	0	0	0	0/0
NEV	0/0	0-0-0	0.0-0	0.0-0	0	0	0	0/0
at AFA	0/0	0-0-0	0.0-0	0.0-0	0	0	0	0/0
BYU	0/0	0-0-0	0.0-0	0.0-0	0	0	0	0/0
at FS	0/0	0-0-0	0.0-0	0.0-0	0	0	0	0/0
WYO	0/0	0-0-0	0.0-0	0.0-0	0	0	0	0/0
BSU	0/0	0-0-0	0.0-0	0.0-0	0	0	0	0/0
at UNM	0/0	0-0-0	0.0-0	0.0-0	0	0	0	0/0
2018	G/GS	U-A-T	TFL	Sack	INT	PB	QH	F/F
at MSU	1/1	2-1-3	0.0-0	0.0-0	0	0	0	0/0
NMSU	1/1	0-4-4	0.5-1	0.5-1	0	0	0	0/0
TTU	1/1	0-4-4	0.0-0	0.0-0	0	0	0	0/0
AFA	1/1	1-8-9	0.0-0	0.0-0	0	0	0	0/0
at BYU	1/1	1-0-1	0.0-0	0.0-0	0	0	0	0/0
UNLV	1/1	0-4-4	0.0-0	0.0-0	0	0	0	0/0
at WYO	1/1	1-0-1	1.0-2	0.0-0	0	0	0	0/0
UNM	1/1	0-0-0	0.0-0	0.0-0	0	0	0	0/0
at UH	1/1	0-0-0	0.0-0	0.0-0	0	0	0	0/0
SJSU	1/1	1-1-2	1.0-4	0.0-0	0	0	0	0/0
at CSU	1/1	0-3-3	0.0-0	0.0-0	0	0	0	0/0
at BSU	1/1	0-0-0	0.0-0	0.0-0	0	0	0	0/0
vs. UNT	0/0	0-0-0	0.0-0	0.0-0	0	0	0	0/0
2017	G/GS	U-A-T	TFL	Sack	INT	РВ	QH	F/F
at WIS	0/0	0-0-0	0.0-0	0.0-0	0	0	0	0/0
ISU	0/0	0-0-0	0.0-0	0.0-0	0	0	0	0/0
at SJSU	0/0	0-0-0	0.0-0	0.0-0	0	0	0	0/0
BYU	1/0	1-1-2	0.0-0	0.0-0	0	0	0	0/0



CSU

2-3-5 1.5-2 0.0-0 0 0 1 0/0



WYO	1/1	1-1-2	0.0-0	0.0-0	0	0	0	0/0
at UNL\	/ 1/1	3-1-4	1.0-2	0.0-0	0	0	0	0/0
BSU	1/1	0-4-4	0.0-0	0.0-0	0	0	0	0/0
at UNM	1/1	2-1-3	1.0-1	0.0-0	0	0	0	0/0
UH	1/1	2-3-5	1.0-2	0.0-0	0	0	0	0/0
at AFA	1/1	1-2-3	0.0-0	0.0-0	0	0	0	0/0
vs NMS	U 1/1	4-0-4	0.0-0	0.0-0	0	0	0	0/0
2016	G/GS	U-A-T	TFL	Sack	INT	PB	QH	F/R
WSU	1/0	0-1-1	0.5-1	0.0-0	0	0	0	0/0
at USC	0/0	0-0-0	0.0-0	0.0-0	0	0	0	0/0
ASU	0/0	0-0-0	0.0-0	0.0-0	0	0	0	0/0
AFA	0/0	0-0-0	0.0-0	0.0-0	0	0	0	0/0
at BSU	0/0	0-0-0	0.0-0	0.0-0	0	0	0	0/0
at CSU	0/0	0-0-0	0.0-0	0.0-0	0	0	0	0/0
FS	1/0	0-2-2	0.0-0	0.0-0	0	0	0	0/0
SDSU	1/0	2-4-6	0.0-0	0.0-0	0	0	0	0/0
at WYO	1/0	2-1-3	0.0-0	0.0-0	0	1	0	0/0
UNM	1/0	1-2-3	0.0-0	0.0-0	0	0	0	0/0
at NEV	1/0	1-0-1	0.0-0	0.0-0	0	1	0	0/0
at BYU	1/0	4-0-4	0.0-0	0.0-0	0	0	0	0/0



97 - JAKE PITCHER DE • 6-3 • 245 • JR-SQ Smithfield, Utah (Sky View HS)

CAR	CAREER STATS - DEFENSE								
Year	G/GS U/	A-AT-TT	TFL	Sack	INT	PB	FF	FR	
2017	1/0	0-1-1	0.0-0	0.0-0	0-0	0	0	0	
2018	4/0	0-0-0	0.0-0	0.0-0	0-0	0	0	0	
2019	1/0	1-1-2	0.0-0	0.0-0	0-0	0	0	0	
TOTAL	. 6/0	1-2-3	0.0-0	0.0-0	0-0	0	0	0	

#### CAREER HIGHS - DEFENSE

Tackles: 2, vs. Stony Brook (9/7/19)

rackies	: Z, VS	. Stony	Brook (	9///19	)			
GAME	-BY-C	AME	DEFEN	ISE				
2019	G/GS	U-A-T	TFL	Sack	INT	PB	QH	F/R
at WF	0/0	0-0-0	0.0-0	0.0-0	0	0	0	0/0
SB	1/0	1-1-2	0.0-0	0.0-0	0	0	0	0/0
at SDSL	J 0/0	0-0-0	0.0-0	0.0-0	0	0	0	0/0
CSU	0/0	0-0-0	0.0-0	0.0-0	0	0	0	0/0
at LSU	0/0	0-0-0	0.0-0	0.0-0	0	0	0	0/0
NEV	0/0	0-0-0	0.0-0	0.0-0	0	0	0	0/0
at AFA	0/0	0-0-0	0.0-0	0.0-0	0	0	0	0/0
BYU	0/0	0-0-0	0.0-0	0.0-0	0	0	0	0/0
at FS	0/0	0-0-0	0.0-0	0.0-0	0	0	0	0/0
WYO	0/0	0-0-0	0.0-0	0.0-0	0	0	0	0/0
BSU	0/0	0-0-0	0.0-0	0.0-0	0	0	0	0/0
at UNM	0/0	0-0-0	0.0-0	0.0-0	0	0	0	0/0
2018	G/GS	U-A-T	TFL	Sack	INT	РΒ	QH	F/R
at MSU	0/0	0-0-0	0.0-0	0.0-0	0	0	0	0/0
NMSU	1/0	0-0-0	0.0-0	0.0-0	0	0	0	0/0
TTU	1/0	0-0-0	0.0-0	0.0-0	0	0	0	0/0
AFA	0/0	0-0-0	0.0-0	0.0-0	0	0	0	0/0
at BYU	0/0	0-0-0	0.0-0	0.0-0	0	0	0	0/0
UNLV	0/0	0-0-0	0.0-0	0.0-0	0	0	0	0/0
at WYO	0/0	0-0-0	0.0-0	0.0-0	0	0	0	0/0
UNM	1/0	0-0-0	0.0-0	0.0-0	0	0	0	0/0
at UH	0/0	0-0-0	0.0-0	0.0-0	0	0	0	0/0
SJSU	1/0	0-0-0	0.0-0	0.0-0	0	0	0	0/0
at CSU	0/0	0-0-0	0.0-0	0.0-0	0	0	0	0/0
at BSU	0/0	0-0-0	0.0-0	0.0-0	0	0	0	0/0
vs. UNT	0/0	0-0-0	0.0-0	0.0-0	0	0	0	0/0
2017	G/GS	U-A-T	TFL	Sack	INT	РΒ	QH	F/R
at WIS	0/0	0-0-0	0.0-0	0.0-0	0	0	0	0/0
ISU	1/0	0-1-1	0.0-0	0.0-0	0	0	0	0/0
at WF	0/0	0-0-0	0.0-0	0.0-0	0	0	0	0/0
at SJSU	0/0	0-0-0	0.0-0	0.0-0	0	0	0	0/0
BYU	0/0	0-0-0	0.0-0	0.0-0	0	0	0	0/0
CSU	0/0	0-0-0	0.0-0	0.0-0	0	0	0	0/0
WYO	0/0	0-0-0	0.0-0	0.0-0	0	0	0	0/0

BSU	0/0	0-0-0	0.0-0	0.0-0	0	0	0	0/0
at UNM	0/0	0-0-0	0.0-0	0.0-0	0	0	0	0/0
UH	0/0	0-0-0	0.0-0	0.0-0	0	0	0	0/0
at AFA	0/0	0-0-0	0.0-0	0.0-0	0	0	0	0/0
vs NMSU	0/0	0-0-0	0.0-0	0.0-0	0	0	0	0/0



#### 98 - CHRIS BARTOLIC

P • 6-0 • 195 • JR-JC Newport Beach, Calif. (Carona del Mar HS) (Orange Coast CC)

CAREER STATS - PUNTS

GP No. Yds Avg LG 50+ I20 2019 51 51.0 51 1 1 1

#### CAREER HIGHS - PUNTS

Punts: 1, vs. Stony Brook (9/7/19) Avg: 51.0, vs. Stony Brook (9/7/19) Long: 51, vs. Stony Brook (9/7/19)

<b>GAME-BY-GAM</b>	E PUN	ITING			
2019	No.	Yds	Avg	LG	120
at WF	0	0	0.0	0	0
SB	1	51	51.0	51	0
at SDSU	0	0	0.0	0	0
CSU	0	0	0.0	0	0
at LSU	0	0	0.0	0	0
NEV	0	0	0.0	0	0
at AFA	0	0	0.0	0	0
BYU	0	0	0.0	0	0
at FS	0	0	0.0	0	0
WYO	0	0	0.0	0	0
BSU	0	0	0.0	0	0
at UNM	0	0	0.0	0	0



#### 98 - AJ VONGPHACHANH

DE • 6-3 • 230 • FR-HS Pasco, Wash. (Chiawana HS)

#### CAREER STATS - DEFENSE

Year G/GS UA-AT-TT TFL Sack INT PB FF FR 2019 1/0 1-1-2 0.0-0 0.0-0 0-0 0 0

#### CAREER HIGHS - DEFENSE

Tackles: 2, vs. Stony Brook (9/7/19)

GAME	-BY-C	SAME	DEFEN	NSE				
2019	G/GS	U-A-T	TFL	Sack	INT	PB	QH	F/R
at WF	0/0	0-0-0	0.0-0	0.0-0	0	0	0	0/0
SB	1/0	1-1-2	0.0-0	0.0-0	0	0	0	0/0
at SDSL	J 0/0	0-0-0	0.0-0	0.0-0	0	0	0	0/0
CSU	0/0	0-0-0	0.0-0	0.0-0	0	0	0	0/0
at LSU	0/0	0-0-0	0.0-0	0.0-0	0	0	0	0/0
NEV	0/0	0-0-0	0.0-0	0.0-0	0	0	0	0/0
at AFA	0/0	0-0-0	0.0-0	0.0-0	0	0	0	0/0
BYU	0/0	0-0-0	0.0-0	0.0-0	0	0	0	0/0
at FS	0/0	0-0-0	0.0-0	0.0-0	0	0	0	0/0
WYO	0/0	0-0-0	0.0-0	0.0-0	0	0	0	0/0
BSU	0/0	0-0-0	0.0-0	0.0-0	0	0	0	0/0
at UNM	0/0	0-0-0	0.0-0	0.0-0	0	0	0	0/0

42

#### **2019 UTAH STATE GAME RECAPS**

#### /// GAME 3 RECAP vs. SAN DIEGO STATE ///





#### **SEPTEMBER 21, 2019**

#### **SDCCU STADIUM**

<b>SCORING</b>	SUN	/IMARY
----------------	-----	--------

	1	2	3	4	FINAL
Utah State	7	13	3	0	23
San Diego State	3	0	0	14	17

#### **First Quarter**

SDSU - Araiza 22 vd field goal (7:49)

USU - Bond 48 yd interception return (Eberle kick, 6:00)

#### Second Quarter

USU - Eberle 30 yd field goal (13:08) USU - Eberle 29 yd field goal (3:27) USU - Warren 11 yd run (Eberle kick, :36)

#### **Third Quarter**

USU - Eberle 32 yd field goal (10:53)

#### Fourth Quarter

SDSU - Smith 25 yd pass from Agnew (Araiza kick, 10:03) SDSU - Richardson 49 yd pass from Agnew (Araiza kick, 5:19) Attendance: 27,367

#### **TEAM STATISTICS**

	USU	SDSU
First Downs	23	25
Rushing	82	91
Passing	293	281
Total Offense	263	717
Fumbles: Number-Lost	2-0	2-0
Penalties: Number-Yards	3-30	7-61
Punts-Yards/Avg.	4-159/39.8	4-157/39.2
Punt returns: No-Yds-TD/Avg.	0-0-0/0.0	2-13-0/6.5
Kickoff Returns: No-Yds-TD/Avg.	3-59-0/19.7	5-88-0/17.6
Interceptions: No-Yds-TD	1-48-1	0-0-0
Fumble Returns: No-Yds-TD	0-0-0	0-0-0
Possession Time	23:05	36:55
Third-Down Conversions	8-of-16	8-of-19

#### **INDIVIDUAL RUSHING**

USU: Warren, 17-74, TD; Bright, 6-18; Love, 3-(-9). SDSU: Bell, 18-63; Jasmin, 9-33; Byrd, 10-20; Matthews, 1-7: Agnew, 8-(-32).

#### INDIVIDUAL PASSING (C-A-I, Yds, TD)

USU: Love, 30-47-0, 293, 0. SDSU: Agnew, 20-37-1, 281, 2.

#### INDIVIDUAL RECEIVING

USU: Mariner, 7-74; Scarver, 5-90; Terrell, 4-33; Nathan, 4-20; Warren, 3-40; Repp, 3-23; Thompkins, 2-2; Compton, 1-14; Bright, 1-(-3).

SDSU: Smith, 7-102, TD; Richardson, 3-65, TD; Bell, 3-31; Kothe, 2-30; Dedeaux, 2-18; Jasmin, 2-15; Matthews, 1-20.

#### USU Punt Returns: None.

USU KO Returns: Bright, 2-35; Scarver, 1-24. USU Interception Returns: Bond, 1-48, TD.

USU Fumble Returns: None.

USU Tackle Leaders: Woodward, 13; Williams, 12; Meitzenheimer, 9; Bond, 8; Te'i, 5.

#### **UTAH STATE STARTERS**

OFFENS	SE .	DEFENS	SE
LT	Edwards	DE	Galeai
LG	T. Shaw	DT	Anderson
С	Ali'ifua	DT	'Unga
RG	K. Shaw	DE	Te'i
RT	Koch	LB	Woodward
WR	Scarver	LB	Meitzenheimer
WR	Nathan	CB	Williams
WR	Mariner	CB	Haney
TE	Terrell	S	Gilliam
RB	Bright	S	Lefeged Jr.
QB	Love	S	Bond



Junior RB Jaylen Warren (20) carried the ball 17 times for 74 yards and scored the only offensive touchdown of the night for the Aggies on an 11-yard run in Utah State's 23-17 Mountain West road win at San Diego State.

SAN DIEGO, Calif. - Junior RB Jaylen Warren rushed for 74 yards and one touchdown and senior PK Dominik Eberle kicked three field goals as Utah State held on for a 23-17 Mountain West road win at San Diego State on Saturday, Sept. 21, 2019.

This was the Aggies' first victory over San Diego State since a 31-25 road win on Nov. 25, 1967, snapping a 10-game losing skid to the Aztecs.

Junior QB Jordan Love threw for 297 yards, completing 30 of his 47 pass attempts, to help Utah State (2-1, 1-0 Mountain West) open a 23-3 lead with 10:53 remaining in the third quarter after Eberle kicked his third field goal of the night, a 32-yarder.

The Aztecs (3-1, 0-1) made it interesting in the fourth quarter, though, as quarterback Ryan Agnew threw a pair of touchdown passes - a 25- and 49-yarder, respectively - both of which were on fourth down. The second of the two came with 5:19 remaining, pulling the hosts within 23-17.

San Diego State got the ball back one more time on its own 25-yard line with 1:18 to go after Eberle missed a 42-yard field goal. Agnew completed a 14-yard pass on the opening play, but misfired on his next three attempts before redshirt junior DE Justus Te'i slammed the door on the Aztecs by sacking the SDSU signal caller for a loss of 37 yards.

Utah State finished with 375 yards of total offense, just three better than SDSU. Agnew was 20-of-37 for 281 yards and two touchdowns. He also threw a costly interception in the first quarter, which was picked off by USU junior S Shaq Bond and returned 48 yards for the first touchdown of the game.

The second pick-six of Bond's career gave the Aggies a 7-3 lead with six minutes remaining in the opening quarter. Bond finished with eight tackles, including a career-best 1.5 tackles for loss, and a pass breakup.

Junior LB David Woodward led Utah State with 13 stops, his 11th career double-digit tackle outing. Senior CB DJ Williams added a career-best 12 tackles, including 11 of the solo variety. Senior DE Tipa Galeai tied his career high with 3.0 tackles for loss for the Aggies, senior CB Cameron Haney added a career-high-tying three pass breakups and junior LB Kevin Meitzenheimer had nine tackles to match his personal best.

Senior graduate transfer WR Siaosi Mariner was Love's favorite target on the night as

he caught seven passes for 74 yards. Junior WR Savon Scarver added five receptions for 90 yards, both of which were career highs.

San Diego State took the opening kickoff and ate up more than seven minutes off the clock, but had to settle for a 22-yard field goal by Matt Araiza to give the hosts a 3-0 lead.

Utah State proceeded to score the next 23 points, beginning with Bond's pick-six. Field goals of 30 and 29 yards, respectively, by Eberle made it 13-3 with 3:27 to play in the first half, but the Aggies weren't done putting points on the board.

Utah State forced SDSU to punt late in the half and the Aggies took over on their own 20 with 1:15 remaining. Seven plays and 80 yards later, USU was in the end zone courtesy of an 11-yard touchdown run by Warren  $\overline{J_{un}}$ ior S Shaq Bond (4) had eight tackles, including a cato give the guests a 20-3 lead at the



reer-best 1.5 tackles for loss, and returned an interception 48 vards for a touchdown against the Aztecs.



#### /// GAME 2 RECAP vs. STONY BROOK ///





#### SEPTEMBER 7, 2019

#### MERLIN OLSEN FIELD AT MAVERIK STADIUM

#### **SCORING SUMMARY**

	1	2	3	4	FINAL
Stony Brook	0	0	7	0	7
Utah State	17	17	14	14	62

#### First Quarter

USU - Eberle 35 yd field goal (12:06)

USU - Thompkins 45 yd punt return (Eberle kick, 7:26)

USU - Mariner 29 yd pass from Love (Eberle kick, 3:27)

#### Second Quarter

USU - Eberle 37 yd field goal (14:09)

USU - Warren 28 yd run (Eberle kick, 6:29)

USU - Bright 2 yd run (Eberle kick, 2:08)

#### **Third Quarter**

USU - Warren 54 yd run (Eberle kick, 14:26)

SBU - White 3 yd pass from Cassidy (Courtney kick, 8:17)

USU - Wright 30 yd pass from Colombi (Eberle kick, :13) **Fourth Quarter** 

USU - Peasley 59 yd run (Eberle kick, 13:45)

USU - Thompkins 10 yd pass from Colombi (Eberle kick, 10:17) Attendance: 22,247

#### **TEAM STATISTICS**

	280	050
First Downs	16	35
Rushing	108	325
Passing	155	392
Total Offense	263	717
Fumbles: Number-Lost	1-0	1-1
Penalties: Number-Yards	10-88	9-80
Punts-Yards/Avg.	11-460/41.8	2-86/43.0
Punt returns: No-Yds-TD/Avg.	1-19-0/19.0	3-72-1/24.0
Kickoff Returns: No-Yds-TD/Avg.	0-0-0/0.0	2-65-0/32.5
Interceptions: No-Yds-TD	0-0-0	1-0-0
Fumble Returns: No-Yds-TD	0-0-0	0-0-0
Possession Time	30:59	29:01
Third-Down Conversions	5-of-17	10-of-14

#### INDIVIDUAL RUSHING

SBU: Nekhet, 14-46; White, 11-39; Fields, 3-18; Cassidy,

USU: Warren, 9-105, 2 TD; Peasley, 3-83, TD; Bright, 9-67, TD; Love, 3-31; Nawahine, 8-24; Burt, 6-15; Colombi, 3-4.

#### INDIVIDUAL PASSING (C-A-I, Yds, TD)

SBU: Cassidy, 14-28-1, 129, 1; Fields, 5-14-0, 26, 0. USU: Love, 25-34-0, 294, 1; Colombi, 8-9-0, 93, 2; Peasley, 2-2-0, 5, 0.

#### INDIVIDUAL RECEIVING

SBU: Anderson, 6-44; Benson, 3-33; Constant, 2-12. USU: Thompkins, 5-77, TD; Mariner, 5-73, TD; Repp, 5-58; Nathan, 3-33; Bright, 3-3; Compton, 2-35; Wright, 2-30, TD; Warren, 2-27; Scarver, 2-15; Boman, 2-7; Carter, 1-11; Burt, 1-11; Lee, 1-6; Terrell, 1-6.

USU Punt Returns: Nathan, 2-27; Thompkins, 1-45, TD. USU KO Returns: Scarver, 2-65.

USU Interception Returns: Gravson, 1-0.

USU Fumble Returns: None.

USU Tackle Leaders: Gilliam, 6; Williams, 4; Bond, 4; Woodward, 4.

#### **UTAH STATE STARTERS**

-	OFFENS	SE	DEFENS	SE
	LT	Hack	DE	Galeai
	LG	T. Shaw	DT	Anderson
	С	Ali'ifua	DT	'Unga
	RG	K. Shaw	DE	Te'i
	RT	Koch	LB	Woodward
1	WR	Scarver	LB	Meitzenheimer
1	WR	Nathan	CB	Williams
1	WR	Mariner	CB	Lampkin
	TE	Terrell	S	Gilliama
	RB	Bright	S	Lefeged Jr.
	QB	Love	S	Bond



Sophomore WR Deven Thompkins (13) scored two touchdowns and had 122 all-purpose yards in Utah State's 62-7 home win against Stony Brook. Thompkins returned a punt 45 yards for a score and caught a career-high five passes for a career-best 77 yards, including a 10-yard touchdown.

LOGAN, Utah - Sophomore WR Deven Thompkins scored a pair of touchdowns and junior RB Jaylen Warren reached the century mark for the second-consecutive game as Utah State rolled to a 62-7 non-conference home win against Stony Brook at Maverik Stadium on Saturday, Sept. 7, 2019.

Junior QB **Jordan Love** passed for 294 yards and one touchdown in just over two quarters for the Aggies (1-1, 0-0 Mountain West), who racked up 717 yards of total offense - the second-most in school history - and a program-best 35 first downs. In all, USU passed for 392 yards in the game, which is the 18th-most in a single game in program history, as the Aggie quarterbacks completed 35-of-45 passes on the night to 14 different receivers, including 10 with multiple receptions.

Utah State led 34-0 at intermission after scoring on six of its eight first-half drives. The Aggies opened the game with a 35-yard field goal by senior PK Dominik Eberle.

After punting the second time they touched the ball, the Aggies proceeded to score on their next five possessions, beginning with a 45-yard punt return for a touchdown by Thompkins. He also hauled in a 10-yard touchdown pass in the fourth quarter from sophomore QB Henry Colombi that gave Utah State its final margin of victory. Thompkins finished the game with 122 all-purpose yards as he caught a career-high five passes for a career-best 77 yards to go along with his 45-yard punt return.

Warren ran for 105 yards and two touchdowns, a 28-yarder and a 54-yarder, on just nine carries. Utah State, which gained 325 yards on the ground, also had touchdown runs from senior RB Gerold Bright and redshirt freshman QB Andrew Peasley. Bright finished the game with 67 yards on nine carries, while Peasley rushed for a career-high 83 yards on just three carries, which included his career long 59-yard touchdown in the fourth quarter.

In his backup role, Colombi completed 8 of 9 passes for 93 yards and two touchdowns, including a 30-yarder to junior WR Derek Wright that stretched the Aggies' lead to 48-7 late in the third quarter.

Graduate transfers Siaosi Mariner and Caleb Repp also had five catches apiece for 73 and 58 yards, respectively, for Utah State. Mariner found paydirt on a 29-yard pass from Love with 3:27 remaining in the first quarter.

Stony Brook was held to 263 total yards and 16 first downs. Quarterback Jack Cassidy was 14 for 28 passing for 129 yards and one touchdown, to go along with an interception, for the Seawolves (1-1, 0-0 Colonial Athletic Association).

Overall, Utah State was 10-of-14 on third down, as compared to 5-of-14 for Stony Brook, while the Aggies controlled the ball for 30:59 of the

Junior S Cash Gilliam led the Aggies with six tackles and a forced fumble. while senior CB DJ Williams had four tackles and a career-high-tying three pass breakups. Sophomore CB Andre Grayson recorded Utah State's Ione turnover of the night with an interception.



Senior CB DJ Williams (7) had four tackles and tied his career high with three pass breakups against the Seawolves.



#### **2019 UTAH STATE GAME RECAPS**



#### /// GAME 1 RECAP vs. WAKE FOREST ///





#### August 30, 2019

#### **BT&T FIELD**

SCORING SUI	VIMARY				
	1	2	3	4	FINAL
Utah State	7	14	7	7	35
Wake Forest	10	7	14	7	38

#### First Quarter

WF - Surratt 22 yd pass from Newman (Sciba kick, 11:54) USU - Bright 7 yd run (Eberle kick, 9:23)

WF - Sciba 21 vd field goal (00:27)

#### Second Quarter

USU - Nathan 27 yd pass from Love (Eberle kick, 14:11) WF - Washington 9 yd pass from Newman (Sciba kick, 6:27) USU - Mariner 17 yd pass from Love (Eberle kick, 00:25)

#### Third Quarter

WF - Newman 1 yd run (Sciba kick, 9:08)

USU - Thompkins 56 yd pass from Love (Eberle kick, 5:42)

WF - Beal-Smith 12 yd run (Sciba kick, 00:49)

#### Fourth Quarter

USU - Warren 4 yd run (Eberle kick, 13:51)

WF - Hinton 2 yd pass from Newman Sciba kick, 1:08)

Attendance: 29,027

#### **TEAM STATISTICS**

USU	WF
23	30
180	178
416	401
596	579
0-0	2-1
8-84	1-15
7-273/39.0	5-213/42.6
1-20-0/20.0	3-64-0/21.3
1-18-0/18.0	2-46-0/23.0
0-0-0	3-1-0
1-2-0	0-0-0
23:47	36:13
6-of-16	13-of-24
	23 180 416 596 0-0 8-84 7-273/39.0 1-20-0/20.0 1-18-0/18.0 0-0-0 1-2-0 23:47

#### INDIVIDUAL RUSHING

USU: Warren, 19-141, TD; Bright, 9-37, TD; Love 3-2. WF: Carney, 25-105; Beal-Smith, 11-38, TD; Newman, 21-36, TD.

#### INDIVIDUAL PASSING (C-A-I, Yds, TD)

USU: Love, 33-48-3, 416, 3 WF: Newman, 34-47-0, 401, 3.

#### INDIVIDUAL RECEIVING

USU: Mariner, 8-118, TD; Nathan, 6-83, TD; Thompkins, 2-59, TD; Repp, 5-59; Scarver, 3-49; Bright, 4-30; Terrell, 3-17; Warren, 1-1; Compton, 1-0. **WF:** Surratt, 7-158, TD; Claude, 6-70; Hinton, 9-66, TD;

Washington, 4-46, TD; Freudenthal, 4-31; Chapman, 3-24; Carney, 1-6.

USU Punt Returns: None. USU KO Returns: Scarver, 1-18. USU Interception Returns: None. USU Fumble Returns: Te'i, 1-2.

USU Tackle Leaders: Woodward, 24; Lefeged Jr., 10; Meitzenheimer, 9; Bond, 8; Te'i, 8.

#### **UTAH STATE STARTERS**

OFFENS	SE	DEFENSE		
LT	Edwards	DE	Galeai	
LG	T. Shaw	DT	Leilua	
С	Ali'ifua	DT	Anderson	
RG	K. Shaw	DE	Te'i	
RT	Koch	LB	Woodward	
WR	Scarver	LB	Meitzenheimer	
WR	Mariner	CB	Williams	
TE	Repp	CB	Jackson	
TE	Terrell	CB	Grayson	
RB	Bright	S	Lefeged Jr.	
QB	Love	S	Bond	



Junior QB Jordan Love (10) was 33-of-48 passing for 416 yards and three touchdowns in Utah State's 38-35 season-opening road loss at Wake Forest.

WINSTON-SALEM, N.C. - For the second-consecutive year, Utah State proved it could go toe-to-toe with the big boys of college football, taking ACC-foe Wake Forest to the wire before falling short, 38-35, in the season opener for both teams on Friday, Aug. 30, 2019,

The Aggies, who opened the season with a 38-31 loss at No. 11 Michigan State in 2018, appeared to be headed for the potential game-tying field goal or game-winning touchdown in the waning moments Friday night. Unfortunately, the Demon Deacons' Justin Strnad intercepted a pass by Utah State junior QB Jordan Love at the Aggies' 20-yard line with 17 seconds left to end the game.

Love finished with 416 yards passing and three touchdowns, completing 33 of his 48 pass attempts - both career highs. His favorite target on the night was graduate transfer WR Siaosi Mariner, who caught eight passes for 118 yards and one touchdown. For Love, it was his third-career 400-yard passing game.

Utah State finished with 596 yards of total offense, including 180 on the ground. Junior college transfer RB Jaylen Warren led the way for the Aggies with 141 yards and one touchdown on 19 carries. Warren's 4-yard touchdown run with 13:51 remaining in the fourth guarter gave Utah State its final lead of the night at 35-31.

After the go-ahead score, the Aggie defense forced two straight punts by the Demon Deacons, and turned them over on downs with 4:05 to go. However, USU couldn't run out the remainder of the clock and punted back to Wake Forest, which took over on its own 11-yard line with 2:19 to go. Two plays later, after Demon Deacons QB Jamie Newman completed passes of 18 and 70 yards, respectively, the hosts were at the Aggies' 1.

But, Utah State's defense stuffed three straight running plays by Wake Forest and the Demon Deacons faced a fourth-and-goal situation from the 2. That's when Newman found Kendall Hinton in the right corner of the end zone for the touchdown.

Newman finished the night with 401 yards passing and three touchdowns, completing 34-of-47 passes. He also rushed the ball 21 times for 36 yards and a score.

Following Wake Forest's go-ahead touchdown, Love drove Utah State into Demon Deacons' territory, aided by a 24-yard pitch-and-catch to Mariner, and a targeting penalty on the hosts.

Senior RB Gerold Bright scored the Aggies' first touchdown of 2019 on a seven-yard run in the first quarter, while Love's first touchdown pass of the season came with 14:11

remaining in the second quarter when he found junior WR Jordan Nathan from 27 yards out.

Love also threw a 17-yard touchdown pass to Mariner, who made an acrobatic grab in the right corner of the end zone to give the visitors a 21-17 lead at half, then found sophomore WR Deven Thompkins for a 56-yard touchdown pass midway through the third quarter.

Defensively, junior LB David Woodward had a career-high 24 tackles, which included 3.5 tackles for loss and 1.0 sacks, to go along with two forced fumbles.

Redshirt junior DE Justus Te'i recovered one of those fumbles and junior S Shaq Bond had a game-high-tying Junior LB David Woodward (9) had a career-high 24 tackles, two pass breakups and eight tackles.



which included 1.0 sacks and 3.5 tackles for loss, to go along with two forced fumbles against the Demon Deacons.



# STATE 2019 UTAH STATE COMBINED STATS

Date Opponent Aug 30, 2019 at Wake Fore Sep 07, 2019 STONY BRO * Sep 21, 2019 at San Diego * Sep 28, 2019 COLORADO	OOK W State W	35-38 290 62-7 222 23-17 273	<b>Att.</b> 027 247 367 017	Record: All games Conference Non-Conference	Overall 3-1 2-0 1-1	Home 2-0 1-0 1-0	<b>Away</b> 1-1 1-0 0-1	<b>Neutral</b> 0-0 0-0 0-0
WARRĚN, Jaylen 4 5 BRIGHT, Gerold 4 6 PEASLEY, Andrew 1 LOVE, Jordan 4 2 NAWAHINE, Enoch 2 BURT, Riley 3 COLOMBI, Henry 1 Total 4 15	50 339 4 335 6 60 305 4 301 5 3 83 0 83 27 20 88 20 68 3 8 26 2 24 3 8 20 1 19 2 3 9 5 4 1 56 870 43 827 5	5.7 4 59 8 5.0 2 30 7 7.7 1 59 8 3.4 0 22 7 3.0 0 7 7 2.4 0 8 1.3 0 9 5.3 7 59 20	vg/g 83.8 75.2 83.0 17.0 12.0 6.3 4.0 06.8 14.0	Team Statistics FIRST DOWNS Rushing Passing Penalty RUSHING YARDAGE Rushing Attempts Average Per Rush Average Per Game TDs Rushing PASSING YARDAGE Comp-Att-Int		20	15U 106 42 58 6 827 156 5.3 06.8 7 305 33-5	9PP 82 28 48 6 456 170 2.7 114.0 4 1054 87-156-2
COLOMBI, Henry 1 24 PEASLEY, Andrew 1 12 Total 4 13	effic         comp-att-int         pct           33.45         105-162-5         64.8           49.02         8-9-0         88.9           21.00         2-2-0         100.0           39.32         115-173-5         66.5           22.65         87-156-2         55.8	1207 6 50 93 2 30 5 0 5 1305 8 50	g avg/g 6 301.8 0 93.0 5 5.0 6 326.2 0 263.5	Average Per Pass Average Per Catch Average Per Game TDs Passing TOTAL OFFENSE Average Per Play Average Per Game		32 2	7.5 11.3 26.2 8 132 6.5 33.0	6.8 12.1 263.5 6 1510 4.6 377.5
MARINER, Siaosi 4 2 REPP, Caleb 4 NATHAN, Jordan 4 SCARVER, Savon 4 THOMPKINS, D. 4	16 200 12.5 1 15 138 9.2 1 13 168 12.9 0 12 193 16.1 3 10 49 4.9 0 9 61 6.8 0 7 77 11.0 0	lg avg/g 34 76.2 40 50.0 27 34.5 48 42.0 56 48.2 19 12.2 12 15.2 30 19.2 18 12.2		KICK RETURNS: #-YaPUNT RETURNS: #-YaPUNT RETURNS: #-YaRUNT RETURNS	ds  ON/Game ons	7- 2 26- 20-3 20-3	242 I-70 2-48 5-3 224	8-157 6-48 5-45 8-4 24-205 28-42.2 33:17 30/76 4/12
WRIGHT, Derek       3         BOMAN, Travis       4         CARTER, Ajani       3         BURT, Riley       3         LEE, Logan       2         Total       4       11	2 30 15.0 1 2 7 3.5 0 1 11 11.0 0 1 11 11.0 0 1 6 6.0 0 15 1305 11.3 8	10. 12.2 10. 10.0 5 1.8 11 3.7 11 3.7 6 3.0 56 326.2 70 263.5		Interceptions BOND, Shaq GRAYSON, Andre  Punting CALLISTER, P. DALTON, Aaron TEAM	1 1 no. yds 11 414 7 273 1 0	37.6 52 39.0 49 0 0.0 0	tb fc i20 1 5 6 0 6 1 0 0 0	1 1 0 0 0 0
Field Goals fg EBERLE, Dominik 7-8  Scoring td		v pass dxp sa	48 0 af pts	BARTOLIC, C.  Punt Returns NATHAN, Jordan THOMPKINS, D.	<b>no.</b> 3	yds avg to 25 8.3 ( 45 45.0	) 21 1 45	1 0
THOMPKINS, D. 4 WARREN, Jaylen 4 BRIGHT, Gerold 2 MARINER, Siaosi 2 NATHAN, Jordan 1 SCARVER, Savon 1 WRIGHT, Derek 1	7-8   19-19		- 24 - 12 - 12 - 6 - 6	Total Opponents  Kick Returns SCARVER, Savon BRIGHT, Gerold Total Opponents	5 2 2 7 2	yds avg to 207 41.4 35 17.5 242 34.6	19 1 100 1 21	
Opponents 11  Score by Quarters Utah State	38 61 27 28		- 6 - 6 - 154 - 86	All Purpose g WARREN, Jayle 4 BRIGHT, Gerold 4 SCARVER, Savo 4 MARINER, Siaos 4 THOMPKINS, D. 4 Total 4 Opponents 4	335 301 0 16	)5 0 ( 93 45 ( )5 70 242	0 0 4 5 0 3 7 0 3 0 0 3 0 0 2 2 48 24	otal avg/g .12 103.0 .85 96.2 .75 93.8 .05 76.2 .38 59.5 .92 623.0 .60 440.0
	20 21 24 21	0 86		Total Offense LOVE, Jordan WARREN, Jaylen BRIGHT, Gerold COLOMBI, Henry PEASLEY, Andrew Total Opponents	g pla 4 18 4 8 4 6 1 7	ys rush p 32 68 1 50 335 60 301 12 4 5 83 29 827 1	pass total 207 1275 0 335 0 301 93 97 5 88 305 2132	avg/g 318.8 83.8 75.2 97.0
## Defensive Leaders 9 WOODWARD, David 3 LEFEGED JR, T.	gp ua a 4 32 23 4 11 16		Sa   tfl/yds   no   3.5-10   1	acks Pass defen -yds int-yds bru .0-6 . .0-2 .	se	Fumbles rcv-yds 1-8	blk ff kic	d

#### **2019 UTAH STATE TEAM STATS**



Team Statistics	USU	ОРР
SCORING	154	86
Points Per Game	38.5	21.5
Points Off Turnovers	24	20
FIRST DOWNS	106	82
Rushing	42	28
Passing	58	48
Penalty	6	6
RUSHING YARDAGE	827	456
Yards gained rushing	870	603
Yards lost rushing	43	147
Rushing Attempts	156	170
Average Per Rush	5.3	2.7
Average Per Game	206.8	114.0
TDs Rushing	7	4
PASSING YARDAGE	1305	1054
Comp-Att-Int	115-173-5	87-156-2
Average Per Pass	7.5	6.8
Average Per Catch	11.3	12.1
Average Per Game	326.2	263.5
TDs Passing	8	6
TOTAL OFFENSE	2132	1510
Total Plays	329	326
Average Per Play	6.5	4.6
Average Per Game	533.0	377.5
KICK RETURNS: #-Yards	7-242	8-157
PUNT RETURNS: #-Yards	4-70	6-48
INT RETURNS: #-Yards	2-48	5-45
KICK RETURN AVERAGE	34.6	19.6
PUNT RETURN AVERAGE	17.5	8.0
INT RETURN AVERAGE	24.0	9.0
FUMBLES-LOST	5-3	8-4
PENALTIES-Yards	26-224	24-205
Average Per Game	56.0	51.2
PUNTS-Yards	20-738	28-1181
Average Per Punt	36.9	42.2
Net punt average	33.5	37.5
KICKOFFS-Yards	30-1712	18-1004
Average Per Kick	57.1	55.8
Net kick average	39.3	34.0
TIME OF POSSESSION/Game	26:44	33:17
3RD-DOWN Conversions	32/64	30/76
3rd-Down Pct	50%	39%
4TH-DOWN Conversions	1/2	4/12
4th-Down Pct	50%	33%
SACKS BY-Yards	9-92	3-11
MISC YARDS	0	0
TOUCHDOWNS SCORED	19	11
FIELD GOALS-ATTEMPTS	7-8	3-4
ON-SIDE KICKS	0-0	0-0
RED-ZONE SCORES	(12-18) 67%	(10-13) 77%
RED-ZONE TOUCHDOWNS	(6-18) 33%	(8-13) 62%
PAT-ATTEMPTS	(19-19) 100%	(11-11) 100%
ATTENDANCE	42264	56394
Games/Avg Per Game Neutral Site Games	2/21132	2/28197 0/0

Score by Quarters	1st	2nd	3rd	4th	ОТ	Total
Utah State	38	61	27	28	0	154
Opponents	20	21	24	21	0	86



#### **2019 UTAH STATE INDIVIDUAL STATS**

Rushing	gp	att	gain	loss	net	avg	td	lg	avç	/g
WARREN, Jaylen	4	50	339	4	335	6.7	4	59	83	
BRIGHT, Gerold	4	60	305	4	301	5.0	2	30	75	.2
PEASLEY, Andrew	1	3	83	0	83	27.7	1	59	83	.0
LOVE, Jordan	4	20	88	20	68	3.4	0	22	17	.0
NAWAHINE, Enoch	2	8	26	2	24	3.0	0	7	12	.0
BURT, Riley	3	8	20	1	19	2.4	0	8	6	.3
COLOMBI, Henry	1	3	9	5	4	1.3	0	9	4	.0
TEAM	3	4	0	7	-7	-1.8	0	0	-2	3
Total	4	156	870	43	827	5.3	7	59	206	.8
Opponents	4	170	603	147	456	2.7	4	26	114	.0
Passing	gp	effic		p-att-int	_		yds	td	lg	avg/g
LOVE, Jordan	4	133.45	10	5-162-5	64	.8 1	207	6	56	301.8
COLOMBI, Henry	1	249.02	8	3-9-0	88	3.9	93	2	30	93.0
PEASLEY, Andrew	1	121.00	- 2	2-2-0	100	0.0	5	0	5	5.0
Total	4	139.32	11	5-173-5	66	5.5 1	305	8	56	326.2
Opponents	4	122.65	87	-156-2	55	5.8 1	054	6	70	263.5
Receiving	gp	no.	yds	avg	td	lg	avg	/g		
MARINER, Siaosi	4	22	305	13.9	2	34	76			

<b>D</b>							,
Receiving	gp	no.	yds	avg	td	lg	avg/g
MARINER, Siaosi	4	22	305	13.9	2	34	76.2
REPP, Caleb	4	16	200	12.5	1	40	50.0
NATHAN, Jordan	4	15	138	9.2	1	27	34.5
SCARVER, Savon	4	13	168	12.9	0	48	42.0
THOMPKINS, D.	4	12	193	16.1	3	56	48.2
BRIGHT, Gerold	4	10	49	4.9	0	19	12.2
TERRELL, Carson	4	9	61	6.8	0	12	15.2
WARREN, Jaylen	4	7	77	11.0	0	30	19.2
COMPTON, Taylor	4	4	49	12.2	0	18	12.2
WRIGHT, Derek	3	2	30	15.0	1	30	10.0
BOMAN, Travis	4	2	7	3.5	0	5	1.8
BURT, Riley	3	1	11	11.0	0	11	3.7
CARTER, Ajani	3	1	11	11.0	0	11	3.7
LEE, Logan	2	1	6	6.0	0	6	3.0
Total	4	115	1305	11.3	8	56	326.2
Opponents	4	87	1054	12.1	6	70	263.5

Punt Returns	no.	yds	avg	td	lg
NATHAN, Jordan	3	25	8.3	0	21
THOMPKINS, D.	1	45	45.0	1	45
Total	4	70	17.5	1	45
Opponents	6	48	8.0	0	19
Interceptions	no.	yds	avg	td	lg
GRAYSON, Andre	1	0	0.0	0	0
BOND, Shaq	1	48	48.0	1	48
Total	2	48	24.0	1	48
Opponents	5	45	9.0	1	44
Kick Returns	no.	yds	avg	td	lg
Kick Returns SCARVER, Savon	<b>no.</b> 5	<u>,</u>	<b>avg</b> 41.4	td 1	<b>lg</b> 100
		<u>,</u>			
SCARVER, Savon	5	207 35	41.4	1	100
SCARVER, Savon BRIGHT, Gerold	5	207 35 242	41.4 17.5	1 0	100 21
SCARVER, Savon BRIGHT, Gerold Total Opponents	5 2 7 8	207 35 242 157	41.4 17.5 34.6 19.6	1 0 1 0	100 21 100 23
SCARVER, Savon BRIGHT, Gerold Total Opponents Fumble Returns	5 2 7 8 no.	207 35 242 157 yds	41.4 17.5 34.6 19.6 avg	1 0 1 0 td	100 21 100 23
SCARVER, Savon BRIGHT, Gerold Total Opponents  Fumble Returns WOODWARD, David	5 2 7 8 <b>no.</b>	207 35 242 157 yds 8	41.4 17.5 34.6 19.6 <b>avg</b> 8.0	1 0 1 0 <b>td</b>	100 21 100 23 <b>Ig</b> 8
SCARVER, Savon BRIGHT, Gerold Total Opponents  Fumble Returns WOODWARD, David TE'I, Justus	5 2 7 8 <b>no.</b> 1	207 35 242 157 <b>yds</b> 8 2	41.4 17.5 34.6 19.6 <b>avg</b> 8.0 2.0	1 0 1 0 <b>td</b> 1 0	100 21 100 23 <b>Ig</b> 8
SCARVER, Savon BRIGHT, Gerold Total Opponents  Fumble Returns WOODWARD, David	5 2 7 8 <b>no.</b>	207 35 242 157 yds 8	41.4 17.5 34.6 19.6 <b>avg</b> 8.0	1 0 1 0 <b>td</b>	100 21 100 23

#### **2019 UTAH STATE INDIVIDUAL STATS**



				PAT				
Scoring	td	fg	kick	rush	rcv pass	dxp	saf	pts
EBERLE, Dominik	-	7-8	19-19	-		-	-	40
THOMPKINS, D.	4	-	-	-		-	-	24
WARREN, Jaylen	4	-	-	-		-	-	24
BRIGHT, Gerold	2	-	-	-		-	-	12
MARINER, Siaosi	2	-	-	-		-	-	12
PEASLEY, Andrew	1	-	-	-		-	-	6
SCARVER, Savon	1	-	-	-		-	-	6
REPP, Caleb	1	-	-	-		-	-	6
WRIGHT, Derek	1	-	-	-		-	-	6
NATHAN, Jordan	1	-	-	-		-	-	6
BOND, Shaq	1	-	-	-		-	-	6
WOODWARD, David	1	-	-	-		-	-	6
Total	19	7-8	19-19	-		-	-	154
Opponents	11	3-4	11-11	-		-	-	86

Total Offense	g	plays	rush	pass	total	avg/g
LOVE, Jordan	4	182	68	1207	1275	318.8
WARREN, Jaylen	4	50	335	0	335	83.8
BRIGHT, Gerold	4	60	301	0	301	75.2
COLOMBI, Henry	1	12	4	93	97	97.0
PEASLEY, Andrew	1	5	83	5	88	88.0
NAWAHINE, Enoch	2	8	24	0	24	12.0
BURT, Riley	3	8	19	0	19	6.3
TEAM	3	4	-7	0	-7	-2.3
Total	4	329	827	1305	2132	533.0
Opponents	4	326	456	1054	1510	377.5

Field Goals	fg	pct. 01-19	20-29	30-39	40-49	50-99	lg	blk
EBERLE, Dominik	7-8	87.5 0-0	1-1	4-4	2-3	0-0	48	0

FG Sequence	Utah State	Opponents	
Wake Forest	-	(21)	
Stony Brook	(35),(37)	-	
San Diego State	(30),(29),(32),42	(22)	
Colorado State	(42),(48)	51,(45)	

Numbers in (parentheses) indicate field goal was made.

Punting	no.	yds	avg	lg	tb	fc	i20	50+	blk
CALLISTER, P.	11	414	37.6	52	1	5	6	1	1
DALTON, Aaron	7	273	39.0	49	0	6	1	0	0
TEAM	1	0	0.0	0	0	0	0	0	0
BARTOLIC, C.	1	51	51.0	51	0	0	0	1	0
Total	20	738	36.9	52	1	11	7	2	1
Opponents	28	1181	42.2	57	3	7	5	5	0

Kickoffs	no.	yds	avg	tb	ob	retn	net	ydln
EBERLE, Dominik	27	1567	58.0	14	0			
COLES, Connor	3	145	48.3	1	0			
Total	30	1712	57.1	15	0	19.6	39.3	25
Opponents	18	1004	55.8	6	0	34.6	34.0	31

g	rush	rcv	pr	kr	ir	total	avg/g
4	335	77	0	0	0	412	103.0
4	301	49	0	35	0	385	96.2
4	0	168	0	207	0	375	93.8
4	0	305	0	0	0	305	76.2
4	0	193	45	0	0	238	59.5
4	0	200	0	0	0	200	50.0
4	0	138	25	0	0	163	40.8
1	83	0	0	0	0	83	83.0
4	68	0	0	0	0	68	17.0
4	0	61	0	0	0	61	15.2
4	0	49	0	0	0	49	12.2
4	0	0	0	0	48	48	12.0
3	0	30	0	0	0	30	10.0
3	19	11	0	0	0	30	10.0
2	24	0	0	0	0	24	12.0
3	0	11	0	0	0	11	3.7
4	0	7	0	0	0	7	1.8
2	0	6	0	0	0	6	3.0
1	4	0	0	0	0	4	4.0
3	-7	0	0	0	0	-7	-2.3
4	827	1305	70	242	48	2492	623.0
4	456	1054	48	157	45	1760	440.0
	4 4 4 4 4 4 4 4 4 4 4 3 3 2 3 4 2	4 335 4 301 4 0 4 0 4 0 4 0 1 83 4 68 4 0 4 0 3 0 3 19 2 24 3 0 4 0 2 0 1 4 3 -7 4 827	4 335 77 4 301 49 4 0 168 4 0 305 4 0 193 4 0 200 4 0 138 1 83 0 4 68 0 4 0 61 4 0 49 4 0 0 3 0 30 3 19 11 2 24 0 3 0 11 4 0 7 2 0 6 1 4 0 3 -7 0 4 827 1305	4       335       77       0         4       301       49       0         4       0       168       0         4       0       305       0         4       0       193       45         4       0       200       0         4       0       138       25         1       83       0       0         4       0       61       0         4       0       49       0         4       0       49       0         3       0       30       0         3       19       11       0         2       24       0       0         3       0       11       0         4       0       7       0         2       0       6       0         1       4       0       0         3       -7       0       0         4       827       1305       70	4       335       77       0       0         4       301       49       0       35         4       0       168       0       207         4       0       305       0       0         4       0       193       45       0         4       0       200       0       0         4       0       200       0       0         4       0       138       25       0         1       83       0       0       0         4       68       0       0       0         4       0       61       0       0         4       0       49       0       0         3       0       30       0       0         3       0       30       0       0         3       0       31       0       0       0         3       0       11       0       0         4       0       7       0       0         2       24       0       0       0         3       0       11       0       0	4       335       77       0       0       0         4       301       49       0       35       0         4       0       168       0       207       0         4       0       305       0       0       0         4       0       193       45       0       0         4       0       200       0       0       0         4       0       138       25       0       0         1       83       0       0       0       0         4       0       61       0       0       0         4       0       49       0       0       0         4       0       49       0       0       0         3       0       30       0       0       0         3       19       11       0       0       0         3       0       11       0       0       0         4       0       7       0       0       0         3       0       11       0       0       0         4       0       7 <t< td=""><td>4       335       77       0       0       0       412         4       301       49       0       35       0       385         4       0       168       0       207       0       375         4       0       305       0       0       0       305         4       0       193       45       0       0       238         4       0       200       0       0       0       200         4       0       138       25       0       0       163         1       83       0       0       0       0       83         4       68       0       0       0       0       68         4       0       61       0       0       0       68         4       0       61       0       0       0       49         4       0       49       0       0       0       48       48         3       0       30       0       0       0       30         3       19       11       0       0       0       24         3       <t< td=""></t<></td></t<>	4       335       77       0       0       0       412         4       301       49       0       35       0       385         4       0       168       0       207       0       375         4       0       305       0       0       0       305         4       0       193       45       0       0       238         4       0       200       0       0       0       200         4       0       138       25       0       0       163         1       83       0       0       0       0       83         4       68       0       0       0       0       68         4       0       61       0       0       0       68         4       0       61       0       0       0       49         4       0       49       0       0       0       48       48         3       0       30       0       0       0       30         3       19       11       0       0       0       24         3 <t< td=""></t<>



## 2019 UTAH STATE DEFENSIVE STATS

# Defensive Leaders gp ua a tot tfl/yds no-yds int-yds brup qbh rcv-yds ff kick sa 9 WOODWARD, David 4 32 23 55 3.5-10 1.0-6
3 LEFEGED JR, T. 4 11 16 27 3.0-5 1.0-2 . 2 1
7 WILLIAMS, DJ 4 23 3 26 1.0-1
4 BOND, Shaq       4 14 10 24 1.5-2       . 1-48 3 1          33 MEITZENHEIMER,       4 12 11 23 1.0-1           51 TE'I, Justus       4 9 13 22 2.5-40 1.0-37        1 1-2         1G GALEAI, Tipa       4 10 5 15 4.0-13 1.0-5       6 1-0
33 MEITZENHEIMER, 4 12 11 23 1.0-1
51 TE'I, Justus       4       9       13       22       2.5-40       1.0-37       .       .       1       1-2       .         1G GALEAI, Tipa       4       10       5       15       4.0-13       1.0-5       .       .       6       1-0       .       .
1G GALEAI, Tipa 4 10 5 15 4.0-13 1.0-5 6 1-0
93 WILDMAN, Jacoby 4 8 5 13 3.5-12 1.0-7 1
91 ANDERSON, Devon 4 7 5 12 1.0-1 2
5 GILLIAM, Cash 3 5 6 11 1.0-2
6 HANEY, Cameron 2 9 1 10 1.0-13 1.0-13 . 6 1 .
96 UNGA, C. 4 3 6 9 1.0-11 1.0-11 . 1 1
42 HENINGER, Nick 4 4 4 8 3.5-15 2.0-11 1
24 BAKER, Dalton 4 1 6 7 0.5-1 2 1 1-0
21 GRAYSON, Andre 4 4 3 7
92 MOTU'APUAKA, H. 4 2 4 6
14 JACKSON, Z. 1 1 3 4 1
94 ANDERSEN, Caden 4 . 4 4
18 LAMPKIN, Cam 4 4 . 4
90 FATA, Ritisoni 3 2 2 4
37 LOCKETT, Sam 4 2 1 3
41 SHELTON, Elijah 2 . 3 3
44 LEILUA, Fua 1 1 2 3 1
12 CARTER, Ajani 3 . 3
9V VONGPHACHANH, A 1 1 1 2
23 TATUM, Dominic 1 2 . 2
34 BURT, Riley 3 2 . 2
97 PITCHER, Jake 1 1 1 2
2 ADAMS, Terin 1 1 . 1
22 ANYANWU, M. 4 1 . 1
25 GREEN, Jarrod 4 1 . 1
26 NELSON, Chase 4 1 . 1
53 HARRIS, Braden 2 . 1 1
88 TERRELL, Carson 4 1 . 1
17 COMPTON, Taylor 4 1 . 1
13 THOMPKINS, D. 4 . 1 1
80 MARINER, Siaosi 4 1 . 1
45 BANNERMAN, J. 1
Total 4 180 140 320 28-127 9-92 2-48 26 17 4-10 6 .
Opponents 4 175 146 321 17-39 3-11 5-45 19 11 3-16 2 1

### **2019 UTAH STATE TEAM GAME-BY-GAME STATS**



#### **TEAM STATISTICS**

			Rushin	g		Receiving				Passing				Kick Returns				Pur		tot		
Date	Opponent	no.	yds	td	Ig	no.	no. yds td lg			cmp-att-int	yds	td	Ig	no.	yds	td	lg	no.	yds	td	lg	off
Aug 30	at Wake Forest	31	180	2	59	33	416	3	56	33-48-3	416	3	56	1	18	0	18	0	0	0	0	596
Sep 07	STONY BROOK	42	325	4	59	35	392	3	45	35-45-0	392	3	45	2	65	0	44	3	72	1	45	717
Sep 21	at San Diego State	27	82	1	12	30	293	0	48	30-47-0	293	0	48	3	59	0	24	0	0	0	0	375
Sep 28	COLORADO STATE	56	240	0	15	17	204	2	40	17-33-2	204	2	40	1	100	1 1	100	1	-2	0	0	444
Utah State	9	156	827	7	59	115	1305	8	56	115-173-5	1305	8	56	7	242	1 1	100	4	70	1	45	2132
		170	456	4	26	87	1054	6	70	87-156-2	1054	6	70	8	157	0	23	6	48	0	19	1510

Games: 4 • Avg/rush: 5.3 • Avg/catch: 11.3 • Pass effic: 139.32 • KR avg: 34.6 • PR avg: 17.5 • All purpose avg/game: 623.0 • Total offense avg/gm: 533.0

		Tackles			Sacks	Fun	nble	Pass Defense			blkd	PAT A	s		off			
Date	Opponent	ua	а	total	tfl-yds	no-yds	ff	fr-yds	int-yds	qbh	brup	kick	kick	rush	rcv	saf	t/o	pts
Aug 30	at Wake Forest	68	40	108	10.0-32	3.0-19	2	1-2	0-0	2	5	0	5-5	0	0	0	0	35
Sep 07	STONY BROOK	27	32	59	1.0-2	0.0-0	1	0-0	1-0	9	9	0	8-8	0	0	0	7	62
Sep 21	at San Diego State	59	20	79	10.0-72	4.0-58	0	0-0	1-48	1	5	0	2-2	0	0	0	7	23
Sep 28	COLORADO STATE	26	48	74	7.0-21	2.0-15	3	3-8	0-0	5	7	0	4-4	0	0	0	10	34
Utah Sta	ate	180	140	320	28.0-127	9.0-92	6	4-10	2-48	17	26	0	19-19	0	0	0	24	154
		175	146	321	17.0-39	3.0-11	2	3-16	5-45	11	19	1	11-11	0	0	0	20	86

					Pun	iting	Field		Kickoffs									
Date C	Opponent	no.	yds	avg	long	blkd	tb	fc	50+	i20	md-att	long	blkd	no.	yds	avg	tb	ob
Aug 30 a	nt Wake Forest	7	273	39.0	49	0	0	6	0	1	0-0	0	0	6	356	59.3	3	0
Sep 07 S	STONY BROOK	2	86	43.0	51	0	0	0	1	0	2-2	37	0	11	600	54.5	7	0
Sep 21 a	t San Diego State	4	159	39.8	52	0	0	2	1	2	3-4	32	0	6	351	58.5	1	0
Sep 28 C	COLORADO STATE	7	220	31.4	44	1	1	3	0	4	2-2	48	0	7	405	57.9	4	0
Utah State	Э	20	738	36.9	52	1	1	11	2	7	7-8	48	0	30	1712	57.1	15	0
		28	1181	42.2	57	0	3	7	5	5	3-4	45	0	18	1004	55.8	6	0



#### 2019 UTAH STATE OPPONENT GAME-BY-GAME STATS

# The Automated ScoreBook Utah State Opponent Game-by-Game (as of Sep 29, 2019) All games

#### **OPPONENT STATISTICS**

		l	Rushin	g		Receiving			Passing				Kick Returns				Punt Returns				tot	
Date	Opponent	no.	yds	td	lg	no.	yds	td	lg	cmp-att-int	yds	td	lg	no.	yds	td	lg	no.	yds	td	lg	off
Aug 30	at Wake Forest	58	178	2	26	34	401	3	70	34-47-0	401	3	70	2	46	0	23	1	1	0	1	579
Sep 07	STONY BROOK	31	108	0	11	19	155	1	15	19-42-1	155	1	15	0	0	0	0	1	19	0	19	263
Sep 21	at San Diego State	46	91	0	14	20	281	2	49	20-37-1	281	2	49	5	88	0	22	2	13	0	13	372
Sep 28	COLORADO STATE	35	79	2	20	14	217	0	65	14-30-0	217	0	65	1	23	0	23	2	15	0	5	296
Opponent	s	170	456	4	26	87	1054	6	70	87-156-2	1054	6	70	8	157	0	23	6	48	0	19	1510
		156	827	7	59	115	1305	8	56	115-173-5	1305	8	56	7	242	1 ′	100	4	70	1	45	2132

Games: 4 • Avg/rush: 2.7 • Avg/catch: 12.1 • Pass effic: 122.65 • KR avg: 19.6 • PR avg: 8.0 • All purpose avg/game: 440.0 • Total offense avg/gm: 377.5

			Ta	ckles		Sacks	Fur	nble	Pass I	Defens	е	blkd	PAT A	Attempt	s		off	
Date	Opponent	ua	а	total	tfl-yds	no-yds	ff	fr-yds	int-yds	qbh	brup	kick	kick	rush	rcv	saf	t/o	pts
Aug 30	at Wake Forest	49	16	65	3.0-8	1.0-2	0	0-0	3-1	5	5	0	5-5	0	0	0	10	38
Sep 07	STONY BROOK	44	48	92	6.0-14	1.0-5	1	1-0	0-0	1	4	0	1-1	0	0	0	0	7
Sep 21	at San Diego State	39	30	69	6.0-11	0.0-0	0	0-0	0-0	0	6	0	2-2	0	0	0	0	17
Sep 28	COLORADO STATE	43	52	95	2.0-6	1.0-4	1	2-16	2-44	5	4	1	3-3	0	0	0	10	24
Oppone	ents	175	146	321	17.0-39	3.0-11	2	3-16	5-45	11	19	1	11-11	0	0	0	20	86
		180	140	320	28.0-127	9.0-92	6	4-10	2-48	17	26	0	19-19	0	0	0	24	154

				Pur	nting					Field	Goals			Ki	ckoffs		
Date Opponent	no.	yds	avg	long	blkd	tb	fc	50+	i20	md-att	long	blkd	no.	yds	avg	tb	ob
Aug 30 at Wake Forest	5	213	42.6	55	0	1	1	2	2	1-1	21	0	7	414	59.1	5	0
Sep 07 STONY BROOK	11	460	41.8	47	0	2	5	0	0	0-0	0	0	2	130	65.0	0	0
Sep 21 at San Diego State	4	157	39.2	50	0	0	1	1	1	1-1	22	0	4	244	61.0	1	0
Sep 28 COLORADO STATE	8	351	43.9	57	0	0	0	2	2	1-2	45	0	5	216	43.2	0	0
Opponents	28	1181	42.2	57	0	3	7	5	5	3-4	45	0	18	1004	55.8	6	0
	20	738	36.9	52	1	1	11	2	7	7-8	48	0	30	1712	57.1	15	0

#### **2019 UTAH STATE STARTERS AND STATS**



#### **GAME-BY-GAME STARTERS**-

				G	AME-BY-G/	AME STAR1	TERS—				
at Wake Forest Stony Brook at San Diego St. Colorado St. at LSU Nevada at Air Force BYU at Fresno St. Wyoming Boise St. at New Mexico	LT Edwards Hack Edwards Edwards	LG T. Shaw T. Shaw T. Shaw T. Shaw		RG K. Shaw K. Shaw K. Shaw K. Shaw	RT Koch Koch Koch Hack	<b>RB</b> Bright Bright Bright Bright	TE Repp Terrell Terrell Terrell	TE/WR* Terrell Nathan* Nathan* Nathan*	WR Scarver Scarver Scarver Scarver	<b>WR</b> Mariner Mariner Mariner Mariner	QB Love Love Love
at Wake Forest Stony Brook at San Diego St. Colorado St. at LSU Nevada at Air Force BYU at Fresno St. Wyoming Boise St. at New Mexico	Te'i Te'i Te'i	Leilua / 'Unga / 'Unga /	Anderson Anderson Anderson Anderson Wildman	<b>DE</b> Galeai Galeai Galeai Galeai	<b>LB</b> Woodward Woodward Woodward Woodward	LB Meitzenhein Meitzenhein Meitzenhein Meitzenhein	ner Willi ner Willi	ams Lampk ams Haney	in Gilliam*	S Lefeged Lefeged Lefeged	S Bond Bond Bond Bond
OFFENSE (att-yds-TD-LG)	Rushi	•	Passing (C	-A-TD-YD-II	IT-LG) Total	ME STATIS	TICS —	<b>Pen.</b>	Punts		Pts.

		GAME-B	Y-GAME SI	AIIS	I ICS —				
OFFENSE		_							
(att-yds-TD-LG)	Rushing	Passing (C-A-TD-YD-INT-LG)	Total Off.	FD	TO	Pen.	Punts	Time	Pts.
at Wake Forest	31-180-2-59	33-48-3-416-3-56	79-596-5-59	23	3	8-84	7-273	23:47	35
Stony Brook	42-325-4-59	35-45-3-392-0-45	87-717-7-59	35	0	9-80	2-86	29:02	62
at San Diego St.	27-82-1-12	30-47-0-293-0-48	74-375-1-48	23	0	3-30	4-159	23:05	23
Colorado Št. at LSU Nevada at Air Force BYU	56-240-0-15	17-33-2-204-2-40	89-444-2-40	25	4	6-30	7-220	31:01	34
at Fresno St									

at Fresno St. Wyoming Boise St. at New Mexico

DEFENSE (att-yds-TD-LG)	Rushing	Passing (C-A-TD-YD-INT-LG)	Total Off.	FD	то	Pen.	Punts	Time	Pts.
at Wake Forest	58-178-2-26	34-47-3-401-0-70	105-579-5-70	30	1	1-15	5-213	36:13	38
Stony Brook	31-108-0-11	19-42-1-155-1-15	73-263-1-15	16	1	10-88	11-460	30:59	7
at San Diego St.	46-91-0-14	20-37-2-281-1-49	83-281-2-49	25	1	7-61	4-157	36:55	17
Colorado Št. at LSU	35-79-2-20	14-30-0-217-0-65	65-296-2-65	11	3	6-41	8-351	28:59	24

at Air Force BYU at Fresno St. Wyoming Boise St. at New Mexico

Nevada

RUSHING							
(att-yds-TD-LG)	Bright	Burt	Colombi	Love	Nawahine	Peasley	Warren
at Wake Forest	9-37-1-11	0-0-0-0	0-0-0-0	3-2-0-3	0-0-0-0	0-0-0-0	19-141-1-59
Stony Brook	9-67-1-30	6-15-1-8	3-5-0-9	3-31-0-22	8-24-0-7	3-83-1-59	9-105-2-54
at San Diego St.	6-18-0-12	0-0-0-0	0-0-0-0	3-(-9)-0-0	0-0-0-0	0-0-0-0	17-74-1-12
Colorado Št.	36-179-0-15	2-4-0-4	0-0-0-0	11-44-0-11	0-0-0-0	0-0-0-0	5-15-0-5

Stony Brook at San Diego St Colorado St. at LSU Nevada at Air Force BYU at Fresno St. Wyoming Boise St. at New Mexico



#### **2019 UTAH STATE INDIVIDUAL STATS**

PASSING			
(c-a-i-yds-TD-LG)	Love	Colombi	Peasley
at Wake Forest	33-48-3-416-3-56	0-0-0-0-0	0-0-0-0-0
Stony Brook	25-34-0-294-1-45	8-9-0-93-2-30	2-2-0-5-0-5
at San Diego St.	30-47-293-0-0-48	0-0-0-0-0	0-0-0-0-0
Colorado St.	17-33-2-204-2-40	0-0-0-0-0	0-0-0-0-0
at LSU			
Nevada			
at Air Force			
BYU			
at Fresno St.			
Wyoming			
Boise St.			

#### at New Mexico RECEIVING

(no-yds-TD-LG)	Bright	Compton	Mariner	Nathan	Repp	Scarver	Terrell	Thompkins	Warren	Wright
at Wake Forest	4-3-0-19	1-0-0-0	8-118-1-28	6-83-1-27	5-59-0-23	3-49-0-35	3-17-0-10	2-59-1-56	1-1-0-1	0-0-0-0
Stony Brook	3-3-0-6	2-35-0-18	5-73-1-29	3-33-0-26	5-58-0-28	2-15-0-11	1-6-0-61	5-77-1-45	2-27-0-25	2-30-1-30
at San Diego St.	1-(-3)-0-0	1-14-0-14	7-74-0-16	4-20-0-12	3-23-0-9	5-90-0-48	4-33-0-12	2-2-0-2	3-40-0-30	0-0-0-0
Colorado St.	2-19-0-19	0-0-0-0	2-40-0-34	2-2-0-4	3-60-1-40	3-14-0-6	1-5-0-5	3-55-1-37	1-9-0-9	0-0-0-0
at I CI I										

at Air Force BYU at Fresno St. Wyoming Boise St. at New Mexico

Nevada

Others: A. Carter (1-11-0-11); Boman (2-7-0-5 vs. SBU); Burt (1-11-0-11 vs. SBU); Lee (1-11-0-11 vs. SBU)

#### FIELD GOALS (underlined are good)

(made-att)	Eberle
at Wake Forest	NA
Stony Brook	<u>35</u> , <u>37</u>
at San Diego St.	30, 29, 32, 42
Colorado St.	<u>42</u> , <u>48</u>
at LSU	
Nevada	
at Air Force	
BYU	
at Fresno St.	
Wyoming	
Boise St.	
at New Mexico	

#### **PUNT RETURNS**

Boise St. at New Mexico	20.00 01.	<b>Nathan</b> 0-0-0-0 2-27-0-21 0-0-0-0 1-(-2)-0-0	<b>Thompkins</b> 0-0-0-0 1-45-1-45 0-0-0-0 0-0-0-0
----------------------------	-----------	--	--

#### **KICKOFF RETURNS**

KICKUFF KEIU	ANS	
(no-yds-TD-LG)	Bright	Scarver
at Wake Forest	0-0-0-0	1-18-0-18
Stony Brook	0-0-0-0	2-65-0-44
at San Diego St.	2-35-0-21	1-24-0-24
Colorado St.		
at LSU		
Nevada		
at Air Force		
BYU		
at Fresno St.		
Wyoming		
Boise St.		
at New Mexico		

	P	U	N		II	V	G
--	---	---	---	--	----	---	---

PUNTING				
Dalton	(noavgLG)	<i>50</i> +	In 20	In 10
at Wake Forest	7-39.0-49	0	1	0
Stony Brook	0-0.0-0	0	0	0
at San Diego St.	0-0.0-0	0	0	0
Colorado St. at LSU Nevada at Air Force BYU	0-0.0-0	0	0	0
at Fresno St.				
Wyoming				
Boise St.				
at New Mexico				

Bartolic	(noavgLG)	<i>50</i> +	In 20	In 10
at Wake Forest	0-0.0-0	0	0	0
Stony Brook	1-51.0-51	1	0	0
at San Diego St.	0-0.0-0	0	0	0
Colorado St.	0-0.0-0	0	0	0
at LSU				
A. I				

Nevada at Air Force BYU at Fresno St. Wyoming Boise St. at New Mexico

Callister	(noavgLG)	<i>50+</i>	In 20	In 10
at Wake Forest	0-0.0-0	0	0	0
Stony Brook	1-35.0-35	0	0	0
at San Diego St.	4-39.8-52	1	2	0
Colorado St.	6-36.7-44	0	4	1

at LSU Nevada at Air Force BYU at Fresno St. Wyoming Boise St. at New Mexico



#### **2019 UTAH STATE INDIVIDUAL STATS**



#### **DEFENSIVE TACKLES (S-A-Total)**

Defensive Line	Andersen	Anderson	Baker	Fata	Galeai	Heninger	Motu'apuaka	Te'i	'Unga	Vongphachanh	Wildman
at Wake Forest	0-0-0	3-1-4	0-2-2	0-2-2	2-3-5	2-2-4	1-1-2	4-4-8	1-1-2	0-0-0	5-1-6
Stony Brook	0-2-2	1-2-3	0-1-1	1-0-1	0-0-0	1-2-3	1-2-3	0-2-2	0-1-1	1-1-2	1-2-3
at San Diego St.	0-0-0	1-0-1	1-0-1	1-0-1	4-0-4	1-0-1	0-0-0	4-1-5	2-1-3	0-0-0	2-0-2
Colorado St.	0-2-2	2-2-4	0-3-3	0-0-0	4-2-6	0-0-0	0-1-1	1-6-7	0-3-3	0-0-0	0-2-2
at LSU											

Nevada at Air Force BYU at Fresno St. Wyoming Boise St.

at New Mexico

Others: Harris (0-1-1 vs. SBU); Leilua (1-2-3 at WFU); Pitcher (1-1-2 vs. SBU); Shelton (0-3-3 vs. SBU)

Linebackers at Wake Forest Stony Brook at San Diego St. Colorado St. at LSU Nevada at Air Force BYU at Fresno St.	<b>Meitzenheimer</b> 7-2-9 1-2-3 4-5-9 0-2-2	<b>Woodward</b> 18-6-24 2-2-4 7-6-13 5-9-14
Wyoming Boise St.		
at New Mexico		

Secondary	Adams	Bond	Gilliam	Grayson	Green	Haney	Jackson	Lampkin	Lefeged	Lockett	Tatum	Williams
at Wake Forest	1-0-1	5-3-8	0-1-11-0-1	1-0-1	1-3-4	0-0-0	2-0-2	5-5-10	0-0-0	0-0-0	6-0-6	
Stony Brook	0-0-0	3-1-4	3-3-61-1-2	0-0-0	0-0-0	0-0-0	2-0-2	1-2-3	0-1-1	2-0-2	4-0-4	
at San Diego St.	0-0-0	6-2-8	2-2-42-0-2	0-0-0	0-0-0	4-0-4	0-0-0	1-2-3	1-0-1	0-0-0	11-1-12	
Colorado St. at LSU	0-0-0	0-4-4	0-0-00-2-2	0-0-0	0-0-0	5-1-6	0-0-0	4-7-11	1-0-1	0-0-0	2-2-4	
Marrada												

Nevada at Air Force BYU at Fresno St. Wyoming

Boise St. at New Mexico

Others: Anyanwu (1-0-1 at SDSU)

#### **DEFENSIVE SPECIAL PLAYS**

Opponent	Sacks	Int.	FF	FR	PBU	QBH
at Wake Forest	Heninger (1.0), 'Unga (1.0), Woodward (1.0)	None	Woodward (2)	Te'i	Bond (2), Grayson (1), Jackson (1), Lampkin (1)	Bond, Leilua
Stony Brook	None	Grayson	Gilliam	None	Williams (3), Lefeged (1), Meitzenheimer (1), Tatum (1), Baker (1), Bannerman (1)	Galeai (2) Heninger (1), Te'i (1), Anderson (1), Shelton (1), Baker (1), Lefeged (1), 'Unga (1)
at San Diego St.	Te'i (1.0), Galeai (1.0), Wildman (1.0), Heninger (1.0)	Bond*	None	None	Haney (3), Bond (1), 'Unga (1)	Anderson
Colorado State	Haney (1.0), Lefeged (1.0)	None	Woodward (2), Haney (1)	Woodward*, Baker, Galeai	Haney (3), Lefeged (1), Williams (1), Baker (1), Grayson (1)	Galeai (4), Wildman (1)

\* = TD



#### **2019 UTAH STATE MISCELLANEOUS STATS**

#### **UTAH STATE SCORING DRIVES**

		•		
Opp.	Qtr	PI-Yds	Time	Score
WF	1	8-75	2:31	Bright 7-yd run
WF	2	5-90	1:16	Nathan 27-yd pass
WF	2	7-80	1:42	Mariner 17-yd pass
WF	3	2-73	0:33	Thompkins 56-yd pass
WF	4	7-75	1:58	Warren 4-yd run
SBU	1	10-54	2:04	Eberle 35-yd FG
SBU	1			Thompkins 45-yd PR
SBU	1	10-76	2:44	Mariner 29-yd pass
SBU	2	11-59	2:45	Eberle 37-yd FG
SBU	2	9-98	2:50	Warren 28-yd run
SBU	2	6-80	1:36	Bright 2-yd run
SBU	3	2-79	0:28	Warren 54-yd run
SBU	3	10-80	4:30	Wright 30-yd pass
SBU	4	2-58	0:31	Peasley 59-yd run
SBU	4	7-63	1:58	Thompkins 10-yd pass
SDSU	2	15-75	4:17	Eberle 30-yd FG
SDSU	2	8-38	2:01	Eberle 29-yd FG
SDSU	2	7-80	0:39	Warren 11-yd run
<b>SDSU</b>	3	13-57	4:00	Eberle 32-yd FG
CSU	2	6-72	1:24	Thompkins 37-yd pass
CSU	2	9-49	3:22	Eberle 42-yd FG
CSU	2	10-82	3:26	Repp 40-yd pass
CSU	3	6-22	1:59	Eberle 38-yd FG

#### **Non-Offensive Scores**

Opp.	Qtr	Score
------	-----	-------

SDSU		Bond 48-ya interception return
CSU	1	Scarver 100-yd kickoff return
CSU	4	Woodward 8-yd fumble return

#### **OPPONENT SCORING DRIVES**

Орр.	Qtr	PI-Yds	Time	Score
WF	1	8-75	3:06	22-yd pass
WF	1	10-77	3:10	21-yd FG
WF	2	7-44	2:13	9-yd pass
WF	3	14-65	4:26	1-yd run
WF	3	1-12	0:06	12-yd run
WF	4	6-89	1:11	2-yd pass
SBU	3	14-75	6:09	3-yd pass
SDSU	1	16-70	7:11	22-yd FG
SDSU	4	13-79	6:11	25-yd pass
SDSU	4	8-91	3:03	49-yd pass
CSU	1	6-18	2:03	2-yd run
CSU	2	8-80	3:16	1-yd run
CSU	3	4-3	1:01	45-yd FG

#### **Opponent Non-Offensive Scores**

Opp.	Qtr	Score
CSII	2	11-vd interception return

44-yd interception return

AVERAGE FIELD POSITION						
	<b>Utah State</b>	Opponent				
WF	Own 24	Own 30				
SB	Own 24	Own 26				
SDSU	Own 32	Own 22				
CSU	Own 35	Own 30				
LSU						
NEV						
AFA						
BYU						
FS						
WYO						
BSU						
UNM						

#### **USU Drive Start Position/Result**

(-20 = inside or at own 20-yard line; 50+=drives started on other side of 50 - in opponent territory)

	-20	TD	FG	50+	TD	FG
WF	6	2	0	1	0	0
SB	4	2	0	1	1	0
SDSU	3	1	1	3	1	1
CSU	2	1	0	3	2	0
LSU						
NEV						
AFA						
BYU						
FS						
WYO						
BSU						
UNM						

#### **Opp. Start Position/Result**

(-20 = inside or at own 20-yard line; 50+=drives started on other side of 50 - in opponent territory)

	-20	TD	FG	50+	TD	FG
WF	4	1	1	2	2	0
SB	1	0	0	1	0	0
SDSU	4	1	0	0	0	0
CSU	6	1	0	5	2	1
LSU						
NEV						
AFA						
BYU						
FS						
WYO						
BSU						
UNM						

#### DRIVE CHARTS

	<b>Drives</b>	Scores	TD	FG	Punt	TO	Downs	Half	Safety	Scoring Pct.
Utah State	60	26	19	7	20	8	1	4	0	43.3%
Opponent	60	14	11	3	28	6	8	3	0	23.3%



#### **2019 UTAH STATE MISCELLANEOUS STATS**



#### 2019 CAPTAINS

NO	NAME	YR	POS
1	Gerold Bright	SR	RB
9	David Woodward	JR	LB
10	Tipa Galeai	SR	DE
10	Jordan Love	JR	QB
62	Dominik Eberle	SR	PK

#### 2019 LEADERSHIP COMMITTE

NO	NAME	YR	POS
3	Henry Colombi	SO	QB
6	Andrew Peasley	FR	QB
7	DJ Williams	SR	CB
16	Jordan Nathan	JR	WR
17	Taylor Compton	JR	WR
21	Andre Grayson	SO	CB
44	Fua Leilua	SR	DT
51	Justus Te'i	JR	DE
72	Alfred Edwards	SO	OL
77	Andy Koch	FR	OL
91	Devon Andersen	SR	DT
93	Jacoby Wildman	GR	DE
96	Christopher 'Unga	SR	DT

#### **MW POW NOMINEES**

WF SB SDSU CSU LSU NEV AFA BYU FS WYO BSU	Offense Love Warren Warren Brigth	Woodward Gilliam Bond Woodward	Special Dalton Thompkins Eberle Scarver
UNM			

#### **RED ZONE**

Underline = 2019 winner

	Utah State			Opponen			nt
	#	TD	FG	;	#	TD	FG
WF	5	3	0		7	4	1
SB	5	2	2		1	1	0
SDSU	5	1	3	,	3	1	1
CSU	3	0	1	:	2	2	0
LSU							
NEV							
AFA							
BYU							
FS							
WYO							
BSU							
UNM							

USU - 18 Poss., 12 Scores (67.0%) Opp - 13 Poss., 10 Scores (77.0%)

#### **POINTS OFF TURNOVERS**

	Utah State			Opponent			nt
	#	TD	FG		#	TD	FG
WF	1	0	0		3	1	1
SB	1	1	0		1	0	0
SDSU	1	1	0		0	0	0
CSU	3	1	1		4	1	1
LSU							
NEV							
AFA							
BYU							
FS							
WYO							
BSU							
UNM							

USU - 6 TO, 4 Scores (66.7%) Opp. - 8 TOs, 4 Scores (50.0%)

#### **SCORE BY QUARTERS**

WF SB	<b>Utah State</b> 7-14-7-7=35 17-17-14-14=62	Opponent 10-7-14-7=38 0-0-7-0=7
SDSU	7-13-3-0=23	3-0-0-14=17
CSU	7-17-3-7=34	7-14-3-0=24
LSU		
NEV		
AFA		
BYU		
FS		
WYO		
BSU		
UNM		
USU - 3	8-61-27-28=154	
Opp 2	0-21-24-21=86	

#### **EXPLOSIVES**

(20-Plus Yard Plays	s)	
---------------------	----	--

	,	LU I IU.	, i ui u i	iuys		
	Utah State		Opponent			
	Run	Pass	TD	Run	Pass	TD
WF	2	8	2	2	3	1
SB	6	6	5	0	0	0
SDSU	0	2	0	0	6	2
CSU	0	3	2	1	2	0
LSU						
NEV						
AFA						
BYU						
FS						
WYO						
BSU						
UNM						
Totals	8	19	9	3	11	3

#### **INDIVIDUAL EXPLOSIVES**

(20-Plus Yard Plays) (Touchdowns Underlined)

#### Rushing (8)

Warren (4): 59, 43, <u>28, 54</u> Peasley (2): <u>59,</u> 21 Bright (1): 30 Love (1): 22

#### Receiving (19)

Mariner (4): 28, 24, <u>29</u>, 34 Repp (4): 20, 23, 28, <u>40</u> Nathan (3): <u>27</u>, 25, 26 Thompkins (3): <u>56</u>, 45, <u>37</u> Scarver (2): 35, 48 Warren (2): 25, 30 Wright (1): <u>30</u>



#### **UTAH STATE LAST TIME STATS**

#### **UTAH STATE...**

#### **OFFENSE**

- 200 Yards Rushing 240 VS. COLORADO STATE, 2019
- 300 Yards Rushing 325 VS. STONY BROOK, 2019
- 400 Yards Rushing 426 at Hawai'i, 2018
- 300 Yards Passing 392 VS. STONY BROOK, 2019
- 400 Yards Passing 416 AT WAKE FOREST, 2019
- 500 Yards Passing 516 vs. New Mexico, 2018
- 500 Yards Total Offense 596 AT WAKE FOREST, 2019
- More Than 600 Yards Total Offense 717 VS. STONY BROOK, 2019
- 40 Points 45 at BYU, 2018
- 50 Points 52 vs. North Texas, 2018
- 60 Points 62 VS. STONY BROOK, 2019
- 70 Points 73 vs. Tennessee Tech, 2018
- · Safety By USU at Fresno State, 2015

#### **OPPONENT...**

#### **DEFENSE**

- 200 Yards Rushing 231 at Wyoming, 2018
- 300 Yards Rushing 323 vs. Air Force, 2018
- 400 Yards Rushing 407 at Air Force, 2017
- 300 Yards Passing 310 at Boise State, 2018
- 400 Yards Passing 401 AT WAKE FOREST, 2019
- 500 Yards Passing 505 at Texas Tech, 2000
- 500 Yards Total Offense 579 AT WAKE FOREST, 2019
- More Than 600 Yards Total Offense 629 at Louisiana Tech, 2012
- 40 Points 41 vs. Boise State, 2017
- 50 Points 59 at Wisconsin, 2017
- 60 Points 66 at Oregon, 2008
- 70 Points 70 at Fresno State, 2001
- · Safety Against USU vs. New Mexico, 2018

#### **UTAH STATE INDIVIDUAL**

- 100 Yards Rushing 36-179, GEROLD BRIGHT VS. COLORADO STATE, 2019
- 200 Yards Rushing 18-208, 3 TD, Devante Mays vs. Weber State, 2016
- 100 Yards Rushing by a Quarterback 16-191, 1 TD, Kent Myers vs. Colorado State, 2015
- Two Players with 100 Yards Rushing Darwin Thompson (13-141, 3TD) and Gerold Bright (16-121, 3TD) at Hawai'i, 2018
- 300 Yards Passing 359 (21-43-1, 4 TD), Jordan Love vs. North Texas, 2018
- 400 Yards Passing 416 (33-48-3, 3 TD), JORDAN LOVE AT WAKE FOREST, 2019
- Three TD Passes JORDAN LOVE AT WAKE FOREST, 2019
- Four TD Passes Jordan Love vs. North Texas, 2018
- Five or More TD Passes 5, Jordan Love vs. SJSU, 2018
- Two Players with 100 Yards Passing Chuckie Keeton (14-for-25, 114) and Kent Myers (14-for-20, 123) vs. Akron, 2015
- 100 Yards Receiving 8-118, TD, SIAOSI MARINER AT WAKE FOREST, 2019
- 200 Yards Receiving 11-221, Kevin Curtis at South Florida, 2001
- Two Players with 100 Yards Receiving 6-151, TD, Jalen Greene vs. North Texas, 2018; 2-109, 2 TD, Aaren Vaughns vs. North Texas, 2018
- 100 Yards Receiving by a Running Back 4-115, 2 TD, Darwin Thompson vs. SJSU, 2018
- 100 Yards Rushing and Receiving 140 rush, 155 rec., Darwin Thompson vs. SJSU, 2018
- 200 Yards All-Purpose 255, Darwin Thompson vs. SJSU, 2018
- More Than Two Rushing TDs In One Game 3, Darwin Thompson AND Gerold Bright at Hawai'i, 2018
- More Than Three Rushing TDs In One Game 4, Robert Turbin vs. Colorado State, 2011
- More Than One Receiving TD In One Game 2, Ron'quavion Tarver vs. UNLV, 2018
- More Than Three Combined TDs In One Game 4, Joey DeMartino (3 rush, 1 rec), at New Mexico, 2013
- TD Pass By A Non-QB 29, Aaren Vaughns (WR), VS. Wyoming, 2017
- 80-Yard Run For A Touchdown 80, Justen Hervey vs. Weber State, 2016
- 80-Yard Pass For A Touchdown 83, Gerold Bright from Jordan Love at Boise State, 2018
- 50-Yard Field Goal 51 (3), Dominik Eberle vs. New Mexico State, 2018
- Four or More Field Goals 6, Dominik Eberle vs. New Mexico State, 2018
- Kickoff Return For A Touchdown 100, SAVON SCARVER VS. COLORADO STATE, 2019
- Punt Return For A Touchdown 45, DEVEN THOMPKINS VS. STONY BROOK, 2019
- 20 or More Tackles 24, DAVID WOOOWARD AT WAKE FOREST, 2019
- Interception Return For A Touchdown 48, SHAQ BOND AT SAN DIEGO STATE, 2019
- Fumble Return For A Touchdown 8, DAVID WOODWARD VS. COLORADO STATE, 2019
- Kick Blocked For A Touchdown (PUNT) Deven Thompkins (BLOCK), Baron Gajkowski (TOUCHDOWN) vs. UNLV, 2018
- Blocked Extra Point For A Conversion (BLOCK) David Moala, (RETURN) Torrey Green vs. Southern Utah, 2015
- Two-Point Conversion (PASS) Darell Garretson to JoJo Natson vs. Northern Illinois, 2013

#### **OPPONENT INDIVIDUAL**

- 100 Yards Rushing 25-105, CADE CARNEY (AT WAKE FOREST), 2019
- 200 Yards Rushing 37-200, Alex Mattison (at Boise State), 2018
- Two Players With 100 Yards Rushing 25-138, TD, Nico Evans; 19-100, Sean Chambers (at Wyoming), 2018
- 300 Yards Passing 23-32-0, 310, TD, Brett Rypien (at Boise State), 2018
- 400 Yards Passing 34-47-0, 401, 3 TD, Jamie Newman(AT WAKE FOREST), 2019
- 100 Yards Receiving 7-158, TD, SAGE SURRATT (AT WAKE FORESET), 2019
- 200 Yards Receiving 7-209, 2 TD, Tre Walker (vs. SJSU), 2018
- Two Players With 100 Yards Receiving Mitch Mathews 8-117, TD; Jordan Leslie 4-135 (BYU), 2014
- Three Players With 100 Yards Receiving C.J.Hawthorne, 9-116 TD; J.Rivers 7-130 TD; and R.Grice-Mullen, 5-113 (Hawai'i), 2007
- 80-Yard Run For A Touchdown 92, Demarco Murray (Oklahoma), 2007
- 80-Yard Pass For A Touchdown 86, Lamar Jordan to Delane Hart-Johnson (New Mexico), 2015
- 50-Yard Field Goal 53, Bryce Crawford (at San José State), 2017
- Kickoff Return For A Touchdown 100, Jason Huntley (vs. New Mexico State), 2017
- Punt Return For A Touchdown 41, Tre Jenkins (vs. SJSU), 2018
- Interception Return For A Touchdown 44, ANDRE NEAL (VS. COLORADO STATE), 2019
- Fumble Return For A Touchdown 52, Michael Shelton (at BYU), 2016



#### **2019 OPPONENT SCHEDULE / RESULTS**



#### /// UTAH STATE'S 2019 OPPONENTS SCHEDULES/RESULTS ///

#### WAKE FOREST (5-0, 1-0 ACC)

A 30	UTAH STATE	W 38-35
S 6	at Rice	W 41-21
S 13	NORTH CAROLINA	W 24-18
S 21	ELON	W 49-7
S 28	at Boston College*	W 27-24
<u>O 12</u>	LOUISVILLE*	TBA
<u>O 19</u>	FLORIDA STATE	TBA
N 2	NC STATE*	TBA
N 9	at Virginia Tech*	TBA
N 16	at Clemson	TBA
N 23	DUKE*	TBA
N 30	at Syracuse*	TBA

#### STONY BROOK (4-1, 1-0 CAA)

A 29	BRYANT	W 35-10
<u>S 7</u>	at Utah State	L 7-62
S 14	WAGNER	W 26-10
S 21	FORDHAM	W 45-10
S 28	at Rhode Island*	W 31-27
<u>O 5</u>	JAMES MADISON*	4 pm
O 12	NEW HAMPSHIRE*	4 pm
<u>O 26</u>	at Villanova*	1:30 pm
<u>N 2</u>	at Richmond	1 pm
N 9	TOWSON*	Noon
N 16	at Delaware	11 am
N 23	at Albany	Noon

#### SAN DIEGO STATE (3-1, 0-1 MW)

		,
A 31	WEBER STATE	W 6-0
S 7	at UCLA	W 23-14
S 14	at New Mexico State	W 31-10
S 21	UTAH STATE*	L 17-23
O 5	at Colorado State*	8 pm
O 12	WYOMING*	8:30 pm
O 19	at San José State*	5 pm
O 26	at UNLV*	8:30 pm
N 9	NEVADA*	TBA
N 15	FRESNO STATE*	7:30 pm
N 23	at Hawai'i*	10 pm
N 30	BYU	7 pm

#### COLORADO STATE (1-4, 0-1 MW)

		,
A 30	vs. Colorado	L 31-52
<u>S 7</u>	WESTERN ILLINOIS	W 38-13
S 14	at Arkansas	L 34-55
S 21	TOLEDO	L 35-41
S 28	at Utah State*	L 24-34
<u>O 5</u>	SAN DIEGO STATE*	8 pm
<u>0 11</u>	at New Mexico*	6 pm
O 26	at Fresno State*	TBA
N 2	UNLV*	1:30 pm
N 16	AIR FORCE*	TBA
N 22	at Wyoming*	7:30 pm
N 29	BOISE STATE*	1:30 pm

All times are MT

\* = Conference game

#### #5 LSU (4-0, 1-0 SEC)

A 31	GEORGIA SOUTHERN	<u>W 55-3</u>
S 7	at #10 Texas	W 45-38
S 14	NORTHWESTERN STATE	W 65-14
S 21	at Vanderbilt*	W 66-38
O 5	UTAH STATE	10 am
O 12	FLORIDA*	TBA
O 19	at Mississippi State*	TBA
O 26	AUBURN*	TBA
N 9	at Alabama*	TBA
N 16	at Ole Miss*	TBA
N 23	ARKANSAS*	TBA
N 30	TEXAS A&M	TBA

#### NEVADA (3-2, 0-1 MW)

A 30	PURDUE	W 34-31
S 7	at #11 Oregon	L 6-77
S 14	WEBER STATE	W 19-13
S 21	at UTEP	W 37-21
S 28	HAWAI'I*	L 3-54
O 12	SAN JOSÉ STATE*	2 pm
O 19	at Utah State*	TBA
O 26	at Wyoming*	Noon
N 2	NEW MEXICO*	TBA
N 9	at San Diego State*	TBA
N 23	at Fresno State*	TBA
N 30	UNLV*	1 pm

#### **AIR FORCE (3-1, 1-1 MW)**

A 31	COLGATE	W 48-7
S 14	at Colorado	W 30-23 (OT)
S 20	at Boise State*	L 19-30
S 27	SAN JOSÉ STATE*	W 41-24
O 5	at Navy	1:30 pm
O 12	FRESNO STATE*	5 pm
O 19	at Hawai'i*	9 pm
O 26	UTAH STATE*	TBA
N 2	ARMY	1:30 pm
N 9	at New Mexico*	Noon
N 16	at Colorado State*	TBA
N 30	WYOMING	Noon

#### BYU (2-3)

A 29	#13 UTAH	L 12-30
<u>S 7</u>	at Tennessee	W 29-26 (2OT)
S 14	#24 USC	W 30-27 (OT)
S 21	#22 WASHINGTON	L 19-45
S 28	at Toledo	L 21-28
O 12	at USF	TBA
<u>O 19</u>	BOISE STATE	TBA
<u>N 2</u>	at Utah State	TBA
N 9	LIBERTY	TBA
<u>N 16</u>	IDAHO STATE	1 pm
N 23	at UMASS	10 am
N 30	at San Diego State	7 pm

All times are MT

\* = Conference game

#### FRESNO STATE (2-2, 0-0 MW)

	. , , ,	
<u>A 31</u>	at USC	L 23-31
S 7	MINNESOTA	L 35-38
S 21	SACRAMENTO STATE	W 34-20
S 28	at New Mexico State	W 30-17
O 12	at Air Force*	5 pm
O 18	UNLV*	8 pm
O 26	COLORADO STATE*	TBA
N 2	at Hawai'i	10 pm
N 9	UTAH STATE*	5 pm
N 15	at San Diego State*	7:30 pm
N 23	NEVADA*	TBA
N 30	at San José State*	TBA

#### **WYOMING (4-1, 1-0 MW)**

A 31	MISSOURI	W 37-31
<u>S 7</u>	at Texas State	W 23-14
S 14	IDAHO	W 21-16
S 21	at Tulsa	L 21-24
S 28	UNLV*	W 53-17
O 12	at San Diego State*	8:30 pm
O 19	NEW MEXICO*	1 pm
O 26	NEVADA*	Noon
N 9	at Boise State*	TBA
N 16	at Utah State*	TBA
N 22	COLORADO STATE*	7:30 pm
N 30	at Air Force*	Noon

#### #16 BOISE STATE (4-0, 1-0 MW)

A 31	at Florida State	W 36-31
<u>S 6</u>	MARSHALL	W 14-7
S 14	PORTLAND STATE	W 45-10
S 20	AIR FORCE*	W 30-19
<u>O 5</u>	at UNLV	8:30 pm
O 12	HAWAI'I *	TBA
O 19	at BYU	TBA
N 2	at San José State	8:30 pm
N 9	WYOMING*	TBA
N 16	NEW MEXICO*	TBA
N 23	at Utah State*	8:30 pm
N 29	at Colorado State*	1:30 pm
	S 6 S 14 S 20 O 5 O 12 O 19 N 2 N 9 N 16 N 23	S 6         MARSHALL           S 14         PORTLAND STATE           S 20         AIR FORCE*           O 5         at UNLV           O 12         HAWAI'I *           O 19         at BYU           N 2         at San José State           N 9         WYOMING*           N 16         NEW MEXICO*           N 23         at Utah State*

#### **NEW MEXICO (2-2, 0-0 MW)**

A 31	SAM HOUSTON STATE	W 39-31
S 14	at #7 Notre Dame	L 14-66
S 21	NEW MEXICO STATE	W 55-52
S 28	at Liberty	L 10-17
O 4	at San José State*	8 pm
0 11	COLORADO STATE*	6 pm
O 19	at Wyoming*	1 pm
O 26	HAWAI'I*	2 pm
N 2	at Nevada*	TBA
N 9	AIR FORCE*	Noon
N 16	at Boise State*	TBA
N 30	UTAH STATE*	2 pm

All times are MT

\* = Conference game

#### **UTAH STATE FACILITIES**

#### /// NEW FACILITIES AT UTAH STATE OVER THE LAST 10 YEARS ///

Over the last decade, Utah State Athletics has focused on improving its infrastructure and now has some of the best facilities not only in the Mountain West, but in the Western United States, with the additions of the Jim & Carol Laub Athletics-Academics Complex, the ICON Sports Performance Center, the Wayne Estes Center and the West Stadium Center at Maverik Stadium.



#### **WEST STADIUM CENTER AT MAVERIK STADIUM**

Completed in August of 2016, the \$36 million, 85,000 square-feet West Stadium Center is a new four-story premium seating and press box structure inside Maverik Stadium. The structure includes a state-of-the-art media and game operations area, 20 luxury suites, 20 loge boxes, over 700 covered club seats and a premium club area that will also be used to host a student-athlete training table. Renovations to Maverik Stadium in 2016 also included new video boards on both the north and south ends of the stadium, and a new public address system.



#### **WAYNE ESTES CENTER**

Completed in May of 2014, the \$9.7 million, 32,000 square-foot Wayne Estes Center is a basketball practice facility and volleyball competition venue that contains two regulation-size basketball courts and a regulation-size volleyball competition court with chair-bask seating for 1,400 fans, along with a training room and in-season strength and conditioning area. Office space for both men's and women's basketball and volleyball is also included in the facility, as well as a locker room and film room for volleyball. Ticketing and concession services are also available on Game Days. Located inside the foyer of the Wayne Estes Center is a visual tribute of the building's namesake.



#### ICON SPORTS PERFORMANCE CENTER

Completed in June of 2013, Utah State's \$6.5 million, 26,329 square-foot ICON Sports Performance Center features areas for weight training, cardiovascular workouts and speed and agility training, as well as offices for staff. Built on existing university property at the northwest corner of Maverik Stadium, the state-of-the-art multi-level facility alleviated overcrowding in the previous 5,800 square-foot strength and conditioning center and accommodates over 400 student-athletes from 16 sports programs.



#### JIM & CAROL LAUB ATHLETICS-ACADEMICS COMPLEX

Completed in September of 2008, Utah State's \$12 million, three-story, 69,000 square-foot, Jim and Carol Laub Athletics-Academics Complex is a state-of-the-art multi-purpose facility that meets all of the athletic and academic needs of Utah State's 16 sports and 400-plus student-athletes. Within the facility, is the 11,000 squaré-foot Dale Mildenberger Sports Medicine Complex and Dr. John Worley Sports Medicine Research Center, the Steve Mothersell Athletics Hall of Honor and the 7,000 square-foot J. Ken "Kenny" Seamons Equipment Room. Also located on the first floor are locker rooms for football. The second floor houses coaches' offices and meeting rooms for football, including a 120-seat auditorium, and the student-athlete academics center is located on the third floor, which includes numerous study hall and tutor areas, a computer lab and the Dr. Randall and Julianne Stockham Student-Athlete Academics Hall of Honor.