

COACHES

### Head Coach Smoke Laval



Smoke Laval Head Coach

eplacing a coaching legend is, in most cases, an unattainable goal. Continuing the legacy generated by the legend is, in Smoke Laval's case, the primary objective.

Raymond "Smoke" Laval is in his first season as LSU's head coach after serving seven years (1994-2000) as the head coach at the University of Louisiana-Monroe. Laval worked as LSU's administrative assistant during the 2001 campaign before taking over the head coaching duties last



Smoke Laval worked seven seasons (1994-2000) as the head coach at Louisiana-Monroe before returning to LSU.

# "I know as well as anyone the magnitude of the expectations to win at LSU. That's why I'm here, and that's why our players are here."

- LSU head coach Smoke Laval

summer from the legendary Skip Bertman, who led LSU to five NCAA championships and 11 College World Series appearances during an 18-year (1984-2001) tenure. Laval,46, worked as Bertman's top assistant coach for 10 seasons (1984-93),helping lead LSU to its first two NCAA titles in 1991 and 1993. During Laval's 10 years as assistant coach, LSU posted a 483-182-1 record, won five SEC titles, appeared in six College World Series and captured two national championships.



Smoke Laval (second from left) served as Skip Bertman's (center) top assistant coach from 1984-93.

Laval helped Bertman create what has become the nation's No.1 college baseball program. Accordingly, Bertman – now LSU's athletics director – has rewarded Laval with the opportunity to perpetuate the Tigers' phenomenal heritage.

Laval established a reputation at LSU as one of the nation's best recruiters and brightest assistant coaches, as the Tigers reached the College World Series in only the third season (1986) of the Bertman-Laval regime. LSU followed the '86 CWS appearance with Omaha berths in 1987, 1989 and 1990 before the Tigers claimed the school's first baseball national title in 1991. After LSU captured its second NCAA crown in 1993, Laval departed Baton Rouge to become the head coach at Northeast Louisiana (now Louisiana-Monroe).

During his assistant coaching tenure at LSU, Laval -- who worked as the Tigers'primary recruiter – tutored 24 players who would eventually reach the major leagues. Some of the major leaguers with whom Laval worked include all-stars Albert Belle

# Head Coach Smoke Laval

(Cleveland, Chicago White Sox, Baltimore) and Paul Byrd (Philadelphia, Kansas City), and first-round draft picks Ben McDonald (Baltimore, Milwaukee), Rick Greene (Cincinnati, Minnesota), Todd Walker (Minnesota, Colorado, Cincinnati) and Russ Johnson (Houston, Tampa Bay).

Laval compiled a 241-159 (.603) mark as the head coach at ULM, guiding the Indians to NCAA Regional appearances in 1995,1999 and 2000. The 2000 club posted a 41-22 mark en route to the Southland Conference title, tying the ULM record for wins. Laval, the 1999 SLC Coach of the Year, also led the Indians to the 1999 regular-season title and to the 1995 conference tournament crown. He was voted the 1995 Louisiana Coach of the Year by the Louisiana Sportswriters Association.

Laval helped make ULM baseball one of the hottest attractions in the Northeast



During Smoke Laval's tenure as an LSU assistant coach from 1984-93, the Tigers won two national championships and five SEC titles.



Smoke and Pam Laval with children Jamie and Brandon, and dogs Ribby and Shortstop

Louisiana region. The Coaches Committee, a baseball booster organization started by Laval, grew from 62 members in its first year to over 200 members by the end of his tenure.

Laval supervised major improvements to ULM's Indian Field, including the addition of an outdoor batting facility, a picnic area for Coaches Committee members, renovations to

the locker room,a players'lounge, a new sound system and a new scoreboard.

Laval began his coaching career in 1977 as an assistant at Jacksonville University before moving to Wolfson High School in Jacksonville as a baseball and football coach. He served as a graduate assistant at LSU in 1979 under former Tiger head coach Jack Lamabe before working two years as an




Smoke Laval (right) succeeds the legendary Skip Bertman (left) as LSU's head coach.

"Smoke certainly deserves this opportunity. He has done everything necessary to earn the position of head coach at LSU. He was with me at the beginning, when nobody believed baseball could be successful at LSU, or in the SEC. The only thing on the locker room walls when we got here was food. That obviously has changed, and Smoke played a large role in making it happen."

- Former LSU head coach and current athletics director Skip Bertman

# Head Coach Smoke Laval



Smoke Laval helped lead LSU to national championships in 1991 and 1993.

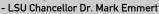
assistant at Gulf Coast Community College in Panama City, Fla.

Laval served as an assistant coach at Florida for two seasons (1982-83) before returning to LSU to work under Bertman.

Laval holds a bachelor's degree (1977) from Jacksonville in physical education and a master's degree (1979) from LSU in administration. The McDonald, Pa., native played two seasons at Gulf Coast Community College, where he lettered as a catcher. He completed his playing career at Jacksonville, where he led the ninth-ranked Dolphins in hitting at the 1976 NCAA South Regional.

Laval and his wife, Pam, are the parents of two children, Brandon and Jamie.

"I am extremely pleased that Coach Laval has returned to LSU. This appointment provides continuity and leadership for the best collegiate baseball program in the nation and allows for a smooth transition. Coach Laval's record of success, his approach to the game, and his concern for his student-athletes make him an excellent fit with LSU."





Smoke Laval meets with LSU head football coach Nick Saban (left) and athletics director Skip Bertman (right).

#### The Smoke Laval File

#### PERSONAL DATA

Full Name: . . Raymond Peter Laval

Birthdate: ...December 20,1955, in McDonald, Pa. Wife: ...... Former Pam Lewis of Reserve, La.

Children: ....Jamie and Brandon

#### **EDUCATION**

1973		South Fayette HS (McDonald, Pa.)
1977	Bachelor's in Physical Education.	Jacksonville University
1979	Master's in Administration	ISII

#### PLAYING EXPERIENCE

1970-73	Catcher .	South Fayette High School
1974-75	Catcher .	Gulf Coast Community College
1976-77	Catcher .	Jacksonville University

#### **COACHING EXPERIENCE**

1977	. Jacksonville University
1978 Assistant Coach	. Wolfson High School (Jacksonville,Fla.)
1979 Graduate Assistant Coach	. LSU
1980-81 Assistant Coach	. Gulf Coast Community College
1982-83 Assistant Coach	. University of Florida
1984-93Assistant Coach	. LSU
1994-2000Head Coach	. University of Louisiana-Monroe
2001 Administrative Assistant	. LSU
2002 Head Coach	. LSU

#### HEAD COACHING RECORD

YEARW-L	SCH00L	. HIGHLIGHTS
1994 20-33	UL-Monroe	. Defeated Three NCAA Tournament Teams
1995 37-20	UL-Monroe	. SLC Tournament Champions; NCAA Regional Participant
199641-19	UL-Monroe	. School-Record 41 Wins; SLC Louisiana Division Champions
199733-21	UL-Monroe	. Became Fourth Coach in ULM History To Record 100 Wins
199833-22	UL-Monroe	. Led SLC In Hitting For Third Straight Season
1999 36-22	UL-Monroe	. SLC Champions; NCAA Regional Participant
200041-22	UL-Monroe	. SLC Champions; NCAA Regional Participant

#### **COACHING HONORS**

1995	Louisiana Sportswriters Association Coach of the Year
1999	Southland Conference Coach of the Year

# Assistant Coaches



Dan Canevari
Assistant Coach

Dan Canevari, who enters his 12th season as a member of the LSU baseball staff, has played an integral role in guiding the Tigers to five national championships in the past 11 seasons. That role has become even more significant in 2002, as Canevari will serve both as LSU's pitching coach and third-base coach.

Canevari,43, was named pitching coach in June, 1997,after serving four seasons as the Tigers'administrative assistant. He worked for three years as an LSU graduate assistant coach prior to becoming a full-time staff member in August,1993. His appointment continued a long-time association with legendary coach Skip Bertman,which began in 1977 when Canevari was a pitcher at the University of Miami (Fla.) and Bertman served as the Hurricanes'pitching coach.

The Canevari-Bertman combination helped to produce six NCAA championships, including five at LSU (1991, '93, '96, '97,'00) and one at Miami (1982).

During his previous 11 seasons at LSU, Canevari has earned a reputation as a vibrant, innovative coach and administrator with the talent to excel in all facets of a Division I program.

Canevari's 1998 staff posted the best ERA in the Southeastern Conference (4.39), and his 2000 staff helped lead LSU to the national championship with a stingy 3.44 ERA in the Tigers'nine NCAA Tournament games. Relief pitcher Trey Hodges was named the Most Outstanding Player of the 2000 College World Series.

Canevari in 2001 tutored left-hander Lane Mestepey, who earned National Freshman of the Year and SEC Freshman of the Year accolades.

Canevari has helped to produce some of the greatest pitchers in LSU history, including six major leaguers – Chad Ogea, Paul Byrd, Rick Greene, Mike Sirotka, Randy Keisler and Kurt Ainsworth.

In addition to his duties as pitching coach, Canevari edits and produces the Tigers'scouting videos, and he recruits players around the country. During his LSU tenure, he has supervised several aspects of the program, including facility management, equipment purchases, recruiting trip organization and community relations. He served as

director of the Skip Bertman Baseball Camp -- one of the nation's most highly respected camps – from 1995-2001.

Canevari, a native of Millerton, N.Y., came to LSU in 1991 after serving as the head coach at Coral Gables (Fla.) High School for three seasons.

Canevari earned his bachelor's degree in 1980 and his master's degree in 1983 from the University of Miami.He pitched for the Hurricanes from 1977-79 under the tutelage of Bertman,who was Miami's pitching coach from 1976-83.

Canevari worked as a graduate assistant coach at Miami from 1981-83 before becoming an assistant coach and teacher in 1984 at Southwest Miami High

School. He was promoted to head coach at Southwest Miami in 1985, and his team set a school record for wins with a 25-7 mark.

Canevari spent the 1986 and 1987 seasons at Southwest Miami before assuming the head coaching job at Coral Gables High in 1988. He coached former LSU all-American pitcher Rick Greene at Coral Gables and his 1990 team posted a 21-7 record, establishing a school mark for single-



Dan Canevari has coached some of the greatest pitchers in LSU history, including six major leaguers.

season victories.

Canevari is married to the former Cortney Bilotti. He has three daughters, Tiffany (17), Barrett (11) and Avery (5), and one son, Nicholas (1).



Dan and Cortney Canevari with Nicholas, Barrett and Avery

### **Assistant Coaches**




Turtle Thomas
Assistant Coach

Henry "Turtle" Thomas joined the LSU staff on July 1,1999, after serving 12 seasons as an assistant coach at Miami (Fla.). Thomas, 48, serves as the Tigers' recruiting coordinator and hitting instructor, and he supervises LSU's catchers. As the recruiting coordinator and hitting coach at Miami, Thomas helped lead the Hurricanes to six consecutive College World Series appearances (1994-99), including the 1999 national championship.

Thomas'success has continued at LSU, as he helped direct the Tigers to the 2000 CWS title. Under his supervision, LSU's 2000 hitters established Southeastern Conference single-season records for hits (864) and doubles (194), and the Tigers set a school mark for batting average (.340). Thomas'star pupil in 2000 was LSU catcher Brad Cresse, who led the nation in home runs (30) and RBI (106). Cresse also won the 2000 Johnny Bench Award as the nation's most outstanding collegiate catcher.

Thomas has developed a reputation as one of the nation's best college baseball



Turtle Thomas helped the 2000 LSU hitters set SEC records for hits (864) and doubles (194), and a school record for batting average (.340).

recruiters, as *Collegiate Baseball* ranked his 2001 LSU class No.2 in the country. *Collegiate Baseball* ranked each of his Miami recruiting classes from 1989-99 in the top 10.The 1989, '92 and '94 classes were ranked No.1, and the 1991 and '99 classes were ranked No.2.

More than 50 of Thomas' recruits have gone on to play professional baseball, including major leaguers like catcher Charles Johnson -- a National League Gold Glove recipient -- pitcher Alex Fernandez and catcher Jorge Fabregas. Thomas also recruited third baseman Pat Burrell, the No. 1 selection in the 1998 major league draft by the Philadelphia Phillies.

In addition to his recruiting duties, Thomas served as Miami's hitting coach from 1996-99. In his first three seasons in that capacity, the Hurricanes posted a .334 team batting average and a .557 slug-

ging percentage while averaging more than nine runs per game. Miami's 1999 NCAA championship team batted .333 and launched 104 home runs.

Thomas is a 1975 graduate of High Point (N.C.) College, and he earned a master's degree from UNC-Greensboro in 1978. He was a four-year letterman at catcher, playing two seasons at Campbell University before completing his final two undergraduate years at High Point.

Thomas worked as an assistant coach at Clemson from 1979-85 before joining the



Turtle Thomas' 2001 LSU recruiting class was ranked No. 2 in the nation by Collegiate Baseball.

Georgia Tech staff under current Miami head coach Jim Morris.Thomas worked two years at Georgia Tech, where he was elevated to assistant head coach. He was then hired by legendary Miami coach Ron Fraser on October 13, 1987.

Thomas is married to the former Maria Carmen Nateman, and they have three children, Kevin, Kristen and Keith.

Finally, why the name "Turtle?"

Thomas explains, "It wasn't because I was slow, some kid in junior high school thought I looked like a turtle."



Turtle and Maria Thomas with Kevin, Kristen and Keith

### **Assistant Coaches**



20 Jody Autery

Jody Autery begins his first season as LSU's volunteer assistant coach after working two seasons as a student assistant for the Tigers.

Autery, 27, coaches the LSU outfielders, and he serves as co-director of the Smoke Laval Baseball Camp with administrative assistant Brady Wiederhold.

A native of Selma, Ala., Autery was a pitcher at Cumberland University in

Lebanon, Tenn., where he helped lead his team to a runners-up finish at the 1995 NAIA College World Series. Autery also played tight end for the Cumberland football team.

Autery played baseball, football and basketball as a prep athlete at Catherine (Ala.) Academy, which captured two Alabama state football titles during his career.

Autery and his wife, Beth, were married in 1996.A 2001 LSU graduate, he plans to earn a master's degree in sports administration. Autery was born on July 22, 1974.





Beth and Jody Autery

#### Administrative Assistant



Brady Wiederhold

Administrative Assistant

Brady Wiederhold begins his first season as the LSU administrative assistant after serving two seasons as the pitching coach at the University of Louisiana-Monroe. Prior to his tenure at ULM, Wiederhold worked four seasons as the pitching coach at Kennesaw (Ga.) State.

Wiederhold will supervise the day-to-day operations of the LSU program, and he will work as co-director of the Smoke Laval Baseball Camp with volunteer coach Jody Autery.

Wiederhold in 2000 directed the ULM pitching staff to a Top 15 national ranking in team ERA, and the Indians' top three pitchers - Kevin Orga, Kenny Holubec and Mike

Wombacher - combined to form the nation's fifth-best rotation. Under Wiederhold, ULM in 2000 set the school's single-season strike - out mark en route to a school-record 41 wins.

During Wiederhold's tenure at Kennesaw State, the Owls appeared in four Division II College World Series. KSU won the 1996 national title and were runners-up in 1998 and 1999. Wiederhold's KSU pitching staffs led the nation in ERA in 1997 and 1998.

Prior to his stint at KSU, Wiederhold spent two seasons as an assistant coach at Oglethorpe University in Atlanta. During his stay at Oglethorpe,the Stormy Petrels went 46-28 overall (.622 winning percentage) with a Southern Collegiate Athletic Conference Eastern Division title in 1994.

Wiederhold was a four-year letterman at Kennesaw State from 1990-93.The former catcher was named the squad's top defensive player as a senior and was selected to the 1990 Georgia Intercollegiate Athletic Conference all-Freshman team.

Wiederhold,31, earned his bachelor's of science in sports management from Kennesaw State in 1994. A native of Columbus, Ga., he is married to the former Aimee Wooster, and they have one son, Dalton,born in September, 2001.



Aimee and Brady Wiederhold with son Dalton

### Support Staff



#### Shawn Eddy

#### **Assistant Trainer**

Shawn Eddy is in his sixth season as an assistant trainer for the LSU athletic department. His primary responsibility is working with the baseball program, as he supervises the Tigers' needs in the areas of medicine and rehabilitation.

Eddy came to LSU in July, 1996, from Vanderbilt University, where he worked as a graduate assis-

tant trainer for two years.

Eddy earned a bachelor's degree in exercise physiology in 1994 from the University of West Virginia. He also earned a master's degree from Vanderbilt in health promotion and education.

Eddy, 30,is engaged to LSU softball assistant coach Ashlee Ducote,a former all-SEC player for the Tigers. Eddy was born on November 23,1971.



#### Jim Nowell

#### **Assistant Strength & Conditioning Coordinator**

Jim Nowell is in his second season on the strength and conditioning staff, as he came to LSU in August, 2000, from Madison (Miss.) Central High School. Nowell served for three years as Madison Central's head strength coach and football defensive coordinator.

Nowell supervises the strength training of the nationally-renowned LSU baseball program, and he also works with the Fighting Tiger football and softball teams.

A 1990 graduate of Southern Mississippi, Nowell earned his master's degree at William Carey College, in Hattiesburg, Miss., graduating in 1998 with a 4.0 gpa.

After his graduation from USM, Nowell served as secondary coach/teacher at Byram (Miss.) High School. He then spent two years at Clinton (Miss.) High School as head ninth grade coach and line-backers coach.Nowell spent the next year as secondary coach at Escambia High in Pensacola,Fla., and he returned to Mississippi the next year to serve as defensive coordinator at Collins High.

Nowell joined the staff at Madison Central High in August of 1997, serving as defensive coordinator, powerlifting coach, strength coach, and assistant athletic director. While at Madison Central, Nowell helped guide the football team to a 36-7 record, including a perfect 15-0 mark and a 5A state championship in 1999. He also led the powerlifting team to back-to-back state titles, and he was named Mississippi Strength Coach of the Year in May of 2000.

Nowell has coached three Mississippi state record-holders in powerlifting. His 2000 squad set a state record by scoring 62 points in the state meet, and seven of his lifters squatted over 600 pounds.

Nowell, 35, is married to the former Linda Vernamonti, and they have two children, Taylor (10) and Jordan (4).



#### George Branigan

#### **Equipment Manager**

George Branigan is in his second season as a student equipment manager for the LSU baseball program. A native of Kenner, La., Branigan prepped at Brother Martin High School in New Orleans, where he earned letters in football as a linebacker and in baseball as a catcher.

Branigan is majoring in business at LSU. He was born on March 19,1982.



#### B.J. Branigan

#### **Equipment Manager**

B.J. Branigan is in his first season as a student equipment manager for the LSU baseball program. A native of Kenner, La., Branigan prepped at Brother Martin High School in New Orleans, where he participated in baseball (right fielder), cross country and swimming (team captain). He helped lead Brother Martin to state cross country

titles in 1998 and 1999.

Branigan, whose interests include swimming and running, is a business administration major at LSU, with an emphasis in pre-law. He was born on August 13,1983.



#### Ryan Babin

#### **Equipment Manager**

Ryan Babin is in his first season as a student equipment manager for the LSU baseball program. A native of Gonzales, La., Babin prepped at East Ascension High School, where he participated in baseball and soccer.

Babin, who has not yet declared a major at LSU, says "it is a life-long dream to attend school

here and be a part of the baseball program." He was born on July 11, 1983.



Bill Franques
Publicist/Stadium Announcer



Virginia Robertson
Secretary



Lindsey Parker Student Secretary



Dawn Didier
Student Trainer





Head coach Skip Bertman completed his remarkable LSU career with an 870-330-3 (.724) record.

# Tigers Reach Super Regional in Bertman's Final Season

he 2001 LSU Tigers posted a 44-22-1 overall mark and advanced to NCAA Super Regional play, where the Tigers dropped two of three games to Tulane at Zephyr Field in Metairie. The Tigers failed to earn a berth in the College World Series for just the second time in six seasons, however, LSU did reach the "Sweet 16" of the NCAA Tournament for the third straight year.

In the final 2001 polls, LSU was ranked No. 9 by *Baseball America*, No. 10 by *Collegiate Baseball* and No. 9 by Baseball Weekly.

LSU played host to an NCAA Regional for the 12th straight year, as the Tigers defeated Virginia Commonwealth in the regional final to advance to the super regional. The Tigers also claimed the SEC Western Division title for the eighth time in 10 seasons, registering an 18-12 conference mark. LSU placed second in the SEC Tournament, dropping a 4-1 decision to Mississippi State in the title game.

The 2001 campaign marked the final season for legendary head coach Skip Bertman,

who had announced his plans to retire from coaching in the summer of 2000. Bertman, who now serves as LSU's athletics director, guided the Tigers to five NCAA titles, including back to-back championships in 1996 and 1997. His teams drew huge crowds to venerable Alex Box Stadium, as LSU led the nation in attendance in each of his final six seasons (1996-2001).

Bertman guided the Tigers to a 870-330-3 (.724) record in his 18-year tenure, including the 1991,1993, 1996,1997 and 2000 NCAA titles,11 College World Series appearances

and Southeastern Conference championships in 1986, 1990,1991, 1992, 1993,1996 and 1997. He was named National Coach of the Year on six occasions - 2000,1997, 1996,1993, 1991 and 1986, and he served as head coach of the 1996 U.S. Olympic team, which captured the bronze medal in Atlanta.

In a Baseball America poll released in January 1999, Bertman was voted the second greatest college baseball coach of the 20th century, trailing only Rod Dedeaux of Southern California

#### Skip Says Good-Bye to "The Box"

With the final out of the May 27 NCAA Regional championship game versus Virginia Commonwealth looming, the crowd at Alex Box Stadium broke into a cheer of "Thank you, Skip," as all realized that more than likely they were witnessing the final out of Bertman's storied 18-year career at Alex Box Stadium.

Moments after VCU's Danny Lopaze flew out to LSU's Todd Linden in left field, it was over. Bertman finished his illustrious career with a sparkling 547-124-1 mark at home, a winning percentage of .815. The Tigers closed 27-10 at home in 2001, giving Bertman 17 of 18 years with at least 25 wins at home and a percentage of .711 or better at "The Box."

#### Tigers, Wave Set Records

The LSU-Tulane NCAA Super Regional played at Zephyr Field in Metairie produced the highest total attendance - 35,268 - for a super regional series. The Game 3 attendance on June 3 of 11,870 was also the largest single-game crowd for an outdoor baseball game in the state of Louisiana.

Game 1 drew 11,679 fans and Game 2 attracted 11,719 patrons, as the series regis-



The 2001 Tigers won the SEC Western Division and advanced to the NCAA Super Regional.



LSU and Tulane drew a total of 35, 268 fans for the three-game NCAA Super Regional at Zephyr Field in Metairie.

#### LSUin the NCAA Tournament

LSU improved its NCAA Tournament record in 2001 to 90-31, maintaining the all-time highest winning percentage of .744. Of LSU's 13 regional championships, the Tigers have claimed 11 in the friendly confines of Alex Box Stadium, where the Tigers are 50-9 all-time in the NCAA Tournament.

LSU holds a 61-18 mark in pre-CWS NCAA Tournament play, good for a .772 winning percentage.

In super regional play, LSU is 3-4 since the current format was introduced in 1999. The Tigers were swept in 1999 at Alabama, LSU swept UCLA in 2000 en route to its fifth national championship, and the Tigers lost two of three games at Tulane in 2001. LSU is one of six teams to make the super regionals all three years, and the only school from the SEC to do so. The others to go three-for-three are Florida State, Miami, Clemson, USC and Stanford.

In championship round play (games

that are to advance to the next round), LSU is 21-4, including losses in Games 2 and 3 of the 2001 Super Regional versus Tulane.

#### LSU vs. the Super Regional Field

The Tigers played four of the other 15 teams in the super regional field of 16, and the Tigers posted a 6-9 mark against "Sweet 16" teams. Here's a look at those games:

DATE	OPPONENT	SITE	SCORE
3/7	Tulane	Baton Rouge	L,13-3
3/9	Georgia	Athens	L,8-7 (11)
3/10	Georgia	Athens	W, 5-3(11)
3/11	Georgia	Athens	L,4-3 (11)
3/23	Miss.State	Starkville	W, 9-1
3/24	Miss.State	Starkville	W, 7-1
3/25	Miss.State	Starkville	L,13-0
4/6	S. Carolina	Columbia	W, 5-3
4/7	S. Carolina	Columbia	W, 12-5
4/8	S. Carolina	Columbia	L,4-2
4/11	Tulane	Metairie	L,7-6
5/20	Miss.State	Birmingham	L,4-1
6/1	Tulane	Metairie	W, 4-3(11)
6/2	Tulane	Metairie	L,9-4
6/3	Tulane	Metairie	L,7-1

tered a per-game average of 11,756.

One mark that was out of reach,though, is the record attendance for an NCAA pre-CWS session, which was set in 1995 when 15,379 watched Oklahoma defeat Auburn in Oklahoma City in the final of the Midwest I Regional.

LSU and Tulane had already set an attendance record during the regular season as their April 11 game at Zephyr field drew 11,669,at the time the largest outdoor baseball crowd in Louisiana.

The record for any Louisiana game was set in 1981 at the Superdome between UNO and Tulane, when an estimated 14,000 turned out.

#### Tigers Set Per-Game Home Mark

Although LSU did not break its singleseason attendance record of 286,874 set in 2000, the Tigers did manage to put up one attendance record.

In 37 home dates in 2001,LSU drew 276,622 fans through the turnstiles at Alex Box Stadium,good for an NCAA per-game record of 7,476. It marked the third consecutive year LSU has averaged 7,000 or more fans per game and gave LSU its sixth consecutive NCAA attendance championship

#### Double Figures=Post-Season Victory

The Tigers scored 10 or more runs in all three of their 2001 NCAA Regional victories, as LSU has now won 14 consecutive postseason games when scoring in double figures. The last LSU loss when getting 10 or more runs was an 11-10 setback to East Carolina in the second game of the 1999 regional.

Unfortunately, pitching has often made

10 runs a necessity rather than a luxury. LSU won all six post-season games in 2001 (three in the SEC Tournament, three in the regional) when scoring 10 or more runs, but lost four of the last five games in which they failed to reach 10 runs.

LSU is 42-2 all-time in NCAA Tournament games in which it scores 10 or more runs, with the only other loss besides the aforementioned setback to East Carolina coming in a 15-12 loss in 1993 to Kent State. When counting the SEC Tournament, LSU is 58-3 when scoring 10 or more runs in the post-season.

#### Post-Season Power Surge

The Tigers played longball quite nicely in the post-season, as LSU clubbed 18 home runs in 11post-season games, moving the Tigers to 98 on the year.

The Tigers'four home runs in the regional championship game against VCU tied a season high for homers in a game,set previously in 2001 against Duquesne (February 23), Arizona State (March 3), South Carolina (April 7) and Vanderbilt (April 22).

#### Tigers Struggle in Close Games

Although LSU fans would have preferred the games not to be so close, the Tigers did manage to win one-run games in the super regional (4-3 over Tulane) and the regional (10-9 over Minnesota). LSU completed the season with a 5-9 mark in one-run games.

LSU finished the year with a 14-8 all-time mark in one-run games in the NCAA Tournament, as the Tigers have won nine of their last 11 outings decided by one run in the NCAAs, including a pair of CWS championship game victories over Miami in 1996 and Stanford in 2000.

The Tigers, however, did not post a comeback victory in 2001 when trailing entering the final inning. LSU hasn't done that since a victory in 2000 against South Carolina. The Tigers'last come-from-behind win in an NCAA Tournament game on the final at-bat was, of course, the famous 1996 CWS title game with Miami when Warren Morris delivered his two-out, two-run homer for a 9-8 victory.

# Tigers Find "RISP" Groove in NCAA Regional

For much of the regular season, the Tigers struggled to get runners home from scoring position, a key component of a team's ability to score runs and in turn win games. But in the NCAA Baton Rouge Regional, that problem was solved.

In four regional games, the Tigers hit a sterling .415 (17-for-41) with runners in scor-

ing position, and converted 13 of 16 RBI opportunities with a runner at third and less than two outs. The key catalysts came from the heart of the LSU lineup, as Wally Pontiff was 4-for-7 (.571) and Todd Linden was 4-for-8 (.500) with an RBI opportunity on the table.

Producing in the clutch was nothing new for the LSU third baseman, as Pontiff completed the season batting .404 (40-for-99) with runners in scoring position.

As a team,LSU finished the season with a solid .327 RISP average.


# Mestepey Named National Co-Freshman of the Year

LSU pitcher Lane Mestepey was named 2001 National Co-Freshman of the Year (with Wake Forest 1B Jamie D'Antona) by *Collegiate Baseball* magazine. The southpaw from Zachary, La., was also named a third team All-American by *Collegiate Baseball*, as he was the only Tiger player selected to any of the All-America squads by the Tucson-based publication.

Prior to the SEC Tournament, Mestepey was named the SEC's Freshman of the Year and also earned First-Team All-SEC honors

Mestepey went 11-3 with a 3.75 ERA in 2001, recording 79 strikeouts in 139.1 innings. He turned in a brilliant 10-inning performance in LSU's Super Regional win over Tulane on June 1, limiting the Green Wave to three runs on 11 hits with one walk and six strikeouts. Mestepey fired 153 pitches as LSU finally prevailed, 4-3, in 13 innings.

Mestepey also delivered a gutsy effort



Shortstop Ryan Theriot was the third-round draft choice of the Chicago Cubs.



Pitcher Lane Mestepey earned National Co-Freshman of the Year honors from Collegiate Baseball magazine.

May 27 against VCU in the regional championship game. Despite pitching a little more than 48 hours after he threw 106 pitches in 5 2/3 innings against Minnesota, Mestepey came back and threw 6 1/3 innings to help LSU to the victory and the super regional berth. That effort earned the southpaw alltournament team honors at the Baton Rouge Regional.

#### Pontiff Finishes On a Tear

LSU third baseman Wally Pontiff earned all-tournament honors at the NCAA Baton Rouge Regional with his solid play, as he batted .316 (6-for-19) with five RBIs to help the Tigers claim the regional title. Pontiff ,a 2001 first-team all-SEC selection, proved to be one of the Tigers'leaders down the stretch,as he



Outfielder Todd Linden led LSU in homers (20) and RBI (76).

batted .362 (17-for-47) in post-season games with 10 RBI. He completed the 2001 campaign riding a 14-game hitting streak

#### Fontenot, Theriot Complete Outstanding Careers

Second baseman Mike Fontenot and shortstop Ryan Theriot, who were instrumental in LSU's drive to the 2000 NCAA championship, completed their collegiate careers in 2001. Fontenot, a first-round selection of the Baltimore Orioles in the 2001 major league draft, earned first-team all-SEC recognition as he batted .339 (75-for-221) with 14 homers and 50 RBI. Fontenot, the 2000 National Freshman of the Year, finished his two-year career with a .347 average (178-for-513), 26 doubles, 31 homers and 114 RBI.

Fontenot's .347 career batting average ranks No.9 in the LSU record book.

Theriot, a third-round selection of the Chicago Cubs, was LSU's second-leading hitter in 2001, batting .353 (94-for-266) with 18 doubles, three triples, one homer and 48 RBI. The Baton Rouge native earned second-team all-SEC honors, and he completed his three-year career with a .326 (255-for-783) batting average, 43 doubles, nine triples, five homers, 37 steals and 130 RBI.

Theriot finished his career in the Top 10 in several LSU career categories, including hits (No. 8 – 255), triples (No. 9 – nine) and walks (No. 5 – 157). He also collected 625 career assists, tying Jason Williams (1993–96) for first place in LSU annals.



Second baseman Mike Fontenot received first-team all-SEC recognition.

Miscellaneous: LSU's record when	
All Games	44-22-1
vs.SEC	
vs.non-SEC	
vs.SEC West	
vs.C-USA	
vs.SWAC	
vs.Big XII	
vs.Atlantic-10	3-0
vs. Pac-10	
vs.Southlandvs.Sun Belt	
vs.Big 10	
vs.Colonial	2-1
vs.Louisiana opponents	
vs.Ranked teams (at time of game)	
Game 1 of weekend series	
Game 3 of weekend series	
In TV games	
At Alex Box	27-10
On the Road	
At Neutral Sites	
In Extra Innings	
Day Games	
Night Games	22-9
One-run Games	
When scoring first	
When opponent scores first	
When trailing after 6	
When tied after 6	0-1-1
When leading after 7	42-4
When trailing after 7	
When tied after 7	
When trailing after 8	
When tied after 8	3-3-1
When starting right-handed pitcher	15-12
When starting left-handed pitcher	26-9-1
When opponent starts RHP	
When scoring 6+ runs	
When scoring 2 or fewer runs	0-4
Times shut out	
When allowing 6+ runs	19-11
Shutouts	
When scoring in double figures	23-1
When allowing double figures	2-5
When both teams score in double figures.	
When getting 10+ hits	
When hitting 3 or more home runs	
When hitting no home runs	
When allowing 10+ hits	
When allowing 5 or fewer hits	
When allowing 3 or more home runs When allowing no home runs	0-2 16-6-1
When Tigers have more hits	
When opponent has more hits	
Equal hits	
Monday	
Tuesday	
Thursday	
Friday	
Saturday	14-5
Sunday	
White jerseys	
Gold jerseys	
Gray jerseys	7-8-1
Black jerseys	

#### Linden a Two-Sided Power Hitter

Outfielder Todd Linden, a second-team all-SEC selection, hit a pair of home runs in the NCAA Baton Rouge Regional championship game to help the Tigers subdue Virginia Commonwealth and advance to the Super Regional.

Not only did Linden do the job at the plate, he did the job in the field as well. His running over-the-shoulder catch on a drive by VCU's Nick Jones to end the eighth inning turned momentum in the Tigers' favor, and Linden crushed the Rams' hopes once and for all with a three-run homer in the ninth.

The home runs brought Linden's season total to 20, and it marked the third time in 2001 that the transfer outfielder from Washington hit two home runs in the same game, as he did so at Alabama on April 28 and again at the SEC Tournament against Ole Miss on May 19. Amazingly, in each of the three games in which he homered twice,he hit one home run from each side of the plate, and in each case, he hit the right-handed home run first, then followed it up with another blast from the left side.

Linden completed the season as LSU's home run (20) and RBI (76) leader, and he earned Third-Team All-America recognition from *Baseball America*.

#### Tigers in the Major League Draft

Eight members of the 2001 LSU squad were selected in the major league draft:

#### Mike Fontenot, 2b

-Baltimore Orioles (1st round)

#### Todd Linden, of

-San Francisco Giants (1st round)

#### Ryan Theriot, ss

-Chicago Cubs (3rd round)

#### Jason Scobie, rhp

-New York Mets (15th round)

#### Bryan Moore, 1b

-St.Louis Cardinals (22nd round)

#### Shane Youman, lhp

-Pittsburgh Pirates (43rd round)

#### Sean Barker, of

-Toronto Blue Jays (46th round)

#### Billy Brian, rhp

-Cleveland Indians (47th round)

Fontenot, Linden, Theriot, Scobie, Moore and Youman all signed pro contracts, while Barker and Brian returned to LSU for their senior seasons in 2002.

#### LSU Week-by-Week in the Polls

DATE	BA	CB	BBW	
Pre-Season	3	4	2	
2/5	3	3	2	
2/12	3	4	3	
2/19	3	4	5	
2/26	2	3	5	

DATE	BA	CB	BBW
3/5	2	2	2
3/12	8	11	6
3/19	8	9	6
3/26	7	9	7
4/2	4	4	4
4/9	2	2	3
4/16	2	3	4
4/23	5	3	5
4/30	2	2	1
5/7	9	8	7
5/14	12	11	9
5/21	12	11	7
5/28	9	10	**
6/4	9	10	**
Final	9	10	9

#### LSU vs. Ranked Foes (11-8-1)

DATE	OPPONENT	RESULT
3/2	at Arizona St.	W, 12-11
3/3	at Arizona St.	W, 15-7
3/4	at Arizona St.	T, 5-5 (8)
3/7	Tulane	L, 13-3
3/9	at Georgia	L, 8-7 (11)
3/10	at Georgia	W, 5-3 (11)
3/11	at Georgia	L, 4-3 (11)
4/6	at South Carolina	W, 5-3
4/7	at South Carolina	W, 12-5
4/8	at South Carolina	L, 4-2
4/11	at Tulane	L,7-6
4/13	Ole Miss	W, 15-2
4/14	Ole Miss	L, 23-10
4/15	Ole Miss	W, 6-3
5/17	Ole Miss (SEC)	W, 13-2 (7)
5/19	Ole Miss (SEC)	W, 12-6
5/25	Minnesota (NCAA)	W, 10-9
6/1	Tulane (NCAA)	W, 4-3
6/2	Tulane (NCAA)	L, 9-4
6/3	Tulane (NCAA)	L,7-1

#### Comeback Victories

Contribution Tes										
DATE	OPPONENT	DEFICIT	TOOK LEAD*	<b>FINAL</b>						
2/11	Kansas St.	3-0(1)	2nd	14-8						
2/17	Houston (G1)	1-0(3)	3rd	9-4						
2/17	Houston (G2)	1-0(4)	6th	4-1						
2/18	Houston	1-0(2)	2nd	14-6						
2/23	Duquesne	3-0 (2)	3rd	13-9						
2/25	Duquesne	1-0(2)	2nd	12-2						
3/2	at Arizona St.	7-2 (5)	6th	12-11						
3/3	at Arizona St.	2-1 (3)	4th	15-7						
3/4	at Arizona St.	5-3 (7)	8th (tied)	5-5						
3/10	at Georgia 1	2-1 (6)	11th	5-3						
3/16	Florida 2	5-0 (2)	7th	18-10						
3/18	Florida	5-1 (4)	5th	10-7						
4/6	South Carolina	2-1 (3)	4th	5-3						
4/13	Ole Miss	1-0(2)	5th	15-2						
4/15	Ole Miss	3-2 (4)	6th	6-3						
4/27	at Alabama	1-0(2)	7th	4-2						
4/28	at Alabama	7-3 (5)	9th	8-7						
5/25	Minnesota	8-7 (6)	7th	10-9						
*—inc	dicates inning in	which LS	U took lead	it						

never relinquished

1—LSU took 3-2 lead,but gave it up in bottom of

the eighth.
2—LSU recovered to take the lead in the 3rd,but fell behind 10-8 in the 6th.

# 2001 Results

CAME DATE	ODDOCING TEAM	14/	CCODE	_	_	ь		E/ D			ININIC	OVERALL	CEC	DITCHED OF DECORD	ATTEND	TIME
<b>GAME DATE</b> Feb. 10	OPPOSING TEAM Kansas St.	VV	SCORE 8-9	L	1	<b>R</b> 8	<b>Н</b> 11	<b>E/ R</b> 1/ 9	<b>H</b> 13	<b>E</b> 2	INNS 9	<b>OVERALL</b> 0- 1- 0	<b>SEC</b> 0- 0- 0	PITCHER OF RECORD Scobie (L 0-1)	<b>ATTEND</b> 7647	TIME 3:22
Feb. 10	Kansas St.	1/1/	4-0	L		4	7	1/ 0	6	1	9	1- 1- 0	0- 0- 0	Youman (W 1-0)	7580	2:14
Feb. 11	Kansas St.		14-8			14	, 17	5/8	10	1	9	2- 1- 0	0- 0- 0	Mestepey (W 1-0)	7535	3:13
Feb. 14	Louisiana-Monroe	V V	6-7	L		6	13	4/7	12	1	(11)	2- 2- 0	0- 0- 0	Guidry (L 0-1)	7445	4:04
Feb. 17	Houston	147	9-4	ь		9	10	1/4	9	5	9	3- 2- 0	0- 0- 0	Scobie (W 1-1)	7617	2:58
Feb. 17 Feb. 17	Houston		4-1			4	9	0/1	5	0	9	4- 2- 0	0- 0- 0	Hill, J. (W 1-0)	7202	3:11
Feb. 17 Feb. 18	Houston		14-6			14	16	1/6	15	2	9	5- 2- 0	0- 0- 0	Corcoran (W 1-0)	7627	3:03
Feb. 18 Feb. 20	McNeese St.	W				7	11	1/ 3	6	8	9	6- 2- 0	0- 0- 0	Nugent (W 1-0)	7588	2:39
Feb. 23	Duquesne		13-9			13	16	1/ 9	11	0	9	7- 2- 0	0- 0- 0	Corcoran (W 2-0)	7283	3:01
Feb. 24	Duquesne	W				24	24	3/5	11	3	9	8-2-0	0- 0- 0	Youman (W 2-0)	7173	3:20
Feb. 25	Duquesne	W				12	13	0/2	10	2	9	9- 2- 0	0- 0- 0	Mestepey (W 2-0)	7173	2:44
Feb. 27	Nicholls St.		16-4			16	20	2/4	7	3	9	10- 2- 0	0- 0- 0	Nugent (W 2-0)	7700	3:02
Mar. 2	at Arizona St.		12-11			12	14	1/11	11	2	9	11- 2- 0	0- 0- 0	Corcoran (W 3-0)	6043	4:01
Mar. 3	at Arizona St.		15-7			15	17	3/7	12	1	9	12- 2- 0	0- 0- 0	Youman (W 3-0)	6457	3:54
Mar. 4	at Arizona St.	vv	5-5		Т	5	11	2/5	8	0	8	12- 2- 0	0- 0- 0	None	5965	3:33
Mar. 6	Southern		6-11	L	1	6	8	2/11	15	1	9	12- 2- 1	0- 0- 0	Wilson (L 0-1)	7081	3:27
Mar. 7	Tulane		3-13	L		3	9	6/13	18	2	9	12- 3- 1	0- 0- 0	Corcoran (L 3-1)	8029	3:48
* Mar. 9	at Georgia		7-8	L		7	9	0/13	12	4	(11)	12- 4- 1	0- 0- 0	Nugent (L 2-1)	1776	4:02
* Mar. 10	at Georgia	147	5-3	ь		5	10	1/3	9	3	(11)	13- 5- 1	1- 1- 0	David (W 1-0)	2627	3:42
* Mar. 11	at Georgia	* *	3-4	L		3	6	2/4	9	0	(11)	13-6-1	1-2-0	David (L 1-1)	2822	3:04
Mar. 13	vs Southern	TA7	13-6	ь		13	13	0/6	3	2	9	14- 6- 1	1-2-0	Pettit (W 1-0)	1356	3:10
* Mar. 16	Florida	W				18	16	1/10	9	2	9	15- 6- 1	2-2-0	David (W 2-1)	8080	3:40
* Mar. 17	Florida		4-3			4	9	0/3	10	1	9	16- 6- 1	3-2-0	Mestepey (W 3-0)	7887	2:53
* Mar. 18	Florida	W				10	7	0/ 7	10	1	9	17- 6- 1	4-2-0	Pettit (W 2-0)	7562	3:19
* Mar. 23	at Mississippi St.		9-1			9	11	2/ 1	7	0	9	18- 6- 1	5- 2- 0	Pettit (W 3-0)	7236	2:47
* Mar. 24	at Mississippi St.		7-1			7	10	0/ 1	6	2	9	19- 6- 1	6-2-0	Mestepey (W 4-0)	9264	2:44
* Mar. 25	at Mississippi St.	• • •	0-13	L		0	1	0/13	17	1	9	19- 7- 1	6- 3- 0	Youman (L 2-2)	4373	3:18
* Mar. 30	Kentucky	W	6-2	_		6	8	1/2	9	1	9	20- 7- 1	7- 3- 0	Mestepey (W 5-0)	7575	2:23
* Mar. 31	Kentucky	W				9	15	1/5	9	0	9	21- 7- 1	8-3-0	Corcoran (W 4-1)	7828	3:07
* Apr. 1	Kentucky	• • •	5-9	L		5	10	4/9	13	1	9	21- 8- 1	8-4-0	Guidry (L 0-2)	7443	3:34
Apr. 3	New Orleans	W	7-2	_		7	11	1/2	8	1	9	22- 8- 1	8-4-0	Wilson (W 1-1)	7480	2:17
* Apr. 6	at South Carolina	W				5	8	0/3	7	0	9	23- 8- 1	9- 4- 0	Mestepey (W 6-0)	5806	3:04
* Apr. 7	at South Carolina		12-5			12	16	1/5	8	2	9	24- 8- 1	10- 4- 0	Corcoran (W 5-1)	5507	3:03
* Apr. 8	at South Carolina		2-4	L		2	9	1/4	6	0	9	24- 9- 1	10- 5- 0	Wilson (L 1-2)	4710	2:37
Apr. 10	vs Louisiana-Lafayette	W	12-7			12	13	3/7	7	3	9	25- 9- 1	10-5-0	Nugent (W 3-1)	8133	3:21
Apr. 11	at Tulane		6-7	L		6	8	4/7	8	2	9	25-10- 1	10-5-0	Corcoran (L 5-2)	11669	3:09
* Åpr. 13	Ole Miss	W	15-2			15	13	1/2	7	2	9	26-10- 1	11-5-0	Scobie (W 2-1)	8413	3:21
* Apr. 14	Ole Miss		10-23	L		10	14	3/23	23	0	9	26-11- 1	11-6-0	Corcoran (L 5-3)	8029	4:15
* Apr. 15	Ole Miss	W	6-3			6	10	4/3	9	0	9	27-11- 1	12-6-0	Mestepey (W 7-0)	7365	2:26
Apr. 17	Northwestern St.	W	9-7			9	10	5/7	9	2	9	28-11- 1	12-6-0	Nugent (W 4-1)	7994	3:11
Apr. 18	at Northwestern St.		8-10	L		8	12	4/10	8	3	9	28-12- 1	12- 6- 0	Hill, J. (L 1-1)	4214	3:32
* Apr. 20	Vanderbilt		5-7	L		5	5	0/7	10	1	9	28-13- 1	12- 7- 0	Mestepey (L 7-1)	7975	2:48
* Apr. 21	Vanderbilt		7-2			7	13	1/2	5	3	9	29-13- 1	13- 7- 0	Scobie (W 3-1)	7748	2:29
* Apr. 22	Vanderbilt		18-2			18	19	0/2	7	2	8	30-13- 1	14- 7- 0	Nugent (W 5-1)	7581	3:19
Apr. 24	Southeastern La.		7-4			7	6	1/4	8	2	9	31-13- 1	14- 7- 0	Corcoran (W 6-3)	7416	2:54
Apr. 26	at Louisiana-Monroe		16-4			16	14	1/4	7	5	8	32-13- 1	14- 7- 0	Wilson (W 2-2)	4637	2:52
* Apr. 27	at Alabama		4-2			4	11	1/2	4	2	9	33-13- 1	15- 7- 0	Mestepey (W 8-1)	6190	2:54
* Apr. 28	at Alabama		8-7			8	14	2/7	10	0	9	34-13- 1	16- 7- 0	Corcoran (W 7-3)	5922	3:01
* Apr. 29	at Alabama		8-3			8	10	1/3	6	1	9	35-13- 1	17- 7- 0	Nugent (W 6-1)	6019	2:44
May 1	at New Orleans	W	12-1			12	18	3/ 1	2	0	7	36-13- 1	17- 7- 0	Pettit (W 4-0)	7667	2:28
* May 4	at Arkansas		1-8	L		1	5	2/8	13	0	9	36-14- 1	17- 8- 0	Mestepey (L 8-2)	4392	2:34
* May 5	at Arkansas		4-5	L		4	7	2/5	9	1	9	36-15- 1	17- 9- 0	Corcoran (L 7-4)	3628	3:06
* May 6	at Arkansas		3-4	L		3	8	1/4	5	0	9	36-16- 1	17-10- 0	Nugent (L 6-2)	3957	2:53
* May 11	Auburn	W	20-5			20	18	2/5	10	3	9	37-16- 1	18-10- 0	Mestepey (W 9-2)	7885	3:27
* May 12	Auburn		5-7	L		5	9	1/7	10	4	9	37-17- 1	18-11- 0	Guidry (L 0-3)	7926	2:47
* May 13	Auburn		7-9	L		7	11	2/ 9	13	2	9	37-18- 1	18-12- 0	Mestepey (L 9-3)	7698	2:57
# May 16	vs Florida		10-0			10	11	0/0	3	0	7	38-18-1	18-12-0	Scobie (W 4-1)	3522	2:13
# May 17	vs Ole Miss		13-2			13	13	1/2	4	1	7	39-18-1	18-12-0	Mestepey (W 10-3)	7150	2:16
# May 19	vs Ole Miss	VV	12-6			12	9	1/6	11	2	9	40-18- 1	18-12- 0	Nugent (W 7-2)	4023	3:15
# May 20	vs Mississippi St.	T 4.7	1-4	L		1	4	1/4	9	1	9	40-19-1	18-12-0	Youman (L 3-2)	10023	3:00
^ May 25	Minnesota		10-9			10	11	2/9	18	4	9	41-19-1	18-12-0	Guidry (W 1-3)	7606	3:34
^ May 26	VCU	VV	13-9	т		13	12	4/9	11	2	9	42-19-1	18-12-0	Corcoran (W 8-4)	7613	3:48
^ May 27	VCU	T A 7	7-10	L		7	9	0/10	13	1	9	42-20-1	18-12-0	Scobie (L 4-2)	7819	3:07
^ May 27	VCU		14-9			14	14	2/9	10	4	9 (12)	43-20-1	18-12-0	Mestepey (W 11-3)	7566	3:25
\$ June 1	at Tulane at Tulane	VV	4-3	L		4	13 8	1/3	14 14	1 1	(13) 9	44-20-1	18-12-0	Wilson (W 3-2)	11719	4:30
\$ June 2 \$ June 3	at Tulane at Tulane		4-9 1-7	L		4 1	8 7	2/ 9 1/ 7	12	0	9	44-21- 1 44-22- 1	18-12- 0 18-12- 0	Scobie (L 4-3) Nugent (L 7-3)	11679 11870	3:28 3:07
ψ ματίο σ	at future		1 /	L			,	11 /	14	J	/	II 44- I	10 14-0	1 14gcin (L / -0)	110/0	0.07

 $<sup>* =</sup> SEC\ Game\ \mid\ \# = SEC\ Tournament, Birmingham\ \mid\ ^ = NCAA\ Regional, Baton\ Rouge\ \mid\ \$ = NCAA\ Super\ Regional, Zephyr\ Field\ \mid\ ()\ extra\ inning\ game$ 

# 2001 Final Cumulative Statistics

#### Overall Record: 44-22-1 (27-10 Home, 13-11-1 Away, 4-1 Neutral) | SEC Record: 18-12 (SEC West Champions, 2nd overall)

<b>Batting</b>	<b>Statistics</b>

Player	AVG	GP-GS	AB	R	Н	2B	3B	HR	RBI	TB	SLG%	BB	HBP	S0	GDP	0B%	SF	SH	SB-ATT
Bryan Moore	.373	65-64	241	59	90	25	0	7	50	136	.564	46	12	46	10	.495	0	0	1-2
Ryan Theriot	.353	67-67	266	67	94	18	3	1	48	121	.455	48	6	35	4	.453	7	4	17-20
Wally Pontiff	.347	67-67	268	47	93	9	1	7	58	125	.466	28	3	23	10	.405	7	3	3-4
Mike Fontenot	.339	59-57	221	64	75	13	0	14	50	130	.588	40	11	45	2	.460	2	0	7-11
David Raymer	.324	62-41	148	42	48	13	1	4	30	75	.507	25	8	18	3	.435	5	7	11-12
Todd Linden	.312	66-65	256	65	80	14	1	20	76	156	.609	26	14	49	9	.397	6	0	9-11
Zeph Zinsman	.302	58-45	162	33	49	9	0	16	45	106	.654	26	3	40	2	.402	3	1	0-0
Aaron Hill	.299	46-34	134	27	40	5	1	5	36	62	.463	15	2	17	3	.375	1	1	6-7
Matt Heath	.293	62-57	205	51	60	10	2	10	47	104	.507	37	5	38	3	.408	3	1	12-16
Ray Wright	.260	57-39	154	32	40	4	0	5	20	59	.383	21	9	26	3	.378	1	3	8-9
Johnnie Thibodeaux	.256	51-34	121	29	31	4	0	5	21	50	.413	17	3	25	3	.357	2	1	3-6
-Less than 100 at-bats-																			
Jeremy Alford	.500	2-0	4	1	2	0	0	0	3	2	.500	0	0	0	0	.500	0	0	0-0
Jamin Garidel	.400	11-1	10	2	4	0	0	0	1	4	.400	1	1	0	1	.500	0	0	0-0
Sean Barker	.338	38-21	80	24	27	7	1	3	16	45	.562	14	0	14	1	.432	1	0	4-5
Trae Duncan	.238	16-1	21	5	5	3	0	0	2	8	.381	1	2	5	2	.333	0	0	0-0
Victor Brumfield	.222	21-0	18	6	4	1	0	1	5	8	.444	2	4	4	0	.400	1	0	0-0
Billy McBride	.214	37-1	14	15	3	0	0	0	1	3	.214	2	0	6	0	.312	0	0	9-12
Eric Wiethorn	.200	2-0	5	2	1	0	0	0	1	1	.200	0	0	1	0	.200	0	0	0-0
Chris Phillips	.190	25-9	42	3	8	2	0	0	4	10	.238	1	0	9	2	.205	1	0	0-0
Roy Corcoran	.000	1-0	1	0	0	0	0	0	0	0	.000	0	0	0	0	.000	0	0	0-0
Tim Nugent	.000	1-0	1	0	0	0	0	0	0	0	.000	0	0	1	0	.000	0	0	0-0
Totals	.318	67-67	2372	574			10	98	514	1205		350	83	402	58	.417	40	21	90-115
Opponents	.274	67-67	2334	388			14	51	351	926	.397	279	52	446	61	.361	24	25	85-106

LÖB - Team (555),Opp (540).DPs turned - Team (72),Opp (69).TPs turned - Team (0),Opp (1).CI - Team (1),Heath 1.IBB - Team (4),Linden 3,Thibodeauxx 1,Opp (4).Picked off - Theriot 3, Fontenot 1,Moore 1,Heath 1,Raymer 1,Thibodeaux 1,Wright 1,Zinsman 1.

#### **Pitching Statistics**

- manning chance																						
PLAYER	ERA	W-L	APP	GS	CG	S۷	IP	Н	R	ER	BB	S0	2B	3B	HR	AB	B/AVG	WP	HBP	BK	SFA	SHA
Lane Mestepey	3.75	11-3	22	19	4	1	139.1	158	77	58	37	79	30	0	6	550	.287	4	11	4	8	7
Tim Nugent	4.38	7-3	21	13	0	0	76.0	69	43	37	48	55	6	0	7	282	.245	9	4	6	3	1
Jason Scobie	4.69	4-3	21	14	2	0	96.0	109	63	50	31	59	10	2	13	392	.278	3	6	2	2	2
Shane Youman	5.17	3-2	18	10	0	1	54.0	67	39	31	33	33	15	4	1	217	.309	5	3	0	2	3
Roy Corcoran	5.48	8-4	28	3	0	0	69.0	67	47	42	31	62	14	3	4	264	.254	3	9	2	2	6
-Less than 40 innings pitch	ned-																					
Chad Vaught	0.00	0-0	1	0	0	0	1.0	0	0	0	1	1	0	0	0	2	.000	0	0	0	0	0
Ryan Theriot	0.00	0-0	1	0	0	0	1.0	1	0	0	1	0	0	0	0	4	.250	2	1	0	0	0
Bo Pettit	2.42	4-0	7	4	0	0	26.0	21	9	7	7	25	5	0	2	97	.216	1	3	0	1	0
Brad David	4.40	2-1	24	0	0	3	30.2	25	19	15	23	32	2	0	2	114	.219	3	5	3	1	4
Weylin Guidry	5.65	1-3	27	0	0	2	28.2	38	23	18	17	34	6	1	6	119	.319	7	3	2	1	1
Brian Wilson	5.67	3-2	20	4	0	3	39.2	40	28	25	20	22	11	1	4	146	.274	1	3	0	1	1
Justin Hill	6.16	1-1	18	0	0	2	19.0	14	16	13	17	27	2	2	3	69	.203	4	3	0	1	0
Billy Brian	9.00	0-0	13	0	0	0	15.0	28	21	15	12	17	3	0	3	74	.378	7	1	0	2	0
David Shank	81.00	0-0	1	0	0	0	0.1	3	3	3	1	0	1	1	0	4	.750	0	0	0	0	0
Totals	4.74	44-22	67	67	6	12	595.2	640	388	314	279	446	105	14	51	2334	.274	49	52	19	24	25
Opponents	7.51	22-44	67	67	2	8	579.0	754	574	483	350	402	137	10	98	2372	.318	69	83	13	40	21

Complete Game Shutouts: LSU 1 (Scobie,7 innings vs.Florida,May 16); Opponents 0.

Combined Shutouts: LSU 1 (vs.Kansas St.,February 10,Game 2—Youman 8.0,Corcoran 1.0); Opponents 1 (at Mississippi St.,March 25—Brock 8.0, Young 1.0).
PB - Team (13), Heath 9, Phillips 2, Garidel 2, Opp (16). Pickoffs - Team (8), Mestepey 2, Phillips 2, Guidry 1, Hill, J. 1, Pettit 1, Scobie 1, Opp (10). SBA/ATT - Heath (75-81), Scobie (18-19), Mestepey (8-14), Corcoran (12-13), Nugent (4-12), Youman (9-11), Guidry (8-9), Phillips (7-8), Wilson (7-8), Pettit (6-7), Hill, J. (6-6), Brian (4-4), David (2-2), Garidel (2-2), Shank (1-1).

#### Fielding Statistics

PLAYER	С	P0	Α	Ε	FLD%	DPS	SBA	CSB	SBA%	РВ	CI
Chris Phillips	105	99	6	0	1.000	0	7	1	.875	2	0
Ray Wright	96	93	3	0	1.000	1	0	0	-	0	0
Jamin Garidel	21	19	2	0	1.000	0	2	0	1.000	2	0
Tim Nugent	10	1	9	0	1.000	0	4	8	.333	0	0
Shane Youman	10	2	8	0	1.000	1	9	2	.818	0	0
Brad David	8	2	6	0	1.000	0	2	0	1.000	0	0
Eric Wiethorn	5	4	1	0	1.000	1	0	0	-	0	0
Bo Pettit	5	3	2	0	1.000	0	6	1	.857	0	0
Billy McBride	4	4	0	0	1.000	0	0	0	-	0	0
Billy Brian	1	1	0	0	1.000	0	4	0	1.000	0	0
Jeremy Alford	1	1	0	0	1.000	0	0	0	-	0	0
Bryan Moore	620	570	43	7	.989	62	0	0	-	0	0
Matt Heath	366	339	20	7	.981	0	75	6	.926	9	1
Aaron Hill	87	49	36	2	.977	7	0	0	-	0	0
Todd Linden	111	104	4	3	.973	0	0	0	-	0	0
Johnnie Thibodeaux	30	26	3	1	.967	1	0	0	-	0	0
Mike Fontenot	315	117	187	11	.965	52	0	0	-	0	0
Zeph Zinsman	51	47	2	2	.961	4	0	0	-	0	0
David Raymer	127	118	4	5	.961	1	0	0	-	0	0
Sean Barker	20	18	1	1	.950	0	0	0	-	0	0
Lane Mestepey	50	10	37	3	.940	2	8	6	.571	0	0
Wally Pontiff	172	43	115	14	.919	11	0	0	-	0	0
Ryan Theriot	373	95	246	32	.914	45	0	0	-	0	0

PLAYER	С	P0	Α	Ε	FLD%	DPS	SBA	CSB	SBA%	РВ	CI
Jason Scobie	20	5	13	2	.900	2	18	1	.947	0	0
Brian Wilson	15	3	10	2	.867	3	7	1	.875	0	0
Roy Corcoran	18	2	13	3	.833	1	12	1	.923	0	0
Weylin Guidry	11	4	5	2	.818	0	8	1	.889	0	0
Trae Duncan	9	2	5	2	.778	1	0	0	-	0	0
Victor Brumfield	27	5	15	7	.741	4	0	0	-	0	0
Justin Hill	6	1	3	2	.667	0	6	0	1.000	0	0
David Shank	0	0	0	0	.000	0	1	0	1.000	0	0
Chad Vaught	0	0	0	0	.000	0	0	0	-	0	0
Totals	2694	1787	799	108	.960	72	85	21	.802	13	1
Opponents	2517	1737	670	110	.956	69	90	25	.783	16	0

# 2001 Final Statistics in SEC Games

SEC Batting Statistics	3																		
PLAYER	AVG	GP-GS	AB	R	Н	2B	3B	HR	RBI	TB	SLG%	BB	HBP	S0	GDP	OB%	SF	SH	SB-ATT
Ryan Theriot	.374	30-30		24	46	11	1	0	18	59	.480	20	1	14	2	.456	3	2	5-6
Bryan Moore	.347	30-30	118	24	41	10	0	1	16	54	.458	14	9	23	6	.454	0	0	0-1
Mike Fontenot	.330	24-24	94	26	31	1	0	5	15	47	.500	18	4	18	1	.449	2	0	1-2
David Raymer	.308	30-21	78	22	24	6	1	2	15	38	.487	7	2	11	3	.367	3	5	4-4
Todd Linden	.304	30-29	112	29	34	7	0	8	28	65	.580	11	9	20	7	.403	2	0	3-3
Wally Pontiff	.302	30-30	126	23	38	3	1	6	31	61	.484	14	2	11	6	.367	5	0	2-2
Aaron Hill	.262	21-16	61	11	16	1	0	4	19	29	.475	6	1	9	2	.338	0	0	3-4
Ray Wright	.253	27-19	75	14	19	0	0	3	10	28	.373	13	2	10	1	.378	0	1	3-4
Matt Heath	.247	30-28	97	19	24	5	0	5	15	44	.454	23	1	20	2	.390	2	1	5-8
Zeph Zinsman	.221	26-21	77	5	17	3	0	2	14	26	.338	10	1	22	1	.315	1	0	0-0
-Less than 60 at-bats-																			
Sean Barker	.367	14-9	30	12	11	4	0	1	10	18	.600	5	0	7	0	.457	0	0	2-3
Trae Duncan	.333	3-0	3	1	1	1	0	0	0	2	.667	0	0	1	1	.333	0	0	0-0
Victor Brumfield	.200	5-0	5	0	1	0	0	0	0	1	.200	0	0	2	0	.200	0	0	0-0
Johnnie Thibodeaux	.194	19-11	36	7	7	0	0	0	2	7	.194	7	0	12	1	.318	1	1	1-2
Chris Phillips	.167	5-1	6	0	1	0	0	0	0	1	.167	1	0	1	0	.286	0	0	0-0
Jamin Garidel	.167	4-1	6	0	1	0	0	0	0	1	.167	0	1	0	1	.286	0	0	0-0
Billy McBride	.000	16-0	4	6	0	0	0	0	0	0	.000	1	0	3	0	.200	0	0	4-5
Roy Corcoran	.000	1-0	1	0	0	0	0	0	0	0	.000	0	0	0	0	.000	0	0	0-0
Tim Nugent	.000	1-0	1	0	0	0	0	0	0	0	.000	0	0	1	0	.000	0	0	0-0
Totals	.296	30-30	1053	223	312	2 52	3	37	193	481	.457	150	33	185	34	.394	19	10	33-44
Opponents	.273	30-30	1033	167	282	2 51	6	22	155	411	.398	127	17	159	28	.357	16	13	27-38
LOB - Team (244),Opp		DPs tur	ned -	Tean	n (32	2),Op	p (38	B).IBB		ı (2),L		,Thibo	deaux	1,Opp	(2).]		off -	The	iot 3,Wright 1.





Wally Pontiff

Corcoran (4-4), Nugent (2-4), Hill, J. (3-3), Pettit (2-3), Wilson (3-3), Youman (2-2), Garidel (1-1).

Lane Mestepey

<b>SEC Pitching Statistic</b>	s																					
PLAYER	ERA	W-L	APP	GS	CG	SV	IP	Н	R	ER	BB	S0	2B	3B	HR	AB	B/AVG	WP	HBP	BK	SFA	SHA
Lane Mestepey	3.30	7-3	11	10	4	0	79.0	85	38	29	24	40	17	0	3	304	.280	2	3	2	3	5
Jason Scobie	3.46	2-0	9	8	1	0	52.0	51	25	20	13	27	7	0	5	200	.255	3	2	1	2	1
Tim Nugent	3.94	2-2	9	4	0	0	29.2	27	14	13	16	11	4	0	3	107	.252	2	1	2	3	1
Roy Corcoran	4.80	3-2	13	0	0	0	30.0	24	17	16	14	24	4	2	2	106	.226	1	4	0	2	2
-Less than 30 innings p	itched-																					
Ryan Theriot	0.00	0-0	1	0	0	0	1.0	1	0	0	1	0	0	0	0	4	.250	2	1	0	0	0
Bo Pettit	2.40	2-0	3	2	0	0	15.0	15	5	4	5	12	3	0	1	57	.263	1	2	0	1	0
Weylin Guidry	6.00	0-2	12	0	0	1	12.0	17	12	8	10	12	2	0	3	50	.340	4	1	1	1	1
Brad David	7.71	2-1	11	0	0	1	9.1	9	8	8	10	9	1	0	0	35	.257	1	1	1	0	1
Shane Youman	8.02	0-1	10	4	0	1	21.1	28	20	19	14	12	9	2	0	91	.308	1	1	0	2	1
Brian Wilson	8.56	0-1	8	2	0	1	13.2	16	15	13	10	5	3	0	3	51	.314	0	1	0	1	1
Justin Hill	12.60	0-0	6	0	0	0	5.0	6	9	7	8	5	0	2	1	20	.300	1	0	0	1	0
Billy Brian	21.60	0-0	2	0	0	0	1.2	3	4	4	2	2	1	0	1	8	.375	0	0	0	0	0
Totals	4.71	18-12	30	30	5	4	269.2	282	167	141	127	159	51	6	22	1033	.273	18	17	7	16	13
Opponents	6.46	12-18	30	30	1	2	266.0	312	223	191	150	185	52	3	37	1053	.296	26	33	2	19	10
PB - Team (5), Heath 5,	Орр (6	).Picko	ffs - T	Геат	(4),	Mest	epey 2,	Pettit 1	l,Scobi	e 1,0	pp (4)	.SBA/	ATT -	- Hea	th (26	6-30),M	lestepe	y (2-8	3),Guio	dry (	5-6),	Scobie (4-5)
	(0 1)							3) 3/	/-			(4 4)								-		

# 2001 Analysis Statistics

#### **Situational Batting Statistics**

		VS. L	EFT	٧	S. RIG	HT	W	/RUNNE	RS ON	W/B	ASES I	EMPTY	W/BA	ASES L	OADED.	RCH	AS LEA	DOFF	FLY	GND	FLY/
PLAYER	Н	AB	AVG	Н	AB		Н	AB	AVG	Н	AB	AVG	Н	AB	AVG	RCH	0PS	PCT	OUT	OUT	GND
Jeremy Alford	0	1	.000	2	3	.667	2	4	.500	0	0	-	1	1	1.000	0	0	-	2	0	99.9
Sean Barker	18	53	.340	9	27	.333	15	44	.341	12	36	.333	0	1	.000	7	18	.389	19	19	1.0
Victor Brumfield	4	6	.667	0	12	.000	2	10	.200	2	8	.250	1	1	1.000	3	6	.500	5	6	0.8
Roy Corcoran	0	0	-	0	1	.000	0	0	-	0	1	.000	0	0	-	0	0	-	1	0	99.9
Trae Duncan	1	11	.091	4	10	.400	3	15	.200	2	6	.333	0	1	.000	2	3	.667	7	4	1.8
Mike Fontenot	28	77	.364	47	144	.326	49	135	.363	26	86	.302	1	2	.500	19	37	.514	46	48	1.0
Jamin Garidel	1	4	.250	3	6	.500	1	5	.200	3	5	.600	0	0	-	2	2	1.000	4	2	2.0
Matt Heath	25	75	.333	35	130	.269	32	112	.286	28	93	.301	4	12	.333	25	44	.568	50	56	0.9
Aaron Hill	21	71	.296	19	63	.302	24	77	.312	16	57	.281	2	9	.222	8	26	.308	50	25	2.0
Todd Linden	31	101	.307	49	155	.316	48	149	.322	32	107	.299	2	12	.167	29	57	.509	61	66	0.9
Billy McBride	2	7	.286	1	7	.143	2	9	.222	1	5	.200	0	1	.000	0	4	.000	1	3	0.3
Bryan Moore	32	86	.372	58	155	.374	49	133	.368	41	108	.380	4	14	.286	33	64	.516	43	59	0.7
Tim Nugent	0	0	-	0	1	.000	0	1	.000	0	0	-	0	0	-	0	0	-	0	0	0.0
Chris Phillips	4	23	.174	4	19	.211	6	28	.214	2	14	.143	0	1	.000	1	4	.250	10	15	0.7
Wally Pontiff	40	100	.400	53	168	.315	59	149	.396	34	119	.286	1	10	.100	18	51	.353	87	67	1.3
David Raymer	10	30	.333	38	118	.322	23	75	.307	25	73	.342	2	7	.286	21	36	.583	47	41	1.1
Ryan Theriot	30	84	.357	64	182	.352	42	125	.336	52	141	.369	3	8	.375	57	114	.500	69	71	1.0
Johnnie Thibodeaux	x 17	72	.236	14	49	.286	18	73	.247	13	48	.271	1	9	.111	16	33	.485	39	25	1.6
Eric Wiethorn	0	1	.000	1	4	.250	1	4	.250	0	1	.000	0	2	.000	0	1	.000	2	1	2.0
Ray Wright	11	43	.256	29	111	.261	19	81	.235	21	73	.288	2	4	.500	18	40	.450	45	43	1.0
Zeph Zinsman	10	38	.263	39	124	.315	26	87	.299	23	75	.307	1	8	.125	19	39	.487	41	32	1.3
Totals	285	883	.323	469	1489	.315	421	1316	.320	333	1056	.315	25	103	.243	278	579	.480	629	583	1.1
Opponents	319	1163	.274	321	1171	.274	339	1160	.292	301	1174	.256	20	89	.225	223	598	.373	547	673	0.8

						UNNER			ON 3RD				2-		JCCESS		#RNRS				
	PI	NCH HI				ING POS		ND LT			ITH 2 (		OUT		DVANCING		ADV RN		RCH	RCH	
	Н	AB	AVG	Н	AB	AVG	RBI	0PS	PCT	Н	AB	AVG	RBI	ADV	0PS	PCT	W/OUT	LOB	ERR	FC	KL
Jeremy Alford	1	2	.500	2	3	.667	1	1	1.000	1	2	.500	2	2	4	.500	0	1	0	0	0
Sean Barker	5	11	.455	9	29	.310	3	5	.600	5	24	.208	0	26	50	.520	5	19	2	3	5
Victor Brumfield	0	4	.000	1	9	.111	1	1	1.000	2	10	.200	3	7	14	.500	2	10	0	2	2
Roy Corcoran	0	0	-	0	0	-	0	0	-	0	0	-	0	0	0	-	0	0	0	0	0
Trae Duncan	0	5	.000	3	10	.300	0	1	.000	0	4	.000	0	5	16	.312	1	6	0	0	2
Mike Fontenot	0	0	-	25	74	.338	12	17	.706	17	75	.227	14	79	153	.516	12	52	9	9	16
Jamin Garidel	0	1	.000	1	1:	1.000	0	0	-	1	1	1.000	0	2	6	.333	0	0	0	0	0
Matt Heath	0	2	.000	17	59	.288	13	19	.684	18	71	.254	19	64	128	.500	13	50	4	12	14
Aaron Hill	1	5	.200	16	46	.348	15	17	.882	10	42	.238	8	48	90	.533	13	25	3	2	8
Todd Linden	1	1	1.000	36	99	.364	19	26	.731	21	78	.269	27	90	173	.520	27	61	6	10	27
Billy McBride	0	4	.000	2	8	.250	1	3	.333	1	4	.250	0	6	11	.545	0	5	0	2	1
Bryan Moore	0	0	-	30	82	.366	12	20	.600	33	83	.398	26	79	147	.537	16	64	1	8	9
Tim Nugent	0	0	-	0	0	-	0	0	-	0	0	-	0	0	1	.000	0	0	0	0	0
Chris Phillips	1	3	.333	4	20	.200	1	2	.500	4	15	.267	2	10	29	.345	4	12	1	0	2
Wally Pontiff	0	0	-	40	99	.404	25	35	.714	23	80	.288	15	98	168	.583	32	41	8	7	7
David Raymer	0	4	.000	15	49	.306	14	18	.778	11	42	.262	7	51	92	.554	23	36	6	3	6
Ryan Theriot	0	0	-	30	73	.411	19	22	.864	36	76	.474	25	79	144	.549	25	40	7	13	12
Johnnie Thibodeaux	3	7	.429	9	38	.237	5	10	.500	9	40	.225	10	30	79	.380	5	37	3	8	4
Eric Wiethorn	0	0	-	1	3	.333	1	2	.500	0	2	.000	0	2	4	.500	0	4	0	1	0
Ray Wright	0	11	.000	10	48	.208	7	12	.583	15	58	.259	6	43	98	.439	13	46	3	8	14
Zeph Zinsman	0	1	.000	14	60	.233	10	17	.588	15	49	.306	8	55	105	.524	13	33	3	5	7
Totals	12	61	.197	265	810	.327	159	228	.697	222	756	.294	172	776	1512	.513	204	555	56	93	136
Opponents	13	69	.188	216	728	.297	127	203	.626	193	747	.258	118	654	1308	.500	187	540	64	95	141

Success Advancing Runners = percentage of times the batter advanced at least one runner during a plate appearance #Rnrs Adv w/Out = TOTAL number of runners advanced when the player made an out

#### **Situational Pitching Statistics**

	٧	S. LEFT		٧	'S. RIGHT	١	V/RUNN	ERS ON	٧	V/BASE	S EMPTY	R	CH BY L	LEAD0FF	٧	/ITH 2 OL	JTS	FLY	GND	FLY/
PLAYER	Н	AB	AVG	Н	AB AVG	Н	AB	AVG	Н	AB	AVG	RCH	OPS	PCT	Н	AB	AVG	OUT	OUT	GND
Billy Brian	10	22	.455	18	52 .346	16	51	.314	12	23	.522	9	14	.643	11	28	.393	11	15	0.7
Roy Corcoran	20	81	.247	47	183 .257	39	130	.300	28	134	.209	21	66	.318	25	91	.275	54	81	0.7
Brad David	8	24	.333	17	90 .189	13	67	.194	12	47	.255	13	28	.464	8	39	.205	27	32	0.8
Weylin Guidry	12	40	.300	26	79 .329	27	74	.365	11	45	.244	7	21	.333	12	45	.267	22	24	0.9
Justin Hill	7	23	.304	7	46 .152	9	34	.265	5	35	.143	6	18	.333	3	25	.120	12	16	0.8
Lane Mestepey	28	109	.257	130	441 .295	83	270	.307	75	280	.268	52	142	.366	40	160	.250	125	182	0.7
Tim Nugent	11	55	.200	58	227 .256	31	133	.233	38	149	.255	25	81	.309	23	90	.256	100	57	1.8
Bo Pettit	9	37	.243	12	60 .200	10	42	.238	11	55	.200	11	27	.407	6	31	.194	24	23	1.0
Jason Scobie	40	128	.312	69	264 .261	51	168	.304	58	224	.259	33	101	.327	36	128	.281	73	139	0.5
David Shank	1	2	.500	2	21.000	2	3	.667	1	1	1.000	1	1	1.000	0	0	-	1	0	99.9
Ryan Theriot	0	1	.000	1	3 .333	1	4	.250	0	0	-	0	0	-	1	2	.500	3	0	99.9
Chad Vaught	0	0	-	0	2 .000	0	1	.000	0	1	.000	1	1	1.000	0	1	.000	0	1	0.0
Brian Wilson	12	50	.240	28	96 .292	20	69	.290	20	77	.260	17	38	.447	9	43	.209	40	44	0.9
Shane Youman	7	36	.194	60	181 .331	37	114	.325	30	103	.291	27	60	.450	19	64	.297	55	59	0.9
Totals	165	608	.271	475	1726 .275	339	1160	.292	301	1174	.256	223	598	.373	193	747	.258	547	673	0.8
Opponents	446	1362	.327	308	1010 .305	421	1316	.320	333	1056	.315	278	579	.480	222	756	.294	629	583	1.1