

Skip Bertman presents Ben McDonald with a plaque commemorating his spectacular LSU career.



Skip Bertman joins the family of the late Robbie Smith in a 1999 pre-game ceremony honoring Robbie's achievements.

Header goes here



Wally Pontiff, a two-time all-SEC selection, helped lead LSU to the 2000 NCAA championship.

On February 13,1999, Smith and McDonald were honored in a special Alex Box Stadium ceremony prior to the Tigers' game with Texas. Former LSU head coach Skip Bertman unveiled two insignias on the center field wall bearing each player's name beneath the No.19 -- the jersey number worn by both McDonald and Smith during their LSU careers.McDonald and members of Smith's family joined Bertman on the field to take part in the ceremony.

McDonald,a 6-7 right-hander from Denham Springs, La.,capped a magnificent 1989 season by receiving the Golden Spikes Award, given by the United States Baseball Federation to the nation's most outstanding amateur player. McDonald, who was also named National Player of the Year by Baseball America, The Sporting News and Collegiate Baseball, was the first player chosen in the free-agent amateur draft and made his major league debut with the Baltimore Orioles in September, 1989.

McDonald, who set an LSU career mark with 373 Ks, established Southeastern Conference standards for single-season strikeouts (202), innings pitched (152.1) and consecutive scoreless innings (44.2). A two-time All-American and a 1988 Olympic gold medalist, he finished his LSU career with a 29-14 record and a 3.24 ERA.

McDonald, who enjoyed an excellent 10-year major league career with the Orioles and Milwaukee Brewers, also lettered as an LSU basketball player. He was a member of

the 1986-87 Tiger hoops squad which advanced to the Elite Eight of the NCAA Tournament.

McDonald has volunteered his time to several philanthropic endeavors, including Special Olympics, Sojourner Truth House (prevention of domestic violence) and Child Abuse Prevention. He has also made significant financial contributions during his professional career to the LSU Scholarship Fund.

Smith,a trooper for the Florida Highway Patrol, was killed in Miami in July 1997, when a man slammed his car into the back of Smith's parked police cruiser. The 34-year-old Smith, was trapped inside his car, which exploded on impact on Interstate 95.

Smith,a four-year veteran of the Florida Highway Patrol,had served with the Tri-County DUI Task Force for the 18 months prior to his death. The federally funded program allows nine state troopers from Dade, Broward and Palm Beach counties to stop drunk drivers and bring them to jail. For four years, Smith had been a member of the "One Hundred Club," a group of troopers recognized by the Florida Highway Patrol and Mothers Against Drunk Driving for having arrested more than 100 drunk drivers annually.

Smith came to the LSU baseball program in the fall of 1983 as a transfer from Miami Dade South Junior College. He pitched for head coach Skip Bertman's first two LSU teams in 1984 and 1985, serving as the '85 team captain. Smith earned 1985 all-Southeastern Conference honors, posting a 6-1 record and a 3.83 ERA in 80 innings of work. He recorded 71 strikeouts and 35 walks in helping the '85 Tigers win the SEC Western Division and advance to an NCAA regional for the first time in 10 years.

Smith pitched in the Minnesota Twins organization from 1985 to 1989, and he earned his bachelor's degree from LSU in 1989.

Smith is survived by his wife Lisa; their twins, Todd Michael and Taylor Marie; his parents David and Brenda Smith; and his brother Danny Smith, a former Florida Highway Patrol trooper now employed by the Coral Gables (Fla.) Police Department. Danny Smith pitched at the University of Miami when Bertman worked as an assistant coach there.





Kurt Ainsworth

First-Team All-Americans

Allen Smith,LHP -- Maysville, Ky.

1961 First-Team All-American

Smith's	LSU Car	eer Stati	istics					
YEAR	W-L	ERA	IP	Н	R	ER	BB	S0
1960	5-5	2.31	70.1	55	27	18	21	46
1961	10-2	1.34	88.0	53	18	13	25	75
1962	7-2	1.93	79.0	59	30	17	27	54
TOTAL	22-9	1.82	237.1	167	75	48	73	175

Mike Miley, INF -- Metairie,La.

1974 Fi	irst-Tea	m All-An	nerican									
Miley's	LSU Ca	reer Stati	stics									
YEAR	G	AB	R	Н	AVG.	2B	3B	HR	RBI	BB	S0	SB
1972	39	120	27	40	.333	7	1	8	31	22	16	3
1973	31	99	22	27	.273	4	2	2	11	21	28	3
1974	35	102	19	28	.275	6	4	3	16	24	13	5
TOTAL	105	321	68	95	.280	17	7	13	58	67	57	11

Ben McDonald,RHP -- Denham Springs,La.

1988 & 1989 First-Team All-American • 1989 Golden Spikes Award Recipient

McD	onald's LSU	Career S	Statistic	S								
YEA	R G-GS	W-L	ERA	SV	CG	SH0	IP	Н	R	ER	BB	S0
198	7 14-4	2-3	4.06	1	0	0	37.2	43	19	17	4	27
198	8 22-14	13-7	2.65	1	10	0	118.2	96	46	35	27	144
198	9 26-21	14-4	3.49	4	8	3	152.1	124	68	59	40	202
TOTA	AL 62-39	29-14	3.24	6	18	3	308.2	263	133	111	71	373

Wes Grisham, OF -- Norman, Okla.

1990 First-Team All-American **Grisham's LSU Career Statistics** YEAR G AB R 106 1989 72 291 68 .364 19 85 31 44 11 26 278 65 100 .360 72 1990 18 11 73 34 41 TOTAL 145 133 206 .362

Lloyd Peever, RHP -- Stonewall, Okla.

1992 First-Team All-American • 1992 Collegiate Baseball National Player of the Year

Peever's LSU Career Statistics

YEAR G-GS W-L ERA SV CG SHO IP H R ER BB

 YEAR
 G-6S
 W-L
 ERA
 SV
 CG
 SHO
 IP
 H
 R
 ER
 BB
 SO

 1992
 17-15
 14-0
 1.98
 0
 3
 1
 104.2
 67
 25
 23
 20
 116


Todd Walker, 2B -- Bossier City, La.

1993 & 1994 First-Team All-American • 1993 College World Series Most Outstanding Player 1992 National Freshman of the Year • All-Time College World Series Team

Walker's LSU Career Statistics YEAR AB н RBI AVG. 2B 3B TB SPCT. 1992 250 72 100 76 .400 21 3 12 163 .652 38 28 18 1993 276 85 109 102 .395 17 11 22 214 .775 49 35 14 1994 257 77 101 68 .393 23 18 180 .700 52 28 19 310 246

Brett Laxton,RHP -- Audubon,N.J.

1993 First-Team All-American • 1993 National Freshman of the Year Laxton's LSU Career Statistics YEAR G-GS W-L ERA BB S0 19-17 12-1 1993 1.98 109 47 98 1994 14-14 4-5 4.36 0 46 32 38 54 1995 13-13 4-4 4.37 0 0 0 68 65 44 33 42 65 1996 14-12 8-2 3.54 0 0 56 50 29 22 28 TOTAL 60-56 28-12 3.34 0 6 299 245 151 111 155



Mike Miley



Allen Smith



Lloyd Peever



Russ Johnson



Todd Walker



Ben McDonald

Russ Johnson,SS -- Denham Springs,La.

1994 First-Team All-American • 1994 SEC Player of the Year

Johnso	n's LSU	Career S	tatistics									
YEAR	G	AB	R	Н	AVG.	2B	3B	HR	RBI	BB	S0	SB
1992	63	240	61	81	.338	16	3	7	49	29	35	16
1993	71	259	83	92	.355	18	3	8	58	67	24	19
1994	66	234	72	96	.410	26	4	17	74	67	25	26
ΤΩΤΔΙ	200	733	216	269	367	60	10	32	181	163	84	61

Scott Schultz,RHP -- Sterling, Va.

1995 First-Team All-American Schultz' LSU Career Statistics SV CG SH0 ER S0 YEAR G-GS W-L ERA BB 21-10 8-3 23-12 7-3 80 1992 2 90 0 93.1 32 3 31 29 76 1993 4.91 3 0 0 66.0 76 43 36 33 52 1994 19-17 12-2 3.26 131 1 4 1 118.2 112 60 43 29 1995 117.0 97 27 16-15 11-4 3.46 0 0 49 45 150 TOTAL 79-54 38-12 3.51 13 398.0 365 184 155 118 409



Scott Schultz



Wes Grisham

Eddie Yarnall, LHP -- Coral Springs, Fla.

	irst-Team 's LSU Cai											
YEAR	G-GS	W-L	ERA	SV	CG	SH0	IP	Н	R	ER	BB	S0
1994	5-5	0-0	10.95	0	0	0	12.1	12	16	15	10	17
1995	16-10	5-0	3.45	0	1	0	60	46	29	23	36	87
1996	19-17	11-1	2.38	0	3	0	124.2	89	37	33	52	156
TOTAL	40-32	16-1	3.24	0	4	0	197	147	82	71	98	260



1996 & 1998 First-Team All-American • 1998 Dick Howser Award Recipient

1996 SE	C Player	of the	Year
F11		04	

YEAR	AVG.	G	AB	R	Н	2B	3B	HR	RBI	BB	S0	SB-A
1995	.326	62	215	30	70	14	1	9	52	15	44	2-2
1996	.374	66	238	69	89	21	1	26	103	46	43	1-2
1997	.378	70	259	77	98	25	0	17	77	58	56	0-3
1998	.403	67	236	85	95	27	3	28	76	72	40	0-3
TOTAL	.371	265	948	261	352	87	5	80	308	191	183	3-10



Eddie Yarnall



Brett Laxton

Patrick Coogan,RHP -- Baton Rouge,La.

1997 F	irst-Team	All-An	erican									
Coogar	's LSU Ca	reer Sta	tistics									
YEAR	G-GS	W-L	ERA	SV	CG	SH0	IP	Н	R	ER	BB	SO
1995	8-2	2-0	3.72	0	0	0	19.1	15	9	8	3	27
1996	26-10	6-0	4.13	1	0	0	80.2	88	48	37	28	95
1997	25-17	14-3	4.46	3	3	0	125	114	69	62	36	144
TOTAL	59-29	22-3	4.28	4	3	0	225	217	126	107	67	266



1997 First-Team All-American

1997 College World Series Most Outstanding Player Larson's LSU Career Statistics

		AB		Н	AVG.	2B	3B	HR	RBI	BB	S0	SB
1997	69	289	82	110	.381	16	2	40	118	21	57	9



Patrick Coogan



Brandon Larson

Brad Cresse,C -- Seal Beach,Calif.

1998 & 2000 First-Team All-American • 2000 Johnny Bench Award Recipient
Cresse's LSU Career Statistics

YEAR	G	AB	R	н	AVG.	2B	3B	HR	RBI	BB	SO	SB
1997	45	122	25	27	.221	4	0	9	22	9	49	0
1998	63	232	55	75	.323	13	0	29	90	32	66	0
1999	59	215	52	65	.302	11	0	10	39	26	47	2
2000	69	273	73	106	.388	21	0	30	106	39	51	1
TOTAL	236	842	205	273	.324	49	0	78	257	106	213	3



1999 First-Team All-American • 2000 Olympic Gold Medalist Ainsworth's LSU Career Statistics

YEAR	G-GS	W-L	ERA	SV	CG	SH0	IP	Н	R	ER	BB	S0
1998	6-0	0-0	4.50	0	0	0	8.0	10	5	4	7	14
1999	22-19	13-6	3.45	1	5	2	130.1	114	65	50	48	157
TOTAL	28-19	13-6	3.51	1	5	2	138.1	124	70	54	55	171



Eddy Furniss



Brad Cresse





Jeff Reboulet

Forty-four former LSU players have reached the major leagues, including 30 Tigers since 1985. Head coach Smoke Laval tutored 24 future major leaguers during his tenure as an LSU assistant coach from 1984-93.

Tigers in the Major Leagues

Below is a complete listing of Tigers in the Major Leagues, spanning every era of LSU's 110-year baseball history.













Kurt Ainsworth

Albert Belle

Jim Bowie

Paul Byrd

Rick Greene Mark Guthrie

Joe Bill Adcock,0F

Coushatta,La. LSU: 1947

Player Cincinnati Reds: 1950-52 Milwaukee Braves: 1953-62 Cleveland Indians: 1963 Los Angeles Angels: 1964 Cleveland Indians: 1965-66 Manager

Cleveland Indians: 1967

Kurt Ainsworth,RHP

Baton Rouge, La. LSU: 1997-99 San Francisco Giants: 2001-02

A.W. Baird,INF

Cleburne, Texas LSU: 1916 New York Giants: 1917,1919

Albert Belle, OF

Shreveport, La. LSU: 1985-87

Cleveland Indians: 1989-96 Chicago White Sox: 1997-98 Baltimore Orioles: 1999-2000

Buddy Blair, 3B

Columbia, Miss LSU: 1933-34,1936 Philadelphia Athletics: 1942

Jim Bowie,1B

Fairfield, Calif. Oakland Athletics: 1994-95

Paul Byrd,RHP

Louisville, Ky. LSU: 1989-91 New York Mets: 1995-96 Atlanta Braves: 1997-98 Philadelphia Phillies: 1998-2001 Kansas Čity Royals: 2001-02

Walker Cress, P

Ben Hur, Va. LSU: 1938-39 Cincinnati Reds: 1948-49

Alvin Dark,INF/OF/P

Commanche,Okla

LSU: 1943 Player

Boston Braves: 1946,1948-49 New York Giants: 1950-56 St.Louis Cardinals: 1956-58 Chicago Cubs: 1958-59 Philadelphia Phillies: 1960 Milwaukee Braves: 1960

ManagerSan Francisco Giants: 1961-64 Kansas City Athletics: 1966-67 Cleveland Indians: 1968-71

Oakland Athletics: 1974-75 San Diego Padres: 1977

John Fetzer, P

Baton Rouge,La. LSU: 1944 Boston Braves: 1948

Mark Freeman, P

Memphis, Tenn. LSU: 1949-51 Kansas City Athletics New York Yankees Chicago Cubs

Rick Greene,RHP

Miami,Fla LSU: 1990-92 Cincinnati Reds: 1999 Minnesota Twins: 2000

Mark Guthrie,LHP

Venice,Fla. LSU: 1984-87 Minnesota Twins: 1989-95 Los Angeles Dodgers: 1995-98 Boston Red Sox: 1999 Chicago Cubs: 1999-2000 Tampa Bay Devil Rays: 2000 Toronto Blue Jays: 2000 Oakland Athletics: 2001

Eric Hetzel,RHP

Crowley, La. LSU: 1985 Boston Red Sox: 1989-90

Baltimore Orioles: 1991 **Trey Hodges,RHP**

Spring, Texas LSU: 1999-2000 Atlanta Braves: 2002

Roland B.Howell, P

LSU: 1910-12 St.Louis Cardinals: 1912

Russ Johnson,SS

Denham Springs,La. Houston Astros: 1997-2000 Tampa Bay Devil Rays: 2000-02

Randy Keisler, LHP

LSU: 1998 New York Yankees: 2000-01

Brandon Larson,INF

San Antonio, Texas LSU: 1997 Cincinnati Reds: 2001-02






Trey Hodges





New York Mets: 2002





Randy Keisler


Brandon Larson

Brett Laxton

Eric Hetzel








Ben McDonald



Barry Manuel





Lyle Mouton



John O'Donoghue

Brett Laxton,RHP

LSU: 1993-96 Oakland Athletics: 1999 Kansas City Royals: 2000

Curtis Leskanic,RHP

Munhall, Pa. Colorado Rockies: 1993-99 Milwaukee Brewers: 2000-01

Dave Madison, P

Brooksville, Miss LSU: 1941,1943 New York Giants: 1950 St.Louis Cardinals: 1952 Detroit Tigers: 1952-53

Barry Manuel, RHP

Mamou, La. LSU: 1985-87 Texas Rangers: 1991-93 Baltimore Orioles: 1994 Montreal Expos: 1995-96 New York Mets: 1997 Arizona Diamondbacks: 1998

Ben McDonald,RHP

Denham Springs,La. LSU: 1987-89 Baltimore Orioles: 1989-95 Milwaukee Brewers: 1996-97

Mike Miley, SS

Metairie,La. LSU: 1972-74 California Angels: 1975-76

Joe Moock,3B

Plaquemine,La. LSÚ: 1964 New York Mets: 1967

Warren Morris,INF

Alexandria,La LSU: 1993-96 Pittsburgh Pirates: 1999-2001 Minnesota Twins: 2002

Lyle Mouton,0F

Lafayette,La LSU: 1990-91 Chicago White Sox: 1995-97 Baltimore Orioles: 1998 Milwaukee Brewers: 1999-2000 Florida Marlins: 2001

John O'Donoghue,LHP

Elkton,Md. LSU: 1988-90 Baltimore Orioles: 1993-94 Los Angeles Dodgers: 1994-96

Chad Ogea,RHP

Lake Charles,La. LSU: 1989-91 Cleveland Indians: 1994-98 Philadelphia Phillies: 1999 Tampa Devil Rays: 1999-2000

Keith Osik, C

Wading River, N.Y. LSU: 1988-90 Pittsburgh Pirates: 1996-2002

Clay Parker, RHP

Grayson,La. LSU: 1982-85 Seattle Mariners: 1987 New York Yankees: 1988-89 Detroit Tigers: 1990-91 Oakland Athletics: 1991

Jeff Reboulet,INF

Kettering,Ohio LSU: 1985-86 Minnesota Twins: 1992-96 Baltimore Orioles: 1997-99 Kansas City Royals: 2000 Los Angeles Dodgers: 2001-02

Armando Rios, OF

Carolina, Puerto Rico LSU: 1991-93 San Francisco Giants: 1998-2001 Pittsburgh Pirates: 2001-02

Connie Ryan,INF

New Orleans, La LSU: 1941 New York Giants: 1942 Boston Braves: 1943-50 Cincinnati Reds: 1950-51 Philadelphia Phillies: 1952-53 Cincinnati Reds: 1953-54

Andy Sheets, INF

St.Amant,La. LSU: 1991-92 Seattle Mariners: 1996-97 San Diego Padres: 1998 Anaheim Angels: 1999 Boston Red Sox: 2000 Tampa Bay Devil Rays: 2001-02

Mike Sirotka,LHP

Houston, Texas LSU: 1990-93 Chicago White Sox: 1995-2000

Russ Springer, RHP

Pollock,La. LSU: 1987-89 New York Yankees: 1992 California Angels: 1993-95 Philadelphia Phillies: 1995-96 Houston Astros: 1997 Arizona Diamondbacks: 1998 Atlanta Braves: 1998-99 Arizona Diamondbacks: 2000-01

Art Swanson, P

Baton Rouge,La. LSU: 1954 Pittsburgh Pirates: 1955-57

Brian Tallet,LHP

Bethany, Okla. LSU: 1998-2000 Cleveland Indians: 2002

Jack Voigt, OF

Venice,Fla. LSU: 1985-87 Baltimore Orioles: 1992-95 Texas Rangers: 1995-96 Milwaukee Brewers: 1997 Texas Rangers: 1998 Oakland Athletics: 1998

Todd Walker, INF

Bossier City, La. LSU: 1992-94 Minnesota Twins: 1996-2000 Colorado Rockies: 2000-01 Cincinnati Reds: 2001-02

Randy Wiles,LHP


New Orleans,La. LSU: 1970-73 Chicago White Sox: 1977

Eddie Yarnall,LHP

Coral Springs,Fla. LSU: 1994-96 New York Yankees: 1999-2000 Cincinnati Reds: 2000-01




Chad Ogea



Keith Osik



Clay Parker



Jeff Reboulet



Armando Rios



Andy Sheets



Mike Sirotka



Russ Springer



Brian Tallet



Jack Voigt



Todd Walker



Eddie Yarnall

LSU Statistics of MLB Players (1985-2002)

'EAR	zel,RHP A GS	CG	w	L	ERA I	Р Н	R	ER	ВВ	S0	НВ	WP	BK	SHO	SV
	A GS 23 17	CG 2	W 10			р н .05 86	K 53	EK 44	6 0	SU 99	НВ	WP 8	BK 1	SHU 0	SV 0
	ker, RHP	2	10	4	3.77	.03 60	33	44	00	77	_	o	1	U	U
	A GS	CG	w	L	ERA I	Р Н	R	ER	BB	S0	НВ	WP	BK	SHO	SV
	18 9	4	4			5.3 61	n 50	36	50	42	пь	4	DK.	эпо 1	3V
	13 8	1	0			5 58	48	41	35	40	3	1	-	0	_
	21 13	4	7			1.3 95	56	41	30	67	2	6	_	0	
	21 15	4	8			4.3 99	54	43	34	98	5	9	1	1	1
	73 45	13	19			96 313		161	149	247	11	20	1	2	1
	ooulet,IF														
EAR	AB	R	н	RBI	AVG.	2B	3B	HR	ТВ	SPCT.		BB	SO	SB	
985	211	58	65	33	.308	11	2	5	95	.450		46	33	34	
986	254	63	74	38	.291	19	4	2	107	.421		47	29	24	
OTALS	465	121	139	71	.299	30	6	7	202	.434		93	62	58	
	Belle,OF														
EAR	AB	R	Н	RBI	AVG.	2B	3B	HR	ТВ	SPCT.		BB	S0	SB	
985	150	32	41	40	.273	9	3	7	76	.507		20	35	2	
986	243	63	86	66	.354	13	5	21	172	.708		40	55	17	
987	192	62	67	66	.349	8	3	21	144	.750		49	50	19	
OTALS	585	157	194	172	.332	32	11	49	392	.670		109	140	38	
uss Spi	ringer, RH	P													
EAR	G-GS	W-L	ERA	SV	CG	SH0	IP	Н	R	ER		BB	SO		
987	14- 6	3-0	4.43	0	0	0	42.7	33	28	21		28	68		
988	21-15	7-7	2.95	4	4	0	119	98	48	39		73	156		
989	21-14	9-3	3.49	2	1	0	90.3	75	43	35		40	89		
OTALS	56-35	19-10	3.39	6	5	0	252	206	119	95		141	313		
/lark Gu	uthrie,LHP														
EAR	G-GS	CG	W-L	ERA	IP	Н	R	ER	BB	SO		НВ	WP	SHO	SV
984	10-3	1	3-0	2.00		27	15	8	18	46		0	2	0	1
985	26-8	0	6-8	3.39		72	37	29	32	76		0	4	0	3
986	25-22	4	9-2	4.24	123.3	3 121	70	58	59	122		3	7	1	3
987	21-14	1	8-4	2.61	82.7	63	38	24	28	69		5	4	0	0
OTALS	82-47	6	26-14	3.35	319.3	283	160	119	137	313		8	17	1	7
en McI	Donald,RH	P													
EAR	G-GS	W-L	ERA	SV	CG	SH0	IP	Н	R	ER		BB	SO		
987	14- 4	2-3	4.06	1	0	0	37.7	43	19	17		4	27		
988	22-14	13-7	2.65	1	10	0	118.7	96	46	35		27	144		
989	26-21	14-4	3.49	4	8	3	152.3	124	68	59		40	202		
OTALS	62-39	29-14	3.24	6	18	3	308.7	263	133	111		71	373		
Barry M	lanuel,RHF	•													
EAR	G-GS	W-L	ERA	SV	CG	SH0	IP	Н	R	ER		BB	S0		
985	1-0	0-0	0.00	0	0	0	2.0	0	0	0		5	2		
986	41-0	10-3	2.37	9	0	0	72.7	41	23	19		46	91		
987	32-0	5-2	2.83	9	0	0	60.3	39	23	19		43	72		
OTALS	74-0	15-5	2.53	18	0	0	135.0	80	46	38		94	165		
ack Vo	igt,0F														
EAR	AB	R	Н	RBI	AVG.	2B	3B	HR	TB	SPCT.		BB	S0	SB	
985	8	2	2	3	.250	0	0	0	2	.250		1	3	0	
986	128	28	37	32	.289	8	0	9	72	.563		28	28	6	
987	248	63	73	61	.294	12	3	16	139	.560		42	62	12	
OTALS	384	93	112	96	.292	20	3	25	213	.555		71	93	18	
	<u>eskanic,R</u>														
EAR	G-GS	W-L	ERA	SV	CG	SH0	IP.	Н	R	ER		BB	SO		
988	2-0	0-0	0.00	0	0	0	1.3	1	0	0		1	2		
989 OTAL C	29-15	15-2	3.19	3	1	0	115.7	102	54	41		51	120		
OTALS	31-15 Donombuo	15-2	3.15	3	1	0	117.0	103	54	41		52	122		
	Donoghue					6									
EAR	G-GS	W-L	ERA	SV	CG	SH0	IP	H	R	ER		BB	SO		
988	10-2	1-0	3.78	3	0	0	16.7	12	13	7		23	21		
989	12-6	3-1	4.99	1	0	0	30.7	34	23	17		27	32		
990 Otals	20-18 42-26	12-3 16-4	2.88 3.39	0 4	2 2	1 1	109.3 156.7	118 164	46 82	35 59		27 77	85 138		
	ea.RHP	10-4	3.38	4	4	'	130.7	104	02	อฮ			130		
	, ,	w	FD*	01/		CIIO	ır					DD.	cc		
EAR	G-GS	W-L	ERA 2.56	SV	CG	SHO	IP 21.7	H 10	R 11	ER		BB 15	SO		
989	16-2 23-20	2-0	2.56	0	0 5	0	31.7	19	11	9 53		15	33		
990 991	23-20 25-20	14-2 14-5	3.62 3.08	0 1	1	0	131.7 131.3	100 117	64 59	53 45		44 48	123 140		
OTALS	64-42	30-7	3.08 3.27	1	6	0	294.7	236	134	45 107		48 107	296		
		JU-1	5.21		U	J	234.1	230	134	101		.07	230		
im Rou	AB	R	Н	RBI	AVG.	2B	3B	HR	ТВ	SPCT.		BB	S0	SB	
	AB 244	K 63	н 88	KBI	.361	2 B 18	3B 2	HK 16	1 B 158	.648		BB	SU 28	SB 7	
EAR	444	0.5	00	02	.501	10	4	10	106	.048		T U	20	/	
EAR 986						SHO	IP	Н	R	ER		BB			
ear 986 /like Si i	rotka,LHP	W :													
EAR 986 /like Si i EAR	rotka,LHP G-GS	W-L	ERA	SV	CG								SO		
EAR 986 /like Si i EAR 990	rotka,LHP G-GS 21-1	1-2	3.12	1	0	0	49.0	51	22	17		24	53		
EAR 990 991	rotka,LHP G-GS 21-1 31-1	1-2 11-0	3.12 2.80	1 1	0 2	0 1	49.0 99.7	51 86	22 41	17 31		24 43	53 96		
EAR 986 /like Si EAR 990	rotka,LHP G-GS 21-1	1-2	3.12	1	0	0	49.0	51	22	17		24	53		

YEAR	uton,OF AB	R	Н	RBI	AVG.	2B	3B	HR	ТВ	SPCT.	BB	S0	SB	
.990	174	44	61	41	.351	23	6	9	111	.638	33	39	5	
991	249	78	88	62	.355	17	2	13	148	.597	52	44	20	
OTALS	422	122	149	103	.353	40	8	22	259	.614	85	83	25	
Paul Byr														
EAR	G-GS	W-L	ERA	SV	CG	SH0	IP	Н	R	ER	BB	SO		
1989	27-10	6-2	3.38	1	0	0	90.7	70	46	34	45	73		
1990	29-19	17-6	3.84	1	6	1	140.7	147	74	60	52	130		
1991	21-18	8-3	4.66	2	1	0	102.3	113	64	53	50	116		
FOTALS	77-44	31-11	3.96	4	7	1	333.7	330	184	147	147	319		
Keith Osi					****									
YEAR	AB	R	H	RBI	AVG.	2B	3B	HR	TB	SPCT.	BB	S0	SB	
1988 1989	145 262	18 58	27 78	23 37	.186 .298	7 14	1 1	2	42 103	.290 .393	24 39	22 27	2 4	
1909	268	60	76 91	65	.340	23	4	8	146	.545	45	35	15	
TOTALS	675	136	196	125	.290	44	6	13	291	.431	108	84	21	
Andy Sh		100	130	123	.230	**	U	13	231	.401	100	04	21	
EAR	AB	R	Н	RBI	AVG.	2B	3B	HR	ТВ	SPCT.	BB	S0	SB	
1991	238	n 48	65	42	.273	2 D 11	3Б 4	3	93	.391	39	45	эв 9	
1992	265	54	85	43	.321	17	1	7	125	.472	29	50	7	
TOTALS	503	102	150	85	.298	28	5	10	218	.433	68	95	16	
Todd Wal				•••	00		•				•	•		
/EAR	AB	R	Н	RBI	AVG.	2B	3B	HR	ТВ	SPCT.	BB	S0	SB	
1 EAR 1992	AB 250	n 72	п 100	76	.400	2 B 21	3 b	пк 12	163	.652	38	28	3 B 18	
1992 1993	276	85	100	102	.395	21 17	3 11	22	214	.652	38 49	28 35	18	
1994	257	77	101	68	.393	23	1	18	180	.700	52	28	19	
TOTALS	783	234	310	246	.396	61	15	52	557	.711	139	91	51	
	hnson,SS												-	
YEAR	G	AB	R	Н	AVG.	2B	3B	HR	RBI	BB	SO	SB		
1992	63	240	61	81	.338	16	3	7	49	29	35	16		
1993	71	259	83	92	.355	18	3	8	58	67	24	19		
1994	66	234	72	96	.410	26	4	17	74	67	25	26		
TOTALS	200	733	216	269	.367	60	10	32	181	163	84	61		
	Rios,0F													
YEAR	G	AB	R	Н	AVG.	2B	3B	HR	RBI	BB	S0	SB		
1991	59	136	40	41	.301	11	0	4	20	33	21	4		
1992	58	197	49	47	.239	9	1	7	40	46	41	12		
1993	70	235	71	75	.319	13	4	9	61	64	33	20		
TOTALS	187	568	160	63	.278	33	5	20	101	143	95	36		
Warren I	Morris,IN	<u>F_</u>												
YEAR	G	AB	R	Н	AVG.	2B	3B	HR	RBI	BB	S0	SB	_	
1994	64	229	58	65	.284	7	0	4	33	51	45	9		
1995	64	252	70	93	.369	17	3	8	50	49	31	18		
1996	28	75	24	30	.400	3	0	1	19	11	12	4		
TOTALS	156	556	152	187	.336	25	3	13	102	111	88	31		
Brett Lax	xton,RHP													
YEAR	G-GS	W-L	ERA	SV	CG	SH0	IP	Н	R	ER	BB	SO		
1993	19-17	12-1	1.98	0	5	1	109	67	32	24	47	98		
1994	14-14	4-5	4.36	0	1	0	66	63	46	32	38	54		
1995	13-13	4-4	4.37	0	0	0	68	65	44	33	42	65		
1996	14-12	8-2	3.54	0	0	0	56	50	29	22	28	55		
TOTALS	60-56	28-12	3.34	0	6	1	299	245	151	111	155	272		
	rnall,LHP			01 .		0117					D F			
/EAR	G-GS	W-L	ERA	SV	CG	SH0	IP	H	R	ER	BB	SO		
			10.95	0	0	0	12.1	12	16	15	10	17		
	5-5	0-0							29					
1995	16-10	5-0	3.45	0	1	0	60	46		23	36	87		
1995 1996	16-10 19-17	5-0 11-1	3.45 2.38	0	3	0	124.2	89	37	33	52	156		
1995 1996 Totals	16-10 19-17 40-32	5-0	3.45											
1995 1996 1otals Rick Gre	16-10 19-17 40-32 eene,RHP	5-0 11-1 16-1	3.45 2.38 3.24	0	3 4	0	124.2 197	89 147	37 82	33 71	52 98	156 260		
1995 1996 fotals Rick Gre year	16-10 19-17 40-32 eene,RHP G-GS	5-0 11-1 16-1 W-L	3.45 2.38 3.24	0 0	3 4 CG	0 0 SH0	124.2 197	89 147 H	37 82	33 71 ER	52 98 BB	156 260		
1995 1996 TOTALS Rick Gre YEAR 1990	16-10 19-17 40-32 eene,RHP G-GS 34-2	5-0 11-1 16-1 W-L 1-3	3.45 2.38 3.24 ERA 4.30	0 0 SV 7	3 4 CG 0	0 0 SH0 0	124.2 197 IP 67	89 147 H 81	37 82 R 42	33 71 ER 32	52 98 BB 28	156 260 SO 38		
1995 1996 TOTALS Rick Gre YEAR 1990 1991	16-10 19-17 40-32 eene,RHP G-GS 34-2 41-0	5-0 11-1 16-1 W-L 1-3 7-2	3.45 2.38 3.24 ERA 4.30 3.17	0 0 SV 7 14	3 4 CG 0 0	0 0 SHO 0	124.2 197 IP 67 48.1	89 147 H 81 37	37 82 R 42 19	33 71 ER 32 17	52 98 BB 28 23	156 260 SO 38 51		
1995 1996 FOTALS Rick Gre YEAR 1990 1991	16-10 19-17 40-32 eene,RHP G-GS 34-2 41-0 28-0	5-0 11-1 16-1 W-L 1-3 7-2 5-3	3.45 2.38 3.24 ERA 4.30 3.17 3.02	0 0 SV 7 14 8	3 4 CG 0 0	0 0 SHO 0 0	124.2 197 IP 67 48.1 53.2	89 147 H 81 37 38	37 82 R 42 19	33 71 ER 32 17 18	52 98 BB 28 23 25	156 260 S0 38 51 62		
1995 1996 Totals Rick Gre Year 1990 1991 1992 Totals	16-10 19-17 40-32 eene,RHP G-GS 34-2 41-0 28-0 103-2	5-0 11-1 16-1 W-L 1-3 7-2 5-3 13-8	3.45 2.38 3.24 ERA 4.30 3.17	0 0 SV 7 14	3 4 CG 0 0	0 0 SHO 0	124.2 197 IP 67 48.1	89 147 H 81 37	37 82 R 42 19	33 71 ER 32 17	52 98 BB 28 23	156 260 SO 38 51		
YEAR 1990 1991 1992 FOTALS Randy Ke	16-10 19-17 40-32 eene,RHP G-GS 34-2 41-0 28-0 103-2 eisler, LHI	5-0 11-1 16-1 W-L 1-3 7-2 5-3 13-8	3.45 2.38 3.24 ERA 4.30 3.17 3.02 3.57	0 0 8V 7 14 8 29	3 4 CG 0 0 0	0 0 SHO 0 0 0	124.2 197 IP 67 48.1 53.2 169	89 147 H 81 37 38 156	37 82 R 42 19 19	33 71 ER 32 17 18 67	52 98 BB 28 23 25 76	156 260 80 38 51 62 151		
1995 1996 Fotals Rick Gre Year 1990 1991 1992 Fotals Randy Ke Year	16-10 19-17 40-32 eene,RHP G-GS 34-2 41-0 28-0 103-2 eisler, LHI	5-0 11-1 16-1 W-L 1-3 7-2 5-3 13-8 P	3.45 2.38 3.24 ERA 4.30 3.17 3.02 3.57	0 0 8V 7 14 8 29	3 4 CG 0 0 0 0	0 0 SHO 0 0 0	124.2 197 IP 67 48.1 53.2 169	89 147 H 81 37 38 156	37 82 R 42 19 19 80	33 71 ER 32 17 18 67	52 98 BB 28 23 25 76	156 260 S0 38 51 62 151	\$0 125	
1995 1996 FOTALS Rick Gre YEAR 1990 1991 1992 FOTALS Randy Ke YEAR	16-10 19-17 40-32 eene,RHP G-GS 34-2 41-0 28-0 103-2 eisler, LHI ERA 4.61	5-0 11-1 16-1 W-L 1-3 7-2 5-3 13-8 P	3.45 2.38 3.24 ERA 4.30 3.17 3.02 3.57	0 0 8V 7 14 8 29	3 4 CG 0 0 0	0 0 SHO 0 0 0	124.2 197 IP 67 48.1 53.2 169	89 147 H 81 37 38 156	37 82 R 42 19 19	33 71 ER 32 17 18 67	52 98 BB 28 23 25 76	156 260 80 38 51 62 151	SO 135	
1995 1996 FOTALS RICK Gree YEAR 1990 1992 FOTALS Randy Kee YEAR 1998 Brandon	16-10 19-17 40-32 gene,RHP G-GS 34-2 41-0 28-0 103-2 gisler, LHI ERA 4.61 Larson,I	5-0 11-1 16-1 W-L 1-3 7-2 5-3 13-8 P W-L 9-5 NF	3.45 2.38 3.24 ERA 4.30 3.17 3.02 3.57 G 27	0 0 8V 7 14 8 29 GS 12	3 4 CG 0 0 0 0 CG 2	0 0 SHO 0 0 0 0 SHO 1	124.2 197 IP 67 48.1 53.2 169	89 147 H 81 37 38 156 IP 99.2	37 82 R 42 19 19 80 H 97	33 71 ER 32 17 18 67	52 98 BB 28 23 25 76 ER 51	156 260 S0 38 51 62 151 BB 33		
1995 1996 TOTALS RICK Gre VEAR 1990 1991 1992 TOTALS Randy Ke VEAR 1998 Brandon VEAR	16-10 19-17 40-32 eene, RHP G-GS 34-2 41-0 28-0 103-2 eisler, LHI ERA 4.61 Larson,I	5-0 11-1 16-1 W-L 1-3 7-2 5-3 13-8 P W-L 9-5 NF AB	3.45 2.38 3.24 ERA 4.30 3.17 3.02 3.57 G 27	0 0 5V 7 14 8 29 GS 12	3 4 CG 0 0 0 0 CG 2	0 0 SHO 0 0 0 0 0 T	124.2 197 IP 67 48.1 53.2 169 SV 2	89 147 H 81 37 38 156 IP 99.2	37 82 R 42 19 19 80 H 97	33 71 ER 32 17 18 67	52 98 BB 28 23 25 76 ER 51	156 260 S0 38 51 62 151 BB 33		
1995 1996 1976 1976 1976 1981 1991 1992 1991 1992 1076LS Randy Keyear 1998 Brandon 1988	16-10 19-17 40-32 9ene,RHP G-GS 34-2 41-0 28-0 103-2 9eisler, LHI ERA 4.61 Larson,I G	5-0 11-1 16-1 W-L 1-3 7-2 5-3 13-8 P W-L 9-5 NF AB 289	3.45 2.38 3.24 ERA 4.30 3.17 3.02 3.57 G 27	0 0 8V 7 14 8 29 GS 12	3 4 CG 0 0 0 0 CG 2	0 0 SHO 0 0 0 0 SHO 1	124.2 197 IP 67 48.1 53.2 169	89 147 H 81 37 38 156 IP 99.2	37 82 R 42 19 19 80 H 97	33 71 ER 32 17 18 67	52 98 BB 28 23 25 76 ER 51	156 260 S0 38 51 62 151 BB 33		
1995 1996 Rick Gre VEAR 1990 1991 1992 FOTALS Randy Ke VEAR 1998 Brandon VEAR 1997 Kurt Ain:	16-10 19-17 40-32 eene,RHP G-GS 34-2 41-0 28-0 103-2 eisler, LHI ERA 4.61 Larson,I G	5-0 11-1 16-1 W-L 1-3 7-2 5-3 13-8 P W-L 9-5 NF AB 289 HP	3.45 2.38 3.24 ERA 4.30 3.17 3.02 3.57 G 27	0 0 8V 7 14 8 29 GS 12	CG 0 0 0 0 CG 2 AVG381	0 0 SH0 0 0 0 0 0 SH0 1	124.2 197 IP 67 48.1 53.2 169 SV 2	89 147 H 81 37 38 156 IP 99.2	37 82 R 42 19 19 80 H 97	33 71 ER 32 17 18 67 R 65	52 98 BB 28 23 25 76 ER 51	156 260 S0 38 51 62 151 BB 33 SB 9		
1995 1996 TOTALS RICK Gre YEAR 1990 1991 1992 TOTALS RANDY KE YEAR 1998 Brandon YEAR 1997 KURT Ain: YEAR	16-10 19-17 40-32 eene,RHP G-GS 34-2 41-0 28-0 103-2 eisler, LHI ERA 4.61 Larson,I G 69 sworth,RI G-GS	5-0 11-1 16-1 W-L 1-3 7-2 5-3 13-8 P W-L 289 HP W-L	3.45 2.38 3.24 ERA 4.30 3.17 3.02 3.57 G 27	0 0 8V 7 14 8 29 GS 12 H 110	CG 0 0 0 0 CG 2 AVG381	SHO 0 0 0 0 0 0 0 1 1 2B 16 SHO	124.2 197 IP 67 48.1 53.2 169 SV 2	89 147 H 81 37 38 156 IP 99.2 HR 40	37 82 R 42 19 19 80 H 97 RBI 118	33 71 ER 32 17 18 67 F 65 BB 21 ER	52 98 BB 28 23 25 76 ER 51 SO 57	156 260 S0 38 51 62 151 BB 33 SB 9		
1995 1996 1996 Rick Gre FEAR 1990 1991 1992 FOTALS RANDY KE FEAR 1998 Brandon FEAR 1997 Kurt Ain: FEAR 1998	16-10 19-17 40-32 eene,RHP G-GS 34-2 41-0 28-0 103-2 eisler, LHI ERA 4.61 Larson,I G 69 sworth,RI G-GS	5-0 11-1 16-1 W-L 1-3 7-2 5-3 13-8 P W-L 9-5 NF AB 289 HP W-L 0-0	3.45 2.38 3.24 ERA 4.30 3.17 3.02 3.57 G 27 R 82 ERA 4.50	0 0 8V 7 14 8 29 GS 12 H 110	CG 0 0 0 0 CG 2 AVG381 CG 0	0 0 SHO 0 0 0 0 0 0 0 5 1 2B 16	124.2 197 IP 67 48.1 53.2 169 SV 2 3B 2	89 147 H 81 37 38 156 IP 99.2 HR 40	37 82 R 42 19 19 80 H 97 RBI 118	33 71 ER 32 17 18 67 R 65 BB 21 ER 4	52 98 BB 28 23 25 76 ER 51 SO 57	156 260 S0 38 51 62 151 BB 33 SB 9		
1995 1996 1996 1918 1919 1919 1991 1992 107ALS 107ALS 1098 198 1998 1998 1997 107ALS 107ALS 10998 10997 107ALS 10997	16-10 19-17 40-32 eene,RHP G-GS 34-2 41-0 28-0 103-2 eisler, LHI ERA 4.61 G 69 sworth,RI G-GS 6-0 22-19	5-0 11-1 16-1 W-L 1-3 7-2 5-3 13-8 P W-L 9-5 NF AB 289 HP W-L 0-0 13-6	3.45 2.38 3.24 ERA 4.30 3.17 3.02 3.57 G 27 R 82 ERA 4.50 3.45	0 0 5V 7 14 8 29 GS 12 H 110	3 4 CG 0 0 0 CG 2 AVG381 CG 0 5	0 0 0 SH0 0 0 0 0 0 5 5 1 2 8 16	124.2 197 IP 67 48.1 53.2 169 SV 2 3B 2	89 147 H 81 37 38 156 IP 99.2 HR 40	37 82 R 42 19 19 80 H 97 RBI 118	33 71 ER 32 17 18 67 ER 65 ER 4 50	52 98 BB 28 23 25 76 ER 51 SO 57	156 260 S0 38 51 62 151 BB 33 SB 9		
1995 1996 1996 TOTALS RICK Gre YEAR 1990 1992 TOTALS RANDY KE YEAR 1998 Brandon YEAR 1997 KURT Ain: YEAR 1998 1999 TOTALS	16-10 19-17 40-32 eene,RHP G-GS 34-2 41-0 28-0 103-2 eisler, LHI ERA 4.61 Larson,I G 69 sworth,RI G-GS 6-0 22-19 28-19	5-0 11-1 16-1 W-L 1-3 7-2 5-3 13-8 P W-L 9-5 NF AB 289 HP W-L 0-0	3.45 2.38 3.24 ERA 4.30 3.17 3.02 3.57 G 27 R 82 ERA 4.50	0 0 8V 7 14 8 29 GS 12 H 110	CG 0 0 0 0 CG 2 AVG381 CG 0	0 0 SHO 0 0 0 0 0 0 0 5 1 2B 16	124.2 197 IP 67 48.1 53.2 169 SV 2 3B 2	89 147 H 81 37 38 156 IP 99.2 HR 40	37 82 R 42 19 19 80 H 97 RBI 118	33 71 ER 32 17 18 67 R 65 BB 21 ER 4	52 98 BB 28 23 25 76 ER 51 SO 57	156 260 S0 38 51 62 151 BB 33 SB 9		
1995 1996 1997 1998 1999 1999 1999 1999 1999 1998 1998 1998 1998 1998 1999 1998 1998 1998 1999 1998 1999 1998 1999 1998 1999 1	16-10 19-17 40-32 eene,RHP G-GS 34-2 41-0 28-0 103-2 eisler, LHI ERA 4.61 Larson,I G 9 sworth,RI G-GS 6-0 22-19 28-19	5-0 11-1 16-1 W-L 1-3 7-2 5-3 13-8 P W-L 9-5 NF AB 289 HP W-L 0-0 13-6	3.45 2.38 3.24 ERA 4.30 3.17 3.02 3.57 G 27 R 82 ERA 4.50 3.45 3.51	0 0 5V 7 14 8 29 6S 12 H 110	CG 0 0 0 0 0 CG 2 AVG381 CG 0 5 5	0 0 0 SHO 0 0 0 0 0 1 SHO 1 2B 16 SHO 0 2 2	124.2 197 IP 67 48.1 53.2 169 SV 2 3B 2 IP 8.0 130.1 138.1	89 147 H 81 37 38 156 IP 99.2 HR 40 H 10 114 124	37 82 R 42 19 19 80 H 97 RBI 118	33 71 ER 32 17 18 67 F 65 BB 21 ER 4 50 54	52 98 BB 28 23 25 76 ER 51 S0 57	156 260 S0 38 51 62 151 BB 33 SB 9 S0 14 157 171		
1995 1996 TOTALS Rick Gre FEAR 1990 1992 TOTALS RANDY KE FEAR 1998 Brandon FEAR 1998 1999 FEAR 1998 1998 1999 TOTALS FEER FEER FEER FEER FEER FEER FEER FEE	16-10 19-17 40-32 eene,RHP G-GS 34-2 41-0 28-0 103-2 eisler, LHI ERA 4.61 Larson,I G 69 98worth,RI G-GS 6-0 22-19 22-19 21968,RHP G-GS	5-0 11-1 16-1 W-L 1-3 7-2 5-3 13-8 P W-L 9-5 NF AB 289 HP W-L 0-0 13-6 13-6	3.45 2.38 3.24 ERA 4.30 3.17 3.02 3.57 G 27 R 82 ERA 4.50 3.45 3.51	0 0	3 4 CG 0 0 0 CG 2 AVG381 CG 0 5 5 CG CG	0 0 SH0 0 0 0 0 0 1 2B 16 SH0 0 2 2	124.2 197 IP 67 48.1 53.2 169 SV 2 3B 2 IP 8.0 130.1 138.1	89 147 H 81 37 38 156 IP 99.2 HR 40 H 10 114 124	37 82 R 42 19 80 H 97 RBI 118 R 5 65 70	88 21 ER 4 50 54 ER	52 98 BB 28 23 25 76 ER 51 S0 57 BB 7 48 55 BB	156 260 S0 38 51 62 151 BB 33 SB 9 S0 14 157 171		
1995 1996 1996 1991 1991 1992 10TALS Randy Ke TEAR 1998 1998 1998 1999 10TALS Trey Hod TEAR 1999	16-10 19-17 40-32 eene,RHP G-GS 34-2 41-0 28-0 103-2 eisler, LHI ERA 4-61 Larson,I G-GS 8worth,RI G-GS 22-19 28-19 1ges,HP G-GS	5-0 11-1 16-1 W-L 1-3 7-2 5-3 13-8 P W-L 9-5 NF AB 289 HP W-L 0-0 13-6 13-6	3.45 2.38 3.24 ERA 4.30 3.17 3.02 3.57 G 27 R 82 ERA 4.50 3.45 3.51	0 0 0 SV 7 144 8 29 GS 112 SV 0 1 1 SV 0	CG 0 0 0 0 CG 2 AVG381 CG 0 5 5 CG 0 0	SHO 0 0 SHO 1 SHO 0 2 2 SHO 0 0	124.2 197 IP 67 48.1 53.2 169 SV 2 3B 2 IP 8.0 130.1 138.1	89 147 H 81 37 38 156 IP 99.2 HR 40 H 10 114 124 H 50	37 82 R 42 19 80 H 97 RBI 118 R 5 65 70	88 21 ER 4 50 54 ER 27	52 98 BB 28 23 25 76 ER 51 SO 57 BB 87 48 55 BB 8	156 260 38 51 62 151 BB 33 SB 9 S0 14 157 171		
1995 1996 1976 1976 1976 1976 1979 1979 1979	16-10 19-17 40-32 eene,RHP G-GS 34-2 41-0 28-0 103-2 eisler, LHI ERA 4.61 Larson,I G-GS 6-9 22-19 28-19 1ges,RHP G-GS 13-7 20-6	5-0 11-1 16-1 W-L 1-3 7-2 5-3 13-8 P W-L 9-5 NF AB 289 HP W-L 0-0 13-6 13-6	3.45 2.38 3.24 ERA 4.30 3.17 3.02 3.57 G 27 R 82 ERA 4.50 3.45 3.51 ERA 7.08 5.25	0 0 5V 7 14 8 29 GS 12 H 1110 SV 0 1 1	CG 0 0 0 0 CG 2 AVG381 CG 0 5 5 CG 0 0 0	0 0 0 SH0 0 0 0 0 5H0 1 2B 16 SH0 0 2 2	124.2 197 IP 67 48.1 53.2 169 SV 2 3B 2 IP 8.0 130.1 138.1	89 147 H 81 37 38 156 IP 99.2 HR 40 H 10 114 124 H 50 79	87 82 R 42 19 19 80 H 97 RBI 118 R 5 65 70	33 71 ER 32 177 18 67 FF 65 ER 4 50 54 ER 27 35	52 98 BB 28 23 25 76 ER 51 SO 57 BB 7 48 55 BB 88 23	156 260 S0 38 51 62 151 BB 33 SB 9 S0 14 157 171		
1,995 1,996 1,997 1,997 1,997 1,999 1,991 1,992 1,991 1,992 1,998 1,998 1,998 1,998 1,998 1,998 1,998 1,998 1,998 1,998 1,999 1,998 1,999 1,998 1,999 1,998 1,999	16-10 19-17 40-32 ene,RHP G-GS 34-2 41-0 28-0 103-2 eisler, LHi ERA 4.61 Larson,I G 9 sworth,R G-GS 6-0 22-19 28-19 10-2 28-19 10-3 10-7 20-6 33-13	5-0 11-1 16-1 W-L 1-3 7-2 5-3 13-8 P W-L 9-5 NF AB 289 HP W-L 0-0 13-6 13-6	3.45 2.38 3.24 ERA 4.30 3.17 3.02 3.57 G 27 R 82 ERA 4.50 3.45 3.51	0 0 0 SV 7 144 8 29 GS 112 SV 0 1 1 SV 0	CG 0 0 0 0 CG 2 AVG381 CG 0 5 5 CG 0 0	SHO 0 0 SHO 1 SHO 0 2 2 SHO 0 0	124.2 197 IP 67 48.1 53.2 169 SV 2 3B 2 IP 8.0 130.1 138.1	89 147 H 81 37 38 156 IP 99.2 HR 40 H 10 114 124 H 50	37 82 R 42 19 80 H 97 RBI 118 R 5 65 70	88 21 ER 4 50 54 ER 27	52 98 BB 28 23 25 76 ER 51 SO 57 BB 87 48 55 BB 8	156 260 38 51 62 151 BB 33 SB 9 S0 14 157 171		
1,995 1,996 1,997 1,997 1,997 1,999 1,991 1,992 1,991 1,992 1,998 1,998 1,998 1,998 1,998 1,998 1,998 1,998 1,998 1,998 1,999 1,998 1,999 1,998 1,999 1,998 1,999	16-10 19-17 40-32 ene,RHP G-GS 34-2 41-0 28-0 103-2 eisler, LHi ERA 4.61 Larson,I G 9 sworth,R G-GS 6-0 22-19 28-19 10-2 28-19 10-3 10-7 20-6 33-13	5-0 11-1 16-1 W-L 1-3 7-2 5-3 13-8 P W-L 9-5 NF AB 289 HP W-L 0-0 13-6 13-6	3.45 2.38 3.24 ERA 4.30 3.17 3.02 3.57 G 27 R 82 ERA 4.50 3.45 3.51 ERA 7.08 5.25	0 0 5V 7 14 8 29 GS 12 H 1110 SV 0 1 1	CG 0 0 0 0 CG 2 AVG381 CG 0 5 5 CG 0 0 0	0 0 0 SH0 0 0 0 0 5H0 1 2B 16 SH0 0 2 2	124.2 197 IP 67 48.1 53.2 169 SV 2 3B 2 IP 8.0 130.1 138.1	89 147 H 81 37 38 156 IP 99.2 HR 40 H 10 114 124 H 50 79	87 82 R 42 19 19 80 H 97 RBI 118 R 5 65 70	33 71 ER 32 177 18 67 FF 65 ER 4 50 54 ER 27 35	52 98 BB 28 23 25 76 ER 51 SO 57 BB 7 48 55 BB 88 23	156 260 S0 38 51 62 151 BB 33 SB 9 S0 14 157 171		
1995 1996 1996 Rick Gre VEAR 1990 1992 101ALS RANDE VEAR 1998 Brandon VEAR 1998 1998 1998 1999 101ALS Trey Hod VEAR 1990 1	16-10 19-17 40-32 ene,RHP G-GS 34-2 41-0 28-0 103-2 eisler, LHi ERA 4.61 Larson,I G 9 sworth,R G-GS 6-0 22-19 28-19 10-2 28-19 10-3 10-7 20-6 33-13	5-0 11-1 16-1 W-L 1-3 7-2 5-3 13-8 P W-L 9-5 NF AB 289 HP W-L 0-0 13-6 13-6	3.45 2.38 3.24 ERA 4.30 3.17 3.02 3.57 G 27 R 82 ERA 4.50 3.45 3.51 ERA 7.08 5.25	0 0 5V 7 14 8 29 GS 12 H 1110 SV 0 1 1	CG 0 0 0 0 CG 2 AVG381 CG 0 5 5 CG 0 0 0	0 0 0 SH0 0 0 0 0 5H0 1 2B 16 SH0 0 2 2	124.2 197 IP 67 48.1 53.2 169 SV 2 3B 2 IP 8.0 130.1 138.1	89 147 H 81 37 38 156 IP 99.2 HR 40 H 10 114 124 H 50 79	87 82 R 42 19 19 80 H 97 RBI 118 R 5 65 70	33 71 ER 32 177 18 67 FF 65 ER 4 50 54 ER 27 35	52 98 BB 28 23 25 76 ER 51 SO 57 BB 7 48 55 BB 88 23	156 260 S0 38 51 62 151 BB 33 SB 9 S0 14 157 171		
1995 1996 TOTALS Rick Gre FEAR 1990 1992 TOTALS RANDY KE FEAR 1998 Brandon FEAR 1998 1999 FEAR 1998 1998 1999 TOTALS FEER FEER FEER FEER FEER FEER FEER FEE	16-10 19-17 40-32 ene,RHP G-GS 34-2 41-0 28-0 103-2 eisler, LHI ERA 4.61 Larson,I G 69 8sworth,RI G-GS 6-0 22-19 28-19 iges,RHP G-GS 13-7 20-6 33-13 illet,LHP	W-L 1-3 7-2 5-3 13-8 P W-L 9-5 NF AB 289 HP W-L 0-0 13-6 13-6 13-6 W-L 3-2 5-2 8-4	3.45 2.38 3.24 ERA 4.30 3.17 3.02 3.57 G 27 R 82 ERA 4.50 3.45 3.51 ERA 7.08 5.25 5.92	0 0 0 5V 7 14 8 29 GS 12 H 110 SV 0 1 1	3 4 CG 0 0 0 CG 2 AVG381 CG 0 5 5 CG 0 0 0 0 0 0 0 0 0 0 0 0 0 0 0 0 0 0	SHO 0 0 SHO 1 SHO 0 0 0 SHO 0 0 0 0 0 0 0 0 0 0 0 0 0 0 0 0 0 0 0	124.2 197 IP 67 48.1 53.2 169 SW 2 3B 2 IP 8.0 130.1 138.1 IP 34.1 60.0 94.1	89 147 H 81 37 38 156 IP 99.2 HR 40 H 10 114 124 H 50 79 129	82 R 42 19 80 H 97 RBI 118 R 5 65 70 R 31 42 73	88 21 ER 4 50 54 ER 27 35 62	52 98 BB 28 23 25 76 ER 51 S0 57 48 55 BB 8 23 31 1	156 260 S0 38 51 62 151 BB 33 SB 9 S0 14 157 171 S0 38 52 90		
1995 1996 1996 Pictor State St	16-10 19-17 40-32 eene,RHP G-GS 34-2 41-0 28-0 103-2 eisler, LHI ERA 4.61 Larson,I G 69 22-19 28-19 28-19 1ges,RHP G-GS 13-7 20-6 13-7 20-6 13-7 20-6 13-7 20-6 13-7 20-6 13-7 20-6 13-7 20-6 11-14 1-15 1-15 1-15 1-15 1-15 1-15 1-1	5-0 11-1 16-1 W-L 1-3 7-2 5-3 13-8 P W-L 9-5 NF AB 289 HP W-L 0-0 13-6 13-6 13-6 W-L 3-2 5-2 8-4	3.45 2.38 3.24 ERA 4.30 3.17 3.02 3.57 G 27 R 82 ERA 4.50 3.45 3.51 ERA 7.08 5.25 5.92 ERA	0 0 0 SV 7 14 8 29 GS 12 H 110 SV 0 1 1 1 SV 0 2 2 SV	3 4 CG 0 0 0 CG 2 AVG381 CG 0 5 5 CG 0 0 0 CG	SHO 0 SHO 1 SHO 1 SHO 0 0 SHO 1 SHO 0 0 SHO 0 SHO 0 SHO 0 SHO SHO	124.2 197 IP 67 48.1 53.2 169 SV 2 3B 2 IP 8.0 130.1 138.1 IP 34.1 60.0 94.1	89 147 H 81 37 38 156 IP 99.2 HR 40 H 10 114 124 H 50 79 129	87 82 R 42 19 80 H 97 RBI 118 R 5 65 70 R 31 42 73	88 21 ER 4 50 54 ER 27 35 62 ER	52 98 BB 28 23 25 76 ER 51 SO 57 BB 7 48 55 BB 8 23 31 BB BB	156 260 38 51 62 151 8B 33 \$B 9 \$0 14 157 171 \$0 38 52 90		

LSU in the MLB Draft

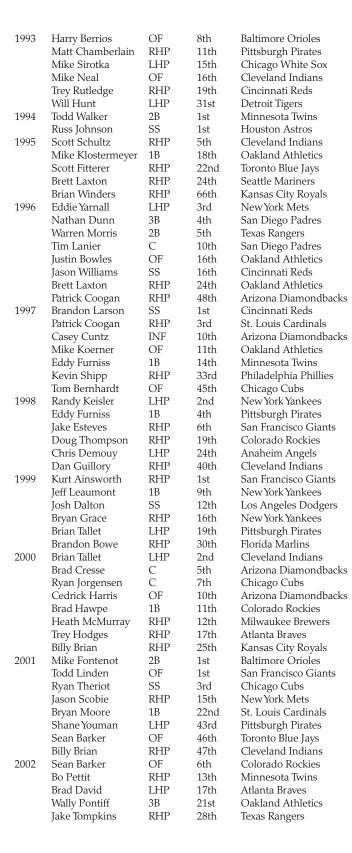
VEAD	PLAYER	DOCITION	ROUND	TEAM
YEAR 1065		POSITION	3rd	
1965	Joe Moock	SS		New York Mets
1966	Bruce Baudier	RHP	31st	Washington Senator
1967	Bruce Baudier	RHP	5th	New York Yankees
10/0	Richard Hicks	RHP	6th	Washington Senator
1968	Richard Hicks	RHP	4th *	Houston Astros
	William Hunt	SS	7th *	Baltimore Orioles
1969	William Hunt	SS	9th *	Cleveland Indians
1970	Bill Bright	OF	2nd *	St. Louis Cardinals
1972	Joel Sexton	RHP	27th	Pittsburgh Pirates
1973	Randy Wiles	LHP	5th	St. Louis Cardinals
1974	Mike Miley	SS	1st	California Angels
1975	Guy Hollingsworth	LHP	16th	San Diego Padres
	Pat Moock	RHP	22nd	Texas Rangers
1976	Wally McMakin	RHP	23rd	Minnesota Twins
	Paul Stefan	RHP	24th	Chicago White Sox
	Frank Toups	INF	26th	Cleveland Indians
1979	Duane Dewey	C/1B	1st *	Kansas City Royals
1982	Billy Wiesler	OF	14th	California Angels
	Billy Donathon	RHP	15th	St. Louis Cardinals
1983	Cal Santarelli	RHP	3rd	Cleveland Indians
	Ronnie Robbins	RHP	14th	Toronto Blue Jays
1984	Mark Howie	SS	3rd	Oakland Athletics
	Tim Sossamon	OF	12th	St. Louis Cardinals
	Tim Schneider	3B	15th	Seattle Mariners
	Mark Cooper	C	16th	Toronto Blue Jays
	Clay Parker	RHP	21st	Minnesota Twins
1985	Eric Hetzel	RHP	1st *	Boston Red Sox
	Robbie Smith	RHP	4th	Minnesota Twins
	Marty Lanoux	3B	13th	Minnesota Twins
	Clay Parker	RHP	15th	Seattle Mariners
	Jeff Reboulet	SS	26th	Houston Astros
1986	Mark Guthrie	LHP	4th	St. Louis Cardinals
	Jeff Reboulet	SS	10th	Minnesota Twins
	Rob Leary	C	12th	Montreal Expos
	Jeff Yurtin	3B	12th	San Diego Padres
	Jim Bowie	1B	12th	Seattle Mariners
1987	Albert Belle	OF	2nd	Cleveland Indians
	Barry Manuel	RHP	2nd	Texas Rangers
	Gregg Patterson	LHP	5th	Chicago Cubs
	Mark Guthrie	LHP	7th	Minnesota Twins
	Jack Voigt	OF	9th	Baltimore Orioles
	Stan Loewer	RHP	16th	San Francisco Giants
1988	Dan Kite	RHP	4th	Boston Red Sox
1989	Ben McDonald	RHP	1st	Baltimore Orioles
	Russ Springer	RHP	7th	New York Yankees
	Curtis Leskanic	RHP	8th	Cleveland Indians
	Mike Bianco	C	40th	Detroit Tigers
1990	Tim Clark	OF	8th	Milwaukee Brewers
	Wes Grisham	OF	14th	Pittsburgh Pirates
	Keith Osik	C	23rd	Pittsburgh Pirates
	Scott Bethea	SS	28th	Boston Red Sox
1991	Chad Ogea	RHP	3rd	Cleveland Indians
	Paul Byrd	RHP	4th	Cleveland Indians
	Lyle Mouton	OF	5th	New York Yankees
	Mark LaRosa	LHP	8th	Montreal Expos
	Gary Hymel	C	14th	Montreal Expos
1992	Rick Greene	RHP	1st	Detroit Tigers
	Lloyd Peever	RHP	4th	Colorado Rockies
	Andy Sheets	SS	4th	Seattle Mariners
	y 	-		




Head coach Smoke Laval worked with 24 future major leaguers – including Lyle Mouton – during his tenure as an LSU assistant coach from 1984-93.



Brandon Larson was the 1997 first-round pick of the Cincinnati Reds.





Mark Guthrie has enjoyed a 14-year major league career.



Ryan Theriot earned 2000 CWS all-tournament honors and was a 2001 third-round selection of the Chicago Cubs.



Kurt Ainsworth (right) was honored at the Louisiana Governor's Mansion by Gov. Mike Foster (left) after winning a gold medal in Sydney.

LSU in the Olympics

50's profound success in Olympic competition began in 1988, when head coach Skip Bertman and right-hander Ben McDonald helped lead the United States to the gold medal in Seoul, South Korea. Bertman served as the pitching coach of the 1988 U.S. squad, and McDonald pitched the Americans to completegame victories over Korea and Puerto Rico. In the two wins, McDonald allowed just two earned runs in 18 innings, recording 17 strikeouts and four walks.

Reliever Rick Greene,LSU's all-time saves leader (29), continued the Tigers'Olympic tradition by pitching for the 1992 U.S. squad which competed in Barcelona,Spain.The

'92 team,however, failed to advance to the medal round.

Skip Bertman served as head coach of the 1996 United States Olympic team, guiding the Americans to the bronze medal in Atlanta.LSU standouts Warren Morris (second base) and Jason Williams (shortstop) were the starting middle infielders for Team USA, which defeated Nicaragua for the bronze medal in

Atlanta's Fulton County Stadium.

Morris and Williams each enjoyed a spectacular summer of 1996 which culminated in the bronze-medal triumph. Morris was Team USA's leading hitter at the Olympics, batting .409 (9-for 22) in nine games with one double, five homers, 11 RBI and 10 runs. Williams hit .367 (11-for-30) with three homers, nine RBI and 10 runs.

Team USA's '96 pre-Olympic tour was highlighted by a stop at LSU's Alex Box Stadium on June 20.The game served as a homecoming for Bertman, Morris and Williams,

as the Americans defeated Australia,11-6,before a standing-room only crowd of 6,926.

LSU right-hander Kurt Ainsworth pitched the U.S. to two wins at the 2000 Olympics in Sydney, Australia, en route to the gold medal. Ainsworth defeated Holland and Australia with a pair of dominating performances.In the victories, Ainsworth worked a total of 11.2 innings, allowing just two earned runs on 10 hits with three walks and 10 strikeouts.



LSU second baseman Warren Morris was Team USA's leading hitter in the '96 Olympics.




Skip Bertman coached the U.S. to a bronze medal in Atlanta.



Ben McDonald 1988 U.S.Olympic Gold Medalist



Rick Greene 1992 U.S.Olympian



Jason Williams 1996 U.S.Olympic Bronze Medalist



Kurt Ainsworth 2000 U.S.Olympic Gold Medalist