

LES MILES

2011 NATIONAL COACH OF THE YEAR 2011 SEC COACH OF THE YEAR

In seven years under head coach Les Miles, LSU football has established itself as the benchmark program in college football. Whether it's winning games on Saturdays during the fall, graduating student-athletes or players doing good things in the community, LSU football has flourished under Miles. Now as he enters his eighth season with the Tigers, Miles and LSU stand at the forefront of college football, serving as the model for which other programs strive.



Seven-Year Run

Since taking over at LSU in 2005, Les Miles has guided the Tigers to the best seven-year run in school history. With 75 victories, LSU has won more games than any team in the nation's toughest conference - the SEC - while claiming two league titles and reaching the BCS National Championship Game twice.

No. 1 LSU spent a school-record 11 consecutive weeks as the nation's No. 1 team in 2011. Miles is only the second coach in school history to guide the Tigers to a No. 1 ranking in two different seasons.



NFL Draft Picks

Under Miles, LSU has had 42 players selected in the NFL Draft, including 10 in the first round. The 42 draft picks represent the most in the SEC and ranks No. 2 nationally.



Bowl Bound

Les Miles is the only coach in LSU history to lead the Tigers to a bowl game in seven consecutive years. Under Miles, the Tigers are 5-2 in bowl games, plaving in three BCS bowls.



LSU posted the first 13-0 regular season in school history in 2011 as the Tigers beat eight Top 25 teams and won all but one game by double-figures in what has been called one of the most dominating seasons in the BCS era.

LSU ranks No. 2 in the SEC behind only Vanderbilt in the most recent release of graduation rates. Under Miles, LSU has graduated 152 players, with 87 of its 109 seniors getting their degree since the 2007 season.

IIP

In seven years under Miles, LSU has finished the year ranked in the top five nationally four times, including No. 1 in 2007 and No. 2 in 2011. LSU was ranked No. 3 in 2006 and ranked No. 5 in 2005. Miles is the only coach in school history to lead the Tigers to top 5 finishes four times.

Since 2005, LSU has had players win 10 national awards and earn 16 first team All-America honors. LSU set a school record in 2011 with five first team All-Americans.

STAND RIGHT UP AND ROAR

In 2012-13, LSU will unite across all athletic fronts to deliver a simple, yet powerful message - Stand Right Up and Roar. This phrase, derived from lyrics of the LSU Fight Song "Hey Fighting Tigers", will serve as the rallying point for all LSU fans. Whether it's watching the football team in Tiger Stadium, buying season tickets for the women's basketball team or purchasing a souvenir from the LSU SportsShop, LSU fans can Stand Right Up and Roar and support the Tigers no matter the location or the occasion. So Tiger fans, this is your call, Stand Right Up and Roar and let's make this year another great season in the tradition-rich history of LSU Athletics.

LSUsports.net/roar 🛛 #LSUROAR

TIGER STADIUM

"I'm not sure what it was like to walk into the Coliseum, but I bet it was something like this. The best place in the world to watch a sporting event."

······ WRIGHT THOMPSON, ESPN ·····

INTRO / Quick Facts

Contonte

CONCENTS			
2	Contents/Quick Facts		
4	Rosters/Pronunciation Guide		
7	2012 Season Preview		
10	Series Records vs. 2012 Opponents		
On	ly One LSU		
12	Les Miles Football		
14	Championship Football		
16	1958 National Champions		
17	2003 National Champions		
18	2007 National Champions		
19	SEC Championships		
20	National Honors and Awards		
22	Academic Success		
24	Tiger Stadium		
26	Saturday Night in Death Valley		
28	Game Day in Tiger Town/Tailgating		
30	National Spotlight		
31	SEC Champions		
32	Media Worldwide		
33	On the Cover - LSU Football		
33	National Spotlight		
34	Football Operations Center		
36	Strength and Conditioning		
38	Athletic Training		
40	Bowl Games		

40	Bowl Games
42	Great Moments
44	NFL Pipeline
46	Tigers in the NFL
48	All-Americans
50	LSU Football Traditions
57	LSU Athletics Championship Tradition
58	Mike the Tiger
60	LSU Greats
62	Prominent I SI I Alumni

Tigers

-Player Profiles 64

Coaches

90	Head Coach Les Miles			
98	John Chavis			
99	Steve Ensminger			
100	Brick Haley			
101	Adam Henry			
102	Steve Kragthorpe			
103	Thomas McGaughey			
104	Corey Raymong			
105	Greg Studrawa			
106	Frank Wilson			
107	Sam Nader/Sharon Lewis			
108	Support Staff			

Credits

EDITOR: Michael Bonnette DESIGN: Jason Feirman, Krystal Bennett, Lacye Beauregard, Corey Schneider Bill Martin, Jake Terry, Bill Franques, ASST. EDITORS: Kent Lowe, Will Stafford, Matt Dunaway RESEARCH: Caroline Downer, Jacob Most, Brooke Hochstetler, Karen Nelson, Palmer Black

Review

110	2011 Season Review
112	2011 Final Statistics
114	2011 Final Defensive Statistics
116	2011 Superlatives
117	2011 Starting Lineups/Career Starts
118	Oregon Game Recap
119	Northwestern State Game Recap
120	Mississippi State Game Recap
121	West Virginia Game Recap
122	Kentucky Game Recap
123	Florida Game Recap
124	Tennessee Game Recap
125	Auburn Game Recap
126	Alabama Game Recap
127	Western Kentucky Game Recap
128	Ole Miss Game Recap
129	Arkansas Game Recap
130	SEC Championship Game (Georgia) Recap
131	BCS National Championship (Alabama) Recap

History

132	Bowl History and Team Records
133	Record Book
144	Yearly Offensive Records
145	Yearly Defensive Records
146	LSU vs. All Opponents
147	Year-by-Year Records/Milestones
160	All-Americans
168	National Scholar-Athletes
169	Academic All-SEC
170	First-Team All-SEC
171	Second-Team All-SEC
172	National Awards/SEC Awards
173	LSU Athletics Hall of Fame/Louisiana Sports HOF
174	Tigers in the NFL
176	Tigers in the NFL Draft
178	All-Time Head Coaching Records
179	All-Time Assistant Coaches
180	Lettermen
186	Tiger Stadium
IGN	Tiger Stadium Records

191 National Award Winners

ICII

196	Board of Supervisors
197	Interim President/Chancellor William Jenkins
198	Vice Chancellor/Director of Athletics Joe Alleva
199	Athletics Administration
201	LSU Sports Information
202	Media Guidelines
203	Opponent Information
204	LSU Sports Radio Network
205	LSU Sports Television Network
206	LSU Sports Properties
207	Tiger Athletic Foundation

- 208 LSUsports.net Connect

PHOTOGRAPHY

Steve Franz, Chris Parent, Hilary Scheinuk, Martin McCallister, Grant Gutierrez, Brad Messina, Jason Feirman, Alex Restrepo, Chris Graythen, The Advocate, Travis Spradling, Arthur D. Lauck Jennifer Abelson, Bill Feig, Dan Hardesty, Jim Hudelson, LSU Gumbo, Neil Johnson, Rob Musemeche, NFL, NBA, WNBA, Nelson Chenault, Ron Berard, C.C. Lockwood, Erby Aucoin Jr., Getty Images, & Special Thanks to Jim Zeitz & Eddy Perez from LSU University Relations

PRINTING

EBSCO Media, Birmingham, Ala.

© COPYRIGHT LOUISIANA STATE UNIVERSITY® The 2012 ESU Football Media Guide was written by the LSU Sports Information Office and designed by the LSU Publications Office. All text and photo content is property of Louisians State University and LSU Althetics and can on the perpoduced without permission from the LSU Sports Information Office. The Coaches' Trophy and the image of the Crystal Football are trademarks of the American Football Coaches Association (AFCA). The AFCA is the copyright owner of the Coaches' Trophy. Bl 1986 AFCA %. For licensing information, please go to www.championlicensing.or

In recert years, some information that was once printed exclusively in LSU Athletics media guides has been moved to the department's official website, LSUsports.net. Visit the football homepage to find such information. Additionally, aliaese (such as LSUsports.net/total)] have been placed throughout the 2012 LSU football media guide to redirect website users to the expanded content hat's available and constantly updated on LSUsports.net.

University

Location: Baton Rouge, La.
Founded: 1860
Enrollment: 28,771
Nickname: Tigers or Fighting Tigers
Colors: Purple & Gold
Print specs: Purple-PMS 268, Gold-PMS 123
Mascot: Mike VI (Live Bengal Tiger)
Stadium: Tiger Stadium
Capacity: 92,542
Year opened: 1924
Surface: Natural grass
Conference: Southeastern (Western Division)
Band: Golden Band from Tigerland

Phone Directory (area code 225)

Athletics Department:
578-8001 · 578-2430 (FAX)
Sports Information Office:
578-8226 • 578-1861 (FAX)
_SU Football Office:
578-1151 • 578-3594 (FAX)
Michael Bonnette home: 766-2702

LSUsports.net/media Credentials

Credentials for LSU home games are issued to working media only. Because of severe space limitations and demand, the deadline for all season credential requests is Aug. 14. Individual game credentials must be requested two (2) weeks prior to the date of the game.

Game Notes

E

5

N

Media and fans can access the current media guide, updated statistics and game notes all in one location at www.LSUsports.net/media. Each category is updated daily throughout the season.

Images

Members of the media can obtain photos on all LSU coaches and athletes as well as official LSU logos on the Internet at http://media.lsusports.net. The site features head shots and action shots of all LSU's football players. The site will be updated weekly throughout football season. To gain access to the database, please contact Michael Bonnette in the LSU Sports Information Department for a login and nassword

Media Guides

HOW TO PURCHASE AN LSU MEDIA GUIDE:

- · Preorder with your season ticket order form
- Online at www.LSUsports.net/mediaguides
- Purchase from the LSU SportShop



The official LSUsports Mobile apps are available in the Apple iTunes Store and the Android Marketplace. Follow the Tigers on your smart phone, or upgrade to the LSUsports Mobile + app to listen live and watch video highlights.



2012 LSU Football Schedule

DATE	OPPONENT	SITE	SERIES RECORD
Sept. 1	North Texas	Baton Rouge, La.	LSU leads, 3-0-0
Sept. 8	Washington	Baton Rouge, La.	LSU leads, 2-0-0
Sept. 15	Idaho	Baton Rouge, La.	LSU leads, 1-0-0
Sept. 22	at Auburn*	Auburn, Ala.	LSU leads, 25-20-1
Sept. 29	Towson	Baton Rouge, La.	First Meeting
Oct. 6	at Florida*	Gainesville, Fla.	UF leads, 25-30-3
Oct. 13	South Carolina* (GG)	Baton Rouge, La.	LSU leads, 16-2-1
Oct. 20	at Texas A&M*	College Station, Texas	LSU leads, 27-20-3
Nov. 3	Alabama*	Baton Rouge, La.	UA leads, 25-46-5
Nov. 10	Mississippi St.* (HC)	Baton Rouge, La.	LSU leads, 69-33-3
Nov. 17	Ole Miss*	Baton Rouge, La.	LSU leads, 57-39-4
Nov. 23	at Arkansas* (CBS)	Fayatteville, Ark.	LSU leads, 35-20-2
Dec. 1	SEC Championship (CBS)	Atlanta, Ga.	3 P.M. CT

(GG) - Gold Game • (HC) - Homecoming

2011 LSU Football Results

Overall Record: 13-1 • SEC Record: 8-0

National Rankings: No. 2 AP/USA Today, No. 2 Harris, No. 2 BCS DATE OPPONENT W-L/SCORE

Sept. 3	vs. #3 Oregon (ABC) %	W, 40-27	87,711
Sept. 10	Northwestern St.	W, 49-3	92,405
Sept. 15	at #25 Mississippi State* (ESPN)	W, 19-6	56,924
Sept. 24	at #16 West Virginia (ABC)	W, 47-21	62,056
Oct. 1	Kentucky* (SEC Network)	W, 35-7	92,660
Oct. 8	#17/18 Florida* (CBS) (Gold Game)	W, 41-11	93,022
Oct. 15	at Tennessee* (CBS)	W, 38-7	101,822
Oct. 22	#19/23 Auburn* (CBS)	W, 45-10	93.098
		,	
Nov. 5	at #2 Alabama* (CBS)	W, 9-6 OT	101,821
		•	101,821 92,917
Nov. 5	at #2 Alabama* (CBS)	W, 9-6 OT	
Nov. 5 Nov. 12	at #2 Alabama* (CBS) Western Kentucky (ESPNU)	W, 9-6 OT W, 42-9	92,917
Nov. 5 Nov. 12 Nov. 19	at #2 Alabama* (CBS) Western Kentucky (ESPNU) at Ole Miss* (ESPN)	W, 9-6 OT W, 42-9 W, 52-3.	92,917 59,877

@ 2012 BCS National Championship • Mercedes-Benz Superdome (New Orleans, La.) ^ 2011 SEC Championship Game • Georgia Dome (Atlanta, Ga.) % Cowboys Classic • Cowboys Stadium (Arlington, Texas)

Second largest in Tiger Stadium history

LSU Football Coaching Staff

NAME	POSITION	ALMA MATER YEAR	AT LSU
Les Miles	Head Coach	Michigan, '76	8th
John Chavis	Defensive Coordinator	Tennessee, '79	4th
Steve Kragthorpe	Offensive Coordinator	West Texas State, '88	3 2nd
Corey Raymond	Defensive Backs	LSU, '92	lst
Steve Ensminger	Tight Ends	LSU, '82	Зrd
Brick Haley	Defensive Line	Alabama A&M, '89	4th
Adam Henry	Wide Receivers	McNeese State, '98	lst
Thomas McGaughey	Special Teams Coordinator	Houston	2nd
Greg Studrawa	Offensive Line	Bowling Green, '87	6th
Frank Wilson	Running Backs/Recruiting Coord.	Nicholls State, '97	Зrd
Charles Baglio	Coordinator of Football Relations	SE Louisiana, '67	llth
Sam Nader	Asst. AD/Football Operations	Auburn, '67	38th
Sharon Lewis	Asst. AD/Recruiting & Alumni Oper.	. LSU, '91	llth

Strength and Conditioning Staff

Tommy Moffitt	Strength & Conditioning Coord.	Tennessee Tech, '86	13th
Brian Johnson	Assistant Coordinator	LSU, '06	lst

Athletic Training Staff

Jack Marucci	Director	West Virginia, '86	17th
Andy Barker	Sr. Associate Trainer	Clemson, '88	17th
Shelly Mullenix	Sr. Associate Trainer	Florida State, '91	15th

Equipment Staff

Greg Stringfellow	Equipment Manager	LSU, '97	15th
George Branigan	Assoc. Equipment Manager	LSU, '05	7th
Jeff Grigus	Asst. Equipment Manager	LSU, '10	Зrd
Louis Bourgeois	Asst. Equipment Manager	LSU, '11	2nd
Ferrell Shillings	Asst. Equipment Manager		21th

Video Staff

Doug Aucoin	Videography Director	New Orleans, '95	16th
Brad Mendow	Asst. Videography Director	LSU, '04	8th

Quick Facts

Football Facts

Head Coach:	Les Miles
Career Record:	103-39 (11 years)
Record at LSU:	75-18 (7 years)
2011 Record:	13-1
SEC Record:	8-0 (SEC Champions)
National Ranking:	No. 2 AP, ESPN/USA Today

University Administration

Interim President/Chancellor	Dr. William L. Jenkins	Pretoria, '58
Faculty Representative	Dr. Bill DeMastes	Georgia, '79

Athletics Department

Vice Chancellor and Athletics Director	Joe Alleva	Lehigh, '75
Sr. Associate AD	Verge Ausberry	LSU '90
Sr. Associate AD/Business	Mark Ewing	LSU, '78
Sr. Associate AD/Student Services & SWA	Miriam Segar	LSU, '94
Associate Vice Chancellor/Sr. Associate AD	Herb Vincent	LSU, '83
Sr. Associate AD/Compliance and Planning	Bo Bahnsen	LSU, '82
Sr. Associate AD/Facility & Grounds	Ronnie Haliburton	LSU, '90
Ass. AD/Facilities and Project Development	Emmitt David	
Sr. Assoc. AD/Internal Affairs & Development	Eddie Nunez	Florida, '98
Assistant AD/Ticket Manager	Brian Broussard	LSU '93
Assistant AD/Marketing	Mathew Shanklin	UNC-Wilmington '88

Sports Information

Associate AD/Sports Information Director	Michael Bonnette	LSU, '93
Sr. Associate SID	Kent Lowe	LSU-Shreveport, '79
Sr. Associate SID	Bill Franques	LSU, '85
Associate SID	Matt Dunaway	UCF, '05
Associate SID	Bill Martin	LSU, '07
Associate SID	Will Stafford	LSU, '06
Associate SID	Jake Terry	LSU, '08
Publications Director	Jason Feirman	LSU, 'OO
Graphic Design Coordinator	Krystal Bennett	LSU, '06
Photography Coordinator	Steve Franz	LSU, '93
Administrative Specialist	Pam LeBlanc	

Television

Director of Television/Media	Kevin Wagner	LSU, '80
Manager of Television	John Schiebe	Oklahoma State, '85
Television Producer	David Landry	LSU, '90
D!!-		

Jim Hawthorne

Todd Politz

Northwestern St.,'67

LSU, '99

W.

LesMiles.net

Radio

ATTENDANCE

Director	ot	Broadcasting	

Interactive

Interactive Manager



LSUsports.net

Les M		
Follow Link Miles	hom	
-	and here request.	ŕ
and and figure	1 1 1 1 1 1 1 1 1 1 1 1 1 1 1 1 1 1 1	ł
teat	. 8	
-	and the state of the state	1
	a transmission	-
	An print property and the	÷
and the second se	6790 Lu 001	





121

DOMINICH



INTRO / 2012 Roster

NO.	NAME	POS.	HT.	WT.	CL./EXP.	HOMETOWN (HS/PREVIOUS SCHOOL)			
1	Eric Reid	S	6-2	208	Jr2L	Geismar, La. (Dutchtown HS)	Alı	phabetical Ro	ster
2	Avery Johnson	WR	6-2	180	FrHS	Pompano Beach, Fla. (Ely HS)	NO.		POS.
3	Odell Beckham Jr.	WR	5-11	183	So1L	New Orleans, La. (Newman HS)	87	Chancey Aghayere	DE
4 5	Alfred Blue Jarrett Fobbs	RB WR	6-2 5-11	215 195	Jr2L SoSQ	Boutte, La. (Hahnville HS) Shreveport, La. (Huntington HS)	27	Dexter Alexander	DB
6	Craig Loston	S	6-2	208	Jr2L	Aldine, Texas (Eisenhower HS)	28	Kwon Alexander	LB
7	Tyrann Mathieu	CB	5-9	175	Jr2L	New Orleans, La. (St. Augustine HS)	78	Vadal Alexander	OG
8	Zach Mettenberger	QB	6-5	222	Jr1L	Watkinsville, Ga. (Butler (Kan.) CC)	30	Drew Alleman	PK
9	Ego Ferguson	DT	6-3	283	So1L	Frederick, Md. (Hargrave Military Academy)	98 71	Jordan Allen Jonah Austin	DE OL
10	Russell Shepard	WR	6-1	185	Sr3L	Houston, Texas (Cypress Ridge HS)	57	Lamin Barrow	LB
10	Nick Rice	LB	6-1	229	JrSQ	Coppell, Texas (Coppell HS)	3	Odell Beckham Jr.	WR
11	Spencer Ware	RB	5-11	223	Jr2L	Cincinnati, Ohio (Princeton HS)	4	Alfred Blue	RB
12	Corey Thompson	S	6-2	205	FrHS	Missouri City, Texas (Lawrence Elkins HS)	86	Kadron Boone	WR
13	Dwayne Thomas	CB	6-1	170	FrHS	New Orleans, La. (O.P. Walker HS)	51	Logan Boudreaux	SNP
13	Chris LaBorde	WR	6-1	185	FrRS	Lafayette, La. (Westminister HS)	83	Allen Buniger	TE
14	Terrence Magee	RB	5-9	212	SoSQ	Franklinton, La. (Franklinton HS)	88	Chase Clement	TE
15	Jerrard Randall	QB	6-1	180	FrRS	Hollywood, Fla. (Mirimar HS)	32	Jalen Collins	DB
16	Jeremy Liggins	QB	6-3	270	FrHS	Oxford, Miss. (Lafayette HS)	70	La'El Collins	OG
17	Stephen Rivers	QB	6-7	212	FrRS	Athens, Ala. (Athens HS)	44	J.C. Copeland	FB
17	Myles O'Brien	LB	6-2	210	SoRS	Baton Rouge, La. (Woodlawn HS)	73	Chris Davenport	OT
19	Derrick Raymond	CB	6-2	175	FrHS	Metairie, La. (East Jefferson HS)	39	Michael Davis	FB
19	Codie Henriques	WR	5-9	180	SoRS	League City, Texas (Bay Area Christian HS)	36 30	Cleveland Davis Colby Delahoussaye	RB PK
21	Paul Turner	WR	5-11	186	FrRS	West Monroe, La. (West Monroe HS)	41	Travis Dickson	TE
21	Tre' Sullivan	DB	5-9	179	SoSQ	Donaldsonville, La. (Donaldsonville HS)	61	Ben Domingue	C
22	Ronnie Feist	LB	6-2	225	FrHS	Edgard, La. (West St. John HS)	30	Trent Domingue	PK/P
23	Lamar Louis	LB	6-0	220	FrHS	Breaux Bridge, La. (Breaux Bridge HS)	77	Josh Downs	DT
24	Tharold Simon	CB	6-3	187	Jr2L	Eunice, La. (Eunice HS)	40	Rockey Duplessis	S
26	Ronald Martin	S	6-1	199	So1L	White Castle, La. (White Castle HS)	83	Travin Dural	WR
27	Kenny Hilliard	RB	5-11	240	So1L	Patterson, La. (Patterson HS)	68	Josh Dworaczyk	OG
27	Dexter Alexander	DB	5-9	188	JrSQ	Baton Rouge, La. (Christian Life Academy)	66	Derek Edinburgh Jr.	OL
28	Kwon Alexander	LB	6-2	220	FrHS	Oxford, Ala. (Oxford HS)	89	Lavar Edwards	DE
28 29	Jonathan Juneau	RB FB	5-11 5-11	198 247	FrHS FrHS	Lafayette, La. (St. Thomas More HS)	47	Tyler Edwards	TE
29 30	Stephen Scardina Drew Alleman	PK	5-11	183	Sr1L	Baton Rouge, La. (St. Michael HS)	34	Micah Eugene	DB
30	James Hairston	PK PK	 6-0	200	So1L	Lafayette, La. (Acadiana HS) Dallas, Texas (Jesuit HS)	60 76	Fehoko Faniaka Chris Faulk	OL OT
30	Trent Domingue	PK/P	6-0	177	FrHS	Mandeville, La. (St. Paul's HS)	22	Ronnie Feist	LB
30	Colby Delahoussaye	PK	5-10	174	FrHS	New Iberia, La. (New Iberia HS)	9	Ego Ferguson	DT
31	D.J. Welter	LB	6-0	226	SoSQ	Crowley, La. (Notre Dame HS)	50	Reid Ferguson	SNP
32	Jalen Collins	CB	6-1	184	FrRS	Olive Branch, Miss. (Olive Branch HS)	5	Jarrett Fobbs	WR
33	Jeremy Hill	RB	6-2	225	FrHS	Baton Rouge, La. (Redemptorist HS)	42	Michael Ford	RB
33	Vincent LeDuff	S	6-3	211	SoHS	Baton Rouge, La. (Catholic HS)	48	Seth Fruge	LB/HOL
34	Micah Eugene	S	5-11	194	FrRS	Lafayette, La. (Acadiana HS)	48	Dillon Gordon	TE
35	Lorenzo Phillips	LB	6-2	200	FrHS	Patterson, La. (Patterson HS)	51	Trey Granier	LB
35	Tommy LeBeau	S	6-1	190	FrRS	Monroe, La. (Duachita Christian HS)	30	James Hairston	PK
36	Jalen Mills	CB	6-0	180	FrHS	DeSoto, Texas (DeSoto HS)	55	Jarrett Hardnett	LB
36	Cleveland Davis	FB	6-0	260	JrSQ	Baton Rouge, La. (McKinley HS)	65	Jerald Hawkins	OL
38	Brad Wing	Р	6-3	184	So1L	Melbourne, Australia (Parkiew Baptist HS)	19	Codie Henriques	WR
38	Jamie Keehn	Р	6-3	195	FrHS	Queensland, Australia (Rockhampton Grammar)	33 27	Jeremy Hill Kenny Hilliard	RB RB
39	Michael Davis	FB	5-11	204	FrHS	Prairieville, La. (Dutchtown HS)	85	Kavahra Holmes	WR
39	Jason Slaydon	FB	5-9	198	JrSQ	Westlake, La. (Westlake HS)	94	Danielle Hunter	DL
40	Rockey Duplessis	S	6-1	209	Jr2L	Belle Chasse, La. (Belle Chasse HS)	72	Alex Hurst	OT
40	Tabari Williams	RB	5-7	167	JrSQ	Hiram, Ga. (Culver Academy)	84	Nic Jacobs	TE
41	Travis Dickson	TE	6-3	230	SoSQ	Ocean Springs, Miss. (Ocean Springs HS)	96	Mickey Johnson	DL
41	Robert Smith	WR	5-11	183	SoSQ	Friendswood, Texas (Friendswood HS)	90	Anthony Johnson	DT
42	Michael Ford	RB	5-10	215	Jr2L	Leesville, La. (Leesville HS)	62	Edwin Johnson	LB
43	Jerqwinick Sandolph	S	6-2	180	FrHS	Boutte, La. (Hahnville HS)	85	Jordan Johnson	WR
43	Connor Neighbors	FB	5-10	233	SoSQ	Huntsville, Ala. (Huntsville HS)	2	Avery Johnson	WR
44	J.C. Copeland	FB	6-1	280	Jr1L	LaGrange, Ga. (Troup County HS)	91	A'Trey-U Jones	DL
45	Deion Jones	LB	6-2	200	FrHS	New Orleans, La. (Jesuit HS)	45	Deion Jones	LB
46	Kevin Minter	LB	6-2	242	Jr2L	Suwanee, Ga. (Peachtree Ridge HS)	58	Tahj Jones	LB
47	Tyler Edwards	TE	6-4	235	Sr3L	Monroe, La. (Ouachita Parish HS)	28 63	Jonathan Juneau Branch Kampe	RB LB
47	Jeremy Peeples	DL	6-4	240	SoSQ	Selma, La. (Selma HS	38	Jamie Keehn	Р
48	Dillon Gordon	TE	6-5	265	FrHS	River Ridge, La. (John Curtis HS)	13	Chris LaBorde	WR
48	Seth Fruge	LB/HOLD	5-11	200	Jr2L	Welsh, La. (Notre Dame HS)	80	Jarvis Landry	WR
48	Devante Meullion	FB	5-10	240	FrRS	Seattle, Wash. (Chief Stealth International HS)	89	Jeffrey Lang	WR
48	Charles Mitchell	TE	6-1	200	SoRS	Houston, Texas (Strake Jesuit HS)	52	Gabe Langlois	OL
49	Barkevious Mingo	DE	6-5	240	Jr2L	West Monroe, La. (West Monroe HS)	35	Tommy LeBeau	S
50	Reid Ferguson	SNP	6-2	235	FrHS	Buford, Ga. (Buford HS)	33	Vincent LeDuft	S
51	Trey Granier		6-1	225	FrHS	Thibodaux, La. (Thibodaux HS)	53	Grant Leger	LB
51	Logan Boudreaux	SNP	6-1	210	FrRS	St. Amant, La. (St. Amant HS)	16	Jeremy Liggins	QB
51	Michael Petty	LB	5-10	185	FrRS	Alexandria, La. (Alexandria Senior HS)	93	Bennie Logan	DT
52	Luke Muncie	LB	6-3	220	Jr2L	Klein, Texas (Oak HS)	64	P.J. Lonergan	С
52	Gabe Langlois		6-2	312	FrRS	Prairieville, La. (Port Neches Groves HS)	6	Craig Loston	S
53	Grant Leger	LB	6-1	215	FrRS	Memohia Tana (Pidgaway HS)	23	Lamar Louis	LB
54	Justin Maclin	DE	6-4	241	SoRS	Memphis, Tenn. (Ridgeway HS)	54	Justin Maclin	DE
55	Elliott Porter		6-4	278	SoSQ	Westwego, La. (Kentucky)	14	Terrence Magee	RB
55 55	Jarrett Hardnett Logan Patty	LB	6-1 6-0	235 216	JrSQ FrHS	Baton Rouge, La. (Woodlawn HS) Baton Rouge, La. (St. Michael HS)			
55		LU	υŪ	L10	п. па	Saton Houge, La. (Jt. Milchael HJJ			

LB/HOLD

LSU

56	Trai Turner	OL	6-2	332	Fr-RS	New Orleans, La. (St. Augustine HS)		Develop March's	00
57	Lamin Barrow	LB	6-2	229	Jr2L	Marrero, La. (John Ehret HS)	26	Ronald Martin	DB
58	Tahj Jones	LB	6-2	205	Jr2L	Sulphur, La. (Sulphur HS)		Tyrann Mathieu	CB
59	Jermauria Rasco	DE	6-3	255	So1L	Shreveport, La. (Evangel HS)	$-\frac{8}{48}$	Zach Mettenberger Devante Meullion	FB
60	Fehoko Fanaika	OL	6-6	340	JrJC	Sacramento, Calif. (College of San Mateo)		Jalen Mills	СВ
61	Ben Domingue	С	6-3	272	JrSQ	Lafayette, La. (St. Thomas More HS)	- 49	Barkevious Mingo	DE
62	Edwin Johnson	LB	6-1	210	SrTrf.	Baton Rouge, La. (Grambling Univ.)	- 49	Kevin Minter	
63	Branch Kampe	LB	5-11	200	FrRS	Oakland, Mich. (Shrine Catholic HS)	40	Charles Mitchell	TE
64	P.J. Lonergan	С	6-4	305	Sr3L	New Orleans, La. (Rummel HS)	99	Sam Montgomery	DE
65	Jerald Hawkins	OL	6-6	290	FrHS	Baldwin, La. (West St. Mary HS)	52	Luke Muncie	LB
66	Derek Edinburgh Jr.	OL	6-7	325	FrHS	New Orleans, La. (Karr HS)	43	Connor Neighbors	FB
67	Corey White	OL	6-3	328	FrRS	Baton Rouge, La. (Capitol HS)	17	Myles O'Brien	LB
68	Josh Dworaczyk	OG	6-6	301	Sr3L	New Iberia, La. (Catholic-New Iberia HS)	55	Logan Patty	LB
70	La'El Collins	OG	6-5	320	SoSQ	Baton Rouge, La. (Redemptorist HS)	47	Jeremy Peeples	DL
71	Jonah Austin	OT	6-6	322	FrRS	New Orleans, La. (St. Augustine HS)	51	Michael Petty	LB
72	Alex Hurst	OT	6-6	340	Sr3L	Bartlett, Tenn. (Arlington HS)	35	Lorenzo Phillips	LB
73	Chris Davenport	OT	6-4	320	JrSQ	Mansfield, La. (Mansfield HS)	55	Elliott Porter	OL
74	Josh Williford	OG	6-7	324	Jr2L	Dothan, Ala, (Houston Academy)	15	Jerrard Randall	OB
75	Evan Washington	OL	6-5	326	SoSO	DeSoto, Texas (DeSoto HS)	59	Jermauria Rasco	DE
76	Chris Faulk	OT	6-6	325	Jr2L	Slidell. La. (Northshore HS)	19	Derrick Raymond	СВ
77	Josh Downs	DT	6-1	287	Sr3L	Bastrop, La. (Bastrop HS)	1	Eric Reid	S
78	Vadal Alexander	OT	6-6	315	FrHS	Buford, Ga. (Buford HS)	10	Nick Rice	LB
80	Jarvis Landry	WR	6-0	190	So1L	Convent. La. (Lutcher HS)	17	Stephen Rivers	QB
81	Armand Williams	WR	6-3	200	SoSO	Slidell. La. (Slidell HS)	43	Jerqwinick Sandolph	S
82	James Wright	WR	6-2	201	Jr2L	Belle Chase, La. (Belle Chase HS)	29	Stephen Scardina	FB
83	Travin Dural	WR	6-3	170	FrHS	Breaux Bridge, La. (Breaux Bridge HS)	10	Russell Shepard	WR
83	Allen Buniger	TE	6-3	257	SoSO	New Orleans, La. (West Jefferson HS)	24	Tharold Simon	CB
84	Nic Jacobs	TE	6-5	253	SoSQ	Many, La. (Many HS)	39	Jason Slaydon	FB
85	Kavahra Holmes	WR	6-2	180	FrHS	Breaux Bridge, La. (Breaux Bridge HS)	41	Robert Smith	WR
85	Jordan Johnson	WR	5-10	175	JrRS	Friendswood, Texas (Friendswood HS)	21	Tre' Sullivan	DB
86	Kadron Boone	WR	6-0	195	Jr2L	Ocala. Fla. (Ocala Trinity HS)	13	Dwayne Thomas	CB
80		DE	6-4	279	Sr3L	Garland. Texas (Garland HS)	95	Quentin Thomas	DL
	Chancey Aghayere						12	Corey Thompson	S
88 89	Chase Clement Lavar Edwards	TE DE	6-5 6-5	251 264	Sr3L Sr3L	Thibodaux, La. (E.D. White HS)	56	Trai Turner	OL
						Gretna, La. (Desire Street Academy)	21	Paul Turner	WR
89	Jeffrey Lang	WR	5-11	188	SoSQ	Benton, La. (Benton HS)	11	Spencer Ware	RB
90	Anthony Johnson	DT	6-3	310	So1L	New Orleans, La. (O.P. Walker HS)	75	Evan Washington	OL
91	A'Trey-U Jones	DL	6-0	271	JrRS	Tickfaw, La. (Hammond HS)	31	D.J. Welter	LB
93	Bennie Logan	DT	6-3	287	Jr2L	Coushatta, La. (Red River HS)	67	Corey White	OL
94	Danielle Hunter	DL	6-5	235	FrHS	Katy, Texas (Morton Ranch HS)	40	Tabari Williams	RB
95	Quentin Thomas	DT	6-3	279	FrRS	Breaux Bridge, La. (Breaux Bridge HS)	81	Armand Williams	WR
96	Mickey Johnson	DT	5-11	310	FrRS	Covington, La. (St. Paul's HS)	74	Josh Williford	P
98	Jordan Allen	DE	6-6	252	SoSQ	West Monroe, La. (West Monroe HS)	38	Brad Wing James Wright	WR
99	Sam Montgomery	DE	6-4	245	Jr2L	Greenwood, S.C. (Greenwood HS)	82	James wright	VVR



Pronunciation Guide

PLAYERS

87	Chancey Aghayere	Ah-gah-yair-ee
78	Vadal Alexander	vuh-Dall
30	Drew Alleman	Al-uh-maw
57	Lamin Barrow	luh-Meen
86	Kadron Boone	Kay-drun
88	Chase Clement	Clay-maw
70	La'El Collins	Lah-ell
61	Ben Domingue	Doe-mang
83	Travin Dural	Tray-vin
68	Josh Dworaczyk	Duh-ross-ic
60	Fehoko Fanaika	fuh-Hoe-koe fuh-Nye-kuh
22	Ronnie Feist	Feast
48	Seth Fruge	Fru-zhay
51	Trey Granier	Grahn-yay
85	Kavahra Holmes	kuh-Vah-ruh
91	A'Trey-U Jones	uh-Tray-U
58	Tahj Jones	Tahzh
23	Lamar Louis	Lewis
7	Tyrann Mathieu	Ty-run Matthew
49	Barkevious Mingo	Bar-kee-vee-us
43	Jerqwinick Sandolph	Jer-qwin-ick
24	Tharold Simon	Sye-munn

COACHES

Thomas McGaughey	muh-Gay-hee
Greg Studrawa	Stu-drah-wah

Running Back Alfred Blue

INTRO / 2012 Depth Chart

	CIIS					
Х	82	James Wright	6-2	201	Jr2L	
	86	Kadron Boone	6-0	195	Jr2L	
	81	Armand Williams	6-3	200	SoSQ	
LT	76	Chris Faulk	6-6	325	Jr2L	
	73	Chris Davenport	6-4	320	JrSQ	
LG	70	La'el Collins	6-5	320	SoSQ	
-or-	68	Josh Dworaczyk	6-6	301	Sr3L	
C	64	P. J. Lonergan	6-4	305	Sr3L	
	55	Elliott Porter	6-4	278	SoSQ	
	61	Ben Domingue	6-3	272	JrSQ	
RG	74	Josh Williford	6-7	324	Jr2L	
	56	Trai Turner	6-2	332	FrRS	
RT	72	Alex Hurst	6-6	340	Sr3L	
	78	Vadal Alexander	6-6	315	FrHS	
	71	Jonah Austin	6-6	322	FrRS	
Y	88	Chase Clement	6-5	251	Sr3L	
	84	Nic Jacobs	6-5	253	SoSQ	
-or-	41	Travis Dickson	6-3	230	SoSQ	
-or	47	Tyler Edwards	6-4	235	Sr3L	
z	3	Odell Beckham Jr.	5-11	183	So1L	
	10	Russell Shepard	6-1	185	Sr3L	
3-Wid	le 80	Jarvis Landry	6-0	190	So1L	
	21	Paul Turner	5-11	186	FrRS	
QB	8	Zach Mettenberger	6-5	222	Jr1L	
	17	Stephen Rivers	6-7	220	FrRS	
	15	Jerrard Randall	6-1	180	FrRS	
RB	11	Spencer Ware	5-11	223	Jr2L	
-or-	42	Michael Ford	5-10	215	Jr2L	
-or-	4	Alfred Blue	6-2	215	Jr2L	
-or-	27	Kenny Hilliard	5-11	240	So1L	
	33	Jeremy Hill	6-2	225	FrHS	
FB	44	J.C. Copeland	6-1	280	Jr1L	
	110	0 11 11	E 10	000	0 00	

ЭE	49	Barkevious Mingo	6-5	240	Jr2L
	87	Chancey Aghavere	6-4	279	Sr3L
	54	Justin Maclin	6-4	241	SoSQ
T	90	Anthony Johnson	6-3	294	So1L
	9	Ego Ferguson	6-3	283	So1L
	77	Josh Downs	6-1	287	Sr3L
т	93	Bennie Logan	6-3	287	Jr2L
	95	Quentin Thomas	6-3	279	FrRS
DE	99	Sam Montgomery	6-4	260	Jr2L
	89	Lavar Edwards	6-5	264	Sr3L
or-	59	Jermauria Rasco	6-3	225	So1L
or-	98	Jordan Allen	6-6	252	SoSQ
Sam	58	Tahj Jones	6-2	205	Jr2L
	23	Lamar Louis	6-0	220	FrHS
	37	Kwon Alexander	6-2	220	FrHS
Vike	46	Kevin Minter	6-2	242	Jr2L
	31	D.J. Welter	6-0	226	SoSQ
	51	Trey Granier	6-1	225	FrHS
Nill	52	Luke Muncie	6-3	220	Jr2L
	57	Lamin Barrow	6-2	229	Jr2L
	55	Ronnie Feist	6-2	225	FrHS
СВ	7	Tyrann Mathieu	5-9	180	Jr2L
	32	Jalen Collins	6-1	184	FrSQ
	13	Dwayne Thomas	6-1	170	FrHS
SS	6	Craig Loston	6-2	208	Jr2L
	34	Micah Eugene	5-11	194	FrRS
-5	1	Eric Reid	6-2	208	Jr2L
-	26	Ronald Martin	6-1	200	So1L
	20		UI	LUU	JU. 1L
СВ	24	Tharold Simon	6-3	187	So.
	32	Jalen Collins	6-1	184	FrRS
	36	Jalen Mills	6-0	180	FrHS

Special Teams

Connor Neighbors

43

PK	30	Drew Alleman	5-11	183	Sr1L
	30	James Hairston	6-0	200	So1L
KO	30	James Hairston	6-0	200	So1L
	30	Drew Alleman	5-11	182	Sr1L
PR	7	Tyrann Mathieu	5-9	180	Jr2L
	33	Odell Beckham, Jr.	5-11	183	So1L
HOLD	38	Brad Wing	6-3	184	So1L
	48	Seth Fruge	5-11	220	Jr2L
KOR	10	Russell Shepard	6-1	185	Sr3L
	33	Odell Beckham, Jr.	5-11	183	So1L
Р	38	Brad Wing	6-3	184	So1L
	30	Drew Alleman	5-11	183	Sr1L
	30	James Hairston	6-0	200	So1L
SNP	50	Reid Ferguson	6-2	235	FrHS

233

5-10

So.-SQ



Center P.J. Lonergan

Bold type indicates returning starter

2012 Preview

The LSU Offense

LSU returns six starters - including four on the offensive line - and its top four running backs from last year's squad that won the Southeastern Conference title and spent 11 weeks ranked No. 1 in nation. A year ago, LSU tied a school-record with 35 rushing touchdowns as the Tigers used a powerful running game to dominate most of its opponents. LSU won all but one game by double-figures in 2011 as the Tigers took advantage of its efficiency on offense to overwhelm the opposition. LSU ranked second in the nation in turnover margin, converted on 45 percent on their third-down opportunities and ranked fourth in the nation in redzone chances by scoring on 57-of-61 opportunities (44 TDs, 13 FGs) on its way to scoring 40 or more points a school-record nine times a year ago. LSU capped the year averaging 35.7 points and 355.1 total yards per game (202.6 rushing, 152.5 passing) on its way going 13-1 overall and reaching the BCS National Championship Game for the third time in school history. With the departure of senior quarterbacks Jarrett Lee and Jordan Jefferson, LSU turns the offense over to junior **Zach Mettenberger in** 2012. Mettenberger will have the luxury of playing behind an offensive line that has a combined 102 starts between them and with a stable of running backs that combined for 2,438 yards and 30 touchdowns a year ago. The Tigers also return two of their top four receivers from a year ago in Odell Beckham Jr. and Russell Shepard giving LSU a chance for more big play opportunities in the passing game.

Quarterbacks

Zach Mettenberger (6-5, 225, Jr.), a junior college All-America in 2010, is the only quarterback on the roster with game experience for the Tigers as the junior played in five contests a year ago, all in a backup role. In what action he did see, Mettenberger showed the ability to both run (25-yard rush vs. Ole Miss) and pass (19-yard TD vs. Northwestern State), while also displaying the traits necessary to win in the SEC. Mettenberger used the spring to establish himself as a leader on offense, taking charge in the huddle and gaining the confidence of his teammates. Mettenberger will be backed up by a pair of redshirt freshmen in **Stephen Rivers** (6-7, 225, Fr.-RS) and Jerrard Randall (6-1, 180, Fr.-RS). Rivers, the younger brother of San Diego Chargers starting quarterback Phillip Rivers, has gained over 30 pounds since enrolling at LSU and has a big arm with nice accuracy. Randall has displayed the ability to make plays with both his arm and his feet and could be called on to help the Tigers with quarterback runs.

Running Backs

The Tigers return their top four rushers from a year ago led by Michael Ford (5-10, 215, Jr.-2L) and Spencer Ware (5-11, 223, Jr.-2L), who rushed for 756 and 707 yards, respectively. Ware got the bulk of the starts (10) for the Tigers in 2011 with Ford starting three times and Alfred Blue (6-2, 215, Jr.-2L) once. Blue added 539 yards and seven TDs, while Kenny Hilliard emerged late in the year as a powerful back and tied for team-high honors along with Ware with eight touchdowns. The foursome accounted for 30 rushing touchdowns as they become the first group of running backs in school history to finish a season with at least seven rushing touchdowns each. Newcomer Jeremy Hill (6-2, 225, Fr.-HS) and sophomore Terrence Magee (5-9, 212, So.-SQ) add depth to what his perhaps the deepest and talented backfield in school history.

Fullback

The fullback plays a prominent role in the LSU offense and wrecking ball **J.C. Copeland** (6-1, 280, Jr.-1L) provides the Tigers with the perfect disposition for the spot. A converted defensive lineman, Copeland can be seen on film taking on defensive tackles or linebackers with ease, opening holes for the Tiger running game. Copeland played in all 14 games in 2011, starting four times. He will be counted on for the bulk of the fullback responsibilities after sharing snaps with departed senior James Stampley last year. **Connor Neighbors** (5-10, 233, So.-SQ) will backup Copeland at the position.

Tight End

Just as the fullback plays a key role in the Tiger offense, so does that of the tight end as LSU likes to mix and match personnel at the position depending on the situation. LSU will go at least four-deep at tight end in 2012 with senior Chase Clement (6-5, 251, Sr.-3L) and Nic Jacobs (6-5, 253, So.-SQ) topping the depth chart going into the fall. Clement gives the Tigers a devastating blocker at the position but is also someone who has shown to be an asset in the passing game. Clement caught seven passes for 96 yards and one TD a year ago. Jacobs has all of the physical tools to excel at tight end for the Tigers, all he lacks is game experience which should come his way early in 2012. Senior Tyler Edwards (6-4, 235, Sr.-3L) and sophomore Travis Dickson (6-3, 230, So.-SQ) will both see action in 2012 and give the Tigers quality depth at the position. Edwards and Dickson are both younger brothers of former LSU starting tight ends - Eric Edwards, who was on the 2003 national championship team and Richard Dickson, who played on the 2007 national title squad.



INTRO

Quarterback Zach Mettenberger

Offensive Line

Perhaps the most experienced and talented unit on the field for the Tigers in 2012 will be that of the offensive line as LSU returns five players who have combined for 102 starts, including three players with at least 24 career starts to their credit. Sixth-year senior Josh Dworaczyk (6-6, 301, Sr.-3L), who missed all of last season with a knee injury, leads the team with 26 starts, all coming at left guard. Dworaczyk, who was granted a sixth year by the NCAA during the spring, is 100 percent and goes into the fall in a battle with La'el Collins (6-5, 320, So,-SO) for the starting spot. Senior P.J. Lonergan (6-4, 305, Sr.-3L) returns as LSU's center after starting there 11 times in 2012. Lonergan has 25 career starts at center and gives the Tigers a combination of power and smarts at the position. Lonergan will be backed up by Elliott Porter (6-4, 278, So.-SQ), who did not play last year. Porter was moved to center during the spring, showing immediate promise, and will likely see action at that spot in 2012. Josh Williford (6-7, 324, Jr.-2L) returns as LSU's starter at right quard, although he can play on either side of the center. Williford, the biggest of LSU's linemen, has 13 career starts to his credit, 12 coming at right guard and one at left guard. Williford will be backed up by Trai Turner (6-2, 332, Fr.-RS), LSU's two tackles - Chris Faulk (6-6, 325, Jr.-2L) and Alex Hurst (6-6, 340, Sr.-3L) - are considered among the best in the SEC and they provide the Tigers consistency on the line. Faulk, a second-team All-SEC pick in 2011, started all but one game at left tackle last year. He has all of the tools necessary - size, power, knowledge, footwork to play at the next level. Chris Davenport (6-4, 320, Jr.-SQ), a converted defensive tackle, will backup Faulk at left tackle. Hurst, a first-team All-SEC pick in 2011, has started 24 games at right tackle over the last two seasons for the Tigers and will go down as one of the best at his position in school history. A pair of freshmen in Jonah Austin (6-6, 322, Fr.-RS) and Vadal Alexander (6-6, 315, Fr.-HS) will backup Hurst at right tackle.

The LSU Defense

Despite losing a pair of first round draft picks in cornerback Morris Claiborne and defensive tackle Michael Brockers, LSU's defense should be every bit as good as it was in 2011 when the Tigers ranked among the top five in the nation in four categories. Now in its fourth season under coordinator John Chavis, the Tiger defense appears to be deeper and talented as ever with the return of six starters, including a pair of first team All-Americans in defensive end Sam Montgomery and cornerback Tyrann Mathieu. In 2011, LSU rode its outstanding defense to a 13-0 regular season record and a berth in the national championship game. The Tigers capped the year ranked in the nation's top five in four key categories: total defense (No. 2 at 261.5 yards per game), scoring defense (No. 2 at 11.3 points per game), pass efficiency defense (No. 3 with a 95.6 rating) and rushing defense (No. 5 at 90.1 yards per game). The Tigers scored five defensive TDs in 2011 and held opponents to only six first half touchdowns all season. LSU also forced 30 turnovers and registered 39 sacks on its way to becoming one of the most productive defenses in school history. The Tigers are expected to use the same approach in 2012, using the speed and power of its line along with a talented group of playmakers in the secondary that should once again make the defense the cornerstone to LSU's success.



Cornerback Tyrann Mathieu

Defensive Ends

Two of the most productive defensive ends in school history return in 2012 as Sam Montgomery (6-4, 260, Jr.-2L) and Barkevious Mingo (6-5, 240, Jr.-2L) are back after having breakout seasons in 2011. Montgomery, a first team All-America, led the Tigers with 9.0 sacks and was second to Mingo in tackles for loss with 13.5. Mingo, who resembles a hybrid linebacker, can play with his hand in the dirt or standing up and gives the Tigers a player with an explosive first-step at the line of scrimmage. Mingo led the Tigers with 15.0 tackles for loss in 2011 to go along with 8.0 sacks. Chancey Aghayere (6-4, 279, Sr.-3L). Lavar Edwards (6-5, 264, Sr.-3L) and Jermauria Rasco (6-3, 225, So,-1L) will all be among the rotation at behind Montgomery and Mingo at defensive end for the Tigers.

Defensive Tackles

A year ago, Michael Brockers burst onto the scene as a little-known defensive tackle and made an immediate impact, eventually being selected in the first round of the NFL Draft. Now it's Bennie Logan's (6-3, 287, Jr.-2L) turn as the second-year starter assumes the role as the leader up front for the Tigers after having a breakout season in 2011 when he finished with 57 tackles. 6.5 tackles for loss and 3.0 sacks. Logan is dominating at the point of attack and has the size and power to battle down-after-down in the trenches. Anthony Johnson (6-3, 294, So.-1L) will line up alongside Logan at the other tackle position, giving the Tigers a powerful 1-2 punch in the middle. Two other players with plenty of experience - Josh Downs (6-1, 287, Sr.-3L) and Ego Ferguson (6-3, 283, So.-1L) will be in the playing time rotation at tackle for the Tigers.

Linebackers

If there was a weakness last year on defense for the Tigers, it was at linebacker where the Tigers were forced to use a pair of converted safeties in the rotation. One of the bright spots at linebacker for the Tigers last year was Kevin Minter (6-2, 242, Jr.-2L), who took over in the middle and responded with 61 tackles in his first season as a starter. Minter, who is an every down player, is a hard-hitter who has a knack for finding the football. D.J. Welter (6-0, 226, So.-SQ) and rookie Trey Granier (6-1, 225, Fr.-HS) are slated to backup Minter in the middle. On the outside, Tahj Jones (6-2, 205, Jr.-2L) is coming off a great spring and emerged as the starter at Sam linebacker. Luke Muncie (6-3, 220. Jr.-2L) or Lamin Barrow (6-2, 229, Jr.-2L) will be the starter at the Will linebacker spot.

Cornerback

When you think of playmakers on defense, Tyrann Mathieu (5-9, 175, Jr.-2L) has to be the first name to come to mind. In just two years with the Tigers, Mathieu has established himself as a takeaway artist, creating 14 turnovers (8 fumble recoveries, 4 interceptions, 2 forced fumbles recovered by teammate), while leading the Tigers in tackles in 2011 with 76 stops. Mathieu, a Heisman Trophy finalist and National Defensive Player of the Year in 2011, is listed as a cornerback, but he roams the field looking for play-making opportunities. He's scored four touchdowns in two years, two on fumble returns and the other two on punt returns making him one of college football's most dynamic players. Tharold Simon (6-3, 187, Jr.-2L) will line up opposite Mathieu at cornerback, giving the Tigers a tremendous cover-corner, much like that of 2012 first round NFL Draft pick Morris Claiborne. Jalen Collins (6-1, 184, Fr.-RS) came out of the spring as LSU's No. 3 cornerback and can play on either side of the field



Safety Eric Reid

Safeties

Eric Reid (6-2, 208, Jr.-2L), a hard-hitter in the secondary, will start at free safety again for the Tigers in 2012 after tying with Mathieu for team-high honors in tackles with 76 a year ago. Reid, who is also a standout in the classroom, combines his ability and football intellect to give the Tigers one of the top safeties in college football in 2012. Ronald Martin (6-1, 200, So.-1L) will backup Reid at free safety. Craig Loston (6-2, 208, Jr.-2L) takes over at strong safety this year after serving as a backup to NFL draft pick Brandon Taylor last season. Loston has tremendous tools and can defend against the pass or the run with equal effectiveness. Micah Eugene (5-11, 194, Fr.-RS) will back up Loston at strong safety and will likely see action in nickel and dime situations for the Tigers.



The LSU Special Teams

LSU had one of its best seasons ever on special teams in 2011 as the Tigers were ranked among the national leaders in nearly every category. Despite a pair of first time starters in placekicker Drew Alleman and punter Brad Wing, LSU's kicking game was nearly flawless as the Tigers converted on 16-of-18 field goals and ranked third in the nation in net punting with a 41.2 average. LSU scored four touchdowns on special teams - three by Tyrann Mathieu and one on a 99-yard kickoff return against West Virginia by Morris Claiborne. Wing and Alleman, along with kickoff specialists James Hairston, return to lead the kicking game for the Tigers in 2012, while Mathieu is expected to once again return punts. Odell Beckham Jr., Jarvis Landry and Russell Shepard will serve as LSU's kickoff returners. The Tigers will have a first-time starter at deep snapper in 2012 in true freshman **Reid Ferguson**, while Wing will again serve as the holder on placekicks.

Placekicker

Drew Alleman (5-11, 183, Sr.-1L) returns as LSU's placekicker after converting on 16-of-18 field goals and 62-of-63 extra-point attempts in his first year as a starter in 2011. Alleman's 88.9 percent success rate ranked first in school history and helped him earn second team All-SEC honors a year ago. James Hairston (6-0, 225, So.-1L) emerged as LSU's kickoff specialist in his true freshman season in 2011 and he will likely remain in that role this year. Hairston, a freshman All-SEC pick a year ago, will serve as Alleman's backup for placekicks.

Punter

Brad Wing (6-3, 184, So.-1L) became just the second player in LSU history to earn first team All-America honors at punter a year ago after he helped the Tigers to a 41.2 net punting average, third best in the nation. Wing, a left-footed kicker with roots to Australian Rules Football, averaged 44.4 yards on 59 punts. He had a knack for having his kicks stick on contact as 27 of his 59 punts were downed inside the 20-yard line. Wing twice earned SEC Special Teams Player of the Week honors in 2011 and his booming kicks allowed the Tigers to hold opponents to a total of 73 punt return yards all season.

Return Specialist

Tyrann Mathieu (5-9, 175, Jr.-2L) will handle punt return duty for the Tigers again in 2012 after averaging 15.6 yards on 27 returns in his first year at the position. Mathieu had game-changing returns for touchdowns in wins over Arkansas and Georgia in the SEC title game and was named first team All-America. Odell Beckham Jr. (5-11, 183. So.-1L) will double as the backup punt returner and will also handling kickoff return duties for the Tigers. **Russell** Shepard (6-1, 185, Sr.-3L) and Jarvis Landry (6-0, 190, So.-1L) are both expected to contribute in the return dame.

Team Breakdown

BASIC OFFENSE: Multiple BASIC DEFENSE: 4-3

Letterwinners

Returning:	41	Lost:	23
Offense:	18	Offense:	10
Defense:	20	Defense:	11
Special Teams:	3	Special Teams:	2

Starters Returning (14) Offense (6)

- Chris Faulk (6-6, 325, Jr.-2L) LT С P.J. Lonergan (6-4, 305, Sr.-3L) Josh Williford (6-7, 324, Jr. -2L) RG
- Alex Hurst (6-6, 340, Sr.-3L) RT
- Odell Beckham Jr., (5-11, 183, So.-1L) WR RR Spencer Ware (5-11, 223, Jr.-2L)

Defense (6)

- DE Sam Montgomery (6-4, 255, Jr.-2L)
- Bennie Logan (6-3, 287, Jr.-2L) DT
- DE Barkevious Mingo (6-5, 240, Jr.-2L)
- LB Kevin Minter (6-2, 242, Jr.-2L)
- CB Tyrann Mathieu (5-9, 175, Jr.-2L)
- FS Eric Reid (6-2, 208, Jr.-2L)

Special Teams (3)

- Drew Alleman (5-11, 183, Sr.-1L) PK
- James Hairston (6-0, 224, So.-1L) KU
- P Brad Wing (6-3, 184, So.-1L)

Returning Statistical Leaders

RUSHING	G-GS	ATT	YDS		AVG		TD		YPG		
Michael Ford	14-3	127	756		6.0		7		54.0		
Spencer Ware	13-10	177	707		4.0		8		54.4		
Alfred Blue	13-1	78	539		6.9		7		41.5		
Kenny Hilliard	13-0	62	336		5.4		8		25.8		
PASSING	G-GS	EFFIC	A-C-I	ΝТ	PCT.		YARD	S	то	YPG	
Zach Mettenberger	5-0	172.9	11-8-	-0	72.7	7	92		1	18.4	
RECEIVING	G-GS	REC.	YARD	S	AVG		TD				
Odell Beckham Jr.	14-9	41	475		11.6	3	2				
Russell Shepard	11-4	14	190		13.6	3	4				
TACKLES	G-GS	TOTAL		TFL		SACI	(S	INT	PBU	FF-FR	
Tyrann Mathieu	13-13	76 (59-)	[7]	7.5-45	5	1.5-1	LO	2-16	9	6-5	
Eric Reid	13-13	76 (53-2	23)	2.0-10)	0-0		2-10	З	2-1	
Kevin Minter	14-11	61 (21-4	0)	3.5-15	5	1.0-	7	0-0	1	1-0	
Bennie Logan	14-13	57 (22-3	35)	6.5-17	,	3.0-	13	0-0	1	1-0	
Sam Montgomery	14-11	49 (23-	26)	13.5-6	33	9.0-	55	0-0	0	1-0	
Barkevious Mingo	14-4	46 (21-2	25)	15.0-9	33	8.0-	60	0-0	0	1-0	

Starters

Returning:	15	Lost:	14
Offense:	6	Offense:	7
Defense:	6	Defense:	6
Special Teams:	3	Special Teams:	1

Starters Lost (13) Offense (7)

WR	Rueben Randle (6-4, 208, Jr3L)
LG	Will Blackwell (6-4, 303, Sr4L)
C/G	T-Bob Hebert (6-3, 304, Sr4L)
TE	Deangelo Peterson (6-4, 235, Sr4L)
QB	Jordan Jefferson (6-5, 225, Sr4L)
QB	Jarrett Lee (6-2, 206, Sr4L)
FB	James Stampley (5-10, 239, Sr3L)

Defense (5)

- Michael Brockers (6-6, 306, So.-2L) DT Stefoin Francois (6-1, 223, Sr.-3L) LB
- LB Ryan Baker (6-0, 236, Sr.-4L)
- CR
- Morris Claiborne (6-0, 185, Jr.-3L) SS Brandon Taylor (6-0, 194, Sr.-4L)

Special Teams (1)

KOR Morris Claiborne (6-0, 185, Jr.-3L)

INTRO 🖊 Series Record vs. 2012 Opponents

Anther

North Tex LSU leads 3-0	TEXAS
.995: LSU, 49-7	Oct. 21 at Baton Rouge
999: LSU, 52-0	Sept. 11 at Baton Rouge Nov. 29 at Baton Rouge
005: LSU, 56-3	NOV. 29 AT BATON ROUGE
t Baton Rouge: LSU lea	ds 3-0
es Miles vs. North Texa	is: 2-0
A/	
Washingt LSU leads 2-0	on W
	Caret 2/1 at Datas Davies
.983: LSU, 40-14 2009: LSU, 31-23	Sept. 24 at Baton Rouge Sept. 5 at Seattle
At Baton Rouge: LSU lea At Seattle: LSU leads 1-0	
es Miles vs. Washingto	
	5 2
Idaho	Children of the second
LSU leads 1-0	
.998: LSU, 53-20	Sept. 26 at Baton Rouge
It Baton Rouge:	LSU leads 1-0
es Miles vs. Idaho:	First Meeting
	-^-
Auburn	
LSU leads 25-6	
.901: AU, 28-0	Nov. 20 at Baton Rouge
902: LSU, 5-0	Oct. 27 at Baton Rouge
903: AU, 12-0 908: LSU, 10-2	Nov. 11 at Auburn Oct. 31 at Auburn
.912: AU, 7-0	Nov. 9 at Mobile
.913: AU, 7-0	Nov. 1 at Mobile
924: AU, 3-0	Oct. 25 at Birmingham
.926: LSU, 10-0	Oct. 16 at Montgomery
.927: LSU, 9-0 .934: LSU, 20-6	Oct. 15 at Montgomery Oct. 13 at Baton Rouge
.935: LSU, 6-0	Nov. 2 at Baton Rouge
.936: LSU, 19-6	Nov. 14 at Birmingham
937: LSU, 9-7	Nov. 13 at Baton Rouge
938: AU, 28-6 939: AU, 21-7	Nov. 12 at Birmingham Nov. 18 at Baton Rouge
.940: LSU, 21-13	Nov. 16 at Birmingham
.941: Tie, 7-7	Nov. 15 at Baton Rouge
.942: AU, 25-7	Nov. 14 at Birmingham
969: LSU, 21-20 .970: LSU, 17-9	Oct. 25 at Baton Rouge Oct. 24 at Auburn
.972: LSU, 35-7	Oct. 14 at Baton Rouge
.973: LSU, 20-6	Oct. 13 at Auburn
980: LSU, 21-17	Oct. 11 at Baton Rouge
.981: AU, 19-7 .988: LSU, 7-6	Oct. 10 at Auburn Oct. 8 at Baton Rouge
.989: AU, 10-6	Oct. 14 at Auburn
.992: AU, 30-28	Sept. 19 at Auburn
993: AU, 34-10	Sept. 18 at Baton Rouge
.994: AU, 30-26 .995: LSU, 12-6	Sept. 17 at Auburn Sept.16 at Baton Rouge
.996: LSU, 19-15	Sept. 21 at Auburn
.997: AU, 31-28	Sept. 20 at Baton Rouge
998: LSU, 31-19	Sept. 19 at Auburn
.999: AU, 41-7 2000: AU, 34-17	Sept. 18 at Baton Rouge Sept. 16 at Auburn
:000: AU, 34-17 :001: LSU, 27-14	Dec. 1 at Baton Rouge
2002: AU, 31-7	Oct. 26 at Auburn
2003: LSU, 31-7	Oct. 25 at Baton Rouge
2004: AU, 10-9	Sept. 18 at Auburn
2005: LSU, 20-17 (OT) 2006: AU, 7-3	Oct. 22 at Baton Rouge Sept. 16 at Auburn
2000: x0, r-3 2007: LSU, 30-24	Oct. 20 at Baton Rouge
	3
2008: LSU, 26-21	Sept. 20 at Auburn
	Sept. 20 at Auburn Oct. 24 at Baton Rouge Oct. 23 at Auburn

At Baton Rouge: LSU leads, 15-5-1 At Auburn: AU leads, 10-6

At Other Sites: AU leads, 5-4	
Les Miles vs. Auburn: 5-2	



Florida Florida leads 30-25-3

Florida leads a	30-25-3	0
1937: LSU, 19-0	Sept. 25 at Baton Ro	anne
1941: LSU, 10-7	Oct. 25 at Baton Roi	
1953: Tie, 21-21	Oct. 24 at Gainesvill	
1954: LSU, 20-7	Oct. 23 at Baton Roi	
1955: UF, 18-14	Oct. 15 at Gainesvill	
1956: UF, 21-6	Oct. 27 at Baton Rou	
1957: UF, 22-14	Oct. 26 at Gainesvill	
1958: LSU, 10-7	Oct. 25 at Baton Roi	
1959: LSU, 9-0	Oct. 24 at Gainesvill	
1960: UF, 13-10	Oct. 22 at Baton Rou	
1961: LSU, 23-0	Oct. 28 at Gainesvill	•
1962: LSU, 23-0	Oct. 27 at Baton Rou	
1963: LSU, 14-0	Oct. 26 at Gainesvill	
1964: UF, 20-6	Nov. 28 at Baton Ro	
1965: UF, 14-7	Oct. 2 at Gainesville	
1966: UF, 28-7	Oct. 22 at Baton Rou	ide
1967: LSU, 37-6	Oct. 7 at Gainesville	
1971: LSU, 48-7	Oct. 9 at Baton Rou	ge
1972: Tie, 3-3	Nov. 25 at Gainesvill	е
1973: LSU, 24-3	Oct. 6 at Baton Rou	ge
1974: UF, 24-14	Oct. 5 at Gainesville	
1975: UF, 34-6	Oct. 4 at Baton Rou	ge
1976: UF, 28-23	Oct. 2 at Gainesville	
1977: LSU, 36-14	Oct. 1 at Baton Roug	je
1978: LSU, 34-21	Oct. 7 at Gainesville	
1979: LSU, 20-3	Oct. 6 at Baton Rou	ge
1980: LSU, 24-7	Oct. 4 at Gainesville	
1981: UF, 24-10	Oct. 3 at Baton Rou	ge
1982: LSU, 24-13	Oct. 2 at Gainesville	
1983: UF, 31-17	Oct. 1 at Baton Rou	,
1984: Tie, 21-21	Sept. 8 at Gainesvill	
1985: UF, 20-0	Oct. 5 at Baton Rou	
1986: LSU, 28-17	Oct. 4 at Gainesville	
1987: LSU, 13-10	Oct. 3 at Baton Rou	ge
1988: UF, 19-6	Oct. 1 at Gainesville	
1989: UF, 16-13	Oct. 7 at Baton Roug	
1990: UF, 34-8	Oct. 6 at Gainesville	
1991: UF, 16-0	Oct. 5 at Baton Rou	-
1992: UF, 28-21	Oct. 10 at Gainesvill	
1993: UF, 58-3	Oct. 9 at Baton Rou	-
1994: UF, 42-18	Oct. 8 at Gainesville	
1995: UF, 28-10	Oct. 7 at Baton Roug	
1996: UF, 56-13	Oct. 12 at Gainesvill	
1997: LSU 28-21	Oct. 11 at Baton Rou	
1998: UF, 22-10	Oct. 10 at Gainesvill	
1999: UF, 31-10	Oct. 9 at Baton Rou	0
2000: UF, 41-9	Oct. 7 at Gainesville	
2001: UF, 44-15	Oct. 6 at Baton Rou	
2002: LSU, 36-7	Oct. 12 at Gainesvill	
2003: UF, 19-7	Oct. 11 at Baton Rou	-
2004: LSU, 24-21	Oct. 9 at Gainesville	
2005: LSU, 21-17	Oct. 15 at Baton Rou	ige
2006: UF, 23-10	Oct. 7 at Gainesville	
2007: LSU, 28-24	Oct. 6 at Baton Rou	
2008: UF, 51-21	Oct. 11 at Gainesvill	
2009: UF, 13-3	Oct. 10 at Baton Rou	
2010: LSU, 33-29	Oct. 9 at Gainesville	
2011: LSU, 41-11	Oct. 8 at Baton Rou	Ac
At Baton Rouge: Florida	leade 16-1/1	
At Gainesville: Florida la		
Les Miles vs. Florida: 4-		
LES MILES VS. FIULIUB: 4"	U	

South Carolina

1930: USC, 7-6	Oct. 11 at Columbia
1931: LSU, 19-12	Oct. 10 at Baton Rouge
1932: LSU, 6-0	Nov. 5 at Columbia
1933: LSU, 30-7	Nov. 4 at Baton Rouge
1960: LSU, 35-6	Nov. 5 at Baton Rouge
1961: LSU, 42-0	Oct. 14 at Columbia

1965: LSU, 21-7	Oct. 23 at Baton Rouge
1966: LSU, 28-12	Sept. 17 at Baton Rouge
1973: LSU, 33-29	Oct. 27 at Columbia
1975: LSU, 24-6	Oct. 25 at Baton Rouge
1982: LSU, 14-6	Oct. 23 at Baton Rouge
1983 LSU, 20-6	Oct. 22 at Baton Rouge
1987: LSU, 30-13	Dec. 31 at Jacksonville, Fla.
1994: USC, 18-17	Oct. 1 at Baton Rouge
1995: Tie, 20-20	Sept. 30 at Columbia
2002: LSU, 38-14	Oct. 19 at Baton Rouge
2003: LSU, 33-7	Oct. 18 at Columbia
2007: LSU, 28-16	Sept. 22 at Baton Rouge
2008: LSU, 24-17	Oct. 18 at Columbia
At Baton Rouge: LSU lea	ids 10-1
At Columbia: LSU leads	
At Other Sites: LSU lead	
Les Miles vs. South Car	
Texas A&	
LSU leads 27-2	
LOU ICAUS E l'E	
1899: A&M, 52-0	Dec. 2 at College Station
1906: A&M, 21-12	Nov. 19 at Baton Rouge
1907: A&M, 11-5	Oct. 21 at College Station
1908: LSU, 26-0	Oct. 17 at New Orleans
1913: Tie, 7-7	Nov. 27 at Houston
1914: A&M, 63-9	Oct. 31 at Dallas
1916: LSU, 13-0	Oct. 14 at Galveston
1917: A&M, 27-0	Oct. 27 at San Antonio
1920: Tie, 0-0	Oct. 16 at College Station
1921: LSU, 6-0	Oct. 15 at Baton Rouge
1922: A&M, 47-0	Oct. 20 at College Station
1923: A&M, 28-0	Oct. 20 at Baton Rouge
1942: LSU, 16-7	Sept. 26 at Baton Rouge
1943: A&M, 28-13	Oct. 9 at Baton Rouge
1944: LSU, 19-14	Jan. 1 at Miami
1945: LSU, 31-12	Oct. 13 at Baton Rouge
1946: LSU, 33-9	
1947-1511 19-13	Oct. 12 at Baton Rouge
1947: LSU, 19-13 1948: LSU, 14-13	Oct. 12 at Baton Rouge Oct. 11 at Baton Rouge
1948: LSU, 14-13	Oct. 12 at Baton Rouge Oct. 11 at Baton Rouge Oct. 9 at Baton Rouge
1948: LSU, 14-13 1949: LSU, 34-0	Oct. 12 at Baton Rouge Oct. 11 at Baton Rouge Oct. 9 at Baton Rouge Oct. 8 at Baton Rouge
1948: LSU, 14-13 1949: LSU, 34-0 1955: A&M, 28-0	Oct. 12 at Baton Rouge Oct. 11 at Baton Rouge Oct. 9 at Baton Rouge Oct. 8 at Baton Rouge Sept. 24 at Dallas
1948: LSU, 14-13 1949: LSU, 34-0 1955: A&M, 28-0 1956: A&M, 9-6	Oct. 12 at Baton Rouge Oct. 11 at Baton Rouge Oct. 9 at Baton Rouge Oct. 8 at Baton Rouge Sept. 24 at Dallas Sept. 29 at Baton Rouge
1948: LSU, 14-13 1949: LSU, 34-0 1955: A6M, 28-0 1956: A6M, 9-6 1960: LSU, 9-0	Oct. 12 at Baton Rouge Oct. 11 at Baton Rouge Oct. 9 at Baton Rouge Oct. 9 at Baton Rouge Sept. 24 at Dallas Sept. 29 at Baton Rouge Sept. 17 at Baton Rouge
1948: LSU, 14-13 1949: LSU, 34-0 1955: A&M, 28-0 1956: A&M, 9-6 1960: LSU, 9-0 1961: LSU, 16-7	Oct. 12 at Baton Rouge Oct. 11 at Baton Rouge Oct. 9 at Baton Rouge Oct. 8 at Baton Rouge Sept. 24 at Dallas Sept. 23 at Baton Rouge Sept. 17 at Baton Rouge Sept. 30 at Baton Rouge
1948: LSU, 14-13 1949: LSU, 34-0 1955: AGM, 28-0 1956: AGM, 9-6 1960: LSU, 9-0 1961: LSU, 16-7 1962: LSU, 21-0	Oct. 12 at Baton Rouge Oct. 11 at Baton Rouge Oct. 9 at Baton Rouge Sept. 24 at Dallas Sept. 29 at Baton Rouge Sept. 17 at Baton Rouge Sept. 30 at Baton Rouge Sept. 22 at Baton Rouge
1948: LSU, 14-13 1949: LSU, 34-0 1955: AGM, 28-0 1956: AGM, 9-6 1960: LSU, 9-0 1961: LSU, 16-7 1962: LSU, 21-0 1963: LSU, 14-6	Oct. 12 at Baton Rouge Oct. 11 at Baton Rouge Oct. 9 at Baton Rouge Sept. 24 at Dallas Sept. 29 at Baton Rouge Sept. 17 at Baton Rouge Sept. 31 at Baton Rouge Sept. 22 at Baton Rouge Sept. 21 at Baton Rouge
1948: LSU, 14-13 1949: LSU, 34-0 1955: A&M, 28-0 1956: A&M, 9-6 1960: LSU, 9-0 1961: LSU, 16-7 1962: LSU, 21-0 1963: LSU, 21-0 1963: LSU, 21-6	Oct. 12 at Baton Rouge Oct. 11 at Baton Rouge Oct. 3 at Baton Rouge Oct. 3 at Baton Rouge Sept. 24 at Dallas Sept. 24 at Dallas Sept. 29 at Baton Rouge Sept. 17 at Baton Rouge Sept. 20 at Baton Rouge Sept. 22 at Baton Rouge Sept. 19 at Baton Rouge
1948: LSU, 14-13 1949: LSU, 34-0 1955: A&M, 28-0 1956: A&M, 9-6 1960: LSU, 9-0 1961: LSU, 16-7 1962: LSU, 21-0 1963: LSU, 14-6 1964: LSU, 9-6 1965: LSU, 10-0	Oct. 12 at Baton Rouge Oct. 11 at Baton Rouge Oct. 9 at Baton Rouge Oct. 9 at Baton Rouge Sept. 24 at Dallas Sept. 24 at Dallas Sept. 29 at Baton Rouge Sept. 30 at Baton Rouge Sept. 30 at Baton Rouge Sept. 21 at Baton Rouge Sept. 21 at Baton Rouge Sept. 13 at Baton Rouge Sept. 18 at Baton Rouge
1948: LSU, 14-13 1949: LSU, 34-0 1955: A6M, 28-0 1956: A6M, 28-0 1960: LSU, 9-0 1961: LSU, 16-7 1962: LSU, 21-0 1963: LSU, 14-6 1964: LSU, 9-6 1965: LSU, 10-0 1966: Tie, 7-7	Oct. 12 at Baton Rouge Oct. 11 at Baton Rouge Oct. 9 at Baton Rouge Oct. 9 at Baton Rouge Sept. 24 at Dallas Sept. 24 at Dallas Sept. 24 at Dallas Sept. 24 at Baton Rouge Sept. 30 at Baton Rouge Sept. 30 at Baton Rouge Sept. 22 at Baton Rouge Sept. 21 at Baton Rouge Sept. 13 at Baton Rouge Sept. 18 at Baton Rouge
1948: I.SU, 14-13 1949: I.SU, 34-0 1955: A6M, 28-0 1956: A6M, 9-6 1960: I.SU, 9-0 1961: I.SU, 16-7 1962: I.SU, 14-6 1964: I.SU, 9-6 1965: I.SU, 14-6 1965: I.SU, 10-0 1966: Tic, 7-7 1967: I.SU, 17-6	Oct. 12 at Baton Rouge Oct. 11 at Baton Rouge Oct. 9 at Baton Rouge Sept. 29 at Baton Rouge Sept. 29 at Baton Rouge Sept. 29 at Baton Rouge Sept. 30 at Baton Rouge Sept. 22 at Baton Rouge Sept. 22 at Baton Rouge Sept. 21 at Baton Rouge Sept. 19 at Baton Rouge Sept. 19 at Baton Rouge Oct. 8 at Baton Rouge Sept. 30 at Baton Rouge
1948: LSU, 14-13 1949: LSU, 34-0 1955: A&M, 28-0 1956: A&M, 9-6 1960: LSU, 9-0 1961: LSU, 16-7 1962: LSU, 21-0 1963: LSU, 10-6 1966: TLSU, 10-0 1966: TLSU, 17-6 1968: LSU, 13-12	Oct. 12 at Baton Rouge Oct. 9 at Baton Rouge Oct. 9 at Baton Rouge Sept. 24 at Dallas Sept. 24 at Dallas Sept. 23 at Baton Rouge Sept. 17 at Baton Rouge Sept. 30 at Baton Rouge Sept. 22 at Baton Rouge Sept. 19 at Baton Rouge Sept. 30 at Baton Rouge Sept. 30 at Baton Rouge Sept. 30 at Baton Rouge Sept. 30 at Baton Rouge
1948: LSU, 14-13 1949: LSU, 34-0 1955: A&M, 28-0 1956: A&M, 9-6 1960: LSU, 9-0 1961: LSU, 16-7 1962: LSU, 21-0 1963: LSU, 10-7 1965: LSU, 10-0 1966: Tie, 7-7 1967: LSU, 17-6 1968: LSU, 13-12 1969: LSU, 35-6	Oct. 12 at Baton Rouge Oct. 11 at Baton Rouge Oct. 3 at Baton Rouge Oct. 3 at Baton Rouge Sept. 24 at Dallas Sept. 24 at Dallas Sept. 29 at Baton Rouge Sept. 30 at Baton Rouge Sept. 23 at Baton Rouge Sept. 24 Baton Rouge Sept. 19 at Baton Rouge Sept. 19 at Baton Rouge Sept. 18 at Baton Rouge Sept. 18 at Baton Rouge Sept. 30 at Baton Rouge Sept. 20 at Baton Rouge Sept. 20 at Baton Rouge
1948: LSU, 14-13 1949: LSU, 34-0 1955: A&M, 28-0 1956: A&M, 9-6 1960: LSU, 9-0 1966: LSU, 9-0 1966: LSU, 16-7 1962: LSU, 21-0 1963: LSU, 12-0 1963: LSU, 12-0 1966: LSU, 10-0 1966: LSU, 17-6 1966: LSU, 13-12 1966: LSU, 13-12 1969: LSU, 35-6 1970: A&M, 20-18	Oct. 12 at Baton Rouge Oct. 11 at Baton Rouge Oct. 3 at Baton Rouge Oct. 3 at Baton Rouge Sept. 24 at Dallas Sept. 24 at Dallas Sept. 24 at Dallas Sept. 24 at Dallas Sept. 23 at Baton Rouge Sept. 30 at Baton Rouge Sept. 24 at Dallas Sept. 23 at Baton Rouge Sept. 24 at Baton Rouge Sept. 24 at Baton Rouge Sept. 13 at Baton Rouge Sept. 14 Baton Rouge Sept. 19 at Baton Rouge Sept. 19 at Baton Rouge Sept. 30 at Baton Rouge Sept. 21 at Baton R
1948: I.SU, 14-13 1949: I.SU, 34-0 1955: A6M, 28-0 1956: A6M, 9-6 1960: I.SU, 9-0 1961: I.SU, 16-7 1962: I.SU, 14-6 1964: I.SU, 14-6 1964: I.SU, 14-6 1965: I.SU, 10-0 1965: I.SU, 10-0 1966: Tie, 7-7 1967: I.SU, 17-6 1968: I.SU, 13-12 1969: I.SU, 35-6 1970: A6M, 20-18 1971: I.SU, 37-0	Oct. 12 at Baton Rouge Oct. 11 at Baton Rouge Oct. 9 at Baton Rouge Oct. 9 at Baton Rouge Sept. 24 at Dallas Sept. 24 at Dallas Sept. 24 at Dallas Sept. 24 at Dallas Sept. 23 at Baton Rouge Sept. 30 at Baton Rouge Sept. 22 at Baton Rouge Sept. 21 at Baton Rouge Sept. 21 at Baton Rouge Sept. 21 at Baton Rouge Sept. 13 at Baton Rouge Sept. 14 at Baton Rouge Sept. 18 at Baton Rouge Sept. 22 at Baton Rouge Sept. 30 at Baton Rouge Sept. 20 at Baton Rouge Sept. 21 at Baton Rouge Sept. 20 at Baton Rouge Sept. 18 at
1948: LSU, 14-13 1949: LSU, 34-0 1955: A6M, 9-6 1956: A6M, 9-6 1960: LSU, 9-0 1966: LSU, 16-7 1962: LSU, 21-0 1963: LSU, 14-6 1964: LSU, 9-6 1965: LSU, 10-0 1966: LSU, 17-6 1966: LSU, 13-12 1966: LSU, 13-12 1966: LSU, 35-6 1970: A6M, 20-18	Oct. 12 at Baton Rouge Oct. 11 at Baton Rouge Oct. 3 at Baton Rouge Oct. 3 at Baton Rouge Sept. 24 at Dallas Sept. 24 at Dallas Sept. 24 at Dallas Sept. 24 at Dallas Sept. 23 at Baton Rouge Sept. 30 at Baton Rouge Sept. 24 at Dallas Sept. 23 at Baton Rouge Sept. 24 at Baton Rouge Sept. 24 at Baton Rouge Sept. 13 at Baton Rouge Sept. 14 Baton Rouge Sept. 19 at Baton Rouge Sept. 19 at Baton Rouge Sept. 30 at Baton Rouge Sept. 21 at Baton R

1987: LSU, 17-3 Sept. 5 at College Station 1988: LSU, 27-0 Sept. 3 at Baton Rouge 1989: A&M, 28-16 Sept. 2 at College Station 1990: LSU. 17-8 Sept. 29 at Baton Rouge 1991: A&M. 45-7 Sept. 14 at College Station 1992: A&M, 31-22 Sept. 5 at Baton Rouge 1993: A&M, 24-0 Sept. 4 at College Station 1994: A&M, 18-13 Sept. 3 at Baton Rouge 1995: A&M, 33-17 Sept. 2 at College Station 2011: LSU, 41-24 Jan. 7 at Arlington, Texas At Baton Rouge: LSU leads 22-10-1 At College Station: Texas A&M leads 7-1-1 At Other Sites: Series LSU leads 4-3-1 Les Miles vs. Texas A&M: 3-2

Sept. 21 at Baton Rouge

Sept. 20 at Baton Rouge

Sept. 13 at Baton Rouge

1974: A&M, 21-14

1975: A&M, 39-8

1986: LSU. 35-17

Alabama
Alabama leads
46-25-5



1895: LSU, 12-6	Nov. 18 at Baton Rouge
1902: LSU, 11-0	Nov. 29 at Tuscaloosa
1903: UA, 18-0	Nov. 9 at Tuscaloosa
1904: UA, 11-0 1907: UA, 6-4	Dec. 1 at Baton Rouge Nov. 23 at Mobile
1907: UA, 6-4 1909: LSU, 12-6	Nov. 25 at Birmingham
1919: UA, 23-0	Nov. 15 at Baton Rouge
1920: UA, 21-0	Nov. 13 at Tuscaloosa
1921: Tie, 7-7	Oct. 29 at New Orleans
1922: UA, 47-3	Nov. 10 at Tuscaloosa
1923: UA, 30-3 1925: UA, 42-0	Nov. 16 at Montgomery Oct. 10 at Baton Rouge
1926: UA, 24-0	Oct. 30 at Tuscaloosa
1927: Tie, 0-0	Oct. 8 at Birmingham
1928: UA, 13-0	Dec. 8 at Birmingham
1930: UA, 33-0	Nov. 15 at Montgomery
1944: Tie, 27-27	Sept. 30 at Baton Rouge
1945: UA, 26-7	Oct. 6 at Baton Rouge Nov. 9 at Baton Rouge
1946: LSU, 31-21 1947: UA, 41-12	Nov. 22 at Tuscaloosa
1948: LSU, 26-6	Nov. 20 at Baton Rouge
1951: LSU, 13-7	Sept. 29 at Mobile
1952: UA, 21-20	Sept. 27 at Baton Rouge
1953: Tie, 7-7	Sept. 26 at Mobile
1954: UA, 12-0	Sept. 25 at Baton Rouge
1957: LSU, 28-0 1958: LSU, 13-3	Sept. 28 at Baton Rouge Sept. 27 at Mobile
1958: LSU, 13-3 1964: UA. 17-9	Nov. 7 at Birmingham
1965: UA, 31-7	Nov. 6 at Baton Rouge
1966: UA, 21-0	Nov. 5 at Birmingham
1967: UA, 7-6	Nov. 11 at Baton Rouge
1968: UA, 16-7	Nov. 9 at Birmingham
1969: LSU, 20-15 1970: LSU, 14-9	Nov. 8 at Baton Rouge Nov. 7 at Birmingham
1970: L30, 14-9 1971: UA, 14-7	Nov. 6 at Baton Rouge
1972: UA, 35-21	Nov. 11 at Birmingham
1973: UA, 21-7	Nov. 22 at Baton Rouge
1974: UA, 30-0	Nov. 9 at Birmingham
1975: UA, 23-10	Nov. 8 at Baton Rouge
1976: UA, 28-17	Nov. 6 at Birmingham
1977: UA, 24-3 1978: UA, 31-10	Nov. 5 at Baton Rouge Nov. 11 at Birmingham
1979: UA, 3-0	Nov. 10 at Baton Rouge
1980: UA, 28-7	Nov. 8 at Tuscaloosa
1981: UA, 24-7	Sept. 5 at Baton Rouge
1982: LSU, 20-10	Nov. 6 at Birmingham
1983: UA, 32-26	Nov. 10 at Baton Rouge
1984: LSU, 16-14 1985: Tie, 14-14	Nov. 10 at Birmingham Nov. 9 at Baton Rouge
1986: LSU, 14-10	Nov. 8 at Birmingham
1987: UA, 22-10	Nov. 7 at Baton Rouge
1988: LSU, 19-18	Nov. 5 at Tuscaloosa
1989: UA, 32-16	Nov. 11 at Baton Rouge
1990: UA, 24-3	Nov. 10 at Tuscaloosa
1991: UA, 20-17 1992: UA, 31-11	Nov. 9 at Baton Rouge Nov. 7 at Baton Rouge
1992: UA, 31-11 1993: LSU, 17-13	Nov. 6 at Tuscaloosa
1994: UA, 35-17	Nov. 5 at Baton Rouge
1995: UA, 10-3	Nov. 4 at Tuscaloosa
1996: UA, 26-0	Nov. 9 at Baton Rouge
1997: LSU, 27-0	Nov. 8 at Tuscaloosa
1998: UA, 22-16 1999: UA, 23-17	Nov. 7 at Baton Rouge Nov. 6 at Tuscaloosa
1999: UA, 23-17 2000: LSU 30-28	Nov. 4 at Baton Rouge
2001: LSU 35-21	Nov. 3 at Tuscaloosa
2002: UA, 31-0	Nov. 16 at Baton Rouge
2003: LSU, 27-3	Nov. 15 at Tuscaloosa
2004: LSU, 26-10	Nov. 13 at Baton Rouge
2005: LSU, 16-13 (OT)	Nov. 12 at Tuscaloosa
2006: LSU, 28-14 2007: LSU, 41-34	Nov. 11 at Baton Rouge Nov. 3 at Tuscaloosa
2008: UA, 27-21	Nov. 8 at Baton Rouge
2009: UA, 24-15	Nov. 7 at Tuscaloosa
2010: LSU, 24-21	Nov. 6 at Baton Rouge
2011: LSU, 9-6 (OT)	Nov. 5 at Tuscaloosa
2012: UA, 21-0	Jan. 9 at New Orleans
At Baton Rouge: UA lead	ls. 25-8-2

At Baton Rouge: UA leads, 25-8-2

Series Record vs. 2012 Opponents

1951: Tie, 6-6

1952: UM. 28-0

1953: UM, 27-16

1954: UM, 21-6 1955: UM, 29-26

1956: UM, 46-17

Nov. 3 at Baton Rouge

Oct. 31 at Baton Rouge Oct. 30 at Baton Rouge

Oct. 29 at Baton Rouge

Nov. 3 at Baton Rouge

Nov. 1 at Oxford

At Tuscaloosa: UA leads,	10-9	
At Birmingham: UA leads	s, 8-5-1	
At Other Sites: UA leads, 4-2-2		
Les Miles vs. Alabama:	5-3	

Mississippi St.	STATE
LSU leads 69-33-3	

LSU leads 69-3	33-3 // / /
1896: LSU, 52-0	Nov. 20 at Baton Rouge
1902: LSU, 6-0	Nov. 27 at Starkville
1903: MSU, 11-0	Nov. 7 at Starkville
1905: LSU, 15-0	Dec. 1 at Baton Rouge
1906: Tie, 0-0 1907: LSU, 23-11	Oct. 27 at Starkville Nov. 9 at Baton Rouge
1908: LSU, 50-0	Nov. 7 at Baton Rouge
1909: LSU, 15-0	Oct. 16 at Baton Rouge
1910: MSU, 3-0	Oct. 21 at Columbus
1911: MSU, 6-0	Nov. 12 at Gulfport
1912: MSU, 7-0 1913: Tie, 0-0	Nov. 2 at Baton Rouge Nov. 15 at Starkville
1915: LSU, 10-0	Oct. 29 at Baton Rouge
1916: LSU, 13-3	Nov. 12 at Starkville
1917: MSU, 9-0	Nov. 29 at Baton Rouge
1919: MSU, 6-0	Nov. 1 at Starkville
1920: MSU, 12-7 1921: LSU, 17-14	Oct. 23 at Baton Rouge Dec. 3 at Starkville
1922: MSU, 7-0	Nov. 18 at Baton Rouge
1923: MSU, 14-7	Dec. 1 at Starkville
1926: MSU, 7-6	Oct. 23 at Jackson
1927: LSU, 9-7	Oct. 22 at Jackson
1928: LSU, 31-0	Oct. 20 at Jackson
1929: LSU, 31-6 1930: MSU, 8-6	Oct. 19 at Jackson Oct. 18 at Jackson
1931: LSU, 31-0	Oct. 17 at Baton Rouge
1932: LSU, 24-0	Oct. 15 at Monroe
1933: LSU, 21-6	Nov. 25 at Monroe
1934: LSU, 25-3	Nov. 3 at Baton Rouge
1935: LSU, 28-13 1936: LSU, 12-0	Nov. 9 at Baton Rouge Nov. 7 at Baton Rouge
1937: LSU, 41-0	Nov. 6 at Baton Rouge
1938: LSU, 32-7	Nov. 5 at Baton Rouge
1939: MSU, 15-12	Nov. 11 at Baton Rouge
1940: MSU, 22-7	Nov. 9 at Baton Rouge
1941: Tie, 0-0 1942: LSU, 16-6	Oct. 11 at Baton Rouge Oct. 10 at Baton Rouge
1944: MSU, 13-6	Oct. 21 at Baton Rouge
1945: MSU, 27-20	Nov. 10 at Baton Rouge
1946: LSU, 13-6	Oct. 5 at Baton Rouge
1947: LSU, 21-6	Nov. 15 at Baton Rouge
1948: MSU, 7-0 1949: LSU, 34-7	Nov. 13 at Baton Rouge Nov. 12 at Baton Rouge
1950: MSU, 13-7	Nov. 18 at Baton Rouge
1951: LSU, 3-0	Nov. 17 at Baton Rouge
1952: MSU, 33-14	Nov. 15 at Baton Rouge
1953: MSU, 26-13	Nov. 14 at Baton Rouge
1954: MSU, 25-0 1955: LSU, 34-7	Nov. 13 at Baton Rouge Nov. 12 at Baton Rouge
1956: MSU, 32-13	Nov. 17 at Baton Rouge
1957: MSU, 14-6	Nov. 16 at Baton Rouge
1958: LSU, 7-6	Nov. 15 at Jackson
1959: LSU, 27-0	Nov. 14 at Baton Rouge
1960: LSU, 7-3 1961: LSU, 14-6	Nov. 12 at Baton Rouge Nov. 18 at Baton Rouge
1962: LSU, 28-0	Nov. 17 at Jackson
1963: MSU, 7-6	Nov. 16 at Jackson
1964: LSU, 14-10	Nov. 14 at Baton Rouge
1965: LSU, 37-20	Nov. 13 at Baton Rouge
1966: LSU, 17-7 1967: LSU, 55-0	Nov. 12 at Baton Rouge Nov. 18 at Baton Rouge
1968: LSU, 20-16	Nov. 16 at Baton Rouge
1969: LSU, 61-6	Nov. 15 at Baton Rouge
1970: LSU, 38-7	Nov. 14 at Baton Rouge
1971: LSU, 28-3	Nov. 13 at Jackson
1972: LSU, 28-14	Nov. 18 at Baton Rouge Nov. 17 at Baton Rouge
1973: LSU, 26-7 1974: MSU, 7-6	Nov. 17 at Baton Rouge Nov. 16 at Jackson
*1975: MSU, 16-6	Nov. 15 at Baton Rouge
*1976: MSU, 21-13	Nov. 13 at Jackson
1977: LSU, 27-24	Nov. 12 at Baton Rouge
1978: MSU, 16-14	Nov. 18 at Jackson
1979: LSU, 21-3	Nov. 17 at Baton Rouge

1980: MSU, 55-31	Nov. 15 at Jackson	
1981: MSU, 17-9	Nov. 14 at Baton Rouge	
1982: MSU, 27-24	Nov. 13 at Starkville	
1983: MSU, 45-26	Nov. 12 at Baton Rouge	
1984: MSU, 16-14	Nov. 17 at Starkville	
1985: LSU, 17-15	Nov. 16 at Baton Rouge	
1986: LSU, 47-0	Nov. 15 at Jackson	
1987: LSU, 34-14	Nov. 14 at Baton Rouge	
1988: LSU, 20-3	Nov. 12 at Starkville	
1989: LSU, 44-20	Nov. 18 at Baton Rouge	
1990: MSU, 34-22	Nov. 17 at Jackson	
1991: MSU, 28-19	Nov. 16 at Baton Rouge	
1992: LSU, 24-3	Sept. 12 at Baton Rouge	
1993: LSU, 18-16	Sept. 11 at Starkville	
1994: LSU, 44-24	Sept. 10 at Baton Rouge	
1995: LSU, 34-16	Sept. 9 at Starkville	
1996: LSU, 28-20	Oct. 26 at Baton Rouge	
1997: LSU, 24-9	Sept. 13 at Starkville	
1998: LSU, 41-6	Oct. 24 at Baton Rouge	
1999: MSU, 17-16	Oct. 23 at Starkville	
2000: LSU, 45-38(OT)	Oct. 21 at Baton Rouge	
2001: LSU, 42-0	Oct. 20 at Starkville	
2002: LSU 31-13	Sept. 28 at Baton Rouge	
2003: LSU, 41-6	Sept. 27 at Starkville	
2004: LSU, 51-0	Sept. 25 at Baton Rouge	
2005: LSU, 37-7	Oct. 1 at Starkville	
2006: LSU, 48-17	Sept. 30 at Baton Rouge	
2007: LSU, 45-0	Aug. 30 at Starkville	
2008: LSU, 34-24	Sept. 27 at Baton Rouge	
2009: LSU 30-26	Sept. 26 at Starkville	
2010: LSU, 29-7	Sept. 18 at Baton Rouge	
2011: LSU, 19-6	Sept. 15 at Starkville	
*- Forfeited to LSU by NCAA		
At Baton Rouge: LSU leads, 46-18-1		
At Starkville: LSU leads, 13-6-2		
At Ladara 1011 and 0.7		

At Jackson: LSU leads, 8-7 At Other Sites: Series tied, 2-2 Les Miles vs. MSU: 7-0

Ole Miss LSU leads 57-39-4

Dec. 3 at Baton Rouge

Nov. 13 at Vicksburg

Nov. 3 at Meridian

Nov. 7 at Baton Rouge

Nov. 8 at New Orleans

Nov. 21 at New Orleans

Nov. 5 at Baton Rouge

Oct. 20 at Baton Rouge

Nov. 16 at Jackson

Oct. 9 at Baton Rouge

Oct. 19 at Baton Rouge

Oct. 17 at Baton Rouge

Nov. 19 at Baton Rouge

Oct. 18 at Baton Rouge

Nov. 12 at Baton Rouge

Nov. 13 at Baton Rouge

Nov. 10 at Baton Rouge

Nov. 16 at Baton Rouge

Nov. 8 at Baton Rouge

Nov. 18 at Baton Rouge

Oct. 17 at Baton Rouge

Oct. 16 at Baton Rouge

Sept. 24 at Baton Rouge

Sept. 30 at Baton Rouge

Sept. 28 at Baton Rouge

Nov. 8 at Baton Rouge

Oct. 17 at Baton Rouge

Nov. 3 at Baton Rouge

Nov. 2 at Baton Rouge Nov. 1 at Baton Rouge

Oct. 30 at Baton Rouge

Oct. 29 at Baton Rouge

Nov. 4 at Baton Rouge

1

1

ī

ī

ī

Nov. 14 at Jackson

Nov. 17 at Jackson

Oct. 15 at Oxford

Oct. 13 at Oxford

Nov. 5 at Oxford

1894: UM, 26-6

1896: LSU, 12-4

1899: UM, 11-0

1901: LSU, 46-0

1902: LSU, 6-0

1903: UM. 11-0

1904: LSU, 5-0

1906: UM, 9-0

1907: LSU, 23-0

1909: LSU, 10-0

1912: UM. 10-7

1914: UM. 21-0

1915: LSU, 28-0

1916: LSU, 41-0

1917: LSU, 52-7

1919: LSU, 13-0

1921: LSU. 21-0

1926: LSU, 3-0

1927: UM, 12-7

1928: LSU, 19-6

1929: LSU. 13-6

1930: LSU. 6-0

1931: LSU, 26-3

1933: LSU, 31-0

1934: LSU, 14-0

1936: LSU, 13-0

1937-1511 13-0

1938: UM, 20-7

1939: UM, 14-7

1940: UM, 19-6

1941: UM, 13-12

1942: LSU, 21-7

1945: LSU, 32-13

1946: LSU, 34-21

1947: UM, 20-18 1948: UM, 49-19

1949: LSU, 34-7

1950: LSU, 40-14

1900: UM, 40-17	NOV. 3 AL BALON ROUGE
1957: UM, 14-12	Nov. 9 at Oxford
1958: LSU, 14-0	Nov. 1 at Baton Rouge
1959: LSU, 7-3	Oct. 31 at Baton Rouge
1960: UM, 21-0	Jan. 1 at New Orleans
1960: Tie, 6-6	Oct. 29 at Oxford
1961: LSU, 10-7	Nov. 4 at Baton Rouge
1961: LSU, 10-7 1962: UM, 15-7	Nov. 3 at Baton Rouge
1963: UM, 37-3	Nov. 2 at Baton Rouge
1964: LSU, 11-10	Oct. 31 at Baton Rouge
1965: UM, 23-0	Oct. 30 at Jackson
1966: UM, 17-0	Oct. 29 at Baton Rouge
1967: Tie, 13-13	Nov. 4 at Jackson
1968: UM, 27-24	Nov. 2 at Baton Rouge
1969: UM, 26-23	Nov. 1 at Jackson
1970: LSU, 61-17	Dec. 5 at Baton Rouge
1971: UM, 24-22	Oct. 30 at Jackson
1972: LSU, 17-16	Nov. 4 at Baton Rouge
1973: LSU, 51-14	Nov. 3 at Jackson
1974: LSU, 24-0	Nov. 2 at Baton Rouge
1975: UM, 17-13	Nov. 1 at Jackson
1976: LSU, 45-0	Oct. 30 at Baton Rouge
1977: LSU, 28-21	Oct. 29 at Jackson
1978: LSU, 30-8	Nov. 4 at Baton Rouge
1979: LSU, 28-24	Nov. 3 at Jackson
1980: LSU, 38-16	Nov. 1 at Baton Rouge
1981: Tie, 27-27	Oct. 31 at Jackson
1982: LSU, 45-8	Oct. 30 at Baton Rouge
1983: UM. 27-24	Oct. 29 at Jackson
1984: LSU, 32-29	Nov. 3 at Baton Rouge
1985: LSU. 14-0	Nov. 2 at Jackson
,	
1986: UM, 21-19	Nov. 1 at Baton Rouge
1987: LSU, 42-13	Oct. 31 at Jackson
1988: LSU, 31-20	Oct. 29 at Baton Rouge
1989: LSU, 35-30	Nov. 4 at Oxford
1990: UM, 19-10	Nov. 3 at Baton Rouge
1991: LSU, 25-22	Nov. 2 at Jackson
1992: UM, 32-0	Oct. 31 at Jackson
1993: LSU, 19-17	Oct. 30 at Baton Rouge
1994: UM, 34-21	Oct. 29 at Oxford
1995: LSU, 38-9	Nov. 11 at Baton Rouge
1996: LSU, 39-7	Nov. 16 at Oxford
1997: UM, 36-21	Oct. 18 at Baton Rouge
1998: UM, 37-31(OT)	Oct. 31 at Oxford
1999: UM, 42-23	Oct. 3 at Baton Rouge
2000: LSU, 20-9	Nov. 11 at Oxford
2001: UM, 35-24	Oct. 27 at Baton Rouge
2002: LSU, 14-13	Nov. 23 at Baton Rouge
2003: LSU. 17-14	Nov. 22 at Oxford
2004: LSU, 27-24	Nov. 20 at Baton Rouge
2005: LSU, 40-7	Nov. 19 at Oxford
2006: LSU, 23-20 (OT)	
	Nov. 18 at Baton Rouge
2007: LSU, 41-24	Nov. 17 at Oxford
2008: UM, 31-13	Nov. 22 at Baton Rouge
2009: UM, 25-23	Nov. 21 at Oxford
2010: LSU, 43-36	Nov. 20 at Baton Rouge
2011: LSU, 52-3	Nov. 19 at Oxford
At Baton Rouge: LSU lea	
At Oxford: LSU leads, 9-6	
At Jackson: LSU leads, 9	-6-2
At Other Sites: UM leads	s, 3-2-0
Les Miles vs. Ole Miss:	5-2
Les Miles vs. Ole Miss: Arkansas LSU leads 35-4	-

901:	LSU, 15-0	Dec. 5 at Baton Rouge
906:	Tie, 6-6	Nov. 29 at Baton Rouge
907:	LSU, 17-12	Nov. 6 at Baton Rouge
908:	LSU, 36-4	Nov. 26 at Little Rock
909:	UA, 16-0	Nov. 13 at Memphis
910:	UA, 51-0	Nov. 24 at Little Rock
911:	UA, 11-0	Nov. 30 at Little Rock
912:	LSU, 7-6	Nov. 16 at Little Rock
913:	LSU, 12-7	Nov. 8 at Shreveport
914:	UA, 20-12	Nov. 7 at Shreveport

1915: LSU, 13-7	Nov. 5 at Shreveport
1916: LSU, 17-7	Nov. 5 at Shreveport
1917: UA, 14-0	Nov. 3 at Shreveport
1919: LSU, 20-0	Oct. 25 at Shreveport
1920: LSU, 3-0	Nov. 6 at Shreveport
1921: LSU, 10-7	Nov. 5 at Shreveport
1922: UA, 40-6	Oct. 28 at Shreveport
1923: UA, 26-13	Oct. 27 at Shreveport
1924: UA, 10-7	Nov. 1 at Shreveport
1925: UA, 12-0	Oct. 31 at Shreveport
1926: LSU, 14-0	Nov. 6 at Shreveport
1927: UA, 28-0	Oct. 29 at Shreveport
1928: UA, 7-0	Nov. 3 at Shreveport
1929: UA, 32-0	Nov. 2 at Shreveport
1930: LSU, 27-12	Nov. 1 at Shreveport
1931: LSU, 13-6	Oct. 24 at Shreveport
1932: LSU, 14-0 1933: LSU, 20-0	Oct. 22 at Shreveport Oct. 21 at Shreveport
1934: LSU, 16-0	Oct. 20 at Shreveport
1935: LSU, 13-7 1936: LSU, 19-7	Oct. 19 at Shreveport Oct. 24 at Shreveport
1936: LSU, 19-7 *1947: Tie, 0-0	Jan. 1 at Dallas
1947: TIE, 0-0 1953: LSU, 9-8	Nov. 21 at Little Rock
1953: LSU, 3-8 1954: LSU, 7-6	Nov. 20 at Shreveport
1954: LSU, 13-7	Nov. 19 at Little Rock
1956: LSU, 21-7	Nov. 24 at Shreveport
*1966: LSU, 14-7	Jan. 1 at Dallas
1992: UA, 30-6	Nov. 27 at Fayetteville
1993: UA, 42-24	Nov. 27 at Baton Rouge
1994: LSU. 30-12	Nov. 26 at Little Rock
1995: LSU, 28-0	Nov. 18 at Baton Rouge
1996: LSU, 17-7	Nov. 29 at Little Rock
1997: LSU, 31-21	Nov. 28 at Baton Rouge
1998: UA. 41-14	Nov. 27 at Little Rock
1999: LSU, 35-10	Nov. 26 at Baton Rouge
2000: UA, 14-3	Nov. 24 at Little Rock
2001: LSU, 41-38	Nov. 23 at Baton Rouge
2002: UA, 21-20	Nov. 29 at Little Rock
2003: LSU, 55-24	Nov. 28 at Baton Rouge
2004: LSU, 43-14	Nov. 26 at Little Rock
2005: LSU, 19-17	Nov. 25 at Baton Rouge
2006: LSU, 31-26	Nov. 24 at Little Rock
2007: UA, 50-48 3ot	Nov. 23 at Baton Rouge
2008: UA, 31-30	Nov. 28 at Little Rock
2009: LSU, 33-30 OT	Nov. 28 at Baton Rouge
2010: UA, 31-23	Nov. 27 at Little Rock
2011: LSU, 41-17	Nov. 25 at Baton Rouge
:	<u> </u>

*- Denotes Cotton Bowl games

At Baton Rouge: LSU leads, 10-2-1	
At Fayetteville: Arkansas leads 1-0	
At Little Rock: LSU leads, 8-6	
At Shreveport: LSU leads 16-9	
At Other Sites: Series tied, 1-1-1	
Les Miles vs. Arkansas: 4-3	

Les Miles hoists the 2007 National Champions Les Miles hoists the 2007 Coaches' Trophy crystal football as the Tigers claimed the BCS National Championship with a 38-24 win over Ohio State on les 7, 2005 FOOTBALL

The Miles Method

In seven seasons as head coach of LSU, Les Miles has guided the Tigers to unprecedented success both on and off the field. Under Miles, the goal at LSU is to run the finest football program in the country - one where student-athletes can have an experience that sees them develop academically, grow personally through community service endeavors and compete for championships on the field.

The goal is to run the finest football program in the country where our players can have an experience that is second to none.

COACHES' TROPHY

With an unwavering commitment to his players and the program, Miles has been the driving force behind LSU's continued dominance at the national level since his arrival in 2005. The results have been staggering. The Tigers' 75 victories under his watch are the most in the Southeastern Conference over the past seven seasons. The 2011 National Coach of the Year, Miles became the third quickest coach to 70

wins in SEC history since the start of the league in 1933. LSU owns the SEC's second highest graduation rate and the Tigers have won five bowl games, two SEC titles. 31 games over ranked teams and one national championship.

A dominant 13-1 SEC Championship season in 2011 has LSU firmly entrenched among college football's elite.

Miles Traveled A look into the football career of Les Miles





(4) **2001-04**

Takes over as head coach of the Oklahoma State program. Guides the Cowboys to three-straight bowl games, including a victory in the 2002 Houston Bowl.

2005

(5)

On Jan. 3, 2005, Les Miles is named the 32nd head coach in LSU Football history. Went on to guide the Tigers to 11 wins in his first season, becoming the first LSU coach to defeat Alabama, Auburn and Florida in the same season.

6) 2005

Miles and the Tigers accept the 2005 Chick-fil-A Peach Bowl trophy after defeating Miami, 40-3. LSU finished ranked No. 5 and overcame early season obstacles after Hurricanes Katrina and Rita struck the Gulf Coast.

2006

Miles, along with the Tigers, accepts the 2007 Allstate Sugar Bowl trophy after defeating Notre Dame, 41-14. The Tigers finished ranked No. 3.

7 2007

In one of the most remarkable seasons in school history, Miles and the Tigers capture the school's third national title with a 12-2 overall record and a 38-24 defeat of No. 1 Ohio State in the BCS National Championship Game in New Orleans. Miles improves to 34-6 in his three seasons, marking the best start for a coach in LSU history.

2008

Miles and the Tigers claim the Chick-fil-A Bowl with a convincing 38-3 win over No. 14 Georgia Tech in the Georgia Dome. Miles remained unbeaten in bowl games at LSU with his fourth straight win in as many seasons.

2009

LSU capped off its most dominating decade of football in the history of the program as Miles led the Tigers to another New Year's Day bowl game. LSU's 99 victories in the 2000s ranked second in the SEC and represented the fourth-most wins of any SEC team in any decade.

8 2010

For the fourth time in the Les Miles era, LSU won 11 games and culminated the season with a bowl victory as the Tigers routed Texas AGM, 41-24, in the Cotton Bowl. Miles becomes the fastest LSU coach to reach 60 wins and leads the Tigers to a No. 8 national ranking.

9 2011

Miles guides LSU to a school-record eight Top 25 wins, a perfect 12-0 regular season and LSU's second SEC Championship title under his watch. The Tigers finish the season ranked No. 2.

2011 National Coach of the Year

Les Miles became the fifth coach in LSU history to earn National Coach of the Year honors. Miles was the recipient of the Home Depot National Coach of the Year Award and the Associated Press National Coach of the Year Award after guiding LSU to a 13-1 record and an appearance in the 2012 BCS Championship Game.





Path to the Draft

Les Miles joined his former players in New York for the 2012 NFL Draft. Miles served as an analyst for the NFL Network for the threeday event. Under Miles, LSU has produced an SEC-leading 42 NFL Draft picks since 2005.



at the Miles returns to his alma mater

for the next eight seasons.

Michigan won 71 games during

that span, made eight-straight

four Rose Bowl trips. During the

Americans and 12 NFL draftees.

Oklahoma State as the offensive

coordinator for head coach Bob

Simmons. The 1997 season saw

the Cowboys go 8-4 with a trip to

the Alamo Bowl, the school's first

bowl appearance since 1988.

Miles is the tight ends coach

for the NFL's Dallas Cowboys for

Dave Campo. The Cowboys win the

head coaches Chan Gailey and

1998-2000

division title in 1998.

1995-97

Spends three seasons at

eight years, Miles coaches 10 All-

bowl appearances, including

Les Miles letters two years at the University of Michigan. During those two seasons, Michigan was a combined 18-3-2 and participated in both the Rose and Orange Bowls.

(2)1980-81

(1)**1974-75**

Miles begins his coaching career for his former coach, Bo Schembechler, at Michigan. The Wolverines post a 19-5 record with a Big 10 title during his two-year stint.

(3)1982-86

Miles serves on Bill McCartney's Colorado staff for five seasons, earning berths to the Freedom and Bluebonnet Bowls in 1985 and 1986.

Championship FOOTBALL



Quarterback Matt Flynn hoists the 2007 ADT National Championship Trophy following the Tigers' 38-24 win over Ohio State in the BCS National Championship Game. Flynn was named Offensive MVP of the game and tied a school record with four touchdown passes.



THE WINNINGEST PROGRAM IN THE NATION'S TOUGHEST CONFERENCE OVER THE LAST SEVEN YEARS



LSU is the winningest program in the SEC since the start of the 2005 season as the Tigers have posted a 75-18 mark during that span. The 75 victories for LSU are three better than Florida. The following is a look at how the SEC stacks up since 2005:

TEAM LSU	W-L 75-18	BOWLS	SEC TITLES	TOP 25 6
		7	—	_
Florida	72-21	1	2	5
Auburn	64-26	6	1	4
Georgia	64-28	7	1	5
Arkansas	56-33	5	0	3
South Carolina	55-35	6	0	2
Alabama	50-21	7	1	4
Tennessee	47-41	4	0	2
Kentucky	44-44	5	0	0
Mississippi State	39-47	3	0	1
Ole Miss	34-51	2	0	2
Vanderbilt	31-54	2	0	0



Gridiron Greatness LSU's Illustrious Football History



1958 NATIONAL CHAMPIONS

LSU claimed its first national championship in 1958. The Tigers compiled a perfect 11-0 season and defeated Clemson, 7-0, in the Sugar Bowl on Jan. 1, 1959.

733 All-time wins

353 Academic All-SEC honors

220 First-Team All-SEC selections 63

Bowl Games

NFL First Round Draft

All-Time SEC Wins

honors

43

35

Picks

338

First-Team All-America

Academic All-America selections

22 **Bowl Victories**

11

25

13 College Football Hall of Famers

SEC Championships

8 SEC West Championships

3 Pro Football Hall of Famers

3 National Championships







2007 NATIONAL CHAMPIONS

Ricky Jean-Francois and Matt Flynn celebrate the national title with the 2007 Coaches' Trophy following the Tigers' 38-24 win over Ohio State.



2003 NATIONAL CHAMPIONS

LSU celebrates the second national championship in program history after the Tigers defeated Oklahoma, 21-14, in the 2004 Nokia Sugar Bowl.

Rings of Success

LSU's storied football success includes championship rings from three national championships, 11 SEC titles and seven SEC Western Division championships. The 2007 national championship ring (front) commemorates the Tigers' most recent national title.









The legendary 1958 team compiled LSU's first perfect season since 1908 and became the first squad in school history to win the national title. Led by All-American Billy Cannon and coach Paul Dietzel's threeplatoon system, the Tigers completed the unblemished season with a 7-0 shutout of Clemson in the Sugar Bowl.

Statistical Leaders

RUSHING						
PLAYER	ATT.	YDS.	TD			
Billy Cannon	115	686	11			
Johnny Robinson	86	480	7			
PASSING PLAYER	ATT.	COMP.	YDS.	INT	. то	
Warren Rabb	90	45	591	5	8	
Durel Matherne	38	9	160	4	3	
RECEIVING						
PLAYER	REC.	YDS.	TD			
Johnny Robinson	16	235	3			
Billy Cannon	9	162	1			



1958 Squad

WHITE TEA				
LE	85 Billy Hendrix	6-0	185	Rayville, La.
LT	70 Lynn LeBlanc	6-2	201	Crowley, La.
LG	64 Larry Kahlden	6-1	210	Weimar, Texas
С	51 Max Fugler	6-1	203	Ferriday, La.
RG	67 Ed McCreedy	6-1	195	Biloxi, Miss.
RT	72 Charles "Bo" Strange	6-1	202	Baton Rouge, La.
RE	86 Mickey Mangham	6-1	192	Kensington, Md.
QB	12 Warren Rabb	6-0	190	Baton Rouge, La.
LH	20 Billy Cannon	6-1	204	Baton Rouge, La.
RH	34 Johnny Robinson	6-0	185	Baton Rouge, La.
FB	40 J.W. Brodnax	6-0	202	Bastrop, La.
GO TEAM				
LE	83 Scott McClain	6-2	180	Smackover, Ark.
LT	74 Dave McCarty	6-2	200	Rayville, La.
LG	63 Al Dampier	6-1	201	Clayton, La.
С	50 Bobby Greenwood	5-10	195	Lake Charles, La.
RG	66 Mike Stupka	6-0	205	Bogalusa, La.
RT	73 Jack Frayer	6-2	210	Toledo, Ohio
RE	82 Don Norwood	6-3	202	Baton Rouge, La.
QB	16 Durel Matherne	5-11	188	Lutcher, La.
LH	23 Don Purvis	5-7	160	Crystal Springs, Miss.
RH	33 Donnie Daye	5-10	184	Ferriday, La.
FB	44 Tommy Davis	6-0	204	Shreveport, La.
CHINESE B				
CB	80 Andy Bourgeois	5-10	174	New Orleans, La.
LE	75 Mel Branch	6-1	210	DeRidder, La.
LT	65 Emile Fournet	5-11	195	Bogalusa, La.
LB	53 John Langan	6-3	183	Carbondale, Ill.
RG	61 Tommy Lott	5-9	188	Texarkana, Ark.
RT	71 Duane Leopard	6-2	205	Baton Rouge, La.
RE	81 Gaynell Kinchen	6-3	196	Baton Rouge, La.
S	10 Darryl Jenkins	6-1	163	Franklinton, La.
S	32 Lee Roberts	6-0	172	N. Little Rock, Ark.
CB	22 Hart Bourque	5-8	165	Gonzales, La.
LB	43 Merle Schexnaildre	5-9	182	Houma, La.
Т	77 Carroll Bergeron	6-0	215	Houma, La.

1958 Season

Overall	Record: 11-0; SEC	Record 6-0
Sept. 20	at Rice	W, 26-6
Sept. 27	at Alabama	W, 13-3
Oct. 4	Hardin-Simmons	W, 20-6
Oct. 10	at Miami (Fla.)	W, 41-0
Oct. 18	Kentucky	W, 32-7
Oct. 25	Florida	W, 10-7
Nov. 1	Ole Miss	W, 14-0
Nov. 8	Duke	W, 50-18
Nov. 15	at Mississippi State	W, 7-6
Nov. 22	at Tulane	W, 62-0
SUGAR BO	WL • NEW ORLEANS, LA.	
Jan. 1	Clemson	W, 7-0

1958 Coaching Staff

Head Coach: Paul Dietzel
Chief Assistant/Defensive Line: Charles McClendon
Offensive Backfield: Carl Maddox
Offensive Line: William (Bill) Peterson
Offensive Backfield: George J. Terry
Ends: Abner Wimberly
Freshmen: Clarence M. (Pop) Strange
Line Assistant and Scouting: Raymond Didier









In 2003, LSU set a school record for single-season victories with 13 en route to defeating Oklahoma in the BCS Championship Game for the program's second national title. Four Tigers earned first-team All-America honors and LSU boasted the nation's No. 1 defense, allowing only 11.0 points and 252 yards per game.

2003



Statistical Leaders RUSHING								
PLAYER	Α	TT.	YDS.	TD				
Justin Vincent		154	1,001	10				
Joseph Addai		114	520	2				
PASSING		_						
PLAYER	ATT		OMP.	YDS.	INT.			
Matt Mauck	358	3 2	29	2,825	14	28		
Marcus Randall	40	2	5	403	1	2		
RECEIVING								
PLAYER	1	REC.	YDS.	TD				
Michael Clayton	-	78	1,079	10				
Devery Henderson		53	861	11				



2003 Squad

OFFEN				
WR	9 Devery Henderson	6-0	190	Opelousas, La.
LT	76 Andrew Whitworth	6-7	325	West Monroe, La.
LG	71 Nate Livings	6-5	313	Lake Charles, La.
С	55 Ben Wilkerson	6-4	296	Hemphill, Texas
RG	72 Stephen Peterman	6-4	321	Waveland, Miss.
RT	60 Rodney Reed	6-4	287	West Monroe, La.
TE	82 David Jones	6-4	259	Silver Springs, Md.
TE	47 Eric Edwards	6-5	244	Monroe, La.
WR	14 Michael Clayton	6-4	200	Baton Rouge, La.
WR	5 Skyler Green	5-9	190	Westwego, La.
QB	18 Matt Mauck	6-2	213	Jasper, Ind.
RB	25 Justin Vincent	5-10	208	Lake Charles, La.
FB	44 Kevin Steltz	5-9	243	New Orleans, La.
DEFEN	SE			
LE	84 Marcus Spears	6-4	297	Baton Rouge, La.
LT	95 Kyle Williams	6-3	288	Ruston, La.
RT	93 Chad Lavalais	6-3	292	Marksville, La.
RE	94 Marquise Hill	6-7	295	New Orleans, La.
LB	27 Eric Alexander	6-3	223	Port Arthur, Tx.
LB	58 Lionel Turner	6-2	257	Walker, La.
LB	46 Cameron Vaughn	6-4	220	Terrytown, La.
LCB	13 Corey Webster	6-0	201	Vacherie, La.
SS	8 Jack Hunt	6-1	197	Ruston, La.
FS	30 LaRon Landry	6-2	180	Ama, La.
RCB	29 Travis Daniels	6-1	187	Hollywood, Fla.
SPECI/	AL TEAMS			
Р	80 Donnie Jones	6-3	217	Baton Rouge, La.
PK	41 Chris Jackson	5-11	179	New Orleans, La.
PK	39 Ryan Gaudet	5-6	155	New Orleans, La.
HOLD	87 Blain Bech	6-1	179	Slidell, La.
SNAP	70 Gant Petty	6-0	205	Baton Rouge, La.
PR	5 Skyler Green	5-9	190	Westwego, La.
KR	9 Devery Henderson	6-0	190	Opelousas, La.

2003 Season

Overall F	Record: 13-1; SEC F	Record 7-1
Aug. 30	Louisiana-Monroe	W, 49-7
Sept. 6	at Arizona	W, 59-13
Sept. 13	Western Illinois	W, 35-7
Sept. 20	Georgia	W, 17-10
Sept. 27	at Miss. State	W, 41-6
Oct. 11	Florida	L, 7-19
Oct. 18	at South Carolina	W, 33-7
Oct. 25	Auburn	W, 31-7
Nov. 1	Louisiana Tech	W, 49-10
Nov. 15	at Alabama	W, 27-3
Nov. 22	at Ole Miss	W, 17-14
Nov. 28	Arkansas	W, 55-24
SEC CHAM	PIONSHIP GAME • ATLAN	ITA, GA.
Dec. 6	Georgia	W, 34-13
SUGAR BOV	NL•NEW ORLEANS, LA.	
Jan. 4	Oklahoma	W, 21-14

. . .

2003 Coaching Staff

Head Coach: Nick Saba	an
Assistant Head Coach	h/Linebackers: Kirk Doll
Special Teams Coordi	inator/Running Backs: Derek Dooley
Offensive Coordinato	r/Quarterbacks: Jimbo Fisher
Associate Head Coac	h/Wide Receivers: Stan Hixon
Defensive Line: Travis	Jones
Defensive Coordinato	r: Will Muschamp
Offensive Line: Stacy Stacy	Searels
Assistant Head Coach	h/Tight Ends/Recruiting Coordinator:
Lance Thompson	
Defensive Backs: Tim	Walton
Administrative Assist	t ant: Sam Nader











NATIONAL CHAMPIONS



Third-year LSU head coach Les Miles guided the Tigers to their third national title that culminated with a 38-24 win over Ohio State in the BCS Championship Game in New Orleans. Defensive tackle Glenn Dorsey became the most decorated defender in school history as the consensus national defensive player of the year.

Statistical Leaders

RUSHING					
PLAYER	ATT.	YDS.	то		
Jacob Hester	225	1,103	12		
Keiland Williams	70	478	6		
PASSING					
PLAYER	ATT.	COMP.	YDS.	INT. 1	D
Matt Flynn	359	202	2,407	11 2	21

Matt Flynn	359	202	2,407	11	21
Ryan Perrilloux	75	51	694	2	8
RECEIVING					

PLAYER	REC.	YDS.	TD	
Brandon LaFell	50	656	4	
Demetrius Byrd	35	621	7	
Farly Doucet	57	525	5	



2007 Squad

UFFENSE				
WR	1 Brandon LaFell	6-3	205	Houston, Texas
LT	70 Ciron Black	6-5	320	Tyler, Texas
LG	79 Herman Johnson	6-7	356	Olla, La.
С	74 Brett Helms	6-2	270	Stuttgart, Ark.
RG	65 Lyle Hitt	6-2	299	Baton Rouge, La.
RT	71 Carnell Stewart	6-5	320	River Ridge, La.
TE	82 Richard Dickson	6-3	235	Ocean Springs, Miss.
WR	9 Early Doucet	6-0	207	St. Martinville, La.
WR	2 Demetrius Byrd	6-2	195	Miami, Fla.
QB	15 Matt Flynn	6-3	227	Tyler, Texas
RB	18 Jacob Hester	6-0	228	Shreveport, La.
RB	5 Keiland Williams	6-0	256	Lafayette, La.
RB	8 Trindon Holliday	5-5	160	Zachary, La.
FB	45 Quinn Johnson	6-2	238	Edgard, La.
FB	40 Shawn Jordan	5-11	254	El Paso, Texas
DEFENCE				

DEFENSE

LE

LT RT

RE LB LB I B LCB SS FS RCB SPECIAL ΡK P SNAP HOLD

KR PR

3 Chad Jones

93 Tyson Jackson	6-5	291	Edgard, La.
72 Glenn Dorsey	6-2	303	Gonzales, La.
99 Marlon Favorite	6-1	302	Harvey, La.
49 Kirston Pittman	6-4	252	Garyville, La.
35 Luke Sanders	6-5	242	West Monroe, La.
48 Darry Beckwith	6-1	230	Baton Rouge, La.
7 Ali Highsmith	6-1	223	Miami, Fla.
19 Jonathan Zenon	6-0	180	Breaux Bridge, La.
16 Craig Steltz	6-2	209	New Orleans, La.
27 Curtis Taylor	6-3	204	Franklinton, La.
21 Chevis Jackson	6-0	184	Mobile, Ala.
TEAMS			
6 Colt David	5-9	173	Grapevine, Texas
36 Patrick Fisher	6-5	253	Hyattsville, Md.
51 Jacob O'Hair	6-2	237	Rancho Cucamonga, Calif.
15 Matt Flynn	6-3	227	Tyler, Texas
8 Trindon Holliday	5-5	159	Zachary, La.

Baton Rouge, La.

6-3 218

2007 Season Overall Record: 12-2; SEC Record: 6-2

Uverall n	CCUIU. IE E, JEC	NECUIU. U E
Aug. 30	at Mississippi State	W, 45-0
Sept. 8	#9/9 Virginia Tech	W, 48-7
Sept. 15	Middle Tennessee	W, 44-0
Sept. 22	#12/14 South Carolina	W, 28-16
Sept. 29	at Tulane	W, 34-9
Oct. 6	#7/9 Florida	W, 28-24
Oct. 13	at #17/18 Kentucky	L, 43-37 (30T)
Oct. 20	#18/19 Auburn	W, 30-24
Nov. 3	at #17/18 Alabama	W, 41-34
Nov. 10	Louisiana Tech	W, 58-10
Nov. 17	at Ole Miss	W, 41-24
Nov. 23	Arkansas	L, 50-48 (30T)
SEC CHAMP	IONSHIP GAME • ATLA	NTA, GA.
Dec. 1	#14/15 Tennessee	W, 21-14
BCS NATION	IAL CHAMPIONSHIP GAI	ME • NEW ORLEANS, LA.
Jan. 7	#1/1 Ohio State	W, 38-24

2007 Coaching Staff

Head Coach: Les Miles
Offensive Coordinator: Gary Crowton
Tight Ends/Recruiting Coordinator: Josh Henson
Defensive Line: Earl Lane
Defensive Backs: Doug Mallory
Wide Receivers: D.J. McCarthy
Defensive Coordinator: Bo Pelini
Special Teams Coordinator/Linebackers: Bradley Dale Peveto
Running Backs: Larry Porter
Offensive Line: Greg Studrawa
Coordinator High School Relations: Charles Baglio
Assistant AD/Football Administration: Mack Butler
Assistant AD/Football Operations: Sam Nader







2011 SEC CHAMPIONS

LSU claimed its 11th all-time SEC Championship with a 42-10 victory over Georgia in the 2011 SEC Championship Game. With his two titles, head coach Les Miles became the only current coach in the SEC to win multiple SEC Championships since 2005.

CHAMPIONSHIPS



11 SEC Championships 2011 • 2007 • 2003 • 2001 • 1988 • 1986 1970 • 1961 • 1958 • 1936 • 1935



8 SEC Western Division Championships 2011 · 2007 · 2005 · 2003 · 2002 · 2001 1997 · 1996

SEC Championships Since 2001

LSU	•	• 4
Auburn		2
Florida		2
Georgia		2

SEC Division Titles Since 2001

LSU	5
Florida	4
Georgia	3
Tennessee	З

LSU has played in and won more SEC Championship Games than any school in the SEC since 2001. The Tigers' four SEC Championship Game victories rank second all-time in league history.



2001 • LSU 31, Tennessee 20 LSU, in its first appearance in the SEC Championship Game, stunned No. 2 Tennessee to win its first league title since 1986. QB Matt Mauck spelled an injured Rohan Davey and scored two rushing touchdowns to claim MVP honors.



2003 • LSU 34, Georgia 13 RB Justin Vincent became the first freshman to be named MVP as LSU shutdown Georgia, 34-13. Vincent rushed for a then-SEC title game record 201 yards as the Tigers secured their first berth in the BCS Championship Game.



2007 • LSU 21, Tennessee 14 Jonathan Zenon picked off a pass and returned it 18 yards for a touchdown to seal LSU's 10th all-time SEC title with a 21-14 win over No. 15 Tennessee. The victory propelled the Tigers into the BCS Championship Game for the second time in five seasons.



2011 • LSU 42, Georgia 10 Tyrann Mathieu dazzled the crowd with a punt return for a touchdown and setup two more scores with his fumble recovery and return as LSU clinched a BCS Championship Game berth with a 42-10 blowout of Georgia in the 2011 SEC Championship Game. The Tigers scored 35 unanswered points in the second half.

LSU

"The best player in college football in 2011. The most dynamic non-offensive player we've seen since Michigan's Charles Woodson." - Desmond Howard ESPN analyst. 1991 Heisman Trophy winner





Tyrann Mathieu 2011 Heisman Trophy Finalist 2011 National Defensive Player of the Year 2011 Bednarik Award Winner

Tyrann Mathieu, the 2011 National Defensive Player of the Year, became the first LSU football player to be invited to New York City as a Heisman Trophy finalist since 1977. Mathieu finished fifth in the voting and was the first defensive back invited to the ceremony since Charles Woodson in 1997.

National AWARD WINNERS

LSU is the proud home of the back-to-back National Defensive Players of the Year. Patrick Peterson captured the Bednarik Award in 2010, and Tyrann Mathieu followed in 2011, giving LSU more Bednarik Award winners than any school in SEC history. Under Les Miles, LSU has won a combined six national individual awards the past two seasons.

Patrick Peterson

Prior to becoming an NFL Pro Bowler as a rookie, Patrick Peterson was the 2010 National Defensive Player of the Year, capturing the Bednarik Award and the Thorpe Award.



Morris Claiborne

The Chuck Bednaril

(e)

For the second straight year, LSU is the home of the nation's best defensive back as Morris Claiborne took home the Thorpe Award in 2011. LSU is one of only two schools to win the Thorpe Award in consecutive seasons.





Billy Cannon

1959 Heisman Trophy Winner

Billy Cannon, alongside then-Vice President Richard Nixon, with the Heisman Trophy.



Glenn Dorsey became the most decorated defender in LSU history when he won the Outland Trophy, Lombardi Award, Nagurski Trophy and Lott Trophy in 2007.



LSU'S ELITE COLLEGE FOOTBALL HARDWARE



Heisman Trophy Billy Cannon • 1959



Outland Trophy Glenn Dorsey • 2007

Biletnikoff Award


Josh Reed • 2001



Lombardi Award Glenn Dorsey • 2007



Nagurski Trophy Glenn Dorsey • 2007





Bednarik Award Tyrann Mathieu • 2011 Patrick Peterson • 2010



National Coach of the Year Les Miles • 2011 Nick Saban • 2003 Jerry Stovall • 1982 Charles McClendon • 1970 Paul Dietzel • 1958



Rimington Trophy Ben Wilkerson • 2004



Draddy Trophy Rudy Niswanger • 2005







Thorpe Award Morris Claiborne • 2011 Patrick Peterson • 2010

LSU

21

Student-Athlete

On the field, Eric Reid is one of the top safeties in all of college football. Away from it, Reid is one of the SEC's top studentathletes, maintaining a 3.3 grade point average in LSU's elite E.J. Ourso College of Business Management.

LSU

Academic

Cox Communications Academic Center For Student-Athletes





A \$15 million renovation to the Gym Armory in 2002 put the Cox Communications Academic Center For Student-Athletes at the forefront of today's academic centers. The facility features over 54,000 square feet of working space, 300 computer workstations, study rooms and a 1,000-seat auditorium.

GO ONLINE: LSUsports.net/acsa





Dr. Kenneth O. Miles Executive Director

Walt Holliday Interim Director of Academic Affairs

Vision

Be the premier provider of student-athlete support services nationally and internationally.

Mission

The Cox Communications Academic team of LSU is committed to personal growth, academic guidance/ support, and the holistic development of each studentathlete and the quality of their experience.

Goals & Objectives

1. To preserve the academic integrity
 2. To graduate our student-athletes
 3. To assist all student-athletes with career planning
 4. To abide by all NCAA, SEC,
 and institutional rules and regulations

The Gold Standard

In December 2010, LSU was one of 42 institutions honored by the American Football Coaches Association for graduating 75 percent or more of its student-athletes. In addition, the Tigers have produced 119 SEC Academic Honor Roll recipients under head coach Les Miles since 2005.



Second in the SEC in Graduation Rate

LSU ranks second to only Vanderbilt in the most recent release of graduation rates as 152 Tigers have earned their degrees under Les Miles' watch. Since 2007, LSU has seen 87 of its 109 seniors get their degrees. Sixteen of LSU's 2011 SEC Championship squad have earned their degrees.

 Rodney Reed was featured in Sports Illustrated in 2003 as one of the smartest players in college football.

7 National Scholar-Athletes

LSU has garnered seven National Football Foundation and College Football Hall of Fame National Scholar-Athlete awards. In 2005, Rudy Niswanger won the Draddy Trophy, which goes to the top student-athlete in all of college football. Niswanger maintained a 4.0 GPA and was a university medalist en route to winning the "Academic Heisman."

- 1978 Robert Dugas 1987 - Nacho Albergamo
- 1990 Sol Graves 1997 - Chad Kessler
- 2002 Bradie James 🕨
- 2003 Rodney Reed
- 2005 Rudy Niswanger

Football Graduates UNDER LES MILES 200 2008

Tremaine

Johnson

Jacob O'Hair

2005

Joseph Addai Shyrone Carey Jimmy Courtenay Barrett Dupuv Michael Harrison Derek Hinds Kenneth Hollis Brandon Hurley Chris McCauley James McLachlan Rudy Niswanger Ronnie Prude Demetri Robinson Kevin Steltz Andrew Whitworth Chuck Wiley * Ben Wilkerson

2006	2007
Steven Arflin	Will Arnold
Andre' Boagni	Torey Bennett
Willie Demps	Terrell Clayton
Peter Dyakowski	Mit Cole
Schirra Fields	Paul Coryell
Ryan Gaudet	David Davis
Gino	Leo Desselle
Giambelluca	Patrick Fisher
Andre Gill	Matt Flynn
Keron Gordon	Ali Highsmith
Paris Hodges	Brandon Hurley*
Jack Hunt	Shawn Jordan
Greg Hercules	Micah Metrailer
Brian Johnson	Brandon Nowlin*
Nate Livings	Doug Planchard
Alonzo Manuel	Carlos Rachel
Steven Mares	Roman Starns
Phillip Maxwell	Renaldo
Gant Petty	Thompson
Jason Spadoni	Cameron Vaughn
Jonathan Spear	Andrew Wright
Mario Stevenson	Anthony Zehyoue
Garett Wibel	Jonathan Zenon
Ryan Willis	Keith Zinger

2008	Luke Sanders
Rahim Alem	Robert Smith
Caleb Angelle	Carnell Stewart
Donnie Chaucer	Curtis Taylor
Brady Dalfrey	Jimmy Welker
Marlon Favorite	
Daniel Francis	2009
Sean Gaudet	Charles
Deneld Heine	Alovender

Donald Hains Alexander Brett Helms Chad Baniecki Max Holmes Jeremy Benton Al Jackson Ciron Black Chris Jackson Jeremy Bunting Tyson Jackson Harry Coleman Herman Johnson Jacob Cutrera Lavar Johnson Colt David Ouinn Johnson Josh Dicharry Josh Graham Lvle Hitt David Jones Brandon LaFell Cole Louviere Chad Moody Josh McManus Anthony Rvan Miller Zehyoue Phillin Pigott

2010 Andrew Decker Richard Dugas Zach Elkins Ace Fovil Daniel Graff Orlando Gunn Chris Hawkins David Impastato R.J. Jackson Lazarius Levingston Joe Maltempi . August Mangin Danny McCray Chris Mitchell Drake Nevis Marcus Price Kelvin Sheppard Mark Snyder Keiland Williams

2011

losenh

Alex Russian

Brandon

Washington

Ben Wilkerson*

John Williams

2012 Drew Alleman Rvan Anders Demetrius Byrd Barksdale Dominique Will Blackwell Ceazer Taylor Debusk Bennie Brazell Joey Crappell David Detz Travis Daniels Paul Felio Josh Dworaczyk Ian Harding T-Bob Hebert Derek Helton DJ Howard Mitch Joseph Patrick Lipoma T.C. McCartney Iordan Newell

Jonathan Nixon denotes James Stampley degree

Trent Hebert Dennis Johnson Austin Kinchen Jarrett Lee Michael Sandoz Gregory Shaw Joshua Thornton

postgraduate



Offensive linemen T-Bob Hebert (left) and Will Blackwell (right) graduated from LSU in December 2011 after winning an SEC title.

LSU

COLLEGE FOOTBALL'S ULTIMATE SETTING

Tigger Side Anti-Side Anti

The Preservation of Tiger Stadium

In August 2010, LSU Vice Chancellor and Director of Athletics Joe Alleva and the Tiger Athletic Foundation launched a campaign to preserve and restore the look of Tiger Stadium. The project included replacing all 428 windows on the North end of the stadium as well as creating new entrances on the North and West Stadium plazas. In the spring of 2012, plans were unveiled to expand the South End Zone, raising the stadium's capacity to over 100,000. Construction on the South End Zone expansion will begin in the fall of 2012 and be completed prior to the 2014 season.



"Tiger Stadium is one of the most iconic venues in all of college sports. Tiger fans have grown up there, made friends there, cheered there and cried there. The memories are endless. That is why the preservation of the home of the Tigers is so important." - **Joe Alleva, Vice Chancellor and Director of Athletics**

ESPN COLLEGE FOOTBA



By the Numbers

221-60-4

Night record since 1960

385-143-18

All-time record

43-6 Home record under Les Miles

30-1

Saturday night record under Les Miles

72

Times the crowd has exceeded 90,000

Consecutive wins over non-conference opponents dating back to 2002

21-0 Record in non-

30

8

conference home games under Les Miles 17

Straight home victories dating back to 2009

Trips by the ESPN College Gameday crew

5

Times named the toughest place in the nation to play a road game by a national media outlet

1,500

Old dorm rooms below the east and west stands

13

Undefeated home seasons, including three under Les Miles

93,129

6.

Ξ

Fans who witnessed LSU and #1 Florida on Oct. 10, 2009, the largest crowd in the history of Tiger Stadium and the largest to ever watch a football game in Louisiana

46

Years ranked in the top 10 in national attendance

89th

Year of LSU Football in Tiger Stadium dating back to 1924

National Stadium Capacity

	Michigan	Michigan	109,91
	Penn State	Beaver	107,28
	Tennessee	Neyland	102,45
	Ohio State	Ohio	102,32
	Alabama	Bryant-Denny	101,82
	Texas	Texas Memorial	100,11
	Georgia	Sanford	92,756
}_	LSU	Tiger	92,5

35 29

542

LSU



"LADIES AND GENTLEMEN, IT'S **SATURDAY NIGHT IN DEATH VALLEY** AND HERE COME YOUR FIGHTING TIGERS OF LSU!"

"It has turned the knees of All-Americans to goo. It has caused coaches to lose their coaching minds. Dark. That combined with Tiger Stadium on a Saturday night is something loud, strange and holy. There is noise in stadiums everywhere from Eugene to Tuscaloosa. Only in Baton Rouge is there a living, breathing being lurking in its grand, old stadium."

- Dennis Dodd, CBSSports.com

"(Tiger) Woods pumped both fists and yelled, as jacked as you'll ever see him. But the crowd explosion drowned out whatever was coming out of his mouth. It was the closest golf has ever come to sounding like fourth-and-goal at LSU's Tiger Stadium on a Saturday night."

- Pat Forde, Yahoo Sports on Tiger Woods' putt to force a playoff at the 2008 U.S. Open, June 14, 2008 "Three SEC coaches I spoke with who have worked in other leagues say that Tiger Stadium is, by far, the loudest stadium in the country."

- Bruce Feldman, CBSSports.com

"Baton Rouge happens to be the worst place in the world for a visiting team. It's like being inside a drum."

- Paul "Bear" Bryant, Former Alabama Coach

"My first on the bucket list will be a night game at LSU. I don't know if I'm ever going to get there. Of all the things in college sports, that would be No. 1."

- Beano Cook, ESPN

"LSU students are the best. Part of being the best, is knowing when to be loud, when to be quiet and where to channel your energy. When they are on, they just wreck the other team."

- Glenn Dorsey, LSU All-American

"I get asked about the best games I've called, and as far as college football goes, the Florida-LSU (2007) environment was as good as I've ever been around. I had always heard about night games at Tiger Stadium and had never gotten the chance to call one. It was really special to be a part of that." - Verne Lundquist, CBS Sports

"The toughest place to play in the SEC is LSU, Death Valley. The fans there are relentless. They don't stop at all. They keep going." - Former Arkansas RB Darren McFadden



"Usually when the opposing team does well, the crowd quiets down. All I began to hear was a chant 'L-S-U, L-S-U.' It got louder and louder and louder. It was the loudest I've ever heard a stadium."

- Georgia Head Coach Mark Richt (on the 2003 LSU-Georgia game)

"Best stadium - Tiger Stadium, LSU. The pre-game festivities. The deafening noise - there's no other place like it. ... it's the freakiest, funkiest, most frenetic place in all of college football."

- Matt Hayes, Sporting News

"I can tell you there is no finer stadium to play in. The traditions that they place in that stadium like when they announce that it's Saturday night in Death Valley, when that band plays, when that crowd stands and cheers for the Tigers, there is no place like it in America."

- LSU head coach Les Miles

"Unless your with the opposing team, Tiger Stadium at night is football nirvana."

- Chris Low, ESPN.com

"So welcome to LSU, where the football is so good the earth moves, where the tailgate chow is so good the Food Network should own broadcast rights, and where the entire atmosphere is so special that people from the other side of the world would rather spend their days listening to a tiger's roar in Death Valley than go home to the peace and comfort of the Shire."

- Jim Caple, Senior Writer ESPN The Magazine

"I'm not sure what it was like to walk into the Coliseum, but I bet it was something like this. The best place in the world to watch a sporting event."

- Wright Thompson, ESPN.com



FROM OCTOBER 2007 ON ESPN.COM

1. LSU, Tiger Stadium

2. Virginia Tech, Lane Stadium 3. Florida, Ben Hill Griffin Stadium 4. USC, Los Angeles Memorial Coliseum 5. Penn State, Beaver Stadium

MOST SPIRITED STUDENT SECTIONS

ROM AUGUST 2008 EDITION OF ESPN THE MAGAZINE

LSU
 Wisconsin
 West Virginia
 NC State



Gameday IN TIGERTOWN



"We'll just begin here, knowing full well that any other campus can't possibly touch the magic of a night game in Death Valley. If tradition is tailgating, the LSU band and - if you're lucky - a Mike the Tiger sighting, then I'm all in."

- Matt Hayes, Sporting News



"I'd been warmed prior to my first visit to Baton Rouge that the legendary Death Valley mystique was a myth. The assessment couldn't have been more wrong. Tiger Stadium was as loud as any I've heard during the dramatic fourth quarter of Saturday's Georgia game, the festivities surrounding it as advertised.

The streets were lined with purple and gold. Smoke emanated from the grills in the parking lot. Shouts of "Go Tigers" and "Tiger Bait" echoed from the stadium deep into the heart of the campus.

And that was just Friday night."

- Stewart Mandel, SI.com



TAILGATING AT LSU A COLLEGE FOOTBALL EXPERIENCE LIKE NO OTHER





LSU's legendary tailgating experience was recently named No. 1 by the Associated Press in a September 2010 poll. The campus becomes one of the biggest and best parties in the nation on Saturdays in the fall.

Associated Press Top Tailgating Spots (September 2010)

1. LSU

2. Ole Miss 3. Washington

- 4. Tennessee
- 5. Ohio State



ESPN.com's Top College Tailgating Locations (August 2008)

- **1. LSU**
- 2. Ole Miss
- 3. Tennessee
- 4. Washington
- 5. Penn State



"LSU fans have descended upon Dallas and reminded us of this truth: when it comes to partying, they're the pros and we're all amateurs."

- Pat Forde, Yahoo Sports (Prior to the 2011 Season Opener against Oregon)



"Walking among the tailgaters here is like strolling through one of Emeril Lagasse's restaurants. RW once joined a group serving jambalaya, duck and oyster gumbo, stuffed quail, deer sauce picante, wild duck, cochon de lait, Cajun sausage, crawfish etouffee, rabbit, alligator stew and marinated pork tenderloin. And that was for a non-conference game.

- Jim Caple, ESPN The Magazine



"Nothing like tailgating on the Bayou. LSU is my personal favorite. Maybe it's my penchant for the spicy stuff. But there's nothing like sampling a little gumbo, a little jambalaya and then diving face-first into a shrimp boil. The aroma just walking through the parking lot to Tiger Stadium stays with you the whole day, and the LSU fans get there early and stay late."

- Chris Low, ESPN.com



During the 2011 season, ESPN College GameDay originated from more LSU games than any other school as the Tigers made five appearances. Tyrann Mathieu (above) appeared on the set following a road win at West Virginia. Former LSU baseball pitcher Brian Wilson (left) was the celebrity guest on College GameDay prior to LSU's win at Alabama on Nov. 5, 2011.



involved in an ESPN **College GameDay** telecast, including eight trips to Baton Rouge

ESPN's Chris Fowler listed LSU as his favorite gameday location in Sports Illustrated On Campus:

1. LSU

2. Texas 3. Texas A&M





ESPN reporter Erin Andrews interviews head coach Les Miles following LSU's seasonopening win over Oregon on ABC. It marked the fourth straight season that LSU opened the year on primetime national television.

ESPN Headquarters "Car Wash"

LSU coach Les Miles and various players routinely participate in the ESPN "car wash", a day-long visit to the network's headquarters in Bristol, Conn. The trip includes appearances on various platforms on ESPN, ESPN2, ESPNU, ESPN.com and ESPN Radio, including SportsCenter, College Football Live, the Scott Van Pelt Show and First Take. The interviews give LSU football unprecedented national attention throughout the day on ESPN. The network also visits the LSU campus during the season with its "Road To The National Championship" bus, a traveling studio that allows players and coaches to join ESPN shows for interviews.



Les Miles' ESPN SportsCenter & College GameDay Commercials

LSU head coach Les Miles has taken part in two ESPN commercials. Following the 2007 national title, Miles did a video shoot for the network's line of "This is SportsCenter" commercials. In the spring of 2011, Miles traveled to Los Angeles to film an ESPN College GameDay commercial with Chris Fowler, Lee Corso, Kirk Herbstreit and Erin Andrews.







Media worldwide twitter facebook



Social Media

LSU has been on the cutting edge in college athletics when it comes to integrating social media into its traditional website and publications. Through its sports-specific Facebook and Twitter sites, LSU offers its fans in-game updates, behind-the-scenes access to coaches and studentathletes and breaking news.

In the summer of 2012, LSU football's official Facebook page, Facebook.com/LSUFootball, surpassed 760,000 fans. The LSU football Facebook page has more fans than 13 NFL teams and ranks as the second-largest college football team page. In addition, the LSU football Twitter site, @LSUfball, has one of the highest fan-bases in football – pro or college.

Head coach Les Miles, who was featured in an April 2009 USA Today article, has his very own Twitter site – @ LSUCoachMiles. Miles is one of the nation's most followed coaching personalities in all of collegiate athletics.





othell coach Las Miss is among he coaches our ponet Tuitter Horn, te samb out a transit the Topent spring Kothell game.

TWEETING TERMS

In the sector of the sector of



ofessional athletiss, teams, leagues and TV networks have med the Twitter czze, using the wobsite to pornote enswises and bypass tratitician medica to breas news. On ril 24, for example, the word learned through Lance matoring "Twitter port that I French and cologing automoties had opped charges against the U.S. cyclist for failing to follow star protocols. (If band gaith for occid have been hanned

The NFL used Twitter last weekend to announce draft selectors. The NHs said its "tweekey" involving 23 global Twitte parties reached 234,000 people on April 15, the playoff opening night. The Portland Trait Blazers, believed to be the Bin NBA team on the site here versa soor, credit for helionic draw







Generation Next

LSU's rise to college football's elite has seen the Tigers grace the cover of every major sporting magazine. Michael Ford appeared on the cover of Sports Illustrated following LSU's blowout win over Oregon in the 2011 season opener. Patrick Peterson was one of four athletes in the nation to grace the cover of *ESPN The Magazine*'s NEXT issue in January 2011.

On the CoverLSU Football in Magazines









IT'S GD

TIGER

N IHE SEC

BOISE STATE IS

Ten Years: How the Games Have Changed Since 9/11





OLLEGE BOWLS PREVIEV




















Football beracting com, weight room, equipment room and video operations center. The \$15 million facility is located on Skip Bertman Drive at the Charles McClendon Practice Facility. Built in 2006, the facility is one of the finest of its kind in college athletics, allowing more efficient time for dressing, training and practicing for the LSU football team.



The locker room of the Football Operations Center has 140 stations with lockable storage bins and a padded sitting area. The room also includes four plasma screen TVs and six 27-inch TVs.



The players lounge allows student-athletes to unwind prior to practice. Players can access computers at multiple work stations, play pool or play PlayStation 3 or XBox 360 on the mega LCD-TV screen.

GO ONLINE: **LSUsports**



Charles McClendon PRACTICE FACILITY



The facility features four 100-yard football practice fields as well as an indoor practice facility. On Sept. 9, 2002, LSU formally named its football practice facility for Charles McClendon, the winningest football coach in school history. McClendon, a member of the National Football Foundation Hall of Fame, served as head coach at LSU for 18 seasons, a span that saw the Tigers play in 13 bowl games, compiling a 137-59-7 overall mark. He was named SEC Coach of the Year twice, in 1969 and 1970, and National Coach of the Year in 1970. In the spring of 2009, Momentum Field Turf by Sport Exe was installed on one of the four fields. The field, courtesy of the donation by Scott and Espe Moran, allows the Tigers to simulate outdoor conditions they will see in several stadiums across the country.





100-Yard Indoor FOOTBALL FIELD

The Anderson-Feazel LSU Indoor Field is a 100-yard climatecontrolled practice facility connected to the Operations Center. Built in 1991, the area is 8,250 square feet with Momentum Field Turf by SportExe similar to the Louisiana Superdome.



Every position has its own meeting room, complete with video equipment. The coaching staff also has multiple meeting rooms on the second floor of the facility adjacent to their offices.



Numerous displays honoring the past and present of LSU football are housed in the Operations Center. This one, outside the weight room, recognizes every first-team All-Southeastern Conference selection.



The Shirley and Bill Lawton Team Room includes 144 spacious theatrestyle seats for team meetings and film sessions and state-of-the-art audio and visual components necessary for meetings, lectures and reviewing of game footage.



One of the most state-of-the-art video centers in the nation is housed in the Football Operations Center, complete with editing equipment to produce highlight videos and review game footage.

Strength weights and equipment. CONI

The Operations Center houses one of the most complete strength training facilities in the nation. Ranked No. 2 in the nation in a July 2010 poll by ESPN.com, the weight room area includes 16 multi-purpose platform, bench, incline, squat and Olympic lifting stations. It features more than 10,000 square feet of training space and more than 30,000 pounds of



LSU's renowned strength and conditioning program is under the direction of Tommy Moffitt, the three-time College Football Strength and Conditioning Coach of the Year. Since Moffitt's arrival in 2000, the Tigers have consistently been one of the nation's fittest teams, which translates to on-the-field success. Moffitt was named the best strength coach in America by the Strength Performance Network in 2011.



ESPN.com's **Top Collegiate Weight Rooms** July 2010

1. Texas **2. LSU** 3. Nebraska 4. Alabama 5. Oklahoma



GO ONLINE: LSUsports.net/360



4th Quarter Strength Program

"The 4th Quarter Program is designed to take our players to the next level. Our focus with the 4th Quarter Program is in five areas – discipline, commitment, toughness, effort and pride. Our players have devoted themselves to these values and, as a result, they are having a great deal of success on the field, in particular the fourth quarter."



In one of the most physical games in recent memory, LSU outlasted Alabama, 9-6, in overtime during the 2011 regular season. Michael Ford's 15yard run set up Drew Alleman's game-winning field goal in overtime.



LSU's record over the last 10 years when taking a lead into the fourth quarter, including 21 straight victories when doing so.

Tommy Moffitt

LSU Strength & Conditioning Coordinator

Fourth Quarter Success

Making a difference down the stretch in every college football game is important, and LSU continues to be one of the nation's best at making timely plays when it matters most – the fourth quarter. The Tigers follow one of the most strenuous off-season conditioning programs that prepares the team for what they need when the clock is winding down.





The Football Operations Center weight room boasts 12 dumbbell bench stations and features custom iron grip dumbbells and weights made by Body Masters and Eleiko. Adjacent to the weight room is the LSU Indoor Practice Facility where the Tigers conduct summer endurance training in preparation for the season.







Athletic trainers Jack Marucci, Andy Barker and Shelly Mullenix have over a combined 50 years of experience.

Athletic First LSU is one of the few schools nationally who maintain a state-of-the-art nutritional program for today's student-athlete. Senior Associate Athletic Trainer Shelly Mullenix and Jamie Mascari, coordinator of sports nutrition, work hand-in-hand with LSU dining services to provide a balanced training table diet.

LSU boasts the largest and most complete athletic training facilities in all of collegiate athletics with both the Operations Center and the Broussard Center for Athletic Training in Tiger Stadium. Both are furnished with the latest in technology and equipment. The Operations Center training room features a full view of the practice fields, two hot/cold jacuzzis and an underwater treadmill. The Broussard Center includes an on-site x-ray room, an in-house pharmacy and a hydrotherapy pool. It is also one of the few collegiate training centers with a full-service pharmacy, vision center and dental center.



Hydrotherapy Treatment

An integral part of rehabbing and developing LSU student-athletes is the operations center's hot/cold jacuzzis and an underwater treadmill in a fully equipped Hydrotherapy room. The Broussard training center boasts the largest hydrotherapy pool in both collegiate and professional sports.

Broussard Athletic TRAINING CENTER



The two story, 22,000 square foot facility contains 20 treatment tables with the newest forms of modalities available, 14 taping stations, a 1,600 square foot rehabilitation area which contains the latest rehabilitation equipment including the Cybex Norm, Woodway treadmills and Body Master select rise equipment. LSU's multi-million dollar athletic training facility is named in honor of Dr. Martin J. Broussard (left), the legendary athletic trainer whose career spanned over 40 years at LSU.





LSUsports.net/360

Road To Recovery

LSU is one of the top schools in the nation to get its student-athletes back on the field in a timely manner following an injury. The athletic training staff takes a progressive approach to injury identification and thinks "outside of the box." LSU consults with allied health professionals and uses state-of-the-art surgical procedures that give an athlete a quicker recovery time while looking out for his or her future.



Dental Center

A fully functional dental center, staffed by Dr. Robin Levy and Dr. John Vance, is located inside the Broussard Center for Athletic Training.



Rehabilitation

LSU's Broussard Center for Athletic Training boasts some of the most technologically advanced equipment to aid the recuperation and rehabilitation of LSU's student-athletes.



Real-Time X-Rays

A new state-of-the-art fluoroscope was added in the summer of 2008 that will provide LSU athletic trainers the opportunity to take x-rays on site in the Operations Center. The machine can provide real-time images of the internal structures of a patient.



Gameday Wellness

The full-time athletic training staff, along with 10 graduate assistants, prepares the players for gameday in the comfort of Tiger Stadium hours before kickoff.



Vision Center

Dr. Don Peavy and Dr. Russell Saloom conduct eye exams for LSU student-athletes in a convenient location in the Broussard Center for Athletic Training.

Pharmacy

The LSU Athletic Training Pharmacy is the only one of its kind in college athletics. Staffed by pharmacists Kevin Denoux and Caroline Lancon, the LSU Athletic Training Pharmacy provides the Tigers with first-class service in a convenient location.







Bowl States and the second states and the se

LSU has appeared in 12 straight bowl games dating back to 2000. The Tigers have claimed two BCS national titles in that span and won four BCS bowls, which ranks third in the nation. Overall, LSU has played in 43 bowl games, which ranks ninth in the nation. All-American Glenn Dorsey and LSU players (above) celebrate the 2008 BCS National Championship Game win over Ohio State.







2008 BCS CHAMPIONSHIP GAME LSU 38 Ohio State 24

Offensive MVP Matt Flynn threw for 174 yards and tied a school record with four touchdown passes to propel LSU past Ohio State, 38-24, in the 2008 BCS National Championship Game.



Allistate SUGAR BOWL LSU 41 Notre Dame 14

JaMarcus Russell tossed for 332 yards and two TDs to earn MVP honors in the victory over Notre Dame in the 2007 Sugar Bowl.





MVP Justin Vincent ran for 117 yards and one touchdown in LSU's 21-14 Sugar Bowl victory in 2004 that gave the Tigers their first national title since 1958.





SUGAR BOWL LSU 47 Illinois 34

Rohan Davey passed for a Sugar Bowl-record 444 yards against Illinois to earn MVP honors in 2002 as LSU won in it's first ever BCS bowl.



BCS National Championship Game 2008 • 2012

Sugar Bowl 1936 • 1937 • 1938 1950 • 1959 • 1960 1965 • 1968 • 1985 1987 • 2002 • 2004 2007

Orange Bowl 1944 • 1962 • 1971 1974 • 1983

Capital One Bowl 1979 • 2005 • 2010

Cotton Bowl 1947 • 1963 1966 • 2003 • 2011

Gator Bowl 1987

Chick-fil-A Bowl 1968 • 1996 2000 • 2005 • 2008

Sun Bowl 1971 • 1977

Liberty Bowl 1978 • 1985

Independence Bowl 1995 • 1997

Hall of Fame Bowl 1989

Bluebonnet Bowl 1963 • 1972



The months of December and January have seen the Tigers play their best football at the right time of the year. LSU is 5-2 in bowl games under head coach Les Miles. Miles is the only current coach in the SEC to have won his first four bowl games at a school. Since 2005, Miles has won more bowl games than any coach in the SEC. He is also the second-winningest coach in school history in terms of bowl games.



Bowl Game Victories Under Les Miles 2005 Chick-fil-A Peach Bowl #10 LSU 40 #9 Miami 3

2007 Sugar Bowl #4 LSU 41 #11 Notre Dame 14

2008 BCS Championship Game #2 LSU 38 #1 Ohio State 24

2008 Chick-fil-A Bowl LSU 38 #13 Georgia Tech 3

2011 Cotton Bowl #11 LSU 41 #17 Texas A&M 24



LSU players hoist the Cotton Bowl trophy after winning the 2011 game against Texas A&M (top). Head coach Les Miles captured his first LSU BCS bowl victory with a 41-14 blowout of Notre Dame in the Sugar Bowl on Jan. 3, 2007 (above left). LSU dominated Georgia Tech, 38-3, to win its second Chick-fil-A Bowl in four seasons on Dec. 31, 2008 (above right).



LSU has outscored its opponents an impressive 215-108 in seven bowl appearances under head coach Les Miles.

Laying the Foundation

Charlie McClendon, seen here riding the shoulders of his players after guiding the Tigers to a 13-0 victory over Texas in the 1963 Cotton Bowl, led LSU to 13 bowl games in 18 years from 1962-79.

22 All-Time Victories

LSU owns a 22-20-1 mark all-time in bowl games. The 22 wins ranks 10th among all schools nationally and fourth in the Southeastern Conference. LSU won seven bowl games in the previous decade, cementing the Tigers as one of college football's elite programs. LSU has appeared in more Sugar Bowls (13) than any team in America.

2003 National Champions

Great MOMENTS

LSU, the No. 2 team in the Bowl Championship Series rankings, beat No. 1 BCS ranked Oklahoma in the Nokia Sugar Bowl to win the 2003 National Championship, the Tigers' first title since 1958. Freshman RB Justin Vincent, named the game's MVP after totaling 117 yards, scampered 64 yards on the first play of the game to set the tone as LSU never trailed, winning 21-14. The LSU defense, ranked No. 1 in the nation, stifled the Sooner's top-ranked offense, holding Oklahoma to 154 yards and sacking Heisman winning QB Jason White five times.



Cannon's Halloween Run Tiger Stadium - Oct. 31, 1959

Billy Cannon's 89-yard punt return for a touchdown against third-ranked Ole Miss is not only one of the most memorable plays in LSU football history, but it also ranks among the most memorable in college football. Trailing 3-0 late in the game, Cannon, the 1959 Heisman Trophy winner, fielded the punt at the Tiger 11-yard line and began his run into immortality. He eluded seven would-be tacklers down the east sideline and crossed the goal line of Tiger Stadium for the only touchdown of the game, giving the top-ranked LSU Tigers the 7-3 victory.



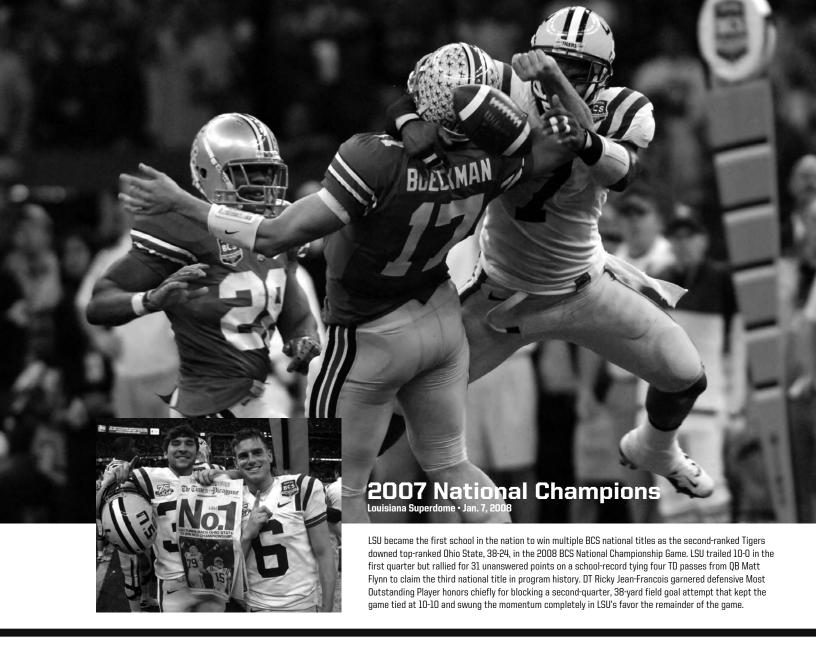
1966 Cotton Bowl Cotton Bowl - Jan. 1, 1966

LSU entered the 1966 Cotton Bowl as a heavy underdog to the second-ranked Arkansas Razorbacks, but the Tigers knew they had nothing to lose and lot a of respect to gain. Arkansas, which entered the game riding a 22-game win streak and knew a victory over LSU meant a possible national title, struck first, but LSU's Joe Labruzzo reached the endzone twice in the second quarter to give the Tigers a 14-7 lead that would stand and foil the Razorbacks' hopes of a title.



Jones to Davis Tiger Stadium - Nov. 4, 1972

In one of the most exciting endings to a game in LSU football history, QB Bert Jones connected with RB Brad Davis in the corner of the endzone as time expired and PK Rusty Jackson nailed the extra-point to give the Tigers a 17-16 victory over Ole Miss and keep an 11-game win streak alive.





The Earthquake Game Tiger Stadium - Oct. 8, 1988

QB Tommy Hodson connected with TB Eddie Fuller in the back of the endzone for the touchdown that vaulted LSU to a 7-6 victory over Auburn on Oct. 8, 1988, to help lead the LSU Tigers to their seventh SEC crown. The moment will forever be known as the "Night the Tigers Moved the Earth." The play caused such a thunderous explosion from the 79,341 fans in Tiger Stadium, the LSU Geology Department registered vibrations on a seismograph machine at the exact moment the touchdown was scored.



No. 1 Falls! Tiger Stadium - Oct. 11, 1997

Oct. 11, 1997, marked the first time LSU defeated the No. 1 ranked team in the nation when the Tigers upended top-ranked Florida, 28-21, in Tiger Stadium. LSU jumped out to an early lead, but the Gators would score a touchdown with 6:44 remaining in the fourth quarter to cut the lead to single digits. LSU's defense sealed the victory when Raion Hill intercepted a Florida pass with less than three minutes to play and the Tigers ran out the clock to set off one of the greatest celebrations in Tiger Stadium history.



Bluegrass Miracle Commonwealth Stadium - Nov. 9, 2002

Trailing 30-27 to Kentucky with 11 seconds to play in the game, LSU mounted a two-play 87-yard drive that will forever be known as, "The Bluegrass Miracle." QB Marcus Randall connected with WR Devery Henderson on the game-winning 75-yard pass as time expired to give the Tigers a 33-30 victory.





LSU DBU


F

-TIGERS

For the first time since the NFL's merger in 1970, a single college football program produced the first defensive back selected in consecutive drafts as LSU's Morris Claiborne was taken sixth overall by the Dallas Cowboys in the first round of the 2012 NFL Draft. It represented the sixth straight season that the Tigers have had a defensive back drafted.

Pipeline to the Pros

LSU is a springboard to those players aspiring to play in the NFL when their college careers are complete. Proof of that lies in the number of NFL Draft picks the Tigers have produced since Les Miles' arrival at LSU. Since 2006, LSU has generated 42 NFL Draft selections. That figure leads the SEC and ranks second in the nation. For the fifth time in school history, LSU produced multiple first round draft picks when Morris Claiborne and Michael Brockers were selected in 2012. Under Miles, LSU has generated 10 first round draft picks.



Michael Brockers 2012, No. 14 overall pick of the St. Louis Rams



Patrick Peterson 2011, No. 5 overall pick of the Arizona Cardinals



Glenn Dorsey 2008, No. 5 overall pick of the Kansas City Chiefs



Tyson Jackson 2009, No. 3 overall pick of the Kansas City Chiefs



LaRon Landry 2007, No. 6 overall pick of the Washington Redskins



64

LSU players who have been selected in the NFL Draft since 2000

42

Les Miles has coached 42 players who have gone on to be picked in the NFL Draft in his seven seasons at LSU. That figure ranks second nationally.

35

total NFL First Round picks in LSU history with Morris Claiborne and Michael Brockers becoming the latest in 2012

NFL Draft by the Numbers

2

(2007)

4

out of the past six NFL Drafts LSU has produced a top five pick under head coach Les Miles

8

out of the past nine years that LSU has produced an NFL first round draft pick

6

consecutive seasons of producing a defensive back in the NFL Draft

5 players drafted in the first three rounds of the 2011 Draft, a school record

Billy Cannon (1960)



In 2007, Craig Davis and Dwayne Bowe became only the third set of wide receivers from the same school to be drafted in the first round since the inception of the NFL Draft in 1967.



A total of five LSU players were selected in the 2012 NFL Draft, including Rueben Randle who was taken in the second round by the Super Bowl champion New

York Giants with the 63rd overall pick. Randle became the highest drafted wide receiver for LSU since Craig Davis and Dwayne Bowe went in the 2007 first round.

The NFL Draft Under Les Miles (Since 2006)

FIRST ROUND	PICKS
Southern Cal	12
Alabama	11
Ohio State	11
LSU	10
Florida	8
Florida State	7
Tennessee	7
Texas	6
Oklahoma	6
Boston College	6

TOTAL NFL DRAFT PTCKS (SEC)

LSU	42
Georgia	39
Alabama	32
Florida	31
Auburn	24
Tennessee	24
South Carolina	22
Arkansas	20

TOTAL NFL D PICKS (NCAA)	RAFT
Southern Cal	54
LSU	42
Ohio State	40
Georgia	39
Oklahoma	36
Miami	36
Texas	35
Alabama	32
Virginia Tech	32

Pro Day at LSU





LSU's NFL prospects spend one day each spring showcasing their talents in front of nearly 100 NFL representatives, including scouts, coaches and general managers who converge on the LSU campus for Pro Day. Pro Day gives NFL scouts and executives an opportunity to view potential LSU pro prospects first hand through a series of drills. The LSU Indoor Facility and weight room is the ideal setting, giving both prospects and scouts all the necessary resources to conduct a productive session. The NFL Network, ESPN, USA Today along with other members of the media are annually on hand for the event. Coach Les Miles (above right) met with New York Jets head coach Rex Ryan at 2012 Pro Day.



🕅 Tigers in the NFL



Joseph Addai



Barksdale



Dwayne Bowe Ryan Clark

膨



Michael

Clayton

Jacob Cutrera

Æ



A G

A.

Travis Daniels


Chris

Hawkins



Glenn Dorsey





Doucet

Kevin Faulk

Matt Flynn



¢,

6



Howard Green



Devery Henderson 🔊

Jacob Hester



Holliday



Tyson Jackson AO

Bradie James





Ricky Jean-Francois 🔊 Quinn





Donnie

Jones Ð V.



Brandon LaFell





LaRon Landry







46













Richard Murphy Ē















Ú





LSU 47

LSU has been the home of some of college football's greatest players. A total of 63 LSU players have earned the distinction of first-team All-America in the 118-year history of the program. Gaynell Tinsley was the first All-American in school history after earning the recognition as an end in 1935. Tommy Casanova, arguably the most versatile player in school history, is LSU's only three-time first-team All-American.

> Gaynell Tinsley 1935, 1936








Jimmy Taylor

Billy Cannon 1958, 1959

Jimmy Taylor and Billy Cannon were the faces of LSU's successful teams of the 1950s. Taylor, who went on to a legendary pro career with the Green Bay Packers, was the first fullback in LSU history to earn All-America honors. Cannon, now a member of the National Football Foundation College Hall of Fame, was the national player of the year in 1958 and 1959.



LSU has produced 17 first-team All-Americans since Les Miles' first season in 2005.






Charles Alexander 1977, 1978 Wendell Davis 1986, 1987



Wendell Davis, Kevin Faulk and Josh Reed all impacted the SEC record books during their careers. Reed holds the league record for single-season receiving yards per game (145.0), while Davis ranks fourth in SEC annals in that category (113.1). Faulk remains the SEC's all-time leader in career all-purpose yards (6,833).





Morris Claiborne 2011

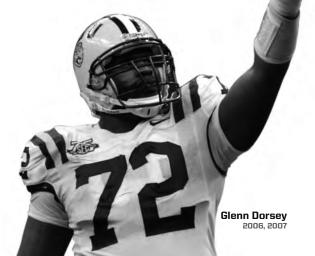
LSU made history in 2011 as both Morris Claiborne and Tyrann Mathieu became the first cornerback tandem from the same school to earn Associated Press first-team All-America honors in the same season.

Tyrann Mathieu

2010



Glenn Dorsey was a unanimous All-America selection at defensive tackle during the 2007 national championship season.



First-Team All-Americans

2001

Nacho Albergamo, center, 1987 Charles Alexander, tailback, 1977, 1978 Mike Anderson, linebacker, 1970

B George Bevan, linebacker, 1969 James Britt, cornerback, 1982 Michael Brooks, linebacker, 1985

C

Billy Cannon, halfback, 1958, 1959 Warren Capone, linebacker, 1972, 1973 Tommy Casanova, safety, 1969, 1970, 1971 Morris Claiborne, cornerback, 2011

D

Wendell Davis, split end, 1986, 1987 Glenn Dorsey, defensive tackle, 2006, 2007 Robert Dugas, offensive tackle, 1978

Ε

Ronnie Estay, tackle, 1971

F

Alan Faneca, offensive guard, 1997 Kevin Faulk, all-purpose, 1996 Sid Fournet, tackle, 1954 Max Fugler, center, 1958

G

John Garlington, end, 1967 Skyler Green, returner, 2003, 2005

Н

L

Greg Jackson, safety, 1988 Bradie James, linebacker, 2002 Josh Jasper, place kicker, 2010 Herman Johnson, offensive qua inson, offensive gu quarterback, 1972

L Tyler LaFauci, guard, 1973 David LaFleur, tight end, 1996 LaRon Landry, safety, 2006 Chad Lavalais, defensive tackle, 2003

Μ

Tyrann Mathieu, cornerback, 2011 Todd McClure, center, 1998 Anthony McFarland, noseguard, 1998 Eric Martin, split end, 1983 Fred Miller, tackle, 1962 Doug Moreau, end, 1965 Sam Montgomery, defensive end, 2011

Ν

Drake Nevis, defensive tackle, 2010

Ρ

Patrick Peterson, cornerback, 2010 Remi Prudhomme, tackle, 1964 Stephen Peterman, guard, 2003

R

Josh Reed, wide receiver, 2001 George Rice, tackle, 1965 Albert Richardson, linebacker, 1982

S

Lance Smith, offensive tackle, 1984 Lance smith, offensive tackle, 1984 Marcus Spears, defensive end, 2004 Marvin "Moose" Stewart, center, 1935, 1936 Craig Steltz, safety, 2007 Jerry Stovall, halfback, 1962

Т

George Tarasovic, center, 1951 Jimmy Taylor, fullback, 1957 Gaynell "Gus" Tinsley, end, 1935, 1936 Billy Truax, end, 1963

W

Corey Webster, cornerback, 2003, 2004 Ben Wilkerson, center, 2004 Kyle Williams, defensive tackle, 2005 Mike Williams, cornerback, 1974 Brad Wing, punter, 2011 Roy "Moonie" Winston, quard, 1961

LSU FOOTBALL ATOZ

The rich history of LSU football is impossible to portray in only a few pages. However, below are tidbits from the Tiger Football annals that have contributed to the story that is LSU Football. These items are presented as background material with the hope that they will encourage a better understanding of the many traditions that are associated with Tiger football and LSU Athletics.



Alma Mater

In 2005, head coach Les Miles established a new tradition at LSU as the Tigers began singing the school's alma mater on the field following a victory. Miles and his team first sang the school song following LSU's dramatic 35-31 win at Arizona State in the aftermath of Hurricane Katrina on Sept. 10, 2005. For games involving an LSU victory, Miles and the team gather in front of the student section and join the student body in a rendition of the alma mater that has grown into quite a spectacle.

Where stately oaks and broad magnolias shade inspiring halls, There stands our dear Old Alma Mater who to us recalls Fond memories that waken in our hearts a tender glow, And make us happy for the love that we have learned to know. All hail to thee our Alma Mater, molder of mankind, May greater glory, love unending be forever thine. Our worth in life will be thy worth we pray to keep it true, And may thy spirit live in us, forever L-S-U.



1894

LSU cadets at football practice in the fall of 1894

Billy Cannon, No. 20

The great Billy Cannon, two-time All-American and Heisman Trophy winner, played at LSU from 1957-59. He led the Tigers to the 1958 national championship and is best known for his 89-yard punt return to beat Ole Miss in 1959. In his career, Cannon rushed for 1,867 yards on 359 carries, an average of 5.2 yards per carry and scored 19 rushing touchdowns. He also scored two touchdowns by receiving and one each by punt return, kickoff return and interception return. LSU went 24-7 during Cannon's stay on the Baton Rouge campus, including 19 straight victories from the end of the 1957 season to the eighth game of the 1959 campaign. Following that 1959 season, Cannon's jersey was retired into the LSU Athletics Hall of Fame. A sign honoring Cannon was unveiled in the southeast corner of Tiger Stadium during LSU's game against Ole Miss on Nov. 22, 2008. Cannon was enshrined into the College Football Hall of Fame in the summer of 2009.



Y.A. Tittle is a member of the Pro Football Hall of Fame.

The 1962 LSU cheerleaders

Cheerleaders

Cheerleaders have long been a part of college football tradition, and the LSU Varsity Cheerleaders are no exception in their role in Tiger gridiron lore. Pregame ceremonies feature the LSU cheerleaders atop Mike the Tiger's mobile unit as it circles the field. The cheerleaders also traditionally lead the Tigers onto the field before and after halftime of every game. The 1989 Tiger cheerleaders captured the National Championship in the annual Universal Cheerleading Association competition. LSU has finished in the top 10 of that competition in each of the past 11 years.

GO ONLINE: LSUsports.net/cheerleading

Special thanks to Peter Finney of the New Orleans Times-Picayune who has documented the history of LSU football in his book "Fighting Tigers", Marty Mule' of the New Orleans Times-Picayune who penned "Eye of the Tiger" in celebration of LSU's football centennial in 1993, and to the late historian H. Warren Taylor whose relentless pursuit of accurate information and record-keeping in the early years of LSU athletics has kept alive the accomplishments of Tiger athletes in football, basketball, track and boxing dating back to the late 1800s.





Chinese Bandits


The nickname of one of the three units utilized in Paul Dietzel's three-platoon system that vaulted the Tigers to the 1958 national championship. That year, the first team was named the White Team, an offensive unit was named the Go Team and a defensive unit was tabbed the Chinese Bandits. The White Team, naturally, wore white jerseys and was so named. The Go Team wore gold jerseys as the word "gold" was eventually shortened to "go." The name "Chinese Bandits" actually originated when Dietzel recalled a line from the old "Terry and The Pirates" comic strip that referred to Chinese Bandits as the "most vicious people in the world." In their heyday, the Chinese Bandits were featured in Chinese masks in Life magazine. In 1980, the LSU band revived the "Bandit" tune played when the LSU defense stalls any opponent's drive.

Cotton Bowl (1966)

One of the most notable games in LSU football history was the 1966 Cotton Bowl against powerful Arkansas. The Razorbacks went into the New Year's Day tilt ranked No. 2 in the country and riding a 22-game winning streak. LSU owned a meager 7-3 mark compared to the Hogs' perfect 10-0 record, but little

the Hogs' perfect LU-U record, Joe Labruzzo silenced many a disbeliever to spark the Bayou Bengals to their greatest bowl win. The Tigers left Dallas with a 14-7 win over the Southwest Conference host Razorbacks. The Tigers have appeared in four other Cotton Bowls, tying Arkansas O-0 (1947), beating Texas 13-0 (1963), losing to Texas 35-20 (2003) and topping Texas A6M, 41-24 (2011).





On Dec. 25, 1907, LSU was the first college team to play on foreign soil in Havana, Cuba.

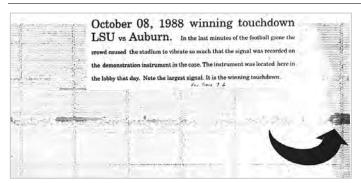
Cuba: Tigers on Foreign Soil

LSU was the first college team to play on foreign soil when, in 1907, coach Edgar R. Wingard took his Tigers to Havana for an international gridiron bout. The University of Havana team had dominated every American service team it had played, but had never encountered football collegiate style. The finesse of the Tigers took the big Cuban team by surprise on Christmas Day at Almendares Park and LSU walked away with a convincing 56-0 victory before 10,000 fans.

Dormitories

Tiger Stadium is unique in that it once housed some 1,500 dorm rooms, home to many LSU students over the years. This concept was introduced in 1928 by T.P. "Skipper" Heard, who can also be credited for bringing night football to Tiger Stadium. Heard learned that LSU president James Smith proposed to use \$250,000 to build new dormitories on the LSU campus. Heard sold Smith on the idea of raising the stands on both the East and West sides of the stadium and extending them to the end zones, then constructing the dorms inside the stadium. Thus the University got its dorms and Tiger Stadium's capacity increased by 10,000 seats in 1931. Today, the dorms are used for storage.





Earthquake Game (1988)

QB Tommy Hodson connected with WR Eddie Fuller in the back of the endzone for the touchdown that vaulted LSU to a 7-6 victory over Auburn on Oct. 8, 1988, to help lead the LSU Tigers to their seventh SEC crown. The moment will forever be known as the "Night the Tigers Moved the Earth," as the play caused such a thunderous explosion from the 79,341 fans in Tiger Stadium, the LSU Department of Geology registered vibrations on a seismograph machine at the exact moment the touchdown was scored.

Fighting Tigers

In the fall of 1896, coach A.W. Jeardeau's LSU football team posted a perfect 6-0-0 record, and it was in that pigskin campaign that LSU first adopted its nickname, Tigers. "Tigers" seemed a logical choice since most collegiate teams in that year bore the names of ferocious animals, but the underlying reason why LSU chose "Tigers" dates back to the Civil War. During the "War Between the States," a battalion of Confederate soldiers comprised of New Orleans Zouaves and Donaldsonville Cannoneers



distinguished themselves at the Battle of Shenandoah.

These Louisiana rebels had been known by their contemporaries as the fighting band of Louisiana Tigers. Thus, when LSU football teams entered the gridiron battlefields in their fourth year of intercollegiate competition, they tagged themselves as the "Tigers." The 1955 LSU "fourth-quarter ball club" helped the moniker "Tigers" grow into the nickname, "Fighting Tigers."

The Golden Band from Tigerland

The grandest band in all the land, the Golden Band from Tigerland, is as much a part of Saturday nights in Tiger Stadium as the team itself. Among the many favorites of LSU fans is the band's traditional pregame march down North Stadium Drive from the Band Hall to the tune of "Hold That Tiger." That tradition is a carry-over from the old pregame parades through downtown Baton Rouge. Castro Carazo was the man handpicked by Louisiana Governor Huey Long in 1935 to revamp the Tiger band. Carazo and Long together wrote fan favorite "Touchdown for LSU," and two years later, Carazo also penned the official LSU fight song, "Fight For LSU." The tradition of the LSU Tiger Marching Band continues today. The LSU Tiger Marching Band is made up of some 325 musicians, Golden Girls and Colorguard members. In 1937, the band was selected as the top band in the Southeastern Conference by SEC band directors. In December 2001, the band was awarded the Sudler Trophy, the Heisman Trophy of marching bands," according to Frank Wickes, former director of LSU bands. A new, state-of-the-art, 17,640 square foot band hall opened its doors on April 26, 2012.

LSUsports.net/goldenband

2012 FOOTBALL MEDIA GUIDE LSU

LSU FOOTBALL TRADITIONS ATOZ



The Golden Boot

The Golden Boot is a trophy awarded each year to the winner of the Battle for the Golden Boot football matchup between LSU and its SEC rival Arkansas. The trophy was introduced to the series prior to the 1996 season. Molded from 24-karat gold in the shape of the states of Arkansas and Louisiana, the trophy stands four feet in height, weighs nearly 200 pounds and is valued at \$10,000. It is believed to be the heaviest trophy awarded in a college football rivalry. After a win in the series, the victorious team keeps the trophy until the following year's matchup.



The Golden Girls

Taking the field with the Tiger Band at LSU for the first time in 1959, the prestigious LSU Golden Girls represent the oldest and most established danceline on the LSU campus. The line consists of a very talented group of young ladies who are chosen each spring by a special audition. The Golden Girls are one of the feature units with the LSU Tiger Band and perform for all home LSU football games and selected campus events, as well as, away games with the full Tiger Band. The 2009 season represented the 50th anniversary of the group's foundation.







Charles Alexander



Steve Van Buren Jimmy Taylor



Billy Cannon (left)



Jerry Stovall

Hall of Famers

Thirteen members of the LSU football community have the distinction of being inductees into the National Football Foundation College Football Hall of Fame that was

established in 1947. In 1956, former end Gaynell Tinsley was enshrined in South Bend, Ind., as LSU's first Hall of Famer. Ken Kavanaugh (1963), Abe Mickal (1967), Doc Fenton (1971), Tommy Casanova (1995), Billy Cannon (2009) and Jerry Stovall (2010) all have been inducted into the event that is annually held at New York City's Waldorf Astoria Hotel in December. Charles Alexander became the newest College Football Hall of Famer and the third LSU running back in the last five years to receive the call when he did so in May 2012. Alexander will be officially inducted in December 2012. Five LSU coaches are members of the NFF Hall of Fame, a list that includes the legendary Charles McClendon. Three former LSU players have earned the highest honor of being inducted into the Pro Football Hall of Fame in Canton, Ohio. Steve Van Buren was the first in 1965. Y.A. Tittle, who went on to become one of the greatest quarterbacks in history, was inducted in 1971 after a storied career with the Baltimore Colts. San Francisco 49ers and New York Giants. Four-time NFL championship winner and 1962 NFL MVP Jimmy Taylor was enshrined in 1976. Twenty-six LSU football players are also members of the Louisiana Sports Hall of Fame with Terry Robiskie as the most recent inductee in the summer of 2012.

H-Style Crossbar

Unknown to many Tiger fans, the LSU football team still runs onto the field under the same crossbar that stood as part of the north end zone goalpost in Tiger Stadium as early as 1955. It had long been a tradition that the LSU football team enters the field by running under the goalpost when the new "T-style" goalposts came into vogue. By virtue of tradition, the old "H-style" posts stood on the field of Death Valley until they were finally removed in 1984. Part of the crossbar, however, was kept and mounted above the door of the Tiger Den through which the Tigers run onto the field each game. In 1993, in celebration of the centennial of LSU football, the "H-style" goalposts were returned to the end zones of Tiger Stadium. Today, Tiger Stadium is one of only three college stadiums in the nation who still use the "H-style" crossbar. Doak Campbell Stadium at Florida State and Martin Stadium at Washington State are the other two.



Halloween Night

Drama on Halloween is as traditional as pumpkins and goblins for LSU and Ole Miss. These schools have met seven times on Oct. 31 with the series tied at 3-3-1. The most notable game on All Hallow's Eve was the 1959 thriller that saw Billy Cannon return a punt 89 yards to spur a 7-3 Tiger victory. The Tigers and Rebels next met on Halloween in 1964. Ole Miss led 10-3 late in the fourth guarter in Death Valley when LSU scored a touchdown to make it 10-9. Quarterback Billy Ezell then threw to Doug Moreau in the front corner of the endzone on the two-point conversion, at nearly the exact point where Cannon had crossed the goal line five years earlier for an 11-10 win. There was a 17-year drought before the teams played on Oct. 31 again, this time at Jackson in 1981. A seesaw battle ended with a 46-yard field goal off the foot of LSU's David Johnston as time expired for a 27-27 tie. In the most recent meeting, the teams engaged in the first overtime game in LSU history at Oxford in 1998, but Ole Miss emerged with a 37-31 win. LSU is 8-6-1 all-time on Halloween night, including a 42-0 shutout of Tulane in Tiger Stadium in 2009.



Halloween Run

There have been longer scoring plays in LSU football history, but Billy Cannon's 89-yard punt return against Ole Miss in 1959 is simply, and undeniably, the most famous play in Tiger gridiron records. In fact, some consider it one of the most memorable in college football history. It was an eerie, misty and humid Halloween night, and the Rebels of Mississippi took a 3-0 lead into the final quarter, threatening to end an 18-game LSU win streak. On third and 17 from the Ole Miss 42, the Rebels' Jake Gibbs punted 47 yards to the Tiger 11 where Cannon hauled it in on the bounce. Cannon careened off seven tacklers down the east sideline and darted 89 vards to immortality. Some say it may have been that run that assured Cannon of the Heisman Trophy he received at season's end. LSU celebrated the 50-year anniversary of the legendary play in 2009 as Cannon was recognized on the field during the Tigers' game with Tulane on Halloween night.



1972-76

1977-present

1958-64

pre-1947












LSU's helmet is a striking tradition that has seen its share of changes since the program's inception. From 1947-55, a dark gold helmet was used by the Tigers. Then in 1956, head coach Paul Dietzel entered his second season by introducing a new helmet design. The helmet was changed to a yellow gold, similar to that of the Green Bay Packers, that featured a white one-inch center stripe and purple three-quarter-inch flanking stripes. It is a look that has become synonymous and identified with LSU football since its unveiling. The 1957 Tigers had the addition of black two-inch "NCAA style" identifying numerals placed on each side of the helmet and that size expanded to three inches in 1958, the year of LSU's first national title. In 1972, a logo first appeared on the helmet. In 1977, the look of the helmet that is used today was adopted.



Ice Bowl (1946)

The Tigers of 1946, though not one of Bernie Moore's two SEC Championship teams, was surely one of Moore's finest squads. Only a 26-7 loss at the hands of SEC foe Georgia Tech spoiled the season and the Y.A. Tittle-led Bayou Bengals landed in the Cotton Bowl against Arkansas and star Razorback Smackover Scott. But ice, sleet and snow pelted Dallas on that Jan. 1 as LSU filled oil drums with charcoal and started fires for makeshift heaters on the field. Fans built fires in the stands and watched the Tigers roll to 271-54 advantage in total yardage and a 15-1 lead in first downs. Those numbers, however, didn't equate on the scoreboard that showed 0-0 at game's end. The Tigers finished the season with a 9-1-1 record in Moore's penultimate season as head coach.



The Kingfish

No single person can be credited for building LSU football into the entity it is today, but one of the men who most influenced the popularity of Tiger football was neither a player nor a coach. The "Kingfish," Louisiana Governor Huey P. Long, never shied from using his political influence to aid the cause of LSU football. Two examples: In 1934, athletic director T.P. Heard reported low advance sales for the LSU-SMU game because of a circus coming to town the night of the game. Long contacted the proper Barnum and Bailey representatives and informed them of a near-forgotten animal-dipping law. The show was canceled and LSU-SMU ticket sales took off. Later that same year, Long used his influence to "entice" passenger agents of the Illinois Central Railroad to lower fares for LSU students traveling to a road football game. When Long threatened to reassess the value of railroad bridges in the state from \$100,000 to \$4 million, the railroad generously agreed to give LSU students a \$6 roundtrip fare for the Vanderbilt game that season.



Night Games in Tiger Stadium

The tradition of playing night games in Tiger Stadium began on Oct. 3, 1931, when LSU downed Spring Hill, 35-0, under the lights. The idea of night football was introduced by T.P. "Skipper" Heard, then graduate manager of athletics and later athletics director. Several reasons were cited for playing LSU games at night, including avoiding the heat and humidity of afternoon games, avoiding scheduling conflicts with Tulane and Loyola and giving more fans the opportunity to see the Tigers play. An immediate increase in attendance was noted, and night football soon became ingrained in LSU football lore. LSU has also traditionally played better at night than in the light of day. Since 1960, LSU is 221-60-4 (.782) under the lights of Tiger Stadium and 27-25-3 (.518) during the day at home. Since head coach Les Miles took over the program in 2005, the Tigers have been dominant at home and especially at night. Under Miles, LSU boasts a 30-1 Saturday Night record in Tiger Stadium. Heading into the 2012 season, the Tigers carry the nation's longest home winning streak at 17 games.

Numbering System

LSU, in 1952, introduced a unique - and short-lived - jersey numbering system. The idea of coach Gaynell "Gus" Tinsley and publicity director Jim Corbett, the system utilized an abbreviation of the player's position on his jersey. Thus, ends, guards and tackles wore the letters "E", "G" and "T' followed by a single-digit number. The right side of the line wore even numbers, the left side odd numbers. In similar fashion the centers, quarterbacks, left halfbacks, right halfbacks and fullbacks wore"C", "Q", "L", "R" and "F", respectively, followed by singledigit numerals. The 1953 LSU yearbook, the Gumbo, boldly predicted that the new system "may revolutionize the football jersey manufacturing industry." It didn't.

Ole War Skule

LSU began in 1860 as the Louisiana State Seminary of Learning and Military Academy, shortly before the beginning of the Civil War. In fact, LSU's first superintendent was Civil War commander William Tecumseh Sherman. "Ole War Skule" was formerly a popular reference to LSU, as was the term "Old Lou."





1896 Tigers







1905 Tigers

Perfect Seasons

LSU has had six unblemished seasons in its history. The Tigers first went undefeated and untied in 1895 under head coach A. P. Simmons with a 3-0 record, but the first truly great LSU team is considered to be the 1908 squad led by one of the most legendary players to wear the Purple and Gold–Doc Fenton. That 1908 team, coached by Edgar R. Wingard, soared through a 10-game schedule without a loss or tie as Fenton scored an incredible 125 points on the year. It was 50 years before LSU would post another perfect season, winning the national championship in 1958 with an 11-0 mark.

LSU FOOTBALL ATOZ

Purple & Gold

There is some discrepancy in the origin of Royal Purple and Old Gold as LSU's official colors. It is believed that those colors were worn for the first time by an LSU team in the spring of 1893 when the LSU baseball squad beat Tulane in the first intercollegiate contest played in any sport by Louisiana State University. Team captain E.B. Young reportedly hand-picked those colors for the LSU squad. Later that year, the first football game was played. On Nov. 25, 1893, football coach/chemistry professor Dr. Charles Coates and some of his players went into town to purchase ribbon to adorn their gray jerseys as they prepared to play the first LSU gridinon game. Stores were stocking ribbons in the

colors of Mardi Gras -purple, gold, and green - for the coming Carnival season. However, none of the green had yet arrived at Reymond's Store at the corner of Third and Main streets. Coates and quarterback Ruffin Pleasant bought up all of the purple and gold stock and made it into rosettes and badges.

The Rag

The Rag was the traditional spoils of victory in the LSU-Tulane rivalry for many years. This flag, decorated half in LSU's colors of purple and gold and the other half adorned in the green and white of Tulane, was held for one year by the victorious school until the game the following season. The whereabouts of the original flag are unknown; however, a new version of The Rag was awarded to the LSU squad after the Tigers defeated the Greenies, 48-17, in the 2001 season opener in Death Valley.



Songs of LSU

Hey Fightin' Tigers

Hey, Fightin' Tigers, fight all the way Play Fightin' Tigers, win the game today.


You've got the know how, you're doing fine, Hang on to the ball as you hit the wall And smash right through the line

You've got to go for a touchdown Run up the score. Make Mike the Tiger stand right up and roar. ROAR!

Give it all of your might as you fight tonight and keep the goal in view. Victory for L-S-U!

"Hey, Fighting Tigers," was adapted from the Broadway show tine "Hey, Look Me Over" by Cy Coleman. The song appeared in the musical Wildcat starring Lucille Ball. LSU obtained special permission to use the melody that can be heard in and around Tiger Stadium on Saturday nights in the fall.

Fight for LSU (Official Fight Song)



Like Knights of old, Let's fight to hold The glory of the Purple Gold.

Let's carry through, Let's die or do To win the game for dear old LSU.

Keep trying for that high score; Come on and fight, We want some more, some more.

Come on you Tigers, Fight! Fight! Fight! for dear old L-S-U. RAH!

Touchdown for LSU

Tigers! Tigers! They've come to town, They fight! They fight! Call a first down, Just look them over, and how they can go, Smashing the line with runs and passes high and low.

Touchdown! Touchdown! It's Tigers' score. Give them hell and a little bit more. Come on you Tigers, Fight them, you Tigers, Touchdown for LSU. Rah! II Rah!

Tiger Rag (Hold that Tiger)

The Rivalry: LSU vs. Tulane

LSU's rivalry with the Green Wave of Tulane was a natural from the game's infancy. The Greenies won LSU's first football game in 1893 by a 34-0 count, but over the ensuing seasons, the Tigers have dominated the series and own a 68-22-7 margin over their neighbors from New Orleans. The proximity of the schools made for the development of the rivalry in its early years and, by 1913, fans began to travel the distance by automobile instead of by train. Today's Tiger fan can traverse the distance from Tiger Stadium to the Louisiana Superdome in less than 90 minutes, but in the early years, according to the New Orleans Times-Picayune "with a good car, it can be negotiated in perfect comfort in six hours." The two schools renewed the series in 2007 as LSU defeated Tulane. 34-9. in the Superdome. The most recent meeting occurred in 2009 when the Tigers shutout the Green Wave, 42-0, on Halloween night in Tiger Stadium.



Following a victory, the LSU football team sings "Hey Fightin' Tigers" in the locker room.

Long ago, way down in the jungle Someone got an inspiration for a tune, And that jingle brought from the jungle Became famous mighty soon. Thrills and chills it sends thru you! Hot! so hot, it burns you too! Tho' it's just the growl of the tiger It was written in a syncopated way, More and more they howl for the "Tiger" Ev'ry where you go today They're shoutin' Where's that Tiger! Where's that Tiger! Hold that Tiger! Hold that Tiger!

South End Zone

Whether it be the 1959 goal line stand that sealed victory for the Tigers against Ole Miss on the "Billy Cannon Run" night or Bert Jones' pass to Brad Davis as time expired to beat the Rebels in 1972, the south end zone of Tiger Stadium has become somewhat of an enigma for the sometimes strange and often memorable plays in LSU football. The Tiger defenders have put together numerous goal line stands at the south end zone, including the following games: 1985 Colorado State, 1985 Florida, 1986 North Carolina, 1986 Notre Dame, 1988 Texas A6M, 1991 Florida State, 1992 Miss. State and 1996 Vanderbilt. In 1988, the Tigers stymied the Texas

AGM Aggies at the LSU two-yard line despite the distraction of a bank of lights going dark midway through AGM's series of plays. For that series, LSU's defense was nicknamed the "Lights Out Defense." The first great goal line stand at that end of the field may have been in that 1959 game when Warren Rabb and Billy Cannon halted Ole Miss' Doug Elmore at the one-yard line for the 7-3 victory. Then, in 1971, the first and most memorable of LSU's three goal line stands against Notre Dame was at the one-yard line at the South end of the field as Louis Cascio and Ronnie Estay hit the Irish's Andy Huff at the goal en route to a 28-8 Tiger victory.

Super Bowl Champions

Super Bowl champion is a phrase that has become synonymous with former LSU football players. A total of 46 former Tigers have played in pro football's ultimate game and 27 have claimed a Super Bowl ring. At least one former LSU player has won a Super Bowl title in each of the past 11 years dating back to 2002. LSU greats Jimmy Taylor of the Green Bay Packers and Johnny Robinson of the Kansas City Chiefs played in the first Super Bowl in 1967. Robinson and offensive lineman Remi Prudhomme were the first to win a Super Bowl as the Chiefs claimed Super Bowl IV with a 23-7 victory over the Minnesota Vikings. New York Giants cornerback Corey Webster became the most recent Super Bowl champion, earning his second ring when the Giants upset the New England Patriots in Super Bowl XLVI. Kevin Faulk has claimed more Super Bowl rings than any former Tiger in school history with three - all with the New England Patriots.



Former LSU cornerback Corey Webster started for the Super Bowl champion New York Giants.



Tailgating

It has often been pondered whether the attraction of night football is because of the excitement of the atmosphere created by a game under the lights, the more pleasant weather of an evening after the sun has set, or because it allows more time for tailgating. If it is not football that people of South Louisiana crave, then it is food. Tiger fans arrive as early as Thursday evening for Saturday games, set up their motor homes and kick back for a weekend of cooking and enjoyment for two days until kickoff. A stroll across the LSU campus and through the parking lots is a veritable connoisseur's treat. Common entrees include crawfish, boiled shrimp and jambalaya and, on occasion, one will run across a cochon-de-lait (pig roast). In 2008, ESPN.com ranked LSU as the top tailgating destination in America. In 2010, Sporting News, proclaimed "Saturday Night in Death Valley" and Tiger tailgating as the top traditions in all of college football. LSU's legendary tailgating experience was recently named No. 1 by the Associated Press in a September 2010 poll.



Victory Hill

A pregame ritual for many Tiger fans is to line North Stadium Drive in the hours before kickoff to see the Tiger Marching Band in its walk from the band hall. The band pauses each game on the hill next to the Journalism Building to play "Tiger Rag," to the delight of the LSU throngs. Former head coach Curley Hallman began the tradition in the early 1990s of leading the team by foot down Victory Hill from Broussard Hall two hours before the game. That practice became so popular that Gerry DiNardo, Nick Saban and Les Miles have continued the tradition, even though the team began to stay in a hotel the night before home games. The team buses drive from the on-campus Lod Cook Hotel to the top of Victory Hill between the Academic Center and Journalism Building in order for the players to make their traditional walk down.





John Ferguson

Jim Hawthorne

Voice of the Tigers

For more than 40 years, John Ferguson was known as the "Voice of the Tigers." Ferguson's distinctive baritone voice could be heard nationwide as few teams played night games during his tenure, which began in 1946. The most famous call of all plays, though, belongs to J.C. Politz who was the "Voice of the Tigers" in 1959 when Billy Cannon made his legendary 89-yard Halloween run. Ferguson later returned to the broadcast booth doing television for TigerVision broadcasts beginning in 1984. At that time, Jim Hawthorne took over the radio duties and remains today the football, men's basketball and baseball "Voice of the Tigers." Hawthorne has called some of the greatest moments in LSU history, including play-by-play for the Tigers' 2003 and 2007 national championship seasons. Ferguson passed away at the age of 86 on Dec. 19, 2005.

"Billy Cannon watches it bounce, he takes it at his own 11, he comes back upfield to the 15, stumbles momentarily, he's at the 20, running hard at the 25, gets away from one man at the 30, still runs at the (inaudible) ...at the 35, at the 45... he's on the 50, he's in the clear on the 45, the 40 (inaudible due to crowd noise)...the 15, the 10, the 5 he scores!

"Billy Cannon raced some 89 yards for a touchdown. Listen to the cheers for Billy Cannon as he comes off the field...great All-American!"

> - J.C. Politz, "Voice of the Tigers" Oct. 31, 1959

LSU FOOTBALL TRADITIONS $A_{TO}Z$



The Tigers celebrated (above) the 2007 national title on the South Lawn of the White House. Rodney Reed (right) presents President George W. Bush with an LSU national championship jersey to honor the 2003 National Champions.

The White House

Winning BCS national championships carries the privilege of visiting Washington D.C., and touring the White House. The Tigers have taken part in Champions Day at the White House following its two recent BCS titles. Head coach Les Miles and his team had the chance to meet President George W. Bush on the South Lawn in April 2008. Miles presented President Bush with a No. 7 jersey, in reference to the 2007 season, and Jacob Hester gave the 43rd president of the United States a bronze football. LSU also took a tour of the National Mall area which including visits to the Lincoln Memorial, the Washington Monument, the National World War II Memorial, the Korean War Veterans Memorial and the Vietnam Veterans Memorial. The Tigers visited the Walter Reed Army Medical Center, toured the Pentagon and witnessed the changing of the guard at the Tomb of the Unknowns at the Arlington National Cemetery.

"I'm so honored and proud to welcome the LSU Tigers here as the national champs. God bless you. God bless LSU, and God bless America." President George W. Bush









(Far Left) LSU wears their traditional white jerseys. (Top Left) "LSU" was added to the chest of the jersey in 2009, the first time in modern school history that the name of the school appeared on the jersey. (Bottom Left) In 1997. LSU wore gold jerseys, along with white helmets, against Notre Dame in the Independence Bowl.

White Jerseys

LSU is one of the few college football teams that traditionally wear white jerseys for home games. The tradition originated when LSU won its first national championship in 1958. Head coach Paul Dietzel had a habit of tinkering with the uniform every year. In 1958, he chose to wear white jerseys for LSU's home games, and the Tigers subsequently won the national championship. A superstitious man, Dietzel didn't change the uniform after that season. LSU continued to wear white jerseys for home games throughout the Charlie McClendon Era, When Jerry Stovall took over as head coach in 1980, he said the

Tigers would occasionally wear purple jerseys so that home fans could see a different color. In 1982, the NCAA changed its jersey rule, requiring teams to wear dark colored jerseys for home games. The Tigers wore purple jerseys for all home games from 1983 to 1994. When Gerry DiNardo became head coach in 1995, he vowed to change the NCAA jersey rule. After petitioning the rules committee of the American Football Coaches Association, he personally met with each member of the NCAA Football Rules Committee. DiNardo's efforts were successful and the Tigers were allowed to wear white jerseys again

beginning in 1995. A stipulation of the new rule was that the visiting team would have to give the home team permission to wear the white ierseys. The first team to deny LSU's request was DiNardo's former team, Vanderbilt. Instead of going back to purple jerseys, the Tigers took to the field in new gold jerseys. The SEC later adopted a league rule stipulating that the home team has sole discretion in determining its jersey color. Nick Saban became LSU's head coach in 2000 and continued the white jersey tradition, but with a twist. Saban decided that LSU would wear purple jerseys for all non-SEC games, except

the home opener. That tradition continues today. In 1997, LSU donned gold jerseys against Notre Dame in the Independence Bowl. In the 2009 regular season finale against Arkansas, the Tigers sported white Nike Pro Combat uniforms trimmed in purple and gold accents. LSU was only one of 10 schools across the country to wear the uniform. Nike designed the Pro Combat uniform to address the evolution of the game. LSU wore a similar Pro Combat uniform against Auburn during the 2011 season.

One team national championship, three Southeastern Conference championships and 15 teams qualifying for NCAA postseason play in 2011-12 continued the tradition of excellence established by LSU Athletics. A banner year saw the women's outdoor track and field team claim its 15th national title. On the diamond, the softball team reached its first College World Series since 2004 under firstyear coach Beth Torina, while Paul Mainieri led the baseball Tigers to their 15th SEC title and a No. 9 national ranking. A 13-win season, an SEC title and a No. 2 national ranking perpetuated the success of the football team under Les Miles.



LSU ATHLETICS Championship TRADITION

Final Women's Standings

1. Stanford 152.5

3. Alabama 100

2. UCLA 110

4. LSU 92

5. Duke 83

The LSU men and women recorded fourth-place finishes in the final Capital One Cup Athletic rankings for 2011-12. LSU joined UCLA as the only schools to place in the top four in both the men's and women's rankings.





Final Men's Standings 1. Florida 104 2. Arizona 90 3. UCLA 82 4. LSU 78

5. North Carolina 75

SEVEN STRAIGHT TOP 20 DIRECTOR'S CUP FINISHES

LSU has garnered seven straight top-20 finishes in the Learfield Sports Director's Cup standings, recognizing an athletic program's overall success.

2005-06	20th
2006-07	17th
2007-08	8th
2008-09	9th
2009-10	19th
2010-11	19th
2011-12	13th



Did You Know?

In a time when subsidies for college athletics across the country are reaching an all-time high, a report published by USA Today in January 2010 indicated that LSU and Nebraska are the only two athletic departments in the nation that receive no subsidies.

Did You Know?

During the 2011-12 athletic year, LSU claimed Southeastern Conference championships in football and baseball in the same season for the first time in school history.

47 National Team Championships

Men's Basketball (1)	1935
Boxing (1)	1949
Football (3)	1958, 2003, 2007
Men's Golf (4)	1940, 1942, 1947, 1955
Men's Indoor Track (2)	2001, 2004
Women's Indoor Track (11)	1987, 1989, 1991, 1993, 1994,
	1995, 1996, 1997, 2002, 2003,
	2004
Men's Outdoor Track (4)	1933, 1989, 1990, 2002
Women's Outdoor Track (15)	1987, 1988, 1989, 1990, 1991,
	1992, 1993, 1994, 1995, 1996,
	1997, 2000, 2003, 2008, 2012
Baseball (6)	1991, 1993, 1996, 1997, 2000, 2009

122 SEC Team Championships

	hioilailiha
Baseball (15)	1939, 1943, 1946, 1961, 1975,
	1986, 1990, 1991, 1992, 1993,
	1996, 1997, 2003, 2009, 2012
Men's Basketball (10)	1935, 1953, 1954, 1979, 1981,
	1985, 1991, 2000, 2006, 2009,
	2012
Women's Basketball (3)	2005, 2006, 2008
Football (11)	1935, 1936, 1958, 1961, 1970,
	1986, 1988, 2001, 2003, 2007,
	2011
Men's Golf (15)	1937, 1938, 1939, 1940, 1942,
	1946, 1947, 1948, 1953, 1954,
	1960, 1966, 1967, 1986, 1987
Women's Golf (1)	1992
Gymnastics (1)	1981
Men's Swimming & Diving (1)	1988
Men's Tennis (4)	1976, 1985, 1998, 1999
Men's Indoor Track (4)	1957, 1963, 1989, 1990
Women's Indoor Track (12)	1985, 1987, 1988, 1989, 1991,
	1993, 1995, 1996, 1998, 1999,
	2008, 2011
Men's Outdoor Track (22)	1933, 1934, 1935, 1936, 1938,
	1939, 1940, 1941, 1942, 1943,
	1946, 1947, 1948, 1951, 1957,
	1958, 1959, 1960, 1963, 1988,
	1989, 1990
Women's Outdoor Track (13)	1985, 1987, 1988, 1989, 1990,
	1991, 1993, 1996, 2007, 2008
	2010, 2011, 2012
Softball (5)	1999, 2000, 2001, 2002, 2004
Volleyball (5)	1986, 1989, 1990, 1991, 2009

Overall NCAA Championships *									
1. UCLA	108								
2. Stanford	103								
3. USC	94								
4. Abilene Christian	57								
Kenyon	57								
6. Oklahoma State	50								
7. LSU	43								
8. Texas	41								
Arkansas	41								
Penn State	41								

Overall Women's

43
37
31
26
25

* - The NCAA does not recognize champions from the Division I Football Bowl Subdivision

LSU



On the Prowl

Mike the Tiger was recently ranked in the top three in a Bleacher Report poll of college football's top live mascots. Mike's habitat is one of the most visited attractions in the state of Louisiana located in the shadows of the north endzone of Tiger Stadium.





-Mike THE TIGER-

History of Mike

Few mascots in the country are as admired as Mike the Tiger. LSU's live Bengal mascot serves as the graphic image of all LSU athletic teams. The school has had six mascots, with the most recent, Mike VI, taking over the reign prior to the 2007 national championship football season. LSU veterinarian Dr. David Baker began the search for the young tiger after his predecessor, Mike V, died in May 2007 of renal failure at the age of 17. The sevenyear-old Bengal/Siberian mix, formerly known as "Roscoe," was donated to LSU by Great Cats of Indiana in Idaville, Ind., a nonprofit sanctuary and rescue facility for big cats and other large carnivores.

Mike's rīde through Tiger Stadium before home games in a travel trailer topped by the LSU cheerleaders is a school tradition. Before entering the stadium, his trailer on wheels is parked next to the opponent's locker room in the southeast end of the stadium. Opposing players must make their way past Mike's trailer to reach their locker room.

Tradition dictates that the Tigers will score a touchdown for every growl issued by Mike before a football game. For many years, Mike was prompted to roar by pounding on the cage. Dbjections of cruel punishment brought about the use of recorded growls



Trainer and namesake Mike Chambers with Mike I housed in City Park Zoo.

to play to the crowd before the games. That practice was discontinued shortly afterward and today Mike participates in the pregame tradition without provocation.

In the mid-1980's, pranksters cut the locks on Mike IV's cage and freed him in the early-morning hours just days before the annual LSU-Tulane clash. Mike roamed free, playfully knocking down several small pine trees in the area, before being trapped in the Bernie Moore Track Stadium where police used tranquilizer guns to capture and return the Bengal Tiger to his home.

The incident was reminiscent of a kidnapping of Mike I many years ago by Tulane students before a Tiger-Green Wave battle.



Prior to kickoff Mike VI and the LSU cheerleaders parade around the field of Tiger Stadium.



1936-1956

Mike I The original Mike was purchased from the Little Rock Zoo in 1936 for \$750, with money contributed by the student body. Originally known as "Sheik" at the time of his nurchase, his name was changed to Mike to honor Mike Chambers who served as LSU's athletic trainer when the first mascot was purchased. The first Mike was housed in the Baton Rouge Zoo for one year before a permanent home was constructed near Tiger Stadium. Mike I reigned for 20 years before dving of pneumonia.



Mike's Habitat

In 2005, a new environment (above) was created for Mike that is 15,000 square feet in size with lush planting, a large live oak tree, a beautiful waterfall and a stream evolving from a rocky backdrop overflowing with plants and trees. The habitat has, as a backdrop, an Italianate tower - a campanile - that creates a visual bridge to the Italianate architectural vernacular that is the underpinning of the image of the entire beautiful LSU campus. This spectacular habitat features state-of-the-art technologies, research, conservation and husbandry programs, as well as educational, interpretive and recreational activities. It is, in essence, one of the largest and finest Tiger habitats in the United States.





Sneaux Day

On Dec. 11, 2008, a winter storm blanketed Baton Rouge that hadn't been seen in decades. The early white Christmas gave Mike VI, LSU's live Bengal/Siberian tiger, a chance to relax and play in nearly two inches of accumulation.



1956-1958

Mike II

The second Mike served a brief reign, lasting only through the 1957 season before dying of pneumonia in the spring of 1958. He was born at the Audubon Zoo in New Orleans and came to LSU on Sept. 28, 1956. The young tiger was held overnight in Tiger Stadium and unveiled Sept. 29, the opening day of the football season.



1958-1976

Mike III Just in time for the 1958 national championship season, Mike III was purchased from the Woodland Park Zoo in Seattle, Wash., following a "national search" by then-athletic director Jim Corbett. The student body contributed \$1,500 for the

purchase of the tiger. Mike III

served as mascot for 18 seasons,

dying after the only losing season

of his reign, as LSU posted a 5-6

record in 1975.



1976-1990

Mike IV

Mike IV reigned over Tiger athletics for 14 years after being donated to the school by August A. Busch III from the Dark Continent Amusement Park in Tampa, Fla, on Aug. 29, 1976. Born on May 15, 1974, Mike's age and health were determining factors in his retirement to the Baton Rouge Zoo in 1990. Mike IV died of old age in March of 1995 at the age of 21.



1990-2007 Mike V

Mike V was donated by Dr. Thomas and Caroline Atchison of the Animal House Zoological Park in Moulton, Ala. Dr. Sheldon Bivin of the LSU School of Veterinary Medicine traveled to Alabama and brought the baby tiger back to Baton Rouge. Born Oct. 18, 1989, the new tiger was introduced to LSU fans at a basketball game against Alabama in February of 1990. He officially began his reign on April 30, 1990, when he was moved into the tiger habitat across from Tiger Stadium. Mike V died on May 18, 2007, at the age of 17.



2007-present

Mike VI

Mike VI arrived in Baton Rouge on Aug. 25, 2007, thanks to the donation by Great Cats of Indiana. He was officially designated as the successor to Mike V on Sept. 8, when LSU played host to Virginia Tech. Six days later, on Sept. 14, 2007, a ceremony was held to honor Mike V and dedicate the habitat to Mike VI. The seven-year-old Bengal/Siberian mix, formerly known as "Roscoe." reigned over a football national title in his first year and most recently, a 2011 Southeastern Conference championship and perfect regular season.

The following nine individuals are the only athletes to have their jerseys retired by LSU. Men's basketball has retired the No. 23 for Pete Maravich, No. 50 for Bob Pettit, Jr., No. 33 for Shaquille O'Neal and No. 40 for Rudy Macklin. Women's basketball retired the No. 33 for Seimone Augustus. Football's only two retired jerseys are the No. 20 worn by Billy Cannon and the No. 37 worn by Tommy Casanova. Baseball retired the No. 15 in honor of longtime coach and former athletics director Skip Bertman and the No. 20 for Ben McDonald. Casanova, Macklin and McDonald joined the prestigious list in May 2009. Augustus became the first woman in LSU Athletics history to have her jersey retired in January 2010.

WORLD-CLASS TIGERS



Ashleigh Clare-Kearney • In 2009, became first LSU gymnast to capture two individual national titles



Glen "Big Baby" Davis • 2006 First-Team All-American • 2008 NBA World Champion



Sylvia Fowles • Three-time All-American • 2008 U.S. Olympic Gold Medalist • WNBA All-Star Game MVP



Susan Jackson • Three-time NCAA individual champion • 2009-10 SEC Female Athlete of the Year • 2010 NCAA Gymnast of the Year



Esther Jones • 21-time track All-American • 1992 Olympic Gold medalist











50 Bob Pettit

Pettit led LSU to its first NCAA Final Four in 1953 and he later became the first player in NBA history to exceed the 20,000-plus point barrier. Pettit is a member of the NBA Hall of Fame, and in 1997, he was named as one of the top 50 players in NBA history.

23 Pete Maravich

"Pistol Pete," Maravich still holds the NCAA record for career points with 3,667 and for career scoring average with 44.2 points a game. He was selected the National Player of the Year in 1970 after leading the Tigers to the NIT Final Four. He scored 50-plus points an amazing 28 times. He went on to a 10-year professional career and was selected as one of the NBA's 50 greatest players in 1997.

20 Billy Cannon

One of the true legends of college football in the South, Cannon was the 1959 Heisman Trophy winner and helped the Tigers to the 1958 national title. Cannon's most memorable performance came in 1959 against Ole Miss when No. 1 LSU trailed No. 3 Ole Miss 3-0 in the fourth quarter. He fielded a punt, broke seven tackles and returned it 89 yards for the 7-3 victory. He went on to a successful 11-year professional career.

33 Shaquille O'Neal

O'Neal was the first pick in the 1992 NBA Draft. He was named MVP of the league in 2000 and was a three-time NBA Finals MVP after leading the Los Angeles Lakers to three World Championships. At LSU, O'Neal averaged 21.6 points and 13.6 rebounds for his career, and in 1991, he was named the World's Amateur Athlete of the Year as well as SEC Athlete of the Year and National Player of the Year. In 1997, he was named as one of the top 50 players in NBA history.

15 Skip Bertman

A legend in the college baseball ranks, Bertman created a dynasty at LSU, guiding the Tigers to five national titles in a 10-year stretch from 1991-2000. He also coached the United States to a bronze medal at the 1996 Olympics in Atlanta and was an assistant on the gold medal-winning U.S. squad in Seoul, Korea, in 1988. Bertman retired from coaching following the 2001 season and served as LSU's athletics director for seven years. Bertman was inducted into the College Baseball Hall of Fame in 2006.

About LSU Retired Jerseys

The retirement of the jerseys of Casanova, McDonald, Macklin and Augustus comes under a new provision of the LSU jersey retirement bylaws that says the retirement of an athlete's jersey in a particular sport does not preclude a current student-athlete in that sport from wearing the jersey number in that or any other sport, subject to the discretion of the head coach. This provision applies only to jerseys retired after January 1, 2007, so the numbers worn by Maravich, Pettit, O'Neal, Cannon and Bertman may never again be worn by future student-athletes in their respective sports. To have a jersey retired at LSU, an athlete must have completed intercollegiate competition for LSU a minimum of five years prior to nomination. Athletes must have demonstrated truly unusual and outstanding accomplishments, exceeding and in addition to all criteria used for Hall of Fame selection. Nominees must have a unanimous vote of support from the Hall of Fame committee.

Rudy Macklin **4**

Rudy Macklin was a two-time basketball All-American selection during his Tiger career from 1976-81 during which time he became LSU's all-time leading rebounder with 1,276 boards and the second-leading scorer in school history behind only the legendary Pete Maravich with 2,080 points. He led the Tigers to two Elite Eight appearances and the 1981 Final Four in Philadelphia. He still holds the school single game rebound record with 32, a mark like some of the great records in any sport that may never be broken.

Tommy Casanova **3**

Tommy Casanova is the only three-time All-American in the history of LSU football and is a member of the College Football Hall of Fame. During his Tiger career from 1969-71, Casanova personified versatility for his myriad of talents as he played offense, defense, returned punts and kickoffs. One of just two three-time All-SEC performers at LSU, he played six seasons with the Cincinnati Bengals of the NFL while earning his medical degree.

Ben McDonald **19**

Ben McDonald won the prestigious Golden Spikes Award, given annually to the nation's most outstanding player, in 1989 and is a member of the College Baseball Hall of Fame. He led LSU to two College World Series appearances. In 1989, McDonald was named National Player of the Year by Baseball America, The Sporting News and Collegiate Baseball. He was selected by the Baltimore Orioles as the No. 1 pick in the major league draft in 1989 and went on to enjoy a 10-year major league career with the Orioles and the Milwaukee Brewers.

Seimone Augustus 33

Seimone Augustus is the only women's basketball player in school history to earn State Farm Coaches Association All-America honors three times: 2004, 2005 and 2006. Augustus became LSU's first NCAA National Player of the Year and she claimed the honor twice in 2005 and 2006. A 2006 graduate of LSU, Augustus was the 2012 WNBA Finals MVP after winning a world title. She also lead the United States to a gold medal at the 2008 Beijing Olympic Games.



Tommy Casanova (left), Seimone Augustus (middle) and Rudy Macklin (right) were the newest LSU greats to have their jerseys retired during the 2009-10 athletic year.









WORLD-CLASS TIGERS

Muna Lee • 20-time track All-American • Two-time Olympian



Richard Thompson • Eight-time track All-American • 2008 Olympic Silver medalist



David Toms • Two-time SEC Golfer of the Year • 2001 PGA Champion • 13-time PGA Tour winner



Todd Walker • All-time College World Series team • Former Major Leaguer



Brian Wilson • Two-time Major League All-Star • 2010 World Series Champion San Francisco Giants







Shaquille O'Neal

A four-time NBA champion and 15-time All-Star, Shaquille O'Neal was one of the most dominant centers in league history. O'Neal, one of the most quotable athletes on the planet, joined the long list of prominent LSU alumni when he earned his degree in general studies in December 2000. O'Neal announced his retirement from the NBA in June 2010 after a brilliant Hall of Fame career of 19 seasons.

Seimone Augustus

Seimone Augustus received her degree in 2005 after just three years at LSU and while earning NCAA Women's Basketball National Player of the Year honors twice. She was the first pick of the 2006 WNBA Draft by the Minnesota Lynx and teamed with fellow LSU alum Sylvia Fowles to claim an Olympic gold medal for the United States in 2008.

Prominent



Eduardo Aguirre, Jr.

Named the first Director of U.S. Citizenship and Immigration Services (USCIS) for the Department of Homeland Security in 2003, Aguirre, Jr., was the U.S. Ambassador to Spain from 2005 until 2009.



James Carville

Carville received both a bachelor's degree and law degree from LSU and gained fame in the 1990s as the chief campaign strategist for Bill Clinton and Al Gore. Carville also penned a best-selling memoir titled "All's Fair: Love, War and Running for President".



Lod Cook

Cook graduated from LSU with a bachelor's degree in mathematics in 1955 and then earned his Master's degree in petro engineering in 1955. Cook served as CEO of ARCO for nine years.







Carlos Roberto Flores

The president of Honduras from 1997-2001, Flores helped the nation recover after Hurricane Mitch devastated the country in 1998. Flores is married to the former Mary Carol Flake, also an alumnus of LSU.

Jim Flores

Flores graduated with two bachelor's of science degrees; one in corporate finance in 1981 and the second in petroleum land management in 1982. Flores is currently Chairman, President and CEO of Plains Exploration &

Sylvia Fowles

Sylvia Fowles was a two-time State Farm All-American at LSU before going onto a career in the WNBA with the Chicago Sky. Fowles and Seimone Augustus became the first LSU basketball players to claim Olympic gold when they did so in 2008 for the United States.

Dr. Larry O. Arthur - AIDS researcher.

Dr. Julian Bailes - expert in the field of Neurosurgery and also Chairman of the Brain Injury Institute

John Ed Bradley - Sports Illustrated writer and novelist, former LSU football player

John Breaux - U.S. Senator (1987-2005) and U.S. Congressman (1972-86) from Louisiana.

Wil Calhoun - Executive Producer of television sitcom "Friends".

Cassandra Chandler - One of the Federal Bureau of Investigation's highest ranking African-American women as special agent in charge of the Norfolk Fielf office.

"Lightning Joe" Lawton Collins - Chief of Staff for President Harry Truman.

Bill Conti - Oscar-winning composer who has written theme music for several well-known movies. including "Rocky" and its sequels.

Eric Arturo Delvalle - President of Panama (1985-1988)

Dr. Alexander William "Alex" Dunlap -Current chief veterinarian for NASA who is responsible for all NASA policies related to animal health and welfare

A. Wright Elliott - Retired executive vice president, Chase Manhattan Bank

Graves Erskine - U.S. Marine Corps General in

Maxime A. Faget - Designed Mercury and Gemini spacecrafts

Mary Carol Flake Flores - Former first lady of Honduras

Murphy "Mike" Foster, Jr. - Former governor of Louisiana (1996-2004)

Kevin Griffin - Lead singer of the platinum-selling rock band "Better Than Ezra"

Paul Groves - Award-winning tenor with the Metropolitian Opera

Reinosuke Hara - Former president and CEO of iko Instrument

Rufus William (Bill) Harp - Television set decorator for series including "L.A. Law" and "Moonlighting"

Pat Hewlett - CTO of Exxon Mobil

Walter Hitesman - Former president, Reader's Digest

Hubert Humphrey - U.S. vice president (1965-69).

W. Vernon Jones - Senior Scientist for Suborbital Research, NASA headquarters

Catherine D. "Kitty" Kimball - In 2009, was sworn in as first female to serve as chief justice of Louisiana's highest court

Delos "Kip" Knight - Vice president of marketing and brand management for eBay international.

Ray Marshall - Secretary of Labor under President Jimmy Carter

James E. Maurin - Founding partner and CEO of Stirling Properties, a national real estate services firm.

Jake Lee Netterville - Chairman of the board of Postlethwaite and Netterville, the largest Louisianabased public accounting firm.

Edwin Newman - Longtime NBC News journalist and author.

Carolyn Bennett Patterson - Former senior editor, National Geographic

J. Howard Rambin - Former CEO and Chairman of the Board. Texaco

Rex Reed - Drama critic, syndicated columnist.

Maj. Gen. Thomas Rhame - Led 1st Infantry Division against Iraq during Persian Gulf War.

Thomas O. Ryder - Chairman of the Board, The Reader's Digest Association

Frances Seghers - Senior VP of Sony Entertainment European Community Affairs, which includes Sony Music, Sony Pictures and Sony Playstation.

Dolores Spikes - Former President of the Southern University System and the University of Maryland-Fastern Shore.

LSU's enrollment is more than 27,000 students, including more than 1,600 international students and nearly 5,000 graduate students.



Mike Papajohn

The starting centerfielder on LSU's inaugural College World Series team in 1986, Mike Papajohn today is a prominent actor in Hollywood. Papajohn was the only actor to star in four \$150 million movies in the same calendar year doing so in 2009. The LSU alumnus has appeared in blockbuster films: Spiderman, Terminator Salvation, Transformers: Revenge of the Fallen and For the Love of the Game.

David Suarez - Architect and preservationist who restored the Washington Monument, the National Archives Building and Louisiana's Old State Capitol

Olympia Vernon - Award-winning author and recipient of an American Academy of Arts and Letters Award for her debut novel, Eden

Rebeccca Wells - Author of the novel and film "Devine Secrets of the Ya-Ya Sisterhood."

Joanne Woodward - Academy Award-winning actress and wife of Paul Newman.

Dr. James Andrews

A world-renowned orthopedic surgeon, Andrews is a 1963 graduate of LSU and a 1967 graduate of LSU Medical School. While at LSU, Andrews won the SEC indoor and outdoor titles in the pole vault.





David Steiner

A 1982 LSU graduate, Steiner has served as the CEO of Waste Management since 2004. The Houston-based company is finding new ways to create energy and they are ranked among the top 200 companies in America by Fortune Magazine.



Mary L. Landrieu Landrieu became the first woman from

Louisiana elected to a full term in the United States Senate in 1997.



Harry J. Longwell

Longwell graduated from LSU in 1963 with a bachelor's degree in petroleum engineering and retired in 2004 as the Executive Vice President and Director of ExxonMobil.



Eddie J. Jones

The former president of the NFL's Miami Dolphins franchise, the 38-year veteran of the NFL is currently a Trustee of the Bert Bell/Pete Rozelle Retirement and Disability Plan.





Suzanne Perron

A 1991 LSU graduate, Suzanne Perron is a rising star in the design world having worked with top designers Vera Wang and Carolina Herrera. Perron has designed dresses for Hollywood stars Jennifer Lopez, Mariska Hargitay and Holly Hunter,

Marty Sixkiller

Senior Technical Director for PDI/ DreamWorks' movies "Antz," "Shrek," "Shrek 2," "Shrek the Third," "Madagascar" and "Over the Hedge".

LSU

Ray Strother - Author, political consultant.



Players



Chauncey Aghayere Defensive End 6-4 • 279 • Sr. • 3L Garland, Texas (Garland)

One of the veterans on the defensive line for LSU going into the 2012 season ... Has played in 31 games in his career, starting five times ... Good pass rusher who has a quick first step ... Notched 36 career tackles and 3.5 tackles for loss.

JUNIOR SEASON (2011)

Participated in eight games with no starts in 2011 ... Credited with three assisted tackles on the season with two against Northwestern State and one at Alabama.

SOPHOMORE SEASON (2010)

Played in 12 games, starting twice - vs. Florida and McNeese State ... Saw most of his action at left defensive end ... Finished year with 21 tackles, 1.5 tackles for loss and a pass breakup ... Had four tackles, including one tackle for a 1-vard loss in win over Florida ... Added a tackle for a loss in season-opening win over North Carolina ... Tied a career-best with five tackles in win over Tennessee ... Closed regular season with three tackles vs. Arkansas ... Played but did not record any stats in bowl victory over Texas A&M.

REDSHIRT FRESHMAN SEASON (2009)

Played in 11 games with three starts ... Recorded 12 tackles, 2.0 tackles for losses and one sack ... Added two pass breakups and a pair of quarterback hurries ... Started three-straight games at left defensive end for an injured Lazarius Levingston against Vanderbilt, Louisiana-Lafayette and Mississippi State ... Had best game of voung career in first start with five tackles and one sack for a 3-vard loss against Vanderbilt ... Added a pass breakup and a quarterback hurry in win over Vanderbilt ... Had two tackles and a half-tackle for a loss in win over UL-Lafayette a week later.

TRUE FRESHMAN SEASON (2008)

Redshirted as a true freshman for the Tigers in 2008.

HIGH SCHOOL

Rated as one of the top defensive linemen in the nation ... Played in the U.S. Army All-American Bowl ... Rated the No. 14 overall prospect in the nation and No. 3 defensive end by ESPN.com ... A consensus four-star player by both Scout.com and Rivals.com ... Named to the Rivals.com 250 and rated the No. 10 defensive end ... Ranked No. 16 on the Rivals.com Texas Top 100 for 2008 ... Listed No. 6 on SuperPrep's Texas 110 ... Member of the Houston Chronicle Top 100 for Texas ... Listed as the No. 2 player on the Austin American Statesman 55 ... Finished his senior season with 78 tackles and 12 sacks ... Recorded 54 tackles (21 tackles for losses) and five sacks as a junior ... Coached by Jeff Jordan.

PERSONAL

Full name is Chancey Efosa Aghayere ... Born Sept. 17, 1989 ... Mom is Happy Aghayere ... Majoring in general studies

CAREER HIGHS

Total tackles: 5, twice (Last: vs. Tennessee, 2010) Tackles for loss: 1 twice (Last: vs Tennessee 2010) Sacks: 1 vs Vanderhilt 2009

AGHAYERE'S CAREER DEFENSIVE STATS

YEAR	G-GS	UT	AT	TT	TFL	SACKS	PBU	QBH	INT	FF	FR	
2009	11-3	3	9	12	2.0-6	1-3	2	2	0	0	0	
2010	12-2	9	12	21	1.5-2	0	1	0	0	0	0	
2011	8-0	0	3	3	0	0	0	0	0	0	0	
Totals	31-5	12	24	36	3.5-8	1-3	3	2	0	0	0	



Drew Alleman Placekicker/Punter 5-11 • 183 • Sr. • 1L Lafayette, La. (Acadiana)

2011 SI.com Honorable Mention All-American

- 2011 Second-Team All-Southeastern Conference (AP, Coaches)
- 2011 Lou Groza Award Semifinalist
- 2011 Lou Groza Star of the Week (at Miss. State, at Alabama)

One of the best placekickers in the nation ... Enters his senior campaign as the most accurate kicker in school history at .889 (16 of 18) and with a streak of 10 straight made field goal attempts ... Serves as a backup punter and kickoff specialist ... Recipient of the Jerry Stovall Special Teams Award for outstanding performance during the spring for the second straight year.

JUNIOR SEASON (2011)

Ranked first in the SEC and second nationally in field goal percentage at .889 (16-of-18) ... Ranked fourth in the SEC in scoring with 110 points, the fourth-largest total in LSU single season history ... Had long field goal of 44 yards vs. Oregon in the season-opener ... Connected on 62-of-63 point-after attempts with only miss coming following a bobbled snap on his first attempt of the year against Oregon ... Earned honorable mention All-America recognition by Sports Illustrated as well as second-team All-SEC honors by the Associated Press and the SEC Coaches ... Closed season by making 10 consecutive field goals, a streak that dates back to the Florida game ... Last missed field goal came on a 30-yard attempt vs. West Virginia ... Earned Lou Groza Star of the Week recognition after he nailed all three of his field goal attempts, including the game-winning 25-yarder in overtime, at Alabama ... Named one of three Lou Groza Stars of the Week nationally after an outstanding game against Mississippi State as he finished a perfect 4-for-4 on field goals (21, 42, 41, 29) and was 1-for-1 on extra points ... The four field goals at Mississippi State ranked as the second-most field goals in a game in school history ... Took over the position as placekicker in 2011 after the departure of All-America Josh Jasper ... Handled kickoff duties early in the season and produced a 55.8 average on 13 kickoffs.

SOPHOMORE SEASON (2010)

A preferred walk-on who served as the backup placekicker to Josh Jasper but also handled kickoff duties ... Saw action in two games ... Had seven kickoffs for 444 yards and a 63.4-yard average ... Called upon to kickoff four times versus ULM for 248 yards and a 62.0 average ... Had three kickoffs against McNeese State for 195 vards and a 65 N average

REDSHIRT FRESHMAN SEASON (2009)

Backup at both punter and placekicker for the Tigers ... Played against Tulane in place of an injured Derek Helton ... Punted twice vs. Green Wave for a 25.5 average ... Had a long punt of 33 yard while one of his two punts was downed inside the 20-yard line.

FRESHMAN SEASON (2008)

Redshirted as a true freshman in 2008.

HIGH SCHOOL

The top prep kicker in Louisiana and one of the best in the nation in 2007 ... Played on the 5A state championship team in 2006 ... Kicked a 32-yard field goal as time expired to lead Acadiana past Sulphur, 13-10, in the 5A state title game in the Louisiana Superdome in December of 2006 ... Was a member of 5A state runner-up teams in 2005 and 2007 ... In three years as the starting kicker at Acadiana, his teams combined to post a 36-8 overall mark ... Earned first-team 5A all-state honors in 2007 ... As a senior, booted 56-of-61 kickoffs into the endzone, converted 6-of-9 field goals and was 61-of-63 on PATs ... Also averaged 42 yards on 11 punts ... Also a standout soccer player in high school.

PERSONAL

Full name is Drew Michael Alleman ... Goes by Drew ... Born April 18, 1990, in Lafayette, La. ... Parents are Kim and Cheryl Alleman ... Has one brother, Ryan ... Majoring in sports administration.

CAREER HIGHS

Field Goals Attempted: 4 at Mississippi State, 2011 Field Goals Made: 4 at Mississippi State, 2011 Long FG: 44 vs. Oregon, 2011 Kickoffs: 8 vs. Oregon, 2011 Kickoff Yards: 481 vs. Oregon, 2011 Kickoff Avg.: 65.0 vs. McNeese State, 2010 Punts: 2 vs. Tulane, 2009 Punting Yards: 51 vs. Tulane, 2009 Punting Avg.: 25.5 vs. Tulane, 2009

ALLEMAN'S CAREER FIELD GOAL TOTALS

YEAR	FGM-FG	A 1-19	20-29	30-39	40-49	50-99	LG	PAT	POINTS	
2009	0-0	0	0	0	0	0	0	0	0	
2010	0-0	0	0	0	0	0	0	0	0	
2011	16-18	2-2	6-6	5-6	3-3	0-1	44	62-63	110	
Totals	16-18	2-2	6-6	5-6	3-3	0-1	44	62-63	110	

ALLEMAN'S CAREER KICKOFF STATS

ALLEMAN'S CAREER PUNTING TOTALS







98

Jordan Allen Defensive End

6-6 • 252 • So. • SQ West Monroe, La. (West Monroe)

Talented defensive lineman who will lend depth to the Tigers at defensive end ... Has played in three career games and redshirted as a true freshman in 2010.

REDSHIRT FRESHMAN SEASON (2011)

Saw his first career action against Northwestern State and also played versus Florida and Georgia ... Made his first tackle against Northwestern State.

TRUE FRESHMAN SEASON (2010)

Redshirted as a true freshman in 2010.

HIGH SCHOOL

The top defensive line prospect in the state of Louisiana in 2009 ... A member of the Rivals.com Top 250 and ranked No. 3 in Louisiana ... Also a four-star prospect by both Rivals and Scout.com ... Rated the No. 22 defensive end by ESPNU and ranked in the TAKKLE Top 200 ... Named both a SuperPrep and Parade All-American ... A member of the New Orleans Times-Picayune 2010 Blue-Chip List, Baton Rouge Advocate Super Dozen and Mobile Press Register Super Southeast 120 ... Also ranked in PrepStar's Top 150 Dream Team ... Recorded 100 tackles, 13 tackles for loss, three sacks and two forced fumbles for his state championship team as a senior ... Returned an interception for a touchdown in West Monroe's state championship victory over Rummel in 2009 ... Registered 60 tackles, nine sacks and seven forced fumbles as a junior ... Enterned Class SA first-team all-state honors in both his junior and senior seasons ... Coached by Don Shows.

PERSONAL

Full name is William Jordan Allen ... Born Nov. 9, 1991 ... Parents are Johnny and Lynn Allen ... Has two siblings - Johnny and April ... Majoring in sports administration.

CAREER HIGHS

Total Tackles: 1 vs. Northwestern State, 2011 Tackles for Loss: 0 Sacks: 0

ALLEN'S CAREER DEFENSIVE STATS

YEAR	G-GS	UT		тт	TFL	SACKS	PBU	QBH	INT	FF	FR
2011	3-0	1	0	1	0	0	0	0	0	0	0
Totals	3-0	1	0	1	0	0	0	0	0	0	0



f L Jonah Austin

Offensive Line 6-6 • 322 • Fr. • RS New Orleans, La. (St. Augustine)

A big-framed powerful offensive lineman who can line up at either left or right tackle ... Will compete for playing time at right tackle in 2012 ... Provides great depth on the line after redshirting as a true freshman in 2011.

TRUE FRESHMAN SEASON (2011)

Redshirted as a true freshman in 2011.

HIGH SCHOOL

One of four in-state offensive linemen to sign with LSU in 2011 ... A three-star prospect according to Rivals. com and Scout.com ... Ranked No. 34 in the state of Louisiana by Rivals and No. 24 in Louisiana by Tigerbait. com ... Ranked No. 46 offensive tackle by Scout.com ... Named a New Orleans Times Picayune Blue-Chip recruit ... Named to Louisiana 5A All-State team ... A member of The Advocate's Honorable Mention Super Dozen ... Anchored a formidable offensive line at St. Augustine with fellow commit Trai Turner ... Coached by David Johnson.

PERSONAL

Full name is Jonah Darell Austin ... Parents are Charlie and Laverne Austin ... Born Oct. 16, 1992, in New Orleans ... Has one brother, Charleston ... Majoring in general studies.



Lamin Barrow Linebacker 6-2 • 229 • Jr. • 2L Marrero, La. (John Ehret)

Veteran linebacker who will man the Will position in 2012... Solid contributor on special teams as well ... Has tremendous upside with good size and instincts ... Has played in 25 games with two starts, recording 35 tackles.

SOPHOMORE SEASON (2011)

Saw action in 12 games in 2011 with one start against Northwestern State ... Tallied 17 tackles and one tackle for loss ... Served as the backup to Ryan Baker at Will linebacker for most of the season ... Tied his career best with six stops versus Western Kentucky ... Also had six tackles against ULM on Nov. 13, 2010 ... Earned his first career tackle for a loss at Mississippi State ... Started at Will linebacker in place of Ryan Baker against Northwestern State and made three tackles.

REDSHIRT FRESHMAN SEASON (2010)

Played in 12 games and started against North Carolina, filling in for an injured Ryan Baker ... Recorded his first career tackle and also recovered a fumble on the second defensive series versus UNC ... Saw extensive playing time against ULM and produced six tackles, including half a tackle for a loss ... Outstanding contributor to special teams coverage units.

TRUE FRESHMAN SEASON (2009)

Redshirted as a true freshman in 2009.

HIGH SCHOOL

Rated the seventh-best prospect in Louisiana by Rivals.com ... Ranked the No. 22 inside linebacker by Rivals. com ... Ranked as the nation's No. 20 linebacker by Scout.com ... Named to the Louisiana Top 40 by SuperPrep Magazine ... Named to the New Drleans Times-Picayune Blue-Chip list and the Baton Rouge Advocate Super Second Dozen ... As a senior, recorded 71 tackles, 13 tackles for loss, nine quarterback hurries, two interceptions, five forced fumbles and four fumbles recovered with two of those returned for touchdowns ... Named District 8-5A Defensive MVP and Louisiana Class 5A All-State as a senior ... Coached by Billy North.

PERSONAL

Full name is Lamin Samboujang Barrow ... Goes by Lamin ... Born Nov. 29, 1990 ... Parents are Ali and Saidah Barrow ... Has three siblings - Vaughn, Deshown and Claude ... Majoring in general studies.

CAREER HIGHS

Total tackles: 6, twice (Last: vs. Western Kentucky, 2011) Tackles for loss: 1.0 at Mississippi State, 2011

BARROW'S CAREER DEFENSIVE STATS

DANNO		LLN	DLF	LIAOT	AL DIVI						
YEAR	G-GS	UT	AT	TT	TFL	SACKS	PBU	QBH	INT	FF	FR
2010	12-1	8	10	18	0.5-0	0	0	0	0	0	1-0
2011	13-1	4	13	17	1.0-5	0	0	0	0	0	0
Totals	25-2	12	23	35	1.5-5	0	0	0	0	0	1-0



Odell Beckham Jr.

Wide Receiver 5-11 • 183 • So. • 1L New Orleans, La. (Isidore Newman School)

• 2011 SEC Coaches' All-Freshman Team • 2011 SEC Freshman of the Week (vs. Miss. State)

Only a sophomore, is as talented a receiver as there is in the SEC ... Will be LSU's "go to" receiver in 2012 ... Burst onto the scene last year and made an immediate impact as a true freshman starting nine times ... Precise route-runner with tremendous hands ... Appears to glide across the field ... Not afraid to take a hit ... Good with the ball after a catch as well ... Had 20 of his 41 receptions account for a first down last year ... Doubles as a punt returner and kickoff returner for the Tigers ... Comes from a family of athletes as his mom was an Alf-American and National Champion sprinter for LSU, while his dad was a starting running back for the Tigers ... Will switch numbers this year, going from No. 33 to No. 3.

TRUE FRESHMAN SEASON (2011)

Earned Freshman All-SEC honors after catching 41 passes for 475 yards and two touchdowns as a true freshman in 2011 ... Ranked second on team in both receptions and receiving yards ... Played in all 14 games, starting nine times ... Caught at least two passes in all but two games[Forida, Georgia]. Wasted little time to make his impact felt as he led the Tigers with eight catches for 61 yards against Mississippi State in what was his first SEC game ... Became the first Tiger since Bennie Brazell in 2005 to have back-to-back games with 50-plus yard receiving TDs (52-yarder at West Virginia, 51-yarder vs. Kentucky) ... Turned in one of the most electrifying plays of the season with a 51-yard TD reception that saw him break tackles and weave his way across the field to the endzone against Kentucky ... Finished with three catches for 75 yards and one TD against Kentucky ... Caught his first career To a 52-yard catch and run at West Virginia and finished the game with two receptions for 82 yards and a TD ... Named the SEC Freshman of the Week after he hauled in eight receptions for 61 yards at Mississippi State and became the first LSU freshman wide receiver to record

2012 FOOTBALL MEDIA GUIDE LSU



Players

at least eight catches in a game since Michael Clayton had eight against Illinois in the Sugar Bowl on Jan. 1, 2002 ... Tied for the team lead in catches with five for 40 yards against Northwestern State in his first career start ... Made his LSU debut against Oregon and caught two passes for 10 yards.

HIGH SCHOOL

A talented athlete who can play both a variety of positions... Joined Cooper Manning as the only players in Newman history to break the 1,000-yard receiving mark in a season ... Hauled in 50 catches for 1,010 yards and 18 touchdown receptions as a senior ... Showed his dynamic versatility as he rushed for 331 yards and six TDs, passed for 90 yards and another TD and returned two punts for TDs as a senior ... On defense he posted four interceptions in 2010 ... Caught 45 passes for 743 yards and 10 TDs and also posted 123 rushing yards and three TDs on 14 carries as a junior ... Rated as the No. 6 wide receiver and as the No. 40 player nationally by Rivals.com ... A member of the Rivals.com Top 100 ... Ranked as the No. 7 player in Louisiana by Tigerbait.com ... Given 4 stars by Scout.com and Rivals.com ... A U.S. Army All-American Bowl participant (West Roster) ... Ranked No. 51 in the Press-Register Super Southeast 120 ... Listed as a PrepStar All American ... Named to the Times Picayune 2011 Blue-Chip list ... Earned a spot on The Advocate's Super Dozen ... Named to the Louisiana 2A All-State first team as a wide receiver and also earned District 9-2A Offensive MVP honors ... Played wide receiver, quarterback and running back on offense and cornerback on defense ... Averaged 30.0 yards per punt return as a senior ... Coached by Nelson Stewart.

PERSONAL

Father, ddell Beckham Sr., played running back at LSU from 1989-1992 ... His dad played in 28 games, starting nine times for the Tigers ... He rushed for 757 yards and seven touchdowns in his career ... Mother, Heather Van Norman, was an All-American track runner at LSU from 1991-93 during which time she helped lead the Lady Tigers to five national championships ... Van Norman was a member of two NCAA Indoor titles in 1991 and 1993 and three-straight NCAA Outdoor titles from 1991-93 ... She left LSU as a six-time All-American and captured three individual NCAA titles as a member of LSU's relay teams during her senior season in 1993 ... Born Nov. 5, 1992 ... Majoring in human movement fitness.

CAREER HIGHS

Receptions: 8 at Mississippi State, 2011 Yards: 82 at West Virginia, 2011 Long: 52 at West Virginia, 2011 Touchdowns: 1, twice (Last: vs. Kentucky, 2011)

BECKHAM JR.'S CAREER RECEIVING STATS

YEAR G-GS REC. YDS. TD LG 2011 14-9 41 475 2 52

<u>2011 14-9 41 475 2 52</u> Totals 14-9 41 475 2 52

BECKHAM JR.'S CAREER PUNT RETURN STATS

YEAR	NO.	YDS.	AVG.	TD	LG
2011	9	77	8.6	0	36
Totals	9	77	8.6	0	36

BECKHAM JR.'S CAREER KICKOFF RETURN STATS

YEAR	NO.	YDS.	AVG.	TD	LG	
2011	5	120	24.0	0	34	
Totals	5	120	24.0	0	34	



4 Alfred Blue Running Back 6-2 • 215 • Jr. • 2L

Boutte, La. (Hahnville)

Versatile runner who will be counted on for carries in 2012 ... Goes into his junior campaign poised to have his best year yet ... A fan-favorite, Blue has developed into more than canable running back who also excels at catching.

the ball out of the backfield ... The tallest of LSU's running backs at 6-foot-2, Blue has breakaway speed but can also grind out tough yards between the tackles ... Played in 24 games with two starts during his career ... Has rushed for 640 yards and eight touchdowns in his first two seasons with the Tigers.

SOPHOMORE SEASON (2011)

Played in 12 games with one start against Auburn ... Rushed for 539 yards and seven touchdowns in helping LSU to the SEC title and a 13-1 overall mark ... Was one of the three LSU running backs with more than 500 yards rushing in 2011 ... Joined Michael Ford (756 yards) and Spencer Ware (727) to become the first LSU trio of backs to each rush for 500 yards or more since 1997 when Kevin Faulk (1,44), Rondell Mealey (664) and Cecil Collins (596) did it ... Led the team in rushing in four games this season: 72 yards vs. Kentucky, 119 yards vs. Western Kentucky, 74 yards at 01e Miss and 94 yards vs. Georgia ... Held the longest run from scrimmage on a 57-yard scamper at 01e Miss ... Did not play against Arkansas due to injury ... Set career highs with 119 yards rushing and two touchdowns on nine carries against Western Kentucky ...

FRESHMAN SEASON (2010)

Played 11 games with one start ... Rushed for 101 yards and one touchdown on 20 carries for the year ... Best outing came vs. Mississippi State when he rushed for 36 yards on five carries in what was his first career start ... Had a long run of 16 yards vs. Mississippi State ... Scored first touchdown of college career on a 6-yard run vs. Vanderbilt ... Carried a career-best six times for 31 yards in win over Louisiana-Monroe ... Contributed with five tackles and a forced fumble on special teams ... Missed the McNeese and Auburn games with an injury.

HIGH SCHOOL

Rushed for 1,695 yards and 25 touchdowns as a senior in 2009 ... Added 13 receptions for nearly 200 yards and three scores ... A member of the SuperPrep Southwest Team ... Named to the Baton Rouge Advocate Super Dozen ... Also a three-star prospect by Rivals and Scout.com ... Earned Class 5A first-team all-state honors in 2009 ... Named the District 6-5A 2009 Offensive MVP ... Notched 10 touchdowns and 600 yards rushing in his junior season ... Coached by Lou Valdin.

PERSONAL

Full name is Alfred Calvin Blue, III ... Born April 27, 1991, in Marrero, La. ... Parents are Alfred Blue, Jr. and Erica Clement ... Has two sisters, Alyhea and Clarica, and one brother, Clarence, Jr. ... Majoring in sports administration.

CAREER HIGHS

Attempts: 16 vs. Kentucky, 2011 Yards: 119 vs. Western Kentucky, 2011 Touchdowns: 2 vs. Western Kentucky, 2011 Long: 57 at Ole Miss, 2011

BLUE'S CAREER RUSHING STATS

YEAR	G-GS	REC.	YDS.	TD	LG
2010	11-1	20	101	1	16
2011	13-1	78	539	7	57
Totals	24-2	98	640	8	57



Kadron Boone Wide Receiver 6-0 • 195 • Jr. • 2L

Ocala, Fla. (Trinity Catholic)

Will compete for a starting spot in his third season as he goes into the 2012 season listed behind James Wright at one of the wide receiver positions ... Has combination of good speed, size and route running ability ... Received the Alvin Roy Fourth Quarter Award in the spring for outstanding performance in the off-season program ... Has

Aivin Roy Fourth Quarter Award in the spring for outstanding performance in the off-seas played in 27 games with four career starts.

SOPHOMORE SEASON (2011)

Played in 14 games with four starts ... Made seven catches for 82 yards and two touchdowns this season ... Caught his second career touchdown on a five-yard slant from Jarrett Lee in the fourth quarter against Western Kentucky ... Hauled in his first career touchdown on a 19-yard strike from Zach Mettenberger and finished with two catches for 28 yards versus Northwestern State ... Made his first career start against Oregon.

TRUE FRESHMAN SEASON (2010)

Played in all 13 games with no starts ... Finished rookie season with the Tigers with four receptions for 62 yards ... Had best game in regular season finale vs. Arkansas with two receptions for 40 yards, including a long of 24 yards ... Had one catch against both Alabama and Louisiana-Monroe.

HIGH SCHOOL

Highly-regarded wide receiver prospect from Florida ... A member of the Rivals.com Top 250 and the No. 12 wide receiver in the nation ... Earned four-star ratings from both Rivals and Scout.com ... Named a SuperPrep All-American and a member of the Divie Team ... Also a member of the Mobile Press Register Super Southeast 120 and ranked in the TAKKLE Top 200 ... Represented the Blue squad at the 2010 Under-Armour All-American Bowl ... Hauled in 51 receptions for 1,287 yards and 19 total touchdowns as a junior en route to FSWA Class 28 first-team all-state honors ... Followed that with 53 catches for 931 yards and 15 touchdowns as a senior ... Coached by John Brantley.

PERSONAL

Full name is Kadron J. Boone ... Born Sept. 13, 1991, in Ocala, Fla. ... Parents are Herman and Yolando Boone ... Has two siblings - Kia and Kevin ... Majoring in sports administration.

CAREER HIGHS

Receptions: 2, twice (Last: vs. Northwestern State, 2011) Yards: 40 at Arkansas, 2010 Touchdowns: 1, twice (Last: vs. Western Kentucky, 2011) Lonc: 24 at Arkansas, 2010

BOONE'S CAREER RECEIVING STATS

YEAR	G-GS	REC.	YDS.	TD	LONG
2010	13-0	4	52	0	24
2011	14-4	7	82	2	21
Totals	27-4	11	134	2	24





Chase Clement

Tiaht End 6-5 • 251 • Sr. • 3L Thibodaux, La. (E.D. White)

One of the most experienced players on the team having seen action in 40 games with nine career starts ... Tremendous blocking ability with a great motor ... Top returning tight end with solid hands ... Because of his

physical ability, has also seen action on special teams ... Worked his way up the depth chart at tight end as a sophomore in 2010 after moving from defensive end and has become a consistent receiving threat entering his final season at LSU ... Nine career receptions for 138 yards and a touchdown.

JUNIOR SEASON (2011)

Played in 14 games with one start ... Posted seven catches for 96 yards and a touchdown as a junior ... Made his first catch of the season for his first career touchdown on a one-yard reception at West Virginia ... Made his first start of the season against Georgia in the SEC Championship Game ... Caught two passes for 40 yards with a career long of 27 against Auburn ... Matched his career high with two catches at Alabama.

SOPHOMORE SEASON (2010)

Played in all 13 games with eight starts after making a comfortable transition from defensive end to tight end ... Made two catches for 42 yards - one 21-yard reception at Florida and one against Ole Miss.

REDSHIRT FRESHMAN SEASON (2009)

Backup defensive end who played in all 13 games ... Saw prominent action against Tulane, recording a seasonhigh two tackles and one quarterback hurry ... Also contributed on special teams coverage.

TRUE ERESHMAN SEASON (2008)

Redshirted as a true freshman in 2008.

HIGH SCHOOL

One of the top rated players in the state as a senior in 2007 ... Played both defensive end and tight end in high school ... Also a standout in track and field at the prep level ... Named to the Rivals.com 250 with a four-star rating ... Listed as a PrepStar All-American ... Played in the inaugural Offense-Defense All-American Bowl in Miami, Fla. ... Member of the Baton Rouge Advocate Super Dozen, New Orleans Times-Picavune Top 25 Blue-Chio List and Atlanta Journal Constitution Super Southern 100 ... Had 96 tackles (12 for losses), six sacks and eight forced fumbles en route to Class 3A MVP honors as a senior ... Named District 7-3A MVP after averaging 15.2 yards per catch and recording 79 tackles and three sacks as a junior ... Had 43 tackles and was a first team alldistrict selection as a sophomore ... Won the state title as a senior in both the shot put and the discus ... Holds the E.D. White record in both the shot put and discus ... Coached by Kyle Lasseigne.

PERSONAL

Full name is Chase Michael Clement ... Born Aug. 1, 1989, in Thibodaux, La. ... Parents are Renee Jennings and Keith Clement ... Nephew of three former LSU players, Ruffin Rodrigue Sr., Ruffin Rodrigue Jr. and the late Eric Andolsek, who also starred on the offensive line for the Detroit Lions ... Majoring in general studies with concentrations in communication studies, sociology and business administration.

CAREER HIGHS

Receptions: 2. twice (Last: at Alabama, 2011) Yards: 40 vs. Auburn, 2011 Touchdowns: 1 at West Virginia, 2011 Long: 27 vs. Auburn, 2011

O E E I VI E I					
YEAR	G-GS	REC.	YDS.	TD	LONG
2009	13-0	0	0	0	0
2010	13-8	2	42	0	21
2011	14-1	7	96	1	27
Totals	40-9	9	138	1	27



Jalen Collins Cornerback

6-0 • 180 • Fr. • RS Olive Branch, Miss. (Olive Branch)

Athletic defensive back who will see action at one of the cornerback positions in 2012 ... Redshirted as a true freshman ... Came on strong in spring drills and was recipient of the "Most Improved" award ... Joined the Tigers in 2011 after

a standout high school career in Mississippi. **TRUE FRESHMAN SEASON (2011)**

Redshirted as a true freshman in 2011.

HTGH SCHOOL

A blue chip defensive back from the state of Mississippi ... ESPN.com recruiting services said he as a high upside with great height, range and skills to play cornerback at the college level ... Rated a 4-star prospect by Rivals.com and a 3-star by Scout.com and ESPN.com ... A member of Rivals.com Top 250 ... Rated the No. 249

prospect nationally and as the No. 22 cornerback by Rivals.com ... Ranked No. 85 in the Press-Register Super Southeast120 ... Named to the Mississippi 6A First Team All-State by the Mississippi Association of Coaches ... Named to the first team All-State by the Clarion Ledger ... Selected to play in the Mississippi-Alabama All-Star Classic ... Recorded 45 tackles, three interceptions and two blocked field goals his senior season ... Coached by Scott Samsel.

PERSONAL

Full name is Jalen Carnell Collins ... Parents are Valencia Collins and Jon Wallace ... Born March 20, 1993. in Kansas City, Mo. ... Has three siblings - Maurice, Brandon, and Jamil ... Majoring in general studies.



La'el Collins Offensive Guard 6-5 • 320 • So. • SQ Baton Rouge, La. (Redemptorist)

• 2011 CBSSports.com Freshman All-American

Will compete with Josh Dworaczyk for the starting spot at left guard in 2012 ... A tremendous prospect with outstanding size and quickness ... Versatile offensive lineman who can play inside at guard or outside at tackle ... Has all the tools needed to become a dominant lineman at this level ... Recipient of the Most Improved Award after spring drills.

TRUE FRESHMAN SEASON (2011)

Played in seven games with no starts ... Saw action on 46 snaps on the offensive line and posted five knockdown blocks ... Tallied two knockdowns in 14 plays on the offensive line at Ole Miss ... Saw his first action as a Tiger against Northwestern State and posted three knockdowns on 21 snaps ... Recognized as a freshman All-America by CBSsports.com after the season.

HIGH SCHOOL

One of the premiere offensive tackles in the nation ... Has been called by many the best offensive lineman to ever come out of Louisiana ... Named a 2011 first team Parade All-America on offense ... A five-star prospect by every major recruiting source ... Has massive upper body and huge hands with quick feet ... Ranked No. 6 in Rivals Top 100 and the No. 1 recruit coming out of the state by Rivals and Tigerbait.com ... Ranked No. 2 offensive tackle by Scout.com ... Ranked No. 8 in ESPN 150 ... Ranked No. 2 in Sporting News Top 100 ... Rated No. 9 in PrepStar Top 150 ... Named to RivalsHigh 2010 All-American team and USA Today All-USA High School team ... Selected as a member of the 2011 U.S. Under-19 National Team assembled by USA Football ... Participated in the 2011 Under Armour All-America game ... Named a New Orleans Times Picayune Blue-Chip recruit ... Selected as a member of The Baton Rouge Advocate's Super Dozen ... Named to the Louisiana 3A All-State team for the past three seasons ... Has been compared to Baltimore Ravens offensive tackle Michael Oher ... Coached by Guy Mistretta.

PERSONAL

Parents are Loyetta Collins and David Phillips ... Born July 26, 1993.



44 J.C. Copeland Fullback

6-1 • 280 • Jr. • 1L LaGrange, Ga. (Troup County)

A wrecking ball in the backfield for the Tigers who takes pride in blocking defensive linemen ... Listed as the starter at fullback after sharing time with James Stampley at the position last year ... A converted defensive lineman who enters just his second full season at fullback after making the move from defense to offense as a

freshman.

SOPHOMORE SEASON (2011)

Saw action in 14 games, starting four times as a sophomore ... Made his first career start against Auburn and also started in overtime win over Alabama (Nov. 5), Western Kentucky and Ole Miss ... Made his first career rushing attempt at Mississippi State but did not gain any yards ... Also ran the ball once for no yards against Alabama in the BCS National Championship Game ... Hard-hitting fullback who moved from the defensive line to the offensive backfield early in the 2010 season and has become a punishing blocker.

FRESHMAN SEASON (2010)

Played in four games at fullback as a true freshman in 2010 ... Saw action against McNeese State, Alabama, Louisiana-Monroe and Texas A&M ... Did not record any statistics in those games.

HIGH SCHOOL

One of the top defensive prospects in Georgia as a senior in 2009 ... Ranked the No. 25 prospect in the state of Georgia ... Rated No. 17 defensive end in the country ... Selected to the Georgia North/South All-Star Game in 2009 ... A member of the Atlanta Journal-Constitution Top 50 and Super Southeast 120 ... A SuperPrep All-American ... Compiled an amazing 27 sacks in his senior year of high school ... Recorded 58 tackles and 12 sacks in his junior season ... Coached by Bubba Jeter.

LSU





PERSONAL

Full name is Javoddron Reon Holloway Copeland ... Goes by J.C. ... Born July 21, 1991, in Columbus, Ga. ... Mom is Sonya Copeland ... Has three siblings - Kierra, Sierra and Andrea ... Majoring in sports administration.

CAREER HIGHS

Attempts: 1, twice (Last: vs. Alabama, BCS) Yards: O Touchdowns: O Long: O

COPELAND'S CAREER RUSHING STATS

YEAR	G-GS	ATT.	YDS.	TD	LONG
2010	4-0	0	0	0	0
2011	14-4	2	0	0	0
Totals	18-4	2	0	0	0





Chris Davenport

Offensive Tackle 6-4 • 320 • Jr. • SQ Mansfield, La. (Mansfield)

Enters the 2012 season as the backup at left tackle behind Chris Faulk ... Made great strides in only one season as an offensive lineman after converting from a defensive tackle in spring 2011 ... Displayed quickness

and good technique at left tackle in 10 appearances last season ... One of the most active participants in community service events for the Tigers.

SOPHOMORE SEASON (2011)

Played in 10 games with no starts ... Saw action at left tackle on the offensive line in six games (Northwestern State, Kentucky, Auburn, Western Kentucky, Ole Miss and Georgia) ... Posted three knockdowns in 30 snaps on the o-line ... All three knockdowns came against Ole Miss ... Frequently saw action on the field goal unit ... Made the move from defensive tackle to the offensive line in the spring.

REDSHIRT FRESHMAN SEASON (2010)

Played in two games at defensive tackle with no starts ... Made one assisted tackle against McNeese State.

TRUE FRESHMAN SEASON (2009)

Redshirted as a true freshman in 2009.

HIGH SCHOOL

One of the nation's top prep defensive linemen ... Named to the USA Today All-USA Football second team as a senior in 2008 as well as being a SuperPrep All-America ... Played in only four games as a senior because of surgery to repair a torn meniscus during the summer ... In four games, he racked up 45 tackles and nine sacks ... Was an honorable mention to the Class 2A all-state team as a senior ... Named first-team all-district as a senior ... As a junior, totaled an impressive 120 tackles and 20 sacks while also forcing four fumbles and recovering three ... Named first team all-state in Class 2A as a junior ... Named first-team all-district as a junior ... A consensus five-star prospect by all major recruiting services ... Named to the Rivals 100 ... Rated as the No. 5 defensive tackle and the No. 25 overall prospect in the country by Rivals.com ... Rated as the No. 7 defensive tackle and the No. 43 overall prospect in the country by Scout.com ... Rated as the No. 11 defensive lineman in the country by SuperPrep ... Rated as the No. 2 prospect in Louisiana by Rivals.com and No. 5 by SuperPrep... Rated as the No. 1 most athletic defensive tackle in the country by Rivals.com ... Rated as the No. 8 overall prospect and No. 2 defensive tackle in the Mobile Press-Register Super Southeast 120 ... Named to the New Orleans Times-Picayune Blue Chip List, the Atlanta Journal-Constitution Super Southern 100 and the Baton Rouge Advocate Super Dozen ... Is also an accomplished singer and sang the Star Spangled Banner at the Louisiana Sportsman's Paradise Bowl in Lafayette ... Coached by Donald Mayweather.

PERSONAL

Full name is Christopher James Davenport ... Goes by Chris ... Born Oct. 4, 1989, in Shreveport, La. ... Parents are Donald and Pamela Davenport ... Has two siblings - Donald and Donna ... Majoring in general studies.



41 Travis Dickson **Tight End**

6-3 • 230 • So. • SQ Ocean Springs, Miss. (Ocean Springs)

• 2011 SEC Academic Honor Roll • 2010 SEC Freshman Academic Honor Roll

Heads into the 2012 season vying for playing time at tight end ... Very physical with outstanding blocking ability ... Talented pass-catching option for the Tigers ... Two-time member of the SEC Academic Honor Roll ... Brother of former LSU standout tight end Richard Dickson.

REDSHIRT FRESHMAN SEASON (2011)

Played in six games with no starts ... Reserve tight end who made his first career catch for 10 yards against Western Kentucky ... Named to the SEC Academic Honor Roll for the second straight season.

TRUE FRESHMAN SEASON (2010)

Redshirted as a true freshman in 2010 ... Earned a spot on the SEC Freshman Academic Honor Roll in spring 2011.

HIGH SCHOOL

One of the top prospects in the state of Mississippi ... Played tight end, fullback and defensive end at the high school level ... Projects as a tight end at the collegiate level ... Ranked as the nation's No. 13 tight end by Rivals.com ... Participated in the Under Armour All-American Game and the Alabama-Mississippi All Star Classic ... Member of the ESPNU 150, Mobile Press Register Super Southeast 120 and TAKKLE Top 200 ... Named firstteam all-state by the Clarion Ledger and first-team all-state by the Mississippi Association of Coaches ... Also named to the All-South Mississippi team by the Biloxi Sun Herald ... Averaged over six yards a carry in his junior season ... Led his team to the Class 6A south state title game as a senior in 2009 ... Coached by Todd Mangum.

PERSONAL

Born Nov. 17, 1991 ... Parents are Dick and Carrie Dickson ... Has two siblings - Richard and Carly Dickson ... His grandfather played at Ole Miss, his dad, Dick Dickson, played at Mississippi State and his brother, Richard, is a former starter at tight end for the Tigers ... Majoring in business administration with a concentration in management

CAREER HIGHS

Receptions: 1 vs. Western Kentucky, 2011 Yards: 10 vs. Western Kentucky. 2011 Touchdowns: 0 Long: 10 vs. Western Kentucky, 2011

DICKSON'S CAREER RECEIVING STATS

YEAR	G-GS	REC.	YDS.	TD	LONG
2011	6-0	1	10	0	10
Totals	6-0	1	10	0	10



Josh Downs **Defensive Tackle** 6-1 • 287 • Sr. • 3L Bastrop, La. (Bastrop)

One of the veterans on the defensive front for the Tigers ... Provides a quick first step at the point of attack, tremendous effort on every snap and a knack for getting into the backfield ... Goes into the 2012 season as part of the rotation at defensive tackle ... Played in 35 career games with one start, tallying 28 tackles, including six

tackles for loss.

JUNIOR SEASON (2011)

A reserve defensive tackle who played in 12 games ... Recorded nine tackles on the year ... Made his first career start at Mississippi State but did not record any stats ... Posted half a tackle for a loss against Northwestern State.

SOPHOMORE SEASON (2010)

Played in 12 games with no starts ... Made 10 tackles this season, including two for losses and one sack ... Recorded one tackle for a loss at Vanderbilt ... Tallied two tackles in the opener against North Carolina including his first career sack for a nine-yard loss.

TRUE FRESHMAN SEASON (2009)

A dominant defensive lineman in high school who worked his way into the two-deep as a true freshman, backing up AI Woods at left defensive tackle ... Played in 10 games with no starts ... Set a career-high with four tackles, including 0.5 tackles for a loss, against Auburn ... Recorded 0.5 tackles for a loss and one total tackle versus Florida ... Made his first appearance as a Tiger at Washington and made his first solo tackle, which was for a 3-vard loss.

HIGH SCHOOL

A dominating defensive lineman who earned the right to compete in the Under Armour High School All-America Game following his senior season ... Member of the ESPNU 150 as well as being a SuperPrep All-America in 2008 ... Helped lead Bastrop High School to the Class 4A semifinals after finishing the season with 25 tackles and five sacks in 2008 His performance earned him first-team all-state honors as a senior Anchored a Bastrop defense that held opponents to 10.4 points per game en route to a perfect 15-0 record and Class 4A state championship as a junior in 2007 ... Finished his junior season as a first-team all-state selection with 37 tackles, two sacks and one interception ... Also earned first-team all-state honors as an offensive lineman during his sophomore season in 2006 ... A member of The Advocate Super Dozen and New Orleans Times-Picayune's Blue Chip List for the Class of 2009 ... A member of the Rivals 250 ... Is ranked as the No. 7 recruit in the state of Louisiana by SuperPrep ... Also ranked as the No. 9 player in the state by Rivals.com ... Coached at Bastrop High School by Brad Bradshaw.

PERSONAL

Full name is Joshua Madella Downs ... Goes by Josh ... Born May 11, 1990, in Monroe, La. ... Parents are Jimmie and Ella Downs ... Has two siblings - Jimmie, Jr. and Chaka ... Majoring in sports administration.

CAREER HIGHS

Total tackles: 4 vs. Auburn, 2009 Tackles for loss: 1, four times (Last: at Vanderbilt, 2010) Sacks: 1 vs. North Carolina, 2010



DOWNS	DOWNS' CAREER DEFENSIVE STATS														
YEAR	G-GS	UT	AT	π	TFL	SACKS	PBU	QBH	INT	FF	FR				
2009	11-0	2	7	9	3.5-8	0	0	0	0	0	0				
2010	12-0	2	8	10	2.0-1	1.0-9	0	0	0	0	0				
2011	12-1	3	6	9	0.5-1	0	0	1	0	0	0				
Totals	35-1	7	21	28	6.0-10	1.0-9	0	1	0	0	0				



Belle Chasse, La. (Belle Chasse)

A regular contributor on special teams who can line up at safety or linebacker for the Tigers ... Has played in 17 career games and made nine tackles ... Stood out in spring drills and was one of three defensive players who earned the

Alvin Roy Fourth Quarter Award.

SOPHOMORE SEASON (2011)

Played in 12 games with no starts with most of his action on special teams ... Recorded six during the year ... Season highs in tackles with two against Oregon and Ole Miss.

REDSHIRT FRESHMAN SEASON (2010)

Backup safety who participated in special teams units ... Played in five games with no starts ... Made three tackles on the season - one each against Tennessee, Alabama and Texas AGM.

TRUE FRESHMAN SEASON (2009)

Redshirted as a true freshman in 2009.

HIGH SCHOOL

Signed with LSU for the second straight year in February of 2009 after originally pledging to the Tigers in 2008 ... Sat out the 2008 season ... Enrolled in school in January of 2009 and went through spring drills with the Tigers ... Rated the nation's No. 17 safety by ESPN.com in 2007 ... Member of the 2007 PrepStar All-Southeast Region Team ... Named to the Class 4A all-state team and received all-metro honors twice ... Played for three different schools after being displaced by Hurricane Katrina in 2005 ... Recorded 72 tackles, nine interceptions and three fumble recoveries (one for a touchdown) as a junior in 2006 ... Coached by Robert Becnel.

PERSONAL

Full name is Rockey Jay Duplessis ... Born June 15, 1989 ... Parents are Gene and Tammy Duplessis ... Majoring in general studies.

CAREER HIGHS

Total tackles: 2, twice (Last: at Ole Miss, 2011) Tackles for loss: 0 Sacks: 0

DUPLESSIS' CAREER DEFENSIVE STATS

YEAR	G-GS	UT	AT	π	TFL	SACKS	PBU	QBH	INT	FF	FR	
2010	5-0	1	2	3	0	0	0	0	0	0	0	
2011	12-0	4	2	6	0	0	0	0	0	0	0	
Totals	17-0	5	4	9	0	0	0	0	0	0	0	



68

Josh Dworaczyk Offensive Guard 6-6 • 301 • Sr. • 3L New Iberia. La. (Catholic-New Iberia)

• 2010 SEC Academic Honor Roll • 2008 SEC Academic Honor Roll

LSU's most experienced offensive lineman entering the 2012 season ... Granted a sixth year of eligibility by the NCAA after missing the entire 2011 season with a knee injury ... A two-year starter at left guard who will compete with La'el Collins for the starting spot in the fall ... Brings leadership, quick feet and agility to the table ... Has started 26 consecutive games in which he has played at left guard dating back to his sophomore season while appearing in 38 career games ... Saw action at both guard and tackle as well as tight end during his first season of action with the Tigers in 2008 ... A bright student in the classroom who has twice been named to the SEC Academic Honor Roll ... Has already earned his first undergraduate degree having done so in May 2011 and is currently pursuing a second degree in sports administration.

SENIOR SEASON (2011)

Suffered a season-ending knee injury during fall camp ... Served as a player-coach for the offensive line throughout the season ... Petitioned the NCAA after the season and was granted a sixth year of eligibility.

JUNIOR SEASON (2010)

Started all 13 games at left guard for the second straight year and competed in 823 plays ... Ranked third on the team in knockdowns with 62 ... Played every offensive snap in nine games (North Carolina, West Virginia, Tennessee, Florida, McNeese State, Auburn, Alabama, Ole Miss and Arkansas) ... Delivered arguably his best game of the year in the Cotton Bowl win over Texas A&M when he racked up a season-best nine knockdowns on 71 snaps ... Led the team in knockdowns against Ole Miss with eight and against Auburn with seven.

SOPHOMORE SEASON (2009)

Starter at left guard in all 13 games for the Tigers ... Played a total of 778 offensive snaps ... Played every snap of LSU's final five games ... For the year, missed one snap at Georgia and the final 12 plays of LSU's blowout win over Tulane ... Played every snap in 11 of LSU's 13 games ... Played season-high 75 snaps in road win over Georgia ... Finished regular season with 40 knockdown blocks ... Had season-high of five knockdowns in win over Louisiana Tech.

REDSHIRT FRESHMAN SEASON (2008)

Played in 12 games with no starts during his redshirt freshman season ... Saw action on the offensive line, as a tight end in short-yardage situations and as part of the shield for LSU's punting unit ... Was often forced to change jerseys during the middle of the game, going from No. 68 when playing the offensive line to No. 81 when switching to tight end ... Saw action on a total of 90 plays from scrimmage, including 18 vs. Troy, 17 vs. Mississippi State and 16 vs. North Texas ... Forced into action for a series against top-ranked Alabama when Herman Johnson went down with an injury ... Saw action in seven plays on that series against Alabama, lining up across from Crimson Tide All-America Terrance Cody ... That drive concluded on 1-yard TD run by Charles Scott to tie the game at 21-21 with 6:12 left in the contest.

FRESHMAN SEASON (2007)

Redshirted as a true freshman for the Tigers in 2007.

HIGH SCHOOL

The No. 1 offensive line prospect in the state for 2007 ... Named to the Rivals.com 250 with a four-star rating ... Played in the inaugural Offense-Defense All-American Bowl in Fort Lauderdale, Fla. ... Member of the New Orleans Times Picayune's Blue-Chip List and Baton Rouge Advocate Second Dozen ... Showed his versatility by being a standout on the defensive line as well ... Named 2006 district MVP and Class 3A first-team all-state on defense with 99 tackles - 28 for losses - and 11 sacks ... Had 70 tackles and five sacks as a junior ... Also a track and field standout in high school ... Won the state title in the shot put and was runner-up in the javelin during his prep career ... Maintained a 3.5 GPA ... Coached by David Comeaux.

PERSONAL

Full name is Joshua Garrett Dworaczyk ... Goes by Josh ... Born Sept. 19, 1989, in Missouri City, Texas ... Parents are Roger and Melissa Dworaczyk ... Has three siblings - Jakob, Kristen, and Joseph ... Earned his undergraduate degree in general studies while participating in commencement in May 2011 and currently undertaking a second major of sports administration.



89 Lavar Edwards

Defensive End 6-5 • 251 • Sr. • 3L Gretna, La. (Desire Street Academy)

Athletic player who provides both talent and experience at defensive end for LSU ... Has started nine games in his career and played in 39 contests ... Racked up 70 tackles, 13.0 tackles for a loss, six sacks, five pass breakups, two forced fumbles, one interception and two fumble recoveries.

JUNIOR SEASON (2011)

Served as a backup at defensive end, playing in all 14 games with one start against Auburn ... Recorded 26 tackles on the year with 45 tackles for a loss of 16 yards, one sack and two quarterback hurries ... Picked up his first sack of the season against Georgia in the SEC Championship Game ... Earned a season-high four tackles, including one TFL, at Ole Miss ... Recovered a fumble at West Virginia that led to a touchdown in the fourth quarter.

SOPHOMORE SEASON (2010)

Played in 13 games with seven starts after the loss of Sam Montgomery to a season-ending injury ... Finished the season with 21 tackles, four tackles for loss, 2.5 sacks, one interception, one forced fumble and one fumble recovery ... Closed the regular season with a great effort at Arkansas where he had four tackles, one sack, one FL and one forced fumble ... Had an outstanding game versus Ole Miss when he tallied four tackles, 1.5 TFLs and picked off a pass and returned it 17 yards ... Did not record any tackles but recovered a fumble against ULM and rumbled 29 yards for a touchdown ... Made his first start of the season versus Tennessee and recorded one sack for a 7 yard loss and a pass breakup.

REDSHIRT FRESHMAN SEASON (2009)

Emerged as key backup at defensive end ... Played in 12 games with one start ... Racked up 23 tackles on the year - 4.5 for a loss of 21 yards - and had 2.5 sacks to his credit ... Started in place of Rahim Alem at right defensive end against Louisiana Tech and responded with three tackles, a career-best two tackles for loss and one sack in the win over the Bulldogs ... Had a half sack for a 1-yard loss against Arkansas ... Other sack came against Vanderbilt and it went for a 9-yard loss ... Also forced a fumble against Vanderbilt ... Set a career-high with five tackles against top-ranked Florida ... Saw his first career action as a Tiger at Washington where he made one solo tackle.

FRESHMAN SEASON (2008)

Redshirted as a true freshman in 2008.

HIGH SCHOOL

Outstanding defensive line prospect that excelled on both sides of the ball in high school ... Ranked among the



Players

top 40 players in Louisiana by Rivals.com ... Named to the Baton Rouge Advocate's Super Dozen ... As a fullback in high school, rushed for over 850 yards and had 10 touchdowns as a junior ... Had 12 touchdown catches as a tight end during his senior season ... Coached by Mickey Joseph.

PERSONAL

Full name is Lavar M. Edwards ... Parents are Leonard Edwards and Cindy Allen ... Born on March 29, 1990 ... Majoring in general studies.

CAREER HIGHS

Total tackles: 5 vs. Florida, 2009 Tackles for loss: 2 vs. Louisiana Tech, 2009 Sacks: 1, five times (Last: vs. Georgia, 2011) Interceptions: 1 vs. Ole Miss, 2010

EDWARDS' CAREER DEFENSIVE STATS

YEAR	G-GS	UT	AT	π	TFL	SACKS	PBU	QBH	INT	FF	FR
2009	12-1	9	14	23	4.5-21	2.5-16	2	1	0	1	0
2010	13-7	9	12	21	4.0-23	2.5-18	1	0	1-17	1	1-29
2011	14-1	9	17	26	4.5-16	1.0-5	2	2	0	0	1-0
Totals	39-9	27	43	70	13.0-6	0 6.0-39	5	3	1-17	2	2-29



47 Tyler Edwards

1 yiti Euvvaius Tight End 6-4 • 235 • Sr. • 3L Monroe, La. (Ouachita Parish)

An experienced player on offense having seen action in 39 games with one start ... Enters the 2012 season as a backup at tight end ... An outstanding

blocker who often plays during short-yardage situations ... Has sure hands and a strong work ethic ... Brother of former LSU standout Eric Edwards, who was the starting tight end on the Tigers' 2003 national title team.

JUNIOR SEASON (2011)

Reserve tight end who played in all 13 games with no starts ... Did not make any catches ... An excellent blocker who contributed to goalline plays and short-yardage situations as a tight end or H-back.

SOPHOMORE SEASON (2010)

Reserve tight end who played in all 13 games with no starts ... Recorded his first career reception as a Tiger in the Cotton Bowl against Texas AGM with a 10-yard catch late in the fourth quarter ... Contributed to goalline plays and situations as a tight end or H-back.

REDSHIRT FRESHMAN SEASON (2009)

Reserve tight end ... Played in 13 games with one start ... First career start came at Ole Miss ... Did not record any offensive statistics in 2009 ... Saw offensive contributions increase as the season progressed ... Took advantage of late-season injuries to Richard Dickson and Mitch Joseph by performing well and thus earning more playing time.

TRUE FRESHMAN SEASON (2008)

Redshirted as a true freshman for the Tigers in 2008.

HIGH SCHOOL

One of the nation's top tight end prospects, earning SuperPrep All-America honors ... Rated by ESPN.com as the nation's No. 6 tight end ... Member of the ESPN.com 150 ... Rated as a four-star tight end and as the nation's No. 26 player at that position by Rivals.com ... The No. 5 rated prospect in Louisiana by Rivals.com ... Member of the Rivals250, the Atlantic Journal Constitution Super Southern 100 and 2008 Baton Rouge Advocate Super Dozen ... Played in Under Armour All-State Game ... Selected as a first team all-state tight end for two consecutive years ... Recorded 19 receptions for 213 yards and two touchdowns as a senior ... As a junior, he finished the season with 23 receptions for 360 yards and four touchdowns ... Coached by John Carr.

PERSONAL

Full name is Tyler Matthew Edwards ... Born Dec. 1, 1988, in Monroe, La. ... Parents are Tim Edwards and Mary Jarrell ... Has two siblings - Eric and Erin ... Majoring in general studies.

CAREER HIGHS

Receptions: 1 vs. Texas A&M, 2010 Yards: 10 vs. Texas A&M, 2010 Touchdowns: 0 Long: 10 vs. Texas A&M, 2010

EDWARDS' CAREER RECEIVING STATS

YEAR	G-GS	REC.	YDS.	TD	LONG
2009	13-1	0	0	0	0
2010	13-0	1	10	0	10
2011	13-0	0	0	0	0
Totals	39-1	1	10	0	10



Micah Eugene Defensive Back 5-11 · 194 · Fr. · RS Lafayette, La. (Acadiana HS)

Talented defensive back who will primarily backup Craig Loston at the strong safety position in 2012 ... Redshirted as a true freshman ... A recipient of the "Most Improved" award for outstanding work during 2012 spring drills ...

Comes from a state championship program at Acadiana High School.

TRUE FRESHMAN SEASON (2011) Redshirted as a true freshman.

HIGH SCHOOL

A three-star prospect according to Rivals.com and Scout.com ... Ranked the No. 13 safety by Scout.com ... Rated as the No. 28 player in the state by Rivals.com and No. 10 by Tigerbait.com ... Recorded two interceptions and five forced fumbles en route to a 5A State Championship his senior season after posting 80 tackles (61 solo) with four interceptions, two forced fumbles and one fumble recovery as a junior ... Rushed for 121 yards on 22 carries and scored the game-winning TD in state championship game win over West Monroe in December of 2010 ... Named to Louisiana 5A All-State team as a senior ... Was named the District 3-5A Defensive MVP in 2010 ... Earned a spot on The Advocate's Super Dozen ... Spent time at running back but is versatile and can play on either side of the ball at LSU ... Coached by Ted Davidson.

PERSONAL

Full name is Micah Shawn Eugene, Jr. ... Parents are Naomi Johnson and Micah Eugene Sr. ... Born Feb. 15, 1993, in Shreveport, La. ... Has two siblings - Mylan and Malik ... Majoring in general studies.



76 Chris Faulk Offensive Tackle 6-6 • 325 • Jr. • 2L Slidell, La. (Northshore)

• 2011 Second-Team All-Southeastern Conference (AP) • 2011 SEC Offensive Lineman of the Week (at Tenn.)

Returning starter at left tackle for LSU ... Displays fantastic quickness and power in pass protection and is a tenacious run blocker ... Teams with Alex Hurst to form one of the best pairs of starting offensive tackles in the nation ... Flourished in his move from right to left tackle prior to the 2011 season ... Earned Second-Team All-SEC honors from the Associated Press in 2011 ... Has played in 25 games with 15 career starts, including 13 at left tackle in 2011.

SOPHOMORE SEASON (2011)

Saw action in all 14 games, starting 13 times at left tackle ... Posted 73.5 knockdowns on 768 snaps ... Ranked third on the team with 73.5 knockdowns behind Will Blackwell (112.5) and T-Bob Hebert (80) ... Named the SEC Offensive Lineman of the Week after he led the team with a career-high 12.5 knockdowns in 69 plays at Tennessee and helped the offense produce 237 rushing yards against the Vols ... Played every offensive snap in five games (Oregon, Florida, Tennessee, Alabama and BCS National Championship Game) ... Played a seasonhigh 74 snaps versus Oregon ... Second on the team with nine knockdowns in 58 snaps at Alabama ... Sidelined with an ankle injury after seven plays at Mississippi State but returned in limited action the next game at West Virginia ... Played a team-high 63 snaps against Northwestern State and finished with five knockdowns ... Moved from right tackle to left tackle during the spring and won the starting job to replace Joseph Barksdale.

REDSHIRT FRESHMAN SEASON (2010)

Came on strong late in the year and played in 11 games with two starts at right tackle ... Earned a starting nod in the final two games of the regular season – Ole Miss and Arkansas ... Competed in 177 plays with 26 knockdowns on the year ... Posted seven knockdowns in three straight games to end the regular season against Louisiana-Monroe, Ole Miss and Arkansas ... Played a season-high 70 snaps with seven knockdowns at Arkansas ... Saw action on the line in five plays versus Florida and tallied two knockdowns ... Was in at tackle on the final play of the Tennessee game and enabled Stevan Ridley to reach the endzone for the game-winner ... Fortered the season as the backun at left tackle to Insenh Barksdale

TRUE FRESHMAN SEASON (2009)

Redshirted as a true freshman in 2009.

HIGH SCHOOL

One of the nation's top prep offensive linemen in 2008, earning Parade All-America honors ... Named first-team all-state in Class 5A as a senior ... Helped lead Northshore to a second-place finish in district 6-5A with a 7-3 record as a senior... As a junior, named second-team all-state in Class 5A ... Named second-team all-district as a sophomore while playing both offensive tackle and defensive end ... Rated a four-star prospect by Rivals.com and Scout.com ... Rated a five-star prospect in the Sports Illustrated Tackle and the No. 9 offensive lineman in the nation by SuperPrep ... Named to the New Orleans Times-Picayune Blue Chip List, the Baton Rouge Advocate Super Dozen and the Mobile Press-Register Southeast 120 ... Also played center on the basketball team at Northshore High School ... Coached by Mike Bourg.

PERSONAL

Full name is Christopher Brook Faulk ... Goes by Chris ... Born Jan. 21, 1990, in Slidell, La. ... Parents are Harris and Christine Faulk ... Has one brother, Harris, Jr. ... Majoring in general studies.



Ego Ferguson

Defensive Tackle 6-3 • 283 • So. • 1L Frederick, Md. (Hargrave (Va.) Military Academy)

Powerful run stopper who will be in the rotation at defensive tackle in 2012 ... Tremendous size and strength ... Served as a backup at the position as

a redshirt freshman and redshirted as a true freshman in 2010... Had a solid 2012 in spring drills and was awarded with the Toby Caston Award as the most outstanding defensive player.

REDSHIRT FRESHMAN SEASON (2011)

Played in 13 games with no starts ... Played in every game except the Mississippi State contest ... Recorded 13 tackles on the year with with 0.5 tackles for loss and one pass breakup ... Set a career high with four tackles against Florida ... Recorded three tackles including half a TFL versus Kentucky ... Saw extensive playing time at West Virginia and recorded two solo tackles and one pass breakup.

TRUE FRESHMAN SEASON (2010)

Redshirted as a true freshman in 2010.

HIGH SCHOOL

One of the top defensive end prospects in high school football in 2009 ... A member of the Rivals 100 and rated as the No. 31 overall prospect in the nation ... Also ranked the No. 6 defensive end in the country by Rivals.com and No. 7 defensive end prospect by Scout.com ... A member of the ESPNU 150... Named a SuperPrep All-American and a member of the SuperPrep Elite 50... A U.S. Army All-American Bowl participant (East roster) ... Tallied 67 tackles and 12 sacks at Hargrave Millitary Academy as a senior ... Posted 97 tackles, including 32 for loss, and 14 sacks as a junior ... Named first-team all-state in Virginia ... Coached by Dave Tavenner.

PERSONAL

Born Sept. 22, 1991 in Miami, Fla. ... Parents are Ego and Brenda Ferguson ... Has five siblings - Jeremy, T.J., Caly, Nadia, and Nia ... Majoring in sports administration.

CAREER HIGHS

Total tackles: 4 vs. Florida, 2011 Tackles for Joss: 0.5 vs. Kentucky, 2011

FERGUSON'S CAREER DEFENSIVE STATS

YEAR	G-GS	UT	AT	π	TFL	SACKS	PBU	QBH	INT	FF	FR
2011	13-0	3	10	13	0.5-0	0	0	1	0	0	0
Totals	13-0	3	10	13	0.5-0	0	0	1	0	0	0



Jarrett Fobbs

Wide Receiver 5-11 • 195 • So. • SQ Shreveport, La. (Huntington)

Athletic player who will push for playing time among a talented group of receivers in 2012 ... Lends great depth to the receiving corps.

REDSHIRT FRESHMAN SEASON (2011)

Saw his first action as a Tiger against Northwestern State but did not record any stats.

TRUE FRESHMAN SEASON (2010)

Redshirted as a true freshman in 2010.

HIGH SCHOOL

Rated the No. 10 prospect in Louisiana by Rivals.com ... Ranked the No. 9 athlete in the nation by SuperPrep Magazine ... Rated the No. 28 athlete in the nation by Rivals.com ... Named to the New Orleans Times-Picayune Blue Chip list ... As a senior, rushed for 705 yards on 84 carries and 12 touchdowns ... Caught 55 passes for 649 yards and five touchdowns while also intercepting four passes as a defensive back ... As a junior, rushed for 614 yards on 95 carries with five touchdowns ... Caught 21 passes for 359 yards and five touchdowns ... Also returned two kickoffs for touchdowns while intercepting four passes as a defensive back ... As a junior, rushed for 614 yards on 95 carries with five touchdowns ... Caught 21 passes for 359 yards and five touchdowns ... Also returned two kickoffs for touchdowns while intercepting four passes as a defensive back ... As a sophomore, rushed for 825 yards on 120 carries and six touchdowns ... Caught 20 passes for 295 yards and four touchdowns ... Received Class 4A honorable mention all-state honors in 2009 ... Rated a four-star recruit by Rivals.com ... Cauchd by Anthony McClain.

PERSONAL

Full name is Jarrett Timothy Fobbs ... Born Oct. 2, 1990 in Shreveport, La. ... Parents are John and Judy Fobbs ... Has two brothers, Jonathan and Jason ... Majoring in business administration with a concentration in management.

FOBBS' CAREER RECEIVING STATS

YEAR	G-GS	REC.	YDS.	TD	LONG
2011	1-0	0	0	0	0
Totals	1-0	0	0	0	0



42 Michael Ford Running Back 5-10 · 215 · Jr. · 2L Leesville, La. (Leesville)

One of the most experienced running backs on the team, serving as one of the go-to options along with Spencer Ware ... Missed most of the spring with a minor injury but will contend for the starting spot in the fall ... Extremely

strong and powerful in the backfield and has shown great speed and quickness in getting to the edge ... Enters the season as the team's leader in rushing with 1,000 yards and 10 touchdowns on 172 carries ... Played in 24 games with five starts. .

SOPHOMORE SEASON (2011)

Played in all 14 games with starts against Northwestern State, Georgia and Alabama in the BCS National Championship Game ... Led the team in rushing yards with 756 ... Produced seven rushing touchdowns, tied for second on the team with Alfred Blue ... Tallied a career-high 96 yards rushing two times - against Oregon and Arkanasa ... Posted a career-long 49-yard run versus Arkanasa ... Led the team in rushing in three games in 2011: vs. Northwestern State (72 yards), vs. Auburn (82 yards) and at Alabama (72 yards) ... Scored two rushing touchdowns each against Oregon, Northwestern State and West Virginia ... Became the first LSU player with six TDs through the first four games of a season since Charles Scott in 2008 ... Rolled to a career night against Oregon with career highs in rushing yards (96) and carries (14), and he tied his career best with two rushing touchdowns ... Received recognition in Bruce Feldman's ESPN.com "Top Workout Warriors" in June 2010 and once again in the summer of 2011 ... Appeared on the cover of *Sports Illustrated* following win vs. Oregon.

REDSHIRT FRESHMAN SEASON (2010)

Played in 10 games and rushed 41 times for 235 yards and three touchdowns ... Started the Arkansas and ULM contests ... Made the second catch of his career and took it 27 yards for a TD against Ole Miss and also carried nine times for 58 yards ... Rushed for his third career TD and finished with six carries for 16 yards versus ULM ... Was outstanding against McNeese State as the team's leading rusher with 86 yards and two touchdowns on 10 carries, including a season-long 36 yard TD run.

TRUE FRESHMAN SEASON (2009)

Redshirted as a true freshman in 2009.

HIGH SCHOOL

One of the nation's top running back prospects for the Class of 2009 ... Named to the Parade Magazine All-America team and was a second-team All-USA selection by USA Today ... Proved to be nearly unstoppable during his senior season at Leesville High School while rushing for 2,953 yards and 29 touchdowns en route to a first-team 4A all-state selection in 2008 ... Wrapped up the regular season with an impressive 443-yard, six-touchdown performance against Tioga ... Led his team to the second round of the Class 4A state playoffs in 2008 ... In his final high school game in a playoff loss to Zachary, rushed 39 times for 299 yards and 3 TDs $\,$... Capped senior season with nine games of 200-vards or better and finished career with 20 straight 100-vard games, a streak that dated back to 2006 ... Broke Leesville rushing record as a senior with 2,447 yards, topping the previous mark of 2,143 set by former LSU standout Cecil Collins in 1994 ... Honored for his performance by being invited to participate in the Hawaii Prep Football Classic in December ... Recognized as one of the nation's top young backs after rushing for 1,334 yards and 18 touchdowns as a sophomore in 2006 ... Rushed for 567 yards in four games as a junior in 2007 before breaking his collarbone just three games into the season ... Rated as the #17 overall player by Scout com A member of The Advocate Super Dozen New Orleans Times-Picavune's Blue Chip List, Atlanta Journal-Constitution Super Southern 100 and the Mobile Press-Register Super Southeast 120 ... Ranked as the No. 2 recruit in the state of Louisiana by SuperPrep ... The nation's No. 3 running back prospect by Scout.com ... Also ranked No. 7 nationally at his position by both ESPN and Rivals.com ... Coached by Terence Williams.

PERSONAL

Full name is Michael Deshown Ford ... Goes by Michael ... Nickname is Shug ... Born May 27, 1990, in Leesville, La. ... Parents are Frank and Tanny Ford ... Has two brothers - Frank and Justin ... Majoring in general studies with concentrations in communication studies, leadership development and sports studies.

CAREER RUSHING HIGHS

Attempts: 14 vs. Oregon, 2011 Yards: 96, twice (Last: vs. Arkansas, 2011; First: vs. Oregon, 2011) Touchdowns: 2, four times (Last: at West Virginia, 2011) Lona: 49 vs. Arkansas, 2011

CAREER RECEIVING HIGHS

Receptions: 1, six times (Last: at Ole Miss, 2011) Yards: 27 vs. Ole Miss, 2010 Touchdowns: 1 vs. Ole Miss, 2010 Long: 27 vs. Ole Miss, 2010

FORD'S CAREER RUSHING STATS

YEA	AR	G-GS	ATT.	YDS.	TD	LONG
203	10	10-2	45	244	3	36 (TD)
203	11	14-3	127	756	7	49
To	otals	24-5	172	1,000	10	49

FORD'S CAREER RECEIVING STATS

YEAR	G-65	REC.	YDS.	TD	LONG
2010	10-2	2	30	1	27 (TD)
2011	14-3	4	10	0	6
Totals	24-5	6	40	1	27

TIGERS

Players



48

Seth Fruge

5-11 • 200 • Jr. • 2L Welsh, La. (Notre Dame)

2011 SEC Academic Honor Roll
 2010 SEC Academic Honor Roll

A walk-on who has worked his way into playing time on special teams ... Sees action on LSU's coverage units for both punts and kickoffs ... Will also serve as LSU's backup holder for field goals and extra points in 2012 ... Member of the 2010 SEC Academic Honor Roll.

SOPHOMORE SEASON (2011)

Played in 12 games with no starts ... Saw action on special teams ... Tallied his first career tackle on kickoff coverage against West Virginia ... Posted an assisted tackle versus Kentucky.

REDSHIRT FRESHMAN SEASON (2010)

Played the first nine games of the season on the Tigers kickoff team ... Did not record any statistics ... Earned his first letter with the Tigers in 2010.

TRUE FRESHMAN SEASON (2009)

Redshirted as a true freshman in 2009.

HIGH SCHOOL

Four sport standout at Notre Dame High School in Crowley ... Played football, baseball, tennis and ran track ... Earned first team All-State honors as a linebacker his senior season in 2009 ... Team was twice runner-up for the state title ... Recorded 143 tackles as a senior.

PERSONAL

Parents are John and Elizabeth Fruge ... Born July 23, 1990 in Welsh, La. ... Is one of eight children in his family ... Majoring in general studies.

CAREER HIGHS

Total tackles: 1, twice (Last: vs. Kentucky, 2011) Tackles for loss: 0 Sacks: 0

FRUGE'S CAREER DEFENSIVE STATS

YEAR	G-GS	UT	AT	π	TFL	SACKS	PBU	QBH	INT	FF	FR	
2010	9-0	0	0	0	0	0	0	0	0	0	0	
2011	12-0	1	1	2	0	0	0	0	0	0	0	
Totals	21-0	1	1	2	0	0	0	0	0	0	0	



30

James Hairston Placekicker/Punter 6-0 • 225 • 50. • 11

Dallas, Texas (Jesuit College Prep)

• 2011 SEC Coaches' All-Freshman Team

Will serve as the kickoff specialist after earning the role early in his true freshman season ... Provides great depth at kicker and punter ... Possesses a strong leg with great accuracy on kickoffs ... Received the Jerry Stovall Special Teams Award for outstanding performance during the spring.

FRESHMAN SEASON (2011)

Played in 11 games and handled the kickoff duties ... Produced 16 touchbacks on 70 kickoffs with an average of 65.7 yards a kick, reaching the 5-yard line ... His 16 touchbacks were the most in a single season for LSU since Chris Jackson had 24 in 2006 when kickoffs came from the 35-yard line instead of the 30 ... Had one of his best games as a Tiger with a career-high five touchbacks on eight kickoffs against Arkansas ... His five touchbacks on eight kickoffs against Arkansas are the most in a game for an LSU kicker since Chris Jackson boomed five touchbacks on eight kickoff against Arizona on Sept. 9, 2006 ... Earned the kickoff duties for the Tigers prior to the game at West Viroinia.

HIGH SCHOOL

Promising place kicker and punter who comes to LSU after playing at Jesuit College Prep School in Dallas ... Rated the sixth-best kicker in the country in the Class of 2011 by kicking guru Chris Sailer ... A finalist in the Top 12 national kicking event hosted by Sailer, earning top honors in the kickoff competition ... Connected on 6-of-6 field goals with a 46-yard long his junior season and had 22 touchbacks, averaging 60.4 yards on deep kickoffs ... Named 2010 UIL 9-5A First-Team kicker, punter and MVP as a senior after connecting on 11-of-16 field goals and 31 of his 33 extra points ... Also had 32 touchbacks and averaged 64.2 yards on kickofffs his senior season ... Made an impression as a punter with 22 punts for a 44.8-yard average and a long of 68 yards ... Member of the 2010 Dallas Morning News Top 100 Area Recruits ... Named Jesuit College Prep's Special Teams MVP his senior season ... Coached by Bob Wunderlick.

PERSONAL


Full name is James Christopher Hairston, Jr. ... Father is Jim Hairston and the late Cheryl Wilson Hairston ...

Step-mother is Amanda Turner Hairston ... Born March 4, 1993 in Dallas, Texas ... Comes from an athletic family - his grandfather played football and ran track at Rice; his uncle played football and baseball at Rice and was later drafted by the New York Yankees; his dad played golf at St. Edward's and SMU; one sister played soccer at Houston and another at SMU; and him mom played golf at SMU and was part of the 1980 AIAW National Championship team for the Mustangs ... Majoring in finance.

CAREER HIGHS

Kickoffs: 9 at Ole Miss, 2011 Kickoff Yards: 557 at Ole Miss, 2011 Kickoff Avg.: 67.7 vs. Georgia, 2011 Touchbacks: 5 vs. Arkansas, 2011

HAIRSTON'S CAREER KICKOFF STATS



27 Kenny Hilliard Running Back 5-11 • 240 • So. • 11 Patterson, La. (Patterson) • 2011 SEC Coaches' All-Fre

• 2011 SEC Coaches' All-Freshman Team • 2011 SEC Freshman of the Week (vs. Arkansas)

Powerful running back who emerged as an outstanding option in the backfield as a true freshman in 2011 ... Versatile athlete who can line up at fullback or running back and has shown great hands out of the backfield ... An integral part of the LSU rushing attack who has shown a knack for finding the endzone ... Received the Alvin Roy Fourth Quarter Award for outstanding performance in the off-season program ... Played in 13 games with no starts during his career ... Nephew of former LSU and New Orleans Saints great Dalton Hilliard.

TRUE FRESHMAN SEASON (2011)

Played in 13 games with no starts ... Came on late in the season to give LSU a four-headed rushing attack ... Tied with Spencer Ware for the team lead in touchdowns scored with nine total (eight rushing, one receiving) ... His eight rushing TDs was the most in a single season by an LSU freshman since Justin Vincent rushed for 10 TDs as a freshman in 2003 ... Scored a career-high three touchdowns in the SEC Championship Game against Georgia when he rushed for two TDs and caught one in the third quarter ... Posted two rushing TDs against Auburn, Western Kentucky and Georgia ... Earned SEC Freshman of the Week distinction after he set career highs with 19 carries and 102 yards and also added one touchdown against Arkansas ... Produced two one-yard touchdowns against Western Kentucky ... Saw action at fullback and tailback ... Stepped in at running back against Auburn and rushed for 65 yards and two touchdowns on 10 carries.

HIGH SCHOOL

Set Louisiana High School record with 8,603 rushing yards during his career at Patterson ... Added 106 rushing T0s during prep career ... Rated as a four-star recruit and as the nation's ninth-best running back according to Rivals.com ... Finished senior season with 279 carries for 1,804 yards and 22 touchdowns despite missing two games due to injury ... Rushed for 1,825 yards and 18 touchdowns as a freshman and continued his high school career with back-to-back seasons of more than 2,000 yards rushing with 2,377 yards and 34 TDs as a sophomore and 2,512 yards and 32 touchdowns as a junior ... Member of the New Orleans Times Picayune Blue-Chip List ... Ranked 120th on the ESPNU Top 150 ... Listed at No. 21 on the Mobile (Ala.) Press-Register Super Southeast 120 ... Rated as the No. 28 overall player on the PrepStar Top 150 ... A three-time member of the LSWA Class 3-A All-State Football Team and three-time LSWA 3A Outstanding Offensive Player ... Coached by Tommy Minton.

PERSONAL

Mother is Brenda Hilliard ... Nephew of former LSU and New Orleans Saints standout running back Dalton Hilliard ... Dalton currently ranks second in LSU history in rushing yards with 4,050 ... Born Oct. 31, 1991 ... Graduated from high school early and enrolled at LSU in January of 2011 ... Majoring in general studies.

CAREER RUSHING HIGHS

Attempts: 19 vs. Arkansas, 2011 Yards: 102 vs. Arkansas, 2011 Touchdowns: 2, three times (Last: vs. Georgia, 2011) Long: 25 vs. Auburn, 2011

CAREER RECEIVING HIGHS

Receptions: 1, three times (Last: vs. Georgia, 2011) Yards: 8 vs. Georgia, 2011 Touchdowns: 1 vs. Georgia, 2011 Long: 8 vs. Georgia, 2011

HILLIARD'S CAREER RUSHING STATS

HILLIARD'S CAREER RECEIVING STATS







72

Alex Hurst Offensive Tackle 6-6 • 340 • Sr. • 3L Bartlett, Tenn. (Arlington)

• 2011 First-Team All-Southeastern Conference (Coaches)

One of the top offensive linemen in the country ... Enters his third season as LSU's starting right tackle ... Teams with Chris Faulk to form one of the best pairs of starting offensive tackles in the nation ... A tremendous hard worker and team leader who has earned the Alvin Roy Fourth Quarter Award for outstanding offseason workouts three straight years ... Also received the Eric Andolsek Leadership Award after spring drills in 2012 ... One of the Tigers' top weight room performers ... Recognized as an All-SEC First Team member by the conference coaches in 2011... Has started 24 career games with appearances in 35 contests.

JUNIOR SEASON (2011)

Starting right tackle for the second-straight season ... Earned First-Team All-SEC recognition by the league coaches ... Started all 14 games at right tackle ... One of only five players on the team to start all 14 games (Will Blackwell, Michael Brockers, Mo Claiborne, Brandon Taylor) ... Competed in 811 plays with 71.5 knockdowns on the season ... The 811 snaps were second most on the team behind Will Blackwell's M22... Played every offensive snap in seven games (Oregon, Mississippi State, Florida, Tennessee, Alabama, Arkansas, BCS National Championship Game) ... Set a career high with 10.5 knockdowns in 75 plays versus Arkansas ... Saw action in all 58 offensive snaps and posted four knockdowns at Alabama ... Credited with seven knockdowns in consecutive games against Kentucky and Florida.

SOPHOMORE SEASON (2010)

Earned a starting role at right tackle for the first nine games before missing the final three contests of the regular season with a leg injury ... Missed the Louisiana-Monroe, Ole Miss and Arkansas games but returned as the starter in the Cotton Bowl ... Posted 48 knockdowns and played 621 snaps on the year ... Played all 76 snaps in the Cotton Bowl win over Texas A6M and finished second on the team with six knockdowns ... It was his first action since exiting in the first quarter of the Alabama game ... Recorded his first double-digit knockdown total with 10 in 76 snaps against Tennessee ... Competed in 65 plays and finished with six knockdowns years. Mississippi State.

REDSHIRT FRESHMAN SEASON (2009)

Played in 12 games with no starts ... Served as a backup at both guard positions on the offensive line for the Tigers ... Also saw action on LSU's field goal and PAT units ... Played in at least one offensive series in three of LSU's last five regular season games, spelling senior Lyle Hitt ... Played best game of career against Penn State in the Capital One Bowl, seeing action on 20 snaps ... Also saw action against Tulane (12 snaps), Ole Miss (9) and Arkansas (8).

TRUE FRESHMAN SEASON (2008)

Redshirted as a true freshman in 2008.

HIGH SCHOOL

Huge offensive line prospect out of Tennessee ... Three-year starter on the offensive line for Arlington High ... Member of the Tennessee Sports Writers' Association's Class 5A first team ... Named to the SuperPrep All-Dixie team ... A member of the Varsity Sports Media's Tennessee Football magazine Phenoms 32, which compiles the top 32 players in the state of Tennessee ... Averaged nearly five pancake blocks a game during his junior and senior seasons ... Wowed coaches during Les Miles Tiger Football camp in the summer of 2007 ... Coached by Chris Wiley.

PERSONAL

Full name is Alex Cordell Hurst ... Born Nov. 8, 1989, in the Grand Cayman Islands ... Parents are Andy and Lucia Hurst ... Has one brother, Drew ... Nickname is "Big Clyde" ... Is an avid hunter and enjoys squirrel hunting ... Majoring in general studies.



84 Nic Jacobs

Tight End 6-5 • 253 • So. • SQ Many, La. (Many)

Enters the 2012 season in the playing rotation along with Chase Clement at tight end ... Served as a backup tight end and special teams contributor as a redshirt freshman ... Solid blocker with good hands as a receiving threat ... Has seen action in 10 career games ... Hometown is pronounced Marre.

REDSHIRT FRESHMAN SEASON (2011) Played in 10 games with no starts ... Reserve tight end who played on special teams units ... Did not record any statistics in 2011.

TRUE FRESHMAN SEASON (2010)

Redshirted as a true freshman in 2010.

HIGH SCHOOL

A dominant run blocker at the tight end position with great size and strength ... Played both tight end and defensive end at the high school level ... Rated the No. 10 tight end prospect in the country by Scout.com ... Named to the New Orleans Times-Picayune Blue Chip List and the Baton Rouge Advocate Super Dozen ... Caught 13 passes for 206 yards as a senior and registered 27 tackles, including three sacks on defense ... Coached by Keith Menard.

PERSONAL

Full name is Nicholas Cozat Marquis Jacobs ... Goes by Nic ... Born Oct. 13, 1991, in Natchitoches, La. ... Parents are Delton and Thelma Edmonson ... Has three siblings - Syble, William and Kimberly ... Majoring in sports administration.

90



Anthony Johnson Defensive Tackle 6-3 • 310 • So. • 1L New Orleans, La. (O. Perry Walker)

 2011 Freshman All-American (CBSSports.com, Sporting News)
 2011 SEC Coaches' All-Freshman Team

Highly-regarded young defensive tackle who heads into the 2012 season as a projected starter ... Will take over for the departed Michael Brockers at one of the defensive tackle positions ... Extremely strong and an intimidating presence ... Came into his true freshman season as one of the best defensive tackle prospects in Louisiana history ... Has not started a game but played in all 14 games as a true freshman.

TRUE FRESHMAN SEASON (2011)

Earned freshman All-America honors by CBSSports.com and Sporting News in his first season ... Played in all 14 games as a backup at defensive tackle ... Made his collegiate debut against Oregon and picked up a tackle, including a half tackle for a loss, on his first play ... Tallied two tackles, both for losses, including his first career sack at Mississippi State ... Credited with 0.5 tackles for a loss against Arkansas.

HIGH SCHOOL

The consensus No. 1 defensive tackle prospect by all major recruiting services in 2010 ... Rated as a five-star prospect by every recruiting service ... The highest rated defensive player in the state of Louisiana ... Selected to the prestigious Parade All-America team ... Awarded the 2010 Louisiana Gatorade Player of the Year ... Is the first lineman, and only third defender, in the 16 years of handing out the honor to win the state's Gatorade Player of the Year nonor ... Named to the USA Today 2010 All-USA First-Team ... Broke the Louisiana Career sack record with 67.5 sacks during his four years at 0.P. Walker ... Awarded the Louisiana 4A Most Outstanding Defensive Player of the Year in 2009 and 2010 ... Four time all-district selection ... Broke the Louisiana freshman sack record ... Recorded 129 tackles, 31 tackles for loss and 17.5 sacks as a senior in 2010 ... Rated the No. 2 overall player in the country by ESPN.com ... A member of ESPNU's Top 150 ... Rated the No. 4 overall player in the country by SESPN.com ... A member of ESPNU's Top 150 ... Rated the No. 4 overall player in the country by 50 LI All-Mmerica game ... Listed as a member of the 2011 Under Armour All-Americam Team and a PrepStar Top 150 All Americam ... Listed in the Sporting News' Top 100 ... Named to the New Orleans Times Picayune's 2011 Blue-Chip List ... Ranked second on the Mobile (Ala.) Press-Register Super South East 120 ... Member of the PrepStar All Southeast Region ... Coached by Emmanuel Powell.

PERSONAL

Parents are Nakisha Johnson and Sherman Patty ... Born Jan. 24, 1993 ... Nicknamed "The Freak" ... Sang in the O.P. Walker choir and also sang National Anthem before some of his high school football games ... Majoring in general studies.

CAREER HIGHS

Total tackles: 2, four times (Last: vs. Georgia, 2011) Tackles for loss: 2.0 at Mississippi State, 2011 Sacks: 1.0 at Mississippi State, 2011

JOHNSON'S CAREER DEFENSIVE STATS

30111406						•						
YEAR	G-GS	UT	AT	π	TFL	SACKS	PBU	QBH	INT	FF	FR	
2011	14-0	6	6	12	3.0-10	1.0-5	0	0	0	0	0	
Totals	14-0	6	6	12	3.0-10	1.0-5	0	0	0	0	0	



96 Mickey Johnson Defensive Tackle 6-1 • 312 • Fr. • RS Covington, La. (St. Paul's)

Young defensive tackle who adds depth to LSU's very talented defensive line ... Redshirted in 2011 after arriving at LSU from St. Paul's in Covington where he was a four-star athlete.

TRUE FRESHMAN SEASON (2011) Redshirted as a true freshman in 2011.





HIGH SCHOOL

A consensus four-star player by every major recruiting site ... A member of the ESPNU 150 ... Rated the No. 11 best defensive tackle by ESPN.com and as the No. 121 player in the country ... Ranked as the No. 17 defensive tackle and No. 11 in Louisiana by Rivals.com ... Tabbed as the No. 20 player in Louisiana by Tigerbait.com ... Graded as the No. 19 defensive tackle by Scoutcom ... Elected to the LSWA Class 5A First-Team All-State ... Registered 50 tackles, 11 sacks and caused 2 fumbles his senior season ... Recorded 31 tackles, 11 tackles for loss and 7 sacks his junior season ... A member of PrepStar's All-American team, the New Orleans Times Picayune Blue Chip List, Mobile (Ala) Press-Register Super Southeast 120 and The Baton Rouge Advocate's Second Dozen ... Ranked the No. 13 player in Louisiana by SuperPrep ... Coached by Kenry Sears.

PERSONAL

Parents are Gordan and Sarina Johnson ... Born Sept. 21, 1991 ... Majoring in mass communication.



Tahj Jones Linebacker 6-2 • 205 • Jr. • 2L

Sulphur, La. (Sulphur)

sophomore ... Was a regular contributor on special teams in his first two seasons ... Seen action in 27 games with one start, notching 33 tackles, 3.5 tackles for loss, one interception and one fumble recovery.

SOPHOMORE SEASON (2011)

A reserve linebacker who played in all 14 games with one start ... Saw extensive playing time on special teams ... Picked up three tackles, including one tackle for loss in the BCS Championship Game against Alabama ... Posted one TFL at Ole Miss ... Tallied his first career interception against Western Kentucky ... Recorded a career-high four tackles against Auburn, including his first career sack, a fumble recovery and a PBU ... Made his first career sack at Tennessee and finished with three tackles.

REDSHIRT FRESHMAN SEASON (2010)

Played in all 13 games with no starts ... Regular contributor on special teams as well as serving as a backup outside linebacker ... Made six tackles during the season, including a season-high three stops versus Louisiana-Monroe ... Had two tackles in SEC win over Mississippi State ... Other tackle came in win over McNeese State.

TRUE FRESHMAN SEASON (2009)

Redshirted as a true freshman in 2009.

HIGH SCHOOL

Two-time 5A first-team all-state selection for Sulphur High School in Southwest Louisiana ... Named to the New Orleans Times-Picayune's Blue Chip list ... Missed three games as a senior with a sprained ankle and still recorded 80 tackles, 11 of them for loss and had seven sacks on way to receiving Class 5A All-State honors...As a junior, recorded 53 tackles, 13 of them for loss and had eight sacks ... Coached by Paul Bourgeois.

PERSONAL

Full name is Tahj Keeynata Jones ... Goes by Tahj ... Born Dec. 27, 1989, in Mamou, La. ... Has four siblings - Darius, Jabal, Eddie and Fairlyn ... Majoring in general studies.

CAREER HIGHS

Total tackles: 4 vs. Auburn, 2011 Tackles for loss: 1.0, three times (Last: vs. Alabama, 2012 BCS Championship Game) Sacks: 1.0 vs. Auburn, 2011 Interceptions: 1 vs. Western Kentucky, 2011

JONES' CAREER DEFENSIVE STATS

YEAR	G-GS	UT	AT	Π	TFL	SACKS	PBU	QBH	INT	FF	FR		
2010	13-0	0	6	6	0	0	0	0	0	0	0		
2011	14-1	9	18	27	3.5-10	1.0-3	1	0	1-1	0	1-0		
Totals	27-1	9	24	33	3.5-10	1.0-3	1	0	1-1	0	1-0		



80

Jarvis Landry Wide Receiver 6-0 • 190 • So. • 1L Convent, La. (Lutcher)

A crisp route runner with solid speed and great hands ... Routinely makes onehanded grabs in practice ... Led all receivers with 120 yards on six catches in the spring game, giving LSU coaches a glimpse at his future potential ...

Expected to line up at receiver when LSU goes to a three-wide set ... Received the Eric Andolsek Leadership Award for outstanding leadership in spring drills and the Ralph Norwood Performance Award for his hard work during the spring ... One of the top performers on special teams as a freshman who has built a reputation for hard hits and strong tackles on kickoff coverage.

TRUE FRESHMAN SEASON (2011)

Played in 14 contests with one start against Kentucky ... Hauled in two catches for 20 yards at Mississippi

State ... Made one catch for a season-long 20 yards versus Western Kentucky ... Returned a punt 31 yards against Northwestern State ... Saw his first snaps as a Tiger against Oregon and made a catch for three yards on his first play ... Finished the season with 11 tackles on special teams ... Produced two bone-jarring hits on special teams against Auburn ... Continued his outstanding play on special teams with two tackles versus both Arkansas and Georgia ... Suffered a setback prior to fall camp when he had a stress fracture in his foot.

HIGH SCHOOL

A five-star recruit ranked as the nation's No. 1 wide receiver by MaxPreps.com and the No. 4 receiver by Rivals. com and Scout.com ... Rated as the No. 3 player in Louisiana by Tigerbait.com ... Displayed his ability at the 2011 Under Armour All-America Game where he was named his teams' most valuable player ... He caught an Under Armour All-America Game record eight passes for 70 yards and a touchdown ... Earned LSWA Class 5A All-State honors his senior season after catching 51 passes for 716 yards and 1 touchdowns ... Made an impression as a junior, catching 62 passes for 1,158 yards and 13 touchdowns ... Ranked 37th overall and the No. 3 receiver on the ESPNU 150 List ... A member of the New Orleans Times Picayune's Blue Chip List, Prep Star's Top 150 Dream Team and the Mobile (Ala.) Press-Register Super Southeast 120 List ... Earned a spot on the Baton Rouge Advocate's Super Dozen ... Ranked No. 25 on MaxPrep.com's 2011 Top 100 List and No. 45 on Sporting News' Top 100 List for 2011 ... Coached by Tim Detillier.

PERSONAL

Full name is Jarvis Charles Landry ... Mother is Dietra Landry ... Born Nov. 28, 1992, in Metairie, La. ... Has one brother, Gerard, who played football at Southern University in Baton Rouge ... Gerard caught 154 passes for 1967 yards and 18 TDs during his four years with the Jaguars ... Also related to former LSU standout Glenn Dorsey ... Majoring in sports administration.

CAREER HIGHS

Receptions: 2 at Mississippi State, 2011 Yards: 20, twice (Last: vs. Western Kentucky, 2011) Touchdowns: 0 Long: 20 vs. Western Kentucky, 2011

LANDRY'S CAREER RECEIVING STATS

YEAR	G-GS	REC.	YDS.	TD	LONG
2011	14-1	4	43	0	20
Totals	14-1	4	43	0	20



Bennie Logan Defensive Tackle

6-3 • 287 • Jr. • 2L Coushatta, La. (Red River)

• 2011 SEC Defensive Lineman of the Week (vs. Miss. State)

One of the nation's top defensive tackles who is a tremendous run stopper ... Will anchor the Tigers at the tackle position as a starter for the second straight year ... Earned the Toby Caston Award for outstanding leadership on defense in the spring ... Played in 17 career games with 13 starts ... Has made 62 career tackles, seven tackles for loss and three sacks ... Came on strong late in the 2011 season, combining for 11 tackles in the final two games of the year.

SOPHOMORE SEASON (2011)

A leader at defensive tackle for the Tigers who played in all 14 games with 13 starts ... Shined in his first season as a starter on the defensive line ... Finished the year ranked sixth on the team in total tackles with 57, including 6.5 tackles for loss and three sacks ... Tied a career high with six tackles in the BCS Championship Game against Alabama ... Recorded a team-best one sack and 1.5 tackles for loss in the BCS title game ... Earned five solo tackles and a forced fumble against Georgia in the SEC Championship Game ... Set a career high with six tackles against Western Kentucky ... Tallied five tackles and also recorded a key blocked field goal at Alabama in the second quarter ... Added a sack and 1.5 TFLs against Kentucky ... Picked up SEC Defensive Lineman of the Week honors after he paced the LSU defense at Mississippi State with five tackles and shattering his career mark for TFLs with 3.0 ... He also picked up his first career sack at MSU ... Made his first career start at right defensive tackle against Dregon and came up big with four tackles and a pass breakup.

REDSHIRT FRESHMAN SEASON (2010)

Played in three games as a redshirt freshman in 2010 ... Saw action against Vanderbilt, McNeese State and Louisiana-Monroe ... Posted five tackles against Louisiana-Monroe, including 0.5 tackles for a loss.

FRESHMAN SEASON (2009)

Redshirted during his first year with the Tigers in 2009.

HIGH SCHOOL

As a senior, totaled 116 tackles, 30 tackles for loss and 15 sacks ... Named 2A first-team all-state for the second year in a row as a senior ... Named District 3-2A Defensive MVP as a senior ... Piled up 93 tackles and 15 tackles for loss as a junior ... Selected first-team all-state in Class 2A as a junior ... Named District 3-2A Defensive Co-MVP, sharing the honor will fellow LSU commitment Chris Davenport of Mansfield ... A four-year starter at defensive end at Red River High School ... Named to the SuperPrep Louisiana Top 40 ... Rated as a three-star prospect by Rivals.com and Scout.com ... Rated as the No. 33 weak side defensive end by Rivals.com ... Rated as the No. 65 defensive end by Scout.com ... Rated as the No. 76 defensive end by ESPN U ... Rated as the No. 9 player in the state of Louisiana by Rivals.com ... Named to the New Orleans Times Picayune Blue Chip List and the Baton Rouge Advocate Second Dozen ... Coached by Reginald Prealow.

Players TIGERS

PERSONAL

Full name is Bennie Cordell Logan ... Goes by Bennie ... Born Dec. 28, 1989, in Shreveport, La. ... Parents are Bennie Frost and Sandra Logan ... Has seven siblings - Lacey, Jeremy, Corey, Adrian, Jessica, Carl, and Mark ... Majoring in general studies.

CAREER HIGHS

Total tackles: 6, twice, (Last: vs. Alabama, 2012 BCS Championship Game) Tackles for loss: 3.0 at Mississippi State, 2011 Sacks: 1.0, three times (Last: vs. Alabama, 2012 BCS Championship Game)

LOGAN'S CAREER DEFENSIVE STATS

YEAR	G-GS	UT	AT	π	TFL	SACKS	PBU	QBH	INT	FF	FR	
2010	3-0	1	4	5	0.5-1	0	0	0	0	0	0	
2011	14-13	22	35	57	6.5-17	3.0-13	1	1	0	1	0	
Totals	17-13	23	39	62	7.0-8	3.0-13	1	1	0	1	0	



64 P.J. Lonergan

Center 6-4 • 305 • Sr. • 3L New Orleans, La. (Rummel)

• 2009 SEC Academic Honor Roll

One of the top centers in college football going into the 2012 season ...

Entering his third year as LSU's starting center ... Is on the watch list for the 2012 Rimington Trophy ... One of four returning starters on the offensive line for the Tigers in 2012... In 2012, will become the first LSU player to start at least one game at center in four different seasons since Ben Wilkerson did it from 2001-04... Played in 29 games during career, starting 26 times ... Talented lineman who is a student of the game ... Equally effective in both run and pass blocking ... His athleticism allows LSU to be more versatile when it comes to blocking schemes ... Does not require the help of an offensive guard to double-team a nose guard ... Started two games as a redshirt freshman in 2009, all 13 games in 2010. and 11 games in 2011... LSU is 22-4 in games in which he's started, including an 11-2 record in 2010 and a 10-1 mark in 2011 ... One of the strongest players to ever play at LSU as he holds the school record in the clean with a 374-pound lift ... Also squats over 500 pounds ... Is a second-generation Tiger as his dad - Pat - played on the offensive line for LSU.

JUNIOR SEASON (2011)

Played in 12 games with 11 starts, all a center ... Saw action on 677 snaps with 65.5 knockdowns ... LSU was 10-1 in games in which he started with the only loss coming to Alabama in the BCS National Championship Game ... Opened season by playing all 74 snaps and recording a career-best 14.5 knockdowns in 40-27 win over No. 3 Oregon ... Came off the bench in the second half against Alabama in November and helped the Tigers to a 9-6 overtime win in Tuscaloosa ... Missed the two previous games [Tennessee and Auburn] with a high ankle sprain, which he suffered in the first half against Florida ... Returned to the starting lineup against Western Kentucky and started the last five games of the season.

SOPHOMORE SEASON (2010)

Started all 13 games at center, leading the Tigers in both knockdown blocks (76) and snaps (863) ... Played every offensive snap in 11 of LSU's 13 games ... Capped season with tremendous overall game in 41-24 win over Texas ABM in the Cotton Bowl as he played all 76 snaps and led Tigers with 12 knockdown blocks ... LSU racked up 446 total yards (288 rushing, 158 passing) and 24 first downs in the win over the Aggies ... The only games in which he wasn't on the field for every offensive snap was against Tennessee (68 of 76 plays) and Louisiana-Monroe (56 of 61 plays) ... Posted team-high knockdowns in five games - seven vs. West Virginia, 10 vs. Florida, eight against McNeese State, eight against Alabama and 12 vs. Texas AGM.

REDSHIRT FRESHMAN SEASON (2009)

Backup center for most of the season ... Took over the starting role during LSU's bowl practice and started against Penn State in the Capital One Bowl, playing all 49 offensive snaps in the contest ... Also started for an injured T-Bob Hebert in win over Louisiana Tech ... Played in a total of four games and logged a total of 118 snaps (12 vs. Tulane, 57 vs. Louisiana Tech, 49 vs. Penn State) ... Also saw action at Alabama ... Named to the SEC Academic Honor Roll following the season.

TRUE FRESHMAN SEASON (2008)

Redshirted as a true freshman in 2008.

HIGH SCHOOL

One of the best run blockers to come out of the state of Louisiana in recent years ... Three-year starter at powerhouse Rummel High School ... Named to the Class 5A all-state and all-metro teams as a senior ... Earned SuperPrep All-Southwest team honors ... A member of the Rivals.com Louisiana Top 40 ... As a junior, captured first-team all-district honors ... Considered the top blocker on an offensive line that produced five 1,000 yard rushers in both 2006 and 2007 ... Coached by Jay Roth.

PERSONAL

Full name is Patrick Michael Lonergan, Jr. ... Nickname is P.J. ... Born July 30, 1990, in New Orleans ... Parents are Pat and Cheryl Lonergan ... Has one sister, Molly ... Dad and uncle both played football at LSU ... His dad lettered for the Tigers as an offensive lineman in 1978 ... Majoring in business management.



Craig Loston

h

Safety 6-2 • 208 • Jr. • 2L Aldine, Texas (Eisenhower)

A hard-hitting defender who goes into fall camp listed as the starter at strong safety for the Tigers ... Gives the Tigers another playmaker in the secondary ... Has good ball skills and possesses tremendous speed ... Came on late in

the year in 2010 and started against Texas A&M in the Cotton Bowl ... Has played in 23 career games with two starts - both as a redshirt freshman.

SOPHOMORE SEASON (2011)

A top reserve at safety who also played on special teams ... Saw action in 10 games with no starts, recording 14 tackles ... Did not play against Kentucky, Florida and Ole Miss ... Set a career high with seven tackles against Auburn ... Posted one tackle and one pass breakup versus Arkansas ... Made two tackles in the opener against Oregon and also forced a fumble on a kickoff that led to an LSU touchdown drive.

REDSHIRT FRESHMAN SEASON (2010)

Played all 13 games with starts against Vanderbilt and Texas A&M ... Finished with 22 tackles, two PBUs, one tackle for a loss and one interception ... Set a season high with five tackles against Texas A&M in the Cotton Bowl ... Had his first tackle for loss against Dle Miss ... Saw extensive action against Louisiana-Monroe and picked off his first career pass to go along with three tackles and one pass breakup against Tennessee ... Earned his first career start at Vanderbilt and finished with two tackles ... Made his first career tackle in the opener against North Carolina ... Played extensively on the special teams units.

TRUE FRESHMAN SEASON (2009)

Played in two games - Washington and UL-Lafayette - on special teams ... Suffered a wrist injury following the UL-Lafayette game and didn't play again in 2009 ... Granted a medical redshirt following the season.

HIGH SCHOOL

Widely considered the best safety in the nation in the Class of 2009 ... Named to the Parade All-America team as well as being named second-team All-USA by USA Today ... Rated the No. 1 safety in high school football in 2008 by Rivals.com, Scout.com and ESPNU ... Rated the No. 1 defensive back by SuperPrep Magazine ... Rated as the No. 2 prospect in Texas by SuperPrep Magazine ... Named SuperPrep Southwest Defensive Player of the Year ... Ranked the No. 17 overall prospect by the Sporting News ... Rated as a five-star recruit by Rivals.com and Scout.com ... Named to the 2009 USA Today All-USA second team as a defensive back ... Participated for the White squad in the Under Armour All-American Bowl in Orlando, Fla. ... As a punior recorded 91 tackles and three interceptions and gained 847 receiving yards while averaging 30 yards per kick return ... Named first team all-state and defensive MVP in Texas class 19:5A as a junior ... Played defensive back, wide receiver and was Eisenhower's punt and kickoff return specialist ... Coached by Ray Evans.

PERSONAL

Full name is Craig Anthony Loston, Jr. ... Born on Dec. 21, 1989 ... Goes by Craig ... Mom is Jackie Henderson-Robertson ... Has three siblings - Chameyon, Shemiah, and Sheniqua ... Cousin of LSU teammate Russell Shepard ... Majoring in general studies.

CAREER HIGHS

Total tackles: 7 vs. Auburn, 2011 Tackles for loss: 1 vs. Ole Miss, 2010 Interceptions: 1 vs. ULM, 2010

LOSTON'S CAREER DEFENSIVE STATS

YEAR	G-GS	UT	AT	π	TFL	SACKS	PBU	QBH	INT	FF	FR		
2010	13-2	12	10	22	1.0-3	0	2	0	1-11	0	0		
2011	10-0	8	6	14	0	0	1	0	0	1	0		
Totals	23-2	20	16	36	1.0-3	0	3	0	1-11	1	0		



54

Justin Maclin Defensive End 6-4 • 241 • So. • RS Memphis, Tenn. (Ridgeway)

Versatile player who can line up at defensive end or linebacker ... Listed primarily as a defensive end after moving to that possession from linebacker last fall ... Possesses outstanding quickness and size ... Used a productive spring to vault to third on the depth chart at right defensive end.

SOPHOMORE SEASON (2011)

Redshirted as a sophomore in 2011.

FRESHMAN SEASON (2010)

Played against Louisiana-Monroe and made one tackle ... Shifted to defensive end during the season where he bolstered the depth after Sam Montgomery was injured.





HIGH SCHOOL

Regarded as one of the top players in the state of Tennessee ... Ranked the No. 5 overall prospect in the state by Rivals.com ... Also received a four-star rating from both Rivals and Scout.com ... A member of the ESPNU 150 and a SuperPrep All-American ... Named to the Mobile Press Register Super Southeast 120 ... Earned Class 5A first-team all-state honors in both 2009 and 2008 ... Recorded 95 tackles and 19 sacks in his junior season ... Competed in the U.S. Army All-American Bowl ... Coached by Rodrick Brown.

PERSONAL

Full name is Justin Edward Maclin ... Born Nov. 6, 1991, in Memphis, Tenn. ... Parents are James Maclin, Jr., and Lisa Maclin-Love ... Father played football at the University of Memphis ... Majoring in sports administration.

CAREER HIGHS

Total tackles: 1 vs. Louisiana-Monroe, 2010

IVIALLI	4 3 LAI	REER	DEL	CIADT	VE JIA	13					
YEAR	G-GS	UT	AT	TT	TFL	SACKS	PBU	QBH	INT	FF	FR
2010	1-0	0	1	1	0	0	0	0	0	0	0
2011	redshir	t									
Totals	1-0	0	1	1	0	0	0	0	0	0	0



Terrence Magee **Running Back** 5-9 • 212 • So. • 1L

Franklinton, La. (Franklinton)

A gifted athlete who will continue to add to the arsenal of running backs in his sophomore season ... Shifty in the backfield with quick hips and feet ... Dealt with nagging injuries late in his freshman season but is expected to be at full

strength for the 2012 season.

TRUE FRESHMAN SEASON (2011)

Played in five games with no starts ... Did not play in the final three games of the season due to an injury ... Rushed seven times for 55 yards at Ole Miss ... Saw his first action as a Tiger against Kentucky and carried the ball 12 times for 38 yards and a touchdown.

HIGH SCHOOL

A special athlete who played quarterback in high school but projects as a running back in college ... Led his team to a 14-1 record and the 2010 Louisiana 4A State Championship ... Named Franklinton's Outstanding Player of the Game following the championship game ... Threw for 203 yards and two scores and added 126 rushing vards in 2010 state title game ... Honored as the Louisiana 4A Most Outstanding Offensive Player of the Year ... Named the 2010 recipient of the Warrick Dunn Award as WAFB's Sportsline Player of the Year ... A consensus three-star prospect by every major recruiting site ... Ranked as the No. 8 player in Louisiana by Tigerbait.com and as the No. 28 athlete nationally by Rivals.com ... A member of the 2011 Times Picayune Blue-Chips and The Advocate's Super Dozen ... Listed in PrepStar's All Southeast Region team ... Threw for 2,634 yards and 35 touchdowns and rushed for 1,370 yards and 19 TDs on 161 carries as a senior ... Honorable mention 4A All-State in baseball as a senior where he pitched and played centerfield ... Coached by Shane Smith.

PERSONAL

Full name is Terrence Tyler Magee ... Parents are Carroll and Terrence Magee ... Born March 16, 1993, in Covington, La. ... Has two siblings - Chasity and Tahj ... Majoring in sports administration.

CAREER HIGHS

Attempts: 12 vs. Kentucky, 2011 Yards: 55 at Ole Miss, 2011 Touchdowns: 1 vs. Kentucky, 2011 Long: 35 at Ole Miss. 2011

MAGEE'S CAREER RUSHING STATS

Totals	5-0	27	133	1	35
2011	5-0	27	133	1	35
YEAR	G-GS	ATT.	YDS.	TD	LONG



Ronald Martin **Defensive Back** 6-1 • 199 • So. • 1L White Castle, La. (White Castle)

Talented athlete who heads into the 2012 season as the backup to Eric Reid at true safety ... Saw action late in the year as a true freshman ... Joined the basketball team after the BCS Championship Game for four games and

rejoined the football team for spring drills ... Will focus solely on football now ... Picked off a pass in the 2012 Spring Game and returned it 40 yards.

TRUE FRESHMAN SEASON (2011)

Played in three games late in the season when Eric Reid and Craig Loston missed playing time with injuries

... Saw action against Ole Miss, Arkansas and Georgia ... Posted three tackles and two pass breakups in his limited playing time ... All three tackles came at Ole Miss ... Credited with a PBU versus Georgia and Ole Miss ... Broke up a potential touchdown pass in the SEC Championship Game against the Bulldogs.

HIGH SCHOOL

A three-star recruit on Rivals.com and Scout.com ... Ranked No. 21 in Louisiana by Tigerbait.com ... A wellrounded athlete that has participated in four sports since his freshman year of high school - football, basketball, baseball and track ... Earned first-team All-State honors in football and basketball ... Played quarterback and safety at White Castle and led his team to the class 1A state title as a senior ... Threw for over 1,400 yards and rushed for more than 1,100 yards and 25 total touchdowns on offense his senior year ... Tallied nine interceptions to go along with 15 pass break-ups on defense ... Member of the 2010 LSWA Class 1A All-State football team ... Named to the Baton Rouge Advocate's Second Dozen ... An all-district performer in baseball as a pitcher and outfielder ... Anchored both sprint relays and ran the 400 meters ... Posted 44 feet in triple jump and 23 feet in the long jump in track ... Coached by Ferrante Dominique.

PERSONAL

Full name is Ronald Jermaine Martin, Jr. ... Parents are Lola Wesley and Ron Martin Sr. ... Born Feb. 26, 1993, in Plaquemine, La. ... Has two siblings - A'shante and Jaion ... Majoring in sports administration.

CAREER HIGHS

Total tackles: 3 at Ole Miss, 2011

Tackles for loss: O PBUs: 1. twice (Last: vs. Georgia, 2011)

MARTIN'S CAREER DEFENSIVE STATS





Tyrann Mathieu Cornerback 5-9 · 175 · Jr. · 2L

New Orleans, La. (St. Augustine)

• 2011 Heisman Memorial Trophy Finalist

- 2011 Bednarik Award Recipient
- 2011 Walter Camp National Player of the Year Finalist
- 2011 First-Team All-American at Cornerback (AP, FWAA, Sporting News, Walter Camp, CBSsports.com, ESPN.com, FoxSportsNext.com, Rivals.com, SI.com)
- 2011 First-Team All-American at Return Specialist (CBSSports.com, Rivals. com. SI.com)
- 2011 National Defensive Player of the Year (FoxSportsNext.com, Rivals.com)
- 2011 Southeastern Conference Defensive Player of the Year (AP)
- 2011 First-Team All-Southeastern Conference (AP. Coaches)
- 2011 SEC Championship Game Most Valuable Player
- 2011 Walter Camp National Defensive Player of the Week (at West Virginia, vs. Arkansas)
- 2011 SEC Defensive Player of the Week (vs. Oregon, vs. Arkansas)
- 2011 Rivals.com National and SEC Player of the Week (vs. Arkansas)
- 2011 Jim Thorpe Defensive Back of the Week (vs. Oregon)
- 2011 Rivals.com SEC Player of the Week (vs. Oregon)
- 2011 Cotton Bowl Defensive Most Outstanding Player
- 2010 First Team Freshman All-America (FWAA, Rivals.com)
- 2010 Freshman All-Southeastern Conference (Coaches)

A 2012 National Player of the Year candidate who is one of the top playmakers in college football history ... A fan favorite who plays well bevond his size with tremendous heart and talent ... The 2011 National Defensive Player of the Year, unanimous first-team All-American and recipient of the Bednarik Award ... Became the first defensive back to be invited to the Heisman Trophy ceremony in New York since Charles Woodson of Michigan in 1997 ... Finished fifth in the 2011 Heisman Trophy voting with 327 total points and 34 first-place votes ... Has a knack for finding the football and coming up with big plays ... In his 26 game career, he has created a total of 14 turnovers (eight fumble recoveries, four interceptions, two forced fumbles recovered by a teammate) ... Owns the school record of 11 forced fumbles, which is four better than the previous record ... The 11 career forced fumbles ranks as the seventh-highest total in NCAA history and is tied with Guss Scott of Florida for the SEC record ... Needs just three forced fumbles to tie the NCAA career record currently held by three players ... Of his 11 forced fumbles, he has recovered six of them and eight of the forced fumbles have resulted in turnovers ... Heads into his junior year as the current NCAA career record holder in forced fumbles per game (0.42) ... His eight career fumble recoveries is tied for third in school history and just three away from tying the school record ... Took over at one of the cornerback positions in 2011 for the departed Patrick Peterson and will man that position again in 2012 ... Recorded 133 career tackles with 93 of those being of the solo variety ... Added 16 tackles for loss of 90 yards, including six sacks for a loss of 48 yards ... Proved to be a dynamic punt returner as well, boasting a 15.6 per return average (27 returns for 421 yards) with two touchdowns ... Has started 14 career games - 10 of those at cornerback, three at nickel back and once at free safety ... Owns four career touchdowns (two punt returns, two fumble recoveries).

SOPHOMORE SEASON (2011)

A unanimous first-team All-American and recipient of the Bednarik Award as the nation's top defensive player, representing the second straight year an LSU player has won the honor ... Became LSU's first Heisman Trophy finalist invited to New York since Charles Alexander in 1977 ... The 2011 SEC Defensive Player of the Year as



voted upon by the Associated Press ... Started 13 games and missed the Auburn contest ... Led the SEC in forced fumbles with six and fumble recoveries with five ... Shattered his own school record in single-season forced fumbles and finished second in LSU single-season fumble recoveries ... Ranked No. 1 nationally in fumble recoveries and was fourth nationally in forced fumbles ... Ranked second in the SEC and fourth nationally in punt return average at 15.6 vards per return and added two touchdowns ... His 421 punt return vards on 21 attempts finished as the sixth-highest total yardage in LSU single-season history ... Team leader in total tackles with 76, including 59 of the solo variety ... Also notched 7.5 tackles for loss of 45 yards, 1.5 sacks, two interceptions and nine pass breakups ... Named the SEC Championship Game MVP against Georgia after he returned a punt 62 yards for a touchdown, finished with 119 return yards, posted four solo tackles and recovered a fumble ... Became just the second player to return a punt for a TD in the game's history and the first defensive player to win the MVP award since 1994 ... Received Walter Camp National Defensive Player of the Week and SEC Defensive Player of the Week honors after he nosted eight solo tackles, two forced fumbles and one fumble recovery against Arkansas in his first career start at safety ... Also returned a punt 92 yards for a touchdown against the Razorbacks, which equaled the third-longest punt return in school history ... Missed the Auburn game for a violation of team rules ... Picked off his second pass of the season and added six tackles and one TFL against Florida ... Showed his game-changing abilities again versus Kentucky as he forced two fumbles, recovered and returned one for a 23-yard touchdown and posted an eight-yard sack ... Named the Walter Camp National Defensive Player of the Week after he came up big once again at West Virginia with a forced fumble that he recovered and an interception on a pass he tipped and returned to the WU 1-yard line ... Leading tackler for LSU at Mississippi State with a career-high tying 10 stops, nine of which were solo, and one TFL ... All over the field against Northwestern State with four tackles, 1.5 TFLs, one PBU, one OB hurry and he combined with Sam Montgomery to record LSU's first sack of the season ... Picked up where he left off in 2010 by recording a career-high and team-leading 10 tackles in the season-opener against Oregon and also forced a fumble on a punt that he returned for his first career touchdown ... Earned SEC Defensive Player of the Week, Rivals.com SEC Player of the Week and the Thorpe Award Defensive Back of the Week honors after his phenomenal performance against Oregon in which he also added a half tackle for a loss and two pass breakups.

FRESHMAN SEASON (2010)

Made an immediate impact as a true freshman, serving as a reserve cornerback and as the nickel back ... Played in all 13 games with one start at left cornerback against Louisiana-Monroe ... Ranked first in the SEC and fifth nationally with five forced fumbles and tied for first in the conference in fumble recoveries with three .. Led the team with seven pass breakups ... Fourth on the team in tackles with 57 ... Was an absolute playmaker on the season with 8.5 tackles for loss, 4.5 sacks, seven pass breakups, five forced fumbles, three fumble recoveries and two interceptions ... Earned Cotton Bowl Defensive Most Outstanding Plaver award after the best game of his young career in which he recorded seven tackles, one tackle for loss, two forced fumbles, one fumble recovery, one interception, one sack and one pass breakup ... Narrowly missed his then-career high in tackles with eight at Arkansas to go along with a sack and two tackles for loss ... Credited with six tackles, 0.5 TFL, one pass breakup that led to an interception and one QB hurry versus Ole Miss ... Recorded four tackles and one PBU versus Alabama, and his PBU led to Kelvin Sheppard's interception ... Tremendous effort at Florida where he recorded two solo stops, forced a fumble that he recovered and broke up a pass ... Made his first career interception and his first career fumble recovery against West Virginia ... Was great against Mississippi State as he tallied four tackles, one six-yard sack, a forced fumble and a PBU ... Outstanding in his first game as a Tiger, recording nine tackles, 1.5 tackles for loss, one sack and a forced fumble in the opener against North Carolina ... Showed great instincts and knowledge of the game during the fall and earned the No. 2 spot at right cornerback behind Patrick Peterson.

HIGH SCHOOL

One of the top defensive back prospects in the state ... A member of the Rivals 250 and rated as the 13th-best cornerback in the nation by Rivals.com ... Rated the No. 9 prospect in the state of Louisiana by Rivals.com ... Named to the New Orleans Times-Picayune 2010 Blue-Chip List, the Baton Rouge Advocate Super Dozen and the Mobile Press Register Super Southeast 120 ... Also a SuperPrep All-American ... Participant in the inaugural Team USA vs. The World game ... Recorded 32 tackles, five interceptions, one sack and one fumble recovery as a senior ... Coached by David Johnson.

PERSONAL

Full name is Tyrann D. Mathieu ... Born May 13, 1992, in New Orleans, La. ... Parents are Tyrone and Sheila Mathieu ... Has four siblings - Tyrone, Devon, Corey and Kerry ... Has more Twitter followers than any player in college football today (@TM7_Era).

CAREER HIGHS

Total tackles: 10, twice (Last: at Mississippi State, 2011) Tackles for loss: 2 at Arkansas, 2010 Sacks: 1, five times (Last: vs. Kentucky, 2011) Interceptions: 1, four times (Last: vs. Florida, 2011) Forced Fumbles: 2, three times (Last: vs. Georgia, 2011) Fumble Recoveries: 1, eight times (Last: vs. Georgia, 2011)

MATHIEU'S CAREER DEFENSIVE STATS

Totals	26-14	93	40	133	16.0-90	6.0-48	16	4	4-16	11	8-52
2011	13-13	59	17	76	7.5-45	1.5-10	9	3	2-16	6	5-39
2010	13-1	34	23	57	8.5-45	4.5-38	7	1	2-0	5	3-13
YEAR	G-GS	UT	AT	Π	TFL	SACKS	PBU	QBH	INT	FF	FR

MATHIEU'S CAREER PUNT RETURN STATS

YEAR	NO.	YDS.	AVG.	TD	LG
2011	27	421	15.6	2	92 (TD)
TOTALS	27	421	15.6	2	92 (TD)

MATHIEU'S CAREER TOUCHDOWNS

3-yard fumble recovery vs. Oregon (Sept. 3, 2011) 23-yard fumble recovery vs. Kentucky (Oct. 1, 2011) 92-yard punt return vs. Arkansas (Nov. 25, 2011) 62-yard punt return vs. Georgia (Dec. 3, 2011)



Zach Mettenberger Quarterback 6-5 • 222 • Jr. • 1L Watkinsville, Ga. (Butler (Kan.) CC)

R

Strong-armed quarterback who enters the 2012 season as the starter at the position ... Has developed into a team leader with a great command of the offense ... Showcased his ability in the LSU spring game when he

completed 14-of-25 passes for 270 yards and two touchdowns ... Earned the Eric Andolsek Leadership Award for outstanding leadership in spring drills and also received the Most Improved Award after the spring game ... Has seen action in five career games at LSU with no starts ... Originally signed with Georgia out of high school ... Spent one season at Georgia before transferring to Butter (Kan.) Community College where he led his team to national title game ... Is the only quarterback on the roster that's taken a snap at the collegiate level.

SOPHOMORE SEASON (2011)

Played in five games with no starts ... Completed 8-of-11 passes for 92 yards and his first career touchdown on a 19-yard strike to Kadron Boone against Northwestern State ... Ran 25 yards on a bootleg down to the oneyard line at Ole Miss ... Entered late against Auburn, West Virginia, and Kentucky and did not attempt a pass as the team ran out the clock.

JUNIOR COLLEGE

Driginally signed with Georgia out of high school ... Spent one year at Georgia before transferring to Butler (Kan.) Community College for the 2010 season ... Did not see any game action at Georgia ... Played one season at Butler Community College leading him team to an 11-1 record and a berth in the JUCO National Championship Game ... His team finished year ranked No. 2 in the nation ... Started all 12 games at Butler, throwing for 2,678 yards and 32 touchdowns with only four interceptions ... Connected on 176-of-299 passes for a 58.9 completion percentage ... Rated as the top-ranked junior college quarterback for the 2011 class by multiple recruiting services ... Listed at No. 17 on the Rivals.com JUCO Top 50 ... Coached at Butler Community College by Troy Morrell.

HIGH SCHOOL

Four-year letterwinner at Oconee County (Ga.) High School ... Graduated early and enrolled at Georgia in January of 2009 ... Offense-Defense All-American and participated in Hawai'i-Polynesian vs. Mainland All-American Bowl ... Invited to 2008 EA Sports Elite 11 Camp ... PrepStar Top 100 Dream Team ... SuperPrep All-Dixie Team.... ESPN.com No. 122 ESPNU 150 list ... Scout.com four star prospect, No. 130 in the nation, No. 6 in Georgia, No. 33 in the South and No. 14 quarterback in nation ... Rated by Rivals.com as the No. 3 strongest arm and No. 11 quarterback in the nation ... 2008 Atlanta-Journal Constitution Georgia 150, Super Southern 100, and Class AAA All-State Honorable Mention ... MVP of Elite 11 Alabama Nike Camp ... 2008 Offensive Player of the Year and Coaches Award recipient at Oconee ... 2008 All-Courty and All-Region (First Team) ... Finished with 2,106 yards passing with 19 touchdowns and only six interceptions during his senior year ... As a junior, completed 62 percent of his passes for 1,333 yards and 10 touchdowns ... Coached in high school by Mitch Olson.

PERSONAL

Parents are Bernie and Tammy Mettenberger ... Born July 16, 1991 ... Majoring in general studies.

METTENBERGER'S CAREER PASSING STATS

YEAR	G-GS	COMPATTINT.	YDS.	TD.	LG
2011	5-0	8-11-0	92	1	24
Totals	5-0	8-11-0	92	1	24

METTENBERGER'S CAREER RUSHING STATS

49

YEAR	G-GS	ATT.	YDS.	TD	LONG
2011	5-0	2	28	0	25
Totals	5-0	2	28	0	25



Barkevious Mingo Defensive End 6-5 • 240 • Jr. • 2L

West Monroe, La. (West Monroe)

 2011 Second-Team All-Southeastern Conference (AP)
 2011 SEC Defensive Lineman of the Week (vs. Auburn)
 2010 Freshman All-Southeastern Conference (Coaches)

One of the fastest defensive ends in America who is poised for an outstanding junior season ... Exceptional length and quickness makes him a terror on opposing quarterbacks, especially on third down passing situations ... Tremendous leadership qualities who was honored with the Tigers' most prestigious spring award in 2012, the Jimmy Taylor Award for outstanding leadership, effort and performance ... Also recipient of the Mike Miley Leadership Award ... Teams with Sam Montgomery to form arguably the best defensive end tandem in college football ... Has played in 27 career games with five starts ... Ranked among the best in the SEC statistically as a sophomore ... Tallied 81 career tackles, a team-best 20.5 tackles for a loss of 134 yards, 10.5 sacks for a loss of 81 yards, 15 quarterback hurries and three forced fumbles ... One of the Tigers' leaders in the community who has read to school kids and visited children's hospital.



SOPHOMORE SEASON (2011)

One of the SEC's most dominant pass rushers who played in all 14 games with four starts ... Backed up Ken Adams early in the season at defensive end ... A second-team All-SEC selection by the Associated Press ... Led the team and ranked third in the SEC in tackles for loss with 15.0 for 93 yards ... Was second on the squad and finished seventh in the SEC in sacks with 8.0 for 60 yards ... His 15.0 tackles for loss ranked ninth in LSU single-season history, while his 8.0 sacks finished ninth as well in single-season school history ... Totaled 46 tackles on the year with 11 quarterback hurries ... Started against Ole Miss, Arkansas, Georgia and Alabama in the BCS Championship Game ... Team-high 1.5 tackles for loss in the BCS title game ... Set a career high with five quarterback hurries in the SEC Championship Game against Georgia ... Posted a career-high three tackles for a loss and two sacks along with one QB hurry against Arkansas ... Posted three solo tackles, including one sack and 2.0 TFLs at Ole Miss ... Set a career high with eight tackles, one sack and a QB hurry versus Western Kentucky ... Named the SEC Defensive Lineman of the Week after tallying a career-high two sacks for a loss of 21 yards with four total tackles and a OB hurry against Auburn ... Posted four tackles, 1.5 tackles for a loss. one sack and one QB hurry against Kentucky ... Recorded one sack and a forced fumble at Mississippi State ... Productive game against Northwestern State as he recorded three tackles, one TFL, one PBU and one QB hurry.

REDSHIRT FRESHMAN SEASON (2010)

Played 13 games with one start at right defensive end at Auburn ... Racked up 35 tackles, 5.5 tackles for loss, 2.5 sacks, six pass breakups, four quarterback hurries, two forced fumbles and one fumble recovery ... Used his long arms and quickness off the edge to finish second on the team with six PBU's ... Credited with four assisted tackles and two PBUs against Alabama ... Made his first career start at Auburn and picked up two tackles and one OB hurry ... Tallied five tackles with 1.5 sacks and a forced fumble against Tennessee ... Registered two OB hurries, one PBU and two tackles against West Virginia ... Stood out at Vanderbilt with five total tackles, one 11-yard sack and a forced fumble ... Saw his first action as a Tiger in the opener against North Carolina and made his presence known by recording three solo tackles with one tackle for a loss and a fumble recovery.

FRESHMAN SEASON (2009)

Spent his true freshman season on the scout squad ... Redshirted in 2009.

HTGH SCHOOL

A 5A first-team all-state selection who recorded 59 tackles to go with seven tackles and four tackles for losses in helping West Monroe to the state championship game in 2008 ... Added four forced fumbles and recovered seven fumbles in 2008 ... As a junior, tallied 55 tackles to go with six sacks and 12 tackles for loss ... Named all-state in Class 5A as a junior ... A four-star prospect according to Rivals.com and Scout.com ... Rated as the No. 8 linebacker in the country by SuperPrep ... Rated as the No. 6 strong side linebacker by Scout.com ... Rated as the No. 9 outside linebacker by Rivals.com ... A member of the Rivals 250 and Scout 300 ... Rated as the No. 5 best athlete among linebackers by Rivals.com ... Rated as the No. 3 player in the state of Louisiana by SuperPrep ... Ranked as the No. 8 player in the state of Louisiana by Rivals.com ... Rated as the No. 63 overall prospect in the Mobile Press-Register Super Southeast 120 ... Named to the New Orleans Times Picayune Blue Chip List and the Baton Rouge Advocate Super Dozen ... Coached by Don Shows.

PERSONAL

Full name is Barkevious Levon Mingo ... Nickname is KeKe (pronounced Key-Key) ... Born Oct. 4, 1990, in Belle Glades. Fla. ... Dad is Hugh Mingo and mom is Barbara Johnson ... Has four siblings - Hugh Mingo III. Hughtavious Mingo, Malik Johnson and LaDarian Johnson ... Majoring in sports administration.

CAREER HIGHS

Total tackles: 8 vs. Western Kentucky, 2011 Tackles for loss: 3.0 vs. Arkansas, 2011 Sacks: 2.0, twice (Last: vs. Arkansas, 2011; First: vs. Auburn, 2011)

MINGO'S CAREER DEFENSIVE STATS

YEAR	G-GS	UT	AT	π	TFL	SACKS	PBU	QBH	INT	FF	FR
2010	13-1	18	17	35	5.5-41	2.5-21	6	4	0	2	1-0
2011	14-4	21	25	46	15.0-93	8.0-60	2	11	0	1	0-0
Totals	27-5	39	42	81	20.5-134	10.5-81	8	15	0	3	1-0



46

Kevin Minter Linebacker 6-2 • 242 • Jr. • 2L Suwanee, Ga. (Peachtree Ridge)

A hard hitting linebacker who will be one of the Tigers' top defensive leaders in 2012 ... Holds the most experience of any Tiger linebacker on the roster and will command the starting Mike linebacker spot for the second straight

season ... Explosive player with tremendous leg strength ... Owns 11 career starts and has played in 25 games ... Tallied 76 career tackles, 3.5 tackles for a loss of 15 yards, one sack, one forced fumble and one fumble recovery that resulted in his first career touchdown.

SOPHOMORE SEASON (2011)

LSU's starting Mike linebacker who played in 14 games and made 11 starts ... Ranked fifth on the team in total tackles with 61, including 40 solo stops ... Added 3.5 tackles for a loss off 15 yards, one sack, one fumble recovery and one forced fumble ... Notched his first career sack for a loss of seven yards and finished with five tackles in the BCS Championship Game against Alabama ... Scored his first career touchdown on a fumble recovery in the endzone at Ole Miss ... Set a career high with 11 tackles versus Western Kentucky ... Earned his first PBU against Georgia ... Forced a fumble versus Florida and posted a tackle for a loss against Kentucky ... Made his first career start against Oregon and produced four tackles including a half tackle for a loss.

REDSHIRT FRESHMAN SEASON (2010)

Saw action in 11 games with no starts ... Finished the year with 15 total tackles ... One of the strongest players on the team as he squatted a team-best 545 pounds in May 2010 ... Third on the team in tackles in the opener against North Carolina as he recorded six stops, including four solo tackles ... Served as the backup to senior Kelvin Sheppard at Mike linebacker.

TRUE FRESHMAN SEASON (2009)

Redshirted as a true freshman in 2009 ... Graduated high school early and enrolled at LSU in January 2009 ... Participated in spring practice prior to his true freshman season in 2009.

HIGH SCHOOL

A Class 5A first-team all-state selection as a senior ... As a senior, tallied 113 tackles while plaving in only 10 games ... Helped lead Peachtree Ridge to the playoffs before suffering an injury that kept him out of their run to the Class 5A state championship ... As a junior, recorded 137 tackles and six sacks as a middle linebacker ... Was an honorable mention to the Class 5A all-state team as a junior as well as a first-team all-district and all-county selection ... Played defensive end as a freshman and sophomore, totaling a combined 154 tackles in two years at the position ... Started all four years in high school ... A four-star prospect according to Rivals.com and Scout.com ... A five-star prospect in the Sports Illustrated Takkle Top 200 ... Rated as the #15 Linebacker in the nation by SuperPrep ... Rated as the #17 inside linebacker in the nation by Rivals.com ... Rated as the #4 middle linebacker in the nation by Scout.com ... Rated as the #11 outside linebacker in the nation by ESPN U ... Rated as the #7 prospect in the state of Georgia by SuperPrep ... Rated as the #23 overall prospect in the state of Georgia by Rivals.com ... Rated as the #79 overall prospect in the Mobile Press-Register Super Southeast 120 ... Named to the Atlanta Journal-Constitution Super Southern 100 ... A member of the Rivals 250 ... Coached by Bill Ballard.

PERSONAL

Full name is Kevin Christopher Minter ... Born Dec. 3, 1990 ... Parents are Willie May Hollis and Leonard Minter ... Maioring in sports administration.

CAREER HIGHS

Total tackles: 11 vs. Western Kentucky, 2011 Tackles for loss: 1.0, three times (Last: vs. Alabama, 2012 BCS Championship Game) Sacks: 1.0 vs. Alabama, 2012 BCS Championship Game

MINTER'S CAREER DEFENSIVE STATS

YEAR	G-GS	UT	AT	π	TFL	SACKS	PBU	QBH	INT	FF	FR
2010	11-0	5	10	15	0	0	0	0	0	0	0
2011	14-11	21	40	61	3.5-15	1.0-7	1	0	0	1	1-0
Totals	25-11	26	50	76	3.5-15	1.0-7	1	0	0	1	1-0

Totals	25-11	26	50	76	3.5-15	1.0-7	1	0	0	1	1-0	
2011	14-11	21	40	61	3.5-15	1.0-7	1	0	0	1	1-0	
5010	11-U	5	IU	15	U	U	U	U	U	U	U	



Sam Montgomery

Defensive End 6-4 • 245 • Jr. • 2L Greenwood, S.C (Greenwood)

2011 Ted Hendricks Defensive End of the Year Finalist • 2011 First-Team All-American (FWAA, FoxSportsNext. com

• 2011 Second-Team All-American (SL.com)

- 2011 Third-Team All-American (AP, Rivals.com)
- 2011 First-Team All-Southeastern Conference (AP, Coaches)
- 2011 SEC Co-Defensive Lineman of the Week (Alabama)
 - 2011 SEC Defensive Lineman of the Week (vs. Kentucky)
 - 2010 Freshman All-SEC (Coaches)

One of college football's most dominant defensive ends ... Finalist for the Ted Hendricks Award as a sophomore and will be a candidate for the national defensive end award again in 2012 ... Terrific athleticism with great size and a high motor ... A returning first-team All-American who teams with Barkevious Mingo to form one of the nation's most terrorizing defensive end tandems ... After missing the final eight games of the 2010 season to a knee injury, turned in a dominant sophomore season ... Has played in 19 games with 16 starts ... Recipient of the Toby Caston Award for outstanding performance in 2012 spring drills ... One of two LSU players on the watch list for the 2012 Lott Trophy, which recognizes achievement on and off the field ... Racked up 67 tackles, 19.5 tackles for a loss of 88 vards and 11.0 sacks for a loss of 71 vards in two seasons ... Needs just six sacks to crack the LSU career top 10 in sacks ... Gifted athlete who also starred on the basketball court in high school.

SOPHOMORE SEASON (2011)

A first-team All-American as selected by the Football Writers Association of America ... Also recognized as a second-team All-American by SI.com and a third-team All-American by the Associated Press ... Played in all 14 names with 11 starts at right defensive end. Led the team and ranked sixth in the SEC with 9.0 sacks which finished as the fourth-highest total in LSU single-season history ... Ranked second on the squad and eighth in the SEC with 13.5 tackles for a loss of 63 yards ... Posted at least half a sack in eight of 14 games ... Finished ninth on the team in total tackles with 49 ... Tallied 2.0 tackles for loss and one sack versus Arkansas ... Credited with one sack against Western Kentucky and one against Georgia in the SEC Championship Game ... Named SEC Co-Defensive Lineman of the Week with Arkansas' Jake Bequette after he set a career high with two sacks and tied his career best with six total tackles at Alabama ... Tied his career high with six tackles against Auburn and added 1.5 TFLs and one sack ... Named the SEC Defensive Lineman of the Week after his performance against Kentucky when he tied his career high with six tackles and two TFLs and earned 1.5 sacks ... Combined with Tyrann Mathieu to record LSU's first sack of the season against Northwestern State as he

finished with five tackles, one TFL and half a sack ... Made the start at right defensive end and tallied four tackles with a team-high 15 tackles for loss and a forced fumble recovered by Eric Reid in the opener against Oregon.

REDSHIRT FRESHMAN SEASON (2010)

Started the first five games of the year before sustaining a season-ending right knee injury in the first quarter of the Tennessee game ... Despite the injury, still earned Freshman All-SEC honors by the league coaches ... Ended his season with 18 tackles, 6.0 TFLs and two sacks ... Tied his career high with six tackles and two tackles for loss against West Virginia ... Tallied a career-high six tackles with 1.5 TFLs versus Mississippi State ... Displayed his explosiveness again at Vanderbilt by recording his second sack in his second career game ... Started against North Carolina in his first career appearance and was outstanding with four tackles, 1.5 tackles for a loss and one sack ... Earned the starting position at right end during fall camp.

TRUE FRESHMAN SEASON (2009)

Redshirted as a true freshman in 2009.

HIGH SCHOOL

Widely considered one of the top defensive end prospects in the Class of 2009 ... Rated the No. 2 defensive end by ESPNU ... Rated the No. 6 defensive end and No. 3 pass rusher by Rivals.com ... Rated the No. 2 prospect in South Carolina by SuperPrep Magazine ... Named to Sports Illustrated/TAKKLE Top 200, the Atlanta Journal Constitution's Super Southern 100 and the Mobile Press Register's Super Southeast 120 ... Participated for the White squad in the Under Armour All-American Bowl in Orlando, Fla. ... As a senior, recorded 85 tackles, 15 of them for loss and had 11 sacks on way to receiving South Carolina All-State honors ... As a junior, recorded 65 tackles, 20 of them for loss and had 15 sacks ... Was a standout basketball player as well ... Coached by Shell Dula.

PERSONAL

Full name is Sidney Sammual Montgomery ... Goes by Sam ... Nickname is "Sonic" Sam ... Born May 25, 1990 in Greenwood, S.C. ... Parents are Sidney and Debra Montgomery ... Has two siblings - J.D. and Amanda ... An avid video gamer who also enjoys watching cartoons ... Majoring in general studies.

CAREER HIGHS

Total tackles: 6, five times (Last: at Alabama, 2011) Tackles for loss: 2.0, four times (Last: vs. Arkansas, 2011) Sacks: 2.0 at Alabama, 2011 Forced Fumbles: 1 vs. Oregon, 2011

MONTGOMERY'S CAREER DEFENSIVE STATS

YEAR	G-GS	UT	AT	π	TFL	SACKS	PBU	QBH	INT	FF	FR
2010	5-5	6	12	18	6.0-25	2.0-16	0	0	0	0	0
2011	14-11	23	26	49	13.5-63	9.0-55	0	1	0	1	0
Totals	19-16	29	38	67	19.5-88	3 11.0-71	0	1	0	1	0



52

Luke Muncie

6-3 • 220 • Jr. • 2L Klein, Texas (Oak)

Talented linebacker who projects to start at the Will linebacker position in 2012 ... Stood out on special teams coverage as a sophomore ... Seen action in 20 career games and made 15 tackles.

SOPHOMORE SEASON (2011)

Played in all 14 games with no starts as a reserve linebacker and regular contributor on special teams ... Registered three tackles against Northwestern State and Western Kentucky ... Posted half a tackle for a loss against Northwestern State ... Earned a pass breakup on a near interception at West Virginia.

FRESHMAN SEASON (2010)

Played in six games with no starts ... Made one tackle each against McNeese State and Louisiana-Monroe.

HIGH SCHOOL

A member of the SuperPrep Southwest Team ... Rated the No. 26 safety prospect by ESPNU ... A three-star prospect by both Rivals and Scout.com ... Earned an invitation to the 2010 Under-Armour All-American Bowl ... Named first-team all-district as a senior ... Tallied 71 tackles (five for loss), three sacks, two forced fumbles and two fumble recoveries ... Recorded 78 tackles, four interceptions and seven pass breakups as a junior en route to first-team all-district honors ... Registered 67 tackles and three forced fumbles in his sophomore season ... Coached by David Smith.

PERSONAL

Full name is Luke Douglas Muncie ... Born Nov. 22, 1991, in Omaha, Neb. ... Parents are John and Kelly Muncie ... Has two siblings - Jacobe and Madelyn ... Father played football and mother ran track and played softball at Iowa Wesleyan ... Majoring in sports administration.

CAREER HIGHS

Total tackles: 3, twice (Last: vs. Western Kentucky, 2011) Tackles for loss: 0.5 vs. Northwestern State, 2011 Sacks: 0

MUNCIE'S CAREER DEFENSIVE STATS

YEAR	G-GS	UT	AT	π	TFL	SACKS	PBU	QBH	INT	FF	FR
2010	6-0	0	2	2	0	0	0	0	0	0	0
2011	14-0	6	7	13	0.5-0	0	1	0	0	0	0
Totals	20-0	6	9	15	0.5-0	0	1	0	0	0	0



43

Connor Neighbors

5-10 • 233 • So. • SQ Huntsville, Ala. (Huntsville)

Sophomore who goes into the 2012 season with an opportunity to see playing time behind J.C. Copeland at fullback ... Saw action in a backup role last year

... Good blocker who is extremely strong and aggressive ... Fits perfectly into the fullback role for the Tigers ... Played in five games during his career with no starts.

REDSHIRT FRESHMAN SEASON (2011)

Played against Northwestern State, Auburn, Western Kentucky and Georgia but did not record any statistics.

TRUE FRESHMAN SEASON (2010)

Saw action in the season-opener against North Carolina but then sat out the remainder of the season ... Granted a medical redshirt.

HIGH SCHOOL

Prepped at Huntsville High School as an inside linebacker.

PERSONAL

Full name is James Connor Neighbors ... Born Dec. 13, 1991 ... Comes from a long line of college football players in his family ... His brother, Wesley, played as a defensive back for Alabama last year ... The two both dressed and were on opposing sidelines when the two teams met for the national title a year ago ... His father, Wes, played center for the Tide from 1983-86 and his grandfather, Billy, played on Alabama's 1961 national championship team ... Majoring in business administration.

NEIGHBORS' CAREER RUSHING STATS

YEAR	G-GS	NO.	YDS.	TD	LONG
2010	1-0	0	0	0	0
2011	4-0	0	0	0	0
Totals	5-0	0	0	0	0



55 Elliott Porter

6-4 • 278 • So. • SQ Waggaman, La. (Kentucky)

Transferred to LSU in 2011 after enrolling at Kentucky as a freshman in 2010 ... Originally signed with LSU in February of 2010 but enrolled at Kentucky ... Spent one the fall semester of 2010 at Kentucky before transferring back

to LSU in 2011 ... Sat out the 2011 season due to NCAA transfer rules ... Established himself as the backup at center entering his sophomore season in 2012 ... A strong competitor with good football acumen who adds solid depth for LSU at center ... Received the Most Improved Award after spring practice.

REDSHIRT FRESHMAN SEASON (2011)

Transferred to LSU in January 2011 and sat out the season due to transfer rules ... Practiced at the center position to build depth for the Tigers.

TRUE FRESHMAN SEASON AT KENTUCKY (2010)

Redshirted as a true freshman at Kentucky.

HIGH SCHOOL

High school defensive tackle who is projected to switch to the offensive line in college ... Rated the No. 24 offensive guard prospect in the nation and the No. 14 overall prospect in Louisiana by Rivals.com ... A SuperPrep All-American and a member of the Times-Picayune Blue-Chip List ... Earned an invitation to the Offense-Defense All-American Bowl ... Recorded 65 tackles his senior year after missing five games due to arthroscopic surgery and a hamstring injury ... Recorded 85 tackles and 20 tackles for a loss in his junior season along with 11 sacks ... Helped his team advance to the state championship game in each of his first three seasons of high school ... Coached by Scott Bairnsfather at Shaw HS.

PERSONAL

Full name is Elliott Dwain Porter ... Born Dec. 9, 1991 ... Majoring in sports administration.

LSU 79

Players TIGERS

TIGERS / Players



15 Jerrard Randall Quarterback 6-1 • 180 • Fr. • RS Hollywood, Fla. (Miramar)

An athletic dual-threat passer who can create plays with his legs and his arm ... Possesses one of the strongest arms on the team ... Displayed his athleticism in the spring game when he rushed four times for 27 yards and

finished 3-of-4 passing for 24 yards ... Goes into the fall in a battle with Stephen Rivers for playing time behind Zach Mettenberger ... Will likely be called on for quarterback runs or short-yardage situations.

TRUE FRESHMAN SEASON (2011)

Redshirted as a true freshman in 2011.

HIGH SCHOOL

One of the top quarterback prospects in the state of Florida ... A consensus four-star recruit by all major recruiting services ... Rated as the No. 10 dual-threat quarterback and the No. 47 player in the state of Florida by Rivals.com ... Tabbed as the 14th-ranked quarterback by Scout.com and No. 8 QB by ESPN.com ... A member of the ESPNU 150 and Mobile Press Register Super Southeast 120 ... Led Chaminade-Madonna to the state semifinals as a junior, passing for 1,700 yards and 14 touchdowns and rushing for 1,074 yards and 18 TDs ... Picked up second team All-State honors and named first team All-Broward County quarterback by the Miami Herald following his junior season ... As a senior, threw for 1,571 yards and nine touchdowns to go along with 531 rushing yards and nine TDs ... Coached by Tim Tyrell.

PERSONAL

Born March 15, 1993 ... Hometown is Hollywood, Fla. ... Majoring in sports administration.



59

Jermauria Rasco Defensive End 6-3 • 255 • So. • 1L

Shreveport, La. (Evangel Christian)

An outstanding young defensive lineman with a bright future at LSU ... Extremely athletic and a great pass rusher ... Worked his way into the rotation on the line as a true freshman in 2011... Played in nine games as a true

freshman ... Came to LSU as a five-star recruit from Evangel in Shreveport.

TRUE FRESHMAN SEASON (2011)

Played in nine games but did not start ... Earned his way into the mix at defensive end with great athleticism and knack for getting to the quarterback ... Posted two sacks on the year - against Auburn and in the SEC Championship Game against Georgia ... Tallied a career-high four tackles versus Florida ... Saw his first action as a Tiger at West Virginia and made an immediate impact with two solo tackles, including one for a two-yard loss.

HIGH SCHOOL

Rated as a five-star player and as the nation's No. 8 defensive end by Scout.com ... Given four stars by ESPN. com and Rivals.com ... Ranked as the No. 8 defensive end, No. 168 player nationally and No. 9 in the state of Louisiana by Rivals.com ... Tabbed No. 9 in the state by Tigerbait.com ... A member of Rivals.com 250 ... Voted Class 2A Defensive MVP by LSWA ... Earned LSWA Class 2A All-State First Team selection ... City of Shreveport Defensive MVP ... Tallied 92 tackles and 21 sacks his senior season ... Registered 86 tackles, 10.5 sacks, 5 fumble recoveries and 2 forced fumbles his junior year ... A participant in the U.S. Army All-American game ... A member of the PrepStar Dream Team 150, New Orleans Times Picayune Blue Chip List, the Baton Rouge Advocate Super Dozen and the Mobile (Ala.) Press-Register Super Southeast 120 ... Rated as the No. 4 prospect in Louisiana by SuperPrep ... Coached by Phillip Deas.

PERSONAL

Mother is Gwendolyn Rasco ... Born Oct. 5, 1992 ... Majoring in sports administration.

CAREER HIGHS

Total tackles: 4 vs. Florida, 2011 Tackles for loss: 1.0, three times (Last: vs. Georgia, 2011) Sacks: 1.0, twice (Last: vs. Georgia, 2011)

RASCO'S CAREER DEFENSIVE STATS

YEAR	G-GS	UT	AT	π	TFL	SACKS	PBU	QBH	INT	FF	FR	
2011	9-0	10	7	17	3.5-21	2.0-17	0	0	0	0	0	
Totals	9-0	10	7	17	3.5-21	2.0-17	0	0	0	0	0	



Eric Reid

Safety 6-2 • 208 • Jr. • 2L Geismar, La. (Dutchtown)

- 2011 Second-Team All-American (Rivals.com) • 2011 Second-Team All-Southeastern Conference (AP)
- 2011 FWAA/Bronko Nagurski National Defensive Player of the Week (at Alabama)

• 2011 Rivals.com National Defensive Player of the Week (at Alabama) • 2011 SEC Defensive Player of the Week (at Alabama) • 2011 SEC Academic Honor Roll

One of the nation's top hard-hitting safeties who is a leader on and off the field for the Tigers ... Came on strong during his freshman season and emerged as the starter at free safety as a sophomore where he became a second-team All-America recipient ... A strong athlete who uses his size and instincts on the field to put himself in a position to make plays ... Reminds people of former LSU All-American LaRon Landry, now a member of the New York Jets ... Heads into his junior season as a candidate for the Lott Trophy, which recognizes on and off the field performance ... Carries a 3.2 grade point average in LSU's E.J. Ourso College of Business ... Has made 16 career starts and played in 26 games ... In two seasons, has recorded 108 tackles, 3.5 tackles for loss, four interceptions, one fumble recovery and one forced fumble.

SOPHOMORE SEASON (2011)

A second-team All-American by Rivals.com and a second-team All-SEC selection by the Associated Press ... Displayed a tremendous knack for making big plays at free safety ... Tied for the team lead in total tackles (76) with Tyrann Mathieu with 53 of those being solo ... Ranked 23rd in the SEC in total tackles ... Started 13 games and missed the Arkansas game with a quad injury ... Tallied two tackles for loss, two interceptions, three pass breakups and two forced fumbles ... Made a career-best and team-leading 11 tackles in the BCS Championship Game against Alabama ... Was the first double-digit tackle game of his career with nine of those being of the solo variety ... Returned from injury in the SEC Championship Game against Georgia and led the team in tackles with seven, including five solo stops ... Left the game early at Ole Miss after suffering a guad injury ... Notched eight tackles against Western Kentucky ... Earned SEC Defensive Player of the Week recognition and was named the Nagurski National Defensive Player of the Week after he had six tackles, including one for a sixyard loss, a forced fumble and a key interception in the fourth quarter at Alabama ... The game-changing pick, voted the top defensive play of the regular season by ESPN's Kirk Herbstreit, occurred in the fourth quarter when Reid battled tight end Mike Williams and came down with the ball at the 1-yard line ... Posted seven solo tackles against Auburn and added his first career forced fumble ... Earned his third career interception and first of the season at Tennessee and finished with four tackles ... Recorded four tackles and his first career fumble recovery in the opener against fregory. His fumble recovery in the third quarter against the Ducks set up a short touchdown drive that gave LSU a double-digit lead ... Earned the starting spot at free safety during the fall and emerged as a team leader.

FRESHMAN SEASON (2010)

Played in 13 games with starts in the final three games of the regular season ... Starts came against Louisiana-Monroe, Ole Miss and Arkansas ... Ended the season with 32 tackles, two interceptions, 1.5 tackles for a loss and one pass breakup ... Finished the season in outstanding fashion as the Tigers' fourth-leading tackler in the Cotton Bowl against Texas A6M with five stops ... Also tallied an interception and returned it 34 yards against the Aggies ... Recorded the first interception of his career at Arkansas ... Made his first career start at strong safety against UL-Monroe and registered five tackles and one pass breakup ... Stepped in for an injured Brandon Taylor to earn a season-high six tackles and one tackle for loss in 24-21 win over Alabama.

HIGH SCHOOL

Widely considered one of the top safety prospects in the country ... Member of the Rivals.com Top 100 and rated as the top defensive player in the state ... A four-star prospect by both Rivals and Scout.com ... Ranked in the ESPNU Top 150 ... Rated the No. 4 safety by Scout.com ... Also a SuperPrep All-American and a member of the SuperPrep Elite 50 ... Named to the PrepStar Top 150 Dream Team ... Earned one of the starting safety spots for the West Roster in the 2010 U.S. Army All-American Bowl ... Impressed bowl coaches with his leadership and ability to play the run ... Named to the Times-Picayune Blue-Chip List, the Baton Rouge Advocate Super Dozen and the Mobile Press Register Super Southeast 120 ... Received Louisiana Class 5A all-state honors as a senior after registering 45 tackles and three interceptions ... Recorded 78 tackles, nine sacks, four interceptions and three fumble recoveries as a junior ... Coached by Benny Saia.

PERSONAL

Full name is Eric Todd Reid ... Born Dec. 10, 1991, in Baton Rouge, La. ... Parents are Eric, Sr., and Sharon Reid ... Has three siblings - Christina, Ryan and Justin ... Father was a three-time All-American hurdler for LSU from 1984-87 and is a member of the LSU Athletic Hall of Fame ... Father was the NCAA champion in the 110-meter hurdles as a senior in 1987 and he holds the school record for the 110-meter hurdles with a time of 13.50 seconds ... Majoring in business administration.

CAREER HIGHS

Total tackles: 11, vs. Alabama, 2012 BCS Championship Tackles for loss: 1.0, three times (Last: at Alabama, 2011) Interceptions: 1, four times (Last: at Alabama, 2011)

REID'S CAREER DEFENSIVE STATS

YEAR	G-GS	UT	AT	π	TFL	SACKS	PBU	QBH	INT	FF	FR
2010	13-3	14	18	32	1.5-2	0	1	0	2-65	0	0
2011	13-13	53	23	76	2.0-10	0	3	0	2-10	2	1-3
Totals	26-16	67	41	108	3.5-12	0	4	0	4-75	2	1-3





Stephen Rivers

6-7 • 230 • Fr. • RS Athens, Ala. (Athens)

Talented quarterback who enters the season as the backup at quarterback behind Zach Mettenberger ... Gifted passer with a tall frame and strong arm ... Possesses great awareness on the field ... Comes from a great football

family as the son of a high school football coach and brother of San Diego Chargers quarterback Philip Rivers ... Has gained over 30 pounds since joining the Tigers a year ago ... Nicknamed "Moon" as in Moon River by quarterback coach Steve Kragthorpe.

TRUE FRESHMAN SEASON (2011)

Redshirted as a true freshman in 2011.

HIGH SCHOOL

A consensus three-star, pro-style quarterback by all major recruiting sources ... Ranked No. 24 in the state of Alabama by Rivals.com ... Rated as the No. 35 quarterback by Scout.com ... Named to PrepStar All-Southeast Region list ... Completed 94 of 180 passes for 1,158 yards with 12 TDs and eight INTs as a senior ... Rushed 73 times for 293 yards and nine TDs during his senior season ... Threw for more than 2,100 yards and 23 touchdowns as a junior ... Started for the Alabama team in the 2010 Alabama-Mississippi All-Star Classic and was named the Most Valuable Player after leading Alabama to a 24-17 win by completing 14 of 24 passes for 123 yards, one touchdown and one two-point conversion ... A scholar-athlete who maintained a 3.5 GPA ... Coached by Allen Creasy.

PERSONAL

Full name is Stephen Gunner Rivers ... Parents are Steve and Joan Rivers ... Brother of San Diego Chargers quarterback Philip Rivers ... Has one sister, Anna ... Born Nov. 14, 1992, in Decatur, Ala. ... Majoring in business administration with a concentration in marketing.



Russell Shepard Wide Receiver 6-1 • 185 • Sr. • 3L

Houston, Texas (Cypress Ridge)

Multi-threat player who has settled in at wide receiver ... Senior leader of a talented group of receivers ... Expected to also return kickoffs this season ... Displays tremendous quickness with break-away speed ... Lined up at three

positions - quarterback, running back, and wide receiver - during his first two years with the Tigers ... Came to LSU as the nation's top dual-threat quarterback as a senior in high school in 2008 ... Played in 36 games during his career, starting 13 times ... Has accounted for 473 rushing yards and five touchdowns along with 572 receiving yards and four scores.

JUNIOR SEASON (2011)

Played in 11 games with four starts ... Finished second on the team with four receiving touchdowns, third on the team with 190 receiving yards and fourth with 14 receptions ... Caught one touchdown pass in four games in 2011: Tennessee, Auburn, Ole Miss and Arkansas ... Made two catches for 13 yards and one TD versus Arkansas ... Caught one pass for a 22-yard touchdown at Ole Miss ... Caught a touchdown for the secondstraight game on a 10-yard screen from Jarrett Lee against Auburn ... Hauled in his second career TD reception on a 14-yard screen pass from Jarrett Lee in the fourth quarter at Tennessee ... Caught a pass for a career-long 37 yards against Florida and finished with two grabs for 41 yards ... Saw his first action of the season and started at West Virginia, finishing with one catch for 16 yards and one carry for three yards ... Suspended by the NCAA for the first three games of the season.

SOPHOMORE SEASON (2010)

Played in 13 games with nine starts in his first full season at a position other than quarterback ... Ranked second on team with 33 catches for 254 yards and one score ... Added another 226 rushing yards and two TDs on 32 carries ... Ranked fourth on squad in rushing yards ... Finished year with 480 yards of total offense ... Averaged 7.4 yards every time he touched the ball ... Opened season with 67 yards rushing and a TD to go with two catches for 12 yards and a score in 30-24 win over North Carolina ... Became first LSU player since Early Doucet in 2006 to catch a TD and rush for a score in the same game ... Caught a TD pass for the first time in the first quarter of season-opener against North Carolina on a six-yard reception from Jordan Jefferson ... Added a 50-yard touchdown run vs. the Tar Heels for the first multi-TD game of his career ... Followed the North Carolina game with a 48-yard, 1-TD effort in road win over Vanderbilt ... Caught a career-best seven passes for 53 yards in win over McNeese State ... Had big impact in win over Alabama with a 41-yard run to set up a fourth quarter field goal that pulled the Tigers to within 14-13... Finished Alabama game with 47 yards rushing and one catch for seven yards ... Caught five passes for 20 yards at Auburn ... Caught at least one pass in 12 of LSU's 13 games ... Did not catch a pass in bowl game vs. Texas A6M.

TRUE FRESHMAN SEASON (2009)

Played in 12 games with no starts as a true freshman ... Lined up at three positions on the offensive side of the ball - quarterback, running back and wide receiver ... Played a total of 90 offensive snaps for the Tigers in 2009 - 40 at running back, 28 at quarterback and 22 at wide receiver ... Played quarterback in the Wildcat offense for the Tigers ... Moved to running back late in the year when injuries sidelined LSU's top three tailbacks ... Ranked third on team with 277 rushing yards and a pair of touchdowns ... Scored first career TD on a 69-yard run in win over Auburn ... His 69-yard TD against Auburn marked the longest run from scrimmage for LSU since Jacob Hester ran 87 yards for a TD against Louisiana Tech in 2007 ... Finished Auburn game with 71 rushing yards on six carries ... Added his second rushing TD on a 20-yard run vs. Tulane ... Caught five passes for 34 yards ... Had two catches for 18 yards vs. Alabama ... Graduated high school early, enrolled at LSU in January of 2009 and went through spring practice with the Tigers.

HIGH SCHOOL

Widely considered the top dual-threat quarterback in the country for the Class of 2009 ... Earned Parade All-America honors as well as being a second-team All-USA selection by the USA Today ... Lived up to his billing during a prolific senior season in which he led Cypress Ridge High School to the third round of the Texas Class 5A Division II State Playoffs ... Racked up 538 yards of total offense and six touchdowns in the Rams' thirdround loss to Copperas Cove ... Tallied more than 1,000 yards of offense with a total of 14 touchdowns in three playoff games ... Team finished with a 9-3 record in 2008 ... Accounted for nearly 4.000 total yards and 48 touchdowns on the year ... Completed 55 percent of his passes for 1,843 yards and 20 touchdowns with just four interceptions ... Also carried the ball 257 times for 1.946 vards and 28 touchdowns ... Finished his senior season ranked as the No. 1 high school player in the state of Texas by Rivals.com and SuperPrep ... Honored by the Associated Press as a first-team Class 5A all-state performer and the Texas Class 5A Offensive Player of the Year in 2008 ... Was also named the Touchdown Club of Houston's Offensive Player of the Year following his senior season ... One of 32 finalists for the national Joe Montana Quarterback of the Year award ... Earned the right to compete in the Under Armour High School All-America Game on Jan. 4 ... While starting at quarterback for the Black Team. he accounted for two touchdowns in the game. including a 92-yard touchdown pass in the first half ... Also showed off his elusiveness by scoring on a 15-yard quarterback draw early in the second half while finishing the game with 39 yards rushing on four carries ... Finished his high school career with more than 8,000 yards of total offense and 98 total touchdowns to his credit ... Rushed for 66 touchdowns while passing for 32 touchdowns during his high school career ... Honored by Cypress Ridge High School by having his jersey No. 10 retired less than one month after his final game ... Coached at Cypress Ridge by Gary Thiebaud.

PERSONAL

Full name is Russell Oliver Shepard, Jr. ... Born Sept. 17, 1990, in Houston, Texas ... Parents are Russell Sr., and Nikki Shepard ... Majoring in general studies ... One of the most active LSU players in the community, spending time in the prison systems around Louisiana, working with the Oliver Foundation, which is a childhood obesity organization, as well as being part of the Big Brother program at Glen Oaks.

CAREER RECEIVING HIGHS

Receptions: 7 vs. McNeese State, 2010 Yards: 53 vs. McNeese State, 2010 Touchdowns: 1, five times (Last: vs. Arkansas, 2011) Long: 37 vs. Florida, 2011

CAREER RUSHING HIGHS

Attempts: 7 at Vanderbilt, 2010 Yards: 71 vs. Auburn, 2009 Touchdowns: 1, four times (Last: at Vanderbilt, 2010) Long: 69 vs. Auburn, 2009

SHEPARD'S CAREER RECEIVING STATS

YEAR	G-GS	REC.	YDS.	TD	LONG
2009	12-0	5	34	0	13
2010	13-9	33	249	1	22
2011	11-4	14	190	4	37
Totals	36-13	52	473	5	37

SHEPARD'S CAREER RUSHING STATS

YEAR	G-GS	ATT.	YDS.	TD	LONG
2009	12-0	45	294	2	69
2010	13-9	32	226	2	50
2011	11-4	7	52	0	18
Totals	36-12	3 84	572	4	69



Tharold Simon Defensive Back 6·3 · 187 · Jr. · 2L Eunice, La. (Eunice)

Exceptional cover corner with great size and quickness ranked among the best in the SEC ... Takes over for the departed Morris Claiborne as the full-time starter at corner with Tyrann Mathieu ... Blossomed as a freshman and was

solid as LSU's No. 3 cornerback in nickel and dime packages as a sophomore in 2011 ... Earned two starts as a sophomore and has played in 21 career games, recording 51 tackles, 2.5 tackles for loss, 13 pass breakups, three interceptions and one forced fumble ... Was outstanding during 2012 spring drills and a recipient of the "Most Improved" award.

SOPHOMORE SEASON (2011)

One of the SEC's top cover corners, who played in 13 games with two starts ... Saw plenty of action during LSU's nickel and dime situations ... Ranked third in the SEC in pass breakups with 10 and was one of only four players in the SEC to register double-digits in that category ... Led LSU with 12 passes defended and finished sixth in the SEC in that category ... Picked off two passes on the year ... Added 42 tackles, including 30 that were solo, to go along with 2.5 tackles for a loss of five yards ... Picked off his second pass of the season in the SEC Championship Game against Georgia and also posted a PBU ... The acrobatic pick set up an LSU touchdown in the third quarter and gave the Tigers a commanding lead ... Earned three tackles, one PBU and one forced fumble against Arkansas ... Missed the Auburn game for a violation of team rules ... Posted two PBUs at



Players

Tennessee ... Tallied two PBUs and half a tackle for a loss against Kentucky ... Recorded six solo stops, one TFL and one PBU at West Virginia ... Tied his career best with eight tackles at Mississippi State ... Had a stellar opener against Oregon as he racked up a career-high eight tackles, one TFL, one interception and three PBUs.

FRESHMAN SEASON (2010)

Saw action in eight games with no starts ... Tallied nine total tackles, including three solo, during the season ... Showed off his cover skills in the Cotton Bowl against Texas A&M with a pair of pass breakups and his first career interception ... Recorded his first pass breakup when he swatted a pass away from Julio Jones of Alabama early in the third quarter to halt a Crimson Tide drive ... Registered a season-high three tackles against Louisiana-Monroe.

HIGH SCHOOL

Versatile athlete who played both wide receiver and cornerback in high school ... A member of the Rivals.com Top 250 and rated the No. 18 athlete ... Also a SuperPrep All-American and rated the No. 13 safety by Scout.com ... Earned a four-star rating from both Rivals and Scout.com ... Named to the Times-Picayune Blue-Chip List, the Baton Rouge Advocate Super Dozen and Mobile Press Register Super Southeast 120 ... Ranked in the TAKKLE Top 200 ... Caught 29 passes for 671 yards and four touchdowns as a senior despite missing several games with a shoulder injury ... Also rushed for 122 yards and four TDs as a senior and registered 13 interceptions in his career ... Coached by Paul Trosclair.

PERSONAL

Full name is Tharold Dwight Simon ... Born March 6, 1991, in Eunice, La. ... Has two brothers, Sam and Mark ... Majoring in general studies.

CAREER HIGHS

Total tackles: 8, twice (Last: at Mississippi State, 2011) Tackles for loss: 1.0, twice (Last: at West Virginia, 2011) PBUs: 3 vs. Oregon, 2011 Interceptions: 1, three times (Last: vs. Georgia, 2011)

SIMON'S CAREER DEFENSIVE STATS

YEAR	G-GS	UT	AT	π	TFL	SACKS	PBU	QBH	INT	FF	FR
2010	8-0	3	6	9	0	0	3	0	1-0	0	0
2011	13-2	30	12	42	2.5-5	0	10	1	2-(-2)	1	0
Totals	21-2	33	18	51	2.5-5	0	13	1	3-(-2)	1	0



JJ Quentin Thomas

Defensive Tackle 6-3 • 279 • Fr. • RS Breaux Bridge, La. (Breaux Bridge)

Promising defensive tackle who heads into the 2012 season as the backup to Bennie Logan.

TRUE FRESHMAN SEASON (2011)

Redshirted as a true freshman in 2011.

HIGH SCHOOL

Versatile defensive lineman who can play either defensive end or defensive tackle ... A consensus three-star by every major recruiting site ... Looks to get back on the field after missing the 2010 season ... Named to the New Orleans Times Picayune Blue Chip list and a member of the PrepStar All-Southeast Region team ... Rated as the No. 27 strongside defensive end by Rivals.com and the 19th-best player in the state ... Earned the No. 19 ranking in the state by Tigerbait.com ... Ranked as the No. 35 defensive tackle nationally by Scout.com ... Named to the Baton Rouge Advocate's Second Dozen ... Finished his junior season with 54 tackles, 3.5 tackles for losses, 2.5 sacks, two fumble recoveries and one interception ... Coached by Paul Broussard.

PERSONAL

Full name is Quentin Joseph Terril Thomas ... Parents are Charlotte Journet and Junius Sinegal ... Born March 24, 1992 ... Has one brother, Darrian ... Majoring in sports administration.



Field Paul Turner Wide Receiver

5-11 • 186 • Fr. • RS West Monroe, La. (West Monroe)

Redshirt freshman who lends depth at wide receiver ... Great athlete who is still developing as a receiver at LSU after playing quarterback in high school ... Goes in to 2012 listed as No. 2 on the depth chart behind Jarvis Landry at

LSU's third wide receiver position.

TRUE FRESHMAN SEASON (2011)

Redshirted as a true freshman in 2011.

HIGH SCHOOL

Dynamic athlete who played both sides of the ball ... Primarily ran the option from the quarterback position in high school and projects as either a safety or wide receiver at LSU ... Led West Monroe to a 5A State Championship in 2009 and state runner up in 2010 ... Voted Louisiana Sports Writers Association 5A Most Outstanding Offensive Player ... A member of the LSWA 5A All-State Football team in 2010 and an honorable mention in 2009 ... Ranked No. 11 in Louisiana by Tigerbait.com and as the No. 32 athlete in the nation by Rivals.com ... A consensus three-star prospect by every major recruiting site ... Passed for 1,245 yards and 14 touchdowns his senior year to go along with 974 yards rushing and 14 touchdowns ... Member of the New Orleans Times Picayune's Blue-Chip List ... Selected to the Baton Rouge Advocate's Second Dozen ... Maintained a 4.0 GPA entering his senior season ... Coached by Don Shows.

PERSONAL

Parents are Carl and Paula Turner ... Born May 10, 1993 ... Majoring in accounting.

56



Trai Turner Offensive Line 6-2 • 332 • Fr. • RS New Orleans, La. (St. Augustine)

Enters the 2012 season as the backup to Josh Williford at right guard after redshirting as a true freshman in 2011 ... Talented young offensive lineman who lends quality depth at guard.

TRUE FRESHMAN SEASON (2011)

Redshirted as a true freshman in 2011.

HIGH SCHOOL

A strong and explosive guard ... A four-star prospect according to Rivals.com ... Ranked as the No. 14 offensive guard and No. 14 in the state of Louisiana by Rivals ... Rated as the No. 16 offensive guard by Scout.com ... Ranked No. 15 in the state by Tigerbait.com ... Named to the 2011 PrepStar All-American team ... Named to the New Orleans Times-Picayune's Blue Chip list as well as being a member of the Baton Rouge Advocate's Second Dozen ... Teammate of fellow signee Jonah Austin ... Coached by David Johnson.

PERSONAL

Full name is Trai Denzell Turner ... Parents are Barry and Capacine Turner ... Born June 14, 1993, in New Orleans, La. ... Majoring sports administration.



Spencer Ware Running Back 5-11 • 223 • Jr. • 2L Cincinnati, Ohio (Princeton)

• 2011 Second-Team All-Southeastern Conference (Cnaches)

Returns as the starter and leader of a talented stable of running backs ... The most experienced running back on the squad with appearances in 24 games and 10 career starts ... Versatile playmaker who can catch the ball out of the backfield and throw it too ... Has accounted for touchdowns three ways during his career - rushing (9), receiving (1) and passing (1) ... Threw a TD pass against Auburn in 2010 ... Received the Eric Andolsek Leadership Award for outstanding leadership in spring drills and also earned the Ralph Norwood Performance Award for the second straight year ... Enters the season with three career 100-yard rushing games ... Spent a portion of the 2011 season with the LSU baseball team where he played in 21 games (10 starts) in the outfield ... Goes into junior season with 882 rushing yards and nine rushing touchdowns.

SOPHOMORE SEASON (2011)

Played in 13 games with 10 starts ... Led the team with 177 carries and finished second on the team with 707 rushing yards ... Tied with Kenny Hilliard for the team lead in touchdowns scored with nine total - eight rushing and one receiving ... Displayed solid hands as a receiver out of the backfield with 11 catches for 73 yards and a TD ... Went over the 100-yard mark in rushing two times: 107 yards at Mississippi State and 109 yards vs. Florida ... Narrowly missed 100 yards rushing twice: 99 yards vs. Oregon and 92 at West Virginia ... Posted a career-long 35-yard touchdown at 01e Miss ... Missed the Auburn game for a violation of team rules ... Made his first career touchdown reception on a 13-yard pass at Tennessee and added a rushing TD against the Vols ... Became the first LSU player to record one rushing and one receiving TD in the same game since Early Doucet did it against Tulane on Sept. 23, 2006 ... Also became the first LSU player to record one rushing and one receiving TD in an SEC game since Joseph Addai did it against Alabama on Nov. 13, 2004 ... Recorded the third 100-yard rushing game of his career with a career-best 109 yards and two touchdowns on 24 carries against Florida ... Earned the first career start against Oregon and by ayards and one receiving TD in an SEC game since Joseph Addai did it career versus Northwestern State with six carries for 20 yards and two touchdowns ... Made his first career start against Oregon and churned out 99 yards and one rushing touchdown on 26 carries.

TRUE FRESHMAN SEASON (2010)

Spelled Stevan Ridley at running back and delivered his best game of the season in the 2011 Cotton Bowl ... Played in 11 games with no starts ... Carried the ball 24 times for 175 yards and one touchdown while also throwing for a score ... Hauled in 10 receptions for 101 yards ... Showed his ability when he rushed for 102 yards on 10 carries (10.2 average per carry) in the Cotton Bowl win over Texas A6M ... Added 17 yards receiving against the Aggies ... Joined Stevan Ridley as the two both went over the 100-yard mark, the first time an LSU running back tandem both went over 100 yards since Alley Broussard and Joseph Addai did so against Ole Miss on Nov. 20, 2004 ... Made a season-long catch of 29 yards at Arkansas ... Scored his first career rushing







touchdown against ULM with a 5-yard run in the third quarter ... Tallied five carries for 31 yards versus McNeese State ... Had a season-high three catches at Florida ... Caught everyone off guard when he fired a 39-yard halfback pass to Rueben Randle for a TD that tied the Auburn game at 17 in the fourth quarter ... Added three tackles on special teams during the season.

HIGH SCHOOL

An explosive dual-threat quarterback who was ranked as the No. 19 overall prospect in the country and a five-star prospect by Rivals.com ... Also rated the No. 3 athlete and the No. 3 prospect in the state of Ohio ... Emerged as the most impressive running back on the East squad at the U.S. Army All-American Bowl ... Shined all week during practice and led the East rushers in the game with 65 yards on eight carries ... Rushed for 770 yards and 13 touchdowns as a senior ... Passed for more than 1,000 yards for the fourth straight season ... Also punted 26 times, downing seven inside the 20 and netting an average of 37.2 yards with a long of 52 ... Named to the 2009 All League first-team and Offensive Player of the Year ... Also an all-city 2009 and all-southwest district 2009 ... Passed for 1,938 yards and 13 touchdowns as a junior ... Rushed for more than 700 yards and 15 touchdowns that same season ... Threw for more than 2,200 yards and 17 touchdowns as a sophomore along with 982 rushing yards and 18 touchdowns... Coached by Bill Leach.

PERSONAL

Full name is Spencer Raleigh Ware III ... Mom is Lakeisha Ware ... Born Nov. 23, 1991 ... Majoring in sports administration.

CAREER RUSHING HIGHS

Attempts: 26 vs. Oregon, 2011 Yards: 109 vs. Florida, 2011 Touchdowns: 2, twice (Last: vs. Florida, 2011) Long: 35 at Ole Miss, 2011

CAREER RECEIVING HIGHS

Receptions: 3, twice (Last: at West Virginia, 2011) Yards: 29 at Arkansas, 2010 Touchdowns: 1 at Tennessee, 2011 Long: 29 at Arkansas, 2010

WARE'S CAREER RUSHING STATS

Totals	24-10	201	882	9	3
2011	13-10	177	707	8	35
2010	11-0	24	175	1	26
TEAR	6-69	ATT.	tua.	10	LUI

WARE'S CAREER RECEIVING STATS

Totals	24-10	21	174	1	29
2011	13-10	11	73	1	13
2010	11-0	10	101	0	29
YEAR	G-GS	REC.	YDS.	TD	LONG



Evan Washington

6-5 • 326 • So. • SQ DeSoto, Texas (DeSoto)

One of LSU's talented young offensive lineman who will add depth after missing the 2011 season with an injury and redshirting as a true freshman in 2010... Came to LSU after playing two years of football at DeSoto High School in Texas.

REDSHIRT FRESHMAN SEASON (2011)

Injured early in the season and did not play a snap.

TRUE FRESHMAN SEASON (2010)

Redshirted as a true freshman in 2010.

HIGH SCHOOL

Highly-regarded offensive line prospect from Texas with great size and quick feet ... A former standout basketball player who only played organized football for two seasons ... A member of the Rivals.com Top 250 and a four-star prospect ... Also ranked in the ESPNU 150 and rated the No. 12 offensive tackle in the country ... Named a SuperPrep All-American and rated the No. 12 player in the state of Texas ... Earned an invitation to the 2010 Under-Armour All-American Bowl ... Enjoyed an outstanding senior season in which he helped lead DeSoto High School into the second round of the Texas Class 5A state playoffs ... Received first-team all-state honors as a senior ... Coached by Claude Mathis.

PERSONAL

Born Nov. 20, 1991 ... Parents are Marvin and Tammy Washington ... Dad was an 11-year veteran in the NFL playing for the 49ers, Broncos and the Jets ... Enrolled early in 2010 and participated in spring practice ... Majoring in sports administration.



D.J. Welter Linebacker 6-0 • 226 • So. • 1L

Crowley, La. (Notre Dame)

Solid linebacker who will backup Kevin Minter at Mike linebacker in 2012 ... Also a major contributor on special teams ... Has played in seven career pames.

REDSHIRT FRESHMAN SEASON (2011)

Played in seven games with no starts ... Saw time on special teams and as a reserve linebacker ... Credited with three tackles at Ole Miss and two stops against Northwestern State.

TRUE FRESHMAN SEASON (2010)

Redshirted as a true freshman in 2010.

HIGH SCHOOL

One of the top linebacker prospects in Louisiana ... Ranked as one of the nation's top 50 outside linebackers by both Rivals.com and ESPN.com ... A member of the SuperPrep Southwest Team, the Times-Picayune Blue-Chip List, and the Baton Rouge Advocate Super Dozen ... Class 3A all-state selection in 2009 and honorable mention all-state in 2008 ... Class 3A Outstanding Defensive Player in 2009 ... Earned first-team all-district in 2008 and 2009 ... Won a state championship with Notre Dame High School in 2009 after finishing runner-up in 2008 ... Piled up 128 tackles in his junior season ... Improved upon that effort with 143 tackles in 2009 that included 12 tackles for loss, as well as three forced fumbles ... Coached by Lewis Cook.

PERSONAL

Full name is Donald J. Welter ... Goes by D.J. ... Born Aug. 30, 1991 ... Parents are Frederick and Tremayne Welter ... Majoring in sports administration.

CAREER HIGHS

Total tackles: 3 vs. Ole Miss, 2011 Tackles for loss: O Sacks: O

WELTER'S CAREER DEFENSIVE STATS

YEAR	G-GS	UT	AT	Π	TFL	SACKS	PBU	QBH	INT	FF	FR	
2011	7-0	1	4	5	0	0	0	0	0	0	0	
Totals	7-0	1	4	5	0	0	0	0	0	0	0	



Players



Corey White

Offensive Line 6-3 • 328 • Fr. • RS Baton Rouge, La. (Capitol)

Solid offensive line prospect who adds outstanding depth along the interior of the line ... Redshirted as a true freshman last season after a great career at Capitol High School in Baton Rouge.

TRUE FRESHMAN SEASON (2011)

Redshirted as a true freshman in 2011.

HIGH SCHOOL

A four-star prospect according to Rivals.com ... Ranked No. 184 in the Rivals250 and No. 9 in the state by Rivals ... Rated as the No. 11 offensive guard by Rivals.com and No. 37 by Scout.com ... Ranked No. 14 in the state by Tigerbait.com ... Named to 2011 PrepStar All-American team ... Earned a spot on the New Orleans Times Picayune Blue-Chip list and also selected to the Baton Rouge Advocate's Super Dozen ... Named to the Louisiana 2A All-State team ... Participated in the Offense-Defense All-American Bowl ... Coached by Chadwick Germany.

PERSONAL

Parents are Carl and Betty White ... Born March 1, 1993 ... Majoring in general studies.



81 Armand Williams

Wide Receiver 6-3 • 200 • So. • SQ Slidell, La. (Slidell)

Talented receiver who figures to play a bigger role in the offense as a sophomore ... Overcame obstacles presented after Hurricane Katrina and earned his way to LSU by way of Slidell High School.

REDSHIRT FRESHMAN SEASON (2011)

Played in two games with no starts ... Did not record any statistics in 2011 ... Saw action against Northwestern State and Kentucky.

TRUE FRESHMAN SEASON (2010)

Redshirted as a true freshman in 2010.

HIGH SCHOOL

Three-star prospect and rated as the No. 98 wide receiver in the nation by Rivals.com ... Rated as the No. 29 prospect in the state of Louisiana by Rivals.com ... Earned consecutive all-district honors in District 7-5A in 2008 and 2009 ... Caught 32 passes for 638 yards and eight touchdowns his junior season at Slidell High School ... Hauled in 48 passes for 628 yards and eight touchdowns his senior season ... Won back-to-back Class 5A state high jump championships ... Also was a standout basketball player ... Coached by Artie Liuzza.

PERSONAL

Full name is Armand Leroy Williams ... Born Aug. 5, 1991, in Slidell, La. ... Parents are Ephram Hill and Minnette Williams ... Has one sibling, Ephram ... Related to former St. Louis Rams running back Marshall Faulk ... Had to relocate to Memphis, Nashville and then to Slidell after his house was destroyed in East New Orleans following Hurricane Katrina ... Majoring in general studies.

WILLIAMS' CAREER RECEIVING STATS

Totals	2-0	0	0	0	0
2011	2-0	0	0	0	0
YEAR	G-GS	REC.	YDS.	TD	LONG



Josh Williford Offensive Guard 6-7 • 324 • Jr. • 2L Dothan, Ala. (Houston Academy)

Returning starter at right guard entering his junior season in 2012 ... One of the biggest players on the team who has improved blocking technique and performance each season ... An experienced and powerful run blocker who was the recipient of the Eric Andolsek Leadership Award and Ralph Norwood Performance Award during spring

was the recipient of the Eric Andolsek Leadership Award and Kalph Norwood Performance Award during sprin drills ... Played in 25 games during his career, starting 13 times (12 at right guard, 1 at left guard).

SOPHOMORE SEASON (2011)

Played in 12 games with nine starts at right guard ... Saw action on 511 snaps and recorded 42 knockdowns ... Missed the first two games of the season with an injury ... Set a career high with 8.5 knockdowns in 62 snaps versus Florida ... Had an outstanding three-game stretch where he posted 8.5 knockdowns against Florida and seven knockdowns against both Tennessee and Auburn ... Made his first start of the season at right guard against Kentucky and finished with one knockdown in 66 snaps ... Saw his first action of the season at Mississippi State and played 25 snaps with two knockdowns ... Split time at right guard during the season with T-Bob Hebert.

REDSHIRT FRESHMAN SEASON (2010)

Counted upon early in the season when he emerged as a starter at right guard following a season-ending injury to Will Blackwell in the opener against North Carolina ... Played in all 13 games with forstarts ... Tallied 23 knockdowns in 249 offensive snaps ... Starts came against Vanderbilt, Mississippi State, West Virginia and Tennessee ... Made his first career start at right guard and played 57 snaps at Vanderbilt ... Recorded a teamhigh seven knockdowns on 57 plays against Mississippi State ... Saw extensive playing time against Alabama, recording five knockdowns in 45 snaps.

TRUE FRESHMAN SEASON (2009)

Redshirted as a true freshman in 2009.

HIGH SCHOOL

Named first-team all-state in Class 2A as a senior ... Named first-team all-state in Class 2A as a junior ... A threestar prospect according to Rivals.com and Scout.com ... Rated as the No. 77 offensive guard in the country by Rivals.com ... Rated as the No. 113 offensive guard in the country by ESPN U ... Rated as the No. 77 offensive tackle in the country by Scout.com ... Coached by Jimmy Addison.

PERSONAL

Full name is Joshua Preston Williford ... Goes by Josh ... Born Sept. 24, 1990 in Panama City, Fla. ... Parents are Lane and Tricia Williford ... Has one brother - Garrett ... Majoring in agricultural business.



38 Brad Wing

Punter 6-3 • 184 • So. • 1L Melbourne, Australia (Parkview Baptist)

 2011 First-Team All-American (AP, CBSsports.com, FoxSportsNext.com, SI.com)

• 2011 Freshman All-American (CBSsports.com, Sporting News)

• 2011 First-Team All-Southeastern Conference (AP)

- 2011 Second-Team All-Southeastern Conference (Coaches)
- 2011 SEC Coaches' All-Freshman Team
- 2011 Ray Guy Award Semifinalist

• 2011 SEC Special Teams Player of the Week (vs. West Virginia, vs. Auburn)

One of the nation's elite punters, and he is only a sophomore ... Is a product of Australian Rules football ... Extremely strong leg ... Is a left-footed kicker, but can kick with either foot ... Routinely booms punts with great height and distance ... Outstanding accuracy as he has placed 27 of his 59 career punts (45 percent) inside the opponent's 20-yard line with only five touchbacks ... Ranks first in LSU career punting average at 44.4 yards a punt ... In 2011, became just the second player in LSU history to earn first team All-America honors as a punter ... Doubles as the holder on placekicks for the Tigers.

REDSHIRT FRESHMAN SEASON (2011)

Burst on the college football scene with a phenomenal freshman campaign ... Averaged 44.4 yards a punt, which ranks first in career average at LSU and fourth in a single season ... Ranked second in the SEC and 11th nationally with the 44.4 yard average ... Boomed a season-long 73-yard punt at Alabama that ranks as the third-longest punt in school history ... Played in 12 games, missing the Northwestern State and Mississippi State games with an injury ... Played 27 punts inside the 20-yard line and 13 inside the 10 ... Boomed 20 punts 50-plus yards and only recorded five touchbacks ... Only allowed 73 punt return yards on 20 returned punts all season ... Punted eight times for an outstanding 50.4-yard average with two punts inside the 20, a long of 67 and six punts of 50 or more yards against Georgia in the SEC Championship Game ... Finished with four punts inside the 20 and two inside the 10-yard line at Alabama ... Averaged a season-best 51.2 yards a punt with three of four downed inside the 20 (and one inside the 10) against Auburn to earn SEC Special Teams Player of the Week honors for the second time ... Became the first player in college football to have a touchdown negated because of an unsportsmanlike conduct penalty when he was called for taunting during a 44-yard run on a fake punt against Florida ... Named the SEC Special Teams Player of the Week after an extremely effective performance





at West Virginia where he kicked all six of his punts inside the 20, averaging 48.7 yards per punt with a long of 60 ... Made his LSU debut against Oregon and punted six times for 248 yards with a 41.3-yard average, a long of 58 and two punts inside the 20-yard line ... Won the punting duties after a fall camp battle with senior walk-on DJ Howard.

TRUE FRESHMAN SEASON (2010)

Redshirted as a true freshman in 2010.

HIGH SCHOOL

Talented punter who played only one season of football after moving from Melbourne, Australia ... Lettered at Parkview Baptist in Baton Rouge ... Ranked the No. 5 kicker in the nation by Rivals.com ... Averaged 41.8 yards per punt his senior year ... Net punting average was 41.5 yards, aided by an average hang-time of nearly 5 seconds ... Class 3A first-team all-state selection in 2009 ... Also named to The Advocate's 2009 All-Metro team for 3A/2A/1A ... Boomed a season-best 73-yard punt from his own end zone against Acadiana ... Coached by Kenny Guillot.

PERSONAL

Full name is Bradley T. Wing ... Goes by Brad ... Born Jan. 27, 1991, in Melbourne, Australia ... Played 15 years of Australian Rules Football while growing up in Melbourne ... Parents are David and Kathi Wing ... Father punted for the Detroit Lions (1990) and Scottish Claymores of NFL Europe ... Majoring in sports administration.

CAREER HIGHS

Punts: 9 vs. Alabama (BCS), 2011 Punting Yards: 411 vs. Alabama (BCS), 2011 Punting Avg.: 51.2 vs. Auburn, 2011 Long: 73 at Alabama, 2011

WING'S CAREER PUNTING STATS

YEAR	NO.	YDS.	AVG.	LG	TB	FC	120	BLKD	
2011	59	2,618	44.4	73	5	15	27	1	
Totals	59	2,618	44.4	73	5	15	27	1	



James Wright Wide Receiver 6-2 • 201 • Jr. • 2L Belle Chasse, La. (Belle Chasse)

82

Talented wide receiver prospect who will be counted on in 2012 ... In position to contend for a starting spot entering the fall ... One of the best blocking receivers on the team ... Received the Alvin Roy Fourth Quarter Award during

the spring for outstanding performance in the off-season program ... Has seen action in 26 games with two career starts.

SOPHOMORE SEASON (2011)

Played in all 14 games, starting twice ... Earned his first career start at Alabama and also started against Alabama in the BCS National Championship Game ... Caught two passes for 20 yards with a long of 13 against Northwestern State ... Came on strong in spring practice and was one of the recipients of the "Most Improved" award heading into the season.

FRESHMAN SEASON (2010)

Played in 12 games with no starts ... Caught two passes for 21 yards ... Made his first career catch versus ULM and also hauled in an eight-yard pass at Arkansas.

HIGH SCHOOL

One of Louisiana's top receiving prospects with good hands and deceptive speed ... A four-star prospect by both Rivals and Scout.com ... Also rated the No. 42 wide receiver in the country by Rivals and the No. 10 overall prospect in Louisiana ... Named to the SuperPrep Southwest Team, Times-Picayune Blue-Chip List and the Baton Rouge Advocate Super Dozen ... Caught 39 passes for 732 yards and 10 touchdowns his senior year ... Class 44 first-team all-state selection in 2009 ... Also earned first-team all-district and all-metro honors ... Enjoyed an extremely productive junior season in which he caught 58 passes for 18 touchdowns and topped 1,000 yards for a state championship team ... Averaged over 18 yards per catch in each of his last two seasons ... Finished career with 2,521 receiving yards and 39 TD catches ... Coached by Robert Becnel.

PERSONAL

Full name is James Earl Wright ... Born Dec. 31, 1991 ... Mom is Helaine Wright ... Majoring in business administration with a concentration in management.

CAREER HIGHS

Receptions: 2 vs. Northwestern State, 2011 Yards: 20 vs. Northwestern State, 2011 Touchdowns: 0 Lona: 13. twice (Last: vs. Northwestern State, 2011)

WRIGHT'S CAREER RECEIVING STATS

11111011	NIGHT O GARLEN NEGETVING GIAT							
YEAR	G-GS	REC.	YDS.	TD	LONG			
2010	12-0	2	21	0	13			
2011	14-2	5	41	0	13			
Totals	26-2	7	62	0	13			





28

Kwon Alexander Linebacker 6-2 • 220 • Fr. • HS Oxford, Ala. (Oxford)

HTGH SCHOOL

An impact player on the defensive side of the ball, he missed most of his 2011 senior campaign with a knee injury after posting 144 tackles, 17 sacks,

six forced fumbles and three fumble recoveries in 2010 ... A participant in the Under Armour All-American Game (Black Team) ... Chosen as a finalist for the High School Butkus Award, given annually to the nation's top linebacker ... Named to the 2011 ESPN All-Alabama Football Team ... Named to the Class 6A All-State Football Team Honorable Mention ... Ranked No. 19 in the 2012 Scout.com Final Southeast Top 150 ... Ranked No. 45 in the Press-Register Super Southeast 120 ... Ranked No. 29 in the 2012 ESPNU 150 ... Listed in MaxPreps 2012 Top 100 ... A four-star prospect according to ESPN.com, Rivals.com, and Scout.com ... Rated as Alabama's No. 3 prospect by ESPN.com, No. 11 by Rivals, and No. 6 by 247sports.com ... Nationally, ESPN.com and Scout.com rate him as the No. 3 linebacker, 247sports.com rates him as the nation's No. 9 linebacker, while Rivals.com rates him at No. 20 at that position nationally ... Coached by John Grass.

PERSONAL

Parents are Peaches and Broderick Taylor ... Born Aug. 3, 1994.





HIGH SCHOOL

One of the top offensive linemen in the nation as a senior at Buford High School ... Projects as either a tackle or guard at LSU ... ESPN.com rated him

as the nation's fifth-best offensive lineman and No. 9 overall prospect in the state of Georgia ... Ranked No. 75 nationally in the ESPNU 150 ... Member of Rivals 250 as he's rated as the nation's No. 11 offensive tackle prospect and No. 17 overall prospect in the state of Georgia ... Rated the No. 11 offensive tackle by Scout.com and is No. 78 on Scout.com's Southeast 150 ... Superprep All-America ranked him as the 29th best offensive lineman ... 247sports.com rated him as nation's No. 5 offensive lineman and is ranked as 14th-best overall prospect in Georgia ... Participated in the Under Armor All-American game ... Consensus four-star prospect ... Ranked No. 64 on the Press-Register Super Southeast 120 ... Earned Georgia AA All-State first team honors as a junior and senior ... Coached by Jess Simpson.

PERSONAL

Parents are Rhonda and James Alexander Rorn on March 23 1994 in New Orleans La and moved to Georgia at age three ... Graduated from high school in December and enrolled at LSU in January ... Enrolled at LSU in January and took part in spring practice.



Travin Dural Wide Receiver 6-3 • 170 • Fr. • HS

Breaux Bridge, La. (Breaux Bridge)

HIGH SCHOOL

One of the top receivers in Louisiana ... Led Breaux Bridge to the 4A semifinals

as a senior ... Hauled in 42 receptions for 902 yards and 19 touchdowns as a senior ... Finished his junior season with 32 catches for 536 yards and nine touchdowns ... ESPN.com rated him as the 73rd wide receiver nationally and No. 15 overall in Louisiana ... Ranked as the No. 49 wide receiver and eighth overall in Louisiana by Rivals.com ... Rated as the 98th wide receiver by Scout.com and No. 139 in their Southeast 150 247sports has him as the No. 38 wide receiver and No. 12 overall recruit in Louisiana ... Superprep has ranked him as the 12th overall prospect in Louisiana ... Rivals.com and 247sports.com lists him as a four-star prospect ... Ranked No. 106 on Press-Register Super Southeast 120 ... Named to the Times Picayune 2012 Blue-Chip list ... Earned 4A first team All-State honors as a senior and honorable mention All-State as a sophomore and junior ... Coached by Paul Broussard.

PERSONAL

Parents are Tamika Dural and Troy Clement ... Born Nov. 19, 1993.



66 Derek Edinburgh Offensive Line

6-7 • 325 • Fr. • HS New Orleans, La. (Edna Karr)

HTGH SCHOOL

One of the top offensive linemen in Louisiana ... Anchored an offense that went to two straight Louisiana 4A state championship games ... ESPN.com

rated him as the nation's No. 76 offensive lineman and No. 27 overall prospect in Louisiana ... Rivals.com has him as the No. 29 offensive lineman nationally and the 10th overall player in Louisiana ... Ranked the No. 29 offensive lineman in the nation and No. 84 in the Southeast 150 by Scout.com ... 247sports.com has rated him as the No. 49 offensive lineman and No. 17 overall in Louisiana ... Superprep All-America ranked him as the No. 5 prospect in Louisiana and the No. 25 offensive lineman in the nation ... Four-star prospect by Rivals.com and Scout.com ... Ranked No. 111 on the Press-Register Super Southeast 120 ... Member of the Times-Picayune Blue Chip list ... Named to the MaxPreps 2011 U.S. Air Force Medium School All-American Team ... A two-time 4A first team All-State selection in Louisiana ... Coached by Jabbar Juluke.

PERSONAL

Parents are Gretchen and Derek Edinburgh ... Born May 17, 1994.



Fehoko Fanaika

Offensive Line 6-6 • 340 • Jr. • JC Sacramento, Calif. (College of San Mateo)

JUNIOR COLLEGE

Graduated from the College of San Mateo and will enroll at LSU in August to take part in fall camp ... A powerful run blocker who started at offensive guard for two seasons at San Mateo ... Earned California Community College Football Coaches Association First-Team All-America honors at offensive guard in 2011 ... Helped guide his team to an 8-3 record and 62-24 victory against Diablo Valley in the Bothman Bulldog Bowl in 2011 ... Paved the way for a rushing offense that averaged more than 300 yards a game on the ground in 2011 ... Rated as a three-star offensive guard by Rivals.com.

HTGH SCHOOL

Played offensive line at Florin HS in Sacramento ... Coached by Mike Morales.

22

PERSONAL

Born Aug. 15, 1992 ... Represents the first football player in LSU history with Tongan heritage.



Ronnie Feist Linebacker

6-2 · 225 · Fr. · HS Edgard, La. (West Saint John)

HIGH SCHOOL

A top linebacker prospect who will bring the combination of speed and strength to the field for LSU ... Graduated early and enrolled at LSU in January

... Earned a four-star rating from both ESPN.com and Scout.com ... Rated as the No. 3 overall prospect in Louisiana by ESPN.com, No. 15 by 247sports.com, and No. 18 by Rivals.com ... Had 13 sacks as a senior for West St. John High School ... Registered 73 tackles, 22 sacks and 35 tackles for losses as a junior ... Named the Louisiana 1A Defensive Player of the Year as well as earning first-team 1A all-state in 2011 ... Ranked as the nation's 11th best linebacker prospect by ESPN.com, No. 25 by Scout.com and No. 34 by Rivals.com ... Member of the ESPNU Top 150 and the 2012 Press-Register Super Southeast 120 ... Participated in the Under Armour All-American game in January ... Named to the New Orleans Times-Picayune Blue Chip list ... Missed four games during senior season with a back injury ... Coached by Robert Valdez.

PERSONAL

Parents are Felicia and Ronnie Feist, Sr. ... Born Feb. 10, 1994 ... Enrolled at LSU in January and took part in spring practice.







Reid Ferguson

Long Snapper 6-2 • 235 • Fr. • HS Buford, Ga. (Buford)

HIGH SCHOOL

Graduated early from Buford High School and enrolled at LSU in spring 2012 ... An accurate and powerful long snapper with strong blocking ability ... A

five-star recruit according to chrissailorkicking.com ... Rated the No. 2 long snapper prospect in the nation by Scout.com ... Started at long snapper and guard all four years at Buford High School in Georgia ... Member of the 2009 and 2010 Georgia 2A state championship teams ... Coached in high school by Jess Simpson ... Student of renowned long snapping instructor Chris Rubio.

PERSONAL

Parents are Tracy and Kevin Ferguson ... High school teammate of fellow incoming Freshman Vadal Alexander ... Amassed a 3.8 GPA while in high school ... Born March 24, 1994.



48 **Dillon Gordon Tight End** 6-5 • 265 • Fr. • HS

River Ridge, La. (John Curtis)

HIGH SCHOOL

One of the top tight ends in Louisiana ... Prepped at John Curtis High School where he earned class 2A first-team all-state honors as a senior in 2011 ... Helped John Curtis to its 24th state title in 2011 ... Caught seven passes for 122 vards and a pair of touchdowns

... Had 12 tackles and three sacks on defense ... Thrived as a blocker in John Curtis' powerful running game ... Caught nine passes for 127 yards as a junior ... Rated as the nation's No. 23 tight end prospect Rivals.com and No. 33 by ESPN.com ... Listed on the ESPN 2011 All-Louisiana Football Team as an honorable mention selection ... Named a New Orleans Times-Picayune Blue Chip recruit ... Coached by J.T. Curtis, Jr.

PERSONAL

Parents are Rita and Bernard Jarrow ... Born Sept. 2, 1993 ... Cousin of former LSU defensive end Tyson Jackson and former Tiger fullback Quinn Johnson.



51 **Trey Granier**

Linebacker 6-1 • 225 • Fr. • HS Thibodaux, La. (Thibodaux)

One of the elite linebackers in Louisiana with the size and athleticism to play

season at Thibodaux High School on the High School Butkus Award Watchlist ... Tallied 36 solo tackles and returned both an interception and a fumble for touchdowns in four games ... Missed the remainder of the season due to a knee injury ... Totaled close to 300 tackles in his sophomore and junior seasons ... Played all three linebacker positions in high school ... Rated the 19th player in Louisiana and the nation's 38th outside linebacker by Rivals.com ... Listed on the ESPN 2011 All-Louisiana Football Team as an honorable mention selection ... Tabbed a New Orleans Times-Picavune Blue Chip prospect ... Coached by Dennis Lorio.

PERSONAL

Parents are Krystal Hollis and Cory Butler ... Born Jan. 25, 1994 ... Two of his cousins - David Butler and Lionel Wallis - are both Houma natives who played football for LSU during the 1990s and '80s, respectively.



Jerald Hawkins Offensive Line

6-6 • 290 • Fr. • HS Baldwin, La. (West St. Marv)

HTGH SCHOOL

65

A versatile athlete with the ideal size and speed to play the offensive tackle position at LSU ... A three-year starter for West St. Mary High School at both

offensive and defensive tackle ... Helped West St. Mary reach the postseason for the first time in several years, finishing with a 6-5 record in 2011 ... Didn't allow a sack as a senior and had over 20 pancake blocks ... On defense as a senior he recorded 70 total tackles, 35 tackles for losses, six forced fumbles, a safety and a fumble recovery ... As a junior, he registered 61 tackles and 18 stops for loss at defensive end ... Rated the No. 15 player in the state by Rivals.com and No. 20 by ESPN.com ... Ranked the 42nd offensive tackle in the nation by Rivals.com and the 73rd best defensive end prospect by ESPN.com ... Earned 2011 LSWA 2A All-State Honorable Mention honors for his play on both offense and defense ... Tabbed a New Orleans Times-Picayune Blue Chip recruit ... Featured on the Scout.com Southeast 150 ... Participated in football, basketball, baseball and track and field throughout high school career ... Is the reigning state outdoor shot put champion with a personal best heave of 52-9 ½ in 2011 ... Coached by Rvan Antoine.

PERSONAL

Parents are Theresa and Warren Hawkins ... Born Oct. 16, 1993.



33 Jeremy Hill Running Back

6-2 • 225 • Fr. • HS Baton Rouge, La. (Redemptorist)

HIGH SCHOOL

One of the top running backs coming out of Louisiana in 2010 ... Named to 2010 Parade All-America team ... A strong downhill back rated as a four-star

prospect by Rivals.com and Scout.com ... Ranked No. 13 in the state by Rivals and No. 5 by Tigerbait.com ... Ranked as the No. 11 running back by Scout.com ... Named to PrepStar Top 150 list and USA Today All-USA High School team ... Named a Times Picayune Blue-Chip recruit and a member of The Advocate's Super Dozen ... Finished his senior season in 2010 with 302 carries for 2,260 yards and 36 touchdowns ... Named to the Louisiana 3A All-State team in both 2009 and 2010 ... Broke the Redemptorist High School career rushing record ... Teammate of current LSU player La'El Collins ... Coached by Guy Mistretta.

PERSONAL

Parents are Y. Lisa and C.J. Hill ... Born Oct. 20, 1992 ... Enrolled at LSU in January and took part in spring nractice





Kavahra Holmes Wide Receiver 6-2 • 180 • Fr. • HS

Breaux Bridge, La. (Breaux Bridge)

HIGH SCHOOL

One of three Breaux Bridge players to sign with LSU ... Caught 23 passes for 377 vards and three touchdowns in his senior season ... Made nine catches

for 145 yards and one touchdown as a junior for Breaux Bridge High School ... A three-star prospect according to ESPN.com, Scout.com and Rivals.com ... Rated the No. 34 player in the state by ESPN.com and No. 36 by Rivals.com ... Ranked as the nation's No. 104 best wide receiver according to Scout.com and No. 127 by ESPN. com ... Participated in the 2011 Offense-Defense All-American Bowl ... Posted the nation's second fastest 400 meter dash time at the high school level ... Twice named Gatorade's Louisiana Boys Track Athlete of the Year in 2011 and 2012 ... Lived up to his reputation as one of the nation's elite 400-meter sprinters in the Class of 2012 after shattering his own LHSAA Class 4A meet record with a seasonal-best time of 46.18 seconds in defending his state crown in the event ... While eclipsing his previous meet record of 46.31 set a year ago, ran the No. 3-ranked 400-meter time by a high school sprinter in the United States for the 2012 season ... Also anchored Breaux Bridge High School to a pair of relay wins with its victory for both the 4x200-meter and 4x400-meter relays at the 2012 state meet ... The Tigers claimed their second-straight Class 4A team championship with a dominating 62-41 win over runner-up Edna Karr High School ... With his effort, was recognized as the Most Outstanding Athlete of the Meet for Class 4A as he is now a two-time Louisiana Gatorade Boy's Track & Field Athlete of the Year ... Set his lifetime personal best of 46.07 in taking the 400-meter gold medal at the 2011 AAU Junior Olympics National Championships held last summer at Tad Gormley Stadium in New Orleans ... Ranked No. 2 nationally in the 400-meter dash in the 2011 season with his personal record of 46.07 ... Coached in football by Paul Broussard.

PERSONAL

Parents are lennifer Bourque and Lenny Holmes Born Feb 25 1994

HTGH SCHOOL

either middle linebacker or outside linebacker at LSU ... Entered his senior



94

Danielle Hunter Defensive End 6-5 • 235 • Fr. • HS

Katy, Texas (Morton Ranch)

HIGH SCHOOL

An outstanding athlete on both sides of the ball at Morton Ranch High School ... A four-star prospect according to ESPN.com and Rivals.com ... Led Morton Ranch to their first Class 5A State Playoffs appearance ... Great speed and strength that allowed the all-district defensive end to effectively pressure the quarterback ... Tallied 63 tackles and seven sacks in his junior season ... Recorded 30 quarterback pressures, 11 tackles for losses, four sacks and four pass breakups in his senior season ... Had 108 total tackles in his care and posted 16 stops in his final high school game against Houston-Lamar ... Caught four passes for 63 yards and a touchdown his senior season ... Rated as the No. 37 player in Texas by Rivals.com and No. 56 by ESPN.com ... Coached by Dave Meadows.

PERSONAL

Parents are Kimara Bonitto and Ckeikh Ndiaye ... Born Oct. 29, 1994.



Avery Johnson

6-2 • 180 • Fr. • HS Pompano Beach, Fla. (Ely)

HIGH SCHOOL

A physically gifted wide receiver with good route running skills and the speed to stretch the field ... Consensus four-star prospect by every major recruiting publication ... Amassed 113 catches for 1,752 yards and 20 touchdowns over his three-year stay at Ely High School in South Florida ... Ranked the No. 23 wide receiver prospect in the nation by ESPN ... Listed as the No. 36 overall player from the state of Florida and No. 101 prospect in the Southeast according to Scout.com ... Placed No. 7 on the Miami Herald Florida Top 101 list ... The No. 3 recruit on the Miami Herald Broward County Top-25 recruit list ... Earned All-County honors in 2009 ... Played for the white team in the 2012 Under Armour All-American game under former NFL head coach Steve Mariucci ... Coached in High School by Rodney Gray.

PERSONAL

Younger brother of former LSU cornerback and current Arizona Cardinals all-pro Patrick Peterson ... Parents are Shandra and Patrick Peterson ... Played his freshman season of high school at Redemptorist in Baton Rouge and was teammates with current LSU sophomore OL La'El Collins and incoming RB Jeremy Hill ... Born Oct. 7, 1992.



45

Linebacker 6-2 • 200 • Fr. • HS New Orleans, La. (Jesuit)

Deion Jones

HIGH SCHOOL

A top linebacker prospect from New Orleans ... Displayed tremendous awareness and an ability to make tackles from sideline to sideline ... Led Jesuit to one of the best seasons in school history as a senior, finishing 12-1 and reaching the quarterfinals of the 5A playoffs ... Named LSWA Class 5A Outstanding Defensive Player and first-team All-State in 2011 after posting 179 tackles, eight sacks, five forced fumbles, three interceptions and three fumble recoveries ... A member of the ESPN All-Louisiana Football Team ... Ranked No. 129 in the 2012 Final Southeast Top 150 ... Named the New Orleans 5A Catholic League Defensive Player of the Year in 2011 ... Named to the New Orleans Times-Picayune 2012 Blue Chip list ... Listed on the 2011 Jackson Clarion Herald Elite Football Team ... Earned the New Orleans Times-Picayune 2012 Blue Chip list ... Listed on the 2011 Jackson clarion Herald Elite Football Team ... Earned the New Orleans Times-Picayune Metro Defensive Player of the Year award ... Rated as Louisiana's No. 4 prospect by SuperPrep, No. 8 by 247sports.com, and No. 14 in the state by Rivals.com ... ESPN.com rates him as the nation's No. 24 outside linebacker while Rivals.com

PERSONAL

rates him at No. 31 ... Coached by Wayde Keiser.

Born Nov. 4, 1994 in New Orleans, La. ... Parents are Cal and Tahonas Jones ... Nicknamed "Debo" ... Has a sister, Cassidy.



38 Jamie Keehn

Punter 6-4 • 220 • Fr. • HS Queensland, Australia (The Rock Hampton GS)

HIGH SCHOOL

Competed for his high school track and field team where he won the javelin

national title in his age group in both his junior (2005) and senior (2006) years ... Also competed in rowing for his school team and captured the 2006 Quad Scull Rowing High School National Championship ... Placed sixth in javelin at the 2006 World School Games ... Did not play football in high school ... Spent time at Prokick Australia where he developed his punting ability after high school.

PERSONAL

Full name is Jamie Brian Keehn ... Born Aug. 4, 1989 in Rockhampton, Queensland, Australia ... Son of Brian and Anna Keehn ... Has one younger sister, Emily ... Majoring in sports administration.

16 Jeremy Liggins Quarterback 6-3 • 270 • Fr. • HS

Oxford, Miss. (Lafayette)

HIGH SCHOOL

A talented dual-threat quarterback who combines strength and size to overpower opponents through the air and on the ground ... Led Lafayette High to 32 consecutive wins and back-to-back Class 4A State Championships ... Helped Lafayette High School earn the No. 1 ranking in Mississippi's final Super 10 ... Passed for 1,678 yards and 16 touchdowns and rushed for 953 yards and 18 touchdowns during his senior campaign ... Passed for 1,186 and 17 touchdowns and rushed for 1,661 and 20 touchdowns during his junior season ... Named the 2010 and 2011 MHSSA All-Division 2-4A Player of the Year ... Awarded First-Team All-State honors by the Clarion Ledger and All-Area by the Northeast Mississippi Daily Journal his junior and senior seasons ... A member of the 2475ports.com top 247 as the 93rd prospect in the country as well as the ESPNU 150 as the 118th prospect in the nation ... Rated as a four-star recruit by ESPN.com and 247, Boorts.com ... Listed as the ninth-best athlete in the nation by 247Sports.com and 12th by ESPN.com ... Boasts a three year career record of 46°2 ... A member of the Clarion Ledger Dandy Dozen ... Selected as a member of the Press-Register sourd of 46°2 ... A member of the Clarion Ledger Dandy Dozen ... Selected as a member of the Press-Register Super Southeast 120 ... Coached by Anthony Hart.

PERSONAL

Mother is Latisha Liggins ... Born March 31, 1993.



23 Lamar Louis

6-0 • 220 • Fr. • HS Breaux Bridge, La. (Breaux Bridge)

HIGH SCHOOL

Showed his dynamic versatility as both a running back and linebacker in high school ... As a senior, had 293 rushing yards and one TD on 43 carries ... On

defense he made 37 solo tackles, two sacks, one interception, one fumble recovery and one forced fumble in his senior season ... A member of the ESPN All-Louisiana Football Team ... An honorable mention selection to the 2011 LSWA Class 44 All-State Offense ... Named to the 2012 Times Picayune Blue-Chip list ... Ranked No. 111 in the 2012 Final Scout.com Southeast Top 150 ... Selected to the 2011 Press-Register Super Southeast 120 ... A four-star prospect according to ESPN.com, Rivals.com, 247sports.com and Scout.com ... Rated as Louisiana's No. & prospect by ESPN.com and 247sports.com, and No. 7 by Rivals.com ... Listed as the nation's No. 10 athlete by ESPN.com, while Rivals.com rated him at No. 18 as an athlete ... Coached by Paul Broussard.

PERSONAL

Parents are Redell and Kennedy Louis ... Born Oct. 2, 1993 ... Graduated high school early and participated in 2012 spring workouts with LSU.

Players TIGERS

Jalen Mills

Cornerback 6-0 • 180 • Fr. • HS DeSoto, Texas (DeSoto)

HTGH SCHOOL

Led DeSoto to a 10-2 record his senior season, losing to Dallas-Skyline in the second round of the state playoffs ... Registered 26 tackles, one interception and six pass breakups in his final campaign ... Spent one season at DeSoto after transferring from Lancaster High School ... Ranked as the No. 33 cornerback by 247sports.com, No. 48 by Rivals.com and No. 126 by ESPN.com ... Rated as the No. 68 recruit in Texas by 247sports.com, No. 80 by Rivals.com and No. 283 by ESPN.com ... Joins Evan Washington as DeSoto players who signed with LSU ... Coached by Claude Mathis.

PERSONAL

Mother is Kisa Mills ... Born April 6, 1994.



Lorenzo Phillips Linebacker

6-2 • 200 • Fr. • HS Patterson, La. (Patterson)

HIGH SCHOOL

A dynamic and physical player who has the size and athleticism to play at outside linebacker in college ... Finished with 52 tackles, 22 tackles for a loss

and 12 sacks as a senior ... Tallied 73 tackles and 23 tackles for a loss during his junior season ... A four-star prospect across the board ... Helped lead Patterson to an undefeated regular season in 2011 ... ESPN.com recruiting services say he has the capability to dominate the line while coming off the edge as a pass rusher ... A member of the ESPNU 150 ... Ranked the No. 24 linebacker in the country by Scout.com and No. 29 by Rivals. com ... A member of the Top 247 by 247sports.com ... Ranked fourth in the ESPNU Top Louisiana Recruits ... Ranked No. 9 in Louisiana by 247sports.com ... Rated as an All-American candidate with the ability to make an impact on a college team by Rivals.com ... Named a Times Picayune Blue-Chip recruit ... Earned 2010 class 3A All-State first-team defense honors ... High school teammate of LSU running back Kenny Hilliard ... Coached by Tommy Minton.

PERSONAL

Parents are Shannon and Brad Barthelemy ... Born Aug. 7, 1993.

19

Derrick Raymond Cornerback 6-2 • 175 • Fr. • HS

Metairie, La. (East Jefferson)

HIGH SCHOOL

A talented player in the secondary who projects as a cornerback at LSU ... Tremendous all-around athlete as he not only excelled in football but also claimed the Louisiana 4A state title in the 100 and 200-meters ... Clocked at 10.52 in the state track meet in the 100-meters in 2011 and turned in a time of 21.51 in the 200-meters ... Capped his senior season in football with 39 tackles, 15 pass breakups and three interceptions on his way to earning first-team 4A All-State honors ... Rated as Louisiana's 35th best overall prospect by ESPNU ... Ranked No. 67 by Scout.com on the Southeast 150 ... Tabbed as an All-America by SuperPrep and listed as one of the New Orleans Times-Picayune's Blue Chip prospects ... Coached by Nick Saltaformaggio.

PERSONAL

Parents are Roxanne and Jamie Vance ... Born Nov. 27, 1992.



43 Jergwinick Sandolph

Safety 6-2 • 180 • Fr. • HS Boutte, La. (Hahnville)

HIGH SCHOOL

One of the fastest players in the state that is capable of playing either cornerback or safety ... Compared to former Tiger LaRon Landry because of his

physical style of play ... Will join Hahnville graduate and current Tiger Alfred Blue on the LSU roster ... Honored as a member of the 2011 LSWA 5A All-State First-Team at defensive back ... Rated as a three-star recruit at cornerback by ESPN.com ... Rated as a three-star recruit at safety by Rivals.com and Scout.com ... Ranked as the 36th best cornerback by 247sports.com, and 45th by ESPN.com ... Ranked as the 59th best safety by Scout. com ... Listed as the 18th best cornerback in Louisiana by 247sports.com, and 29th by ESPN.com ... Named to the Times-Picayune's Blue Chip list ... Coached by Lou Valdin.

PERSONAL

Mother is Melissa Hills ... Born Nov. 15, 1993.



Dwayne Thomas

Cornerback 6-1 • 170 • Fr. • HS New Orleans, La. (O. Perry Walker)

HIGH SCHOOL

Became the sixth football player from O. Perry Walker High School to sign with LSU in the last 20 years along with current Tiger and O. Perry Walker graduate,

Anthony Johnson ... Named an All-State, All-Metro, and All-District 10-4A player as a junior ... Played in the 2011 Offense/Defense All-American Bowl ... Named to the 2011 Louisiana All-State football team ... Rated a four-star athlete by both Rivals.com and Scout.com and a three-star be ESPN.com ... Ranked as the No. 14 cornerback by Rivals.com and 247sports.com, 23rd by Scout.com, and 26th by ESPN.com ... Ranked as the fifth overall recruit in Louisiana by Rivals.com, 10th by 247sports.com, and 18th by ESPN.com ... One of the Times-Picayune's Top Blue Chip prospects ... A SuperPrep All-American and member of the 2011 Press-Register Super Southeast 120 ... Named to the Scout.com Southeast 150 and ESPNU.com Top Louisiana Recruits ... Coached by Emanuel Powell

PERSONAL

Father is Dwayne Biggs ... Mother and stepfather is Barbara and Thomas Spears ... Born Aug. 22, 1993.



12

Corey Thompson Safetv

6-2 • 185 • Fr. • HS Missouri City, Texas (Fort Bend Elkins)

HIGH SCHOOL

An aggressive and physical defensive player that is versatile and quick on the pursuit ... Picked off three passes during his senior season ... Ranked the No.

18 safety in the country by both Rivals com and 247sports com. Rated the No. 23 safety in the nation by ESPN com ... Rated as a four-star prospect by Scout.com who lists him as the No. 15 outside linebacker in the nation ... Considered the No. 18 recruit in Texas by 247sports.com ... A member of the 2011 Class 5A All-State Team ... Also ran track throughout his high school career ... Coached by Dennis Brantley.

PERSONAL

Parents are Dyan Webber and Tony and Shante Thompson ... Dad played wide receiver at Texas A&M from 1985-87 ... In three years with the Aggies, Tony caught 25 passes for 332 yards and one touchdown ... He played against LSU in Tiger Stadium in 1986, catching two passes for 17 yards.



AB445-44 Record vs. Unranked Teams

43-6 Record in Tiger Stadium

41-15 Record in SEC Regular Season Games

31-14 Record vs. Top 25 Teams

26-10 Record vs. SEC Western Division

22-6 Record in SEC Home Games

19-9 Record in SEC Road Games

18 Fourth Quarter/Overtime Comeback Wins For LSU Since 2005

12-10 Record vs. Top 10 Teams

13 Number of wins over coaches who have won a national title *

5-2 Record in Bowl Games

2-1 Record in BCS Bowl Games

2 SEC Championships

L BCS National Championship

* - Came against Philip Fulmer (twice), Urban Meyer (three times), Larry Coker, Steve Spurrier (twice), Nick Saban (three), Gene Chizik and Jim Tressel.



Les Miles Head Coach

2011 AP National Coach of the Year 2011 Home Depot National Coach of the Year 2011 Walter Camp National Coach of the Year 2011 Liberty Mutual National Coach of the Year 2011 AFCA National Coach of the Year

Now seven years into his reign as head coach at LSU, Les Miles has guided the Tiger football program to its most successful stretch - both on and off the field - in the history of the sport at the school. With 75 victories, two SEC titles and two appearances in the BCS National Championship Game, LSU's success since the start of the 2005 season is unmatched in college football. In the classroom, LSU ranks second in the SEC to only Vanderbilt in the most recent release of graduation rates as 152 Tigers have earned their degree under Miles' watch. On the field, LSU's 75 victories over the past seven years are the most by a team in the nation's toughest conference - the SEC during that span.

While LSU came up a game short of claiming its second BCS title under Miles in 2011, it was still a record-setting season for Miles and the Tigers. LSU went 13-0 during the regular season for the first time in school history, beat a schoolrecord eight Top 25 teams, registered 12 of its 13 wins by double-figures and spent 11 straight weeks as the nation's No. 1 ranked team. Throw in five first-team All-Americans, two national award winners, and a Heisman Trophy finalist and the 2011 regular season ranked as the most successful in school history.

Miles' accomplishments haven't come without hard work and a steadfast approach that expects excellence and dedication from his players, coaching staff and all of those who contribute to the success of LSU football. The Miles Method - a system that puts players in position to have success in the classroom, contribute and give back to the community, and compete for championships - is the foundation for which his program is built.

The results in his seven years with the program have been staggering as 152 players have graduated, 120 have earned SEC Academic Honor Roll distinction and countless hours have been spent in the community. Since the 2007 season, LSU has seen 87 of its 109 seniors get their degrees, including

m list d as ry. me and rg e te on d

SU



2011 National Coach of the Year

LSU's Les Miles earned five National Coach of the Year honors in 2011, including the Home Depot Award (show above). Miles led LSU to its first 13-0 regular season record in school history and to eight wins over Top 25 opponents. LSU spent a school record 11 weeks ranked No. 1 in the nation in 2011.

21 of 25 seniors from the 2007 national championship team, 18 of 19 from the 2008 squad, 20 of 24 from the 2009 team, 12 of 16 from 2010 and 16 of 25 from last year's club. Twelve players during that stretch who haven't completed their requirements for graduation are currently playing in the NFL.

In the community, the Tigers played instrumental roles during the recovery efforts following Hurricanes Katrina and Rita in 2005, which were two of the worst natural disasters to hit Louisiana. A week doesn't go by when members of the football team are visiting hospitals, reading at schools or serving as motivational speakers to area youth groups. It's become the LSU way and it's a spirit that has spread through the team.

On the field, the Tigers have won more games (75) than any other program in the SEC, finished in the nation's top 10 five times and delivered a league-best 42 NFL Draft picks, including 10 first round selections. LSU's also produced 16 first-team All-Americans and had players win 11 national awards. In 2007, senior defensive tackle Glenn Dorsey became the most decorated defender in school history by winning four national awards, while Patrick Peterson followed that in 2010 by claiming two national awards - the Thorpe Award as the nation's top defensive back and the Bednarik Award as the nation's top defender. In 2011, LSU had a Heisman Trophy finalist in Tyrann Mathieu, who also claimed the Bednarik Award as the nation's top defender. For the second straight year, LSU had a player win the Jim Thorpe Award as Morris Claiborne won the award which goes to the nation's top defensive back.

Under Miles, the Tigers have posted at least 11 victories in a season five times and finished ranked

among the top five in the nation three-straight years (2005, '06, and'07), a first at LSU. Miles also became the only coach in LSU history to beat Auburn, Florida and Alabama in same season - and he's done it now three times. He's the only first-year coach in SEC history to lead a team to the league's title game, and he's registered 13 wins over coaches who have won national titles.

Now seven years into the Miles tenure, the foundation for LSU football is stronger than ever. After 75 wins, including 31 over ranked opponents, and with six-straight recruiting classes rated among the top 10 in the nation, including the nation's No. 1 group in 2009, Miles and the Tigers continue to solidify their standing as one of the premier programs in college football, setting a standard that has the rest of the nation chasing.

The LSU Years

Les Miles was named LSU's 32nd head football coach on Jan. 3, 2005, and his impact with the program was immediate as he directed the Tigers to an 11-2 mark in his first year. The 2005 season served as the starting point for what has become the best seven-year stretch of football in school history, one that has seen the Tigers win more games than any other school in the SEC during that span. Miles holds the distinction of being the only coach in the history of the SEC to win at least 11 games five times during his first seven years in the league.

Miles has compiled a 75-18 record, including a remarkable 41-15 mark in SEC regular season games. Miles is the fastest coach in LSU history to reach milestone victories of 10, 20, 30, 40, 50, 60, and 70 games.

He's also won 31 games against top 25 teams and

The Les Miles File

BIRTHDATE:	Nov. 10, 1953
HOMETOWN:	Elyria, Ohio
WIFE:	Kathy
CHILDREN:	Kathryn "Smacker", Leslie Matthew
	"Manny", Benjamin and Macy Grace
COLLEGE:	Michigan, '76

EDUCATION:

Graduated from the University of Michigan in 1976 with a degree in economics.

PLAYING EXPERIENCE:

Two-year letterman at Michigan in 1974 and 1975. Played on two Big 10 Championship Teams as well as participated in the 1976 Orange Bowl. Earned all-state honors in football at Elyria High School in Ohio and also earned letters in baseball and wrestling.

COACHING EXPERIENCE:

Coached on six Big Ten championship teams and 10 bowl teams at Michigan. Coached offensive line at Colorado from 1982 to 1986 and on two Colorado teams that went to bowl games. Served as offensive coordinator at Oklahoma State from 1995-97. Spent three seasons coaching tight ends for the Dallas Cowboys before returning to OSU as head coach prior to the 2001 season.

Les Miles

HEAD COACH

Assistant Coach

YEAR	TEAM	RECORD	BOWL	NOTES
1980	Michigan	10-2	Rose	Big 10 Champions
1981	Michigan	9-3	Bluebonnet	Ranked No. 12
1982	Colorado	2-8-1		
1983	Colorado	4-7		
1984	Colorado	1-10		
1985	Colorado	7-5	Freedom	
1986	Colorado	6-6	Bluebonnet	
1987	Michigan	8-4	Outback	Ranked No. 19
1988	Michigan	9-2-1	Rose	Rose Bowl Champions
1989	Michigan	10-2	Rose	Big 10 Champions
1990	Michigan	9-3	Gator	Gator Bowl Champions
1991	Michigan	10-2	Rose	Big 10 Champions
1992	Michigan	9-0-3	Rose	Rose Bowl Champions
1993	Michigan	8-4	Outback	
1994	Michigan	8-4	Holiday	Holiday Bowl Champions
1995	Oklahoma State	4-8		
1996	Oklahoma State	5-6		
1997	Oklahoma State	8-4	Alamo	
1998	Dallas Cowboys	10-6		Divisional Champions
1999	Dallas Cowboys	8-8		
2000	Dallas Cowboys	5-11		

Head Coach

LSU record (6 years)

TOTAL (10 years)

YEAR	TEAM	RECORD	BOWL	NOTES
2001	Oklahoma State	4-7		
2005	Oklahoma State	8-5	Houston	Houston Bowl Champions
2003	Oklahoma State	9-4	Cotton	
2004	Oklahoma State	7-5	Alamo	
2005	LSU	11-2	Peach	No. 5; SEC West Champions
2006	LSU	11-2	Sugar	No. 3; Sugar Bowl Champions
2007	LSU	12-2	BCS	National Champions, SEC Champions
2008	LSU	8-5	Chick-fil-A	Chick-fil-A Bowl Champions
2009	LSU	9-4	Capital One	No. 17; Capital One Bowl
2010	LSU	11-2	Cotton	No. 8; Cotton Bowl Champions
2011	LSU	13-1	BCS	No. 1 for 11 weeks; SEC Champions
Oklaho	oma St. record (4 years)	28-21		

75-18

103-39

Miles vs. All Opponents



OPPONENT	RECORD
Appalachian State	2-0
Alabama	5-3
Arizona	1-0
Arizona State	1-0
Arkansas	4-3
Auburn	5-2
Baylor	4-0
Colorado	1-1
Florida	4-3
Fresno State	1-0
Georgia	5-5
Georgia Tech	1-0
Idaho	0-0
Iowa State	1-1
Kansas	2-0
Kansas State	1-1
Kentucky	2-1
Louisiana-Lafayette	3-0
Louisiana-Monroe	1-0
Louisiana Tech	3-1

OPPONENT	RECORD
McNeese State	1-0
Miami (Fla.)	1-0
Middle Tennessee	1-0
Mississippi State	7-0
Missouri	1-1
Nebraska	1-1
North Carolina	1-0
North Texas	2-0
Northern Iowa	1-0
Northwestern State	2-0
Notre Dame	1-0
Ohio State	1-1
Oklahoma	5-5
Ole Miss	5-3
Oregon	1-0
Penn State	0-1
SMU	3-0
South Carolina	2-0
Southern Miss	1-1
Missouri State	1-0
Tennessee	4-1
Texas	0-4
Texas A&M	3-2
Texas Tech	1-3
Towson	0-0
Troy	1-0
Tulane	4-0
Tulsa	1-0
UCLA	1-1
Vanderbilt	3-0
Virginia Tech	1-0
Washington	1-0
West Virginia	2-0
Western Kentucky	1-0
Wyoming	1-0
TOTAL	103-39

2012 Opponents in BOLD



Les and Kathy Miles with their four children, Ben, Macy, Smacker and Manny.

12 against teams in the top 10. On 18 occasions, Miles has led the Tigers to a comeback win in either the fourth quarter or overtime.

The 2011 season was a historic one for the Tigers, going 13-0 for the first time in school history and spending a record 11 straight weeks at No. 1 in the nation. LSU won 12 of its 13 games by double-figures with eight of its 13 wins coming against Top 25 opponents, both school records. As a result, Miles was named National Coach of the Year by four organizations (AP, Home Depot, Walter Camp and Liberty Mutual) as well as being awarded the SEC Coach of the Year honor following LSU's first 8-0 season in league play.

.

LSU, playing without returning starting quarterback Jordan Jefferson for the first four games, opened the year with a 40-27 win over No. 3 Oregon in Dallas. That win served as a springboard for road wins over No. 16 West Virginia (47-21) and Tennessee (38-7) and lopsided home victories against No. 17 Florida (41-11) and No. 19 Auburn (45-10). LSU followed the Auburn game with a thrilling 9-6 overtime win over No. 2 Alabama and then the Tigers closed out the regular season with a 41-17 win over No. 3 Arkansas and a 42-10 victory over 12th-ranked Georgia in the SEC title game, which put the Tigers into the BCS National Championship game. Miles led LSU to wins over three SEC opponents by the largest margin of victory in the history of the series in 2011 - Ole Miss (49), Auburn (35), and Tennessee (31).

In 2010, LSU had its fourth top-10 finish and recorded its fourth season of at least 11 victories under Miles with an 11-2 mark, which culminated with a dominating 41-24 performance against Texas A&M in the Cotton Bowl. Miles guided the Tigers to four fourth quarter comebacks in 2010 as he used gutsy play calling to beat Florida on the road, 33-29, and later in the year, he led LSU to an outstanding all-around effort in a 24-21 victory over Alabama in Tiger Stadium. LSU opened 2010 with seven straight wins and jumped as high as No. 6 in the nation before falling to Auburn in late October. LSU's two losses in 2010 both came to ranked opponents by a combined margin of just 15 points.

The Tigers capped a sub-par 2008 regular season by LSU standards with a 38-3 win over 14th-ranked Georgia Tech in the Chick-fil-A Bowl, setting the stage for a nine-win season in 2009. The Tigers managed to win nine games, highlighted by its first road win over Georgia since 1987 and a 31-10 trouncing over Auburn, in the rugged SEC despite losing their top three running backs at various points during the season to injury. With a first-year starter at quarterback, LSU won its first five games and climbed as high as No. 4 in the nation in 2009. Of LSU's four losses, two came against teams ranked Nos. 1 (Alabama) and 3 (Florida) in the country as well as top 10 opponent Penn State in the Capital One Bowl.

After two of the most successful seasons in school history in 2005 and 2006, Miles again led the Tigers to a season of firsts in 2007. LSU became the first school in the Bowl Championship Series era to claim a second BCS National Title with its 38-24 win over Ohio State. LSU's first BCS title came in 2003 when the Tigers beat Oklahoma, 21-14.

With a 12-2 final record in 2007, the Tigers became the first team in school history to win at least 10 games in three-straight years. The 2007 Tigers also set a then-school record for wins over top 25 teams (7), won the SEC Championship with a backup quarterback and were ranked No. 1 in the BCS Standings during the regular season for the first time in school history. LSU finished the year ranked No. 1 in the nation in both the USA Today Coaches Poll and the AP Poll.

The road to the 2007 SEC title was

Miles' Career Head Coaching Record

2001 - Oklahoma State

RECURD: 4-7 (2-6	BIG XII, SIH SUUIHJ		
Sept. 1	at Southern Miss	L	17-9
Sept. 8	Louisiana Tech	W	30-23
Sept. 22	at Texas A&M	L	21-7
Sept. 29	Northwestern State	W	24-0
Oct. 6	Missouri	L	48-31 3 (OT)
Oct. 13	#11 Texas	L	45-17
Oct. 20	at Iowa State	L	28-14
Oct. 27	#25 Colorado	L	22-19
Nov. 10	Texas Tech	L	49-30
Nov. 17	at Baylor	W	38-22
Nov 24	at #4 Oklahoma	W	16-13

2002 - Oklahoma State RECORD: 8-5 (5-3 RTG XIT, 4TH SOUTH)

Aug. 31	at Louisiana Tech	L	39-36
Sept. 7	Northern Iowa	W	45-10
Sept. 14	#23 UCLA	L	38-24
Sept. 21	SMU	W	52-16
Oct. 5	at #2 Texas	L	17-15
Oct. 12	at #19 Kansas State	L	44-9
Oct. 19	Nebraska	W	24-21
Nov. 2	Texas A&M	W	28-23
Nov. 9	at Texas Tech	L	49-24
Nov. 16	at Kansas	W	55-20
Nov. 23	Baylor	W	63-28
Nov. 30	#3 Oklahoma	W	38-28
Houston Bowl • Ho	uston, Texas • Reliant Sta	dium	
Dec. 27	Southern Miss	W	33-23

2003 - Oklahoma State RECORD: 9-4 (5-3 BIG XII, 3RD SOUTH)

m.o.					
	Aug. 30	at Nebraska	L	17-7	
	Sept. 6	Wyoming	W	48-24	
	Sept. 13	SMS	W	42-3	
	Sept. 20	at SMU	W	52-6	
	Oct. 9	UL-Lafayette	W	56-3	
	Oct. 11	#22 Kansas State	W	38-34	
#24	Oct. 18	Texas Tech	W	51-49	
#19	Nov. 1	at Texas A&M	W	38-10	
#15	Nov. 8	at #1 Oklahoma	L	52-9	
#22	Nov. 16	#11 Texas	L	55-16	
	Nov. 23	Kansas	W	44-21	
#24	Nov. 30	at Baylor	W	38-21	
Cott	on Bowl • Dal	las, Texas • Cotton Bowl Sta	adium		
#22	Jan. 2	Ole Miss	L	31-28	

2004 - Oklahoma State

NEGL	JVD: 1-2 (4-4	DIO AII, JIN JUUINJ			
	Sept. 4	at UCLA	W	31-20	
	Sept. 11	Tulsa	W	38-21	
#25	Sept. 18	SMU	W	59-7	
#24	Oct. 2	Iowa State	W	36-7	
#21	Oct. 4	at Colorado	W	42-14	
#15	Oct. 16	Texas A&M	L	36-20	
#21	Oct. 23	at Missouri	W	20-17	
#20	Oct. 30	#2 Oklahoma	L	38-35	
#19	Nov. 6	at #7 Texas	L	56-35	
#24	Nov. 13	Baylor	W	49-21	
#23	Nov. 23	at Texas Tech	W	44-21	
Alam	no Bowl • Sai	n Antonio, Texas • Alamo Dom	e		
	Dec. 29	#19 Ohio State	1	33-7	

anything but easy for the Tigers as LSU faced a total of seven top 25 teams, winning six of those games. After spending most of the season ranked among the top three teams in the nation, including a four-week stay at No. 1, the Tigers quickly found out that they had a target on their back each week. Time after time, LSU was getting the best shot from its opponent.

It didn't help matters that LSU played key stretches of its season with injuries to standout players. Star wideout Early Doucet missed five games; quarterback Matt Flynn wasn't healthy for close to a month; and All-American Glenn Dorsey played hurt for the final five games of the regular season. Still, LSU, with outstanding depth and a will to overcome adversity, found a way to win. Four times in 2007 the Tigers had to come from behind in the fourth quarter to win games, including its 21-14 victory over Tennessee in

2005 - LSU

RECO)RD: 11-2 (7-1	SEC, 1ST WEST)			
#3	Sept. 10	at #15 Arizona State	W	35-31	
#4	Sept. 26	#10 Tennessee	L	30-27 (OT)	
#4	Oct. 1	at Mississippi State	W	37-7	
#11	Oct. 8	at Vanderbilt	W	34-6	
#8	Oct. 15	#11 Florida	W	21-17	
#7	Oct. 22	#15 Auburn	W	20-17 (OT)	
#7	Oct. 29	North Texas	W	56-3	
#6	Nov. 5	Appalachian State	W	24-0	
#5	Nov. 12	at #3 Alabama	W	16-13 (OT)	
#4	Nov. 19	at Ole Miss	W	40-7	
#3	Nov. 25	Arkansas	W	19-17	
SEC	Championshi	ip Game • Atlanta • Georgi	a Dome		
#3	Dec. 3	#13 Georgia	L	34-14	
Peac	ch Bowl • Atla	anta • Georgia Dome			
#9	Dec. 30	#10 Miami	W	40-3	

2006 - LSU

RECO	IRD: 11-2 (6-	2 SEC, 2ND WEST)			
#8	Sept. 2	Louisiana-Lafayette	W	45-3	
#8	Sept. 9	Arizona	W	45-3	_
#6	Sept. 16	at #3 Auburn	L	7-3	
#10	Sept. 23	Tulane	W	49-7	
#9	Sept. 30	Mississippi State	W	48-17	
#9	Oct. 7	at #5 Florida	L	23-10	
#14	Oct. 14	Kentucky	W	49-0	_
#14	Oct. 21	Fresno State	W	38-6	
#13	Nov. 14	at #8 Tennessee	W	28-24	
#12	Nov. 11	Alabama	W	28-14	
#9	Nov. 18	Ole Miss	W	23-20 (OT)	
#9	Nov. 24	at #5 Arkansas	W	31-26 (OT)	
Suga	r Bowl • Nev	w Orleans • Superdome			
#10	Jan. 3	#11 Notre Dame	W	41-14	

2007 - LSU

REC	ORD: 12-2 (6	2 SEC, SEC CHAMPIONS) **	' NATIONAL	CHAMPIONS**	
#2	Aug. 30	at Mississippi State	W	45-0	
#2	Sept. 8	#9 Virginia Tech	W	48-7	
#2	Sept. 15	Middle Tennessee	W	44-0	
#2	Sept. 22	#12 South Carolina	W	28-16	
#2	Sept. 29	at Tulane	W	34-9	
#1	Oct. 6	#7 Florida	W	28-24	
#1	Oct. 13	at #17 Kentucky	L	43-37 30T	
#5	Oct. 20	#18 Auburn	W	30-24	
#4	Nov. 3	at #17 Alabama	W	41-34	
#2	Nov. 10	Louisiana Tech	W	58-10	
#1	Nov. 17	at Ole Miss	W	41-24	
#1	Nov. 23	Arkansas	L	50-48 30T	
SEC	Championsh	nip Game • Atlanta • Georgia	a Dome		
#7	Dec. 1	#14 Tennessee	W	21-14	
BCS	National Ch	ampionship Game • New Or	leans • Sup	erdome	
#2	Jan. 7	#1 Ohio State	W	38-24	

2008 - LSU

NLOU		3 3201			
#6	Aug. 30	Appalachian State	W	41-13	
#7	Sept. 13	North Texas	W	41-3	
#6	Sept. 20	at #9 Auburn	W	26-21	
#5	Sept. 27	Mississippi State	W	34-24	
#3	Oct. 11	at #11 Florida	L	51-21	
#13	Oct 18	at South Carolina	W	24-17	
#11	Oct. 25	# 9 Georgia	L	52-38	
#15	Nov. 1	Tulane	W	35-10	
#15	Nov. 8	#1 Alabama	L	27-21 (OT)	
#19	Nov. 15	Troy (HC) ^	W	40-31	
#18	Nov. 22	* Ole Miss	L	31-13	
	Nov. 28	* at Arkansas	L	31-30	
Peac	ch Bowl ∙ Atla	anta • Georgia Dome			
	Dec. 31	#14 Georgia Tech	W	38-3	

2009 - LSU

RECL	JKU: 9-4 (5-3	SECJ		
#9	Sept. 5	at Washington	W	31-23
#9	Sept. 12	Vanderbilt	W	23-9
#7	Sept. 19	Louisiana-Lafayette	W	41-0
#7	Sept. 26	at Miss. State	W	30-26
#4	Oct. 3	at #14 Georgia	W	20-13
#4	Oct. 10	#1 Florida	L	13-3
#10	Oct. 24	Auburn	W	31-10
#9	Oct. 31	Tulane	W	42-0
#9	Nov. 7	at #3 Alabama	L	24-15
#11	Nov. 14	Louisiana Tech (HC)	W	24-16
#10	Nov. 21	at Ole Miss	L	25-23
#17	Nov. 28	Arkansas	W	33-30 (OT)
Capi	tal One Bowl	• Orlando, Fla. • Citrus Bowl		
#13	Jan. 1	#11 Penn State	L	19-17

2010 - LSU rnpn. 11.2 (c.2 ctr)

NLOU	JUD: 11 C (O				
#21	Sept. 4	vs. #18 North Carolina	W	30-24	
#19	Sept. 11	at Vanderbilt	W	27-3	
#15	Sept. 18	Mississippi State	W	29-7	
#15	Sept. 25	#21 West Virginia	W	20-14	
#12	Oct. 2	Tennessee	W	16-14	
#12	Oct. 9	at #14 Florida	W	33-20	
#9	Oct. 16	McNeese State	W	32-10	
#6	Oct. 23	at #5 Auburn	L	24-17	
#12	Nov. 6	#5 Alabama	W	24-21	
#5	Nov. 13	Louisiana-Monroe	W	51-0	
#5	Nov. 20	Ole Miss	W	43-36	
#6	Nov. 27	at #12 Arkansas	L	31-23	
Cott	on Bowl • Ar	lington, Texas • Cowboys S	tadium		
#11	Jan. 7	#18 Texas A&M	W	41-24	

2011 - LSU 20. 13-1 (8-0 SEC SEC CHAMPTONS)

NEP	OVD: 13-1 (Q	-0 3EG, 3EG GRAWFION3J			
#4	Sept. 3	vs. #3 Oregon	W	40-27	
#2	Sept. 10	Northwestern State	W	49-3	
#3	Sept. 15	at #25 Mississippi State	W	19-6	
#2	Sept. 24	at #16 West Virginia	W	47-21	
#1	Oct. 1	Kentucky	W	35-7	
#1	Oct. 8	#17/18 Florida	W	41-11	
#1	Oct. 15	at Tennessee	W	38-7	
#1	Oct. 22	#19/23 Auburn	W	45-10	
#1	Nov. 5	at #2 Alabama	W	9-6 OT	
#1	Nov. 12	Western Kentucky	W	42-9	
#1	Nov. 19	at Ole Miss	W	52-3	
#1	Nov. 25	#3 Arkansas	W	41-17	
SEC	Champions	hip Game • Atlanta • Georgia I	Jome		
#1	Dec 3	#12/14 Georgia	W	42-10	

BCS National Championship Game • New Orleans • Superdome

#2 Alabama #1 Jan. 9 21-0

the SEC Championship Game.

LSU scored a touchdown with a second left to beat Auburn at home and then followed that by scoring two touchdowns in the final three minutes of the Alabama game to record a comeback win over the Crimson Tide.

Against top 10-ranked Florida, LSU scored with just over a minute left, capping a drive that saw the Tigers convert on a pair of fourth-down attempts, to beat the defending national champions, 28-24, in Tiger Stadium.

LSU didn't lose a game in regulation during the 2007 regular season, falling to both Kentucky and Arkansas in triple overtime.

When it mattered most, playing without an injured Flynn, the Tigers overcame the adversity that followed in the wake of week-long media speculation leading up to the SEC Championship Game about Miles perhaps

leaving LSU to take the head coaching position at Michigan. In the end, Miles remained true to his word, staying at LSU and leading the Tigers to a 21-14 win over Tennessee in the SEC title game, a victory that helped propel LSU into the BCS National Championship contest. In the BCS Championship Game, the Tigers spotted top-ranked Ohio State an early 10-0 lead, but LSU came roaring back to take a convincing win over the Buckeyes by a 38-24 count. The win gave LSU its third national title and it also marked the fourth time that decade the Tigers were victorious in a BCS bowl, the most of any SEC school.

After leading LSU to an 11-2 mark and a top five national ranking in his first year as LSU's head coach in 2005, many wondered just what Miles would do for an encore. His second year with the Tigers proved to be another year full of milestones and firsts as he guided

Les Miles

HEAD COACH



LSU vs. Top 25 Under Miles (31-14) 2(0P

LSU RANK	RESULTS
#5	W, 35-31
#4	L, 30-27 OT
#10	W, 21-17
#7	W, 20-17 OT
#5	W, 16-13 OT
#3	L, 34-14 (SECCG)
#9	W, 40-3 (Peach)
	#5 #4 #10 #7 #5 #3

2006 (3-2) Opponent LSU RANK RESULTS at #3 Auburn #6 L, 7-3 at #5 Florida #9 L, 23-10 at #8 Tennessee #13 W. 28-24 at #5 Arkansas #9 W, 31-26 W, 41-14 (Sugar) #11 Notre Dame #4

2007 (7-1)		
OPPONENT	LSU RANK	RESULTS
#9 Virginia Tech	#2	W, 48-7
#12 South Carolina	#2	W, 28-16
#7 Florida	#1	W, 28-24
at #17 Kentucky	#1	L, 40-37 OT
#18 Auburn	#5	W, 30-24
at #17 Alabama	#17	W, 41-34
#14 Tennessee	#5	W, 21-14 (SECCG)
#1 Ohio State	#2	W, 38-24 (BCS)

2008 (2-3) RESULTS OPPONENT I SU RANK at #9/10 Auburn W, 26-21 #6 at #11 Florida #3 L, 51-21 #9 Georgia #11 L, 52-38 #15 . L, 27-21 OT #1 Alabama #14 Georgia Tech NR W, 38-3 (Chick-fil-A)

2009 (1-3) OPPONENT	LSU RANK	RESULTS
at #18/14 Georgia	#4	W, 20-13
#1 Florida	#4	L, 13-3
#3 Alabama	#9	L, 24-15
#11/9 Penn State	#13	L, 19-17 (Capital
One)		

2010 (5-2)

OPPONENT	LSU RANK	RESULTS
#18 North Carolina	#21/16	W, 30-24
#22/21 W. Virginia	#15/12	W, 20-14
at #14/12 Florida	#12/9	W, 33-29
at #5 Auburn	#6	L, 24-17
#5 Alabama	#12/11	W, 24-21
at #12 Arkansas	#6	L, 31-23
#18 Texas A&M	#11	W, 41-24 (Cotton)

2011 (8-1)		
OPPONENT	LSU RANK	RESULTS
#3 Oregon	#4	W, 40-27
at #25 Miss. State	#3	W, 19-6
at #16 West Virginia	#2/3	W, 47-21
#17/18 Florida	#1/2	W, 41-11
#19/23 Auburn	#1/2	W, 45-10
#2 Alabama	#1	W, 9-6
#3 Arkansas	#1	W, 41-17
#12/14 Georgia	#1	W, 42-10 (SECCG)
#2 Alabama	#1	L, 21-0 (BCS)

2007 National Championship (Above) Head coach Les Miles acknowledges the LSU fans who

watched the Tigers' 38-24 victory over top-ranked Ohio State in the 2008 Allstate BCS National Championship Game. (Right) Postgame, Miles congratulates the team on a stellar performance and the program's second national championship in five years. (Far right) Jacob Hester (18) presents Coach Miles the game ball after the Alabama game.







ESPN Commercials

(Left) In the spring of 2008, Coach Miles participated in the filming of an ESPN SportsCenter commercial at their headquarters in Bristol, Conn. In the summer of 2011, Coach Miles took part in his second commercial, this time with the ESPN College Gameday crew of (I to r) Chris Fowler, Lee Corso, Kirk Herbstreit and Desmond Howard (not pictured).



the Tigers to another 11-2 overall record culminating with a 41-14 dismantling of 11th-ranked Notre Dame in the Sugar Bowl.

The Tigers finished their second year under the direction of Miles ranked No. 3 in the nation, marking the first time since the 1958-59 seasons that LSU was ranked in the top five in the country in back-to-back years.

LSU's at-large berth in a BCS bowl was a first in school history and it also represented the third time during the decade that the Tigers ended their season in the Sugar Bowl.

In 2006, Miles became the first coach in LSU history to lead the Tigers to back-to-back 10-wins seasons, something that he added to with another 10-plus win season in 2007.

He became the first LSU coach since Jerry Stovall in 1982 to beat two top 10-ranked teams on the road in the same season as the Tigers posted a 28-24 win over No. 8 Tennessee in Knoxville followed by a 31-26 victory over No. 5 Arkansas in Little Rock. All four of LSU's road game opponents were ranked in the top 10 at the time of the game, a first in school history.

Even though the Tigers had to go on the road to face four top 10-ranked teams in 2006, year two under Miles seemed somewhat ordinary compared to what the Tigers had to endure during his first year in Baton Rouge.

In Miles' inaugural season at LSU he led the Tigers to only the third 11-win season in school history, a top five national ranking and a berth in the SEC Championship Game, despite numerous distractions that covered most of the The Tigers, playing without starting quarterback and future No. 1 overall NFL Draft pick JaMarcus Russell, put an exclamation point on the year with a 40-3 win over No. 9 Miami in the Peach Bowl to finish with an 11-2 overall mark and a No. 5 national ranking.

To appreciate just how adverse the conditions that Miles and the Tigers had to overcome in 2005, you have to go back to late August and Hurricane Katrina, the first of two storms to devastate Louisiana during the fall.

Days before LSU's originally scheduled season opener against North Texas in Tiger Stadium, Hurricane Katrina blew ashore, packing tremendous winds, and turned the state, in particular New Orleans and southeastern Louisiana, upside down.

Massive flooding followed in the wake of the storm as more than 30 LSU players had their families and their homes affected by the hurricane and Miles' first game in Tiger Stadium against North Texas was postponed. With the LSU campus serving as the recovery center for those sick, homeless and displaced due to Hurricane Katrina, football seemed to be the farthest thing from most people's minds. However, Miles was able to successfully manage a delicate situation, one that saw his team and coaching staff volunteer time to those in need, while still attempting to focus on football for at least two hours a day.

After a week of trying to minimize the distractions for a football team that had their apartments and dorm rooms filled with displaced family members and friends due to the storm, it appeared that the Tigers would finally get to play a home game, this time against 15th-ranked Arizona State.

However, just as the Tigers began to prepare for the Sun Devils and the season opener in Tiger Stadium, it was learned that the devastation to New Orleans was much greater than originally thought. With the Maravich Center on the LSU campus serving as what would become the largest field triage unit in United States history, it was mutually decided to move the LSU-Arizona State game to Tempe.

With many in Louisiana under the distress of Hurricane Katrina, the Tigers were going to have to take to the desert to face a powerful offense in their first game of the season.

These were certainly trying times for everyone in the state of Louisiana, but even more so for a football coach who now had his team carrying the banner for a state in need of a diversion. LSU football had become a release for those consumed with the hurricane. LSU even re-stated its team goals, putting playing for the state of Louisiana at the top of the list.

The Tigers didn't disappoint as Miles and his LSU team used a 28-point fourth-quarter rally to come back to beat Arizona State, 35-31, in Tempe.

Now with the Arizona State game behind them, it looked as if things for the LSU football team would gradually get back to normal as the Tigers had a week off before facing Tennessee in Tiger Stadium on Sept. 24.

Then, the unthinkable happened. Another storm, this one named Rita, hit southwest Louisiana, causing severe damage to more homes, leaving thousands without electricity and displacing even more Louisiana natives. The combination of Hurricanes Katrina and Rita forced LSU to again shuffle its schedule. Instead of playing Tennessee on a Saturday night in Tiger Stadium, the Tigers would now be forced to face the Volunteers on a Monday night. An emotionally drained LSU team saw a 21-0 halftime lead evaporate into a 30-27 overtime loss to the Vols.

There was no coaching handbook for Miles to refer to when it came to dealing with the hurricanes and preparing a team for competition during extreme adverse conditions. Miles was on his own, forced to navigate his LSU team through a treacherous stretch of games, while also being sympathetic to those still affected by the natural disasters.

With just five days between the Tennessee loss and the Mississippi State game, Miles and the Tigers were obviously dealt an unfair hand, however, he asked his team to respond and they did. The Mississippi State contest was the starting point for a stretch of games for the Tigers that saw LSU win nine contests in nine straight weeks of play. The 37-7 win over the Bulldogs was followed by a 34-6 road victory over Vanderbilt as the Tigers had re-established themselves as one of the nation's elite on the football field. During what would be

11-consecutive weeks of play, the Tigers posted a win over Florida, along with overtime victories against Auburn and Alabama. In all, the Tigers beat four

Les Miles



teams ranked among the top 15 in the nation, then a school record for regular season victories over ranked opponents.

After 10-straight weeks of play during the regular season, the Tigers fashioned a 7-1 conference mark and earned a berth in the SEC title game.

Miles became the only coach in his first year in the SEC to lead his squad to the league's title game. He also became the first coach in LSU history to beat Alabama, Auburn and Florida in the same season.

Following a loss to Georgia in the league's title game, Miles and the Tigers re-grouped, this time to beat No. 9 Miami, 40-3, in the Chick-fil-A Peach Bowl. The win gave the Tigers 11 victories for the year, making Miles the winningest first-year coach in school history. Oklahoma State Years

In four short years, Miles turned the Oklahoma State football program into one that was nationally competitive, despite competing in-state against one of the country's dominant programs.

Miles honed his head coaching skills at Oklahoma State. Under Miles' direction, the Cowboys were the only team in the nation to beat Oklahoma twice in the four-year period, and he was also the first coach in Oklahoma State history to post wins over Nebraska and Oklahoma in the same season.

Miles led the Cowboys to three-straight bowl appearances, an accomplishment Oklahoma State had not achieved since Jimmy Johnson started a string of three-straight post-



Men of Honor

Les Miles and his 2007 LSU national championship team traveled to Washington, D.C. in April 2008. (Left) The Tigers' head coach met with President George W. Bush at the White House and (Above) visited with soldiers assigned to guard the Tomb of the Unknowns at Arlington National

season games beginning in 1983. In addition, Oklahoma State's appearance in the Cotton Bowl to cap the 2003 season marked the first time in 55 years that the Cowboys appeared in a January bowl game.

As head coach at Oklahoma State, he built a consistent winner out of a program that had recorded only one winning season since 1988, and had posted a record of 13-20 in the three years prior to his arrival at OSU. After going 4-7 in his first year as head coach in 2001, he took the Cowboys to consecutive winning marks of 8-5 in 2002, 9-4 in 2003 and 7-5 in 2004.

Miles led Oklahoma State to a four-year record of 28-21 for a winning percentage of 57.1, the best career winning percentage for an OSU coach since Jim Lookabaugh ended his career in Stillwater in 1949.

Miles was the 2002 Big 12 Conference Coach of the Year after directing his second Oklahoma State team to an 8-5 record and the school's first bowl appearance since 1997. The Cowboys, who averaged 34.4 points per game, closed the 2002 season with wins in six of their last seven games, including a 38-28 victory over then-No. 3 ranked Oklahoma in the regular-season finale. The Cowboys capped the 2002 season with a 33-23 win over Southern Miss in the Houston Bowl.

Assistant Coach Years

Prior to his tenure as head coach at Oklahoma State, Miles was the tight ends coach for the Dallas Cowboys for three seasons from 1998-2000. During his three years with the Cowhovs. Dallas won one divisional title, while participating in the playoffs twice. In Dallas, Miles learned of LSU and the charm of the school from tight end David LaFleur, who starred for the Tigers in the 1990s. In three years of coaching tight ends for the Cowboys, Miles' players combined for 136 receptions for 1,287 yards and 16 touchdowns. LaFleur, a former LSU All-America selection, had his best year under Miles in 1999, starting 16 games and catching





On the Air (Left) Les Miles is interviewed by ESPN's Erin Andrews in what was an entire day of filming from Baton Rouge for various shows on the ESPN Network last November. (Above) Coach Miles talks with host Joe Tessitore on the set of ESPN's College Football Live in June. Miles was part of a full day of programming for various ESPN networks and ESPN Radio.

Miles' Record at LSU

	2005	2006	2007	2008	2009	2010	2011	TOTALS
vs. Unranked teams	6-0	8-0	5-1	6-2	8-1	6-0	5-0	44-4
vs. Top 25 teams	5-2	3-2	7-1	2-3	1-3	5-2	8-1	31-14
vs. Top 10 teams	2-1	2-2	3-0	1-2	0-3	1-1	3-1	12-10
SEC Regular Season	7-1	6-2	6-2	3-5	5-3	6-2	8-0	41-15
vs. SEC Western Division	5-0	4-1	4-1	2-3	3-2	3-2	5-0	26-9
vs. SEC Eastern Division	2-1	2-1	2-1	1-2	2-1	3-0	3-0	15-6
SEC home games	3-1	4-0	3-1	1-3	3-1	4-0	4-0	22-6
SEC road games	4-0	5-5	3-1	2-2	2-2	2-2	4-0	19-9
All home games	5-1	8-0	6-1	5-3	6-1	7-0	6-0	43-6
All road games	5-0	2-2	4-1	2-2	3-2	2-1	5-0	23-9
Neutral Site games	1-1	1-0	2-0	1-0	0-1	2-0	2-1	9-3
Bowl games	1-0	1-0	1-0	1-0	0-1	1-0	0-1	5-2

35 passes for 322 yards and seven touchdowns.

Before going to Dallas, Miles served as Oklahoma State's offensive coordinator for three seasons from 1995-97, including an 8-3 season and an Alamo Bowl berth in 1997.

Miles' college playing and coaching career includes experience under some of the most noted coaches in college football. At Michigan, he played for legendary coach Bo Schembechler and later served on Schembechler's staff. He also worked with Gary Moeller at Michigan and Bill McCartney at Colorado.

Success has followed Miles at every stop of both his playing and professional career. He was a two-year letterman at Michigan (1974-75). During those two seasons, Michigan was a combined 18-3-2, had final Associated Press national rankings in the top 10 and participated in the Orange Bowl.

He joined Schembechler's Michigan coaching staff in 1980 for the first of two stints as a coach in Ann Arbor. In 1980 and 1981, Michigan combined for 19 wins and just five losses, won the Big 10 title in 1980 and played in the Rose and Bluebonnet Bowls, respectively. Miles left Michigan for Colorado, where he served on McCartney's staff from 1982 through 1986. In his final two years at Colorado, the Buffs earned bids to the Freedom Bowl and Bluebonnet Bowl.

In 1987, he returned to Michigan, where he would spend the next eight years as part of one of the most successful eras in Michigan football history. From 1987 to 1994, Michigan won 71 games, made eight straight bowl appearances, including four trips to the Rose Bowl, and finished no lower than No. 21 in final Associated Press national rankings.

The 1989 Michigan squad finished 10-2, won the Big 10 championship and finished ranked No. 7 in the country. That would be Coach Bo Schembechler's final season as Michigan's head coach.

When Moeller took over the Michigan program prior to the 1990 season, Miles remained on the staff. The 1990 team finished 9-3, winning the Big 10 title and the Gator Bowl. The following season (1991), Michigan finished 10-2 and with a No. 6 national ranking. Miles coached some of the best players to wear the Michigan uniform, including eight first-team AllAmericans, 10 total All-Americans and 12 players from Wolverine offensive lines that were NFL draftees.

Media Darling

Another thing that tends to set Miles apart from many of his peers is that of his personality and his ability to have fun, while at the same time running an elite football program. Miles has twice been involved in commercials for ESPN's College GameDay, most recently shooting a spot in Los Angeles for the 2011 season. He delivers memorable lines during his press conferences, has a tendency to "taste" grass from the field during games, and has become a viral star on the Internet. His running dialogue with ESPN personality Scott Van Pelt and the exchange of "gifts" between the two resulted in Miles shooting a basketball video dubbed "It Must Have Been The Shoes" last summer that instantly resulted in nearly 100,000 views on the Internet. He's one of the most popular coaches in social media with over 64,000 followers on Twitter, and he's become one of the most quotable coaches in the game.

Philanthropist At Heart

One of Les Miles' most impressive qualities is that of the time he spends giving to and helping causes that benefit others. Each year, Miles and his wife Kathy host an event that raises close to \$100,000 for the Children's Miracle Network. In addition, he is active in other community service events such as the Mary Bird Perkins Cancer Center annual fundraiser, the Special Olympics and the Baton Rouge Children's Advocacy Center Celebrity Waiter Event.

Miles spent a week in June of 2006 taking part in the USO Tour, where the Tiger head coach visited American Troops serving in Kuwait and Iraq. Miles was joined on the tour, which serves as a morale booster for the troops serving abroad, by former Notre Dame coach Lou Holtz and Tampa Bay Rays owner Vincent Naimoli.

The week-long trip took Miles to several U.S. bases in Kuwait and then on to Iraq, where he visited with hundreds of American troops and even flew over the city of Baghdad in a Black Hawk helicopter.







Off the Field

(Top) In 2006 Miles took part in the USO Tour, where he visited American Troops in Kuwait and Iraq, (Middle) LSU coach Les Miles and his youngest son Ben were among hundreds of family and friends who welcomed back 175 members of the Louisiana National Guard's 769th Engineer Battalion at the Baton Rouge Airport. (Bottom) Miles took time out of his busy Sugar Bowl preparations schedule to spend time with the patients of New Orleans' Children's Hospital.

The Family Man

When Miles isn't overseeing his LSU football family, he can most likely be found in the bleachers supporting his wife and kids at their sporting events. His oldest daughter Kathryn, who is commonly referred to as "Smacker", is one of the top junior swimmers in the nation, while his two sons - Manny and Ben - are avid athletes who participate in everything from football to baseball to wrestling. Coach Miles also gets his share of time with the youngest of the Miles family, 9-year old Macy Grace.

Coach Miles' wife Kathy, who played point guard at Central Michigan and later served as an assistant coach at Michigan, spends time coaching Macy's basketball team.



STAFF / Assistant Coaches



John Chavis **Defensive Coordinator/Linebackers**

YEAR AT LSU: BIRTHDATE: WIFE: CHILDREN: HIGH SCHOOL: COLLEGE:

Fourth (appointed Jan. 5, 2009) Oct. 16, 1956 in Dillon, S.C. Diane Crisp Davis . John, Jason Dillon (S.C.) High School Tennessee, '79

PLAYING EXPERIENCE 1976-78 Tennessee (middle guard)

COACHING EXPERIENCE

1979	Tennessee (graduate assistant)		
1980-83	180-83 Alabama A&M (defensive line)		
1984-85 Alabama State (defensive coordinator)			
1986-88 Alabama A&M (defensive coordinator)			
1989-2008	Tennessee (defensive line/linebackers, 1989-94;		
	defensive coordinator/linebackers, 1995-2008)		
2009-	LSU (defensive coordinator/linebackers)		

BOWL EXPERIENCE

DOME L/G	LITTENOL			
Year	Bowl	Team	Opponent	Results
1979	Bluebonnet	Tennessee	Purdue	L, 27-22
1990	Cotton	Tennessee	Arkansas	W, 31-27
1991	Sugar	Tennessee	Virginia	W, 23-22
1992	Fiesta	Tennessee	Penn State	L, 42-17
1993	Hall of Fame	Tennessee	Boston College	W, 38-23
1994	Florida Citrus	Tennessee	Penn State	L, 31-13
1994	Gator	Tennessee	Virginia Tech	W, 45-23
1996	Florida Citrus	Tennessee	Ohio State	W, 20-14
1997	Florida Citrus	Tennessee	Northwestern	W, 48-28
1998	Orange	Tennessee	Nebraska	L, 42-17
1999	Fiesta	Tennessee	Florida State	W, 23-16
2000	Fiesta	Tennessee	Nebraska	L, 31-21
2001	Cotton	Tennessee	Kansas State	L, 35-21
2002	Florida Citrus	Tennessee	Michigan	W, 45-17
2002	Peach	Tennessee	Maryland	L, 30-3
2004	Peach	Tennessee	Clemson	L, 27-14
2005	Cotton	Tennessee	Texas A&M	W, 38-7
2007	Outback	Tennessee	Penn State	L, 20-10
2008	Outback	Tennessee	Wisconsin	W, 21-17
2010	Capital One	LSU	Penn State	L, 19-17
2011	Cotton Bowl	LSU	Texas A&M	W, 41-24
2012	BCS	LSU	Alabama	L, 21-0

The recipient of the 2011 Broyles National Assistant Coach of the Year, defensive coordinator John Chavis continued to put his mark on the Tiger defense in his third season at LSU in 2011. With a philosophy that features aggressive play (pressure the quarterback), a commitment to being physical (win the battle up front) and one that has the Tigers displaying a certain swagger (make opponents earn every yard) the Tigers have thrived under Chavis.

Entering his fourth season in 2012, Chavis has established the Tiger defense as one of the nation's elite as LSU has improved statistically each year since his arrival in 2009

LSU had its best year yet under Chavis in 2011 as the Tigers capped the year ranked in the top five in the nation in four categories including total defense (No. 2 at 261.5), scoring defense (No. 2 at 11.29), pass efficiency defense (No. 3 with 95.58 rating) and rushing defense (No. 5 at 90.07). LSU also ranked No. 8 nationally in pass defense with 171.43 yards per game.

LSU's 2011 defense featured a young and explosive defensive front along with arguably the nation's top secondary with two national award winners in Tyrann Mathieu and Morris Claiborne. LSU allowed only six first half touchdowns, including just two in the first quarter, all season as the Tigers rode their dominant defense's style of play to a 13-0 regular season mark and the SEC title.

In back-to-back years, Chavis and the Tiger defense have featured the Thorpe Award winner (nation's top defensive back) in Patrick Peterson in 2010 and Claiborne in 2011 as well as the Bednarik Award winner (nation's top defender) in Peterson and Mathieu in 2011. LSU also is home to the past two SEC Defensive Players of the Year in Peterson (2010), Mathieu (2011 by AP) and Claiborne (2011 by Coaches).

LSU had four players off its 2011 defense selected in the NFL Draft, including two first rounders in Claiborne (6th overall) and defensive tackle Michael Brockers (12th overall).

In 2010, LSU led the SEC and ranked 10th in the nation in pass defense (169.8 yards per game) and they were No. 11 in scoring defense (18.2 points per game) and No. 12 in total defense (307.2 yards per game).

Chavis' 2010 defense featured Peterson, who was picked with the fifth overall selection in NFL Draft, along with linebacker Kelvin Sheppard and defensive tackle Drake Nevis, who were both first-team All-SEC picks.



John with his wife Diane.

In his first year at LSU in 2009, Chavis turned around a Tiger defense, taking a unit that ranked near the bottom of the SEC in 2008 to one that was among the top four in the league the following year. LSU finished the 2009 season ranked third in the league and 11th in the nation in scoring defense and they were fourth in the SEC in rushing defense. LSU allowed only six rushing TDs in 2009, the secondlowest total in the league.

With 23 years of experience in the rugged Southeastern Conference - 17 as a defensive coordinator - Chavis has produced a defense that has ranked among the top four in the league in total defense 12 times. Furthermore, Chavis has developed 38 players into first-team All-SEC selections since 1995 with another 13 earning first-team All-America honors.

In addition to his duties as defensive coordinator. Chavis also coaches the linebackers, a position that proved to be the strength of the LSU defense in his first two years with the Tigers. LSU's top four tacklers in 2009 were all linebackers, a first for the Tigers since the 1985 season, and in 2010, linebackers represented the top two tacklers on the team.

LSU's had linebackers selected in the NFL Draft in both 2010 and 2011 with Perry Riley going in the fourth round in 2010 and Sheppard being taken in the third round in 2011. It's the first time since the mid-80s that LSU has had linebackers picked in consecutive years in the NFL Draft.

Prior to his arrival in Baton Rouge in 2009, Chavis spent 14 seasons as the defensive coordinator at Tennessee, helping the Vols to win at least nine games in a season 11 times. The Vols won at least 10 games in a season eight times during his time as defensive coordinator, which included a school-record 13 victories during their national championship season in 1998. The Vols had 11 wins 1995, 1997, and 2001 and they won 10 games in 1996, 2003, 2004, and 2007.


With Chavis as the defensive coordinator, Tennessee made five appearances in the SEC Championship Game, winning the league title in 1997 and 1998, and they were invited to three BCS bowl games.

Other coaching accomplishments for Chavis at Tennessee include coaching four linebackers to first-team All-America honors in Leonard Little (1997), Al Wilson (1998), Raynoch Thompson (1999) and Kevin Burnett (2004). All four of those players were selected in the NFL Draft with Wilson being a first round selection. Chavis also coached Jerod Mayo, who was the 10th player taken in the 2008 NFL Draft and was named the 2008 NFL Defensive Rookie of the Year.

Chavis, who is originally from Dillon, S.C., is married to the former Diane Crisp. They are the parents of sons, John and Jason.



Assistant Coaches 🔪 STAFF



Steve Ensminger Tight Ends

YEAR AT LSU: Third (appointed Feb. 25, 2010) BIRTHDATE: September 15, 1958 in Baton Rouge, La. former Amy Gonzales CHILDREN: Krystalin, Brittany Rose, and Steven

LSU, 1982

PLAYING EXPERIENCE

1976-79 LSU (quarterback)

COACHING EXPERIENCE

1982-83	Nicholls State (receivers)
1984-86	McNeese State (offensive coordinator/quarterbacks)
1988-90	Louisiana Tech (offensive coordinator/quarterbacks)
1991-93	Georgia (quarterbacks/passing game coordinator)
1994-96	Texas A&M (offensive coordinator/quarterbacks)
1997-98	Clemson (offensive coordinator/quarterbacks)
2000-02	Central High School (head coach/athletics director)
2002	West Monroe High School (wide receivers)
2003-08	Auburn (quarterbacks, 2003; tight ends 2004-08)
2009	Smiths Station High School (passing game coordinator)
2010-	LSU (tight ends)

BOWL EXPERIENCE

Year	Bowl	Team	Opponent	Results
1977	Sun	LSU	Stanford	L, 24-14
1978	Liberty	LSU	Missouri	L, 20-15
1979	Tangerine	LSU	Wake Forest	W, 34-10

As a coach

Year	Bowl	Team	Opponent	Results
1990	Independence	Louisiana Tech	Maryland	T, 34-34
1991	Independence	Georgia	Arkansas	W, 24-15
1992	Citrus	Georgia	Ohio State	W, 21-14
1995	Alamo	Texas A&M	Michigan	W, 22-20
1997	Peach	Clemson	Auburn	L, 21-17
2003	Music City	Auburn	Wisconsin	W, 28-14
2005	Sugar	Auburn	Virginia Tech	W, 16-13
2006	Capital One	Auburn	Wisconsin	L, 24-10
2007	Cotton	Auburn	Nebraska	W, 17-14
2007	Chick-fil-A	Auburn	Clemson	W, 23-20
2011	Cotton	LSU	Texas A&M	W, 41-24
2012	BCS	LSU	Alabama	L, 21-0

Steve Ensminger, a former starting quarterback for LSU, enters his third year as the Tigers' tight ends coach in 2012.

Ensminger, a 1982 graduate of LSU, played quarterback for the Tigers under head coach Charlie McClendon from 1976-79. Ensminger played in three bowl games at LSU and has followed that by coaching in 12 bowl games as an assistant at the collegiate level.

Tight end play continues to be a major part of LSU's offensive success whether it be in the running or passing game. LSU tight ends have played a key role in the Tigers' ability to run the football, while also providing a threat in the passing game. In 2011, LSU tight ends combined for 28 receptions for 294 vards and three touchdowns. Deangelo Peterson led all tight ends with 18 catches for 179 yards and a score. A ferocious blocker, Clement has also developed into a reliable hand in the passing game with seven receptions for 96 yards and a score in 2011.

In 2010, Ensminger coached a versatile group of tight ends who combined for 24 catches for 301 yard with Peterson leading the way with 16 receptions for 198 yards despite missing three games with an injury.

Ensminger joined the LSU staff after serving as an assistant coach at Auburn from 2003-08. Ensminger spent the 2009 season as the passing game coordinator at Smiths Station High School in Auburn, Ala.

During his six seasons at Auburn, Ensminger coached the quarterbacks one year (2003), followed by five years as the tight ends coach from 2004-08. As the quarterback coach at Auburn, Ensminger helped develop Jason Campbell, who went on to become an NFL first round draft pick.

While at Auburn, the Tigers led the SEC in scoring offense in both 2004 (32.1) and 2005 (32.2) and they were first in the league in total offense in 2005 (409.8).

Ensminger has also had major college coaching stops at Georgia (1991-93), Texas A&M (1994-96) and Clemson (1997-98).

At Georgia, he served as the quarterbacks coach as well as the passing game coordinator. In 1992, Georgia posted a 10-2 overall record and led the SEC in both



The Ensmingers: son-in-law Drew Knight, daughter Krystalin, Amy, Steve, daughter Brittany Rose and son Steven, Jr.

scoring (32.0) and total offense (450.4).

Ensminger followed that with a three-year stint at Texas A&M where he was the offensive coordinator and quarterbacks coach for the Aggies. The Aggies were 25-9-1 during Ensminger's three years in College Station, which included a 10-0-1 mark in 1994 and a 9-3 record in 1995.

Following his three years at Texas A&M, Ensminger coached for two seasons at Clemson, holding the title of offensive coordinator and quarterbacks coach.

Ensminger returned to Louisiana in 2000, serving as head coach at athletic director at Central High School for nearly three years before taking the wide receivers job at West Monroe High School for the 2002 season.

After a brief career in the NFL and CFL, Ensminger got his start in coaching in 1982 at Nicholls State as the receivers coach. After two years at Nicholls State, he moved to McNeese State as the offensive coordinator and quarterbacks coach from 1984-86 followed by three years from 1988-90 at Louisiana Tech in the same capacity.

As a player at LSU, Ensminger threw for 2,770 yards and 16 touchdowns during his career with the Tigers. He was named Freshman All-SEC in 1976.

Ensminger, a native of Baton Rouge, is married to the former Amy Gonzales and the couple has three children - Krystalin, Brittany Rose and Steven - and one grandchild.





STAFF // Assistant Coaches



Brick Haley Defensive Line

YEAR AT LSU: Fourth (appointed Jan. 5, 2009)

BIRTHDATE: WIFE: CHILDREN: HIGH SCHOOL: COLLEGE:

May 16, 1966 in Gadsden, Ala. Tina DeLaine Haley Adrian, A.J., Jeremy Emma Sansom, '84 Alabama A&M. '89

PLAYING EXPERIENCE 1984-88 Alabama A&M

COACUTING EVICEDTENCE

CUACHING	EXPERIENCE
1989	Enterprise (Ala.) High School
1990	Arkansas (graduate assistant)
1991-93	Austin Peay (defensive line)
1994-96	Troy State (defensive line)
1997	Houston (outside linebackers)
1998	Clemson (outside linebackers)
1999-2001	Baylor (defensive coordinator/linebackers)
2002-03	Georgia Tech (linebackers)
2004-06	Mississippi State (defensive line)
2007-08	Chicago Bears (defensive line)
2009-	LSU (defensive line)

BOMF EXH	BUWLEXPERIENCE				
Year	Bowl	Team	Opponent	Results	
2002	Silicon Valley	Georgia Tech	Fresno State	L,30-21	
2003	Humanitarian	Georgia Tech	Tulsa	W,52-20	
2010	Capital One	LSU	Penn State	L,19-17	
2011	Cotton	LSU	Texas A&M	W, 41-24	
2012	BCS	LSU	Alabama	L, 21-0	

LSU's tradition of outstanding defensive line play continued in 2011 under the direction of Brick Haley as the Tigers featured another first team All-America as well a first round draft pick. Haley, who has coached in the NFL as well as having 11 years of experience on the sidelines in a BCS conference, enters his fourth season with the Tigers in 2012.

It was the LSU defensive line that often set the tone for the Tiger defense as they used their quickness and pass rushing ability to combine for 28.5 sacks and 64 tackles for loss. As a unit, LSU's defense ranked in the top five in the nation in four categories in 2011.

Sophomore Sam Montgomery led the group with 49 tackles, 13.5 tackles for loss and 9.0 sacks on his way to earning first-team All-America honors

Sophomores Barkevious Mingo (46 tackles, 15.0 TFL, 8.0 sacks) and Michael Brockers (54 tackles, 10.0 TFL, 2.0 sacks) both earned second-team All-SEC honors. Brockers, who was an early entry into the NFL Draft, was selected with the 12th overall pick by the St. Louis Rams.

In 2010, the Tigers had two defensive linemen picked in the NFL Draft - Drake Nevis and Lazarius Levingston, while Al Woods was taken in the draft a year earlier. LSU's had a defensive lineman picked in the NFL Draft for nine straight years dating back to the 2004 draft.

Under Halev's direction. LSU's defensive front combined for 39 tackles for losses and 15.5 sacks in 2010 after posting 44 tackles for losses and 14 sacks in 2009. Haley joined the Tigers in the spring of 2009 after a two-year stint as the

defensive line coach with the Chicago Bears. In two years in the NFL with the Bears, Haley coached a defensive line that

helped Chicago rank No. 5 in the league in rushing yards allowed per game in 2008. The Bears finished sixth in the NEL in sacks in 2007 with defensive end Tommie Harris earning a spot in the Pro Bowl that year.

Prior to his stop in the NFL, Haley spent three years as the defensive line coach at Mississippi State from 2004-06. At Mississippi State, Haley helped improve a Bulldogs defense that finished 41st in the nation in 2006 after finishing 113th a year before his arrival. Under Haley's watch, Bulldogs defensive end Titus Brown developed into a second-team all-SEC selection after leading the team and ranking fifth in the conference in sacks in 2006.

In 2005, Haley coached the SEC leader in sacks (third in NCAA) and tackles for loss (fourth in NCAA) in Willie Evans, who spent four years in the NFL.

Before arriving at Mississippi State, Haley coached linebackers for two years (2002-2003) at Georgia Tech, where he helped the Yellow Jackets to a pair of postseason bowl games. In 2003, he coached a first-team all-ACC performer after Tech's trio of starting linebackers finished the 2002 season as the team's top-



Brick and Tina Haley with sons A.J. and Jeremy.

three tacklers.

Previously, Haley was the defensive coordinator and linebackers coach at Baylor (1999-2001) after coaching outside linebackers for one season each at Clemson (1998) and Houston (1997). The defensive line coach at Troy State from 1994-96, he was promoted to defensive coordinator following the 1996 campaign before leaving for Houston. Haley coached the defensive line at Austin Peay from 1991-93 after starting his college coaching career as a graduate assistant at Arkansas in 1990. His first coaching job was at Enterprise (Ala.) High School in 1989.

The Gadsden, Ala., native played linebacker at Alabama A&M from 1984-88 and was inducted into the school's Athletic Hall of Fame in 2005. He received Alabama A&M's Inspiration Award in 1987 and was named football MVP for the 1988 season. He and his wife. Tina, have three sons: Adrian, A.J. and Jeremy.



Assistant Coaches 🔪 STAFF



Adam Henry Wide Receivers

YEAR AT LSU: BIRTHDATE: CHILDREN: HIGH SCHOOL: COLLEGE:

First (appointed Feb. 3, 2012) April 27, 1972 in Beaumont, Texas Darian, Kynidee, Ava Kelly (Beaumont, Texas) HS McNeese State, '98; Master's at McNeese, '01

PLAYING EXPERIENCE

McNeese State 1990-93 1994-96 New Orleans Saints

COACHING EXPERIENCE

1997-2006 McNeese State (wide receivers, 1997-2005; offensive coordinator, 2006). Oakland Raiders (offensive quality control, 2007-08; tight ends, 2009-11) 2007-11 2012 LSU (wide receivers)

Adam Henry, who spent the past five seasons on the coaching staff of the Oakland Raiders, enters his first season as LSU's wide receivers coach after joining the staff in February.

A native of Beaumont, Texas, Henry was a four-year letterwinner as a wide receiver at McNeese State from 1990-93 and later served on the Cowboys coaching staff for 10 years. Henry coached the wide receivers at McNeese State from 1997 to 2005 and then added assistant head coach and offensive coordinator duties in 2006.

Henry is one of four LSU assistant coaches with NFL coaching experience, joining quarterbacks coach Steve Kragthorpe, defensive line coach Brick Haley and special teams coordinator Thomas McGaughey.

After 10 years at McNeese State, Henry joined the Raiders in 2007 as offensive quality control coach, a position he held for two seasons. Henry was elevated to tight ends coach in 2009 and he held that title for three years.

During his three years as Oakland's tight ends coach, Henry continued the development of Zach Miller, who became the first tight end in franchise history to lead the team in receiving for three straight years. Miller caught a career-best 66 passes for 805 yards in 2009 and a year later he earned a spot in the Pro Bowl for the first time.

As the wide receivers coach at McNeese State, Henry produced the all-time leading receiver in school history in Jermaine Martin as well as the 2003 Southland Conference Player of the Year in B.J. Sams.

As a player at McNeese State, Henry earned All-Southland Conference honors in 1993. He finished his collegiate career with 93 receptions for 1,690 yards and 16 touchdowns, all of which remain top 10 marks in school history.

Following his career at McNeese State, Henry signed a free agent contract with the New Orleans Saints in 1994 and he spent the preseason on the Saints roster in 1995 and 1996. He was on the Saints practice squad for the 1995 season. Henry graduated from McNeese State in 1998 and then followed with a Master's degree in education in 2001. Henry has three children - Darian, Kynidee and Ava.



Adam Henry





STAFF // Assistant Coaches



Steve Kragthorpe Quarterbacks

YEAR AT LSU:

Second (appointed Jan. 20, 2011) April 28, 1965 in Missoula, Mont. Cynthia Chris, Brad, and Nik

West Texas State, '88; Oregon State, '89 (Master's in husiness administration)

PLAYING EXPERIENCE

Eastern New Mexico (quarterback) 1983-84 1986-87 West Texas State (quarterback)

COACHING EXPERIENCE

1988-89	Oregon State (graduate assistant)		
1990-93	Northern Arizona (quarterbacks, 1990; offensive coordinator/		
	quarterbacks, 1992-93)		
1994-95	North Texas (offensive coordinator/quarterbacks)		
1996	Boston College (quarterbacks)		
1997-2000	Texas A&M (offensive coordinator/wide receivers)		
2001-02	Buffalo Bills (quarterbacks)		
2003-06	Tulsa (head coach)		
2007-09	Louisville (head coach)		
2011-	LSU (quarterbacks)		

BIRTHDATE:

CHILDREN:

COLLEGE:

WIFE:

BOWL EXPERIENCE

Year	Bowl	Team	Opponent	Results
1997	Cotton	Texas A&M	UCLA	L, 29-23
1998	Sugar	Texas A&M	Ohio State	L, 24-14
1999	Alamo	Texas A&M	Penn State	L, 24-0
2000	Independence	Texas A&M	Mississippi State	L, 43-41
2003	Humanitarian	Texas A&M	Georgia Tech	L, 52-10
2005	Liberty	Tulsa	Fresno State	W, 31-24
2006	Armed Forces	Tulsa	Utah	L, 25-13
2012	BCS	LSU	Alabama	L, 21-0

Steve Kragthorpe, who spent seven years as the head coach at Tulsa and Louisville, is in his second season as LSU's quarterbacks coach. With a tremendous offensive mind, a keen eye for talent and the ability to help guarterbacks improve, Kragthorpe has already shown that he's the perfect fit for the LSU staff.

Kragthorpe joined the Tigers in January of 2011 and was originally tabbed as LSU's offensive coordinator. However, Kragthorpe relinquished that role before the start of fall practice after being diagnosed with Parkinson's disease. Kragthorpe remains as LSU's quarterbacks coach and has stayed involved with the day-to-day operations of the offense with offensive coordinator Greg Studrawa.

Kragthorpe's impact of the Tiger offense was immediate as under his tutelage senior Jarrett Lee thrived during the first two months of the season, leading the Tigers to a 9-0 mark and the No. 1 national ranking by throwing for 14 touchdowns and just three interceptions. Upon his return from an early season suspension, senior Jordan Jefferson regained his starting quarterback duties and guided the Tigers to a 4-0 record over the final for games, leading LSU to a win over Georgia in the SEC title game and an appearance in the BCS National Championship contest. In 2011, LSU quarterbacks combined to throw for 21 touchdowns and only five interceptions all year as the Tigers ranked No. 2 in the SEC in pass efficiency with a 147.53 rating

In 2012, Kragthorpe now turns his attention to a trip of young and inexperienced quarterbacks, two of which have never taken a collegiate snap, in junior Zach Mettenberger, and redshirt freshmen Stephen Rivers and Jerrard Randall. Mettenberger goes into 2012 as the starter with Rivers and Randall battling for the hackun role.

Kragthorpe broke into the head coaching ranks in 2003 at Tulsa where he resurrected the Golden Hurricane program. Prior to his arrival in 2003, Tulsa had suffered through 11 straight seasons with a losing record. In his first year, Kragthorpe guided Tulsa to an 8-5 record and an appearance in the Humanitarian Bowl, which was the first post-season game for the Golden Hurricane since 1991.

He was named WAC Coach of the Year in 2003, a season that saw Tulsa post the biggest turnaround in college football, going from 1-11 in 2002 to 8-5 in 2003. Kragthorpe was also a finalist for the Bear Bryant and Bobby Dodd Coach of the Year Awards in 2003.

Two years later in 2005, Kragthorpe led Tulsa to the Conference USA title with a 9-4 record and a 44-27 win over Central Florida in the C-USA Championship Game. Tulsa capped the 2005 season with a 31-24 victory over Fresno State in the Liberty Bowl, the first bowl victory for the Golden Hurricane since a 28-17 win over San Diego State in the 1991 Freedom Bowl.

In his fourth and final season at Tulsa in 2006, the Golden Hurricane went 8-5 and earned a berth in the Armed Forces Bowl. In four years at Tulsa, Kragthorpe went 29-22 and became only the second coach in school history to lead the Golden Hurricane to three bowl games.



Steve and Cynthia Kragthorpe and sons Chris, Brad, and Nik.

Kragthorpe took over as head coach at Louisville in 2007, coaching the Cardinals for three years, going 15-21. In seven years as a collegiate head coach, Kragthorpe has a 44-43 overall mark.

Prior to his head coaching duties at Tulsa, Kragthorpe coached guarterbacks for two years in the NFL with the Buffalo Bills. In his second season with the Bills, Kragthorpe helped Drew Bledsoe set a franchise record with 4.359 passing vards on his way to earning a spot in the Pro Bowl that year.

Kragthorpe spent four years at Texas A&M from 1997-2000 where he served as the offensive coordinator and wide receivers coach. During his four years with the Aggies, Texas A&M posted a 35-15 overall record, claimed the Big 12 title in 1998 and played in four bowl games, including the 1999 Sugar Bowl.

Kragthorpe's other coaching stops include one year as the quarterbacks coach at Boston College in 1996 where he tutored future NFL quarterback Matt Hasselback; two years as the offensive coordinator and quarterbacks coach at North Texas in 1994-95 where quarterback Mitch Maher set the single-season school record for passing yards and total offense; and four years at Northern Arizona where he coached quarterbacks for the first two years and then added offensive coordinator to his duties for the final two seasons. At Northern Arizona, he coached Jeff Lewis, who spent five years as a backup quarterback in the NFL.

He got his start in coaching as a graduate assistant in 1988-89 where he served on his father's staff at Oregon State. Kragthorpe's dad, Dave, served as a head coach at the collegiate level for 10 years coaching at South Dakota State. Idaho State and Oregon State. He led Idaho State to the 1981 I-AA national title.

As a player, Kragthorpe spent two years at Eastern New Mexico before transferring to West Texas State. As a senior at West Texas State in 1987, he started 11 games and threw for 1,980 yards and nine touchdowns. Kragthorpe graduated from West Texas State (now West Texas ASM) in 1988 and then added a Master's degree in business administration from Oregon State in 1989.

Kragthorpe, a native of Missoula, Mont., and his wife Cynthia, have three sons Chris, Brad and Nik. Chris recently finished his playing career as an offensive lineman at Wheaton College in Oklahoma; Brad is a redshirt freshman quarterback at Idaho State; and Nik is the starting quarterback at University High School in Baton Rouge



Assistant Coaches 🔪 STAFF



Special Teams Coordinator/Defensive Asst. YEAR AT LSU: Second (appointed March 10. 2011)

BIRTHDATE: WIFE: CHILDREN: COLLEGE:

May 8, 1973 at Chicago, Ill. Erika Thomas III, Taylor, Trenton University of Houston

PLAYING EXPERIENCE

1991-95	University of Houston (defensive back)
1996	Philadelphia Eagles (safety)
1997	Barcelona Dragons (NFL Europe)
COACHING	EXPERIENCE
1998	Houston (graduate assistant)
1998-2001	Willowridge (Texas) High School (defensive backs, special teams)
2001	Kansas City Chiefs (minority intern)
2001	Houston Texans (pro scouting assistant)
2005	Scottish Claymores (defensive backs, special teams coordinator)
2005	Kansas City Chiefs (assistant special teams coordinator)
2003-04	Houston (special teams coordinator, 2003; special teams coordinator/ cornerbacks, 2004)
200E 0C	Denver Dresses (secietant energial teams accordinates)

2005-06	Denver Broncos (assistant special teams coordinator)
2007-10	New York Giants (assistant special teams coordinator)
2011	LSU (special teams coordinator/defensive assistant)

BOWL EXPERIENCE

Year	Bowl	Team	Opponent	Results
2003	Hawaii	Houston	Hawaii	L,54-48
2012	BCS	LSU	Alabama	L, 21-0

Thomas McGaughey, who won a Super Bowl with the New York Giants and then helped LSU to the BCS national title game in 2011, enters his second season as the Tigers' special teams coordinator in 2012.

It didn't take long for McGaughey's impact to be felt as the Tigers consistently had one of the best all-around performances in special teams week after week in 2011. Redshirt freshman punter Brad Wing earned several first-team All-America honors after averaging 44.4 yards on 59 punts. Wing and the Tigers ranked fifth in the nation by allowing just 3.65 yards per punt return. The Tigers also led the SEC and ranked third in the country in net punting with a 41.15 average.

First-time starter Drew Alleman converted on 16-of-18 field goals, including the game-winner in overtime against Alabama. A true freshman handled LSU's kickoffs as James Hairston helped the Tigers allow 20.0 yards a kickoff return.

LSU combined for three touchdown returns on special teams with Tyrann Mathieu accounting for two on punt returns and Morris Claiborne getting the other on a kickoff return. In all, LSU scored a total of four special teams touchdowns in 2011

McGaughey served as the assistant special teams coordinator with the New York Giants from 2007-10, during which time the franchise ranked among the most productive in the NFL. During his career, McGaughey has coached for eight years in the NFL, two years at the collegiate level and he spent one season in NFL-Europe.

Most recently, McGaughey spent four years with the New York Giants, where he helped the franchise capture the Super Bowl in 2007 and win the NFC East crown in 2008.

The Giants also had several individual special teams standouts during McGaughey's four years with the franchise. In 2009, kicker Lawrence Tynes ranked fifth in the NFL with a career-best 126 points, while Domenik Hixon finished seventh in the league in punt returns with a 10.9 average. Hixon also set the Giants record with 1,291 kickoff return yards.

During New York's NFC East title season in 2008, the Giants had three special teams players - kicker John Carney, punter Jeff Feagles and long snapper Zak DeOssie - named to the NFC Pro Bowl team, while cover specialist Chase Blackburn was named a Pro Bowl alternate.

Carney, who was signed just prior to the 2008 season, set a franchise record by connecting on 35-of-38 field goals for .921 percent. The 35 field goals tied the team mark, while the .921 percent stands at the franchise record.

During the Giants' Super Bowl season in 2007, the club excelled in special teams with Tynes connecting on 23-of-27 field goals, including the game-winner of 47-yards in an overtime victory over Green Bay in the NFC Championship Game. The Giants also ranked among the NFL leaders in kickoff returns with a 23.9-yard average and they rated fourth in the league in punt coverage, allowing only 173 yards for the entire season.

McGaughey joined the Giants after two seasons as the Denver Broncos' assistant special teams coach. In 2006, the Broncos held opposing punt returners to an average of 6.9 yards a return, the fifth-best figure in the NFL. The previous year, McGaughey worked with the Broncos special-teams that helped the club



Thomas and Erika McGaughey with children Thomas III, Trenton and Taylor.

go 13-3 en route to capturing the AFC West title and advancing to the AFC Championship Game.

McGaughey was the Kansas City Chiefs' assistant special teams coach for the 2002 season. He broke into the NFL as a minority intern with the Chiefs during their 2001 training camp before working as a pro scouting assistant in an internship with the Houston Texans that year as the franchise prepared for its inaugural season.

McGaughey spent two years (2003-04) working at his alma mater, the University of Houston, before joining the Broncos' staff. He served as Houston's special teams coordinator in 2003 and as special teams coordinator/cornerbacks coach in 2004.

A safety in his playing days, McGaughey entered the NFL as an undrafted free agent in 1996. He competed in the training camps of the Cincinnati Bengals and Philadelphia Eagles in 1996-97, respectively. He was on the Eagles' practice squad late in the 1996 season and was a member of the Barcelona Dragons' team that won NFL Europe's World Bowl in 1997.

McGaughey played for the Houston Cougars from 1991-95 and was special teams captain as a senior. He also lettered in track from 1991-93, competing in the 110-meter hurdles.

McGaughey, 37, was born in Chicago and grew up in Houston. He and his wife, Erika, have three children.





STAFF / Assistant Coaches



Corey Raymond Defensive Backs

YEAR AT LSU: First (appointed Feb. 28, 2012) Sept. 28, 1969 in New Iberia, La. BIRTHDATE: HIGH SCHOOL: New Iberia (La.) High School COLLEGE: LSU. '92

PLAYING EXPERIENCE

1988-91	LSU
1992-94	New York Giants
1995-97	Detroit Lions

COACHING EXPERIENCE

2003	New Iberia (La.) High School (defensive coordinator)			
2004-05	Westgate (La.) High School (defensive coordinator)			
2006-08	LSU (intern, 2006; assistant strength coach, 2007-08)			
2009-10	Utah State (cornerbacks)			
2011	Nebraska (secondary)			
2012	LSU (defensive backs)			
BOWL EXPERIENCE				

As a pla	ayer BOWL	TEAM	OPPONENT	RESULTS
1988	Hall of Fame	LSU	Syracuse	L, 23-10
As a co 2006	ach Sugar Bowl	LSU	Notre Dame	W, 41-14
2007	BCS National Championship	LSU	Ohio State	W, 38-24
2008	Chick-fil-A	LSU	Georgia Tech	W, 38-3
2011	Capital One	Nebraska	South Carolina	L, 30-13

Former LSU standout Corey Raymond returned to Baton Rouge during the spring and will serve as the Tigers' defensive backs coach in 2012.

Raymond, a 1992 graduate of LSU, takes over a group of defensive backs that features three returning starters, including National Defensive Player of the Year and Heisman Trophy finalists Tyrann Mathieu.

Raymond returns to LSU after spending the 2011 season as the secondary coach at Nebraska. In his one season with the Cornhuskers, Raymond coached a Nebraska secondary that featured the 2011 Big Ten Defensive Back of the Year in Alfonzo Dennard. Despite inheriting a group that lost four starters from the season before, including three NFL Draft picks, Raymond's secondary helped Nebraska rank No. 18 in the nation in pass defense in 2011.

Prior to his one-year stint in Lincoln, Raymond served as the cornerbacks coach for two seasons at Utah State. Raymond's top pupil at Utah State was that of Curtis Marsh, who earned All-WAC honors and later went on to become a thirdround pick in the NFL draft.

Raymond served on Miles' LSU staff for three years from 2006-08 before taking the job at Utah State. Raymond was a defensive intern for the Tigers in 2006 and then served as an assistant strength coach in 2007 and 2008.

During his three years on the LSU staff, Raymond was part of two BCS bowl victories, including a 38-24 win over Ohio State in the BCS National Championship. LSU's defense ranked No. 3 nationally in both 2006 and 2007 as the Tigers combined to post a 23-4 record during that span.

Prior to joining the LSU staff in 2006, Raymond coached at the high school level for three years in his hometown of New Iberia. Raymond was the defensive coordinator at New Iberia High School in 2003 and then held the same position at Westgate High School in 2004-05.

Raymond was a three-year starter in the secondary for the Tigers from 1989-91. He capped his LSU career with 185 tackles and eight interceptions. Following his career with the Tigers, Raymond spent six seasons in the NFL - three with the Giants and three with the Lions. In 90 games in the NFL, Raymond started 60 times and intercepted 11 passes to go with 258 tackles.

Raymond earned his undergraduate degree from LSU in 1992.



Corey Raymond



Assistant Coaches 🔪



Greg Studrawa Offensive Coordinator/Offensive Line YEAR AT LSU: Sixth (appointed Jan. 20, 2007)

BIRTHDATE: WIFE: CHILDREN: HIGH SCHOOL: COLLEGE:

 Nov. 3, 1964, in Fostoria, Ohio Cindy Samantha, Katelin, Allison
 OL: Wendelin (Ohio) High School Bowling Green, '87

PLAYING EXPERIENCE

1984-87 Bowling Green (offensive tackle)

COACHING EXPERIENCE

1989-90	Cincinnati (assistant offensive line)
1991-96	Wilmington (offensive coordinator)
1997	Ohio State (graduate assistant – offense)
1998-2000	Arkansas State (offensive line)
2001-06	Bowling Green (offensive line, 2001-02; offensive coordinator/offensive line, 2003-05; assistant head coach/offensive coordinator, 2006)
2007-11	LSU (offensive line)
2011-	LSU (offensive line, 2007-12; offensive coordinator, 2011-12)

BOWL EXPERIENCE

Year	Bowl	Team	Opponent	Results
1998	Sugar	Ohio State	Florida State	L, 31-14
2003	Motor City	Bowling Green	Northwestern	W, 28-24
2004	GMAC	Bowling Green	Memphis	W, 52-35
2008	BCS Natl. Champ.	LSU	Ohio State	W, 38-24
2008	Chick-fil-A	LSU	Georgia Tech	W, 38-3
2010	Capital One	LSU	Penn State	L, 19-17
2011	Cotton	LSU	Texas A&M	W, 41-24
2012	BCS	LSU	Alabama	L, 21-0

The longest-tenured assistant on the LSU staff, Greg Studrawa is in his sixth year with the Tigers and the second as offensive coordinator after being elevated to that position prior to the start of fall camp in August of 2011.

Studrawa, who also coaches the offensive line, took over for Steve Kragthorpe after he was diagnosed with Parkinson's disease in the summer of 2011. The transition between Kragthorpe and Studrawa appeared to be seamless as the Tigers used a powerful running game combined with an accurate passing attack to win 13 games while averaging 35.7 points a year ago.

Studrawa's first year as LSU's offensive coordinator was a huge success as the Tigers scored a school-record 40 or more points nine times, winning 12 of their 13 games by double-figures. Offensively, the Tigers used its running game to set the tone for everything they did as LSU is averaged 202 yards a contest on the ground. Four running backs accounted for seven or more rushing TDs – a first in school history – while four different players took their turn leading the team in rushing in games in 2011. For the first time since 1997, LSU had three running backs with over 500 yards to their credit, led by Michael Ford's 756 yards. LSU tied a school-record with 35 rushing TDs in 2011.

LSU added to its legacy of producing outstanding offensive linemen in 2011 as senior guard Will Blackwell earned first-team All-America honors. Blackwell was joined on the first team All-SEC unit by junior tackle Alex Hurst.

In five years under Studrawa, LSU has produced six All-SEC performers as well as two first-team All-Americans (Herman Johnson in 2008) and a second-team All-America (Ciron Black in 2009) on the offensive line. Black, who started a schoolrecord 53 straight games for the Tigers, was awarded the prestigious Jacobs Blocking Trophy in 2009, which goes to the top offensive lineman in the SEC.

In 2010, Joseph Barksdale added his name to the list of standout offensive linemen for the Tigers, earning second team All-SEC honors before being selected in the third round of the NFL Draft. Barksdale led a 2010 Tiger line that saw six different players start at right guard and right tackle due to injuries as the Tigers used four different lineups over the last five games of the season. With nine different players starting at least one game on the line in 2010, LSU still managed to rank fourth in the SEC in rushing yards (185.7) and fifth in the league in sacks allowed (24).

In his five years with the Tigers, Studrawa's line has paved the way for three 1,000-yard backs – Jacob Hester in 2007, Charles Scott in 2008 and Stevan Ridley in 2010. LSU is also 51-7 in Studrawa's five years when rushing for at least 100 yards in a game.

 $\rm In$ 2008, LSU used the same starting line for each of the Tigers 13 games as the unit helped contribute to a squad that averaged 30.9 points and 368.1 yards per game.

In his first year with the Tigers in 2007, Studrawa helped mold the Tiger offensive line into one of the most consistent in the SEC as LSU went on to capture both the national and league titles that year Featuring a pair of first time starters at right guard (Lyle Hitt) and right tackle (Carnell Stewart), LSU averaged nearly 440 yards of offense per game, including 214.1 yards a game on the ground. As a unit,



Greg and Cindy Studrawa and daughters Samantha, Katelin, and Allison.

the Tiger offense set a total of 10 school records in 2007, including total points and total vards.

Prior to joining LSU, Studrawa held the position of offensive coordinator at Bowling Green from 2003-06, overseeing some of the top offenses at both the national and Mid-America Conference level during that time. He was also the assistant head coach for the Falcons during the 2006 season.

In his four years as the offensive coordinator, Bowling Green played in two bowl games – beating Northwestern, 28-24, in the 2003 Motor City Bowl and defeating Memphis, 52-35, in the 2004 GMAC Bowl - and posted a combined record of 30-19. Studrawa also helped lead the Falcons to two of the biggest wins in school history as they beat 16th-ranked Purdue, 27-26, in 2003 and followed that with a 34-18 victory over 12th-ranked Northern Illinois later that year.

In 2005, Studrawa led a Bowling Green offense that ranked second in the MAC in both passing (283.9) and scoring (33.8) and was third in the league in pass efficiency (142.4). In 2004, BGSU finished second nationally in total offense with a MAC record 506.3 yards per game. The Falcons were also third in the nation in passing (338.3) and turnover margin (1.25) and fourth in scoring with a MAC record 44.3 points per game.

In 2004, the Falcons had four games of scoring at least 50 points as they averaged 49.4 points over their final nine games of the season. The 2004 season saw the Falcons go 9-3 overall, which included the 52-35 victory over Memphis in the GMAC Bowl in Mobile, Ala.

Individually, quarterback Omar Jacobs was named the 2004 MAC Offensive Player of the Year after leading the nation in TD passes with a league record 41. Jacobs was second in the nation in passing yards per game as well as total offense. In addition, his 41 TD-to-4 interception passing ratio set an NCAA record. Jacobs went on to become a fifth round NFL Draft pick by the Pittsburgh Steelers in 2006.

Studrawa also guided an offensive line that allowed a league-low 11 sacks in 2004 as three members of that interior line were named All-MAC, including left tackle Rob Warren, center Scott Mruczkowski and left guard Kory Lichtensteiger. Mruczkowski was selected in the seventh round of the 2005 NFL Draft by the San Diego Chargers where he is currently a starter on the offensive line.

In his first year as Bowling Green's offensive coordinator, Studrawa guided the Falcon offense to a No. 3 national ranking in total offense. The Falcons were also ranked 11th nationally in passing, 14th in pass efficiency and No. 18 in rushing.

The 2003 Bowling Green offense broke a total of 10 school records during the season – six team and four individual – on its way to an 11-3 overall mark, which was capped with a 28-24 win over Big Ten member Northwestern in the Motor City Bowl.

Studrawa served as the offensive line coach at Bowling Green in 2001 and 2002 before being elevated to the offensive coordinator position in 2003.

Prior to his return to Bowling Green, he spent three years as the offensive line coach at Arkansas State. Other coaching stops for Studrawa include serving as an offensive line coach at Cincinnati in 1989 and 1990 as well as holding offensive coordinator duties at Wilmington (Ohio) College from 1991-96. He followed that with a one year stint as a graduate assistant at Ohio State in 1997.

As a player, Studrawa was a two-year starter at left tackle for Bowling Green in 1986 and 1987. Studrawa was named the recipient of Bowling Green's Coaches Award following the 1987 season for his outstanding attitude toward Falcon football. Studrawa is a 1987 graduate

of Bowling Green.

A native of Fostoria, Ohio, he is a graduate of St. Wendelin High School where he was a first-team All-Ohio selection as a senior. Born on Nov. 3, 1964, Studrawa and his wife Cindy have three daughters -Samantha, Katelin, and Allison. SE.

STAFF



STAFF / Assistant Coaches



Frank Wilson

Running Backs/Recruiting Coordinator YEAR AT LSU: Third (appointed Dec. 7, 2009)

Nov. 5, 1973 in New Orleans BIRTHDATE: WIFE: Tiffany CHILDREN: Alaina, Sa'bree, and Frank IV HIGH SCHOOL:

St. Augustine High School Nicholls State, '97 Southern Univ. -New Orleans, '02

PLAYING EXPERIENCE

1992	Geneva (Pa.) University (running back)
1993-95	Nicholls State (running back/defensive back)

COACHING EXPERIENCE

1996	Nicholls State (student assistant)
1997-99	Karr High School (assistant coach)
2000-03	O.P. Walker High School (head coach)
2005-07	Ole Miss (running backs/special teams)
2008	Southern Miss (running backs/recruiting coordinator)
2009	Tennessee (wide receivers)
2010-	LSU (running backs/recruiting coordinator)

COLLEGE:

BOWL EXPERTENCE

YEAR	BOWL	TEAM	OPPONENT	RESULTS			
2008	New Orleans	Southern Miss	Troy	W, 30-27			
2011	Cotton	LSU	Texas A&M	W, 41-24			
2012	BCS	LSU	Alabama	L, 21-0			

Frank Wilson, widely considered one of the top recruiters in college football. enters his third season as LSU's running backs coach and recruiting coordinator in 2012

In three years as LSU's recruiting coordinator, Wilson has engineered LSU signing classes that have ranked among the top 10 in the nation twice including a sixth-rated class in 2011. Wilson was named Recruiter of the Year by Rivals.com for his efforts in helping LSU land a top 10 class in February of 2011.

On the field, Wilson, despite not having a senior as a primary ball carrier in either of his two years on the staff, the Tiger running game has thrived behind the play of young players. In 2011, LSU's backfield consisted of three sophomores and a true freshman as the Tigers averaged 202 rushing yards and tied a school record with 35 rushing touchdowns.

Michael Ford led the group with 756 yards and seven TDs, followed by Spencer Ware with 707 yards and eight scores. For the first time in school history, LSU's backfield featured four running backs who each accounted for at least seven rushing TDs (Ware and Kenny Hilliard with 8, Ford and Alfred Blue with 7). Also, for the first time since 1997, LSU had three running backs go over the 500-yard mark in the same season (Ford, 756, Ware 707, Blue 539). LSU had four different running backs lead the team in rushing in 2011.

In 2010, junior Stevan Ridley, in his first season as a starter, rushed for 1,147 yards and 15 touchdowns on his way to earning first team All-SEC honors. Ridley, who opted to forgo his senior season, went on to be drafted in the third round by the New England Patriots.

Ridley was backed up by a trio of freshmen, including Ford (244 yards, 3 TDs) and Ware, who rushed for 102 yards in the Cotton Bowl win over Texas A&M.

Wilson, a native of New Orleans, joined the LSU staff after spending the 2009 season at Tennessee, where he coached wide receivers.

Prior to joining the Tennessee staff, Wilson spent the 2008 season at Southern Mississippi as running back coach and recruiting coordinator. He also served as running backs coach and special teams assistant at Ole Miss from 2005-07.

In his second year with the Rebels, Wilson's primary pupil, BenJarvus Green-Ellis, finished third in the SEC in rushing at 83.2 yards per game. Green-Ellis was named All-SEC first team by Associated Press. Under Wilson's tutelage, Green-Ellis finished the season with 1,000 yards, fourth on the Ole Miss season charts, and has since become a 1,000-yard rusher in the NFL with the Patriots.

Wilson joined the Ole Miss staff after serving one year as Director of Athletics for the New Orleans Public School System. He served 3½ seasons as head football coach and offensive coordinator at O. Perry Walker High School in that city prior to his stint as director of athletics.

While at O. Perry Walker, Wilson led the Chargers to the 2002 Class 4A state finals and to District 10-4A championships in 2001 and 2002. He was honored by the NFL as the 2002 Coach of the Year for the state of Louisiana and was voted by his peers as the Louisiana Class 4A Coach of the Year. Wilson also was a 2002 Nike National Coach of the Year finalist.

Wilson coached the Orleans Parish All-Star team against the Jefferson Parrish All-Star team in 2002, leading his group of players to the win in the Louisiana Superdome. He also was honored as 2001 state metro area and district coach of the year.

During his three-year at O. Perry Walker, Wilson helped guide 22 players to Division I scholarships, including 11 in 2002 to rank as the nation's largest class of



Frank and Tiffany Wilson with daughters Alaina and Sa'bree and son Frank IV.

Division I signees by any one high school.


Wilson spent three years as an assistant coach at Edna Karr High School, also in New Orleans, from 1997-2000. He served as offensive coordinator at Edna Karr during the 1999 season in which the team reached the Class 3A state finals and the offense recorded the best statistical season in the program's history.

Wilson got his start in coaching as a student assistant at his alma mater, Nicholls State University, working with the running backs while he finished his degree. While at Nicholls State, Wilson helped coach the first 1,000-yard rusher in school history and was part of the biggest turnaround in NCAA history for the Colonels, who improved from 0-10 in 1995 to 8-2 in 1996.

A three-year letterman on the football team at Nicholls State, Wilson earned honorable mention all-conference honors as a running back his sophomore year. He was also named preseason all-conference as a defensive back his junior year and as a running back his senior year. Wilson attended Geneva University in Beaver Falls, Pa., his freshman season, earning conference Freshman of the Year honors as a tailback and kick returner. He also earned first team all-conference honors and was an NAIA Division II All-America honorable mention.

Wilson received his Bachelor of Arts degree in general education from Nicholls State in 1997. He then went on to earn a certificate of education in biology from Southern University in New Orleans in 2002.

Wilson and his wife, Tiffany, have three children: Alaina, Sa'bree and Frank IV.







Dr. Sam Nader Assistant AD/Football Operations

A long-time member of the LSU football staff, Sam Nader is in his 12th season as Assistant Athletic Director for Football Operations after being promoted to the position during the summer of 2000. Nader is in his 38th season overall with the LSU football program.

Nader is responsible for overseeing all of the dayto-day administrative duties for the LSU football team.

Nader joined the LSU staff as a graduate assistant in 1975 and was hired by head coach Charles McClendon as a full-time assistant coach in 1977. He was named recruiting coordinator in 1980 and served in that role through the 1993 season.

When the NCAA eliminated the recruiting coordinator's position, Nader assumed the position of administrative assistant for football operations in 1994 and remained in that role, handling a myriad of responsibilities for the LSU football program, until his promotion to assistant athletic director in 2000.

Nader was a quarterback for the Auburn Tigers from 1963-67. From 1968-69, he served as assistant coach at Jordan High School in Columbus, Ga., and was promoted to head coach and athletics director in 1970. He served in that capacity until 1974

In his role as recruiting coordinator, Nader spearheaded the recruiting efforts of 32 players who developed into first-team All-SEC players, plus seven who became All-Americans.

Nader is married to the former Ann Gardner of Montgomery, Ala., and they have three children, Breaux, Lauren and John Ryan, and five granddaughters, Brooks Claire, Mary Holland, Grace Ann, and Sarah Jane, who are the daughters of Breaux and his wife Holland.



Dr. Sam and Ann Nader with children Breaux, Holland, Lauren and John Ryan, and granddaughters, Brooks Claire, Mary Holland, Grace Ann, Sarah Jane and Alyssa.



Sharon Lewis

Assistant AD/Football Recruiting and Alumni Relations

Sharon Lewis, a former member of LSU's national championship women's track and field program, enters her 11th year with the LSU football program in 2012. Lewis was promoted to assistant athletic director with oversight of football recruiting and alumni relations during the spring of 2007.

Lewis's role within the football department is to provide administrative support for the recruitment of potential student-athletes. Lewis also coordinates

official and unofficial recruiting visits to campus as well as overseeing all special events associated with recruiting.

Lewis took on additional responsibilities of alumni relations in 2007.

Lewis began her career in athletics working for Career Sports International where she coordinated client recruiting efforts and help the clients implement personal development plans. She also spent four years at the Alamo Bowl in San Antonio Texas as the Sponsorship Coordinator, assisting in fulfilling the sponsorship agreements and also had event management duties. She was also administrative assistant to the Executive Director.

Prior to coming on board with the LSU football staff, Lewis was district coach of the year as head track and field coach for Istrouma High in Baton Rouge.

A native of San Antonio Texas, Sharon earned her Bachelor degree from LSU in 1991 and then followed that with a Master's degree from Southern University in 2003. She has a son. Sean.



Sharon Lewis and her son, Sean.



Louis Bourgeois

Graduate Assista



Melissa Moore istant Strength Coac

Shawn Terleckv

Tamara Davis

Coordinator of Defer



Assistant Fru







Bo Hardegree



Kevin Steele



Emily Villere Coordinator o Anoration



Ya'el Lofton Coordinator of Football One



Lois Stuckey trative Coordina





nistrative Inter

Justin Vincent



Gordon Steele Graduate Assista







STAFF // Support Staff



Doug Aucoin Videography Director

Doug Aucoin enters his 16th season as LSU's video coordinator. During that time he has developed LSU's football video department into the one of the finest in the nation.

Aucoin was recently honored as the 2011 SEC Video Coordinator of the Year by his peers, the fourth time that he's earned the award. Aucoin was also named the 2010 Bob Matey National Video Coordinator of the Year by the Collegiate Sports Video Association. The award, which is voted on by other

video coordinators in the profession, is presented to the individual who possesses the qualities and attributes of the late Bob Matey, the former video coordinator at Texas AGM.

Aucoin, who joined the Tigers in 1997 after a stint with Tulane, is responsible for analytical support of computer and video technologies including the taping of games and practices, opponent video exchange, selfscout and opponent breakdowns, and tape cut-ups used as a teaching tool.

Aucoin also manages the computer network that the football coaches use for statistical analysis as well as self-scouting and the scouting of opponents. Another of Aucoin's responsibilities is the production of a weekly highlight and motivational video for the football team.

Aucoin oversees a staff of eight people, which includes one full-time assistant, one graduate assistant and six student assistants.

Prior to working for Tulane, Aucoin was employed by the New Orleans Saints as an assistant to his brother, Albert, who was video director for the Saints. Their father, Erby, is a member of the Saints Hall of Fame for his pioneering analytical film work in the early years of the National Football League.

A native of New Orleans, Aucoin graduated from Riverdale High School and the University of New Orleans, earning his degree in business administration in 1995. In the summer of 1998, Aucoin married the former Angela Bordelon and the couple has three children, Ryan, Shane and Chanler.



Charles Baglio

Charles Baglio, one of the most successful high school football coaches in Louisiana over the last 20 years of his coaching career, enters his 10th season with the LSU athletics department as the director of external relations for the Tiger football team.

Baglio came to LSU in 2002 after coaching at Independence High School for 34 years, 22 of which as head coach. While at Independence, Baglio posted a head coaching record of 205-69. He won nine district titles and led his team

to the state championship game twice.

Baglio also had numerous players go on to play collegiate football, including former Tiger running back LaBrandon Toefield, who spent several seasons in the NFL with the Jacksonville Jaguars and the Carolina Panthers.

Baglio, who goes by the nickname of "Coach Bags", graduated from Southeastern Louisiana University in 1967 with a degree in health and physical education and followed that with a master's degree from SLU in 1973 in supervision and administration.

Baglio, an avid golfer who regularly shoots in the 70s, is a native of Independence, La.



Andy Barker Senior Associate Athletic Trainer

Andy Barker enters his 17th season as senior associate athletic trainer at LSU. Barker came to Baton Rouge following a six-year stint at Florida State. Since coming to LSU, Barker has been an integral part of designing and implementing a state-of-the-art computer tracking program that assists the staff in following the progress and rehabilitation of injuries. The program produces daily injury reports for a variety of sports and it also tracks and

monitors purchasing and inventory as well as tracking insurance and medical

bill payments.

In April 2000, Barker received the Southeastern Athletic Trainers Association "Backbone" Award, which recognizes the top collegiate assistant athletic trainer from the seven states included in the Southeastern district of the National Athletic Trainers Association.

A 1988 graduate of Clemson University, Barker became a graduate assistant trainer at Florida State in 1988. After two years as a graduate assistant, Barker was named an assistant athletic trainer at FSU in 1990 and served in that position until coming to LSU in August 1996.

While at Florida State, Barker worked seven bowl games and served as host trainer for the 1995 NCAA Regional basketball tournament, seven NCAA regional baseball tournaments and the Junior Pan-American Games in 1990.

Barker, a native of Clemson, S.C., enjoys playing golf in his spare time. He's married to the former Andrea Conerly.



George Branigan Associate Equipment Manager

George Branigan begins his seventh year as a full-time member of the LSU equipment staff, where he serves as the head manager for baseball and softball, and assists with the nationally-ranked football team.

Prior to his full-time post, Branigan spent six months helping family members rebuild their personal businesses devastated during Hurricane Katrina.

While attending LSU, Branigan spent five years as a student equipment manager, working with the baseball team during his entire tenure and the football team during the 2002-03

season. A native of Kenner, La., Branigan prepped at Brother Martin High School before earning his degree in general studies from LSU in May 2005. He is a member of the American Equipment Managers Association and the SEC Equipment Managers Association.

Dean Dingman

Assistant Director of Football Operations

Dean Dingman, a former All-America offensive lineman at Michigan, enters his first year as assistant director of football operations at LSU in 2012 after being elevated to the position in June. Dingman joined the LSU staff in July of 2011 as an intern in the weight room.

In his new role, Dingman will work with Dr. Sam Nader on the day-to-day football operations, with emphasis on player development, academics while also serving as the NFL liaison for the Tigers.

A 1992 graduate of Michigan in sports management and communications, Dingman was a four-year starter at offensive guard for the Wolverines from 1987-90. During that span, Michigan won three Big 10 titles, playing in the Rose Bowl twice and the Gator Bowl one time. Dingman twice earned All-Big 10 honors and was named to the America Football Coaches Association and Sporting News All-America teams in 1990.

Dingman was drafted by the Pittsburgh Steelers in the eighth round of the 1991 NFL Draft. He spent the 1991 season on Pittsburgh's injured reserve list.



Brian Johnson

Assistant Strength and Conditioning Coordinator

Brian Johnson, a member of LSU's 2003 national championship team, returned to his alma mater this summer as assistant strength and conditioning coach under Tommy Moffitt. Johnson, a 2006 graduate of LSU, spent the 2010 and 2011 seasons as an assistant strength coach at Florida State before taking over as the head strength coach at Akron in March of 2012.

Prior to entering the strength and conditioning profession, Johnson spent three years in the NFL playing for Arizona, Tampa Bay and Baltimore.

As a player for the Tigers, Johnson started 26 games on the offensive line during his LSU career. A fouryear letterwinner for the Tigers, Johnson helped LSU to a 44-8 record during his career.

Jack Marucci

Jack Marucci enters his 17th season as director of athletic training at LSU. Since joining the Tigers, Marucci's leadership and vision has moved LSU to the forefront of athletic training at the collegiate level.

As director of athletic training, Marucci oversees the athletic training operation for all 20 varsity sports, which includes supervising a staff of six full-time trainers and 10 graduate assistants.

An experienced trainer with a strong background in collegiate athletics, Marucci helped design the Broussard Center for Athletic Training at Tiger Stadium as well as the one located in the Football Operations Building, which the football team operates out of on a daily basis.

Marucci served as an assistant athletic trainer at Florida State from 1988-96, a stint that included eight bowl trips with the Seminoles. While in Tallahassee, he also served as the host trainer for two NCAA regional baseball tournaments.

Marucci graduated from West Virginia in 1986 with a bachelor's degree in athletic training and then gained his master's from Alabama in 1988, serving as a graduate assistant trainer for the Crimson Tide from 1986-88. He also worked with the Tampa Bay Buccaneers in 1987 and the Cleveland Browns in 1985.

Off the field, Marucci has mastered the art of crafting wooden baseball bats and founded his own company, the Marucci Bat Company. The bat company, which originally started with a workshop in his backyard, now has hundreds of Major Leaguers swinging its bats, including Albert Pujols and the 2006 NL MVP and home run champion Ryan Howard. Marucci's bats, which now include a line of aluminum bats, are the fastest-growing bat in baseball.

The Marucci Bat Company has also been represented in both the Major League All-Star Game and the World Series in recent years with numerous Major Leaguers swinging the Marucci Bat.

Marucci is married to the former Leah Gaines and they have a son, Gino, and a daughter, Sarah.





Brad Mendow Assistant Video Coordinator

Brad Mendow enters his eighth year as LSU's assistant video coordinator. Prior to his appointment as a full-time employee, the Covington, La., native spent five years as a student worker with the LSU video staff.

Mendow assists videographer director Doug Aucoin with the day-to-day video operations and the maintenance of the coaching staff's computer network for the LSU's football program. He also serves as the SEC's Instant Replay Technician for all of LSU's home football games.

A 2004 LSU graduate with a degree in business administration. Mendow has four brothers who worked as equipment managers or videographers for the LSU football team.



Tommy Moffitt

Strength & Conditioning Coordinator

Considered by many in college football to be one of the nation's premier strength and conditioning coaches, Tommy Moffitt enters his 13th season at LSU after coming to the Tiger staff from the University of Miami.

In 12 years with the Tigers from 2000-10, Moffitt help strength train and condition an LSU football team that won 123 games during the 12-year period. It was Moffitt's offseason program that helped pave the way to national titles in 2003 and 2007 for the Tigers.

Moffitt was named the 2003 College Strength and Conditioning Coach of the Year by America Football Monthly. Moffitt has been part of national championship football teams at LSU (twice), Miami and Tennessee.

Moffitt was appointed LSU's Strength and Conditioning Coordinator on Jan. 10, 2000. In February 2000, Moffitt was named the 1999 Collegiate Football Strength and Conditioning Coach of the Year by the Professional Football Strength and Conditioning Coaches Society.

In 12 years with the Tigers, Moffitt has developed LSU into one of the most durable teams around by combining a program that focuses on both strength and speed. Moffitt has also incorporated yoga and karate routines in the Tigers' offseason program, which increases the player's flexibility, while forcing the team to stay focused for a lengthy period of time.

Moffitt served as the head strength and conditioning coach at Miami for two years, helping head coach Butch Davis rebuild the Hurricane program. While at Miami, Moffitt was named the 1998 Big East Strength Coach of the Year. Moffitt went to Miami after four seasons, 1994-97, as associate head strength and conditioning coach at Tennessee.

A 1986 graduate of Tennessee Tech, Moffitt started his career as an assistant football coach at John Curtis High School in River Ridge, La., from 1987-94, earning the 1992 National High School Strength Coach of the Year award given by the Professional Football Strength and Conditioning Coaches Society.

Born in Springfield, Tenn., Moffitt is married to the former Jill Beron and they have three children, Clay, Aaron and Brady.



Sherman Morris Director of Player Personnel

Sherman Morris enters his sixth season at LSU, serving as the director of player personnel for the Tigers.

The south Florida native joined LSU in 2007 after serving as the assistant athletic director and assistant head football coach at Glades Central High School

Morris served as Glades Central's run game and special teams coordinator and he helped his team to the 2006 Florida 3A State Championship as well as a

regional title in 2005

Morris began his coaching career in 2000 as the offensive line coach at Deerfield Beach High School. During his tenure at Deerfield Beach, the team won three district titles, one regional championship and reached the semifinals in the 6A state playoffs

He is a former member of LSU's men track and field program and winner of the 1991 SEC Championship in the 55 meters hurdles. Morris was a member of the 1991 All-SEC team.

Morris has earned a bachelor's degree in Professional Studies and a master's degree in Business Administration

He is married to the former Erica Streit from Saint George's, Grenada West Indies. The couple has four children - Cree, Kya, Nailah and Romel.

Shelly Mullenix Senior Associate Athletic Trainer

Shelly Mullenix begins her 16th year as part of the LSU Athletic Training staff in 2012. As LSU's senior associate athletic trainer and Director of Wellness, Mullenix plays a key role in providing the athletic training needs of the football team on a day-to-day basis.

In addition to Mullenix's role as an athletic trainer with the football program, she plays an integral role in the education and development of mental health and nutritional programs for all LSU sports as well. Serving

as the Director of Wellness. Mullenix works collaboratively with LSU's staff sports psychologist as well as its registered dietitian, to provide a well-rounded approach to the student athlete's health and well-being. Her integrated approach to assisting the "whole" athlete allows her to identify needs and better assist in the coordination of services for the student-athlete. Nutritional education and wellness information is given in a team format as well as through one-on-one individualized counseling. Administratively, she is responsible for the recruitment of student athletic trainers and the on-going development of the athletic training curriculum program

Mullenix joined the LSU athletic training staff in January 1997, coming to Baton Rouge from Florida State University, where she worked as a graduate assistant athletic trainer from 1992-93. She was promoted to assistant athletic trainer at FSU in 1993 and served in that capacity until December 1996.

She is married to Matthew Mullenix and has two children, Maggie and Briana.



Greg Stringfellow Equipment Manager

Greg Stringfellow enters his ninth season as LSU's equipment manager after being elevated to the position in the spring of 2004. Stringfellow served as the interim equipment manager during LSU's National Championship season in 2003, stepping in for longtime equipment manager Jeff Boss, who passed away in the fall of 2003 after a lengthy battle with cancer.

Stringfellow, one of the many equipment managers who learned the trade under Boss, enters his 15th season overall with the Tigers. He previously served as a student assistant in the LSU equipment room for five years.

As a member of the equipment staff, Stringfellow is responsible for the ordering and maintaining of equipment and facilities for the LSU football team as well as LSU's 19 other sports.

Stringfellow lettered two years in football at McGill-Toolen High School in Mobile, Ala., before coming to LSU, where he earned a degree in construction management in 1997.

An avid golfer, Stringfellow is a member of the Athletic Equipment Managers Association and annually works the Senior Bowl in Mobile.

He is married to the former Ashley Mitnick, a former LSU soccer standout. The couple has four children, Sarah Elizabeth, Lily Grace, Harper and Blakely.



Ferrell Shillings Assistant Equipment Manager

Ferrell Shillings is now in his 21st season on the LSU equipment staff after ioining the Tigers in 1991.

A native of St. Amant, La., Shillings oversees the LSU athletics central receiving department. He is also responsible for the daily delivery of overnight packages within the athletics department, while also working closely with the Tiger football team

Shillings lettered four years in football, four years in basketball and once in baseball at St. Amant High. He worked for 33 years as a supervisor at South Central Bell Telephone in Baton Rouge before he turned his attention to the field of athletic equipment.

Shillings is a member of the Athletic Equipment Managers Association and the SEC Equipment Managers Association. He is also a lifetime member of the Telephone Pioneers.

REVIEW // 2011 Season Review

LSU Goes 13-0 During Regular Season To Claim 2011 SEC Title

LSU posted the first 13-0 regular season record in school history in 2011 as the Tigers claimed the league crown last year with 8-0 SEC record followed by a 42-10 win over Georgia in the SEC Championship Game. LSU advanced to the BCS National Championship Game for the third time in school history, dropping a 21-0 decision to Alabama in New Orleans. Still the 13-1 mark ties the 2003 squad for the best record in school history and the Tigers finished the year ranked No. 2 in the nation in both major polls – AP and USA Today Coaches. The following is a look at some of the highlights achieved during LSU's historic run to a 13-0 regular season in 2011:

- Won 12 of 13 games by double-figures most in school history in a season
- Won eight games vs. Top 25 teams most in school history in a season
- Spent 11 straight weeks ranked No. 1 in the nation longest streak in school history
- Was ranked No. 1 in the BCS Standings for all eight polls in 2011, the first time a team has gone from start to finish in the BCS since Ohio State in 2006.
- Five players earned First Team All-America honors most in school history in a season
- Allowed only 67 points in eight regular season SEC games, the fewest by the Tigers in conference play since allowing 25 points in 1962.
- Scored 40 points in nine games most in school history in a season

Miles Claims Several National Coach of the Year Honors

Les Miles, in leading LSU to a 13-0 overall mark and a berth in the national championship game, earned National Coach of the Year honors from the Associated Press, Home Depot, Liberty Mutual and the Walter Camp Foundation in 2011. Miles also claimed SEC Coach of the Year honors after guiding the Tigers to their most successful regular season in school history.

Mathieu Wins Bednarik Award As Nation's Top Defender; Finishes Fifth In Heisman

Sophomore **Tyrann Mathieu** became the second straight LSU player to claim the Bednarik Award as the nation's top defender as awarded by the Maxwell Football Club. Mathieu led the Tigers in tackles with 76 to go with six forced fumbles, five fumble recoveries, two interceptions and seven pass breakups. He also scored four touchdowns for the Tigers – two coming on fumble returns and two on punt returns. Mathieu joins **Patrick Peterson** in 2010 as the two Bednarik Award winners for LSU. Mathieu finished fifth in the Heisman Trophy balloting and he was third in the AP National Player of the Year poll.

Claiborne Claims Thorpe Award As Nation's Top Defensive Back

LSU cornerback **Morris Claiborne** won the Thorpe Award as the top defensive back in college football, marking the second straight year that a Tiger has claimed the honor. Last year, **Patrick Peterson** became LSU's first Thorpe Award winner. In 2011, Claiborne led the Tigers with six interceptions. His 173 interception return yardage led the nation.

Record Five Tigers Earn First-Team All-America Honors

A single-season school record five LSU players earned first team All-America honors in 2011. Defenders **Tyrann Mathieu** and **Morris Claiborne** were both consensus All-Americans for the Tigers, while defensive end **Sam Montgomery** was named to the Football Writers team, punter **Brad Wing** to the AP, SI.com, Sporting News and CBSSports.com team and offensive guard **Will Blackwell** to the Sporting News and Yahoo Sports team.

LSU joined an elite group of teams with a 13-0 record following its win over Georgia in the SEC Championship Game.

Only five teams in the history of the SEC have ever reached the 13-0 mark. Alabama and Auburn have both done it twice and Tennessee has done it one time. Alabama went 14-0 in 2009 and 13-0 in 1992; Auburn went 14-0 in 2010 and 13-0 in 2004; Tennessee went 13-0 in 1998.

LSU Had Four Running Backs With At Least 7 Rushing TDs - A First In School History

For the first time in school history, LSU had four running backs who accounted for at least seven rushing TDs in 2011. **Spencer Ware** and **Kenny Hilliard** led the group with eight rushing TDs, followed by **Michael Ford** and **Alfred Blue** with seven. As a unit, LSU tied the school-record with 35 rushing TDs in 2011.

LSU Went 8-0 In League Play For First Time Ever

LSU's 8-0 SEC record marks the only time in school history that the Tigers have won eight league games in a season. As a matter of fact, prior to this year, LSU had never gone 7-0 in SEC play. Prior to this year, LSU's best SEC start came in 1961 when the Tigers went 6-0 in conference play. LSU also went 6-0 in league action in 1936 and 1958. LSU has won seven SEC games during the regular season twice as they went 7-1 in both 2003 and 2005.

LSU Runs Nation's Longest Non-Conference Regular-Season Winning Streak To 37 Straight

LSU ran the nation's longest non-conference regular season winning streak to 37 in a row after beating Western Kentucky, 42-9, on Nov. 12. The Tigers haven't lost a non-conference regular-season game since falling to Virginia Tech, 26-8, in the 2002 season opener in Blacksburg, Va. Wisconsin is second on the list with 31 straight non-conference regularseason wins. Les Miles has accounted for 27 of the 37 wins during the streak. The 37-game non-conference regular season win streak is the second-longest such winning streak in the FBS era (since 1978) and is just two wins shy of tying Kansas State from 1993-2003 for the longest streak (39). The West Virginia win marked the sixth ranked team LSU has defeated during the streak. Kansas State defeated just one ranked team during its run, and Miami defeated 12 teams ranked in the AP poll during its streak.

More On Les Miles' List of Achievements

In seven years with LSU, head coach **Les Miles** has put together quite a list of achievements in his 92 games with the Tigers. The following is a look at some of Miles' highlights during his seven seasons with the Tigers:

- Fastest coach in LSU history to 10 wins (11 games), 20 wins (24 games), 30 wins (35 games), 40 wins (48 games), 50 wins (63 games), 60 wins (76 games), and 70 wins (87 games) in school history.
- Led LSU to only 12-0 and 13-0 records in school history in 2011
- Led LSU to first 11-0 start since 1958 in 2011
 Led LSU to 10-1 start three times in a 6-year span from 2005-10 ('05, '07, '10)
- Only coach in LSU history to beat Auburn,
 Florida and Alabama in same season and he's done it three times (2005, '07, '11)
- Only coach in LSU history to beat Florida and Tennessee in the regular season during the same year, doing it twice (2010, '11).
- Only first-year coach in SEC history to lead team to league's title game (2005)
- Has 13 wins over coaches who have won national titles, including two in 2011 (Saban and Chizik)
- Coached LSU to 10-plus wins in three straight seasons a first at the school
- Only coach in LSU history to lead Tigers to three straight top five final rankings (2005, 2006, 2007)

LSU Defense Ranked Among Best In Nation In 2011

LSU's defense continued its dominating ways under **John Chavis** in 2011 as the Tigers finished the year ranked in the top five in the nation in four categories. The following is a look at how LSU's defense ranked to end the year:

CATEGORY	AVG.	NAT. RANK	SEC RANK	SEC LEADER
Rush Defense	90.1	5th	2nd	Alabama (72.2)
Total Defense	261.5	2nd	2nd	Alabama (183.6)
Scoring Defense	11.3	2nd	2nd	Alabama (8.2)
Pass Efficiency Defense	95.6	Зrd	Зrd	Alabama (83.7)
Pass Defense	171.4	8th	4th	Alabama (111.5)

2011 Season Review Review

2011 LSU Football Honors

Les Miles - Head Coach Associated Press National Coach of the Year The Home Depot Coach of the Year Award American Football Coaches Association Coach of the Year Liberty Mutual Coach of the Year Walter Camp Coach of the Year

John Chavis - Defensive Coordinator

Broyles Award Winner Yahoo Sports Defensive Coordinator of the Year

Drew Alleman - PK

Second-Team All-Southeastern Conference (Associated Press, Coaches) Lou Groza Star of the Week (at Mississippi State, at Alabama)

Ryan Baker - LB

Second-Team All-Southeastern Conference (Coaches)

Odell Beckham, Jr. - WR

College Football News Freshman All-American Honorable Mention SEC All-Freshman Team (Coaches) SEC Freshman of the Week (at Mississippi State)

Will Blackwell - OG

First-Team All-American (Sporting News, Yahoo Sports) Second-Team All-American (Associated Press, CBSSports.com, SI.com) First-Team All-Southeastern Conference (Associated Press, Coaches) SEC Offensive Lineman of the Week (vs. Florida, at Ole Miss)

Michael Brockers - DT

Second-Team All-Southeastern Conference (Associated Press)

Ron Brooks - CB

SEC Defensive Player of the Week (at Ole Miss)

Morris Claiborne - CB

Thorpe Award Winner

Nagurski Award Finalist First-Team All-American (AFCA, Associated Press, College Football News, CBSSports.com, ESPN.com, FWAA, SI.com, Sporting News, Walter Camp, Yahoo Sports) Southeastern Conference Defensive Player of the Year (Coaches) First-Team All-Southeastern Conference (Associated Press, Coaches)

First-leam All-Southeastern Conference (Associated Press, Coaches) Walter Camp National Defensive Player of the Week (vs. Mississippi State)

Chris Faulk - OT

Second-Team All-Southeastern Conference (Associated Press) SEC Offensive Lineman of the Week (at Tennessee)

James Hairston - PK

SEC All-Freshman Team (Coaches)

Kenny Hilliard - RB/FB

Freshman All-American Honorable Mention (College Football News) SEC All-Freshman Team (Coaches) SEC Freshman of the Week (vs. Arkansas)

Alex Hurst - OT

First-Team All-Southeastern Conference (Coaches)

Tracking the Tigers

WEEK	AP	COACHES	HARRIS	BCS
Preseason	4	4	No Poll	No Poll
Week 2 (Sept. 6):	2	3	No Poll	No Poll
Week 3 (Sept. 11):	З	3	No Poll	No Poll
Week 4 (Sept. 18):	2	3	No Poll	No Poll
Week 5 (Sept. 25):	1	t2	No Poll	No Poll
Week 6 (Oct. 2):	1	2	No Poll	No Poll
Week 7 (Oct. 9):	1	2	1	No Poll
Week 8 (Oct. 16):	1	2	1	1
Week 9 (Oct. 23):	1	1	1	1
Week 10 (Oct. 30):	1	1	1	1
Week 11 (Nov. 6):	1	1	1	1
Week 12 (Nov. 13):	1	1	1	1
Week 13 (Nov. 20):	1	1	1	1
Week 14 (Nov. 27):	1	1	1	1
Week 15 (Dec. 4):	1	1	1	1
Final	2	2	No Poll	No Poll

Anthony Johnson - DT

Freshman All-American (College Football News, Sporting News) SEC All-Freshman Team (Coaches)

Bennie Logan - DT

SEC Defensive Lineman of the Week (at Mississippi State)

Tyrann Mathieu - CB

Heisman Memorial Trophy Finalist Bednarik Award Winner Walter Camp Player of the Year Finalist AP National Player of the Year Finalist Yahoo Sports National Defensive Player of the Year First-Team All-American (Associated Press, College Football News, CBSSports. com, ESPN.com, FWAA, SI.com, Sporting News, Walter Camp, Yahoo Sports) Southeastern Conference Defensive Player of the Year (Associated Press) First-Team All-Southeastern Conference (Associated Press, Coaches) SEC Championship Game Most Valuable Player SEC Defensive Player of the Week vs. Oregon, Arkansas (SEC, Rivals.com) Walter Camp National Defensive Player of the Week (at West Virginia, vs. Arkansas)

Barkevious Mingo - DE

Second-Team All-Southeastern Conference (Associated Press) SEC Defensive Lineman of the Week (vs. Auburn)

Sam Montgomery - DE

Ted Hendricks Award Finalist First-Team All-American (FWAA) Second-Team All-American (SI.com) Third-Team All-American (Associated Press, Yahoo Sports) First-Team All-Southeastern Conference (AP, Coaches) SEC Defensive Lineman of the Week (vs. Kentucky) SEC Co-Defensive Lineman of the Week (at Alabama)

Rueben Randle - WR

First-Team All-Southeastern Conference (Coaches) Second-Team All-Southeastern Conference (Associated Press)

Eric Reid - S

Second-Team All-American (Yahoo Sports) Second-Team All-Southeastern Conference (Associated Press) Nagurski National Defensive Player of the Week (at Alabama) Rivals.com National Defensive Player of the Week (at Alabama) SEC Defensive Player of the Week (at Alabama)

Spencer Ware - RB

Second-Team All-Southeastern Conference (Coaches)

Brad Wing - P

First-Team All-American (Associated Press, CBSSports.com, SI.com, Sporting News)

Freshman All-American (College Football News, Sporting News) First-Team All-Southeastern Conference (Associated Press) Second-Team All-Southeastern Conference (Coaches) SEC All-Freshman Team (Coaches)

SEC Special Teams Player of the Week (at West Virginia, vs. Auburn)

2011 SEC Standings

	SEC	•	Overal	I
Eastern Division	W-L	Pct.	W-L	Pct.
Georgia	7-1	.875	10-4	.714
South Carolina	6-2	.750	11-2	.846
Florida	3-5	.375	7-6	.538
Vanderbilt	2-6	.250	6-7	.462
Kentucky	2-6	.250	5-7	.417
Tennessee	1-7	.125	5-7	.417

	SEC		Overal	I
Western Division	W-L	Pct.	W-L	Pct.
LSU	8-0	1.000	13-1	.929
Alabama	7-1	.875	12-1	.923
Arkansas	6-2	.750	11-2	.846
Auburn	4-4	.500	8-5	.615
Miss. State	2-6	.250	7-6	.538
Ole Miss	0-8	.000	2-10	.167



2011 LSU Football Schedule

Overall Record: 13-1 • SEC Record: 8-0

DATE	OPPONENT	W-L	ATTENDANCE
Sept. 3	vs. Oregon (ABC) %	W, 40-27	87,711
Sept. 10	Northwestern State	W, 49-3	92,405
Sept. 15	at Mississippi State* (ESPN)	W, 19-6	56,924
Sept. 24	at West Virginia (ABC)	W, 47-21	62,056
Oct. 1	Kentucky* (SEC Network)	W, 35-7	92,660
Oct. 8	Florida* (CBS) (Gold Game)	W, 41-11	93,022
Oct. 15	at Tennessee* (CBS)	W, 38-7	101,822
Oct. 22	Auburn* (CBS)	W, 45-10	93,098
Nov. 5	at Alabama* (CBS)	W, 9-6 OT	101,821
Nov. 12	Western Kentucky (ESPNU)	W, 42-9	92,917
Nov. 19	at Ole Miss* (ESPN)	W, 52-3	59,877
Nov. 25	Arkansas* (CBS)	W, 41-17	93,108 #
Dec. 3	vs. Georgia (CBS) ^	W, 42-10	74,515
Jan. 9	vs. Alabama (ESPN) @	L, 21-0	78,237

2011 Final Statistics

2012 BCS National Championship Game in New Orleans, La.
 2011 SEC Championship Game in Atlanta, Ga.
 Cowboy Classic in Arlington, Texas
 Second largest in Tiger Stadium history

Team Statistics

	LSU	OPP
SCORING	500	158
Points Per Game	35.7	11.3
FIRST DOWNS	269	212
Rushing	146	78
Passing	97	113
Penalty	26	21
RUSHING YARDAGE	2836	1261
Yards gained rushing	3070	1737
Yards lost rushing	234	476
Rushing Attempts	591	460
Average Per Rush	4.8	2.7
Average Per Game	202.6	90.1
TDs Rushing	35	7
PASSING YARDAGE	2135	2400
	173-279-5	229-437-18
Comp-Att-Int		
Average Per Pass	7.7	5.5
Average Per Catch	12.3	10.5
Average Per Game	152.5	171.4
TDs Passing	21	7
TOTAL OFFENSE	4971	3661
Total Plays	870	897
Average Per Play	5.7	4.1
Average Per Game	355.1	261.5
KICK RETURNS: #-Yards	38-828	77-1540
PUNT RETURNS: #-Yards	39-524	20-73
INT RETURNS: #-Yards	18-298	5-14
KICK RETURN AVERAGE	21.8	20.0
PUNT RETURN AVERAGE	13.4	3.7
INT RETURN AVERAGE	16.6	2.8
FUMBLES-LOST	19-5	29-12
PENALTIES-Yards	86-686	95-766
Average Per Game	49.0	54.7
PUNTS-Yards	66-2909	80-3306
Average Per Punt	44.1	41.3
Net punt average	41.2	34.3
TIME OF POSSESSION/Game	31:29	28:31
3RD-DOWN Conversions	76/170	71/209
3rd-Down Pct	45%	34%
4TH-DOWN Conversions	4/6	10/20
4th-Down Pct	67%	50%
SACKS BY-Yards	39-258	18-115
MISC YARDS	26	0
TOUCHDOWNS SCORED	65	15
FIELD GOALS-ATTEMPTS	16-18	17-25
ON-SIDE KICKS	0-0	1-2
RED-ZONE SCORES	(57-61) 93%	(23-26) 88%
RED-ZONE TOUCHDOWNS	(44-61) 72%	(12-26) 46%
PAT-ATTEMPTS	(62-64) 97%	(13-14) 93%
ATTENDANCE	557210	382500
Games/Avg Per Game	6/92868	5/76500
Neutral Site Games	3/80154	

Score by Quarters

- •	lst	2nd	3rd	4th	от	Total
LSU	82	151	135	129	3	500
Opponents	32	53	39	34	0	158

Individual Statistics

Individua	ai 51	atiq	stic						
RUSHING	GP-GS		GAIN	LOSS	NET	AVG	TD	LONG	AVG/G
Michael Ford	14-3	127	772	16	756	6.0	7	49	54.0
Spencer Ware	13-10	177	727	20	707	4.0	8	35	54.4
Alfred Blue	13-1	78	543	4	539	6.9	7	57	41.5
Kenny Hilliard	13-0	62	340	4	336	5.4	8	25	25.8
Jordan Jefferson	10-5	75	360	97	263	3.5	3	48	26.3
	5-0	27	136	3	133	4.9	1	35	26.6
Terrence Magee		7			52	7.4			4.7
Russell Shepard	11-4		55 44	3	44		0	18	
Brad Wing	12-0	1		0		44.0	0		3.7
Zach Mettenberger	5-0	2	28	0	28	14.0	0	25	5.6
Jakhari Gore	2-0	8	27	2	25	3.1	0	7	12.5
Odell Beckham Jr.	14-9	2	19	0	19	9.5	0	15	1.4
James Stampley	12-7	3	2	0	2	0.7	1	1	0.2
J.C. Copeland	14-4	2	0	0	0	0.0	0	0	0.0
Deangelo Peterson	14-5	1	0	8	-8	-8.0	0	0	-0.6
Jarrett Lee	13-9	6	17	32	-15	-2.5	0	15	-1.2
TEAM	9-0	13	0	45	-45	-3.5	0	0	-5.0
Total	14	591	3070	234	2836	4.8	35	57	202.6
Opponents	14	460	1737	476	1261	2.7	7	47	90.1
PASSING	GP-GS	EFFIC	CMP-A1	T-INT	PCT	YARDS	TD	LONG	AVG/G
Jarrett Lee	13-9	152.0	104-167	7-3	62.3	1306	14	57	100.5
Jordan Jefferson	10-5	138.7	61-100-	2	61.0	737	6	59	73.7
Zach Mettenberger	5-0	173.0	8-11-0	72.7	92	1	24	18.4	
TEAM	9-0	0.0	0-1-0	0.0	0	0	0	0.0	
Total	14	147.5	173-279		62.0	2135	21	59	152.5
Opponents	14	95.6	229-43		52.4	2400	7	72	171.4
RECEIVING	GP-GS	NO	YARDS	AVG	то	LONG	AVG/G		
Rueben Randle	14-12	NU. 53	917	17.3	8	59	65.5	•	
Odell Beckham Jr.	14-12	41	475	11.6	2	52	33.9		
Deangelo Peterson	14-9			9.9		29			
		18	179		1		12.8		
Russell Shepard	11-4	14	190	13.6	4	37	17.3		
Spencer Ware	13-10	11	73	6.6	1	13	5.6		
Chase Clement	14-1	7	96	13.7	1	27	6.9		
Kadron Boone	14-4	7	82	11.7	2	21	5.9		
James Wright	14-2	5	41	8.2	0	13	2.9		
Jarvis Landry	14-1	4	43	10.8	0	20	3.1		
Michael Ford	14-3	4	10	2.5	0	6	0.7		
Kenny Hilliard	13-0	3	13	4.3	1	8	1.0		
Alfred Blue	13-1	3	-3	-1.0	0	2	-0.2		
Mitch Joseph	14-7	2	9	4.5	1	7	0.6		
Travis Dickson	6-0	1	10	10.0	0	10	1.7		
Total	14	173	2135	12.3	21	59	152.5		
Opponents	14	229	2400	10.5	7	72	171.4		
PUNT RETURNS	NO.	YARDS	AVG	тр	LONG				
		421	15.6	2	92				
Tyrann Mathieu	27	461	10.0	L .					
	9	77	8.6	0	36				
Tyrann Mathieu									
Tyrann Mathieu Odell Beckham Jr.	9	77	8.6	0	36				
Tyrann Mathieu Odell Beckham Jr. Rueben Randle	9 2	77 -5	8.6 -2.5	0	36 3				
Tyrann Mathieu Odell Beckham Jr. Rueben Randle Jarvis Landry	9 2 1	77 -5 31	8.6 -2.5 31.0	0 0 0	36 3 31				
Tyrann Mathieu Odell Beckham Jr. Rueben Randle Jarvis Landry Total	9 2 1 39	77 -5 31 524	8.6 -2.5 31.0 13.4 3.7	0 0 2	36 3 31 92				
Tyrann Mathieu Odell Beckham Jr. Rueben Randle Jarvis Landry Total Opponents	9 2 1 39 20	77 -5 31 524 73	8.6 -2.5 31.0 13.4 3.7	0 0 2 0	36 3 31 92 49				
Tyrann Mathieu Odell Beckham Jr. Rueben Randle Jarvis Landry Total Opponents INTERCEPTIONS	9 2 1 39 20 NO.	77 -5 31 524 73 YARDS	8.6 -2.5 31.0 13.4 3.7 AVG	0 0 2 0 0 TD	36 3 31 92 49 LONG				
Tyrann Mathieu Odell Beckham Jr. Rueben Randle Jarvis Landry Total Opponents INTERCEPTIONS Morris Claiborne	9 2 1 39 20 NO. 6	77 -5 31 524 73 YARDS 173	8.6 -2.5 31.0 13.4 3.7 AVG 28.8	0 0 2 0 1	36 3 31 92 49 LONG 89				
Tyrann Mathieu Odell Beckham Jr. Rueben Randle Jarvis Landry Total Opponents INTERCEPTIONS Morris Claiborne Tyrann Mathieu	9 2 39 20 NO. 6 2	77 -5 31 524 73 YARDS 173 16	8.6 -2.5 31.0 13.4 3.7 AVG 28.8 8.0	0 0 2 0 1 0	36 3 31 92 49 LONG 89 16				
Tyrann Mathieu Odell Beckham Jr. Rueben Randle Jarvis Landry Total Opponents INTERCEPTIONS Morris Claiborne Tyrann Mathieu Eric Reid	9 2 1 39 20 NO. 6 2 2	77 -5 31 524 73 YARDS 173 16 10	8.6 -2.5 31.0 13.4 3.7 AVG 28.8 8.0 5.0	0 0 2 0 1 0 1 0	36 3 31 92 49 LONG 89 16 10				
Tyrann Mathieu Odell Beckham Jr. Rueben Randle Jarvis Landry Total Opponents INTERCEPTIONS Morris Claiborne Tyrann Mathieu Eric Reid Brandon Taylor	9 2 39 20 NO. 6 2 2 2 2 2 2	77 -5 31 524 73 VARDS 173 16 10 26 74	8.6 -2.5 31.0 13.4 3.7 AVG 28.8 8.0 5.0 13.0 37.0	0 0 2 0 0 1 0 0 0 0 0 0 0 2	36 3 31 92 49 6 16 10 17 46				
Tyrann Mathieu Odell Beckham Jr. Rueben Randle Jarvis Landry Total Opponents INTERCEPTIONS Morris Claiborne Tyrann Mathieu Eric Reid Brandon Taylor Ron Brooks Tharold Simon	9 2 39 20 NO. 6 2 2 2 2	77 -5 31 524 73 YARDS 173 16 10 26 74 -2	8.6 -2.5 31.0 13.4 3.7 AVG 28.8 8.0 5.0 13.0 37.0 -1.0	0 0 2 0 0 1 0 0 0	36 3 31 92 49 LONG 89 16 10 10				
Tyrann Mathieu Odell Beckham Jr. Rueben Randle Jarvis Landry Total Opponents INTERCEPTIONS Morris Claiborne Tyrann Mathieu Eric Reid Brandon Taylor Ron Brooks Tharold Simon Tahj Jones	9 2 39 20 80 6 2 2 2 2 2 2 2 2 2 1	77 -5 31 524 73 173 16 10 26 74 -2 1	8.6 -2.5 31.0 13.4 3.7 AVG 28.8 8.0 5.0 13.0 37.0 -1.0 1.0	0 0 2 0 0 1 0 0 0 2 0 0 0 0 0 0	36 3 31 92 49 89 16 10 17 46 0 1				
Tyrann Mathieu Odell Beckham Jr. Rueben Randle Jarvis Landry Total Opponents INTERCEPTIONS Morris Claiborne Tyrann Mathieu Eric Reid Brandon Taylor Ron Brooks Tharold Simon Tahj Jones Michael Brockers	9 2 39 20 8 0 8 2 2 2 2 2 2 2 2 1 1	77 -5 31 524 73 173 16 10 26 74 -2 1 0	8.6 -2.5 31.0 13.4 3.7 AVG 28.8 8.0 5.0 13.0 37.0 -1.0 1.0 0.0	0 0 2 0 0 1 0 0 0 0 2 0 0 0 0 0 0 0 0 0	36 3 31 92 49 89 16 10 17 46 0 1 1				
Tyrann Mathieu Odell Beckham Jr. Rueben Randle Jarvis Landry Total Opponents INTERCEPTIONS Morris Claiborne Tyrann Mathieu Eric Reid Brandon Taylor Ron Brooks Tharold Simon Tahj Jones	9 2 39 20 80 6 2 2 2 2 2 2 2 2 2 1	77 -5 31 524 73 173 16 10 26 74 -2 1	8.6 -2.5 31.0 13.4 3.7 AVG 28.8 8.0 5.0 13.0 37.0 -1.0 1.0	0 0 2 0 0 1 0 0 0 2 0 0 0 0 0 0	36 3 31 92 49 89 16 10 17 46 0 1				
Tyrann Mathieu Odell Beckham Jr. Rueben Randle Jarvis Landry Total Opponents INTERCEPTIONS Morris Claiborne Tyrann Mathieu Eric Reid Brandon Taylor Ron Brooks Tharold Simon Tahj Jones Michael Brockers Total	9 2 39 20 NO. 6 2 2 2 2 2 2 2 2 1 1 1 18	77 -5 31 524 73 YARDS 173 16 10 26 74 -2 1 0 298	8.6 -2.5 31.0 13.4 3.7 AVG 28.8 8.0 5.0 13.0 37.0 -1.0 1.0 0.0 16.6	0 0 2 0 1 0 0 0 0 2 0 0 0 0 0 0 0 0 0 0	36 3 31 92 49 89 16 10 10 17 46 0 1 7 46 0 1 89 14				
Tyrann Mathieu Odell Beckham Jr. Rueben Randle Jarvis Landry Total Opponents INTERCEPTIONS Morris Claiborne Tyrann Mathieu Eric Reid Brandon Taylor Ron Brooks Tharold Simon Tahj Jones Michael Brockers Total Opponents KICK RETURNS	9 2 1 39 20 NO. 6 2 2 2 2 2 2 2 2 2 2 1 1 1 18 5 NO.	77 -5 31 524 73 173 16 10 26 74 -2 1 0 298 14 YARDS	8.6 -2.5 31.0 13.4 3.7 AVG 28.8 8.0 5.0 13.0 37.0 -1.0 1.0 0.0 16.6 2.8 AVG	0 0 2 0 1 0 0 0 0 0 0 0 0 0 0 0 0 0 0 0	36 3 31 92 49 89 16 10 17 46 0 1 1 0 89 14 0 89 14				
Tyrann Mathieu Odell Beckham Jr. Rueben Randle Jarvis Landry Total Opponents INTERCEPTIONS Morris Claiborne Tyrann Mathieu Eric Reid Brandon Taylor Ron Brooks Tharold Simon Tahj Jones Michael Brockers Total Opponents KICK RETURNS Morris Claiborne	9 2 1 39 20 8 2 2 2 2 2 2 2 2 2 2 1 1 1 18 5 8 0. 22	77 -5 31 524 73 16 10 26 74 -2 1 0 298 14 VARDS 552	8.6 -2.5 31.0 13.4 3.7 AVG 28.8 8.0 5.0 13.0 3.70 -1.0 1.0 0.0 16.6 2.8 AVG 25.1	0 0 2 0 1 0 0 0 2 0 0 0 0 0 0 0 0 0 0 0	36 3 31 92 49 89 16 10 17 46 0 17 46 0 1 0 89 14 LONG 89 14				
Tyrann Mathieu Odell Beckham Jr. Rueben Randle Jarvis Landry Total Opponents INTERCEPTIONS Morris Claiborne Tyrann Mathieu Eric Reid Brandon Taylor Ron Brooks Tharold Simon Tahj Jones Michael Brockers Total Opponents KICK RETURNS Morris Claiborne Ron Brooks	9 2 39 20 8 2 2 2 2 2 2 2 2 2 2 2 2 2 1 1 1 1 8 5 8 8 5	77 -5 31 524 73 173 16 10 26 74 -2 1 0 298 14 VARDS 552 81	8.6 -2.5 31.0 13.4 3.7 AVG 28.8 8.0 5.0 13.0 37.0 -1.0 1.0 0.0 16.6 2.8 AVG 25.1 16.2	0 0 2 0 1 0 0 0 0 0 0 0 0 0 0 0 0 0 0 0	36 3 31 92 49 89 16 10 17 46 0 1 1 0 89 14 0 89 14				
Tyrann Mathieu Odell Beckham Jr. Rueben Randle Jarvis Landry Total Opponents INTERCEPTIONS Morris Claiborne Tyrann Mathieu Eric Reid Brandon Taylor Ron Brooks Tharold Simon Tahj Jones Michael Brockers Total Opponents KICK RETURNS Morris Claiborne Ron Brooks Odell Beckham Jr.	9 2 39 20 NO. 6 2 2 2 2 2 2 2 2 2 2 2 2 2 2 2 2 2 2	77 -5 31 524 73 173 16 26 74 -2 1 0 298 14 YARDS 552 81 120	8.6 -2.5 31.0 13.4 3.7 AVG 28.8 8.0 5.0 13.0 37.0 -1.0 1.0 0.0 16.6 2.8 AVG 25.1 16.2 25.1 24.0	0 0 2 0 0 1 0 0 0 0 0 0 0 0 0 0 0 0 0 0	36 3 31 92 49 89 16 10 17 46 0 1 1 0 89 14 89 14 89 18 34				
Tyrann Mathieu Odell Beckham Jr. Rueben Randle Jarvis Landry Total Opponents INTERCEPTIONS Morris Claiborne Tyrann Mathieu Eric Reid Brandon Taylor Ron Brooks Tharold Simon Tahj Jones Michael Brockers Total Opponents KICK RETURNS Morris Claiborne Ron Brooks Odell Beckham Jr. Russell Shepard	9 2 39 20 8 2 2 2 2 2 2 2 2 2 2 2 2 1 1 1 8 5 5 5 2	77 -5 31 524 73 73 173 16 10 26 74 -2 1 0 298 14 VARDS 552 81 120 48	8.6 -2.5 31.0 13.4 3.7 AVG 28.8 8.0 5.0 13.0 37.0 -1.0 1.0 0.0 16.6 25.1 16.2 24.0 24.0	0 0 2 0 0 1 0 0 0 0 0 0 0 0 0 0 0 0 0 0	36 3 31 92 49 89 16 10 17 46 0 1 1 0 89 14 89 14 89 18 34 27				
Tyrann Mathieu Odell Beckham Jr. Rueben Randle Jarvis Landry Total Opponents INTERCEPTIONS Morris Claiborne Tyrann Mathieu Eric Reid Brandon Taylor Ron Brooks Tharold Simon Tahj Jones Michael Brockers Total Opponents KICK RETURNS Morris Claiborne Ron Brooks Odell Beckham Jr. Russell Shepard Chase Clement	9 2 39 20 NO. 6 2 2 2 2 2 2 2 2 2 2 2 2 2 2 2 1 1 1 8 5 5 5 5 2 2 1 1	77 -5 31 524 73 173 16 10 26 74 -2 1 0 298 14 YAROS 552 81 120 48 9	8.6 -2.5 31.0 13.4 3.7 AVG 28.8 8.0 5.0 13.0 37.0 -1.0 1.0 0.0 16.6 2.8 AVG 25.1 16.2 24.0 9.0	0 0 2 0 0 1 0 0 0 0 0 0 0 0 0 0 0 0 0 0	36 3 31 92 49 10 10 17 46 0 1 46 0 17 46 0 89 14 89 14 89 18 34 27 9				
Tyrann Mathieu Odell Beckham Jr. Rueben Randle Jarvis Landry Total Opponents INTERCEPTIONS Morris Claiborne Tyrann Mathieu Eric Reid Brandon Taylor Ron Brooks Tharold Simon Tahj Jones Michael Brockers Total Opponents KICK RETURNS Morris Claiborne Ron Brooks Odell Beckham Jr. Russell Shepard Chase Clement Jarvis Landry	9 20 NO. 6 2 2 2 2 2 2 2 2 2 2 2 2 2 2 2 2 2 2	77 -5 31 5524 73 16 10 26 74 -2 1 0 298 14 YAROS 552 81 120 48 9 11	8.6 -2.5 31.0 13.4 3.7 AVG 28.8 8.0 5.0 13.0 37.0 -1.0 1.0 0.0 -1.0 1.0 0.0 13.0 27.0 1.0 14.6 2.8 AVG 25.1 16.2 24.0 24.0 24.0 9.0 11.0	0 0 2 0 0 1 0 0 2 0 0 2 0 0 0 0 0 0 0 0	36 3 31 92 49 89 16 10 17 46 0 1 17 46 0 1 89 14 LONG 89 14 27 99 18 34 27 9 11				
Tyrann Mathieu Odell Beckham Jr. Rueben Randle Jarvis Landry Total Opponents INTERCEPTIONS Morris Claiborne Tyrann Mathieu Eric Reid Brandon Taylor Ron Brooks Tharold Simon Tahj Jones Michael Brockers Total Opponents KICK RETURNS Morris Claiborne Ron Brooks Odell Beckham Jr. Russell Shepard Chase Clement Jarvis Landry Deangelo Peterson	9 2 39 20 NO. 6 2 2 2 2 2 2 2 2 2 2 1 1 1 5 5 5 2 2 1 1 1 1	77 -5 31 524 73 74 173 16 10 26 74 -2 10 298 14 298 14 2522 81 120 48 9 9 11 5 5	8.6 -2.5 31.0 13.4 3.7 AVG 28.8 8.0 5.0 13.0 37.0 -1.0 1.0 0.0 16.6 2.8 AVG 25.1 16.2 24.0 24.0 24.0 9.0 11.0 5.0	0 0 2 0 0 1 0 0 2 0 0 2 0 0 0 0 0 0 0 0	36 3 31 92 49 10 10 17 46 0 1 1 0 89 14 10 1 0 89 14 29 18 34 27 9 9 11 15				
Tyrann Mathieu Odell Beckham Jr. Rueben Randle Jarvis Landry Total Opponents INTERCEPTIONS Morris Claiborne Tyrann Mathieu Eric Reid Brandon Taylor Ron Brooks Tharold Simon Tahj Jones Michael Brockers Total Opponents KICK RETURNS Morris Claiborne Ron Brooks Odell Beckham Jr. Russell Shepard Chaes Clement Jarvis Landry Deangelo Peterson Mitch Joseph	9 2 39 20 NO. 6 2 2 2 2 2 2 2 2 2 2 1 1 1 8 5 5 5 5 2 1 1 1 1 1 1 1 1 1 1	77 -5 31 524 73 74 73 16 10 26 74 -2 10 298 14 48 81 120 48 9 11 5 5 2 2	8.6 -2.5 31.0 13.4 3.7 AVG 28.8 8.0 5.0 13.0 37.0 -1.0 1.0 0.0 16.6 25.1 16.2 24.0 24.0 24.0 24.0 2.0	0 0 2 0 0 0 0 0 0 0 0 0 0 0 0 0 0 0 0 0	36 3 31 92 49 89 16 10 17 46 0 1 7 46 0 1 1 0 89 14 99 14 8 99 18 34 27 9 11 5 2				
Tyrann Mathieu Odell Beckham Jr. Rueben Randle Jarvis Landry Total Opponents INTERCEPTIONS Morris Claiborne Tyrann Mathieu Eric Reid Brandon Taylor Ron Brooks Tharold Simon Tahj Jones Michael Brockers Total Opponents KICK RETURNS Morris Claiborne Ron Brooks Odell Beckham Jr. Russell Shepard Chase Clement Jarvis Landry Deangelo Peterson Mitch Joseph Total	9 2 39 20 NO. 6 2 2 2 2 2 2 2 2 2 2 1 1 1 5 5 5 2 2 1 1 1 1	77 -5 31 524 73 74 173 16 10 26 74 -2 10 298 14 298 14 2522 81 120 48 9 9 11 5 5	8.6 -2.5 31.0 13.4 3.7 AVG 28.8 8.0 5.0 13.0 37.0 -1.0 1.0 0.0 16.6 2.8 AVG 25.1 16.2 24.0 9.0 11.0 5.0 24.0 24.0 24.0 24.0 24.0 24.0 2.0 2.0 2.0 2.0 2.0 2.0 2.0 2.0 2.0 2	0 0 2 0 0 1 0 0 2 0 0 2 0 0 0 0 0 0 0 0	36 3 31 92 49 10 10 17 46 0 1 1 0 89 14 10 1 0 89 14 29 18 34 27 9 9 11 15				
Tyrann Mathieu Odell Beckham Jr. Rueben Randle Jarvis Landry Total Opponents INTERCEPTIONS Morris Claiborne Tyrann Mathieu Eric Reid Brandon Taylor Ron Brooks Tharold Simon Tahj Jones Michael Brockers Total Opponents KICK RETURNS Morris Claiborne Ron Brooks Odell Beckham Jr. Russell Shepard Chase Clement Jarvis Landry Deangelo Peterson Mitch Joseph Total Opponents	9 20 39 20 NO. 6 2 2 2 2 2 2 2 2 2 2 2 2 2 2 2 2 2 2	77 -5 524 73 16 10 26 29 298 14 298 14 298 14 20 48 9 11 5 2 828 1540	8.6 -2.5 31.0 13.4 3.7 AVG 28.8 8.0 5.0 13.0 37.0 -1.0 1.0 0.0 16.6 2.8 25.1 16.2 24.0 24.0 24.0 24.0 24.0 24.0 2.0 21.8 20.0	0 0 2 0 0 1 0 0 2 0 0 2 0 0 0 0 0 0 0 0	36 3 31 92 49 16 10 17 46 0 1 1 0 89 14 10 1 7 89 14 18 34 27 9 9 11 5 2 9 9 73				
Tyrann Mathieu Odell Beckham Jr. Rueben Randle Jarvis Landry Total Opponents INTERCEPTIONS Morris Claiborne Tyrann Mathieu Eric Reid Brandon Taylor Ron Brooks Tharold Simon Tahj Jones Michael Brockers Total Opponents KICK RETURNS Morris Claiborne Ron Brooks Odell Beckham Jr. Russell Shepard Chase Clement Jarvis Landry Deangelo Peterson Mitch Joseph Total Opponents	9 2 1 39 20 NO. 6 2 2 2 2 2 2 2 2 2 2 2 2 2	77 -5 31 524 73 16 10 26 74 -2 10 298 14 48 9 14 298 11 20 48 9 11 5 5 2 828 81 120 48 9 11 5 5 2 828 81 120 48 9 11 2 5 5 2 2 828 828 83 14 2 4 3 5 5 2 4 3 3 17 3 17 3 17 3 17 3 17 3 17 3 17	8.6 -2.5 31.0 13.4 3.7 AVG 28.8 8.0 5.0 13.0 37.0 -1.0 1.0 0.0 16.6 2.8 AVG 25.1 16.2 24.0 24.0 24.0 24.0 24.0 2.0 21.8 20.0 21.8 20.0 21.8 20.0	0 0 2 0 0 1 0 0 0 0 0 0 0 0 0 0 0 0 0 0	36 3 31 92 49 89 16 10 17 46 0 1 7 89 14 89 14 89 14 89 14 27 9 9 14 27 9 9 11 5 5 2 99 73 LDNG				
Tyrann Mathieu Odell Beckham Jr. Rueben Randle Jarvis Landry Total Opponents INTERCEPTIONS Morris Claiborne Tyrann Mathieu Eric Reid Brandon Taylor Ron Brooks Tharold Simon Tahj Jones Michael Brockers Total Opponents KICK RETURNS Morris Claiborne Ron Brooks Odell Beckham Jr. Russell Shepard Chase Clement Jarvis Landry Deangelo Peterson Mitch Joseph Total Opponents FUMBLE RETURNS Tyrann Mathieu	9 20 39 20 8 39 20 2 2 2 2 2 2 2 2 2 2 2 2 2 2 2 2 1 1 38 5 5 2 2 1 1 1 1 1 1 1 1 38 77 NO. 4	77 -5 524 73 16 10 26 74 -2 1 0 28 298 14 VARDS 552 81 120 0 298 14 8 298 120 9 11 5 5 2 8 81 120 5 5 2 8 81 120 9 9 11 5 5 2 8 81 10 10 10 10 10 10 10 10 10 10 10 10 10	8.6 -2.5 31.0 13.4 3.7 AVG 28.8 8.0 5.0 13.0 3.7.0 -1.0 1.0 0.0 1.0 0.0 1.0 2.8 AVG 25.1 16.2 24.0 24.0 24.0 24.0 2.0 11.0 5.0 2.0 21.8 20.0 AVG 9.8	0 0 7 0 1 0 0 0 0 0 0 0 0 0 0 0 0 0 0 0	36 3 31 92 49 10 10 17 46 0 1 7 46 0 1 7 89 14 89 14 89 14 89 14 27 9 18 34 27 9 11 5 2 9 9 18 34 27 9 9 18 34 27 9 9 10 14 27 29 29 29 29 29 20 20 20 20 20 20 20 20 20 20 20 20 20				
Tyrann Mathieu Odell Beckham Jr. Rueben Randle Jarvis Landry Total Opponents INTERCEPTIONS Morris Claiborne Tyrann Mathieu Eric Reid Brandon Taylor Ron Brooks Tharold Simon Tahj Jones Michael Brockers Total Opponents KICK RETURNS Morris Claiborne Ron Brooks Odell Beckham Jr. Russell Shepard Chase Clement Jarvis Landry Deangelo Peterson Mitch Joseph Total Opponents FUMBLE RETURNS Tyrann Mathieu Eric Reid	9 2 1 39 20 NO. 6 2 2 2 2 2 2 2 2 2 2 2 2 2	77 -5 524 73 16 10 26 74 -2 1 0 28 28 14 74 28 14 74 552 81 120 48 9 11 5 2 828 1120 552 81 120 9 11 5 2 828 130 54 74 9 11 5 2 828 130 54 74 9 13 15 55 74 10 10 10 10 10 10 10 10 10 10 10 10 10	8.6 -2.5 31.0 13.4 3.7 AVG 28.8 8.0 5.0 13.0 37.0 -1.0 1.0 0.0 -1.0 1.0 0.0 1.0 2.8 AVG 25.1 16.2 24.0 24.0 24.0 24.0 24.0 24.0 24.0 24	0 0 7 0 0 0 0 0 0 0 0 0 0 0 0 0 0 0 0 0	36 3 31 92 49 89 16 10 17 46 0 1 7 46 0 1 89 14 89 14 89 14 27 99 18 34 27 9 11 5 2 99 11 5 2 99 73				
Tyrann Mathieu Odell Beckham Jr. Rueben Randle Jarvis Landry Total Opponents INTERCEPTIONS Morris Claiborne Tyrann Mathieu Eric Reid Brandon Taylor Ron Brooks Tharold Simon Tahj Jones Michael Brockers Total Opponents KICK RETURNS Morris Claiborne Ron Brooks Odell Beckham Jr. Russell Shepard Chase Clement Jarvis Landry Deangelo Peterson Mitch Joseph Total Opponents FUMBLE RETURNS Tyrann Mathieu	9 2 1 39 20 NO. 6 2 2 2 2 2 2 2 2 2 2 2 2 2	77 -5 524 73 16 10 26 74 -2 1 0 28 298 14 VARDS 552 81 120 0 298 14 8 298 120 9 11 5 5 2 8 81 120 5 5 2 8 81 120 9 9 11 5 5 2 8 81 10 10 10 10 10 10 10 10 10 10 10 10 10	8.6 -2.5 31.0 13.4 3.7 AVG 28.8 8.0 5.0 13.0 3.7.0 -1.0 1.0 0.0 1.0 0.0 1.0 2.0 24.0 24.0 24.0 24.0 24.0 2.0 21.8 20.0 AVG 21.8 20.0 AVG 9.8	0 0 7 0 1 0 0 0 0 0 0 0 0 0 0 0 0 0 0 0	36 3 31 92 49 10 10 17 46 0 1 7 46 0 1 7 89 14 89 14 89 14 89 14 27 9 18 34 27 9 11 5 2 9 9 18 34 27 9 9 18 34 27 9 9 10 14 27 29 29 29 29 29 20 20 20 20 20 20 20 20 20 20 20 20 20				

5

Opponents

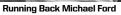
42 47

8.4 3 23.5 1

23 47

2011 Final Statistics REVIEW







Place kicker Drew Alleman

				P/	ATS				
SCORING	TD	FGS	KICK	RUSH	RCV	PASS	DXP	SAF	POINTS
Drew Alleman	0	16-18	62-63	0-0	0	0-0	0	0	110
Spencer Ware	9	0-0	0-0	0-0	0	0-0	0	0	54
Kenny Hilliard	9	0-0	0-0	0-0	0	0-0	0	0	54
Rueben Randle	8	0-0	0-0	0-0	0	0-0	0	0	48
Michael Ford	7	0-0	0-0	0-0	0	0-0	0	0	42
Alfred Blue	7	0-0	0-0	0-0	0	0-0	0	0	42
Tyrann Mathieu	4	0-0	0-0	0-0	0	0-0	0	0	24
Russell Shepard	4	0-0	0-0	0-0	0	0-0	0	0	24
Jordan Jefferson	3	0-0	0-0	0-0	0	0-0	0	0	18
Kadron Boone	2	0-0	0-0	0-0	0	0-0	0	0	12
Odell Beckham Jr.	2	0-0	0-0	0-0	0	0-0	0	0	12
Ron Brooks	2	0-0	0-0	0-0	0	0-0	0	0	12
Morris Claiborne	2	0-0	0-0	0-0	0	0-0	0	0	12
Mitch Joseph	1	0-0	0-0	0-0	0	0-0	0	0	6
Chase Clement	1	0-0	0-0	0-0	0	0-0	0	0	6
Terrence Magee	1	0-0	0-0	0-0	0	0-0	0	0	6
James Stampley	1	0-0	0-0	0-0	0	0-0	0	0	6
Deangelo Peterson	1	0-0	0-0	0-0	0	0-0	0	0	6
Kevin Minter	1	0-0	0-0	0-0	0	0-0	0	0	6
TEAM	0	0-0	0-1	0-0	0	0-0	0	0	0
Jarrett Lee	0	0-0	0-0	0-0	0	0-1	0	0	0
Total	65	16-18	62-64	0-0	0	0-1	0	0	500
Opponents	15	17-25	13-14	1-1	0	0-0	0	1	158
TOTAL OFFENSE	GP	PLAYS	RUSH	PASS	TOTAL	AVG/G			
Jarrett Lee	13	173	-15	1306	1291	99.3			
Jordan Jefferson	10	175	263	737	1000	100.0			
Michael Ford	14	127	756	0	756	54.0			
Spencer Ware	13	177	707	0	707	54.4			
Alfred Blue	13	78	539	0	539	41.5			
Kenny Hilliard	13	62	336	0	336	25.8			
Terrence Magee	5	27	133	0	133	26.6			

Opponents	14	897	1261	2400	3661	261.5
Total	14	870	2836	2135	4971	355.1
TEAM	9	14	-45	0	-45	-5.0
Deangelo Peterson	14	1	-8	0	-8	-0.6
James Stampley	12	3	2	0	2	0.2
Odell Beckham Jr.	14	2	19	0	19	1.4
Jakhari Gore	2	8	25	0	25	12.5
Brad Wing	12	1	44	0	44	3.7
Russell Shepard	11	7	52	0	52	4.7
Zach Mettenberger	5	13	28	92	120	24.0
Terrence Magee	5	27	133	0	133	26.6
Kenny Hilliard	13	62	336	0	336	25.8
Alfred Blue	13	78	539	0	539	41.5
Spencer Ware	13	177	107	U	107	54.4

FIELD GOALS Drew Alleman

 MADE-ATT
 PCT
 01-19
 20-29
 30-39
 40-49
 50-59
 LONG
 BLRD

 16-18
 88.9
 2-22
 6-66
 5-66
 3-33
 0-1
 44
 0

-18	88	g

FG SEQUENCE	LSU	OPPONENTS
Oregon	(44),(32)	(29),(30)
Northwestern St.	50	(44)
Mississippi State	(21),(42),(41),(29)	(26),(42)
WEST VIRGINIA	30	-
Kentucky	-	-
Florida	(35),(23)	(34)
Tennessee	(18)	-
Auburn	(36)	(42)
Alabama	(19),(30),(25)	44,50,49,(34),(46),52
Western Kentucky	-	49
Ole Miss	(29)	(39)
Arkansas	(21),(37)	(29)
Georgia	-	(40),45
Alabama	-	(23),42,(34),(41),(35),41,(44)

Numbers in (parentheses) indicate field goal was made.

PUNTING	NO.	YARDS		LONG	тв	FC	120	50+	BLKD
Brad Wing	59	2618	44.4	73	5	15	27	20	1
D.J. Howard	7	272	38.9	53	1	2	3	1	0
TEAM	0	19	0.0	19	0	0	0	0	0
Total	66	2909	44.1	73	6	17	30	21	1
Opponents	80	3306	41.3	70	2	12	21	17	0
KICKOFFS	NO.	YARDS	AVG	тв	OB	RETN	NET	YDLN	
James Hairston	70	4601	65.7	16	0				
Drew Alleman	13	725	55.8	0	0				
D.J. Howard	11	675	61.4	0	0				
Total	94	6001	63.8	16	0	20.0	44.1	25	
Opponents	43	2755	64.1	5	0	21.8	42.5	27	
ALL PURPOSE	GP	RUSH	RCV	PR	KR	IR	TOTA	LAVG/G	
Rueben Randle	14	0	917	-5	0	0	912	65.1	
Spencer Ware	13	707	73	0	0	0	780	60.0	
Michael Ford	14	756	10	0	0	0	766	54.7	
Morris Claiborne	14	0	0	0	552	173	725	51.8	
Odell Beckham Jr.	14	19	475	77	120	0	691	49.4	
Alfred Blue	13	539	-3	0	0	0	536	41.2	
Tyrann Mathieu	13	0	0	421	0	16	437	33.6	
Kenny Hilliard	13	336	13	0	0	0	349	26.8	
Russell Shepard	11	52	190	0	48	0	290	26.4	
Jordan Jefferson	10	263	0	0	0	0	263	26.3	
Deangelo Peterson	14	-8	179	0	5	0	176	12.6	
Ron Brooks	14	0	0	0	81	74	155	11.1	
Terrence Magee	5	133	0	0	0	0	133	26.6	
Chase Clement	14	0	96	0	9	0	105	7.5	
Jarvis Landry	14	0	43	31	11	0	85	6.1	
Kadron Boone	14	0	82	0	0	0	82	5.9	
Brad Wing	12	44	0	0	0	0	44	3.7	
James Wright	14	0	41	0	0	0	41	2.9	
Zach Mettenberger	5	28	0	0	0	0	28	5.6	
Brandon Taylor	14	0	0	0	0	26	26	1.9	
Jakhari Gore	2	25	0	0	0	0	25	12.5	
Mitch Joseph	14	0	9	0	2	0	11	0.8	
Eric Reid	13	0	0	0	0	10	10	0.8	
Travis Dickson	6	0	10	0	0	0	10	1.7	
James Stampley	12	2	0	0	0	0	2	0.2	
Tahj Jones	14	0	0	0	0	1	1	0.1	
Tharold Simon	13	0	0	0	0	-2	-2	-0.2	
Jarrett Lee	13	-15	0	0	0	0	-15	-1.2	
TEAM	9	-45	0	0	0	0	-45	-5.0	
Total	14	2836	2135	524	828	298	6621	472.9	
Opponents	14	1261	2400	73	1540	14	5288	377.7	

REVIEW 2011 Final Defensive Statistics



Defensive Tackle Bennie Logan



Cornerback Tharold Simon

		 	TAC	KLES		SACKS	PASS	DEFENS	6E		— FUMBL	ES	BLKD	
	GP-GS	SOLO	AST	TOTAL	TFL-YDS	NO-YDS	INT-YDS	BU	PD	QBH	RCV-YDS	FF	KICK	SAF
1 Eric Reid	13-13	53	23	76	2.0 - 10		2-10	З	5		1-3	2		
7 Tyrann Mathieu	13-13	59	17	76	7.5 - 45	1.5 - 10	2-16	9	11	З	5-39	6		
18 Brandon Taylor	14-14	39	32	71	7.5 - 26	1.0 - 3	2-26	5	7					
22 Ryan Baker	13-13	23	41	64	3.5 - 15	1.5 - 10				З				
46 Kevin Minter	14-11	21	40	61	3.5 - 15	1.0 - 7		1	1		1-0	1		
93 Bennie Logan	14-13	22	35	57	6.5 - 17	3.0 - 13		1	1	1		1	1	
90 Michael Brockers	14-14	26	28	54	10.0 - 29	2.0 - 16	1-0	2	З	4		1	1	
17 Morris Claiborne	14-14	32	19	51	1.0 - 1		6 - 173	6	12	1				
99 Sam Montgomery	14-11	23	26	49	13.5 - 63	9.0 - 55				1		1		
49 Barkevious Mingo	14-4	21	25	46	15.0 - 93	8.0 - 60		2	2	11		1		
24 Tharold Simon	13-2	30	12	42	2.5 - 5		2 - (-2)	10	12	1		1		
13 Ron Brooks	14-3	20	10	30	6.5 - 40	3.5 - 31	2-74	6	8	З	3-0	2		
36 Derrick Bryant	12-0	14	14	28	2.0 - 8	1.0 - 7		2	2					
58 Tahj Jones	14-1	9	18	27	3.5 - 10	1.0 - 3	1-1	1	2		1-0			
89 Lavar Edwards	14-1	9	17	26	4.5 - 16	1.0 - 5		2	2	2	1-0			
37 Karnell Hatcher	12-3	10	14	24				2	2	З				
94 Kendrick Adams	13-12	10	12	22	6.5 - 27	2.5 - 16		1	1	З				
57 Lamin Barrow	13-1	4	13	17	1.0 - 5									
59 Jermauria Rasco	9-0	10	7	17	3.5 - 21	2.0 - 17								
6 Craig Loston	11-0	8	6	14	•			1	1			1		
4 Alfred Blue	13-1	7	7	14										
52 Luke Muncie	14-0	6	7	13	0.5 - 0			1	1					
9F Ego Ferguson	13-0	3	10	13	0.5 - 0			1	1					
56 Anthony Johnson	14-0	6	6	12	3.0 - 10	1.0 - 5								
80 Jarvis Landry	14-1	5	6	11										
23 Stefoin Francois	13-10	3	8	11	1.0 - 2									
77 Josh Downs	12-1	3	6	9	0.5 - 1					1				
97 Dennis Johnson	9-0		7	7	0.5 - 8									
40 Rockey Duplessis	12-0	4	2	6										
31 D.J. Welter	7-0	1	4	5										<u> </u>
26 Ronald Martin	3-0	2	1	3				2	2					
29 Sam Gibson	5-0	1	2	3										
87 Chancey Aghavere	8-0		3	3										
10 Russell Shepard	11-4	2	1	3										
48 Seth Fruge	12-0	1	1	2										<u>.</u>
9 Jordan Jefferson	10-5	2	-	2										
44 J.C. Copeland	14-4	1	1	2										
38 Brad Wing	12-0	1	-	1										
3H James Hairston	11-0	1	•	1	•	•	•		•	•	•		•	•
47 Tyler Edwards	13-0	-	1	1	•	• -		· ·		•	•			· ·
27 Kenny Hilliard	13-0	•	1	1	·	•	•	•	•	•	•	•	•	· ·
98 Jordan Allen	3-0	. 1	-	1	·			· ·	· ·	·	· ·		•	•
28 Ronnie Vinson	7-0	1	•	1	·	•			· ·		· ·		•	<u> </u>
30 Drew Alleman	13-0	-	1	1	•	•	•	•	•	•	•	•	•	· ·
Total	13.0	494	484	 978	106 - 467	39 - 258	18 - 298	58	76	37	12-42	17	2	
Opponents	14-0	423	680	1103	63 - 197	18-115	5-14	29	34	16	5-47	8	1	· i
opponenta	14 0		000	1100	20 101	10 110	-1 U	20		10	וד ט	0	-	-

2011 Final Defensive Statistics REVIEW

TACKLES (UT-AT-TOT) Ken Adams	VS. UO 0-2-2	NW 0-2-2	AT MSU 3-0-3	AT WVU 1-0-1	UK 0-1-1	UF 0-2-2	AT UT 3-0-3	au DNP	AT BAMA 0-0-0	wku DNP	AT UM 1-2-3	ARK. 0-1-1	VS. UGA 3-0-3	VS. BAMA 0-1-1	TOTALS 10-12-22
Chancey Aghayere	0-0-0	0-2-2	DNP	0-0-0	0-0-0	0-0-0	0-0-0	DNP	DNP	0-1-1	0-0-0	DNP	DNP	DNP	0-3-3
lyan Baker	1-3-4	DNP	2-1-3	3-2-5	0-6-6	2-3-5	2-2-4	1-5-6	4-4-8	0-9-9	1-2-3	2-2-4	1-0-1	4-2-6	23-41-64
amin Barrow	1-1-2	1-2-3	1-0-0	0-0-0	0-2-2	0-1-1	DNP	0-0-0	0-0-0	0-6-6	1-1-2	0-0-0	0-0-0	0-0-0	4-13-17
Aichael Brockers	3-2-5	1-1-2	4-0-4	0-3-3	0-4-4	1-2-3	0-2-2	2-2-4	1-3-4	1-2-3	2-0-2	2-3-5	6-0-6	3-4-7	26-28-54
errick Bryant	0-0-0	0-2-2	0-0-0	2-1-3	0-2-2	0-3-3	1-0-1	4-1-5	DNP	0-0-0	5-3-8	0-0-0	1-2-3	0-0-0	14-14-28
lon Brooks	3-0-3	1-0-1	1-0-1	1-0-1	0-3-3	0-0-0	1-0-1	1-3-4	1-0-1	3-0-3	3-1-4	3-3-6	1-0-1	1-0-1	20-10-30
Aorris Claiborne	5-1-6	4-2-6	0-1-1	3-1-4	2-3-5	0-2-2	2-0-2	1-3-4	1-2-3	4-1-5	2-0-2	2-1-3	2-1-3	4-1-5	32-19-51
osh Downs	0-1-1	0-2-2	0-0-0	0-0-0	0-1-1	0-0-0	1-0-1	DNP	1-0-1	DNP	1-1-2	0-1-1	0-0-0	0-0-0	3-6-9
avar Edwards	2-2-4	0-1-1	2-0-2	0-0-0	0-2-2	0-1-1	1-0-1	0-3-3	1-2-3	0-0-0	2-2-4	0-1-1	0-0-0	0-1-1	9-17-26
go Ferguson	0-1-1	0-0-0	0-0-0	2-0-2	0-3-3	0-4-4	1-0-1	0-1-1	0-0-0	0-0-0	0-1-1	0-0-0	1-2-3	0-0-0	3-10-13
Stefoin Francois	0-0-0	1-1-2	0-0-0	0-0-0	0-1-1	0-2-2	DNP	0-0-0	0-1-1	1-2-3	1-0-1	0-0-0	0-1-1	0-0-0	3-8-11
Gam Gibson	DNP	DNP	DNP	DNP	1-2-3	DNP	DNP	0-0-0	DNP	0-0-0	0-0-0	0-0-0	DNP	DNP	1-2-3
(arnell Hatcher	0-0-0	0-1-1	1-0-1	5-0-5	0-1-1	0-3-3	1-2-3	1-3-4	0-3-3	DNP	DNP	0-0-0	1-1-2	1-0-1	10-14-24
Anthony Johnson	0-1-1	0-0-0	2-0-2	0-1-1	0-0-0	0-1-1	0-0-0	2-0-2	0-0-0	0-2-2	0-0-0	0-1-1	2-0-2	0-0-0	6-6-12
Jennis Johnson	DNP	0-2-2	0-0-0	DNP	0-2-2	0-1-1	0-0-0	DNP	DNP	0-2-2	0-0-0	DNP	0-0-0	DNP	0-7-7
ahj Jones	0-0-0	1-1-2	0-0-0	1-0-1	0-2-2	0-3-3	1-2-3	2-2-4	1-2-3	0-2-2	1-0-1	0-1-1	0-0-0	1-2-3	9-18-27
Bennie Logan	1-3-4	1-2-3	4-1-5	1-1-2	3-2-5	0-3-3	1-1-2	1-2-3	1-4-5	2-4-6	1-2-3	1-4-5	5-0-5	1-5-6	22-35-57
Craig Loston	1-1-2	1-1-2	0-0-0	1-0-1	DNP	DNP	0-0-0	3-4-7	0-0-0	0-0-0	DNP	1-0-1	1-0-1	0-0-0	8-6-14
lonald Martin	DNP	DNP	DNP	DNP	DNP	DNP	DNP	DNP	DNP	DNP	2-1-3	DNP	0-0-0	DNP	2-1-3
vrann Mathieu	5-5-10	2-2-4	9-1-10	5-1-6	4-1-5	4-2-6	0-1-1	DNP	4-1-5	4-3-7	4-0-4	8-0-8	4-0-4	6-0-6	59-17-76
,	1-0-1	2-1-3	1-0-1	1-2-3	0-4-4	0-1-1	1-0-1	2-2-4	2-0-2	1-7-8	3-0-3	3-3-6	1-2-3	2-3-5	21-25-46
Barkevious Mingo															
Kevin Minter	0-4-4	0-3-3	0-3-3	2-2-4	1-5-6	1-5-6	1-0-1	1-2-3	2-1-3	3-8-11	3-2-5	0-1-1	4-2-6	3-2-5	21-40-61
Sam Montgomery	2-2-4	1-4-5	2-0-2	1-0-1	2-4-6	1-2-3	0-0-0	4-2-6	3-3-6	1-2-3	0-1-1	1-3-4	3-0-3	2-3-5	23-26-49
uke Muncie	1-0-1	1-2-3	1-0-1	0-0-0	0-2-2	0-1-1	0-0-0	0-0-0	DNP	1-2-3	1-0-1	0-0-0	0-0-0	1-0-1	6-7-13
ermauria Rasco	DNP	DNP	DNP	2-0-2	1-2-3	1-3-4	1-0-1	1-0-1	DNP	0-1-1	2-1-3	0-0-0	2-0-2	DNP	10-7-17
ric Reid	2-2-4	5-0-5	4-2-6	6-1-7	1-4-5	3-2-5	2-2-4	7-0-7	4-2-6	4-4-8	1-0-1	DNP	5-2-7	9-2-11	53-23-76
harold Simon	6-2-8	2-0-2	6-2-8	6-0-6	0-3-3	0-0-0	1-1-2	DNP	1-1-2	1-2-3	1-1-2	3-0-3	1-0-1	2-0-2	30-12-42
Brandon Taylor	4-5-9	1-3-4	3-1-4	4-1-5	1-4-5	4-3-7	7-3-10	1-3-4	3-2-5	2-2-4	3-1-4	2-2-4	0-2-2	4-0-4	39-32-71
.J. Welter	DNP	0-2-2	DNP	0-0-0	0-0-0	0-0-0	DNP	DNP	DNP	DNP	1-2-3	0-0-0	0-0-0	DNP	1-4-5
FL-YARDS	VS. UO	NW	AT MSU	AT WVU	UK	UF	AT UT	AU	AT BAMA	WKU	AT UM	ARK.	VS. UGA	VS. BAMA	TOTALS
en Adams	0.5-1	0.5-0	2.0-15	0-0	2.0-7	0-0	1.0-7	DNP	0-0	DNP	0-0	0-0	3.0-12	0-0	6.5-27
lyan Baker	0-0	0-0	1.5-7	0-0	0-0	0-0	0-0	0.5-1	0-0	0-0	0-0	1.5-7	0-0	0-0	3.5-15
amin Barrow	0-0	0-0	1.0-5	0-0	0-0	0-0	0-0	0-0	0-0	0-0	0-0	0-0	0-0	0-0	1.0-5
Aichael Brockers	0-0	0.5-1	3.0-7	0-0	0-0	1.0-3	0-0	2.0-2	0-0	0-0	1.0-12	0-0	2.0-4	0.5-0	10.0-29
lon Brooks	0-0	0-0	0-0	0-0	1.0-3	0-0	0-0	0.5-0	1.0-3	2.0-9	1.0-11	1.0-14	0-0	0-0	6.5-40
Jerrick Bryant	0-0	0-0	0-0	1.0-1	0-0	0-0	0-0	1.0-7	DNP	0-0	0-0	0-0	0-0	0-0	2.0-8
Aorris Claiborne	0-0	1.0-1	0-0	0-0	0-0	0-0	0-0	0-0	0-0	0-0	0-0	0-0	0-0	0-0	1.0-1
osh Downs	0-0	0.5-1	0-0	0-0	0-0	0-0	0-0	DNP	0-0	DNP	0-0	0-0	0-0	0-0	0.5-1
avar Edwards	0.5-1	0.01	1.0-5	0-0	0.5-1	0.5-0	0-0	0-0	0-0	0-0	2.0-8	0-0	1.0-5	0-0	4.5-16
															0.5-0
Ego Ferguson	0-0	0-0	0-0	0-0	0.5-0	0-0	0-0	0-0	0-0	0-0	0-0	0-0	0-0	0-0	
Stefoin Francois	0-0	0.5-1	0-0	0-0	0-0	0.5-1	DNP	0-0	0-0	0-0	0-0	0-0	0-0	0-0	1.0-2
Inthony Johnson	0-0	0-0	2.0-9	0-0	0-0	0-0	0-0	0-0	0-0	0-0	0-0	0.5-1	0-0	0-0	3.0-10
Jennis Johnson	0-0	0-0	0-0	DNP	0-0	0-0	0-0	DNP	DNP	0.5-8	0-0	0-0	0-0	0-0	0.5-8
ahj Jones	0-0	0.5-0	0-0	0-0	0-0	0-0	0-0	1.0-3	0-0	0-0	1.0-5	0-0	0-0	1.0-2	3.5-10
lennie Logan	0-0	0-0	3.5-10	0-0	1.5-4	0-0	0-0	0.5-1	0-0	0-0	0-0	0-0	0-0	1.5-3	6.5-17
yrann Mathieu	0.5-1	1.5-12	1.0-4	1.0-1	1.0-8	1.0-7	0-0	DNP	0-0	0.5-9	0-0	0-0	1.0-3	1.0-1	7.5-45
arkevious Mingo	1.0-1	1.0-5	1-9	0-0	1.5-5	0-0	1.0-7	2.0-21	0-0	1.0-10	2.0-14	3.0-19	0-0	1.5-3	15.0-93
Cevin Minter	0.5-1	0-0	0-0	0-0	1.0-2	0-0	0-0	0-0	1.0-5	0-0	0-0	0-0	0-0	1.0-7	3.5-15
am Montgomery	1.5-3	1.0-2	0-0	0-0	0-0	1.0-5	0-0	1.5-15	2.0-6	1.0-3	0-0	2.0-11	1.0-11	0.5-0	13.5-63
uke Muncie	0-0	0.5-0	0-0	0-0	0-0	0-0	0-0	0-0	DNP	0-0	0-0	0-0	0-0	0.5-0	0.5-0
															3.5-21
ermauria Rasco	DNP	DNP	DNP	1.0-2	0.5-2	0-0	0-0	1.0-10	DNP	0-0	0-0	0-0	1.0-7	0-0	
ric Reid	0-0	1.0-4	0-0	0-0	0-0	0-0	0-0	0-0	1.0-6	0-0	0-0	DNP	0-0	0-0	2.0-10
harold Simon randon Taylor	1.0-2 0-0	0-0 0.5-1	0-0 1.0-3	0-0 0-0	0.5-2 0-0	0-0 0-0	0-0 1.0-3	0-0 0-0	0-0 1.0-6	0-0 0-0	0-0 0-0	0-0 1.0-3	0-0 0-0	0-0 1.0-2	2.5-5 7.5-26
ACKS-YARDS	VS. UO	NW	AT MSU	AT WVU	UK	UF	AT UT	AU	AT BAMA	WKU	AT UM	ARK.	VS. UGA	VS. BAMA	TOTALS
	V3. UU 0-0	0-0	1.5-7	0-0	ur 0-0	ur 0-0	0-0	DNP	o-0	DNP	0-0	икк. 0-0	1.0-9	VJ. DAIVIA 0-0	2.5-16
en Adams															
yan Baker	0-0	0-0	0.5-5	0-0	0-0	0-0	0-0	0-0	0-0	0-0	0-0	1.0-5	0-0	0-0	1.5-10
lichael Brockers	0-0	0-0	1.0-4	0-0	0-0	0-0	0-0	0-0	0-0	0-0	0-0	0-0	0-0	0-0	2.0-16
on Brooks	0-0	0-0	0-0	0-0	0.5-2	0-0	0-0	0-0	0-0	1.0-4	1.0-11	1.0-4	0-0	0-0	3.5-31
errick Bryant	0-0	0-0	0-0	0-0	0-0	0-0	0-0	1.0-7	DNP	0-0	0-0	0-0	0-0	0-0	1.0-7
avar Edwards	0-0	0-0	0-0	0-0	0-0	0-0	0-0	0-0	0-0	0-0	0-0	0-0	1.0-5	0-0	1.0-5
nthony Johnson	0-0	0-0	1.0-5	0-0	0-0	0-0	0-0	0-0	0-0	0-0	0-0	0-0	0-0	0-0	1.0-5
ahj Jones	0-0	0-0	0-0	0-0	0-0	0-0	0-0	1.0-3	0-0	0-0	0-0	0-0	0-0	0-0	1.0-3
ennie Logan	0-0	0-0	1.0-7	0-0	1.0-4	0-0	0-0	0-0	0-0	0-0	0-0	0-0	0-0	1.0-2	3.0-13
/rann Mathieu	0-0	0.5-1	0-0	0-0	1.0 4	0-0	0-0	DNP	0-0	0-0	0-0	0-0	0-0	0-0	1.5-10
evin Minter	0-0	0-0	0-0	0-0	0-0	0-0	0-0	0-0	0-0	0-0	0-0	0-0	0-0	1.0-7	1.0-7
am Montgomery	0-0	0.5-1	0-0	0-0	1.5-6	1.0-5	0-0	1.0-15	2.0-6	1.0-3	0-0	1.0-8	1.0-11	0-0	9.0-55
arkevious Mingo	0-0	0-0	1.0-9	0-0	1.0-4	0-0	0-0	2.0-21	0-0	1.0-10	0-0	2.0-13	0-0	0-0	8.0-60
		DUD	DUD		0.0	0.0	0.0	1010	DUD				107		0.0.17
ermauria Rasco	DNP	DNP	DNP	0-0	0-0	0-0	0-0	1.0-10	DNP	0-0	0-0 1.0-3	0-0 0-0	1.0-7	0-0	2.0-17



✓ Game-by-Game Offensive Statistics

Passing

Jarrett Lee	ATT	COMP	INT	YARDS	TD	LONG
vs. Oregon	22	10	0	98	1	29
Northwestern State	10	9	0	133	1	43
at Mississippi State	27	21	1	213	1	31
at West Virginia	28	16	0	180	3	52
Kentucky	21	8	0	169	1	51
Florida	10	7	0	154	1	57
at Tennessee	17	13	0	138	3	45
Auburn	20	14	0	165	2	46
at Alabama	7	3	2	24	0	13
Western Kentucky	4	2	0	15	1	10
at Ole Miss	1	1	0	17	0	17
Arkansas	0	0	0	0	0	0
vs. Georgia (SECCG)	0	0	0	0	0	0
vs. Alabama (BCSNCG)	DN	P				

Jordan Jefferson	ATT	COMP	INT	YARDS	TD	LONG
vs. Oregon	DN	IP				
Northwestern State	DN	IP				
at Mississippi State	DN	IP				
at West Virginia	DN	IP				
Kentucky	0	0	0	0	0	0
Florida	4	3	0	61	1	37
at Tennessee	3	1	0	8	0	8
Auburn	3	2	0	54	1	42
at Alabama	10	6	0	67	0	34
Western Kentucky	14	8	0	168	1	59
at Ole Miss	7	7	0	88	1	22
Arkansas	29	18	1	208	1	38
vs. Georgia (SECCG)	13	5	0	30	1	9
vs. Alabama (BCSNCG)	17	11	1	53	0	19
Zach Mettenberger	ATT	COMP	INT	YARDS	TD	LONG

Zach Mettenberger	ATT	COMP	INT	YARDS	TD	LONG
vs. Oregon	DN	IP				
Northwestern State	11	8	0	92	1	24
at Mississippi State	DN	IP				
at West Virginia	0	0	0	0	0	0
Kentucky	0	0	0	0	0	0
Florida	DN	IP				
at Tennessee	DN	IP				
Auburn	DN	IP				
at Alabama	DN	IP				
Western Kentucky	DN	IP				
at Ole Miss	0	0	0	0	0	0
Arkansas	DN	IP				
vs. Georgia (SECCG)	DN	IP				
vs. Alabama (BCSNCG)	DN	IP				

Rushing

Spencer Ware	ATT	GAIN	LOSS	NET	TD	LONG
vs. Oregon	26	101	2	99	1	16
Northwestern State	6	20	0	20	2	8
at Mississippi State	22	109	2	107	0	23
at West Virginia	23	97	5	92	0	16
Kentucky	4	6	1	5	0	3
Florida	24	113	4	109	2	18
at Tennessee	23	84	4	80	1	16
Auburn	DN	IP				
at Alabama	16	31	2	29	0	6
Western Kentucky	6	39	0	39	0	21
at Ole Miss	10	70	0	70	1	35
Arkansas	8	37	0	37	1	8
vs. Georgia (SECCG)	6	13	0	13	0	4
vs. Alabama (BCSNCG)	3	7	0	7	0	5
				NET	то	LONG
Michael Ford	ATT	GAIN	LOSS		10	
Michael Ford vs. Oregon	att 14	gain 98	2	96	2	20
vs. Oregon	14	98	2	96	2	20
vs. Oregon Northwestern State	14 13	98 73	2	96 72	2	20 26
vs. Oregon Northwestern State at Mississippi State	14 13 13	98 73 50	2 1 0	96 72 50	2 2 0	20 26 11
vs. Oregon Northwestern State at Mississippi State at West Virginia	14 13 13 12 9 1	98 73 50 83	2 1 0 1	96 72 50 82	2 2 0 2	20 26 11 22
vs. Oregon Northwestern State at Mississippi State at West Virginia Kentucky	14 13 13 12 9	98 73 50 83 28	2 1 0 1 6	96 72 50 82 22	2 2 0 2 0	20 26 11 22 9
vs. Oregon Northwestern State at Mississippi State at West Virginia Kentucky Florida	14 13 13 12 9 1	98 73 50 83 28 2	2 1 0 1 6 0	96 72 50 82 22 2	2 2 0 2 0 0 0 0	20 26 11 22 9 2
vs. Oregon Northwestern State at Mississippi State at West Virginia Kentucky Florida at Tennessee	14 13 13 12 9 1 5	98 73 50 83 28 2 35	2 1 0 1 6 0 0	96 72 50 82 22 2 35	2 2 0 2 0 0 0 0	20 26 11 22 9 2 13
vs. Dregon Northwestern State at Mississippi State at West Virginia Kentucky Florida at Tennessee Auburn	14 13 13 12 9 1 5 12	98 73 50 83 28 2 35 82	2 1 0 1 6 0 0 0 0	96 72 50 82 22 2 35 82	2 2 0 2 0 0 0 0 0 0	20 26 11 22 9 2 13 23
vs. Dregon Northwestern State at Mississippi State at West Virginia Kentucky Florida at Tennessee Auburn at Alabama	14 13 13 12 9 1 5 12 12 11	98 73 50 83 28 28 2 35 82 73	2 1 0 1 6 0 0 0 0 1	96 72 50 82 22 2 35 82 82 72	2 2 0 2 0 0 0 0 0 0 0 0	20 26 11 22 9 2 13 23 15
vs. Dregon Northwestern State at Mississippi State at West Virginia Kentucky Florida at Tennessee Auburn at Alabama Western Kentucky	14 13 13 12 9 1 5 12 12 11 11	98 73 50 83 28 2 35 82 73 63	2 1 0 1 6 0 0 0 1 1	96 72 50 82 22 2 35 82 72 62	2 2 0 2 0 0 0 0 0 0 0 0 0 0	20 26 11 22 9 2 13 23 23 15 13

34 0 34 0 11

4 1 0 3

vs. Georgia (SECCG) 6 34 vs. Alabama (BCSNCG) 4 5

Alfred Blue	ATT	GATN	LOSS	NET	то	LONG
vs. Oregon	1	2	0	2	0	2
Northwestern State	15	53	0	53	1	9
at Mississippi State	0	0	0	0	0	0
at West Virginia	2	21	0	21	1	18
Kentucky	16	72	0	72	1	14
Florida	14	73	3	70	1	20
at Tennessee	4	17	0	17	0	8
Auburn	5	18	1	17	0	5
at Alabama	0	0	0	0	0	0
Western Kentucky	9	119	0	119	2	45
at Ole Miss	4	74	0	74	0	57
Arkansas	0	0	0	0	0	0
vs. Georgia (SECCG)	8	94	0	94	1	48
vs. Alabama (BCSNCG)	0	0	0	0	0	0

Kanna IIIIIand					-	
Kenny Hilliard	ATT	GAIN	LOSS	NET	TD	LONG
vs. Oregon	2	3	0	3	0	3
Northwestern State	1	0	1	-1	0	0
at Mississippi State	0	0	0	0	0	0
at West Virginia	- DN	IP				
Kentucky	0	0	0	0	0	0
Florida	1	5	0	5	0	5
at Tennessee	1	13	0	13	0	13
Auburn	10	65	0	65	2	25
at Alabama	2	2	0	2	0	2
Western Kentucky	4	3	3	0	2	1
at Ole Miss	9	59	0	59	1	20
Arkansas	19	102	0	102	1	16
vs. Georgia (SECCG)	8	72	0	72	2	17
vs. Alabama (BCSNCG)	5	16	0	16	0	7

Terrence Magee	ATT	GAIN	LOSS	NET	TD	LONG
vs. Oregon	- DN	IP				
Northwestern State	- DN	IP				
at Mississippi State	- DN	IP				
at West Virginia	- DN	IP				
Kentucky	12	38	0	38	1	8
Florida	3	9	0	9	0	6
at Tennessee	- DN	IP				
Auburn	3	14	0	14	0	7
at Alabama	DN	IP				
Western Kentucky	2	17	0	17	0	9
at Ole Miss	7	58	3	55	0	35
Arkansas	DN	IP				
vs. Georgia (SECCG)	DN	IP				
vs. Alabama (BCSNCG)	DN	IP				

Jordan Jefferson	ATT	GAIN	LOSS	NET	TD	LONI
vs. Oregon	DI	(P				
Northwestern State	- DI	VP				
at Mississippi State	- DI	VP				
at West Virginia	DI	(P				
Kentucky	4	29	0	29	1	12
Florida	4	7	0	7	0	3
at Tennessee	14	77	4	73	1	18
Auburn	4	8	6	2	0	8
at Alabama	11	46	3	43	0	18
Western Kentucky	5	31	11	20	0	26
at Ole Miss	6	29	3	26	0	19
Arkansas	7	64	11	53	1	48
vs. Georgia (SECCG)	6	18	23	-5	0	7
vs. Alabama (BCSNCG)	14	51	36	15	0	18

Rueben Randle	REC.	YARDS	TD
vs. Oregon	1	10	1
Northwestern State	5	121	0
at Mississippi State	6	98	1
at West Virginia	6	53	1
Kentucky	1	37	0
Florida	4	127	1
at Tennessee	5	86	1
Auburn	5	106	2
at Alabama	2	19	0
Western Kentucky	3	76	1
at Ole Miss	1	22	0
Arkansas	9	134	0
vs. Georgia (SECCG)	2	154	0
vs. Alabama (BCSNCG)	3	13	0
Russell Shepard	REC.	YARDS	TD
vs. Oregon	- DNI		
Northwestern State	- DN		
at Mississippi State	- DN		
at West Virginia	1	16	0
Kentucky	2	35	0
Florida	2	41	0
	<u>د</u> ا	14	1
at Tennessee	_		
Auburn	3	10	1
at Alabama	2	39	0
Western Kentucky	0	0	0
at Ole Miss	1	22	1
Arkansas	2	13	1
vs. Georgia (SECCG)	0	0	0
vs. Alabama (BCSNCG)	0	0	0
James Wright	REC.	YARDS	TD
vs. Oregon	0	0	0
Northwestern State	2	20	0
at Mississippi State	1	11	0
at West Virginia	1	3	0
Kentucky	0	0	0
Florida	0	0	0
at Tennessee	0	0	0
Auburn	1	7	0
		0	
at Alabama	0	U	0
	0		-
Western Kentucky	0	0	0
Western Kentucky at Ole Miss	0 0 0	0 0	0
Western Kentucky at Ole Miss Arkansas	0 0 0 0 0 0	0 0 0	0 0 0
Western Kentucky at Ole Miss Arkansas vs. Georgia (SECCG)	0 0 0	0 0	0
Western Kentucky at Ole Miss Arkansas vs. Georgia (SECCG) vs. Alabama (BCSNCG)	0 0 0 0 0 0 0 0 0 0 0 0 0 0 0 0 0 0 0 0	0 0 0 0 0	0 0 0 0 0 0
Western Kentucky at Ole Miss Arkansas vs. Georgia (SECCG) vs. Alabama (BCSNCG) Kadron Boone	0 0 0 0 0 0 0 0 8 8 8 8 8 8 8 8 8 8 8 8	O O O O Vards	0 0 0 0 0
Western Kentucky at Ole Miss Arkansas vs. Georgia (SECCG) vs. Alabama (BCSNCG) Kadron Boone vs. Oregon	0 0 0 0 0 0 0 0 8 7 7 7 7 7 7 7 7 7 7 7	O O O O O VARDS O	0 0 0 0 0 0 0 0 0
Western Kentucky at Ole Miss Arkansas vs. Georgia (SECCG) vs. Alabama (BCSNCG) Kadron Boone vs. Oregon Northwestern State	0 0 0 0 0 0 0 0 REC. 0 2	0 0 0 0 0 VARDS 0 28	0 0 0 0 0 0 0 0 0
Western Kentucky at Ole Miss Arkansas vs. Georgia (SECCG) vs. Alabama (BCSNCG) Kadron Boone vs. Oregon Northwestern State at Mississippi State	0 0 0 0 0 0 0 0 8 8 6 0 2 1	0 0 0 0 0 VARDS 0 28 6	0 0 0 0 0 0 0 0 1 0
Western Kentucky at Ole Miss Arkansas vs. Georgia (SECCG) vs. Alabama (BCSNCG) Kadron Boone vs. Oregon Northwestern State at Mississippi State at Missispipi State	0 0 0 0 0 0 0 0 0 2 1 1	0 0 0 0 0 0 VARDS 0 28 6 5	0 0 0 0 0 0 0 0 0 1 0 0
Western Kentucky at Die Miss Arkansas vs. Georgia (SECCG) vs. Alabama (BCSNCG) Kadron Boone vs. Oregon Northwestern State at Mississippi State at West Virginia Kentucky	0 0 0 0 0 0 0 0 0 8 8 6 0 2 1 1 0	0 0 0 0 0 7 VARDS 0 28 6 5 0	0 0 0 0 0 0 0 0 1 0 0 0
Western Kentucky at Ole Miss Arkansas vs. Georgia (SECCG) vs. Alabama (BCSNCG) Kadron Boone vs. Oregon Northwestern State at Mississippi State at West Virginia Kentucky Florida	0 0 0 0 0 0 0 0 REC. 0 2 1 1 1 0 1	0 0 0 0 0 VARDS 0 28 6 5 5 0 21	0 0 0 0 0 0 0 1 0 0 0 0 0 0
Western Kentucky at Ole Miss Arkansas vs. Georgia (SECCG) vs. Alabama (BCSNCG) Kadron Boone vs. Oregon Northwestern State at Mississippi State at West Virginia Kentucky Florida at Tennessee	0 0 0 0 0 0 0 0 0 0 2 1 1 0 1 0	0 0 0 0 0 2 8 6 5 0 2 1 0	0 0 0 0 0 0 0 0 1 0 0 0 0 0 0 0
Western Kentucky at Ole Miss Arkansas vs. Georgia (SECCG) vs. Alabama (BCSNCG) Kadron Boone vs. Oregon Northwestern State at Mississippi State at West Virginia Kentucky Florida at Tennessee Auburn	0 0 0 0 0 0 0 0 0 2 1 1 1 0 1 0 0	0 0 0 0 0 2 8 6 5 0 2 2 8 0 2 2 0 2 1 0 0	0 0 0 0 0 0 0 0 1 0 0 0 0 0 0 0 0
at Alabama Western Kentucky at Ole Miss Arkansas vs. Georgia (SECCG) vs. Alabama (BCSNCG) Kadron Boone vs. Oregon Northwestern State at Mississippi State at Mississippi State at West Virginia Kentucky Florida at Tennessee Auburn at Alabama	0 0 0 0 0 0 0 0 0 0 2 1 1 1 0 0 1 0 0 0 0	0 0 0 0 0 2 8 6 5 0 2 1 0 0 0 0 0 0 0	0 0 0 0 0 0 0 0 0 0 0 0 0 0 0 0 0 0
Western Kentucky at Ole Miss Arkansas vs. Georgia (SECCG) vs. Alabama (BCSNCG) Kadron Boone vs. Oregon Northwestern State at Mississippi State at West Virginia Kentucky Florida at Tennessee Auburn	0 0 0 0 0 0 0 0 0 0 2 1 0 1 0 0 0 1 0 0 0 0 0 0 0 0 0 0 0 1	0 0 0 0 0 2 8 6 5 0 2 1 0 0 0 0 0 0 5 5	0 0 0 0 0 0 0 1 0 0 0 0 0 0 0 0 0 0 0 0
Western Kentucky at Die Miss Arkansas vs. Georgia (SECCG) vs. Alabama (BCSNCG) Kadron Boone vs. Oregon Northwestern State at Mississippi State at Alabama	0 0 0 0 0 0 0 0 0 0 2 1 1 1 0 0 1 0 0 0 0	0 0 0 0 0 2 8 6 5 0 2 1 0 0 0 0 0 0 0	0 0 0 0 0 0 0 0 0 0 0 0 0 0 0 0 0 0
Western Kentucky at Ole Miss Arkansas vs. Georgia (SECCG) vs. Alabama (BCSNCG) Kadron Boone vs. Oregon Northwestern State at Mississippi State at West Virginia Kentucky Florida at Tennessee Auburn at Alabama Western Kentucky at Ole Miss Arkansas	0 0 0 0 0 0 0 0 0 0 2 1 0 1 0 0 0 1 0 0 0 0 0 0 0 0 0 0 0 1	0 0 0 0 0 2 8 6 5 0 2 1 0 0 0 0 0 0 5 5	0 0 0 0 0 0 0 1 0 0 0 0 0 0 0 0 0 0 0 0
Vestern Kentucky tt Ole Miss trkansas is. Georgia (SECCG) is. Alabama (BCSNCG) (adron Boone s. Oregon korthwestern State tt Mississippi State tt Mississippi State tt West Virginia (entucky lorida lotta tt Tennessee luburn tt Alabama Vestern Kentucky tt Ole Miss	0 0 0 0 0 0 0 0 2 1 1 0 0 0 0 0 0 1 0 0 0 1 0 0 0 0	0 0 0 0 28 6 5 5 0 21 0 0 0 0 5 0 0 21 0 0 0 0 0 0	0 0 0 0 0 0 0 0 0 0 0 0 0 0 0 0 0 0 0

Odell Beckham, Jr.	REC.	YARDS	TD	LONG
vs. Oregon	2	10	0	6
Northwestern State	5	40	0	11
at Mississippi State	8	61	0	13
at West Virginia	2	82	1	52
Kentucky	3	75	1	51
Florida	0	0	0	0
at Tennessee	4	24	0	8
Auburn	3	42	0	23
at Alabama	2	16	0	13
Western Kentucky	2	42	0	29
at Ole Miss	2	18	0	13
Arkansas	3	27	0	12
vs. Georgia (SECCG)	0	0	0	0
vs. Alabama (BCSNCG)	5	38	0	19

0

0 0

vs. Alabama (BCSNCG) 0

vs. Oregon	4	62	0	29	
Northwestern State	1	9	1	9	_
at Mississippi State	0	0	0	0	_
at West Virginia	1	2	0	2	_
Kentucky	2	22	0	11	
Florida	1	22	0	22	_
at Tennessee	2	8	0	7	_
Auburn	1	12	0	12	_
at Alabama	1	-2	0	0	_
Western Kentucky	0	0	0	0	
at Ole Miss	2	28	0	17	_
Arkansas	2	9	0	6	_
vs. Georgia (SECCG)	0	0	0	0	_
vs. Alabama (BCSNCG)	1	7	0	7	
Chase Clement	REC.	YARDS	TD	LONG	
vs. Oregon	0	0	0	0	
Northwestern State	0	0	0	0	
at Mississippi State	0	0	0	0	_
at West Virginia	1	1	1	1	
Kentucky	0	0	0	0	_
Florida	0	0	0	0	
at Tennessee	0	0	0	0	
Auburn	2	40	0	27	
at Alabama	2	19	0	14	
Western Kentucky	1	24	0	24	_
at Ole Miss	1	12	0	12	_
Arkansas	0	0	0	0	
vs. Georgia (SECCG)	0	0	0	0	_
vs. Alabama (BCSNCG)	0	0	0	0	
Jarvis Landry	REC.	YARDS	TD	LONG	
vs. Oregon	1	3	0	3	
Northwestern State	0	0	0	0	_
at Mississippi State	2	20	0	18	_
at West Virginia	0	0	0	0	_
Kentucky	0	0	0	0	_
Florida	0	0	0	0	_
at Tennessee	0	0	0	0	_
Auburn	0	0	0	0	-
at Alabama	0	0	0	0	_
Western Kentucky					
WGGCGIII NGIICUGNY	1	20	0	20	
at Ole Miss	1 0	20 0	0 0	20 0	_

Deangelo Peterson

REC. YARDS TD LONG

Spencer Ware	REC.	YARDS	TD	LONG
vs. Oregon	1	9	0	9
Northwestern State	1	10	0	10
at Mississippi State	0	0	0	0
at West Virginia	3	18	0	11
Kentucky	0	0	0	0
Florida	1	2	0	2
at Tennessee	1	13	1	13
Auburn	DNF)		
at Alabama	0	0	0	0
Western Kentucky	1	6	0	6
at Ole Miss	0	0	0	0
Arkansas	1	8	0	8
vs. Georgia (SECCG)	1	9	0	9
vs. Alabama (BCSNCG)	1	-2	0	0

0 0

0 0

0

0 0

0 0 0

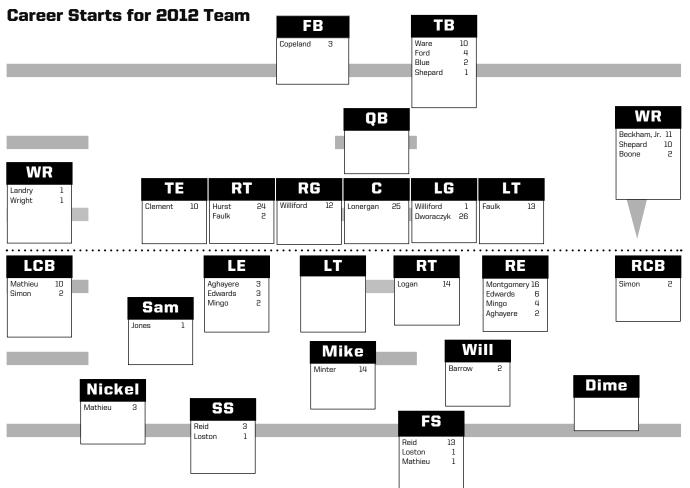
0

Arkansas

vs. Georgia (SECCG)

vs. Alabama (BCSNCG) 0

Career Starts/2011 Starters 🔪 REVIEW



Offensive Game-by-Game Starters

GAME	х	z	LT	LG	C	RG	RT	TE	FB	тв	QB
vs. Oregon	Randle	Boone	Faulk	Hebert	Lonergan	Blackwell	Hurst	Joseph	Stampley	Ware	Lee
Northwestern State	Randle	Beckham, Jr.	Faulk	Hebert	Lonergan	Blackwell	Hurst	Joseph	Stampley	Ford	Lee
at Miss. State	Randle	Beckham, Jr.	Faulk	Hebert	Lonergan	Blackwell	Hurst	Joseph	Stampley	Ware	Lee
at West Virginia	Randle	Beckham, Jr.	Shaw	Hebert	Lonergan	Blackwell	Hurst	Shepard (3WR)	Stampley	Ware	Lee
Kentucky	Landry	Boone	Faulk	Williford	Lonergan	Blackwell	Hurst	Joseph	Stampley	Ware	Lee
Florida	Randle	Beckham, Jr.	Faulk	Blackwell	Lonergan	Williford	Hurst	Peterson	Stampley	Ware	Lee
at Tennessee	Randle	Beckham, Jr.	Faulk	Blackwell	Hebert	Williford	Hurst	Peterson	Stampley	Ware	Lee
Auburn	Randle	Beckham, Jr.	Faulk	Blackwell	Hebert	Williford	Hurst	Joseph	Copeland	Blue	Lee
at Alabama	Wright	Shepard	Faulk	Blackwell	Hebert	Williford	Hurst	Joseph	Copeland	Ware	Lee
Western Kentucky	Randle	Beckham, Jr.	Faulk	Blackwell	Lonergan	Hebert	Hurst	Joseph	Clement (2 TE)	Ware	Jefferson
at Ole Miss	Randle	Beckham, Jr.	Faulk	Blackwell	Lonergan	Williford	Hurst	Joseph	Copeland	Ware	Jefferson
Arkansas	Randle	Beckham, Jr.	Faulk	Blackwell	Lonergan	Williford	Hurst	Joseph	Stampley	Ware	Jefferson
vs. Georgia (SECCG)	Randle	Beckham, Jr.	Faulk	Blackwell	Lonergan	Williford	Hurst	Joseph	Clement (2 TE)	Ford	Jefferson
vs. Alabama (BCSNCG)	Randle	Beckham, Jr.	Faulk	Blackwell	Lonergan	Williford	Hurst	Joseph	Peterson (2 TE)	Ford	Jefferson

Defensive Game-by-Game Starters

		-									
GAME	LE	LT	RT	RE	WILL	MIKE	SAM	LCB	RCB	SS	FS
vs. Oregon	Adams	Brockers	Logan	Montgomery	Baker	Minter	Mathieu (nickel)	Claiborne	Simon	Taylor	Reid
Northwestern State	Adams	Brockers	Logan	Montgomery	Barrow	Minter	Francois	Mathieu	Claiborne	Taylor	Reid
at Miss. State	Adams	Brockers	Logan	Montgomery	Baker	Minter	Mathieu (nickel)	Simon	Claiborne	Taylor	Reid
at West Virginia	Adams	Brockers	Logan	Montgomery	Baker	Minter	Mathieu (nickel)	Brooks	Claiborne	Taylor	Reid
Kentucky	Adams	Brockers	Logan	Montgomery	Baker	Minter	Francois	Mathieu	Claiborne	Taylor	Reid
Florida	Adams	Brockers	Logan	Montgomery	Baker	Minter	Francois	Mathieu	Claiborne	Taylor	Reid
at Tennessee	Adams	Brockers	Logan	Montgomery	Baker	Minter	Jones	Mathieu	Claiborne	Taylor	Reid
Auburn	Edwards	Brockers	Logan	Montgomery	Baker	Minter	Francois	Brooks	Claiborne	Taylor	Reid
at Alabama	Adams	Brockers	Logan	Montgomery	Baker	Minter	Francois	Mathieu	Claiborne	Taylor	Reid
Western Kentucky	Mingo	Brockers	Logan	Montgomery	Baker	Minter	Francois	Mathieu	Claiborne	Taylor	Reid
at Ole Miss	Mingo	Brockers	Logan	Montgomery	Baker	Minter	Francois	Mathieu	Claiborne	Taylor	Reid
Arkansas	Adams	Brockers	Logan	Mingo	Baker	Minter	Brooks (nickel)	Simon	Clairborne	Taylor	Mathieu
vs. Georgia (SECCG)	Adams	Brockers	Logan	Mingo	Baker	Minter	Francois	Mathieu	Claiborne	Taylor	Reid
vs. Alabama (BCSNCG)	Adams	Brockers	Logan	Mingo	Baker	Minter	Francois	Mathieu	Claiborne	Taylor	Reid

LSU 1117





No. 4 LSU Shuts Down No. 3 Oregon in Cowboys Classic, 40-27

LSU's defense contained one of the most potent offensive attacks in college football limiting Oregon to just 335 total yards as the fourth-ranked Tigers opened 2011 with an impressive 40-27 victory over the third-ranked Ducks in Cowboys Stadium. While the defense was doing its job, the LSU offense was methodical in its approach, wearing down the Ducks with a steady pounding of sophomore running backs Spencer Ware (99 yards, 1 TD) and Michael Ford (96 yards, 2 TDs). The duo combined for 195 yards and 3 TDs as the Tigers broke open a tight game at halftime with 17 unanswered points during a 7-minute stretch in the second half. Trailing 6-3 early in the second quarter, LSU DB **Tyrann Mathieu** stripped Oregon's punt returner Kenyon Barner of the ball and then scooped up the fumble and raced three-yards for the score, giving the Tigers a 9-6 advantage. LSU QB Jarrett Lee hit Rueben Randle with a 10-yard TD pass just before halftime to give the Tigers the lead for good at 16-13. Touchdown runs by Ford and Ware in the third quarter stretched the lead to 30-13 at the 3:03 mark. Oregon pulled to within 33-20 early in the fourth quarter, but a 16-yard TD run by Ford put the game out of reach at 40-20 with just over two minutes left in the contest. LSU held Oregon All-America RB LaMichael James to just 54 yards on 18 carries. Lee finished 10-of-22 for 98 yards and 1 TD.

Scorii Oregon LSU	ng 6 3	7 13	0 14	14 10	- 27 - 40	
LSU ORE LSU ORE LSU LSU LSU LSU LSU LSU	11:14 3:55 0:42 14:43 5:16 0:44 6:23 3:03 14:07 9:14	1Q 1Q 2Q 2Q 3Q 3Q 4Q 4Q		L. James 3 Randle 10 Ford 5 run Ware 1 rur Alleman 36	FG FG FG 8 fumble recovery (Alleman kick failed) 9 run (Beard kick) 1 pass from Lee (Alleman Kick) 1 (Alleman Kick) n (Alleman Kick)	I
LSU ORE	2:52 0:13	4Q 4Q		Ford 16 ru	un (Alleman Kick) as 4 run (Beard Kick)	

Team Stats

	UO	LSU
FIRST DOWNS	18	18
RUSHING	5	11
PASSING	12	5
PENALTY	1	2
RUSHING ATTEMPTS	28	48
YARDS GAINED RUSHING	103	206
YARDS LOST RUSHING	8	31
NET YARDS RUSHING	95	175
NET YARDS PASSING	240	98
PASSES ATTEMPTED	54	22
PASSES COMPLETED	31	10
HAD INTERCEPTED	1	0
TOTAL OFFENSIVE PLAYS	82	70
TOTAL NET YARDS	335	273
AVERAGE GAIN PER PLAY	4.1	3.9
FUMBLES/LOST	3/3	3/1
PENALTIES/YARDS	12/95	5/31
INTERCEPTIONS/YARDS	0/0	1/-2
PUNTS/YARDS	4/189	6/248
AVERAGE PER PUNT	47.2	41.3
PUNT RETURNS/YARDS	4/-10	3/26
KICKOFF RETURNS/YARDS	8/150	5/98
POSSESSION TIME	26:56	33:04
THIRD-DOWN CONVERSIONS	9/19	6/15
FOURTH-DOWN CONVERSIONS	1/2	0/0
SACKS BY	1/6	0/0

LSU									
RUSHING	Att.	Gain	Lost	Net	TD	Long			
Spencer Ware	26	101	2	99	1	16			
Michael Ford	14	98	2	96	2	20			
Kenny Hilliard	2	3	0	3	0	3			
Alfred Blue Jarrett Lee	1 2	2 2	0 6	2 -4	0 0	2 2			
Janett Fee	C	C	D	-4	U	C			
PASSING	Att.	Comp	Int	Yds	то	Long	Sacks		
Jarrett Lee	22	10	0	98	1	29	1		
RECEIVING	No.	Yds.	TD	Long					
Deangelo Peterson	4	62	0	29					
Odell Beckham, Jr.	2	10	0	6					
Rueben Randle	1	10	1	10					
Spencer Ware	1	9	0	9					
Michael Ford Jarvis Landry	1 1	4 3	0 0	4 3					
Jai vis Lanui y	1	J	U	J					
PUNTING	No.	Yds.	Avg.	Long	120				
Brad Wing	6	248	41.3	58	2				
-									
FIELD GOALS	Att.	Made		KICKS					
Drew Alleman	2	2	44	Made	44, 32				
	Punte			Kickof	H-0		Tators	ontod	
ALL RETURNS	No.	Yds.						epted: Yds.	
Tyrann Mathieu	NO. 3	7 as. 26	Lg. 15	No. 0	Yds. O	Lg. 0	No. 0	Yas. O	Lg. 0
Morris Claiborne	Ő	0	0	4	83	25	Ő	Ő	Ö
Tharold Simon	Ō	Ō	Ō	Ō	0	0	1	-2	Ō
Oregon									
Oregon									
RUSHING	Att.	Gain	Lost	Net	TD	Long			
LaMichael James	18 4	57	3	54 22	1	13			
DeAnthony Thomas Darron Thomas	2	22 12	0 0	12	1 0	5 8			
Kenjon Barner	4	12	5	7	0	8			
PASSING	Att.	Comp	Int.	Yds.	TD	Long	Sacks		
Darron Thomas	54	31	1	240	1	18	0		
RECEIVING	No.	Yds.	TD	Long					
Lavasier Tuinei	7	47	0	12					
LaMichael James	6	61	0	16					
DeAnthony Thomas Josh Huff	6 5	47 28	0 1	18 14					
David Paulson	3	21	1	8					
Justin Hoffman	2	22	õ	14					
Kenjon Barner	1	9	0	9					
Will Murphy	1	5	0	5					
	No.	Yds. 189	Avg.	Long	120				
Jackson Rice			47.2	53	1				
	4	103							
			Long	VICKO					
FIELD GOALS Rob Beard	4 Att.	Made		KICKS					
FIELD GOALS Rob Beard	Att.		Long 30	KICKS made i					
Rob Beard	Att.	Made 2			29, 30		Interc	epted	
Rob Beard ALL RETURNS	Att. 2	Made 2 5 Yds.	30 - Lg.	made i Kickof No.	29, 30 ffs Yds.	Lg.	No.	Yds.	Lg.
Rob Beard ALL RETURNS Kenjon Barner	Att. 2 Punts No. 3	Made 2 7 Yds. -6	30 - Lg. 8	made i Kickof No. 4	29, 30 ffs Yds. 65	26	No. 0	Yds. O	0
Rob Beard ALL RETURNS Kenjon Barner LaMichael James	Att. 2 Punts No. 3 1	Made 2 Yds. -6 -4	30 - Lg. 8 0	made i Kickof No. 4 1	29, 30 ffs Yds. 65 21	26 21	No. 0 0	Yds. O O	0 0
Rob Beard ALL RETURNS Kenjon Barner	Att. 2 Punts No. 3	Made 2 7 Yds. -6	30 - Lg. 8	made i Kickof No. 4	29, 30 ffs Yds. 65	26	No. 0	Yds. O	0


CII



Northwestern State 3 49

#2/3 LSU

Sept. 10, 2011 **Tiger Stadium** Baton Rouge, La. 92,405



Tiger Defense Stifles Northwestern State in 49-3 Rout

LSU put together another outstanding defensive outing - limiting Northwestern State to just 95 total yards - and the Tiger offense scored touchdowns on seven of 12 possessions in a 49-3 win over the Demons in Tiger Stadium. The win was the 35th straight non-conference regular-season victory for the Tigers. LSU never trailed in the contest, scoring on its first possession when Jarrett Lee connected with **Deangelo Peterson** on a 9-yard TD pass. The Demons cut the margin to 7-3 early in the second quarter, but the Tigers responded with TDs on three of their next four possessions to take a 28-3 lead at halftime. Zach Mettenberger started the second half for LSU and completed 8-of-11 passes for 92 yards and 1 TD in his first action as a Tiger. Michael Ford led the Tigers in rushing with 72 yards and a pair of scores, while **Alfred Blue** added 53 yards and 1 TD as the Tigers grounded out 175 rushing yards. Mettenberger and Lee combined to complete 17 of 21 passes for 225 yards and a pair of TDs as LSU's offense accounted for 400 total yards. Defensively, the Tigers held the Demons to minus-4 rushing yards on 27 attempts. It's the first time since 1982 that an LSU defense held an opponent to negative rushing yards (Ole Miss. minus-50 vards, 1982), Morris Claiborne led the LSU defense with 6 tackles as the Tigers had 12 players account for a tackle for loss in the game.

Scori	ng						
NSU	0	3	0	0	- 3		
LSU	7	21	14	7	- 49		
LSU NSU LSU LSU LSU LSU LSU	8:03 14:00 9:50 8:33 0:20 12:39 2:36 7:36	1Q 2Q 2Q 2Q 3Q 3Q 40		Shaughne Ware 1 ru Ware 6 ru Ford 3 rur Ford 7 rur Blue 4 rur	essy 44 FG n (Alleman Kick) In (Alleman Kick) n (Alleman Kick) n (Alleman Kick) n (Alleman Kick)	Lee (Alleman Kick) enberger (Alleman Ki	ck)

Team Stats

FIRST DOWNS 6 23 RUSHING 2 11 PASSING 3 11 PENALTY 1 1 RUSHING ATTEMPTS 27 45 YARDS GAINED RUSHING 34 190 YARDS GAINED RUSHING 38 15 NET YARDS RUSHING 38 15 NET YARDS RUSHING 44 175 PASSES ATTEMPTED 29 21 PASSES COMPLETED 17 17 HAD INTERCEPTED 1 0 TOTAL OFFENSIVE PLAYS 56 66 TOTAL NET YARDS 95 400 AVERAGE GAIN PER PLAY 1.7 6.1 FUMBLES/LOST 4/0 3/1 PENALTIES/YARDS 5/40 7/51 INTERCEPTIONS/YARDS 7/239 3/123 AVERAGE PER PUNT 34.1 41.0 PUNTS/YARDS 1/-1 4/26 KICKOFF RETURNS/YARDS 8/132 2/7 POSSESSION TIME 29.07 30.53 <th></th> <th>NSU</th> <th>LSU</th>		NSU	LSU
PASSING 3 11 PENALTY 1 1 RUSHING ATTEMPTS 27 45 YARDS GAINED RUSHING 34 190 YARDS LOST RUSHING 38 15 NET YARDS RUSHING 38 175 NET YARDS PASSING 99 225 PASSES ATTEMPTED 29 21 PASSES COMPLETED 17 17 HAD INTERCEPTED 1 0 TOTAL OFFENSIVE PLAYS 56 66 TOTAL OFFENSIVE PLAYS 5400 3/1 PENALTIES/VARDS 5/40 3/1 FUMBLES/LOST 4/0 3/1 PUNT RETURNS/VARDS 0/0 1/0 PUNTRS/VARDS 1/2 4/26 KICKOFF RETURNS/VARDS 1/3 1/3 VIRAGE PER PUNT 34.1 4.0 PUNT RETURNS/VARDS 1/3 0/0 KICKOFF RETURNS/VARDS 1/3 0/0 FURD-DOWN CONVERSIONS 2/16 9/13	FIRST DOWNS	6	23
PENALTY 1 1 RUSHING ATTEMPTS 27 45 VARDS GALTED RUSHING 34 190 YARDS LOST RUSHING 38 15 NET VARDS RUSHING 44 175 NET VARDS RUSHING 99 225 PASSES ATTEMPTED 29 21 PASSES COMPLETED 17 17 HAD INTERCEPTED 1 0 TOTAL OFFENSIVE PLAYS 56 66 TOTAL NET YARDS 95 400 AVERAGE GAIN PER PLAY 1.7 6.1 FUMBLES/LOST 4/0 3/1 PENALTIES/YARDS 5/40 7/23 AVERAGE CAIN PER PLAY 1.7 6.1 FUMBLES/LOST 4/0 3/1 PENALTIES/YARDS 5/40 1/0 PUNTS/YARDS 1/23 3/128 AVERAGE PER PUNT 34.1 4/26 KICKOFF RETURNS/YARDS 1/3 2/7 POSSESSION TIME 29:07 30:53 THIRD-DOWN CONVERSIONS <			
RUSHING ATTEMPTS 27 45 YARDS GAINED RUSHING 34 190 YARDS LOST RUSHING 38 15 NET YARDS RUSHING -4 175 NET YARDS PASSING 99 225 PASSES ATTEMPTED 29 21 PASSES COMPLETED 17 17 HAD INTERCEPTED 1 0 TOTAL OFFENSIVE PLAYS 56 66 TOTAL OFFENSIVE PLAYS 5400 3/1 AVERAGE GAIN PER PLAY 1.7 6.1 FUMBLES/LOST 4/0 3/1 PENALTIES/YARDS 5/40 7/51 INTERCEPTIONS/YARDS 0/0 1/0 PUNTS/YARDS 1/-1 4/26 KICKOFF RETURNS/YARDS 1/-1 4/26 KICKOFF RETURNS/YARDS 1/-1 4/26 KICKOFF RETURNS/YARDS 1/-1 4/26 KICKOFF RETURNS/YARDS 2/7 30.53 THIRD-DOWN CONVERSIONS 2/16 9/13	111001110		
YARDS GAINED RUSHING 34 190 YARDS LOST RUSHING 38 15 NET YARDS RUSHING 38 15 NET YARDS RUSHING 99 225 PASSES ATTEMPTED 29 21 PASSES ATTEMPTED 17 17 HAD INTERCEPTED 1 0 TOTAL OFFENSIVE PLAYS 56 66 TOTAL NET YARDS 95 400 AVERAGE GAIN PER PLAY 1.7 6.1 FUMBLES/LOST 4/0 3/1 PENALTIES/YARDS 5/40 1/0 PUNTS/YARDS 7/239 3/123 AVERAGE PER PUNT 34.1 41.0 PUNT RETURNS/YARDS 1/-1 4/26 KICKOFF RETURNS/YARDS 1/-1 4/26 KICKOFF RETURNS/YARDS 1/-1 4/26 KICKOFF NETURNS/YARDS 29.07 30.53 THIRD-DOWN CONVERSIONS 2/16 9/13		-	-
YARDS LOST RUSHING 38 15 NET YARDS RUSHING -4 175 NET YARDS PASSING 99 225 PASSES ATTEMPTED 29 21 PASSES COMPLETED 17 17 HAD INTERCEPTED 1 0 TOTAL OFFENSIVE PLAYS 56 66 AVERAGE GAIN PER PLAY 1.7 6.1 FUMBLES/LOST 4/0 3/1 PENALTIES/YARDS 5/400 1/0 PUNTS/YARDS 5/400 1/0 PUNTS/YARDS 5/400 1/0 PUNTS/YARDS 1/23 3/128 AVERAGE PER PUNT 34.1 41.0 PUNT RETURNS/YARDS 1/-1 4/26 KICKOFF RETURNS/YARDS 1/-1 4/26 KICKOFF RETURNS/YARDS 29.07 30.53 THIRD-DOWN CONVERSIONS 2/16 9/13			
NET YARDS RUSHING -4 175 NET YARDS PASSING 99 225 PASSES ATTEMPTED 29 21 PASSES COMPLETED 17 17 HAD INTERCEPTED 1 0 TOTAL NET YARDS 95 400 AVERAGE GAIN PER PLAY 1.7 6.1 FUMBLES/LOST 4/0 3/1 PENALTIES/YARDS 5/40 7/51 INTERCEPTIONS/YARDS 0/0 1/0 PUNTS/YARDS 7/239 3/123 AVERAGE PER PUNT 34.1 41.0 PUNT RETURNS/YARDS 1/-1 4/26 KICKOFF RETURNS/YARDS 8/132 2/7 POSSESSION TIME 29:07 30:53 THIRD-DOWN CONVERSIONS 2/16 9/13	YARDS GAINED RUSHING	34	190
NET YARDS PASSING 99 225 PASSES ATTEMPTED 29 21 PASSES COMPLETED 17 17 HAD INTERCEPTED 1 0 TOTAL OFFENSIVE PLAYS 56 66 TOTAL OFFENSIVE PLAYS 56 66 TOTAL OFFENSIVE PLAYS 56 66 AVERAGE GAIN PER PLAY 1.7 6.1 FUMBLES/LOST 4/0 3/1 PENALTIES/YARDS 5/40 1/0 PUNTS/YARDS 7/239 3/123 AVERAGE PER PUNT 34.1 41.0 PUNT RETURNS/YARDS 1/-1 4/26 KICKOFF RETURNS/YARDS 8/132 2/7 POSSESSION TIME 29:07 30:53 THIRD-DOWN CONVERSIONS 2/16 9/13			
PASSES ATTEMPTED 29 21 PASSES COMPLETED 17 17 HAD INTERCEPTED 1 0 TOTAL OFFENSIVE PLAYS 56 66 TOTAL OFFENSIVE PLAYS 56 66 AVERAGE GAIN PER PLAY 1.7 6.1 FUMBLES/LOST 4/0 3/1 PENALTIES/YARDS 5/40 1/0 PUNTS/YARDS 0/0 1/0 PUNTS/YARDS 7/23 3/123 AVERAGE PER PUNT 34.1 41.0 PUNT RETURNS/YARDS 1/-1 4/26 KICKOFF RETURNS/YARDS 1/-1 4/26 KICKOFF RETURNS/YARDS 29.07 30.53 THIRD-DOWN CONVERSIONS 2/16 9/13 FOURTH-DOWN CONVERSIONS 1/3 0/0	NET YARDS RUSHING	-4	175
PASSES COMPLETED 17 17 HAD INTERCEPTED 1 0 TOTAL OFFENSIVE PLAYS 56 66 TOTAL NET YARDS 95 400 AVERAGE GAIN PER PLAY 1.7 6.1 FUMBLES/LOST 4/0 3/1 FUMBLES/LOST 4/0 7/51 INTERCEPTIONS/YARDS 5/40 7/51 INTERCEPTIONS/YARDS 7/239 3/123 AVERAGE PER PUNT 34.1 41.0 PUNT RETURNS/YARDS 1/-1 4/26 KICKOFF RETURNS/YARDS 1/-1 4/26 KICKOFF RETURNS/YARDS 8/132 2/7 POSSESSION TIME 29:07 30:53 THIRD-DOWN CONVERSIONS 2/16 9/13	NET YARDS PASSING	99	225
HAD INTERCEPTED 1 0 TOTAL OFFENSIVE PLAYS 56 66 TOTAL NET YARDS 95 400 AVERAGE GAIN PER PLAY 1.7 6.1 FUMBLES/LOST 4/0 3/1 PENALTIES/YARDS 5/40 7/51 INTERCEPTIONS/YARDS 0/0 1/0 PUNTS/YARDS 7/239 3/123 AVERAGE PER PUNT 34.1 41.0 PUNT RETURNS/YARDS 1/-1 4/26 KICKOFF RETURNS/YARDS 8/132 2/7 POSSESSION TIME 29:07 30:53 THIRD-DOWN CONVERSIONS 2/16 9/13	PASSES ATTEMPTED	29	21
TOTAL OFFENSIVE PLAYS 56 66 TOTAL NET YARDS 95 400 AVERAGE GAIN PER PLAY 1.7 6.1 FUMBLES/LOST 4/0 3/1 PENALTIES/YARDS 5/40 1/0 PUNTS/YARDS 0/0 1/0 PUNTS/YARDS 7/239 3/123 AVERAGE PER PUNT 34.1 41.0 PUNT RETURNS/YARDS 1/-1 4/26 KICKOFF RETURNS/YARDS 1/-1 4/26 KICKOFF RETURNS/YARDS 8/132 2/7 POSSESSION TIME 29:07 30:53 THIRD-DOWN CONVERSIONS 2/16 9/13 FOURTH-DOWN CONVERSIONS 1/3 0/0	PASSES COMPLETED	17	17
TOTAL NET YARDS 95 400 AVERAGE GATN PER PLAY 1.7 6.1 FUMBLES/LOST 4/0 3/1 PENALTIES/YARDS 5/40 7/51 INTERCEPTIONS/YARDS 0/0 1/0 PUNTS/YARDS 7/239 3/123 AVERAGE PER PUNT 34.1 41.0 PUNT RETURNS/YARDS 1/-1 4/26 KICKOFF RETURNS/YARDS 8/132 2/7 POSSESSION TIME 29:07 30:53 FURD-DOWN CONVERSIONS 2/16 9/13 FOURTH-DOWN CONVERSIONS 1/3 0/0	HAD INTERCEPTED	1	0
AVERAGE GAIN PER PLAY 1.7 6.1 FUMBLES/LOST 4/0 3/1 PENALTIES/YARDS 5/40 7/51 INTERCEPTIONS/YARDS 0/0 1/0 PUNTS/YARDS 7/239 3/123 AVERAGE PER PUNT 34.1 41.0 PUNT RETURNS/YARDS 1/-1 4/26 KICKOFF RETURNS/YARDS 8/132 2/7 POSSESSION TIME 29:07 30:53 THIRD-DOWN CONVERSIONS 2/16 9/13 FOURTH-DOWN CONVERSIONS 1/3 0/0	TOTAL OFFENSIVE PLAYS	56	66
FUMBLES/LOST 4/0 3/1 PENALTIES/VARDS 5/40 7/51 INTERCEPTIONS/VARDS 0/0 1/0 PUNTS/VARDS 7/239 3/123 AVERAGE PER PUNT 34.1 41.0 PUNT RETURNS/VARDS 1/-1 4/26 KICKOFF RETURNS/VARDS 9/132 2/7 POSSESSION TIME 29:07 30:53 THIRD-DOWN CONVERSIONS 2/16 9/13 FOURTH-DOWN CONVERSIONS 1/3 0/0	TOTAL NET YARDS	95	400
PENALTIES/YARDS 5/40 7/51 INTERCEPTIONS/YARDS 0/0 1/0 PUNTS/YARDS 7/239 3/123 AVERAGE PER PUNT 3/4.1 41.0 PUNT RETURNS/YARDS 1/-1 4/26 KICKOFF RETURNS/YARDS 8/132 2/7 POSSESSION TIME 29:07 30:53 FURD-DOWN CONVERSIONS 2/16 9/13 FOURTH-DOWN CONVERSIONS 1/3 0/0	AVERAGE GAIN PER PLAY	1.7	6.1
INTERCEPTIONS/YARDS 0/0 1/0 PUNTS/YARDS 7/239 3/123 AVERAGE PER PUNT 34.1 41.0 PUNT RETURNS/YARDS 1/-1 4/26 KICKOFF RETURNS/YARDS 1/-1 4/26 KICKOFF RETURNS/YARDS 8/132 2/7 POSSESSION TIME 29:07 30:53 THIRD-DOWN CONVERSIONS 2/16 9/13 FOURTH-DOWN CONVERSIONS 1/3 0/0	FUMBLES/LOST	4/0	3/1
PUNTS/YARDS 7/239 3/123 AVERAGE PER PUNT 34.1 41.0 PUNT RETURNS/YARDS 1/-1 4/26 KICKOFF RETURNS/YARDS 8/132 2/7 POSSESSION TIME 29:07 30:53 THIRD-DOWN CONVERSIONS 2/16 9/13 FOURTH-DOWN CONVERSIONS 1/3 0/0	PENALTIES/YARDS	5/40	7/51
AVERAGE PER PUNT 34.1 41.0 PUNT RETURNS/YARDS 1/-1 4/26 KICKOFF RETURNS/YARDS 8/132 2/7 POSSESSION TIME 29:07 30:53 THIRD-DOWN CONVERSIONS 2/16 9/13 FOURTH-DOWN CONVERSIONS 1/3 0/0	INTERCEPTIONS/YARDS	0/0	1/0
PUNT RETURNS/YARDS 1/-1 4/26 KICKOFF RETURNS/YARDS 8/132 2/7 POSSESSION TIME 29:07 30:53 THIRD-DOWN CONVERSIONS 2/16 9/13 FOURTH-DOWN CONVERSIONS 1/3 0/0	PUNTS/YARDS	7/239	3/123
KICKOFF RETURNS/YARDS 8/132 2/7 POSSESSION TIME 29:07 30:53 THIRD-DOWN CONVERSIONS 2/16 9/13 FOURTH-DOWN CONVERSIONS 1/3 0/0	AVERAGE PER PUNT	34.1	41.0
POSSESSION TIME 29:07 30:53 THIRD-DOWN CONVERSIONS 2/16 9/13 FOURTH-DOWN CONVERSIONS 1/3 0/0	PUNT RETURNS/YARDS	1/-1	4/26
THIRD-DOWN CONVERSIONS2/169/13FOURTH-DOWN CONVERSIONS1/30/0	KICKOFF RETURNS/YARDS	8/132	2/7
FOURTH-DOWN CONVERSIONS 1/3 0/0	POSSESSION TIME	29:07	30:53
	THIRD-DOWN CONVERSIONS	2/16	9/13
SACKS BY 1/11 1/3	FOURTH-DOWN CONVERSIONS	1/3	0/0
	SACKS BY	1/11	1/3

	Att.	Gain	Lost	Net	то	Long	
Michael Ford Alfred Blue Jakhari Gore Spencer Ware Odell Beckham, Jr.	13 15 7 6 1	73 53 26 20 15	1 0 2 0 0	72 53 24 20 15	2 1 0 2 0	26 9 7 8 15	
PASSING Jarrett Lee Zach Mettenberger	Att. 10 11	Comp 9 8	Int 0 0	Yds 133 92	TD 1 1	Long 43 24	Sacks 1 O
RECEIVING Rueben Randle Odell Beckham, Jr. Kadron Boone James Wright Spencer Ware Deangelo Peterson	No. 5 2 2 1 1	Yds. 121 40 28 20 10 9	TD 0 1 0 1 1	Long 43 11 19 13 10 9			
PUNTING D.J. Howard	No. 3	Yds. 123	Avg. 41.0	Long 53	2 2		
FIELD GOALS Drew Alleman	Att. 1	Made O	Long O	KICKS Misse	-		

	Punts			Kicka	offs		Intercepted		
ALL RETURNS	No.	Yds.	Lg.	No.	Yds.	Lg.	No.	Yds.	Lg.
Rueben Randle	1	-8	0	0	0	0	0	0	0
Tyrann Matheiu	1	3	З	0	0	0	0	0	0
Odell Beckham, Jr.	1	0	0	0	0	0	0	0	0
Jarvis Landry	1	31	31	0	0	0	0	0	0
Deangelo Peterson	0	0	0	1	5	5	0	0	0
Michael Brockers	0	0	0	0	0	0	1	0	0
Mitch Joseph	0	0	0	1	2	2	0	0	0

Northwestern State

RUSHING Sterling Endsley Rumeall Morris D.J Palmer Justin Aldredge	Att. 4 9 3 1	Gain 9 11 6 1	Lost 1 5 0 0	Net 8 6 1	TD 0 0 0	Long 5 5 6 1			
PASSING Brad Henderson Don Canyon	Att. 26 3	Comp 16 1	Int. 1 0	Yds. 74 25	TD 0 0	Long 17 25	Sacks 1 0	ł	
RECEIVING Justin Aldredge T.C. Henry Sidney Riley Trevor Eikman Louis Hollier D.J Palmer Phillip Harvey	No. 7 2 1 1 1 1	Yds. 58 22 6 9 5 3 1	TD 0 0 0 0 0 0	Long 25 17 4 9 5 3 1					
PUNTING Nic Russo	No. 7	Yds. 239	Avg. 34.1	Long 41	120 1				
FIELD GOALS John Shaughnessy	Att. 1	Made 1	Long 44	KICKS Made:					
	Punts	-		Kicko				cepted	
ALL RETURNS Kevin Shief Phillip Harvey	No. 1 0	Yds. -1 0	Lg. 0 0	No. 2 6	Yds. 33 99	Lg. 17 28	No. 0 0	Yds. 0 0	Lg. 0 0



#3 LSU 19 #25 Mississippi State 6 F

Sept. 15, 2011 Davis Wade Stadium Starkville, Miss. 56,924



Tigers Score 13 Unanswered To Put Away No. 25 Mississippi State on Thursday, 19-6

LSU's defense held Mississippi State to nearly 400 yards below its season average as the third-ranked Tigers used a methodical offensive effort to post a 19-6 Thursday night win over the Bulldogs in Starkville. LSU never trailed in the contest, taking a 3-0 lead midway through the first quarter on a 21-yard Drew Alleman field goal. Mississippi State tied the game at 3-3 on its next possession before another Alleman field goal just before halftime gave the Tigers a 6-3 lead at the break. The Bulldogs tied the game at 6-6 late in the third quarter, before the Tigers closed the game with 13 unanswered points for the victory. First, Alleman broke the tie with a 41-yard field goal with 1:46 left in the third quarter and then Jarrett Lee connected with **Rueben Randle** on a 19-yard TD pass at the 11:56 mark in the fourth quarter to put the Tigers up by 10 at 16-6. Alleman closed the scoring with another field goal at the 2:53 mark. For the game, LSU's defense recorded 15 tackles for losses and five sacks in holding the Bulldogs to just 52 rushing yards and 193 total yards. On 11 possessions, LSU's defense forced a 3-and-out or a turnover seven times. Offensively, Lee completed 21-of-27 passes for 213 yards and one score, while **Spencer Ware** rushed for 107 yards to lead the Tigers rushing attack. LSU finished with 361 yards of total offense (148 rushing, 213 passing) as the Tigers had nearly 38 minutes of nossession time.

-	-
Scor	ina
JUUI	шч

LSU 3 3 3 10 -19 MSU 3 0 3 0 -6 LSU 5:42 10 Alleman 21 FG MSU 0:04 10 DePasquale 26 FG LSU 1:18 20 Alleman 42 FG MSU 5:26 30 DePasquale 42 FG LSU 1:46 30 Alleman 41 FG LSU 11:56 40 Randle 19 pass from Lee (Alleman Kick) LSU 2:53 40 Alleman 29 FG							
LSU 5:42 1Q Alleman 21 FG MSU 0:04 1Q DePasquale 26 FG LSU 1:18 2Q Alleman 42 FG MSU 5:26 3Q DePasquale 42 FG LSU 1:46 3Q Alleman 41 FG LSU 11:56 4Q Randle 19 pass from Lee (Alleman Kick)	LSU	3	3	3	10	- 19	
MSU 0:04 1Q DePasquale 26 FG LSU 1:18 2Q Alleman 42 FG MSU 5:26 3Q DePasquale 42 FG LSU 1:46 3Q Alleman 41 FG LSU 11:56 4Q Randle 19 pass from Lee (Alleman Kick)	MSU	3	0	3	0	- 6	
	MSU LSU MSU LSU LSU	0:04 1:18 5:26 1:46 11:56	10 20 30 30 40		DePasquale Alleman 42 DePasquale Alleman 41 Randle 19 p	26 FG FG 42 FG FG FG pass from L	ee (Alleman Kick)

Team Stats

FIRST DOWNS RUSHING PASSING PENALTY RUSHING ATTEMPTS YARDS GAINED RUSHING YARDS LOST RUSHING VARDS LOST RUSHING NET YARDS RUSHING PASSES ATTEMPTED PASSES COMPLETED HAD INTERCEPTED TOTAL OFFENSIVE PLAYS TOTAL NET YARDS AVERAGE GAIN PER PLAY FUMBLES/LOST PENALTIES/YARDS INTERCEPTIONS/YARDS PUNTS/YARDS AVERAGE PER PUNT	LSU 21 8 11 2 38 159 11 148 213 27 21 1 65 361 5.6 0/0 9/83 2/6 4/149 37.2	MSU 13 4 7 2 34 114 62 52 141 25 59 193 3.3 2/0 6/46 1/-1 6/221 36.8
INTERCEPTIONS/YARDS	2/6	1/-1
PUNTS/YARDS	4/149	6/221

RUSHING Spencer Ware	Att. 22	Gain 109	Lost 2	Net 107	TD 0	Long 23		
Michael Ford J.C. Copeland	13 1	50 0	0	50 0	0 0	11 O		
PASSING Jarrett Lee	Att. 27	Comp 21	Int 1	Yds 213	TD 1	Long 31	Sacks 1	
RECEIVING Odell Beckham, Jr.	No. 8	Yds. 61	TD 0	Long 13				
Rueben Randle	6	98	1	31				
Jarvis Landry	2 1	20 11	0 0	18 11				
James Wright Mitch Joseph	1	7	0	7				
Kadron Boone	ĩ	6	Ō	6				
Michael Ford	1	6	0	6				
Kenny Hilliard	1	4	0	4				
PUNTING D.J. Howard	No. 4	Yds. 149	Avg. 37.2	Long 41	120 1			
FIELD GOALS Drew Alleman	Att. 4	Made 4	Long 42	KICKS Made:	; 21, 42, 4	41, 29		
	Punts	;		Kickof	fs		Interc	epted
ALL RETURNS	No.	Yds.	Lg.	No.	Yds.	Lg.	No.	Yds.
Tyrann Mathieu	2	-8	0	0	0	0	0	0
Morris Claiborne	0 N	0	0	2	55	33	2	6
Ron Brooks	U	0	0	1	16	16	0	0
Mississippi S	itate	•						
RUSHING	Att.	Gain	Lost	Net	TD	Long		
Vick Ballard	10	44	6	38	0	12		
Chris Relf Robert Elliott	16 1	38 9	28 0	10 9	0 0	14 9		
LaDarius Perkins	4	15	8	7	0	15		
Tyler Russell	З	З	20	-17	0	З		
PASSING	Att.	Comp		Yds.	TD	Long	Sacks	
Chris Relf Tyler Russell	17 8	11 4	1 1	96 45	0 0	19 23	4 2	
iyiel Russell	o	4	1	40	U	EÐ	C	
RECEIVING	No.	Yds.	то	Long				
Marcus Green	3	46	0	23 14				
Vick Ballard LaDarius Perkins	3 3	32 2	0	14 3				
Chris Smith	2	21	Ō	18				
Chad Bumphis	2	7	0	5				
Malcolm Johnson	1 1	22	0	22				
Arceto Clark	1	11	0	11				
	No.	Yds.	Avg.	Long	120			
Baker Swedenburg	6	221	36.8	47	1			
FIELD GOALS Derek DePasquale	Att. 2	Made 2	Long 42	KICKS Made:				
	Punts			Kickof	fs		Interc	epted
ALL RETURNS	Punts No.	Yds.	Lg.	Kickof No.	fs Yds.	Lg.	Interc No.	epted Yds.
LaDarius Perkins	No. 0	Yds. O	Ō	No. 3	Yds. 53	20	No. 0	Yds. O
	No.	Yds.		No.	Yds.		No.	Yds.

Adrian Marcus

0 0

Ο

1

Ο

Ο

Ο

Ο

Lg. O

6

Π

Lg. 0 1

Ο

LSU



#2/3 LSU 47 **#16 West Virginia** 21

Sept. 24, 2011 Milan Puskar Stadium Morgantown, W. Va. 62,056



Jarrett Lee Throws For Three Touchdowns As LSU Rolls Over West Virginia, 47-21

F

Jarrett Lee threw for three TD passes as the Tigers rode a balanced offensive attack to post their third win over a top 25 team with a 47-21 victory over 16th-ranked West Virginia in Morgantown. LSU won despite a record-setting passing night by the Mountaineers as they set school records for completions (38) and passing yards (463). LSU wasted little time in jumping on the Mountaineers, scoring on an 11-yard TD pass from Lee to **Rueben Randle** on its first possession. LSU stretched the lead to 13-0 following a 22-yard TD run by Michael Ford. WVU countered with a score, but the Tigers closed the half with 14 straight points to take a 27-7 lead at halftime. Odell Beckham Jr. caught a 52-yard TD pass from Lee for a 20-7 lead and then a defensive highlight reel play from Tyrann Mathieu - on a corner blitz he intercepted a pass that he batted backwards into the air - putting the Tigers at the 1-yard line with less than a minute to go before halftime. LSU scored two plays later for a 27-7 advantage. The Tigers appeared to be on their way to putting the game away on their first possession of the second half, however, a dropped TD pass and then a missed field goal gave WVU new life. The Mountaineers responded with two quick TDs to cut the deficit to 27-21 late in the third quarter. LSU regained the moment on the ensuing kickoff as **Morris Claiborne** raced 99 yards for a TD giving the Tigers a 33-21 cushion. From there it was all LSU as the Tigers tacked on two fourth quarter TDs for the 47-21 victory. The Tigers forced four turnovers, converting TDs on three of those. Spencer Ware led the Tigers with 92 yards on 23 carries, while Ford added 82 yards and 2 TDs on 12 attempts. Lee connected on 16-of-28 passes for 180 yards and a season-best three scores.

Scoring

LSU		13	14	7	13	- 47	
WVU		0	7	14	0	- 21	
LSU	10:05	1Q	Randle	ll pass fro	om Lee (Alle	eman kick)	
LSU	1:49	1Q	Ford 2	2 run (TEAN	1 rush fumb	led)	
WVU	12:30	2Q	Bailey	20 pass fro	om Geno Sm	hith (Bitancur	t kick)
LSU	6:57	2Q	Beckha	am 52 pass	from Lee (J	Alleman kck)	
LSU	0:27	2Q	Clemer	nt 1 pass fr	om Lee (Allı	eman kick)	
WVU	8:40	3Q	Urban	12 pass fro	m Geno Sm	ith (Bitancurt	: kick)
WVU	1:16	ЗQ	D. Garr	ison 1 run (Bitancurt k	ick)	
LSU	1:00	ЗQ	Claibor	me 99 retu	rn (Alleman	kick)	
LSU	9:55	4Q	Ford 15	5 run (Lee p	ass failed)		
LSU	3:03	4Q	Blue 18	3 run (Allem	nan kick)		

wvu

28 3

78 8

-70 463

533 6.1 3/2

10/73 0/0 6/232 38.7 0/0 6/100 26:38 7/17 1/2

0/0

Team Stats

	LSU
FIRST DOWNS	19
RUSHING	9
PASSING	8
PENALTY	2
RUSHING ATTEMPTS	41
YARDS GAINED RUSHING	204
YARDS LOST RUSHING	18
NET YARDS RUSHING	186
NET YARDS PASSING	180
PASSES ATTEMPTED	28
PASSES COMPLETED	16
HAD INTERCEPTED	0
TOTAL OFFENSIVE PLAYS	69
TOTAL NET YARDS	366
AVERAGE GAIN PER PLAY	5.3
FUMBLES/LOST	1/0
PENALTIES/YARDS	5/45
INTERCEPTIONS/YARDS	2/25
PUNTS/YARDS	6/292
AVERAGE PER PUNT	48.7
PUNT RETURNS/YARDS	3/34
KICKOFF RETURNS/YARDS	4/165
POSSESSION TIME	33:22
THIRD-DOWN CONVERSIONS	8/16
FOURTH-DOWN CONVERSIONS	0/0
SACKS BY	0/0

110	Spencer V Michael F Alfred Blu Russell St
JAK.	PASSING Jarrett Le
	RECEIVIN Rueben R

LSU

	Gain	Lost		TD	Long			
1	э	U	э	U	э			
	_				-			
LU	10	0	100	5	JL	0		
No	Vda	тп	lana					
		ī	52					
1	16	0	16					
1	5	0	5					
1		0						
1	5	U	5					
N-	V-1-	A		700				
Att.	Made	Lona	KICKS					
1	0	NA	Missec	l: 30				
Punts			Kickof			Interc	epted	
No.	Yds.	Lg.	No.		Lg.	No.	Yds.	Lg.
								0
								16 9
								0
0	0	0	+		11	0	0	0
Att.	Gain	Lost	Net	то	Long			
10	48	Lost 2	46	TD 1	Long 17			
10 4	48 14	2 0	46 14	1 0	17 7			
10 4 5	48 14 9	2 0 0	46 14 9	1 0 0	17 7 4			
10 4	48 14	2 0	46 14	1 0	17 7			
10 4 5 2	48 14 9 7	2 0 2	46 14 9 5	1 0 0 0	17 7 4 7	Sacks		
10 4 5	48 14 9	2 0 2	46 14 9	1 0 0	17 7 4	Sacks 0		
10 4 5 2 Att.	48 14 9 7 Comp	2 0 2 Int.	46 14 9 5 Yds.	1 0 0 0 TD	17 7 4 7 Long			
10 4 5 2 Att.	48 14 9 7 Comp	2 0 2 Int.	46 14 9 5 Yds.	1 0 0 0 TD	17 7 4 7 Long			
10 4 5 2 Att. 65 No. 11	48 14 9 7 Comp 38 Yds. 187	2 0 2 Int. 2 TD 0	46 14 9 5 Yds. 463 Long 72	1 0 0 0 TD	17 7 4 7 Long			
10 4 5 2 Att. 65 No. 11 8	48 14 9 7 Comp 38 Yds. 187 115	2 0 2 2 Int. 2 TD 0 1	46 14 9 5 Yds. 463 Long 72 20	1 0 0 0 TD	17 7 4 7 Long			
10 4 5 2 Att. 65 No. 11 8 6	48 14 9 7 Comp 38 Yds. 187 115 59	2 0 2 Int. 2 TD 1 0	46 14 9 5 Yds. 463 Long 72 20 20	1 0 0 0 TD	17 7 4 7 Long			
10 4 5 2 Att. 65 No. 11 8 6 4	48 14 9 7 Comp 38 Yds. 187 115 59 26	2 0 2 Int. 2 TD 0 1 0	46 14 9 5 Yds. 463 Long 72 20 20 19	1 0 0 0 TD	17 7 4 7 Long			
10 4 5 2 Att. 65 No. 11 8 6 4 3	48 14 9 7 Comp 38 Yds. 187 115 59 26 33	2 0 2 Int. 2 TD 0 1 0 1	46 14 9 5 Yds. 463 Long 72 20 20 19 16	1 0 0 0 TD	17 7 4 7 Long			
10 4 5 2 Att. 65 No. 11 8 6 4	48 14 9 7 Comp 38 Yds. 187 115 59 26	2 0 2 Int. 2 TD 0 1 0	46 14 9 5 Yds. 463 Long 72 20 20 19	1 0 0 0 TD	17 7 4 7 Long			
10 4 5 2 Att. 65 No. 11 8 6 4 3 3	48 14 9 7 Comp 38 Yds. 187 115 59 26 33 24	2 0 2 Int. 2 TD 0 1 0 1 0	46 14 9 5 Yds. 463 Long 72 20 20 19 16 10	1 0 0 0 TD	17 7 4 7 Long			
10 4 5 2 Att. 65 No. 11 8 6 4 3 3 1	48 14 9 7 Comp 38 Yds. 187 115 59 26 33 24 10	2 0 2 Int. 2 TD 0 1 0 0 1 0 0	46 14 9 5 Yds. 463 72 20 20 20 19 16 10 10	1 0 0 0 TD	17 7 4 7 Long			
10 4 5 2 Att. 65 No. 11 8 6 4 3 3 1 1 1 1	48 14 9 7 Comp 38 Yds. 187 115 59 26 33 24 10 8 1	2 0 2 2 Int. 2 0 1 0 0 1 0 0 0	46 14 9 5 Yds. 463 Long 72 20 20 19 16 10 10 8 1	1 0 0 0 7 0 2	17 7 4 7 Long			
10 4 5 2 Att. 65 No. 11 8 6 4 3 1 1 1 1 No.	48 14 9 7 Comp 38 Yds. 187 115 59 26 33 24 10 8 1 Yds.	2 0 2 2 Int. 2 TD 0 1 0 0 0 0 0 0 0 0 0 0 0 0 0 0 0 0 0	46 14 9 5 Yds. 463 Long 72 20 20 19 16 10 10 8 1 1	1 0 0 7 0 2 2	17 7 4 7 Long			
10 4 5 2 Att. 65 No. 11 8 6 4 3 3 1 1 1 1	48 14 9 7 Comp 38 Yds. 187 115 59 26 33 24 10 8 1	2 0 2 2 Int. 2 0 1 0 0 1 0 0 0	46 14 9 5 Yds. 463 Long 72 20 20 19 16 10 10 8 1	1 0 0 0 7 0 2	17 7 4 7 Long			
10 4 5 2 Att. 65 No. 1 1 1 1 No. 6	48 14 9 7 Comp 38 Yds. 187 115 59 26 33 24 10 8 1 Yds. 232	2 0 2 2 Int. 2 TD 0 1 0 0 0 0 0 0 0 0 0 0 0 0 0 0 0 0 0	46 14 9 5 Yds. 463 Long 72 20 20 19 16 10 10 8 1 1	1 0 0 7 0 2 1 2 0	17 7 4 7 Long			
10 4 5 2 Att. 65 No. 1 1 1 1 No. 6	48 14 9 7 Comp 38 Yds. 187 115 59 26 33 24 10 8 1 Yds. 232	2 0 2 2 Int. 2 TD 0 1 0 0 0 0 0 0 0 0 0 0 0 0 0 0 0 0 0	46 14 9 5 5 Yds. 463 463 20 20 19 16 10 10 10 8 1 Long 58	1 0 0 7 0 2 1 2 0	17 7 4 7 Long			
10 4 5 2 Att. 65 No. 11 8 6 4 3 1 1 1 1 1 No. 6 Att.	48 14 9 7 Comp 38 Yds. 187 115 59 26 33 24 10 8 1 Yds. 232 Yds. 8 1 Yds.	2 0 2 2 Int. 2 TD 0 1 0 0 0 0 0 0 0 0 0 0 0 0 0 0 0 0 0	46 14 9 5 5 Vds. 463 Long 72 20 20 20 20 10 10 8 1 1 Long 58 KICKS	1 0 0 7 0 2 2 1 20 0	17 7 4 7 Long	0		
10 4 5 2 Att. 65 No. 11 8 6 4 3 3 1 1 1 1 No. 6 Att. Pure	48 14 9 7 Comp 38 Yds. 187 115 59 26 33 24 10 8 1 Yds. 232 Yds.	2 0 2 Int. 2 TD 0 1 0 0 0 0 0 0 0 0 0 0 0 0 0 0 0 0 0	46 14 9 5 5 Vds. 463 Long 72 20 20 20 20 10 16 10 10 8 1 Long 58 KICKS	1 0 0 TD 2 I2O 0	17 7 4 7 Long 72	Interc	-	
10 4 5 2 Att. 65 No. 11 8 6 4 3 3 1 1 1 1 No. 6 Att. Pure	48 14 9 7 Comp 38 Yds. 187 115 59 26 33 24 10 8 1 Yds. 232 Yds.	2 0 2 Int. 2 TD 0 1 0 0 0 0 0 0 0 0 0 0 0 0 0 0 0 0 0	46 14 9 5 5 Vds. 463 Long 72 20 20 20 20 10 16 10 10 8 1 Long 58 KICKS	1 0 0 TD 2 I2O 0	17 7 4 7 Long 72	Interc	Yds.	
10 4 5 2 Att. 65 No. 11 8 6 4 3 3 1 1 1 1 No. 6 Att. Pure	48 14 9 7 Comp 38 Yds. 187 115 59 26 33 24 10 8 1 Yds. 232 Yds.	2 0 2 Int. 2 TD 0 1 0 0 0 0 0 0 0 0 0 0 0 0 0 0 0 0 0	46 14 9 5 5 Vds. 463 Long 72 20 20 20 20 10 16 10 10 8 1 Long 58 KICKS	1 0 0 TD 2 I2O 0	17 7 4 7 Long	Interc	-	Lg. 0
10 4 5 2 Att. 65 No. 11 8 6 4 3 3 1 1 1 1 No. 6 Att. Purts	48 14 9 7 Comp 38 Yds. 187 115 59 26 33 24 10 8 1 Yds. 232 Yds.	2 0 2 Int. 2 TD 0 1 0 0 0 0 0 0 0 0 0 0 0 0 0 0 0 0 0	46 14 9 5 5 Vds. 463 Long 72 20 20 20 20 10 16 10 10 8 1 Long 58 KICKS	1 0 0 TD 2 I2O 0	17 7 4 7 Long 72	Interc	Yds.	
	1 1 1 No. 6 Att. 1 Punts	23 97 12 83 21 13 Att. Comp 28 16 7 16 1 16 1 16 1 2 No. Yds. 6 292 Att. Made 1 0 Points 9 No. Yds. 6 340 0 340 0 340	23 97 5 21 21 0 42 21 0 42 1 0 42 21 0 42 16 0 5 1 1 20 1 1 21 0 1 43 0 1 5 1 1 1 16 0 1 1 1 1 1 1 1 1 1 1 1 1 1 1 1 1 1 1 1 1 1 1 1 1 1 1 1 1 1 1 1 1 1 1 1 1 1 1 1 1 1 1 1 1	23 97 5 92 12 83 1 82 21 0 1 31 28 0 1 1 28 0 1 1 28 10 1 1 28 1 1 1 18 1 1 1 28 1 52 1 1 16 1 1 28 1 52 1 1 16 1 1 1 1 1 1 1 1 1 1 1 2 2 3 1 1 1 1 1 1 1 1 2 2 1 5 1 1 1 1 1 1 1 1 1 1 1 1 2 2 1 5 3 0 3 3 1 1 1 1 1 1 1 1 1 1 1 1 1 1 1 1	$ \begin{array}{cccccccccccccccccccccccccccccccccccc$	$\begin{array}{cccccccccccccccccccccccccccccccccccc$	23 97 5 92 0 16 12 83 1 82 2 22 2 21 0 21 1 18 3 0 21 1 18 3 Att. Comp Int Yds. TD Long Sacks 28 16 0 180 3 52 0 No. Yds. TD Long Sacks 0 3 0 3 16 52 0 No. Yds. TD Long Sacks 0 1 16 0 11 2 16 1 2 82 1 52 0 1 1 1 1 1 1 1 1 2 0 3 16 1 1 1 1 1 1 1 1 2 0 2 2 1 6 292 48.7 KICKST <td< td=""><td>23 97 5 92 0 16 . 12 83 1 82 2 22 . 2 21 0 21 1 180 . . 4t. 20 J 1 1 180 . . . 28 16 J 10 10 28 16 0 180 80 11 16 .<</td></td<>	23 97 5 92 0 16 . 12 83 1 82 2 22 . 2 21 0 21 1 180 . . 4t. 20 J 1 1 180 . . . 28 16 J 10 10 28 16 0 180 80 11 16 .<





No. 1 LSU Rolls By Kentucky In SEC Home **Opener, 35-7**

Behind another strong defensive outing and a balanced offensive attack, LSU remained undefeated with a 35-7 victory over Kentucky in Tiger Stadium. LSU limited Kentucky to just 155 total yards, 45 in the first half, as the Tigers led from start to finish. LSU finished the game with 348 total yards (179 rushing, 169 passing). LSU punted on six of its eight first half possessions, but the Tigers did manage to take a 14-0 lead at halftime. Jordan Jefferson, in his first action this year, scored on a 1-yard run at the 7:06 mark in the first quarter to give the Tigers a 7-0 lead. LSU extended the lead to 14-0 on a 51-yard TD pass from Jarrett Lee to Odell Beckham Jr. After holding Kentucky to a 3-and-out to start the second half, LSU went 68 yards on 10 plays, capped by a 1-yard run by **Alfred Blue** to stretch the lead to 21-0. The Tigers increased the lead to 28-0 when Tyrann Mathieu recovered a fumble that he forced and raced 23-yards for a TD. Terrence Magee capped the scoring for the Tigers with his first career TD early in the fourth quarter. The Wildcats scored their only points of the game with less than five minutes to go. Blue led the Tigers with 72 yards and one TD on 16 carries, while Lee connected on 8-of-21 passes for 169 yards and a score. LSU held Kentucky to 89 rushing yards and just 66 passing yards.

Scor UK LSU	ing	0 7	0 7	0 14	7 7	- 7 - 35
LSU LSU LSU LSU LSU UK	7:06 11:14 8:07 4:30 10:39 4:22	1Q 2Q 3Q 3Q 4Q 4Q		Blue 1 run (Mathieu 23 Magee 1 ru	1 pass fro Alleman ki I fumble re n (Alleman	m Lee (Alleman kick) ick) ecovery (Alleman kick)


Team Stats

	UK	LSU
FIRST DOWNS	13	18
RUSHING	6	10
PASSING	5	7
PENALTY	2	1
RUSHING ATTEMPTS	39	46
YARDS GAINED RUSHING	135	186
YARDS LOST RUSHING	46	7
NET YARDS RUSHING	89	179
NET YARDS PASSING	66	169
PASSES ATTEMPTED	25	21
PASSES COMPLETED	7	8
HAD INTERCEPTED	0	0
TOTAL OFFENSIVE PLAYS	64	67
TOTAL NET YARDS	155	348
AVERAGE GAIN PER PLAY	2.4	5.2
FUMBLES/LOST	2/1	1/0
PENALTIES/YARDS	6/23	4/32
INTERCEPTIONS/YARDS	0/0	0/0
PUNTS/YARDS	10/424	8/335
AVERAGE PER PUNT	42.4	41.9
PUNT RETURNS/YARDS	2/9	2/30
KICKOFF RETURNS/YARDS	4/99	2/39
POSSESSION TIME	28:47	31:13
THIRD-DOWN CONVERSIONS	3/15	6/15
FOURTH-DOWN CONVERSIONS	1/1	1/1
SACKS BY	0/0	5/24

LSU									
RUSHING	Att.	Gain	Lost	Net	TD	Long			
Alfred Blue Terrence Magee	16 12	72 38	0 0	72 38	1	14 8			
Jordan Jefferson	4	29	Ō	29	1	12			
Michael Ford	9	28	6	22	0	9			
Russell Sheppard	1 4	13 6	0 1	13 5	0	13 3			
Spencer Ware	4	Ь	1	5	U	3			
PASSING	Att.	Comp	Tat	Yds	то	Long	Sacks		
Jarrett Lee	21	Comp 8	0	169	1	Long	O	•	
		-	-		-		-		
RECEIVING	No.	Yds.	TD	Long					
Odell Beckham, Jr.	З	75	1	51					
Russell Shepard	2	35	0	22					
Deangelo Peterson	2	22	0	11					
Rueben Randle	1	37	0	37					
PUNTING	No.	Yds.	Avg.	Long	120				
Brad Wing	8	335	41.9	50	1				
FIELD GOALS	Att.	Made	Long	KICKS	3				
No Attempts									
	Punt			Kicko				epted	
ALL RETURNS	No.	Yds.	Lg.	No.	Yds.	Lg.	No.	Yds.	Lg.
Tyrann Mathieu Morris Claiborne	2 0	30 0	19 0	0 1	0 24	0 24	0	0	0 0
Odell Beckham, Jr.	0	0	0	1	15	15	0	0	0
odon bookiidin, sh	0	0	0	-	10	10	0	0	0
Kantualar									
Kentucky									
RUSHING Josh Clemons	Att. 21	Gain 73	Lost 4	Net 69	TD 0	Long			
Morgan Newton	9	45	12	33	0	14			
Jonathan George	6	16	6	10	n	8			
Maxwell Smith	3	1	24	-23	Ō	1			
PASSING	Att.	Comp		Yds.	TD	Long	Sa	acks	
Morgan Newton	20	6	0 0	57	1	19		3 2	
Maxwell Smith	5	1	U	9	0	9		2	
RECEIVING	No.	Yds.	тр	Long					
Matt Roark	4	19	1	9					
La'Rod King	2	31	0	19					
E.J. Fields	1	16	0	16					
PUNTING	No.	Yds. 424	Avg. 42.4	Long 64	120 1				
Ryan Tydlacka	10	424	42.4	64	1				
FIELD GOALS	Att.	Made	Long	KICKS					
No Attempts	ALL.	waue	LUNG	KICK	,				
	Punt			Kicko				epted	
ALL RETURNS	No.	Yds.	Lg.	No.	Yds. O	Lg. 0	No. 0	Yds.	Lg. 0
Randall Burden									
Mychal Bailey	2 N	9 N	5 N	0 3				0 N	
Mychal Bailey Winston Guy	0	9 0 0	5 0 0	U 3 1	66 33	23 33	0	0 0	0 0

- -





Ware Leads LSU Rushing Attack Past No. 17 Florida, 41-11

Spencer Ware rushed for a career-high 109 yards and 2 TDs and the Tiger defense limited Florida to just 213 yards as LSU rolled to 41-11 win over the 17th-ranked Gators in Tiger Stadium, LSU scored on four of its first five possessions - including a 46-yard TD pass from Jarrett Lee to Rueben Randle on the Tigers' second offensive play of the game. LSU quickly built a 14-0 lead on a 2-yard run by Ware at the 6:40 mark in the first quarter. **Drew Alleman** added a 35-yard field goal and Ware an 8-yard TD run as the Tigers built a 24-0 first half lead. Florida kicked a field goal just before halftime as the Tigers led 24-3 at intermission. Florida scored its only TD of the game late in the third quarter to cut the deficit to 27-11, but the Tigers responded with a TD on its next possession to put the game out of reach at 34-11. Alfred Blue closed out the scoring with a 2-yard run with just over a minute left in the game. LSU's defense held Florida to nine first downs as the Gators completed just 9 passes for a total of 113 yards passing. LSU had its best offensive showing of the season, totaling 453 total yards (238 rushing, 253 passing). Lee connected on 7-of-10 passes for 154 yards and one score, while Jordan Jefferson connected on 3-of-4 attempts for 61 yards and a score. Blue added 70 rushing yards and 1 TD for the Tigers. Defensively, Tyrann Mathieu had 6 tackles, including one for a 7-yard loss, and an interception.

Scoring

UF		0	з	8	0	- 11				
LSU		14	10	з	14	- 41				
LSU	11:55	1Q		Randle 46 pass from Lee (Alleman kick)						
LSU	6:40	1Q		Ware 2 run (Alleman kick)						
LSU	13:22	2Q		Alleman 35 FG						
LSU	6:50	2Q		Ware 8 rur	n (Alleman ki	ck)				
UF	0:08	2Q		Sturgis 34	FG					
LSU	4:40	3Q		Alleman 23	B FG					
UF	0:40	3Q		Debose 65	i pass from l	Brissett (Rai	iney rush)			
LSU	12:20	4Q		Joseph 2 p	ass from Je	fferson (Alle	man kick)			
LSU	1:27	4Q		Blue 2 run	(Alleman kic	:k)				

Team Stats

FIRST DOWNS RUSHING PASSING PENALTY RUSHING ATTEMPTS YARDS GAINED RUSHING YARDS CAINED RUSHING NET YARDS RUSHING NET YARDS RUSHING PASSES ATTEMPTED PASSES COMPLETED HAD INTERCEPTED	UF 9 5 3 1 32 124 11 113 100 16 9 2	LSU 20 10 7 3 49 253 15 238 215 14 10 0
NET YARDS RUSHING	113	238
NET YARDS PASSING	100	215
PASSES ATTEMPTED	16	14
HAD INTERCEPTED	2	0
TOTAL OFFENSIVE PLAYS	48	63
TOTAL NET YARDS	213	453
AVERAGE GAIN PER PLAY	4.4	7.2
FUMBLES/LOST	2-0	0-0
PENALTIES/VARDS	12/90	9/65
INTERCEPTIONS/VARDS	0/0	2/17
PUNTS/VARDS	6/224	3/136
AVERAGE PER PUNT	37.3	45.3
PUNT RETURNS/VARDS	2/7	3/15
KICKOFF RETURNS/YARDS POSSESSION TIME THIRD-DOWN CONVERSIONS FOURTH-DOWN CONVERSIONS SACKS BY	6/139 24:20 2/11 1/2 1/8	3/13 3/42 35:40 6/13 1/1 1/5

LSU									
RUSHING	Att.	Gain	Lost	Net	TD	Long			
Spencer Ware	24	113	4	109	2	18			
Alfred Blue	14	73	3	70	1	20			
Jordan Jefferson	4	7	0	7	0	3			
Terrence Magee Brad Wing	3 1	9 44	0 0	9 44	0 0	6 44			
Kenny Hilliard	1	5	Ö	5	Ö	5			
Michael Ford	1	2	0	2	0	2			
PASSING	Att.	Comp	Int	Yds	TD	Long	Sacks		
Jarrett Lee	10	7 .	0	154	1	57	1		
Jordan Jefferson	4	3	0	61	1	37	0		
RECEIVING	No.	Yds.	TD	Long					
Rueben Randle	4	127	1	57					
Russell Shepard Deangelo Peterson	2 1	41 22	0 0	37 22					
Kadron Boone	1	21	Ö	21					
Mitch Joseph	1	2	1	2					
Spencer Ware	1	2	0	2					
PUNTING	No.	Yds.	Avg.	Long	120				
Brad Wing	З	117	39	45	1				
FIELD GOALS	Att.		Long	KICKS					
Drew Alleman	2	2	35	made:	35, 23				
	Punts			Kicko			Interc	-	
ALL RETURNS	No.	Yds.	Lg.	No.	Yds.	Lg.	No.	Yds.	Lg.
Tyrann Mathieu Rueben Randle	2 1	12 3	9 3	0 0	0 0	0 0	1 0	0 0	0 0
Morris Claiborne	Ō	Ō	Ō	2	33	19	Ō	Ō	Ō
Chase Clement	0	0	0	1	9	9	0	0	0
Brondon Toylor									17
Brandon Taylor	0	0	0	0	0	0	1	17	τı
Brandon rayior	U	U	U	U	U	U	1	17	11
	U	U	U	U	U	U	1	17	11
Florida							1	17	11
	Att.	Gain	Lost	Net	то	Long	1	17	11
Florida							I	17	17
Florida RUSHING Chris Rainey Mikke Gillislee Trey Burton	Att. 13 9 5	Gain 53 56 9	Lost 1 0 2	Net 52 56 7	TD 0 0	Long 25 15 4	1	17	11
Florida RUSHING Chris Rainey Mike Gillislee Trey Burton Jeff Demps	Att. 13 9 5 2	Gain 53 56 9 3	Lost 1 0 2 3	Net 52 56 7 0	TD 0 0 0	Long 25 15 4 3	1	17	11
Florida RUSHING Chris Rainey Mike Gillislee Trey Burton Jeff Demps Hunter Joyer	Att. 13 9 5 2 1	Gain 53 56 9 3 0	Lost 1 0 2 3 0	Net 52 56 7 0 0	TD 0 0 0 0	Long 25 15 4 3 0	1	17	11
Florida RUSHING Chris Rainey Mike Gillislee Trey Burton Jeff Demps	Att. 13 9 5 2	Gain 53 56 9 3	Lost 1 0 2 3	Net 52 56 7 0	TD 0 0 0	Long 25 15 4 3	1	17	11
Florida RUSHING Chris Rainey Mike Gillislee Trey Burton Jeff Demps Hunter Joyer Jacoby Brissett	Att. 13 9 5 2 1 2	Gain 53 56 9 3 0 3	Lost 1 2 3 0 5	Net 52 56 7 0 -2	TD 0 0 0 0 0 0	Long 25 15 4 3 0 3			11
Florida RUSHING Chris Rainey Mike Gillislee Trey Burton Jeff Demps Hunter Joyer	Att. 13 9 5 2 1	Gain 53 56 9 3 0	Lost 1 2 3 0 5	Net 52 56 7 0 0	TD 0 0 0 0	Long 25 15 4 3 0	1 Sacks 1		11
Florida RUSHING Chris Rainey Mike Gillislee Trey Burton Jeff Demps Hunter Joyer Jacoby Brissett PASSING	Att. 13 9 5 2 1 2 Att.	Gain 53 56 9 3 0 3 Comp	Lost 1 2 3 0 5 Int.	Net 52 56 7 0 -2 Yds.	TD 0 0 0 0 0 0 TD	Long 25 15 4 3 0 3 Long	Sacks		11
Florida RUSHING Chris Rainey Mike Gillislee Trey Burton Jeff Demps Hunter Joyer Jacoby Brissett PASSING Jacoby Brissett	Att. 13 9 5 2 1 2 Att. 14	Gain 53 56 9 3 0 3 Comp 8	Lost 1 2 3 0 5 Int. 2	Net 52 56 7 0 -2 Yds. 94	TD 0 0 0 0 0 0 TD 1	Long 25 15 4 3 0 3 Long 65	Sacks 1		11
Florida RUSHING Chris Rainey Mike Gillislee Trey Burton Jeff Demps Hunter Joyer Jacoby Brissett PASSING Jacoby Brissett Trey Burton RECEIVING	Att. 13 9 2 1 2 Att. 14 2 No.	Gain 53 56 9 3 0 3 Comp 8 1 Yds.	Lost 1 2 3 5 5 Int. 2 0	Net 52 56 7 0 -2 Yds. 94 6 Long	TD 0 0 0 0 0 0 TD 1	Long 25 15 4 3 0 3 Long 65	Sacks 1		11
Florida RUSHING Chris Rainey Mike Gillislee Trey Burton Jeff Demps Hunter Joyer Jacoby Brissett PASSING Jacoby Brissett Trey Burton RECEIVING Trey Burton	Att. 13 9 2 1 2 Att. 14 2 No. 3	Gain 53 56 9 3 0 3 Comp 8 1 1 Yds. 14	Lost 1 2 3 0 5 5 Int. 2 0 TD 0	Net 52 56 7 0 -2 Yds. 94 6 Long 10	TD 0 0 0 0 0 0 TD 1	Long 25 15 4 3 0 3 Long 65	Sacks 1		11
Florida RUSHING Chris Rainey Mike Gillislee Trey Burton Jeff Demps Hunter Joyer Jacoby Brissett PASSING Jacoby Brissett Trey Burton RECEIVING Trey Burton Jordan Reed	Att. 13 9 5 2 1 2 4 14 2 No. 3 2	Gain 53 56 9 3 0 3 Comp 8 1 Yds. 14 8	Lost 1 0 2 3 0 5 5 Int. 2 0 TD 0 0	Net 52 56 7 0 -2 Yds. 94 6 Long 10 7	TD 0 0 0 0 0 0 TD 1	Long 25 15 4 3 0 3 Long 65	Sacks 1		11
Florida RUSHING Chris Rainey Mike Gillislee Trey Burton Jeff Demps Hunter Joyer Jacoby Brissett PASSING Jacoby Brissett Trey Burton RECEIVING Trey Burton	Att. 13 9 2 1 2 Att. 14 2 No. 3	Gain 53 56 9 3 0 3 Comp 8 1 1 Yds. 14	Lost 1 2 3 0 5 5 Int. 2 0 TD 0	Net 52 56 7 0 -2 Yds. 94 6 Long 10	TD 0 0 0 0 0 0 TD 1	Long 25 15 4 3 0 3 Long 65	Sacks 1		11
Florida RUSHING Chris Rainey Mike Gillislee Trey Burton Jeff Demps Hunter Joyer Jacoby Brissett PASSING Jacoby Brissett Trey Burton RECEIVING Trey Burton Jordan Reed Chris Rainey	Att. 13 5 2 1 2 Att. 14 2 No. 3 2 2 2	Gain 53 56 9 3 0 3 Comp 8 1 Yds. 14 8 -1	Lost 1 0 2 3 0 5 5 Int. 2 0 TD 0 0 0	Net 52 56 7 0 -2 Yds. 94 6 Long 10 7 6	TD 0 0 0 0 0 0 TD 1	Long 25 15 4 3 0 3 Long 65	Sacks 1		11
Florida RUSHING Chris Rainey Mike Gillislee Trey Burton Jeff Demps Hunter Joyer Jacoby Brissett PASSING Jacoby Brissett Trey Burton PRECEIVING Trey Burton Jordan Reed Chris Rainey Andre Debose	Att. 13 5 2 1 2 Att. 14 2 No. 3 2 2 1	Gain 53 56 9 3 0 3 Comp 8 1 Yds. 14 8 -1 65	Lost 1 2 3 5 Int. 2 0 TD 0 0 1	Net 52 56 7 0 -2 Yds. 94 6 10 7 6 55	TD 0 0 0 0 0 0 TD 1	Long 25 15 4 3 0 3 Long 65	Sacks 1		11
Florida RUSHING Chris Rainey Mike Gillislee Trey Burton Jeff Demps Hunter Joyer Jacoby Brissett PASSING Jacoby Brissett Trey Burton PRECEIVING Trey Burton Jordan Reed Chris Rainey Andre Debose	Att. 13 5 2 1 2 Att. 14 2 No. 3 2 2 1	Gain 53 56 9 3 0 3 Comp 8 1 Yds. 14 8 -1 65	Lost 1 2 3 5 Int. 2 0 TD 0 0 1	Net 52 56 7 0 -2 Yds. 94 6 10 7 6 55	TD 0 0 0 0 0 0 TD 1	Long 25 15 4 3 0 3 Long 65	Sacks 1		11
Florida RuSHING Chris Rainey Mike Gillislee Trey Burton Jeff Demps Hunter Joyer Jacoby Brissett PASSING Jacoby Brissett Trey Burton RECEIVING Trey Burton Jordan Reed Chris Rainey Andre Debose Frankie Hammond	Att. 13 9 2 1 2 Att. 14 2 No. 3 2 2 1 1	Gain 53 56 9 3 0 3 Comp 8 1 Yds. 14 8 -1 65 14	Lost 1 2 3 0 5 5 Int. 2 0 0 0 0 1 0 1	Net 52 56 7 0 -2 Yds. 94 6 10 7 6 5 14	TD 0 0 0 0 0 0 0 7 0 1 0	Long 25 15 4 3 0 3 Long 65	Sacks 1		11
Florida RUSHING Chris Rainey Mike Gillislee Trey Burton Jeff Demps Hunter Joyer Jacoby Brissett PASSING Jacoby Brissett Trey Burton RECEIVING Trey Burton Jordan Reed Chris Rainey Andre Debose Frankie Hammond	Att. 13 9 5 1 2 Att. 14 2 No. 3 2 2 1 1 No.	Gain 53 56 9 3 0 3 Comp 8 1 Yds. 14 8 -1 65 14 Yds.	Lost 1 0 2 3 0 5 5 Int. 2 0 0 0 0 0 0 0 1 0 0 0 0 0 0 0 0 0 0 0	Net 52 56 7 0 -2 Yds. 94 6 10 7 6 65 14	TD 0 0 0 0 0 0 1 0 0 1 0 1 0 1	Long 25 15 4 3 0 3 Long 65	Sacks 1		11
Florida RUSHING Chris Rainey Mike Gillislee Trey Burton Jeff Demps Hunter Joyer Jacoby Brissett PASSING Jacoby Brissett Trey Burton RECEIVING Trey Burton Jordan Reed Chris Rainey Andre Debose Frankie Hammond PUNTING David Lerner FIELD GOALS	Att 13 5 2 1 2 Att. 14 2 No. 3 2 2 1 1 No. 6 Att.	Gain 53 56 9 3 0 3 Comp 8 1 Yds. 14 8 -1 65 14 Yds. 224 Made	Lost 1 2 3 0 5 Int. 2 0 TD 0 0 1 0 Avg. 37.3 Long	Net 52 56 7 0 0 -2 Yds. 94 6 Long 10 7 6 6 514 Long 42 KICKS	TD 0 0 0 0 0 0 0 0 0 0 0 0 0 0 0 0 0 0 0	Long 25 15 4 3 0 3 Long 65	Sacks 1		11
Florida RUSHING Chris Rainey Mike Gillislee Trey Burton Jeff Demps Hunter Joyer Jacoby Brissett Dacoby Brissett Trey Burton RECEIVING Trey Burton Jordan Reed Chris Rainey Andre Debose Frankie Hammond	Att. 13 9 5 2 1 2 Att. 1 2 No. 5 2 2 1 1 No. 6	Gain 53 56 9 3 0 3 Comp 8 1 Yds. 14 Yds. 224	Lost 1 2 3 5 Int. 2 0 0 1 0 2 3 7 0 0 1 0 3 7.3	Net 52 56 7 0 -2 Yds. 94 6 5 10 7 6 6 5 14 42	TD 0 0 0 0 0 0 0 0 0 0 0 0 0 0 0 0 0 0 0	Long 25 15 4 3 0 3 Long 65	Sacks 1		11
Florida RUSHING Chris Rainey Mike Gillislee Trey Burton Jeff Demps Hunter Joyer Jacoby Brissett PASSING Jacoby Brissett Trey Burton RECEIVING Trey Burton Jordan Reed Chris Rainey Andre Debose Frankie Hammond PUNTING David Lerner FIELD GOALS	Att. 13 9 5 2 1 2 Att. 14 2 No. 3 2 2 1 1 No. 6 Att. 1	Gain 53 56 9 3 0 3 Comp 8 1 Yds. 14 8 -1 65 14 14 Yds. 224 Made 1	Lost 1 2 3 0 5 Int. 2 0 TD 0 0 1 0 Avg. 37.3 Long	Net 52 56 7 0 -2 94 6 5 10 7 6 65 14 14 Long 42 KICKS made:	TD 0 0 0 0 0 0 1 0 1 0 1 3 3 4	Long 25 15 4 3 0 3 Long 65	Sacks 1 0		11
Florida RUSHING Chris Rainey Mike Gillislee Trey Burton Jeff Demps Hunter Joyer Jacoby Brissett Trey Burton Bacoby Brissett Trey Burton Jordan Reed Chris Rainey Andre Debose Frankie Hammond PUNTING David Lerner FIELD GOALS Caleb Sturgis	Att 13 9 5 2 1 2 Att 1 4 2 2 1 1 No 6 Att 1 Punts	Gain 53 56 9 3 0 3 Comp 8 1 Yds. 14 Yds. 224 Yds. 224 Made 1	Lost 1 0 2 3 0 5 5 Int. 2 0 0 0 0 1 0 0 2 37.3 2 4	Net 52 56 7 0 0 -2 94 6 5 10 7 6 65 14 14 Long 42 KICKS made:	TD 0 0 0 0 0 0 0 0 0 0 0 0 0 0 0 0 0 0 0	Long 25 15 4 3 0 3 Long 65 6	Sacks 1 0	epted	
Florida RUSHING Chris Rainey Mike Gillislee Trey Burton Jeff Demps Hunter Joyer Jacoby Brissett PASSING Jacoby Brissett Trey Burton RECEIVING Trey Burton Jordan Red Chris Rainey Andre Debose Frankie Hammond PUNTING David Lerner FIELD GOALS Caleb Sturgis	Att. 13 9 5 1 2 Att. 14 8 No. 3 2 2 1 1 No. 6 Att. 1 No. 7 Unts No.	Gain 53 56 9 3 0 3 Comp 8 1 Yds. 14 8 -1 65 14 Yds. 224 Made 1 S Yds.	Lost 1 0 2 3 0 5 Int. 2 0 TD 0 0 1 0 Avg. 34 Lg.	Net 52 56 7 0 -2 Yds. 94 6 5 10 7 6 6 5 14 Long 42 KICKE made: Kickot No.	TD 0 0 0 0 0 1 0 1 0 1 0 1 3 4 1 3 4 1 3 4	Long 25 15 4 3 0 3 Long 65 6	Sacks 1 0 Interco No.	:epted Yds.	Lg.
Florida RUSHING Chris Rainey Mike Gillislee Trey Burton Jeff Demps Hunter Joyer Jacoby Brissett Trey Burton Bacoby Brissett Trey Burton Jordan Reed Chris Rainey Andre Debose Frankie Hammond PUNTING David Lerner FIELD GOALS Caleb Sturgis	Att 13 9 5 2 1 2 Att 1 4 2 2 1 1 No 6 Att 1 Punts	Gain 53 56 9 3 0 3 Comp 8 1 Yds. 14 Yds. 224 Yds. 224 Made 1	Lost 1 0 2 3 0 5 5 Int. 2 0 0 0 0 1 0 0 2 37.3 2 4	Net 52 56 7 0 0 -2 94 6 5 10 7 6 65 14 14 Long 42 KICKS made:	TD 0 0 0 0 0 0 0 0 0 0 0 0 0 0 0 0 0 0 0	Long 25 15 4 3 0 3 Long 65 6	Sacks 1 0	epted	
Florida RUSHING Chris Rainey Mike Gillislee Trey Burton Jeff Demps Hunter Joyer Jacoby Brissett PASSING Jacoby Brissett Trey Burton RECEIVING Trey Burton RECEIVING Trey Burton Boria Read Chris Rainey Andre Debose Frankie Hammond PUNTING David Lerner FIELD GOALS Caleb Sturgis ALL RETURNS Chris Rainey Andre Debose Mike Gillislee	Att. 13 9 5 2 1 2 Att. 1 No. 3 2 2 1 1 No. 6 Att. 1 Punts No. 2 0 0	Gain 53 56 9 3 0 3 Comp 8 1 Yds. 224 Yds. 224 Yds. 224 Made 1 S Yds. 224	Lost 1 0 2 3 0 5 Int. 2 0 0 1 0 1 0 1 0 1 0 1 0 1 0 1 0 1 0 1 1 0 1 1 1 1 1 1 1 1 1 1 1 1 1	Net 52 56 7 0 -2 Yds. 94 6 5 10 7 6 6 5 14 Long 42 KICKS made: Kickol No. 1 4	TD 0 0 0 0 1 0 1 0 1 3 4 ffs 74s. 37 83 19	Long 25 15 4 3 0 3 Long 65 6 4 5 7 19	Sacks 1 0 Interc No. 0 0	epted Yds. 0 0	Lg. 0 0
Florida RUSHING Chris Rainey Mike Gillislee Trey Burton Jeff Demps Hunter Joyer Jacoby Brissett Trey Burton Bacoby Brissett Trey Burton Ordan Reed Chris Rainey Andre Debose Frankie Hammond PUNTING David Lerner FIELD GOALS Caleb Sturgis	Att 13 9 5 2 1 2 Att 1 4 2 2 1 1 No 6 Att 1 Punt: No. 2 0	Gain 53 56 9 3 0 3 Comp 8 1 Yds. 224 Yds. 224 Made 1 Yds. 224 Yds. 7 0	Lost 1 0 2 3 0 5 Int. 2 0 0 0 0 0 1 0 Avg. 37.3 Long 34 Lg. 7 0	Net 52 56 7 0 -2 94 6 5 14 Long 42 KICKS made: KiCkot No. 1 4	TD 0 0 0 0 0 7 0 1 0 1 0 1 3 3 4 1 20 1 3 3 4 7 83	Long 25 15 4 3 3 Long 65 6 5 4 37 25	Sacks 1 0 Interc No. 0	Yds. 0	Lg. 0





Dominant Second Half Lifts No. 1 LSU Past Tennessee. 38-7

Jarrett Lee tossed three touchdown passes and Spencer Ware rushed for a score and caught a pass for a TD as top-ranked LSU used a dominating second half to post a 38-7 win over Tennessee in Knoxville. The 31-point win marked the largest margin of victory by the Tigers over the Vols. LSU never trailed in the contest as the Tigers accounted for 38 minutes of possession time, including 22 of a possible 30 minutes in the second half. After a scoreless first quarter, LSU took a 7-0 lead on a 5-yard TD pass from Lee to Rueben Randle. Morris Claiborne setup LSU's first score after returning an interception 89-yards to the Tennessee 5-yard line. LSU increased the lead to 14-0 five minutes later when Ware scampered 13 yards on a screen pass for a TD. Tennessee responded with a TD to cut the lead to 14-7, but a Drew Alleman 18yard field goal just before half gave the Tigers a 17-7 lead at intermission. The second half was all LSU as the Tigers scored TDs on all three of their possessions. LSU had TD scoring drives of 12 plays, 66yards, 7:01; 16 plays, 99 yards, 8:44; and 10 plays, 65 yards, 6:08 in the second half. LSU ran 38 plays in the second half compared to just 19 for the Vols. LSU also outgained Tennessee 222-66 in the second half as the Tigers outscored the Vols 21-0 in the final 30 minutes of the contest. Ware led the Tigers with 80 rushing yards and a score. Lee connected on 13-of-17 passes for 138 yards and a career-high tying three scores. **Brandon Taylor** led LSU with 10 tackles.

Scorir LSU UT	ng	0	17 7	7 0	14 0	-38 -7
LSU LSU UT LSU LSU LSU LSU	14:56 10:01 2:24 0:15 7:53 8:55 1:35	2Q 2Q 2Q 2Q 3Q 4Q 4Q		Ware 13 pa Poole 2 rur Alleman 18 Ware 1 run Jefferson 3	ass from Lee n (Palardy ki FG (Alleman ki 3 run (Allema	ck)

Team Stats

	LSU	UT
FIRST DOWNS	24	11
RUSHING	14	5
PASSING	6	5
PENALTY	4	1
RUSHING ATTEMPTS	49	29
YARDS GAINED RUSHING	245	130
YARDS LOST RUSHING	8	19
NET YARDS RUSHING	237	111
NET YARDS PASSING	146	128
PASSES ATTEMPTED	20	20
PASSES COMPLETED	14	6
HAD INTERCEPTED	0	2
TOTAL OFFENSIVE PLAYS	69	49
TOTAL NET YARDS	383	239
AVERAGE GAIN PER PLAY	5.6	4.9
FUMBLES/LOST	0/0	0/0
PENALTIES/YARDS	8/61	6/68
INTERCEPTIONS/YARDS	2/99	0/0
PUNTS/YARDS	4/180	5/189
AVERAGE PER PUNT	45.0	37.8
PUNT RETURNS/YARDS	3/32	0/0
KICKOFF RETURNS/YARDS	2/68	5/135
POSSESSION TIME	38:19	21:41
THIRD-DOWN CONVERSIONS	6/12	4/10
FOURTH-DOWN CONVERSIONS	1/1	0/1
SACKS BY	0/0	1/3

LSU									
RUSHING	Att.	Gain	Lost	Net	TD	Long			
Spencer Ware	23	84	4	80	1	16			
Jordan Jefferson	14 5	77 35	4 0	73 35	1 0	18 13			
Michael Ford Russell Shepard	2	35 19	0	35 19	0	13			
Alfred Blue	4	17	0	17	0	8			
Kenny Hilliard	i	13	Ö	13	Ö	13			
PASSING	Att.	Comp	Int	Yds	TD	Long	Sacks		
Jarrett Lee	17	13	0	138	3	45	0		
Jordan Jefferson	3	1	0	8	0	8	1		
RECEIVING	No.	Yds.	TD	Long					
Rueben Randle Odell Beckham Jr.	5 4	86 24	1 0	45 8					
Deangelo Peterson	2	8	0	7					
Russell Shepard	1	14	1	14					
Spencer Ware	1	13	1	13					
Kenny Hilliard	1	1	Ō	1					
PUNTING	No.	Yds.	Avg.	Long	120				
Brad Wing	4	180	45.0	53	2				
FIELD GOALS	Att.	Made	long	KICKS					
Drew Alleman	1	1	18	made:					
	Punts	5		Kicko	ffs		Interc	epted	
ALL RETURNS	No.	Yds.	Lg.	No.	Yds.	Lg.	No.	Yds.	Lg.
Tyrann Mathieu	2	22	12	0	0	0	0	0	0
Odell Beckham Jr.	1	10	10	1	34	34	0	0	0
Morris Claiborne	0	0	0	1	34	34	1	89	89
Eric Reid	0	0	0	0	0	0	1	10	10
Tennessee									
RUSHING	Att.	Gain	Lost	Net	TD	Long			
Tauren Poole	19	80	10	70	1	22			
Marlin Lane	6	43	0	43	0	18			
Rajion Neal	1	5	0	5	0	5			
PASSING	Att.	Comp	Tet	Yds.	то	Lona	Sacks		
Matt Simms	20	6	2	128	0	44	0		
RECEIVING	No.	Yds.	TD	Long					
Da'Rick Rogers	З	63	0	44					
Rajion Neal	1	38	0	38					
Devrin Young	1	21	0	21					
Ben Bartholomew	1	6	0	6					
PUNTING	No.	Yds.	Avg.	Long	120				
Matt Darr	4	147	36.8	41	5	Ο			
Michael Palardy	1	42	42.0	42	0	0			
FIELD GOALS	Att.	Made	Long	KICKS	6				
No Attempts									
	Punts	5		Kicko	ffs		Interc	epted	
ALL RETURNS	No.	Yds.	Lg.	No.	Yds.	Lg.	No.	Yds.	Lg.
Dovrin Voung	Π	Π	n ⁻	5	135	60	0	0	n

СП

Devrin Young

Lg. No. Yds. Lg. No. Yds. Lg. No. Yds. п п п 5 135 ดัก п п

#19/23 Auburn 10 #1/2 LSU 45

Oct. 22, 2011 Tiger Stadium Baton Rouge, La. 93,098



No. 1 LSU Dominates Defending National Champion Auburn, 45-10

F

SU

Jarrett Lee threw for 165 yards and a pair of TDs and true freshman Kenny Hilliard had his breakout game, rushing for 65 yards and two scores, as LSU rolled to a 45-10 win over 19th-ranked Auburn in Tiger Stadium. Playing without five starters for various reasons, LSU wasted little time in taking control of the game as the Tigers drove 76 yards on their first possession to take a 7-0 lead on a 9-yard run by Hilliard. After Auburn pulled to within 7-3 on a field goal late in the first quarter, LSU scored 38 unanswered points. Rueben Randle caught a 42-yard TD pass from Jordan Jefferson with five minutes left in the first half and then hauled in a 46-yard scoring pass from Lee with 40 seconds left in the second quarter as the Tigers led 21-3 at halftime. LSU blew the game open early in the third quarter, scoring three TDs in a two-minute span, extending a 21-3 lead to 42-3 at the 7:27 mark in the third quarter following a 28-yard interception return for a TD by **Ron Brooks**. LSU's other scores during that 21-point burst came on a 10-yard pass from Lee to **Russell Shepard** and a 1-yard run by Hilliard. Drew Alleman kicked a 36-yard field goal early in the fourth quarter for the Tigers. Auburn got its only TD of the game on LSU's second team defense with just over two minutes left in the game. For the game, LSU racked up 393 total yards (174 rushing, 219 passing), while holding Auburn to only 248 total yards. Michael Ford led the Tigers with 82 rushing yards, while Randle caught five passes for 106 yards and a pair of scores. LSU went without an offensive turnover for the fifth straight game.

Scoring

AU	-	з	0	0	7	- 10					
LSU		7	14	21	З	- 45					
LSU	11:13	1Q		Hilliard 9 run (Alleman kick)							
AU	1:26	1Q		Parkey 42 FG							
LSU	5:00	2Q		Randle 42 pass from Jefferson (Alleman kick)							
LSU	0:40	2Q		Randle 46	pass from I	Lee (Alleman kicl	k]				
LSU	9:51	3Q		Shepard 10	pass from	ı Lee (Alleman ki	ck)				
LSU	8:12	3Q		Hilliard 1 ru	n (Alleman	kick)					
LSU	7:27	3Q		Brooks 28	INT return	(Alleman kick)					
LSU	13:56	4Q		Alleman 36	FG						
AU	2:22	40		McCalebb a	2 run (Park	ev kick)					

FIRST DOWNS RUSHING PASSING PENALTY RUSHING ATTEMPTS YARDS GAINED RUSHING YARDS LOST RUSHING NET YARDS RUSHING NET YARDS PASSING PASSES ATTEMPTED PASSES COMPLETED HAD INTERCEPTED TOTAL OFFENSIVE PLAYS TOTAL NET YARDS AVERAGE GAIN PER PLAY FUMBLES/LOST PENALTIES/YARDS INTERCEPTIONS/YARDS	AU 18 6 9 3 146 59 87 161 24 14 158 248 4.3 2/1 7/51 0/0 7/246	LSU 23 10 9 4 36 187 13 174 219 23 16 0 559 393 6.7 0/0 5/60 1/28 4/205
FUMBLES/LOST	2/1	0/0
PENALTIES/YARDS	7/51	5/60
INTERCEPTIONS/YARDS	0/0	1/28

LSU									
RUSHING	Att.	Gain	Lost	Net	TD	Long			
Michael Ford	12 10	82 65	0 0	82 65	0 2	23 25			
Kenny Hilliard Alfred Blue	5	60 18	1	65 17	2	20 5			
Terrence Magee	3	14	Ō	14	Ō	7			
Jordan Jefferson	4	8	6	2	0	8			
Russell Shepard	1	0	3	-3	0	0			
PASSING Jarrett Lee	Att. 20	Comp 14	Int O	Yds 165	TD 2	Long 46	Sacks		
Jordan Jefferson	3	2	0	54	1	40	2		
RECEIVING	No.	Yds.	TD	Long					
Rueben Randle Odell Beckham Jr.	5 3	106 42	2 0	46 23					
Russell Shepard	3	10	1	10					
Chase Clement	2	40	0	27					
Deangelo Peterson	1	12	0	12					
James Wright Alfred Blue	1	7 2	0 0	7 2					
	1	-	0	-					
PUNTING	No.	Yds.	Avg.	Long	120				
Brad Wing	4	205	51.2	56	3				
FIELD GOALS	Att.	Made		VTOVO					
Drew Alleman	1 I	36	36	Made:					
	Punt	5		Kicko	ffs		Interc	epted	
ALL RETURNS	No.	Yds.	Lg.	No.	Yds.	Lg.	No.	Yds.	Lg.
Odell Beckham Jr.	1	14	14	0	0	0	0	0	0
Russell Shepard Ron Brooks	0	0 0	0 0	2 0	48 0	27 0	0 1	0 28	0 28
Roll Brooks	U	U	U	U	U	U	1	EU	EU
Auburn									
RUSHING	Att.	Gain	Lost	Net	TD	Long			
Michael Dyer Onterio McCalebb	12 3	62 32	2 0	60 32	0 1	29 20			
Kiehl Frazier	9	32	1	31	Ō	13			
Quan Bray	1	8	0	8	0	8			
Clint Moseley	9	12	56	-44	0	6			
		_	- .				. .		
PASSING Clint Moseley	Att. 20	Comp 12	Int. 1	Yds. 145	то 0	Long 30	Sacks 6		
Kiehl Frazier	4	2	Ō			14			
				16	0	1-1	0		
				16	U	14	U		
RECEIVING	No.	Yds.	то	Long	U	14	U		
Onterio McCalebb	З	38	TD 0	Long 25	U	14	U		
			то	Long	U	14	U		
Onterio McCalebb Philip Lutzenkirchen DeAngelo Benton Trovon Reed	3 2 2	38 23 42 26	TD 0 0 0	Long 25 16 30 25	U	14	U		
Onterio McCalebb Philip Lutzenkirchen DeAngelo Benton Trovon Reed Quan Bray	3 2 2 2	38 23 42 26 22	TD 0 0 0 0 0	Long 25 16 30 25 14	U	17	U		
Onterio McCalebb Philip Lutzenkirchen DeAngelo Benton Trovon Reed	3 2 2	38 23 42 26	TD 0 0 0	Long 25 16 30 25	U	14	U		
Onterio McCalebb Philip Lutzenkirchen DeAngelo Benton Trovon Reed Quan Bray Travante Stallworth	3 3 2 2 2	38 23 42 26 22 10	TD 0 0 0 0 0	Long 25 16 30 25 14 10		14	U		
Onterio McCalebb Philip Lutzenkirchen DeAngelo Benton Trovon Reed Quan Bray	3 2 2 2	38 23 42 26 22	TD 0 0 0 0 0	Long 25 16 30 25 14	и 120 З	14	U		
Onterio McCalebb Philip Lutzenkirchen DeAngelo Benton Trovon Reed Quan Bray Travante Stallworth PUNTING	3 3 2 2 2 2 No.	38 23 42 26 22 10 Yds.	TD 0 0 0 0 0 0 Avg.	Long 25 16 30 25 14 10 Long	120	17	U		
Onterio McCalebb Philip Lutzenkirchen DeAngelo Benton Trovon Reed Quan Bray Travante Stallworth PUNTING	3 3 2 2 2 2 No.	38 23 42 26 22 10 Yds. 246	TD 0 0 0 0 0 0 0 0 0 0 0 0 0 0 0 0 0 0 0	Long 25 16 30 25 14 10 Long 52 KICKS	120 3	17	U		
Onterio McCalebb Philip Lutzenkirchen DeAngelo Benton Trovon Reed Quan Bray Travante Stallworth PUNTING Steven Clark	3 2 2 2 2 2 2 7	38 23 42 26 22 10 Yds. 246	TD 0 0 0 0 0 0 Avg. 35.1	Long 25 16 30 25 14 10 Long 52	120 3		U		
Onterio McCalebb Philip Lutzenkirchen DeAngelo Benton Trovon Reed Quan Bray Travante Stallworth PUNTING Steven Clark FIELD GOALS	3 2 2 2 2 2 No. 7 Att.	38 23 42 26 22 10 Yds. 246 Made 1	TD 0 0 0 0 0 0 0 0 0 0 0 0 0 0 0 0 0 0 0	Long 25 16 30 25 14 10 Long 52 KICKS	120 3 5 42		Interc	epted	
Onterio McCalebb Philip Lutzenkirchen DeAngelo Benton Trovon Reed Quan Bray Travante Stallworth PUNTING Steven Clark FIELD GOALS	3 2 2 2 2 7 No. 7 Att. 1	38 23 42 26 22 10 Yds. 246 Made 1	TD 0 0 0 0 0 0 0 0 0 0 0 0 0 0 0 0 0 0 0	Long 25 16 30 25 14 10 Long 52 KICKS made:	120 3 5 42	Lg.		epted Yds.	Lg.
Onterio McCalebb Philip Lutzenkirchen DeAngelo Benton Trovon Reed Quan Bray Travante Stallworth PUNTING Steven Clark FIELD GOALS Cody Parkey ALL RETURNS Quan Bray	3 2 2 2 2 7 No. 1 Punt: No. 2	38 23 42 26 22 10 Yds. 246 1 Made 1 S Yds. 2	TD 0 0 0 0 0 0 0 0 0 0 0 0 0 0 0 0 0 0 0	Long 25 30 25 14 10 Long 52 MICKS made: Kickof No. 0	120 3 42 115 Yds. 0	Lg. 0	Interc No. 0	Yds. O	0
Onterio McCalebb Philip Lutzenkirchen DeAngelo Benton Trovon Reed Quan Bray Travante Stallworth PUNTING Steven Clark FIELD GOALS Cody Parkey ALL RETURNS Quan Bray Robenson Therezie	3 2 2 2 2 7 No. 2 Nunt: No. 2 0	38 23 42 26 22 10 Yds. 246 1 Made 1 Yds. 2 0	TD 0 0 0 0 0 35.1 Long 42 Lg. 7 0	Long 25 16 30 25 14 10 Long 52 KICKS made: Kickof No. 0 3	120 3 42 ffs Yds. 0 54	Lg. 0 23	Interc No. 0	Yds. O O	0 0
Onterio McCalebb Philip Lutzenkirchen DeAngelo Benton Trovon Reed Quan Bray Travante Stallworth PUNTING Steven Clark FIELD GOALS Cody Parkey ALL RETURNS Quan Bray	3 2 2 2 2 7 No. 1 Punt: No. 2	38 23 42 26 22 10 Yds. 246 1 Made 1 S Yds. 2	TD 0 0 0 0 0 0 0 0 0 0 0 0 0 0 0 0 0 0 0	Long 25 30 25 14 10 Long 52 MICKS made: Kickof No. 0	120 3 42 115 Yds. 0	Lg. 0	Interc No. 0	Yds. O	0



Game 9

9



Nov. 5, 2011 **Bryant-Denny Stadium** Tuscaloosa, Ala. 101,821



AMA IN THE NFL DRAFT


Alleman Boots No. 1 LSU Past No. 2 Alabama, 9-6. in "Game of the Century"

Drew Alleman kicked three field goals, including the game-winner in overtime, as top-ranked LSU topped second-ranked Alabama, 9-6, in what was the first regular season meeting between teams ranked Nos. 1-2 in SEC history. Billed as the "Game of the Century" by many, the contest didn't disappoint as the top two defenses in the SEC engaged in a classic defensive battle. Playing perhaps its best game of the season, the LSU defense allowed just six points to Alabama even though the Crimson Tide penetrated inside the Tiger 35-yard line seven times during the contest. After a scoreless first guarter that saw the Crimson Tide miss three field goals, Alabama scratched first on a 34-yard field goal with less than four minutes left in the first half. Alleman tied the game at 3-3 at halftime when he banged home a 19-yard field goal as time expired in the second quarter. Alabama regained the lead at 6-3 following a 46-yard field goal midway through the third quarter. Alleman tied the contest at 6-6 with a 30-yard field goal at the 14:13 mark in the fourth quarter. Eric Reid's unlikely interception in the endzone at the 11:03 mark in the fourth quarter stopped another Alabama drive and then a 73-yard punt by **Brad** Wing on LSU's ensuing possession flipped the field position back to LSU's favor. The teams traded scoreless possessions in the final nine minutes of the contest before going to overtime. Tied at 6-6. In overtime, LSU's defense again came up big, holding the Crimson Tide to negative yards and forcing Alabama to try a 52-yard field goal - which they missed. LSU needed just four offensive plays to setup Alleman's game-winning kick - a 25-yard that split the uprights giving the Tigers a 9-6 victory. For the game, LSU limited Alabama to 295 total yards and just 96 on the ground. LSU managed 148 rushing vards and 239 total vards with **Michael Ford** leading the way with 72 yards on 11 carries.

Scorin LSU UA	g	0	3	0 3	3 0	3 0	- 9 - 6
UA LSU UA LSU LSU	3:53 0:00 7:56 14:13 15:00	2Q 2Q 3Q 4Q 0T		Shelley 34 FG Alleman 19 FG Foster 46 FG Alleman 30 FG Alleman 25 FG			

	LSU	UA
FIRST DOWNS	15	17
RUSHING	9	8
PASSING	4	7
PENALTY	2	2
RUSHING ATTEMPTS	41	31
YARDS GAINED RUSHING	154	128
YARDS LOST RUSHING	6	32
NET YARDS RUSHING	148	96
NET YARDS PASSING	91	199
PASSES ATTEMPTED	17	29
PASSES COMPLETED	9	16
HAD INTERCEPTED	2	2
TOTAL OFFENSIVE PLAYS	58	60
TOTAL NET YARDS	239	295
AVERAGE GAIN PER PLAY	4.1	4.9
FUMBLES/LOST	0/0	1/0
PENALTIES/YARDS	7/56	6/73
INTERCEPTIONS/YARDS	2/33	2/14
PUNTS/YARDS	6/229	2/79
AVERAGE PER PUNT	38.2	39.5
PUNT RETURNS/YARDS	1/0	0/0
KICKOFF RETURNS/YARDS	3/49	2/49
POSSESSION TIME	29:54	30:06
THIRD-DOWN CONVERSIONS	3/11	5/13
FOURTH-DOWN CONVERSIONS	0/0	0/0
SACKS BY	2/6	1/3

LSU RUSHING Michael Ford Jordan Jefferson Spencer Ware Russell Shepard Kenny Hilliard	Att. 11 11 16 1 2	Gain 73 46 31 2 2	Lost 1 3 2 0 0	Net 72 43 29 2 2	TD 0 0 0 0	Long 15 18 6 2 2			
PASSING Jordan Jefferson Jarrett Lee	Att. 10 7	Comp 6 3	Int 0 2	Yds 67 24	TD 0 0	Long 34 13	Sacks 1 0	i	
RECEIVING Russell Shepard Rueben Randle Chase Clement Odell Beckham Jr. Deangelo Peterson	No. 2 2 2 2 1	Yds. 39 19 19 16 -2	TD 0 0 0 0	Long 34 13 14 13 0					
PUNTING Brad Wing	No. 6	Yds. 229	Avg. 38.2	Long 73	120 4				
FIELD GOALS Drew Alleman	Att. 3	Made 3	Long 30		; 19, 30,	25			
ALL RETURNS Ddell Beckham Jr. Ron Brooks Morris Claiborne Eric Reid	Punts No. 1 0 0	Yds. 0 0 0 0	Lg. 0 0 0	Kickof No. 0 3 0 0	ffs Yds. 0 49 0 0	Lg. 0 18 0 0	Interd No. O 1 1	Yds. 0 0 33 0	Lg. 0 0 33 0
Alabama RUSHING Trent Richardson Eddie Lacy AJ McCarron Marquis Maze	Att. 23 5 2 1	Gain 103 25 0 0	Lost 14 6 6	Net 89 19 -6 -6	TD 0 0 0	Long 24 20 0 0			
PASSING AJ McCarron Marquis Maze	Att. 28 1	Comp 16 0	Int. 1 1	Yds. 199 0	TD 0 0	Long 39 0	Si	acks 2 0	
RECEIVING Marquis Maze Trent Richardson Darius Hanks Eddie Lacy Brad Smelley Michael Williams	No. 6 5 2 1 1 1	Yds. 61 80 38 11 8 1	TD 0 0 0 0 0	Long 19 39 19 11 8 1					
PUNTING Cody Mandell	No. 2	Yds. 79	Avg. 39.5	Long 41	120 2				
FIELD GOALS Cade Foster Jeremy Shelley	Att. 4 2	Made 1 1	Long 46 34		46; mis	sed: 44, sed: 49	50, 52		
ALL RETURNS Trent Richardson Mark Barron Robert Lester Marquis Maze	Punts No. O O O	Yds. 0 0 0 0	Lg. 0 0 0	Kickof No. 1 0 1	ffs 23 0 0 26	Lg. 23 0 26	Intera No. 0 1 1 0	Yds. 0 14 0	Lg. 0 14 0 0



Blue Paces No. 1 LSU to Big Win Against

Western Kentucky, 42-9

Alfred Blue rushed for a career-high 119 yards and two touchdowns as LSU overcame a sluggish first half to beat Western Kentucky, 42-9, for Homecoming in Tiger Stadium. Jordan Jefferson started at quarterback for the first time this year and he responded with 168 yards passing and one score. The Tigers took a 7-0 lead midway through the first quarter when Jefferson connected with Rueben Randle on a 59-yard TD pass. The Hilltoppers responded with a 10-play drive to tie the game at 7-7 at the 1:26 mark in the first quarter. LSU regained the lead at 14-7 just before halftime when Kenny Hilliard scored the first of his two TDs on a 1-yard run. The Tigers opened the second half by scoring TDs on four of their first five possessions. Hilliard stretched the lead to 21-7 with another 1-yard run at the 8:58 mark in the third quarter. Following a Western Kentucky safety that got the Hilltoppers to within 21-9, LSU put the game out of reach at 35-9 on a pair of rushing scores by Blue - one going for 45 yards and the other from 4-yards out. Jarrett Lee hit Kadron Boone with a 5-yard TD pass to close out the scoring for the Tigers. Despite allowing a TD in the first quarter for the first time all season, LSU's defense still managed to hold Western Kentucky to 248 total yards (129 rushing, 97 passing). Kevin Minter led the Tigers on defense with a career-high 11 tackles, while **Rvan Baker** added nine stops. Barkevious Mingo, Sam Montgomery and Ron Brooks all had sacks for LSU, while **Tahj Jones** picked off the first pass of his career.

Scoring

WIND			0	L	0	5	
LSU		7	7	14	14	- 42	
LSU WKU LSU LSU WKU LSU LSU	6:18 1:26 3:32 8:58 5:22 2:53 13:52 5:45	1Q 1Q 2Q 3Q 3Q 4Q 4Q		Simpson 2 r Hilliard 1 rur Hilliard 1 rur Team Safet Blue 45 run Blue 4 run (J	un (Tinius I n (Alleman I n (Alleman I y (Alleman k Alleman kic	kick) kick) ick)	kick)

ъ

п

0

п


WKU	LSU
15	23
7	12
7	9
1	2
45	40
168	306
	15
	291
97	183
	19
	10
-	0
00	59
	474
	8.0
	4/1
	5/44
	1/1
-/	2/68
	34.0
	4/48
===	2/48
	24;05
==	8/11
	0/0
2/11	3/17
	15 7 7 1 45 168 39 129 97 24 11 1 69 226 3.3 0/0 6/50 0/0 6/248 41.3 1/0 7/190 35:55 7/18 1/3

1										
- 1	LSU									
							_			
	RUSHING	Att.	Gain	Lost	Net	TD	Long			
	Alfred Blue	9	119	0	119	2	45			
	Michael Ford	11	63	1	62	0	13			
	Spencer Ware	6 5	39 31	0 11	39 20	0	21 26			
	Jordan Jefferson									
	Russell Shepard	1 2	18 17	0 0	18 17	0 0	18 9			
	Terrence Magee	1	17	0	17	0	9 15			
	Jarrett Lee	1		0	15	0				
	Jakhari Gore Kenny Hilliard	4	1 3	3	1	2	1			
	Kenny Hillaru	4	a	э	U	C	1			
	PASSING	Att.	Comp	Int	Yds	TD	Long	Sacks		
	Jordan Jefferson	14	8	0	168	1	59	2		
	Jarrett Lee	4	2	0	15	1	10	0		
	RECEIVING	No.	Yds.	TD	Long					
	Rueben Randle	3	76	1	59					
	Odell Beckham Jr.	2	42	0	29					
	Chase Clement	1	24	0	24					
	Jarvis Landry	1	20	0	20					
	Travis Dickson	1	10	0	10					
	Spencer Ware	1	6	0	6					
	Kadron Boone	1	5	1	5					
	PUNTING	No.	Yds.	Avg.	Long	120	тв			
	Brad Wing	2	68	34.0	35	1	0			
	brau wing	E	00	04.0	55	T	U			
	FIELD GOALS	Att.	Made	Long	KICKS	;				
	No Attempts			5						
		Punts			Kickof			Interc	-	
	ALL RETURNS	No.	Yds.	Lg.	No.	Yds.	Lg.	No.	Yds.	Lg.
	Tyrann Mathieu	2	39	29	0	0	0	0	0	0
	Odell Beckham Jr.	2	9	12	2	48	27	0	0	0
	Tahj Jones	0	0	0	0	0	0	1	1	1
		_								
	Western Kent	tuck	V							
	RUSHING	Att.	Gain	Lost	Net	TD	Long			
	Bobby Rainey	28	107	22	85	0	14			
	Keshawn Simpson	6	19	0	19	1	6			
	Boe Brand	1	17	õ	10	Ō	17			
	Kadeem Jones			0						
1	Kadeem Jones Kawaun Jakes	5 5	11 14	0 17	11 -3	0 0	7 13			
		5	11		11	0	7			
		5	11		11	0	7			
		5	11	17	11	0	7	Sacks		
	Kawaun Jakes	5 5	11 14	17	11 -3	0 0	7 13	Sacks 3		
	Kawaun Jakes PASSING	5 5 Att.	11 14 Comp	17 Int.	11 -3 Yds.	0 0 TD	7 13 Long			
	Kawaun Jakes PASSING Kawaun Jakes	5 5 Att. 24	11 14 Comp 11	17 Int. 1	11 -3 Yds. 97	0 0 TD	7 13 Long			
	Kawaun Jakes PASSING Kawaun Jakes RECEIVING	5 5 Att. 24 No.	11 14 Comp 11 Yds.	17 Int. 1 TD	11 -3 Yds. 97 Long	0 0 TD	7 13 Long			
	Kawaun Jakes PASSING Kawaun Jakes RECEIVING Jack Doyle	5 5 Att. 24 No. 5	11 14 Comp 11 Yds. 44	17 Int. 1 TD 0	11 -3 Yds. 97 Long 14	0 0 TD	7 13 Long			
	Kawaun Jakes PASSING Kawaun Jakes RECEIVING Jack Doyle Bobby Rainey	5 5 Att. 24 No. 5 2	11 14 Comp 11 Yds. 44 15	17 Int. 1 TD 0	11 -3 Yds. 97 Long 14 10	0 0 TD	7 13 Long			
	Kawaun Jakes PASSING Kawaun Jakes RECEIVING Jack Doyle Bobby Rainey Antonio Andrews	5 5 Att. 24 No. 5 2 1	11 14 Comp 11 Yds. 44 15 11	17 Int. 1 TD 0 0 0	11 -3 Yds. 97 Long 14 10 11	0 0 TD	7 13 Long			
	Kawaun Jakes PASSING Kawaun Jakes RECEIVING Jack Doyle Bobby Rainey Antonio Andrews Mitchell Henry	5 5 Att. 24 No. 5 2 1 1	11 14 Comp 11 Yds. 44 15 11 10	17 Int. 1 TD 0 0 0 0 0	11 -3 Yds. 97 Long 14 10 11 10	0 0 TD	7 13 Long			
	Kawaun Jakes PASSING Kawaun Jakes RECEIVING Jack Doyle Bobby Rainey Antonio Andrews Mitchell Henry Rico Brown	5 5 Att. 24 No. 5 2 1 1 1	11 14 Comp 11 Yds. 44 15 11 10 9	17 Int. 1 0 0 0 0 0 0	11 -3 Yds. 97 Long 14 10 11 10 9	0 0 TD	7 13 Long			
	Kawaun Jakes PASSING Kawaun Jakes RECEIVING Jack Doyle Bobby Rainey Antonio Andrews Mitchell Henry	5 5 Att. 24 No. 5 2 1 1	11 14 Comp 11 Yds. 44 15 11 10	17 Int. 1 TD 0 0 0 0 0	11 -3 Yds. 97 Long 14 10 11 10	0 0 TD	7 13 Long			
	Kawaun Jakes PASSING Kawaun Jakes RECEIVING Jack Doyle Bobby Rainey Antonio Andrews Mitchell Henry Rico Brown	5 5 Att. 24 No. 5 2 1 1 1	11 14 Comp 11 Yds. 44 15 11 10 9	17 Int. 1 0 0 0 0 0 0	11 -3 Yds. 97 Long 14 10 11 10 9	0 0 TD	7 13 Long			
	Kawaun Jakes PASSING Kawaun Jakes RECEIVING Jack Doyle Bobby Rainey Antonio Andrews Mitchell Henry Rico Brown Kadeem Jones	5 5 24 No. 5 2 1 1 1 1	11 14 Comp 11 Yds. 44 15 11 10 9 8	17 Int. 1 0 0 0 0 0 0 0	11 -3 Yds. 97 Long 14 10 11 10 9 8	0 0 TD 0	7 13 Long 14			
	Kawaun Jakes PASSING Kawaun Jakes RECEIVING Jack Doyle Bobby Rainey Antonio Andrews Mitchell Henry Rico Brown Kadeem Jones PUNTING	5 5 Att. 24 No. 5 2 1 1 1 1 1 No.	11 14 Comp 11 Yds. 44 15 11 10 9 8 Yds.	17 Int. 1 TD 0 0 0 0 0 0 0 0 0 0 0 0 0 0 0 0 0 0	11 -3 Yds. 97 Long 14 10 11 10 9 8 Long	0 150	7 13 Long 14 TB			
	Kawaun Jakes PASSING Kawaun Jakes RECEIVING Jack Doyle Bobby Rainey Antonio Andrews Mitchell Henry Rico Brown Kadeem Jones	5 5 24 No. 5 2 1 1 1 1	11 14 Comp 11 Yds. 44 15 11 10 9 8	17 Int. 1 0 0 0 0 0 0 0	11 -3 Yds. 97 Long 14 10 11 10 9 8	0 0 TD 0	7 13 Long 14			
	Kawaun Jakes PASSING Kawaun Jakes RECEIVING Jack Doyle Bobby Rainey Antonio Andrews Mitchell Henry Rico Brown Kadeem Jones PUNTING Hendrix Brakefield	5 5 Att. 24 No. 5 2 1 1 1 1 1 No.	11 14 Comp 11 Yds. 44 15 11 10 9 8 Yds.	17 Int. 1 TD 0 0 0 0 0 0 0 0 0 0 0 0 0 0 0 0 0 0	11 -3 Yds. 97 Long 14 10 11 10 9 8 Long	0 150	7 13 Long 14 TB			
	Kawaun Jakes PASSING Kawaun Jakes RECEIVING Jack Doyle Bobby Rainey Antonio Andrews Mitchell Henry Rico Brown Kadeem Jones PUNTING Hendrix Brakefield FIELD GOALS	5 5 Att. 24 No. 5 2 1 1 1 1 1 No. 6 Xtt.	11 14 Comp 11 Yds. 44 15 11 10 9 8 Yds. 248	17 Int. 1 0 0 0 0 0 0 0 0 0 0 0 0 0 0 0 0 0 0	11 -3 Yds. 97 Long 14 10 9 8 Long 50 KICKS	0 0 TD 0 120 2	7 13 Long 14 TB			
	Kawaun Jakes PASSING Kawaun Jakes RECEIVING Jack Doyle Bobby Rainey Antonio Andrews Mitchell Henry Rico Brown Kadeem Jones PUNTING Hendrix Brakefield	5 5 Att. 24 No. 5 2 1 1 1 1 1 8	11 14 Comp 11 Yds. 44 15 11 10 9 8 Yds. 248	17 Int. 0 0 0 0 0 0 0 0 0 0 0 0 0 0 0 0 0 0 0	11 -3 97 Long 14 10 9 8 Long 50	0 0 TD 0 120 2	7 13 Long 14 TB			
	Kawaun Jakes PASSING Kawaun Jakes RECEIVING Jack Doyle Bobby Rainey Antonio Andrews Mitchell Henry Rico Brown Kadeem Jones PUNTING Hendrix Brakefield FIELD GOALS	5 5 Att. 24 No. 5 2 1 1 1 1 1 No. 6 Xtt.	11 14 Comp 11 Yds. 44 15 11 10 9 8 Yds. 248 Made	17 Int. 1 0 0 0 0 0 0 0 0 0 0 0 0 0 0 0 0 0 0	11 -3 Yds. 97 Long 14 10 9 8 Long 50 KICKS	0 0 TD 0 120 2	7 13 Long 14 TB			
	Kawaun Jakes PASSING Kawaun Jakes RECEIVING Jack Doyle Bobby Rainey Antonio Andrews Mitchell Henry Rico Brown Kadeem Jones PUNTING Hendrix Brakefield FIELD GOALS	5 5 Att. 24 No. 5 2 1 1 1 1 1 No. 6 Xtt.	11 14 Comp 11 Yds. 44 15 11 10 9 8 Yds. 248 Made 0	17 Int. 1 0 0 0 0 0 0 0 0 0 0 0 0 0 0 0 0 0 0	11 -3 Yds. 97 Long 14 10 9 8 Long 50 KICKS	0 0 TD 0 120 2 5 5 5 5	7 13 Long 14 TB	3	epted	
	Kawaun Jakes PASSING Kawaun Jakes RECEIVING Jack Doyle Bobby Rainey Antonio Andrews Mitchell Henry Rico Brown Kadeem Jones PUNTING Hendrix Brakefield FIELD GOALS Casey Tinius	5 5 Att. 24 No. 5 2 1 1 1 1 No. 6 Att. 1 2 1 1 1 1 2 1 1 1 1 2 1 1 1 1 1 1 2 4 8 7 8 7 8 7 8 7 8 7 8 7 8 7 8 7 8 7 8	11 14 Comp 11 Yds. 44 15 11 10 9 8 Yds. 248 Yds. 248	17 Int. 1 TD 0 0 0 0 0 0 0 0 0 0 0 0 0	11 -3 Yds. 97 Long 14 10 11 10 9 8 Long 50 KICKS Missed	0 0 TD 0 120 2 5 5 5 5 5 5 5	7 13 Long 14 TB 0	3 Interc		10
	Kawaun Jakes PASSING Kawaun Jakes RECEIVING Jack Doyle Bobby Rainey Antonio Andrews Mitchell Henry Rico Brown Kadeem Jones PUNTING Hendrix Brakefield FIELD GOALS Casey Tinius	5 5 7 8 4tt. 2 4 No. 5 1 1 1 1 1 1 8 No. 6 Att. 1 1 1 1 1 1 1 1 1 1 1 1 1 1 1 1 1 1 1	11 14 Comp 11 Yds. 44 15 11 10 9 8 Yds. 248 Yds. 248 Yds. 248	17 Int. 1 TD 0 0 0 0 0 0 0 0 0 0 0 0 0	11 -3 Yds. 97 Long 14 10 9 8 Long 50 KICKS Missed Kickof No.	0 0 TD 0 120 2 3 1:49 1:49 1:49	7 13 Long 14 TB 0	3 Interc No.	Yds.	Lg.
	Kawaun Jakes PASSING Kawaun Jakes RECEIVING Jack Doyle Bobby Rainey Antonio Andrews Mitchell Henry Rico Brown Kadeem Jones PUNTING Hendrix Brakefield FIELD GOALS Casey Tinius ALL RETURNS Antonio Andrews	5 5 Att. 24 No. 5 2 1 1 1 1 1 1 No. 6 Att. 1 Punts No. 1	11 14 Comp 11 Yds. 44 15 11 10 9 8 Yds. 248 Yds. 0 Yds. 0	17 Int. 1 TD 0 0 0 0 0 0 0 0 0 0 0 0 0	11 -3 Yds. 97 Long 14 10 9 8 Long 50 Kickof No. 5	0 0 TD 0 2 <i>i</i> : 49 ifs Yds. 136	7 13 Long 14 TB 0	3 Interc No. 0	Yds. O	0
	Kawaun Jakes PASSING Kawaun Jakes RECEIVING Jack Doyle Bobby Rainey Antonio Andrews Mitchell Henry Rico Brown Kadeem Jones PUNTING Hendrix Brakefield FIELD GOALS Casey Tinius Antonio Andrews Derrius Brooks	5 5 4tt. 24 No. 5 1 1 1 1 1 1 1 1 1 No. 6 Att. 1 0	11 14 Comp 11 Yds. 44 15 11 10 9 8 Yds. 0 Yds. 0 0	17 Int. 1 TD 0 0 0 0 0 0 0 0 0 0 0 0 0	11 -3 Yds. 97 Long 14 10 11 10 9 8 Long 50 KICKS Missed KICKS 5 1	0 0 TD 0 I20 2 3 1:49 Yds. 136 32	7 13 Long 14 TB 0 Lg. 73 32	3 Interc No. 0	Yds. 0 0	0 0
	Kawaun Jakes PASSING Kawaun Jakes RECEIVING Jack Doyle Bobby Rainey Antonio Andrews Mitchell Henry Rico Brown Kadeem Jones PUNTING Hendrix Brakefield FIELD GOALS Casey Tinius ALL RETURNS Antonio Andrews	5 5 Att. 24 No. 5 2 1 1 1 1 1 1 No. 6 Att. 1 Punts No. 1	11 14 Comp 11 Yds. 44 15 11 10 9 8 Yds. 248 Yds. 0 Yds. 0	17 Int. 1 TD 0 0 0 0 0 0 0 0 0 0 0 0 0	11 -3 Yds. 97 Long 14 10 9 8 Long 50 Kickof No. 5	0 0 TD 0 2 <i>i</i> : 49 ifs Yds. 136	7 13 Long 14 TB 0	3 Interc No. 0	Yds. O	0



Game 11





No. 1 LSU Records Biggest Win In Ole Miss Series, 52-3

LSU scored two defensive touchdowns and five players rushed for 50 yards or more as the top-ranked Tigers demolished Ole Miss, 52-3, in Oxford for their 12th straight win dating back to 2010. The game was never in doubt as LSU's Ron Brooks intercepted an Ole Miss pass on the third play of the game and returned it 46 yards for a TD and a 7-0 lead. LSU, which only punted one time, scored on its next two possessions, taking a 21-0 lead at the 5:11 mark in the first quarter on a 22-yard pass from Jordan Jefferson to Russell Shepard. Kevin Minter made it 28-0 early in the second quarter when he recovered an Ole Miss fumble in the endzone. Spencer Ware added a 35-yard TD run as the Tigers led 35-3 at halftime. Michael Ford raced 19 yards for a score and then **James Stampley** added his first career TD in the third quarter as LSU led 49-3 at the end of three quarters. LSU tacked on a 29-yard field goal by **Drew Alleman** to close out the scoring. For the game, LSU didn't throw an incomplete pass, going 8-for-8 for 105 yards and one TD. The Tigers rushed for a season-high 353 yards with Alfred Blue leading the way with 74 yards on four carries. Ware added 70 yards and one TD as the Tigers racked up 458 total yards, while limiting the Rebels to just 195 total yards. Safety **Derrick Bryant** had his best game as a Tiger with eight tackles, while Brooks had four tackles, one sack for an 11-yard loss, a forced fumble and fumble recovery and the interception return for a touchdown.

Scor i LSU UM	ing	21 0	14 3	14 0	3 0	- 52 - 3	
LSU LSU LSU LSU LSU UM LSU LSU	14:32 6:45 5:11 12:42 3:01 1:03 12:35 0:54 9:30	1Q 1Q 2Q 2Q 3Q 3Q 4Q		Hilliard 1 ru Shepard 22	n (Alleman ! pass fron mble reco n (Alleman (Alleman I run (Allem	n Jefferson (All very (Alleman k kick) kick)	

FIRST DOWNS RUSHING PASSING PENALTY RUSHING ATTEMPTS YARDS GAINED RUSHING YARDS CAINED RUSHING NET YARDS RUSHING NET YARDS RUSHING NET YARDS RUSHING PASSES ATTEMPTED PASSES COMPLETED HAD INTERCEPTED TOTAL OFFENSIVE PLAYS TOTAL OFFENSIVE PLAYS TOTAL OFFENSIVE PLAYS TOTAL OFFENSIVE PLAYS TOTAL OFFENSIVE PLAYS TOTAL OFFENSIVE PLAYS FUMBLES/LOST PENALTILES/VARDS AVERAGE PER PUNT PUNT SFVARDS AVERAGE PER PUNT PUNT SFVARDS POSSESSION TIME THIRD-DOWN CONVERSIONS	LSU 21 13 8 0 50 371 18 353 105 8 8 8 0 58 458 7.9 1/0 3/35 1/46 46.0 3/64 1/15 30:47 5/9 1/2	UM 13 10 2 1 42 200 52 148 47 19 8 1 61 195 3.2 2/2 4/29 0/0 5/217 43.4 1/1 9/160 29:13 6/16 1/2
THIRD-DOWN CONVERSIONS	5/9	6/16

LSU									
RUSHING	Att.	Gain	Lost	Net	TD	Long			
Alfred Blue	4 10	74 70	0 0	74 70	0 1	57 35			
Spencer Ware Kenny Hilliard	9	59	0	59	1	20			
Terrence Magee	7	58	3	55	Ō	35			
Michael Ford	5	50	0	50	1	19			
Jordan Jefferson	6	29	3	26	0	19			
Zach Mettenberger	1	25	0	25	0	25			
Odell Beckham Jr. James Stampley	1 3	4 2	0 0	4 2	0 1	4 1			
James Stampley	5	L	0	L	1	1			
PASSING	Att.	Comp	Tat	Yds	TD	Long	Cooks		
Jordan Jefferson	ALL. 7	Comp 7	0	88	1	Long 22	Sacks O	•	
Jarrett Lee	1	1	Ö	17	Ô	17	Ö		
RECEIVING	No.	Yds.	TD	Long					
Deangelo Peterson	2	28	0	17					
Odell Beckham Jr.	2	18	ō	13					
Russell Shepard	1	22	1	22					
Rueben Randle	1	22	0	22					
Chase Clement	1	12	0	12					
Michael Ford	1	3	0	3					
PUNTING	No.	Yds.	Avg.	Long	120	тв			
Brad Wing	1	46	46.0	46	1	0			
FIELD GOALS	Att.	Made		KICKS					
Drew Alleman	1	1	29	made:	59				
	Punte			Kicko				epted	
ALL RETURNS	No.	Yds.	Lg.	No.	Yds.	Lg.	No.	Yds.	Lg.
Tyrann Mathieu Odell Beckham Jr.	2 1	28 36	18 36	0	0	0	0	0	0
				-	-	-	-	-	-
Ron Brooks Morris Claiborne	0 0	0	0	0 1	0 15	0 15	1 0	46	46 0
Ron Brooks	0	0	0	Ō	Ō	Ō	ī	46	46
Ron Brooks Morris Claiborne	0	0	0	Ō	Ō	Ō	ī	46	46
Ron Brooks	0	0	0	Ō	Ō	Ō	ī	46	46
Ron Brooks Morris Claiborne Ole Miss RUSHING	O O Att.	0 0 Gain	0 0 Lost	0 1 Net	0 15 TD	0 15 Long	ī	46	46
Ron Brooks Morris Claiborne Ole Miss RUSHING Barry Brunetti	0 0 Att. 15	0 0 Gain 97	0 0 Lost 23	0 1 Net 74	0 15 TD 0	0 15 Long 47	ī	46	46
Ron Brooks Morris Claiborne Ole Miss RUSHING Barry Brunetti Brandon Bolden	0 0 Att. 15 13	0 0 Gain 97 62	0 0 Lost 23 4	0 1 Net 74 58	0 15 TD 0 0	0 15 Long 47 14	ī	46	46
Ron Brooks Morris Claiborne Ole Miss RUSHING Barry Brunetti Brandon Bolden Enrique Davis	0 0 Att. 15 13 11	0 0 Gain 97 62 41	0 0 Lost 23 4 0	0 1 Net 74 58 41	0 15 TD 0 0 0	0 15 Long 47 14 9	ī	46	46
Ron Brooks Morris Claiborne Ole Miss RUSHING Barry Brunetti Brandon Bolden Enrique Davis Nickolas Brassell	0 0 Att. 15 13 11 1	0 0 Gain 97 62	0 0 Lost 23 4 0 11	0 1 Net 74 58 41 -11	0 15 TD 0 0	0 15 Long 47 14	ī	46	46
Ron Brooks Morris Claiborne Ole Miss RUSHING Barry Brunetti Brandon Bolden Enrique Davis	0 0 Att. 15 13 11	0 0 Gain 97 62 41 0	0 0 Lost 23 4 0	0 1 Net 74 58 41	0 15 TD 0 0 0 0	0 15 47 14 9 0	ī	46	46
Ron Brooks Morris Claiborne Ole Miss RUSHING Barry Brunetti Brandon Bolden Enrique Davis Nickolas Brassell Zack Stoudt	0 0 15 13 11 1 2	0 0 97 62 41 0 0	0 0 23 4 0 11 14	0 1 74 58 41 -11 -14	0 15 0 0 0 0 0	0 15 47 14 9 0	1 0	46 0	46
Ron Brooks Morris Claiborne Ole Misss RUSHING Barry Brunetti Brandon Bolden Enrique Davis Nickolas Brassell Zack Stoudt PASSING	0 0 Att. 15 13 11 1 2 Att.	Gain 97 62 41 0 0 Comp	0 0 23 4 0 11 14 Int.	0 1 74 58 41 -11 -14 Yds.	0 15 0 0 0 0 0 0 0	0 15 47 14 9 0 0 Long	1 O Sacks	46 0	46
Ron Brooks Morris Claiborne Ole Miss RUSHING Barry Brunetti Brandon Bolden Enrique Davis Nickolas Brassell Zack Stoudt	0 0 15 13 11 1 2	Gain 97 62 41 0 0 Comp 5	0 0 23 4 0 11 14	0 1 Net 74 58 41 -11 -14 Yds. 30	0 15 0 0 0 0 0	0 15 47 14 9 0	1 O Sacks 1	46 0	46
Ron Brooks Morris Claiborne Ole Miss RUSHING Barry Brunetti Brandon Bolden Enrique Davis Nickolas Brassell Zack Stoudt PASSING Barry Brunetti	0 0 Att. 15 13 11 1 2 Att. 10	Gain 97 62 41 0 0 Comp	0 0 Lost 23 4 0 11 14 Int. 0	0 1 74 58 41 -11 -14 Yds.	0 15 0 0 0 0 0 0 0 0 0 0	0 15 47 14 9 0 0 Long 16	1 O Sacks	46 0	46
Ron Brooks Morris Claiborne OLE MISS RUSHING Barry Brunetti Brandon Bolden Enrique Davis Nickolas Brassell Zack Stoudt	0 0 Att. 15 13 11 1 2 Att. 10 8	Gain 97 62 41 0 0 Comp 5 3	0 0 23 4 0 11 14 Int. 0 1	0 1 Net 74 58 41 -11 -14 Yds. 30 17	0 15 0 0 0 0 0 0 0 0 0 0 0 0	0 15 47 14 9 0 0 0 Long 16 18	1 0 Sacks 1 2	46 0	46
Ron Brooks Morris Claiborne OLE MISS RUSHING Barry Brunetti Brandon Bolden Brirque Davis Nickolas Brassell Zack Stoudt PASSING Barry Brunetti Zack Stoudt Brandon Bolden	0 0 Att. 15 13 11 1 2 Att. 10 8 1	Gain 97 62 41 0 0 5 3 0	0 0 23 4 0 11 14 Int. 0 1 0	0 1 Net 74 58 41 -11 -14 Yds. 30 17 0	0 15 0 0 0 0 0 0 0 0 0 0 0 0	0 15 47 14 9 0 0 0 Long 16 18	1 0 Sacks 1 2	46 0	46
Ron Brooks Morris Claiborne OLE MISS RUSHING Barry Brunetti Brandon Bolden Enrique Davis Nickolas Brassell Zack Stoudt	0 0 Att. 15 13 11 1 2 Att. 10 8	Gain 97 62 41 0 0 Comp 5 3	0 0 23 4 0 11 14 Int. 0 1	0 1 Net 74 58 41 -11 -14 Yds. 30 17	0 15 0 0 0 0 0 0 0 0 0 0 0 0	0 15 47 14 9 0 0 0 Long 16 18	1 0 Sacks 1 2	46 0	46
Ron Brooks Morris Claiborne Ole Misss RUSHING Barry Brunetti Brandon Bolden Enrique Davis Nickolas Brassell Zack Stoudt PASSING Barry Brunetti Zack Stoudt Brandon Bolden RECEIVING	0 0 Att. 15 13 11 1 2 Att. 10 8 1 No.	Gain 97 62 41 0 0 Comp 5 3 0 Yds.	0 0 23 4 0 11 14 Int. 0 1 0 TD	0 1 Net 74 58 41 -11 -14 Yds. 30 17 0 Long	0 15 0 0 0 0 0 0 0 0 0 0 0 0	0 15 47 14 9 0 0 0 Long 16 18	1 0 Sacks 1 2	46 0	46
Ron Brooks Morris Claiborne Ole Misss RUSHING Barry Brunetti Brandon Bolden Enrique Davis Nickolas Brassell Zack Stoudt PASSING Barry Brunetti Zack Stoudt Brandon Bolden RECEIVING Vincent Sanders Jamal Mosley Ferbia Allen	0 0 Att. 15 13 11 1 2 Att. 10 8 1 No. 3 2 1	Gain 97 62 41 0 0 Comp 5 3 0 Yds. 39 14 4	Lost 23 4 0 11 14 Int. 0 TD 0 0 0	0 1 Net 74 58 41 -11 -14 Yds. 30 17 0 Long 18 9 4	0 15 0 0 0 0 0 0 0 0 0 0 0 0	0 15 47 14 9 0 0 0 Long 16 18	1 0 Sacks 1 2	46 0	46
Ron Brooks Morris Claiborne Ole Miss RUSHING Barry Brunetti Brandon Bolden Enrique Davis Nickolas Brassell Zack Stoudt PASSING Barry Brunetti Zack Stoudt Brandon Bolden RECEIVING Vincent Sanders Jamai Mosley Ferbia Allen Donte Moncrief	0 0 Att. 15 13 11 1 2 Att. 10 8 1 No. 3 2 1 1	Gain 97 62 41 0 0 Comp 5 3 0 Yds. 39 14 4 -5	Lost 23 4 0 11 14 Int. 0 1 0 0 0 0 0	0 1 Net 74 58 41 -11 -14 Yds. 30 17 0 Long 18 9 4 0	0 15 0 0 0 0 0 0 0 0 0 0 0 0	0 15 47 14 9 0 0 0 Long 16 18	1 0 Sacks 1 2	46 0	46
Ron Brooks Morris Claiborne Ole Misss RUSHING Barry Brunetti Brandon Bolden Enrique Davis Nickolas Brassell Zack Stoudt PASSING Barry Brunetti Zack Stoudt Brandon Bolden RECEIVING Vincent Sanders Jamal Mosley Ferbia Allen	0 0 Att. 15 13 11 1 2 Att. 10 8 1 No. 3 2 1	Gain 97 62 41 0 0 Comp 5 3 0 Yds. 39 14 4	Lost 23 4 0 11 14 Int. 0 TD 0 0 0	0 1 Net 74 58 41 -11 -14 Yds. 30 17 0 Long 18 9 4	0 15 0 0 0 0 0 0 0 0 0 0 0 0	0 15 47 14 9 0 0 0 Long 16 18	1 0 Sacks 1 2	46 0	46
Ron Brooks Morris Claiborne OLE MISS RUSHING Barry Brunetti Brandon Bolden Enrique Davis Nickolas Brassell Zack Stoudt PASSING Barry Brunetti Zack Stoudt Brandon Bolden RECEIVINE Vincent Sanders Jamai Mosley Ferbia Allen Donte Monorief Nickolas Brassell	0 0 Att. 15 13 11 1 2 Att. 10 8 1 No. 3 2 1 1	Gain 97 62 41 0 0 Comp 5 3 0 Yds. 39 14 4 -5 -5	Lost 23 4 0 11 14 Int. 0 TD 0 0 0	0 1 Net 74 58 41 -11 -14 Yds. 30 17 0 Long 18 9 4 0	0 15 0 0 0 0 0 0 0 0 0 0 0 0	0 15 47 14 9 0 0 0 Long 16 18	1 0 Sacks 1 2	46 0	46
Ron Brooks Morris Claiborne Ole Misss Rusyn Brunetti Brary Brunetti Brandon Bolden Enrique Davis Nickolas Brassell Zack Stoudt PASSING Barry Brunetti Zack Stoudt Brandon Bolden RECEIVINE Vincent Sanders Jamal Mosley Ferbia Allen Donte Monorief Nickolas Brassell	0 0 Att. 15 13 11 1 2 Att. 10 8 1 1 No. 3 2 1 1 1 1 1 2 No.	Gain 97 62 41 0 0 Comp 5 3 0 Yds. 39 14 4 -5- 5 Yds.	Lost 23 4 0 11 14 Int. 0 1 0 0 0 0 0 0 0 0 0	0 1 74 58 41 -11 -14 Yds. 30 17 0 Vds. 40 0 0 Long	0 15 TD 0 0 0 0 0 0 0 0 0 0 0 0 0 0 0 0 0 0 0	0 15 47 14 9 0 0 0 Long 16 18	1 0 Sacks 1 2	46 0	46
Ron Brooks Morris Claiborne OLE MISS RUSHING Barry Brunetti Brandon Bolden Enrique Davis Nickolas Brassell Zack Stoudt PASSING Barry Brunetti Zack Stoudt Brandon Bolden RECEIVINE Vincent Sanders Jamai Mosley Ferbia Allen Donte Monorief Nickolas Brassell	0 0 15 13 11 1 2 Att. 8 1 Att. 8 1 No. 3 2 1 1 1	Gain 97 62 41 0 0 Comp 5 3 0 Yds. 39 14 4 -5 -5	Lost 23 4 0 11 14 Int. 0 TD 0 0 0	0 1 74 58 41 -11 -14 Yds. 30 17 0 Vds. 8 9 4 0 0	0 15 0 0 0 0 0 0 0 0 0 0 0 0 0 0	0 15 47 14 9 0 0 0 Long 16 18	1 0 Sacks 1 2	46 0	46
Ron Brooks Morris Claiborne Ole Misss Rusyn Brunetti Brary Brunetti Brandon Bolden Enrique Davis Nickolas Brassell Zack Stoudt PASSING Barry Brunetti Zack Stoudt Brandon Bolden RECEIVINE Vincent Sanders Jamal Mosley Ferbia Allen Donte Monorief Nickolas Brassell	0 0 Att. 15 13 11 1 2 Att. 10 8 1 1 No. 3 2 1 1 1 1 1 2 No.	Gain 97 62 41 0 0 Comp 5 3 0 Yds. 39 14 4 -5- 5 Yds.	Lost 23 4 0 11 14 Int. 0 1 0 0 0 0 0 0 0 0 0	0 1 74 58 41 -11 -14 Yds. 30 17 0 Vds. 40 0 0 Long	0 15 TD 0 0 0 0 0 0 0 0 0 0 0 0 0 0 0 0 0 0 0	0 15 47 14 9 0 0 0 Long 16 18	1 0 Sacks 1 2	46 0	46
Ron Brooks Morris Claiborne Ole Misss RuspHING Barry Brunetti Brandon Bolden Enrique Davis Nickolas Brassell Zack Stoudt PASSING Barry Brunetti Zack Stoudt Brandon Bolden RECEIVINE Vincent Sanders Jamal Mosley Ferbia Allen Donte Monorief Nickolas Brassell	0 0 Att. 15 13 11 1 2 Att. 10 8 1 1 No. 3 2 1 1 1 1 1 2 No.	Gain 97 62 41 0 0 Comp 5 3 0 Yds. 39 14 4 -5 -5 Yds. 217	Lost 23 4 0 11 14 Int. 0 1 0 0 0 0 0 0 0 0 0	0 1 Net 74 58 41 -11 -14 Yds. 30 17 0 Long 55 Long 55	0 15 TD 0 0 0 0 0 0 0 0 0 0 0 0 0 0 0 0 0 0 0	0 15 47 14 9 0 0 0 Long 16 18	1 0 Sacks 1 2	46 0	46
Ron Brooks Morris Claiborne OLE Misss RUSHING Barry Brunetti Brandon Bolden Errique Davis Nickolas Brassell Zack Stoudt PASSING Barry Brunetti Zack Stoudt Brandon Bolden RECEIVINE Vincent Sanders Jamal Mosley Ferbia Allen Donte Moncrief Nickolas Brassell PUNTING Tyler Campbell	0 0 15 13 11 2 2 Att. 10 8 1 1 1 1 1 1 5	Gain 97 62 41 0 0 Comp 5 3 0 Yds. 39 14 4 -5 -5 Yds. 217	Lost 23 4 0 11 14 Int. 0 1 0 0 0 0 0 0 0 0 0 0 0 0 0 0 0 0 0	0 1 Net 74 58 41 -11 -14 Yds. 30 17 0 Long 55 Long 55	0 15 TD 0 0 0 0 0 0 0 0 0 0 0 0 0 0 0 0 0 0 0	0 15 47 14 9 0 0 0 Long 16 18	1 0 Sacks 1 2	46 0	46
Ron Brooks Morris Claiborne Ole Misss Ruspting Barry Brunetti Brandon Bolden Enrique Davis Nickolas Brassell Zack Stoudt PASSING Barry Brunetti Zack Stoudt Brandon Bolden RECEIVINE Vincent Sanders Jamal Mosley Ferbia Allen Donte Monorief Nickolas Brassell PUNTING Tyler Campbell FIELD GOALS	0 0 Att. 15 13 11 1 2 Att. 10 8 1 1 1 1 1 5 Xo. 5 Xtt.	Gain 97 62 41 0 0 Comp 5 3 0 Yds. 39 14 4 -5 -5 Yds. 217 Yds.	Lost 23 4 0 11 14 Int. 0 TD 0 0 0 0 Avg. 43.4 Long	0 1 Nett 74 58 41 -11 -14 Yds. 30 17 0 Long 18 9 4 0 0 KICK8	0 15 TD 0 0 0 0 0 0 0 0 0 0 0 0 0 0 0 0 0 0 0	0 15 47 14 9 0 0 0 Long 16 18	1 0 Sacks 1 2	46 0	46
Ron Brooks Morris Claiborne Ole Misss Ruspting Barry Brunetti Brandon Bolden Enrique Davis Nickolas Brassell Zack Stoudt PASSING Barry Brunetti Zack Stoudt Brandon Bolden RECEIVINE Vincent Sanders Jamal Mosley Ferbia Allen Donte Monorief Nickolas Brassell PUNTING Tyler Campbell FIELD GOALS	0 0 Att. 15 13 11 1 2 Att. 1 1 1 No. 5 Att. 1 Yunts	Comp 5 3 0 Yds. 29 14 4 -5 -5 5 Yds. 217 Made 1	Lost 23 4 0 11 14 Int. 0 TD 0 0 0 0 Avg. 43.4 Long	0 1 Nett 74 58 41 -11 -14 Yds. 30 17 0 Long 18 9 4 0 0 KICK8	0 15 TD 0 0 0 0 0 0 0 0 0 0 0 0 0 0 0 0 0 0 0	0 15 47 14 9 0 0 0 Long 16 18	1 0 1 2 0	46 O	46
Ron Brooks Morris Claiborne Ole Misss Barry Brunetti Brandon Bolden Enrique Davis Nickolas Brassell Zack Stoudt PASSING Barry Brunetti Zack Stoudt Brandon Bolden RECEIVINE Vincent Sanders Jamal Mosley Ferbia Allen Donte Monorief Nickolas Brassell PUNTING Tyler Campbell FIELD GOALS Bryson Rose	0 0 Att. 15 13 11 1 2 Att. 10 8 1 1 1 1 1 1 1 No. 5 Att. 1 No. 5 Att. 1 No.	Geain 97 62 41 0 0 Comp 5 3 0 Yds. 217 Yds. 217 Yds. 217 Yds. 217 Yds.	Lost 23 4 0 11 14 Int. 0 TD 0 0 0 C 0 Avg. 43.4 Long 39 Lg.	0 1 Nett 74 55 41 -11 -14 Yds. 30 17 0 Long 8 9 4 0 0 Long 55 KICKS made: Kicko No.	0 15 TD 0 0 0 0 0 0 0 0 0 0 0 0 0	0 15 15 14 9 0 0 Long 16 18 0	Sacks 1 2 0	46 0	46 0
Ron Brooks Morris Claiborne CDE Misss RUSHING Barry Brunetti Brandon Bolden Enrique Davis Nickolas Brassell Zack Stoudt PASSING Barry Brunetti Zack Stoudt Brandon Bolden RECEIVING Vincent Sanders Jamai Mosley Ferbia Allen Donte Moncrief Nickolas Brassell PUNTING Tyler Campbell FIELD GOALS Bryson Rose	0 0 Att. 15 13 11 1 2 Att. 1 1 1 No. 5 Att. 1 Yunts	Gain 97 62 41 0 0 Comp 5 3 0 Vds. 39 14 4 -5 -5 Vds. 217 Vds. 217	Lost 23 4 0 11 14 Int. 0 0 0 0 0 0 0 0 0 0 0 0 0 0 0 0 0 0 0	0 1 Net 74 58 41 -11 -14 Yds. 30 17 0 Vds. 30 17 0 Long 18 9 4 0 0 Long 55 Kitkikki Kitki Kitkikki Kitki	0 15 TD 0 0 0 0 0 0 0 0 0 0 0 0 0 0 0 0 0 0 0	0 15 47 14 9 0 0 16 18 0	I O Sacks I 2 O	46 O	46 0





No. 1 LSU Completes Perfect Regular Season, Defeats No. 3 Arkansas, 41-17

Top-ranked LSU overcame its largest deficit of the season at 14-0 in the second quarter and stormed back for a 41-17 victory over No. 3 Arkansas in Tiger Stadium. After a scoreless first quarter, Arkansas went up 7-0 on a Tyler Wilson TD pass just seconds into the second quarter. The Hogs pushed the margin to 14-0 just two minutes later when a Michael Ford fumble was returned 47 yards for a TD by Alonzo Highsmith. LSU responded by reeling off 21 points over the final five minutes of the quarter to take a 21-14 lead at halftime. Kenny Hilliard started the rally with a 6-yard TD run to pull the Tigers to within, 14-7. Then after a 3-and-out by Arkansas, Tyrann Mathieu returned a punt 92 yards for a TD to tie the score at 14-14 with 3:24 left in the half. Mathieu struck again just before halftime, forcing a fumble at the LSU 34-yard line to halt an Arkansas drive. LSU then marched 66 yards in just five plays, capped with a Jordan Jefferson 9-yard TD pass to Russell Shepard, giving the Tigers their first lead of the game, 21-14, with 59 seconds left in the half. Arkansas cut the Tiger lead to 21-17 on a field goal midway through the third quarter. LSU's Drew Alleman extended the lead to 24-17 with a 21-yard field goal on LSU's next possession. LSU increased the lead to 31-17 on a 7-yard TD run by Spencer Ware at the 11:04 mark in the fourth quarter. The Tigers put the game out of reach at 38-17 when Jefferson raced 48 yards for a TD following a **Morris Claiborne** interception with 10:09 left in the game. Alleman tacked on a 37-yard field goal with 5:08 left in the game for the final margin. Hilliard led LSU with 102 rushing yards and 1 TD, while Jefferson threw for 208 yards and a score and rushed for 53 yards and a TD.

Sco	ring
VDK	-

п

14

7.0.0.		0	± 1	0	0	±1
LSU		0	21	3	17	- 41
ARK	14:54	20		Wright 19 pag	o from M	(ilaan (ilaakar kiak)
ARK	14:54	2Q				/ilson (Hocker kick)
ARK	12:11	2Q		Highsmith 47	fumble r	ecovery (Hocker kick)
LSU	5:15	2Q		Hilliard 6 run	(Alleman	kick)
LSU	3:24	2Q		Mathieu 92 p	unt retur	n (Alleman kick)
LSU	0:59	2Q		Shepard 9 pa	ss from .	lefferson (Alleman kick)
ARK	7:42	ЗQ		Hocker 29 FG		
LSU	2:14	ЗQ		Alleman 21 FG		
LSU	11:04	4Q		Ware 7 run (A	lleman ki	ck)
LSU	10:09	4Q		Jefferson 48	run (Aller	nan kick)
LSU	5:08	4Q		Alleman 37 FG	;	

з

п

- 17

	ARK	LSU
FIRST DOWNS	11	26
RUSHING	3	14
PASSING	7	10
PENALTY	1	2
RUSHING ATTEMPTS	28	46
YARDS GAINED RUSHING	97	299
YARDS LOST RUSHING	50	13
NET YARDS RUSHING	47	286
NET YARDS PASSING	207	208
PASSES ATTEMPTED	22	29
PASSES COMPLETED	14	18
HAD INTERCEPTED	1	1
TOTAL OFFENSIVE PLAYS	50	75
TOTAL NET YARDS	254	494
AVERAGE GAIN PER PLAY	5.1	6.6
FUMBLES/LOST	4/2	3/1
PENALTIES/YARDS	5/36	6/34
INTERCEPTIONS/YARDS	1/0	1/0
PUNTS/YARDS	5/252	2/84
AVERAGE PER PUNT	50.4	42.0
PUNT RETURNS/YARDS	0/0	3/115
KICKOFF RETURNS/YARDS	3/29	2/38
POSSESSION TIME	22:51	37:09
THIRD-DOWN CONVERSIONS	6/13	9/14
FOURTH-DOWN CONVERSIONS	0/0	0/0
SACKS BY	2/11	5/40

LSU									
RUSHING	Att.	Gain	Lost	Net	TD	Long			
Kenny Hilliard	19	102	0	102	1	16			
Michael Ford	11	96	0	96	0	49			
Jordan Jefferson Spencer Ware	7 8	64 37	11 O	53 37	1 1	48 8			
opencer ware	0	31	U	ar	1	0			
PASSING Jordan Jefferson	Att. 29	Comp 18	Int 1	Yds 208	TD 1	Long 38	Sacks 2	6	
Jordan Jeneraon	20	10	1	200	1	50	L		
RECEIVING	No.	Yds.	TD	Long					
Rueben Randle Odell Beckham Jr.	9 3	134 27	0 0	38 12					
Russell Shepard	2	13	1	9					
Deangelo Peterson	2	9	Ô	6					
Kadron Boone	1	17	0	17					
Spencer Ware	1	8	0	8					
PUNTING Brad Wing	No. 2	Yds. 84	Avg. 42.0	Long 42	120 0	TB 0			
FIELD GOALS Drew Alleman	Att. 2	Made 2	Long 37	KICKS made:					
	Punt	S		Kicko	ffs		Inter	cepted	
ALL RETURNS	No.	Yds.	Lg.	No.	Yds.	Lg.	No.	Yds.	Lg.
Tyrann Mathieu	3	115	92	0	0	0	0	0	0
Odell Beckham Jr. Morris Claiborne	0	0	0	1	23 15	23 15	0 1	0	0
	U	U	U	T	13	10	T	U	U
Arkansas									
RUSHING	Att.	Gain	Lost	Net	TD	Long			
Dennis Johnson	10	34	3	31	0	8 -			
Broderick Green	5	23	0	23	0	11			
Ronnie Wingo Jr. Brandon Mitchell	4 1	17 0	1 6	16 -6	0 0	10 0			
Tyler Wilson	8	23	40	-17	0	14			
PASSING	Att.	Comp	Int.	Yds.	то	Long	Sacks	3	
Tyler Wilson	55	14	1	207	1	60	5		
RECEIVING	No.	Yds.	то	Long					
Greg Childs	3	40	0	16					
Joe Adams Cobi Hamilton	3 2	35 75	0 0	20 60					
Chris Gragg	2	35	0	20					
Jarius Wright	2	27	1	14					
Dennis Johnson	2	-5	0	3					
PUNTING	No.	Yds.	Avg.	Long	120	тв			
Dylan Breeding	5	252	50.4	70	2	0			
FIELD GOALS	Att.	Made	Long	KICKS	3				
Zach Hocker	1	1	29 -	made:	29				
	Punt			Kicko				cepted	
ALL RETURNS	No.	Yds.	Lg.	No.	Yds.	Lg.	No.	Yds.	Lg.
Tramain Thomas Terrell Williams	0 0	0 0	0 0	0 1	0 7	0 7	1 0	0 0	0 0
Marquel Wade	0	0	0	2	22	13	0	0	0



#12 Georgia	10	
#1 LSU	42 F	
Dec. 3, 2011 Georgia Dome Atlanta, Ga. 74,515	LSU	
	G	

Big Second Half Leads LSU To SEC Championship Game Win over Georgia, 42-10

For the second straight week, LSU had to overcome a double-digit first half deficit as the Tigers used a punt return for a touchdown by Tyrann Mathieu to ignite a rally en route to a 42-10 win over Georgia in the SEC Championship Game. Trailing 10-0 after a listless first quarter, Mathieu got the Tigers going with a 62-yard punt return for a score that shifted the momentum heading into halftime. LSU went the entire first half without a first down as the Tigers managed only 12 total yards at halftime. While the LSU offense was struggling, the Tiger defense kept the game close, holding Georgia to one yard in the second quarter. The second half belonged to LSU as the Tigers forced a turnover on Georgia's opening possession and then scored two plays later on a 15-yard run by Kenny Hilliard for their first lead of the game at 14-10. Georgia was forced to punt on its next possession and Mathieu struck again, returning the punt 47 yards to the Bulldog 17-yard line. The Tigers needed just four players to score, this time on a 4-yard run by Hilliard, stretching the lead to 21-10. Hilliard added an 8-yard receiving TD from Jordan Jefferson to close out the third quarter scoring for LSU with the Tigers leading 28-10. LSU tacked on two more TDs in the fourth quarter - one coming on a 48-yard run **Alfred Blue** and the other on a 45-yard interception return by Morris Claiborne as the Tigers outscored the Bulldogs, 35-0, in the second half. After falling behind 10-0, LSU's defense forced Georgia to either punt or into a turnover on 10 of its final 11 possessions of the game. Mathieu earned game MVP honors with four tackles, one tackle for loss, one fumble recovery and a punt return TD. LSU rushed for 207 yards and limited Georgia to just 296 total yards.

Scori i Uga LSU	ng 10 0	0 7	0 21	0 14	- 10 - 42	
UGA UGA LSU LSU LSU LSU LSU	11:45 00:42 5:48 12:51 10:37 3:45 6:17 4:21	1Q 2Q 3Q 3Q 4Q 4Q		Mathieu 62 Hilliard 15 r Hilliard 4 ru Hilliard 8 p Blue 48 rur	ass from Mu 2 punt returr run (Alleman un (Alleman k ass from Jef n (Alleman ki	kick) ferson (Alleman kick)

Team Stats

	UGA	LSU
FIRST DOWNS	19	13
RUSHING	5	11
PASSING	11	1
PENALTY	3	1
RUSHING ATTEMPTS	34	35
YARDS GAINED RUSHING	115	231
YARDS LOST RUSHING	37	24
NET YARDS RUSHING	78	207
NET YARDS PASSING	218	30
PASSES ATTEMPTED	51	13
PASSES COMPLETED	20	5
HAD INTERCEPTED	2	0
TOTAL OFFENSIVE PLAYS	85	48
TOTAL NET YARDS	296	237
AVERAGE GAIN PER PLAY	3.5	4.9
FUMBLES/LOST	4/1	0/0
PENALTIES/YARDS	9/87	8/54
INTERCEPTIONS/YARDS	0/0	2/45
PUNTS/YARDS	8/413	8/403
AVERAGE PER PUNT	51.6	50.4
PUNT RETURNS/YARDS	4/0	6/127
KICKOFF RETURNS/YARDS	5/91	2/30
POSSESSION TIME	36:36	23:24
THIRD-DOWN CONVERSIONS	7/21	1/9
FOURTH-DOWN CONVERSIONS	1/2	0/0
SACKS BY	2/23	4/32

	SIDE		S.C.
CHAM	PIONS		
25	UNISI	11	and the second
		11-	n of Sering de Serieland antig Game Mannes to Bloc
	R M		Service Party

LSU DUCHTNC

RUSHING Alfred Blue Kenny Hilliard Michael Ford Spencer Ware Jordan Jefferson	Att. 8 6 6 6	Gain 94 72 34 13 18	Lost 0 0 0 23	Net 94 72 34 13 -5	TD 1 2 0 0 0	Long 48 17 11 4 7			
PASSING Jordan Jefferson	Att. 13	Comp 5	Int O	Yds 30	TD 1	Long 9	Sacks 2	6	
RECEIVING Rueben Randle Spencer Ware Kenny Hilliard Alfred Blue	No. 2 1 1 1	Yds. 15 9 8 -2	TD 0 1 0	Long 9 9 8 0					
PUNTING Brad Wing	No. 8	Yds. 403	Avg. 50.4	Long 67	120 2				
FIELD GOALS None	Att.	Made	Long	KICKS	6				
	Punt	5		Kicko	ffs		Inter	cepted	
ALL RETURNS Tyrann Mathieu Odell Beckham Jr. Morris Claiborne Tharold Simon	No. 4 2 0 0	Yds. 119 8 0 0	Lg. 62 7 0 0	No. 0 2 0	Yds. 0 0 30 0	Lg. 0 15 0	No. O 1 1	Yds. 0 0 45 0	Lg. 0 45 0
Georgia RUSHING Ken Malcome Carlton Thomas Isaiah Crowell Alexander Ogletree Hutson Mason Malcolm Mitchell Aaron Murray	Att. 5 7 10 1 1 1 8	Gain 37 28 18 3 2 0 27	Lost 0 3 0 0 1 32	Net 37 28 15 3 2 -1 -5	TD 0 0 0 0 0 0	Long 9 16 11 3 2 0 9			
PASSING Aaron Murray Hutson Mason	Att. 40 11	Comp 16 4	Int. 2 0	Yds. 163 55	TD 1 0	Long 44 21	Sack 4 0	S	
RECEIVING Orson Charles Malcolm Mitchell Tavarres King Chris Conley Rhett McGowan Ken Malcome Aron White Carlton Thomas Isaiah Crowell	No. 4 3 2 1 1 1	Yds. 42 32 59 40 22 17 12 -3 -3	TD 0 0 0 0 0 1 0 0	Long 19 13 44 21 12 17 12 0 0					
PUNTING Drew Butler	No. 8	Yds. 413	Avg. 51.6	Long 62	120 3				
FIELD GOALS Blair Walsh	Att. 2	Made 1	Long 40	KICKS made:		ssed: 45			
	Punt	6		Kicko	ffs		Inter	cepted	
ALL RETURNS Brandon Boykin Branden Smith	No. 4 0	Yds. 0 0	Lg. 0 0	No. 3 2	Yds. 49 42	Lg. 23 25	No. 0 0	Yds. 0 0	Lg. 0 0

Gain Loct Net

тп



#2 Alabama 21 **#1 LSU** 0 F Jan. 9, 2012 Mercedes-Benz Superdome SU New Orleans, La. 78.237



LSU's Perfect Season Comes To An End In 21-0 Loss To Alabama In BCS Title Game

LSU's pursuit for the first 14-0 season in school history came to an end in the BCS title game as second-ranked Alabama used a suffocating defense to beat the topranked Tigers, 21-0, in the Mercedes-Benz Superdome in New Orleans. With the loss, LSU finished the 2011 season with a 13-1 overall mark and ranked No. 2 in the final polls. In a re-match of LSU's 9-6 overtime win over the Crimson Tide in November, Alabama used the foot of kicker Jeremy Shelley to score all the points they would need in the first half. Shelley kicked three first half field goals to give the Crimson Tide a 9-0 advantage at halftime. LSU's defense kept the Tigers in the game well into the second half, limiting the Crimson Tide to a pair of third quarter field goals to keep the margin within range at 15-0. After three quarters of stagnant offense, LSU got a drive going early in the fourth quarter, moving the ball to the Alabama 32-yard line following an 18-yard run by Jordan Jefferson. However, the drive stalled from there and LSU wasn't able to convert on a 4th-and-18 from the Alabama 40 turning the ball over on downs. Alabama put the game out of reach on its next possession with a 34-yard TD run to extend the lead to 21-0. For the game, LSU was limited to 92 total yards (39 rushing, 53 passing), while Alabama had 384 total yards of offense (150 rushing, 234 passing).

Scori ua lsu	ng	3 0	6 0	6 0	6 0	- 21 - 0	
UA UA UA UA UA	5:00 4:18 0:00 12:49 0:22	1Q 2Q 2Q 3Q 3Q		Shelley 23 Shelley 34 Shelley 41 Shelley 35 Shelley 44	FG FG FG		
UA	4:36	4Q		Richardsor	n 34 run (Sh	elley kick failed	1)

	UA	LSU
FIRST DOWNS	21	5
RUSHING	9	4
PASSING	12	1
PENALTY	0	0
RUSHING ATTEMPTS	35	27
YARDS GAINED RUSHING	165	79
YARDS LOST RUSHING	15	40
NET YARDS RUSHING	150	39
NET YARDS PASSING	234	53
PASSES ATTEMPTED	34	17
PASSES COMPLETED	23	11
HAD INTERCEPTED	0	1
TOTAL OFFENSIVE PLAYS	69	44
TOTAL NET YARDS	384	92
AVERAGE GAIN PER PLAY	5.6	2.1
FUMBLES/LOST	0/0	3/1
PENALTIES/YARDS	1/5	5/35
INTERCEPTIONS/YARDS	1/1	0/0
PUNTS/YARDS	3/133	9/411
AVERAGE PER PUNT	44.3	45.7
PUNT RETURNS/YARDS	3/67	1/1
KICKOFF RETURNS/YARDS	1/32	6/125
POSSESSION TIME	35:26	24:34
THIRD-DOWN CONVERSIONS	3/14	2/12
FOURTH-DOWN CONVERSIONS	2/2	0/1
SACKS BY	4/26	2/9

LSU RUSHING Kenny Hilliard Jordan Jefferson Spencer Ware Michael Ford J.C. Copeland	Att. 5 14 3 4 1	Gain 16 51 7 5 0	Lost 0 36 0 4 0	Net 16 15 7 1 0	TD 0 0 0 0	Long 7 18 5 3 0			
PASSING Jordan Jefferson	Att. 17	Comp 11	Int 1	Yds 53	TD 0	Long 19	Sacks 4	5	
RECEIVING Odell Beckham Jr. Rueben Randle Deangelo Peterson Spencer Ware Alfred Blue	No. 5 3 1 1 1	Yds. 38 13 7 -2 -3	TD 0 0 0 0	Long 19 8 7 0 0					
PUNTING Brad Wing	No. 9	Yds. 411	Avg. 45.7	Long 59	120 4	TB 0			
FIELD GOALS none	Att.	Made	Long	KICKS	6				
ALL RETURNS Tyrann Mathieu Ron Brooks Morris Claiborne	Punts No. 1 0 0	Yds. 1 0 0	Lg. 1 0	Kickot No. O 1 5	ffs Yds. 0 16 109	Lg. O 16 26	Intera No. O O	Yds. 0 0 0	Lg . 0 0
Alabama RUSHING Trent Richardson Eddie Lacy AJ McCarron	Att. 20 11 4	Gain 100 45 20	Lost 4 2 9	Net 96 43 11	TD 1 0	Long 34 11 13			
PASSING AJ McCarron	Att. 34	Comp 23	Int. 0	Yds. 234	TD 0	Long 26	S	acks 2	
RECEIVING Brad Smelley Darius Hanks Kevin Norwood Chris Underwood Trent Richardson Michael Williams Kenny Bell	No. 7 5 4 2 2 1	Yds. 39 58 78 12 11 10 26	TD 0 0 0 0 0 0	Long 15 19 26 8 6 6 26					
PUNTING Will Lowery Cody Mandell	No. 2 1	Yds. 100 33	Avg. 50.0 33.0	Long 52 33	120 0 0	TB 1 0			
FIELD GOALS Jeremy Shelley	Att. 7	Made 5	Long 44	KICKS made:		41, 35, 4	4; miss	ed: 42, 4	1
ALL RETURNS Marquis Maze Christion Jones C.J. Mosley	Punts No. 2 1 0	Yds. 52 15 0	Lg. 49 15 0	Kickof No. O 1 O	ffs Yds. 0 32 0	Lg. 0 32 0	Inter No. O D 1	Yds. 0 0 1	Lg . 0 0 1

HISTORY // LSU Bowl History & Team Records

LSU Bowl Log BOWL RECORD: 22-20-1 | 43 BOWL APPEARANCES

BCS National Championship Game (2-1)

OPPONENT	RESULTS	DATE	LSU GAME MVP			
vs. Oklahoma *	W, 21-14	Jan. 4, 2004	Justin Vincent, RB			
vs. Ohio State	W, 38-24	Jan. 7, 2008	Matt Flynn, QB			
			Ricky Jean-Francois, DT			
vs. Alabama	L, 21-0	Jan. 9, 2012				

* Also listed under Sugar Bowl

Sugar (6-7-0)			
BOWL	RESULTS	DATE	LSU GAME MVP
vs. TCU	L, 3-2	Jan. 1, 1936	
vs. Santa Clara	L, 21-14	Jan. 1, 1937	
vs. Santa Clara	L, 6-0	Jan. 1, 1938	
vs. Oklahoma	L, 35-0	Jan. 1, 1950	
vs. Clemson	W, 7-0	Jan. 1, 1959	Billy Cannon, RB
vs. Ole Miss	L, 21-0	Jan. 1, 1960	
vs. Syracuse	W, 13-10	Jan. 1, 1965	Doug Moreau, FL
vs. Wyoming	W, 20-13	Jan. 1, 1968	Glenn Smith, HB
vs. Nebraska	L, 28-10	Jan. 1, 1985	
vs. Nebraska	L, 30-15	Jan. 1, 1987	
vs. Illinois	W, 47-34	Jan. 1, 2002	Rohan Davey, QB
vs. Oklahoma	W, 21-14	Jan. 4, 2004	Justin Vincent, RB
vs. Notre Dame	W, 41-14	Jan. 3, 2007	JaMarcus Russell, QB

Orange (2-3-0)

BOWL	RESULTS	DATE	
vs. Texas A&M	W, 19-14	Jan. 1, 1944	
vs. Colorado	W, 25-7	Jan. 1, 1962	
vs. Nebraska	L, 17-12	Jan. 1, 1971	
vs. Penn State	L, 16 - 9	Jan. 1, 1974	
vs. Nebraska	L, 21-20	Jan. 1, 1983	

Bluebonnet (0-2-0) (Formerly Astro Bluebonnet)					
BOWL	RESULTS	DATE			
vs. Baylor	L, 14-7	Dec. 21, 1963			
vs. Tennessee	L, 24-17	Dec. 30, 1972			

Capital One (1-2) (formerly Tangerine)

BOWL	RESULTS	DATE	LSU GAME MVP
vs. Wake Forest	W, 34-10	Dec. 22, 1979	David Woodley, QB
vs. Iowa	L, 30-25	Jan. 1, 2005	
vs. Penn State	L, 19-17	Jan. 1, 2010	

Chick-fil-A (5-0-0) (formerly Peach)

BOWL	RESULTS	DATE	LSU GAME MVP
vs. Florida State	W, 31-27	Dec. 30, 1968	Mike Hillman, QB;
			Buddy Millican, DE
vs. Clemson	W, 10-7	Dec. 28, 1996	Herb Tyler, QB;
			Anthony McFarland, DT
vs. Georgia Tech	W, 28-14	Dec. 29, 2000	Rohan Davey, QB;
			Bradie James, LB
vs. Miami (Fla.)	W, 40-3	Dec. 30, 2005	Matt Flynn, QB;
			Melvin Oliver, DE
vs. Georgia Tech	W, 38-3	Dec, 31, 2008	Jordan Jefferson, QB;
			Perry Riley, I B

Cotton (3-1-1)

BOWL	RESULTS	DATE	LSU GAME MVP
vs. Arkansas	T, O-O	Jan. 1, 1947	Y.A. Tittle, QB
vs. Texas	W, 13-0	Jan. 1, 1963	Lynn Amedee, QB
vs. Arkansas	W, 14-7	Jan. 1, 1966	Joe LaBruzzo, RB;
			David McCormick, T
vs. Texas	L, 35-20	Jan. 1, 2003	
vs. Texas A&M	W, 41-24	Jan. 7, 2011	Terrence Toliver, WR; Tyrann Mathieu, DB

Gator (1-0-0)			
BOWL	RESULTS	DATE	LSU GAME MVP
vs. South Carolina	W, 30-13	Dec. 31, 1987	Wendell Davis, WR
Independence	e (2-0-0)		
BOWL	RESULTS	DATE	LSU GAME MVP
vs. Michigan St.	W, 45-26	Dec. 29, 1995	Kevin Faulk, RB;
			Gabe Northern, DE
vs. Notre Dame	W, 27-9	Dec. 28, 1997	Rondell Mealey, RB;
			Arnold Miller, DE
Liberty (0.0.0)	า		

	RESULTS	DATE	
vs. Missouri	L, 20-15	Dec. 23, 1978	
vs. Baylor	L, 21-7	Dec. 27, 1985	

Outback (formerly Hall of Fame) (0-1-0)				
BOWL	RESULTS	DATE		
vs. Syracuse	L, 23-10	Jan. 2, 1989		
Sun (1-1-0)				
BOWL	SCORE	DATE	LSU GAME MVP	
vs. Iowa State	W, 33-15	Dec. 18, 1971	Bert Jones, QB	
vs. Stanford	L, 24-14	Dec. 31, 1977	Charles Alexander, RB	

LSU

LJU		
First Downs	32	vs. Illinois, 'O2 Sugar
Rushing Attempts	63	vs. Stanford (332 yards), '77 Sun
Rushing Yards	332	vs. Stanford (63 att.), '77 Sun
Passes Attempted	53	vs. Illinois (31 comp.), 'O2 Sugar
Passes Completed	31	vs. Illinois (53 att.), '02 Sugar
Completion Percentage	.727	vs. Arkansas (8-of-11), '66 Cotton
Passing Yards	444	vs. Illinois (31-of-53), 'O2 Sugar
Passes Had Intercepted	5	vs. Nebraska, '85 Sugar
Touchdown Passes	4	vs. Ohio State, 'O8 BCS Title Game
Total Offense Attempts	97	vs. Illinois (595 yards), 'O2 Sugar
Total Offense Yards	595	vs. Illinois (97 att.), 'O2 Sugar
Fumbles Lost	4	vs. Oklahoma, '50 Sugar
		vs. Florida State, '68 Peach
Total Turnovers	8	vs. Oklahoma (4 fumbles, 4 int.), '50 Sugar
Points in a Quarter	28	vs. Georgia Tech (second quarter), 'O8 Chick-fil-A Bowl
Points in a Half	35	vs. Georgia Tech (first half), 'O8 Chick-fil-A
Fewest Rushing Yards	-15	vs. Ole Miss (32 att.), '60 Sugar
Fewest Passing Yards	13	vs. Baylor (1-of-5), '63 Bluebonnet
Fewest Pass Attempts	5	vs. Baylor (1 comp.), '63 Bluebonnet
Fewest Passes Completed	1	vs. Baylor (5 att.), '63 Bluebonnet
Fewest Total Yards	74	vs. Ole Miss (-15 rush, 74 pass), '60 Sugar
Most Points	47	vs. Illinois, 'O2 Sugar
Fewest Points	0	vs. Santa Clara, '38 Sugar
		vs. Arkansas, '47 Cotton
		vs. Oklahoma, '50 Sugar
		vs. Ole Miss, '60 Sugar
		vs. Alabama, '12 BCSNCG
Onenanat		
Opponent		
First Downs	27	by Baylor, '63 Bluebonnet
Rushing Attempts	64	by Clemson (168 yards), '59 Sugar
Rushing Yards	286	by Oklahoma, '50 Sugar
Passes Attempted	47	by South Carolina (28 comp.), '87 Gator
Most Passes Completed	28	by South Carolina (47 att.), '87 Gator
Completion Percentage	.703	by Baylor (26-of-37), '63 Bluebonnet
Passing Yards	348	by Michigan State (22-of-44), '95 Independence
Passes Had Intercepted	5	by Texas A&M, '44 Orange
Touchdown Passes	3	Four times
Total Offense Attempts	91	by Baylor (489 yards), '85 Liberty
Total Offense Yards	489	by Baylor (91 att.), '85 Liberty

Total offende Accompto	01	by Buylor (100 yarus), ob Elberty
Total Offense Yards	489	by Baylor (91 att.), '85 Liberty
Fumbles Lost	4	by Oklahoma, '50 Sugar
		by Iowa State, '71 Sun
		by Nebraska, '83 Orange
		by Georgia Tech, 'OO Peach
Total Turnovers	8	by Texas A&M (5 int., 3 fumbles), '44 Orange
Fewest Rushing Yards	-15	by Texas A&M (25 att.), '44 Orange
Fewest Passing Yards	0	by Arkansas (O-of-4), '47 Cotton
Fewest Passing Attempts	4	by Arkansas (O comp.), '47 Cotton
		by Clemson (2 comp.), '59 Sugar
Fewest Passes Completed	0	by Arkansas (4 att.), '47 Cotton
Fewest Total Yards	54	by Arkansas (54 rush, O pass), '47 Cotton
Fewest Total Yards in a Half	3	by Miami (-6 rush, 9 pass in 2nd half), '05 Peach
Most Points	35	by Oklahoma, '50 Sugar
		by Texas, 'O3 Cotton
Fewest Points	0	by Arkansas, '47 Cotton
		by Clemson, '59 Sugar
		by Texas, '63 Cotton

Combined (LSU AND OPPONENT)

Most Points	81	vs. Illinois (LSU 47, Illinois 34), 'O2 Sugar
Fewest Points	0	vs. Arkansas (LSU O, Ark. O), '47 Cotton
Most Total Yards	958	vs. Illinois (LSU 595, Illinois 363), 'O2 Sugar
Fewest Total Yards	248	vs. Santa Clara (LSU 158, S.C. 90), '38 Sugar

Miscellaneous

Largest Margin of Victory 37 vs. Miami (LSU 40, Miami 3), 'O5 Peach

LSU Record Book HISTOR

9.

10.

Total Offense

PLAYS

GA	ME:	
1.	61	Josh Booty vs. Auburn (3 rush, 58 pass)1999
2.	56	Matt Flynn vs. Arkansas (9 rush, 47 pass)2007
	56	Marcus Randall vs. Texas (11 rush, 45 pass)2003
4.	55	Tommy Hodson vs. Tennessee (6 rush, 49 pass)1989
5.	54	Matt Flynn vs. Alabama (10 rush, 44 pass)2007
6.	53	Herb Tyler vs. Ole Miss (14 rush, 39 pass)1998
	53	Jeff Wickersham vs. Miss. State (2 rush, 51 pass) .1983
8.	51	Chad Loup vs. Arkansas (8 rush, 43 pass)1993
	51	Jesse Daigle vs. Miss. State (7 rush, 44 pass)
10.	50	Jamie Howard vs. Southern Miss (7 rush, 43 pass) 1994
	50	Chad Loup vs. Florida (8 rush, 42 pass)1990
SE/	ASON:	
1.	459	Matt Flynn (100 rush, 359 pass)
2.	437	Matt Mauck (79 rush, 358 pass)2003
3.	414	Jeff Wickersham (68 rush, 346 pass)

2.	437	Matt Mauck (79 rush, 358 pass)	2003
3.	414	Jeff Wickersham (68 rush, 346 pass)	
4.	408	Jordan Jefferson (112 rush, 296 pass)	2009
5.	405	Rohan Davey (38 rush, 367 pass)	2001
6.	395	Jeff Wickersham (58 rush, 337 pass)	
7.	394	JaMarcus Russell (52 rush, 342 pass)	2006
8.	373	Tommy Hodson (56 rush, 317 pass)	
9.	372	JaMarcus Russell (61 rush, 311 pass)	2005
10.	360	Josh Booty (27 rush, 333 pass)	

CAREER:

1.	1,307	Tommy Hodson(144 rush, 1,163 pass)1986	-89
2.	1,181	Jeff Wickersham (176 rush, 1,005 pass)	-85
3.	1,063	Jamie Howard (129 rush, 934 pass)	-95
4.	1,037	Jordan Jefferson (359 rush, 678 pass) 2008	}-11

1,006--- Herb Tyler (291 rush, 715 pass)..... 5. ...1995-98 6.

TOTAL YARDS

GAME:

1.	*540	Rohan Davey vs. Alabama
		(12 yards rushing, 528 yards passing)2001
2.	433	Tommy Hodson vs. Tennessee
		(-5 yards rushing, 438 yards passing)1989
3.	400	Jesse Daigle vs. Miss. State
		(6 yards rushing, 394 yards passing)1991
4.	380	Tommy Hodson vs. Ole Miss
		(-1 yards rushing, 381 yards passing)
5.	372	Matt Flynn vs. Alabama
		(19 yards rushing, 353 yards passing)2007
6.	366	Jeff Wickersham vs. Miss. State
		(-2 yards rushing, 368 yards passing)1983
7.	362	Rohan Davey vs. Kentucky
		(-21 yards rushing, 383 yards passing)
8.	356	Jamie Howard vs. Rice
		(O yards rushing, 356 yards passing)
9.	353	Rohan Davey vs. Arkansas
		(-6 yards rushing, 359 yards passing)

		(-6 yards rushing, 359 yards passing)200	1
10.	348	JaMarcus Russell vs. Notre Dame	
		(21 yards rushing, 332 yards passing)	6

* - SEC Record

SEASON:

1.	3,351	Rohan Davey
		(4 yards rushing, 3,347 yards passing)
2.	3,271	JaMarcus Russell
		(142 yards rushing, 3,129 yards passing) 2006
3.	2,922	Matt Mauck
		(97 yards rushing, 2,825 yards passing)2003
4.	2,622	Matt Flynn
		(215 yards rushing, 2,407 yards passing)2007
5.	2,604	Tommy Hodson
		(-51 yards rushing, 2,655 yards passing)1989
6.	2,436	Jeff Wickersham
		(-106 yards rushing, 2,542 yards passing)1983
7.	2,421	JaMarcus Russell
		(-22 yards rushing, 2,443 yards passing)2005
8.	2,337	Jordan Jefferson
		(171 yards rushing, 2,166 yards passing)
9.	2,219	Tommy Hodson
		(//)

10. 2,200--- Herb Tyler

(182 vards rushing, 2	018 yards passing)

CAREER: 1

- 8,938--- Tommy Hodson 6,705--- Jeff Wickersham
- 2. 3. 6,704--- JaMarcus Russell
- (79 yards rushing, 6,625 yards passing)...... 2004-06 6,654-- Herb Tyler 4.
- Jordan Jefferson 5. 5.751---
- (1,018 yards rushing, 4,733 yards passing)....... 2008-11 5.560-- Jamie Howard 6
- (-598 yards rushing, 6,158 yards passing) 1992-95 5127--- Alan Risher
- 8. 4,492---Rohan Davey
 - 4.176---Matt Mauck
- (345 yards rushing, 3,831 yards passing).......2001-03 10. 4,052--- Charles Alexander
- RUSHING MOST RUSHES

7

9

4.

6.

7

GAME:

1.	43	Charles Alexander vs. Wyoming (231 yards)		
2.	41	Charles Alexander vs. Tulane (199 yards)		
3.	40	Charles Alexander vs. Florida (156 yards)		

- 40---Charles Alexander vs. Florida (156 yards)......1977 36---Kevin Faulk vs. Arkansas (138 yards)......1996
- 36---
- 34---
- 32---Joseph Addai vs. Florida (156 yards)......2005
- Kevin Faulk vs. Mississippi State (177 yards)1996 32---
- 32---
- 32---

SEASON:

1.	311	Charles Alexander (1,686 yards)	
2.	281	Charles Alexander (1,172 yards)	
3.	258	Dalton Hilliard (1,134 yards)	1985
4.	254	Dalton Hilliard (1,268 yards)	1984
5.	249	Stevan Ridley (1,147 yards)	2010
6.	248	Kevin Faulk (1,282 yards)	
7.	247	Art Cantrelle (892 yards)	1970
8.	230	LaBrandon Toefield (992 yards)	2001
9.	229	Kevin Faulk (1,279 yards)	1998
10.	224	Terry Robiskie (1,117 yards)	1976

CAREER:

1.	882	Dalton Hilliard (4,050 yards)	
2.	856	Kevin Faulk (4,557 yards)	
3.	855	Charles Alexander (4,035 yards)	
4.	588	Harvey Williams (2,904 yards)	
5.	578	Terry Robiskie (2,517 yards)	
6.	511	LaBrandon Toefield (2,291 yards)	
7.	491	Garry James (2,217 yards)	
8.	490	Joseph Addai (2,577 yards)	2001-05
9.	456	Brad Davis (2,165 yards)	
10.	455	Domanick Davis (2,056 yards)	1999-02

RUSHES PER GAME

SEASON:

1.

2.

1.

2.

3

4

5

1

2

3.

4.

5.

6

7.

- 25.5---
- 3.

CAREER:

- 19.4-- Charles Alexander (855 in 44 games)......1975-78
- 16.48--- LaBrandon Toefield (511 in 31 games)2000-02

YARDS GAINED

GAME:

250	Alley Broussard vs. Ole Miss (26 rushes)	
246	Kevin Faulk vs. Houston (21 rushes)	1996

- 237---Charles Alexander vs. Oregon (31 rushes)1977
- 233---
- 232---
- 231---
- 214---

8. 9. 10.	213 212 201 201	Harvey Williams vs. Kentucky (28 rushes)
SEA	SON:	
1.	1,686	Charles Alexander (311 rushes)1977
2.	1,282	Kevin Faulk (248 rushes)
3.	1,279	Kevin Faulk (229 rushes)1998
4.	1,268	Dalton Hilliard (254 rushes)1984
5.	1,174	Charles Scott (217 rushes)
6.	1,172	Charles Alexander (281 rushes)
7.	1,147	Stevan Ridley (249 rushes)2010
8.	1,144	Kevin Faulk (205 rushes)1997
9.	1,134	Dalton Hilliard (258 rushes)1985
10.	1,117	Terry Robiskie (224 rushes)1976
CAF	EER:	
1.	4,557	Kevin Faulk (41 games)1995-98
2.		Dalton Hilliard (44 games)
3.	4,035	Charles Alexander (44 games)1975-78
4.	2,860	Harvey Williams (40 games)1986-90
5.	2,577	Joseph Addai (51 games)2001-05
6.	2,517	Terry Robiskie (42 games)1973-76
7.	2,317	Charles Scott (43 games) 2006-09
8.	2,291	LaBrandon Toefield (31 games)2000-02

YARDS PER GAME SEASON

JLAJON.			
1.	153.3	Charles Alexander (1,686 in 11 games)	
2.	116.5	Kevin Faulk (1,282 in 11 games)	1996
3.	116.3	Kevin Faulk (1,279 in 11 games)	1998
4.	115.3	Dalton Hilliard (1,268 in 11 games)	1984

CAREER:

1. 111.2- Kevin Faulk (4,557 in 41 games)	35-98
2. 92.0 Dalton Hilliard (4,050 in 44 games)	32-85
3. 91.7 Charles Alexander (4,035 in 44 games)19	75-78
4. 73.9- LaBrandon Toefield (2,291 in 31 games)200)0-01
5. 72.6 Harvey Williams (2,904 in 40 games)	36-90
6. 68.5 Art Cantrelle (1,644 in 24 games)19	69-71

YARDS PER RUSH

GAME:

(Min. 10 rushes)				
1.	19.6	Harvey Williams vs. Rice (196 on 10)1987		
(Min.	15 rushes)		
1.	11.7	Kevin Faulk vs. Houston (246 on 21)1996		
2.	11.2	Justin Vincent vs. Georgia (201 on 18)2003		
(Min. 30 rushes)				
1.	7.6	Charles Alexander vs. Oregon (237 on 31)		
(Min. 40 rushes)				
1.	5.4	Charles Alexander vs. Wyoming (231 on 43)		

SEASON:

(Min. 200 rushes)				
1.	5.585	Kevin Faulk (1,279 on 229)		
2.	5.580	Kevin Faulk (1,144 on 205)		
3.	5.420	Charles Alexander (1,686 on 311)		

CAREER:

(Min. 400 rushes)				
1.	5.46	Charles Scott (2,317 on 424)	2006-09	
2.	5.32	Kevin Faulk (4,557 on 856)		
3.	5.26	Joseph Addai (2,577 on 490)	2001-05	
4.	4.94	Rondell Mealey (2,238 on 453)		
5.	4.86	Harvey Williams (2,860 on 588)		

RUSHING YARDS BY A QUARTERBACK

1.	450	Jordan Jefferson	2010
2.	449	Nelson Stokley	
3.	433	Alvin Dark	
4.	412	Fred Haynes	
5.	398	David Woodley	
6.	394	Paul Lyons	1971
7.	362	Alan Risher	1980
8.	348	Marcus Randall	2002
9.	299	Nelson Stokley	
10.	281	Carl Otis Trimble	

HISTORY

CAREER:

LSU	Record	Roo	K
LJU	Kecora	800	Κ

1.	1,018	Jordan Jefferson
2.	938	Lee Hedges
3.	890	Fred Haynes1966-68
4.	829	David Woodley1976-79
5.	821	Nelson Stokley
6.	778	Herb Tyler1995-98
7.	685	Al Doggett
8.	671	Paul Lyons1970-72
9.	617	Marcus Randall
10.	566	Carl Otis Trimble1974-76
TOU	CHDOWN	IS RUSHING
GAI	ME:	
1.	5	Kevin Faulk vs. Kentucky1997
2.	4	LaBrandon Toefield vs. Utah State2001
	4	Rondell Mealey vs. New Mexico State
	4	Harvey Williams vs. Miami (Ohio)1990
	4	Dalton Hilliard vs. Kentucky1984
	4	Charles Alexander vs. Oregon1977
7.	3	Several occasions/Last: Stevan Ridley vs. Ole Miss2010
	SON:	
1.	19	LaBrandon Toefield2001
2.	18	Charles Scott 2008
3.	17	Charles Alexander
4.	15	Kevin Faulk1997
	15	Stevan Ridley2010
6.	14	Dalton Hilliard1985
	14	Charles Alexander
8.	13	Kevin Faulk1996
	13	Dalton Hilliard1984
	13	Steve Van Buren 1943

CAREER:

1.	46	Kevin Faulk	
2.	44	Dalton Hilliard	1982-85
3.	40	Charles Alexander	1975-78
4.	32	Charles Scott	2006-09
5.	31	Terry Robiskie	
6.	29	Rondell Mealey	
7.	27	Harvey Williams	
	27	Garry James	
9.	26	LaBrandon Toefield	
10.	24	Billy Cannon	1957-59

RUSHING TOUCHDOWNS BY A QUARTERBACK

SEASON:	
---------	--

1.	7	Jordan Jefferson	2010
	7	Herb Tyler	
	7	Herb Tyler	
	7	Herb Tyler	
	7	David Woodley	
6.	6	Alan Risher	
	6	Steve Ensminger	
	6	Paul Lyons	
	6	Nelson Stokley	
	6	Nelson Stokley	

CAREER:

1.	23	Herb Tyler	
2.	15	David Woodley	
3.	13	Alan Risher	
	13	Nelson Stokley	1965-67
5.	12	Jordan Jefferson	2008-11
6.	10	Steve Ensminger	
7.	9	Jeff Wickersham	
	9	Paul Lyons	
	9	Al Doggett	1951-54
10.	8	Bert Jones	
	8	Mike Hillman	1967-69

LONGEST RUSHING TOUCHDOWNS:

1.	94	Sal Nicolo vs. Rice	
	94	Jesse Fatheree vs. Georgia	
3.	90	Cotton Milner vs. Auburn	
4.	88	Adrian Dodson vs. Tulane	
5.	87	Jacob Hester vs. Louisiana Tech	
	87	Justin Vincent vs. Georgia	2003
7.	86	Jeff Burkett vs. Georgia Navy	
8.	83	Jordan Jefferson vs. Tennessee	2010
9.	81	Kevin Faulk vs. Idaho	
	81	Ripper Rowan vs. Alabama	

100-YARD GAMES SE/

1.

4.

8.

2. 3 4. 6.

9.

SON:		
7	Kevin Faulk	1996
7	Charles Alexander	
7	Steve Van Buren	
6	Charles Scott	
6	Kevin Faulk	
6	Dalton Hilliard	
6	Charles Alexander	
5	Joseph Addai	2005
5	Justin Vincent	2003
5	Kevin Faulk	
5	Dalton Hilliard	
5	Dalton Hilliard	

CAREER:

22	Kevin Faulk	
20	Dalton Hilliard	
16	Charles Alexander	
8	Charles Scott	
8	Harvey Williams	
7	LaBrandon Toefield	
7	Rondell Mealey	
7	Steve Van Buren	
6	Justin Vincent	
6	Joseph Addai	

ALL PURPOSE YARDS

GAME: 1. 376---Kevin Faulk vs. Houston (246 rush, 8 rec., 106 PR, 16 KOR)1996 2. 338---Josh Reed vs. Alabama (293 rec., 5 PR, 40 KOR)2001 3. 300---Cecil Collins vs. Auburn 4. 298---Devery Henderson vs. Kentucky (10 rush, 201 rec., 87 KOR)2002 5. 286---Domanick Davis vs. Miss. St. (122, rush, 128 PR, 36 KOR)......2002 6. 272---Kevin Faulk vs. Kentuckv 7 Kevin Faulk vs. Michigan St. 271---(234 rush, 4 rec., 33 KOR)..... ...1995 8. 266---Domanick Davis vs. Ole Miss (99 rush, 15 rec., 89 PR, 63 KOR)2001 266---Kevin Faulk vs. Ark. St. (180 rush, 12 rec., 74 PR)......1998 10. 265---Kevin Faulk vs. Idaho 265---Kevin Faulk vs. Kentucky (138 rush, 24 rec., 48, PR, 55 KOR)......1996 SEASON: 1. 2,120- Domanick Davis (31 rush, 130 rec., 499 PR, 560 KOR)......2002 2. 2,109--- Kevin Faulk (1,279, rush, 287 rec., 265 PR, 278 KOR)......1998 2,104--- Kevin Faulk 3. (1,282 rush, 134 rec.,375 PR, 313 KOR)......1996 4. 1,860--- Josh Reed 5. 1,766--- Charles Alexander 1,646--- Kevin Faulk 6. 1,484--- Patrick Peterson 7. (418 PR, 932 KOR, 134 IR).....2010 1.472--- Dalton Hilliard 8. (1,268 rush, 204 rec., 143 KOR)1984 9. 1,449- Eddie Kennison (86 rush, 739 rec., 253 PR, 371 KOR)......1995 1,447--- Dalton Hilliard 10. CAREER: *6,883--- Kevin Faulk 1.

	(4,557 rush, 600 rec., 832 PR, 844 KOR)1995-98	
5,743	Domanick Davis	

2.

3.

4.

	(2,056 rush, 393 rec., 1,126 PR, 2,168 KOR) 1999-200	12
5,326	Dalton Hilliard	
	(4,050 rush, 1,133 rec., 143 KOR) 1982-8	15

- 4,513--- Charles Alexander
- (4,035 rush, 431 rec., 47 KOR)......1975-78

5.	4,066	Harvey Williams
		(2,860 rush, 674 rec., 532 KOR)1986-90
6.	3,833	Eric Martin
		(357 rush, 2,625 rec., 851 KOR)1981-84
7.	3,819	Eddie Kennison
		(140 rush, 1,554 rec., 947 PR, 1,178 KOR)1993-95
8.	3,798	Garry James
		(2,225 rush, 1,003 rec., 1 PR, 569 KOR)
9.	3,354	Billy Cannon
		(1,867 rush, 522 rec., 349 PR, 616 KOR)1957-59
10.	3,298	Sammy Martin
		(1,359 rush, 873 rec., 1,066 KOR)

* - SEC Record

Passing

ATTE				
GAN	IE:			
1.	58	Josh Booty vs. Auburn (29 comp., 285 yards)1999		
2.	51	Jeff Wickersham vs. Miss. St. (33 comp., 368 yards) 1983		
3.	49	Tommy Hodson vs. Tennessee (31 comp., 438 yards)1989		
4.	45	Marcus Randall vs. Texas (19 comp., 193 yards)2003		
	45	Josh Booty vs. Georgia (19 comp., 280 yards)1999		
	45	Jamie Howard vs. Florida (17 comp., 215 yards)1995		
	45	Tommy Hodson vs. Ohio State (25 comp., 267 yards)1987		
8.	44	Rohan Davey vs. Alabama (35 comp., 528 yards)2001		
	44	Jesse Daigle vs. Miss. State (25 comp., 394 yards) 1991		
10.	43	Rohan Davey vs. Tennessee (21 comp., 356 yards).2001		
	43	Jamie Howard vs. So. Miss (23 comp., 314 yards) 1994		
	43	Chad Loup vs. Arkansas (28 comp., 339 yards)1993		
SEA	SON:			
1.	367	Rohan Davey (217 comp., 3,347 yards)2001		
2.	359	Matt Flynn (202 comp., 2,407 yards)2007		
3.	358	Matt Mauck (229 comp., 2,825 yards)2003		
4.	346	Jeff Wickersham (209 comp., 2,145 yards)1985		
5.	342	JaMarcus Russell (232 comp., 3,129 yards)		
6.	337	Jeff Wickersham (193 comp., 2,542 yards)1983		
7.	333	Josh Booty (162 comp., 1,830 yards)1999		
8.	317	Tommy Hodson (183 comp., 2,655 yards)1989		
9.	312	Jeff Wickersham (178 comp., 2,165 yards)1984		
10.	311	JaMarcus Russell (188 comp., 2,443 yards)2005		
CAR	CAREER:			
1.	1,163	Tommy Hodson (674 comp., 9,115 yards)1986-89		
2.	1,005	Jeff Wickersham (587 comp., 6,921 yards) 1982-85		
3.	934	Jamie Howard (459 comp., 6,158 yards)		
4.	797	JaMarcus Russell (493 comp., 6,625 yards) 2004-06		
5.	715	Herb Tyler (434 comp., 5,876 yards)1995-98		
6.	678	Jordan Jefferson (397 comp., 4,733 yards) 2008-11		
7.	623	Josh Booty (307 comp., 3,951 yards)1999-2000		
8.	615	Alan Risher (381 comp., 4,585 yards)1980-82		
9.	565	Jarrett Lee (317 comp., 3,949 yards) 2008-11		
9.	529	Matt Mauck (310 comp., 3,831 yards)2001-03		
10.	478	Rohan Davey (286 comp., 4,415 yards)1998-2001		
COMPLETIONS				

GAME:

1.

2.

3.

5.

7.

8.

9.

10.

- 35---Rohan Davey vs. Alabama (44 atts., 528 yards)2001
- 33---Jeff Wickersham vs. Miss. State (51 atts., 368 yards)1983
- Tommy Hodson vs. Tennessee (49 atts., 438 yards)1989 31---
- Jeff Wickersham vs. Notre Dame (42 atts., 294 yards)1985 31---29---
- Jeff Wickersham vs. Florida (42 atts., 271 yards)....1984 29---
- 28---Chad Loup vs. Arkansas (43 atts., 339 yards)......1993
- 27---Rohan Davey vs. Kentucky (38 atts., 383 yards)2001
- 26---Rohan Davey vs. Middle Tenn. (37 atts., 318 yards) 2001
- Jesse Daigle vs. Miss. State (44 atts., 394 yards). 1991 25---
- Alan Risher vs. Miss. State (34 atts., 308 yards)....1982 25---

1.	232	JaMarcus Russell (342 atts., 3,129 yards)	2006
2.	229	Matt Mauck (358 atts., 2,825 yards)	2003
3.	217	Rohan Davey (367 atts., 3,347 yards)	2001
4.	209	Jeff Wickersham (346 atts., 2,145 yards)	1985
5.	202	Matt Flynn (359 atts., 2,407 yards)	2007
6.	193	Jeff Wickersham (337 atts., 2,542 yards)	1983
7.	188	JaMarcus Russell (311 atts., 2,443 yards)	2005
8.	183	Tommy Hodson (317 atts., 2,655 yards)	1989
9.	182	Jordan Jefferson (296 atts., 2,166 yards)	2009
10.	178	Jeff Wickersham (312 atts., 2,165 yards)	1984

LSU Record Book HISTORY

CAREER:

1.	674	Tommy Hodson (1,163 atts., 9,115 yards)1986-89
2.	587	Jeff Wickersham (1,005 atts., 6,921 yards) 1982-85
3.	493	JaMarcus Russell (797 atts., 6,625 yards) 2004-06
4.	459	Jamie Howard (934 atts., 6,158 yards)1992-95
5.	434	Herb Tyler (715 atts., 5,876 yards)1995-98
6.	397	Jordan Jefferson (678 atts., 4,733 yards) 2008-11
7.	381	Alan Risher (615 atts., 4,585 yards)1980-82
8.	317	Jarrett Lee (565 atts., 3,949 yards) 2008-11
9.	310	Matt Mauck (529 atts., 3,831 yards)2001-03
10.	307	Josh Booty (623 atts., 3,951 yards)1999-2000

CONSECUTIVE COMPLETIONS:

1.	14	JaMarcus Russell (vs. Miss. State)	2006
	14	Matt Mauck (vs. Louisiana Tech)	2003
	14	Chad Loup (vs. Arkansas)	
4.	12	Tommy Hodson (at Tennessee)	

12	Jeff Wickersham (at Tulane)	1985
12	Alan Risher (vs. Rice)	1981

COMPLETION PERCENTAGE

GAME:

Julla.j		
100.0	Fred Haynes vs. Baylor (9 of 9)1968	3
100.0	Matt Flynn vs. North Texas (7 of 7)2005	ō
100.0	Jordan Jefferson at Ole Miss (7 of 7) 201	l
	100.0	100.0- Fred Haynes vs. Baylor (9 of 9)

(Min. 10 atts.)

1.	100.0	Rohan Davey vs. Western Carolina (11 of 11)	
0	01.7	Notice 04-14 Miles 04-44 (11-610) 1007	

2.	91.7	Nelson Stokley vs. Miss. State (11 of 12)	
	00.0	M M	0000

Matt Mauck vs. Arizona (10 of 11)	2003
Matt Mauck vs. Arizona (10 of 11)	200

(Min. 20 atts.)

1.	90.0	JaMarcus Russell vs. Miss. State (18 of 20) 2006	
	90.0	Matt Mauck vs. Louisiana Tech (18 of 20)2003	

3.	87.5	JaMarcus Russell vs. Miss. State (21 of 24)2005
4.	80.8	Alan Risher at Ole Miss (21 of 26)

4.	80.8	Alan Risher at Ole Miss	(21 of 26)19

SEASON: (Min 50 attel)

lMin. 50 atts.J				
	1.	67.8	JaMarcus Russell (232 of 342)	2006
	2.	65.2	Herb Tyler (45 of 69)	1995
	3.	64.4	Rohan Davey (38 of 59)	2000
	4.	64.0	Matt Mauck (229 of 358)	2003
		64.0	Nelson Stokley (32 of 50)	1965
	6.	63.7	Alan Risher (149 of 234)	1982
	7.	63.0	Marcus Randall (102 of 162)	2004
		63.0	Alan Risher (150 of 238)	1981
	9.	62.3	Jarrett Lee (104 of 167)	2011
	10.	61.5	Jordan Jefferson (182 of 296)	2009

CAREER:

(Min. 400 atts.)

1.	62.0	Alan Risher (381 of 615)	
2.	61.9	JaMarcus Russell (493 of 797)	2004-06
3.	60.7	Herb Tyler (434 of 715)	
4.	59.8	Rohan Davey (286 of 478)	
5.	58.6	Matt Mauck (310 of 529)	2001-03
6.	58.4	Jeff Wickersham (587 of 1,005)	
7.	58.0	Tommy Hodson (674 of 1,163)	
8.	57.8	Jordan Jefferson (397 of 687)	2008-11
9.	57.1	Chad Loup (267 of 468)	
10.	56.1	Jarrett Lee (317 of 565)	2008-11
	56.1	Matt Flynn (245 of 437)	

YARDS GAINED

GAME:

1.	528	Rohan Davey vs. Alabama (35 of 44)	2001
2.	438	Tommy Hodson vs. Tennessee (31 of 49)	1989
3.	394	Jesse Daigle vs. Miss. State (25 of 44)	1991
4.	383	Rohan Davey vs. Kentucky (27 of 38)	2001
5.	381	Tommy Hodson vs. Ole Miss (18 of 30)	1989
6.	368	Jeff Wickersham vs. Miss. State (33 of 51)	1983
7.	359	Rohan Davey vs. Arkansas (19 of 33)	2001
8.	356	Rohan Davey vs. Tennessee (21 of 43)	2001
	356	Jamie Howard vs. Rice (15 of 23)	1995
10.	353	Matt Flynn vs. Alabama (24 of 44)	2007

SEASON:

1.	3,347	Rohan Davey (217 of 367)	2001
		JaMarcus Russell (232 of 343)	

3.	2,825	Matt Mauck (229 of 358)2003	
4.	2,655	Tommy Hodson (183 of 317)1989	
5.	2,542	Jeff Wickersham (193 of 337)1983	
6.	2,443	JaMarcus Russell (188 of 311)	
7.	2,407	Matt Flynn (202 of 359)2007	
8.	2,261	Tommy Hodson (175 of 288)1986	
9.	2,166	Jordan Jefferson (182 of 296) 2009	
10.	2,165	Jeff Wickersham (178 of 312)1984	
CAR	EER:		
l.	9,115	Tommy Hodson (674 of 1,163)1986-89	
2.	6,921	Jeff Wickersham (587 of 1,005) 1982-85	
3.	6,625	JaMarcus Russell (493 of 797) 2004-06	
4.	6,158	Jamie Howard (459 of 934) 1992-95	
5.	5,876	Herb Tyler (434 of 715)1995-98	
6.	4,733	Jordan Jefferson (397 of 678) 2008-11	
7.	4,585	Alan Risher (381 of 615)1980-82	
8.	4,415	Rohan Davey (286 of 478)1998-2001	
9.	3,951	Josh Booty (307 of 623) 1999-2000	
10.	3,949	Jarrett Lee (317 of 565) 2008-11	
TOUC	HDOWN	PASSES	
GAN	1E:		
1.	4	Matt Flynn vs. Ohio State 2008	
	Ш	Matt Maurk vs. Western Illinnis 2003	

4	Matt Mauck vs. Western Illinois	2003
4	Matt Mauck vs. Louisiana Tech	2003
4	Matt Mauck vs. Arkansas	2003
4	Rohan Davey vs. Tennessee	2000
4	Josh Booty vs. Alabama	2000
4	Herb Tyler vs. Akron	
4	Jamie Howard vs. Rice	
4	Tommy Hodson vs. Ohio	
4	Tommy Hodson vs. Tennessee	
4	Steve Ensminger vs. Rice	

SEASON:

1.

3.

4.

5.

6.

8.

1. 2. 3.

4

5.

1. 2. 3. 4. 5.

2.

3.

28	JaMarcus Russell	2006
28	Matt Mauck	2003
22	Tommy Hodson	
21	Matt Flynn	
19	Tommy Hodson	
18	Rohan Davey	2001
18	Herb Tyler	
17	Josh Booty	
17	Jordan Jefferson	2009
17	Alan Risher	

CAREER:

UAI	VEEN.		
1.	69	Tommy Hodson	
2.	52	JaMarcus Russell	2004-06
3.	40	Herb Tyler	
4.	37	Matt Mauck	2001-03
5.	34	Jamie Howard	
	34	Jordan Jefferson	
7.	32	Jarrett Lee	
8.	31	Matt Flynn	
	31	Alan Risher	
10.	29	Rohan Davey	

CONSECUTIVE ATTEMPTS WITHOUT INTERCEPTION GAME:

49	Tommy Hodson vs. Tennessee1989	
44	Jesse Daigle vs. Miss. State	
43	Rohan Davey vs. Tennessee2001	
40	Tommy Hodson vs. Ohio State	
39	Marcus Randall vs. Texas2003	
39	Tommy Hodson vs. Ole Miss1986	

CAREER:

13	7 Ala	n Risher	
13	1 Jar	rett Lee	
12	5 Roł	nan Davey	
		rcus Randall	
10	5 Tor	nmv Hodson	

LONGEST PASSES 1.

DITOLOI				
*82	Steve Ensminger to Carlos Carson, vs. Georgia	1978		
81	Jamie Howard to Brett Bech, vs. Ole Miss			

01	Jaille Huwalu lu diell decii, vs. uie wiss
*80	Josh Booty to Reggie Robinson, vs. Western Carolina2000

	*80	Y.A. Tittle to Dan Sandifer, vs. Georgia Tech1946
8.	*79	Chad Loup to Todd Kinchen, vs. Texas A&M1990
9.	*76	Jamie Howard to Brett Bech, vs. Auburn
	*76	Alan Risher to Orlando McDaniel, vs. Florida State. 1981

*-Denotes Touchdown

PASS YARDS GAINED PER PLAY:

- (Min. 20 plays)
- 1. 15.4-- Jamie Howard, vs. Rice (356 yards on 23 plays) 1995
- 2. 14.6--- JaMarcus Russell, vs. Miss. St. (321 yds on 22 plays) 2006
- 3. 11.4-- Rohan Davey, vs. Alabama (540 yards on 47 plays).2001
- 4. 10.9-- Bert Jones, vs. Auburn (240 yards on 22 plays) 1972

YARDS PER GAME

SEA	SON:				
1.	279.2	Rohan Davey (3,351 in 12 games)2001			
2.	240.7	JaMarcus Russell (3,129 in 13 games) 2006			
3.	236.7	Tommy Hodson (2,604 in 11 games)1989			
4.	221.5	Jeff Wickersham (2,436 in 11 games)			
5.	220.0	Herb Tyler (2,200 in 10 games)1998			
6.	212.2	Josh Booty (2,121 in 10 games) 2000			
7.	208.7	Matt Mauck (2,922 in 14 games)2003			
8.	203.6	JaMarcus Russell (2,443 in 12 games)2005			
9.	201.8	Tommy Hodson (2,219 in 11 games)1986			
10.	200.6	Matt Flynn (2,407 in 12 games)2007			
0 4 0	CAREER				

CAREER:

1.	203.1	Tommy Hodson (8,938 in 44 games)	1986-89
2.	197.5	Josh Booty (3,951 in 20 games)	99-2000
3.	184.8	Herb Tyler (6,654 in 36 games)	1995-98
4.	184.0	JaMarcus Russell (6,625 in 36 games)	2004-06
5.	181.6	Matt Mauck (4,176 in 23 games)	2001-03
6.	179.7	Rohan Davey (4,492 in 25 games)19	98-2001
7.	176.4	Jeff Wickersham (6,705 in 38 games)	1982-85
8.	155.4	Alan Risher (5,127 in 33 games)	1980-82
9.	154.4	Jamie Howard (5,560 in 36 games)	1992-95
10.	112.7	Jordan Jefferson (4,733 in 42 games)	2008-11

WINS BY A STARTING OUARTERBACK

1.	31	Tommy Hodson (31-14-1)	
2.	27	Herb Tyler (27-11)	
3.	25	JaMarcus Russell (25-4)	
	25	Warren Rabb (25-7)	
5.	24	Jordan Jefferson (24-8)	
6.	23	Y.A. Tittle (23-11-3)	

Receptions

CATCHES GAME:

GAN	GAIVIE:			
1.	*19	Josh Reed vs. Alabama (293 yards)2001		
2.	14	Wendell Davis vs. Ole Miss (208 yards)1986		
3.	13	Jerel Myers vs. Auburn (153 yards)1999		
4.	12	Brandon LaFell vs. Troy (126 yards) 2008		
	12	Michael Clayton vs. Alabama (130 yards)2003		
6.	11	Wendell Davis vs. Georgia (123 yards) 1987		
	11	Charles Alexander vs. Kentucky (94 yards)		
	11	Tommy Morel vs. Miss. State (152 yards)		
9.	10	Josh Reed vs. Miss. State (146 yards)		
	10	Josh Reed vs. Auburn (186)2001		
	10	Josh Reed vs. Miss. State (113 yards)		
	10	Reggie Robinson vs. Miss. State (103 yards)		
	10	Larry Foster vs. Auburn (111 yards)1998		
	10	Abram Booty vs. Arkansas (116 yards)		
	10	Alvin Lee vs. Tennessee (128 yards)1988		
	10	Andy Hamilton vs. Baylor (165 yard)1970		
	10	Tommy Morel vs. Tulane (103 yards)1968		
*-SEC	Record			

1.	94	Josh Reed (1,740)	
2.	80	Wendell Davis (1,244)	
3.	78	Michael Clayton (1,079)	2003
4.	72	Wendell Davis (993)	
5.	65	Josh Reed (1,127)	2000
	65	Dwayne Bowe (990)	2006
7.	64	Jerel Myers (854)	
8.	63	Brandon LaFell (929)	2008
9.	60	Sheddrick Wilson (845)	
10.	59	Tony Moss (934)	
	59	Early Doucet (772)	2006

HISTORY / LSU Record Book

CAREER:

1.	183	Wendell Davis (2,708)198	34-87	
2.	182	Michael Clayton (2,582)200)1-03	
3.	175	Brandon LaFell (2,517) 200	6-09	
4.	167	Josh Reed (3,001)1999-	2001	
5.	160	Early Doucet (2,046)200)4-07	
6.	154	Dwayne Bowe (2,403) 200	13-06	
7.	152	Eric Martin (2,625)198	31-84	
8.	149	Jerel Myers (1,843)1999-1	2000	
9.	141	Craig Davis (2,107) 200	13-06	
10.	132	Tony Moss (2,196)198	6-89	
	YARDS GAINED GAME:			

1. 248--- Todd Kinchen vs. Miss. State (9 catches)......1991 2. 3. 209---4. 208---Wendell Davis vs. Ole Miss (14 catches)1986 5. 201---201-- Carlos Carson vs. Rice (5 catches)......1977 Eddie Kennison (6 catches)......1993 7. 195---8. 186---Josh Reed (10 catches).....2001 Wendell Davis (9 catches)......1986 9. 184---10. 183---Josh Reed (7 catches)2001

* -SEC Record

SEASON: *1,740--- Josh Reed (94 catches)2001 1. 2. 3. 4. 1,079--- Michael Clayton (78 catches)......2003 5. 6. 990--- Dwavne Bowe (65 catches) 7

7.	990	Dwayne Bowe (65 catches)	
8.	957	Tony Moss (55 catches)	
9.	934	Tony Moss (59 catches)	
10.	929	Brandon LaFell (63 catches)	
*-SEC Record			

CAREER:

UAIN			
1.	3,001	Josh Reed (167 catches)	1999-2001
2.	2,708	Wendell Davis (183 catches)	
3.	2,625	Eric Martin (152 catches)	1981-84
4.	2,582	Michael Clayton (182 catches)	
5.	2,517	Brandon LaFell (175 catches)	2006-09
6.	2,403	Dwayne Bowe (154 catches)	2003-06
7.	2,196	Tony Moss (132 catches)	
8.	2,107	Craig Davis (141 catches)	2003-06
9.	2,046	Early Doucet (160 catches)	
10.	1,995	Andy Hamilton (100 catches)	1969-71

YARDS PER GAME

SEASON:

1.	*145.0	Josh Reed (1,740 in 12 games)	
2.	113.1	Wendell Davis (1,244 in 11 games)	
3.	102.5	Josh Reed (1,127 in 11 games)	
4.	97.0	Eric Martin (1,064 in 11 games)	
*-SEC Record			

YARDS PER CATCH

GAME:

lMir	n. 5 catches	
1.	40.2	Devery Henderson vs. Kentucky (5 for 201)2002
	40.2	Carlos Carson vs. Rice (5 for 201)1977
3.	32.5	Eddie Kennison vs. Utah State (6 for 195)1993
4.	27.6	Todd Kinchen vs. Mississippi State (9 for 248) 1991
5.	27.4	Josh Reed vs. Western Carolina (5 for 137)
	27.4	Larry Foster vs. Kentucky (5 for 137)1998

SEASON: (Min 25 estebac)

LIVIIII	(MIII. EU GALGIES)						
1.	22.3	Andy Hamilton (39 for 870)					
(Min	(Min. 50 catches)						
1.	20.5	Eric Martin (52 for 1,064)					
2.	18.5	Josh Reed (94 for 1,740)	2001				
3.	17.3	Josh Reed (65 for 1,127)	2000				
	17.3	Rueben Randle (53 for 917)	2011				
4.	16.2	Devery Henderson (53 for 861)	2003				
5.	16.1	Todd Kinchen (53 for 855)					
6.	15.8	Tony Moss (59 for 934)					

(Min. 75 catches)

1. 2. 3.

1.	18.5	Josh Reed (94 for 1,740)2001
2.	15.6	Wendell Davis (80 for 1,244)1986

TOUCHDOWN CATCHES GAN

Carlos Carson vs. Rice	
Tony Moss vs. Ohio University	
Terrence Toliver vs. Texas A&M	2010
Dwayne Bowe vs. Kentucky	2006
Devery Henderson vs. Kentucky	2002
Josh Reed vs. Tennessee	2000
Sheddrick Wilson vs. Rice	
Wendell Davis vs. Ole Miss	
Wendell Davis vs. South Carolina	
Wendell Davis vs. Tulane	1986
Gerald Keigley vs. Auburn	1972
Andy Hamilton vs. Notre Dame	1971
Tommy Morel vs. Mississippi State	
	Carlos Carson vs. Rice

SEASON:

2.

5.

8.

12	Dwayne Bowe	2006
11	Brandon LaFell	2009
11	Devery Henderson	2003
11	Wendell Davis	
10	Michael Clayton	2003
10	Josh Reed	2000
10	Carlos Carson	
9	Dwayne Bowe	2005
9	Eddie Fuller	
9	Tony Moss	
y	Tony Moss	

CAREER:

UAI				
1.	26	Dwayne Bowe	2003-06	
2.	25	Brandon LaFell	2006-09	
3.	21	Michael Clayton	2001-03	
4.	20	Early Doucet	2004-07	
5	19	Devery Henderson	2000-03	
	19	Wendell Davis		
7.	18	Andy Hamilton		
8.	17	Josh Reed		
	17	Ken Kavanaugh, Sr		
10.	16	Tony Moss		

CONSECUTIVE GAMES WITH A RECEIVING TOUCHDOWN

1.	7	Dwayne Bowe	2005
2.	6	Michael Clayton	2003

100-YARD GAMES SE

1. 2.

5.

7.

1. 2.

3.

4.

6.

7.

8.

1. 2.

EASON:		
11	Josh Reed	2001
6	Josh Reed	
6	Wendell Davis	
6	Wendell Davis	1986
5	Tony Moss	
5	Andy Hamilton	1971
4	Rueben Randle	
4	Michael Clayton	2003
4	Todd Kinchen	1990
4	Tony Moss	
4	Eric Martin	
4	Eric Martin	
4	Andy Hamilton	
4	Tommy Morel	1968

CAREER:

18	Josh Reed	
13	Wendell Davis	
10	Eric Martin	
9	Tony Moss	
9	Andy Hamilton	
8	Todd Kinchen	
7	Michael Clayton	2001-03
5	Rueben Randle	
5	Terrence Toliver	
5	Abram Booty	
5	Tommy Morel	1966-68

RECEPTIONS BY A RUNNING BACK

SEASON: Gary James 50---

50	Gary James	
38	Eddie Fuller	

35---Jacob Hester 2006 34---Dalton Hilliard......1985 32---

CAREER

3.

4.

5.

1.	122	Garry James	1982-85
2.	100	Dalton Hilliard	1982-85
3.	76	Sammy Martin	1984-87
4.	75	Eddie Fuller	1986-89
5.	66	Joseph Addai	2001-05
6.	64	Harvey Williams	1986-90
7.	62	Jacob Hester	2004-07

RECEPTIONS BY A TIGHT END SEASON:

JEAJUN			
1.	34	Mitch Andrews	
	34	Malcolm Scott	
3.	32	Richard Dickson	
4.	31	Richard Dickson	2008
5.	30	David LaFleur	
6.	28	Malcolm Scott	
7.	27	Brian Kinchen	
8.	26	Mitch Andrews	
9.	25	Ken Kavanaugh, Jr	
10.	24	Mitch Andrews	
	24	Malcolm Scott	

CAREER:

1.	90	Richard Dickson	2006-09
2.	87	Mitch Andrews	
3.	75	Malcolm Scott	1979-82
4.	71	David LaFleur	1993-96
5.	59	Robert Royal	
6.	56	Brad Boyd	
7.	52	Chris Hill	
8.	48	Brian Kinchen	
9.	45	Ken Kavanaugh, Jr	1968-71
10.	43	Harold Rishon	1990-93

YARDS RECEIVING BY A TIGHT END

SEASON David LaFle

1.	439	David LaFleur	
2.	433	Malcolm Scott	
3.	375	Richard Dickson	
4.	340	Robert Royal	2000
5.	337	Mitch Andrews	

CAREER:

1

2. 3.

4.

5.

952	Richard Dickson	2006-09
881	David LaFleur	
877	Malcolm Scott	
865	Mitch Andrews	
832	Brad Boyd	

TD RECEPTIONS BY A TIGHT END

SEASON:

1.	5	Richard Dickson	
	5	Richard Dickson	
	5	Robert Royal	
	5	Brad Boyd	
5.	4	Brian Kinchen	
	4	Ken Kavanaugh, Jr	
	4	Rilly Hendrix	1958

CAREER:

1.

2.

3.

5.

7.

8.

1.	10	Richard Dickson	2006-09
	10 -	Brad Boyd	
3.	7	Robert Royal	
4.	6 -	Eric Edwards	2000-03
	6 -	Brian Kinchen	

QUARTERBACK-RECEIVER TD COMBINATIONS

- 23---JaMarcus Russell-Dwayne Bowe
- Tommy Hodson-Wendell Davis 21---
- 14---Tommy Hodson-Tony Moss
- 14---Matt Mauck-Devery Henderson
- 13---Tommy Hodson-Eddie Fuller
- 13---Rohan Davey-Josh Reed 12---
- JaMarcus Russell-Early Doucet 11---Jordan Jefferson-Brandon LaFell

LSU Record Book

Scoring MOST POINTS

GA	ME:		
1.	30	Kevin Faulk vs. Kentucky (5 TDs)	97
	30	Carlos Carson vs. Rice (5 TDs)19	177
3.	26	Harvey Williams vs. Miami (Oh.) (4 TDs, 1 2-Pt. Conv.)	90
	26	Wendell Harris vs. Tulane (3 TDs, FG, 2 PAT)	61
5.	24	Nine players	

SEASON:

1.	*147	Colt David (1 TD, 26 FG, 63 PAT)	2007
2.	120	Josh Jasper (28 FG, 36 PAT)	2010
3.	114	LaBrandon Toefield (19 TD)	2001
4.	110	Drew Alleman (16 FG, 62 PAT)	2011
5.	108	Charles Scott (18 TD)	2008
6.	104	Charles Alexander (17 TD, 1 2-Pt. Conv.)	1977
7.	102	Kevin Faulk(16 TDs)	1998
8.	98	Steve Van Buren (14 TDs, 14 PAT)	1943
9.	96	Dalton Hilliard (16 TDs)	1982
	96	Charles Alexander (16 TDs)	1978

* SEC Record

CAREER:

1.	369	Colt David (54 FG, 201 PAT, 1 TD)2005-08	
2.	318	Kevin Faulk (53 TDs)1995-98	
3.	302	Dalton Hilliard (50 TDs, 1 2-Pt. Conv.)	
4.	292	David Browndyke (61 FG, 109 PAT)1986-89	
5.	279	John Corbello (50 FG, 129 PAT)1999-02	
6.	254	Charles Alexander (42 TDs, 1 2-Pt. Conv.)	
7.	216	Josh Jasper (47 FG, 75 PAT)2008-10	
8.	210	Charles Scott (35 TDs) 2006-09	
9.	198	Rondell Mealey (33 TD)1996-99	
	198	Juan Betanzos (36 FG, 90 PAT)1982-84	

MOST TOUCHDOWNS

GAME:

1

00	OAME.		
1.	5	Kevin Faulk vs. Kentucky	
	5	Carlos Carson vs. Rice1977	
3.	4	LaBrandon Toefield vs. Utah State	
	4	Rondell Mealey vs. New Mexico State1996	
	4	Harvey Williams vs. Miami (Ohio)1990	
	4	Dalton Hilliard vs. Kentucky	
	4	Charles Alexander vs. Oregon1977	
	4	Carlos Carson vs. Rice1977	
9.	3	Several occasions/Last: Terrence Toliver vs. Texas A&M2010	

LONGEST SCORING PLAYS

100	Eddie Kennison, punt return vs. Miss. State
100	Greg Jackson, interception return at Miss. State1988

100	brog subkobil, incorrespendit recurring miss. Beaco
100	Eric Martin, kickoff return vs. Kentucky

100 Sammy Grezaffi, kickoff return at Tennessee	67
---	----

- 100--- White Graves, interception return at Kentucky......1964

Kicking FIELD GOAL ATTEMPTS SEASON:

1.	34	Josh Jasper (made 28)	
2.	33	Colt David (made 26)	
3.	24	John Corbello (made 17)	
4.	23	John Corbello (made 14)	2001

	23	David Browndyke (made 19)	
6.	21	Colt David (made 16)	
	21	Doug Moreau (made 13)	
8.	20	Josh Jasper (made 17)	
	20	David Browndyke (made 14)	
	20	Juan Betanzos (made 12)	

20	Juan Betanzos (made 12)

CAREER:

1.	77	John Corbello (made 50)	
2.	75	David Browndyke (made 61)	
3.	72	Colt David (made 54)	2005-08
4.	56	Josh Jasper (made 47)	2008-10
5.	55	Juan Betanzos (made 36)	1982-84
6.	50	André LaFleur (made 37)	
7.	48	Mike Conway (made 33)	1975-78
8.	45	Pedro Suarez (made 33)	
9.	44	Chris Jackson (made 26)	2003-06
10.	43	Mark Lumpkin (made 21)	1968-70

FIELD GOALS MADE GA

1. 2.

3.

4.

6.

8.

9.

GA	GAME:			
1.	5	Josh Jasper vs. Miss. State2010		
2.	4	Mike Conway vs. Kentucky1978		
	4	David Browndyke vs. Ole Miss		
	4	David Browndyke vs. Miss. State		
	4	David Browndyke vs. Georgia		
	4	David Browndyke vs. Ohio State1988		
	4	André LaFleur vs. Auburn1994		
	4	John Corbello vs. Miami (Ohio)2002		
	4	Josh Jasper vs. Arkansas 2009		
	4	Drew Alleman at Mississippi State		
SE	ASON:			

28	Josh Jasper (34 att.)	2010
26	Colt David (33 att.)	
19	David Browndyke (23 att.)	
17	John Corbello (24 att.)	
17	Josh Jasper (20 att.)	
16	Colt David (21 att.)	
16	Drew Alleman (18 att.)	
15	Pedro Suarez (17 att.)	
14	John Corbello (23 att.)	2001
14	André LaFleur (17 att.)	
14	David Browndyke (14 att.)	
14	David Browndyke (20 att.)	
14	David Browndyke (18 att.)	
14	Juan Betanzos (18 att.)	
14	Mike Conway (15 att.)	

CAREER:

1.	61	David Browndyke (75 att.)	
2.	54	Colt David (72 att.)	2005-08
3.	50	John Corbello (77 att.)	1999-2002
4.	47	Josh Jasper (56 att.)	2008-10
5.	37	André LaFleur (50 att.)	
6.	36	Juan Betanzos (55 att.)	
7.	33	Mike Conway (48 att.)	
	33	Pedro Suarez (45 att.)	
9.	26	Chris Jackson (44 att.)	2003-06
10.	21	Mark Lumpkin (43 att.)	

LONG FIELD GOALS

GAI	VIE:
1.	54

1.	54	Wade Richey vs. Kentucky1996			
	54	Ron Lewis vs. North Carolina			
3.	53	Josh Jasper vs. UL-Monroe2010			
	53	Colt David vs. Georgia Tech 2008			
	53	Chris Jackson vs. Arkansas2004			
6.	52	Josh Jasper vs. UL-Lafayette			
	52	Colt David vs. Ole Miss 2008			
	52	Colt David vs. Troy			
	52	David Browndyke vs. Ole Miss			
10.	51	Josh Jasper vs. Mississippi State2010			
	51	Colt David vs. Georgia			
	51	Chris Jackson vs. Ole Miss2004			
	51	André LaFleur vs. Miss. State			
	51	Pedro Suarez vs. Ole Miss			
	51	Juan Betanzos vs. Rice1982			
FIE	FIELD GOAL PERCENTAGE				
CA	CAREER:				
(Min	10 attem	intel			

(Min. 10 atte

3.

lMin.	(Min. 10 attempts)			
1.	.889	Drew Alleman (16 of 18)Active		
2.	.839	Josh Jasper (47 of 56)2008-10		
3.	.813	David Browndyke (61 of 75)1986-89		
4.	.800	David Johnston (16 of 20)		
5.	.750	Colt David (54 of 72)2005-08		
6.	.740	André LaFleur (37 of 50)		
7.	.733	Pedro Suarez (33 of 45)1990-92		
8.	.688	Mike Conway (33 of 48)1975-78		
9.	.655	Juan Betanzos (36 of 55)1982-84		
10.	.649	John Corbello (50 of 77)1999-02		
PAT KICKS MADE				
GAME:				
1.	10	Bobby Moreau vs. Rice1977		
2.	9	Wade Richey vs. New Mexico State		

10	BUDDY MUTEAU VS. KICE	19//
9	Wade Richey vs. New Mexico State	.1996
8	Colt David vs. North Texas	.2005
8	Mark Lumpkin vs. Ole Miss	.1970
8	Mike Conway vs. Oregon	1977
8	David Browndyke vs. Cal State-Fullerton	. 1987

SEASON:

1.	63	Colt David	
2.	62	Drew Alleman	
3.	50	Colt David	
4.	48	Juan Betanzos	
5.	45	Colt David	
6.	44	Colt David	
7.	42	Wade Richey	
8.	41	John Corbello	
	41	David Browndyke	
10.	39	Jay Michaelson	

CAREER:

1.	201	Colt David	2005-08
2.	129	John Corbello	
3.	109	David Browndyke	
4.	92	Mark Lumpkin	
5.	91	Juan Betanzos	
6.	88	Mike Conway	
7.	81	Rusty Jackson	
8.	78	André LaFleur	
9.	77	Wade Richey	
10	75	losh lasner	2008-10

CONSECUTIVE PAT KICKS MADE

1.	109	David Browndyke	
2.	77	Colt David	2005-06
3.	72	Colt David	2006-07
4.	69	André LeFleur	
5.	62	Drew Alleman	
6.	56	Josh Jasper	2008-10
7	47	John Corbello	1999-02

TOTAL POINTS SCORED BY KICKING

1.	17	Josh Jasper vs. Miss. State (5 FG, 2 PAT)2010				
	17	David Browndyke vs. Miss. State (4 FG, 5 PAT)1986				
2.	15	Josh Jasper vs. UL-Monroe (3 FG, 6 PAT)2010				
	15	Josh Jasper vs. Arkansas (4 FG, 3 PAT) 2009				
	15	John Corbello vs. Miami (Ohio) (4 FG, 3 PAT)2002				
	15	David Browndyke vs. Ohio State (4 FG, 3 PAT)				
5.	14	André LaFleur vs. Auburn (4 FG, 2 PAT)1994				
	14	David Browndyke vs. Georgia (4 FG, 2 PAT)1987				
SE	SEASON:					

:ASU	Ν	:
+7/1		

1.

2.

3.

4.

5.

7.

8.

*141	Colt David (26 FG, 63 PAT)	2007
120	Josh Jasper (28 FG, 36 PAT)	2010
110	Drew Alleman (16 FG, 62 PAT)	2011
91	Colt David (16 FG, 44 PAT)	2008
85	Josh Jasper (17 FG, 34 PAT)	2009
85	John Corbello (17 FG, 34 PAT)	2002
83	David Browndyke (14 FG, 41 PAT)	1987
77	Juan Betanzos (10 FG, 47 PAT)	
77	David Browndyke (19 FG, 20 PAT)	1988

* - SEC Record

CAREER:

1.	363	Colt David (54 FG, 201 PAT)	
2.	292	David Browndyke (61 FG, 109 PAT)	
3.	279	John Corbello (33 FG, 95 PAT)	
4.	216	Josh Jasper (47 FG, 75 PAT)	2008-10
5.	198	Juan Betanzos (36 FG, 90 PAT)	
6.	187	Mike Conway (33 FG, 88 PAT)	

Punting

MOST PUNTS SEASON

3

SE/	ASON:	
1.	81	Al Doggett (38.9 avg.)
2.	75	Jim Barton (36.0 avg.)1951
3.	73	Steve Jackson (40.0 avg.)
4.	67	James Wagner (40.0 avg.)1981
5.	66	David Johnston (39.0 avg.)1980
6.	65	Donnie Jones (42.4 avg.)2003
7.	64	Donnie Jones (44.0 avg.)2002
	64	Wayne Dickinson (37.5 avg.)1970
	64	Jerry Stovall (42.1 avg.)1960
10.	63	Eddie Ray (41.0 avg.)1969
CA	REER:	
1.	233	Donnie Jones (42.1 avg.) 2000-03
2.	186	Chad Kessler (42.9 avg.)

187

HISTORY / LSU Record Book

4.	167	Rusty Jackson (39.5 avg.)	1972-74
5.	165	Jerry Stovall (39.3 avg.)	1960-62
6.	160	Al Doggett (38.1 avg.)	1951-54
7.	153	Eddie Ray (41.2 avg.)	1967-69
8.	140	Chris Jackson (41.0 avg.)	2003-06
9.	136	Brian Griffith (40.5 avg.)	1988-91
10.	132	Steve Jackson (37.9 avg.)	1975-76
LO	NGEST PU	INTS	
1.	86	Donnie Jones vs. Kentucky	2002
2.	82	Derek Helton vs. Arkansas	2010
3.	73	Brad Wing at Alabama	2011
4.	71	Matt DeFrank vs. Notre Dame	
5.	69	Donnie Jones vs. UAB	2000
6.	68	Donnie Jones vs. Kentucky	2001
7.	67	Brad Wing vs. Georgia	2011
	67	Donnie Jones vs. Auburn	
	67	Matt DeFrank vs. Kentucky	1987
	67	James Parker vs. South Carolina	
11.	66	Chad Kessler vs. Vanderbilt	1997
	66	Mitch Worley vs. Miami	1966

YARDS PUNTED CEACON

SEASON:			
1.	3,147	Al Doggett (81 punts)	1952
2.	2,936	Steve Jackson (73 punts)	1975
3.	2,813	Donnie Jones (64 punts)	2002
4.	2,757	Donnie Jones (65 punts)	2003
5.	2,696	Jerry Stovall (64 punts)	1960
6.	2,696	Jim Barton (75 punts)	1951
7.	2,682	James Wagner (67 punts)	1981
8.	2,627	Patrick Fisher (59 punts)	2007
9.	2,618	Brad Wing (59 punts)	2011
	2,618	Donnie Jones (60 punts)	2001
11.	2,581	Eddie Ray (63 punts)	1969

CAREER:

1.	9,798	Donnie Jones (233 punts)	2000-03
2.	7,976	Chad Kessler (186 punts)	1994-97
3.	7,304	Clay Parker (180 punts)	1981-84
4.	6,603	Rusty Jackson (167 punts)	1972-74
5.	6,477	Jerry Stovall (165 punts)	1960-62
6.	6,309	Eddie Ray (153 punts)	1967-69
7.	6,099	Al Doggett (160 punts)	1951-54
8.	5,739	Chris Jackson (140 punts)	2003-06
9.	5,511	Brian Griffith (136 punts)	1988-91
10.	5,023	Matt DeFrank (124 punts)	1984-87

PUNTING AVERAGE

SEASON:

1.	50.28	Chad Kessler (39 for 1,961)	
2.	45.73	Derek Helton (34 for 1,555)	
2.	44.52	Patrick Fisher (59 for 2,627)	
3.	44.37	Brad Wing (59 for 2,618)	
4.	44.09	Chad Kessler (47 for 2,072)	
5.	43.97	Rene Bourgeois (39 for 1,715)	
6.	43.95	Donnie Jones (64 for 2,813)	
7.	43.71	Corey Gibbs (28 for 1,224)	
8.	43.70	Donnie Jones (47 for 2,054)	
9.	43.02	Corey Gibbs (57 for 2,452)	
10.	42.85	Eddie Ray (52 for 2,228)	

CAREER:

Oracera				
1.	44.4	Brad Wing (59 for 2,618)	Active	
2.	44.1	Patrick Fisher (65 for 2,865)	2004-07	
3.	42.9	Chad Kessler (186 for 7,976)	1994-97	
4.	42.4	Derek Helton (80 for 3,397)	2009-10	
5.	42.0	Donnie Jones (233 for 9,788)	2000-03	
6.	41.2	Eddie Ray (153 for 6,309)	1967-69	
7.	41.1	Chris Jackson (146 for 5,994)	2003-06	
8.	40.6	Clay Parker (180 for 7,304)	1981-84	
9.	40.5	Brian Griffith (136 for 5,511)	1988-91	
	40.5	Matt DeFrank (124 for 5,023)	1984-87	

Punt Returns

MOST RETURNS

GA	ME
1.	7

7	Eddie Kennison vs. Kentucky	
7	Norman Jefferson vs. Miami (Ohio)	
7	Norman Jefferson vs. Ole Miss	
7	Sammy Grezaffi vs. Ole Miss	
7	Young Bussey vs. Tulane	

SEASON:

1. 2.

3.

1. 2.

3.

4.

8.

9.

1

2. 3.

4.

5.

6.

7. 8.

9. 10.

2. 3. 4. 5. 6. 7. 8.

9. 10.

41	Sammy Grezaffi (369 yards)	
37	Young Bussey (465 yards)	
36	Domanick Davis (499 yards)	
36	Eddie Kennison (438 yards)	
36	Todd Kinchen (339 yards)	

CAREER:

1.	94	Domanick Davis (1,126 yards)	1999-2002
2.	79	Sammy Grezaffi (905 yards)	
3.	77	Skyler Green (1,064 yards)	2002-05

PUNT RETURN YARDS GAN

GAN	GAME:			
1.	169	Norman Jefferson vs. Ole Miss (7 returns)		
2.	157	Patrick Peterson vs. North Carolina (4 returns)2010		
3.	145	Joe Labruzzo vs. Rice (3 returns)1965		
4.	141	Eddie Kennison vs. Miss. State (3 returns)1994		
	141	Tommy Casanova vs. Ole Miss (3 returns)1970		
6.	128	Domanick Davis vs. Miss. State (4 returns)2008		
7.	127	Craig Burns vs. Miss. State (3 returns)		
8.	125	Kenny Konz vs. Tulane (3 returns)1949		
9.	123	Skyler Green vs. Florida (4 returns)2003		
10.	122	Sammy Grezaffi vs. Tulane (4 returns)1965		

SEASON:

539	Pinky Rohm (35 returns)	1937
499	Domanick Davis (36 returns)	2002
465	Young Bussey (37 returns)	1937
462	Skyler Green (25 returns)	2003
438	Eddie Kennison (36 returns)	1994
421	Tyrann Mathieu (27 returns)	2011
418	Patrick Peterson (26 returns)	2010
375	Kevin Faulk (24 returns)	1996
369	Sammy Grezaffi (41 returns)	1967
362	Trindon Holliday (20 returns)	2009

CAREER: 1.

1,126	Domanick Davis (94 returns)	1999-2002
1,064	Skyler Green (77 returns)	
947	Eddie Kennison (75 returns)	
905	Sammy Grezaffi (79 returns)	1965-67
832	Kevin Faulk (61 returns)	1995-98
687	Joe Labruzzo (48 returns)	
647	Trindon Holliday (43 returns)	2006-09
597	Norman Jefferson (78 returns)	
570	Craig Burns (42 returns)	
517	Tommy Casanova (44 returns)	1968-70

PUNT RETURN TOUCHDOWNS:

GAME:

1.	2	Tommy Casanova vs. Ole Miss	1970
SFA	SON:		

JEH	19014:		
1.	3	Pinky Rohm1	937

CAREER:

1.

4	Skyler Green	
---	--------------	--

LONGEST PUNT RETURNS

1.	*100	Eddie Kennison vs. Miss. State	
2.	93	Chad Jones vs. Miss. State	2009
3.	92	Tyrann Mathieu vs. Arkansas	
	92	Kenny Konz vs. Tulane	
5.	90	Craig Burns vs. Miss. State	
6.	89	Billy Cannon vs. Ole Miss	
7.	87	Patrick Peterson vs. North Carolina	2010
	87	Trindon Holliday vs. Arkansas	2009
9.	86	Pinky Rohm vs. Loyola	
10.	84	Norman Hodgins vs. Rice	

* - NCAA Record

Kickoff Returns

MOST RETURNS GAME

1.

3 4.

AIVIE:		
7	Trindon Holliday vs. Georgia	
7	Trindon Holliday vs. Florida	2008
6	Eddie Kennison vs. Texas A&M	
5	Morris Claiborne vs. Alabama	
5	Domanick Davis vs. Alabama	
5	Domanick Davis vs. Arkansas	
5	Robert Dow vs. Vanderbilt	

SEASON:

1.	32	Patrick Peterson (932 yards)	2010
2.	27	Trindon Holliday (609 yards)	
3.	25	Domanick Davis (618 yards)	
4.	24	Domanick Davis (560 yards)	
	24	Domanick Davis (572 yards)	2000
6.	23	Robert Dow (598 yards)	

YARDS RETURNED

GAME:

1.	164	Trindon Holliday vs. Georgia (7 returns)
2.	163	Patrick Peterson vs. Arkansas (4 returns)2010
3.	155	Eddie Kennison vs. Texas A&M (6 returns)
4.	154	Morris Claiborne at West Virginia (3 returns) 2011
5.	145	Eric Martin vs. Kentucky (2 returns)
6.	141	Trindon Holliday vs. Florida (7 returns)
7.	137	Hokie Gajan vs. Wyoming (3 returns)

SEASON: (since 1937)

USINCE	1991)		
1.	932	Patrick Peterson (32 returns)20)10
2.	618	Domanick Davis (25 returns)19	999
3.	609	Trindon Holliday (27 returns) 20	J08
4.	598	Robert Dow (23 returns)19	975
5.	572	Domanick Davis (24 returns)	JOO
6.	560	Domanick Davis (24 returns)20	200

CAREER:

1.	2,168	Domanick Davis (95 returns)	
2.	1,806	Trindon Holliday (73 returns)	2006-09
3.	1,780	Robert Dow (70 returns)	
4.	1,178	Eddie Kennison (51 returns)	
5.	1,066	Sammy Martin (43 returns)	

LONGEST KICKOFF RETURNS:

1.	*100	Eric Martin vs. Kentucky1981
	*100	Sammy Grezaffi vs. Tennessee
3.	99	Morris Claiborne at West Virginia
	99	Howard Gajan vs. Wyoming1978
	99	J.W. Brodnax vs. Florida1957
6.	98	Trindon Holliday vs. Ole Miss2007
	98	Jerry Stovall vs. Georgia Tech1962
8.	97	Billy Cannon vs. Texas Tech1957
9.	95	Joe May vs. Kentucky1955
10.	93	Pinky Rohm vs. La. Normal1937

* - NCAA Record

Miscellaneous

RECORDS CAREER STARTS:

- 07		JIANIJ.	
1.		Ciron Black	
2.	52	Andrew Whitworth	2002-05
3.	48	LaRon Landry	2003-06
	48	Jerel Myers	
	48	Rodney Reed	
	1.	1. 53 2. 52 3. 48 48	2. 52 Andrew Whitworth 3. 48 LaRon Landry 48 Jerel Myers

CONSECUTIVE STARTS:

1.	53	Ciron Black	2006-09
2.	52	Andrew Whitworth	
3.	48	LaRon Landry	2003-06
		Rodney Reed	

.....

Defensive Records TACKLES

GAME:

1. 2.

Al Richardson vs. South Carolina	
Rudy Harmon at Florida	
Toby Caston vs. Georgia	
	Rudy Harmon at Florida

1.	154	Bradie James	2002
2.	150	Al Richardson	
3.	144	Lawrence Williams	
4.	129	Al Richardson	
5.	123	Lawrence Williams	
6.	122	Steve Cassidy	
7.	121	Al Richardson	
8.	119	Trev Faulk	2001
	119	Lawrence Williams	
10.	116	Kelvin Sheppard	2010

LSU Record Book HISTORY

CAREER:

1	452	Al Richardson	1070 01
1.	402	AI RICIIAIUSUII	
2.	418	Bradie James	
3.	386	Lawrence Williams	
4.	346	Steve Cassidy	
5.	336	Shawn Burks	
6.	316	Lyman White	
7.	315	LaRon Landry	2003-06
	315	Ryan Clark	
9.	311	Kelvin Sheppard	2007-10
10.	305	Toby Caston	

TACKLES FOR LOSS

SEASON:

1.	23	Gabe Northern1994
2.	21	Kenny Bordelon1975
3.	18	Anthony McFarland
4.	17	Marcus Spears2004
	17	Jarvis Green
6.	16	Chad Lavalais2003
	16	Michael Brooks
	16	John Adams1978
9.	15	Barkevious Mingo2011
	15	Chuck Wiley
11.	14	Several Players/Last: Kenny Mixon 1997

CAREER:

1.	55	Anthony McFarland	
2.	43	Chuck Wiley	
3.	40	Gabe Northern	
4.	39	Jarvis Green	
5.	38	Michael Brooks	
6.	37	Ron Sancho	
7.	34.5	Marcus Spears	2001-04
8.	32.5	Chad Lavalais	2000-03
9.	30	Kenny Bordelon	
10.	28	Rydell Malancon	

SACKS GAME

GAIVIE	
1. 4	 Chuck Wiley vs. South Carolina

1.	4	Chuck Wiley vs. South Carolina
2.	3	Many Times/Last: Gabe Northern vs. North Texas1995

SEASON:

1.	12	Oliver Lawrence1	989
2.	11	Gabe Northern	1994
3.	10	Rydell Malancon	1981
4.	9	Sam Montgomery	011
	9	Melvin Oliver	2005
	9	Marcus Spears	2004
	9	Gabe Northern	995
	9	Ron Sancho	1987
9.	8.5	Tyson Jackson	006
10	~		
10.	8	Barkevious Mingo2	2011
10.	8 8	Barkevious Mingo Kirston Pittman	
10.	-		2007
10.	8	Kirston Pittman	2007 1998
10.	8 8	Kirston Pittman	2007 .998 .998
10.	8 8 8	Kirston Pittman	2007 998 998 989
10.	8 8 8 8	Kirston Pittman	2007 .998 .998 .989 .989
10.	8 8 8 8 8	Kirston Pittman	2007 .998 .998 .989 .989 .985 .984
10.	8 8 8 8 8 8	Kirston Pittman	2007 .998 .998 .989 .985 .985 .984

CAREER:

1.	25	Rydell Malancon	
2.	23	Ron Sancho	
3.	21	Gabe Northern	
4.	20	Melvin Oliver	
	20	Jarvis Green	
6.	19	Marcus Spears	2001-04
	19	Chuck Wiley	
8.	18	James Gillyard	
	18	Michael Brooks	
10.	17	Anthony McFarland	

INTERCEPTIONS

GAME:

1.	3	Craig Steltz vs. Miss. State
	3	Corey Webster vs. Florida2002
	3	Chris Williams vs. Rice1978
	3	Clinton Burrell vs. Tulane
	3	Craig Burns vs. Ole Miss1970

	3	Jerry Joseph vs. Kentucky	
	3	Kenny Konz vs. Tulane	
		,	
SEA	SON:		
1.	8	Chris Williams (72 yards)	
	8	Craig Burns (117 yards)	
3.	7	Corey Webster (60 yards)	2003
	7	Corey Webster (75 yards)	
	7	Cedric Donaldson (192 yards)	
	7	Greg Jackson (219 yards)	
7.	6	Morris Claiborne (173 yards)	
	6	Craig Steltz (153 yards)	
	6	Chris Carrier (98 yards)	
	6	Liffort Hobley(66 yards)	
	6	Chris Williams (8 yards)	
	6	Jerry Joseph (64 yards)	
C / D	EER:		
l.	20	Chris Williams (91 yards)	1077-00
2.	16	Corey Webster (181 yards)	
3.	12	LaRon Landry (151 yards)	
0.	12	Craig Burns (139 yards)	
	12	Charles Oakley (251 yards)	
6.	11	Morris Claiborne (274 yards)	
	11	Craig Steltz (286 yards)	
	11	Tory James (110 yards)	
	11	Greg Jackson (260 yards)	
10.	10	Mark Roman (263 yard0	1996-99
	10	Chris Carrier (144 yards)	1984-87
	10	Kevin Guidry (54 yards)	1984-87
	10	Norman Jefferson (58 yards)	1983-86
	10	Liffort Hobley (120 yards)	1980-84
	10	Willie Teal (120 yards)	1976-79
		DN RETURN YARDS	
GAN 1.	/IE: 100	Cusic Chalterus Miss Ch (O INT-)	2007
1.	100	Craig Steltz vs. Miss. St. (3 INTs) Greg Jackson vs. Miss St. (1 INT)	
	100	White Graves vs. Kentucky (1 INT)	
4.	99	Cedric Donaldson vs. Florida (2 INTs)	
 5.	89	Morris Claiborne at Tennessee (1 INT)	
0.	89	Wayne Williams vs. Vanderbilt (2 INTs)	
7.	85	Patrick Peterson vs. UL-Monroe (1 INT)	
	85	Mark Roman vs. Tulane (1 INT)	
	85	Clinton Burrell vs. Tulane (2 INTs)	
10.	77	Billy Cannon vs. TCU (1 INT)	
	SON:		
1.	219	Greg Jackson (7 INTs)	
2.	192	Cedric Donaldson (7 INTs)	
3.	173	Morris Claiborne (6 INTs)	
4.	153	Craig Steltz (6 INTs)	
5.	145	Billy Cannon (4 INTs)	
6.	141	Charles Oakley (6 INTs)	
7. 8.	134 125	Patrick Peterson (4 INTs) George Brancato (7 INTs)	
8. 9.	125	Craig Burns (8 INTs)	
9. 10.	117	Mark Roman (4 INTs)	
10.	110	Mark Kundii (4 1015)	1330
CAR	EER		
l.	286	Craig Steltz (11 INTs)	2004-07
2.	274	Morris Claiborne (11 INTs)	
3.	263	Mark Roman (10 INTs)	
		· · · · · · · · · · · · · · · · · · ·	

VENLUCKY (1 1NT)	
vs. Florida (2 INTs)	FO
at Tennessee (1 INT) 2011	SI
s. Vanderbilt (2 INTs) 1991	1.
vs. UL-Monroe (1 INT)2010	2.
ulane (1 INT)	
Tulane (2 INTs)	4.
CU (1 INT)1959	
(Ts)1988	
(7 INTs)	
6 INTs)	
[s]2007	
Ts)1959	
INTs)	
(4 INTs)2010	
(7 INTs) 1952	

116	Mark Roman (4 INTs)	1.
		2.
REER		3.
286	Craig Steltz (11 INTs)2004-07	
274	Morris Claiborne (11 INTs) 2009-11	5.
263	Mark Roman (10 INTs)1996-99	
260	Greg Jackson (11 INTs)1985-88	
251	Charles Oakley (12 INTs)1951-53	8.
199	Cedric Donaldson (8 INTs)1996-97	
181	Corey Webster (16 INTs)2001-04	
171	Patrick Peterson (7 INTs)2008-10	* - SEC
170	Jonathan Zenon (9 INTs)2003-07	
168	Damien James (9 INTs)1999-02	

PASSES DEFENDED

4.

5. 6.

7. 181---

8.

9.

10.

SE	SEASON:				
1.	32	Corey Webster2003			
2.	28	Travis Daniels2003			
3.	21	Chevis Jackson2007			
4.	17	Demetrius Hookfin			
	17	Corey Webster2002			
6.	16	Chevis Jackson			
	16	Jonathan Zenon 2006			
8.	15	Patrick Peterson			
	15	Norman LeJeune2002			

10.	13	Craig Steltz	
CAI	REER:		
1.	62	Corey Webster	2001-04
2.	44	Chevis Jackson	
3.	40	LaRon Landry	
4.	35	Travis Daniels	
5.	34	Morris Claiborne	
υ.	34	Jonathan Zenon	
7.	34 31	Patrick Peterson	
۲. 8.	29		
		Demetrius Hookfin	
9.	27	Ryan Clark	
10.	26	Craig Steltz	
	26	Ronnie Prude	
	26	Randall Gay	2001-04
	IBLE RE	COVERIES	
Эс <i>і</i>	45UN: 6		1070
1. 2.	5	Alex Knight Tyrann Mathieu	
с.	5	-	
	-	Greg Dubroc	
4.	4	Trev Faulk	
	4	Ramsey Dardar	
	4	Lyman White	
	4	Sammy Grezaffi	
CAI	REER	:	
1.	ll	Greg Dubroc	
2.	9	Jeffery Dale	
3.	8	Tyrann Mathieu	Active
	8	Lyman White	
	8	Alex Knight	
4.	7	Ron Sancho	
	7	Sammy Grezaffi	
5.	6	Al Richardson	
	6	Ramsey Dardar	
	6	John Adams	
	6	Rand Dennis	
FOR	CED FU	MBLES	
SE/	ASON:		
1.	6	Tyrann Mathieu	
2.	5	Tyrann Mathieu	2010
	5	Mark Roman	
4.	3	Drake Nevis	2010
	3	Harry Coleman	2009
	3	Craig Steltz	
	3	Danny McCray	
	3	Ali Highsmith	
	3	Jarvis Green	
	3	Ryan Clark	
	3	Joe Wesley	
	3	Mike Sutton	
	3	Gabe Northern	
	3 3	Ricardo Washington	
C ^/	REER:		
1.	*11	Tyrann Mathieu	Activo
2.	7	Ali Highsmith	
с. 3.	6	Kelvin Sheppard	
υ.	6	Clarence LeBlanc	
5.	0 5	Mark Roman	
. J.	4		

Mark Roman 5---..1996-99 5---Gabe Northern......1992-95 ..1985-88 5---Eric Hill ... 4---4---Harry Coleman 2006-09

C Record

HISTORY / LSU Record Book

YARDS

OPPONENT

Ole Miss, 2004

Tulane, 1987

Idaho, 1998

Tulane, 1957

Tulane, 1978

Tulane 1967

Tulane, 1994

Tulane, 1949

Tulane, 1991

200-Yard Rushing	Games
NAME	OPPONE
Alley Broussard	Ole Miss, 2
Kevin Faulk	Houston, 19
Charles Alexander	Oregon, 19
Kevin Faulk	Michigan S
Charles Alexander Cecil Collins	Wyoming, 1 Auburn, 199
Rondell Mealey	Notre Dame
Harvey Williams	Kentucky, 1
Terry Robiskie	Rice, 1976
Kevin Faulk	, Kentucky, 1
Justin Vincent	Georgia, 20
Kevin Faulk	Alabama, 19
	_
100-Yard Rushing	Games OPPONE
Charles Alexander	Tulane, 197
Harvey Williams	Rice, 1987
Billy Baggett	Ole Miss, 19
LaBrandon Toefield	Utah State,
Dalton Hilliard	Florida Stat
Charles Alexander	Vanderbilt,
Harvey Williams	Tulane, 198
Kevin Faulk	Arkansas S
Cecil Collins Kevin Faulk	Akron, 1997 Idaho, 1998
Dalton Hilliard	Tulane, 198
LaBrandon Toefield	Arkansas, 2
Kevin Faulk	Ole Miss, 1
Cecil Collins	Mississipp
Kevin Faulk	Mississippi
Jimmy Taylor	Tulane, 195
Kevin Faulk	Miss. State
Dalton Hilliard	East Carolin
Dalton Hilliard Charles Alexander	Kentucky, 1
Jimmy Taylor	Florida, 197 Arkansas, 1
Kevin Faulk	Alabama, 1
Dalton Hilliard	Wichita Sta
Garry James	Tulane, 198
Harvey Williams	Ole Miss, 19
Rondell Mealey	Houston, 19
Charles Scott	Appalachia
Kevin Faulk	North Texas
Stevan Ridley Kevin Faulk	Vanderbilt,
Rondell Mealey	Ole Miss, 19 San Jose St
Joseph Addai	Florida, 200
Harvey Williams	Tulane, 199
Charles Alexander	Florida, 197
Charles Alexander	Tulane, 197
Brad Davis	South Caro
Don Schwab	Tulane, 196
Dalton Hilliard	Vanderbilt,
Jessie Myles Charles Alexander	Florida, 198
Dalton Hilliard	Ole Miss, 19 Arizona, 198
Jim Dousay	Tulane, 196
Charles Scott	Georgia, 20
Charles Alexander	Indiana, 19
Charles Alexander	Rice, 1978
Steve Van Buren	Georgia, 19
Brad Davis	Alabama, 19
Alvin Dark	Ole Miss, 19
Jermaine Sharp	Tulane, 199
Kenny Konz Lee Hedges	Tulane, 194 Tulane, 194
Charles Scott	Mississippi
Charles Alexander	Utah, 1976
Odell Beckham	Tulane, 199
Billy Cannon	Alabama, 19
Paul Lyons	Wisconsin,
Kevin Faulk	Arkansas, 1
Kevin Faulk	Kentucky, 1
Charles Alexander	Ole Miss, 19 Coorgie No.
Jeff Burkett Charles Nevender	Georgia Nav Mississippi
Charles Alexander Don Schwab	Mississippi Florida, 196
Kevin Faulk	Vanderbilt,
Robert Davis	Texas A&M,

250 (26 att.) 246 (21 att) Houston 1996 Oregon, 1977 237 (31 att.) 234 (25 att.) Michigan St., 1995* Wyoming, 1977 233 (43 att.) 232 (27 att.) Auburn, 1997 222 (34 att) Notre Dame, 1997' Kentucky, 1990 214 (28 att.) 214 (30 att.) Kentucky, 1997 212 (28 att.) Georgia, 2003 201 (18 att.) Alabama, 1998 201 (30 att) YARDS OPPONENT Tulane, 1977 199 (41 att.) 196 (10 att) Ole Miss, 1950 192 (11 att.) Utah State, 2001 183 (27 att.) Florida State, 1982 183 (36 att.) Vanderbilt, 1977 183 (26 att.) 181 (19 att.) Arkansas State, 1998 180 (17 att.) 179 (20 att.) 178 (13 att.) Tulane, 1985 174 (39 att.) Arkansas, 2001 173 (30 att.) Ole Miss, 1997 172 (25 att.) Mississippi State, 1997 172 (22 att.) Mississippi State, 1995 171 (23 att.) 171 (19 att.) Miss. State, 1996 170 (32 att.) Fast Carolina, 1985 170 (26 att.) 170 (31 att) Kentucky, 1984 Florida, 1977 170 (31 att.) Arkansas, 1956 170 (20 att.) 168 (27 att.) Alabama, 1997 Wichita State, 1984 166 (17 att.) 166 (18 att.) Tulane, 1982 165 (14 att.) Ole Miss. 1987 Houston, 1996 161 (14 att.) Appalachian St., 2008 160 (16 att.) North Texas, 1995 160 (19 att.) 159 (17 att.) Vanderbilt, 2010 Ole Miss, 1995 159 (23 att.) San Jose State, 1999 158 (24 att.) Florida, 2005 156 (32 att.) Tulane, 1990 156 (27 att.) Florida, 1978 156 (40 att.) 156 (28 att.) South Carolina, 1973 156 (25 att) Tulane, 1963 154 (20 att.) Vanderbilt, 1984 152 (25 att.) Florida, 1980 148 (21 att.) Ole Miss, 1978 147 (28 att.) 145 (29 att) Arizona 1984 145 (29 att.) Georgia, 2008 144 (21 att.) Indiana, 1978 144 (32 att.) 144 (24 att.) Georgia, 1943 144 (25 att) Alabama, 1973 143 (17 att.) Ole Miss, 1942 142 (11 att.) 142 (15 att.) 142 (12 att.) Tulane. 1949 142 (12 att.) Mississippi State, 2008 141 (27 att) 141 (22 att.) 140 (23 att.) Alabama, 1957 140 (8 att.) Wisconsin, 1971 139 (19 att.) Arkansas 1997 138 (28 att) Kentucky, 1996 138 (21 att.) Ole Miss. 1976 138 (16 att.) Georgia Navy, 1942 138 (14 att.) Mississippi State, 1977 136 (29 att.) Florida, 1964 136 (19 att.) Vanderhilt 1997 135 (31 att.) Texas A&M, 1992 134 (15 att.)

Harvey Williams Dalton Hilliard Dalton Hilliard Carl Trimhle Charles Scott Harvey Williams Steve Van Buren Rondell Mealev Joseph Addai lermaine Sharn Dan Sandifer Jermaine Sharn Terry Robiskie LaBrandon Toefield Dalton Hilliard Garry James **Dalton Hilliard** Justin Vincent Jacob Hester Keiland Williams Terry Robiskie Adrian Dodson Kevin Faulk James Jacquet Levi Johns Shyrone Carey **Dalton Hilliard** Stevan Ridley Dalton Hilliard Kevin Faulk Charles Alexander Leroy Labat Gene Knight Domanick Davis Domanick Davis Garry James Billy Cannon Rondell Mealev Dalton Hilliard Dalton Hilliard Dalton Hilliard Ebert Van Buren Jacob Hester LaBrandon Toefield LaBrandon Toefield Alfred Blue LaBrandon Toefield Rondell Mealey Chris Dantin **Dalton Hilliard** Hokie Gajan Tommy Allen Steve Van Buren Justin Vincent Kevin Faulk Gene Lang **Brad Davis** Art Cantrelle **Billy Cannon** Jimmy Tavlor Albin Collins Keiland Williams Eddie Fuller Garry James Stevan Ridley Jacob Hester Chris Dantin Johnny Robinson Jerry Marchand Charles Scott Kevin Faulk **Fddie Fuller** Nelson Stokley Lynn Amedee Levi Johns Steve Van Buren Domanick Davis Art Cantrelle Dan Sandifer **Bill Montgomery** Steve Van Buren

Georgia, 1986 Tulane, 1984 Oregon State, 1982 Colorado 1974 Auburn, 2008 Georgia, 1990 ASTU, 1943 Kentucky, 1997 Miami, 2005* South Carolina, 1994 Texas A&M, 1945 Mississippi State, 1994 Ole Miss, 1976 Kentucky, 2001 Florida State, 1983 Oregon State, 1982 Florida, 1982 Auburn, 2003 Arkansas, 2007 Virginia Tech, 2007 Kentucky, 1976 Holy Cross, 1940 Arkansas, 1996 Ole Miss, 1991 Ole Miss, 1953 Western Illinois, 2003 Mississippi State, 1985 Tennessee, 2010 Ole Miss, 1982 Mississippi State, 1998 Wake Forest, 1978 Mississippi State, 1951 Ole Miss, 1945 Mississippi State, 2002 Illinois, 2002* Wichita State, 1984 Tennessee, 1959 New Mexico State, 1996 Notre Dame, 1984 Washington, 1983 South Carolina, 1983 Texas A&M, 1949 Tennesssee, 2007 Auburn. 2001 Tennessee, 2000 Western Kentucky, 2011 Mississippi State, 2000 North Texas, 1999 Rice, 1972 Tulane, 1983 Rice, 1979 Kentucky, 1967 TCU, 1943 Aklahoma 2004 **Ale Miss 1996** Miss. State, 1980 Tulane, 1974 Ole Miss, 1970 Tulane 1958 Ole Miss 1957 Mississippi State, 1947 Louisiana Tech, 2009 Tennessee, 1988 Florida State, 1982 West Virginia 2010 Louisiana Tech, 2007 Wisconsin, 1972 Tennessee, 1959 Tulane, 1952 Tulane, 2008 Vanderbilt, 1996 Ole Miss, 1988 Kentucky, 1965 Tulane, 1961 Arkansas, 1955 Texas A&M, 1943 South Carolina, 2002 Texas A&M, 1970 Miami, 1946 Ole Miss 1945 Rice, 1943

133 (24 att.) Charles Scott 133 (24 att.) Justin Vincent 133 (18 att.) Domanick Davis 133 (8 att.) Vincent Gonzales 132 (21 att) LaBrandon Toefield 132 (24 att.) Jermaine Sharp 132 (43 att.) Levi Johns 131 (13 att.) James Roshto 130 (24 att.) Eddie Fuller 130 (23 att) Charles Alexander 130 (11 att.) Steve Van Buren 129 (23 att.) Spencer Ware 129 (24 att.) Joseph Addai 128 (28 att.) Alley Broussard 128 (20 att.) Sam Martin 128 (12 att.) Terry Robiskie 128 (20 att.) Joe Labruzzo 127 (14 att.) Sal Nicolo 126 (28 att.) Alley Broussard 126 (7 att.) Kevin Faulk 126 (24 att.) **Billy Cannon** 126 (26 att.) Farl Gros 125 (36 att.) Spencer Ware 125 (13 att.) **Keiland Williams** 125 (16 att) Joseph Addai 124 (21 att.) Terry Robiskie larnh Hester 124 (22 att.) 123 (22 att.) Alley Broussard 123 (23 att.) Domanick Davis 123 (24 att.) Steve Rogers 123 (31 att.) **Bill Schroll** 123 (29 att.) Jabbo Stell 123 (13 att.) Joseph Addai 122 (18 att.) Stevan Ridlev 122 (28 att.) Justin Vincent 122 (21 att.) Kevin Faulk 122 (22 att.) Jerry Murphree 121 (12 att.) loe Labruzzo 121 (13 att.) Jerry Marchand 121 (21 att.) Jay Johnson 121 (24 att.) Hokie Gajan 121 (14 att.) Don Schwab 120 (23 att.) Jimmy Taylor 120 (29 att) Rondell Mealey 120 (15 att.) Gene Knight 119 (9 att.) Bill Montgomery 119 (26 att.) Kenny Hilliard 119 (13 att.) Spencer Ware 119 (23 att) Charles Scott 118 (28 att) Joseph Addai 118 (19 att.) Justin Vincent 118 (9 att.) Kendall Cleveland 118 (43 att.) Jim Dousay 117 (16 att) Don Schwah 117 (28 att.) Danny LeBlanc 117 (11 att.) Don Schwab 117 (23 att.) **O.K.** Ferguson 117 (5 att.) Zollie Toth 117 (15 att.) Charles Scott 117 (15 att) Herb Tyler 117 (17 att.) Arthur Cantrelle 116 (15 att.) Edward Campbell 116 (18 att.) **Billy Baggett** 116 (20 att.) Steve Van Buren 116 (20 att) Sulcer Harris 115 (11 att.) Jordan Jefferson 115 (27 att.) Harvey Williams 115 (17 att.) Dalton Hilliard 115 (13 att.) Joe Labruzzo 114 (12 att.) Vincent Gonzales 114 (21 att.) **Bill Montgomery** 114 (21 att.) - Denotes bowl game 114 (15 att.) 114 (12 att.) 114 (15 att.) 114 (43 att.) 113 (26 att.)

113 (26 att.)

113 (11 att.)

113 (11 att)

113 (43 att.)

Tulane, 2009 Arkansas, 2003 North Texas, 1998 Florida. 1955 Miami (Ohio), 2002 Arkansas, 1994 Texas Tech, 1954 Alabama, 1951 Ohio, 1989 Alahama 1977 Georgia, 1943 Florida, 2011 Arizona State, 2005 Iowa, 2004* Georgia, 1986 South Carolina, 1975 TCU, 1963 Rice, 1952 South Carolina, 2003 Notre Dame, 1998 Kentucky, 1958 Mississippi State, 1961 Mississippi State, 2011 Notre Dame, 2006 Ole Miss, 2004 Vanderbilt, 1976 Florida, 2007 Louisiana Tech, 2003 Ole Miss, 2000 Tulane, 1974 Rice, 1947 Lovola, 1937 Auburn, 2005 Texas A&M, 2010* Ole Miss, 2003 Notre Dame, 1997 Florida, 1977 Mississippi State, 1965 Arkansas, 1953 Ole Miss, 1993 Kentucky, 1979 Tulane, 1964 Oklahoma A&M, 1956 Akron 1997 Miami, 1946 Georgia Tech, 1945 Arkansas, 2011 Texas A&M, 2010 North Texas 2008 Vanderhilt 2005 Arkansas State, 2004 Arkansas, 1995 Mississippi State, 1967 Mississippi State, 1964 Kentucky, 1963 TCU, 1963 Florida, 1955 Ole Miss, 1949 Tulane 2006 Ole Miss 1997 Wisconsin, 1971 North Carolina, 1961 Vanderbilt, 1950 Georgia Tech, 1943 Louisiana Tech 1941 Tennessee, 2010 Florida State, 1990 Kentucky, 1982 Kentucky, 1965 Texas Tech. 1954 Georgia, 1945

112 (18att.) 112 (18 att.) 112 (17 att.) 112 (23 att.) 111 (17 att) 111 (9 att.) 111 (21 att.) 111 (9 att.) 110 (8 att.) 110 (22 att) 110 (22 att.) 109 (24 att.) 109 (16 att.) 109 (13 att.) 109 (11 att.) 109 (26 att) 109 (12 att.) 109 (4 att.) 108 (19 att.) 108 (31 att.) 108 (12 att.) 108 (14 att.) 107 (22 att.) 107 (14 att.) 107 (14 att.) 107 (17 att.) 106 (23 att.) 106 (16 att.) 106 (25 att.) 106 (22 att.) 106 (10 att.) 106 (11 att.) 105 (24 att) 105 (24 att.) 105 (22 att.) 105 (26 att.) 105 (25 att.) 105 (15 att.) 105 (21 att.) 104 (15 att.) 104 (20 att.) 104 (20 att.) 104 (12 att.) 103 (15 att) 103 (18 att.) 103 (17 att.) 102 (19 att.) 102 (10 att.) 102 (7 att) 102 (24 att) 102 (13 att.) 102 (24 att.) 102 (19 att.) 102 (22 att) 102 (23 att) 102 (16 att.) 102 (24 att.) 102 (18 att.) 101 (15 att) 101 (17 att) 101 (11 att.) 101 (10 att.) 101 (19 att.) 101 (14 att.) 101 (9 att) 100 (5 att.) 100 (22 att.) 100 (24 att.) 100 (14 att.) 100 (18 att.) 100 (11 att.)

LSU Record Book


500/400/300-Yard Passing Games and 200/100-Yard Receiving Games

500-Yard Pass			
NAME Rohan Davey	OPPONENT Alabama, 2001	YARDS 528	
Runan Davey	Aldudilid, CUU1	JEO	
400-Yard Pass	ing Games		
NAME	OPPONENT	YARDS	
Rohan Davey	Illinois, 2002*	444	
Tommy Hodson	Tennessee, 1989	438	
300-Yard Pass	ing Games		
NAME	OPPONENT	YARDS	
Jesse Daigle	Mississippi State, 1991	394	
Rohan Davey Tommy Hodson	Kentucky, 2001 Ole Miss, 1989	383 381	
Jeff Wickersham	Mississippi State, 1983	368	
Rohan Davey	Arkansas, 2001	359	
Rohan Davey	Tennessee, 2001	356	
Jamie Howard	Rice, 1995	356	
Matt Flynn Jeff Wickersham	Alabama, 2007 Alabama, 1983	353 344	
Jamie Howard	Florida, 1995	339	
Chad Loup	Arkansas, 1993	336	
JaMarcus Russell	Notre Dame, 2006*	332	
JaMarcus Russell	Mississippi State, 2006	330	
Marcus Randall Matt Flynn	Troy, 2004 Auburn, 2007	328 319	
Rohan Davey	Middle Tennessee, 2001	313	
Rohan Davey	Tennessee, 2000	318	
Jamie Howard	Southern Miss, 1994	314	
Matt Mauck	Louisiana Tech, 2003	311	
Alan Risher	Mississippi State, 1982	308	
Matt Mauck	Western Illinois, 2003	305	
200-Yard Rece	iving Games		
NAME	OPPONENT	YARDS	
Josh Reed	Alabama, 2001	293 (19 rec.)	
Todd Kinchen Josh Reed	Mississippi State, 1991 Illinois, 2002 *	248 (9 rec.) 239 (14 rec.)	
Eric Martin	Alabama, 1983	209 (8 rec.)	
Wendell Davis	Ole Miss, 1986	208 (9 rec.)	
Devery Henderson	Kentucky, 2002	201 (5 rec.)	
Sheddrick Wilson	Rice, 1995	201 (9 rec.)	
Carlos Carson	Rice, 1977	201 (5 rec.)	
100-Yard Rece	iving Games		
NAME	OPPONENT	YARDS	
Eddie Kennison	Utah State, 1993	195 (6 rec.)	
Josh Reed Wendell Davis	Auburn, 2001 North Carolina, 1986	186 (10 rec.) 184 (9 rec.)	
Josh Reed	Arkansas, 2001	183 (7 rec.)	
Josh Reed	Ole Miss, 2000	173 (8 rec.)	
Orlando McDaniel	Mississippi State, 1979	172 (3 rec.)	
Josh Reed	Auburn, 2000	167 (8 rec.)	
Andy Hamilton	Iowa State, 1971* Paulor, 1970	165 (6 rec.)	
Andy Hamilton Michael Clayton	Baylor, 1970 Western Illinois, 2003	165 (10 rec.) 162 (11 rec.)	
Andy Hamilton	Tulane, 1971	161 (6 rec.)	
Josh Reed	Kentucky, 2001	160 (8 rec.)	
Orlando McDaniel	Florida State, 1981	155 (5 rec.)	
Reggie Robinson	Arkansas, 1999	154 (5 rec.)	
Jerel Myers Abram Booty	Auburn, 1999 Notre Dame, 1998	153 (13 rec.) 153 (8 rec.)	
Andy Hamilton	Notre Dame, 1971	153 (7 rec.)	
Michael Clayton	UL-Monroe, 2003	152 (6 rec.)	
Tommy Morel	Mississippi State, 1967	152 (11rec.)	
Wendell Davis	Cal St. Fullerton, 1987	151 (8 rec.)	
Brett Bech Andy Hamilton	Ole Miss, 1994 Ole Miss, 1971	149 (6 rec.) 148 (9 rec.)	
Josh Reed	Mississippi State, 2001	146 (10 rec.)	
Josh Reed	Tennessee, 2000	146 (7 rec)	
Andy Hamilton	Nebraska, 1971*	146 (9 rec.)	
Todd Kinchen	Miami (Ohio), 1990	145 (5 rec.)	
Demetrius Byrd Eric Martin	Alabama, 2007 Kentucky, 1983	144 (6 rec.) 143 (7 rec.)	
Warren Virgets	Vanderbilt, 1950	143 (4 rec.)	
Josh Reed	Western Carolina, 2000	137 (5 rec.)	
Larry Foster	Kentucky, 1998	137 (5 rec.)	
Eric Martin	Washington, 1983	137 (7 rec.)	
Josh Reed Carlos Carson	Tulane, 2001 Georgia, 1978	135 (6 rec.) 135 (5 rec.)	
Rueben Randle	Arkansas, 2011	133 (3 rec.) 134 (9 rec.)	
Brett Bech	Arkansas, 1993	134 (9 rec.)	

5	and 200/
	NAME
	Todd Kinchen
	Tony Moss Wendell Davis
	Wendell Davis
	Wendell Davis
	Michael Clayton
	Josh Reed Eddie Kennison
	Andy Hamilton
	Dan Sandifer
	Alvin Lee Tony Moss
	Rueben Randle
	Brandon LaFell
	Michael Clayton Rueben Randle
	Brandon LaFell
	Josh Reed
	Scott Ray Carlos Carson
	Josh Reed
	Jerel Myers
	Eddie Kennison
	Josh Reed Larry Foster
	Tony Moss
	Wendell Davis
	Eric Martin Rueben Randle
	Wendell Davis
	Eric Martin
	Michael Clayton Josh Reed
	Terrence Toliver
	Wendell Davis
	Todd Kinchen
	Terrence Toliver Jerel Myers
	Sheddrick Wilson
	Tony Moss
	Tony Moss Abram Booty
	Abram Booty
	Early Doucet
	Tony Moss Devery Henderson
	Jerel Myers
	Josh Reed
	Eddie Kennison Terrence Toliver
	Eric Martin
	Malcolm Scott
	Tony Moss Terrence Toliver
	Dwayne Bowe
	Larry Foster
	Eric Martin Tommy Morel
	Tommy Morel
	Brett Bech
	Lonny Myles
	Tommy Morel Michael Clayton
	Devery Henderson
	Eric Martin
	Abner Wimberly Abram Booty
	Sheddrick Wilson
	Todd Kinchen
	Alvin Lee Wendell Davis
	Eric Martin
	Lee Hedges
	Terrence Toliver
	Rueben Randle Dwayne Bowe
	Eric Martin
	Michael Clayton
	Tony Moss Carlos Carson
	ounod ourdon

0-Yard	Recei
Texas A&M, 19 Alabama, 1988	
Ole Miss, 1987	
South Carolina Texas A&M, 19	
Alabama, 2003	3
Alabama, 2000 South Carolina	
Wisconsin, 19	
Tulane, 1944 Tennessee, 19	88
Ole Miss, 1988	
Florida, 2011 Troy, 2008	
Alabama, 2001	L
Alabama, 2010 Virginia Tech,	
Tennessee, 20	
Florida, 1992 Alabama, 1978	1
Utah State, 20	101
Ole Miss, 1999 Michigan Stat) _ 1995*
Florida, 2001	
Texas-El Paso, Ohio Universit	
Georgia, 1987	
Mississippi St Northwestern	
Notre Dame, 1	
Florida State,	
Illinois, 2001* Middle Tennes	
Louisiana Tecl	
Alabama, 1985 Florida State,	
Washington, 2	009
West Carolina Auburn, 1995	, 2000
Florida State,	
Ohio State, 19 Arkansas Stat	
Arkansas, 199	7
Notre Dame, 2 Miami, 1988	UU6^
Mississippi St	
Houston, 1999 Mississippi St	
Rice, 1995	
Texas A&M, 20 Mississippi St	110* ate. 1982
Florida State,	
Tulane, 1988 Florida, 2010	
Kentucky, 200	6
Auburn, 1998 Florida, 1984	
Mississippi St	
Mississippi St Arkansas, 199	
Kentucky, 196	9
Ole Miss, 1968 Arizona, 2003	}
Florida, 2003	
Kentucky, 198 Ole Miss, 1948	
Idaho, 1998	,
Florida, 1995 Ole Miss, 1989	1
Ohio State, 19	
Georgia, 1986 Tennessee, 19	82
Pacific, 1950	UL
Ole Miss, 2009 Auburn, 2011	9
Fresno State,	2006
Florida, 1983	
Kentucky, 200 Mississippi St	
Rice, 1979	

ng	G	a	m
			RDS
			rec.)
			rec.)
			rec.) rec.)
			rec.)
1	28 (10	rec.)
			rec.)
			rec.)
1			rec.)
			rec.) rec.)
			rec.)
1			rec.) rec.)
			rec.)
	120	(8	rec.)
			rec.) rec.)
			rec.)
			rec.)
	117	(6	rec.)
			rec.)
1	16 (10	rec.)
			rec.)
	115	(7	rec.)
			rec.)
1			rec.)
1			rec.) rec.)
			rec.)
			rec.)
	112	(8	rec.)
	112	(5	rec.)
			rec.)
			rec.)
1			rec.)
			rec.) rec.)
			rec.)
			rec.)
	110	(7	rec.)
	110	(6	rec.)
			rec.) rec.)
			rec.)
			rec.) rec.)
	100 105	ເປີ (9	rec.) rec.)
			rec.)
			rec.)



Josh Reed set SEC records for yards (293) and receptions (19) in LSU's 35-21 win over Alabama in 2001.

NAME
Brett Bech
Chris Hill
Herman Fontenot
Dwayne Bowe
Skyler Green
Todd Kinchen
Rogie Magee
Gerald Keigley
Andy Hamilton
Andy Hamilton
Lonny Myles
Tommy Morel
Tommy Morel
Wendell Davis
Reggie Robinson
Eddie Fuller
Wendell Davis
Brandon LaFell
Early Doucet
Craig Davis
Devery Henderson
Abram Booty
Todd Kinchen
Tony Moss
Wendell Davis
Doug Moreau
Dilton Richmond
Brandon LaFell
Josh Reed
Todd Kinchen
Ken Kavanaugh

OPPONENT	YARDS
Auburn, 1994	104 (3 rec.)
Southern Miss, 1994	104 (5 rec.)
Vanderbilt, 1984	104 (6 rec.)
Oregon State, 2004	103 (5 rec.)
Louisiana Tech, 2003	103 (9 rec.)
Kentucky, 1994	103 (4 rec.)
Ohio State, 1987	103 (5 rec.)
Auburn, 1972	103 (5 rec.)
Mississippi State, 1970	103 (2 rec.)
Texas A&M, 1970	103 (4 rec.)
Mississippi State, 1969	103 (8 rec.)
Tulane, 1968	103 (10 rec.)
Florida State, 1968	103 (6 rec.)
Florida, 1987	102 (8 rec.)
Mississippi State, 2000	102 (10 rec.)
Ole Miss, 1989	102 (5 rec.)
Mississippi State, 1986	102 (6 rec.)
Mississippi State, 2009	101 (6 rec.)
Alabama, 2006	101 (7 rec.)
Mississippi State, 2006	101 (6 rec.)
Auburn, 2003	101 (6 rec.)
Florida, 1997	101 (4 rec.)
Alabama, 1991	101 97 rec.)
Tulane, 1989	101 (5 rec.)
Alabama, 1987	101 (9 rec.)
Texas A&M, 1964	101 (6 rec.)
Louisiana Normal, 1942	101 (3 rec.)
Mississippi State, 2008	101 (7 rec.)
Houston, 1999	100 (5 rec.)
Georgia, 1990	100 (6 rec.)
Vanderbilt, 1939	100 (5 rec.)
	*- Denotes bowl game
	-



HISTORY / LSU Record Book

TOTAL OFFENSE

IUTAL OFFENJE		
Plays		
Game:		
1. 99	vs. Tulane, 1969	
2. 98	vs. Tulane, 1968	
3. 97	vs. Illinois, 2001	
4.95	vs. Florida, 1977	
95	vs. Florida, 1978	
95	vs. Texas, 2003	
95	vs. Arkansas, 2007	
Season:		
1. 1,054	2007 (6,152 total yards)	
2. 994	2003 (5,857 total yards)	
3. 886	2008 (4,785 total yards)	
4. 883	2002 (4,550 total yards)	
5. 882	1985 (4,284 total yards)	

Yards Gained

Game: vs. Rice, 1977 (502 rush, 244 pass) 1.746 vs. Western Carolina, 2000 (195 rush, 485 2. 680 pass) 3.664 vs. Rice, 1987 (436 rush, 228 pass) 4.653 vs. Louisiana Tech, 2003 (281 rush, 372 pass) 5. 650 vs. Wisconsin, 1972 (263 rush, 387 pass) Season: 1. 6,152 2007 (2,998 rush, 3,154 pass) 2003 (2,600 rush, 3,257 pass) 2. 5,857 2006 (2,155 rush, 3,272 pass) 3. 5,427 4. 5,418 2001 (1,840 rush, 3,578 pass) 5. 4,971 2011 (2,836 rush, 2,135 pass) Yards Gained Per Play Game: 1. 11.1 vs. Kentucky, 2006 2. 10.06 vs. Rice, 1987 Season: 10/16 07

1. 6.7	1945	
2. 6.6	2006	
3. 6.5	1987	
4.6.3	2001	
5. 6.1	1997	

Yards Gained Per Game

Season:		
1. 451.5	2001	
2. 440.3	1987	
3. 439.4	2007	
4. 418.4	2003	
5 4175	2006	

TDs by Rushing and Passing

Season:			
1.64	(35 rush, 29 pass)	2007	
2.56	(35 rush, 21 pass)	2011	
3. 55	(25 rush, 30 pass)	2006	
4.54	(24 rush, 30 pass)	2003	
5.48	(27 rush, 21 pass)	2008	

RUSHING

Rushes C

Game:	
1. 83	vs. Wyoming, 1977 (487 yards)
2. 82	vs. Florida, 1977 (385 yards)
3. 79	at Florida, 1978 (315 yards)
4.76	vs. Ole Miss, 1976 (426 yards)
5. 75	vs. Tulane, 1974 (334 yards)
Season:	

1. 675	1973 (2,622 yards)	
2. 674	1977 (3,352 yards)	
3.663	1976 (3,041 yards)	
4.655	1974 (2,525 yards)	
5. 613	1978 (2,678 yards)	

Game:	Gained	(Min. 185
banne: 1. 503	vs. Oregon, 1977 (69 atts.)	100
2. 502	vs. Rice, 1977 (72 atts.)	
		380
3. 487	vs. Wyoming, 1977 (83 atts.)	_
4. 437	vs. Colorado, 1974 (74 atts.)	(Min.
5. 436	vs. Rice, 1987 (43 atts.)	181
0		280
Season: 1. 3,352	1977 (674 atts.)	Hig
2. 3.041	1976 (663 atts.)	Cor
3. 2,998	2007 (612 atts.)	Seas
	2011 (591 atts.)	(Min.
5. 2,823		168
		263
Varde	Gained Per Rush	363
Game:		462
1. 10.1	vs. Rice, 1987 (43 for 436)	561
Season:		Mo
1. 6.8	1945	Int
		Game
Yards	Gained Per Game	1. 53
Season:		2.49
1. 304.7	1977 (3,352 yards)	3.47
2. 274.5	1976 (3,041 yards)	- 4.44
3. 256.6	1997 (2,823 vards)	- 5. 43
	1997 (2,823 yards) 1978 (2,678 yards)	- ^{0.43}
4. 243.5	•	_ _
J. CJÖ.4	1973 (2,622 yards)	Pas
_		Game
	downs by Rushing	1.6
Game:		6
1. 8	vs. Tulane, 1961	3. 5
8	at Kentucky, 1997	_ 5
		5
Season:		
1. 35	2011	Seas
35	2007	1. 25
35	1977	2. 21
4.34	1997	- 3.19
5. 33	1996	- 0.10
		Fev
PASS	ING	Seas
	s Attempted	1.4
Game:		2.5
1. 69	vs. Auburn, 1999 (33 comp.)	3.6
2.56	at Tulane, 1979 (26 comp.)	- 4.7
3.53	vs. Illinois, 2002 (31 comp.)	- ".'
4.52	vs. Florida, 1995 (20 comp.)	-
4. JC 5. 51	vs. Miss. St., 1993 (33 comp.)	_ Yar
0. 01	vs. miss. st., 1993 (33 comp.)	Game
_		1. 52
Season:		2.48
1. 442	2007 (256 comp.)	3. 45
2. 411	2001 (238 comp.)	4.43
3. 405	1999 (200 comp.)	5. 39
4. 401	2003 (255 comp.)	_
5. 391	2008 (206 comp.)	Seas
	·	1. 3,5
Dacco	s Completed	2. 3,2
	a completen	
Game:	at Alabama. 2001 (44 atts.)	3. 3,2
1.35		4.3,1
2. 33	vs. Miss. State, 1983 (51 atts.)	5. 2,9
33	vs. Auburn, 1999 (69 atts.)	_
4.31	at Notre Dame, 1985 (42 atts.)	Yar
31	vs. Tennessee, 1989 (51 atts.)	Seas
		1. 29
Season:		2. 25
1. 256	2007 (442 atts.)	3. 25
		4.24
	2003 1401 atts.1	
2. 255	2003 (401 atts.) 2006 (368 atts.)	
2. 255 3. 245	2006 (368 atts.)	
2. 255 3. 245 4. 238	2006 (368 atts.) 2001 (411 atts.)	5. 23
2. 255 3. 245	2006 (368 atts.)	5. 23 To u
2. 255 3. 245 4. 238 5. 220	2006 (368 atts.) 2001 (411 atts.) 1985 (366 atts.)	5. 23 Tou Game
2. 255 3. 245 4. 238 5. 220 Highest P	2006 (368 atts.) 2001 (411 atts.) 1985 (366 atts.) ercentage of Passes Completed Game:	5. 23 Tou Game 1. 7
2. 255 3. 245 4. 238 5. 220 Highest P (Min. 10 a	2006 (368 atts.) 2001 (411 atts.) 1985 (366 atts.) ercentage of Passes Completed Game: tts.)	5. 23 Tol Game 1. 7 2. 5
2. 255 3. 245 4. 238 5. 220 Highest P	2006 (368 atts.) 2001 (411 atts.) 1985 (366 atts.) ercentage of Passes Completed Game:	5. 23 Tou Game 1. 7
2. 255 3. 245 4. 238 5. 220 Highest P (Min. 10 a	2006 (368 atts.) 2001 (411 atts.) 1985 (366 atts.) ercentage of Passes Completed Game: tts.) at Tulane, 1945 (11 of 13)	5. 231 Tou Game 1. 7 2. 5

1857	vs. Alabama, 2006 (18 of 21)
	vs. North Texas, 2005 (24 of 28)
3826	vs. Miss. State, 2006 (19 of 23)
(Min. 30	atts.]
1813	at South Carolina, 2003 (26 of 32)
2806	vs. Louisiana Tech, 2003 (25 of 31)
	st Percentage of Passes
Comp	leted
Season: (Min. 200	lattel
1666	2006 (245 of 368)
	2003 (255 of 401)
	1982 (162 of 255)
4620	2011 (173 of 279)
5618	1986 (207 of 335)
	Pass Atts. Without an
	ception
Game:	ua Illinoia 2001
1. 53 2. 49	vs. Illinois, 2001 vs. Tennessee, 1989
3.49	vs. Arkansas, 2007
4.44	vs. Miss. State, 1991
5. 43	at Tennessee, 2001
Passe	es Had Intercepted
Game:	
1. 6	vs. Tennessee, 1939
6	at Auburn, 1994
3.5	at Georgia Tech, 1943
5	vs. Ole Miss, 1954 vs. Alabama, 1975
J	və. nidudilid, 1919
Season:	
1. 25	1999
2. 21	1994
	1994 5 times (1956, '54, '51, '41, '40)
3. 19	
3. 19 Fewe s Season:	5 times (1956, '54, '51, '41, '40) st Passes Intercepted
3. 19 Fewe: Season: 1. 4	5 times (1956, '54, '51, '41, '40) st Passes Intercepted 1962
3. 19 Fewe Season: 1. 4 2. 5	5 times (1956, '54, '51, '41, '40) st Passes Intercepted 1962 2011
3. 19 Fevve: Season: 1. 4 2. 5 3. 6	5 times (1956, '54, '51, '41, '40) st Passes Intercepted 1962 2011 3 times (1990, '77, '61)
3. 19 Fevve: Season: 1. 4 2. 5 3. 6	5 times (1956, '54, '51, '41, '40) st Passes Intercepted 1962 2011
3. 19 Fewe: Season: 1. 4 2. 5 3. 6 4. 7	5 times (1956, '54, '51, '41, '40) st Passes Intercepted 1962 2011 3 times (1990, '77, '61) 3 times (1997, '80, '74)
3. 19 Fewe Season: 1. 4 2. 5 3. 6 4. 7 Yards	5 times (1956, '54, '51, '41, '40) st Passes Intercepted 1962 2011 3 times (1990, '77, '61)
3. 19 Fewe Season: 1. 4 2. 5 3. 6 4. 7 Yards	5 times (1956, '54, '51, '41, '40) st Passes Intercepted 1962 2011 3 times (1990, '77, '61) 3 times (1997, '80, '74)
3. 19 Fewes Season: 1. 4 2. 5 3. 6 4. 7 Yards Game: 1. 528	5 times (1956, '54, '51, '41, '40) st Passes Intercepted 1962 2011 3 times (1990, '77, '61) 3 times (1997, '80, '74) Gained Passing
3. 19 Fewes Season: 1. 4 2. 5 3. 6 4. 7 Yards Game: 1. 528 2. 485	5 times (1956, '54, '51, '41, '40) st Passes Intercepted 1962 2011 3 times (1990, '77, '61) 3 times (1997, '80, '74) Gained Passing at Alabama, 2001
3. 19 Fewes Season: 1. 4 2. 5 3. 6 4. 7 Yards Game: 1. 528 2. 485 3. 456 4. 438	5 times (1956, '54, '51, '41, '40) st Passes Intercepted 1962 2011 3 times (1990, 77, '61) 3 times (1997, '80, '74) Gained Passing at Alabama, 2001 vs. Western Carolina, 2000 vs. Rice, 1995 vs. Tennessee, 1989
3. 19 Fewes Season: 1. 4 2. 5 3. 6 4. 7 Yards Game: 1. 528 2. 485 3. 456 4. 438	5 times (1956, '54, '51, '41, '40) st Passes Intercepted 1962 2011 3 times (1990, '77, '61) 3 times (1997, '80, '74) Gained Passing at Alabama, 2001 vs. Western Carolina, 2000 vs. Rice, 1995
3. 19 Fewes Season: 1. 4 2. 5 3. 6 4. 7 Yards Game: 1. 528 2. 485 3. 456 4. 438	5 times (1956, '54, '51, '41, '40) st Passes Intercepted 1962 2011 3 times (1990, 77, '61) 3 times (1997, '80, '74) Gained Passing at Alabama, 2001 vs. Western Carolina, 2000 vs. Rice, 1995 vs. Tennessee, 1989
3. 19 Ferves Season: 1. 4 2. 5 3. 6 4. 7 Yards Game: 1. 528 2. 485 3. 456 4. 438 5. 394 Season:	5 times (1956, '54, '51, '41, '40) st Passes Intercepted 1962 2011 3 times (1990, '77, '61) 3 times (1997, '80, '74) Gained Passing at Alabama, 2001 vs. Western Carolina, 2000 vs. Rice, 1995 vs. Tennessee, 1989 vs. Miss. St., 1991
3. 19 Fewes Season: 1. 4 2. 5 3. 6 4. 7 Yards Game: 1. 528 2. 485 3. 456 4. 438 5. 394 Season: 1. 3,578	5 times (1956, '54, '51, '41, '40) st Passes Intercepted 1962 2011 3 times (1990, '77, '61) 3 times (1997, '80, '74) Gained Passing at Alabama, 2001 vs. Western Carolina, 2000 vs. Rice, 1995 vs. Tennessee, 1989 vs. Miss. St., 1991 2001 (238 of 411)
3. 19 Fevve: Season: 1. 4 2. 5 3. 6 4. 7 Yards Game: 1. 528 Game: 1. 528 Game: 1. 528 5. 394 Season: 5. 394 Season: 5. 3,578 2. 3,272	5 times (1956, '54, '51, '41, '40) st Passes Intercepted 1962 2011 3 times (1990, '77, '61) 3 times (1997, '80, '74) Gained Passing at Alabama, 2001 vs. Western Carolina, 2000 vs. Rice, 1995 vs. Tennessee, 1899 vs. Miss. St., 1991 2001 (238 of 411) 2006 (245 of 268)
3. 19 Feuve: Season: 1. 4 2. 5 3. 6 4. 7 Yards Game: 1. 528 2. 485 3. 485 3. 486 4. 438 5. 394 Season: 1. 5,578 2. 3,272 3. 3,257	5 times (1956, '54, '51, '41, '40) st Passes Intercepted 1962 2011 3 times (1990, '77, '61) 3 times (1997, '80, '74) Gained Passing at Alabama, 2001 vs. Western Carolina, 2000 vs. Rice, 1995 vs. Tennessee, 1989 vs. Miss. St., 1991 2001 (238 of 411) 2006 (245 of 268) 2003 (255 of 401)
Season: 1. 4 2. 5 3. 6 4. 7 Yards Game: 1. 528 2. 485 3. 456 4. 438 5. 394 Season: 1. 3,578 2. 3,272 3. 3,257 4. 3,154	5 times (1956, '54, '51, '41, '40) st Passes Intercepted 1962 2011 3 times (1990, 77, '61) 3 times (1997, '80, '74) Gained Passing at Alabama, 2001 vs. Western Carolina, 2000 vs. Rice, 1995 vs. Tennessee, 1989 vs. Miss. St., 1991 2001 (238 of 411) 2006 (245 of 268) 2003 (255 of 401) 2007 (256 of 442)
3. 19 Feuve: Season: 1. 4 2. 5 3. 6 4. 7 Yards Game: 1. 528 2. 485 3. 456 4. 438 5. 394 Season: 1. 3,578 2. 3,272 3. 3,257 4. 3,154	5 times (1956, '54, '51, '41, '40) st Passes Intercepted 1962 2011 3 times (1990, '77, '61) 3 times (1997, '80, '74) Gained Passing at Alabama, 2001 vs. Western Carolina, 2000 vs. Rice, 1995 vs. Tennessee, 1989 vs. Miss. St., 1991 2001 (238 of 411) 2006 (245 of 268) 2003 (255 of 401)
3. 19 Feuve: Season: 1. 4 2. 5 3. 6 4. 7 Yards Came: 1. 528 Came: 1. 528 Came: 1. 528 Sason: 1. 357 Sason: 1. 3577 Sason: 1. 3577 Sason: 1. 3577 Sason:	5 times (1956, '54, '51, '41, '40) st Passes Intercepted 1962 2011 3 times (1990, '77, '61) 3 times (1997, '80, '74) Gained Passing at Alabama, 2001 vs. Western Carolina, 2000 vs. Rice, 1995 vs. Tennessee, 1989 vs. Miss. St., 1991 2001 (238 of 411) 2006 (245 of 268) 2003 (255 of 401) 2007 (256 of 442) 2005 (216 of 360)
3. 19 Fewer Season: 1. 4 2. 5 3. 6 4. 7 Vards Game: 1. 528 2. 485 3. 456 4. 438 5. 394 Season: 1. 3,578 2. 3,272 3. 3,257 4. 3,154 5. 2,912 Vards	5 times (1956, '54, '51, '41, '40) st Passes Intercepted 1962 2011 3 times (1990, 77, '61) 3 times (1997, '80, '74) Gained Passing at Alabama, 2001 vs. Western Carolina, 2000 vs. Rice, 1995 vs. Tennessee, 1989 vs. Miss. St., 1991 2001 (238 of 411) 2006 (245 of 268) 2003 (255 of 401) 2007 (256 of 442)
3. 19 Fewers Season: 1. 4 2. 5 3. 6 4. 7 Yards Came: 1. 528 2. 485 3. 456 4. 438 5. 394 Season: 1. 3,578 2. 3,272 3. 3,257 4. 3,154 5. 2,912 Yards Season: Yards Season: 2. 3,272 3. 3,257 4. 3,154 Season: Yards Yards Season: Yards	5 times (1956, '54, '51, '41, '40) st Passes Intercepted 1962 2011 3 times (1990, '77, '61) 3 times (1997, '80, '74) Gained Passing at Alabama, 2001 vs. Western Carolina, 2000 vs. Rice, 1995 vs. Tennessee, 1989 vs. Miss. St., 1991 2001 (238 of 411) 2006 (245 of 268) 2003 (255 of 401) 2007 (256 of 442) 2005 (216 of 360) Gained Per Game Passing
3. 19 Fewes Season: 1. 4 2. 5 3. 6 4. 7 Yards Came: 1. 528 2. 485 3. 456 4. 438 5. 394 Season: 1. 3,578 2. 3,272 3. 3,257 4. 3,154 5. 2,912 Yards Season: 1. 298,2	5 times (1956, '54, '51, '41, '40) st Passes Intercepted 1962 2011 3 times (1990, '77, '61) 3 times (1997, '80, '74) Gained Passing at Alabama, 2001 vs. Western Carolina, 2000 vs. Rice, 1995 vs. Tennessee, 1989 vs. Miss. St., 1991 2001 (238 of 411) 2006 (245 of 268) 2003 (255 of 401) 2007 (256 of 442) 2005 (216 of 360) Gained Per Game Passing 2001 (3,578 yards)
3. 19 Fewes Season: 1. 4 2. 5 3. 6 4. 7 Yards Came: 1. 528 2. 485 3. 456 4. 438 5. 394 Season: 1. 3,578 2. 3,272 3. 3,257 4. 3,154 5. 2,912 Yards Season: 1. 298,2	5 times (1956, '54, '51, '41, '40) st Passes Intercepted 1962 2011 3 times (1990, '77, '61) 3 times (1997, '80, '74) Gained Passing at Alabama, 2001 vs. Western Carolina, 2000 vs. Rice, 1995 vs. Tennessee, 1989 vs. Miss. St., 1991 2001 (238 of 411) 2006 (245 of 268) 2003 (255 of 401) 2007 (256 of 442) 2005 (216 of 360) Gained Per Game Passing
3. 19 Fewee: Season: 1. 4 2. 5 3. 6 4. 7 Yards Came: 1. 528 Came: 1. 528 Came: 1. 528 Came: 1. 528 2. 485 3. 456 4. 438 5. 394 Season: 1. 3,534 Season: 3. 3,257 4. 3,154 5. 2,912 Yards Season: 1. 2982 2. 258.1 3. 255.7 (Came) 3. 255.7 (Came) (C	5 times (1956, '54, '51, '41, '40) st Passes Intercepted 1962 2011 3 times (1990, 77, '61) 3 times (1997, '80, '74) Gained Passing at Alabama, 2001 vs. Western Carolina, 2000 vs. Rice, 1995 vs. Tennessee, 1989 vs. Miss. St., 1991 2001 (238 of 411) 2006 (245 of 268) 2003 (255 of 401) 2005 (216 of 360) Gained Per Game Passing 2001 (3,578 yards) 1989 (2,839 yards)
3. 19 Fewes: Season: 1. 4 2. 5 3. 6 4. 7 Yards Came: 1. 528 2. 485 3. 456 4. 438 5. 394 Season: 1. 3,578 2. 3,272 3. 3,257 4. 3,154 5. 2,912 Yards Season: 1. 2,822 2. 2,58.1 2. 2,958.1 2. 2,958.1	5 times (1956, '54, '51, '41, '40) st Passes Intercepted 1962 2011 3 times (1990, 77, '61) 3 times (1997, '80, '74) Gained Passing at Alabama, 2001 vs. Western Carolina, 2000 vs. Rice, 1995 vs. Tennessee, 1989 vs. Miss. St., 1991 2001 (238 of 411) 2006 (245 of 268) 2003 (255 of 401) 2007 (256 of 442) 2005 (216 of 360) Gained Per Game Passing 2001 (3,578 yards) 1989 (2,839 yards) 2006 (3,272 yards)
3. 19 Fewers Season: 1. 4 2. 5 3. 6 4. 7 Vards Came: 1. 528 2. 485 3. 485 4. 438 5. 394 Season: 1. 3,578 2. 3,272 3. 3,257 4. 3,154 Season: 1. 2982 Season: 1. 2982 2. 2281 3. 251,7 4. 245,3 3. 251,7 5. 251,7	5 times (1956, '54, '51, '41, '40) st Passes Intercepted 1962 2011 3 times (1990, '77, '61) 3 times (1997, '80, '74) Gained Passing at Alabama, 2001 vs. Western Carolina, 2000 vs. Rice, 1995 vs. Tennessee, 1989 vs. Miss. St., 1991 2001 (238 of 411) 2006 (245 of 268) 2003 (255 of 401) 2007 (256 of 442) 2005 (216 of 360) Gained Per Game Passing 2001 (3,578 yards) 1989 (2,839 yards) 2000 (3,272 yards) 2000 (2,698 yards)
3. 19 Fewers Season: 1. 4 2. 5 3. 6 4. 7 Yards Came: 1. 528 2. 485 3. 456 4. 438 5. 394 Season: 1. 3,578 2. 3,272 3. 3,257 4. 3,154 5. 2,912 Yards Season: 1. 288,2 2. 258,5 5. 238,5 5. 238,5	5 times (1956, '54, '51, '41, '40) st Passes Intercepted 1962 2011 3 times (1990, '77, '61) 3 times (1997, '80, '74) Gained Passing at Alabama, 2001 vs. Western Carolina, 2000 vs. Rice, 1995 vs. Tennessee, 1989 vs. Miss. St., 1991 2001 (238 of 411) 2006 (245 of 268) 2003 (255 of 401) 2007 (256 of 442) 2005 (216 of 360) Gained Per Game Passing 2001 (3,578 yards) 1989 (2,839 yards) 2000 (3,272 yards) 2000 (2,698 yards)
3. 19 Fewers Season: 1. 4 2. 5 3. 6 4. 7 Yards Came: 1. 528 2. 485 3. 456 4. 438 5. 394 Season: 1. 3,578 2. 3,272 3. 3,257 4. 3,154 5. 2,912 Vards Season: 1. 288,2 2. 258,5 5. 238,5 5. 238,5	5 times (1956, '54, '51, '41, '40) st Passes Intercepted 1962 2011 3 times (1990, '77, '61) 3 times (1997, '80, '74) Gained Passing at Alabama, 2001 vs. Western Carolina, 2000 vs. Rice, 1995 vs. Tennessee, 1989 vs. Miss. St., 1991 2001 (238 of 411) 2006 (245 of 268) 2003 (255 of 401) 2007 (256 of 442) 2005 (216 of 360) Gained Per Game Passing 2001 (3,578 yards) 1989 (2,839 yards) 2006 (2,689 yards) 2006 (2,689 yards)
3. 19 Fewee: Season: 1. 4 2. 5 3. 6 4. 7 Yards Came: 1. 528 Came: 1. 528 2. 485 3. 456 4. 438 5. 394 Season: 1. 3,578 5. 3272 3. 3,257 4. 3,154 5. 2,912 Yards Season: 1. 282, 2 2. 258,1 3. 251,7 4. 245,3 5. 238,5 Touch Game: 1. 7	5 times (1956, '54, '51, '41, '40) st Passes Intercepted 1962 2011 3 times (1990, 77, '61) 3 times (1997, '80, '74) Gained Passing at Alabama, 2001 vs. Western Carolina, 2000 vs. Rice, 1995 vs. Tennessee, 1989 vs. Miss. St., 1991 2001 (238 of 411) 2006 (245 of 268) 2003 (255 of 401) 2007 (256 of 442) 2005 (216 of 360) Gained Per Game Passing 2001 (3,578 yards) 1989 (2,839 yards) 2000 (2,589 yards) 2000 (2,589 yards) 2000 (2,589 yards) 1986 (2,623 yards) 1986 (2,623 yards) 1989 (2,639 yards) 1986 (2,623 yards) 1989 (2,639 yards) 1986 (2,623 yards) 1989 (2,639 yards) 1986 (2,623 yards) 1989 (2,639 yards) 2000 (2,688 yards) 1986 (2,623 yards) 1989 (2,639 yards) 2000 (2,688 yards) 1986 (2,623 yards) 1989 (2,639 yards) 2000 (2,688 yards) 1986 (2,623 yards) 1989 (2,639 yards) 1980 (2,639 yards)
3. 19 Fewers Season: 1. 4 2. 5 3. 6 4. 7 Vards Came: 1. 528 2. 485 3. 485 4. 438 5. 394 Season: 1. 3,578 2. 3,272 3. 3,257 4. 3,154 5. 2,912 Vards Season: 1. 298,2 3. 251,7 4. 245,3 5. 238,5 Touck Came: 1. 7 2. 5 5. 25 5. 2	5 times (1956, '54, '51, '41, '40) st Passes Intercepted 1962 2011 3 times (1990, '77, '61) 3 times (1997, '80, '74) Gained Passing at Alabama, 2001 vs. Western Carolina, 2000 vs. Rice, 1995 vs. Tennessee, 1989 vs. Miss. St., 1991 2001 (238 of 411) 2005 (245 of 268) 2003 (255 of 401) 2007 (256 of 442) 2005 (216 of 360) Gained Per Game Passing 2001 (3,578 yards) 1989 (2,839 yards) 2000 (3,272 yards) 2000 (2,689 yards) 1986 (2,623 yards) 1986 (2,623 yards) 2000 (3,678 yards) 1986 (2,623 yards) 2000 (3,772 yards) 2000 (3,774 yards) 2000 (3,772 yards) 2000 (3,774 yards)
3. 19 Fewers Season: 1. 4 2. 5 3. 6 4. 7 Yards Came: 1. 528 2. 485 3. 456 4. 438 5. 394 Season: 1. 3,578 2. 3,272 3. 3,257 4. 3,154 5. 2,912 Yards Season: 1. 288,2 2. 258,5 Season: 1. 7 2. 5 5. 3 Season: 1. 7 2. 5 5. 5 Season: 1. 7 2. 5 5. 5 Season: 1. 7 2. 5 5. 5 Season: 1. 7 2. 5 5. 5 Season: 3. 7 Season: 3. 7 Season: 3	5 times (1956, '54, '51, '41, '40) st Passes Intercepted 1962 2011 3 times (1990, '77, '61) 3 times (1997, '80, '74) Gained Passing at Alabama, 2001 vs. Western Carolina, 2000 vs. Rice, 1995 vs. Netern Carolina, 2000 vs. Kies, 1995 vs. Miss. St., 1991 2001 (238 of 411) 2006 (245 of 268) 2003 (255 of 401) 2007 (256 of 442) 2005 (216 of 360) Gained Per Game Passing 2001 (3,578 yards) 1989 (2,839 yards) 2000 (3,578 yards) 1986 (2,623 yards) 1986 (2,623 yards) st. Ohio, 1989 vs. Nio, 1989 vs. Rice, 1977
3. 19 Fewers Season: 1. 4 2. 5 3. 6 4. 7 Yards Came: 1. 528 2. 485 3. 456 4. 438 5. 394 Season: 1. 528 2. 485 3. 456 4. 438 5. 394 Season: 1. 3,578 Season: 1. 3,578 Season: 1. 298,2 2. 258,1 3. 3,557 Season: 1. 298,2 2. 55 5. 238,5 Touch Game: 5. 5 5. 5	5 times (1956, '54, '51, '41, '40) st Passes Intercepted 1962 2011 3 times (1990, '77, '61) 3 times (1997, '80, '74) Gained Passing at Alabama, 2001 vs. Western Carolina, 2000 vs. Rice, 1995 vs. Tennessee, 1899 vs. Miss. St, 1991 2001 (238 of 411) 2006 (245 of 268) 2003 (255 of 401) 2007 (256 of 442) 2005 (216 of 360) Gained Per Game Passing 2001 (3,578 yards) 1988 (2,833 yards) 2000 (2,698 yards)
3. 19 Fewers Season: 1. 4 2. 5 3. 6 4. 7 Yards Came: 1. 528 2. 485 3. 456 4. 438 5. 394 Season: 1. 3,578 2. 3,272 3. 3,257 4. 3,154 5. 2,912 Yards Season: 1. 288,2 2. 258,5 Season: 1. 7 2. 5 5. 3 Season: 1. 7 2. 5 5. 5 Season: 1. 7 2. 5 5. 5 Season: 1. 7 2. 5 5. 5 Season: 1. 7 2. 5 5. 5 Season: 3. 7 Season: 3. 7 Season: 3	5 times (1956, '54, '51, '41, '40) st Passes Intercepted 1962 2011 3 times (1990, '77, '61) 3 times (1997, '80, '74) Gained Passing at Alabama, 2001 vs. Western Carolina, 2000 vs. Rice, 1995 vs. Netern Carolina, 2000 vs. Kies, 1995 vs. Miss. St., 1991 2001 (238 of 411) 2006 (245 of 268) 2003 (255 of 401) 2007 (256 of 442) 2005 (216 of 360) Gained Per Game Passing 2001 (3,578 yards) 1989 (2,839 yards) 2000 (3,578 yards) 1986 (2,623 yards) 1986 (2,623 yards) 1986 (2,623 yards) st. Ohio, 1989 vs. Nio, 1989 vs. Rice, 1977

5 vs. Western Carolina, 2000

Season:		
1. 30	2006	
30	2003	
3. 29	2007	
4.26	1989	
5. 24	2000	

SCORING Points

1. 2. 3. 4. 5.

Game:

93	vs. Louisiana-Lafayette, 1936
77	vs. Rice, 1977
70	vs. Arkansas State, 1991
66	vs. Wyoming, 1977
63	vs. Baylor, 1969
63	vs. New Mexico St., 1996
63	at Kentucky, 1997

Season:

1. 541	2007	
2. 500	2011	
3. 475	2003	
4. 438	2006	
5. 402	2008	

Points Per Game

Season:		
1. 38.6	2007	
2. 35.7	2011	
3. 34.9	1969	
4.34.1	1977	
5. 33.9	2003	

Points in a Half

1. 56	vs. Tulane, 1958 (2nd half)
2. 52	vs. Southwestern Louisiana, 1936 (1st half)
3. 49	vs. Louisiana Tech, 2003 (1st half)

vs. Rice, 1977 (2nd half) 49

Most Points in a Quarter

1. 35	vs. Rice, 1977 (3rd quarter)
35	vs. Tulane, 1958 (4th quarter)
3. 30	vs. Troy, 2008 (4th quarter)
4. 28	vs. Georgia Tech, 2008 (2nd quarter)
28	vs. Arizona State, 2005 (4th quarter)
28	vs. Louisiana Tech, 2003 (1st quarter)
28	vs. New Mexico State, 1996 (2nd quarter)
28	vs. Ole Miss, 1970 (4th quarter)
28	vs. Tulane, 1965 (1st quarter)
28	vs. Southwestern Louisiana, 1936 (3rd
	quarter)

Total Touchdowns

Game: 1. 11 vs. Rice, 1977 2. 9 Several occasions/Last at Kentucky, 1997

Season: 1 66 2007 2.65 2011 3.63 2003 4.59 2006

PATs by Kicking

Game:	5 0
1. 11	vs. Rice, 1977
2.9	Several occasions

~			

1. 63 2007 2.62 2011 3. 57 2006 57 2003 5. 48 2008

LSU Record Book

Season:			
1. 63	2007	_	
2. 59	2006	_	
	2003		
Overall:			
1, 110	1986-89 (Browndyke 109, Lewis 1)		
2. 106	2006-08 (David 104, Gaudet 2)	-	
C. 100			
Field	Goals		
Game:			
1. 5	vs. Miss. State, 2010		
2.4	at Kentucky, 1978	-	
4	vs. Ole Miss, 1986	-	
4	at Miss, State, 1986	-	
4	at Georgia, 1987	-	
4	at Auburn, 1994	-	
4	vs. Miami, 2005	-	
4	at Miss. State, 2011		
Season:			
1. 28	2010		
2. 26	2007	-	
		-	
3. 19	1986	-	
4. 18	2008		
PUNT			
	Punts		
	FuiltS		
Game:			
1. 17	vs. Miss. State, 1940	_	
17	at Tennessee, 1942		
Season:			
	וועסר		
1.104	1941	-	
2.87	1942	-	
3.83	1951	_	
4.82	1952	_	
5. 80	1950		
80	1948		
Yards	Punting		
Game:	5		
1. 664	vs. Miss. State, 1940 (17 punts)		
1. 004	va. miaa. atutti, 1040 (11 punta)		
Season:			
1. 4,010	1941		
Yards Pe	r Punt Game:		
(Min. 5 p	unts)		
1. 53.2	at Miss. State, 1997 (5 for 266 yards)		
2. 51.3	at Ole Miss, 1957 (7 for 359 yards)	-	
	-		
(Min. 10 p	ounts)		
1. 47.3	at Ole Miss, 1960 (10 for 473 yards)		
Season:			
1. 46.0	1997 (54 for 2,486 yards)		
VION	OFF RETURNS		
Retur	115		
Game:	FL 11 0000 (100 1)		
1.9	vs. Florida, 2008 (168 yards)	_	
2. 8	vs. Georgia, 2008 (193 yards)	_	
8	vs. Florida, 1993 (166 yards)	_	
8	at Florida, 1994 (141 yards)		
0			
Season:			
1. 54	2008	_	
2. 47	1989		
Variat			
Yards			
Game:	0 1 0000		
1. 193	vs. Georgia, 2008	_	
2. 178	vs. Alabama, 1983		
0			
Season:	0010 (110	_	
1. 1,190	2010 (46 returns)		
	DETUDNO		
	RETURNS		
Retur	ns		
Game:			
1. 13	at Tulane, 1937		
Season:			
Geason: L. 72			

ards	Returned	RU
me: 205	vs. Ole Miss, 1970	Fev Game 150
ason: L,004	1937	243
	ELLANEOUS TEAM RECORDS s Played	Seas 1. 38
ason:	-	2. 57
14	2011	Fev
14	2007	Seas
14	2003	1. 38
l3 ins	6 times (2001, '02, '05, '06, '08, '10)	2. 52
ason:		PAS
13011. 13	2011	Fev
13	2003	Game
12	2007	<u>1. 0</u>
11	2010	
	2006	
	2005	0
	1958	0
nee	cutive Wins	0
ason:		0
13	2011	0
1	1958	Seas
		1. 52
erall:	()	1. JE
19	(1957-59)	Fev
15	(1907-09)	Seas
EC W	/ins	1. 52
ason:		Mo
}	2011	Game
7	2003	1.8
1	2005	
3	10 times (2010, '07, '06, '04, 1997, '96, '88,	Seas
	'61, '58, '36)	1. 27
valle		Mo
erall:	(1957-59)	Mo
LO 3	(1960-61)	Game 1. 3
3	(1969-71)	1.0
		Seas
ost ne:	First Downs	1.4
35	vs. Miss. State, 1969	Mo Game
ason:		1. 3
316	2007	
98	2003	Seaso
net	Yards Penalized	1.7
ne:		Mo
184	at Florida, 1961	Seas
	-	1.44
ason:		600
380	2007	SC0 Fev
790	1989	Game
ost	Fumbles Lost	1. 0
ne:		
3	vs. Rice, 1951	Seaso
3	vs. Texas, 1952	1. 27
3	vs. Georgia, 1952	2. 29
3	at Rice, 1974	Fev
ason:		Seas
	1974	1. 2.7
		-
	DEFENSE	Fev
wes	st Yards Allowed	Seas
ne:		1.3
26	vs. Mercer, 1940	Mo
ison:		Seas
,236	1937	1.6
,200		
	st Yards Allowed Per Game	
ison:	1007	
23.6	1937	

RUSHING DEFENSE F

Fewest Yards Allowed			
Game:			
150	vs. Ole Miss, 1982		
243	vs. Mercer, 1940		
Season:			
1. 389	1969		
2. 574	1970		
Fewe	st Yards Allowed Per Ga		
Season:			

me

Season:		
1. 38.9	1969	
2. 52.2	1970	

PASSING DEFENSE Fewest Yards Allowed

Game:	
l. O	vs. Florida, 1937
0	vs. Texas, 1937
0	vs. Auburn, 1939
0	vs. Louisiana Normal, 1942
0	vs. Ole Miss, 1942
0	vs. Texas Tech, 1954
0	at Alabama, 1958
0	vs. Ole Miss, 1958
0	vs. Alabama, 1971

Season: 1. 524 1959

Fewest Yards Allowed Per Game Season: 1. 52.4 1959

Most Interceptions Game: 1. 8 vs. Villanova, 1951

Season

1. 27 1984

Most Interceptions Returned for TDs Game

vs. Arkansas State. 1991

Season: 1991 1.4

Most Defensive TDs Game:

1. 3 vs. Arkansas State, 1991 Season

2003 1. 7

Most Sacks Season:

2003 1.44 SCORING DEFENSE Fewest Points Allowed

Game: vs. many opponents (51-0)/Last: vs. ULM, 2010 1. 0

Season: 1. 27 1937 2. 29 1959

Fewest Points Allowed Per Game Season: 1. 2.7 1937

Fewest Touchdowns Allowed Season: 1. 3 1959

Most Shutouts Season:

1937 1. 6

Consecutive Wins

Jeasuii:	
1. 13	2011
2. 11	1958
3. 10	1961
4.9	1935
9	1973
9	2005
Overall:	
1. 19	1957-59
2. 15	1907-09
3. 14	2010-11
4. 13	2006-07
5. 11	1971-72
11	1961-62

SEC Wins

Overall:		
1. 13	1935-37	
2. 11	1960-62	
3. 10	1957-59	
4.9	1960-61	
9	1969-71	

TOTAL DEFENSE

Fewest Yards Allowed Per Game Season:

1. 123.6	1937	
2. 143.2	1959	
3.170.3	1961	
4. 175.7	1964	
5. 191.4	1958	

RUSHING DEFENSE Fewest Yards Allowed

I GWCat Turua Anowcu				
	Season:			
	1. 389	1969		
	2. 574	1970		
	3. 687	1937		
	4.794	1961		
	5. 832	1962		

Fewest Yards Allowed Per Game

Season:			
1. 38.9	1969		
2. 52.2	1970		
3. 62.5	1937		
4. 67.0	2003		
5. 79.4	1961		

PASSING DEFENSE

Fewest Yards Allowed Per Game Season:

1. 52.4	1959	
2. 54.9	1937	
3.64.1	1955	
4.65.1	1941	
5.67.4	1946	

Most Interceptions

Season:		
1. 27	1984	
27	1986	
3. 25	1953	
25	1970	
5. 23	1945	
23	1946	
23	1951	
23	2007	

SCORING DEFENSE

Fewest Points Allowed Season 1. 27 1937 27 1933 3. 29 1959 4.33 1936 5.34 1962

Most Shutouts

Season:		
1.6	1937	
6	1933	
6	1962	

2. 5 five times (1935, '36, '38, '59, '61)

HISTORY / Yearly Offensive Records

					RUSH	ING			PASS	ING							
	G	PLAYS	YDS	YPG	RUSH	YDS	YPG	TDS	ATT	COMP.	YDS	YPG	COMP%	TDS	INTS.	POINTS	PPG
2011	14	870	4,971	355.1	591	2,836	202.6	35	279	173	2,135	152.5	62.0	21	5	500	35.7
2010	13	839	4,437	341.3	538	2,414	185.7	29	301	173	2,023	155.6	57.4	10	11	386	29.7
2009	13	771	3,959	304.5	435	1,596	122.8	15	336	198	2,363	181.8	58.9	19	8	323	24.8
2008	13	886	4,785	368.1	495	2,168	166.8	27	391	206	2,617	201.3	52.7	21	18	402	30.9
2007	14	1,054	6,152	439.4	612	2,998	214.1	35	442	256	3,154	225.3	57.9	29	13	541	38.6
006	13	818	5,427	417.5	450	2,155	165.8	25	368	245	3,272	251.7	66.6	30	9	438	33.7
005	13	869	4,863	374.1	509	1,951	150.1	21	360	216	2,912	224.0	60.0	22	10	383	29.5
004	12	825	4,747	395.6	506	2,326	193.8	20	319	179	2,421	201.8	56.1	19	10	344	28.7
003	14	994	5,857	418.4	593	2,600	185.7	24	401	255	3,257	201.8	63.6	28	14	475	33.9
002	13	883	4,550	350.0	558	2,560	196.9	19	325	155	1,990	153.1	47.7	16	8	323	24.8
)01	12	862	5,418	451.5	451	1,840	153.3	28	411	238	3,578	298.2	57.9	18	12	371	30.9
000	11	746	4,140	376.4	393	1,442	131.1	13	353	183	2,698	245.3	51.8	24	16	292	26.5
99	11	713	3,319	301.7	308	907	82.5	13	405	200	2,412	219.3	49.4	11	25	223	20.3
398	11	740	4,231	384.6	432	1.853	168.5	23	348	188	2,378	216.2	54.0	18	9	337	30.6
	11	746	4,517	410.6	521	2,823	256.6	34	225	137	1,694	154.0	60.9	10	7	346	31.5
	11	737	4,399	399.9	488	2,322	211.1	33	249	131	2,077	188.8	52.6	8	11	325	29.5
195	11	727	3,924	356.7	410	1,635	148.6	18	317	175	2,289	208.1	55.2	14	8	279	25.4
94 94	11	753	3,791	344.6	410	1,055	140.0	10	335	175	2,426	220.5	52.2	14	21	270	24.6
	11			344.0 313.7				13		161		182.0		9	16		
93		759	3,451		418	1,449	131.7		341		2,002		47.2			190	17.3
92	11	696	3,309	300.8	381	1,322	120.2	14	315	161	1,987	180.6	51.1	8	20	175	15.9
91	11	711	3,561	323.7	396	1,710	155.5	10	315	174	2,147	195.2	55.2	14	13	248	22.6
90	11	730	3,447	313.4	464	1,982	180.2	10	266	133	1,755	159.5	50.0	10	6	183	16.6
89	11	728	4,293	390.3	401	1,454	132.2	10	327	188	2,839	258.1	57.5	26	12	295	26.8
88	11	764	3,796	345.1	425	1,581	143.7	9	339	182	2,439	221.7	53.7	14	12	239	21.7
87	11	747	4,843	440.3	436	2,289	208.1	24	311	187	2,554	232.2	60.1	18	10	335	30.5
86	11	800	4,544	413.1	465	2,110	191.8	11	335	207	2,623	238.5	61.8	21	12	291	26.5
85	11	882	4,284	389.5	516	2,405	218.6	22	366	220	2,267	206.1	60.1	6	10	220	20.0
34	11	821	4,243	385.7	497	1,984	180.4	24	324	183	2,259	205.4	56.5	12	14	305	27.7
83	11	788	4,129	375.4	448	1,583	143.9	22	340	194	2,546	231.5	57.1	7	18	251	22.8
82	11	839	4,544	413.1	584	2,526	229.6	26	255	162	2,018	183.5	63.5	21	8	365	33.2
81	11	763	3,403	309.4	496	1,493	135.7	26	267	163	1,910	173.6	61.0	6	12	169	15.4
80	11	743	3,185	289.5	564	1,952	177.5	19	179	99	1,233	112.1	55.3	9	7	213	19.4
79	11	791	3,919	356.3	496	1,858	168.9	26	295	137	2,061	187.4	46.4	7	14	241	21.9
78	11	837	4,127	375.2	613	2.678	243.5	25	224	111	1,449	131.7	49.6	5	11	264	24.0
77	11	872	4,542	412.9	674	3,352	304.7	35	198	85	1,190	108.2	42.9	12	6	375	34.1
76	11	840	3,972	361.1	663	3,041	276.5	29	177	72	931	84.6	40.7	3	10	255	23.2
75	11	771	3,001	272.8	575	1,935	175.9	15	196	83	1,066	96.9	42.3	4	10	159	14.5
74	11	799	3,438	312.5	655	2,525	229.5	23	144	 59	913	83.0	41.0	2	7	202	14.3
														<u> </u>			23.5
73	11	818	3,832	348.4	675	2,622	238.4	21	143	76	1,210	110.0	53.1	0	13	258	
72	11	856	3,942	358.4	609	2,241	203.7	11	247	125	1,701	154.6	50.6	17	12	235	21.4
71	11	832	4,263	387.5	590	2,501	227.4	21	242	123	1,762	160.2	50.8	20	11	320	29.1
70	11	840	3,738	339.8	599	1,702	154.7	21	241	126	2,036	185.1	52.3	11	14	277	25.2
69	10	860	4,089	408.9	591	2,202	220.2	30	269	139	1,887	188.7	51.7	14	13	349	34.9
68	10	796	3,507	350.7	567	1,962	196.2	19	229	121	1,545	154.5	52.8	6	13	190	19.0
37	10	741	3,605	360.5	554	2,361	236.1	27	187	95	1,244	124.4	50.8	6	9	248	24.8
6	10	669	2,466	246.6	537	1,859	185.9	11	132	56	607	60.7	42.4	4	9	135	13.5
35	10	645	3,073	307.3	497	2,077	207.7	23	148	73	996	99.6	49.3	8	9	251	25.1
64	10	665	2,639	263.9	483	1,694	169.4	4	182	86	945	94.5	47.3	5	11	115	11.5
33	10	612	2,499	249.9	518	2,087	208.7	16	94	42	412	41.2	44.7	2	8	135	13.5
62	10	644	2,679	267.9	536	1,960	196.0	16	108	40	719	71.9	37.0	3	4	162	16.2
31	10	636	2,900	290.0	516	2,196	219.6	23	120	52	704	70.4	43.3	4	6	234	23.4
0	10	608	2,429	242.9	484	1,709	170.9	9	124	57	720	72.0	46.0	4	9	105	10.5
9	10	641	2,600	260.0	510	1,866	186.6	15	131	59	734	73.4	45.0	8	9	164	16.4
8	10	583	2,787	278.7	441	1,965	196.5	28	142	62	822	82.2	43.7	11	8	275	27.5
57	10	570	2,447	244.7	477	1,936	193.6	16	93	34	511	51.1	36.6	3	8	159	15.9
56	10	653	2,533	253.3	505	1,803	180.3	10	148	54	730	73.0	36.5	3	19	100	10.4
	10	655	2,516	251.6	491	1,670	167.0	9	164	65	846	84.6	39.6	8	18	139	13.9
54 54	10	654	2,547	231.5	507	1,803	163.9		104	54	744	67.6	36.7	5	20	135	13.5
53	11		2,933	266.6	518	2,059	105.9		147	77	874	79.5	44.0	 5	 14	125	11.4
		693						21									
52	10	614	2,681	268.1	436	1,827	182.7	17	178	76	854	85.4	42.7	4	13	148	14.8
~ 1	11	794	2,962	269.3	602	1,977	179.7	15	192 172	79 62	985	89.5	41.1	2	19	128	11.6
51 50	11	690	2,866	260.5	518	1,981	180.1	16			885	80.5	36.0	7	12	168	15.3

NOTE: Bowl games are not included in stats until 2002.

BOLD: Indicates school record

Yearly Defensive Records **NECTORY**



					RUSHI	NG		PASS	ING							
0011	G	PLAYS	YDS	YPG	YDS	YPG	TDS	ATT.	COMP.	YDS	YPG	COMP.%	TDS	INTS.	POINTS	PPG
2011	14	897	3,661	261.5	1,261	90.1	7	437	229	2,400	171.4	52.4	7	18	158	11.3
2010 2009	13 13	822 910	3,993 4,259	307.2 327.6	1,785 1,734	137.3 133.4	15 6	344 416	196 222	2,208 2,525	169.8 194.2	56.9 53.4	15	19 13	237 211	<u>18.2</u> 16.2
2009	13	846	4,232	325.5	1,734	133.4	17	410	227	2,929	215.4	53.4	<u>13</u> 15	8	314	24.2
2007	13	915	4,043	288.8	1,435	106.1	14	451	212	2,558	182.7	47.0	13	23	279	19.9
2006	14	764	3,156	242.8	1,403	97.1	7	364	172	1,894	145.7	47.3	13	16	164	12.6
2005	13	833	3,469	266.8	1,190	91.5	8	431	204	2,279	175.3	47.3	12	10	185	14.2
2004	13	743	3,083	256.9	1,197	99.8	7	333	160	1,886	157.2	48.0	16	10	205	17.1
2003	14	877	3,528	252.0	938	67.0	5	477	213	2,590	185.0	44.7	12	21	154	11.0
2002	13	825	3,728	286.8	1,743	134.1	16	361	163	1,985	152.7	45.1	13	17	238	18.3
2001	12	832	4,752	396.0	1,399	116.6	9	457	261	3,353	279.4	57.1	25	18	268	22.3
2000	11	788	3,861	351.0	1,483	134.8	9	401	220	2,378	216.2	54.9	15	9	221	20.1
1999	11	800	3,840	349.1	1,675	152.3	18	200	188	2,165	196.8	94.0	11	17	259	23.5
1998	11	760	4,496	408.7	1,462	132.9	12	339	213	3,034	275.8	62.8	23	9	279	25.4
1997	11	788	3,821	347.4	1,274	115.8	13	404	203	2,547	231.5	50.2	11	14	179	16.3
1996	11	740	3,533	321.2	1,686	153.3	16	306	150	1,847	167.9	49.0	9	10	203	18.5
1995	11	789	3,398	308.9	1,491	135.5	11	343	158	1,907	173.4	46.1	8	13	160	14.6
1994	11	711	3,211	291.9	1,874	170.4	14	299	162	1,746	158.7	54.2	9	15	271	24.6
1993	11	734	4,353	395.7	2,149	195.4	20	300	176	2,204	200.4	58.7	20	13	308	28.0
1992	11	830	4,110	373.6	2,332	212.0	21	279	149	1,778	161.6	53.4	8	11	261	23.7
1991	11	789	4,229	384.5	2,676	243.3	22	241	125	1,782	162.0	51.9	11	11	263	23.9
1990	11	755	3,739	339.9	2,528	229.8	20	244	122	1,395	126.8	50.0	8	19	238	21.6
1989	11	800	4,172	379.3	2,166	196.9	23	296	173	2,006	182.4	58.4	5	14	252	22.9
1988	11	729	3,216	292.4	1,463	133.0	9	339	168	1,956	177.8	49.6	6	15	181	16.5
1987	11	749	3,530	320.9	1,726	156.9	8	310	169	1,804	164.0	54.5	9	11	171	15.5
1986	11	748	3,528	320.7	1,672	152.0	8	320	181	2,112	192.0	56.6	9	26	155	14.1
1985	11	751	3,336	303.3	1,428	129.8	6	363	185	2,158	196.2	51.0	6	20	113	10.3
1984	11	842	3,812	346.5	1,771	161.0	12	359	178	2,041	185.5	49.6	7	27	198	18.0
1983	11	751	3,589	326.3	1,863	169.4	19	262	145	1,726	156.9	55.3	11	16	253	23.0
1982	11	704	2,707	246.1	1,004	91.3	6	298	157	1,703	154.8	52.7	12	13	170	15.5
1981	11	762	3,698	336.2	2,096	190.5	26	201	105	1,602	145.6	52.2	16	11	272	24.7
1980	11	763	3,067	278.8	1,925	175.0	16	226	91	1,142	103.8	40.3	7	15	193	17.5
1979	11	793	3,336	303.3	1,784	162.2	7	265	120	1,552	141.1	45.3	10	14	141	12.8
1978	11	749	3,122	283.8	1,570	142.7	9	257	114	1,552	141.1	44.4	8	20	173	15.7
1977	11	735	3,504	318.5	2,024	184.0	15	231	105	1,480	134.5	45.5	7	15	196	17.8
1976	11	702	2,564	233.1	1,568	142.5	11	198	82	996	90.5	41.4	6	13	149	13.5
1975	11	771	3,121	283.7	1,919	174.5	13	213	89	1,202	109.3	41.8	10	13	202	18.4
1974	11	728	2,934	266.7	1,960	178.2	13	173	75	974	88.5	43.4	5	6	168	15.3
1973	11	662	3,021	274.6	1,554	141.3	10	202	91	1,467	133.4	45.0	9	14	153	13.9
<u>1972</u> 1071	11	674 605	2,853	259.4	1,561	141.9	9	212	91	1,292	117.5	42.9	3 4	15	121	11.0 12.5
1971 1970	11 11	695 746	2,798 2,689	254.4	1,690 574	153.6 52.2	12	223 390	101 187	1,108 2,115	100.7 192.3	45.3 47.9	8	17 25	138 96	8.7
1970 1969	11 10	714	2,689	244.5 280.2	906	90.6	2 5	<u>390</u> 361	187	1,896	192.3	46.0	8	 18	96 91	9.1
1969 1968	10	<u>693</u>	2,802	277.9	1,096	<u> </u>	 6	292	100	1,683	168.3	<u>46.0</u> 45.9	10	18	144	<u> </u>
1967 1967	10	683	2,777	277.7	1,090	109.0	8	224	109	1,005	100.5	45.9	6	10	144	11.4
1966	10	611	2,306	230.6	1,400	140.0	8	213	105	1,229	122.9	49.3	6	10	114	11.4
1965	10	628	2,452	245.2	997	99.7	 12	255	105	1,229	145.5	49.5	8	16	157	15.7
1964	10	532	1,757	175.7	1,068	106.8	6	142	61	689	68.9	43.0	2	9	79	7.9
1963	10	575	2,163	216.3	1,000	100.0	-	171	91	1,150	115.0	53.2	-	9	98	9.8
1962	10	579	2,062	206.2	832	83.2	-	230	114	1,230	123.0	49.6	-	14	34	3.4
1961	10		1,703	170.3	794	79.4	-	178	81	909	90.9	45.5	-	18	50	5.0
1960	10	581	1,979	197.9	1,199	119.9	-	147	62	780	78.0	42.2	-	10	50	5.0
1959	10	625	1,432	143.2	908	90.8	-	169	56	524	52.4	33.1	-	13	29	2.9
1958	10	623	1,914	191.4	1,131	113.1	5	163	69	783	78.3	42.3	3	16	54	5.4
1957	10	654	2,726	272.6	1,876	187.6	11	123	67	850	85.0	54.5	5	14	110	11.0
			2,414	241.4	1,773	177.3	11	103	40	648	64.1	38.8	8	7	149	14.9
1956	10	583	C.4.14	L41.4	TUU	111.0		TUU	40	040	04.1	30.0	0	(149	14.9

NOTE: Bowl games are not included in stats until 2002. **BOLD:** Indicates school record

HISTORY // LSU vs. All Opponents

OPPONENT	SERIES RECORD	FIRST, LAST GAME
Akron	1-0-0	1997
Alabama	25-46-5	1895, 2011
Appalachian State	2-0-0	2005, 2008
Arizona Arizona State	3-0-0 1-0-0	1984, 2006
Arizona State Arkansas	35-20-2	2005 1901, 2011
Arkansas State	3-0-0	1991, 2004
Army	0-1-0	1931
Auburn	25-20-1	1901, 2011
Baylor	8-3-0	1907, 1985
Boston College	2-0-0	1947, 1953
Cal State Fullerton	1-0-0	1987
Centenary Chattanooga	3-1-1 1-0-0	1895, 1933 1954
Cincinnati	0-1-0	1897
Citadel	1-0-0	2002
Clemson	2-0-0	1959, 1996
Colorado	5-1-0	1962, 1980
Colorado State	1-1-0	1985, 1992
Cumberland Relate Westerrer	0-1-0	1903
Dakota Wesleyan Duke	1-0-0 1-1-0	1930 1929, 1958
East Carolina	1-0-0	1985
Florida	25-30-3	1937, 2011
Florida State	2-7-0	1968, 1991
Fordham	2-0-0	1942, 1946
Fresno State	1-0-0	2006
George Washington	1-0-0	1934
Georgia Georgia Tech	16-12-1 7-12-0	1928, 2011 1915, 2008
Hardin-Simmons	1-0-0	1913, 2008
Haskell Indian Nations	1-1-0	1908, 1914
Havana University	1-0-0	1907
Holy Cross	2-1-0	1939, 1941
Houston	2-1-0	1996, 2000
Howard	1-0-0	1907
Idaho Illinois	1-0-0 1-0-0	1998 2002
Indiana	2-1-0	1924, 1978
Iowa	0-1-0	2004
Iowa State	1-0-0	1971
Jefferson College	6-0-0	1913, 1920
Kansas State	1-0-0	1980
Kentucky	39-16-1	1949, 2011
Louisiana College 1 - Louisiana-Lafayette	2-0-0 22-0-0	1928, 1929 1902, 2009
2 - Louisiana-Monroe	2-0-0	2003, 2010
Louisiana Tech	18-1-0	1901, 2009
Loyola (New Orleans)	4-1-0	1922, 1939
Manhattan	1-0-0	1935
Maryland	0-3-0	1951, 1955
McNeese State	1-0-0	2010
Mercer Miami (Fla.)	1-0-0 9-3-0	1940 1946, 2005
Miami (Ohio)	2-1-0	1986, 2002
Michigan State	1-0-0	1995
Middle Tennessee	2-0-0	2001, 2007
Millsaps	2-1-0	1900, 1933
Mississippi	57-39-4	1894, 2011
Mississippi College	9-0-1	1910, 1923
Mississippi State Missouri	69-33-3 * 0-1-0	1896, 2011 1978
Nebraska	0-1-0 0-5-1	1970
New Mexico State	1-0-0	1996
North Carolina	6-1-0	1948, 2010
3 - Northwestern State	11-0-0	1911, 2011
Notre Dame	5-5-0	1970, 2006
North Texas Ohio	3-0-0 1-0-0	1995, 2008
Ohio State	1-0-0 1-1-1	1989, 1989 1987, 2007
Oklahoma	1-1-0	1950, 2004
		1000, 200 1

OPPONENT	SERIES RECORD	FIRST, LAST GAN
Oklahoma State	1-0-0	195
Dregon	3-1-0	1932, 201
Oregon State	4-0-0	1976, 200
Pacific	3-0-0	1950, 197
Penn State	0-1-0	197
Rice	37-13-5	1915. 199
Rutgers	0-1-0	192
San Jose State	1-0-0	199
Santa Clara	0-2-0	1937, 193
Sewanee	3-6-0	1899, 193
SMU	0-1-1	1922, 193
South Carolina	16-2-1	1930, 200
Southeastern Louisiana	1-0-0	1330, 200
Southern California	1-1-0	1979. 198
Southern Mississippi	1-1-0 1-1-0	,
Southern Mississippi Southwestern (Tenn.)	1-1-U 1-O-O	1951, 199
• •		190
Southwestern Texas	1-0-0	19
Spring Hill	8-0-0	1920, 193
Stanford	0-1-0	19
Syracuse	1-1-0	1965, 198
TCU	5-2-1	1931, 196
Tennessee	9-20-3	1925, 20
Texas	7-9-1	1896, 200
Texas A&M	27-20-3	1899, 201
Texas-El Paso	1-0-0	199
Texas Tech	2-0-0	1954, 195
Towson	First Meeting	
Transylvania	1-0-0	190
Troy	2-0-0	2004, 200
Tulane	69-22-7	1893, 200
UAB	0-1-0	200
Utah	2-0-0	1974, 197
Utah State	2-0-0	1993, 200
Vanderbilt	22-7-1	1902, 201
Virginia Tech	1-1-0	2002, 200
Wake Forest	3-0-0	1960, 197
Washington	2-0-0	1983, 200
West Virginia	2-0-0	2010. 201
Western Carolina	1-0-0	200
Western Illinois	1-0-0	200
Western Kentucky	1-0-0	20.
Wichita State	1-0-0	198
Wisconsin	2-0-0	1971, 197
Wyoming	2-0-0 3-0-0	1971, 197 1968, 197
wyonning	5-0-0	1908, 197

* - 1975 and 1976 games forfeited to LSU by NCAA

1 - Formerly Southwestern Louisiana

2 - Formerly Northeast Louisiana

3 - Formerly Louisiana Normal

LSU's all-time record is 733-391-47. In addition to each of the opponents listed above, LSU has fashioned an 18-4 record against a group of opponents consisting of military and club teams, which balances the all-time won-lost record with the aforementioned total.

Year-by-Year Records/Milestones

		erence					erall	Ove		
Highlights	Coach	Pct.	T	L	W	Pct.	T	L	W	Season
	Jerry Stovall	.667	0	2	4	.636	0	4	7	1980
	Jerry Stovall	.250	1	4	1	.318	1	7	3	1981
Orange Bow	Jerry Stovall	.750	1	1	4	.708	1	3	8	1982
	Jerry Stovall	.000	0	6	0	.364	0	7	4	1983
Sugar Bow	Bill Arnsparger	.750	1	1	4	.708	1	3	8	1984
Liberty Bow	Bill Arnsparger	.750	1	1	4	.792	1	2	9	1985
SEC Champion	Bill Arnsparger	.833	0	1	5	.750	0	3	9	1986
Sugar Bow										
Gator Bow	Mike Archer	.833	0	1	5	.875	1	1	10	1987
SEC Co-Champion	Mike Archer	.857	0	1	6	.667	0	4	8	1988
Hall of Fame Bow										
	Mike Archer	.286	0	5	2	.364	0	7	4	1989
	Mike Archer	.286	0	5	2	.455	0	6	5	1990
	Curley Hallman	.429	0	4	3	.455	0	6	5	1991
	Curley Hallman	.125	0	7	1	.182	0	9	2	1992
	Curley Hallman	.375	0	5	3	.455	0	6	5	1993
	Curley Hallman	.375	0	5	3	.364	0	7	4	1994
Independence Bow	Gerry DiNardo	.563	1	3	4	.625	1	4	7	1995
SEC West Co-Champs	Gerry DiNardo	.750	0	2	6	.833	0	2	10	1996
Peach Bow										
SEC West Co-Champs	Gerry DiNardo	.750	0	2	6	.750	0	3	9	1997
Independence Bow										
	Gerry DiNardo	.250	0	6	2	.364	0	7	4	1998
	Gerry DiNardo/	.125	0	7	1	.273	0	8	3	1999
	Hal Hunter									
Peach Bow	Nick Saban	.625	0	3	5	.667	0	4	8	2000
SEC Champions	Nick Saban	.625	0	3	5	.769	0	3	10	2001
Sugar Bow										
Cotton Bow	Nick Saban	.625	0	3	5	.615	0	5	8	2005
SEC and National Champions	Nick Saban	.875	0	1	7	.928	0	1	13	2003
Sugar Bow										
Capital One Bow	Nick Saban	.750	0	2	6	.750	0	3	9	2004
SEC West Champions	Les Miles	.875	0	1	7	.846	0	2	11	2005
Peach Bow										
Sugar Bow	Les Miles	750	0.	5	6	.846	0	2	11	2006
SEC and National Champions	Les Miles	.750	0	5	6	.857	0	2	12	2007
BCS Championship Game										
Chick-fil-A Bow	Les Miles	.375	0	5	3	.615	0	5	8	2008
Capital One Bow	Les Miles	.625	0	3	5	.692	0	4	9	2009
Cotton Bow	Les Miles	.750	0	2	6	.846	0	2	11	2010
SEC Champions, BCS Championship Game	Les Miles	1.000	0	0	8	.929	0	1	13	2011
3 SIAAC Championships	1893-1922	.494	5	38	37	SIAA				
1 SIC Championship	1923-1932	.464	3	21	18	SIC				
11 SEC Championships	1933-present	.579	22	201	281	SEC				
43 BOWL APPEARANCES	1893-PRESENT	.561	30	260	337	.646	1 47	391	733	TOTALS

First Game:	1893 vs. Tulane (L, 34-0) at New Orleans, La.
First Victory:	1894 vs. Natchez AC (W, 36-0) at Natchez, Miss.
First Loss:	1893 vs. Tulane (L, 34-0) at New Orleans, La.
First Perfect Season	1895, 3-0
Last Perfect Season	1958, 11-0 (NATIONAL CHAMPION)
Games	
50th Game:	1904 vs. Shreveport AC (L, 16-0) at Shreveport, La.
100th Game:	1911 vs. Louisiana Normal (W, 46-0) at Baton Rouge
200th Game:	1923 vs. Mississippi State (L, 14-7) at Starkville, Miss.
300th Game:	1934 vs. George Washington (W, 6-0) at Washington, D.C.
400th Game:	1944 vs. Georgia (W. 15-7) at Atlanta. Ga.
500th Game:	1954 vs. Georgia Tech (L, 30-20) at Atlanta, Ga.
600th Game:	1963 vs. Mississippi State (L, 7-6) at Jackson, Miss.
700th Game:	1972 vs. Mississippi St. (W, 28-14) at Baton Rouge
800th Game:	1981 vs. Florida (L, 24-10) at Baton Rouge
900th Game:	1989 vs. Tulane (W. 27-7) at New Orleans. La.
1000th Game:	1998 vs. Alabama (L. 22-16) at Baton Rouge
1100th Game:	2006 vs. Alabama (W, 28-14) at Baton Rouge
Victories	
1st Victory:	1894 vs. Natchez AC (36-0) at Natchez, Miss.
50th Victory:	1908 vs. Southwestern (Tenn.) (55-0) at Baton Rouge
100th Victory:	1919 vs. Southwestern La. (39-0) at Baton Rouge
150th Victory:	1929 vs. Southwestern La. (58-0) at Baton Rouge
200th Victory:	1936 vs. Mississippi State (12-0) at Baton Rouge
250th Victory:	1945 vs. Georgia (32-0) at Athens, Ga.
300th Victory:	1954 vs. Florida (20-7) at Baton Rouge
350th Victory:	1962 vs. Texas A&M (21-0) at Baton Rouge
400th Victory:	1968 vs. Tulane (34-10) at New Orleans. La.
450th Victory:	1974 vs. Tulane (24-22) at Baton Rouge
500th Victory:	1982 vs. Kentucky (34-10) at Lexington, Ky.
550th Victory:	1988 vs. Alabama (19-18) at Tuscaloosa. Ala.
600th Victory:	1997 vs. Kentucky (63-28) at Lexington, Ky.
650th Victory:	2004 vs. Oregon State (22-21) at Baton Rouge
700th Victory:	2008 vs. Georgia Tech (38-3) at Atlanta, Ga.
Losses	
50th Loss:	1917 vs. Mississippi State (O-9) at Baton Rouge
100th Loss:	1934 vs. Tulane (12-13) at Baton Rouge
150th Loss:	1950 vs. Oklahoma (Sugar Bowl) (0-35) at New Orleans, La.
200th Loss:	1963 vs. Rice (12-21) at Houston, Texas
250th Loss:	1977 vs. Stanford (Sun Bowl) (14-24) at El Paso, Texas
300th Loss:	1990 vs. Florida (8-34) at Gainesville, Fla.

Highlight	Coach	Pct.	T	L	Confer W	Pct.	т	erall L	W	eason
	C.E Coates	.000	0	1	0	.000	O	1	0	893
	A.P. Simmons	.000	0	1	0	.667	0	1	2	394
First Undefeated Seaso	A.P. Simmons	1.000	0	0	2	1.000	0	0	3	395
SIAA Co-Champio	A.W. Jeardeau	1.000	0	0	3	1.000	0	0	6	396
	A.W. Jeardeau	-	0	0	0	.500	0	1	1	B97
	E.A. Chavanne	1.000	0	0	1	1.000	0	0	1	898
	J.P. Gregg	.333	0	2	1	.250	0	4	1	899
	E.A. Chavanne	.000	0	1	0	.500	0	2	2	900
	W.S. Borland	.667	0	1	2	.834	0	1	5	901
SIAA Co-Champio	W.S. Borland	.800	0	1	4	.857	0	1	6	902
JIN OU GIGINPIO	W.S. Borland	.000	0	4	0	.445	0	5	4	903
	D.A. Killian	.000	0	2	1	.4429	0	4	3	904
	D.A. Killian		0	с 0	2	1.000	0	4	3	905
	D.A. Killian	.000	1	1	0	.500	2	2	2	906
		.000	0	1	2		с 0	3	7	900 907
CTAA Channaise	Edgar R. Wingard	1.000	0	1	2	.700 1.000	0	3 0	10	907 908
SIAA Champior First 10-Win Seaso	Edgar R. Wingard	1.000	U	U	ć	1.000	U	U	10	908
	J.G. Pritchard/ J.W. Mayhew	.750	0	1	3	.750	0	2	6	909
	J.W. Mayhew	.000	0	3	0	.167	0	5	1	910
	J.K. Dwyer	.500	0	1	1	.667	0	3	6	911
	J.K. Dwyer	.300	0	3	1	.571	0	3	4	912
								-		
	J.K. Dwyer	.500	1	1	1	.857	2	1	6	913
	E.T. McDonald	.000	1	1	0	.500	1	4	4	914
	E.T. McDonald	.750	0	1	3	.750	0	5	6	915
	E.T. McDonald/	.667	1	1	2	.785	2	1	7	916
	I.R. Pray/D.X. Bible	.275	0	3	1	.375	0	5	3	917
	W. Sutton	C13.	U			.375 No Games	U	5	J	917 918
	Truing D Drov	.500	0		·	No Games, .750	0	n	e	918 919
	Irving R. Pray		0	2	2			2	6	
	Branch Bocock	.000				.625	1	3	5	920
	Branch Bocock	.667	1	1	2	.857	1	1	6	921
	Irving R. Pray	.333	0	2	1	.300	0	7	3	922
	Mike Donahue	.000	0	3	0	.375	1	5	3	923
	Mike Donahue	.000	0	3	0	.556	0	4	5	924
	Mike Donahue	.000	1	2	0	.625	1	3	5	925
	Mike Donahue	.500	0	3	3	.667	0	3	6	926
	Mike Donahue	.400	1	3	2	.500	1	4	4	927
	Russ Cohen	.750	1	1	3	.750	1	5	6	928
	Russ Cohen	.750	0	1	3	.667	0	3	6	929
	Russ Cohen	.400	0	3	2	.600	0	4	6	930
	Russ Cohen	.500	0	2	2	.556	0	4	5	931
SIC Co-Champio	Biff Jones	1.000	0	0	3	.667	1	3	6	932
	Biff Jones	.800	5	0	3	.850	3	0	7	933
	Biff Jones	.667	0	2	4	.800	2	2	7	934
SEC Champior Sugar Bow	Bernie Moore	1.000	0	0	5	.818	0	2	9	935
Stephinister SEC Champion Sugar Bow	Bernie Moore	1.000	0	0	6	.864	1	1	9	936
Sugar Bow	Bernie Moore	.833	0	1	5	.818	0	2	9	937
Juyai DUW	Bernie Moore	.033	0	4	2	.600	0	4	9 6	938
	Bernie Moore	.167	0	5	1	.000	0	5	4	939
	Bernie Moore	.500	0	3	3	.600	0	4	6	940
	Bernie Moore	.500	2	5	2	.500	2	4	4	941
	Bernie Moore	.600	0	2	3	.700	0	3	7	942
Orange Bow	Bernie Moore	.500	0	5	2	.667	0	3	6	943
	Bernie Moore	.417	1	3	2	.313	1	5	5	944
	Bernie Moore	.714	0	2	5	.778	0	5	7	345
Cotton Bow	Bernie Moore	.833	0	1	5	.864	1	1	9	946
	Bernie Moore	.417	1	3	2	.611	1	3	5	347
	Gaynell Tinsley	.167	0	5	1	.300	0	7	3	948
Sugar Bow	Gaynell Tinsley	.667	0	2	4	.727	0	3	8	349
Jugal DUW	Gaynell Tinsley	.429	2	3	2	.455	2	5	4	343 350
	Gaynell Tinsley	.643	1	2	4	.682	1	3	7	951 951
	Gaynell Tinsley	.043	0	5	2	.082	0	3	3	352 352
	Gaynell Tinsley	.280	3	3	2	.300	3	3	3 5	102 353
	Gaynell Tinsley	.286	0	5	2	.455	0	6	5	354
	Paul Dietzel	.417	1	3	2	.400	2	5	3	355
	Paul Dietzel	.167	0	5	1	.300	0	7	3	356
CEP and National Phom-i	Paul Dietzel Paul Dietzel	.500 1.000	0	4 0	4 6	.500	0	5 0	5	357 358
SEC and National Champion Sugar Bow	i dui Dici/81	1.000	0	U	U	1.000	0	U	11	JU
Sugar Bow	Paul Dietzel	.833	0	1	5	.818	0	2	9	359
ougui Dun	Paul Dietzel	.417	1	3	2	.550	1	4	5	360
SEC Co-Champion	Paul Dietzel	1.000	0	0	6	.909	0	1	10	361
Orange Bow			-	-	-		~	-	-9	
Cotton Bow	Charles McClendon	.833	0	1	5	.864	1	1	9	362
Bluebonnet Bow	Charles McClendon	.667	0	2	4	.636	0	4	7	363
Bidebonnet Bow Sugar Bow	Charles McClendon	.643	1	2	4	.030	1	2	8	363 364
Sugar Bow Cotton Bow		.643	1	2	3			2		
	Charles McClendon Charles McClendon					.727	0		8	365
000001000		.500	0	3	3	.550	1	4	5	366
		.583	1	5	3	.682	1	3	7	367
Sugar Bow	Charles McClendon		0	2		.727	0	3	8	968
Sugar Bow	Charles McClendon Charles McClendon	.667		1	4	.900	0	1	9	369
Sugar Bow Peach Bow	Charles McClendon Charles McClendon Charles McClendon	.667 .800	0			.750	0	3	9	370
Sugar Bow Peach Bow SEC Champior	Charles McClendon Charles McClendon	.667	0	0	5					
Sugar Bow Peach Bow SEC Champior Orange Bow	Charles McClendon Charles McClendon Charles McClendon	.667 .800		0		.100		-	9	971
Sugar Bow Peach Bow SEC Champior Orange Bow	Charles McClendon Charles McClendon Charles McClendon	.667 .800			5	.750	0	3		
Sugar Bow Peach Bow SEC Champior Drange Bow Sun Bow	Charles McClendon Charles McClendon Charles McClendon Charles McClendon	.667 .800 1.000	0	0			0	3	9	372
Sugar Bow Peach Bow SEC Champior Orrange Bow Sun Bow Bluebonnet Bow	Charles McClendon Charles McClendon Charles McClendon Charles McClendon Charles McClendon	.667 .800 1.000 .600 .750	0	2	3	.750 .792			9 9	372 373
Sugar Bow Peach Bow SEC Champion Orange Bow Sun Bow Bluebonnet Bow	Charles McClendon Charles McClendon Charles McClendon Charles McClendon Charles McClendon Charles McClendon Charles McClendon Charles McClendon	.667 .800 1.000 .600 .750 .833	0 0 1 0	0 2 1	3 4 5	.750 .792 .750	1 0	2 3	9	373
Sugar Bow Peach Bow SEC Champion Orange Bow Sun Bow Bluebonnet Bow Orange Bow	Charles McClendon Charles McClendon Charles McClendon Charles McClendon Charles McClendon Charles McClendon Charles McClendon Charles McClendon	.667 .800 1.000 .600 .750 .833 .250	0 0 1 0 0	0 2 1 1 4	3 4 5 2	.750 .792 .750 .500	1 0 1	2 3 5	9 5	973 974
Sugar Bow Peach Bow SEC Champion Orange Bow Sun Bow Bluebonnet Bow	Charles McClendon Charles McClendon Charles McClendon Charles McClendon Charles McClendon Charles McClendon Charles McClendon Charles McClendon Charles McClendon	.667 .800 1.000 .600 .750 .833 .250 .250	0 0 1 0 0 0	0 2 1 1 4 4	3 4 5 2 2	.750 .792 .750 .500 .454	1 0 1 0	2 3 5 6	9 5 5	973 974 975
Sugar Bow Peach Bow SEC Champion Orange Bow Sun Bow Bluebonnet Bow Orange Bow	Charles McClendon Charles McClendon Charles McClendon Charles McClendon Charles McClendon Charles McClendon Charles McClendon Charles McClendon Charles McClendon Charles McClendon	.667 .800 1.000 .750 .833 .250 .250 .500	0 1 0 0 0 0	0 2 1 4 4 3	3 4 5 2 2 3	.750 .792 .750 .500 .454 .682	1 0 1 0 1	2 3 5 6 3	9 5 5 7	973 974 975 976
Sugar Bow Peach Bow SEC Champion Orange Bow Sun Bow Bluebonnet Bow Orange Bow Sun Bow	Charles McClendon Charles McClendon	.667 .800 1.000 .750 .833 .250 .250 .500 .667	0 1 0 0 0 0 0	0 2 1 4 4 3 2	3 4 5 2 2 3 4	.750 .792 .750 .500 .454 .682 .667	1 0 1 0 1 0	2 3 5 6 3 4	9 5 5 7 8	973 974 975 976 977
Sugar Bow Peach Bow SEC Champion Orange Bow Sun Bow Bluebonnet Bow Orange Bow	Charles McClendon Charles McClendon Charles McClendon Charles McClendon Charles McClendon Charles McClendon Charles McClendon Charles McClendon Charles McClendon Charles McClendon	.667 .800 1.000 .750 .833 .250 .250 .500	0 1 0 0 0 0	0 2 1 4 4 3	3 4 5 2 2 3 4 3	.750 .792 .750 .500 .454 .682	1 0 1 0 1	2 3 5 6 3	9 5 5 7	973 974 975 976

HISTORY / Year-by-Year Results

		H: 0-0		A: 0-1	N:0-0
Coach Dr. Charles Contain: Duffin C					
Nov 25	Pleasant (QB) at Tulane	LO	-34		
NOV. 20	at Tularit	LU	94		
1894					
Record: 2-1-0	SIAA: 0-1-0	H: 1-1		A: 1-0	N: 0-0
Coach Albert P. Si	mmons				
	Marmaduke Dinwidie Clark (F				
	at Natchez AC		6-0		
	Ole Miss		-26		
Dec. 21	Centenary	VV 3	0-0		
1895					
 Record: 3-0-0	SIAA: 2-0-0	H: 2-0		A: 0-0	N: 1-0
Coach Albert P. Si	mmons				
Captain: J.E. Snyd	er (QB)				
Oct. 26		W 8			
	vs. Centenary (1)		6-6		
Nov. 18	Alabama	W 18	2-6		
1896					
Record: 6-0-0	SIAA: 3-0-0	H: 3-0		A: 1-0	N: 2-0
Coach Allen W. Jea					
	len (Ned) Scott (T)				
	Centenary		6-0		
	at Tulane		-0		
	vs. Ole Miss (2)		2-4		
Nov. 16	Texas Mississippi State	W 14			
	vs. Southern AC (3)		2-U -O		
140V. LU		., 0	5		
1897					
Record: 1-1-0	SIAA: 0-0-0	H: 1-1		A: 0-0	N: 0-0
Coach Allen W. Jea	ardeau				
bouch Anon W. Sec					
Captain: Edwin Al	len (Ned) Scott (T)				
Captain: Edwin Al Dec. 20	Montgomery AC		8-6		
Captain: Edwin Al			8-6 -26		
Captain: Edwin Al Dec. 20 Jan. 8	Montgomery AC				
Captain: Edwin Al Dec. 20	Montgomery AC Cincinnati			A: 0-0	N: 0-0
Captain: Edwin Al Dec. 20 Jan. 8 1898	Montgomery AC Cincinnati SIAA: 1-0-0	L O		A: 0-0	N: 0-0
Captain: Edwin Al Dec. 20 Jan. 8 1898 Record: 1-0-0 Coach Edmond A. I Captain: Edmond	Montgomery AC Cincinnati SIAA: 1-O-O Chavanne A. Chavanne (1)	L O H: 1-0	-26	A: 0-0	N: 0-0
Captain: Edwin Al Dec. 20 Jan. 8 1898 Record: 1-0-0 Coach Edmond A.	Montgomery AC Cincinnati SIAA: 1-0-0 Chavanne	L O H: 1-0		A: 0-0	N: 0-0
Captain: Edwin Al Dec. 20 Jan. 8 1898 Record: 1-0-0 Coach Edmond A. Captain: Edmond Dec. 14	Montgomery AC Cincinnati SIAA: 1-O-O Chavanne A. Chavanne (1)	L O H: 1-0	-26	A: 0-0	N: 0-0
Captain: Edwin Al Dec. 20 Jan. 8 1898 Record: 1-0-0 Coach Edmond A. Captain: Edmond Dec. 14 1899	Montgomery AC Cincinnati SIAA: 1-O-O Chavanne A. Chavanne (T) Tulane	L O H: 1-0 W 3	-26		
Captain: Edwin Al Dec. 20 Jan. 8 1898 Record: 1-0-0 Coach Edmond A. Captain: Edmond Dec. 14 1899 Record: 1-4-0	Montgomery AC Cincinnati SIAA: 1-0-0 Chavanne A. Chavanne (T) Tulane SIAA: 1-2-0	L O H: 1-0	-26	A: 0-0 A: 0-2	N: 0-0 N: 0-1
Captain: Edwin Al Dec. 20 Jan. 8 1898 Record: 1-0-0 Coach Edmond A. Captain: Edmond Dec. 14 1899	Montgomery AC Cincinnati SIAA: 1-0-0 Chavanne A. Chavanne (T) Tulane SIAA: 1-2-0 99	L O H: 1-0 W 3	-26		
Captain: Edwin Al Dec. 20 Jan. 8 1898 Record: 1-0-0 Coach Edmond A. Captain: Edmond Dec. 14 1899 Record: 1-4-0 Coach John P. Gre Captain: Hulette I	Montgomery AC Cincinnati SIAA: 1-0-0 Chavanne A. Chavanne (T) Tulane SIAA: 1-2-0 99	L O H: 1-0 W 3 H: 1-1	-26		
Captain: Edwin Al Dec. 20 Jan. 8 1898 Record: 1-0-0 Coach Edmond A. Captain: Edmond Dec. 14 1899 Record: 1-4-0 Coach John P. Grej Captain: Hulette I Nov. 3	Montgomery AC Cincinnati SIAA: 1-0-0 Chavanne A. Chavanne (1) Tulane SIAA: 1-2-0 99 F. Aby (1)	L 0 H: 1-0 W 3 H: 1-1 L 0	-26 7-0		
Captain: Edwin Al Dec. 20 Jan. 8 1898 Record: 1-0-0 Coach Edmond A. Captain: Edmond Dec. 14 1899 Record: 1-4-0 Coach John P. Grej Captain: Hulette I Nov. 3	Montgomery AC Cincinnati SIAA: 1-0-0 Chavanne A. Chavanne (1) Tulane SIAA: 1-2-0 99 5. Aby (1) vs. Ole Miss (4)	L 0 H: 1-0 W 3 H: 1-1 L 0 W 4	-26 7-0 -11		
Captain: Edwin Al Dec. 20 Jan. 8 1898 Record: 1-0-0 Coach Edmond A. Captain: Edmond Dec. 14 1899 Record: 1-4-0 Coach John P. Gre Captain: Hulette I Nov. 3 Nov. 10 Nov. 12 Nov. 30	Montgomery AC Cincinnati SIAA: 1-0-0 Chavanne A. Chavanne (T) Tulane SIAA: 1-2-0 99 . Aby (T) vs. Ole Miss (4) Lake Charles HS* Sewanee at Texas	L 0 H: 1-0 W 3 H: 1-1 L 0 W 4 L 0 L 0	-26 7-0 -11 8-0 -34 -29		
Captain: Edwin Al Dec. 20 Jan. 8 1898 Record: 1-0-0 Coach Edmond A. Captain: Edmond Dec. 14 1899 Record: 1-4-0 Coach John P. Gre Captain: Hulette I Nov. 3 Nov. 10 Nov. 12 Nov. 30 Dec. 2	Montgomery AC Cincinnati SIAA: 1-O-O Chavanne A. Chavanne (T) Tulane SIAA: 1-2-O 99 S. Aby (T) vs. Ole Miss (4) Lake Charles HS* Sewanee at Texas at Texas ASM	L 0 H: 1-0 W 3 H: 1-1 L 0 U 4 L 0 L 0 L 0	-26 7-0 -11 8-0 -34 -29 -52		
Captain: Edwin Al Dec. 20 Jan. 8 1898 Record: 1-0-0 Coach Edmond A. Captain: Edmond Dec. 14 1899 Record: 1-4-0 Coach John P. Gre Captain: Hulette I Nov. 3 Nov. 10 Nov. 12 Nov. 30 Dec. 2 Dec. 8	Montgomery AC Cincinnati SIAA: 1-0-0 Chavanne A. Chavanne (1) Tulane SIAA: 1-2-0 99 5. Aby (1) vs. Ole Miss (4) Lake Charles HS* Sewanee at Texas at Texas at Texas A&M Tulane	L 0 H: 1-0 W 3 H: 1-1 L 0 U 4 L 0 L 0 L 0	-26 7-0 -11 8-0 -34 -29		
Captain: Edwin Al Dec. 20 Jan. 8 1898 Record: 1-0-0 Coach Edmond A. Captain: Edmond Dec. 14 1899 Record: 1-4-0 Coach John P. Gre Captain: Hulette I Nov. 3 Nov. 10 Nov. 12 Nov. 30 Dec. 2	Montgomery AC Cincinnati SIAA: 1-0-0 Chavanne A. Chavanne (1) Tulane SIAA: 1-2-0 99 5. Aby (1) vs. Ole Miss (4) Lake Charles HS* Sewanee at Texas at Texas at Texas A&M Tulane	L 0 H: 1-0 W 3 H: 1-1 L 0 U 4 L 0 L 0 L 0	-26 7-0 -11 8-0 -34 -29 -52		
Captain: Edwin Al Dec. 20 Jan. 8 1898 Record: 1-0-0 Coach Edmond A. Captain: Edmond Dec. 14 1899 Record: 1-4-0 Coach John P. Grey Captain: Hulette I Nov. 3 Nov. 10 Nov. 12 Nov. 30 Dec. 2 Dec. 8 Dec. 8	Montgomery AC Cincinnati SIAA: 1-0-0 Chavanne A. Chavanne (1) Tulane SIAA: 1-2-0 99 5. Aby (1) vs. Ole Miss (4) Lake Charles HS* Sewanee at Texas at Texas at Texas A&M Tulane	L 0 H: 1-0 W 3 H: 1-1 L 0 U 4 L 0 L 0 L 0	-26 7-0 -11 8-0 -34 -29 -52		
Captain: Edwin Al Dec. 20 Jan. 8 1898 Record: 1-0-0 Coach Edmond A. Captain: Edmond Dec. 14 1899 Record: 1-4-0 Coach John P. Grej Captain: Hulette I Nov. 3 Nov. 10 Nov. 12 Nov. 30 Dec. 8 * - Exhibition ge	Montgomery AC Cincinnati SIAA: 1-0-0 Chavanne A. Chavanne (T) Tulane SIAA: 1-2-0 99 S. Aby (T) vs. Ole Miss (4) Lake Charles HS* Sewanee at Texas at Texas ABM Tulane ame	L 0 H: 1-0 W 3 H: 1-1 L 0 W 4 L 0 L 0 L 0 W 3	-26 7-0 -11 8-0 -34 -29 -52	A: 0-2	N: 0-1
Captain: Edwin Al Dec. 20 Jan. 8 1898 Record: 1-0-0 Coach Edmond A. Captain: Edmond Dec. 14 1899 Record: 1-4-0 Coach John P. Gre Captain: Hulette I Nov. 3 Nov. 10 Nov. 10 Nov. 12 Nov. 30 Dec. 2 Dec. 8 * - Exhibition ge	Montgomery AC Cincinnati SIAA: 1-O-O Chavanne A. Chavanne (T) Tulane SIAA: 1-2-O 99 S. Aby (T) vs. Ole Miss (4) Lake Charles HS* Sewanee at Texas at Texas ASM Tulane ame	L 0 H: 1-0 W 3 H: 1-1 L 0 U 4 L 0 L 0 L 0	-26 7-0 -11 8-0 -34 -29 -52		
Captain: Edwin Al Dec. 20 Jan. 8 1898 Record: 1-0-0 Coach Edmond A. Captain: Edmond Dec. 14 1899 Record: 1-4-0 Coach John P. Grej Captain: Hulette I Nov. 3 Nov. 10 Nov. 12 Nov. 30 Dec. 8 * - Exhibition ge	Montgomery AC Cincinnati SIAA: 1-0-0 Chavanne A. Chavanne (1) Tulane SIAA: 1-2-0 99 S. Aby (1) vs. Ole Miss (4) Lake Charles HS* Sewanee at Texas at Texas at Texas at Texas at Texas SIAA: 0-1-0 Chavanne	L 0 H: 1-0 W 3 H: 1-1 L 0 W 4 L 0 L 0 L 0 W 3	-26 7-0 -11 8-0 -34 -29 -52	A: 0-2	N: 0-1
Captain: Edwin Al Dec. 20 Jan. 8 1898 Record: 1-0-0 Coach Edmond A. I Captain: Edmond Dec. 14 1899 Record: 1-4-0 Coach John P. Gre Nov. 3 Nov. 10 Nov. 12 Nov. 3 Nov. 10 Dec. 2 Dec. 8 * - Exhibition ge 1900 Coach Edmond A. I Captain: I.H. Schw	Montgomery AC Cincinnati SIAA: 1-0-0 Chavanne A. Chavanne (1) Tulane SIAA: 1-2-0 99 S. Aby (1) vs. Ole Miss (4) Lake Charles HS* Sewanee at Texas at Texas at Texas at Texas at Texas SIAA: 0-1-0 Chavanne	L 0 H: 1-0 W 3 H: 1-1 L 0 W 4 L 0 U 0 W 3 H: 2-0	-26 7-0 -11 8-0 -34 -29 -52	A: 0-2	N: 0-1
Captain: Edwin Al Dec. 20 Jan. 8 1898 Record: 1-0-0 Coach Edmond A. Captain: Edmond Dec. 14 1899 Record: 1-4-0 Coach John P. Grey Captain: Hulette I Nov. 3 Nov. 10 Nov. 12 Nov. 30 Dec. 2 Dec. 8 * - Exhibition ge 1900 Record: 2-2-0 Coach Edmond A. Captain: I.H. Schw Nov. 11 Nov. 17	Montgomery AC Cincinnati SIAA: 1-0-0 Chavanne A. Chavanne (T) Tulane SIAA: 1-2-0 99 E. Aby (T) vs. Ole Miss (4) Lake Charles HS* Sewanee at Texas at Texas ASM Tulane ame SIAA: 0-1-0 Chavanne wing (QB) Millsaps at Tulane	L 0 H: 1-0 W 3 H: 1-1 L 0 W 4 L 0 L 0 U 3 H: 2-0 W 7/1	-26 7-0 -11 8-0 -34 -29 -52 8-0	A: 0-2	N: 0-1
Captain: Edwin Al Dec. 20 Jan. 8 1898 Record: 1-0-0 Coach Edmond A. Captain: Edmond Dec. 14 1899 Record: 1-4-0 Coach John P. Gre; Captain: Hulette I Nov. 30 Dec. 2 Dec. 10 Nov. 10 Nov. 10 Nov. 10 Record: 2-2-0 Coach Edmond A. Captain: I.H. Schw Nov. 11 Nov. 17 Nov. 30	Montgomery AC Cincinnati SIAA: 1-O-O Chavanne A. Chavanne (T) Tulane SIAA: 1-2-O 99 E. Aby (T) vs. Ole Miss (4) Lake Charles HS* Sewanee at Texas at Texas ASM Tulane ame SIAA: O-1-O Chavanne wing (QB) Millsaps at Tulane at Millsaps	L 0 H: 1-0 W 3 H: 1-1 L 0 W 4 L 0 L 0 L 0 H: 2-0 W 7 H: 2-0 V 7 L 0 L 5	-26 7-0 -11 -19 -0 -52 -52 -52 -52 -52 -52 -52 -52 -52 -52	A: 0-2	N: 0-1
Captain: Edwin Al Dec. 20 Jan. 8 1898 Record: 1-0-0 Coach Edmond A. Captain: Edmond Dec. 14 1899 Record: 1-4-0 Coach John P. Gre; Captain: Hulette I Nov. 30 Dec. 2 Dec. 10 Nov. 10 Nov. 10 Nov. 10 Record: 2-2-0 Coach Edmond A. Captain: I.H. Schw Nov. 11 Nov. 17 Nov. 30	Montgomery AC Cincinnati SIAA: 1-0-0 Chavanne A. Chavanne (T) Tulane SIAA: 1-2-0 99 E. Aby (T) vs. Ole Miss (4) Lake Charles HS* Sewanee at Texas at Texas ASM Tulane ame SIAA: 0-1-0 Chavanne wing (QB) Millsaps at Tulane	L 0 H: 1-0 W 3 H: 1-1 L 0 W 4 L 0 L 0 L 0 H: 2-0 W 7 H: 2-0 V 7 L 0 L 5	-26 7-0 -11 -19 -34 -29 -52 -52 -52 -52 -52 -0-0 -29	A: 0-2	N: 0-1
Captain: Edwin Al Dec. 20 Jan. 8 IB98 Record: 1-0-0 Coach Edmond A. Captain: Edmond Dec. 14 IB99 Record: 1-4-0 Coach John P. Gre Captain: Hulette Nov. 3 Nov. 10 Nov. 12 Nov. 30 Dec. 2 Dec. 8 * - Exhibition ge I900 Record: 2-2-0 Coach Edmond A. Captain: I.H. Schw Nov. 11 Nov. 17 Nov. 30 Dec. 5	Montgomery AC Cincinnati SIAA: 1-O-O Chavanne A. Chavanne (T) Tulane SIAA: 1-2-O 99 E. Aby (T) vs. Ole Miss (4) Lake Charles HS* Sewanee at Texas at Texas ASM Tulane ame SIAA: O-1-O Chavanne wing (QB) Millsaps at Tulane at Millsaps	L 0 H: 1-0 W 3 H: 1-1 L 0 W 4 L 0 L 0 L 0 H: 2-0 W 7 H: 2-0 V 7 L 0 L 5	-26 7-0 -11 -19 -0 -52 -52 -52 -52 -52 -52 -52 -52 -52 -52	A: 0-2	N: 0-1
Captain: Edwin Al Dec. 20 Jan. 8 1898 Record: 1-0-0 Coach Edmond A. Captain: Edmond Dec. 14 1899 Record: 1-4-0 Coach John P. Gre Captain: Hulette Nov. 3 Nov. 10 Nov. 12 Nov. 30 Dec. 2 Dec. 8 * - Exhibition ge 1900 Record: 2-2-0 Coach Edmond A. Captain: I.H. Schw Nov. 11 Nov. 17 Nov. 30 Dec. 5 1901	Montgomery AC Cincinnati SIAA: 1-0-0 Chavanne A. Chavanne (T) Tulane SIAA: 1-2-0 99 SIAA: 1-2-0 90 SIAA: 1-2-0 90 SIAA: 1-2-0 90 SIAA: 0-1-0 Chavanne 4 Millsaps at Tulane at Millsaps LSU Alumni	L 0 H: 1-0 W 3 H: 1-1 L 0 W 4 L 0 L 0 U 0 H: 2-0 W 71 L 0 L 5 W 10	-26 7-0 -11 -19 -0 -52 -52 -52 -52 -52 -52 -52 -52 -52 -52	A: 0-2	N: 0-1
Captain: Edwin Al Dec. 20 Jan. 8 1898 Record: 1-0-0 Coach Edmond A. Captain: Edmond Dec. 14 1899 Record: 1-4-0 Coach John P. Grej Captain: Hulette I Nov. 3 Nov. 10 Nov. 12 Nov. 30 Dec. 2 Dec. 8 Dec. 8 1900 Record: 2-2-0 Coach Edmond A. Captain: I.H. Schw Nov. 11 Nov. 17 Nov. 30 Dec. 5 1901 Record: 5-1-0	Montgomery AC Cincinnati SIAA: 1-0-0 Chavanne A. Chavanne (T) Tulane SIAA: 1-2-0 99 E. Aby (T) vs. Ole Miss (4) Lake Charles HS* Sewanee at Texas at Texas at Texas ABM Tulane at Texas ABM Tulane sIAA: 0-1-0 Chavanne willsaps at Tulane at Tulane at Tulane SIAA: 2-10	L 0 H: 1-0 W 3 H: 1-1 L 0 W 4 L 0 L 0 L 0 H: 2-0 W 7 H: 2-0 V 7 L 0 L 5	-26 7-0 -11 -19 -0 -52 -52 -52 -52 -52 -52 -52 -52 -52 -52	A: 0-2	N: 0-1
Captain: Edwin Al Dec. 20 Jan. 8 1898 Record: 1-0-0 Coach Edmond A. Captain: Edmond Dec. 14 1899 Record: 1-4-0 Coach John P. Gre Captain: Hulette I Nov. 3 Nov. 10 Nov. 12 Nov. 30 Dec. 2 Dec. 8 * - Exhibition ge 1900 Record: 2-2-0 Coach Edmond A. Captain: I.H. Schw Nov. 11 Nov. 17 Nov. 30 Dec. 5 1901 Record: 5-1-0 Coach W. S. Borlar	Montgomery AC Cincinnati SIAA: 1-0-0 Chavanne A. Chavanne (T) Tulane SIAA: 1-2-0 99 E. Aby (T) vs. Ole Miss (4) Lake Charles HS* Sewanee at Texas at Texas ABM Tulane at Texas ABM Tulane SIAA: 0-1-0 Chavanne ving (QB) Millsaps at Tulane at Millsaps LSU Alumni	L 0 H: 1-0 W 3 H: 1-1 L 0 W 4 L 0 L 0 U 0 H: 2-0 W 71 L 0 L 5 W 10	-26 7-0 -11 -19 -0 -52 -52 -52 -52 -52 -52 -52 -52 -52 -52	A: 0-2	N: 0-1
Captain: Edwin Al Dec. 20 Jan. 8 1898 Record: 1-0-0 Coach Edmond A. Captain: Edmond Dec. 14 1899 Record: 1-4-0 Coach John P. Grey Captain: Hulette I Nov. 3 Nov. 10 Nov. 12 Nov. 30 Dec. 2 Dec. 8 * - Exhibition ge 1900 Record: 2-2-0 Coach Edmond A. Captain: I.H. Schw Nov. 11 Nov. 30 Dec. 5 1901 Record: 5-1-0 Coach W. S. Borlar Captain: E.L. Gorh	Montgomery AC Cincinnati SIAA: 1-0-0 Chavanne A Chavanne (T) Tulane SIAA: 1-2-0 99 SIAA: 1-2-0 99 SIAA: 1-2-0 99 SIAA: 1-2-0 99 SIAA: 0-1-0 Chavanne SIAA: 0-1-0 Chavanne ving (QB) Millsaps at Tulane at Millsaps LSU Alumni SIAA: 2-1-0 nd am (HB)	L 0 H: 1-0 W 3 H: 1-1 L 0 U 4 L 0 L 0 U 3 H: 2-0 W 71 H: 2-0 W 71 L 0 L 5 W 10 H: 3-1	-26 7-0 -11 8-0 -29 -52 8-0 -0-0 -29 6 0-0	A: 0-2	N: 0-1
Captain: Edwin Al Dec. 20 Jan. 8 1898 Record: 1-0-0 Coach Edmond A. Captain: Edmond Dec. 14 1899 Record: 1-4-0 Coach John P. Gre Captain: Edmond Nov. 10 Nov. 3 Nov. 10 Nov. 12 Nov. 30 Dec. 2 Dec. 8 * - Exhibition ge 1900 Record: 2-2-0 Coach Edmond A. Captain: I.H. Schw Nov. 11 Nov. 17 Nov. 30 Dec. 5 1901 Record: 5-1-0 Coach W. S. Borlar Captain: E.L. Gorh Oct. 28	Montgomery AC Cincinnati SIAA: 1-0-0 Chavanne A. Chavanne (T) Tulane SIAA: 1-2-0 99 S. Aby (T) vs. Ole Miss (4) Lake Charles HS* Sewanee at Texas at Texas ABM Tulane me SIAA: 0-1-0 Chavanne wing (QB) Millsaps at Tulane at Millsaps at Tulane at Millsaps at Tulane at Millsaps at SIAA: 2-1-0 nd am (HB) at Louisiana Tech	L 0 H: 1-0 W 3 H: 1-1 L 0 W 4 L 0 L 0 U 0 W 3 H: 2-0 W 77 L 0 W 77 L 0 W 3 H: 2-1 W 10	-26 7-0 -11 -19 -0 -52 -52 -52 -52 -52 -52 -52 -52 -52 -52	A: 0-2	N: 0-1
Captain: Edwin Al Dec. 20 Jan. 8 1898 Record: 1-0-0 Coach Edmond A. Captain: Edmond Dec. 14 1899 Record: 1-4-0 Coach John P. Gre Captain: Hulette I Nov. 3 Nov. 10 Nov. 12 Nov. 30 Dec. 2 Dec. 8 * - Exhibition get 1900 Record: 2-2-0 Coach Edmond A. Captain: I.H. Schw Nov. 11 Nov. 30 Dec. 5 1901 Record: 5-1-0 Cacach W. S. Borlar Captain: E.L. Gorh Oct. 28 Nov. 7	Montgomery AC Cincinnati SIAA: 1-0-0 Chavanne A. Chavanne (T) Tulane SIAA: 1-2-0 99 E. Aby (T) vs. Ole Miss (4) Lake Charles HS* Sewanee at Texas at Texas at Texas ABM Tulane at Texas ABM Tulane sIAA: 0-1-0 Chavanne willsaps at Tulane at Tulane at Ualne at Ualne at Ualne at Tulane at Ualne at Ualne Tulane At Ualne At Ualne	L 0 H: 1-0 W 3 H: 1-1 L 0 W 4 L 0 L 0 L 0 U 0 H: 2-0 W 71 L 0 H: 2-0 W 71 L 0 H: 3-1 H: 3-1 W 5 W 4	-26 -11 -10 -7-0 -34 -29 -52 -8-0 -0-0 -29 -6 0-0 -7-0 7-0	A: 0-2	N: 0-1
Captain: Edwin Al Dec. 20 Jan. 8 1898 Record: 1-0-0 Coach Edmond A. Captain: Edmond Dec. 14 1899 Record: 1-4-0 Coach John P. Gre Captain: Hulette I Nov. 3 Nov. 10 Nov. 12 Nov. 30 Dec. 2 Dec. 8 * - Exhibition get 1900 Record: 2-2-0 Coach Edmond A. Captain: I.H. Schw Nov. 11 Nov. 30 Dec. 5 1901 Record: 5-1-0 Cacach W. S. Borlar Captain: E.L. Gorh Oct. 28 Nov. 7	Montgomery AC Cincinnati SIAA: 1-0-0 Chavanne A. Chavanne (T) Tulane SIAA: 1-2-0 99 SIAA: 1-2-0 99 SIAA: 1-2-0 99 SIAA: 1-2-0 99 SIAA: 1-2-0 99 SIAA: Charles HS* Sewanee at Texas at Texas at Texas ABM Tulane at Texas ABM Tulane SIAA: 0-1-0 Chavanne wing (QB) Millsaps at Tulane at Tulane at Millsaps LSU Alumni SIAA: 2-1-0 nd am (HB) at Louisiana Tech DIe Miss at Tulane	L 0 H: 1-0 W 3 H: 1-1 L 0 W 4 L 0 L 0 L 0 U 0 L 0 H: 2-0 W 7 L 0 L 5 W 1 H: 3-1 W 5 W 4 W 5 W 4 W 1	-26 -11 -11 -29 -52 -29 -52 -29 -6 -0-0 -7-0 -7-0 -7-0	A: 0-2	N: 0-1
Captain: Edwin Al Dec. 20 Jan. 8 1898 Record: 1-0-0 Coach Edmond A. Captain: Edmond Dec. 14 1899 Record: 1-4-0 Coach John P. Gre Captain: Hulette I Nov. 3 Nov. 10 Nov. 12 Nov. 30 Dec. 2 Dec. 8 * - Exhibition ge 1900 Record: 2-2-0 Coach Edmond A. Captain: I.H. Schw Nov. 11 Nov. 17 Nov. 30 Dec. 5 1901 Record: 5-1-0 Coach W. S. Borlar Captain: E.L. Gorh Oct. 28 Nov. 7 Nov. 16 Nov. 16 Nov. 20	Montgomery AC Cincinnati SIAA: 1-0-0 Chavanne A. Chavanne (T) Tulane SIAA: 1-2-0 99 SIAA: 1-2-0 99 SIAA: 1-2-0 99 SIAA: 1-2-0 99 SIAA: Charles HS* Sewanee at Texas at Texas at Texas ABM Tulane at Texas ABM Tulane sIAA: 0-1-0 Chavanne wing (QB) Millsaps at Tulane at Tulane at Millsaps LSU Alumni SIAA: 2-1-0 nd am (HB) at Louisiana Tech DIe Miss at Tulane	L 0 H: 1-0 W 3 H: 1-1 L 0 W 4 L 0 L 0 L 0 L 0 W 3 H: 2-0 W 7 L 0 L 5 W 10 H: 3-1 W 5 W 4 W 5 W 4 U 10 L 5 W 10 W 5 W 4 W 5 W 10 L 5 W 10 W 5 W 4 W 5 W 10 L 5 W 10 L 5 W 4 W 5 W 4 W 5 W 10 L 5 W 10 L 5 W 4 W 5 W 4 W 10 L 5 W 10 W 10 W 10 L 5 W 10 W 10 W 10 W 10 W 10 W 10 W 10 W 10	-26 -11 -11 -19 -10 -34 -29 -52 -52 -52 -6 -0 -0 -29 -6 -0 -0 -0 -0 -0 -0 -0 -0 -0 -0 -0 -0 -0	A: 0-2	N: 0-1

1902					
Record: 6-1-0		H: 1-3	1	A: 3-0	N: 2-0
Coach W.S. Borlan					
Captain: Henry E.		14/	112.0		
Oct. 16	at Southwestern Louisia	W	42-0 5-0		
Oct. 27	Auhurn	W	5-0		
Nov. 8	vs. Ole Miss (3)	W	6-0		
Nov. 17	Vanderbilt	L	5-27		
Nov. 27	at Mississippi State	W	6-0		
Nov. 29	at Alabama	W	11-0		
1903					
Record: 4-5-0	SIAA: 0-4-0	H: 2-	1	A: 2-3	N: 0-1
Coach W. S. Borlaı	nd				
Captain: J.J. Coler					
Oct. 14	LSU Alumni	W	16-0		
Oct. 24	Eagles-N.O.	W	33-0		
Oct. 30	at Louisiana Tech	W	16-0		
Oct. 31	at Shreveport AC	W	5-0		
Nov. 7	at Mississippi State	L	0-11		
Nov. 9	at Alabama	L	0-18		
Nov. 11	at Auburn	L	0-12		
Nov. 16	Cumberland	L	0-41		
Nov. 21	vs. Ole Miss (3)	L	0-11		
1904					
	CTAA 1 0 0		,	A. C. C.	N. C C
Record: 3-4-0		H: 3-	T	A: 0-3	N: 0-0
Coach Dan A. Killia Contain: E.L. Klool					
Captain: E.L. Kloc Oct. 16		w	17-0		
Oct. 16	Louisiana Tech at Shreveport AC	L	0-16		
Oct. 22	at Shreveport AL at Louisiana Tech	L	0-16		
Nov. 5	Ole Miss	W	5-0		
Nov. 10	Nashville Med	W	16-0		
Nov. 19	at Tulane	L	0-5		
Dec. 1	Alabama		0-11		
00011	, labarna	-	0 11		
1905					
 Record: 3-0-0	SIAA: 2-0-0	H: 2-	0	A: 1-0	N: 0-0
Coach Dan A. Killia			-		
Captain: Frank M.					
Nov. 18	Louisiana Tech	W	16-0		
Nov. 25	at Tulane	W	5-0		
Dec. 1	Mississippi State	W	15-0		
1906					
Record: 2-2-2	SIAA: 0-1-1	H: 2-	2-1	A: 0-0-1	N: 0-0
Coach Dan A. Killia	an				
Captain: E.E. Weil	(FB)				
Oct. 10	Monroe AC	W	5-0		
Oct. 20	Ole Miss	L	0-9		
Oct. 27	at Mississippi State	Т	0-0		
Nov. 9	Louisiana Tech	W	17-0		
Nov. 19	Texas A&M	L	12-21		
Nov. 29	Arkansas	Т	6-6		
1007					
1907					
Record: 7-3-0	SIAA: 2-1-0	H: 5-	0	A: 2-2	N: 0-1
Coach Edgar R. Wi	-				
Captain: Solle W.					
Oct. 11	Louisiana Tech	W	28-0		
Oct. 19	at Texas	L	5-12		
Oct. 21	at Texas A&M	L	5-11		
Oct. 28	Howard	W	57-0		
Nov. 6	Arkansas	W	17-12		
Nov. 9	Mississippi State	W	23-11		
Nov. 16	at Ole Miss (20)	W	23-0		
Nov. 23	vs. Alabama (5)	L	4-6		
Nov. 30	Baylor	W	48-0		
Dec. 25	at Havana, Cuba	W	56-0		
1000					
1908					
	npions (National Champ				
Record: 10-0-		H: 5-	U	A: 3-0	N: 2-0
Coach Edgar R. Wi Contain: Marchal					
Cot. 3	I H. (Cap) Gandy (T) YMGC-N.O.	W	41-0		
Oct. 3	Jackson BrN.O.	W	41-0 81-5		
		W			
Oct. 17	vs. Texas A&M (3) Southwestern (Tenn.)	W	26-0		
0~+ 00					
Oct. 26			55-0 10-2		
Oct. 26 Oct. 31 Nov. 7	at Auburn Mississippi State	W	10-2 50-0		

Mississippi State

Nov. 7

50-0

W

Year-by-Year Results

H: 4-0A: 1-1 N:1-1

SIAA: 3-1-0

Nov. 10	Baylor	w	89-0		
Nov. 16	vs. Haskell (3)	W	32-0		
Nov. 23	at Louisiana Tech	W	25-0		
Nov. 26	at Arkansas (6)	W	36-4		
000					
909			-		
ecord: 6-2-0		H: 4	-0	A: 1-0	N: 1-2
	itchard / John W. Mayhew				
ptain: R.L. (Big Oct. 2	Jackson BrN.O.	w	70-0		
Oct. 2	Ole Miss	W	10-0		
Oct. 16		W	15-0		
Oct. 16	Mississippi State Sewanee (3)	L	6-15		
Nov. 4	vs. Louisiana Tech (7)	W	23-0		
Nov. 4	at Arkansas (8)	L	0-16		
Nov. 13	Transylvania	W	52-0		
Nov. 18 Nov. 25	at Alabama (9)	W	12-6		
NOV. 20	at Alabama (9)	vv	15-0		
910					
ecord: 1-5-0	SIAA: 0-3-0	H: 1		A: 0-3	N: 0-2
ach John W. Ma		n: 1	0	A: 0-3	N: 0-E
ptain: Bill Seip					
Oct. 15	Mississippi College	W	40-0		
Oct. 21	vs. Mississippi State (10)		0-3		
Oct. 29	vs. Sewanee (3)	L	5-31		
Nov. 5	at Vanderbilt	L	0-22		
Nov. 19	at Texas	L	0-12		
Nov. 24	at Arkansas (6)	L	0-51		
911			_		
ecord: 6-3-0		H: 5	-0	A: 1-1	N: 0-2
ach James K. (I	-				
•	(Tommy) Thomas (G)				
Oct. 7	Southwestern Louisiana	W	42-0		
Oct. 14	Louisiana Normal	W	46-0		
Oct. 20	Mississippi College	W	40-0		
Oct. 28	Meteor AC	W	40-0		
Nov. 4	at Baylor	W	6-0		
Nov. 12	vs. Mississippi State (11)	L	0-6		
Nov. 18	vs. Southwest Texas (12)				
NOV. 18	vs. auuriwest rexas (IE)	L	6-17		
Nov. 18 Nov. 30	at Arkansas (6)	L	6-17 0-11		
Nov. 30 Dec. 9	at Arkansas (6)	L	0-11		
Nov. 30	at Arkansas (6)	L	0-11		
Nov. 30 Dec. 9	at Arkansas (6)	L	0-11 6-0	A: 2-0	N: 0-1
Nov. 30 Dec. 9 912 acord: 4-3-0 ach James K. (1	at Arkansas (6) Tulane SIAA: 1-3-0 Pat) Dwyer	L W	0-11 6-0	A: 2-0	N: 0-1
Nov. 30 Dec. 9 912 ecord: 4-3-0 ach James K. (1 ptain: Charles	at Arkansas (6) Tulane SIAA: 1-3-0 Pat) Dwyer S. Reiley (1)	L W H: 2	0-11 6-0	A: 2-0	N: 0-1
Nov. 30 Dec. 9 912 cord: 4-3-0 ach James K. (1	at Arkansas (6) Tulane SIAA: 1-3-0 Pat) Dwyer S. Reiley (T) Southwestern Louisiana	L W	0-11 6-0	A: 2-0	N: 0-1
Nov. 30 Dec. 9 B12 ecord: 4-3-0 ach James K. (I ptain: Charles Oct. 5 Oct. 11	at Arkansas (6) Tulane SIAA: 1-3-0 Pat) Dwyer S. Reiley (1) Southwestern Louisiana Mississippi College	L W H: 2 W W	0-11 6-0 -2 85-3 45-0	A: 2-0	N: 0-1
Nov. 30 Dec. 9 B12 ecord: 4-3-0 ach James K. (I ptain: Charles Oct. 5	at Arkansas (6) Tulane SIAA: 1-3-0 Pat) Dwyer S. Reiley (T) Southwestern Louisiana	L W H: 2 W	0-11 6-0 -2 85-3	A: 2-0	N: 0-1
Nov. 30 Dec. 9 912 ecord: 4-3-0 ach James K. (I ptain: Charles Oct. 5 Oct. 11	at Arkansas (6) Tulane SIAA: 1-3-0 Pat) Dwyer S. Reiley (1) Southwestern Louisiana Mississippi College	L W H: 2 W W	0-11 6-0 -2 85-3 45-0	A: 2-0	N: 0-1
Nov. 30 Dec. 9 912 ecord: 4-3-0 ach James K. (I ptain: Charles Oct. 5 Oct. 11 Oct. 19	at Arkansas (6) Tulane SIAA: 1-3-0 Pat) Dwyer S. Reiley (T) Southwestern Louisiana Mississippi College Ole Miss	L W H: 2 W W L	0-11 6-0 -2 85-3 45-0 7-10	A: 2-0	N: 0-1
Nov. 30 Dec. 9 312 acord: 4-3-0 ach James K. (I otain: Charles Oct. 5 Oct. 11 Oct. 19 Nov. 2	at Arkansas (6) Tulane SIAA: 1-3-0 Yat) Dwyer S. Reiley (1) Southwestern Louisiana Mississippi College Die Miss Mississippi State	L W H: 2 W W L L	0-11 6-0 -2 85-3 45-0 7-10 0-7	A: 2-0	N: 0-1
Nov. 30 Dec. 9 912 cord: 4-3-0 ach James K. (f ptain: Charles Oct. 5 Oct. 11 Oct. 19 Nov. 2 Nov. 9	at Arkansas (6) Tulane SIAA: 1-3-0 Pat) Dwyer S. Reiley (1) Southwestern Louisiana Mississippi College Ole Miss Missispipi State vs. Auburn (5)	L W H: 2 W W L L L	0-11 6-0 -2 85-3 45-0 7-10 0-7 0-7	A: 2-0	N: 0-1
Nov. 30 Dec. 9 912 ecord: 4-3-0 ach James K. (I ptain: Charles Oct. 5 Oct. 11 Oct. 19 Nov. 2 Nov. 9 Nov. 16	at Arkansas (6) Tulane SIAA: 1-3-0 Pat) Dwyer S. Reiley (1) Southwestern Louisiana Mississispi College Ole Miss Mississippi State ys. Auburn (5) at Arkansas (6)	L W H: 2 W U L L W	0-11 6-0 -2 85-3 45-0 7-10 0-7 0-7 7-6	A: 2-0	N: 0-1
Nov. 30 Dec. 9 912 accord: 4-3-0 ach James K. (I ptain: Charles Oct. 5 Oct. 11 Oct. 19 Nov. 2 Nov. 9 Nov. 16 Nov. 28	at Arkansas (6) Tulane SIAA: 1-3-0 Pat) Dwyer S. Reiley (1) Southwestern Louisiana Mississispi College Ole Miss Mississippi State ys. Auburn (5) at Arkansas (6)	L W H: 2 W U L L W	0-11 6-0 -2 85-3 45-0 7-10 0-7 0-7 7-6	A: 2-0	N: 0-1
Nov. 30 Dec. 9 912 acord: 4-3-0 ach James K. (I ptain: Charles Oct. 5 Oct. 11 Oct. 19 Nov. 2 Nov. 9 Nov. 16 Nov. 28 913	at Arkansas (6) Tulane SIAA: 1-3-0 Pat) Dwyer S. Reiley (1) Southwestern Louisiana Mississippi College Ole Miss Mississippi State vs. Auburn (5) at Arkansas (6) at Tulane	L W H: 2 W U L L W	85-3 45-0 7-10 0-7 0-7 0-7 7-6 21-3	A: 2-0	
Nov. 30 Dec. 9 912 cord: 4-3-0 ach James K. (1 ptain: Charles Oct. 5 Oct. 11 Oct. 19 Nov. 2 Nov. 9 Nov. 16 Nov. 28 913 cord: 6-1-2	at Arkansas (6) Tulane SIAA: 1-3-0 Pat) Dwyer S. Reiley (1) Southwestern Louisiana Mississispi College Ole Miss Mississippi State vs. Auburn (5) at Arkansas (6) at Tulane SIAA: 1-1-1	L W H: 2 W U L L L W W	85-3 45-0 7-10 0-7 0-7 0-7 7-6 21-3		
Nov. 30 Dec. 9 912 ecord: 4-3-0 ach James K. (1 ptain: Charles Oct. 5 Oct. 11 Oct. 19 Nov. 2 Nov. 9 Nov. 16 Nov. 28 913 ecord: 6-1-2 ach James K. (1	at Arkansas (6) Tulane SIAA: 1-3-0 Pat) Dwyer S. Reiley (1) Southwestern Louisiana Mississispi College Ole Miss Mississippi State vs. Auburn (5) at Arkansas (6) at Tulane SIAA: 1-1-1 Pat) Dwyer	L W H: 2 W U L L L W W	85-3 45-0 7-10 0-7 0-7 0-7 7-6 21-3		N: 0-1
Nov. 30 Dec. 9 912 accord: 4-3-0 ach James K. (1 ptain: Charles Oct. 5 Oct. 11 Oct. 19 Nov. 2 Nov. 9 Nov. 16 Nov. 28 913 accord: 6-1-2 ach James K. (1	at Arkansas (6) Tulane SIAA: 1-3-0 Pat) Dwyer S. Reiley (1) Southwestern Louisiana Mississispi College Ole Miss Mississippi State vs. Auburn (5) at Arkansas (6) at Tulane SIAA: 1-1-1 Pat) Dwyer	L W H: 2 W U L L L W W	85-3 45-0 7-10 0-7 0-7 0-7 7-6 21-3		
Nov. 30 Dec. 9 312 acord: 4-3-0 ach James K. (1 bitain: Charles Oct. 5 Oct. 11 Oct. 19 Nov. 2 Nov. 2 Nov. 9 Nov. 16 Nov. 28 313 acord: 6-1-2 ach James K. (1 bitain: T.W. (To	at Arkansas (6) Tulane SIAA: 1-3-0 Pat) Dwyer S. Reiley (1) Southwestern Louisiana Mississippi College Ole Miss Mississippi State vs. Auburn (5) at Arkansas (6) at Tulane SIAA: 1-1-1 Pat) Dwyer m) Dutton (C)	L W H: 2 W U L L U W W H: 3 W	0-11 6-0 -2 85-3 45-0 7-10 0-7 0-7 0-7 0-7 0-7 21-3 -0		
Nov. 30 Dec. 9 912 ccord: 4-3-0 ach James K. (1 ptain: Charles Oct. 5 Oct. 11 Oct. 19 Nov. 2 Nov. 9 Nov. 16 Nov. 28 913 scord: 6-1-2 ach James K. (1 ptain: T.W. (To Oct. 4	at Arkansas (6) Tulane SIAA: 1-3-0 Pat) Dwyer S. Reliey (T) Southwestern Louisiana Mississippi College Dle Miss Mississippi State vs. Auburn (5) at Arkansas (6) at Tulane SIAA: 1-1-1 Pat) Dwyer m) Dutton (C) at Louisiana Tech	L W H: 2 W U L L U W W H: 3 W	0-11 6-0 -2 -2 85-3 45-0 7-10 0-7 0-7 0-7 0-7 0-7 21-3 -0 -0 21-3		
Nov. 30 Dec. 9 912 acord: 4-3-0 ach James K. (1) ptain: Charles Oct. 5 Oct. 11 Oct. 19 Nov. 2 Nov. 9 Nov. 16 Nov. 28 913 acord: 6-1-2 ach James K. (1) ptain: T.W. (To Oct. 4 Oct. 11	at Arkansas (6) Tulane SIAA: 1-3-0 Pat) Dwyer S. Reiley (T) Southwestern Louisiana Mississippi College Dle Miss Mississippi State vs. Auburn (5) at Arkansas (6) at Tulane SIAA: 1-1-1 Pat) Dwyer m) Dutton (C) at Louisiana Tech at Southwestern Louisiana	L W H: 2 W U L L L W W H: 3 W	0-11 6-0 -2 85-3 45-0 7-10 0-7 0-7 0-7 21-3 -0 -0 -0 -0 -0 -2 20-2 26-0		
Nov. 30 Dec. 9 912 acord: 4-3-0 ach James K. (1 ptain: Charles Oct. 5 Oct. 11 Oct. 19 Nov. 2 Nov. 9 Nov. 16 Nov. 28 913 acord: 6-1-2 ach James K. (1 ptain: T.W. (To Oct. 4 Oct. 11 Oct. 18	at Arkansas (6) Tulane SIAA: 1-3-0 Pat) Dwyer S. Reiley (T) Southwestern Louisiana Mississippi College Die Miss Mississippi State vs. Auburn (5) at Arkansas (6) at Tulane SIAA: 1-1-1 Pat) Dwyer m) Dutton (C) at Soutiana Tech at Soutiana Tech at Soutiwestern Louisiana Jefferson College	L W H: 2 W L L L L W W W W W W	0-11 6-0 -2 85-3 45-0 7-10 0-7 0-7 0-7 21-3 -0 21-3 -0 20-2 26-0 45-6		
Nov. 30 Dec. 9 912 ecord: 4-3-0 ach James K. (1 ptain: Charles Oct. 5 Oct. 11 Oct. 19 Nov. 2 Nov. 9 Nov. 16 Nov. 28 913 ecord: 6-1-2 ach James K. (1 ptain: T.W. (To Oct. 4 Oct. 11 Oct. 18 Oct. 18 Oct. 23	at Arkansas (6) Tulane SIAA: 1-3-0 Pat) Dwyer S. Reiley (1) Southwestern Louisiana Mississippi College Ole Miss Mississippi State vs. Auburn (5) at Arkansas (6) at Tulane SIAA: 1-1-1 Pat) Dwyer m) Dutton (C) at Louisiana Tech at Southwestern Louisiana Jafferson College Baylor	L W H: 2 W U L L L U W W W W W W W W	0-11 6-0 -2 -2 85-3 45-0 7-10 0-7 0-7 0-7 0-7 0-7 21-3 -0 20-2 26-0 45-6 50-0		
Nov. 30 Dec. 9 912 ecord: 4-3-0 ach James K. (1 ptain: Charles Oct. 5 Oct. 11 Oct. 19 Nov. 2 Nov. 2 Nov. 9 Nov. 16 Nov. 28 913 ecord: 6-1-2 ach James K. (1 ptain: T.W. (To Oct. 4 Oct. 18 Oct. 23 Nov. 1	at Arkansas (6) Tulane SIAA: 1-3-0 Pat) Dwyer S. Reiley (T) Southwestern Louisiana Mississippi College Dle Miss Mississippi State vs. Auburn (5) at Arkansas (6) at Tulane SIAA: 1-1-1 Pat) Dwyer m) Dutton (C) at Louisiana Tech at Southwestern Louisiana Jefferson College Baylor vs. Auburn (5) vs. Arkansas (13)	L W H: 2 W U L L L U W W W W W U U U U U U U U U	0-11 6-0 -2 85-3 45-0 7-10 0-7 0-7 0-7 0-7 0-7 21-3 20-2 26-0 45-6 50-0 0-7		
Nov. 30 Dec. 9 912 ccord: 4-3-0 ach James K. (1) ptain: Charles Oct. 5 Oct. 11 Oct. 19 Nov. 2 Nov. 9 Nov. 16 Nov. 28 913 ccord: 6-1-2 ach James K. (1) ptain: T.W. (To Oct. 4 Oct. 11 Oct. 18 Oct. 23 Nov. 1 Nov. 1 Nov. 8 Nov. 15	at Arkansas (6) Tulane SIAA: 1-3-0 Pat) Dwyer S. Reiley (T) Southwestern Louisiana Mississippi College Ole Miss Mississippi State vs. Auburn (5) at Arkansas (6) at Tulane SIAA: 1-1-1 Pat) Dwyer m) Dutton (C) at Louisiana Tech at Southwestern Louisiana Jefferson College Baylor vs. Auburn (5) vs. Auburn (5) vs. Arkansas (13) at Mississippi State	L W W W L L L U W W W W U U U U U U U U	0-11 6-0 -2 -2 -2 -2 -2 -2 -3 -2 -3 -3 -2 -3 -3 -3 -2 -3 -3 -2 -3 -3 -3 -3 -3 -3 -3 -3 -3 -3 -3 -3 -3		
Nov. 30 Dec. 9 312 coord: 4-3-0 ach James K. (1 otain: Charles Oct. 5 Oct. 11 Oct. 19 Nov. 2 Nov. 9 Nov. 16 Nov. 28 313 coord: 6-1-2 ach James K. (1 Oct. 4 Oct. 11 Oct. 18 Oct. 23 Nov. 1 Nov. 8 Nov. 15 Nov. 22	at Arkansas (6) Tulane SIAA: 1-3-0 Pat) Dwyer S. Reiley (T) Southwestern Louisiana Mississippi College Ole Miss Mississippi State vs. Auburn (5) at Arkansas (6) at Tulane SIAA: 1-1-1 Pat) Dwyer m) Dutton (C) at Louisiana Tech at Southwestern Louisiane Jefferson College Baylor vs. Auburn (5) vs. Arkansas (13) at Mississippi State Tulane	L W W W L L L U W W W W U U U U U U U U	0-11 6-0 -2 85-3 45-0 0-7 0-7 0-7 21-3 21-3 20-2 26-0 45-6 50-0 45-6 50-0 0-7 12-7 0-7 12-7 0-0 40-0		
Nov. 30 Dec. 9 912 ccord: 4-3-0 ach James K. (1) ptain: Charles Oct. 5 Oct. 11 Oct. 19 Nov. 2 Nov. 9 Nov. 16 Nov. 28 913 ccord: 6-1-2 ach James K. (1) ptain: T.W. (To Oct. 4 Oct. 11 Oct. 18 Oct. 23 Nov. 1 Nov. 1 Nov. 8 Nov. 15	at Arkansas (6) Tulane SIAA: 1-3-0 Pat) Dwyer S. Reiley (T) Southwestern Louisiana Mississippi College Ole Miss Mississippi State vs. Auburn (5) at Arkansas (6) at Tulane SIAA: 1-1-1 Pat) Dwyer m) Dutton (C) at Louisiana Tech at Southwestern Louisiana Jefferson College Baylor vs. Auburn (5) vs. Auburn (5) vs. Arkansas (13) at Mississippi State	L W W W L L L U W W W W U U U U U U U U	0-11 6-0 -2 -2 -2 -2 -2 -2 -3 -2 -3 -3 -2 -3 -3 -3 -2 -3 -3 -2 -3 -3 -3 -3 -3 -3 -3 -3 -3 -3 -3 -3 -3		
Nov. 30 Dec. 9 912 cord: 4-3-0 ach James K. (I ptain: Charles Oct. 5 Oct. 11 Oct. 19 Nov. 2 Nov. 9 Nov. 16 Nov. 28 913 cord: 6-1-2 ach James K. (I) Oct. 4 Oct. 11 Oct. 18 Oct. 23 Nov. 1 Nov. 8 Nov. 15 Nov. 27	at Arkansas (6) Tulane SIAA: 1-3-0 Pat) Dwyer S. Reiley (T) Southwestern Louisiana Mississippi College Ole Miss Mississippi State vs. Auburn (5) at Arkansas (6) at Tulane SIAA: 1-1-1 Pat) Dwyer m) Dutton (C) at Louisiana Tech at Southwestern Louisiane Jefferson College Baylor vs. Auburn (5) vs. Arkansas (13) at Mississippi State Tulane	L W W W L L L U W W W W U U U U U U U U	0-11 6-0 -2 85-3 45-0 0-7 0-7 0-7 21-3 21-3 20-2 26-0 45-6 50-0 45-6 50-0 0-7 12-7 0-7 12-7 0-0 40-0		
Nov. 30 Dec. 9 312 ccord: 4-3-0 ach James K. (1 otain: Charles Oct. 5 Oct. 11 Oct. 19 Nov. 2 Nov. 9 Nov. 16 Nov. 28 313 ccord: 6-1-2 ach James K. (1 otain: T.W. (To Oct. 4 Oct. 11 Oct. 18 Oct. 23 Nov. 1 Nov. 8 Nov. 15 Nov. 27 314	at Arkansas (6) Tulane SIAA: 1-3-0 Pat) Dwyer S. Reiley (T) Southwestern Louisiana Mississippi College Die Miss Mississippi State vs. Auburn (5) at Arkansas (6) at Tulane SIAA: 1-1-1 Pat) Dwyer m) Dutton (C) at Louisiana Tech at Southwestern Louisiana Jefferson College Baylor vs. Auburn (5) vs. Arkansas (13) at Mississippi State Tulane vs. Texas AGM (12)	L W W W U L L U W W W W W U U U W W T T	0-11 6-0 -2 85-3 45-0 7-10 0-7 7-6 21-3 20-7 2-7 26-0 45-6 50-0 0-7 26-0 45-6 50-0 0-7 12-7 0-0 40-0 7-7	A: 2-0-1	N: 1-1-1
Nov. 30 Dec. 9 912 cord: 4-3-0 ach James K. (1) ptain: Charles Oct. 5 Oct. 11 Oct. 19 Nov. 2 Nov. 9 Nov. 16 Nov. 28 913 cord: 6-1-2 ach James K. (1) ptain: T.W. (To Oct. 4 Oct. 11 Oct. 18 Oct. 23 Nov. 1 Nov. 1 Nov. 8 Nov. 15 Nov. 22 Nov. 27 914 cord: 4-4-1	at Arkansas (6) Tulane SIAA: 1-3-0 Pat) Dwyer S. Reiley (T) Southwestern Louisiana Mississippi College Dle Miss Mississippi State vs. Auburn (5) at Arkansas (6) at Tulane SIAA: 1-1-1 Pat) Dwyer m) Dutton (C) at Louisiana Tech at Southwestern Louisiana Jefferson College Baylor vs. Auburn (5) vs. Arkansas (13) at Mississippi State Tulane vs. Texas A6M (12) SIAA: 0-1-1	L W W W L L L U W W W W U U U U U U U U	0-11 6-0 -2 85-3 45-0 7-10 0-7 7-6 21-3 20-7 2-7 26-0 45-6 50-0 0-7 26-0 45-6 50-0 0-7 12-7 0-0 40-0 7-7		
Nov. 30 Dec. 9 912 acord: 4-3-0 ach James K. (1 ptain: Charles Oct. 5 Oct. 11 Oct. 19 Nov. 2 Nov. 9 Nov. 16 Nov. 28 913 acord: 6-1-2 ach James K. (1 ptain: T.W. (To Oct. 4 Oct. 11 Oct. 18 Oct. 23 Nov. 15 Nov. 22 Nov. 27 914 acord: 4-4-1 ach E.T. McDon	at Arkansas (6) Tulane SIAA: 1-3-0 Pat) Dwyer S. Reiley (T) Southwestern Louisiana Mississippi College Die Miss Mississippi State vs. Auburn (5) at Arkansas (6) at Tulane SIAA: 1-1-1 Pat) Dwyer m) Dutton (C) at Louisiana Tech at Southwestern Louisiana Jefferson College Baylor vs. Auburn (5) vs. Arkansas (13) at Mississippi State Tulane vs. Texas AGM (12) SIAA: D-1-1 ald	L W W W U L L U W W W W W U U U W W T T	0-11 6-0 -2 85-3 45-0 7-10 0-7 7-6 21-3 20-7 2-7 26-0 45-6 50-0 0-7 26-0 45-6 50-0 0-7 12-7 0-0 40-0 7-7	A: 2-0-1	N: 1-1-1
Nov. 30 Dec. 9 912 acord: 4-3-0 ach James K. (1 ptain: Charles Oct. 5 Oct. 11 Oct. 19 Nov. 2 Nov. 9 Nov. 16 Nov. 28 913 acord: 6-1-2 ach James K. (1 ptain: T.W. (To Oct. 4 Oct. 11 Oct. 18 Oct. 23 Nov. 1 Nov. 8 Nov. 15 Nov. 22 Nov. 1 Nov. 27 914 ach ET. McDon ptain: George	at Arkansas (6) Tulane SIAA: 1-3-0 Pat) Dwyer S. Reiley (T) Southwestern Louisiana Mississippi College Ole Miss Mississippi State vs. Auburn (5) at Arkansas (6) at Tulane SIAA: 1-1-1 Pat) Dwyer m) Dutton (C) at Louisiana Tech at Southwestern Louisiane Jefferson College Baylor vs. Auburn (5) vs. Arkansas (13) at Mississippi State Tulane vs. Texas AGM (12) SIAA: 0-1-1 ald 8. Spencer (T)	L W H: 2 W W L L L L W W W H: 3 W W T T H: 4	0-11 6-0 -2 85-3 45-0 7-10 0-7 0-7 21-3 20-2 21-3 20-2 26-0 45-6 50-0 45-6 50-0 0-7 12-7 2-7 12-7 0-0 40-0 7-7	A: 2-0-1	N: 1-1-1
Nov. 30 Dec. 9 912 acord: 4-3-0 ach James K. (1 ptain: Charles Oct. 5 Oct. 11 Oct. 19 Nov. 2 Nov. 9 Nov. 16 Nov. 28 913 ach James K. (1 Oct. 19 Nov. 28 913 ach James K. (1 Oct. 11 Oct. 23 Nov. 1 Nov. 8 Nov. 15 Nov. 22 Nov. 27 914 ach ET. McDon ptain: T.McDon ptain: 6-1-2 Nov. 28 Nov. 1 Nov. 8 Nov. 1 Nov. 8 Nov. 1 Nov. 20 Nov. 2 Nov. 1 Nov. 2 Nov. 1 Nov. 8 Nov. 1 Nov. 8 Nov. 1 Nov. 2 Nov. 1 Nov. 1 Nov. 8 Nov. 1 Nov. 2 Nov. 1 Nov. 2 Nov. 1 Nov. 1 Nov. 1 Nov. 2 Nov. 2 Nov. 1 Nov. 2 Nov. 2 N	at Arkansas (6) Tulane SIAA: 1-3-0 Pat) Dwyer S. Reliey (T) Southwestern Louisiana Mississippi College Die Miss Mississippi State vs. Auburn (5) at Arkansas (6) at Tulane SIAA: 1-1-1 Pat) Dwyer m) Dutton (C) at Louisiana Tech at Southwestern Louisiana Jefferson College Baylor vs. Auburn (5) vs. Auburn (5) vs. Arkansas (13) at Mississippi State Tulane vs. Texas AGM (12) SIAA: D-1-1 ald 8. Spencer (T) Southwestern Louisiana	L W W U L L L U W W W W U H: 3 W W U H: 4 W W T T H: 4 W	0-11 6-0 -2 85-3 45-0 7-10 0-7 0-7 0-7 21-3 20-2 26-0 45-6 50-0 0-7 12-7 0-0 45-6 50-0 0-7 12-7 0-0 7-7 12-7 -7	A: 2-0-1	N: 1-1-1
Nov. 30 Dec. 9 912 ecord: 4-3-0 ach James K. (I ptain: Charles Oct. 5 Oct. 11 Oct. 19 Nov. 2 Nov. 9 Nov. 16 Nov. 28 913 ecord: 6-1-2 ach James K. (I) ptain: T.W. (To Oct. 4 Oct. 11 Oct. 18 Oct. 23 Nov. 1 Nov. 8 Nov. 15 Nov. 22 Nov. 27 914 ecord: 4-4-1 ach E.T. McDon ptain: George Sept. 27 Oct. 3	at Arkansas (6) Tulane SIAA: 1-3-0 Pat) Dwyer S. Reiley (T) Southwestern Louisiana Mississispipi College Dle Miss Mississippi State vs. Auburn (5) at Arkansas (6) at Tulane SIAA: 1-1-1 Pat) Dwyer m) Dutton (C) at Louisiana Tech at Southwestern Louisiana Jefferson College Baylor vs. Auburn (5) vs. Arkansas (13) at Mississippi State Tulane vs. Texas AGM (12) SIAA: 0-1-1 ald 8. Spencer (T) Southwestern Louisiana Louisiana Tech	L W W W L L L U W W W W U H: 3 W W W T T H: 4 W W W T	0-11 6-0 -2 85-3 45-0 0-7 0-7 0-7 7-6 21-3 -0 20-2 26-0 45-6 50-0 0-7 12-7 0-7 12-7 0-0 40-0 7-7 -1 -7 -7 -7 -7 -7 -7 -7 -7 -7 -7	A: 2-0-1	N: 1-1-1
Nov. 30 Dec. 9 912 ecord: 4-3-0 ach James K. (1 ptain: Charles Oct. 5 Oct. 11 Oct. 19 Nov. 2 Nov. 9 Nov. 16 Nov. 28 913 ecord: 6-1-2 ach James K. (1 ptain: T.W. (To Oct. 4 Oct. 11 Oct. 18 Oct. 23 Nov. 1 Nov. 8 Nov. 15 Nov. 22 Nov. 27 914 ecord: 4-4-1 ach E.T. McDon ptain: George 1 Sept. 27 Oct. 3 Oct. 10	at Arkansas (6) Tulane SIAA: 1-3-0 Pat) Dwyer S. Reiley (T) Southwestern Louisiana Mississippi College Dle Miss Mississippi State vs. Auburn (5) at Arkansas (6) at Tulane SIAA: 1-1-1 Pat) Dwyer m) Dutton (C) at Louisiana Tech at Southwestern Louisiana Jefferson College Baylor vs. Auburn (5) vs. Arkansas (13) at Mississippi State Tulane vs. Texas AGM (12) SIAA: 0-1-1 ald 8. Spencer (T) Southwestern Louisiana	L W W L L L L W W W W H: 3 W W W T T H: 4 W W W W W W W	0-11 6-0 -2 85-3 45-0 0-7 0-7 0-7 21-3 -0 20-2 26-0 45-6 50-0 0-7 12-7 0-0 45-6 50-0 0-7 12-7 0-0 40-0 7-7 -1 26-0 40-0 7-7 -1 -7 -7 -7 -7 -7 -7 -7 -7 -7 -7	A: 2-0-1	N: 1-1-1
Nov. 30 Dec. 9 912 acord: 4-3-0 ach James K. (1 ptain: Charles Oct. 5 Oct. 11 Oct. 19 Nov. 2 Nov. 9 Nov. 16 Nov. 28 913 acord: 6-1-2 ach James K. (1 ptain: T.W. (To Oct. 4 Oct. 11 Oct. 18 Oct. 23 Nov. 1 Nov. 8 Nov. 15 Nov. 22 Nov. 27 914 acord: 4-4-1 ach E.T. McDon ptain: George Sept. 27 Oct. 3 Oct. 10 Oct. 17	at Arkansas (6) Tulane SIAA: 1-3-0 Pat) Dwyer S. Reiley (T) Southwestern Louisiana Mississippi College Die Miss Mississippi State vs. Auburn (5) at Arkansas (6) at Tulane SIAA: 1-1-1 Pat) Dwyer m) Dutton (C) at Louisiana Tech at Southwestern Louisiana Jefferson College Baylor vs. Auburn (5) vs. Arkansas (13) at Mississippi State Tulane vs. Texas AGM (12) SIAA: D-1-1 ald 8. Spencer (T) Southwestern Louisiana Louisiana Tech Mississippi College Ole Miss	L W W W U L L L U W W W U U U U U U U U	0-11 6-0 -2 85-3 45-0 7-10 0-7 0-7 21-3 -0 20-2 26-0 45-6 50-0 0-7 12-7 0-0 45-6 50-0 0-7 12-7 0-0 40-0 7-1 24-0 60-0 14-0 60-0 14-0 0-21 34-0 0-2 14-0 0-2 14-0 0-2 14-0 0-2 14-0 0-2 14-0 0-2 14-0 0-2 14-0 0-2 14-0 0-2 14-0 0-2 14-0 0-2 14-0 0-2 14-0	A: 2-0-1	N: 1-1-1
Nov. 30 Dec. 9 912 acord: 4-3-0 ach James K. (I ptain: Charles Oct. 5 Oct. 11 Oct. 19 Nov. 2 Nov. 9 Nov. 16 Nov. 28 913 acord: 6-1-2 ach James K. (I ptain: T.W. (To Oct. 4 Oct. 11 Oct. 18 Oct. 23 Nov. 1 Nov. 8 Nov. 15 Nov. 22 Nov. 15 Nov. 27 914 acord: 4-4-1 ach E.T. McDon ptain: George Sept. 27 Oct. 3 Oct. 10 Oct. 17 Oct. 24	at Arkansas (6) Tulane SIAA: 1-3-0 Pat) Dwyer S. Reiley (T) Southwestern Louisiana Mississippi College Ole Miss Mississippi State vs. Auburn (5) at Arkansas (6) at Tulane SIAA: 1-1-1 Pat) Dwyer m) Dutton (C) at Louisiana Tech at Southwestern Louisiane Jefferson College Baylor vs. Auburn (5) vs. Arkansas (13) at Mississippi State Tulane vs. Texas AGM (12) SIAA: 0-1-1 ald 8. Spencer (T) Southwestern Louisiana Louisiana Tech Mississippi College Dle Miss Jefferson College	L W W W U L L L W W W W W U L U U U W W W W	0-11 6-0 -2 85-3 45-0 7-10 0-7 0-7 7-6 21-3 -0 20-2 26-0 45-6 50-0 0-7 12-7 -0 40-0 7-7 -2 -2 -2 -2 -2 -2 -2 -2 -2 -2	A: 2-0-1	N: 1-1-1
Nov. 30 Dec. 9 912 ecord: 4-3-0 ach James K. (I ptain: Charles Oct. 5 Oct. 11 Oct. 19 Nov. 2 Nov. 9 Nov. 16 Nov. 28 913 ecord: 6-1-2 ach James K. (I) ptain: T.W. (To Oct. 4 Oct. 11 Oct. 18 Oct. 23 Nov. 1 Nov. 8 Nov. 15 Nov. 22 Nov. 27 914 ecord: 4-4-1 ach Er. McDon ptain: Corregent Sept. 27 Oct. 3 Oct. 10 Oct. 17 Oct. 24 Oct. 31	at Arkansas (6) Tulane SIAA: 1-3-0 Pat) Dwyer S. Reliey (T) Southwestern Louisiana Mississispipi College Dle Miss Mississippi State vs. Auburn (5) at Arkansas (6) at Tulane SIAA: 1-1-1 Pat) Dwyer D Dutton (C) at Louisiana Tech at Southwestern Louisiana Jefferson College Baylor vs. Aukansas (13) at Mississippi State Tulane vs. Texas AGM (12) SIAA: 0-1-1 ald 8. Spencer (T) Southwestern Louisiana Louisiana Tech Mississispipi College Die Miss Jefferson College vs. Texas AGM (14)	L W W W U L L U W W W W W W W W U U W W W W	0-11 6-0 -2 85-3 45-0 7-10 0-7 0-7 21-3 -0-7 21-3 -0-7 21-3 -0-7 -0-0 -0-7 -0-7 -0-7 -0-0 -0-7 -0-7 -0-0 -0-7 -0-0 -0-7 -0-0 -0-7 -0-0 -0-7 -0-0 -0-0 -0-7 -0-0 -0-0 -0-0 -0-1 -0-0 -0-0 -0-0 -0-0 -0-1 -0-0-0 -0-0-0 -0-0 -0-0 -0-0 -0-0 -0-0 -0-0 -	A: 2-0-1	N: 1-1-1
Nov. 30 Dec. 9 912 acord: 4-3-0 ach James K. (I ptain: Charles Oct. 5 Oct. 11 Oct. 19 Nov. 2 Nov. 9 Nov. 16 Nov. 28 913 acord: 6-1-2 ach James K. (I ptain: T.W. (To Oct. 4 Oct. 11 Oct. 18 Oct. 23 Nov. 1 Nov. 8 Nov. 15 Nov. 22 Nov. 15 Nov. 27 914 acord: 4-4-1 ach E.T. McDon ptain: George Sept. 27 Oct. 3 Oct. 10 Oct. 17 Oct. 24	at Arkansas (6) Tulane SIAA: 1-3-0 Pat) Dwyer S. Reiley (T) Southwestern Louisiana Mississippi College Ole Miss Mississippi State vs. Auburn (5) at Arkansas (6) at Tulane SIAA: 1-1-1 Pat) Dwyer m) Dutton (C) at Louisiana Tech at Southwestern Louisiane Jefferson College Baylor vs. Auburn (5) vs. Arkansas (13) at Mississippi State Tulane vs. Texas AGM (12) SIAA: 0-1-1 ald 8. Spencer (T) Southwestern Louisiana Louisiana Tech Mississippi College Dle Miss Jefferson College	L W W W L L L U W W W W U L U U W W W W	0-11 6-0 -2 85-3 45-0 7-10 0-7 0-7 7-6 21-3 -0 20-2 26-0 45-6 50-0 0-7 12-7 -0 40-0 7-7 -2 -2 -2 -2 -2 -2 -2 -2 -2 -2	A: 2-0-1	N: 1-1-1

Captain: Alfred J.	Reid (FB)				
Oct. 1	Jefferson College	W	42-0		
Oct. 8	Mississippi College	W	14-0		
Oct. 15	at Ole Miss	W	28-0		
Oct. 22	vs. Georgia Tech (3)	L	7-36		
Oct. 29	Mississippi State	W	10-0		
Nov. 5	vs. Arkansas (13)	W	13-7		
Nov. 17	at Rice	L	0-6		
Nov. 25	Tulane	W	12-0		
1916					
Record: 7-1-2	SIAA: 2-1-1	H: 3	-0-1	A: 2-0-1	N: 2-1
Coach E.T. McDona	ald / I.R. Pray / D.X. Bible				
Captain: Phillip Co	ooper (T)				
Sept. 30	at Southwestern Louisia	ana W	24-0		
Oct. 7	Jefferson College	W	59-0		
Oct. 14	vs. Texas A&M (15)	W	13-0		
Oct. 21	Mississippi College	W	50-7		
Oct. 28	vs. Sewanee (3)	L	0-7		
Nov. 5	vs. Arkansas (13)	W	17-7		
Nov. 12	at Mississippi State	W	13-3		
Nov. 19	Ole Miss	W	41-0		
Nov. 24	Rice	Т	7-7		
Nov. 30	at Tulane	Т	14-14		
1917					
Record: 3-5-0	SIAA: 1-3-0	H: 2	-2	A: 1-0	N: 0-3

1915 Record: 6-2-0

Coach E.T. McDonald

1011					
Record: 3-5-0	SIAA: 1-3-0	H: 2-8	2	A: 1-0	N: 0-3
Coach Wayne Sutto	n				
Captain: Arthur (M	lickey) O'Quinn (E)				
Oct. 6	Southwestern Louisiana	W	20-6		
Oct. 13	at Ole Miss	W	52-7		
Oct. 20	vs. Sewanee (3)	L	0-3		
Oct. 27	vs. Texas A&M (16)	L	0-27		
Nov. 3	vs. Arkansas (13)	L	0-14		
Nov. 10	Mississippi College	W	34-0		
Nov. 17	Mississippi State	L	0-9		
Nov. 29	Tulane	L	6-28		

1918

NO TEAM (WORLD WAR I)

1919

1010						
Record: 6-2-0	SIAA: 2-2-0	H: 4-	1	A: 1-1	N: 1-0	
Coach Irving R. Pra	y .					
Captain: T.W. Dutto	on (C)					
Oct. 4	Southwestern Louisiana	W	39-0			
Oct. 11	Jefferson College	W	38-0			_
Oct. 18	Ole Miss	W	13-0			_
Oct. 25	vs. Arkansas (13)	W	20-0			_
Nov. 1	at Mississippi State	L	0-6			_
Nov. 8	Mississippi College	W	24-0			_
Nov. 15	Alabama	L	0-23			_
Nov. 22	at Tulane	W	27-6			_

1920

Record: 5-3-1	SIAA: 0-3-0	H: 4-2	A: 0-2-1	N: 1-0
Coach Branch Bocock				
. .	(00)			

Captain: Roy L. Benoit (QB)

Oct. 2	Jefferson College	W	81-0		
 Oct. 2	Louisiana Normal	W	34-0		
 Oct. 9	Spring Hill	W	40-0		
 Oct. 16	at Texas A&M	Т	0-0		
 Oct. 23	Mississippi State	L	7-12		
 Oct. 30	Mississippi College	W	41-9		
 Nov. 6	vs. Arkansas (13)	W	3-0		
 Nov. 13	at Alabama	L	0-21		
 Nov. 25	Tulane	L	0-21		

1921

Record: 6-1-1	SIAA: 2-1-1	H: 4-	0	A: 1-1	N: 1-0-1	
Coach Branch Boc	ock					
Captain: F.L. (Fritz	z) Spence (E)					
Oct. 8	Louisiana Normal	W	78-0			
Oct. 15	Texas A&M	W	6-0			
Oct. 22	Spring Hill	W	41-7			
Oct. 29	vs. Alabama (3)	Т	7-7			
Nov. 5	vs. Arkansas (13)	W	10-7			_
Nov. 12	Ole Miss	W	21-0			_
Nov. 19	at Tulane	L	0-21			_
Dec. 3	at Mississippi State	W	17-14			_



HISTORY / Year-by-Year Results

N: 0-1

N: 0-1

N: 1-0

N: 1-0

D Ν Ν Ν D Ν D D D

N: 2-0

N: 2-0

Ν Ν Ν D Ν

Ν D Ν D D Ν D D D D

1922						Nov. 12			0-23	
Record: 3-7-0		H: 3	-2	A: 0-3	N: 0-2	Nov. 24	Tulane	L	6-13	
Coach Irving R. Pr	-					1928				
Captain: E.L. (Tub			10.0			Record: 6-2-1	SIC: 3-1-1	H: 4	-0	A: 2-
Sept. 30	Louisiana Normal	W	13-0			Coach Russ Cohen				
Oct. 7 Oct. 14	Loyola at SMU	L	0-7 0-51			— Captain: Jess Tinsl	ley (T)			
Oct. 14	at Texas A&M	L	0-51				Southwestern Louisiar	na W	46-0	
Oct. 20	vs. Arkansas (13)	L	6-40				Louisiana College	W	41-0	
Nov. 2	Spring Hill	W	25-7				at Mississippi State (a	20) W	31-0	
Nov. 2	vs. Rutgers (17)	L	0-25				Spring Hill	W	30-7	
Nov. 10	at Alabama	L	3-47				vs. Arkansas (13)	L	0-7	
Nov. 10	Mississippi State	L	0-7				Ole Miss (HC)	W	19-6	
Nov. 10	Tulane (HC)	W	25-14				at Georgia	W	13-12	
1101.00		**	LJ 14			Nov. 29	at Tulane	Т	0-0	
1923						Dec. 8	at Alabama (9)	L	0-13	
Record: 3-5-1	SIC: 0-3-0	Н: З	-1	A: 0-2	N: 0-2-1	1000				
Coach Mike Donal			-	A. U L	N. 0 L 1	1929				
Captain: E.L. (Tub						Record: 6-3-0	SIC: 3-1-0	H: 5	-1	A: 1
Sept. 29	Louisiana Normal	w	40-0			Coach Russ Cohen				
Oct. 6	Southwestern Louisiana		7-3			Captain: Frank Ellis	s (T)			
Oct. 13	Spring Hill	W	33-0			Sept. 28	Louisiana College	W	58-0	
Oct. 10	Texas A&M	L	0-28			Oct. 5	Southwestern Louisiar		58-0	
Oct. 20	vs. Arkansas (13)	L	13-26			Oct. 12	Sewanee (HC)	W	27-14	
Nov. 2	vs. Mississippi College (a		0-0			Oct. 19	at Mississippi State (2	20) W	31-6	
			3-30			Oct. 26	Louisiana Tech	W	53-7	
Nov. 16 Nov. 24	vs. Alabama (18) at Tulane	L	3-30 0-20			Nov. 2	vs. Arkansas (13)	L	0-35	
		L	7-14			Nov. 9	at Duke	L	6-32	
Dec. 1	at Mississippi State	L	7-14			Nov. 16	Ole Miss	W	13-6	
1924						Nov. 28	Tulane	L	0-21	
					N 1 C					
Record: 5-4-0		H: 3	-1	A: 1-1	N: 1-2	1930				
Coach Mike Donal Contain: C.C. (Clif						Record: 6-4-0	SIC: 2-3-0	H: 5	-0	A: C
Captain: C.C. (Clif		141	7.0			Coach Russ Cohen				
Sept. 27	Spring Hill	W	7-6			Captain: Walter (D	obie) Reeves (HB)			
Oct. 4	Southwestern Louisiana		31-7			Sept. 20	S.D. Wesleyan	W	76-0	
Oct. 11	vs. Indiana (19)	W	20-14			Sept. 27	Louisiana Tech	W	71-0	
Oct. 18	at Rice	W	12-0			Oct. 4	Southwestern Louisian	na W	85-0	
Oct. 25	vs. Auburn (9)	L	0-3			Oct. 11	at South Carolina	L	6-7	
Nov. 1	vs. Arkansas (13)	L	7-10			Oct. 18	at Mississippi State (2	!O) L	6-8	
Nov. 8	at Georgia Tech	L	7-28				Sewanee (HC)	W	12-0	
	Louisiana Normal	W								
Nov. 15	Eodiorana norman	vv	40-0						27-12	
Nov. 15 Nov. 25	Tulane* (HC)	L	40-0 0-13			Nov. 1	vs. Arkansas (13)	W	27-12 6-0	
Nov. 25	Tulane* (HC)					Nov. 1 Nov. 8	vs. Arkansas (13) Ole Miss	W	6-0	
Nov. 25	Tulane* (HC)					Nov. 1 Nov. 8 Nov. 15	vs. Arkansas (13) Ole Miss at Alabama (18)	W W L	6-0 0-33	
Nov. 25 *First game in ⁻	Tulane* (HC)					Nov. 1 Nov. 8	vs. Arkansas (13) Ole Miss	W	6-0	
Nov. 25 *First game in ⁻ 1925	Tulane* (HC) Tiger Stadium		0-13	A: 1-0-1	N: 0-1	Nov. 1 Nov. 8 Nov. 15 Nov. 27	vs. Arkansas (13) Ole Miss at Alabama (18)	W W L	6-0 0-33	
Nov. 25 "First game in 1925 Record: 5-3-1	Tulane* (HC) Tiger Stadium SIC: 0-2-1	L	0-13	A: 1-0-1	N: 0-1	Nov. 1 Nov. 8 Nov. 15 Nov. 27	vs. Arkansas (13) Ole Miss at Alabama (18) at Tulane	W W L L	6-0 0-33 7-12	Δ. 1
Nov. 25 *First game in ' 1925 Record: 5-3-1 Coach Mike Donal	Tulane* (HC) Tiger Stadium SIC: 0-2-1 we	L	0-13	A: 1-0-1	N: 0-1	Nov. 1 Nov. 8 Nov. 15 Nov. 27 1931 Record: 5-4-0	vs. Arkansas (13) Ole Miss at Alabama (18)	W W L	6-0 0-33 7-12	A :]
Nov. 25 *First game in ' 1925 Record: 5-3-1 Coach Mike Donal	Tulane* (HC) Tiger Stadium SIC: 0-2-1	L	0-13	A: 1-0-1	N: 0-1	Nov. 1 Nov. 8 Nov. 15 Nov. 27 1931 Record: 5-4-0 Coach Russ Cohen	vs. Arkansas (13) Ole Miss at Alabama (18) at Tulane SIC: 2-2-0	W W L L	6-0 0-33 7-12	A: 1
Nov. 25 *First game in ' 1925 Record: 5-3-1 Coach Mike Donal Captain: Jonathau	Tulane* (HC) Tiger Stadium SIC: 0-2-1 Nue n Edward Steele (G)	L H: 4 W	0-13 - 2	A: 1-0-1	N: 0-1	Nov. 1 Nov. 8 Nov. 15 Nov. 27 1931 Record: 5-4-0 Coach Russ Cohen Captain: Edward Ki	vs. Arkansas (13) Ole Miss at Alabama (18) at Tulane SIC: 2-2-0 houry (T)	W U L H: 3	6-0 0-33 7-12 -1	A: 1
Nov. 25 First game in 1925 Record: 5-3-1 Coach Mike Donal Captain: Jonathau Sept. 26 Oct. 3	Tulane* (HC) Tiger Stadium SIC: 0-2-1 nue n Edward Steele (G) Louisiana Normal Southwestern Louisiana	L H: 4 W W	0-13 - 2 27-0 38-0	A: 1-0-1	N: D-1	Nov. 1 Nov. 8 Nov. 15 Nov. 27 1931 Record: 5-4-0 Coach Russ Cohen Captain: Edward Ki Sept. 26	vs. Arkansas (13) Ole Miss at Alabama (18) at Tulane SIC: 2-2-O houry (1) at TCU	W L L H: 3	6-0 0-33 7-12 -1 0-3	A: 1
Nov. 25 'First game in 1925 Record: 5-3-1 Coach Mike Donal Captain: Jonathau Sept. 26 Oct. 3 Oct. 10	Tulane* (HC) Tiger Stadium SIC: 0-2-1 Nue n Edward Steele (G) Louisiana Normal Southwestern Louisiana Alabama (HC)	L H: 4 W W	0-13 - 2 27-0 38-0 0-42	A: 1-0-1	N: 0-1	Nov. 1 Nov. 8 Nov. 15 Nov. 27 1931 Record: 5-4-0 Coach Russ Cohen Captain: Edward KI Sept. 26 Oct. 3	vs. Arkansas (13) Die Miss at Alabama (18) at Tulane SIC: 2-2-O houry (1) at TCU Spring Hill *	W L L H: 3	6-0 0-33 7-12 -1 0-3 35-0	A: 1
Nov. 25 'First game in ' 1925 Record: 5-3-1 Coach Mike Donal Captain: Jonathau Sept. 26 Oct. 3 Oct. 10 Oct. 17	Tulane* (HC) Tiger Stadium SIC: 0-2-1 Nue Edward Steele (6) Louisiana Normal Southwestern Louisiana Alabama (HC) LSU Freshman	L H: 4 W W L W	0-13 - 2 27-0 38-0 0-42 6-0	A: 1-0-1	N: 0-1	Nov. 1 Nov. 8 Nov. 15 Nov. 27 1931 Record: 5-4-0 Coach Russ Cohen Captain: Edward KU Sept. 26 Oct. 3 Oct. 10	vs. Arkansas (13) Ole Miss at Alabama (18) at Tulane SIC: 2-2-0 houry (1) at TCU Spring Hill * South Carolina (HC)	W L L H: 3	6-0 0-33 7-12 -1 0-3 35-0 19-12	A: 1
Nov. 25 First game in ' 1925 Record: 5-3-1 Coach Mike Donal Captain: Jonathan Sept. 26 Oct. 3 Oct. 10 Oct. 17 Oct. 24	Tulane* (HC) Tiger Stadium SIC: 0-2-1 Nue h Edward Steele (G) Louisiana Normal Southwestern Louisiana Alabama (HC) LSU Freshman at Tennessee	L H: 4 W W	0-13 - 2 27-0 38-0 0-42 6-0 0-0	A: 1-0-1	N: 0-1	Nov. 1 Nov. 8 Nov. 15 Nov. 27 1931 Record: 5-4-0 Coach Russ Cohen Captain: Edward Ki Sept. 26 Oct. 3 Oct. 10 Oct. 17	vs. Arkansas (13) Ole Miss at Alabama (18) at Tulane SIC: 2-2-0 houry (17) at TCU Spring Hill * South Carolina (HC) Mississippi State	W U L H: 3 H: 3 W W W	6-0 0-33 7-12 -1 0-3 35-0 19-12 31-0	A: 1
Nov. 25 First game in 1925 Record: 5-3-1 Coach Mike Donal Captain: Jonathan Sept. 26 Oct. 3 Oct. 10 Oct. 17 Oct. 24 Oct. 31	Tulane* (HC) Tiger Stadium SIC: 0-2-1 Nue hEdward Steele (G) Louisiana Normal Southwestern Louisiana Alabama (HC) LSU Freshman at Tennessee vs. Arkansas (13)	L H: 4 W W L W T L	0-13 - 2 27-0 38-0 0-42 6-0 0-0 0-12	A: 1-0-1	N: 0-1	Nov. 1 Nov. 8 Nov. 15 Nov. 27 1931 Record: 5-4-0 Coach Russ Cohen Captain: Edward Ki Sept. 26 Oct. 3 Oct. 10 Oct. 17 Oct. 24	vs. Arkansas (13) Ole Miss at Alabama (18) at Tulane SIC: 2-2-0 houry (1) at TCU Spring Hill * South Carolina (HC) Mississippi State vs. Arkansas (13)	W U L H: 3 H: 3 V W W W	6-0 0-33 7-12 -1 0-3 35-0 19-12 31-0 13-6	A: 1
Nov. 25 First game in 1925 Record: 5-3-1 Coach Mike Donal Captain: Jonathan Sept. 26 Oct. 3 Oct. 10 Oct. 17 Oct. 24 Oct. 31 Nov. 7	Tulane* (HC) Tiger Stadium SIC: 0-2-1 ne h Edward Steele (G) Louisiana Normal Southwestern Louisiana Alabama (HC) LSU Freshman at Tennessee vs. Arkansas (13) Rice	L W W L W T L W W	0-13 - 2 27-0 38-0 0-42 6-0 0-0 0-12 6-0	A: 1-0-1	N: D-1	Nov. 1 Nov. 8 Nov. 15 Nov. 27 1931 Record: 5-4-0 Coach Russ Cohen Captain: Edward Ki Sept. 26 Oct. 3 Oct. 17 Oct. 31	vs. Arkansas (13) Ole Miss at Alabama (18) at Tulane SIC: 2-2-0 houry (1) at TCU Spring Hill * South Carolina (HC) Mississippi State vs. Arkansas (13) Sewanee	W L L H: 3 U W W W W	6-0 0-33 7-12 -1 0-3 35-0 19-12 31-0 13-6 6-12	A: 1
Nov. 25 'First game in ' 1925 Record: 5-3-1 Cach Mike Donal Captain: Jonathau Sept. 26 Oct. 3 Oct. 10 Oct. 17 Oct. 24 Oct. 31 Nov. 7 Nov. 14	Tulane* (HC) Tiger Stadium SIC: 0-2-1 ne hEdward Steele (G) Louisiana Normal Southwestern Louisiana Alabama (HC) LSU Freshman at Tennessee vs. Arkansas (13) Rice at Loyola (N.O.)	L H: 4 W W L U W T L W W	0-13 -2 -2 -2 -2 -2 -2 -2 -2 -2 -2	A: 1-0-1	N: 0-1	Nov. 1 Nov. 8 Nov. 15 Nov. 27 1931 Record: 5-4-0 Coach Russ Cohen Captalin: Edward KI Sept. 26 Oct. 3 Oct. 17 Oct. 24 Oct. 31 Nov. 7	vs. Arkansas (13) Ole Miss at Alabama (18) at Tulane SIC: 2-2-O houry (1) at TCU Spring Hill * South Carolina (HC) Missispipi State vs. Arkansas (13) Sewanee at Army	W L L H: 3 U W W W W U L L	6-0 0-33 7-12 -1 0-3 35-0 19-12 31-0 13-6 6-12 0-20	A:]
Nov. 25 First game in 1925 Record: 5-3-1 Coach Mike Donal Captain: Jonathan Sept. 26 Oct. 3 Oct. 10 Oct. 17 Oct. 24 Oct. 31 Nov. 7	Tulane* (HC) Tiger Stadium SIC: 0-2-1 ne h Edward Steele (G) Louisiana Normal Southwestern Louisiana Alabama (HC) LSU Freshman at Tennessee vs. Arkansas (13) Rice	L W W L W T L W W	0-13 - 2 27-0 38-0 0-42 6-0 0-0 0-12 6-0	A: 1-0-1	N: 0-1	Nov. 1 Nov. 8 Nov. 15 Nov. 27 1931 Record: 5-4-0 Coach Russ Cohen Captain: Edward KI Sept. 26 Oct. 3 Oct. 10 Oct. 17 Oct. 31 Nov. 7 Nov. 7	vs. Arkansas (13) Ole Miss at Alabama (18) at Tulane SIC: 2-2-O houry (1) at TCU Spring Hill * South Carolina (HC) Mississippi State vs. Arkansas (13) Sewanee at Army at Ole Miss (20)	W U L H: 3 H: 3 W W W U L U W	6-0 0-33 7-12 -1 0-3 35-0 19-12 31-0 13-6 6-12 0-20 26-3	A: 1
Nov. 25 First game in ' 1925 Record: 5-3-1 Coach Mike Donal Captain: Jonathan Sept. 26 Oct. 3 Oct. 10 Oct. 17 Oct. 24 Oct. 31 Nov. 7 Nov. 14 Nov. 21	Tulane* (HC) Tiger Stadium SIC: 0-2-1 ne hEdward Steele (G) Louisiana Normal Southwestern Louisiana Alabama (HC) LSU Freshman at Tennessee vs. Arkansas (13) Rice at Loyola (N.O.)	L H: 4 W W L U W T L W W	0-13 -2 -2 -2 -2 -2 -2 -2 -2 -2 -2	A: 1-0-1	N: 0-1	Nov. 1 Nov. 8 Nov. 15 Nov. 27 1931 Record: 5-4-0 Coach Russ Cohen Captain: Edward Ki Sept. 26 Oct. 3 Oct. 10 Oct. 17 Oct. 24 Oct. 31 Nov. 7 Nov. 7 Nov. 7 Nov. 78	vs. Arkansas (13) Ole Miss at Alabama (18) at Tulane SIC: 2-2-O houry (1) at TCU Spring Hill * South Carolina (HC) Mississippi State vs. Arkansas (13) Sewanee at Army at Ole Miss (20) at Tulane	W L L H: 3 U W W W W U L L	6-0 0-33 7-12 -1 0-3 35-0 19-12 31-0 13-6 6-12 0-20	A: 1
Nov. 25 'First game in ' 1925 Record: 5-3-1 Coach Mike Donal Captain: Jonathan Sept. 26 Oct. 3 Oct. 10 Oct. 17 Oct. 24 Oct. 31 Nov. 7 Nov. 14 Nov. 21 1926	Tulane* (HC) Tiger Stadium SIC: 0-2-1 Nue h Edward Steele (G) Louisiana Normal Southwestern Louisiana Alabama (HC) LSU Freshman at Tennessee vs. Arkansas (13) Rice at Loyola (N.O.) Tulane	L H: 4 W W L U W T L W W U L	0-13 27-0 38-0 0-42 6-0 0-12 6-0 13-0 0-16			Nov. 1 Nov. 8 Nov. 15 Nov. 27 1931 Record: 5-4-0 Coach Russ Cohen Captain: Edward Ki Sept. 26 Oct. 3 Oct. 10 Oct. 17 Oct. 24 Oct. 31 Nov. 7 Nov. 7 Nov. 7 Nov. 78	vs. Arkansas (13) Ole Miss at Alabama (18) at Tulane SIC: 2-2-O houry (1) at TCU Spring Hill * South Carolina (HC) Mississippi State vs. Arkansas (13) Sewanee at Army at Ole Miss (20)	W U L H: 3 H: 3 W W W U L U W	6-0 0-33 7-12 -1 0-3 35-0 19-12 31-0 13-6 6-12 0-20 26-3	A: 1
Nov. 25 'First game in ' 1925 Record: 5-3-1 Coach Mike Donal Captain: Jonathan Sept. 26 Oct. 3 Oct. 10 Oct. 17 Oct. 24 Oct. 31 Nov. 7 Nov. 14 Nov. 21 1926 Record: 6-3-0	Tulane* (HC) Tiger Stadium SIC: 0-2-1 ne Medward Steele (G) Louisiana Normal Southwestern Louisiana Alabama (HC) LSU Freshman at Tennessee vs. Arkansas (13) Rice at Loyola (N.O.) Tulane SIC: 3-3-0	L H: 4 W W L U W T L W W	0-13 27-0 38-0 0-42 6-0 0-12 6-0 13-0 0-16	A: 1-0-1	N: 0-1	Nov. 1 Nov. 8 Nov. 15 Nov. 27 1931 Record: 5-4-0 Coach Russ Cohen Captain: Edward KI Sept. 26 Oct. 3 Oct. 17 Oct. 24 Oct. 31 Nov. 7 Nov. 7 Nov. 28 *First night gam	vs. Arkansas (13) Ole Miss at Alabama (18) at Tulane SIC: 2-2-O houry (1) at TCU Spring Hill * South Carolina (HC) Mississippi State vs. Arkansas (13) Sewanee at Army at Ole Miss (20) at Tulane	W U L H: 3 H: 3 W W W U L U W	6-0 0-33 7-12 -1 0-3 35-0 19-12 31-0 13-6 6-12 0-20 26-3	A: 1
Nov. 25 First game in ' 1925 Record: 5-3-1 Coach Mike Donal Captain: Jonathan Sept. 26 Oct. 3 Oct. 10 Oct. 17 Oct. 24 Oct. 31 Nov. 7 Nov. 14 Nov. 21 1926 Record: 6-3-0 Coach Mike Donal	Tulane* (HC) Tiger Stadium SIC: 0-2-1 nue Edward Steele (6) Louisiana Normal Southwestern Louisiana Alabama (HC) LSU Freshman at Tennessee vs. Arkansas (13) Rice at Loyola (N.O.) Tulane SIC: 3-3-0 nue	L H: 4 W W L U W T L W W U L	0-13 27-0 38-0 0-42 6-0 0-12 6-0 13-0 0-16			Nov. 1 Nov. 8 Nov. 15 Nov. 27 1931 Record: 5-4-0 Coach Russ Cohen Captain: Edward KI Sept. 26 Oct. 3 Oct. 10 Oct. 17 Oct. 24 Oct. 31 Nov. 7 Nov. 7 Nov. 14 Nov. 28 *First night gam 1932	vs. Arkansas (13) Ole Miss at Alabama (18) at Tulane SIC: 2-2-O houry (1) at TCU Spring Hill * South Carolina (HC) Mississippi State vs. Arkansas (13) Sewanee at Army at Ole Miss (20) at Tulane he in Tiger Stadium	W W L L K W W W U L L L U	6-0 0-33 7-12 -1 0-3 35-0 19-12 31-0 13-6 6-12 0-20 26-3 7-34	
Nov. 25 First game in ' 1925 Record: 5-3-1 Coach Mike Donal Captain: Jonathan Sept. 26 Oct. 3 Oct. 10 Oct. 17 Oct. 24 Oct. 31 Nov. 7 Nov. 7 Nov. 14 Nov. 21 1926 Record: 6-3-0 Coach Mike Donal Captain: L.T. (Bab	Tulane* (HC) Tiger Stadium SIC: 0-2-1 nue Edward Steele (6) Louisiana Normal Southwestern Louisiana Alabama (HC) LSU Freshman at Tennessee vs. Arkansas (13) Rice at Loyola (N.O.) Tulane SIC: 3-3-0 nue	L H: 4 W W L U W T L W W U L	0-13 27-0 38-0 0-42 6-0 0-12 6-0 13-0 0-16			Nov. 1 Nov. 8 Nov. 15 Nov. 27 1931 Record: 5-4-0 Coach Russ Cohen Captain: Edward KI Sept. 26 Oct. 3 Oct. 10 Oct. 11 Oct. 31 Nov. 7 Nov. 7 Nov. 74 Nov. 78 *First night gam 1932 Record: 6-3-1	vs. Arkansas (13) Ole Miss at Alabama (18) at Tulane SIC: 2-2-0 houry (1) at TCU Spring Hill * South Carolina (HC) Mississippi State vs. Arkansas (13) Sewanee at Army at Ole Miss (20) at Tulane he in Tiger Stadium	W U L H: 3 H: 3 W W W U L U W	6-0 0-33 7-12 -1 0-3 35-0 19-12 31-0 13-6 6-12 0-20 26-3 7-34	
Nov. 25 First game in ' 1925 Record: 5-3-1 Coach Mike Donal Captain: Jonathan Sept. 26 Oct. 3 Oct. 10 Oct. 17 Oct. 24 Oct. 31 Nov. 7 Nov. 14 Nov. 21 1926 Record: 6-3-0 Coach Mike Donal	Tulane* (HC) Tiger Stadium SIC: 0-2-1 nue Edward Steele (6) Louisiana Normal Southwestern Louisiana Alabama (HC) LSU Freshman at Tennessee vs. Arkansas (13) Rice at Loyola (N.O.) Tulane SIC: 3-3-0 nue	L H: 4 W W L U W T L W W U L	0-13 27-0 38-0 0-42 6-0 0-12 6-0 13-0 0-16			Nov. 1 Nov. 8 Nov. 15 Nov. 27 1931 Record: 5-4-0 Coach Russ Cohen Captain: Edward KI Sept. 26 Oct. 3 Oct. 10 Oct. 17 Oct. 24 Oct. 31 Nov. 7 Nov. 7 Nov. 14 Nov. 28 *First night gam 1932	vs. Arkansas (13) Ole Miss at Alabama (18) at Tulane SIC: 2-2-0 houry (1) at TCU Spring Hill * South Carolina (HC) Mississippi State vs. Arkansas (13) Sewanee at Army at Ole Miss (20) at Tulane he in Tiger Stadium	W W L L K W W W U L L L U	6-0 0-33 7-12 -1 0-3 35-0 19-12 31-0 13-6 6-12 0-20 26-3 7-34	
Nov. 25 First game in ' 1925 Record: 5-3-1 Coach Mike Donal Captain: Jonathan Sept. 26 Oct. 3 Oct. 10 Oct. 17 Oct. 24 Oct. 31 Nov. 7 Nov. 7 Nov. 14 Nov. 21 1926 Record: 6-3-0 Cach Mike Donal Captain: L.T. (Bab	Tulane* (HC) Tiger Stadium SIC: 0-2-1 NUE n Edward Steele (G) Louisiana Normal Southwestern Louisiana Alabama (HC) LSU Freshman at Tennessee vs. Arkansas (13) Rice at Loyola (N.0.) Tulane SIC: 3-3-0 NUE e) Godfrey (HB)	L H: 4 W W U U W T L W W H: 3 W	0-13 -2 27-0 38-0 0-42 6-0 0-12 6-0 0-12 6-0 13-0 0-16 -1			Nov. 1 Nov. 8 Nov. 15 Nov. 27 1931 Record: 5-4-0 Coach Russ Cohen Captain: Edward KI Sept. 26 Oct. 3 Oct. 10 Oct. 11 Oct. 31 Nov. 7 Nov. 7 Nov. 74 Nov. 78 *First night gam 1932 Record: 6-3-1	vs. Arkansas (13) Ole Miss at Alabama (18) at Tulane SIC: 2-2-O houry (1) at TCU Spring Hill * South Carolina (HC) Mississippi State vs. Arkansas (13) Sewanee at Army at Ole Miss (20) at Tulane he in Tiger Stadium SIC: 3-0-0 .(Biff) Jones	W W L L K W W W U L L L U	6-0 0-33 7-12 -1 0-3 35-0 19-12 31-0 13-6 6-12 0-20 26-3 7-34	
Nov. 25 First game in 1925 Record: 5-3-1 Coach Mike Donal Captain: Jonathan Sept. 26 Oct. 3 Oct. 10 Oct. 17 Oct. 24 Oct. 31 Nov. 7 Nov. 14 Nov. 14 Nov. 21 1926 Record: 6-3-0 Coach Mike Donal Captain: LT. (Bab Sept. 25	Tulane* (HC) Tiger Stadium SIC: 0-2-1 nue n Edward Steele (G) Louisiana Normal Southwestern Louisiana Alabama (HC) LSU Freshman at Tennessee vs. Arkansas (13) Rice at Loyola (N.O.) Tulane SIC: 3-3-0 nue e) Godfrey (HB) Louisiana Normal	L H: 4 W W U U W T L W W H: 3 W	0-13 -2 27-0 38-0 0-42 6-0 0-12 6-0 0-12 6-0 13-0 0-16 -1 47-0			Nov. 1 Nov. 8 Nov. 15 Nov. 27 1931 Record: 5-4-0 Coach Russ Cohen Captain: Edward KU Sept. 26 Oct. 3 Oct. 10 Oct. 17 Oct. 24 Oct. 31 Nov. 7 Nov. 14 Nov. 28 *First night gam 1932 Record: 6-3-1 Coach Lawrence M.	vs. Arkansas (13) Ole Miss at Alabama (18) at Tulane SIC: 2-2-O houry (1) at TCU Spring Hill * South Carolina (HC) Mississippi State vs. Arkansas (13) Sewanee at Army at Ole Miss (20) at Tulane he in Tiger Stadium SIC: 3-0-0 .(Biff) Jones	W W L L K K W W W U L L U U	6-0 0-33 7-12 -1 0-3 35-0 19-12 31-0 13-6 6-12 0-20 26-3 7-34	
Nov. 25 First game in 1925 Record: 5-3-1 Zoach Mike Donal Captain: Jonathan Sept. 26 Oct. 3 Oct. 10 Oct. 10 Oct. 17 Oct. 24 Oct. 31 Nov. 7 Nov. 14 Nov. 21 1926 Record: 6-3-0 Zoach Mike Donal Captain: LT. (Bab Sept. 25 Oct. 2	Tulane* (HC) Tiger Stadium SIC: 0-2-1 NUE In Edward Steele (G) Louisiana Normal Southwestern Louisiana Alabama (HC) LSU Freshman at Tennessee vs. Arkansas (13) Rice at Loyola (N.O.) Tulane SIC: 3-3-0 NUE e) Godfrey (HB) Louisiana Normal Southwestern Louisiana	L H: 4 W W L U W U L H: 3 H: 3 W W	0-13 27-0 38-0 0-42 6-0 0-12 6-0 13-0 0-16 -1 47-0 34-0			Nov. 1 Nov. 8 Nov. 15 Nov. 27 1931 Record: 5-4-0 Coach Russ Cohen Captain: Edward KI Sept. 26 Oct. 3 Oct. 10 Oct. 17 Oct. 24 Oct. 31 Nov. 7 Nov. 14 Nov. 28 *First night gam 1932 Record: 6-3-1 Coach Lawrence M. Captain: Walter Fle	vs. Arkansas (13) Ole Miss at Alabama (18) at Tulane SIC: 2-2-0 houry (1) at TCU Spring Hill * South Carolina (HC) Mississippi State vs. Arkansas (13) Sewanee at Army at Ole Miss (20) at Tulane le in Tiger Stadium SIC: 3-0-0 .(Biff) Jones aming (E)	W W L L H: 3 W W W W U L L L H: 3	6-0 0-33 7-12 -1 0-3 35-0 19-12 31-0 13-6 6-12 0-20 26-3 7-34 -1-1	
Nov. 25 'First game in 1925 Record: 5-3-1 Caach Mike Donal Captain: Jonathan Sept. 26 Oct. 3 Oct. 10 Oct. 17 Oct. 24 Oct. 31 Nov. 7 Nov. 14 Nov. 21 1926 Record: 6-3-0 Caach Mike Donal Captain: L.T. (Bab Sept. 25 Oct. 2 Oct. 9	Tulane* (HC) Tiger Stadium SIC: 0-2-1 Nue n Edward Steele (G) Louisiana Normal Southwestern Louisiana Alabama (HC) LSU Freshman at Tennessee vs. Arkansas (13) Rice at Loyola (N.O.) Tulane SIC: 3-3-0 Nue e) Godfrey (HB) Louisiana Normal Southwestern Louisiana Tennessee	L H: 4 W W L W W U H: 3 W W W L W	0-13 27-0 38-0 0-42 6-0 0-12 6-0 13-0 0-16 13-0 0-16 -1 -1			Nov. 1 Nov. 8 Nov. 15 Nov. 27 1931 Record: 5-4-0 Coach Russ Cohen Captain: Edward KI Sept. 26 Oct. 3 Oct. 10 Oct. 17 Oct. 24 Oct. 31 Nov. 7 Nov. 14 Nov. 28 *First night gam 1932 Record: 6-3-1 Coach Lawrence M. Captain: Walter Fle Sept. 24	vs. Arkansas (13) Ole Miss at Alabama (18) at Tulane SIC: 2-2-O houry (1) at TCU Spring Hill * South Carolina (HC) Mississipi State vs. Arkansas (13) Sewanee at Army at Ole Miss (20) at Tulane te in Tiger Stadium SIC: 3-0-0 .(Biff) Jones ming (E) TCU	W W L L H: 3 W W W U L L H: 3 T	6-0 0-33 7-12 -1 0-3 35-0 19-12 31-0 13-6 6-12 0-20 26-3 7-34 -1-1 3-3	
Nov. 25 'First game in ' 1925 Record: 5-3-1 Coach Mike Donal Captain: Jonathan Sept. 26 Oct. 3 Oct. 10 Oct. 17 Oct. 24 Oct. 31 Nov. 7 Nov. 14 Nov. 21 1926 Record: 6-3-0 Coach Mike Donal Captain: L.T. (Bab Sept. 25 Oct. 2 Oct. 9 Oct. 16 Oct. 23	Tulane* (HC) Tiger Stadium SIC: 0-2-1 NUE n Edward Steele (G) Louisiana Normal Southwestern Louisiana Alabama (HC) LSU Freshman at Tennessee vs. Arkansas (13) Rice at Loyola (N.0.) Tulane SIC: 3-3-0 NUE e) Godfrey (HB) Louisiana Normal Southwestern Louisiana Tennessee vs. Auburn (18) vs. Mississippi State (20)	L H: 4 W W L W W U H: 3 W W W L W	0-13 -2 27-0 38-0 0-42 6-0 0-12 6-0 13-0 13-0 0-16 -1 47-0 34-0 7-14 10-0 6-7			Nov. 1 Nov. 8 Nov. 15 Nov. 27 1931 Record: 5-4-0 Coach Russ Cohen Captain: Edward KI Sept. 26 Oct. 3 Oct. 10 Oct. 17 Oct. 24 Oct. 31 Nov. 7 Nov. 14 Nov. 28 *First night gam 1932 Record: 6-8-1 Coach Lawrence M, Captain: Walter Fle Sept. 24 Oct. 1	vs. Arkansas (13) Ole Miss at Alabama (18) at Tulane SIC: 2-2-O houry (1) at TCU Spring Hill * South Carolina (HC) Mississippi State vs. Arkansas (13) Sewanee at Army at Ole Miss (20) at Tulane te in Tiger Stadium SIC: 3-0-0 .(Biff) Jones aming (E) TCU at Rice	W U U H: 3 W W W W U U U U U U U U U U U U U U U	6-0 0-33 7-12 -1 0-3 35-0 19-12 31-0 13-6 6-12 0-20 26-3 7-34 -1-1 3-3 8-10	
Nov. 25 'First game in ' 1925 Record: 5-3-1 Coach Mike Donal Captain: Jonathan Sept. 26 Oct. 3 Oct. 10 Oct. 17 Oct. 24 Oct. 31 Nov. 7 Nov. 14 Nov. 21 1926 Record: 6-3-O Coach Mike Donal Captain: LT. (Bab Sept. 25 Oct. 2 Oct. 2 Oct. 16 Oct. 23 Oct. 30	Tulane* (HC) Tiger Stadium SIC: 0-2-1 nue hEdward Steele (G) Louisiana Normal Southwestern Louisiana Alabama (HC) LSU Freshman at Tennessee vs. Arkansas (13) Rice at Loyola (N.O.) Tulane SIC: 3-3-0 nue e) Godfrey (HB) Louisiana Normal Southwestern Louisiana Tennessee vs. Auburn (18) vs. Mississippi State (20 at Alabama	L H: 4 W W L W T L W W U L H: 3 · W U L U U L L	0-13 27-0 38-0 0-42 6-0 0-12 6-0 13-0 0-16 13-0 0-16 47-0 34-0 7-14 10-0 6-7 0-24			Nov. 1 Nov. 8 Nov. 15 Nov. 27 1931 Record: 5-4-0 Coach Russ Cohen Captain: Edward KI Sept. 26 Oct. 3 Oct. 10 Oct. 17 Oct. 24 Oct. 31 Nov. 7 Nov. 7 Nov. 14 Nov. 28 *First night gam 1932 Record: 6-3-1 Coach Lawrence M. Captain: Walter Fle Sept. 24 Oct. 1 Oct. 1 Oct. 2 Coach Lawrence M. Captain: Walter Fle Sept. 24 Oct. 1 Oct. 1 Oct. 8 Oct. 15	vs. Arkansas (13) Ole Miss at Alabama (18) at Tulane SIC: 2-2-0 houry (1) at TCU Spring Hill * South Carolina (HC) Mississippi State vs. Arkansas (13) Sewanee at Army at Ole Miss (20) at Tulane le in Tiger Stadium SIC: 3-0-0 .(Biff) Jones aming (E) TCU at Rice Spring Hill vs. Mississippi State (or vs. M	W U U H: 3 H: 3 W W W U U U U H: 3 T L W Z1] W	6-0 0-33 7-12 1 0-3 35-0 19-12 31-0 13-6 6-12 0-20 26-3 7-34 -1-1 3 -3 8-10 80-0 24-0	
Nov. 25 'First game in ' 1925 Record: 5-3-1 Coach Mike Donal Captain: Jonathan Sept. 26 Oct. 3 Oct. 10 Oct. 10 Oct. 17 Oct. 24 Oct. 31 Nov. 7 Nov. 14 Nov. 21 1926 Record: 6-3-O Coach Mike Donal Captain: L.T. (Bab Sept. 25 Oct. 2 Oct. 9 Oct. 16 Oct. 23 Oct. 30 Nov. 6	Tulane* (HC) Tiger Stadium SIC: 0-2-1 nue h Edward Steele (G) Louisiana Normal Southwestern Louisiana Alabama (HC) LSU Freshman at Tennessee vs. Arkansas (13) Rice at Loyola (N.O.) Tulane SIC: 3-3-0 nue e) Godfrey (HB) Louisiana Normal Southwestern Louisiana Tennessee vs. Auburn (18) vs. Missiesippi State (20) at Alabama at Arkansas (13)	L H: 4 W W L W W U L W W U L W W U L W W	C-13 27-0 38-0 0-42 6-0 0-12 6-0 13-0 0-16 13-0 0-16 47-0 34-0 7-14 10-0 6-7 0-24 14-0			Nov. 1 Nov. 8 Nov. 15 Nov. 27 1931 Record: 5-4-0 Coach Russ Cohen Captain: Edward KI Sept. 26 Oct. 3 Oct. 10 Oct. 17 Oct. 24 Oct. 31 Nov. 7 Nov. 14 Nov. 28 *First night gam 1932 Record: 6-3-1 Coach Lawrence M. Captain: Walter Fle Sept. 24 Oct. 1 Oct. 8 Oct. 15 Oct. 8	vs. Arkansas (13) Ole Miss at Alabama (18) at Tulane SIC: 2-2-O houry (1) at TCU Spring Hill * South Carolina (HC) Mississippi State vs. Arkansas (13) Sewanee at Army at Ole Miss (20) at Tulane to Ile Miss (20) at Tulane to Mississipi State (13)	W W L L H: 3 W W W U L L H: 3 H: 3 W W W W W W W W W W W W W	6-0 0-33 7-12 -1 0-3 35-0 19-12 31-0 13-6 6-12 0-20 26-3 7-34 -1-1 3-3 8-10 80-0 10-0 24-0 14-0	
Nov. 25 First game in 1925 Record: 5-3-1 Cach Mike Donal Captain: Jonathau Sept. 26 Oct. 3 Oct. 10 Oct. 10 Oct. 10 Oct. 17 Oct. 24 Oct. 31 Nov. 7 Nov. 14 Nov. 21 1926 Record: 6-3-0 Coach Mike Donal Captain: LT. (Bab Sept. 25 Oct. 2 Oct. 9 Oct. 16 Oct. 23 Oct. 30 Nov. 6 Nov. 13	Tulane* (HC) Tiger Stadium SIC: 0-2-1 Nue n Edward Steele (G) Louisiana Normal Southwestern Louisiana Alabama (HC) LSU Freshman at Tennessee vs. Arkansas (13) Rice at Loyola (N.O.) Tulane SIC: 3-3-0 Nue e) SIC: 3-3-0 Nue e) Godfrey (HB) Louisiana Normal Southwestern Louisiana Tennessee vs. Auburn (18) vs. Auburn (18) vs. Auburn (18) vs. Auburn (18) vs. Aubama at Arkansas (13) Ole Miss	L H: 4 W W L W W L H: 3 W W U L W W U L U W W	27-0 38-0 0-42 6-0 0-12 6-0 13-0 0-16 13-0 0-16 -1 -1 47-0 34-0 7-14 10-0 6-7 0-24 14-0 0-24 14-0 3-0			Nov. 1 Nov. 8 Nov. 15 Nov. 27 1931 Record: 5-4-0 Coach Russ Cohen Captain: Edward KI Sept. 26 Oct. 3 Oct. 10 Oct. 17 Oct. 24 Oct. 31 Nov. 7 Nov. 14 Nov. 28 *First night gam 1932 Record: 6-3-1 Coach Lawrence M. Captain: Walter Fle Sept. 24 Oct. 1 Oct. 15 Oct. 15 Oct. 22 Oct. 29	vs. Arkansas (13) Ole Miss at Alabama (18) at Tulane SIC: 2-2-O houry (1) at TCU Spring Hill * South Carolina (HC) Mississipipi State vs. Arkansas (13) Sewanee at Army at Ole Miss (20) at Tulane te in Tiger Stadium SIC: 3-0-0 .(Biff) Jones ming (E) TCU at Rice Spring Hill vs. Arkansas (13) Sewanee (HC)	W W L L H: 3 W W W W U L L H: 3 H: 3	6-0 0-33 7-12 -1 0-3 35-0 19-12 31-0 13-6 6-12 0-20 26-3 7-34 -1-1 3-3 8-10 80-0 24-0 14-0 38-0	
Nov. 25 First game in 1925 Record: 5-3-1 Coach Mike Donal Captain: Jonathan Sept. 26 Oct. 3 Oct. 10 Oct. 10 Oct. 10 Oct. 17 Oct. 24 Oct. 31 Nov. 7 Nov. 14 Nov. 21 1926 Record: 6-3-O Coach Mike Donal Captain: L.T. (Bab Sept. 25 Oct. 2 Oct. 9 Oct. 16 Oct. 23 Oct. 30 Nov. 6	Tulane* (HC) Tiger Stadium SIC: 0-2-1 nue h Edward Steele (G) Louisiana Normal Southwestern Louisiana Alabama (HC) LSU Freshman at Tennessee vs. Arkansas (13) Rice at Loyola (N.O.) Tulane SIC: 3-3-0 nue e) Godfrey (HB) Louisiana Normal Southwestern Louisiana Tennessee vs. Auburn (18) vs. Missiesippi State (20) at Alabama at Arkansas (13)	L H: 4 W W L W W U L W W U L W W U L W W	C-13 27-0 38-0 0-42 6-0 0-12 6-0 13-0 0-16 13-0 0-16 47-0 34-0 7-14 10-0 6-7 0-24 14-0			Nov. 1 Nov. 8 Nov. 15 Nov. 27 1931 Record: 5-4-0 Coach Russ Cohen Captain: Edward KI Sept. 26 Oct. 3 Oct. 10 Oct. 17 Oct. 24 Oct. 31 Nov. 7 Nov. 14 Nov. 28 *First night gam 1932 Record: 6-3-1 Coathain: Walter Fle Sept. 24 Oct. 1 Oct. 2 Oct. 15 Oct. 29	vs. Arkansas (13) Ole Miss at Alabama (18) at Tulane SIC: 2-2-O houry (1) at TCU Spring Hill * South Carolina (HC) Mississippi State vs. Arkansas (13) Sewanee at Army at Ole Miss (20) at Tulane te in Tiger Stadium SIC: 3-0-0 (Biff) Jones ming (E) TCU at Rice Spring Hill vs. Arkansas (13) Sewanee (HC) at South Carolina	W W L L H: 3 W W W W U L L H: 3 H: 3 W W W W W W W W W W W W W	6-0 0-33 7-12 -1 0-3 35-0 19-12 31-0 13-6 6-12 0-20 26-3 7-34 -1-1 3-3 8-10 80-0 24-0 14-0 38-0 6-0 24-0 14-0 38-0 6-0 24-0 14-0 38-0 6-0 24-0 1	
Nov. 25 'First game in ' 1925 Record: 5-3-1 Coach Mike Donal Captain: Jonathan Sept. 26 Oct. 3 Oct. 10 Oct. 17 Oct. 24 Oct. 31 Nov. 7 Nov. 14 Nov. 21 1926 Record: 6-3-O Caach Mike Donal Captain: LT. (Bab Sept. 25 Oct. 2 Oct. 16 Oct. 23 Oct. 10 Nov. 6 Nov. 13 Nov. 25	Tulane* (HC) Tiger Stadium SIC: 0-2-1 Nue n Edward Steele (G) Louisiana Normal Southwestern Louisiana Alabama (HC) LSU Freshman at Tennessee vs. Arkansas (13) Rice at Loyola (N.O.) Tulane SIC: 3-3-0 Nue e) SIC: 3-3-0 Nue e) Godfrey (HB) Louisiana Normal Southwestern Louisiana Tennessee vs. Auburn (18) vs. Auburn (18) vs. Auburn (18) vs. Auburn (18) vs. Aubama at Arkansas (13) Ole Miss	L H: 4 W W L W W L H: 3 W W U L W W U L U W W	27-0 38-0 0-42 6-0 0-12 6-0 13-0 0-16 13-0 0-16 -1 -1 47-0 34-0 7-14 10-0 6-7 0-24 14-0 0-24 14-0 3-0			Nov. 1 Nov. 8 Nov. 15 Nov. 27 1931 Record: 5-4-0 Coach Russ Cohen Captain: Edward KI Sept. 26 Oct. 3 Oct. 10 Oct. 17 Oct. 24 Oct. 31 Nov. 7 Nov. 14 Nov. 28 *First night gam 1932 Record: 6-3-1 Coach Lawrence M. Captain: Walter Fle Sept. 24 Oct. 1 Oct. 1 Oct. 8 Oct. 12 Oct. 29 Nov. 5 Nov. 12	vs. Arkansas (13) Ole Miss at Alabama (18) at Tulane SIC: 2-2-O houry (1) at TCU Spring Hill * South Carolina (HC) Mississippi State vs. Arkansas (13) Sewanee at Army at Ole Miss (20) at Tulane he in Tiger Stadium SIC: 3-O-O (Biff) Jones aming (E) TCU at Rice Spring Hill vs. Mississippi State (i vs. Arkansas (13) Sewanee (HC) at South Carolina at Centenary	W U L H: 3 H: 3 W W W W W U L L U U U U W U U W W U U U W W W U U U W W W U	6-0 0-33 7-12 1 0-3 35-0 19-12 31-0 13-6 6-12 0-20 26-3 7-34 - - - - - - - -	
Nov. 25 'First game in ' 1925 Record: 5-3-1 Coach Mike Donal Captain: Jonathau Sept. 26 Oct. 3 Oct. 10 Oct. 17 Oct. 24 Oct. 31 Nov. 7 Nov. 14 Nov. 21 1926 Record: 6-3-O Coach Mike Donal Captain: L1. (Bab Sept. 25 Oct. 2 Oct. 16 Oct. 23 Oct. 13 Nov. 6 Nov. 13 Nov. 25 1927	Tulane* (HC) Tiger Stadium SIC: 0-2-1 Tue n Edward Steele (G) Louisiana Normal Southwestern Louisiana Alabama (HC) LSU Freshman at Tennessee vs. Arkansas (13) Rice at Loyola (N.O.) Tulane SIC: 3-3-0 Tue e) Godfrey (HB) Louisiana Normal Southwestern Louisiana Tennessee vs. Auburn (18) vs. Mississippi State (20 at Alabama at Arkansas (13) Ole Miss at Tulane	L H: 4 W W U U W W L H: 3 W W U L W W W U L W W W W W W W W W W W W W	C-13 27-0 38-0 0-42 6-0 0-12 6-0 13-0 0-16 13-0 0-16 47-0 34-0 7-14 10-0 6-7 0-24 14-0 3-0 7-0	A: 1-2	N: 2-0	Nov. 1 Nov. 8 Nov. 15 Nov. 27 1931 Record: 5-4-0 Coach Russ Cohen Captain: Edward Ki Sept. 26 Oct. 3 Oct. 10 Oct. 17 Oct. 24 Oct. 31 Nov. 7 Nov. 14 Nov. 28 *First night gam 1932 Record: 6-3-1 Coach Lawrence M. Captain: Walter Fle Sept. 24 Oct. 1 Oct. 1 Oct. 2 Oct. 2 Oct. 2 Oct. 2 Oct. 2 Oct. 2 Oct. 2 Nov. 5 Nov. 12 Nov. 26	vs. Arkansas (13) Ole Miss at Alabama (18) at Tulane SIC: 2-2-0 houry (1) at TCU Spring Hill * South Carolina (HC) Mississippi State vs. Arkansas (13) Sewanee at Army at Ole Miss (20) at Tulane le in Tiger Stadium SIC: 3-0-0 .(Biff) Jones eming (E) TCU at Rice Spring Hill vs. Mississippi State (i vs. Arkansas (13) Sewanee (HC) at South Carolina at Centenary Tulane	W W L L W W W W U L L W W U U U W W U U U W W U U U W U U W W U U U W W U	6-0 0-33 7-12 1 1 1 1 1 1 1 1	
Nov. 25 'First game in' 1925 Record: 5-3-1 Coach Mike Donal Captain: Jonathau Sept. 26 Oct. 3 Oct. 10 Oct. 10 Oct. 17 Oct. 24 Oct. 31 Nov. 7 Nov. 14 Nov. 7 Nov. 14 Nov. 21 1926 Record: 6-3-O Coach Mike Donal Captain: LT. (Bab Sept. 25 Oct. 2 Oct. 16 Oct. 23 Oct. 30 Nov. 6 Nov. 13 Nov. 25 1927 Record: 4-4-1	Tulane* (HC) Tiger Stadium SIC: 0-2-1 Nue h Edward Steele (G) Louisiana Normal Southwestern Louisiana Alabama (HC) LSU Freshman at Tennessee vs. Arkansas (13) Rice at Loyola (N.O.) Tulane SIC: 3-3-0 Nue e) Godfrey (HB) Louisiana Normal Southwestern Louisiana Tennessee vs. Auburn (18) vs. Mississippi State (20) at Alabama at Arkansas (13) Die Miss at Tulane SIC: 2-3-1	L H: 4 W W L W W L H: 3 W W U L W W U L U W W	C-13 27-0 38-0 0-42 6-0 0-12 6-0 13-0 0-16 13-0 0-16 47-0 34-0 7-14 10-0 6-7 0-24 14-0 3-0 7-0			Nov. 1 Nov. 8 Nov. 15 Nov. 27 1931 Record: 5-4-0 Coach Russ Cohen Captain: Edward KI Sept. 26 Oct. 3 Oct. 10 Oct. 17 Oct. 24 Oct. 31 Nov. 7 Nov. 14 Nov. 28 *First night gam 1932 Record: 6-3-1 Coach Lawrence M. Captain: Walter Fle Sept. 24 Oct. 1 Oct. 1 Oct. 8 Oct. 12 Oct. 29 Nov. 5 Nov. 12	vs. Arkansas (13) Ole Miss at Alabama (18) at Tulane SIC: 2-2-O houry (1) at TCU Spring Hill * South Carolina (HC) Mississippi State vs. Arkansas (13) Sewanee at Army at Ole Miss (20) at Tulane he in Tiger Stadium SIC: 3-O-O (Biff) Jones aming (E) TCU at Rice Spring Hill vs. Mississippi State (i vs. Arkansas (13) Sewanee (HC) at South Carolina at Centenary	W U L H: 3 H: 3 W W W W W U L L U U U U W U U W W U U U W W W U U U W W W U	6-0 0-33 7-12 1 0-3 35-0 19-12 31-0 13-6 6-12 0-20 26-3 7-34 - - - - - - - -	
Nov. 25 First game in ' 1925 Record: 5-3-1 Coach Mike Donal Captain: Jonathan Sept. 26 Oct. 3 Oct. 10 Oct. 17 Oct. 24 Oct. 31 Nov. 7 Nov. 14 Nov. 21 1926 Record: 6-3-O Coach Mike Donal Captain: L.T. (Bab Sept. 25 Oct. 2 Oct. 2 Oct. 16 Oct. 23 Oct. 10 Nov. 6 Nov. 13 Nov. 25 1927 Record: 4-4-1 Coach Mike Donal	Tulane* (HC) Tiger Stadium SIC: 0-2-1 Tiger Stadium Edward Steele (6) Louisiana Normal Southwestern Louisiana Alabama (HC) LSU Freshman at Tennessee vs. Arkansas (13) Rice at Loyola (N.O.) Tulane SIC: 3-3-0 Nue e) Softrey (HB) Louisiana Normal Southwestern Louisiana Tennessee vs. Auburn (18) vs. Mississippi State (20 at Alabama at Arkansas (13) Ole Miss at Tulane SIC: 2-3-1 Nue	L H: 4 W W U U W W L H: 3 W W U L W W W U L W W W W W W W W W W W W W	C-13 27-0 38-0 0-42 6-0 0-12 6-0 13-0 0-16 13-0 0-16 47-0 34-0 7-14 10-0 6-7 0-24 14-0 3-0 7-0	A: 1-2	N: 2-0	Nov. 1 Nov. 8 Nov. 15 Nov. 27 1931 Record: 5-4-0 Coach Russ Cohen Captain: Edward KI Sept. 26 Oct. 3 Oct. 10 Oct. 17 Oct. 24 Oct. 31 Nov. 7 Nov. 7 Nov. 14 Nov. 28 *First night gam 1932 Record: 6-3-1 Captain: Walter Fle Sept. 24 Oct. 1 Oct. 15 Oct. 29 Nov. 5 Nov. 5 Nov. 26 Oct. 29	vs. Arkansas (13) Ole Miss at Alabama (18) at Tulane SIC: 2-2-0 houry (1) at TCU Spring Hill * South Carolina (HC) Mississippi State vs. Arkansas (13) Sewanee at Army at Ole Miss (20) at Tulane le in Tiger Stadium SIC: 3-0-0 .(Biff) Jones eming (E) TCU at Rice Spring Hill vs. Mississippi State (i vs. Arkansas (13) Sewanee (HC) at South Carolina at Centenary Tulane	W W L L W W W W U L L W W U U U W W U U U W W U U U W U U W W U U U W W U	6-0 0-33 7-12 1 1 1 1 1 1 1 1	
Nov. 25 First game in ' 1925 Record: 5-3-1 Coach Mike Donal Captain: Jonathan Sept. 26 Oct. 3 Oct. 10 Oct. 17 Oct. 24 Oct. 31 Nov. 7 Nov. 14 Nov. 21 1926 Record: 6-3-O Coach Mike Donal Captain: L.T. (Bab Sept. 25 Oct. 2 Oct. 2 Oct. 16 Oct. 23 Oct. 10 Nov. 6 Nov. 13 Nov. 25 1927 Record: 4-4-1 Coach Mike Donal	Tulane* (HC) Tiger Stadium SIC: 0-2-1 Tiger Stadium Edward Steele (6) Louisiana Normal Southwestern Louisiana Alabama (HC) LSU Freshman at Tennessee vs. Arkansas (13) Rice at Loyola (N.O.) Tulane SIC: 3-3-0 Nue e) Softrey (HB) Louisiana Normal Southwestern Louisiana Tennessee vs. Auburn (18) vs. Mississippi State (20 at Alabama at Arkansas (13) Ole Miss at Tulane SIC: 2-3-1 Nue	L H: 4 W W U U W W L H: 3 W W U L W W W U L W W W W W W W W W W W W W	C-13 27-0 38-0 0-42 6-0 0-12 6-0 13-0 0-16 13-0 0-16 47-0 34-0 7-14 10-0 6-7 0-24 14-0 3-0 7-0	A: 1-2	N: 2-0	Nov. 1 Nov. 8 Nov. 15 Nov. 27 1931 Record: 5-4-0 Coach Russ Cohen Captain: Edward KI Sept. 26 Oct. 3 Oct. 10 Oct. 17 Oct. 24 Oct. 31 Nov. 7 Nov. 14 Nov. 28 *First night gam 1932 Record: 6-3-1 Coath awrence M. Captain: Walter Fle Sept. 24 Oct. 1 Oct. 2 Nov. 5 Nov. 5 Nov. 5 Nov. 5 Nov. 28 Oct. 29 Nov. 5 Nov. 5 Nov. 12 Nov. 26 Dec. 17 1933	vs. Arkansas (13) Ole Miss at Alabama (18) at Tulane SIC: 2-2-O houry (1) at TCU Spring Hill * South Carolina (HC) Mississippi State vs. Arkansas (13) Sewanee at Army at Ole Miss (20) at Tulane te in Tiger Stadium SIC: 3-0-0 .(Biff) Jones ming (E) TCU at Rice Spring Hill vs. Mississippi State (i vs. Arkansas (13) Sewanea (HC) at South Carolina at Centenary Tulane Oregon	W W L L W W W W U L L H: 3 K W U U W U U W U U W U U U U U U U U U	6-0 0-33 7-12 0-3 35-0 19-12 31-0 13-6 6-12 0-20 26-3 7-34 -1-1 3-3 8-10 80-0 24-0 14-0 38-0 6-0 24-0 14-0 0-20 24-3 7-34 -1 -1 -1 -1 -1 -1 -1 -1 -1 -1	A:]
Nov. 25 "First game in " 1925 Record: 5-3-1 Coach Mike Donal Captain: Jonathan Sept. 26 Oct. 3 Oct. 10 Oct. 17 Oct. 24 Oct. 10 Oct. 17 Oct. 24 Oct. 10 Nov. 7 Nov. 14 Nov. 21 1926 Record: 6-3-O Coach Mike Donal Captain: L.T. (Bab Sept. 25 Oct. 2 Oct. 2 Oct. 30 Oct. 16 Oct. 23 Oct. 16 Oct. 23 Oct. 30 Nov. 6 Nov. 13 Nov. 25 1927 Record: 4-4-1 Coach Mike Donal Captain: L.T. (Bab	Tulane* (HC) Tiger Stadium SIC: 0-2-1 Tiger Stadium Edward Steele (6) Louisiana Normal Southwestern Louisiana Alabama (HC) LSU Freshman at Tennessee vs. Arkansas (13) Rice at Loyola (N.O.) Tulane SIC: 3-3-0 Nue e) Softrey (HB) Louisiana Normal Southwestern Louisiana Tennessee vs. Auburn (18) vs. Mississippi State (20 at Alabama at Arkansas (13) Ole Miss at Tulane SIC: 2-3-1 Nue	L H: 4 W W U U W W L H: 3 W W U L W W W U L W W W W W W W W W W W W W	C-13 27-0 38-0 0-42 6-0 0-12 6-0 13-0 0-16 13-0 0-16 47-0 34-0 7-14 10-0 6-7 0-24 14-0 3-0 7-0	A: 1-2	N: 2-0	Nov. 1 Nov. 8 Nov. 15 Nov. 27 1931 Record: 5-4-0 Coach Russ Cohen Captain: Edward KI Sept. 26 Oct. 3 Oct. 10 Oct. 11 Oct. 24 Oct. 31 Nov. 7 Nov. 74 Nov. 7 Nov. 74 Nov. 78 *First night gam 1932 Record: 6-3-1 Coach Lawrence M. Captain: Walter Fle Sept. 24 Oct. 1 Oct. 8 Oct. 12 Oct. 13 Nov. 5 Nov. 5 Nov. 5 Nov. 12 Nov. 28 Oct. 19 Oct. 29 Nov. 5 Nov. 12 Nov. 26 Dec. 17 1933 Record: 7-0-3	vs. Arkansas (13) Ole Miss at Alabama (18) at Tulane SIC: 2-2-O houry (1) at TCU Spring Hill * South Carolina (HC) Mississippi State vs. Arkansas (13) Sewanee at Army at Ole Miss (20) at Tulane te in Tiger Stadium SIC: 3-0-O (Biff) Jones eming (E) TCU at Rice Spring Hill vs. Arkansas (13) Sewanee (HC) at South Carolina at Centenary Tulane Oregon	W W L L W W W W U L L H: 3 K W U U W U U W U U W U U U U U U U U U	6-0 0-33 7-12 1 1 1 1 1 1 1 1	A:]
Nov. 25 First game in ' 1925 Record: 5-3-1 Coach Mike Donal Captain: Jonathan Sept. 26 Oct. 3 Oct. 10 Oct. 17 Oct. 24 Oct. 10 Oct. 17 Oct. 24 Oct. 10 Nov. 7 Nov. 14 Nov. 21 1926 Record: 6-3-O Coach Mike Donal Captain: L.T. (Bab Sept. 25 Oct. 2 Oct. 2 Oct. 2 Oct. 30 Oct. 16 Oct. 23 Oct. 16 Oct. 23 Oct. 30 Nov. 6 Nov. 13 Nov. 25 1927 Record: 4-4-1 Coach Mike Donal Captain: L.T. (Bab	Tulane* (HC) Tiger Stadium SIC: 0-2-1 NUE I Edward Steele (6) Louisiana Normal Southwestern Louisiana Alabama (HC) LSU Freshman at Tennessee vs. Arkansas (13) Rice at Loyola (N.O.) Tulane SIC: 3-3-0 NUE e) SIC: 3-3-0 NUE e) SIC: 3-3-0 NUE e) SIC: 3-3-0 NUE e) SIC: 3-3-0 NUE e) SUC: 3-3-0 NUE e) SUC: 3-3-0 NUE e) SUC: 3-3-0 NUE Southwestern Louisiana Tennessee vs. Auburn (18) vs. Mississippi State (20) at Alabama at Arkansas (13) DIe Miss at Tulane SIC: 2-3-1 NUE e) Godfrey (FB)	L H: 4 W W L W W U L W W U L W W U L U W W W H: 2 W	0-13 27-0 38-0 0-42 6-0 0-12 6-0 13-0 0-16 -1 47-0 34-0 7-14 10-0 6-7 0-24 14-0 7-0 3-0 7-0 -24 14-0 10-0 -24 14-0 -2-2 -1 -2-2	A: 1-2	N: 2-0	Nov. 1 Nov. 8 Nov. 15 Nov. 27 1931 Record: 5-4-0 Coach Russ Cohen Captain: Edward KI Sept. 26 Oct. 3 Oct. 10 Oct. 17 Oct. 24 Oct. 31 Nov. 7 Nov. 14 Nov. 28 *First night gam 1932 Record: 6-3-1 Coath awrence M. Captain: Walter Fle Sept. 24 Oct. 1 Oct. 2 Nov. 5 Nov. 5 Nov. 5 Nov. 5 Nov. 28 Oct. 29 Nov. 5 Nov. 5 Nov. 12 Nov. 26 Dec. 17 1933	vs. Arkansas (13) Ole Miss at Alabama (18) at Tulane SIC: 2-2-O houry (1) at TCU Spring Hill * South Carolina (HC) Mississippi State vs. Arkansas (13) Sewanee at Army at Ole Miss (20) at Tulane te in Tiger Stadium SIC: 3-0-O (Biff) Jones eming (E) TCU at Rice Spring Hill vs. Arkansas (13) Sewanee (HC) at South Carolina at Centenary Tulane Oregon	W W L L W W W W U L L H: 3 K W U U W U U W U U W U U U U U U U U U	6-0 0-33 7-12 0-3 35-0 19-12 31-0 13-6 6-12 0-20 26-3 7-34 -1-1 3-3 8-10 80-0 24-0 14-0 38-0 6-0 24-0 14-0 0-20 24-3 7-34 -1 -1 -1 -1 -1 -1 -1 -1 -1 -1	A: 1
Nov. 25 'First game in ' 1925 Record: 5-3-1 Coach Mike Donal Captain: Jonathan Sept. 26 Oct. 3 Oct. 10 Oct. 17 Oct. 24 Oct. 31 Nov. 7 Nov. 14 Nov. 21 1926 Record: 6-3-0 Coach Mike Donal Captain: L.T. (Bab Sept. 25 Oct. 2 Oct. 9 Oct. 16 Oct. 23 Oct. 30 Nov. 6 Nov. 13 Nov. 25 1927 Record: 4-4-11 Coach Mike Donal Captain: L.T. (Bab Sept. 25 Oct. 2 Oct. 30 Nov. 6 Nov. 13 Nov. 25 1927	Tulane* (HC) Tiger Stadium SIC: 0-2-1 NUE n Edward Steele (G) Louisiana Normal Southwestern Louisiana Alabama (HC) LSU Freshman at Tennessee vs. Arkansas (13) Rice at Loyola (N.0.) Tulane SIC: 3-3-0 NUE e) Godfrey (HB) Louisiana Normal Southwestern Louisiana Tennessee vs. Auburn (18) vs. Mississippi State (20 at Alabama at Arkansas (13) Oie Miss at Tulane SIC: 2-3-1 NUE e) Godfrey (FB) Louisiana Tech	L H: 4 W W L W W U L W W U L W W U L U W W W H: 2 W	0-13 27-0 38-0 0-42 6-0 0-12 6-0 13-0 0-16 -1 47-0 34-0 7-14 10-0 6-7 0-24 14-0 3-0 7-0 -24 14-0 3-0 -24 14-0 3-0 -24 14-0 -2-2 -1 -2 -2 -2 -2 -2 -2 -2 -2 -2 -2	A: 1-2	N: 2-0	Nov. 1 Nov. 8 Nov. 15 Nov. 27 1931 Record: 5-4-0 Coach Russ Cohen Captain: Edward KI Sept. 26 Oct. 3 Oct. 10 Oct. 11 Oct. 24 Oct. 31 Nov. 7 Nov. 74 Nov. 7 Nov. 74 Nov. 78 *First night gam 1932 Record: 6-3-1 Coach Lawrence M. Captain: Walter Fle Sept. 24 Oct. 1 Oct. 8 Oct. 12 Oct. 13 Nov. 5 Nov. 5 Nov. 5 Nov. 12 Nov. 28 Oct. 19 Oct. 29 Nov. 5 Nov. 12 Nov. 26 Dec. 17 1933 Record: 7-0-3	vs. Arkansas (13) Ole Miss at Alabama (18) at Tulane SIC: 2-2-O houry (1) at TCU Spring Hill * South Carolina (HC) Mississippi State vs. Arkansas (13) Sewanee at Army at Ole Miss (20) at Tulane to ID Miss (20) at Tulane to ID Miss (20) at Tulane to ID Miss (20) at Tulane to ID Miss (20) at Tulane to Mississippi State (10) vs. Arkansas (13) Sewanee (HC) at South Carolina at Centenary Tulane Oregon SEC: 3-O-2 .(Biff) Jones	W W L L W W W W U L L H: 3 K W U U W U U W U U W U U U U U U U U U	6-0 0-33 7-12 0-3 35-0 19-12 31-0 13-6 6-12 0-20 26-3 7-34 -1-1 3-3 8-10 80-0 24-0 14-0 38-0 6-0 24-0 14-0 0-20 24-3 7-34 -1 -1 -1 -1 -1 -1 -1 -1 -1 -1	A:]
Nov. 25 First game in 1925 Record: 5-3-1 Coach Mike Donal Captain: Jonathan Sept. 26 Oct. 3 Oct. 10 Oct. 17 Oct. 24 Oct. 31 Nov. 7 Nov. 14 Nov. 7 Nov. 14 Nov. 21 1926 Record: 6-3-O Coach Mike Donal Captain: LT. (Bab Sept. 25 Oct. 2 Oct. 16 Oct. 23 Oct. 10 Nov. 6 Nov. 13 Nov. 25 1927 Record: 4-4-1 Coach Mike Donal Captain: LT. (Bab Sept. 24 Oct. 1	Tulane* (HC) Tiger Stadium SIC: 0-2-1 Tue n Edward Steele (G) Louisiana Normal Southwestern Louisiana Alabama (HC) LSU Freshman at Tennessee vs. Arkansas (13) Rice at Loyola (N.0.) Tulane SIC: 3-3-0 Tue e) Godfrey (HB) Louisiana Normal Southwestern Louisiana Tennessee vs. Auburn (18) vs. Mississippi State (20 at Alabama at Arkansas (13) Ole Miss at Tulane SIC: 2-3-1 Tue e) Godfrey (FB) Louisiana Tech Southwestern Louisiana	L H: 4 W W T L W W W U L H: 3 W W W H: 2 W W W W	C-13 27-0 38-0 0-42 6-0 0-12 6-0 13-0 0-16 13-0 0-16 13-0 0-16 47-0 34-0 7-1 47-0 34-0 7-1 0-24 14-0 3-0 7-0 -24 14-0 3-0 7-0 -24 14-0 3-0 -24 14-0 -24 -1 -2 -2 -2 -2 -2 -2 -2 -2 -2 -2	A: 1-2	N: 2-0	Nov. 1 Nov. 8 Nov. 15 Nov. 27 1931 Record: 5-4-0 Coach Russ Cohen Captain: Edward Ki Sept. 26 Oct. 3 Oct. 17 Oct. 17 Oct. 31 Nov. 7 Nov. 14 Nov. 7 Nov. 7 Nov. 14 Nov. 28 *First night gam 1932 Record: 6-3-1 Coach Lawrence M. Captain: Walter Fle Sept. 24 Oct. 15 Oct. 22 Oct. 22 Oct. 22 Oct. 22 Oct. 22 Oct. 22 Oct. 23 Nov. 5 Nov. 5 Nov. 5 Nov. 12 Nov. 26 Dec. 17 1933 Record: 7-0-3 Coach Lawrence M.	vs. Arkansas (13) Ole Miss at Alabama (18) at Tulane SIC: 2-2-O houry (1) at TCU Spring Hill * South Carolina (HC) Mississippi State vs. Arkansas (13) Sewanee at Army at Ole Miss (20) at Tulane to ID Miss (20) at Tulane to ID Miss (20) at Tulane to ID Miss (20) at Tulane to ID Miss (20) at Tulane to Mississippi State (10) vs. Arkansas (13) Sewanee (HC) at South Carolina at Centenary Tulane Oregon SEC: 3-O-2 .(Biff) Jones	W W L L W W W W U L L H: 3 K W U U W U U W U U W U U U U U U U U U	6-0 0-33 7-12 0-3 35-0 19-12 31-0 13-6 6-12 0-20 26-3 7-34 -1-1 3-3 8-10 80-0 24-0 14-0 38-0 6-0 24-0 14-0 0-20 24-3 7-34 -1 -1 -1 -1 -1 -1 -1 -1 -1 -1	A:]
Nov. 25 First game in 1925 Record: 5-3-1 Coach Mike Donal Captain: Jonathan Sept. 26 Oct. 3 Oct. 10 Oct. 17 Oct. 24 Oct. 10 Oct. 17 Oct. 24 Oct. 10 Oct. 24 Oct. 24 Oct. 21 Nov. 7 Nov. 14 Nov. 21 1926 Record: 6-3-O Coach Mike Donal Captain: L.T. (Bab Sept. 25 Oct. 20 Oct. 30 Oct. 30 Oct. 30 Oct. 30 Oct. 30 Nov. 25 1927 Record: 4-4-1 Coach Mike Donal Captain: L.T. (Bab Sept. 24 Oct. 1 Coach Mike Donal Captain: L.T. (Bab Sept. 24 Oct. 1 Oct. 8	Tulane* (HC) Tiger Stadium SIC: 0-2-1 Tue Edward Steele (6) Louisiana Normal Southwestern Louisiana Alabama (HC) LSU Freshman at Tennessee vs. Arkansas (13) Rice at Loyola (N.O.) Tulane SIC: 3-3-0 NUE e) SGT: 3-3-0 NUE e) SGT: 3-3-0 NUE e) SGT: 4-3-1 Southwestern Louisiana Tennessee vs. Auburn (18) Vs. Mississippi State (20 at Alabama at Tulane SIC: 2-3-1 NUE e) SGT: 9-3-1 NUE e) SGT: 9-3-1	H: 4 W W U U U U U U U U U U U U U U U U U	0-13 27-0 38-0 0-42 6-0 0-12 6-0 13-0 0-16 -1 47-0 34-0 7-14 10-0 6-7 0-24 14-0 3-0 7-14 10-0 6-7 0-24 14-0 3-0 7-0 -1 45-0 52-0 0-0 9-0 9-0 9-0 9-0	A: 1-2	N: 2-0	Nov. 1 Nov. 8 Nov. 15 Nov. 27 1931 Record: 5-4-0 Coach Russ Cohen Captain: Edward KI Sept. 26 Oct. 3 Oct. 10 Oct. 17 Oct. 24 Oct. 31 Nov. 7 Nov. 14 Nov. 28 *First night gam 1932 Record: 6-3-1 Coach Lawrence M. Captain: Walter Fle Sept. 24 Oct. 1 Oct. 8 Oct. 15 Oct. 8 Oct. 15 Oct. 22 Oct. 29 Nov. 5 Nov. 12 Nov. 28 Record: 7-0-3 Coach Lawrence M.	vs. Arkansas (13) Ole Miss at Alabama (18) at Tulane SIC: 2-2-0 houry (1) at TCU Spring Hill * South Carolina (HC) Mississippi State vs. Arkansas (13) Sewanee at Army at Ole Miss (20) at Tulane to ID Miss (20) at Tulane in Tiger Stadium SIC: 3-0-0 (Biff) Jones aming (E) TCU at Rice Spring Hill vs. Arkansas (13) Sewanee (HC) at Cauth Carolina at Centenary Tulane Oregon SEC: 3-0-2 (Biff) Jones aming (E)	W W L L H: 3 W W W W U L L H: 3 H: 3 H: 5	6-0 0-33 7-12 -1 0-3 35-0 19-12 31-0 13-6 6-12 0-20 26-3 7-34 -1-1 3-3 8-10 80-0 24-0 14-0 38-0 6-0 0-6 0-6 0-6 0-2 0-2 0-2 0-2 0-2 0-2 0-2 0-2	A:]
Nov. 25 'First game in ' 1925 Record: 5-3-1 Coach Mike Donal Captain: Jonathan Sept. 26 Oct. 3 Oct. 10 Oct. 17 Oct. 24 Oct. 10 Oct. 17 Oct. 24 Oct. 10 Nov. 7 Nov. 14 Nov. 21 1926 Record: 6-3-OC Coach Mike Donal Captain: L.T. (Bab Sept. 25 Oct. 2 Oct. 30 Nov. 6 Nov. 13 Nov. 25 1927 Record: 4-4-1 Coach Mike Donal Captain: L.T. (Bab Sept. 24 Oct. 1 Oct. 1 Oct. 8 Oct. 1 Oct. 2 Oct. 1 Oct. 1 Oct. 1 Oct. 1 Oct. 2 Oct. 1 Oct. 2 Oct. 1 Oct. 2 Oct. 1 Oct. 2 Oct. 1 Oct. 2 Oct. 2 Oc	Tulane* (HC) Tiger Stadium SIC: 0-2-1 NUE I Edward Steele (G) Louisiana Normal Southwestern Louisiana Alabama (HC) LSU Freshman at Tennessee vs. Arkansas (13) Rice at Loyola (N.O.) Tulane SIC: 3-3-0 NUE e) Godfrey (HB) Louisiana Normal Southwestern Louisiana Tennessee vs. Auburn (18) vs. Mississippi State (20) at Alabama at Arkansas (13) Die Miss at Tulane SIC: 2-3-1 NUE e) Godfrey (FB) Louisiana Tech Southwestern Louisiana at Alabama at Alabama at Alabama at Alabama at Alabama at Alabama (9) vs. Auburn (18) at Mississippi State (20)	H: 4 W W U U W W U U H: 3 W W U U U U U U U U W W W W U U U U U	C-13 27-0 38-0 0-42 6-0 0-12 6-0 13-0 0-16 -1 47-0 34-0 0-16 -1 47-0 34-0 0-16 -1 47-0 34-0 0-16 -1 47-0 34-0 0-24 10-0 6-7 0-26	A: 1-2	N: 2-0	Nov. 1 Nov. 8 Nov. 15 Nov. 27 1931 Record: 5-4-0 Coach Russ Cohen Captain: Edward KI Sept. 26 Oct. 3 Oct. 10 Oct. 17 Oct. 24 Oct. 31 Nov. 7 Nov. 14 Nov. 28 *First night gam 1932 Record: 6-3-1 Coath Lawrence M. Captain: Walter Fle Sept. 24 Oct. 1 Oct. 29 Nov. 5 Nov. 5 Nov. 12 Oct. 29 Nov. 5 Nov. 12 Nov. 26 Oct. 17 1933 Record: 7-0-3 Coach Lawrence M. Captain: Jack Torra Coach Lawrence M. Oct. 17 1933 Record: 7-0-3 Coach Lawrence M. Coach Lawrence M. Coach Lawrence	vs. Arkansas (13) Ole Miss at Alabama (18) at Tulane SIC: 2-2-O houry (1) at TCU Spring Hill * South Carolina (HC) Mississippi State vs. Arkansas (13) Sewanee at Army at Ole Miss (20) at Tulane te in Tiger Stadium SIC: 3-0-O .(Biff) Jones ming (E) TCU at Rice Spring Hill vs. Mississippi State (i vs. Arkansas (13) Sewanee (HC) at South Carolina at Centenary Tulane Oregon SEC: 3-0-2 .(Biff) Jones ance (1) Rice Millsaps	W W L L H: 3 W W W U L L L H: 3 T L U W W U U W W U U U W W W W U U W W	6-0 0-33 7-12 0-3 35-0 19-12 31-0 13-6 6-12 0-20 26-3 7-34 -1-1 3-3 8-10 80-0 24-0 38-0 6-0 24-0 38-0 6-0 24-0 38-0 6-0 24-0 38-0 6-2 14-0 38-0 6-2 14-0 38-0 6-2 14	A: 1
Nov. 25 "First game in " 1925 Record: 5-3-1 Coach Mike Donal Captain: Jonathan Sept. 26 Oct. 30 Oct. 10 Oct. 17 Oct. 24 Oct. 10 Oct. 17 Oct. 24 Oct. 10 Nov. 7 Nov. 14 Nov. 21 1926 Record: 6-3-O Coach Mike Donal Captain: L.T. (Bab Sept. 25 Oct. 30 Oct. 30 Nov. 6 Nov. 13 Nov. 25 1927 Record: 4-4-1 Coach Mike Donal Captain: L.T. (Bab Sept. 24 Oct. 10 Oct. 11 Coach Mike Donal Captain: L.T. (Bab Sept. 24 Oct. 11 Coach Mike Donal Captain: L.T. (Bab Sept. 24 Oct. 11 Oct. 11 Oct. 11 Oct. 11 Oct. 12 Oct. 12 Oct. 12 Oct. 13 Nov. 25 1927	Tulane* (HC) Tiger Stadium SIC: 0-2-1 Tue Edward Steele (6) Louisiana Normal Southwestern Louisiana Alabama (HC) LSU Freshman at Tennessee vs. Arkansas (13) Rice at Loyola (N.O.) Tulane SIC: 3-3-0 NUE e) SGT: 3-3-0 NUE e) SGT: 3-3-0 NUE e) SGT: 4-3-1 Southwestern Louisiana Tennessee vs. Auburn (18) Vs. Mississippi State (20 at Alabama at Tulane SIC: 2-3-1 NUE e) SGT: 9-3-1 NUE e) SGT: 9-3-1	H: 4 W W U U U U U U U U U U U U U U U U U	0-13 27-0 38-0 0-42 6-0 0-12 6-0 13-0 0-16 -1 47-0 34-0 7-14 10-0 6-7 0-24 14-0 3-0 7-14 10-0 6-7 0-24 14-0 3-0 7-0 -1 45-0 52-0 0-0 9-0 9-0 9-0 9-0	A: 1-2	N: 2-0	Nov. 1 Nov. 8 Nov. 15 Nov. 27 1931 Record: 5-4-0 Coach Russ Cohen Captain: Edward KI Sept. 26 Oct. 3 Oct. 10 Oct. 17 Oct. 24 Oct. 31 Nov. 7 Nov. 14 Nov. 28 *First night gam 1932 Record: 6-3-1 Coach Lawrence M. Captain: Walter Fle Sept. 24 Oct. 1 Oct. 15 Oct. 15 Oct. 29 Nov. 5 Nov. 12 Nov. 28 *First night gam 1933 Record: 7-0-3 Coach Lawrence M. Captain: Jack Torra Sept. 30	vs. Arkansas (13) Ole Miss at Alabama (18) at Tulane SIC: 2-2-0 houry (1) at TCU Spring Hill * South Carolina (HC) Mississipipi State vs. Arkansas (13) Sewanee at Army at Ole Miss (20) at Tulane te in Tiger Stadium SIC: 3-0-0 (Biff) Jones ming (E) TCU at Rice Spring Hill vs. Arkansas (13) Sewanee (HC) at South Carolina at Centenary Tulane Oregon SEC: 3-0-2 (Biff) Jones ance (17) Rice	W W L L W W W W U L L H: 3 W W U U W U U W U U W U U W U U W W U U W W W U U W	6-0 0-33 7-12 0-3 35-0 19-12 31-0 13-6 6-12 0-20 26-3 7-34 0-20 26-0 26-0 26-0 26-0 0-20 26-0 2	A: 1

Year-by-Year Results Austory

	Nov. 4	South Carolina	W	30-7		D
	Nov. 18	Ole Miss	W	31-0		D
	Nov. 25 Dec. 2	vs. Mississippi State (21) at Tulane	T	21-6 7-7		
	Dec. 2 Dec. 9	Tennessee	W	7-0		
	DC0. 0	1011103300		10		0
_	34					
	ord: 7-2-2	SEC: 4-2-0	H: 3	-1-1	A: 3-1-1	N: 1-0
	h Lawrence N					
apta	ain: Bert Yate		-			
	Sept. 29 Oct. 6	at Rice SMU	T	9-9 14-14		D
	Oct. 13	Auburn (HC)	W	20-6		N
	Oct. 20	vs. Arkansas (13)	W	16-0		
	Oct. 27	at Vanderbilt	W	29-0		D
	Nov. 3	Mississippi State	W	25-3		N
	Nov. 10	at George Washington	W	6-0		D
	Nov. 17	at Ole Miss (20)	W	14-0		D
	Dec. 1	Tulane	L	12-13		D
	Dec. 8	at Tennessee	L	13-19		D
	Dec. 15	Oregon	W	14-13		D
~	35					
EC ec	ional Cham CHAMPIO ord: 9-2-0 h Bernie H. M	SEC: 5-0-0	H: 4	-1	A: 4-0	N: 1-1
	ain: W.J. Barr					
	Sept. 28	Rice	L	7-10		Ν
_	Oct. 5	Texas	W	18-6		Ν
	Oct. 12	at Manhattan	W	32-0		D
	Oct. 19	vs. Arkansas (13)	W	13-7		D
	Oct. 26	at Vanderbilt	W	7-2		D
	Nov. 2	Auburn (HC)	W	6-0		D
	Nov. 9	Mississippi State	W	28-13		D
	Nov. 16	at Georgia	W	13-0		D
	Nov. 23	Southwestern Louisiana	W	56-0		D
	Nov. 30	at Tulane ew Orleans, La.	W	41-0		D
- 3	Jan. l	тси	L	2-3	35,000	D
_	36 ional Cham	nione (Williamson Baga	rinl			
ati EC ec		SEC: 6-0-0	rin) H: 6	-0	A: 1-0-1	N: 2-1
ati EC ec	ional Cham CHAMPIO ord: 9-1-1	NS SEC: 6-0-0 pore		-0	A: 1-0-1	N: 2-1
ati EC ec	ional Cham CHAMPIO ord: 9-1-1 h Bernie H. M	NS SEC: 6-0-0 pore		-0 20-7	A: 1-0-1	N: 2-1 N
ati EC ec	ional Cham CHAMPIO ord: 9-1-1 h Bernie H. M ain: Bill May	SEC: 6-0-0 Doore (QB-FB)	H: 6		A: 1-0-1	
ati EC ec	ional Cham CHAMPIO ord: 9-1-1 h Bernie H. Ma ain: Bill May I Sept. 26	NS SEC: 6-0-0 oore (QB-FB) Rice	H: 6 W	20-7	A: 1-0-1	N
ati EC ec	ional Cham CHAMPIO ord: 9-1-1 h Bernie H. M ain: Bill May Sept. 26 Oct. 3	NS SEC: 6-0-0 pore (QB-FB) Rice at Texas	H: 6 W T	20-7 6-6	A: 1-0-1	N D
ati EC pac apta	ional Cham CHAMPIO ord: 9-1-1 h Bernie H. M. ain: Bill May I Sept. 26 Oct. 3 Oct. 3 Oct. 10 Oct. 17 Oct. 24	NS SEC: 6-0-0 Doore (QB-FB) Rice at Texas Georgia Ole Miss vs. Arkansas (13)	H: 6 W T W W	20-7 6-6 47-7 13-0 19-7	A: 1-0-1	N D N D
ati EC pac apta	CHAMPIO ord: 9-1-1 h Bernie H. M. ain: Bill May I Sept. 26 Oct. 3 Oct. 10 Oct. 17 Oct. 24 Oct. 31	NS SEC: 6-0-0 pore (QB-FB) Rice at Texas Georgia Ole Miss vs. Arkansas (13) at Vanderbilt	H: 6 W T W W W	20-7 6-6 47-7 13-0 19-7 19-0	A: 1-0-1	N D N D D
ati EC pac apta 13	CHAMPIO ord: 9-1-1 h Bernie H. M. ain: Bill May (Sept. 26 Oct. 3 Oct. 10 Oct. 17 Oct. 24 Oct. 31 Nov. 7	NS SEC: 6-0-0 pore (QB+FB) Rice at Texas Georgia Ole Miss vs. Arkansas (13) at Vanderbilt Mississippi State (HC)	H: 6 W T W W W W	20-7 6-6 47-7 13-0 19-7 19-0 12-0	A: 1-0-1	N D N D D D
ati EC pac apta	ional Cham CHAMPIO ord: 9-1-1 h Bernie H. Main: Bill May I Sept. 26 Oct. 3 Oct. 10 Oct. 17 Oct. 17 Oct. 24 Oct. 31 Nov. 7 Nov. 14	NS SEC: 6-0-0 pore (QB-F8) Rice at Texas Georgia Die Miss vs. Arkansas (13) at Vanderbilt Missispipi State (HC) vs. Auburn (9)	H: 6 W T W W W W W	20-7 6-6 47-7 13-0 19-7 19-0 12-0 19-6	A: 1-0-1	N D N D D D D
ati EC pac apta 13 B 7 7	ional Cham CHAMPIO ord: 9-1-1 h Bernie H. May Sept. 26 Oct. 3 Oct. 10 Oct. 17 Oct. 24 Oct. 31 Nov. 7 Nov. 14 Nov. 21	NS SEC: 6-0-0 oore (QB-FB) Rice at Texas Georgia Ole Miss vs. Arkansas (13) at Vanderbilt Mississippi State (HC) vs. Auburn (9) Southwestern Louisiana	H: 6 W T W W W W W W	20-7 6-6 47-7 13-0 19-7 19-0 12-0 19-6 93-0	A: 1-0-1	N D N D D D D D D D D
ati EC pac apta 13 8 7 7 5	ional Cham CHAMPIO ord: 9-1-1 h Bernie H. Ma in: Bill May Oct. 3 Oct. 26 Oct. 3 Oct. 10 Oct. 17 Oct. 24 Oct. 31 Nov. 7 Nov. 14 Nov. 21 Nov. 28	NS SEC: 6-0-0 oore (QB-FB) Rice at Texas Georgia Ole Miss vs. Arkansas (13) at Vanderbilt Mississippi State (HC) vs. Auburn (9) Southwestern Louisiana #19 Tulane	H: 6 W T W W W W W	20-7 6-6 47-7 13-0 19-7 19-0 12-0 19-6	A: 1-0-1	N D N D D D D
ati EC pac apta 13 8 7 7 5 2 2 2 2 2	ional Cham CHAMPIO ord: 9-1-1 h Bernie H. Main: Bill May I Sept. 26 Oct. 3 Oct. 10 Oct. 17 Oct. 24 Oct. 31 Nov. 7 Nov. 14 Nov. 21 Nov. 28 ar Bowl - N Jan. 1	NS SEC: 6-0-0 oore (QB-FB) Rice at Texas Georgia Ole Miss vs. Arkansas (13) at Vanderbilt Mississippi State (HC) vs. Auburn (9) Southwestern Louisiana	H: 6 W T W W W W W W	20-7 6-6 47-7 13-0 19-7 19-0 12-0 19-6 93-0	A: 1-0-1	N D N D D D D D D D D
ati EC pac apta 13 7 7 7 5 9 9	ional Cham CHAMPIO ord: 9-1-1 h Bernie H. Ma ain: Bill May I Sept. 26 Oct. 3 Oct. 10 Oct. 17 Oct. 21 Oct. 31 Nov. 7 Nov. 14 Nov. 21 Nov. 28 ar Bowl - N Jan. 1 37	NS SEC: 6-0-0 oore (QB-FB) Rice at Texas Georgia Ole Miss vs. Arkansas (13) at Vanderbilt Mississippi State (HC) vs. Auburn (9) Southwestern Louisiana #19 Tulane lew Orleans, La. #6 Santa Clara	H: 6 W T W W W W W W W U L	20-7 6-6 47-7 13-0 19-7 19-0 12-0 19-6 93-0 33-0 14-21	38,483	N D N D D D D D D D D
ati EC pac apta 13 7 7 7 5 2 9 9 9 9 9	ional Cham CHAMPIO ord: 91-1 h Bernie H. M ain: Bill May Sept. 26 Oct. 3 Oct. 10 Oct. 17 Oct. 24 Oct. 31 Nov. 7 Nov. 21 Nov. 21 Nov. 22 ar Bowl - N Jan. 1 37 ord: 9-2-0	NS SEC: 6-0-0 pore (QB-FB) Rice at Texas Georgia Ole Miss vs. Arkansas (13) at Vanderbilt Mississippi State (HC) vs. Auburn (9) Southwestern Louisiana #19 Tulane ew Orleans, La. #6 Santa Clara	H: 6 W T W W W W W W W W	20-7 6-6 47-7 13-0 19-7 19-0 12-0 19-6 93-0 33-0 14-21		N D N D D D D D D D D D
ati EC pac apta 13 7 7 5 2 9 9 9 9 9 9 9	ional Cham CHAMPIO ord: 9-1-1 h Bernie H. M ain: Bill May I Sept. 26 Oct. 3 Oct. 10 Oct. 10 Oct. 10 Oct. 24 Oct. 31 Nov. 7 Nov. 14 Nov. 28 ar Bowl - N Jan. 1 37 ord: 9-2-0 h Bernie H. M	NS SEC: 6-0-0 Dore (QB+FB) Rice at Texas Georgia Ole Miss vs. Arkansas (13) at Vanderbilt Mississippi State (HC) vs. Auburn (9) Southwestern Louisiana #19 Tulane lew Orleans, La. #6 Santa Clara	H: 6 W T W W W W W W W U L	20-7 6-6 47-7 13-0 19-7 19-0 12-0 19-6 93-0 33-0 14-21	38,483	N D N D D D D D D D D
ati EC pac apta 13 7 7 5 2 9 9 9 9 9 9 9	ional Cham CHAMPIO ord: 9-1-1 h Bernie H. Main: Bill May I Sept. 2:6 Oct. 3 Oct. 10 Oct. 10 Oct. 2:4 Nov. 7 Nov. 14 Nov. 21 Nov. 28 Nov. 28 Ar Bowl - N Jan. 1 37 ord: 9-2-0 h Bernie H. M ain: Art (Slick	NS SEC: 6-0-0 poore (QB-FB) Rice at Texas Georgia Dle Miss vs. Arkansas (13) at Vanderbilt Mississippi State (HC) vs. Auburn (9) Southwestern Louisiana #19 Tulane lew Orleans, La. #6 Santa Clara SEC: 5-1-0 poore i) Morton (HB-TB)	H: 6 W T W W W W W W U H: 7	20-7 6-6 13-0 19-7 19-0 19-0 19-6 93-0 33-0 14-21	38,483	N N D D D D D D D N: 0-1
ati EC pac apta 13 7 7 9 9 9	ional Cham CHAMPIO ord: 9-1-1 h Bernie H. Main: Bill May I Sept. 260 Oct. 3 Oct. 10 Oct. 17 Oct. 24 Oct. 31 Oct. 24 Oct. 31 Oct. 24 Oct. 31 Nov. 7 Nov. 7 Nov. 14 Nov. 21 Nov. 28 ar Bowl - N Jan. 1 S7 Ord: 9-2-0 h Bernie H. Main: Art (Slick Sept. 25	NS SEC: 6-0-0 pore (QB-F8) Rice at Texas Georgia Ole Miss vs. Arkansas (13) at Vanderbilt Mississipi State (HC) vs. Auburn (9) Southwestern Louisiana #19 Tulane lew Orleans, La. #6 Santa Clara SEC: 5-1-0 pore) Morton (HB-TB) Florida	H: 6 W T W W W W W W H: 7 K	20-7 6-6 47-7 13-0 19-7 19-0 12-0 19-6 93-0 33-0 19-6 14-21	38,483	N D N D D D D D D D D D D D D N N N N N D N D N D N D N D N D N D N D N D N D N D N D D D D D D D D D D D D D
ati EC pac apta 13 7 7 5 2 9 9 9 9 9 9 9	ional Cham CHAMPIO ord: 9-1-1 h Bernie H. Main: Bill May I Sept. 26 Oct. 3 Oct. 10 Oct. 17 Oct. 21 Oct. 31 Nov. 7 Nov. 14 Nov. 21 Nov. 28 ar Bowl - N Jan. 1 37 ord: 9-2-O h Bernie H. Ma in: Art (Sick 25 Oct. 2	SEC: 6-0-0 oore (QB-FB) Rice at Texas Georgia Die Miss vs. Arkansas (13) at Vanderbilt Mississippi State (HC) vs. Auburn (9) Southwestern Louisiana #19 Tulane Hew Orleans, La. #6 Santa Clara SEC: 5-1-0 oore J Morton (HB-TB) Florida Texas	H: 6 W T W W W W W U U H: 7 C H: 7 C	20-7 6-6 47-7 13-0 19-7 19-0 19-6 93-0 33-0 19-6 93-0 14-21 0 14-21	38,483	N D N D D D D D D D D N N N N N N N N N N N N N
ati EC pac apta 13 7 7 5 2 9 9 9 9 9 9 9	ional Cham CHAMPIO ord: 9-1-1 h Bernie H. Main: Bill May I Sept. 266 Oct. 3 Oct. 10 Oct. 17 Oct. 17 Oct. 24 Oct. 31 Nov. 7 Nov. 21 Nov. 21 Nov. 22 Nov. 21 Nov. 28 ar Bowl - N Jan. 1 37 ord: 9-2-0 h Bernie H. Main: Art (Slick Sept. 25 Oct. 2 Oct. 9	NS SEC: 6-0-0 pore (QB+FB) Rice at Texas Georgia Ole Miss vs. Arkansas (13) at Vanderbilt Mississippi State (HC) vs. Auburn (9) Southwestern Louisiana #19 Tulane H19 Tulane H29 Tulane Exe Orleans, La. #6 Santa Clara SEC: 5-1-0 pore Di Morton (HB-TB) Florida Texas at Rice	H: 6 W T W W W W W H: 7 H: 7	20-7 6-6 13-0 19-7 19-0 19-0 93-0 33-0 33-0 14-21 14-21 19-0 9-0 9-0 13-0	38,483	N D N D D D D D D D N N N D
ati EC eccipacianta 13 7 7 9 9 9 9	ional Cham CHAMPIO ord: 9-1-1 h Bernie H. M ain: Bill May I Sept. 2:6 Oct. 3 Oct. 10 Oct. 10 Oct. 10 Oct. 24 Oct. 31 Nov. 7 Nov. 14 Nov. 28 ar Bowl - N Jan. 1 37 ord: 9-2-0 h Bernie H. M ain: Art (Slick Sept. 25 Oct. 2 Oct. 2 Oct. 2 Oct. 16	NS SEC: 6-0-0 Dore (QB+FB) Rice at Texas Georgia Ole Miss vs. Arkansas (13) at Vanderbilt Mississippi State (HC) vs. Auburn (9) Southwestern Louisiana #19 Tulane ewo Orleans, La. #6 Santa Clara SEC: 5-1-0 Dore D) Morton (HB-TB) Florida Texas at Rice Ole Miss	H: 6 W W W W W W W H: 7 H: 7 W W W	20-7 6-6 13-0 19-7 19-0 19-6 93-0 33-0 33-0 14-21 • • • • • • • • • • • •	38,483	N D N D D D D D D N N N N N N N N N N N N N
ati EC pac apta L3 3 7 7 5 2 9 9 9 9	ional Cham CHAMPIO ord: 9-1-1 h Bernie H. Main: Bill May I Sept. 2:6 Oct. 3 Oct. 10 Oct. 10 Oct. 2:4 Nov. 7 Nov. 14 Nov. 21 Nov. 28 Ar Bowl - N Jan. 1 37 Ord: 9-2-0 h Bernie H. Main: Art (Slick Sept. 2:5 Oct. 2 Oct. 9 Oct. 9 Oct. 9	NS SEC: 6-0-0 oore (QB-FB) Rice at Texas Georgia Dle Miss vs. Arkansas (13) at Vanderbilt Mississippi State (HC) vs. Auburn (9) Southwestern Louisiana #19 Tulane lew Orleans, La. #6 Santa Clara SEC: 5-1-0 oore Diorida Texas at Rice Dle Miss at #20 Vanderbilt	H: 6	20-7 6-6 47-7 13-0 19-7 19-0 12-0 9-0 33-0 33-0 33-0 14-21 14-21 19-0 9-0 13-0 13-0 13-0 6-7	38,483	N D N D D D D D D D D D N: D-1 N N D N D D
ati EC paclapta 13 B 7 7 5 2 9 9 9 9 9 13 7 7 5 2 9 9 13 8 9 13 8 7 7 5 2 9 13 8 9 13 8 13 8 7 7 5 12 9 10 10 10 10 10 10 10 10 10 10 10 10 10	ional Cham CHAMPIO ord: 9-1-1 h Bernie H. Main: Bill May I Sept. 260 Oct. 3 Oct. 10 Oct. 17 Oct. 24 Oct. 31 Nov. 7 Nov. 14 Nov. 21 Nov. 22 Nov. 21 Nov. 21 Nov. 21 Nov. 21 Nov. 21 Nov. 22 Nov. 21 Nov. 21 Nov	NS SEC: 6-0-0 oore (QB-FB) Rice at Texas Georgia Die Miss vs. Arkansas (13) at Vanderbilt Missispipi State (HC) vs. Auburn (9) Southwestern Louisiana #19 Tulane lew Orleans, La. #6 Santa Clara SEC: 5-1-0 oore) Morton (HB-TB) Florida Texas at Rice Die Miss at #20 Vanderbilt Loyola	H: 6	20-7 6-6 47-7 13-0 19-7 19-0 12-0 19-6 93-0 33-0 14-21 14-21 14-21 14-21 19-0 9-0 13-0 13-0 6-7 52-6	38,483	N D N D D D D D D D D D N D N N N N N N N N N N N N N
ati EC paclapta 13 B 7 7 2 9 9 9 9 9 9 9 9 9 9 9 9 9 9 9 9 9	ional Cham CHAMPIO ord: 9-1-1 h Bernie H. M ain: Bill May Sept. 26 Oct. 3 Oct. 10 Oct. 24 Oct. 10 Oct. 24 Oct. 31 Nov. 7 Nov. 21 Nov. 21 Nov. 21 Anov. 7 Nov. 21 Anov. 7 Anov. 21 Anov. 21 A	SEC: 6-0-0 oore (QB-FB) Rice at Texas Georgia Die Miss vs. Arkansas (13) at Vanderbilt Mississipi State (HC) vs. Auburn (9) Southwestern Louisiana #19 Tulane ew Orleans, La. #6 Santa Clara SEC: 5-1-0 oore) Morton (HB-TB) Florida Texas at Rice Die Miss at #20 Vanderbilt Loyola Mississipi State (HC)	H: 6 W T W W W W W W W W H: 7 W W W U U U U U U U U U U U U U U U U	20-7 6-6 47-7 13-0 19-7 19-0 19-6 93-0 33-0 19-6 14-21 0 14-21 0 14-21 19-0 9-0 13-0 13-0 6-7 52-6 41-0	38,483	N D N D D D D D D D D N N O N O N N D N N D N N D N N D D D D D D D D D D D D D
ati EC eco paci apta 13 8 7 7 7 9 9 9 9 9 9 9 9 9 13 13 8 7 7 7 5 9 9 9 9 9 13 8 7 7 7 5 9 9 9 9 13 8 7 7 7 13 8 7 7 7 15 9 10 10 10 10 10 10 10 10 10 10 10 10 10	ional Cham CHAMPIO ord: 9-1-1 h Bernie H. M ain: Bill May I Sept. 266 Oct. 3 Oct. 10 Oct. 17 Oct. 24 Oct. 24 Oct. 24 Oct. 24 Oct. 24 Oct. 24 Oct. 24 Oct. 24 Oct. 24 Oct. 24 Nov. 28 ar Bowl - N Jan. 1 37 Ord: 9-2-0 h Bernie H. M ain: Art (Slick Sept. 25 Oct. 2 Oct. 9 Oct. 16 Oct. 23 Oct. 30 Nov. 6 Nov. 13	NS SEC: 6-0-0 Dore (QB+FB) Rice at Texas Georgia Ole Miss vs. Arkansas (13) at Vanderbilt Mississippi State (HC) vs. Auburn (9) Southwestern Louisiana #19 Tulane H19 Tulane EW Orleans, La. #6 Santa Clara SEC: 5-1-0 Dore) Morton (HB-TB) Florida Texas at Rice Ole Miss at #20 Vanderbilt Loyola Mississippi State (HC) #14 Auburn	H: 6	20-7 6-6 47-7 13-0 19-7 19-0 93-0 33-0 33-0 14-21 0 14-21 14-21 0 14-21 13-0 13-0 13-0 13-0 13-0 13-0 13-0 13-	38,483	N D N D D D D D D D D N N O N D N D N D N D N D N D D D D D D D D D D D D D
ati EC eco paci apta 13 B 7 7 5 2 9 9 9 9 9 9 9 13 7 7 5 2 9 9 9 9 13 8 7 7 7 5 2 9 9 9 13 8 7 7 7 5 2 9 9 14 9 14 14 14 14 14 14 14 14 14 14 14 14 14	ional Cham CHAMPIO ord: 9-1-1 h Bernie H. M ain: Bill May I Sept. 2:6 Oct. 3 Oct. 10 Oct. 17 Oct. 2:4 Nov. 28 oct. 31 Nov. 7 Nov. 14 Nov. 28 ar Bowl - N Jan. 1 37 ord: 9-2-0 h Bernie H. M ain: Art (Slick Sept. 2:5 Oct. 2 Oct. 2 Oct. 2 Oct. 3 Oct.	NS SEC: 6-0-0 Dore (QB+FB) Rice at Texas Georgia Ole Miss vs. Arkansas (13) at Vanderbilt Mississippi State (HC) vs. Auburn (9) Southwestern Louisiana #19 Tulane ewo Orleans, La. #6 Santa Clara SEC: 5-1-0 Dore) Morton (HB-TB) Florida Texas at Rice Ole Miss at #20 Vanderbilt Loyola Mississippi State (HC) #14 Auburn Louisiana Normal	H: 6	20-7 6-6 13-0 19-7 19-0 19-0 93-0 33-0 33-0 14-21 0 14-21 14-21 93-0 9-0 13-0 13-0 13-0 13-0 13-0 13-0 13-0 13	38,483	N D N N D D D D D D D N N N N N N N N N N D N N D N N D D D D D D D D D D D D D
ati EC paclapta 13 7 7 5 2 9 9 9 9 9 9 9 9 9 9 10 10 10	ional Cham CHAMPIO ord: 9-1-1 h Bernie H. Main: Bill May I Sept. 2:6 Oct. 3 Oct. 10 Oct. 17 Oct. 2:4 Nov. 7 Nov. 14 Nov. 21 Nov. 21 Nov. 28 Nov. 28 A 37 Oct. 3 Oct. 3 Nov. 13 Nov. 20 Nov. 20 Nov. 20 Nov. 27	SEC: 6-0-0 oore (QB-FB) Rice at Texas Georgia Dle Miss vs. Arkansas (13) at Vanderbilt Mississippi State (HC) vs. Auburn (9) Southwestern Louisiana #19 Tulane lew Orleans, La. #6 Santa Clara SEC: 5-1-0 oore b) Morton (HB-TB) Florida Texas at Rice Dle Miss at #20 Vanderbilt Loyola Mississippi State (HC) #14 Auburn Louisiana Normal at Tulane	H: 6	20-7 6-6 47-7 13-0 19-7 19-0 93-0 33-0 33-0 14-21 0 14-21 14-21 0 14-21 13-0 13-0 13-0 13-0 13-0 13-0 13-0 13-	38,483	N D N D D D D D D D D N N O N D N D N D N D N D N D D D D D D D D D D D D D
EC ecco and a construction of the second of	ional Cham CHAMPIO ord: 9-1-1 h Bernie H. M ain: Bill May Espt. 266 Oct. 3 Oct. 10 Oct. 12 Oct. 24 Oct. 21 Nov. 28 ar Bowl - N Jan. 1 37 Oct. 25 Oct. 29 Oct. 16 Oct. 23 Oct. 30 Oct. 30 Oct. 30 Oct. 30 Oct. 30 Oct. 23 Oct. 9 Oct. 9 Oct. 16 Oct. 23 Oct. 30 Nov. 27 ar Bowl - N Jan. 1	NS SEC: 6-0-0 Dore (QB+FB) Rice at Texas Georgia Ole Miss vs. Arkansas (13) at Vanderbilt Mississippi State (HC) vs. Auburn (9) Southwestern Louisiana #19 Tulane ewo Orleans, La. #6 Santa Clara SEC: 5-1-0 Dore) Morton (HB-TB) Florida Texas at Rice Ole Miss at #20 Vanderbilt Loyola Mississippi State (HC) #14 Auburn Louisiana Normal	H: 6	20-7 6-6 13-0 19-7 19-0 19-6 93-0 33-0 33-0 14-21 0 14-21 14-21 14-21 14-21 13-0 13-0 13-0 13-0 13-0 13-0 13-0 13-	38,483	N D N N D D D D D D D N N N N N N N N N N D N N D N N D D D D D D D D D D D D D
EC ecco and a construction of the second of	ional Cham CHAMPIO ord: 9-1-1 h Bernie H. Main: Bill May Sept. 2:6 Oct. 3 Oct. 10 Oct. 10 Oct. 10 Oct. 2:4 Oct. 24 Oct. 3 Nov. 7 Nov. 14 Nov. 24 Nov. 24 Nov. 21 Nov. 28 ar Bowl - N Jan. 1 37 Oct. 4 Bernie H. Main: Art (Slick Sept. 2:5 Oct. 2 Oct. 9 Oct. 9 Oct. 16 Oct. 23 Oct. 30 Nov. 6 Nov. 27 ar Bowl - N	SEC: 6-0-0 oore (QB-FB) Rice at Texas Georgia Dle Miss vs. Arkansas (13) at Vanderbilt Mississipi State (HC) vs. Auburn (9) Southwestern Louisiana #19 Tulane ew Orleans, La. SEC: 5-1-0 oore Morton (HB-TB) Florida Texas at Rice Dle Miss at #20 Vanderbilt Loyola Mississipi State (HC) #14 Auburn Louisiana Normal at Tulane ew Orleans, La.	H: 6	20-7 6-6 47-7 13-0 19-7 19-0 12-0 19-0 33-0 33-0 14-21 14-21 0 14-21 19-0 9-0 13-0 13-0 13-0 13-0 13-0 13-0 13-0 13	38,483 A: 2-1	N D D N N D D D D D D D D D D D D D N D D N D N D N D D N D
ati ati EC ec: pacida aptri 13 3 7 7 5 5 2 2 9 9 2 2 9 9 9 2 2 9 9 2 2 9 9 2 2 9 9 2 2 9 9 2 2 9 9 2 2 9 9 10 10 10 10 10 10 10 10 10 10 10 10 10	ional Cham CHAMPIO ord: 9-1-1 h Bernie H. M ain: Bill May Espt. 266 Oct. 3 Oct. 10 Oct. 12 Oct. 24 Oct. 21 Nov. 28 ar Bowl - N Jan. 1 37 Oct. 25 Oct. 29 Oct. 16 Oct. 23 Oct. 30 Oct. 30 Oct. 30 Oct. 30 Oct. 30 Oct. 23 Oct. 9 Oct. 9 Oct. 16 Oct. 23 Oct. 30 Nov. 27 ar Bowl - N Jan. 1	NS SEC: 6-0-0 oore (QB+FB) Rice at Texas Georgia Ole Miss vs. Arkansas (13) at Vanderbilt Mississippi State (HC) vs. Auburn (9) Southwestern Louisiana #19 Tulane ew Orleans, La. #6 Santa Clara SEC: 5-1-0 oore 3) Morton (HB-TB) Florida Texas at Rice Ole Miss at #20 Vanderbilt Loyola Mississippi State (HC) #14 Auburn Louisiana Normal at Tulane ew Orleans, La. #9 Santa Clara	H: 6 W W W W W W W H: 7 C H: 7 W W W W W W W W W W U L U W W W U L	20-7 6-6 47-7 13-0 19-7 19-0 12-0 19-0 33-0 33-0 14-21 14-21 0 14-21 19-0 9-0 13-0 13-0 13-0 13-0 13-0 13-0 13-0 13	38,483 A: 2-1	N D D N N D D D D D D D D D D D D D N D D N D N D N D D N D
ati	ional Cham CHAMPIO ord: 9-1-1 h Bernie H. M ain: Bill May I Sept. 2:6 Oct. 3 Oct. 10 Oct. 17 Oct. 24 Oct. 31 Nov. 7 Nov. 14 Nov. 28 ar Bowl - N Jan. 1 37 ord: 9-2-0 h Bernie H. M ain: Art (Slick Sept. 25 Oct. 2 Oct. 9 Oct. 16 Oct. 23 Oct. 9 Oct. 16 Oct. 23 Oct. 9 Oct. 16 Oct. 23 Oct. 9 Oct. 9 Oct. 16 Oct. 23 Oct. 9 Oct. 9 Nov. 13 Nov. 20 Nov. 27 ar Bowl - N Jan. 1	NS SEC: 6-0-0 oore (QB-FB) Rice at Texas Georgia Dle Miss vs. Arkansas (13) at Vanderbilt Mississippi State (HC) vs. Auburn (9) Southwestern Louisiana #19 Tulane lew Orleans, La. #6 Santa Clara SEC: 5-1-0 oore D Morton (HB-TB) Florida Texas at Rice Dle Miss at #20 Vanderbilt Loyola Mississippi State (HC) #14 Auburn Louisiana Normal at Tulane lew Orleans, La. #9 Santa Clara	H: 6 W W W W W W W H: 7 C H: 7 W W W W W W W W W W U L U W W W U L	20-7 6-6 13-0 19-7 19-0 93-0 33-0 14-21 93-0 14-21 93-0 13-0 13-0 13-0 13-0 13-0 13-0 13-0 1	38,483 A: 2-1	N D N N D D D D D D D D D N N N D N N D D N D D D D D D D D D D D D D
ati ati EC eccond add aptrive approximation	ional Cham CHAMPIO ord: 9-1-1 h Bernie H. M ain: Bill May Sept. 26 Oct. 3 Oct. 10 Oct. 17 Oct. 24 Oct. 31 Nov. 7 Nov. 21 Nov. 21 Nov. 21 Nov. 21 Nov. 21 Ann. 1 37 Ord: 9-2-0 h Bernie H. M ain: Art (Slick Sept. 25 Oct. 9 Oct. 16 Oct. 23 Oct. 16 Oct. 23 Nov. 6 Nov. 21 Nov. 21 Ann. 1 38 Ord: 6-4-0 h Bernie H. M ain. 1 38	NS SEC: 6-0-0 pore (QB+FB) Rice at Texas Georgia Ole Miss vs. Arkansas (13) at Vanderbilt Mississippi State (HC) vs. Auburn (9) Southwestern Louisiana #19 Tulane ew Orleans, La. #6 Santa Clara SEC: 5-1-0 pore 3) Morton (HB-TB) Florida Texas at Rice Ole Miss at #20 Vanderbilt Loyola Mississippi State (HC) #14 Auburn Louisiana Normal at Tulane lew Orleans, La. #9 Santa Clara	H: 6 W T W W W W W W H: 7 H: 7 W W W W W W W W W U L H: 5	20-7 6-6 47-7 13-0 19-7 19-0 33-0 33-0 14-21 0 14-21 0 14-21 0 13-0 6-7 52-6 41-0 9-7 52-6 41-0 9-7 52-6 41-0 9-7 52-0 20-7	38,483 A: 2-1	N D N N D D D D D D D D N O N O N N D N N D N D N D N N D N N D D D D D D D D D D D D D
atia III 13 8 7 5 2 93 4 10 11 12 8 11 12 8 11 12 8 93 94 10 11 12 12 13 14 15 16 17 18 110 12 13 14 15 16 17 18 10 11 12 13 14 15 16 17 18 19 10 10 10 <td< td=""><td>ional Cham CHAMPIO ord: 9-1-1 h Bernie H. M ain: Bill May 1 Sept. 266 Oct. 3 Oct. 10 Oct. 17 Oct. 24 Oct. 27 Nov. 28 ar Bowl - N Jan. 1 37 Oct. 29 Oct. 29 Oct. 20 Oct. 30 Oct. 30 Nov. 62 Nov. 63 Nov. 63 Nov. 63 Nov. 20 Nov. 20 Nov</td><td>SEC: 6-0-0 Dore (QB+FB) Rice at Texas Georgia Ole Miss vs. Arkansas (13) at Vanderbilt Mississippi State (HC) vs. Auburn (9) Southwestern Louisiana #19 Tulane ew Orleans, La. #6 Santa Clara SEC: 5-1-0 Dore J Morton (HB-TB) Florida Texas at Rice Ole Miss at Rice Ole Miss SEC: 2-4-0 Dore d (T) Ole Miss</td><td>H: 6 W T W W W W W W H: 7 W W W W W U L L H: 5 L</td><td>20-7 6-6 47-7 13-0 19-7 19-0 93-0 33-0 14-21 0 14-21 0 13-0 14-21 13-0 13-0 14-21 13-0 13-0 14-21 13-0 13</td><td>38,483 A: 2-1</td><td>N D N N D D D D D D D D N O D N N D N D N D D N D D D D D D D D D D D D D</td></td<>	ional Cham CHAMPIO ord: 9-1-1 h Bernie H. M ain: Bill May 1 Sept. 266 Oct. 3 Oct. 10 Oct. 17 Oct. 24 Oct. 27 Nov. 28 ar Bowl - N Jan. 1 37 Oct. 29 Oct. 29 Oct. 20 Oct. 30 Oct. 30 Nov. 62 Nov. 63 Nov. 63 Nov. 63 Nov. 20 Nov. 20 Nov	SEC: 6-0-0 Dore (QB+FB) Rice at Texas Georgia Ole Miss vs. Arkansas (13) at Vanderbilt Mississippi State (HC) vs. Auburn (9) Southwestern Louisiana #19 Tulane ew Orleans, La. #6 Santa Clara SEC: 5-1-0 Dore J Morton (HB-TB) Florida Texas at Rice Ole Miss at Rice Ole Miss SEC: 2-4-0 Dore d (T) Ole Miss	H: 6 W T W W W W W W H: 7 W W W W W U L L H: 5 L	20-7 6-6 47-7 13-0 19-7 19-0 93-0 33-0 14-21 0 14-21 0 13-0 14-21 13-0 13-0 14-21 13-0 13-0 14-21 13-0 13	38,483 A: 2-1	N D N N D D D D D D D D N O D N N D N D N D D N D D D D D D D D D D D D D
atia	ional Cham CHAMPIO ord: 9-1-1 h Bernie H. M ain: Bill May Sept. 26 Oct. 3 Oct. 10 Oct. 17 Oct. 24 Oct. 31 Nov. 7 Nov. 21 Nov. 21 Nov. 21 Nov. 21 Nov. 21 Ann. 1 37 Ord: 9-2-0 h Bernie H. M ain: Art (Slick Sept. 25 Oct. 9 Oct. 16 Oct. 23 Oct. 16 Oct. 23 Nov. 6 Nov. 21 Nov. 21 Ann. 1 38 Ord: 6-4-0 h Bernie H. M ain. 1 38	NS SEC: 6-0-0 pore (QB+FB) Rice at Texas Georgia Ole Miss vs. Arkansas (13) at Vanderbilt Mississippi State (HC) vs. Auburn (9) Southwestern Louisiana #19 Tulane ew Orleans, La. #6 Santa Clara SEC: 5-1-0 pore 3) Morton (HB-TB) Florida Texas at Rice Ole Miss at #20 Vanderbilt Loyola Mississippi State (HC) #14 Auburn Louisiana Normal at Tulane lew Orleans, La. #9 Santa Clara	H: 6 W T W W W W W W H: 7 H: 7 W W W W W W W W W U L H: 5	20-7 6-6 47-7 13-0 19-7 19-0 33-0 33-0 14-21 0 14-21 0 14-21 0 13-0 6-7 52-6 41-0 9-7 52-6 41-0 9-7 52-6 41-0 9-7 52-0 20-7	38,483 A: 2-1	N D N N D D D D D D D D N O N O N N D N N D N D N D N N D N N D D D D D D D D D D D D D

	Oct. 8	Rice	W	3-0		Ν	
	Oct. 15	Loyola	W	47-0		N	
	Oct. 22	#16 Vanderbilt (HC)	W	7-0		N	
	Oct. 29	at #8 Tennessee	L	6-14		D	
	Nov. 5	Mississippi State	W	32-7		D	
	Nov. 12	vs. Auburn (9)	L	6-28		D	
	Nov. 19	Southwestern Louisiana	W	32-0		D	
	Nov. 26	Tulane	L	0-14		D	
193	39						
leco	ord: 4-5-0	SEC: 1-5-0	H: 2	-4	A: 2-1	N: 0-0	
Coact	n Bernie H. M	oore					
Capta	in: Young Bu	issey (HB)					
	Sept. 30	Ole Miss	L	7-14		N	
	Oct. 7	at Holy Cross	W	26-7		D	
	Oct. 14	Rice	W	7-0		N	
	Oct. 21	Loyola	W	20-0		N	
	Oct. 28	at Vanderbilt	W	12-6		D	
18	Nov. 4	#1 Tennessee (HC)	L	0-20		D	
	Nov. 11	Mississippi State	L	12-15		N	
	Nov. 18	Auburn	1	7-21		0	
	Dec. 2	at #5 Tulane	L	20-33		D	
	D00. L		-	20.00		b	
194	40						
	ord: 6-4-0		H: 5	-2	A: 0-2	N: 1-0	
	n Bernie H. M						
apta		Anastasio (HB)		00.7			
	Sept. 21	Louisiana Tech	W	39-7		N	
	Sept. 28	Ole Miss	L	6-19		N	
	Oct. 5	Holy Cross	W	25-0		N	
	Oct. 12	at Rice	L	0-23		N	
	Oct. 19	Mercer	W	20-0		N	
	Oct. 26	Vanderbilt (HC)	W	7-0		N	
	Nov. 2	at #7 Tennessee	L	0-28		D	
	Nov. 9	#19 Mississippi State	L	7-22		D	
	Nov. 16	vs. Auburn (9)	W	21-13		D	
						D	
	Nov. 30 41 ord: 4-4-2	Tulane SEC: 2-2-2	W H: 3	14-0 • 3-2	A: 1-1	D N: D-D	
Reco Coach	41 ord: 4-4-2 n Bernie H. M in: Leo Bird	SEC: 2-2-2 oore (HB)	H: 3	·3-2	A: 1-1	N: 0-0	
Reco Coact	41 ord: 4-4-2 Bernie H. M in: Leo Bird Sept. 20	SEC: 2-2-2 oore (HB) Louisiana Tech	H: 3 W	• 3-2 25-0	A: 1-1	N: D-D	
Reco Coact	41 ord: 4-4-2 Bernie H. M in: Leo Bird Sept. 20 Sept. 27	SEC: 2-2-2 pore (HB) Louisiana Tech Holy Cross	H: 3 W	-3-2 25-0 13-19	A: 1-1	N: D-D	
Reco Coact	41 Dernie H. M. in: Leo Bird Sept. 20 Sept. 27 Oct. 4	SEC: 2-2-2 pore (HB) Louisiana Tech Holy Cross at Texas	H: 3 W L	- 3-2 25-0 13-19 0-34	A: 1-1	N: 0-0	
Reco Coact	41 berd: 4-4-2 bernie H. M. in: Leo Bird Sept. 20 Sept. 27 Oct. 4 Oct. 11	SEC: 2-2-2 oore (HB) Louisiana Tech Holy Cross at Texas #19 Mississippi State	H: 3 W L L T	- 3-2 25-0 13-19 0-34 0-0	A: 1-1	N: 0-0	
Reco Coact	41 Bernie H. M in: Leo Bird Sept. 20 Sept. 27 Oct. 4 Oct. 11 Oct. 18	SEC: 2-2-2 poore (HB) Louisiana Tech Holy Cross at Texas #19 Mississippi State Rice	H: 3 W L L T W	- 3-2 25-0 13-19 0-34 0-0 27-0	A: 1-1	N: 0-0 N N D N N	
Reco Coact	41 bernie H. M. in: Leo Bird Sept. 20 Sept. 27 Oct. 4 Oct. 11 Oct. 18 Oct. 25	SEC: 2-2-2 Doore (HB) Louisiana Tech Holy Cross at Texas #19 Mississippi State Rice Florida	H: 3 W L L T W	25-0 13-19 0-34 0-0 27-0 10-7	A: 1-1	N: D-O N N D N N N	
Reco Coact	41 brd: 4-4-2 bernie H. M. in: Leo Bird Sept. 20 Sept. 27 Oct. 4 Oct. 11 Oct. 18 Oct. 25 Nov. 1	SEC: 2-2-2 Dore (HB) Louisiana Tech Holy Cross at Texas #19 Mississippi State Rice Florida Tennessee (HC)	H: 3 W L L T W W	25-0 13-19 0-34 0-0 27-0 10-7 6-13	A: 1-1	N: 0-0 N N D N N N N D	
Reco Coact	41 brd: 4-4-2 bernie H. M in: Leo Bird Sept. 20 Sept. 27 Oct. 4 Oct. 11 Oct. 18 Oct. 25 Nov. 1 Nov. 8	SEC: 2-2-2 Dore (HB) Louisiana Tech Holy Cross at Texas #19 Mississispipi State Rice Florida Tennessee (HC) #16 Ole Miss	H: 3 W L L T W U L L	25-0 13-19 0-34 0-0 27-0 10-7 6-13 12-13	A: 1-1	N: 0-0 N D N N N N D N N N N N	
Reco Coach	41 pard: 4-4-2 Bernie H. M in: Leo Bird Sept. 20 Sept. 27 Oct. 4 Oct. 11 Oct. 18 Oct. 18 Oct. 25 Nov. 1 Nov. 8 Nov. 15	SEC: 2-2-2 oore (HB) Louisiana Tech Holy Cross at Texas #19 Mississispip State #19 Mississispip State Rice Florida Tennessee (HC) #16 Ole Miss Auburn	H: 3 W L T W W L L L T	25-0 13-19 0-34 0-0 27-0 10-7 6-13 12-13 7-7	A: 1-1	N: 0-0 N N D N N N D D N N D D	
Coach	41 ord: 4-4-2 Bernie H. M. in: Leo Bird Sept. 20 Sept. 27 Oct. 4 Oct. 11 Oct. 18 Oct. 25 Nov. 1 Nov. 8 Nov. 15 Nov. 29	SEC: 2-2-2 Dore (HB) Louisiana Tech Holy Cross at Texas #19 Mississispipi State Rice Florida Tennessee (HC) #16 Ole Miss	H: 3 W L L T W U L L	25-0 13-19 0-34 0-0 27-0 10-7 6-13 12-13	A: 1-1	N: 0-0 N D N N N N D N N N N N	
Recc Coach Capta	41 prd: 4-4-2 Bernie H.M in: Leo Bird Sept. 20 Sept. 27 Oct. 4 Oct. 11 Oct. 12 Oct. 25 Nov. 1 Nov. 8 Nov. 29 42	SEC: 2-2-2 oore (HB) Louisiana Tech Holy Cross at Texas #19 Mississispip State #19 Mississispip State Rice Florida Tennessee (HC) #16 Ole Miss Auburn	H: 3 W L L T W W L L T W	25-0 13-19 0-34 0-0 27-0 10-7 6-13 12-13 7-7 19-0	A: 1-1	N: 0-0 N N D N N N D D N N D D	
Coach Coach Capta	41 ord: 4-4-2 Bernie H. M in: Leo Bird Sept. 20 Sept. 27 Oct. 4 Oct. 11 Oct. 18 Nov. 1 Nov. 8 Nov. 15 Nov. 29 42 ord: 7-3-0	SEC: 2-2-2 Dore (HB) Louisiana Tech Holy Cross at Texas #19 Mississispipi State Rice Florida Tennessee (HC) #16 Ole Miss Auburn at Tulane SEC: 3-2-0	H: 3 W L T W W L L L T	25-0 13-19 0-34 0-0 27-0 10-7 6-13 12-13 7-7 19-0	A: 1-1	N: 0-0 N N D N N N D D N N D D	
Coach Capta	41 ord: 4-4-2 Bernie H. M in: Leo Bird Sept. 20 Sept. 27 Oct. 4 Oct. 11 Oct. 18 Oct. 25 Nov. 1 Nov. 8 Nov. 15 Nov. 29 42 ord: 7-3-0 Bernie H. M	SEC: 2-2-2 Doore (HB) Louisiana Tech Holy Cross at Texas #19 Mississispi State Rice Florida Tennessee (HC) #16 Ole Miss Auburn at Tulane SEC: 3-2-0 Doore	H: 3 W L L T W W L L T W	25-0 13-19 0-34 0-0 27-0 10-7 6-13 12-13 7-7 19-0		N: 0-0 N N D N N N D N D N D D D	
Coach Capta	41 ord: 44-4-2 Bernie H. M. in: Leo Bird Sept. 20 Sept. 27 Oct. 4 Oct. 18 Oct. 18 Oct. 18 Oct. 25 Nov. 1 Nov. 18 Nov. 15 Nov. 29 42 Ord: 7-3-0 Bernie H. M. in: Willie Millio	SEC: 2-2-2 oore (HB) Louisiana Tech Holy Cross at Texas #19 Mississispi State Rice Florida Tennessee (HC) #16 Ole Miss Auburn at Tulane SEC: 3-2-0 oore ler (G)	H: 3 W L L T W W L L T W	3-2 25-0 13-19 0-34 0-0 27-0 10-7 10-7 10-7 12-13 7-7 19-0 0		N: 0-0	
Coach Capta	41 brd: 4-4-2 bernie H.M Sept. 20 Sept. 27 Oct. 4 Oct. 18 Oct. 18 Oct. 25 Nov. 1 Nov. 8 Nov. 15 Nov. 29 42 brd: 7-3-0 bernie H.M Sept. 19	SEC: 2-2-2 (H8) Louisiana Tech Holy Cross at Texas #19 Mississippi State Rice Florida Tennessee (HC) #16 Ole Miss Auburn at Tulane SEC: 3-2-0 oore ler (G) Louisiana Normal	H: 3 W L L T W W L L T W H: 6 W	25-0 13-19 0-34 0-0 27-0 10-7 6-13 12-13 7-7 19-0 0 40-0		- N: D-O N - O N - O N - O N - O D - O D - O D - O N: D-1	
Coach Capta	41 prd: 4-4-2 Bernie H. M in: Leo Bird Sept. 20 Sept. 27 Oct. 4 Oct. 11 Oct. 12 Oct. 12 Oct. 25 Nov. 1 Nov. 8 Nov. 15 Nov. 29 42 prd: 7-3-0 Bernie H. M in: Willie Mill Sept. 19 Sept. 26	SEC: 2-2-2 oore (HB) Louisiana Tech Holy Cross at Texas #19 Mississippi State Rice Florida Tennessee (HC) #16 Ole Miss Auburn at Tulane SEC: 3-2-0 oore ler (G) Louisiana Normal Texas A6M	H: 3 W L L T W W H: 6 W W	 -3-2 25-0 13-19 0-34 0-0 27-0 10-7 6-13 12-13 7-7 19-0 -0 -0 40-0 16-7 		N: 0-0	
Coach Capta	41 ord: 4-4-2 Bernie H. M in: Leo Bird Sept. 20 Sept. 27 Oct. 4 Oct. 11 Oct. 18 Oct. 25 Nov. 1 Nov. 8 Nov. 15 Nov. 29 42 ord: 7-3-0 Bernie H. M in: Willie Mil Sept. 19 Sept. 26 Oct. 3	SEC: 2-2-2 Dore (HB) Louisiana Tech Holy Cross at Texas #19 Mississispipi State Rice Florida Tennessee (HC) #16 Ole Miss Auburn at Tulane SEC: 3-2-0 Doore ler (G) Louisiana Normal Texas AGM at Rice	H: 3 W L L T W W L L T W W H: 6 W W	-3-2 25-0 13-19 0-34 0-0 27-0 10-7 6-13 12-13 7-7 19-0 -0 -0 40-0 16-7 14-27		N: 0-0	
Coach Capta	41 ord: 4-4-2 Bernie H. M in: Leo Bird Sept. 20 Sept. 27 Oct. 4 Oct. 11 Oct. 12 Nov. 1 Nov. 8 Nov. 15 Nov. 29 42 ord: 7-3-0 Bernie H. M in: Will ile Mil Sept. 19 Sept. 26 Oct. 30 Oct. 10	SEC: 2-2-2 Dore (HB) Louisiana Tech Holy Cross at Texas #19 Mississispipi State Rice Florida Tennessee (HC) #16 Ole Miss Auburn at Tulane SEC: 3-2-0 Doore ler (G) Louisiana Normal Texas AGM at Rice Mississippi State	H: 3 W L L T W W L L T W W W L W	 3-2 25-0 13-19 0-34 0-0 27-0 10-7 10-7 10-3 12-13 7-7 19-0 0 40-0 16-7 14-27 16-6 		N: 0-0	
Coach Capta	41 ord: 4-4-2 Bernie H. M Sept. 20 Sept. 27 Oct. 4 Oct. 18 Oct. 25 Nov. 1 Nov. 15 Nov. 29 42 ord: 7-3-0 Bernie H. M in: Willie Mil Sept. 19 Sept. 26 Oct. 3 Oct. 17	SEC: 2-2-2 Dore (HB) Louisiana Tech Holy Cross at Texas #19 Mississippi State Rice Florida Tennessee (HC) #16 Ole Miss Auburn at Tulane SEC: 3-2-0 Dore ler (G) Louisiana Normal Texas A&M at Rice Mississippi State Ole Miss (HC)	H: 3 W L L T W W L L T T W W W L U U U U U U U U W W W U U U U U	25-0 13-19 0-34 0-0 27-0 10-7 6-13 12-13 7-7 19-0 •0 •0 •0 •0 40-0 16-7 14-27 16-6 21-7		N: 0-0	
L94 Coach	41 prd: 4-4-2 Bernie H. M. in: Leo Bird Sept. 20 Sept. 27 Oct. 4 Oct. 11 Oct. 12 Oct. 25 Nov. 1 Nov. 29 Nov. 29 42 prd: 7-3-0 Bernie H. M. Sept. 19 Sept. 26 Oct. 3 Oct. 10 Oct. 24	SEC: 2-2-2 oore (H8) Louisiana Tech Holy Cross at Texas #19 Mississippi State Rice Florida Tennessee (HC) #16 Ole Miss Auburn at Tulane SEC: 3-2-0 oore ler (6) Louisiana Normal Texas A6M at Rice Missispipi State Ole Miss (HC) Georgia Navy	H: 3 W L L T W W L L T T W W W U L W W W W W	 -25-0 13-19 0-34 0-0 27-0 10-7 6-13 12-13 7-7 19-0 -0 -0 40-0 16-7 14-27 16-6 21-7 34-0 		- N: D-O N D N N D N D D N D D N D D N D D N D D N D D N D D N N N N N N N N N N N N	
L94 Coach	41 prd: 4-4-2 Bernie H. M in: Leo Bird Sept. 20 Sept. 27 Oct. 4 Oct. 11 Oct. 12 Nov. 2 Nov. 1 Nov. 8 Nov. 29 42 Prd: 7-3-0 Bernie H. M in: Willie Mill Sept. 26 Oct. 3 Oct. 10 Oct. 24 Oct. 31	SEC: 2-2-2 Dore (HB) Louisiana Tech Holy Cross at Texas #19 Mississippi State Rice Florida Tennessee (HC) #16 Ole Miss Auburn at Tulane SEC: 3-2-0 Dore ler (G) Louisiana Normal Texas A6M at Rice Mississippi State Ole Miss (HC) Georgia Navy at #20 Tennessee	H: 3 W L L T W W U L L T W W W U L W W U L U U U U U U U U U U U	 -3-2 25-0 13-19 0-34 0-0 27-0 10-7 6-13 12-13 7-7 19-0 40-0 16-7 14-27 16-6 21-7 34-0 0-26 		- N: 0-0 N N D N N D N D N D D N D N D N D N D	
L94 Coach	41 ord: 4-4-2 Bernie H. M. in: Leo Bird Sept. 20 Sept. 27 Oct. 4 Oct. 11 Oct. 28 Nov. 1 Nov. 8 Nov. 29 42 ord: 7-3-0 Bernie H. M. in: Willie Mil Sept. 19 Sept. 26 Oct. 3 Oct. 10 Oct. 24 Not. 10 Oct. 24 Not. 10 Oct. 24 Not. 10 Oct. 24 Not. 10 Oct. 24 Not. 10 Oct. 24 Not. 10 Not. 29 Not. 10 Not. 29 Not. 10 Not. 20 Not. 10 Not. 20 Not. 10 Not. 20 Not. 10 Not. 20 Not. 10 Not. 20 Not. 10 Not. 20 Not. 20 Not	SEC: 2-2-2 Dore (HB) Louisiana Tech Holy Cross at Texas #19 Mississippi State Rice Florida Tennessee (HC) #16 Ole Miss Auburn at Tulane SEC: 3-2-0 Doore ler (G) Louisiana Normal Texas A&M at Rice Mississippi State Ole Miss (HC) Georgia Navy at #20 Tennessee at Fordham	H: 3 W L L T W W U L L T W W W U L W W W U L W W	 3-2 25-0 13-19 0-34 0-0 27-0 10-7 6-13 12-13 7-7 19-0 40-0 16-7 14-27 16-6 21-7 34-0 0-26 26-13 		N: 0-0	
L94 Coach	41 ord: 4-4-2 Bernie H. M in: Leo Bird Sept. 20 Sept. 27 Oct. 4 Oct. 11 Oct. 28 Nov. 1 Nov. 8 Nov. 15 Nov. 29 42 ord: 7-3-0 Bernie H. M in: Willie Mil Sept. 26 Oct. 3 Oct. 10 Oct. 17 Oct. 24 Oct. 31 Nov. 7 Nov. 7 Nov. 14	SEC: 2-2-2 Dore (HB) Louisiana Tech Holy Cross at Texas #19 Mississispipi State Rice Florida Tennessee (HC) #16 Ole Miss Auburn at Tulane SEC: 3-2-0 Dore Louisiana Normal Texas AGM at Rice Mississippi State Ole Miss (HC) Georgia Navy at #20 Tennessee at Fordham vs. Auburn (9)	H: 3 W L L T W W L L T W W W W W U L W W U L U U U U U U U U U	3-2 25-0 13-19 0-34 0-0 27-0 10-7 10-7 10-7 10-7 10-7 10-0 10-7 10-7 10-0 10-7		N: 0-0	
L94 Coach	41 ord: 4-4-2 Bernie H. M. in: Leo Bird Sept. 20 Sept. 27 Oct. 4 Oct. 11 Oct. 28 Nov. 1 Nov. 8 Nov. 29 42 ord: 7-3-0 Bernie H. M. in: Willie Mil Sept. 19 Sept. 26 Oct. 3 Oct. 10 Oct. 24 Not. 10 Oct. 24 Not. 10 Oct. 24 Not. 10 Oct. 24 Not. 10 Oct. 24 Not. 10 Oct. 24 Not. 10 Not. 29 Not. 10 Not. 29 Not. 10 Not. 20 Not. 10 Not. 20 Not. 10 Not. 20 Not. 10 Not. 20 Not. 10 Not. 20 Not. 10 Not. 20 Not. 20 Not	SEC: 2-2-2 Dore (HB) Louisiana Tech Holy Cross at Texas #19 Mississippi State Rice Florida Tennessee (HC) #16 Ole Miss Auburn at Tulane SEC: 3-2-0 Doore ler (G) Louisiana Normal Texas A&M at Rice Mississippi State Ole Miss (HC) Georgia Navy at #20 Tennessee at Fordham	H: 3 W L L T W W U L L T W W W U L W W W U L W W	 3-2 25-0 13-19 0-34 0-0 27-0 10-7 6-13 12-13 7-7 19-0 40-0 16-7 14-27 16-6 21-7 34-0 0-26 26-13 		N: 0-0	
Recc Coach Coach Capta	41 prd: 4-4-2 Bernie H. M in: Leo Bird Sept. 20 Sept. 27 Oct. 4 Oct. 11 Oct. 12 Oct. 25 Nov. 1 Nov. 8 Nov. 15 Nov. 29 42 Prd: 7-3-0 Bernie H. M in: Willie Mit Sept. 10 Oct. 3 Oct. 3 Oct. 3 Oct. 3 Nov. 7 Nov. 7 Nov. 7 Nov. 26	SEC: 2-2-2 Dore (HB) Louisiana Tech Holy Cross at Texas #19 Mississispipi State Rice Florida Tennessee (HC) #16 Ole Miss Auburn at Tulane SEC: 3-2-0 Dore Louisiana Normal Texas AGM at Rice Mississippi State Ole Miss (HC) Georgia Navy at #20 Tennessee at Fordham vs. Auburn (9)	H: 3 W L L T W W L L T W W W W W U L W W U L U U U U U U U U U	3-2 25-0 13-19 0-34 0-0 27-0 10-7 10-7 10-7 10-7 10-7 10-0 10-7 10-7 10-0 10-7		N: 0-0	
	41 prd: 4-4-2 Bernie H. M in: Leo Bird Sept. 20 Sept. 27 Oct. 4 Oct. 11 Oct. 12 Oct. 25 Nov. 1 Nov. 8 Nov. 15 Nov. 29 42 Prd: 7-3-0 Bernie H. M in: Willie Mit Sept. 10 Oct. 3 Oct. 3 Oct. 3 Oct. 3 Nov. 7 Nov. 7 Nov. 7 Nov. 26	SEC: 2-2-2 over (H8) Louisiana Tech Holy Cross at Texas #19 Mississippi State Rice Florida Tennessee (HC) #16 Ole Miss Auburn at Tulane SEC: 3-2-0 over Her (G) Louisiana Normal Texas A6M at Rice Mississipi State Ole Miss (HC) Georgia Navy at #20 Tennessee at Fordham vs. Auburn (9) Tulane	H: 3 W L L T W W L L T W W W W W U L W W U L U U U U U U U U U	 25-0 13-19 0-34 0-0 27-0 10-7 6-13 12-13 7-7 19-0 40-0 16-7 14-27 16-6 21-7 16-6 21-7 34-0 0-26 26-13 7-25 18-6 		N: 0-0	
	41 brd: 4-4-2 Bernie H.M in: Leo Bird Sept. 20 Sept. 27 Oct. 4 Oct. 11 Oct. 12 Nov. 29 42 bernie H.M in: Willie Mill Sept. 26 Oct. 3 Oct. 10 Oct. 24 Oct. 31 Nov. 7 Nov. 26 43	SEC: 2-2-2 Dore (HB) Louisiana Tech Holy Cross at Texas #19 Mississispipi State Rice Florida Tennessee (HC) #16 Ole Miss Auburn at Tulane SEC: 3-2-0 Dore ler (G) Louisiana Normal Texas A6M at Rice Mississipi State Ole Miss (HC) Georgia Navy at #20 Tennessee at Fordham vs. Auburn (9) Tulane	H: 3 W L L T W W L L T W W U L W W U L W W U L W W U L W W	 25-0 13-19 0-34 0-0 27-0 10-7 6-13 12-13 7-7 19-0 40-0 16-7 14-27 16-6 21-7 16-6 21-7 34-0 0-26 26-13 7-25 18-6 	A: 1-2	- N: 0-0 N N N D N N D N O N O N O N O N O N O N	
Recc Coach Capta L94 Recc Coach Capta	41 prd: 4-4-2 Bernie H. M Bernie H. M Bernie H. M Sept. 20 Sept. 27 Oct. 4 Oct. 12 Oct. 18 Oct. 25 Nov. 1 Nov. 18 Nov. 18 Nov. 18 Nov. 18 Nov. 18 Nov. 29 42 Oct. 40 Oct. 10 Oct. 10 Oct. 10 Oct. 10 Oct. 24 Oct. 31 Nov. 26 43 ord. 6-3-0 Bernie H. M	SEC: 2-2-2 Dore (HB) Louisiana Tech Holy Cross at Texas #19 Mississispipi State Rice Florida Tennessee (HC) #16 Ole Miss Auburn at Tulane SEC: 3-2-0 Dore ler (G) Louisiana Normal Texas A6M at Rice Mississipi State Ole Miss (HC) Georgia Navy at #20 Tennessee at Fordham vs. Auburn (9) Tulane	H: 3 W L L T W W L L T W W U L W W U L W W U L W W U L W W	 25-0 13-19 0-34 0-0 27-0 10-7 6-13 12-13 7-7 19-0 40-0 16-7 14-27 16-6 21-7 16-6 21-7 34-0 0-26 26-13 7-25 18-6 	A: 1-2	- N: 0-0 N N N D N N D N O N O N O N O N O N O N	
L94	41 prd: 4-4-2 Bernie H. M Bernie H. M Bernie H. M Sept. 20 Sept. 27 Oct. 4 Oct. 12 Oct. 18 Oct. 25 Nov. 1 Nov. 18 Nov. 18 Nov. 18 Nov. 18 Nov. 18 Nov. 29 42 Oct. 40 Oct. 10 Oct. 10 Oct. 10 Oct. 10 Oct. 24 Oct. 31 Nov. 26 43 ord. 6-3-0 Bernie H. M	SEC: 2-2-2 Dore (HB) Louisiana Tech Holy Cross at Texas #19 Mississippi State Rice Florida Tennessee (HC) #16 Ole Miss Auburn at Tulane SEC: 3-2-0 Dore Louisiana Normal Texas A6M at Rice Mississippi State Ole Miss (HC) Georgia Navy at #20 Tennessee at Fordham vs. Auburn (9) Tulane	H: 3 W L L T W W L L T W W U L W W U L W W U L W W U L W W	 25-0 13-19 0-34 0-0 27-0 10-7 6-13 12-13 7-7 19-0 40-0 16-7 14-27 16-6 21-7 16-6 21-7 34-0 0-26 26-13 7-25 18-6 	A: 1-2	- N: 0-0 N N N D N N D N O N O N O N O N O N O N	
L94 Recc Coach +19	41 brd: 4-4-2 Bernie H.M Sept. 20 Sept. 27 Oct. 4 Oct. 11 Oct. 12 Oct. 25 Nov. 1 Nov. 25 Nov. 29 Value 1 Nov. 29 Value 2 Value 2 Va	SEC: 2-2-2 ore (H8) Louisiana Tech Holy Cross at Texas #19 Mississippi State Rice Florida Tennessee (HC) #16 Ole Miss Auburn at Tulane SEC: 3-2-0 ore ler (G) Louisiana Normal Texas A6M at Rice Mississippi State Ole Miss (HC) Georgia Navy at Fordham vs. Auburn (9) Tulane SEC: 2-2-0 ore neuren (HB)	H: 3 W L L T W W L L T W W W L L W W U L W W L L W W H: 6	25-0 13-19 0-34 0-0 27-0 10-7 6-13 12-13 7-7 19-0 0 0 40-0 16-7 19-0 -0 -0 -0 -0 -0 -0 -0 -0 -0	A: 1-2	- N: 0-0 N N D N N D D N D D D D N N D D D D N D	
Recco Coach Capta I I I I I I I I I I I I I I I I I I I	41 brd: 4-4-2 Bernie H.M in: Leo Bird Sept. 20 Sept. 27 Oct. 4 Oct. 11 Oct. 12 Nov. 29 42 bernie H.M in: Willie Mil Sept. 26 Oct. 3 Oct. 10 Oct. 24 Oct. 31 Nov. 7 Nov. 29 42 Nov. 7 Nov. 29 42 Cot. 3 Cot. 10 Oct. 24 Oct. 31 Nov. 7 Nov. 26 43 ord: 6-3-0 bernie H.M in: Steve Va Sept. 26 Oct. 6-3-0 bernie H.M in: Steve Va Sept. 26 Oct. 2	SEC: 2-2-2 over (H8) Louisiana Tech Holy Cross at Texas #19 Mississippi State Rice Florida Tennessee (HC) #16 Ole Miss Auburn at Tulane SEC: 3-2-0 over Her (G) Louisiana Normal Texas A6M at Rice Mississippi State Ole Miss (HC) Georgia Navy at #20 Tennessee at Fordham vs. Auburn (9) Tulane SEC: 2-2-0 over Buren (H8) Georgia	H: 3 W L L T W W L L T T W W U L U W W W L L W W W L L W W W W L L W W W W L L V V V V	 3-2 25-0 13-19 0-34 0-0 27-0 10-7 6-13 12-13 7-7 19-0 0 40-0 16-7 14-27 16-6 21-7 14-27 16-6 21-7 34-0 0-26 26-13 7-25 18-6 1 34-27 20-7 	A: 1-2	- N: 0-0 N N D N D N D D N D D D N D D D D N D D D N D D D D N D	
Recco Coach Capta I I I I I I I I I I I I I I I I I I I	41 brd: 4-4-2 Bernie H. M in: Leo Bird Sept. 20 Sept. 27 Oct. 4 Oct. 11 Oct. 28 Nov. 1 Nov. 8 Nov. 29 42 brd: 7-3-0 Bernie H. M in: Willie Mil Sept. 19 Sept. 26 Oct. 3 Oct. 27 Oct. 27 Oct. 4 Oct. 10 Oct. 27 Oct. 27 Nov. 14 Nov. 26 43 brd: 6-3-0 Bernie H. M in: Steve Va Sept. 25 Oct. 2 Oct. 2 Oct. 2 Oct. 2 Oct. 9	SEC: 2-2-2 Dore (HB) Louisiana Tech Holy Cross at Texas #19 Mississispipi State Rice Florida Tennessee (HC) #16 Ole Miss Auburn at Tulane SEC: 3-2-0 Dore Louisiana Normal Texas A6M at Rice Mississipi State Ole Miss (HC) Georgia Navy at #20 Tennessee at Fordham vs. Auburn (9) Tulane SEC: 2-2-0 Dore n Buren (HB) Georgia Rice Texas A6M	H: 3 W L L T W W L L T T W W U L W W U L W W U L W W U L W W W L W W W U L W W W U L V W W V V V V V V V V V V V V V V V V	 3-2 25-0 13-19 0-34 0-0 27-0 10-7 6-13 12-13 7-7 19-0 0 40-0 16-7 14-27 16-6 21-7 14-27 16-6 21-7 14-27 16-6 21-7 14-27 16-6 21-7 14-6 21-7 14-27 16-6 21-7 14-27 16-6 21-7 14-27 20-7 13-28 	A: 1-2	- N: 0-0 N N N D N N D N O N O N O N O N O N O N	
Recco Coach Capta I I I I I I I I I I I I I I I I I I I	41 br: 44-24 bernie H.M in: Leo Bird Sept. 20 Sept. 27 Oct. 4 Oct. 18 Oct. 25 Nov. 15 Nov. 15 Nov. 29 42 Jord: 7-3-0 Bernie H.M in: Willie Mil Sept. 19 Sept. 26 Oct. 3 Oct. 10 Oct. 17 Oct. 24 Oct. 31 Nov. 26 43 Jord: 6-3-0 Bernie H.M in: Steve Va Sept. 25 Oct. 2 Oct. 3 Oct. 2 Oct. 2 Oct. 2 Oct. 2 Oct. 2 Oct. 3 Oct. 2 Oct. 3 Oct. 3 Oct. 3 Oct. 3 Oct. 3 Oct. 3 Oct. 4 Oct. 4 O	SEC: 2-2-2 ore (H8) Louisiana Tech Holy Cross at Texas #19 Mississippi State Rice Florida Tennessee (HC) #16 Ole Miss Auburn at Tulane SEC: 3-2-0 ore ler (G) Louisiana Normal Texas ABM at Rice Mississippi State Ole Miss (HC) Georgia Navy at #20 Tennessee at Fordham vs. Auburn (9) Tulane SEC: 2-2-0 ore n Buren (HB) Georgia Rice Texas ABM Louisiana Army (STU)	H: 3 W L L T W W U L T T W W W L L W W W L L W W W L L W W W L L W W L L W W L	3-2 25-0 13-19 0-34 0-0 27-0 10-7 6-13 12-13 7-7 19-0 40-0 16-7 14-27 14-27 16-6 21-7 34-0 0-26 26-13 7-25 18-6 21-7 34-27 20-7 13-28 28-7	A: 1-2	- N: 0-0 N N D N D N D N D N D D N N D D N D N	
Recco Coach Capta I I I I I I I I I I I I I I I I I I I	41 brd: 4-4-2 Bernie H.M in: Leo Birli Sept. 20 Sept. 27 Oct. 4 Oct. 11 Oct. 18 Oct. 25 Nov. 1 Nov. 15 Nov. 29 42 Drd: 7-3-0 Bernie H.M in: Willie Mil Sept. 26 Oct. 3 Oct. 10 Oct. 17 Oct. 24 Oct. 3 Oct. 17 Oct. 24 Oct. 3 Oct. 10 Oct. 17 Oct. 24 Oct. 3 Oct. 10 Oct. 17 Nov. 7 Nov. 4 Nov. 26 43 Sept. 25 Oct. 9 Oct. 10 Dct. 17 Oct. 24 Oct. 3 Oct. 10 Oct. 17 Oct. 24 Nov. 7 Nov. 14 Nov. 26 43 Sept. 25 Oct. 9 Oct. 9 Oct. 9 Oct. 9 Oct. 10 Oct. 16 Oct. 23	SEC: 2-2-2 oore (H8) Louisiana Tech Holy Cross at Texas #19 Mississippi State Rice Florida Tennessee (HC) #16 Ole Miss Auburn at Tulane SEC: 3-2-0 oore ler (G) Louisiana Normal Texas A6M at Rice Mississippi State Ole Miss (HC) Georgia Navy at #20 Tennessee at Fordham vs. Auburn (9) Tulane SEC: 2-2-0 oore n Buren (H8) Georgia Rice Texas A6M Louisiana Army (STU) vs. Georgia (22)	H: 3* W L L T W W L L T W W U L W W W U U U U U U U U U U U U U	 3-2 25-0 13-19 0-34 0-0 27-0 10-7 6-13 12-13 7-7 19-0 0 40-0 16-6 21-7 14-27 16-6 21-7 34-0 0-26 26-13 7-25 18-6 21-7 34-27 20-7 13-28 28-7 27-6 	A: 1-2	- N: 0-0 N N N D N N N D N N D D N N N N N N N	
L94 Recc Coach L94 Recc Coach Capta	41 br: 44-24 bernie H.M in: Leo Bird Sept. 20 Sept. 27 Oct. 4 Oct. 18 Oct. 25 Nov. 15 Nov. 15 Nov. 29 42 Jord: 7-3-0 Bernie H.M in: Willie Mil Sept. 19 Sept. 26 Oct. 3 Oct. 10 Oct. 17 Oct. 24 Oct. 31 Nov. 26 43 Jord: 6-3-0 Bernie H.M in: Steve Va Sept. 25 Oct. 2 Oct. 3 Oct. 2 Oct. 2 Oct. 2 Oct. 2 Oct. 2 Oct. 3 Oct. 2 Oct. 3 Oct. 3 Oct. 3 Oct. 3 Oct. 3 Oct. 3 Oct. 4 Oct. 4 O	SEC: 2-2-2 ore (H8) Louisiana Tech Holy Cross at Texas #19 Mississippi State Rice Florida Tennessee (HC) #16 Ole Miss Auburn at Tulane SEC: 3-2-0 ore ler (G) Louisiana Normal Texas ABM at Rice Mississippi State Ole Miss (HC) Georgia Navy at #20 Tennessee at Fordham vs. Auburn (9) Tulane SEC: 2-2-0 ore n Buren (HB) Georgia Rice Texas ABM Louisiana Army (STU)	H: 3 W L L T W W L L T T W W W L L W W W L L W W W L L W W W L L W W W W L L W W W W L L W W W W L L L L T T W W W L L L L	3-2 25-0 13-19 0-34 0-0 27-0 10-7 6-13 12-13 7-7 19-0 40-0 16-7 14-27 14-27 16-6 21-7 34-0 0-26 26-13 7-25 18-6 21-7 34-27 20-7 13-28 28-7	A: 1-2	- N: 0-0 N N N D N N D N N D N D N N N D D N N N D N N D N N N N N N N N N D D N	

 Orange Bowl - Miami, Fla.
 D

 Jan. 1
 Texas A&M
 W
 19-14
 D

HISTORY / Year-by-Year Results

1944							#16		
Record: 2-5-1	SEC: 2-3-1	H: 1-	4-1	A: 1-1	N: 0-0			Nov. 19	Southeastern
Coach Bernie H. M								Nov. 26	at #10 Tulane
Captain: Al Cavig	ja (G)							r Bowl - M	lew Orleans, La
Sept. 30	Alabama	Т	27-27		N		#9	Jan. l	#2 Oklahoma
	at Rice	L	13-14		D				
Oct. 14	Texas A&M	L	0-7		N		195	50	
Oct. 21	Mississippi State	L	6-13		N		Reco	rd: 4-5-2	SEC: 2-
Oct. 28	at Georgia	W	15-7		D			Gaynell Tin	
Nov. 4	#16 Tennessee (HC)	L	0-13		N		Capta	in: Ebert Va	n Buren (HB)
					N			Sept. 23	at #13 Kentuc
Nov. 18	#9 Georgia Tech	L	6-14					Sept. 30	Pacific
Nov. 30	Tulane	W	25-6		D			Oct. 7	at Rice
								Oct. 14	Georgia Tech I
1945								Oct. 21	Georgia
Record: 7-2-0	SEC: 5-2-0	H: 4	-2	A: 3-0	N: O-O			Nov. 4	Ole Miss
Coach Bernie H. M	oore							Nov. 11	at Vanderbilt
Captain: Andy Ko	smac (QB)							Nov. 18	Mississippi St
Sept. 29	Rice	W	42-0		N			Nov. 24	Villanova
Oct. 6	Alabama	L	7-26		N				
Oct. 13	#17 Texas A&M	W	31-12		N			Dec. 2	at #20 Tulane
Oct. 20	at #12 Georgia	W	32-0		П			Dec. 9	at #3 Texas
#13 Oct. 27	Vanderbilt	W	39-7		N		1.00		
#17 Nov. 3	Ole Miss	W	32-13		N		195		
							Reco	rd: 7-3-1	SEC: 4
#14 Nov. 10	Mississippi State (HC)	L	20-27		N			Gaynell Tin	
Nov. 17	at Georgia Tech	W	9-7		D		Capta	ins: Ray Pot	tter (T), Chester Fre
Dec. 1	at Tulane	W	33-0		D			Sept. 22	Southern Miss
10/10								Sept. 29	vs. #9 Alabama
1946								Oct. 6	Rice
Record: 9-1-1	SEC: 5-1-0	H: 6	-1	A: 3-0	N: 0-0-1			Oct. 13	at #8 Georgia
Coach Bernie H. M	oore							Oct. 20	at Georgia
Captain: Dilton Ri	chmond (E)							Oct. 27	#5 Maryland
Sept. 28	at Rice	W	7-6		N			Nov. 3	Ole Miss (HC)
Oct. 5	Mississippi State	W	13-6		N			Nov. 10	Vanderbilt
#13 Oct. 12	Texas A&M	W	33-9		N				
#12 Oct. 19		L	7-26		N			Nov. 17	Mississippi St
Oct. 26	Georgia Tech (HC)		14-0					Nov. 24	vs. Villanova (1
	at Vanderbilt	W			D			Dec. l	Tulane
Nov. 2	Ole Miss	W	34-21		N				
#19 Nov. 9	Alabama	W	31-21		N		195	52	
	at Miami (Fla.)	W	20-7		N		Reco	rd: 3-7-0	SEC: 2-
#11 Nov. 15			LUI						
	Fordham	W	40-0		N			Gaynell Tin	sley
#9 Nov. 23							Coach	Gaynell Tin	
#9 Nov. 30	Fordham Tulane	W	40-0		Ν		Coach	Gaynell Tin ins: Norm St	
#9 Nov. 23 #9 Nov. 30 Cotton Bowl -	Fordham Tulane	W	40-0		Ν		Coach Capta McLeo	Gaynell Tin ins: Norm St	
#9 Nov. 23 #9 Nov. 30 Cotton Bowl -	Fordham Tulane Dallas, Texas	W	40-0 41-27		N D		Coach Capta McLeo	Gaynell Tin ins: Norm St id (LE)	evens (QB), Joe Mo
#9 Nov. 23 #9 Nov. 30 Cotton Bowl - #8 Jan. 1	Fordham Tulane Dallas, Texas	W	40-0 41-27		N D		Coach Capta McLeo	Gaynell Tin: ins: Norm St od (LE) Sept. 20	#11 Texas Alabama
*9 Nov. 23 *9 Nov. 30 Cotton Bowl - *8 Jan. 1 1947	Fordham Tulane Dallas, Texas #16 Arkansas	W W T	40-0 41-27 0-0	A. 1-9-1	N D D		Coach Capta McLeo	Gaynell Tin ins: Norm St id (LE) Sept. 20 Sept. 27 Oct. 4	evens (QB), Joe Mo #11 Texas Alabama at #17 Rice
 #9 Nov. 23 #9 Nov. 30 Cotton Bowl - #8 Jan. 1 1947 Record: 5-3-1 	Fordham Tulane Dallas, Texas #16 Arkansas SEC: 2-3-1	W	40-0 41-27 0-0	A: 1-2-1	N D		Coach Capta McLeo	Gaynell Tin ins: Norm St id (LE) Sept. 20 Sept. 27 Oct. 4 Oct. 11	#11 Texas Alabama at #17 Rice at Kentucky
 *9 Nov. 23 *9 Nov. 30 Cotton Bowl - *8 Jan. 1 1947 Record: 5-3-1 Coach Bernie H. M 	Fordham Tulane Dallas, Texas #16 Arkansas SEC: 2-3-1 oore	W W T	40-0 41-27 0-0	A: 1-2-1	N D D		Coach Capta McLec	Gaynell Tin: ins: Norm St od (LE) Sept. 20 Sept. 27 Oct. 4 Oct. 11 Oct. 18	#11 Texas Alabama at #17 Rice at Kentucky Georgia
 *9 Nov. 23 *9 Nov. 30 Cotton Bowl - *8 Jan. 1 1947 Record: 5-3-1 Coach Bernie H. M Captain: Jim Casc 	Fordham Tulane Dallas, Texas #16 Arkansas SEC: 2-3-1 oore n (HB)	W W T H: 4	40-0 41-27 0-0 - 1	A: 1-2-1	N D D N: D-D		Coach Capta McLeo 	Gaynell Tin: ins: Norm St od (LE) Sept. 20 Sept. 27 Oct. 4 Oct. 11 Oct. 18 Oct. 25	evens (QB), Joe Mo #11 Texas Alabama at #17 Rice at Kentucky Georgia at #2 Maryland
 *9 Nov. 23 *9 Nov. 30 Cotton Bowl - *8 Jan. 1 1947 Record: 5-3-1 Coach Bernie H. M Captain: Jim Casc Sept. 27 	Fordham Tulane Dallas, Texas *16 Arkansas SEC: 2-3-1 oore n (HB) Rice	W W T H: 4	40-0 41-27 0-0 •1 21-14	A: 1-2-1	N D N: 0-0		Coach Capta McLeo 	Gaynell Tim ins: Norm St od (LE) Sept. 20 Sept. 27 Oct. 4 Oct. 11 Oct. 18 Oct. 25 Nov. 1	evens (QB), Joe Mo #11 Texas Alabama at #17 Rice at Kentucky Georgia at #2 Maryland at Ole Miss
#9 Nov. 23 #9 Nov. 30 Cotton Bowl - #8 Jan. 1 1947 Record: 5-3-1 Coach Bernie H. M Captain: Jim Casc Sept. 27 Oct. 4	Fordham Tulane Dallas, Texas #16 Arkansas SEC: 2-3-1 oore n (HB) Rice at Georgia	W W T H: 4	40-0 41-27 0-0 •1 21-14 19-35	A: 1-2-1	N D N: 0-0 N D		Coach Capta McLeo 	Gaynell Tim ins: Norm St od (LE) Sept. 20 Sept. 27 Oct. 4 Oct. 11 Oct. 18 Oct. 25 Nov. 1 Nov. 8	evens (QB), Joe Mo #11 Texas Alabama at #17 Rice at Kentucky Georgia at #2 Maryland at Ole Miss #8 Tennessee
 *9 Nov. 23 *9 Nov. 30 Cotton Bowl - *8 Jan. 1 1947 Record: 5-3-1 Coach Bernie H. M Captain: Jim Casc Sept. 27 	Fordham Tulane Dallas, Texas *16 Arkansas SEC: 2-3-1 oore n (HB) Rice	W W T H: 4	40-0 41-27 0-0 •1 21-14	A: 1-2-1	N D N: 0-0		Coach Capta McLeo 	Gaynell Tim ins: Norm St od (LE) Sept. 20 Sept. 27 Oct. 4 Oct. 11 Oct. 18 Oct. 25 Nov. 1	evens (QB), Joe Mo #11 Texas Alabama at #17 Rice at Kentucky Georgia at #2 Maryland at 0le Miss #8 Tennessee
9 Nov. 23 **9 Nov. 30 Cotton Bowl - * **8 Jan. 1 1947 Record: 5-3-1 Coach Bernie H. M Captain: Jim Casc Sept. 27 Oct. 4	Fordham Tulane Dallas, Texas #16 Arkansas SEC: 2-3-1 oore n (HB) Rice at Georgia	W W T H: 4	40-0 41-27 0-0 •1 21-14 19-35	A: 1-2-1	N D N: 0-0 N D		Coach Capta McLeo 	Gaynell Tim ins: Norm St od (LE) Sept. 20 Sept. 27 Oct. 4 Oct. 11 Oct. 18 Oct. 25 Nov. 1 Nov. 8	evens (QB), Joe Mo #11 Texas Alabama at #17 Rice at Kentucky Georgia at #2 Maryland at 0le Miss #8 Tennessee
#9 Nov. 23 #9 Nov. 30 Cotton Bowl - #8 Jan. 1 1 1947 Record: 5-3-1 Coach Bernie H. M Captain: Jim Casc Sept. 27 Oct. 4 Oct. 11 Oct. 17	Fordham Tulane Dallas, Texas #16 Arkansas SEC: 2-3-1 oore n (HB) Rice at Georgia Texas A&M	W W T H: 4 W L W	40-0 41-27 0-0 -1 21-14 19-35 19-13	A: 1-2-1	N D N: 0-0 N D N		Coach Capta McLeo 	Gaynell Tim ins: Norm St dd [LE] Sept. 20 Sept. 27 Oct. 4 Oct. 11 Oct. 18 Oct. 25 Nov. 1 Nov. 8 Nov. 15 Nov. 29	evens (QB), Joe Mo #11 Texas Alabama at #17 Rice at Kentucky Georgia at #2 Marylan at Ole Miss #8 Tennessee Mississippi St
#9 Nov. 23 #9 Nov. 30 Cotton Bowl - #8 #8 Jan. 1 1947 Record: 5-3-1 Coach Bernie H. M Captain: Jim Casc Sept. 27 Oct. 4 Oct. 11 Oct. 17 #18 Oct. 25	Fordham Tulane Dallas, Texas #16 Arkansas SEC: 2-3-1 oore n (HB) Rice at Georgia Texas A&M at Boston College #19 Vanderbilt (HC)	W W T H: 4 W L W W	40-0 41-27 0-0 •1 •1 •1 •1 •1 •1 •1 •1 •1 •1 •1 •1 •1	A: 1-2-1	N D N: O-O N D N N N		Coach Capta McLeo 	Gaynell Tim ins: Norm St dd [LE] Sept. 20 Sept. 27 Oct. 4 Oct. 11 Oct. 18 Oct. 25 Nov. 1 Nov. 8 Nov. 15 Nov. 29	evens (QB), Joe Mo #11 Texas Alabama at #17 Rice at Kentucky Georgia at #2 Marylan at Ole Miss #8 Tennessee Mississippi St
#9 Nov. 23 #9 Nov. 30 Cotton Bowl - #8 Jan. 1 1 1947 Record: 5-3-1 Coach Bernie H. M Captain: Jim Casc Sept. 27 Oct. 4 Oct. 11 Oct. 17 #18 0ct. 25 #17 Nov. 1	Fordham Tulane Dallas, Texas #16 Arkansas SEC: 2-3-1 oore n (HB) Rice at Georgia Texas AGM at Boston College #19 Vanderbilt (HC) Ole Miss	W W T H: 4 W L W W U U	40-0 41-27 0-0 -1 21-14 19-35 19-13 14-13 19-13 19-20	A: 1-2-1	N D N: 0-0 N D N N N N		Coach Capta McLec 	Gaynell Tim ins: Norm St dd [LE] Sept. 20 Sept. 27 Oct. 4 Oct. 11 Oct. 18 Oct. 25 Nov. 1 Nov. 8 Nov. 15 Nov. 29	evens (QB), Joe Mo #11 Texas Alabama at #17 Rice at Kentucky Georgia at #2 Marylann at Ole Miss #8 Tennessee Mississippi St at Tulane
#9 Nov. 23 #9 Nov. 30 Cotton Bowl - #8 Jan. 1 1947 1947 Record: 5-3-1 Coach Bernie H. M Coach Bernie H. M Coat. Jim Coach Sept. 27 Oct. 4 Oct. 11 Oct. 71 T18 Mot. 25 #17 Nov. 15 Nov. 15	Fordham Tulane Dallas, Texas #16 Arkansas SEC: 2-3-1 oore n (HB) Rice at Georgia Texas A&M at Boston College #19 Vanderbilt (HC) Ole Miss Mississippi State	W W T H: 4 W L W W U U W	40-0 41-27 0-0 •1 21-14 19-35 19-13 19-13 19-13 19-20 21-6	A: 1-2-1	N D N: 0-0 N N N N N N D N N D		Coach Capta McLeo 	Gaynell Timins: Norm St dd [LE] Sept. 20 Sept. 27 Oct. 4 Oct. 11 Oct. 18 Oct. 25 Oct. 25 Nov. 1 Nov. 1 Nov. 8 Nov. 29 5 3	evens (QB), Joe Mo #11 Texas Alabama at #17 Rice at Kentucky Georgia at #2 Maryland at 0le Miss #8 Tennessee Mississippi St at Tulane
#9 Nov. 23 #9 Nov. 30 Cotton Bowl - #8 #8 Jan. 1 1947 Record: 5-3-1 Coatbane Bernie H. M Captain: Jim Casci Sept. 27 Oct. 4 Oct. 11 Oct. 17 #18 Oct. 25 Work 1 Nov. 15 Nov. 22 Nov. 22	Fordham Tulane Dallas, Texas #16 Arkansas SEC: 2-3-1 oore n (HB) Rice at Georgia Texas A8M at Boston College #19 Vanderbilt (HC) Ole Miss Missispipi State at #8 Alabama	W W T H: 4 W U U W W U U U	40-0 41-27 0-0 -1 21-14 19-35 19-13 19-13 19-13 19-13 19-20 21-6 12-41	A: 1-2-1	N D N: 0-0 N D N N N N N N D D D D		Coach Capta McLer 	Gaynell Timins: Norm St od (LE) Sept. 20 Sept. 27 Oct. 4 Oct. 11 Oct. 18 Oct. 25 Nov. 1 Nov. 8 Nov. 15 Nov. 29 GC GC GC Nov. 1 Nov. 29 GC GC GC GC GC GC GC GC GC GC GC GC GC	evens (QB), Joe Mo *111 Texas Alabama at *17 Rice at Kentucky Georgia at *2 Marylan at Ole Miss *8 Tennessee Mississippi St at Tulane SEC: 2- sley
#9 Nov. 23 #9 Nov. 30 Cotton Bowl - #8 Jan. 1 1947 1947 Record: 5-3-1 Coach Bernie H. M Coach Bernie H. M Coat. Jim Coach Sept. 27 Oct. 4 Oct. 11 Oct. 71 T18 Mot. 25 #17 Nov. 15 Nov. 15	Fordham Tulane Dallas, Texas #16 Arkansas SEC: 2-3-1 oore n (HB) Rice at Georgia Texas A&M at Boston College #19 Vanderbilt (HC) Ole Miss Mississippi State	W W T H: 4 W L W W U U W	40-0 41-27 0-0 •1 21-14 19-35 19-13 19-13 19-13 19-20 21-6	A: 1-2-1	N D N: 0-0 N N N N N N D N N D		Coach Capta McLer 	Gaynell Timins: Norm St od (LE) Sept. 20 Sept. 27 Oct. 4 Oct. 11 Oct. 18 Oct. 25 Nov. 1 Nov. 8 Nov. 15 Nov. 29 GC GC GC Nov. 1 Nov. 29 GC GC GC GC GC GC GC GC GC GC GC GC GC	evens (QB), Joe Mo *111 Texas Alabama at *17 Rice at Kentucky Georgia at *2 Marylan at Ole Miss *8 Tennessee Mississippi St at Tulane SEC: 2- sley
 Nov. 23 Nov. 30 Cotton Bowl - #8 Jan. 1 1947 Record: 5-3-1 Coach Bernie H. M Captain: Jim Casc Sept. 27 Oct. 4 Oct. 17 #18 Oct. 25 #17 Nov. 1 Nov. 15 Nov. 22 Dec. 6 	Fordham Tulane Dallas, Texas #16 Arkansas SEC: 2-3-1 oore n (HB) Rice at Georgia Texas A8M at Boston College #19 Vanderbilt (HC) Ole Miss Missispipi State at #8 Alabama	W W T H: 4 W U U W W U U U	40-0 41-27 0-0 -1 21-14 19-35 19-13 19-13 19-13 19-13 19-20 21-6 12-41	A: 1-2-1	N D N: 0-0 N D N N N N N N D D D D		Coach Capta McLec 	Gaynell Timins: Norm St dd (LE) Sept. 20 Sept. 27 Oct. 4 Oct. 11 Oct. 18 Oct. 25 Nov. 1 Nov. 8 Nov. 15 Nov. 29 S3 rd: 5-3-3 Gaynell Timins: Jerry M	evens (QB), Joe Mo *11 Texas Alabama at *17 Rice at Kentucky Georgia at *24 Marylann at Ole Miss *8 Tennessee Mississippi St at Tulane SEC: 2- sley archand (LHB), Cha *11 Texas
 Nov. 23 Nov. 30 Cotton Bowl - Jan. 1 1947 Record: 5-3-1 Coach Bernie H. M Captain: Jim Casc Sept. 27 Oct. 4 Oct. 11 Oct. 12 Oct. 12 Oct. 13 Nov. 14 Nov. 15 Nov. 22 Dec. 6 1948 	Fordham Tulane Dallas, Texas #16 Arkansas SEC: 2-3-1 oore n (HB) Rice at Georgia Texas AGM at Boston College #19 Vanderbilt (HC) Ole Miss Mississippi State at #8 Alabama at Tulane	W W T H: 4 W U U W W W U L T	40-0 41-27 0-0 -1 21-14 19-35 19-13 19-13 19-13 19-13 19-13 19-20 21-6 12-41 6-6		N D N: 0-0 N D N N N N D D D D D D D		Coach Capta McLeo 	Gaynell Tim ins: Norm St d [LE] Sept. 20 Sept. 27 Oct. 4 Oct. 11 Oct. 18 Oct. 25 Nov. 1 Nov. 8 Nov. 15 Nov. 29 53 Gaynell Tim ins: Jerry M Sept. 19	evens (QB), Joe Mo *111 Texas Alabama at #17 Rice at Kentucky Georgia at #2 Maryland at 01e Miss *8 Tennessee Mississippi St at Tulane SEC: 2- sley archand (LHB), Cha #11 Texas vs. #5 Alabama
 Nov. 23 Nov. 30 Cotton Bowl - #8 Jan. 1 1947 Record: 5-3-1 Coach Bernie H.M Captain: Jim Casc Sept. 27 Oct. 4 Oct. 11 Oct. 74 Oct. 11 Oct. 12 TNOv. 1 Nov. 15 Nov. 22 Dec. 6 1948 Record: 3-7-0 	Fordham Tulane Dallas, Texas #16 Arkansas SEC: 2-3-1 oore In (HB) Rice at Georgia Texas A&M at Geoton College #19 Vanderbilt (HC) Ole Miss Mississippi State at #8 Alabama at Tulane SEC: 1-5-0	W W T H: 4 W U U W W U U U	40-0 41-27 0-0 -1 21-14 19-35 19-13 19-13 19-13 19-13 19-13 19-20 21-6 12-41 6-6	A: 1-2-1	N D N: 0-0 N D N N N N N N D D D D		Coach Capta McLea Internet Recc Coach Capta #19	Gaynell Timins: Norm St dd [LE] Sept. 20 Sept. 27 Oct. 4 Oct. 11 Oct. 18 Oct. 25 Nov. 1 Nov. 1 Nov. 8 Nov. 15 Nov. 29 SG Gaynell Timins: Jerry M Sept. 19 Sept. 26 Oct. 3	evens (QB), Joe Mo *111 Texas Alabama at #17 Rice at Kentucky Georgia at #2 Maryland at #2 Maryland at 0le Miss *8 Tennessee Mississippi St at Tulane SEC: 2- Sley archand (LHB), Cha #11 Texas vs. #5 Alabama Boston Colleg
#9 Nov. 23 #9 Nov. 30 Cotton Bowl - #8 Jan. 1 1947 Record: 5-3-1 Coath Bernie H. M Captain: Jim Casci Sept. 27 Oct. 11 Oct. 11 Oct. 17 #18 17 Nov. 1 Nov. 22 Dec. 6 1948 Record: 3-7-0 Coach Gaynell Tim: Coach Gaynell Tim:	Fordham Tulane Tulane Dallas, Texas #16 Arkansas SEC: 2-3-1 oore n (HB) Rice at Georgia Texas A&M at Geoton College #19 Vanderbilt (HC) Ole Miss Mississippi State at #8 Alabama at Tulane SEC: 1-5-0 sley	W W T H: 4 W U U W W W U L T	40-0 41-27 0-0 -1 21-14 19-35 19-13 19-13 19-13 19-13 19-13 19-20 21-6 12-41 6-6		N D N: 0-0 N D N N N N D D D D D D D		Coach Capta McLec ISS Reco Coach Capta #19 #14	Gaynell Tim ins: Norm St od (LE) Sept. 20 Sept. 27 Oct. 4 Oct. 11 Oct. 18 Oct. 25 Nov. 1 Nov. 15 Nov. 29 S S Gaynell Tim ins: Jerry M Sept. 19 Sept. 26 Oct. 3 Oct. 3 Oct. 10	evens (QB), Joe Mo *111 Texas Alabama at #17 Rice at Kentucky Georgia at #2 Marylan at 0le Miss #8 Tennessee Mississippi St at Tulane SEC: 2- sley archand (LHB), Cha #11 Texas vs. #5 Alabama Boston Colleg Kentucky
 Nov. 23 Nov. 30 Cotton Bowl - #8 Jan. 1 1947 Record: 5-3-1 Coach Bernie H. M Captain: Jim Casc Sept. 27 Oct. 4 Oct. 11 Oct. 11 Oct. 11 Oct. 11 Oct. 11 Nov. 15 Nov. 15 Nov. 15 Nov. 15 Nov. 22 Dec. 6 1948 Record: 3-7-0 Caach Gaynell Tin Captain: Ed Claun 	Fordham Tulane Tulane Dallas, Texas #16 Arkansas SEC: 2-3-1 oore n (HB) Rice at Georgia Texas A&M at Boston College #19 Vanderbilt (HC) Ole Miss MissispipI State at #8 Alabama at Tulane SEC: 1-5-0 sley ch (C)	W W T H: 4 W W U U U U T T	40-0 41-27 0-0 -1 21-14 19-35 19-13 19-13 19-13 18-20 21-6 12-41 6-6	A: 0-3	N D N: 0-0 N D N N N N D D D D D D D		Coach Capta McLec 	Gaynell Tim ins: Norm St d (LE) Sept. 20 Sept. 27 Oct. 4 Oct. 11 Oct. 8 Oct. 25 Nov. 1 Nov. 8 Nov. 29 J Gaynell Tim ins: Jerry M Sept. 29 Sept. 29 Sept. 29 Oct. 3 Sept. 20 Oct. 10 Oct. 17	evens (QB), Joe Mo *111 Texas Alabama at *17 Rice at Kentucky Georgia at *2 Marylanı at Ole Miss #8 Tennessee Mississippi St at Tulane SEC: 2- sley archand (LHB), Cha *11 Texas vs. #5 Alabama Boston Collegg Kentucky at Georgia
 Nov. 23 Nov. 30 Cotton Bowl - #8 Jan. 1 1947 Record: 5-3-1 Coach Bernie H. M Captain: Jim Casc Sept. 27 Oct. 4 Oct. 11 Oct. 17 #18 Oct. 25 #17 Nov. 1 Nov. 15 Nov. 22 Dec. 6 1948 Record: 3-7-O Coach Gaynell Tim Coach Caynell Tim Coach Gaynell Tim Coach Gaynell Tim Captain: Ed Claun Sept. 18 	Fordham Tulane Dallas, Texas #16 Arkansas SEC: 2-3-1 oore n (HB) Rice at Georgia Texas A6M at Boston College #19 Vanderbilt (HC) Ole Miss Mississippi State at #8 Alabama at Tulane SEC: 1-5-0 sley ch (C) at Texas	W W T H: 4 W U U W W W U L T	40-0 41-27 0-0 -1 21-14 19-35 19-13 14-13 19-13 19-13 19-13 19-20 21-6 12-41 6-6 -6		N D N: 0-0 N D N N N N D D D D D D D		Coach Capta McLeo Internet Reco Coach Capta #19 #14	Gaynell Tim ins: Norm St d [LE] Sept. 20 Sept. 27 Oct. 4 Oct. 11 Oct. 18 Oct. 28 Nov. 1 Nov. 8 Nov. 15 Nov. 29 53 Gaynell Tim ins: Jerry M Sept. 19 Sept. 26 Oct. 10 Oct. 17 Oct. 24	evens (QB), Joe Mo *111 Texas Alabama at #17 Rice at Kentucky Georgia at #24 Marylann at Ole Miss *8 Tennessee Mississippi St at Tulane SEC: 2- sley archand (LHB), Cha *111 Texas vs. #5 Alabama Boston Colleg Kentucky at Georgia at Florida
 Nov. 23 Nov. 30 Cotton Bowl - Jan. 1 1947 Record: 5-3-1 Coach Bernie H. M Captain: Jim Casc Sept. 27 Oct. 4 Oct. 11 Oct. 7 TNov. 1 Nov. 22 Dec. 6 1948 Record: 3-70 Coach Baynell Tim Captain: Ed Claum Sept. 18 Oct. 2 	Fordham Tulane Tulane Dallas, Texas #16 Arkansas SEC: 2-3-1 oore n (HB) Rice at Georgia Texas A&M at Boston College #19 Vanderbilt (HC) Ole Miss MissispipI State at #8 Alabama at Tulane SEC: 1-5-0 sley ch (C)	W W T H: 4 W W U U U U T T	40-0 41-27 0-0 -1 21-14 19-35 19-13 19-13 19-13 18-20 21-6 12-41 6-6	A: 0-3	N D N: 0-0 N D N N N N D D D D D D D		Coach Capta McLeo Internet Recc Coach Coach Capta #19 #14 #14	Gaynell Tim ins: Norm St dd [LB] Sept. 20 Sept. 27 Oct. 4 Oct. 11 Oct. 18 Oct. 25 Nov. 1 Nov. 8 Nov. 15 Nov. 29 SG Gaynell Tim ins: Jerry M Sept. 19 Sept. 26 Oct. 3 Oct. 10 Oct. 24 Oct. 31	evens (QB), Joe Mo *111 Texas Alabama at #17 Rice at Kentucky Georgia at #2 Maryland at #2 Maryland at 01e Miss *8 Tennessee Mississippi St at Tulane SEC: 2- Sley archand (LHB), Cha #11 Texas vs. #5 Alabama Boston Colleg Kentucky at Georgia at Fiorida #18 Ole Miss
*9 Nov. 23 *9 Nov. 30 Cotton Bowl - *8 Jan. 1 1947 Record: 5-3-1 Coach Bernie H. M Captain: Jim Casc Sept. 27 Oct. 4 Oct. 11 Oct. 17 *18 Oct. 25 *17 Nov. 1 Nov. 15 Nov. 22 Dec. 6 1948 Record: 3-7-0 Coach Gaynell Tim Coachar Capatain: Ed Claun Sept. 18	Fordham Tulane Dallas, Texas #16 Arkansas SEC: 2-3-1 oore n (HB) Rice at Georgia Texas A6M at Boston College #19 Vanderbilt (HC) Ole Miss Mississippi State at #8 Alabama at Tulane SEC: 1-5-0 sley ch (C) at Texas	W W T H: 4 W U U W U U T T H: 3	40-0 41-27 0-0 -1 21-14 19-35 19-13 14-13 19-13 19-13 19-13 19-20 21-6 12-41 6-6 -6	A: 0-3 47,500	N D N: 0-0 N D N N N N D D D D D D D		Coach Capta McLec 	Gaynell Tim ins: Norm St dd [LE] Sept. 20 Sept. 27 Oct. 4 Oct. 11 Oct. 18 Oct. 25 Nov. 1 Nov. 8 Nov. 15 Nov. 29 SG Gaynell Tim ins: Jerry M Sept. 19 Sept. 26 Oct. 3 Oct. 10 Oct. 17 Oct. 24 Oct. 12 Oct. 24 Oct. 3 Oct. 27 Oct. 24 Oct. 3 Oct. 10 Oct. 27 Oct. 24 Oct. 3 Oct. 27 Oct. 37 Oct. 37 Oc	evens (QB), Joe Mo #111 Texas Alabama at #17 Rice at Kentucky Georgia at #2 Maryland at #2 Maryland at 0e Miss #8 Tennessee Mississippi St at Tulane SEC: 2- Sley archand (LHB), Cha #11 Texas vs. #5 Alabama Boston Colleg Kentucky at Fiorida #18 Die Miss at Tennessee
 Nov. 23 Nov. 30 Cotton Bowl - #8 Jan. 1 1947 Record: 5-3-1 Coach Bernie H. M Captain: Jim Casc Sept. 27 Oct. 4 Oct. 11 Oct. 7 Oct. 4 Oct. 11 Nov. 12 Nov. 15 Nov. 22 Dec. 6 1948 Record: 3-7-O Coach Baynell Tin Captain: Ed Claum Sept. 18 Oct. 2 	Fordham Tulane Tulane Dallas, Texas #16 Arkansas SEC: 2-3-1 oore in (HB) Rice at Georgia Texas A6M at Geotraia Texas A6M at Geotraia SEC: 1-5-0 sley ch (C) at Texas Rice	W W T H: 4 W W U L W W H: 3 C L W	40-0 41-27 0-0 -1 21-14 19-35 19-13 19-13 19-13 19-13 19-13 19-20 21-6 12-41 6-6 4 -4 -4	A: D-3 47,500 29,000	N D N: 0-0 N D N N N N D D D D D D D	Ν	Coach Capta McLeo 1990 Recco Coach Coach Capta #19 #14	Gaynell Tim ins: Norm St of LE] Sept. 20 Sept. 27 Oct. 4 Oct. 11 Oct. 18 Oct. 25 Nov. 1 Nov. 8 Nov. 15 Nov. 29 SG Gaynell Tim ins: Jerry M Sept. 26 Oct. 30 Oct. 10 Oct. 17 Oct. 24 Oct. 31 Nov. 14	evens (QB), Joe Mo *111 Texas Alabama at #17 Rice at Kentucky Georgia at #2 Maryland at 0 Miss #8 Tennessee Mississippi St at Tulane SEC: 2- sley archand (LHB), Cha *111 Texas vs. #5 Alabama Boston Colleg Kentucky at Georgia at Florida #18 Ole Miss at Tennessee Mississippi St
 Nov. 23 Nov. 30 Cotton Bowl - Jan. 1 1947 Record: 5-3-1 Coach Bernie H. M Captain: Jim Casci Sept. 27 Oct. 4 Oct. 11 Oct. 11 Oct. 17 *18 Oct. 25 Nov. 15 Nov. 15 Nov. 22 Dec. 6 1948 Record: 3-7-0 Coach Gaynell Tim: Captain: Ed Claun Sept. 18 Oct. 2 Oct. 4 	Fordham Tulane Tulane Dallas, Texas #16 Arkansas SEC: 2-3-1 oore in (HB) Rice at Georgia Texas A&M at Georgia Texas A&M at Georgia Texas A&M at Georgia Texas A&M at Georgia Texas A&M Mississippi State at #8 Alabama at Tulane SEC: 1-5-0 sley ch (C) at Texas Rice Texas A&M	W W T H: 4 W W U L W W U L T T T H: 3 W U W W	40-0 41-27 0-0 -1 21-14 19-35 19-13 19-13 19-13 19-23 12-41 6-6 21-6 12-41 6-6 4 4 0-33 26-13 14-13 0-22	A: D-3 47,500 29,000 35,000 36,000	N D N: 0-0 N D N N N N D D D D D D D	N N	Coach Capta McLeo ISS Recc Coach Coach #19 #14 #14	Gaynell Tim ins: Norm St d (LE) Sept. 20 Sept. 27 Oct. 4 Oct. 11 Oct. 8 Oct. 25 Nov. 1 Nov. 8 Nov. 29 J Gaynell Tim ins: Jarry M Sept. 19 Sept. 26 Oct. 31 Nov. 7 Nov. 14 Nov. 21	evens (QB), Joe Mo #11 Texas Alabama at #17 Rice at Kentucky Georgia at #2 Maryland at 0le Miss #8 Tennessee Mississippi St at Tulane SEC: 2- sley archand (LHB), Cha #11 Texas vs. #5 Alabama Boston Colleg Kentucky at Georgia at Florida #18 Ole Miss at Tennessee Mississippi St at Arkansas (E
 *9 Nov. 23 *9 Nov. 30 Cotton Bowl - *8 Jan. 1 1947 Record: 5-3-1 Coach Bernie H. M Captain: Jim Casci Sept. 27 Oct. 4 Oct. 11 Oct. 11 Oct. 11 Oct. 11 Oct. 11 Nov. 15 Nov. 15 Nov. 22 Dec. 6 1948 Record: 3-7-0 Caach Gaynell Tim Captain: Ed Claum Sept. 18 Oct. 2 Oct. 9 Oct. 16 Oct. 23 	Fordham Tulane Tulane Dallas, Texas #16 Arkansas SEC: 2-3-1 oore n (HB) Rice at Georgia Texas A8M at Boston College #19 Vanderbilt (HC) Ole Miss Missispipi State at #8 Alabama at Tulane SEC: 1-5-0 sley ch (C) at Texas Rice Texas A8M #16 Georgia at #3 North Carolina	W W T H: 4 W W W W U L T T H: 3 L L W W U L L	40-0 41-27 0-0 -1 21-14 19-35 19-13 19-13 19-13 18-20 21-6 12-41 6-6 21-6 12-41 6-6 4 -6-6 -6 -6 -6 -6 -6 -6 -6 -6 -6 -6 -6 -	A: 0-3 47,500 29,000 35,000 36,000 40,000	N D N: 0-0 N D N N N N D D D D D D D	N N N	Coach Capta McLeo ISS Recc Coach Coach #19 #14 #14	Gaynell Tim ins: Norm St of LE] Sept. 20 Sept. 27 Oct. 4 Oct. 11 Oct. 18 Oct. 25 Nov. 1 Nov. 8 Nov. 15 Nov. 29 SG Gaynell Tim ins: Jerry M Sept. 26 Oct. 30 Oct. 10 Oct. 17 Oct. 24 Oct. 31 Nov. 14	evens (QB), Joe Mo #11 Texas Alabama at #17 Rice at Kentucky Georgia at #2 Maryland at 0le Miss #8 Tennessee Mississippi St at Tulane SEC: 2- sley archand (LHB), Cha #11 Texas vs. #5 Alabama Boston Collegy Kentucky at Georgia at Florida #18 Ole Miss at Tennessee Mississippi St
 Nov. 23 Nov. 30 Cotton Bowl - Jan. 1 1947 Record: 5-3-1 Coach Bernie H. M Captain: Jim Casc Sept. 27 Oct. 4 Oct. 17 *18 Oct. 25 *17 Nov. 1 Nov. 15 Nov. 22 Dec. 6 1948 Record: 3-7-0 Coach Baynell Tim: Captain:: Ed Claun Sept. 18 Oct. 2 Oct. 9 Oct. 16 Oct. 23 Oct. 30 	Fordham Tulane Dallas, Texas #16 Arkansas SEC: 2-3-1 oore n (H8) Rice at Georgia Texas AGM at Boston College #19 Vanderbilt (HC) Ole Miss Mississippi State at #8 Alabama at Tulane SEC: 1-5-0 sley ch (C) at Texas Rice Texas AGM #16 Georgia at #3 Georgia at #3 Alochina Die Miss (HC)	W W T H: 4 W U U W W U T T H: 3 U W W U L L L	40-0 41-27 0-0 -1 21-14 19-35 19-13 19-13 19-13 19-13 19-13 19-20 21-6 12-41 6-6 -4 -4 0-33 26-13 14-13 0-22 7-34 19-49	A: 0-3 47,500 29,000 35,000 36,000 40,000 45,000	N D N: 0-0 N D N N N N D D D D D D D	N N D N	Coach Capta McLec 	Gaynell Timins: Norm St dd [LB] Sept. 20 Sept. 27 Oct. 4 Oct. 11 Oct. 18 Oct. 25 Nov. 1 Nov. 8 Nov. 15 Nov. 29 SG Gaynell Timins: Jerry M Sept. 19 Sept. 19 Sept. 26 Oct. 3 Oct. 10 Oct. 17 Nov. 7 Nov. 14 Nov. 21 Nov. 28	evens (QB), Joe Mo *111 Texas Alabama at *127 Rice at Kentucky Georgia at *21 Marylann at Ole Miss *8 Tennessee Mississippi St at Tulane SEC: 2* sley archand (LHB), Cha *11 Texas vs. #5 Alabama Boston Colleg Kentucky at Georgia at Florida #18 Dle Miss at Tennessee Mississippi St at Arkansas (E
 Nov. 23 Nov. 30 Cotton Bowl - #8 Jan. 1 1947 Record: 5-3-1 Coach Bernie H.M Captain: Jim Casc Sept. 27 Oct. 4 Oct. 11 Oct. 12 Oct. 41 Oct. 11 Nov. 15 Nov. 22 Dec. 6 1948 Record: 3-7-O Coach Baynell Tim. Captain: Ed Claum Sept. 18 Oct. 2 Oct. 9 Oct. 30 Nov. 6 	Fordham Tulane Tulane Dallas, Texas #16 Arkansas SEC: 2-3-1 oore in (HB) Rice at Georgia Texas A6M at Boston College #19 Vanderbilt (HC) Ole Miss Mississippi State at #8 Alabama at Tulane SEC: 1-5-0 sley ch (C) at Texas Rice Texas A6M #16 Georgia at #3 North Carolina Ole Miss (HC) at Vanderbilt	W W T H: 4 W U U W W U U T T H: 3 U U U U L L	40-0 41-27 0-0 -1 19-35 19-13 19-13 19-13 19-13 19-13 19-13 19-13 19-13 19-13 19-13 19-13 19-13 19-13 19-13 19-33 21-6 12-41 6-6 -6 -7-34 26-13 14-13 0-22 7-34 19-49 7-48	A: 0-3 47,500 29,000 35,000 36,000 40,000 40,000 22,000	N D N: 0-0 N D N N N N D D D D D D D	N N D N D	Coach Capta McLeo ISS Recc Coach Coach #19 #14 #14	Gaynell Timins: Norm St dd [LB] Sept. 20 Sept. 27 Oct. 4 Oct. 11 Oct. 18 Oct. 25 Nov. 1 Nov. 8 Nov. 15 Nov. 29 SG Gaynell Timins: Jerry M Sept. 19 Sept. 19 Sept. 26 Oct. 3 Oct. 10 Oct. 17 Nov. 7 Nov. 14 Nov. 21 Nov. 28	evens (QB), Joe Mo #11 Texas Alabama at #17 Rice at Kentucky Georgia at #2 Maryland at 0le Miss #8 Tennessee Mississippi St at Tulane SEC: 2- sley archand (LHB), Cha #11 Texas vs. #5 Alabama Boston Colleg Kentucky at Georgia at Florida #18 Ole Miss at Tennessee Mississippi St at Arkansas (E
 Nov. 23 Nov. 30 Cotton Bowl - Jan. 1 1947 Record: 5-3-1 Coach Bernie H.M Captain: Jim Casc Sept. 27 Oct. 4 Oct. 11 Oct. 7 Oct. 4 Oct. 11 Nov. 12 Nov. 15 Nov. 22 Dec. 6 1948 Record: 3-70 Coach Gaynell Tim Captain: Ed Claun Sept. 18 Oct. 2 Oct. 9 Oct. 16 Oct. 30 Nov. 6 Nov. 13 	Fordham Tulane Tulane Dallas, Texas #16 Arkansas SEC: 2-3-1 oore in (HB) Rice at Georgia Texas A&M at Boston College #19 Vanderbilt (HC) Ole Miss Mississippi State at #8 Alabama at Tulane SEC: 1-5-0 sley ch (C) at Texas Rice Texas A&M #16 Georgia at #3 North Carolina Ole Miss (HC) at Vanderbilt Mississippi State	W W T H: 4 W U U W W U L U T T U U U U L L L L	40-0 41-27 0-0 1 21-14 19-35 19-13 19-13 19-13 19-13 19-20 21-6 12-41 6-6 24 2-6 12-41 6-6 4 4 0-33 26-13 14-13 0-22 7-34 19-48 0-7	A: 0-3 47,500 29,000 35,000 36,000 40,000 45,000 22,000 30,000	N D N: 0-0 N D N N N N D D D D D D D	N N D N D N N	Coach Capta McLec 	Gaynell Timins: Norm St dd [LE] Sept. 20 Sept. 27 Oct. 4 Oct. 11 Oct. 18 Oct. 25 Nov. 1 Nov. 8 Nov. 15 Nov. 29 SG Gaynell Timins: Jerry M Sept. 19 Sept. 26 Oct. 3 Oct. 10 Oct. 17 Nov. 21 Nov. 28 SG SG	evens (QB), Joe Mo #111 Texas Alabama at #17 Rice at Kentucky Georgia at #2 Maryland at #2 Maryland at 0e Miss #8 Tennessee Mississippi St at Tulane SEC: 2- Sley archand (LHB), Cha #11 Texas vs. #5 Alabama Boston Colleg Kentucky at Florida #18 Ole Miss at Tennessee Mississippi St at Arkansas (E Tulane
 Nov. 23 Nov. 30 Cotton Bowl - Jan. 1 1947 Record: 5-3-1 Coach Bernie H. M. Captain: Jim Casci Sept. 27 Oct. 4 Oct. 11 Oct. 11 Oct. 17 **18 Oct. 25 Dec. 6 1948 Record: 3-7-0 Coach Gaynell Tim: Captain: Ed Claun Sept. 18 Oct. 29 Oct. 30 Oct. 30 Nov. 6 Nov. 13 Nov. 20 	Fordham Tulane Tulane Dallas, Texas #16 Arkansas SEC: 2-3-1 oore n (HB) Rice at Georgia Texas A6M at Boston College #19 Vanderbilt (HC) Ole Miss Mississippi State at #8 Alabama at Tulane SEC: 1-5-0 sley ch (C) at Texas Rice Texas A6M #16 Georgia at #3 North Carolina Ole Miss (HC) at Vanderbilt Mississippi State Alabama	W W T H: 4 W U U U U U U U U U U U U U U U U U U	40-0 41-27 0-0 -1 21-14 19-35 19-13 14-13 19-13 18-20 21-6 12-41 6-6 24 -24 0-33 26-13 14-13 0-22 7-34 19-13 14-13 0-22 7-34 19-19 9-24 6-6	A: 0-3 47,500 29,000 35,000 36,000 40,000 45,000 22,000 30,000 25,000	N D N: 0-0 N D N N N N D D D D D D D	N N D N D N D	Coach Capta McLeo I 9 198 Recc Coach Capta #19 #14 #14 #14 I 98 Recc	Gaynell Tim ins: Norm St of LE] Sept. 20 Sept. 27 Oct. 4 Oct. 11 Oct. 18 Oct. 25 Nov. 1 Nov. 8 Nov. 29 S3 ord: 5-3-3 Gaynell Tim ins: Jerry M Sept. 19 Sept. 26 Oct. 31 Oct. 31 Nov. 21 Nov. 28 S4 rd: 5-6-0	evens (QB), Joe Mo *111 Texas Alabama at *17 Rice at Kentucky Georgia at #2 Maryland at #2 Maryland at #2 Maryland at #3 Tennessee Mississippi St at Tulane *11 Texas vs. #5 Alabama Boston Colleg Kentucky at Florida *18 Die Miss at Tenressee Mississippi St at Arkansas (E Tulane
 Nov. 23 Nov. 30 Cotton Bowl - Jan. 1 1947 Record: 5-3-1 Coach Bernie H.M Captain: Jim Casc Sept. 27 Oct. 4 Oct. 11 Oct. 7 Oct. 4 Oct. 11 Nov. 12 Nov. 15 Nov. 22 Dec. 6 1948 Record: 3-70 Coach Gaynell Tim Captain: Ed Claun Sept. 18 Oct. 2 Oct. 9 Oct. 16 Oct. 30 Nov. 6 Nov. 13 	Fordham Tulane Tulane Dallas, Texas #16 Arkansas SEC: 2-3-1 oore in (HB) Rice at Georgia Texas A&M at Boston College #19 Vanderbilt (HC) Ole Miss Mississippi State at #8 Alabama at Tulane SEC: 1-5-0 sley ch (C) at Texas Rice Texas A&M #16 Georgia at #3 North Carolina Ole Miss (HC) at Vanderbilt Mississippi State	W W T H: 4 W U U W W U L U T T U U U U L L L L	40-0 41-27 0-0 1 21-14 19-35 19-13 19-13 19-13 19-13 19-20 21-6 12-41 6-6 24 2-6 12-41 6-6 4 4 0-33 26-13 14-13 0-22 7-34 19-48 0-7	A: 0-3 47,500 29,000 35,000 36,000 40,000 45,000 22,000 30,000	N D N: 0-0 N D N N N N D D D D D D D	N N D N D N N	Coach Capta McLeo Internet Reco Coach Coach Coach Coach Capta #19 #14 #14 Internet Reco Coach	Gaynell Tim ins: Norm St d [LE] Sept. 20 Sept. 27 Oct. 4 Oct. 11 Oct. 18 Oct. 28 Nov. 1 Nov. 8 Nov. 15 Nov. 29 53 53 53 63 63 93 171 53 53 53 53 53 53 53 53 53 53 53 53 53 53 53 53 53 53 53 53 53 53 53 53 53 53 53 53 53 53 53 53 53 53 53 53 53 53 53 53 53 53 53 53 53 53 53 53 53 53 53 53 53 53 53 53 53 53 53 53 53 53 53 53 53 53 53 53 53 53 53 53 53 53 53 53 53 53 53 53 53 53 53 53 53 53 53 53 53 53 53 53 53 53 53 53 53 53 53 53 53 5 5 5 5 5 5 5 5	evens (QB), Joe Mo *11 Texas Alabama at #17 Rice at Kentucky Georgia at #24 Marylann at Ole Miss *8 Tennessee Mississippi St at Tulane SEC: 2- sley archand (LHB), Cha *11 Texas vs. #5 Alabama Boston Colleg Kentucky at Georgia at Florida #18 Die Miss at Tennessee Mississippi St at Georgia at Florida #18 Die Miss at Tennessee Mississippi St at Arkansas (f Tulane
 Nov. 23 Nov. 30 Cotton Bowl - Jan. 1 1947 Record: 5-3-1 Coach Bernie H. M Captain: Jim Casc Sept. 27 Oct. 4 Oct. 11 Oct. 17 Nov. 22 Dec. 6 1948 Record: 3-7-0 Coach Baynell Tim Captain: Ed Claum Sept. 18 Oct. 23 Oct. 30 Nov. 20 Nov. 21 	Fordham Tulane Tulane Dallas, Texas #16 Arkansas SEC: 2-3-1 oore n (HB) Rice at Georgia Texas A6M at Boston College #19 Vanderbilt (HC) Ole Miss Mississippi State at #8 Alabama at Tulane SEC: 1-5-0 sley ch (C) at Texas Rice Texas A6M #16 Georgia at #3 North Carolina Ole Miss (HC) at Vanderbilt Mississippi State Alabama	W W T H: 4 W U U U U U U U U U U U U U U U U U U	40-0 41-27 0-0 -1 21-14 19-35 19-13 14-13 19-13 18-20 21-6 12-41 6-6 24 -24 0-33 26-13 14-13 0-22 7-34 19-13 14-13 0-22 7-34 19-19 9-24 6-6	A: 0-3 47,500 29,000 35,000 36,000 40,000 45,000 22,000 30,000 25,000	N D N: 0-0 N D N N N N D D D D D D D	N N D N D N D	Coach Capta McLeo Internet Reco Coach Capta #19 #14 #14 #14 #14 #14 #14 #14	Gaynell Tim ins: Norm St d [LE] Sept. 20 Sept. 27 Oct. 4 Oct. 11 Oct. 18 Oct. 28 Nov. 1 Nov. 8 Nov. 15 Nov. 29 53 Gaynell Tim ins: Jerry M Sept. 19 Sept. 26 Oct. 3 Oct. 10 Oct. 3 Oct. 10 Oct. 3 Oct. 10 Oct. 3 Oct. 10 Oct. 3 Nov. 7 Nov. 24 Oct. 31 Nov. 7 Nov. 28 54 rd: 5-6-0 Gaynell Tim in: Sid Four	evens (QB), Joe Mo *111 Texas Alabama at #17 Rice at Kentucky Georgia at #2 Maryland at #2 Maryland at #2 Maryland at #8 Tennessee Mississippi St at Tulane SEC: 2- sley archand (LHB), Cha #11 Texas vs. #5 Alabama Boston Colleg Kentucky at Georgia at Florida #18 Ole Miss at Tennessee Mississippi St at Arkansas (E Tulane SEC: 2- sley met (L6)
 Nov. 23 Nov. 30 Cotton Bowl - Jan. 1 1947 Record: 5-3-1 Coach Bernie H. M Captain: Jim Casc Sept. 27 Oct. 4 Oct. 11 Oct. 17 Nov. 22 Dec. 6 1948 Record: 3-7-0 Coach Baynell Tim Captain: Ed Claum Sept. 18 Oct. 23 Oct. 30 Nov. 20 Nov. 21 	Fordham Tulane Tulane Dallas, Texas #16 Arkansas SEC: 2-3-1 oore n (HB) Rice at Georgia Texas A6M at Boston College #19 Vanderbilt (HC) Ole Miss Mississippi State at #8 Alabama at Tulane SEC: 1-5-0 sley ch (C) at Texas Rice Texas A6M #16 Georgia at #3 North Carolina Ole Miss (HC) at Vanderbilt Mississippi State Alabama	W W T H: 4 W U U U U U U U U U U U U U U U U U U	40-0 41-27 0-0 -1 21-14 19-35 19-13 14-13 19-13 18-20 21-6 12-41 6-6 24 -24 0-33 26-13 14-13 0-22 7-34 19-13 14-13 0-22 7-34 19-19 9-24 6-6	A: 0-3 47,500 29,000 35,000 36,000 40,000 45,000 22,000 30,000 25,000	N D N: 0-0 N D N N N N D D D D D D D	N N D N D N D	Coach Capta McLec I I I I I I I I I I I I I I I I I I I	Gaynell Timins: Norm St dd [LE] Sept. 20 Sept. 27 Oct. 4 Oct. 11 Oct. 12 Nov. 1 Nov. 8 Nov. 15 Nov. 29 SG Gaynell Timins: Jerry M Sept. 19 Sept. 26 Oct. 3 Oct. 10 Oct. 27 Oct. 24 Oct. 31 Nov. 7 Nov. 21 Nov. 28 SG Gaynell Timins: Sif Four Nov. 28 SG Gaynell Timins: Sif Four Sept. 18	evens (QB), Joe Mo *111 Texas Alabama at #17 Rice at Kentucky Georgia at #2 Maryland at #2 Maryland at #8 Tennessee Missiesippi St at Tulane SEC: 2- Sley archand (LHB), Cha #11 Texas vs. #5 Alabama Boston Colleg Kentucky at Georgia at Tennessee Mississippi St at Tulane Mississippi St at Arkansas (E Tulane SEC: 2- Sley met (LG) at #4 Texas
 Nov. 23 Nov. 30 Cotton Bowl - Jan. 1 1947 Record: 5-3-1 Coach Bernie H.M Captain: Jim Casc Sept. 27 Oct. 4 Oct. 11 Oct. 7 Nov. 22 Dec. 6 1948 Record: 3-7-0 Coach Baynell Tim Captain: Ed Claum Sept. 18 Oct. 23 Oct. 30 Nov. 6 Nov. 13 Nov. 27 1949 	Fordham Tulane Tulane Dallas, Texas #16 Arkansas SEC: 2-3-1 oore in (HB) Rice at Georgia Texas AGM at Boston College #19 Vanderbilt (HC) Ole Miss Mississippi State at #8 Alabama at Tulane SEC: 1-5-0 sley ch (C) at Texas Rice Texas AGM #16 Georgia at #3 North Carolina Die Miss (HC) at Vanderbilt Mississippi State Alabama #14 Tulane	W W T H: 4 W U U U U U U U U U U U U U U U U U U	40-0 41-27 0-0 -1 21-14 19-35 19-13 19-13 19-13 19-13 19-13 19-13 19-13 19-13 19-13 19-13 19-13 19-13 19-20 21-6 19-44 0-33 26-13 14-13 0-22 7-34 19-33 26-13 14-13 0-22 7-34 19-34 0-7 26-6 0-46	A: 0-3 47,500 29,000 35,000 36,000 40,000 45,000 22,000 30,000 25,000	N D N: 0-0 N D N N N N D D D D D D D	N N D N D N D	Coach Capta McLeo I I I I I I I I I I I I I I I I I I I	Gaynell Tim ins: Norm St of LE] Sept. 20 Sept. 27 Oct. 4 Oct. 11 Oct. 18 Oct. 25 Nov. 1 Nov. 29 S3 S3 Oct. 20 S4 Nov. 29 S3 Cot. 30 S4 Sept. 26 Oct. 31 Nov. 21 Nov. 28 S4 rd: 5-6-0 Gaynell Tim in: Sid Four Sept. 28 Sept. 28 Sept. 25 Sept. 25 Sept. 28 Sept. 25 Sept. 25 Sept. 28 Sept. 25 Sept. 28 Sept. 25 Sept. 28 Sept. 25 Sept. 25 Sept. 28 Sept. 25 Sept. 28 Sept. 25 Sept. 28 Sept. 25 Sept. 28 Sept. 25 Sept. 25 Sept. 25 Sept. 25 Sept. 25 Sept. 25 Sept. 28 Sept. 25 Sept. 25 Sep	evens (QB), Joe Mo *111 Texas Alabama at #17 Rice at Kentucky Georgia at #2 Maryland at #2 Maryland at #2 Maryland at #8 Tennessee Mississippi St at Tulane SEC: 2- Sley archand (LHB), Cha #11 Texas vs. #5 Alabama at Florida #18 Die Miss at Tennessee Mississippi St at Arkansas (E Tulane SEC: 2- Sley archand (LHB), Cha #11 Texas vs. #5 Alabama
 Nov. 23 Nov. 30 Cotton Bowl - Jan. 1 1947 Record: 5-3-1 Coach Bernie H.M Captain: Jim Casc Sept. 27 Oct. 4 Oct. 11 Oct. 75 H12 Nov. 12 Nov. 15 Nov. 22 Dec. 6 1948 Record: 3-7-0 Coach Gaynell Tim: Captain: Ed Claun Sept. 18 Oct. 2 Oct. 30 Oct. 30 Nov. 6 Nov. 13 Nov. 27 1949 Record: 8-3-0 	Fordham Tulane Tulane Dallas, Texas #16 Arkansas SEC: 2-3-1 oore n (HB) Rice at Georgia Texas A8M at Boston College #19 Vanderbilt (HC) Ole Miss Mississippi State at #8 Alabama at Tulane SEC: 1-5-0 sley ch (C) at Texas Rice Texas A6M #16 Georgia at #3 North Carolina Ole Miss (HC) at Vanderbilt Mississippi State Alabama #14 Tulane	W W T H: 4 W U U W W U U T T H: 3 U U U U U U U U U U U U U U U	40-0 41-27 0-0 -1 21-14 19-35 19-13 19-13 19-13 19-13 19-13 19-13 19-13 19-13 19-13 19-20 21-6 19-44 0-33 26-13 14-13 0-22 7-34 19-13 19-24 0-33 26-13 14-13 0-22 7-34 19-34 0-7 26-6 0-46	A: D-3 47,500 29,000 35,000 36,000 40,000 40,000 45,000 22,000 30,000 25,000 46,000	N 0 0 0 0 0 0 0 0 0 0 0 0 0 0 0 0 0 0 0	N N D N D N D	Coach Capta McLec ISS Recc Coach Coach H19 H14 H14 H14 H14 H14 H14 H14 H14 H14 H14	Gaynell Tim ins: Norm St d [LE] Sept. 20 Sept. 27 Oct. 4 Oct. 11 Oct. 8 Oct. 25 Nov. 1 Nov. 8 Nov. 29 J G G G G G G S S S S S S S S S S S S S	evens (QB), Joe Mo *111 Texas Alabama at #127 Rice at Kentucky Georgia at #24 Marylann at Ole Miss #8 Tennessee Mississippi St at Tulane SEC: 2- sley archand (LHB), Cha #11 Texas ys. #5 Alabama at Florida #18 Ole Miss at Tennessee Mississippi St at Arkansas (E Tulane SEC: 2- sley archand (LHB), Cha #11 Texas ys. #5 Alabama at Xentucky SEC: 2- Sley archand (LHB), Cha #18 Ole Miss at Tennessee Mississippi St at Arkansas (E Tulane SEC: 2- Sley at Horida #18 Ole Miss at Tennessee Mississippi St at Arkansas (E Tulane SEC: 2- Sley at Horida at Kentucky
 Nov. 23 Nov. 30 Cotton Bowl - Jan. 1 1947 Record: 5-3-1 Coach Bernie H. M Captain: Jim Casci Sept. 27 Oct. 4 Oct. 11 Oct. 11 Oct. 11 Oct. 11 Oct. 11 Nov. 15 Nov. 22 Dec. 6 1948 Record: 3-7-0 Coach Gaynell Tim: Captain: Ed Claun Sept. 18 Oct. 2 Oct. 30 Nov. 13 Nov. 20 Nov. 27 1949 Record: 8-3-0 Cach Gaynell Tim: Cact. 30 Nov. 27 	Fordham Tulane Tulane Dailas, Texas #16 Arkansas SEC: 2-3-1 oore In (HB) Rice at Georgia Texas A&M at Boston College #19 Vanderbilt (HC) Ole Miss Mississippi State at #8 Alabama at Tulane SEC: 1-5-0 sley ch (C) at Texas Rice Texas A&M #16 Georgia at #3 North Carolina Ole Miss (HC) at Vanderbilt Mississippi State Alabama #14 Tulane	W W T H: 4 W U U W W U U T T H: 3 U U U U U U U U U U U U U U U	40-0 41-27 0-0 -1 21-14 19-35 19-13 19-13 19-13 19-13 19-13 19-13 19-13 19-13 19-13 19-20 21-6 19-44 0-33 26-13 14-13 0-22 7-34 19-13 19-24 0-33 26-13 14-13 0-22 7-34 19-34 0-7 26-6 0-46	A: D-3 47,500 29,000 35,000 36,000 40,000 40,000 45,000 22,000 30,000 25,000 46,000	N 0 0 0 0 0 0 0 0 0 0 0 0 0 0 0 0 0 0 0	N N D N D N D	Coach Capta McLeo Internet Reco Coach Capta #19 #14 #14 #14 Internet Reco Coach Capta	Gaynell Tim ins: Norm St d [LE] Sept. 20 Sept. 27 Oct. 4 Oct. 11 Oct. 18 Oct. 20 Nov. 1 Nov. 8 Nov. 1 Nov. 8 Nov. 29 53 53 63 63 63 63 71 53 53 63 63 71 53 53 63 63 71 53 53 63 71 53 53 63 71 53 53 63 71 53 53 53 53 53 53 53 53 53 53 53 53 53 53 53 53 53 53 53 53 53 53 53 53 53 53 53 53 53 53 53 53 53 53 53 53 53 53 53 53 53 53 53 53 53 53 53 53 53 53 53 53 53 53 53 53 53 53 53 53 5 53 53 5 53 53 5 5 5 5 5 5 5 5	evens (QB), Joe Mo *111 Texas Alabama at #127 Rice at Kentucky Georgia at #24 Maryland at 01e Miss *87 Tennessee Mississippi St at Tulane SEC: 2- sley archand (LHB), Cha #11 Texas vs. #5 Alabama at Florida *18 Die Miss at Tennessee Mississippi St at Arkansas (E Tulane SEC: 2- sley at Georgia at Florida *18 Die Miss at Tennessee Mississippi St at Arkansas (E Tulane SEC: 2- sley met (LG) at #4 Texas Alabama at Kenucky at Georgia Texas
 Nov. 23 Nov. 30 Cotton Bowl - Jan. 1 1947 Record: 5-3-1 Coach Bernie H. M Captain: Jim Casci Sept. 27 Oct. 4 Oct. 11 Oct. 11 Oct. 11 Oct. 11 Oct. 11 Nov. 15 Nov. 22 Dec. 6 1948 Record: 3-7-0 Coach Gaynell Tim: Captain: Ed Claun Sept. 18 Oct. 2 Oct. 30 Nov. 13 Nov. 20 Nov. 27 1949 Record: 8-3-0 Cach Gaynell Tim: Cact. 30 Nov. 27 	Fordham Tulane Tulane Dailas, Texas #16 Arkansas SEC: 2-3-1 oore In (HB) Rice at Georgia Texas A&M at Boston College #19 Vanderbilt (HC) Ole Miss Mississippi State at #8 Alabama at Tulane SEC: 1-5-0 sley ch (C) at Texas Rice Texas A&M #16 Georgia at #3 North Carolina Ole Miss (HC) at Vanderbilt Mississippi State Alabama #14 Tulane	W W T H: 4 W U U W W U U T T H: 3 U U U U U U U U U U U U U U U	40-0 41-27 0-0 -1 21-14 19-35 19-13 19-13 19-13 19-13 19-13 19-13 19-13 19-13 19-13 19-20 21-6 19-44 0-33 26-13 14-13 0-22 7-34 19-13 19-24 0-33 26-13 14-13 0-22 7-34 19-34 0-7 26-6 0-46	A: D-3 47,500 29,000 35,000 36,000 40,000 40,000 45,000 22,000 30,000 25,000 46,000	N 0 0 0 0 0 0 0 0 0 0 0 0 0 0 0 0 0 0 0	N N D N D N D	Coach Capta McLeo Internet Reco Coach Capta #19 #14 #14 #14 #14 Internet Reco Coach Capta	Gaynell Tim ins: Norm St d [LE] Sept. 20 Sept. 27 Oct. 4 Oct. 11 Oct. 18 Oct. 25 Nov. 1 Nov. 8 Nov. 15 Nov. 29 53 Gaynell Tim ins: Jerry M Sept. 19 Sept. 26 Oct. 3 Oct. 10 Oct. 17 Oct. 24 Oct. 31 Nov. 28 Sept. 24 Nov. 28 54 rd: 5-6-0 Gaynell Tim in: Sid Four Sept. 24 Oct. 31 Nov. 21 Nov. 28 54 Sept. 25 Oct. 2 Oct. 2 Oct. 16 Sept. 25 Oct. 2 Oct. 16 Sept. 25 Oct. 2 Oct. 16 Sept. 25 Oct. 2 Sept. 25 Sept. 25	evens (QB), Joe Mo #11 Texas Alabama at #17 Rice at kentucky Georgia at #2 Maryland at 0 le Miss #8 Tennessee Mississippi St at Tulane SEC: 2- sley archand (LHB), Cha #11 Texas vs. #5 Alabama Boston Collegi Kentucky at Georgia at Florida #18 Ole Miss at Tennessee Mississippi St at Arkansas (E Tulane SEC: 2- sley sec: 2- sley archand (LHB), Cha #11 Texas vs. #5 Alabama at Florida #18 Ole Miss at Tennessee Mississippi St at Arkansas (E Tulane SEC: 2- sley met (LG) at #4 Texas Alabama at Kentucky at Georgia Tec #20 Texas Tec
 Nov. 23 Nov. 30 Cotton Bowl - Jan. 1 1947 Record: 5-3-1 Coach Bernie H.M Captain: Jim Casc Sept. 27 Oct. 4 Oct. 11 Oct. 7 Nov. 22 Dec. 6 1948 Record: 3-7-0 Coach Gaynell Tim Captain: Ed Claum Sept. 18 Oct. 2 Oct. 9 Oct. 16 Oct. 23 Oct. 30 Nov. 6 Nov. 13 Nov. 27 1949 Record: 8-3-0 Coach Gaynell Tim Capatain: Mel Lyle Sept. 24 	Fordham Tulane Tulane Dallas, Texas #16 Arkansas SEC: 2-3-1 oore n (H8) Rice at Georgia Texas AGM at Boston College #19 Vanderbilt (HC) Ole Miss Mississippi State at #8 Alabama at Tulane SEC: 1-5-0 sley ch (C) at Texas Rice Texas AGM #16 Georgia at #3 Vanderbilt Mississippi State Alabama #14 Tulane SEC: 4-2-0 sley (E)	W W H: 4 W U U W W W U U T T H: 3 U U U U U U U U U U U U U	40-0 41-27 0-0 -1 19-13 19-13 19-13 19-13 19-13 19-13 19-13 19-13 19-13 19-13 19-13 19-13 19-13 19-13 19-20 21-6 12-41 6-6 -4 -4 0-33 26-13 14-13 0-22 7-34 19-49 7-48 0-7 26-6 0-46 -4 -4 -4 -4 -4 -4 -4 -4 -4 -4	A: D-3 47,500 29,000 35,000 36,000 40,000 45,000 22,000 30,000 25,000 46,000 46,000 A: 1-1	N 0 0 0 0 0 0 0 0 0 0 0 0 0 0 0 0 0 0 0	N N D N D D D D	Coach Capta McLeo Internet Reco Coach Capta #19 #14 #14 #14 #14 Internet Reco Coach Capta	Gaynell Tim ins: Norm St d [LE] Sept. 20 Sept. 27 Oct. 4 Oct. 11 Oct. 18 Oct. 20 Nov. 1 Nov. 8 Nov. 1 Nov. 8 Nov. 29 53 53 63 63 63 63 71 53 53 63 63 71 53 53 63 63 71 53 53 63 71 53 53 63 71 53 53 63 71 53 53 53 53 53 53 53 53 53 53 53 53 53 53 53 53 53 53 53 53 53 53 53 53 53 53 53 53 53 53 53 53 53 53 53 53 53 53 53 53 53 53 53 53 53 53 53 53 53 53 53 53 53 53 53 53 53 53 53 53 5 53 53 5 53 53 5 5 5 5 5 5 5 5	evens (QB), Joe Mo #11 Texas Alabama at #17 Rice at Kentucky Georgia at #2 Maryland at 0le Miss #8 Tennessee Mississippi St at Tulane SEC: 2- sley archand (LHB), Cha #11 Texas vs. #5 Alabama at Florida #18 Ole Miss at Tennessee Mississippi St at Arkansas (E Tulane SEC: 2- sley at Elorida #18 Ole Miss at Tennessee Mississippi St at Arkansas (E Tulane SEC: 2- sley met (LG) at #4 Texas Alabama at Kentucky at Georgia Tec
 Nov. 23 Nov. 30 Cotton Bowl - #8 Jan. 1 1947 Record: 5-3-1 Coach Bernie H.M Captain: Jim Casc Sept. 27 Oct. 4 Oct. 11 Oct. 7 0ct. 4 Oct. 11 Nov. 12 Nov. 22 Dec. 6 1948 Record: 3-7-0 Coach Gaynell Tim Captain: Ed Claun Sept. 18 Oct. 23 Oct. 49 Oct. 16 Oct. 23 Oct. 30 Nov. 6 Nov. 13 Nov. 20 Nov. 27 1949 Record: 8-3-0 Coach Gaynell Tim Captain: Mel Lyle Sept. 24 Oct. 1 	Fordham Tulane Tulane Tulane Tulane Dallas, Texas #16 Arkansas SEC: 2-3-1 oore in (HB) Rice at Georgia Texas A6M at Boston College #19 Vanderbilt (HC) Ole Miss Mississippi State at #8 Alabama at Tulane SEC: 1-5-0 sley ch (C) at Texas Rice Texas A6M #16 Georgia at #3 North Carolina Ole Miss (HC) at Wississippi State Alabama #14 Tulane SEC: 4-2-0 sley (E) Kentucky Rice	W W T H: 4 W U U W W U L U T T T H: 3 U U U U U U U U U U U U U U U U U U U	40-0 41-27 0-0 -1 21-14 19-35 19-13 14-13 19-13 14-13 19-20 21-6 12-41 6-6 -24 -4 0-33 26-13 14-13 0-22 7-34 19-48 0-7 26-6 0-46 0-46 0-46 -4 -4 0-7 26-6 0-46 0-46 -4 -4 -4 -4 -4 -4 -4 -4 -4 -4	A: 0-3 47,500 29,000 35,000 36,000 40,000 22,000 30,000 25,000 46,000 46,000 A: 1-1 35,000 32,000	N 0 0 0 0 0 0 0 0 0 0 0 0 0 0 0 0 0 0 0	N N D N D D D D N N N	Coach Capta McLec Internet State Recc Coach Coach Capta #19 #14 #14 #14 Internet State Coach Capta	Gaynell Tim ins: Norm St d [LE] Sept. 20 Sept. 27 Oct. 4 Oct. 11 Oct. 18 Oct. 25 Nov. 1 Nov. 8 Nov. 15 Nov. 29 53 Gaynell Tim ins: Jerry M Sept. 19 Sept. 26 Oct. 3 Oct. 10 Oct. 17 Oct. 24 Oct. 31 Nov. 28 Sept. 24 Nov. 28 54 rd: 5-6-0 Gaynell Tim in: Sid Four Sept. 24 Oct. 31 Nov. 21 Nov. 28 54 Sept. 25 Oct. 2 Oct. 2 Oct. 16 Sept. 25 Oct. 2 Oct. 16 Sept. 25 Oct. 2 Oct. 16 Sept. 25 Oct. 2 Sept. 25 Sept. 25	evens (QB), Joe Mo #11 Texas Alabama at #17 Rice at kentucky Georgia at #2 Maryland at 0 le Miss #8 Tennessee Mississippi St at Tulane SEC: 2- sley archand (LHB), Cha #11 Texas vs. #5 Alabama Boston Collegi Kentucky at Georgia at Florida #18 Ole Miss at Tennessee Mississippi St at Arkansas (E Tulane SEC: 2- sley sec: 2- sley archand (LHB), Cha #11 Texas vs. #5 Alabama at Florida #18 Ole Miss at Tennessee Mississippi St at Arkansas (E Tulane SEC: 2- sley met (LG) at #4 Texas Alabama at Kentucky at Georgia Tec #20 Texas Tec
 Nov. 23 Nov. 30 Cotton Bowl - #8 Jan. 1 1947 Record: 5-3-1 Coach Bernie H. M. Captain: Jim Casci Sept. 27 Oct. 4 Oct. 11 Oct. 17 *18 Oct. 25 Dec. 6 1948 Record: 3-7-0 Coach Gaynell Tim Captain: Ed Claun Sept. 18 Oct. 29 Oct. 9 Oct. 16 Oct. 23 Oct. 30 Nov. 6 Nov. 27 1949 Record: 8-3-0 Coach Gaynell Tim Captain: Ed Claun Sept. 18 Oct. 23 Oct. 30 Nov. 6 Nov. 27 1949 Record: 8-3-0 Coach Gaynell Tim Captain: Mel Lyle Sept. 24 Oct. 1 Oct. 1 Oct. 3 	Fordham Tulane Tulane Tulane Tulane Tulane Tulane SEC: 2-3-1 oore n (HB) Rice at Georgia Texas A6M at Boston College #19 Vanderbilt (HC) Ole Miss Mississippi State at #8 Alabama at Tulane SEC: 1-5-0 sley ch (C) at Texas Rice Texas A6M #16 Georgia at #3 North Carolina Ole Miss (HC) at Texas Rice Texas A6M #16 Georgia at #3 North Carolina Ole Miss (HC) at Vanderbilt Missispipi State Alabama #14 Tulane SEC: 4-2-0 sley (E) Kentucky Rice	W W T H: 4 W U U W W U L U U U U U U U U U U U U U	40-0 41-27 0-0 -1 21-14 19-35 19-13 14-13 19-23 12-41 6-6 21-6 12-41 6-6 4 4 0-33 26-13 14-13 0-22 7-34 19-13 14-13 0-22 7-34 19-13 14-13 0-22 7-34 19-13 14-13 0-22 7-34 19-13 14-13 0-22 7-34 19-13 14-13 0-22 7-34 19-13 14-13 0-22 7-34 19-13 14-13 0-22 7-48 0-7 26-6 0-46 0-7 26-6 0-46 0-7 26-6 0-7 14 0-7 26-6 0-7 14 0-7 26-6 0-7 14 0-7 26-6 0-7 14 0-7 26-6 0-7 14 14 14 14 14 14 14 14 14 14	A: 0-3 47,500 29,000 35,000 36,000 40,000 45,000 22,000 25,000 46,000 25,000 46,000 A: 1-1	N 0 0 0 0 0 0 0 0 0 0 0 0 0 0 0 0 0 0 0	N N D N D D D N N N N	Coach Capta McLeo I I I I I I I I I I I I I I I I I I I	Gaynell Tim ins: Norm St of LE] Sept. 20 Sept. 27 Oct. 4 Oct. 11 Oct. 18 Oct. 25 Nov. 1 Nov. 29 S3 Oct. 20 S3 Oct. 10 Oct. 10 Oct. 17 Oct. 24 Oct. 10 Oct. 31 Nov. 29 Sept. 19 Sept. 26 Oct. 31 Nov. 21 Nov. 21 Nov. 28 S4 rd: 5-6-0 Gaynell Tim in: Sid Four Sept. 18 Sept. 25 Oct. 2 Oct.	evens (QB), Joe Mo #11 Texas Alabama at #17 Rice at kentucky Georgia at #2 Maryland at 0 le Miss #8 Tennessee Mississippi St at Tulane SEC: 2- sley archand (LHB), Cha #11 Texas vs. #5 Alabama Boston Colleg Kentucky at Georgia at Florida #18 Ole Miss at Tennessee Mississippi St at Arkansas (E Tulane SEC: 2- sley met (LG) at #4 Texas Alabama at Kentucky at Georgia Tec #18 Florida #12 Ole Miss (I
 Nov. 23 Nov. 30 Cotton Bowl - #8 Jan. 1 1947 Record: 5-3-1 Coach Bernie H.M Captain: Jim Casc Sept. 27 Oct. 4 Oct. 17 #18 Oct. 25 #17 Nov. 1 Nov. 15 Nov. 22 Dec. 6 1948 Record: 3-7-0 Coach Gaynell Tim Captain: Jim Casc Sept. 18 Oct. 2 Oct. 16 Oct. 23 Oct. 30 Nov. 6 Nov. 20 Nov. 27 1949 Record: 8-3-0 Coach Gaynell Tim Captain: Mel Lyle Sept. 24 Oct. 16 Oct. 17 Oct. 18 Oct. 14 	Fordham Tulane Tulane Dallas, Texas #16 Arkansas SEC: 2-3-1 oore in (H8) Rice at Georgia Texas AGM at Boston College #19 Vanderbilt (HC) Ole Miss Mississippi State at #8 Alabama at Tulane SEC: 1-5-0 sley ch (C) at Texas Rice Texas AGM #16 Georgia at #3 North Carolina Ole Miss (HC) at Vanderbilt Mississippi State Alabama #14 Tulane SEC: 4-2-0 sley (E) Kentucky Rice Texas AGM at Georgia	W W T H: 4 W W U U W W U U U U U U U U U U U U U	40-0 41-27 0-0 -1 -1 19-13 19-13 19-13 19-13 19-13 19-13 19-13 19-13 19-13 19-13 19-13 19-13 19-20 21-6 19-4 -6 -6 -4 -4 -6 -7 -2 -6 -6 -7 -8 -7 -8 -7 -8 -7 -8 -7 -8 -7 -8 -7 -8 -7 -8 -7 -8 -7 -8 -7 -8 -8 -7 -8 -8 -8 -8 -8 -8 -8 -8 -8 -8	A: 0-3 47,500 29,000 35,000 35,000 40,000 45,000 22,000 30,000 25,000 46,000 A: 1-1 35,000 32,000 32,000	N 0 0 0 0 0 0 0 0 0 0 0 0 0 0 0 0 0 0 0	N N D N D D D N N N N	Coach Capta McLec 195 Recc Coach 200 #19 #14 #14 #14 #14 #14 #14	Gaynell Tim ins: Norm St d [LE] Sept. 20 Sept. 27 Oct. 4 Oct. 11 Oct. 25 Nov. 1 Nov. 8 Nov. 29 J Gaynell Tim ins: Jerry M Sept. 26 Oct. 30 Oct. 10 Oct. 17 Oct. 24 Oct. 31 Nov. 7 Nov. 14 Nov. 21 Nov. 28 J G G G G G G G G G G G G G	evens (QB), Joe Mo #11 Texas Alabama at #17 Rice at Kentucky Georgia at #2 Maryland at 0E Miss #8 Tennessee Mississippi St at Tulane SEC: 2- sley archand (LHB), Cha #11 Texas vs. #5 Alabama Boston Collegy Kentucky at Georgia at Florida #18 Die Miss at Tennessee Mississippi St at Arkansas (E Tulane SEC: 2- sley met (LG) at #4 Texas Alabama at Kentucky at Georgia Tec #18 Florida #12 Die Miss (I Chattanooga
 Nov. 23 Nov. 30 Cotton Bowl - #8 Jan. 1 1947 Record: 5-3-1 Coach Bernie H.M Captain: Jim Casc Sept. 27 Oct. 4 Oct. 11 Oct. 7 18 Oct. 25 #17 Nov. 1 Nov. 22 Dec. 6 1948 Record: 3-7-O Coach Baynell Tim Captain: Ed Claum Sept. 18 Oct. 23 Oct. 30 Nov. 6 Nov. 13 Nov. 20 Nov. 6 Nov. 13 Nov. 27 1949 Record: 8-3-O Coach Caynell Tim Captain: Mel Lyle Sept. 24 Oct. 14 Oct. 14 Oct. 14 	Fordham Tulane Tulane Dallas, Texas #16 Arkansas SEC: 2-3-1 oore in (HB) Rice at Georgia Texas AGM at Boston College #19 Vanderbilt (HC) Ole Miss Mississippi State at #8 Alabama at Tulane SEC: 1-5-0 sley ch (C) at Texas Rice Texas AGM #16 Georgia at *3 North Carolina Ole Miss (HC) at Vanderbilt Mississispi State Alabama #14 Tulane SEC: 4-2-0 sley (E) Kentucky Rice Texas AGM #16 Georgia #6 North Carolina	W W T H: 4 W U U W W U U U U U U U U U U U U U U	40-0 41-27 0-0 -1 -1 -1 -1 -1 -1 -1 -1 -1 -1	A: 0-3 47,500 28,000 35,000 40,000 45,000 22,000 25,000 46,000 46,000 46,000 46,000 25,000 30,000 25,000 30,000 22,000 30,000 32,000 30,000 32,000	N 0 0 0 0 0 0 0 0 0 0 0 0 0 0 0 0 0 0 0	N N N D N D D N N N N N N	Coach Capta McLeo Internet Reco Coach Capta #19 #14 #14 #14 Internet Reco Coach Capta	Gaynell Tim ins: Norm St d [LE] Sept. 20 Sept. 27 Oct. 4 Oct. 11 Oct. 18 Oct. 25 Nov. 1 Nov. 8 Nov. 29 J3 Gaynell Tim ins: Jerry M Sept. 19 Sept. 26 Oct. 3 Oct. 10 Oct. 17 Oct. 24 Oct. 31 Nov. 7 Nov. 21 Nov. 21 Nov. 28 J4 Gaynell Tim in: Sid Four Sept. 18 Sept. 26 Gaynell Tim in: Sid Four Sept. 18 Sept. 25 Oct. 9 Oct. 16 Oct. 20 Gaynell Tim in: Sid Four Sept. 18 Sept. 25 Oct. 9 Oct. 16 Oct. 23 Oct. 9 Oct. 16 Oct. 30 Oct. 20 Gaynell Tim in: Sid Four Sept. 18 Sept. 25 Oct. 9 Oct. 20 Oct. 20 Oct. 20 Gaynell Tim in: Sid Four Sept. 18 Sept. 25 Oct. 20 Oct. 20 Nov. 21 Nov. 20 Oct. 20 Oct. 20 Nov. 6 Nov. 6 Nov. 13	evens (QB), Joe Mo #11 Texas Alabama at #17 Rice at Kentucky Georgia at #2 Maryland at 0le Miss #8 Tennessee Mississippi St at Tulane SEC: 2- sley archand (LHB), Cha #11 Texas vs. #5 Alabama #10 Texas vs. #5 Alabama at Florida #18 Ole Miss at Tennessee Mississippi St at Arkansas (C Tulane SEC: 2- sley met (LG) at #4 Texas Alabama at Kentucky at Georgia Tec #20 Texas Tec #12 Ole Miss (I Chattanooga Mississippi St
 *9 Nov. 23 *9 Nov. 30 Cotton Bowl - *8 Jan. 1 1947 Record: 5-3-1 Coach Bernie H.M Captain: Jim Casc Sept. 27 Oct. 4 Oct. 11 Oct. 17 *18 Oct. 25 *17 Nov. 1 Nov. 22 Dec. 6 1948 Record: 3-7-0 Coach Gaynell Tim Captain: Jim Casc Sept. 18 Oct. 2 Oct. 9 Oct. 16 Oct. 23 Oct. 16 Oct. 23 Oct. 30 Nov. 6 Nov. 20 Nov. 27 1949 Record: 8-3-0 Coach Gaynell Tim Captain: Mel Lyle Sept. 24 Oct. 1 Oct. 18 Oct. 14 	Fordham Tulane Tulane Dallas, Texas #16 Arkansas SEC: 2-3-1 oore in (H8) Rice at Georgia Texas AGM at Boston College #19 Vanderbilt (HC) Ole Miss Mississispi State at #8 Alabama at Tulane SEC: 1-5-0 sley ch (C) at Texas Rice Texas AGM #16 Georgia at #3 North Carolina Ole Miss (HC) at Vanderbilt Mississispi State Alabama #14 Tulane SEC: 4-2-0 sley (E) Kentucky Rice Texas AGM at Georgia	W W T H: 4 W W U U W W U U U U U U U U U U U U U	40-0 41-27 0-0 -1 -1 19-13 19-13 19-13 19-13 19-13 19-13 19-13 19-13 19-13 19-13 19-13 19-13 19-20 21-6 19-4 -6 -6 -4 -4 -6 -7 -2 -6 -6 -7 -8 -7 -8 -7 -8 -7 -8 -7 -8 -7 -8 -7 -8 -7 -8 -7 -8 -7 -8 -7 -8 -8 -7 -8 -8 -8 -8 -8 -8 -8 -8 -8 -8	A: 0-3 47,500 29,000 35,000 35,000 40,000 45,000 22,000 30,000 25,000 46,000 A: 1-1 35,000 32,000 32,000	N 0 0 0 0 0 0 0 0 0 0 0 0 0 0 0 0 0 0 0	N N D N D D D N N N N	Coach Capta McLea Instantion Reco Coach Capta #19 #14 #14 #14 #14 Instantion Reco Coach Capta	Gaynell Tim ins: Norm St d [LE] Sept. 20 Sept. 27 Oct. 4 Oct. 11 Oct. 25 Nov. 1 Nov. 8 Nov. 29 J Gaynell Tim ins: Jerry M Sept. 26 Oct. 30 Oct. 10 Oct. 17 Oct. 24 Oct. 31 Nov. 29 J Gaynell Tim Nov. 7 Nov. 14 Nov. 21 Nov. 28 J G G G G G G G G G G G G G	evens (QB), Joe Mo #11 Texas Alabama at #17 Rice at Kentucky Georgia at #2 Maryland at 0E Miss #8 Tennessee Mississippi St at Tulane SEC: 2- sley archand (LHB), Cha #11 Texas vs. #5 Alabama Boston Collegy Kentucky at Georgia at Florida #18 Die Miss at Tennessee Mississippi St at Arkansas (E Tulane SEC: 2- sley met (LG) at #4 Texas Alabama at Kentucky at Georgia Tec #18 Florida #12 Die Miss (I Chattanooga

110							
10	Nov. 12	Mississippi State (HC)	W	34-7	32,000		N
3	Nov. 19	Southeastern Louisiana	W	48-7	19,000		D
3	Nov. 26	at #10 Tulane	W	21-0	81,000		D
Jg	ar Bowl - N	lew Orleans, La.					
9	Jan. l	#2 Oklahoma	L	0-35	82,000		D
	50 ord: 4-5-2	SEC: 2-3-2	H: 3	-9-1	A: 1-3-1	N: 0-0	
	h Gaynell Tin		п: а	-5-1	A: 1-3-1	N: 0-0	
pta	ain: Ebert Va						
	Sept. 23	at #13 Kentucky	L	0-14	35,500		N
	Sept. 30	Pacific	W	19-0	30,000		N
	Oct. 7	at Rice	L	20-35	52,000		N
	Oct. 14	Georgia Tech (HC)	L	0-13	42,000		N
	Oct. 21	Georgia	Т	13-13	25,000		N
	Nov. 4	Ole Miss	W	40-14	30,000		N
	Nov. 11	at Vanderbilt	w	33-7			
					27,000		
	Nov. 18	Mississippi State	L	7-13	33,000		N
	Nov. 24	Villanova	W	13-7	10,000		N
	Dec. 2	at #20 Tulane	Т	14-14	74,000		D
	Dec. 9	at #3 Texas	L	6-21	35,000		D
9	51						
	ord: 7-3-1 h Gavnell Tins	SEC: 4-2-1	H: 4	-2-1	A: 1-1	N: 2-0	
		sley ter (T), Chester Freeman (RHB	1				
	Sept. 22	Southern Miss	w	13-0	24,000		N
	Sept. 29	vs. #9 Alabama (5)	W	13-7	32,000		
		Vs. #9 Alabama (5) Rice	W	10 1			
	Oct. 6			7-6	44,000		N
	Oct. 13	at #8 Georgia Tech	L	7-25	30,000		D
_	Oct. 20	at Georgia	W	7-0	18,000		N
	Oct. 27	#5 Maryland	L	0-27	38,000		Ν
	Nov. 3	Ole Miss (HC)	Т	6-6	40,000		Ν
	Nov. 10	Vanderbilt	L	13-20	18,000		Ν
_	Nov. 17	Mississippi State	W	3-0	20,000		N
	Nov. 24	vs. Villanova (13)	W	45-7	13,000		П
	Dec. 1	Tulane	W	14-13	45,000		D
	000.1	r diano		1110	10,000		5
9	52						
ec	ord: 3-7-0	SEC: 2-5-0					
			H: 0	-5	A: 3-2	N: 0-0	
nac	h Gavnell Tins		H: U	-5	A: 3-2	N: U-U	
	h Gaynell Tin: ains: Norm St	sley					lph
apta	ains: Norm St						lph
ipta	ains: Norm St od (LE)	sley evens (QB), Joe Modicut (LG), I	Bill Lan	sing (RG), L	eroy Labat (HB), Jiı		
ipta	ains: Norm St od (LE) Sept. 20	sley evens (QB), Joe Modicut (LG), I #11 Texas	Bill Lan	sing (RG), L 14-35	eroy Labat (HB), Jin 42,000		N
ipta	ains: Norm St od (LE) Sept. 20 Sept. 27	sley evens (QB), Joe Modicut (LG), I #11 Texas Alabama	Bill Lan L	sing (RG), L 14-35 20-21	eroy Labat (HB), Jin 42,000 34,000		N
ipta	ains: Norm St od (LE) Sept. 20 Sept. 27 Oct. 4	sley evens (QB), Joe Modicut (LG), I #11 Texas Alabama at #17 Rice	Bill Lan L L W	sing (RG), L 14-35 20-21 27-7	eroy Labat (HB), Jin 42,000 34,000 45,000		N N N
ipta	ains: Norm St od (LE) Sept. 20 Sept. 27 Oct. 4 Oct. 11	sley evens (QB), Joe Modicut (LG), I #11 Texas Alabama at #17 Rice at Kentucky	Bill Lan L W W	sing (RG), L 14-35 20-21 27-7 34-7	eroy Labat (HB), Jin 42,000 34,000 45,000 28,000		N N N D
ipta	ains: Norm St od (LE) Sept. 20 Sept. 27 Oct. 4 Oct. 11 Oct. 18	sley evens (QB), Joe Modicut (LG), I #11 Texas Alabama at #17 Rice at Kentucky Georgia	Bill Lan L W W L	sing (RG), L 14-35 20-21 27-7 34-7 14-27	eroy Labat (HB), Jir 42,000 34,000 45,000 28,000 38,000		N N D N
apta	ains: Norm St od (LE) Sept. 20 Sept. 27 Oct. 4 Oct. 11	sley evens (QB), Joe Modicut (LG), I #11 Texas Alabama at #17 Rice at Kentucky	Bill Lan L W W	sing (RG), L 14-35 20-21 27-7 34-7	eroy Labat (HB), Jin 42,000 34,000 45,000 28,000		N N N D
ipta	ains: Norm St od (LE) Sept. 20 Sept. 27 Oct. 4 Oct. 11 Oct. 18	sley evens (QB), Joe Modicut (LG), I #11 Texas Alabama at #17 Rice at Kentucky Georgia	Bill Lan L W W L	sing (RG), L 14-35 20-21 27-7 34-7 14-27	eroy Labat (HB), Jir 42,000 34,000 45,000 28,000 38,000		N N N D N
ipta	ains: Norm St od (LE) Sept. 20 Sept. 27 Oct. 4 Oct. 11 Oct. 18 Oct. 25	sley evens (QB), Joe Modicut (LG), I #11 Texas Alabama at #17 Rice at Kentucky Georgia at #2 Maryland	Bill Lan L W W L L	sing (RG), L 14-35 20-21 27-7 34-7 14-27 6-34	eroy Labat (HB), Jin 42,000 34,000 45,000 28,000 38,000 30,000		N N D N D
ipta	ains: Norm St od (LE) Sept. 20 Sept. 27 Oct. 4 Oct. 11 Oct. 18 Oct. 25 Nov. 1 Nov. 8	sley evens (QB), Joe Modicut (LG), I #11 Texas Alabama at #17 Rice at #17 Rice at Kentucky Georgia at #2 Maryland at 0le Miss #8 Tennessee (HC)	Sill Lan L W W L L	sing (RG), L 14-35 20-21 27-7 34-7 14-27 6-34 0-28 3-22	42,000 34,000 45,000 28,000 38,000 30,000 22,500 35,000		N N D N D D D
pta	ains: Norm St od (LE) Sept. 20 Sept. 27 Oct. 4 Oct. 11 Oct. 18 Oct. 25 Nov. 1	sley evens (QB), Joe Modicut (L6), I #11 Texas Alabama at #17 Rice at Kentucky Georgia at #2 Maryland at 0le Miss	Bill Lan L W W L L L L	sing (RG), L 14-35 20-21 27-7 34-7 14-27 6-34 0-28	eroy Labat (HB), Jiu 42,000 34,000 45,000 28,000 38,000 30,000 22,500		N N N D N D D D D D
	ains: Norm St od (LE) Sept. 20 Sept. 27 Oct. 4 Oct. 11 Oct. 18 Oct. 25 Nov. 1 Nov. 8 Nov. 15 Nov. 29	sley evens (QB), Joe Modicut (L6), I #11 Texas Alabama at #17 Rice at #17 Rice at Kentucky Georgia at #2 Maryland at #2 Maryland at Ole Miss #8 Tennessee (HC) Mississippi State	Bill Lan	sing (RG), L 14-35 20-21 27-7 34-7 14-27 6-34 0-28 3-22 14-33	eroy Labat (HB), Jin 42,000 34,000 45,000 28,000 38,000 30,000 22,500 35,000 20,000		N N N D D D D D D D
9	Anne Stand S	sley evens (QB), Joe Modicut (L6), I #11 Texas Alabama at #17 Rice at #2 Maryland at 0le Miss #8 Tennessee (HC) Mississippi State at Tulane	Bill Lan	sing (RG), L 14-35 20-21 27-7 34-7 14-27 6-34 0-28 3-22 14-33 16-0	eroy Labat (HB), Jin 42,000 34,000 45,000 28,000 38,000 38,000 22,500 35,000 20,000 55,000	n Sanford (T), Ra	N N N D D D D D D D
9	ins: Norm St dd [LE] Sept. 20 Sept. 27 Oct. 4 Oct. 11 Oct. 18 Oct. 25 Nov. 1 Nov. 8 Nov. 15 Nov. 29 53 ord: 5-3-3	sley evens (QB), Joe Modicut (LG), I #11 Texas Alabama at #17 Rice at #17 Rice at #2 Maryland at Ole Miss #8 Tennessee (HC) Mississippi State at Tulane SEC: 2-3-3	Bill Lan	sing (RG), L 14-35 20-21 27-7 34-7 14-27 6-34 0-28 3-22 14-33 16-0	eroy Labat (HB), Jin 42,000 34,000 45,000 28,000 38,000 30,000 22,500 35,000 20,000		N N N D D D D D D D
9 eco	ins: Norm St dd (LE) Sept. 20 Sept. 27 Oct. 4 Oct. 11 Oct. 18 Oct. 25 Nov. 1 Nov. 8 Nov. 8 Nov. 15 Nov. 29 53 ord: 5-3-3 h Gaynell Tim	sley evens (QB), Joe Modicut (LG), I #11 Texas Alabama at #17 Rice at #17 Rice at #2 Maryland at Ole Miss #8 Tennessee (HC) Mississippi State at Tulane SEC: 2-3-3	Bill Lan	sing (RG), L 14-35 20-21 27-7 34-7 14-27 6-34 0-28 3-22 14-33 16-0	eroy Labat (HB), Jin 42,000 34,000 45,000 28,000 38,000 38,000 22,500 35,000 20,000 55,000	n Sanford (T), Ra	N N N D D D D D D D
9	ins: Norm St dd (LE) Sept. 20 Sept. 27 Oct. 4 Oct. 11 Oct. 18 Oct. 25 Nov. 1 Nov. 8 Nov. 8 Nov. 15 Nov. 29 53 ord: 5-3-3 h Gaynell Tim	sley evens (QB), Joe Modicut (L6), I #11 Texas Alabama at #17 Rice at #17 Rice at Kentucky Georgia at #2 Maryland at #2 Maryland at #8 Tennessee (HC) Mississispipi State at Tulane SEC: 2-3-3 sley	Bill Lan	sing (RG), L 14-35 20-21 27-7 34-7 14-27 6-34 0-28 3-22 14-33 16-0	eroy Labat (HB), Jin 42,000 34,000 45,000 28,000 38,000 38,000 22,500 35,000 20,000 55,000	n Sanford (T), Ra	N N N D D D D D D D
9 eco	ins: Norm St dd (LE) Sept. 20 Sept. 27 Oct. 4 Oct. 11 Oct. 18 Oct. 25 Nov. 1 Nov. 8 Nov. 12 Nov. 8 Nov. 29 53 Ord: 5-3-3 h Gaynell Timi ains: Jerry M	sley evens (QB), Joe Modicut (L6), I #11 Texas Alabama at #17 Rice at Kentucky Georgia at #2 Maryland at Ole Miss #8 Tennessee (HC) Mississippi State at Tulane SEC: 2-3-3 sley archand (LHB), Charley Dakley	Bill Lan	sing (R6), L 14-35 20-21 27-7 34-7 14-27 6-34 0-28 3-22 14-33 16-0 -2-1	eroy Labat (HB), Jin 42,000 34,000 45,000 28,000 38,000 30,000 22,500 35,000 20,000 55,000 A: 2-1-1	n Sanford (T), Ra	N N N D D D D D D D
9 ac	ins: Norm St do (LE) Sept. 20 Sept. 27 Oct. 4 Oct. 11 Oct. 18 Oct. 25 Nov. 1 Nov. 8 Nov. 15 Nov. 29 53 ord: 5-3-3 h Gaynell Timains: Jerry M Sept. 12 Sept. 26	sley evens (QB), Joe Modicut (L6), I #11 Texas Alabama at #17 Rice at Kentucky Georgia at #2 Maryland at Ole Miss #8 Tennessee (HC) Mississippi State at Tulane SEC: 2-3-3 sley archand (LHB), Charley Oakley #11 Texas vs. #5 Alabama (5)	Bill Lan L U W U L L L U H: 3 (FB) W	sing (RG), L 14-35 20-21 27-7 34-7 14-27 6-34 0-28 3-22 14-33 16-0 -2-1 20-7 7-7	eroy Labat (HB), Jin 42,000 34,000 28,000 28,000 38,000 22,500 35,000 20,000 55,000 A: 2-1-1 45,000 33,809	n Sanford (T), Ra	N N D D D D D D D N
9	ins: Norm St dd (LE) Sept. 270 Sept. 277 Oct. 4 Oct. 11 Oct. 18 Oct. 25 Nov. 18 Nov. 15 Nov. 29 53 Ord: 5-3-3 h Gaynell Tim: ins: Jerry M Sept. 19 Sept. 26 Oct. 3	sley evens (QB), Joe Modicut (L6), I #11 Texas Alabama at #17 Rice at Kentucky Georgia at #2 Maryland at 0Le Miss #8 Tennessee (HC) Mississippi State at Tulane SEC: 2-3-3 Sley archand (LHB), Charley Dakley #11 Texas vs. #5 Alabama (5) Boston College	Bill Lan L V V L L L L V V V (FB) W T W	sing (R6), L 14-35 20-21 27-7 34-7 14-27 6-34 0-28 3-22 14-33 16-0 -2-1 20-7 7-7 42-6	eroy Labat (HB), Jin 42,000 34,000 28,000 38,000 30,000 30,000 30,000 22,500 35,000 20,000 55,000 A: 2-1-1 45,000 33,809 25,000	n Sanford (T), Ra	N N D D D D D D D D N N N
9 aci pta	ins: Norm St dol (LE) Sept. 27 Oct. 4 Oct. 11 Oct. 18 Oct. 25 Nov. 1 Nov. 8 Nov. 8 Nov. 15 Nov. 29 53 53 53 53 53 53 53 53	sley evens (QB), Joe Modicut (L6), I #11 Texas Alabama at #17 Rice at Kentucky Georgia at #2 Maryland at #2 Maryland at 0le Miss #8 Tennessee (HC) Mississispipi State at Tulane SEC: 2-3-3 sley archand (LHB), Charley Dakley #11 Texas vs. #5 Alabama (5) Boston College Kentucky	Bill Lan L U U U U U U U U U U U U U U U U U U	sing (R6), L 14-35 20-21 27-7 34-7 14-27 6-34 0-28 3-22 14-33 16-0 -2-1 -2-1 -20-7 7-7 42-6 6-6	eroy Labat (HB), Jin 42,000 34,000 28,000 38,000 30,000 22,500 35,000 20,000 55,000 A: 2-1-1 45,000 33,809 25,000 38,000	n Sanford (T), Ra	N N D D D D D D D D D D N N N N N N
9 9 9 9 9	ins: Norm St dd (LE) Sept. 20 Sept. 27 Oct. 4 Oct. 4 Oct. 11 Oct. 18 Oct. 25 Nov. 1 Nov. 8 Nov. 15 Nov. 29 53 53 53 53 53 53 53 53	sley evens (QB), Joe Modicut (L6), I #11 Texas Alabama at #17 Rice at Kentucky Georgia at #2 Maryland at Ole Miss #8 Tennessee (HC) Mississippi State at Tulane SEC: 2-3-3 sley archand (LHB), Charley Oakley #11 Texas vs. #5 Alabama (5) Boston College Kentucky at Georgia	Bill Lan L L W W L L L L L U K GrB W T W T W T W T W	sing (RG), L 14-35 20-21 27-7 34-7 6-34 0-28 3-22 14-33 16-0 -2-1 20-7 7-7 42-6 6-6 14-6	eroy Labat (HB), Jin 42,000 34,000 45,000 28,000 38,000 22,500 35,000 20,000 55,000 A: 2-1-1 45,000 33,809 25,000 33,809 25,000 33,809 25,000 33,809 20,000	n Sanford (T), Ra	N N D D D D D D D D D D N N N N N N N
9 9 9 9 9	sept.20 Sept.20 Sept.27 Oct. 4 Oct.11 Oct.18 Oct.25 Nov. 1 Nov. 8 Nov. 15 Nov.29 53 Ord: 5-3-3 h Gaynell Tins ins: Jerry M Sept.26 Oct. 3 Oct.10 Oct.17 Oct. 24	sley evens (QB), Joe Modicut (L6), I #11 Texas Alabama at #17 Rice at Kentucky Georgia at #2 Maryland at Ole Miss #8 Tennessee (HC) Mississippi State at Tulane SEC: 2-3-3 sley archand (LHB), Charley Oakley #11 Texas vs. #5 Alabama (5) Boston College Kentucky at Georgia at Florida	Bill Lan L L L L L L K W K FBJ W T W T W T W T W T W T W T W T	sing (RG), L 14-35 20-21 27-7 34-7 14-27 6-34 0-28 3-22 14-33 16-0 -28 3-22 14-33 16-0 -28 -2-2 14-33 16-0 -28 -2-2 -2-7 -7-7 42-6 6-6 -6-6 -6-6 -2-1 -2-7 -2	eroy Labat (HB), Jin 42,000 34,000 45,000 28,000 38,000 22,500 35,000 20,000 55,000 A: 2-1-1 45,000 33,809 25,000 38,000 38,000 20,000 39,000	n Sanford (T), Ra	N N N D D D D D D D D D D D D D D D D D
9 9 9 19 14	ins: Norm St od (LE) Sept. 20 Sept. 27 Oct. 4 Oct. 11 Oct. 18 Oct. 25 Nov. 1 Nov. 1 Nov. 8 Nov. 15 Nov. 29 53 Oct. 5-3-3 Gept. 26 Oct. 3 Oct. 10 Oct. 24 Oct. 31	sley evens (QB), Joe Modicut (L6), I #11 Texas Alabama at #17 Rice at Kentucky Georgia at #2 Maryland at Ole Miss #8 Tennessee (HC) Mississippi State at Tulane SEC: 2-3-3 sley archand (LHB), Charley Oakley #11 Texas vs. #5 Alabama (5) Boston College Kentucky at Georgia at Florida #18 Ole Miss	Bill Lan L L L L L L K W K FB W T W T W T W T L L L L L L L L L L L L	sing (RG), L 14-35 20-21 27-7 34-7 14-27 6-34 0-28 3-22 14-33 16-0 -2-1 -2-1 20-7 7-7 42-6 6-6 14-6 21-21 16-27	eroy Labat (HB), Jin 42,000 34,000 28,000 28,000 30,000 22,500 35,000 20,000 55,000 A: 2-1-1 45,000 33,809 25,000 33,800 20,000 33,000 45,000	n Sanford (T), Ra	N N N D D D D D D D D D N N N N N N N N
9 9 9 19 14	sept.20 Sept.20 Sept.27 Oct. 4 Oct.11 Oct.18 Oct.25 Nov. 1 Nov. 8 Nov. 15 Nov.29 53 Ord: 5-3-3 h Gaynell Tins ins: Jerry M Sept.26 Oct. 3 Oct.10 Oct.17 Oct. 24	sley evens (QB), Joe Modicut (L6), I #11 Texas Alabama at #17 Rice at Kentucky Georgia at #2 Maryland at Ole Miss #8 Tennessee (HC) Mississippi State at Tulane SEC: 2-3-3 sley archand (LHB), Charley Oakley #11 Texas vs. #5 Alabama (5) Boston College Kentucky at Georgia at Florida	Bill Lan L L L L L L K W K FBJ W T W T W T W T W T W T W T W T	sing (RG), L 14-35 20-21 27-7 34-7 14-27 6-34 0-28 3-22 14-33 16-0 -28 3-22 14-33 16-0 -28 -2-2 14-33 16-0 -28 -2-2 -2-7 -7-7 42-6 6-6 -6-6 -6-6 -2-1 -2-7 -2	eroy Labat (HB), Jin 42,000 34,000 45,000 28,000 38,000 22,500 35,000 20,000 55,000 A: 2-1-1 45,000 33,809 25,000 38,000 38,000 20,000 39,000	n Sanford (T), Ra	N N N D D D D D D D D D D D D D D D D D
9 9 9 9 9	ins: Norm St od (LE) Sept. 20 Sept. 27 Oct. 4 Oct. 11 Oct. 18 Oct. 25 Nov. 1 Nov. 1 Nov. 8 Nov. 15 Nov. 29 53 Oct. 5-3-3 Gept. 26 Oct. 3 Oct. 10 Oct. 24 Oct. 31	sley evens (QB), Joe Modicut (L6), I #11 Texas Alabama at #17 Rice at Kentucky Georgia at #2 Maryland at Ole Miss #8 Tennessee (HC) Mississippi State at Tulane SEC: 2-3-3 sley archand (LHB), Charley Oakley #11 Texas vs. #5 Alabama (5) Boston College Kentucky at Georgia at Florida #18 Ole Miss	Bill Lan L L L L L L K W K FB W T W T W T W T L L L L L L L L L L L L	sing (RG), L 14-35 20-21 27-7 34-7 14-27 6-34 0-28 3-22 14-33 16-0 -2-1 -2-1 20-7 7-7 42-6 6-6 14-6 21-21 16-27	eroy Labat (HB), Jin 42,000 34,000 28,000 28,000 30,000 22,500 35,000 20,000 55,000 A: 2-1-1 45,000 33,809 25,000 33,800 20,000 33,000 45,000	n Sanford (T), Ra	N N N D D D D D D D D D N N N N N N N N
9 9 9 9 9	set. 20 Sept. 27 Oct. 4 Oct. 11 Oct. 18 Oct. 25 Nov. 1 Nov. 8 Nov. 15 Nov. 29 53 Ord. 5-3-3 h Gaynell Tim: ins: Jerry M Sept. 26 Oct. 3 Oct. 10 Oct. 17 Oct. 24 Oct. 31 Nov. 7 Nov. 7 Nov. 14	sley evens (QB), Joe Modicut (L6), I #11 Texas Alabama at #17 Rice at Kentucky Georgia at #2 Maryland at Ole Miss #8 Tennessee (HC) Mississippi State at Tulane SEC: 2-3-3 sley archand (LHB), Charley Oakley #11 Texas vs. #5 Alabama (5) Boston College Kentucky at Georgia at Florida #18 Ole Miss at Tennessee Mississippi State (HC)	L L W W L L L L U W T (FB) W T W T W T U U U U U U U U U U U U U	sing (RG), L 14-35 20-21 27-7 34-7 6-34 0-28 3-22 14-33 16-0 2 -21 2 -21 2 0-7 7-7 42-6 6-6 14-6 21-21 16-27 14-32 13-26	eroy Labat (HB), Jin 42,000 34,000 28,000 38,000 30,000 30,000 22,500 35,000 20,000 55,000 A: 2-1-1 45,000 33,809 25,000 38,000 20,000 39,000 33,000 32,000	n Sanford (T), Ra	N N D D D D D D D D D D D D D D D D D D
9 9 9 9 9 4	sept. 20 Sept. 27 Oct. 4 Oct. 11 Oct. 18 Oct. 28 Nov. 1 Nov. 8 Nov. 15 Nov. 29 53 Ord. 5-3-3 h Gaynell Tin: niss: Jerry M Sept. 19 Sept. 26 Oct. 3 Oct. 10 Oct. 17 Oct. 24 Oct. 31 Nov. 14 Nov. 21	sley evens (QB), Joe Modicut (L6), I #11 Texas Alabama at #17 Rice at Kentucky Georgia at #2 Maryland at Ole Miss #8 Tennessee (HC) Mississippi State at Tulane SEC: 2-3-3 sley archand (LHB), Charley Oakley #11 Texas vs. #5 Alabama (5) Boston College Kentucky at Georgia at Florida #18 Ole Miss at Tennessee Mississippi State (HC) at Arkansas (6)	L L W W L L L L W W H: 3 (FB) W T W T W T W T U L L L	sing (RG), L 14-35 20-21 27-7 34-7 6-34 0-28 3-22 14-33 16-0 -2-1 20-7 7-7 42-6 6-6 14-6 21-21 16-27 13-26 9-8	eroy Labat (HB), Jin 42,000 34,000 45,000 28,000 38,000 22,500 35,000 20,000 55,000 A: 2-1-1 45,000 33,809 25,000 33,809 25,000 33,800 20,000 33,800 20,000 33,000 20,000 33,000 20,000 22,000 22,000 21,000	n Sanford (T), Ra	N N N D D D D D D D D D D D D N N N N N
9	set. 20 Sept. 27 Oct. 4 Oct. 11 Oct. 18 Oct. 25 Nov. 1 Nov. 15 Nov. 29 53 Oct. 5-3-3 h Gaynell Tim sins: Jerry M Sept. 19 Sept. 19 Sept. 26 Oct. 3 Oct. 10 Oct. 31 Nov. 7 Nov. 14 Nov. 28	sley evens (QB), Joe Modicut (L6), I #11 Texas Alabama at #17 Rice at Kentucky Georgia at #2 Maryland at Ole Miss #8 Tennessee (HC) Mississippi State at Tulane SEC: 2-3-3 sley archand (LHB), Charley Oakley #11 Texas vs. #5 Alabama (5) Boston College Kentucky at Georgia at Florida #18 Ole Miss at Tennessee Mississippi State (HC)	Bill Lan L L W W L L L L V W V F V T W T V U L L L L V W	sing (RG), L 14-35 20-21 27-7 34-7 6-34 0-28 3-22 14-33 16-0 2 -21 2 -21 2 0-7 7-7 42-6 6-6 14-6 21-21 16-27 14-32 13-26	eroy Labat (HB), Jin 42,000 34,000 28,000 38,000 30,000 30,000 22,500 35,000 20,000 55,000 A: 2-1-1 45,000 33,809 25,000 38,000 20,000 39,000 33,000 32,000	n Sanford (T), Ra	N N D D D D D D D D D D D D D D D D D D
99 90 92 92 92 92 92 92 92 92 92 92 92 92 92	sept. 20 Sept. 27 Oct. 4 Oct. 11 Oct. 18 Oct. 25 Nov. 1 Nov. 15 Nov. 29 53 Ord: 5-3-3 h Gaynell Timins: Jerry M Sept. 19 Oct. 3 Oct. 10 Oct. 17 Oct. 24 Nov. 14 Nov. 28 54	sley evens (QB), Joe Modicut (L6), I #11 Texas Alabama at #17 Rice at Kentucky Georgia at #2 Maryland at Ole Miss #8 Tennessee (HC) Mississippi State at Tulane SEC: 2-3-3 sley archand (LHB), Charley Oakley #11 Texas vs. #5 Alabama (5) Boston College Kentucky at Georgia at Florida #18 Ole Miss at Tennessee Mississippi State (HC) at Arkansas (6) Tulane	Bill Lan L U U U U U U U U U U U U U U U U U U	sing (R6), L 14-35 20-21 27-7 34-7 14-27 6-34 0-28 3-22 14-33 16-0 -28 3-22 14-33 16-0 -28 -2-1 -	eroy Labat (HB), Jin 42,000 34,000 28,000 28,000 38,000 22,500 35,000 20,000 55,000 A: 2-1-1 45,000 33,809 25,000 38,000 20,000 38,000 20,000 39,000 21,000 50,000	N: 0-0-1	N N N D D D D D D D D D D D D N N N N N
99900000000000000000000000000000000000	set. 26 vol. 11 vol. 12 vol. 12 vol	sley evens (QB), Joe Modicut (L6), I *11 Texas Alabama at #17 Rice at Kentucky Georgia at #2 Maryland at Ole Miss #8 Tennessee (HC) Mississippi State at Tulane SEC: 2-3-3 sley archand (LHB), Charley Dakley #11 Texas vs. #5 Alabama (5) Boston College Kentucky at Georgia at Florida #18 Ole Miss at Tennessee Mississippi State (HC) at Arkansas (6) Tulane	Bill Lan L L W W L L L L V W V F V T W T V U L L L L V W	sing (R6), L 14-35 20-21 27-7 34-7 14-27 6-34 0-28 3-22 14-33 16-0 -28 3-22 14-33 16-0 -28 -2-1 -	eroy Labat (HB), Jin 42,000 34,000 45,000 28,000 38,000 22,500 35,000 20,000 55,000 A: 2-1-1 45,000 33,809 25,000 33,809 25,000 33,800 20,000 33,800 20,000 33,000 20,000 33,000 20,000 22,000 22,000 21,000	n Sanford (T), Ra	N N N D D D D D D D D D D D D N N N N N
	set. 20 Sept. 20 Sept. 20 Sept. 27 Oct. 4 Oct. 11 Oct. 18 Oct. 25 Nov. 1 Nov. 8 Nov. 15 Nov. 29 S3 Oct. 5-3-3 Nov. 29 S3 Oct. 5-3-3 Nov. 29 Sept. 26 Oct. 3 Oct. 10 Oct. 17 Oct. 24 Oct. 3 Nov. 7 Nov. 14 Nov. 28 S4 Oct. 5-6-0 Noganell Tim	sley evens (QB), Joe Modicut (L6), I #11 Texas Alabama at #17 Rice at Kentucky Georgia at #2 Maryland at 0le Miss #8 Tennessee (HC) Mississippi State at Tulane SEC: 2-3-3 Sley archand (LHB), Charley Dakley #11 Texas vs. #5 Alabama (5) Boston College Kentucky at Georgia at Florida #18 Ole Miss at Tennessee Mississippi State (HC) at Arkansas (6) Tulane SEC: 2-5-0	Bill Lan L U U U U U U U U U U U U U U U U U U	sing (R6), L 14-35 20-21 27-7 34-7 14-27 6-34 0-28 3-22 14-33 16-0 -28 3-22 14-33 16-0 -28 -2-1 -	eroy Labat (HB), Jin 42,000 34,000 28,000 28,000 38,000 22,500 35,000 20,000 55,000 A: 2-1-1 45,000 33,809 25,000 38,000 20,000 38,000 20,000 39,000 21,000 50,000	N: 0-0-1	N N N D D D D D D D D D D D D N N N N N
99900000000000000000000000000000000000	set. 20 Sept. 20 Sept. 20 Sept. 27 Oct. 4 Oct. 11 Oct. 18 Oct. 25 Nov. 1 Nov. 8 Nov. 15 Nov. 29 53 Oct. 5-3-3 Get. 10 Sept. 19 Sept. 26 Oct. 3 Oct. 24 Oct. 31 Nov. 7 Nov. 14 Nov. 28 54 Oct. 5-6-0 Get. 5-6-	sley evens (QB), Joe Modicut (L6), I #11 Texas Alabama at #17 Rice at Kentucky Georgia at #2 Maryland at Ole Miss #8 Tennessee (HC) Mississippi State at Tulane SEC: 2-3-3 sley archand (LHB), Charley Oakley #11 Texas vs. #5 Alabama (5) Boston College Kentucky at Georgia at Florida #18 Ole Miss at Tennessee Mississippi State (HC) at Arkansas (6) Tulane SEC: 2-5-0 sley net (LG)	Bill Lan L U U U U U U U U U U U U U U U U U U	sing (RG), L 14-35 20-21 27-7 34-7 14-27 6-34 0-28 3-22 14-33 16-0 -28 	eroy Labat (HB), Jin 42,000 34,000 28,000 28,000 38,000 22,500 35,000 20,000 55,000 A: 2-1-1 45,000 33,809 25,000 33,809 25,000 33,809 25,000 33,809 20,000 33,000 20,000 33,000 20,000 X: 1-3	N: 0-0-1	N N N D D D D D D D D D D D D N N N N N
99900000000000000000000000000000000000	set. 10 sept. 20 Sept. 27 Oct. 4 Oct. 11 Oct. 18 Oct. 25 Nov. 1 Nov. 8 Nov. 15 Nov. 29 53 53 53 53 53 54 53 54 53 54 53 54 53 54 55 55 55 57 57 57 57 57 57 57 57 57 57 57 57 57 57 57 57 57 57 57 57 57 57 57 57 57 57 57 57 57 57 57 57 57 57 57 57 57 57 57 57 57 57 57 57 57 57 57 57 57 57 57 57 57 57 57 57 57 57 57 57 57 57 57 57 57 57 57 57 57 57 57 57 57 57 57 57 57 57 57 57 57 57 57 57 57 57 57 57 57 57 57 57 57 57 57 57 57 57 57 57 57 57 57 57 57 57 57 57 57 57 57 57 57 57 57 57 57 57 57 57 57 57 57 57 57 57 57 57 57 57 57 57 57 57 57 57 57 57 57 57 57 57 57 57 57 57 57 57 57 57 57 57 57 57 57 57 57 57 57 57 57 57 57 57 57 57 57 57 57 57 57 57 57 57 57 57 57 57 57 57 57 57 57 57 57 57 57 57 57 57 57 57 57 57 57 57 57 57 57 57 57 57 57 57 57 57 57 57 57 57 57 57 57 57 57 57 57 57 57 57 57 57 57 57 57 57 57 57 57 57 57 57 57 57 57 57 57 57 57 57 57 57 57 57 57 57 57 57 57 57 57 57 57 57 57 57 57 57 57 57 57 57 57 57 57 57 57 57 57 57 57 57 57 57 57 57 57 57 57 57 57 57 57 57 57 57 57 57 57 57 57 57 57 57 57 57 57 57 57 57 57 57 57 57 57 57 57 57	sley evens (QB), Joe Modicut (L6), I #11 Texas Alabama at #17 Rice at Kentucky Georgia at #2 Maryland at Ole Miss #8 Tennessee (HC) Mississippi State at Tulane SEC: 2-3-3 sley archand (LHB), Charley Oakley #11 Texas vs. #5 Alabama (5) Boston College Kentucky at Georgia at Florida #18 Ole Miss at Tennessee Mississippi State (HC) at Arkansas (6) Tulane SEC: 2-5-0 sley et (L6) at #4 Texas	Bill Lan L U U U U U U U U U U U U U U U U U U	sing (R6), L 14-35 20-21 27-7 34-7 14-27 6-34 0-28 3-22 14-33 16-0 -2 14-33 16-0 -2 4-26 6-6 14-6 6-6 14-6 6-6 14-32 13-26 9-8 32-13 -3 -3 -3 -3 -3 -3 -3 -3 -3 -	eroy Labat (HB), Jin 42,000 34,000 28,000 28,000 38,000 20,000 20,000 55,000 A: 2-1-1 45,000 33,809 25,000 38,000 20,000 38,000 20,000 38,000 20,000 38,000 20,000 38,000 20,000 38,000 20,000 38,000 20,000 A: 1-3 36,000	N: 0-0-1	N N N D D D D D D D D D D D D D D D D D
99900000000000000000000000000000000000	set. 19 set. 20 Sept. 27 Oct. 4 Oct. 11 Oct. 18 Oct. 25 Nov. 1 Nov. 8 Nov. 15 Nov. 29 53 53 53 53 53 53 53 53 53 53 53 53 53 53 53 53 53 53 53 53 53 53 53 53 53 53 53 53 53 53 53 53 53 53 53 53 53 53 53 53 53 53 53 53 53 53 53 53 54 54 54 5 54 5 5 5 5 5 5 5 5	sley evens (QB), Joe Modicut (L6), I *11 Texas Alabama at #17 Rice at Kentucky Georgia at #2 Maryland at Ole Miss #8 Tennessee (HC) Mississippi State at Tulane SEC: 2-3-3 sley archand (LHB), Charley Oakley #11 Texas vs. #5 Alabama (5) Boston College Kentucky at Georgia at Florida #18 Ole Miss at Tennessee Mississippi State (HC) at Arkansas (6) Tulane SEC: 2-5-0 sley net (LG) at #4 Texas Alabama	Sill Lan L L U U U U U U U U U U U U U U U U U	sing (R6), L 14-35 20-21 27-7 34-7 6-34 0-28 3-22 14-33 16-0 -2 -2-1 20-7 7-7 42-6 6-6 14-6 21-21 16-27 14-32 13-26 9-8 32-13 -3 -3 -3 -2 -2 -2 -2 -2 -2 -2 -2 -2 -2	eroy Labet (HB), Jin 42,000 34,000 45,000 28,000 30,000 22,500 35,000 20,000 55,000 A: 2-1-1 45,000 33,809 25,000 33,000 20,000 33,000 20,000 33,000 20,000 A: 1-3 36,000	N: 0-0-1	N N N D D D D D D D D D D D D D D D D D
99900000000000000000000000000000000000	sept. 20 Sept. 27 Oct. 4 Oct. 11 Oct. 18 Oct. 25 Nov. 1 Nov. 8 Nov. 15 Nov. 29 53 Oct. 5 53 Oct. 5 53 Oct. 5 53 Oct. 5 53 Oct. 29 53 Oct. 10 Oct. 20 Oct. 10 Oct. 24 Oct. 11 Nov. 28 54 Oct. 5 Oct. 20	sley evens (QB), Joe Modicut (L6), I #11 Texas Alabama at #17 Rice at Kentucky Georgia at #2 Maryland at Ole Miss #8 Tennessee (HC) Mississippi State at Tulane SEC: 2-3-3 sley archand (LHB), Charley Oakley #11 Texas vs. #5 Alabama (5) Boston College Kentucky at Georgia at Florida #18 Ole Miss at Tennessee Mississippi State (HC) at Arkansas (6) Tulane SEC: 2-5-0 sley net (L6) at #4 Texas Alabama at Kentucky	Sill Lan L K W W L L L K W W F K S K K K K K K K K K K K	sing (RG), L 14-35 20-21 27-7 34-7 14-27 6-34 0-28 3-22 14-33 16-0 -28 3-22 14-33 16-0 -28 3-22 14-33 16-0 -28 3-22 14-33 16-0 -28 3-22 14-33 16-0 -28 3-22 14-33 16-0 -28 3-22 14-33 16-0 -28 3-22 14-33 16-0 -28 3-22 14-33 16-0 -28 3-22 14-33 16-0 -28 3-22 14-33 16-0 -28 3-22 14-33 16-0 -28 3-22 -27 7-7 42-6 6-6 14-6 21-21 16-27 13-26 9-8 32-13 -3 -3 -3 -3 -3 -3 -3 -3 -3 -3 -3 -3 -3 -3 -3 -3 -3 -3 -3 -3 -3 -3 -3 -3 -3 -3 -3 -3 -3 -3 -3 -3 -3 -3 -3 -3 -3 -3 -3 -3 -3 -3 -3 -3 -3 -3 -3 -3 -3 -3 -3 -3 -3 -3 -3 -3 -3 -3 -3 -3 -3 -3 -3 -3 -3 -3 -3 -3 -3 -5 -5 -5 -5 -5 -5 -5 -5 -5 -5 -5 -5 -5 -5 -5 -5 -5 -5 -5 -5 -5 -5 -5 -5 -5 -5 -5 -5 -5 -5 -5 -5 -5 -5 -5 -5 -5 -5 -5 -5 -5 -5 -5 -5 -5 -5 -5 -5 -5 -5 -5 -5 -5 -5 -5 -5 -5 -5 -5 -5 -5 -5 -5 -5 -5 -5 -5 -5 -5 -5 -5 -5 -5 -5 -5 -5 -5 -5 -5 -5 -5 -5 -5 -5 -5 -5 -5 -5 -5 -5 -5 -5 -5 -5 -5 -5 -5 -5 -5 -5 -5 -5 -5 -5 -5 -5 -5 -5 -5 -5 -5 -5 -5 -5 -5 -5 -5 -5 -5 -5 -5 -5 -5 -5 -5 -5 -5 -5 -5 -5 -5 -5 -5 -5 -5 -5 -5 -5 -5 -5 -5 -5 -5 -5 -5 -5 -5 -5 -5 -5 -5 -5 -5 -5 -5 -5 -5 -5 -5 -5 -5 -5 -5 -5 -5 -5 -5 -5 -5 -5 -5 -5 -5 -5 -5 -5 -5 -5 -5 -5 -5 -5 -5 -5 -5 -5 -5 -5 -5 -5 -5 -5 -5 -5 -5 -5 -5 -5 -5	eroy Labat (HB), Jin 42,000 34,000 45,000 28,000 38,000 22,500 35,000 20,000 55,000 A: 2-1-1 45,000 33,809 25,000 33,809 25,000 33,800 20,000 33,000 20,000 33,000 45,000 45,000 45,000 A: 1-3 36,000 40,000 33,000	N: 0-0-1	N N N D D D D D D D D D D D D D D D D D
9990 9900 9900 9900 9900 9900 9900 990	set. 20 Sept. 20 Sept. 20 Sept. 20 Sept. 27 Oct. 4 Oct. 11 Oct. 18 Oct. 25 Nov. 1 Nov. 8 Nov. 15 Nov. 29 53 Oct. 5- 3 6 Sept. 19 Sept. 26 Oct. 3 Oct. 10 Oct. 10 Oct. 7 Nov. 14 Nov. 28 54 54 Sept. 18 Sept. 18 Sept. 18 Sept. 18 Sept. 18 Sept. 26 Oct. 20 Nov. 28 54 Sept. 25 Oct. 2 Nov. 28 54 Sept. 25 Oct. 2 Nov. 28 Sept. 25 Oct. 2 Oct. 9	sley evens (QB), Joe Modicut (L6), I #11 Texas Alabama at #17 Rice at Kentucky Georgia at #2 Maryland at 0le Miss #8 Tennessee (HC) Mississippi State at Tulane SEC: 2-3-3 sley archand (LHB), Charley Oakley #11 Texas vs. #5 Alabama (5) Boston College Kentucky at Georgia at Florida #18 Ole Miss at Tennessee Mississippi State (HC) at Arkansas (6) Tulane SEC: 2-5-0 sley net (L6) at #4 Texas Alabama at Kentucky at Georgia Tech	Sill Lan L W W L L L L K W K K K K K K K K K K K	sing (RG), L 14-35 20-21 27-7 34-7 6-34 0-28 3-22 14-33 16-0 -28 -2-1 20-7 7-7 42-6 6-6 -2-1 14-32 13-26 6-6 21-21 13-26 9-8 32-13 -3 -3 -3	eroy Labat (HB), Jin 42,000 34,000 45,000 28,000 38,000 22,500 35,000 20,000 55,000 A: 2-1-1 45,000 33,809 25,000 33,809 25,000 33,000 33,000 20,000 A: 1-3 36,000 40,000 33,000 28,000	N: 0-0-1	N N N D D D D D D D D D D D D D D D D D
9990 9900 9900 9900 9900 9900 9900 990	set. 20 sept. 20 Sept. 27 Oct. 4 Oct. 11 Oct. 18 Oct. 25 Nov. 1 Nov. 8 Nov. 15 Nov. 29 53 53 53 54 53 54 53 54 53 54 53 54 54 54 54 54 54 54 54 54 54 54 54 54 54 54 54 54 54 54 54 54 54 54 54 54 54 54 54 54 54 54 54 54 54 54 54 54 54 54 54 54 54 54 54 54 54 54 54 54 54 54 54 54 54 54 54 54 54 54 54 54 54 54 54 54 54 54 54 54 54 54 54 54 54 54 54 54 54 54 54 54 54 54 54 54 54 54 54 54 54 54 54 54 54 54 54 54 54 54 54 54 54 54 54 54 54 54 54 54 54 54 54 54 54 54 54 54 54 54 54 54 54 54 54 54 54 54 54 54 54 54 54 54 54 54 54 54 54 54 54 54 54 54 54 54 54 54 54 54 54 54 54 54 54 54 54 54 54 54 54 54 54 54 54 54 54 54 54 54 54 54 54 54 54 54 54 54 54 54 54 54 54 54 54 54 54 54 54 54 54 54 54 54 54 54 54 54 54 54 54 54 54 54 54 54 54 54 54 54 54 54 54 54 54 54 54 54 54 54 54 54 54 54 54 54 54 54 54 54 54 54 54 54 54 54 54 54 54 54 54 54 54 54 54 54 54 54 54 54 54 54 54 54 54 54 54 54 54 54 54 54 54 54 54 54 54 54 54 54 54 54 54 54 54 54 54 54 54 54 54 54 54 54 54 54 54 54 54 54 54 54 54 54 54 54 54 54 54 54 54 54 54 54 54 54 54 54 54 54 54 54 54 54 54	sley evens (QB), Joe Modicut (L6), I #11 Texas Alabama at #17 Rice at Kentucky Georgia at #2 Maryland at 0le Miss #8 Tennessee (HC) Mississippi State at Tulane SEC: 2-3-3 sley archand (LHB), Charley Oakley #11 Texas vs. #5 Alabama (5) Boston College Kentucky at Georgia at Florida #18 Ole Miss at Tennessee Mississippi State (HC) at Arkansas (6) Tulane SEC: 2-5-0 sley net (LG) at #4 Texas Alabama at Kentucky at Georgia Tech #20 Texas Tech	Bill Lan L L W W L L L L K W W T K B K B K K B K K B K K K K K K K K K	sing (RG), L 14-35 20-21 27-7 34-7 14-27 6-34 0-28 3-22 14-33 16-0 -28 -32 14-33 16-0 -28 -32 14-33 16-0 -28 -32 14-33 16-0 -28 -32 14-33 16-0 -28 -32 14-33 16-0 -28 -32 14-33 16-0 -28 -32 14-33 16-0 -28 -32 14-33 16-0 -28 -32 14-33 16-0 -28 -32 -29 -1 -29 -1 -29 -1 -29 -1 -29 -1 -29 -1 -29 -1 -29 -1 -29 -1 -29 -1 -29 -1 -29 -1 -29 -1 -29 -1 -29 -1 -29 -1 -29 -1 -29 -1 -29 -1 -29 -1 -29 -1 -29 -1 -29 -1 -29 -1 -29 -21 -1 -29 -1 -29 -1 -3 -29 -3 -3 -3 -3 -5 -1 -5 -1 -1 -1 -1 -1 -1 -1 -1 -1 -1 -1 -1 -1 -1 -1 -1 -1 -1 -1 -1 -1 -1 -1 -1 -1 -1 -1 -1 -1 -1 -1 -1 -1 -1 -1 -1 -1 -1 -1 -1 -1 -1 -1 -1 -1 -1 -1 -1 -1 -1 -1 -1 -1 -1 -1 -1 -1 -1 -1 -1 -1 -1 -1 -1 -1 -1 -1 -1 -1 -1 -1 -1 -1 -1 -1 -1 -1 -1 -1 -1 -1 -1 -1 -1 -1 -1 -1 -1 -1 -1 -1 -1 -1 -1 -1 -1 -1 -1 -1 -1 -1 -1 -1 -1 -1 -1 -1 -1 -1 -1 -1 -1 -1 -1 -1 -1 -1 -1 -1 -1 -1 -1 -1 -1 -1 -1 -1 -1 -1 -1 -1 -1 -1 -1 -1 -1 -1 -1 -1 -1 -1 -1 -1 -1 -1 -1 -1 -1 -1 -1 -1 -1 -1 -1 -1 -1 -1 -1 -1 -1 -1 -1 -1 -1 -1 -1 -1 -1 -1 -1 -1 -1 -1 -1 -1 -1 -1 -1 -1 -1 -1 -1 -1 -1 -1 -1 -1 -1 -1 -1 -1 -1 -1 -1 -1 -1 -1 -1 -1 -1 -1 -1 -1 -1 -1 -1 -1 -1 -1 -1 -1 -1 -1 -1 -1 -1 -	eroy Labat (HB), Jin 42,000 34,000 28,000 28,000 28,000 22,500 35,000 20,000 55,000 A: 2-1-1 45,000 33,809 25,000 33,809 25,000 33,809 25,000 33,809 20,000 33,000 20,000 33,000 21,000 50,000 A: 1-3 36,000 40,000 28,000 20	N: 0-0-1	N N N D D D D D D D D D D D D D D D D D
	set. 20 Sept. 20 Sept. 20 Sept. 20 Sept. 27 Oct. 4 Oct. 11 Oct. 18 Oct. 25 Nov. 1 Nov. 8 Nov. 15 Nov. 29 53 Oct. 5- 3 6 Sept. 26 Oct. 3 Oct. 10 Oct. 10 Oct. 10 Oct. 10 Oct. 24 Oct. 3 Nov. 7 Nov. 14 Nov. 28 54 54 Sept. 26 Oct. 20 Nov. 28 54 Sept. 18 Sept. 18 Sept. 25 Oct. 2 Nov. 28 54 Sept. 25 Oct. 2 Nov. 28 Sept. 25 Oct. 2 Oct. 9	sley evens (QB), Joe Modicut (L6), I #11 Texas Alabama at #17 Rice at Kentucky Georgia at #2 Maryland at 0le Miss #8 Tennessee (HC) Mississippi State at Tulane SEC: 2-3-3 sley archand (LHB), Charley Oakley #11 Texas vs. #5 Alabama (5) Boston College Kentucky at Georgia at Florida #18 Ole Miss at Tennessee Mississippi State (HC) at Arkansas (6) Tulane SEC: 2-5-0 sley net (L6) at #4 Texas Alabama at Kentucky at Georgia Tech	Sill Lan L W W L L L L K W K K K K K K K K K K K	sing (RG), L 14-35 20-21 27-7 34-7 6-34 0-28 3-22 14-33 16-0 -28 -2-1 20-7 7-7 42-6 6-6 -2-1 14-32 13-26 6-6 21-21 13-26 9-8 32-13 -3 -3 -3	eroy Labat (HB), Jin 42,000 34,000 45,000 28,000 38,000 22,500 35,000 20,000 55,000 A: 2-1-1 45,000 33,809 25,000 33,809 25,000 33,000 33,000 20,000 A: 1-3 36,000 40,000 33,000 28,000	N: 0-0-1	N N N D D D D D D D D D D D D D D D D D
	set. 20 sept. 20 Sept. 27 Oct. 4 Oct. 11 Oct. 18 Oct. 25 Nov. 1 Nov. 8 Nov. 15 Nov. 29 53 53 53 54 53 54 53 54 53 54 54 54 54 55 55 57 57 57 57 57 57 57 57 57 57 57 57 57 57 57 57 57 57 57 57 57 57 57 57 57 57 57 57 57 57 57 57 57 57 57 57 57 57 57 57 57 57 57 57 57 57 57 57 57 57 57 57 57 57 57 57 57 57 57 57 57 57 57 57 57 57 57 57 57 57 57 57 57 57 57 57 57 57 57 57 57 57 57 57 57 57 57 57 57 57 57 57 57 57 57 57 57 57 57 57 57 57 57 57 57 57 57 57 57 57 57 57 57 57 57 57 57 57 57 57 57 57 57 57 57 57 57 57 57 57 57 57 57 57 57 57 57 57 57 57 57 57 57 57 57 57 57 57 57 57 57 57 57 57 57 57 57 57 57 57 57 57 57 57 57 57 57 57 57 57 57 57 57 57 57 57 57 57 57 57 57 57 57 57 57 57 57 57 57 57 57 57 57 57 57 57 57 57 57 57 57 57 57 57 57 57 57 57 57 57 57 57 57 57 57 57 57 57 57 57 57 57 57 57 57 57 57 57 57 57 57 57 57 57 57 57 57 57 57 57 57 57 57 57 57 57 57 57 57 57 57 57 57 57 57 57 57 57 57 57 57 57 57 57 57 57 57 57 57 57 57 57 57 57 57 57 57 57 57 57 57 57 57 57 57 57 57 57 57 57 57 57 57 57 57 57 57 57 57 57 57 57 57 57 57 57 57 57 57 57	sley evens (QB), Joe Modicut (L6), I #11 Texas Alabama at #17 Rice at Kentucky Georgia at #2 Maryland at 0le Miss #8 Tennessee (HC) Mississippi State at Tulane SEC: 2-3-3 sley archand (LHB), Charley Oakley #11 Texas vs. #5 Alabama (5) Boston College Kentucky at Georgia at Florida #18 Ole Miss at Tennessee Mississippi State (HC) at Arkansas (6) Tulane SEC: 2-5-0 sley net (LG) at #4 Texas Alabama at Kentucky at Georgia Tech #20 Texas Tech	Bill Lan L L W W L L L L K W W T K B K B K K B K K B K K K K K K K K K	sing (RG), L 14-35 20-21 27-7 34-7 14-27 6-34 0-28 3-22 14-33 16-0 -28 -32 14-33 16-0 -28 -32 14-33 16-0 -28 -32 14-33 16-0 -28 -32 14-33 16-0 -28 -32 14-33 16-0 -28 -32 14-33 16-0 -28 -32 14-33 16-0 -28 -32 14-33 16-0 -28 -32 14-33 16-0 -28 -32 -29 -1 -29 -1 -29 -1 -29 -1 -29 -1 -29 -1 -29 -1 -29 -1 -29 -1 -29 -1 -29 -1 -29 -1 -29 -1 -29 -1 -29 -1 -29 -1 -29 -1 -29 -1 -29 -1 -29 -1 -29 -1 -29 -1 -29 -1 -29 -1 -29 -21 -1 -29 -1 -29 -1 -3 -29 -3 -3 -3 -3 -5 -1 -5 -1 -1 -1 -1 -1 -1 -1 -1 -1 -1 -1 -1 -1 -1 -1 -1 -1 -1 -1 -1 -1 -1 -1 -1 -1 -1 -1 -1 -1 -1 -1 -1 -1 -1 -1 -1 -1 -1 -1 -1 -1 -1 -1 -1 -1 -1 -1 -1 -1 -1 -1 -1 -1 -1 -1 -1 -1 -1 -1 -1 -1 -1 -1 -1 -1 -1 -1 -1 -1 -1 -1 -1 -1 -1 -1 -1 -1 -1 -1 -1 -1 -1 -1 -1 -1 -1 -1 -1 -1 -1 -1 -1 -1 -1 -1 -1 -1 -1 -1 -1 -1 -1 -1 -1 -1 -1 -1 -1 -1 -1 -1 -1 -1 -1 -1 -1 -1 -1 -1 -1 -1 -1 -1 -1 -1 -1 -1 -1 -1 -1 -1 -1 -1 -1 -1 -1 -1 -1 -1 -1 -1 -1 -1 -1 -1 -1 -1 -1 -1 -1 -1 -1 -1 -1 -1 -1 -1 -1 -1 -1 -1 -1 -1 -1 -1 -1 -1 -1 -1 -1 -1 -1 -1 -1 -1 -1 -1 -1 -1 -1 -1 -1 -1 -1 -1 -1 -1 -1 -1 -1 -1 -1 -1 -1 -1 -1 -1 -1 -1 -1 -1 -1 -1 -1 -1 -1 -1 -1 -1 -1 -1 -1 -1 -1 -1 -1 -	eroy Labat (HB), Jin 42,000 34,000 28,000 28,000 28,000 22,500 35,000 20,000 55,000 A: 2-1-1 45,000 33,809 25,000 33,809 25,000 33,809 25,000 33,809 20,000 33,000 20,000 33,000 21,000 50,000 A: 1-3 36,000 40,000 28,000 20	N: 0-0-1	N N N D D D D D D D D D D D D D D D D D
9990 9900 9900 9900 9900 9900 9900 990	sept. 20 Sept. 27 Oct. 4 Oct. 11 Oct. 18 Oct. 25 Nov. 1 Nov. 8 Nov. 15 Nov. 29 53 Oct. 5-3-3 h Gaynell Tim ins: Jarry M Sept. 19 Oct. 3 Oct. 10 Oct. 17 Oct. 24 Oct. 3 Oct. 10 Oct. 17 Oct. 24 Oct. 3 Oct. 10 Oct. 17 Nov. 28 54 54 54 54 54 54 54 54	sley evens (QB), Joe Modicut (L6), I #11 Texas Alabama at #17 Rice at Kentucky Georgia at #2 Maryland at Ole Miss #8 Tennessee (HC) Mississippi State at Tulane SEC: 2-3-3 sley archand (LHB), Charley Oakley #11 Texas vs. #5 Alabama (5) Boston College Kentucky at Georgia at Florida #18 Ole Miss at Tennessee Mississippi State (HC) at Arkansas (6) Tulane SEC: 2-5-0 sley ret (LG) at #4 Texas Alabama at Kentucky at Georgia Tech #18 Florida #12 Ole Miss (HC)	Bill Lan L V V V L L L L V V V V F S V V T V V V T L L L V V V V L L L L L V V V V	sing (R6), L 14-35 20-21 27-7 34-7 6-34 0-28 3-22 14-33 16-0 -2 -2-1 -2-7 -2-1 -20-7 7-7 42-6 6-6 14-6 21-21 16-27 14-32 13-26 9-8 32-13 -3 -3 -3 -2 -2 -2 -2 -2 -2 -2 -2 -2 -2	eroy Labet (HB), Jin 42,000 34,000 28,000 38,000 28,000 30,000 22,500 35,000 20,000 55,000 A: 2-1-1 45,000 33,809 25,000 33,000 20,000 33,000 20,000 33,000 20,000 A: 1-3 36,000 40,000 33,000 25,000 A: 1-3 36,000 28,000 20,000	N: 0-0-1	N N N D D D D D D D D D D D D D D D D D
	sept. 20 Sept. 27 Oct. 4 Oct. 11 Oct. 18 Oct. 25 Nov. 1 Nov. 8 Nov. 15 Nov. 29 53 Oct. 25 53 Oct. 53 53 Oct. 53 53 Oct. 53 53 Oct. 7 Oct. 7 Oct. 7 Oct. 10 Oct. 10 Oct. 10 Oct. 10 Oct. 3 Oct. 10 Oct. 10 Oct. 3 Oct. 10 Oct. 10 Oct. 10 Oct. 10 Oct. 3 Oct. 10 Oct. 10 Oct. 3 Oct. 10 Oct. 10 Oct. 10 Oct. 10 Oct. 10 Oct. 10 Oct. 10 Oct. 10 Oct. 20 Oct. 10 Oct. 20 Oct. 20 Oct. 2 Oct. 3 Oct. 3	sley evens (QB), Joe Modicut (L6), I #11 Texas Alabama at #17 Rice at Kentucky Georgia at #2 Maryland at 0le Miss #8 Tennessee (HC) Mississippi State at Tulane SEC: 2-3-3 sley archand (LHB), Charley Oakley #11 Texas vs. #5 Alabama (5) Boston College Kentucky at Georgia at Florida #18 Ole Miss at Tennessee Mississippi State (HC) at Arkansas (6) Tulane SEC: 2-5-0 sley tet (L6) at #4 Texas Alabama at Kentucky at Georgia Tech #20 Texas Tech #18 Florida #18 Florida	Sill Lan L K W W L L L L K W W T K K K K K K K K K K K K	sing (R6), L 14-35 20-21 27-7 34-7 14-27 6-34 0-28 3-22 14-33 16-0 2 2 2 2 2 2 2 2	eroy Labat (HB), Jin 42,000 34,000 28,000 38,000 22,500 35,000 20,000 55,000 A: 2-1-1 45,000 33,809 25,000 33,809 25,000 33,800 20,000 33,800 20,000 33,000 20,000 33,000 20,000 A: 1-3 36,000 40,000 33,000 25,000 20	N: 0-0-1	N N N D D D D D D D D D D D D D D D D D
9990 9900 9900 9900 9900 9900 9900 990	set. 20 sept. 20 Sept. 20 Sept. 27 Oct. 4 Oct. 11 Oct. 18 Oct. 25 Nov. 1 Nov. 8 Nov. 15 Nov. 29 53 53 53 54 54 Nov. 10 Oct. 10 Oct. 3 Oct. 10 Oct. 3 Oct. 10 Oct. 3 Oct. 10 Oct. 3 Nov. 7 Nov. 28 54 54 54 54 54 54 54 54 54 54 54 54 54 54 54 54 54 54 54 54 54 54 54 54 54 54 54 54 54 54 54 54 54 54 54 54 54 54 54 54 54 54 54 54 54 54 54 54 54 54 54 54 54 54 54 54 54 54 54 54 54 54 54 54 54 54 54 54 54 54 54 54 54 54 54 54 54 54 54 54 54 54 54 54 54 54 54 54 54 54 54 54 54 54 54 54 54 54 54 54 54 54 54 54 54 54 54 54 54 54 55 56 56 56 56 56 57 57 57 57 57 57 57 57 57 57 57 57 57 57 57 57 57 57 57 57 57 57 57 57 57 57 57 57 57 57 57 57 57 57 57 57 57 57 57 57 57 57 57 57 57 57 57 57 57 57 57 57 57 57 57 57 57 57 57 57 57 57 57 57 57 57 57 57 57 57 57 57 57 57 57 57 57 57 57 57 57 57 57 57 57 57 57 57 57 57 57 57 57 57 57 57 57 57 57 57 57 57 57 57 57 57 57 57 57 57 57 57 57 57 57 57 57 57 57 57 57 57 57 57 57 57 57 57 57 57 57 57 57 57 57 57 57 57 57 57 57 57 57 57 57 57 57 57 57 57 57 57 57 57 57 57 57 57 57 57 57 57 57 57 57 57 57 57 57 57 57 57 57 57 57 57 57 57 57 57 57 57 57 57 57 57	sley evens (QB), Joe Modicut (L6), I #11 Texas Alabama at #17 Rice at Kentucky Georgia at #2 Maryland at 0le Miss #8 Tennessee (HC) Mississippi State at Tulane SEC: 2-3-3 sley archand (LHB), Charley Dakley #11 Texas vs. #5 Alabama (5) Boston College Kentucky at Georgia at Florida #18 Ole Miss at Tennessee Mississippi State (HC) at Arkansas (6) Tulane SEC: 2-5-0 sley net (L6) at #4 Texas Alabama at Kentucky at Georgia Tech #20 Texas Tech #12 Ole Miss (HC) Chattanooga Mississippi State	Sill Lan L W W U L L L L U W W T U U U U U U U U U U U U U U U U	sing (RG), L 14-35 20-21 27-7 34-7 6-34 0-28 3-22 14-33 16-0 -28 -2-1 20-7 7-7 42-6 6-6 14-6 21-21 16-27 14-32 13-26 9-8 32-13 32-13 -3 -3 -3 -3 -2 -2 -2 -2 -2 -2 -2 -2 -2 -2	eroy Labat (HB), Jin 42,000 34,000 28,000 28,000 38,000 22,500 35,000 20,000 55,000 A: 2-1-1 45,000 33,809 25,000 33,000 33,000 22,000 33,000 20,000 A: 1-3 36,000 40,000 33,000 28,000 20,000 20,000 11,000 20,000 11,000 20,000	N: 0-0-1	N N N D D D D D D D D D D D D D D D D D
99999999999999999999999999999999999999	sept. 20 Sept. 27 Oct. 4 Oct. 11 Oct. 18 Oct. 25 Nov. 1 Nov. 8 Nov. 15 Nov. 29 53 Oct. 25 53 Oct. 53 53 Oct. 53 53 Oct. 53 53 Oct. 7 Oct. 7 Oct. 7 Oct. 10 Oct. 10 Oct. 10 Oct. 10 Oct. 3 Oct. 10 Oct. 10 Oct. 3 Oct. 10 Oct. 10 Oct. 10 Oct. 10 Oct. 3 Oct. 10 Oct. 10 Oct. 3 Oct. 10 Oct. 10 Oct. 10 Oct. 10 Oct. 10 Oct. 10 Oct. 10 Oct. 10 Oct. 20 Oct. 10 Oct. 20 Oct. 20 Oct. 2 Oct. 3 Oct. 3	sley evens (QB), Joe Modicut (L6), I #11 Texas Alabama at #17 Rice at Kentucky Georgia at #2 Maryland at 0le Miss #8 Tennessee (HC) Mississippi State at Tulane SEC: 2-3-3 sley archand (LHB), Charley Oakley #11 Texas vs. #5 Alabama (5) Boston College Kentucky at Georgia at Florida #18 Ole Miss at Tennessee Mississippi State (HC) at Arkansas (6) Tulane SEC: 2-5-0 sley tet (L6) at #4 Texas Alabama at Kentucky at Georgia Tech #20 Texas Tech #18 Florida #18 Florida	Sill Lan L K W W L L L L K W W T K K K K K K K K K K K K	sing (R6), L 14-35 20-21 27-7 34-7 14-27 6-34 0-28 3-22 14-33 16-0 2 2 2 2 2 2 2 2	eroy Labat (HB), Jin 42,000 34,000 28,000 38,000 22,500 35,000 20,000 55,000 A: 2-1-1 45,000 33,809 25,000 33,809 25,000 33,800 20,000 33,800 20,000 33,000 20,000 33,000 20,000 A: 1-3 36,000 40,000 33,000 25,000 20	N: 0-0-1	N N N D D D D D D D D D D D D D D D D D

Year-by-Year Results HISTORY

10	EE						
19	55 ord: 3-5-2	SEC: 2-3-1	H: 2·	9.1	A: 1-2-1	N: 0-1	
	h Paul Dietzel		п: с	- C -1	A: 1-2-1	N: U-1	
Capta	ains: Joe Tum	inello (E), O.K. Ferguson (FB)					
	Sept. 17	Kentucky	W	19-7	38,000		N
#16	Sept. 24 Oct. 1	vs. Texas A&M (14) at #11 Rice	L T	0-28 20-20	17,000 51,000		<u>N</u>
	Oct. 8	#4 Georgia Tech	L	0-7	60,000		N
	Oct. 15	at Florida	L	14-18	30,000		D
	Oct. 29	Ole Miss	L	26-29	45,000		Ν
	Nov. 5	at #1 Maryland	L	0-13	28,000		D
	Nov. 12	#18 Mississippi St. (HC)	W	34-7	40,000		N
	Nov. 19 Nov. 26	at Arkansas (6) Tulane	W T	13-7 13-13	35,000 58.000		
	1100.20	Tulane	1	13-13	56,000		D
19	56						
	ord: 3-7-0	SEC: 1-5-0	H: 1-	4	A: 1-3	N: 1-0	
	h Paul Dietzel ain: Don Scull						
oupe	Sept. 29	#11 Texas A&M	L	6-9			Ν
	Oct. 6	at Rice	L	14-23	55,000		Ν
	Oct. 13	at #3 Georgia Tech	L	7-39	39,500		D
	Oct. 20	at Kentucky	L	0-14	28,000		N
	Oct. 27 Nov. 3	Florida (HC) Ole Miss	L	6-21 17-46	35,000 35,000		N N
	Nov. 10	Oklahoma A&M	W	13-0	25,000		N
	Nov. 10	Mississippi State	L	13-32	25,000		N
	Nov. 24	vs. Arkansas (13)	W	21-7	28,000		D
	Dec. 1	at Tulane	W	7-6	60,000		D
10							
19	57 ord: 5-5-0	SEC: 4-4-0	H: 4	-	A. 1-9	N. O-O	
	h Paul Dietzel		H: 4	·C	A: 1-3	N: 0-0	
	ain: Alvin Auco						
	Sept. 21	Rice	L	14-20	50,912		N
	Sept. 28	Alabama	W	28-0	33,728		N
	Oct. 5 Oct. 12	at Texas Tech	W	19-14	19,278		N
#17	Oct. 12 Oct. 19	#17 Georgia Tech Kentucky (HC)	W	20-13 21-0	59,476 53,824		N N
	Oct. 26	at Florida	L	14-22	27,740		
	Nov. 2	at Vanderbilt	L	0-7	18,500		
	Nov. 9	at #14 Ole Miss	L	12-14	26,261		D
	Nov. 16	#12 Mississippi State	L	6-14	51,213		Ν
	Nov. 30	Tulane	W	25-6	48,040		D
19	58						
	IONAL CHA	MPIONS					
SEC	CHAMPIO	NS					
	ord: 5-5-0	SEC: 4-4-0	H: 4	-2	A: 1-3	N: O-O	
	h Paul Dietzel ain: Billy Henc						
oapu	Sept. 20	at Rice	w	26-6	45,000		Ν
#15	Sept. 27	at Alabama (5)	W	13-3	34,000		N
#13	Oct. 4	Hardin-Simmons	W	20-6	45,000		N
#11	Oct. 10	at Miami (Fla.)	W	41-0	40,614		Ν
#9	Oct. 18	Kentucky	W	32-7	65,000		N
#3	Oct. 25	Florida (HC)	W	10-7	62,000		N
#1 #1	Nov. 1 Nov. 8	#6 Ole Miss Duke	W	14-0 50-18	68,000 63,000		N N
#1	Nov. 15	at Mississippi State (20)		7-6	03,000		N
#1	Nov. 22	at Tulane	W	62-0	83,221		D
Sug	ar Bowl - N	ew Orleans, La.					
#1	Jan. l	#12 Clemson	W	7-0	80,331		NBC
D							
19	59						
	ord: 9-2-0	SEC: 5-1-0	H: 6	0	A: 2-1	N: 1-1	
	h Paul Dietzel						
tapt: #1	ain: Lynn LeBI Sept. 19	Rice	W	26-3	48,613	NBC	D
#1	Sept. 15	#9 TCU	W	10-0	65,694		N
#1	Oct. 3	vs. Baylor (13)	W	55-0	32,308		D
#1	Oct. 10	Miami (Fla.)	W	27-3	64,864		Ν
#1	Oct. 17	at Kentucky	W	9-0	33,230		N
#1	Oct. 24	at Florida	W	9-0	47,578		D
#1 #1	Oct. 31 Nov. 7	#3 Ole Miss (HC) at #13 Tennessee	W L	7-3 13-14	67,327 45,682		N
							N
#3	Nov. 14	Mississinni State	VV	27-0	63,272		IN IN
#3 #3	Nov. 14 Nov. 21	Mississippi State Tulane	W	27-0 14-6	63,272 65,057		
#3	Nov. 21					NBC	

LSU	5	196	so in					
s.			rd: 5-4-1 SEC: 2-	3-1	H: 4-2	A: 1	-2-1	N: 0-0
			Paul Dietzel					
17			n: Charles (Bo) Strange (C)					
		ot. 17	Texas A&M	W	9-0	58,346		N
	Oct Oct		Baylor	L	3-7	57,662		N D
			at Georgia Tech	L	2-6	44,176		
	Oct		at Kentucky Florida		0-3	28,000		D
		. 22				51,528	400	
		. 29	at #2 Ole Miss South Carolina (HC)	T	6-6	34,000	ABC	D
	Nov			W	35-6	52,650		N
		ı. 12 ı. 19	Mississippi State	W	7-3	48,804		N
		/. 19 /. 26	Wake Forest at Tulane	W	16-0 17-6	49,909		N
	NOV	/. 20	atiulane	vv	17-0	74,000		D
1-4		198	61					
100	1000	SEC	CHAMPIONS					
\$ 1	1		rd: 10-1-0 SEC: 6-	0-0	H: 6-0	A: 5	3-1	N: 1-0
12	-		Paul Dietzel		vs. Top 2	25: 3-0		
#5	Cor		in: Roy (Moonie) Winston (G)		2.10	72 000		М
*0		ot. 23 ot. 30	at Rice	L W	3-16	73,000		N
	Oct		Texas A&M	W	10-0	63,367		N N
	Oct		#3 Georgia Tech at South Carolina	W	42-0	64,702 19,275		
+10								
#1U #7	Oct	. 21	Kentucky (HC) at Florida	W	24-14	65,208		N
#7 #6	Nov		#2 Ole Miss			47,490		
				W	10-7	68,071	100	N
#4	Nov		at North Carolina	W	30-0	14,173	ABC	D
‡4		/. 18	Mississippi State	W	14-6	59,341		N
‡4 7 ~~		7. 25 Bourl -	Tulane Miami Ele	W	62-0	60,808		D
Jra ‡4	nge I Jan		Miami, Fla. #7 Colorado	w	25-7		NBC	D
*4	Jan	. 1	#r colorado	vv	20-1		NDC	U
LSU	141	198	52					
2	52		onal Champions (Berry	manl				
88	11		ord: 9-1-1 SEC: 5-		H: 4-1-1	A: 4	1-0	N: 1-0
12	ser		Charles McClendon		vs. Top a			
			in: Fred Miller (RT)					
ŧ5	Sep	ot. 22	Texas A&M	W	21-0	68,618		Ν
ŧ5	Sep	ot. 29	Rice	Т	6-6	64,457		N
	Oct	. 6	at #5 Georgia Tech	W	10-7	45,912	CBS	D
#6	Oct	. 13	Miami (Fla.)	W	17-3	66,175		N
#4		. 20	at Kentucky	W	7-0	24,474		N
‡6		. 27	Florida (HC)	W	23-0	66,611		N
#4	Nov		#6 Ole Miss	L	7-15	68,571		N
‡9		/. 10	TCU	W	5-0	63,269		N
ŧ10	Νον	. 17	at Mississippi State (2	יסן w	28-0	39,651		N
#8	Νον	. 24	at Tulane	W	38-3	37,811		D
	ton E	3owl -	Dallas. Texas					
#7	Jan	. 1	#4 Texas	W	13-0		CBS	D
185	21.0							
-	-	196						
	Bar	Reco	ord: 7-4-0 SEC: 4-	2-0	H: 5-1	A: 2	-2	N: 0-1
622	6.60		Charles McClendon		vs. Top 2	25: 1-1		
			in: Billy Truax (E)					
		ot. 21	Texas A&M	W	14-6	68,000		N
		ot. 28	at Rice	L	12-21	64,000		Ν
	Oct		#7 Georgia Tech	W	7-6	68,000		N
	Oct	. 11	at Miami (Fla.)	W	3-0	45,986		N
		. 19	Kentucky (HC)	W	28-7	68,000		N
	Oct	. 26	at Florida	W	14-0	48,000		D
	Νον	. 2	#3 Ole Miss	L	3-37	68,000	CBS	D
	Νον	. 9	TCU	W	28-14	67,000		N
	Nov	. 16	Mississippi State (20)	L	6-7	46,500		D
		. 23	Tulane	W	20-0	55,000		D
Blu			owl - Houston, Texas					_
	Uec	2. 21	Baylor	L	7-14		CBS	D
N	5.00	196	2/1					
10								
00	TPAL		ord: 8-2-1 SEC: 4-	- C-1	H: 4-1-1	A: 2	D-T	N: 1-0
1	110		I Charles McClendon in: Richard Granier (C)		vs. Top 2	:0: U-1		
	Ser	t. 19	Texas A&M	w	9-6	68,000		N
		ot. 26	at Rice	W	3-0	64,000		N
		. 10	North Carolina	W	20-3	63,000		N
‡9	Oct			W				
∓9 ‡7			at Kentucky		27-7	38,000	NDO	N
		. 24	Tennessee (HC)	T	3-3	59,000	NBC	D
‡9		. 31	Ole Miss	W	11-10	68,000		N
‡8	Nov		at #3 Alabama (9)	L	9-17	68,000		D
#9 #0		/. 14	Mississippi State	W	14-10	68,000		N
‡8		1. 21	at Tulane	W	13-3	55,000		D
		-	E1 11		0.07	00.71		
	Dec		Florida	L	6-20	62,000		N
	Dec jar B	owi - N	New Orleans, La.					
	Dec	owi - N		L W	6-20 13-10	62,000 60,322	NBC	N D

HISTORY / Year-by-Year Results

20	Reco	rd: 8-3-0 SEC: 3	-3-0	H: 6-1	A: 1	-2	N: 1-0
DOT	BALL .	Charles McClendon	(20)	vs. Top	o 25: 1-1		
3	Captai Sept. 18	ns: Billy Ezell (QB), John Aar Texas A&M	on (RGJ W	10-0	68,000		N
5 7	Sept. 16 Sept. 25	Rice	W	42-14	67.500		N
5	Oct. 2	at Florida	L	7-14	47.592		
_	Oct. 9	at Miami (Fla.)	W	34-27	43,367		N
	Oct. 16	Kentucky (HC)	W	31-21	68,000		N
9	Oct. 23	South Carolina	W	21-7	66,000		N
5	Oct. 30	at Ole Miss (20)	L	0-23	46,616		D
	Nov. 6	#5 Alabama	L	7-31	58,000	NBC	D
	Nov. 13	Mississippi State	W	37-20	60,000		N
	Nov. 20	Tulane	W	62-0	65,000		N
ott		Dallas, Texas					-
	Jan. l	#2 Arkansas	W	14-7		CBS	D
IS	196	6					
	-10	rd: 5-4-1 SEC: 3	-3-0	H: 3-2-	1 A: 2	-2	N: 0-0
10	1.1	Charles McClendon			. 25: 0-2		
DOT	兰 Captai	ns: Leonard Neumann (TB),	Gawain Di				
	Sept. 17	South Carolina	W	28-12	67,512		N
	Sept. 24	at Rice	L	15-17	63,000		N
	Oct. 1	Miami (Fla.)	W	10-8	67,500		Ν
	Oct. 8	Texas A&M	Т	7-7	67,500		Ν
	Oct. 15	at Kentucky	W	30-0	35,000		N
	Oct. 22	#8 Florida (HC)	L	7-28	67,500		N
	Oct. 29	Ole Miss	L	0-17	67,500		<u>N</u>
	Nov. 5	at #4 Alabama (9)	L	0-21	66,500	ABC	D
	Nov. 12 Nov. 19	Mississippi State at Tulane*	W	17-7 21-7	55,000 82,307	ABC	D
- De		as a conference game l			02,001		
	_		5				
-	196	67					
5	💐 Reco	rd: 7-3-1 SEC: 3	1-2-1	H: 5-2	A: 1	-1-1	N: 1-0
DOTE		Charles McClendon			o 25: 1-1		
196		ns: Barry Wilson (C), Benny					
			W	20-14	66,000		N
	Sept. 23	Rice					
	Sept. 30	Texas A&M	W	17-6	66,000		N
	Sept. 30 Oct. 7	Texas A&M at Florida	W	17-6 37-6	66,000 59,261		D
	Sept. 30 Oct. 7 Oct. 14	Texas A&M at Florida Miami (Fla.)	W W L	17-6 37-6 15-17	66,000 59,261 67,000		D
	Sept. 30 Oct. 7 Oct. 14 Oct. 21	Texas A&M at Florida Miami (Fla.) Kentucky (HC)	W W L W	17-6 37-6 15-17 30-7	66,000 59,261 67,000 66,000		D N N
	Sept. 30 Oct. 7 Oct. 14 Oct. 21 Oct. 28	Texas A&M at Florida Miami (Fla.) Kentucky (HC) at #4 Tennessee	W W L W L	17-6 37-6 15-17 30-7 14-17	66,000 59,261 67,000 66,000 54,596	400	D N N D
	Sept. 30 Oct. 7 Oct. 14 Oct. 21 Oct. 28 Nov. 4	Texas A&M at Florida Miami (Fla.) Kentucky (HC) at #4 Tennessee at Ole Miss (20)	W W L W L T	17-6 37-6 15-17 30-7 14-17 13-13	66,000 59,261 67,000 66,000 54,596 46,000	ABC	D N D D
	Sept. 30 Oct. 7 Oct. 14 Oct. 21 Oct. 28 Nov. 4 Nov. 11	Texas A&M at Florida Miami (Fla.) Kentucky (HC) at #4 Tennessee at Ole Miss (20) Alabama	W W L U L T L	17-6 37-6 15-17 30-7 14-17 13-13 6-7	66,000 59,261 67,000 66,000 54,596 46,000 65,500	ABC	D N D D N
	Sept. 30 Oct. 7 Oct. 14 Oct. 21 Oct. 28 Nov. 4 Nov. 11 Nov. 18	Texas A&M at Florida Miami (Fla.) Kentucky (HC) at #4 Tennessee at Ole Miss (20) Alabama Mississippi State	W W L U L T L W	17-6 37-6 15-17 30-7 14-17 13-13 6-7 55-0	66,000 59,261 67,000 66,000 54,596 46,000 65,500 57,000	ABC	D N D D N N
	Sept. 30 Oct. 7 Oct. 14 Oct. 21 Oct. 28 Nov. 4 Nov. 11 Nov. 18 Nov. 25	Texas A&M at Florida Miami (Fla.) Kentucky (HC) at #4 Tennessee at Ole Miss (20) Alabama Mississippi State Tulane	W W L U L T L	17-6 37-6 15-17 30-7 14-17 13-13 6-7	66,000 59,261 67,000 66,000 54,596 46,000 65,500	ABC	D N D D N
uga	Sept. 30 Oct. 7 Oct. 14 Oct. 21 Oct. 28 Nov. 4 Nov. 11 Nov. 18 Nov. 25	Texas A&M at Florida Miami (Fla.) Kentucky (HC) at #4 Tennessee at Ole Miss (20) Alabama Mississippi State Tulane Iew Orleans, La.	W W L U L T L W	17-6 37-6 15-17 30-7 14-17 13-13 6-7 55-0	66,000 59,261 67,000 66,000 54,596 46,000 65,500 57,000	ABC	D N D D N N
uga	Sept. 30 Oct. 7 Oct. 14 Oct. 21 Oct. 28 Nov. 4 Nov. 11 Nov. 18 Nov. 25 ar Bowl - N	Texas A&M at Florida Miami (Fla.) Kentucky (HC) at #4 Tennessee at Ole Miss (20) Alabama Mississippi State Tulane	W W L U T L U W W	17-6 37-6 15-17 30-7 14-17 13-13 6-7 55-0 41-27	66,000 59,261 67,000 66,000 54,596 46,000 65,500 57,000 63,000		N N D N N N
uga	Sept. 30 Oct. 7 Oct. 14 Oct. 21 Oct. 28 Nov. 4 Nov. 11 Nov. 18 Nov. 25 ar Bowl - N Jan. 1	Texas A&M at Florida Miami (Fla.) Kentucky (HC) at #4 Tennessee at Ole Miss (20) Alabama Mississippi State Tulane Iew Orleans, La. #& Wyoming	W W L U T L U W W	17-6 37-6 15-17 30-7 14-17 13-13 6-7 55-0 41-27	66,000 59,261 67,000 66,000 54,596 46,000 65,500 57,000 63,000		N N D N N N
uga	Sept. 30 Oct. 7 Oct. 14 Oct. 21 Oct. 28 Nov. 4 Nov. 11 Nov. 18 Nov. 25 ar Bowl - N Jan. 1	Texas A&M at Florida Miami (Fla.) Kentucky (HC) at #4 Tennessee at Ole Miss (20) Alabama Mississippi State Tulane Jew Orleans, La. #& Wyoming	W W L T L W W W	17-6 37-6 15-17 30-7 14-17 13-13 6-7 55-0 41-27	66,000 59,261 67,000 66,000 54,596 46,000 65,500 57,000 63,000	NBC	N N D N N N
uga	Sept. 30 Oct. 7 Oct. 14 Oct. 21 Oct. 28 Nov. 4 Nov. 11 Nov. 18 Nov. 25 ar Bowl - N Jan. 1 196 Recor Coach 1	Texas A&M at Florida Miami (Fla.) Kentucky (HC) at #4 Tennessee at Ole Miss (20) Alabama Mississippi State Tulane lew Orleans, La. #6 Wyoming 8 d: 8-3-0 SEC: 4 Charles McClendon	W W L W U U W W W	17-6 37-6 15-17 30-7 13-13 6-7 55-0 41-27 20-13 H: 5-1 vs. Toj	66,000 59,261 67,000 66,000 54,596 46,000 65,500 57,000 63,000 78,963	NBC	D N D N N N
たいなど	Sept. 30 Oct. 7 Oct. 14 Oct. 21 Oct. 28 Nov. 4 Nov. 11 Nov. 18 Nov. 25 ar Bowl - M Jan. 1 1966 Recor Coach I Captair	Texas ABM at Florida Miami (Fla.) Kentucky (HC) at #4 Tennessee at Ole Miss (20) Alabama Mississippi State Tulane lew Orleans, La. #6 Wyoming 8 rd: 8-3-0 SEC: 4 Jharles McClendon Is: Barton Frye (CB), Jerry G	W W L T L W W W W	17-6 37-6 15-17 30-7 14-17 13-13 6-7 55-0 41-27 20-13 H: 5-1 vs. Top	66,000 59,261 67,000 66,000 54,596 46,000 65,500 57,000 63,000 78,963 78,963 A: 2 5,25: 2-0	NBC	D N D D N N D N N N
	Sept. 30 Oct. 7 Oct. 14 Oct. 21 Oct. 28 Nov. 4 Nov. 11 Nov. 18 Nov. 25 ar Bowl - N Jan. 1 1966 Recor Captain Sept. 21	Texas A6M at Florida Miami (Fla.) Kentucky (HC) at #4 Tennessee at Ole Miss (20) Alabama Mississippi State Tulane lew Orleans, La. #6 Wyoming 8 8 d: 8-3-0 SEC: 4 Charles McClendon is: Barton Frye (CB), Jerry G #13 Texas A6M	W W L T L W W W W	17-6 37-6 15-17 30-7 14-17 13-13 6-7 55-0 41-27 20-13 H: 5-1 vs. Top 13-12	66,000 59,261 67,000 66,000 54,596 46,000 65,500 57,000 63,000 78,963 A: 2 5: 2-0 68,000	NBC	D N N D N N N N N N N N N
20	Sept. 30 Oct. 7 Oct. 14 Oct. 21 Oct. 28 Nov. 4 Nov. 11 Nov. 18 Nov. 25 ar Bowl - N Jan. 1 ISGR Recor Captair Sept. 21 Sept. 28	Texas A&M at Florida Miami (Fla.) Kentucky (HC) at #4 Tennessee at Ole Miss (20) Alabama Mississippi State Tulane Iew Orleans, La. #& Wyoming 8 d: 8-3-0 SEC: 4 Charles McClendon Is: Barton Frye (CB), Jerry G #13 Texas A&M at Rice	W W L T U W W W	17-6 37-6 15-17 30-7 14-17 13-13 6-7 55-0 41-27 20-13 H: 5-1 vs. Top 13-12 21-7	66,000 59,261 67,000 66,000 54,596 46,000 65,500 57,000 63,000 78,963 A: 2 6 6 6 6 7 7 8 9 6 1 1 1 1 1 1 1 1 1 1	NBC	D N D N N N D N N: 1-0 N
20	Sept. 30 Oct. 7 Oct. 14 Oct. 21 Oct. 28 Nov. 4 Nov. 11 Nov. 18 Nov. 25 ar Bowl - N Jan. 1 Ig6 Recor Coach (captair Sept. 28 Oct. 5	Texas A&M at Florida Miami (Fla.) Kentucky (HC) at #4 Tennessee at Ole Miss (20) Alabama Mississippi State Tulane New Orleans, La. #6 Wyoming 8 8 d: 8-3-0 SEC: 4 Charles McClendon Is: Barton Frye (CB), Jerry G #13 Texas A&M at Rice Baylor	W W L T L W W W W	17-6 37-6 15-17 30-7 14-17 13-13 6-7 55-0 41-27 20-13 H: 5-1 vs. Top 13-12 21-7 48-16	66,000 59,261 67,000 66,000 54,596 46,000 65,500 57,000 63,000 78,963 A: 2 2 25: 2-0 68,000 60,000 68,000	NBC	D N N D D N N N N N N N N N N N N N N N
20 14	Sept. 30 Oct. 7 Oct. 14 Oct. 21 Oct. 28 Nov. 4 Nov. 25 ar Bowl - N Jan. 1 1966 Recor Coach A Captair Sept. 21 Sept. 28 Oct. 5 Oct. 5	Texas A&M at Florida Miami (Fla.) Kentucky (HC) at #4 Tennessee at Ole Miss (20) Alabama Mississippi State Tulane New Orleans, La. #6 Wyoming 8 d: 8-3-0 SEC: 4 Charles McClendon Is: Barton Frye (CB), Jerry G #13 Texas A&M at Rice Baylor at Miami (Fla.)	W W L U U U W W W W U U U U U U U U U U	17-6 37-6 15-17 30-7 14-17 13-13 6-7 55-0 41-27 20-13 H: 5-1 vs. Top 13-12 21-7 448-16 0-30	66,000 59,261 67,000 66,000 54,596 46,000 65,500 57,000 63,000 78,963 78,963 78,963 A: 2 55: 2-0 68,000 60,000 68,000 68,000	NBC	D N N O O N N N N N N N N N N N N N N N
20 .4 .0 3	Sept. 30 Oct. 7 Oct. 14 Oct. 21 Oct. 28 Nov. 4 Nov. 11 Nov. 18 Nov. 25 ar Bowl - N Jan. 1 1966 Recor Coach Coach Captair Sept. 21 Sept. 28 Oct. 5 Oct. 19	Texas A&M at Florida Miami (Fla.) Kentucky (HC) at #4 Tennessee at Ole Miss (20) Alabama Mississippi State Tulane lew Orleans, La. #6 Wyoming 8 8 4: 8-3-0 SEC: 4 Charles McClendon is: Barton Frye (CB), Jerry G #13 Texas A&M at Rice Baylor at Miami (Fla.) Kentucky	W W L T L W W W W H-2-0	17-6 37-6 15-17 30-7 14-17 13-13 6-7 55-0 41-27 20-13 H: 5-1 vs. Top 13-12 21-7 48-16 0-30 13-3	66,000 59,261 67,000 66,000 54,596 46,000 65,500 57,000 63,000 78,963 78,963 A: 2 25: 2-0 68,000 68,000 68,000 68,000 66,000	NBC	D N N N D N N N N N N N N N N N N N N N
20 20 20 20 20 20 20 20 20 20	Sept. 30 Oct. 7 Oct. 14 Oct. 21 Oct. 28 Nov. 4 Nov. 11 Nov. 18 Nov. 25 ar Bowl - N Jan. 1 196 Recor Captai Sept. 21 Sept. 28 Oct. 5 Oct. 19 Oct. 19	Texas A6M at Florida Miami (Fla.) Kentucky (HC) at #4 Tennessee at Ole Miss (20) Alabama Mississippi State Tulane lew Orleans, La. #6 Wyoming 8 d: 8-3-0 SEC: 4 Charles McClendon is: Barton Frye (CB), Jerry G #13 Texas A6M at Rice Baylor at Miami (Fla.) Kentucky TCU* (HC)	W W L T T L W W W W H-2-0	17-6 37-6 15-17 30-7 14-17 13-13 6-7 55-0 41-27 20-13 H: 5-1 vs. Top 13-12 21-7 48-16 0-30 13-3 10-7	66,000 59,261 67,000 64,596 46,000 65,500 57,000 63,000 78,963 78,963 A: 2 5 5 5 5 5 5 5 5 5 5	NBC	D N N N N N N N N N N N N N N N N
20 44 10 3 20 18 14	Sept. 30 Oct. 7 Oct. 14 Oct. 21 Oct. 28 Nov. 4 Nov. 11 Nov. 18 Nov. 25 ar Bowl - N Jan. 1 196 Recor Captair Sept. 21 Sept. 28 Oct. 5 Oct. 11 Oct. 26 Nov. 2	Texas A&M at Florida Miami (Fla.) Kentucky (HC) at #4 Tennessee at Ole Miss (20) Alabama Mississippi State Tulane Hew Orleans, La. #6 Wyoming 8 d: 8-3-0 SEC: 4 Charles McClendon is: Barton Frye (CB), Jerry G #13 Texas A&M at Rice Baylor at Miami (Fla.) Kentucky TCU" (HC) Ole Miss	W W L U T L W W W W W U U U U U U U U U U U U U U	17-6 37-6 15-17 30-7 14-17 13-13 6-7 55-0 41-27 20-13 41-27 20-13 H: 5-1 vs. Top 13-12 21-7 48-16 0-30 13-3 10-7 24-27	66,000 59,261 67,000 66,000 54,596 46,000 65,500 57,000 63,000 78,963 78,963 A: 2 6 6 6 7 8 ,000 60,000 66,000 66,000 69,000	NBC	D N N N D N N N N N N N N N N N N N N N
20 44 10 3 20 18 14	Sept. 30 Oct. 7 Oct. 14 Oct. 21 Oct. 28 Nov. 4 Nov. 11 Nov. 18 Nov. 25 ar Bowl - N Jan. 1 196 Recor Captair Sept. 21 Sept. 28 Oct. 5 Oct. 11 Oct. 19 Oct. 26 Nov. 2 Nov. 2	Texas A&M at Florida Miami (Fla.) Kentucky (HC) at #4 Tennessee at Ole Miss (20) Alabama Mississippi State Tulane Iew Orleans, La. #6 Wyoming 8 8 6: 8-3-0 SEC: 4 2harles McClendon is: Barton Frye (CB), Jerry G #13 Texas A&M at Rice Baylor at Miami (Fla.) Kentucky TCU* (HC) Dle Miss at Alabama (9)	W W L W L W W W W W W W W W W W W W W W W W W W L W L L L L L L L	17-6 37-6 15-17 30-7 14-17 13-13 6-7 55-0 41-27 20-13 20-13 H: 5-1 vs. Top 13-12 21-7 48-16 0-30 13-3 10-7 24-27 7-16	66,000 59,261 67,000 66,000 54,596 46,000 65,500 57,000 63,000 78,963 78,963 A: 2 25: 2-0 68,000 68,000 68,000 66,000 66,000 66,000	NBC	D N N N D N N N N N N N N N N N N N N N
20 44 10 3 20 18 14	Sept. 30 Oct. 7 Oct. 14 Oct. 21 Oct. 28 Nov. 4 Nov. 11 Nov. 25 ar Bowl - N Jan. 1 1966 Recor Coach A Captair Sept. 21 Sept. 21 Sept. 28 Oct. 5 Oct. 11 Oct. 19 Oct. 26 Nov. 2 Nov. 9 Nov. 9 Nov. 9	Texas A&M at Florida Miami (Fla.) Kentucky (HC) at #47 Tennessee at Ole Miss (20) Alabama Mississippi State Tulane lew Orleans, La. #6 Wyoming 8 d: 8-3-0 SEC: 4 Zharles McClendon is: Barton Frye (CB), Jerry G #13 Texas A&M at Rice Baylor at Miami (Fla.) Kentucky TCU* (HC) Ole Miss at Alabama (9) Mississippi State	W W L W U L W W W W H-2-0 W W U U U U U U U U U U U U U U U U U	17-6 37-6 15-17 30-7 14-17 13-13 6-7 55-0 41-27 20-13 H: 5-1 vs. Top 13-12 21-7 448-16 0-30 13-3 10-7 24-27 7-16 20-16	66,000 59,261 67,000 66,000 54,596 46,000 63,000 78,963 78,963 A: 2 25: 2-0 68,000 68,000 68,000 68,000 66,000 66,000 66,000 68,000 68,000	NBC	D N N N D O N N N N N N N N N N N N N N
20 44 10 3 20 18 44 20	Sept. 30 Oct. 7 Oct. 14 Oct. 21 Oct. 28 Nov. 4 Nov. 11 Nov. 18 Nov. 25 ar Bowl - N Jan. 1 1966 Recor Coach C Coach C Coach C Coach C Sept. 21 Sept. 21 Sept. 28 Oct. 15 Oct. 19 Oct. 19 Oct. 19 Oct. 26 Nov. 2 Nov. 16 Nov. 23	Texas A6M at Florida Miami [Fla.] Kentucky (HC) at #4 Tennessee at Ole Miss (20) Alabama Mississispip State Tulane lew Orleans, La. #6 Wyoming 8 8 4: 8-3-0 SEC: 4 Charles McClendon is: Barton Frye (CB), Jerry G #13 Texas A6M at Rice Baylor at Miami (Fla.) Kentucky TCU* (HC) Ole Miss at Alabama (9) Mississippi State at Tulane*	W W L W L W W W W W W W W W W W W W W W W W W W L L L L L L L	17-6 37-6 15-17 30-7 14-17 13-13 6-7 55-0 41-27 20-13 20-13 H: 5-1 vs. Top 13-12 21-7 48-16 0-30 13-3 10-7 24-27 7-16	66,000 59,261 67,000 66,000 54,596 46,000 65,500 57,000 63,000 78,963 78,963 A: 2 25: 2-0 68,000 68,000 68,000 66,000 66,000 66,000	NBC	D N N N D O N N N N N N N N N N N N N N
20 44 10 3 20 18 44 20	Sept. 30 Oct. 7 Oct. 14 Oct. 21 Oct. 28 Nov. 4 Nov. 11 Nov. 18 Nov. 25 ar Bowl - N Jan. 1 196 Recor Captain Sept. 21 Sept. 28 Oct. 11 Oct. 19 Oct. 19 Oct. 19 Oct. 26 Nov. 2 Nov. 2 Nov. 26 Nov. 2 Nov. 16 Nov. 26 Nov. 2 Nov. 16 Nov. 26 Nov. 2 Nov. 16 Nov. 26 Nov. 2 Nov. 16 Nov. 2 Nov. 16 Nov. 2 Nov. 2 Nov. 16 Nov. 2 Nov. 2 Nov. 16 Nov. 2 Nov. 2 Nov. 16 Nov. 2 Nov. 3 Nov. 2 Nov. 2 Nov. 2 Nov. 3 Nov. 3 Nov. 2 Nov. 3 Nov. 2 Nov. 3 Nov. 2 Nov. 3 Nov. 3	Texas A6M at Florida Miami (Fla.) Kentucky (HC) at #4 Tennessee at Ole Miss (20) Alabama Mississippi State Tulane lew Orleans, La. #6 Wyoming 8 d: 8-3-0 SEC: 4 Charles McClendon s: Barton Frye (CB), Jerry G #13 Texas A6M at Rice Baylor at Miami (Fla.) Kentucky TCU* (HC) Die Miss at Alabama (9) Mississipi State at Tulane* Xtlanta, Ga.	W W L W T T L W W W W H 2-O W W U L L L W W W	17-6 37-6 15-17 30-7 14-17 13-13 6-7 55-0 41-27 20-13 41-27 20-13 41:5-1 vs. Top 13-12 21-7 48-16 0-30 13-3 10-7 24-27 7-16 20-16 34-10	66,000 59,261 67,000 65,000 54,596 46,000 65,500 57,000 63,000 78,963 A: 2 25: 2-0 68,000 60,000 68,000 66,000 66,000 66,000 66,000 65,000 55,000	NBC 2	D N N N D D N N N N N N N N N N N N N N
	Sept. 30 Oct. 7 Oct. 14 Oct. 21 Oct. 28 Nov. 4 Nov. 11 Nov. 18 Nov. 25 ar Bowl - N Jan. 1 Sept. 28 Oct. 5 Oct. 11 Sept. 28 Oct. 5 Oct. 11 Sept. 28 Oct. 28 Nov. 2 Nov. 2 Nov. 9 Nov. 16 Nov. 23 ch Bowl - V Dec. 30	Texas A&M at Florida Miami (Fla.) Kentucky (HC) at #4 Tennessee at Ole Miss (20) Alabama Mississippi State Tulane Iew Orleans, La. #6 Wyoming 8 d: 8-3-0 SEC: 4 Charles McClendon is: Barton Frye (CB), Jerry G #13 Texas A&M at Rice Baylor at Miami (Fla.) Kentucky TCU* (HC) Ole Miss at Alabama (9) Mississippi State at Tulane* Xtlanta, Ga.	W W L W T L W W W W W U L L L W W W W W W W W W W	17-6 37-6 15-17 30-7 14-17 13-13 6-7 55-0 41-27 20-13 H: 5-1 vs. Top 13-12 21-7 448-16 0-30 13-3 10-7 24-27 7-16 20-16	66,000 59,261 67,000 66,000 54,596 46,000 63,000 78,963 78,963 A: 2 25: 2-0 68,000 68,000 68,000 68,000 66,000 66,000 66,000 68,000 68,000	NBC	D N N N D O N N N N N N N N N N N N N N
	Sept. 30 Oct. 7 Oct. 14 Oct. 21 Oct. 28 Nov. 4 Nov. 11 Nov. 18 Nov. 25 ar Bowl - N Jan. 1 Sept. 28 Oct. 5 Oct. 11 Sept. 28 Oct. 5 Oct. 11 Sept. 28 Oct. 28 Nov. 2 Nov. 2 Nov. 9 Nov. 16 Nov. 23 ch Bowl - V Dec. 30	Texas A6M at Florida Miami (Fla.) Kentucky (HC) at #4 Tennessee at Ole Miss (20) Alabama Mississippi State Tulane lew Orleans, La. #6 Wyoming 8 d: 8-3-0 SEC: 4 Charles McClendon s: Barton Frye (CB), Jerry G #13 Texas A6M at Rice Baylor at Miami (Fla.) Kentucky TCU* (HC) Die Miss at Alabama (9) Mississipi State at Tulane* Xtlanta, Ga.	W W L W T L W W W W W U L L L W W W W W W W W W W	17-6 37-6 15-17 30-7 14-17 13-13 6-7 55-0 41-27 20-13 41-27 20-13 41:5-1 vs. Top 13-12 21-7 48-16 0-30 13-3 10-7 24-27 7-16 20-16 34-10	66,000 59,261 67,000 65,000 54,596 46,000 65,500 57,000 63,000 78,963 78,963 A: 2 55: 2-0 68,000 60,000 68,000 66,000 66,000 66,000 66,000 65,000 55,000	NBC 2	D N N N D D N N N N N N N N N N N N N N
	Sept. 30 Oct. 7 Oct. 14 Oct. 21 Oct. 28 Nov. 4 Nov. 11 Nov. 18 Nov. 25 ar Bowl - N Jan. 1 Sept. 28 Oct. 5 Oct. 11 Sept. 28 Oct. 5 Oct. 11 Sept. 28 Oct. 28 Nov. 2 Nov. 2 Nov. 9 Nov. 16 Nov. 23 ch Bowl - V Dec. 30	Texas A6M at Florida Miami [Fla.] Kentucky (HC) at #4 Tennessee at Ole Miss (20) Alabama Mississippi State Tulane lew Orleans, La. #6 Wyoming 8 d: 8-3-0 SEC: 4 Charles McClendon s: Barton Frye (CB), Jerry G #13 Texas A6M at Rice Baylor at Miami (Fla.) Kentucky TCU* (HC) Ole Miss at Alabama (9) Mississippi State at Tulane* Xtlanta, Ga. #19 Florida State a conference game by t	W W L W T L W W W W W U L L L W W W W W W W W W W	17-6 37-6 15-17 30-7 14-17 13-13 6-7 55-0 41-27 20-13 41-27 20-13 41:5-1 vs. Top 13-12 21-7 48-16 0-30 13-3 10-7 24-27 7-16 20-16 34-10	66,000 59,261 67,000 65,000 54,596 46,000 65,500 57,000 63,000 78,963 78,963 A: 2 55: 2-0 68,000 60,000 68,000 66,000 66,000 66,000 66,000 65,000 55,000	NBC 2	D N N N D D N N N N N N N N N N N N N N
	Sept. 30 Oct. 7 Oct. 14 Oct. 21 Oct. 28 Nov. 4 Nov. 11 Nov. 18 Nov. 25 ar Bowl - M Sept. 21 Sept. 28 Oct. 19 Oct. 19 Oct. 19 Oct. 19 Oct. 19 Oct. 26 Nov. 2 Nov. 23 ch Bowl - M Dec. 30 esignated ar	Texas A6M at Florida Miami [Fla.] Kentucky (HC) at #4 Tennessee at Ole Miss (20) Alabama Mississippi State Tulane lew Orleans, La. #6 Wyoming 8 d: 8-3-0 SEC: 4 Charles McClendon s: Barton Frye (CB), Jerry G #13 Texas A6M at Rice Baylor at Miami (Fla.) Kentucky TCU* (HC) Ole Miss at Alabama (9) Mississippi State at Tulane* Xtlanta, Ga. #19 Florida State a conference game by t	W W L W T T L W W W W H 2-O iuillot (RG) W W U L L U W W W W H C L U W W W W H C C W	17-6 37-6 15-17 30-7 14-17 13-13 6-7 55-0 41-27 20-13 41-27 20-13 41:5-1 vs. Top 13-12 21-7 48-16 0-30 13-3 10-7 24-27 7-16 20-16 34-10	66,000 59,261 67,000 65,000 54,596 46,000 65,500 57,000 63,000 78,963 78,963 A: 2 55: 2-0 68,000 60,000 68,000 66,000 66,000 66,000 66,000 65,000 55,000	NBC	D N N N D D N N N N N N N N N N N N N N
	Sept. 30 Oct. 7 Oct. 14 Oct. 21 Oct. 28 Nov. 4 Nov. 11 Nov. 25 or Bowl - N Jan. 1 196 Recor Coach A Sept. 21 Sept. 21 Sept. 28 Oct. 5 Oct. 11 Oct. 19 Oct. 26 Nov. 2 Nov. 2 Nov. 26 Nov. 2 Nov. 2 Sept. 20 Sept.	Texas A6M at Florida Miami (Fla.) Kentucky (HC) at #4 Tennessee at Ole Miss (20) Alabama Mississispi State Tulane lew Orleans, La. #6 Wyoming 8 d: 8-3-0 SEC: 4 Charles McClendon at Miami (Fla.) Kentucky TCU" (HC) Ole Miss at Alabama (9) Mississippi State at Tulane* Attanta, Ga. #19 Florida State a conference game by t (9) d: 9-1-0 SEC: 4 Charles McClendon	W W U U U U U W W W W H-2-0 W W W W U U U U U U U U U U U U U U U	17-6 37-6 37-6 15-17 30-7 14-17 13-13 6-7 55-0 41-27 20-13 H: 5-1 vs. Top 13-12 21-7 448-16 0-30 13-3 10-7 24-27 7-16 30-7 20-16 34-10 31-27 6-0 vs. Top 6-0 vs. Top	66,000 59,261 67,000 65,000 54,596 46,000 65,500 78,963 78,963 A: 2 25: 2-0 68,000 60,000 68,000 66,000 66,000 66,000 66,000 65,000 55,000 35,545	NBC	D N N N D D N N N N N N N N N N N N N N
	Sept. 30 Oct. 7 Oct. 14 Oct. 21 Oct. 28 Nov. 4 Nov. 11 Nov. 25 sept. 21 Sept. 21 Sept. 21 Sept. 28 Oct. 15 Oct. 19 Oct. 19 Oct. 26 Nov. 2 Nov. 16 Nov. 23 ch Bowl - J Dec. 30 signated at	Texas A6M at Florida Miami (Fla.) Kentucky (HC) at #4 Tennessee at Ole Miss (20) Alabama Mississippi State Tulane lew Orleans, La. #6 Wyoming 8 8 4: 8-3-0 SEC: 4 Charles McClendon is: Barton Frye (CB), Jerry G #13 Texas A6M at Rice Baylor at Miami (Fla.) Kentucky TCU" (HC) Ole Miss at Alabama (9) Mississippi State at Tulane* AtTanta, Ga. #19 Florida State a conference game by t is 9	W W L U U U W W W V V V V V V V V V V V V U U U U	17-6 37-6 15-17 30-7 14-17 13-13 6-7 55-0 41-27 20-13 H: 5-1 vs. Toj 13-12 21-7 48-16 0-30 13-3 10-7 24-27 7-16 34-10 31-27 6-0 vs. Toj yder (01)	66,000 59,261 67,000 65,000 54,596 46,000 65,500 57,000 63,000 78,963 A: 2 25: 2-0 68,000 68,000 68,000 68,000 68,000 66,000 66,000 66,000 66,000 66,000 67,000 55,000 35,545 A: 2 25: 1-0	NBC	D N N D N N N N N N N N N N N N N N N N
	Sept. 30 Oct. 7 Oct. 14 Oct. 21 Oct. 28 Nov. 4 Nov. 11 Nov. 18 Nov. 25 ar Bowl - N Jan. 1 ISPG Recor Captain Sept. 21 Sept. 28 Oct. 19 Oct. 19 Oct. 19 Oct. 19 Oct. 26 Nov. 2 Nov. 2 Nov. 2 Nov. 2 Sept. 23 Sept. 3 Sept. 3	Texas A6M at Florida Miami (Fla.) Kentucky (HC) at #4 Tennessee at Ole Miss (20) Alabama Mississippi State Tulane lew Orleans, La. #6 Wyoming 8 d: 8-3-0 SEC: 4 Charles McClendon at Rice Baylor at Miami (Fla.) Kentucky TCU* (HC) Ole Miss at Alabama (9) Mississippi State at Tulane* Xtlanta, Ga. #19 Florida State a conference game by t S Charles McClendon is: George Bevan (LB), Robe Texas A6M	W W U U U U U W W W W W W U U U U U U U	17-6 37-6 15-17 30-7 14-17 13-13 6-7 55-0 41-27 20-13 H: 5-1 vs. Top 13-12 21-7 48-16 0-30 13-3 10-7 24-27 7-16 20-16 34-10 31-27 6-0 vs. Top 31-27 6-0 vs. Top 7-16 7-16 7-17 7-16 7-17 7-16 7-17 7-16 7-17 7-16 7-17 7-17 7-17 7-16 7-17 7-16 7-17 7-16 7-17 7-17 7-16 7-17 7-16 7-17 7-16 7-17 7-16 7-17 7-16 7-17 7-17 7-16 7-17 7-16 7-17 7-16 7-17 7-16 7-17 7-16 7-17 7-16 7-17 7-16 7-17 7-16 7-17 7-16 7-17 7-16 7-17 7-16 7-17 7-16 7-17 7-16 7-17 7-16 7-17 7-16 7-17 7-16 7-17 7-16 7-17 7-16 7-17 7-16 7-17 7-16 7-17 7-16 7-17 7-16 7-17 7-16 7-17 7-16 7-17 7-16 7-17 7-16 7-17 7-17 7-16 7-17 7-16 7-17 7-17 7-16 7-17 7-16 7-17 7-16 7-17 7-16 7-17 7-16 7-17 7-16 7-17 7-16 7-17 7-16 7-17 7-16 7-17 7-16 7-17 7-16 7-17 7-16 7-17 7-16 7-17 7-16 7-17 7-16 7-17 7-16 7-7 7-16 7-7 7-7 7-16 7-7 7-7 7-16 7-7 7-7 7-7 7-7 7-7 7-7 7-7 7-7 7-7 7-7 7-7 7-7 7-7 7-7 7-7 7-7 7-7 7-7 7-7 7-7 7-7 7-7 7-7 7-7 7-7 7-7 7-7 7-7 7-7 7-7 7-7 7-7 7-7 7-7 7-7 7-7 7-7 7-7 7-7 7-7 7-7 7-7 7-7 7-7 7-7 7-7 7-7 7-7 7-7 7-7 7-7 7-7 7-7 7-7 7-7 7-7 7-7 7-7 7-7 7-7 7-7 7-7 7-7 7-7 7-7 7-7 7-7 7-7 7-7 7-7 7-7 7-7 7-7 7-7 7-7 7-7 7-7 7-7 7-7 7-7 7-7 7-7 7-7 7-7 7-7 7-7 7-7 7-7 7-7 7-7 7-7 7-7 7-7 7-7 7-7 7-7 7-7 7-7 7-7 7-7 7-7 7-7 7-7 7-7 7-7 7-7 7-7 7-7 7-7 7-7 7-7 7-7 7 7 7 7 7 7 7 	66,000 59,261 67,000 64,596 46,000 54,596 46,000 63,000 78,963 78,963 A: 2 25: 2-0 68,000 68,000 68,000 68,000 68,000 66,000 66,000 66,000 66,000 65,000 55,000 35,545 A: 2 35,545	NBC	D N N D N N N N N N N N N N N N N N N N
20 4 20 8 4 20 8 4 20 8 8 4 20 8 8 4 20 8 8 8 4 20 8 8 8 8 8 8 8 8 8 8 8 8 8 8 8 8 8 8	Sept. 30 Oct. 7 Oct. 14 Oct. 21 Oct. 28 Nov. 4 Nov. 11 Nov. 18 Nov. 25 ar Bowl - M Sept. 21 Sept. 28 Oct. 19 Oct. 19 Oct. 19 Oct. 19 Oct. 19 Oct. 26 Nov. 2 Nov. 2 Nov. 9 Nov. 16 Nov. 2 Sept. 20 Sept. 20 Sept. 20 Sept. 20 Sept. 20 Sept. 20 Sept. 21 Sept. 28 Oct. 19 Oct. 19 Oct. 19 Oct. 10 Sept. 20 Sept. 20 Sept. 20 Sept. 27 Sept. 27 Sept. 27 Sept. 27 Sept. 20 Sept. 20 Sept. 27 Sept. 27 Se	Texas A6M at Florida Miami (Fla.) Kentucky (HC) at #4 Tennessee at Ole Miss (20) Alabama Mississippi State Tulane Iew Orleans, La. #6 Wyoming 8 8 d: 8-3-0 SEC: 4 Charles McClendon s: Barton Frye (CB), Jerry 6 #13 Texas A6M at Rice Baylor at Miami (Fla.) Kentucky TCU* (HC) Ole Miss at Alabama (9) Mississippi State at Tulane* Atlanta, Ga. #19 Florida State s a conference game by t (S) Charles McClendon ns: George Bevan (LB), Robo Texas A6M at Rice	W W L W L T L W H-1-0 Sert (Red) F W W	17-6 37-6 15-17 30-7 14-17 13-13 6-7 55-0 41-27 20-13 H: 5-1 vs. Top 13-12 21-7 48-16 0-30 13-3 10-7 24-27 7-16 20-18 34-10 31-27 6-0 vs. Top yder (017) 35-6 42-0	66,000 59,261 67,000 65,000 54,596 46,000 65,500 57,000 63,000 78,963 78,963 A: 2 25: 2-0 68,000 60,000 60,000 60,000 60,000 68,000 66,000 68,000 68,000 68,000 68,000 55,000 55,000 35,545 A: 2 25: 1-0 67,478 55,219	NBC	D N N N D N N N N N N N N N N N N N N N
	Sept. 30 Oct. 7 Oct. 14 Oct. 28 Nov. 4 Nov. 11 Nov. 25 or Bowl - N Jan. 1 1966 Recor Coach 1 Captair Sept. 21 Sept. 28 Oct. 5 Oct. 11 Oct. 19 Oct. 26 Nov. 9 Nov. 16 Nov. 23 ch Bowl - A Sept. 20 Sept.	Texas A&M at Florida Miami (Fla.) Kentucky (HC) at #4 Tennessee at Ole Miss (20) Alabama Mississippi State Tulane New Orleans, La. #& Wyoming 8 d: 8-3-0 SEC: 4 Charles McClendon is: Barton Frye (CB), Jerry G #13 Texas A&M at Rice Baylor at Miami (Fla.) Kentucky TCU" (HC) Ole Miss at Alabama (9) Mississippi State at Tulane* Atlante, Ga. #19 Florida State is a conference game by t is G Charles McClendon is: Gerge Bevan (LB), Robe Texas A&M at Rice Baylor	W W W L W L W	17-6 37-6 15-17 30-7 14-17 13-13 6-7 55-0 41-27 20-13 H: 5-1 vs. Top 13-12 21-7 48-16 0-30 13-3 10-7 24-27 7-16 20-16 34-10 31-27 6-0 vs. Top vs. Top 0-36 34-10 31-27 	66,000 59,261 67,000 66,000 54,596 46,000 65,500 57,000 63,000 78,963 78,963 68,000 60,000 60,000 68,000 60,000 68,000 66,000 66,000 66,000 66,000 55,000 35,545 35,545 A: 2 25: 1-0 67,478 55,219 64,151	NBC	D N N N D N N N N N N N N N N N N N N N
	Sept. 30 Oct. 7 Oct. 14 Oct. 21 Nov. 22 Nov. 4 Nov. 11 Nov. 25 a Bowl - 1 Jan. 1 196 Recor Coach A Coata Sept. 21 Oct. 19 Oct. 19 Oct. 19 Oct. 19 Oct. 26 Nov. 2 Nov. 2 Nov. 2 Nov. 16 Nov. 23 ch Bowl - 1 Dec. 30 coach at 	Texas A6M at Florida Miami (Fla.) Kentucky (HC) at #4 Tennessee at Ole Miss (20) Alabama Mississippi State Tulane lew Orleans, La. #6 Wyoming 8 8 4: 8-3-0 SEC: 4 Darles McClendon is: Barton Frye (CB), Jerry G #13 Texas A6M at Rice Baylor at Miami (Fla.) Kentucky TCU ⁺ (HC) Ole Miss at Alabama (9) Mississipi State at Tulane* At Tulane* At Jori State at Clendon is: Beorge Bevan (LB), Robo Texas A6M at Rice Baylor at Alabama (9) Mississipi State at Clendon is: George Bevan (LB), Robo Texas A6M at Rice Baylor at Miami (Fla.)	W W U U U U U W W W W W W W U U U U U U	17-6 37-6 37-6 15-17 30-7 14-17 13-13 6-7 55-0 41-27 20-13 H: 5-1 vs. Top 13-12 21-7 48-16 0-30 13-3 10-7 24-27 7-16 30-16 34-10 31-27 6-0 vs. Top yder (0T) 35-6 42-0 63-8 20-0	66,000 59,261 67,000 66,000 54,596 46,000 65,500 78,963 78,963 78,963 63,000 63,000 68,000 68,000 68,000 68,000 68,000 68,000 68,000 68,000 68,000 68,000 68,000 55,000 35,545 75,545 75,545 75,545 75,545 75,545 75,545 75,545 75,545 75,545 75,545 75,545 75,545 75,545 75,545 75,545 75,545 75,545 75,545 75,545 75,545 75,545 75,545 75,545 75,545 75,545 75,545 75,545 75,545 75,545 75,545 75,545 75,545 75,545 75,545 75,545 75,545 75,545 75,545 75,545 75,545 75,545 75,545 75,545 75,545 75,545 75,545 75,545 75,545 75,545 75,545 75,545 75,545 75,545 75,545 75,545 75,545 75,545 75,545 75,545 75,545 75,545 75,545 75,545 75,545 75,545 75,545 75,545 75,545 75,545 75,545 75,545 75,545 75,545 75,545 75,545 75,545 75,545 75,545 75,545 75,545 75,545 75,545 75,545 75,545 75,545 75,545 75,545 75,545 75,545 75,545 75,545 75,545 75,545 75,545 75,545 75,545 75,545 75,545 75,545 75,545 75,545 75,545 75,545 75,545 75,545 75,545 75,545 75,545 75,545 75,545 75,545 75,545 75,545 75,545 75,545 75,545 75,545 75,545 75,545 75,545 75,545 75,545 75,545 75,545 75,545 75,545 75,545 75,545 75,545 75,545 75,545 75,545 75,545 75,545 75,545 75,545 75,545 75,545 75,545 75,545 75,545 75,545 75,545 75,545 75,545 75,545 75,545 75,545 75,545 75,545 75,545 75,545 75,545 75,545 75,545 75,545 75,545 75,545 75,545 75,545 75,545 75,545 75,545 75,545 75,545 75,545 75,545 75,545 75,545 75,545 75,545 75,545 75,545 75,545 75,545 75,545 75,545 75,545 75,545 75,545 75,545 75,545 75,54575,545 75,545 75,545 75,54575,545 75,545 75,54575,545 75,545 75,54575,545 75,545 75,54575,545 75,545 75,54575,545 75,545 75,54575,545 75,54575,545 75,54575,545 75,54	NBC	D N N N D O N N N N N N N N N N N N N N
	Sept. 30 Oct. 7 Oct. 14 Oct. 21 Oct. 28 Nov. 4 Nov. 11 Nov. 18 Nov. 25 1966 Recorr Coach (Coacher Coach (Coacher Sept. 21 Sept. 21 Sept. 28 Oct. 15 Oct. 19 Oct. 26 Nov. 2 Nov. 16 Nov. 23 Ch Bowl - J Dec. 30 Signated ar 1966 Recorr Coach (Coacher Sept. 23 Coacher Sept. 23 Coacher Sept. 23 Oct. 10 Oct. 10 Oct. 10 Oct. 10 Oct. 10 Oct. 10 Oct. 40 Sept. 27 Oct. 40 Oct. 10 Oct.	Texas A6M at Florida Miami (Fla.) Kentucky (HC) at #4 Tennessee at Ole Miss (20) Alabama Mississippi State Tulane lew Orleans, La. #6 Wyoming 8 8 4: 8-3-0 SEC: 4 Charles McClendon is: Barton Frye (CB), Jerry G #13 Texas A6M at Rice Baylor at Miami (Fla.) Kentucky TCU* (HC) Ole Miss at Alabama (9) Mississippi State at Tulane* At Tulane* At Tulane* At Tulane at Clendon is: George Bevan (LB), Robo Texas A6M at Rice Baylor at Miami (Fla.)	W W W L W L W	17-6 37-6 15-17 30-7 14-17 13-13 6-7 55-0 41-27 20-13 H: 5-1 vs. Toj 13-12 21-7 48-16 0-30 13-3 10-7 24-27 7-16 34-10 31-27 8-0 vs. Toj yder (01) 35-6 42-0 63-8 20-0 37-10	66,000 59,261 67,000 66,000 54,596 46,000 65,500 57,000 63,000 78,963 78,963 68,000 60,000 60,000 68,000 60,000 68,000 66,000 66,000 66,000 66,000 55,000 35,545 35,545 A: 2 25: 1-0 67,478 55,219 64,151	NBC	D N N N D N N N N N N N N N N N N N N N
	Sept. 30 Oct. 7 Oct. 14 Oct. 21 Nov. 22 Nov. 4 Nov. 11 Nov. 25 a Bowl - 1 Jan. 1 196 Recor Coach C Sept. 21 Oct. 19 Oct. 19 Oct. 19 Oct. 19 Oct. 26 Nov. 2 Nov. 2 Nov. 2 Nov. 16 Nov. 23 ch Bowl - 1 Dec. 30 coach data sept. 20 Sept. 20 Sept. 27 Oct. 10	Texas A6M at Florida Miami (Fla.) Kentucky (HC) at #4 Tennessee at Ole Miss (20) Alabama Mississippi State Tulane lew Orleans, La. #6 Wyoming 8 8 4: 8-3-0 SEC: 4 Darles McClendon is: Barton Frye (CB), Jerry G #13 Texas A6M at Rice Baylor at Miami (Fla.) Kentucky TCU ⁺ (HC) Ole Miss at Alabama (9) Mississipi State at Tulane* At Tulane* At Jori State at Clendon is: Beorge Bevan (LB), Robo Texas A6M at Rice Baylor at Alabama (9) Mississipi State at Clendon is: George Bevan (LB), Robo Texas A6M at Rice Baylor at Miami (Fla.)	W W U U U U U W W W W W W W U U U U U U	17-6 37-6 37-6 15-17 30-7 14-17 13-13 6-7 55-0 41-27 20-13 H: 5-1 vs. Top 13-12 21-7 48-16 0-30 13-3 10-7 24-27 7-16 30-16 34-10 31-27 6-0 vs. Top yder (0T) 35-6 42-0 63-8 20-0	66,000 59,261 67,000 66,000 54,596 46,000 65,500 78,963 78,963 78,963 63,000 63,000 68,000 68,000 68,000 68,000 68,000 68,000 68,000 68,000 68,000 68,000 68,000 55,000 35,545 75,545 75,545 75,545 75,545 75,545 75,545 75,545 75,545 75,545 75,545 75,545 75,545 75,545 75,545 75,545 75,545 75,545 75,545 75,545 75,545 75,545 75,545 75,545 75,545 75,545 75,545 75,545 75,545 75,545 75,545 75,545 75,545 75,545 75,545 75,545 75,545 75,545 75,545 75,545 75,545 75,545 75,545 75,545 75,545 75,545 75,545 75,545 75,545 75,545 75,545 75,545 75,545 75,545 75,545 75,545 75,545 75,545 75,545 75,545 75,545 75,545 75,545 75,545 75,545 75,545 75,545 75,545 75,545 75,545 75,545 75,545 75,545 75,545 75,545 75,545 75,545 75,545 75,545 75,545 75,545 75,545 75,545 75,545 75,545 75,545 75,545 75,545 75,545 75,545 75,545 75,545 75,545 75,545 75,545 75,545 75,545 75,545 75,545 75,545 75,545 75,545 75,545 75,545 75,545 75,545 75,545 75,545 75,545 75,545 75,545 75,545 75,545 75,545 75,545 75,545 75,545 75,545 75,545 75,545 75,545 75,545 75,545 75,545 75,545 75,545 75,545 75,545 75,545 75,545 75,545 75,545 75,545 75,545 75,545 75,545 75,545 75,545 75,545 75,545 75,545 75,545 75,545 75,545 75,545 75,545 75,545 75,545 75,545 75,545 75,545 75,545 75,545 75,545 75,545 75,545 75,545 75,545 75,545 75,545 75,545 75,545 75,545 75,545 75,545 75,545 75,545 75,545 75,545 75,545 75,545 75,545 75,545 75,545 75,545 75,545 75,545 75,545 75,545 75,545 75,545 75,545 75,545 75,54575,545 75,545 75,545 75,54575,545 75,545 75,54575,545 75,545 75,54575,545 75,545 75,54575,545 75,545 75,54575,545 75,545 75,54575,545 75,54575,545 75,54575,545 75,54	NBC	D N N N D O N N N N N N N N N N N N N N
	Sept. 30 Oct. 7 Oct. 14 Oct. 21 Oct. 28 Nov. 4 Nov. 11 Nov. 18 Nov. 25 ar Bowl - N Jan. 1 J.96 Recor Captain Sept. 21 Sept. 28 Oct. 11 Oct. 19 Oct. 19 Oct. 11 Oct. 19 Oct. 10 Oct. 10 Oct. 30 Sept. 20 Nov. 23 Nov. 23 Nov. 23 Nov. 23 Sept. 24 Sept. 28 Oct. 11 Oct. 19 Oct. 10 Oct. 10 Oct. 26 Nov. 23 Nov. 23 Nov. 23 Sept. 20 Sept. 27 Oct. 4 Oct. 10 Oct. 10 Oct. 28 Nov. 24 Nov. 28 Nov. 28 Nov. 28 Nov. 28 Nov. 28 Nov. 28 Nov. 28 Nov. 28 Nov. 28 Nov. 20 Sept. 27 Oct. 4 Oct. 10 Oct. 18 Oct. 28 Nov. 21 Nov. 28 Nov. 28 Nov. 28 Nov. 28 Nov. 20 Nov. 10 Nov. 10	Texas A6M at Florida Miami (Fla.) Kentucky (HC) at #4 Tennessee at Ole Miss (20) Alabama Mississippi State Tulane lew Orleans, La. #6 Wyoming 8 8 4: 8-3-0 SEC: 4 Charles McClendon is: Barton Frye (CB), Jerry G #13 Texas A6M at Rice Baylor at Miami (Fla.) Kentucky TCU* (HC) Ole Miss at Alabama (9) Mississippi State at Tulane* At Tulane* At Tulane* At Tulane at Clendon is: George Bevan (LB), Robo Texas A6M at Rice Baylor at Miami (Fla.)	W W U U U U U W W W W W W W W W U U U U	17-6 37-6 15-17 30-7 14-17 13-13 6-7 55-0 41-27 20-13 H: 5-1 vs. Toj 13-12 21-7 48-16 0-30 13-3 10-7 24-27 7-16 34-10 31-27 8-0 vs. Toj yder (01) 35-6 42-0 63-8 20-0 37-10	66,000 59,261 67,000 64,000 65,590 57,000 63,000 78,963 78,963 A: 2 25: 2-0 68,000 69,000	NBC	D N N N D O N N N N N N N N N N N N N N
	Sept. 30 Oct. 7 Oct. 14 Oct. 21 Oct. 28 Nov. 4 Nov. 11 Nov. 18 Nov. 25 1996 Recor Coach Coach Coach Coach Nov. 2 Nov. 2 Sept. 23 Sept. 28 Oct. 1 Oct. 19 Oct. 19 Oct. 19 Oct. 10 Nov. 2 Nov. 2 Nov. 2 Nov. 2 Nov. 2 Sept. 23 Sept. 23 Sept. 24 Sept. 26 Nov. 2 Nov. 2 Nov. 3 Nov. 2 Sept. 23 Sept. 20 Sept. 27 Oct. 4 Oct. 18 Oct. 18 Oct. 25	Texas A6M at Florida Miami (Fla.) Kentucky (HC) at #4 Tennessee at Ole Miss (20) Alabama Mississippi State Tulane lew Orleans, La. *6 Wyoming 8 8 4: 8-3-0 SEC: 4 Charles McClendon at Rice Baylor at Miami (Fla.) Kentucky TCU* (HC) Ole Miss at Alabama (9) Mississippi State at Tulane* Xtlanta, Ga. *19 Florida State s a conference game by t S Charles McClendon is: George Bevan (LB), Robe Texas A6M at Rice Baylor at Rice Baylor at Rice s a conference game by t S Charles McClendon is: George Bevan (LB), Robe Texas A6M at Rice Baylor at Miami (Fla.) at Kentucky *14 Auburn (HC)	W W W L U W W W W W W W W W W U U U U U	17-6 37-6 15-17 30-7 14-17 13-13 6-7 55-0 41-27 20-13 H: 5-1 vs. Top 13-12 21-7 48-16 0-30 13-3 10-7 24-27 7-16 20-16 20-16 20-16 34-10 31-27 6-0 vs. Top vs. Top vs. Top vs. Top 0-30 13-3 10-7 24-27 7-16 20-13 35-6 42-20 63-8 20-0 37-10 21-20 21-20	66,000 59,261 67,000 64,000 65,500 57,000 63,000 78,963 25: 2-0 68,000 60,000 68,000 60,000 68,000 66,000 66,000 66,000 66,000 66,000 55,000 55,000 35,545 25: 1-0 67,478 55,219 67,478 55,219 64,151 41,972 37,500 63,516	NBC	D N N N D D N N N N N N N N N N N N N N

5	1412	Deg-	HAMPIONS d: 9-3-0	0.0	H: 6-1	A: 3	-1	N: 0-1
	¥77		d: 9-3-0 SEC: 5- Charles McClendon	U-U		A: 3 25: 3-2	FT	N: U-1
193			is: Buddy Lee (QB), John Sag	e (T)	va. 10			
12	Sep	t. 19	Texas A&M	L	18-20	67,590		N
	Sep	t. 26	Rice	W	24-0	65,000		N
	Oct.	. 3	Baylor	W	31-10	60,000		N
9	Oct.	. 10	Pacific	W	34-0	48,000		N
15	Oct.	. 17	Kentucky (HC)	W	14-7	67,508		N
14	Oct.	. 24	at #6 Auburn	W	17-9	62,301		
11	Nov		at #19 Alabama (9)	W	14-9	60,371	ABC	
9	Nov		Mississippi State	W	38-7	64,000		N
6	Nov		at #2 Notre Dame	L	0-3	59,075		
6	Nov		at Tulane	W	26-14			N
8	Dec		#16 Ole Miss	W	61-17	81,233	100	
				vv	01-17	67,590	ABC	N
irai 5	Jan.		Miami, Fla. #3 Nebraska	L	12-17	80,699	NBC	N
		1	"O NEDI daka	L	16 11	00,000	NDC	I.
1	341A	197	1					
ŝ.			- d: 9-3 SEC: 3-	2-0	H: 5-2	A: 3	L-1	N: 1-0
1			Charles McClendon			25: 1 -1	-	10.10
2		Captair	ns: Louis Cascio (LB), Mike D	emarie (I	DG)			
9	Sep	t. 11	Colorado	L	21-31	70,009		N
	Sep	t. 18	Texas A&M	W	37-0	68,576		N
18	Sep		at Wisconsin	W	38-28	78,535		
	Oct.		Rice	W	38-3	65,976		N
	Oct.		Florida (HC)	W	48-7	67,055		N
	Oct.		at Kentucky	W	17-13	35,000		N
11	Oct.		at Ole Miss (20)	L	22-24	47,122		
	Nov		#4 Alabama	L	7-14	64,892	ABC	N
							ADL	
	Nov		at Mississippi State (2		28-3	35,000	400	N
	Nov		#7 Notre Dame	W	28-8	66,996	ABC	N
	Nov		Tulane	W	36-7	59,897		N
			aso, Texas		00.15	00.500	000	-
	Dec	. 18	Iowa State	W	33-15	33,530	CBS	
100		197	9					
5	_							
6	-		d: 9-2-1 SEC: 4-	1-1	H: 7-0		-1-1	N: 0-1
-			Charles McClendon 1s: Paul Lyons (QB), Pepper F	lutland f		o 25: 1-2		
9		t. 16	Pacific	W	31-13	66,574		N
8		t. 23	Texas A&M	W	42-17	68,538		N
9		t. 30	Wisconsin	W	27-7	69,142		N
8	Oct.		at Rice	W	12-6	60,000		N
8	Oct.		#9 Auburn	W	35-7	70,132		N
7	Oct.		Kentucky	W	10-0	64,601		N
6	Nov		Ole Miss	W	17-16	70,502		N
6	Nov	11	at #2 Alabama (9)		21-35	72,039	100	0
				L			ABC	
	Nov	. 18	Mississippi State (HC)	W	28-14	60,589	ABC	N
8	Nov	. 18 . 25	Mississippi State (HC) at Florida	W T	28-14 3-3	60,589 46,391	ABU	N
8 11	Nov Dec	. 18 . 25 . 2	Mississippi State (HC) at Florida at Tulane	W T W	28-14	60,589	ABL	N
8 11 sti	Nov Dec r o-Bl i	. 18 . 25 . 2 uebon	Mississippi State (HC) at Florida at Tulane net Bowl - Houston, Te	W T W	28-14 3-3 9-3	60,589 46,391 85,372		N D N
8 11 sti	Nov Dec	. 18 . 25 . 2 uebon	Mississippi State (HC) at Florida at Tulane	W T W	28-14 3-3	60,589 46,391	Hughes	N
8 11 .st	Nov Dec r o-Bl i	. 18 . 25 . 2 uebon . 30	Mississippi State (HC) at Florida at Tulane net Bowl - Houston, Te #11 Tennessee	W T W	28-14 3-3 9-3	60,589 46,391 85,372		N D N
8 11 (st	Nov Dec r o-Bl i	. 18 . 25 . 2 uebon . 30	Mississippi State (HC) at Florida at Tulane net Bowl - Houston, Te #11 Tennessee 3	W T W exas L	28-14 3-3 9-3	60,589 46,391 85,372 52,961	Hughes	N D N
8 11 .st	Nov Dec ro-Blu Dec	. 18 . 25 . 2 uebon . 30 197 Recor	Mississippi State (HC) at Florida at Tulane net Bowl - Houston, Te #11 Tennessee 3 d: 9-3-0 SEC: 5-	W T W exas L	28-14 3-3 9-3 17-24 H: 6-1	60,589 46,391 85,372 52,961 A: 3	Hughes	N D N
8 11 sti	Nov Dec ro-Blu Dec	. 18 . 25 . 2 uebon . 30 197 Recor Coach	Mississippi State (HC) at Florida at Tulane net Bowl - Houston, Te #11 Tennessee 3 d: 9-3-0 SEC: 5- Charles McClendon	W T W exas L	28-14 3-3 9-3 17-24 H: 6-1 vs. To	60,589 46,391 85,372 52,961	Hughes	N D N
8 11 sti 10	Nov Dec ro-Blu Dec	. 18 . 25 . 2 uebon . 30 197 Recor Coach I Coach I	Mississippi State (HC) at Florida at Tulane net Bowl - Houston, Te #11 Tennessee 3 d: 9-3-0 SEC: 5- Charles McClendon ns: Tyler Lafauci (0G-0T), Bin	W T W exas L 1-O	28-14 3-3 9-3 17-24 H: 6-1 vs. Toj tto (DE)	60,589 46,391 85,372 52,961 A: 3 o 25: 1-2	Hughes	N N N: D-1
8 11 10	Nov Dec ro-Blu Dec	. 18 . 25 . 2 uebon . 30 197 Recor Coach I Captair t. 15	Mississippi State (HC) at Florida at Tulane net Bowl - Houston, Te #11 Tennessee 3 d: 9-3-0 SEC: 5- Charles McClendon s: Tyler Lafauci (06-017), Bin #10 Colorado	W T W exas L 1-O Ks Micio W	28-14 3-3 9-3 17-24 H: 6-1 vs. Toj tto (DE) 17-6	60,589 46,391 85,372 52,961 A: 3 25: 1-2 71,239	Hughes	N N N: 0-1
B 11 sti 10	Nov Dec To-Blu Dec	. 18 . 25 . 2 uebon . 30 197 Recor Coach I Captair t. 15 t. 22	Mississippi State (HC) at Florida at Tulane net Bowl - Houston, Te #11 Tennessee 3 d: 9-3-0 SEC: 5- Charles McClendon s: Tyler Lafauci (06-017), Bin #10 Colorado Texas AGM	W T W exas L 1-O ks Micio W W	28-14 3-3 9-3 17-24 H: 6-1 vs. Toj tto (DE) 17-6 28-23	60,589 46,391 85,372 52,961 A: 3 25: 1-2 71,239 68,394	Hughes	N N N: 0-1 N
B 11 sti 10	Nov Dec Dec Dec Sep Sep Sep	. 18 . 25 . 2 uebon . 30 197 Recor Coach I Captair t. 15 t. 22 t. 29	Mississippi State (HC) at Florida at Tulane net Bowl - Houston, Te #11 Tennessee 3 d: 9-3-0 SEC: 5- Charles McClendon is: Tyler Lafauci (06-01), Bin #10 Colorado Texas ABM Rice	W T W exas L 1-0 ks Micio W W W	28-14 3-3 9-3 17-24 H: 6-1 vs. Toj tto (DE) 17-6 28-23 24-9	60,589 46,391 85,372 52,961 A: 3 25: 1-2 71,239 68,394 66,226	Hughes	N: 0-1
8 11 sti 10 15 11 10	Nov Dec ro-Blu Dec	. 18 . 25 . 2 uebon . 30 197 Recor Coach (Captair t. 15 t. 22 t. 29 . 6	Mississippi State (HC) at Florida at Tulane net Bowl - Houston, Te #11 Tennessee 3 d: 9-3-0 SEC: 5- Charles McClendon is: Tyler Lafauci (06-017), Bin #10 Colorado Texas A&M Rice Florida	W T W Pxas L 1-0 ks Micio W W W	28-14 3-3 9-3 17-24 H: 6-1 vs. Toj tto (DE) 17-6 28-23 24-9 24-3	60,589 46,391 85,372 52,961 A: 3 25: 1-2 71,239 68,394 66,226 66,974	Hughes	N: 0-1
8 11 10 15 11 10 10 10	Nov Dec ro-Blu Dec Sep Sep Sep Oct. Oct.	. 18 . 25 . 2 uebon . 30 197 Recor Coach I Coach I Coach I t. 15 t. 22 t. 29 . 6 . 13	Mississippi State (HC) at Florida at Tulane net Bowl - Houston, Te #11 Tennessee 3 d: 9-3-0 SEC: 5- Charles McClendon ns: Tyler Lafauci (DG-DT), Bin #10 Colorado Texas ABM Rice Florida at Auburn	W T W ixas L 1-0 ks Micio W W W W W	28-14 3-3 9-3 17-24 H: 6-1 vs. Toj tto (DE) 17-6 28-23 24-9 24-3 20-6	60,589 46,391 85,372 52,961 A: 3 25: 1-2 71,239 68,394 66,226 66,974 64,331	Hughes	N: 0-1
8 11 10 15 11 10 10 10 9	Nov Dec ro-Blu Dec Sep Sep Sep Oct. Oct.	. 18 . 25 . 2 webon . 30 197 Recor Coach I Captair t. 15 t. 22 t. 29 . 6 . 13 . 20	Mississippi State (HC) at Florida at Tulane net Bowl - Houston, Te #11 Tennessee 3 d: 9-3-0 SEC: 5- Charles McClendon :s Tyler Lafauci (06-017), Bin #10 Colorado Texas A&M Rice Florida at Auburn Kentucky	W T W exas L I-O ks Micio W W W W W	28-14 3-3 9-3 17-24 H: 6-1 vs. Toj tto (DE) 17-6 28-23 24-9 24-3 20-6 28-21	60,589 46,391 85,372 52,961 52,961 A: 3 55: 1-2 71,239 68,394 66,226 66,974 66,974 66,991	Hughes	N: 0-1
10 15 11 10 10	Nov Dec ro-Blu Dec Sep Sep Sep Oct. Oct.	. 18 . 25 . 2 webon . 30 197 Recor Coach I Captair t. 15 t. 22 t. 29 . 6 . 13 . 20	Mississippi State (HC) at Florida at Tulane net Bowl - Houston, Te #11 Tennessee 3 d: 9-3-0 SEC: 5- Charles McClendon s: Tyler Lafauci (06-017, Bin #10 Colorado Texas A&M Rice Florida at Auburn Kentucky at South Carolina	W T W ixas L 1-0 ks Micio W W W W W	28-14 3-3 9-3 17-24 H: 6-1 vs. Toj tto (DE) 17-6 28-23 24-9 24-3 20-6	60,589 46,391 85,372 52,961 A: 3 25: 1-2 71,239 68,394 66,226 66,974 64,331	Hughes	N: 0-1
8 11 10 10 15 11 10 10 9 9	Nov Dec ro-Blu Dec Sep Sep Sep Oct. Oct.	. 18 . 25 . 2 webon . 30 197 Recor Coach I Captair t. 15 t. 22 t. 29 . 6 . 13 . 20 . 27	Mississippi State (HC) at Florida at Tulane net Bowl - Houston, Te #11 Tennessee 3 d: 9-3-0 SEC: 5- Charles McClendon :s Tyler Lafauci (06-017), Bin #10 Colorado Texas A&M Rice Florida at Auburn Kentucky	W T W exas L I-O ks Micio W W W W W	28-14 3-3 9-3 17-24 H: 6-1 vs. Toj tto (DE) 17-6 28-23 24-9 24-3 20-6 28-21	60,589 46,391 85,372 52,961 52,961 A: 3 55: 1-2 71,239 68,394 66,226 66,974 66,974 66,991	Hughes	N: 0-1 N: 0-1 N: 0-1 N N N N N N N N N N N N N
8 11 10 10 15 11 10 10 9 9 7	Nov Dec ro-Bli Dec Sep Sep Sep Oct. Oct. Oct.	. 18 . 25 . 2 uebon . 30 197 Recor Coach I Captair t. 15 t. 22 t. 29 . 6 . 13 . 20 . 27 . 3	Mississippi State (HC) at Florida at Tulane net Bowl - Houston, Te #11 Tennessee 3 d: 9-3-0 SEC: 5- Charles McClendon s: Tyler Lafauci (06-017, Bin #10 Colorado Texas A&M Rice Florida at Auburn Kentucky at South Carolina	W T W exas L 1-0 ks Micio W W W W W W W W W	28-14 3-3 9-3 17-24 H: 6-1 vs. Toj two (D) 17-6 28-23 24-9 24-9 24-9 24-9 20-6 28-21 33-29	60,589 46,391 85,372 52,961 A: 3 25: 1-2 71,239 68,394 66,226 66,974 64,331 66,991 51,039	Hughes	N: 0-1
8 11 10 10 15 11 10 10 9 7 7 7	Nov Dec ro-Bli Dec Sep Sep Sep Oct. Oct. Oct. Nov	. 18 . 25 . 2 uebon . 30 197 . Reco Coach I Captai t. 15 t. 22 t. 29 . 6 13 20 27 . 3 . 17	Mississippi State (HC) at Florida at Tulane net Bowl - Houston, Te #11 Tennessee 3 d: 9-3-0 SEC: 5- Charles McClendon is: Tyler Lafauci (06-01), Bin #10 Colorado Texas A&M Rice Florida at Auburn Kentucky at South Carolina at Ole Miss (20)	W T W exas L 1-0 ks Micio W W W W W W W W W	28-14 3-3 9-3 17-24 H: 6-1 vs. Toj tto (DE) 17-6 28-23 24-9 24-3 20-6 28-21 33-29 51-14	60,589 46,391 85,372 52,961 A: 3 25: 1-2 71,239 68,394 66,226 66,974 64,331 66,991 51,039 47,222	Hughes	N: 0-1
8 11 10 10 15 11 10 10 9 9 7 7 7 7	Nov Dec ro-Bli Dec Sep Sep Sep Oct. Oct. Oct. Oct. Nov	. 18 . 25 . 2 uebon . 30 1977 Recor Coach i Coach i t. 15 Coach i t. 22 t. 29 . 6 . 13 . 20 . 27 . 3 . 17 . 22	Mississippi State (HC) at Florida at Tulane net Bowl - Houston, Te #11 Tennessee 3 d: 9-3-0 SEC: 5- Charles McClendon is: Tyler Lafauci (06-01), Bin #10 Colorado Texas AGM Rice Florida at Auburn Kentucky at South Carolina at Ole Miss (20) Mississippi State (HC)	W T W exas L 1-0 ks Micio W W W W W W W W W W W W W W	28-14 3-3 9-3 17-24 H: 6-1 vs. To 17-6 28-23 24-9 24-3 20-6 28-21 33-29 51-14 26-7	60,589 46,391 85,372 52,961 A: 3 25: 1-2 71,239 68,394 66,226 66,974 64,331 66,991 51,039 47,222 66,536	Hughes -1 ABC	N: 0-1
8 11 10 10 15 11 10 10 9 7 7 7 8	Nov Dec ro-Bli Dec Sep Sep Sep Oct. Oct. Oct. Oct. Oct. Nov Nov	. 18 . 25 . 2 webon . 30 1977 Recor Coach I Captair t. 15 t. 22 t. 29 . 6 . 13 . 20 . 27 . 3 . 17 . 22 . 1	Mississippi State (HC) at Florida at Tulane net Bowl - Houston, Te #11 Tennessee 3 d: 9-3-0 SEC: 5- Charles McClendon s: Tyler Lafauci (06-017), Bin #10 Colorado Texas AGM Rice Florida at Auburn Kentucky at South Carolina at OL Miss (20) Mississippi State (HC) #2 Alabama at Tulane	W T W exas L H-O W W W W W W W W W U U	28-14 3-3 9-3 17-24 H: 6-1 vs. Toj tto (DE) 17-6 28-23 24-9 24-3 20-6 28-21 33-29 51-14 26-7 7-21	60,589 46,391 85,372 52,961 52,961 62,25 68,394 66,226 66,974 64,331 66,991 51,039 47,222 66,536 67,748	Hughes -1 ABC	N N N: D-1
8 11 10 15 11 10 10 9 9 7 7 7 8 ra	Nov Dec ro-Bli Dec Sep Sep Sep Oct. Oct. Oct. Oct. Oct. Nov Nov	. 18 . 25 . 2 uebon . 30 1977 Recor Coach t. 15 t. 22 t. 29 . 6 . 13 . 20 . 27 . 3 . 17 . 22 . 1 Bowl -	Mississippi State (HC) at Florida at Tulane net Bowl - Houston, Te #11 Tennessee 3 d: 9-3-0 SEC: 5- Charles McClendon ns: Tyler Lafauci (06-01), Bin #10 Colorado Texas A&M Rice Florida at Auburn Kentucky at South Carolina at Ole Miss (20) Mississippi State (HC) #2 Alabama	W T W exas L H-O W W W W W W W W W U U	28-14 3-3 9-3 17-24 H: 6-1 vs. Toj tto (DE) 17-6 28-23 24-9 24-3 20-6 28-21 33-29 51-14 26-7 7-21	60,589 46,391 85,372 52,961 52,961 62,25 68,394 66,226 66,974 64,331 66,991 51,039 47,222 66,536 67,748	Hughes -1 ABC	N: 0-1
8 11 10 15 11 10 10 9 9 7 7 7 8 ra	Nov Dec ro-Bli Dec Sep Sep Oct. Oct. Oct. Oct. Nov Nov Nov Dec Jan.	. 18 . 25 . 2 uebon . 30 1197 Coach I Captair t. 15 t. 22 t. 29 . 6 . 6 . 13 . 20 . 27 . 3 . 17 . 22 . 1 . 30 . 17 . 22 . 1 . 30 . 19 . 27 . 3 . 17 . 20 . 20 . 30 . 30 . 30 . 30 . 30 . 30 . 30 . 3	Mississippi State (HC) at Florida at Tulane net Bowl - Houston, Te #11 Tennessee 3 d: 9-3-0 SEC: 5- Charles McClendon s: Tyler Lafauci (06-017), Bin #10 Colorado Texas A6M Rice Florida at Auburn Kentucky at South Carolina at Ole Miss (20) Mississippi State (HC) #2 Alabama at Tulane Miami, Fla. #6 Penn State	W T VXABS L VALS KS Micion W W W W W W W W W W W W W U L L	28-14 3-3 9-3 17-24 H: 6-1 vs. To two (D) 17-6 28-23 24-9 24-9 24-9 24-9 24-9 24-9 24-9 20-6 28-21 33-29 51-14 26-7 7-21 0-14	60,589 46,391 85,372 52,961 A: 3 25: 1-2 71,239 68,394 66,226 66,974 66,931 66,991 51,039 47,222 66,536 67,748 86,598	Hughes Hughes Hall	N: 0-1
8 11 10 15 11 10 10 10 10 9 9 7 7 7 7 8 0 7	Nov Dec ro-Bli Dec Sep Sep Oct. Oct. Oct. Oct. Nov Nov Nov Dec Jan.	. 18 . 25 . 2 uebon . 30 1977 Recor Coach t. 15 t. 22 t. 29 . 6 . 13 . 20 . 27 . 3 . 17 . 22 . 1 Bowl -	Mississippi State (HC) at Florida at Tulane net Bowl - Houston, Te #11 Tennessee 3 d: 9-3-0 SEC: 5- Charles McClendon s: Tyler Lafauci (06-017), Bin #10 Colorado Texas A6M Rice Florida at Auburn Kentucky at South Carolina at Ole Miss (20) Mississippi State (HC) #2 Alabama at Tulane Miami, Fla. #6 Penn State	W T VXABS L VALS KS Micion W W W W W W W W W W W W W U L L	28-14 3-3 9-3 17-24 H: 6-1 vs. To two (D) 17-6 28-23 24-9 24-9 24-9 24-9 24-9 24-9 24-9 20-6 28-21 33-29 51-14 26-7 7-21 0-14	60,589 46,391 85,372 52,961 A: 3 25: 1-2 71,239 68,394 66,226 66,974 66,931 66,991 51,039 47,222 66,536 67,748 86,598	Hughes Hughes Hall	N: 0-1
8 11 10 15 11 10 10 10 10 9 9 7 7 7 7 8 0 7	Nov Dec ro-Blu Dec Sep Sep Oct. Oct. Oct. Oct. Oct. Oct. Oct. Oct.	. 18 . 25 . 2 uebon . 30 1197 Coach I Captair t. 15 t. 22 t. 29 . 6 . 6 . 13 . 20 . 27 . 3 . 17 . 22 . 1 . 30 . 17 . 22 . 1 . 30 . 1977 1977 1977	Mississippi State (HC) at Florida at Tulane net Bowl - Houston, Te #11 Tennessee 3 d: 9-3-0 SEC: 5- Charles McClendon s: Tyler Lafauci (06-017), Bin #10 Colorado Texas A6M Rice Florida at Auburn Kentucky at South Carolina at Ole Miss (20) Mississippi State (HC) #2 Alabama at Tulane Miami, Fla. #6 Penn State	W T W vxas L ks Micio W W W W W W W W W W W U L L	28-14 3-3 9-3 17-24 H: 6-1 vs. To two (D) 17-6 28-23 24-9 24-9 24-9 24-9 24-9 24-9 24-9 20-6 28-21 33-29 51-14 26-7 7-21 0-14	60,589 46,391 85,372 52,961 52,961 71,239 68,394 66,226 66,974 64,331 66,991 51,039 47,222 66,536 67,748 86,598 60,477	Hughes Hughes Hall	N: 0-1
8 11 10 15 11 10 15 11 10 10 9 9 7 7 7 8 17 8 17 1 1 1 1 1 1 1 1 1 1 1 1	Nov Dec ro-Blu Dec Sep Sep Oct. Oct. Oct. Oct. Oct. Nov Nov Nov Nov Nov	. 18 . 25 . 2 webon . 30 1977 Recor Coach 1 t. 15 t. 22 t. 29 . 6 . 13 . 20 . 27 . 3 . 17 . 22 . 1 30 . 1 300 . 27 . 3 . 17 40 50 . 27 . 3 . 19 70 70 70 70 70 70 70 70	Mississippi State (HC) at Fiorida at Tulane net Bowl - Houston, Te #11 Tennessee 3 d: 9-3-0 SEC: 5- Charles McClendon is: Tyler Lafauci (06-01), Bin #10 Colorado Texas A&M Rice Fiorida at Auburn Kentucky at South Carolina at Ole Miss (20) Mississippi State (HC) #2 Alabama at Tulane Miami, Fla. #6 Penn State 4 d: 5-5-1 SEC: 2- Charles McClendon	W T W Ital ks Micioo W W W W W W W W W W W U L	28-14 3-3 9-3 17-24 H: 6-1 vs. Toj to (DF) 17-6 28-23 24-9 24-9 24-9 24-9 24-9 24-9 24-9 24-9 24-9 20-6 28-21 33-29 51-14 26-7 7-21 0-14 9-16 H: 5-1 vs. Toj	60,589 46,391 85,372 52,961 52,961 71,239 68,394 66,226 66,974 64,331 66,991 51,039 47,222 66,536 67,748 86,598 60,477	Hughes +1 ABC ABC NBC	N: 0-1
B 11 10 15 11 10 10 10 10 10 10 10 10 10	Nov Dec ro-Blu Dec Sep Sep Oct. Oct. Oct. Oct. Nov Nov Nov Dec Jan.	. 18 . 25 . 2 webon . 30 1977 Recor Coach 1 Captair t. 15 t. 22 t. 29 . 6 . 13 . 20 . 27 . 3 . 17 . 22 . 1 300VI - 1 1974 Recor Coach 1 Captair 1 1974 Recor Coach 1 Captair 1 1974 Coach 1 Coach 1 C	Mississippi State (HC) at Fiorida at Tulane net Bowl - Houston, Te #11 Tennessee 3 d: 9-3-0 SEC: 5- Charles McClendon is: Tyler Lafauci (06-01), Bin #10 Colorado Texas A&M Rice Fiorida at Auburn Kentucky at South Carolina at Ole Miss (20) Mississippi State (HC) #2 Alabama at Tulane Miami, Fla. #6 Penn State 4 d: 5-5-1 SEC: 2- Charles McClendon is: Brad Boyd (TE), Steve Lel	W T W Vxas L S S S S S S S S S S S S S S S S S S	28-14 3-3 9-3 17-24 H: 6-1 vs. Toj tto (DE) 17-6 28-23 24-9 24-3 20-6 28-21 33-29 51-14 26-7 7-21 0-14 9-16 H: 5-1 vs. Toj 8	60,589 46,391 85,372 52,961 52,961 71,239 68,394 66,226 66,974 64,331 66,991 51,039 47,222 66,536 67,748 86,598 60,477 86,598 60,477 A: C 25: 0-1	Hughes +1 ABC ABC NBC	N: 0-1
8 11 10 15 11 10 10 10 10 9 9 7 7 7 7 8 13 9 9 9 9 9 9 9 9 9 9 9 9 9	Nov Dec ro-Blu Dec Sep Sep Oct. Oct. Oct. Oct. Oct. Oct. Oct. Oct.	18 25 2 30 1977 Recor Coach t. 15 t. 22 t. 29 13 20 27 3 17 22 1 3 30 17 22 1 3 30 17 22 1 3 30 17 22 1 1 3 30 17 20 27 4 5 20 27 4 5 20 20 27 5 20 20 20 20 20 20 20 20 20 20 20 20 20	Mississippi State (HC) at Fiorida at Tulane net Bowl - Houston, Te #11 Tennessee 3 d: 9-3-0 SEC: 5- Charles McClendon is: Tyler Lafauci (06-01), Bin #10 Colorado Texas A&M Rice Fiorida at Auburn Kentucky at South Carolina at Ole Miss (20) Mississippi State (HC) #2 Alabama at Tulane Miami, Fla. #6 Penn State 4 d: 5-5-1 SEC: 2- Charles McClendon	W T W Ital ks Micioo W W W W W W W W W W W U L L L L L L L L L L L L L L L L	28-14 3-3 9-3 17-24 H: 6-1 vs. Toj to (DF) 17-6 28-23 24-9 24-9 24-9 24-9 24-9 24-9 24-9 24-9 24-9 20-6 28-21 33-29 51-14 26-7 7-21 0-14 9-16 H: 5-1 vs. Toj	60,589 46,391 85,372 52,961 52,961 71,239 68,394 66,226 66,974 66,291 51,039 47,222 66,536 67,748 86,598 60,477 A: C	Hughes +1 ABC ABC NBC	N: 0-1
8 11 10 15 11 10 15 11 10 9 9 7 7 8 13 9	Nov Dec ro-Blu Dec Sep Sep Oct. Oct. Oct. Oct. Oct. Oct. Oct. Oct.	. 18 . 25 . 2 webon . 30 1977 Recor Coach 1 Captair t. 15 t. 22 t. 29 . 6 . 13 . 20 . 27 . 3 . 17 . 22 . 1 300VI - 1 1974 Recor Coach 1 Captair 1 1974 Recor Coach 1 Captair 1 1974 Coach 1 Coach 1 C	Mississippi State (HC) at Fiorida at Tulane net Bowl - Houston, Te #11 Tennessee 3 d: 9-3-0 SEC: 5- Charles McClendon is: Tyler Lafauci (06-01), Bin #10 Colorado Texas A&M Rice Fiorida at Auburn Kentucky at South Carolina at Ole Miss (20) Mississippi State (HC) #2 Alabama at Tulane Miami, Fla. #6 Penn State 4 d: 5-5-1 SEC: 2- Charles McClendon is: Brad Boyd (TE), Steve Lel	W T W Vxas L S S S S S S S S S S S S S S S S S S	28-14 3-3 9-3 17-24 H: 6-1 vs. Toj tto (DE) 17-6 28-23 24-9 24-3 20-6 28-21 33-29 51-14 26-7 7-21 0-14 9-16 H: 5-1 vs. Toj 8	60,589 46,391 85,372 52,961 52,961 71,239 68,394 66,226 66,974 64,331 66,991 51,039 47,222 66,536 67,748 86,598 60,477 86,598 60,477 A: C 25: 0-1	Hughes +1 ABC ABC NBC	N: 0-1
8 11 10 15 11 10 9 7 7 7 7 7 7 7 7 7 7 7 7 7 7 7 7 7 7	Nov Dec ro-Blu Dec Sep Sep Oct. Oct. Oct. Oct. Oct. Nov Nov Nov Nov Sep Sep Sep	18 25 2 30 1977 Recor Coach t. 15 t. 22 t. 29 13 20 27 3 17 22 1 3 30 17 22 1 3 30 17 22 1 3 30 17 22 1 1 3 30 17 20 27 4 5 20 27 4 5 20 20 27 5 20 20 20 20 20 20 20 20 20 20 20 20 20	Mississippi State (HC) at Florida at Tulane net Bowl - Houston, Te #11 Tennessee 3 d: 9-3-0 SEC: 5- Charles McClendon s: Tyler Lafauci (D6-0T), Bin #10 Colorado Texas A6M Rice Florida at Auburn Kentucky at South Carolina at Auburn Kentucky at South Carolina at OLe Miss (20) #2 Alabama at Tulane Miami, Fla. #6 Penn State 4 4 5-1 SEC: 2- Charles McClendon s: Brad Boyd (TE), Steve Lel Colorado	W T Vxas L V ks Micio W W W W W W W W W U L L L L L L L	28-14 3-3 9-3 17-24 H: 6-1 vs. Toj tto (DE) 17-6 28-23 24-9 24-3 20-6 28-21 33-29 51-14 26-7 7-21 0-14 9-16 H: 5-1 vs. Toj 8 42-14	60,589 46,391 85,372 52,961 52,961 71,239 68,394 66,226 66,974 66,991 51,039 47,222 66,536 67,748 86,598 60,477 A: C 3 25: 0-1 70,274	Hughes +1 ABC ABC NBC	N: 0-1
8 11 10 15 11 10 10 9 7 7 7 7 7 8 0 7 7 7 7 8 0 7 8 0 7 7 7 7	Nov Dec ro-Blu Dec Sep Sep Oct. Oct. Oct. Oct. Oct. Nov Nov Nov Nov Sep Sep Sep	. 18 . 25 . 2 webon . 30 1977 Recor Coach 1 t. 15 t. 22 t. 29 . 6 . 6 . 7 . 7 . 20 . 27 . 3 . 17 . 20 . 27 . 3 . 17 . 20 . 27 . 3 . 17 . 20 . 27 . 1 3 . 20 . 27 . 3 . 30 . 20 . 27 . 30 . 20 . 20 . 20 . 20 . 20 . 20 . 20 . 2	Mississippi State (HC) at Florida at Tulane net Bowl - Houston, Te #11 Tennessee 3 d: 9-3-0 SEC: 5- Charles McClendon s: Tyler Lafauci (06-017, Bin #10 Colorado Texas A&M Rice Florida at Auburn Kentucky at South Carolina at Ole Miss (20) Mississippi State (HC) #2 Alabama at Tulane Miami, Fla. #6 Penn State 4 d: 5-5-1 SEC: 2- Charles McClendon Is: Brad Boyd (TE), Steve Lel Colorado	W T W IL M W W W W W W W W W U L L L L L L L L L L W U L W L L W L U L U L W L W L W L W W L	28-14 3-3 9-3 17-24 H: 6-1 vs. Top tto (DE) 17-6 28-23 24-9 24-3 20-6 28-21 33-29 51-14 26-7 7-21 0-14 9-16 H: 5-1 vs. Top 81 42-24 42-14 14-21	60,589 46,391 85,372 52,961 71,239 68,394 66,394 66,974 64,331 66,991 51,039 47,222 66,536 67,748 86,598 60,477 86,598 60,477 70,274 69,088	Hughes +1 ABC ABC NBC	N: 0-1
8 11 10 15 11 10 10 10 10 9 9 7 7 7 7 8 0 7	Nov Dec ro-Blu Dec Sep Sep Sep Oct. Oct. Oct. Oct. Oct. Oct. Nov Nov Nov Nov Sep Sep Sep Sep Sep	. 18 . 25 . 2 webon . 30 1197 Recor Coach 1 t. 15 t. 22 t. 29 . 6 . 13 . 20 . 27 . 3 . 17 . 22 . 1 30 . 1 30 . 27 . 3 . 1 . 1 . 1 . 22 . 1 . 3 . 20 . 27 . 3 . 1 . 1 . 22 . 1 . 1 . 1 . 22 . 1 . 3 . 20 . 27 . 3 . 1 . 1 . 1 . 22 . 1 . 1 . 1 . 22 . 1 . 1 . 1 . 22 . 1 . 22 . 1 . 1 . 1 . 1 . 22 . 1 . 1 . 1 . 1 . 1 . 22 . 1 . 1 . 1 . 1 . 1 . 22 . 1 . 1 . 1 . 1 . 22 . 1 . 22 . 1 . 1 . 22 . 23 . 22 . 1 . 22 . 23 . 22 . 23 . 22 . 23 . 22 . 23 . 22 . 23 . 23	Mississippi State (HC) at Florida at Tulane net Bowl - Houston, Te #11 Tennessee 3 d: 9-3-0 SEC: 5- Charles McClendon b: Tyler Lafaci (Ge-01), Bin #10 Colorado Texas AGM Rice Florida at Auburn Kentucky at South Carolina at OLe Miss (20) Mississippi State (HC) #2 Alabama at Tulane Miami, Fla. #6 Penn State 4 d: 5-5-1 SEC: 2- Charles McClendon B:s Brad Boyd (TE), Steve Lel Colorado Texas AGM at Rice	W T W VX88 L H-O Ks Micio W W W W W W W W W U L L L L L L L L L L	28-14 3-3 9-3 17-24 H: 6-1 vs. Top two (DC) 17-6 28-23 24-9 24-9 20-6 28-21 33-29 51-14 26-7 7-21 0-14 9-16 H: 5-1 vs. Top 8] 42-14 14-21 10-10 14-24	60,589 46,391 85,372 52,961 71,239 68,394 66,226 66,974 64,331 66,991 51,039 47,222 66,536 67,748 86,598 60,477 A: C 55: 0-1 70,274 69,088 55,000 56,570	Hughes +1 ABC ABC NBC	N: 0-1
8 11 10 15 11 10 9 7 7 7 7 7 7 7 7 7 7 7 7 7 7 7 7 7 7	Nov Dec To-Blu Dec Sep Sep Oct. Oct. Oct. Oct. Nov Nov Nov Dec Jan. Sep Sep Sep	18 25 2 30 1977 30 1977 Recor Coach 15 12 3 13 20 27 3 13 20 27 3 17 22 1 1 1977 Recor 1 1 1 1 1 1 1 1 1 1	Mississippi State (HC) at Florida at Tulane net Bowl - Houston, Te #11 Tennessee 3 d: 9-3-0 SEC: 5- Charles McClendon ne: Tyler Lafauci (06-01), Bin #10 Colorado Texas A6M Rice Florida at Auburn Kentucky at South Carolina at OLe Miss (20) Mississippi State (HC) #2 Alabama at Tulane Miami, Fla. #6 Penn State 4 d: 5-5-1 SEC: 2- Charles McClendon ne: Brad Boyd (TE), Steve Lel Colorado Texas A6M at Rice at #13 Florida Tennessee (HC)	W VXas L L-O Ks Micio W W W W W W W W U L L L L L L U U U T L	28-14 3-3 9-3 17-24 H: 6-1 vs. Toj tto (DE) 17-6 28-23 24-9 24-3 20-6 28-21 33-29 51-14 26-7 7-21 0-14 9-16 H: 5-1 vs. Toj 3 42-34 14-21 10-10 14-24 20-0	60,589 46,391 85,372 52,961 52,961 71,239 68,394 66,226 66,974 64,331 66,991 51,039 47,222 66,536 67,748 86,598 60,477 A: C 25: O-1 70,274 69,088 55,000 56,570 67,907	Hughes +1 ABC ABC NBC	N: 0-1
8 11 10 15 11 10 9 7 7 7 7 7 7 7 7 7 7 7 7 7 7 7 7 7 7	Nov Dec ro-Bl Dec Sep Sep Oct. Oct. Oct. Oct. Oct. Nov Nov Dec Jan. Sep Sep Sep Cot.	18 25 2 30 1977 Recor Coach t. 15 t. 22 t. 29 13 20 .27 .3 .17 .22 .1 13 30 17 .22 .1 13 30 17 .27 .1 1977	Mississippi State (HC) at Fiorida at Tulane net Bowl - Houston, Te #11 Tennessee 3 d: 9-3-0 SEC: 5- Charles McClendon is: Tyler Lafauci (06-01), Bin #10 Colorado Texas AGM Rice Florida at Auburn Kentucky at South Carolina at Ole Miss (20) Mississippi State (HC) #2 Alabama at Tulane Miami, Fla. #6 Penn State 4 d: 5-5-1 SEC: 2- Charles McClendon is: Brad Boyd (TE), Steve Lel Colorado Texas AGM at Rice at #13 Florida	W T W Ital ks Micioo W W W W W W W W W U L	28-14 3-3 9-3 17-24 H: 6-1 vs. Top two (DC) 17-6 28-23 24-9 24-9 20-6 28-21 33-29 51-14 26-7 7-21 0-14 9-16 H: 5-1 vs. Top 8] 42-14 14-21 10-10 14-24	60,589 46,391 85,372 52,961 71,239 68,394 66,226 66,974 64,331 66,991 51,039 47,222 66,536 67,748 86,598 60,477 A: C 55: 0-1 70,274 69,088 55,000 56,570	Hughes +1 ABC ABC NBC	N: 0-1

Year-by-Year Results HISTORY

Nov. 16	at Mississippi State (20)	L	6-7	37,000	D
Nov. 23	Tulane	W	24-22	66,017	Ν
Nov. 30	Utah	W	35-10	55,573	Ν

Rec Coac	75 cord: 5-6-0 SEC: 2 ch Charles McClendon tains: Greg Bienvenu (C), Steve		H: 3-3 vs. Top (0T)	A: 1-3 25: 1-5	N: 1-0
Sept. 13	3 at #6 Nebraska	L	7-10	70,259	D
Sept. 20) #11 Texas A&M	L	8-39	69,445	N
Sept. 27	7 vs. Rice (13)	W	16-13	41,826	N
Oct. 4	#20 Florida (HC)	L	6-34	67,494	N
Oct. 11	at #19 Tennessee	L	10-24	75,276	D
Oct. 18	Kentucky	W	17-14	61,083	N
Oct. 25	#20 South Carolina	W	24-6	61,445	N
Nov. 1	at Ole Miss (20)	L	13-17	40,438 AB0	C D
Nov. 8	#5 Alabama	L	10-23	65,047	N
Nov. 15	Mississippi State *	W	6-16	61,483	N
Nov. 22	at Tulane	W	42-6	70,850	N
* - Forfeited to	LSU by NCAA				

がある	Coach C	G d: 7-3-1 SEC: 3-3-C ;harles McClendon s: Roy Stuart (OG), Butch Knigh	-	H: 6-0-1 vs. Top 2	A: 1-3 5: 0-2	N: 0-0
	Sept. 11	#1 Nebraska	Т	6-6	70,746	Ν
#16	Sept. 18	Oregon State	W	28-11	68,057	N
#15	Sept. 25	Rice	W	31-0	67,260	N
#11	Oct. 2	at #19 Florida	L	23-28	57,119	D
#20	Oct. 9	Vanderbilt (HC)	W	33-20	66,835	N
#16	Oct. 16	at Kentucky	L	7-21	57,695	N
	Oct. 30	Ole Miss	W	45-0	67,350	N
	Nov. 6	at #15 Alabama (9)	L	17-28	71,018	D
	Nov. 13	at Mississippi State (20)*	Ŵ	13-21	40,000	D
	Nov. 20	Tulane	W	17-7	64,318	N
	Nov. 27	Utah	W	35-7	48,355	N
* - Fo	rfeited to LS	SU by NCAA				

THEFT IS		GU by NCAA					
- 0	191	7 d: 8-4-0 SEC: 4-2-0		H: 5-2	A: 3		N: 0-1
- 3		a: 8-4-0 SEC: 4-2-0 Charles McClendon		H: 5-2 vs. Top i		-1	N: U-1
		is: Kelly Simmons (FB), Steve Ri	nnle		EJ: 1-E		
	Sept. 17	at Indiana		21-24	30,067		п
	Sept. 24	Rice	W	77-0	67,844		N
	Oct. 1	#9 Florida	W	36-14	68,029		N
#18	Oct. 8	at Vanderbilt	W	28-15	24,000		D
#16	Oct. 15	#12 Kentucky (HC)	L	13-33	71,495		N
	Oct. 22	Oregon	W	56-17	59,017		N
	Oct. 29	at Ole Miss (20)	W	28-21	47,200	ABC	D
#18	Nov. 5	#2 Alabama	L	3-24	65,377	ABC	D
	Nov. 12	Mississippi State	W	27-24	61,333		N
	Nov. 19	at Tulane	W	20-17	72,025		N
	Nov. 26	Wyoming	W	66-7	52,388		N
Sun	Bowl - El P	aso, Texas					
	Dec. 31	Stanford	L	14-24	31,318	CBS	D
1.6	107	-					
-		_	_			_	
1.00	Recor	d: 8-4-0 SEC: 3-3-0]	H: 5-1	A: 3	-9	N: 0-1
ALC: NO.	Cooch	Charles McClandon			A. 0	-	N: U-1
5/4	*9/T	Charles McClendon	Mina		A. 5	-	N: 0-1
#13	Captain	s: Charles Alexander (TB), Thad		aldi (LB)		-	
#13 #10	Captain Sept. 16	is: Charles Alexander (TB), Thad Indiana	W	aldi (LB) 24-17	78,534		N
#10	Captain Sept. 16 Sept. 23	is: Charles Alexander (TB), Thad Indiana Wake Forest	W W	aldi (LB) 24-17 13-11	78,534 77,197		N
#10 #11	Captain Sept. 16 Sept. 23 Sept. 30	is: Charles Alexander (TB), Thad Indiana Wake Forest at Rice	W W W	aldi (LB) 24-17 13-11 37-7	78,534 77,197 50,000		N N N
#10 #11 #11	Captain Sept. 16 Sept. 23 Sept. 30 Oct. 7	s: Charles Alexander (TB), Thad Indiana Wake Forest at Rice at Florida	W W W	aldi (LB) 24-17 13-11 37-7 34-21	78,534 77,197 50,000 55,457		N N N N
#10 #11 #11 #11	Captain Sept. 16 Sept. 23 Sept. 30 Oct. 7 Oct. 14	s: Charles Alexander (TB), Thad Indiana Wake Forest at Rice at Florida Georgia (HC)	W W W	aldi (LB) 24-17 13-11 37-7 34-21 17-24	78,534 77,197 50,000 55,457 77,158		N N N N N
#10 #11 #11 #11 #16	Captain Sept. 16 Sept. 23 Sept. 30 Oct. 7 Oct. 14 Oct. 21	s: Charles Alexander (TB), Thad Indiana Wake Forest at Rice at Florida	W W W L W	aldi (LB) 24-17 13-11 37-7 34-21 17-24 21-0	78,534 77,197 50,000 55,457 77,158 57,918		N N N N N N
#10 #11 #11 #11 #16 #12	Captain Sept. 16 Sept. 23 Sept. 30 Oct. 7 Oct. 14 Oct. 21 Nov. 4	s: Charles Alexander (TB), Thad Indiana Wake Forest at Rice at Florida Georgia (HC) at Kentucky Ole Miss	W W W L W	aldi (LB) 24-17 13-11 37-7 34-21 17-24 21-0 30-8	78,534 77,197 50,000 55,457 77,158 57,918 73,120	ABC	N N N N N N D
#10 #11 #11 #11 #16 #12	Captain Sept. 16 Sept. 23 Sept. 30 Oct. 7 Oct. 14 Oct. 21	s: Charles Alexander (TB), Thad Indiana Wake Forest at Rice at Florida Georgia (HC) at Kentucky Ole Miss at #3 Alabama (9)	W W W L W L	aldi (LB) 24-17 13-11 37-7 34-21 17-24 21-0	78,534 77,197 50,000 55,457 77,158 57,918 73,120 76,831		N N N N N N
#10 #11 #11 #11 #16 #12 #10	Captain Sept. 16 Sept. 23 Sept. 30 Oct. 7 Oct. 14 Oct. 21 Nov. 4 Nov. 11	s: Charles Alexander (TB), Thad Indiana Wake Forest at Rice at Florida Georgia (HC) at Kentucky Ole Miss	W W W L W L	aldi (LB) 24-17 13-11 37-7 34-21 17-24 21-0 30-8 10-31 14-16	78,534 77,197 50,000 55,457 77,158 57,918 73,120 76,831 44,200	ABC	N N N N N D D
#10 #11 #11 #11 #16 #12 #10	Captain Sept. 16 Sept. 23 Sept. 30 Oct. 7 Oct. 14 Oct. 21 Nov. 4 Nov. 11 Nov. 18	s: Charles Alexander (TB), Thad Indiana Wake Forest at Rice at Rice at Florida Georgia (HC) at Kentucky Die Miss at #3 Alabama (9) at Mississippi State (20) Tulane	W W W L W U L L	aldi (LB) 24-17 13-11 37-7 34-21 17-24 21-0 30-8 10-31	78,534 77,197 50,000 55,457 77,158 57,918 73,120 76,831	ABC	N N N N N D D D
#10 #11 #11 #11 #16 #12 #10 #17	Captain Sept. 16 Sept. 23 Sept. 30 Oct. 7 Oct. 14 Oct. 21 Nov. 4 Nov. 11 Nov. 18 Nov. 25 Dec. 2	s: Charles Alexander (TB), Thad Indiana Wake Forest at Rice at Florida Georgia (HC) at Kentucky Ole Miss at #3 Alabama (9) at Mississippi State (20) Tulane Wyoming	W W U U W U L L W	aldi (LB) 24-17 13-11 37-7 34-21 17-24 21-0 30-8 10-31 14-16 40-21	78,534 77,197 50,000 55,457 77,158 57,918 73,120 76,831 44,200 75,876	ABC	N N N N D D D N
#10 #11 #11 #11 #16 #12 #10 #17	Captain Sept. 16 Sept. 23 Sept. 30 Oct. 7 Oct. 14 Oct. 21 Nov. 4 Nov. 11 Nov. 18 Nov. 25 Dec. 2	s: Charles Alexander (TB), Thad Indiana Wake Forest at Rice at Rice at Florida Georgia (HC) at Kentucky Die Miss at #3 Alabama (9) at Mississippi State (20) Tulane	W W U U W U L L W	aldi (LB) 24-17 13-11 37-7 34-21 17-24 21-0 30-8 10-31 14-16 40-21	78,534 77,197 50,000 55,457 77,158 57,918 73,120 76,831 44,200 75,876	ABC	N N N N D D D N

4	Coach I	9 rd: 7-5-0 SEC: 4-2 Charles McClendon ns: John Ed Bradley (C), Willie	-	H: 4-3 vs. Top 3 B), Rusty Browr		2	N: 1-0
	Sept. 15	at Colorado	W	44-0	46,642		D
	Sept. 22	Rice	W	47-3	74,934		N
#20	Sept. 29	#1 Southern California	L	12-17	78,322		N
#17	Oct. 6	Florida	W	20-3	73,073		N
#13	Oct. 13	at Georgia	L	14-21	61,000		D
	Oct. 20	Kentucky	W	23-19	71,296		N
	Oct. 27	#8 Florida State (HC)	L	19-24	67,197	ABC	D

Nov. 3 Nov. 10	at Ole Miss (20) #1 Alabama	W	28-24 0-3	45,548]
Nov. 10	Mississippi State	W	21-3	69,454		י ו
Nov. 17	at #18 Tulane	L	13-24	73.496	ABC	י [
	vi - Orlando, Fla.	L	13-64	13,490	ADC	
Dec. 22	Wake Forest	W	34-10	38,666	Mizlou	ı
198	20			,		
Reco	rd: 7-4-0 SEC: 4	1-2-0	H: 5-1	A: 2	-3 N:	0-0
	Jerry Stovall ins: Hokie Gajan (FB), Lymar	n White (O		o 25: 1-3		
Sept. 6	#13 Florida State	L	0-16	77,535		1
Sept. 13	Kansas State	W	21-0	75,405		1
Sept. 20	Colorado	W	23-20	74,999		1
Sept. 27	at Rice	L	7-17	41,000		1
Oct. 4	at #19 Florida	W	24-7	59,299		
Oct. 11	Auburn (HC)	W	21-17	76,094		1
Oct. 18	at Kentucky	W	17-10	57,800		1
Nov. 1	Ole Miss	W	38-16	71,422	ABC	
Nov. 8	at #6 Alabama	L	7-28	60,210		1
Nov. 15 Nov. 22	at #19 Mississippi St. Tulane	. (20) L W	31-55 24-7	48,863 69,248		
		vv	C4-1	03,240		
198 Becc	31 ord: 3-7-1 SEC: 1	-41-1	H: 3-4	۵. г	-3-1 N:	0-0
Coach	Jerry Stovall		vs. Toj	p 25: 0-3	-3-1 N:	0-0
Sept. 5	ins: James Britt (CB), Tom #4 Alabama	L L L	7-24	78,066	ABC	1
Sept. 3	at #4 Notre Dame	L	9-27	59,075	USA	1
Sept. 12 Sept. 19	Oregon State	W	27-24	74,962	0011	1
Sept. 15	Rice	W	28-14	71,869		
Oct. 3	Florida	L	10-24	73,665		I
Oct. 10	at Auburn	L	7-19	61,000		
Oct. 17	Kentucky	W	24-10	69,169		
Oct. 24	#20 Florida State (HC) L	14-38	74,816		
Oct. 31	at Ole Miss (20)	Т	27-27	46,324		
Nov. 14	Mississippi State	L	9-17	71,303		I
Nov. 28	at Tulane	L	7-48	71,546		
Sept. 18 Sept. 25	Oregon State Rice	W	52-13	75,040		1
Oct. 2	at #4 Florida					
0 Oct 0		W	24-13	73,152		
	Tennessee	T	24-24	73,152 77,448		1
6 Oct. 16	Tennessee at Kentucky	T	24-24 34-10	73,152 77,448 55,107	TigerVision	
Oct. 16 Oct. 23	Tennessee at Kentucky South Carolina (HC)	T W W	24-24 34-10 14-6	73,152 77,448 55,107 78,944	TigerVision	
Oct. 16 Oct. 23 Oct. 30	Tennessee at Kentucky South Carolina (HC) Ole Miss	T	24-24 34-10 14-6 45-8	73,152 77,448 55,107 78,944 74,404	TigerVision	
Oct. 16 Oct. 23 Oct. 30	Tennessee at Kentucky South Carolina (HC)	T W W W	24-24 34-10 14-6	73,152 77,448 55,107 78,944 74,404 77,230	0	
0ct. 16 0ct. 23 0ct. 30 Nov. 6 Nov. 13	Tennessee at Kentucky South Carolina (HC) Ole Miss at #8 Alabama (9)	T W W W W	24-24 34-10 14-6 45-8 20-10	73,152 77,448 55,107 78,944 74,404	TigerVision TigerVision	
 Oct. 16 Oct. 23 Oct. 30 Nov. 6 Nov. 13 	Tennessee at Kentucky South Carolina (HC) Ole Miss at #8 Alabama (9) at Mississippi State	T W W W W L	24-24 34-10 14-6 45-8 20-10 24-27	73,152 77,448 55,107 78,944 74,404 77,230 31,556	TigerVision TigerVision ABC	
 Oct. 16 Oct. 23 Oct. 30 Nov. 6 Nov. 13 Nov. 20 Nov. 27 Ange Bowl 	Tennessee at Kentucky South Carolina (HC) Die Miss at #8 Alabama (9) at Mississippi State #7 Florida State Tulane Miami, Fla.	T W W W U L L	24-24 34-10 14-6 45-8 20-10 24-27 55-21 28-31	73,152 77,448 55,107 78,944 74,404 77,230 31,556 76,637 76,114	TigerVision TigerVision ABC TigerVision TigerVision	
 Oct. 16 Oct. 23 Oct. 30 Nov. 6 Nov. 13 Nov. 20 Nov. 27 Ange Bowl 	Tennessee at Kentucky South Carolina (HC) Ole Miss at #8 Alabama (9) at Mississippi State #7 Florida State Tulane	T W W W W L W	24-24 34-10 14-6 45-8 20-10 24-27 55-21	73,152 77,448 55,107 78,944 74,404 77,230 31,556 76,637	TigerVision TigerVision ABC TigerVision	
 Oct. 16 Oct. 23 Oct. 30 Nov. 6 Nov. 13 Nov. 20 Nov. 27 ange Bowl - Dec. 1 	Tennessee at Kentucky South Carolina (HC) Ole Miss at #8 Alabama (9) at Mississippi State #7 Florida State Tulane Miami, Fla. #3 Nebraska	T W W U U L L	24-24 34-10 14-6 45-8 20-10 24-27 55-21 28-31 20-21	73,152 77,448 55,107 78,944 74,404 74,404 31,556 76,637 76,114 54,407	TigerVision TigerVision ABC TigerVision TigerVision NBC	
Oct. 16 Oct. 23 Oct. 30 Nov. 6 Nov. 13 Nov. 20 Nov. 27 ange Bowl Dec. 1 Exercise Recoal	Tennessee at Kentucky South Carolina (HC) Die Miss at #8 Alabama (9) at Mississippi State #7 Florida State Tulane Miami, Fla. #3 Nebraska B83 cord: 47-0 SEC: C ch Jerry Stovall	W W W U L L L	24-24 34-10 14-6 45-8 20-10 24-27 55-21 28-31 20-21 H: 2-5 vs. Toj	73,152 77,448 55,107 78,944 74,404 77,230 31,556 76,637 76,114	TigerVision TigerVision ABC TigerVision TigerVision NBC	
Oct. 16 Oct. 23 Oct. 30 Nov. 6 Nov. 13 Nov. 20 Nov. 27 nge Bowl - Dec. 1 Exc. 1 Exc. 1	Tennessee at Kentucky South Carolina (HC) Ole Miss at #8 Alabama (9) at Mississippi State #7 Florida State Tulane Miami, Fla. #3 Nebraska B83 cord: 4-7-0 SEC: C	W W W U L L L	24-24 34-10 14-6 45-8 20-10 24-27 55-21 28-31 20-21 H: 2-5 vs. Toj	73,152 77,448 55,107 78,944 74,404 77,230 31,556 76,637 76,114 54,407 A: 2	TigerVision TigerVision ABC TigerVision TigerVision NBC	0-0
Oct. 16 Oct. 23 Oct. 30 Nov. 6 Nov. 13 Nov. 20 Nov. 27 nge Bowl - Dec. 1 Exc. 1 Exc. 1	Tennessee at Kentucky South Carolina (HC) Ole Miss at #8 Alabama (9) at Mississippi State #7 Florida State Tulane Miami, Fla. #3 Nebraska 883 cord: 4-7-0 SEC: C h Jarry Stovall tains: John Fritchie (ILB), M	T W W W L L L L	24-24 34-10 14-6 45-8 20-10 24-27 55-21 28-31 20-21 H: 2-5 vs. Toj rell (C)	73,152 77,448 55,107 78,944 74,404 77,230 31,556 76,637 76,114 54,407 A: 2 p 25: 12-3	TigerVision TigerVision ABC TigerVision TigerVision NBC	0-0
 Oct. 16 Oct. 23 Oct. 30 Nov. 6 Nov. 13 Nov. 20 Nov. 27 ngg Bowl - Dec. 1 Isg Re Coag Coag Sept. 10 	Tennessee at Kentucky South Carolina (HC) Ole Miss at #8 Alabama (9) at Mississippi State #7 Florida State Tulane Miami, Fla. #3 Nebraska B83 cord: 4-7-0 SEC: C ch Jerry Stovall tains: John Fritchie (ILB), M #12 Florida State	T W W W L L L L L L L	24-24 34-10 14-6 45-8 20-10 24-27 55-21 28-31 20-21 H: 2-5 vs. Top rell (C) 35-40	73,152 77,448 55,107 78,944 74,404 77,230 31,556 76,637 76,114 54,407 A: 2 0 25: 12-3 79,665	TigerVision TigerVision ABC TigerVision TigerVision NBC -2 N: ABC	1 1 1 1 1 1 1 1 1 1 1 1 1 1 1 1 1 1 1
 Oct. 16 Oct. 23 Oct. 30 Nov. 6 Nov. 13 Nov. 27 noge Bowl - Dec. 1 Sept. 17 Sept. 17 Sept. 24 	Tennessee at Kentucky South Carolina (HC) Ole Miss at #8 Alabama (9) at Mississippi State #7 Florida State Tulane Miami, Fla. #3 Nebraska B83 cord: 4-7-0 SEC: C ch Jarry Stavall tains: John Fritchie (ILB), M #12 Florida State at Rice	T W W W L L L L L L L L L U D-6-0	24-24 34-10 14-6 45-8 20-10 24-27 55-21 28-31 20-21 H: 2-5 vs. Top rell (C) 35-40 24-10	73,152 77,448 55,107 78,944 74,404 74,404 31,556 76,637 76,114 54,407 A: 2 9 25: 12-3 79,665 34,000	TigerVision TigerVision ABC TigerVision NBC -2 N: ABC TigerVision	0-0
 Oct. 16 Oct. 23 Oct. 30 Nov. 6 Nov. 13 Nov. 27 noge Bowl - Dec. 1 Sept. 17 Sept. 17 Sept. 24 	Tennessee at Kentucky South Carolina (HC) Ole Miss at #8 Alabama (9) at Mississippi State #7 Florida State Tulane Miami, Fla. #3 Nebraska B83 Cord: 4-7-0 SEC: C ch Jerry Stovall tains: John Fritchie (ILB), N #12 Florida State at Rice #9 Washington	T W W W L L L L L L L L L L U C C C C C C C C C	24-24 34-10 14-6 45-8 20-10 24-27 55-21 28-31 20-21 H: 2-5 ves. Top rell (C) 35-40 24-10 40-14	73,152 77,448 55,107 78,944 74,404 77,230 31,556 76,637 76,114 54,407 6 ,407 6 ,407 7 ,4,407 7 ,4,404 79,665 34,000 82,390	TigerVision TigerVision ABC TigerVision NBC -2 N: ABC TigerVision TigerVision	0-0
 Oct. 16 Oct. 23 Oct. 30 Nov. 3 Nov. 20 Nov. 27 nge Bowl - Dec. 1 Isoperative for the second se	Tennessee at Kentucky South Carolina (HC) Ole Miss at #8 Alabama (9) at Mississippi State #7 Florida State Tulane Miami, Fla. #3 Nebraska B83 cord: 4-7-0 SEC: C ch Jerry Stovall tains: John Fritchie (ILB), M #12 Florida State at Rice #9 Washington #12 Florida at Tennessee Kentucky (HC)	T W W U U U U U U U U U U U U U U U U U	24-24 34-10 14-6 45-8 20-10 24-27 55-21 28-31 20-21 H: 2-5 vs. Top rell (C) 35-40 24-10 40-14 17-31 6-20 13-21	73,152 77,448 55,107 78,944 74,404 77,230 31,556 76,637 76,114 54,407 A: 2 9 25: 12-3 79,665 34,000 82,390 82,390 78,616 94,497 77,765	TigerVision TigerVision ABC TigerVision TigerVision NBC -2 N: ABC TigerVision TigerVision TigerVision TBS TigerVision	0-0
 Oct. 16 Oct. 23 Oct. 30 Nov. 30 Nov. 20 Nov. 27 nge Bowl - Dec. 1 If Re Coa Cap Sept. 10 Sept. 17 Sept. 24 Oct. 1 Oct. 1 Oct. 1 Oct. 12 Oct. 22 	Tennessee at Kentucky South Carolina (HC) Ole Miss at #8 Alabama (S) at #8 Alabama (S) at Mississippi State #7 Florida State Tulane Miami, Fla. #3 Nebraska B83 cord: 4-7-0 SEC: C ch Jery Stavall tains: John Fritchie (ILB), M #12 Florida State at Rice #9 Washington #12 Florida at Tennessee Kentucky (HC) South Carolina	T W W U U U U U U U U U U U U U U U U U	24-24 34-10 14-6 45-8 20-10 24-27 55-21 28-31 20-21 H: 2-5 v.s. Top rell (C) 35-40 24-10 40-14 17-31 6-20 13-21 20-6	73,152 77,448 55,107 78,944 74,404 31,556 76,637 76,114 54,407 A: 2 9 25: 12-3 79,665 34,000 82,390 78,616 94,497 77,765 71,951	TigerVision TigerVision ABC TigerVision NBC -2 N: ABC TigerVision TigerVision TigerVision TigerVision TigerVision TigerVision	0-0
 Oct. 16 Oct. 23 Oct. 30 Nov. 33 Nov. 6 Nov. 20 Nov. 27 ange Bowl - Dec. 1 Tespt. 1 Sept. 10 Sept. 11 Sept. 24 Oct. 15 Oct. 15 Oct. 22 Oct. 22 Oct. 22 Oct. 29 	Tennessee at Kentucky South Carolina (HC) Ole Miss at #8 Alabama (9) at Mississippi State #7 Florida State Tulane Miami, Fla. #3 Nebraska B83 cord: 4-7-0 SEC: C ch Jarry Stavall tains: John Fritchie (ILB), M #12 Florida State at Rice #9 Washington #12 Florida at Tennessee Kentucky (HC) South Carolina at Ole Miss (20)	T W W U U U U U U U U U U U U U U U U U	24-24 34-10 14-6 45-8 20-10 24-27 55-21 28-31 20-21 H: 2-5 vs. To rell (C) 35-40 24-10 40-14 17-31 6-20 13-21 20-6 24-27	73,152 77,448 55,107 78,944 74,404 77,230 31,556 76,637 76,114 54,407 625: 12-3 79,665 34,000 82,390 78,616 94,497 77,765 71,951 49,383	TigerVision TigerVision ABC TigerVision NBC -2 N: ABC TigerVision TigerVision TigerVision TigerVision TigerVision TigerVision TigerVision	1 1 1 1 1 1 1 1 1 1 1 1 1 1 1 1 1 1 1
 Oct. 16 Oct. 23 Oct. 30 Nov. 30 Nov. 6 Nov. 13 Nov. 27 ange Bowl - Dec. 1 Test 1 Sept. 17 Sept. 17 Sept. 17 Sept. 17 Sept. 15 Oct. 29 Nov. 5 	Tennessee at Kentucky South Carolina (HC) Ole Miss at #8 Alabama (9) at Mississippi State #7 Florida State Tulane Miami, Fla. #3 Nebraska 083 Cord: 4-7-0 SEC: C dr Jerry Stavall tains: John Fritchie (ILB), M #12 Florida State at Rice #9 Washington #12 Florida at Tennessee Kentucky (HC) South Carolina at Ole Miss (20) #19 Alabama	T W W W U U U U U U U U U U U U U U U U	24-24 34-10 14-6 20-10 24-27 55-21 28-31 20-21 H: 2-5 vs. Toj rell (C) 35-40 24-10 35-40 24-10 13-21 20-6 24-27 26-32	73,152 77,448 55,107 78,944 74,404 77,230 31,556 76,637 76,114 54,407 A: 2 25: 12-3 79,665 34,000 82,390 78,616 94,497 77,765 71,951 49,383 70,606	TigerVision TigerVision ABC TigerVision NBC -2 N: ABC TigerVision TigerVision TigerVision TigerVision TigerVision TigerVision ABC	1 1 1 1 1 1 1 1 1 1 1 1 1 1 1 1 1 1 1
 Oct. 16 Oct. 23 Oct. 23 Oct. 30 Nov. 3 Nov. 6 Nov. 20 Nov. 27 ange Bowl - 3 Boct. 1 Terror 1 Sept. 10 Sept. 17 Sept. 24 Oct. 8 Oct. 15 Oct. 29 Nov. 22 Nov. 22 Nov. 23 Nov. 24 Nov. 25 Nov. 12 	Tennessee at Kentucky South Carolina (HC) Ole Miss at #8 Alabama (9) at Mississippi State #7 Florida State Tulane Miami, Fla. #3 Nebraska 88 80 80 80 80 80 80 80 81 81 81 81 81 81 81 81 81 81 81 81 81	T W W W U U U U U U U U U U U U U U U U	24-24 34-10 14-6 45-8 20-10 24-27 55-21 28-31 20-21 H: 2-5 vs. To rell (C) 35-40 24-10 40-14 17-31 6-20 13-21 20-6 24-27 26-32 26-45	73,152 77,448 55,107 78,944 74,404 77,230 31,556 76,637 76,114 54,407 A: 2 9 25: 12-3 79,665 34,000 82,390 78,616 94,497 77,765 71,951 49,383 70,606 74,439	TigerVision TigerVision ABC TigerVision NBC 	1 1 1 1 1 1 1 1 1 1 1 1 1 1 1 1 1 1 1
 Oct. 23 Oct. 30 Nov. 6 Nov. 13 Nov. 27 ange Bowl - bowl - bowl - bowl - bowl - cap Bowl - 	Tennessee at Kentucky South Carolina (HC) Ole Miss at #8 Alabama (S) at #8 Alabama (S) at Mississippi State Tulane Miami, Fla. #3 Nebraska B83 cord: 4-7-0 SEC: C ch Jery Stavall tains: John Fritchie (ILB), M #12 Florida State at Rice #9 Washington #12 Florida at Tennessee Kentucky (HC) South Carolina at Ole Miss (20) #19 Alabama Mississippi State at Tulane	T W W W U U U U U U U U U U U U U U U U	24-24 34-10 14-6 20-10 24-27 55-21 28-31 20-21 H: 2-5 vs. Toj rell (C) 35-40 24-10 35-40 24-10 13-21 20-6 24-27 26-32	73,152 77,448 55,107 78,944 74,404 77,230 31,556 76,637 76,114 54,407 A: 2 25: 12-3 79,665 34,000 82,390 78,616 94,497 77,765 71,951 49,383 70,606	TigerVision TigerVision ABC TigerVision NBC -2 N: ABC TigerVision TigerVision TigerVision TigerVision TigerVision TigerVision ABC	1 1 1 1 1 1 1 1 1 1 1 1 1 1 1 1 1 1 1
0ct. 16 0ct. 23 0ct. 30 Nov. 23 Nov. 30 Nov. 20 Nov. 27 nge Bowl - 0ct. 1 Sept. 10 Sept. 10 Sept. 17 Sept. 24 0ct. 1 0ct. 15 0ct. 15 0ct. 22 0ct. 29 Nov. 5 Nov. 19 Nov. 19	Tennessee at Kentucky South Carolina (HC) Ole Miss at #8 Alabama (9) at #8 Alabama (9) at Mississippi State #7 Florida State Tulane Miami, Fla. #3 Nebraska 883 cord: 4-7-0 SEC: C ch Jary Stavall tains: John Fritchie (ILB), M #12 Florida State at Rice #9 Washington #12 Florida at Tennessee Kentucky (HC) South Carolina at Ole Miss (20) #19 Alabama Mississippi State at Tulane	T W W W U U U U U U U U U U U U U U U U	24-24 34-10 14-6 45-8 20-10 24-27 55-21 28-31 20-21 H: 2-5 vs. Top rell (C) 35-40 24-10 40-14 17-31 6-20 40-14 17-31 6-22 20-6 24-27 26-32 26-45 20-7	73,152 77,448 55,107 78,944 74,404 77,230 31,556 76,637 76,114 54,407 A: 2 25: 12-3 79,665 34,000 82,390 78,616 94,497 77,765 71,951 49,383 70,606 74,439 51,765	TigerVision TigerVision ABC TigerVision NBC -2 N: ABC TigerVision TigerVision TigerVision TigerVision TigerVision TigerVision TigerVision TigerVision TigerVision TigerVision TigerVision	
 Oct. 16 Oct. 23 Oct. 23 Oct. 30 Nov. 30 Nov. 23 Nov. 20 Nov. 27 nge Bowl - Dec. 1 If Re Cas Cas Sept. 10 Sept. 17 Sept. 24 Oct. 10 Sept. 24 Oct. 15 Oct. 29 Nov. 5 Nov. 5 Nov. 5 Nov. 5 Nov. 5 Nov. 19 If Re Cas Nov. 19 	Tennessee at Kentucky South Carolina (HC) Ole Miss at #8 Alabama (9) at Mississippi State #7 Florida State Tulane Miami, Fla. #3 Nebraska B83 cord: 47-0 SEC: C ch Jery Stovall tains: John Fritchie (ILB), M #12 Florida State at Rice #9 Washington #12 Florida at Tennessee Kentucky (HC) South Carolina at Ole Miss (20) #19 Alabama Mississippi State at Tulane B84 cord: 8-3-1 SEC: 4	T W W W U U U U U U U U U U U U U U U U	24-24 34-10 14-6 45-8 20-10 24-27 55-21 28-31 20-21 H: 2-5 vs. Top rell (C) 35-40 24-10 40-14 17-31 6-20 13-21 20-6 24-27 26-32 20-6 24-27 26-34 20-2 26-4 20-2 26-2 20-6 20-2 20-6 20-2 20-6 20-2 20-7 20-6 20-2 20-7 20-6 20-7	73,152 77,448 55,107 78,944 74,404 77,230 31,556 76,637 76,114 54,407 A: 2 25: 12-3 79,665 34,000 82,390 82,390 82,390 82,390 78,616 94,497 77,765 71,951 49,383 70,606 74,439 51,765 A: 2 0 25: 2-1	TigerVision TigerVision ABC TigerVision NBC -2 N: ABC TigerVision TigerVision TigerVision TigerVision TigerVision TigerVision TigerVision TigerVision TigerVision TigerVision TigerVision	0-0
Oct. 16 Oct. 23 Oct. 30 Nov. 30 Nov. 20 Nov. 20 Nov. 20 Igg Bowl - Dec. 1 Igg Bowl - Sept. 10 Sept. 17 Sept. 17 Sept. 17 Sept. 17 Sept. 17 Oct. 1 Oct. 15 Oct. 29 Nov. 5 Nov. 12 Nov. 12 Nov. 12 Sept Sept Sept Sept Sept Oct. 15 Oct. 29 Nov. 12 Nov. 12 Nov. 12 Now Sept	Tennessee at Kentucky South Carolina (HC) Ole Miss at #8 Alabama (9) at #8 Alabama (9) at Mississippi State #7 Florida State Tulane Miami, Fla. #3 Nebraska 883 Cord: 47-0 SEC: C ch Jery Stovall tains: John Fritchie (ILB), M #12 Florida State at Rice #3 Washington #12 Florida at Tennessee Kentucky (HC) South Carolina at Ole Miss (20) #19 Alabama Mississippi State at Tulane 884 Sord: 8-3-1 SEC: 4 b Bill Amsparger tains: Gregg Dubroc (0LB), I	T W W W U U U U U U U U U U U U U U U U	24-24 34-10 14-6 45-8 20-10 24-27 55-21 28-31 20-21 H: 2-5 v.s. Top rell (C) 35-40 24-10 40-14 17-31 6-20 13-21 20-6 24-27 26-32 26-45 20-7 H: 5-1 v.s. Top optimized and the second	73,152 77,448 55,107 78,944 74,404 77,230 31,556 76,637 76,114 54,407 625:12-3 79,665 34,000 82,390 78,616 94,497 77,765 71,951 49,383 70,606 74,439 51,765 6 ,65 82,200 74,439 51,765 7 ,65 74,439 51,765	TigerVision TigerVision ABC TigerVision NBC -2 N: ABC TigerVision TigerVision TigerVision TigerVision TigerVision TigerVision TigerVision TigerVision TigerVision TigerVision ABC TigerVision TigerVision TigerVision TigerVision TigerVision TigerVision TigerVision TigerVision TigerVision TigerVision TigerVision	0-0
Oct. 16 Oct. 23 Oct. 30 Nov. 30 Nov. 20 Nov. 20 Nov. 20 Sept. 10 Sept. 10 Sept. 10 Sept. 17 Sept. 24 Oct. 1 Oct. 12 Nov. 12 Nov. 19 Sept. 10 Sept. 18	Tennessee at Kentucky South Carolina (HC) Ole Miss at #8 Alabama (9) at Mississippi State #7 Florida State Tulane Miami, Fla. #3 Nebraska 083 cord: 4-7-0 SEC: C dh Jarry Stavall tains: John Fritchie (ILB), M #12 Florida State at Rice #9 Washington #12 Florida at Tennessee Kentucky (HC) South Carolina at Ole Miss (20) #19 Alabama Mississippi State at Tulane 84 cord: 8-9-1 SEC: 4 ch Bill Amsparger	T W W W U U U U U U U U U U U U U U U U	24-24 34-10 14-6 20-10 24-27 55-21 28-31 20-21 H: 2-5 vs. Toj rell (C) 35-40 24-10 35-40 24-10 35-40 24-10 13-21 20-6 24-27 26-32 26-45 20-7 H: 5-1 vs. Toj ley (FS), Keyi 21-21	73,152 77,448 55,107 78,944 74,404 77,230 31,556 76,637 76,114 54,407 A: 2 25: 12-3 79,665 34,000 82,390 78,616 94,497 77,765 71,951 49,383 70,606 74,439 51,765 A: 2 0 25: 21 1 alagford (06), 70,197	TigerVision TigerVision ABC TigerVision NBC -2 N: ABC -2 N: ABC TigerVision TigerVision TigerVision TigerVision TigerVision TigerVision TigerVision TigerVision ABC TigerVision TigerVision ABC TigerVision	
3 Oct. 16 4 Oct. 23 3 Oct. 30 Nov. 4 Nov. 6 Nov. 13 Nov. 20 Nov. 20 Nov. 21 ange Bowl - 3 Dec. 1 3 Dec. 1 3 Sept. 10 Sept. 10 Sept. 17 Sept. 15 Oct. 8 Oct. 15 Oct. 29 Nov. 12 Nov. 12 Nov. 12 Nov. 12 Nov. 12 Nov. 12 Nov. 12 Sept. 13	Tennessee at Kentucky South Carolina (HC) Ole Miss at #8 Alabama (9) at Mississippi State #7 Florida State Tulane Miami, Fla. #3 Nebraska 883 BB3 cord: 4-7-0 SEC: C ord: 4-7-0 SEC: C harvy Stowall tains: John Fritchie (ILB), M #12 Florida State at Tennessee Kentucky (HC) South Carolina at Ole Miss (20) #19 Alabama Mississippi State at Tulane Nississippi State at Tulane 84 cord: 8-3-1 SEC: 4 ch Bill Amsparger tains: Gregg Dubroc (0LB), I at Florida Wichita State	T W W W U U U U U U U U U U U U U U U U	24-24 34-10 14-6 45-8 20-10 24-27 55-21 28-31 20-21 40-24 20-21 35-40 24-27 35-40 24-10 40-14 17-31 6-20 13-21 20-6 13-21 20-6 24-27 26-32 26-45 20-7 H: 5-1 vs. Toj ley (FS), Kevi 21-21 47-7	73,152 77,448 55,107 78,944 74,404 77,230 31,556 76,637 76,114 54,407 A: 2 25: 12-3 79,665 34,000 82,390 78,616 94,497 77,765 71,951 49,383 70,606 74,439 51,765 A: 2 0 ,252 21 n Langford (06), 70,107 78,026	TigerVision TigerVision ABC TigerVision NBC -2 N: ABC TigerVision TigerVision TigerVision TigerVision TigerVision ABC TigerVision ABC TigerVision ABC TigerVision ABC TigerVision ABC TigerVision TigerVision TigerVision TBS	0-0 (QB) (QB) (QB) (QB)
 Oct. 16 Oct. 23 Oct. 23 Oct. 30 Nov. 30 Nov. 23 Nov. 20 Nov. 27 nge Bowl - Dec. 1 Sept. 10 Sept. 15 Oct. 29 Nov. 12 Nov. 12 Nov. 12 Sept. 8 Sept. 8 Sept. 24 	Tennessee at Kentucky South Carolina (HC) Ole Miss at #8 Alabama (9) at Mississippi State #7 Florida State Tulane Miami, Fla. #3 Nebraska 883 Cord: 4-7-0 SEC: C herry Stovall tains: John Fritchie (ILB), M #12 Florida State at Rice #9 Washington #12 Florida at Tennessee Kentucky (HC) South Carolina at Ole Miss (20) #13 Alabama Mississippi State at Tulane 884 Sord: 8-3-1 SEC: 4 ch Bill Amsparger tains: Gregg Dubrec (OLB), I at Florida	T W W W U U U U U U U U U U U U U U U U	24-24 34-10 14-6 45-8 20-10 24-27 55-21 28-31 20-21 H: 2-5 vs. Toj rell (C) 35-40 24-10 40-14 24-10 13-21 20-6 24-27 26-32 26-32 26-45 20-7 H: 5-1 vs. Toj olygu (FS), Kevi 21-21 47-7 27-26	73,152 77,448 55,107 78,944 74,404 77,230 31,556 76,637 76,114 54,407 A: 2 p 25: 12-3 79,665 34,000 82,390 78,616 94,497 77,765 71,951 49,383 70,606 74,439 51,765 1,951 49,383 70,606 74,439 51,765 25: 2-1 h Langford (06) , 70,197 78,026 78,052	TigerVision TigerVision ABC TigerVision NBC K2 N: ABC TigerVision TigerVision TigerVision TigerVision TigerVision TigerVision TigerVision TigerVision ABC TigerVision TigerVision TigerVision TigerVision TigerVision TigerVision TBS	[1 1 1 1 1 1 1 1 1 1 1 1 1 1 1 1 1 1 1
Oct. 16 Oct. 23 Oct. 30 Nov. 3 Nov. 20 Nov. 20 Nov. 20 Iteration Dec. 1 Iteration Sept. 10 Sept. 17 Sept. 24 Oct. 15 Oct. 22 Oct. 29 Nov. 5 Nov. 19 Sept. 15	Tennessee at Kentucky South Carolina (HC) Ole Miss at #8 Alabama (9) at #8 Alabama (9) at Mississippi State #7 Florida State Tulane Miami, Fla. #3 Nebraska 883 cord: 47-0 SEC: C ch Jery Stovall tains: John Fritchie (ILB), M #12 Florida State at Rice #9 Washington #12 Florida at Tennessee Kentucky (HC) South Carolina at Tennessee Kentucky (HC) South Carolina South Carolina At Tennessee Kentucky (HC) South	T W W W U U U U U U U U U U U U U U U U	24-24 34-10 14-6 45-8 20-10 24-27 55-21 28-31 20-21 H: 2-5 vs. Toj rell (C) 35-40 24-20 13-21 20-6 24-27 26-32 26-45 20-7 H: 5-1 vs. Toj løy (F3), Kevi 21-21 47-7 47-7 27-26 23-3	73,152 77,448 55,107 78,944 74,404 77,230 31,556 76,637 76,114 54,407 A: 2 p 25: 12-3 79,665 34,000 82,390 78,616 94,497 77,765 71,951 49,383 70,606 74,439 51,765 b 25: 2-1 n Langford (06) , 70,197 78,026 78,052 6 0,128	TigerVision TigerVision ABC TigerVision NBC -2 N: ABC TigerVision TigerVision TigerVision TigerVision TigerVision TigerVision TigerVision TBS -1-1 N: Jeff Wickersham TBS TigerVision TigerVision	1 1 1 1 1 1 1 1 1 1 1 1 1 1 1 1 1 1 1
Oct. 16 Oct. 23 Oct. 30 Nov. 30 Nov. 20 Nov. 20 Image Bount - Dec. 1 Image Bount - Dec. 1 Image Bount - Sept. 10 Sept. 17 Sept. 24 Oct. 1 Oct. 15 Oct. 29 Nov. 5 Nov. 12 Nov. 12 Nov. 12 Sept. 15 Sept. 22 Sept. 23 Sept. 24 Sept. 24 Sept. 27 Sept. 28 Sept. 13	Tennessee at Kentucky South Carolina (HC) Ole Miss at #8 Alabama (9) at Mississippi State #7 Florida State Tulane Miami, Fla. #3 Nebraska B83 cord: 47-0 SEC: C ch Jerry Stovall tains: John Fritchie (ILB), M #12 Florida State at Rice #9 Washington #12 Florida at Tennessee Kentucky (HC) South Carolina at Ole Miss (20) #19 Alabama Mississippi State at Tulane B84 cord: 8-3-1 SEC: 4 b Bill Amsparger tains: Gregg Dubroc (0LB), I at Florida Wichita State Arizona at #15 S. California Vanderbilt (HC)	T W W W U U U U U U U U U U U U U U U U	24-24 34-10 14-6 45-8 20-10 24-27 55-21 28-31 20-21 H: 2-5 vs. Top rell (C) 35-40 24-10 40-14 17-31 6-20 13-21 20-6 24-27 26-32 26-45 20-7 H: 5-1 vs. Top lay (FS), Kevi 21-21 47-7 27-26 23-3 34-27	73,152 77,448 55,107 78,944 74,404 77,230 31,556 76,637 76,114 54,407 625:12-3 79,665 34,000 82,390 78,616 94,497 77,765 71,951 49,383 70,606 74,439 51,765 51,765 60,128 78,052 60,128 78,053	TigerVision TigerVision ABC TigerVision NBC -2 N: ABC TigerVision TigerVision TigerVision TigerVision TigerVision TigerVision TigerVision TigerVision TBS -1-1 N: Jeff Wickersham TBS TigerVision TigerVision	
 Oct. 16 Oct. 23 Oct. 23 Oct. 30 Nov. 30 Nov. 23 Nov. 20 Nov. 27 nge Bowl - Dec. 1 Sept. 10 Sept. 15 Oct. 29 Nov. 12 Nov. 12 Nov. 12 Sept. 8 Sept. 8 Sept. 24 	Tennessee at Kentucky South Carolina (HC) Ole Miss at #8 Alabama (9) at #8 Alabama (9) at Mississippi State #7 Florida State Tulane Miami, Fla. #3 Nebraska 883 cord: 47-0 SEC: C ch Jery Stovall tains: John Fritchie (ILB), M #12 Florida State at Rice #9 Washington #12 Florida at Tennessee Kentucky (HC) South Carolina at Tennessee Kentucky (HC) South Carolina South Carolina At Tennessee Kentucky (HC) South	T W W W U U U U U U U U U U U U U U U U	24-24 34-10 14-6 45-8 20-10 24-27 55-21 28-31 20-21 H: 2-5 vs. Toj rell (C) 35-40 24-20 13-21 20-6 24-27 26-32 26-45 20-7 H: 5-1 vs. Toj løy (F3), Kevi 21-21 47-7 47-7 27-26 23-3	73,152 77,448 55,107 78,944 74,404 77,230 31,556 76,637 76,114 54,407 A: 2 p 25: 12-3 79,665 34,000 82,390 78,616 94,497 77,765 71,951 49,383 70,606 74,439 51,765 b 25: 2-1 n Langford (06) , 70,197 78,026 78,052 6 0,128	TigerVision TigerVision ABC TigerVision NBC -2 N: ABC TigerVision TigerVision TigerVision TigerVision TigerVision TigerVision TigerVision TBS -1-1 N: Jeff Wickersham TBS TigerVision TigerVision	1 1 1 1 1 1 1 1 1 1 1 1 1 1 1 1 1 1 1

32-29

77,649

TigerVision

Ν

#15 Nov. 3

Ole Miss

HISTORY / Year-by-Year Results

	Nov.		at Alabama (S		W	16-14	74,301		D
9	Nov.		at Mississipp	i State	L	14-16	30,556	TigerVision	D
	Nov.		Tulane	_	W	33-15	77,983	TigerVision	Ν
iug 11	Jan.		ew Orleans, L a #5 Nebraska	a.	L	10-28	75,608	ABC	Ν
	Jarl.	-	o nourdand		-	10 LU	,	100	IN
	9	198	35						
38			rd: 9-2-1	SEC: 4-1-1		H: 4-1-		-0 N: C)-1
÷,	Rin		Bill Arnsparger	(10) 5 ::			o 25: 0-1-1	1/ 1 Marin	
+1.0	Cert		ins: Shawn Burks						
‡12 ‡9	Sept.		at North Caro Colorado Stat		W	23-13 17-3	50,866 78,491	TigerVision TigerVision	
+9 ‡8	Oct.		#11 Florida	6	L	0-20	78,491	TigerVision	N
	Oct.		at Vanderbilt		W	49-7	40,962	TigerVision	N
#17	Oct.		Kentucky (HC	1	W	10-0	78,562	ESPN	N
#16			at Ole Miss (2		W	14-0	45,000	TBS	D
#15	Nov.	9	#20 Alabama		Т	14-14	76,772	ABC	D
#19	Nov.	16	Mississippi St	ate	W	17-15	76,099	TigerVision	Ν
#17			at Notre Dam	e	W	10-7	59,075	USA	D
#13			at Tulane		W	31-19	64,194	TigerVision	N
	Dec.		East Carolina	_	W	35-15	65,660	TigerVision	Ν
	-		Nemphis, Ten	n.		7-91	/10.100	Kota	N
+15	Dec.	21	Baylor		L	7-21	40,186	Katz	Ν
	100 (0	198	36						
C.P.	1		CHAMPIONS						
1			rd: 9-3-0	SEC: 5-1-0	1	H: 5-2	A: 4	-0 N:C)-1
1	N.	Coach	Bill Arnsparger			vs. To	o 25: 2-1		
+1//			ins: Eric Andolse						
‡14 ‡8	Sept.		#7 Texas A&M Miami (Ohio)		W	35-17	79,113	ESPN Tigor/Vicion	N
	Sept. Oct.		Miami (Uhio) at Florida		W	12-21 28-17	75,777 74,221	TigerVision TigerVision	
#18 #16			Georgia		W	28-17	78,252	TigerVision	N
#12			at Kentucky		W	25-14	57,201	TigerVision	N
#12			North Carolina	a (HC)	W	30-3	78,301	TigerVision	N
*12 ‡12			Ole Miss	. (10)	L	19-21	77,758	ABC	
#18			at #6 Alabama	a (9)	W	14-10	75,808	ESPN	N
#12			at Mississipp			47-0	48,000	TigerVision	N
#8	Nov.		Notre Dame	(20)	W	21-19	78,197	32	N
- #5	Nov.		Tulane		W	37-17	78,131	TigerVision	N
					**				
Sug	yar Bo	wi - N	ew Orleans, L	a.	••				
	jar Bo Jan.	1 198 Reco	#6 Nebraska 87 rd: 10-1-1	a. SEC: 5-1-C	L	15-30 H: 5-1-	76,234 1 A: 4	ABC -0 N: 1	D 0
‡5	Jan.	1 198 Reco Coach Captai	#6 Nebraska 87 rd: 10-1-1 Mike Archer ins: Eric Andolse	SEC: 5-1-C < (OG), Tommy	L) Clapp	15-30 H: 5-1- vs. Toj o (DE), Wende	76,234 1 A: 4 2 25: 4-1-1 II Davis (SE), Nic	-O N: 1 ky Hazard (ILB)	-0
#5 #6	Jan.	1 198 Reco Coach Captai . 5	#6 Nebraska 87 rd: 10-1-1 Mike Archer ins: Eric Andolsel at #15 Texas A	SEC: 5-1-C < (OG), Tommy A&M	L Clapp W	15-30 H: 5-1- vs. To (DE), Wende 17-3	76,234 1 A: 4 2 25: 4-1-1 Il Davis (SE), Nici 71,292	-O N: 1 ky Hazard (ILB) ESPN	- 0 N
#5 #6 #6	Jan.	1 Reco Coach Captai . 5 . 12	#6 Nebraska 37 rd: 10-1-1 Mike Archer ins: Eric Andolsel at #15 Texas / Cal State Full	SEC: 5-1-C < (OG), Tommy A&M	L Clapp W W	15-30 H: 5-1- vs. To (DE), Wende 17-3 56-12	76,234 1 A: 4 25: 4-1-1 Il Davis (SE), Nicl 71,292 73,452	-O N: 1 ky Hazard (ILB) ESPN TigerVision	- O N
#5 #6 #6 #4	Jan. Sept. Sept. Sept.	1 Reco Coach Captai . 5 . 12 . 19	#6 Nebraska 37 rd: 10-1-1 Mike Archer ins: Eric Andolsel at #15 Texas / Cal State Full Rice	SEC: 5-1-C < (OG), Tommy A&M	L Clapp W W W	15-30 H: 5-1- vs. To (DE), Wende 17-3 56-12 49-16	76,234 1 A: 4 25: 4-1-1 II Davis (SE), Nici 71,292 73,452 73,558	-O N: 1 ky Hazard (ILB) ESPN TigerVision TigerVision	- O N N
#5 #6 #6 #4	Jan. Sept. Sept. Sept. Sept.	1 Reco Coach Captai . 5 . 12 . 19 . 26	#6 Nebraska 37 rd: 10-1-1 Mike Archer ins: Eric Andolsel at #15 Texas J Cal State Full Rice #7 Ohio State	SEC: 5-1-C < (OG), Tommy A&M	L Clapp W W W T	15-30 H: 5-1- vs. Top 0 (DE), Wende 17-3 56-12 49-16 13-13	76,234 1 A: 4 25: 4-1-1 II Davis (SE), Nicl 71,292 73,452 73,558 79,263	-O N: 1 ky Hazard (ILB) ESPN TigerVision TigerVision CBS	- O N N N D
#5 #6 #6 #4 #4	Jan. Sept. Sept. Sept. Sept. Oct.	1 Reco Coach Captai . 5 . 12 . 19 . 26 3	#6 Nebraska 37 rd: 10-1-1 Mike Archer nis: Eric Andolsel at #15 Texas / Cal State Full Rice #7 Ohio State #19 Florida	SEC: 5-1-C (OG), Tommy AGM erton	Clapp W W W T W	15-30 H: 5-1- vs. Top 0 (DE), Wende 17-3 56-12 49-16 13-13 13-10	76,234	-O N: 1 ky Hazard (ILB) ESPN TigerVision TigerVision CBS ESPN	- O N N D N
#5 #6 #4 #4 #7 #7	Jan. Sept. Sept. Sept. Sept. Oct. Oct.	1 Reco Coach Captai . 5 . 12 . 19 . 26 3 10	*6 Nebraska 37 rd: 10-1-1 Mike Archer ins: Eric Andolsel at #15 Texas , Cal State Fulli Rice #7 Ohio State #19 Florida at #16 Georgi	SEC: 5-1-C (OG), Tommy AGM erton	Clapp W W W T W W	15-30 H: 5-1- vs. To (DE), Wende 17-3 56-12 49-16 13-13 13-10 26-23	76,234	-O N: 1 ky Hazard (LLB) ESPN TigerVision TigerVision CBS ESPN ESPN	- O N N D N
#5 #6 #6 #4 #4 #7 #7 #6	Jan. Sept. Sept. Sept. Sept. Oct. Oct. Oct.	1 Reco Coach Captai . 5 . 12 . 19 . 26 3 10 17	#6 Nebraska 37 rd: 10-1-1 Mike Archer ns: Eric Andolsel at #15 Texas . Cal State Full. Rice #7 Ohio State #19 Florida at #16 Georgii Kentucky	SEC: 5-1-C k (OG), Tommy AGM erton	L Clapp W W W T W W W	15-30 H: 5-1- vs. To (DE) Wonde 17-3 56-12 49-16 13-13 13-10 26-23 34-9	76,234	-O N: 1 ky Hazard (ILB) ESPN TigerVision TigerVision CBS ESPN ESPN TBS TBS	- O N N D N
#5 #6 #6 #4 #7 #7 #6 #5	Jan. Sept. Sept. Sept. Sept. Oct. Oct. Oct.	1 Reco Coach Captai . 5 . 12 . 19 . 26 3 10 17 31	*6 Nebraska 37 rd: 10-1-1 Mike Archer ins: Eric Andolsel at #15 Texas , Cal State Fulli Rice #7 Ohio State #19 Florida at #16 Georgi	SEC: 5-1-C k (OG), Tommy AGM erton	Clapp W W W T W W	15-30 H: 5-1- vs. Toj 0 (DE), Wende 17-3 56-12 49-16 13-13 13-13 13-10 26-23 34-9 42-13	76,234	-O N: 1 ky Hazard (LLB) ESPN TigerVision TigerVision CBS ESPN ESPN	N N N D N D
#5 #6 #4 #7 #7 #6 #5 #5	Jan. Sept. Sept. Sept. Sept. Oct. Oct. Oct. Nov.	1 Reco Coach Captai . 5 . 12 . 19 . 26 3 10 17 31 7	*6 Nebraska 37 rd: 10-1-1 Mike Archer ns: Eric Andolsel at *15 Texas / Cal State Fulli Rice *7 Ohio State *19 Florida at *16 Georgi Kentucky at Ole Miss (2 *13 Alabama	SEC: 5-1-C (OG), Tommy AGM Perton Perton D)	L Clapp W W W T W W W W W W	15-30 H: 5-1- vs. To (DE) Wonde 17-3 56-12 49-16 13-13 13-10 26-23 34-9	76,234	-0 N: 1 ky Hazard (LLB) ESPN TigerVision TigerVision ESPN TBS TigerVision TigerVision	N N N D N D N N
#5 #6 #6 #4 #7 #7 #6 #5 #5 #10	Jan. Sept. Sept. Sept. Sept. Oct. Oct. Oct. Oct. Nov.	1 Reco Coach Captai . 5 . 12 . 19 . 26 3 10 17 31 7 14	*6 Nebraska 87 rd: 10-1-1 Mike Archer ns: Eric Andolsed at *15 Texas J Cal State Full Rice *7 Ohio State *19 Florida at *16 Georgi at *16 Georgi at *16 Georgi at *16 Georgi at *10 Edits (2)	SEC: 5-1-C (OG), Tommy AGM Perton Perton D)	L Clapp W W W W W W W W U U	15-30 H: 5-1- vs. To (DE), Wende 17-3 56-12 49-16 13-13 13-10 26-23 34-9 42-13 10-22	76,234	-O N: 1 ky Hazard (ILB) ESPN TigerVision TigerVision CBS ESPN ESPN ESPN TBS	- O N N D N D N N N
#5 #6 #6 #4 #7 #6 #5 #10 Gate Gate	Jan. Sept. Sept. Sept. Oct. Oct. Oct. Oct. Nov. Nov. Nov.	1 198 Reco Coacha . 5 . 12 . 19 . 26 3 10 . 26 . 3 . 27 . 19 . 26 . 3 . 7 . 19 . 26 . 19 . 26 . 19 . 27 . 19 . 26 . 19 . 26 . 19 . 26 . 19 . 26 . 19 . 27 . 19 . 26 . 19 . 27 . 19 . 26 . 19 . 27 . 19 . 26 . 19 . 27 . 19 . 26 . 3 . 19 . 27 . 19 . 26 . 3 . 19 . 27 . 19 . 26 . 3 . 7 . 19 . 27 . 19 . 26 . 3 . 7 . 19 . 27 . 19 . 26 . 3 . 7 . 19 . 27 . 19 . 27 . 19 . 27 . 19 . 27 . 19 . 26 . 3 . 7 . 19 . 27 . 19 . 27 . 19 . 27 . 19 . 27 . 19 27 	*6 Nebraska 87 rd: 10-1-1 Mike Archer ns: Eric Andolsed at *15 Texas J Cal State Full Rice *7 Ohio State *19 Florida at *16 Georgii Kentucky at Ole Miss (2 *13 Alabama Mississippi Si at Tulane cksonville, Fla	SEC: 5-1-C (0G), Tommy A&M arton a 0) 0) :ate (HC) a .	L Clapp W W W W W W W W U L W W W	15-30 H: 5-1- y. Toj 0(DE), Wendel 17-3 56-12 49-16 13-10 266-23 34-9 42-13 10-22 34-14 41-36	76,234	-0 N: 1 ky Hazerd (ILB) ESPN TigerVision ESPN ESPN TBS TigerVision TigerVision TigerVision ESPN ESPN ESPN ESPN ESPN ESPN ESPN ESPN	- O N N O O N O N N N N N N N N
ち も も も も も も も も も	Jan. Sept. Sept. Sept. Oct. Oct. Oct. Oct. Nov. Nov. Nov.	1 198 Reco Coacha . 5 . 12 . 19 . 26 3 10 . 26 . 3 . 27 . 19 . 26 . 3 . 7 . 19 . 26 . 19 . 26 . 19 . 27 . 19 . 26 . 19 . 26 . 19 . 26 . 19 . 26 . 19 . 27 . 19 . 26 . 19 . 27 . 19 . 26 . 19 . 27 . 19 . 26 . 19 . 27 . 19 . 26 . 3 . 19 . 27 . 19 . 26 . 3 . 19 . 27 . 19 . 26 . 3 . 7 . 19 . 27 . 19 . 26 . 3 . 7 . 19 . 27 . 19 . 26 . 3 . 7 . 19 . 27 . 19 . 27 . 19 . 27 . 19 . 27 . 19 . 26 . 3 . 7 . 19 . 27 . 19 . 27 . 19 . 27 . 19 . 27 . 19 27 	*6 Nebraska 77 rd: 10-1-1 Mike Archer ins: Eric Andolsel at #15 Texas / Cal State Fulli Rice *7 Ohio State *19 Florida at #16 Georgii Kentucky at Ole Miss (2 #13 Alabama Mississippi Si at Tulane	SEC: 5-1-C (0G), Tommy A&M arton a 0) 0) :ate (HC) a .	L Clapp W W W W W W W U L W	15-30 H: 5-1- vs. Toj 0(DE), Wende 17-3 56-12 49-16 13-13 13-10 26-23 34-9 42-13 10-22 34-14	76,234	-O N: 1 ky Hazard (LLB) ESPN TigerVision CBS ESPN ESPN TigerVision ESPN TigerVision ESPN	- O N N N D N D N N N N N N N N N N N N N
ち も も も も も も も も も	Jan. Sept. Sept. Sept. Oct. Oct. Oct. Oct. Nov. Nov. Nov.	1 198 Reco Coach Captai . 5 .12 . 19 . 26 3 . 26 3 . 27 . 19 . 21 . 19 . 21 . 19 . 22 . 19 . 23 . 19 . 24 . 3 . 10 . 10 . 24 . 3 . 12 . 13 . 12 . 13 . 13 . 14 . 1	*6 Nebraska 37 rd: 10-1-1 Mike Archer ins: Eric Andolsel at *15 Texas J Cal State Fulli Rice *7 Ohio State *19 Florida at *16 Georgi Kentucky at Ole Miss (2 *13 Alabama Mississippi Sl at Tulane cksonville, Fl *8 South Card	SEC: 5-1-C (0G), Tommy A&M arton a 0) 0) :ate (HC) a .	L Clapp W W W W W W W W U L W W W	15-30 H: 5-1- y. Toj 0(DE), Wendel 17-3 56-12 49-16 13-10 266-23 34-9 42-13 10-22 34-14 41-36	76,234	-0 N: 1 ky Hazerd (ILB) ESPN TigerVision ESPN ESPN TBS TigerVision TigerVision TigerVision ESPN ESPN ESPN ESPN ESPN ESPN ESPN ESPN	- O N N O O N O N N N N N N N N
ち も も も も も も も も も	Jan. Sept. Sept. Sept. Oct. Oct. Oct. Oct. Nov. Nov. Nov.	1 198 Reco Coach Coach Coach 12 12 12 12 13 17 7 14 21 14 21 14 31 7 14 21 14 31 14 21 14 31 14 21 14 31 14 31 14 31 14 31 14 31 31 14 31 31 14 31 31 31 31 31 31 31 31 31 31	*6 Nebraska 77 rd: 10-1-1 Mike Archer ins: Eric Andolse at *15 Texas / Cal State Fulli Rice *7 Ohio State *19 Florida at *16 Georgi Kentucky at Ole Miss (2 *13 Alabama Mississippi St at Tulane cksonville, Fl *8 South Card 38	SEC: 5-1-C (0G), Tommy A&M arton a 0) 0) :ate (HC) a .	L Clapp W W W W W W W W U L W W W	15-30 H: 5-1- y. Toj 0(DE), Wendel 17-3 56-12 49-16 13-10 266-23 34-9 42-13 10-22 34-14 41-36	76,234	-0 N: 1 ky Hazerd (ILB) ESPN TigerVision CBS ESPN ESPN TBS TigerVision TigerVision TigerVision	- O N N O O N O N N N N N N N N
#5 #6 #6 #4 #7 #6 #5 #10 Gate Gate	Jan. Sept. Sept. Sept. Oct. Oct. Oct. Oct. Nov. Nov. Nov.	1 198 Reco Coach Captai .5 .12 .19 .26 3 10 .7 .12 .19 .26 3 .12 .19 .26 .3 .12 .19 .26 .3 .12 .19 .26 .3 .12 .19 .26 .3 .12 .19 .26 .3 .12 .19 .26 .3 .10 .12 .19 .26 .3 .12 .19 .26 .3 .10 .12 .19 .26 .3 .10 .12 .19 .26 .3 .10 .12 .19 .26 .3 .10 .12 .19 .26 .3 .10 .12 .19 .26 .3 .10 .12 .19 .26 .3 .10 .12 .12 .12 .12 .12 .12 .12 .12	#6 Nebraska 87 rd: 10-1-1 Mike Archer ns: Eric Andolsed at #15 Texas <i>i</i> Cal State Full Rice #7 Ohio State #19 Florida at #16 Georgii Kentucky at Ole Miss (2 #13 Alabama Mississippi Si At Tulane cksonville, Fla #8 South Card 88 CHAMPIONS	SEC: 5-1-C (06), Tommy A&M arton a (0) (0) (1) (1) (1) (1) (1) (1) (1) (1) (1) (1	L Clapp W W W W W W W W U L W W W	15-30 H: 5-1- vs. Toj 0(DE), Wendel 17-3 56-12 49-16 13-10 26-23 34-9 42-13 10-22 34-14 41-36 30-13	76,234	-0 N: 1 ky Hazerd (LLB) ESPN TigerVision ESPN ESPN ESPN TBS TBS TGPVision TigerVision TigerVision CBS	-0 N N D 0 N N N N N N
#5 #6 #6 #4 #7 #6 #5 #10 Gate Gate	Jan. Sept. Sept. Sept. Oct. Oct. Oct. Oct. Nov. Nov. Nov.	1 198 Recco Coach Coach Captai 5 .12 .19 .26 3 .10 .17 31 7 14 21 .19 .19 .19 .26 .20 .20 .20 .20 .20 .20 .20 .20 .20 .20	*6 Nebraska 77 rd: 10-1-1 Mike Archer ins: Eric Andolse at *15 Texas / Cal State Fulli Rice *7 Ohio State *19 Florida at *16 Georgi Kentucky at Ole Miss (2 *13 Alabama Mississippi St at Tulane cksonville, Fl *8 South Card 38	SEC: 5-1-C (0G), Tommy A&M arton a 0) 0) :ate (HC) a .	L Clapp W W W W W W W W U L W W W	15-30 H: 5-1- vs. Top (DE), Wended 17-3 56-12 49-16 13-13 13-10 26-23 34-9 42-13 10-22 34-14 41-36 30-13 H: 5-1	76,234	-0 N: 1 ky Hazerd (LLB) ESPN TigerVision ESPN ESPN ESPN TBS TBS TGPVision TigerVision TigerVision CBS	-0 N N D 0 N N N N N N
#5 #6 #6 #4 #7 #6 #5 #10 Gate Gate	Jan. Sept. Sept. Sept. Oct. Oct. Oct. Oct. Nov. Nov. Nov.	1 198 Reco Coach Coach 19 .26 3 .12 .19 .26 3 10 .7 14 21 wl - Ja 31 198 SEC Recc Coach	*6 Nebraska *7 rd: 10-1-1 Mike Archer ins: Eric Andolsel at #15 Texas / Cal State Fulli Rice *7 Ohio State *19 Florida at #16 Georgi Kentucky at Ole Miss (2 *13 Alabama Mississippi Sl at Tulane cksonville, Fl *8 South Card 88 CHAMPIONS rd: 8-4-0 Mike Archer ins: Tommy Hods	SEC: 5-1-C (DG), Tommy ABM arton a a (D) (C) (C) (C) (C) (C) (C) (C) (C) (C) (C	L Clapp W W W W W W W U L L W W W W W	15-30 H: 5-1- vs. Top (DE), Wende 17-3 56-12 49-16 13-13 13-10 26-23 34-9 42-13 10-22 34-14 41-36 30-13 H: 5-1 vs. Top	76,234	-0 N: 1 ky Hazerd (LLB) ESPN TigerVision ESPN ESPN ESPN TBS TBS TGPVision TigerVision TigerVision CBS	-0 N N D N N N N N D
*5 *6 *6 *4 *7 *7 *7 *6 *5 *5 *10 Gate *7 *18	Jan. Sept. Sept. Sept. Sept. Sept. Oct. Oct. Oct. Oct. Oct. Nov. Nov. Nov. Dec.	1 198 Reco Coach Coach 2 19 26 3 10 17 31 7 14 21 wil - Ja 31 9 SEC Coach Captai 3 10 17 31 7 14 21 S S Coach Coa	#6 Nebraska 87 rd: 10-1-1 Mike Archer ns: Eric Andolsed at #15 Texas / Cal State Full Rice #7 Ohio State #19 Florida at #16 Georgii Kentucky at Ole Miss (2 #13 Alabama Mississippi Si at Tulane cksonville, Fl/ #8 South Card 88 CHAMPIONS ord: 8-4-0 Mike Archer ins: Tommy Hodsk #10 Texas A6	SEC: 5-1-C (DG), Tommy ABM arton a a (D) (C) (C) (C) (C) (C) (C) (C) (C) (C) (C	L Clapp W W W W W W W W W W W W W W W W W W	15-30 H: 5-1- vs. Toj (DE), Wendel 17-3 56-12 49-16 13-10 26-23 34-9 42-13 10-22 34-14 41-36 30-13 H: 5-1 vs. Toj (C), Ralph No. 27-0	76,234	-0 N: 1 ky Hazerd (LLB) ESPN TigerVision ESPN ESPN TBS TigerVision TigerVision TigerVision CBS -2 N: C all (LLB), Greg Jacks TigerVision	-0 N N D N N N N D D D N N N N N N N N N N N N N N N N N N N
*5 *6 *6 *4 *7 *7 *7 5 *10 *7 5 6 *10 *7 *7 *18 *7	Jan. Sept. Sept. Sept. Oct. Oct. Oct. Nov. Nov. Nov. Nov. Sec. Sec. Sec. Sec. Sec. Sec. Sec. Sec	1 198 Reco Coach Captai 5 12 19 26 3 10 17 31 7 14 21 vi - Ja 31 SEC Recc Coach Captai . 3 .17	*6 Nebraska 37 rd: 10-1-1 Mike Archer ns: Eric Andolsel at *15 Texas / Cal State Fulli Rice *7 Ohio State *19 Florida at *16 Georgi at *16 Georgi *13 Alabama Mississispi St at Tulane Cksonville, Fl: *8 South Card 38 CHAMPIONS ord: 8-4-0 Mike Archer ins: Tommy Hodsa at Tennessee	SEC: 5-1-C (06), Tommy AGM erton a o) cate (HC) a. olina SEC: 6-1 on (QB), Todd C VI	L Clapp W W W W W W W W W W W W W W W W W W	15-30 H: 5-1- y. Toj (DE), Wende 17-3 56-12 49-16 13-13 13-10 26-23 34-9 42-13 10-22 34-9 42-13 10-22 34-14 41-36 30-13 H: 5-1 y. S. Toj (C), Ralph No 27-0 34-9 34-9	76,234	-0 N: 1 ky Hazard (LLB) ESPN TigerVision TigerVision TBS TigerVision TigerVision ESPN CBS CBS -2 N: C TigerVision	O N N 0 0 N N N 0 0 D 0 D 0 D 0 D 0 D 0 D 0 0 0 0 0 0 0 0 0 0 0 0 0 0 0 0 0 0 0
ち ち ち ち ち ち ち ち ち ち ち ち ち ち ち ち ち ち ち	Jan. Sept. Sept. Sept. Oct. Oct. Oct. Oct. Nov. Nov. Nov. Dec.	1 198 Reco Coach Captai 5 12 19 26 3 10 17 7 14 21 14 21 14 21 SEC Recc Coach Captai . 3 .17 . 24	*6 Nebraska 37 rd: 10-1-1 Mike Archer ns: Eric Andolsel at *15 Texas / Cal State Fulli Rice *7 Ohio State *19 Florida at *16 Georgi Kentucky at Ole Miss (2 *13 Alabama Mississippi St at Tulane Cksonville, Fl *8 South Carco 38 CHAMPIONS ord: 8-4-0 Mike Archer Ins: Tommy Hodst *10 Texas A6 at Tennessee at *18 Ohio St	SEC: 5-1-C (06), Tommy AGM erton a o) cate (HC) a. olina SEC: 6-1 on (QB), Todd C VI	L Clapp W W W W W W U U W W W W W W W U L	15-30 H: 5-1- vs. Toj (DE), Wende 17-3 56-12 49-16 13-13 13-10 26-23 34-9 34-9 34-14 41-36 30-13 H: 5-1 vs. Toj (C), Ralph No 27-0 34-9 33-36	76,234	-0 N: 1 ESPN ESPN TigerVision ESPN ESPN ESPN ESPN ESPN TigerVision CBS	O N N 0 0 N N N N 0 D D D-1
45 46 46 44 47 77 46 45 45 41 49 54 4 4 4 7 7 4 4 1 8 4 9 4 4 4 7 7 7 4 4 4 7 7 7 4 4 4 7 7 7 4 4 4 7 7 7 4 4 4 7 7 7 4 4 4 7 7 7 4 4 4 7 7 7 4 4 4 7 7 7 4 4 4 7 7 7 4 4 4 7 7 7 4 4 4 7 7 7 4 4 4 7 7 7 4 4 7 7 7 4 4 7 7 7 4 4 7 7 7 7 8 7 7 7 7	Jan. Sept. Sept. Sept. Sept. Oct. Oct. Nov. Nov. Nov. Nov. Dec. Sept. Sept. Sept. Sept. Sept. Oct.	1 198 Reco Coach Captaia . 5 . 12 . 19 . 26 3 10 . 26 3 10 . 26 3 17 7 14 21 wil - Jaa 31 198 SEC Coach Capta . 3 . 17 . 244 1	*6 Nebraska *7 rd: 10-1-1 Mike Archer ns: Eric Andolsel at *15 Texas / Cal State Fulli Rice *7 Ohio State *19 Florida at *16 Georgi Kentucky at Ole Miss (2 *13 Alabarna Mississippi St at Ole Miss (2 *10 Florida *8 South Card St CHAMPIONS ord: 8-4-0 Mike Archer ins: Tommy Hodst *10 Texas A& at Tennessee at *118 Ohio St at *17 Florida	SEC: 5-1-C (06), Tommy AGM erton a o) cate (HC) a. olina SEC: 6-1 on (QB), Todd C VI	L Clapp W W W W W W W W W W W U L U U L	15-30 H: 5-1- vs. Tojo (0c), Wende 17-3 56-12 49-16 13-13 26-23 34-9 42-13 10-22 34-14 41-36 30-13 H: 5-1 vs. Toj (c), Ralph No 27-0 34-9 33-36 6-19	76,234	-0 N: 1 ESPN ESPN TigerVision ESPN ESPN ESPN TigerVision ESPN TigerVision CBS ESPN TigerVision TigerVision CBS	O N N D D N N N N N N N N D D-1
*5 *6 *6 *4 *7 *7 *7 *7 *7 Gat (*7 *18 *9 *18 *9 *19 *18	Jan. Sept. Sept. Sept. Sept. Oct. Oct. Oct. Oct. Oct. Oct. Oct. Oc	1 198 Reco Coach Captai 5 12 13 26 3 10 17 31 7 14 21 31 7 14 21 31 198 SEC Coach Captai 3 17 24 1 8	*6 Nebraska 37 rd: 10-1-1 Mike Archer ns: Eric Andolsed at *15 Texas , Cal State Full Rice *7 Ohio State *19 Florida at *16 Georgit Kentucky at 0le Miss (2 *13 Alabama Mississippi Si Alabama Mississippi Si *13 Alabama Mississippi Si *14 South Card 38 CHAMPIONS ord: 8-4-0 Mike Archer ins: Tommy Hods; *10 Texas ASi at *118 Ohio Si at *17 Florida *18 Ohio Si at *17 Florida *19 Change Si Alabama *10 Texas ASi at *17 Florida *14 Nohio Si *15 Change Si	SEC: 5-1-C (06), Tommy AGM erton a o) cate (HC) a. olina SEC: 6-1 on (QB), Todd C VI	L Clapp W W W W W W W W W W W W W U L L L W	15-30 H: 5-1- vs. Tojo (DC), Wendel 17-3 56-12 49-16 13-13 26-23 34-9 42-13 10-22 34-14 41-36 30-13 H: 5-1 vs. Toj (C), Ralph No 27-0 33-36 6-19 7-6	76,234	-0 N: 1 ESPN ESPN GESPN ESPN GESPN G	O N N D 0 N N N D 0 O-1
*5 *6 *6 *4 *7 *7 *7 *7 *7 *6 *5 *5 *5 Gato *7 *7 *10 *7 *7 *7 *7 *7 *7 *7 *7 *7 *7 *7 *7 *7	Jan. Sept. Sept. Sept. Sept. Oct. Oct. Nov. Nov. Nov. Nov. Dec. Sept. Sept. Sept. Sept. Sept. Cot. Sept. Sept.	1 192 Reco Coach Captai 3 12 13 13 17 31 7 14 22 14 21 14 22 14 31 198 5EC Coach Captai 1 1 8 15	*6 Nebraska 37 rd: 10-1-1 Mike Archer ns: Eric Andolsed at *15 Texas J Cal State Full Rice *7 Ohio State *19 Florida at *16 Georgi at *16 Georgi at *16 Georgi at Tulane Cksonville, Fl/ *8 South Card 38 CHAMPIONS rd: 8-4-0 Mike Archer ins: Tommy Hods *10 Texas A& at Tennessee at *110 Florida at *17 Florida	SEC: 5-1-C (06), Tommy AGM erton a o) cate (HC) a. olina SEC: 6-1 on (QB), Todd C VI	L Clapp W W W W W W W U U W W W W U L L L W W	15-30 H: 5-1- vs. Tojo (DE), Wendel 17-3 56-12 49-16 13-10 26-23 34-9 42-13 10-22 34-14 41-36 30-13 H: 5-1 vs. Tojo (C), Ralph No. 27-0 34-9 33-36 6-19 7-6 15-12	76,234	-0 N: 1 ky Hazerd (LLB) ESPN TigerVision CBS ESPN TBS TBS TBS TBS TGPVision TGPVision TigerVision CBS	O N N D 0 N N N N 0 O 1
*5 *6 *6 *4 *7 *7 *7 *7 *7 *6 *5 *5 *5 Gato *7 *7 *10 *7 *7 *7 *7 *7 *7 *7 *7 *7 *7 *7 *7 *7	Jan. Sept. Sept. Sept. Sept. Sept. Oct. : Oct. : Nov. Nov. Nov. Nov. Sept. Sep	1 192 Reco Coach Captai 3 12 13 14 17 31 7 14 21 31 19 SEC Recc Coach Captai 3 17 24 1 8 15 29	*6 Nebraska 37 rd: 10-1-1 Mike Archer ns: Eric Andoles at *15 Texas J Cal State Full Rice *7 Ohio State *19 Florida at *16 Georgi at 16 Georgi *13 Alabama Mississispi SI at Tulane cksonville, Fl *8 South Card 38 CHAMPIONS ord: 8-4-0 Mike Archer ins: Tommy Hodsa *10 Texas A6I at Tennessee at *18 Ohio SI at *17 Florida *44 Auburn Kentucky Ole Miss (HC)	SEC: 5-1-C (06), Tommy AGM erton a (0) cate (HC) a sec: 6-1 sec: 6-1 n (QB), Todd C Vl cate	L Clapp W W W W W W W W W W W W U L L L W W W	15-30 H: 5-1- ys. Toj (DE), Wende 17-3 56-12 49-16 13-13 13-10 26-23 34-9 42-13 10-22 34-14 41-36 61- 9 3-33 6 6-19 7-6 15-12 31-20 33-36 6-19 7-6 15-12 31-20 31-20 33-20 33-36 6-19 7-6 15-12 31-20 31-2	76,234	-0 N: 1 Ky Hazard (LLB) ESPN TigerVision CBS TigerVision TigerVision TigerVision TigerVision CBS CBS CBS CBS CBS CBS CBS CB	O N N O N N N N O O O O O O O O O O O
#5 #6 #6 #4 #4 #7 #7 #6 #5 #10 #9 #4 #4 #7 #7 #6 #5 #10 #9 #4 #4 #7 #7 #6 #5 #10 #9 #4 #4 #7 #18 #9 #14 #19 #14 #13 #13 #13 #13	Jan. Sept. Sept. Sept. Sept. Oct. Oct. Oct. Nov. Nov. Nov. Nov. Sept. Sept. Sept. Sept. Sept. Sept. Sept. Sept. Sept. Sept. Sept. Sept. Sept. Sept. Nov. Nov. Nov. Dec. Sept.	1 198 Reco Coach Coptain 19 26 3 10 17 31 7 14 21 31 19 8 8 8 19 8 8 17 14 1 17 17 19 17 19 117	*6 Nebraska 37 rd: 10-1-1 Mike Archer ns: Eric Andolsel at *15 Texas / Cal State Fulli Rice *7 Ohio State *19 Florida at *16 Georgi Kentucky at Ole Miss (2 *13 Alabama Mississippi St at Tulane Cksonville, Fl: *8 South Card 38 CHAMPIONS ord: 8-4-0 Mike Archer ins: Tommy Hods at Tennessee at *18 Ohio St at Tennessee at *18 Ohio St at *17 Florida *4 Alaburn Kentucky Ole Miss (HC) at *18 Alabam	SEC: 5-1-C (06), Tommy AGM erton a 0) cate (HC) a sec: 6-1 yn (QB), Todd C V V cate	L Clapp W W W W W W W U L W W W U L L U W W W W	15-30 H: 5-1- vs. Toj (DE), Wende 17-3 56-12 49-16 13-13 13-10 26-23 34-9 42-13 10-22 34-14 41-36 30-13 H: 5-1 vs. Toj (C), Rabh No 27-0 33-36 6-19 7-6 15-12 31-20 19-18	76,234	-0 N: 1 ESPN ESPN TigerVision ESPN ESPN ESPN ESPN ESPN TigerVision ESPN CBS ESPN ESPN TigerVision ESPN ESS EGS ESPN EGS	-O N N O N N N N N O O O O O O O O O O O
*5 *6 *6 *6 *6 *6 *7 *6 *5 *10 *7 Gat (*7 *18 *19 *19 *19 *19 *10 *19 *10 *19 *10 *19 *10 *19 *10 *10 *10 *10 *10 *10 *10 *10	Jan. Sept. Sept. Sept. Sept. Oct. Oct. Nov. Nov. Nov. Dec. Sept. Sept. Sept. Sept. Sept. Cot. Sept. Se	1 198 Reco Coach Captai . 5 . 12 . 19 . 26 3 10 . 27 14 21 . 3 . 17 . 24 1 8 15 29 5 12	*6 Nebraska 37 rd: 10-1-1 Mike Archer ns: Eric Andolsel at *15 Texas / Cal State Full Rice *7 Ohio State *19 Florida at *16 Georgi Kentucky at Ole Miss (2 *13 Alabama Mississippi St at Tulane cksonville, Fiz *8 South Card 38 CHAMPIONS ord: 8-4-0 Mike Archer ins: Tommy Hodst *10 Florida at *10 Florida at *10 Florida #14 Alabarn Kentucky Ole Miss (HC) at *18 Slabarn at Mississippi	SEC: 5-1-C (IOG), Tommy AGM erton 0) cate (HC) a. (ID) a. (ID) cate (HC) a. (ID) cate (HC) a. (ID) cate (HC) cate (H	L Clapp W W W W W W U U W W W W W U L U W W W U U U U	15-30 H: 5-1- y. S. Toj (DE), Wende 17-3 56-12 49-16 13-13 34-9 42-13 10-22 34-9 42-3 34-13 42-3 34-14 41-36 30-13 3- 3- 42-3 3- 42-3 34-14 41-36 6-19 7-6 15-12 31-20 19-12 31-20 23-38 10-22 33-36 10-22 33-36 10-22 33-36 10-22 33-36 10-22 33-36 10-22 33-36 10-22 33-36 10-22 33-36 10-22 33-36 10-22 33-36 10-22 33-36 10-22 33-36 10-22 33-36 10-22 10-22 33-36 10-22 10-2	76,234	-0 N: 1 ESPN ESPN TigerVision ESPN ESPN TigerVision TigerVision CBS ESPN TigerVision TigerVision CBS ESPN TigerVision CBS ESPN ESPN ESPN ESPN TigerVision ESPN ESPN ESPN ESPN ESPN ESPN ESPN ESPN	-0 N N 0 0 N N N N 0 N 0 0 0 0 0 0 N 0
#5 #6 #6 #4 #4 #7 #6 #7 Gat #7 Gat #7 #18 #9 #14 #19 #14 #19 #13 #12 #13 #12 #11	Jan. Sept. Sept. Sept. Sept. Oct.: Oct.: Oct.: Nov. Dec. Sept. Sept. Sept. Sept. Sept. Sept. Sept. Oct.: Nov. Nov. Nov. Nov. Nov. Nov. Nov. Nov.	1 192 Reco Coach Capta 3 3 12 3 10 7 14 21 14 21 14 21 14 21 14 21 14 21 15 15 15 17 16 1 1 8 15 17 18 19 19 19 19 11 11 11 11	*6 Nebraska 37 rd: 10-1-1 Mike Archer ns: Eric Andolsed at *15 Texas <i>i</i> Cal State Full Rice *7 Ohio State *19 Florida at *16 Georgi Kentucky at Ole Miss (2 *13 Alabama Mississippi Si at Tulane cksonville, Fli *8 South Carco 38 CHAMPIONS rd: 8-4-0 Mike Archer ins: Tommy Hods: *10 Texas ASi at *118 Ohio Si at *118 Ohio Si at *12 Florida #4 Auburn Kentucky Ole Miss (HC) at *18 Alabam	SEC: 5-1-C (IOG), Tommy AGM erton 0) cate (HC) a. (ID) a. (ID) cate (HC) a. (ID) cate (HC) a. (ID) cate (HC) cate (H	L Clapp W W W W W W W W W W W W U L L L U W W W W	15-30 H: 5-1 ys. Toj (DE), Wende 17-3 56-12 49-16 13-10 26-23 34-9 42-13 10-22 34-14 41-36 30-13 H: 5-1 ys. Toj (C), Ralph Mc 27-0 34-9 33-36 6-19 7-6 15-12 31-20 19-18 20-3 3-44	76,234	-0 N: 1 ESPN ESPN ESPN ESPN ESPN ESPN ESPN ESPN	-O N N O N N N N O O O O O O O O O O O O
#5 #6 #6 #4 #4 #7 #6 #7 Gat #7 Gat #7 #18 #19 #19 #14 #19 #13 #13 #12 #13 #12 #11 #11 #11 #11 #12	Jan. Sept. Sept. Sept. Sept. Oct. Oct. Oct. Nov. Nov. Nov. Dec. Sept. Sept. Sept. Sept. Sept. Sept. Sept. Sept. Nov. Nov. Nov. Nov. Nov. Nov. Nov. Nov	1 192 Reco Coach Captai 3 12 13 12 19 26 3 10 17 31 7 14 21 17 31 7 14 22 18 5 5 12 19 5 12 19 5 12 19 26	*6 Nebraska 37 rd: 10-1-1 Mike Archer ns: Eric Andolsed at *15 Texas <i>i</i> Cal State Full Rice *7 Ohio State *19 Florida at *16 Georgi at *16 Georgi at *16 Georgi at *16 Georgi at Tulane Cksonville, Fli *8 South Card 38 CHAMPIONS rd: 8-4-0 Mike Archer ins: Tomyk Bods *10 Texas A6 at Tennessee at *118 Ohio Si at *17 Florida at *17 Florida at *17 Florida at *18 Alabarn At Tennessee at *18 Ohio Si at *17 Florida at *17 Florida at Mississippi *3 Miami (Fla. Tulane	SEC: 5-1-C (0G), Tommy AGM arton a 0) cate (HC) a blina SEC: 6-1 on (QB), Todd C M cate i State)	L Clapp W W W W W W U U W W W W W U L U W W W U U U U	15-30 H: 5-1- y. S. Toj (DE), Wende 17-3 56-12 49-16 13-13 34-9 42-13 10-22 34-9 42-3 34-13 42-3 34-14 41-36 30-13 3- 3- 42-3 3- 42-3 34-14 41-36 6-19 7-6 15-12 31-20 19-12 31-20 23-38 10-22 33-36 10-22 33-36 10-22 33-36 10-22 33-36 10-22 33-36 10-22 33-36 10-22 33-36 10-22 33-36 10-22 33-36 10-22 33-36 10-22 33-36 10-22 33-36 10-22 33-36 10-22 10-22 33-36 10-22 10-2	76,234	-0 N: 1 ESPN ESPN TigerVision ESPN ESPN TigerVision TigerVision CBS ESPN TigerVision TigerVision CBS ESPN TigerVision CBS ESPN ESPN ESPN ESPN TigerVision ESPN ESPN ESPN ESPN ESPN ESPN ESPN ESPN	-0 N N 0 0 N N N N 0 N 0 0 0 0 0 0 N 0
#5 #6 #6 #4 #4 #7 #7 #6 #10 #17 Gat(#7 #18 #19 #13 #14 #19 #13 #12 #11 #16 Hall	Jan. Sept. Sept. Sept. Sept. Oct. Oct. Oct. Nov. Nov. Nov. Sept. Sept. Sept. Sept. Sept. Sept. Sept. Sept. Sept. Sept. Sept. Sept. Sept. Sept. Nov. Nov. Nov. Nov. Sept. S Sept. Sep	1 198 Reco Coach Captai 5 .12 .19 .26 3 .1 1 .1 1 . 1 . 1 1 . 1 . 1 . 1 . 1 . 1 . 1 . 1 . 1 . 1 . 1 . 1 . 1 1	*6 Nebraska 37 rd: 10-1-1 Mike Archer ns: Eric Andolsel at *15 Texas J. Cal State Full. Rice *7 Ohio State *19 Florida at *16 Georgi. ta Talabama Mississispi SI at Tulane CKsonville, Fl. *8 South Card 38 CHAMPIONS ord: 8-4-0 Mike Archer ins: Tommy Hodsa *10 Texas A6l at Tennessee at *18 Ohio SI at *117 Florida *41 Auburn Kentucky Ole Miss (HC) at *18 Alabama til Mississipp *3 Miami (Fla. Tulane owl - Tampa, F	SEC: 5-1-C (0G), Tommy AGM arton a 0) cate (HC) a blina SEC: 6-1 on (QB), Todd C M cate i State)	L Clapp W W W W W U U W W W W U L U U W W W U L U W W W U U U U	15-30 H: 5-1 vs. Tojo (DE), Nemoti 17-3 56-12 49-16 13-13 13-10 26-23 34-9 42-13 10-22 34-9 42-13 10-22 34-9 41-36 30-13 H: 5-1 vs. Tojo (C), Ralph No 27-0 34-9 33-36 6-19 7-6 15-12 31-20 19-18 20-3 3-44 44-14	76,234	-0 N: 1 ESPN ESPN ESPN ESPN ESPN ESPN ESPN ESPN	-0 N N 0 N N N N 0 S N 0 S N 0 N 0 N 0 N
#5 #6 #6 #4 #4 #7 #7 #6 #10 #17 Gat(#7 #18 #19 #13 #14 #19 #13 #12 #11 #16 Hall	Jan. Sept. Sept. Sept. Sept. Oct. Oct. Oct. Nov. Nov. Nov. Dec. Sept. Sept. Sept. Sept. Sept. Sept. Sept. Sept. Nov. Nov. Nov. Nov. Nov. Nov. Nov. Nov	1 198 Reco Coach Captai 5 .12 .19 .26 3 .1 1 .1 1 . 1 . 1 1 . 1 . 1 . 1 . 1 . 1 . 1 . 1 . 1 . 1 . 1 . 1 . 1 1	*6 Nebraska 37 rd: 10-1-1 Mike Archer ns: Eric Andolsed at *15 Texas <i>i</i> Cal State Full Rice *7 Ohio State *19 Florida at *16 Georgi at *16 Georgi at *16 Georgi at *16 Georgi at Tulane Cksonville, Fli *8 South Card 38 CHAMPIONS rd: 8-4-0 Mike Archer ins: Tomyk Bods *10 Texas A6 at Tennessee at *118 Ohio Si at *17 Florida at *17 Florida at *17 Florida at *18 Alabarn At Tennessee at *18 Ohio Si at *17 Florida at *17 Florida at Mississippi *3 Miami (Fla. Tulane	SEC: 5-1-C (0G), Tommy AGM arton a 0) cate (HC) a blina SEC: 6-1 on (QB), Todd C M cate i State)	L Clapp W W W W W W W W W W W W U L L L U W W W W	15-30 H: 5-1 ys. Toj (DE), Wende 17-3 56-12 49-16 13-10 26-23 34-9 42-13 10-22 34-14 41-36 30-13 H: 5-1 ys. Toj (C), Ralph Mc 27-0 34-9 33-36 6-19 7-6 15-12 31-20 19-18 20-3 3-44	76,234	-0 N: 1 ESPN ESPN ESPN ESPN ESPN ESPN ESPN ESPN	-O N N O N N N N O O O O O O O O O O O O
#5 #6 #6 #4 #4 #7 #7 #6 #10 #17 Gat(#7 #18 #19 #13 #14 #19 #13 #12 #11 #16 Hall	Jan. Sept. Sept. Sept. Sept. Oct. Oct. Oct. Nov. Nov. Nov. Sept. Sept. Sept. Sept. Sept. Sept. Sept. Sept. Sept. Sept. Sept. Sept. Sept. Sept. Nov. Nov. Nov. Nov. Sept. S Sept. Sep	1 192 Reco Coach Captal 3 1 1 7 1 3 1 7 1 3 1 7 1 3 1 1 1 1 1 1 1 1 1 1	*6 Nebraska 37 rd: 10-1-1 Mike Archer ns: Eric Andolsed at *15 Texas , Cal State Full Rice *7 Ohio State #19 Florida at *16 Georgi Kentucky at Ole Miss (2 *13 Alabama Mississippi Si Alabama Mississippi Si Alabama Mississippi Si Alabama Mississippi Si Kentucky at Tulane bal *17 Forida *18 Ohio Si at *17 Forida *19 Ohio State *19 Alabama Mississippi Si Alabama *10 Texas ASi at *17 Forida *14 Ohio Si at *17 Forida *14 Ohio Si at *17 Forida *14 Auburn Kentucky Ole Miss (HC) at *18 Alabam *3 Miami (Fla. Tulane bal - Tampa, F *17 Syracuse	SEC: 5-1-C (0G), Tommy AGM arton a 0) cate (HC) a blina SEC: 6-1 on (QB), Todd C M cate i State)	L Clapp W W W W W U U W W W W U L U U W W W U L U W W W U U U U	15-30 H: 5-1 vs. Tojo (DE), Nemoti 17-3 56-12 49-16 13-13 13-10 26-23 34-9 42-13 10-22 34-9 42-13 10-22 34-9 41-36 30-13 H: 5-1 vs. Tojo (C), Ralph No 27-0 34-9 33-36 6-19 7-6 15-12 31-20 19-18 20-3 3-44 44-14	76,234	-0 N: 1 ESPN ESPN ESPN ESPN ESPN ESPN ESPN ESPN	-0 N N 0 N N N N 0 S N 0 S N 0 N 0 N 0 0 N 0 0 0 0
#5 #6 #6 #4 #7 #6 #5 #10 #6 #6 #4 #7 #6 #5 #5 #10 #6 #7 #18 #9 #9 #14 #13 #12 #11 #13 #12 #11 #16 Hall	Jan. Sept. Sept. Sept. Sept. Oct. Oct. Oct. Nov. Nov. Nov. Sept. Sept. Sept. Sept. Sept. Sept. Sept. Sept. Sept. Sept. Sept. Sept. Sept. Sept. Nov. Nov. Nov. Nov. Sept. S Sept. Sep	1 198 Reco Coach Captai 3 3 19 26 3 10 17 31 7 14 21 10 17 31 7 14 21 19 19 19 19 19 19 19 1	*6 Nebraska 37 rd: 10-1-1 Mike Archer ns: Eric Andolsed at *15 Texas <i>i</i> Cal State Full Rice *7 Ohio State *19 Florida at *16 Georgi Kentucky at Ole Miss (2 *13 Alabama Mississippi Si at Tulane cksonville, Fla *8 South Carco 38 CHAMPIONS rd: 8-4-0 Mike Archer ins: Tommy Hodsi *10 Texas ASi at *18 Ohio Si at *18 Alabam Kentucky Ole Miss (HC) at *18 Alabam *13 Miami (Fla. Tulane Sy Alabama *17 Syracuse 39	SEC: 5-1-C (06), Tommy ABM arton a 0) a 0) cate (HC) a a blina SEC: 6-1 on (QB), Todd C M cate State) ia ia State)	L Clapp W W W W W U U W W W W U L U U W W W U L U W W W U U U U	15-30 H: 5-1 ys. Toj (DE), Wende 17-3 56-12 49-16 13-13 13-10 26-23 34-9 42-13 10-22 34-14 41-36 30-13 H: 5-1 ys. Toj (C), Ralph Mc 27-0 34-39 33-36 6-19 7-6 15-12 31-20 19-18 20-3 3-44 44-14 10-23	76,234	-0 N: 1 ky Hazard (LLB) ESPN TigerVision CBS ESPN TigerVision CBS (LGB, Greg Jacks TigerVision CBS (LGB, Greg Jacks TigerVision CBS (LGB, Greg Jacks TigerVision TigerVision TigerVision TigerVision (CBS (LGB, Greg Jacks (LGB, Greg Jacks (LGB, Greg Jacks (LGB, G	-0 N N 0 N N N 0 0 N N 0 0 0 N N 0 0 0 N N 0 0 0 N N 0 0 0 0 N N 0
#5 #6 #6 #4 #7 #6 #5 #10 #6 #6 #4 #7 #6 #5 #5 #10 #6 #7 #18 #9 #9 #14 #13 #12 #11 #13 #12 #11 #16 Hall	Jan. Sept. Sept. Sept. Sept. Oct. Oct. Oct. Nov. Nov. Nov. Sept. Sept. Sept. Sept. Sept. Sept. Sept. Sept. Sept. Sept. Sept. Sept. Sept. Sept. Nov. Nov. Nov. Nov. Sept. S Sept. Sep	1 198 Reco Coach Captai 3 1 1 3 1 1 1 1 1 1 1 1 1 1	*6 Nebraska 37 rd: 10-1-1 Mike Archer ns: Eric Andolsed at *15 Texas , Cal State Full Rice *7 Ohio State #19 Florida at *16 Georgi Kentucky at Ole Miss (2 *13 Alabama Mississippi Si Alabama Mississippi Si Alabama Mississippi Si Alabama Mississippi Si Kentucky at Tulane bal *17 Forida *18 Ohio Si at *17 Forida *19 Ohio State *19 Alabama Mississippi Si Alabama *10 Texas ASi at *17 Forida *14 Ohio Si at *17 Forida *14 Ohio Si at *17 Forida *14 Auburn Kentucky Ole Miss (HC) at *18 Alabam *3 Miami (Fla. Tulane bal - Tampa, F *17 Syracuse	SEC: 5-1-C (0G), Tommy AGM arton a 0) cate (HC) a blina SEC: 6-1 on (QB), Todd C M cate i State)	L Clapp W W W W W U U W W W W U L U U W W W U L U W W W U U U U	15-30 H: 5-1 vs. Tojo (DE), Wendel 17-3 56-12 49-16 13-10 26-23 34-9 42-13 10-22 34-9 42-13 10-22 34-9 41-36 30-13 H: 5-1 vs. Tojo 27-0 34-9 33-36 6-19 7-6 15-12 31-20 19-18 20-3 3-44 44-14 10-23 H: 2-4	76,234	-0 N: 1 ky Hazard (LLB) ESPN TigerVision CBS ESPN TigerVision CBS (LGB, Greg Jacks TigerVision CBS (LGB, Greg Jacks TigerVision CBS (LGB, Greg Jacks TigerVision TigerVision TigerVision TigerVision (CBS (LGB, Greg Jacks (LGB, Greg Jacks (LGB, Greg Jacks (LGB, G	-0 N N 0 N N N 0 0 N N 0 0 0 N N 0 0 0 N N 0 0 0 N N 0 0 0 0 N N 0
#5 #6 #6 #4 #7 #6 #5 #10 #6 #6 #4 #7 #6 #5 #5 #10 #6 #7 #18 #9 #9 #14 #13 #12 #11 #13 #12 #11 #16 Hall	Jan. Sept. Sept. Sept. Sept. Oct. Oct. Oct. Nov. Nov. Nov. Sept. Sept. Sept. Sept. Sept. Sept. Sept. Sept. Sept. Sept. Sept. Sept. Sept. Sept. Nov. Nov. Nov. Nov. Sept. S Sept. Sep	1 198 Reco Coach Captai 5 19 26 3 10 17 31 7 14 21 31 7 14 21 31 17 21 31 198 SEC Recc Coach 1 8 8 15 29 5 12 19 20 mme Bc Reco Coach 2 198 Recc 2 198 Rec 2 198 Re	*6 Nebraska 37 rd: 10-1-1 Mike Archer ns: Eric Andolsel at *115 Texas J. Cal State Full Rice *7 Ohio State *19 Florida at *16 Georgi at *16 Georgi at 10e Miss (2 *13 Alabama Mississippi Sl at Tulane Cksonville, Fl *8 South Card 38 CHAMPIONS ord: 8-4-0 Mike Archer ins: Tommy Hodss *10 Texas A6l at Tennessee at *18 Ohio Sl at *17 Florida #17 Florida #17 Florida #14 Auburn Kentucky Ole Miss (HC) at *18 Alabama at Mississipp #3 Miami (Fla Tulane owl - Tampa, F *17 Syracuse 39 rd: 4-7-0	SEC: 5-1-C (IGG), Tommy AGM erton (IGG), Tommy a (ate (HC)) a (ate (HC)) (IGG), Todd C (IGG), Todd C	L 0 0 0 0 0 0 0 0 0 0 0 0 0 0 0 0 0 0 0	15-30 H: 5-1 vs. Toj (DE), Wende 17-3 56-12 49-16 13-13 13-13 10-22 34-9 42-13 10-22 34-9 42-3 34-9 42-3 34-9 42-3 34-9 42-3 34-9 42-3 34-9 42-3 34-9 42-3 34-14 10-22 34-9 41-36 6-19 7-6 15-12 31-20 32-36 6-19 7-6 15-12 31-20 32-36 6-19 7-6 15-12 31-20 32-36 6-19 7-6 15-12 31-20 32-36 6-19 7-6 15-12 31-20 32-36 6-19 7-6 15-12 31-20 32-36 6-19 7-6 15-12 31-20 32-36 6-19 7-6 15-12 31-20 32-36 6-19 7-6 15-12 31-20 32-36 6-19 7-6 15-12 31-20 32-36 6-19 7-6 15-12 31-20 19-18 20-3 3-44 44-14 10-22 3-44 44-14 10-22 3-44 44-14 10-22 3-44 44-14 10-22 3-44 44-14 10-22 3-44 44-14 10-22 3-44 44-14 10-23 10-25 10-25 10-26 10	76,234	-0 N: 1 ky Hazard (LLB) ESPN TigerVision CBS ESPN TigerVision CBS (LGB, Greg Jacks TigerVision CBS (LGB, Greg Jacks TigerVision CBS (LGB, Greg Jacks TigerVision TigerVision TigerVision TigerVision (CBS (LGB, Greg Jacks (LGB, Greg Jacks (LGB, Greg Jacks (LGB, G	-0 N N 0 N N N 0 0 N N 0 0 0 N N 0 0 0 N N 0 0 0 N N 0 0 0 0 N N 0
#5 #6 #6 #4 #4 #7 #7 #6 #10 #17 Gat(#7 #18 #19 #13 #14 #19 #13 #12 #11 #16 Hall	Jan. Sept. Sept. Sept. Sept. Oct. Oct. Oct. Nov. Nov. Nov. Sept. Sept. Sept. Sept. Sept. Sept. Sept. Sept. Sept. Sept. Sept. Sept. Sept. Sept. Nov. Nov. Nov. Nov. Sept. S Sept. Sep	1 192 Reco Coach Captai 3 1 1 1 1 1 1 1 1 1 1	*6 Nebraska 37 rd: 10-1-1 Mike Archer ns: Eric Andolsel at *15 Texas / Cal State Fulli Rice *7 Ohio State *19 Florida at *16 Georgi Kentucky at Ole Miss (2 *13 Alabama Mississippi St at Tulane Cksonville, Fl: *8 South Carce 38 CHAMPIONS ord: 8-4-0 Mike Archer ins: Tommy Hodst #10 Texas A6 at Tennessee at *18 Ohio St at Tala Alabama *14 Alaburn Kentucky Ole Miss (HC) at *18 Alabama at Mississipp #3 Miami (Fla. Tulane \$9 77: 4-7-0 Mike Archer	SEC: 5-1-C ((06), Tommy AGM erton 3 (0) (1) (1) (1) (1) (1) (1) (1) (1) (1) (1	L 0 0 0 0 0 0 0 0 0 0 0 0 0 0 0 0 0 0 0	15-30 H: 5-1 vs. Toj (DE), Wende 17-3 56-12 49-16 13-13 13-13 10-22 34-9 42-13 10-22 34-9 42-3 34-9 42-3 34-9 42-3 34-9 42-3 34-9 42-3 34-9 42-3 34-9 42-3 34-14 10-22 34-9 41-36 6-19 7-6 15-12 31-20 32-36 6-19 7-6 15-12 31-20 32-36 6-19 7-6 15-12 31-20 32-36 6-19 7-6 15-12 31-20 32-36 6-19 7-6 15-12 31-20 32-36 6-19 7-6 15-12 31-20 32-36 6-19 7-6 15-12 31-20 32-36 6-19 7-6 15-12 31-20 32-36 6-19 7-6 15-12 31-20 32-36 6-19 7-6 15-12 31-20 32-36 6-19 7-6 15-12 31-20 19-18 20-3 3-44 44-14 10-22 3-44 44-14 10-22 3-44 44-14 10-22 3-44 44-14 10-22 3-44 44-14 10-22 3-44 44-14 10-22 3-44 44-14 10-23 10-25 10-25 10-26 10	76,234	-0 N: 1 ky Hazard (LLB) ESPN TigerVision CBS ESPN TigerVision CBS (LGB, Greg Jacks TigerVision CBS (LGB, Greg Jacks TigerVision CBS (LGB, Greg Jacks TigerVision TigerVision TigerVision TigerVision (CBS (LGB, Greg Jacks (LGB, Greg Jacks (LGB, Greg Jacks (LGB, G	-0 N N 0 N N N 0 0 N N 0 0 0 N N 0 0 0 N N 0 0 0 N N 0 0 0 0 N N 0

Sept. 30	Ohio	W	57-6	63,860	TigerVision	Ν
Oct. 7	Florida	L	13-16	74,527	TigerVision	Ν
Oct. 14	at #12 Auburn	L	6-10	85,214	CBS	D
Oct. 21	at Kentucky	L	21-27	53,967	TigerVision	Ν
Oct. 28	#11 Tennessee (HC)	L	39-45	71,634	TBS	D
Nov. 4	at Ole Miss	W	35-30	42,354	TigerVision	D
Nov. 11	#4 Alabama	L	16-32	77,197	ESPN	Ν
Nov. 18	Mississippi State	W	44-20	62,592	TigerVision	Ν
Nov. 25	at Tulane	W	27-7	41,573	TigerVision	Ν

1990

Rec Coac	cord: 5-6-0 SEC: 2-5 ch Mike Archer ains: Sol Graves (QB), Marc Bou	utte (D	H: 5-1 vs. Top 2 11)	A: 0-5 5: 1-3	i N: O	-0
Sept. 8	Georgia	W	18-13	76,751	TigerVision	Ν
Sept. 15	Miami (Ohio)	W	35-7	63,237	TigerVision	Ν
Sept. 22	at Vanderbilt	L	21-24	33,149	TBS	D
Sept. 29	#11 Texas A&M	W	17-8	77,703	TigerVision	Ν
Oct. 6	at #10 Florida	L	8-34	75,063	ESPN	Ν
Oct. 20	Kentucky	W	30-20	64,720	TigerVision	Ν
Oct. 27	at #12 Florida State	L	3-42	60,111	TBS	D
Nov. 3	#17 Ole Miss (HC)	L	10-19	79,634	TigerVision	Ν
Nov. 10	at Alabama	L	3-24	70,123	TigerVision	D
Nov. 17	at Mississippi State (20)	L	22-34	22,509		D
Nov 24	Tulane	W	16-13	67.435	TigerVision	N

W 16-13

67,435

TigerVision

Ν

Nov. 24 Marx 1991

Tulane

1.1.1							
-	Rea	ord: 5-6-0 SEC: 3-4		H: 2-4	A: 3-	2 N:	0-0
	Coa	ch Curley Hallman		vs. Top	25: 0-4		
E PROVIDENT	Cap	tains: Todd Kinchen (SE), Marc	Boutt	e (DT), Darrell I	Williams (FB)		
Sept.	7	at Georgia	L	10-31	85,434	ABC	D
Sept.	14	at #20 Texas A&M	L	7-45	66,281	TigerVision	D
Sept.	21	Vanderbilt	W	16-14	64,341		Ν
Oct. 5	ī	#13 Florida	L	0-16	72,019		Ν
Oct. 1	2	Arkansas State	W	70-14	62,024		Ν
Oct. 1	9	at Kentucky	W	29-26	53,650	TBS	D
Oct. 2	26	#1 Florida State	L	16-27	71,019	ESPN	Ν
Nov. a	2	at Ole Miss (20)	W	25-22	41,000	TigerVision	D
Nov. 9	3	#8 Alabama	L	17-20	78,838	ABC	D
Nov. 1	6	Mississippi State (HC)	L	19-28	67,724	TigerVision	Ν
Nov. a	23	at Tulane	W	39-20	38,384		Ν

1992

Coad	cord: 2-9-0 SEC: 1-7 ch Curley Hallman cains: Darron Landry (OG), Anth	nony W	H: 2-5 vs. Top a illiams (LB), Car			0-0
Sept. 5	#7 Texas A&M	L	22-31	69,313	ABC	D
Sept. 12	#22 Mississippi State	W	24-3	68,888	TigerVision	N
Sept. 19	at Auburn	L	28-30	76,637	JP-TV	D
Sept. 26	Colorado State	L	14-17	69,654	TigerVision	N
Oct. 3	#7 Tennessee	L	0-20	68,318	ESPN	N
Oct. 10	at #23 Florida	L	21-28	83,401	TigerVision	D
Oct. 17	Kentucky	L	25-27	57,641	TigerVision	N
Oct. 31	at Ole Miss (20)	L	0-32	47,000	TigerVision	N
Nov. 7	#3 Alabama	L	11-31	76,813	ABC	D
Nov. 21	Tulane (HC)	W	24-12	59,919		Ν

Nov. 27 at Arkansas L 6-30 32,721 ESPN П 1993 Record: 5-6-0 SEC: 3-5 H: 3-2 N: 0-0 A: 2-3 Coach Curley Hallman vs. Top 25: 1-3 Captains: Chad Loup (QB), Anthony Marshall (FS), Scott Holstein (P), Gabe Northern (DE) Sept. 4 at #5 Texas A&M L 0-24 61,307 ABC D Sept. 11 at Mississippi State W 18-16 33,324 D ABC Sept. 18 Auburn L 10-34 71,936 Ν JP-TV Sept. 25 at #13 Tennessee 20-42 95,931 D L Oct. 2 Utah State W 38-17 57,316 Ν ESPN #5 Florida 3-58 60,060 Oct. 9 T Ν 17-35 54,750 Oct. 16 at Kentucky T TigerVision N Oct. 30 Ole Miss (HC) W 19-17 61,470 Ν Nov. 6 at #5 Alabama W 17-13 70,123 JP-TV D Nov. 20 Tulane W 24-10 58,190 Ν Nov. 27 Arkansas L 24-42 54,239 ESPN D 1994 Record: 4-7-0 SEC: 3-5 H: 2-4 N: 0-0 A: 2-3 vs. Top 25: 0-4 Coach Curley Hallman e de Captains: Brett Bech (SE), Ivory Hilliard (FS), Jonny Fayard (TE), Troy Twillie (FS) Sept. 3 #15 Texas A&M L 13-18 75.504 Ν Sept. 10 Mississippi State W 44-24 63 029 Ν IP-TV п Sept. 17 at #11 Auburn 1 26-30 84.754

17-18

63,281

85,385

61,764

40,157

JP-TV

Ν

D

Ν

D

Т

Т 18-42

W 17-13

L 21-34

South Carolina (HC)

at #1 Florida

Kentucky

at Ole Miss

Oct. 1

Oct. 8

Oct. 15

Oct. 29

Year-by-Year Results HISTORY

Nov.	5	#6 Alabama	L	17-35	75,453	ESPN	Ν
Nov.		Southern Miss	L	18-20	51,710	LJFN	N
Nov.		at Tulane	W	49-25	32,067		1
Nov.	26	at Arkansas (6)	W	30-12	45,633		[
FOOTBALL							
		195					
1.0		cord: 7-4-1 SEC: 4 ch Gerry DiNardo	-3-1	H: 5-1	A: 1 25: 2-3	-3-1 N:	1-0
		tain: Sheddrick Wilson (WR	0	va. rop			
Sept	. 2	at #3 Texas A&M	L	17-33	70,057	ABC	
Sept	. 9	at Mississippi State	W	34-16	36,110	JP-TV	[
Sept	. 16	#5 Auburn	W	12-6	80,559		Ν
L8 Sept	. 23	Rice (HC)	W	52-7	73,342		Ν
4 Sept	. 30	at South Carolina	Т	50-50	67,902	JP-TV	0
21 Oct.		#3 Florida	L	10-28	80,583	JP-TV	0
Oct.		at Kentucky	L	16-24	51,500		Ν
Oct.		North Texas	W	49-7	66,870		Ν
Nov.		at #16 Alabama	L	3-10	70,123	ABC	
Nov.		Ole Miss	W	38-9	78,246		N
Nov.		#14 Arkansas	W	28-0	66,548	ABC	
Dec.		Bowl - Shreveport, L Michigan State	a. W	45-26	48,835	ESPN	E
060.	10	Wildingan State	••	40 20	-0,000	LOIN	
2 🛯	19	96					
<u>к</u> Е	Ree	cord: 10-2-0 SEC: 6	-2	H: 6-1	A: 3	8-1 N:	1-0
1		ch Gerry DiNardo			25: 1-2		
2.0.		tains: Ben Bordelon (OT), A		-	00.000		
L7 Sept 21 Sept		Houston	W	35-34	80,303	FORM	N
<u> </u>		at #14 Auburn		19-15	85,214 77,676	ESPN	л Л
L7 Sept L4 Oct.		New Mexico State (H Vanderbilt	W	63-7 35-0	80,142		۳ ۱
14 OCL. 12 Oct.		at #1 Florida	L	13-56	85,567	CBS	г Г
12 Oct. 17 Oct.		Kentucky	W	41-14	79,660	000	N
13 Oct.		Mississippi State	W	28-20	79,594	JP-TV	
LO OOL. LI Nov.		#10 Alabama	L	0-26	80,290	ESPN	N
L7 Nov.		at Ole Miss	W	39-7	44,436	TigerVision	[
L8 Nov.		Tulane	W	35-17	78,966	5	Ν
L9 Nov.	29	at Arkansas (6)	W	17-7	22,329	CBS	[
each Bo	wi - A	Atlanta, Ga.					
l7 Dec.	28	Clemson	W	10-7	63,622	ESPN	Ν
		cord: 9-3-0 SEC: 6 ch Gerry DiNardo	3-2	H: 4-3 vs. Top	A: 4 25: 1-1	I-O N:	1-0
10 Sept	Coar Capt			vs. Top		i-0 N:	
	Coar Capt :. 6	ch Gerry DiNardo tains: Adam Perry (OG), Chu	uck Wiley (vs. Top DT)	25: 1-1	FO N: ESPN	Ν
10 Sept	Coar Capt :. 6 :. 13	ch Gerry DiNardo tains: Adam Perry (OG), Chu Texas-El Paso at Mississippi State #12 Auburn	uck Wiley (W	vs. Top DT) 55-3	9 25: 1-1 80,015		N
10 Sept 10 Sept 13 Sept	Coar Capt :. 6 :. 13 :. 20 :. 27	ch Gerry DiNardo tains: Adam Perry (OG), Chu Texas-El Paso at Mississippi State #12 Auburn Akron (HC)	uck Wiley (W W L W	vs. Top DT) 55-3 24-9 28-31 56-0	25: 1-1 80,015 40,030 80,538 79,772	ESPN ESPN	N N
LO Sept LO Sept L3 Sept L3 Oct.	Coar Capt :. 6 :. 13 :. 20 :. 27 4	ch Gerry DiNardo tains: Adam Perry (DG), Chu Texas-El Paso at Mississippi State #12 Auburn Akron (HC) at Vanderbilt	uck Wiley (W W L W	vs. Top DT) 55-3 24-9 28-31 56-0 7-6	80,015 40,030 80,538 79,772 37,045	ESPN ESPN TigerVision	N N N
10 Sept 10 Sept 13 Sept 13 Oct. 14 Oct.	Coar Cap :. 6 :. 13 :. 20 :. 27 4 11	ch Gerry DiNardo tains: Adam Perry (DG), Chu Texas-El Paso at Mississippi State #12 Auburn Akron (HC) at Vanderbilt #1 Florida	uck Wiley (W U L W W W	vs. Top 55-3 24-9 28-31 56-0 7-6 28-21	80,015 40,030 80,538 79,772 37,045 80,677	ESPN ESPN TigerVision ESPN	N N N C
10 Sept 10 Sept 13 Sept 13 Oct. 14 Oct. B Oct.	Coar Cap : 6 : 13 : 20 : 27 4 11 18	ch Gerry DiNardo tains: Adam Perry (06), Chu Texas-El Paso at Mississippi State #12 Auburn Akron (HC) at Vanderbilt #1 Florida Ole Miss	uck Wiley (W L W W W	vs. Top 07) 55-3 24-9 28-31 56-0 7-6 28-21 21-36	80,015 40,030 80,538 79,772 37,045 80,677 80,442	ESPN ESPN TigerVision ESPN JP-TV	
10 Sept 10 Sept 13 Sept 13 Oct. 14 Oct. 3 Oct. 16 Nov.	Coar Capt : 6 : 13 : 20 : 27 4 11 18 1	ch Gerry DiNardo tains: Adam Perry (DG), Chu Texas-El Paso at Mississippi State #12 Auburn Akron (HC) at Vanderbilt #1 Florida Ole Miss at Kentucky	Wiley (W L W W W L W	vs. Top pt) 55-3 24-9 28-31 56-0 7-6 28-21 21-36 63-28	25: 1-1 80,015 40,030 80,538 79,772 37,045 80,677 80,442 58,450	ESPN ESPN TigerVision ESPN JP-TV ESPN2	
IO Sept IO Oct. IO Oct. IO Nov. IO Nov.	Coar Capt : 6 : 13 : 20 : 27 4 11 18 1 8	ch Gerry DiNardo tains: Adam Perry (DG), Chu Texas-El Paso at Mississippi State #12 Auburn Akron (HC) at Vanderbilt #1 Florida Ole Miss at Kentucky at Alabama	Wiley (W U U W W U U U W W	vs. Top 55-3 24-9 28-31 56-0 7-6 28-21 21-36 63-28 27-0	25: 1-1 80,015 40,030 80,538 79,772 37,045 80,677 80,442 58,450 70,123	ESPN ESPN TigerVision ESPN JP-TV ESPN2 CBS	
IO Sept IO Nov. II Nov.	Coar Cap : 6 : 13 : 20 : 27 4 11 18 1 18 1 15	ch Gerry DiNardo tains: Adam Perry (DG), Chu Texas-El Paso at Mississippi State #12 Auburn Akron (HC) at Vanderbilt #1 Florida Ole Miss at Kentucky at Alabama Notre Dame	uck Wiley (W W W W U L U W W U	vs. Top 55-3 24-9 28-31 56-0 7-6 28-21 21-36 63-28 27-0 6-24	25: 1-1 80,015 40,030 80,538 79,772 37,045 80,677 80,442 58,450 70,123 80,566	ESPN ESPN TigerVision ESPN JP-TV ESPN2 CBS CBS	
IO Sept IO Sept IO Sept I3 Sept I3 Oct. I4 Oct. I5 Oct. I6 Nov. I1 Nov. I1 Nov.	Coart Capt . 6 . 13 . 20 . 27 4 11 18 1 18 1 8 15 28	ch Gerry DiNardo tains: Adam Perry (DG), Chu Texas-El Paso at Mississippi State #12 Auburn Akron (HC) at Vanderbilt #1 Florida Die Miss at Kentucky at Alabama Notre Dame Arkansas	Wiley (W W W W W U U W W U U W	vs. Top 55-3 24-9 28-31 56-0 7-6 28-21 21-36 63-28 27-0	25: 1-1 80,015 40,030 80,538 79,772 37,045 80,677 80,442 58,450 70,123	ESPN ESPN TigerVision ESPN JP-TV ESPN2 CBS	
IO Sept III Nov. III Nov. IO Nov.	Coar Cap : 6 : 13 : 20 : 27 4 11 18 1 18 1 18 1 28 28 Jence	ch Gerry DiNardo tains: Adam Perry (DG), Chu Texas-El Paso at Mississippi State #12 Auburn Akron (HC) at Vanderbilt #1 Florida Ole Miss at Kentucky at Alabama Notre Dame	Wiley (W W W W W U U W W U U W	vs. Top 55-3 24-9 28-31 56-0 7-6 28-21 21-36 63-28 27-0 6-24	25: 1-1 80,015 40,030 80,538 79,772 37,045 80,677 80,442 58,450 70,123 80,566	ESPN ESPN TigerVision ESPN JP-TV ESPN2 CBS CBS	N N N C C N C C C C C C
ID Sept ID Sept ID Sept IB Sept IB Oct. IB Oct. IB Oct. IB Oct. IB Oct. IB Oct. IB Nov. II Nov. II7 Nov.	Coa Capt . 6 . 13 . 20 . 27 4 11 18 1 18 15 28 28 28 28	ch Gerry DiNardo tains: Adam Perry (DG), Chu Texas-El Paso at Mississippi State #12 Auburn Akron (HC) at Vanderbilt #1 Florida Ole Miss at Kentucky at Alabama Notre Dame Arkansas B Bowl - Shreveport, L	uck Wiley (W W W W U U W U W W a.	vs. Top 01) 55-3 24-9 28-31 56-0 7-6 28-21 21-36 63-28 27-0 6-24 31-21	25: 1-1 80,015 40,030 80,538 79,772 37,045 80,677 80,442 58,450 70,123 80,566 79,619	ESPN ESPN TigerVision ESPN JP-TV ESPN2 CBS CBS CBS	
ID Sept ID Sept ID Sept IB Sept IB Oct. IB Oct. IB Oct. IB Oct. IB Oct. IB Oct. IB Nov. II Nov. II7 Nov.	Coai Capi : 13 : 20 : 27 4 11 18 1 8 15 28 4 15 28 28 28 28 28 28 28 28	ch Gerry DiNardo tains: Adam Perry (06), Chu Texas-El Paso at Mississippi State #12 Auburn Akron (HC) at Vanderbilt #1 Florida Die Miss at Kentucky at Alabama Notre Dame Arkansas Bowl - Shreveport, L Notre Dame	uck Wiley (W W W W U U W U A. W	vs. Top 55-3 24-9 28-31 56-0 7-6 28-21 21-36 63-28 27-0 6-24 31-21 27-9 H: 3-3	25: 1-1 80,015 40,030 80,538 79,772 37,045 80,677 80,442 58,450 70,123 80,566 79,619 50,459 A: 1	ESPN ESPN TigerVision ESPN JP-TV ESPN2 CBS CBS CBS ESPN	
ID Sept ID Sept ID Sept IB Sept IB Oct. IB Oct. IB Oct. IB Oct. IB Oct. IB Oct. IB Nov. II Nov. II7 Nov.	Coar Capi : Capi : 13 : 20 : 27 : 27 : 27 : 27 : 27 : 27 : 27 : 27	ch Gerry DiNardo tains: Adam Perry (06), Chu Texas-El Paso at Mississippi State #12 Auburn Akron (HC) at Vanderbilt #1 Florida Die Miss at Kentucky at Alabama Notre Dame Arkansas BOWI - Shreveport, L Notre Dame	uck Wiley (W W W W U U W U U W a. W	vs. Top 55-3 24-9 28-31 56-0 7-6 28-21 21-36 63-28 27-0 6-24 31-21 27-9 H: 3-3 vs. Top	25: 1-1 80,015 40,030 80,538 79,772 37,045 80,677 80,442 58,450 70,123 80,566 79,619 50,459 60,459 A: 1	ESPN ESPN TigerVision ESPN JP-TV ESPN2 CBS CBS CBS ESPN	N N N C C N C C C C N
LO Sep1 LO Oct. LO Nov. LO Nov. IO Nov. IO Dec.	Coard Capi : 13 : 20 : 27 4 11 18 15 28 28 28 19 Rec Coard Coard Capi	ch Gerry DiNardo tains: Adam Perry (DG), Chu Texas-El Paso at Mississippi State #12 Auburn Akron (HC) at Vanderbilt #1 Florida Die Miss at Kentucky at Alabama Notre Dame Arkansas Bowl - Shreveport, L Notre Dame	uck Wiley (W W W W U U W U U W a. W	vs. Top 55-3 24-9 28-31 56-0 7-6 28-21 21-36 63-28 27-0 6-24 31-21 27-9 H: 3-3 vs. Top	25: 1-1 80,015 40,030 80,538 79,772 37,045 80,677 80,442 58,450 70,123 80,566 79,619 50,459 60,459 A: 1	ESPN ESPN TigerVision ESPN JP-TV ESPN2 CBS CBS CBS ESPN	N N N C C C C C C N N O-O
ID Sept ID Oct. ID Oct. ID Nov. ID	Coard Capit Capit Capit Capit Capit Coard Capit	ch Gerry DiNardo tains: Adam Perry (DG), Chu Texas-El Paso at Mississippi State *12 Auburn Akron (HC) at Vanderbilt *1 Florida Dle Miss at Kentucky at Alabama Notre Dame Arkansas • Bowl - Shreveport, L Notre Dame 988 Sord: 4-7-0 SEC: 2 ch Gerry DiNardo tains: Todd McClure (C), An	uck Wiley (W W W W W U U W W U U W W a. W	vs. Top 55-3 24-9 28-31 56-0 7-6 28-21 21-36 63-28 27-0 6-24 31-21 27-9 H: 3-3 vs. Top arland (NG), J	2 25: 1-1 80,015 40,030 80,538 79,772 37,045 80,677 80,442 58,450 70,123 80,566 79,619 50,459 50,459 625: 1-4 be Wesley (ILB)	ESPN ESPN TigerVision ESPN JP-TV ESPN2 CBS CBS CBS ESPN	N N N C C C C C N N N
ID Sept ID Sept ID Sept ID Sept ID Sept ID Oct. ID Oct. ID Oct. ID Oct. ID Oct. ID Nov. ID Nov. ID Nov. ID Dec. ID	Coal Capit Capit Capit Capit Capit Capit Coal Coal Capit Cap	ch Gerry DiNardo tains: Adam Perry (DG), Chu Texas-El Paso at Mississippi State #12 Auburn Akron (HC) at Vanderbilt #1 Florida Die Miss at Kentucky at Alabama Notre Dame Arkansas Boord: 47-0 SEC: 2 ch Gerry DiNardo tains: Todd McClure (C), An Arkansas State	L W W U W W U U W W L W W A. W C A. W W C M W W W W W W W W W W W W W	vs. Top 55-3 24-9 28-31 56-0 7-6 28-21 21-36 6-24 31-21 27-9 H: 3-3 vs. Top arland (NG), 42-6	2 25: 1-1 80,015 40,030 80,538 79,772 37,045 80,677 80,442 58,450 70,123 80,566 79,619 50,459 60,459 A: 1 25: 1-4 be Wesley (ILB) 80,051	ESPN ESPN TigerVision ESPN ESPN2 CBS CBS CBS ESPN -4 N:	N N C C C C C C C N N C C O-O
10 Sept 10 Sept 13 Sept 13 Oct. 13 Oct. 14 Oct. 15 Oct. 16 Nov. 11 Nov. 12 Nov. 13 Oct. 14 Nov. 17 Nov. 18 Dec. 19 Dec. 10 Nov. 15 Dec. 7 Sept 7 Sept 7 Sept 7 Sept 7 Sept	Coal Capit C	ch Gerry DiNardo tains: Adam Perry (06), Chu Texas-El Paso at Mississippi State #12 Auburn Akron (HC) at Vanderbilt #1 Florida Ole Miss at Kentucky at Alabama Notre Dame Arkansas Bowl - Shreveport, L Notre Dame 988 cord: 4-7-0 SEC: 2 ch Gerry DiNardo tains: Todd McClure (C), An Arkansas State at Auburn	L W W U W W U W U W W C C C C C C C C C C C C C	vs. Top 55-3 24-9 28-31 56-0 7-6 28-21 21-36 6-24 31-21 27-9 H: 3-8 vs. Top arland (NG), J. 42-6 31-19	25: 1-1 80,015 40,030 80,538 79,772 37,045 80,442 58,450 70,123 80,566 70,123 50,459 50,459 50,459 62: 14 80,051 80,051	ESPN ESPN TigerVision ESPN ESPN2 CBS CBS CBS ESPN -4 N:	N N C C C C C C C N N O-O N C C N
10 Sept 10 Sept 13 Sept 13 Oct. 13 Oct. 14 Oct. 15 Oct. 16 Nov. 17 Nov. 18 Dec. 17 Nov. 18 Dec. 7 Sept	Coal Capit C	ch Gerry DiNardo tains: Adam Perry (DG), Chi Texas-El Paso at Mississippi State #12 Auburn Akron (HC) at Vanderbilt #1 Florida Ole Miss at Kentucky at Alabama Notre Dame Arkansas Bowl - Shreveport, L Notre Dame Bowl - Shreveport, L Notre Dame Bowl - Shreveport, L Notre Came Bowl - Shreveport, L Notre Came Bowl - Shreveport, L Notre Came at Anasas State at Auburn Idaho (HC)	Luck Wiley (W W W W U W W U W W a. W a. W C 6 W W W W	vs. Top 55-3 24-9 28-31 56-0 7-6 28-21 21-36 63-28 27-0 6-24 31-21 27-9 H: 3-3 vs. Top arland (NG), J 42-6 31-19 53-20	25: 1-1 80,015 40,030 80,538 79,772 37,045 80,677 80,442 58,450 70,123 80,566 70,123 80,566 79,619 50,459 50,459 50,459 80,651 80,051 85,214 80,051 85,214 80,051 85,214 80,051 85,214	ESPN ESPN TigerVision ESPN JP-TV ESPN2 CBS CBS CBS CBS ESPN -4 N:	N N N C C C C C C C N N O-O N N C C N N N N N N N N N N N N N N N
0 September 2 10 September 2 13 September 2 13 September 2 14 Oct. 15 September 2 16 Nov. 17 Nov. 18 Nov. 19 September 2 10 September 2 11 Nov. 12 September 2 13 September 2 14 September 2 15 September 2 16 September 2 17 September 2 10 September 2 11 September 2 12 September 2	Coal Capit C	ch Gerry DiNardo tains: Adam Perry (DG), Chu Texas-El Paso at Mississippi State #12 Auburn Akron (HC) at Vanderbilt #1 Florida Ole Miss at Kentucky at Alabama Notre Dame Arkansas Bowl - Shreveport, L Notre Dame SB Sord: 47-0 SEC: 2 ch Gerry DiNardo tains: Todd McClure (C), An Arkansas State at Auburn Idaho (HC) #12 Georgia at #8 Florida Kentucky	Luck Wiley (W W W W W W U U W W A A C A C A C A C A C A C A C A C A	vs. Top 55-3 24-9 28-31 56-0 7-6 28-21 21-36 6-3-28 27-0 6-24 31-21 27-9 H: 3-3 vs. Top 42-6 31-19 53-20 27-28 10-22 36-39	2 25: 1-1 80,015 40,030 80,538 79,772 37,045 80,677 80,442 58,450 70,123 80,566 79,619 50,459 50,459 60,459 80,561 80,051 85,214 80,051 85,214 80,466 80,792 85,407 80,524	ESPN ESPN JP-TV ESPN2 CBS CBS CBS ESPN 4 N: ESPN ESPN ESPN ESPN	N N N C C C C C C C C N N O-O
10 September 2015 10 September 2015 13 September 2015 14 September 2015 15 September	Coal Capit C	ch Gerry DiNardo tains: Adam Perry (DG), Chu Texas-El Paso at Mississippi State *12 Auburn Akron (HC) at Vanderbilt *11 Florida Die Miss at Kentucky at Alabama Notre Dame Arkansas Bowl - Shreveport, L Notre Dame 98 98 50 - Steveport, L Notre Dame 98 50 -	L W W U W W W W W L W W M C C C C C C C C C C C C C	vs. Top 55-3 24-9 28-31 56-0 7-6 28-21 21-36 6-3-28 27-0 6-24 31-21 27-9 H: 3-3 vs. Top 42-6 31-19 53-20 27-28 10-22 26-39 41-6	2 25: 1-1 80,015 40,030 80,538 79,772 37,045 80,442 58,450 70,123 80,566 79,619 50,459 50,459 40,456 80,051 85,214 80,466 80,792 85,407 80,524 80,040	ESPN ESPN JP-TV ESPN2 CBS CBS CBS ESPN 4 N: ESPN ESPN ESPN ESPN ESPN2	N N N C C C C C C C C N N O-O
0 September 2 10 September 2 13 September 2 13 September 2 14 Oct. 15 Dec. 16 Nov.v. 17 Nov.v. 17 Nov.v. 15 Dec. 16 September 2 17 Nov.v. 18 September 2 19 September 2 10 Nov.v. 10 Cot. 10 Oct. 10 Oct. 10 Oct. 10 Oct. 10 Oct.	Coal Capi Capi Capi Capi Capi Capi Capi Capi	ch Gerry DiNardo tains: Adam Perry (DG), Chi Texas-El Paso at Mississippi State #12 Auburn Akron (HC) at Vanderbilt #1 Florida Ole Miss at Kentucky at Alabama Notre Dame Arkansas Bowl - Shreveport, L Notre Dame Bowl - Shreveport, L Notre Dame 998 cord: 4-7-0 SEC: 2 ch Gerry DiNardo tains: Todd McClure (C), An Arkansas State at Auburn Idaho (HC) #12 Georgia at #6 Florida Kentucky #24 Mississippi State at Ole Miss	Lick Wiley (W W W W W U W W A. W A. W A. W C C C C C C C C C C C C C C C C C C	vs. Top 55-3 24-9 28-31 56-0 7-6 28-21 21-36 63-28 27-0 6-24 31-21 27-9 H: 3-3 vs. Top arland (NG), J 42-6 31-19 53-20 27-28 10-22 36-39 41-6 31-37 0T	2 25: 1-1 80,015 40,030 80,538 79,772 37,045 80,677 80,442 58,450 70,123 80,566 70,123 50,459 50,459 60,459 60,459 70,619 70,619 70,619 70,619 70,619 70,619 70,619 70,619 70,619 70,619 70,619 70,619 70,619 70,619 70,619 70,619 70,619 70,619 70,619 70,619 70,619 70,619 70,619 70,619 70,619 70,619 70,619 70,619 70,619 70,619 70,619 70,619 70,619 70,619 70,619 70,619 70,619 70,619 70,619 70,619 70,619 70,619 70,619 70,619 70,619 70,619 70,619 70,619 70,619 70,619 70,619 70,619 70,619 70,619 70,619 70,619 70,619 70,619 70,619 70,619 70,619 70,619 70,619 70,619 70,619 70,619 70,619 70,619 70,619 70,619 70,619 70,619 70,619 70,619 70,619 70,619 70,619 70,619 70,619 70,619 70,619 70,619 70,619 70,619 70,619 70,619 70,619 70,619 70,619 70,619 70,619 70,619 70,619 70,619 70,619 70,619 70,619 70,619 70,619 70,619 70,619 70,619 70,619 70,619 70,619 70,619 70,619 70,619 70,619 70,619 70,619 70,619 70,619 70,619 70,619 70,619 70,619 70,619 70,619 70,619 70,619 70,619 70,619 70,619 70,619 70,619 70,619 70,619 70,619 70,619 70,619 70,619 70,619 70,619 70,619 70,619 70,619 70,619 70,619 70,619 70,619 70,619 70,619 70,619 70,619 70,619 70,619 70,619 70,619 70,619 70,619 70,619 70,619 70,619 70,619 70,619 70,619 70,619 70,619 70,619 70,619 70,619 70,619 70,619 70,619 70,619 70,619 70,619 70,619 70,619 70,619 70,619 70,619 70,619 70,619 70,619 70,619 70,619 70,619 70,619 70,619 70,619 70,619 70,619 70,619 70,619 70,619 70,619 70,619 70,619 70,619	ESPN ESPN TigerVision ESPN DP-TV ESPN2 CBS CBS CBS CBS ESPN ESPN ESPN ESPN ESPN ESPN2 ESPN2 ESPN2 TigerVision	N N C C N C C C C C N N C C O O O N N N N
0 September 2 10 September 2 13 September 2 13 September 2 14 Oct. 16 Nov. 17 Nov. 18 Nov. 19 Nov. 10 Nov. 11 Nov. 12 Nov. 13 September 2 11 Nov. 12 Oct. 12 Oct. 0ct. Nov.	Coall Capi Capi Capi Capi Capi Capi Capi Capi	ch Gerry DiNardo tains: Adam Perry (06), Chu Texas-El Paso at Mississippi State #12 Auburn Akron (HC) at Vanderbilt #1 Florida Ole Miss at Kentucky at Alabama Notre Dame Arkansas Bowl - Shreveport, L Notre Dame Bowl - Shreveport, L Notre Dame Ig98 cord: 4-7-0 SEC: 2 ch Gerry DiNardo tains: Todd McClure (C), An Arkansas State at Auburn Idaho (HC) #12 Georgia at #6 Florida Kentucky #24 Mississippi State Alabama	Lick Wiley (W W W W W U U W W A. W C 6 C 6 C 6 C 6 C 6 C 6 C 6 C 6 C 6 C	vs. Top 55-3 24-9 28-31 56-0 7-6 28-21 21-36 63-28 27-0 6-24 31-21 27-9 H: 3-3 vs. Top arland (NG), J. 42-6 31-19 53-20 27-28 10-22 36-39 41-6 31-37 0T 16-22	2 25: 1-1 80,015 40,030 80,538 79,772 37,045 80,677 80,442 58,450 70,123 80,566 70,619 50,459 50,459 60,459 60,459 70,619 70,619 70,619 70,619 70,619 70,619 70,619 70,619 70,619 70,619 70,619 70,619 70,619 70,619 70,619 70,619 70,619 70,619 70,619 70,619 70,619 70,619 70,619 70,619 70,619 70,619 70,619 70,619 70,619 70,619 70,619 70,619 70,619 70,619 70,619 70,619 70,619 70,619 70,619 70,619 70,619 70,619 70,619 70,619 70,619 70,619 70,619 70,619 70,619 70,619 70,619 70,619 70,619 70,619 70,619 70,619 70,619 70,619 70,619 70,619 70,619 70,619 70,619 70,619 70,619 70,619 70,619 70,619 70,619 70,619 70,619 70,619 70,619 70,619 70,619 70,619 70,619 70,619 70,619 70,619 70,619 70,619 70,619 70,619 70,619 70,619 70,619 70,619 70,619 70,619 70,619 70,619 70,619 70,619 70,619 70,619 70,619 70,619 70,619 70,619 70,619 70,619 70,619 70,619 70,619 70,619 70,619 70,619 70,619 70,619 70,619 70,619 70,619 70,619 70,619 70,619 70,619 70,619 70,619 70,619 70,619 70,619 70,619 70,619 70,619 70,619 70,619 70,619 70,619 70,619 70,619 70,619 70,619 70,619 70,619 70,619 70,619 70,619 70,619 70,619 70,619 70,619 70,619 70,619 70,619 70,619 70,619 70,619 70,619 70,619 70,619 70,619 70,619 70,619 70,619 70,619 70,619 70,619 70,619 70,619 70,619 70,619 70,619 70,619 70,619 70,619 70,619 70,619 70,619 70,619 70,619 70,619 70,619 70,619 70,619 70,619 70,619 70,619 70,619 70,619 70,619 70,619 70,619 70,619 70,619 70,619 70,619 70,619 70,619 70,619 70,619	ESPN ESPN TigerVision ESPN ESPN2 CBS CBS CBS CBS CBS CBS CBS CBS	N N N N C C C C C N N N N N N N N N N N
0 September 2015 0 September	Coal Capi Capi Capi Capi Capi Capi Capi Capi	ch Gerry DiNardo tains: Adam Perry (DG), Chu Texas-El Paso at Mississippi State *12 Auburn Akron (HC) at Vanderbilt *11 Florida Dle Miss at Kentucky at Alabama Notre Dame Arkansas Bowl - Shreveport, L Notre Dame Bowl - Shreveport, L Notre Dame Bowl - Shreveport, L Notre Dame Bowl - Shreveport, L Notre Dame PSB cord: 4-7-0 SEC: 2 ch Gerry DiNardo tains: Todd McClure (C), An Arkansas State at Auburn Idaho (HC) *12 Georgia at #6 Florida Kentucky *24 Mississippi State at Ole Miss Alabama at #10 Notre Dame	Lick Wiley (W W W W W W W L C C C C C C C C C C C C	vs. Top 55-3 24-9 28-31 56-0 7-6 28-21 21-36 63-28 27-0 6-24 31-21 27-9 H: 3-3 vs. Top arland (NG), J 42-6 31-19 53-20 27-28 10-22 36-39 41-6 31-37 0T 16-22 36-39	2 25: 1-1 80,015 40,030 80,538 79,772 37,045 80,450 70,123 80,566 70,123 80,566 70,619 50,459 50,459 25: 1-4 25: 1-5 25: 1-4 25: 1-5 25: 1	ESPN ESPN TigerVision ESPN CBS CBS CBS CBS CBS CBS CBS CBS	N N N C C C C C C C N N N N N N N N C
0 September 2 10 September 2 13 September 2 13 September 2 14 Oct. 16 Nov. 17 Nov. 18 Nov. 19 Nov. 10 Nov. 11 Nov. 12 Nov. 13 September 2 11 Nov. 12 Oct. 12 Oct. 0ct. Nov.	Coal Capi Capi Capi Capi Capi Capi Capi Capi	ch Gerry DiNardo tains: Adam Perry (06), Chu Texas-El Paso at Mississippi State #12 Auburn Akron (HC) at Vanderbilt #1 Florida Ole Miss at Kentucky at Alabama Notre Dame Arkansas Bowl - Shreveport, L Notre Dame Bowl - Shreveport, L Notre Dame Ig98 cord: 4-7-0 SEC: 2 ch Gerry DiNardo tains: Todd McClure (C), An Arkansas State at Auburn Idaho (HC) #12 Georgia at #6 Florida Kentucky #24 Mississippi State Alabama	Lick Wiley (W W W W W U U W W A. W C 6 C 6 C 6 C 6 C 6 C 6 C 6 C 6 C 6 C	vs. Top 55-3 24-9 28-31 56-0 7-6 28-21 21-36 63-28 27-0 6-24 31-21 27-9 H: 3-3 vs. Top arland (NG), J. 42-6 31-19 53-20 27-28 10-22 36-39 41-6 31-37 0T 16-22	2 25: 1-1 80,015 40,030 80,538 79,772 37,045 80,677 80,442 58,450 70,123 80,566 70,619 50,459 50,459 60,459 60,459 70,619 70,619 70,619 70,619 70,619 70,619 70,619 70,619 70,619 70,619 70,619 70,619 70,619 70,619 70,619 70,619 70,619 70,619 70,619 70,619 70,619 70,619 70,619 70,619 70,619 70,619 70,619 70,619 70,619 70,619 70,619 70,619 70,619 70,619 70,619 70,619 70,619 70,619 70,619 70,619 70,619 70,619 70,619 70,619 70,619 70,619 70,619 70,619 70,619 70,619 70,619 70,619 70,619 70,619 70,619 70,619 70,619 70,619 70,619 70,619 70,619 70,619 70,619 70,619 70,619 70,619 70,619 70,619 70,619 70,619 70,619 70,619 70,619 70,619 70,619 70,619 70,619 70,619 70,619 70,619 70,619 70,619 70,619 70,619 70,619 70,619 70,619 70,619 70,619 70,619 70,619 70,619 70,619 70,619 70,619 70,619 70,619 70,619 70,619 70,619 70,619 70,619 70,619 70,619 70,619 70,619 70,619 70,619 70,619 70,619 70,619 70,619 70,619 70,619 70,619 70,619 70,619 70,619 70,619 70,619 70,619 70,619 70,619 70,619 70,619 70,619 70,619 70,619 70,619 70,619 70,619 70,619 70,619 70,619 70,619 70,619 70,619 70,619 70,619 70,619 70,619 70,619 70,619 70,619 70,619 70,619 70,619 70,619 70,619 70,619 70,619 70,619 70,619 70,619 70,619 70,619 70,619 70,619 70,619 70,619 70,619 70,619 70,619 70,619 70,619 70,619 70,619 70,619 70,619 70,619 70,619 70,619 70,619 70,619 70,619 70,619 70,619 70,619 70,619 70,619 70,619 70,619 70,619 70,619 70,619 70,619 70,619 70,619 70,619 70,619 70,619	ESPN ESPN TigerVision ESPN ESPN2 CBS CBS CBS CBS CBS CBS CBS CBS	N N N C C C C C C C N N N N N N N N C
0 September 2 10 September 2 13 September 2 13 September 2 14 Oct. 15 September 2 16 Nov. 17 Nov. 18 Nov. 19 September 2 10 September 2 11 Nov. 12 September 2 13 September 2 14 Nov.	Coal Capital 28 28 19 28 28 28 28 28 28 28 28 28 28 28 28 28	ch Gerry DiNardo tains: Adam Perry (06), Chu Texas-El Paso at Mississippi State #12 Auburn Akron (HC) at Vanderbilt #1 Florida Ole Miss at Kentucky at Alabama Notre Dame Arkansas Bowl - Shreveport, L Notre Dame Bowl - Shreveport, L Notre Dame Arkansas State at Auburn Idaho (HC) #12 Georgia at #6 Florida Kentucky #24 Mississippi State at Ole Miss Alabama at #10 Notre Dame at #13 Arkansas (6)	Lick Wiley (W W W W W U W W A. W W A. W W C C C C C C C C C C C C C C C C C	vs. Top 55-3 24-9 28-31 56-0 7-6 28-21 21-36 63-28 27-0 6-24 31-21 27-9 H: 3-3 vs. Top arland (NG), J 42-6 31-19 53-20 27-28 10-22 36-39 14-41	2 25: 1-1 80,015 40,030 80,538 79,772 37,045 80,452 58,450 70,123 80,566 79,619 50,459 50,459 60,459 60,459 70,619 70,619 70,619 70,619 70,619 70,619 70,619 70,619 70,619 70,619 70,619 70,619 70,619 70,619 70,619 70,619 70,619 70,619 70,619 70,619 70,619 70,619 70,619 70,619 70,619 70,619 70,619 70,619 70,619 70,619 70,619 70,619 70,619 70,619 70,619 70,619 70,619 70,619 70,619 70,619 70,619 70,619 70,619 70,619 70,619 70,619 70,619 70,619 70,619 70,619 70,619 70,619 70,619 70,619 70,619 70,619 70,619 70,619 70,619 70,619 70,619 70,619 70,619 70,619 70,619 70,619 70,619 70,619 70,619 70,619 70,619 70,619 70,619 70,619 70,619 70,619 70,619 70,619 70,619 70,619 70,619 70,619 70,619 70,619 70,619 70,619 70,619 70,619 70,619 70,619 70,619 70,619 70,619 70,619 70,619 70,619 70,619 70,619 70,619 70,619 70,619 70,619 70,619 70,619 70,619 70,619 70,619 70,619 70,619 70,619 70,619 70,619 70,619 70,619 70,619 70,619 70,619 70,619 70,619 70,619 70,619 70,619 70,619 70,619 70,619 70,619 70,619 70,619 70,619 70,619 70,619 70,619 70,619 70,619 70,619 70,619 70,619 70,619 70,619 70,619 70,619 70,619 70,619 70,619 70,619 70,619 70,619 70,619 70,619 70,619 70,619 70,619 70,619 70,619 70,619 70,619 70,619 70,619 70,619 70,619 70,619 70,619 70,619 70,619 70,619 70,619 70,619 70,619 70,619 70,619 70,619 70,619 70,619 70,619 70,619 70,619 70,619 70,619 70,619 70,619 70,619 70,619 70,619 70,619 70,619 70,619 70,619 70,619 70,619 70,619 70,619 70,6	ESPN ESPN ESPN CBS CBS CBS CBS CBS CBS CBS CBS	N N N N C C C C C N N N N N N N N N N N
10 Sept 10 Sept 13 Sept 13 Oct. 14 Oct. 16 Nov. 14 Nov. 11 Nov. 17 Nov. 16 Nov. 17 Nov. 17 Sept 17 Sept 18 Sept 10 Oct. 10 Oct. 10 Oct. 10 Oct. 10 Oct. 10 Nov. 10 Nov.	Coal Capi 2 6 2 13 2 13 2 20 2 27 4 11 18 1 1 8 15 2 8 19 Rec Coal Coal Coal Coal Coal Coal Coal Coal	ch Gerry DiNardo tains: Adam Perry (06), Chu Texas-El Paso at Mississippi State *12 Auburn Akron (HC) at Vanderbilt *1 Florida Dle Miss at Kentucky at Alabama Notre Dame Arkansas Bowl - Shreveport, L Notre Dame Bowl - Shreveport, L Notre Dame PSB cord: 4-7-0 SEC: 2 ch Gerry DiNardo tains: Todd McClure (C), An Arkansas State at Auburn Idaho (HC) *12 Georgia at #6 Florida Kentucky *24 Mississippi State at Uo Notre Dame at #10 Notre Dame at #10 Notre Dame at #10 Notre Dame at #10 Notre Dame at #13 Arkansas (6) USP	Lick Wiley (W W W W W W L L W W A A C A C C C C C C C C C C C C C C	vs. Top 55-3 24-9 28-31 56-0 7-6 28-21 21-36 63-28 27-0 6-24 31-21 27-9 H: 3-3 vs. Top arland (NG), J 42-6 31-19 53-20 27-28 10-22 36-39 10-22 36-39 14-41 H: 3-4	2 25: 1-1 80,015 40,030 80,538 79,772 37,045 80,477 80,442 58,450 70,123 80,566 70,123 80,566 70,619 50,459 6 ,214 80,051 85,214 80,051 85,214 80,792 85,214 80,792 80,522 80,020 55,831 4 ,20 5 ,831 6 ,20 7 ,80,522 8 ,002 8 ,002 1 ,20 1 ,20	ESPN ESPN ESPN CBS CBS CBS CBS CBS CBS CBS CBS	N N N C C C C C C C N N N N N N N N C
10 Sept 10 Sept 13 Sept 13 Oct. 14 Oct. 16 Nov. 14 Nov. 11 Nov. 17 Nov. 16 Nov. 17 Nov. 17 Sept 17 Sept 18 Sept 10 Oct. 10 Oct. 10 Oct. 10 Oct. 10 Oct. 10 Nov. 10 Nov.	Coal Capital 28 28 11 18 18 18 18 18 28 28 19 28 28 10 10 17 24 31 7 21 27 19 8 28 28 10 17 21 27 19 8 20 17 21 27 21 27 21 20 20 20 20 20 20 20 20 20 20 20 20 20	ch Gerry DiNardo tains: Adam Perry (06), Chu Texas-El Paso at Mississippi State #12 Auburn Akron (HC) at Vanderbilt #1 Florida Ole Miss at Kentucky at Alabama Notre Dame Arkansas Bowl - Shreveport, L Notre Dame Bowl - Shreveport, L Notre Dame Arkansas State at Auburn Idaho (HC) #12 Georgia at #6 Florida Kentucky #24 Mississippi State at Ole Miss Alabama at #10 Notre Dame at #13 Arkansas (6)	Lick Wiley (W W W U W W U U W W A. W A. W A. W C C C C C C C C C C C C C C C C C C	vs. Top 55-3 28-31 56-0 7-6 28-21 21-36 63-28 27-0 6-24 31-21 27-9 H: 3-3 vs. Top arland (NG), J 42-6 31-19 53-20 27-28 10-22 36-39 41-6 31-37 0T 16-22 36-39 14-41 H: 3-4 Arkansas ga	2 25: 1-1 80,015 40,030 80,538 79,772 37,045 80,442 58,450 70,123 80,566 70,123 80,566 70,619 50,459 60,459 80,566 80,792 85,214 80,051 85,214 80,051 85,214 80,051 85,214 80,051 85,214 80,051 85,214 80,051 85,214 80,051 80,052 80,052 80,052 80,012 50,577 80,522 80,012 55,831 80,012 55,831 80,012 95,831 80,012 95,831 10,11 10,11 10,11 10,11 10,11 10,11 10,11 10,11 10,11 10,11 10,11 10,11 10,11 10,11 10,11 10,11 10,11 10,11 10,11 10,11 10,11 10,11 10,11 10,11 10,11 10,11 10,11 10,11 10,11 10,11 10,11 10,11 10,11 10,11 10,11 10,11 10,11 10,11 10,11 10,11 10,11 10,11 10,11 10,11 10,11 10,11 10,11 10,11 10,11 10,11 10,11 10,11 10,11 10,11 10,11 10,11 10,11 10,11 10,11 10,11 10,11 10,11 10,11 10,11 10,11 10,11 10,11 10,11 10,11 10,11 10,11 10,11 10,11 10,11 10,11 10,11 10,11 10,11 10,11 10,11 10,11 10,11 10,11 10,11 10,11 10,11 10,11 10,11 10,11 10,11 10,11 10,11 10,11 10,11 10,11 10,11 10,11 10,11 10,11 10,11 10,11 10,11 10,11 10,11 10,11 10,11 10,11 10,11 10,11 10,11 10,11 10,11 10,11 10,11 10,11 10,11 10,11 10,11 10,11 10,11 10,11 10,11 10,11 10,11 10,11 10,11 10,11 10,11 10,11 10,11 10,11 10,11 10,11 10,11 10,11 10,11 10,11 10,11 10,11 10,11 10,11 10,11 10,11 10,11 10,11 10,11 10,11 10,11 10,11 10,11 10,11 10,11 10,11 10,11 10,11 10,11 10,11 10,11 10,11 10,11 10,11 10,11 10,11 10,11 10,11 10,11 10,11 10,11 10,11 10,11 10,11 10,11 10,11 10,11 10,11 10,11 10,11 10,11 10,11 10,11 	ESPN ESPN JP-TV ESPN2 CBS CBS CBS ESPN 4 N: ESPN ESPN ESPN ESPN ESPN ESPN ESPN CBS NBC CBS NBC CBS NBC CBS	N N N N C C C C C N N N N N N N N N N N
10 Sept 10 Sept 13 Sept 13 Oct. 14 Oct. 16 Nov. 14 Nov. 11 Nov. 17 Nov. 16 Nov. 17 Nov. 17 Sept 17 Sept 18 Sept 10 Oct. 10 Oct. 10 Oct. 10 Oct. 10 Oct. 10 Nov. 10 Nov.	Coall Capitol	ch Gerry DiNardo tains: Adam Perry (DG), Chi Texas-El Paso at Mississippi State #12 Auburn Akron (HC) at Vanderbilt #1 Florida Dle Miss at Kentucky at Alabama Notre Dame Arkansas Bowl - Shreveport, L Notre Dame 104 Notre Dame 105 808 104 Notre Dame 105 104 Notre Dame 105 104 Notre Dame 105 104 Notre (D, An Arkansas State at Auburn Idaho (HC) #12 Georgia at #6 Florida Kentucky #24 Mississippi State at #10 Notre Dame at #10 Notre Dame at #10 Notre Dame at #10 Notre Dame at #11 Notre Dame at #12 Arkansas (6) 199	Lick Wiley (W W W U W W U U W W A. W A. W A. W C C C C C C C C C C C C C C C C C C	vs. Top 55-3 28-31 56-0 7-6 28-21 21-36 63-28 27-0 6-24 31-21 27-9 H: 3-3 vs. Top arland (NG), J 42-6 31-19 53-20 27-28 10-22 36-39 41-6 31-37 0T 16-22 36-39 14-41 H: 3-4 Arkansas ga	2 25: 1-1 80,015 40,030 80,538 79,772 37,045 80,442 58,450 70,123 80,566 70,123 80,566 70,619 50,459 60,459 80,566 80,792 85,214 80,051 85,214 80,051 85,214 80,051 85,214 80,051 85,214 80,051 85,214 80,051 85,214 80,051 80,052 80,052 80,052 80,012 50,577 80,522 80,012 55,831 80,012 55,831 80,012 95,831 80,012 95,831 10,11 10,11 10,11 10,11 10,11 10,11 10,11 10,11 10,11 10,11 10,11 10,11 10,11 10,11 10,11 10,11 10,11 10,11 10,11 10,11 10,11 10,11 10,11 10,11 10,11 10,11 10,11 10,11 10,11 10,11 10,11 10,11 10,11 10,11 10,11 10,11 10,11 10,11 10,11 10,11 10,11 10,11 10,11 10,11 10,11 10,11 10,11 10,11 10,11 10,11 10,11 10,11 10,11 10,11 10,11 10,11 10,11 10,11 10,11 10,11 10,11 10,11 10,11 10,11 10,11 10,11 10,11 10,11 10,11 10,11 10,11 10,11 10,11 10,11 10,11 10,11 10,11 10,11 10,11 10,11 10,11 10,11 10,11 10,11 10,11 10,11 10,11 10,11 10,11 10,11 10,11 10,11 10,11 10,11 10,11 10,11 10,11 10,11 10,11 10,11 10,11 10,11 10,11 10,11 10,11 10,11 10,11 10,11 10,11 10,11 10,11 10,11 10,11 10,11 10,11 10,11 10,11 10,11 10,11 10,11 10,11 10,11 10,11 10,11 10,11 10,11 10,11 10,11 10,11 10,11 10,11 10,11 10,11 10,11 10,11 10,11 10,11 10,11 10,11 10,11 10,11 10,11 10,11 10,11 10,11 10,11 10,11 10,11 10,11 10,11 10,11 10,11 10,11 10,11 10,11 10,11 10,11 10,11 10,11 10,11 10,11 10,11 10,11 10,11 10,11 10,11 10,11 10,11 10,11 10,11 10,11 10,11 10,11 10,11 10,11 10,11 10,11 10,11 10,11 10,11 	ESPN ESPN JP-TV ESPN2 CBS CBS CBS ESPN 4 N: ESPN ESPN ESPN ESPN ESPN ESPN ESPN CBS NBC CBS NBC CBS NBC CBS	N N N N C C C C C N N N N N N N N N N N
10 Sept 10 Sept 13 Sept 13 Oct. 14 Oct. 14 Oct. 14 Oct. 17 Nov. 17 Nov. 17 Nov. 17 Nov. 7 Sept 7 Sept 7 Sept 7 Sept 7 Sept 8 Oct. 10 Oct. 10 Oct. 10 Oct. Nov. Nov.	Coall Capitol 23 21 23 23 24 11 18 12 28 28 28 28 28 28 28 28 28 28 28 28 28	ch Gerry DiNardo tains: Adam Perry (06), Chi Texas-El Paso at Mississippi State #12 Auburn Akron (HC) at Vanderbilt #1 Florida Ole Miss at Kentucky at Alabama Notre Dame Arkansas Bowl - Shreveport, L Notre Dame 998 pord: 4-7-0 SEC: 2 ch Gerry DiNardo tains: Todd McClure (C), An Arkansas State at Auburn Idaho (HC) #12 Georgia at #6 Florida Kentucky #24 Mississippi State at #10 Notre Dame at #10 Notre Dame at #10 Notre Dame at #13 Arkansas (6) 199	Lick Wiley (W W W U W W U U W W A. W A. W A. W A. U C C C C C C C C C C C C C C C C C C	vs. Top 55-3 24-9 28-31 56-0 7-6 28-21 21-36 63-28 27-0 6-24 31-21 27-9 H: 3-3 vs. Top arland (NG), J 42-6 31-19 53-20 27-28 10-22 38-39 41-6 31-37 07 16-22 38-39 41-41 16-22 36-39 14-41 H: 3-4 Arkansas ga tchell (UN, Ch 29-21 52-0	2 25: 1-1 80,015 40,030 80,538 79,772 37,045 80,677 80,442 58,450 70,123 80,566 79,619 50,459 60,459 70,619 70,619 70,619 70,619 80,566 70,619 80,566 80,792 85,214 80,051 85,214 80,051 85,214 80,052 80,012 50,831 80,522 80,012 55,831 80,012 55,831 80,012 55,831 80,012 10,012 10,010 10,010 10,010 10,010 10,010 10,010 10,010 10,010 10,010 10,010 10,010 10,010 10,010 10,010 10,010 10,010 10,010 10,010 10,010 10,010 10,010 10,010 10,010 10,010 10,010 10,010 10,010 10,010 10,010 10,010 10,010 10,010 10,010 10,010 10,010 10,010 10,010 10,010 10,010 10,010 10,010 10,010 10,010 10,010 10,010 10,010 10,010 10,010 10,010 10,010 10,010 10,010 10,010 10,010 10,010 10,010 10,010 10,010 10,010 10,010 10,010 10,010 10,010 10,010 10,010 10,010 10,010 10,010 10,010 10,010 10,010 10,010 10,010 10,010 10,010 10,010 10,010 10,010 10,010 10,010 10,010 10,010 10,010 10,010 10,010 10,010 10,010 10,010 10,010 10,010 10,010 10,010 10,010 10,010 10,010 10,010 10,010 10,010 10,010 10,010 10,010 10,010 10,010 10,010 10,010 10,010 10,010 10,010 10,010 10,010 10,010 10,010 10,010 10,010 10,010 10,010 10,010 10,010 10,010 10,010 10,010 10,010 10,010 10,010 10,010 10,010 10,010 10,010 10,010 10,010 10,010 10,010 10,010 10,010 10,010 10,010 10,010 10,010 10,010 10,010 10,010 10,010 10,010 10,010 10,010 10,010 10,010 10,010 10,010 10,010 10,010 10,010 10,010 10,010 10,010 10,010 10,010 10,010 10,010 10,010 10,010 10,010 10,010 10,010 10,010 10,010 10,010 10,010	ESPN ESPN JP-TV ESPN2 CBS CBS CBS ESPN 4 N: ESPN ESPN ESPN ESPN ESPN ESPN ESPN CBS NBC CBS NBC CBS NBC CBS	N N 0-0 N N N N N N N N N N N N N N N N
10 Sept 10 Sept 13 Sept 13 Oct. 14 Oct. 14 Oct. 16 Nov. 17 Nov. 17 Nov. 17 Nov. 17 Nov. 17 Sept 7 Sept 8 Oct. 11 Oct. 0 Ct. 0 Ct. 10 Oct. 10	Coald Capi 2 G 2 C 2 C 2 C 2 C 2 C 2 C 2 C 2 C 2 C 2 C	ch Gerry DiNardo tains: Adam Perry (06), Chu Texas-El Paso at Mississippi State #12 Auburn Akron (HC) at Vanderbilt #1 Florida Ole Miss at Kentucky at Alabama Notre Dame Arkansas b Bowl - Shreveport, L Notre Dame B98 cord: 4-7-0 SEC: 2 ch Gerry DiNardo tains: Todd McClure (C), An Arkansas State at Auburn Idaho (HC) #12 Georgia at #6 Florida Kentucky #24 Mississippi State at Ole Miss Alabama at #10 Notre Dame at #13 Arkansas (G) B99 cord: 3-8-0 SEC: 1 ch Gerry DiNardo / Hal Hunt tains: Rondell Mealey (TB), San Jose State Notre Texas (HC) Auburn	Lick Wiley (W W W W W U U W W W A. W A. W C 6 C 6 C 6 C C C C C C C C C C C C C	vs. Top 55-3 24-9 28-31 56-0 7-6 28-21 21-36 6-24 31-21 27-9 42-6 31-21 27-9 42-6 31-21 53-20 27-28 42-6 31-37 53-20 27-28 10-22 36-39 41-6 31-37 0T 16-22 36-39 14-41 H: 3-4 Arkansas ga tubel (07), Ct 29-21 52-0 7-41	2 25: 1-1 80,015 40,030 80,538 79,772 37,045 80,677 80,442 58,450 70,123 80,566 79,619 50,459 50,459 50,459 60,051 80,051 85,214 80,051 85,214 80,051 85,214 80,051 85,214 80,051 85,214 80,052 85,214 80,052 85,214 80,052 85,214 80,522 80,012 55,831 80,522 80,012 55,831 80,522 80,012 55,831 80,522 80,012 55,831 80,522 80,012 55,831 80,522 80,012 55,831 80,522 80,012 55,831 80,522 80,012 55,831 80,522 80,012 55,831 80,522 80,012 55,831 80,522 80,012 55,831 80,522 80,012 55,831 80,522 80,012 80,523 80,522 80,012 80,524 80,525 80,555 80,	ESPN ESPN JP-TV ESPN2 CBS CBS CBS ESPN 4 N: ESPN ESPN ESPN ESPN ESPN ESPN ESPN CBS NBC CBS NBC CBS NBC CBS	N N 0-0 N N N N N N N N N N N N N
10 Sept 10 Sept 13 Sept 13 Oct. 14 Oct. 14 Oct. 14 Oct. 11 Nov. 11 Nov. 11 Nov. 11 Nov. 11 Nov. 11 Nov. 11 Nov. 12 Oct. 11 Oct. 11 Oct. 11 Oct. 11 Oct. 11 Oct. 11 Oct. 12 Oct. Nov. Nov. Nov. Nov. Nov. Nov.	Coald Capitol 20 27 4 11 18 15 28 19 28 19 28 10 10 17 24 31 7 21 27 19 21 27 21 27 19 21 27 19 21 27 19 21 27 21 27 21 21 27 21 21 21 21 21 21 21 21 21 21 21 21 21	ch Gerry DiNardo tains: Adam Perry (DG), Chi Texas-El Paso at Mississippi State #12 Auburn Akron (HC) at Vanderbilt #1 Florida Dle Miss at Kentucky at Alabama Notre Dame Arkansas Bowl - Shreveport, L Notre Dame Arkansas State at Auburn Idaho (HC) #12 Georgia at #6 Florida Kentucky #24 Mississippi State at Boma at #10 Notre Dame at #13 Arkansas (6) BO Sord: 3-8-0 SEC: 1: h Gerry DiNardo / Hal Hunt tains: Rondell Mealey (TB), San Jose State North Texas (HC) Auburn at #10 Georgia	Lick Wiley (W W W U W W U U W W A. W A. W A. C C C C C C C C C C C C C C C C C C	vs. Top 55-3 24-9 28-31 56-0 7-6 28-21 21-36 63-28 27-0 6-24 31-21 27-9 H: 3-3 vs. Top arland (NG), J 42-6 31-19 53-20 27-28 10-22 36-39 41-6 31-37 OT 16-22 36-39 14-41 H: 3-4 Arkanasa ga tobell (07), Ch 29-21 52-0 7-41 22-23	2 25: 1-1 80,015 40,030 80,538 79,772 37,045 80,677 80,442 58,450 70,123 80,566 79,619 50,459 60,459 70,619 50,459 80,565 80,792 80,466 80,792 85,214 80,466 80,792 80,051 85,214 80,466 80,792 80,467 80,524 80,0577 80,524 80,012 55,831 80,522 80,012 55,831 176,753 76,753 76,845 80,562 80,056 80,177	ESPN ESPN SP-TV ESPN2 CBS CBS CBS ESPN ESPN ESPN ESPN ESPN ESPN2 ESPN ESPN2 ESPN2 ESPN2 CBS NBC CBS CBS CBS CBS CBS CBS CBS C	N N N N D D D D N N N N N N N N N N N N
10 Sept 10 Sept 13 Sept 13 Oct. 14 Oct. 14 Oct. 16 Nov. 11 Nov. 11 Nov. 11 Nov. 11 Nov. 11 Nov. 11 Nov. 12 Sept 7 Sept 8 Oct. 11 Oct. 0 Ct. 10 Oct. 10 Oct.	Coald Capitor 13 13 20 27 4 11 18 18 18 19 28 28 19 10 28 28 28 28 28 28 28 28 28 28 28 28 28	ch Gerry DiNardo tains: Adam Perry (06), Chu Texas-El Paso at Mississippi State #12 Auburn Akron (HC) at Vanderbilt #1 Florida Ole Miss at Kentucky at Alabama Notre Dame Arkansas b Bowl - Shreveport, L Notre Dame B98 cord: 4-7-0 SEC: 2 ch Gerry DiNardo tains: Todd McClure (C), An Arkansas State at Auburn Idaho (HC) #12 Georgia at #6 Florida Kentucky #24 Mississippi State at Ole Miss Alabama at #10 Notre Dame at #13 Arkansas (G) B99 cord: 3-8-0 SEC: 1 ch Gerry DiNardo / Hal Hunt tains: Rondell Mealey (TB), San Jose State Notre Texas (HC) Auburn	Lick Wiley (W W W W W W U L W W A A C A C A C C C C C C C C C C C C	vs. Top 55-3 24-9 28-31 56-0 7-6 28-21 21-36 6-24 31-21 27-9 42-6 31-21 27-9 42-6 31-21 27-9 42-6 31-37 53-20 27-28 10-22 36-39 41-6 31-37 0T 16-22 36-39 14-41 H: 3-4 Arkansas ga tuchel (07), Ct 29-21 52-0 7-41	2 25: 1-1 80,015 40,030 80,538 79,772 37,045 80,677 80,442 58,450 70,123 80,566 79,619 50,459 50,459 50,459 60,051 80,051 85,214 80,051 85,214 80,051 85,214 80,051 85,214 80,051 85,214 80,052 85,214 80,052 85,214 80,052 85,214 80,522 80,012 55,831 80,522 80,012 55,831 80,522 80,012 55,831 80,522 80,012 55,831 80,522 80,012 55,831 80,522 80,012 55,831 80,522 80,012 55,831 80,522 80,012 55,831 80,522 80,012 55,831 80,522 80,012 55,831 80,522 80,012 55,831 80,522 80,012 55,831 80,522 80,012 80,523 80,522 80,012 80,524 80,525 80,555 80,	ESPN ESPN CBS CBS CBS CBS CBS CBS CBS CBS	N N N C C C C C C C C N N N N N N N N N

Nov. Nov.	h	1 H10 AL L	L	23-42	80,084	ID TY	-
		at #12 Alabama	L	17-23	83,818	JP-TV	
Nov		Houston	L	7-20	76,671		
1404.	26	#17 Arkansas	W	35-10	77,610	CBS	
1.0	20						
		ord: 8-4-OSEC: 5-3 n Nick Saban		H: 6-1	A: 1 25: 3-2	-3 1	N: 1-0
- Contractor		iins: Rohan Davey (QB), Trev Fa	ulk (LE				
Sept	. 2	Western Carolina	W	58-0	87,188		I
Sept	. 9	Houston	W	28-13	82,469		
Sept		at #24 Auburn	L	17-34	85,612	ESPN	
Sept		UAB (HC)	L	10-13	85,339		
Sept		#11 Tennessee	W	38-31 OT	91,682	ESPN	
Oct.		at #12 Florida	L W	9-41	85,365	JP-TV	
Oct.) Oct.)		Kentucky #13 Mississippi State	W	34-0 45-38 OT	85,664 90,584	ESPN2	
Nov.		Alabama	W	30-28	91,778	CBS	
Nov.		at Ole Miss	W	20-9	52,476	ESPN2	
4 Nov.		at Arkansas (6)	L	3-14	43,982	CBS	
		Atlanta, Ga.					
Dec.	29	#15 Georgia Tech	W	28-14	73,614	ESPN	
	Эr	001					
- 22		C CHAMPIONS					
		cord: 10-3-0SEC: 5-3		H: 5-2	A: 3	L-1 P	V: 2-0
2		ch Nick Saban			25: 4-2		. L U
	Capt	tains: Rohan Davey (QB), Trev F	aulk (LB), Robert Ro	yal (TE)		
4 Sept		Tulane	W	48-17	91,782		
3 Sept		Utah State	W	31-14	87,756		
4 Sept		at #7 Tennessee	L	18-26	108,472	ESPN	
3 Oct.		#2 Florida	L	15-44	92,010	CBS	
Oct.) Oct.)		at Kentucky	W	29-25 42-0	52,471 45.514	TigerVisio ESPN2	n
Oct. i		at Mississippi State Ole Miss	L	24-35	91,941	ESPN2	
Nov.		at Alabama	W	35-21	83,818	CBS	
Nov.		Middle Tennessee (HC)	w	30-14	88,249	000	
Nov.		#24 Arkansas	w	41-38	89,560	CBS	
2 Dec.		#25 Auburn	W	27-14	92,141	ESPN	
C Chan	npion	iship Game - Atlanta, Ga.					
		#2 Tennessee	W	31-20	74,843	CBS	
	U		••		1 1,0 10		
l Dec.	wi - N	lew Orleans, La. #7 Illinois)02	w	47-34	77,688	ABC	I
l Dec. Jgar Bo v	VI - N 20 Rec Coac	#7 Illinois 102 cord: 8-5-0SEC: 5-3 ch Nick Saban	W	47-34 H: 6-1 vs. Top			N: 0-1
21 Dec. ugar Boo 2 Jan. 1	wi - N L 20 Rec Coac Capt	#7 Illinois 1002 cord: 8-5-0SEC: 5-3 ch Nick Saban tains: Bradie James (LB), LaBra	W ndon 1	47-34 H: 6-1 vs. Top Foefield (RB)	77,688 A: 2 25: 1-3	-3 I	N: 0-1
1 Dec. ugar Boo 2 Jan. 1 IIIIIIIIIIIIIIIIIIIIIIIIIIIIIIIIIIII	20 Rec Coac Capt	*7 Illinois DO2 sord: B-5-OSEC: 5-3 ch Nick Saban tains: Bradie James (LB), LaBra at #16 Virginia Tech	W ndon 1 L	47-34 H: 6-1 vs. Top Goefield (RB) 8-26	77,688 A: 2 25: 1-3 65,049		N: 0-1
1 Dec. igar Bo 2 Jan. 1 Solution 4 Sept 4 Sept	Rec Coac Capt . 1	*7 Illinois DO2 sord: 8-5-OSEC: 5-3 ch Nick Saban tains: Bradie James (LB), LaBrai at #16 Virginia Tech The Citadel	W ndon 1 L W	47-34 H: 6-1 vs. Top Goefield (RB) <u>8-26</u> 35-10	77,688 A: 2 25: 1-3 65,049 85,022	-3 I	N: 0-1
1 Dec. 1 Dec.	Rec Coac Capt . 1 . 7	*7 Illinois DO2 cord: 8-5-OSEC: 5-3 ch Nick Saban tains: Bradie James (LB), LaBra at *18 Virginia Tech The Citadel Miami (Ohio)	W ndon 1 L W W	47-34 H: 6-1 vs. Top foefield (RB) 8-26 35-10 33-7	77,688 A: 2 25: 1-3 65,049 85,022 90,010	-3 I	N: 0-1
1 Dec. 1987 Boo 2 Jan. 1 4 Sept 4 Sept 5 Sept 2 Sept	20 Rec Coac Capt . 1 . 7 . 14	*7 Illinois DO2 cord: 8-5-0SEC: 5-3 ch Nick Saban tains: Bradie James (LB), LaBra at #18 Virginia Tech The Citadel Miami (Ohio) Mississippi State	W ndon T L W W	47-34 H: 6-1 vs. Top foefield (RB) 8-26 35-10 33-7 31-13	77,688 A: 2 25: 1-3 65,049 85,022 90,010 90,793	ABC	N: 0-1
1 Dec. 1 Dec. 2 Jan. 2 Jan. 4 Sept 4 Sept 4 Sept 5 Sept 2 Sept 1 Oct.	20 Rec Coac Capt . 1 . 7 . 14 . 28	*7 Illinois DO2 cord: B-5-OSEC: 5-3 ch Nick Saban tains: Bradie James (LB), LaBra at #16 Virginia Tech The Citadel Miami (Ohio) Misaisippi State UL-Lafayette (HC)	W ndon 1 L W W	47-34 H: 6-1 vs. Top foefield (RB) 8-26 35-10 33-7	77,688 A: a 25: 1-3 65,049 85,022 90,010 90,793 91,357	ABC TigerVisio	N: O-1
1 Dec. 1 Dec. 1 Jan. 2 2 Jan. 2 4 Sept 4 Sept 4 Sept 5 Sept 2 Sept 1 Oct. 1 8 Oct. 2	20 Rec Coac Capt . 1 . 7 . 14 . 28 5 12	*7 Illinois DO2 cord: B-5-OSEC: 5-3 shick Saban tains: Bradie James (LB), LaBra at #16 Virginia Tech The Citadel Miami (Ohio) Mississippi State UL-Lafayette (HC) at #16 Florida	W ndon L W W W W	47-34 H: 6-1 vs. Top foefield (RB) 8-26 35-10 33-7 31-13 48-0 36-7	77,688 25: 1-3 65,049 85,022 90,010 90,793 91,357 85,252	ABC TigerVisio ESPN	N: O-1
1 Dec. 1 Dec. 1 Jan. 1 2 Jan. 1 4 Sept 4 Sept 4 Sept 5 Sept 2 Sept 1 Oct. 1 8 Oct. 1 4 Oct. 1	20 Rec Coac Capt . 1 . 14 . 28 5 12	*7 Illinois DO2 cord: B-5-OSEC: 5-3 ch Nick Saban tains: Bradie James (LB), LaBra at #16 Virginia Tech The Citadel Miami (Ohio) Misaisippi State UL-Lafayette (HC)	W ndon 1 L W W W	47-34 H: 6-1 vs. Top foefield (RB) 8-26 35-10 33-7 31-13 48-0 36-7 38-14	77,688 A: a 25: 1-3 65,049 85,022 90,010 90,793 91,357	ABC TigerVisio	N: 0-1
1 Dec. igar Bo 2 Jan. 1 igar 4 Sept 4 Sept 4 Sept 5 Sept 1 Oct. 1 8 Oct. 1 4 Oct. 2 0 Oct. 3 1 Oct.	20 Rec Coac Coac 14 . 1 . 7 . 14 . 28 5 12 19 26	*7 Illinois DO2 cord: B-5-OSEC: 5-3 ch Nick Saban tains: Bradie James (LB), LaBra at #16 Virginia Tech The Citadel Miami (Ohio) Mississippi State UL-Lafayette (HC) at #16 Florida South Carolina	W ndon L W W W W W	47-34 H: 6-1 vs. Top foefield (RB) 8-26 35-10 33-7 31-13 48-0 36-7	77,688 25: 1-3 65,049 85,022 90,010 90,793 91,357 85,252 91,340	ABC TigerVisio ESPN ESPN2	N: 0-1
1 Dec. 1 Dec. 2 Jan. 2 Jan. 4 Sept 4 Sept 4 Sept 5 Sept 2 Sept 1 Oct.	20 Rec Coac Coac 1 1 1 28 5 12 19 26 9	*7 Illinois DO2 sord: B-5-OSEC: 5-3 ch Nick Saban tains: Bradie James (LB), LaBra at #16 Virginia Tech The Citadel Miami (Ohio) Mississispi State UL-Lafayette (HC) at #16 Florida South Carolina at Auburn	W ndon 1 L W W W W W W W	47-34 H: 6-1 vs. Top foefield (R8) 8-26 35-10 33-7 31-13 48-0 36-7 38-14 7-31	77,688 25: 1-3 65,049 85,022 90,010 90,793 91,357 85,252 91,340 85,366	ABC TigerVisio ESPN ESPN2 JP=TV	N: 0-1
1 Dec. 937 Boy 2 Jan. 2 Jan. 4 Sept 4 Sept 4 Sept 5 Sept 1 Oct. 8 Oct. 4 Oct. 0 Oct. 6 Nov. 4 Nov.	20 Rec Coac Coapt . 1 . 7 . 14 . 28 5 . 12 19 26 . 9 16	*7 Illinois DO2 cord: 8-5-OSEC: 5-3 ch Nick Saban tains: Bradie James (LB), LaBra at #16 Virginia Tech The Citadel Miami (Ohio) Mississippi State UL-Lafayette (HC) at #16 Florida South Carolina at Auburn at Kentucky	W ndon 1 L W W W W W W U U U U	47-34 H: 6-1 vs. Top coefield (R8) 8-26 35-10 33-7 31-13 48-0 36-7 38-14 36-7 38-14 36-7 38-13 33-30	77,688 25: 1-3 65,049 85,022 90,010 90,793 91,357 85,252 91,340 85,366 66,262	ABC TigerVisio ESPN ESPN2 JP-TV JP-TV	N: 0-1
1 Dec. 1 Dec. 1 Dec. 2 Jan. 2 Jan. 2 Jan. 4 Sept 4 Sept 4 Sept 5 Sept 2 Sept 1 Oct. 8 Oct. 4 Oct. 0 Oct. 4 Oct. 4 Oct. 1 Oct. 8 Oct. 4 Nov. 1 Nov.	20 Rec Coac Capt 1 1 2 1 2 1 2 1 2 9 1 6 2 3	*7 Illinois DO2 cord: B-5-OSEC: 5-3 ch Nick Saban tains: Bradie James (LB), LaBra at #16 Virginia Tech The Citadel Miami (Ohio) Mississippi State UL-Lafayette (HC) at #16 Florida South Carolina at Auburn at Kentucky #10 Alabama	W ndon L W W W W W W U L W L	47-34 H: 6-1 vs. Top loefield (RB) 8-26 35-10 33-7 31-13 48-0 36-7 38-14 7-31 33-30 0-31	77,688 25: 1-3 65,049 85,022 90,010 90,793 91,357 85,252 91,340 85,366 66,262 92,012	ABC TigerVisio ESPN ESPN2 JP-TV JP-TV ESPN	n
1 Dec. 1 Dec. 1 Dec. 2 Jan. 2 Jan. 4 Sept 4 Sept 5 Sept 2 Sept 1 Oct. 3 Oct. 3 Oct. 4 Oct. 5 Nov. 4 Nov. 1 Nov. 7 Nov. 6 Nov.	20 Rec Coac Capt . 1 . 7 . 14 . 28 5 12 19 29 16 23 29 29 29 29 29 29 29	*7 Illinois DO2 Sord: B-5-OSEC: 5-3 ch Nick Saban tains: Bradie James (LB), LaBra at #16 Virginia Tech The Citadel Miami (Ohio) Mississippi State UL-Lafayette (HC) at #16 Florida South Carolina at Auburn at Kentucky #10 Alabama Ole Miss at Arkansas (6) Dallas, Texas	W ndon L W W W W W W U L W U L U U L U U U U U	47-34 H: 6-1 vs. Top forefield (RB) 8-26 35-10 33-7 31-13 48-0 36-7 38-14 7-31 38-30 0-31 14-13 20-21	77,688 25: 1-3 65,049 85,022 90,010 90,793 91,357 85,252 91,340 85,366 66,262 92,012 91,613 55,553	ABC TigerVisio ESPN ESPN2 JP-TV JP-TV ESPN ESPN2 CBS	n
1 Dec. 1 Dec. 1 Dec. 1 Dec. 2 Jan. 2 Jan. 4 Sept 4 Sept 4 Sept 5 Sept 2 Sept 1 Oct. 3 Oct. 4 Oct. 5 Sept 0 Cot. 6 Nov. 4 Nov. 1 Nov. 7 Nov.	20 Rec Coac Capt . 1 . 7 . 14 . 28 5 12 19 29 16 23 29 29 29 29 29 29 29	*7 Illinois DO2 cord: B-5-OSEC: 5-3 chick Saban tains: Bradie James (LB), LaBra at #16 Virginia Tech The Citadel Mianii (Ohio) Mississippi State UL-Lafayette (HC) at #16 Florida South Carolina at Auburn at Kentucky #10 Alabama Ole Miss at Arkansas (6)	W ndon L W W W W W U L W W W	47-34 H: 6-1 vs. Top foefield (R8) 8-26 35-10 33-7 31-13 48-0 36-7 38-14 7-31 38-30 0-31 14-13	77,688 25: 1-3 65,049 85,022 90,010 90,793 91,357 85,252 91,340 85,366 66,262 92,012 91,613	ABC ABC TigerVisio ESPN ESPN2 JP-TV JP-TV ESPN ESPN2	n
1 Dec. 1 Dec. 1 Dec. 2 Jan. 2 Jan. 2 Jan. 2 Jan. 4 Sept 4 Sept 5 Sept 1 Oct. 8 Oct. 4 Oct. 0 Oct. 6 Nov. 4 Nov. 1 Nov. 7 Nov. 6 Nov.	P Coat Capt 1 1 1 1 1 1 1 1 1 1	 *7 Illinois *7 Illinois *DOC2 * brick Saban tains: Bradie James (LB), LaBra at #16 Virginia Tech The Citadel Miami (Ohio) Mississippi State UL-Lafayette (HC) at #16 Florida South Carolina at Auburn at Auburn at Kentucky *10 Alabama Ole Miss at Arkansas (6) Dallas, Texas *9 Texas 	W ndon L W W W W W U L W L U U L U U U U U U U	47-34 H: 6-1 vs. Top forefield (RB) 8-26 35-10 33-7 31-13 48-0 36-7 38-14 7-31 38-30 0-31 14-13 20-21	77,688 25: 1-3 65,049 85,022 90,010 90,793 91,357 85,252 91,340 85,366 66,262 92,012 91,613 55,553	ABC TigerVisio ESPN ESPN2 JP-TV JP-TV ESPN ESPN2 CBS	n
1 Dec. 1 Dec. 1 Jan 2 2 Jan 2 4 Sept 4 Sept 4 Sept 5 Sept 1 Oct 8 8 Oct 2 4 Oct 1 0 Oct 6 Nov. 4 Nov. 1 Nov. 7 Nov. 5 Nov.	20 Rec Coart 1 1 28 5 12 12 29 16 23 29 16 23 29 10 20 20 20	 *7 Illinois *7 Illinois *0C2 * brick Saban tains: Bradie James (LB), LaBra at #16 Virginia Tech The Citadel Miami (Ohio) Missisippi State UL-Lafayette (HC) at #16 Florida South Carolina at Auburn at Auburn at Arkansas (6) Dallas, Texas *9 Texas 	W ndon L W W W W W U L W L U U L U U U U U U U	47-34 H: 6-1 vs. Top forefiel (RB) 8-26 35-10 33-7 31-13 48-0 36-7 38-14 7-31 38-30 0-31 14-13 20-21	77,688 25: 1-3 65,049 85,022 90,010 90,793 91,357 85,252 91,340 85,366 66,262 92,012 91,613 55,553	ABC TigerVisio ESPN ESPN2 JP-TV JP-TV ESPN ESPN2 CBS	n
1 Dec. 1 Dec. 1 Jan 2 2 Jan 2 4 Sept 4 Sept 4 Sept 5 Sept 1 Oct. 8 Oct. 4 Oct. 0 Oct. 6 Nov. 4 Nov. 1 Nov. 7 Nov. 5 Nov.	20 Rec Coac Capt 1 7 14 28 5 12 19 26 9 9 16 23 29 9 16 23 29 9 16 23 29 9 16 23 29 9 16 23 29 9 16 23 29 9 10 10 10 10 10 10 10 10 10 10 10 10 10	 *7 Illinois *7 Illinois Cord: B-5-OSEC: 5-3 chick Saban tains: Bradie James (LB), LaBra at #16 Virginia Tech The Citadel Miani (Ohio) Mississippi State UL-Lafayette (HC) at #16 Florida South Carolina at Auburn at Kentucky *10 Alabama Ole Miss at Arkansas (6) Dallas, Texas *9 Texas 	W ndon L W W W W W U L W L U U L U U U U U U U	47-34 H: 6-1 vs. Top forefiel (RB) 8-26 35-10 33-7 31-13 48-0 36-7 38-14 7-31 38-30 0-31 14-13 20-21	77,688 25: 1-3 65,049 85,022 90,010 90,793 91,357 85,252 91,340 85,366 66,262 92,012 91,613 55,553	ABC TigerVisio ESPN ESPN2 JP-TV JP-TV ESPN ESPN2 CBS	n i
1 Dec. 1 Dec. 1 Dec. 2 Jan. 2 Jan. 2 Jan. 2 Jan. 4 Sept 4 Sept 5 Sept 1 Oct. 8 Oct. 4 Oct. 0 Oct. 6 Nov. 4 Nov. 1 Nov. 7 Nov. 6 Nov.	VI - N Coac Coac Capt 1 7 14 28 5 12 26 9 9 16 23 29 9 16 23 29 9 16 23 29 9 16 23 29 9 Nat SEC	 *7 Illinois *7 Illinois *0C2 * brick Saban tains: Bradie James (LB), LaBra at #16 Virginia Tech The Citadel Miami (Ohio) Missisippi State UL-Lafayette (HC) at #16 Florida South Carolina at Auburn at Auburn at Arkansas (6) Dallas, Texas *9 Texas 	W ndon L W W W W W U L W L U U L U U U U U U U	47-34 H: 6-1 vs. Top forefiel (RB) 8-26 35-10 33-7 31-13 48-0 36-7 38-14 7-31 38-30 0-31 14-13 20-21	77,688 25: 1-3 65,049 85,022 90,010 90,793 91,357 85,252 91,340 85,366 66,262 92,012 91,613 55,553	ABC ABC TigerVisio ESPN ESPN2 JP-TV JP-TV ESPN2 CBS FOX	n
1 Dec. 1 Dec. 1 Jan 2 2 Jan 2 4 Sept 4 Sept 4 Sept 5 Sept 1 Oct. 8 Oct. 4 Oct. 0 Oct. 6 Nov. 4 Nov. 1 Nov. 7 Nov. 5 Nov.	VI - N 20 Rec Coac Capt 1 7 14 28 5 12 19 26 9 16 23 29 20 Nat SEC Rec Coac Capt 1 28 5 12 19 20 Nat SEC Coac Coac Capt 1 28 5 1 29 Nat SEC Coac Capt 29 Nat SEC Coac Capt 29 Nat SEC Coac Capt 29 Nat SEC Coac Capt 29 Nat SEC Coac Capt 29 Nat SEC Coac Capt 29 Nat SEC Coac Capt 29 Nat SEC Coac Capt 29 Nat SEC Coac Capt 29 Nat SEC Coac Capt 29 Coac Capt 29 Coac Capt 29 Coac Capt 29 Coac Capt 29 Coac Capt 29 Coac Capt 29 Coac Capt 29 Coac Capt 29 Coac Capt 20 Coac Capt 20 Coac Capt 20 Coaco	 *7 Illinois *7 Illinois *DC2 sord: B-5-OSEC: 5-3 ch Nick Saban tains: Bradie James (LB), LaBra at #16 Virginia Tech The Citadel Miami (Ohio) Mississippi State UL-Lafayette (HC) at #16 Florida South Carolina at Auburn at Kentucky #10 Alabama Ole Miss at Arkansas (6) Dallas, Texas #9 Texas *9 Texas *10 Alabama *10 Alabama	W ndon L W W W W W W U L W L L L	47-34 H: 6-1 vs. Top forefiel (RB) 8-26 35-10 33-7 31-13 48-0 36-7 38-14 7-31 38-14 7-31 38-30 0-31 14-13 20-21 20-35 H: 6-1 vs. Top	77,688 25:1-3 65,049 85,022 90,010 90,793 91,357 85,252 91,340 85,366 66,262 92,012 91,613 95,553 70,817 A: E 25: 5-0	ABC ABC TigerVision ESPN ESPN2 JP-TV ESPN2 CBS FOX	n
1 Dec. 2 Jan. 3 4 Sept 4 Sept 5 Sept 2 Sept 1 Oct. 5 Nov. 4 Nov. 7 Nov. 7 Nov. 1 Nov.	VI - N 20 Rec Coat Coat 1 1 1 1 2 2 3 3 2 3 3 3 3 3 3 3 3 3 3 3 3 3	 *7 Illinois *7 Illinois *7 Illinois *8 radie James (LB), LaBra at #18 Virginia Tech The Citadel Miami (Ohio) Mississippi State UL-Lafayette (HC) at #16 Florida South Carolina at Auburn at Kentucky #10 Alabama Ole Miss at Arkansas (6) Dallas, Texas #9 Texas *9 Texas *103 ional Champions Champions compions cont 1:3-1-0SEC: 7-1 th Nick Saban ains: Chad Lavalais (DT), Matt 	Mauce	47-34 H: 6-1 vs. Top forefield (RB) 8-26 35-10 33-7 31-13 48-0 36-7 38-14 7-31 38-30 0-31 14-13 20-21 20-35 H: 6-1 vs. Top ((DB), Rodney	77,688 25:1-3 65,049 85,022 90,010 90,793 91,357 85,252 91,340 85,366 66,262 92,012 91,613 55,553 70,817 70,817 A: E 25: 5-0 Reed (0T), Mich	ABC ABC TigerVision ESPN ESPN2 JP-TV ESPN2 CBS FOX	N: 0-1
1 Dec. 2 Jan. 3 4 Sept 4 Sept 4 Sept 5 Sept 1 Oct. 7 6 Nov. 4 Nov. 4 Nov. 7	VI - N 20 Rec Coat Coat 1 1 1 28 5 12 19 26 9 16 23 29 9 16 23 29 9 Nat SEC Coat Co	 *7 Illinois *7 Illinois ************************************	W ndon L W W W W U U U U U U U U U U U U U U U	47-34 H: 6-1 vs. Top forefield (RB) 8-26 35-10 33-7 31-13 48-0 36-7 38-14 7-31 38-34 88-14 7-31 33-30 0-31 14-13 20-21 20-35 H: 6-1 vs. Top (ug), Rodney 49-7	77,688 25:1-3 65,049 85,022 90,010 90,793 91,357 85,252 91,340 85,366 66,262 92,012 91,613 55,553 70,817 70,817 Red (01), Miel 89,148	ABC ABC TigerVisio ESPN ESPN2 JP-TV JP-TV ESPN2 CBS FOX FOX	N: 0-1
1 Dec. 2 Jan. 3 4 Sept 4 Sept 4 Sept 4 Sept 5 Sept 5 Sept 1 Oct. 8 Oct. 1 Oct. 6 Nov. 4 Nov. 1 Nov. 7 Nov. 1 Nov. 7 Nov. 2 Jan. 3 3 Sept 4 Sept 4 Sept 4 Sept 4 Sept 4 Sept 5 Sept 5 Sept 5 Sept 1 Oct. 5 Sept 6 Nov. 4 Nov. 7 Nov. 8 Sept 1 Oct. 5 Sept 1 Oct. 8 Sept 1 Oct. 8 Sept 1 Oct. 8 Sept 1 Oct. 8 Sept 1 Oct. 8 Sept 1 Oct. 9 Sept 1	VI - N L Recc Coat 1 2 2 2 3 2 3 2 3 3 2 3 3 2 3 3 2 3 3 2 3 3 2 3 3 2 3	 *7 Illinois *8 Illinois *9 Texas *10 Alabana <	W ndon L W W W W W U U L U L Maucel W W W W W W U U U U U U U U U U U U U	47-34 H: 6-1 vs. Top coefield (R8) 8-26 35-10 33-7 31-13 48-0 36-7 38-14 48-0 36-7 38-14 33-30 0-31 14-13 20-21 20-35 H: 6-1 vs. Top (OB), Rodney 49-7 59-13	77,688 (25:1-3) (5,049) (85,022) (90,010) (90,793) (91,357) (85,252) (91,357) (85,252) (91,357) (85,256) (66,262) (92,012) (91,613) (55,553) (70,817) (70,817) (70,817) (89,148) (89,148) (46,110)	ABC ABC TigerVision ESPN ESPN2 JP-TV ESPN2 CBS FOX	N: 0-1
1 Dec. 9 Jan. 3 4 Sept 4 Sept 4 Sept 5 Sept 5 Sept 5 Sept 2 Sept 2 Sept 1 Oct. 3 Oct. 4 Oct. 3 Oct. 4 Oct. 3 Oct. 4 Nov. 7 Nov. 1 Nov. 7 Nov. 1 Nov. 3 Sept 2 Jan. 3 3 Sept 2 Sept 3 Oct. 4 Sept 4 Sept 4 Sept 4 Sept 4 Sept 5 Sept 5 Sept 9 Jan. 3 5 Sept 9 Jan. 3 1 Oct. 5 Sept 9 Jan. 3 1 Oct. 6 Nov. 4 Nov. 7 Nov. 1 Oct. 8 Sept 9 Jan. 3 1 Oct. 8 Sept 9 Jan. 3 1 Oct. 1 Oct. 1 Oct. 1 Oct. 1 Oct. 1 Oct. 1 Oct. 2 Sept 9 Jan. 3 1 Oct. 1 Oct. 3 Sept 9 Jan. 3 2 Sept 9 Jan. 3 1 Oct. 1 Oct. 1 Oct. 1 Oct. 1 Oct. 1 Oct. 2 Sept 9 Jan. 3 1 Oct. 1	VI - N Rec Coat Coat Coat 20 20 20 20 20 20 20 20 20 20 20 20 20	 *7 Illinois *7 Illinois *DO2 *Dord: B-5-OSEC: 5-3 * hick Saban tains: Bradie James (LB), LaBra at #16 Virginia Tech The Citadel Miami (Ohio) Missisippi State UL-Lafayette (HC) at #16 Florida South Carolina at Auburn at Auburn at Kentucky *10 Alabama Ole Miss at Arkansas (6) Dallas, Texas *9 Texas *9 Texas *10 Alabama Champions *10 Charpions *10 Charling *10 Saban ains: Chad Lavalais (DT), Matt UL-Monroe at Arizona Western Illinois 	W ndon L W W W U U U U U U U U U U U U U U U U	47-34 H: 6-1 vs. Top Toefield (RB) 8-26 35-70 33-7 31-13 48-0 36-7 38-14 7-31 33-30 0-31 14-13 20-21 20-35 H: 6-1 vs. Top (UB), Rodney 49-7 59-13 35-7	77,688 25:1-3 65,049 85,022 90,010 90,793 91,357 85,252 91,340 85,366 66,262 92,012 91,613 55,553 70,817 70,817 Res 6 70,817 70,817 70,817 70,817 70,817 70,817 70,817 70,817 70,817 70,817 70,817 70,817 70,817 70,817 70,817 70,817 70,817 70,817 70,817 70,817 70,817 70,817 70,817 70,817 70,817 70,817 70,817 70,817 70,817 70,817 70,817 70,817 70,817 70,817 70,817 70,817 70,817 70,817 70,817 70,817 70,817 70,817 70,817 70,817 70,817 70,817 70,817 70,817 70,817 70,817 70,817 70,817 70,817 70,817 70,817 70,817 70,817 70,817 70,817 70,817 70,817 70,817 70,817 70,817 70,817 70,817 70,817 70,817 70,817 70,817 70,817 70,817 70,817 70,817 70,817 70,817 70,817 70,817 70,817 70,817 70,817 70,817 70,817 70,817 70,817 70,817 70,817 70,817 70,817 70,817 70,817 70,817 70,817 70,817 70,817 70,817 70,817 70,817 70,817 70,817 70,817 70,817 70,817 70,817 70,817 70,817 70,817 70,817 70,817 70,817 70,817 70,817 70,817 70,817 70,817 70,817 70,817 70,817 70,817 70,817 70,817 70,817 70,817 70,817 70,817 70,817 70,817 70,817 70,817 70,817 70,817 70,817 70,817 70,817 70,817 70,817 70,817 70,817 70,817 70,817 70,817 70,817 70,817 70,817 70,817 70,817 70,817 70,817 70,817 70,817 70,817 70,817 70,817 70,817 70,817 70,817 70,817 70,817 70,817 70,817 70,817 70,817 70,817 70,817 70,817 70,817 70,817 70,817 70,817 70,817 70,817 70,817 70,817 70,817 70,817 70,817 70,817 70,817 70,817 70,817 70,817 70,817 70,817 70,817 70,817 70,817 70,817 70,817 70,817 70,817 70,817	ABC ABC TigerVisio ESPN ESPN2 JP-TV JP-TV ESPN ESPN2 CBS FOX FOX TBS	N: 0-1
1 Dec. 2 Jan. 3 4 Sept 4 Sept 5 Sept 2 Sept 1 Dec. 8 Oct. 6 Nov. 1 Nov. 7 Nov. 7 Nov. 7 Nov. 8 Jan. 3 8 Jan. 3 9 Jan. 3 9 Jan. 3 9 Jan. 4 9 Jan. 4	VI - N Rec Coac Capt 20 20 20 21 20 20 20 20 20 20 20 20 20 20 20 20 20	 *7 Illinois *7 Illinois *Nick Saban tains: Bradie James (LB), LaBra at #16 Virginia Tech The Citadel Miami (Ohio) Mississippi State UL-Lafayette (HC) at #16 Florida South Carolina at Auburn at Auburn at Auburn at Arkansas (6) Dallas, Texas #9 Texas *9 Texas CO3 cond: Dal-OSEC: 7-1 charpions charpions charpions charlossis charlossis charlossis charlossis charlossis thorics at Avizona Western Illinois #7 Georgia 	W ndon L W W W W W U L W U L U U U U U U U U U	47-34 H: 6-1 vs. Top forefiel (RB) 8-26 35-10 33-7 31-13 48-0 36-7 38-14 7-31 38-30 0-31 14-13 20-21 20-35 H: 6-1 vs. Top (0B), Rodney 49-7 59-13 35-7 17-10	77,688 25:1-3 65,049 85,022 90,010 90,793 91,357 85,252 91,340 85,366 66,262 92,012 91,613 55,553 70,817 70,817 Reed (07), Mict 89,148 46,110 87,164 92,251	ABC ABC TigerVisio ESPN ESPN2 JP-TV JP-TV ESPN2 CBS FOX FOX	N: 0-1
1 Dec. 9 Jan. 3 4 Sept 4 Sept 5 Sept 2 Sept 1 Oct. 1 3 Oct. 1 3 Oct. 1 1 Nov. 7 Nov. 7 Nov. 7 Nov. 7 Nov. 8 Oct. 3 Oct. 1 9 Oct. 1 9 Oct. 1 1 Nov. 7 Nov. 1 Nov. 7 Nov. 1 Nov. 9 Jan. 3 9 Oct. 1 9 Oct. 1	20 Rec Coar Coar 28 5 12 19 26 9 16 23 29 9 16 23 29 9 16 23 29 9 16 23 29 9 16 23 29 9 16 23 29 0 Nat SEC Coar Coar Coar Coar Coar Coar Coar Coa	 *7 Illinois *7 Illinois ************************************	W ndon L W W W W W U L U U U U U U U U U U U U	47-34 H: 6-1 vs. Top forefield (RB) 8-26 35-10 35-10 35-10 36-7 31-13 48-0 38-74 7-31 38-34 7-31 38-34 7-31 38-34 7-31 38-34 7-31 20-35 H: 6-1 vs. Top (0B), Rodney 49-7 59-13 35-7 17-10 41-6	77,688 (25: 1-3) (5,049) (85,022) (90,010) (90,793) (91,347) (85,252) (91,340) (85,366) (66,262) (92,012) (91,613) (55,553) (70,817) (85,154) (89,148) (45,835) (45,835) (14)	ABC ABC TigerVisio ESPN ESPN2 JP-TV ESPN ESPN2 CBS FOX FOX TBS CBS CBS CBS CBS CBS CBS CBS CBS CBS C	N: 0-1
1 Dec. 2 Jan. 3 4 Sept 4 Sept 4 Sept 5 Sept 1 Oct. 5 Nov. 4 Nov. 1 Nov. 1 Nov. 1 Nov. 1 Nov. 2 Jan. 3 3 Ct. 4 Aug. 3 Sept 2 Sept 1 Sept 1 Sept 0 Ct. 1 5 Sept 1 Sept 0 Ct. 1 5 Sept 1 Sept 0 Ct. 1 5 Sept 1 Sept 0 Ct. 1 5 Sept 0 Sept	20 Rec Coart 28 5 12 19 29 29 29 29 29 29 29 29 29 20 Nat SEC Coart 29 20 Nat 20 20 20 20 20 20 20 20 20 20 20 20 20	 *7 Illinois *7 Illinois *7 Illinois *7 Illinois *7 Georgia *7 Georgia *7 Georgia *7 Georgia *7 Georgia *7 Georgia *7 Illinois *7 Georgia ** Castanta ** Castant	W Mauch W W W W W W U L U U U U W W W W W W W W	47-34 H: 6-1 vs. Top Coefield (RB) 8-26 35-10 33-7 31-13 48-0 36-7 38-14 7-31 33-30 0-31 14-13 20-21 20-35 H: 6-1 vs. Top (UB), Rodney 49-7 59-13 35-7 17-10 41-6 7-19	77,688 25:1-3 65,049 85,022 90,010 90,793 91,357 85,252 91,340 85,366 66,262 92,012 91,613 55,553 70,817 70,817 89,148 46,110 89,148 46,110 87,164 92,251 45,835 92,077	ABC ABC TigerVisio ESPN ESPN2 JP-TV ESPN ESPN2 CBS FOX FOX TBS CBS CBS CBS CBS CBS CBS CBS CBS CBS C	N: 0-1
1 Dec. 2 Jan. 3 4 Sept 4 Sept 4 Sept 5 Sept 5 Sept 5 Sept 1 Oct. 8 Oct. 1 Nov. 7 Nov. 1 Nov. 7 Nov. 1 Nov. 3 Sept 2 Sept 1 Sept 2 Sept 1 Sept 2 Sept 1 Sept 3 Sept 2 Sept 3 Se	VI - N 20 Rec Coart Coart 1 2 2 2 2 2 2 2 2 2 2 2 2 2	 *7 Illinois *7 Illinois *002 *** Control B-S-OSEC: 5-3 *** bikk Saban tains: Bradie James (LB), LaBra at #16 Virginia Tech The Citadel Miami (Ohio) Mississippi State UL-Lafayette (HC) at #16 Florida South Carolina at Auburn at Kentucky **10 Alabama Ole Miss at Arkansas (6) Dallas, Texas **9 Texas **9 Texas **0 Texas **0 Texas **0 Texas **10 Alabama **10 Alabama **3 Texas **3 Texas **3 Texas **3 Texas **3 Texas **3 Texas **4 Texas **5 Texas **5 Texas **6 Texas **7 Georgia at Mississippi State **10 Florida at South Carolina 	W mdon L W W W W U U U U U U U U U W W W W W W	47-34 H: 6-1 vs. Top coefield (R8) 8-26 35-10 33-7 31-13 48-0 36-7 38-14 33-30 0-31 14-13 20-21 20-35 H: 6-1 vs. Top (OB), Rodney 49-7 59-13 35-7 17-10 41-6 7-19 33-7	77,688 (25:1-3) (5,049) 85,022 90,010 90,793 91,357 85,252 91,340 85,252 91,340 85,366 66,262 92,012 91,613 55,553 70,817 70,817 Reed (07), Micl 89,148 46,110 87,164 92,251 45,835 92,077 82,525	ABC ABC TigerVisio ESPN ESPN2 JP-TV JP-TV ESPN ESPN2 CBS FOX FOX TBS CBS CBS CBS CBS CBS CBS CBS CBS CBS C	N: 0-1
1 Dec. 2 Jan. 3 2 Jan. 3 4 Sept 4 Sept 4 Sept 5 Sept 2 Sept 2 Jan. 4 4 Sept 4 Sept 2 Jan. 3 5 Sept 2 Jan. 4 4 Oct. 6 0 Oct. 7 4 Nov. 1 Nov. 7 Nov. 1 Nov. 7 Nov. 1 Nov. 3 Sept 2 Sept 1 Sept 2 Sept 1 Sept 2 Sept 1 Sept 2 Sept 1 Sept 2 Sept 1 Sept 2 Sept 1 Sept 2 Sept 2 Sept 3 Sept 3 Sept 2 Sept 3 Sept 3 Sept 2 Sept 3 Sept 3 Sept 2 Sept 3 Sept	VI - N 20 Rec Coart 1 1 2 2 2 2 2 2 2 2 2 2 2 2 2	 *7 Illinois *7 Illinois *DO2 cord: 8-5-OSEC: 5-3 ch Nick Saban tains: Bradie James (LB), LaBra at #16 Virginia Tech The Citadel Miami (Ohio) Missispipi State UL-Lafayette (HC) at #16 Florida South Carolina at Auburn at Auburn at Kentucky *10 Alabama Ole Miss at Arkansas (6) Dallas, Texas *9 Texas *9 Texas *10 Alabama Champions cord: 13-1-OSEC: 7-1 th Nick Saban ains: Chad Lavalais (DT), Matt i UL-Monroe at Arizona Western Illinois *7 Georgia at South Carolina *17 Auburn 	W I I W W W W U I W U L W U L W W U U U U W U U U U U U U	47-34 H: 6-1 vs. Top forefield (RB) 8-26 35-10 33-7 31-13 48-0 36-7 38-14 7-31 33-30 0-31 14-13 20-21 20-35 H: 6-1 vs. Top (UB), Rodney 49-7 59-13 35-7 17-10 41-6 7-19 33-7 31-7 31-7	77,688 25:1-3 65,049 85,022 90,010 90,793 91,357 85,252 91,340 85,262 91,613 55,553 70,817 70,817 70,817 82,555 Reed (07), Micl 89,148 46,110 87,164 92,251 45,835 92,077 82,525 92,085	ABC ABC TigerVisio ESPN ESPN2 JP-TV JP-TV ESPN ESPN2 CBS FOX FOX TBS CBS CBS CBS CBS CBS CBS CBS CBS CBS C	N: 0-1
1 Dec. 2 Jan. 3 2 Jan. 4 4 Sept 4 Sept 5 Sept 2 Sept 4 Sept 5 Sept 2 Sept 4 Oct. 6 Nov. 4 Nov. 7 Nov. 7 Nov. 7 Nov. 7 Nov. 8 Oct. 8 Oct. 9 Oct. 9 Sept 9 Jan. 1 9 Ja	VI - N 20 Rec Coac Capt 1 1 2 2 2 2 2 2 2 2 2 2 2 2 2	 *7 Illinois *7 Illinois *Nick Saban tains: Bradie James (LB), LaBra at #16 Virginia Tech The Citadel Miami (Ohio) Mississippi State UL-Lafayette (HC) at #16 Florida South Carolina at Auburn at Auburn at Kentucky *10 Alabama Ole Miss at Arkansas (6) Dallas, Texas #9 Texas *9 Texas *10 Alabama Ole Miss champions champions chandia Lavalais (DT), Matti UL-Monroe at Arizona Western Illinois *7 Georgia at South Carolina *17 Guoth Carolina *17 Auburn Louisiana Tech (HC) 	W ndon 1 L W W W W W U L U U U U W W W W W W W W	47-34 H: 6-1 vs. Top forefiel (RB) 8-26 35-10 33-7 31-13 48-0 36-7 38-14 7-31 38-34 7-31 38-34 7-31 38-34 7-31 20-35 H: 6-1 vs. Top (0B), Rodney 49-7 59-13 35-7 17-10 41-6 7-19 33-7 31-7 49-10	77,688 77,688 65,049 85,022 90,010 90,793 91,357 85,252 91,340 85,366 66,262 92,012 91,613 55,553 70,817 70,817 89,148 46,110 89,148 46,110 89,148 46,110 87,164 92,251 45,835 92,085 91,879	ABC ABC FigerVisio ESPN ESPN2 FSN ESPN2 CBS FOX ABE CBS FOX	N: 0-1
1 Dec. 1 Dec. 2 Jan. 2 Jan. 4 Sept 4 Sept 5 Sept 2 Sept 1 Oct. 5 Sept 2 Sept 1 Oct. 6 Nov. 4 Nov. 7 Nov. 7 Nov. 7 Nov. 7 Nov. 7 Nov. 8 Oct. 3 Sept 2 Sept 1 Nov. 7 Nov. 8 Oct. 3 Sept 2 Sept 1 Nov. 7 Nov. 8 Oct. 1 Nov. 7 Nov. 8 Oct. 1 Nov. 9 Sept 1 Sept	VI - N 20 Rec Coar Coar Coar 1 1 28 5 12 28 5 12 28 5 12 28 5 12 28 5 12 29 9 10 20 8 20 Nat SEC Coar 1 20 20 20 20 20 20 20 20 20 20	 *7 Illinois *7 Illinois ************************************	W ndon L W W W W U U U U U U U U U U U U U U U	47-34 H: 6-1 vs. Top forefield (RB) 8-26 35-10 33-7 31-13 48-0 38-74 7-31 38-74 7-31 38-74 7-31 20-35 H: 6-1 vs. Top (0B), Rodney 49-7 59-13 35-7 (0B), Rodney 49-7 59-13 35-7 17-10 41-6 7-19 33-7 31-7	77,688 77,688 5,022 90,010 90,793 91,357 85,252 91,340 85,366 66,262 92,012 91,613 55,553 70,817 70,817 70,817 85,148 46,110 87,164 92,251 45,835 92,077 82,265 92,085 91,879 83,818	ABC ABC IgerVision ESPN ESPN2 JP-TV ESPN ESPN2 CBS FOX FOX TBS CBS ESPN2 CBS	N: 0-1
1 Dec. 1 Dec. 2 Jan. 3 4 Sept 4 Sept 5 Sept 1 Oct. 6 Nov. 1 Nov. VITO BC Jan. 3 Sept Jan. 3 3 Sept 1 Sept	VI - N 20 Rec Coart 1 1 14 28 5 12 28 5 12 29 9 16 23 29 9 16 23 29 20 20 20 20 20 20 20 20 20 20	 *7 Illinois *7 Illinois *** To thick Saban tains: Bradie James (LB), LaBra at #18 Virginia Tech The Citadel Miami (Ohio) Mississippi State UL-Lafayette (HC) at #16 Florida South Carolina at Auburn at Kentucky ************************************	W ndon L W W W W U U U U U U U U U U U U U U U	47-34 H: 6-1 vs. Top Coefield (R8) 8-26 35-10 33-7 31-13 48-0 36-7 38-14 33-30 0-31 14-13 20-31 14-13 20-31 20-35 H: 6-1 vs. Top (UB), Rodney 49-7 59-13 35-7 17-10 35-7 17-10 33-7 31-7 49-10 27-3 17-14	77,688 (25:1-3) 65,049 85,022 90,010 90,793 91,357 85,252 91,340 85,366 66,262 92,012 91,613 55,553 70,817 70,817 89,148 46,110 89,148 46,110 89,148 46,110 89,148 46,110 89,148 46,125 92,077 82,525 92,077 82,525 92,077 82,525 92,077 82,525 92,077 82,525 92,077 82,525 91,879 83,818 62,552 92,055 91,879 83,818 62,552 92,055 91,879 83,818 62,552 92,055 91,879 91,875 91,875 91,875 91,875 91,875 91,875 91,875 91,875 91,875 91,875 91,875 9	ABC ABC FigerVision ESPN ESPN2 JP-TV ESPN ESPN2 CBS FOX FOX FOX CBS	N: 0-1
1 Dec. 2 Jan. 3 4 Sept 4 Sept 4 Sept 4 Sept 5 Sept 5 Sept 5 Sept 1 Oct. 6 Nov. 4 Nov. 1 Nov. 7 Nov. 1 Nov. 7 Nov. 1 Nov. 8 Sept 1 Sept 2 Sept 1 Sept 1 Sept 9 Cot. 1 Oct. 1 Oc	VI - N 20 Rec Coart Coart 1 14 28 5 12 29 9 16 23 9 16 23 9 16 23 9 16 23 9 16 23 9 16 23 9 16 23 9 16 23 9 16 23 9 16 23 29 9 16 23 29 9 16 23 29 9 16 23 29 9 16 23 29 9 16 23 29 9 16 23 29 9 16 23 29 9 16 23 29 9 16 23 29 9 16 23 29 9 16 23 29 9 16 23 29 9 16 23 29 9 16 23 29 9 16 23 29 9 16 20 8 20 8 20 8 20 8 20 8 20 8 20 8 20 8 16 13 20 8 10 20 8 10 20 8 10 20 8 10 20 8 10 20 8 10 20 8 10 20 8 10 20 8 10 20 8 10 20 8 10 20 8 10 20 8 10 10 10 10 10 10 10 10 10 10	 *7 Illinois *7 Georgia at South Carolina *8 Illinois *9 Texas *10 Alabama *17 Auburn Louisiana Tech (HC) at Alabama *15 at Ole Miss Arkansas 	W ndon L W W W W U U U U U U U U U U U U U U U	47-34 H: 6-1 vs. Top forefield (RB) 8-26 35-10 33-7 31-13 48-0 38-74 7-31 38-74 7-31 38-74 7-31 20-35 H: 6-1 vs. Top (0B), Rodney 49-7 59-13 35-7 (0B), Rodney 49-7 59-13 35-7 17-10 41-6 7-19 33-7 31-7	77,688 77,688 5,022 90,010 90,793 91,357 85,252 91,340 85,366 66,262 92,012 91,613 55,553 70,817 70,817 70,817 85,148 46,110 87,164 92,251 45,835 92,077 82,265 92,085 91,879 83,818	ABC ABC IgerVision ESPN ESPN2 JP-TV ESPN ESPN2 CBS FOX FOX TBS CBS ESPN2 CBS	I I I I I I I I I I I I I I I I I I I
1 Dec. 9 Jan. 3 4 Sept 4 Sept 4 Sept 5 Sept 5 Sept 2 Jan. 3 4 Sept 4 Sept 5 Sept 2 Sept 1 Oct. 1 0 Oct. 1 1 Oct. 1 1 Oct. 1 1 Oct. 1 1 Oct. 1 1 Oct. 1 2 Sept 2 Sept 1 Sept 2 Sept 2 Sept 2 Sept 2 Sept 2 Sept 2 Sept 2 Sept 2 Sept 2 Sept 3 Sept 2 Sept 2 Sept 3 Sept 3 Sept 2 Sept 3 Se	VI - N 20 Rec Coart 1 1 14 28 5 12 14 28 5 12 29 14 20 9 16 23 29 Nat SEC Rec Coart 19 20 Nat SEC Coart 19 20 Nat SEC Coart 19 20 10 10 20 10 10 20 10 10 10 20 10 10 20 10 10 20 10 10 20 10 10 10 10 10 10 10 10 10 1	 *7 Illinois *7 Illinois *DC2 xord: B-5-OSEC: 5-3 ch Nick Saban tains: Bradie James (LB), LaBra at #16 Virginia Tech The Citadel Miami (Ohio) Mississippi State UL-Lafayette (HC) at #16 Florida South Carolina at Auburn at Auburn at Kentucky *10 Alabama Ole Miss at Arkansas (6) Dallas, Texas *9 Texas *9 Texas *10 Alabama Champions Cord: 13-1-OSEC: 7-1 th Nick Saban rains: Chad Lavalais (DT), Matt il UL-Monroe at Arizona Western Illinois *7 Georgia at South Carolina *17 Auburn Louisiana Tech (HC) at Alabama *15 at Ole Miss Arkansas ship Game - Atlanta, Ga. 	W I I W W W W U I I W U I I U W W W W W	47-34 H: 6-1 vs. Top cofield (R8) 8-26 35-10 33-7 31-13 48-0 36-7 38-14 7-31 33-30 0-31 14-13 20-21 20-35 H: 6-1 vs. Top (108) Rodney 49-7 59-13 35-7 17-10 49-7 7-39 33-7 17-10 49-10 27-3 31-7 49-10 27-3 17-14 55-24	77,688 25:1-3 65,049 85,022 90,010 90,793 91,357 85,252 91,340 85,366 66,262 92,012 91,613 55,553 70,817 70,817 70,817 89,148 46,110 87,164 92,251 45,835 92,077 82,525 92,085 91,879 83,818 62,552 92,213	ABC ABC TigerVisio ESPN ESPN2 JP-TV JP-TV ESPN ESPN2 CBS FOX FOX TBS CBS CBS CBS CBS CBS CBS CBS CBS CBS C	N: 0-1
1 Dec. 9 Jan. 3 4 Sept 4 Sept 5 Sept 2 Sept 1 Doct. 3 Oct. 3 Oct. 4 Nov. 1 Nov. 7 Nov. 1 Nov. 5 Sept 2 Sept 2 Sept 3 Oct. 3 Sept 2 Sept 1 Sept 2 Sept 1 Nov. 7 Nov. 1 Nov. 1 Nov. 3 Sept 2 Sept 2 Sept 1 Oct. 3 Sept 2 Sept 2 Sept 1 Oct. 3 Sept 2 S	All Particular Rec Coard Coard Coard 1 .7 .14 .28 .20 .12 .12 .12 .13 .23 .20 Natt SEC Coard .13 .20 .25 .13 .20 .27 .11 .18 .25 .13 .20 .22 .20 .22 .20 .22 .22 .23 .23 .24 .25 .27 .11 .25 .22 .23 .23 .24 .25 .25 .25 .25 .26 .27 .27 .23 .23 .24 .24 .25 .25 .25 .26 .27 .27 .27 <	 *7 Illinois *7 Georgia at South Carolina *7 Georgia at South Carolina *17 Auburn Louisiana Tech (HC) at Alabama *17 Auburn Louisiana Tech (HC) at Alabama *15 at Olle Miss Arkansas 	W ndon l W W W W W U L W U L U W W W W W W W W W	47-34 H: 6-1 vs. Top forefiel (RB) 8-26 35-10 33-7 31-13 48-0 36-7 38-14 7-31 33-30 0-31 14-13 20-21 20-35 H: 6-1 vs. Top (IOB), Rodney 49-7 59-13 35-7 17-10 41-6 7-19 33-7 17-10 41-6 7-19 33-7 17-10 41-6 7-19 33-7 17-10 41-6 7-7 33-7 49-10 27-3 17-14 55-24 34-13	77,688 77,688 65,049 85,022 90,010 90,793 91,357 85,252 91,340 85,366 66,262 92,012 91,613 55,553 70,817 70,817 70,817 89,148 46,110 87,164 92,251 45,835 92,077 82,525 92,077 82,525 92,077 82,525 92,077 82,525 92,077 83,818 62,552 92,213	ABC ABC FigerVision ESPN ESPN2 JP-TV ESPN ESPN2 CBS FOX FOX FOX CBS	N: 0-1

HISTORY // Year-by-Year Results

	R	004 ecord: 9-3-0 SEC: 6-2 ach: Nick Saban		H: 7-0 vs. Top i	A: 2 25: 1-3	-2 N:	0-1	2008 Record: 8-5-0 SEC: 3-5 H: 5-3 Coach: Les Miles vs. Top
		ptains: Marcus Spears (DE), Ma	rcus Ra), Andrew Whitwa	rth (OT)	Captains: Herman Johnson (OG), Quinn Johnson (FB), Tys
#4	Sept. 4	Oregon State	W	22-21 OT	91,828	ESPN	Ν	#6 Aug. 30 Appalachian State W 41-13
#6	Sept. 11	Arkansas State	W	53-3	91,611		Ν	#7 Sept. 13 North Texas W 41-3
#5	Sept. 18	at #14 Auburn	L	9-10	87,451	CBS	D	#6 Sept. 20 * at #9 Auburn W 26-21
#13	Sept. 25	Mississippi State	W	51-0	91,431	JP-TV	D	#5 Sept. 27 * Mississippi State W 34-24
‡13	Oct. 2 Oct. 9	at #3 Georgia at #12 Florida	W	16-45 24-21	92,746 90,377	CBS	D N	#3 Oct. 11 * at #11 Florida L 21-51 #13 Oct. 18 * at South Carolina W 24-17
	Oct. 9	Troy State (HC)	W	24-21	89,493	TigerVision	N	*13 Oct. 18 * at South Carolina W 24-17 #11 Oct. 25 * #9 Georgia L 38-52
+10 #19	Oct. 20	Vanderbilt	W	24-7	90.825	TigerVision	N	#15 Nov. 1 Tulane W 35-10
+13 #17	Nov. 13	Alabama	W	26-10	91,861	ESPN	N	#15 Nov. 8 #1 Alabama L 21-27 OT
	Nov. 20	Ole Miss	W	27-24	91,413	TigerVision	N	#19 Nov. 15 Troy (HC) W 40-31
	Nov. 26	at Arkansas (6)	W	43-14	55,829	CBS	D	#18 Nov. 22 * Ole Miss L 13-31
		owl - Orlando, Fla.			,			Nov. 28 * at Arkansas (6) L 30-31
12	Jan. 1	#11 Iowa	L	25-30	70,229	ABC	D	Chick-fil-A Bowl - Atlanta, Ga.
-	Re	005 ecord: 11-2-0 SEC: 7-1 ach: Les Miles ptains: Joseph Addai (RB), Skyle	or Groo	H: 5-1 vs. Top f			1-1	Dec. 31 #14 Georgia Tech W 38-3 2009 Record: 9-4-0 SEC: 5-3 H: 6-1
#5	Sept. 10	at #15 Arizona State	W	35-31	63,210	ESPN	N	Coach: Les Miles vs. Top
#4	Sept. 10	#10 Tennessee	L	27-30 OT	91,986	ESPN2	N	Captains: Ciron Black (OT), Harry Coleman (LB), Josh Ja
#4	Oct. 1	at Mississsippi State	W	37-7	48,344	TigerVision		#11 Sept. 5 at Washington W 31-23 #11 Sept. 12 * Vanderbilt W 23-9
#11	Oct. 8	at Vanderbilt	W	34-6	37,309	ESPN2	N	#11 Sept. 12 * Vanderbilt W 23-9 #9 Sept. 19 UL-Lafayette W 31-3
#10	Oct. 15	#11 Florida	W	21-17	92,402	CBS	D	#9 Sept. 19 OL-Larayette W 31-3 #7 Sept. 26 * at Mississippi State W 30-26
#7	Oct. 22	#16 Auburn	W	20-17 OT	92,664	ESPN	Ν	#4 Oct. 3 * at #14 Georgia W 20-13
#7	Oct. 29	North Texas	W	56-3	88,887	TigerVision	Ν	#4 Oct. 10 *#1 Florida L 3-13
‡6	Nov. 5	Appalachian State (HC)	W	24-0	91,414		N	#9 Oct. 24 * Auburn W 31-10
ŧ5	Nov. 12	at #4 Alabama	W	16-13 OT	81,018	CBS	D	#9 Oct. 31 Tulane W 42-0
#4	Nov. 19	at Ole Miss	W	40-7	59,543	ESPN2	N	#9 Nov. 7 * at #3 Alabama L 15-24
‡3	Nov. 25	Arkansas (6)	W	19-17	92,127	CBS	D	#9 Nov. 14 Louisiana Tech (HC) W 24-16
		nship Game - Atlanta, Ga		34.04				#10 Nov. 21 * at Ole Miss L 23-25
3	Dec. 3	vs. #13 Georgia	L	14-34	73,717	CBS	N	#17 Nov. 28 * Arkansas W 33-30 OT
10	Dec. 30 50	Atlanta, Ga. vs. #9 Miami 006	W	40-3	65,620	ESPN	Ν	Capital One Bowl - Orlando, Fla. #12 Jan. 1 #13 Penn State L 17-19
	Re Co Ca	acord: 11-2-0 SEC: 6-2 ach: Les Miles ptains: JaMarcus Russell (QB), I		-	s Jackson (P/F	ik)	1-0	2010 Record: 11-2-0 SEC: 6-2 H: 7-0 Coach: Les Miles vs. Top Captains: Stevan Ridley (RB), Drake Nevis (DT), Kelvin SI
#8	Sept. 2	UL-Lafayette	W	45-3	92,362	TigerVision	N	#21 Sept. 4 vs. #18 North Carolina (23) W 30-24
‡8 ‡6	Sept. 9	Arizona	W	45-3	92,221	ESPN2	N	#19 Sept. 11 at Vanderbilt W 27-3
6 10	Sept. 16	at #3 Auburn Tulane (HC)	L W	3-7 49-7	87,451	CBS	D	#15 Sept. 18 Mississippi State W 29-7
9	Sept. 23 Sept. 30	Mississippi State	W	49-7 48-17	92,135 91,960	TigerVision LFS	N D	#15 Sept. 25 #22 West Virginia W 20-14
9	Oct. 7	at #5 Florida	L	10-23	90,714	CBS		#12 Oct. 2 Tennessee W 16-14
14	Oct. 14	Kentucky	W	49-0	92,148	665	N	#12 Oct. 9 at #14 Florida W 33-29
14	Oct. 21	Fresno State	W	38-6	91,833	ESPN2	N	#9 Oct. 16 McNeese State W 32-10
+14 #13	Nov. 4	at #8 Tennessee	W	28-24	106.333	CBS		#6 Oct. 23 at #5 Auburn L 17-24
#12	Nov. 11	Alabama	W	28-14	92,588	ESPN	N	#12 Nov. 6 #5 Alabama W 24-21
9	Nov. 18	Ole Miss	W	23-20 OT	92,449	TigerVision	N	#5 Nov. 13 Louisiana-Monroe (HC) W 51-0
9	Nov. 24	at #5 Arkansas (6)	W	31-26	55,833	CBS		#5 Nov. 20 Ole Miss W 43-36
		New Orleans, La.		01 20	00,000	000	5	#6 Nov. 27 at #12 Arkansas L 23-31
4	Jan. 3	vs. #11 Notre Dame 007	W	41-14	77,781	FOX	Ν	AT&T Cotton Bowl - Arlington, Texas #11 Jan. 7 #18 Texas A&M W 41-24
The second second	Re Co Ca	ational Champions EC Champions acord: 12-2-0 SEC: 6-2 ach: Les Miles ptains: Matt Flynn (QB), Jacob H	lester (H: 6-1 vs. Top i (RB), Glenn Dors			2-0 Patrick	SEC Champions Record: 13-1 SEC: B-0 H: 6-0 Coach: Les Miles vs. Top Captains: Will Blackwell (06), Jordan Jefferson (08), Bra
		sher (P)						Tyrann Mathieu (ST)
‡2	Aug. 30	at Mississippi State	W	45-0	50,112	ESPN	N	#4 Sept. 3 vs. #3 Oregon (14) W 40-27
#2	Sept. 8	#9 Virginia Tech	W	48-7	92,739	ESPN	N	#2 Sept. 10 Northwestern State W 49-3
#2	Sept. 15	Middle Tennessee	W	44-0	92,407	TigerVision	<u>N</u>	#2 Sept. 15 at #24 Mississippi State W 19-6
#2	Sept. 22	#12 South Carolina	W	28-16	92,530	CBS		#2 Sept. 24 at #16 West Virginia W 47-21
2	Sept. 29	at Tulane	W	34-9	58,769	ESPN2	D	#1 Oct. 1 Kentucky W 35-7
1	Oct. 6	#9 Florida	W	28-24	92,910	CBS	<u>N</u>	#1 Oct. 8 #17 Florida W 41-11
1	Oct. 13	at #17 Kentucky	L	37-43 30T	70,902	CBS	D	#1 Oct. 15 at Tennessee W 38-7
#5	Oct. 20	#18 Auburn	W	30-24	92,630	ESPN	N	#1 Oct. 22 #19 Auburn W 45-10
#3 #2	Nov. 3	at #17 Alabama	W	41-34	92,138	CBS	D	#1 Nov. 5 at #2 Alabama W 9-6 (OT)
2	Nov. 10	Louisiana Tech (HC)	W	58-10	92,512	TigerVision	N	#1 Nov. 12 Western Kentucky (HC) W 42-9
	Nov. 17	at Ole Miss	W	41-24	61,118	CBS		#1 Nov. 19 at Ole Miss W 52-3
1 SFC	Nov. 23 Chamnin	Arkansas nship Game - Atlanta, G a	L	48-50 30T	92,606	CBS	D	#1 Nov. 25 #3 Arkansas W 41-17
5 15	Dec. 1	#14 Tennessee	w	21-14	73,832	CBS	D	SEC Championship Game - Atlanta, Ga.
		Championship Game - N			. 3,000			#1 Dec. 3 #12 Georgia W 42-10
#2	Jan. 7	#1 Ohio State	W	38-24	79,651	FOX	Ν	BCS National Championship Game - New Orleans, La. #1 Jan. 9 #2 Alabama L 21-0

1.0	su pr	108					
1200	Rec	cord: 8-5-0 SEC: 3-5 ch: Les Miles		H: 5-3 vs. Top (0
6		tains: Herman Johnson (OG), Qu					
о 7	Aug. 30 Sept. 13	Appalachian State North Texas	W	41-13 41-3	91,922	ESPN Classic TigerVision	D N
ر 6	Sept. 13	* at #9 Auburn	W	26-21	91,602 87,451	ESPN	N
5	Sept. 27	* Mississippi State	W	34-24	92,710	ESPN2	N
3	Oct. 11	* at #11 Florida	L	21-51	90,684	CBS	N
13	Oct. 18	* at South Carolina	W	24-17	82,477	ESPN	N
11	Oct. 25	* #9 Georgia	L	38-52	92,904	CBS	
15		Tulane	W	35-10	92,136	TigerVision	N
15	Nov. 8	#1 Alabama	L	21-27 OT	93,039	CBS	D
19	Nov. 15	Troy (HC)	W	40-31	92,130	TigerVision	N
18		* Ole Miss	L	13-31	92,649	CBS	D
10	Nov. 28	* at Arkansas (6)	L	30-31	55,325	CBS	D
hic		vi - Atlanta, Ga.	-		,		-
	Dec. 31	#14 Georgia Tech	W	38-3	71,423	ESPN	Ν
1000		009 scord: 9-4-0 SEC: 5-3		H: 6-1	A: 3	-2 N: O	4
L	C	ach: Les Miles		vs. Top i			-
-		ptains: Ciron Black (OT), Harry I			-		
11	Sept. 5	at Washington	W	31-23	69,161	ESPN	Ν
11	Sept. 12	* Vanderbilt	W	23-9	91,556	ESPNU	Ν
9	Sept. 19	UL-Lafayette	W	31-3	92,443	ESPNU	Ν
7	Sept. 26	* at Mississippi State	W	30-26	53,612	SEC Network	D
4	Oct. 3	* at #14 Georgia	W	20-13	92,746	CBS	D
4	Oct. 10	* #1 Florida	L	3-13	93,129	CBS	Ν
9	Oct. 24	* Auburn	W	31-10	92,654	ESPN	Ν
9	Oct. 31	Tulane	W	42-0	92,031	TigerVision	Ν
9	Nov. 7	* at #3 Alabama	L	15-24	92,012	CBS	D
9	Nov. 14	Louisiana Tech (HC)	W	24-16	92,584	ESPNU	Ν
10	Nov. 21	* at Ole Miss	L	23-25	61,752	CBS	D
17	Nov. 28	* Arkansas	W	33-30 OT	93,013	ESPN	Ν
ap 12	Jan. 1	w i - Orlando, Fla. #13 Penn State	L	17-19	63,025	ABC	D
	Rec)10 :ord: 11-2-0 SEC: 6-2 :h: Les Miles :tains: Stevan Ridley (RB), Drake	Nevis	H: 7-0 vs. Top á (DT), Kelvin Sh			0
21	Sept. 4	vs. #18 North Carolina (23	1 W	30-24	68,919	ABC	
19	Sept. 11		J V V		00,919	ADC	Ν
10		at Vanderbilt	W	27-3	36,940	ESPNU	N N
15	Sept. 18	at Vanderbilt Mississippi State					
15			W	27-3	36,940	ESPNU	Ν
15 15	Sept. 18	Mississippi State	W W	27-3 29-7	36,940 92,538	ESPNU ESPNU	N N
15 15 12	Sept. 18 Sept. 25	Mississippi State #22 West Virginia	W W W	27-3 29-7 20-14	36,940 92,538 92,575	ESPNU ESPNU ESPN2	N N N
	Sept. 18 Sept. 25 Oct. 2	Mississippi State #22 West Virginia Tennessee	W W W	27-3 29-7 20-14 16-14	36,940 92,538 92,575 92,932	ESPNU ESPNU ESPN2 CBS	N N D
15 15 12 12 9	Sept. 18 Sept. 25 Oct. 2 Oct. 9	Mississippi State #22 West Virginia Tennessee at #14 Florida	W W W W	27-3 29-7 20-14 16-14 33-29	36,940 92,538 92,575 92,932 90,721	ESPNU ESPNU ESPN2 CBS ESPN	N N D N
15 15 12 12 9 6	Sept. 18 Sept. 25 Oct. 2 Oct. 9 Oct. 16	Mississippi State #22 West Virginia Tennessee at #14 Florida McNeese State	W W W W W	27-3 29-7 20-14 16-14 33-29 32-10	36,940 92,538 92,575 92,932 90,721 92,576	ESPNU ESPNU ESPN2 CBS ESPN FSN	N N D N N
15 15 12 9 6 12	Sept. 18 Sept. 25 Oct. 2 Oct. 9 Oct. 16 Oct. 23	Mississippi State #22 West Virginia Tennessee at #14 Florida McNeese State at #5 Auburn	W W W W W	27-3 29-7 20-14 16-14 33-29 32-10 17-24	36,940 92,538 92,575 92,932 90,721 92,576 87,451	ESPNU ESPNU ESPN2 CBS ESPN FSN CBS	N N D N N D
15 12 12 9 6 12 5	Sept. 18 Sept. 25 Oct. 2 Oct. 9 Oct. 16 Oct. 23 Nov. 6	Mississippi State #22 West Virginia Tennessee at #14 Florida McNeese State at #5 Auburn #5 Alabama	W W W W W L W	27-3 29-7 20-14 16-14 33-29 32-10 17-24 24-21	36,940 92,538 92,575 92,932 90,721 92,576 87,451 92,969	ESPNU ESPNU CBS ESPN FSN CBS CBS	N N D N N D D
15 15 12 12 9 6 12 5 5	Sept. 18 Sept. 25 Oct. 2 Oct. 9 Oct. 16 Oct. 23 Nov. 6 Nov. 13	Mississippi State #22 West Virginia Tennessee at #14 Florida McNeese State at #5 Auburn #5 Alabama Louisiana-Monroe (HC)	W W W W U L W W	27-3 29-7 20-14 16-14 33-29 32-10 17-24 24-21 51-0	36,940 92,538 92,575 92,932 90,721 92,576 87,451 92,969 92,518 92,915	ESPNU ESPNU ESPN2 CBS ESPN FSN CBS CBS TigerVision	N N D N N D D N
15 12 12 9 6 5 5 6 TB	Sept. 18 Sept. 25 Oct. 2 Oct. 9 Oct. 16 Oct. 23 Nov. 6 Nov. 13 Nov. 20 Nov. 27 T Cotton B	Mississippi State #22 West Virginia Tennessee at #14 Florida McNeese State at #5 Auburn #5 Alabama Louisiana-Monroe (HC) Ole Miss at #12 Arkansas wwl - Arlington, Texas	W W W W U U W W U L L	27-3 29-7 20-14 16-14 33-29 32-10 17-24 24-21 51-0 43-36 23-31	36,940 92,538 92,575 92,932 90,721 92,576 87,451 92,969 92,518 92,915 55,808	ESPNU ESPNU ESPN2 CBS ESPN FSN CBS CBS TigerVision CBS CBS CBS	N N D N D D N D D D D
15 12 12 9 6 12 5 5 6 TB	Sept. 18 Sept. 25 Oct. 2 Oct. 9 Oct. 16 Oct. 23 Nov. 6 Nov. 13 Nov. 20 Nov. 27	Mississippi State #22 West Virginia Tennessee at #14 Florida McNeese State at #5 Auburn #5 Alabama Louisiana-Monroe (HC) Ole Miss at #12 Arkansas	W W W W U U U W W W	27-3 29-7 20-14 16-14 33-29 32-10 17-24 24-21 51-0 43-36	36,940 92,538 92,575 92,932 90,721 92,576 87,451 92,969 92,518 92,915	ESPNU ESPNU ESPN2 CBS ESPN FSN CBS CBS CBS TigerVision CBS	N N D N D D N D D
15 12 12 9 6 12 5 5 6 TB	Sept. 18 Sept. 25 Oct. 2 Oct. 9 Oct. 16 Oct. 23 Nov. 6 Nov. 13 Nov. 20 Nov. 27 T Cotton B Jan. 7	Mississippi State #22 West Virginia Tennessee at #14 Florida McNeese State at #5 Auburn #5 Alabama Louisiana-Monroe (HC) Ole Miss at #12 Arkansas owl - Arlington, Texas #18 Texas A&M	W W W W U U W W U L L	27-3 29-7 20-14 16-14 33-29 32-10 17-24 24-21 51-0 43-36 23-31	36,940 92,538 92,575 92,932 90,721 92,576 87,451 92,969 92,518 92,915 55,808	ESPNU ESPNU ESPN2 CBS ESPN FSN CBS CBS TigerVision CBS CBS CBS	N N D N D D N D D D D
15 12 12 9 6 12 5 5 6 TB	Sept. 18 Sept. 25 Oct. 2 Oct. 9 Oct. 16 Nov. 6 Nov. 20 Nov. 27 T Cotton B Jan. 7	Mississippi State #22 West Virginia Tennessee at #14 Florida McNeese State at #5 Auburn #5 Alabama Louisiana-Monroe (HC) Ole Miss at #12 Arkansas owol - Arlington, Texas #18 Texas A&M	W W W W U U W W U L L	27-3 29-7 20-14 33-29 32-10 17-24 24-21 51-0 43-36 23-31 41-24	36,940 92,538 92,575 92,932 90,721 92,576 87,451 92,969 92,518 92,915 55,808 83,514	ESPNU ESPNU ESPN2 CBS ESPN FSN CBS CBS CBS CBS CBS CBS FOX	N N D N D D D N N N
15 12 12 9 6 12 5 5 6 TB	Sept. 18 Sept. 25 Oct. 2 Oct. 9 Oct. 10 Oct. 10 Oct. 23 Nov. 6 Nov. 13 Nov. 20 Nov. 27 T Cotton E Jan. 7	Mississippi State #22 West Virginia Tennessee at #14 Florida McNeese State at #5 Auburn #5 Alabama Louisiana-Monroe (HC) Ole Miss at #12 Arkansas owl - Arlington, Texas #18 Texas A&M	W W W W U U W W U L L	27-3 29-7 20-14 16-14 33-29 32-10 17-24 24-21 51-0 43-36 23-31 41-24 H: 6-0	36,940 92,538 92,575 92,932 90,721 92,576 87,451 92,518 92,518 92,513 55,808 83,514	ESPNU ESPNU ESPN2 CBS ESPN FSN CBS CBS CBS CBS CBS CBS FOX	N N D N D D D N N N
15 12 12 9 6 12 5 5 6 TB	Sept. 18 Sept. 25 Oct. 2 Oct. 9 Oct. 16 Oct. 23 Nov. 6 Nov. 13 Nov. 20 Nov. 27 T Cotton E Jan. 7	Mississippi State #22 West Virginia Tennessee at #14 Florida McNeese State at #5 Auburn #5 Alabama Louisiana-Monroe (HC) Ole Miss at #12 Arkansas twol - Arlington, Texas #18 Texas A&M	W W W W U W W U U U W	27-3 29-7 20-14 16-14 33-29 32-10 17-24 24-21 51-0 43-36 23-31 41-24 H: 6-0 vs. Top 1	38,940 92,538 92,575 92,932 90,721 92,576 87,451 92,969 92,518 92,915 55,808 83,514 83,514 A: 5 25: B-1	ESPNU ESPN2 CBS ESPN FSN CBS CBS CBS CBS CBS CBS CBS CBS CBS	N N N D D D N D N N
15 15 12 9 6 12 5 5 6 T 6 T 7	Sept. 18 Sept. 25 Oct. 2 Oct. 9 Oct. 16 Nov. 6 Nov. 13 Nov. 20 Nov. 27 T Cotton B Jan. 7	Mississippi State #22 West Virginia Tennessee at #14 Florida McNeese State at #5 Auburn #5 Alabama Louisiana-Monroe (HC) Ole Miss at #12 Arkansas ta #13 Eccenter ta #14 Arkansas ta #15 Eccenter ta #16 Arkansas ta #16 Arkansas ta #17 Arkansas ta #18 Eccenter ta	W W W W W W L U W	27-3 29-7 20-14 16-14 33-29 32-10 17-24 24-21 51-0 43-36 23-31 41-24 H: 6-0 vs. Top <i>i</i> errson (QB), Brar	38,940 92,538 92,575 92,932 90,721 92,976 87,451 92,969 92,518 92,915 55,808 83,514 83,514 A: 5 25; 8-1 Idon Taylor (S)	ESPNU ESPN2 CBS ESPN FSN CBS CBS CBS CBS CBS FOX	N N D N D D N D D N N N
15 15 12 9 6 12 5 5 6 75 11	Sept. 18 Sept. 25 Oct. 2 Oct. 2 Oct. 2 Nov. 6 Nov. 13 Nov. 20 Nov. 27 T Cotton E Jan. 7 Sept. 3	Mississippi State #22 West Virginia Tennessee at #14 Florida McNeese State at #5 Auburn #5 Alabama Louisiana-Monroe (HC) Ole Miss at #12 Arkansas ta #12 Arkansas towl - Arlington, Texas #18 Texas A&M D11 Champions cord: 13-1 SEC: 8-0 ch: Les Milles cins: Will Blackwell (06), Jorda nn Mathieu (ST) vs. #3 Oregon (14)	W W W W W U U W W N W	27-3 29-7 20-14 16-14 33-29 32-10 17-24 24-21 51-0 43-36 23-31 41-24 H: 6-0 vs. Top a erson (QB), Brar	36,940 92,538 92,575 92,932 90,721 92,576 87,451 92,618 92,618 92,518 55,808 83,514 A: 5 55 ,808 B: 55 ,807 B: 55 ,807 B: 57 ,111	ESPNU ESPNU ESPN2 CBS ESPN FSN CBS CBS CBS CBS CBS FOX FOX	N N D N D D N D D N N -1 CB),
15 15 12 9 6 12 5 6 T 6 T 8 11	Sept. 18 Sept. 25 Oct. 2 Oct. 2 Oct. 16 Oct. 23 Nov. 6 Nov. 20 TCotton E Jan. 7 Sept. 3 Sept. 10	Mississippi State #22 West Virginia Tennessee at #14 Florida McNeese State at #5 Auburn #5 Alabama Louisiana-Monroe (HC) Ole Miss at #12 Arkansas towl - Arlington, Texas #18 Texas A&M D11 Champions cord: 13-1 SEC: 8-0 ch: Les Miles tains: Will Blackwell (06), Jorda nn Mathieu (ST) vs. #3 Oregon (14) Northwestern State	W W W W U U W W W W	27-3 29-7 20-14 16-14 33-29 32-10 17-24 24-21 51-0 43-36 23-31 41-24 H: 6-0 vs. Top i erson (QB), Brar 40-27 49-3	36,940 92,538 92,575 92,932 90,721 92,576 87,451 92,518 92,518 92,518 92,518 55,808 83,514 83,514 A: 5 25: 8-1 Iddon Taylor (\$) 87,111 92,405	ESPNU ESPN2 CBS ESPN FSN CBS CBS CBS CBS CBS FOX FOX Morris Claiborne (C ABC TigerVision	N N D N D D N D D N N 1 2 3 4 4 4 5 1 1 1 1 1 1 1 1 1 1
15 15 12 9 6 12 5 6 T 6 11 11	Sept. 18 Sept. 25 Oct. 2 Oct. 9 Oct. 16 Oct. 23 Nov. 6 Nov. 13 Nov. 20 Nov. 27 T Cottor E Jan. 7 Sept. 3 Sept. 10 Sept. 15	Mississippi State #22 West Virginia Tennessee at #14 Florida McNeese State at #5 Auburn #5 Alabama Louisiana-Monroe (HC) Ole Miss at #12 Arkansas fowl - Arlington, Texas #18 Texas A&M D11 Champions sord: 13-1 SEC: 8-0 ch: Les Miles tains: Will Blackwell (DG), Jorda nn Mathieu (ST) vs. #3 Oregon (14) Northwestern State at #24 Mississippi State	W W W W W W U U W W W W W	27-3 29-7 20-14 16-14 33-29 32-10 17-24 24-21 51-0 43-36 23-31 41-24 H: 6-0 vs. Top 1 erson (QB), Brar 40-27 49-3 19-6	36,940 92,538 92,575 92,932 90,721 92,576 87,451 92,969 92,915 55,808 83,514 83,514 A: 5 25: 8-1 10don Taylor (S) 87,111 92,405 56,924	ESPNU ESPN2 CBS ESPN FSN CBS CBS TigerVision CBS CBS FOX FOX Morris Claiborne (C ABC TigerVision ESPN	N N N D D D N D D N N N N N N N
15 15 12 9 6 12 5 5 6 7 6 7 6 7 7 8 11	Sept. 18 Sept. 25 Oct. 2 Oct. 9 Oct. 16 Oct. 23 Nov. 6 Nov. 13 Nov. 20 Nov. 27 T Cottor E Jan. 7 Sept. 3 Sept. 15 Sept. 24	Mississippi State #22 West Virginia Tennessee at #14 Florida McNeese State at #5 Auburn #5 Alabama Louisiana-Monroe (HC) Ole Miss at #12 Arkansas towl - Arlington, Texas #18 Texas A&M M11 Champions cord: 13-1 SEC: 8-0 ch: Les Miles tains: Will Blackwell (DG), Jorda nn Mathieu (ST) vs. #3 Oregon (14) Northwestern State at #24 Mississippi State at #16 West Virginia	W W	27-3 29-7 20-14 16-14 33-29 32-10 17-24 24-21 51-0 43-36 23-31 41-24 H: 6-0 vs. Top 1 erson (QB), Brar 40-27 49-3 19-6 47-21	38,940 92,538 92,575 92,932 90,721 92,576 87,451 92,969 92,518 92,915 55,808 83,514 83,514 A: 55 25: 8-1 Ndon Taylor (S) 87,111 92,405 56,924 62,056	ESPNU ESPN2 CBS ESPN CBS CBS CBS TigerVision CBS CBS FOX FOX Morris Claiborne (I ABC TigerVision ESPN ABC	N N N D D D N D D N N N N N N N N
15 15 12 12 9 6 12 5 6 7 6 7 8 11 11	Sept. 18 Sept. 25 Oct. 2 Oct. 2 Oct. 2 Nov. 6 Nov. 13 Nov. 20 Nov. 27 Totton B Jan. 7 Sept. 3 Sept. 10 Sept. 14 Sept. 24 Oct. 14 Sept. 24 Oct. 14 Sept. 24 Oct. 18 Sept. 24 Sept. 3 Sept. 24 Sept. 3 Sept. 24 Sept. 24 Sept. 24 Sept. 3 Sept. 24 Sept. 24 Sept. 3 Sept. 24 Sept. 3 Sept. 24 Sept. 3 Sept. 3 Sep	Mississippi State #22 West Virginia Tennessee at #14 Florida McNeese State at #5 Auburn #5 Alabama Louisiana-Monroe (HC) Ole Miss at #12 Arkansas owl - Arlington, Texas #18 Texas A&M D11 C Champions cord: 13-1 SEC: 8-0 xit Les Miles tains: Will Blackwell (DG), Jorda nn Mathieu (ST) vs. #3 Oregon (14) Northwestern State at #24 Mississippi State at #26 West Virginia Kentucky	W W	27-3 29-7 20-14 16-14 33-29 32-10 17-24 24-21 51-0 43-36 23-31 41-24 H: 6-0 vs. Top <i>i</i> erson (QB), Brar 40-27 49-3 19-6 47-21 35-7	38,940 92,538 92,575 92,932 90,721 92,576 87,451 92,969 92,518 92,915 55,808 83,514 84,5145 84,51456 84,51456 84,51456 84,514566 84,5145666	ESPNU ESPN2 CBS ESPN CBS CBS CBS CBS CBS FOX FOX Morris Claiborne (C ABC TigerVision ESPN ABC SEC Network	N N N D D N D D N N S B J, N N N N N N N N
15 15 12 9 6 12 5 5 6 T 6 T 8 11	Sept. 18 Sept. 25 Oct. 2 Oct. 2 Oct. 2 Nov. 6 Nov. 13 Nov. 20 Nov. 27 T Cottorn B Jan. 7 Cottorn B Sept. 3 Sept. 10 Sept. 15 Sept. 24 Oct. 8	Mississippi State #22 West Virginia Tennessee at #14 Florida McNeese State at #5 Alabama Louisiana-Monroe (HC) Ole Miss at #12 Arkansas fowl - Arlington, Texas #18 Texas A&M D11 Champions cord: 13-1 SEC: 8-0 ch: Les Miles cains: Will Blackwell (DG), Jorda nn Mathieu (ST) vs. #3 Oregon (14) Northwestern State at #12 Waississippi State at #16 West Virginia Kentucky #17 Florida	W W	27-3 29-7 20-14 16-14 33-29 32-10 17-24 24-21 51-0 43-36 23-31 41-24 H: 6-0 vs. Top <i>i</i> erson (QB), Brar 40-27 49-3 19-6 47-21 35-7 41-11	36,940 92,538 92,575 92,932 90,721 92,576 87,451 92,618 92,618 92,618 92,618 83,514 84,515 84,515 84,515 84,515 84,515 84,515 84,515 84,515 84,515 84,515 84,515 84,515 84,516 84	ESPNU ESPN2 CBS ESPN FSN CBS CBS CBS CBS CBS FOX Morris Claiborne (C ABC TigerVision ESPN ABC SEC Network CBS	N N N D D N D D N N S B), N N N N N N N N D D D D D D D D D D D
15 15 12 9 6 12 5 6 7 7 8 11 1 1	Sept. 18 Sept. 25 Oct. 2 Oct. 9 Oct. 16 Oct. 23 Nov. 6 Nov. 20 TCOTTOR 13 Nov. 27 TCOTTOR 27 TCOTTOR 27 TCOTTOR 27 Sept. 3 Sept. 3 Sept. 10 Sept. 24 Oct. 15	Mississippi State #22 West Virginia Tennessee at #14 Florida McNeese State at #5 Auburn #5 Alabama Louisiana-Monroe (HC) Ole Miss at #12 Arkansas towl - Arlington, Texas #18 Texas A&M 211 3 Champions cord: 13-1 SEC: 8-0 ch: Les Miles tains: Will Blackwell (06), Jorda nn Mathieu (ST) vs. #3 Oregon (14) Northwestern State at #24 Mississippi State at #16 West Virginia Kentucky #17 Florida at Tennessee	W W W W W W W W W W W W W W W W W W W	27-3 29-7 20-14 16-14 33-29 32-10 17-24 24-21 51-0 43-36 23-31 41-24 H: 6-0 vs. Top i erson (QB), Brar 40-27 49-3 19-6 47-21 35-7 41-11 38-7	36,940 92,538 92,575 92,932 90,721 92,576 87,451 92,969 92,515 55,808 83,514 84,5146 84,5146 84,5146 84,5146 84,5146 84,5146 84,5146 84,5146 84,5146 84,5146 84,5146 84,5146 84,5146 84,5146 84,5146 84,5146 84,5146 84,514684,5146 84,5146 84,	ESPNU ESPN2 CBS ESPN FSN CBS CBS CBS CBS CBS FOX FOX Morris Claiborne (ABC TigerVision ESPN ABC SEC Network CBS	N N N D D N D D N N -1 . B J N N N N N N N D D D D D D D D D D D D
15 15 12 9 6 5 5 6 T 6 T 6 12 5 6 T 7 1 1	Sept. 18 Sept. 25 Oct. 2 Oct. 3 Oct. 3 Nov. 6 Nov. 13 Nov. 20 Nov. 27 T Cottor E Jan. 7 Cottor E Sept. 3 Sept. 10 Sept. 15 Sept. 24 Oct. 15 Oct. 15 Oct. 22	Mississippi State #22 West Virginia Tennessee at #14 Florida McNeese State at #5 Auburn #5 Alabama Louisiana-Monroe (HC) Ole Miss at #12 Arkansas fowl - Arlington, Texas #18 Texas A&M D11 Champions sord: 13-1 SEC: 8-0 ch: Les Miles tains: Will Blackwell (DG), Jorda nn Mathieu (ST) vs. #3 Oregon (14) Northwestern State at #24 Mississippi State at #16 West Virginia Kentucky #17 Florida at Tennessee #19 Auburn	W W W W W W W W W W W W W W W W W W W	27-3 29-7 20-14 16-14 33-29 32-10 17-24 24-21 51-0 43-36 23-31 41-24 H: 6-0 vs. Top <i>i</i> arson (QB), Brar 40-27 49-3 19-6 47-21 35-7 41-11 38-7 45-10	38,940 92,538 92,575 92,932 90,721 92,576 87,451 92,969 92,915 55,808 83,514 84,5145 84,5145 84,5145 84,5145 84,5145 84,5145 84,5145 84,5145 84,5145 84,5145 84,5145 84,5145 84,5145 84,5145 84,5145 84,5145 84,5145 84,5145 84,51456 84,51456 84,51456 84,514566 84,5145666	ESPNU ESPNU ESPN2 CBS ESPN FSN CBS CBS CBS CBS CBS FOX FOX Morris Claiborne (C ABC TigerVision ESPN ABC SEC Network CBS CBS CBS	N N N D D N D D D N N N N N N N N N N D
15 15 12 9 6 12 5 5 6 T 7 11 11 1 1 1 1 1 1 1	Sept. 18 Sept. 25 Oct. 2 Oct. 9 Oct. 16 Oct. 23 Nov. 6 Nov. 20 TCOTTOR 13 Nov. 27 TCOTTOR 27 TCOTTOR 27 TCOTTOR 27 Sept. 3 Sept. 3 Sept. 10 Sept. 24 Oct. 15	Mississippi State #22 West Virginia Tennessee at #14 Florida McNeese State at #5 Auburn #5 Alabama Louisiana-Monroe (HC) Ole Miss at #12 Arkansas towl - Arlington, Texas #18 Texas A&M 211 3 Champions cord: 13-1 SEC: 8-0 ch: Les Miles tains: Will Blackwell (06), Jorda nn Mathieu (ST) vs. #3 Oregon (14) Northwestern State at #24 Mississippi State at #16 West Virginia Kentucky #17 Florida at Tennessee	W W W W W W W W W W W W W W W W W W W	27-3 29-7 20-14 16-14 33-29 32-10 17-24 24-21 51-0 43-36 23-31 41-24 H: 6-0 vs. Top i erson (QB), Brar 40-27 49-3 19-6 47-21 35-7 41-11 38-7	36,940 92,538 92,575 92,932 90,721 92,576 87,451 92,969 92,515 55,808 83,514 84,5146 84,5146 84,5146 84,5146 84,5146 84,5146 84,5146 84,5146 84,5146 84,5146 84,5146 84,5146 84,5146 84,5146 84,5146 84,5146 84,5146 84,514684,5146 84,5146 84,	ESPNU ESPN2 CBS ESPN FSN CBS CBS CBS CBS CBS FOX FOX Morris Claiborne (ABC TigerVision ESPN ABC SEC Network CBS	N N N D D N D D N N -1 . B J N N N N N N N D D D D D D D D D D D D
15 12 12 9 6 12 5 5 6 TB	Sept. 18 Sept. 25 Oct. 2 Oct. 3 Oct. 3 Nov. 6 Nov. 13 Nov. 20 Nov. 27 T Cottor E Jan. 7 Cottor E Sept. 3 Sept. 10 Sept. 15 Sept. 24 Oct. 15 Oct. 15 Oct. 22	Mississippi State #22 West Virginia Tennessee at #14 Florida McNeese State at #5 Auburn #5 Alabama Louisiana-Monroe (HC) Ole Miss at #12 Arkansas fowl - Arlington, Texas #18 Texas A&M D11 Champions sord: 13-1 SEC: 8-0 ch: Les Miles tains: Will Blackwell (DG), Jorda nn Mathieu (ST) vs. #3 Oregon (14) Northwestern State at #24 Mississippi State at #16 West Virginia Kentucky #17 Florida at Tennessee #19 Auburn	W W W W W W W W W W W W W W W W W W W	27-3 29-7 20-14 16-14 33-29 32-10 17-24 24-21 51-0 43-36 23-31 41-24 H: 6-0 vs. Top 3 erson (QB), Brar 40-27 49-3 19-6 47-21 35-7 41-11 38-7 45-10 9-6 (OT) 42-9	38,940 92,538 92,575 92,932 90,721 92,576 87,451 92,969 92,915 55,808 83,514 84,5145 84,5145 84,5145 84,5145 84,5145 84,5145 84,5145 84,5145 84,5145 84,5145 84,5145 84,5145 84,5145 84,5145 84,5145 84,5145 84,5145 84,5145 84,51456 84,51456 84,51456 84,514566 84,5145666	ESPNU ESPNU ESPN2 CBS ESPN FSN CBS CBS CBS CBS CBS FOX FOX Morris Claiborne (C ABC TigerVision ESPN ABC SEC Network CBS CBS CBS	N N N D D N D D D N N N N N N N N N N D
15 15 12 9 6 12 5 6 7 6 7 7 8 11 1 1 1 1 1 1 1 1 1 1 1 1 1 1 1	Sept. 18 Sept. 25 Oct. 2 Oct. 16 Oct. 23 Nov. 6 Nov. 13 Nov. 27 T Cottor E Jan. 7 Cottor E Sept. 3 Sept. 10 Sept. 15 Sept. 24 Oct. 15 Oct. 15 Oct. 12 Nov. 5 Nov. 12 Nov. 12 Nov. 12 Nov. 13 Sept. 3 Sept. 3 Sept. 3 Sept. 3 Sept. 15 Sept. 24 Oct. 15 Sept. 22 Nov. 5 Nov. 12 Nov. 12 Nov. 12 Nov. 13 Sept. 13 Sept. 3 Sept. 15 Sept. 3 Sept. 15 Sept. 1	Mississippi State #22 West Virginia Tennessee at #14 Florida McNeese State at #5 Auburn #5 Alabama Louisiana-Monroe (HC) Ole Miss at #12 Arkansas owl - Arlington, Texas #18 Texas A&M D11 Champions cord: 13-1 SEC: 8-0 ch: Les Miles tains: Will Blackwell (DG), Jorda nn Mathieu (ST) vs. #3 Oregon (14) Northwestern State at #24 Mississippi State at #16 West Virginia Kentucky #17 Florida at Tennessee #19 Auburn at #2 Alabama	W W	27-3 29-7 20-14 16-14 33-29 32-10 17-24 24-21 51-0 43-36 23-31 41-24 H: 6-0 vs. Top 1 erson (QB), Brar 40-27 49-3 19-6 47-21 35-7 41-11 38-7 45-10 9-6 (OT)	38,940 92,538 92,575 92,932 90,721 92,576 87,451 92,969 92,518 92,915 55,808 83,514 83,515 83,918 84,918 84	ESPNU ESPNU ESPN2 CBS ESPN FSN CBS CBS CBS CBS CBS FOX FOX Morris Claiborne (I ABC TigerVision ESPN ABC SEC Network CBS CBS CBS CBS	N N N D D N D D N N N N N N N N N N N N
15 15 12 9 6 12 5 6 T 6 T 6 11 1 1 1 1 1 1 1 1	Sept. 18 Sept. 25 Oct. 2 Oct. 9 Oct. 3 Nov. 6 Nov. 13 Nov. 20 Nov. 27 Tottor E Jan. 7 Zottor E Jan. 7 Sept. 3 Sept. 3 Sept. 10 Sept. 24 Oct. 8 Oct. 8 Oct. 22 Nov. 27 Nov. 27	Mississippi State #22 West Virginia Tennessee at #14 Florida McNeese State at #5 Auburn #5 Alabama Louisiana-Monroe (HC) Ole Miss at #12 Arkansas owol - Arlington, Texas #18 Texas A&M D11 Champions cord: 13-1 SEC: 8-0 th: Les Miles tains: Will Blackwell (DG), Jorda nn Mathieu (ST) vs. #3 Oregon (14) Northwestern State at #24 Mississippi State at #27 Florida at #24 Alabama Western Kentucky (HC)	W W	27-3 29-7 20-14 16-14 33-29 32-10 17-24 24-21 51-0 43-36 23-31 41-24 H: 6-0 vs. Top 3 erson (QB), Brar 40-27 49-3 19-6 47-21 35-7 41-11 38-7 45-10 9-6 (OT) 42-9	36,940 92,538 92,575 92,932 90,721 92,576 87,451 92,516 92,518 92,915 55,808 83,514 83,514 83,514 83,514 83,514 83,514 87,111 92,405 56,924 62,056 92,660 93,022 101,822 93,098	ESPNU ESPN2 CBS ESPN CBS CBS CBS CBS CBS CBS FOX FOX Morris Claiborne (I ABC TigerVision ESPN ABC SEC Network CBS CBS CBS CBS CBS CBS CBS CBS CBS CBS	N N N D D D D N N N N N N N N N N N N N
15 15 12 9 6 12 5 6 7 6 7 6 7 6 7 6 12 5 6 7 7 8 12 12 12 12 12 12 12 12 12 12 12 12 12	Sept. 18 Sept. 25 Oct. 2 Oct. 3 Oct. 2 Oct. 2 Nov. 2 Nov. 2 TOCTOR 12 Nov. 27 TOCTOR 2 Jan. 7 Sept. 3 Sept. 3 Sept. 10 Sept. 15 Sept. 24 Oct. 15 Oct. 22 Nov. 2 Nov. 2 Nov. 20 Sept. 3 Sept. 3 Sept	Mississippi State #22 West Virginia Tennessee at #14 Florida McNeese State at #5 Auburn #5 Alabama Louisiana-Monroe (HC) Ole Miss at #12 Arkansas towl - Arlington, Texas #18 Texas A&M 211 3 Champions tord: 13-1 SEC: 8-0 the Billes tains: Will Blackwell (OG), Jorda nn Mathieu (ST) vs. #3 Oregon (14) Northwestern State at #16 West Virginia Kentucky #17 Florida at Tennessee #19 Auburn at #2 Alabama Western Kentucky (HC) at Ole Miss	W W W W W W W W W W W W W W W W W W W	27-3 29-7 20-14 16-14 33-29 32-10 17-24 24-21 51-0 43-36 23-31 41-24 414	36,940 92,538 92,575 92,932 90,721 92,576 87,451 92,618 92,518 55,808 83,514 84,5145 84,5145 84,51456 84,514566 84,514566666666666666666666666	ESPNU ESPN2 CBS ESPN FSN CBS CBS CBS CBS CBS FOX •O N: 2- Morris Claiborne (I ABC TigerVision ESPN ABC SEC Network CBS CBS CBS CBS CBS CBS CBS CBS CBS CBS	N N N D D N D D N N N N N N N N N N N N
	Sept. 18 Sept. 25 Oct. 2 Oct. 3 Oct. 2 Oct. 2 Nov. 2 Nov. 2 TOCTOR 12 Nov. 27 TOCTOR 2 Jan. 7 Sept. 3 Sept. 3 Sept. 10 Sept. 15 Sept. 24 Oct. 15 Oct. 22 Nov. 2 Nov. 2 Nov. 20 Sept. 3 Sept. 3 Sept	Mississippi State #22 West Virginia Tennessee at #14 Florida McNeese State at #5 Auburn #5 Alabama Louisiana-Monroe (HC) Ole Miss at #12 Arkansas towl - Arlington, Texas #18 Texas A&M 211 3 Champions cord: 13-1 SEC: 8-0 ch: Les Miles tains: Will Blackwell (DG), Jorda nn Mathieu (ST) vs. #3 Oregon (14) Northwestern State at #24 Mississippi State at Tennessee #19 Auburn at Tennessee #19 Auburn at #2 Alabama Western Kentucky (HC) at Ole Miss #3 Arkansas	W W W W W W W W W W W W W W W W W W W	27-3 29-7 20-14 16-14 33-29 32-10 17-24 24-21 51-0 43-36 23-31 41-24 414	36,940 92,538 92,575 92,932 90,721 92,576 87,451 92,618 92,518 55,808 83,514 84,5145 84,5145 84,51456 84,514566 84,514566666666666666666666666	ESPNU ESPN2 CBS ESPN FSN CBS CBS CBS CBS CBS FOX •O N: 2- Morris Claiborne (I ABC TigerVision ESPN ABC SEC Network CBS CBS CBS CBS CBS CBS CBS CBS CBS CBS	N N N D D D N N N N N N N N N N N N N N

78,237

ESPN

Ν

* Conference Games

Year-by-Year Results/Polls HISTORY

Year-by-Year Results

Far left rankings indicate LSU's Associated Press ranking. AP Rankings from 1936-present. Number in parentheses after opponent indicates neutral or off-campus site.

(1) Jackson, La. (2) Vicksburg, Miss. (3) New Orleans, La. (4) Meridian. Miss. (5) Mobile, Ala. (6) Little Rock, Ark. (7) Alexandria, La. (8) Memphis, Tenn. (9) Birmingham, Ala. (10) Columbus, Miss. (11) Gulfport, Miss. (12) Houston, Texas (13) Shreveport, La. (14) Dallas, Texas (15) Galveston, Texas (16) San Antonio, Texas (17) New York, N.Y. (18) Montgomery, Ala. (19) Indianapolis, Ind. (20) Jackson, Miss. (21) Monroe, La. (22) Columbus, Ga. (23) Atlanta, Ga.

LSU as the Nation's No. 1 Ranked Team

LSU as the Nation's No. 1 Ranked Team LSU is 23-4 all-time when ranked No. 1 in the nation. LSU played a school-record 10 straight games as the nation's No. 1-ranked team in 2011, posting a 9-1 record during that span.

T]
T)
T) (T)
-
-
-
-
-
-
-
-
-
-

LSU vs. the Nation's No. 1 Ranked Team

LSU vs. the Nation's No. 1 Ranked Team LSU is 2-9-1 all-time against teams ranked No. 1 in the nation in the Associated Press noll 1SIL last played the nation's top-ranked team in 2009, dropping a 13-3 decision to Florida in Tiger Stadium.

		0	1928	1	1
DATE	OPPONENT	RESULTS	1959	3	3
1939 (0-1)			1961	4	3
Nov. 4	#1 Tennessee	L, 20-0	1962	7	8
1955 (0-1)			1964	7	7
	at #1 Maryland	1 12 0	1965	8	14
NUV. J	at #1 waryianu	L, 13-0	1968	19	
1976 (0-0-3	1)		1969	10	7
Sept. 11	at #1 Nebraska	T, 6-6	1970	7	6
1979 (0-2)			1971	11	10
	#1 Southern Cal	1 17-12	1972	11	10
•	#1 Alabama	L, 3-0	1973	13	14
1107.10	"I Alubullu	1,00	1982	11	11
1991 (0-1)			1984	15	16
Oct. 26	#1 Florida State	L, 31-21	1985		20
1994 (0-1)			1986	10	11
	at #1 Florida	L. 42-18	1987	5	5
	ut "1 Honda	L, HL 10	1988	19	
1996			1995		25
Oct. 12	at #1 Florida	L, 56-13	1996	12	
1997			1997		
Oct. 9	#1 Florida	W, 28-21	2000	22	-
	11101100	1, 20 21	2001	7	-
2007			2003	2	-
Jan. 7	vs. #1 Ohio State	W, 38-24	2004	16	
2008			2005	6	
Nov. 8	#1 Alabama	L, 27-27 (OT)	2006	3	-
	1 / 10001110	L, L1 L1 (01)	2007	1	-
2009			2009	17	
Oct. 10	#1 Florida	L, 13-3	2010	8	
			2011	2	

Louisiana N Rice

S. D. Wesleyan

Louisiana Tech

Arkansas State

New Mexico State

Millsaps

Wyoming

Kentucky

Tulane

Tulane

Tulane Mississippi State

Mississippi

Louisiana Tech

Baylor

LSU's Record on Television By Network

NETWORK	GAMES	RECORD	PERCENT	LAST PLAYED	TEAM
CBS	71	39-31-1	.556	Dec. 3, 2011	vs. Georgia in SECCG (W, 42-10)
ESPN	62	41-21	.661	Jan. 9, 2012	vs. Alabama in BCS National Title (L, 21-0)
ABC	52	18-31-3	.375	Sept. 24, 2011	at West Virginia (W, 47-21)
ESPN2	20	16-4	.800	Sept. 25, 2010	vs. West Virginia (W, 20-14)
SECN*	20	8-11-1	.425	Oct. 1, 2011	vs. Kentucky (W, 35-7)
TBS	13	8-4-1	.654	Sept. 6, 2003	at Arizona (W, 59-13)
NBC	13	5-7-1	.423	Nov. 21, 1998	at Notre Dame (L, 39-36)
ESPNU	6	6-0	1.000	Nov. 12, 2011	vs. Western Kentucky (W, 42-9)
FOX	4	3-1	.750	Jan. 7, 2010	vs. Texas A&M (W, 41-24)
USA	2	1-1	.500	Nov. 23, 1985	at Notre Dame (W, 10-7)
FSN	1	1-0	1.000	Oct. 16, 2010	vs. McNeese State (W, 32-10)
ESPN Classic	1	1-0	1.000	Aug. 30, 2008	vs. Appalachian State (W, 41-13)
TVS	1	1-0	1.000	Dec. 30, 1968	vs. Florida State (W, 31-27)
Mizlou	1	1-0	1.000	Dec. 22, 1979	vs. Wake Forest (W, 32-10)
Katz	1	0-1	.000	Dec. 27, 1985	vs. Baylor (L, 21-7)
Hughes	1	0-1	.000	Dec. 30, 1972	vs. Tennessee (L, 24-17)
TOTALS	269	149-113-7	.567		

LSU in Overtime Games

LSU is 8-5 all-time in overtime games, including a 6-3 record in Tiger Stadium. LSU has gone to overtime with Alabama three times - the most of any school - and the Tigers have won two of those games, both in Tuscaloosa.

DATE 1998 (O + Oct. 31	OPPONENT •1) at Ole Miss	RESULTS	OTS	DATE 2004 (1- Sept. 4	OPPONENT O) Oregon State	RESULTS W. 22-21	OTS	DATE 2006 (1- Nov. 18	OPPONENT O) Ole Miss	RESULTS W. 23-20	OTS	DATE 2008 (O·	OPPONENT •1) #1 Alabama	RESULTS	OTS
2000 (2 Sept. 30 Oct. 21	• O) Tennessee #13 Mississippi St.	W, 38-31 W, 45-35	1	, 2005 (2- Sept. 26 Oct. 22	• 1) Tennessee #16 Auburn	L, 30-27 W, 20-17	1	2007 (O Oct. 13 Nov. 23	:2) at #17 Kentucky Arkansas	L, 43-37 L, 50-48	3 3	2009 (1- Nov. 28	O) Arkansas	W, 33-30	1
				Nov. 12	at #4 Alabama	W, 16-13	1					2011 (1-0 Nov. 5 at	CC #2 Alabama	W, 9-6	1

LSU in The Final Polls UPI

COACHES

YEAR

1936

1937

1945

1946

1949

1959

AP

2

8

15

8

9

		1969	IU	(
Nebraska	T, 6-6	1970	7	6	-
		1971	11	10	-
	1 17 10	1972	11	10	
uthern Cal Ibama	L, 17-12 L. 3-0	1973	13	14	-
ipama	L, 3-U	1982	11	11	11
		1984	15	16	13
rida State	L, 31-21	1985	20	20	21
		1986	10	11	10
Florida	L, 42-18	1987	5	5	6
Tionua	L, HL 10	1988	19		22
		1995		25	25
Florida	L, 56-13	1996	12		13
		1997	13		13
rida	W, 28-21	2000	55		-
	W, LO LI	2001	7		8
		2003	2	-	1
Ohio State	W, 38-24	2004	16	-	16
		2005	6	-	5
ibama	L, 27-27 (OT)	2006	3		3
	,,	2007	1		1
		2009	17		17
rida	L, 13-3	2010	8		8
		2011	2		2
			_		
-	t Scorin	-			
OPPONENT	DAT	-	SCOF	RE	SITE
Southwester		. 21, 1936	93-0		Baton Rouge
Baylor		. 10, 1908	89-0		Baton Rouge
Southwester		4, 1930	85-0		Baton Rouge
Southwester		5, 1912	85-3		Baton Rouge
Jefferson Col	0	2, 1920	81-0		Baton Rouge
Spring Hill	Oct.	8, 1932	80-0		Baton Rouge
Louisiana Nor	mal Oct.	8, 1921	78-0		Baton Rouge

Sept. 24, 1977

Sept. 20, 1930

Sept. 27, 1930

Nov. 11, 1900

Oct. 12, 1991

Nov. 26, 1977

Oct. 4, 1969

Nov. 1, 1997

Nov. 22, 1958

Nov. 25, 1961

Nov. 20, 1965

Nov. 15, 1969

Dec. 5, 1970

Oct. 3, 1914

Sept. 28, 1996

77-0

76-0

71-0

70-0

70-14

66-7

63-8

63-7

63-28

62-0

62-0

62-0

61-6

61-17

60-0

Baton Rouge

Baton Rouge

Baton Rouge Baton Rouge

Baton Rouge

Baton Rouge

Baton Rouge

Baton Rouge

Lexington, Ky.

New Orleans

Baton Rouge

Baton Rouge

Baton Rouge

Baton Rouge

Baton Rouge



Gaynell (Gus) Tinsley End - 1935, 1936 Associated Press

The Tigers' first consensus All-American, Gaynell (Gus) Tinsley was a unanimous selection in both 1935 and 1936. He played both ways as an end and led LSU to two SEC titles and three Sugar Bowl appearances. After earning three letters with the Tigers from 1934-36, he went on to a successful NFL career where he wast wice named an All-Pro selection while playing for the Chicago Cardinals. Tinsley later returned to LSU where he served as the Tigers' head coach from 1948-54. During the 1949 season he led LSU to an 8-2 O season that included wins over the Southern, Southeastern and Southwest Conference champions and a Sugar Bowl tilt versus Oklahoma. He was a charter member of the LSU Athletics Hall of Fame.





Marvin (Moose) Stewart Center - 1935, 1936 Helms Foundation

A three-year letterwinner for the Tigers (1934-36), Marvin (Moose) Stewart was selected to the Helms Foundation All-American team in 1935. Later named an All-SEC selection by the Associated Press in 1936, he helped the Tigers to back-to-back SEC titles in 1935 and 1936. Stewart was a charter member of the LSU Athletics Hall of Fame.



Ken Kavanaugh, Sr. End - 1939 Associated Press

A standout receiver for the Tigers from 1937-39, Ken Kavanaugh, Sr., was selected as an All-American by the Associated Press and finished seventh in the Heisman balloting during his senior season. A two-time AP first-team All-SEC selection (1938-39), Kavanaugh was known for scoring all four touchdowns in the Tigers' 28-7 victory over Holy Cross in 1939. He went on to an outstanding professional career with the New York Giants, where he continued with the organization as a scout after his

playing career. A superb athlete, Kavanaugh also enjoyed a brief stint in baseball's professional ranks after lettering on the diamond at LSU. His son, Ken. Jr., lettered at LSU from 1969-71 as a receiver on the football team.



George Tarasovic Center - 1951 National Editorial Alliance

George Tarasovic was a junior college transfer who, although playing and lettering only one year at LSU, was named both an All-America and All-SEC selection that season. An all-around athlete in high school, Tarasovic's college career was abbreviated because of military service during the Korean War. However, after returning from the service Tarasovic resumed his playing career at the professional level where he saw over a dozen years of action in NFL and AFL.

Sid Fournet Tackle - 1954 Associated Press, UPI, Look, Football Writers Association of America, National Editorial Alliance, Williamson. INS

An extremely durable performer, Sid Fournet played guard and tackle on both sides of the ball. Earning All-America distinction in 1954, Fournet was credited with seeing action in 83 percent of the Tigers' total plays that seeson. Also a two-time first-team All-SEC selection, he was honored by both AP and UPI in 1953 and 1954.





Billy Cannon Halfback - 1958, 1959 1959 Heisman Trophy

1959 Heisman Frophy Associated Press (1958-59), UPI (1958-59), National Editorial Alliance (1958-59), Central Press (1958-59), American Football Coaches Association (1958-59), The Sporting News (1958-59), Football Writers Association of America-Look (1958-59), New York Daily News (1958-59), NBC (1958-59), Time (1958), Leahy (1958), Hearst (1959).

Jimmy Taylor

Football Writers Association of America-Look

Viewed as one of the most complete football players to have ever

played the game, Jimmy Taylor was named a All-American by the

Football Writers Association of America-Look in 1957. Voted the MVP

of the 1958 Senior Bowl, he went on to a legendary pro career with the

Green Bay Packers (1958-66) and New Orleans Saints (1967) and was

later inducted into the Pro Football Hall of Fame in 1976. Taylor is also

a member of the Louisiana Sports Hall of Fame and the LSU Athletics

Fullback - 1957

Hall of Fame

The greatest football player ever to don the Purple and Gold, Billy Cannon was awarded the Heisman Trophy in 1959. He was given virtually every honor that could be bestowed on an individual, including All-America accolades in 1958 and 1959. Cannon was considered almost as valuable on defense as he was on offense. His 89-yard punt return in 1959 against Ole Miss has become a gridiron legend, but few remember that he and Warren Rabb stuffed Ole Miss at the goal line of a fourth and inches to preserve the dramatic 7-3 victory. A three-year letterwinner for the Tigers (1957-59), he was also a two-time first-team All-SEC selection (1958-59).





Max Fugler Center - 1958 Football Writers Association of America-Look, NBC

A bulwark for the White Team, Max Fugler was instrumental in the Tigers' 1958 national championship run. Named an All-American by the Football Writers Association of America-Look and NBC that same year, he was heralded as an outstanding blocker on offense and incomparable down lineman on defense. His defensive work was exemplified by the number of goal line and fourth down stands the Tigers had during the glory years of 1958 and 1959. He was also named a first-team All-SEC selection by UPT in 1958.

Roy (Moonie) Winston Guard - 1961

Associated Press, UPI, National Editorial Alliance, Central Press, Football Writers Association of America Look, Kodak/American Football Coaches Association, New York Daily News, The Sporting News, Time

A 1961 All-America selection at guard, Roy (Moonie) Winston excelled on defense with a strong initial charge, plus speed and agility. Soft-spoken, Winston was a born leader that was elected by his teammates as the Tigers' team captain in 1961. Winston also earned first-team All-SEC honors from the AP and UPI that same year. In addition, he played on LSU's SEC champion baseball team in the early 1960's before enjoying a brilliant NFL career in Minnesnta.





Fred Miller Tackle - 1962 All America Organization

A stellar lineman for the great LSU teams of the early 1960s, Fred Miller originally signed with Tulane after finishing at Homer High School, but he found out he was one English credit short, so he was bound for Texas A&M until Paul Dietzel sold his family on LSU. He played alongside Moonie Winston in 1961 and was a blocker for Heisman runner-up Jerry Stovall in 1962. In his three seasons, LSU played in two bowls, the Orange (25-7 over Colorado) and Cotton (13-0 over Texas). He was drafted by the Colts and later earned All-Pro honors. He is a member of LSU's Modern Day Team of the Century.





Billy Truax was an excellent blocker, but LSU's offense in that era was geared

towards the run and, consequently, his talents as a pass receiver were never exploited. Football News honored him as an All-American in 1963, the same year the UPI recognized him as a first-team all-conference honoree. Truax's

son, Chris, was an offensive lineman at LSU from 1988-91.

Jerry Stovall

Halfback - 1962 Associated Press, UPI, National Editorial Alliance, Central Press, Football Writers Association of America Innk, Kndak/American Fonthall Coaches Association New York Daily News, The Sporting News, Time, CBS

Ironically, Jerry Stovall was the last recruit signed by LSU after he graduated from high school. Once with the Tigers he earned All-America accolades and finished second in the 1962 Heisman Trophy balloting. Also a two-time All-SEC selection, Stovall went on to play nine seasons with the St. Louis Cardinals before becoming an assistant coach at South Carolina. He later returned to LSU as assistant coach and was named head coach after tragic death of Bo Rein in 1980. He took LSU to 1983 Orange Bowl and was named National Coach of the Year by the Walter Camp Football Foundation after the 1982 season

John Garlington

End - 1967 Kodak/American Football Coaches Association

An incredible athlete whose talents typified his play and teamwork, John Garlington had excellent speed and lateral pursuit. Opponents were timid when it came to attacking his side of the defensive line. Even with his size, he was a speed merchant. In the 1966 Rice encounter, Garlington picked off an errant pass and returned it 42 yards for a touchdown. A 1967 Kodak/ AFCA All-American. he was also a two-time first-team All-SEC selection (1966 and 1967)



George Bevan Linebacker - 1969 Football Writers Association of America-Look, Kodak/American Football Coaches Association

Possibly the finest all-around linebacker ever to play at LSU, George Bevan's size had absolutely nothing to do with his desire, competitiveness, leadership and

commitment. In the first game of his junior year, he injured his Achilles tendon to such an extent that he underwent several surgeries and spent 32 months on crutches. There was little hope he would ever play football again, but by the summer of 1969, his determination had earned him a starting role. Although Bevan had many notable moments, his blocked extra point against Auburn in the classic 21-20 victory by LSU had to be his crowning achievement. He was named both an All-America and All-SEC (AP and UPT) selection in 1969. Bevan earned his law degree and works as an attorney in Baton Rouge.



Billy Truax

End - 1963

Football News

Remi Prudhomme Tackle - 1964

National Editorial Alliance, New York Daily News, Football News

A stalwart of the Chinese Bandits, Remi Prudhomme was an unusually strong player. His size and weight made him unique and his appressive temperament was ideal for the role in which he was cast. Named a 1964 All-American by the National Editorial Alliance, the New York Daily News and the Football News, he also garnered all-conference honors from the UPI. Prudhomme went on to a brilliant pro career with the Buffalo Bills, Kansas City Chiefs and New Orleans Saints.



Doug Moreau Split End - 1965 Football News

Doug Moreau's pass-catching ability was heralded, but his place kicking had to be recognized. In his junior season his talented toe was responsible for the first two victories of the year, a 9-6 win over the Texas Aggies and 3-0 victory against Rice. The AP named him a first-team All-SEC pick in 1964 before he earned All-America honors from the Football News in 1965. Moreau went on to play professional ball with the Miami Dolphins, earned a law degree and served as a district judge in Baton Rouge. He currently serves as the color analyst for the LSU Sports Radio

> **George Rice** Tackle - 1965 Time, The Sporting News

> > A local lad, George Rice's prowess in high school overlapped three sports: football, basketball and track. Extremely powerful, his specialty in track was the shot put. On the oridiron he was a devastating blocker and tackler who played in three bowl games during his career. Rice was named a first-team All-SEC selection by UPI in 1964 and an All-American by Time and The Sporting News a year later. He participated in the Hula Bowl and went on to a long, successful career in the NFL before returning to LSU as a oraduate assistant.







Mike Anderson Linebacker - 1970


Associated Press, UPI, Central Press, Football Writers Association of America-Look, Kodak/American Football Coaches Association, Football News, Time

Mike Anderson started every game during his three years as a linebacker at LSU. In fact, he was the second of three straight All-America linebackers produced by the Tigers: George Bevan in 1969; Anderson in 1970; and Warren Capone in 1973. Anderson was noted for one great play - at Auburn in 1970, LSU was leading 17-9, the Plainsmen had the ball, fourth and one inch and 6-2, 225-pound fullback Wallace Clark drove for the TD. Anderson met him head-on short of pay dirt and his feat became that of which legends are made. Named an All-American in 1970, he was also recognized as a first-team All-SEC pick by the AP and UPI that same year.

Ronnie Estay

Kodak/American Football Coaches Association

One of the quickest defensive linemen ever to play at LSU, Ronnie Estay, a true Cajun, anchored a defense that allowed fewest vards in the nation. During his junior year, he tackled both quarterbacks Pat Sullivan of Auburn and Archie Manning of Ole Miss for safeties. In 1971, he was recognized as a Kodak/ AFCA All-American as well as a first-team All-SEC selection by the AP and UPI.




LSU 161



Tommy Casanova Cornerback - 1969, 1970, 1971

Associated Press (1969-70), Kodak/American Football Coaches Association (1969-70), UPI (1971), Central Press (1971). Football Writers Association of America (1971), Walter Camp (1971), Football News (1971), Time

Versatility personified might be the best description of the myriad talents of Tommy Casanova. During his three-year LSU career, he played offense and defense, returned punts and kickoffs, and did everything except handle the water cart. A fearless competitor, he led the team by example through three brilliant seasons and entered immortality as a result of his actions, both on and off the field. A threetime All-American, Casanova is one of just six three-time All-SEC performers in LSU history (1969-70-71). Following his collegiate career, Casanova played several seasons with the Cincinnati Bengals while pursuing his medical degree. He is now is an ophthalmologist in his hometown of Crowley, La.



HISTORY All-Americans



Warren Capone

Linebacker - 1972, 1973 Football Writers Association of America (1972-73), Kodak/

Warren Capone was another in the long line of Baton Rouge

natives who starred at LSU. He played in the Sun, Bluebonnet

and Orange Bowls during his years as a starting linebacker. For

his efforts, he was named an All-American in 1972 and 1973 as

well as first-team All-SEC by the AP in 1972 and both the AP and UPI in 1973. Capone played for Birmingham in the World Football League and the Dallas Cowboys in the Super Bowl. He is the

American Football Coaches Association (1973)

Bert Jones Nuarterback - 1972

UPI, National Editorial Alliance, Kodak/American Football Coaches Association, Time, The Sporting News

Bert Jones possessed as strong an arm as any guarterback in college history. He finished fourth in the balloting for the 1972 Heisman Trophy, won an SEC title as a sophomore and played in three bowl games while compiling a 26-6-1 career mark. He started only two games prior to the next-to-last game of his junior season, but started every one after that. Jones' most notable feats came against Notre Dame in 1971 (28-8), and Ole Miss in 1972 when, with time expired, he threw a touchdown pass to Brad Davis for the 17-16 LSU victory. A 1972 All-American and first-team All-SEC selection, he was the first pick in 1973 NFL draft by Baltimore Colts.

Robert Dugas Offensive Tackle - 1978 Football News

Suffice it to say. Robert Dugas' academic prowess surpassed his athletic ability, which was considerable. He was a member of the self-named "Root Hogs" which cleared the way for many of Charles Alexander's record setting performances. Dugas was named to the Football News' All-America team in 1978, the CoSIDA Academic All-America Team in 1977 and to All-SEC teams both in 1977 and 1978.



James Britt Cornerback - 1982 National Editorial Allia

After three seasons, James Britt appeared ready to blossom. But in the second game of the 1981 season against Notre Dame, he intercepted a pass to set up a field goal, and a few minutes later, a broken arm ended his year. He went on to have an outstanding senior season in 1982 that was capped with All-America honors from the National Editorial Alliance. Britt was a second-round pick by the Atlanta Falcons and played there several years before entering a successful business career in the Georgia capital. Named an Academic All-American by CoSIDA in 1982, he was also a first-team All-SEC pick by the AP in 1982.




past president of the National "L" Club.

Tyler LaFauci Guard - 1973

Associated Press, National Editorial Alliance, Walter Camp

During Tyler LaFauci's three-year career, LSU compiled a 27-8-1 mark and participated in three bowl games: Sun, Bluebonnet and Orange. His lack of height didn't inhibit his determination and competitiveness as he excelled both as a pass blocker and a pulling blocker. A 1973 All-American, he was also a first-team All-SEC pick as voted on by the AP and UPI that year. Also a brilliant student, LaFauci went on to postgraduate work and earned a physical therapist degree, a profession he practices in Baton Rouge.



Mike Williams rback - 1974


Kodak/American Football Coaches Association. The Sporting News. Time

Feisty, aggressive, determined and unyielding; those were the adjectives that best described the play of Mike Williams. Named Sports Illustrated's Back-of-the-Week for his play against Kentucky in 1973, he was also named an All-American by Kodak/AFCA, The Sporting News and Time during the 1974 season.



Albert Richardson Linebacker - 1982 Football News

Albert Richardson still holds the LSU records for most tackles in a game (2) vs. South Carolina 1982) and a career (952) and for 21 years, he also held LSU's single-season record for tackles (150, 1981). Named an All-American by the Football News in 1982, Richardson was also selected as a first-team All-SEC performer by the AP and UPI that same year. His genes fitted him for a role in football as his father. Albert, Sr., was a Baton Rouge High School assistant coach.



Charles Alexander Tailhack - 1977, 1978

UPI (1977), Kodak/American Football Coaches Association (1977-78), Football Writers Association of America (1977-78), Walter Camp (1977-78), The Sporting News (1978), National Editorial Alliance . (1978)

At the end of a stellar career that included a pair of All-America and All-SEC (AP and UPI) honors, Charles Alexander's name sat atop nine SEC categories, tied for another conference mark and topped 27 LSU records. In two bowl games, he was responsible for 330 yards. Alexander still holds the school records for most rushes in a game (43), most yards in a season (1686) and most yards gained per game in a season (153.3). He was drafted in the first round by Cincinnati and played in the Super Bowl. Alexander was selected to the College Football Hall of Fame in 2012.





Eric Martin Split End - 1983

The Sporting News

Hall of Fame in 2006

Lance Smith Offensive Tackle - 1984 UPI, Kodak/American Football Coaches Association, Football Nowc

Lance Smith's size and quickness ideally suited him as he was named to the SEC All-Freshman team. Smith matured both physically and emotionally during his first two years in Tigertown and was strong as a bull by the time his junior season came around. He earned All-America honors from UPI, Kodak/AFCA and Football News in 1984, in addition to first-team All-SEC honors from the AP and UPI. Later, a third round choice by Phoenix, Smith quickly earned a starting role with the Cardinals.

All-Americans



Wendell Davis Split End - 1986, 1987

Football Writers Association of America (1986-87), The Sporting News (1986-87), Washington Post (1986), College and Pro Football Newsweekly (1986), UPI (1987), Kodak/American Football Coaches Association (1987), Football News (1987), Scripps-Howard News Service (1987)

One of the most prolific receivers in LSU history, two-time All-American Wendall Davis had 100 or more receiving yards in 12 games during his career. He finished his career with a then SEC record 2,708 yards receiving, a mark that still ranks second in LSU history and ninth in SEC history. Davis also still ranks among the top 10 in the SEC in single season receiving yards (1,244), single season receptions (80) and career receptions (183). He was also named a first-team All-SEC pick by the AP, UPI and SEC Coaches in 1987 and 1988 and was later drafted by the Chicago Bears.



Greg Jackson Safety - 1988 Gannett News Service

Greg Jackson led the nation in interception return vardage in 1988 after tying the NCAA record with a 100-yard return versus Mississippi State and later adding a 71-yard return for a TD against Tulane. Jackson's 219 interception return yards for the season have only ever been exceeded once in SEC history, by Mississippi's Joe Brodsky's 244 yards in 1956. He also returned punts for LSU, taking back 11 for 99 yards in 1988. Named firstteam All-SEC by the AP and SEC Coaches, he was later drafted by the New York Giants.

Michael Brooks Linebacker - 1985 Associated Press, Scripps-Howard News Service

in the third round.

Michael Brooks stepped in from the very first game and showed his potential. His impressive play on the field earned him All-America honors as a junior and it was thought he would be a cinch to become one of the few two-time All-Americans in LSU history. But a knee injury in the Florida name sidelined Brooks for the remainder of the season. He was named first-team All-SEC in 1985 by the

AP, UPI and SEC Coaches. The Denver Broncos drafted him

Kevin Faulk All-Purpose - 1996 Associated Press

LSU's all-time leading rusher and a three-time All-SEC choice, Kevin Faulk led the SEC in all-purpose yards and ranked No. 2 in the league in rushing as a sophomore. Named an AP All-American as an all-purpose player that year, his 246 yards in the season opener against Houston set an LSU single-game record. Faulk was a consensus All-SEC choice in 1996, 1997 and 1998 and the SEC Freshman Offensive Player of the Year in 1995. He led the SEC in rushing during both his junior and senior seasons and also topped the league in scoring as a senior. He was selected by the New England Patriots in the 1999 NFL draft and was a member of their 2002, 2004 and 2005 Super Bowl Champion teams.



David LaFleur Tight End - 1996 Walter Camp

An imposing figure who was both a punishing blocker and a fine pass catcher, David LaFleur helped lead a resurgence of LSU football in the 1990s. The Tigers' receptions leader as a senior in 1996, he earned All-America honors from the Walter Camp Foundation that same year and was named All-SEC during both his sophomore and senior seasons. He finished his career with 71 catches for 881 yards and five touchdowns, but he was also instrumental in LSU's place as the top rushing team in the SEC in 1996 because of his blocking abilities. Following his graduation from LSU, he was chosen in the first round of the NFL draft by the Dallas Cowboys.

Alan Faneca

Offensive Guard - 1997 Associated Press, Football Writers Association of America, Walter Camp, The Football News, The Sporting News

A dominating run blocker, Alan Faneca was the first Outland Trophy finalist in LSU history and LSU's first winner of the Jacobs Trophy (given to the best blocker in the SEC) since 1978. Faneca, a 1997 All-America selection, anchored a heralded offensive line that helped pace LSU to SEC rushing titles in 1996 and 1997. Following his junior season, Faneca chose to enter the NFL draft where he was selected in the first round by Pittsburgh and went on to win the 2007 Super Bowl with the Steelers. He retired from the NFL following the 2010 season



Todd McClure Center - 1998 American Football Coaches Association

An All-American and two-time All-SEC center, Todd McClure also served as LSU's offensive team captain. The Tigers' starting center beginning midway through his freshman year, LSU rolled to a 25-12 record with McClure as a starter. He played an integral role in LSU's team rushing in 1996 and 1997. McClure was selected by the Atlanta Falcons in the 1999 NFL Draft.

Nacho Albergamo Center - 1987 Associated Press, UPI, Walter Camp, Kodak/American

Football Coaches Association. Football Writers Association of America, The Sporting News, Football News, Scripps-Howard News Service

Nacho Albergamo was LSU's most decorated player in 1987. Along with guard Eric Andolsek, they comprised LSU's "A" team which anchored the fearsome Tiner offensive line that helped pave the way to a school record 4,843 offensive vards. Also a quality student, Albergamo was named the 1987 Toyota Leader of the Year and was one of 11 recipients of the 1987 National Football Foundation and Hall of Fame Schola-Athlete awards. He was twice named an Academic All-American by CoSTDA (1986 and 1987). Also a member of Omicron Delta Kappa leadership fraternity, he maintained a near 3.5 GPA in pre-med/zoology and attended LSU Medical School. Albergamo was also named a first-team All-SEC selection by the AP, UPI and SEC Coaches in 1987. He is currently a doctor of internal medicine in Baton Rouge.





Chad Kessler Punter - 1997 Associated Press, American Football Coaches Association, The Football News, Walter Camp, The

Sporting News Chad Kessler became the first player in college football history to average over 50.0 yards per punt for a full season. He was an All-SEC choice his sophomore year and, after an average junior season, he exploded onto the national scene

as the country's top punter. An excellent student, he finished his career with a 3.91 GPA and was named a first-team Academic All-American. Kessler signed a free agent contract with Tampa Bay out of LSU and then decided to pursue a career in medicine. He is now a doctor of Otolaryngology in Charlotte N.C.



2012 FOOTBALL MEDIA GUIDE

LSU 163












Anthony McFarland

Noseguard - 1998 Associated Press, The Football News

One of LSU's most outstanding and colorful linemen in 1998, Anthony McFarland earned All-America honors from the Associated Press and Football News that year. A four-year starter and a defensive co-captain as a senior, he finished his career ranked sixth in LSU history in quarterback sacks with 17. He was a first-team All-SEC pick as a senior, a second-team selection as a sophomore, the Defensive MVP of the 1996 Peach Bowl and the 1995 SEC Freshman Co-Defensive Player of the Year. McFarland was drafted as the 15th overall pick in the 1999 NFL Draft by Tampa Bay and won two Super Bowl rings - one with the Buccaneers and one with the Indianapolis Colts.



Josh Reed Wide Receiver - 2001

Walter Camp, Associated Press, Football Writer's Association, American Football Coaches Association, The Sporting News, ABC Sports online, SportsIllustrated.com

Josh Reed re-wrote both the LSU and SEC record books in 2001 as he caught a school-record 94 passes for an SEC-record 1,740 yards on his way to becoming a consensus first-team All-American. Reed led the nation in both receiving yards and yards per game. Reed, who won the Biletnikoff Award as a junior in 2001, wrapped up his career as the SEC's all-time leader in receiving yards. In his final game in an LSU uniform, Reed set Sugar Bowl records with 14 receptions for 239 yards and a pair of touchdowns in the Tigers' 47-34 victory over Illinois. Reed capped his career by setting 17 school, SEC or Sugar Bowl records as a junior. He was drafted by the Buffalo Bills in the second round.

Bradie James Linebacker - 2002

American Football Coaches Association, The Sporting News, CBS Sonrtsline

Bradie James capped his career as one of the most outstanding studentathletes in LSU football history. As a senior in 2002, James earned first-team All-America honors and was named a National Scholar-Athlete by the National Football Foundation. He finished his career ranked second in LSU history with 418 tackles, which included a school-record 154 in 2002. James earned firstteam All-SEC honors twice and was also named the Defensive MVP of the 2000 Peach Bowl. He was drafted by the Dallas Cowboys in the fourth round.



Stephen Peterman

SportsIllustrated.com, ESPN.com, The Sporting News

One of the nation's top offensive linemen as a senior in 2003, Stephen Peterman put the finishing touches on his LSU career by being selected a firstteam All-American by three publications - SportsIllustrated.com, ESPN.com and The Sporting News. A three-year starter on the offensive line, Peterman played in 48 games, including 29 starts. In a season that culminated with LSU winning the national title, Peterman allowed only one sack while being whistled for just nine penalties in all of 2003. He was drafted in the third round by the Dallas Cowboys and currently plays for the Detroit Lions.

Chad Lavalais

Walter Camp, Associated Press, Football Writer's Association of America, SportsIllustrated.com, ESPN.com, The Sporting News

The anchor on the LSU defense in 2003, Chad Lavalais was the driving defensive force behind the Tigers' run to the 2003 BCS National Championship. Lavalais, a finalist for both the Nagurski and Dutland Awards, earned first-team All-America honors from six publications, while also being named the SEC's Defensive Player of the Year by the league's coaches. Lavalais earned National Defensive Player of the Year honors from The Sporting News after leading an LSU defense that ranked first in the country in scoring and total defense. He went on to be drafted in the fifth round by the Atlanta Falcons.



Skyler Green Return Specialist - 2003, 2005

SportsIllustrated.com, ESPN.com (2003), Rivals.com (2005)

The first punt Skyler Green returned in college resulted in a 62-yard touchdown against Arizona in week two of the 2003 season. By the time Green's career had come to an end, he had set an LSU record by returning four punts for touchdowns on his way to earning first-team All-America honors in both 2003 and 2005. Green led the nation in punt returns as a sophomore in 2003 with an 18.5 average. For his career, Green finished first in LSU history in punts returned for a TD (4) and second in punt return yards (1,064). He was drafted in the fourth round by the Dallas Cowboys.



Corey Webster Cornerback - 2003, 2004 American Football Coaches Association (2003-04), The Sporting News (2004)

One of the nation's top cover cornerbacks as a junior and senior, Corey Webster became LSU's first two-time first-team All-American since Wendell Davis in 1986-87. Webster capped his in 2004 by earning first-team All-America honors from the Football Coaches Association and The Sporting News. As Webster recorded 33 tackles and two interceptions nation's No. 3 rated defense. Originally signed as a receiver, Webster played his first season with the Tigers on offense before making the switch to the secondary prior to his sophomore season. Webster tied an LSU single game record with three interceptions against Florida in 2002 and he holds the school record in passes defended with 49. He was drafted in the second round by the New York Giants and has won two Super Bowl rings.

Marcus Spears Defensive End - 2004 Walter Camp, Associated Press, American

Walter Camp, Associated Press, American Football Coaches Association


Marcus Spears capped his LSU career in grand fashion, earning first-team All-America honors from the Walter Camp Foundation, the Associated Press and the American Football Coaches Association in 2004. As a senior, Spears led a Tiger defense that ranked No. 3 in the nation with 17 tackles for losses and nine sacks. He also recorded 49 tackles for LSU in 2004 and returned an interception 35 yards for a touchdown. Spears' LSU career concluded with 19 sacks, which ranks fifth in school history, and 34.5 tackles for loss, which ranks seventh at the school. He was the 20th overall pick by the Dallas Cowboys.

Ben Wilkerson

Center - 2004 American Football Coaches Association, The Sporting News

A starter at center for the hest four-year stretch in school history, Ben Wilkerson capped his career with the Tigers by earning first-team All-America hom in 2004 from both the American Football Coaches Association and The Sporting News. In addition to his All-America honors. Wilkerson was also named the co-recipient of the Rimington Trophy, which is presented annually to the top center in college football. Wilkerson did all of this as a senior despite having his final season with the Tigers cut short due to a knee injury. In four years with the Tigers, Wilkerson was a mainstay on the offensive line, helping LSU to a 33-8 mark in his 41 career starts at center.









Kyle Williams Defensive Tackle - 2005 Rivals.com

The anchor on the LSU defensive line as a senior in 2005, Kyle Williams earned first-team All-America honors from Rivals.com. In 2005, Williams recorded 61 tackles, 7.5 tackles for losses and 4.5 sacks. He also had 21 QB hurries and batted down five passes at the line of scrimmage. He was drafted in the fifth round by the Buffalo Bills. Ali Highsmith Linebacker - 2007 CBSsportsline.com

A three-year starter, Ali Highsmith earned firstteam All-America honors from CBSsportsline.com following his senior season in 2007. Highsmith played a key role for an LSU defense that ranked among the top 10 in the nation in total defense, pass defense and turnovers gained. For the year, Highsmith recorded 101 tackles and 9.0 tackles for loss.

Herman Johnson

Herman Johnson capped his career at LSU by being

named a first team All-America by the Associated Press following his senior season in 2009. As a senior, Johnson started all 13 games at left guard for the Tigers as he helped anchor an offensive line that blocked for 1,000-yard rusher Charles Scott. Johnson played a total of 889 snaps from scrimmage and finished second on the team with

Offensive Line - 2008

Associated Press

62 knockdowns.



Craig Steltz Safety - 2007

Associated Press, Walter Camp, Football Writers Association of America, CBSsportsline. com, SI.com, Rivals.com

Craig Steltz made the most of his first full season as a starter at safety, earning numerous All-America honors as well as being named one of three finalists for the Thorpe Award in 2007. Steltz tied an LSU record with three interceptions against Mississippi State in 2007. Steltz went on to lead the Tigers with 101 tackles and his six interceptions ranked first in the SEC. He was a fourth-round draft pick of the Chicago Bears.



Patrick Peterson

Cornerback - 2010 Associated Press (2010), American Football Coaches Association (2010), Football Writers Association of America (2010), Sporting News (2010), Walter Camp (2010), CBSsports.com (2010), SI.com (2010)

The most decorated defensive back in school history, Patrick Peterson was a consensus All-America as a junior for the Tigers in 2010. Peterson, who also won both the Thorpe and Bednarik Awards, led an LSU defense that ranked among the top 10 nationally in four categories. Peterson was also a special teams standout, earning SEC Player of the Year honors for his return ability. Peterson, who helped the Tigers to an 11-2 overall mark and a Cotton Bowl victory in 2010, was picked fifth overall in the 2011 NFL Draft by the Arizona Cardinals.



Claude Wroten Defensive Tackle - 2005 Callegefootballnews.com

Considered one of the most dominant defensive linemen in college football in 2005, Claude Wroten teamed with fellow defensive tackle Kyle Williams to give LSU a pair of All-America defensive tackles. Wroten capped his senior year with 49 tackles and a team-best 10.5 tackles for loss. He was a third round pick of the St. Louis Rams in the NFL Draft.

LaRon Landry

Free Safety - 2006 Associated Press, American Football Coaches Association

Considered one of the best defensive backs in all of college football in 2006, LaRon Landry became LSU's thenhighest drafted defensive player in school history when he was selected as the No. 6 overall pick in the 2007 NFL Draft. A four-year starter that capped his career with 48 consecutive starts, Landry was named a first-team All-American and a semifinalist for the Thorpe Award during his senior season. Landry finished his LSU career ranked No. 2 in school history in passes broken up and tied for No. 3 in interceptions with 40 and 12, respectively.

Glenn Dorsey

Defensive Tackle - 2006, 2007 Associated Press (2006, 2007), American Football Coaches Association (2006, 2007) CBSsportsline. com (2006, 2007), Sportslillustrated.com (2006, 2007), Rivals.com (2006), Walter Camp (2007), ESPN.com (2007), The Sporting News (2007), Football Writers Association of America (2007)

Glenn Dorsey capped his career as the most decorated defender in school history, earning numerous national awards and All-America honors as both a junior and senior before becoming the highest drafted defensive player in school history as the fifth pick of the 2008 NFL Draft by the Kansas City Chiefs. A consensus All-American in 2007, Dorsey anchored an LSU defense that rated No. 3 nationally in yards allowed in both 2006 and 2007. Dorsey was also named the winner of the Outland, Nagurski, Lombardi and Lott Awards following his senior season in 2007. Dorsey led the Tigers to the 2007 national title.









HISTORY / All-Americans

Josh Jasper Placekicker - 2010

Football Writers Association of America (2010), Sporting News (2010)

The first consensus All-America placekicker in school history, Josh Jasper led the nation in field goals with 28 as a senior 2010. Jasper set the LSU single-game record for field goals with five against Mississippi State in 2010 on his way to earning first-team All-SEC honors. Jasper finished his career as the all-time LSU leader in field goal percentage (.839). His 28 field goals in 2010 shattered the LSU single season record.





Drake Nevis Defensive Tackle - 2010 CBSsports.com (2010)

Drake Nevis continued an LSU defensive line tradition by being named first-team All-America by CBSsports.com after leading the Tigers to an 11-2 mark and a Cotton Bowl victory over Texas A&M. Nevis, a first-team All-SEC pick as a senior, recorded 56 tackles, 13.0 tackles for losses and six sacks for an LSU defense that ranked among the best in the nation. Nevis became the fifth LSU defensive tackle since 2001 to earn first-team All-America honors. He was selected in the third round of the 2011 NFL Draft by the Indianapolis Colts.




Sam Montgomery Defensive End - 2011 FWAA (2011)

An intimidating presence at defensive end, Sam Montgomery had a breakout season as a sophomore in 2011. Coming off a knee injury a season prior, Montgomery ranked sixth in the SEC in sacks (9.0) and eighth in tackles for loss (15.0). He finished the year with 49 total tackles and four quarterback hurries. Montgomery was a standout on a run defense that led the SEC in sacks and tackles for loss and ranked in the top 15 nationally in those categories as well.

Tyrann Mathieu

Cornerback, Return Specialist - 2011 Associated Press, College Football News, CBSSports.com, ESPN.com, FWAA, SI.com, Sporting News, Walter Camp, Yahoo Sports , (2011)

An electrifying player with tremendous heart, Tyrann Mathieu became a fan favorite in 2011 with his uncanny ability to make big plays. Mathieu earned first-team All-America honors as both a cornerback and return specialist in helping LSU reach the BCS National Championship Game. The winner of the Bednarik Award as the nation's top defender, Mathieu led the Tigers with 76 tackles to go with six forced fumbles, five fumble recoveries and two interceptions. He also returned punts for touchdowns in wins over Arkansas and Georgia Mathieu finished fifth in the Heisman Trophy balloting.



Will Blackwell Offensive Guard - 2011 ESPN.com, Rivals.com, Sporting News, Yahoo Sports (2011)

Will Blackwell became the first LSU offensive lineman in four years to earn first team All-America honors, anchoring a line that spearheaded one of the nation's most prolific rushing attacks. Blackwell earned a spot on Sporting News and Yahoo Sports' All-America teams. He made 10 starts at left guard and four at right guard, recording team highs in snaps (833) and knockdowns (112.5). Blackwell signed a free agent contract with the Carolina Panthers following the NFL Draft.







the Thorpe Award in 2011. A consensus first-team All-American, Claiborne tallied 51 tackles and six interceptions as a senior while leading the nation in interception return yards with 173. Claiborne also doubled as a return specialist. He finished his career tied for sixth in LSU career interceptions (11) and second in interception return yards (274). Claiborne was LSU's highest drafted player in 2012, going No. 6 overall to the Dallas Cowboys. It marked the first time since the NFL's merger that a school produced the

top defensive back selection in consecutive drafts.



Brad Wing Punter - 2011 Associated Press. CBSSports.com. SI.com, Sporting News (2011)

In his first collegiate season, Brad Wing became just the second first-team All-America punter for LSU and the first since 1997. The Australian native led the SEC in percentage punts downed inside the 20-yard line as he placed 27-of-59 (46 percent) inside the 20. He allowed only six return yards during the regular season and he boomed the third longest punt in school history with a 73-yarder at Alabama.

First-Team All-Americans By Year

1935 Gaynell "Gus" Tinsley, end Marvin "Moose" Stewart, center

1936 Gaynell "Gus" Tinsley, end Marvin "Moose" Stewart, center

1939 Ken Kavanaugh, Sr., end

1951 George Tarasovic, center

1954 Sid Fournet, tackle

1957 Jimmy Taylor, fullback

1958 Billy Cannon, halfback Max Fugler, center

1959 Billy Cannon, halfback

1961 Roy "Moonie" Winston, guard

1962 Fred Miller tackle Jerry Stovall, halfback

1963 Billy Truax, end

1964 Remi Prudhomme, tackle

1965 Doug Moreau, split end George Rice, tackle

1967 John Garlington, end

1969 George Bevan, linebacker Tommy Casanova, cornerback

1970 Tommy Casanova, cornerback Mike Anderson linehacker

1971 Tommy Casanova, cornerback Ronnie Estay, tackle

1972 Bert Jones, quarterback Warren Capone, linebacker

1973 Warren Canone, linehacker Tyler LaFauci, quard

1974 Mike Williams, cornerback

1977 Charles Alexander, tailback

1978 Charles Alexander, tailback Robert Dugas, offensive tackle

1982 James Britt, cornerback Albert Richardson, linebacker

1983

1984

1985

1986

1987

1988

1996

1997

Eric Martin, split end

Lance Smith, offensive tackle

Michael Brooks, linebacker

Wendell Davis, solit end

Wendell Davis, split end

Nacho Albergamo, center

Greg Jackson, safety

Kevin Faulk, all-purpose

David LaFleur, tight end

Chad Kessler, punter

Alan Faneca, offensive guard

2006 LaRon Landry, free safety Glenn Dorsey, defensive tackle

1998

2001

2002

2003

2004

2005

Todd McClure, center

Josh Reed, wide receiver

Bradie James, linebacker

Stephen Peterman, offensive guard

Chad Lavalais, defensive tackle

Skyler Green, return specialist

Corev Webster cornerback

Corey Webster, cornerback

Ben Wilkerson, center

Marcus Spears, defensive end

Skyler Green, return specialist

Kyle Williams, defensive tackle

Claude Wroten, defensive tackle

Anthony McFarland, noseguard

2007 Glenn Dorsey, defensive tackle Ali Highsmith, linebacker Craig Steltz, safety

2008 Herman Johnson, offensive line

2010 Patrick Peterson, cornerback Josh Jasper, placekicker Drake Nevis, defensive tackle

2011 Will Blackwell, offensive guard Morris Claiborne, cornerback Tyrann Mathieu, cornerback Sam Montgomery, defensive end Brad Wing, punter



First-Team All-Americans By Position Center

Ouarterback Bert Jones, 1972

Halfback Billy Cannon, 1958. 1959 Jerry Stovall, 1962

Charles Alexander, 1977, 1978

Fullback Jimmy Taylor, 1957

Wide Receiver Josh Reed, 2001

Tiaht End Ken Kavanaugh, Sr., 1939 Doug Moreau, 1965 Eric Martin, 1983 Wendell Davis, 1986, 1987 David LaFleur, 1996

Offensive Linemen

Fred Miller, 1962 Billy Truax, 1963 Remi Prudhomme, 1964 George Rice, 1965 Tyler LaFauci, 1973 Robert Dugas, 1978 Lance Smith, 1984 Alan Faneca, 1997 Stephen Peterman, 2003 Herman Johnson, 2008 Will Blackwell, 2011

Marvin "Moose" Stewart, 1935, 1936 George Tarasovic, 1951 Max Fugler 1958 Nacho Albergamo, 1987 Todd McClure, 1998 Ben Wilkerson, 2004

End Gaynell "Gus" Tinsley, 1935, 1936 (both sides)

Tackle Sid Fournet, 1954 (both sides)

Defensive Linemen Roy "Moonie" Winston, 1961 John Garlington, 1967 Ronnie Estay, 1971 Anthony McFarland, 1998 Chad Lavalais, 2003 Marcus Spears, 2004 Kyle Williams, 2005 Claude Wroten, 2005 Glenn Dorsey, 2006, 2007 Drake Nevis, 2010 Sam Montgomery, 2011

Linebacker George Bevan, 1969 Mike Anderson, 1970 Warren Capone, 1972, 1973 Albert Richardson 1982 Michael Brooks 1985 Bradie James, 2002 Ali Highsmith, 2007

Cornerback Tommy Casanova, 1969, 1970. 1971 Mike Williams, 1974 James Britt, 1982 Corev Webster, 2003, 2004 Patrick Peterson, 2010 Morris Claiborne, 2011 Tyrann Mathieu, 2011

Safety Greg Jackson, 1988 LaRon Landry, 2006 Craig Steltz, 2007

Punter Chad Kessler, 1997 Brad Wing, 2011

Kicker Josh Jasper, 2010

Return Specialist Kevin Faulk, 1996 Skyler Green, 2003, 2005

First-Team All-Americans Alphabetically

Nacho Albergamo, center, 1987 Charles Alexander, tailback, 1977, 1978 Mike Anderson, linebacker, 1970

в

George Bevan, linebacker, 1969 Will Blackwell, offensive quard, 2011 James Britt, cornerback, 1982 Michael Brooks, linebacker, 1985

С

Billy Cannon, halfback, 1958, 1959 Warren Capone, linebacker, 1972, 1973 Tommy Casanova, safety, 1969, 1970, 1971 Morris Claiborne, cornerback, 2011

п

Wendell Davis, split end, 1986, 1987 Glenn Dorsey, defensive tackle, 2006, 2007 Robert Dugas, offensive tackle, 1978

Ronnie Estay, tackle, 1971

Alan Faneca, offensive guard, 1997 Kevin Faulk, all-purpose, 1996 Sid Fournet, tackle, 1954 Max Fugler, center, 1958

G John Garlington, end, 1967 Skyler Green, returner, 2003, 2005

н Ali Highsmith, linebacker, 2007

Greg Jackson, safety, 1988 Bradie James, linebacker, 2002 losh lasner placekicker 2010 Herman Johnson, offensive line, 2008 Bert Jones, quarterback, 1972

Ken Kavanaugh, end, 1939 Chad Kessler, punter, 1997

L Tyler LaFauci, guard, 1973 David LaFleur, tight end, 1996 LaRon Landry, safety, 2006 Chad Lavalais, defensive tackle. 2003

М Tyrann Mathieu, cornerback, 2011 Todd McClure, center, 1998 Anthony McFarland, noseguard, 1998 Fric Martin solit end 1983 Fred Miller, tackle, 1962 Sam Montgomery, defensive end, 2011 Doug Moreau, end, 1965

Drake Nevis, defensive tackle, 2010

Ν

Remi Prudhomme, tackle, 1964 Stephen Peterman, guard, 2003 Patrick Peterson, cornerback, 2010

Josh Reed, wide receiver, 2001 George Rice, tackle, 1965 Albert Richardson, linebacker. 1982

Lance Smith, offensive tackle, 1984 Marcus Spears, defensive end, 2004 Marvin "Moose" Stewart, center, 1935, 1936 Crain Steltz safety 2007 Jerry Stovall, halfback, 1962

George Tarasovic, center, 1951 Jimmy Taylor, fullback, 1957 Gaynell "Gus" Tinsley, end, 1935, 1936 Billy Truax, end, 1963

w

Corey Webster, cornerback, 2003, 2004 Ren Wilkerson center 2004 Kyle Williams, defensive tackle, 2005 Mike Williams, cornerback, 1974 Brad Wing, punter, 2011 Roy "Moonie" Winston, guard, 1961 Claude Wroten, defensive tackle, 2005

All-Americans

In 2011, Tyrann Mathieu and **Morris Claiborne** hecame the first cornerback

tandem from the

earn Associated

Press All-America

same team to

honors in the

same season.

LSU 167




HISTORY / National Scholar-Athletes

National Football Foundation Scholar-Athlete Award

In 1959, The National Football Foundation unveiled an entirely new concept in college football -- it's National Scholar-Athlete program. In the history of American sports, this was the first time an organization honored football players, not only for their athletic ability, but also for their academic and civic leadership. The Foundation's National Scholar-Athlete Awards program consists of graduate fellowships that are awarded on an annual basis to a select group of college football players in their senior year of eligibility who have demonstrated outstanding academic success, exemplary community leadership and superior football performance. LSU has had seven players named as a National Football Foundation Scholar-Athlete, including Rudy Niswanger, who claimed the 2005 Draddy Trophy, which goes to college football's most outstanding student-athlete.



Academic All-Americans



Billy Booth

Tackle

1961 - First Team

Robert Dugas

Offensive Tackle

1977 - First Team



Chad Kessler Punter, 1997



Rudy Niswanger

Draddy Award Winner

Center, 2005

Rodney Reed



PRESENTED BY:

College Sports Information Directors of COSIDA America (CoSIDA).



Robert Dugas

Offensive Tackle, 1978





Joe Winkler **Defensive Back** 1973 - First Team



Brad Davis Running Back 1974 - First Team



Jay Michaelson Kicker 1971 - First Team



Benjy Thibodeaux Defensive Tackle 1980 - Second Team



Tommy Butaud Defensive Tackle 1971 - Second Team



James Britt Cornerback 1982 - Second Team



Nacho Albergamo Center 1986-87 - Second Team



Rodney Reed Offensive Tackle 2001 - Second Team 2002, 2003 - First Team



Charles Williamson Tight End 1972 - Second Team



Alan Risher Quarterback 1982 - Second Team



Mike Blanchard Center 1994 - First Team 1993 - Second Team



Matt Mauck Quarterback 2003 - Second Team



Tyler LaFauci Guard 1973 - First Team



Juan Betanzos Placekicker 1984 - First Team



Chad Kessler Punter 1997 - First Team



Rudy Niswanger Offensive Line 2004, 2005 - First Team



Matt Mauck is interviewed by Lynn Swann following LSU's 21-14 win over Oklahoma to claim the 2003 BCS National Championship.

1957 Al Aucoin, T (Sr.)

1958 Mickey Mangham, E (Fr.) Charles Strange, T (So.)

1959 Mickey Mangham, E (So.) Charles Strange, T (Jr.)

1960 Mickey Mangham, E (Jr.) Charles Strange, C (Sr.)

1961 Billy Booth, T (Sr.) Tommy Neck. B (Sr.)

1962 Bob Flurry, E (Sr.)

1963 Danny Neuman, E (Sr.)

1964 White Graves, S (Sr.) 1965

Charles Moore, HB (Sr.) **1966** Jerry Joseph, S (Sr.)

1967 Jerry Guillot, G (Jr.) Jack Dyer, T (Sr.)

1968 Jerry Guillot, G (Sr.) John Sage, G (So.)

1969 Lonnie Myles, E (Sr.) James Earley, HB (Sr.)

1970 John Sage, T (Sr.) Ronnie Estay, T (Jr.) Lloyd Frye, LB (Jr.) Bill Norsworthy, S (Sr.)

1971 Chuck Williamson, TE (Jr.) Charles Stuart, T (Sr.) Jay Michaelson, KS (Sr.) Tommy Butaud, T (Jr.) Lloyd Frye, LB (Sr.)

1972 Chuck Williamson, TE (Sr.) Lloyd Daniel, G (Sr.) Brad Davis, RB (So.) Tommy Butaud, T (Sr.) Penper Rutland. I B (Sr.)

1973 Tom Strickland, T (Sr.) Tyler LaFauci, G (Sr.) Logan Killen, C (Sr.) Joe Winkler, S (Sr.)

1974 Brad Davis, RB (Sr.) Ron Daily, E (Sr.) Jimmy Knecht, CB (Jr.)

1975

Bruce Hemphill, E (Jr.) Greg Bienvenu, C (Sr.) Steve Cassidy, T (Sr.) A.J. Duhe, T (Jr.) Clinton Burrell, DB (So.)

1976

Roy Stuart, OG (Sr.) Terry Robiskie, RB (Sr.) Mike Leonard, CB (Sr.) Ronnie Barber, S (Sr.)

1977

Robert Dugas, T (Jr.) Chris Rich, G (Sr.) Steve Ripple, LB (Sr.) **1978** Robert Dugas, T (Sr.) Chris Rich, G (Sr.) Jay Whitley, C (Sr.)

> **1979** John Ed Bradley, C (Sr.) James Britt, DB (So.) Tom Tully, OG (So.)

1980 James Britt, CB (Jr.) Tracy Porter, FLK (Jr.) Benjy Thibodeaux, DT (Sr.)

1981 Gene Lang, TB (So.) David Koch, OG (Sr.) Bob Smith, OT (Sr.)

1982 Juan Betanzos, PK (So.) James Britt, CB (Sr.) Alan Risher, QB (Sr.)

1983 John Fritchie, OLB (Sr.) Juan Betanzos, PK (Jr.)

1984 Juan Betanzos, PK (Sr.) John Hazard, OT (So.) Brian Kinchen, TE (So.) Keith Melancon, OG (Ir.)

1985 Keith Melancon, OG (Sr.) Nacho Albergamo, C (So.) Jeff Wickersham, QB (Sr.)

1986 Nacho Albergamo, C (Jr.) Jamie Bice, S (So.) Keith Melancon, OG (Sr.)

1987 Nacho Albergamo, C (Sr.) Jamie Bice, S (Jr.) Sol Graves, QB (Fr.)

1988 Jamie Bice, S (Sr.) Jay Egloff, FB (Jr.) Sol Graves, DB (So.)

1989 Paul Ernst, TE (So.) Jay Egloff, FB (Sr.) Sol Graves, QB (Jr.) Oliver Lawrence, OLB (Sr.) John Morgan, DL (So.) Reggie Walker, TLB (So.) Scott Wharton, NG (So.)

1990 Paul Ernst, TE (So.) Sol Graves, QB (Sr.) Mike Hewitt, DLB (So.) Chad Loup, QB (So.) John Morgan, DT (Jr.) Scott Wharton, NG (Jr.)

1991 Harold Bishop, TE (So.) Mike Blanchard, C (Fr.) Mike Hewitt, OLB (So.) Chad Loup, QB (So.) Mike Marix, OL (Jr.) Derriel McCorvey, S (Jr.) John Morgan, DT (Jr.) Jason Rector, S (So.) Brad Strohm, QB (So.) Pedro Suarez, PK (Jr.) Reggie Walker, ILB (Sr.) Soctt Wharton, NG (Sr.)

Gary Pegues, CB (Jr.) **1993** Mike Blanchard, C (Jr.)

Mike Blanchard, C (So.)

Frank Godfrey, C (Sr.)

Mike Hewitt, ILB (Jr.)

John Mawae, DT (Sr.)

John Morgan, DT (Sr.)

Derriel McCorvey, S (Sr.)

Chad Loup, QB (Jr.)

Michael Garrett, RB (Sr.)

John Booker, OLB (Grad.) Mike Hewitt, ILB (Sr.) Chad Loup, QB (Sr.) John Malagarie, ILB (Sr.)

1994

1992

Mike Blanchard, C (Sr.) Andre Guerin, FB (Fr.) Chad Kessler, P (Fr.) Gabe Northern, DE (Jr.) Adam Perry, OG (Fr.) Mark Walker, P (Fr.) Marc Workman, DS (Fr.) Rodney Young, CB (Sr.)

1995 Chad Kessler, P (So.) Andre' Lafleur, PK (Sr.) Gabe Northern, DE (Sr.) Kris Perret, TE (So.)

Kris Perret, TE (So.) Adam Perry, OG (Jr.) Casey Taber, QB (So.) Tom Turner, OT (Graduate) **1996**

Melvin Hill, F-B [Jr.] Chad Kessler, P [Sr.] Kris Perret, SN (Sr.] Adam Perry, OG (Jr.] Wade Richey, PK (Jr.] Brandon Smith, PK (Jr.] Denard Walker, CB (Sr.] Chuck Wiley, DT (Jr.)

1997

Joseph Barreca, DT (Jr.) Danny Boyd, PK (So.) Chad Kessler, P (Sr.) Adam Perry, DG (Sr.) Thomas Rathmann, DB (Jr.) Wade Richey, PK (Sr.) Brandon Smith, P (Sr.) Casey Taber, FB (Sr.)

1998

Tommy Banks, FB (So.) Danny Boyd, PK (Jr.) Daniel Desselle, WR (Jr.) Kris Kessler, PK (So.) Brandon Smith, PK (Sr.) Andy Stroup, WR (Jr.) Louis Williams, DT (So.) Jeremy Witten, P (Jr.)

1999

Tommy Banks, FB (Jr.) Muskingum Barnes, NG (So.) Danny Boyd, PK (Sr.) Billy Dressler, P (Jr.) Kris Kessler, PK (Jr.) Andy Stroup, WR (Sr.) Charles Thomas, DT (Jr.) Louis Williams, DT (Jr.) Jeremy Witten, P (Sr.) Bob Wynne, DT (So.)

2000

Tormry Banks, FB (Sr.) Trev Faulk, LB (So.) Donnie Jones, P (Fr.) Kris Kessler, P (Sr.) Kyle Kipps, DE (Jr.) Chad Lewis, PK (So.) Rodney Reed, DL (Fr.) Oliver Smith, CB (Sr.) Charles Thomas, DE (Jr.) Louis Williams, C (Sr.) Bob Wynne, OL (So.) Wendell York, SNP (So.) John Young, OL (So.)

2001

Trev Faulk, LB (Jr.) Bradie James, LB (Jr.) Donnie Jones, P (So.) Kris Kessler, PK (Sr.) Chad Lewis, PK (Jr.) Rodney Reed, OT (So.) Charles Thomas, DL (Sr.) Roger Williams, WR (Sr.) Bob Wynne, OL (Jr.) Wendell York, SNP (Jr.)

2002

Ross Cockrell, P (Sr.) Jimmy Courtenay, OL (Sr.) Trev Faulk, LB (Sr.) Randall Gay, CB (Jr.) Jack Hunt, FS (Jr.) Brandon Hurley, FB (So.) Donnie Jones, P (Jr.) Kris Kessler PK (Sr.) Kyle Kipps, DE (Sr.) Chad Lewis, PK (Sr.) Matt Mauck, OB (Jr.) Rvan Miles, P (Sr.) Rudy Niswanger, OL (So.) Ryan O'Neal, FB (Sr.) Rodney Reed, OT (Jr.) Jeremy Shealy, DB (Sr.) Wendell York, SNP (Sr.)

2003

Ty Barrett, WR (Sr.) Harold Bicknell, OL (Jr.) Andre Boagni, PK (So.) Alley Broussard, RB (Fr.) Dorsett Buckels, LB (Jr.) Michael Clayton, WR (Jr.) Steve Damen, SNP (Jr.) Leo Desselle, OL (So.) Josh Dicharry, OL (So.) Peter Dyakowski, OL (Fr.-RS) Patrick Fisher, P (Fr.) Ryan Gaudet, PK (Fr.-RS) Gino Giambelluca, WR (Jr.) Kory Hebert, TE (Jr.) lack Hunt SS (Sr) Brandon Hurley, OL (Jr.) Darius Ingram, LB (Fr.) Chris Jackson, PK (Fr.) Donnie Jones, P (Sr.) Shawn Jordan, FB (Fr.) Chris McCauley, LB (Sr.) Matt Mauck, OB (Sr.) Sean Merrill, DE (Fr.) Rudy Niswanger, OL (Jr.) Brandon Nowlin, FB (Sr.) Stephen Peterman, OG (Sr.) Gant Petty, SNP (Jr.) Rodney Reed, OT (Graduate) Cameron Vaughn, LB (So.) Brian West, DE (Fr.) Ben Wilkerson, C (Jr.) Ryan Willis, DE (So.) Keith Zinger, TE (Fr.)

2004

Harold Bicknell, OL (Sr.) Andre Boagni, PK (Jr.) Terrell Clayton, WR (So.) Mit Cole, TE (Fr.) Josh Dicharry, OL (Jr.) Farly Doucet, WR (Fr.) Peter Dyakowski, OL (Jr.) Schirra Fields, WR (Sr.) Ryan Gaudet, PK (Jr.) Brett Helms, OG (Fr.) Greg Hercules, DB (Sr.) Shawn Jordan, FB (So.) LaRon Landry, FS (So.) Ryan Miller, OL (Fr.) Rudy Niswanger, OL (Sr.) Gant Petty, SNP (Sr.) Luke Sanders, LB (Fr.) Craig Steltz, DB (Fr.) Justin Vincent, RB (So.) Brian West, DE (So.) Garett Wibel, OL (Jr.) Ryan Willis, DE (Jr.) Andrew Wright, TE (So.) Keith Zinger, TE (So.)

2005

Rahim Alem, DF (Fr.) Kyle Anderson, TE (Fr.) Darry Beckwith, LB (Fr.) Ciron Black OL (Fr.) Andre Boagni, PK (Sr.) Dwayne Bowe, WR (Jr.) Mit Cole, TE (So.) Dave Davis, OL (Jr.) Josh Dicharry, OL (Jr.) Schirra Fields, WR (Sr.) Matt Flynn, QB (So.) Rvan Gaudet PK (Ir) Lyle Hitt, DT (Fr.) Max Holmes, C (So.) R.J. Jackson, RB (Fr.) Shawn Jordan, FB (So.) Brandon Lafell, WR (Fr.) Brandon Ledgister, FB (So.) Alonzo Manuel, DE (Jr.) Micah Metrailer, LB (So.) Rudy Niswanger, C (Graduate) Gant Petty, Snapper (Jr.) JaMarcus Russell, OB (So.) Luke Sanders, LB (So.) Robert Smith II, OL (So.) Rvan Willis, DF (Jr.) Andrew Wright TE (So) Anthony Zehyoue, LB (Jr.)

2006

Jeremy Bunting, QB (So.) Mit Cole, TE (Jr.) Peter Dyakowski, OT (Sr.) Ryan Gaudet, PK (Sr.) Josh Graham, PK (So.) Lyle Hitt, DT (So.) Max Holmes, OL (Jr.) Chris Jackson, PK (Sr.) Tremaine Johnson, DE (So.) J.D. Lott, TE (Fr.) Cole Louiviere, OL (Jr.) Micah Metrailer, LB (Jr.) Carlos Rachel, WR (Sr.) Robert Smith, OL (Jr.) Mark Snyder, OL (Fr.) Josh Stoltz, J.B. (So.) Rvan Willis, DE (Sr.) Andrew Wright, TE (Sr.) Keith Zinger, TE (Sr.)

2007

Caleb Angelle, DE (Jr.) Jeremy Bunting, WR (Jr.) Donnie Chaucer, WR (Sr.) Mit Cole, TE (Sr.) Colt David, PK (Jr.) Richard Dugas, DL (So.) Sean Gaudet, PK (Sr.) Donald Hains, DL (Jr.) T-Bob Hebert, DL (Fr.) Lyle Hitt, DL (So.) Max Holmes, DL (Jr.) J.D. Lott, TE (Fr.) Luke Sanders, LB (Sr.) Robert Smith, DL (Sr.)

Anthony Zehyoue, DE (Graduate)

2008

Rahim Alem, DE (Jr.) Caleb Angelle, TE (Sr.) Joey Crappell, SNP (So.) Richard Dickson, TE (Jr.) Richard Dickson, TE (Jr.) Josh Dworaczyk, Dl (So.) Ace Foyil, LB (Jr.) Josh Graham, PK (Sr.) Orlando Gunn, RB (Jr.) T-Bob Hebert, C, (So.) Trent Hebert, PK (So.) Lyle Hitt, OL (Jr.) Joe Mattempi, DB (Jr.) Adam McClure, WR (Jr.) Chad Moody, DB (Sr.)

2009

Jake Bryan, TE (Fr.) David Detz, DB (Fr.) Richard Dugas, FB (Jr.) Zachary Elkins, DB (Sr.) R.J. Gillen, WR (So.) Lyle Hitt, DG (Sr.) David Impastato, LB (Sr.) Austin Kinchen, SNP (Fr.) Patrick Lipoma, RB (Sr.) Patrick Lonergan, C (Fr.) Joseph Maltempi, DB (Sr.) Jordan Newell, WR (Sr.)

2010

Alex Bonnette, DT (Fr.) Tayler Debusk, DB (So.) David Detz, DB (So.) Ben Domingue, C (Fr.) Richard Dugas, FB (Sr.) Josh Dworaczyk, DG (Jr.) Zach Elkins, DB (Sr.) Seth Fruge, LB (Fr.) Daniel Graff, S (Sr.) DJ Howard, P (Jr.) Austin Kinchen, SNP (So.) T.C. McCartney, OB (Jr.) Jonathan Nixon, DE (Sr.) Alex Russian, TE/SNP (Lr.)

2011

Alex Bonnette, OT (So.) Taylor DeBusk, DB (Sr.) David Detz, DB (Sr.) Travis Dickson, TE (Fr.) Ben Domingue, C (So.) Seth Fruge, LB (So.) D I Howard P (Sr) Mitch Joseph, TE (Sr.) Austin Kinchen, SNP (Sr.) Hunter Kinchen, WR (So.) Fric Reid, S (So.) Nick Rice, LB (So.) Alex Russian, TE (Grad.) Jason Slavdon, FB (So) James Stampley, FB (Sr.) Chris Wells, RB (So.)

Academic All-SEC 🔪 HISTORY

HISTORY / First Team All-SEC

1933

Jack Torrance, T (Sr.) AP

1934 Justin Ru

Justin Rukas, T (Jr.) AP Abe Mickal, B (Jr.) AP

1935

Gaynell Tinsley, E (Jr.) AP Jesse Fatherree, B (Sr.) AP Bill Crass, B (Jr.) AP

1936

Gaynell Tinsley, E (Sr.) AP Wardell Leisk, G (Sr.) AP

1937

Eddie Gatto, T (Jr.) AP

1938

Eddie Gatto, T (Sr.) AP Ken Kavanaugh, Sr., E (Jr.) AP

1939 Ken Kavanaugh, Sr., E (Sr.) AP John Goree, G (Jr.) AP

1943 Joe Hartley, T (Jr.) AP Steve Van Buren, B (Sr.) AP

1945 Felix Trapani, G (Sr.) AP

Gene Knight, B (Jr.) AP

1946 Wren Worley, G (So.) AP

1947 Rip Collins, FB (Jr.) AP

1949 Allen Hover, G (Jr.) AP Sam Lyle, E (Sr.) AP

1950 Ken Konz, B (Sr.) AP

1951 George Tarasovic, C (Jr.) AP

1953 Sid Fournet, T (Jr.) AP, UPI

1954 Sid Fournet, T (Sr.) AP, UPI

1955 Joe Tuminello, E (Sr.) AP, UPI

Earl Leggett, T (Jr.) AP, UPI 1957

Jimmy Taylor, FB (Sr.) AP, UPI

Johnny Robinson, HB (Jr.) AP Max Fugler, C (Jr.) UPI Billy Cannon, HB (Jr.) AP, UPI Warren Rabb, QB (Jr.) AP

1959

Billy Cannon, HB (Sr.) AP, UPI

1961 Roy Winston, G (Sr.) AP, UPI Wendell Harris, HB (Sr.) AP Jerry Stovall, HB (Jr.) UPI

1962 Jerry Stovall, HB (Sr.) AP, UPI Fred Miller, T (Sr.) AP, UPI

1963

Billy Truax, E (Sr.) UPI Robbie Hucklebridge, G (Sr.) AP

1964

Doug Moreau, E (Jr.) AP Richard Granier, C (Sr.) AP Mike Vincent, LB (Jr.) AP Remi Prudhomme, G (Sr.) UPI George Rice, T (Jr.) AP

LSU

1965

Dave McCormick, T (Sr.) AP, UPI

1966 John Garlington, DE (Jr.) AP George Bevan, LB (So.) AP Mike Robichaux, DE (Sr.) UPI

1967

John Garlington, DE (Sr.) AP, UPI Sammy Grezaffi, DB (Sr.) AP, UPI Eddie Ray, FB/P (So.) AP

1968 Bill Fortier, T (Sr.) AP, UPI

1969

George Bevan, LB (Sr.) AP, UPI Eddie Ray, FB/P (Sr.) AP Godfrey Zaunbrecher, C (Sr.) UPI Tommy Casanova, CB (So.) AP, UPI

1970

Tommy Casanova, CB (Jr.) AP, UPI Mike Anderson, LB (Sr.) AP, UPI John Sage, DT, (Sr.) AP, UPI

1971

Tommy Casanova, CB (Sr.) AP, UPI Ronnie Estay, DT (Sr.) AP, UPI Andy Hamilton, FL (Sr.) AP Art Cantrelle, TB (Sr.) AP Mike Demarie, DG (Sr.) UPI

1972

John Wood, DT (Sr.) AP, UPI Bert Jones, QB (Sr.) UPI Gerald Keigley, SE (Sr.) UPI Warren Capone, LB (Jr.) AP

1973

Warren Capone, LB (Sr.) AP, UPI Brad Boyd, TE (Jr.) AP Tyler LaFauci, OG (Sr.) AP, UPI Binks Miciotto, DE (Sr.) AP Brad Davis, TB (Jr.) UPI

1974 Steve Cassidy, DT (Jr.) AP

1975 Steve Cassidy, DT (Sr.) AP, UPI Kenny Bordelon, DE (Sr.) AP

1976

Terry Robiskie, TB (Sr.) AP, UPI A.J. Duhe, DT (Sr.) AP, UPI Lew Sibley, DE (Jr.) AP Clinton Burrell, CB (Jr.) AP

1977

Robert Dugas, OT (Jr.) AP, UPI Charles Alexander, TB (Jr.) AP, UPI Craig Duhe, G (Sr.) UPI

1978

Robert Dugas, OT (Sr.) AP, UPI Charles Alexander, TB (Sr.) AP, UPI John Adams, DE (Jr.) UPI Chris Williams, DB (So.) UPI

1979

Lyman White, DE (Jr.) AP Willie Teal, DB (Sr.) AP John Adams, DE (Sr.) UPI Benjy Thibodeaux, T (Jr.) UPI

1980

Lyman White, OLB (Sr.) AP, UPI Chris Williams, FS (Sr.) AP

1981 Malcolm Scott, TE (Jr.) AP

1982

2012 FOOTBALL MEDIA GUIDE

James Britt, CB (Sr.) AP Ramsey Dardar, NG (Sr.) AP, UPI Dalton Hilliard, TB (Fr.) AP Albert Richardson, ILB (Sr.) AP, UPI Lance Smith, OT (So.) AP

1983 Eric Martin, SE (Jr.) AP

1984

Lance Smith, OT (Sr.) AP, UPI Dalton Hilliard, RB (Jr.) AP, UPI Liffort Hobley, FS (Sr.) AP, UPI Eric Martin, SE (Sr.) UPI

1985

Dalton Hilliard, RB (Sr.) AP, UPI, Coaches Michael Brooks, LB (Jr.) AP, UPI, Coaches Roland Barbay, DE (Jr.) AP, Coaches Norman Jefferson, CB (Jr.) Coaches

1986

Wendell Davis, SE (Jr.) AP, UPI, Coaches Henry Thomas, NG (Sr.) AP, UPI, Coaches Eric Andolsek, OG (Jr.) AP, Coaches Tommy Hodson, QB (Fr.) AP, Coaches Brian Kinchen, TE (Jr.) Coaches Roland Barbay, DE (Sr.) Coaches Toby Caston, ILB (Sr.) Coaches Karl Wilson, DE (Sr.) AP

1987

Wendell Davis, SE (Sr.) AP, UPI, Coaches Nacho Albergamo, C (Sr.) AP, UPI, Coaches Eric Andolsek, OG (Sr.) AP, UPI, Coaches Tommy Hodson, QB (So.) AP, UPI, Coaches Chris Carrier, WS (Sr.) Coaches Darrell Phillips, NG (Jr.) Coaches David Browndyke, PK (So.) UPI Matt DeFrank, P (Sr.) AP

1988

David Browndyke, PK (Jr.) AP, UPI, Coaches Eddie Fuller, TB (Jr.) Coaches Eric Hill, DLB (Sr.) Coaches Tommy Hodson, QB (Jr.) Coaches Greg Jackson, WS (Sr.) AP, Coaches Tony Moss, FL (Jr.) AP, UPI, Coaches Darrell Phillips, NG (Sr.) Coaches Ralph Norwood, OT (Sr.) UPI, Coaches Ron Sancho, DLB (Sr.) AP

1989

Tony Moss, FL (Sr.) AP, UPI, Coaches Tommy Hodson, QB (Sr.) UPI David Browndyke, PK (Sr.) UPI

1990

Todd Kinchen, SE (Jr.) AP, Coaches Blake Miller, C (Sr.) Coaches Harvey Williams, TB (Sr.) UPI Marc Boutte, DT (Sr.) UPI

1991

Todd Kinchen, SE (Sr.) AP, Coaches Kevin Mawae, OT (So.) AP, Coaches

1994 David LaFleur, TE (So.) AP, Coaches

Gabe Northern, DE (Jr.) AP, Coaches

Chad Kessler, P (So.) AP, Coaches Gabe Northern, DE (Sr.) AP, Coaches

1996

Alan Faneca, OG (So.) AP, Coaches Kevin Faulk, TB (So.) AP, Coaches David LaFleur, TE (Sr.) AP, Coaches Chuck Wiley, DT (Jr.) AP

1997

Cedric Donaldson, CB (Sr.) Coaches Alan Faneca, OG (Jr.) AP, Coaches Kevin Faulk, TB (Jr.) AP, Coaches

Chad Kessler, P (Sr.) AP, Coaches Todd McClure, C (Jr.) Coaches Chuck Wiley, DT (Sr.) AP, Coaches

1998

Kevin Faulk, TB (Sr.) AP, Coaches Todd McClure, C (Sr.) AP, Coaches Anthony McFarland, NG (Sr.) AP, Coaches

2000

Josh Booty, QB (Jr.) Coaches Josh Reed, WR (So.) AP, Coaches Robert Royal, TE (Jr.) Coaches Louis Williams, C (Sr.) AP



LSU has produced 35 first-team All-SEC selections under head coach Les Miles.

2001

2002

2003

2004

2005

2006

2007

2008

2003

2010

2011

Trev Faulk, LB (Jr.) AP, Coaches Bradie James, LB (Jr.) Coaches Josh Reed, WR (Jr.) AP, Coaches LaBrandon Toefield, TB (So.) AP, Coaches

Bradie James, LB (Sr.) AP, Coaches

Stephen Peterman, OG (Jr.) Coaches

Corey Webster, CB (So.) AP, Coaches

Michael Clavton, WR (Jr.) AP. Coaches

Chad Lavalais, DT (Sr.) AP, Coaches

Corey Webster, CB (Jr.) AP, Coaches

Marcus Spears, DT (Sr.) AP, Coaches

Andrew Whitworth, OT (Jr.) Coaches

Andrew Whitworth, OT (Sr.) AP, Coaches

Kyle Williams, DT (Sr.) AP Claude Wroten, DT (Sr.) AP, Coaches

Dwayne Bowe, WR (Sr.) Coaches

Colt David, PK (Jr.) AP, Coaches

Glenn Dorsey, DT (Sr.) AP, Coaches

Patrick Fisher, P (Sr.) AP, Coaches

Ali Highsmith, LB (Sr.) AP, Coaches

Herman Johnson, OG (Jr.) Coaches

Craig Steltz, S (Sr.) AP, Coaches

Rahim Alem, DE (Jr.), AP

Colt David, PK. (Sr.), Coaches

Brandon LaFell, WR (Jr.), AP

Josh Jasper, PK (Sr.), AP

Charles Scott, RB (Jr.), Coaches

Ciron Black, OT (Sr.), AP, Coaches

Drake Nevis, DT (Sr.), AP, Coaches

Patrick Peterson, RS (Jr.), Coaches

Will Blackwell, OG (Sr.) AP, Coaches

Alex Hurt, OT (Jr.) Coaches

Brad Wing, PK (Fr.) AP

Morris Claiborne, CB (Jr.) AP, Coaches

Tyrann Mathieu, CB (So.) AP, Coaches

Rueben Randle WR (Ir) Canches

Sam Montgomery, DE (So.) AP, Coaches

Stevan Ridley, RB (Jr.), Coaches

Patrick Peterson, CB (Jr.), AP, Coaches

Kelvin Sheppard, LB (Sr.), AP. Coaches

Chevis Jackson, CB (Sr.) AP, Coaches

Herman Johnson, OG (Sr.), AP, Coaches

Glenn Dorsey, DT (Jr.) AP, Coaches

LaRon Landry, FS (Sr.) AP, Coaches

JaMarcus Russell, QB (Jr.) AP, Coaches

Ben Wilkerson, C (Sr.) AP, Coaches

Stephen Peterman, OG (Sr.) AP

Lionel Turner, LB (Sr.) Coaches

Skyler Green, RS (Sr.) Coaches LaRon Landry, FS (Jr.) Coaches

Corev Webster, CB (Sr.) AP

Marcus Spears, DE (Jr.) AP

Second Team All-SEC 🔪 HISTORY

1935 Justin Rukas, G (Sr.) AP Abe Mickal, B (Sr.) AP

1936 Marvin Stewart, C (Sr.) AP Pat Coffee, B (Sr.) AP

1937 Pinky Rohm, B (Sr.) AP

1938 J.W. Goree, G (So.) AP

1941 Bernie Lipkis, C (Sr.) AP

1943 Charles Webb, E (Jr.) AP Carl Janneck, G (Jr.) AP

1945 Clyde Lindsey, E (Jr.) AP

1946 Ed Champagne, T (Sr.) AP Y.A. Tittle, QB (Jr.) AP

1947 Y.A. Tittle, QB (Sr.) AP Abner Wimberly, E (Jr.) AP

1948 Abner Wimberly, E (Sr.) AP

1949 Ray Collins, T (Sr.) AP Zollie Toth, FB (Sr.) AP

1951 Sid Fournet, T (Fr.) AP, UPI Jim Roshto, B (Sr.) AP

1953 George Brancato, B (Sr.) AP Joe Tuminello, E (So.) AP

1954 Joe Tuminello, E (Jr.) AP

1956 Paul Ziegler, G (Sr.) AP

1957 Billy Cannon, HB (So.) HB

1958 Billy Hendrix, E (Sr.) AP, UPI Charles (Bo) Strange, T-C (So.) AP

1959 Charles (Bo) Strange, T-C (Jr.) UPI Warren Rabb, QB (Sr.) UPI Johnny Robinson, HB (Sr.) UPI Mickey Mangham, E (Jr.) AP

1960 Charles (Bo) Strange, T-C (Sr.) AP, UPI

1961 Wendell Harris, B (Sr.) UPI Billy Joe Booth, T (Sr.) AP Monk Guillot, G (Sr.) AP Jerry Stovall, B (Jr.) AP

1962 Robbie Hucklebridge, G (Jr.) AP Dennis Gaubatz, C (Sr.) AP

1965 Joe Labruzzo, HB (Sr.) AP George Rice, T (Sr.) AP

1966 Sammy Grezaffi, DB (Jr.) AP

1967 Barry Wilson, C (Sr.) AP 1968

Godfrey Zaunbrecher, C (Jr.) AP Mike Anderson, LB (So.) AP Garry Kent, DB (Sr.) AP

1969 Mark Lumpkin, PK (Sr.) AP

1970 Mike Demarie, G (Jr.) AP Art Cantrelle, TB (Jr.) AP Ronnie Estay, DT (Jr.) AP Craig Burns, S (Sr.) AP

1971 Jay Michaelson, PK (Sr.) AP

1972 Brad Boyd, TE (So.) AP Mike Williams, DB (So.) AP Rusty Jackson, PK (So.) AP Tyler LaFauci, G (Jr.) AP

1973 Mike Williams, DB (Jr.) AP Richard Brooks, T (Jr.) AP Bo Harris, LB (Jr.) AP

1974 Mike Williams, DB (Sr.) AP Brad Davis, TB (Sr.) AP

1976 Robert Dugas, OT (So.) AP Jon Streete, LB (Sr.) AP

1977 Carlos Carson, SE (So.) AP John Adams, DE (So.) AP

1978 Jay Whitley, C (Sr.) AP Lyman White, DE (So.) AP George Atiyeh, DT (So.) AP Willie Teal, DB (Jr.) AP

1979 John Ed Bradley, C (Sr.) AP John Adams, DE (Sr.) AP George Atiyeh, NG (Jr.) AP Chris Williams, DB (Jr.) AP

1980 Al Richardson, LB (So.) AP

1981 Orlando McDaniel, SE (Sr.) AP Al Richardson, LB (Jr.) AP

1982 Alan Risher, QB (Sr.) AP Malcolm Scott, TE (Sr.) AP

1983 Liffort Hobley, FS (Jr.) AP

1984 Eric Martin, SE (Sr.) AP Michael Brooks, LB (So.) AP Shawn Burks, LB (Jr.) AP Jeffery Dale, DB (Sr.) AP

1985 Curt Gore, OT (Sr.) AP Garry James, TB (Sr.) AP Shawn Burks, LB (Sr.) AP Karl Wilson, DE (Jr.) DE

1986 Brian Kinchen, TE (Jr.) AP John Hazard, OT (Sr.) AP Roland Barbay, DE (Sr.) AP Toby Caston, ILB (Sr.) AP

1987 Chris Carrier, WS (Sr.) AP Ron Sancho, OLB (Jr.) AP David Browndyke, PK (So.) AP Brian Kinchen, TE (Sr.) AP

| 1988

Eddie Fuller, TB (Jr.) AP Tommy Hodson, QB (Jr.) AP Darrell Phillips, NG (Sr.) AP Ralph Norwood, OT (Sr.) AP Ruffin Rodrigue, OG (Jr.), AP

1989

Tommy Hodson, QB (Sr.) AP David Browndyke, PK (Sr.) AP Karl Dunbar, DT (Sr.) AP Rene' Bourgeois, P (Sr.) AP

1990

Blake Miller, C (Sr.) AP Harvey Williams, TB (Sr.) AP Marc Boutte, DT (Jr.) AP Derriel McCorvey, S (So.) AP Marc Boutte, DT (Sr.), AP

1991 Marc Boutte, DT (Sr.), AP

1992 Bo Davis, NG (Sr.) AP Kevin Mawae, OT (Jr.) AP, Coaches

1993 Harold Bishop, TE (Sr.) Coaches Anthony Marshall, FS (Sr.) AP Kevin Mawae, C (Sr.) AP, Coaches

1995 Sheddrick Wilson, FL (Sr.) Coaches Eddie Kennison, SE (Jr.) Coaches Chuck Wiley, DT (So.) AP

1996 Ben Bordelon, OT (Sr.) AP, Coaches Anthony McFarland, DT (So.) AP, Coaches

1997 Cedric Donaldson, CB (Sr.) AP

1998 Mark Roman, FS (Jr.) Coaches

Corey Gibbs, P (Sr.) AP

2000

Fred Booker, CB (Sr.) Coaches Ryan Clark, FS (Jr.) Coaches Trev Faulk, LB (So.) AP, Coaches Bradie James, LB (So.) Coaches Brandon Winey DL (Sr.) Coaches

2001

Jason Baggett, OT (Sr.) Coaches Rohan Davey, QB (Sr.) AP, Coaches Domanick Davis, RS (Jr.) AP Jarvis Green, DE (Sr.) Coaches Damien James, DB (Jr.) AP, Coaches Robert Royal, TE (Sr.) AP

2002

Michael Clayton, WR (So.) AP, Coaches John Corbello, PK (Sr.) Coaches Domanick Davis, RS/RB (Sr.) AP, Coaches Demetrius Hookfin, CB (Sr.) AP Donnie Jones, P (Jr.) Coaches Chad Lavalais, DT (Jr.) AP

2003

Skyler Green, PR (So.) AP, Coaches Devery Henderson, WR (Sr.) AP, Coaches LaRon Landry, FS (Fr.) AP Matt Mauck, QB (Jr.) AP, Coaches Stephen Peterman, OG (Sr.) Coaches Ben Wilkerson, C (Jr.) AP, Coaches

2004

David Jones, TE (Jr.) Coaches LaRon Landry, FS (So.) Coaches Corey Webster, CB (Sr.) Coaches Kyle Williams, DT (Jr.) Coaches Claude Wroten, DT(Jr.) AP, Coaches



Morris Claiborne was a second-team All-SEC selection by the coaches and Associated Press in 2010.

2005

Will Arnold, OG (So.) Coaches Skyler Green, RS (Sr.) AP LaRon Landry, FS (Jr.) AP Rudy Niswanger, C (Sr.) AP, Coaches Kyle Williams, DT (Sr.) Coaches

2006

Will Arnold, OG (Jr.) AP Dwayne Bowe, WR (Sr.) Coaches Craig Davis, RS (Sr.) Coaches Richard Dickson, TE (Fr.) Coaches Ali Highsmith, LB (Jr.) Coaches Tyson Jackson, DE (So.) Coaches Brian Johnson, OG (Sr.) AP

2007

Darry Beckwith, LB (Jr.) Coaches Ciron Black, OT (So.) Coaches Jacob Hester, RB (Sr.) Coaches Herman Johnson, OG (Jr.) AP

2008

Darry Beckwith, LB (Sr.), AP Ciron Black, OT (Jr.), AP, Coaches Colt David, PK (Sr.), AP Richard Dickson, TE (Jr.), Coaches Tyson Jackson, DE (Sr.), AP

2009

Brandon LaFell, WR (Sr.), AP, Coaches Chad Jones, FS (Jr.), AP, Coaches Patrick Peterson, CB (So.), AP, Coaches

2010

Joseph Barksdale, OT (Sr.), AP, Coaches Morris Claiborne, CB (So.), AP, Coaches Josh Jasper, PK (Sr.), Coaches Patrick Peterson, All-Purpose (Jr.), AP Stevan Ridley, RB (Jr.), AP

2011

Drew Alleman, PK (Jr.) AP, Coaches Ryan Baker, LB (Sr.) Coaches Michael Brockers, DT (So.) AP Chris Faulk, OT (So.) AP Barkevious Mingo, DE (So.) AP Rueben Randle, WR (Jr.) AP Eric Reid, S (So.) AP Spencer Ware, RB (So.) Coaches Brad Wing, P (Fr.) Coaches

HISTORY / National and SEC Awards

National Awards

Heisman Memorial Trophy

(Presented annually by the Downtown Athletic Club of New York City to the most outstanding player in college football.) 1959 Billy Cannon, HB

National Collegiate Player of the Year (Selected by the Cleveland Touchdown Club)

1972 Bert Jones, OB

Walter Camp Memorial Trophy

(Presented annually by the Touchdown Club of Washington, D.C., to the collegiate back of the year. Walter Camp was the father of American football.)

Billy Cannon, HB 1959 Jerry Stovall, HB 1962

Bednarik Award

(Presented annually to the outstanding defensive player in college football by the Maxwell Football Club.) 2010 Patrick Peterson, CB 2011 Tyrann Mathieu, DB

Thorpe Award

(Presented annually to the outstanding defensive back in college football by the Jim Thorpe Association.) Patrick Peterson, CB 2010 2011 Morris Claiborne, DB

Outland Trophy

(Presented annually by the Football Writers Association of America and the Greater Omaha Sports Committee to the outstanding interior lineman in college football.) 2007 Glenn Dorsey, DT

Lombardi Award

(Presented annually by the Rotary Club of Houston to the outstanding lineman in college football.) 2007 Glenn Dorsey, DT

Bronko Nagurski Trophy

(Presented annually by the Charlotte Touchdown Club to the outstanding defensive player in college football.) 2007 Glenn Dorsey, DT

Lott Trophy

(Presented annually by the The Pacific Club IMPACT Foundation to honor college football's Defensive IMPACT Player of the Year.) 2007 Glenn Dorsey, DT

Biletnikoff Award

(Presented annually by the Touchdown Club of Tallahassee, Fla., to the collegiate wide receiver of the year.) 2001 Josh Reed, WR

Rimington Trophy

(Presented annually by the Touchdown Club of Lincoln, Neb., to the top center in college football.) 2004 Ben Wilkerson, C

Manning Award

(Presented annually by the Sugar Bowl Committee to the top quarterback in college football.) 2006 JaMarcus Russell, QB

Draddy Trophy

(Presented annually by the National Football Foundation to college football's top student-athlete. Commonly referred to as the "Academic Heisman") 2005 Rudy Niswanger, C

Wuerffel Trophy

LSU

(Presented annually by the All Sports Association of Ft. Walton Beach, Fla., to the student-athlete who combines exemplary community service with outstanding academic and athletic achievement.)

2012 FOOTBALL MEDIA GUIDE

2005 Rudy Niswanger, C

Knute Rockne Memorial Trophy

(Presented annually by the Touchdown Club of Washington, D.C., to the collegiate lineman of the year. Knute Rockne was a legendary coach at Notre Dame.)

Ken Kavanaugh, Sr., E 1939

National Coach of the Year

- Paul Dietzel (American Football Coaches Association) 1958 1970 Charles McClendon (American Football Coaches
- Association
- 1982 Jerry Stovall (Walter Camp Football Foundation) 2003 Nick Saban (Associated Press, Bear Bryant, Eddie Robinson
- 2011 Les Miles (Home Depot, Associated Press, Liberty Mutual, Walter Camp Football Foundation, AFCA)

All-America Strength Team

(Selected by the National Strength Coaches Association)

- Eric Andolsek, OG 1986 1989 Victor Jones, FB
- 1997 Chuck Wiley, DT
- Anthony McFarland, DT 1997
- 1999 Louis Williams, OT

National Football Foundation Hall of Fame

(Located in South Bend, Ind. Year indicated is when individual was inducted, and years in parentheses are those in which individual lettered or was a coach at ISII)

Players

- 1956 Gaynell "Gus" Tinsley, E (1934-35-36, head coach 1948-1954)
- 1963 Ken Kavanaugh. Sr., E (1937-38-39)
- Abe Mickal, HB (1933-34-35) 1967
- 1971 G.E. "Doc" Fenton, QB (1907-08-09) 1995
- Tommy Casanova, S (1969-70-71) Billy Cannon, HB (1957-58-59) 2008
- 2010 Jerry Stovall, HB (1960-61-62)
- Charles Alexander (1975-76-77-78) 2012

Coaches

- Dana X. Bible (head coach, 1916) 1951
- Mike Donahue (head coach, 1923-1927) Lawrence M. "Biff" Jones (head coach, 1932-1934); 1954
- Bernie H. Moore (head coach, 1935-1947)
- 1986 Charles McClendon (head coach, 1962-1979)

AFCA Scholar-Athlete Team

- Scott Wharton, DL 1991
- 1994 Michael Blanchard, C 1995 Gabe Northern, DF

AFCA Good Works Team

- 1995 Gabe Northern, DE
- Rohan Davey, QB 2001

Television Awards

(ABC-TV/Chevrolet Lineman of the Year) 1971 Ronnie Estay, DT

Pro Football Hall of Fame

(Located in Canton, Ohio. Year indicated is when individual was inducted.)

- 1965 Steve Van Buren, HB (Played with the NFL's Philadelphia Eagles, 1944-51)
- Y.A. Tittle, QB (Played with the NFL's Baltimore Colts, 1971 1948-51; San Francisco 49ers, 1951-60; New York Giants, 1961-64)
- Jimmy Taylor, FB (Played with the NFL's Green Bay 1976 Packers, 1958-66; New Orleans Saints, 1967)

SEC Awards

SEC Most Valuable Player

- (Selected annually by The Nashville Banner) 1939 Ken Kavanaugh, Sr., E
- Billy Cannon, HB 1958
- 1959 Billy Cannon, HB
- 1962 Jerry Stovall, HB 1977 Charles Alexander, TB
- 1987 Wendell Davis. SE

SEC Most Valuable Player

- (Selected annually by the Birmingham Quarterback Club) 1954 Sid Fournet, OG
 - 1957 Jimmy Taylor, FB
- 1958 Billy Cannon, HB
- Jerry Stovall, HB 1962
- Terry Robiskie, RB 1976

SEC Player of the Year

(Selected annually by the Atlanta Touchdown Club) 1957

- Jimmy Taylor, FB 1958 Billy Cannon, HB
- 1961 Roy "Moonie" Winston, G
- 1962 Jerry Stovall, HB

SEC Defensive MVP

(Selected annually by the Knoxville News-Sentinel) 1985 Michael Brooks OLB

SEC Defensive Player of the Year (Selected annually by the SEC Head Coaches)

Morris Claiborne, DB

SEC Defensive Player of the Year

SEC Special Teams Player of the Year

Jacobs Award (Outstanding SEC Blocker)

(Selected annually by the Associated Press) 2007 Glenn Dorsey, DT

(Selected by the SEC Head Coaches)

Skyler Green

Patrick Peterson

Bill May, QB/FB

J.W. Brodnax, FB/HB

Robert Dugas, OT

Alan Faneca, OG

Ciron Black, OT

1982 Ramsey Dardar, NG

1987 Wendell Davis, SE

(Selected annually by the SEC Head Coaches)

SEC Defensive Lineman of the Year

(Selected annually by the Atlanta Touchdown Club)

(Selected annually by the Birmingham Touchdown Club)

(Selected annually by the Knoxville News-Sentinel)

Anthony McFarland, DT (Defense)

Gaynell Tinsley (Nashville Banner)

Charles McClendon (Nashville Banner)

Charles McClendon (Nashville Banner)

Les Miles (Associated Press, SEC Coaches)

SEC Championship Game Most Valuable Player

Bill Arnsparger (Nashville Banner) Bill Arnsparger (Nashville Banner, Birmingham News)

Paul Dietzel (Nashville Banner)

Nick Saban (Birmingham News)

Nick Saban (Associated Press)

Kevin Faulk, TB (Offense)

Mark Roman, FS (Defense)

(Selected annually by the Florida Times Union)

Tommy Hodson, QB

SEC Senior Player of the Year

SEC Freshman of the Year

Tommy Hodson, QB

SEC Rookie of the Year

SEC Coach of the Year

Matt Mauck

Justin Vincent

Rvan Perrilloux Tyrann Mathieu

- 2003 Chad Lavalais, DT 2007

2011

2005

2010

1936

1958

1978

1997

2009

1986

1995

1996

1986

1949

1958

1969

1970

1984

1986 2001

2003

2011

2001

2003

2007

2011

Glenn Dorsey, DT Patrick Peterson, CB 2010

LSU Athletics Hall of Fame



The LSU Athletics Hall of Fame showcases the finest student-athletes and coaches to wear the Purple and Gold. To be eligible for the LSU Hall of Fame in the Athlete category, an individual must have earned a college degree and gained national distinction through superlative performance. Hall of Fame candidates must also have established a personal reputation for character and citizenshin.

To be eligible in the Coach/Administrator category, the individual must have made significant contributions to LSU Athletics and gained national distinction through exceptional accomplishments in his or her field of expertise while establishing an image that reflects favorably upon the University.

The LSU Athletics Hall of Fame presently includes 123

members, which includes the latest Class of 2011: women's

Skip Bertman, football wide receiver Wendell Davis, track and

field triple jumper Suzette Lee, athletic director Carl Maddox

basketball player Seimone Augustus, head baseball coach

and baseball pitcher Lloyd Peever. Maddox was inducted

Nominations Nominations for the LSU Athletics Hall of Fame are accepted each fall. Nomination forms may be obtained by calling (225) 578-3600. or may be downloaded at LSUsports.net/ nominations.

Wendell Davis, one of the greatest wide receivers in SEC history and a two-time firstteam All-American, was inducted into the LSU Athletics Hall of Fame in September 2011. Davis was presented with his plaque by his former quarterback, Tommy Hodson

Administrators

Jeff Boss, Equipment Manager Carl Maddox, Athletic Director

posthumously.

Athletic Council James F. Broussard

Athletic Training Dr. Marty Broussard

Recohall

Bababan	
Joe Bill Adcock	
Skip Bertman	
Alvin Dark	
Eddy Furniss	
Lloyd Peever	
Todd Walker	

Men's Basketball

Joe Dean
Durand "Rudy" Macklin
Shaquille O'Neal
Harry Rabenhorst
Bob Pettit
Malcolm "Sparky" Wade

Boxing

Calvin Clary Heston Daniel Robert L. "Bobby" Freeman

State Awards

Louisiana Sports Hall of Fame Sponsored by and selected by the Louisiana Sportswriters

Association Hall of Fame located in Natchitoches. Years in parentheses indicate years participated in football.

Players

Charles Alexander (RB, 1975-78) inducted 1993 Michael Brooks (LB, 1983-86), inducted 2009 Billy Cannon (HB, 1957-59) inducted 1976 Tommy Casanova (DB, 1969-71) inducted 1985 Jim Cason (HB. 1944-47) inducted 2003 Tommy Davis (FB/K, 1953, 58) inducted 1988 A.J. Duhe (DT, 1973-76), inducted 2001 Tom Dutton (T, 1912-14) inducted 1969 Ronnie Estay (DE, 1969-71) inducted 2006 G.E. "Doc" Fenton (QB, 1907-09) inducted 1968 Lee Hedges (QB, 1949-51) inducted 2010 Dalton Hilliard (RB 1982-85) inducted 1997 Bert Jones (QB, 1970-72) inducted 1986 Ken Kavanaugh (E, 1937-39) inducted 1970 Kenny Konz (HB, 1948-50) inducted 2000 Eric Martin (WR, 1981-84) inducted 2006 Abe Mickal (HB, 1933-35) inducted 1970 Fred Miller (T, 1960-62) inducted 1990 Johnny Robinson (HB, 1957-59) inducted 1984 Terry Robiskie (RB, 1973-76), inducted 2012 Jerry Stovall (HB, 1960-62) inducted 1981 Jimmy Taylor (FB. 1956-57) inducted 1974 Gaynell Tinsley (E, 1934-36; head coach, 1948-54) inducted 1959

Henry Glaze J.L. Golsan Al Michae Wilbert Moss William Snyder Parham Snyder Parha Edsel "Tad" Thrash

Football

Nacho Albergamo Charles Alexander Billy Baggett George Bevan James Britt Percy Brown **Billy Cannon** Warren Capone Tommy Casanova Brad Davis Wendell Davis Paul Dietzel Robert Dugas Lawrence Dupont Tom Dutton Ronnie Estay lesse Fatherree Kevin Faulk G.E. "Doc" Fenton Sid Fournet Newton C. Helm

0.0 ((D.)). ")	
O.G. "Butch" Helveston	
Tommy Hodson R.B. Howell	
Clarence "Fatty" Ives	
Bert Jones	
Ken Kavanaugh, Sr.	
Kenny Konz	
Tyler LaFauci	_
Clyde Lindsey	-
Jerry Marchand	-
Charlie Mason	-
Kevin Mawae	
Charles McClendon	_
Anthony McFarland	
Abe Mickal	
Fred Miller	
Doug Moreau	
Guy Nesom	
W.E. "Bill" Pitcher	
Ruffin G. Pleasant	
Warren Rabb	
Archie Ed Robertson	
Johnny Robinson	
Charles "Pinky" Rohm	
John J. Seip	
Norman Stevens	
Marvin "Moose" Stewart	
Jerry Stovall	
Charles "Bo" Strange	
Jimmy Taylor	

Y.A. Tittle (QB, 1944-47) inducted 1972

Roy Winston (G, 1959-61) inducted 1991

Paul Dietzel (1935-47) inducted 1988

Bernie Moore (1935-37) inducted 1963

Biff Jones (1932-34) inducted 1966

Sid Bowman, track, inducted 1976

Billy Brown, track, inducted 1969

Alvin Dark, baseball, inducted 1976

Mel Didier, baseball, inducted 2003

Matt Gordy, track, inducted 1985 Tad Gormley, track coach, inducted 1968

Billy Hardin, track, inducted 1998

Eddy Furniss, baseball, inducted 2012

Frank Brian, basketball, inducted 1986

Dale Brown, basketball, inducted 1999

Jim Corbett, athletic director, inducted 1985

Non-Football Members

Coaches

Steve Van Buren (HB, 1941-43) inducted 1961

Charles McClendon (1932-34) inducted 1982

Joe Adcock, baseball, basketball, inducted 1975 Albert Belle, baseball, inducted 2005

Skip Bertman, baseball coach, inducted 2002

Buddy Blair, basketball, track, baseball, inducted 1981

Dr. Marty Broussard, athletic trainer, inducted 2009

Joe Dean, basketball, athletic director, inducted 2001

Sue Gunter, women's basketball coach, inducted 2005

Gaynell Linsley
Y.A. Tittle
Joe Tuminello
Steve Van Buren
Abner Wimberly
Roy "Moonie" Winston

Golf Henry Castillo Gardner E. Dickinson, Jr. Fred Haas, Jr. J. Paul Leslie, Sr Jenny Lidback B.R. "Mac" McClendon Eddie Merrins

Gymnastics

Sandra Smith-Whitmire Jeanie Beadle-Staples Jennifer Wood Softhall

Britni Sneed

Swimming & Diving Richard "Rick" Meador

Bob Percv

Tennis Steve Faulk

Donnie Leavcraft

Women's Basketball

Seimone Augustus Dana "Pokey" Chatman Marie Ferdinand-Harris Sue Gunter

Track & Field

Nathan "Buddy" Blair
Sidney Bowman
Billy Brown
Joseph T. Butler, Sr.
Harry Carpenter
Oris "Arky" Erwin
Matt Gordy
Billy Hardin
Glenn "Slats" Hardin
D'Andre Hill
Esther Jones
Suzette Lee
Robert Lowther
R. Delmon McNabb
Bernie Moore
Al Moreau
Eric Reid
Rob Smith
Lurline Struppeck
Cheryl Taplin
Jack Torrance
Schowonda Williams

Slats Hardin, track, inducted 1962
Thomas Pinckney "Skipper" Heard, athletic director, 2011
Dana Jenkins, track, inducted 1968
Esther Jones, track, inducted 2007
Bobby Lowther, basketball, track, inducted 1995
Rudy Macklin, basketball, inducted 2005
Carl Maddox, athletic director, inducted 1986
Pete Maravich, basketball, inducted 1984
Ben McDonald, baseball, inducted 2010
Al Moreau, track, inducted 1963
Bob Pettit, basketball, inducted 1973
Harry Rabenhorst, basketball coach, inducted 1970
Jack Torrance, track, inducted 1961
Sparky Wade, basketball, inducted 1962
Joyce Walker, basketball, inducted 1997
Todd Walker, baseball, inducted 2011

James J. Corbett Memorial Award

Presented annually by the New Orleans Mid-Winter Sports Association, to Louisiana's most outstanding athlete.

1967 - Nelson Stokley, QB
1972 - Bert Jones, QB
1976 - Terry Robiskie, RB
1978 - Charles Alexander, TB
1982 - Alan Risher, QB
2001 - Josh Reed, WR
2003 - Chad Lavalais, DT
2004 - Marcus Spears, DE
2011 - Patrick Peterson, CB/RS



HISTORY / Tigers in the NFL

	-	
**	FX.	*
**	× *	×
		신제
		-11
	V	
Player (Position)	NFL Team	Years in Pros
Α		
Adams, John (B)	Bears	1959-62
Addai, Joseph (RB) Alexander, Charles (RB)	Colts Bengals	2006-11 1979-85
Alexander, Dan (G)	Jets	1977-89
Alexander, Eric (LB)	Patriots Jaguars	2004-09 2010
Allen, Kenderick (DT)	Browns Saints	2010
Alleli, Kelluelick (DT)	Giants	2003
Andolsek, Eric (G)	Packers Lions	2006 1988-91
Andrews, Mitch (TE)	Broncos	1987
B	Texans	1050
Baggett, Billy (B) Barbay, Roland (NT)	Seahawks	1952 1987
Barksdale, Joe (OT) Barnes, Walter (G)	Raiders Eagles	2011 1948-51
Bech, Brett (WR)	Saints	1997-99
Bishop, Harold (TE)	Buccaneers Browns	1994 1995
	Ravens	1996
Booker, Fred (DB)	Steelers Saints	1998 2005
Booty, Josh (QB)	Browns	2001-03
Boyd, Danny (PK) Bordelon, Ben (OG)	Jaguars Chargers	2002
Bordelon, Ken (LB)	Saints	1976-77, 1979-82
Boutte, Marc (DT)	Rams Redskins	1992-93 1994-99
Bowe, Dwayne (WR)	Chiefs	2007-11
Branch, Mel (DE)	Chiefs Dolphins	1960-65 1966-68
Brazell, Bennie (WR) Britt, James (DB)	Bengals Falcons	2006 1983-87
Brodnax, John "Red" (FB)	Broncos	1960
Brooks, Michael (LB)	Broncos Giants	1987-92 1993-95
	Lions	1996
Burkett, Jeff (E) Burks, Shawn (LB)	Cardinals Redskins	1947 1986
Burrell, Clinton (DB)	Browns	1979-84
Bussey, Young (QB)	Bears	1940-41
C		
Cannon, Billy (RB-TE)	Oilers	1960-63
	Raiders Chiefs	1964-69 1970
Capone, Warren (LB)	Cowboys	1975
Carson, Carlos (WR)	Saints Chiefs	1976 1980-89
Casanova, Tommy (S)	Eagles Bengals	1989 1972-77
Cason, Jim (HB)	49ers	1950-52, 1954
Caston, Toby (LB)	Rams Oilers	1955-56 1987-88
	Lions	1989-93
Champagne, Ed (T) Chatman, Ricky (LB)	Rams Colts	1947-50 1987
Clapp, Tommy (LB)	Buccaneers	1988
Clark, Ryan (S)	Giants Redskins	2002-03 2004-05
Clauton Michael (MP)	Steelers	2006-11
Clayton, Michael (WR)	Buccaneers Giants	2004-09 2010-11
Coates, Ray (B)	Giants Cordinale	1948-49
Coffee, Jim (B) Collins, Al (B)	Cardinals Colts	1937-38 1950
Collins, Ray (T)	Packers 49ers	1951 1950-52
oolinio, nuy (1)	Giants	1954
Crass, Bill (B)	Chiefs Cardinals	1960-61 1937
Cutrera, Jacob (LB)	Jaguars Buccaneers	2010 2011

п		
Dale, Jeff (S)	Chargers	1985-86, 1988
Daniel, Eugene (CB)	Colts	1984-96
	Ravens	1997
Daniels, Travis (DB)	Dolphins	2005-07
	Browns Chiefs	2008 2009-11
Dardar, Ramsey (DT)	Cardinals	1984
Davey, Rohan (QB)	Patriots	2002-04
	Cardinals	2005
Davidson, Kenny (DE)	Steelers	1990-93
	Oilers Bengals	1994-95 1996
Davis, Brad (RB)	Falcons	1975-76
Davis, Craig (WR)	Chargers	2007-10
Davis, Domanick (RB)	Texans 49ers	2003-06
Davis, Tommy (PK) Davis, Wendell (WR)	Bears	1988-93
Sano, Hondon (IIII)	Colts	1995
Demarie, John (G-T)	Browns	1967-75
Deveen Cleve (DT)	Seahawks	1976
Dorsey, Glenn (DT) Doucet, Early (WR)	Chiefs Cardinals	2008-11 2008-11
Duhe, A.J. (DE-LB)	Dolphins	1977-84
Dunbar, Karl (DE)	Saints	1993
	Cardinals	1994-95
-		
E		
Edwards, Eric (TE)	Cardinals	2004-05
Elko, Bill (NT)	Chargers Colts	1983-84 1987
Estes, Don (G)	Chargers	1966
	5	
F		
■ Faneca, Alan (G)	Steelers	1998-2007
	Jets	2008-09
	Cardinals	2010
Faulk, Kevin (RB) Faulk, Trev (LB)	Patriots Cardinals	1999-2011 2002-2003
Faulk, HEV (LD)	Rams	2004-05
Flynn, Matt (QB)	Packers	2008-11
Fontenot, Herman (RB)	Browns	1985-88
(WD)	Packers	1989-90
Foster, Larry (WR)	Lions Cardinals	2000-02 2003
Fournet, Sid (G)	Rams	1955-56
	Steelers	1957
	Chiefs	1960-61
	Jets	1962-63
Fuller, Eddie (RB) Fussell, Tommy (DE)	Bills Patriots	1991-93 1967
·, ·, ·,		
G		
Gajan, Hokie (FB)	Saints	1982-85
Garlington, John (LB)	Browns	1968-77
Gaubatz, Dennis (LB)	Lions	1963-64
0 0 1 11 (00)	Colts	1965-69
Gay, Randall (CB)	Patriots	2004-07 2008-10
Glamp, Joe (B)	Saints Steelers	1947-49
Gorinski, Walt (B)	Steelers	1946
Graves, White (S)	Patriots	1965-67
0	Bengals	1968
Green, Howard (DT)	Ravens Saints	2002 2003-04
	Seahawks	2003-04 2007-08
	Jets	2009, 2010
	Packers	2010-11
Green, Jarvis (DE)	Patriots	2002-09
Green, Skyler (WR)	Texans Bengals	2010 2007
oroon, onyror (WIN)	Saints	2008
Gros, Earl (RB)	Packers	1962-63
	Eagles	1964-66
	Steelers	1967-69
Guidry, Kevin (CB)	Saints Broncos	1970 1988
	Cardinals	1989
н		
Haliburton, Ronnie (TE)	Broncos	1990-91
Hamilton, Andy (WR)	Chiefs	1973-74
Harris, Bo (LB)	Saints Bengals	1975 1975-82
Harris, Wendell (DB)	Colts	1962-65
,	Giants	1966-67
Hawkins, Chris (DB)	Titans	2011
Henderson, Devery (WR)	Saints	2004-11
Hester, Jacob (FB)	Chargers	2008-11
Highsmith, Ali (LB) Hill, Eric (LB)	Cardinals Cardinals	2008-09 1989-97
, בווס (בס)	Rams	1998
	Chargers	1999



Alan Faneca, who won a Super Bowl ring with the Pittsburgh Steelers, retired from the NFL in 2011 after 13 brilliant seasons.

Hill, Raion (DB) Patriots 2004-06 Hill, Raion (DB) Bills 2000-01 Hillard, Daton (RB) Saints 1986-93 Hobley, Liffort (DB) Cardinals 1985 Jackson, Norm (DB) Bears 1974 Hodson, Tommy (QB) Patriots 1990-92 Dolphins 1993 Cowboys Cowboys 1994 Saints Jackson, Al (G) Cowboys 2000-01 Jackson, Chevis (CB) Falcons 2008-09 Jackson, Greg (DB) Giants 1995-96 Chargers 1994-95 Saints 1996 Chargers 1997-2000 Jackson, Greg (DB) Giants 1998-93 Chargers 1997-2000 Jackson, Tyson (DE) Chiefs 2009-11 Jackson, Tyson (DE) Chiefs 2009-11 James, Gary (RB) Lions 1987-2000 Jackson, Tyson (DE) Chiefs 2009-11 James, Gary (RB) Lions 1987 Jackson, Tyson (DE) Chiefs 2009-11 Jafters			
Hilliard, Dalton (RB) Saints 1986-93 Hobley, Liffort (DB) Cardinals 1985 Hodgins, Norm (DB) Bears 1974 Hodson, Tommy (QB) Patriots 1990-92 Dolphins 1997-92 Jackson, AI (G) Cowboys 1994 Saints 1995-96 Jackson, Chevis (CB) Falcons 2008-09 Jackson, Chevis (CB) Falcons 2008-09 Jackson, Chevis (CB) Falcons 2010 Broncos 2010 Broncos 2010 Jackson, Greg (DB) Giants 1989-93 Eagles Saints 1996 Chargers 1997-2000 Jackson, Rusty (P) Ramiders 1977 Jackson, Tyson (DE) Chiefs 2009-11 James, Garry (RB) Lions 1986-88 James, Garry (RB) Broncos 1996 James, Fory (CB) Broncos 1996-79 James, Gary (RB) Lions 1986-88 James, Tray (CB) Broncos 1996-79			
Hobley, Liffort (DB) Cardinals 1985 Dolphins 1987-93 Hodson, Tommy (QB) Patriots 1990-92 Dolphins 1993 Saints 1994 Saints 1995-96 J Saints 1995-96 Jackson, Al (G) Cowboys 2000-01 Jackson, Chevis (CB) Falcons 2000-03 Jackson, Chevis (CB) Falcons 2010 Patriots 2010 Patriots 2010 Jackson, Greg (DB) Giants 1989-93 Eagles 1994-95 Saints 1996 Chargers 1997-2000 Jackson, Rusty (P) Rams 1976 Jackson, Rusty (P) Rams 1976 1997-2000 Jaekson, Steve (DB) Raiders 2009-11 James, Gary (RB) Lions 1986-88 James, Eradie (LB) Cowboys 2011 James, Gary (RB) Lions 1986-88 James, Eradie (LB) Cowboys 2013-11 James, Gary (RB) Lions 1986-88 Janes, Er			
Dolphins 1987-93 Hodgins, Norm (DB) Bears 1974 Hodson, Tommy (QB) Patriots 1990-92 Dolphins 1993 Cowboys Saints 1995-96 J Jackson, Al (G) Cowboys 2000-01 Jackson, Chevis (CB) Falcons 2008-09 Jaguars 2010 Patriots 2010 Patriots 2010 Bills 1997-2000 Jackson, Greg (DB) Giants 1989-93 Eagles 1997-2000 Jackson, Rusty (P) Rams 1976 Bills 1976 Jackson, Tyson (DE) Raiders 2009-11 Jaekson, Tyson (DE) Paiders 2001-11 James, Bradie (LB) Cowboys 2003-11 James, Garry (RB) Lions 1986-88 James, Garry (RB) Lions 1986-88 James, Tory (CB) Raiders 2000-02 Bengals 2003-06 Bengals 2003-06 Jean-Francois, Ricky (DE) 49ers 2009-11 Jarkson, Herman (G) Cardinals			
Hodgins, Norm (DB) Bears 1974 Hodson, Tommy (QB) Patriots 1990-92 Dolphins 1993 Cowboys 1994 Saints 1995-96 J Jackson, AI (G) Cowboys 2000-01 Jackson, Chevis (CB) Falcons 2008-09 Jaguars 2010 Patriots 2010 Barcons 2010 Barcons 2010 Jackson, Greg (DB) Giants 1989-93 Eagles 1994-95 Saints 1996 Chargers 1997-2000 Jackson, Steve (DB) Raiders 1977 Jackson, Steve (DB) Raiders 1977 Jackson, Steve (DB) Raiders 1977 Jackson, Steve (DB) Raiders 1977 Jackson, Steve (DB) Raiders 2003-11 James, Bradie (LB) Cowboys 2003-11 James, Tory (CB) Broncos 1986-88 James, Tory (CB) Broncos 1987-88 2009-10 Bears 2010 Jefferson, Norama (DB) Packers 20	Hobley, Liffort (DB)		
Hadson, Tommy (QB) Patriots Dolphins 1990-92 Dolphins Jackson, Chevis (CB) Falcons 2000-01 Jackson, Chevis (CB) Falcons 2008-09 Jackson, Chevis (CB) Falcons 2008-09 Jackson, Chevis (CB) Falcons 2000-01 Jackson, Chevis (CB) Falcons 2000-01 Jackson, Greg (DB) Giants 1989-93 Eagles 1994-45 Saints Saints 1997-2000 Jackson, Rusty (P) Rams 1976 Bills Jackson, Rusty (P) Rams 1977 Jackson, Steve (DB) Raiders 2000-11 James, Garry (RB) Lions 1986-88 James, Tory (CB) Broncos 1996-99 Raiders 2000-102 Bengals Jean Francois, Ricky (DE) 49ere 2009-10 Johnson, Nerman (DB) Packers 2009-10 Johnson, Quinn (FB) Packers 2009-10 Johnson, Quinn (FB) Packers 2009-10 Johnson, Quinn (FB) Packe	(DD)		
Dolphins1993 Cowboys1994 1994 SaintsJackson, Al (6)Cowboys2000-01Jackson, Chevis (CB)Falcons2008-09 JaguarsJackson, Chevis (CB)Falcons2010 PatriotsJackson, Greg (DB)Giants1989-93 EaglesEagles1994-95 			
Cowboys Saints 1994 1995-96 J Jackson, AI (6) Cowboys 2000-01 Jackson, Chevis (CB) Falcons 2008-09 Jaguars 2010 Patriots 2010 Broncos 2010 Broncos 2010 Jackson, Greg (DB) Giants 1989-93 Eagles 1994-95 Jackson, Rusty (P) Rams 1977-2000 Jackson, Steve (DB) Raiders 1977 Jackson, Steve (DB) Raiders 1977 Jackson, Steve (DB) Raiders 2003-11 James, Bradie (LB) Cowboys 2003-11 James, Tory (CB) Broncos 1996-93 James, Tory (CB) Broncos 1996-89 Raiders 2003-06 Jean Bratiste, Garland (RB) Saints 1987-88 Johnson, Merman (DB) Packers 2009-10 Jefferson, Norman (DB) Packers 2009-10 Bears 2010 Johnson, Herman (G) Cardinals 2009 2009-10 Bears 2010 Johnson, Quinn (FB) Beckers 2009-10 <	Huason, Tommy (QB)		
Saints1995-96JJackson, AI (G)Cowboys2000-01Jackson, Chevis (CB)Falcons2008-09Jaguars2010Patriots2010Patriots2010Jackson, Greg (DB)Giants1996-93Eagles1994-95Saints1996Chargers1997-2000Jackson, Rusty (P)Rams1976Bills1978-79Jackson, Steve (DB)Raiders1977Jackson, Steve (DB)Raiders2009-11James, Bradie (LB)Cowboys2003-11James, Gruy (RB)Lions1986-88James, Gruy (RB)Lions1986-88James, Gruy (RB)Saints1987Jean-Francois, Ricky (DE)49ers2009-10Bengales2003-06BearsJean-Francois, Ricky (DE)49ers2009-10Johnson, Herman (G)Bears2010Johnson, Quinn (FB)Packers2009-10Bones, Bert (QB)Colts1973-81Rams19821983-84Broncos19971990-91Jones, Nictor (RB)Oilers1992-91Jones, Victor (RB)Oilers1992-91Broncos1992SteelersJones, Victor (RB)Oilers1992-91Broncos2001ChiefsJones, Victor (RB)Oilers1992-92Beers2000BroncosJones, Victor (RB)Broncos1992Steelers1993-94Chiefs<			
J Jackson, Al (6) Cowboys 2000-01 Jackson, Chevis (CB) Falcons 2008-09 Jaguars 2010 Patriots 2010 Patriots 2010 Broncos 2010 Jackson, Greg (DB) Giants 1989-93 Eagles 1994-95 Saints 1996 Chargers 1997-2000 Jackson, Rusty (P) Rams 1976 Bills 1977-79 Jackson, Steve (DB) Raiders 2000-11 James, Garry (RB) Lions 1996-99 James, Garry (RB) Broncos 1996-99 Raiders 2000-02 Bengails 2003-06 Jean Batiste, Garland (RB) Saints 1987 Jean-Francois, Ricky (DE) 49ers 2009-11 Jafferson, Norman (DB) Packers 2009-11 Jean-Francois, Ricky (DE) 49ers 2009-11 Jafferson, Norman (DB) Packers 2009-11 Jean-Francois, Ricky (DE) 49ers 2009-11 Jafferson, Norman (DB) Packers 2009-10 Bears 2010 J			
Jackson, AI (G) Cowboys 2000-01 Jackson, Chevis (CB) Falcons 2008-09 Jaguars 2010 Patriots 2010 Broncos 2010 Jackson, Greg (DB) Giants 1989-93 Eagles 1994-95 Saints 1996 Chargers 1997-2000 Jackson, Rusty (P) Rams 1976 Bills 1977-79 Jackson, Steve (DB) Raiders 1977 Jackson, Steve (DB) Raiders 1977 Jackson, Steve (DB) Raiders 1977 Jackson, Tyson (DE) Chiefs 2009-11 James, Bradie (LB) Cowboys 2003-11 James, Bradie (LB) Cowboys 2003-11 James, Garry (RB) Lions 1986-88 James, Tory (CB) Broncos 1996-99 Raiders 2000-02 Bengals 2003-06 Jean Batiste, Garland (RB) Saints 1987 Jean-Francois, Ricky (DE) 49ers 2009-11 Jefferson, Norman (DB) Packers 1987-88 Johnson, Herman (G) Cardinals 2009 Bears 2010 Johnson, Quinn (FB) Packers 2009-10 Broncos 2011 Joiner, Tim (LB) Oliers 1983-84 Rams 1982 Jones, Bert (QB) Colts 1973-81 Rams 2007-11 Jones, Netr (QB) Colts 1973-81 Rams 2007-11 Jones, Victor (RB) Oliers 1990-91 Broncos 1992 Steelers 1993-94 K Kavanaugh, Ken Sr. (E) Bears 1900-91 Broncos 2001 Diohis 2005-06 Rams 2007-11 Jones, Victor (RB) Oliers 1992-95 Steelers 1993-94 K Kavanaugh, Ken Sr. (E) Bears 1940-41, 1945-50 Kennison, Eddie (WR) Rams 1996-98, 2008 Bears 2010 Broncos 2001 Chiefs 1994 K Kavanaugh, Ken Sr. (E) Bears 1940-41, 1945-50 Kennison, Eddie (WR) Rams 1996-98, 2008 Bears 2010 Broncos 2001 Chiefs 1994 K Kavens 1995-98 Ravens 1995-98 Ravens 1995-99 Rams 1996-99 Rams 1996-99 Rams 1996-99 Rams 1996-99 Rams 1999-2000 Patriots 2003 Kinchen, Todd (WR) Rams 1996-98 Falcons 1997-98		Jaints	1333 30
Jackson, AI (G) Cowboys 2000-01 Jackson, Chevis (CB) Falcons 2008-09 Jaguars 2010 Patriots 2010 Broncos 2010 Jackson, Greg (DB) Giants 1989-93 Eagles 1994-95 Saints 1996 Chargers 1997-2000 Jackson, Rusty (P) Rams 1976 Bills 1977-79 Jackson, Steve (DB) Raiders 1977 Jackson, Steve (DB) Raiders 1977 Jackson, Steve (DB) Raiders 1977 Jackson, Tyson (DE) Chiefs 2009-11 James, Bradie (LB) Cowboys 2003-11 James, Bradie (LB) Cowboys 2003-11 James, Garry (RB) Lions 1986-88 James, Tory (CB) Broncos 1996-99 Raiders 2000-02 Bengals 2003-06 Jean Batiste, Garland (RB) Saints 1987 Jean-Francois, Ricky (DE) 49ers 2009-11 Jefferson, Norman (DB) Packers 1987-88 Johnson, Herman (G) Cardinals 2009 Bears 2010 Johnson, Quinn (FB) Packers 2009-10 Broncos 2011 Joiner, Tim (LB) Oliers 1983-84 Rams 1982 Jones, Bert (QB) Colts 1973-81 Rams 2007-11 Jones, Netr (QB) Colts 1973-81 Rams 2007-11 Jones, Victor (RB) Oliers 1990-91 Broncos 1992 Steelers 1993-94 K Kavanaugh, Ken Sr. (E) Bears 1900-91 Broncos 2001 Diohis 2005-06 Rams 2007-11 Jones, Victor (RB) Oliers 1992-95 Steelers 1993-94 K Kavanaugh, Ken Sr. (E) Bears 1940-41, 1945-50 Kennison, Eddie (WR) Rams 1996-98, 2008 Bears 2010 Broncos 2001 Chiefs 1994 K Kavanaugh, Ken Sr. (E) Bears 1940-41, 1945-50 Kennison, Eddie (WR) Rams 1996-98, 2008 Bears 2010 Broncos 2001 Chiefs 1994 K Kavens 1995-98 Ravens 1995-98 Ravens 1995-99 Rams 1996-99 Rams 1996-99 Rams 1996-99 Rams 1996-99 Rams 1999-2000 Patriots 2003 Kinchen, Todd (WR) Rams 1996-98 Falcons 1997-98			
Jackson, Chevis (CB) Jaguars 2010 Patriots 2010 Broncos 2010 Jackson, Greg (DB) Giants 1989-93 Eagles 1994-95 Saints 1996 Chargers 1997-2000 Jackson, Rusty (P) Rams 1976 Jackson, Steve (DB) Raiders 1977 Jackson, Steve (DB) Raiders 1977 Jackson, Steve (DB) Raiders 2009-11 James, Bradie (LB) Cowboys 2003-11 James, Bradie (LB) Cowboys 2003-11 James, Francis, Ricky (DE) Bengals 2003-06 Bengals 2003-06 Bengals 2003-06 Bengals 2003-06 Bears 2009-02 Bear 5 2003-06 Bears 2009 Distribution 1987-88 Johnson, Herman (G) Dackers 1987-88 Johnson, Herman (G) Cardinals 2009 Bears 2010 Johnson, Herman (G) Cardinals 2009-10 Broncos 1987 Jones, Bert (QB) Colts 1973-81 Rams 1982 Steelers 1983-84 Chiefs 1994 K Kavanaugh, Ken Sr. (E) Bears 1990-91 Broncos 1992 Steelers 1993-94 Chiefs 1994 K Kavanaugh, Ken Sr. (E) Bears 2000 Broncos 2001 Chiefs 2001-07 Kinchen, Brian (TE) Dolphins 1988-90 Broncos 2001 Chiefs 2001-07 Kinchen, Brian (TE) Dolphins 1988-90 Broncos 1992-95 Rawens 1992-	-		
Jaguars Patriots2010 PatriotsJackson, Greg (DB)Giants1989-93 EaglesJackson, Greg (DB)Giants1994-95 SaintsJackson, Rusty (P)Rams1976- BillsJackson, Steve (DB)Raiders1977Jackson, Steve (DB)Raiders1977Jackson, Tyson (DE)Chiefs2009-11James, Garry (RB)Lions1986-88James, Garry (RB)Lions1986-88James, Garry (RB)Broncos1996-99Raiders2000-02BengalsJean Batiste, Garland (RB)Saints1987Jean Francois, Ricky (DE)49ers2009-11Jefferson, Norman (DB)Packers2009-10Johnson, Herman (G)Gardinals2009Johnson, Quinn (FB)Packers2009-10Jones, Bert (QB)Colts1973-81Gones, Bert (QB)Colts1973-81Jones, Reggie (WR)Chargers2005-06Jones, Victor (RB)Oilers1992-91Jones, Victor (RB)Oilers1992-91Jones, Victor (RB)Oilers1992-91Grencos2001DiophinsJones, Paria (TE)Bears2000-01Jones, Victor (RB)Oilers1992-92Steelers1993-94Chiefs1994KKavanaugh, Ken Sr. (E)BearsRennison, Eddie (WR)Rams1996-98, 2008Saints1992Steelers1993-94Chiefs1994-92000Particts <t< td=""><td></td><td></td><td></td></t<>			
Patriots Broncos2010 BroncosJackson, Greg (DB)Giants1989-93 EaglesJackson, Greg (DB)Giants1997-2000Jackson, Rusty (P)Rams1976 BillsJackson, Steve (DB)Raiders1997-2000Jackson, Steve (DB)Raiders2009-11Jackson, Steve (DB)Raiders2009-11Jackson, Steve (DB)Raiders2009-11Jackson, Steve (DB)Raiders2009-11James, Bradie (LB)Cowboys2003-11James, Garry (RB)Lions1986-89James, Tory (CB)Broncos1986-99Raiders2000-02 Bengals2009-11Jaens, Tory (CB)Saints1987Jean-Francois, Ricky (DE)49ers2009-11Jefferson, Norman (DB)Packers1987-88Johnson, Herman (G)Cardinals2009 BearsJonson, Quinn (FB)Packers2009-10Broncos1987100Jones, Bert (QB)Colts1973-61Rams19822004Jones, Victor (RB)Dilers1990-91Jones, Victor (RB)Dilers1992-93Steelers1993-94ChiefsKKavanaugh, Ken Sr. (E)Bears1940-41, 1945-50Kennison, Eddie (WR)Rams1996-98, 2008Saints1999Bears2001-07Kinchen, Brian (TE)Diplins1988-90Beroncos2001Chiefs1991-95Ravens1992-95Ravens1992-95<	Jackson, Chevis (CBJ		
Broncos 2010 Jackson, Greg (DB) Giants 1989-93 Eagles 1994-95 Saints 1996 Chargers 1997-2000 Jackson, Rusty (P) Rams 1977 Jackson, Steve (DB) Raiders 1977 Jackson, Steve (DB) Raiders 1977 Jackson, Tyson (DE) Chiefs 2009-11 James, Bradie (LB) Cowboys 2003-11 James, Francis, Ricky (DE) Broncos 1986-88 James, Tory (CB) Brincos 1986-89 Raiders 2003-06 Bengals Jean Batiste, Garland (RB) Saints 1987-88 Johnson, Norman (DB) Packers 1987-88 Johnson, Herman (G) Cardinals 2009 Bears 2010 Broncos 2011 Johnson, Quinn (FB) Packers 1987-81 Jones, Bert (QB) Coits 1973-81 Rams 1982 1994 Jones, Nictor (RB) Dilophins 2005-06			
Jackson, Greg (DB) Eagles 1994-95 Saints 1996 Chargers 1997-2000 Jackson, Rusty (P) Rams 1976 Bills 1978-79 Jackson, Steve (DB) Raiders 1977 Jackson, Tyson (DE) Chiefs 2009-11 James, Bradie (LB) Cowboys 2003-11 James, Sary (RB) James, Tory (CB) Broncos 1996-89 Raiders 2000-02 Bengals 2003-06 Jean Batiste, Garland (RB) Saints 1987 Jean-Francois, Ricky (DE) Johnson, Nerman (DB) Packers 1987-88 Johnson, Herman (G) Darkers 2009-10 Bengals 2003-06 Jean Batiste, Garland (RB) Saints 1987 Jean-Francois, Ricky (DE) Johnson, Nerman (DB) Packers 2009-10 Bengals 2003-06 Jean Batiste, Garland (RB) Saints 1987 Jean-Francois, Ricky (DE) Johnson, Quinn (FB) Packers 2009-10 Bencos 2001 Johnson, Quinn (FB) Packers 2009-10 Beroncos 2001 Johnson, Quinn (FB) Packers 2009-10 Beroncos 2001 Johnson, Quinn (FB) Packers 1983-84 Broncos 2001 Johnson, Quinn (FB) Packers 2009-10 Beroncos 2001 Johnson, Victor (RB) Oilers 1992-91 Beroncos 1992 Steelers 1993-94 Chiefs 1994 K Kavanaugh, Ken Sr. (E) Bears 2000-01 Jones, Victor (RB) Oilers 1992-91 Broncos 1992 Steelers 1993-94 Chiefs 1994 K Kavanaugh, Ken Sr. (E) Bears 2000 Broncos 2001 Chiefs 2001-07 Kinchen, Brian (TE) Dolphins 1988-90 Bears 2000 Broncos 1992-95 Rawens 1991-95 Rawens 1992-9200 Patriots 2003 Kinchen, Todd (WR) Rams 1992-95 Falcons 1997-98			
Eagles 1994-95 Saints 1996 Chargers 1997-2000 Jackson, Rusty (P) Rams 1976 Bills 1378-79 Jackson, Steve (DB) Raiders 1977 Jackson, Tyson (DE) Chiefs 2009-11 James, Bradie (LB) Cowboys 2003-11 James, Garry (RB) Lians 1986-88 James, Tory (CB) Broncos 1996-99 Raiders 2000-02 Bengals Janes, Tory (CB) Broncos 1987 Jean Batiste, Garland (RB) Saints 1987 Jean-Francois, Ricky (DE) 49ers 2009-11 Jafterson, Norman (DB) Packers 2009-10 Broncos 2010 Johnson, Herman (G) Cardinals 2009 Johnson, Herman (G) Cardinals 2009 Bears 2011 Jones, Bert (QB) Colts 1973-81 Rams 1982 Jones, Bert (QB) Colts 1973-81 Rams 1982 Jones, Victor (RB) </td <td>lookoon Crog (DD)</td> <td></td> <td></td>	lookoon Crog (DD)		
Saints 1996 Chargers 1977-2000 Jackson, Rusty (P) Rams 1977 Jackson, Steve (DB) Raiders 1977 Jackson, Steve (DB) Raiders 1977 Jackson, Tyson (DE) Chiefs 2009-11 James, Bradie (LB) Cowboys 2003-11 James, Garry (RB) Lions 1986-88 James, Tradie (LB) Cowboys 2003-11 James, Garry (RB) Broncos 1996-99 Raiders 2000-02 Bengals 2003-06 Jean Francois, Ricky (DE) 49ers 2009-11 Jefferson, Norman (DB) Packers 2009 Jefferson, Norman (DB) Packers 2009 Bears 2010 Johnson, Herman (G) Cardinals 2009 Bears 2011 Jefferson, Norman (DB) Packers 20019 Bears 2010 Johnson, Herman (G) Cardinals 2009 Bears 2010 Johnson, Edit Broncos 1911 Jefferson, Nearce Bears 2011 Jackers 2001 Johnson, Edit Broncos	Jackson, oreg (DD)		
Chargers 1997-2000 Jackson, Rusty (P) Rams 1976 Bills 1976-79 Jackson, Steve (DB) Raiders 1977 Jackson, Steve (DB) Cowboys 2009-11 James, Bradie (LB) Cowboys 2003-11 James, Gary (RB) Lions 1986-88 James, Gary (RB) Broncos 1996-99 Raiders 2003-06 Jean Batiste, Garland (RB) Saints 1987 Jean-Francois, Ricky (DE) 49ers 2009-10 Jefferson, Norman (DB) Packers 1987-88 Johnson, Herman (G) Cardinals 2009 Bears 2010 Johnson, Herman (G) Darkers Johnson, Herman (G) Barlow 1987-88 Johnson, Herman (G) Cardinals 2009 Bears 2010 Johnson, Herman (G) Barlow Jones, Dunnie (P) Seahawks 2001-10 Jones, Bert (QB) Colts 1977-81 Rams 1982 Steelers 1992-91 <			
Jackson, Rusty (P) Backson, Rusty (P) Jackson, Steve (DB) Jackson, Steve (DB) Raiders 1977 Jackson, Tyson (DE) Chiefs 2009-11 James, Bradie (LB) Cowboys 2003-11 James, Garry (RB) James, Tory (CB) Bengals 2003-06 Bengals 2003-06 Bengals 2003-06 Jean Batiste, Garland (RB) Saints 1987 Jean-Francois, Ricky (DE) Jean-Francois, Ricky (DE) Johnson, Herman (G) Bears 2010 Johnson, Guinn (FB) Packers 2009-10 Broncos 2011 Joiner, Tim (LB) Oilers 1983-84 Broncos 1987 Jones, Bert (QB) Colts 1973-81 Rams 1982 Jones, Notor (RB) Oilers 1990-91 Broncos 1992 Steelers 1993-94 Chiefs 1994 Kavanaugh, Ken Sr. (E) Bears 2000-01 Jones, Victor (RB) Oilers 1994 Kavanaugh, Ken Sr. (E) Bears 1940-41, 1945-50 Kennison, Eddie (WR) Rams 1996-98, 2008 Saints 1999 Bears 2000 Broncos 2001 Chiefs 1994 Kinchen, Brian (TE) Dolphins 1988-90 Broncos 1992-2000 Patricts 2000 Patricts 2003 Kinchen, Todd (WR) Rams 1992-85 Broncos 1992-95 Rawens 1992-95 Rawen			
Bills 1978-79 Jackson, Steve (DB) Raiders 1977 Jackson, Tyson (DE) Chiefs 2009-11 James, Bradie (LB) Cowboys 2003-11 James, Garry (RB) Lions 1986-88 James, Tory (CB) Broncos 1996-99 Raiders 2000-02 Bengals 2003-06 Jean Francis, Ricky (DE) 49ers 2009-11 Jefferson, Norman (DB) Packers 1987-88 Johnson, Herman (G) Cardinals 2009 Johnson, Herman (G) Cardinals 2009 Johnson, Herman (G) Cardinals 2009 Johnson, Quinn (FB) Packers 2001-01 Johnson, Reguin (FB) Oilers 1983-84 Jones, Bert (QB) Coits 1973-81 Rams 2004 Dolphins 2005-06 Rams 2004 Dolphins 2005-06 Rams 2007-11 Jones, Victor (RB) Dilers 1990-91 Broncos 1992 Steelers 1993-94 <td>lackson, Rusty (P)</td> <td></td> <td></td>	lackson, Rusty (P)		
Jackson, Steve (DB) Raiders 1977 Jackson, Tyson (DE) Chiefs 2009-11 James, Baratie (LB) Cowboys 2003-11 James, Garry (RB) Lions 1986-88 James, Tory (CB) Broncos 1996-99 Raiders 2000-02 Bengals 2003-06 Jean Batiste, Garland (RB) Saints 1987 Jean-Francois, Ricky (DE) 4/9 ers 2009-11 Jeffreson, Norman (DB) Packers 1987-788 Johnson, Herman (G) Cardinals 2009 Bears 2010 Johnson, Ruinn (FB) Packers 1987-88 Johnson, Quinn (FB) Packers 2009-10 Broncos 2011 Joiner, Tim (LB) Oilers 1983-844 Broncos 1987 Jones, Bert (QB) Colts 1977-81 Rams 1982 Jones, Donnie (P) Seahawks 2004 Dolphins 2005-06 Rams 2007-11 Jones, Victor (RB) Oilers 1990-91 Broncos 1992 Steelers 1993-94 K Kavanaugh, Ken Sr. (E) Bears 1940-41, 1945-50 Kennison, Eddie (WR) Rams 1996-98, 2008 Saints 1999 Bears 2000 Broncos 2001 Chiefs 2001-07 Kinchen, Brian (TE) Dolphins 1988-90 Browns 1991-95 Rawens 1995-98 Panthers 1995-295 Broncos 1996 Falcons 1997-98	sasaon, naocy (L)		
Jackson, Tyson (DE) Chiefs 2009-11 James, Bradie (LB) Cowboys 2003-11 James, Bradie (LB) Cowboys 2003-11 James, Sarry (RB) Lions 1986-88 James, Tory (CB) Broncos 1996-99 Raiders 2000-02 Bengals 2003-06 Jean Batiste, Garland (RB) Saints 1987 Jean-Francois, Ricky (DE) 49ere 2009-11 Jefferson, Norman (DB) Packers 1987-88 Johnson, Herman (G) Cardinals 2009 Johnson, Quinn (FB) Packers 2010-1 Johnson, Quinn (FB) Packers 2009-10 Broncos 2011 Joiner, Tim (LB) Dilers 1983-84 Broncos 1987 Jones, Bert (QB) Colts 1973-81 Rams 1982 Jones, Donnie (P) Seahawks 2004 Dolphins 2005-06 Rams 2007-11 Jones, Reggie (WR) Chargers 2000-01 Johnson, Eddie (WR) Rams 1990-91 Broncos 1992 Steelers 1993-94 Chiefs 1994 K Kavanaugh, Ken Sr. (E) Bears 1940-41, 1945-50 Kennison, Eddie (WR) Rams 1996-98, 2008 Saints 1999 Bears 2000 Broncos 2001 Chiefs 1994 K Kinchen, Brian (TE) Dolphins 1988-90 Browns 1991-95 Rawens 1996-98 Panthers 1999-2000 Patricts 2003 Kinchen, Todd (WR) Rams 1992-85 Broncos 1992 Steelers 1993-94 Chiefs 1994-2000 Patricts 2003 Kinchen, Todd (WR) Rams 1992-95 Broncos 1992-95 Rawens 1995-98 Panthers 1997-98	lackson, Steve (DB)		
James, Bradie (LB) Cowboys 2003-11 James, Garry (RB) Lions 1986-88 James, Tory (CB) Broncos 1996-99 Raiders 2000-02 Bengals Jean Batiste, Garland (RB) Saints 1987 Jean Francois, Ricky (DE) 49ers 2009-11 Jean-Francois, Ricky (DE) 49ers 2009-11 Jefferson, Norman (DB) Packers 1987-88 Johnson, Herman (G) Cardinals 2009 Benson 2010 Johnson, Herman (G) Cardinals Jones, Quinn (FB) Packers 2010 Johnson, Herman (G) Jones, Tim (LB) Oliers 1983-84 Broncos 1987 Jones, Bert (QB) Coits 1973-61 Rams 1982 Jones, Donnie (P) Seahawks 2004 Dolphins 2005-06 Rams 1980-91 Broncos 1992 Steelers 1992-93 Steelers 1992-93 Jones, Victor (RB) Oliers 1992-94 Chiefs 1994 Saints			
James, Garry (RB) Lions 1986-88 James, Tory (CB) Broncos 1996-99 Raiders 2000-02 Bengals 2003-06 Jean Batiste, Garland (RB) Saints 1987 Jean-Francois, Ricky (DE) 49ers 2009-11 Jefferson, Norman (DB) Packers 1987-88 Johnson, Herman (G) Cardinals 2009 Bears 2010 Johnson, Quinn (FB) Packers 2009-10 Broncos 2011 Joiner, Tim (LB) Oilers 1983-84 Broncos 2011 Joines, Bert (QB) Colts 1973-81 Rams 1982 Jones, Dentie (P) Seahawks 2004 Dolphins 2005-06 Rams 2007-11 Jones, Reggie (WR) Chargers 2000-01 Jones, Victor (RB) 0ilers 1990-91 Broncos 1992 Steelers 1993-94 Kavanaugh, Ken Sr. (E) Bears 1940-41, 1945-50 Kennison, Eddie (WR) Rams 1996-98, 2008 Saints 1999 Bears 2000 Broncos 2001 Chiefs 2001-07 Kinchen, Brian (TE) Dolphins 1988-80 Browns 1991-95 Ravens 1995-08 Paches 2000 Patriots 2003 Kinchen, Todd (WR) Rams 1992-95 Broncos 1996 Falcons 1997-98			2003-11
James, Tory (CB) Broncos 1996-99 Raiders 2000-02 Bengales 2003-06 Jean Batiste, Garland (RB) Saints 1987 Jean Francois, Ricky (DE) 49ers 2009-11 Jeffreson, Norman (DB) Packers 1987-88 Johnson, Herman (G) Bears 2010 Johnson, Quinn (FB) Packers 2009-10 Broncos 2011 Johnson, Herman (G) Bears Jones, Bert (QB) Colts 1973-81 Rams Jones, Bert (QB) Colts 1973-81 Rams 1982 Jones, Donnie (P) Seahawks 2005-06 Rams 2007-11 Jones, Reggie (WR) Chargers 2005-06 Rams 2005-06 Rams 1990-91 Broncos 1992 Steelers 1993-94 Jones, Victor (RB) Oillers 1992 Steelers 1993-94 Kavanaugh, Ken Sr. (E) Bears 1904 Saints 1999 Bears 2000 Broncos 1994			
Raiders Bengals2000-02 BengalsJean Batiste, Garland (RB)Saints1987Jean-Francois, Ricky (DE)49ers2009-11Jefferson, Norman (DB)Packers1987-88Johnson, Herman (G)Cardinals2009Johnson, Herman (G)Bears2010Johnson, Herman (G)Bears2010Johnson, Herman (G)Cardinals2009Johnson, Herman (G)Bears2011Jones, Outinn (FB)Packers2009-10Broncos19871983-84Broncos19871983-84Jones, Bert (QB)Colts1973-81Colts1973-81882Jones, Bert (QB)Colts1973-81Jones, Bert (QB)Colts2005-06Rams1982Jones, Kictor (RB)Oilers1990-91Broncos1992SteelersJones, Victor (RB)Oilers1992-93KKavanaugh, Ken Sr. (E)Bears1940-41, 1945-50Kennison, Eddie (WR)Rams1996-98, 2008Saints1999Bears2001-07Kinchen, Brian (TE)Dolphins1998-90Browns1991-95Ravens1992-95Ravens1999-2000Patricts2003Kinchen, Todd (WR)Rams1992-95Kinchen, Todd (WR)Rams1992-95Falcons1997-981996Falcons1997-98		Broncos	1996-99
Jean Batiste, Garland (RB) Saints 1987 Jean-Francois, Ricky (DE) 49ers 2009-11 Jefferson, Norman (DB) Packers 1987-88 Johnson, Herman (G) Cardinals 2009 Johnson, Quinn (FB) Packers 2009-10 Johnson, Quinn (FB) Packers 2009-10 Jones, Quinn (FB) Packers 2009-10 Jones, Reggie (UR) Oliers 1983-84 Broncos 2011 Jones, Bert (QB) Jones, Bert (QB) Colts 1973-81 Rams 1982 Jones, Bert (QB) Colts Jones, Donnie (P) Seahawks 2005-06 Rams 2005-06 Rams Jones, Victor (RB) Oliers 1990-91 Broncos 1992 Steelers 1993-94 K Kavanaugh, Ken Sr. (E) Bears 1940-41, 1945-50 Kennison, Eddie (WR) Rams 1996-98, 2008 Saints Saints 1999 Bears 2001-07 Kinchen, Brian (TE) Dolphins	-		2000-02
Jean-Francois, Ricky (DE) 49ers 2009-11 Jefferson, Norman (DB) Packers 1987-88 Johnson, Herman (G) Cardinals 2009 Bears 2010 Johnson, Herman (G) Broncos 2011 Joiner, Tim (LB) Packers 2009-10 Broncos 1987 Jones, Bert (QB) Colts 1973-81 Rams 1982 Jones, Donnie (P) Seahawks 2004 Dolphins 2005-06 Rams 2007-11 Jones, Reggie (WR) Chargers 2000-01 Jones, Victor (RB) Oilers 1990-91 Broncos 1992 Steelers 1993-94 Chiefs 1994 Kavanaugh, Ken Sr. (E) Bears 1940-41, 1945-50 Kennison, Eddie (WR) Rams 1996-98, 2000 Broncos 2001 Chiefs 2000 Broncos 2001 Chiefs 1999 Bears 2000 Broncos 2001 Chiefs 1999-91 Broncos 2001 Chiefs 1999 Bears 2000 Broncos 2001 Chiefs 1999 Bears 2000 Broncos 2001 Chiefs 1999-95 Ravens 1999-500 Patriots 2003 Kinchen, Todd (WR) Rams 1992-95 Rams 1992-95 Broncos 1992-95 Broncos 1992-95 Rams 1992-95 Rams 1992-95 Rams 1992-95 Rams 1992-95 Rams 1992-95 Broncos 1996 Falcons 1997-98		Bengals	2003-06
Jefferson, Norman (DB) Packers 1987-88 Johnson, Herman (G) Cardinals 2009 Jahnson, Herman (G) Bears 2010 Johnson, Quinn (FB) Packers 2009-10 Broncos 2011 Johnson, Quinn (FB) Packers 2009-10 Joiner, Tim (LB) Oilers 1983-84 Broncos 1987 Jones, Bert (QB) Colts 1973-81 Rams 1982 Jones, Bert (QB) Colts 1973-81 Rams 1982 Jones, Donnie (P) Seahawks 2004 Dolphins 2005-06 Rams 2007-11 Jones, Victor (RB) Oilers 1990-91 Jones, Victor (RB) Oilers 1990-91 Broncos 1992 Steelers 1993-94 Chiefs 1994-41 Seahawks Kavanaugh, Ken Sr. (E) Bears 1940-41, 1945-50 Seants 1999-98 Kavanaugh, Ken Sr. (E) Bears 1999-98 Bears 2000 Broncos 2001 Kennison, Eddie (WR) Rams <td>Jean Batiste, Garland (RB)</td> <td>Saints</td> <td>1987</td>	Jean Batiste, Garland (RB)	Saints	1987
Johnson, Herman (G) Cardinals 2009 Bears 2010 Johnson, Quinn (FB) Packers 2009-10 Broncos 2011 Joiner, Tim (LB) 0ilers 1983-84 Broncos 1987 Jones, Bert (QB) Colts 1973-81 Rams 1982 Jones, Bert (QB) Colts 1973-81 Jones, Donnie (P) Seahawks 2004 Dolphins 2005-06 Rams Rams 2007-11 Jones, Victor (RB) 0ilers Jones, Victor (RB) 0ilers 1992-91 Broncos Broncos 1992 Steelers 1993-94 Kavanaugh, Ken Sr. (E) Bears 1994-94 Kavanaugh, Ken Sr. (E) Bears 1994 Kavanaugh, Ken Sr. (E) Bears 1994-94 Kinehen, Eddie (WR) Rams 1995-98 Bears 2000 Broncos 2001 Broncos 2001 Chiefs 2001-07 Kinchen, Brian (TE) <td< td=""><td>Jean-Francois, Ricky (DE)</td><td>49ers</td><td>2009-11</td></td<>	Jean-Francois, Ricky (DE)	49ers	2009-11
Bears 2010 Johnson, Quinn (FB) Packers 2009-10 Broncos 2011 Joiner, Tim (LB) Oilers 1983-84 Broncos 1987 Jones, Bert (QB) Colts 1973-81 Rams 1982 Jones, Bert (QB) Colts Jones, Bert (QB) Colts 2004 Dolphins Jones, Donnie (P) Seahawks 2000-01 Jones, Reggie (WR) Chargers 2000-01 Jones, Victor (RB) Oilers 1990-91 Broncos 1992 Steelers 1993-94 Chiefs 1994 Kavanaugh, Ken Sr. (E) Bears 1940-41, 1945-50 Kennison, Eddie (WR) Rams 1996-98, 2008 Saints 1999 Bears 2001 Chiefs 2001-07 Chiefs 2001-07 Kinchen, Brian (TE) Dolphins 1988-90 Browns 1991-95 Ravens 1999-2000 Pathers 1999-200 Pathers 1992-205 Ravens 1992-205 </td <td></td> <td></td> <td></td>			
Johnson, Quinn (FB) Packers 2009-10 Broncos 2011 Joiner, Tim (LB) Oilers 1983-84 Jones, Bert (QB) Colts 1973-81 Rams 1982 1973-81 Rams 1982 2004 Dolphins 2005-06 Rams Jones, Donnie (P) Seahawks 2004 Dolphins 2005-06 Rams Jones, Reggie (WR) Chargers 2000-01 Jones, Victor (RB) Dilers 1990-91 Broncos 1992 Steelers 1993-94 K Chiefs 1994 K Kavanaugh, Ken Sr. (E) Bears 1940-41, 1945-50 Kennison, Eddie (WR) Rams 1996-98, 2008 Saints 1999 Bears 2000 Broncos 2001 Chiefs 2001-07 Kinchen, Brian (TE) Dolphins 1988-90 Browns 1991-95 Ravens 1999-2000 Patriots 2003 Rames 1992-9200 <	Johnson, Herman (G)	Cardinals	2009
Broncos 2011 Jainer, Tim (LB) Oilers 1983-84 Broncos 1987 Jones, Bert (QB) Colts 1973-81 Rams 1982 Jones, Donnie (P) Seahawks 2004 Dolphins 2005-06 Rams 2007-11 Jones, Reggie (WR) Chargers 2000-01 Jones, Victor (RB) Oilers 1990-91 Broncos 1992 Steelers 1993-94 Kavanaugh, Ken Sr. (E) Bears 1994-41, 1945-50 Kannison, Eddie (WR) Rams 1995-98, 2008 Bears 2000 Broncos 2001 Broncos 1994 Ears 2000 Kinchen, Brian (TE) Dolphins 1988-90 Bears 2000 Browns 1991-95 Ravens 1999-92000 Patriots 2003 Kinchen, Todd (WR) Rams 1999-92000 Patriots 2003 Kinchen, Todd (WR) Rams 1992-95			
Joiner, Tim (LB) Oilers 1983-84 Broncos 1987 Jones, Bert (QB) Colts 1973-81 Rams 1982 Jones, Donnie (P) Seahawks 2005-06 Rams 2005-06 Rams 2007-11 Jones, Reggie (WR) Chargers 2000-01 Jones, Victor (RB) Oilers 1992-91 Broncos 1992 Steelers 1993-94 Chiefs 1994 Chiefs 1994 Kavanaugh, Ken Sr. (E) Bears 1940-41, 1945-50 Kennison, Eddie (WR) Rams 1996-98, 2008 Saints 1999 Bears 2000 Broncos 2001 Chiefs 2001 Chiefs 2001 Chiefs 2001 Kinchen, Brian (TE) Dolphins 1988-90 Browns 1991-95 Ravens 1999-2000 Patriots 2003 Rincher, 1992-200 Patriots 2003 Kinchen, Todd (WR) Rams 1992-95 Broncos	Johnson, Quinn (FB)		
Broncos 1987 Jones, Bert (QB) Colts 1973-81 Rams 1982 Jones, Donnie (P) Seahawks 2004 Dolphins 2005-06 Rams 2007-11 Jones, Reggie (WR) Chargers 2007-01 Jones, Victor (RB) Oilers 1990-91 Broncos 1992 Steelers Steelers 1993-94 Chiefs Kavanaugh, Ken Sr. (E) Bears 1940-41, 1945-50 Kennison, Eddie (WR) Rams 1999-98 Bears 2000 00 Broncos 2001 07 Kinchen, Brian (TE) Dolphins 1999-98 Browns 1991-95 Ravens Ravens 1996-98 Partiots Partiots 2003 Partiots Kinchen, Todd (WR) Rams 1992-95 Fancos 1992-95 Fancos			
Jones, Bert (QB) Coits 1973-81 Rams Jones, Donnie (P) Seehawks 2004 Dolphins 2005-06 Rams 2007-11 Jones, Reggie (WR) Chargers 200-01 Jones, Victor (RB) Oliers 1990-91 Broncos 1992 Steelers 1993-94 K Kavanaugh, Ken Sr. (E) Bears 1940-41, 1945-50 Kennison, Eddie (WR) Rams 1996-58, 2008 Saints 1999-98 Bears 2000 Broncos 2001 Chiefs 2001 Kinchen, Eddie (WR) Rams 1996-58, 2008 Saints 1999-98 Bears 2000 Broncos 2001 Chiefs 2001-07 Kinchen, Brian (TE) Dolphins 1988-90 Browns 1991-95 Ravens 1999-2000 Partnetrs 1999-2000 Partnetrs 1999-2000 Partnetrs 1992-205 Roncos 1996 Falcons 1997-98 Eddie Group (Steelers)	Joiner, Tim (LBJ		
Rams 1982 Jones, Donnie (P) Seahawks 2004 Dolphinis 2005-06 Rams 2007-11 Jones, Reggie (WR) Chargers 2000-01 Jones, Victor (RB) Oilers 1990-91 Broncos 1992 Steelers 1993-94 Kavanaugh, Ken Sr. (E) Bears 1940-41, 1945-50 Kennison, Eddie (WR) Rams 1996-98, 2008 Saints 1999 Bears 2001 Broncos 2001 Chiefs 2001 Broncos 2001 Broncos 2001 Kinchen, Brian (TE) Dolphins 1988-90 Browns 1991-95 Ravens 1992-9200 Patriots 2003 Rincher, 1992-920 Patriots 2003 Rams 1992-95 Broncos 1992-93 Ravens 1992-920 Patriots 2003 Rams 1992-95 Ravens 1992-925 Broncos 1992-95 Broncos 1996-98 Patriots 2	L D (0D)		
Jones, Donnie (P) Seahawks 2004 Dolphins 2005-06 Rams 2007-11 Jones, Reggie (WR) Chargers 2000-01 Jones, Victor (RB) Oilers 1990-91 Broncos 1992 Steelers 1993-94 Kavanaugh, Ken Sr. (E) Bears 1990-49 Kavanaugh, Ken Sr. (E) Bears 1990-98, 2008 Saints 1999 Bears 2000 Broncos 2001 07 Bears 2000 Kennison, Eddie (WR) Rams 1996-98, 2008 Saints 1999 Bears 2000 Broncos 2001 Broncos 2001 Kinchen, Brian (TE) Dolphins 1989-90 Browns 1991-95 Ravens 1999-200 Partiots 2003 Rams 1992-900 Partiots 2003 Kinchen, Todd (WR) Rams 1992-95 Broncos 1996-98 Falcons 1997-98 1996-98 1996-98 1996-98	Jones, Bert (QB)		
Dolphins 2005-06 Rams 2007-11 Jones, Reggie (WR) Chargers 2000-01 Jones, Victor (RB) Dilers 1990-91 Broncos 1992 Steelers 1993-94 Chiefs 1994 Kavanaugh, Ken Sr. (E) Bears 1940-41, 1945-50 Kavanaugh, Ken Sr. (E) Bears 1996-98, 2008 Saints 1999-98 Bears 2000 Broncos 2001 Chiefs 2001 Kinchen, Eddie (WR) Rams 1996-98, 2008 Saints 1999-98 Bears 2000 Broncos 2001 Chiefs 2001-07 Kinchen, Brian (TE) Dolphins 1988-90 Browns 1991-95 Ravens 1995-2000 Patriots 2003 Kinchen, Todd (WR) Rams 1992-2000 Patriots 2003 Kinchen, Todd (WR) Rams 1992-95 Broncos 1996-98 Falcons 1997-98 Falcons 1997-98 Falcons 1997-98 Falcons 1997-98 Falcons 1997-98 Falcons 1997-98 <	lance Dennie (D)		
Rams 2007-11 Jones, Reggie (WR) Chargers 2000-01 Jones, Victor (RB) Oilers 1990-91 Broncos 1992 Steelers 1993-94 Chiefs 1994 Chiefs 1994 K Rams 1996-98, 2008 Saints 1996-98, 2008 Saints 1999-98 Bears 2000 Broncos 2001 Chiefs 2094 Chiefs 2001 Chiefs 2001 Chiefs 2001 Chiefs 2001 Chiefs 2001 Chiefs 2001 Chiefs 2001-07 Kinchen, Brian (TE) Dolphins 1988-90 Barowns 1991-95 Ravens 1992-95 Ravens 1992-95 Ravens 1992-9200 Partners 1992-200 Partners 1992-200 Partners 1992-295 Broncos 1996 Falcons 1997-98 Falcons 1997-98	Jones, Donnie (PJ		
Jones, Reggie (WR) Chargers 2000-01 Jones, Victor (RB) Dilers 1990-91 Broncos 1992 Steelers 1993-94 Chiefs 1994 Kevanaugh, Ken Sr. (E) Bears 1940-41, 1945-50 Kavanaugh, Ken Sr. (E) Bears 1940-41, 1945-50 Saints 1999 Bears 1940-41, 1945-50 Saints 1999 Bears 2000 Kennison, Eddie (WR) Rams 1996-98, 2008 Saints 1999 Bears 2001 Chiefs 2001-07 Chiefs 2001-07 Kinchen, Brian (TE) Dolphins 1989-90 Browns 1991-95 Ravens 1999-92000 Patriots 2003 Kinchen, Todd (WR) Rams 1992-95 Broncos 1996-96 Broncos 1996-96 Falcons 1997-98 Steelers 1992-95 Steelers St			
Jones, Victor (RB) Oilers 1990-91 Broncos 1992 Steelers 1993-34 Chiefs 1994 K Kavanaugh, Ken Sr. (E) Bears 1940-41, 1945-50 Kennison, Eddie (WR) Rams 1996-98, 2008 Saints 1999 Bears 2000 Broncos 2001 Offers 2001 Kinchen, Brian (TE) Dolphins 1989-90 Browns 1991-95 Ravens 1991-95 Ravens 1999-2000 Partiots 2003 Kinchen, Todd (WR) Rams 1992-95 Broncos 1996-96 Falcons 1997-98	Ionec Reggie (WR)		
Broncos 1992 Steelers 1993-94 Chiefs 1994 K Kavanaugh, Ken Sr. (E) Bears 1940-41, 1945-50 Kennison, Eddie (WR) Rams 1996-98, 2008 Saints 1999 Bears 2000 Broncos 2001 Chiefs 2001-07 Kinchen, Brian (TE) Dolphins 1988-90 Browns 1991-95 Ravens 1991-95 Ravens 1995-98 Panthers 1999-2000 Patriots 2003 Kinchen, Todd (WR) Rams 1992-95 Broncos 1996 Falcons 1997-98			
Steelers Chiefs 1993-94 1994 K 1994 Kavanaugh, Ken Sr. (E) Bears 1940-41, 1945-50 Kennison, Eddie (WR) Rams 1996-98, 2008 Saints 1999 Bears 2000 Broncos 2001 Chiefs 2001-07 Kinchen, Brian (TE) Dolphins 1989-90 Browns 1991-95 Ravens 1999-2000 Patriots 2003 Kinchen, Todd (WR) Rams 1992-95 Broncos 1996 Falcons 1997-98	551150, Motor (ILD)		
Chiefs 1994 Kavanaugh, Ken Sr. (E) Bears 1996-98, 2008 Kennison, Eddie (WR) Rams 1999-98, 2000 Bears 2000 Broncos Broncos 2001 Chiefs Chiefs 2001-07 Browns Kinchen, Brian (TE) Dolphins 1988-90 Browns 1991-95 Ravens Ravens 1999-2000 Patriots Patriots 2003 Kinchen, Todd (WR) Rams 1992-95 Broncos Broncos 1996 Falcons Broncos 1996 Falcons			
Kavanaugh, Ken Sr. (E) Bears 1940-41, 1945-50 Kennison, Eddie (WR) Rams 1996-98, 2008 Saints 1999 Bears 2000 Broncos 2001 Chiefs 2001-07 Kinchen, Brian (TE) Dolphins 1988-90 Browns 1991-95 Ravens 1996-2000 Patriots 2003 Kinchen, Todd (WR) Rams 1992-255 Broncos 1996-98 Patriots 1996-98 Falcons 1997-98			
Kavanaugh, Ken Sr. (E) Bears 1940-41, 1945-50 Kennison, Eddie (WR) Rams 1996-98, 2008 Saints 1999 Bears 2000 Broncos 2001 Chiefs 2001-07 Kinchen, Brian (TE) Dolphins 1988-90 Browns 1991-95 Ravens 1999-200 Patriots 2003 Kinchen, Todd (WR) Rams 1992-295 Broncos 1996 Falcons 1997-98		0	
Kavanaugh, Ken Sr. (E) Bears 1940-41, 1945-50 Kennison, Eddie (WR) Rams 1996-98, 2008 Saints 1999 Bears 2000 Broncos 2001 Chiefs 2001-07 Kinchen, Brian (TE) Dolphins 1988-90 Browns 1991-95 Ravens 1999-200 Patriots 2003 Kinchen, Todd (WR) Rams 1992-295 Broncos 1996 Falcons 1997-98	V		
Kennison, Eddie (WR) Rams 1996-98, 2008 Saints 1999 Bears 2000 Broncos 2001 Chiefs 2001-07 Kinchen, Brian (TE) Dolphins Dolphins 1998-90 Browns 1991-95 Ravens 1996-98 Panthers 1999-2000 Patriots 2003 Kinchen, Todd (WR) Rams 1992-95 Broncos 1996-96 Francos 1992-785	••		10/00 //1 10/07 77
Saints 1999 Bears 2000 Broncos 2001 Chiefs 2001-07 Kinchen, Brian (TE) Dolphins 1988-90 Browns 1991-95 Ravens 1996-98 Partiots 2003 Kinchen, Todd (WR) Rams 1992-95 Broncos 1996 Falcons 1997-98			
Bears 2000 Broncos 2001 Chiefs 2001-07 Kinchen, Brian (TE) Dolphins 1988-90 Browns 1991-95 Ravens 1996-98 Partiots 2003 Kinchen, Todd (WR) Rams 1992-95 Broncos 1996 Falcons 1997-98	kennison, Eddie (WRJ		
Broncos 2001 Chiefs 2001-07 Kinchen, Brian (TE) Dolphins 1989-90 Browns 1991-95 Ravens 1996-98 Panthers 1999-92000 Patritos 2003 Kinchen, Todd (WR) Rams 1992-95 Broncos 1996 Falcons 1997-98			
Chiefs 2001-07 Kinchen, Brian (TE) Dolphins 1988-90 Browns 1991-95 Ravens 1996-98 Panthers 1999-2000 Patriots 2003 Kinchen, Todd (WR) Rams 1996-95 Broncos 1996 Falcons 1997-98			
Kinchen, Brian (TE) Dolphins 1988-90 Browns 1991-95 Ravens 1996-98 Panthers 1999-2000 Patriots 2003 Kinchen, Todd (WR) Rams 1992-95 Broncos 1996 Falcons 1997-98			
Browns 1991-95 Ravens 1996-98 Panthers 1999-2000 Patriots 2003 Kinchen, Todd (WR) Rams 1992-295 Broncos 1996 Falcons 1997-98	Kinghan Brian (TF)		
Ravens 1996-98 Panthers 1999-2000 Patriots 2003 Kinchen, Todd (WR) Rams 1992-95 Broncos 1996 Falcons 1997-98	MINGHEN, DHAN (TEJ		
Panthers 1999-2000 Patriots 2003 Kinchen, Todd (WR) Rams 1992-95 Broncos 1996 Falcons 1997-98			
Patriots 2003 Kinchen, Todd (WR) Rams 1992-95 Broncos 1996 Falcons 1997-98			
Kinchen, Todd (WR) Rams 1992-95 Broncos 1996 Falcons 1997-98		ranchoro	
Broncos 1996 Falcons 1997-98	Kinchen Todd (WR)		
Falcons 1997-98	Kinonoli, Ibuu (Wit)		
	Konz. Ken (DB)	raioono	
	-,		

Tigers in the NFL HISTORY





Former LSU great Y.A. Tittle is a member of the Pro Football Hall of Fame.

L

LaFell, Brandon (WR)	Panthers	2010-11
LaFleur, David (TE)	Cowboys	1997-2000
LaFleur, Greg (TE)	Cardinals	1981-85
	Colts	1986
Landry, LaRon (S)	Redskins	2007-11
Lang, Gene (RB)	Broncos	1984-87
	Falcons	1988-90
Lavalais, Chad (DT)	Falcons	2004-05
LeBlanc, Clarence (S)	Giants	2003
Lee, Buddy (QB)	Bears	1971
Leggett, Earl (T)	Bears	1957-65
	Rams	1966
	Saints	1967
LeJeune, Norman (DB)	Dolphins	2005-06
Levingston, Lazarius	Seahawks	2011
Livings, Nate (G)	Bengals	2008-11

Μ

Malancon, Rydell (LB)	Falcons	1984
	Packers	1987
Marshall, Anthony (DB)	Bears	1994-97
	Eagles	1998
Marshall, Leonard (DE)	Giants	1983-92
	Jets	1993
	Redskins	1994
Martin, Eric (WR)	Saints	1985-93
	Chiefs	1994
Martin, Sammy (WR)	Patriots	1988-91
	Colts	1991
Masters, Billy (TE)	Bills	1967-69
	Broncos	1970-74
	Chiefs	1975-76
Mauck, Matt (QB)	Broncos	2004
	Titans	2005-06
Mawae, Kevin (G-C)	Seahawks	1995-97
	Jets	1998-2005
	Titans	2006-09
May, Bill (B)	Cardinals	1937-38
Mayes, Adrian (DB)	Cardinals	2004-05
Mayes, Mike (CB)	Saints	1989
	Jets	1990
	Vikings	1991
McClure, Todd (C)	Falcons	2000-11
McCormick, Dave (T)	49ers	1966
	Saints	1967-68
McCray, Danny (S)	Cowboys	2010-11
McDaniel, Orlando (WR)	Broncos	1982
McFarland, Anthony (DT)	Buccaneers	1999-2005
	Colts	2006-07
Mealey, Rondell (RB)	Packers	2001-02
Miller, Arnold (DE)	Browns	1999-2000
Miller, Blake (C)	Lions	1992
Miller, Fred (DT)	Colts	1963-72
Miller, Nate (G)	Falcons	1997
Miller, Paul (DE)	Rams	1954-57
	Chiefs	1960-61
	Chargers	1962
Mixon, Kenny (DE)	Dolphins	1998-2001
	Vikings	2002-04
Montgomery, Bill (B)	Cardinals	1946
Moreau, Doug (TE)	Dolphins	1966-69
Morgan, Mike (LB)	Eagles	1964-67
	Redskins	1968
	Saints	1969-70
Myles, Jesse (RB)	Broncos	1983-84
Ν		
Neal, Ed (G)	Bears	1951
Neck, Tommy (HB)	Bears	1962-63
Nevis, Drake (DT)	Colts	2011
Niswanger, Rudy (C)	Chiefs	2006-10
Northern, Gabe (DE)	Bills	1996-99
	Vikinge	2000

Bills Vikings Falcons

Chiefs

Norwood, Ralph (T)

Nunnery, R.B. (DT)

1996-99 2000

1989

1960

Taylor, Curtis (S)

49ers

2009-10

0		
Oliver, Melvin (DE)	49ers	2006
-		
P		2021 25
Peterman, Stephen (G)	Cowboys Lions	2004-05 2006-11
Peterson, Patrick (CB/RS)	Cardinals	2011
Porter, Tracy (WR)	Lions	1981-82
Price, Marcus (T)	Colts Chargers	1983-84 1997-99
	Saints	2000-01
	Bills	2002-04
Prude, Ronnie (DB)	Cowboys Ravens	2005 2006-07
Prudhomme, Remi (C-G)	Bills	1966-67, 1972
	Chiefs	1968-69
	Saints	1971-72
Π		
Quinn, Marcus (DB)	Buccaneers	1987
R		
Rabb, Warren (QB)	Lions	1960
Dandall Maraua (LD)	Bills	1961-62
Randall, Marcus (LB) Ray, Eddie (RB-P)	Titans Patriots	2005 1970
3 .	Chargers	1971
	Falcons	1972-74
Raymond, Corey (S)	Bills Giants	1976 1992-94
	Lions	1995-97
Reed, Joe (B)	Cardinals	1937, 1939
Reed, Josh (WR) Rehage, Steve (S)	Bills Giants	2002-09 1987
Reid, Joe (LB)	Rams	1951
Reynolds, M.C. (QB)	Cardinals	1958-59
	Redskins Bills	1960 1961
	Raiders	1962
Rice, George (DT)	Oilers	1966-69
Richards, Bobby (DE)	Eagles Falcons	1962-65 1966-67
Richey, Wade (PK)	49ers	1998-2000
	Chargers	2001-02
Ridley, Stevan (RB)	Ravens Patriots	2003-04 2011
Riley, Perry (LB)	Redskins	2010-11
Risher, Alan (QB)	Buccaneers	1985
Robinson, Johnny (S)	Packers Chiefs	1987 1960-71
Robiskie, Terry (RB)	Raiders	1977-79
Rogers, Steve (RB)	Dolphins Saints	1980-81 1975
nogera, aceve (no)	Jets	1976
Roman, Mark (DB)	Bengals	2000-03
	Packers 49ers	2004-05 2006-09
Royal, Robert (TE)	Redskins	2003-05
	Bills	2006-08
Rukas, Justin (T)	Browns Brooklyn Dodge	2009-10 ars 1936
Russell, JaMarcus (QB)	Raiders	2007-09
_		
S		
Sandifer, Dan (B)	Redskins	1948-49
	Lions 49ers	1950 1950
	Eagles	1950-51
	Packers	1952-53
Savoie, Nicky (TE)	Cardinals Saints	1953 1997
Schroll, Charles (B)	Lions	1950
0 ··· M · · · (TE)	Packers	1951
Scott, Malcolm (TE)	Giants Saints	1983 1987
Sheppard, Kelvin	Bills	2011
Shurtz, Hubert (T)	Steelers	1948
Smith, Lance (G)	Cardinals Giants	1985-93 1994-96
Smoot, Raymond (G)	Chargers	1993
Spears, Marcus (DE)	Cowboys	2005-11 2008-11
Steltz, Craig (S)		2009-01
	Bears	
Stovall, Jerry (DB) Sutton, Mike (DL)		1963-71 1998
Stovall, Jerry (DB)	Bears Cardinals Oilers Bills	1963-71 1998 1963-65
Stovall, Jerry (DB) Sutton, Mike (DL)	Bears Cardinals Oilers	1963-71 1998
Stovall, Jerry (DB) Sutton, Mike (DL) Sykes, Gene (DB)	Bears Cardinals Oilers Bills	1963-71 1998 1963-65
Stovall, Jerry (DB) Sutton, Mike (DL) Sykes, Gene (DB)	Bears Cardinals Oilers Bills Broncos	1963-71 1998 1963-65 1967
Stovall, Jerry (DB) Sutton, Mike (DL) Sykes, Gene (DB)	Bears Cardinals Oilers Bills	1963-71 1998 1963-65
Stovall, Jerry (DB) Sutton, Mike (DL) Sykes, Gene (DB)	Bears Cardinals Oilers Bills Broncos Steelers	1963-71 1998 1963-65 1967 1952-53, 1956-63

*Taylor, Jim (FB)	Packers Saints	1958-66 1967
Teal, Willie (CB)	Vikings	1980-86
	Raiders	1987
Thomas, Henry (DT)	Vikings	1987-94
	Lions	1995-96
	Patriots	1997-2000
Tinsley, Gaynell (E)	Cardinals	1937-38, 1940
Tinsley, Jess (T)	Cardinals	1929-33
*Tittle, Y.A. (QB)	Colts	1950
	49ers	1951-60
	Giants	1961-64
Toefield, LaBrandon (RB)	Jaguars	2003-07
Torrance, Jack (T)	Bears	1939-40
Toth, Zollie (RB)	New York Yanke	
T D'II (TE)	Colts	1953-54
Truax, Billy (TE)	Rams	1964-70 1971-73
	Cowboys	19/1-/3
V		
Van Buren, Ebert (RB)	Eagles	1951-53
*Van Buren, Steve (RB)	Eagles	1944-51
	Ū	
W		
	01 /70	1007 0000
Walker, Denard (CB)	Oilers/Titans	1997-2000
	Broncos	2000-02
	Vikings	2003-04
W. L	Raiders	2005
Webster, Corey (CB)	Giants	2005-11
Wesley, Joe (LB)	49ers	1999-2001
White, James (DE)	Browns	1985
White, Lyman (LB)	Falcons	1981-82
Whitlatch, Blake (LB)	Jets	1978
Whitworth, Andrew (OT)	Bengals	2006-11
Wiley, Chuck (DT)	Panthers	1999
	Falcons	2000-01
	Vikings	2002-04
Wilkerson, Ben (C)	Bengals	2005-06
	Falcons	2007-08
Williams, Chris (CB)	Bills	1981-83
Williams, Harvey (RB)	Chiefs	1991-93
	Raiders	1994-98
Williams, Keiland (RB)	Redskins	2010
	Lions	2011
Williams, Kyle (DT)	Bills	2006-11
Williams, Louis (OL)	Panthers	2001-02
Williams, Mike (CB)	Chargers	1975-82
	Rams	1983
Williams, Willie (T)	Cardinals	1991
	Saints	1994
Wilson, Karl (DE)	Chargers	1987-88
	Cardinals	1989
	Dolphins	1990, 1993
	Rams	1991
	Jets	1992-93
	49ers	1993
	Buccaneers	1994
	Bills	1995
Wilson, Sheddrick (WR)	Oilers	1996
Wimberly, Abner (E)	Packers	1950-52
Winey, Brandon (T)	Broncos	2001
	Redskins	2003
	Giants	2004
Winston, Roy "Moonie" (LB)	Vikings	1962-76
Woodley, David (QB)	Dolphins	1980-83
	Steelers	1984-85
Woods, Al	Steelers	2011
Wroten, Claude (DT)	Rams	2006-07
Y		
-	2	1005.00
Young, Rodney (DB)	Giants	1995-98
Youngblood, George (S)	Bears	1969
7		
-	Vilian	1071 79
Z Zaunbrecher, Godfrey (C) Zinger, Keith (TE)	Vikings Falcons	1971-73 2009

Compiled by Sheldon Mickles, Baton Rouge Advocate (Source: NFL media guides and NFL.com)

Tigers in the AAFC All-American Football Conference Cason, Jim (HB) - San Francisco 49ers, 1948-49 Kingery, Wayne (B) - Baltimore Colts, 1949 Land, Fred (T) - San Francisco 49ers, 1948 Tittle, Y.A. (QB) - Baltimore Colts, 1948-49 (merged with NFL in 1950)

HISTORY / Tigers in NFL Draft

		RAF	Т	
		2012	2	
RND F		PLAYER	TEAM	
193 6	6 53	Abe Mickal, B	Detroit	
193				
2	12 18	Gaynell (Gus) Tinsley, E Marvin (Moose) Stewart, C	Chicago Cardinals Chicago Bears	
193				
5 15	33 133	Eddie Gallo, T Ben Friend, T	Cleveland Rams	
20	184	Dick Gormley, C	Philadelphia	
10/1	_			
194 3	0 22	Ken Kavanaugh, E	Chicago Bears	
20	187	Young Bussey, B	Chicago Bears	
	_			
194 14	1 122	J.W. Goree, G	Pittsburgh	
20	184	Leo Barnes, T	Cleveland Rams	
	_			
194 17	3 152	Walt Corinel/i R	Philadalahia	
55	201	Walt Gorinski, B Percy Holland, G	Philadelphia Detroit	
29	273	Bill Edwards, G	Chicago Cardinals	
30	285	Willie Miller, G	Cleveland Rams	
194 1	4 5	Steve Van Buren, B	Philadelphia	
14	139	Joe Hartley, T	Chicago Bears	
14	140	Jim Talley, C	Philadelphia	
18 23	186 241	Reldon Bennett, T Dilton Richmond, E	Boston Yanks Boston Yanks	
31	323	Jim McLeod, E	Cleveland Rams	
194	5			
3	25	Alvin Dark, B	Philadelphia	
10 11	98 101	Hal Helscher, B Holley Heard, T	Green Bay Chicago Cardinals	
15	151	Bill Montgomery, B	Philadelphia	
26 26	265	Felix Trapani, G Gene (Red) Knight, B	Brooklyn Tigers	
	266	bene (Red) Knight, b	Chicago Cardinals	
194 19	6 175	Tom Loflin, E	N.Y. Giants	
23	216	Andy Kosmac, C	Green Bay	
25	239	Charlie Webb, E	Washington	
	7 NFL	0 (0 1) //		
3 17	17 152	Gene (Red) Knight, B Hubert Shurtz, T	Washington Philadelphia	
18	163	Ed Champagne, T	L.A. Rams	
20 20	179 182	Charlie Webb, E	Washington Philadelphia	
20 21	192	Fred Hall, G Shelton Ballard, C	Chicago Cardinals	
30	282	Clyde Lindsey, E	Chicago Cardinals	
7	7 AAFC 54	Gene (Red) Knight	San Francisco	
194 1	8 NFL 6	Y.A. Tittle, QB	Detroit	
5	28	Dan Sandifer, B	Washington	
7	55	Jim Cason, B	Chicago Cardinals	
7 11	57 87	Ray Coates, B Fred Land, T	N.Y. Giants Detroit	
12	99	Abner Wimberly, E	Boston Yanks	
14 20	120 183	Bill Schroll, B Ed Claunch, C	L.A. Rams Philadelphia	
194	8 AAFC	2		
3	17	Jim Cason, B	San Francisco	
4 6	19 27	Dan Sandifer, B Fred Land, T	Baltimore Colts San Francisco	
17	59	Ray Coates, B	Buffalo	
19	66	Abner Wimberly, E	L.A. Dons	
194 6	9 NFL 53	Albin (Rip) Collins, B	N.Y. Bulldogs	

_					
1949 AAFC					
З	21	Albin (Rip) Collins, B	Cleveland Browns		
19					
3	37	Ray Collins, T	San Francisco		
4	42	Zollie Toth, B	N.Y. Bulldogs		
8	98	Ebert Van Buren, B	N.Y. Giants		
10	120	Melvin Lyle, E	N.Y. Bulldogs		
14	180	Al Hover, G	Chicago Bears		
19					
1	3	Y.A. Tittle, QB	San Francisco		
1	7	Ebert Van Buren, B	Philadelphia		
1	14	Kenny Konz, B	Cleveland		
2	16	Albin (Rip) Collins, B	Green Bay		
10	117	Jim Shoaf, G	Detroit		
13	156	Joe Reid, C	L.A. Rams		
22	265	Billy Baggett, B	L.A. Rams		
19					
2	18	George Tarasovic, C	Pittsburgh		
12	141	Jim Roshto, B	Detroit		
13	151	Ray Potter, T	Washington		
13	153	Rudy Yeager, T	San Francisco		
20	238	Jess Yates, E	San Francisco		
23	266	Chet Freeman, B	N.Y. Yanks		
19	53				
6	64	Paul Miller, T	L.A. Rams		
18	206	LeRoy Labat, B	Baltimore Colts		
27	320	Ralph McLeod, E	San Francisco		
19	54				
23	266	Charles Oakley, B	Chicago Cardinals		
24	281	William Harris, T	N.Y. Giants		
05	000		01.1 0 11 1		

25	290	Jerry Marchand, B	Chicago Cardinals
195	55		
2	20	Sid Fournet, T	L.A. Rams
21	248	Gary Dildy, C	N.Y. Giants
22	260	Al Dogget, B	N.Y. Giants
23	269	Elton Shaw, T	Green Bay

1956 Robert Nunnery, T O.K. Ferguson, B Vince Gonzales, B 12 134 13 146 Detroit Detroit 20 238 Washington 1957 $\frac{1}{11}$ 13 128 Earl Leggett, T Tommy Davis, B Chicago Bears San Francisco 16 21

16	193	Lou Deutschmann, B	N.Y. Giants			
21	252	Jerry Janes, E	Chicago Bears			
19	1958					
2	15	Jim Taylor, FB	Green Bay			

1959 Billy Shoemake, E J.W. (Red) Brodnax 13 148 15 175 Washington Pittsburgh

1960 NFL				
1	1	Billy Cannon, B	L.A. Rams	
1	3	Johnny Robinson, HB	Detroit	
2	15	Warren Rabb, QB	Detroit	
8	94	Max Fugler, C	San Francisco	
10	118	Mel Branch, E	San Francisco	

1960 AFL

З 17

25

Mel Branch, T-G	Denver
Billy Cannon	Houston
Max Fugler, C	Boston Patriots
Warren Rabb, QB	Dallas Texans
Johnny Robinson, HB	Dallas Texans

1961 NFL 2 28 15 210 Charles (Bo) Strange, C Philadelphia Bobby Richards, T Philadelphia 1961 AFL

Bo Strange, C Denver

1962 NFL				
1	9	Wendell Harris, B	Baltimore Colts	
1	14	Earl Gros, B	Green Bay	
4	45	Roy Winston, G	Minnesota	
7	93	Fred Miller, T	Baltimore Colts	
13	181	Billy Joe Booth, T	N.Y. Giants	
16	224	Jimmy Field, B	Green Bay	
18	245	Tommy Neck, B	Chicago Bears	

1962 AFI

2	15	Earl Gros, FB	Houston
6	42	Roy Winston, G	San Diego
7	51	Wendell Harris, DB	San Diego
20	158	Tommy Neck, DB	Boston Patriots
26	201	Fred Miller, DT	Oakland

26 32	206 249	Jimmy Field, QB Bob Richards, DE	Boston Patriots Oakland
196	3 NFL		
1	2	Jerry Stovall, B	St. Louis Cardinals
4 8	45 106	Don Estes, T Gene Sykes, B	St. Louis Cardinals Philadelphia
8	111	Dennis Gaubatz, LB	Detroit
18	239	Buddy Soefker, B	L.A. Rams
100	-		
130	3 AFL 3	Jerry Stovall, HB	N.Y. Jets
2	15	Don Estes, T	Houston
19	148	Gene Sykes, DB	Buffalo
20	154	Buddy Soefker, LB	San Diego
25	199	Dennis Gaubatz, LB	Boston Patriots
196	4 NFL		
2		Billy Truax, TE	Cleveland Browns
3	37	Remi Prudhomme, T	St. Louis Cardinals
17 18	226 244	Mike Morgan, E Willis Langley, T	Philadelphia Detroit
10		time cangroy, t	bottolt
196	4 AFL		
2	14	Billy Truax, TE	Houston
14	108	Remi Prudhomme, C	Buffalo
196	5 NFL		
	58 58	Dave McCormick, T	San Francisco
10	139	Pat Screen, B	Cleveland Browns
	195	White Graves, BP	Pooton Potvict-
17 1 (RS		White Graves, DB Dave McCormick, T	Boston Patriots Boston Patriots
4 (RS		Mickey Cox, T	Oakland
6 (RS	5]	Billy Ezell, DB	Boston Patriots
8 (RS	5]	Beau Colle, DB	Boston Patriots
12 (R	5)	Pat Screen, QB	N.Y. Jets
196	6 NFL		
	12	George Rice, T	Chicago
Exp.		Bob Richards, DE	Atlanta
	6 AFL		
3 11	21 98	George Rice, T Joe Labruzzo, HB	Houston
	164	Doug Moreau, E-K	Oakland Miami
10	10 .	bodg moroda, z m	
196			
3	77	Billy Masters, TE	Kansas City
6 8	152 206	John DeMarie, DE Tom Fussell, DT	Cleveland Boston Patriots
Exp.	200	Earl Leggett, DT	New Orleans
		55 ,	
196			
2	47	John Garlington, LB	Cleveland Browns
7 13	184 349	Sammy Grezaffi, DB James Dousay, RB	Kansas City Houston
Exp.	010	White Graves, DB	Cincinnati
196			
6	136	Ken Newfield, RB	Oakland Roltimoro Colto
6 8	154 206	Bill Fortier, T Maurice LeBlanc, DB	Baltimore Colts Kansas City
11	267	Tommy Morel, WR	New Orleans
_			
197			
4 11	83	Eddie Ray, RB	Boston Patriots
11 17	286 421	Godfrey Zaunbrecher, C George Bevan, DB	Minnesota Buffalo
197	1		
7	167	Buddy Lee, QB	Chicago
9	216	Mike Anderson, LB	Pittsburgh
17	420	John Sage, LB	Philadelphia
197	2		
2	29	Tom Casanova, DB	Cincinnati
4	97	Andy Hamilton, WR	Kansas City
8 15	186	Ronnie Estay, DT-LB	Denver NV Giante
τÜ	367	Ken Kavanugh, Jr., TE	N.Y. Giants
1973	3		
1	2	Bert Jones, QB	Baltimore Colts
3	70	John Wood, DT	Denver
1			
1974		Norm Hodging DD	Chieses
11 17	264 429	Norm Hodgins, DB Collis Temple	Chicago Detroit
-1	.20	Long temple	
197	5		
1	22	Mike Williams, DB	San Diego
3	77	Bo Harris, LB	Cincinnati
7 9	163	Steve Rogers, RB Brad Davie, BB	New Orleans Atlanta
9 10	211 250	Brad Davis, RB Brad Boyd, TE	Detroit
	308	Ben Jones, WR	St. Louis Cardinals
12			

Tigers in the NFL Draft HISTORY

197 5			
0	7 6 150	Ken Bordelon, LB	L.A. Rams
7	189	Steve Cassidy, DT	Cleveland
8	210	Larry Shipp, WR	Seattle
17	479	Allen Misher, WR	Houston
197	77		
1	13	A.J. Duhe, LB	Miami
8	200 223	Dan Alexander, G Terry Robiskie, RB	N.Y. Jets Oakland
0	220	forty floblofild, flo	Ganana
197			
9 12	248 325	Blake Whitlatch, LB Lew Sibley, LB	San Diego Chicago
IC	JEJ	Lew Jibley, LD	Chicago
197	79		
1	12	Charles Alexander, RB	Cincinnati
6 10	151 269	Clinton Burrell, DB Al Green, DB	Cleveland San Diego
			3-
198			
25	30 114	Willie Teal, DB Carlos Carson, WR	Minnesota Kansas City
5	126	John Adams, LB	Oakland
8	214	David Woodley, QB	Miami
198	81		
5	49	Chris Williams, DB	Buffalo
2	54	Lyman White, LB	Atlanta
3	82 99	Greg LaFleur, TE Tracy Porter, WR	Philadelphia Detroit
10	249	Hokie Gajan, RB	New Orleans
_		-	
198		Orlando McD	Denver
2 11	50 289	Orlando McDaniel, WR Willie Turner, WR	Denver L.A. Raiders
		,	
198		Looperd March 11 DT	NV Cit-
2	37 43	Leonard Marshall, DT James Britt, DB	N.Y. Giants Atlanta
3	58	Tim Joiner, LB	Houston
3 5	71 124	Ramsey Dardar, G Malcolm Scott, TE	St. Louis Cardinals N.Y. Giants
7	192	Bill Elko, G	San Diego
198			A.1
4 8	94 205	Rydell Malancon, LB Eugene Daniel, DB	Atlanta Indianapolis
11	298	Gene Lang, RB	Denver
198 2	85 55	Jeffrey Dale, DB	San Diego
3	72	Lance Smith, G	St. Louis Cardinals
3 7	74 179	Liffort Hobley, DB	Pittsburgh
10	272	Eric Martin, WR Gregg Dubroc, LB	New Orleans N.Y. Giants
198		0 1 00	B
2	29 31	Garry James, RB Dalton Hilliard, RB	Detroit New Orleans
10	274	Jeff Wickersham, QB	Miami
198 3	59 59	Karl Wilson, DE	San Diego
3	72	Henry Thomas, NT	
			Minnesota
3	86	Michael Brooks, LB	Minnesota Denver
		Michael Brooks, LB Toby Caston, LB	Minnesota Denver Houston
3 6	86 159	Michael Brooks, LB	Minnesota Denver
3 6 7 12	86 159 184 335	Michael Brooks, LB Toby Caston, LB Roland Barbay, DT	Minnesota Denver Houston Seattle
3 6 7	86 159 184 335	Michael Brooks, LB Toby Caston, LB Roland Barbay, DT Norman Jefferson, DB	Minnesota Denver Houston Seattle Green Bay
3 6 7 12 198 1 3	86 159 184 335 B8 27 79	Michael Brooks, LB Toby Caston, LB Roland Barbay, DT Norman Jefferson, DB Wendell Davis, WR Kevin Guidry, CB	Minnesota Denver Houston Seattle Green Bay Chicago Denver
3 6 7 12 198 1 3 4	86 159 184 335 BB 27 79 97	Michael Brooks, LB Toby Caston, LB Roland Barbay, DT Norman Jefferson, DB Wendell Davis, WR Kevin Guidry, CB Sam Martin, WR-RB	Minnesota Denver Houston Seattle Green Bay Chicago Denver New England
3 6 7 12 198 1 3 4 5	86 159 184 335 BB 27 79 97 111	Michael Brooks, LB Toby Caston, LB Roland Barbay, DT Norman Jefferson, DB Wendell Davis, WR Kevin Guidry, CB Sam Martin, WR-RB Eric Andolsek. OG	Minnesota Denver Houston Seattle Green Bay Chicago Denver New England Detroit
3 6 7 12 198 1 3 4 5 9 12	86 159 184 335 B8 27 79 97 111 245 318	Michael Brooks, LB Toby Caston, LB Roland Barbay, DT Norman Jefferson, DB Wendell Davis, WR Kevin Guidry, CB Sam Martin, WR-RB Eric Andolsek, DG Rogie Magee, WR Chris Carrier, S	Minnesota Denver Houston Seattle Green Bay Chicago Denver New England Detroit Chicago Phoenix Cardinals
3 6 7 12 198 1 3 4 5 9	86 159 184 335 BB 27 79 97 111 245	Michael Brooks, LB Toby Caston, LB Roland Barbay, DT Norman Jefferson, DB Wendell Davis, WR Kevin Guidry, CB Sam Martin, WR-RB Eric Andolsek, DG Rogie Magee, WR	Minnesota Denver Houston Seattle Green Bay Chicago Denver New England Detroit Chicago
3 6 7 12 198 1 3 4 5 9 12	86 159 184 335 B8 27 79 97 111 245 318 320	Michael Brooks, LB Toby Caston, LB Roland Barbay, DT Norman Jefferson, DB Wendell Davis, WR Kevin Guidry, CB Sam Martin, WR-RB Eric Andolsek, DG Rogie Magee, WR Chris Carrier, S	Minnesota Denver Houston Seattle Green Bay Chicago Denver New England Detroit Chicago Phoenix Cardinals
3 6 7 12 198 1 3 4 5 9 12 12 12 12 198 1	86 159 184 335 88 27 79 97 111 245 318 320 89 10	Michael Brooks, LB Toby Caston, LB Roland Barbay, DT Norman Jefferson, DB Wendell Davis, WR Kevin Guidry, CB Sam Martin, WR-RB Eric Andolsek, DG Rogie Magee, WR Chris Carrier, S Brian Kinchen, TE Eric Hill, LB	Minnesota Denver Houston Seattle Green Bay Chicago Denver New England Detroit Chicago Phoenix Cardinals Miami
3 6 7 12 1 3 4 5 9 12 12 12 12 12 12 12 12 2	86 159 184 335 88 27 79 97 111 245 318 320 89 10 38	Michael Brooks, LB Toby Caston, LB Roland Barbay, DT Norman Jefferson, DB Wendell Davis, WR Kevin Guidry, CB Sam Martin, WR-RB Eric Andolsek, DG Rogie Magee, WR Chris Carrier, S Brian Kinchen, TE Eric Hill, LB Ralph Norwood, OT	Minnesota Denver Houston Seattle Green Bay Chicago Denver New England Detroit Chicago Phoenix Cardinals Miami Phoenix Cardinals Atlanta
3 6 7 12 198 1 3 4 5 9 12 12 12 12 198 1	86 159 184 335 88 27 79 97 111 245 318 320 89 10	Michael Brooks, LB Toby Caston, LB Roland Barbay, DT Norman Jefferson, DB Wendell Davis, WR Kevin Guidry, CB Sam Martin, WR-RB Eric Andolsek, OG Rogie Magee, WR Chris Carrier, S Brian Kinchen, TE Eric Hill, LB Ralph Norwood, OT Greg Jackson, DB Mike Mayes, DB	Minnesota Denver Houston Seattle Green Bay Chicago Denver New England Detroit Chicago Phoenix Cardinals Miami
3 6 7 12 198 1 3 4 5 9 12 12 12 12 12 12 12 12 12 12 12 12 12	86 159 184 335 B8 27 79 97 111 245 318 320 B9 10 38 78 106 171	Michael Brooks, LB Toby Caston, LB Roland Barbay, DT Norman Jefferson, DB Wendell Davis, WR Kevin Guidry, CB Sam Martin, WR-RB Eric Andolsek, DG Rogie Magee, WR Chris Carrier, S Brian Kinchen, TE Eric Hill, LB Ralph Norwood, OT Greg Jackson, DB Mike Mayes, DB Ron Sancho, LB	Minnesota Denver Houston Seattle Green Bay Chicago Denver New England Detroit Chicago Phoenix Cardinals Miami Phoenix Cardinals Atlanta NY, Giants New Orleans Kansas City
3 6 7 12 1 9 12 12 12 12 12 12 12 12 12 12 12 12 12	86 159 184 335 B8 27 79 97 111 245 318 320 B9 10 38 78 106	Michael Brooks, LB Toby Caston, LB Roland Barbay, DT Norman Jefferson, DB Wendell Davis, WR Kevin Guidry, CB Sam Martin, WR-RB Eric Andolsek, OG Rogie Magee, WR Chris Carrier, S Brian Kinchen, TE Eric Hill, LB Ralph Norwood, OT Greg Jackson, DB Mike Mayes, DB	Minnesota Denver Houston Seattle Green Bay Chicago Denver New England Detroit Chicago Phoenix Cardinals Miami Phoenix Cardinals Atlanta N.Y. Giants New Orleans
3 6 7 12 198 1 3 4 5 9 12 12 12 12 198 1 2 3 4 7	86 159 184 335 88 27 79 97 111 245 318 320 89 10 38 78 106 171 251	Michael Brooks, LB Toby Caston, LB Roland Barbay, DT Norman Jefferson, DB Wendell Davis, WR Kevin Guidry, CB Sam Martin, WR-RB Eric Andolsek, DG Rogie Magee, WR Chris Carrier, S Brian Kinchen, TE Eric Hill, LB Ralph Norwood, OT Greg Jackson, DB Mike Mayes, DB Ron Sancho, LB	Minnesota Denver Houston Seattle Green Bay Chicago Denver New England Detroit Chicago Phoenix Cardinals Miami Phoenix Cardinals Atlanta NY, Giants New Orleans Kansas City
3 6 7 12 1 9 12 1 3 4 5 9 12 12 12 19 12 19 19 2 3 4 7 9 9 19 5 2	86 159 184 335 88 27 79 97 111 245 318 320 89 10 38 78 10 38 78 90 43	Michael Brooks, LB Toby Caston, LB Roland Barbay, DT Norman Jefferson, DB Wendell Davis, WR Kevin Guidry, CB Sam Martin, WR-RB Eric Andolsek, DG Rogie Magee, WR Chris Carrier, S Brian Kinchen, TE Eric Hill, LB Ralph Norwood, OT Greg Jackson, DB Mike Mayes, DB Ron Sancho, LB Rudy Harmon, LB Kenny Davidson, DE	Minnesota Denver Houston Seattle Green Bay Chicago Denver New England Detroit Chicago Phoenix Cardinals Miami Phoenix Cardinals Miami Phoenix Cardinals Atlanta N.Y. Giants New Drleans Kansas City San Francisco Pittsburgh
3 6 7 12 1 3 4 5 9 12 12 12 12 12 12 12 12 19 8 4 7 9 9 19 8 2 3	86 159 184 335 B8 27 79 97 111 245 318 320 B9 10 38 78 106 171 251 90 43 59	Michael Brooks, LB Toby Caston, LB Roland Barbay, DT Norman Jefferson, DB Wendell Davis, WR Kevin Guidry, CB Sam Martin, WR-RB Eric Andolsek, DG Rogie Magee, WR Chris Carrier, S Brian Kinchen, TE Eric Hill, LB Ralph Norwood, OT Greg Jackson, DB Mike Mayes, DB Ron Sancho, LB Rudy Harmon, LB Kenny Davidson, DE Tommy Hodson, QB	Minnesota Denver Houston Seattle Green Bay Chicago Denver New England Detroit Chicago Phoenix Cardinals Miami Phoenix Cardinals Miami Phoenix Cardinals Atlanta N.Y. Giants New Orleans Kansas City San Francisco Pittsburgh New England
3 6 7 12 1 9 12 1 3 4 5 9 12 12 12 19 12 19 19 2 3 4 7 9 9 19 5 2	86 159 184 335 88 27 79 97 111 245 318 320 89 10 38 78 10 38 78 90 43	Michael Brooks, LB Toby Caston, LB Roland Barbay, DT Norman Jefferson, DB Wendell Davis, WR Kevin Guidry, CB Sam Martin, WR-RB Eric Andolsek, DG Rogie Magee, WR Chris Carrier, S Brian Kinchen, TE Eric Hill, LB Ralph Norwood, OT Greg Jackson, DB Mike Mayes, DB Ron Sancho, LB Rudy Harmon, LB Kenny Davidson, DE	Minnesota Denver Houston Seattle Green Bay Chicago Denver New England Detroit Chicago Phoenix Cardinals Miami Phoenix Cardinals Miami Phoenix Cardinals Atlanta N.Y. Giants New Drleans Kansas City San Francisco Pittsburgh
3 6 7 12 1 3 4 5 9 12 12 12 12 12 12 12 12 12 12 12 12 12	86 159 184 335 88 27 79 97 111 245 320 89 10 38 320 89 10 38 106 171 251 80 43 55 88 80 100	Michael Brooks, LB Toby Caston, LB Roland Barbay, DT Norman Jefferson, DB Wendell Davis, WR Kevin Guidry, CB Sam Martin, WR-RB Eric Andolsek, DG Rogie Magee, WR Chris Carrier, S Brian Kinchen, TE Eric Hill, LB Ralph Norwood, OT Greg Jackson, DB Mike Mayes, DB Ron Sancho, LB Rudy Harmon, LB Kenny Davidson, DE Tommy Hodson, QB Tony Moss, WR Eddie Fuller, RB Ronnie Haliburton, TE	Minnesota Denver Houston Seattle Green Bay Chicago Denver New England Detroit Chicago Phoenix Cardinals Miami Phoenix Cardinals Miami Phoenix Cardinals Atlanta N.Y. Giants New Orleans Kansas City San Francisco Pittsburgh New England Chicago Buffalo Denver
3 6 7 12 198 1 3 4 5 9 12 12 12 12 12 12 12 198 1 2 3 4 7 9 198 2 3 4 4 4	86 1159 1184 335 88 27 79 97 1111 245 318 320 89 10 10 38 78 106 171 251 80 43 59 88 80 100	Michael Brooks, LB Toby Caston, LB Roland Barbay, DT Norman Jefferson, DB Wendell Davis, WR Kevin Guidry, CB Sam Martin, WR-RB Eric Andolsek, DG Rogie Magee, WR Chris Carrier, S Brian Kinchen, TE Eric Hill, LB Ralph Norwood, OT Greg Jackson, DB Mike Mayes, DB Ron Sancho, LB Rudy Harmon, LB Kenny Davidson, DE Tomy Moss, WR Eddie Fuller, RB	Minnesota Denver Houston Seattle Green Bay Chicago Denver New England Detroit Chicago Phoenix Cardinals Miami Phoenix Cardinals Miami Phoenix Cardinals Atlanta N.Y. Giants New Orleans Kansas City San Francisco Pittsburgh New England Chicago Buffalo

193			
1	21 168	Harvey Williams, RB Blake Miller, C	Kansas City
11	285	Slip Watkins, WR	New England Detroit
	200	onp Hacking, the	bottott
199	2		
3	63	Marc Boutte, DT	L.A. Rams
3	60	Todd Kinchen, WR	L.A. Rams
199	4		
2	36	Kevin Mawae, C	Seattle
3	69	Harold Bishop, TE	Tampa Bay
199	5		
3	85	Rodney Young, S	N.Y. Giants
6	172	Marcus Price, OT	Jacksonville
199	6		
1	18	Eddie Kennison, WR	St. Louis Rams
2	44	Tory James, CB	Denver
2	53	Gabe Northern, DE	Buffalo
	_		
199			
1	22	David LaFleur, TE	Dallas
3	75	Denard Walker, CB	Houston
6	165	Nicky Savoie, TE	New Orleans
	_		
199			B
1	26	Alan Faneca, OL	Pittsburgh
2	49 62	Kenny Mixon, DL Chuck Wiley, DL	Miami Carolina
5	UE	CHUCK WHEY, DL	Carolina
100	0		
199		Anthony McForles-1 NC	Tompo Boy
1 2	15 46	Anthony McFarland, NG Kevin Faulk, TB	Tampa Bay New England
7	237	Todd McClure, C	Atlanta
'	LUT	1000 WEDIUI 6, D	ncianta
200	0		
	34	Mark Roman, DB	Cincinnati
2	252	Rondell Mealey, RB	Green Bay
	LUL	Nonden Wealey, ND	oreen bay
200	דר		
6	164	Brandon Winov Ol	Miami
6	172	Brandon Winey, OL Josh Booty, QB	Seattle
7	211	Louis Williams, OL	Carolina
			ouronnu
200	12		
2	36	Josh Reed, WR	Buffalo
4		, D L D 0D	
4	117	Konan Davey, QB	New England
4	117 126	Rohan Davey, QB Jarvis Green, DE	New England New England
		Jarvis Green, DE Robert Royal, TE	New England New England Washington
4	126	Jarvis Green, DE	New England
4 5	126 160	Jarvis Green, DE Robert Royal, TE	New England Washington
4 5	126 160 190	Jarvis Green, DE Robert Royal, TE	New England Washington
4 5 6 200 4	126 160 190	Jarvis Green, DE Robert Royal, TE Howard Green, DT Domanick Davis, RB	New England Washington
4 5 6 200 4 4	126 160 190)3 101 103	Jarvis Green, DE Robert Royal, TE Howard Green, DT Domanick Davis, RB Bradie James, LB	New England Washington Houston Houston Dallas
4 5 6 200 4 4 4 4	126 160 190)3 101 103 132	Jarvis Green, DE Robert Royal, TE Howard Green, DT Domanick Davis, RB Bradie James, LB LaBrandon Toefield, RB	New England Washington Houston Dallas Jacksonville
4 5 6 200 4 4	126 160 190)3 101 103	Jarvis Green, DE Robert Royal, TE Howard Green, DT Domanick Davis, RB Bradie James, LB	New England Washington Houston Houston Dallas
4 5 6 200 4 4 7	126 160 190 3 101 103 132 244	Jarvis Green, DE Robert Royal, TE Howard Green, DT Domanick Davis, RB Bradie James, LB LaBrandon Toefield, RB	New England Washington Houston Dallas Jacksonville
4 5 6 200 4 4 4 7 200	126 160 190 3 101 103 132 244	Jarvis Green, DE Robert Royal, TE Howard Green, DT Domanick Davis, RB Bradie James, LB LaBrandon Toefield, RB Norman LeJeune, DB	New England Washington Houston Dallas Jacksonville Philadelphia
4 5 6 200 4 4 4 7 200 1	126 160 190)3 101 103 132 244)4 15	Jarvis Green, DE Robert Royal, TE Howard Green, DT Domanick Davis, RB Bradie James, LB LaBrandon Toefield, RB Norman LeJeune, DB Michael Clayton, WR	New England Washington Houston Dallas Jacksonville Philadelphia Tampa Bay
4 5 6 200 4 4 4 7 200 1 2	126 160 190)3 101 103 132 244)4 15 50	Jarvis Green, DE Robert Royal, TE Howard Green, DT Domanick Davis, RB Bradie James, LB LaBrandon Toefield, RB Norman LeJeune, DB Michael Clayton, WR Devery Henderson, WR	New England Washington Houston Dallas Jacksonville Philadelphia Tampa Bay New Orleans
4 5 6 4 4 4 7 200 1 2 2 3	126 160 190 133 101 103 132 244 04 15 50 63	Jarvis Green, DE Robert Royal, TE Howard Green, DT Domanick Davis, RB Bradie James, LB LaBrandon Toefield, RB Norman LeJeune, DB Michael Clayton, WR Devery Henderson, WR Marquise Hill, DE	New England Washington Houston Dallas Jacksonville Philadelphia Tampa Bay New Orleans New England
4 5 6 4 4 4 7 200 1 2 2 3	126 160 190)3 101 103 132 244)4 15 50 63 83	Jarvis Green, DE Robert Royal, TE Howard Green, DT Domanick Davis, RB Bradie James, LB LaBrandon Toefield, RB Norman LeJeune, DB Michael Clayton, WR Devery Henderson, WR Marquise Hill, DE Stephen Peterman, OG	New England Washington Houston Dallas Jacksonville Philadelphia Tampa Bay New Orleans New England Dallas
4 5 6 4 4 4 7 200 1 2 2 3 5	126 160 190)3 101 103 132 244)4 15 50 63 83 142	Jarvis Green, DE Robert Royal, TE Howard Green, DT Domanick Davis, RB Bradie James, LB LaBrandon Toefield, RB Norman LeJeune, DB Michael Clayton, WR Devery Henderson, WR Marquise Hill, DE Stephen Peterman, 0G Chad Lavalais, DT	New England Washington Houston Dallas Jacksonville Philadelphia Tampa Bay New Orleans New England Dallas Atlanta
4 5 6 4 4 4 7 200 1 2 2 3	126 160 190)3 101 103 132 244)4 15 50 63 83	Jarvis Green, DE Robert Royal, TE Howard Green, DT Domanick Davis, RB Bradie James, LB LaBrandon Toefield, RB Norman LeJeune, DB Michael Clayton, WR Devery Henderson, WR Marquise Hill, DE Stephen Peterman, 0G Chad Lavalais, DT Donnie Jones, P	New England Washington Houston Dallas Jacksonville Philadelphia Tampa Bay New Orleans New England Dallas
4 5 6 4 4 4 7 200 1 2 2 3 5 7	126 160 190)3 101 103 132 244)4 15 50 63 83 142 224	Jarvis Green, DE Robert Royal, TE Howard Green, DT Domanick Davis, RB Bradie James, LB LaBrandon Toefield, RB Norman LeJeune, DB Michael Clayton, WR Devery Henderson, WR Marquise Hill, DE Stephen Peterman, 0G Chad Lavalais, DT	New England Washington Houston Dallas Jacksonville Philadelphia Tampa Bay New Orleans New England Dallas Atlanta Seattle
4 5 6 4 4 4 7 200 1 2 2 3 5 7	126 160 190)3 101 103 132 244)4 15 50 63 83 142 224 225	Jarvis Green, DE Robert Royal, TE Howard Green, DT Domanick Davis, RB Bradie James, LB LaBrandon Toefield, RB Norman LeJeune, DB Michael Clayton, WR Devery Henderson, WR Marquise Hill, DE Stephen Peterman, 0G Chad Lavalais, DT Donnie Jones, P	New England Washington Houston Dallas Jacksonville Philadelphia Tampa Bay New Orleans New England Dallas Atlanta Seattle
4 5 6 4 4 4 7 2000 1 2 2 3 5 7 7 7	126 160 190)3 101 103 132 244)4 15 50 63 83 142 224 225	Jarvis Green, DE Robert Royal, TE Howard Green, DT Domanick Davis, RB Bradie James, LB LaBrandon Toefield, RB Norman LeJeune, DB Michael Clayton, WR Devery Henderson, WR Marquise Hill, DE Stephen Peterman, 0G Chad Lavalais, DT Donnie Jones, P Matt Mauck, QB	New England Washington Houston Dallas Jacksonville Philadelphia Tampa Bay New Orleans New England Dallas Atlanta Seattle
4 5 6 2000 4 4 4 4 7 7 2000 1 2 3 5 7 7 7 2000 1 2	126 160 190)3 101 103 132 244)4 15 50 63 83 142 224 225)5 20 43	Jarvis Green, DE Robert Royal, TE Howard Green, DT Domanick Davis, RB Bradie James, LB LaBrandon Toefield, RB Norman LeJeune, DB Michael Clayton, WR Devery Henderson, WR Marquise Hill, DE Stephen Peterman, 0G Chad Lavalais, DT Donnie Jones, P	New England Washington Houston Dallas Jacksonville Philadelphia Tampa Bay New Orleans New England Dallas Atlanta Seattle Denver
4 5 6 2000 4 4 4 7 7 2000 1 2 2 3 5 5 7 7 7 2000 1	126 160 190)3 101 103 132 244)4 15 50 63 83 142 224 225)5 20	Jarvis Green, DE Robert Royal, TE Howard Green, DT Domanick Davis, RB Bradie James, LB LaBrandon Toefield, RB Norman LeJeune, DB Michael Clayton, WR Devery Henderson, WR Marquise Hill, DE Stephen Peterman, OG Chad Lavalais, DT Donnie Jones, P Matt Mauck, QB Marcus Spears, DE	New England Washington Houston Dallas Jacksonville Philadelphia Tampa Bay New Orleans New Orleans New England Dallas Atlanta Seattle Denver
4 5 6 2000 4 4 4 4 7 7 2000 1 2 3 5 7 7 7 2000 1 2	126 160 190)3 101 103 132 244)4 15 50 63 83 142 224 225)5 20 43	Jarvis Green, DE Robert Royal, TE Howard Green, DT Domanick Davis, RB Bradie James, LB LaBrandon Toefield, RB Norman LeJeune, DB Michael Clayton, WR Devery Henderson, WR Marquise Hill, DE Stephen Peterman, 06 Chad Lavalais, DT Donnie Jones, P Matt Mauck, QB Marcus Spears, DE Corey Webster, CB	New England Washington Houston Dallas Jacksonville Philadelphia Tampa Bay New Orleans New England Dallas Atlanta Seattle Denver Dallas N.Y. Giants
4 5 6 2000 4 4 4 4 7 7 2000 1 2 3 5 7 7 7 2000 1 2	126 160 190 191 103 103 103 132 244 244 244 244 224 224 225 20 43 104	Jarvis Green, DE Robert Royal, TE Howard Green, DT Domanick Davis, RB Bradie James, LB LaBrandon Toefield, RB Norman LeJeune, DB Michael Clayton, WR Devery Henderson, WR Marquise Hill, DE Stephen Peterman, 06 Chad Lavalais, DT Donnie Jones, P Matt Mauck, QB Marcus Spears, DE Corey Webster, CB	New England Washington Houston Dallas Jacksonville Philadelphia Tampa Bay New Orleans New England Dallas Atlanta Seattle Denver Dallas N.Y. Giants
4 5 6 200 4 4 4 7 200 1 2 2 3 5 7 7 7 200 1 2 2 3 5 7 7 7 200 1 2 2 3 5 5 7 7 7 2 00 1 2 2 3 5 5 7 7 7 2 00 2 1 2 2 1 2 2 1 2 2 1 2 2 1 2 2 1 2 2 1 2 2 1 2 2 1 2 2 1 2 2 1 2 2 1 2 2 1 2	126 160 190 191 101 103 132 244 15 50 63 83 142 224 225 20 43 104 26 30	Jarvis Green, DE Robert Royal, TE Howard Green, DT Domanick Davis, RB Bradie James, LB LaBrandon Toefield, RB Norman LeJeune, DB Michael Clayton, WR Devery Henderson, WR Marquise Hill, DE Stephen Peterman, 0G Chad Lavalais, DT Donnie Jones, P Matt Mauck, QB Marcus Spears, DE Corey Webster, CB Travis Daniels, CB	New England Washington Houston Dallas Jacksonville Philadelphia Tampa Bay New Orleans New England Dallas Atlanta Seattle Denver Dallas N.Y. Giants Miami
4 5 6 200 4 4 4 7 2 2 3 5 5 7 7 7 2 2 2 3 5 5 7 7 7 2 2 4 2 2 2 3 5 5 7 7 7 2 2 2 2 3 5 5 7 7 7 2 0 0 1 2 2 1 2 2 1 2 2 1 2 2 1 2 2 1 2 2 1 2	126 160 190 191 103 103 103 103 103 103 104 15 50 63 83 142 224 225 20 43 104 225 25 55	Jarvis Green, DE Robert Royal, TE Howard Green, DT Domanick Davis, RB Bradie James, LB LaBrandon Toefield, RB Norman LeJeune, DB Michael Clayton, WR Devery Henderson, WR Marquise Hill, DE Stephen Peterman, OG Chad Lavalais, DT Donnie Jones, P Matt Mauck, QB Marcus Spears, DE Corey Webster, CB Travis Daniels, CB Joseph Addai, RB Andrew Whitworth, OT	New England Washington Houston Dallas Jacksonville Philadelphia Tampa Bay New Orleans New England Dallas Atlanta Seattle Denver Dallas N.Y. Giants Miami Indianapolis Cincinnati
4 5 6 200 4 4 4 7 200 1 2 3 5 5 7 7 7 200 2 2 2 4 2 2 3 3 5 5 7 7 7 2 200 2 2 2 3 3 5 5 7 7 7 2 2 0 2 0 2 0 2 0 2 0 2 0 2 0 2 0	126 160 190 190 101 103 132 244 15 50 63 142 224 225 142 225 142 225 104 15 50 63 83 142 225 104 104 105 105 105 105 105 105 105 105	Jarvis Green, DE Robert Royal, TE Howard Green, DT Domanick Davis, RB Bradie James, LB LaBrandon Toefield, RB Norman LeJeune, DB Michael Clayton, WR Devery Henderson, WR Marquise Hill, DE Stephen Peterman, 06 Chad Lavalais, DT Donnie Jones, P Matt Mauck, QB Marcus Spears, DE Corey Webster, CB Travis Daniels, CB Joseph Addai, RB Andrew Whitworth, 0T Claude Wroten, DT	New England Washington Houston Dallas Jacksonville Philadelphia Tampa Bay New Orleans New England Dallas Atlanta Seattle Denver Dallas N.Y. Giants Miami Indianapolis Cincinnati St. Louis
4 5 6 2000 4 4 4 7 7 2000 1 2 2 3 5 7 7 7 2000 1 2 2 3 5 7 7 7 2 2000 1 2 2 3 5 7 7 7 2 000 1 2 2 3 5 5 7 7 7 2 000 1 2 2 1 2 2 1 2 2 1 2 2 1 2 2 2 2	126 160 190 190 101 103 132 244 15 50 63 83 142 224 225 20 43 104 26 30 55 68 125	Jarvis Green, DE Robert Royal, TE Howard Green, DT Domanick Davis, RB Bradie James, LB LaBrandon Toefield, RB Norman LeJeune, DB Michael Clayton, WR Devery Henderson, WR Marquise Hill, DE Stephen Peterman, 0G Chad Lavalais, DT Donnie Jones, P Matt Mauck, QB Marcus Spears, DE Corey Webster, CB Travis Daniels, CB Joseph Addai, RB Andrew Whitworth, 0T Claude Wroten, DT Skyler Green, WR	New England Washington Houston Dallas Jacksonville Philadelphia Tampa Bay New Orleans New England Dallas Atlanta Seattle Denver Dallas N.Y. Giants Miami Indianapolis Cincinnati St. Louis Dallas
4 5 6 2000 4 4 4 7 7 2 2 3 5 5 7 7 7 2 2 2 3 5 5 7 7 7 2 2 2 3 5 7 7 7 2 2 2 3 5 5 7 7 7 2 2 2 3 5 5 7 7 7 2 2 2 2 2 2 2 2 2 2 2 2 2 2 2	126 160 190 191 103 103 103 103 103 103 104 04 15 50 63 83 142 224 225 05 20 43 104 06 55 68 104 06 104 06 109 07 109 109 07 109 109 07 109 07 109 109 109 109 109 109 109 109	Jarvis Green, DE Robert Royal, TE Howard Green, DT Domanick Davis, RB Bradie James, LB LaBrandon Toefield, RB Norman LeJeune, DB Michael Clayton, WR Devery Henderson, WR Marquise Hill, DE Stephen Peterman, OG Chad Lavalais, DT Donnie Jones, P Matt Mauck, QB Marcus Spears, DE Corey Webster, CB Travis Daniels, CB Joseph Addai, RB Andrew Whitworth, OT Claude Wroten, DT Skyler Green, WR Kyle Williams, DT	New England Washington Houston Dallas Jacksonville Philadelphia Tampa Bay New Orleans New England Dallas Atlanta Seattle Denver Dallas N.Y. Giants Miami Indianapolis Cincinnati St. Louis Dallas Buffalo
4 5 6 2000 4 4 4 7 7 2000 1 2 2 3 5 5 7 7 7 2000 1 2 2 3 5 5 5 7 7 7 2 000 1 2 2 3 5 5 5 5 5 5 5 5 5 6 8 200 2 9 1 7 7 7 7 7 7 7 7 7 7 7 7 7 7 7 7 7 7	126 160 190 191 101 103 132 244 15 50 63 142 224 225 142 225 142 225 142 225 15 63 142 225 101 15 50 63 83 142 225 104 104 105 107 103 132 244 15 50 63 83 142 225 104 104 105 132 132 132 132 132 132 132 132	Jarvis Green, DE Robert Royal, TE Howard Green, DT Domanick Davis, RB Bradie James, LB LaBrandon Toefield, RB Norman LeJeune, DB Michael Clayton, WR Devery Henderson, WR Marquise Hill, DE Stephen Peterman, 06 Chad Lavalais, DT Donnie Jones, P Matt Mauck, QB Marcus Spears, DE Corey Webster, CB Travis Daniels, CB Joseph Addai, RB Andrew Whitworth, 0T Claude Wroten, DT Skyle Green, WR Kyle Williams, DT Melvin Oliver, DE	New England Washington Houston Dallas Jacksonville Philadelphia Tampa Bay New Orleans New England Dallas Atlanta Seattle Denver Dallas N.Y. Giants Miami Indianapolis Cincinnati St. Louis Dallas Buffalo San Francisco
4 5 6 2000 4 4 4 7 7 2 2 3 5 5 7 7 7 2 2 2 3 5 5 7 7 7 2 2 2 3 5 7 7 7 2 2 2 3 5 5 7 7 7 2 2 2 3 5 5 7 7 7 2 2 2 2 2 2 2 2 2 2 2 2 2 2 2	126 160 190 191 103 103 103 103 103 103 104 04 15 50 63 83 142 224 225 05 20 43 104 06 55 68 104 06 104 06 109 07 109 109 07 109 109 07 109 07 109 109 109 109 109 109 109 109	Jarvis Green, DE Robert Royal, TE Howard Green, DT Domanick Davis, RB Bradie James, LB LaBrandon Toefield, RB Norman LeJeune, DB Michael Clayton, WR Devery Henderson, WR Marquise Hill, DE Stephen Peterman, OG Chad Lavalais, DT Donnie Jones, P Matt Mauck, QB Marcus Spears, DE Corey Webster, CB Travis Daniels, CB Joseph Addai, RB Andrew Whitworth, OT Claude Wroten, DT Skyler Green, WR Kyle Williams, DT	New England Washington Houston Dallas Jacksonville Philadelphia Tampa Bay New Orleans New England Dallas Atlanta Seattle Denver Dallas N.Y. Giants Miami Indianapolis Cincinnati St. Louis Dallas Buffalo
4 5 6 2000 4 4 4 7 2000 1 2 2 3 5 7 7 7 2000 1 2 4 2 2 4 2 2 7 7 7 2 0 0 1 2 2 4 4 5 5 7 7 7 7 2 0 0 0 1 2 2 5 7 7 7 7 7 8 0 0 1 2 9 7 7 7 7 7 7 8 9 7 7 7 7 7 7 7 7 7 7 7	126 160 190 191 101 103 132 244 15 50 63 83 142 224 225 15 20 43 104 16 30 55 68 83 104 104 104 105 125 104 105 145 125 145 145 145 145 145 145 145 14	Jarvis Green, DE Robert Royal, TE Howard Green, DT Domanick Davis, RB Bradie James, LB LaBrandon Toefield, RB Norman LeJeune, DB Michael Clayton, WR Devery Henderson, WR Marquise Hill, DE Stephen Peterman, 06 Chad Lavalais, DT Donnie Jones, P Matt Mauck, QB Marcus Spears, DE Corey Webster, CB Travis Daniels, CB Joseph Addai, RB Andrew Whitworth, 0T Claude Wroten, DT Skyle Green, WR Kyle Williams, DT Melvin Oliver, DE	New England Washington Houston Dallas Jacksonville Philadelphia Tampa Bay New Orleans New England Dallas Atlanta Seattle Denver Dallas N.Y. Giants Miami Indianapolis Cincinnati St. Louis Dallas Buffalo San Francisco
4 5 6 2000 4 4 4 7 2 2 3 5 5 7 7 2 2 4 2 2 3 5 7 7 2 2 4 2 2 3 5 5 7 7 7 2 2 2 3 5 5 7 7 7 2 2 2 2 2 2 2 2 2 2 2 2 2 2 2	126 160 190 191 101 103 102 244 244 244 244 244 244 225 15 50 63 83 142 224 225 20 43 104 25 55 68 125 68 125 134 204 15 15 15 15 15 15 15 15 15 15	Jarvis Green, DE Robert Royal, TE Howard Green, DT Domanick Davis, RB Bradie James, LB LaBrandon Toefield, RB Norman LeJeune, DB Michael Clayton, WR Devery Henderson, WR Marquise Hill, DE Stephen Peterman, OG Chad Lavalais, DT Donnie Jones, P Matt Mauck, QB Marcus Spears, DE Corey Webster, CB Travis Daniels, CB Joseph Addai, RB Andrew Whitworth, DT Claude Wroten, DT Skyler Green, WR Kyle Willims, DT Melvin Oliver, DE Bennie Brazell, WR	New England Washington Houston Dallas Jacksonville Philadelphia Tampa Bay New Orleans New England Dallas Atlanta Seattle Denver Dallas N.Y. Giants Miami Indianapolis Cincinnati St. Louis Dallas Buffalo San Francisco Cincinnati
4 5 6 2000 4 4 4 7 2000 1 2 2 3 5 7 7 7 7 2000 1 2 2 3 4 5 6 7 7 7 7 2 0 0 1 2 2 3 5 7 7 7 7 7 2 0 0 1 2 2 2 3 5 5 7 7 7 2 0 0 1 2 2 2 1 2 2 2 2 2 1 2 2 2 2 3 3 5 5 7 7 1 2 2 2 2 2 3 3 5 5 7 7 7 7 2 2 0 1 2 2 2 2 2 2 2 2 2 2 2 2 2 2 2 2	126 160 190 190 101 103 132 244 15 50 63 142 225 20 43 104 26 30 55 68 101 103 142 224 225 20 43 104 26 104 26 104 27 105 105 105 105 105 105 105 105	Jarvis Green, DE Robert Royal, TE Howard Green, DT Domanick Davis, RB Bradie James, LB LaBrandon Toefield, RB Norman LeJeune, DB Michael Clayton, WR Devery Henderson, WR Marquise Hill, DE Stephen Peterman, 06 Chad Lavalais, DT Donnie Jones, P Matt Mauck, QB Marcus Spears, DE Corey Webster, CB Travis Daniels, CB Joseph Addai, RB Andrew Whitworth, 0T Claude Wroten, DT Skyler Green, WR Kyle Williams, DT Melvin Oliver, DE Bennie Brazell, WR	New England Washington Houston Dallas Jacksonville Philadelphia Tampa Bay New Orleans New England Dallas Atlanta Seattle Denver Dallas N.Y. Giants Miami Indianapolis Cincinnati St. Louis Dallas Buffalo San Francisco Cincinnati
4 5 6 2000 4 4 4 7 2000 1 2 2 3 5 5 7 7 7 2000 1 2 2 4 2 0 0 1 2 2 4 2 0 0 1 2 2 4 4 7 7 7 2 0 0 0 1 2 2 1 2 2 0 0 1 2 1 2 2 1 2 2 1 2 2 1 2 2 1 2 2 1 2 2 1 2 2 1 2 2 1 2 2 1 2 2 1 2 2 1 2 2 1 2 2 1 2 2 1 2 2 2 1 2	126 160 190 191 101 103 132 244 15 50 63 142 224 225 25 26 43 104 26 30 55 68 125 134 197 231 27 1 6	Jarvis Green, DE Robert Royal, TE Howard Green, DT Domanick Davis, RB Bradie James, LB LaBrandon Toefield, RB Norman LeJeune, DB Michael Clayton, WR Devery Henderson, WR Marquise Hill, DE Stephen Peterman, OG Chad Lavalais, DT Donnie Jones, P Matt Mauck, QB Marcus Spears, DE Corey Webster, CB Travis Daniels, CB Joseph Addai, RB Andrew Whitworth, DT Claude Wroten, DT Skyler Green, WR Kyle Williams, DT Melvin Oliver, DE Bennie Brazell, WR	New England Washington Houston Dallas Jacksonville Philadelphia Tampa Bay New Orleans New England Dallas Atlanta Seattle Denver Dallas NY. Giants Miami Indianapolis Cincinnati St. Louis Dallas Buffalo San Francisco Cincinnati Oakland Washington
4 5 6 200 4 4 7 7 200 1 2 2 3 5 5 7 7 7 200 1 2 2 3 4 4 5 5 7 7 7 2 00 1 2 2 3 5 5 7 7 7 2 0 0 1 2 2 3 5 5 7 7 7 2 0 0 1 2 2 3 5 5 7 7 7 7 7 2 0 0 1 2 2 3 5 5 7 7 7 7 7 7 7 7 7 7 7 7 7 7 7 7 7	126 160 190 191 101 103 132 244 15 50 63 142 225 142 224 225 15 63 142 225 16 83 142 225 15 50 63 142 225 101 15 50 63 142 225 101 15 50 63 83 142 225 104 105 15 50 63 83 142 225 104 105 15 50 63 83 142 225 104 105 15 50 63 142 225 104 105 104 15 50 63 104 225 104 105 105 105 105 105 105 105 105	Jarvis Green, DE Robert Royal, TE Howard Green, DT Domanick Davis, RB Bradie James, LB LaBrandon Toefield, RB Norman LeJeune, DB Michael Clayton, WR Devery Henderson, WR Marquise Hill, DE Stephen Peterman, 06 Chad Lavalais, DT Donnie Jones, P Matt Mauck, QB Marcus Spears, DE Corey Webster, CB Travis Daniels, CB Joseph Addal, RB Andrew Whitworth, 0T Claude Wroten, DT Skyler Green, WR Kyle Willims, DT Melvin Oliver, DE Bennie Brazell, WR JaMarcus Russell, QB LaRon Landry, FS Dwayne Bowe, WR	New England Washington Houston Dallas Jacksonville Philadelphia Tampa Bay New Orleans New England Dallas Atlanta Seattle Denver Dallas N.Y. Giants Miami Indianapolis Cincinnati St. Louis Dallas Buffalo San Francisco Cincinnati
4 5 6 2000 4 4 4 7 2000 1 2 2 3 5 5 7 7 7 2000 1 2 2 4 2 0 0 1 2 2 4 2 0 0 1 2 2 4 4 7 7 7 2 0 0 0 1 2 2 1 2 2 0 0 1 2 1 2 2 1 2 2 1 2 2 1 2 2 1 2 2 1 2 2 1 2 2 1 2 2 1 2 2 1 2 2 1 2 2 1 2 2 1 2 2 1 2 2 1 2 2 2 1 2	126 160 190 191 101 103 132 244 15 50 63 142 224 225 25 26 43 104 26 30 55 68 125 134 197 231 27 1 6	Jarvis Green, DE Robert Royal, TE Howard Green, DT Domanick Davis, RB Bradie James, LB LaBrandon Toefield, RB Norman LeJeune, DB Michael Clayton, WR Devery Henderson, WR Marquise Hill, DE Stephen Peterman, OG Chad Lavalais, DT Donnie Jones, P Matt Mauck, QB Marcus Spears, DE Corey Webster, CB Travis Daniels, CB Joseph Addai, RB Andrew Whitworth, OT Claude Wroten, DT Skyler Green, WR Kyle Williams, DT Melvin Oliver, DE Bennie Brazell, WR JaMarcus Russell, QB LaRon Landry, FS Dwayne Bowe, WR	New England Washington Houston Dallas Jacksonville Philadelphia Tampa Bay New Orleans New England Dallas Atlanta Seattle Denver Dallas N.Y. Giants Miami Indianapolis Cincinnati St. Louis Dallas Suffalo San Francisco Cincinnati Oakland Washington Kansas City San Diego
4 5 6 2000 4 4 4 7 7 2000 1 2 2 3 5 5 7 7 7 2000 1 2 2 3 5 5 7 7 7 2000 1 2 2 3 5 5 7 7 7 2 0 0 1 2 2 3 5 5 7 7 7 2 0 0 1 2 2 1 2 2 1 2 2 1 2 1 2 2 1 2 1	126 160 190 190 101 103 132 244 15 50 63 83 142 224 225 20 43 104 25 20 43 104 25 83 142 224 225 20 43 104 25 20 43 104 25 20 43 104 25 20 43 104 25 20 43 104 25 20 43 104 25 20 43 104 25 20 43 104 25 20 43 104 25 26 20 43 104 25 26 20 43 104 25 26 20 43 104 27 27 27 20 43 104 25 26 20 43 104 25 26 20 43 104 25 20 43 104 25 20 43 104 25 20 43 104 25 20 43 104 25 20 43 104 25 20 43 104 25 26 20 43 104 25 20 43 104 25 55 68 20 43 104 25 55 68 20 43 104 25 55 68 20 43 104 25 134 197 231 231 231 231 231 231 231 231	Jarvis Green, DE Robert Royal, TE Howard Green, DT Domanick Davis, RB Bradie James, LB LaBrandon Toefield, RB Norman LeJeune, DB Michael Clayton, WR Devery Henderson, WR Marquise Hill, DE Stephen Peterman, 06 Chad Lavalais, DT Donnie Jones, P Matt Mauck, QB Marcus Spears, DE Corey Webster, CB Travis Daniels, CB Joseph Addal, RB Andrew Whitworth, 0T Claude Wroten, DT Skyler Green, WR Kyle Willims, DT Melvin Oliver, DE Bennie Brazell, WR JaMarcus Russell, QB LaRon Landry, FS Dwayne Bowe, WR	New England Washington Houston Dallas Jacksonville Philadelphia Tampa Bay New Orleans New England Dallas Atlanta Seattle Denver Dallas N.Y. Giants Miami Indianapolis Cincinnati St. Louis Dallas Buffalo San Francisco Cincinnati
4 5 6 2000 4 4 7 7 2000 1 2 2 3 5 7 7 7 2000 1 2 2 3 5 7 7 7 2000 1 2 2 3 5 5 7 7 7 2000 1 2 2 3 5 5 7 7 7 2000 1 2 2 3 5 5 7 7 7 7 2000 1 2 2 3 5 5 7 7 7 7 7 2000 1 2 2 3 5 5 7 7 7 7 7 7 7 7 7 7 7 7 7 7 7 7 7	126 160 190 191 101 103 132 244 15 50 63 83 142 224 225 20 43 104 25 25 25 20 43 104 26 55 68 83 142 225 25 20 43 104 26 27 43 104 26 27 104 26 27 27 27 27 27 27 27 27 27 27	Jarvis Green, DE Robert Royal, TE Howard Green, DT Domanick Davis, RB Bradie James, LB LaBrandon Toefield, RB Norman LeJeune, DB Michael Clayton, WR Devery Henderson, WR Marquise Hill, DE Stephen Peterman, OG Chad Lavalais, DT Donnie Jones, P Matt Mauck, QB Marcus Spears, DE Corey Webster, CB Travis Daniels, CB Joseph Addai, RB Andrew Whitworth, OT Claude Wroten, DT Skyler Green, WR Kyle Williams, DT Melvin Oliver, DE Bennie Brazell, WR JaMarcus Russell, QB LaRon Landry, FS Dwayne Bowe, WR	New England Washington Houston Dallas Jacksonville Philadelphia Tampa Bay New Orleans New England Dallas Atlanta Seattle Denver Dallas N.Y. Giants Miami Indianapolis Cincinnati St. Louis Dallas Suffalo San Francisco Cincinnati Oakland Washington Kansas City San Diego
4 5 6 2000 4 4 4 4 7 7 2001 2 2 3 5 5 7 7 7 2001 2 2 4 2 2 2 3 5 7 7 7 2 0 0 1 2 2 4 4 2 2 3 5 5 7 7 7 2 0 0 1 2 2 0 1 2 2 0 1 2 2 2 2 2 2 2 2	126 160 190 191 101 103 132 244 15 50 63 142 224 225 142 225 142 225 142 225 142 225 15 63 83 142 225 101 15 50 63 83 142 225 101 15 50 63 83 142 225 101 15 50 63 83 142 225 104 104 105 15 50 63 83 142 225 104 104 105 107 115 107 115 107 115 107 115 107 115 107 115 107 115 107 115 107 115 107 115 107 115 107 115 107 115 107 115 107 115 107 115 107 115 107 115 107 115 107 107 107 107 107 107 107 107	Jarvis Green, DE Robert Royal, TE Howard Green, DT Domanick Davis, RB Bradie James, LB LaBrandon Toefield, RB Norman LeJeune, DB Michael Clayton, WR Devery Henderson, WR Marquise Hill, DE Stephen Peterman, OG Chad Lavalais, DT Donnie Jones, P Matt Mauck, QB Marcus Spears, DE Corey Webster, CB Travis Daniels, CB Joseph Addai, RB Andrew Whitworth, OT Claude Wroten, DT Skyler Green, WR Kyle Williams, DT Melvin Oliver, DE Bennie Brazell, WR JaMarcus Russell, QB LaRon Landry, FS Dwayne Bowe, WR Craig Davis, WR	New England Washington Houston Dallas Jacksonville Philadelphia Tampa Bay New Orleans New England Dallas Atlanta Seattle Denver Dallas N.Y. Giants Miami Indianapolis Cincinnati St. Louis Dallas Buffalo San Francisco Cincinnati Oakland Washington Kansas City San Diego Cleveland
4 5 6 2000 4 4 4 4 7 7 2 2 2 3 5 5 7 7 7 2 2000 1 2 2 4 2 2 3 3 5 5 7 7 7 7 7 7 7 7 7 7 7 7 7 7 7 7	126 160 190 191 101 103 132 244 15 50 63 83 142 224 225 20 43 104 25 55 68 30 55 68 125 134 197 231 27 16 55 56 83 125 20 43 104 25 55 68 30 55 56 68 125 134 197 231 207 231 207 231 207 207 231 207 231 207 207 207 207 207 207 207 207	Jarvis Green, DE Robert Royal, TE Howard Green, DT Domanick Davis, RB Bradie James, LB LaBrandon Toefield, RB Norman LeJeune, DB Michael Clayton, WR Devery Henderson, WR Marquise Hill, DE Stephen Peterman, OG Chad Lavalais, DT Donnie Jones, P Matt Mauck, QB Marcus Spears, DE Corey Webster, CB Travis Daniels, CB Joseph Addai, RB Andrew Whitworth, OT Claude Wroten, DT Skyler Green, WR Kyle Williams, DT Melvin Oliver, DE Bennie Brazell, WR JaMarcus Russell, QB LaRon Landry, FS Dwayne Bowe, WR Chase Pittman, DE	New England Washington Houston Dallas Jacksonville Philadelphia Tampa Bay New Orleans New England Dallas Atlanta Seattle Denver Dallas N.Y. Giants Miami Indianapolis Cincinnati St. Louis Dallas Suffalo San Francisco Cincinnati Dallas Suffalo San Francisco Cincinnati Dakland Washington Kansas City
4 5 6 2000 4 4 7 7 2000 1 2 2 3 5 7 7 7 2 2000 1 2 2 3 3 6 7 7 7 2 2000 1 2 2 3 5 7 7 7 7 2 2000 1 2 2 3 5 7 7 7 7 2 2000 1 2 2 3 5 7 7 7 7 7 7 2 2 0 2 1 2 2 3 5 7 7 7 7 7 7 7 7 7 7 7 7 7 7 7 7 7 7	126 160 190 191 101 103 132 244 15 50 63 83 142 224 225 20 142 224 225 25 25 20 20 25 20 25 20 25 20 25 20 25 20 25 20 25 20 20 25 20 20 20 20 20 20 20 20 20 20	Jarvis Green, DE Robert Royal, TE Howard Green, DT Domanick Davis, RB Bradie James, LB LaBrandon Toefield, RB Norman LeJeune, DB Michael Clayton, WR Devery Henderson, WR Marquise Hill, DE Stephen Peterman, OG Chad Lavalais, DT Donnie Jones, P Matt Mauck, QB Marcus Spears, DE Corey Webster, CB Travis Daniels, CB Joseph Addai, RB Andrew Whitworth, OT Claude Wroten, DT Skyler Green, WR Kyle Willims, DT Melvin Oliver, DE Bennie Brazell, WR JaMarcus Russell, QB LaRon Landry, FS Dwayne Bowe, WR Craig Davis, WR Chase Pittman, DE	New England Washington Houston Dallas Jacksonville Philadelphia Tampa Bay New Orleans New England Dallas New England Dallas Atlanta Seattle Denver Dallas N.Y. Giants Miami Indianapolis Cincinnati St. Louis Dallas Buffalo San Francisco Cincinnati San Francisco Cincinnati Oakland Washington Kansas City San Diego Cleveland
4 5 6 2000 4 4 4 4 7 7 2 2 3 5 5 7 7 7 2 2 4 2 2 3 5 5 7 7 7 2 2 4 2 2 3 5 5 7 7 7 2 2 4 2 2 2 3 5 5 7 7 7 2 200 1 2 2 2 2 2 3 3 5 5 7 7 7 7 7 7 7 7 7 7 7 7 7 7 7 7	126 160 190 191 101 103 132 244 15 50 63 142 224 225 142 225 15 50 63 142 224 225 16 30 55 68 125 134 197 1 6 231 07 1 6 231 08 5 68 69	Jarvis Green, DE Robert Royal, TE Howard Green, DT Domanick Davis, RB Bradie James, LB LaBrandon Toefield, RB Norman LeJeune, DB Michael Clayton, WR Devery Henderson, WR Marquise Hill, DE Stephen Peterman, OG Chad Lavalais, DT Donnie Jones, P Matt Mauck, QB Marcus Spears, DE Corey Webster, CB Travis Daniels, CB Joseph Addai, RB Andrew Whitworth, OT Claude Wroten, DT Skyler Green, WR Kyle Williams, DT Melvin Oliver, DE Bennie Brazell, WR JaMarcus Russell, QB LaRon Landry, FS Dwayne Bowe, WR Craig Davis, WR Chase Pittman, DE	New England Washington Houston Dallas Jacksonville Philadelphia Tampa Bay New Orleans New England Dallas Atlanta Seattle Denver Dallas N.Y. Giants Miami Indianapolis Cincinnati St. Louis Dallas Buffalo San Francisco Cincinnati Oakland Washington Kansas City San Diego
4 5 6 2000 4 4 7 7 2000 1 2 2 3 5 7 7 7 2 2000 1 2 2 3 3 6 7 7 7 2 2000 1 2 2 3 5 7 7 7 7 2 2000 1 2 2 3 5 7 7 7 7 2 2000 1 2 2 3 5 7 7 7 7 7 7 2 2 0 2 1 2 2 3 5 7 7 7 7 7 7 7 7 7 7 7 7 7 7 7 7 7 7	126 160 190 191 101 103 132 244 15 50 63 83 142 224 225 20 43 104 25 20 43 104 25 20 43 104 25 20 43 104 25 20 43 104 25 5 68 125 134 29 20 43 104 25 5 68 125 132 24 25 20 43 104 25 5 68 30 55 68 132 231 24 25 5 6 8 30 55 68 83 142 225 20 43 104 25 5 6 8 30 55 68 8 125 134 224 231 25 68 134 15 5 5 68 134 15 5 5 68 134 15 5 5 68 134 15 5 5 68 134 15 5 5 68 134 15 5 5 68 134 197 231 16 5 5 68 8 125 134 197 231 16 68 8 197 231 16 68 8 197 231 16 68 8 197 231 16 68 8 197 231 10 8 5 5 68 8 197 231 10 8 5 5 68 8 197 213 10 8 5 5 68 8 197 10 8 8 8 8 8 8 197 11 6 8 8 8 8 8 8 8 8 8 8 8 8 8	Jarvis Green, DE Robert Royal, TE Howard Green, DT Domanick Davis, RB Bradie James, LB LaBrandon Toefield, RB Norman LeJeune, DB Michael Clayton, WR Devery Henderson, WR Marquise Hill, DE Stephen Peterman, 0G Chad Lavalais, DT Donnie Jones, P Matt Mauck, QB Marcus Spears, DE Corey Webster, CB Travis Daniels, CB Joseph Addai, RB Andrew Whitworth, 0T Claude Wroten, DT Skyler Green, WR Kyle Williams, DT Melvin Oliver, DE Bennie Brazell, WR JaMarcus Russell, QB LaRon Landry, FS Dwayne Bowe, WR Chase Pittman, DE Glenn Dorsey, DT Chevis Jackson, CB Jacob Hester, RB Early Doucet, WR	New England Washington Houston Dallas Jacksonville Philadelphia Tampa Bay New Orleans New England Dallas Atlanta Seattle Denver Dallas N.Y. Giants Miami Indianapolis Cincinnati St. Louis Dallas Suffalo San Francisco Cincinnati Dallas Cincinnati St. Louis Dallas Cincinnati St. Louis Dallas Suffalo San Francisco Cincinnati Kansas City Atlanta San Diego Cleveland
4 5 6 2000 4 4 4 4 7 7 2 2 2 3 5 5 7 7 7 2 2000 1 2 2 3 3 5 5 7 7 7 7 7 2 2000 1 2 2 4 4 2 2 3 5 5 7 7 7 7 7 7 7 7 2 000 1 2 2 3 5 5 7 7 7 7 7 7 7 2 000 1 2 2 3 5 5 7 7 7 7 7 7 7 7 7 7 7 7 7 7 7 7 7	126 160 190 191 101 103 132 244 15 50 63 142 224 225 142 225 15 50 63 142 224 225 16 30 55 68 125 134 197 1 6 231 07 1 6 231 08 5 68 69	Jarvis Green, DE Robert Royal, TE Howard Green, DT Domanick Davis, RB Bradie James, LB LaBrandon Toefield, RB Norman LeJeune, DB Michael Clayton, WR Devery Henderson, WR Marquise Hill, DE Stephen Peterman, OG Chad Lavalais, DT Donnie Jones, P Matt Mauck, QB Marcus Spears, DE Corey Webster, CB Travis Daniels, CB Joseph Addai, RB Andrew Whitworth, OT Claude Wroten, DT Skyler Green, WR Kyle Williams, DT Melvin Oliver, DE Bennie Brazell, WR JaMarcus Russell, QB LaRon Landry, FS Dwayne Bowe, WR Craig Davis, WR Chase Pittman, DE Glenn Dorsey, DT Chevis Jackson, CB Jacob Hester, RB Early Doucet, WR Craig Steltz, S	New England Washington Houston Dallas Jacksonville Philadelphia Tampa Bay New Orleans New England Dallas Atlanta Seattle Denver Dallas N.Y. Giants Miami Indianapolis Cincinnati St. Louis Dallas Buffalo San Francisco Cincinnati Oakland Washington Kansas City San Diego
4 5 6 2000 4 4 7 7 2 2001 1 2 2 3 5 7 7 7 2 2001 1 2 2 3 5 7 7 7 7 2 2001 1 2 2 3 5 7 7 7 7 2 000 1 2 2 3 5 5 7 7 7 7 7 2 0 0 1 2 2 3 5 7 7 7 7 7 7 7 7 7 7 7 7 7 7 7 7 7 7	126 160 190 190 191 101 103 132 244 244 25 63 30 224 225 25 68 125 134 104 06 30 55 68 123 30 231 07 1 6 23 30 213 30 5 68 69 81 120	Jarvis Green, DE Robert Royal, TE Howard Green, DT Domanick Davis, RB Bradie James, LB LaBrandon Toefield, RB Norman LeJeune, DB Michael Clayton, WR Devery Henderson, WR Marquise Hill, DE Stephen Peterman, 0G Chad Lavalais, DT Donnie Jones, P Matt Mauck, QB Marcus Spears, DE Corey Webster, CB Travis Daniels, CB Joseph Addai, RB Andrew Whitworth, 0T Claude Wroten, DT Skyler Green, WR Kyle Williams, DT Melvin Oliver, DE Bennie Brazell, WR JaMarcus Russell, QB LaRon Landry, FS Dwayne Bowe, WR Chase Pittman, DE Glenn Dorsey, DT Chevis Jackson, CB Jacob Hester, RB Early Doucet, WR	New England Washington Houston Dallas Jacksonville Philadelphia Tampa Bay New Orleans New England Dallas New England Dallas Atlanta Seattle Denver Dallas N.Y. Giants Miami Indianapolis Cincinnati St. Louis Dallas Buffalo San Francisco Cincinnati San Diego Cleveland Kansas City Atlanta San Diego Arizona Chicago
4 5 6 2000 4 4 4 4 7 7 2 2 3 5 7 7 7 2 2 4 2 3 5 7 7 7 2 2 4 2 2 3 5 7 7 7 7 2 2 0 0 1 2 2 4 4 2 2 3 5 5 7 7 7 7 2 0 0 0 1 2 2 3 3 5 5 7 7 7 7 7 7 7 7 7 7 7 7 7 7 7 7	126 160 190 191 101 103 132 244 15 50 63 142 224 225 20 43 104 25 20 43 104 25 55 68 125 134 20 43 104 25 55 68 125 137 231 27 231 231 231 231 231 231 231 231	Jarvis Green, DE Robert Royal, TE Howard Green, DT Domanick Davis, RB Bradie James, LB LaBrandon Toefield, RB Norman LeJeune, DB Michael Clayton, WR Devery Henderson, WR Marquise Hill, DE Stephen Peterman, 06 Chad Lavalais, DT Donnie Jones, P Matt Mauck, QB Marcus Spears, DE Corey Webster, CB Travis Daniels, CB Joseph Addai, RB Andrew Whitworth, 0T Claude Wroten, DT Skyler Green, WR Kyle Williams, DT Melvin Oliver, DE Bennie Brazell, WR JaMarcus Russell, QB LaRon Landry, FS Dwayne Bowe, WR Craig Davis, WR Chase Pittman, DE Glenn Dorsey, DT Chevis Jackson, CB Jacob Hester, RB Early Doucet, WR Craig Steltz, S Matt Flynn, QB	New England Washington Houston Dallas Jacksonville Philadelphia Tampa Bay New Orleans New England Dallas Atlanta Seattle Denver Dallas N.Y. Giants Miami Indianapolis Cincinnati St. Louis Dallas Buffalo San Francisco Cincinnati Oakland Washington Kansas City San Diego Cleveland Kansas City Atlanta San Diego Cleveland Kansas City Atlanta San Diego Cleveland Kansas City Atlanta San Diego Cleveland Kansas City Atlanta San Diego Cleveland Kansas City Atlanta San Diego Cleveland Chicago Green Bay

1991



Patrick Peterson was taken with the fifth overall pick in the 2011 NFL Draft by Arizona. LSU has had 35 NFL first round draft picks.

NFL First-Round Draft Picks

		-
1944	Steve Van Buren, B	Philadelphia
1948	Y.A. Tittle, QB	Chicago
1951	Kenny Konz, B	Cleveland
	Ebert Van Buren, B	Philadelphia
	Y.A. Tittle, QB	San Francisco
1957	Earl Leggett, T	Chicago
1960	Johnny Robinson, HB	Detroit
	Billy Cannon, B	Los Angeles
1962	Wendell Harris, B	Baltimore
	Earl Gros, B	Green Bay
1963	Jerry Stovall, B	St. Louis
1966	George Rice, T	Chicago
1973	Bert Jones, QB	Baltimore
1975	Mike Williams, DB	San Diego
1977	A.J. Duhe, DT	Miami
1979	Charles Alexander, RB	Cincinnati
1988	Wendell Davis, WR	Chicago
1989	Eric Hill, LB	Phoenix
1991	Harvey Williams, RB	Kansas City
1996	Eddie Kennison, WR	St. Louis
1997	David LaFleur, TE	Dallas
1998	Alan Faneca, OL	Pittsburgh
1999	Anthony McFarland,NG	Tampa Bay
2004	Michael Clayton, WR	Tampa Bay
2005	Marcus Spears, DE	Dallas
2006	Joseph Addai, RB	Indianapolis
2007	JaMarcus Russell, QB	Oakland
	LaRon Landry, FS	Washington
	Dwayne Bowe, WR	Kansas City
	Craig Davis, WR	San Diego
2008	Glenn Dorsey, DT	Kansas City
2009	Tyson Jackson, DE	Kansas City
2011	Patrick Peterson, CB	Arizona
2012	Morris Claiborne, CB	Dallas
	Michael Brockers, DT	St. Louis

2009				
1	З	Tyson Jackson, DE	Kansas City	
5	145	Quinn Johnson, FB	Green Bay	
5	167	Herman Johnson, OG	Arizona	
7	219	Curtis Taylor, S	San Francisco	
7	224	Demetrius Byrd, WR	San Diego	
7	244	Ricky Jean-Francois, DT	San Francisco	

76 Chad Jones, S

3	76	Chad Jones, S	N.Y. Giants
3	78	Brandon LaFell, WR	Carolina
4	103	Perry Riley, LB	Washington
4	123	Al Woods, DT	New Orleans
6	197	Trindon Holliday	Houston
6	200	Charles Scott	Philadelphia

2011

2010 З

1	5	Patrick Peterson, CB	Arizona
3	68	Kelvin Sheppard, LB	Buffalo
3	73	Stevan Ridley, RB	New England
3	87	Drake Nevis, DT	Indianapolis
3	92	Joseph Barksdale, OT	Oakland
7	203	Lazarius Levingston, DL	Seattle

2012

1	6	Morris Claiborne, CB	Dallas
1	14	Michael Brockers, DT	St. Louis
2	63	Rueben Randle, WR	N. Y. Giants
3	73	Brandon Taylor, S	San Diego
4	124	Ron Brooks, CB	Buffalo

RS - denotes "Redshirt Draft" by the AFL in 1965 and 1966 Exp. - denotes expansion draft

HISTORY // All-Time Head Coaching Records



Biff Jones 1932-34 Three seasons



Bill Arnsparger

1984-86

Three seasons

Record: 26-8-2



1935-47

Mike Archer 1987-90 Four seasons Record: 27-18-1



Gaynell Tinsley 1948-54 Seven season Record: 35-34-6



Gerry DiNardo 1995-99 Five seasons Record: 32-24-1



Charles McClendon 1962-79





Nick Saban 2000-2004 Five seasons Record: 48-16

Bo Rein

1980

Record: 0-0



Jerry Stovall Four seasons Record: 22-21-2



Les Miles 2005-present Seven Seasons Record: 75-18







LSU Head Coaching Tops Fives

Most Wins

Longest Tenure (years)

Les Miles

I.	Charles McClendon	18
2.	Bernie Moore	13
З.	Gaynell Tinsley	7
	Paul Dietzel	7

1.	Charles McClendon	137
2.	Bernie Moore	83
З.	Les Miles	75
4.	Nick Saban	48
5.	Paul Dietzel	46

Best Winning Percentage			
1. Les Miles .806			
2.	Nick Saban	.750	
	Bill Arnsparger	.750	
4.	Biff Jones	.741	
5.	Charles McClend	on.692	

Most Bowl Appearances			
1.	Charles McClendon	13	
2.	Les Miles	7	
З.	Nick Saban	5	
	Bernie Moore	5	
5.	Gerry DiNardo	З	
	Paul Dietzel	З	
	Bill Arnsparger	З	

Most Bowl Wins

1.	Charles McClendon	7
2.	Les Miles	5
З.	Nick Saban	З
	Gerry DiNardo	З
5.	Paul Dietzel	2

7



Hal Hunter 1999 (Interim)

One game Record: 1-0

All-Time Assistant Coaches

NAME Doug Mollony	YEARS	POSITIO Defensive Back
Doug Mallory	2005-07	
	2008	Co-Defensive Coordinato
Pete Mangurian	1983-87	Offensive Lin
Ken Martin	1979	Running Back
loe May	1963-68	Freshman Coac
D.J. McCarthy	2007-09	Wide Receiver
Dave McCarty	1963-66	Freshman Coac
Jave Miccarly		
	1967-79	Offensive Lin
Charles McClendon	1953-61	Defensive Lin
Bob McConnell	1995-98	Wide Receiver
	1999	Offensive Coordinato
Thomas McGaughey	2011-12	Special Teams Coordinato
Taylor McNeel	1961-63	Running Back
John Mitchell	1987-90	Outside Linebacker
	1990	Defensive Coordinato
Todd Monken	2005-06	Wide Receivers/Pass Game Coordinato
Darrel Moody	1979-83	Running Back
Bobby Morrison	1979-81	Inside Linebacker
Will Muschamp	2001	Linebacker
	2002-04	Defensive Coordinato
Sam Nader	1975-80	Junior Varsity Coac
	1980-93	Recruiting Coordinato
	1994-99	Administrative Assistan
	2000-12	Assistant AD/Football Operation
Buddy Nix	1981-83	Inside Linebacker
Mike Nolan	1986	Linebacker
John North	1962-64	Offensive Lin
Bo Pelini	2005-07	Defensive Coordinato
William Peterson	1955-58	Offensive Lin
Bradley Dale Peveto	2005-07	Linebackers/Special Teams Coordinato
	2008	Linebackers/Co-Defensive Coordinato
Charles Pevey	1960-79	Ouarterback
Larry Porter	2005-09	Running Back
Don "Scooter" Purvis		
Don Scooter Purvis	1961-66	Freshman Coac
	1970-79	Defensive Back
Craig Randall	1965-75	Defensive Lin
Corey Raymond	2012	Defensive Back
Carl Reese	1995-97	Defensive Coordinato
Call Neese		
	1995	Linebacker
	1996-97	Defensive Back
Stephen Regan	1979-83	Wide Receiver
Joe Robinson	2008-10	Special Teams Coordinator/Defensive Lin
Leroy Ryals	2004	Tight End
Kurt Schottenheimer	1983-85	Linebacker
Stacy Searels	2003-06	Offensive Lin
Bill Shalosky	1960-61	Offensive Lin
Kirby Smart	2004	Defensive Back
Thielen Smith	1991-92	Inside Linebacker
Nelson Stokley	1969-73	Freshman Coac
Jerry Stovall	1974-78	Running Back
Greg Studrawa	2007-10	Offensive Lin
0	2011-12	Offensive Coordinator/Offensive Lin
Dop Ctropgo		
Pop Strange	1953-58	Freshman Coac
	1959-72	Recruiting Coordinato
Jerry Sullivan	1984-90	Wide Receiver
Sal Sunseri	2000	Linebacker
John Symank	1984	Defensive Coordinato
souri oyniailt		
. T	1985-86	Linebacker
Lou Tepper	1998-99	Def. Coord./Inside Linebacker
George Terry	1954-61	Defensive Back
Lance Thompson	2005	Defensive Lin
	2003	Tight Ends/Recruiting Coordinate
Mike Tolleson		Defensive Tackle
	1995-96	
Rick Trickett	2000	Offensive Lin
Mel Tucker	2000	Defensive Back
Rick Villarreal	1994	Tight End
Tim Walton	2003	Defensive Back
Otis Washington	1979-80	Offensive Lin
Morris Watts	1983	Quarterback
	1995-98	Offensive Coord./Quarterback
Joe Wessel	1987-88	Inside Linebacker
	1989-90	Special Teams/Defensive Back
Divite Milite		
Dixie White	1962-63	Offensive Lin
Bobby Williams	2004	Wide Receiver
Greg Williams	1979-81	Defensive Coord./Defensive Back
Barry Wilson	1969-78	Offensive Lin
Frank Wilson	2010-12	Running Back
Abner Wimberly	1953-59	Wide Receiver
Don Yanowsky	2009	Tight End
	2001-02	Offensive Lin
George Yarno		
George Yarno Ed Zaunbrecher	1984-90	Offensive Coord./Quarterback

Bold - indicates o	urrent staff
--------------------	--------------

NAME Lynn Amedee	YEARS 1975-78	POSITION Quarterbacks
Lynn Allicucc	1993-94	Offensive Coord./Ouarterbacks
Mike Archer	1984-86	Defensive Backs
WIKE ALCHEI	1985-85	Defensive Coordinator
Jerry Baldwin	1993-94	Linebackers
Jerry Baldwin		
	1995-97	Defensive Ends
	1998-99	Defensive Line
Bill Beall	1962-68	Defensive Backs
George Belu	1979-83	Offensive Coordinator/Offensive Line
Phil Bennett	1991-93	Outside Linebackers/Def. Ends
	1994	Defensive Coordinator/Defensive Backs
Steve Bernstein	1998-99	Defensive Backs
Mack Brown	1982	Quarterbacks
Jerry Bruner	1979	Offensive Line
Steve Buckley	1991-94	Running Backs
Mike Bugar	1991	Defensive Coordinator
Mike Dagai	1991-93	Defensive Line
Charlie Butler	1982-83	Offensive Line
Mack Butler	2005-08	Asst. AD/Football Administration
Kenny Carter	1999	Linebackers
Ron Case	1995	Defensive Backs
John Chavis	2009-12	Defensive Coordinator/Linebackers
Charlie Coiner	1999	Special Teams
Jim Collier	1965-79	Wide Receivers
Mike Collins	2004	Linebackers
Ron Cooper	2009-11	Defensive Backs
Gary Crowton	2007-10	Offensive Coordinator/Quarterbacks
Joe Cullen	1999	Defensive Line
Jesse Daigle	1984-90	Running Backs
Art Davis	1960	Running Backs
Steve Davis	1991-93	Special Teams/Defensive Backs
Darrel Dickey	1991-93	Tight Ends
Mel Didier	1967-68	Freshman Coach
Raymond Didier	1957-62	Freshman Coach
Jack Doland	1965-69	Defensive Backs
Kirk Doll	2002-03	Linebackers
Derek Dooley	5000-05	Tight Ends/Recruiting Coordinator
	2003-04	Special Teams/Running Backs
Karl Dunbar	2005	Defensive Line
Larry Edmonson	1991-94	Wide Receivers
Bill Elias	1995	Tight Ends
	1996-97	Linebackers
	1998-99	Outside Linebackers
Phil Elmassian	2000	Defensive Coordinator
Steve Ensminger	2010-12	Tight Ends
Kenny Ferro	1988-90	Offensive Line
Jimbo Fisher	2000-06	Offensive Coordinator/Quarterbacks
Lee Fobbs	1994	Defensive Education Quarter Backs
John Fontes	1987-88	Defensive Ends
JUINI FUNCES		
D ·	1989-90	Inside Linebackers
Pete Fredenburg	1994	Defensive Tackles
Marty Galbraith	1987	Tight Ends
	1988	Offensive Line
Bob Gatling	1980-81	Quarterbacks
Gary Gibbs	2001	Defensive Coordinator
Billy Gonzales	2010-11	Wide Receivers/Passing Game Coordinator
George Haffner	1991-92	Offensive Coordinator/Quarterbacks
Brick Haley	2009-12	Defensive Line
Doug Hamley	1962-79	Linebackers
Charlie Harbison	2001-02	Defensive Backs
Bishop Harris	1979-83	Outside Linebackers
	1979-83	
Michael Haywood		Running Backs
Davies Hans 199	1997-2002	Special Teams
Bruce Hemphill	1977-83	Junior Varsity Coach
John Hendrick	1989-90	Offensive Line
Adam Henry	2012	Wide Receivers
	2005.00	Tight Ends/Recruiting Coordinator
Josh Henson	2005-08	Wide Receivers
Stan Hixon	2000-03	
		Offensive Line
Stan Hixon	2000-03	Offensive Line
Stan Hixon Hal Hunter	2000-03 1995-99	Offensive Line Offensive Line
Stan Hixon Hal Hunter Pat James	2000-03 1995-99 1964	Offensive Line
Stan Hixon Hal Hunter Pat James	2000-03 1995-99 1964 1980-90 1982, 1987-89	Offensive Line Offensive Line Defensive Line Defensive Coordinator
Stan Hixon Hal Hunter Pat James Pete Jenkins	2000-03 1995-99 1964 1980-90 1982, 1987-89 2000-01	Offensive Line Offensive Line Defensive Line Defensive Coordinator Defensive Line
Stan Hixon Hal Hunter Pat James Pete Jenkins Bruce Johnson	2000-03 1995-99 1964 1980-90 1982, 1987-89 2000-01 1982-83	Offensive Line Offensive Line Defensive Line Defensive Coordinator Defensive Line Defensive Backs
Stan Hixon Hal Hunter Pat James Pete Jenkins Bruce Johnson Larry Jones	2000-03 1995-99 1964 1980-90 1982, 1987-89 2000-01 1982-83 1958-61	Offensive Line Offensive Line Defensive Coordinator Defensive Line Defensive Line Defensive Backs Wide Receivers/Offensive Line
Stan Hixon Hal Hunter Pat James Pete Jenkins Bruce Johnson Larry Jones Travis Jones	2000-03 1995-99 1964 1980-90 1982,1987-89 2000-01 1982-83 1958-61 2003-04	Offensive Line Offensive Line Defensive Coordinator Defensive Line Defensive Line Defensive Backs Wide Receivers/Offensive Line Defensive Line
Stan Hixon Hal Hunter Pat James Pete Jenkins Bruce Johnson Larry Jones Travis Jones David Kelly	2000-03 1955-99 1964 1980-90 1982, 1987-89 2000-01 1982-83 1958-61 2003-04 1996-99	Offensive Line Offensive Line Defensive Coordinator Defensive Coordinator Defensive Line Defensive Backs Wide Receivers/Offensive Line Defensive Line Tight Ends
Stan Hixon Hal Hunter Pat James Pete Jenkins Bruce Johnson Larry Jones Travis Jones David Kelly Buddy King	2000-03 1995-99 1964 1980-90 1982, 1987-89 2000-01 1982-83 1958-61 2003-04 1996-99 1991-92	Offensive Line Offensive Line Defensive Line Defensive Coordinator Defensive Coordinator Defensive Line Defensive Backs Wide Receivers/Offensive Line Defensive Line Tight Ends Offensive Line
Stan Hixon Hal Hunter Pat James Pete Jenkins Bruce Johnson Larry Jones Travis Jones David Kelly Buddy King Steve Kragthorpe	2000-03 1995-99 1964 1980-90 1982, 1987-89 2000-01 1982-83 1958-61 2003-04 1996-99 1991-92 2011-12	Offensive Line Offensive Line Defensive Line Defensive Coordinator Defensive Line Defensive Line Defensive Line Defensive Line Tight Ends Offensive Line Quarterbacks
Stan Hixon Hal Hunter Pat James Pete Jenkins Bruce Johnson Larry Jones Travis Jones David Kelly Buddy King Steve Kragthorpe Earl Lane	2000-03 1995-99 1964 1980-90 1982,1987-89 2000-01 1982-83 1958-61 2003-04 1996-99 1991-92 2011-12 2006-08	Offensive Line Offensive Line Defensive Coordinator Defensive Coordinator Defensive Line Defensive Line Defensive Line Tight Ends Offensive Line Quarterbacks Defensive Line
Stan Hixon Hal Hunter Pat James Pete Jenkins Bruce Johnson Larry Jones Travis Jones David Kelly Buddy King Steve Kragthorpe	2000-03 1995-99 1964 1980-90 1982, 1987-89 2000-01 1982-83 1958-61 2003-04 1996-99 1991-92 2011-12	Offensive Line Offensive Line Defensive Line Defensive Coordinator Defensive Line Defensive Line Defensive Line Defensive Line Tight Ends Offensive Line Quarterbacks



Α AARON, John (RG) Natchitoches, La., 1963-64-65 ABEL, Leo (FB) Baton Rouge, La., 1990-91 ABNEY, Wilbert (E) Sildell, La., 1945 ABRAMSON, Louis J. (Luke) (HB) Shreveport, La., 1923 ABY, Hulette F. (Red) (T) Natchez, Miss, 1898-99 ADAMS, Aaron (LB) Metairie, La., 1997-98 ADAMS, Jeff (E) Memphis, Tenn., 1946-47-48-49 ADAMS, John Aubrey (DE) DeRidder, La., 1976-77-78-79 AII-SEC 1978-79 ADAMS, Kendrick (DE) Enterprise, Ala., 2010-11 ADAMS, Ray (CB) Jasper, Texas, 1989-90-91-92 ADAMS, Yahmani (WR) Laurel, Miss., 1996-97 ADDAT, Joseph (RB) Houston, Texas 2002-03-04-05 ADDISON, Don (S) Springhill, La., 1968-69-70 ADDY, Ken (FB) Baton Rouge, La., 1972-73 ADSIT, John Jr. Decatur, Ga., 1943-44 AGHAYERE, Chancey Garland, Texas, 2009-10-11 ALBERGAMO, Joseph (Nacho) (C) Marrero, La., 1984-85-86-87 All-SEC 1986-87: All-America 1987 ALBRIGHT, John G. (Jonnie) (QB) Memphis, Tenn., 1908-09 ALEM, Rahim (DE) New Orleans, La., 2006-07-08-09 All-SEC 2008 ALEXANDER, Arnold (RE) Bear Creek, Ala., 1954-55 ALEXANDER, Charles (TB) Galveston, Texas, 1975-76-77-78 All-SEC 1977-78: All-America 1977-78 ALEXANDER, Charles (DT) Breaux Bridge, La., 2006-07-08-09 ALEXANDER, Dan (DT) Houston, Texas, 1974-75-76 ALEXANDER, Eric (LB) Port Arthur, Texas 2001-02-03 ALEXANDER, Glenn (T) Rayville, La., 1969-70 ALEXANDER, Ricky (ILB) Pascagoula, Miss., 1990-91 ALEXANDER, Ronnie (Bubba) (LB) Shreveport, La., 1998-99 ALFORD, Andrew (Andy) (LG) Bogalusa, La., 1952-53 ALLEMAN, Drew (PK) Lafayette, La., 2011 ALLEN, Byron (FB) Lafayette, La., 1992-93 ALLEN, Kenderick Bogalusa, La., 1998-00-01-02 ALLEN, Tommy (Trigger) (TB) DeRidder, La., 1966-67-68 ALLEN, W. D. (Bill) (T) McComb, Miss., 1929-30-31 ALMOKARY, Joe (HB) Oil City, La., 1930-31-32 ALSTON, Francis H. (Frank) (HB) Logansport, La., 1927-28 AMEDEE, Lynn (QB) Baton Rouge, La., 1960-61-62 ANASTASIO, Charles (HB) White Castle, La., 1938-39-40 ANDERSON, Mike (LB) Baton Rouge, La., 1968-69-70 All-SEC 1970; All-America 1970 ANDERSON, Roy Joe (FB) Shreveport, La., 1937-38-39 ANDING, Aubrey (E) Tyler, Texas, 1949 ANDOLSEK, Eric (OG) Thibodaux, La., 1984-85-86-87 All-SEC 1986-87 ANDREAS, Herman (C) El Paso, Texas, 1930 ANDREWS, Charles P. Mer Rouge, La., 1893 ANDREWS Mitchell D (TE) Houma, La., 1982-83-84-85 ANGELLE, Caleb (TE) Breaux Bridge, 2008 ARNOLD, Will (OL) Gloster, Miss., 2004-05-06-07 ARRIGHI, J. H. (Hughes) (T) Natchez, Miss., 1894-95-96

ATIYEH, George (DT-NG) Allentown, Pa., 1977-78-79-80

All-SEC 1978-79

ATKINSON, James S. (QB)

Ruston, La., 1896

AUSBERRY, Verge (ILB)

Houma, La., 1955-56-57

New Iberia, La., 1986-87-88-89

AUCOIN, Alvin (LT)

BALDWIN, Bob (C) Fort Worth, Texas, 1955 BALDWIN, Harry (G) Albion, Mich., 1907 BALDWIN, Marvin (T) Lake Charles, La., 1934-35-36 BALLARD, Shelton (C) Bogalusa, La., 1946-47 BALLIS, Pete (DT) Chickamaunga, Ga., 1993-94 BAME, Abie A. (T) Toledo, Ohio, 1922 BANIECKI, Chad (RB) Seton, Ariz., 2009 BANKER, Eddie (LG) Jennings, La., 1964-65-66 BANKS, Tommy (FB) West Monroe, La., 1997-98-99-00 BANNISTER Bobby (T) Bogalusa, La., 1931-32 BARBAY, Roland A. (DT) Chalmette, La., 1982-83-85-86 All-SEC 1985-86 BARBER, Ronald J. (Ronnie) (S) Oil City, La., 1974-75-76 BARBIN, A. T. Marksville, La., 1896 BARHAM, Garnett E. (Joe) (HB) Oak Ridge, La., 1925 BARSKDALE, Joseph (OL) Detroit, Mich., 2007-08-09-10 BARNES, Muskingum (NG) Moss Point, Miss., 1999-00-01 BARNES, Walter (Piggy) (T) Parkersburg, W. Va., 1940-46-47 BARNEY, Charles (C) Shreveport, La., 1943 BARRECA, Joseph (FB) New Orleans, La., 1998 BARRETT, Jack (T) Houston, Texas, 1940 BARRETT, Ty (WR) Bay St. Louis, Miss., 2003 BARRETT, W. Jeff (E) Houston, Texas, 1933-34-35 BARRETT, Woodrow (C) San Antonio, Texas. 1940 BARRILLEAUX, Jim (LG) Amite, La., 1968 BARROW, Edward R. Baton Rouge, La., 1899 BARROW, Lamin (LB) Marrero, La., 2010-11 BARTHEL, Donald R. (PK) Ravville, La., 1979-80 BARTON, James (Jim) (LHB) Marshall, Texas, 1949-50-51 BARTRAM, Dave (G) Laurel, Miss., 1937-38-39 BASS, Aaron (OLB) Carencro, La., 1989 BASS, William (Bill) (C-LB) Lafayette, La., 1963-64-65 BATEMAN, Joel B. (G) Franklin, La., 1895-1898 BATES, Oran P. (E) Cairo, Ill., 1903 BATES, William C. (Re) Baton Rouge, La. BAUER, Charles C. (HB) Winnfield, La., 1907 BAUER, F. Ogden (E) Cairo, Ill., 1937-38-39 BAZILE, Sterling (DT) Mt. Airy, La., 1979 BEALE, L. S. (Rusty) (HB) Baton Rouge, La., 1919-21 BEARD, Chris (WR) Shreveport, La., 1995-96-97 BEARD, James (RHB) Lake Providence, La., 1893-94 BECH. Blain (WR/HOLD) Slidell, La., 2001-02-03 BECH. Brett (WR) BECH, Brett (WK) Slidell, La., 1992-93-94 BECKHAM, Odell (TB) Marshall, Texas, 1990-91-92 BECKHAM, Odell Jr. (WR) New Orleans, La., 2011 BECKWITH, Darry (LB) Baton Rouge, La., 2005-06-07-08 BEGLIE Dale (S) Baton Rouge, La., 1983

R

Bunkie, La., 1926-27

LaPlace, La., 1983-84-86 BAIRD, Albert W. (Dub) (QB)

Shreveport, La., 1916 BAIRD, Joe Garnett (Red) (T)

BATLEY, Scott (TLB)

RENGLIS lim (FR) Lake Charles, La., 1970-71-72 BABERS, Bertram (Bert) (T-G) BENNETT, Reldon (T) Baton Rouge, La., 1926-27 BAGGETT, Billy (RHB) Lake Village, Ark., 1941 BENOIT, Robert L (Rabbit) (QB) Reaumont, Texas, 1948-49-50 Shreveport, La., 1917-19-20 Baggett, Jason (OG) Baytown, Texas, 1999-00-01 BENTLEY, Granville D. (QB) New Orleans, La., 1903 BAILEY, Robert L. (Bunkie) (HB) BERGERON, Carroll (T) Houma, La., 1958 BERNHARD, James (T) Baton Rouge, La., 1943-44-45 BERNSTEIN, Dave (T) New Orleans, La., 1939-40 BERNSTEIN, Joe (FB) Shreveport, La., 1946-47-48-49 Elmira, N.Y., 1915-16-19 BERON, Phil Jr. (LG) BAKER, Ryan (LB) Grand Ridge, Fla., 2008-09-10-11 New Orleans, La., 1952-54 BERRY, Clint (OT) Opelousas, La., 1981-82-83 BERTUCCI, Gerald (G) New Orleans, La., 1944-45 BESSELMAN, Tom (OT) New Orleans, La., 1970 BETANZOS, Juan Carlos (PK) Mexico City, Mex., 1982-83-84 BEVAN, George (LB) VAN, George (LB) Baton Rouge, La., 1966-67-69 All-SEC 1969; All-American 1969 BICE, Jamie (S) Lake Charles, La., 1985-86-87-88 BICKNELL, Harold (OL) Shrevenort La 2004 BIENVENU, Greg (C) Lafayette, La., 1973-74-75 BIRD, Leo (HB) Shreveport, La., 1939-40-41 BISHOP, Clyde E, (SE) Houston, Texas, 1981 BISHOP, Harold (TE) Tuscaloosa, Ala., 1990-92-93 BLACK, Ciron (OT) Tyler, Texas, 2006-07-08-09 All-SEC 2009 BLACKETTER, Garv (S) Lake Charles, La., 1975-76-77 BLAKE, Jerry R. (OT) Gretna La 1982 BLACKWELL, Will (OL) West Monroe, La., 2008-09-10-11 All-SEC 2011; All-America 2011 BLAKEWOOD, Eldred G (Blake) (G) Kleinwood, La., 1922-23 BLANCHARD, Michael (C) Baton Rouge, La., 1991-92-93-94 BLASS, John P. (Jay) (DE) Metairie, La., 1977-78-79 BLUE, Alfred (RB) Boutte, La., 2010-11 ROFINGER, Bill (G) Baton Rouge, La., 1966-67 BOND, C. P. (HB) 1910 BOND, Jimmy (E) Rogalusa La 1959 BOOKER, Fred (CB) Hammond, La., 1997-98-99-00 BOOKER, John (DE) Parkersburg, W.V., 1993 BOONE. Kadron (WR) Ocala, Fla., 2010-11 BOOTH. Barrett (OB) New Orleans, La., 1936-37-38 BOOTH, Billy Joe (T) Minden, La., 1959-60-61 All-SEC 1961 BOOTY, Abram (WR) Shreveport, La., 1997-98-99 BOOTY, Josh (QB) Shreveport, La., 1999-NN All-SEC 2000 BORDELON, Ben (OG/OT) Mathews, La., 1993-94-95-96 All-SEC 1996 BORDELON, Kenny (DE) New Orleans, La., 1972-73-74-75 All-SEC 1974-75 BOUDREAUX, Tommy (FS) Montegut, La., 1980-81-82 ROUDRFAUX, Wilfred (G-T) Sunset, La., 1893 BOURGEOTS, Andy (F) New Orleans, La., 1958-59-60 BOURGEOIS, Louis C., Jr. (C) Franklin, La., 1921-22-23-24 BOURGEOIS, Rene (P) Baton Rouge, La., 1988-89 All-SEC 1989 BOURQUE, Hart (HB) Gonzales La 1958-59-60 BOUTTE, Doug (OT) Sulphur, La., 1973-74-75 BOUTTE, Marc (NG-DT) Lake Charles, La., 1988-89-90-91 All-SEC 1990 BOWE, Dwayne (WR) Miami, Fla., 2003-04-05-06 AII-SEC 2006

BOWMAN, Drew (ILB)

Greenville, Tenn., 1988-89

Hammond, La., 1932-35 BOWMAN, Jimmy (FL) Lake Charles, La., 1984 BOWMAN, Sidney S. (Stinkey) (HB) Hammond, La., 1929-30-31 BOWSER, Gregory M. (Greg) (NG) Franklin, La., 1979-80-81-82 BOYD, Brad (TE) Jennings, La., 1972-73-74 All-SEC 1973 BOYD, Danny (PK) Boro, Danny (PK) Bradenton, Fla., 1996-97-98-99 BOZEMAN, Donnie (DT-DE) Baton Rouge, La., 1967-68-69 BRADLEY, John Edmund, Jr. (C) Opelousas, La., 1976-77-78-79 All-SEC 1979 BRADLEY, Josh (TE) Oak Grove, La., 1993 BRADLEY, Richard (Dick) (RG) Norristown, Pa., 1948-49 BRAINARD, Pete (G) Artesia, N.M., 1931 BRANCATO, George (LHB) New York, N.Y., 1952-53 All-SEC 1953 BRANCH, Matt (OL) Monroe, La. 2009-10 BRANCH, Mel (LT) DeRidder, La., 1958-59 BRANNON, S. W. (Red) (QB) Pollock, La., 1905-06-07-09 BRAZELL, Bennie (WR) Houston, Texas, 2002-03-04-05 BREAUX, Michael W. (ILB) Lafayette, La., 1982 RRTAN, Alexis (Alex) (LT) Montgomery, La., 1983-84 BRITT, James E. (CB) Minden, La., 1978-79-80-82 All-SEC 1982; All-America 1982 BROADDUS, Bryan (C) Dallas, Texas, 1986 BROCK, Ray (C) Brockers, Michael (DT) Houston, Texas, 2010-11 BRODNAX, J. W. (Red) (FB-HB) Bastrop, La., 1956-57-58 BROGAN, John E. (C) New Orleans, La., 1901 BROGAN, Lawrence E. (G) New Orleans, La., 1904 BROHA, Max Kent (DE) BROHA, Max Kent (DE) New Orleans, La., 1976-78-79 BROMLEY, Scott (LB) Pensacola, Fla., 1983-84-85-86 BROOKS, Kimojha (LB/DE) DeRidder, La., 1992-93-94-95 BROOKS, Michael (OLB) Ruston, La., 1983-84-85-86 All-SEC 1984-85; All-America 1985 BROOKS, Richard (Bear) (OG-OT) Crowley La 1972-73-74 All-SEC 1973 BROOKS, Ron (DB) Irving, Texas 2008-09-10-11 BROUSSARD, Alley (RB) Lafavette, La., 2003-04-06 BROUSSARD, Billy (QB) Jennings, La., 1973-74 BROUSSARD, Jeffrey (SS) Lake Charles, La., 1994 BROUSSARD, Ralph A. (HB) Abbeville, La., 1893-94 BROWN, A. D. (Andra) (G) Laurel, Miss., 1933-34-35 BROWN, Caswell (FB) New Orleans, La., 1951 BROWN, E. A. (Fuzzy) (C) Minden, La., 1929 BROWN, Gerald (Buster) (FB-P) Richlands, N.C., 1964-65 BROWN, Harry (E) Alexandria, La., 1931-32 BROWN, Lobdell P. (Broncho) (HB) Baker, La., 1927-28-29-30 BROWN, Roland (HB) Monroe, La., 1932-34 BROWN, Russell Louis (Rusty) (S) Houston, Texas, 1977-78-79 BROWN, R. Tommy (RE) Baker, La., 1949-51 BROWN, Samuel P. (G-T) Carencro, La., 1893 BROWNDYKE, David (PK) Dallas, Texas, 1986-87-88-89 All-SEC 1987-89 BRUE, Darryl (DT) New Orleans, La., 1975 BRUHL, S. Kyle (NG) Covington, La., 1979 BRUNO, Phil (QB) New Orleans, La., 1940 BRYAN, Jack (HB) Starkville, Miss., 1943-44 BRYANT, Derrick (DB) Lawrenceville, Ga., 2008-10-11 BRYANT, Willie (DB)

ROWMAN George Ir (OB-HR)

Et Walton Ela 1984-85-86-87 BUCK, Gordon (Charlie) (HB) Marksville, La., 1906-07 BUCKELS, Carlton (CB) Amite, La., 1990-91-92 BUCKELS, Dorsett (LB) Amite, La., 2001-02-04 BUCKLES, William (C) Memphis, Tenn., 1944 BULLIARD, Ed (LE) St. Martinville, La., 1950-51 BULLOCK, Farris (C) El Dorado, Ark., 1944 BULLOCK, Ray (E) El Dorado, Ark., 1946-47-48-49 BUNDY, Charles (SE) Gulfport, Miss., 1965-66 RIIRAS, Leon (Buddy) (OG-OT) Covington, La., 1973-74 BURGE, Pete (E) Poplarville Miss 1933 BURKETT, Jeff (FB) Laurel, Miss., 1941-42-46 BURKS, Michael P. (Mike) (06) Baton Rouge, La., 1979-80-81-82 BURKS, Shawn S. (ILB) Baton Rouge, La., 1982-83-84-85 All-SEC 1984-85 BURKS, Todd (WR) Denham Springs, La., 1992-94 BURNHAM, Jeremy (RB) Baton Rouge, La., 2002 RURNS, Craig (S) Baton Rouge, La., 1968-69-70 All-SEC 1970 BURNS Matthew (OB) Lake City, Fla., 1954-55-56 RURRELL, Cinton (S) Franklin, La., 1974-75-76-78 All-SEC 1976 BUSSE, Bewrt M. (T-G) Alton, Ill., 1919-20-21 BUSSEY, Young (HB) Houston, Texas, 1937-38-39 BUTAUD, Tommy (DT) Crowley, La., 1971-72 BUTLER, David (TB/S/CB) Houma, La., 1992-93-95-96 BUTLER, W. E. (Bill) (HB) Ponchatoula, La., 1929-30-31 RYRAM, James E. (C) Bossier City, La., 1900-01 RVRD Demetrius (WR) Miami, Fla., 2007-08 BYRD, Timothy G. (QB) LaPlace, La., 1981-82 C CAGER, Waldon (FS) New Orleans, La., 1981-84-85 CAIN, Clay (OG) Sulphur, La., 1973-74 CAJOLEAS, Jimmy (OB) New Orleans, La., 1937-38-39 CALAIS, Mike (MLB) Patterson La 1993-94-96 CALHOUN, Shelby (T) Bastrop, La., 1934 CAMBON, F. Joseph (G-T) Dulac, La., 1893 CAMP, Ivan (C) Haynesville, La., 1951-52-53-54 CAMPBELL, Cliff C. (Shorty) (T) Liberty, Miss., 1921-22-23-24 CAMPBELL, Edward (Bo) (LHB) Shreveport, La., 1960-61-62 CAMPBELL, Eugene P. (E) Vidalia La 1893 CAMPBELL, Irving (T) Favette, Ala., 1937-38-39 CAMPBELL, Raymond T. (Tommy) (C) Winnfield, La., 1981-82-83-84 CANCIENNE, Jeff (OT) Luling, La., 1991 CANGELOSI, Dale (CB) Baton Rouge, La., 1971-72-73 CANNON, Billy (HB) Baton Rouge, La., 1957-58-59 All-SEC 1958-59; All-America 1958-59 Heisman Trophy 1959 CANTRELLE, Arthur (TB) Biloxi, Miss., 1969-70-71 All-SEC 1970-71 CAPONE, Warren (LB) Baton Rouge, La., 1971-72-73 All-SEC 1972-73; All-America 1972-73 CAREY, Shyrone (RB) New Orleans, 2002-03-04-05 CARLIN, Kent (C) Sulphur, La., 1967 CARMONA, David (DT) Richardson, Texas, 1994 CARMOUCHE, Marcus (C) Lafayette, La., 1994-95 CARRIER, Chris (DB) Eunice, La., 1984-85-86-87 All-SEC 1987 CARRIERE, Oliver P. (Ike) (QB) New Orleans, La., 1923-24-25-26 CARROLL, Paul (T)

Lake Charles, La., 1935-36-37

CARSON Carlos (SE) West Palm Beach, Fla., 1977-78-79 All-SEC 1977 CARTER, Marcus (FL) Mansfield, La., 1990-91 CARTER, Xavier (WR) Palm Bay, Fla., 2004-05 CASANOVA, Jackie (S) Crowley, La., 1975-76-77 CASANOVA, Tommy (CB/RB) Crowley, La., 1969-70-71 All-SEC 1969-70-71; All-America 1969-70-71 CASCIO, Louis (LB) Bossier City, La., 1969-70-71 CASON, Jim (HB) Victoria, Texas, 1944-45-46-47 CASSIDY, Ed (G) Bogalusa, La., 1955-56-57 CASSIDY, Francis (C) Bogalusa, La. 1940-41 CASSIDY, Steve (DT) Baton Rouge, La., 1972-73-74-75 All-SEC 1974-75 CASTON, Toby (ILB) Monroe, La., 1983-84-85-86 All-SEC 1986 CAVIGGA, AL(G) Jeanette, Pa., 1940-41-44 CENDOYA, Juan (ILB-OLB) Miami, Fla., 1989-90-91-92 CHADWICK, Gene (QB) Homer La 1941 CHAMBERLIN, W. Benjamin (Ben) (QB) DeVall, La., 1897-98-99 CHAMPAGNE, Ed (T) New Orleans, La., 1946 All-SEC 1946 CHAMPAGNE, Gary (LB) Nederland, Texas, 1971-72-73 CHAMPAGNE, Todd (OLB) Hammond, La., 1991 CHAMPAGNE, Trey (OT) Covington, La., 1995-96 CHAMPION, Joe (OT) Ferriday, La., 1986-87 CHANDLER, Walter B. (Teeter) Shreveport, La., 1925-26 CHAPMAN, Stanley (DB) Bay St. Louis, Miss., 1997 CHATMAN, Ricky L. (LB) Winnfield, La., 1980-81-83-84 CHALICER Donnie (DR) Hammond, La., 2007 CHAVANNE, Edmund A. M. (C) Lake Charles, La., 1896-97-98-99 CHILD, Nick (DB) Metairie, La., 2004 CHILDERS, John (CB) Orlando, Fla., 1985-86-87-88 CHRISTIAN, Mickey (DE) Magnolia, Ark., 1967-68 CLAIBORNE, Morris (CB) Shreveport, La., 2009-10-11 All-SEC 2011: All-America 2011 Thorpe Award 2011 CLAITOR, Otto (C) Rayne, La., 1915 CLAPP, Tommy (DE/OLB) Gretna, La., 1984-85-86-87 CLARK, Blythe (G) Frenchman Bayou, Ark., 1937-38 CLARK, N. Jackson (TB) Baton Rouge, La., 1976 CLARK, Rvan (S) Marrero, La., 1998-99-00-01 CLARK, Samuel M. D. (LE) DeVall, La., 1893-94 CLARK, Scott (WR) Oberlin La 1995 CLAUNCH, Ed (C) Haynesville, La., 1943-46-47-48 CLAY, Jack T. (FB) White Castle, La., 1924-25-29 CLAYTON, Michael (WR) Baton Rouge, La., 2001-02-03 All-SEC 2003 CLAYTON, Terrell (WR) Shreveport, La., 2006 CLEGG, Robert T. (Bobby) (LHB) Baton Rouge, La., 1947-48 CLEMENT, Chase (DE/TE) Thibodaux, La., 2009-10-11 CLEMONS, Shomari (LB) West Monroe, La., 2008 CLEVELAND, Kendall (TB/FB) Orange, Texas, 1995-96-97-98 COATES, Ray (HB) New Orleans, La., 1944-45-46-47 COBB. Michael (T) New Orleans, La., 1985 COCKRELL, Ross (P) Clinton, La., 2003 COCO, Walter A, (G) Marksville, La., 1898 COFFEE, AI (SB) Baton Rouge, La., 1970-72-73 COFFEE, Pat (HB) Minden, La., 1935-36 All-SEC 1936

COLE E E (Estes) (C-G) Franklin, Texas, 1929-30 COLE, John R. (Jack) (QB) Bastrop, La., 1948-49-50 COLE, Mit (TE) Picayune, Miss., 2004-05-06-07 COLEMAN, Harry (DB) Baldwin, La., 2006-07-08-09 COLEMAN, John J. (HB) New Orleans, La., 1899-1900-01-02-03 COLLE, Beau (LHB) Pascagoula, Miss., 1963-64-65 COLLINS, Albin Harrell (Rip) (FB) Baton Rouge, La., 1945-46-47-48 COLLINS, Cecil (TB) Leesville La 1997 COLLINS, D. W. (Dan) (FB) Shreveport, La., 1917 COLLINS, Ray (G) Shreveport, La., 1947-48-49 All-SEC 1949 COMEAUX, Kade (OG) Ravne, La., 2001 COMPTON, John (C) Baton Rouge, La., 1999-00 CONN, Bobby (CB) Lake Charles, La., 1975-76-77 CONNELL Allen P. (T) White Creek, Tenn., 1924-25-26 CONNELL, George M. (C-T) White Creek, Tenn., 1922-25 CONNELLY, Edwin M. (HB) Houma La 1904 CONNER, John C. Monroe, La., 1894 CONWAY, Mike (PK) Texarkana, Ark., 1975-76-77-78 COOK, Dave (CB) Rayne, La., 1973-74-75 COOK, Frederick W. (Freddie) (E) Houma, La., 1901 COOLEY, Mike (DL) Satsuma, Ala., 1984-85 COOPER, Phillip (Chief) (G) Amite, La., 1913-14-15-16 COPELAND, J.C. (FB) LaGrange, Ga., 2011 COPES, Charles (FB) Tylertown, Miss., 1950 CORBELLO, John (PK) Lafayette, La., 1999-00-01-02 CORE, Harvey (G) Covington, La., 1944-45-46-47 CORGAN, Bill (B) Sapulpa, Okla., 1943 CORMIER, Ken (LHB) Jennings, La. 1963-64-65 CORMIER, Thomas (Skip) (DE) Opelousas, La., 1971-72 COURTENAY, Jimmy (OL) New Orleans, La., 2003 COUTEE, Todd (C) Eunice, La., 1985-86-87-88 COX, Mickey (RT) Monroe, La., 1962-64 COYNE, Edward (Ed) (LT) Bemis, Tenn., 1949-50-51 CRANFORD, Charles (FB) Minden, La., 1960-61-62 CRAPPELL, Joev (SNP) Patterson, La., 2009-10-11 CRASS, Bill (HB) Electra, Texas, 1935-36 All-SEC 1935 CRAWFORD, John Egan (G) Liberty Hill, La., 1911-12-13 CRAWFORD, Talvi (CB/S) Orlando, Fla., 1993-95 CROWELL, William (NG/DT) Meridian, Miss., 1991-92-93-94 CRUTCHFIELD, Andrew (PK) Concord, N.C., 2007 CRUZ, Chris (DB) Pensacola, Fla., 1983-84-85-86 CRVLER Charles E (OT) Shreveport, La., 1981-82 CUMMINGS, Chris (WR/CB) Dothan, Ala., 1995-96-97-98 CUNNINGHAM, Ed (G) Wilmington, N.C. 1937 CUPID, George D. (LB) Vidalia, La., 1976-77-78 CURTIS, Arthur M. (Jeff) (E) New Orleans, La., 1921 CURTIS, Farl L. (TF) Lafayette, La., 1982-83-84 CUSIMANO, Charles (G) New Orleans, La. 1945-48-49 CUTBIRTH Rob (DB) Metairie, La., 1984-85 CUTRERA, Jacob (LB) Lafayette, La., 2006-07-08-09 D DABADTE, L Levy (HB)

New Roads, La., 1944 DAIGLE, Jesse (QB) Baton Rouge, La., 1990-91-92 DAILY, Ron (DE) Houston, Texas, 1972-73-74

DALE Brandon (CB) Slidell, La., 1998 DALE, Jeffery D. (SS) Winnfield, La., 1981-82-83-84 All-SEC 1984 DALFREY, Brady (P) Carencro, La., 2008 DAMEN, Steve (SNP) Baton Rouge, La., 2003 DAMOND, Erin (CB) Bogalusa, La. 2000 DAMPIER, AI (FB) Sicily Island, La., 1958 DANGERFIELD, Ed (WR) Morgan City, La., 1999 DANIEL, Eugene Jr. (CB) Baton Rouge, La., 1981-82-83 NANIEL, Lovd (OG) Franklinton, La., 1970-71-72 DANIEL, Steve (G) North Little Rock Ark 1966-67 DANIELS, Jessie (DB) Breaux Bridge, La., 2003-04-05-06 DANIELS, Travis (CB) Hollywood, Fla., 2003-04 DANTIN, Chris (TB) Baton Rouge, La., 1970-71-72 DARK, Alvin (HB) Lake Charles, La., 1942 All-SEC 1942 DARDAR, J. Ramsey (DT) Cecilia, La., 1980-81-82 All-SEC 1982 DASPIT, Armand P. (HB) Houma, La., 1895-96-97-98 DASPIT, Justin C. (HB) Houma, La., 1895-96-97-98 NAVEY, Rohan (OB) Miami, Fla., 1999-00-01 DAVID, Colt (PK) Grapevine, Texas, 2005-06-07-08 All-SEC 2007-08 DAVIDSON, Kenny (OT/TE/DT) Shreveport, La., 1987-88-89 DAVIS. Arthur (T) Pine Bluff, Ark., 1944 DAVIS, Arthur (DE-MG) Sulphur, La., 1968-69-70 DAVIS, Brad (TB) Hammond, La., 1972-73-74 All-SEC 1973-74 DAVIS, Craig (WR) New Orleans, La., 2003-04-05-06 DAVIS, Domanick (TB) Breaux Bridge, La., 1999-00-01-02 DAVIS, Grady (LHB) Haynesville, La., 1951-52 DAVIS, James "Bo" (NG) Mendenhall, Miss., 1990-92 All-SEC 1992 DAVIS, R. L. (Bebee) (E-T) Monroe, La., 1920-21 DAVIS, Robert (CB) Shreveport, La., 1998-99-00-01 DAVIS, Robert (TB) Birmingham, Ala., 1992 DAVIS, Tommy (FB-K) Shreveport, La., 1953-58 DAVIS, Wendell (WR) Shreveport, La., 1984-85-86-87 All-SEC 1986-87; All-America 1986-87 DAWSON, Byron (NG/DT) Shreveport, La., 1999-00-01-02 DAYE, Daryl (G) Ferriday, La., 1985 DAYE, Donnie (HB) Ferriday, La., 1958-59-60 DEBUSK, Tayler (DB) Tupelo, Miss., 2011 DECKER, Andew (OL) Holland, Ohio, 2006-07 DeCROSTA, Bob (FB) Hudson, N.Y., 1956-57 DeFRANK, Matt (P/PK) Ft. Walton, Fla., 1984-85-86-87 All-SEC 1987 DeLAUNAY, Louis F. (Lou) (DG) Neosho, Mo., 1976-77-78 DeLEE, Robert E., Jr. (TE-OT) Clinton, La., 1977-78-79-80 DELMORE, Jason (NG) Gonzales, La., 1987 DELVESCOVO, Anthony (S) Essex Falls, N.J. 1968 DEMARTE, John (OT) Lake Charles, La., 1964-65-66 DEMARIE, Mike (OG) Lake Charles, La., 1969-70-71 All-SEC 1970-71 DENNIS. Gordon (A) Shreveport, La., 1893 DENNIS, Rand (S) Natchitoches, La., 1972-73-74 DeRUTTE, Robert (S) Port Neches, Texas, 1978-79 DESHOTEL, Robert (ILB/MLB) Lake Charles, La., 1991-92-93-95 DeSONIER, Richard (RE) Morgan City, La., 1953

DESORMEAUX, Ronald Bill, Jr. (TE)

DESSELLE, Leo (DT) New Orleans, La., 2006 DESSELLES, Brian (P) White Castle, La., 1992 NFTZ, David (DB) Leesville, La., 2011 DEUTSCHMANN, Lou (RHB) New Orleans, La., 1953-54 DeWITT, Michael E. (WS) Laurel, Miss., 1983-84-85-86 DIBETTA, Gawain (FB) New Orleans, La., 1964-65-66 DICKSON, Richard (TE) Ocean Springs, Miss., 2006-07-08-09 DICKINSON, Wayne (SB-P) Hattiesburg, Miss., 1970 DIDIER, Melvin (C) Baton Rouge, La., 1944-45 DILDY, Gary (C) DILDY, Gary (C) Bogalusa, La., 1951-52-53-54 DIMMICK, Opie (QB-FB) Shuteson, La., 1924-25-26 DINKLE, Gary Mitchell (Mitch) (TE) Silsbee, Texas, 1974-75-76 DIXON, Ricky (WR) LaPlace, La., 2008 DODSON, Adrian (HB) Columbus, Miss., 1940-41 DOGGETT, AI (HB-QB) Homer, La., 1951-52-53-54 DOLL, Shane (TE) Kenner La 1988 DOMINGEAUX, Joe (TE) Crowley, La., 1997-99-00-01 DOMINGUE, Rusty (LB) Port Arthur, Texas, 1975-76 NONAHIJE, Patrick Michael (Pat) (OG) Baton Rouge, La., 1974 DONALDSON, Cedric (CB) Jackson, Miss., 1996-97 All-SEC 1997 DONELON, Tim (OT) New Orleans, La., 1999 DORSEY, Glenn (DT) Gonzales, La., 2004-05-06-07 All-America 2006-07; All-SEC 2006-07 Outland Trophy 2006; Lombardi Award 2006 Nagurski Award 2006: Lott Trophy 2006 DOUCET, Early (WR) St. Martinville, La., 2004-05-06-07 DOUSAY, Jim (TB) Baton Rouge, La., 1965-66-67 DOW, Robert (SE) Jackson, Miss., 1973-74-75-76 DOWNS, Josh (DT) Bastrop, La., 2009-10-11 DOYLE, Mike (DE) Houston, Texas, 1970 DREW, Harmon C. (G) Minden, La., 1907-09 DRY, Ronald (RT) Fairland Okla 1950 DUBROC, Gregg M. (LB) New Orleans, La., 1981-82-83-84 DUFRENE, Marty J. (C) Larose, La., 1979-80 **NUGAS**, Richard (FB) Lincoln, Neb., 2009-10 DUGAS, Robert W. (OT) Luling, La., 1976-77-78 All-SEC 1978; All-America 1978 DUHE, A. J. Adam (DT) Reserve, La., 1973-74-75-76 All-SEC 1974-75 DUHE, Butch (QB) New Orleans, La., 1969 DUHE, Craig (OT) Lutcher, La., 1975-76-77 All-SEC 1977 DUHON, Mike (MG) Sulphur, La., 1964-65-66 DIHON Steven L (LB) Opelousas, La., 1981 DUMAS, Bernie (E) El Dorado, Ark., 1935-36-37 DUMAS, Jerry (E) Jennings, La., 1956 DUNBAR, Karl (DE) Opelousas, La., 1986-87-88-89 AII-SEC 1989 DUNN, Lester, Jr. (FB) Covington, La., 1979-81 DUNPHY, Robert Francis (Bo) (TE) Houston, Texas, 1973-74-75 DUNSON, Thomas (LB) Spring, Texas, 1998-99 DUPLANTIS, Mike (OT/OG) Mathews, La., 1990-91-92 DUPLESSIS, Rocky (LB/S) Belle Chasse, La., 2010-11 DUPONT, John M. (E) Houma, La., 1911-12-13-14 DUPONT, Lawrence H. (Dutch) (QB-HB) Houma, La., 1910-11-12-13 DUPREE, Sam (G) Baton Rouge, La., 1893-94 DUPUIS, Michael (OL)

New Theria La 1976

Lafavette La 2002 DUPUY, Barrett (LB) Prairieville, La., 2003 DURAL, Junius E. (FL) Duson, La., 1982-83 DURKEE, Todd G. (LB) Lafayette, La., 1981-82-84 DURRETT, Bert E. Arcadia, La., 1925-26-27 DUTTON, John G. (Pete) (E) Minden, La., 1917-19-21 DUTTON, Thomas W. (T) Minden, La., 1912-13-19 DWORACZYK, Josh (OL) New Iberia, La., 2008-09-10 DYAKOWSKI, Peter (OL) Vancouver, Canada, 2005-06 DYER, Jack (T) Baton Rouge, La., 1965-66-67 Е EARLEY, Jim (DB) Jonesboro, La., 1968-69-70 EASTMAN, Dan (T) New Orleans, La., 1939-40-41 FDTCK, Tommy (DR) Houston, Texas, 1987 EDMONDS, Walter R. (Ray) (E) Lyon, N.Y., 1915-19 EDMONSON, Arthur T. (Shorty) (HB) Marshall, Texas, 1921-22-23 EDWARDS, Barrington (RB) Bowie, Md., 2003 EDWARDS, Bill (G) Little Rock, Ark., 1940-41-42 EDWARDS, David R. (Randy) (TE) Lake Charles, La., 1981 EDWARD, Eric (TE) Monroe, La. 2000-01-02-03 EDWARDS, Frank M. (Snake) (G) Amite, La., 1903-04-05 EDWARDS, Lavar (DE) Gretna, La., 2009-10-11 EDWARDS, Tyler (TE) Monroe, La., 2009-10-11 EDWARDS William E Ir (I B) Metairie, La., 1976 EGAN, Raymond (G) New Orleans, La., 1934 EGLOFF, Jay (RB) Hanover, Pa., 1986-87-88-89 ELKINS, Brent Louis (CB) Dallas, Texas, 1976-77-78 ELKINS, Jimmy (OG) Crowley, La., 1970-71-72 FLKINS, Zach (DB) Bay St. Louis, Miss., 2010 ELKO, William (DT) Winder, Pa., 1981-82 ELLEN, Don (LG) Monroe, La., 1963-64-65 ELLINGTON, Eric L. (RB) Cincinnati, Ohio, 1980 ELLIS, Frank (T-G) Covington, La., 1927-28-29 FNSMINGER, Steven Craig (QB) Baton Rouge, La., 1976-77-78-79 FRDMANN, Charles (HB) New Orleans, La., 1938 ERNST, Paul (TE/LB) Slidell, La., 1989-90 ESTAY, Ronnie (DT) LaRose, La., 1969-70-71 All-SEC 1970-71; All-America 1971 ESTES, Don (LT) Brookhaven, Miss., 1960-61-62 ESTES, Stephen Clayton (Steve) (C) Port Arthur Texas 1974-75-76 ESTHAY, Terry (LT) Lake Charles, La., 1965-66-67 FIIGENE, Jai (DB) St. Rose, La., 2007-08-09-10 EVANS, Miller (G) Vicksburg, Miss., 1941 EVANS, W. Morton (HB-E) Baton Rouge, La., 1910-11-12-13 EWEN, Earl L. (Tubbo) (FB) Bertrand, Neb., 1920-21-22-23 EZELL, Billy (QB) Greenville, Miss., 1963-64-65 F FABACHER, Tom (DB) River Ridge, La., 1988-89 FAHEY, John K. (G) Opelousas, La., 1903 FAKIER, Joe (SE) Thibodaux, La., 1971-72-73 FAMBROUGH, Larry (FB) Springhill, La., 1964-65 FANECA, Alan (OG) Rosenberg, Texas, 1995-96-97 All-SEC 1996-97; All-America 1997 FARMER, Hermann (Red) (T) Shreveport, La., 1936-37-38 FARRELL William V (DF) Pompano Beach, Fla., 1978-79 FATHERREE, Jesse L. (HB)

Jackson, Miss., 1933-34-35 All-SEC 1935

Lafayette, La., 1999-00-01 All-SEC 2001 FAVORITE, Marlon (DT) Harvey, La., 2005-06-07-08 FAY, Theodore D. (Red) (FB) Jeanerette, La., 1923-24-25 FAYARD, Jonny (TF) Marrero, La., 1992-93-94 FELIO, Paul (LB) League City, Texas, 2010 FENTON, George E. (Doc) (QB) Scranton, Pa., 1907-08-09 FERGUSON, Commodore (T) Memphis, Tenn., 1937 FERGUSON, Ego (J.R) (DT) Frederick, Md., 2011 FERGUSON, O. K. (FB) Woodville, Miss., 1955 FERGUSON, Pleasant L. (G) Leesville, La., 1907 FERRER, Steve (DT-OG) Metairie, La., 1973-74-75 FIELD, Elmer (Bubba) (HB) Marshall, Texas, 1949 FIELD, Jimmy (QB) Baton Rouge, La., 1960-61-62 FIELDS Schirra (WR) Haynesville, La., 2005 FIFE, Robert (HB) Waterproof, La., 1938 FISHER, Patrick (P) Hvattsville, Md., 2007 All-SEC 2007 FLANAGAN, H. F. (Mike) (HB) New Britain, Conn., 1916 FLEMING, Walker (Goat) (E) Lake Charles, La., 1929-31-32 FLOOD, Martin T (G) Shreveport, La., 1925 FLOYD, J. C. (Red) (T-G) Jena, La., 1915-16-19 FLUKER, H. V. (E) Monroe, La., 1913 FLURRY, Bob (LE) Homer, La., 1960-61-62 FLYNN, Matt (QB) Tyler, Texas, 2004-05-06-07 FOGG, Ed (LT) Slidell, La., 1953-55 FOLEY, Art (HB) EuFala, Okla., 1931 FONTENOT, Ferdinand M. (FB) Crowley, La., 1903 FONTENOT, Herman J. (FL) Beaumont, Texas, 1981-82-83-84 FORD, Michael (RB) Leesville, La., 2010-11 FORDHAM, Jeff (OG) Radnor, Pa. 1983 FOREHAND, Sam (OT) Ocean Springs, Miss., 1999 FORET, John (OT) Lake Charles, La., 1971-72 FORET, Lynn (C) Lake Charles, La., 1970 FORGEY, Charles W. M. (FB) Berwick, La., 1923 FORTIER, Bill (T) Jackson, Miss., 1966-67-68 All-SEC 1968 FOSTER, Larry (WR) Harvey, La., 1996-97-98 FOTI, Russ (LG) FOLL, RUSS (LG) Ravenna, Ohio, 1946-47 FOURMY, James M. (QB) Franklin, La., 1903-04 FOURNET, Emile (G) Bogalusa, La., 1958-59 FOURNET John B (G) St. Martinville, La., 1917-19 FOURNET, Sidney (LG) Bogalusa, La., 1951-52-53-54 All-SEC 1953-54; All-America 1954 FOYTL Ace (LB) Mandeville, La., 2008-09 FRANCIS, Daniel (DB) Port Barre, La., 2003-04-05-06 FRANCIS, Harrison (FB) Franklin, La., 1975-76 FRANCIS, Jerome N. (DE) Sulphur, La., 1979 FRANCOIS, Stefoin (DB/LB) Reserve, La., 2009-10-11 FRANKLIN, Kevin (TB/WR) Baton Rouge, La., 1993-94 FRAYER, Jack (T) Toledo, Ohio, 1958-59 FRAZIER, Tyrone (WR) Shreveport, La., 1996 FREEMAN, G. A. (Nubs) (G-E) Natchitoches, La., 1927 FREEMAN, G. Chester (RHB) Baton Rouge, La., 1949-50-51 FREY, Ignatius (FB)

New Orleans, La., 1941

FAULK. Chris (OT)

FAULK, Kevin (TB)

FAULK, Trev (LB)

Slidell, La., 2010-11

Carencro, La., 1995-96-97-98

All-SEC 1996-97-98; All-America 1996

FRIEND, Ben (T) Gulfport, Miss., 1936-37-38 FRIGO, Christopher P. (G) New Orleans, La., 1985-86 FRITCHIE, John A. (LB) Baton Rouge, La., 1980-81-82-83 FRIZZELL, Thos. N. (Tommy) (LB) Athens, Texas, 1978-79 FROECHTENICHT, W. H. (E) Blue Point, N.Y., 1939 FRUGE, Seth (LB) Welsh, La., 2010-11 FRYE, Barton (CB) . Baton Rouge, La., 1966-67-68 FRYE, Lloyd (LB) Baton Rouge, La., 1969-70-71 FUCHS, George (G) New Orleans, La., 1899-1900-01 FUGLER, Max (C) Ferriday, La., 1957-58-59 All-SEC 1958; All-America 1958 FULKERSON, Jack (E) Hope, Ark., 1940-41-42 FULLER, Eddie (TB) Leesville, La., 1986-87-88-89 All-SEC 1988 FULLER, Vincent (DB/TB) Leesville, La., 1988-90-91-92 FUSSELL, Tommy (RT) Baton Rouge, La., 1964-65-66 G GAINEY, Jim (DE) Hammond, La., 1971-72 GAINEY, Tom (DB) Hammond, La., 1974 GAJAN, Howard L. (Hokie) (TB) Baton Rouge, La., 1977-78-79-80 GAMBLE, Harry P. (E) Natchitoches, La., 1894-95 GAMBRELL, Michael J. (C) Slidell, La., 1980-81-82-83 GANDY, Marshall H. (Cap) (T) Negreet, La., 1906-07-08 GARDNER, Dennis (OG) Crowley, La., 1975-76 GARDNER, Jim W. (E) Minden, La., 1956-57 GARLAND, Joseph M. (G-T) Opelousas, La., 1900 GARLINGTON, John (DE) Jonesboro, La., 1965-66-67 All-SEC 1966-67; All-America 1967 GARRETT, Mike (TB-WR) The Woodlands, Texas, 1989-90-91-92 GARY, Dexter (LG) Kaplan, La., 1960-61 GATES, Jack (RE) Lake Charles, La., 1960-61-62 GATLIN Monte (LB) Magnolia, Miss., 1996 GATTO, Eddie (T) New Orleans, La., 1936-37-38 All-SEC 1937-38 GALIBATZ Dennis (LB) West Columbia, Texas, 1960-61-62 All-SEC 1962 GAUDET, Ryan (PK) New Orleans, La., 2003-04-06 GAUDET, Sean (PK) New Orleans, La., 2007 GAUTREAUX, Russell (FR) Baton Rouge, La., 1952-53 GAY, Randall (DB) Brusly, La., 2001-02-03 GAYDEN, George L. (Hack) (E) Gurley, La., 1926 GAYLE, Edwin F. (HB) Legonier, La., 1893 GIACONE, Joe (HB) Bogalusa, La., 1941-42 GIAMBELLUCA, Gino (WR) New Orleans, La., 2003-04 GIANELLONI, Vivian J. (G) Baton Rouge, La., 1939-40 GIBBS, Corey (P) Baton Rouge, La., 1998-99 GILBERT, Jimmy (QB-DB-TB) Bastrop, La., 1967-68-69 GILL, Audis (HB) New Orleans, La., 1945 GTLL Reuben () (Rube) (HR-F) Ruston, La., 1907-08-09 GILLYARD, James (OLB/DE) Shreveport, La., 1992-93-94-95 GIOVANNI, Charles (Tony) (G) Lake Charles, La., 1930-31 GIRON, Derrick (S) Port Arthur, Texas, 1988 GLADDEN, Sterling W. (Buck) (HB) Alexandria, La., 1919 GLAMP, Joe (HB) Mt. Pleasant, Pa., 1942 GODCHAUX, Frank A. (QB) Baton Rouge, La., 1897 GODFREY, Frank (C) Pascagoula, Miss., 1989-90-91-92 GODFREY, Lola T. (Babe) (QB) Willington, Texas, 1925-26-27

181

HISTORY / Lettermen

GONZALES Vincent (Vince) (LHB) New Orleans, La., 1952-53-54-55 GOODE, Burton (E) DeQuincy, La., 1943 GOODRUM, James F. (G) Mathews, La., 1985 GORDON, Keron (DB) Tampa, Fla., 2003-04-05-06 GORE, Gary C. (Curt) (OG) Fairhope, Ala., 1982-83-84-85 All-SEC 1985 GOREE, J. W. (G) Haynesville, La., 1938-39-40 All-SEC 1938-39 GORHAM, Edwin S. (E) Lake Charles, La., 1899-1900-01 GORINSKI, Walter (FB) Mutual, Pa., 1940-41-42 GORMLEY, Jack (E) Tyler, Texas, 1936-37-38 GORMLEY, Richard (C) Tyler, Texas, 1936-37-38 GOSSERAND, M. L. (Goose) (FB) New Roads, La., 1910-11-12 GOURRIER, Samuel A. (QB-HB) Baton Rouge, La., 1896 GRAFF, Daniel (DB) Metairie, La., 2008-09-10 GRAHAM, Durwood (C) Vicksburg, Miss., 1955-56 GRANIER, Richard (C) St. James, La., 1963-64 All-SEC 1964 GRAVES, Soloman "Sol" (QB) Monroe, La., 1990 GRAVES, White (LHB) Crystal Springs, Miss., 1962-63-64 GRAY, Dale (LHB) El Dorado, Ark., 1946-47-48 GRAY, Willie (DT) New Orleans, La., 1999 GREEN, Chris (ILB/SS) Hahnville, La., 1994-97 GREEN, Howard (DT) Donaldsonville, La. 2000-01 GREEN, Jarvis (DE) Donaldsonville, La., 1998-99-00-01 GREEN, Jason (LB) Donaldsonville, La., 1999 GREEN, Robby (S) Gretna, La., 1989-90-91 GREEN, Skyler (WR/RS) Westwego, La., 2002-03-04-05 All-SEC 2005; All-America 2003, 2005 GREEN, V. E. (Chick) (FB) DeRidder, La., 1914 GREEN, Winfred C. (Poss) (HB) DeRidder, La., 1913-14-15-16 GREENWOOD, Bobby (C) Lake Charles, La., 1958-59 GREER, Ed (QB) Minden, La., 1964 GREMILLION, F. V. (T) 1899-1900 GREVEMBERG Albert (T) Savannah, Ga., 1927 GREVEMBERG, Joseph H. (E) Savannah, Ga., 1926-27 GREZAFFI, Sammy (S) New Roads, La., 1965-66-67 All-SEC 1967 GRIFFIN, Benny (LB) Baton Rouge, La., 1965-66-67 GRIFFIN, John (K) Gloster, Miss., 1987 GRIFFITH, Brian (P) Memphis, Tenn., 1988-89-90-91 GRIFFITH, Carroll (HB-QB) N. Little Rock, Ark., 1943-47-48-49 GRIFFITH | H (John) (F) Jackson, Mich., 1905 GRIVOT. Maurice New Orleans, La., 1894 GROS, Earl (FB) Houma, La., 1959-60-61 GUENO, Albert J. (E) Crowley, La., 1901-02-03 GUERIN, Andre (FB) Lafayette, La., 1994 GUGI TELMO, AL (RE) Lutcher, La., 1951-52-53 GUITORY, I. W. (T) Opelousas, La., 1901-02-03 GUIDRY, Kevin (DB) Lake Charles, La., 1984-85-86-87 GUIDRY, Mickey J. (QB) Gretna, La., 1985-86-87-88 GUILLOT, Jerry (RG) Thibodaux, La., 1966-67-68 GUILLOT, Rodney (T) Baton Rouge, La., 1960-62 GUILLOT, Rodney (Monk) (RG) New Orleans, La., 1959-60-61 All-SEC 1961 GUILLOT, Stephen Roch (Rocky) (C) Shreveport, La., 1976-77-78 GUNN, Orlando (RB) Harker Heights, Texas, 2009 GUNNELS, William D., Jr. (DE) Hahnville, La., 1977

н HABERT, Ed (RG) Vicksburg, Miss. 1960-61-62 HAGUE, Perry G. (QB-HB) Baton Rouge, La., 1919-20 HAINS, Donald (DL) Diamondhead, Miss., 2008 HAIRSTON, James (PK) Dallas, Texas, 2011 HALEY, Otis (B) Tyler, Texas, 1943 HALIBURTON, Ronnie (TE) Port Arthur, Texas, 1986-87-88-89 HALL, Fred (Skinny) (E-T-G) Havnesville La 1941-42-46 HALL, J. O. (Doc) (E) Lake Charles, La., 1909-10-11-12 HALL, Marc (DL) Patterson, La., 1984 HAMIC, Garland (Buddy) (FB) Crowley, La., 1961-62-63 HAMIC, Jimmy (RG) Crowley, La., 1965-66 HAMILTON, Andy (SB) Ruston, La., 1969-70-71 AII-SEC 1971 HAMILTON, W. J. (QB) Winnfield, La., 1907 HAMLETT, Bob (TE) Bossier City, La., 1966-67-68 HAMMOND, M. R. (Bull) (HB-FB) Jennings, La., 1910-11 HANDY, Beverly B. (Spaghetti) (QB) Monroe, La., 1907 HANKTON, Furnell (F-B) New Orleans, La., 1996-97 HANI FY, William B. (Red) (G-T) Crowville, La., 1919 HARDING, Ian (WR) New Orleans, La., 2010 HARE, Derik K. (WR) Milton, Fla. 1985 HARGETT, Dan (LG) Lafayette, La., 1960-61 HARMON, Rudy (LB) Beaumont, Texas, 1987-88 HARP, James F. Bonita, La., 1896 HARRELL, John F., Jr. (OT) Alexandria, La., 1982-83-84 HARRELL, Louis (Tee-Tee) (QB) Baton Rouge, La., 1929 HARRIS, Bill (LT) Bossier City, La., 1953 HARRIS, Clinton (Bo) (LB) Shreveport, La., 1972-73-74 All-SEC 1973 HARRIS, L. B. (T) Denham Springs, La., 1904 HARRIS, Leonard (DT) Baton Rouge, La., 1989-90 HARRIS, Mickey (RB) Mandeville, La., 1984-85-86-87 HARRIS, Sulcer (HB) Baton Rouge, La., 1941-42 HARRIS, Wendell (HB) Baton Rouge, La., 1959-60-61 All-SEC 1961 HARRISON, Pollard F. (F) Colfax, La., 1913 HARTLEY, Hugh (T-HB) Marksville, La., 1906 HARTLEY, Joe (T) St. Petersburg, Fla., 1943-44 AII-SEC 1943 HATCH, Andrew (QB) Henderson, Nev., 2008 HATCHER, George R. (E) Clinton, La., 1927 HATCHER, Karnell (DB) Delray Beach, Fla., 2008-09-10-11 HAWKINS, Chris (DB) Walker, La., 2006-07-08-09 HAYNES, Everette H. (Hinckley) (HB) Lineville, Ala., 1925-26-27 HAYNES, Fred (QB) Minden, La., 1966-67-68 HAYNES, George (LHB) Clinton, La., 1963-64-66 HAZARD, John (DT) Metairie, La., 1983-84-85-86 All-SEC 1986 HAZARD, Nicky (LB) Metairie, La., 1984-85-86-87 HEALD, Russell (OT) Texas City, Texas, 1971-72-73 HEARD, Holley (RT) Haynesville, La., 1942-47 HEARD, T. J. (Fatty) (G) Marksville, La., 1904-05 HEBERT, Arthur W. (Doc) (G) Alexandria, La., 1916-17 HEBERT, Kory (TE) Lafavette, La., 2004 HEBERT, Mike (OLB) New Orleans, La., 1986-87-88 HEBERT, Ryan (OG) Baton Rouge, La., 1998

HEBERT T-Bob (OG/C) Norcross, Ga., 2008-09-10-11 HEDGES, Lee (OB) Shreveport, La., 1949-50-51 HELM, Newton C. (Dirty) (E) Bunkie, La., 1919-20-21-22 HELMS, Brett (C-OG) Stuttgart, Ark., 2005-06-07-08 HELMS, Lee (HB) Holmwood, La. 1926 HELSCHER, Harold (HB) New Orleans, La., 1941 HEITON, Derek (P) Hoyt, Kan., 2009-10 HELVESTON, Osborn (Butch) (G) Biloxi, Miss., 1933-34-35 HEMPHILL, Don (E) Bogalusa, La., 1945-46-47 HEMPHILL, Fred Bruce (SE) Sulphur, La., 1974-75-76 HENDERSON, Devery (RB/WR) Opelousas, La. 2000-01-02-03 HENDRICK, Bruce (OB) Birmingham, Ala., 1938 HENDRIX, Billy R. (E) Rayville, La., 1956-57-58 All-SEC 1958 HENDRIX, Billy R., Ir. (NG) Bunkie, La., 1981-83-84 HENDRIX, John A. (Johnnie) (HB) Olla, La., 1928-29-30 HENDRIX, Seid W. (QB) Baton Rouge, La., 1922 HENRIQUEZ, George (DE/NG) New Orleans, La., 1984-85-86-87 HENRY, Pat (CB) New Orleans, La., 1994 HENRY, Thomas J. (HB-FB) Alton, III, 1916 HENSLEY, James Craig (LB) Lake Charles, La., 1976-77-78 HERCULES, Greg (DB) Palatine, TIL, 2004 HEREFORD, Robert M. (T) Lake Charles, La., 1920-21 HERGET, George Caldwell (Warm-Up) (E) Baton Rouge, La., 1925-26 HERNANDEZ, Jude B. (FB) Baton Rouge, La., 1978-79-80-81 HEROMAN, Alfred (LHB) Baton Rouge, La., 1946-47-48 HERPIN, Joseph O. (E) Lafayette, La., 1899-1901 HERRINGTON, James (G) Lake Providence, La., 1944 HESTER, Jacob (FB) Shreveport, La., 2004-05-06-07 HEWETT, Lem F. (F) Lexington, Neb., 1920 HEWITT, Mike (OLB/DE) Slidell, La., 1990-91-92-93 HIGHSMITH, Ali (LB) Miami, Fla., 2004-05-06-07 All-SEC 2007 HIGHTOWER Gerald (HR) Arcadia, La., 1939-40-41 HILL, Chris (TE/WR) Mansfield, La., 1992-93-94-95 HILL, Eric D. (OLB) Galveston, Texas, 1985-86-87-88 All-SEC 1988 HILL. Grea (S) Mansfield, La., 1995-96 HILL, Jamal (LB) Mercer Island, Wash., 1998 HILL, Jerry D. (LB) Midwest City, Okla., 1978-79 HILL, Marquise (DE) New Orleans, La., 2001-02-03 HTLL Melvin (OB/FB) Mansfield, La., 1994-95-97 HILL, Raion (S) New Orleans, La., 1996-97-98 HILL, Terry (LB) Baton Rouge, La., 1973-74-75 HILLIARD, Dalton (TB) Patterson, La., 1982-83-84-85 All-SEC 1982-84-85 HILLIARD, Ivory (SS/FS) Patterson, La., 1991-92-93-94 HILLIARD, Kenny (RB) Patterson, La., 2011 HILLMAN, Mike (QB) Lockport, La., 1967-68-69 HILLMAN, William A. (G) Minden, La., 1906-07-08-09 HIMES, Levi A. (Lee) (QB) Baton Rouge, La., 1906-07-08-09 HINTON, Lora (TB-RB) Chesapeake, Va., 1973-74-75 HITT, Lyle (OL) Baton Rouge, La., 2007-08-09 HOBLEY, Liffort W. (FS) Shreveport, La., 1980-82-83-84 All-SEC 1983-84 HODGE, Abner A. Natchez, Miss., 1894 HODGES, Harry (C) Baton Rouge, La., 1954-55 HODGES, Paris (OT)

Vacaville, Calif., 2006

HODGINS Leo M (TE) Metairie, La., 1976 HODGINS, Norman (DB-SB) HUDDINS, NUTRIAI (UB'SB) Metairie, La., 1971-72-73 HODSON, Tommy (QB) Mathews, La., 1986-87-88-89 All-SEC 1986-87-88-89 HOGAN, BILL (QB-C) Laurel, Miss., 1939-40-41 HOLDEN, T. D. (E) Picayune, Miss., 1929-30 HOLLAND, Pershing (G-E) Plain Dealing, La., 1941-42 HOLLAND, Woodrow (E) Plain Dealing, La., 1942 HOLLIDAY, Trindon (RS/RB) Zachary, La., 2006-07-08-09 HOLLIS, Kenneth (LB) Adamsville, Ala., 2004-05 HOLSTEIN, Scott (P) HOLSTEIN, SCOTT (P) Baton Rouge, La., 1993 HOLT, Glenn (WR) Miami, Fla., 1984-85 HOOKFIN, Demetrius (CB) Kentwood, La., 1999-00-01-02 HORNE, Frank (RT) Fayette, La., 1952 HOUSTON, Tony (DB) Ruston, La., 1987-88-89 HOVER, Allen (T) Memphis, Tenn., 1948-49-50 All-SEC 1949 HOWARD, Casey (SS/FS) Stonewall, La., 1993-94-95-96 HOWARD, Dennis (D.J.) (P/PK) Baton Rouge, La., 2011 HOWARD, Jamie (QB) Lafayette, La., 1992-93-94-95 HOWARD, Tommy (OLB) Columbus, Mo., 1983-85-86 HOWELL, Robert C. (E) Wilcox, La., 1903 HOWELL, Roland B. (Billiken) (QB) Thibodaux, La., 1909-11 HOWELL, William C. (E) St. Francisville, La., 1897 HUBBELL, Michael R. (Mickey) (SB) Metairie, La., 1978 HUBICZ, Jim (OT/OG) Sharon, Pa., 1986-87-88-89 HUCKLEBRIDGE, Robbie (LG) Bossier City, La., 1961-62-63 All-SEC 1963 HUERKAMP, Matt (PK) Shalimar, Fla., 1992 HUEY, James M. Ruston, La., 1893 HUFFMAN, Alva S. (Brute) (T) DeRidder, La., 1926-27-28 HUFFMAN, Ryan (QB/FS) Houston, Texas, 1992-93 HUGHES, Clyde B. (Red) (T) Baton Rouge, La., 1921-23 HUMBLE, John (C) Monroe La 1944 HUNSICKER, George R. (E) Shreveport, La., 1905 HUNT, Jack (WR/FS) Ruston, La. 2000-01-02-03 HUNT, Ralph (T) Shreveport, La., 1943 HUNTER, Guy N. Waterproof, La., 1894 HUNTER, Louis T. Waterproof, La., 1894 HUNTER, Robert (LE) Los Angeles, Cal., 1950 HURD, Roy (K) Covington, La., 1967 HURI FY. Brandon (FR/OL) Monroe, La., 2002-03 HURST, Alex (OG/OT) Bartlett, Tenn., 2009-10-11 All-SEC 2011 HUTCHINSON, Roger (OT) Gonzales, La., 1988-89 HUTCHINSON, Thos. C. (Chris) (CB) Monroe, La., 1981 HUYCK, Phillip P. (G) Baton Rouge, La., 1895-96-97-99 Ι TPPOLITO Mark A (LB) New Orleans, La., 1978-79 TNDEST, Adalphe (G) New Orleans, La., 1944 IVES, Clarence A. (Fatty) (HB) Baton Rouge, La., 1917-19-20-21 IACKSON, Alcender (OT/OG) Moss Point, Miss., 1997-98-99 JACKSON, Augustus W. (Gus) (FB) LeCompte, La., 1922-23-24 JACKSON, Chevis (CB) Mobile, Ala., 2004-05-06-07 All-SEC 2007 JACKSON, Chris (PK) River Ridge, La., 2003-04-05-06 JACKSON, Dalton (Rusty) (PK) Chatom, Ala., 1972-73-74

All-SEC 1972 JACKSON, Gregory A. (S) Miami, Fla., 1985-86-87-88 All-SEC 1988; All-America 1988 JACKSON, R.J. (WR) Houston, Texas, 2007-08-09 JACKSON, Steve Loran (S) Chatom, Ala., 1974-75-76 JACKSON, Tyson (DE) Edgard, La., 2005-06-07-08 JACOB, Wesley (FL) Crowley, La., 1989-90-91-92 IACOUFT, James (TR) St. Martinville, La., 1991 JAMES, Albert (S) Covington, La., 1940-41 JAMES, Bradie (LB) West Monroe, La., 1999-00-01-02 All-SEC 2001-02; All-America 2002 JAMES, Clint (DE) New Orleans, La., 1986-87-88-89 JAMES, Damien (FS/CB) Carencro, La., 1999-00-01 JAMES, Garry M. (TB) Gretna, La., 1982-83-84-85 All-SEC 1985 JAMES, Tory (WR/CB) Marrero, La., 1992-93-94-95 JANNECK, Carl (G) New Orleans, La., 1943-44 All-SEC 1943 JASPER, Josh (PK) Memohis Tenn 2007-08-09-10 All-SEC 2010; All-America 2010 JAUBERT, Jack (C) Lafayette, La., 1969-70-71 JARRELL, Chris (CB) Baton Rouge, La., 1995 JEAN BATISTE, Garland (FB) St. Martinville, La., 1983-84-85-86 JEAN-FRANCOIS, Ricky (DL) Miami, Fla., 2006-07-08 IFFFFRSON, Iordan (OB) St. Rose, La., 2008-09-10-11 JEFFERSON, Norman (S) Marrero, La., 1983-84-85-86 All-SEC 1985 JENKINS, Brian (TE) Palestine, Texas, 1990 JENKINS, Darryl (QB) Franklinton, La., 1958-59-60 JENKINS, Harry (E) Crowley, La., 1904 JENKINS, Kerry (OT) Tuscaloosa, Ala., 1994 JENKINS, Marvin (QB) Tupelo, Miss., 1939-40 JENNINGS, Joe Patrick (DE) Baker, La., 1974-75-76 IFTER, Ronald (G) Ferriday, La., 1965-66-67 JOFFRION, A. Bush (HB) LeCompte, La., 1904-05 JOHNS, Josh (LB) Raton Rouge, La., 2011 JOHNS, Levi (Chuck) (LHB) Rayville, La., 1953-54-55 JOHNSON, Anthony (DT) New Orleans, La., 2011 INHNSON, Brian (OL) Tallahassee, Fla., 2003-04-05-06 JOHNSON, Charles (E) Conroe, Texas, 1938-39-40 JOHNSON, Dennis (DT) Amory, Miss., 2009-10-11 JOHNSON, Herman (OL) Olla, La., 2005-06-07-08 All-SEC 2007-08; All-America 2008 JOHNSON, Jay (TB) Waco, Texas, 1992-93 JOHNSON, LaVar (WR) Galena Park, Texas 2000-01 JOHNSON, Melvin F. (HB) Lake Charles, La., 1912 IOHNSON Michael K (LB) Franklin, La., 1970 JOHNSON, Mike (LB) Baton Rouge, La., 1984-85 JOHNSON, Phil (C) Shreveport, La., 1965-66 JOHNSON, Ray L. (C) Flectra, Texas, 1932 JOHNSON, Tremaine (LB) Galena Park, Texas, 2005-06-07-08 JOHNSON, Quinn (FB) Edgard, La., 2006-07-08 IOHNSON, William C. (OT) Athens, Texas, 1976-77-78 JOHNSTON, Craig (OT) Crosby, Texas, 1990 JOHNSTON, David R. (PK) Tempe, Ariz., 1980-81 JOHNSTON, Jerry (HB) Waynesboro, Miss., 1956 IOHNSTON, Mark A. (FL) Rayville, La., 1981-82 IOHNSTON, Ronnie (HB) Bastrop, La., 1956 IOTNER, Timothy L. (LB) Baton Rouge, La., 1980-81-82 JONES, Benjamin M. (Ben) (SE)

Ruston La 1972-73-74 JONES, Bertram H. (Bert) (QB) Ruston, La., 1970-71-72 All-SEC 1972; All-America 1972 JONES, Carroll (HB) Ruston, La., 1941 JONES, Chad (DB) New Orleans, La., 2007-08 -09 JONES, David (DB) West Monroe, La., 1966-67 IONES, David (TE) Silver Springs, Md., 2002-03-04-05 IONES. Donnie (P) Baton Rouge, La. 2000-01-02-03 JONES, Jarvis (OT) Rosenburg, Texas, 2007 JONES, Keith E. (G) Winnfield, La., 1915-16-17 JONES, Larry (C) Little Rock, Ark., 1953-54 JONES, LeRoid E. (FB) Baton Rouge, La., 1977-80 JONES, LeRoval A, (CB) Baton Rouge, La., 1977, 1980 JONES, Mike (OG) Shreveport, La., 1975 JONES, Norwood (Chubby) (C) Lake Providence, La., 1927-28-29 JONES, Phelon (DB) Mobile, Ala., 2008 JONES, Richard (SE) West Monroe, La., 1965-66 IONES, Tabi (I B) Sulphur, La., 2010-11 JONES, Victor T. (RB) Zachary, La., 1985-87-88-89 JONES, William A. "Dub" (HB) Ruston, La., 1942 JORDAN, Jeff (G) Baton Rouge, La., 1985 JORDAN, Shawn (FB) El Paso, Texas, 2005-06-07 JOSEPH, Jerry (DB) Baton Rouge, La., 1964-65-66 JOSEPH, Mitch (TE) New Iberia, La., 2008-09-10-11 JOSEPH, Sammy (DB) New Orleans, La., 2005-06 Κ KAFFIE, Leopold (C) Natchitoches, La., 1897-98 KAHLDEN, Larry (G) Weimar, Texas, 1956-57-58 KAISER, Bradley (DT) New Orleans, La., 1975 KALIL, Emile (LT) McComb, Miss., 1952 KARAPHILLIS, John M. (S) Tarpon Springs, Fla., 1976 KAVANAUGH, Ken, Sr. (E) Little Rock, Ark., 1937-38-39 All-SEC 1938-39: All-America 1939 KAVANAUGH, Ken, Jr. (SE) Ft. Washington, Pa., 1969-70-71 KEIGLEY, Gerald (SB-SE) Greenville, Miss., 1970-71-72 All-SEC 1972 KELLER, Joe L. (HB) Reserve, La., 1930-31-32 KELLUM, Bill (F) Haynesville, La., 1945 KELLY, Angus H. (F) Colfax, La., 1906 KELLY, Charlie (RT) Natchez, Miss., 1951 KENDRICK, Herbert (T) Homer La 1939-40-41 KENDRICK, Robert (Bob) (FB) Homer, La., 1939 KENNEDY, Ralph M. (HB) Los Angeles, Calif., 1901-02-03 KFNNISON, Eddie (WR) Lake Charles, La., 1993-94-95 All-SEC 1995 KENT, Gerry (CB) Jackson, Miss., 1966-67-68 All-SEC 1968 KENT, John (C) Amite, La., 1931-32-33 KENNON, Robert F. (C) Minden, La., 1924 KESSLER, Chad (P) Lake Mary, Fla., 1994-95-96-97 All-SEC 1995, 1997; All-America 1997 KESSLER, Kris (PK) Lake Mary, Fla., 2001 KHOURY, Ed (Big Ed) (T) Lake Charles, La., 1929-30-31 KILLEEN, Frank H. (CB) New Orleans, La., 1982 KILLEEN, Logan (C) McDade, La. 1971-72-73 KIMBLE, Dennis J. (S) Baton Rouge, La., 1977-78-79 KINCHEN, Austin (SNP) Baton Rouge, La., 2011 KINCHEN, Brian (TE) Baton Rouge, La., 1984-85-86-87 All-SEC 1986-87

KINCHEN, Gary (C)

182

HEBERT Trent (DE

Cecilia, La., 2011

Baton Rouge, La., 1960-61-62 KINCHEN, Gaynell (Gus) (E) Baton Rouge, La., 1958-59-60 KINCHEN, Todd (WR) Baton Rouge, La., 1989-90-91 All-SEC 1990-91 KING, Bobby Joe (DT) Shreveport, La., 1968-69-70 KING, Larry (E) New Orleans, La., 1937 KING, Larry (FB) Lake Charles, La., 1955 KING, Mark (OG) Houma, La., 1992-93-94-95 KING, Shawn (OLB) Monroe, La., 1990-91 KINGERY, Don (TB) Lake Charles, La., 1943 KINGERY, Wayne (HB) Lake Charles, La., 1945 KIPPS, Kyle (TE/DE) Lafayette, La., 1998-99-00-01 KITTO, Armand (RE) New Orleans, La., 1948-49-50 KITTOK, Eric D. (DT) New Orleans, La., 1982-83 KIZER, Roland C. (Chesty) (QB) Monticello, Ark., 1922 KLOCK, Arthur E. (G) Cheneyville, La., 1912-13-14-16 KLOCK, E. L. (G) Cheneyville, La., 1902-03-04-05 KNECHT, Jason Doyle (CB) Natchitoches, La., 1972-73-74 KNTGHT, Alex A. (Butch) (DE) Baton Rouge, La., 1974-75-76 KNIGHT, Gene (Red) (FB) Bossier City, La., 1943-44-45-46 All-SEC 1945 KNIGHT, ROY (C) EL Dorado, Ark., 1935 KOBER, Jerry (F) Souderton, Pa., 1967-69 KOCK, David T. (OT) Houston, Texas, 1979-80-81 KONZ, Kenneth (LHB) Weimar, Texas, 1948-49-50 All-SEC 1950 KORTE, Steven (FB) Mandeville, La., 2006 KOSMAC, Andrew (QB) Plains, Pa., 1942-45 KREMENTZ, F. B. (Freddy) (E) Baton Rouge, La., 1915-16 KUALE, F.I. (LB) Daytona Beach, Fla., 2004-05

L

LABAT, Leroy (HB) LaPlace, La., 1951-52 LABRUZZO, Joe (LHB) Lockport, La., 1963-64-65 All-SEC 1965 LaFAUCI, Tyler (OG-DT) New Orleans, La., 1971-72-73 All-SEC 1972-73; All-America 1973 LAFELL, Brandon (WR) Houston, Texas, 2006-07-08-09 All-SEC 2008 LaFLELIR, André (PK) Lafayette, La., 1993-94-95 LaFLEUR, David (TE) Lake Charles, La., 1993-94-95-96 All-SEC 1994-96; All-America 1996 LaFLEUR, Gregory L. (SE) Ville Platte, La., 1977-79-80 LALLY, Michael F. (HB) Jessup, Pa., 1908-10 LAMBERT, James (Coot) (S) Canton, Miss., 1967-68 LAMBERT, Myron (OT) Lutcher, La., 1996 LAMBERT, Sam (FB) Baton Rouge, La., 1895-96 LAND, Fred N. (T) N. Little Rock, Ark., 1944-45-46-47 LANDRY, Ben H. (T) Lake Charles, La., 1929 LANDRY, Darron (OG) Ponchatoula, La., 1989-90-91-92 LANDRY, Henry E. (FB) Garyville, La., 1899-1900-02 LANDRY, Jarvis (WR) Lutcher, La., 2011 LANDRY LaRon (ES) Ama, La., 2003-04-05-06 All-America 2006; All-SEC 2005-06 LANDRY, M. J. (HB) Baton Rouge, La., 1945 LANDRY, Walter M. (Bud) (G) Westwego, La., 1921-22 LANDRY, Willard (LHB) Baton Rouge, La., 1945-46 LANE, Clifton R. (Clif) (TE) Monroe, La., 1976-77-78 LANE, Robert H. (QB-S) Monroe, La., 1979 LANG, Gene E. (RB) Pass Christian, Miss., 1980-81-82-83 LANGAN John (C) Carbondale, Ill., 1957-58-59

LANGFORD, Kevin R. (OG) Florence, Miss., 1982-83-84 LANGLEY, Leroy (HB) Jennings, La., 1932-33 I ANGLEY, Trey (OT/OG) Eunice, La., 1997-98-99-00 LANGLEY, Willis (RT) Basile (Oberlin), La., 1962-63 LANOUX, Paul R., III (OT) New Orleans, La., 1974-75-76 LANSING, Bill (RG) Magnolia, Miss., 1950-51-52 LaSUEUR, Leon J. (G) Baton Rouge, La., 1902 LATOUR, Brandon (LB) Baton Rouge, La., 1990 LAVALAIS, Chad (DT) Marksville, La. 2000-01-02-03 All-SEC 2002-03; All-America 2003 LAVIN, Jim (T) New Orleans, La., 1956-57 LAWRASON, Charles M. (E) St. Francisville, La., 1899 LAWRENCE, Bob (LT) Brilliant, Ala, 1951-52 LAWRENCE, Jeremy (LB) Ferriday, La., 1999-00-01-02 LAWRENCE, Oliver C. (LB) Monroe, La., 1985-86-87-89 LAWRIE, Ine (OB) St. Petersburg, Fla., 1933-34-35 LAWSON, Jamie (RB) Raceland, La., 1984-85 LAWTON, Jack E. Jr. (Jackie) (CB) Sulnhur La 1976-77 LAY, Andrew (HB) Homer, La., 1944 LEACH, Joe (E) Shreveport, La., 1946-47 LEAKE, Sam (RT) Woodville, Miss., 1953 LeBLANC, Allen (T) LeBLANC, Allen (T) New Iberia, La., 1965-66-67 LeBLANC, Clarence (SS/FS) River Ridge, La., 1996-97-98-99 LeBLANC, Danny (RHB) Lake Charles, La., 1962-63-65 LeBLANC, Lynn (T) Crowley, La., 1957-58-59 LeBLANC, Maurice (SB) Lafayette, La., 1966-67-68 LeBLANC, Troy (RB) Lafayette, La., 1989 LEBLEU, Claude A. (E) Lake Charles, La., 1929 LEDBETTER, Wiltz M. (G) Summerfield, La., 1895-96 LEDOUX, Jason (LB) West Monroe, La., 2002-03 LeDOUX, Jimmy (SE) Sulphur, La., 1970-71-72 LEE, Alvin (WR) Beaumont, Texas, 1986-87-88-89 LEE, David (DE) Bastrop, La., 1973 LEE, Felix (Buddy) (QB) Zachary, La., 1969-70 LEE, Jarrett (QB) Brenham, Texas, 2008-09-10-11 LEE, Solomon (FB) Bastrop, La., 2001 LEGGETT, Earl (T) Jacksonville, Fla., 1955-56 All-SEC 1955 LEISK, Wardell (G) Shreveport, La., 1935-36 All-SEC 1936 LeJEUNE, Norman (SS) Brusly, La., 1999-00-01-02 LELEKACS, Steve (LB) Angleton, Texas, 1972-73-74 LEMAK Charles W (TR) Duquesne, Pa., 1937 LEMOINE, Hampton T. (Tick) (G) Marksville, La., 1899 LENTON, Clarence (SS) Memphis, Tenn., 1994-95 LEONARD, Michael B. (Mike) (S) Shreveport, La., 1974-75-76 LEOPARD, Duane (C) Baton Rouge, La., 1957-58-59 LeSAGE, Joe (QB) Homer, La., 1948 LESTER, Gordon (T) Lockhart, Texas, 1935-37 LeSUEUR, George B. (Heck) (FB) Baton Rouge, La., 1897-98-99 LEVINGSTON, Lazarius "Pep" (DL) Ruston La 2007-08-09-10 LEVY, Julius M. Evergreen, La., 1897 LEWIS, Chad Thibodaux, La., 2002 LEWIS, Freddie L. (LB) Lake Charles, La., 1981-83-84 LEWIS, James (LG) Tyler, Texas, 1943-47-48 LEWIS, John W. (Johnnie) (E) Opelousas, La., 1920-21 LEWIS, Ron (K) New Orleans, La., 1984-85-86-87

LEWIS, William J. (OB-HB) Ruston, La., 1894 LEWIS. William S. (Bill) (HB) DeRidder, La., 1915-16 I ILLIE, Michael (F-B) River Ridge, La., 1999-00 LINDSEY, Clyde (E) Kilgore, Texas, 1944-45-46 LINHART, Bernd (WR) Towson, Md., 1995 LIPKIS, Bernie (C-E) New Orleans, La., 1939-40-41 All-SEC 1941 LIVINGS, Nate (OL) Lake Charles La 2003-04-05 LOBDELL, W. Y. (Bill) (QB) Baton Rouge, La., 1932-33 LOFLIN, Jim (E) New Orleans, La., 1946-47 I OFTIN, Billy (T) DeRidder, La., 1967-68 LOFTON, Andy (WR) Hammond, La., 1988-89 LOGAN, Bennie (DT) Coushatta, La., 2010-11 LONERGAN, Patrick M. (Pat) (OG) New Orleans, La., 1978 LONERGAN, Patrick "P.J." (C) New Orleans, La., 2009-10-11 LOSTON. Craig (S) Aldine, Texas, 2010-11 LOTT, Bobby (E) Texarkana, Ark., 1956 LOTT, Tommy (G) Texarkana, Ark., 1957-58-59 LOUP, Chad (QB) Baton Rouge, La., 1990-91-92-93 LOUSTALOT, Albert L. (HB) Franklin, La., 1903 LOUSTALOT, Matthew L. (Matt) (C) Franklin, La., 1923 LOUVIERE, Cole (OL/DL) River Ridge, La., 2007 LOUVIERE, William H. (Chick) (C) Houma, La., 1914 LUKER, J. B. (E) Alexandria, La., 1928-29-30 LUMPKIN, Mark (PK) Lake Charles, La., 1967-68-69 All-SEC 1969 LYLE, Jim (Egg) (LE) El Dorado, Ark., 1948-49-50 LYLE, Mel (E) El Dorado, Ark., 1946-47-48-49 All-SEC 1949 LYLES, William M. (Buffalo) (T) Leesville, La., 1904-07 LYONS, Frederick G. (QB) New Orleans, La., 1893 LYONS, Pat (OB) Midland, Texas, 1975-76-77 LYONS Paul (OB) Midland, Texas, 1970-71-72 MACKEY, Guy (SE) Lake Charles, La., 1983 MACLACHLAN Mac (OL) Kinder, La., 2003 MADDEN, Bryan (OT) Indianapolis, Ind., 1991-92 MAGEE, Rogie (WR) Bogalusa, La., 1984-85-86-87 MAGGIORE, Ernest (LT) Norco La 1963-64-65 MAHFOUZ, Robert P. (QB) Lafayette, La., 1979-80 MAHTOOK, Michael A. (ILB) Lafayette, La., 1982 MAHTOOK, Robert A., Jr. (LB) Lafayette, La., 1978-79 MALAGARIE, John (DT) Shalimar, Fla., 1993 MALANCON, Rydell J. (LB) Vacherie, La., 1980-81-82-83 MALBROUGH, Darren (LB) Metairie, La., 1984-86-8 MALONE, Jim (G-T) Reform, Ala., 1930-31-32 MALTEMPI, Joe (DB) Chester, Va., 2009 MAMOUDIS, Charles G. (Chuck) (FI) MANODDIS, CHATES B. (CHUCK) (F Chesapeake, Va., 1974-75 MANGHAM, Mickey (E) Kensington, Md., 1958-59-60 All-SEC 1959 MANGIN, August (RB) Lewisville, Texas, 2008-09 MANTON, Ronnie (G) MANI UN, Konnie (5) Brookhaven, Miss., 1965-66-67 MARCHAND, Jerry (LHB) Baton Rouge, La, 1952-53 MARES, Steve (WR) Santa Rosa, Calif., 2004 MARIX, Michael (OL) Plaquemine, La., 1990-91 MARSHALL, Anthony (S) Mobile, Ala., 1990-91-93 MARSHALL, Leonard A. (DT) Franklin, La., 1979-80-81-82 MARTIN, Andy (OT)

м

DeRidder, La., 1988-89-90-91 MARTIN, C. Y. (G) Rowie La 1910 MARTIN, Curtis (SE) Golden Meadow, La., 1969 MARTIN, Eric W. (SE) Van Vleck, Texas, 1981-82-83-84 All-SEC 1983-84: All-America 1983 MARTIN, G. H. (G) Crowley, La., 1914 MARTIN, Jackie (FB) Haynesville, La., 1950 MARTIN Ronald (S) White Castle, La., 2011 MARTIN, Sammy (TB) New Orleans, La., 1984-85-86-87 MARTIN, Steve (DT-OG) Houston, Texas. 1968-70 MARTIN, Wade O. (Skinny) (E) Arnaudville, La., 1902-03-04 MASON, C. C. (Charlie) (QB) Shreveport, La., 1926-27-28 MASTERS, Billy (E-SB) Olla, La., 1964-65-66 MATHERNE, Durel (OB) Lutcher, La., 1958-59 MATHIEU, Tyrann (DB) New Orleans, La., 2010-11 All-SEC 2011; All-America 2011 Bednarik Award 2011 MATLOCK, Oscar (RG) Shreveport, La., 1936 MATTE, Frank (SB) Jennings, La., 1966-67-68 MATTHEWS, Lawrence R. (Tubbo) (FB) St. Francisville, La., 1922-23 MATTHEWS, Roshaun (DE/OLB) Baton Rouge, La., 1997-98 MAUCK, Matt (QB) Jasper, Ind., 2001-02-03 MAWAE, John (NG) Leesville, La., 1992 MAWAE, Kevin (OT/OG/C) Leesville, La., 1990-91-92-93 All-SEC 1992 MAXWELL, Philip (LB) Shreveport, La., 2004 MAY. Bill (OB-FB) El Dorado, Ark., 1934-35-36 MAY. William J. (Jon) (DT) Homer, La., 1977 MAY. Joe (HB) Shreveport, La., 1954-55-56 MAYES, Adrian (DB/LB) Houston, Texas 2000-01-02-03 MAYES, Michael O. (CB) DeRidder, La., 1985-87-88 MAYET, Jay (LB) Galliano, La., 1986 McCABE, Raymond J., III (DT) Metairie, La., 1981 McCAGE, Samuel V. (TE) Baytown, Texas, 1977-78-79 McCALL, Henry L. (Mac) (E) Lake Charles, La., 1923-26 McCANN, John (RG) MCCANN, John (Rb) Baton Rouge, La., 1968-69-70 McCANN, M. G. (Mickey) (HB) New Orleans, La., 1927 McCARSON, Paul (HB) Batesville, Ark., 1944 McCARTNEY, T.C. (OB) Boulder, Colo., 2010 McCARTY, Dave (T-E) McCAR1Y, Uave [1+2] Rayville, La., 1958-59 McCASKILL, Larry (T) Baton Rouge, La., 1967-68 McCLAIN, Jess (C) Covington, La., 1930-31 McCLAIN, Scotty (E) Smackover, Ark., 1957-58-59 McCLELLAND, William (RG) Crowley, La., 1943-44-47-48 McCLURE, Todd (C) Baton Rouge, La., 1995-96-97-98 All-SEC, 1997-98; All-America 1998 McCOLLAM, Andrew M. (HB) Houma, La., 1909 McCORKLE, Blaine (SNP) Pensacola, Fla, 1995-96-97-98 McCORMICK, Dave (LT) Rayville, La., 1963-64-65 All-SEC 1965 McCORVEY, Derriel (S) Pensacola, Fla., 1989-90-91-92 All-SEC 1990 McCRAY, Danny (DB) Houston, Texas, 2006-07-08-09 McCREADY James M (OB) Metairie, La., 1982 McCREEDY, Ed (G) Biloxi, Miss, 1958-59-60 McDANIEL, Orlando K. (SE) Lake Charles, La., 1978-79-80-81 All-SEC 1981 McDONALD, Robert (LE) Franklin, La., 1960 McDUFF, Chas, H. (OT) Baton Rouge, La., 1978-79 McFARLAND, Anthony (DT/NG) Winnsboro, La., 1995-96-97-98

All-SEC 1996-98; All-America 1998 McFARLAND, Reggie A. (HB) Baton Rouge, La., 1919-20-21-22 McFERIN, Sherman S. (Mack) (G) Pleasant Hill, La., 1929 McGILL, Terrell (OL) Miami, Fla., 2003-04-05 McHENRY, Barney G. (Mac) (T) Monroe, La., 1910-11 McINGVALE, Ralph C. (OT) Dallas, Texas, 1977 McKINNEY, Billy (HB) Jackson, Tenn., 1939-41 McKINNEY, Jim (QB) Bogalusa, La., 1939 McLEOD, James (E) Laurel, Miss., 1941-42-47 McLEOD, Ralph (LE) Beaumont, Texas, 1950-51-52 McMANUS, JOSH (WR) New Orleans, La., 2006-07 McNAIR, Dan (OG) Monroe, La., 1973 McNEESE, Oswald W. (E) Lake Charles, La., 1900-01 McSHERRY, Robert (LB) Monroe, La., 1967-68 MEALEY, Rondell (TB) Destrehan, La., 1996-97-98-99 MELANCON, Keith (OL) Hahnville, La., 1984-85-86 MENETRE, Ralph (LHB) Covington, La., 1945 MERCER, John (RHB) Bossier City, La., 1961-62 MERO, Pershing (Joe) (CB) New Orleans, La., 1990-91 MESSA, Rene A. (FB) Santiago, Cuba, 1904-05 MESSINA, Jake (G) Port Arthur, Texas, 1937-38-39 MESTAYER, Otto (E) New Iberia, La., 1914 METTENBERGER, Zach (QB) Watkinsville, Ga., 2011 MICHAELSON, Fred (MG-T) Foley, Ala., 1967-68-69 MICHAELSON, Julius (Jay) (TE/K) Foley, Ala., 1969-70-71 All-SEC 1971 MICHEL, Brandon (MLB/ILB) Lutcher, La., 1994-97 MICIOTTO, Charles (Binks) (DE) Lafayette, La., 1971-72-73 All-SEC 1973 MICKAL, Abe (HB) McComb. Miss., 1933-34-35 All-SEC 1934-35 MIDDLETON, Eric (ILB) Corsicana, Texas, 1988 MIHALICH, John (Mickey) (E) Lorain, Ohio, 1934-35-36 MILES, Ryan (P) St. Amant, La., 2001 MILEY, Mike (QB) Metairie, La., 1972-73 MTLLER Arnold (DE) New Orleans, La., 1995-96-97-98 MILLER, Ben R. (E) MILLER, Den K. (E) Shreveport, La., 1923-24-25 MILLER, Blake (OG/C) Alexandria, La., 1987-88-89-90 AII-SEC 1990 MILLER, Charles (Chip) (DT) New Orleans, La., 1972-73 MILLER, Dale (FB) Franklinton, La., 1971 MILLER, Fred (RT) Homer, La., 1960-61-62 All-SEC 1962; All-America 1962 MILLER, Herd (T-G) Springfield La 1943-44-45-46 MILLER, Mark (SE) Fairfax, Va., 1994 MILLER, Nate (DT) Tuscaloosa, Ala., 1991-92-93-94 MILLER, Paul (LT) Baton Rouge, La., 1950-52-53 MILLER, Robert (DT) Hattiesburg, Miss., 1993-94 MILLER, Ryan (C) Lake Charles, La., 2006-07-08 MILLER, Willie (G) Minden, La., 1940-41-42 MILLET, Walter (CB) Pasadena, Texas, 1973 MILLICAN, Samuel (Buddy) (DE) Baton Rouge, La., 1968-69-70 MILNER, Guy (Cotton) (HB) Alexandria, La., 1936-37-38 MINALDI, Thad (FB/SB/LB) Lake Charles, La., 1975-76-77-78 MINGO, Barkevious (DE) West Monroe, La., 2010-11 MINTER, Kevin (LB) Suwanee, Ga., 2010-11 MISTRETTA, Albert (T)

Rayville, La., 1932-33 MITCHELL, Jared (WR) New Theria La 2006-07-08 MITCHELL, Jim (E) Baton Rouge, La., 1952-53-56 MITCHELL, Johnny (DT) Marrero, La., 1996-97-98-99 MITCHELL, Kareem (DE) Moss Point, Miss., 1999-00 MITCHELL, Michael (PK) Shreveport, La., 1999 MIXON, Kenny (DE/DT) Pineville, La., 1994-95-97 MIXON, Neil (HB) Amite La 1931-32-33 MOBLEY, Larry (RE) Baton Rouge, La., 1952-54 MOBLEY, T. R. (Ray) (G-C) Coushatta, La., 1913-14 MODICUT, Joseph (LG) Baton Rouge, La., 1951-52 MONGET, Gayle (C) Baton Rouge, La., 1937-38-39 MONSOUR, Eli (Mike) (E) Shreveport, La., 1927 MONTGOMERY, Sam (LB) Greenwood, S.C., 2010-11 All-SEC 2011; All-America 2011 MONTGOMERY, William (FB) Murphysboro, III., 1942-43-45 MONTZ, Michael C. (RB) Lutcher, La., 1980-81-82 MOOCK, Chris (OB) Greenwell Springs, La., 1988-89-90 MOORE Charles (E) Chattanooga, Tenn., 1964-65 MOORE, Charles F. (SB) Plaquemine, La., 1964-65 MODRE, D. Haywood (G-T) Jonesboro, La., 1928-29-31 MOORE, Frank E. (Specks) (E) Douglas, Ariz., 1932-33-34 MOORE, Sean B. (LB) Poplar Bluff, Mo., 1981-82 MOREAU, Doug (LE) Baton Rouge, La., 1963-64-65 All-SEC 1964; All-America 1965 MOREAU, Kenneth R. (Bobby) (QB/LB/K) Alexandria La 1975-76-77 MOREHAM, Walter (LB) Houston, Texas, 1999-00-01 MOREL, Tommy (SE) New Orleans, La., 1966-67-68 MORGAN, John (DT/NG) Rayne, La., 1989-90-91-92 MORGAN, Mike (RF) Natchez, Miss., 1961-62-63 MORGAN, Paul C. (FB-HB) Elba, Ala., 1927 MORGAN, Sam R. (T) Fiba, Ala., 1924-25-26 MORRIS, John E. (T) West Monroe, La., 1895 MORTIMER, Eugene H. (HB) Laurel, Miss., 1900 MORTON Arthur (Slick) (HB-TR) Tallulah, La., 1935-36-37 MOSES, Phil (C) MOSES, Prill (C) Sulphur, La., 1972-73-74 MOSES, Travis (DB) Gonzales, La. 2000-01 MOSS, Tony (WR) Bossier City, La., 1986-87-88-89 All-SEC 1988-89 MOUTON, Clayton (DT) Beaumont, Texas, 1989-90-91-92 MULLER, J. C. (HB) Washington, La., 1904-05 MULLINS, William B, (E) Simsboro, La., 1894 MUNCTE Luke (LB) Klein, Texas, 2010-11 MUNDINGER, Adam G. (Addie) (T) Baton Rouge, La., 1900-01-02 MURLA, Mike (LB) New Orleans, La., 1986-87-88-89 MURPHREE, Jerry D. (TB) Brimingham, Ala., 1977-78-79 MURPHY, Richard (RB) Rayville, La., 2007-08-10 MURPHY, Sammy (RE) Baker, La., 1952-53-54 MURRAY, Keith F. (P) Theodore, Ala., 1985 MURRAY, Phil (OT) Franklinton La 1970-71-72 MYERS, Jerel (WR) Houston Texas 1999-00-01-02 MYLES, Jesse J. (TB) Gray, La., 1979-80-81-82 MYLES, Lonny (SE) Franklinton, La., 1967-68 MYRICK, Basil (LE) El Dorado, Ark., 1936 Ν NAGATA, Joe (HB) Eunice, La., 1942-43 NAGLE, John (CB) Gloster, Miss., 1969-70-71

Covington, La., 1943 MITCHELL, Chris (WR)

Marrero, La., 2006-07-08-09 MITCHELL, George (Gee) (G)

LSU 183

HISTORY / Lettermen NALL, Craig (QB) Alexandria, La., 1998-99 NEALY Wrendall (RE) Homer, La., 1951-52 NECK, Tommy (HB) Marksville, La., 1959-60-61 NELKEN, William Natchitoches, La., 1894

NELSON, Manson (G) Ferriday, La., 1958-59 NELSON, Robert J. Monroe, La., 1894 NEPHEW, Tony (ILB) Willis, Texas, 1983 NESOM, Guy W. (T) Tickfaw, La., 1926-27-28 NEUBAUER, David (OL) Baton Rouge, La., 2002 NEUMANN, Danny (E) Tallulah, La., 1961-62-63 NEUMANN, Leonard (TB) Tallulah, La., 1964-65-66 NEVILS, Ab (T) Lake Charles, La., 1931-32-33 NEVIS, Drake (DT) Marrero, La., 2007-08-09 All-SEC 2010 NEWELL, Edward T. J. St. Joseph, La., 1894 NEWELL, Jordan (WR) NEWELL, Jordan (Wing Homer, La., 2010 NEWFIELD, Kenny (FB) New Orleans, La., 1966-67-68 NICAR, Randy (DT) Morgan City, La., 1971 NICHOLSON, Gordon B. (HB) Baton Rouge, La., 1894-95-96-97 NICOLO, Sal (HB) Saugus, Mass., 1952-54 NISWANGER, Rudy (OL) Monroe, La., 2002-03-04-05 Academic All-America, 2004-05 Draddy Trophy 2005; Wuerffel Award 2005 NOBLETT. Oren H. (Babe) (G) Denham Springs, La., 1904-05-07-08 NOONAN, James (DT) New Orleans, La., 1976 NORFLEET, Fred (FB) Memphis, Tenn., 1989 NORRIS, Craig (DE) Cicero, N.Y., 1988 NORSWORTHY, Bill (DB) New Orleans, La., 1968-69-70 NORTHERN, Gabe (OLB/DE) Baton Rouge, La., 1992-93-94-95 All-SEC 1994-95 NORWOOD, Don (E) Baton Rouge, La., 1957-58-59 NORWOOD, Ralph E. (OT) New Orleans, La., 1985-86-87-88 All-SEC 1988 NOWLIN, Brandon (FB) Baton Rouge, La., 2003 NUNNERY, R. B. (RT) Summit, Miss., 1954-55 Π OAKLEY, Charles (FB)

Lake Charles, La., 1951-52-53 O'BRIEN, Robert (Bob) (TE) New Orleans, La., 1964-65-66 O'BRYANT, Terrance (FS) New Waverly, Texas 2000 O'CALLAGHAN INP (HB) Summerville, Mass., 1952 NNOM. Sammy Joe (LB) Minden, La., 1961 O'DONNELL, Joe (HB) Ovett, Miss., 1940 O'DOWD, Mark (LB) Coral Gables, Fla., 1997 OGDEN, Don G. (QB) Baton Rouge, La., 1929-30 O'HATR, Jacob (SNP) Rancho Cucamonga, Calif., 2006-07 OLIVER, George (RT) Little Rock, Ark., 1952 OLIVER, L. A. (E) Lafayette, La., 1901 OLIVER, Melvin (DE) Opelika, Ala., 2002-03-04-05 O'NEAL, Ryan (LB) New Orleans, La. 1999-00-01-02 O'QUIN, Arthur (Mickey) (E) Shreveport, La., 1914-15-16-17 O'QUIN, Leon (QB) Natchitoches, La., 1914 OSBORNE, Clarence (DT) Baton Rouge, La., 1983-84 O'TOOLE, Shane (S) Oklahoma City, Okla., 1999 OUSTALET, Jimmy (C) Lake Arthur, La., 1972-73-75 OWENS, Daryl W. (WR) Beaumont, Texas, 1985 OWENS, Richard (Ricki) (LB) Homer, La., 1967-68-69 Р PACK, Jamal (TE)

184

Marrero, La., 1996-97-98-99 PACKNETT, Robert (OT) New Orleans, La., 1987-88-89 PARDO, Diego (QB) Panama, 1944 PARIS, Ted (C) Leesville, La., 1954-55-56 PARKER, Flice (RB) Zachary, La. 2000-01 PARKER, Enos (T) Mobile, Ala., 1953-54-55-56 PARKER, James C. (Clay) (KS) Grayson, La., 1982-83-84 PARNHAM, Spencer (T) Hawthorne, N.J. 1945 PARSONS, Thomas (FB) Canyon Lake, Texas, 2009 PEEBLES, Leo (Les) (HB) Shreveport, La., 1928-29 PEGUES, Garv (SE/CB) Fort Walton, Fla., 1991-92-93-94 PEGUES, William T. (T) Mansfield, La., 1900 PERCY, Chaille (FB) Baton Rouge, La., 1968-69 PERE, Ralph (LT) LaRose, La., 1961-62-63 PERRET, Kris (TE/DT/SNP) Baton Rouge, La., 1995-96 PERRILLOUX, Ryan (QB) LaPlace, La., 2007 PERRY, Adam (OG) Covington, La., 1994-95-96-97 PERRY, Boyd (LB) Orange, Texas, 1970-71 PETERMAN, Stephen (DE/OG) Waveland, Miss., 2000-01-02-03 All-SEC 2002-03; All-America 2003 PETERSON, Dave (LB) Bristol, Fla., 2001 PETERSON, Deangelo (WR/TE) New Orleans, La., 2008-09-10-11 PETERSON, Patrick (CB) Pompano Beach, Fla., 2008-09-10 All-SEC 2010; All-America 2010 Jim Thorpe Award, 2010 Chuck Bednarik Award, 2010 PETTAWAY, Chris (OG/OT) Miami, Fla., 1989 PETTY Gant (SNP) Baton Rouge, La., 2003-04-05 PEVEY, Charles (QB) Jackson, Miss., 1946-47-48-49 PHARIS, Mike (C) Shreveport, La., 1965-66 PHELPS, Joe R. (Polly) (QB) Shrevenort, La., 1927 PHILLIPS, Darrell P. (NG) Franklin, La., 1983-86-87-88 All-SEC 1987-88 PHILLIPS, Ivan J. (DT) New Orleans, La., 1977-78-79 PHILLIPS, Marty (DT) Baton Rouge, La., 1973-74 PHILLIPS, Terry (DT/OL) Houston, Texas 2000-01 PTCKETT, Garland (E) Temple, Texas, 1933 PICOU, Richard (LB) Gonzales, La., 1969-70-71 PIERCE, Dwayne (OG) New Orleans, La., 1998-00-01 PIERCE, Spike (DB) Baton Rouge, La., 1965 PIERSON, James (DB) New Orleans, La., 1984-85-86-87 PTKF, Mike (S) Metairie, La., 1973-74-75 PILLOW, Dudley (E) Greenwood, Miss., 1939-40 PILLOW, Walter (TE) Greenwood, Miss., 1963-64-65 PITALO, Alex M. (C) Biloxi, Miss., 1950 PITCHER, James E. (Jim) (HB) Hammond, La., 1917 PITCHER, William (HB) Hammond, La., 1922-23-24 PITTMAN, Albert (G) New Orleans, La., 1944 PITTMAN, Chase (DE) PITTMAN, Chase (DE) Shreveport, La., 2005-06 PITTMAN, J. S. (Big Pitt) (G) Lake Providence, La., 1914-15 PITTMAN, Kirston (DE) Garyville, La., 2003-04-07-08 PITTMAN, Paul (T) Hot Springs, Ark., 1937 PLANCHARD, Doug (C-TE) Baton Rouge, La., 2003-04-05-06 PLATOU, R. (HB) Brooklyn, N.Y., 1915 PLEASANT, Ruffin G (QB) Farmerville, La., 1893 POLLOCK, William M. (Judge) (T) Bernice, La., 1908-09-10 POLOZOLA, Peter (OL) Baton Rouge, La., 1943

Lafayette, La., 1997 POPE, Derek (FB) New Orleans La 1990-91 PORTA, Ray (Coon) (QB) Baton Rouge, La., 1948 PORTER, Tracy R. (SB) Baton Rouge, La., 1979-80 POTTER, Ray (T) Peabody, Mass., 1949-50-51 POTTS, John H. (F) Baton Rouge, La., 1910 POWELL, Doug (QB) Houston, Texas, 1984-85-86 POWELL, R. H. (Bob) (T) Quitman, La., 1929-30-31 POWELL, Tommy (RT) Bogalusa, La., 1963-64-65 PRATHER, Trey (QB) Shreveport, La., 1966 PRATT, George K. (T) New Orleans, La., 1899 PRATT, Joel M. (E) Baton Rouge, La., 1893 PRESCOTT, Aaron (RT) Washington, La., 1893 PRESCOTT, Dickie (HB) St. Francisville, La., 1951-52-54 PRESCOTT, Willis B. (FB) Washington, La., 1893-94 PRESSBURG Inel W (G) Baton Rouge, La., 1929-30 PRICE, Marcus (OT) Port Arthur, Texas, 1991-92-93-94 PRICE, T. J. (HB) Alexandria La 1939 PRICKETT, Greg (DE) Houston, Texas, 1975-76 PRUDE, Ronnie (CB) Shreveport, La., 2002-03-04-05 PRUDHOMME, Remi (LG) Opelousas, La., 1962-63-64 All-SEC 1963; All-America 1964 PULLETT, Ike (DT) Baton Rouge, La., 1992-93 PURVIS, Don (Scooter) (HB) Crystal Springs, Miss., 1957-58-59 0 QUINN, Marcus (SB-SS) New Orleans, La., 1977-78-79-80 QUINTELLA, Mike (SE) Port Arthur, Texas, 1975-76-77-78 OUTRK, Lewis A. W. (T) Washington, La., 1894-95 R RABB, Carlos C. (DRT) Ferriday, La., 1966-67-68 RABB, Warren (QB) Baton Rouge, La., 1957-58-59 All-SEC 1958 RABENHORST, Oscar D. (Dudley) (QB) Baton Rouge, La., 1921-22 RACINE, Frank (S) Shreveport, La., 1971-72-73 RADECKER, Gary (OG) New Orleans, La., 1975-77-78 RAIFORD, Albert (Rock) (DT-OG) Destrehan, La., 1972-73-74-75 RANDALL, Marcus (QB) Baton Rouge, La., 2002-03-04 RANDLE, Rueben (WR) Bastrop, La., 2009-10-11 All-SEC 2011 RASCO, Jermauria (DE) Shreveport, La., 2011 RATHJEN, Craig (FB) Houston, Texas, 1983-84-85-86 RAY, Eddie (FB) Vicksburg, Miss., 1967-68-69 All-SEC 1969 RAY, Scott (WR) Baton Rouge, La., 1990-91-92-93 RAYMOND, Corey (CB/S) New Iberia, La., 1988-89-90-91 RAYMOND, Gregory P. (OT) Metairie, La., 1979-80 READING Steve (OL) Belle Chase, La., 1990 REAGAN, C. R. (Jerry) (HB) Jackson, La., 1915 REBSAMEN, Paul (QB) Eudora, Ark., 1955 REDHEAD, J. A. (T) Vicksburg, Miss., 1901 REDING, Joe (LT-G) Bossier City, La., 1966-67-68 REED. J. T. (Rock) (HB) Haynesville, La., 1934-35-36 REED, Josh (TB/WR) Rayne, La., 1999-00-01 All-SEC 2001; All-America 2001 Riletnikoff Award 2001 REED, Rodney (OG/OT) West Monroe, La. 2000-01-02-03 REEDY, Frank (T) Baton Rouge, La., 1929 REEVES, W. A. (Dobie) (HB) Lake Charles, La., 1928-29-30 RFHAGE, Steve (CB)

Metairie, La., 1983-84-85-86

REID, Alfred J. (Alf) (FB) Lake Charles, La., 1912-13-14-15 REID, Eric (DB) Geismar. La., 2010-11 REID, Joseph (Joe) (C) Meridian, Miss., 1948-49-50 REILY, Charles S. (T) Clinton, La., 1910-11-12 RENFROE, John C. (Cherry) (HB) San Antonio, Texas, 1927 RENFROE, John C. (QB) San Diego, Cal., 1929-30 RENFROE, Olin (HB) Ft. Myers. Fla., 1956 REYNOLDS, Gerald (Jerry) (LG) Baton Rouge, La., 1947-48 REYNOLDS, M. C. (QB) Mansfield, La., 1955-56 RHODES, H. J. (G) Vicksburg, Miss., 1900-01-02 RICE, George (T) Baton Rouge, La., 1963-64-65 All-SEC 1965; All-America 1965 RICE, R. E. (Red) (C) West Plains, Mo., 1915-16 RICE, Robert (T) Lake Charles, La., 1962 RICH, Christopher J. (Chris) (OT) San Antonio, Texas, 1976-77-78 RICHARDS, Bobby (T) Oak Ridge, Tenn., 1960-61 RICHARDSON, Albert J., III (LB) Baton Rouge, La., 1979-80-82 All-SEC 1980-83; All-America 1982 RICHARDSON, Lyman (FB) Shreveport, La., 1940-41-42 RICHEY, Wade (PK) Carencro, La., 1994-95-96-97 RICHMOND, Dilton (E) Nacogdoches, Texas 1941-42-46 RICHTER, David (OG) Opelousas, La., 1987 RICKS, Michael (LB) Amite, La., 2006 RIDLEY, Stevan (FB/RB) Natchez, Miss., 2008-09-10 All-SEC 2010 RILEY, Perry (LB) Ellenwood, Ga., 2006-07-08-09 RINAUDO, Martin (B) New Roads, La., 1943 RIPPLE, Steve (LB) Metairie, La., 1975-76-77 RISHER, Alan D. (QB) Slidell, La., 1980-81-82 All-SEC 1982 RITTINER, Chris M. (SB) New Orleans, La., 1976 RIVERO, V. Victor (HB-E) Monterey, Mex., 1904 ROANE, James A. (RG) Vienna, La., 1893 ROBERT, Jeff (PK) New Orleans, La., 1994 ROBERTS, Henry Lee (HB) North Little Rock Ark 1958 ROBERTSON, Archie Ed (FB) Plaquemine, La., 1896 ROBICHAUX, AI (T) Taft, La., 1951-52-53 ROBICHAUX, Mike (E) Raceland, La., 1965-66 All-SEC 1966 ROBINSON, Demetri (TE) Lake City, Fla., 2002-03 ROBINSON, Dwight (DB) Ponchatoula, La., 1961-62-63 ROBINSON, Johnny (HB) Baton Rouge, La., 1957-58-59 All-SEC 1958 ROBINSON, Reggie (WR) Shreveport, La., 1998-99-00-02 ROBISKIE, Terry (RB-TB) Lucy, La., 1973-74-75-76 All-SEC 1976 ROCA, Juan (PK) Metairie, La., 1972-73-74 RODRIGUE, J. C. (Friday) (HB-FB) Duboin, La., 1915-16 RODRIGUE, Ruffin, Sr. (C) Thibodaux, La., 1962-63-64 RODRIGUE, Ruffin, Jr. (OG) Thibodaux, La., 1986-87-88-89 AII-SEC 1988 ROGER, Don (LB) Garland, Texas, 1972-73-74 ROGERS, Pat (ILB) Shreveport, La., 1993-94-95-96 ROGERS, Steve (TB-RB) Ruston, La., 1972-73-74 ROHM, Charles (Pinky) (HB) New Orleans, La., 1935-36-37 All-SEC 1937 ROMAIN, Richard (FL) Gretna, La., 1973-74 ROMAN, Mark (FS) New Iberia, La., 1996-97-98-99 All-SEC 1998 ROSHTO, James (Jimmy) (HB)

Baton Rouge, La., 1949-50-51

All-SEC 1951 ROSS, George (LB) Lake Charles La 1975 ROUSSELL, Terry (NG) Lutcher, La., 1983 ROUSSOS, George (G) Santa Ana, Cal., 1949-50 ROWAN, Elwyn (Rip) (FB) Memphis, Tenn., 1944 ROYAL, Robert (F-B/TE) New Orleans, La., 1998-99-00-01 All-SEC 2000 RUKAS, Justin (Ruke) (T) Gary, Ind., 1933-34-35 All-SEC 1934-35 RUSH, Gordy (DB) Gretna, La., 1988-89-90 RUSSELL, JaMarcus (QB) Mobile, Ala., 2004-05-06 All-SEC 2006 Manning Award 2006 RUSSELL, Randy (OT) West Monroe, La., 1971-72 RUSSELL, Tony (G) Tallulah, La., 1967-68-69 RUSSIAN, Alex (SNP) Round Rock, Texas, 2008-11 RUTLAND, James (Pepper) (LB) Baton Rouge, La., 1970-71-72 RUTLEDGE, D. H. (Don) (E) Robeline, La., 1917 RYAN, Mike (DB) Mooringsport, La., 1967 RYAN, Warren (Pat) (G-T) New Orleans La 1908-09 RYDER, Robert (Red) (OT) Alexandria, La., 1968-69 RYES, Jarvus (LB) Loreauville, La., 2004 S SAGE, John (T) Houston, Texas, 1968-69-70 All-SEC 1970 SAIA, S. J. (LB) Baton Rouge, La., 1975-76 ST. DIZIER, Roger V. (Blue) (E-G) New Roads La 1916-17 ST. JULIEN, Ryan (DB) St. Martinville, La., 2009-10 SALASSI, John R. (G) French Settlement, La., 1894-95-96 SALE, Rob (OG/C) Monroe, La. 2000-01-02 SANCHEZ, A. C. (G) Santa Lucia, Cuba, 1914 SANCHO, Ron (OLB) Avondale, La., 1985-86-87-88 All-SEC 1987-88 SANDERS, AI (Apple) (C) Baton Rouge, La., 1945-56 SANDERS, Allen (FB) Belle Chasse, La., 1994 SANDERS, James W. (C) Franklin, La., 1895 SANDERS, Luke (LB) West Monroe, La., 2005-06-07 SANDIFER, Dan (HB) Shreveport, La., 1944-45-46-47 SANDRAS, Jules (T) Westwego, La., 1956 SANFORD, James (Jim) (T) Covington, La., 1951-52 SANFORD, Joseph H. (QB) Baton Rouge, La., 1901 SAUCIER, Jeff (PK) New Orleans, La., 1991 SAULSBERRY, Derrick (WR) Thibodaux, La., 1986 SAVOIE, Nicky (TE) Cut Off, La., 1995-96 SCAVO, Charles (LB) Carbondale, Pa., 1988 SCHEXNAILDRE, Merle (FB) Houma, La., 1958-59 SCHNEIDER, Edward D. (Pete) (LG) Lake Providence, La., 1920 SCHNEIDER, Frederick H. (G) Lake Providence, La., 1894-95-96 SCHNEIDER, F. H. (Teddy) (G) Lake Providence, La., 1929-30 SCHOENBERGER, George C. (E) Buras, La., 1893-96 SCHROLL, Bill (FB) Alexandria, La., 1943-46-47-48 SCHROLL, Charles (C) Alexandria, La., 1946 SCHWAB, Don (FB) Thibodaux, La., 1963-64-65 SCHWALB, Gerald (Jerry) (G) Baton Rouge, La., 1954-57 SCHWING, Ivan H. (OB) Lake Charles, La., 1899-1900 SCOFIELD, Dale (QB) River Ridge, La., 1992 SCOTT, Charles (RB) Saline, La., 2006-07-08-09 All-SEC 2008 SCOTT, Edwin A. (Ned) (T-L) Wilson, La., 1895-96-97 SCOTT, E. E. (C)

Kingston, La., 1893-94 SCOTT, Malcolm M. (TE) New Orleans La 1979-80-81-82 AII-SEC 1981 SCREEN, Pat (QB) New Orleans, La., 1963-64-65 SCULLY, Don (G) St. Petersburg, Fla., 1955-56 SEAGO, Ernest (Son) (FB) Temple, Texas, 1933-34-35 SEAMSTER, Sammy (FB) Minden, La., 1990-91-92 SEBSTIAN, James A. (HB-E) Spring Ridge, La., 1901 SEIP, John J. (E) Allentown, Pa., 1907-08-09-10 SESSIONS, Wayne (SE) Springhill, La., 1965-66 SETTERS, Ross (OT) Memphis, Mo., 1990-91-92-93 SHARP, Jermaine (TB) Monroe, La., 1994 SHARP, Linden E. (C) Baton Rouge, La., 1902 SHAW, Flton (G) Kentwood, La., 1952 SHAW, Greg (OL) Hialeah, Fla., 2010-11 SHEALY, Jeremy (DB) Lafayette, La., 2002 SHEEHY, Billy (E) Mobile, Ala., 1956 SHEPARD, Leigh (ST) Rockdale, Texas, 1980 SHEPARD, Russell (OB/WR) Houston, Texas, 2009-10-11 SHEPPARD, Kelvin (LB) Stone Mountain, Ga., 2007-08-09-10 All-SEC 2010 SHERBURNE, Thomas L. (G) Baton Rouge, La., 1897-98 SHIRER, Ine (HB) New Orleans, La., 1950-51 SHOAF, James (Jim) (T) Greensburg, Pa., 1948-49-50 SHOREY, Allen (TB) Ruston, La., 1969-70-71 SHURTZ, Hubert (T) Pinckneyville, III., 1946-47 SIBLEY, Llewellyn R. (Lew) (DE) Longview, Texas, 1974-75-76-77 All-SEC 1976 SIGREST, Ed (E) Bogalusa, La., 1944-45 SIMES, Ashford (HB) Houston, Texas, 1938-39 SIMON. Tharold (DB) Eunice, La., 2010-11 SIMMONS, Charles (T) Moss Point, Miss., 1962-64 SIMMONS, Kelly (FB) Houston, Texas, 1975-76-77 SIMMONS, Ray (HB) El Dorado, Ark., 1952 SIMNICHT, Ronnie (DT/OT) Ocean Springs, Miss., 1990-91-92-93 STMON Phillin (OT) St. Martinville, La., 1991-92 SKIDMORE, Claude (Skid) (QB) Winchester, Tenn., 1931-32 SKIDMORE, Jim (Big Skid) (T) Winchester, Tenn., 1930-31-32 SKINNER, Anthony (F-B) Patterson, La., 1997 SLAUGHTER, William S. (E) Port Hudson, La., 1894-95-96-97-98 SMALLING, Brad (OT) West Monroe, La., 1999-00-01 SMEDES, William C (C) Vicksburg, Miss., 1893-94 SMITH, Benny (Gunboat) (E) Bossier City, La., 1919 SMITH, Billy (E) Ruston, La., 1955-56-57 SMITH, Brandon (P) Baton Rouge, La., 1998 SMITH, Charles, (LB) New Orleans, La., 1996-97-98-99 SMITH, Charlie (C) El Dorado, Ark., 1950-51 SMITH, Clarence I. (HB) Albion, Mich., 1905-06-08 SMITH, David C. (SB) Natchez, Miss., 1976 SMITH, Eric (WR) Vero Beach, Fla., 1994 SMITH, Glenn (TB) New Orleans, La., 1967-68 SMITH GUV (LE) Marshall, Texas, 1952 SMITH, John Hugh (G) Shreveport, La., 1936-37-38 SMITH, Lance (OT) Kannapolis, N.C., 1981-82-83-84 All-SEC 1982-84; All-America 1984 SMITH. Oliver (CB) New Orleans, La. 2000 SMITH, Robert (OL) Bossier City, La., 2006-07 SMITH, Robert C. (0T) Cleveland, Ohio, 1981

LSU 2012 FOOTBALL MEDIA GUIDE

POLOZOLA, Steve (CB)

POOLE, Brad (WR)

Baton Rouge, La., 1967-68-69

SMITH, Rollis (E) Dubach, La., 1944 SMITH, Spencer L. (OG) Baton Rouge, La., 1976-77-78 SMITH, Thielen (LB) Metairie, La., 1973-74-75 SMITH, Tom (FB) Alexandria, La., 1929-30-31 SMITH, Tommy (LB) Brookhaven, Miss., 1970 SMITH, V. E. (Bob) (HB) Albion, Mich., 1905-08 SMOOT, Raymond (OT) Leesville La 1990-92 SMOTHERS, Jason (TE/OG) Destrehan, La., 1991-94 SNYDER, John E. (Texas) (QB) Georgetown, Texas, 1894-95 SOARES, Fred (TLR) SUARES, Fred (LEB) Santa Ana, Cal., 1990 SOEFKER, Buddy (HB) Memphis, Tenn., 1961-62-63 SOILEAU, Danny L. (FB) Flton, I.a., 1977-78-79\ SOWELL, Claude (HB) Crowville, La., 1926 SPADONI, Jason (RB-LB) . Kenner, La., 2002-04-05-06 SPARACINO, Bryan (QB) Denham Springs, La., 1996-97 SPEARS, Marcus (TE/DE) Baton Rouge, La., 2001-02-03-04 All-America, 2004; All-SEC 2003-04 SPEARS, Markeith (ILB/FB) Zachary, La., 1995-96-97-98 SPENCE, Ray (T) Shreveport, La., 1956-57 SPENCER, Curtis (HB) Grove, La., 1925 SPENCER, Floyd W. (E) Grove, La., 1912-13 SPENCER, Fritz L. (C) Grove, La., 1919-20-21 SPENCER, George B. (G) Grove, La., 1911-13-14 SPENCER, Hugh Frank (T-G-C) Grove, La., 1916-17 SPERIER, Joseph (RB) Covington, La., 1988 STAFFORD, David Grove (HB-FB) Alexandria, La., 1919 STAGG, Jack (B) Eunice, La., 1943-44 STAGGS, John (S) Texas City, Texas, 1970-71-72 STAMPLEY, James (FB) Baker, La., 2009-10-11 STANFORD, John T. STANFURD, John I. Baton Rouge, La., 1898-99 STANSBERRY, Allen (TLB) Baton Rouge, La., 1993-94-95-96 STANTON, Edward J. (OT) Friendswood, Texas, 1977-78 STAPLES, Duncan P. Alexandria, La., 1894-97 STAPLES, Jake (FB) Calhoun, La., 1937-38-39 STARNS, Roman (OG) Baton Rouge, La., 1994 STAUDINGER, Louis P. (QB) New Orleans, La., 1904 STAYTON, William D. (Judge) (C) Keatchie, La., 1903-04 STEELE, John E. (Pug) (T) Yadkin Valley, N.C., 1921-23-24-25 STELL, J. H. (Jabbo) (HB) Shreveport, La., 1937-38 STELLY. Brandon (TE/FB) Opelousas, La., 1992-93-94 STELTZ, Craig (DB) New Orleans, La., 2005-06-07 All-American 2007; All-SEC 2007 STELTZ, Kevin (FB) New Orleans, La., 2003-04-05 STEPHENS, Harold (LB) Baton Rouge, La., 1966-67-68 STEPTEAU, Mike (CB) San Antonio, Texas, 1992 STEVENS, Ed (HB-QB) Picayune, Miss., 1930-31 STEVENS, Norman G. (Steve) (HB) Picayune, Miss., 1922-23-24-25 STEVENS, Norman (OB) Picayune, Miss., 1950-51-52 STEVENSON, Mario (DB) Memphis, Tenn. STEWART, Carnell (OT) River Ridge, La., 2006-07 STEWART, Marvin (Moose) (C) Picayune, Miss., 1934-35-36 All-SEC 1936; All-America 1935-36 STINSON, Don (HB)

Shreveport, La., 1954-55 STOBER, Bill (E) Rockford, Ohio, 1967-68-69 STOKLEY, Nelson (QB) Crowley, La., 1965-66-67 STONECTPHER Wade (E) Haynesville, La., 1939

STOVALL, Hefley H. (Hank) (QB) Dodson, La., 1927-28 STOVALL, Jerry (HB) West Monroe, La., 1960-61-62 All-SEC 1961-62: All-America 1962 STOVALL, Lloyd J. (C) Dodson, La., 1932-33-34 STOVALL, Robert L. (Strauss) (C) Dodson, La., 1906-07-08-09 STOVALL, Rowson R. (HB) Dodson, La., 1907-08-09 STRANGE, Charles (Bo) (T) Baton Rouge, La., 1958-59-60 All-SEC 1958-59-60 STRANGE Clarence (Pon) (T) El Dorado, Ark., 1935-36 STRANGE, David (G) Baton Rouge, La., 1963-64-65 STREETE, Jon (LB) Lake Charles, La., 1974-75-76 AII-SEC 1976 STREETE, Steve (OG-OT) Lake Charles, La., 1971-72 STRICKLAND, Tom (OT) Houston, Texas, 1972-73 STRINGFIELD, Cliff (QB) Bogalusa, La., 1951-52-53 STROTHER, Howard (T) Baton Rouge, La., 1945-48 STROUP, Andy (WR) LaPlace, La., 1999 STUART, Charles (OT) Sterlington, La., 1969-70-71 STUART, Roy J. (OG) Jackson, Miss., 1974-75-76 STUMPH, John C. (Shorty) (G) New Orleans, La., 1926 STUPKA, Frank (T) Bogalusa, La., 1934-35 STUPKA, Mike (G) Bogalusa, La., 1958-59 SUAREZ, Pedro (PK) Hialeah, Fla., 1989-90-91-92 SULLIVAN, Walter (Sully) (HB) Hazelhurst, Miss., 1932-33-34 SUTTON, Mike (DE) New Orleans La 1996-97 SWAN, Roovelroe (OLB) Shreveport, La., 1990-91-92 SWANSON, A. E. (Nip) (E-T) Quitman, La., 1926-27-28 SWANSON, Arthur L. (Red) (G-FB-T) Quitman, La., 1923-24-25 SYKES, Gene (E) Covington, La., 1960-61-62

т TABER, Casey (QB/WR/F-B)

Schulenburg, Texas, 1995-96-97 TALBOT, Edward L. (HB) Napoleonville, La., 1912 TALLEY, Jim (C) Houston, Texas, 1941-42 TARASOVIC, George (C) Bridgeport, Conn., 1951 All-SEC 1951; All-America 1951 TAYLOR, Brandon (DB) Franklinton, La., 2008-09-10-11 TAYLOR, Curtis (DB) Franklinton, La., 2005-06-07-08 TAYLOR, Jhyryn (WR) Franklinton, La., 2009 TAYLOR, Jimmy (FB) Baton Rouge, La., 1956-57 All-SEC 1957; All-America 1957 TAYLOR, Jimmy (CB) Shreveport, La., 1994 TEAL, Willie, Jr. (CB) Texarkana, Texas, 1976-77-78-79 All-SEC 1978-79 TEXADA, James C. (G-T) Alexandria, La., 1906 THIBODEAUX, Chester B. (Benjy) (DT) Rayne, La., 1977-78-79-80 All-SEC 1979 THIBODEAUX, Robert (DT) River Ridge, La., 1992-93 THOMAS, Arthur J. (Tommy) (G) Baton Rouge, La., 1908-09-10-11 THOMAS Alvin L (CB) Donaldsonville, La., 1979-80-81-82 THOMAS, Henry (DT) Houston, Texas, 1983-84-85-86 All-SEC 1986 THOMAS, Lionel (FS/SS) Opelousas, La., 1998-99-00-01 THOMAS, Stanley (DT) Marshall, Texas,1990-91 THOMASON, Bill (LB) Sulphur, La., 1967-68-69 THOMASSIE, Ryan (OG) Galliano, I.a., 1995-96-97-98 THOMPSON, Kyle (DB) Monroe, La., 2002 THOMPSON, Leon (TE) Shreveport, La., 1973 THOMPSON Steve (FR) Winnsboro, La., 1956 THORNALL, Bill (C) Metechin, N.J. 1942

THORNTON, Sam B (T-G) Pitkin, La., 1922-23 THYMES, Derrick (WR) Maringouin, La., 1994 TTLLY, L. R. (F) St. Martinville, La., 1909 TINSLEY, Gaynell (Gus) (E) Homer, La., 1934-35-36 All-SEC 1935-36; All-America 1935-36 TINSLEY, Jess D. (T) Haynesville, La., 1926-27-28 TISDALE, Charles H. (HB) New Orleans, La., 1893 TITTLE, Billy (Mgr.) New Orleans La 1976 TITTLE, Y. A. (QB-HB) Marshall, Texas, 1944-45-46-47 All-SEC 1946-47 TOCZYLOSKI, Edward (QB) 1940 TOFFIELD, LaBrandon (TB) Independence, La. 2000-01-02 All-SEC 2001 TOLBERT, Tyke (WR) Conroe, Texas, 1988-90 TOLER, Jack Baker, La., 1943-44 TOLIVER, Terrence (WR) Houston, Texas, 2007-08-09-10 TOLLIVER, Chris (WR) Rayville, La., 2010 TOMLINSON, Todd (P) Miami, Fla., 1986 TOMS, Randy (TE) Hodge, La., 1969-70 TOOMER, Robert (FB/TB) Sylvester, Ga., 1992-93-94-95 TORRANCE, Jack (Baby Jack) (G-T-C) Oak Grove La., 1931-32-33 All-SEC 1933 TOTH. Zollie (FB) Pocahontas, Va., 1945-47-48-49 All-SEC 1949 TRAPANI, Felix (G) Donaldsonville, La., 1943-45 All-SEC 1945 TRICHE, Phillip J. (LB) Metairie, La., 1975-76-77 TRICHEL, Walter S. (FB) Natchitoches, La., 1893 TRIMBLE, Carl Otis (QB-SB) Tallulah, La., 1974-75-76 TROSCIATE, Milton (T) Thibodaux, La., 1962-63-64 TRUAX, Bill (E) New Orleans, La., 1961-62-63 All-SEC 1963; All-America 1963 TRUAX, Chris (OG) Richardson, Texas, 1988-89-90-91 TUCKER, Tim (NG) Meraux, La., 1987 TULLIER, Damien (DT) New Orleans, La., 1996 TULLOS, Earl R. (T) Bogalusa, La., 1943-44-45-46 TULLY, Thomas N. (OG) Baton Rouge, La., 1979-80-81 TUMINELLO, Joe (E) Brookhaven, Miss., 1952-53-54-55 All-SEC 1954-55 TURNER, J. Michael (Mike) (LB-OG) Shreveport, La., 1978-79-80-82 TURNER, Jim (G) Baton Rouge, La., 1962-63 TURNER, Lionel (LB) Walker, La., 2002-03-04 TURNER, Nathan (DT) Farmerville, La., 1998\ TURNER, Tom (DT/DT) Bastrop, La., 1992-93-94-95 TURNER, Win (QB) Baton Rouge, La., 1953-54-56-57 TWILLIE, Troy (CB) Slidell, La., 1994-95-97 TYLER, Herb (QB) New Orleans, La., 1995-96-97-98 TYLER, Robert (FB) Cleveland, Miss., 1996-97 U UNDERWOOD, Jason (C) Baton Rouge, La., 1999 VAIRIN, Kenny (E) New Orleans, La., 1963-64 VALENTINE, Leonard (QB) Marrero, La., 1987 VALENTINE, Miles S. (OG) Ft. Walton Beach, Fla., 1979 VALENTINO, Eric (OLB/DT) Houston, Texas, 1992-93-94-95 VAN BUREN, Ebert (HB) Metairie, La., 1948-49-50 VAN BUREN, Steve (HB) New Orleans, La., 1941-42-43 AII-SEC 1943 VASTOLA, Tony (DB) River Ridge, La. 2000 VAUGHN, Cameron (LB) Terrytown, La., 2002-03-04-05

VENABLE, Jack

Covington, La., 1943 VENABLE, John Camden, Ark., 1951 VENTRESS, Nigel (OLB) Port Arthur, Texas, 1989 VERNON, Benton R. (C) Ruston, La., 1923-24-25 VICKERS, Donald G. (C) Greenwell Springs, La., 1979 VINCENT, Justin (RR) Lake Charles, La., 2003-04-05-06 VINCENT, Mike (LB) Sulphur, La., 1963-64-65 All-SEC 1964 VINEYARD Hershal (Sleenv) (G) Albertville, Ala., 1926-27 VINSON, Ronnie (DB) New Orleans, La., 2011 VIRGETS, Warren (E) Baton Rouge, La., 1950-51 VOSS, Harold (T) Baton Rouge, La., 1948-49-50 w WADDILL, George D. Baton Rouge, La., 1894 WAGNER, James, Jr., (PK) New Orleans, La., 1981 WALDEN, Henry E. (E) Marksville, La., 1913-14 WALES, Korey (FB) Kentwood, La., 1998 WALET, P. H. (HB) New Iberia, La., 1911 WAI KER, Delmar (Del) (TB) Baton Rouge, La., 1969-70-71 WALKER, Denard (CB) Garland, Texas, 1993-94-95-96 WALKER, Jack (HB) Houma, La., 1936 WALKER, R. F. (Foots) (G-T) Dodson, La., 1913-16 WALKER, Reggie (ILB) New Orleans, La., 1989-90-91 WALKUP, David (ILB) The Woodlands, Texas, 1989-90-91-92 WALL, Benjamin B. (HB) Alexandria, La., 1898-99 WALLIS, Lionel J. (SE) Houma, La., 1977-78-79-80 WALSH, Ewell (G) Tempe, Ariz., 1949-50 WALTON, R. H. (Tough) (T-G) Albermarie, La., 1914-15 WARD, Steve (FB) Baton Rouge, La., 1960-61-62 WARE, Spencer (RB) Cincinnati, Ohio. 2010-11 WARMBROD, James (C) Belvidere, Tenn., 1936-37 WARNER, Ambrose D. (HB) Robert, La., 1922-23-25 WASHINGTON, Brandon (DT) Tuscaloosa, Ala., 2002-03-04-05 WASHINGTON, Ricardo (TE/TLB) Bogalusa, La., 1990-91-92-93 WASHINGTON, Tim (DE) Sugar Land, Texas, 2005 WATERMEIER, Chris (SNP) Metairie, La., 1992-93 WATKINS, Slip (TB/FL) Ft. Lauderdale, Fla., 1988-89 WATSON, A. Scott (S) Pensacola, Fla., 1979-82 WATSON John F (OG) Bossier City, La., 1977-78-79-80 WEATHERSBY, Robert B. (Bob) (0T) Athens, Ga., 1980-82 WEAVER, A. V. (Tubbo) (T) Natchitoches, La., 1924 WEAVER, Odell (HB) Homer, La., 1940-41 WEAVER, Otto L. (E) Natchitoches, La., 1924-25 WEBB, Charles (E) McComb, Miss., 1943-44 All-SEC 1943 WEBB, Kendall (DT) Metairie, La., 1992 WEBER, S. R. (Chink) (E) Baton Rouge, La., 1924 WEBSTER, Corev (WR/CB) Vacherie, La., 2001-02-03-04 All-America 2003-04; All-SEC 2002-N3-N4 WEBSTER, Rene J. Jeanerette, La., 1894 WEIL, Edgar E. (FB) Alexandria, La., 1905-06 WEIMAR, John Baton Rouge, La., 1943 WEINSTEIN, John (DT) Opelousas, La., 1970 WELKER, Jimmy (QB) Tarzana, Calif., 2007 WELLS, Sean (OT) lenks Okla 1993-94-95-96 WESLEY, Joseph (ILB) Brookhaven, Miss., 1995-96-97-98 WEST, Billy (FB)

All-SEC 1985-86 WILSON, N. A. (Fatz) (G) Natchitoches, La., 1949-50-51 WEST, Brian (DE) West Monroe, La., 2003-04 WEST, Jim (SB)

WHARTON, Scott (NG)

Hahnville La 1997

WHITE, Corey (OLB/DE)

WHITE, James R. (TE) Rayville, La., 1981-84

All-SEC 1978-79-80

WHITI ATCH. Blake (I B)

WHITLEY, John (Jay) (C)

WHITMAN, Ralph (T)

WHITTY, Marcus (TE)

WHYTE, Vernon Tyler, Texas, 1943 WIBEL, Garret (OL)

Metairie, La., 2006 WICKERSHAM, Jeff (QB)

WILBANKS, T. E. (HB)

Shreveport, La., 1917

All-SEC 1995-96-97

WILKERSON, Ben (C)

WILLIAMS, Harvey (TB)

WILLIAMS, Henry L. (E)

WILLIAMS, John (WR)

WTI I TAMS, Kyle (DT)

WTI I IAMS, Lee (ILB)

WILLIAMS, Louis (OT)

WILLIAMS, Roger (WR)

WILLIAMS, Torran (DT)

WILLIS, Rvan (DF)

WILSON, Barry (C)

All-SEC 1967

Baton Rouge, La., 1983-84-85-86

WILSON Karl (DT)

Miami, Fla., 2002-03

Monroe, La., 1992

AII-SEC 1990

Shreveport, La., 1926-27-28 WILSON, Roy (E-G) WILSON, RUY (E-G) Bossier City, La., 1930-31-32 WILSON, Sheddrick (WR) Thomasville, Ga., 1992-93-94-95 Bossier City, La., 1967-68-69 WEST, Kerry L. (OT) Pineville, La., 1979-80 WESTBROOK, John T. (E) Baton Rouge, La., 1894-95-96-97 All-SEC 1995 WIMBERLY, Abner (E) Dak Ridge, La., 1943-46-47-48 Baton Rouge, La., 1988-89-90-91 WHITE, Chad (DB) WINDOM, Calvin (TB) Orlando, Fla., 1988-89-90 Hammond, La., 2001-03 WHITE, Clifton (SS) WINEY, Brandon (OT) Lake Charles, La., 1998-99-00 WING Brad (P) Melbourne, Australia, 2011 All-SEC 2011; All-America 2011 Shreveport, La., 1990-91-92-93 WINKLER, Joe (S) New Orleans, La., 1971-72-73 WHITE, Lyman D., Jr. (DE) Franklin, La., 1977-78-79-80 WINSTON, Roy (Moonie) (G) Baton Rouge, La., 1959-60-61 All-SEC 1961: All-America 1961 WHITFILL, Steve (DE-LB) Dallas, Texas, 1973-74 WINTLE, James V. (Wee Willie) (QB-HB) Leesville, La., 1921-22 WITTEN, Jeremy (P) Louisville, Ky., 1997-98-99 Baton Rouge, La., 1975-76-77 WOLF, Sidney K. (Izzy) (HB) Baton Rouge, La., 1976-77-78 All-SEC 1978 Baton Rouge, La., 1920 WOOD, John (DE) Lake Charles La 1970-71-72 All-SEC 1972 Jennings, La., 1938-39 WOOD, John (E) Houston, Texas, 2002 WHITWORTH, Andrew (OT) Lake City, Fla., 1954-55-56 WOODARD, Risdon E. (Red) (T) Monroe, La., 2002-03-04-05 All-SEC, 2004-05 Dubberty, La., 1919-20-22 WOODLEY, David E. (QB) WOODLEY, David E. (45) Shreveport, La., 1977-78-79 WOODS, AI (DT) Elton, La., 2006-07-08-09 WOODS, Damien (CB) Slidell, La., 1998-99 Merritt Island, Fla., 1983-84-85 WORKMAN, Marc (SNP) Shreveport, La., 1994 WORKMAN, Tori (DT) WILEY, Samuel (Chuck) (DT) Baton Rouge, La., 1994-95-96-97 Winston-Salem N.C. 1992-93 WORLEY, Mitch (LB-P) Dallas Texas 1966 WORLEY, Wren (G) Hemphill, Texas, 2001-02-03-04 El Dorado, Ark., 1946-47-48 All-America, 2004; All-SEC 2003-04 Rimington Award 2004 All-SEC 1946 WRIGHT, Andrew (TE) WILKINS, Ray (HB) Homer, La., 1960-61-62 WILLIAMS, Anthony (ILB/TE) Lake Charles, La., 2006 WRIGHT, James (WR) Belle Chasse, La., 2010-11 Monroe, La., 1989-90-91-92 WILLIAMS, Bobby (ILB/OLB) WRIGHT, Mike (RT) Sulphur, La., 1968-69-70 Ruston, La., 1991-92-93-94 WROTEN, Claude (DT) WILLIAMS, Chris A. (CB) Tioga, La., 1977-78-79-80 Bastrop, La., 2004-05 All-America 2005; All-SEC 2005 All-SEC 1978-80 WILLIAMS, Darrell (FB/TE) WYATT, Bryce (DE) Lake Charles, La., 2001-02-03 Hempstead, Texas, 1988-90-91 WYNNE Bob (OL) WILLIAMS, Germaine (FB) Donaldsonville, La., 1990-91-92-93 New Orleans, La., 1999 YATES, Bertis (Bert) (FB) Hempstead, Texas, 1986-87-89-90 Havnesville, La., 1932-33-34 YATES, Jesse (E) N. Little Rock, Ark., 1949-50-51 Baton Rouge, La., 1906 YEAGER, Rudy (T) Breaux Bridge, La., 2009 Philadelphia, Pa., 1951 YEARBY, Ronnie (OL) WILLIAMS, Keiland (RB) Lafayette, La., 2006-07-08-09 Columbia, La., 1984 YOKUBAITIS, Mark (LB) Ruston, La., 2003-04-05 All-SEC 2005; All-America 2005 Houston Texas 1972 YORK, Wendell (SNP) Baton Rouge, La., 1999-01-02 WILLIAMS, Lawrence (LB) Lake Charles, La., 1980-81-82 YOUNG, Charles G. (T-G) Homer, La., 1893-94 YOUNG, Jerry (G) Lafayette, La., 1962-63 YOUNG, Jimmy (CB) San Antonio, Texas, 1987-88-89 YOUNG, John (C) Ft. Walton Beach, Fla., 1997-98-99-00 WILLIAMS, Mike (CB) Covington, La., 1972-73-74 Ruston, La., 1999-01-02 All-SEC 1973-74; All-America 1974 YOUNG, Rodney (S/CB) Grambling, La., 1991-92-93-94 Bay St. Louis, Miss. 2000 WILLIAMS, T. Demetri (DT) YOUNGBLOOD, Tommy (DE) Shreveport, La., 1967-68 Plaquemine, La., 1978-79-80 WILLIAMS, Theo (DE/OLB) Ζ Marrero, La., 1996-97-98 ZAUNBRECHER, Godfrey (C) Crowley, La., 1967-68-69 All-SEC 1968-69 WILLIAMS, Wayne (WR/CB) Brazoria, Texas, 1988-89-90-91 WILLIAMS, Willie (TE) 7FHYOUE, Anthony (DL) Liberia, 2007 ZENON, Jonathan (DB) Houston, Texas, 1987-88-89 WILLIAMS, Wylin (FL) Breaux Bridge, La., 2005-06-07 ZERINGUE, Brian (FB) New Orleans, La., 1994 WILLIAMSON, Charles (Chuck) (TE) Raceland, La., 1973 ZICK, Francis (T) Baton Rouge, La., 1971-72 Phillipsburg, N.J., 1941-42 WILLIFORD, Josh (OG) Dothan, Ala., 2010-11 ZIEGLER, Paul (G) Crowley, La., 1954-55-56 New Orleans, La., 2004-05-06 All-SEC 1956 ZIMMERMANN, P.J. (SNP) New Orleans, La., 2006 New Orleans, La., 1965-66-67

ZINGER, Keith (TE)

Leesville, La., 2003-04-05-07

HISTORY / Tiger Stadium

"IT'S SATURDAY NIGHT IN DEATH VALLEY AND HERE COME YOUR FIGHTING TIGERS OF LSU!"

Hearing those words from public address announcer Dan Borne' as the Tigers enter the stadium brings chills to even the casual LSU football fan and sends shivers to those on the opposing sideline. Seven days a year, Tiger Stadium becomes the fifth largest city in the state of Louisiana as over 92,500 fans pack the cathedral of college football to watch the Tigers play. For LSU fans, there's nothing better than spending a night in Tiger Stadium. LSU home football games are events talked

about year round and happenings in Tiger Stadium are passed down from generation to generation. For opponents, however, it's another story as Tiger Stadium is an intimidating venue that has been called one of the most dreaded road playing sites in all of college football. Seating 92,542 fans and nicknamed "Death Valley," poll after poll has proclaimed Tiger Stadium as one of the greatest sites anywhere for a college football game.

No Place Like Home

1000000

LSU enters the 2012 season riding a nation-leading 17-game home winning streak and having won 43 of its 49 games under coach Les Miles, a stretch that dates back to the start of the 2005 season and includes wins over 13 top 25 teams. The Tigers won a school-record 19 straight home games from Oct. 15, 2005 through Nov. 10, 2007. LSU is 73-11 at home since the 2000 season - including perfect home records of 7-0 in 2004. 8-0 in 2006 and back-to-back perfect seasons in 2010 (7-0) and 2011 (6-0). Only twice since 2000 have the Tigers lost more than one home game. Under Miles. LSU is a perfect 21-0 against non-conference teams at home.

In 2011, the Tigers capped a perfect 12-0 regular season with a 41-17 victory over No. 3 Arkansas. An attendance of 93,108 – the second largest in the stadium's history – watched LSU erase a 14-0 deficit by outscoring the Razorbacks 41-3 the rest of the way. In six home games during its SEC Championship run, LSU outscored its opponents by a combined score of 253-57. It was the first time since the 1958-59 seasons that the Tigers posted consecutive

undefeated seasons.

LSU averaged over 92,000 fans for the seventh straight year in 2011, as a school-record average of 92,868 spectators piled into Tiger Stadium to see the Tigers play. The mark shattered the previous single-season average attendance mark set during the 2010 campaign with 92,718 fans per contest. In 2008, LSU shattered its total attendance per a season when 739,065 fans witnessed a total of eight home games.

On Nov. 8, 2009, LSU eclipsed the 93,000-fan mark for the first time in school history when 93,039 spectators welcomed back former coach Nick Saban and top-ranked Alabama. LSU fell to the Crimson Tide, 27-21 in overtime, in what was then the most to ever see a game in Tiger Stadium. That mark fell in 2009 when once again the nation's top-ranked team, the Florida Gators, played under the lights on Oct. 10. A school-record 93,129 fans watched Florida defeat LSU, 13-3.

The Tigers posted a 6-1 home mark during their 2007 national championship season, including a thrilling 28-24 victory on Oct. 6 over Florida that was played before a crowd of 92,910 and a national primetime audience on CBS.

The 2005 season saw Tiger Stadium play host to its first Monday night game as LSU dropped an overtime thriller to Tennessee after the game was postponed two days due to Hurricane Rita. The LSU-Tennessee contest was the mostwatched college football game in the history of ESPN2 as 2.77 million homes tuned in.


Due to the devastation to New Orleans and the Louisiana Superdome by Hurricane Katrina, Tiger Stadium served as the playing site for four New Orleans Saints games in 2005, as well as hosting the Tulane-Southeastern Louisiana contest. In all, 11 games (seven NCAA and four NFL) were played in Tiger Stadium during the 2005 season.

Part of the lore of Tiger Stadium is the tradition of playing games at night, an idea that was introduced in 1931 against Spring Hill (a 35-0 LSU victory). In 2006, LSU celebrated its 75th year of playing night football in Tiger Stadium. Since that first night game in 1931, LSU has played the majority of its games at night and the Tigers have fared much better under the lights than during the day. Since 1960, LSU is 221-60-4 (.782) at night in Tiger Stadium compared to a 25-26-3 (.491) record during the day over that span. Since 2000, LSU is 55-5 in night games and head coach Les Miles is 30-1 in night games in Death Valley.

CBSSports.com's Dennis Dodd wrote in Oct. 2009 of LSU's fabled night history, "It has turned the knees of All-Americans to goo. It has caused coaches to lose their coaching minds. It only happens at a special space at a special time. LSU can be up, LSU can be down, but LSU's best weapon remains ... sunset."

LSU has averaged 77,023 spectators for each of its 347 battles in Tiger Stadium since the NCAA began compiling official attendance figures in 1957. Since the start of the NCAA's attendance compilations, LSU has finished in the nation's top 10 in average attendance in 48 of the past 55 seasons. The Tigers have drawn 26,727,253 fans since 1957. LSU passed the 25,000,000-mark in alltime attendance in 2009.

Tiger Stadium first opened its gates to fans in the fall of 1924 as LSU hosted Tulane in the season



"Dracula and LSU Football are at their best after the sun goes down"





finale. Beginning with that first game in Tiger Stadium, LSU has posted a 384-143-18 (.722) mark in Death Valley. LSU's overall home record since the start of football in 1893 is 464-164-19 (.733).

Testimonials

Tiger Stadium tradition and lore has seen its share of national publicity as one of the most talked about venues in all of sports.

In 1998, Sport Magazine named Tiger Stadium "the most feared road playing site in America," and in 1996, ESPN named LSU's pre-game party the best in all of America. Those surveys supported the previous polls by Gannett News Service in 1995, The Sporting News in 1989 and the College Football Association in 1987, that depict Tiger Stadium as the most difficult place for a visiting team to play.

Sports Illustrated's Rick Reilly, in a column comparing college football to professional football, penned that "College football is LSU's Tiger Stadium at night." ESPN's Chris Fowler called LSU his favorite gameday experience in the Sports Illustrated's On Campus issue in 2003.

In 2002, after a 33-10 nonconference win over Miami (Ohio), UM coach Terry Hoeppner said of Tiger Stadium, "that's as exciting an environment as you can have. I thought the crowd was a factor for us because we had communication problems we haven't had at Michigan and Ohio State."

After a victory before a national television audience on ESPN in 2001, ESPN sideline reporter Adrian Karsten said, "Death Valley in Baton Rouge is the loudest stadium I've ever been in. There are very few stadiums in



America worth a touchdown, but the Bayou Bengals certainly have that advantage in Tiger Stadium."

In 2007, the acclaim continued when The Bleacher Report ranked "Death Valley" as the third toughest venue in the world to play in. LSU's run to a national title and record crowds led ESPN.com to proclaim Tiger Stadium as "The Scariest Place to Play in America" for an opposing team in a list of stadium rankings.

Wright Thompson of ESPN.com wrote in 2008, "It was electric. When Death Valley is rocking, it seems as if it might actually take flight. On Saturday, I went back to Baton Rouge to see Alabama barely beat LSU, and was, once again, reminded that Tiger Stadium is the best place in the world to watch a sporting event."

The stadium's sheer noise and tradition has carried into a new decade. In 2010, The Sporting News proclaimed Tiger tailgating and "Saturday Night in Death Valley" as the top gameday tradition in all of college football. That same year, the Associated Press named Tiger Stadium as the top place to tailgate in college football.

Great Moments

The 2007 national championship season featured some of Tiger Stadium's most exciting moments, including a 28-24 win over Florida on Oct. 6. Top-ranked LSU overcame a 10-point fourth-quarter deficit to beat the ninth-ranked Gators in front of 92,910 fans - then the largest crowd in stadium history - and a primetime CBS national television audience. Just two weeks later, Matt Flynn connected with Demetrius Byrd on a 22-yard TD pass with one second remaining to give LSU a 30-24 victory



over Auburn in a game televised by ESPN. LSU rallied from deficits of 17-7 at halftime and 24-23 with three minutes left in the contest to capture the electrifying win.

Though already considered one of the most raucous stadiums in all of college football, the 2003 season saw Tiger Stadium take it to another level during LSU's national title run, as the team, along with the fans, cantivated the national media almost on a weekly basis. CBS televised Matt Mauck's last-minute game-winning pass to Skyler Green against Georgia before a crowd of 92,251, while ESPN was on hand for a dominating 31-7 victory over Auburn. The Tigers closed out the 2003 home slate with a 55-24 win over Arkansas before what was then the second-largest crowd in school history (92,213). The contest was televised to a national audience by CBS and the win propelled LSU to the SEC Championship Game.

In 2001, the Tigers clinched a berth in their first SEC Championship Game with a 27-14 victory over Auburn in the season finale in Tiger Stadium. After the contest, thousands of Tiger fans spilled onto the stadium floor to celebrate the victory. The Auburn game was traditionally played earlier in the season, but the attacks of September 11 postponed the contest until the final week of the regular season.

In 2000, the goal posts came down twice. Immediately after the Tigers upset then-No. 11 ranked Tennessee 38-31 in overtime, the capacity crowd of 91,682 flowed onto the field of Tiger Stadium to celebrate the victory. Hundreds of students lined the sidelines and the back of the north end zone as the Tigers held the Vols scoreless in overtime for the



victory.

The goal posts came down again in the final home game of the 2000 season as the Tigers posted a 30-28 win over Alabama, their first victory over the Crimson Tide in Tiger Stadium since 1969.

The goal posts came down for the first time in 1997 as all of America witnessed one of the most explosive nights in the history of the grand stadium when the Tigers upended No. 1-ranked Florida before a national television audience. A sea of Tiger fans swamped the floor of Tiger Stadium as both goal posts came crashing down – a scene that was replayed countless times on college football highlight shows.

Perhaps the most famous moment in Death Valley history took place on "The Night The Tigers Moved the Earth," Oct. 8, 1988. When Tiger quarterback Tommy Hodson threw to Eddie Fuller for a winning touchdown against Auburn, the explosion of the crowd was so thunderous that it caused an earth tremor that registered on a seismograph meter in LSU's Geology Department across campus.

Then there was the night the Tigers nearly upset No. 1-ranked Southern Cal before a sellout crowd on Sept. 28, 1979. The Tigers came up short, but the crowd roared from kickoff to final gun in a game many ardent LSU followers rank as the loudest in stadium history.

And of course there was Halloween night 1959, when Billy Cannon made his famous 89-yard punt return to lead No. 1 LSU past No. 3 Ole Miss. Legend has it that families living near the campus lakes came running out of their homes in fear of the noise erupting around them.





Tiger Stadium transforms into a country music cathedral each May with the two-day Bayou Country Superfest, an annual festival that is one of the top tourist destinations in Baton Rouge and the South. BCS has seen the likes of Kenny Chesney, Zac Brown Band, Tim McGraw and most recently, Carrie Underwood, Rascal Flatts, Jason Aldean and Keith Urban in May 2012.

Those are the highlights, some of which have shaped the character of this great stadium. But week in and week out each fall, a new chapter unfolds in the history of Death Valley.

Aside from football, Tiger Stadium has served as a concert venue since 2010. Each spring for the past three years, Death Valley has played host to "Bayou Country Superfest", a two-day country music festival that has featured the likes of Kenny Chesney, Tim McGraw, Zac Brown Band, Rascal Flatts, Keith Urban, Carrie Underwood and Jason Aldean.

History

The home of one of football's proudest traditions, Tiger Stadium once served as a dormitory for approximately 1,500 students, and while Broussard Hall, then LSU's athletics dormitory, was being renovated during the fall of 1986, the LSU football players lived in Tiger Stadium.

The original phase of construction was completed in 1924. This first phase included the east and west stands, which seated about 12,000. Seven years later (1931), the sides were extended upward to accommodate an additional 10,000 fans, raising the capacity to 22,000. In 1936, the stadium seating capacity was increased to 46,000, with the addition of 24,000 seats in the north end, making Tiger Stadium into a horseshoe configuration.

The next phase of construction took place in 1953 when the stadium's south end was closed to turn the horseshoe into a bowl, increasing the seating capacity to 67,720.

The original upper deck atop the west stands was completed in 1978, and it added 8,000 seats to the stadium's capacity. Additional seating in two club level sections, which flanked the existing press box, brought the total addition to approximately 10,000 seats and raised the stadium's capacity to approximately 78,000.

Refurbishing began on the stadium in the summer of 1985, when the east and west stands were waterproofed, and 25,000 chair back seats were added to replace the older "bench" type seats. Another phase of improvements was completed in 1987 when the north and south stands were waterproofed and newer bleachers were again installed to replace the older ones.

The playing field was moved 11 feet south in 1986 to provide more room between the back line of the North End Zone and the curvature of the stadium fence, which surrounds the field. It also put the playing area in the exact center of the arena's grassy surface.

Prior to the 1987 season, more seats were installed at the upper portion of the west lower stands in Tiger Stadium. Also, the stadium's seating arrangement was renumbered to make all seats a uniform size. The addition of bleacher seating in 1988 brought the capacity to 80,150, but the elimination of some bleacher seating after the 1994 season dropped the capacity to 80,000.

Now the eighth-largest on-campus stadium in college football, Tiger Stadium continues to provide fans with the ultimate college football experience. Eleven years ago, 11,600 seats were added with the installation of the east upper deck, bringing the capacity to nearly 92,000. In addition to the new east upper deck, 70 skyboxes, called "Tiger Dens," were built, giving Tiger fans luxury accommodations. The addition of the 11,600 seats in 2000 marked the first expansion to Tiger Stadium since 1978, when the original west upper deck was completed.

The distinctive environment of Tiger Stadium became even more pronounced in 2005 as the ambitious West Upper Deck project was virtually completed. Construction on the project – which began immediately after LSU's home finale against Ole Miss in November of 2004 - carried a \$60 million price tag and rebuilt over 3,200 special amenity seats as a well as a state-of-the-art press box to Tiger Stadium. The west side renovation, which included the removal and rebuilding of the upper deck to mirror the east side upper deck, was finished during the 2006 season.

In 2009, major technological advances were made when Tiger Stadium added an 80-foot wide high-definition video board to the north endzone of the facility. Called one of the largest video boards in all of college athletics, the HD board measures 27-feet high and 80-feet wide.

In August 2010, LSU Vice Chancellor and Director of Athletics Joe Alleva and the Tiger Athletic Foundation launched a campaign to preserve and restore the look of Tiger Stadium. The 428 windows on the north side of the stadium were completely refurbushed.

In April 2012, a new exciting era of Tiger Stadium was unveiled by Alleva. Construction plans call for approximately 60 suites and 3,000 club seats above the existing south end zone seats, as well as approximately 1,500 general public seats above the new suite and club seating to be completed by the 2014 season. The project, privately funded by Tiger Athletic Foundation, will bring the capacity of Tiger Stadium to near or above 100,000.

THE PRESERVATION OF **Tiger Stadium**

In 2010, LSU Vice Chancellor and Director of Athletics Joe Alleva announced a campaign to raise funds to replace approximately 428 windows in the north end of Tiger Stadium, marking the beginning of a beautification project to enhance one of college football's greatest venues. The Preservation of Tiger Stadium is privately funded through the Tiger Athletic Foundation.


South End Zone Addition

In the spring of 2012, plans were unveiled of expanding the South End Zone of Tiger Stadium and raising the capacity of the historic venue to over 100,000. The South End Zone addition will include approximately 60 suites, 3,000 club seats as well as about 1,500 general public seats above the current south end zone bowl. The expansion will also debut two brand new HD corner scoreboards that will be among the best in the SEC. Construction on the project is slated to begin in the fall of 2012 and be completed prior to the 2014 season.

West and North Stadium Plazas

Phase II of the Preservation of Tiger Stadium focuses on the North Stadium and West Stadium Plazas. These two plaza areas will become a showcase of the past, present and future of LSU Football. Phase II includes a brand new look to the North Stadium and West Stadium entrances to Tiger Stadium that will sit as the gateways to LSU. This update will maintain the great look and feel of Tiger Stadium while preserving the facility in a way that allows it to continue to function for years to come.

For more information, visit www.preservedeathvalley.org.





HISTORY / Tiger Stadium



Top 25 Tiger Stadium Crowds

NO.	ATT.	OPPONENT	DATE	RESULTS
1.	93,129	Florida	Oct. 10, 2009	Lost, 13-3
2.	93,108	Arkansas	Nov. 25, 2011	Won, 41-17
3.	93,098	Auburn	Oct. 22, 2011	Won, 45-10
4.	93,039	Alabama	Nov. 8, 2008	Lost, 27-21 (OT)
5.	93,022	Florida	Oct. 8, 2011	Won, 41-11
6.	93,013	Arkansas	Nov. 28, 2009	Won, 33-30 (OT)
7.	92,982	Georgia	Oct. 25, 2008	Lost, 52-38
8.	92,969	Alabama	Nov. 6, 2010	Won, 24-21
9.	92,932	Tennessee	Oct. 2, 2010	Won, 16-14
10.	92,917	Western Kentucky	Nov. 12, 2011	Won, 42-9
11.	92,915	Ole Miss	Nov. 20, 2010	Won, 43-36
12.	92,910	Florida	Oct. 8, 2007	Won, 28-24
13.	92,739	Virginia Tech	Sept. 8, 2007	Won, 48-7
14.	92,710	Mississippi State	Sept. 27, 2008	Won, 34-24
15.	92,664	Auburn	Oct. 22, 2005	Won, 20-17 (OT)
16.	92,660	Kentucky	Oct. 1, 2011	Won, 35-7
17.	92,654	Auburn	Oct. 24, 2009	Won, 31-10
18.	92,649	Ole Miss	Nov. 22, 2008	Lost, 31-13
19.	92,606	Arkansas	Nov. 23, 2007	Lost, 50-48 (30T)
20.	92,588	Alabama	Nov. 11, 2006	Won, 28-14
21.	92,584	Louisiana Tech	Nov. 14, 2009	Won, 24-16
22.	92,576	McNeese State	Oct. 16, 2010	Won, 32-10
23.	92,575	West Virginia	Sept. 25, 2010	Won, 20-14
24.	92,538	Mississippi State	Sept. 18, 2010	Won, 29-7
25.	92,530	South Carolina	Sept. 22, 2007	Won, 28-16

I SII Win-Loss Records in Tiger Stadium

	I-LUSS REI	JUIUS III	nyer olau	IUIII					
1924:	0-1-0	1942:	6-0-0	1960:	4-2-0	1978:	5-1-0	1996:	6-1-0
1925:	4-2-0	1943:	4-1-0	1961:	6-0-0	1979:	4-3-0	1997:	4-3-0
1926:	3-1-0	1944:	1-4-1	1962:	4-1-1	1980:	5-1-0	1998:	3-3-0
1927:	2-1-0	1945:	4-2-0	1963:	5-1-0	1981:	3-4-0	1999:	3-4-0
1928:	4-0-0	1946:	6-1-0	1964:	4-1-1	1982:	5-1-1	2000:	6-1-0
1929:	5-1-0	1947:	4-1-0	1965:	6-1-0	1983:	2-5-0	2001:	5-2-0
1930:	5-0-0	1948:	3-4-0	1966:	3-2-1	1984:	5-1-0	2002:	6-1-0
1931:	3-1-0	1949:	7-1-0	1967:	5-2-0	1985:	4-1-1	2003:	6-1-0
1932:	3-1-1	1950:	3-2-1	1968:	5-1-0	1986:	5-2-0	2004:	7-0-0
1933:	5-0-2	1951:	4-2-1	1969:	6-0-0	1987:	5-1-1	2005:	5-1-0
1934:	3-1-1	1952:	0-5-0	1970:	6-1-0	1988:	5-1-0	2006:	8-0-0
1935:	4-1-0	1953:	3-2-1	1971:	5-2-0	1989:	2-4-0	2007:	6-1-0
1936:	6-0-0	1954:	3-3-0	1972:	7-0-0	1990:	5-1-0	2008:	5-3-0
1937:	7-0-0	1955:	2-2-1	1973:	6-1-0	1991:	2-4-0	2009:	6-1-0
1938:	5-2-0	1956:	1-4-0	1974:	5-1-0	1992:	2-5-0	2010:	7-0-0
1939:	2-4-0	1957:	4-2-0	1975:	3-3-0	1993:	3-3-0	2011:	6-0-0
1940:	5-2-0	1958:	5-0-0	1976:	6-0-1	1994:	2-4-0	TOTAL	205 1//2 10
1941:	3-3-2	1959:	6-0-0	1977:	5-2-0	1995:	5-1-0	TOTAL	385-143-18

Tiger Stadium Attendance (1957-2011)

-														
YEAR	G	ATT.	AVG.	NCAA RANK	YEAR	G	ATT.	AVG.	NCAA RANK	YEAR	G	ATT.	AVG.	NCAA RANK
1957	6	297,953	49,659	8	1975	6	386,171	64,362	9	1993	6	361,632	60,272	20
1958	5	296,576	59,315	3	1976	7	452,921	64,703	7	1994	6	390,741	65,124	14
1959	7	408,727	58,390	3	1977	7	455,433	65,062	9	1995	6	446,148	74,358	11
1960	6	318,899	53,150	7	1978	6	446,392	74,399	6	1996	7	556,631	79,519	8
1961	6	381,409	63,568	3	1979	7	507,984	72,569	7	1997	7	561,629	80,233	9
1962	6	397,701	66,284	3	1980	6	444,703	74,617	7	1998	6	481,739	80,290	10
1963	6	396,846	66,141	2	1981	7	513,850	73,407	8	1999	7	551,780	78,826	11
1964	6	380,687	63,448	4	1982	7	537,012	76,716	6	2000	7	614,704	87,815	5
1965	7	457,733	65,390	4	1983	7	535,432	76,490	6	2001	7	633,440	90,491	5
1966	6	386,098	64,350	4	1984	6	467,746	77,958	6	2005	7	632,147	90,307	5
1967	7	454,101	64,872	4	1985	6	454,182	75,697	9	2003	7	636,817	90,974	6
1968	6	396,774	66,129	5	1986	7	546,129	78,018	7	2004	7	638,462	91,209	6
1969	6	388,461	64,744	7	1987	7	541,307	77,330	7	2005	6	549,480	91,580	6
1970	7	436,823	62,403	9	1988	6	464,006	77,334	7	2006	8	737,696	92,212	6
1971	7	463,491	66,213	5	1989	6	425,334	70,889	12	2007	7	648,334	*92,619	6
1972	7	470,078	67,154	7	1990	6	429,480	71,580	13	2008	8	739,065*	92,283	7
1973	7	474,108	67,730	5	1991	6	412,476	68,746	16	2009	7	647,420	92,489	7
1974	6	395,587	65,931	6	1992	7	470,546	67,221	13	2010	7	649,023	92,718	8
										2011	6	557,210	92,868	7
										Total	347	26,727,253	77,023	



The Bleacher Report ranks Tiger Stadium as the third

toughest venue in the world

to play in. Death Valley was

only one of three American

Lambeau Field and Yankee

ESPN.com ranks Tiger Stadium

the second toughest venue for an opposing team.

Stadium the fourth toughest place to play in college

Sport Magazine names Tiger Stadium "the most feared

road playing site in America."

EA Sports names Tiger

venues to make the list,

surpassing the likes of

Stadium.

2005

2004

, football.

1998

There's Proof in the Polling 2007

2011

A CBSSports.com poll ranking America's best stadiums votes Tiger Stadium No. 1, ecompassing the venue's tradition, architecture, fans and atmosphere

2010

The Sporting News and Associated Press proclaim Tiger tailgating and Saturday Night in Death Valley as the top gameday traditions in all of college football.

2007

ESPN.com proclaims Tiger Stadium "The Scariest Place To Play in America" for an opposing team in a list of stadium rankings.

ESPN proclaims LSU's pregame party to be the best in college football.

1996

1995 Gannett News Service, in a poll of college football head coaches, names Tiger Stadium as the most dreaded road playing site in America.

1989

The Sporting News ranks Tiger Stadium No. 1 among "The 10 best places to attend a college football game."

1987

The College Football Association, in a poll of the nation's Division I-A head coaches, determines that Tiger Stadium is the most difficult place for a visiting team to play.

National Award Winners Nustory



1959 HEISMAN TROPHY WINNER

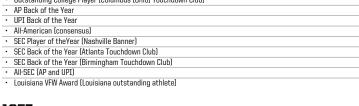
Even by today's standards Billy Cannon was a rare athlete, combining sprinter speed with brute strength. Cannon could consistently run a 9.5 in the 100-yard dash and, at 6-1, 210 pounds, he had the size to overpower his opponents as well as outrun them. In 1957, he was an immediate standout as a sophomore, offensively and defensively.

As a junior, Cannon was the driving force behind the Fighting Tigers as they carved out a perfect season and captured the 1958 national championship. He passed for a touchdown and kicked the extra point in LSU's 7-0 win over Clemson in the Sugar Bowl, and earned MVP honors.

Cannon's most memorable performance came in 1959 against Ole Miss. Top-ranked LSU trailed the third-ranked Rebels 3-0 early in the fourth quarter, when Cannon fielded a punt at the LSU 11-yard-line and broke seven tackles on his way to paydirt. LSU won the contest 7-3. Considered one of the best collegiate backs of his era, Cannon was awarded the Heisman Trophy at the conclusion of the 1959 season. In 2008, the legendary Cannon was inducted into the National Football Foundation Hall of Fame.

Cannon's Honors

1999
 Heisman Trophy Winner (Downtown Athletic Club of New York)
AP Player of the Year
UPI Player of the Year
The Sporting News Player of the Year
All-American (consensus)
Outstanding College Player (Columbus (Ohio) Touchdown Club)
 Walter Camp Memorial Trophy (Washington, D.C., TD Club)
College Back of the Year (Los Angeles Times)
AP Back of the Year
UPI Back of the Year
SEC Player of the Year (Nashville Banner)
SEC Player of the Year (Atlanta Touchdown Club)
SEC Player of the Year (Birmingham Touchdown Club)
All-SEC (AP and UPI)
1050
1958
UPI Player of the Year
The Sporting News Player of the Year
 Outstanding College Player (Columbus (Ohio) Touchdown Club)
• AD Bask of the Veer



1957

- Second-Team All-SEC (UPI)
- All-SEC Sophomore Team



Cannon's Career Stats

1959

	NO.	YDS.	AVG.
Rice	15	66	4.4
TCU	9	35	3.9
Baylor	8	73	9.1
Miami	17	90	5.3
Kentucky	11	11	1.0
Florida	15	55	3.7
Ole Miss	12	48	4.0
Tennessee	22	122	5.5
Mississippi State	16	32	2.0
Tulane	14	66	4.7
Totals	139	598	4.3
Ole Miss (Sugar Bowl)	6	8	1.3

1958

	NO.	YDS.	AVG.	
Rice	9	53	5.9	
Alabama	12	86	7.2	
Hardin-Simmons	11	83	7.5	
Miami	9	34	3.8	
Kentucky	12	108	9.0	
Florida	15	61	4.1	
Ole Miss	11	34	3.1	
Duke	8	53	6.6	
Mississippi State	13	57	4.4	
Tulane	15	117	7.8	
Totals	115	686	5.9	
Clemson (Sugar Bowl)	13	51	3.9	

1957

	NO.	YDS.	AVG.	
Rice	6	71	11.8	
Alabama	8	140	17.5	
Texas Tech	13	36	2.8	
Georgia Tech	17	98	5.8	
Kentucky	11	70	6.4	
Florida	11	22	2.0	
Vanderbilt	11	46	4.2	
Ole Miss	3	5	1.7	
Mississippi State	11	27	2.5	
Tulane	14	68	4.8	
Totals	105	583	5.5	

Cannon's Career Statistics

	RUSHING			RECE	RECEIVING			PASSI	PASSING					PUNT RETURNS			KICKOFF RETURNS			
	ATT	YDS.	AVG.	TD	REC.	YDS.	TD	ATT.	CMP.	HI	YDS.	TD	NO.	YDS.	TD		NO.	YDS.	TD	
1957 So.	105	583	5.5	4	11	199	1	16	7	1	84	0	7	39	0		11	343	1	
1958 Jr.	115	686	5.9	10	9	162	1	4	3	0	14	0	9	89	0		3	82	0	
1959 Sr.	139	598	4.3	5	11	161	0	6	2	2	20	0	15	221	1		8	191	0	
Totals	359	1867	5.2	19	31	522	2	26	12	3	118	0	31	349	1		22	616	1	

Punting: 111 for 37.8 average • Pass Interceptions: 7 for 165 return yards, one TD • Scoring: 24 TDs, four one-point conversions, three two-point conversions, 154 total points

HISTORY **National Award Winners**



Glenn Dorsey • DT

2007 OUTLAND TROPHY WINNER 2007 LOMBARDI AWARD WINNER

Glenn Dorsey became the most decorated defender in school history as he won four national awards on his way to leading LSU to the national title. As a senior, Dorsey captured the Lombardi, Outland, Nagurski, and Lott Awards, becoming the first player in LSU history to win any of these honors.

A tremendous team leader, Dorsey was also named the SEC Defensive Player of the Year in 2007 as well as earning first-team All-America honors for a second straight-season. Dorsey, who opted to return to LSU for his senior season despite being projected as a first-round NFL Draft pick following his junior campaign, was taken with the fifth overall pick in the 2008 NFL Draft.

He finished his career playing in 52 games, starting 31 times. For his career, Dorsey registered 179 tackles, 27 tackles for loss and 13 sacks.

2007 NAGURSKI AWARD WINNER 2007 LOTT TROPHY WINNER

2007

Dorsey's Honors

- Nagurski Award Winner Outstanding Defensive Player (Charlotte Touchdown Club)
- Lombardi Award Winner Nation's Lineman of the Year (Rotary Club of Houston)
- Outland Trophy Winner Outstanding Interior Lineman (Greater Omaha Sports Committee) Lott Award Winner - Defensive IMPACT Player of the Year (The Pacific Club IMPACT Foundation)
- Bednarik Award Finalist
- First-Team All-American (consensus)
- SEC Defensive Player of the Year (SEC Coaches, AP)
- First-Team All-SEC (SEC Coaches, AP)
- SEC Defensive Lineman of the Week (Sept. 22 vs. South Carolina)
- · SEC Defensive Player of the Week (Nov. 3 vs. Alabama)
- SEC Community Service Team Player of the Week (Nov. 3 vs. Alabama)

2006

- First-Team All-American (AP, AFCA, CBSSportsline.com, SI.com, Rivals.com)
- First-Team All-SEC (AP, SEC Coaches)
- SEC Defensive Lineman of the Week (Sept. 9 vs. Arizona)
- SEC Defensive Lineman of the Week (Sept. 16 vs. Auburn)
- First-Team All-American (AP, AFCA, CBSSportsline.com, SI.com, Rivals.com)
- First-Team All-SEC (AP, SEC Coaches)
- SEC Defensive Lineman of the Week (Sept. 9 vs. Arizona) • SEC Defensive Lineman of the Week (Sept. 16 vs. Auburn)

Dercey's Coreer Statistic

Dursey's Career Statistics											
YEAR	G-GS	UT	AT	π	TFL	SACKS	INT	PBU	QBH	FR	
2004 Fr.	12-3	6	12	18	2-4	0	0	1	1	1-0	
2005 So.	13-1	16	12	28	4-24	3-23	0	0	1	0	
2006 Jr.	13-13	22	42	64	8.5-42	3-25	0	0	1	0	
2007 Sr.	14-14	43	26	69	12.5-53	7-45	0	4	4	0	
Totals	52-31	87	92	179	27-123	13-93	0	5	7	1-0	





Patrick Peterson • CB/RS

2010 BEDNARIK AWARD WINNER 2010 THORPE AWARD WINNER



One of the most dynamic athletes in school history. Patrick Peterson established himself as the premiere defensive back as well as one of the top return specialists in the country in 2010. Peterson captured the Chuck Bednarik Award given annually to the nation's top defender, and he also received the Jim Thorpe Award as the country's top defensive back. He became the first player in LSU history to win those two prestigious awards.

Peterson earned consensus First Team All-America recognition, and he also became the first player in conference history to earn both the Southeastern Conference Defensive Player of the Year and SEC Special Teams Player of the Year honors. A three-year starter for the Tigers, he was selected fifth overall by the Arizona Cardinals after his junior season.

Peterson played in 39 career games with 30 starts on defense, and he racked up 135 total tackles, 22 pass breakups and seven interceptions. In just one season as a return specialist. Peterson set the school record for kickoff return yards with 932 on 32 returns, and he led the SEC in punt and kickoff returns and ranked in the top five nationally in punt returns and top 10 in kick returns.

Peterson's Honors 2010

Π

Bednarik Award Winner - Defensive Player of the Year (Maxwell Football Club)

- Thorpe Award Winner Nation's Most Outstanding Defensive Back (Jim Thorpe Association) Lott IMPACT Trophy Finalist
- Nagurski Trophy Finalist

FR 1-0

- First-Team All-American (consensus)
- SEC Defensive Player of the Year (SEC Coaches) SEC Special Teams Player of the Year (SEC Coaches)
- First-Team All-SEC (SEC Coaches AP)
- First-Team All-SEC Special Teams (SEC Coaches)
- Second-Team All-SEC All-Purnose (AP)
- SEC Special Teams Player of the Week (Sept. 4 vs. North Carolina, Sept. 25 vs. West Virginia) · Lott IMPACT Player of the Week (Sept. 4 vs. North Carolina, Nov. 6 vs. Alabama) • Hornung Award Versatile Performance (Sept. 4 vs. North Carolina)

· Jim Thorpe Award Player of the Week (Sept. 18 vs. Mississippi State)

2009

Second-Team All-America (Sporting News)
First-Team All-SEC (ESPN)
 Second-Team All-SEC (AP, Coaches)

Peterson's Career Return Statistics

	KICK	JFF RETU	RNS			PUNT F	RETURNS			
YEAR	NO.	YDS.	AVG.	TD	LG	NO.	YDS.	AVG.	TD	LG
2008 Fr.	0	0		0		0	0	-	0	
2009 So.	0	0		0		0	0	-	0	
2010 Jr.	32	932	29.1	0	55	26	418	16.1	2	87 (TD)
Totals	32	932	29.1	0	55	26	418	16.1	2	87

Peterson's Career Defensive Statistics

YEAR	G-GS	UT	AT	TT	TFL	SACKS	INT	PBU	QBH	FR	FF
2008 Fr.	13-4	32	9	41	1.5-7	0	1-0	3	1	0	1
2009 So.	13-13	43	9	52	0-0	0	2-37	13	0	1-0	0
2010 Jr.	13-13	29	13	42	1.5-5	0	4-134	6	1	0	0
Totals	39-30	104	31	135	3.0-12	0	7-171	22	2	1-0	1





National Award Winners Austory



2001 BILETNIKOFF AWARD WINNER

When one thinks of some of the finest players in the history of the Southeastern Conference, Josh Reed's name is included on that list. Reed, who is one of the most decorated players in school history, virtually re-wrote both the LSU and SEC receiving record books despite playing only 28 games at wide receiver.

Originally signed out of Rayne (La.) High School as a tailback, Reed moved to wide receiver in week 9 of the 1999 season out of a necessity. The results were immediate as he caught five passes for 100 yards against Houston in just his second game at the position.

A year later, in 2000, Reed earned first-team All-SEC honors after catching 65 passes for 1,127 yards and 10 touchdowns for the 8-4 Tigers. His 102.5 yards receiving a contest led the SEC and he ranked second in the league with just under six catches a game.

Reed put together the finest year for a receiver in SEC history in 2001 as he shattered the league's singleseason yardage mark with 1,740 yards on a school-record 94 catches. Reed set a pair of league marks in a 35-21 road victory over Alabama as he hauled in 19 passes for 293 yards and a touchdown. He capped his record-setting career in grand fashion, setting a pair of Sugar Bowl records with 14 receptions for 239 yards and two touchdowns in leading the Tigers to a 47-34 victory over Illinois.

At the conclusion of his junior season, Reed was named the winner of the Biletnikoff Award, which is presented annually to the nation's top collegiate receiver. Reed was drafted with the fourth pick of the second round of the 2002 NFL Draft by the Buffalo Bills.

Reed's Career Stats (Regular Season)

YEAR	G-GS	RECEI REC.	IVING YDS.	TD	RUSH Att.	ING YDS.	TD
1999 Fr.	8-0	8	134	0	6	58	1
2000 So.	11-3	65	1,127	10	1	-2	0
2001 Jr.	12-12	94	1,740	7	2	7	0
TOTALS	31-15	167	3,001	17	9	63	1



Reed's Honors 2001

Biletnikoff Award Winner

- First-Team All American (Walter Camp, AP, Football Writers Association, CNNSI.com, ABC Sports online, Collegefootballnews.com, The Sporting News)
- Second-Team All American (Football News)
- All-Bowl Team (Sports Illustrated)
- First Team All SEC (AP, SEC Coaches)
- SEC Offensive Player of the Week (Nov. 4 vs. Alabama)
- National Player of the Week (Nov. 4 The Sporting News)

2000

First-Team All-SEC (AP, SEC Coaches)





2004 RIMINGTON AWARD WINNER

Wilkerson's Honors

2004

- Rimington Trophy Winner
 First-Team All-American (American Football Coaches
 Association, The Sporting News)
- Second-Team All-American (Walter Camp)
- First-Team All-SEC (AP, SEC Coaches, Collegefootballnews.
 com)
- SEC Good Works Team

2003

- Rimington Trophy Finalist
- Second-Team All-American (Associated Press, Sporting
- News]
- First-Team All-SEC (AP, ESPN.com)
- SEC Academic Honor Roll

2001

Freshman All-SEC (Knoxville News-Sentinel, Coaches)
 Second-Team Freshman All-American (The Sporting News)





Ben Wilkerson put together one of the best careers for a center in LSU history, leading the Tigers to a 33-8 mark in 41 starts at the position during his four years. During his career with the Tigers, Wilkerson helped lead LSU to a pair of SEC Championships as well as the 2003 BCS

National Championship. Wilkerson, a native of Hemphill, Texas, had his career cut short as a senior, suffering a knee injury during the eighth week of the season. Despite the injury, Wilkerson still went on to be named the co-recipient, along with David Baas of Michigan, of the Rimington Trophy in 2004, which goes annually to college football's top center. In addition, Wilkerson was named a First-Team All-American by the American Football Coaches Association and The Sporting News even though he missed

LSU's final four games of the season. Wilkerson graduated with a degree in general studies in May of 2005. He served as a graduate assistant on the LSU staff during the 2011 season.

HISTORY / National Award Winners





Rudy Niswanger • C

2005 DRADDY TROPHY WINNER 2005 WUERFFEL TROPHY WINNER 2005 MCWHORTER SCHOLAR-ATHLETE

By picking up national awards in the Draddy Trophy and the Wuerffel Trophy, along with being named the SEC Scholar-Athlete of Year in football and McWhorter Scholar-Athlete Award, center Rudy Niswanger became the most decorated student-athlete in school history.

Niswanger is the first player in LSU history to be named the recipient of the Draddy Trophy, known as the Academic Heisman. An award that goes to the top student-athlete in all divisions of college football, the Draddy Trophy carries a \$25,000 post-graduate scholarship.

In addition, Niswanger became the inaugural recipient of the Wuerffel Trophy, which goes to the college football player who best combines exemplary community service with outstanding academic and athletic achievement. The award is named after former Heisman Trophy winner Danny Wuerffel, who led the Florida Gators to the 1996 national championship. Niswanger capped his career with the Tigers by being named the recipient of the McWhorter Award, which goes to the top student-athlete in the SEC.

Niswanger, who opted to return to LSU for his senior season of football in 2005, graduated with a 4.0 grade point average in kinesiology with emphasis on pre-medicine. He graduated with honors, receiving the University Medal as well as graduating Summa Cum Laude. Niswanger was accepted to LSU Medical School in Shreveport after scoring a 33 on the MCAT, which placed him among the top eight percent in the nation.

Niswanger's Honors

2005

- · Draddy Trophy "Academic Heisman" Recipient (National Football Foundation)
- Wuerffel Trophy Recipient (All Sports Foundation)
- McWhorter Award Recipient as SEC Scholar-Athlete of the Year SEC Football Scholar-Athlete of the Year (SEC Coaches)
- National Football Foundation National Scholar-Athlete
- First-Team Academic All-America (CoSIDA)
- · CBS Scholar-Athlete of the Week (vs. Florida, vs. Alabama)
- · Second-Team All-SEC (SEC Coaches, AP)

2004

- First-Team Academic All-America (CoSIDA)
- First-Team Academic All-District (CoSIDA)
- · CBS Scholar-Athlete of the Week (Nov. 26 vs. Arkansas)
- SEC Academic Honor Roll

2003

SEC Academic Honor Roll

2002

SEC Academic Honor Roll







JaMarcus Russell capped a magnificent LSU career by winning the Manning Award as the nation's top guarterback at the completion of the 2006 season. Russell went on to be selected with the No. 1 overall pick in the 2007 NFL Draft by the Oakland Raiders. He joined Billy Cannon in 1960 as the only football players in school history to be selected with the first overall pick in the NFL Draft.

Russell completed his LSU career as one of the top quarterbacks in school history as he posted a 25-4 overall mark as a starter, which included an 11-2 record as a junior in 2006. He finished his career ranked among the top five in every career passing category kept at LSU, including No. 2 all-time in completion percentage (61.9) and TD passes (52). He also ranks third in completions (493), passing yards (6,625), and total offense (6,704) and fourth in attempts (797).

A first-team All-SEC pick in 2006, Russell tied the school-record for TD passes with 28 during his junior season and set the school's single-season mark for completions (232) and completion percentage (67.8). He's the only quarterback in school history to lead the Tigers to at least 10 wins in back-to-back seasons.

Russell's Honors

2006

- No. 1 overall pick in 2007 NFL Draft by Oakland Raiders
- Manning Award Winner (Sugar Bowl Committee)
- Allstate Sugar Bowl Most Valuable Player
- First Team All-SEC (AP, SEC Coaches)
- SEC Offensive Player of the Week (Sept. 30 vs. Mississippi State)
- SEC Offensive Player of the Week (Oct. 14 vs. Kentucky)
- SEC Offensive Player of the Week (Nov. 4 vs. Tennessee)

2005

- SEC Player of the Year (Columbus (Ohio) Touchdown Club)
- SEC Player of the Week (Oct. 8 vs. Vanderbilt)

Russell's Career Stats

		PASSING				RUDHI	NO		
YEAR	G-GS	ATTCOMPINT.	YDS.	TD	LG	ATT.	YDS.	TD	LG
2004 Fr.	11-4	144-73-4	1,053	9	42	26	-41	1	13
2005 So.	12-12	311-188-9	2,443	15	50	61	-55	5	22
2006 Jr.	13-13	342-232-8	3,129	28	58	52	142	1	34
Totals	36-29	797-493-21	6,625	52	58	139	79	4	34



National Award Winners HISTORY



Morris Claiborne cemented his legacy as one of the top cornerbacks in LSU history after he wrapped up a stellar career in 2011. As a junior, Claiborne took home the prestigious Jim Thorpe Award that annually goes to the nation's top defensive back, becoming the second straight LSU player to earn the award after Patrick Peterson claimed the honor in 2010.

Widely recognized as one of the top defensive players in the nation as a junior, the Shreveport, La., native earned unanimous consensus All-America honors when he led LSU to a 13-1 record, SEC title and a spot in the national championship game. Claiborne led the nation in interception return vards with 173 on six interceptions, and he showed his athleticism and playmaking ability by scoring two touchdowns in 2011 - one on a

2011 THORPE AWARD WINNER


pivotal 99-yard kickoff return at West Virginia and one on a 45-yard INT return that cemented LSU's SEC championship game victory over Georgia.

In addition to earning All-America honors, Claiborne was named the SEC Defensive Player of the Year by the SEC coaches in 2011, and he also earned First-Team All-SEC recognition and finished as a Nagurski Award finalist. Following his outstanding junior season, Claiborne was chosen with the sixth overall selection in the 2012 NFL Draft by the Dallas Cowboys.

Claiborne ended his career with 95 tackles, 12 pass breakups and 11 interceptions, ranking inside the LSU top 10 in career interceptions and interception return yards.

Claiborne's Defensive Career Statistics

Oldin	01116	3 00		3146	0010	51 00	uciaci	63			
YEAR	G-GS	UT	AT	Π	TFL	SACKS	INT	PBU	QBH	FR	FF
2009 Fr.	7-0	3	4	7	0-0	0	0	0	0	0-0	0
2010 So.	12-12	19	18	37	1.0-4	0	5-101	6	1	1-0	0
2011 Jr.	14-14	32	19	51	1.0-1	0	6-173	6	1	0-0	0
Totals	33-26	54	41	95	2.0-5	0	11-274	12	2	1-0	0



Claiborne's Honors 2011

- Thorpe Award Winner Nation's Most Outstanding Defensive Back (Jim Thorpe Association)
- First-Team All-American (unanimous consensus)
- SEC Defensive Player of the Year (SEC Coaches)
- First-Team All-SEC (Coaches, AP)
- Nagurski Trophy Finalist
- Walter Camp National Defensive Player of the Week (vs. Mississippi State)

2010

Second-Team All-SEC (AP, Coaches)

Claiborne's Career Return Statistics

	KICKI	JFF RETU	RNS			PUNI	RETURNS			
YEAR	NO.	YDS.	AVG.	TD	LG	NO.	YDS.	AVG.	TD	LG
2009 Fr.	0	0		0	-	0	0	-	0	
2010 So.	2	57	28.5	0	32	0	0	-	0	
2011 Jr.	22	552	25.1	1	99 (TD)	0	0	-	0	
Totals	24	609	25.4	1	99 (TD)	0	0		0	



2011 BEDNARIK AWARD WINNER

An outstanding player with tremendous heart and talent, Tyrann Mathieu collected the 2011 Bednarik Award. an honor given annually to the nation's top defensive player. Gifted with some of the best pure football instincts ever seen in an LSU uniform, the cornerback/return specialist became LSU's first Heisman Trophy finalist to travel to New York City since Charles Alexander in 1977.

In only two years at LSU, the New Orleans, La., native has created a total of 14 turnovers in 26 career games, and he already owns the school record with 11 forced fumbles, a figure that is tied for the SEC record and ranks seventh in NCAA history.

In 2011, Mathieu helped LSU finish with a 13-1 record, an SEC title and a berth in the national championship game as he led the team with 76 total tackles, led the nation with five fumble recoveries and finished fourth nationally in punt return average at 15.6 yards a return.

Mathieu enters his junior season as a consensus First-Team All-American at cornerback and as a return specialist in 2011, First-Team All-SEC member as well as the reigning Associated Press SEC Defensive Player of the Year. Through two seasons, he has accumulated 133 tackles, 16 tackles for a loss, 16 pass breakups, 11 forced fumbles, eight fumble recoveries, six sacks, four interceptions and four touchdowns - two on punt returns and two fumble returns



Mathieu's Honors

2011

- Bednarik Award Winner Defensive Player of the Year (Maxwell Football Club)
- Heisman Memorial Trophy Finalist • Walter Camp National Player of the Year Finalist
- First-Team All-American at Cornerback (consensus)
- First-Team All-American at Return Specialist (CBSSports.com, Rivals.com, SI.com)
- National Defensive Player of the Year (FoxSportsNext.com, Rivals.com)
- SEC Defensive Player of the Year (AP)
- First-Team All-SEC (SEC Coaches, AP) • SEC Championship Game Most Valuable Player
- Walter Camp National Defensive Player of the Week (Sept. 24 at West Virginia, Nov.
- 25 vs. Arkansas)
 - SEC Defensive Player of the Week (Sept. 3 vs. Oregon, Nov. 25 vs. Arkansas)

 - Rivals.com National and SEC Player of the Week (Nov. 25 vs. Arkansas) · Jim Thorpe Defensive Back of the Week (Sept. 3 vs. Oregon)
 - Rivals.com SEC Player of the Week (Sept. 3 vs. Oregon)

2010

 First-Team Freshman All-America (Football Writers, Rivals.com) Cotton Bowl Defensive Most Outstanding Player Freshman All-SEC (Coaches)

Mathieu's Career Defensive Statistics

YEAR	G-GS	UT	AT	π	TFL	SACKS	INT	PBU	QBH	FR	FF
2010 Fr.	13-1	34	23	57	8.5-45	4.5-38	2-0	7	1	3-13	5
2011 So.	13-13	59	17	76	7.5-45	1.5-10	2-16	9	3	5-39	6
Totals	26-14	93	40	133	16.0-90	6.0-48	4-16	16	4	8-52	11

Mathieu's Career Return Statistics

KICKOFF RETURNS							PUNT RETURNS				
YEAR	NO.	YDS.	AVG.	TD	LG	NO.	YDS.	AVG.	TD	LG	
2010 Fr.	0	0		0		0	0		0		
2011 So.	0	0		0		27	421	15.6	2	92 (TD)	
Totals	0	0	-	0	-	27	421	15.6	2	92 (TD)	

LSU LSU Board of Supervisors





Ronald Anderson Baton Rouge, La. District 6



Dr. Jack A. Andonie Metairie, La. District 1



R. Blake Chatelain Alexandria, La. District 5



Garret "Hank" Danos Larose, La. District 3 Chairman



Ann Duplessis New Orleans, La. District 2



Laura A. Leach Lake Charles, La. District 7



Tony Falterman Napoleonville, La. District 3



Dr. John George Shreveport, La. District 4



James Moore Monroe, La. District 5



Stanley J. Jacobs New Orleans, La. District 1



J. Stephen Perry New Orleans, La. District 2



Raymond Lasseigne Bossier City, La. District 4



Robert Yarborough Baton Rouge, La. Member-At-Large Chairman-Elect





Justin Mannino Baton Rouge, La. Student



Rolfe McCollister Baton Rouge, La. District 6

LSU Interim President/Chancellor 🔪 💵



Dr. William L. Jenkins

Interim President/ Interim Chancellor, LSU

Dr. William L. Jenkins is serving his second term as President of the Louisiana State University System, which has an annual budget of \$3.4 billion and more than 54,000 students at 10 institutions, including four academic campuses, a law center, one of the world's leading obesity research centers, a statewide AgCenter extension service, two health science centers and 10 public hospitals.

Jenkins returned to his duties leading the LSU System as Interim President after serving until 2007 as the fifth system chief executive. In June he was also named the Interim Chancellor of the Baton Rouge LSU campus.

Prior to becoming System President, Dr. Jenkins, a veterinary scholar, held virtually every major administrative position at LSU, including provost and chancellor, since coming to the university as Dean of the LSU School of Veterinary Medicine in 1988.

Jenkins' tenure as System President was marked by unprecedented growth and challenges, including destruction at LSU institutions in New Orleans in the aftermath of hurricanes in the fall of 2005.

Although faced with a fiscal crisis and deep budget cuts that disrupted academics and forced the furloughs and firings of thousands of LSU employees, Jenkins pressed for calm and reflexive responses to the calamities.

A South Africa native, Dr. Jenkins received his veterinary medicine degree from the University of Pretoria in 1958 and specialist credentials in 1968. Following his graduation, he came to the United States where, in 1970, he received his Ph.D in veterinary medicine from the University of Missouri in Columbia. He returned to South Africa where he practiced veterinary medicine for four years before joining the faculty at the University of Pretoria, advancing through the ranks to become professor and head of the Department of Veterinary Physiology, Pharmacology and Toxicology.

In 1978, Dr. Jenkins became a member of the faculty in the Department of Veterinary Physiology and Pharmacology at Texas AGM University. He was appointed dean of the LSU School of Veterinary Medicine in 1988 and was named LSU's provost and vice chancellor for academic affairs in September 1993. Three years later in 1996, the LSU Board of Supervisors named him LSU's fifth Chancellor.

As chancellor, Dr. Jenkins led the reorganization of the main campus administration to make it more efficient and lead the effort to produce a strategic plan, measures that were major factors in the crafting of LSU's Flagship Agenda. As a teacher and administrator, Dr. Jenkins has received numerous teaching and public service awards. In 1997, the Public Relations Association of Louisiana named him Communicator of the Year and the regional chapter of Toastmasters International presented him with its 1999 Communication and Leadership Award.

Other honors include the Vision of Excellence Award 2000 by the New Orleans Regional Chamber of Commerce and the New Orleans Chapter of MetroVision. In addition, his alma mater, the University of Pretoria, bestowed an Honorary Doctorate on Dr. Jenkins in September of 2000. The Southern Economic Development Conference also presented him with the Volunteer of the Year Award in 2004.

An active participant in national continuing education efforts, Dr. Jenkins has delivered more than 150 lectures and addresses to diverse groups in both the United States and abroad. The co-author of a textbook on veterinary pharmacology, Dr. Jenkins also has taught extensively at both the professional and graduate levels written more than 60 scientific articles and contributed 15 chapters to various collegiate textbooks.

Dr. Jenkins has been active in numerous professional and civic organizations as well as select national committees. He served on the National Institute of Health's Alcohol Abuse and Misuse on College Campuses Committee and on a special Steering Committee of the Southern Association of Colleges and Schools that reviewed accreditation criteria for colleges and universities. Dr. Jenkins also is a member of the National Association of State Universities and Land Grant Colleges' Committee on Food and Society and is a member of the Governor's Advisory Commission on Coastal Restoration and Conservation.

In addition, he has served on a number of public boards such as the Louisiana Endowment for the Humanities, The Nature Conservancy of Louisiana, Teach for America South Louisiana, and the Greater Baton Rouge Chamber of Commerce.

Dr. Jenkins and his wife, Peggy, have four children–Sharon, Gwynn, Anthea, and Warren–and nine grandchildren.



Dr. Bill DeMastes

Faculty Athletics Representative

Dr. Bill DeMastes, a professor of English at LSU, is in his first year as Faculty Athletics Representative. Dr. Demastes earned his Ph.D in English in 1986 from the University of Wisconsin-Madison with a Field of Study of Drama as Genre and a specialization in 20th-Century American and British Drama. He earned his masters in

English in June 1979 from the Univeristy of Georgia in Athens where he specialized in 19th-Century American Literature.

Education

At LSU, he served as Associate Dean of the College of Arts and Sciences from 2001-2004 and Director of Undergraduate Studies for the Department of English from 1999-2001 and 2010-11. He has also served as Associate Chair of the Department of English (1998-99); Director of the Master of Arts in Liberal Arts Program (1996-2004); and, Director of Graduate Studies in the Department of English (1992-94; 2006-06).

He was honored with the LSU Alumni Association Faculty Excellence Award in 2000 and in 2002 won the LSU Distinguished Faculty Award. He was named in 2009 an LSU Rainmaker which is given to the top 100 LSU Faculty. In 2010 he was named the Tiger Athletic Foundation undergraduate Teaching Award University College and in the summer of 2011 was named the Harry Ransom Summer Fellowship recipient from the University of Texas.

USU // Vice Chancellor/Director of Athletics



Alleva joined the LSU family on April 4, 2008 after a highly successful tenure as director of athletics at Duke University for 10 years. Alleva's role at LSU was further expanded in August of 2009 when vice chancellor was added to his title by the LSU Board of Supervisors. It is the first time in school history that the director of athletics has also held a vice chancellor position.

Alleva is currently serving a fiveyear term on the prestigious NCAA Men's Basketball Committee, reinforcing his position as one of the most respected athletic administrators in the country.

Upon his arrival at LSU, Alleva unveiled a strategic master plan for the LSU athletics program – "LSU: Thru and True" – to ensure the advancement and future of LSU Athletics as an exemplary program. The central mission of the plan is to create an environment for student-athletes to reach their ultimate potential, prepare them to be champions in life and to set out goals and values for the entire athletics program.

Alleva's vision will keep LSU among the nation's leaders in athletic facilities. He launched an aggressive fund-raising campaign to replace several hundred windows on Tiger Stadium that were in disrepair and a new coating to the facade of the structure is bringing the old stadium to new life. A renovated gating system on the west side of the stadium will debut in the fall of 2012 to include a plaza that celebrates LSU's football national championships and recognition walls that honor Tiger All-Americans.

Also in the fall of 2012, LSU begins construction on an expansion of the South End Zone of the stadium – a project that will add premium seating, general public seating and two stateof-the-art video boards – continuing an effort to augment one of the most iconic venues in all of college sports.

Under Alleva's direction, LSU's world-renowned track and field program received a state-of the-art running surface in 2010 when a new track was installed in Bernie Moore Stadium. Extensive renovations to the Tiger soccer facility were completed last fall, and future plans include a new gymnastics practice facility, a tennis complex and renovations to the Maravich Center and Carl Maddox Field House.


Alleva directed a major renovation to the University Club golf course that was completed in September 2010 and allows the LSU men's and women's golf teams to compete on one of

Joe Alleva



LSU Vice Chancellor/Director of Athletics

Joe Alleva continues to bring unprecedented national recognition to LSU as Vice Chancellor and Director of Athletics. Under Alleva's leadership, LSU enjoys one of the country's premier athletics programs with success on and off the field of competition. Now in his fifth year at LSU, Alleva is dedicated to athletic and academic excellence, and is committed to providing the opportunities and the resources necessary for student-athletes to excel in competition, in the classroom and in the community. LSU's prominence was evident in the final 2011-12 Capital One Cup standings that recognize the nation's best athletic programs. With a national championship and three Southeastern Conference titles during the year, the Tigers finished fourth in both the men's and women's Capital One Cup competition, one of only two schools in the country – and the only one in the SEC – to rank in the top four in both categories.



the most challenging courses in the country. The renovated course helped prepare Tiger golfers John Peterson and Austin Ernst, respectively, to win 2011 NCAA men's and women's individual championships, marking the first time both titles were claimed by players from the same school. The Lady Tiger golfers have finished third at the NCAA Championships two years in a row, marking the highest finishes in LSU

history. LSU Athletics completed another highly successful year in 2011-12 as 18 of the Tigers' 20 varsity sports participated in NCAA post-season competition. The year was highlighted by the football team's undefeated regular season, an SEC championship and an appearance in the BCS National Championship Game. The Lady Tiger track and field team captured the SEC and NCAA outdoor championships while the LSU softball squad advanced to the Women's College World Series. The Fighting Tiger baseball team won the 2012 SEC championship, and LSU led the nation in attendance for the 17th straight season. The 2011-12 season marked the first time in school history that LSU won both the SEC title in both football and baseball in the same athletic vear.

But the 2011-12 year was about more than just athletic success. Living up to Alleva's mantra of "competition, classroom, community," LSU studentathletes logged more than 3,700 hours in community service work across 20 sports through LSU's Geaux Givers program. And 62 proud Tigers received their degrees from the university during LSU commencement ceremonies in May.

Outstanding performances of the

2010-11 athletic season included the exploits of the Fighting Tiger football squad that posted an 11-2 mark – including a Cotton Bowl victory – and finished the season ranked No. 8 in the nation. The year also featured Top 5 national finishes both indoors and outdoors by the men's and women's track and field teams.

In 2008-09, all 20 LSU sports competed in NCAA postseason play for the first time in school history and the Tiger baseball team won the national championship. LSU ranked second among Southeastern Conference teams in the Learfield Director's Cup All-Sports standings and finished in the Top 20 for the sixth year in a row.

With a strong commitment to academics, Alleva ensures that the Cox Communications Academic Center for Student-Athletes is a first-class facility that provides student-athletes the resources necessary for success in the classroom and personal development. The facility was recently enhanced by the addition of a media training center that gives student-athletes valuable assistance in improving their communications skills.

And with a strong emphasis on community service and outreach programs, the implementation under Alleva's direction of the "Geaux Givers" program fosters a relationship between the local community and LSU studentathletes, who regularly participate in philanthropic events. In addition, Alleva has bolstered the department's L-Club program to reach out and connect with former student-athletes.

Alleva oversees a staff of outstanding coaches and he has made critical additions to LSU's coaching staff over the past two years. He hired former LSU guard Johnny Jones in April to breathe new life and enthusiasm into the men's basketball program and recently added Julia Sell as the new women's tennis coach. Last year, he lured the dynamic Nikki Caldwell to LSU to coach the Lady Tiger basketball team and then hired Beth Torina to direct the Tiger softball program, both of whom immediately returned their respective programs to NCAA post-season success.

Alleva is an innovator with bold ideas that benefit not only LSU but all of Greater Baton Rouge. He has been instrumental in the planning of the Bayou Country Superfest, a two-day country music concert and festival held in Tiger Stadium each spring. The event attracts nearly 100,000 visitors to the LSU campus and makes a tremendous economic impact upon the local community.

Alleva has served on numerous national committees throughout his career including the Football Bowl Certification Committee, the NCAA Division I Championships/Competition Cabinet and several Southeastern Conference and Atlantic Coast Conference committees.

He became director of athletics at Duke in 1998 and his impressive tenure there propelled the university into the ranks of America's top allaround collegiate programs. Among his outstanding list of accomplishments includes the greatest 10-year period in Duke Athletics, winning more ACC and NCAA championships than in any other decade in school history.

Alleva, whose hometown is Suffern, N.Y., majored in Finance at Lehigh University and received his bachelor's degree in 1975. While at Lehigh, Alleva was the quarterback of the football team and team captain in 1974. Alleva also played on the Lehigh baseball team. He served as a graduate assistant football coach and earned an MBA in 1976

While at Duke, Alleva played a key role in Durham's community sports scene. He started Little League Baseball in Durham over 20 years ago, and also began the American Legion baseball program.

He is a member of the North Carolina American Legion Hall of Fame, Suffern High School Hall of Fame and the Rockland County Hall of Fame.

Alleva and his wife, Annie, have three children, J.D., Jeff, and Jenny.

Athletic Administration 🔪 💵



Verge Ausberry

Senior Associate AD/Operations and Administration

A former LSU football standout, Verge Ausberry joined the athletics administrative staff in August 2001 as the Associate Athletics Director for Operations. He was appointed to the position of Senior Associate Athletics Director in May 2006.

Ausberry supervises and is responsible for football operations and football scheduling. He also oversees the LSU men's and women's track and field programs, the

equipment staff, the strength and conditioning staff, the Dr. Martin Broussard training room, the video department and football game management.

Ausberry, from New Iberia, La., played inside linebacker for the Tigers, lettering in 1986-89. He was part of two SEC championship teams, playing on teams that went to four bowl games.

Before joining the LSU athletic administration, he was very closely involved in the athletic program, first serving for almost seven years as a member of LSU's highly regarded Academic Center for Athletes.

After leaving the Academic Center, he moved in July 1999 to the Tiger Athletic Foundation staff as part of LSU's fundraising arm.

Ausberry received his Bachelor of Science degree in education in May of 1990, his Master of Education degree in administration, supervision and certification in child welfare in May of 1992 and his specialist in higher education administration in 2004. He is presently a doctoral candidate in higher education administration at LSU. He is married to the former Cheri Morial of New Orleans and they have two boys, Austin(8) and Jaiden(7).



Miriam Segar

Senior Associate AD/Senior Woman Administrator

Former LSU women's basketball player Miriam Segar has been a part of the athletics administration since June of 1995 and was most recently named Senior Associate AD and the department's Senior Woman Administrator after having served as Associate Athletics Director for Student Services since April 2007. She had served as Assistant Athletics Director since 2004.

As LSU's Senior Woman Administrator. Segar's

responsibilities include oversight of the highly successful Tiger Olympic Sports program including 17 men's and women's sports. Segar began her administrative career at LSU as the compliance coordinator where she served for three years. Following that, in 1998, Segar was named the director of the CHAMPS/Life Skills Program where she worked until 2001 when she became the Director of Student Services.

While working with CHAMPS/Life Skills, Segar guided the program to the Division I Athletic Directors Program of Excellence Award in 2001.

Prior to returning to her alma mater. Segar spent one year at the SEC office as the championships assistant and the officiating assistant, assisting in the management of all SEC championships and tournaments and the coordination of women's basketball officials.

Segar, the 2006 Athletic Department Female Alumnus of the Year, was a three-year captain for the Lady Tigers basketball team and received four letters from 1990 to 1994. She earned the 1994 NCAA Post-graduate Scholarship and was a member of the 1994 NCAA All-Academic team.

Segar and her husband Jamie have four children - Grant, Reid, Maggie and Hayes.

Mark Ewing Senior Associate AD/Business



Mark Ewing, a 28-year employee of Louisiana State University, is in his 12th year with the Athletics Department, and serves as the department's Senior Associate Athletics Director for Business and the department's Chief Financial

His duties as the department's Chief Financial Officer includes oversight of the departments over \$95 million budget, management of the athletic business office,

oversight of all travel, human resources, and purchasing. He also supervises the Athletic Ticket Office and LSU SportShop and serves as the liaison for concession operations. He is responsible for the department's financial forecasting and provides the financial information necessary for funding athletic construction and maintenance projects. He also serves as the department's administrator for men's and women's golf.

Ewing came to athletics from LSU's Office of Budget and Planning. He served as LSU's Budget Director overseeing the development and management of the university's over \$360 million operating budget.

Ewing, who is a native of Pointe Coupee Parish, received a bachelor's degree in finance from LSU in 1978 and a master's degree in public administration from LSU in 1995

Ewing and his wife, Gail, have three daughters: Andrea and her husband Cody Lee, Arleen and her husband John Daniel, and Molly Sue. He also has one granddaughter - Ainsley Grace.



Herb Vincent

Associate Vice-Chancellor for University Relations Senior Associate AD/External Affairs

Herb Vincent serves in the dual position of Senior Associate Athletic Director for External Affairs in the athletic department and Associate Vice Chancellor for University Relations. He was appointed Senior Associate AD in May of 2006 and assumed the additional duties of oversight of University Relations in August of 2009.

Vincent manages communications and serves as

the primary public relations officer for the University and all its entities. In his role in athletics, he supervises the sports information office and marketing and promotions office, serves as the primary liaison with LSU Sports Properties, and is the department administrator for the sport of baseball.

Vincent was the LSU sports information director from July 1988 to July 2000. During that time he was named Assistant AD in November of 1989, and then was elevated to Associate AD for Communications in 1992.

In August of 2000 Vincent became Vice President for Communications for the College Sports Southeast regional cable network, headquartered in Birmingham, Ala., before returning to LSU in 2002.

He earned a bachelor's degree in journalism from LSU in 1983 and worked as a student assistant in the sports information office directed by CoSIDA Hall of Famer Paul Manasseh during his undergraduate years.

After graduating from LSU, Vincent spent the 1984 season as assistant public relations director for the United States Football League's New Orleans Breakers. In 1985, he was assistant PR director for the USFL's Los Angeles Express and was promoted during the season to the public relations staff's top position.

Vincent also served one year as assistant SID and publications director at Louisiana-Lafayette and two years as assistant director of public relations for the Southeastern Conference prior to joining LSU in 1988.

Vincent is the author of a book on the history of LSU football, "The LSU Football Vault." He is married to the former Jamey Cavacini of Versailles, Ky., and they have one daughter, Kennedy.



🕒 🖊 Athletic Administration



Bo Bahnsen

Senior Associate AD/Compliance and Planning

Returning in 2009 to serve the department in the Compliance Office, Bahnsen is once again proving to be a very versatile member of the athletic department. Before moving back to Compliance, Bahnsen served the previous five years, in a valuable role as Associate Athletics Director for Internal Relations, overseeing the ticket office and all customer service operations.

Prior to December of 2003, Bahnsen's primary

responsibility for the previous 14 years was to serve as LSU's NCAA compliance officer.

Bahnsen served as manager of the LSU basketball team as an undergraduate at LSU. In 1982, he became the administrative assistant for the men's basketball team, where he worked for five years before moving into athletics administration as director of purchasing and travel for two years.

In July 1987, he became administrative assistant to Athletics Director Joe Dean, overseeing the purchasing office and departmental travel operations until his promotion in 1989. In 1989, he was assigned his primary responsibility as NCAA compliance officer as assistant athletics director, and then was promoted to associate AD in 1996.

Bahnsen has been responsible for overseeing the successful implementation of LSU's Tradition Fund Program, a football-seating plan that requires contributions for the right to purchase approximately 45,000 seats in Tiger Stadium. In 2009, he helped organize the highly successful LSU celebration of the 100th anniversary of the Men's Basketball Program.

A native of Wharton, Texas, Bahnsen attended Wharton County Junior College for two years before transferring to LSU in 1979. He earned his Bachelor of Science degree in physical education.

Bahnsen, 53, is married to the former Karen Mayson, a former LSU golfer and current head coach of the Lady Tigers golf program. The couple has two children, Darren and Devin.



Eddie Nunez

Senior Associate AD/Internal Operations

Eddie Nuñez joined the Athletics Department in October 2003 as the Director of Game and Event Management and was promoted to Associate Athletics Director for Operations and Project Development in June of 2007 and Senior Associate Athletic Director in 2009. As a member of the senior staff, Nuñez's

responsibilities include supervision of the men's basketball program, men's tennis program and the women's tennis

program. He also supervises the Event Management department as well as directs all capital projects for the athletic department. Under his guidance, the athletic department has experienced over \$220 million dollars in renovations and construction of athletic facility projects. Most recently this included the preservation of Tiger Stadium renovations.

Nuñez is the Athletic Department's liaison with the Tiger Athletic Foundation and oversees all project development as well as assist in fundraising/development. He also represents the athletics department on various University and community committees.

Nuñez came to LSU after two years as the Director of Game and Event Management at Vanderbilt University. At Vanderbilt, along with directing the Game and Event Management department, he also assisted in construction of a New Soccer/Lacrosse Stadium, a New Basketball Practice Facility and a New Baseball stadium as well as the renovation of several other facilities including renovation of their track facility. Prior to that. Nuñez served as men's basketball administrative assistant at Marquette University for one year and two years as men's basketball graduate assistant and head equipment manager for coach Billy Donovan at the University of Florida. Nunez also played two seasons on the Florida basketball team in 1997 and 1998. He transferred to Florida after playing two years at Miami-Dade Community College.

The native of Miami, Fla., received his associate degree in arts and architecture from Miami-Dade Community College in 1995, his bachelor's in sports management from the University of Florida in 1998 and his masters in sports administration from Florida in 2000. He is married to the former Jane Hess and the couple has two daughters, Elizabeth Kendall Nuñez (4) and Anna Caldwell Nuñez (1).



Ronnie Haliburton

Senior Associate AD/Athletic Facility Management

Ronnie Haliburton, who served as director of facility services in the LSU Athletics Department for three years, was promoted to Associate Athletics Director for Athletic Facility Management in March 2007.

Haliburton came to the athletics department in December of 2003 from LSU's facility maintenance

department, where he served as manager for five years. He was responsible for the overall management of custodial operations, special events crews, stock room inventory and equipment repair.

Haliburton played as a tight end for the LSU football team from 1986-89, and was a member of two Southeastern Conference championship teams. He later played for the Denver Broncos for three years.

He first joined LSU in an administrative capacity in 1994 as resident assistant of Broussard Hall, then the school's athletic dormitory, before moving to the weight room as a student assistant strength coach.

Haliburton became a resident manager in 1996 before being named coordinator of residence life later that year. In 1998, he became Manager of Facility Maintenance at LSU.

Brian Broussard



Assistant AD/Director of Ticket Operations

A 16-year veteran of the Athletics Department, including 12 years as ticket manager, Brian Broussard was promoted to Assistant Athletics Director for Ticket Operations in July 2007.

Broussard is responsible for revenue in excess of \$50 million, which includes the management of ticket and parking sales and renewals for all sports, as well as Tradition Fund donations for football, men's basketball and

baseball.

Broussard began at LSU in August 1996 as an assistant ticket manager responsible for men's basketball sales and the day-to-day operations of ticket office. In March 2000, he was promoted to ticket manager, becoming responsible for the ticketing in all sports.

Prior to joining the LSU staff, Broussard was the ticket manager at Northwestern State in 1996. He worked as a promotions assistant at the University of Miami in 1995 and was the gameday club manager for the New Orleans Saints in 1994.

The Gretna native earned his bachelor's degree in political science from LSU in 1993. He is married to the former Aimee Hodges of Alexandria.



Matt Shanklin Assistant AD/Marketing

Matt Shanklin begins his second year at LSU serving as the Assistant Athletic Director of Marketing and as the General Business Manager for LSU Sports Properties, the multi-media rights holder for Tiger Athletics. Previously, Shanklin served 20 years as the Associate Athletic Director of Marketing and Licensing at the University of Arkansas.

While at Arkansas. Shanklin was in charge of all department marketing/promotions, corporate

sponsorships, advertising sales and coordinated all sales and programming for the football, basketball and baseball video boards. He was instrumental in developing the HogPen, a tailgating area for fans inside Baum Stadium, the Hog Spa hot tub area at Baum Stadium and the RBI Girls. Shanklin was instrumental in establishing the school's first baseball radio network in 1992, one of the nation's largest with more than 25 affiliates statewide as well as creating the first Hispanic radio network for the University of Arkansas. In 1998, Shanklin became the university's licensing coordinator and under his direction, licensing revenues increased every quarter.

Shanklin was assistant marketing director at East Carolina University for a year before going to Arkansas. He had served as an intern at Arkansas for five months before joining the ECU staff.

A 1984 graduate of South Mecklenburg (N.C.) High School in Charlotte, N.C., where he lettered in baseball and soccer, Shanklin earned his degree in communications from North Carolina-Wilmington in 1988.

A graduate of Ohio University's highly respected sports administration program, Shanklin earned a master's degree in that program in the fall of 1989.

An avid golfer, Shanklin married the former Missy Emmerson of Jacksonville, Texas, in 2003. She has a daughter, Jordan (17), and they are also the parents of Barbara Blake (7) and Isabella Grace (5).

Sports Information 🔪 LSU



Michael Bonnette



Bill Franques



Kent Lowe







Will Stafford



Krystal Bennett

Will Stafford

Associate SID Will Stafford enters his fifth year as a member of the LSU

Sports Information staff as he serves as associate SID in charge of the national champion men's and women's track and field programs, as well as the men's golf and women's soccer programs. Stafford is a native of Franklinton, La., and a 2006 graduate

of LSU's Manship School of Mass Communication with a Bachelor of Arts degree in journalism. Prior to receiving a full-time position at LSU, Stafford served

as a graduate assistant with the sports information staff for two years while completing a master's degree in sport management in the summer of 2008. In addition, he served as a student assistant at LSU for three years from 2003-06.

Stafford's media guides have been judged in the top five in the country on seven occasions by the College Sports Information Directors of America. This includes the fifth-ranked men's track and field guide in 2007; the third-ranked men's golf, fourth-ranked women's soccer and fourth-ranked women's track and field guides in 2008; the second-ranked men's golf and third-ranked women's track and field guides in 2009; and the second-ranked track and field guide in 2011.

In addition, four of Stafford's media guides have received the "Best Cover" honor as the nation's top design, including track and field in 2007, 2009 and 2011, and men's golf in 2009.

rves as coordinator of social and new media, handles all publicity

LSU in 2010 after receiving a Bachelor of Arts degree in broadcast journalism from LSU's Manship School of Mass Communication in

a graduate assistant for two years at LSU when he handled worked as an SID for women's tennis and also served briefly as interim SID for softball, volleyball and women's basketball. Allison Stuckey.

Steve Franz

Steve Franz, I SII's staff photographer, joined the I SII athletics department in July of 1998 after being around the Tiger sports scene for vears.

as photographer for the independent Tiger Rag magazine for five years. Franz was also a photographer for United Press International covering some of the area's major political events. Presidential visits, the New Orleans Saints and the NCAA men's and women's Final Fours in New Orleans.

magazines, including Sports Illustrated and The Sporting News. He is a 1993 graduate of LSU.



Pam LeBlanc

Jason Feirman **Publications Director**

Jason Feirman is in his 12th year as the director of the LSU Athletics publications office. His responsibilities include the production design of media guides, game programs, posters, schedule cards, social media websites, advertising campaigns and various other projects for all 20 varsity sports. Feirman also oversees the design of outdoor signage on LSU Athletics facilities.

Feirman has coordinated 80 media guides, game programs and posters that have finished among the best in the nation of the annual CoSIDA publications contest. His media quides have won "Best in the Nation" by CoSIDA three times, 2002-03 and 2007-08 women's basketball guides and the 2009-10 men's basketball guide In 2008 his football game program was voted "Best Cover". In 2010 his football poster was voted "Best in the Nation". In 2004-05 his men's basketball advertising campaign was awarded a Gold ADDY.

Feirman, 34, received a Bachelor of Arts degree from LSU in December of 2000. The Metairie, La. native, is married to the former Rachael Click, and they have two children, Cooper and Ella.

Krystal Bennett

Graphic Design Coordinator Krystal Bennett is in her sixth year as graphic design coordinator for the LSU Athletics publications office. He responsibilities include assisting in the design and production of all publications for the athletics department as well as being the primary graphic designer for the Tiger Athletic Foundation. Bennett, 27, worked as a student assistant in the LSU

Athletics department for two years prior to earning her bachelor's degree in graphic design in May 2006. She has produced 22 media guides that have finished among the top five in the nation in the annual CoSIDA publications contest. Her 2006 men's tennis guide, 2009 & 2011 baseball guides and 2009 & 2011 track and field guides were each awarded "Best Cover" honors. More recently, her 2012 baseball quide was awarded "Rest in the Nation."

She is a Haughton, La., native and a graduate of Haughton High School.

Pam LeBlanc Administrative Assistan

SID Students

Palmer Black **Caroline** Downe Brooke Hochstetler Natalie Legendre Seth Landry Seth Medvin Karen Nelson Graham Reilly

Photography Students Chris Parent Hilary Scheinuk

Publications Students Lacye Beauregard Corey Schneider

Jake Terrv

Michael Bonnette ciate Athletic Director/Sports Information

Michael Bonnette enters his 13th year as LSU's Sports Information Director and sixth as an Associate Athletic Director after being promoted to his current position in April of 2007. Bonnette was originally elevated to Sports Information Director in August of 2000 and then promoted to Assistant Athletic Director in July of 2004.

As Sports Information Director, Bonnette serves as the chief contact for LSU's nationally-ranked football team as well as overseeing all publicity activities for the 20 sports sponsored by the Athletic Department.

The 42-year-old Bonnette, who served as an Associate Sports Information Director for seven years, is in his 19th year with the LSU Athletic Department.

The Lake Charles, La., native has been around the sports media relations profession his entire life as he is the son of longtime and recently retired McNeese State Sports Information Director Louis Bonnette, who was inducted into the CoSIDA Hall of Fame in June of 2009. The field at Cowboy Stadium in Lake Charles bears the name Louis Bonnette Field. His brother Matthew Bonnette continued the family tradition at McNeese by being named the school's Sports Information Director in July of this year.

Bonnette, who is a 1993 graduate of LSU, is past president of SIDS for the Southeastern Conference and is currently the vice president for SIDs for the Louisiana Sports Writers Association. He is married to the former Robin Arnaud of Opelousas. La., and the couple has three sons, Peyton (14), Grant (13) and Max (7).

Bill Franques Senior Associate SID

Bill Franques works as the LSU baseball program's media relations director, and he serves as managing editor of LSU's football, men's basketball and baseball GAMEDAY publications.

The LSU baseball media quide, written and edited by Franques. has three times been named best in the nation by the College Sports Information Directors of America. His baseball brochures have finished among the top six in the country in 15 of the past 20 seasons, including his 2012 guide which was voted No. 1 by CoSIDA.

Franques is the Alex Box Stadium public address announcer, and he is the color analyst on LSU Sports Radio Network broadcasts of baseball road games. In addition, he is the producer and co-host of LSU Tiger Tracks, a weekly television program featuring LSU sports personalities.

Franques also worked from 1997-2000 as the LSU baseball administrative assistant. His duties included coordinating team and recruiting travel, organizing fund-raising events and booster club meetings, and overseeing office operations.

Franques received a Bachelor of Arts degree from LSU in 1985. The Lafavette, La., native is married to the former Yvette Lemoine of Bunkie, La., and they have three children - William Paul Jr. (12), Benjamin Lewis (10) and Madeline Lemoine (8).

Kent Lowe Senior Associate STD

A member of the LSU Sports Information staff since August 1988 and beginning his 25th athletic year at LSU, Kent Lowe was appointed senior associate SID in August 2000. He serves as the primary media contact for the LSU men's basketball team and women's golf team.

His voice is also well known as the color analyst on softball broadcasts on the LSU Sports Radio Network and for the past 19 years has written an award-winning bowling column for The (Bator Rouge) Advocate.

Lowe, 54, came to LSU from Louisiana Downs where he served as publicity director for the Bossier City, La., racetrack,



Matt Dunaway

Steve Franz

Matt Dunaway moves into his fourth season as an associate sports information director where he serves as the primary media relations contact for LSU's softball and volleyball programs. He also serves as the department's liaison to the Cox Communications Academic Center for Student-Athletes and promotes LSU's community service outreach.

Dunaway, 30, has had the opportunity to publicize a quartet of All-Americans, Brittnee Cooper [volleyball] along with Rachele Fico, Brittany Mack and Kirsten Shortridge [softball], while at LSU. He also fills in as the color analyst for softball road broadcasts on the LSU Sports Radio Network. His 2012 LSU Softball media guide was voted No. 1 in the nation by CoSTDA.

Dunaway came to LSU from Rice where he promoted the Owls' women's basketball and tennis teams in addition to sharing secondary football duties. Prior to Rice, Dunaway spent two years across town as a sports information assistant at the University of Houston as primary contact for the Cougars' softball, volleyball and tennis programs.

Dunaway graduated from UCF in May 2005 with a BA in broadcast journalism from the Nicholson School of Communication. He was a student assistant in the sports information office and held sports director duties for the student chapter of the UCF ISP Sports Network responsible for broadcasting Golden Knight volleyball, women's basketball, softball and baseball.

Dunaway is a member of CoSIDA, the Louisiana Sports Writers Association and lives in Baton Rouge.

Bill Martin sociate SID

Bill Martin enters his fifth year as associate SID where he handles all publicity for the LSU women's basketball program. He also serves as the top media relations assistant for the Tigers' foothall team

Martin, 29, returned to his alma mater after working as an intern in the University of Florida sports communications office from January to May 2008.

Martin handled all sports information duties for the Gators prominent men's and women's golf programs while also working closely with men's basketball and football.

Prior to his stint at Florida, Martin served as a student intern in the LSU Sports Information office from August 2001 until December 2007. He handled all publicity for the swimming and diving program. Martin also served as the secondary SID for the LSU baseball team and a student assistant for the Tigers' football team from 2003-07.

Martin graduated from LSU in December 2007. The Lake Charles, La., native is a 2001 graduate of Barbe High School.

> LSU 201 2012 FOOTBALL MEDIA GUIDE

Jake Terry Accoriate STR Jake Terry begins his third year as Associate SID where he

for the LSU gymnastics team and assists with the football team. Terry earned his master's degree in sport management at

2008.

responsibilities for gymnastics. During his time as a student, he Terry, 26, is a Baton Rouge native and is married to the former

Prior to receiving a full-time position, Terry served as

Photography Coordinato

Prior to joining LSU athletics, the New Orleans native served







💵 🖊 Media Guidelines

Credential and Access Guidelines For Media Covering LSU Athletics

LSU's goal is to disseminate information as widely, uniformly and fairly as possible using normally accepted media standards.

Media must meet the following guidelines in order to be granted credentials. Only media that meet the criteria and have approved the SEC Media Policy through the request of credentials on the LSU media site at LSUsports.net/media will be allowed to move forward on the credential site to request credentials and consideration for access to LSU Athletic events. No credential requests by media will be accepted by either email or phone, but must go through the credential site at SUsports.net/media.

The LSU-Alabama game will be a separate credential request platform and not part of the season package of credentials.

Past coverage and attendance at football games, football media luncheons, men's and women's basketball games, media sessions and baseball and softball games for the 2011-12 season will be taken into consideration for granting of credentials during the 2012-13 calendar year.

To receive credentials a media entity must have gone "live" to the public prior to Jan. 15, 2012 and be able to document plans for future coverage of all major LSU sports.

The number of credentials issued is limited by available resources. Due to space and facility restrictions, access, seat assignments in the press area as well as sideline photographer will be made on a space available basis. In some situations, non reporting may be necessary.

All credential policies are subject to change and final approval of all credentials is at the discretion of the Associate AD of Sports Information and the Associate Vice Chancellor for Communications.

General

Each Bearer must be and hereby represents that he or she is acting on a specific assignment for an accredited media agency and has a legitimate working function in connection with the Event attended. The credential is not transferable and may be revoked at any time.

The rights and privileges granted to Bearer may be terminated if any term or condition for use of the Credential is breached. The unauthorized use of the Credential subjects the Bearer to ejection from the Event.

While within the Event venue, Bearer shall, at all times, adhere to the policies in place for the Event, abide by and respect access limitations, and accept and follow directions provided by the SEC or the SEC member institution(s) hosting the Event.

IDs will be required this year to pick up credentials and names must match the requested credential the person is picking.

Print

Daily newspapers are eligible to apply for credentials and access to media opportunities. The granting and number of credentials will be based on newspaper's circulation on a space available basis.

Those newspapers publishing more than twice a week, but less than six, will have priority after those in the daily newspaper category.

Weekly Louisiana newspapers must be current members of the Louisiana Press Association and those sports

writers must be members of the Louisiana Sports Writers Association to request credentials. Weekly newspapers based on requests will be limited to non-conference games if space exists.

Specialty publications that cover college football or sports in the host site of the two participating schools are eligible to be granted on a space available basis.

Student newspapers from the city of the two teams are able to apply for credentials on the basis of a maximum of two press box seats for deilies and one press box seat for weeklies.

Television

Television stations that have nightly news broadcasts that originate in the locale of the station that includes sports coverage are eligible to apply for credentials. All other stations will be filled on a space available basis.

Student television stations from the two participating schools are eligible to apply on a space available basis.

The Credential confers on Bearer a limited non-exclusive and non-transferable license (with no right of sublicense) to use broadcast video feeds of the Event only for regularly scheduled television newscasts aired only on television (but not on any form of television available or viewable on the internet, except for a single, non-archived only simulcast by Bearer) within the period expiring at midnight on the seventh day after the Event and N0 video used for such purposes shall exceed three minutes. Bearer may not broadcast any video of game action that is broadcast live until the Event has been completed.

SEC Affiliate Network

The SEC now offers access to free licensed game highlights and other newsworthy event video, including select live streams, through the SEC Affiliate Network. This annual program is exclusively available to the accredited media. It covers all teams and all sports for both men's and women's teams. Video is delivered through a customizable digital video player immediately after televised games/events conclude. Participating news affiliates can also select individual clips to insert directly into online stories. Television stations also have access to an FTP account to run content on-air. The SEC Affiliate Network is managed through XOS Digital. To join, please request a participation form from the program's director, Anna Marie Neri, at aneri@xosdigital.com or at 407-670-5048.

National and regional networks are eligible to apply for credentials.

Radio

National and regional networks are eligible to apply for credentials.

Radio stations that employ a full-time sports director or regularly air sports news or locally-produced talk shows are eligible to apply for credentials. No talk show may have more than one credential and the maximum credentials a station may receive for a game, based on space availability, is two.

Unless short (10 to 30 second) live updates are allowed by the SEC or its member hosting the Event, radio stations that have no licensed rights to the Event shall not broadcast any report from the venue on a live basis or broadcast any live description of any Event while it is still in progress.

Internet

Internet sites of the home and visiting school (as determined by the Media Relations or Sports Information Director) are eligible to apply for credentials.

LSU's policy is to issue credentials only to those organizations whose primary purpose is to gather news and disseminating it and for which other commercial activities are ancillary.

Other internet sites must meet each of the following guidelines in addition to meeting the above criteria to be eligible to apply for credentials and access as determined on a space available basis.

- Web site must be a legal, corporate entity.
- Web site must provide daily coverage of LSU or the visiting team with its own full-time staff of reporters, photographers and equipment.
- Web site must travel to and cover a majority of away games and all major post-season events.
- Web site must be accredited by the home university as working media.
- Web sites that sponsor message boards, message centers or chat room as their primary function where people are allowed to post anonymous information will not be issued credentials.
- The maximum number of credentials that a web site may receive is two based on space available and the discretion of the media relations or sports information director.

Blogging

By acceptance and use of an LSU media credential, the holder agrees to the following conditions as established by LSU and the Southeastern Conference:

Blogging, including periodic updates of scores, statistics or other brief descriptions of the competition throughout the Event, is acceptable provided that the Bearer conforms to the blogging policies separately published by the SEC, as such policies may be revised from time to time. No Bearer may produce or disseminate in any form a "real-time" description or transmission of the Event in any manner that constitutes, or is intended to provide or is promoted or marketed as, a substitute for television or video coverage of such Event. Bearer agrees that the determination of whether a blog is a real-time description or transmission shall be made by the SEC in its reasonable discretion.

The blogging limitations for football as assigned by the SEC are three updates per quarter and one at halftime. No more than 10 still photographs may be used for news coverage of the game and other editorial purposes. Such still photograph must be used on a time-delayed basis.

Unauthorized Use of Credentials

Press credentials will be issued to working press only. Press credentials are not transferable and use by anyone other than members of the working media is unauthorized. Press credentials used in an unauthorized manner will be revoked immediately. News organizations allowing unauthorized individuals to use credentials will have their credentials revoked for the remainder of the vear.

All press credentials remain the property of the LSU Athletics Department and must be returned on request.

Access Guidelines For Media Covering LSU Athletics

Entrance

The entrance to the Tiger Stadium press box is located through the press elevator, located past Gate 5 on the southwest side of Tiger Stadium. The elevator will be in operation three hours prior to kickoff. Media Will Call and the Media Entrance to Tiger Stadium is located at the southwest corner of Tiger Stadium next to the Lawton Room and near the LSU Athletics Administration Building.

Radio/Television/Coaches

Located on the main press level, there is a primary live television broadcast booth and a booth available for tape-delay telecasts. This level also accommodates booths for both home and visiting radio crews and the LSU and visiting coaches' booths.

Photo Deck

This level offers space for network TV cameras and coaches' video crews. Due to lack of space on the photo deck, no video cameras will be allowed on the photo deck other than the originating network cameras, home and visitor coaches' video and scoreboard video cameras. Please contact Director of Television, Kevin Wagner, for setup information.

Sidelines

LSU follows NCAA and SEC rules regarding media representatives on the sidelines.

 Armbands must be worn on the arm - not on the leg or camera - in order to gain access to the field. All photographers/ videographers on the sideline must be in a working capacity with equipment.
 Photographers are not permitted to shoot between the 25-yard lines and must wear armbands at all times. All photographers/ videographers on the sideline must kneel while play is in progress.

• No credentials will be issued to free lance photographers, cutline writers, equipment carriers or radio station representatives. except for the two teams' broadcast originating networks. Armbands will not be mailed or otherwise issued prior to gameday. Armbands must be picked up at Media Will Call, located at the south corner of the west side stands closest to the Athletics Administration Building, no earlier than three hours before kickoff. One armband will be issued per person at the press gate and identification will be requested. Affiliate TV stations are not allowed the services of a grip and armbands will not be provided for them.

 Due to the space restrictions, those media wearing armbands will not have access to the press box at any time without other proper credentials. A box lunch will be served at ground level for photographers. No one under 18 years of age will be issued an armband for sideline access without prior approval of the SID.

- Photographers or videographers are considered working members of the media and they are to refrain from cheering or talking to players, coaches or officials.
- Photographers needing to send photos from the stadium may do so at the LSU Photo Office, located in the northeast corner of Tiger Stadium, inside Gate 10.
 Photographers should contact Steve Franz, LSU Staff Photographer, for further information at 225-578-4193 or 225-571-3532 to reserve space.

All credential requests should be made at interviews will be held each Monday after Coach Miles' press luncheon at a time TBD LSU's on-line credentialing website: www. LSUsports.net/media. All requests should

be made as early as possible and should be limited to working press only. The deadline for season credential requests is August 15. Individual game credentials must be requested two (2) weeks prior to the date of the game

Interview Room following coach Miles'

his postgame news conference in the

visitors' locker room in the southeast

portal of the stadium. TV lighting and

adequate electrical outlets are available

interview room located across from the

The opponents' coach will conduct

postgame news conference.

in the visitors' interview area

Credentials

 The credential authorizes the use by an accredited organization for news coverage of the game. Any unauthorized use of credentials subjects the bear to election from the stadium and subjects the accredited organization to revocation of its credentials for future LSU athletic events.

* LSU-Alabama game credentials should be requested using the same credentialing system. That game will be administered separately from season credentials with priority to those media who have season credentials for home games at the two universities.

Opponent Information \ LSU

Press Box

Tiger Stadium is equipped with power outlets at every seat with wireless Internet available throughout the press area and a limited number of Ethernet lines available. If a private telephone line is needed, call 1-800-238-5501. When ordering phone lines for the press box, the physical address for Tiger Stadium is 3800 Highland Road, Baton Rouge, La. 70803. Please allow two weeks for installation.

FAX service is also available. Quarterly play-by-play, offensive and defensive statistics and quotes from players and coaches of both teams will be passed out as soon as they are compiled. The Les Miles press conference, when possible, and portions of the the visiting coach press conference will be played over the interior PA in the press box following the game.

Stats and play-by-play of LSU's games will be available on LSU's web site, www. LSUsports.net within minutes of the conclusion of the game.

Parking

Media parking is located in lots near Tiger Stadium. Because of limited space, requests for parking should be made with credential requests. It should not be assumed that parking passes will be provided with all media credentials. Due to construction in some parts of campus, media parking will be adjusted to different lots than in past years.

Pro Scouts

Due to severe space limitations, scouts of professional football teams are not issued press credentials. Tickets will be made available to pro scouts at regular price. Tickets should be requested two weeks prior to the date of the game to guarantee availability and should be requested through LSU Sports Information Administrative Secretary Pam LeBlanc at 225-578-8226.

Satellite Trucks

TV stations must request satellite truck access and must have a truck in place at least five hours prior to kickoff. Any satellite truck arriving less than five hours prior to kickoff may be denied access to the stadium. Requests for parking area for satellite trucks must be made by noon on Wednesday prior to Saturday games and must be confirmed through Director of Television Kevin Wagner. No other vehicles will be allowed to park with the satellite truck and all credentials for personnel must be included in the online request.

Head Coach Les Miles

Request for interviews with Les Miles should be coordinated through SID Michael Bonnette at 225-578-8226 or mbonnet@ lsu.edu.

· Coach Miles, besides his weekly press luncheon and after Wednesday practice, is also available by request Tuesday through Friday during the season between 12:45 and 1:30 p.m. through Michael Bonnette.

Practices

Practices are closed to the media once the regular season starts. Pre-season practices are open to the media during individual drills at the discretion of the head coach.

Players

All player interviews must be coordinated through the LSU Sports Information Office at least one day in advance. Player and then following practice on Monday and Tuesday. All player interviews will be held at the Indoor Practice Facility. Phone interviews should be requested

- through SID Michael Bonnette and Associate SID Bill Martin.
- · Players are available through Tuesday of game week. No player interviews will be conducted after Tuesday. Team locker rooms and apartments are off limits to media representatives at all times.

Postgame

LSU is committed to a policy of equal access for both male and female reporters and photographers.

 Les Miles will conduct his postgame news conference at home games approximately 10 minutes after the game in the Media Interview Room located just off the chute area leading to the LSU locker room. The LSU locker room is closed. Several players will be brought into the Media

2012 Football Opponent Sports Information Contacts

North Texas Sept. 1

Baton Rouge, La. Tiger Stadium (92,400) STD: Fric Capper E-mail: Eric.Capper@unt.edu Office: (940) 565-2476 Website: www.MeanGreenSports.com Head Coach: Dan McCarney

Washington Sept. 8

Baton Rouge, La. Tiger Stadium (92,400) SID: Jeff Bechthold E-mail: bechtold@u.washington.edu Office: (206) 685-7910 Website: www.GoHuskies.com Head Coach: Steve Sarkisian

Tdaho Sept. 15



Baton Rouge, La. Tiger Stadium (92,400) SID: Becky Paull E-mail: bpaull@uidaho.edu Office: (208) 885-0245 Website: www.GoVandals.com Head Coach: Robb Akey

Auhurn Sept. 22

Auburn, Ala. Jordan-Hare Stadium (87,451) SID: Kirk Sampson E-mail: sampska@auburn.edu Office: (334) 844-9800 Website: www.AuburnTigers.com Head Coach: Gene Chizik

Road Headquarters: Embassy Suites 300 Tallapoosa Street Montgomery, AL 36104 (334) 269-5055

Towson Sent. 29

Baton Rouge, La. Tiger Stadium (92,400) STD: Dan O'Connell E-mail: doconnell@towson.edu Office: (410) 704-3102 Website: www.TowsonTigers.com Head Coach: Rob Ambrose

Florida Oct. 6

Gainesville, Fla. Ben Hill Griffin Stadium (88,548) SID: Steve McClain E-mail: SteveM@gators.uaa.ufl.edu Office: (352) 375-4683 ext. 6115 Website: www.GatorZone.com Head Coach: Will Muschamp

Road Headquarters:

Hilton 3600 SW 36th Ave. Ocala. FL 34474 (352) 854-1400

South Carolina Oct. 13



Baton Rouge, La. Tiger Stadium (92,400) SID: Steve Fink E-mail: finksc@mailbox.sc.edu Office: (803) 777-5204 Website: www.GamecocksOnline.com Head Coach: Steve Spurrier

Texas A&M Oct. 20

College Station, Texas Kyle Field (82,600) STD: Alan Cannon E-mail: acannon@athletics.tamu.edu Office: (979) 845-5725 Website: www.AggieAthletics.com Head Coach: Kevin Sumlin

Road Headquarters:

La Torretta Lake Resort & Spa 600 LaToretta Blvd. Montgomery, TX 77356 (936) 448-4400

Alabama Nov. 3

Baton Rouge, La. Tiger Stadium (92,400) SID: Jeff Purinton E-mail: jpurinton@ia.ua.edu Office: (205) 348-3631 Website: www.RollTide.com Head Coach: Nick Saban

Mississippi State Nov. 10

Baton Rouge, La. Tiger Stadium (92,400) SID: Joe Galbraith E-mail: jgalbraith@athletics.msstate.edu Office: (662) 325-2703 Website: www.HailState.com Head Coach: Dan Mullen

Ole Miss Nov. 17



Baton Rouge, La. Tiger Stadium (92,400) SID: Kyle Campbell E-mail: ekcampbe@olemiss.edu Office: (662) 915-7522 Website: www.OleMissSports.com . Head Coach: Hugh Freeze

Arkansas Nov. 23 Fayetteville, Ark.



Donald W. Reynolds Razorback Stadium (72.000) SID: Zack Higbee E-mail: zhigbee@uark.edu Office: (479) 575-2751 Website: www.ArkansasRazorbacks.com Head Coach: John L. Smith

Road Headquarters:

Embassy Suites 3303 Pinnacle Hills Parkway Rogers, AR 72758 (479) 254-8400

2012 SEC Championship Dec. 1

Atlanta, Ga. Georgia Dome (71,228) SID: Charles Bloom E-mail: cbloom@sec.org Office: (205) 458-3000 Website: www.SECDigitalNetwork.com















The Les Miles Show

The Les Miles Show presented by Capital One Bank, a weekly one-hour radio program each Wednesday night at 7 p.m., returns for the 2012 season. It is designed to give Tiger fans an inside look at LSU football. The show will once again be hosted by "The Voice" of LSU athletics, Jim Hawthorne. Fans have the opportunity to come out and watch the show broadcast live from TJ Ribs at Acadian each week and ask Coach Miles questions in person. The Les Miles Show is a great opportunity for fans at home to call in and ask questions live during the show. The Les Miles Show airs each week during the football season throughout the state of Louisiana.



Tiger One

The 2012 season marks the 8th year of Tiger One, a mobile radio studio and hospitality center that originates LSU Sports Radio Network broadcasts at home games and on selected road games throughout the season. Tiger fans can visit Tiger One Village each Saturday before home games in front of the Pete Maravich Assembly Center where they can see and hear LSU Gameday presented by CST featuring Jim Hawthorne and Doug Moreau.



ZONE

GEAU

LSU Sunday Night Live!

LSU Sunday Night Live!, a one-hour radio call-in show, is aired live statewide on Sunday evenings from 6-7 p.m. Listen to all shows live or archived on the LSU Sports Radio Network, or around the world in the Geaux Zone on LSUsports.net.

The Geaux Zone

The Geaux Zone, a subscription-based online service on LSUsports.net, provides live and on-demand video archives of all football games. Audio broadcasts, as well as the official coaches radio and television shows, are also available. Games can also be accessed on smartphones and tablets through LSU's Mobile Application.



SiriusXM Radio

SiriusXM Satellite Radio will broadcast LSU football, basketball and other sports to SiriusXM subscribers nationwide and will also provide complete coverage of SEC championships.





2012 Network Affiliates (PROJECTED)

CALL LETTERS...... ...FREOUENCY CITY Baton Rouge (flagship) WDGL-FM..... .98.1 KZMZ-FM Alexandria 96.9 Alexandria KSYL-AM..... ..970 Bogalusa WBOX-FM 92.9 KWI T-FM 102.7 Crossett. Ark. KFNV-FM Ferriday 107.1 Houma KCIL-FM..... .107.5 Houma KJTN-AM..... WYAB-FM......103.9 Jackson, Miss. K INA-FM 102.7 lena Lafayette/Opelousas KLWB-FM..... Lake Charles KKGB-FM101.3 Leesville KJAE-FM..... ..93.5 Monroe KI TP-FM 105.3 New Orleans WWL-AM870 WW/I-FM 105.3 New Orleans KNBB-FM Ruston . 97.7 Shreveport KWKH-AM..... .1130 Tyler, Texas KZTK-FM 99.3 Tylertown, Miss. WFCG-FM.... 107.3 Ville Platte KVPT-FM..... ..92.5 Ville Platte KVPT-AM .. 1050 SiriusXM Satellite Channels....199, 200, 201

Network Affiliates are subject to change Please visit http://www.LSUsports.net/radioaffiliates

Radio Staff



Jim Hawthorne Director of Broadcasting

Jim Hawthorne begins his 31st year as the "Voice of the Tigers" and the Anacoco, La., native, has established himself as one of the top play-by-play men in all of collegiate athletics.

A veteran of calling the action for more than 38 years, Hawthorne also handles men's basketball and

baseball broadcasts on the LSU Sports Radio Network. He has been at the microphone for both the 2004 and 2008 BCS National Championship games that LSU won. He also called LSU's six national titles in baseball and three Final Four appearances in men's basketball.

As LSU's Director of Broadcasting, Hawthorne is responsible for the broadcast content, personnel and equipment for all network broadcasts on one of the most powerful collegiate radio networks in the nation.

In addition, he hosts the weekly one-hour live call-in radio shows with the football, baseball head coaches, as well as serving as the host for "Inside LSU Baseball."

Hawthorne has done play-by-play from the high school to the professional levels, including Northwestern State, Centenary College, Texas League Baseball and World Football League broadcasts. Hawthorne is married to the former Juanita Carol Thomason, also of Anacoco, and has a son, Joseph William, two daughters, Jaime Lynn and Amanda Ruth, one granddaughter and two grandsons.

GO ONLINE: LSUsports.net/radioaffiliates



Doug Moreau

Doug Moreau, a former Tiger football great, serves as color analyst for all LSU football games. He returned to the radio booth in 1988 after serving on the TigerVision (pay-per-view) broadcast crew from 1982-87. He worked on Fighting Tiger radio broadcasts from 1972-81 prior to switching to television. The former LSU All-American was one of the all-time great receivers in Tiger history and still

one of the all-time great receivers in Tiger history and still ranks in the top 10 in scoring as a receiver/place kicker for the Tigers from 1963-65. He was a tight end for the Miami Dolphins from 1968-70

the ligers from 1963-65. He was a tight end for the Miami Dolphins from 1966-70 and recently retired after a lengthy tenure as the District Attorney for East Baton Rouge Parish.



Gordy Rush Sideline Reporter

Gordy Rush, a former LSU football player from 1988-90, begins his second season as a sideline reporter for the LSU Sports Radio Network although he enters his 18th season overall covering LSU football on the radio. The New Orleans native remains strongly involved with LSU by serving as the Vice President of the National L Club, and he also serves as the emcee of the Tiger Athletic Foundation's annual Tiger Tour.

In addition to his duties with LSU, Rush serves as the VP/Market Manager of Guaranty Broadcasting which includes Eagle 98.1, as well as 104.5 ESPN and Talk 107.3. A graduate of Jesuit High School in New Orleans, he is the son of Beth and the late Gordon Rush II of Gretna, La. and has one sister, Lynn. Rush is married to former LSU All-American softball pitcher Ashley Lewis and they have two sons Gordon ("6") L. Rush IV (4) and Jax Michael (1). The couple currently resides in Baton Rouge.

Radio Network History

The LSU Sports Radio Network, a division of LSU Sports Properties, brings Tiger football to LSU followers across the country. With four 50,000watt affiliates, three 100,000-watt FM stations, and two clear signal 50,000 watt AM stations LSU Fighting Tiger Football is distributed by satellite throughout the South. The LSU Sports Radio Network is anchored by flagship station WDGL-FM ("The Eagle 98.1") in Baton Rouge.

The LSU Sports Radio Network, in its 23rd year, is one of the most diverse and progressive college radio networks in the country, utilizing an in-house radio studio to originate over 200 live events in football, men's and women's basketball, baseball and softball.

The Eagle 98.1 also is the home of basketball and baseball. WYPY-FM (107.3 FM) serves as a flagship station for women's basketball with Country Legends 104.9 FM as the home of softball.

In addition to live events, network programming also includes a weekly live coach's show for football, men's and women's basketball and baseball.

LSU Sports Television Network 🔪 LSU



Head coach Les Miles is interviewed at halftime by Gordy Rush for the CST and LSU Sports Radio Network broadcasts.



Inside LSU Football

Inside LSU Football with Les Miles presented by Academy Sports + Outdoors is the primary source for Tiger football news. Jordy Hultberg will serve as host for the 16th-straight year, joining LSU head coach Les Miles to provide detailed game highlights, in-depth analysis and profiles on the 2012 Tigers. Inside LSU Football is syndicated weekly during the football season throughout all major markets in the state of Louisiana and across the South on Cox Sports Television and Fox Sports Net. In addition, the show can be viewed in its entirety on LSU's official athletic department web site, LSUsports.net. Inside LSU Football debuts on Sept. 2 and will continue throughout the season with the last show airing on Nov. 25.



2012 TV Network Affiliates

Baton Rouge	WBRZ-TV (ABC)
	Cox Channel 4
Alexandria	KLAX-TV (ABC)
Houma	HTV10 (KFOL/KJUN)
Lafayette	KLAF-TV (UPN)
Lake Charles	Cox Channel 8
	KVHP-TV (FOX)
	KLOC-TV (Channel 60)
Monroe	KNOE-TV (CBS/ABC)
Morgan City	KWBJ-TV (WB)
New Orleans	WGNO-TV (ABC)
Shreveport	KMSS-TV (FOX)
Beaumont, Texas	KBMT-TV
Tyler, Texas	KYTX-TV
Waco, Texas	KCEN-TV

Cox Sports TV FSN Southwest Regional Comcast Sports Southeast

Network Affiliates are subject to change.

Television Staff



Kevin Wagner Director of Television

Kevin Wagner, LSU's Director of Television, is the executive producer/director for LSU's four major coaches' television shows featuring football coach Les Miles, men's basketball coach Johnny Jones, women's basketball coach Nikki Caldwell, and baseball

coach Paul Mainieri. He oversees all television projects associated with the LSU Athletics Department, including the coordination of LSU's video scoreboards in Tiger Stadium, the Pete Maravich Assembly Center and Alex Box Stadium.

Wagner, 56, was promoted to Assistant AD/Television in August, 2003 after joining LSU as assistant coordinator in August of 1989. He served as Coordinator of Electronic Media/Television for eight years prior to his most recent promotion.

A 1980 graduate of LSU in broadcast journalism. Wagner was a four-year Tiger letterman in diving (1975-79), earning All-Southeastern Conference honors in 1979 on the three-meter springboard.

A native of Houston with 33 years of experience as a television producer, Wagner and his wife Karen have two daughters - Allyson and Jennifer - and six grandchildren: Kaleigh, Randy, Conner, Tanner, Carson, and Kyndal.

John Schiebe Manager of Television

John Schiebe begins his 19th year as chief assistant in the television department. He came to LSU in August of 1994 from the University of Mississippi where he served as post-production supervisor in the Teleproductions Center. He was

there for one-and-a-half vears. Schiebe served as a production

assistant in Educational Television Services at Oklahoma State from 1984 through 1987 before becoming a producer/director in Agricultural Communications at OSU from 1987 until 1993 when he joined Ole Miss.

A 1986 graduate of Oklahoma State, he was born in Minneapolis, Minn. and attended high school in Oxford, Miss

Schiebe, 50, is married to the former Mollie Clements of Memphis, Tenn., and they have two children, Tom and Pat.



CST Announcers Lyn Rollins and Greg Bowser



Watch the Replay

For the 10th year, Cox Sports Television has teamed up with LSU to be the exclusive regional cable sports network of LSU Athletics. The television package, which was signed in February of 2003, gives LSU year-round exposure on the regional sports network and will include close to 40 LSU sportiang events as well as monthly magazine shows featuring LSU athletics on Cox Sports Television. CST, which can be seen in the Baton Rouge area on Cox Cable ch. 37, delivers LSU athletics to over 2 million viewers in Louisiana, Texas, Arkansas, Georgia, Florida, Mississippi and Virginia.



David Landry Television Producer

David Landry returned in 2006 to LSU as a producer within the television department after 12 years in television production in the Baton Rouge area.

Before his freelance career. Landry, a native of Baton Rouge. served as a full-time television producer at LSU for four years

(1990-1994) and was involved with production of LSU programming since 1988 when he was a student at the University.

Landry graduated from LSU in 1990 with a bachelor's degree in broadcast journalism. He married the former Kim Segura of Baton Rouge in 1991, and has two sons, Patrick and John.

GO ONLINE: LSUsports.net/tvaffili

LSU




Statewide



The exclusive marketing and multi-media rights partner of LSU Athletics.

LSU Sports Properties provides a single-source outlet, integrating sponsorship oppourtunities to deliver corporate programs across all of LSU Athletics' marketing platforms for the family of loyal corporate and media partners of LSU Athletics.



For more information regarding sponsorship opportunities with LSU Athletics, please contact:

LSU Sports Properties P.O. Box 25095 Baton Rouge, LA 70894 Brooks Blakey General Sales Manager 225.578.7571 or bblakey@lsu.edu





BE A PART OF THE TRADITION

Results of contributions to Tiger Athletic Foundation appear in the form of new and upgraded facilities. In the Southeastern Conference, keeping pace in this area is of paramount importance and TAF will be there to make certain that every LSU team has the resources necessary to succeed.

Visit www.LSUTAF.org to find out how you can get involved or call 225-578-4823.

Tiger Athletic Foundation: helping build the future of LSU Athletics.



The Preservation of Tiger Stadium







University Club Golf Course & Golf Practice Facility



Basketball Practice Facility

Football Operations Center





Alex Box Stadium



NEW FOR 2012 LSU SPORTS MOBIL E APPS

The Official iPad, iPhone and Android Apps of LSU Athletics Official news, schedules, scores, rosters and live stats. Upgrade to LSUsports Mobile+ to get video highlights and live audio broadcasts *

* live audio available with Geaux Zone membership



THE BEST WAY TO EXPERIENCE LSU FOOTBALL

The Official Website of LSU Athletics powers the Geaux Zone on gamedays. Members have access to live pregame video, live audio, on-demand HD Highlights, condensed games and full-game replays. Join now at www.LSUsports.net/HDfootball

LSUsports.net





LSUsports.net/connect

Connect like never before to your favorite LSU Athletics teams, coaches and departments online and on your smartphone. LSU Athletics' complete Social Media Directory including Facebook pages, twitter accounts and blogs are online at LSUsports.net/connect.

Teams	
LSU Football	@LSUfball
LSU Men's Basketball	@LSUBasketball
LSU Women's Basketball	@LSUwbkb
LSU Baseball	@LSUBaseball
LSU Softball	@LSU_Softball
LSU Men's Golf	@LSUMensGolf
LSU Women's Golf	@LSUWomensGolf
LSU Gymnastics	@LSUGym
LSU Swimming & Diving	@LSUSwimDive
LSU Track & Field	@LSUTrackField
LSU Soccer	@LSUSoccer
LSU Men's Tennis	@LSUTennis
LSU Women's Tennis	@LSUwten
LSU Volleyball	@LSUVolleyball
Coaches	
Les Miles	@LSUCoachMiles

Coaches	
Les Miles	@LSUCoachMiles
Nikki Caldwell	@NikkiCaldwell
Beth Torina	@BethTorina
Dave Geyer	@LSUCoachGeyer
Jeff Brown	@LSUCoachJBrown
Fran Flory	@LSUCoachFran
Karen Bahnsen	@LSUCoachBahnsen
Will Davis	@willd52
Tasha Butts	@TashaButts
Tony Perotti	@TonyPerotti
Howard Dobson	@HWDobson
Lindsay Leftwicht	@LLefty18
Alexis Rather	@Alexis_Rather

Departments	
LSUsports.net	@LSUsports
LSU Ticket Office	@LSUtix
LSUshop.net	@LSUshop
LSUpix.net	@LSUpix
LSU Sports Properties	@LSUSP
LSU Compliance	@LSUCompliance
LSU Event Management	@LSUEM
LSU Publications Office	@LSUPublications
LSU Tiger Girls	@LSUTigerGirls
LSU Equipment Managers	@LSUFBEquipment
LSU Sports Nutrition	@HealthyTigerLSU
LSU Final Score	@LSUfinalscore
LSUsports.net RSS Feed	@LSUSportsNews
LSU Geaux Zone RSS Feed	@LSUGeauxZone
Tiger Stadium	@LSUTigerStadium
Mike The Tiger	@LSUMikeTiger
Mike's Kids Club	@LSUMKC
Tiger Athletic Foundation	@LSUTAF
LSU Academic Center	@LSUAcademicCtr

University

Official University alsu University News @LSUnews

		Administration
	@LSUsports	Herb Vincent
	@LSUtix	Brian Broussard
	@LSUshop	Michael Bonnette
	@LSUpix	Kent Lowe
	@LSUSP	Bill Martin
	@LSUCompliance	Will Stafford
ent	@LSUEM	Jake Terry
e	@LSUPublications	Jason Feirman
	@LSUTigerGirls	Krystal Bennett
gers	@LSUFBEquipment	Tommy Moffitt
	@HealthyTigerLSU	Jamie Mascari
	@LSUfinalscore	Daniel Nunes
ed	@LSUSportsNews	Luke Lovell
Feed	@LSUGeauxZone	Lauren Taylor
	@LSUTigerStadium	Erin St. Ledger
	@LSUMikeTiger	Todd Politz
	@LSUMKC	Jayson Santos
tion	@LSUTAF	Quinlan Duhon
	@LSUAcademicCtr	

F USUsports.net/connect

erb Vincent	@LSUHerbVin
rian Broussard	@broussardbrian
lichael Bonnette	@LSUBonnette
ent Lowe	@LSUKent
ill Martin	@LSUBillMartin
/ill Stafford	@WillStaffordLSU
ake Terry	@LSUJake
ason Feirman	@jfeirman
rystal Bennett	@KrystalBennett
ommy Moffitt	@TommyMoffitt
amie Mascari	@JamieMascari
aniel Nunes	@dnuneslsu
uke Lovell	@Luke_Lovell
auren Taylor	@geauxLT
rin St. Ledger	@ErinStLedger
odd Politz	@tpolitz
ayson Santos	@M_Compliant_M
luinlan Duhon	@LSUQuinlanDuhon

TIGER STADIUM

SOUTH ENDZONE ADDITION

The South End Zone Addition will include approximately 60 suites, 3,000 club seats as well as about 1,500 general public seats above the current south end zone bowl. The South End Zone Addition will also debut two brand new HD corner videoboards that will be among the best in the SEC. The project will be entirely privately funded through the Tiger Athletic Foundation. Construction is slated to begin in the fall of 2012, and scheduled to be completed in the fall of 2014.

