



2004 LSU BASEBALL MEDIA GUIDE

FINAL RECORD: 45-22-1 (20-9-1 in SEC)

SOUTHEASTERN CONFERENCE CHAMPIONS NCAA BATON ROUGE REGIONAL CHAMPIONS NCAA SUPER REGIONAL CHAMPIONS COLLEGE WORLD SERIES PARTICIPANTS

FINAL RANKINGS No. 5-Baseball America No. 6 - ESPN/Sports Weekly No. 7-Collegiate Baseball

TIGERS CULMINATE '03 SEASON WITH CWS BERTH

In just his second season at the helm of the LSU program, coach Smoke Laval guided the Tigers to the 2003 Southeastern Conference title - LSU's first since 1997 and its 13th overall -- and an appearance in the College World Series. The '03 Tigers posted a 45-22-1 overall record and completed the season ranked No. 5 in the nation by Baseball America magazine. Laval was named 2003 SEC Coach of the Year and Louisiana Coach of the Year.

LSU played host to an NCAA Regional tournament for the 14th straight year and captured its eighth consecutive regional title. LSU won two of three games over Baylor in the NCAA Super Regional to advance to the CWS for the first time since 2000 and for the 12th time in school history.

LSU set an NCAA total attendance record in 2003, drawing 291,676 patrons to Alex Box Stadium. The Tigers averaged 7,478 fans per contest for their 39 home playing dates.

The Tigers' shortstop, Aaron Hill, was named 2003 SEC Player of the Year and a Baseball America first-team all-American. Hill was the first-round draft selection (13th pick overall) by the Toronto Blue Jays. Hill became the fourth LSU player since 1993 to win the Player of the Year award from the SEC, joining Todd Walker in 1993, Russ Johnson in 1994 and Eddy Furniss in 1996.

Joining Hill on the first team all-SEC squad were a pair of sophomores in first baseman Clay Harris and designated hitter Ryan Patterson. It marked the second time

in three years LSU has had three first team all-SEC picks, as three Tigers (Mike Fontenot, Lane Mestepey and Wally Pontiff) made the team in 2001.

The Tigers also placed three players on the 2003 all-SEC second team: sophomore 2B Blake Gill and RF Jon Zeringue, along with junior RHP Nate Bumstead. The six LSU players honored by the conference office were the most for one school, tied with fellow CWS participant South Carolina.

With its ranking of fifth in the final Baseball America poll, LSU finished ranked in the top five in at least one of the three major polls for the 11th time since the 1986 season. LSU finished as national champion in 1991, 1993, 1996, 1997 and 2000, tied for third in 1989, 1990 and 1998, fourth in 1987 and fifth in 1986 and 2003. LSU also finished in the final top 10 for the 14th time since 1986 and for the seventh time since 1996.

LSU made its 12th all-time appearance in the College World Series, tying the Tigers with Cal State Fullerton for 9th on the all-time list. Texas leads the way with 30 trips to the CWS, with USC, Miami (Fla.), Oklahoma St., Florida St., Arizona St., Stanford and Arizona rounding out the top 10.

LSU continued a legacy of excellence under coaches Skip Bertman and Smoke Laval, as no player who has stayed in the LSU program at least three years since



Smoke Laval was named 2003 SEC Coach of the Year.

Bertman's arrival in 1984 has failed to reach the CWS.

The Tigers' 0-2 record at the '03 CWS represented LSU's second two-and-out trip to Omaha. LSU was also 0-2 in 1994 after losing to Florida State and Cal State Fullerton. The Tigers have finished as national champions five times (1991, 1993, 1996, 1997, 2000), tied for third three times (1989, 1990, 1998), fourth in 1987 and tied for fifth in 1986.

LSU ended the '03 CWS with a 29-15 overall record in Omaha, good for a .659 winning percentage. The Tigers are 99-37 all-time in the NCAA Tournament, as their .728 winning percentage leaves them with the highest percentage in tournament history.

LSU's loss in its second CWS game to South Carolina was the Tigers' first setback to an SEC school in seven games in Omaha. The Tigers had previously defeated Florida twice in both 1991 and 1996, Alabama in the 1997 championship game and Mississippi State in 1998. LSU had also defeated Arkansas in 1987, but that was when the Razorbacks were still in the now-defunct Southwest Conference.

The Tigers' 11-10 loss to the Gamecocks also represented the first time in 11 tries that LSU lost a CWS game when scoring 10 or more runs. It also marked only the second time in 48 NCAA Tournament games and the third time in 65 post-season games overall that the Tigers lost when hitting double figures. LSU lost 11-10 to East Carolina in the 1999 Baton Rouge regional, and also lost 12-11 to Kentucky in the 1996 SEC Tournament.

When sophomore DH Ryan Patterson hit a home run in the second inning of the CWS game versus Cal State Fullerton, he became just the second LSU player to hit a home run in his first CWS plate appearance. The only other player to pull off the rare feat was Jeff Leaumont, who hit his in a pinch-



LSU earned its I2th CWS appearance in I8 seasons.

hitting role in the ninth inning versus Southern California on June 4, 1998.

The Tigers' 17-5 win over Mississippi State on May 24 in the SEC Tournament gave LSU its 40th win of the year, extending its streak of 40 win seasons to 15 in a row and 18 of the last 19. The Tigers' only season without 40 wins since 1985 was a 39-21 effort in 1988.

The Tigers have now also enjoyed 21 consecutive winning seasons, the second longest streak in SEC history, surpassed only by the 28 consecutive winning seasons enjoyed by Mississippi State since 1976.

The Tigers' 13th SEC championship ties LSU with Alabama for the most conference championships in league history. Eight of the Tigers' 13 league crowns have come since Skip Bertman led LSU to the 1986 championship. LSU also won titles in 1990, 1991, 1992, 1993, 1996 and 1997 under Bertman, while winning the title in 1939 and 1946 under Harry Rabenhorst, 1943 under Red Swanson, 1961 under Ray Didier and 1975 under Jim Smith.

LSU coach Smoke Laval won the SEC title in his second season at LSU, marking the second time in the past three years that a coach in his second year at a school won the SEC title. However, when Ron Polk won the 2001 SEC title in his second year at Georgia, he had previously been the coach at Mississippi State for 22 seasons (1976-97). Therefore, Laval is the first coach to win the conference championship in his first two years of coaching in the SEC since Jake



Pitcher Jason Determann recorded a 3-0 mark in postseason play.



The celebration begins at Alex Box Stadium after LSU defeated Baylor in the NCAA Super Regional.

Gibbs won the title as a rookie coach at Ole Miss in 1972.

LSU continued its strong play against the SEC West, posting a 9-6 mark within its division, marking the 11th time in the 12 years since the league returned to division play in 1992 that the Tigers have had a winning record against the West.

LSU's 20-9-1 mark in the SEC is the Tigers' best since going 21-9 in 1998, and represents the Tigers' seventh season of 20 or more conference wins. The Tigers have posted at least 18 conference wins in 14 of the past 15 seasons, missing out only with a 17-12 mark in 1995. LSU has not posted a winning percentage of lower than .600 in the conference since the SEC went to a 30-

game schedule in 1996.

LSU has posted 19 consecutive winning records in the SEC, something that no other team in the league has accomplished. The team with the next longest string of consecutive winning records in the SEC is Mississippi State with five.

LSU finished as runners-up in the '03 SEC
Tournament to Alabama, marking the 12th time that the
Tigers have reached the finals
of the conference tournament
in 20 overall appearances since
1979. LSU's 49-28 (.636) mark
leaves the Tigers with the most
wins and highest winning percentage in SEC Tournament
history.

The Tigers' strong regular season afforded LSU the opportunity to host an NCAA regional for the 14th consecutive year and 15th time since 1986. The 14 consecutive years as a regional host is the second longest streak in NCAA history, just two years shy of the record of 16 consecutive regionals hosted by Texas from 1979 through 1994.

LSU also won its eighth consecutive regional championship, all at

home, by sweeping Northeastern, Tulane and UNC Wilmington. LSU has won 14 of the 16 regionals contested in Baton Rouge.

The Tigers improved to 65-15 all-time in regional round play at home, including a sterling 56-10 mark at Alex Box Stadium. LSU went undefeated in a regional at home for the sixth time (1991, 1994, 1996, 1998, 2000 and 2003.

The Tigers' 9-8, 11-inning win over UNC Wilmington in the championship game of the regional improved LSU to 20-1 all-time in regional championship round games. The only loss came to Virginia Commonwealth in the first regional championship game.

LSU's 20-run outburst in the super regional finale against Baylor was the Tigers' third uprising of 20 or more runs in an NCAA tournament game. LSU defeated Georgia Tech 29-13 in the final of the 1996 South II Regional, while defeating Louisiana-Monroe 21-0 in the 2000 regional.

The finale of the super regional against Baylor featured an 11-run sixth inning, tying the Tigers' biggest inning of the season. LSU also scored 11 runs in the fourth inning on April 27 vs. Tennessee and in the third inning on May 10 vs. Auburn. The 11-run outbursts were the Tigers' first double-digit inning since a 14-run uprising in the aforementioned 2000 regional game vs. UL-Monroe.

LSU continued to play very well at Alex Box Stadium, going 30-8-1 at home in 2003, marking the 12th time since 1985 and first time since 1998 that the Tigers have posted 30 or more wins at home in a single season. Over the last 20 years, LSU is 605-140-2 at home, a sterling .811 winning percentage.

LSU set yet another attendance record at The Box, drawing a record paid attendance of 291,676 for 39 home dates, an average of 7,478 per date. The season high for paid attendance came on May 10 with a crowd of 8,513 vs. Auburn. That crowd is the second largest paid crowd in Alex Box Stadium history, trailing only the 8,622 that saw LSU defeat Louisiana-Lafayette on April 11, 2000.

LSU also set a new actual attendance mark in the super regional finale vs. Baylor on June 8 with a crowd of 7,492. The old record for actual attendance was 7,460, which saw LSU sweep a May 9, 1992 doubleheader from Mississippi State.

A big reason behind LSU's tremendous season was one of the best defensive seasons turned in by the Tigers in recent memory. LSU cut its error total from 100 in 2002 to 73 in 2003, raising its fielding percentage from .962 to .972.

This defensive prowess was best shown during a stretch in early April in which LSU did not commit an error in five consecutive games, a streak of 218 consecutive chances without an error, the longest streak in the modern history (since 1965) of LSU baseball.

At the plate, LSU led the SEC with 85 home runs, marking the 10th time in the last 11 years LSU has hit 81 or more home runs in a season. The Tigers had three players with 13 or more home runs, as Clay Harris and Ryan Patterson hit 16 each and Jon Zeringue hit 13.

Although LSU's final team ERA of 4.23 was up from the SEC leading 3.43 mark posted in 2002, there were several improvements made by the Tigers' staff. LSU walked 30 fewer batters (194 to 224) than in 2002 and gave up seven fewer hits over 13.1 more innings, allowing LSU opponents to hit just .264 compared to .271 in 2002.

Five LSU players were selected in the Major League Draft. Junior shortstop Aaron Hill was the 13th overall pick in the first round by the Toronto Blue Jays, while Billy Sadler (6th round) and Brian Wilson (24th round), both junior right-handed pitchers, were taken by the San Francisco Giants. Two seniors who were drafted in 2002, senior right-handers Bo Pettit and Jake Tompkins, were taken in the 29th round by the Minnesota Twins and the 32nd round by the Philadelphia Phillies, respectively.



First baseman Clay Harris was a first-team all-SEC selection.

NOTES ON LSU POSITION PLAYERS

For Aaron Hill, the SEC Player of the Year was the highlight of one of the strongest all-around seasons put together by an LSU hitter. Hill finished the season with a team high .358 batting average, while also leading the Tigers in on-base percentage (.466), runs scored (68), RBI (67), doubles (27) and walks (47). The native of Visalia, Calif., also led the SEC in batting average in conference only games at .398.

Hill, who was named the SEC Player of the Week following the Ole Miss series on April 14, as well as to the all-tournament teams of the SEC Tournament and the Baton Rouge regional, became LSU's 12th first-round draft choice on June 3 when the Toronto Blue Jays selected him in the first round with the 13th overall pick.

Hill finished his LSU career with 50 doubles, ranking him seventh on the Tigers' career list for doubles, with SEC career leader Eddy Furniss leading the way with 80. Hill's 27 doubles in 2003 tie him with Furniss' 1998 total for the second highest total in LSU history, behind only the NCAA record 36 by Brad Hawpe in 2000.

Hill's biggest game of the year came on April 5 against South Carolina when he went 5-for-5 and hit for the cycle. Hill became the first LSU player to hit for the cycle since Mike Koerner did so against VCU on March 1, 1997, and Hill became the 27th player to collect five hits in a game at LSU.

Hill was also LSU's best clutch hitter, leading the way with a .400 average with runners in scoring position, while also batting .392 with 24 RBI with two out.

First baseman Clay Harris did not begin the season in the starting lineup, as he was nursing a pulled side muscle suffered while pitching against Northwestern State on February 8. But when he was inserted into the lineup on March 2 at Long Beach State, he became one of the key cogs in the LSU lineup, earning first team All-SEC honors by hitting .346 in the regular season. Harris finished the full season as LSU's leader in slugging percentage at .635, tied for the team lead with 16 home runs and second on the club in RBI with 62.

Harris' biggest hit of the year came on June 8 in the super regional finale vs. Baylor, when his grand slam highlighted an 11-run sixth inning to propel LSU to the CWS. Harris' grand slam was the only one in a game involving LSU this year, and the second of his career. Harris' first grand slam came in a pinch-hitting role on February 17, 2002 versus Mercer in his first career plate appearance.

Harris, a 2002 Freshman All-American as a pitcher, also was the only LSU player to hit two home runs in a game twice in 2003, doing so on March 30 at Alabama and April



Shortstop Aaron Hill earned SEC Player of the Year honors.

13 at home against Ole Miss. Harris' first career two-home run game came on March 10, 2002 versus UL-Monroe.

The Tigers' third first-team all-SEC performer, DH/left fielder Ryan Patterson, was one of the most consistent hitters in the LSU lineup. Patterson finished the CWS second on the team in batting average at .350, tied with Harris for the home run lead with 16, and he was second on the club in doubles (20), slugging percentage (.616), and batting average in conference games (.391).

Patterson finished the season on a 10-game hitting streak, his longest streak of the season. Patterson had a nine-game streak and three other streaks of six or more games during the year, and hit safely in 56 of 64 games in which he played.

Patterson enjoyed his first four-hit game on April 26 vs. Tennessee, and that game was part of a big series against the Volunteers, as he finished the set 9-for-14 with seven RBI to earn SEC Player of the Week honors.

Right fielder Jon Zeringue recovered from an early season slump and ranked third on the Tigers with a .339 batting average at year's end. Zeringue batted .204 in February and was not in the starting lineup for three weeks, but returned to the lineup on March 22 at Georgia and batted .378 for the rest of the season.

Zeringue's biggest game came in a key SEC showdown on May 9 versus Auburn at home, as his two home runs were the difference in a 6-5 victory over the Plainsmen.

Zeringue's biggest single hit came in the regional final vs. UNC-Wilmington on June 1, when his home run with one out in the 11th inning gave LSU a 9-8 win to advance the Tigers to the super regional.

Sophomore second baseman Blake Gill started the season hot, getting two hits in each of the first four games of the season. After slumping during a 2-for-29 stretch in late February and early March, Gill finished

strong, batting .321 with 30 RBI over the second half of the year to earn second team All-SEC laurels.

Sophomore center fielder J.C. Holt was named the Most Outstanding Player of the Baton Rouge regional, batting .643 (9-for-14) with nine runs scored and eight RBI in three games.

Holt's biggest day in an LSU uniform came in the regional opener versus Northeastern on May 30, when he hit two home runs in a game for the first time in his career and finished the day 4-for-5 with 5 RBI, career highs for both hits and RBI. Holt was 3-for-5 with 3 RBI vs. Tulane and 2-for-5 vs. UNC Wilmington in the last two games of the regional.

Holt did not commit an error in 106 chances in the outfield and led the Tigers in stolen bases with 16 steals in 18 attempts, including a career high three on February 8 versus Northwestern State.

Freshman catcher Matt Liuzza finished as the Tigers' leading hitter in the post-season, batting .381 (16-for-42) in 12 post-season games and .467 (14-for-30) in the NCAA Tournament.

Liuzza had three-hit games in the first and third games of the super regional versus Baylor, and was 8-for-15 in the three games against the Bears.

Junior third baseman Ivan Naccarata enjoyed a 19-game hitting streak from February 11 through March 21, batting .387 during the streak, the longest in the SEC in 2003. Naccarata posted a .433 batting average during the month of May and a .324 mark during the NCAA Tournament.

Naccarata was a unanimous selection to



J.C. Holt was named MOP of the NCAA Baton Rouge Regional.

the Baton Rouge regional all-tournament team, going 8-for-15 during the three games, including a 4-for-5 outing vs. Tulane on May 31.

Sophomore left fielder Bruce Sprowl was a solid leadoff hitter for the Tigers, batting .304 during the regular season. Sprowl had six three-hit games during the season, including a 3-for-4 effort in the super regional finale vs. Baylor.

NOTES ON LSU PITCHERS

The pitching staff performed exceptionally well in 2003 despite a rash of injuries. Left-hander Lane Mestepey, a first team All-SEC selection in both 2001 and 2002, received a medical redshirt in 2003 as he recovered from off-season shoulder surgery.

The Tigers' projected closer for 2003, junior right-hander Brandon Nall, appeared in six games and notched a pair of saves before a torn labrum in his right shoulder ended his season after a March 2 appearance at Long Beach State.

Junior right-hander Brian Wilson suffered a torn ligament in his right elbow in late March that required season-ending Tommy John surgery. Wilson went 5-2 through the first two weekends of SEC play, including a five-hit, complete game shutout of Florida. Wilson, who won 10 games for LSU as a sophomore in 2002, finished 5-3 with a 3.38 ERA in his shortened season.

With Wilson out, Nate Bumstead filled the ace role of the staff quite nicely. The junior right-hander from Las Vegas earned second team All-SEC honors by going 9-2 during the regular season with a 4.07 ERA, walking just 22 batters and striking out 70 in 79.2 innings.

Bumstead was at his best against SEC competition, going 9-1 with a 3.61 ERA versus conference foes after moving into the starting rotation on March 23 at Georgia. Bumstead tossed complete games versus South Carolina on April 6 and Mississippi State on May 23 in the SEC Tournament.

Senior right-hander Bo Pettit closed his LSU career ranked ninth on the Tigers' list for wins (27) and strikeouts (300). Pettit's best outing came in the Tigers' first SEC series, as he pitched a complete game in a 3-2 victory over Florida on March 15.

Freshman right-hander Justin Meier finished his first year at LSU with an 8-3 mark with a 2.81 ERA, earning freshman All-America recognition from both Collegiate Baseball and Baseball America. Meier was a midweek starter for LSU through the first two months of the year, as he pitched five shutout innings as part of a combined shutout on February 11 at Centenary.

Meier saw his first SEC action on March 16 versus Florida, and two weeks later, notched his first LSU save when he retired the final two batters at Alabama on March 30 with the bases loaded in a one-run game in the bottom of the ninth.

Meier then moved into the SEC starting rotation when Brian Wilson was lost for the year, and immediately paid dividends, as he pitched a complete game against defending SEC champion South Carolina on April 4.



Ryan Patterson belted a team-high I6 homers.

Meier also enjoyed a strong outing at Arkansas on May 18 in the SEC finale, pitching eight shutout innings.

The other strong outing turned in by a freshman hurler was that of left-hander Jason Determann. The redshirt frosh from Baton Rouge saw his 2002 season cut short when he needed Tommy John surgery to repair a damaged ligament in his left elbow, but he came back strong, finishing 7-0 with a 2.94 ERA in 20 appearances.

Determann fashioned the best control of all LSU pitchers, walking just 11 batters in 67.1 innings and allowing opponents to hit just .243 against him. His average of 1.13 baserunners per inning was the lowest of an Tiger hurler.

Determann was at his best in the postseason, going 3-0 in five appearances. Determann started and picked up the win in the SEC Tournament opener versus Arkansas on May 22, then got wins in relief over UNC-Wilmington on June 1 in the regional championship game and on June 7 versus Baylor to keep LSU alive in the super regional. Determann saved one of his best outings for the final game of the season, as he pitched 6.2 innings of relief versus South Carolina in the CWS on June 15.

DATE	ODDOGINO TEAM	00005	55	5		OVERALL	050	LOURITOUER	ATTENIO	T13.4F
DATE	OPPOSING TEAM	SCORE	R-H-E	R-H-E	INNS	OVERALL	SEC	LSU PITCHER	ATTEND	TIME
2/7	NORTHWESTERN ST.	W 2-1	2-10-2	1-7-0	9	1-0-0	0-0-0	Sadler (W 1-0)	8132	2:53
2/8	NORTHWESTERN ST.	W 10-5	10-9-2	5-11-4	9	2-0-0	0-0-0	Wilson (W 1-0)	7576	2:55
2/9	NORTHWESTERN ST.	W 5-3	5-11-0	3-7-1	9	3-0-0	0-0-0	Bumstead (W 1-0)	7280	2:26
2/11	at Centenary	W 15-0	15-19-1	0-6-3	9	4-0-0	0-0-0	Meier (W 1-0)	2924	2:37
2/14	KANSAS	6-9 L	6-13-3	9-11-1	(10)	4-1-0	0-0-0	Nall (L 0-1)	7326	3:02
2/16	KANSAS	4-6 L	4-8-2	6-14-1	9	4-2-0	0-0-0	Wilson (L 1-1)	6964	3:06
2/16	KANSAS	7-9 L	7-8-0	9-13-0	7	4-3-0	0-0-0	Bumstead (L 1-1)	6994	2:13
2/18	LOUISIANA-MONROE	W 9-4	9-7-1	4-5-0	9	5-3-0	0-0-0	Meier (W 2-0)	7201	2:44
2/22	HOUSTON	2-7 L	2-6-4	7-9-1	9	5-4-0	0-0-0	Tompkins (L 0-1)	7249	2:50
2/23	HOUSTON	W 5-2	5-7-2	2-6-2	9	6-4-0	0-0-0	Wilson (W 2-1)	7634	2:11
2/28	at Long Beach St.	1-12 L	1-7-4	12-13-0	9	6-5-0	0-0-0	Tompkins (L 0-2)	1726	2:55
3/1	at Long Beach St.	1-5 L	1-5-1	5-11-1	9	6-6-0	0-0-0	Wilson (L 2-2)	1768	2:45
3/2	at Long Beach St.	W 7-2	7-14-1	2-9-2	9	7-6-0	0-0-0	Pettit (W 1-0)	2107	3:39
3/5	SOUTHEASTERN LA.	W 4-2	4-7-1	2-6-2	9	8-6-0	0-0-0	Meier (W 3-0)	7235	2:22
3/7	WINTHROP	W 10-2	10-16-1	2-8-1	9	9-6-0	0-0-0	Wilson (W 3-2)	7164	2:56
3/8	WINTHROP	W 11-1	11-11-1	1-5-3	9	10-6-0	0-0-0	Pettit (W 2-0)	7957	2:49
3/9	WINTHROP	W 3-2 4-5 L	3-5-0	2-5-0	9 (11)	11-6-0	0-0-0 0-0-0	Determann (W 1-0)	7040	2:43
3/11	at Tulane		4-11-1	5-6-0	(11)	11-7-0		Sadler (L 1-1)	10870	4:02
*3/14	FLORIDA	W 9-0	9-17-2	0-5-1	9	12-7-0	1-0-0	Wilson (W 4-2)	7835	2:17
*3/15	FLORIDA	W 3-2	3-8-2	2-4-1	9	13-7-0	2-0-0 2-0-1	Pettit (W 3-0)	7698	2:15
*3/16	FLORIDA	T 8-8	8-16-0	8-13-0		13-7-1		None	7375	3:10
*3/21	at Georgia	W 12-5	12-14-1	5-11-2	9	14-7-1	3-0-1	Wilson (W 5-2)	1868	3:22
*3/22	at Georgia	W 13-6	13-18-1	6-12-0 2-7-1	9	15-7-1	4-0-1	Pettit (W 4-0)	1976	3:12
*3/23	at Georgia	W 3-2	3-9-0		9	16-7-1	5-0-1	Bumstead (W 2-1)	2122	2:40
3/25	at New Orleans	4-5 L	4-11-1	5-10-0	9	16-8-1	5-0-1	Tompkins (L 0-3)	3126	3:05
*3/28	at Alabama	2-4 L	2-8-0	4-8-0	9	16-9-1	5-1-1	Wilson (L 5-3)	6590	2:37
*3/29	at Alabama	W 10-6 W 11-10	10-11-1	6-11-1	9	17-9-1	6-1-1 7-1-1	Pettit (W 5-0)	6621	3:13
*3/30	at Alabama	W 6-2	11-17-2 6-9-2	10-10-0	9	18-9-1 19-9-1	7-1-1 7-1-1	Bumstead (W 3-1)	6013	2:51
4/2 *4/4	NICHOLLS ST. SOUTH CAROLINA	W 5-1	5-8-1	2-8-1 1-10-3	9	20-9-1	8-1-1	Vaught (W 1-0)	7416 7660	2:40 2:11
*4/5	SOUTH CAROLINA	5-8 L	5-13-2	8-10-1	9	20-9-1	8-2-1	Meier (W 4-0)	7499	2:39
*4/6	SOUTH CAROLINA SOUTH CAROLINA	W 12-4	12-14-0	4-10-2	9	21-10-1	9-2-1	Pettit (L 5-1)	7499	2:02
4/9	at NW State	W 6-4	6-7-0	4-10-2	9	22-10-1	9-2-1	Bumstead (W 4-1) Determann (W 2-0)	2329	3:12
*4/11	OLE MISS	2-7 L	2-6-0	7-11-2	9	22-10-1	9-2-1	Meier (L 4-1)	7893	2:43
*4/12	OLE MISS	W 14-6	14-16-0	6-8-2	9	23-11-1	10-3-1	Pettit (W 6-1)	7810	2:57
*4/13	OLE MISS	W 13-5	13-17-0	5-7-1	9	24-11-1	11-3-1	Bumstead (W 5-1)	7682	2:37
4/15	TULANE	W 8-0	8-11-1	0-2-1	9	25-11-1	11-3-1	Tompkins (W 1-3)	7801	2:23
*4/18	at Vanderbilt	2-4 L	2-6-0	4-12-2	9	25-11-1	11-3-1	Meier (L 4-2)	1471	2:22
*4/19	at Vanderbilt	4-5 L	4-6-0	5-8-2	(10)	25-12-1	11-5-1	Tompkins (L 1-4)	1647	2:34
*4/20	at Vanderbilt	W 9-2	9-17-0	2-10-3	9	26-13-1	12-5-1	Bumstead (W 6-1)	1357	2:48
4/23	SOUTHEASTERN LA.	W 14-8	14-15-2	8-8-4	9	27-13-1	12-5-1	Determann (W 3-0)	7808	3:00
*4/25	TENNESSEE	W 17-4	17-18-1	4-10-3	9	28-13-1	13-5-1	Meier (W 5-2)	8042	2:51
*4/26	TENNESSEE	W 10-6	10-10-0	6-7-2	9	29-13-1	14-5-1	Pettit (W 7-1)	8310	3:03
*4/27	TENNESSEE	W 15-4	15-19-2	4-9-3	9	30-13-1	15-5-1	Bumstead (W 7-1)	7687	2:36
4/29	vs Tulane	5-9 L	5-8-2	9-11-0	9	30-14-1	15-5-1	Tompkins (L 1-5)	18319	2:49
4/30	NEW ORLEANS	W 7-2	7-12-2	2-9-0	9	31-14-1	15-5-1	Determann (W 4-0)	7173	2:28
*5/2	at Miss. State	2-4 L	2-9-0	4-10-1	9	31-15-1	15-6-1	Smith, G. (L 0-1)	6985	2:46
*5/3	at Miss. State	0-5 L	0-4-1	5-9-0	9	31-16-1	15-7-1	Pettit (L 7-2)	7561	2:24
*5/4	at Miss. State	W 6-1	6-13-1	1-7-1	9	32-16-1	16-7-1	Bumstead (W 8-1)	7045	2:50
5/6	LOYOLA-N.O.	W 21-6	21-20-1	6-8-6	8	33-16-1	16-7-1	Tompkins (W 2-5)	2256	2:43
*5/9	AUBURN	W 6-5	6-9-0	5-8-0	9	34-16-1	17-7-1	Meier (W 6-2)	8512	2:28
*5/10	AUBURN	W 20-3	20-19-1	3-10-3	9	35-16-1	18-7-1	Pettit (W 8-2)	8437	2:48
*5/11	AUBURN	8-14 L	8-13-0	14-16-6	9	35-17-1	18-8-1	Bumstead (L 8-2)	7696	3:04
*5/16	at Arkansas	W 11-3	11-15-1	3-6-5	9	36-17-1	19-8-1	Bumstead (W 9-2)	4369	2:28
*5/17	at Arkansas	5-6 L	5-14-3	6-7-2	(10)	36-18-1	19-9-1	Smith, G. (L 0-2)	5795	3:05
*5/18	at Arkansas	W 6-2	6-9-1	2-7-3	9	37-18-1	20-9-1	Meier (W 7-2)	4414	2:24
#5/22	vs Arkansas	W 5-4	5-10-1	4-8-0	9	38-18-1	20-9-1	Determann (W 5-0)	8359	2:19
#5/23	vs Miss. State	W 7-2	7-4-0	2-11-4	9	39-18-1	20-9-1	Bumstead (W 10-2)	14427	2:28
#5/24	vs Miss. State	W 17-5	17-11-1	5-6-4	7	40-18-1	20-9-1	Pettit (W 9-2)	12673	2:42
#5/25	vs Alabama	3-10 L	3-12-5	10-12-1	9	40-19-1	20-9-1	Meier (L 7-3)	11705	3:03
&5/30	NORTHEASTERN	W 11-8	11-15-0	8-13-1	9	41-19-1	20-9-1	Tompkins (W 3-5)	7591	3:02
&5/31	vs Tulane	W 13-5	13-18-1	5-11-2	9	42-19-1	20-9-1	Bumstead (W 11-2)	7642	2:59
&6/1	UNC WILMINGTON	W 9-8	9-15-1	8-8-4	(11)	43-19-1	20-9-1	Determann (W 6-0)	7567	3:31
%6/6	BAYLOR	1-4 L	1-7-0	4-10-2	9	43-20-1	20-9-1	Bumstead (L 11-3)	7669	2:51
%6/7	vs Baylor	W 6-5	6-9-1	5-10-2	9	44-20-1	20-9-1	Determann (W 7-0)	7655	3:02
%6/8	vs Baylor	W 20-5	20-19-0	5-12-1	9	45-20-1	20-9-1	Meier (W 8-3)	7739	3:20
\$6/13	vs Cal St. Fullerton	2-8 L	2-5-1	8-9-3	9	45-21-1	20-9-1	Bumstead (L 11-4)	23135	2:56
\$6/15	vs South Carolina	10-11 L	10-12-1	11-12-1	9	45-22-1	20-9-1	Sadler (L 1-2)	24191	3:00

^{* =} SEC game # = SEC Tournament, Birmingham & = NCAA Regional, Baton Rouge % = NCAA Super Regional, Baton Rouge \$ = NCAA College World Series, Omaha () extra inning game

RECORD: 45-22-1 HOME: 30-8-1 AWAY: 12-10 NEUTRAL: 3-4 SEC: 20-9-1

BATTING

PLAYER	AVG	GP	GS	AB	R	Н	2B	3B	HR	RBI	TB	SLG%	BB	HBP	SO	GDP	OB%	SF	SH	SB	ATT
5 Aaron Hill	.358	68	68	265	68	95	27	4	9	67	157	.592	47	9	21	6	.466	3	2	9	11
28 Ryan Patterson	.350	64	63	263	59	92	20	1	16	51	162	.616	14	3	39	3	.387	2	2	3	7
16 Jon Zeringue	.339	60	59	227	50	77	15	0	13	45	131	.577	21	5	56	5	.406	1	0	6	10
21 Clay Harris	.332	56	55	211	51	70	16	0	16	62	134	.635	29	8	46	11	.426	3	0	1	1
7 Ivan Naccarata	.320	67	61	256	59	82	14	5	6	53	124	.484	25	1	41	5	.383	0	1	9	11
14 Matt Liuzza	.312	57	54	192	38	60	8	0	4	26	80	.417	20	5	31	3	.390	1	5	1	1
3 Blake Gill	.304	67	66	260	46	79	13	3	5	54	113	.435	33	3	27	6	.380	7	1	6	8
1 J.C. Holt	.299	59	49	224	51	67	11	2	5	36	97	.433	16	8	54	1	.364	2	7	16	18
24 Bruce Sprowl	.290	63	61	262	46	76	8	3	1	33	93	.355	23	7	24	4	.358	4	3	5	8
Fewer than IOO at-b	ats																				
47 Eric Wiethorn	.333	3	2	6	1	2	0	0	0	0	2	.333	1	0	0	0	.429	0	0	0	0
40 Quinn Stewart	.297	44	37	145	26	43	9	1	7	30	75	.517	9	0	27	8	.333	2	2	1	1
9 Dustin Weaver	.281	11	10	32	3	9	0	0	0	5	9	.281	2	0	2	4	.324	0	2	0	0
25 Will Harris	.233	26	15	60	11	14	3	0	2	6	23	.383	6	0	23	4	.299	1	0	0	0
2 Matt Horwath	.231	8	8	26	7	6	2	0	1	6	11	.423	3	1	2	1	.303	3	0	1	1
32 Rhett Buteau	.200	15	0	10	6	2	0	0	0	0	2	.200	0	0	1	0	.200	0	0	1	1
50 Shawn French	.167	15	4	18	1	3	1	0	0	3	4	.222	1	1	3	0	.250	0	0	0	0
10 Ty Jensen	.000	8	0	4	1	0	0	0	0	0	0	.000	1	0	2	0	.200	0	0	0	0
27 Greg Smith	.000	1	0	0	0	0	0	0	0	0	0	.000	0	0	0	0	.000	0	0	0	0
Totals	.316	68	68	2461	524	777	147	19	85	477	1217	.495	251	51	399	61	.386	29	25	59	78
Opponents	.264	68	68	2325	330	614	121	11	51	296	910	.391	194	55	515	54	.333	18	34	52	70

LOB - Team (536), Opp (489). DPs turned - Team (63), Opp (70). CI - Team (1), Liuzza 1, Opp (1). IBB - Team (9), Hill 4, Gill 3, Harris, C. 1, Harris, W. 1, Opp (3). Picked off - Gill 3, Zeringue 2, Sprowl 1, Hill 1, Stewart 1, Patterson 1.

PITCHING

Player	ERA	W	L	APP	GS	CG	SHO	СВ	0 SV	IP	Н	R	ER	BB	SO	2B	3B	HR	AB	B/Avg	WF	HBF	Р ВК	SFA	SHA
35 Justin Meier	2.83	8	3	16	14	2	0	1	1	95.1	95	38	30	25	62	24	1	11	362	.262	3	6	1	2	2
41 Nate Bumstead	4.42	11	4	19	15	2	0	0	0	110.0	114	57	54	28	88	20	3	9	422	.270	8	8	0	5	5
34 Bo Pettit	5.90	9	2	17	16	2	0	0	1	103.2	101	71	68	47	99	20	3	14	396	.255	13	8	3	3	10
Fewer than 60 inning	gs pitch	ed																							
21 Clay Harris	0.00	0	0	1	0	0	0	0	0	2.1	3	0	0	1	1	0	0	0	10	.300	0	0	0	0	0
8 Brandon Nall	2.45	0	1	6	0	0	0	0	2	7.1	6	3	2	2	3	1	0	1	27	.222	0	0	0	0	1
33 Jason Determann	2.94	7	0	20	4	0	0	2	1	67.1	61	26	22	11	51	16	2	5	251	.243	2	4	1	2	4
38 Brian Wilson	3.38	5	3	8	8	1	1	0	0	50.2	60	23	19	13	35	6	0	2	205	.293	2	7	1	1	4
4 Billy Sadler	3.89	1	2	28	1	0	0	2	4	44.0	36	27	19	27	57	7	1	1	163	.221	8	12	0	0	1
27 Greg Smith	4.01	0	2	17	0	0	0	0	1	33.2	39	26	15	7	30	10	0	1	137	.285	5	3	0	1	1
29 Jordan Faircloth	4.63	0	0	8	0	0	0	1	0	11.2	12	6	6	2	5	1	0	1	47	.255	1	1	0	0	0
12 Jake Tompkins	5.23	3	5	18	10	0	0	1	2	65.1	69	42	38	25	75	14	1	6	252	.274	6	5	0	4	6
23 Chad Vaught	7.94	1	0	7	0	0	0	0	0	11.1	18	11	10	6	9	2	0	0	53	.340	3	1	2	0	0
Totals	4.23	45	22	68	68	7	3	2	12	602.2	614	330	283	194	515	121	11	51	2325	.264	51	55	8	18	34
Opponents	6.37	22	45	68	68	3	1	0	7	586.0	777	524	415	251	399	147	19	85	2461	.316	55	51	10	29	25

PB - Team (7), Liuzza 5, Weaver 1, Jensen 1, Opp (15). Pickoffs - Team (4), Sadler 1, Pettit 1, Liuzza 1, Tompkins 1, Opp (9). SBA/ATT - Liuzza (31-43), Weaver (12-16), Tompkins (11-14), Bumstead (10-14), Sadler (9-12), Pettit (8-11), French (8-8), Meier (3-6), Determann (5-6), Wilson (1-2), Vaught (2-2), Faircloth (2-2), Harris, C. (1-1).

FIELDING

PLAYER	C	P0	Α	Ε	FLD%	DPS	SBA	CSB	SBA%	PB	CI	PLAYER	С	P0	Α	E	FLD%	DPS	SBA	CSB	SBA%	PB	CI
25 Will Harris	142	133	9	0	1.000	16	0	0	-	0	0	16 Jon Zeringue	134	129	1	4	.970	0	0	0	_	0	0
1 J.C. Holt	106	106	0	0	1.000	0	0	0	-	0	0	2 Matt Horwath	33	6	26	1	.970	3	0	0	-	0	0
50 Shawn French	42	40	2	0	1.000	0	8	0	1.000	0	0	3 Blake Gill	359	170	175	14	.961	46	0	0	-	0	0
34 Bo Pettit	21	4	17	0	1.000	1	8	3	.727	0	0	5 Aaron Hill	298	98	187	13	.956	42	0	0	-	0	0
10 Ty Jensen	7	6	1	0	1.000	0	0	0	-	1	0	28 Ryan Patterson	60	54	3	3	.950	0	0	0	-	0	0
29 Jordan Faircloth	4	0	4	0	1.000	0	2	0	1.000	0	0	12 Jake Tompkins	16	3	12	1	.938	0	11	3	.786	0	0
23 Chad Vaught	4	0	4	0	1.000	0	2	0	1.000	0	0	35 Justin Meier	15	4	10	1	.933	0	3	3	.500	0	0
8 Brandon Nall	3	0	3	0	1.000	0	0	0	-	0	0	38 Brian Wilson	12	2	9	1	.917	0	1	1	.500	0	0
40 Quinn Stewart	2	2	0	0	1.000	0	0	0	-	0	0	27 Greg Smith	12	3	8	1	.917	3	0	0	-	0	0
32 Rhett Buteau	1	1	0	0	1.000	0	0	0	-	0	0	7 Ivan Naccarata	162	48	100	14	.914	14	0	0	-	0	0
24 Bruce Sprowl	108	104	3	1	.991	0	0	0	-	0	0	33 Jason Determann	11	4	6	1	.909	0	5	1	.833	0	0
9 Dustin Weaver	85	71	13	1	.988	0	12	4	.750	1	0	4 Billy Sadler	13	3	8	2	.846	0	9	3	.750	0	0
21 Clay Harris	466	425	35	6	.987	40	1	0	1.000	0	0	47 Eric Wiethorn	0	0	0	0	.000	0	0	0	-	0	0
14 Matt Liuzza	433	380	45	8	.982	4	31	12	.721	5	1	Totals	2586	1808	705	73	.972	63	52	18	.743	7	T
41 Nate Bumstead	37	12	24	1	.973	2	10	4	.714	0	0	Opponents	2588	1758	717	113	.956	70	59	19	.756	15	1

2003 Final Stats in SEC Games

Record: 20-9-1 Home: II-3-1 Away: 9-6

BATTING

Player	AVG	GP	GS	AB	R	Н	2B	3B	HR	RBI	TB	SLG%	BB	HBP	SO	GDP	OB%	SF	SH	SB	ATT	PO	Α	Ε	FLD%
5 Aaron Hill	.398	30	30	123	32	49	16	2	5	30	84	.683	19	3	8	4	.483	2	0	6	7	46	84	4	.970
28 Ryan Patterson	.391	30	30	128	29	50	8	0	8	21	82	.641	7	1	20	2	.426	0	0	2	4	30	2	0	1.000
16 Jon Zeringue	.375	27	26	104	23	39	7	0	8	19	70	.673	9	1	28	2	.430	0	0	1	3	54	0	0	1.000
21 Clay Harris	.353	30	30	116	30	41	10	0	9	36	78	.672	12	6	29	5	.437	1	0	0	0	239	21	2	.992
24 Bruce Sprowl	.321	30	30	131	22	42	5	2	1	14	54	.412	11	3	12	0	.381	2	2	2	3	57	1	0	1.000
7 Ivan Naccarata	.304	29	26	112	25	34	6	2	2	27	50	.446	10	1	21	3	.366	0	0	3	4	12	50	6	.912
14 Matt Liuzza	.300	30	30	110	23	33	6	0	4	19	51	.464	9	2	18	2	.361	1	2	0	0	210	26	5	.979
3 Blake Gill	.287	30	30	129	20	37	6	2	3	25	56	.434	9	2	11	3	.343	0	0	3	4	55	87	4	.973
1 J.C. Holt	.237	25	18	93	22	22	5	0	1	12	30	.323	5	3	18	1	.294	1	3	5	5	35	0	0	1.000
Fewer than 60 at-	bats	-																							
40 Quinn Stewart	.333	19	15	54	9	18	1	1	2	13	27	.500	2	0	6	4	.351	1	0	1	1	1	0	0	1.000
32 Rhett Buteau	.333	6	0	6	2	2	0	0	0	0	2	.333	0	0	0	0	.333	0	0	0	0	1	0	0	1.000
25 Will Harris	.273	9	5	22	6	6	1	0	1	3	10	.455	3	0	11	1	.360	0	0	0	0	36	3	0	1.000
50 Shawn French	.000	6	0	3	0	0	0	0	0	0	0	.000	0	1	0	0	.250	0	0	0	0	9	0	0	1.000
10 Ty Jensen	.000	3	0	3	0	0	0	0	0	0	0	.000	0	0	1	0	.000	0	0	0	0	3	1	0	1.000
Totals	.329	30	30	1134	243	373	71	9	44	219	594	.524	96	23	183	27	.390	8	7	23	31	801	321	23	.980
Opponents	.267	30	30	1021	142	273	54	5	24	133	409	.401	103	21	230	27	.344	10	14	15	22	783	321	53	.954

LOB-Team~(243), Opp~(226).~DPs~turned-Team~(29), Opp~(32).~CI-Team~(0), Opp~(1).~IBB-Team~(3), Hill~2, Harris,~C.~1, Opp~(2).~Picked~off-Gill~2, Zeringue~1, Sprowl~1.


PITCHING

Player	ERA	W	L	APP	GS	CG	SHO	CB0	SV	IP	Н	R	ER	BB	SO	2B	3B	HR	AB	B/Avg	WP	HBP	BK	SFA	SHA
41 Nate Bumstead	3.55	8	1	9	9	1	0	0	0	63.1	60	28	25	17	59	11	2	2	241	.249	5	7	0	3	2
35 Justin Meier	3.61	4	2	9	7	1	0	0	1	52.1	57	21	21	14	33	14	0	7	203	.281	1	3	1	1	0
34 Bo Pettit	5.74	6	2	10	10	1	0	0	0	69.0	68	46	44	35	62	10	2	9	262	.260	9	3	1	2	7
Fewer than 30 inning	s pitche	ed -																							
38 x-Brian Wilson	2.38	2	1	3	3	1	1	0	0	22.2	19	6	6	7	13	3	0	1	82	.232	2	3	0	0	2
33 Jason Determann	3.72	0	0	5	0	0	0	0	0	9.2	10	4	4	1	6	4	1	2	36	.278	0	0	0	1	0
27 Greg Smith	4.61	0	2	7	0	0	0	0	0	13.2	18	8	7	1	12	3	0	0	57	.316	2	2	0	1	0
4 Billy Sadler	5.62	0	0	11	0	0	0	0	3	16.0	12	11	10	17	26	2	0	1	57	.211	4	3	0	0	1
23 Chad Vaught	6.00	0	0	2	0	0	0	0	0	3.0	4	2	2	0	4	1	0	0	13	.308	1	0	0	0	0
12 Jake Tompkins	8.16	0	1	7	1	0	0	0	2	14.1	20	13	13	10	12	6	0	2	56	.357	3	0	0	2	2
29 Jordan Faircloth	9.00	0	0	3	0	0	0	0	0	3.0	5	3	3	1	3	0	0	0	14	.357	0	0	0	0	0
Totals	4.55	20	9	30	30	4	1	0	6	267.0	273	142	135	103	230	54	5	24	1021	.267	27	21	2	10	14
Opponents	6.31	9	20	30	30	2	1	0	3	261.0	373	243	183	96	183	71	9	44	1134	.329	18	23	2	8	7

PB - Team (3), Liuzza 3, Opp (10). Pickoffs - Team (1), Pettit 1, Opp (4). SBA/ATT - Liuzza (14-20), Pettit (5-8), Bumstead (5-7), Determann (1-2), Sadler (2-2), Wilson (0-1), Tompkins (1-1), Meier (1-1), French (1-1).



Will Harris



Matt Horwath

BATTING ANALYSIS

	vs L	eft		vs R	light		w/R	unners (On	w/Ba	ses Em	pty	w/B	ases	Loaded	Rch	as Lea	doff	Fly	Gnd	Fly/
Player	Н	AB	Avg	Н	AB	Avg	Н	AB	Avg	н	AB	Avg	Н	AB	Avg	Rch	Ops	Pct	Out	Out	Gnd
32 Rhett Buteau	0	2	.000	2	8	.250	2	6	.333	0	4	.000	0	0	- '	0	2	.000	1	6	0.2
50 Shawn French	1	9	.111	2	9	.222	3	11	.273	0	7	.000	0	0	-	0	5	.000	2	8	0.2
3 Blake Gill	33	109	.303	46	151	.305	39	145	.269	40	115	.348	5	12	.417	28	53	.528	83	69	1.2
21 Clay Harris	35	87	.402	35	124	.282	41	114	.360	29	97	.299	4	10	.400	19	55	.345	50	46	1.1
25 Will Harris	10	32	.312	4	28	.143	7	28	.250	7	32	.219	1	3	.333	4	13	.308	12	11	1.1
5 Aaron Hill	40	102	.392	55	163	.337	57	142	.401	38	123	.309	4	8	.500	26	60	.433	93	52	1.8
1 J.C. Holt	16	61	.262	51	163	.313	35	112	.312	32	112	.286	1	5	.200	22	54	.407	31	69	0.4
2 Matt Horwath	3	16	.188	3	10	.300	2	17	.118	4	9	.444	0	1	.000	1	2	.500	11	7	1.6
10 Ty Jensen	0	2	.000	0	2	.000	0	2	.000	0	2	.000	0	0	-	0	2	.000	1	1	1.0
14 Matt Liuzza	22	72	.306	38	120	.317	22	90	.244	38	102	.373	0	2	.000	23	50	.460	39	56	0.7
7 Ivan Naccarata	25	100	.250	57	156	.365	46	140	.329	36	116	.310	4	15	.267	19	56	.339	44	86	0.5
28 Ryan Patterson	43	114	.377	49	149	.329	44	125	.352	48	138	.348	2	4	.500	17	45	.378	76	52	1.5
24 Bruce Sprowl	31	110	.282	45	152	.296	38	117	.325	38	145	.262	1	5	.200	36	100	.360	71	88	0.8
40 Quinn Stewart	27	91	.297	16	54	.296	24	81	.296	19	64	.297	0	3	.000	10	26	.385	32	45	0.7
9 Dustin Weaver	5	15	.333	4	17	.235	7	22	.318	2	10	.200	0	1	.000	3	7	.429	10	13	0.8
47 Eric Wiethorn	1	5	.200	1	1	1.000	1	4	.250	1	2	.500	0	0	-	0	1	.000	4	0	99.9
16 Jon Zeringue	34	97	.351	43	130	.331	37	111	.333	40	116	.345	2	8	.250	26	58	.448	46	43	1.1
Totals	326	1024	.318	451	1437	.314	405	1267	.320	372	1194	.312	24	77	.312	234	589	.397	606	652	0.9
Opponents	100	388	.258	514	1937	.265	289	1075	.269	325	1250	.260	13	56	.232	225	605	.372	569	633	0.9

				With	Runne	ers	w/Rı	on 3	rd				2-	Succ	ess		#Rnr	s			
	Pin	ch Hit	ting	In So	coring	Pos	And	LT 2 0	lut	With	2 Out		Out	Adva	ncing Rr	nrs	Adv	Rnrs	Rch	Rch	
Player	Н	AB	Avg	Н	AB	Avg	RBI	Ops	Pct	Н	AB	Avg	RBI	Adv	Ops	Pct	w/Out	LOB	Err	FC	KL
32 Rhett Buteau	2	8	.250	0	4	.000	0	0	-	0	2	.000	0	4	6	.667	0	2	0	2	1
50 Shawn French	0	4	.000	3	8	.375	1	1	1.000	2	8	.250	2	6	12	.500	0	5	1	2	0
3 Blake Gill	0	0	-	30	104	.288	16	25	.640	20	97	.206	22	74	166	.446	18	89	10	7	11
21 Clay Harris	0	0	-	26	74	.351	14	29	.483	27	66	.409	24	64	127	.504	11	44	1	5	14
25 Will Harris	1	8	.125	3	14	.214	1	3	.333	4	21	.190	4	13	31	.419	2	11	0	1	10
5 Aaron Hill	0	0	-	36	90	.400	16	24	.667	29	74	.392	24	97	168	.577	17	26	9	7	9
1 J.C. Holt	0	0	-	17	70	.243	10	16	.625	11	56	.196	12	71	131	.542	15	43	10	19	13
2 Matt Horwath	0	0	-	1	8	.125	3	3	1.000	3	13	.231	1	7	20	.350	5	11	3	1	1
10 Ty Jensen	0	2	.000	0	1	.000	0	1	.000	0	0	-	0	0	2	.000	0	0	0	0	0
14 Matt Liuzza	1	2	.500	13	56	.232	10	12	.833	16	61	.262	9	57	108	.528	21	44	10	8	20
7 Ivan Naccarata	2	4	.500	30	93	.323	12	22	.545	27	87	.310	15	79	149	.530	17	58	4	18	16
28 Ryan Patterson	1	1	1.000	28	72	.389	5	10	.500	29	96	.302	23	68	135	.504	12	53	5	13	10
24 Bruce Sprowl	0	0	-	21	66	.318	16	25	.640	24	71	.338	13	75	135	.556	18	42	8	12	9
40 Quinn Stewart	2	5	.400	13	49	.265	6	11	.545	8	37	.216	12	43	89	.483	16	33	1	6	7
9 Dustin Weaver	0	0	-	5	14	.357	3	3	1.000	2	11	.182	1	13	24	.542	5	14	0	2	1
47 Eric Wiethorn	0	0	-	1	3	.333	0	0	-	2	4	.500	0	2	4	.500	1	3	0	0	0
16 Jon Zeringue	0	1	.000	21	61	.344	9	10	.900	20	77	.260	18	57	117	.487	10	55	4	8	17
Totals	9	35	.257	248	787	.315	122	195	.626	224	781	.287	180	730	1424	.513	168	536	66	111	139
Opponents	16	53	.302	170	669	.254	75	145	.517	176	748	.235	120	542	1200	.452	161	489	47	59	148

Success Advancing Runners = percentage of times the batter advanced at least one runner during a plate appearance $\#Rnrs Adv \ w/Out = TOTAL \ number of runners advanced when the player made an out$

PITCHING ANALYSIS

	,	vs Left			vs Rig	ht	w/l	Runners	On	w/B	ases En	npty	Rch	by Lea	doff	w	/2 Out		Fly	Gnd	Fly/
Player	Н	AB	Avg	Н	AB	Avg	Н	AB	Avg	Н	AB	Avg	Rch	Ops	Pct	Н	AB	Avg	Out	Out	Gnd
41 Nate Bumstead	44	182	.242	70	240	.292	52	177	.294	62	245	.253	40	112	.357	38	137	.277	86	138	0.6
33 Jason Determann	17	74	.230	44	177	.249	27	108	.250	34	143	.238	23	67	.343	15	77	.195	77	65	1.2
29 Jordan Faircloth	4	19	.211	8	28	.286	5	22	.227	7	25	.280	5	11	.455	4	17	.235	9	20	0.4
21 Clay Harris	1	4	.250	2	6	.333	1	8	.125	2	2	1.000	2	2	1.000	0	3	.000	5	1	5.0
35 Justin Meier	42	161	.261	53	201	.264	31	142	.218	64	220	.291	34	98	.347	22	110	.200	114	90	1.3
8 Brandon Nall	3	10	.300	3	17	.176	4	15	.267	2	12	.167	1	5	.200	2	11	.182	5	13	0.4
34 Bo Pettit	43	169	.254	58	227	.256	54	175	.309	47	221	.213	37	106	.349	28	128	.219	103	101	1.0
4 Billy Sadler	12	59	.203	24	104	.231	21	102	.206	15	61	.246	16	38	.421	13	55	.236	31	35	0.9
27 Greg Smith	10	41	.244	29	96	.302	23	73	.315	16	64	.250	13	32	.406	10	45	.222	30	33	0.9
12 Jake Tompkins	21	84	.250	48	168	.286	36	124	.290	33	128	.258	29	67	.433	18	80	.225	55	58	0.9
23 Chad Vaught	5	23	.217	13	30	.433	8	31	.258	10	22	.455	8	14	.571	2	13	.154	8	16	0.5
38 Brian Wilson	17	64	.266	43	141	.305	27	98	.276	33	107	.308	17	53	.321	24	72	.333	46	63	0.7
Totals	219	890	.246	395	1435	.275	289	1075	.269	325	1250	.260	225	605	.372	176	748	.235	569	633	0.9
Opponents	306	1012	.302	471	1449	.325	405	1267	.320	372	1194	.312	234	589	.397	224	781	.287	606	652	0.9

Career Stats of Departed Players

Shawn Fr	ench, C														
YEAR	AVG	GP	GS	AB	R	Н	2B	3B	HR	RBI	BB	SO	SB	ATT	
2003	.167	15	4	18	1	3	1	0	0	3	1	3	0	0	
TOTAL	.167	15	4	18	1	3	1	0	0	3	1	3	0	0	
Aaron Hil	I, SS														
YEAR	AVG	GP	GS	AB	R	Н	2B	3B	HR	RBI	BB	SO.	SB	ATT	
2001	.299	46	34	134	27	40	5	1	5	36	15	17	6	7	
2002	.329	56	54	222	46	73	18	2	9	47	20	20	10	11	
2003	.358	68	68	265	68	95	27	4	9	67	47	21	9	11	
TOTAL	.335	170	156	621	141	208	50	7	23	150	82	58	25	29	
Bo Pettit,	RHP														
YEAR	ERA	W	L	APP	GS	CG	SHO	CB0	SV	IP	Н	R	ER	BB	SO
1999	15.43	0	0	3	0	0	0	0	0	2.1	5	5	4	2	3
2000	4.15	5	3	16	7	0	0	1	0	47.2	44	25	22	22	52
2001	2.42	4	0	7	4	0	0	0	0	26.0	21	9	7	7	25
2002	3.35	9	7	19	19	4	1	0	0	121.0	112	61	45	57	121
2003	5.90	9	2	17	16	2	0	1	1	103.2	101	71	68	47	99
TOTAL	4.37	27	12	62	46	6	1	1	1	300.2	283	171	146	135	300
Billy Sadl	er, RHP														
YEAR	ERA	W	L	APP	GS	CG	SHO	СВО	SV	IP	н	R	ER	ВВ	SO
2003	3.89	1	2	28	1	0	0	2	4	44.0	36	27	19	27	57
TOTAL	3.89	1	2	28	1	0	0	2	4	44.0	36	27	19	27	57
Jake Tom		IP													
YEAR	ERA	W	L	APP	GS	CG	SHO	CBO	SV	IP	Н	R	ER	BB	SO
2002	2.68	7	1	25	8	0	0	1	4	87.1	78	37	26	37	96
2003	5.23	3	5	18	10	0	0	1	2	65.1	69	42	38	25	75
TOTAL	3.77	10	6	43	18	0	0	2	6	152.2	147	79	64	62	171
Chad Vau	ight, RHP														
Year	ERA	W	L	Арр	GS	CG	SH0	CBO	SV	IP	Н	R	ER	BB	SO
2001	0.00	0	0	1	0	0	0	0	0	1.0	0	0	0	1	1
2002	1.50	0	0	1	1	0	0	0	0	6.0	5	1	1	1	8
2003	7.94	1	0	7	0	0	0	0	0	11.1	18	11	10	6	9
TOTAL	5.40	1	0	9	1	0	0	0	0	18.1	23	12	11	8	18
Eria Wiati															
YEAR	AVG	GP	GS	AB	R	Н	2B	3B	HR	RBI	ВВ	SO.	SB	ATT	ш
YEAR 2001	.200	2	0	5	2	1	0	0	0	1	0	1	0	0	Н
YEAR 2001 2002	.200 .278	2 35	0 23	5 97	2 17	1 27	0 6	0 0	0 3	1 17	0	1 17	0 0	0	
YEAR 2001 2002 2003	.200 .278 .333	2 35 3	0 23 2	5 97 6	2 17 1	1 27 2	0 6 0	0 0 0	0 3 0	1 17 0	0 6 1	1 17 0	0 0 0	0 0 0	
YEAR 2001 2002 2003	.200 .278	2 35	0 23	5 97	2 17	1 27	0 6	0 0	0 3	1 17	0	1 17	0 0	0	
YEAR 2001 2002 2003 TOTAL Brian Wils	AVG .200 .278 .333 .278 son, RHP	2 35 3 40	0 23 2	5 97 6 108	2 17 1 20	1 27 2 30	0 6 0 6	0 0 0	0 3 0 3	1 17 0 18	0 6 1 7	1 17 0 18	0 0 0	0 0 0	
YEAR 2001 2002 2003 TOTAL Brian Wils	AVG .200 .278 .333 .278 son, RHP ERA	2 35 3 40	0 23 2 25	5 97 6 108	2 17 1 20	1 27 2 30	0 6 0 6	0 0 0 0	0 3 0 3	1 17 0 18	0 6 1 7	1 17 0 I8	0 0 0 0	0 0 0 0	\$0
YEAR 2001 2002 2003 TOTAL Brian Wils YEAR 2001	AVG .200 .278 .333 .278 son, RHP ERA 5.67	2 35 3 40 W	0 23 2 25 L	5 97 6 108 APP 20	2 17 1 20 GS 4	1 27 2 30 CG 0	0 6 0 6 SHO	0 0 0 0 CBO	0 3 0 3 SV	1 17 0 18 IP 39.2	0 6 1 7 H	1 17 0 18 R 28	0 0 0 0 0 ER	0 0 0 0 BB 20	22
YEAR 2001 2002 2003 TOTAL Brian Wils YEAR 2001 2002	.200 .278 .333 .278 son, RHP ERA 5.67 3.54	2 35 3 40 W 3 10	0 23 2 25 L 2 5	5 97 6 108 APP 20 23	2 17 1 20 GS 4 10	1 27 2 30 CG 0 2	0 6 0 6 SHO 0	0 0 0 0 CB0 0	0 3 0 3 SV 3 2	1 17 0 I8 IP 39.2 94.0	0 6 1 7 H 40 112	1 17 0 18 R 28 50	0 0 0 0 ER 25 37	0 0 0 0 0 BB 20 31	22 71
Eric Wietl YEAR 2001 2002 2003 TOTAL Brian Wil: YEAR 2001 2002 2003 TOTAL	AVG .200 .278 .333 .278 son, RHP ERA 5.67	2 35 3 40 W	0 23 2 25 L	5 97 6 108 APP 20	2 17 1 20 GS 4	1 27 2 30 CG 0	0 6 0 6 SHO	0 0 0 0 CBO	0 3 0 3 SV	1 17 0 18 IP 39.2	0 6 1 7 H	1 17 0 18 R 28	0 0 0 0 0 ER	0 0 0 0 BB 20	22

Coach Smoke Laval

SEC Coach of the Year Louisiana Coach of the Year

Nate Bumstead, RHP

All-SEC (second-team) NCAA Regional all-tournament team All-Louisiana (first-team) ABCA all-South Region (second-team)

Jason Determann, LHP

Freshman all-American (Collegiate Baseball) All-Louisiana (second-team)

Blake Gill, 2B

All-SEC (second-team) NCAA Regional all-tournament team All-Louisiana (second-team) All-SEC (first-team) All-Louisiana (second-team)

Aaron Hill, SS

SEC Player of the Year
First-Team all-American (Baseball America)
Second-Team all-American (Collegiate
Baseball, ESPN/Sports Weekly, ABCA)
All-SEC (first-team)
SEC all-tournament team
NCAA Regional all-tournament team
SEC Player of the Week (April 14)
All-Louisiana (first-team)
ABCA all-South Region (first-team)

J.C. HOLT, CF

NCAA Regional Most Outstanding Player

Matt Liuzza, C

NCAA Regional all-tournament team

Freshman all-American (*Collegiate Baseball*) Louisiana Co-Freshman of the Year All- Louisiana (first-team)

Ivan Naccarata, 3B

NCAA Regional all-tournament team

Ryan Patterson, OF/DH

All-SEC (first-team)
NCAA Regional all-tournament team
SEC Player of the Week (April 28)
Louisiana Newcomer of the Year
All-Louisiana (first-team)
ABCA all-South Region (second-team)

Chad Vaught, RHP

SEC Academic Honor Roll

Jon Zeringue, RF

All-SEC (second-team) All-Louisiana (second-team)

Clay Harris, IB

2003 Final Polls

Baseball America	
1.Rice	58-12
2.Stanford	51-18
3.Cal State Fullerton *	51-16
4.Texas	50-20
5.LSU	45-22
6.Florida State	54-13
7.Arizona State	54-14
8.Miami	45-17
9.Long Beach State *	41-20
10.South Carolina *	45-22
11.Baylor *	45-23
12.North Carolina St.	45-18
13.Nebraska	47-18
14.Texas A&M	45-19
15.Southern Miss	47-16
16.SW Missouri	40-26
17.Georgia Tech	44-18
18.Auburn *	42-21
19.North Carolina	42-23
20.Nevada-Las Vegas	47-17
21.Ohio State	44-21
22.Houston *	37-30
23.Florida Atlantic	47-16
24.Mississippi State *	42-20
25.Washington	42-18

LSU record vs. Baseball America Top 25: 11-10

Justin Meier, RHP

Oallawiasa Daaalaall

Collegiate Baseball	
1. Rice	58-12
2. Stanford	51-18
3. Cal. St. Fullerton *	50-16
4. Texas	50-20
5. Miami, Fla.	45-17-1
6. South Carolina *	45-22
7. LSU	45-22-1
8. Southwest Missouri St.	40-26
9. Florida State	54-13-1
10. Arizona State	54-14
11. Long Beach State *	41-20
12. North Carolina State	45-18
13. Baylor *	45-23
14. Georgia Tech	44-18
15. Nebraska	47-18
16. Houston *	37-30
17. Texas A&M	45-19
18. Ohio State	44-21
19. North Carolina	42-23
20. Auburn *	42-21
21. Richmond	48-15
22. Lamar	40-18
23. Florida Atlantic	47-16
24. Mississippi State *	42-20-1
25. Southern Mississippi	47-16
26. Nevada-Las Vegas	47-17
27. Washington	42-18
28. Notre Dame	45-18
29. South Alabama	42-19
30. UC-Riverside	41-17

LSU record vs. Collegiate Baseball Top 30: 11-10

ESPN/Sports Weekly

1. Rice	58-12
2. Stanford	51-18
3. Cal State Fullerton *	50-16
4. Texas	50-20
5.Miami (Fla.)	45-17-1
6. LSU	45-22-1
7. South Carolina *	45-22
8. Florida State	54-13-1
9. Arizona State	54-14
10. Long Beach State *	41-20
11. Southwest Missouri St	40-26
12. North Carolina State	45-18
13. Baylor *	45-23
14. Nebraska	47-18
15. Texas A&M	45-19
16. Georgia Tech	44-18
17. Auburn *	42-21
18. Southern Mississippi	47-16
19. Mississippi State *	42-20-1
20. Ohio State	44-21
21. North Carolina	42-23
22. Nevada-Las Vegas	47-17
23. Richmond	48-15
24. Houston *	37-30
25. Florida Atlantic	47-16

LSU record vs. ESPN/Sports Weekly Top 25: 11-10

^{*- 2003} LSU Opponent

2003 Statistical Summary

TEAM GAME HIGHS

BATTING		
At bats:	47	vs Centenary (2/11)
Runs scored:	21	vs Loyola (5/6)
Hits:	20	vs Loyola (5/6)
RBIs:	19	vs Loyola (5/6)
	19	vs Baylor (6/8)
Doubles:	7	vs Southeastern La. (4/23)
Triples:	3	vs Centenary (2/11)
Home runs:	4	vs Alabama (3/30)
Total bases:	36	vs Auburn (5/10)
Walks:	11	vs Baylor (6/8)
Strikeouts:	14	vs Arkansas (5/17)
Sac hits:	2	(6 games)
Sac flies:	2	(5 games)
Stolen bases:	6	vs Northwestern St. (2/8)
Hit by pitch:	3	vs Ole Miss (4/12)
Caught stealing:	1	(19 games)
Runners LOB:	13	vs Auburn (5/11)
	13	vs UNC Wilmington (6/1)
Hit into DP:	4	vs Houston (2/23)
	4	vs Florida (3/16)
FIELDING		
Putouts:	33	vs UNC Wilmington (6/1)
Assists:	18	vs South Carolina (4/6)
Errors:	5	vs Alabama (5/25)
Passed balls:	1	(7 games)
DPs turned:	4	vs Tennessee (4/25)
PITCHING		
Innings pitched:	11.0	vs UNC Wilmington (6/1)
Strikeouts:	15	vs Northwestern St. (2/7)
Hits allowed:	2	vs Tulane (4/15)
Wild pitches:	3	vs Georgia (3/22)
	3	vs Alabama (3/28)

INDIVIDUAL GAME HIGHS

R	AT	ΤI	N	c

Hit batters:

BATTING		
At bats:	6	(22 games)
Runs scored:	4	(6 games)
Hits:	5	Aaron Hill vs South Carolina (4/5)
RBIs:	6	Clay Harris vs Ole Miss (4/13)
Doubles:	3	Aaron Hill vs Florida (3/14)
Triples:	1	(19 games)
Home runs:	2	(4 games)
Total bases:	11	Aaron Hill vs South Carolina (4/5)
	11	J.C. Holt vs Northeastern (5/30)
Walks:	3	J.C. Holt vs Baylor (6/8)
Strikeouts:	4	Jon Zeringue vs Long Beach St. (3/1)
4	J.C.	. Holt vs Winthrop (3/7)
	4	J.C. Holt vs Baylor (6/6)
Sac hits:	1	(25 games)
Sac flies:	1	(29 games)
Stolen bases:	3	J.C. Holt vs Northwestern St. (2/8)
Hit by pitch:	2	J.C. Holt vs Northwestern St. (2/7)
	2	Aaron Hill vs Kansas (2/16)
Caught stealing:	1	(19 games)
Runners LOB:	6	x-Dustin Weaver vs Tulane (3/11)

vs Alabama (3/30)

vs Long Beach St. (3/2)

FIELDING

Putouts:	15	x-Dustin Weaver vs Northwestern St. (2/7)
Assists:	6	(7 games)
Errors:	2	(5 games)
Passed balls:	1	(7 games)

DITCUING		
Innings pitched:	9.0	(7 games)
Strikeouts:		Jake Tompkins vs Northwestern St. (2/7)
Wild pitches:	3	Bo Pettit vs Georgia (3/22)
who pitches:		0 \ '
1	3	Nate Bumstead vs Alabama (3/30)
Hit batters:	3	Bo Pettit vs Long Beach St. (3/2)

GAMES SUMMARY

INNING-BY-INNING SUMMARY

	1	2	3	4	5	6	7	8	9	EX	Total
LSU	69	62	66	61	64	80	48	39	33	2	524
Opponents	46	31	37	36	28	46	34	35	30	7	330

WIN-LOSS SUMMARY

	W	L	T	Pct	
Total	45	22	1	.672	
Conference	20	9	1	.690	
Non-Conf	25	13	0	.658	
Home	30	8	1	.789	
Away	12	10	0	.545	
Neutral	3	4	0	.429	
Day	25	9	1	.735	
Nite	20	13	0	.606	
vs Left	22	13	0	.629	
vs Right	23	9	1	.719	
1-Run games	9	5	0	.643	
2-Run games	3	5	0	.375	
5+Run games	26	7	0	.788	
Extra inns	1	4	0	.200	
Shutouts	3	1	0	.750	

 $Longest\ winning\ streak$ 5 Longest losing streak Home attendance 3

(39 dates avg = 7478) (29 dates avg = 7017) (68 dates avg = 7281) 291676 Away attendance 203493 Total attendance 495169



Ivan Naccarata



Dustin Weaver


MULTIPLE HIT GAMES	2	3	4	5+	Tot
3 Blake Gill	25	3	-	-	28
28 Ryan Patterson	21	5	2	-	28
5 Aaron Hill	17	8	1	1	27
7 Ivan Naccarata	20	4	1	-	25
16 Jon Zeringue	16	6	2	-	24
24 Bruce Sprowl	17	6	-	-	23
21 Clay Harris	13	8	-	-	21
1 J.C. Holt	14	4	2	-	20
14 Matt Liuzza	12	2	-	-	14
40 Quinn Stewart	9	2	-	-	11
25 Will Harris	2	-	-	-	2
9 Dustin Weaver	-	1	-	-	1
TEAM	166	49	8	1	224
MULTIPLE RBI GAMES	2	3	4	5+	Tot
MULTIPLE RBI GAMES 5 Aaron Hill	7	3	2	5+ -	Tot 19
				5+ - 1	
5 Aaron Hill	7	10	2	-	19
5 Aaron Hill 21 Clay Harris	7 10	10 3	2	-	19 16
5 Aaron Hill 21 Clay Harris 7 Ivan Naccarata	7 10 8	10 3 8 4 2	2 2 - 2 1	-	19 16 16
5 Aaron Hill 21 Clay Harris 7 Ivan Naccarata 3 Blake Gill	7 10 8 9	10 3 8 4	2 2 - 2	-	19 16 16 15
5 Aaron Hill 21 Clay Harris 7 Ivan Naccarata 3 Blake Gill 28 Ryan Patterson	7 10 8 9 9	10 3 8 4 2	2 2 - 2 1	-	19 16 16 15 12
5 Aaron Hill 21 Clay Harris 7 Ivan Naccarata 3 Blake Gill 28 Ryan Patterson 16 Jon Zeringue	7 10 8 9 9	10 3 8 4 2 3	2 2 - 2 1 2	- 1 - - -	19 16 16 15 12 11
5 Aaron Hill 21 Clay Harris 7 Ivan Naccarata 3 Blake Gill 28 Ryan Patterson 16 Jon Zeringue 1 J.C. Holt	7 10 8 9 9 6 3	10 3 8 4 2 3 3 -	2 2 - 2 1 2	- 1 - - -	19 16 16 15 12 11 8
5 Aaron Hill 21 Clay Harris 7 Ivan Naccarata 3 Blake Gill 28 Ryan Patterson 16 Jon Zeringue 1 J.C. Holt 24 Bruce Sprowl	7 10 8 9 9 6 3 8	10 3 8 4 2 3	2 2 - 2 1 2 1	- 1 - - -	19 16 16 15 12 11 8
5 Aaron Hill 21 Clay Harris 7 Ivan Naccarata 3 Blake Gill 28 Ryan Patterson 16 Jon Zeringue 1 J.C. Holt 24 Bruce Sprowl 14 Matt Liuzza	7 10 8 9 9 6 3 8 6	10 3 8 4 2 3 3 -	2 2 - 2 1 2 1 -	- 1 - - -	19 16 16 15 12 11 8 8
5 Aaron Hill 21 Clay Harris 7 Ivan Naccarata 3 Blake Gill 28 Ryan Patterson 16 Jon Zeringue 1 J.C. Holt 24 Bruce Sprowl 14 Matt Liuzza 40 Quinn Stewart	7 10 8 9 9 6 3 8 6 4	10 3 8 4 2 3 3 -	2 2 - 2 1 2 1 -	- 1 - - -	19 16 16 15 12 11 8 8 6 6
5 Aaron Hill 21 Clay Harris 7 Ivan Naccarata 3 Blake Gill 28 Ryan Patterson 16 Jon Zeringue 1 J.C. Holt 24 Bruce Sprowl 14 Matt Liuzza 40 Quinn Stewart 2 Matt Horwath	7 10 8 9 6 3 8 6 4 1	10 3 8 4 2 3 3 -	2 2 - 2 1 2 1 -	- 1 - - -	19 16 16 15 12 11 8 8 6 6

HITTING STREAKS	Longest	Current	
7 Ivan Naccarata	19	-	
3 Blake Gill	13	1	
5 Aaron Hill	13	1	
14 Matt Liuzza	12	1	
24 Bruce Sprowl	10	-	
1 J.C. Holt	10	4	
28 Ryan Patterson	10	10	
16 Jon Zeringue	9	3	
21 Clay Harris	7	1	
40 Quinn Stewart	6	3	
2 Matt Horwath	4	-	

9 Dustin Weaver	4	-
25 Will Harris	3	-
50 Shawn French	2	-
47 Eric Wiethorn	2	-
32 Rhett Buteau	1	-

STARTING LINEUP BY POSITION

STARTING LINEUP BY POSITION						
(Team W-L record when starter)						
16	(11-5)					
15	(11-4)					
14	(8-6)					
10	(5-4)					
8	(5-3)					
4	(4-0)					
1	(1-0)					
54	(36-17)					
10	(6-4)					
4	(3-1)					
48	(32-15)					
14	(9-5)					
6	(4-2)					
60	(39-20)					
8	(6-2)					
53	(34-18)					
8	(5-3)					
7	(6-1)					
60	(40-19)					
8	(5-3)					
	5tarter) 16 15 14 10 8 4 1 54 10 4 48 14 6 60 8					



Greg Smith



Bruce Sprowl



Ryan Patterson




Justin Meier

RECORDS

MEDIA

2003 Statistical Summary

LEFT FIELD		
24 Bruce Sprowl	42	(30-11)
28 Ryan Patterson	25	(15-10)
40 Quinn Stewart	1	(0-1)
CENTER FIELD		
1 J.C. Holt	49	(32-16)
24 Bruce Sprowl	19	(13-6)
RIGHT FIELD		
16 Jon Zeringue	59	(39-20)
28 Ryan Patterson	9	(6-2)
DESIGNATED HITTER		
40 Quinn Stewart	36	(23-12)
28 Ryan Patterson	29	(20-9)
47 Eric Wiethorn	2	(1-1)
25 Will Harris	1	(1-0)



STARTING LINEUP BY LINEUP SPOT					
(Team W-L record when starter)					
LEADOFF 24 Bruce Sprowl 1 J.C. Holt 28 Ryan Patterson 40 Quinn Stewart	51 13 2 2	(36-14) (8-5) (1-1) (0-2)			
2ND SPOT 1 J.C. Holt 28 Ryan Patterson 40 Quinn Stewart 24 Bruce Sprowl	34 19 14 1	(22-11) (12-7) (10-4) (1-0)			
3RD SPOT 5 Aaron Hill 7 Ivan Naccarata 28 Ryan Patterson 1 J.C. Holt	58 7 2 1	(38-19) (5-2) (1-1) (1-0)			
CLEANUP 7 Ivan Naccarata 3 Blake Gill 21 Clay Harris 5 Aaron Hill 28 Ryan Patterson 47 Eric Wiethorn	21 20 12 10 4 1	(14-6) (13-7) (8-4) (7-3) (2-2) (1-0)			
5TH SPOT 3 Blake Gill 21 Clay Harris 7 Ivan Naccarata 24 Bruce Sprowl 28 Ryan Patterson 16 Jon Zeringue	39 22 3 2 1	(25-13) (16-6) (3-0) (0-2) (0-1) (1-0)			

6TH SPOT 21 Clay Harris 16 Jon Zeringue 7 Ivan Naccarata 3 Blake Gill 28 Ryan Patterson 25 Will Harris 24 Bruce Sprowl 47 Eric Wiethorn	21 18 18 4 2 2 2 1	(14-6) (9-9) (13-5) (3-1) (2-0) (2-0) (2-0) (0-1)
77H SPOT 28 Ryan Patterson 40 Quinn Stewart 7 Ivan Naccarata 16 Jon Zeringue 24 Bruce Sprowl 3 Blake Gill 25 Will Harris	27 21 6 5 4 3 2	(19-8) (13-7) (2-4) (5-0) (3-1) (2-1) (1-1)
8TH SPOT 16 Jon Zeringue 25 Will Harris 2 Matt Horwath 7 Ivan Naccarata 28 Ryan Patterson 9 Dustin Weaver 1 J.C. Holt	35 11 8 6 4 3	(24-11) (7-4) (5-3) (3-3) (3-0) (2-1) (1-0)
9TH SPOT 14 Matt Liuzza 9 Dustin Weaver 50 Shawn French 28 Ryan Patterson 24 Bruce Sprowl	54 7 4 2 1	(36-17) (4-3) (3-1) (1-1) (1-0)

Brandon Nall



Eastern Division				
	SEC		OVERALL	
	W-L	PCT.	W-L	PCT.
South Carolina ^	21-8	.633	45-22	.672
Vanderbilt	14-16	.467	27-28	.491
Florida	13-16-1	.450	37-21-1	.636
Tennessee	13-17	.433	31-24	.564
Georgia	10-20	.333	29-26	.527

.310

24-32

.429

9-20

Western Division

Kentucky

SEC		OVERALL	
W-L	PCT.	W-L	PCT.
20-9-1	.683	45-22-1	.669
18-12	.600	42-21	.663
17-12	.586	42-20-1	.675
17-13	.567	35-27	.565
14-16	.467	38-24	.613
14-16	.467	35-22	.614
	W-L 20-9-1 18-12 17-12 17-13 14-16	W-L PCT. 20-9-1 .683 18-12 .600 17-12 .586 17-13 .567 14-16 .467	W-L PCT. W-L 20-9-1 .683 45-22-1 18-12 .600 42-21 17-12 .586 42-20-1 17-13 .567 35-27 14-16 .467 38-24



487.1

513.2

602.2

559.0

521.0

544.0

493.0

486.0

Tennessee

Arkansas

LSU


Auburn

Florida

Alabama

Kentucky

Georgia



.262

.274

.264

.263

.282

.284

.300

.273

3.88

4.06

4.21

4.22

4.39

4.67

4.97

5.30

BATTING												
TEAM	G	AB	R	Н	2B	3B	HR	RBI	SB-ATT	SLG	OBP	AVG
Florida	59	2073	518	663	135	13	79	472	57-72	.512	.410	.320
LSU	68	2461	524	777	147	19	85	477	58-76	.495	.386	.316
Auburn	63	2243	399	687	139	21	50	374	50-67	.454	.374	.306
S. Carolina	67	2303	437	705	136	13	68	398	62-87	.465	.379	.306
Georgia	55	1956	361	596	109	21	38	319	54-77	.440	.366	.305
Miss. State	63	2280	416	694	131	15	49	383	56-75	.439	.369	.304
Alabama	62	2137	473	635	140	18	66	419	60-75	.472	.392	.297
Tennessee	55	1851	336	541	97	7	37	301	82-113	.412	.376	.292
Arkansas	57	1994	377	574	125	14	53	347	43-61	.444	.378	.288
Ole Miss	62	2115	328	600	120	12	41	301	48-63	.410	.358	.284
Kentucky	56	1908	283	521	93	5	38	254	37-71	.387	.342	.273
Vanderbilt	55	1872	216	483	92	5	21	197	47-76	.353	.329	.258
PITCHING												
TEAM	G	IP	CG	SH0	SV	Н	R	ER	BB	SO	OBA	ERA
Ole Miss	62	555.0	5	5	20	534	266	213	197	408	.253	3.45
Vanderbilt	55	499.0	1	3	15	475	237	192	168	432	.252	3.46
S. Carolina	67	587.0	8	4	11	575	268	233	194	478	.258	3.57
Miss. State	63	572.2	4	4	10	528	281	228	233	493	.246	3.58

^{^ -} Eastern Division Champion

^{% -} SEC Tournament Champion

INDIVIDUAL LEADERS

INDIVIDUAL LEADERS	
HITTING LEADERS	
BATTING AVERAGE PLAYER, TEAM Brian Buscher, SC Tug Hulett, AU Travis Garner, UA Ben Harrison, UF Brett Dowdy, UF Aaron Hill, LSU Brian Rose, UF Justin Harris, SC Ryan Patterson, LSU David Coffey, UG	AVG393 .373 .365 .362 .361 .358 .357 .355
HOME RUNS PLAYER, TEAM Beau Hearod, UA Ryan Fox, AR C.J. Smith, UF Ryan Patterson, LSU Brian Rose, UF Clay Harris, LSU	NO. 20 19 17 16 16
RUNS BATTED IN PLAYER, TEAM Beau Hearod, UA Aaron Hill, LSU Brian Buscher, SC Mario Garza, UF Bobby Huddleston, AU C.J. Smith, UF Clay Harris, LSU	NO. 82 67 66 66 64 63 62
HITS PLAYER, TEAM Brian Buscher, SC Justin Harris, SC Aaron Hill, LSU Matthew Maniscalco, MS Ryan Patterson, LSU Tug Hulett, AU	NO. 106 98 95 94 93 93
RUNS SCORED PLAYER, TEAM Aaron Hill, LSU Brett Dowdy, UF Beau Hearod, UA Travis Garner, UA Adam Pavkovich, UA Jonathan Tucker, UF	NO. 68 67 64 64 64 63
DOUBLES PLAYER, TEAM Aaron Hill, LSU Adam Pavkovich, UA Ting Hulett, AU Andrew Wishy, AR Landon Powell, SC (Three tied with 20)	NO. 27 27 25 25 23
TRIPLES PLAYER, TEAM Javon Moran, AU Ivan Naccarata, LSU Aaron Hill, LSU Matt Tolbert, UM Marshall Szabo, UG Joseph Hunter, MS	NO. 7 5 4 4 4
WALKS PLAYER, TEAM Aaron Hill, LSU Landon Powell, SC Kevin Melillo, SC Matthew Brinson, MS Adam Pavkovich, UA C.J. Smith, UF	NO. 47 46 41 41 40 36
STOLEN BASES PLAYER, TEAM Jordan Czarniecki, UT Ryan Klosterman, VU	NO. 32 28

SLUGGING PERCENTAGE	
PLAYER, TEAM	PCT.
Beau Hearod, UA	.719
Brian Rose, UF	.681
Ryan Fox, AR	.662
C.J. Smith, UF	.653
Mario Garza, UF	.651
Brian Buscher, SC	.644
ON-BASE PERCENTAGE	
PLAYER, TEAM	PCT.
Aaron Hill, LSU	.466
Brian Rose, UF	.460
C.J. Smith, UF	.452
Tug Hulett, AU	.447
Brett Dowdy, UF	.447
Brian Buscher, SC	.444
PITCHING LEADERS	
EARLIER RULL AVERAGE	
EARNED RUN AVERAGE	
PLAYER, TEAM	ERA
Lavala Spaigner ALI	2.42

EARNED RUN AVERAGE	
PLAYER, TEAM	ER.A
Levale Speigner, AU	2.42
Jeremy Sowers, VU	2.50
David Marchbanks, SC	2.73
Paul Maholm, MS	2.76
Justin Meier, LSU	2.83
Anthony Cupps, UM	2.92
WINS	
PLAYER, TEAM	NO
David Marchbanks, SC	15
Nate Bumstead, LSU	11
Levale Speigner, AU	10
Brent Carter, UA	10
Paul Maholm, MS	9
Bo Pettit, LSU	و
STRIKEOUTS	
PLAYER, TEAM	NO
Jeremy Sowers, VU	123
Brent Carter, UA	105
Paul Maholm, MS	103
Bo Pettit, LSU	99

(Iwo fied with 97)	
INNINGS PITCHED	
PLAYER, TEAM	NO.
David Marchbanks, SC	135.1
Brent Carter, UA	122.2
Jeremy Sowers, VU	115.0
Justin Hoyman, UF	111.1
Steven Bondurant, SC	110.2
Nate Bumstead, LSU	110.0
SAVES	

Steven Bondurant, SC

NO
16
13
12
8
6

OPPONENTS' BATTING AVERA	GE
PLAYER, TEAM	AVG.
Ben Riley, UT	.211
Sean Ruthven, UG	.217
Jeremy Sowers, VU	.223
Matt Campbell, SC	.226
Levale Speigner, AU	.229
(Two tied with .235)	

2003 ALL-SEC TEAM

(as selected by league coaches)

FIRST TEAM

1B - Clay Harris, LSU

2B - Tug Hulett, Auburn

3B - Brian Buscher, South Carolina

SS - Aaron Hill, LSU

C - Landon Powell, South Carolina

OF - Beau Hearod, Alabama

OF - Ryan Fox, Arkansas

OF - Jordan Czarniecki, Tennessee

DH - Ryan Patterson, LSU

P - Paul Maholm, Mississippi State

P - David Marchbanks, South Carolina

RP - Steven Register, Auburn

SECOND TEAM

1B - Karl Amonite, Auburn

2B - Blake Gill, LSU

3B - Steven Gendron, Mississippi State

SS - Matthew Maniscalco, Mississippi State

C - Brian Rose, Florida

OF - Javon Moran, Auburn

OF - Jon Zeringue, LSU

OF - Ben Harrison, Florida

DH - Bobby Huddleston, Auburn

P - Jeremy Sowers, Vanderbilt

P - Nate Bumstead, LSU

RP - Stephen Head, Ole Miss

Player of the Year - Aaron Hill, LSU

Pitcher of the Year - David Marchbanks,

South Carolina

Freshman of the Year - Stephen Head, Ole Miss Coach of the Year - Smoke Laval, LSU

2003 SEC All-Tournament Team

(as selected by the media)

1B - Zac Welch, Alabama

2B - Thomas Berkery, Mississippi State

3B - Steve Gendron, Mississippi State

SS - Aaron Hill, LSU

C - Bobby Huddleston, Auburn

DH - Adam Pavkovich, Alabama

OF - Beau Hearod, Alabama

OF - Javon Moran, Auburn

OF - Nick Pitts, Arkansas

P - Jaime Gant, Mississippi State

P - Arnold Hughey, Auburn

Most Valuable Player - Beau Hearod, Alabama

Ryan Klosterman, VU Javon Moran, AU

Travis Garner, UA J.C. Holt, LSU

Matthew Maniscalco, MS

26

20

19