





# **2016 LSU FOOTBALL SCHEDULE**

20 IO LJO I OO I DALL JUILDULL				
DATE	OPPONENT	TIME (CT)	SERIES RECORD	
Sept. 3	vs. Wisconsin (ABC)	2:30 p.m.	LSU leads 3-0	
Sept. 10	Jacksonville State (ESPNU)	6:30 p.m.	First Meeting	
Sept. 17	Mississippi State * (GG)(ESPN/2)	6 p.m.	LSU leads 72-34-3	
Sept. 24	at Auburn *	TBA	LSU leads 28-21-1	
Oct. 1	Missouri * (HC)	TBA	Missouri leads 1-0	
Oct. 8	at Florida *	TBA	Florida leads 31-28-3	
Oct. 15	Southern Miss (Alumni Band)	TBA	Tied 1-1	
Oct. 22	Ole Miss *	TBA	LSU leads 59-41-4	
Nov. 5	Alabama * (LSU Salutes)	TBA	Alabama leads 50-25-5	
Nov. 12	at Arkansas *	TBA	LSU leads 37-22-2	
Nov. 19	South Alabama (Senior Tribute)	TBA	First Meeting	
Nov. 24	at Texas A&M * (ESPN)	6:30 p.m.	LSU leads 31-20-3	
Dec. 3	SEC Championship Game (CBS)	3 p.m.	LSU 4-1 record in Title Game	

<sup>\* -</sup> Denotes SEC Games | All dates & times are Central and Subject to Change

# **2015 LSU FOOTBALL RESULTS**

<b>OVERALL</b>	. RECORD: 9-3 •	SEC RECORD: 5-3
----------------	-----------------	-----------------

DATE	OPPONENT	RESULT	ATTENDANCE
Sept. 12	at Mississippi State * (ESPN)	W, 21-19	62,531
Sept. 19	Auburn * (CBS) (GG)	W, 45-21	102,321
Sept. 26	at Syracuse (ESPN)	W, 34-24	43,101
Oct. 3	Eastern Michigan (ESPNU)	W, 44-22	102,321
Oct. 10	South Carolina * (ESPN)	W, 45-24	42,058
Oct. 17	Florida * (ESPN)	W, 35-28	102,321
Oct. 24	Western Kentucky (HC) (ESPNU)	W, 48-20	101,561
Nov. 7	at Alabama * (CBS)	L, 16-30	101,821
Nov. 14	Arkansas * (ESPN) (LSU Salutes)	L, 14-31	101,699
Nov. 21	at Ole Miss * (CBS)	L, 17-38	60,705
Nov. 28	Texas A&M * (SECN)	W, 19-7	101,803

# **TEXAS BOWL • HOUSTON, TEXAS**

Dec. 29 vs. Texas Tech (ESPN) W, 56-27 71,307

<sup>\* -</sup> Denotes SEC Game | GG - Gold Game | HC - Homecoming



# INTRO Contents

3	Quick Facts
4	Roster/Pronunciation Guide
6	2016 Season Preview
11	Series Record vs. 2016 Opponent

### **TIGERS**

Player Profiles

### **CUVCHES**

CUMCIILO	
42	Head Coach Les Miles
52	Dave Aranda
53	Cam Cameron
54	Dameyune Craig
55	Steve Ensminger
56	Jeff Grimes
57	Jabbar Juluke
58	Ed Orgeron
59	Bradley Dale Peveto
60	Corey Raymond
61	Support Staff

### **REVIEW**

64	2015 Season Review
66	2015 Final Stats
74	Mississippi State Game Recap
75	Auburn Game Recap
76	Syracuse Game Recap
77	Eastern Michigan Game Recap
78	South Carolina Game Recap
79	Florida Game Recap
80	Western Kentucky Game Recap
81	Alabama Game Recap
82	Arkansas Game Recap
83	Ole Miss Game Recap
84	Texas A&M Game Recap
85	Texas Bowl Game vs. Texas Tech Recap

## HISTORY

IIIJIUNI		
86	Record Book	
116	LSU vs. All Opponents	
117	Year-by-Year Results	
133	Noteworthy Games	
136	Media Guide Cover Archive	

137	Homocoming Comos
138	Homecoming Games
	SEC Openers/Milestone Games
139	LSU on Television
140	National Award Winners
148	SEC Award Winners
150	All-Americans
158	Academic Success
160	All-SEC
164	Tigers in the NFL
170	1958 National Champions
171	2003 National Champions
172	2007 National Champions
173	SEC Championships
177	Bowl Games
180	Bowl Records
182	Great Moments
184	LSU Football Traditions
190	All-Time Head Coaching Records
191	All-Time Assistant Coaches
192	Lettermen
200	Tiger Stadium
LSU	

<b>LOU</b>	
210	University
212	Board of Supervisors
213	President Dr. F. King Alexander
214	Vice Chancellor/Director of Athletics
	Joe Alleva
216	Athletic Administration
220	Academic Staff
222	Championship Legacy
224	Mike The Tiger
226	LSU Greats
228	Prominent Alumni

232 Tiger Athletic Foundation 233 Sports Properties 234 LSU Communications/Media Guidelines

Hall of Fame

236 LSU Sports Radio Network 237 LSU Sports Television Network SEC Network 238 239 LSUsports.net

240 LSU Social Media

230

### **IINIVERSITY**

OMIVERSITI
Location: Baton Rouge, La.
Founded: 1860
Enrollment: 31,527
Nickname: Tigers or Fighting Tigers
Colors: Purple & Gold
Print specs: Purple-PMS 268, Gold-PMS 123
Mascot: Mike VI (Live Bengal Tiger)
Stadium: Tiger Stadium
Capacity: 102,321
Year opened: 1924
Surface: Natural grass
Conference: Southeastern (Western Division)
Band: Golden Band from Tigerland

# DUONE DIDECTORY (ADEA CODE 201)

PHUNE DIRECTURY (AREA CUDE 225)
Athletics Department:
578-8001 • 578-2430 (FAX)
Sports Information Office:
578-8226 • 578-1861 (FAX)
LSU Football Office:
578-1151 • 578-3594 (FAX)

### LSUSPORTS.NET/MEDIA **CREDENTIALS**

Credentials for LSU home games are issued to working media only. Because of severe space limitations and demand, the deadline for all season credential requests is Aug. 12. Individual game credentials must be requested two (2) weeks prior to the date of the game.

### **GAME NOTES**

Media and fans can access the current media guide, updated statistics and game notes all in one location at www.LSUsports.net/media. Each category is updated daily throughout the season.

### IMAGES/LOGOS

Members of the media can obtain photos on all LSU coaches and athletes as well as official LSU logos on the Internet at http://media.lsusports. net. The site features head shots and action shots of all LSU's football players. The site will be updated weekly throughout football season. To gain access to the database, please contact Michael Bonnette in the LSU Sports Information Department for a login and password.

### **MEDIA GUIDES**

# **HOW TO PURCHASE AN LSU MEDIA GUIDE:**

- Preorder with your season ticket order form
- Online at www.LSUsports.net/mediaguides
- Purchase from the LSU SportShop



The official LSUsports Mobile apps are available in the Apple iTunes Store and on Google Play. Follow the Tigers on your smart phone, or upgrade to the LSUsports Mobile + app to listen live and watch video highlights.





# **CREDITS**

EDITOR: Michael Bonnette

DESIGN: Jason Feirman, P.J Odom. Amanda Qubty, Clint Self

ASST. EDITORS: Jake Terry, Jennifer Rodrigues,

Bill Franques, Kent Lowe, Todd Politz, Brandon Berrio, Alissa Cavaretta, Fraser McAlpine

### **PHOTOGRAPHY**

Steve Franz, Chris Parent, Kyle Zedaker, Madeline Vezain, RaeLynn Rousel, Cory Smith, Maggie Bowles, Brad Messina, Alex Restrepo, Chris Graythen, The Advocate, Jennifer Abelson, Dan Hardesty, Jim Hudelson, LSU Gumbo, Neil Johnson, Rob Musemeche, NFL, NBA, WNBA, Nelson Chenault, Ron Berard, C.C. Lockwood, Erby Aucoin Jr., Getty Images, & special thanks to Jim Zeitz & Eddy Perez from LSU University Relations

### **PRINTING**

Interstate Printing & Graphics, Mobile, Ala.

### © COPYRIGHT LOUISIANA STATE UNIVERSITY®

The 2016 LSU Football Media Guide was written by the LSU Sports Information Office and designed by the LSU Publications Office. All text and photo content is property of Louisiana State University and LSU Athletics and can not be reproduced without permission from the LSU Sports Information Office. The Coaches' Trophy and the image of the Crystal Football are trademarks of the American Football Coaches Association (AFCA). The AFCA is the copyright owner of the Coaches' Trophy. © 1986 AFCA ®. For licensing information, please go to www.championlicensing.com.

In recent years, some information that was once printed exclusively in LSU Athletics media guides has been moved to the department's official website, LSUsports, net. Visit the football homepage to find such information. Additionally, aliases (such as LSUsports, net/football) have been placed throughout the 2016 LSU football media guide to redirect website users to the expanded content that's available and constantly updated on LSUsports.net.

# Quick Facts INTRO

# **LSU FOOTBALL COACHING STAFF**

NAME	POSITION	ALMA MATER YEAR	AT LSU
Les Miles	Head Coach	Michigan, '76	12th
Cam Cameron	Offensive Coordinator/QBs	Indiana, '83	4th
Dave Aranda	Defensive Coordinator	California Lutheran, '99	1st
Corey Raymond	Defensive Backs	LSU, '92	5th
Steve Ensminger	Tight Ends	LSU, '82	7th
Ed Orgeron	Defensive Line	Northwestern State, '84	2nd
Dameyune Craig	Wide Receivers	Auburn, '02	1st
Jeff Grimes	Offensive Line	UTEP, '91	3rd
Bradley Dale Peveto	Special Teams/Linebackers	SMU, '87	7th
Jabbar Juluke	Running Backs	Southern, '99	1st
Tommy Moffitt	Asst. AD/Strength & Conditioning	Tennessee Tech, '86	16th
Charles Baglio	Director of Football External Relations	SE Louisiana, '67	15th
Sam Nader	Asst. AD/Football Operations	Auburn, '67	41st
Sharon Lewis	Asst. AD/Recruiting & Alumni Oper.	LSU, '91	15th
Austin Thomas	Asst. AD/Player Personnel	Lipscomb, '08	4th
Dean Dingman	Asst. Director of Football Oper.	Michigan, '92	6th

## **FOOTBALL FACTS**

Head Coach:	Les Miles
Career Record:	140-53 (15 seasons)
Record at LSU:	112-32 (11 seasons)
2015 Record:	9-3
2015 SEC Record:	5-3
2015 National Ranking:	16th

## **UNIVERSITY ADMINISTRATION**

President	Dr. F. King Alexander	St. Lawrence, '87
Faculty Representative	Dr. Bill Demastes	Georgia, '79

## ATHLETICS DEPARTMENT

/// // EE / / / EE / / / / / / / / / /		
Vice Chancellor and Athletics Director	Joe Alleva	Lehigh, '75
Deputy Director of Athletics	Eddie Nunez	Florida, '98
Deputy Director of Athletics	Verge Ausberry	LSU, '90
Sr. Associate AD/Business Operations	Mark Ewing	LSU, '78
Sr. Associate AD/Senior Woman Administrator	Miriam Segar	LSU, '94
Sr. Associate AD/Compliance & Planning	Bo Bahnsen	LSU, '82
Sr. Associate AD/Athletic Facility Management	Ronnie Haliburton	LSU, '90
Associate AD/Communications	Michael Bonnette	LSU, '93
Associate AD/Ticket Manager	Brian Broussard	LSU, '93
Associate AD/Facilities & Project Development	Emmett David	LSU, '82
Assistant AD/Compliance	Blair Napolitano	LSU, '05
Assistant AD/Fiscal Operations	Neal Lamonica	LSU, '98
Assistant AD/Game/Event Management	David Taylor	UTEP, '99
Assistant AD/Marketing	Mathew Shanklin	UNC-Wilmington, '88
Assistant AD/Television Operations	Kevin Wagner	LSU, '80
Assistant AD/Human Resources	Wendy Nall	Southeastern '00

## **COMMUNICATIONS**

Sr. Assoc. Communications Director	Kent Lowe	LSU-Shreveport, '79
Sr. Assoc. Communications Director	Bill Franques	LSU, '85
Sr. Assoc. Communications Director	Jennifer Rodrigues	ULL, '95
Associate Communications Director	Will Stafford	LSU, '06
Associate Communications Director	Clyde Verdin	Nicholls State, '08
Graduate Assistant	Brandon Berrio	LSU, '15
Administrative Specialist	Pam LeBlanc	

# **CREATIVE SERVICES**

Executive Director	Jason Feirman	LSU, '00
Creative Services Manager	PJ Odom	Mississippi State, '05
Creative Services Coordinator	Clint Self	LSU, '15
Creative Services Coordinator	Amanda Qubty	Georgia, '12
Creative Services Designer	Stephanie Lyles	LSU, '10
Staff Photographer	Steve Franz	LSU, '93
Staff Photographer	Chris Parent	LSU, '15

## **SPORTS PRODUCTIONS**

Director of Media Productions	David Landry	LSU, '90
Production Coordinator	Lee Scioneaux	LSU, '90
Production Specialist	Andrew Franzella	LSU, '14

# **RADIO**

Director of Broadcasting Chris Blair Lander, '97

## INTERACTIVE

Director of Multimedia Todd Politz LSU, '99

# SOCIAL MEDIA DIRECTORY F @



IWIIIEK	
Les Miles	@LSUcoachMiles
Cam Cameron	@LSUcoachCam
Dave Aranda	@CoachDaveAranda
Dameyune Craig	@CoachDCraig
Steve Ensminger	@SteveEnsminger
Jeff Grimes	@CoachGrimey
Jabbar Juluke	@CoachJuluke
Ed Orgeron	@Coach_EdOrgeron
Corey Raymond	@LSUcoachRaymond
Bradley Dale Peveto	@CoachPeveto
Sharon Lewis	@LSUBossLady
Austin Thomas	@AustinThomas_55
Emily Dixon	@emilyvdixon
Dean Dingman	@DeanDingman78
Tommy Moffitt	@TommyMoffitt
LSU Football Equipment	@LSUFBEquipment
LSU Football Video	@LSUFBVideo
LSU Tigers	@LSUsports
Michael Bonnette	@LSUBonnette
Chris Blair	@LSUTigersVoice
LSU Sports Radio	@LSUradio
Tiger Stadium	@LSUTigerStadium
Mike VI	@MikeTigerVI
LSU Ticket Office	@LSUtix

@LSUsportsprod

@LSUAthTraining

@HealthyTigerLSU

@LSUCreative

@LSUpix

@LSUEM

### **FACEBOOK**

Facebook.com/lsufootball Facebook.com/lsucoachmiles

LSU Sports Productions LSU Creative Services

LSU Photography
LSU Athletic Training

LSU Sports Nutrition

LSU Event Management

### INSTAGRAM

@lsufootball @lsucoachmiles @austinthomas55 @emilyvdixon



LSUsports.net/football



LesMiles.net



Facebook.com/LSUfootball



Twitter.com/LSUfootball



Instagram.com/LSUfootball



LSUshop.net



# **NUMERICAL ROSTER**

	NAME Deaths leaders	POS.	HT.	WT.	CL./EXP.	HOMETOWN (HS/PREVIOUS SCHOOL)
1	Donte Jackson Kevin Toliver II	DB CB	5-11 6-2	167 196	So1L So1L	Metairie, La. (Riverdale HS)  Jacksonville, Fla. (Trinity Christian HS)
2	Trey LaForge	QB	6-3	194	FrRS	New Orleans, La. (Jesuit HS)
3	Tyron Johnson	WR	6-1	189	So1L	New Orleans, La. (Warren Easton HS)
4	Nick Brossette	RB	6-0	218	So1L	Baton Rouge, La. (University HS)
5	Derrius Guice	RB	5-11	222	So1L	Baton Rouge, La. (Catholic HS)
<u>6</u> 7	Brandon Harris Leonard Fournette	QB RB	6-3 6-1	206	Jr2L Jr2L	Bossier City, La. (Parkway HS) New Orleans, La. (St. Augustine HS)
8	Saivion Smith	CB	6-3	191	FrHS	St. Petersburg, Fla. (IMG Academy)
8	Caleb Lewis	QB	6-4	211	FrRS	Lakeland, Fla. (Victory Christian Academy)
9	Rickey Jefferson	FS	6-0	206	Sr3L	St. Rose, La. (Destrehan HS)
10	Stephen Sullivan	WR	6-6	228	FrHS	Donaldsonville, La. (Donaldsonville HS)
11 11	Dee Anderson Spencer Landry	WR QB	6-5 6-0	204 195	FrHS SoRS	DeSoto, Texas (DeSoto HS) Berwick, La. (Patterson HS)
12	Justin McMillan	QB	6-2	193	FrRS	Cedar Hill, Texas (Cedar Hill HS)
12	Micah Dickens	CB	5-9	186	JrSQ	Dry Prong, La. (Grant HS)
13	Dwayne Thomas	SS	6-0	186	Sr3L	New Orleans, La. (O.P. Walker HS)
14	Lindsey Scott Jr.	QB	5-11	205	FrHS	Zachary, La. (Zachary HS)
14	Christian Conde	DB	5-9	188	FrRS	Shreveport, La. (Northwood HS)
15 15	Malachi Dupre Tony Westly	WR DB	6-3 6-0	190 170	Jr2L JrJC	River Ridge, La. (John Curtis HS) St. Gabriel, La. (East Iberville HS/Pearl River CC)
16	Danny Etling	QB	6-3	226	JrSQ	Terre Haute, Ind. (South Vigo HS/Purdue University)
17	Xavier Lewis	FS	6-0	193	FrRS	LaPlace, La. (East St. John HS)
17	Tiger Scheyd	WR	6-0	179	SoSQ	Miramar Beach, Fla. (Fort Walton Beach HS)
18	Tre'Davious White	CB	5-11	191	Sr3L	Shreveport, La. (Green Oaks HS)
19	Derrick Dillon	WR	5-11	178	FrRS	Franklinton, La. (Pine HS)
19 21	Narendra Itwaru Ed Paris	DB CB	5-9 6-1	159 210	FrRS Jr2L	Poughkeepsie, N.Y. (Archbishop Stepinac HS)  New Orleans, La. (Timberview (Texas) HS)
22	Kristian Fulton	DB	6-0	178	FrHS	Metairie, La. (Archbishop Rummel HS)
23	Corey Thompson	OLB	6-2	221	Sr3L	Missouri City, Texas (Lawrence Elkins HS)
24	Devin White	ILB	6-1	255	FrHS	Springhill, La. (North Webster HS)
25	Drake Davis	WR	6-3	212	FrHS	Baton Rouge, La. (IMG Academy)
25	T.J. Lemoine	DB	5-10	180	FrRS	Monroe, La. (Neville HS)
26 27	John Battle Lanard Fournette	S RB	6-1 5-10	194 187	Jr1L FrRS	Hallandale, Fla. (Hallandale HS) New Orleans, La. (St. Augustine HS)
27	Brandon Surtain	DB	5-8	181	SrSQ	Baton Rouge, La. (McKinley)
28	Darrel Williams	RB	6-0	232	Jr2L	Marrero, La. (John Ehret HS)
29	Andraez Williams	DB	6-2	165	FrHS	Shreveport, La. (Calvary Baptist Academy)
29	Louis Landrum	WR	5-10	198	FrHS	New Orleans, La. (Lusher Charter School)
30	Eric Monroe	DB	6-0	185	FrHS	Houston, Texas (North Shore HS
30	Michael Ostrom Cameron Lewis	WR DB	6-0 6-1	180 190	FrRS FrHS	Baton Rouge, La. (St. Michael HS)  Monroe, La. (Wossman HS)
31	Justin Jones	WR	5-8	175	FrHS	Dallas, Texas (St. Mark's School of Texas)
32	Leyton Lavigne	DB	5-10	177	SoSQ	Ponchatoula, La. (St. Paul's HS)
	Jamal Adams	SS	6-1	211	Jr2L	Lewisville, Texas (Hebron HS)
33	Trey Gallman	FB	6-1	256	SoSQ	Prairieville, La. (Dutchtown HS)
	Connor Culp	PK	5-10	195	FrHS	Phoenix, Ariz. (Dester Vista HS)
34 35	Reshaud Henry Devin Voorhies	RB LB	5-8 6-1	191 216	JrSQ Jr2L	Ponchatoula, La. (Ponchatoula HS) Woodville, Miss. (Wilkinson County HS)
35	Jack Gonsoulin	PK	5-9	165	FrRS	Baton Rouge, La. (Catholic HS)
36	Cameron Gamble	PK	5-10	197	Jr2L	Flower Mound, Texas (Flower Mound HS)
38	Josh Growden	Р	6-2	197	FrRS	Sydney, Australia (Clare HS)
39	Russell Gage	WR	6-0	182	JrSQ	Baton Rouge, La. (Redemptorist HS)
40	Duke Riley	ILB	6-0	227	Sr3L	Buras, La. (John Curtis HS)
41 41	David Ducre	FB	6-0	238	SoSQ	Slidell, La. (Lakeshore HS)
41	Abraham Wallace Colby Delahoussaye	DB PK	6-0 5-9	196 182	SoSQ Sr2L	Baton Rouge, La. (Dunham School)  New Iberia, La. (New Iberia HS)
43	Rahssan Thornton	LB	6-2	211	FrHS	KilleenTexas (Shoemaker HS)
44	John David Moore	FB	6-4	235	Jr2L	Ruston, La. (Ruston HS)
45	Michael Divinity Jr.	LB	6-3	224	FrHS	Marrero, La. (John Ehret HS)
45	Josh Tharp	TE	6-4	246	JrSQ	Erin, Tenn. (Houston County HS)
46	Tashawn Bower	OLB	6-5	240	Sr3L	Somerville, N.J. (Immaculata HS)
46 47	Zach Von Rosenberg Bry'Kiethon Mouton	TE FB	6-5 6-1	228 255	FrHS So1L	Lake Charles, La. (Zachary HS) Lafayette, La. (Acadiana HS)
48	Donnie Alexander	ILB	6-1	215	Jr2L	New Orleans, La. (Karr HS)
48	Ronnie Lamarque	TE	6-1	223	FrRS	New Orleans, La. (Newman HS)
49	Arden Key	OLB	6-6	231	So1L	Atlanta, Ga. (Hapeville Charter School)
50	Blake Ferguson	SNP	6-3	221	FrRS	Buford, Ga. (Buford HS)
51	Jonathan Rucker	LB	6-0	236	Jr1L	Ponchatoula, La. (Ponchatoula HS)

# **ALPHABETICAL ROSTER**

NO.	NAME	POS.
58	Jibrail Abdul-Aziz	OL
33	Jamal Adams	SS
48	Donnie Alexander	ILB
95	Edwin Alexander	DT
74 11	Willie Allen Dee Anderson	OL WR
93	Andre Anthony	DE
59	John Ballis	SNP
26	John Battle	S
52	Kendell Beckwith	ILB
76	Josh Boutte	OG
46	Tashawn Bower	OLB
4	Nick Brossette	RB
70 78	George Brown Jr. Garrett Brumfield	OT OG
58	Hunter Burns	LB
71	Donavaughn Campbell	OL.
82	D.J. Chark	WR
61	Alex Cheramie	OL
64	William Clapp	OG
98	Deondre Clark	DE
55 14	Roshon Cody	0L
34	Christian Conde Connor Culp	DB PK
79	Lloyd Cushenberry	OL.
25	Drake Davis	WR
42	Colby Delahoussaye	PK
12	Micah Dickens	СВ
19	Derrick Dillon	WR
45	Michael Divinity Jr.	LB
72	Andy Dodd	С
41	David Ducre Malachi Dupre	FB
15 83	Travin Dural	WR WR
16	Danny Etling	QB
50	Blake Ferguson	SNP
86	Jazz Ferguson	WR
27	Lanard Fournette	RB
7	Leonard Fournette	RB
22	Kristian Fulton	DB
39 33	Russell Gage Trey Gallman	WR FB
36	Cameron Gamble	PK
99	Greg Gilmore	NG
57	Davon Godchaux	NG
35	Jack Gonsoulin	PK
38	Josh Growden	Р
5	Derrius Guice	RB
59	Jordan Harper	DE
6 34	Brandon Harris Reshaud Henry	QB RB
97	Frank Herron	DE
19	Narendra Itwaru	DB
1	Donte Jackson	DB
9	Rickey Jefferson	FS
81	Colin Jeter	TE
3	Tyron Johnson	WR
31	Justin Jones	WR
49 91	Arden Key	OLB DE
2	Christian LaCouture Trey LaForge	QB
48	Ronnie Lamarque	TE
29	Louis Landrum	WR
11	Spencer Landry	QB
32	Leyton Lavigne	DB
90	Rashard Lawrence	DT
25	T.J. Lemoine	DB
8 31	Caleb Lewis Cameron Lewis	QB DB
JΙ	Cultici Oli LCWIS	טט

# **NUMERICAL ROSTER**

NO.	NAME	POS.	HT.	WT.	CL./EXP.	HOMETOWN (HS/PREVIOUS SCHOOL)
52	Kendell Beckwith	ILB	6-2	252	Sr3L	Clinton, La. (East Feliciana HS)
54	Rory Luke	OL	6-4	284	FrRS	New Orleans, La. (Brother Martin HS)
55	Roshon Cody	OL	5-10	249	SoSQ	Baton Rouge, La. (Tara HS)
55	Cole Miller	LB	6-2	220	JrSQ	Shreveport, La. (Captain Shreve HS/Nicholls State)
56	M.J. Patterson	ILB	6-3	223	JrSQ	Winnfield, La. (Winnfield HS)
57	Davon Godchaux	NG	6-4	293	Jr2L	Plaquemine, La. (Plaquemine HS)
58	Jibrail Abdul-Aziz	OL	6-1	281	JrSQ	Baton Rouge, La. (Broadmoor HS)
58	Hunter Burns	LB	6-0	222	JrSQ	Wilmer, Ala. (Mary Montgomery HS)
59	John Ballis	SNP	6-1	215	JrSQ	Houston, Texas (Episcopal HS/Kentucky)
59	Jordan Harper	DE	6-3	231	SrSQ	New Orleans, La. (Rummel HS)
60	Marcus Roberts	DL	5-11	282	SrSQ	Baton Rouge, La. (McKinley HS)
61	Alex Cheramie	OL	6-0	280	JrSQ	Cypress, Texas (Cypress Ranch HS)
62	Justin Mikush	OL	6-4	348	SoSQ	Tomball, Texas (Klein Oak HS)
63	K.J. Malone	OT	6-4	298	Jr2L	Ruston, La. (Cedar Creek HS)
64		OG	6-5	303	So1L	New Orleans, La. (Brother Martin HS)
65	Jakori Savage	OL	6-5	289	FrHS	Bay Minette, Ala. (Baldwin County HS)
66	Toby Weathersby	OT	6-5	292	So1L	Houston, Texas (Westfield HS)
68	Chidi Okeke	OT	6-6	311	FrRS	Anambra, Nigeria (Faith Baptist Christian (Ga.))
69	Turner Simmers	OG	6-4	274	SoSQ	Prairieville, La. (St. Amant HS)
70	George Brown Jr.	OT	6-7	283	FrRS	Cincinnati, Ohio (Winton Woods HS)
71	Donavaughn Campbell	OL	6-5	349	FrHS	Ponchatoula, La. (Ponchatoula HS)
72	Andy Dodd	С	6-4	319	Jr1L	Lindale, Ga. (Pepperell HS)
73	Adrian Magee	0G	6-4	324	FrRS	Franklinton, La. (Franklinton HS)
74	Willie Allen	0L	6-6	303	FrHS	River Ridge, La. (John Curtis Christian HS)
75	Maea Teuhema	OT	6-5	327	So1L	Keller, Texas (Keller HS)
76	Josh Boutte	0G	6-5	342	Sr2L	New Iberia, La. (Westgate HS)
77	Ethan Pocic	С	6-7	309	Sr3L	Lemont, Ill. (Lemont Township HS)
78	Garrett Brumfield	OG	6-3	294	So1L	Baton Rouge, La. (University HS)
79	Lloyd Cushenberry III	OL_	6-4	310	FrHS	Geismar, La. (Dutchtown HS)
80	Jamal Pettigrew	TE	6-6	218	FrHS	New Orleans, La. (St. Augustine HS)
81	Colin Jeter	TE	6-7	244	Sr2L	Longview, Texas (Longview HS/Kilgore College)
82 83	D.J. Chark Travin Dural	WR	6-3 6-2	186	Jr1L	Alexandria, La. (Alexandria Senior HS)
84	Foster Moreau	WR TE	6-5	203	Sr3L So1L	Breaux Bridge, La. (Breaux Bridge HS)
85	Caleb Roddy	DE	6-5	259	FrHS	New Orleans, La. (Jesuit HS)  Denham Springs, La. (Denham Springs HS)
86	Jazz Ferguson	WR	6-5	215	So1L	St. Francisville, La. (West Feliciana HS)
87	Sci Martin	DE	6-4	217	FrHS	New Orleans, La. (McDonogh 35 HS)
88	Jacory Washington	TE	6-6	228	SoSQ	Westlake, La. (Westlake HS)
89	DeSean Smith	TE	6-5	243	Sr3L	Lake Charles, La. (Barbe HS)
90	Rashard Lawrence	DT	6-3	310	FrHS	Monroe, La. (Neville HS)
91	Christian LaCouture	DE	6-5	307	Sr3L	Lincoln, Neb. (Lincoln Southwest HS)
92	Lewis Neal	DE	6-2	264	Sr3L	Wilson, N.C. (James B. Hunt HS)
93	Andre Anthony	DE	6-4	219	FrHS	New Orleans, La. (Edna Karr HS)
94	Isaiah Washington	OLB	6-4	241	So1L	New Orleans, La. (Edna Karr HS)
95	Edwin Alexander	DT	6-2	333	FrHS	Hammond, La. (St. Thomas Aguinas HS)
96	Glen Logan	DT	6-4	284	FrHS	Destrehan, La. (Destrehan HS)
97	Frank Herron	DE	6-4	289	Jr1L	Memphis, Tenn. (Memphis Central HS)
98	Deondre Clark	DE	6-4	253	Jr1L	Oklahoma City, Okla. (Douglass HS)
99	Greg Gilmore	NG	6-4	313	Jr1L	Hope Mills, N.C. (South View HS)
, ,	5.59 51011516	110	U T	010	J1. 1L	Hope Hitto, 14.0. (Journ view 115)

# **ALPHABETICAL ROSTER**

NO.	NAME	POS.
17	Xavier Lewis	FS
96	Glen Logan	DT
54	Rory Luke	0L
73	Adrian Magee	OG
63	K.J. Malone	OT
87	Sci Martin	DE
12	Justin McMillan	QB
62	Justin Mikush	OL
55	Cole Miller	LB
30	Eric Monroe	DB
44	John David Moore	FB
84	Foster Moreau	TE
47	Bry' Kiethon Mouton	FB
92	Lewis Neal	DE
68	Chidi Okeke	OT
30	Michael Ostrom	WR
21	Ed Paris	СВ
56	M.J. Patterson	ILB
80	Jamal Pettigrew	TE
77	Ethan Pocic	С
40	Duke Riley	ILB
60	Marcus Roberts	DL
85	Caleb Roddy	DE
51	Jonathan Rucker	LB
65	Jakori Savage	OL
17	Tiger Scheyd	WR
14	Lindsey Scott Jr.	QB
69	Turner Simmers	OG
8	Saivion Smith	CB
89	DeSean Smith	TE
10	Stephen Sullivan	WR
27	Brandon Surtain	DB
75	Maea Teuhema	OT
45	Josh Tharp	TE
13	Dwayne Thomas	SS
23	Corey Thompson	OLB
43	Rahssan Thornton	LB
2	Kevin Toliver II	CB
46		TE
	Zach Von Rosenberg	
35	Devin Voorhies	LB
41	Abraham Wallace	DB
94	Isaiah Washington	OLB
88	Jacory Washington	TE
66	Toby Weathersby	OT
15	Tony Westly	DB
24	Devin White	ILB
18	Tre'Davious White	СВ
29	Andraez Williams	DB
28	Darrel Williams	RB

# **PRONUNCIATION GUIDE**

# **PLAYERS**

PLA	AYERS	
58	Jibrail Abdul-Aziz	juh-Brail Ahb-duel-Ah-zeez
4	Nick Brossette	bro-Sett
76	Josh Boutte	Boo-tay
46	Tashawn Bower	tuh-Shawn
42	Colby Delahoussaye	Dell-uh-hoose-ay
41	David Ducre	Doo-cree
15	Malachi Dupre	Mal-uh-kye Doo-pree
83	Travin Dural	Tray-vin
27	Lanard Fournette	luh-Nard
57	Davon Godchaux	duh-Vahn God-chaw
38	Josh Growden	Grow (rhymes with "cow")- den
5	Derrius Guice	Dare-ee-us Gice (hard "G")
97	Frank Herron	Hair-un
3	Tyron Johnson	Ty-run
91	Christian LaCouture	Lock-uh-chur
62	Justin Mikush	Mike-ish
84	Foster Moreau	More-oh

47	Bry'Kiethon Mouton	Bry-keeth-un Moo-tawn
77	Ethan Pocic	Poe-sick
17	Tiger Scheyd	Shied (rhymes with "tied")
8	Saivion Smith	Say-vee-ahn
10	Stephen Sullivan	stuh-Fahn
75	Maea Teuhema	My-uh Tuh-hem-uh
68	Chidi Okeke	Chid-ee O-kee-kee
35	Devin Voorhies	Vor-eeze
18	Tre'Davious White	truh-Day-vee-us
29	Andraez Williams	Ahn-dray-ez

# COACHES

Dave Aranda	uh-Ran-duh
Dameyune Craig	Damian
Jabbar Juluke	juh-Bar juh-Luke
Ed Orgeron	0-zhure-on
Bradley Dale Peveto	Pea-vuh-toe



#52 Kendell Beckwith



# THE LSU OFFENSE

The Tigers return nine starters on offense in 2016, including Heisman Trophy favorite and LSU's single-season rushing leader Leonard Fournette along with guarterback Brandon Harris.

A year ago, LSU led the SEC with 256.8 rushing yards per game as the Tigers were 9-0 in games in which they reached the 200-yard mark on the ground. As a unit, LSU's offense averaged 32.8 points a contest and racked up 437.2 total yards per game.

Last year, Fournette took the nation by storm, rushing for 200 or more yards in three of LSU's first four games on his way to setting the school mark with 1,953 yards and 22 rushing touchdowns. Fournette became the first SEC running back to lead the nation in rushing since 1949 as he averaged a whopping 162.8 yards per game.

Fournette isn't the only playmaker on offense for the Tigers as Harris returns after leading the Tigers to a 9-3 mark in his first season as a starter. He also gets the luxury of having his top two receiving targets return - senior Travin Dural and junior Malachi Dupre - both of which are considered among the best at their position in college football.

The Tigers also return three starters on the offensive line, including senior center Ethan Pocic, who will likely be a first round NFL Draft pick next April.

Offensive coordinator and quarterbacks coach Cam Cameron is back for his fourth season with the Tigers after overcoming a health scare last summer when he was diagnosed with prostate cancer. Cameron, who is now cancer free, didn't miss any game action and, after spending time in August undergoing surgery and treatment, returned to the team on a full-time basis in time for the season-opener in September.

Offensive line coach and running game coordinator Jeff Grimes is back for his third season with the Tigers hoping to build on what he's established in his first two years at LSU. In his first two years at LSU, Grimes has produced a pair of second team All-America tackles, while also sending three players to the NFL.

The Tigers added two new coaches to the offensive staff during the offseason, bringing in Jabbar Juluke to coach the running backs and Dameyune Craig to oversee the wide receivers.

## QUARTERBACK

The quarterback position will be manned for the second straight year by junior **Brandon** Harris (6-3, 225, Jr.-2L), who started all 12 games for the Tigers a year ago. Harris improved with each game in 2016 and played the best game of his career in LSU's 56-27 win over Texas Tech in the Texas Bowl. With Cameron calling plays from the sidelines for the first time as an LSU coach, Harris responded by directing the Tiger offense to a bowl-record 638 total yards against the Red Raiders. Harris threw for 261 yards and a TD and ran for another as the Tigers scored 35 points in the second half on their way to the victory.

Harris had six games with 200 passing yards, including career-highs of 324 yards, 26 completions and 51 attempts against Ole Miss. For the season, Harris connected on 149-of-277 passes for 2,165 yards, 13 TDs and just six interceptions. He's thrown for 2,617 yards and 19 TDs in his two years with the Tigers.

Harris will be joined at the quarterback position by Purdue transfer Danny Etling (6-3, 226, Jr.-SQ), who is eligible this year after sitting out the 2015 season due to NCAA transfer rules. Etling showed promise during the spring and brings a great deal of experience to the quarterback position for the Tigers. In two years at Purdue, Etling, a junior, started 12 games and threw for 2,490 yards and 16 touchdowns.

Redshirt freshman Justin McMillan (6-2, 193, Fr.-RS) and rookie Lindsey Scott Jr. (5-11, 205, Fr.-HS) round out the scholarship quarterbacks for the Tigers in 2016.

### **RUNNING BACK**

Leonard Fournette (6-1, 230, Jr.-2L) returns for his junior season after breaking numerous LSU rushing records as a sophomore in 2015. Fournette, a powerful runner with breakaway speed, has climbed to No. 4 on LSU's career rushing chart with 2,987 yards in just two years with the Tigers. Fournette is the first

LSU player to open a career with back-to-back 1,000-yard seasons, and he's the only player in SEC history to rush for 200 yards in three straight games.

A team leader and role model, Fournette has served as a mentor to backup running back Derrius Guice (5-11, 222, So.-1L), who enjoyed an outstanding rookie season with the Tigers last year. Guice finished second on the team with 436 rushing yards and averaged a staggering 8.5 yards per carry on 51 attempts.

Junior Darrel Williams (6-0, 232, Jr.-2L) has rushed for 598 yards and seven touchdowns in his two years with the Tigers and he's proven to be versatile enough to play either tailback or fullback. Nick Brossette (6-0, 218, So.-1L) will be back at full strength after suffering a season-ending knee injury against Ole Miss. Brossette, who played a key role on LSU's special teams as a true freshman, rushed for 65 yards on 12 carries in a limited role in the backfield in 2015.

Lanard Fournette (5-10, 187, Fr.-RS), the younger brother of Leonard, will compete for playing time and carries after redshirting last season.

## **FULLBACK**

The fullback position will continue to play a prominent role in the LSU offense, and the Tigers will look to returning starter J.D. Moore (6-4, 235, Jr.-2L) along with part-time starter Bry'Kiethon Mouton (6-1, 255, So.-1L) to lead the group. Moore missed the second half of the season with an injured knee, but his blocking during the first six games of the year helped spring Fournette on some of his best runs. Moore will be back at full strength for training camp, and he gives the Tigers a hard-nosed fullback that relishes in a punishing block. He also has soft hands and can be an asset in the passing game if called upon.

In Moore's absence, Mouton filled in admirably as a true freshman, starting the five games down the stretch at fullback, showing signs of becoming a dominant blocker and

pass catcher out of the backfield David Ducre (6-0, 238, So.-SQ) will add depth to the position for the Tigers.

## WIDE RECEIVER

For the second straight year, wide receiver may be the deepest and most talented skill position on the field for LSU in 2016 as the Tigers return four players who have made tremendous contributions to the offense.

Leading the way at the position are a pair of returning starters in senior Travin Dural (6-2, 203, Sr.-3L) and junior Malachi Dupre (6-3, 190, Jr.-2L). Dural, a two-year starter, has 72 receptions for 1,436 yards and 12 TDs for his LSU career, while Dupre has caught 57 passes for 1,016 yards and 11 TDs during his first two seasons with the Tigers. Dural possesses a long stride and has the ability to blow past defensive backs, while Dupre is sure-handed with the knack for making a difficult catch look easy.

Dupre has caught at least one pass in 13 straight games, and for his career, he's had a catch in 20 of his 24 appearances. Dural has big play potential as five of his 12 career TDs have covered at least 40 yards, which includes scores of 94 and 80 yards during the first two weeks of the 2014 season.

**D.J. Chark** (6-3, 186, Jr.-1L) who scored on a 79-yard reverse against Texas Tech in the bowl game and Tyron Johnson (6-1, 189, So.-1L) both bring playmakers with good ball skills to the receiver position. As a true freshman in 2015, Johnson played in nine games with nine catches for 150 yards and a pair of TDs, while Chark appeared to have his breakthrough game against Texas Tech in the Texas Bowl.

Jazz Ferguson (6-5, 215, So.-1L) is coming off an impressive spring and appears to be in position for snaps at one of the receiver positions in 2016, while a host of talented newcomers led by early-enrollees Stephen Sullivan (6-6, 228, Fr.-HS) and Dee Anderson (6-5, 204, Fr.-HS) give the Tigers some of the biggest players at the position in school



LSU Offense

history. Other players expected to contribute at the position this year include: **Drake Davis** (6-3, 212, Fr.-HS), **Derrick Dillon** (5-11, 178, Fr.-RS) and **Russell Gage** (6-0, 182, Jr.-SQ).

# **TIGHT END**

A critical part to the LSU offense is the play of the tight end, and that's one spot on the field where the Tigers return a mixture of talent. Senior **Colin Jeter** (6-7, 244, Sr.-2L) is the returning starter and top pass catcher among the group, hauling in 12 receptions for 132 yards and a TD in the win over Auburn.

He's joined at tight end by **DeSean Smith** (6-5, 243, Sr.-3L), a hybrid with good size, but also has good speed and creates mismatch problems for linebackers. Smith, who has battled nagging injuries throughout since joining the Tigers, has nine receptions for 162 yards during his 35-game career.

Foster Moreau (6-5, 261, So.-1L) established himself as a tremendous asset in the running game, proving to be a fierce blocker for an LSU offense that led the SEC in rushing. Jacory Washington (6-6, 228, So.-SQ) is much like that of Smith in that he's got great athletic ability and can create mismatch issues for opposing defenses in the passing game. Newcomer

**Jamal Pettigrew** (6-6, 218, Fr.-HS) will add to the tight end talent pool for the Tigers in 2016.

### **OFFENSIVE LINE**

LSU returns three starters on the offensive line, including center Ethan Pocic (6-7, 309, Sr.-3L), giving the Tigers one of the best units in the SEC heading into 2016. As a group, LSU has five players on the offensive line with at least one career start to their credit and the group has accounted for 50 career starts among them. Pocic, a mauler who can line up at any position on the line, leads the way with 25 career starts (17 at C, 8 at RG). He's in line for All-America honors in 2016 after turning down the opportunity to go to the NFL following last season. Pocic is joined on the offensive line by returning starters William Clapp (6-5, 303, So.-1L) and Maea Teuhema (6-5, 327, So.-1L). Clapp is a punishing blocker who plays with high energy and passion. He started all 12 games in 2015 (11 at RG, 1 at LG). Teuhema moves from left guard to left tackle in 2016 where he will use his size, quick feet and athletic ability to take the spot that has been left vacated each of the past two years by players now on NFL rosters.

**Josh Boutte** (6-5, 342, Sr.-2L) and **Toby** 

Weathersby (6-5, 292, So.-1L) have each started one game for the Tigers, but more importantly is that they saw meaningful action on the offensive line a year ago. Weathersby is a likely candidate to take over for the departed Vadal Alexander at right tackle, while Boutte will have his chance to serve as the opening day starter at right guard.

The Tigers have been able to build depth without much drop off in performance over the past couple of years, and LSU will look to **Chidi Okeke** (6-6, 311, Fr.-RS), **Garrett Brumfield** (6-3, 294, So.-1L), **Adrian Magee** (6-4, 324, Fr.-RS), **Andy Dodd** (6-4, 319, Jr.-1L), **K.J. Malone** (6-4, 298, Jr.-2L), and **George Brown Jr**. (6-7, 283, Fr.-RS) to be ready when called upon. Dodd, at center, and Malone, at both guard and tackle, have already proven to be more than capable backups during their career.

One of the most talented group of offensive line signees will also get a chance to see playing time in 2016 as the Tigers bring four newcomers to campus this fall – **Jakori Savage** (6-5, 289, Fr.-HS), **Donavaughn Campbell** (6-5, 349, Fr.-HS), **Willie Allen** (6-6, 303, Fr.-HS) and **Lloyd Cushenberry** (6-4, 310, Fr.-HS).

# THE LSU DEFENSE

The foundation for the success of the LSU football program built under Les Miles has been a sound and solid defense. Even though LSU returns the bulk of its offensive production, along with Heisman Trophy candidate Leonard Fournette, the Tiger defense will still be critical to the team's overall success in 2016.

Under Miles, the Tiger defense has produced 20 touchdowns, while also playing a significant role in LSU's 24 fourth-quarter comebacks over the last 10 years. Since 2005, LSU has finished in the top 3 in the SEC in total defense and scoring defense eight times, in rushing defense seven times, and in passing defense four times. Under Miles, LSU has finished outside of the top 4 in the SEC in scoring defense just two times.

Miles brought in highly-touted defensive coordinator Dave Aranda during the offseason to oversee the Tiger defense. Aranda, who will also coach the inside linebackers, joins a veteran staff that includes one of the best respected defensive line coaches in college football in Ed Orgeron along with outside linebackers coach Bradley Dale Peveto and secondary coach Corey Raymond.

Aranda, who used the spring to transition the Tigers to primarily a 3-4 defensive scheme, and his staff return eight starters from a defensive unit that allowed 24.2 points and 347.2 yards per game (122.9 rushing, 224.2 passing).

The strength of LSU's defense is right up the middle as the Tigers return Davon Godchaux, who will now play noseguard, along with middle linebacker Kendell Beckwith and safety Jamal Adams.

Tre'Davious White, a dynamic playmaker, is back for his fourth year as a starter at cornerback, after turning down the possibility of being a first round NFL Draft pick a year ago.

### **DEFENSIVE LINE**

Davon Godchaux (6-4, 293, Jr.-2L) will plug the middle of LSU's new 3-4 scheme as the two-year starter will play the noseguard spot for the Tigers in 2016. Godchaux has 10.5 tackles for loss and 6.0 sacks during his 25-game LSU career. He will be backed up by Greg Gilmore (6-4, 313, Jr.-1L), who has shown steady improvement and will be counted on to be part of the defensive line rotation in 2016.

LSU returns Lewis Neal (6-2, 264, Sr.-3L) at one defensive end spot and then shifts Christian LaCouture (6-5, 307, Sr.-3L), a twoyear starter at tackle, to the other end position. Neal had a breakout season a year ago under coach **Ed Orgeron**, leading the Tigers and ranking among the league leaders with 8.0 sacks. Neal is bigger, stronger and faster going into 2016 and is poised for his best year as a Tiger.

LaCouture, who can also play noseguard, shifted to defensive end during the spring and made an immediate impact. LaCouture has been one of the most productive defensive linemen for the Tigers over the past two years, and he goes into his senior season with 86 tackles, 8.0 tackles for loss and 4.5 sacks.

Frank Herron (6-4, 289, Jr.-11) and Deondre Clark (6-4, 253, Jr.-1L) will both add quality depth to the defensive front. Herron is listed as a defensive end but is also more than capable of playing noseguard.

The Tigers will count on a host of newcomers for snaps on the defensive line in 2016 as LSU signed a highly-touted class led by 5-star signee Rashard Lawrence (6-3, 310, Fr.-HS). Other newcomers who could see action for the Tigers this year include: Glen Logan (6-4, 284, Fr.-HS), Edwin Alexander (6-2, 333, Fr.-HS), Andre Anthony (6-4, 225, Fr.-HS), **Sci Martin** (6-4, 225, Fr.-HS), and **Caleb** Roddy (6-5, 259, Fr.-HS).

### **OUTSIDE LINEBACKER**

Two players expected to thrive in LSU's new defensive scheme is that of Arden Key (6-6, 231, So.-1L) and Isaiah Washington (6-4, 241, So.-1L). Key earned Freshman All-America honors last year after breaking into the starting lineup and playing a significant role for the Tigers. As a rookie, Key started nine games and harassed opposing quarterbacks

every game. He finished the year with 41 tackles, 6.5 tackles for loss and 5.0 sacks in what was one of the most productive seasons for a true freshman in school history.

Washington, another hybrid defensive end who can play either standing up or with his hand on the ground, played in six games last year after suffering an injury in fall camp that slowed his development. Washington is coming off a great spring and will be in the rotation at outside linebacker along with Tashawn Bower (6-5, 240, Sr.-3L) and Corey Thompson (6-2, 221, Sr.-3L). Bower is another converted defensive end that has the speed and ability to play his new position, while Thompson was moved down from his safety spot. Bower has played in 28 games in his career and accumulated 37 tackles, 6.5 tackles for loss and 1.5 sacks, while Thompson has 32 games and 66 career tackles to his credit.

True freshman Michael Divinity Jr. (6-3, 224, Fr.-HS) joined the Tigers last spring, made significant progress during the 15 practices and has put himself in position to see action in 2016. Newcomer Rahssan Thornton (6-2, 211. Fr.-HS) will add depth to the position as well.

## **INSIDE LINEBACKER**

Kendell Beckwith (6-2, 252, Sr.-3L) and Duke Riley (6-0, 227, Sr.-3L) will give the Tigers two very active and productive players at inside linebacker. Beckwith, now in his third year as a starter, turned down the NFL last year to return for his senior season. A former high school quarterback, Beckwith has shown the ability of being a playmaker during his career as he's scored on an interception, had a game-changing sack against Ole Miss in 2014, and successfully converted a fake punt with a 5-yard run against Wisconsin, also in 2014.

Beckwith is first among all active LSU players with 172 tackles to go along with 18.5 tackles for loss and 6.5 sacks. He's a natural leader on the field and will be key to LSU's defensive success under Aranda.

Riley has played in 38 games as a Tiger, but gets his first assignment as an every down starter this year. Riley, who has been a special teams standout in each of his first three years at LSU, has tremendous speed and toughness and plays with an emotion that is contagious.

Devin Voorhies (6-1, 216, Jr.-2L), Donnie

Alexander (6-1, 215, Jr.-2L) and Devin White (6-1, 255, Fr.-HS) will be counted on for snaps this year Voohries and Alexander have been regular contributors on special teams the past two years, while White turned heads with blazing speed to the ball during the spring.

Adding depth to the position will be M.J. Patterson (6-3, 223, Jr.-SQ) and Jonathan Rucker (6-0, 236, Jr.-1L).

### **CORNERBACK**

Tre'Davious White (5-11, 191, Sr.-3L), one of the LSU veterans no matter the position, has developed into one of the top cornerbacks in the nation going into his senior season. White has started 35 games, and he's intercepted four passes to go along with 132 tackles and 20 pass breakups.

He will be joined by returning starter Kevin Toliver II (6-2, 196, So.-1L) at the other corner position. Toliver broke into the starting lineup early last year as a true freshman and never lost his spot, finishing with 35 tackles and five pass breakups in 12 games.

The Tigers have a deep and talented pool of cornerbacks as speedster Donte Jackson (5-11, 167, So.-1L), one of the fastest players in college football, along with Ed Paris (6-1, 210, Jr.-2L) and true freshman Saivion Smith (6-3, 191 Fr-HS) can all be inserted into the lineup without much hesitation.

Jackson played in 12 games with one start last year, while Paris has seen action in 25 games during his career, mainly in a special teams role. Smith, considered one of the top cornerbacks in high school a year ago, joined the Tigers in January and was impressive in spring drills and will likely see action in 2016.

Another true freshman Kristian Fulton (6-0, 178, Fr.-HS) joins the Tigers after a heralded high school career and will push for playing time this fall.

### **SAFETY**

LSU's safeties are a versatile and athletic group that will once again be asked to play aggressive while also being dependable in coverage. LSU's secondary features one of the top safeties in college football in junior Jamal Adams (6-1, 211, Jr.-2L). Adams is a hardhitting defensive back who makes plays all over the field. In 25 career games (13 starts),



# 2016 Season Preview - Special Teams

he has registered 133 tackles, 10.0 tackles for loss, four interceptions and 11 pass breakups. He's a preseason All-American and a likely candidate for many national awards.

Adams will be joined at safety by Rickey Jefferson (6-0, 206, Sr.-3L), who started seven games a year ago. Jefferson is also a playmaker with the ability for coming up

with a big play. He had a redzone interception last year against Texas Tech and had an interception against Florida late in the game in 2014 that set up LSU's game-winning field goal.

Dwayne Thomas (6-0, 186, Sr.-3L) and John Battle (6-1, 194, Jr.-1L) both have continued to develop and will lend depth to the safety

position. Xavier Lewis (6-0, 193, Fr.-RS) will also be counted on for snaps this year.

Freshmen Andraez Williams (6-2, 165, Fr.-HS), Eric Monroe (6-0, 185, Fr.-HS), and Cameron Lewis (6-1, 190, Fr.-HS) will also be contributors in the secondary for the Tigers.

# THE LSU SPECIAL TEAMS

Another signature of a Les Miles team is that of quality special teams play. Under Miles, LSU has accounted for 24 touchdowns on special teams which includes 13 punt returns for TDs, four kickoff returns for TDs, two blocked field goals for TDs and two fake field goals for TDs, and one TD each on a blocked punt, fumbled punt, and missed field goal.

LSU is 21-2 when scoring a special teams touchdown since 2005, and the Tigers have scored at least one TD on special teams in each of Miles' 11

Bradley Dale Peveto has served as LSU's special teams coordinator for five years over two different stints with the Tigers and is considered to be one of the top special teams coordinators in college football.

### **PLACEKICKER**

Colby Delahoussaye (5-9, 182, Sr.-2L) will likely assume kicking duties for both field goals and point-after touchdowns this year after serving as a backup a year ago. Delahoussaye, who served as LSU's starting placekicker in both 2013 and 2014, has connected on 24-of-29 field goals during his career, which includes a 50-yard gamewinner as time expired against Florida in 2014. Delahoussaye possesses a strong and accurate leg and gives the Tigers a kicker with a history of making big field goals. Of his 24 field goals, seven have come in the fourth quarter of games.

Delahoussaye will be backed up by Cameron Gamble (5-10, 197, Jr.-2L), who also serves as LSU's primary kickoff specialist for the second straight year. Gamble has yet to attempt a field goal at the collegiate level, but he has one of the strongest legs in college

football, consistently booming kickoffs through the endzone. True freshman Connor Culp (5-10, 195, Fr.-HS) joins the Tigers this year and will likely be in a position to contribute either on kickoffs or placekicks this year.

The Tigers will break in a new punter in 2016 as **Josh Growden** (6-2, 197, Fr.-RS) will take over for the departed Jamie Keehn Growden, who has yet to punt in college, becomes LSU's third straight Australian punter joining Keehn and Brad Wing, who is currently in the NFL.

## RETURN SPECIALIST

LSU returns both of its return specialists in 2016 as Tre'Davious White is expected to return punts, while Derrius Guice will handle kickoff returns. White has consistently ranked among the SEC leaders in punt returns each of the last two years, and he's returned two punts for touchdowns during his career. White has returned 45 punts for 502 yards, good enough for an 11.2 average during his career.

Guice took over the role as LSU's kickoff return specialist last season and responded by averaging 23.6 yards on 20 returns. Guice has proven to be hard to tackle and has a knack for bouncing off would-be tacklers, much like he did on his season-long return of 75 yards against Texas A&M to open the second half.

# **SNAPPER**

Blake Ferguson (6-3, 221, Fr.-RS) takes over as LSU's snapper on both punts and placekicks in 2016. Blake replaces his older brother Reid Ferguson, who served as a fouryear starter at the position for the Tigers from 2012-15.



Tre'Davious White



# 2016 Season Preview - Team Breakdown

# **TEAM BREAKDOWN**

BASIC DEFENSE: 3-4 BASIC OFFENSE: Multiple

								-	
		u	w	•	Ν	M	ы		
		•	W	, ,				<b>N</b> -	,

LETTERMEN RETURNING:	49	LETTERMEN LOST:	17	STARTERS RETURNING:	18	STARTERS LOST:	6
OFFENSE:	24	OFFENSE:	8	OFFENSE:	9	OFFENSE:	2
DEFENSE:	22	DEFENSE:	7	DEFENSE:	8	DEFENSE:	3
SPECIALTY:	3	SPECIALTY:	2	SPECIALTY:	0	SPECIALTY:	2

**STARTERS** 

<b>RETURNING</b>	OFFENCIVE	CTARTERS	(0)
REIURNINU	OLLENDIAE	SIAKIEKS	171

6	Brandon Harris	QB	6-3	206	Jr2L	Bossier City, La. (Parkway HS)
7	Leonard Fournette	RB	6-1	230	Jr2L	New Orleans, La. (St. Augustine HS)
15	Malachi Dupre	WR	6-3	190	Jr2L	River Ridge, La. (John Curtis HS)
44	John David Moore	FB	6-4	235	Jr2L	Ruston, La. (Ruston HS)
64	William Clapp	OG	6-5	303	So1L	New Orleans, La. (Brother Martin HS)
75	Maea Teuhema	OT	6-5	327	So1L	Keller, Texas (Keller HS)
77	Ethan Pocic	С	6-7	309	Sr3L	Lemont, Ill. (Lemont Township HS)
81	Colin Jeter	TE	6-7	244	Sr2L	Longview, Texas (Longview HS/Kilgore College)
83	Travin Dural	WR	6-2	203	Sr3L	Breaux Bridge, La. (Breaux Bridge HS)

# **RETURNING DEFENSIVE STARTERS (8)**

2	Kevin Toliver II	CB	6-2	196	So1L	Jacksonville, Fla. (Trinity Christian HS)
18	Tre'Davious White	CB	5-11	191	Sr3L	Shreveport, La. (Green Oaks HS)
33	Jamal Adams	SS	6-1	211	Jr2L	Lewisville, Texas (Hebron HS)
49	Arden Key	OLB	6-6	231	So1L	Atlanta, Ga. (Hapeville Charter School)
52	Kendell Beckwith	ILB	6-2	252	Sr3L	Clinton, La. (East Feliciana HS)
91	Christian LaCouture	DE	6-5	307	Sr3L	Lincoln, Neb. (Lincoln Southwest HS)
92	Lewis Neal	DE	6-2	264	Sr3L	Wilson, N.C. (James B. Hunt HS)
57	Davon Godchaux	NG	6-4	293	Jr2L	Plaquemine, La. (Plaquemine HS)

# **STARTERS LOST (6)**

Vadal Alexander		6-6	320 295	Sr4L	NFL (7th round draft pick)
Dillon Gordon		6-4	-,0	Sr4L	NFL (Free Agent)
Jerald Hawkins	01	6-6	309	Jr3L	NFL (4th round draft pick)
Jalen Mills	S	6-0	194	Sr4L	NFL (7th round draft pick)
Jamie Keehn	Р	6-5	225	Sr4L	Graduated
Deion Jones	LB	6-2	225	Sr4L	NFL (2nd round draft pick)

# **RETURNING STATISTICAL LEADERS**

RUSHING	ATT.	YDS.	AVG.	TDS
Leonard Fournette	300	1953	6.5	22
Derrius Guice	51	436	8.5	3
Darrel Williams	60	296	4.9	4
Brandon Harris	67	226	3.4	4

RECEIVING	REC	YARDS	ΔVG	AVG /GAME	TDS	
Brandon Harris	277	149	6	13	2,165	53.8
PASSING	AII.	COMP.	IN I.	פטו	YAKUS	PCI.

RECEIVING	REC.	YARDS	AVG.	AVG./GAME	TDS
Malachi Dupre	43	698	16.2	58.2	6
Travin Dural	28	533	19.0	48.5	3
Leonard Fournette	19	253	13.3	21.1	1

TACKLES	TOTAL	SOL0	ASST.	INT.	SACKS	TFL
Kendell Beckwith	84	50	34	0	3.5-28	10.0-40
Jamal Adams	67	47	20	4-30	0	5.0-7
Lewis Neal	48	23	25	0	8.0-50	9.5-52
Tre'Davious White	44	30	14	0	0	1.5-7
Arden Key	41	20	21	0	5.0-33	6.5-36

# Series Record vs. 2016 Opponents

# **WISCONSIN**

LSU leads 3-0



YEAR RESULTS	AP RANK (LSU/OPP.)	DATE (SITE)
1971 LSU, 38-28	#18/NR	Sept. 25 at Madison, Wisc.
1972 LSU, 27-7	#9/NR	Sept. 30 at Baton Rouge
2014 LSU, 28-24	#13/#14	Aug. 30 at Houston, Texas

At Baton Rouge: LSU leads 1-0 At Madison: LSU leads 1-0 At Other Sites: 1-0 Les Miles vs. Wisconsin: 1-0

# **JACKSONVILLE STATE**

First Meeting



# **MISSISSIPPI STATE**

LSU leads 72-34-3



YEAR RESULTS	AP RANK (LSU/OPP.)	DATE (SITE)
1896 LSU, 52-0	NR/NR	Nov. 20 at Baton Rouge
1902 LSU, 6-0	NR/NR	Nov. 27 at Starkville
1903 MSU, 11-0	NR/NR	Nov. 7 at Starkville
1905 LSU, 15-0	NR/NR	Dec. 1 at Baton Rouge
1906 Tie, 0-0	NR/NR	Oct. 27 at Columbus
1907 LSU, 23-11	NR/NR	Nov. 9 at Baton Rouge
1908 LSU, 50-0	NR/NR	Nov. 7 at Baton Rouge
1909 LSU, 15-0	NR/NR	Oct. 16 at Baton Rouge
1910 MSU, 3-0	NR/NR	Oct. 21 at Columbus
1911 MSU, 6-0	NR/NR	Nov. 12 at Gulfport
1912 MSU, 7-0	NR/NR	Nov. 2 at Baton Rouge
1913 Tie. 0-0	NR/NR	Nov. 15 at Starkville
1915 LSU, 10-0	NR/NR	Oct. 29 at Baton Rouge
1916 LSU, 13-3	NR/NR	Nov. 12 at Starkville
1917 MSU, 9-0	NR/NR	Nov. 29 at Baton Rouge
1919 MSU, 6-0	NR/NR	Nov. 1 at Starkville
1920 MSU, 12-7	NR/NR	Oct. 23 at Baton Rouge
1921 LSU, 17-14	NR/NR	Dec. 3 at Starkville
1922 MSU, 7-0	NR/NR	Nov. 18 at Baton Rouge
1923 MSU, 14-7	NR/NR	Dec. 1 at Starkville
1926 MSU, 7-6	NR/NR	Oct. 23 at Jackson
1927 LSU, 9-7	NR/NR	Oct. 22 at Jackson
1928 LSU, 31-0	NR/NR	Oct. 20 at Jackson
1929 LSU, 31-6	NR/NR	Oct. 19 at Jackson
1930 MSU, 8-6	NR/NR	Oct. 18 at Jackson
1931 LSU, 31-0	NR/NR	Oct. 17 at Baton Rouge
1932 LSU, 24-0	NR/NR	Oct. 15 at Monroe
1933 LSU, 21-6	NR/NR	Nov. 25 at Monroe
1934 LSU, 25-3	NR/NR	Nov. 3 at Baton Rouge
1935 LSU, 28-13	NR/NR	Nov. 9 at Baton Rouge
1936 LSU, 12-0	#7/NR	Nov. 7 at Baton Rouge
1937 LSU, 41-0	#18/NR	Nov. 6 at Baton Rouge
1938 LSU, 32-7	NR/NR	Nov. 5 at Baton Rouge
1939 MSU, 15-12	NR/NR	Nov. 11 at Baton Rouge
1940 MSU, 22-7	NR/#19	Nov. 9 at Baton Rouge
1941 Tie, 0-0	NR/NR	Oct. 11 at Baton Rouge
1942 LSU, 16-6	NR/NR	Oct. 10 at Baton Rouge
1944 MSU, 13-6	NR/NR	Oct. 21 at Baton Rouge
1945 MSU, 27-20	#14/NR	Nov. 10 at Baton Rouge
1946 LSU, 13-6	NR/NR	Oct. 5 at Baton Rouge
1947 LSU, 21-6	NR/NR	Nov. 15 at Baton Rouge
1948 MSU, 7-0	NR/NR	Nov. 13 at Baton Rouge
1949 LSU, 34-7	#16/NR	Nov. 12 at Baton Rouge
1950 MSU, 13-7	NR/NR	Nov. 18 at Baton Rouge
1951 LSU, 3-0	NR/NR	Nov. 17 at Baton Rouge
1952 MSU, 33-14	NR/NR	Nov. 15 at Baton Rouge
1953 MSU, 26-13	NR/NR	Nov. 14 at Baton Rouge
1954 MSU, 25-0	NR/NR	Nov. 13 at Baton Rouge
1955 LSU, 34-7	NR/#18	Nov. 12 at Baton Rouge
1956 MSU, 32-13	NR/NR	Nov. 17 at Baton Rouge
1957 MSU, 14-6	NR/#12	Nov. 16 at Baton Rouge
1958 LSU, 7-6	#1/NR	Nov. 15 at Jackson
1959 LSU, 27-0	#3/NR	Nov. 14 at Baton Rouge
1960 LSU, 7-3	NR/NR	Nov. 12 at Baton Rouge
1961 LSU, 14-6	#4/NR	Nov. 18 at Baton Rouge
1701 L3U, 14-0	π4/ΝΠ	ivov. To at battil Rouge

1962 LSU, 28-0	#10/NR	Nov. 17 at Jackson
1963 MSU, 7-6	NR/NR	Nov. 16 at Jackson
1964 LSU, 14-10	#9/NR	Nov. 14 at Baton Rouge
1965 LSU, 37-20	NR/NR	Nov. 13 at Baton Rouge
1966 LSU, 17-7	NR/NR	Nov. 12 at Baton Rouge
1967 LSU, 55-0	NR/NR	Nov. 18 at Baton Rouge
1968 LSU, 20-16	NR/NR	Nov. 16 at Baton Rouge
1969 LSU, 61-6	#12/NR	Nov. 15 at Baton Rouge
1970 LSU, 38-7	#9/NR	Nov. 14 at Baton Rouge
1971 LSU, 28-3	#20/NR	Nov. 13 at Jackson
1972 LSU, 28-14	#8/NR	Nov. 18 at Baton Rouge
1973 LSU, 26-7	#7/NR	Nov. 17 at Baton Rouge
1974 MSU, 7-6	NR/NR	Nov. 16 at Jackson
*1975 MSU, 16-6	NR/NR	Nov. 15 at Baton Rouge
*1976 MSU, 21-13	NR/NR	Nov. 13 at Jackson
1977 LSU, 27-24	NR/NR	Nov. 12 at Baton Rouge
1978 MSU, 16-14	#17/NR	Nov. 18 at Jackson
1979 LSU, 21-3	NR/NR	Nov. 17 at Baton Rouge
1980 MSU, 55-31	NR/#19	Nov. 15 at Jackson
1981 MSU, 17-9	NR/NR	Nov. 14 at Baton Rouge
1982 MSU, 27-24	#6/NR	Nov. 13 at Starkville
1983 MSU, 45-26	NR/NR	Nov. 12 at Baton Rouge
1984 MSU, 16-14	#9/NR	Nov. 17 at Starkville
1985 LSU, 17-15	#19/NR	Nov. 16 at Baton Rouge
1986 LSU, 47-0	#12/NR	Nov. 15 at Jackson
1987 LSU, 34-14	#10/NR	Nov. 14 at Baton Rouge
1988 LSU, 20-3	#12/NR	Nov. 12 at Starkville
1989 LSU, 44-20	NR/NR	Nov. 18 at Baton Rouge
1990 MSU, 34-22	NR/NR	Nov. 17 at Jackson
1991 MSU, 28-19	NR/NR	Nov. 16 at Baton Rouge
1992 LSU, 24-3	NR/#18	Sept. 12 at Baton Rouge
1993 LSU, 18-16	NR/NR	Sept. 11 at Starkville
1994 LSU, 44-24	NR/NR	Sept. 10 at Baton Rouge
1995 LSU, 34-16	NR/NR	Sept. 9 at Starkville
1996 LSU, 28-20	#13/NR	Oct. 26 at Baton Rouge
1997 LSU, 24-9	#10/NR	Sept. 13 at Starkville
1998 LSU, 41-6	NR/#24	Oct. 24 at Baton Rouge
1999 MSU, 17-16	NR/#12	Oct. 23 at Starkville
2000 LSU, 45-38(OT)	NR/#13	Oct. 21 at Baton Rouge
2001 LSU, 42-0	NR/NR	Oct. 20 at Starkville
2002 LSU 31-13	#22/NR	Sept. 28 at Baton Rouge
2003 LSU, 41-6	#7/NR	Sept. 27 at Starkville
2004 LSU, 51-0	#13/NR	Sept. 25 at Baton Rouge
2005 LSU, 37-7	#4/NR	Oct. 1 at Starkville
2006 LSU, 48-17	#9/NR	Sept. 30 at Baton Rouge
2007 LSU, 45-0	#2/NR	Aug. 30 at Starkville
2008 LSU, 34-24	#5/NR	Sept. 27 at Baton Rouge
2009 LSU 30-26	#7/NR	Sept. 26 at Starkville
2010 LSU, 29-7	#15/NR	Sept. 18 at Baton Rouge
2011 LSU, 19-6	#3/RV	Sept. 15 at Starkville
2012 LSU, 37-17	#9/#22	Nov. 10 at Baton Rouge
2013 LSU, 59-26	#10/NR	Oct. 5 at Starkville
2014 MSU, 32-29	#8/NR	Sept. 20 at Baton Rouge
2015 LSU, 21-19	#14/#25	Sept. 12 at Starkville
*- Forfeited to LSU by		oopt. 12 at olarkviite
. Sileited to 200 by		

At Baton Rouge: LSU leads, 47-19-1 At Starkville: LSU leads, 15-6-1 At Jackson: LSU leads, 8-7 At Other Sites: Series tied, 2-2-1 Les Miles vs. MSU: 10-1

## **AUBURN** LSU leads 28-21-1



YEAR RESULTS	AP RANK (LSU/OPP.)	DATE (SITE)
1901 AU, 28-0	NR/NR	Nov. 20 at Baton Rouge
1902 LSU, 5-0	NR/NR	Oct. 27 at Baton Rouge
1903 AU, 12-0	NR/NR	Nov. 11 at Auburn
1908 LSU, 10-2	NR/NR	Oct. 31 at Auburn
1912 AU, 7-0	NR/NR	Nov. 9 at Mobile
1913 AU, 7-0	NR/NR	Nov. 1 at Mobile
1924 AU, 3-0	NR/NR	Oct. 25 at Birmingham
1926 LSU, 10-0	NR/NR	Oct. 16 at Montgomery
1927 LSU, 9-0	NR/NR	Oct. 15 at Montgomery
1934 LSU, 20-6	NR/NR	Oct. 13 at Baton Rouge
1935 LSU, 6-0	NR/NR	Nov. 2 at Baton Rouge

	LSU, 19-6	#7/NR	Nov. 14 at Birmingham
	LSU, 9-7	#12/#14	Nov. 13 at Baton Rouge
	AU, 28-6	NR/NR	Nov. 12 at Birmingham
	AU, 21-7	NR/NR	Nov. 18 at Baton Rouge
1940	LSU, 21-13	NR/NR	Nov. 16 at Birmingham
1941	Tie, 7-7	NR/NR	Nov. 15 at Baton Rouge
1942	AU, 25-7	NR/NR	Nov. 14 at Birmingham
1969	LSU, 21-20	#9/#14	Oct. 25 at Baton Rouge
1970	LSU, 17-9	#14/#6	Oct. 24 at Auburn
1972	LSU, 35-7	#8/#9	Oct. 14 at Baton Rouge
1973	LSU, 20-6	#10/NR	Oct. 13 at Auburn
1980	LSU, 21-17	NR/NR	Oct. 11 at Baton Rouge
1981	AU, 19-7	NR/NR	Oct. 10 at Auburn
1988	LSU, 7-6	NR/#4	Oct. 8 at Baton Rouge
1989	AU, 10-6	NR/#12	Oct. 14 at Auburn
1992	AU, 30-28	NR/NR	Sept. 19 at Auburn
1993	AU, 34-10	NR/NR	Sept. 18 at Baton Rouge
1994	AU, 30-26	NR/#11	Sept. 17 at Auburn
1995	LSU, 12-6	NR/#5	Sept.16 at Baton Rouge
1996	LSU, 19-15	#21/#13	Sept. 21 at Auburn
1997	AU, 31-28	#10/#12	Sept. 20 at Baton Rouge
1998	LSU, 31-19	#7/NR	Sept. 19 at Auburn
1999	AU, 41-7	NR/NR	Sept. 18 at Baton Rouge
2000	AU, 34-17	NR/#24	Sept. 16 at Auburn
2001	LSU, 27-14	#22/#25	Dec. 1 at Baton Rouge
2002	AU, 31-7	#10/NR	Oct. 26 at Auburn
2003	LSU, 31-7	#9/#17	Oct. 25 at Baton Rouge
2004	AU, 10-9	#5/#14	Sept. 18 at Auburn
2005	LSU, 20-17 (OT)	#7/#16	Oct. 22 at Baton Rouge
2006	AU, 7-3	#6/#3	Sept. 16 at Auburn
2007	LSU, 30-24	#5/#18	Oct. 20 at Baton Rouge
2008	LSU, 26-21	#6/#10	Sept. 20 at Auburn
2009	LSU, 31-10	#9/NR	Oct. 24 at Baton Rouge
2010	AU, 24-17	#6/#5	Oct. 23 at Auburn
2011	LSU, 45-10	#1/#19	Oct. 22 at Baton Rouge
2012	LSU, 12-10	#2/NR	Sept. 22 at Auburn
2013	LSU, 35-21	#6/NR	Sept. 21 at Baton Rouge
2014	AU, 41-7	#15/#5	Oct. 4 at Auburn
2015	LSU, 45-21	#13/#18	Sept. 19 at Baton Rouge

At Baton Rouge: LSU leads 17-5-1 At Auburn: AU leads 11-7 At Other Sites: AU leads 5-4 Les Miles vs. Auburn: 8-3

## **MISSOURI** Missouri leads 1-0



YEAR RESULTS AP RANK (LSU/OPP.) DATE (SITE) 1978 UM, 20-15 NR/#18 Dec. 23 at Memphis (Liberty Bowl)

At Baton Rouge: 0-0 At Columbia: 0-0 At Other Sites: Missouri leads 1-0 Les Miles vs. Missouri: 1-1 (0-0 at LSU)

## **FLORIDA** Florida leads 31-28-3



YEAR RESULTS	AP RANK (LSU/OPP.)	DATE (SITE)
1937 LSU, 19-0	NR/NR	Sept. 25 at Baton Rouge
1941 LSU, 10-7	NR/NR	Oct. 25 at Baton Rouge
1953 Tie, 21-21	#14/NR	Oct. 24 at Gainesville
1954 LSU, 20-7	NR/#18	Oct. 23 at Baton Rouge
1955 UF, 18-14	NR/NR	Oct. 15 at Gainesville
1956 UF, 21-6	NR/NR	Oct. 27 at Baton Rouge
1957 UF, 22-14	#10/NR	Oct. 26 at Gainesville
1958 LSU, 10-7	#3/NR	Oct. 25 at Baton Rouge
1959 LSU, 9-0	#1/NR	Oct. 24 at Gainesville
1960 UF, 13-10	NR/NR	Oct. 22 at Baton Rouge
1961 LSU, 23-0	#7/NR	Oct. 28 at Gainesville
1962 LSU, 23-0	#6/NR	Oct. 27 at Baton Rouge
1963 LSU, 14-0	NR/NR	Oct. 26 at Gainesville
1964 UF, 20-6	#6/NR	Nov. 28 at Baton Rouge
1965 UF, 14-7	#5/NR	Oct. 2 at Gainesville



# **Series Record vs. 2016 Opponents**

1966 UF, 28-7	NR/#8	Oct. 22 at Baton Rouge
1967 LSU, 37-6	NR/NR	Oct. 7 at Gainesville
1971 LSU, 48-7	#16/NR	Oct. 9 at Baton Rouge
1972 Tie, 3-3	#8/NR	Nov. 25 at Gainesville
1973 LSU, 24-3	#10/NR	Oct. 6 at Baton Rouge
1974 UF, 24-14	NR/#13	Oct. 5 at Gainesville
1975 UF, 34-6	NR/#20	Oct. 4 at Baton Rouge
1976 UF, 28-23	#11/#19	Oct. 2 at Gainesville
1977 LSU, 36-14	NR/#9	Oct. 1 at Baton Rouge
1978 LSU, 34-21	#11/NR	Oct. 7 at Gainesville
1979 LSU, 20-3	#17/NR	Oct. 6 at Baton Rouge
1980 LSU, 24-7	NR/#19	Oct. 4 at Gainesville
1981 UF, 24-10	NR/NR	Oct. 3 at Baton Rouge
1982 LSU, 24-13	NR/#4	Oct. 2 at Gainesville
1983 UF, 31-17	#16/#12	Oct. 1 at Baton Rouge
1984 Tie, 21-21	NR/NR	Sept. 8 at Gainesville
1985 UF, 20-0	#8/#11	Oct. 5 at Baton Rouge
1986 LSU, 28-17	#18/NR	Oct. 4 at Gainesville
1987 LSU, 13-10	#7/#19	Oct. 3 at Baton Rouge
1988 UF, 19-6	#14/#17	Oct. 1 at Gainesville
1989 UF, 16-13	NR/NR	Oct. 7 at Baton Rouge
1990 UF, 34-8	NR/#10	Oct. 6 at Gainesville
1991 UF, 16-0	NR/#13	Oct. 5 at Baton Rouge
1992 UF, 28-21	NR/#23	Oct. 10 at Gainesville
1993 UF, 58-3	NR/#5	Oct. 9 at Baton Rouge
1994 UF, 42-18	NR/#1	Oct. 8 at Gainesville
1995 UF, 28-10	#21/#3	Oct. 7 at Baton Rouge
1996 UF, 56-13	#12/#1	Oct. 12 at Gainesville
1997 LSU 28-21	#14/#1	Oct. 11 at Baton Rouge
1998 UF, 22-10	#11/#6	Oct. 10 at Gainesville
1999 UF, 31-10	NR/#8	Oct. 9 at Baton Rouge
2000 UF, 41-9	NR/#12	Oct. 7 at Gainesville
2001 UF, 44-15	#18/#2	Oct. 6 at Baton Rouge
2002 LSU, 36-7	#18/#16	Oct. 12 at Gainesville
2003 UF, 19-7	#6/NR	Oct. 11 at Baton Rouge
2004 LSU, 24-21	#24/#12	Oct. 9 at Gainesville
2005 LSU, 21-17	#10/#11	Oct. 15 at Baton Rouge
2006 UF, 23-10	#9/#5	Oct. 7 at Gainesville
2007 LSU, 28-24	#1/#9	Oct. 6 at Baton Rouge
2008 UF, 51-21	#4/#11	Oct. 11 at Gainesville
2009 UF, 13-3	#4/#1	Oct. 10 at Baton Rouge
2010 LSU, 33-29	#12/#14	Oct. 9 at Gainesville
2011 LSU, 41-11	#1/RV	Oct. 8 at Baton Rouge
2012 UF, 14-6	#4/#10	Oct. 6 at Gainesville
2013 LSU, 17-6	#10/#17	Oct. 12 at Baton Rouge
2014 LSU, 30-27	NR/NR	Oct. 11 at Gainesville
2015 LSU, 35-28	#6/#8	Oct. 17 at Baton Rouge

At Baton Rouge: Tied 16-16 At Gainesville: Florida leads 15-12-3 Les Miles vs. Florida: 7-4

# SOUTHERN MISS Series tied 1-1



YEAR RESULTS	AP RANK (LSU/OPP.)		DATE (SITE)
1951 LSU, 13-0	NR/NR	Sept., 22, 1951 a	t Baton Rouge
1994 USM, 20-18	NR/NR	Nov. 12, 1994 a	t Baton Rouge

At Baton Rouge: Series tied 1-1 At Hattiesburg: 0-0 At Other Sites: 0-0

Les Miles vs. Southern Miss: 1-1 (0-0 at LSU)

# **OLE MISS** LSU leads 59-41-4



		773000
YEAR RESULTS	AP RANK (LSU/OF	PP.) DATE (SITE)
1894 UM, 26-6	NR/NR	Dec. 3 Baton Rouge
1896 LSU, 12-4	NR/NR	Nov. 13 at Vicksburg
1899 UM, 11-0	NR/NR	Nov. 3 at Meridian
1901 LSU, 46-0	NR/NR	Nov. 7 at Baton Rouge
1902 LSU, 6-0	NR/NR	Nov. 8 at New Orleans
1903 UM, 11-0	NR/NR	Nov. 21 at New Orleans
1904 LSU, 5-0	NR/NR	Nov. 5 at Baton Rouge
1906 UM, 9-0	NR/NR	Oct. 20 at Baton Rouge
1907 LSU, 23-0	NR/NR	Nov. 16 at Jackson
1909 LSU, 10-0	NR/NR	Oct. 9 at Baton Rouge
1912 UM, 10-7	NR/NR	Oct. 19 at Baton Rouge
1914 UM, 21-0	NR/NR	Oct. 17 at Baton Rouge
1915 LSU, 28-0	NR/NR	Oct. 15 at Oxford
1916 LSU, 41-0	NR/NR	Nov. 19 at Baton Rouge
1917 LSU, 52-7	NR/NR	Oct. 13 at Oxford
1919 LSU, 13-0	NR/NR	Oct. 18 at Baton Rouge
1921 LSU, 21-0	NR/NR	Nov. 12 at Baton Rouge
1926 LSU, 3-0	NR/NR	Nov. 13 at Baton Rouge
1927 UM, 12-7	NR/NR	Nov. 5 at Oxford
1928 LSU, 19-6	NR/NR	Nov. 10 at Baton Rouge
1929 LSU, 13-6	NR/NR	Nov. 16 at Baton Rouge
1929 LSU, 13-6 1930 LSU, 6-0	NR/NR NR/NR	Nov. 8 at Baton Rouge
1930 LSU, 6-0 1931 LSU, 26-3	NR/NR NR/NR	Nov. 14 at Jackson
1931 LSU, 26-3 1933 LSU, 31-0	NR/NR NR/NR	Nov. 14 at Jackson Nov. 18 at Baton Rouge
1933 LSU, 31-0 1934 LSU, 14-0	NR/NR NR/NR	Nov. 18 at Baton Rouge Nov. 17 at Jackson
1934 LSU, 14-0 1936 LSU, 13-0		
1936 LSU, 13-0 1937 LSU, 13-0	NR/NR NR/NR	Oct. 17 at Baton Rouge
1937 LSU, 13-0 1938 UM, 20-7		Oct. 16 at Baton Rouge
	NR/NR	Sept. 24 at Baton Rouge
1939 UM, 14-7	NR/NR	Sept. 30 at Baton Rouge
1940 UM, 19-6	NR/NR	Sept. 28 at Baton Rouge
1941 UM, 13-12	NR/#16	Nov. 8 at Baton Rouge
1942 LSU, 21-7	NR/NR	Oct. 17 at Baton Rouge
1945 LSU, 32-13	#17/NR	Nov. 3 at Baton Rouge
1946 LSU, 34-21	NR/NR	Nov. 2 at Baton Rouge
1947 UM, 20-18	#17/NR	Nov. 1 at Baton Rouge
1948 UM, 49-19	NR/RV	Oct. 30 at Baton Rouge
1949 LSU, 34-7	#17/NR	Oct. 29 at Baton Rouge
1950 LSU, 40-14	NR/NR	Nov. 4 at Baton Rouge
1951 Tie, 6-6	NR/NR	Nov. 3 at Baton Rouge
1952 UM, 28-0	NR/NR	Nov. 1 at Oxford
1953 UM, 27-16	NR/#18	Oct. 31 at Baton Rouge
1954 UM, 21-6	NR/#12	Oct. 30 at Baton Rouge
1955 UM, 29-26	NR/#20	Oct. 29 at Baton Rouge
1956 UM, 46-17	NR/NR	Nov. 3 at Baton Rouge
1957 UM, 14-12	NR/#14	Nov. 9 at Oxford
1958 LSU, 14-0	#1/#6	Nov. 1 at Baton Rouge
1959 LSU, 7-3	#1/#3	Oct. 31 at Baton Rouge
1960 UM, 21-0	#3/#2 Jan. 1 at	New Orleans (Sugar Bowl)
1960 Tie, 6-6	NR/#3	Oct. 29 at Oxford
1961 LSU, 10-7	#6/#2	Nov. 4 at Baton Rouge
1962 UM, 15-7	#4/#6	Nov. 3 at Baton Rouge
1963 UM, 37-3	NR/#3	Nov. 2 at Baton Rouge
1964 LSU, 11-10	#9/NR	Oct. 31 at Baton Rouge
1965 UM, 23-0	#5/NR	Oct. 30 at Jackson
1966 UM, 17-0	NR/NR	Oct. 29 at Baton Rouge
1967 Tie, 13-13	NR/NR	Nov. 4 at Jackson
1968 UM, 27-24	#14/NR	Nov. 2 at Baton Rouge
1969 UM, 26-23	#8/NR	Nov. 1 at Jackson
1970 LSU, 61-17	#8/#16	Dec. 5 at Baton Rouge
1971 UM, 24-22	#11/NR	Oct. 30 at Jackson
1972 LSU, 17-16	#6/NR	Nov. 4 at Baton Rouge
1973 LSU, 51-14	#7/NR	Nov. 3 at Jackson
1974 LSU, 24-0	NR/NR	Nov. 2 at Baton Rouge
1975 UM, 17-13	NR/NR	Nov. 1 at Jackson
, 10		

1976 LSU, 45-0	NR/NR	Oct. 30 at Baton Rouge
1977 LSU, 28-21	NR/NR	Oct. 29 at Jackson
1978 LSU, 30-8	#12/NR	Nov. 4 at Baton Rouge
1979 LSU, 28-24	NR/NR	Nov. 3 at Jackson
1980 LSU, 38-16	NR/NR	Nov. 1 at Baton Rouge
1981 Tie, 27-27	NR/NR	Oct. 31 at Jackson
1982 LSU, 45-8	#13/NR	Oct. 30 at Baton Rouge
1983 UM, 27-24	NR/NR	Oct. 29 at Jackson
1984 LSU, 32-29	#15/NR	Nov. 3 at Baton Rouge
1985 LSU, 14-0	#16/NR	Nov. 2 at Jackson
1986 UM, 21-19	#12/NR	Nov. 1 at Baton Rouge
1987 LSU, 42-13	#5/NR	Oct. 31 at Jackson
1988 LSU, 31-20	#13/NR	Oct. 29 at Baton Rouge
1989 LSU, 35-30	NR/NR	Nov. 4 at Oxford
1990 UM, 19-10	NR/#17	Nov. 3 at Baton Rouge
1991 LSU, 25-22	NR/NR	Nov. 2 at Jackson
1992 UM, 32-0	NR/NR	Oct. 31 at Jackson
1993 LSU, 19-17	NR/NR	Oct. 30 at Baton Rouge
1994 UM, 34-21	NR/NR	Oct. 29 at Oxford
1995 LSU, 38-9	NR/NR	Nov. 11 at Baton Rouge
1996 LSU, 39-7	#17/NR	Nov. 16 at Oxford
1997 UM, 36-21	#8/NR	Oct. 18 at Baton Rouge
1998 UM, 37-31(OT)	NR/NR	Oct. 31 at Oxford
1999 UM, 42-23	NR/NR	Oct. 3 at Baton Rouge
2000 LSU, 20-9	NR/NR	Nov. 11 at Oxford
2001 UM, 35-24	NR/NR	Oct. 27 at Baton Rouge
2002 LSU, 14-13	#21/NR	Nov. 23 at Baton Rouge
2003 LSU, 17-14	#3/#15	Nov. 22 at Oxford
2004 LSU, 27-24	#14/NR	Nov. 20 at Baton Rouge
2005 LSU, 40-7	#4/NR	Nov. 19 at Oxford
2006 LSU, 23-20 (OT)	#9/NR	Nov. 18 at Baton Rouge
2007 LSU, 41-24	#1/NR	Nov. 17 at Oxford
2008 UM, 31-13	#18/NR	Nov. 22 at Baton Rouge
2009 UM, 25-23	#10/RV	Nov. 21 at Oxford
2010 LSU, 43-36	#5/NR	Nov. 20 at Baton Rouge
2011 LSU, 52-3	#1/NR	Nov. 19 at Oxford
2012 LSU, 41-35	#8/NR	Nov. 17 at Baton Rouge
2013 UM, 27-24	#6/NR	Oct. 19 at Oxford
2014 LSU, 10-7	#24/#3	Oct. 25 at Baton Rouge
2015 UM, 38-17	#17/#22	Nov. 21 at Oxford

At Baton Rouge: LSU leads 39-24-1 At Oxford: LSU leads 9-8-1 At Jackson: LSU leads 9-6-2 At Other Sites: UM leads 3-2-0 Les Miles vs. Ole Miss: 7-5 (7-4 at LSU)

## ALABAMA Alabama leads 50-25-5



YEAR RESULTS	AP RANK (LSU/OPP.)	DATE (SITE)
1895 LSU, 12-6	NR/NR	Nov. 18 at Baton Rouge
1902 LSU, 11-0	NR/NR	Nov. 29 at Tuscaloosa
1903 UA, 18-0	NR/NR	Nov. 9 at Tuscaloosa
1904 UA, 11-0	NR/NR	Dec. 1 at Baton Rouge
1907 UA, 6-4	NR/NR	Nov. 23 at Mobile
1909 LSU, 12-6	NR/NR	Nov. 25 at Birmingham
1919 UA, 23-0	NR/NR	Nov. 15 at Baton Rouge
1920 UA, 21-0	NR/NR	Nov. 13 at Tuscaloosa
1921 Tie, 7-7	NR/NR	Oct. 29 at New Orleans
1922 UA, 47-3	NR/NR	Nov. 10 at Tuscaloosa
1923 UA, 30-3	NR/NR	Nov. 16 at Montgomery
1925 UA, 42-0	NR/NR	Oct. 10 at Baton Rouge
1926 UA, 24-0	NR/NR	Oct. 30 at Tuscaloosa
1927 Tie, 0-0	NR/NR	Oct. 8 at Birmingham
1928 UA, 13-0	NR/NR	Dec. 8 at Birmingham
1930 UA, 33-0	NR/NR	Nov. 15 at Montgomery
1944 Tie. 27-27	NR/NR	Sept. 30 at Baton Rouge



# Series Record vs. 2016 Opponents

1945 UA, 26-7	NR/NR	Oct. 6 at Baton Rouge
1946 LSU, 31-21	#19/NR	Nov. 9 at Baton Rouge
1947 UA, 41-12	NR/#8	Nov. 22 at Tuscaloosa
1948 LSU, 26-6	NR/NR	Nov. 20 at Baton Rouge
1951 LSU, 13-7	NR/NR	Sept. 29 at Mobile
1952 UA, 21-20	NR/NR	Sept. 27 at Baton Rouge
1953 Tie, 7-7	NR/NR	Sept. 26 at Mobile
1954 UA, 12-0	NR/NR	Sept. 25 at Baton Rouge
1957 LSU, 28-0	NR/NR	Sept. 28 at Baton Rouge
1958 LSU, 13-3	#15/NR	Sept. 27 at Mobile
1964 UA, 17-9	#8/#3	Nov. 7 at Birmingham
1965 UA, 31-7	NR/#5	Nov. 6 at Baton Rouge
1966 UA, 21-0	NR/#4	Nov. 5 at Birmingham
1967 UA, 7-6	NR/NR	Nov. 11 at Baton Rouge
1968 UA, 16-7	#20/NR	Nov. 9 at Birmingham
1969 LSU, 20-15	#12/NR	Nov. 8 at Baton Rouge
1970 LSU, 14-9	#11/#19	Nov. 7 at Birmingham
1971 UA, 14-7	#18/#4	Nov. 6 at Baton Rouge
1972 UA, 35-21	#6/#2	Nov. 11 at Birmingham
1973 UA, 21-7	#7/#2	Nov. 22 at Baton Rouge
1974 UA, 30-0	NR/#3	Nov. 9 at Birmingham
1975 UA, 23-10	NR/#5	Nov. 8 at Baton Rouge
1976 UA, 28-17	NR/#15	Nov. 6 at Birmingham
1977 UA, 24-3	#18/#2	Nov. 5 at Baton Rouge
1978 UA, 31-10	#10/#3	Nov. 11 at Birmingham
1979 UA, 3-0	NR/#1	Nov. 10 at Baton Rouge
1980 UA, 28-7	NR/#6	Nov. 8 at Tuscaloosa
1981 UA, 24-7	NR/#4	Sept. 5 at Baton Rouge
1982 LSU, 20-10	#11/#8	Nov. 6 at Birmingham
1983 UA, 32-26	NR/#16	Nov. 10 at Baton Rouge
1984 LSU, 16-14	#12/NR	Nov. 10 at Birmingham
1985 Tie, 14-14	#15/#20	Nov. 9 at Baton Rouge
1986 LSU, 14-10	#18/#6	Nov. 8 at Birmingham
1987 UA, 22-10	#5/#13	Nov. 7 at Baton Rouge
1988 LSU, 19-18	#13/#18	Nov. 5 at Tuscaloosa
1989 UA, 32-16	NR/#4	Nov. 11 at Baton Rouge
1990 UA, 24-3	NR/NR	Nov. 10 at Tuscaloosa
1991 UA, 20-17	NR/#8	Nov. 9 at Baton Rouge
1992 UA, 31-11	NR/#3	Nov. 7 at Baton Rouge
1993 LSU, 17-13	NR/#5	Nov. 6 at Tuscaloosa
1994 UA, 35-17	NR/#6	Nov. 5 at Baton Rouge
1995 UA, 10-3	NR/#16	Nov. 4 at Tuscaloosa
1996 UA, 26-0	#11/#10	Nov. 9 at Baton Rouge
1997 LSU, 27-0	#14/NR	Nov. 8 at Tuscaloosa
1998 UA, 22-16	NR/NR	Nov. 7 at Baton Rouge
1999 UA, 23-17	NR/#12	Nov. 6 at Tuscaloosa
2000 LSU 30-28	NR/NR	Nov. 4 at Baton Rouge
2001 LSU 35-21	NR/NR	Nov. 3 at Tuscaloosa
2002 UA, 31-0	#14/#10	Nov. 16 at Baton Rouge
2003 LSU, 27-3	#3/NR	Nov. 15 at Tuscaloosa
2004 LSU, 26-10	#17/NR	Nov. 13 at Baton Rouge
2005 LSU, 16-13 (OT)	#5/#4	Nov. 12 at Tuscaloosa
2006 LSU, 28-14	#12/NR	Nov. 11 at Baton Rouge
2007 LSU, 41-34	#3/#17	Nov. 3 at Tuscaloosa
2008 UA, 27-21	#15/#1	Nov. 8 at Baton Rouge
2009 UA, 24-15	#9/#3	Nov. 7 at Tuscaloosa
2010 LSU, 24-21	#12/#5	Nov. 6 at Baton Rouge
2011 LSU, 9-6 (OT)	#1/#2	Nov. 5 at Tuscaloosa
2012 UA, 21-0	#1/#2	Jan. 9 at New Orleans
_0.2 3/1,21 0		(BCS National Championship)
2012 UA, 21-17	#5/#1	Nov. 3 at Baton Rouge
2013 UA, 38-17	#10/#1	Nov. 9 at Tuscaloosa
2014 UA, 20-13 (OT)	#14/#4	Nov. 8 at Baton Rouge
2015 UA, 30-16	#4/#7	Nov. 7 at Tuscaloosa
2010 UM, 00-10	11 mm 11 T	ivov. / at iuscaluusa

At Baton Rouge: UA leads 26-9-2 At Tuscaloosa: UA leads 12-9 At Birmingham: UA leads 8-5-1 At Other Sites: UA leads 4-2-2 Les Miles vs. Alabama: 6-6

## **ARKANSAS** LSU leads 37-22-2



YEAR RESULTS	AP RANK (LSU/OI	
1901 LSU, 15-0	NR/NR	Dec. 5 at Baton Rouge
1906 Tie, 6-6	NR/NR	Nov. 29 at Baton Rouge
1907 LSU, 17-12	NR/NR	Nov. 6 at Baton Rouge
1908 LSU, 36-4	NR/NR	Nov. 26 at Little Rock
1909 UA, 16-0	NR/NR	Nov. 13 at Memphis
1910 UA, 51-0	NR/NR	Nov. 24 at Little Rock
1911 UA, 11-0	NR/NR	Nov. 30 at Little Rock
1912 LSU, 7-6	NR/NR	Nov. 16 at Little Rock
1913 LSU, 12-7 1914 UA, 20-12	NR/NR	Nov. 8 at Shreveport Nov. 7 at Shreveport
1915 LSU, 13-7	NR/NR NR/NR	Nov. 5 at Shreveport
1916 LSU, 17-7	NR/NR	Nov. 5 at Shreveport
1917 UA, 14-0	NR/NR	Nov. 3 at Shreveport
1919 LSU, 20-0	NR/NR	Oct. 25 at Shreveport
1920 LSU, 3-0	NR/NR	Nov. 6 at Shreveport
1921 LSU, 10-7	NR/NR	Nov. 5 at Shreveport
1922 UA, 40-6	NR/NR	Oct. 28 at Shreveport
1923 UA, 26-13	NR/NR	Oct. 27 at Shreveport
1924 UA, 10-7	NR/NR	Nov. 1 at Shreveport
1925 UA, 12-0	NR/NR	Oct. 31 at Shreveport
1926 LSU, 14-0	NR/NR	Nov. 6 at Shreveport
1927 UA, 28-0	NR/NR	Oct. 29 at Shreveport
1928 UA, 7-0	NR/NR	Nov. 3 at Shreveport
1929 UA, 32-0	NR/NR	Nov. 2 at Shreveport
1930 LSU, 27-12	NR/NR	Nov. 1 at Shreveport
1931 LSU, 13-6	NR/NR	Oct. 24 at Shreveport
1932 LSU, 14-0	NR/NR	Oct. 22 at Shreveport
1933 LSU, 20-0	NR/NR	Oct. 21 at Shreveport
1934 LSU, 16-0	NR/NR	Oct. 20 at Shreveport
1935 LSU, 13-7	NR/NR	Oct. 19 at Shreveport
1936 LSU, 19-7	#13/NR	Oct. 24 at Shreveport
1947 Tie, 0-0	NR/NR	Jan. 1 at Dallas (Cotton Bowl)
1953 LSU, 9-8	NR/NR	Nov. 21 at Little Rock
1954 LSU, 7-6	NR/#9	Nov. 20 at Shreveport
1955 LSU, 13-7 1956 LSU, 21-7	NR/NR NR/NR	Nov. 19 at Little Rock Nov. 24 at Shreveport
1966 LSU, 14-7	NR/#2	Jan. 1 at Dallas (Cotton Bowl)
1992 UA, 30-6	NR/NR	Nov. 27 at Fayetteville
1993 UA, 42-24	NR/NR	Nov. 27 at Baton Rouge
1994 LSU, 30-12	NR/NR	Nov. 26 at Little Rock
1995 LSU, 28-0	NR/#14	Nov. 18 at Baton Rouge
1996 LSU, 17-7	#19/NR	Nov. 29 at Little Rock
1997 LSU, 31-21	#17/NR	Nov. 28 at Baton Rouge
1998 UA, 41-14	NR/#13	Nov. 27 at Little Rock
1999 LSU, 35-10	NR/#17	Nov. 26 at Baton Rouge
2000 UA, 14-3	#24/NR	Nov. 24 at Little Rock
2001 LSU, 41-38	NR/#24	Nov. 23 at Baton Rouge
2002 UA, 21-20	#18/NR	Nov. 29 at Little Rock
2003 LSU, 55-24	#3/NR	Nov. 28 at Baton Rouge
2004 LSU, 43-14	#14/NR	Nov. 26 at Little Rock
2005 LSU, 19-17	#3/NR	Nov. 25 at Baton Rouge
2006 LSU, 31-26	#9/#5	Nov. 24 at Little Rock
2007 UA, 50-48 3ot	#1/NR	Nov. 23 at Baton Rouge
2008 UA, 31-30	NR/NR	Nov. 28 at Little Rock
2009 LSU, 33-30 OT	#17/NR	Nov. 28 at Baton Rouge
2010 UA, 31-23	#6/#13	Nov. 27 at Little Rock
2011 LSU, 41-17	#1/#3 #0/ND	Nov. 25 at Baton Rouge
2012 LSU, 20-13	#8/NR #15/ND	Nov. 23 at Fayetteville
2013 LSU, 31-27	#15/NR #20/NR	Nov. 29 at Baton Rouge
2014 UA, 17-0 2015 UA, 31-14	#20/NR #9/NR	Nov. 15 at Fayetteville Nov. 14 at Baton Rouge
2013 UM, 31-14	17 7/1NIX	NUV. 14 dt Datuil Ruuge

At Baton Rouge: LSU leads 11-3-1 At Fayetteville: UA 2-1 At Little Rock: LSU leads 8-7 At Shreveport: LSU leads 16-9 At Other Sites: Tied 1-1-1 Les Miles vs. Arkansas: 6-5

## **SOUTH ALABAMA** First Meeting



## **TEXAS A&M** LSU leads 31-20-3



			_
YEAR	RESULTS	AP RANK (LSU/	DPP.) DATE (SITE)
1899	A&M, 52-0	NR/NR	Dec. 2 at College Station
1906	A&M, 21-12	NR/NR	Nov. 19 at Baton Rouge
1907	A&M, 11-5	NR/NR	Oct. 21 at College Station
1908	LSU, 26-0	NR/NR	Oct. 17 at New Orleans
1913	Tie, 7-7	NR/NR	Nov. 27 at Houston
1914	A&M, 63-9	NR/NR	Oct. 31 at Dallas
1916	LSU, 13-0	NR/NR	Oct. 14 at Galveston
1917	A&M, 27-0	NR/NR	Oct. 27 at San Antonio
1920	Tie, 0-0	NR/NR	Oct. 16 at College Station
1921	LSU, 6-0	NR/NR	Oct. 15 at Baton Rouge
1922	A&M, 47-0	NR/NR	Oct. 20 at College Station
1923	A&M, 28-0	NR/NR	Oct. 20 at Baton Rouge
1942	LSU, 16-7	NR/NR	Sept. 26 at Baton Rouge
1943	A&M, 28-13	#17/NR	Oct. 9 at Baton Rouge
1944	LSU, 19-14	NR/NR	Jan. 1 at Miami (Orange Bowl)
1945	LSU, 31-12	NR/#17	Oct. 13 at Baton Rouge
1946	LSU, 33-9	#13/NR	Oct. 12 at Baton Rouge
1947	LSU, 19-13	NR/NR	Oct. 11 at Baton Rouge
1948	LSU, 14-13	NR/NR	Oct. 9 at Baton Rouge
1949	LSU, 34-0	NR/NR	Oct. 8 at Baton Rouge
1955	A&M, 28-0	#16/NR	Sept. 24 at Dallas
	A&M, 9-6	NR/#9	Sept. 29 at Baton Rouge
1960	LSU, 9-0	NR/NR	Sept. 17 at Baton Rouge
1961	LSU, 16-7	NR/NR	Sept. 30 at Baton Rouge
1962	LSU, 21-0	#5/NR	Sept. 22 at Baton Rouge
1963	LSU, 14-6	NR/NR	Sept. 21 at Baton Rouge
1964	LSU, 9-6	NR/NR	Sept. 19 at Baton Rouge
1965	LSU, 10-0	#8/NR	Sept. 18 at Baton Rouge
1966	Tie, 7-7	NR/NR	Oct. 8 at Baton Rouge
1967	LSU, 17-6	NR/NR	Sept. 30 at Baton Rouge
1968	LSU, 13-12	#20/#13	Sept. 21 at Baton Rouge
1969	LSU, 35-6	NR/NR	Sept. 20 at Baton Rouge
1970	A&M, 20-18	#12/NR	Sept. 19 at Baton Rouge
1971	LSU, 37-0	NR/NR	Sept. 18 at Baton Rouge
1972	LSU, 42-17	#8/NR	Sept. 23 at Baton Rouge
1973	LSU, 28-23	#11/NR	Sept. 22 at Baton Rouge
1974	A&M, 21-14	#7/NR	Sept. 21 at Baton Rouge
1975	A&M, 39-8	NR/#11	Sept. 20 at Baton Rouge
1986	LSU, 35-17	#14/#7	Sept. 13 at Baton Rouge
1987	LSU, 17-3	#6/#15	Sept. 5 at College Station
1988	LSU, 27-0	#17/#11	Sept. 3 at Baton Rouge
1989	A&M, 28-16	#7/NR	Sept. 2 at College Station
1990	LSU, 17-8	NR/#11	Sept. 29 at Baton Rouge
1991	A&M, 45-7	NR/#20	Sept. 14 at College Station
1992	A&M, 31-22	NR/#7	Sept. 5 at Baton Rouge
1993	A&M, 24-0	NR/#5	Sept. 4 at College Station
1994	A&M, 18-13	NR/#15	Sept. 3 at Baton Rouge
1995	A&M, 33-17	NR/#3	Sept. 2 at College Station
2010	LSU, 41-24	#11/#18 .	Jan. 7 at Arlington (Cotton Bowl)
2012	LSU, 24-19	#6/#20	Oct. 20 at College Station
2013	LSU, 34-10	#18/#9	Nov. 23 at Baton Rouge
2014	LSU, 23-17	NR/NR	Nov. 27 at College Station
2015	LSU, 19-7	NR/NR	Nov. 28 at Baton Rouge
			· ·

At Baton Rouge: LSU leads 24-10-1 At College Station: Texas A&M leads 7-3-1 At Other Sites: LSU leads 4-3-1 Les Miles vs. Texas A&M: 7-2 (5-0 at LSU)

### **SEC CHAMPIONSHIP GAME**



# YEAR RESULTS

2001 #21 LSU def. #2 Tennessee Dec. 8 (Atlanta, Ga. - Georgia Dome) 2003 #3 LSU def. #5 Georgia Dec. 6 (Atlanta, Ga. – Georgia Dome) 2005 #13 Georgia def. #3 LSU Dec. 3 (Atlanta, Ga. – Georgia Dome) 2007 #5 LSU def. #14 Tennessee Dec. 1 (Atlanta, Ga. – Georgia Dome)

2011 #1 LSU def. #12 Georgia Dec. 3 (Atlanta, Ga. – Georgia Dome)

LSU Record in SEC Championship Game: 4-1 Les Miles in SEC Championship Game: 2-1







# **33** JAMAL ADAMS

Safety | 6-1, 211, Jr., 2L Lewisville, Texas | Hebron HS

- 2015 Second Team All-SEC (Coaches AP)
- 2014 Freshman All-American (Sporting News, Scout.com, 247Sports.com)
- 2014 All-SEC Freshman Team

One of the top defensive backs in college football heading into the 2016 season ... Tenacious defender with a knack for always being around the football ... Plays with a great deal of confidence, emotion, and swagger, much like that of former LSU All-America Tyrann Mathieu ... Earned Freshman All-America honors in 2014 and followed that with second team All-SEC honors in 2015 ... A vocal leader both in the locker room and on the field ... Heads into 2016 with 133 career tackles, 10.0 tackles for loss and four interceptions ... Expected to thrive under first-year defensive coordinator Dave Aranda and will likely be in line for national honors this year ... Dad played college football at Kentucky and was first round draft pick of the New York Giants in 1985.

#### SOPHOMORE SEASON (2015)

Played and started all 12 games at safety for the Tigers ... Earned second team All-SEC honors from both the league coaches and the Associated Press ... Finished third on team with 67 tackles, including 47 solo stops ... Added 5.0 tackles for loss, six pass breakups and four interceptions ... Had best statistical game against Western Kentucky with 11 tackles, a forced fumble and an interception in the win over the Hilltoppers ... Had seven tackles, 1.5 tackles for loss, recovered a fumble and returned an interception 23 yards against Arkansas ... Other interceptions came in wins over Auburn and Eastern Michigan ... Had 10 tackles, all solo, against Alabama for the second of his two double-figure tackle games in 2015 ... Capped season with seven tackles and a pass breakup in bowl win over Texas Tech.

#### TRUE FRESHMAN SEASON (2014)

 $Freshman \ All-America \ and \ member \ of \ All-SEC \ Freshman \ Team \ after \ playing \ in \ all \ 13 \ games \ with \ two \ starts \ ... \ First$ player off the bench in secondary for the Tigers as he was inserted into game as LSU's fifth defensive back in the nickel package ... One of 17 true freshmen to see action for the Tigers in 2014 ... Finished season with 66 tackles, 5.0 tackles for loss and a sack ... Broke up five passes ... Had best game of season in Music City Bowl against Notre Dame with career-best 10 tackles to go with 2.0 tackles for losses (-5 yards) ... Against Notre Dame, had a tackle for a 4-yard loss on 4th-and-1 for the Irish at the LSU 20-yard line that ended a drive ... Had eight tackles and a tackle for a 3-yard loss in road win over Texas A&M on Thanksgiving Night in what was his second career start ... Had eight tackles, 1.5 tackles for losses and first career sack in win over Kentucky in Tiger Stadium ... Registered seven tackles at Auburn ... Added five stops versus No. 3 Ole Miss, Sam Houston State and New Mexico State ... Tallied three pass breakups in win over Ole Miss ... Earned his first career start at safety against No. 4 Alabama (2 tackles) ... Named a captain for the ULM game, the first freshman to earn that honor during the Les Miles era ... One of LSU's top performers on special teams, finishing season with 10 tackles.

One of the top safeties in the country ... A versatile player who spent time on offense, defense and special teams in high school ... Rated as a composite five-star safety and the No. 31 overall player by 247Sports.com ... Ranked as the No. 1 safety prospect in the nation by Scout.com ... Ranked as the No. 18 overall prospect and third-best Texas recruit by ESPN.com ... Participated in the Under Armour All-America All-Star Game ... Honored as a selection to the 247Sports Top 247 ... Accumulated 138 tackles over his final two high school seasons along with 7 interceptions



and 4 passes defensed ... Made an impact offensively with 62 carries for 453 yards and 11 touchdowns while also snagging 19 receptions for 477 yards and 9 touchdowns over his final two seasons ... Named the District 5-5A MVP in his senior season ... Finished his senior season with 618 kick return yards ... Coached by Brian Brazil.

Parents are Michelle and George Adams ... Born Oct. 17, 1995 ... Majoring in general business ... Dad played football at Kentucky, earning All-SEC honors at running back in 1984 ... He was selected in the first round (No. 19 overall) in the 1985 NFL Draft by the New York Giants and was a member of their Super Bowl Championship Team the following year ... He still ranks No. 5 in Kentucky history in career rushing yards with 2,648 and his 25 rushing TDs is ties for second in Kentucky history ... His dad rushed for 100 yards in Kentucky's 21-13 win over LSU in Tiger Stadium in 1983 ... He finished his NFL career with 886 rushing yards and three rushing TDs ... Also caught 111 passes for 1,014 yards and four scores ... Spent four years with the Giants (1985-89) and two years with the Patriots (1990-91).

Total tackles: 11 vs. Western Kentucky, 2015 Tackles for loss: 2.0 vs. Notre Dame, 2014

Sacks: 1. Kentucky, 2014

Interceptions: 1, four times (First: vs. Auburn, 2015; Last: vs. Arkansas, 2015)

Pass Breakups: 2 vs. Auburn, 2015

#### ADAMS' CAREER DEFENSIVE STATS

YEAR	G-GS	UT	ΑT	TT	TFL	SACKS	PBU	QBH	INT	FF	FR
2014	13-2	38	28	66	5.0-11	1.0-1	5	0	0	0	0
2015	12-12	47	20	67	5.0-7	0	6	1	4-30	1	1-0
Totals	25-14	85	48	133	10.0-18	1.0-1	11	1	4-30	1	1-0



# **48 DONNIE ALEXANDER**

Inside Linebacker | 6-1, 215, Jr., 2L New Orleans, La. | Edna Karr HS

Third-year linebacker that will be called on to contribute this year ... Has primarily seen action on special teams coverage units during his first two years with the Tigers ... Aggressive linebacker with tremendous quickness who has great ball pursuit ... Came out of spring listed behind senior Duke Riley at one of the two inside linebacker positions for the Tigers.

### SOPHOMORE SEASON (2015)

Played in 12 games with one start ... First start of career came in place of Deion Jones in win over Syracuse ... Had one tackle in road win over Syracuse ... Saw most of his action on special teams ... Recorded 12 total tackles ... Had career-best three tackles in wins over Eastern Michigan and Western Kentucky ... Recovered a fumble on kickoff coverage in third quarter against Ole Miss that led to an LSU touchdown six plays later that pulled the Tigers to within 24-17.

### TRUE ERESHMAN SEASON (2014)

Played in 12 games with most of his action coming on special teams as a true freshman in 2014 ... One of 17 true freshmen to see game action for LSU ... Played in every contest except for the Florida game ... Finished with one tackle, which came in road win over Texas A&M ... Backup linebacker on defense for the Tigers.

### HIGH SCHOOL

Rated a four-star prospect by ESPN.com ... A composite three-star recruit by 247Sports.com and ranked as the 19th overall outside linebacker prospect by ESPN.com ... Finished his senior season with 97 tackles, six sacks and two interceptions ... Racked up 137 tackles as a junior ... Participated in the Offense-Defense All-American Bowl ... Ranked as the 17th best prospect in Louisiana by ESPN and the No. 22 Louisiana prospect by 247Sports ... A member of the ESPN 300 ... Honored on The Baton Rouge Advocate Second Dozen ... Coached by Nathaniel Jones.

Parents are Nicole Charles and Donnie Alexander, Sr. ... Born Nov. 10, 1995 ... Majoring in engineering.

Total tackles: 3, twice (First: vs. Eastern Michigan, 2015; Last: vs. Western Kentucky, 2015) Tackles for Inss: N Sacks: 0

### ALEXANDER'S CAREER DEFENSIVE STATS

YEAR	G-GS	UT	AT	TT	TFL	SACKS	PBU	QBH	INT	FF	FR
2014	12-0	0	1	1	0	0	0	0	0	0	0
2015	12-1	6	6	12	0	0	0	0	0	0	1-0
Totals	24-1	6	7	13	0	0	0	0	0	0	1-0





# **95 EDWIN ALEXANDER**

Defensive Tackle | 6-2, 333, Fr., HS Hammond, La. | St. Thomas Aguinas HS

Powerful interior lineman considered one of the best defensive tackles in high school football in 2015 ... Consensus 4-star prospect according to ESPN, Scout, Rivals, and 247 Sports ... Ranked No. 74 in the ESPN 300 and is listed as the sixth-best player in Louisiana by ESPN ... Ranked as the No. 9 recruit in the Louisiana and rated as the No. 14 defensive tackle per Rivals ... Wrapped up his senior campaign totaling 25 tackles for loss and 12.5 sacks ... Selected to the All-USA Louisiana First Team Defense and was named first team 2A all-state in 2015 ... Helped team to a 12-1 overall mark and to the semifinals of the Louisiana Division III playoffs in 2015 ... Participated in the 2016 Under Armour Game ... Named to the Baton Rouge Advocate Super Dozen following senior season ... Coached by John White.

#### PERSONAL

Mother is Stephanie Pool ... Born Dec. 28, 1996.



# 74 WILLIE ALLEN

Offensive Line | 6-6, 303, Fr., HS River Ridge, La. | John Curtis HS

Phenomenal offensive lineman with exceptional run blocking skills and a solid frame ... Imposing force who is quick off the snap and exploits his size to abuse defenders at will ... Four-star prospect according to ESPN, Scout, 247 Sports ... Rated as a 3-star recruit according to Rivals ... Ranked as the No. 16 player in the ESPN 300 ... Touted as the No. 2 offensive tackle and the No. 2 player in Louisiana per ESPN ... Garnered First Team Defense All-USA Louisiana honors ... Anchored an offensive line that helped John Curtis rack up 2,622 rushing yards with an average of 5.64 yards per carry in 2015 ... Participated in the 2016 Under Armour Game ... Louisiana 3A first team All-State in 2014 and 5A first team All-State in 2015 ... New Orleans All-Metro in 2015 ... Member of the Advocate Super Dozen in 2016 ... Started every game for John Curtis over final three years of his career where he helped his teams to a 29-7 overall. mark, a state title in 2013 and a runner-up finish in 2014 ... Has been a key contributor on John Curtis basketball team as well ... Has eight brothers and sisters ... Coached by John Curtis.

# Mother is Robin Allen ... Born July 12, 1997.



# **DEE ANDERSON**

Wide Receiver | 6-5, 204, Fr., HS DeSoto, Texas | DeSoto HS

Early enrollee for LSU ... Rangy, vertical threat with outstanding pass catching skills ... Crisp route runner who has the ability to fight defensive backs for the ball ... Shows great blocking ability, body control, and competitiveness ... Unanimous 4-star recruit on Rivals, Scout, 247 Sports, and ESPN ... Ranked as the No. 19 prospect in Texas according to Rivals and ranked 187th nationally in the ESPN 300 ... Caught 46 passes for 748 yards and 14 touchdowns as a iunior at West Mesquite (Texas) High School ... Transferred to DeSoto High School for his senior season where he was coached by Todd Peterman.

Mother is Michelle Anderson ... Born Oct. 6, 1997.



# **93** ANDRE ANTHONY

Defensive End | 6-4, 219, Fr., HS New Orleans, La. | Edna Karr HS

#### HIGH SCHOOL

Pass-rushing defensive end that possesses tremendous quickness ... Ranked as the 15th best weak-side defensive end and the 12th best player in the state of Louisiana according to 247 Sports... Previously enrolled at Miller-McCoy Academy, Anthony led them to two consecutive District 10-3A titles before transferring to Edna Karr for his senior campaign... A participant in the Under Armour All-American Game ... Listed as a consensus 4-star prospect from ESPN, 247 Sports, Rivals, and Scout...Compiled 56 total tackles and eight sacks as a senior in 2015 ... His efforts led Karr to the 2015 4A State Championship Game, where they fell to fellow LSU signee Rashard Lawrence and Neville High School ... Coached by Brice Brown.

#### PERSONAL

Mother is Anna Anthony ... Born Nov. 21, 1996.



# **26 JOHN BATTLE**

Safety | 6-1, 194, Jr., 1L Hallandale, Fla. | Hallandale HS

Goes into junior season as the primary backup to Jamal Adams at safety and will see time in both the secondary and on special teams ... Missed the spring due to surgery but is expected to recover completely for the fall ... Has great speed and length and can cover sideline to sideline ... Played in 13 career games with five tackles, one interception and one pass breakup.

#### SOPHOMORE SEASON (2015)

Saw action in all 12 games, primarily playing on special teams ... Recorded five tackles on the season ... Made his first career interception in a victory against South Carolina ... Broke up a pass in a win over Florida.

### TRUE FRESHMAN SEASON (2014)

Played in one game with no starts ... Action came in home-opener against Sam Houston State ... Did not record any stats in that game ... Was one of 17 true freshmen to see the field in 2014.

A four-star recruit by Rivals.com and 247Sports.com ... Listed as the No. 18 safety prospect in the nation by 247Sports and the No. 20 cornerback prospect by Rivals ... Tallied 95 tackles and two interceptions returned for touchdowns as a senior ... Ranked as the fifty-first overall prospect in Florida by 247sports.com composite rankings ... A member of the Rivals 250... Coached by Dameon Jones.

Parents are Roneeka Person and John Battle ... Born Aug. 21, 1995 ... Majoring in sports administration.

### CARFER HIGHS

Tackles: 2 vs. Eastern Michigan, 2015 Interceptions: 1 vs. South Carolina, 2015 PBUs: 1 vs. Florida, 2015

### BATTLE'S CAREER DEFENSIVE STATS

YEAR	G-GS	UT	AT	TT	TFL	SACKS	PBU	QBH	INT	FF	FR
2014	1-0	0	0	0	0	0	0	0	0	0	0
2015	12-0	1	4	5	0	0	1	1	1-0	0	0
Totals	13-0	1	4	5	0	0	1	1	1-0	0	0



# **52 KENDELL BECKWITH**

Inside Linebacker | 6-2, 252. Sr.. 3L Clinton, La. | East Feliciana HS

- 2015 Bednarik Award Semifinalist
- 2015 Butkus Award Semifinalist
- 2014 SEC Defensive Player of the Week (vs. Ole Miss)

Team leader entering his senior season after turning down a chance to enter the NFL Draft ... One of the SEC's top linebackers who could challenge for conference and national honors in 2016 ... Combines rare abilities and speed rarely seen in a linebacker his size ... A gifted athlete who that also starred at quarterback in high school ... For career he has played in 37 games with 19 starts ... Racked up 172 tackles, 18.5 tackles for a loss and 6.5 sacks in his



career ... Off the field, he has a passion for the outdoors, in particular horse, and he has owned eight horses during his life ... Currently owns and cares for three horses - Vicky Marie, CoCo Chanel and Rozay.

A semifinalist for both the Bednarik and Butkus Awards after finishing second on the team with 84 tackles ... Started all 12 games at Mike linebacker and tallied 10.0 tackles for a loss and 3.5 sacks ... Earned his first sack of the season and forced a fumble against Texas A&M ... Had a second straight double-digit tackle game with a team-best 11 tackles at Alabama ... Recorded another double-digit tackle game with 10 stops, including 2.0 TFLs, vs. Western Kentucky ... Added eight tackles and one TFL against Florida ... Led the team again with five tackles vs. South Carolina ... Tied for the team lead with eight tackles, including 2.0 TFL, versus Eastern Michigan ... Tied his career high with 11 tackles in the season opener at Mississippi State ... Wrapped up the season with a fantastic performance in the Texas Bowl against Texas Tech where he tied for the team lead with eight tackles and added a staggering 4.0 tackles for a loss and 2.5 sacks, both of which are single-game career highs.

#### SOPHOMORE SEASON (2014)

Played in all 13 games with seven starts ... Took over as the starting at middle linebacker against Florida in week 7 ... Started the remaining seven games for the Tigers at that spot ... Key member of LSU defense that helped the Tigers rank first in the SEC in total defense (316.8 yards per game) and pass defense (164.2 yards per game) and No. 2 in scoring defense (17.5 points per game) ... In first career start, helped LSU to road win over the Gators ... Finished season ranked second on team with 77 tackles ... Added 7.5 tackles for loss and a pair of sacks ... Named SEC Defensive Player of the Week for his performance in LSU's 10-7 win over No. 3 ranked and undefeated Ole Miss in Oct. 25 ... Had 11 tackles, one tackle for a 2-vard loss, a quarterback hurry and a pass breakup in the victory over the Rebels ... Teamed with Jermauria Rasco and stopped Ole Miss QB Bo Wallace on 4th-and-1 rushing play inside LSU territory during the final two minutes to help clinch the victory ... Picked up four tackles and recovered a fumble in the closing minutes of regulation versus No. 4 Alabama ... Added seven stops fueled by a career-high two tackles for loss in road win over Texas A&M ... Capped season with nine tackles and a tackle for a 2-yard loss against Notre Dame in the Music City Bowl ... Had seven tackles and a sack for an 8-yard loss in win over Sam Houston State ... Racked up six tackles against Mississippi State ... A week later returned an interception 29 yards for a touchdown to go with four tackles in win over New Mexico State ... In season-opener had one tackle and successfully converted a fake punt with a 5-yard run against Wisconsin in the third quarter ... The five-yard rush gave the Tigers a first down and led to a field goal which sparked LSU's 17-point comeback against the Badgers ... Had six tackles and his first career fumble recovery at Auburn ... Amassed nine tackles versus Kentucky.

#### FRESHMAN SEASON (2013)

Played in 12 games with no starts as a true freshman in 2013 ... Made biggest impact in win over Florida with a sack for an 8-yard loss on fourth-down with just over four minutes left in the fourth quarter ... The sack resulted in a fumble and a turnover on downs for the Gators in the 17-6 LSU victory ... Had two tackles in back-to-back games vs. UAB and Kent State in September ... Playing time increased as season progressed ... Had one solo tackle in win over Iowa in Outback Bowl ... Finished rookie season with 11 total tackles and sack for an 8-yard loss.

#### HIGH SCHOOL

One of the nation's premier outside linebacker prospects for the Class of  $2013\dots$  One of the state's top defenders while finishing his senior season with 91 total tackles, including 17 sacks and 23 tackles for loss ... Also forced two fumbles and recovered two fumbles on the year ... A consensus four-star recruit by all of the national recruiting services ... An Under Armour All-American who competed for Team Nitro at the 2013 Under Armour All-America Game held on Jan. 4 in Tampa, Fla. ... Committed to LSU live on national television during ESPN's broadcast of the Under Armour All-America Game ... Was also named a 2012 MaxPreps Small Schools First-Team All-American as a high school senior ... Named to the PrepStar Top 150 Dream team as the No. 86 overall player in the nation ... Tabbed as the No. 2-ranked recruit in Louisiana by ESPN. Rivals.com. Scout.com and 247Sports ... Ranked as high as the No. 41 recruit nationally regardless of position and the fourth-ranked athlete in the ESPN 150 for 2013 ... Also ranked No. 68 nationally in the Top247 by 247Sports, No. 84 in the Rivals100 and No. 138 in the Scout 300 ... The nation's fifth-ranked athlete by Rivals.com ... Ranked as the No. 7 outside linebacker nationally by 247Sports ... Also the nation's 15th-ranked defensive end by Scout.com for 2013 ... A member of the Advocate Super Dozen ... Named the Class 3A Defensive Most Valuable Player and a first-team Class 3A all-state selection by the Louisiana Sports Writers Association while leading East Feliciana High School to a berth in the state semifinals with a 9-4 record in 2012 ... Honored as the inaugural winner of the 104.5 ESPN Capital City Prep Player of the Year award with his effort in 2012 ... Named the 2012 Warrick Dunn Award winner and the WAFB Sportsline Player of the Year ... Kicked off the recruiting



process with an invitational to attend "The Opening" on July 5, which is an all-star prospect camp held each summer on the Nike Campus in Beaverton, Ore. ... Coached at East Feliciana High School by Cedric Anderson.

Born on Dec. 2, 1994 ... Parents are Wendell and Urhonda Beckwith ... Brother, Wendell Beckwith, Jr., plays defensive end for Tulane University ... Cousin, Darry Beckwith, was a two-time second-team All-SEC linebacker at LSU during his collegiate career from 2005-08 before signing a free agent contract with the San Diego Chargers in 2009 ...

#### CAREER HIGHS

Total tackles: 11. 3x (Last: at Alabama, 2015; First: Ole Miss, 2014) Tackles for loss: 4.0 vs. Texas Tech. 2015 Sacks: 2.5 vs. Texas Tech. 2015

#### BECKWITH'S CAREER DEFENSIVE STATS

YEAR	G-GS	UT	AT	TT	TFL	SACKS	PBU	QBH	INT	FF	FR
2013	12-0	5	6	11	1.0-8	1.0-8	0	0	0	1	0
2014	13-7	36	41	77	7.5-26	2.0-14	3	2	1-29	0	2-0
2015	12-12	50	34	84	10.0-40	3.5-28	1	1	0	2	0
Totals	37-19	91	81	172	18 5-74	6 5-50	4	3	1-29	3	2-0



# **76 JOSH BOUTTE**

Offensive Guard | 6-5, 342, Sr., 2L New Iberia, La. | Westgate HS

#### 2015 SEC Academic Honor Roll

Talented lineman who enters the fall competing for a starting role at offensive guard for the Tigers ... Veteran player who is a mauler on the line and can play either guard spot ... Has played in a total of 33 games with one start.

Played in all 12 games and started the season opener at Mississippi State at right guard ... Contributor on the line on LSU's point after touchdown attempts ... Saw action on the offensive line in 75 total snaps and recorded eight knockdown blocks ... Earned a season-high four knockdowns against South Carolina ... Also posted knockdowns against Mississippi State, Eastern Michigan and Texas A&M ... Played a career-high 26 offensive snaps at Mississippi State ... Earned a spot on the SEC Academic Honor Roll.

### SOPHOMORE SEASON (2014)

Played in all 13 games ... Saw action on the offensive line in four contests ... Played on special teams in all 13 games on field goal and point-after-touchdown protection ... Played a then career-high 22 snaps in win over Sam Houston State ... Other action on offense came against New Mexico State (16 snaps), Louisiana-Monroe (9 snaps) and Kentucky (8 snaps).

### FRESHMAN SEASON (2013)

Played in eight games with no starts with most of his action coming on point-after attempts and field goals ... Saw action at left tackle against TCU (one snap), UAB (eight snaps) and Furman (six snaps) ... Was one of 14 true freshmen to see action for the Tigers as true freshman.

### HIGH SCHOOL

One of the top linemen in Louisiana as a senior at Westgate High School in 2012 ... Took part in the 2013 U.S. Army All-American Bowl West Team ... Named to the 2011 5A All-State Team as a junior and honorable mention all-state as a senior ... Earned a four star rating from 247sports.com, Rivals.com, PrepStar and Scout.com ... Listed in the PrepStar Top 150 Dream Team as the 114th player overall ... 247Sports ranked him as the nation's No. 8 offensive guard and the 4th-best overall prospect in Louisiana ... Rivals ranked him as the No. 7 offensive guard in the nation .. Listed as the No. 8 offensive guard prospect in the nation by Scout ... A member of the Advocate Super Dozen ... Coached by Rvan Antoine.

Mother is Marla Boutte ... Born May 20, 1994 ... Majoring in sport administration.



# **46 TASHAWN BOWER**

Outside Linebacker | 6-5, 240, Sr., 3L Somerville, N.J. | Immaculata HS

Made the transition in spring from defensive end to outside linebacker ... In position to start at outside linebacker as a senior in defensive coordinator Dave Aranda's new system ... Veteran performer who understands the entire scheme ... Played in 28 games with three career starts and has made 37 tackles, 6.5 tackles for loss and 1.5 sacks.

Made three starts at defensive end and saw action in nine games ... Recorded 18 tackles, 4.0 tackles for a loss and 1.5 sacks ... Forced a fumble and broke up a pass at Alabama ... Missed the EMU and South Carolina games with an



injury ... Returned to action vs. Florida and posted 1.5 tackles for loss and half a sack ... Picked up the first sack of his career as he combined with Deion Jones for a sack versus Auburn ... Made his first career start at Mississippi State and recorded a TFL.

#### SOPHOMORE SEASON (2014)

Played in 13 games with no starts ... Served as a backup to Jermauria Rasco at one of the defensive end positions ... Collected 16 tackles and 2.5 tackles for loss in helping LSU's defense lead the SEC in total defense (316.8 yards per game) and pass defense (164.2 yards per game) ... Had career-best five tackles in September win over New Mexico State ... Had two tackles including one for a 4-yard loss in road win over Texas A&M on Thanksgiving Night ... Had three tackles against Mississippi State and two against both Kentucky and Louisiana-Monroe ... Recorded quarterback hurries against Louisiana-Monroe and Arkansas ...

#### FRESHMAN SEASON (2013)

Recorded three tackles in six games played as a true freshman ... Had one solo tackle at Mississippi State and tallied one assisted tackle each against UAB and Florida ... Listed as a prominent reserve at defensive end.

#### HIGH SCHOOL

Finished his senior season with 95 total tackles, 16 tackles for losses, 11 sacks, seven pass breakups and three forced fumbles ... Rated as a four-star recruit by ESPN.com, Rivals.com, Scout.com and 247sports.com ... Ranked as the No. 11 best defensive end in the nation by ESPN, the No. 14 defensive end by Rivals, No. 17 by 247sports and No. 22 by Scout ... Ranked as the No. 4 prospect in the state of New Jersey by ESPN, No. 9 by Rivals and No. 14 by 247sports ... Rated in ESPN.com's top 150 as the No. 132 prospect in the nation ... Participated in the Semper Fidelis All-American Bowl for the East squad ... Coached by Pierce Frauenheim.

Full name is Tashawn Alexander Bower ... Mother is Corri Bower and dad is Jaime Viera ... Born February 18, 1995 in Livingston, N.J. ... Has one sister, Olivia ... Majoring in general business.

Total tackles: 5, twice (Last: vs. Texas Tech, 2015; First: New Mexico State, 2014) Tackles for loss: 1.5 vs. Florida, 2015

Sacks: 0.5, 3x (Last: vs. Texas Tech, 2015; First: vs. Auburn, 2015)



### BOWER'S CAREER DEFENSIVE STATS

	0,										
YEAR	G-GS	UT	AT	TT	TFL	SACKS	PBU	QBH	INT	FF	FR
2013	6-0	1	2	3	0	0	0	0	0	0	0
2014	13-0	3	13	16	2.5-6	0	0	2	0	0	0
2015	9-3	6	12	18	4.0-18	1.5-7	1	1	0	1	0
Totals	28-3	10	27	37	5 5-19	1.5-7	1	3	N	1	N



# **4** NICK BROSSETTE

Running Back | 6-0, 218, So., 1L Baton Rouge, La. | University HS

Talented local product who has shown the ability to bulldoze over would-be tacklers but also has the shiftiness to cut runs outside ... Received the Overcoming Adversity Award by the coaching staff in the spring during his recovery from a season-ending injury in 2015 ... Will return to full strength in the fall where he will compete for playing time at running back ... Louisiana high school state record holder for most rushing touchdowns in a four-year span with 141, which broke the previous record of 118 touchdowns held by former LSU running back Kenny Hilliard.

#### TRUE FRESHMAN SEASON (2015)

Played in nine games as a member of special teams units as well as spot duty as a running back ... Carried the ball 12 times for 65 yards and made one catch out of the backfield ... On special teams recorded three tackles and also forced a fumble and recovered a fumble ... Suffered a season-ending injury during the Ole Miss game and did not return this season ... Forced a fumble on kickoff coverage at Ole Miss ... Came in late against Western Kentucky and picked up 23 yards on three carries ... On special teams against WKU he recovered a fumble and was credited with a solo tackle ... Saw his first action as a Tiger against Auburn when he rushed for 13 yards and caught one pass.

Five-year varsity starter at running back for University High School ... Led team to state title as a senior in 2014 where he was named the Most Outstanding Player of the championship game ... Rushed for a state title game record 272 yards and three touchdowns on 37 carries in 46-32 win over Parkview Baptist in championship game ... Team went 13-1 and lost in state title game as a junior ... In five years as a starter, helped his team post a combined record of 57-9 ... Ranked as a four-star prospect by 247 Sports and ESPN and was given a three-star ranking by Rivals ... Holds the Louisiana state record for most rushing touchdowns in a four-year span with 141, which broke the previous record of 118 touchdowns held by former LSU running back Kenny Hilliard ... Rushed for 2,321 yards and 31 touchdowns as a senior, 2,188 yards and 37 touchdowns as a junior, 2,130 yards and 44 touchdowns as a sophomore, 1,551 yards and 29 touchdowns as a freshman, and 1,024 yards and 22 touchdowns as an eighth grader playing on varsity ... Ranked as high as the No. 12 running back in the country and No. 6 prospect from Louisiana by ESPN ... Member of the ESPN 300 and the 247 Sports Top 247 ... Selected to play in the Under Armour All-American game and participated in Nike's The Opening camp for the nation's top recruits ... Named the recipient of the 2015 Warrick Dunn Award, the 2014 WBRZ Fan's Choice Award, 2014 All-State Outstanding Offensive Performer, and 2014 MaxPreps Medium Schools All-American ... Coached by Chad Mahaffey.

Mother is Rita Brossette ... Born March 2, 1996 ... Majoring in sport administration.

#### BROSSETTE'S CAREER RUSHING HIGHS

Attempts: 4 vs. Auburn, 2015 Yards: 23 vs. Western Kentucky, 2015

Long: 10, 2x (Last: vs. Western Kentucky, 2015; First: vs. Eastern Michigan, 2015)

#### BROSSETTE'S CAREER RECEIVING HIGHS

Receptions: 1 vs. Auburn, 2015 Yards: -1 vs. Auburn, 2015 Long: -1 vs. Auburn, 2015 Touchdowns: 0

#### BROSSETTE'S CAREER RUSHING STATS

YEAR	G-GS	ATT.	YDS.	TD	LONG
2015	9-0	12	65	0	10
Totals	9-0	12	65	0	10

### BROSSETTE'S CAREER RECEIVING STATS

YEAR	G-GS	REC.	YDS.	TD	LONG
2015	9-0	1	-1	0	-1
Totals	9-0	1	-1	0	-1



# **70** GEORGE BROWN JR.

Offensive Tackle | 6-7, 283, Fr., RS Cincinnati. Ohio | Winton Woods HS

Took advantage of true freshman season by gaining strength and getting adjusted to the speed of the college game ... Lengthy prospect that will compete for playing time at either offensive tackle position as a redshirt freshman in

### TRUE FRESHMAN SEASON (2015)

Redshirted as a true freshman in 2015.

Athletic offensive lineman that is considered one of the nation's top prospects ... Ranked as a four-star prospect by Rivals while ESPN, 247 Sports and Scout give Brown three stars... Rated as high as the No. 199 prospect nationally and the No. 8 prospect in Ohio by Rivals... Touted as the No. 16 offensive tackle in the country by Rivals and a member of the Rivals 250... Ranked as the No. 55 prospect in his region by ESPN... Earned All-State Special Mention honors ... Coached by Andre Parker.

Dad is George Brown Sr. ... Born Oct. 28, 1996 ... Older brother Aaron played offensive tackle at Virginia Tech ... Majoring in sport administration.

# Player Profiles



# 78 GARRETT BRUMFIELD

Offensive Guard | 6-3, 294, So., 1L Baton Rouge, La. | University HS

Has the tools to be an outstanding offensive guard at the college level and beyond ... Positioned himself to compete for a starting position at either guard spot on the line this fall ... Played in 11 games in 2015 after redshirting as a

#### REDSHIRT FRESHMAN SEASON (2015)

Played in the final 11 games of the season as he lined up on LSU's point after touchdown attempts ... Saw action on the offensive line against Eastern Michigan and South Carolina, playing five snaps against each team ... Recorded  $two \ knockdown \ blocks \ versus \ Eastern \ Michigan \dots Served \ as \ a \ quality \ reserve \ of fensive \ guard.$ 

#### TRUE FRESHMAN SEASON (2014)

Redshirted as a true freshman for LSU in 2014.

#### HIGH SCHOOL

A consensus four-star rated prospect by ESPN.com, Rivals.com, 247Sports.com and Scout.com ... Ranked as the No. 1 offensive guard in the country by ESPN ... Named to the USA Today All-USA Second Team ... Rated as high as the No. 52 overall recruit in the nation, regardless of position, by 247Sports and No. 54 by ESPN ... Earned First-Team  $All-State\ honors\ as\ both\ a\ junior\ and\ senior\ ...\ Member\ of\ the\ Rivals\ 250,\ 247Sports\ Top\ 247,\ ESPN\ 300\ and\ Scout\ 300$ ... Named an Under Armour All-American and participated in the all-star game ... A senior leader and an anchor on the offensive line for a U-High team that advanced to the state championship game and finished with a 13-1 record in 2013 ... Member of The Baton Rouge Advocate Super Dozen ... Coached by Chad Mahaffey.

#### PERSONAL

Parents are Geneva and Paul Brumfield ... Born June 23, 1996 ... Hobbies include spray paint art, something he picked up while in art class as a junior at University High School ... Majoring in sports administration.



# 71 DONAVAUGHN CAMPBELL

Offensive Line | 6-5, 349, Fr., HS Ponchatoula, La. | Ponchatoula HS

The top offensive quard prospect in the state of Louisiana as a senior in 2015 ... 4-star rating from ESPN. Scout. Rivals and 247Sports ... Played defensive tackle primarily for first two years of high school before switching to the offensive line as a junior and senior ... Helped Ponchatoula High School to a 9-4 overall record and advance to the quarterfinals of the Louisiana 5A playoffs in 2015 ... Ponchatoula upset top-ranked West Monroe in the second round of the high school playoffs in 2015 ... Rated as the No. 11 player in Louisiana according to ESPN ... Also ranked in the ESPN 300 ... Graded as the No. 11 player in Louisiana per Rivals ... Member of The Advocate Super Dozen ... Selected to the All-USA Louisiana First Team Offense ... His older brother Christian is a quarterback at Georgia Tech ... Coached by Hank Tierney.

### PERSONAL

Mother is Lakeasha Campbell ... Born July 28, 1998 ... Brother Christian is a defensive back for Georgia Tech.



# 82 D.J. CHARK

Wide Receiver | 6-3, 186, Jr., 1L Alexandria, La. | Alexandria HS

One of the fastest players on the team ... Goes into 2016 in strong contention to contribute at wide receiver after another outstanding spring performance ... Has ability to stretch field vertically ... Great hands ... In what was his first career touch, he took a handoff on an end around 79 yards for a touchdown in the 2015 Texas Bowl against Texas Tech ... Has played in 11 career games.

### SOPHOMORE SEASON (2015)

Saw action in five games with no starts at wide receiver ... Took a handoff on an end around in the Texas Bowl against Texas Tech and carried it 79 yards for a touchdown ... That play was his first career touch at LSU ... Provided outstanding depth at receiver.

# FRESHMAN SEASON (2014)

Played in six games with no starts at wide receiver ... Did not make a catch in limited action.

#### HIGH SCHOOL

A four-star prospect by ESPN.com and a member of the ESPN 300 ... Ranked as a three-star recruit according to 247Sports.com, Scout.com and Rivals.com ... Hauled in 48 receptions for 554 yards and three touchdowns as a senior on the way to earning Louisiana Class 5A All-State Honorable Mention ... Rushed for 495 yards and 5 touchdowns and caught 20 passes for 554 yards and six touchdowns as a junior ... Named Honorable Mention All-State for Class 5A as a junior ... A two-time letter winner for the Trojans ... Member of The Baton Rouge Advocate Second Dozen ... Coached by Brad Chesshir.

Full name is Darrell Chark Jr. but goes by "D.J."... Parents are Shirley and Darrell Chark Sr. ... Born on Sept. 23, 1996 ... Mainring in sport administration

#### CHARK'S CAREER RECEIVING STATS

YEAR	G-GS	REC.	YDS.	TD	LONG
2014	6-0	0	0	0	0
2015	5-0	0	0	0	0
Totalo	11 0	n	n	n	n

#### CHARK'S CAREER RUSHING STATS

YEAR	G-GS	ATT.	YDS.	TD	LONG
2014	6-0	0	0	0	0
2015	5-0	1	79	1	79 (TD)
Totale	11_0	1	70	1	79 (TD)



# 64 WILLIAM CLAPP

Offensive Guard | 6-5, 303, So., 1L New Orleans, La. | Brother Martin HS

- 2015 Freshman All-America (Sporting News, USA Today)
- 2015 SEC All-Freshman Team (Coaches)

Exploded on the scene a year ago as a redshirt freshman and earned Freshman All-America honors as offensive guard ... Combines outstanding size and strength with great athletic ability to dominate on the line in both passing and rushing situations ... Paved the way for Leonard Fournette and an LSU rushing attack that ranked seventh nationally in 2015 ... Produced 88 knockdown blocks and gave up zero sacks in his first collegiate season last year ... Sat out the spring to recover from an injury but is poised for another big year in the trenches ... Father, Tommy, lettered on the defensive line at LSU from 1984-87 and was named a permanent team captain for the 1987 squad.

### REDSHIRT FRESHMAN SEASON (2015)

Started all 12 games (11 at right guard, 1 at left guard) ... Ranked third on the team in total snaps played (776) and knockdown blocks (88) ... Did not given up a sack all season ... Earned Freshman All-America honors by Sporting News and USA Today and was named to the SEC Coaches' All-Freshman Team ... Produced double-digit knockdown blocks in the final two games of the regular season with a career-high 15 at Ole Miss and 13 versus Texas A&M ... Also credited with a touchdown at Ole Miss when he recovered a fumble in the end zone ... Had 9.5 knockdowns against Auburn and nine vs. Arkansas as well ... Played every offensive snap in games at Mississippi State, vs. South



Carolina, vs. Florida, vs. Western Kentucky, at Alabama, vs. Arkansas and vs. Texas A&M ... Helped pave the way for Leonard Fournette's single-season LSU rushing record of 1,953 yards ... Big reason why LSU finished the season ranked No. 7 nationally in rushing at 256.8 yards per game.

#### TRUE FRESHMAN SEASON (2014)

Redshirted as a true freshman in 2014

One of the top offensive lineman coming out of Louisiana ... Has family ties to the program as his father, Tommy, is a former LSU defensive tackle from 1984-87 ... A powerful run blocker ranked as a unanimous four-star prospect by Rivals.com, Scout.com, ESPN.com and 247Sports.com ... Listed as high as the No. 11 offensive guard nationally by 247Sports ... Member of the 247Sports Top 247, the Rivals250, and the Scout 300 ... Named to the Louisiana 5A All-State Team for the past two seasons ... Demonstrates extremely sound technique, loves finishing blocks and putting his man on his back ... Member of The Baton Rouge Advocate Second Dozen ... Coached by Mark Bonis.

Parents are Heather and Tommy Clapp ... Born Dec. 10, 1995 ... Father, Tommy, lettered on the defensive line at LSU from 1984-87 and was named a permanent team captain for the 1987 squad ... Tommy finished his LSU career with 139 tackles, 9.0 tackles for loss and 4.0 sacks and started against Nebraska in the Sugar Bowl in 1985 and 1987 ... Majoring in sport administration.



# **98 DEONDRE CLARK**

**Defensive End** | 6-4, 253, Jr., 1L Oklahoma City, Okla. | Douglass HS

#### • 2015 SEC Academic Honor Roll

In line for playing time as he enters the fall as primary backup to Lewis Neal at one defensive end position ... Athletic end who can rush the passer but is equally effective at stopping the run ... For career, played in 16 games and tallied

#### SOPHOMORE SEASON (2015)

Played in four games at defensive end and made one tackle in the Texas Bowl victory against Texas Tech ... Provided quality depth at end ... Excelled in the classroom as he earned a spot on the SEC Academic Honor Roll.

### FRESHMAN SEASON (2014)

Provided valuable depth on the defensive line and played in 12 of 13 games ... Listed behind Danielle Hunter on the depth chart ... Picked up two tackles during the Sam Houston State, ULM, New Mexico State and Arkansas games ... Added a pair of QB hurries against Sam Houston State ... Collected a half-tackle for loss versus New Mexico State ... Did not play at Florida.

Versatile athlete that is ranked as a Top 5 prospect coming out of Oklahoma and Top 10 player at his position nationally ... Registered 77 tackles and 22 sacks as a senior and finished his career with 61 total sacks ... Also led the team in rushing with 1,622 yards and 22 touchdowns as a senior ... Ranked as a consensus four-star prospect by Rivals. com, Scout.com, ESPN.com, and 247Sports.com ... Listed as high as the No. 8 defensive end nationally and the No. 3 Oklahoma prospect by Rivals ... Member of the Rivals 250, 247 Sports Top 247, Scout 300, and ESPN 300 ... Named to the Oklahoma 3A All-State Team ... Selected to play in the Semper Fidelis All-America Bowl and a member of Team USA in the International Bowl against Team Canada ... Awarded The Oklahoman Little All-City Defensive Player of the Year for the second straight season ... Recorded 99 tackles with 22 sacks as a junior ... Possesses natural instincts to find the ball and playmaking abilities on defense ... Coached by Willis Alexander.

Parents are Dorshell Clark and Tyree Gilbert ... Born July 5, 1995 ... Majoring in sport administration.

Total tackles: 2, 4x (Last: at Arkansas, 2014; First: Sam Houston State, 2014) Tackles for loss: 0.5 vs. New Mexico State, 2014

### CLARK'S CAREER DEFENSIVE STATS

YEAR	G-GS	UT	AT	TT	TFL	SACKS	PBU	QBH	INT	FF	FR
2014	12-0	0	9	9	0.5-0	0	0	3	0	0	0
2015	4-0	0	1	1	0	0	0	0	0	0	0
Totals	16-0	0	10	10	0.5-0	0	0	3	0	0	0



# **34 CONNOR CULP**

Placekicker | 5-10, 195, Fr., HS Phoenix, Ariz. | Desert Vista HS

#### HIGH SCHOOL

A composite three-star, ranked as the No. 9 kicker in the country and the No. 17 player in Arizona by 247Sports ... Rated as nation's fourth-best kicking prospect by Scout ... Chris Sailer Kicking ranked Culp as the nation's fourthbest kicking prospect for the 2016 class ... Played in the U.S. Army All-American Bowl ... Named to the Division I All-Arizona Team ... Also first team All-USA in Arizona ... As a senior, had 63 of his 67 kickoffs go for touchbacks ... He  $converted \ on \ 12-of-15 \ field \ goals \ and \ 40-of-41 \ PAT's \ ... \ Longest \ field \ goal \ was \ a \ 51-yarder \ ... \ Made \ 7-of-8 \ field \ goal \ a \ field \ goal \ g$ attempts as a junior and put 53-of-60 kickoffs in the endzone for a touchback ... Coached by Dan Hinds.

Born August 8, 1997 ... Hometown is Phoenix, Ariz. ... Full name is Connor Fredrick Culp ... Parents are John and Karen Culp ... Has two brothers, John and Braeden ... Plans to major in general business.



# 79 LLOYD CUSHENBERRY III

Offensive Line | 6-4, 310, Fr., HS Geismar, La. | Dutchtown HS

#### HIGH SCHOOL

Tall and imposing offensive lineman with tremendous upside ... 3-star prospect according to 247 Sports, Scout, and ESPN ... Rated as the No. 3 offensive guard in Louisiana according to Scout ... Named to the All-USA Louisiana Second Team Offense ... Earned second team District 5-5A honors as a junior in 2014 and followed that with first team recognition in 2015 ... Helped Dutchtown to an 8-4 overall mark and to the second round of the Louisiana 5A playoffs as a senior ... Coached by Benny Saia.

#### PERSONAL

Parents are Debbie and Lloyd Cushenberry II ... Born Nov. 22, 1997 ... Majoring in general business.



# **25 DRAKE DAVIS**

Wide Receiver | 6-3, 212, Fr., HS Baton Rouge, La. | IMG Academy

Bin, strong, vertical threat at the receiver position ... Consensus 4-star recruit ner Rivals, FSPN, Scout, and 247 Sports ... Ranked as the No. 19 receiver nationally and the No. 16 player in Louisiana according to Rivals ... Invited to participate in the 2016 Under Armour Game ... ... Named to the USA Today All-USA High School All-America Team in 2015 as an all-purpose back ... Hauled in 11 receptions 431 yards and seven touchdowns as a senior at IMG Academy (Bradenton, Fla.) ... Averaged 39.2 yards a catch as a senior ... Also returned two kickoffs for touchdowns and scored on a rushing TD at IMG ... Averaged 46.3 yards on six kickoff returns with a long of 90 yards ... Prepped for a year at The Dunham School in Baton Rouge before transferring to Fort Union Military Academy (Va.) for his junior season ... Finished his prep career at IMG Academy ... Also standout basketball and soccer player in high school ... Was once ranked as one of the top junior soccer players in the United States at one time ... Coached by Kevin Wright.

Parents are Stenhanie Davis and Lester Farl Rorn Dec. 14, 1996

# Player Profiles



# **42 COLBY DELAHOUSSAYE**

Placekicker | 5-9, 182, Sr., 2L New Iberia, La. | New Iberia HS

Handled LSU field goal and point-after attempts in 2013 and 2014 ... For career has connected on 24-of-29 field goals including 14-of-16 from 30-yards or longer ... Seven of his 24 field goals have come in fourth guarter of games ... Is 90-of-93 on extra-point attempts in his career.

#### JUNIOR SEASON (2015)

Did not appear in a game in 2015.

#### SOPHOMORE SEASON (2014)

LSU's placekicker in 12 of the 13 games ... Finished year 11-of-15 on field goals and 34-of-36 on point-after attempts ... Kicked game-winning field goal, a career-best 50-yarder, with three seconds left in 30-27 road win over Florida ... Became first LSU kicker to have game-winning field goal since Drew Alleman's game-winner in overtime against Alabama in 2011 ... Had streak of 11 straight field goals snapped against Ole Miss ... Opened season with pair of field goals, including a 47-yarder in the third quarter, in win over 14th-ranked Wisconsin in Houston ... Kicked pair of field goals in win over Kentucky and overtime loss to Alabama .. Connected on a 43-yard field goal with 2:07 left in the contest in 23-17 win over Texas A&M ... Kicked pair of second half field goals against Alabama, the second coming from 39-yards out with 50 seconds left in the contest to give the Tigers a 13-10 lead.

#### REDSHIRT ERESHMAN SEASON (2013)

Had one of the best seasons for a freshman kicker in school history, connecting on 13-of-14 field goals and 56-of-57 point-after conversions ... Finished season with 95 points, second-most on team (Jeremy Hill, 96) ... Set LSU record for successful field goals to open a career with nine straight, breaking previous mark of seven held by David Browndyke in 1986 ... Only miss of season came from 31-yards in win over Furman ... Kicked career-long 49-yard field goal in road game vs. Georgia ... Kicked three field goals (23, 28, 23) in first game of college career in win over TCU in Dallas ... Kicked 41-yard field goals vs. Ole Miss and Alabama ... Had three multi-field goal games (3 vs. TCU; 2 vs. Georgia and Texas A&M) ... Kicked eight point-after touchdowns in win over UAB, which ties as the fourth-highest total in school history ... The 56 point-after touchdowns in 2013 rank No. 3 in LSU single-season history, trailing only Colt David (63 in 2007) and Drew Alleman (62 in 2011) ... The 94 points by kicking rank No. 5 in LSU history ... Kicked a 31-vard field goal with 7:58 left in fourth guarter in 17-6 win over Florida ... Kicked a 37-vard field goal with 4:56 left in game in season-finale against Arkansas that pulled the Tigers to within 27-24 that helped setup LSU's last-minute touchdown to win the contest.

### FRESHMAN SEASON (2012)

Redshirted as a true freshman in 2012.

### HIGH SCHOOL

Soccer and football standout at New Iberia High School ... Earned first team All-State honors at placekicker as a junior in 2010 after connecting on 16-of-21 field goals ... As a senior, was honorable mention All-State and first team All-District and All-Acadiana after going 6-of-11 on field goals ... Team captain in football as a senior ... Holds school record in soccer for most goals in a career (54), most goals in a season (30), and most assists in a career ... Coached in football by Rick Hutson and in soccer by Kevin Hardy.



#### PERSONAL

Born December 8, 1993 in New Iberia, La. ... Parents are Dwayne and Bridgette Delahoussaye ... Is the youngest of five children ... Has two brothers - Courtney and Cody - and two sisters - Carly and Caely ... Hobbies include hunting and fishing ... Majoring in business.

#### DELAHOUSSAYE'S CAREER PLACEKICKING HIGHS

Field Goals Made: 3. vs. TCU. 2013 Field Goal Attempted: 3, vs. TCU, 2013 Long FG: 50, at Florida, 2014

#### DELAHOUSSAYE'S CAREER PLACEKICKING STATS

YEAR	FGM-FGA	<20	20-29	30-39	40-49	50+	LONG	PAT	POINTS
2012	Redshirt S	eason							
2013	13-14	0-0	6-6	4-5	3-3	0-0	49	56-57	95
2014	11-15	0-0	3-6	5-5	2-1	1-1	50	34-36	67
2015	0-0	-	-	-	-	-	-	-	-
Totals	24-29	N-N	9-12	9-10	5-6	1-1	50	90-93	162



# **19 DERRICK DILLON**

Wide Receiver | 5-11, 178, Fr., RS Franklinton, La. | Pine HS

Speedy receiver who can take the ball to the endzone any time he touches it ... Skilled athlete with great hands and quick feet ... Will try to crack the lineup at receiver or on special teams after redshirting as a true freshman in 2015.

Redshirted as a true freshman in 2015.

Electrifying offensive weapon with a very high ceiling at wide receiver after playing multiple positions in high school ... Rated as a four-star prospect by 247 Sports, Scout and ESPN while Rivals listed him as a three-star recruit ... Ranked as high as the No. 9 wide receiver nationally and the No. 5 overall prospect coming out of Louisiana by 247 Sports ... Racked up 2,781 yards of total offense and 33 touchdowns as a junior ... Accounted for 2,157 yards of total offense and 23 touchdowns as a senior ... Member of the 247 Sports Top 247, ESPN 300 and Scout 300 ... Earned an invitation to play in the US Army All-American Game ... Member of The Advocate's 2015 Super Dozen ... Participated in Nike's The Opening, a camp for the nation's top prospects.

Parents are Ella Dillon and Earl Cotton ... Born October 28, 1995 ... Majoring in interdisciplinary studies.



# **45** MICHAEL DIVINITY JR.

Linebacker | 6-3, 224, Fr., HS Marrero, La. | John Ehret HS

One of five early enrollees for LSU this spring ... Highly versatile athlete who demonstrates incredible range and speed and is expected to compete for early playing time ... Former quarterback at John Curtis before making the switch to defense at John Ehret ... Ranked as the No. 46 overall prospect in the 2016 ESPN 300 ... Led an Ehret defense that recorded three shutouts his senior year in 2015 ... As a senior, helped his team to a 12-3 overall mark and a berth in the Louisiana 5A state title game (lost to Zachary, 46-12) ... Invited to participate in the Under Armour All-American Game ... Consensus four-star prospect by 247 Sports, Scout, Rivals, and ESPN ... Named to the Second Team Defense of the MaxPreps All-American Team and also named to the Louisiana ALL-USA First Team Defense ... Ranked as the No. 10 outside linebacker in the country and the No. 8 player in Louisiana according to Rivals ... LSWA 5A Defensive MVP as a senior Member of the New Orleans All-Metro first team as selected by Nola com. Named to Baton Rouge Advocate's Super Dozen for 2016 ... Posted 60.5 tackles, 13 sacks, and two forced fumbles in 2015 ... Coached by Corey Lambert.

Parents are Michael Divinity Sr. and Leslie Gilmore ... Born May 13, 1997.



# **72 ANDY DODD**

Center | 6-4, 319, Jr., 1L Lindale, Ga. | Pepperell HS

Versatile offensive lineman who can player either center or guard ... Goes into the 2016 season listed as the backup center behind All-SEC performer Ethan Pocic ... Veteran player who can step into the lineup in a moment's notice ... Has played in eight games in his career with five knockdown blocks.

#### SOPHOMORE SEASON (2015)

Played in four games as he saw action against Mississippi State, Eastern Michigan, South Carolina and Ole Miss ... Saw a total of 17 offensive snaps at center with two knockdowns (both against Eastern Michigan) ... Served as the backup center behind All-SEC performer Ethan Pocic.

#### REDSHIRT FRESHMAN SEASON (2014)

Played in four games, all in a backup role ... Played a total of 82 snaps and finished with three knockdowns ... Most extensive action came in win over Sam Houston State with 39 offensive snaps ... Played nine snaps against Louisiana-Monroe, nine against New Mexico State and eight against Kentucky ... Had one knockdown block against Sam Houston State, New Mexico State and Kentucky.

#### TRUE FRESHMAN SEASON (2013)

Redshirted as a true freshman in 2013.

One of the top guard prospects in the country following a stellar prep career at Pepperell High School ... Played offensive tackle during his senior season in 2012 ... Wrapped up his high school career as a first-team Class 2A allstate selection by the Georgia Sportswriters Association in his final prep season ... Helped pave the way to a berth in the Class 2A state playoffs for Pepperell High School in 2012 ... Listed as a four-star prospect by such national recruiting outlets as ESPN, 247Sports and Rivals ... Ranked No. 180 among all recruits nationally and No. 9 among offensive guards in the ESPN 300 for the Class of 2013 ... Earned a No. 241 national ranking and No. 11 ranking among offensive guards in the final Top247 released by 247sports ... Tabbed the nation's 12th-ranked guard by Rivals ... Showed his versatility by playing tight end as a junior in 2011 ... Coached in high school by Jeff Shiflett.

Born on Nov. 27, 1994 ... Parents are Larry and Rebecca Hunter ... Majoring in interdisciplinary studies.



# **41 DAVID DUCRE**

Fullback | 6-0, 238, So., SQ Slidell. La. | Lakeshore HS

Dynamic ball-carrier that possesses the ability to play both fullback and running back ... In contention to compete for the starting spot at fullback as a sophomore after playing in three games as a true freshman.

### FRESHMAN SEASON (2015)

Played in three games as he saw action against Western Kentucky, Texas A&M and Texas Tech ... Made one catch for four yards in LSU's 56-27 blowout victory over Texas Tech in the Texas Bowl ... Listed as second-string fullback in the

### HIGH SCHOOL

Enrolled early at LSU and took part in spring practice in 2015 ... Ranked as the No. 1 fullback in the nation by  $247 Sports \dots Listed \ as \ a \ four-star \ prospect \ by \ Rivals, ESPN, Scout \ and \ 247 Sports \dots Carried \ the \ ball \ 190 \ times \ for$ 1,586 yards and 21 touchdowns as a senior ... Scored 16 total TDs as a senior ... Opened his senior season against Miller-McCoy with 286 rushing yards and three TDs ... Rushed for 812 yards and 18 touchdowns as a junior ... Rated as high as the No. 6 prospect coming out of Louisiana ... Ranked as the No. 19 running back by Rivals ... Member of the Rivals 250 and the 247Sports Top 247 ... Earned first team All-District honors as a sophomore, junior and senior ... Second Team All-State as a senior ... Coached by Craig Jones ... Three-year member of the honor roll.

Full name is David Nathaniel Ducre III ... Parents are David, II & Phyllis Ducre ... Born Dec. 2, 1996 ... Has one younger sister, Ashley ... Majoring in management.



# **15 MALACHI DUPRE**

Wide Receiver | 6-3, 190, Jr., 2L New Orleans, La. | John Curtis HS

#### • 2014 All-SEC Freshman Team

Big-play receiver who enters 2016 as a highly-regarded player at his position both in the SEC and nationally ... Precise route runner with the ability to make the big catch ... Has tremendous leaping ability and a knack for finding the football in the air ... Enters his junior season on a streak of 12 straight games with at least one reception and has made at least one catch in 20-of-24 career games played at LSU ... Has three career 100-yard receiving games ... Holds 10 career starts, and in 24 total games he has made 57 catches for 1,016 yards and 11 touchdowns.

Played in all 12 games and made eight starts at receiver ... Led the team in catches (43), receiving yards (698) and receiving touchdowns (6) ... Made at least one catch in every game this season ... Wrapped up the season with a team-best four receptions for 96 yards in the blowout win over Texas Tech in the Texas Bowl ... Led the squad with six catches at Ole Miss ... Tallied his third career 100-yard game with a career-best eight catches for 109 yards and one touchdown vs. Arkansas ... Caught a career-long 55-yard touchdown pass against Western Kentucky ... Earned his second 100-yard receiving game with 115 yards and two touchdowns on four receptions in LSU's dramatic 35-28 victory over Florida ... Set a then-career high with six receptions versus South Carolina, including a 10-yard TD catch ... Caught four passes for 73 yards and one 11-yard TD at Syracuse.

#### FRESHMAN SEASON (2014)

Played in 12 games with two starts as a freshman in 2014 ... Led team with 22.7 yards per catch and was second on squad with 318 receiving yards and five touchdowns ... Caught at least one pass in eight of his 12 appearances ... Had career-highs for receptions (4), receiving yards (120) and touchdowns (2) against Mississippi State ... The TDs against Mississippi State came from 31 yards and 30 yards out 28 seconds apart late in the 4th quarter ... First freshman wide receiver to go over 100 yards receiving in SEC opener since Jerel Myers had 13 receptions for 153 yards against Auburn in 1999 ... First LSU player to catch two TDs or more in the SEC opener since Josh Reed hauled in two TDs at Auburn in 2000 ... Notched three catches for 54 yards and a touchdown versus New Mexico State in his first career start ... With Brandon Harris at Auburn, became first freshman quarterback-wide receiver combination to start a game in program history ... Secured a season's long 52-yard reception at Auburn and added a 41-yard catch at Texas A&M ... Scored his fifth touchdown on a 14-yard pass against No. 4 Alabama on a 3rd and 8 play during the 1st quarter ...One of 17 true freshmen to play for the Tigers in 2014.

### HIGH SCHOOL

An outstanding athlete who ranked as one of the top overall recruits in the nation as a senior in 2013 ... Ranked as a five-star prospect by 247Sports.com, Rivals.com and Scout.com ... Named to the USA Today All-USA First Team Offense ... Listed as the No. 1 overall wide receiver nationally by ESPN.com and the 17th-best player in the class of  $2014 \dots$  Rated the No. 2 receiver nationally by Rivals and the 15th overall player in the country  $\dots$  Listed as the No. 2 receiver and the 27th overall player by Scout ... Ranked as the 30th overall player and No. 3 receiver by 247Sports ... Hauled in 34 recentions for 607 yards and six touchdowns and finished with 712 all-nurnose yards as a senior on John Curtis' Division II state championship team ... Selected to the LSWA Class 3A All-State Team as a senior ... Played in the Under Armour All-America Game where he caught one pass for 37 yards ... Earned 2012 Class 2A First-Team All-State honors after he caught 36 passes for 816 yards and 15 touchdowns as a junior on John Curtis' undefeated state and national championship team ... Member of The Baton Rouge Advocate Super Dozen in 2013 ... State champions in three jumps - triple, long, and high - as a junior in 2013 ... Coached by J.T. Curtis.



# Player Profiles



Parents are Michael and Roz Dupre ... Born Oct. 12, 1995 ... Majoring in sport administration.

#### DUPRE'S CAREER RECEIVING HIGHS

Receptions: 8 vs. Arkansas, 2015 Yards: 120 vs. Mississippi State, 2014 Long: 55 vs. Western Kentucky, 2015

Touchdowns: 2, 2x (Last: vs. Florida, 2015; First: Mississippi State, 2014)

#### **DUPRE'S CAREER RECEIVING STATS**

YEAR	6-65	KEU.	YUS.	Iυ	LUN
2014	12-2	14	318	5	52
2015	12-8	43	698	6	55
Totals	24-10	57	1,016	11	55



# **83 TRAVIN DURAL**

Wide Receiver | 6-2, 203, Sr., 3L Breaux Bridge, La. | Breaux Bridge HS

Speedster who is one of LSU's leaders in the receiving corps entering his final season in 2016  $\dots$  Deep threat with tremendous hands ... One of the fastest players on the team with a sub-4.4 40-yard dash ... For his career, 56 of his 72 receptions have resulted in either first downs or touchdowns ... Tied for 10th in LSU history with five 100-yard receiving games ... Has played in 35 games with 21 career starts and has made 72 catches for 1,436 yards and 12 touchdowns ... Also owns the longest reception in LSU history with a 94-yard touchdown catch against Sam Houston State in 2014

### JUNIOR SEASON (2015)

Played in 10 games with eight starts at receiver ... Caught 28 passes for 533 yards and three touchdowns with a long of 67 yards ... Ranked second on the squad in catches, receiving yards and receiving touchdowns ... Injured his hamstring at Ole Miss and missed the rest of the season ... Caught a 40-yard touchdown pass at Alabama ... Recorded the fifth 100-yard game of his career with 132 yards and one touchdown on five receptions versus Western Kentucky ... Led the team in receptions with five for 65 yards versus Florida ... Had his fourth career 100-yard receiving game with 109 yards on four catches, including a 62-yard TD against South Carolina ... Caught one pass at Syracuse but made it count as it went for 51 yards and led to a TD one play later ... Also rushed the ball three times for 13 yards.

### SOPHOMORE SEASON (2014)

Played and started all 13 games ... Led Tigers in receptions (37), receiving yards (758) and receiving touchdowns (7) ... Caught at least one pass in every game with the exception of the Notre Dame contest ... Had three 100-yard receiving games, including first two games of the season ... Opened season with three catches for a career-best 151 yards and an 80-yard TD in LSU's comeback win over 14th-ranked Wisconsin ... The 80-yard TD against Wisconsin was LSU's first score of the season and at the time tied for the third-longest passing play in school history ... Followed that with three catches for 140 yards and three scores in win over Sam Houston State ... All three of his receptions against Sam Houston State in week 2 resulted in touchdowns ... Caught a 94-yard touchdown on LSU's first play from scrimmage during the Sam Houston State game ... The 94-yard scoring strike was the longest pass in program history which eclipsed an 82-yard touchdown pass from Steve Ensminger to Carlos Carson against Georgia on Oct. 14. 1978 ... Joined Carson as the only players in program history to have their first three receptions of a game go for touchdowns, Carson scored five touchdowns on five catches against Rice on Sept. 24, 1977 ... Third 100-yard game came against Mississippi State with six receptions for 124 yards ... Set career-best a week earlier with six catches against Louisiana-Monroe ... Added three receptions for 40 yards and a touchdown against New Mexico State ... Secured a 32-yard touchdown reception versus Kentucky ... Secured five receptions for 46 yards at Arkansas ... Rushed for 49 yards on four carries at Texas A&M and added another 61 yards on the ground against Notre Dame in the Music City Bowl ... For his career, Dural has had 36 of his 44 receptions have resulted in either first downs or touchdowns.

#### REDSHIRT ERESHMAN SEASON (2013)

Played in 12 games with no starts ... Caught seven passes for 145 yards and two TDs ... Caught 49-yard game-winning touchdown with 1:15 to play in win over Arkansas ... Other TD came just before halftime in game at Alabama ... Of his seven receptions, all of them have resulted in either a first down or a touchdown ... Caught one pass in each of LSU's first three games, including 36-yard reception vs. Kent State ... Had 21-yard catch in win over Mississippi State ... Led team with 20.7 per catch average.

#### FRESHMAN SEASON (2012)

Redshirted after suffering a season-ending knee injury during pre-season practice.

One of the top receivers in Louisiana as a senior in 2011 ... Led Breaux Bridge to the 4A semifinals as a senior in 2011... Hauled in 42 receptions for 902 yards and 19 touchdowns as a senior ... Finished his junior season with 32 catches for 536 yards and nine touchdowns ... ESPN.com rated him as the 73rd wide receiver nationally and No. 15 overall in Louisiana ... Ranked as the No. 49 wide receiver and eighth overall in Louisiana by Rivals.com ... Rated as the 98th wide receiver by Scout.com and No. 139 in their Southeast 150 ... 247sports has him as the No. 38 wide receiver and No. 12 overall recruit in Louisiana ... Superprep has ranked him as the 12th overall prospect in Louisiana ... Rivals.com and 247sports.com lists him as a four-star prospect ... Ranked No. 106 on Press-Register Super Southeast 120 ... Named to the Times Picayune 2012 Blue-Chip list ... Earned 4A first team All-State honors as a senior and honorable mention All-State as a sophomore and junior ... Standout in track, claiming 200-meter title at state high school meet as well as being part of state champion relay team ... Coached by Paul Broussard.

#### PERSONAL

Parents are Tamika Dural and Troy Clement ... Born Nov. 19, 1993 ... His dad ran track at Louisiana-Lafayette ... Majoring in interdisciplinary studies



# DURAL'S CAREER RECEIVING HIGHS

Receptions: 6, 2x (Last: Mississippi State, 2014; First: ULM, 2014) Yards: 151 vs. Wisconsin, 2014 Long: 94 (TD) vs. Sam Houston State, 2014 Touchdowns: 3 vs. Sam Houston State, 2014

## **DURAL'S CAREER RUSHING HIGHS**

Attempts: 4 vs. Notre Dame, 2014 Yards: 61 vs. Notre Dame, 2014 Touchdowns: None Long: 24 vs. Notre Dame, 2014

### **DURAL'S CAREER RECEIVING STATS**

YEAR	G-GS	REC.	YDS.	TD	LONG					
2012	Redshirt Season									
2013	12-0	7	145	2	49 (TD)					
2014	13-13	37	758	7	94 (TD)					
2015	10-8	28	533	3	67					
Totals	35-21	72	1,436	12	94 (TD)					

### **DURAL'S CAREER RUSHING STATS**

YEAR	G-GS	ATT.	YDS.	TD	LONG
2012	Redshirt S	eason			
2013	12-0	0	0	0	0
2014	13-13	10	111	0	24
2015	10-8	3	13	0	17
Totals	35-21	13	124	0	24





# **16 DANNY ETLING**

Quarterback | 6-3, 226, Jr., SQ Terre Haute, Ind. | South Vigo HS/Purdue

Transferred to LSU in June of 2015 after playing first two years of college football at Purdue ... Will push returning starting quarterback Brandon Harris for the starting spot after a successful spring practice ... Strong-armed passer who can also tuck it and run when necessary ... Provides experience and maturity as a fourth-year player in 2016 ... Played in 13 games at Purdue over two seasons, throwing for 2,490 yards and 16 touchdowns ... Started 12 consecutive games over a two year span (last seven games in 2013, first five games in 2014) for the Boilermakers.

#### **IUNIOR SEASON (2015)**

Was able to practice with LSU but not allowed to compete after transferring from Purdue  $\dots$  Served as scout team quarterback most weeks ... Redshirted as a junior in 2015.

#### SOPHOMORE SEASON (2014 at Purdue)

Played and started first five games of season, leading Boilermakers to a 2-3 mark during that span ... Finished season 89-of-162 for 800 yards, six touchdowns and five interceptions ... Threw two TDs and for 181 yards in 43-34win over Western Michigan to open season ... Connected on 27-of-40 passes for 234 yards, two scores and two interceptions in 30-14 loss to No. 11 Notre Dame ... Connected on 15-of-26 passes for 198 yards and a pair of TDs in 35-13 win over Southern Illinois ... Final start and appearance came in 24-10 loss to lowa where he completed 11-of-26 passes for 61 yards in week 5.

#### FRESHMAN SEASON (2013 at Purdue)

Played in eight games, starting final seven games of the year ... Connected on 149 of 267 passing attempts (55.8 percent) for 1,690 yards and 10 touchdowns ... First collegiate appearance came in reserve against Northern Illinois on Sept. 28 where he completed 19-of-39 passes for 241 yards and two TDs ... First collegiate start came against Nebraska on Oct. 12 ... Completed 14 of 35 passes for 184 yards and one touchdown in loss to Huskers ... Was 14 of 25 for 160 yards at Michigan State on Oct. 19 and followed that with a 13-of-29 performance for 89 yards in loss to fourth-ranked Ohio State on Nov. 2 ... Finished 15-of-28 for 145 yards and a touchdown against lowa on Nov. 9 and was 21-of-33 for 223 yards and a touchdown at Penn State on Nov. 16 ... Completed 20 passes on 29 attempts for 163 yards and a TD in 20-16 loss to Illinois on Nov. 23 ... Closed out freshman season by completing a career-best 33 passes on 49 attempts for 485 yards and four TDs in 56-36 loss to Indiana.

#### HIGH SCHOOL

Mid-year enrollee ... Rated a four-star prospect and listed as the No. 9 "Pro-Style Quarterback" by Rivals.com ... Four-star prospect, ranked No. 175 on the Top 300 and the No. 12-ranked "Pro-Style Quarterback" by ESPN.com ... Listed by MaxSports.com's Tom Lemming as the No. 20 "Pro-Style Quarterback" in the nation among the 2013 class ... Participated at the 2013 Offense-Defense All-America Bowl Game in Houston ... Selected as one of 25 prep.  $quarterbacks\ nationally\ to\ compete\ at\ the\ Elite\ 11\ finals\ in\ Redondo\ Beach,\ Calif.,\ ...\ As\ a\ senior,\ threw\ for\ 1,505$ yards and 11 touchdowns for South Vigo.

Full name is Daniel Patrick Etling ... Goes by Danny ... Born July 22, 1994 ... Majoring in mass communication.



#### ETLING'S CAREER PASSING HIGHS (AT PURDUE)

Attempts: 49 vs. at Indiana, 2013 Completions: 33 at Indiana, 2013 Yards: 485 at Indiana, 2013 Touchdowns 4 at Indiana, 2013 Long: 49 (TD) vs. Arkansas, 2013

#### ETLING'S CAREER PASSING STATS

YEAR		G-GS	COMPATTINT.	YDS.	TD	LONG
2013	(at Purdue)	8-7	149-267-7	1,690	10	80 (TD)
2014	(at Purdue)	5-5	89-162-5	800	6	44
2015	Transfer Season					
Totals		13-12	238-429-12	2,490	16	80 (TD)

#### FTLING'S CAREER RUSHING STATS

YEAR		G-GS	ATT.	YDS.	TD	LONG
2013	(at Purdue)	8-7	55	-99	1	18
2014	(at Purdue)	5-5	33	-5	3	27
2015	Transfer Season					
Totals		13-12	88	-104	4	27



# **50** BLAKE FERGUSON

**Deep Snapper** | 6-3, 221, Fr., RS Buford, Ga. | Buford HS

#### • 2015 SEC First-Year Academic Honor Roll

Expected to take over deep snapping duties with the departure of his older brother, Reid ... Talented player who graduated high school as the nation's top-ranked deep snapper ... Redshirted as a true freshman last season while his brother finished his career ... Switched from No. 53 to No. 50 in honor of his brother who wore No. 50 and was a four-year starting snapper for LSU from 2012-15.

#### TRUE FRESHMAN SEASON (2015)

Redshirted as a true freshman in 2015 ... Earned a spot on the SEC First-Year Academic Honor Roll.

Ranked as the No. 1 long snapper nationally by Scout and 247 sports ... Rated as a two-star prospect by Rivals, ESPN, 247 Sports and Scout ... Earned an invitation to play in the Army All-American game ... Helped lead his team to three state titles in his prep career ... Perfect on all snaps in each season ... Recipient of the Chris Rubio Award which is given to the nation's top high school long snapper as a junior and senior ... Coached by Jess Simpson ... Honor roll

Full name is Blake Whitfield Ferguson ... Parents are Tracy and Kevin Ferguson... Born April 21, 1997 ... Older brother, Reid, was a four-year starting snapper at LSU from 2012-15 who signed a free-agent deal with the Buffalo Bills upon graduation ... Majoring in information systems and decision sciences.



# **86 JAZZ FERGUSON**

Wide Receiver | 6-5, 215, So., 1L St. Francisville, La. | West Feliciana HS

Tall, big-bodied receiver with great potential ... A dynamic athlete that possesses an impressive combination of size and speed ... In position to earn playing time at receiver as a sophomore in 2016 after seeing action in two games as a true freshman

### FRESHMAN SEASON (2015)

Made his collegiate debut at receiver at Syracuse and also played against South Carolina ... Did not record any stats in limited action

Rated as a 4-star prospect by 247 Sports, ESPN, and Scout ... As a senior, accounted for 889 receiving yards and 10 touchdown receptions, along with 561 rushing yards and seven touchdowns ... Registered 87 tackles, eight tackles for loss and four interceptions on the defensive side of the ball ... Hauled in 67 catches for 1,137 yards and 12 touchdowns as a junior ... Ranked as high as the No. 22 wide receiver nationally and No. 2 wide receiver coming out of Louisiana according to Scout ... Helped lead his team to an 11-4 record ... LFCA First Team All-State in 2014. four-time All-District selection ... Warrick Dunn Award Finalist ... Nominated to play in the Army All-American game ... Standout on the basketball and track and field teams as well ... Coached by Robb Odum ... Honor roll member.

Full name is Jazmond Ja'Quan Ferguson ... Goes by Jazz ... Parents are Jackie and Richard Harris ... Older brother Jaylon Ferguson is a defensive end at Louisiana Tech ... January 12, 1997 ... Majoring in sport administration.





# **27 LANARD FOURNETTE**

Running Back | 5-10, 187, Fr., RS New Orleans, La. | St. Augustine HS

Versatile offensive weapon and younger brother of current LSU running back Leonard Fournette ... Has great vision and athleticism in the backfield ... Will push for playing time after redshirting as a freshman in 2015.

### TRUE FRESHMAN SEASON (2015)

Redshirted as a true freshman in 2015.

#### HIGH SCHOOL

Rated as a three-star prospect by 247 Sports, ESPN and Scout ... Battled injuries during his senior year but still accounted for 141 rushing yards with 5 touchdowns and 71 receiving yards with 1 touchdown ... Registered 460 all-purpose yards and 6 touchdowns his junior season as a complement to older brother Leonard ... Coached by Cyril Crutchfield ... Also rank track all four years of high school ... Graduated with honors.

Full name is Lanard Joseph Fournette ... Parents are Leonard and Lory Fournette ... Older brother is LSU running back Leonard Fournette ... Also has two sister, LaNata and LaTae ... Born, January 2, 1997.



# **7** LEONARD FOURNETTE

Running Back | 6-1, 230, Jr., 2L New Orleans, La. | St. Augustine HS

- 2015 Consensus First-Team All-America (AP. FWAA, Walter Camp)
- 2015 SEC Men's Sportsmanship Award Recipient
- 2015 All-SEC First Team (Coaches, AP)
- 2015 Walter Camp National Offensive Player of the Week (vs. Auburn)
- 2015 FWAA National Offensive Player of the Week (vs. Auburn)
- 2015 Maxwell Award National Player of the Week (vs. Auhurn)
- 2015 SEC Offensive Player of the Week (at Mississippi State, vs. Auburn, at Syracuse)
- 2015 Doak Walker Finalist
- 2014 All-SEC Freshman Team
- 2014 SEC Freshman of the Week (at Florida, vs. Ole Miss, at Texas A&M)
- 2014 Athlon Sports National Freshman of the Week (vs. Ole Miss)

Widely considered one of the top players in college football for the second straight year heading into 2016 ... In just two years at LSU, has already climbed to fourth-leading rusher in school history with 2,987 yards ... Has played in 25 games with 18 starts ... In 25 games, has rushed for at least 100 yards 15 times and has gone over the 200-yard mark four times ... Tied for fourth in school history with 32 rushing TDs ... Was the fastest player to 2.000 yards in school history and will become the fastest player in LSU history to 3,000 yards when he reaches that mark ... Only player in LSU history to rush for 1,000 yards in each of his first two seasons ... Became first player in the SEC to lead the nation in rushing since 1949 with an average of 162.8 yards per game in 2015 ... Possesses great instincts, superior vision, breakaway speed, can turn on a dime, and is one of the toughest and strongest players on the team ... Proven to be a workhorse out of the backfield by averaging 19.5 carries a contest ... Versatile enough to also catch the ball out of the backfield, help in pass protection when needed, and has shown game-breaking ability in the kickoff return game

### SOPHOMORE SEASON (2015)

Consensus First Team All-American in what was a phenomenal sophomore campaign ... Led the SEC and nation in rushing with 162.8 yards a contest ... Finished season with 1.953 yards and 22 touchdowns – both LSU single-season records ... Averaged a staggering 6.5 yards a carry ... Tied the school record with 10 games of at least 100 rushing yards and set LSU mark with four 200-yard games ... Added 19 receptions for 253 yards and a TD ... Capped season with a NCAA bowl record-tying five touchdowns (4 rushing, 1 receiving) to go along with 212 rushing yards in LSU's 56-27 win over Texas Tech in the Texas Bowl ... Broke LSU single-season rushing record when he ran for 159 yards against Texas A&M, surpassing Charles Alexander's 1,686 yards in 1977 ... Became the fastest player in LSU history to reach 1,000 rushing yards in a season as he did it in five games ... Became only the 10th player in FBS history to reach 1,000 rushing yards in the fifth game of a season ... On his 87-yard TD run vs. South Carolina, Fournette not only crossed the 1,000 yard mark for the season, but he also surpassed 2,000 career rushing yards ... Is the fastest player in LSU history to reach the 2,000 rushing yard milestone, accomplishing the feat in only 303 carries and 18 career games ... Fournette's 834 rushing yards were the most by an LSU player through four games in school history and the most by any FBS player through four games since at least 2000 ... He is the first player in SEC history to rush for 200-plus yards in three consecutive games doing so in wins over Auburn (244 yards, 3 TDs), Syracuse (244 yards, 2 TDs), and Eastern Michigan (233 yards, 3 TDs) ... Rushed for 150-plus yards in seven straight games in 2015, becoming the first FBS player to do so since UCF's Kevin Smith in 2007 ... His streak of 11 straight games with at least one rushing touchdown is a school record ... Fournette's 12 rushing touchdowns were the most through the first five games of a season by any player in LSU history (as were his 11 TDs thru 4 games) ... Fournette's 631 rushing vards were the most by an LSU player through three games in school history and the most by any FBS player through three games since at least 2000 ... Is the first player in LSU history to record eight rushing TDs in the first three games of the season and only the second to reach at least eight TDs thru three games (Dalton Hilliard had 4 rush, 4 rec. TDs in 1982) ... He is the first LSU player to rush for 200-plus yards in back-to-back games ... Became the fastest

player in LSU history to reach the 500-yard and 600-yard rushing mark, doing it in three games ... Became the third LSU player to rush for at least 100 yards in the first three games of a season, joining Charles Alexander (1977, 1978) and Charles Scott (2008) ... Became the first LSU player with at least 100 rushing yards in the first five games of a season ... LSU is 13-2 when Fournette rushes for 100-plus yards ... With three 200-yard rushing games, Fournette joins Kevin Faulk (4) and Charles Alexander (2) as the only Tigers with multiple 200-yard rushing performances ... Owns three of the Top 10 spots on LSU's single-game rushing yards record list ... His 387 rushing yards was the most by an LSU player thru 2 games ... Rushed for 233 yards and 3 TDs on 26 carries vs. Eastern Michigan with TD runs of 3, 75 and 11 yards ... Shattered his career high for the second straight week with 244 rushing yards and 2 TDs at Syracuse ... His 244 rushing yards at Syracuse were the most rushing yards by an LSU player on the road and the third-most in a game of all time ... Rushed for a career-high 228 yards and tied a career-best with 3 rushing TDs on 19 carries in LSU's 45-21 win over No. 18 Auburn ... Opened game with a 71-yard run that set the tone for a contest that saw LSU rush for 411 yards, its second-highest total in a conference game ... Scored on runs of 40, 29 and 1 yards in helping LSU build a 38-7 lead late in third quarter ... All of his rushing yards came in three quarters of action as he was just 23 yards shy of breaking the school record despite sitting out the fourth guarter ... Averaged 12.0 yards per carry, a school-record for a back with at least 15 attempts in a game ... Set then-career highs with 28 carries, 159 rushing yards and 3 rushing TDs in the opener at Mississippi State ... Averaged 5.7 yards a carry vs. MSU ... His 28 carries were the most by a LSU player in a season-opener since 1985 when Dalton Hilliard had 31 carries for 148 yards in win over North Carolina ... 99 of his 159 yards came in second half ... Scored on runs of 1, 26 and 18 yards to account of all of LSU's offensive points ... Led SEC and ranked among the top five in the nation in all-purpose yards (183.8 yards per game) and tied for first in the league in scoring with 11.5 points a contest ... Recipient of the 2015 SEC Sportsmanship Award for his actions in support of the people of South Carolina after unprecedented flooding in that state.

#### TRUE FRESHMAN SEASON (2014)

Lived up to expectations as one of the most highly-touted signees in LSU history by setting a school freshman rushing record with 1.034 yards ... Played in all 13 games with six starts ... Ranked sixth in the SEC in rushing with 79.5 yards per game and was fourth in kickoff returns with a 26.0 average ... Led the league in all-purpose yards with 137.4 yards per game ... Had five 100-yard rushing games which included a career-best 146 yards and 1 TD in win over Texas A&M on Thanksgiving Night ... In the six games he started, rushed for 100 yards or more four times and he averaged 98.5 yards and one TD in each of those games ... Scored at least one rushing TD in seven games ... Caught seven passes for 127 yards, including 40-yarder in win over Ole Miss ... Dazzled college football fans with a series of head-shaking moves in 2014, which included bowling over a Texas A&M defender on his way to a 22-yard TD; leaping over a wall of Florida defenders from the 4-yard line to score a TD; a 360-degree spin move that left a would-be Florida tackler tackling air; or the shoulder-lowering boom that drove a Gator defender five yards deep into the endzone ... Took over as the starting running back for the Tigers against Florida and responded with 140 yards and a pair of TDs on 27 carries in the 30-27 win over the Gators ... The 140 rushing yards were the most by a LSU true freshman running back since Justin Vincent racked up 201 rushing yards on 18 carries versus Georgia at the 2003 SEC Championship Game ... Added 85 yards on kickoff returns against Florida to finish with 225 all-purpose yards ... Followed that with 40 yards and a TD in win over Kentucky ... Rushed for 113 yards on 23 attempts in LSU's 10-7 win over No. 3-ranked Ole Miss in Tiger Stadium ... Followed that with 79 yards on 21 carries in overtime loss to Alabama ... Played sparingly in road loss at Arkansas with just nine yards on five carries ... Closed out season with a flurry, rushing for 146 yards and a TD in win over Texas A&M and followed that with 143 yards and a pair of scores. including an 89-yard TD run against Notre Dame in the Music City Bowl ... Scored on a 22-yard run against Texas A&M where he ran over an Aggie defender, a play that was rated as a SportsCenter Top 10 play ...Added a 100-yard kickoff return for a TD against Notre Dame as he finished with a career-best 264 all-purpose yards ... Earned a spot on the ESPN.com All-Bowl Team as an all-purpose player for his performance against Notre Dame ... Had first 100yard game of career against New Mexico State with 122 yards and a pair of TDs in the LSU win ... Open season with 18 rushing yards on eight carries in comeback win over 14th-ranked Wisconsin in Houston ... Followed that with 92 yards and a TD in Tiger Stadium debut against Sam Houston State ... Added 52 yards on the ground and a TD a week later in win over Louisiana-Monroe ... One of 17 true freshmen to see action for LSU in 2014.

A four-year starting running back at St. Augustine who is touted as one of the most highly recruited players ever to come out of Louisiana ... Possesses an amazing blend of size, strength and speed ... Regarded as the No. 1 player in the nation, regardless of position, by the 247Sports composite rankings ... Named the USA Today National Offensive Player of the Year and a member of the All-USA First Team ... Is the fifth USA Today Offensive Player of the Year from Louisiana, joining Josh Booty, Travis Minor, Brock Berlin and Ryan Perrilloux ... Selected to the prestigious Parade All-America First Team ... Awarded the 2013 and 2014 Louisiana Gatorade Player of the Year awards, the first player in Louisiana history to win it twice ... Finished his high school career with 7,619 rushing yards and 88 rushing touchdowns ... Ran for 1,792 yards and 16 touchdowns as a senior and added 45 receptions for 745 yards and six scores ... Produced 2,135 rushing yards and 31 TDs as a junior ... Led his team to a 9-2 record and an appearance in the Division I semifinal game as a senior ... A unanimous five-star prospect by every recruiting site ... Listed as the No. 1 overall prospect in the nation by ESPN.com and Scout.com ... Ranked the No. 2 overall player by 247Sports. com and No. 4 by Rivals.com ... Unanimous No. 1 running back nationally by all recruiting sites ... Participant in the Under Armour All-American game where he caught a 36-yard touchdown pass and rushed for 43 yards on nine carries ... Named 2013 Mr. Football by the Louisiana Sports Writers Association ... Named the LFCA Class 5A Offensive Most Valuable Player as a senior ... Four-time All-District selection ... LFCA Class 4A First-Team All-State honoree as a junior ... Member of the Baton Rouge Advocate Super Dozen ... Listed as a MaxPreps First-Team All-American ... Coached by Cyril Crutchfield.

### PFRSONAL

Parents are Leonard and Lory Fournette ... Born Jan. 18, 1995 in New Orleans ... Majoring in interdisciplinary studies ... Brother Lanard is a member of the LSU football team

FOURNETTE'S CAREER RUSHING HIGHS Attempts: 32 vs. Texas A&M, 2015 Yards: 244 at Syracuse, 2015 Touchdowns: 3, 3x (Last: vs. Eastern Michigan, 2015; First: at Mississippi State, 2015) Long: 89 vs. Notre Dame, 2014



### FOURNETTE'S CAREER RECEIVING HIGHS

Receptions: 4, 2x (Last: vs. Texas A&M, 2015; First: at Ole Miss, 2015) Yards: 72 at Ole Miss, 2015

Long: 46 at Ole Miss, 2015 Touchdowns: 1 vs. Texas Tech

#### FOURNETTE'S CAREER RUSHING STATS

YEAR	G-GS	ATT.	YDS.	TD	LONG
2014	13-6	187	1,034	10	89 (TD)
2015	12-12	300	1,953	22	87 (TD)
Totals	25-18	487	2.987	32	89 (TD)

### FOURNETTE'S CAREER RECEIVING STATS

YEAR	G-GS	REC.	YDS.	TD	LONG
2014	13-6	7	127	0	40
2015	12-12	19	253	1	46
Totale	25_18	26	380	1	46

### FOURNETTE'S CAREER KICKOFF RETURN STATS

YEAR	ATT.	YDS.	TD	LONG
2014	24	625	1	100 (TD)
2105	0	0	0	0
Totals	24	625	1	100 (TD)

Leonard Fournette: LSU and SEC Records Broken in 2015

### LSU SINGLE-SEASON RECORDS

- Rushing yards in a season (1,953)
- o Previous: 1,686 by Charles Alexander in 1977
- Rushing yards per game (162.8)
- o Previous: 153.3 by Charles Alexander in 1977
- Rushing TDs in a season (22)
- o Previous: 19 by LaBrandon Toefield in 2001
- Overall TDs in a season (23 22 rushing, 1 receiving) o Previous: 19 (all rushing) by LaBrandon Toefield in 2001
- 200-yard rushing games in a season (4) o Previous: 2 by Charles Alexander in 1977
- 100-yard rushing games in a season (10) o Tied with Charles Alexander in 1977
- Consecutive 200-yard rushing games (3) o Previous: None
- Consecutive 150-yard rushing games in a season (7)

### I SII SINGI F-GAME RECORDS

• Overall TDs in a game (5) vs. Texas Tech (2015 Texas Bowl) o Tied with Kevin Faulk vs. Kentucky, 1997; Carlos Carson vs. Rice, 1977

# LSU BOWL RECORDS

- Rushing TDs (4) vs. Texas Tech (2015 Texas Bowl) o Tied with Domanick Davis vs. Illinois (2002 Sugar Bowl)
- Overall TDs (5) vs. Texas Tech (2015 Texas Bowl) o Previous: 4 by Domanick Davis vs. Illinois (2002 Sugar Bowl) o Also tied NCAA bowl record for overall TDs
- Total points (30)
- o Previous: 24 by Domanick Davis vs. Illinois (2002 Sugar Bowl)









# **22 KRISTIAN FULTON**

Defensive Back | 6-0, 178, Fr., HS Metairie, La. | Archbishop Rummel HS

#### HIGH SCHOOL

Top-notch corner who proved to be very difficult to throw against during his prep career ... Strong tackler with superb ball skills ... 5-star prospect by 247sports and garnered 4-stars from Rivals, Scout, and ESPN ... Listed as the No. 1 overall prospect in Louisiana by Rivals and 247 Sports ... Listed as the No. 3 corner in the nation according to Scout ... Rated No. 27 in the ESPN 300 ... Regarded as the No, 3 corner in the nation and the No. 3 player in Louisiana by ESPN ... Ranked No. 3 in the NOLA.com "Nifty Fifty" ... Played in the 2016 Under Armour Game ... Member of the Advocate Super Dozen and recognized in the All-USA Louisiana team as a first team defensive selection ... Defensive Player of the Year on the New Orleans Times Picayune All-Metro list in 2015 ... LSWA Class 5A first team all-state in 2015 ... Named the New Orleans Advocate's Defensive Player of the Year as a junior in 2014 with 11 interceptions, 27 tackles and eight passes defended despite missing first three games of season with an injury ... Had three interceptions in one game (vs. Holy Cross), returning one for a touchdown, as a junior  $\dots$  Followed that with two interceptions the next week in a 45-24 win over Brother Martin ... Helped Rummel to a 12-2 overall mark and a berth in the Louisiana Division I State Championship Game in 2015 ... Rummel went 11-2 in 2014 and reached the semifinals of the 5A playoffs ... Coached by Jay Roth.

#### PERSONAL



# **39 RUSSELL GAGE**

Wide Receiver | 6-0, 182, Jr., SQ Baton Rouge, La. | Redemptorist HS

Parents are Keith and Michelle Fulton ... Born Sept. 3, 1998 ... Majoring in mass communication. Made the transition from defensive back to wide receiver in the spring and earned a share of the Newcomer Award and Coaches Award at the conclusion of spring practice ... A two-way player in high school, he is a well-rounded athlete who will push for playing time on offense and special teams.

### SOPHOMORE SEASON (2015)

Played in the season opener at Mississippi State ... Trained as a defensive back throughout the season.

### FRESHMAN SEASON (2014)

Saw action against Sam Houston State and New Mexico State as a freshman ... Did not start ... Recorded two tackles against Sam Houston, one on special teams coverage and one on defense.

A solid athlete who played significantly on offense, defense and special teams as a leader for Redemptorist ... A three-star prospect by Scout.com, Rivals.com, ESPN.com and 247Sports.com ... Ranked as the 28th best player in the state of Louisiana by 247Sports and 34th in the state by Rivals ... Accounted for eight interceptions and 65 total tackles on defense as a senior ... Played quarterback and completed 69-of-141 passes for 740 yards and three touchdowns, and he rushed for 1,018 yards and 14 touchdowns in 2013 ... Coached by Daniel Roane.

Parents are Russell Sr. and Alisa Gage ... Born Jan. 22, 1996 ... Majoring in sport administration.

### DEFENSIVE CAREER HIGHS



# **33 TREY GALLMAN**

Fullback | 6-1, 256, So., SQ Prairieville, La. | Dutchtown HS

Total tackles: 2 vs. Sam Houston State, 2014

Reserve fullback who provides quality depth at the position ... Big, physical player who has been an excellent scout teamer in his two seasons with the Tigers.

### REDSHIRT ERESHMAN SEASON (2015)

Did not see game action as a redshirt freshman in 2015.

### TRUE FRESHMAN SEASON (2014)

Redshirted as a true freshman for the Tigers in 2014.

HIGH SCHOOL

Played offensive line for Dutchtown High School ... Helped team reach playoffs in 2012 and 2013 ... Earned 5A first team All-State honors as offensive lineman in 2014 ... Participant in the 2013 US Army Redstick All-Star Game.



# **36 CAMERON GAMBLE**

Placekicker | 5-10, 197, Jr., 2L Flower Mound. Texas | Flower Mound HS

Born on Dec. 8, 1995 ... Parents are John and Donielle Gallman ... Majoring in sport administration. Possesses one of the strongest legs of any recent LSU kicker ... Has tremendous hang time on his kicks ... Served as a kickoff specialist in his first two seasons as a Tiger ... Will continue to battle for the kickoff spot as well as potential placekicker on field goals.

#### SOPHOMORE SEASON (2015)

Saw action in nine games and split kickoff duties with Trent Domingue for a second straight season ... Kicked off 43 times with a 57.8-yard average per kickoff, producing five touchbacks ... Set a new career high with nine kickoffs in LSU's 56-27 blowout victory over Texas Tech in the Texas Bowl ... Had eight kickoffs for a career-best 481 yards in the win against Western Kentucky ... Kicked off all six times versus Florida and recorded three touchbacks ... Saw his first action of 2015 against Eastern Michigan when he kicked off three times.

#### FRESHMAN SEASON (2014)

Played in seven games as he shared kickoff duties with Trent Domingue for the first six games of the season and then again against Notre Dame in the Music City Bowl ... Had a total of 17 kickoffs with seven going for touchbacks ... Produced three touchbacks on five attempts in season-opener against 14th-ranked Wisconsin ... Added three touchbacks on four attempts against New Mexico State.

Right-footed kicker that was rated as one of the top prep kickers in the country, possessing a powerful leg and considered cool under pressure ... Ranked as a three-star prospect by Scout.com, ESPN.com, and the 247Sports. com composite ... Listed as high as the No. 6 place kicker nationally by ESPN.com and is ranked as the ninth-best kicker in the nation by Chris Sailer ... Specializes in kickoffs, putting 19 in the end zone for touchbacks as a senior ... Converted a long field goal of 44 yards ... Highly regarded in specialist circles by both the Chris Sailer kicking school as well as the Kohl Kicking camp ... Coached by Scott Campbell.

Parents are Calandra and Wendell Gamble ... Born Nov. 30, 1995 ... Majoring in software engineering.

### GAMBLE'S CAREER KICKOFF HIGHS

Kickoffs: 9 vs. Texas Tech, 2015

Kickoff Yards: 481 vs. Western Kentucky, 2015

Kickoff Avg.: 64.8, New Mexico State, 2014

Touchbacks: 3, 3x (Last: vs. Florida, 2015; First: vs. Wisconsin, 2014)

### GAMBLE'S CAREER KICKOFF STATS

YEAR	G-GS	NO.	YDS.	AVG.	TB	OE
2014	7-0	17	1,043	61.4	7	1
2015	9-0	43	2,484	57.8	5	2
Totals	16-0	60	3,527	58.8	12	3



# 99 GREG GILMORE

Nose Guard | 6-4, 313, Jr., 1L Hope Mills, N.C. | South View HS

Fourth-year defensive tackle with the size to be a run stuffer on the line ... Primed to play nose guard in defensive coordinator Dave Aranda's new scheme ... Has shown flashes as a disruptive lineman who can blow up plays in the backfield.

### SOPHOMORE SEASON (2015)

Made his first career start at defensive tackle against Western Kentucky ... Played in all 12 games ... Recorded 13 total tackles, including 1.5 tackles for a loss and one sack ... Set a new career high with four tackles against Texas A&M ... In his first start against Western Kentucky he tallied a half tackle for a loss and one quarterback hurry ... Recorded a solo sack for a loss of eight yards at Syracuse.

### REDSHIRT FRESHMAN SEASON (2014)

 $Competed\ in\ six\ games\ at\ defensive\ tackle\ ...\ Tallied\ four\ tackles\ on\ the\ season\ with\ two\ against\ New\ Mexico\ State,$ one against Sam Houston State and one versus Kentucky ... Posted a half sack against Sam Houston.

### TRUE FRESHMAN SEASON (2013)

Redshirted as a true freshman in 2013.



#### HIGH SCHOOL

Participated in the 2013 Under Armour All-American Game for the Black Team ... Rated as a five-star prospect by Scout.com and a four-star prospect by ESPN.com, 247Sports.com and Rivals.com ... Named the No. 1 player in the state of North Carolina by ESPN ... Graded as the nation's No. 5 defensive tackle, the No. 2 player in North Carolina and the 59th overall player in the country by 247sports ... Listed as a member of the ESPN 150 as the 83rd-ranked player overall and No. 8-rated defensive tackle ... A member of the Rivals 250 as the No. 5 rated defensive tackle .. Named a PrepStar Top 300 All-American ... Played in the Shrine Bowl of the Carolinas ... Named to the Associated Press North Carolina All-State Team ... Posted 90 tackles, 10 tackles for a loss and two sacks his senior season ... Registered 79 tackles, four forced fumbles, two fumble recoveries and two sacks his junior campaign ... Earned first-team All-Mid-South 4A Conference honors his junior and senior seasons ... Named to the All-Cape Fear Regional Team ... Coached by Randy Ledford.

#### PERSONAL

Full name is Gregory Nelson Gilmore ... Parents are Tina Ward and Glen Gilmore ... Majoring in sport administration ... Born Nov. 28, 1994, in New Bern, N.C. ... Has three siblings - Richard, Johnathan, and Christian ... Dad is a member of the U.S. Marine Corps.

#### CARFER HIGHS

Total tackles: 4 vs. Texas A&M, 2015 Tackles for a loss: 1.0 at Syracuse, 2015 Sacks: 1.0 at Syracuse, 2015

#### GILMORE'S CAREER DEFENSIVE STATS

YEAR	G-GS	UT	AT	TT	TFL	SACKS	PBU	QBH	INT	FF	FR	
2014	6-0	1	3	4	0.5-3	0.5-3	0	0	0	0	0	
2015	12-1	4	9	13	1.5-10	1.0-8	0	1	0	0	0	
Totals	18-1	5	12	17	2 0-13	1.5-11	N	1	N	N	N	



# **57 DAVON GODCHAUX**

Nose Guard | 6-4, 293, Jr., 2L Plaquemine, La. | Plaquemine HS

Two-year starter at defensive tackle who is set to compete as a nose guard in defensive coordinator Dave Aranda's new system in 2016 ... Has a tremendous work ethic and the desire to be a great football player ... Great technique with a quick first step and is explosive to the ball ... Reminds people of former LSU standout Glenn Dorsey ... Disruptive talent who has accumulated 83 tackles, 10.5 tackles for a loss and 6.0 sacks in 25 games played with 22 starts.

### SOPHOMORE SEASON (2015)

Started all 12 games at defensive tackle ... A key reason why LSU ranked No. 3 in the SEC in rushing defense at 122.9 yards per game ... Clogged the middle and pressured the quarterback throughout the season as he finished second on the team with 6.0 sacks and third on the squad with 9.0 tackles for loss ... Recovered a fumble versus Texas A&M ... Picked up his fourth sack of the season at Ole Miss and added two quarterback hurries ... Recorded another tackle for a loss against Western Kentucky ... Tallied six tackles and one TEL vs. Eastern Michigan ... Leader on an LSU defense that limited Auburn to 260 total yards (160 rushing, 100 passing) ... Had 4 tackles, 2.0 sacks for 5 yards in losses and batted down a pass in the 45-21 LSU win over Auburn ... His two sacks were a career-best ... Opened the season with five tackles and his first career sack for a loss of 12 yards at Mississippi State ... Matched his career high with 2.0 sacks and a forced fumble in the Texas Bowl against Texas Tech.

## FRESHMAN SEASON (2014)

One of the top true freshmen defensive linemen in the SEC in 2014 ... Took over as a starter at defensive tackle for the Tigers New Mexico State and never relinquished that role ... Played in all 13 games with 10 starts ... Started final nine games of the season ... Was one of 17 true freshmen to see action for the Tigers in 2014 ... Had breakout game against Florida with five tackles in what was just his second road start ... had three tackles and a half-tackle for loss in upset win over No. 3 ranked and undefeated Ole Miss ... Added three tackles, a quarterback hurry and a half-tackle for loss in overtime setback to Alabama ... Capped-season with career-best eight tackles against Notre Dame in the Music City Bowl ... Had two quarterback hurries and five tackles at Arkansas ... Had four tackles and forced a fumble in win over New Mexico State ... Had at least one tackle in every game.

### HIGH SCHOOL

A powerful defensive lineman who was rated as a consensus four-star prospect by every recruiting website as a senior in 2013 ... Made four tackles in the opener before suffering a season-ending knee injury in his senior season ... Honored as a U.S. Army All-American and attended the all-star game ... Named first-team All-State for Class 4A in his junior season after he compiled 60 tackles, 22 tackles for a loss and 4.5 sacks for Plaquemine ... Rated the nation's No. 9 defensive end by Rivals.com, No. 10 by 247Sports.com, No. 21 by Scout.com and No. 22 by ESPN.com ... Member of the 247Sports Top 247, the Rivals 250, Scout 300 and ESPN 300 ... Named a member of The Baton Rouge Advocate Second Dozen ... Coached by Paul Distefano.

Parents are Albertha Godchaux and Raynard Parker ... Born Nov. 11, 1994 ... Majoring in kinesiology.

Total tackles: 8 vs. Notre Dame, 2014 Tackles for loss: 2.0, twice (Last: vs. Texas Tech, 2015; First: vs. Auburn, 2015) Sacks: 2.0, twice (Last: vs. Texas Tech, 2015; First: vs. Auburn, 2015)

#### GODCHAUX'S CAREER DEFENSIVE STATS

YEAR	G-GS	UT	AT	TT	TFL	SACKS	PBU	QBH	INT	FF	FR
2014	13-10	15	27	42	1.5-3	0	0	3	0	1	0
2015	12-12	12	29	41	9.0-40	6.0-35	1	4	0	1	1-0
Totals	25-22	27	56	83	10.5-43	6.0-35	1	7	0	2	1-0



# **38** JOSH GROWDEN

Punter | 6-2, 197, Fr., RS Sydney, Australia | Clare HS

#### • 2015 SEC First-Year Academic Honor Roll

In line to take over as starting punter with the departure of Jamie Keehn ... Possesses a strong leg and vast potential as he gets acclimated to American football and more coaching ... Has consistently improved in technique and execution since arriving on campus ... One of three recipients of the Jerry Stovall Special Teams Award after spring drills concluded ... Is the third straight Australian punter to sign with LSU, joining Brad Wing and Keehn.

#### TRUE FRESHMAN SEASON (2015)

Redshirted as a true freshman in 2015 ... Earned SEC First-Year Academic Honor Roll recognition.

#### PRIOR TO LSU

Former member of the Australian Football League (AFL) rugby club Greater Western Sydney ... Gave up rugby due to injuries and began training with ProKick Australia in order to become a punter ... Trained at ProKick Australia under former Green Bay Packers punter Nathan Chapman ... Ranked the No. 5 punter nationally by 247 Sports.

Born April 17, 1993 ... Majoring in fitness studies.



# **5** DERRIUS GUICE

Running Back | 5-11, 222, So., 1L Baton Rouge, La. | Catholic HS

- 2015 SEC All-Freshman Team (Coaches)
- 2015 SEC Freshman of the Week (vs. South Carolina)

Electrifying ball-carrier that has the potential to take every carry the distance ... Made a name for himself with his aggressive running style in which he broke several tackles on many plays throughout the season ... Possesses great size and athleticism to pose problems for defenses on every down ... Teams with Leonard Fournette to give LSU one of the nation's best running back tandems ... Excelled on offense and as a kickoff returner as a freshman ... Has shown he can catch the ball out of the backfield and serve as a solid blocker in passing situations.

### TRUE FRESHMAN SEASON (2015)

Played in all 12 games, seeing time as second-string running back, kickoff returner and on special teams coverage units ... Finished second on the team with 436 rushing yards on 51 attempts and scored three touchdowns ... Averaged a staggering 8.5 yards per carry ... Also caught five passes for 20 yards on the season ... Ranked among SEC freshman leaders in rushing yards with 436 ... Finished ninth in the SEC in kickoff returns with a 23.6-yard average per return ... Returned 20 kickoffs for 472 yards with a long of 75 ... Averaged 7.3 yards per carry against Texas A&M as he carried the ball 10 times for 73 yards, including a 50-yard touchdown to give LSU the lead for good ... Also returned two kickoffs for 97 yards with a 75-yarder to start the second half in which he broke at least six tackles against the Aggies ... Ripped off a 47-yard touchdown run in the fourth quarter against Western Kentucky ... Shattered all his career highs with 16 carries for 161 yards and 1 touchdown with an average of 10.1 yards per carry against South Carolina, earning him SEC Freshman of the Week honors ... His 161 rushing yards vs. USC were the sixth-most by a true freshman in LSU history ... Carried it six times for 55 yards, a 9.2-yard average, against Auburn and made his first reception ... Worked his way into the rotation as LSU's primary kickoff returner and also played well in special teams coverage.

Rated as a five-star prospect by Rivals while 247 Sports, ESPN and Scout give him a four-star ranking ... Touted as the No. 2 running back nationally by Rivals and the No. 2 prospect from Louisiana by 247 Sports and Rivals ... Rushed for 1,341 yards and 21 touchdowns, along with 617 receiving yards and eight touchdowns as a senior ... Selected to the 5A all-state and all-metro teams after rushing for 1,101 yards and 11 touchdowns as a junior ... Played in the US Army All-American game and was named MVP after racking up a record 153 receiving yards and two touchdowns on just two receptions in the contest ... Caught a US Army All-American game record 92-yard TD pass and added a 61yard reception in the contest ... Member of The Advocate's 2015 Super Dozen ... Nominated for US Army Play of the Year ... Warrick Dunn Award Finalist ... Member of the Rivals 250, ESPN 300, 247 Sports 247 and Scout 300 ... Helped lead his team to a 9-2 record and district championship in 2014 ... Coached by Dale Weiner.

### PERSONAL

Mother is Beulah Guice ... Born June 21, 1997 ... Majoring in sport administration.



#### GUICE'S CAREER RUSHING HIGHS

Attempts: 16 vs. South Carolina, 2015 Yards: 161 vs. South Carolina, 2015

Touchdowns: 1, 3x (Last: vs. Texas A&M, 2015; First: vs. South Carolina, 2015)

Long: 50 vs. Texas A&M. 2015

#### GUICE'S CAREER RECEIVING HIGHS

Receptions: 2 vs. Texas Tech, 2015 Yards: 6, 3x (Last: vs. Texas Tech, 2015; First: vs. Auburn, 2015) Long: 10 vs. Texas Tech. 2015 Touchdowns: 0

#### GUICE'S CAREER KICKOFF RETURN HIGHS

Returns: 5, twice (Last: at Ole Miss, 2015; First: vs. Arkansas, 2015) Yards: 132 vs. Arkansas, 2015

Long: 75 vs. Texas A&M, 2015 Touchdowns: 0

### **GUICE'S CAREER RUSHING STATS**

YEAR	6-68	AH.	YUS.	Iυ	LUNG
2015	12-0	51	436	3	50 (TD)
Totals	12-0	51	436	3	50 (TD)

#### **GUICE'S CAREER RECEIVING STATS**

YEAR	G-GS	REC.	YDS.	TD	LONG
2015	12-0	5	20	0	10
Totals	12-0	5	20	0	10

#### **GUICE'S CAREER KICKOFF RETURN STATS**

YEAR	G-GS	ATT.	YDS.	TD	LG
2015	12-0	20	472	0	75
Totals	12-0	20	472	0	75



# 6 BRANDON HARRIS

Quarterback | 6-3, 206, Jr., 2L Bossier City, La. | Parkway HS

Gifted junior quarterback with a big arm and quick feet ... Returning starter at the position who will look to fend off iunior Danny Etling and redshirt freshman Justin McMillan in the fall ... Is 9-4 as a starter at LSU ... Has shown the ability to make big plays with his feet and arm ... Throws passes with pinpoint accuracy ... Confident leader who takes command of the huddle ... In 21 career games, he has completed 174-of-322 passes for 2,617 yards and 19 touchdowns with only eight interceptions ... Has rushed for 385 yards and seven touchdowns on 93 carries in his career ... Played in nine games with one start as a true freshman in 2014

### SOPHOMORE SEASON (2015)

Started all 12 games at quarterback, leading the Tigers to a 9-3 record ... Completed 149-of-277 passes for 2,165 yards and 13 touchdowns against six interceptions ... Ran the ball 67 times (second-most on the team) for 226 yards and four touchdowns ... Ranked seventh in the SEC in both passing average per game (180.4 yards) and pass efficiency (130.6) ... Threw only six interceptions this season (at Alabama, vs. Arkansas, 2 at Ole Miss, vs. Texas A&M. vs. Texas Tech) ... Closed out the season with a great game against Texas Tech in the Texas Bowl where he connected on 14-of-23 passes for 261 yards with one touchdown and one interception and also ran three times for 41 yards and a 26-yard touchdown run ... Became the first LSU QB to throw for 300-plus yards in a game since Zach Mettenberger against Furman in 2013 when Harris completed 26-of-51 passes for a career-high 324 yards at Ole Miss ... Had a streak of 137 consecutive passes this season without an interception that tied for first in LSU history with Alan Risher who threw 137 straight without an INT during the 1982 season  $\dots$  Threw for a then career-high 286 yards and three touchdowns versus Western Kentucky on only 11-of-20 passing ... Completed 13-of-19 passes for 202 yards and two touchdowns versus Florida ... Set then-career highs in completions (18), attempts (28) and passing yards (228) against South Carolina ... Also threw two touchdowns against the Gamecocks ... Rushed for a touchdown vs. Eastern Michigan ... Threw for 157 yards and one TD on 8-of-16 passing at Syracuse ... Connected on an 11-yard TD pass to Malachi Dupre against the Orange ... Completed 12-of-17 passes for 74 yards and 1 TD and added 66 rushing yards and two TDs versus Auburn ... Provided a solid start in the opener at Mississippi State where he connected on 9-of-14 passing for 71 yards with no TDs or INTs ... Also rushed for 48 yards against MSU.

## FRESHMAN SEASON (2014)

Played in nine games with one start as a true freshman in 2014 ... Threw for 452 yards and six touchdowns and added another 159 rushing yards and three scores ... Accounted for a total of nine TDs ... Earned opportunity for first career start at Auburn after coming off bench to ignite an LSU offense against New Mexico State ... Connected on 11-of-14 passes for 178 yards and three TDs in win over New Mexico State ... Added 36 rushing yards and two rushing TDs to account for a total of five touchdowns against New Mexico State ... Led LSU offense to touchdown scoring drives on all seven possessions that he was on the field against New Mexico State ... Is only true freshman quarterback in LSU history to throw three TD passes in a game ... A week earlier against Mississippi State, entered the game with the Tigers trailing 34-16 with 3:43 left in the fourth quarter ... Directed LSU on back-to-back TD drives to pull LSU to within 34-29 with 1:25 left in the game ... Had potential game-winning Hail Mary TD batted down at the 1-yard line as time expired ... Completed 6-of-9 passes for 140 yards and two scores against Mississippi State ... His TD passes of 31 and 30 yards to Malachi Dupre in fourth quarter against Mississippi State came just 28 seconds apart ... Against Auburn, became just the seventh LSU quarterback to start a game as a true freshman ... With Malachi Dupre at Auburn, became first quarterback-wide receiver true freshman combination to start same game in

program history ... Made collegiate debut against Wisconsin the season-opener, playing one series in the 28-24 LSU victory ... A week later, connected on 4-of-5 passes for 62 yards and an 8-yard TD in win over Sam Houston State ... First LSU true freshman quarterback to throw two-plus TD passes in his first SEC outing since Jamie Howard tossed two TDs at Auburn in 1992 ... The last LSU QB to throw two-plus TDs in SEC opener was Jarrett Lee at Auburn in 2008 ... Last action of season came against Alabama, where he rushed for seven yards on one carry.

#### HIGH SCHOOL

One of the most talented quarterback prospects in the country ... Consensus four-star recruit by all major sites . Ranked as the nation's No. 3 dual threat quarterback in the 247Sports composite rankings ... Completed 178-of-329 passes for 3,172 yards with 34 touchdowns and 14 interceptions as a senior ... Rushed for 1,048 yards and 15 touchdowns as a senior ... Led Parkway to a 14-1 record and an appearance in the 2013 Class 5A state championship  $\mathsf{game} \; ... \; \mathsf{Threw} \; \mathsf{for} \; \mathsf{2,573} \; \mathsf{yards} \; \mathsf{and} \; \mathsf{26} \; \mathsf{touchdowns} \; \mathsf{on} \; \mathsf{152-of-306} \; \mathsf{passing} \; \mathsf{as} \; \mathsf{a} \; \mathsf{junior} \; ... \; \mathsf{Also} \; \mathsf{ran} \; \mathsf{for} \; \mathsf{667} \; \mathsf{yards} \; \mathsf{and} \; \mathsf{12} \; \mathsf{120} \;$ TDs in 2012 ... Named the Louisiana 2013 Class 5A All-State quarterback ... Selected to the Under Armour All-America Game where he completed 4-of-5 passes for 115 yards and one touchdown ... Rated as high as the No. 37 player in the nation by ESPN.com ... Ranked in the national Top 100 by 247Sports.com and Rivals.com and is also a member of the Scout.com 300 ... Listed as the No. 2 dual threat QB nationally by ESPN, No. 3 by 247Sports, No. 5 by Rivals and No. 6 by Scout ... A member of The Baton Rouge Advocate Super Dozen ... Coached by David Feaster.

Parents are Detroit Harris and Nicole Jackson ... Born Oct. 12, 1995 ... Majoring in interdisciplinary studies.

### HARRIS' CAREER PASSING HIGHS

Attempts: 51 at Ole Miss, 2015 Completions: 26 at Ole Miss, 2015 Yards: 324 at Ole Miss, 2015

Touchdowns: 3, 2x (Last: vs. Western Kentucky, 2015; First: New Mexico State, 2014)

Long: 67 vs. Western Kentucky, 2015

#### HARRIS' CAREER RUSHING HIGHS

Attempts: 8, 3x (Last: vs. Arkansas, 2015; First: at Auburn, 2014) Yards: 66 vs. Auburn, 2015 Touchdowns: 2, 2x (Last: vs. Auburn, 2015; First: New Mexico State, 2014) Long: 46 vs. Sam Houston State, 2014

#### HARRIS' CAREER PASSING STATS

YEAR	G-GS	COMPATTINT.	YDS.	TD	LONG
2014	9-1	25-45-2	452	6	52
2015	12-12	149-277-6	2,165	13	67
Totals	21-13	174-322-8	2,617	19	67

#### HARRIS' CAREER RIISHING STATS

YEAR	G-GS	ATT.	YDS.	TD	LONG
2014	9-1	26	159	3	46
2015	12-12	67	226	4	33
Totals	21-13	93	385	7	46



# 97 FRANK HERRON

**Defensive End** | 6-4, 289, Jr., 1L Memphis, Tenn. | Memphis Central HS

Possesses great quickness and burst for his size ... Versatile lineman who can play out on the end or on the inside ... Poised to compete for a starting defensive end spot as a junior.

### SOPHOMORE SEASON (2015)

Played in all 12 games with most action coming at defensive tackle ... Accumulated 23 tackles, 2.0 tackles for a loss. one sack, one forced fumble and one fumble recovery ... Second-leading tackler for the Tigers with a career-best eight stops against Texas A&M ... Finished with a career-high five tackles and a TFL vs. Arkansas ... Blew up the backfield on one play against Auburn where he sacked the QB, forced a fumble and recovered it at the Auburn 5-yard line to set up an LSU touchdown in the 45-21 rout.

### REDSHIRT ERESHMAN SEASON (2014)

Transitioned to defensive tackle from end ... Saw action in four games, registering three tackles ... Posted two solo stops at Auburn.

### FRESHMAN SEASON (2013)

Redshirted as a true freshman in 2013

Rated as a five-star recruit by Rivals.com and PrepStar and as a four star by ESPN.com, 247sports.com, and Scout. com ... Named to the PrepStar Top 150 Dream Team ... Recorded 57 tackles, seven tackles for a loss, and seven sacks in his junior season at Memphis Central High School ... Tallied 26 tackles, six tackles for loss, two and a half sacks, and forced one fumble in his senior campaign ... Rated as the No. 2 player in Tennessee by Rivals and 247sports and No. 6 by ESPN ... Rated as the No. 5 defensive end by Rivals and Scout, while being rated as the No. 7 defensive end by 247sports ... Participated on the East Team in the U.S. Army All-American Game where he recorded one sack for a 10 yard loss ... Coached by Lynord Crutchfield.



#### PERSONAL

Mother is Wanlisha Hawkins ... Born September 9, 1994 in Centerville, Ill. ... Has three siblings – Carrie, Ashley and DeMarcus ... Majoring in interdisciplinary studies.

#### **CAREER HIGHS**

Total tackles: 8 vs. Texas A&M, 2015

Tackles for loss: 1.0, 2x (Last: vs. Arkansas, 2015; First: vs. Auburn, 2015)

Sacks: 1.0 vs. Auburn, 2015

### HERRON'S CAREER DEFENSIVE STATS

YEAR	G-GS	UT	ΑT	II	TFL	SACKS	PBU	QBH	INT	FF	FR	
2014	4-0	2	1	3	0	0	0	0	0	0	0	
2015	12-0	9	14	23	2.0-13	1.0-9	0	1	0	1	1-0	
Totals	16-0	11	15	26	2.0-13	1.0-9	0	1	0	1	1-0	



# **DONTE JACKSON**

**Defensive Back** | 5-11, 167, So., 1L Metairie, La. I Riverdale HS

A multi-threat playmaker who has lined up at cornerback, nickelback, wide receiver, punt returner and kickoff returner at LSU ... Primarily plays in the secondary ... Slated to backup Tre'Davious White at one corner position but will battle for the starting nickelback spot ... Arguably one of the nation's fastest players, he also ran track at LSU during the 2016 indoor season ... Competed the 60 meters race in the spring for the LSU track and field team, clocking a personal-best 6.63 at the SEC Championships.

#### TRUE FRESHMAN SEASON (2015)

Played in all 12 games with one start at cornerback in the Texas Bowl against Texas Tech ... Accumulated 26 total tackles, two pass breakups, one fumble recovery, one interception and half a tackle for loss ... On offense he carried the ball once for 14 yards against Auburn ... On special teams he returned eight kickoffs for 164 yards and four punts for six yards ... Made his first career interception late in the game against Texas A&M, and he also recovered a fumble against the Aggies ... Half tackle for a loss came in the bowl game versus Texas Tech ... Posted a season-best four tackles against Syracuse, Ole Miss and Texas Tech.

#### HIGH SCHOOL

Explosive athlete that brings track speed and tremendous ball skills to the cornerback position ... Rated as a fivestar prospect by 247 Sports and Scout and listed as a four-star recruit by Rivals and ESPN ... Ranked as high as the No. 10 overall prospect nationally by 247 Sports and the No. 5 cornerback nationally by Scout ... Recorded 59 tackles and 5 tackles for a loss as a senior ... Accounted for 1,637 yards and 20 touchdowns on the offensive side of the ball in 2014 ... Standout on his high school track and field team as well ... Won the Louisiana Class 4A State Outdoor Championship in the 100-meter dash by posting a time of 10.42 in May 2014 ... Captured the 200-meter state in 2014 as well ... Repeated as 100-meter (10.30 seconds) and 200-meter (21.26 seconds) champion at the 2015 Louisiana Class 4A Allstate Sugar Bowl/LHSAA State Outdoor Track & Field Meet ... Member of the Rivals 250, ESPN 300, 247 Sports Top 247 and Scout 300 ... Selected for the US Army All-American Game ... Attended Nike's The Opening, a camp for the country's top prospects ... Member of the Advocate's 2015 Super Dozen ... Coached by Brett Bonnafons.

Parents are Yashica Jackson and Aaron Morrison ... Born November 8, 1995 ... Majoring in general business.

### CARFER HIGHS

Total tackles: 4. three times (First: at Syracuse, 2015; Last: vs. Texas Tech. 2015) Tackles for loss: 0.5 vs. Texas Tech. 2015. Interceptions: 1 vs. Texas A&M, 2015

### JACKSON'S CAREER DEFENSIVE STATS

YEAR	G-GS	UT	AT	TT	TFL	SACKS	PBU	QBH	INT	FF	FR
2015	12-1	21	5	26	0.5-5	0	2	0	1-0	0	1-0
Totals	12-1	21	5	26	0.5-5	0	2	0	1-0	0	1-0

# JACKSON'S CAREER KICKOFF RETURN STATS

YEAR	G-GS	ATT.	YDS.	TD	LG
2015	12-1	8	164	0	27
Totals	12-1	8	164	0	27

### IACKSON'S CAREER PIINT RETURN STATS

YEAR	G-GS	ATT.	YDS.	TD	LG
2015	12-1	4	6	0	6
Totals	12-1	4	6	0	6



# **9 RICKEY JEFFERSON**

Safety | 6-0, 206, Sr., 3L St. Rose, La. | Destrehan HS

Returning starter at safety entering his final season as a Tiger ... Has 65 tackles, seven pass breakups and three interceptions in his career ... Possesses good hands, explosive first step and great closing speed ... Switched from No. 29 to No. 9 in his senior season in honor of his older brother Jordan Jefferson who wore that number when he played quarterback at LSU from 2008-11.

#### **IUNIOR SEASON (2015)**

Made nine starts at safety and played in all 12 games ... Recorded 36 tackles, three pass breakups, one sack and one interception ... Tied for the team lead with a career-high eight tackles versus Eastern Michigan ... Finished with six tackles, second-most on the team, and one sack against Auburn ... Tallied a then career-best seven tackles and two PBUs in the opener at Mississippi State ... Capped his season with an interception in the Texas Bowl win against Texas Tech.

#### SOPHOMORE SEASON (2014)

Key contributor to LSU's secondary in nickel and dime packages ... Tied for the team lead with Ronald Martin and Tre'Davious White with two interceptions ... Picked up his first career interception against Sam Houston State ... Compiled a career-high five tackles versus Louisiana-Monroe ... Has four tackles at Auburn ... Collected his second interception of 2014 at Florida late in the 4th quarter which set up LSU's game-winning field goal ... Picked up four tackles and a half-tackle for loss in win over No. 3 Ole Miss ... Also saw action on special teams.

#### TRUE FRESHMAN SEASON (2013)

Played in seven games with one start as a rookie in 2013 ... Start came in regular-season finale against Arkansas ... Finished first year with Tigers with six tackles, 0.5 tackles for loss and a pair of pass breakups ... Had two tackles and a pass breakup against lowa in the Outback Bowl ... Had one tackle and a pass breakup in win over Arkansas ... Also contributed on special teams in the coverage units on both punts and kickoffs.

Played on both sides of the ball in high school ... Standout wide receiver during his prep career at Destrehan High School ... Caught 36 passes for 562 yards and five touchdowns to lead the Wildcat offense during the 2012 season ... Honored for his performance as an honorable mention Class 5A all-state performer by the Louisiana Sports Writers Association following his senior season ... A consensus four-star recruit by all of the major national recruiting websites ... Earned a No. 176 national ranking among all prep recruits in the Rivals250 and a No. 14 ranking among cornerback prospects rated by Rivals in the Class of 2013 ... Ranked No. 185 overall and No. 23 among wide receivers in the ESPN 300 ... The nation's 24th-ranked wide receiver by Scout.com and 39th-ranked prospect at the position by 247Sports ... One of the top prep prospects in the state of Louisiana for the Class of 2013, earning a No. 6 ranking by Rivals, No. 9 by ESPN and No. 11 by 247sports among in-state recruits ... Named a PrepStar Top 300 All-American ... A member of the Advocate Super Dozen ... Emerged as one of Louisiana's top young prospects as a dynamic sophomore with 35 carries for 300 yards and three touchdowns, 18 catches for 327 yards and four touchdowns and 275 return yards and two touchdowns on special teams ... Coached in high school by head coach Stephen Robichaux.

### PERSONAL

Full name is Rickey Monroe Jefferson ... Born on Dec. 28, 1994 in New Orleans ... Parents are John and Elaine Jefferson ... Younger brother of former LSU starting quarterback Jordan Jefferson ... Has a younger brother Justin ... Majoring in sports administration.

### CAREER HIGHS

Total tackles: 8 vs. Eastern Michigan, 2015 Interceptions: 1, 3x (Last: vs. Texas Tech, 2015; First: Sam Houston State, 2014) PBUs: 2 at Mississippi State, 2015

### JEFFERSON'S CAREER DEFENSIVE STATS

YEAR	G-GS	UT	AT	TT	TFL	SACKS	PBU	QBH	INT	FF	FR
2013	7-1	3	3	6	0.5-1	0	2	0	0-0	0	0
2014	13-0	13	10	23	1.5-3	0	2	1	2-41	0	0
2015	12-9	21	15	36	1.0-7	1.0-7	3	0	1-21	0	0
Totale	22 10	27	20	45	2 0 11	1 0 7	7	1	2 42	n	n



# 81 COLIN JETER

Tight End | 6-7, 244, Sr., 2L Longview, Texas | Longview HS

- 2015 SEC Academic Honor Roll
- 2014 SEC Academic Honor Roll

Tall, rangy tight end who has developed into an outstanding pass catcher and blocker in his two seasons at LSU ... Looks to be the starter at tight end for the second straight season ... Played one season at Kilgore (Texas) College before transferring to LSU in the summer of 2014 ... Originally attended the Air Force Academy and was halfway through basic training before having to return home due to a family illness ... Opted to attend Kilgore College in the





fall of 2013 where he was a member of the football team  $\dots$  Has played in 23 games with nine starts at LSU  $\dots$  Tallied 12 receptions for 132 yards and one touchdown.

Played in all 12 games and made nine starts at tight end ... Moved into the starting role at tight end with the injury to Dillon Gordon ... Finished the season with 12 catches for 132 yards and one touchdown ... Caught a career-high four passes for 46 yards at Ole Miss ... Had a career-best 28-yard reception versus Eastern Michigan ... Made his first career start at Syracuse ... Caught his first career touchdown on a 1-yard pass from Brandon Harris against Auburn ... Made his first reception as a Tiger in the opener against Mississippi State ... Improved as a blocker on rushing plays where he helped LSU finish seventh nationally in rushing at 256.8 yards per game ... Earned a spot on the SEC Academic Honor Roll

#### SOPHOMORE SEASON (2014)

Played in 11 games with no starts in his first season with the Tigers ... Did not record a catch ... Earned SEC Academic Honor Roll recognition.

#### PRIOR TO LSII

Played one season at Kilgore College where he caught 14 passes for 137 yards and a touchdown in 2013 ... Attended Longview High School where he was used primarily as a blocking tight end ... Recorded eight catches for 112 yards and a touchdown as a senior after posting eight catches for 132 yards and four touchdowns as a junior.

Parents are Donald and Wendy Jeter ... Born May 23, 1995 ... Majoring in general business.

#### JETER'S CAREER RECEIVING HIGHS

Receptions: 4 at Ole Miss, 2015 Yards: 46 at Ole Miss. 2015 Long: 28 vs. Eastern Michigan. 2015 Touchdowns: 1 vs. Auburn, 2015

## JETER'S CAREER RECEIVING STATS

YEAR	G-GS	REC.	YDS.	TD	LONG
2014	11-0	0	0	0	0
2015	12-9	12	132	1	28
Totals	23-9	12	132	1	28



# **3 TYRON JOHNSON**

Wide Receiver | 6-1, 189, So., 1L New Orleans, La. | Warren Easton HS

Electrifying with the ball in his hands after the catch ... Possesses the athleticism and skill to line up at any receiver position on the field ... Has worked his way into contention for more playing time as a sophomore ... A five-star prospect ranked as high as the No. 2 receiver nationally out of high school.

### TRUE FRESHMAN SEASON (2015)

Played in nine games at wide receiver ... Tallied nine catches for 150 yards with two touchdowns and a long reception of 61 yards on the season ... Led the team with 83 receiving yards (on five catches) and one 39-yard TD reception at Ole Miss ... Caught his first career touchdown, a 61-yarder versus Western Kentucky ... Saw his first action as a Tiger against Auburn and made one catch ... Listed as the third receiver at the X position as a freshman.

Dominant wide receiver that is electrifying with the ball in his hands after the catch ... Rated as a five-star prospect by Rivals ... 247 Sports, ESPN and Scout give him four stars ... Ranked as high as the No. 11 overall prospect nationally. No. 2 wide receiver nationally, and No. 1 prospect coming out of Louisiana ... Racked up 94 receptions for 1.589 yards and 17 touchdowns as a senior ... Registered 87 receptions for 1,433 yards and 17 touchdowns as a junior ... Member of the Rivals 250, ESPN 300, 247 Sports Top 247 and Scout 300 ... Selected to the Class 4A All-State Team ... Earned an invitation to the Under Armour All-American Game ... Named to MaxPreps Medium Schools All-American Team ... Named 2014 All-USA First Team by USA TODAY ... Participated in Nike's The Opening, a camp for the country's top prospects ... Helped lead his team to a 12-3 record, district title, and state championship game appearance in 2014 ... Coached by Antonio Hull.

### PERSONAL

Parents are Carlene Billy and Tyrone Johnson ... Born January 8, 1996 ... Majoring in interdisciplinary studies.

### JOHNSON'S CAREER RECEIVING HIGHS

Recentions: 5 at Ole Miss, 2015 Yards: 83 at Ole Miss, 2015 Long: 61 vs. Western Kentucky, 2015

Touchdowns: 1, 2x (Last: at Ole Miss, 2015; First: vs. Western Kentucky, 2015)

## JOHNSON'S CAREER RECEIVING STATS

YEAR	G-GS	REC.	YDS.	TD	LONG
2015	9-0	9	150	2	61 (TD)
Totals	9-0	9	150	2	61 (TD)



# **49** ARDEN KEY

Outside Linebacker | 6-6, 231, So., 1L Atlanta, Ga. | Hapeville Charter Academy

- 2015 Freshman All-America (ESPN.com, 247Sports.com)
- 2015 SEC All-Freshman Team (Coaches)

Poised for a big year at outside linebacker in 2016 after a standout season as a freshman ... Transitioned from defensive end to linebacker in the spring under defensive coordinator Dave Aranda's scheme ... Made an immediate impact with nine starts as a freshman ... Rangy, explosive athlete with a quick first step ... Credited with 41 tackles, including 6.5 tackles for a loss and 5.0 sacks in 2015 ... Excels at pressuring the quarterback as he led LSU with nine quarterback hurries as a freshman.

#### FRESHMAN SEASON (2015)

Played in all 12 games and started the final nine contests at defensive end ... Named a Freshman All-America by ESPN.com and 247Sports.com as well as an SEC All-Freshman Team member following an outstanding rookie campaign ... Collected 41 tackles, 6.5 tackles for loss, 5.0 sacks, a team-high nine quarterback hurries, one pass breakup and one fumble recovery ... Had a monster game against Texas A&M where he posted a career-high eight tackles, 1.5 sacks and three QB hurries ... Earned a sack vs. Arkansas ... Recorded a sack, recovered a fumble and finished with a career-high six tackles at Alabama ... Tallied half a sack vs. Florida ... Hurried the QB on the pass that led to Deion Jones' 26-vard pick six in Kev's first start versus Eastern Michigan ... Tipped a pass that Deion Jones picked off at Syracuse ... Played extensively in the opener at Mississippi State and recorded LSU's first sack of the season along with two QB hurries and one PBU.

Rangy, explosive athlete at the defensive end position ... Unanimously rated as a four-star prospect by Rivals, 247 Sports, Scout and ESPN ... Ranked as high as the No. 3 weak side defensive end nationally by 247 sports and the No. 24 overall prospect nationally by ESPN ... Touted as the No. 4 overall prospect coming out of Georgia ... Racked up 15.5 sacks as a senior ... Accounted for more than 100 tackles and eight sacks as a junior ... Registered a dozen sacks as a sophomore ... Member of the Rivals 250, Scout 300, 247 Sports Top 247 and ESPN 300 ... Garnered an invitation to play in the Under Armour All-American Game ... Class 2A First Team All-State selection ... Coached by Winston Gordon.

#### PERSONAL

Parents are Nicole Spencer and Arden Key Sr. ... Born May 3, 1996.

### CARFER HIGHS

Total tackles: 8 vs. Texas A&M. 2015 Tackles for loss: 1.5 vs. Texas A&M, 2015 Sacks: 1.5 vs. Texas A&M, 2015

### KEY'S CAREER DEFENSIVE STATS

YEAR	G-GS	UT	AT	TT	TFL	SACKS	PBU	QBH	INT	FF	FR
2015	12-9	20	21	41	6.5-36	5.0-33	1	9	0	0	1-0
Totals	12-9	20	21	41	6.5-36	5 0-33	1	9	N	Π	1-0



# **CHRISTIAN LACOUTURE**

**Defensive End** | 6-5, 307, Sr., 3L Lincoln, Neb. | Lincoln Southwest HS

## • 2015 SEC Academic Honor Roll

A three-year starter along the defensive line who is poised to move to defensive end this season in defensive coordi $nator\ Dave\ Aranda's\ new\ system\ ...\ Strong\ and\ aggressive\ defender\ who\ plays\ with\ great\ leverage\ ...\ Team\ leader\ on$ defense ... Plays with a great deal of passion and emotion ... Has played in 37 games with 23 career starts ... Credited with 86 tackles, 8.0 tackles for a loss and 4.5 sacks in his career.

# JUNIOR SEASON (2015)

Played in 11 games with 10 starts at defensive tackle ... A key reason why LSU ranked No. 3 in the SEC in rushing defense at 122.9 yards per game ... Posted 35 tackles, 2.5 tackles for a loss, one sack, one forced fumble and one pass breakup on the season ... Tied his career best with six tackles and also forced a fumble versus Arkansas .. Tallied a career-best 2.0 tackles for a loss at Alabama, including a solo sack ... Tied his career high with six tackles at Mississippi State ... Named to the SEC Academic Honor Roll.

### SOPHOMORE SEASON (2014)

 $\textit{Key component of LSU defense that led the SEC in total defense (316.8 \, \textit{yards per game}) \, and \, \textit{pass defense (164.2)} } \\$ yards per game) and ranked No. 2 in the league in scoring defense (17.5 points per game) ... Started all 13 games at defensive tackle, finishing with 40 tackles, 4.0 tackles for loss and 2.5 sacks ... Had at least one tackle in every with career-high of six coming at Auburn and at Arkansas ... Added a sack for a 7-yard loss against Arkansas ... Had a half-sack in win over Sam Houston State and a sack for a 5-vard loss against Auburn ... Had four tackles and a pass breakup against Mississippi State ... Had four tackles in overtime loss to Alabama.



#### FRESHMAN SEASON (2013)

Played in all 13 games with no starts at defensive tackle ... Finished the season with 11 tackles ... Collected a season-best two tackles on three occasions – vs. Auburn, vs. Florida and against Arkansas ... Recorded his first career sack at Mississippi State for a loss of two yards ... Posted half a tackle for a loss against Arkansas ... Spent the entire season in the rotation at tackle as he backed up Anthony Johnson ... Graduated high school early and enrolled at LSU in January of 2013 ... Took part in spring practice and earned Newcomer Most Improved Award.

One of the top defensive linemen as a senior in 2012 ... Honored as a Semper Fidelis All-American following the 2012 season Played all four positions on the defensive line as a senior in 2012 Made starts at both fullback and tight end on the offensive side of the ball during his senior year  $\dots$  Registered 98 tackles with 14 tackles for loss on defense as one of the nation's elite defensive line prospects ... Guided Lincoln Southwest to a berth in the first round of Nebraska's Class A state playoffs in 2012 ... Honored as a Class A first-team all-state pick and Nebraska super-state selection by the Lincoln Journal Star after the 2012 season ... Followed his senior season with an appearance on the West squad at the 2013 Semper Fidelis All-American Bowl in Carson, Calif. ... A four-star prospect and the No. 14-ranked stronoside defensive end recruit in the country for the Class of 2013 by both 247sports and Scout ... Ranked No. 128 among the nation's top recruits in the Scout 300 for the 2013 recruiting season ... Named the No. 2-ranked prospect in the state of Nebraska for his signing class by 247Sports ... Rated a three-star recruit by ESPN and Rivals ... Rated the nation's No. 17-ranked strongside defensive end and No. 2-ranked recruit in Nebraska by Rivals.com ... Started high school football career at Odessa Permian (Texas) before eventually moving to Lincoln, Neb. ... Coached at Lincoln Southwest by Mark King.

Born on Sept. 4, 1994 ... Parents are David and Amy LaCouture ... Majoring in sport administration ... His dad was a four-year ice hockey letterwinner at the University of Maine where he was a key member of the Black Bears' 1993 NCAA National Championship squad.

#### CARFER HIGHS

Total tackles: 6, 4x (Last: vs. Arkansas, 2015; First: at Auburn, 2014) Tackles for loss: 2.0 at Alabama, 2015

Sacks: 1.0, 4x (Last: at Alabama, 2015; First: at Mississippi State, 2013)

#### LACOUTURE'S CAREER DEFENSIVE STATS

YEAR	G-GS	UT	ΑT	TT	TFL	SACKS	PBU	QBH	INT	FF	FR	
2013	13-0	3	8	11	1.5-2	1.0-2	0	0	0	0	0	
2014	13-13	7	33	40	4.0-14	2.5-13	2	1	0	0	0	
2015	11-10	7	28	35	2.5-15	1.0-12	1	1	0	1	0	
Totals	37-23	17	69	86	8 0-31	45-27	3	2	Π	1	Π	



# **90 RASHARD LAWRENCE**

Defensive Tackle | 6-3, 310, Fr., HS Monroe, La. | Neville HS

### HIGH SCHOOL

One of the top defenders in high school football in 2015 ... Ferocious defensive tackle with great size and a non-stop motor ... 5-star recruit according to 247 Sports and Scout ... Rated as the nation's No. 21 ranked player according to Scout and the No. 2 ranked player in Louisiana per 247 Sports ... 4-star prospect per ESPN and ranked No. 12 in the ESPN 300 ... Also ranked as the No. 1 player in Louisiana per ESPN ... Invited to play in the 2016 Under Armour Game ... Member of The Advocate Super Dozen ... Selected to the 2015 MaxPreps First Team Defense ... Voted to the All-USA Louisiana First Team Defense ... Helped lead Neville to back-to-back 4A state titles in 2014 and 2015 ... Had three sacks in Neville's 28-27 win over Warren East in 2014 state title game ... Neville went 14-0 in 2015 after going 14-1 in 2014 ... Finished his senior year with 91 tackles, 15 tackles for loss, and eight sacks ... Uncle is former LSU standout Oliver Lawrence, who played linebacker for the Tigers from 1985-89 ... Oliver finished his career with 180 tackles, 14 tackles for loss and 16 sacks and was a member of LSU's 1986 and 1988 SEC title teams ... Coached by Mickey McCarty.

Parents are Ronald and Agnes Lawrence ... Born Sept. 27, 1998.



# **31 CAMERON LEWIS**

Defensive Back | 6-1, 190, Fr., HS Monroe, La. | Wossman HS

A two-way standout during his prep career as both a defensive back and quarterback at Wossman High School ... Slated to play in the secondary for LSU ... 4-star prospect according to Rivals, 247sports and ESPN ... Given three stars by Scout ... Rated No. 213 in Scout 300, No. 269 in ESPN 300 and No. 289 by 247 sports ... Listed in the composite ratings as the 17th-best player in the 2016 class in Louisiana ... Three-year starter at guarterback for Wossman ... Twice named 2-4A All-District ... As a junior, connected on 112-of-232 attempts for 1,433 yards and 12 TDs and added another 1,142 yards and 17 touchdowns on the ground  $\dots$  As a sophomore, threw for 842 yards and eight TDs

and rushed for 368 yards and six scores ... Coached by Dean Smith.

#### PERSONAL

Parents are Shardell Lewis and Clayton Walker ... Born March 21, 1997.



# **17 XAVIER LEWIS**

Cornerback | 6-0, 193 Fr., RS LaPlace, La. | East St. John HS

Skilled defensive back who can line up at any position in the secondary ... After redshirting in 2015, had a productive spring capped by a strong performance in the National L Club Spring Game ... Will push for playing time both in the secondary and on special teams in 2016.

#### TRUE FRESHMAN SEASON

Redshirted as a true freshman in 2015.

#### HIGH SCHOOL

Physical defensive back that can lock down opposing wide receivers in man-to-man situations ... Versatile athlete who lined up at quarterback, wide receiver, cornerback, punter, kicker, punt returner and kickoff returner for East St. John ... Rated as a four-star prospect by Rivals, 247 Sports, ESPN and Scout ... Ranked as high as the No. 13 cornerback nationally by ESPN and the No. 8 overall prospect coming out of Louisiana by 247 Sports ... Accounted for 817 yards of total offense and five touchdowns as a senior ... Member of the Rivals 250, 247 Sports Top 247, ESPN 300 and Scout 300 ... Helped lead his team to a share of the District 7-5A championship and to the second round of the playoffs as a senior ... Accounted for 544 passing yards and three passing touchdowns as well as 273 rushing yards with two rushing TDs as a senior ... Selected to play in the Army All-American game where he recorded two tackles and one kickoff return for 10 yards ... Named a Sophomore All-American by MaxPreps as an underclassman ... Member of The Advocate's 2015 Super Dozen ... Earned LSWA Class 5A All-State Honorable Mention as a senior ... Attended The Opening, Nike's camp for the country's top prospects ... Coached by Phil Banko.

#### PERSONAL

Mother is Robin Lewis ... Born January 25, 1997 ... Majoring in general business.



# **96 GLEN LOGAN**

Defensive Tackle | 6-4, 284, Fr., HS Destrehan, La. | Destrehan HS

Another outstanding defensive tackle in this year's LSU signing class ... Rated as one of the top prospects in Louisiana ... Consensus 4-star pick by Rivals, ESPN, Scout and 247sports ... Listed as nation's No. 69 overall prospect by Rivals ... Also ranked in the ESPN 300 (No. 292) and the Scout 300 (No. 223) ... Rated No. 159 nationally by 247sports ... Graded as the No. 2 player in Louisiana and the No. 7 defensive tackle in the nation according to Rivals ... Received All-USA Louisiana First Team Defense honors ... Closed out his senior year by recording 54.5 tackles, 5.5 tackles for loss, and four sacks ... Earned first team Louisiana 5A all-state honors in 2015 ... Helped Destrehan to an 11-1 overall mark and the second round of the Louisiana 5A state playoffs as a senior ... Coached by Stephen Robicheaux.

### PERSONAL

Mother is Kenosha Sampson ... Born March 26, 1998.



# **73 ADRIAN MAGEE**

Offensive Guard | 6-4, 324, Fr., RS Franklinton, La. | Franklinton HS

A talented offensive line prospect that can dominate opposition with power and strength ... Redshirted as a true freshman after suffering an injury in fall camp ... Enters his redshirt freshman season in position to compete for playing time at offensive guard.

# TRUE FRESHMAN SEASON (2015)

Redshirted as a true freshman in 2015.

## HIGH SCHOOL

Rated as a four-star prospect by 247 Sports and ESPN, while Rivals and Scout give him three stars ... Ranked as high as the No. 28 offensive guard nationally by Rivals and the No. 12 prospect coming out of Louisiana ... Earned First Team LFCA and LSWA Class 4A All-State honors as a senior ... Can play inside or outside on the line ... Helped lead his team to a 12-2 record as a senior that included a district championship and semifinals appearance ... Coached by Shane Smith.





#### PERSONAL

Parents are Nicki and Michael Magee ... Cousin of former LSU running back Terrence Magee ... Born November 13, 1996 ... Majoring in interdisciplinary studies.



# **63** K.J. MALONE

Offensive Tackle | 6-4, 298, Jr., 2L Ruston, La. | Cedar Creek HS

A physical run blocker who is versatile enough to play any position on the offensive line ... Has trained at all five positions during his career at LSU ... Poised to compete for a starting spot at right tackle as a junior in 2016 but also adds depth across the entire line ... One of a few recipients of the Alvin Roy Fourth Quarter Award for outstanding performance in the LSU off-season program for the third straight year.

#### SOPHOMORE SEASON (2015)

Saw action in all 12 games with no starts ... Backed up Jerald Hawkins at left tackle and was also listed as a reserve at left guard ... Played 62 offensive snaps on the line, including a career-high 46 against Arkansas ... Finished the season with seven knockdown blocks as he recorded five against Arkansas and two versus Eastern Michigan ... Did not allow a sack on the year ... Played extensively on special teams for point after touchdowns attempts. REDSHIRT FRESHMAN SEASON (2014)

Played in five games with no starts ... Saw action in a reserve capacity at left tackle ... Accumulated five knockdown blocks on 65 total snaps played ... Produced a season-best four knockdowns against New Mexico State ... Played 26 snaps on the line against New Mexico State, 22 snaps versus Sam Houston State, nine against ULM and eight against Kentucky.

#### FRESHMAN SEASON (2013)

Redshirted as a true freshman in 2013.

#### HIGH SCHOOL

Named to the 2012 1A All-State team by Louisiana Sports Writers Association ... A four-star recruit according to ESPN.com and a three-star according to Rivals, 247sports and Scout ... Listed as the No. 9 center prospect nationally by 247sports ... Rated as the No. 23 guard in the nation by ESPN ... Named to the PrepStar All-Southeast Region team ... Led Cedar Creek to a 9-3 record in his senior season ... Coached by Ben Haddox.

#### PERSONAL

Full name is Karl Anthony Malone Jr. ... Goes by K.J. ... Born May 8, 1995 in Salt Lake City, Utah ... Majoring in interdisciplinary studies ... Parents are Kay and Karl Malone Sr. ... Has three siblings – Kadye, Kylee, and Karlee ... Dad played in NBA for 18 seasons and is considered one of the best players to ever play the game ... Karl Sr. is a member of the Naismith Memorial Basketball Hall of Fame, was twice named MVP of the league, and was a 14-time NBA All-Star ... He capped his career with 36,928 points, which ranks second to Kareem Abdul-Jabbar in NBA history.



# **87** SCI MARTIN

Defensive End | 6-4, 217, Fr., HS New Orleans, La. | McDonogh 35 HS

Disruptive defensive end with a quick first step ... Consensus 3-star prospect according to Rivals, Scout, ESPN and 247Sports ... Rated as the No. 3 defensive end in Louisiana by Scout ... Ranked as the No. 23 defensive end in the nation and the No. 18 player in the Louisiana by Rivals ... Member of the Nola.com "Nifty 50" for the state of Louisiana ... Totaled 61 tackles, 33.5 tackles for loss, five forced fumbles and four fumble recoveries as a senior in 2015 ... Member of The Advocate Super Dozen ... Named to the All-USA Louisiana Second Team Defense ... Helped team to a 10-3 overall mark and reach the quarterfinals of the Louisiana 4A playoffs in 2015 ... Coached by Wayne Reese.

### PERSONAL

Born August, 6, 1998 in New Orleans ... Parents are Sci Martin Sr. and Sandra Johnson ... Full name is Sci Sidney Martin Jr. ... Has two younger sisters, Saya and Siera.



# **12 JUSTIN MCMILLAN**

Quarterback | 6-2, 193, Fr., RS Cedar Hill, Texas | Cedar Hill HS

Talented quarterback prospect who is still adjusting to the speed of the college game ... Bright young player who has a strong arm and quick feet to escape the pocket ... After redshirting as a true freshman a year ago he will push returning starter Brandon Harris and junior transfer Danny Etling in the fall.

#### TRUE FRESHMAN SEASON (2015)

Redshirted as a true freshman in 2015.

Dual-threat southpaw that led his high school to consecutive state titles in 2013 and 2014 ... Enrolled early at LSU and participated in spring drills ... Rated as a three-star prospect by 247Sports, Scout and ESPN ... Threw for 2,854 yards and 37 touchdowns with only four interceptions as a senior while rushing for 656 yards and six touchdowns ... Ranked as high as No. 36 at his position by 247Sports ... Earned second team All-District 7-5A as a junior after accounting for 2,692 total yards and 35 touchdowns ... Coached by Joey McGuire.

Full name is Justin William McMillan ... Parents are Derrick & Petrina McMillan ... Both parents serve in the United States Army ... Born Oct. 28, 1996 ... Has one older sister, Ashley ... Majoring in sport administration.



# **30 ERIC MONROE**

Defensive Back | 6-0, 185, Fr., HS Houston, Texas | North Shore HS

One of the nation's top safety prospects in the 2016 class ... Possesses all of the characteristics necessary to be a game-changer at safety; great instincts, ball-hawk, tremendous closing speed, physical and good coverage skills ... Led North Shore to 2015 Texas 6A state title with a 21-14 win over Austin-Westlake ... Had three interceptions as a senior in 2015, including one in the state semifinal game ... Also scored on a 32-yard run in 6A semifinal win over Converse Judson ... Consensus four-star recruit per ESPN, Rivals, Scout, and 247 Sports ... Graded as the 86th rated player overall and the nation's fifth-best safety according to ESPN ... Ranked as the No. 12 prospect in the state of Texas and the No. 6 safety according to Rivals ... Invited to "The Opening", an all-star summer prospect camp held on the Nike Campus in Oregon ... Participated in the Under Armour All-America Game ... ... Listed as the fifth-best overall prospect in the Houston area by VYPE Magazine ... Coached by Jon Kay.

#### PERSONAL

Parents are Eric Monroe and Shari Shalow ... Born Oct. 14, 1996.



## **44** J.D. MOORE

Fullback | 6-4, 235, Jr., 2L Ruston, La. | Ruston HS

- 2015 SEC Academic Honor Roll
- 2014 SEC Academic Honor Roll

Expected to return to full health in the fall and will compete to regain the starting spot at fullback after missing the second half of the season and spring practice with an injury ... Versatile prospect who trained at tight end in 2013 and most of 2014 before moving to fullback full-time prior to the 2015 season ... Possesses great instincts to hit the hole and clear the way for the tailback ... Excellent in pass protection ... Has played in 14 games with five career

### SOPHOMORE SEASON (2015)

Played in six games with five starts at fullback before an injury took him out for the remainder of the season ... Helped pave the way for Leonard Fournette's record-breaking start in which Fournette became the first player in SEC history to rush for 200 yards in three straight games and became the 10th player in FBS history to reach 1,000  $\,$ rushing yards in the first five games of a season ... Made his first career reception versus South Carolina and was injured on the play ... Led the way for Leonard Fournette to rush for 244 at Syracuse ... Continued his great lead blocking as he helped Leonard Fournette rush for 228 yards versus Auburn and a team total of 411 rushing yards ... Made his first career start at fullback at Mississippi State and cleared the way for Leonard Fournette's career night (28 rushes, 159 yds, 3 TDs) ... Suffered a season-ending injury at Alabama ... Named to the SEC Academic Honor Roll for the second consecutive season.

### REDSHIRT FRESHMAN SEASON (2014)

Competed in eight games with no starts ... Saw action at tight end, fullback and on special teams ... Recognized on the SEC Academic Honor Roll.

## FRESHMAN SEASON (2013)

Redshirted as a freshman in 2013.

Played tight end where he caught 24 balls for 354 yards and six touchdowns as a junior for Ruston High School ... Earned LSWA Class 5A all-state honorable mention as a junior ... Named Ruston High School and Lincoln Parish Student of the Year for 2012-13 ... Coached by Billy Laird.

Parents are Melinda and Byron Moore ... Has two older brothers Matthew and Michael and an older sister Elizabeth ... Born May 30, 1995 ... Chose LSU because of its architecture program ... Currently majoring in architecture and is



featured in a video produced by the LSU School of Architecture "Where Passion Becomes Genius" to help promote the school to prospective students.

#### MOORE'S CAREER RECEIVING STATS

YEAR	G-GS	REC.	YDS.	TD	LONG
2013	Redshir	t Season			
2014	8-0	0	0	0	0
2015	6-5	1	1	0	1
Totals	14-5	1	1	0	1



# **84 FOSTER MOREAU**

Tight End | 6-5, 261, So., 1L New Orleans, La. | Jesuit HS

Sure-handed tight end who can serve as a threat in the passing game ... Enters his sophomore season in the rotation at tight end after a great freshman campaign and subsequent spring ... Listed as the second tight end on the depth chart going into the fall.

#### FRESHMAN SEASON (2015)

Played in all 12 games and made his first start at Syracuse ... Also started at Alabama and at Ole Miss ... Returned two kickoffs against Western Kentucky on short kicks ... Did not make a catch ... One of seven true freshmen who saw action in the season opener at Mississippi State.

#### HIGH SCHOOL

Sure-handed tight end who can serve as a threat in the passing game ... Rated as a three-star prospect by 247 Sports ... Finished his prep career with 87 catches for 1,210 yards and 15 touchdowns ... Hauled in 37 receptions for 550 yards and seven touchdowns as a senior ... Earned LSWA Class 5A All-State Honorable mention and LFCA 5A All-State Second Team ... Helped lead Jesuit to its first state title in over 50 years as a senior in 2014 ... Caught 35 passes for 475 yards and six TDs as a junior and 15 receptions for 185 yards and two touchdowns as a sophomore ... Averaged 14 points per game and 12 rebounds per game as a senior starting center on the basketball team ... Coached by Mark Songy.

#### PERSONAL

Full name is Foster Hotard Moreau ... Parents are Tricia and Lyle Moreau ... Born May 6, 1997 ... Has three sisters -Sarah, Claire and Lilly ... Majoring in sport administration ... Chose LSU because he has always dreamed of playing in Death Valley.

### MOREAU'S CAREER RECEIVING STATS

YEAR	G-GS	REC.	YDS.	TD	LONG
2015	12-3	0	0	0	0
Totals	12-3	0	0	0	0



# **BRY'KIETHON MOUTON**

Fullback | 6-1, 255, So., 1L Lafayette, La. | Acadiana HS

Talented athlete who has made an early impact at the fullback position ... Exited spring practice as the starter at  $full back\ and\ will\ compete\ for\ the\ spot\ against\ J.D.\ Moore\ and\ David\ Ducre\ in\ the\ fall\ ...\ Continues\ to\ mature\ and\ bulk$ up heading into his sophomore campaign.

Played in 11 games with five starts at fullback ... Took over starting duties at fullback when J.D. Moore went down with an injury ... Showed steady improvement as the season went on, culminated by an outstanding game versus Texas Tech in the Texas Bowl in which he led the way for Leonard Fournette to rush for 212 yards and a team total of 377 rushing yards and seven touchdowns in the win over the Red Raiders ... Recorded his first career catch for five yards against Western Kentucky ... Made his first career start at fullback vs. Florida ... Had a season-best 16-yard reception at Ole Miss ... Played in every game except the opener at Mississippi State.

A versatile pass-catcher that projects to play a tight end/h-back position at the college level ... Rated as a four-star prospect by ESPN while Rivals, Scout and 247 Sports all give him three stars ... Ranked as high as the No. 6 prospect at his position nationally and the No. 18 overall prospect coming out of Louisiana ... Hauled in 28 receptions for 544 yards and nine touchdowns as a sophomore, 21 receptions for 395 yards and seven touchdowns as a junior, and 17 receptions for 445 yards and six touchdowns as a senior ... Helped lead his team to a state title as a junior and senior ... Named Most Outstanding Player of the state championship game as a senior after recording two catches for 77 yards and a touchdown ... Named to the LFCA Class 5A All-State First Team and LSWA Class 5A All-State Team ... Earned a spot on the Advocate's 2015 Super Dozen as a member of the second dozen ... Coached by Ted Davidson.

#### PERSONAL

Parents are Trinity and Damien Handy ... Born October 5, 1996 ... Majoring in interdisciplinary studies.

#### MOUTON'S CAREER RECEIVING STATS

YEAR	G-GS	REC.	YDS.	TD	LONG
2015	11-5	2	21	0	16
Totale	11.5	2	21	n	1.4



# **92 LEWIS NEAL**

**Defensive End** | 6-2, 264, Sr., 3L Wilson, N.C. | James B. Hunt HS

#### • 2015 SEC Defensive Player of the Week (vs. Florida)

Came into his own last season as a first-year starter at defensive end ... Showed off his quick first step and explosive play as he led the team with 8.0 sacks in 2015 ... Brings a tenacious attitude on each snap ... One of the hardest workers on the team who leads by example ... Fierce competitor who drives his teammates to be better ... Played in 35 career games (12 starts) with 58 tackles, 11.5 tackles for a loss and 8.5 sacks.

#### JUNIOR SEASON (2015)

Team leader with 8.0 sacks this season which ties for 10th in LSU single-season history ... Ranks sixth in the SEC in sacks ... Started all 12 games at defensive end ... Earned SEC Defensive Player of the Week after he recorded a career-high 3.0 sacks against Florida, tied with many Tigers for the second-most sacks in a single game in LSU history ... Set a career high with 10 tackles vs. Florida with 3.5 TFLs, 3.0 sacks, three QB hurries and one PBU ... Tallied a sack and one pass breakup against Texas A&M ... Posted two PBUs and half a TFL vs. Western Kentucky ... Picked up a solo sack vs. South Carolina ... Recorded two solo sacks against Eastern Michigan ... Led the team with seven tackles and forced a fumble at Syracuse ... In his first career start, earned a career-high five tackles at Mississippi State, including a 5-yard unassisted sack in the fourth quarter, and also provided two QB hurries.

#### SOPHOMORE SEASON (2014)

Moved from defensive end to tackle early in the season ... Played in all 13 games with no starts ... Listed behind Christian LaCouture on the depth chart ... Recorded his first career tackle for loss against Sam Houston State.

#### FRESHMAN SEASON (2013)

Played in 10 games with no starts ... Registered seven tackles ... Made an immediate impact in his first game as a Tiger when he established a season high with four tackles and half a sack at defensive end against UAB ... Collected three tackles against Kent State.

### HIGH SCHOOL

Recorded 68 tackles, eight sacks and one safety in his senior campaign ... Rated a four-star recruit by ESPN.com and a three star by Rivals.com, 247sports.com and Scout.com ... Ranked as the No. 27 defensive end in the nation by Rivals, No. 29 by 247sports, No. 33 by Scout and No. 39 by ESPN ... Named MVP among defensive lineman at the 2012 Top Gun Camp in Williamsburg, Virginia ... Participated in the Offense-Defense All-American Bowl where he walked away with Defensive MVP honors ... Coached by Randy Raper.

Mother is Cynthia Neal ... Born May 17, 1995 ... Majoring in sport administration.

## CAREER HIGHS

Total tackles: 10 vs. Florida, 2015. Tackles for loss: 3.5 vs. Florida, 2015. Sacks: 2.0 vs. Eastern Michigan, 2015

### NEAL'S CAREER DEFENSIVE STATS

YEAR	G-GS	UT	AT	TT	TFL	SACKS	PBU	QBH	INT	FF	FR
2013	10-0	0	7	7	0.5-2	0.5-2	0	1	0	0	0
2014	13-0	1	2	3	1.5-4	0	0	0	0	0	0
2015	12-12	23	25	48	9.5-52	8.0-50	6	8	0	1	0
Totale	35_12	2/	3/4	5.0	11 5_50	8 5-52	4	0	Λ	1	Λ



# **68 CHIDI OKEKE**

Offensive Tackle | 6-6, 311, Fr., RS Anambra, Nigeria | Faith Baptist Christian Academy

Nigerian native that is a raw offensive line prospect with tremendous potential ... Huge upside as he did not begin playing football until 2013 when he arrived in the United States ... Projected to compete for the starting left tackle spot in 2016 ... Used a strong spring, in which he was one of the recipients of the Most Improved Award, to position himself as a contender at left tackle ... Possesses high-quality footwork and quickness for an athlete of his size ... First Nigerian-born player in LSU football history

#### TRUE FRESHMAN SEASON (2015)

Redshirted as a true freshman in 2015.

Rated as a five-star prospect by 247 Sports while ESPN and Scout give him four stars ... Ranked as high as the No. 2 offensive tackle nationally and the No. 22 overall prospect regardless of position by 247 Sports ... Participated in the US Army All-American Game ... Coached by Larry Wiley.

Played at Champagnat Catholic in Palm Bay, Fla., before transferring to Faith Baptist in Georgia as a senior ... Born December 26, 1996 ... Majoring in interdisciplinary studies.



# 21 ED PARIS

Cornerback | 6-1, 210, Jr., 2L Arlington, Texas | Mansfield Timberview HS

Experienced cornerback who provides outstanding depth ... Will push for playing time in both the secondary and on special teams ... Fierce competitor with size and strength in coverage ... Possesses good technique, good range and has a knack for going after the ball ... Has played in 25 career games with seven total tackles ... Switched to No. 21 from No. 24 following his sophomore season.

#### SOPHOMORE SEASON (2015)

Played in all 12 games with no starts as a sophomore ... Saw extensive action at cornerback in Tre'Davious White's absence against Western Kentucky and tallied a season-best two solo tackles ... Also made tackles against Syracuse and in the Texas Bowl against Texas Tech.

#### FRESHMAN SEASON (2014)

Played in all 13 games with no starts as a true freshman ... Saw majority of his action on special teams ... Finished year with three tackles ... Had one tackle in games against Sam Houston State, New Mexico State, and Florida ... Was one of 17 true freshmen to action for the Tigers in 2014.

#### HIGH SCHOOL

One of the nation's top defensive back prospects as a senior at Timberview High School in Mansfield, Texas ... Graduated from high school in December of 2013 and enrolled at LSU for the spring 2014 semester ... Rated a consensus four-star prospect by Rivals.com, Scout.com, ESPN.com and 247sports.com ... Ranked the No. 8 prospect in the state of Texas by Rivals and ESPN and No. 6 by 247sports ... Rated as high as the No. 3 safety nationally by 247sports ... A participant in the U.S. Army All-American game ... One of four finalists for the Lockheed Martin Defensive Back of the Year award ... Tallied 18 tackles with five pass breakups and three interceptions as opposing teams avoided throwing his way during his senior season ... Named Texas APSE Class 5A All-State Honorable Mention after his senior year ... Honored as a First-Team All-District 7-5A cornerback as well as First-Team All-DFW area player as a senior ... Earned First-Team All-State recognition after he recorded 25 tackles, seven interceptions (two returned for TDs), nine pass breakups and two forced fumbles as a junior ... Coached by James Brown.

### PERSONAL

Parents are Karla and Edward Paris, Sr. ... Born March 29, 1995 in New Orleans, La. ... Evacuated New Orleans in 2005 when Hurricane Katrina struck ... Majoring in sports administration.

### CAREER HIGHS

Total tackles: 2 vs. Western Kentucky, 2015

PRIIs: N INT: N

### PARIS' CAREER DEFENSIVE STATS

YEAR	G-GS	UT	AT	TT	TFL	SACKS	PBU	QBH	INT	FF	FR
2014	13-0	0	3	3	0	0	0	0	0	0	0
2015	12-0	3	1	4	0	0	0	0	0	0	0
Totale	25_0	3	/1	7	n	n	n	n	n	n	Π



# **56 M.J. PATTERSON**

Inside Linebacker | 6-3, 223, Jr., Sq. Winnfield, La. | Winnfield HS

Made the complete transition from defensive end to inside linebacker in the spring under defensive coordinator Dave Aranda ... Veteran team member who provides great depth along the front seven ... Switches from No. 93 to No. 56 this season.

### SOPHOMORE SEASON (2015)

Did not compete as a sophomore but provided great depth and trained at both linebacker and defensive end.

### REDSHIRT FRESHMAN SEASON (2014)

Saw action in three games at defensive end ... Recorded one tackle against New Mexico State ... Played against

NMSII Sam Houston State and III M FRESHMAN SEASON (2013)

Redshirted as a true freshman in 2013.

#### HIGH SCHOOL

A skilled pass rushing defensive end who was one of LSU's first commitments in the Class of 2013 ... Honored by the Louisiana Sports Writers Association as a two-time all-state and all-district performer during his prep career at Winnfield Senior High School ... Earned first-team Class 2A all-state honors as a senior in 2012 while making 69 tackles and nine sacks along with two forced fumbles and two fumble recoveries on the year ... Guided Winnfield Senior High School to a 10-2 mark and a berth in the second round of the Class 2A state playoffs in 2012 ... A consensus three-star prospect by all major recruiting websites ... Recorded 75 tackles with 10 sacks and two interceptions returned for touchdowns en route to an honorable mention all-state selection during his junior season in 2011 ... Led Winnfield to the 2011 Louisiana High School Athletics Association Class 2A State Championship Game with a 14-1 mark ... Winnfield suffered its only defeat of the 2011 season to John Curtis in the 2A state title game in the Superdome ... Earned back-to-back first-team All-District 3-2A honors in 2011 and 2012 ... Also a two-time All-CENLA selection by The Alexandria Town Talk ... The 19th-ranked weakside defensive end recruit nationally and 15th-ranked prospect in the state of Louisiana for the 2013 recruiting season by Rivals.com ... Tabbed the No. 20 weakside defensive end in the country and No. 18 player in Louisiana for 2013 by 247sports ... Coached at Winnfield High School by Andy Pyles.

#### PERSONAL

Born on Nov. 2, 1994 ... Parents are Michael Patterson, Sr., and Kim Vincent ... Majoring in sport administration.

#### CAREER HIGHS

Total tackles: 1 vs. New Mexico State, 2014



# **80 JAMAL PETTIGREW**

Tight End | 6-6, 218, Fr., HS New Orleans, La. | St. Augustine HS

Versatile tight end who will be able to contribute in the running or passing game ... Big frame that will allow for mismatches in the passing game ... Can also set the edge as a blocking tight end ... A 4-star prospect by Scout, 247sports, and ESPN ... Rated as the No. 188 national prospect by Scout, No. 219 by ESPON and No. 243 by 247sports ... Ranked as the seventh-best tight end as the 13th best prospect in Louisiana ... Caught 17 passes for 345 yards and three TDs as a junior ... Followed that with 295 receiving yards as a senior ... Earned a spot the USA Today All-USA First Team for the state of Louisiana in 2015 ... Participated in the 2016 Semper Fidelis All-American Bowl ... Coached by Al Jones.

### PERSONAL

Parents are Curtis and Racquel Pettigrew ... Born April 22, 1998.



# 77 ETHAN POCIC

Center | 6-7, 309, Sr., 3L Lemont, Ill. | Lemont HS

- 2015 All-SEC Second Team (Coaches)
- 2015 SEC Offensive Lineman of the Week (at Mississippi State, vs. South Carolina)
- 2015 SEC Academic Honor Roll

Enters his senior season as one of the nation's premier offensive linemen ... In line for conference and national honors and awards after choosing to return to LSU for a final season in 2016 ... Great knowledge of the game and makes others around him better ... Leader on the field and in the meeting rooms ... A player that youngsters on the team look up to for leadership and guidance ... Sat out spring practice recovering from surgery but is expected to be at full strength in the fall ... Two-year starter on the offensive line with 25 career starts (16 at center, 9 at right guard). Has recorded an incredible 216 knockdown blocks in his first three years as a Tiger, including 132.5 as a junior.

## JUNIOR SEASON (2015)

Starter at center in all 12 games this season ... Had a dominant season in which he led the team with 132.5 knockdown blocks, the most by any LSU offensive lineman in a season since at least 2010 ... Named to the All-SEC Second Team by the league's coaches ... Played the second-most snaps on the line at 796 this season ... Recorded double-digit knockdowns in six games this season, including a career-high 18 at Ole Miss ... Also had 16 knockdowns at Mississippi State, 15 vs. Auburn, 17 vs. South Carolina, 13.5 against Florida and 14 vs. Texas A&M ... Earned SEC Offensive Lineman of the Week against Mississippi State and South Carolina ... Played every offensive snap in eight games (Auburn, Syracuse, Florida, Western Kentucky, Alabama, Arkansas, Texas A&M, Texas Tech in the Texas Bowl) ... Helped paved the way for Leonard Fournette's single-season LSU rushing record of 1,953 yards ... Major key to LSU's successful running game that ranked No. 7 nationally in rushing at 256.8 yards per game ... Earned a spot on the SEC Academic Honor Roll.

### SOPHOMORE SEASON (2014)

Played and started 12 games for the Tigers as a sophomore in 2014 ... Missed the Louisiana-Monroe game with an



# Player Profiles TIGERS

injury ... Played a total of 743 snaps and did not miss an offensive play in the last five games of the season ... In all, played every offensive snap in eight of LSU's 13 games ... Finished third on team with 72.5 knockdown blocks ... Starts came at center (3) and right guard (9) ... Started first two games at center in place of Elliott Porter ... Shifted to right guard for the Mississippi State contest and remained there until the second quarter of the Arkansas game ... Returned to center in the second guarter against Arkansas after Porter went down with a season-ending ankle injury ... Closed out season starting at center against Notre Dame in the Music City Bowl ... Had 11 knockdown blocks in wins over Ole Miss and New Mexico State.

#### FRESHMAN SEASON (2013)

Played in six games with one start ... Started in place of an injured Elliott Porter against Furman and helped the Tigers to a 48-16 win ... Played all 64 offensive snaps against Furman ... Other action came against UAB (9 snaps). Kent State (7), Ole Miss (1), and Arkansas ... Filled in for one play against Ole Miss at center for Elliott Porter and then was pressed into action at center against Arkansas when Porter went down with an injury ... Was at center, along with fellow true freshman quarterback Anthony Jennings, for LSU's last-minute 99-yard game-winning drive against the Razorbacks in the season-finale ... For the year, played 102 offensive snaps with 11 knockdowns ... Had four knockdown blocks in just 21 snaps against Arkansas, easily the best game of his young collegiate career.

Ranked as one of the top prep linemen in the nation in 2013 ... First-team Parade All-American as a senior ... Graduated from high school in December and enrolled at LSU in January ... Took part in spring practice and earned Newcomer Most Improved Award after the spring game ... Named a 2013 Under Armour All-American and first-team USA Today All-American ... Ranked as a five-star prospect by PrepStar and named to the Top 150 PrepStar Dream  $Team \dots A four-star prospect according to Rivals.com, 247 sports.com, Scout.com and ESPN.com \dots Rated as the No. 3$ offensive lineman in the nation by Rivals and the No. 7 offensive tackle by 247sports ... Ranked as one of the Top 100 recruits in the nation, regardless of position, by all major recruiting sites ... Named to the IFCA 6A All-State team ... Led Lemont to a state semifinal appearance as a senior ... Coached by Eric Michaelsen.

#### PERSONAL

Parents are Kim and Gary Pocic ... Born Aug. 5, 1995 ... His brother, Graham, played at the University of Illinois where he started 36 games on the offensive line in his four years with the Illini and earned honorable mention All-Big Ten honors twice ... Majoring in sport administration.



# **40** DUKE RILEY Linebacker | 6-0, 227, Sr., 3L

Buras, La. | John Curtis HS

Worked his way into position to start at linebacker as a senior after excelling during spring drills ... Earned several coaches awards following spring practice, including the Mike Miley Leadership Award for outstanding leadership on defense ... A speedy linebacker that has the ability to put pressure on the quarterback and cover receivers down field ... Seasoned veteran who has played in 38 career games with one start ... Accumulated 51 tackles, 1.0 tackles for loss and one fumble recovery in his career.

#### JUNIOR SEASON (2015)

Played in all 12 games, seeing time as a reserve linebacker and also on special teams units  $\dots$  One of the team's leading tacklers on special teams coverage ... Finished the year with 24 tackles and half a tackle for a loss ... Recorded seven tackles and half a tackle for a loss versus Eastern Michigan ... Posted five tackles in the win over

### SOPHOMORE SEASON (2014)

Saw action in all 13 games with one start ... Earned his first career start versus Louisiana-Monroe at the SAM linebacker spot ... Racked up a career-high eight tackles in place of Lamar Louis against Louisiana-Monroe ... Posted two tackles versus No. 14 Wisconsin, Mississippi State, Kentucky and Alabama ... Recovered a fumble at Texas A&M on kickoff coverage in the second quarter that led to an LSU field goal and a 17-7 Tiger lead ... Also a valuable member on LSU's special teams units ... Tied for the team lead with nine tackles on special teams.

#### FRESHMAN SEASON (2013)

Registered 13 appearances at linebacker and on LSU's special team units ... Posted a half tackle for a loss of eight yards when Auburn's punter dropped the ball and tried to get off the punt ... Collected a season's best two tackles versus Arkansas.

Honored as the 2012 Most Outstanding Defensive Player in Class 2A by the Louisiana Sports Writers Association ... Also named to the 2012 Class 2A All-State Team by LSWA ... Recorded 124 tackles in his senior season ... Led John Curtis to the Class 2A State Championship in his junior and senior seasons ... Racked up 10 total tackles and scored a touchdown on a 80-yard fumble recovery in the 2012 Class-2A State Championship Game ... Earned MVP honors as a sophomore in the 2010 Class-2A Title Game where he recorded 21 tackles ... A four-star recruit according to ESPN. com ... Given three stars by Rivals.com, 247sports.com and Scout.com ... Listed as the No. 17 prospect in Louisiana by ESPN.com ... Ranked as the No. 23 prospect in Louisiana by 247 sports.com ... Rated as the No. 26 linebacker in the nation by ESPN.com ... Coached by J.T. Curtis.

Born Aug. 9, 1994 ... Parents are Kesha Riley and Duke Bergham ... Majoring in sport administration.

### **CAREER HIGHS**

Total tackles: 8, ULM, 2014

Tackles for loss: 0.5, 2x (Last: vs. Eastern Michigan, 2015; First: vs. Auburn, 2013) Sacks: 0

#### RILEY'S CAREER DEFENSIVE STATS

YEAR	G-GS	UT	ΑT	II	TFL	SACKS	PBU	QBH	INT	FF	FR
2013	13-0	1	6	7	0.5-8	0	0	0	0	0	0
2014	13-1	6	14	20	0	Ō	0	0	0	0	1-0
2015	12-0	12	12	24	0.5-1	0	0	0	0	0	0
Totals	38-1	19	32	51	1.0-9	0	0	0	0	0	1-0



# **85** CALEB RODDY

Defensive End | 6-5, 259, Fr., HS Denham Springs, La. | Denham Springs HS

Talented local product with a big upside ... Possesses both the size and quickness to make an impact at the collegiate level ... Composite 3-star prospect on 247Sports ... Ranked as the 20th best strong-side defensive end in the country and is ranked as the 23rd best player in Louisiana ... Was given a 4-star rating from Rivals following the 2015 season ... Participated in the Semper Fidelis All-American Bowl and Nike's "The Opening" camp... Earned All-Metro honors in Baton Rouge area following his junior season in 2014 when he posted 78 tackles, 20 tackles for loss and 12 sacks ... Accumulated 71 tackles, 25 tackles for a loss, and 11 sacks as a senior at Denham Springs High School, earning co-defensive MVP honors in district 4-5A ... Coached by Dru Nettles.

#### PERSONAL

Parents are Harold Boudreaux and Dawn Roddy ... Father played basketball for LSU under Dale Brown from 1989 to 1992 ... Born Sept. 28, 1998 ... Plans to major in health and PE teacher certification.



# **51 JONATHAN RUCKER**

Linebacker | 6-0, 236, Jr., 1L Ponchatoula, La. | Ponchatoula HS

Versatile player who has lined up on both sides of the ball during his time at LSU ... Has practiced at fullback and linebacker during his three seasons ... Came into his own as a contributor on special teams in 2015 before an injury sidelined him ... Will provide depth at linebacker and on special teams units in 2016.

#### SOPHOMORE SEASON (2015)

Played in five games, seeing action on special teams units ... Took the field against Florida, Western Kentucky, Alabama, Arkansas and Ole Miss before suffering a season-ending injury ... Did not record any stats.

#### REDSHIRT ERESHMAN SEASON (2014)

Did not see any game action as a redshirt freshman in 2014.

#### TRUE FRESHMAN SEASON (2013)

Redshirted as a true freshman in 2013.

#### HIGH SCHOOL

Played for Ponchatoula High School where he was coached by Hank Tierney.

Born September 9, 1995 ... Majoring in human science and education.



# **65 JAKORI SAVAGE**

Offensive Line | 6-5, 289, Fr., HS Bay Minette, Ala. | Baldwin County HS

Tremendous offensive line prospect with great size and huge upside ... Rated as a composite three star prospect and ranked as the No. 90 offensive tackle in the country ... Rated as the 38th-best player in Alabama according to 247sports ... Earned first team All-USA honors in the state of Alabama as a senior ... Coached by Nathan McDaniel, who dubbed Savage as a "gentle giant."

#### PERSONAL

Parents are James and Shelia Savage ... Born July 18, 1998.

# TIGERS Player Profiles



# **14** LINDSEY SCOTT JR.

**Quarterback** | 5-11, 205, Fr., HS Zachary, La. | Zachary HS

#### HIGH SCHOOL

Gifted quarterback who displays tremendous leadership ... Named the Gatorade Louisiana Football Player of the Year in 2015 after leading Zachary to 5A state title with a 46-12 win over John Ehret in championship game ... Guided Zachary to a 14-1 mark in 2015 ... Named Mr. Football in Louisiana by the LSWA in 2015 ... Two-time 5A offensive most player valuable player in Louisiana as a junior and senior ... Student of the game with a very high football IQ ... Outstanding in the classroom as well with a 3.8 grade point average ... 3-star prospect according to ESPN, Scout, Rivals, and 247sports ... No. 1 quarterback in Louisiana per Scout and rated as the nation's 28th-best dual-threat QB according to 247sports ... Accounted for 5,002 total yards and 61 TDs as a senior ... Connected on 163-of-255 passes for 3,039 yards, 33 TDs and just five interceptions ... Added another 1,963 yards and 28 touchdowns on the ground for the most prolific offensive season for any player ever in the Baton Rouge area ... Zachary was also first public school in East Baton Rouge Parish to win a state football title since 1974 (Tara High School) ... Accounted for 316 total yards (229 passing, 87 rushing) and five TDs in state championship game win over John Ehret ... Awarded the 2015 Warrick Dunn and Sportsline Player of the Year from WAFB-TV ... Selected to the First Team MaxPreps All-American Team as an athlete ... Member of the All-USA Louisiana First Team Offense ... Coached by David Brewerton.

Parents are Lindsey Scott Sr. and Sonia Scott ... Born June 11, 1998.



# **8** SAIVION SMITH

Cornerback | 6-3, 191, Fr., HS St. Petersburg, Fla. | IMG Academy

Early enrollee who participated in spring practices ... Elite shutdown corner who possesses a tremendous blend of instincts and ball skills to complement exceptional closing speed and great size ... Has shown the ability to excel in both coverage and against the run ... Highly touted 5-star recruit per Scout and 247 Sports and the No. 1 cornerback in the nation according to Scout ... Ranked as a 4-star prospect. No. 1 cornerback and No. 9 player in Florida according to Rivals ... Played in the Under Armour All-American Game ... Invited to "The Opening," an all-star summer prospect camp held on the Nike Campus ... Named to the USA Today All-USA High School All-America Team in 2015  $\,$ ... Also earned Florida ALL-USA First Team Defense honors from USA Today ... Recorded 67 tackles, four fumble recoveries and five interceptions as a junior in 2014 ... his junior year ... Wrapped up his senior year in 2015 with 43 tackles and one pass defended as well as one blocked punt and three blocked field goals ... Spent first two years of  $high\ school\ at\ Lakewood\ High\ School\ in\ St.\ Petersburg,\ Fla.\ ...\ Transferred\ to\ IMG\ Academy\ for\ his\ junior\ and\ senior$ seasons where he was coached by Kevin Wright.

#### PERSONAL

Parents are LaDonnica Echols and Anthony Smith ... Born Nov. 5, 1997.



# 89 DESEAN SMITH

**Tight End** | 6-5, 243, Sr., 3L Lake Charles, La. | Barbe HS

Athletic tight end who has an opportunity to play a key role in the passing game for LSU in 2016 ... Can line up inside or has speed to split out wide and make plays downfield ... Missed the spring with an injury but should be at full strength in the fall.

Played in nine games with no starts ... Caught four passes for 82 yards on the season ... Hauled in a career-long 26-vard reception at Alabama ... Tipped a pass that landed right in Travin Dural's hands for a 62-vard TD vs. South Carolina ... Made one catch for 23 yards in the opener at Mississippi State.

#### SOPHOMORE SEASON (2014)

Smith saw action in all 13 games ... Made all four of his receptions against Notre Dame at the Music City Bowl ... Three of his four catches came during the second half highlighted by a pair of 21-yard receptions.

#### FRESHMAN SEASON (2013)

Played in all 13 games with no starts as a true freshman in 2013 ... Saw action at tight end and on special teams ... Caught one pass for 14 yards against UAB in second week of season ... Added a tackle vs. UAB on special teams.

#### HIGH SCHOOL

One of the top pass-catching tight ends in the nation as a senior at Barbe High School in 2012 who has the ability

to split outside and make plays down the field ... Selected to the 2013 U.S. Army All-American Bowl and played for the West squad ... Invited to attend the prestigious U.S. Army Coaches Academy ... Notched 815 yards receiving and 11 touchdowns in his senior season ... Rated as a consensus four-star prospect by every major recruiting service ... Named to the PrepStar Top 150 Dream Team as the No. 92 overall player in the nation ... A member of both the ESPN 150 and the Rivals 250 ... Regarded as the 68th-best player in the nation by Rivals ... Listed as the No. 2 tight end in the nation by Rivals, No. 4 by 247sports and No. 5 by ESPN ... Ranked as the No. 4 prospect in the state of Louisiana by Rivals and No. 5 by ESPN.com and 247sports ... A member of the Advocate Super Dozen ... Hauled in his second touchdown with two minutes left in the fourth quarter in Barbe High School's 27-point comeback against West Monroe in the 5A state semifinal game ... Caught two touchdowns in Barbe's state championship game loss to Archbishop Rummel High School ... Named to the Louisiana Sports Writers Association Class 5A All-State squad his iunior and senior season ... Hauled in 43 passes for 764 vards and seven touchdowns his junior campaign ... Coached by Mike Cutrera.

Full name is DeSean Jamal Smith ... Born on Nov. 2, 1994 in Lake Charles, La. ... Parents are Colleen and Gary Smith ... Dad is a Louisiana State Trooper ... Has two siblings – Britny and Tyler ... Majoring in interdisciplinary studies.

SMITH'S CAREER RECEIVING HIGHS Receptions: 4 vs. Notre Dame, 2014 Yards: 66 vs. Notre Dame, 2014 Long: 26 at Alabama, 2015

#### SMITH'S CAREER RECEIVING STATS

YEAR	G-GS	REC.	YDS.	TD	LONG
2013	13-0	1	14	0	14
2014	13-0	4	66	0	21
2015	9-0	4	82	0	26
Totals	35-0	9	162	0	26



# **10 STEPHEN SULLIVAN**

Wide Receiver | 6-6, 228, Fr., HS Donaldsonville, La. | Donaldsonville HS

#### HIGH SCHOOL

Explosive, agile and physical receiver with impressive size who is capable of extending the play ... Given a 4-star ranking by ESPN, Rivals, 247 Sports, and Scout ... Earned the No. 1 receiver ranking in Louisiana and listed as the No. 7 receiver nationally according to Scout ... Honored as the 71st ranked player in the ESPN 300 and the No. 8 player in Louisiana per 247sports ... Named to the Louisiana ALL-USA First Team Offense ... Hauled in 57 passes for 987 receiving yards and 11 touchdowns his junior year ... Tallied over 1,000 receiving yards as both a junior and senior ... Member of the Baton Rouge Advocate Super Dozen for 2016 ... Coached by Benny Guilbeaux.

Parents are Yvonne and Ronnie Simon ... Born Nov. 28, 1996.



# **75** MAEA TEUHEMA

Offensive Tackle | 6-5, 327, So., 1L Keller, Texas | Keller HS

#### • 2015 True Freshman All-America (FSPN com)

Projected to slide out to left tackle as a sophomore after starting 11 games at left guard during his All-America freshman season ... Dominant offensive lineman with great power at the point of attack ... Stepped in almost immediately as a starter as a true freshman and showed why he was rated as a five-star prospect out of high school ... Outstanding blocker in rushing and passing situations who was a big reason why LSU finished No. 7 nationally in rushing offense in 2015.

Played in all 12 games and started the last 11 at left guard ... Named a true freshman All-American by ESPN.com after helping pave the way for Leonard Fournette's LSU single-season rushing record of 1.953 yards, as well as LSU's No. 7 national ranking in rushing yards at 256.8 yards per game ... Stepped in as a true freshman and performed at a high level from the start ... Racked up 63 knockdown blocks in 708 offensive snaps this season ... Posted a season-high nine knockdowns in games against Eastern Michigan and Ole Miss ... Played every offensive snap in four games (Auburn, Syracuse, Ole Miss and Texas Tech in the Texas Bowl).

Known best for delivering pancake blocks and opening up running lanes in the process ... Rated as a five-star prospect by Rivals while 247 Sports, Scout and ESPN rate him as a four-star recruit ... Ranked as high as the No. 1 offensive guard nationally and the No. 29 overall prospect nationally by Rivals ... Member of the Rivals 250, ESPN 300, 247 Sports Top 247 and Scout 300 ... Named 2014 All-USA First Team by USA TODAY ... Played in the Under Armour All-American game ... Coached by Carl Stralow.



# Player Profiles **TIGERS**

#### PERSONAL

Parents are Lilani and Sidney Teuhema ... Born October 17, 1996 ... Majoring in sport administration.



# **13 DWAYNE THOMAS**

Defensive Back | 6-0, 186, Sr., 3L New Orleans, La. | O.P. Walker HS

Veteran defensive back who has split time as a starter at both corner and nickelback entering his fifth-year senior season in 2016 ... For career, has played in 29 games with nine starts and has accumulated 68 tackles, 9.5 tackles for losses, 12 pass breakups, 4.5 sacks, two forced fumbles and one interception ... Can play either safety position. cornerback and also lines up in LSU's nickel and dime packages.

#### JUNIOR SEASON (2015)

Starter in nine games with five starts at cornerback and four at nickelback ... Racked up 34 tackles, six pass breakups and 3.0 tackles for losses ... His six total PBUs tied for second on the team ... Earned a career-high 10 tackles long with one PBU in his first career start at Mississippi State ... Broke up a pass and finished with five solo tackles against Western Kentucky.

### SOPHOMORE SEASON (2014)

Played in first five games of season before suffering season-ending knee injury against New Mexico State ... Was having his best year of career with 24 tackles, 2.5 tackles for loss and 1.5 sacks before injury ... Opened season with  $five\ tackles, a\ pass\ breakup\ and\ a\ half-tackle\ for\ loss\ in\ comeback\ win\ over\ 14th-ranked\ Wisconsin\ ...\ Followed\ that$ a week later with career-high seven tackles, a tackle for a 3-yard loss, a half-sack and an interception in win over Sam Houston State ... Forced a fumble, had a sack for a 7-yard loss and added six tackles against Mississippi State ... Ranked second on team with 22 tackles four games into the season.

#### REDSHIRT FRESHMAN SEASON (2013)

Saw action in 11 of 13 games primarily in LSU's nickel and dime packages only missing the Mississippi State and Florida games ... Totaled 10 tackles, three sacks and two forced fumbles ... Collected his first career tackle versus TCU during season opener and earned his first tackle for loss against Kent State ... Notched three pass breakups against Auburn ... Racked up 2.0 sacks for a loss of 11 yards, forced one fumble and earned one PBU versus Furman ... Secured game-clinching sack and forced fumble during the final minute of the Arkansas game.

#### TRUE FRESHMAN SEASON (2012)

Played in three of LSU's first four games as a freshman in 2012 before suffering season-ending injury ... Did not record any statistics ... Granted a medical redshirt following the season.

Became the sixth football player from O. Perry Walker High School to sign with LSU in the last 20 years ... Finished his senior season with 67 tackles, 14 pass breakups and three interceptions ... Named an All-State, All-Metro, and All-District 10-4A player as a junior ... Played in the 2011 Offense/Defense All-American Bowl ... Named to the 2011 Louisiana All-State football team ... Rated a four-star athlete by both Rivals.com and Scout.com and a three-star be ESPN.com ... Ranked as the No. 14 cornerback by Rivals.com and 247sports.com, 23rd by Scout.com, and 26th by ESPN.com ... Ranked as the fifth overall recruit in Louisiana by Rivals.com, 10th by 247sports.com, and 18th by ESPN.com ... One of the Times-Picayune's Top Blue Chip prospects ... A SuperPrep All-American and member of the 2011 Press-Register Super Southeast 120 ... Named to the Scout.com Southeast 150 and ESPNU.com Top Louisiana Recruits ... Coached by Emanuel Powell.

### PERSONAL

Father is Dwayne Biggs ... Mother and stepfather are Barbara and Thomas Spears ... Born Aug. 22, 1993 ... Majoring in sport administration.

Total tackles: 10 at Mississippi State, 2015

PBUs: 3 vs. Auburn, 2013 Sacks: 2 fl vs. Furman, 2013

Interceptions: 1 vs. Sam Houston State, 2014

#### THOMAS' CAREER DEFENSIVE STATS

YEAR	G-GS	UT	ΑT	TT	TFL	SACKS	PBU	QBH	INT	FF	FR
2012	3-0	0	0	0	0	0	0	0	0	0	0
2013	11-0	6	4	10	4.0-24	3.0-23	5	1	0	2	0
2014	5-0	8	16	24	2.5-11	1.5-10	1	2	1-0	0	1-0
2015	10-9	24	10	34	3.0-7	0	6	0	0	0	0
Totals	29-9	38	30	68	9.5-42	4.5-33	12	3	1-0	2	1-0



# **23 COREY THOMPSON**

Outside Linebacker | 6-2, 221, Sr., 3L Missouri City, Texas | Lawrence Elkins HS

Made the move from safety to outside linebacker during spring practice in new defensive coordinator Dave Aranda's system ... Veteran and experienced defender who is a fifth-year senior in 2016 ... An aggressive and physical  $\ defensive\ player\ that\ is\ versatile\ and\ quick\ in\ pursuit\ ...\ Good\ in\ coverage\ and\ dependable\ against\ the\ run\ ...\ Can$ make plays from sideline to sideline ... Comes from an athletic family as his dad played football at Texas A&M and his mom was a track star at both the collegiate and international levels ... Has played in 32 games in career with eight starts ... Has 66 tackles and three pass breakups to his credit.

#### REDSHIRT JUNIOR SEASON (2015)

Made starts at free safety at Alabama, at Ole Miss and vs. Texas A&M and played in nine games ... Tallied 15 tackles on the season ... Made three tackles in each game against Auburn, Western Kentucky, Alabama, Ole Miss and the Texas Bowl against Texas Tech ... Contributor on special teams kick coverage.

#### JUNIOR SEASON (2014)

Thompson did not see any game action for the Tigers in 2014 due to injury ... Received a redshirt.

#### SOPHOMORE SEASON (2013)

Played in 10 games with five starts at the safety position ... Posted five tackles against Auburn which included a half tackle for a loss of eight yards when Auburn's punter dropped the ball and tried to get a punt away ... Earned his first career start at Mississippi State and tied for the team lead with a then career-high six tackles and three pass breakups ... Followed up with another then career-best of seven tackles versus Florida for the second straight week ... Racked up a career-high with eight tackles in his start at Alabama ... Registered three tackles versus Texas A&M ... Missed the final two games of the season due to a knee injury.

#### FRESHMAN SEASON (2012)

Played in 13 games with no starts ... Finished year with 11 tackles ... Posted a season-high three tackles versus Towson and Mississippi State ... Made his first appearance as a Tiger against North Texas ... Saw extensive action on the kickoff coverage team.

Picked off three passes during his senior season ... Ranked the No. 18 safety in the country by both Rivals.com and 247sports.com ... Rated the No. 23 safety in the nation by ESPN.com ... Rated as a four-star prospect by Scout.com who lists him as the No. 15 outside linebacker in the nation ... Considered the No. 18 recruit in Texas by 247 sports. com ... A member of the 2011 Class 5A All-State Team ... Also ran track throughout his high school career ... Coached by Dennis Brantley.

Parents are Dyan Webber and Tony and Shante Thompson ... Majoring in civil engineering ... Dad played wide receiver at Texas A&M from 1985-87 ... In three years with the Aggies, Tony caught 25 passes for 332 yards and one touchdown ... He played against LSU in Tiger Stadium in 1986, catching two passes for 17 yards ... His mom Dyan Webber was a standout on the track at both the collegiate and International levels ... She claimed All-America honors in 1989 as part of Texas Southern's 4x400 relay team that finished third at the NCAA Outdoor meet ... Was an alternate on the 1992 U.S. Olympic Team in the 4x100 relay ... Claimed the 1992 U.S. Indoor National title in the 200-meters ... Won a silver medal as part of the U.S. 4x400 meter relay team at the U.S. World Indoor Championships in 1993.

#### CARFER HIGHS

Total tackles: 8 at Alabama, 2013 Tackles for loss: 0.5 vs. Auburn, 2013 Interceptions: 0 PBUs: 3 at Mississippi State, 2013

#### THOMPSON'S CAREER DEFENSIVE STATS

YEAR	G-GS	UT	AT	TT	TFL	SACKS	PBU	QBH	INT	FF	FR
2012	13-0	5	6	11	0	0	0	0	0	0	0
2013	10-5	17	23	40	0.5-8	0	3	0	0	0	0
2014	Redshirt	seasor	1								
2015	9-3	8	7	15	0	0	0	0	0	0	0
Totals	32-8	30	36	66	0.5-8	n	3	N	Π	Λ	N



## 43 RAHSSAN THORNTON

Linebacker | 6-2, 211, Fr., HS Killeen, Texas | Shoemaker HS

Outstanding linebacker prospect who possesses tremendous strength and quickness ... Rated as the nation's 61st-best overall prospect by ESPN ... 4-star rating from ESPN, Scout, and 247sports ... Ranked No. 195 by 247sports and No. 259 by Scout ... Invited to the Under Armour All-American Game ... Listed as the nation's 13th-best weakside defensive end prospect and rated as the 31st-best player in the state of Texas for the 2016 class ... Helped team



# TIGERS Player Profiles

to a 9-3 overall mark as a senior and the school's first-ever playoff victory ... Key contributor on a Shoemaker High defense that allowed just 15 points a game in 2015 ... Had 57 tackles and 10 sacks in 2015 ... As a junior, recorded 61 tackles, 22.5 tackles for loss and five sacks ... Named District 12-6A Defensive Player of the Year in 2015 ... Named 2015 Killeen Daily Herald All-Area Most Valuable Player ... Coached by Channon Hall.

#### PERSONAL

Parents are Danielle and Rahssan Thornton Sr. ... Born Nov. 17, 1997.



# 2 KEVIN TOLIVER II

Cornerback | 6-2, 196, So., 1L Jacksonville, Fla. | Trinity Christian HS

#### • 2015 True Freshman All-America (247Sports.com)

Immediate impact player at cornerback last season as a freshman ... Will compete to maintain the starting corner role opposite Tre'Davious White as a sophomore in 2016 ... Lengthy athlete with great recovery speed ... Showed why he was regarded as one of the nation's top corner prospects out of high school.

#### TRUE FRESHMAN SEASON (2015)

Played in all 12 games and made eight starts at cornerback ... Finished with 35 tackles, five pass breakups, 2.0 tackles for loss and one interception ... Interception came against Eastern Michigan ... In his first career game as a Tiger he racked up a season-best seven tackles (six solo) and one diving PBU in a win at Mississippi State ... Wrapped up the season with five tackles (four solo) and two PBUs against Texas Tech in the Texas Bowl.

#### HIGH SCHOOL

Blue chip cornerback prospect that expects to contribute immediately ... Enrolled early at LSU and participated in spring practice ... Unanimously given a five-star ranking by Rivals, Scout, 247Sports and ESPN ... Was listed as the No. 1 overall prospect in the nation at one point and finished his high school career at No. 6 in the ESPN 300 ... Registered three interceptions, 2.5 tackles for loss, and one sack as he led his team to a state championship in 2014 ... Also accounted for 506 all-purpose yards and eight touchdowns as a senior ... Listed as the No. 1 cornerback in the nation according to ESPN ... Rated as the No. 1 player coming out of the Southern region according to Scout. com ... Participated in the Under Armor All-American game... Registered 36 tackles, two interceptions and eight pass breakups as a junior ... Honored as a member of the 2014 ALL-USA First Team Defense by USA TODAY ... All-State candidate and earned first team All-First Coast honors by the Times-Union ... Member of the Rivals 250, ESPN 300, 247Sports Top 247, and the Scout 250 ... Participant of The Opening, Nike's camp for elite college football recruits ... Coached by Verlon Dorminey.

Parents are Kevin & Stephanie Toliver ... Born Nov. 24, 1995 ... Majoring in sport administration.

#### CAREER HIGHS

Total tackles: 7 at Mississippi State, 2015 PBUs: 2 vs. Texas Tech. 2015 INT: 1 vs. Eastern Michigan, 2015

### TOLIVER II'S CAREER DEFENSIVE STATS

YEAR	G-GS	UT	ΑT	TT	TFL	SACKS	PBU	QBH	INT	FF	FR	
2015	12-8	24	11	35	2.0-5	0	5	0	1-0	0	0	
Totals	12-8	24	11	35	2.0-5	0	5	0	1-0	0	0	



# **35 DEVIN VOORHIES**

Linebacker | 6-1, 216, Jr., 2L Woodville, Miss. | Wilkinson County HS

#### 2015 SEC Academic Honor Roll

Enters his second season at linebacker in 2016 after playing as a defensive back as a freshman in 2014 ... Has the physical tools and tenacity to excel at linebacker under defensive coordinator Dave Aranda ... Regular contributor on special teams as a sophomore ... Played in 20 career games with 11 tackles and two forced fumbles.

#### SOPHOMORE SEASON (2015)

Saw action in all 12 games ... Played on special teams coverage units all season, registering six tackles and one forced fumble ... His forced fumble came at home against Texas A&M in the regular season finale, and it led to an LSU field goal on the ensuing drive ... Earned a spot on the SEC Academic Honor Roll.

## FRESHMAN SEASON (2014)

Played in eight games, mainly on special teams coverage units, and finished with five tackles and one forced fumble ... Set a season high with three solo tackles in the Music City Bowl against Notre Dame ... Forced a fumble on a kickoff at Texas A&M that led to an LSU field goal in the second quarter.

#### HIGH SCHOOL

Rated a unanimous four-star recruit by ESPN.com, Rivals.com, 247Sports.com and Scout.com ... Named Mississippi's Gatorade Player of the Year ... Selected to the prestigious Parade All-America First Team as a utility player ... Ranked as the No. 5 recruit in Mississippi by 247Sports ... Started at both quarterback and safety for Wilkinson County ... Offensively, finished his senior year completing 138-of-221 passes for 2.374 yards and 19 touchdowns ... Ran the ball 187 times for 2,027 yards and 15 touchdowns while averaging 10.8 yards per carry ... Defensively, finished his senior season with 67 tackles, including nine for a loss, two sacks, two interceptions, a forced fumble and two fumble recoveries ... Scored defensively on a 55-yard interception return as well as a 20-yard fumble recovery . Coached by Kenneth Brown.

#### PERSONAL

Parents are Bonnie and David Voorhies, Sr. ... Born Feb. 5, 1996 ... Majoring in sport administration.

Total tackles: 3 vs. Notre Dame, 2014 Tackles for loss: None

#### VOORHIES' CAREER DEFENSIVE STATS

YEAR	G-GS	UT	AT	TT	TFL	SACKS	PBU	QBH	INT	FF	FR
2014	8-0	4	1	5	0	0	0	0	0	1	0
2015	12-0	4	2	6	0	0	0	0	0	1	0
Totals	20-0	8	3	11	0	0	0	0	0	2	0



# 94 ISAIAH WASHINGTON

Outside Linebacker | 6-4, 241, So., 1L New Orleans, La. | Karr HS

 $Possesses \ the \ size \ and \ quickness \ to \ line \ up \ along \ the \ defensive \ line \ or \ at \ line backer \ ... \ Moving \ from \ end \ to \ outside$ linebacker this season under new defensive coordinator Dave Aranda ... Turned heads during fall camp last season as a freshman before suffering an injury near the end of camp ... Set to compete for a starting spot at linebacker as

#### TRUE FRESHMAN SEASON (2015)

Played in six games with no starts ... Made three tackles on the season and forced a fumble ... The forced fumble came at Ole Miss where he also posted two tackles ... Talented defensive end who was limited early in the season with an injury suffered during fall camp.

Edge rusher with a quick burst to get into the backfield ... Rated as a four-star prospect by Rivals and a three-star player by 247 Sports, Scout and ESPN ... Ranked as high as the No. 15 defensive end nationally and the No. 8 overall prospect coming out of Louisiana by Rivals ... Racked up 55 tackles, 15.5 tackles for loss, seven sacks, and two forced fumbles during his senior campaign ... Named to The Advocate's 2015 Super Dozen as a member of the second dozen ... Earned LSWA Class 4A All-State Honorable Mention and LFCA 4A All-State First Team as a senior ... Helped lead his team to a share of the District 9-4A title in 2014 ... Coached by Nathaniel Jones.

Parents are Keishia and Dameon Washington ... Born July 4, 1997 ... Majoring in political science.

### CAREER HIGHS

Total tackles: 2 vs. Ole Miss. 2015

#### WASHINGTON'S CAREER DEFENSIVE STATS

YEAR	G-GS	UT	AT	TT	TFL	SACKS	PBU	QBH	INT	FF	FR
2015	6-0	2	1	3	0	0	0	0	0	1	0
Totals	6-N	2	1	3	n	n	n	Λ	N	1	N



# **88** JACORY WASHINGTON

Tight End | 6-6, 228, So., SQ Westlake, La. | Westlake HS

Continues to develop as a run blocker and pass catcher for the Tigers ... Has the opportunity to see action as part of LSU's deep tight end rotation in 2016.

### REDSHIRT FRESHMAN SEASON (2015)

Did not see game action as a redshirt freshman in 2015.

#### TRUE FRESHMAN SEASON (2014)

Redshirted as a true freshman in 2014.

A consensus four-star recruit by ESPN.com, Rivals.com, 247Sports.com and Scout.com ... Ranked as the No. 4 tight



# Player Profiles TIGERS

end in the nation by Rivals and 247Sports and the No. 5 tight end by ESPN ... Selected as an Under Armour All-American and participated in the all-star game where he caught two passes for 36 yards and a touchdown ... Possesses great athleticism as he won the Under Armour Skills Challenge ... Recorded 36 receptions for 518 yards and three touchdowns as a senior ... Hauled in 18 catches for 419 yards and five touchdowns on the way to earning Class 3A First-Team All-State honors as a junior ... Member of The Baton Rouge Advocate Second Dozen ... Standout basketball player at Westlake High School ... Coached by Shawn Demeritt.

#### PERSONAL

Parents are Yolanda Washington and Waddell Kelly ... Born Dec. 12, 1994 ... Majoring in sport administration.



# **66 TOBY WEATHERSBY**

Offensive Tackle | 6-5, 292, So., 1L Houston, Texas | Westfield HS

#### • 2015 SEC First-Year Academic Honor Roll

A physical specimen on the offensive line that can dominate opponents using strength and technique ... Positioned himself at the top of the depth chart at right tackle after a strong performance in spring practice ... Versatile player who lined up at both guard and tackle as a freshman.



#### FRESHMAN SEASON (2015)

Played in all 12 games and made one start at right tackle at Ole Miss ... Saw a total of 167 offensive snaps and posted 20 knockdown blocks ... Tallied nine knockdowns in his only start at Ole Miss, and he played all 93 snaps ... Has lined up at right tackle and right guard at times during the season ... Established himself as the top reserve lineman ... Earned a spot on the SEC First-Year Academic Honor Roll.

#### HIGH SCHOOL

Another player in what's become a long list of LSU Tigers from the Houston area ... Unanimous four-star prospect according to Rivals, ESPN, 247 Sports and Scout ... Ranked as high as the No. 7 offensive tackle nationally and the No. 12 overall prospect coming out of Texas by Rivals ... Named 2014 Greater Houston High School Rotary Lombardi Award winner ... Member of the Rivals 250, ESPN 300 and 247 Sports Top 247 ... Earned an invitation to the Under Armour All-American Game ... Member of Dave Campbell's First Team Super Team ... Named to the First Team All-Greater Houston Team ... Selected as First Team All-District ... Helped lead his team to a 13-2 record and district championship as a senior ... Coached by Corby Meekins.

Mother is Nakia Stokes ... Born September 19, 1996 ... Majoring in interdisciplinary studies.



# **24 DEVIN WHITE**

Inside Linebacker | 6-1, 255, Fr., HS Springhill, La. | North Webster HS

Bulky, strong and remarkably fast athlete who has shown the ability to play both sides of the ball ... Offered scholarships from numerous SEC schools ... Consensus 4-star recruit per Rivals, ESPN, 247sports, and Scout ... Graded as the No. 3 Athlete on ESPN ... Ranked as the No. 12 prospect in Louisiana according to Rivals ... Invited to "The Opening,"an all-star summer prospect camp held on the Nike Campus ... Wrapped up his senior year with 31 rushing touchdowns and 1,650 yards rushing on 208 carries ... Added 12 receptions for 215 yards and two TDs in 2015 ... Also made an impact at linebacker during his prep career, finishing with 192 tackles ... Rushed for 5,031 yards and 81 TDs during his high school career ... Member of Baton Rouge Advocate Super Dozen for 2016 ... Coached by John Ware.

Parents are Coesha Standokes-White and Carlos Thomas... Born Feb. 17, 1998.



# **18 TRE'DAVIOUS WHITE**

Cornerback | 5-11, 191, Sr., 3L Shreveport, La. | Green Oaks HS

- 2015 All-SEC Second Team (Coaches AP)
- 2015 SEC Academic Honor Roll
- 2013 All-SEC Freshman Team (Coaches)

One of the nation's top cornerbacks after he passed on the NFL to return to LSU for his senior season in 2016 ... A true lockdown corner who is entering his fourth year as a starter for the Tigers ... Wears the coveted No. 18 jersey that is awarded by head coach Les Miles after a vote of the coaching staff and former LSU No. 18s ... The No. 18 is synonymous with success - both on and off the field - as well as a selfless attitude that has become the epitome of being an LSU football player ... Regarded as one of the team's leader ... Defines what it means to be a quality student-athlete as he possesses a grade point average higher than a 3.0 ... Served as LSU's punt returner in both 2014 and 2015 ... For his career, he has started 35 games and racked up 132 tackles, 7.0 tackles for losses, 20 pass breakups, four interceptions and one sack ... Has returned 44 punts for 493 yards, an 11.2-yard average, and two touchdowns in his career.

#### JUNIOR SEASON (2015)

Played and started 11 names at cornerhack | Served as nunt returner for the second consecutive season | Named a Second-Team All-SEC selection by both the league coaches and the Associated Press ... Led the team with seven pass breakups ... Finished with 44 total tackles, including 30 solo, and 1.5 tackles for losses ... Returned 20 punts for 229 yards with an 11.4-yard average per return and scored a touchdown on a 69-yard return at Syracuse ... Missed the Western Kentucky game due to injury ... Posted a season-best six tackles at Mississippi State, versus Auburn and in the Texas Bowl against Texas Tech ... Recorded two PBUs in the opener at Mississippi State, including a pivotal one in the endzone late in the game to preserve the win ... Broke up at least one pass in games against South Carolina. Ole Miss, Texas A&M and Texas Tech ... Earned a spot on the SEC Academic Honor Roll.

#### SOPHOMORE SEASON (2014)

Played and started all 13 games at cornerback ... Handled LSU's punt return duties as well ... Helped LSU rank No. 1 in the SEC in total defense (316.8 yards per game), pass defense (164.2 yards per game) ... LSU allowed an SEC-low  $10\ passing\ touchdowns\ in\ 2014\ and\ the\ Tigers\ were\ the\ only\ team\ in\ the\ league\ to\ hold\ opponents\ to\ fewer\ than\ 200$ completions (LSU opponents completed 199-of-385 passes) ... Finished with 33 tackles, six pass breakups and a pair of interceptions ... Interceptions came in wins over New Mexico State and Florida ... Broke up one pass in six games (vs. Wisconsin, Sam Houston, Mississippi State, Ole Miss, Arkansas and Notre Dame) ... Had season-high five tackles against Arkansas ... Added four tackles against Louisiana-Monroe and Alabama ... Had three tackles and a sack for a 2-yard loss in win over Ole Miss ... Broke a 67-yard punt return for a touchdown during the first quarter against



# TIGERS Player Profiles

Kentucky, his first career punt return TD ... Finished Kentucky game with 114 punt return yards on four returns ... Finished year with 25 punt returns for 273 yards ... Ranked No. 6 in the SEC with a 10.9 punt return average.

Played in all 13 games with 11 starts ... Earned Freshman All-SEC honors and was a third-team Freshman All-America selection in 2013 ... Finished rookie season with 55 tackles, 2.5 tackles for loss and two interceptions ... Led Tigers with seven pass breakups ... Took over as starter at cornerback in week 3 against Kent State ... Started rest of year becoming one of the top players on defense for the Tigers ... Intercepted passes against Mississippi State and Iowa in the Outback Bowl ... First interception of career came against Mississippi State, returning it 40 yards to the Bulldog 5-yard line setting up an LSU touchdown in the fourth quarter ... Intercepted a pass in second quarter at the LSU 7-vard line to halt an lowa drive in the Outback Bowl ... Added three tackles against Hawkeyes in bowl game ... Posted career-best eight tackles in regular-season finale against Arkansas ... Had three tackles and broke up a pass in LSU win over Texas A&M ... In win over Aggies, LSU held Texas A&M to season-lows of 10 points and 299 total yards ... Had good all-around game vs. Ole Miss with five tackles, one tackle for loss and a pair of pass breakups ... Recorded seven tackles and a pass breakup in 35-21 win over eventual national runner-up Auburn ... In first career start vs. Kent State, had four tackles, forced a fumble and added a tackle for loss in the LSU win ... Helped LSU defense limit Florida to just six points with seven tackles, a pass breakup and a tackle for loss.

Considered one of the nation's top cornerback prospects for the Class of 2013 ... A five-star recruit as the nation's No. 2-ranked cornerback and No. 9-ranked prospect nationally regardless of position by 247Sports ... Rated a fivestar prospect by Rivals.com and listed as the nation's 18th-best overall prospect and No. 4 cornerback ... Listed as a five-star player by PrepStar and named to the PrepStar Top 150 Dream Team ... Tabbed as a four-star prospect by ESPN and Scout ... The top-ranked recruit in Louisiana by Rivals, 247sports and Scout for the Class of 2013 ... Named a U.S. Army All-American during his senior season at Green Oaks in 2012 ... Started in the defensive backfield for the West squad at the 2013 U.S. Army All-American Bowl in San Antonio ... Wowed scouts with his athleticism and coverage skills in practice in preparation for the U.S. Army All-American Bowl ... Displayed tremendous return skills in the game after returning the opening kickoff 33 yards and adding a 19-yard return in the first quarter ... Had one carry for eight yards for a first down on a fake punt by the West squad in the fourth quarter ... Added two tackles on defense as he finished the game with 60 all-purpose yards ... A member of the Advocate Super Dozen ... Played primarily as a quarterback during his prep career at Green Oaks ... Passed for 593 yards and rushed for 306 yards while accounting for 11 touchdowns during a stellar senior season in 2012 ... Honored as a first-team Class 3A all-state selection by the Louisiana Sports Writers Association following the 2012 campaign ... Emerged as an elite prospect during his junior season in 2011 while passing for 1,710 yards and 20 touchdowns and rushing for 804 yards and eight touchdowns from the quarterback position ... Added 45 tackles and four interceptions on the defensive side of the ball as a junior ... Also a standout basketball player during his prep career while earning second-team Class 3A

all-state honors from the LSWA as one of the state's top guards in the spring of 2012 ... Coached by Spencer Heard.

#### PERSONAL

Born on Jan. 16, 1995 ... Parents are David White and Lashawnita Ruffins ... Majoring in sports administration.

#### CAREER HIGHS

Total tackles: 8. Arkansas, 2013

PBUs: 2, 3x (Last: at Mississippi State, 2015; First: at Mississippi State, 2013)

INT: 1, 4x (Last: at Florida, 2014; First: at Mississippi State, 2013)

#### WHITE'S CAREER DEFENSIVE STATS

YEAR	G-GS	UT	ΑT	TT	TFL	SACKS	PBU	QBH	INT	FF	FR
2013	13-11	39	16	55	2.5-3	0	7	0	2-40	1	0
2014	13-13	23	10	33	3.0-4	1.0-2	6	1	2-0	0	0
2015	11-11	30	14	44	1.5-7	0	7	0	0	0	0
Totals	37-35	92	40	132	7.0-14	1.0-2	20	1	4-40	1	0

#### WHITE'S CAREER PIINT RETURN STATS

YEAR	G-GS	ATT.	YDS.	TD	LG
2013	13-11	0	0	0	0
2014	13-13	24	264	1	67 (TD)
2015	11-11	20	229	1	69 (TD)
Totals	37-35	44	493	2	69





# **29 ANDRAEZ WILLIAMS**

Defensive Back | 6-2, 165, Fr., HS Shreveport, La. | Calvary Baptist Academy

#### HIGH SCHOOL

Cornerback with a big frame ... Has great instincts and tremendous ball skills ... 4-star defender by Scout, 247sports, and ESPN ... Given a 3-star rating by Rivals ... Listed as the No. 135 overall prospect nationally by Scout, No. 227by 247sports and No. 268 by ESPN ... Ranked as the nation's No. 20 cornerback prospect and Louisiana's 13th best player according to 247 sports ... Led Calvary Baptist to a 9-3 overall record as a senior ... Played a key role in Calvary Baptist capturing back-to-back state titles in 2013 and 2014 ... Finished prep career with 170 tackles, 10 pass breakups and five interceptions ... Had 47 tackles and two interceptions as a senior ... Named to the ALL-USA Louisiana football team his senior year ... Coached by John Bachman Sr.

Mom is LaKesha Williams... Born Dec. 3, 1997.



# **28 DARREL WILLIAMS**

Running Back | 6-0, 232, Jr., 2L Marrero, La. I John Ehret HS

Possesses great size with the ability to run through defenders ... Can line up at either running back or fullback ... Veteran rusher who has played in 24 career games at LSU ... Has also seen time as a kickoff returner ... Recorded 122 carries for 598 yards and seven touchdowns in his career ... Added 10 grabs for 94 yards as well ... Switched from No. 34 to No. 28 for the 2016 season.

#### SOPHOMORE SEASON (2015)

Played in all 12 games with no starts  $\dots$  Rushed 60 times for 296 yards and four touchdowns with a 4.9-yard average per carry ... Added four receptions for 31 yards and four kickoff returns for 49 yards ... Capped his sophomore campaign with a two-yard touchdown run to put the final punctuation on LSU's 56-27 victory over Texas Tech in the Texas Bowl ... Scored a 1-yard touchdown while lined up as a fullback against Western Kentucky ... Tied his career high with two rushing touchdowns versus South Carolina and added 61 yards on 10 carries ... Ran for a career-high 89 yards on 11 carries vs. Eastern Michigan ... Carried it 12 times for 45 yards with a long of 12 in the opener at Mississippi State ... Also spent time on special teams coverage units where he posted three tackles (two against Eastern Michigan and one at Syracuse).

## FRESHMAN SEASON (2014)

Played in 12 straight games after he missed the season opener against No. 14 Wisconsin ... Rushed for 302 yards on 64 carries and scored three touchdowns ... Caught six passes for 65 yards, including a 25-yarder against Mississippi State ... Three of his six receptions went for at least 10 yards ... Added a 13-yard catch against Mississippi State and an 11-yard reception against New Mexico State ... Had double-figure carries against Sam Houston State (14 for 65 yards, 1 TD), New Mexico State (10 for 59 yards), and Kentucky (10 for 61 yards) ... His 65 yards rushing in his collegiate debut was the sixth-most by a LSU true freshman in his first game ... Followed that with 37 yards on seven carries and scored two more touchdowns, highlighted by a 22-yard scamper, against Louisiana-Monroe ... Returned his first career kickoff for 21 yards at Arkansas.

Rated a four-star recruit by Rivals.com, 247Sports.com and Scout.com ... Set a single-season school record at John Ehret by rushing for 2,201 yards and 32 touchdowns as a senior ... Also caught six passes for 309 yards and three scores during his senior season ... Ranked as the No. 11 running back nationally by Rivals and is a member of the Rivals 250 ... Started at quarterback in 2012 and ran for more than 1,000 yards and scored 27 touchdowns ... Led a John Ehret team that was winless in 2012 to a district championship in 2013 ... Member of The Baton Rouge Advocate Second Dozen ... Coached by Corey Lambert.

Parents are Karen and Darrel Williams, Sr. ... Born April 15, 1995 ... Majoring in sport administration.

### WILLIAMS' CAREER RUSHING HIGHS

Attempts: 14 vs. Sam Houston State, 2014 Yards: 89 vs. Eastern Michigan, 2015 Touchdowns: 2, 2x (Last: vs. South Carolina, 2015; First: vs. ULM, 2014) Long: 40 vs. Eastern Michigan, 2015

### WILLIAMS' RECEIVING CAREER HIGHS

Receptions: 2, 3x (Last: at Ole Miss, 2015; First: Mississippi State, 2014) Yards: 38, Mississippi State, 2014 Long: 21, Mississippi State, 2014

WILLIAN	4S' CAREE	r Rushi	ng stats		
YEAR	G-GS	ATT.	YDS.	TD	LONG
2014	12-0	62	302	3	22
2015	12-0	60	296	4	40
Totals	24-0	122	598	7	40

#### WILLIAMS' CAREER RECEIVING STATS

YEAR	G-GS	REC.	YDS.	TD	LONG
2014	12-0	6	63	0	25
2015	12-0	4	31	0	18
Totals	24-0	10	94	0	25

#### WILLIAMS' CAREER KICKOFF RETURN STATS

YEAK	6-65	AII.	YD5.	Iυ	LU
2014	12-0	1	21	0	21
2015	12-0	4	49	0	21
Totals	24-0	5	70	0	21



# COACHES Les Miles - Head Coach



**HEAD COACH** 

# Les Miles

@LSUCoachMiles

Overall Record: 140-53 (15 years) LSU Record: 112-32 (11 years)

LSU coach Les Miles evaluates his program based on the "full measure of success", a process that puts equal importance on graduation as it does with victories on the football field. Miles says that in order to experience the full measure of success, studentathletes must accomplish both and that one without the other doesn't truly define success.

That motto has been the foundation for which Miles has sustained the LSU football program for the past 11 years, a span that has seen the Tigers average 10 wins a year. With 112 victories during that timeframe, LSU has won more games than any other program in the SEC since 2005. In 11 years with the Tigers, Miles has climbed to become the second-winningest coach in school history in both overall wins (112) and in SEC regular season victories (63).

In 2015, Miles extended LSU's streak of consecutive seasons with at least eight wins to 16 straight, the longest such streak among the Power 5 Conferences, and the Tigers have stretched their mark of consecutive seasons with a bowl appearance to 16 in a row.

Now the Dean of SEC Football Coaches, Miles led the Tigers to the 2007 BCS National Championship, the third national title in the history of the program. LSU has also claimed a pair of SEC titles - in 2007 and 2011 - while reaching the league's title game three times. LSU has also appeared in 11 bowl games under Miles, winning seven of them, and won 10 or more games a school-record eight times, which includes a 13-0 regular season mark in 2011 when the Tigers were ranked No. 1 in the nation for 11 consecutive weeks.

Since taking over in 2005, Miles has guided LSU to five top 10 finishes with three coming in the top five, won double-figure games seven times, produced 22 first team All-Americans and had players win 11 national awards. LSU also leads the SEC with 69 NFL Draft picks during that span, which includes 13 first

- 2011 NATIONAL COACH OF THE YEAR
- 2011 SEC COACH OF THE YEAR
- SECOND-WINNINGEST COACH IN LSU HISTORY WITH 112 VICTORIES
- BCS NATIONAL CHAMPIONS IN 2007
- SEC CHAMPIONS IN 2007 AND 2011
- PERFECT 13-0 REGULAR-SEASON RECORD IN 2011

round selections. LSU led the nation with nine NFL Draft picks in 2014, a year after the Tigers originally set the school mark with nine in 2013. In 2015, LSU had an NFL-best 40 players on opening day rosters and had five former Tigers - all of which played for Miles make the Pro Bowl.

Miles' 112 overall wins at LSU ranks him behind only Charles McClendon, who won 137 games in 18 years with the Tigers, while his 63 SEC regular season victories are just two shy of tying McClendon's school record of 65. Miles is also the only coach in LSU history to beat Auburn, Florida and Alabama in the same season - doing it three times - and in 2005, he became the first, first-year coach in SEC history to lead a team to the league's title game.

In the classroom, 242 football players have earned their degree since Miles took over, and two out of the last four years LSU has ranked No. 2 in the SEC in graduation rates. Under Miles, LSU has produced 187 players who have earned SEC Academic Honor Roll status.

Known by his players as being compassionate, caring and as their coach for a lifetime, the true impact that Miles has on his team and the role that he plays in their development on and off the field was easily witnessed following LSU's 19-7 win over Texas A&M on Nov. 28, 2015 when the Tigers carried their coach off the field on their shoulders in what was one of the most magnificent moments in Tiger Stadium history.

That moment, coupled with LSU's overwhelming win over Texas Tech in the Texas Bowl, has helped serve as a springboard to an offseason of success stories for the





## **2011 NATIONAL COACH OF THE YEAR**

Les Miles earned five National Coach of the Year honors in 2011, including the Home Depot Award (above). Miles led LSU to its first 13-0 regular season record in school history and to eight wins over Top 25 opponents. LSU spent a school record 11 weeks ranked No. 1 in the nation in 2011.

#### THE LES MILES FILE

**BIRTHDATE:** Nov. 10, 1953 **HOMETOWN:** Elyria, Ohio

WIFE: Kathy

CHILDREN: Kathryn "Smacker," Leslie Matthew "Manny," Ben and

Macy Grace

COLLEGE: Michigan, '76

#### **EDUCATION:**

Graduated from the University of Michigan in 1976 with a degree in economics.

## PLAYING EXPERIENCE:

Two-year letterman at Michigan in 1974 and 1975. Played on two Big 10 championship teams as well as participated in the 1976 Orange Bowl. Earned all-state honors in football at Elyria High School in Ohio and also earned letters in baseball and wrestling.

#### **COACHING EXPERIENCE:**

Coached on six Big Ten championship teams and 10 bowl teams at Michigan. Coached offensive line at Colorado from 1982 to 1986 and on two Colorado teams that went to bowl games. Served as offensive coordinator at Oklahoma State from 1995-97. Spent three seasons coaching tight ends for the Dallas Cowboys before returning to OSU as head coach prior to the 2001 season. Head coach at Oklahoma State for four years from 2001-04, posting a 28-21 mark and leading the Cowboys to three bowl games. Took over as head coach at LSU in 2005 and enters his 12th season with the Tigers in 2016 with an overall mark of 112-32. Has led LSU to one national title, two SEC titles, and 11 consecutive bowl games.

NFL Draft Picks (Most in SEC since 2006 draft)

First Team All-America Honors

11 National Award Winners

70-9
Record vs.
Unranked Teams

**68-10**Record in Tiger Stadium

61-27
Record in SEC
Regular Season Games

**42-23**Record vs. Top 25 Teams

40-19
Record vs. SEC
Western Division

Record vs. SEC Western Division (Regular-Season only)

> 35-10 Record in SEC

26-17
Record in SEC
Road Games

School-Record Tiger Stadium Winning Streak (Oct. 24, 2009 – Oct. 13, 2012) 16 Number of Wins Over Coaches Who Have Won a National Title\*

16
Number of Wins Against Top 10-Ranked
Teams

13-0
Perfect Regular-Season Record in 2011

NFL First Round Draft Picks (since 2006 draft)

9 School-record NFL Draft Picks in Back-to-Back Years (2013 and 2014)

**7-4**Record in Bowl Games

Consecutive Seasons with at Least 10 Wins (2010-13)

Undefeated Seasons in Tiger Stadium

2-1
Record in BCS
Bowl Games

SEC Championships

BCS National Championship

\* - Wins against Steve Spurrier (4 wins), Urban Meyer (3), Nick Saban (3), Philip Fulmer (2), Gene Chizik (2), Larry Coker (1), and Jim Tressel (1).

# COACHES Les Miles - Head Coach

#### **ASSISTANT COACH**

YEAR	TEAM	RECORD	BOWL	NOTES
1980	Michigan	10-2	Rose	Big 10 Champions
1981	Michigan	9-3	Bluebonnet	Ranked No. 12
1982	Colorado	2-8-1		
1983	Colorado	4-7		
1984	Colorado	1-10		
1985	Colorado	7-5	Freedom	
1986	Colorado	6-6	Bluebonnet	
1987	Michigan	8-4	Outback	Ranked No. 19
1988	Michigan	9-2-1	Rose	Rose Bowl Champions
1989	Michigan	10-2	Rose	Big 10 Champions
1990	Michigan	9-3	Gator	Gator Bowl Champions
1991	Michigan	10-2	Rose	Big 10 Champions
1992	Michigan	9-0-3	Rose	Rose Bowl Champions
1993	Michigan	8-4	Outback	
1994	Michigan	8-4	Holiday	Holiday Bowl Champions
1995	Oklahoma State	4-8		
1996	Oklahoma State	5-6		
1997	Oklahoma State	8-4	Alamo	
1998	Dallas Cowboys	10-6		Divisional Champions
1999	Dallas Cowboys	8-8		
2000	Dallas Cowboys	5-11		

#### **HEAD COACH**

ПЕА	D CUACH			
YEAR	TEAM	RECORD	BOWL	NOTES
2001	Oklahoma State	4-7		
2002	Oklahoma State	8-5	Houston	Houston Bowl Champions
2003	Oklahoma State	9-4	Cotton	
2004	Oklahoma State	7-5	Alamo	
2005	LSU	11-2	Peach	No. 5; SEC West Champions
2006	LSU	11-2	Sugar	No. 3; Sugar Bowl Champions
2007	LSU	12-2	BCS	National Champions, SEC Champions
2008	LSU	8-5	Chick-fil-A	Chick-fil-A Bowl Champions
2009	LSU	9-4	Capital One	No. 17; Capital One Bowl
2010	LSU	11-2	Cotton	No. 8; Cotton Bowl Champions
2011	LSU	13-1	BCS	No. 1 for 11 weeks; SEC Champions
2012	LSU	10-3	Chick-fil-A	Top 10 throughout regular season
2013	LSU	10-3	Outback	Outback Bowl Champions,
				4th Straight 10-win Season
2014	LSU	8-5	Music City	
2015	LSU	9-3	Texas	
Oklahom	na St. record (4 years)	28-21		
LSU reco	ord (11 years)	112-32		
TOTAL (1	5 years)	140-53		

### **MILES vs. ALL OPPONENTS**



OPPONENT	RECORD
Appalachian State	2-0
Alabama	5-7
Arizona	1-0
Arizona State	1-0
Arkansas	6-5
Auburn	8-3
Baylor	4-0
Clemson	0-1
Colorado	1-1
Eastern Michigan	1-0
Florida	7-4
Fresno State	1-0
Furman	1-0
Georgia	2-3
Georgia Tech	1-0
Idaho	1-0
lowa	1-0
Iowa State	1-1
Jacksonville State	First Meeting
Kansas	2-0
Kansas State	1-1
Kentucky	3-1
Kent State	1-0
Louisiana-Lafayette	3-0
Louisiana-Monroe	2-0
Louisiana Tech	3-1
McNeese State	1-0
Miami (Fla.)	1-0

Middle Tennessee	1-0
Mississippi State	10-1
Missouri	1-1
Missouri State	1-0
Nebraska	1-1
New Mexico State	1-0
North Carolina	1-0
North Texas	3-0
Northern Iowa	1-0
Northwestern State	2-0
Notre Dame	1-1
Ohio State	1-1
Oklahoma	2-2
Ole Miss	7-5
Oregon	1-0
Penn State	0-1
Sam Houston State	1-0
SMU	3-0
South Alabama	First Meeting
South Carolina	4-0
Southern Miss	1-1
Syracuse	1-0
Tennessee	4-1
Texas	0-4
Texas A&M	7-2
Texas Tech	2-3
Towson	1-0
Troy	1-0
Tulane	4-0
Tulsa	1-0
UAB	1-0
UCLA	1-1
Vanderbilt	3-0
Virginia Tech	1-0
Washington	2-0
Wisconsin	1-0
West Virginia	2-0
Western Kentucky	2-0
Wyoming	1-0
TOTAL	140-53

2016 Opponents in BOLD

Tigers. In January, LSU added one of the nation's top defensive coordinator's in Dave Aranda to the staff. That was soon followed by an announcement that all but one underclassman had decided to remain in school for 2016 thus giving LSU one of its biggest senior classes ever under Miles. With as many as 18 starters returning and with a consensus top 5 signing class, Miles and LSU are poised to make another national splash this year as the Tigers continue to solidify their standing as one of the premier programs in college football.

#### The LSU Years

Les Miles was named LSU's 32nd head football coach on Jan. 3, 2005, and his impact with the program was immediate as he directed the Tigers to an 11-2 mark in his first year. The 2005 season served as the starting point for what became the best 10-year stretch of football in school history, one that saw the Tigers win more games than any other school in the SEC during that span. Miles holds the distinction of being the only coach in SEC history to win at least 11 games five times during his first seven years in the league.

Miles, who is 140-53 overall in 15 years as a head coach, has compiled a 112-32 record at LSU, which includes a remarkable 63-28 record in SEC regular season games. Miles is the fastest coach in LSU history to reach milestone victories of 10 (11 games), 20 (24), 30 (35), 40 (48), 50 (63), 60 (76), 70 (87), 80 (98), 90 (113), 100 (126), and

He's also won 42 games against top-25 teams and 16 against teams in the top 10. On 24 occasions, Miles has led the Tigers to a comeback win in either the fourth guarter or overtime. LSU has been ranked in the Top 25 for 137 of 142 games under Miles.

LSU's 2015 offense featured one of the top running backs in college football in Leonard Fournette, who set the school record for rushing yards (1,953) and rushing TDs (22). Four times in 2015, Fournette rushed for 200 yards or more in a game as he helped the Tigers race out to a 7-0 overall mark and a No. 5 national ranking through the month of October. With a first-time starter at quarterback and counting on youth in several key position groups on defense, LSU debuted at No. 2 in the College Football Playoff Standings and went into November with a 7-0 mark. The Tigers dropped three straight games during the final month of the regular season before rallying to beat Texas A&M, 19-7, in the regular season finale. Fournette and the Tigers racked up over

600 yards of offense in closing the 2015 season with a 56-27 trouncing of Texas Tech in the Texas Bowl to finish 9-3 overall and ranked No. 16 in the nation

Relying on youth at most positions and with just one career combined start at the quarterback position going into the year, LSU still managed to post an 8-5 mark in 2014 despite playing 17 true freshmen throughout the season. The Tigers opened the year with a thrilling fourth-quarter comeback against 14th-ranked Wisconsin and climbed to as high as No. 8 in the nation four weeks later. Miles picked up his 100th LSU win in the 30-27 victory over Florida in what was the first of three straight conference wins for the Tigers in October. After beating No. 3 ranked Ole Miss, 10-7, in Tiger Stadium, the Tigers were on the cusp of knocking off Top 5-ranked Alabama before a late Crimson Tide rally resulted in an overtime defeat for LSU. LSU closed the regularseason with a 23-17 win over Texas A&M, a victory that secured the school's 15th straight season of at least eight wins. LSU closed the year against Notre Dame in the Music City Bowl, the 15th straight bowl appearance for the Tigers.

Miles led LSU to a fourth straight season of at least 10 wins with a 10-3 mark in 2013 as the Tigers, despite losing nine NFL Draft picks, won

# Les Miles - Head Coach COACHES

## 2001 - OKLAHOMA STATE

### RECORD: 4-7 (2-6 BIG XII, 5TH SOUTH)

Sept. 1	at Southern Miss	L	17-9	
Sept. 8	Louisiana Tech	W	30-23	
Sept. 22	at Texas A&M	L	21-7	
Sept. 29	Northwestern State	W	24-0	
Oct. 6	Missouri	L	48-31 3 (OT)	
Oct. 13	#11 Texas	L	45-17	
Oct. 20	at Iowa State	L	28-14	
Oct. 27	#25 Colorado	L	22-19	
Nov. 10	Texas Tech	L	49-30	
Nov. 17	at Baylor	W	38-22	
Nov. 24	at #4 Oklahoma	W	16-13	

# **2002 - OKLAHOMA STATE**

# RECORD: 8-5 (5-3 BIG XII, 4TH SOUTH)

	Aug. 31	at Louisiana Tech	L	39-36	
	Sept. 7	Northern Iowa	W	45-10	
	Sept. 14	#23 UCLA	L	38-24	
	Sept. 21	SMU	W	52-16	
	Oct. 5	at #2 Texas	L	17-15	
	Oct. 12	at #19 Kansas State	L	44-9	
	Oct. 19	Nebraska	W	24-21	
	Nov. 2	Texas A&M	W	28-23	
	Nov. 9	at Texas Tech	L	49-24	
	Nov. 16	at Kansas	W	55-20	
	Nov. 23	Baylor	W	63-28	
	Nov. 30	#3 Oklahoma	W	38-28	
Hou	ston Bowl •	HOUSTON, Texas • Ro	eliant Stadiuı	n	

# Dec. 27 Southern Miss W 33-23

### **2003 - OKLAHOMA STATE** RECORD: 9-4 (5-3 BIG XII, 3RD SOUTH)

ULCC	JND. 7-4 (J	-3 DIO AII, JRD 300111/		
	Aug. 30	at Nebraska	L	17-7
	Sept. 6	Wyoming	W	48-24
	Sept. 13	SMS	W	42-3
	Sept. 20	at SMU	W	52-6
	Oct. 9	UL-Lafayette	W	56-3
	Oct. 11	#22 Kansas State	W	38-34
#24	Oct. 18	Texas Tech	W	51-49
#19	Nov. 1	at Texas A&M	W	38-10
#15	Nov. 8	at #1 Oklahoma	L	52-9
#22	Nov. 16	#11 Texas	L	55-16
	Nov. 23	Kansas	W	44-21
#24	Nov. 30	at Baylor	W	38-21
Cotto	n Bowl • Da	llas, Texas • Cotton Bowl	Stadium	
#22	Jan. 2	Ole Miss	L	31-28

### **2004 - OKLAHOMA STATE**

### RECORD: 7-5 (4-4 BIG XII, 5TH SOUTH)

ILL O	RECORD. 7 G (4 4 DIG XII, GTII GGGTII)					
	Sept. 4	at UCLA	W	31-20		
	Sept. 11	Tulsa	W	38-21		
#25	Sept. 18	SMU	W	59-7		
#24	Oct. 2	Iowa State	W	36-7		
#21	Oct. 4	at Colorado	W	42-14		
#15	Oct. 16	Texas A&M	L	36-20		
#21	Oct. 23	at Missouri	W	20-17		
#20	Oct. 30	#2 Oklahoma	L	38-35		
#19	Nov. 6	at #7 Texas	L	56-35		
#24	Nov. 13	Baylor	W	49-21		
#23	Nov. 23	at Texas Tech	W	44-21		
Alan	no Bowl • S	an Antonio. Texas • Alai	no Dome	!		

Dec. 29 #19 Ohio State L 33-7

### 2005 - LSU

### RECORD: 11-2 (7-1 SEC. 1ST WEST)

ILLU	JIND. 11-2 (	/- 1 JEC, 131 WE31/		
#3	Sept. 10	at #15 Arizona State	W	35-31
#4	Sept. 26	#10 Tennessee	L	30-27 (OT)
#4	Oct. 1	at Mississippi State	W	37-7
#11	Oct. 8	at Vanderbilt	W	34-6
#8	Oct. 15	#11 Florida	W	21-17
#7	Oct. 22	#15 Auburn	W	20-17 (OT)
#7	Oct. 29	North Texas	W	56-3
#6	Nov. 5	Appalachian State	W	24-0
#5	Nov. 12	at #3 Alabama	W	16-13 (OT)
#4	Nov. 19	at Ole Miss	W	40-7
#3	Nov. 25	Arkansas	W	19-17

## SEC Championship Game • Atlanta • Georgia Dome

#### #3 Dec. 3 #13 Georgia L 34-14 Chick-fil-A Peach Bowl • Atlanta • Georgia Dome

# #9 Dec. 30 #10 Miami W 40-3

#### 2006 - LSU

## RECORD: 11-2 (6-2 SEC, 2ND WEST)

#8	Sept. 2	Louisiana-Lafayette	W	45-3
#8	Sept. 9	Arizona	W	45-3
#6	Sept. 16	at #3 Auburn	L	7-3
#10	Sept. 23	Tulane	W	49-7
#9	Sept. 30	Mississippi State	W	48-17
#9	Oct. 7	at #5 Florida	L	23-10
#14	Oct. 14	Kentucky	W	49-0
#14	Oct. 21	Fresno State	W	38-6
#13	Nov. 14	at #8 Tennessee	W	28-24
#12	Nov. 11	Alabama	W	28-14
#9	Nov. 18	Ole Miss	W	23-20 (OT)
#9	Nov. 24	at #5 Arkansas	W	31-26 (OT)

### Sugar Bowl • New Orleans • Superdome

#### #10 Jan. 3 #11 Notre Dame

### 2007 - LSU

## RECORD: 12-2 (6-2 SEC, SEC CHAMPIONS) \*\* NATIONAL CHAMPIONS\*\*

#1	Nov. 23	Arkansas	L	50-48 30T	
#1	Nov. 17	at Ole Miss	W	41-24	
#2	Nov. 10	Louisiana Tech	W	58-10	
#4	Nov. 3	at #17 Alabama	W	41-34	
#5	Oct. 20	#18 Auburn	W	30-24	
#1	Oct. 13	at #17 Kentucky	L	43-37 30T	
#1	Oct. 6	#7 Florida	W	28-24	
#2	Sept. 29	at Tulane	W	34-9	
#2	Sept. 22	#12 South Carolina	W	28-16	
#2	Sept. 15	Middle Tennessee	W	44-0	
#2	Sept. 8	#9 Virginia Tech	W	48-7	
#2	Aug. 30	at Mississippi State	W	45-0	

#### SEC Championship Game • Atlanta • Georgia Dome

DCC	Mational	Championship Came	Now Orleans	- Cunard
#7	Dec. 1	#14 Tennessee	W	21-14

# #2 Jan. 7 #1 Ohio State W 38-24

## **2008 - LSU**

#### RECORD: 8-5 (3-5 SEC, 3RD WEST)

#6	Aug. 30	Appalachian State	W	41-13
#7	Sept. 13	North Texas	W	41-3
#6	Sept. 20	at #9 Auburn	W	26-21
#5	Sept. 27	Mississippi State	W	34-24
#3	Oct. 11	at #11 Florida	L	51-21
#13	Oct 18	at South Carolina	W	24-17
#11	Oct. 25	# 9 Georgia	L	52-38
#15	Nov. 1	Tulane	W	35-10
#15	Nov. 8	#1 Alabama	L	27-21 (OT)
#19	Nov. 15	Troy (HC) ^	W	40-31
#18	Nov. 22	* Ole Miss	L	31-13
	Nov. 28	* at Arkansas	L	31-30

## Chick-fil-A Bowl • Atlanta • Georgia Dome

ec. 31	#14 Georgia Tech	W	38

## 2009 - LSU

## RECORD: 9-4 (5-3 SEC, 2ND WEST)

#9	Sept. 5	at Washington	W	31-23
#9	Sept. 12	Vanderbilt	W	23-9
#7	Sept. 19	Louisiana-Lafayette	W	41-0
#7	Sept. 26	at Miss. State	W	30-26
#4	Oct. 3	at #14 Georgia	W	20-13
#4	Oct. 10	#1 Florida	L	13-3
#10	Oct. 24	Auburn	W	31-10
#9	Oct. 31	Tulane	W	42-0
#9	Nov. 7	at #3 Alabama	L	24-15
#11	Nov. 14	Louisiana Tech (HC)	W	24-16
#10	Nov. 21	at Ole Miss	L	25-23
#17	Nov. 28	Arkansas	W	33-30 (OT)
Cami	tal One Daw	I - Oulanda Fla - Cituus	DaI	

### #13 Jan 1 #11 Penn State

### **2010 - LSU**

### RECORD: 11-2 (6-2 SEC, 2ND WEST)

C-44.	am Danul - A	ulimetan Tawas - Cauch	aua Chadiuu	_
#6	Nov. 27	at #12 Arkansas	L	31-23
#5	Nov. 20	Ole Miss	W	43-36
#5	Nov. 13	Louisiana-Monroe	W	51-0
#12	Nov. 6	#5 Alabama	W	24-21
#6	Oct. 23	at #5 Auburn	L	24-17
#9	Oct. 16	McNeese State	W	32-10
#12	Oct. 9	at #14 Florida	W	33-20
#12	Oct. 2	Tennessee	W	16-14
#15	Sept. 25	#21 West Virginia	W	20-14
#15	Sept. 18	Mississippi State	W	29-7
#19	Sept. 11	at Vanderbilt	W	27-3
#21	Sept. 4	vs. #18 North Carolina	W	30-24

#### Cotton Bowl • Arlington, Texas • Cowboys Stadium #11 Jan. 7 #18 Texas A&M W 41-24

#### 2011 - LSU

#### RECORD: 13-1 (8-0 SEC, SEC CHAMPIONS)

#4	Sept. 3	vs. #3 Uregon	W	40-27	
#2	Sept. 10	Northwestern State	W	49-3	
#3	Sept. 15	at #25 Mississippi State	W	19-6	
#2	Sept. 24	at #16 West Virginia	W	47-21	
#1	Oct. 1	Kentucky	W	35-7	
#1	Oct. 8	#17 Florida	W	41-11	
#1	Oct. 15	at Tennessee	W	38-7	
#1	Oct. 22	#19 Auburn	W	45-10	
#1	Nov. 5	at #2 Alabama	W	9-6 OT	
#1	Nov. 12	Western Kentucky	W	42-9	
#1	Nov. 19	at Ole Miss	W	52-3	
#1	Nov. 25	#3 Arkansas	W	41-17	
SEC	Champions	hip Game • Atlanta • Geo	rgia Do	ne	
#1	Dec 3	#12/14 Georgia	W	42-10	

### BCS National Championship Game • New Orleans • Superdome #1 Jan. 9 #2 Alabama

### 2012 - LSU

### RECORD: 10-3 (6-2 SEC, 2ND WEST)

#1	Sept. 1	North Texas	W	41-14	
#3	Sept. 8	Washington	W	41-3	
#3	Sept. 15	Idaho	W	63-14	
#2	Sept. 22	at Auburn	W	12-10	
#3	Sept. 29	Towson	W	38-22	
#4	Oct. 6	at #10 Florida	L	14-6	
#9	Oct. 13	#3 South Carolina	W	23-21	
#6	Oct. 20	at #20 Texas A&M	W	24-19	
#5	Nov. 3	#1 Alabama	L	21-17	
#9	Nov. 10	#22 Mississippi State	W	37-17	
#8	Nov. 17	Ole Miss	W	41-35	
#8	Nov. 23	at Arkansas	W	20-13	

### Chick-fil-A Bowl • Atlanta, Ga. • Georgia Dome

#### L 25-24 #9 Dec. 31 #14 Clemson

## **2013 - LSU**

### RECORD: 10-3 (5-3 SEC, T3RD WEST)

#12	Aug. 31	vs. #20 TCU	W	37-2
#9	Sept. 7	UAB	W	56-17
#8	Sept. 14	Kent State	W	45-13
#6	Sept. 21	Auburn	W	35-21
#6	Sept. 28	at #9 Georgia	L	44-41
#10	Oct. 5	at Mississippi State	W	59-26
#10	Oct. 12	#17 Florida	W	17-6
#6	Oct. 19	at Ole Miss	L	27-24
#13	Oct. 26	Furman	W	48-16
#10	Nov. 9	at #1 Alabama	L	38-17
#18	Nov. 23	#9 Texas A&M	W	34-10
#15	Nov. 29	Arkansas	W	31-27

#### Outback Bowl • Tampa, Fla. • Raymond James Stadium #14 Jan. 1 lowa W 21-14

# **2014 - LSU**

## RECORD: 8-5 (4-4 SEC, T4TH WEST)

M	- City David	- Nachwille Team - ID	riald.		
	Nov. 27	at Texas A&M	W	23-17	
#20	Nov. 15	at Arkansas	L	17-0	
#14	Nov. 8	#4 Alabama	L	20-13 (OT)	
#24	Oct. 25	#3 Ole Miss	W	10-7	
	Oct. 11	at Florida	W	30-27	
#15	Oct. 4	at #5 Auburn	L	41-7	
#17	Sept. 27	New Mexico State	W	63-7	
#8	Sept. 20	Mississippi State	L	34-29	
#10	Sept. 13	Louisiana-Monroe	W	31-0	
#12	Sept. 6	Sam Houston State	W	56-0	
#13	Aug. 30	#14 Wisconsin	W	28-24	

### Music City Bowl • Nashville, Tenn. • LP Field

#22 Dec. 30 Notre Dame	L	31-28
------------------------	---	-------

## 2015 - LSU

## RECORD: 9-3 (5-3 SEC, T3RD WEST)

#14 Sept. 12	at #25 Mississippi State	W	19-17	
#13 Sept. 19	#18 Auburn	W	45-21	
#8 Sept. 26	at Syracuse	W	34-24	
#9 Oct. 3	Eastern Michigan	W	44-22	
#7 Oct. 10	South Carolina	W	45-24	
#6 Oct. 17	#8 Florida	W	35-28	
#5 Oct. 24	Western Kentucky	W	48-20	
#4 Nov. 7	at #7 Alabama	L	30-16	
#9 Nov. 14	Arkansas	L	31-14	
#17 Nov. 21	#22 Ole Miss	L	38-17	
Nov. 28	Texas A&M	W	19-7	

## Texas Bowl • Houston, Texas • NRG Stadium

#22	Dec. 29	Texas Tech	W	56-27



# 2007 National **Championship**

(Above) Head coach Les Miles acknowledges the LSU fans who watched the Tigers' 38-24 victory over top-ranked Ohio State in the 2008 Allstate BCS National Championship Game.

# LSU vs. Top 25 Under Miles (42-23)

2005 (5-2)		
OPPONENT	LSU RANK	RESULTS
at #15 Arizona St.	#5	W, 35-31
#10 Tennessee	#4	L, 30-27 OT
#11 Florida	#10	W, 21-17
#17 Auburn	#7	W, 20-17 OT
at #3 Alabama	#5	W, 16-13 OT
#13 Georgia	#3	L, 34-14 (SECCG)
#10 Miami	#9	W, 40-3 (Peach)

2006 (3-2) OPPONENT	LSU RANK	RESULTS
at #3 Auburn	#6	L, 7-3
at #5 Florida	#9	L, 23-10
at #8 Tennessee	#13	W, 28-24
at #5 Arkansas	#9	W, 31-26
#11 Notre Dame	#4	W, 41-14 (Sugar)

2007 (7-1)		
OPPONENT	LSU RANK	RESULTS
#9 Virginia Tech	#2	W, 48-7
#12 South Carolina	#2	W, 28-16
#7 Florida	#1	W, 28-24
at #17 Kentucky	#1	L, 40-37 OT
#18 Auburn	#5	W, 30-24
at #17 Alabama	#17	W, 41-34
#14 Tennessee	#5	W, 21-14 (SECCG)
#1 Ohio State	#2	W, 38-24 (BCS)

2008 (2-3)		
OPPONENT	LSU RANK	RESULTS
at #9/10 Auburn	#6	W, 26-21
at #11 Florida	#3	L, 51-21
#9 Georgia	#11	L, 52-38
#1 Alabama	#15	L, 27-21 OT
#14 Georgia Tech	NR	W, 38-3 (Chick-fil-A)

2009 (1-3) OPPONENT	LSU RANK	RESULTS
at #18/14 Georgia	#4	W, 20-13
#1 Florida	#4	L, 13-3
#3 Alabama	#9	L, 24-15
#11/9 Penn State	#13	L. 19-17 (Capital One)

2010 (5-2) OPPONENT	LSU RANK	RESULTS
#18 North Carolina	#21/16	W, 30-24
#22/21 W. Virginia	#15/12	W, 20-14
at #14/12 Florida	#12/9	W, 33-29
at #5 Auburn	#6	L, 24-17
#5 Alabama	#12/11	W, 24-21
at #12 Arkansas	#6	L, 31-23
#18 Texas A&M	#11	W, 41-24 (Cotton)

2011 (8-1)		
OPPONENT	LSU RANK	RESULTS
#3 Oregon	#4	W, 40-27
at #25 Miss. State	#3	W, 19-6
at #16 West Virginia	#2/3	W, 47-21
#17/18 Florida	#1/2	W, 41-11
#19/23 Auburn	#1/2	W, 45-10
#2 Alabama	#1	W, 9-6
#3 Arkansas	#1	W, 41-17
#12/14 Georgia	#1	W, 42-10 (SECCG)
#2 Alabama	#1	L, 21-0 (BCS)

2012 (3-3) OPPONENT	LSU RANK	RESULTS
#10 Florida	#4	L, 14-6
#3 South Carolina	#9	W, 23-21
#20 Texas A&M	#6	W, 24-19
#1 Alabama	#5	L, 21-17
#22 Mississippi State	#9	W, 37-17
#14 Clemson	#9	L, 25-24 (Chick-fil-A)

2013 (3-2)			
OPPONENT	LSU RANK	RESULTS	
#20 TCU	#12	W, 37-27	
#9 Georgia	#6	L, 44-41	
#17 Florida	#10	W, 17-6	
#1 Alabama	#10	L, 38-17	
#9 Texas A&M	#18	W, 34-10	

2014 (2-2)		
OPPONENT	LSU RANK	RESULTS
#14 Wisconsin	#13	W, 28-24
#5 Auburn	#15	L, 41-7
#3 Ole Miss	#24	W, 10-7
#4 Alabama	#14	L. 20-13 (OT)

2015 (3-2)		
OPPONENT	LSU RANK	RESULTS
#25 Mississippi State	#14	W, 21-19
#18 Auburn	#13	W, 45-21
#8 Florida	#6	W, 35-28
#7 Alabama	#4	L, 30-16
#22 Ole Miss	#17	L, 38-17





# **ESPN Commercials**

(Left) In the spring of 2008, Coach Miles participated in the filming of an ESPN SportsCenter commercial at their headquarters in Bristol, Connecticut. In the summer of 2011, Coach Miles took part in his second commercial, this time with the ESPN College Gameday crew of (I to r) Chris Fowler, Lee Corso, Kirk Herbstreit and Desmond Howard (not pictured).





their first four games and six of their first seven and climbed all the way to No. 6 in the nation. Behind a powerful offense and steady defense, LSU won three games against Top 25 teams in 2013, including a 34-10 win over Texas A&M and its Heisman Trophy-winning quarterback. Eight of LSU's 10 wins came by double-figures and two of the three losses were by a total of six points. LSU capped the year with its sixth bowl win under Miles, a 21-14 victory over lowa in the Outback Bowl. Following the season, LSU led the nation with nine NFL Draft picks, including seven on the offensive side of the ball.

LSU became the first team in SEC history to have a 3,000-yard passer, two 1,000-yard receivers and a 1,000-yard rusher in the same season in 2013. LSU also set the school record for rushing touchdowns (37) and the Tigers led the nation in third-down efficiency, converting on 57 percent of their opportunities in 2013.

In 2012, Miles directed the Tigers to a 10-3 mark and the school's 13th straight bowl appearance. With a rugged schedule that saw LSU face five-consecutive Top- 25 teams, the Tigers used a dominant defense and a steady offense to beat No. 3 South Carolina at home and hold eventual Heisman Trophy winning quarterback Johnny Manziel to his worst output of the season in a 24-19 win over Texas A&M.

If not for a last-minute drive by Alabama that erased a 17-14 deficit to beat LSU in Tiger Stadium, it would have been the Tigers in position to play for the SEC title, and perhaps a national championship, instead of the Crimson Tide. With a first-year starter at quarterback in Zach Mettenberger and playing with a makeshift offensive line most of the Year due to injuries, LSU was still ranked in the Top 10 every week during the regular season and extended the school's record home winning streak to 22 straight before falling to Alabama in November. LSU reached the Chick-fil-A Bowl and eventually

finished the year ranked as high as No. 12 in the nation after a 25-24 setback to Clemson.

The 2011 season was a historic one for the Tigers, going 13-0 for the first time in school history and spending a record 11-straight weeks at No. 1 in the nation. LSU won 12 of its 13 games by double figures with eight of its 13 wins coming against Top-25 opponents, both school records. As a result, Miles was named National Coach of the Year by four organizations (AP, Home Depot, Walter Camp and Liberty Mutual) as well as being awarded the SEC Coach of the Year honor following LSU's first 8-0 season in league play. Individually, Tyrann Mathieu was a finalist for the Heisman Trophy, while claiming the Bednarik Award as the nation's top defender. In 2011, LSU had a player win the Thorpe Award for the second-straight season, as Morris Claiborne claimed the honor that goes to the nation's top defensive back.

LSU, playing without returning starting quarterback Jordan Jefferson for the first four games, opened the year with a 40-27 win over No. 3 Oregon in Dallas. That win served as a catalyst for road wins over No. 16 West Virginia (47-21) and Tennessee (38-7) and lopsided home victories against No. 17 Florida (41-11) and No. 19 Auburn (45-10), LSU followed the Auburn game with a thrilling 9-6 overtime win over No. 2 Alabama. Then the Tigers closed out the regular season with a 41-17 win over No. 3 Arkansas and a 42-10 victory over 12th-ranked Georgia in the SEC title game, which put the Tigers into the BCS National Championship game. Miles led LSU to wins over three SEC opponents by the largest margin of victory in the history of the series in 2011 - Ole Miss (49), Auburn (35), and Tennessee

In 2010, LSU had its fourth top-10 finish and recorded its fourth season of at least 11 victories under Miles with an 11-2 mark, which culminated with a dominating 41-24 performance against

Texas A&M in the Cotton Bowl. Miles guided the Tigers to four fourth quarter comebacks in 2010 as he used gutsy play calling to beat Florida on the road, 33-29. Later in the year, he led LSU to an outstanding all-around effort in a 24-21 victory over Alabama in Tiger Stadium. LSU opened 2010 with seven straight wins and jumped as high as No. 6 in the nation before falling to eventual national champion Auburn in late October. LSU's two losses in 2010 both came to ranked opponents by a combined margin of just 15 points. Cornerback Patrick Peterson finished his LSU career by winning two national awards - the Thorpe Award as the nation's top defensive back and the Bednarik Award as the nation's top defender.

The Tigers capped a sub-par 2008 regular season by LSU standards with a 38-3 win over 14th-ranked Georgia Tech in the Chick-fil-A Bowl, setting the stage for a nine-win season in 2009. The Tigers managed to win nine games, highlighted by its first road win over Georgia since 1987 and a 31-10 trouncing over Auburn, in the rugged SEC despite losing their top three running backs at various points during the season to injury. With a first-year starter at quarterback, LSU won its first five games and climbed as high as No. 4 in the nation in 2009. Of LSU's four losses, two came against teams ranked Nos. 1 (Alabama) and 3 (Florida), as well as top 10 opponent Penn State in the Capital One Bowl.

After two of the most successful seasons in school history in 2005 and 2006, Miles again led the Tigers to a season of firsts in 2007. LSU became the first school in the Bowl Championship Series era to claim a second BCS National Title with its 38-24 win over Ohio State. LSU's first BCS title came in 2003 when the Tigers beat Oklahoma, 21-14.

With a 12-2 final record in 2007, the Tigers became the first team in school history to win at least 10 games in three-straight years. The 2007

# COACHES Les Miles - Head Coach





# Men of Honor

Les Miles and his 2007 LSU national championship team traveled to Washington, D.C. in April 2008. (Left) The Tigers' head coach met with President George W. Bush at the White House and (Above) visited with soldiers assigned to guard the Tomb of the Unknowns at Arlington National Cemetery.

Tigers also set a then-school record for wins over top 25 teams (7), won the SEC Championship with a backup quarterback and were ranked No. 1 in the BCS Standings during the regular season for the first time in school history. LSU finished the year ranked No. 1 in the nation in both the USA Today Coaches Poll and the AP Poll. Defensive tackle Glenn Dorsey became the most decorated defensive player in school history, capturing four national awards (Outland, Lombardi, Nagurski, and Lott) as LSU marched to the national title.

The road to the 2007 SEC title was anything but easy for the Tigers as LSU faced a total of seven top 25 teams, winning six of those games. After spending most of the season ranked among the top three teams in the nation, including a four-week stay at No. 1, the Tigers quickly found out that they had a target on their back each week. Time after time, LSU was getting the best shot from its opponent.

It didn't help matters that LSU played key stretches of its season with injuries to standout players. Star wideout Early Doucet missed five games; quarterback Matt Flynn wasn't healthy for close to a month; and All-American Dorsey played hurt for the final five games of the regular season. Still, LSU, with outstanding depth and a will to overcome adversity, found a way to win. Four times in 2007 the Tigers had to come from behind in the fourth quarter to win games, including its 21-14 victory over Tennessee in the SEC Championship Game.

LSU scored a touchdown with a second left to beat Auburn at home and then followed that by scoring two touchdowns in the final three minutes of the Alabama game to record a comeback win over the Crimson Tide.

Against top 10-ranked Florida, LSU scored with just over a minute left, capping a drive that saw the Tigers convert on a pair of fourthdown attempts, to beat the defending national champions, 28-24, in Tiger Stadium.

LSU didn't lose a game in regulation during the 2007 regular season, falling to both Kentucky and Arkansas in triple overtime.

When it mattered most, playing without an injured Flynn, the Tigers overcame the adversity that followed in the wake of week-long media speculation leading up to the SEC Championship Game about Miles perhaps leaving LSU to take the head coaching position at Michigan. In the end, Miles remained true to his word, staying at LSU and leading the Tigers to a 21-14 win over Tennessee in the SEC title game, a victory that helped propel LSU into the BCS National Championship contest.

In the BCS Championship Game, the Tigers spotted top-ranked Ohio State an early 10-0 lead, but LSU came roaring back to take a convincing win over the Buckeyes by a 38-24 count. The win gave LSU its third national title and it also marked the fourth time that decade the Tigers were victorious in a BCS bowl, the most of any SEC school.

After leading LSU to an 11-2 mark and a top five national ranking in his first year as LSU's head coach in 2005, many wondered just what Miles would do for an encore. His second year with the Tigers proved to be another year full of milestones and firsts as he guided the Tigers to another 11-2 overall record, culminating with a 41-14 dismantling of 11th-ranked Notre Dame in the Sugar Bowl.

The Tigers finished their second year under the direction of Miles ranked No. 3 in the nation, marking the first time since the 1958-59 seasons that LSU was ranked in the top five in the country in back-to-back years.

LSU's at-large berth in a BCS bowl was a first in school history and it also represented the third time during the decade that the Tigers ended their season in the Sugar Bowl.

In 2006, Miles became the first coach in LSU history to lead the Tigers to back-to-back 10-win seasons, something that he added to with another 10-plus win season in 2007.

He became the first LSU coach since Jerry Stovall in 1982 to beat two top 10-ranked teams on the road in the same season as the Tigers posted a 28-24 win over No. 8 Tennessee in Knoxville followed by a 31-26 victory over No. 5 Arkansas in Little Rock. All four of LSU's road game opponents were ranked in the top 10 at the time of the game, a first in school history.

Even though the Tigers had to go on the road to face four top 10-ranked teams in 2006, year





# On the Air

(Left) Les Miles is interviewed by ESPN's Jenn Brown in what was an entire day of filming from Baton Rouge for various shows on the ESPN Network last November. (Above) Coach Miles talks with host Joe Tessitore on the set of ESPN's College Football Live. Miles was part of a full day of programming for various ESPN networks and ESPN Radio.

# Les Miles - Head Coach COACHES TO

# Miles' Record at LSU

	2005	2006	2007	2008	2009	2010	2011	2012	2013	2014	2015	TOTALS
vs. Unranked teams	6-0	8-0	5-1	6-2	8-1	6-0	5-0	7-0	7-1	5-3	6-1	70-9
vs. Top 25 teams	5-2	3-2	7-1	2-3	1-3	5-2	8-1	3-3	3-2	2-2	3-2	42-23
vs. Top 10 teams	2-1	2-2	3-0	1-2	0-3	1-1	3-1	1-2	1-2	1-2	1-1	16-17
SEC Regular Season	7-1	6-2	6-2	3-5	5-3	6-2	8-0	6-2	5-3	4-4	5-3	61-27
vs. SEC Western Division	5-0	4-1	4-1	2-3	3-2	3-2	5-0	5-1	4-2	2-4	3-3	40-19
vs. SEC Eastern Division	2-1	2-1	2-1	1-2	2-1	3-0	3-0	1-1	1-1	2-0	2-0	21-8
SEC home games	3-1	4-0	3-1	1-3	3-1	4-0	4-0	3-1	4-0	2-2	4-1	35-10
SEC road games	4-0	2-2	3-1	2-2	2-2	2-2	4-0	3-1	1-3	2-2	1-2	26-17
All home games	5-1	8-0	6-1	5-3	6-1	7-0	6-0	7-1	7-0	5-2	6-1	68-10
All road games	5-0	2-2	4-1	2-2	3-2	2-2	5-0	3-1	1-3	2-2	2-2	31-17
Neutral Site games	1-1	1-0	2-0	1-0	0-1	2-0	2-1	0-1	2-0	1-1	1-0	13-5
Bowl games	1-0	1-0	1-0	1-0	0-1	1-0	0-1	0-1	1-0	0-1	1-0	7-4



two under Miles seemed somewhat ordinary compared to what the Tigers had to endure during his first year in Baton Rouge.

In Miles' inaugural season at LSU he led the Tigers to only the third 11-win season in school history, a top five national ranking and a berth in the SEC Championship Game, despite numerous distractions that covered most of the months of September and October

To appreciate just how adverse the conditions that Miles and the Tigers had to overcome in 2005, you have to go back to late August and Hurricane Katrina, the first of two storms to devastate Louisiana during the fall.

Days before LSU's originally scheduled season opener against North Texas in Tiger Stadium, Hurricane Katrina blew ashore, packing tremendous winds, and turned the state, in particular New Orleans and southeastern Louisiana unside down

Massive flooding followed in the wake of the storm as more than 30 LSU players had their families and their homes affected by the hurricane and Miles' first game in Tiger Stadium against North Texas was postponed. With the LSU campus serving as the recovery center for those sick, homeless and displaced due to Hurricane Katrina, football seemed to be the farthest thing from most people's minds. However, Miles was able to successfully manage a delicate situation, one that saw his team and coaching staff volunteer time to those in need, while still attempting to focus on football for at least two hours a day.

After a week of trying to minimize the distractions for a football team that had their apartments and dorm rooms filled with displaced family members and friends due to the storm, it appeared that the Tigers would finally get to play a home game, this time against 15th-ranked Arizona State.

However, just as the Tigers began to prepare for the Sun Devils and the season opener in Tiger Stadium, it was learned that the devastation to New Orleans was much greater than originally thought. With the Maravich Center on the LSU campus serving as what would become the largest field triage unit in United States history, it was mutually decided to move the LSU-Arizona State game to Tempe.

With many in Louisiana under the distress of Hurricane Katrina, the Tigers were going to have to take to the desert to face a powerful offense in their first game of the season.

These were certainly trying times for everyone

in the state of Louisiana, but even more so for a football coach who now had his team carrying the banner for a state in need of a diversion, LSU football had become a release for those consumed with the hurricane I SIJ even re-stated its team goals, putting playing for the state of Louisiana at the top of the list.

The Tigers didn't disappoint as Miles and his LSU team used a 28-point fourth-quarter rally to come back to beat Arizona State, 35-31, in Tempe.

Now with the Arizona State game behind them, it looked as if things for the LSU football team would gradually get back to normal as the Tigers had a week off before facing Tennessee in Tiger Stadium on Sept. 24.

Then, the unthinkable happened. Another storm, this one named Rita, hit southwest Louisiana. causing severe damage to more homes, leaving thousands without electricity and displacing

even more Louisiana natives. The combination of Hurricanes Katrina and Rita forced LSU to again shuffle its schedule. Instead of playing Tennessee on a Saturday night in Tiger Stadium, the Tigers would now be forced to face the Volunteers on a Monday night. An emotionally drained LSU team saw a 21-0 halftime lead evaporate into a 30-27 overtime loss to the Vols.

There was no coaching handbook for Miles to refer to when it came to dealing with the hurricanes and preparing a team for competition during extreme adverse conditions. Miles was on his own, forced to navigate his LSU team through a treacherous stretch of games, while also being sympathetic to those still affected by the natural disasters.

With just five days between the Tennessee loss and the Mississippi State game, Miles and the Tigers were obviously dealt an unfair hand, however, he asked his team to respond and they





# Off the Field

(Top) In May 2013, Miles rappelled down the 308-foot tall, 24-story One American Place building in Baton Rouge to raise awareness for Louisiana adoption. (Middle) In 2006, Miles took part in the USO Tour where he visited American troops in Kuwait and Iraq. (Bottom) In December 2012, Miles took time out of his busy Chick-fil-A Bowl preparations schedule to spend time with the patients of Scottish Rite Children's Hospital

> did. The Mississippi State contest was the starting point for a stretch of games for the Tigers that saw LSU win nine contests in nine straight weeks of play. The 37-7 win over the Bulldogs was followed by a 34-6 road victory over Vanderbilt as the Tigers had re-established themselves as one of the nation's elite on the football field.

> During what would be 11-consecutive weeks of play, the Tigers posted a win over Florida, along with overtime victories against Auburn and Alabama. In all, the Tigers beat four teams ranked among the top 15 in the nation, then a school record for regular season victories over ranked opponents.

After 10-straight weeks of play during the regular season, the Tigers fashioned a 7-1 conference mark and earned a berth in the SEC title game

Miles became the first first-year coach in SEC history to lead his squad to the league's title game. He also became the first coach in LSU



# COACHES Les Miles - Head Coach

# Football Graduates UNDER LES MILES

### 2005

Joseph Addai Shyrone Carey Jimmy Courtenay Barrett Dupuy Michael Harrison Derek Hinds Kenneth Hollis Brandon Hurley Chris McCauley James McLachlan Rudy Niswanger Ronnie Prude Demetri Robinson Kevin Steltz Andrew Whitworth Chuck Wiley \* Ben Wilkerson

### 2006

Steven Arflin Andre' Boagni Willie Demps Peter Dvakowski Schirra Fields Rvan Gaudet Gino Giambelluca Andre Gill Keron Gordon Paris Hodges Jack Hunt **Greg Hercules** Brian Johnson Nate Livings Alonzo Manuel Steven Mares Phillip Maxwell Gant Petty

Jason Spadoni Jonathan Spear Mario Stevenson Garett Wibel Ryan Willis

#### 2007 Will Arnold

Torey Bennett Terrell Clayton Mit Cole Paul Coryell David Davis Leo Desselle Patrick Fisher Matt Flynn Ali Highsmith Brandon Hurley\* Shawn Jordan Micah Metrailer Brandon Nowlin\* Doug Planchard Carlos Rachel Roman Starns Renaldo Thomoson Cameron Vaughn Andrew Wright Anthony Zehyoue Jonathan Zenon Keith 7inner

#### 2008

Rahim Alem Caleb Angelle Donnie Chaucer Brady Dalfrey Marlon Favorite Daniel Francis

Donald Hains Brett Helms Max Holmes Al Jackson Chris Jackson Tyson Jackson Herman Johnson Lavar Inhoson Quinn Johnson Tremaine Johnson David Innes Cole Louviere Insh McManus Rvan Miller Phillip Pigott Jacob O'Hair Luke Sanders Robert Smith

Sean Gaudet

#### 2009

Carnell Stewart

Curtis Taylor

Jimmy Welker

Charles Alexander Chad Baniecki Jeremy Benton Ciron Black Jeremy Bunting Harry Coleman Jacob Cutrera Colt David Josh Dicharry\* Josh Graham I vle Hitt Brandon LaFell Chad Moody Anthony Zehyoue\*

#### 2010 Andrew Decker

Richard Dugas Zach Elkins Ace Foyil Daniel Graff Orlando Gunn Chris Hawkins David Impastato R.J. Jackson Lazarius Levingston Joe Maltemoi August Mangin Danny McCray Chris Mitchell Drake Nevis Marcus Price Kelvin Shennard Mark Snyder Keiland Williams

### 2011

Drew Alleman Joseph Barksdale Will Blackwell Bennie Brazell Joey Crannell Travis Daniels Josh Dworaczyk lan Harding T-Bob Hebert Derek Helton D I Howard Mitch Joseph Patrick Lipoma T.C. McCartney Jordan Newell

Jonathan Nixon Alex Russian James Stampley Brandon Washington Ben Wilkerson\* Inhn Williams

#### 2012

Chancey Aghayere Ryan Anders Darry Beckwith Matt Branch Demetrius Ryrd Dominique Ceazer Taylor Debusk David Detz Richard Dickson Insh Dwnraczyk Paul Felin Trent Hebert Chevis Jackson Dennis Johnson Edwin Inhoson Austin Kinchen Jarrett Lee P.J. Lonergan Kevin Minter Thomas Parsons Nick Rice Michael Sandoz Gregory Shaw Russell Shepard Kellen Theriot Inshua Thornton

2013

Dexter Alexander

Chase Clement

Chris Davenport

Ben Domingue Rockey Duplessis D I Howard\* Alex Russian\* Clay Spencer Ryan St. Julien Chris Tolliver Tahari Williams

2014 Jordan Allen Lamin Barrow Roh Roldon Kadron Roone Derrick Bryant Cleveland Davis Travis Dickson Josh Downs Jarrett Fohhs Seth Frune James Hairston Jarrett Hardnett Karnell Hatcher Kenny Hilliard Josh Jasper Jordan lefferson A'Trev-U Jones Sammy Joseph Craig Loston Justin Maclin 7ach Mettenberger Richard Murnhy Connor Neighbors Myles O'brien Deangelo Peterson Michael Petty Elliott Porter Jermauria Rasco Stenhen Rivers Jason Slaydon Tre' Sullivan Evan Washington

D. I. Welter Armand Williams Josh Williford

#### 2015

Craig Davis John Diarse Ronnie Feist Reid Ferauson lake Franklin Jamie Keehn Brad Kranthorne Chris LaBorde Conner LeBlanc Devante Meullion Lamar Louis Christian Pittman Roh Snyder Logan Stokes Quentin Thomas Corey Thompson Terrence Toliver

### 2016

Luke Boyd LC Coneland Trent Dominaue Jevonte Domond Fehoko Fanaika Jordan Harper leff Lann Tommy LeBeau Marcus Roberts Cody Townsend

\* denotes postgraduate degree

history to beat Alabama, Auburn and Florida in the same season.

Following a loss to Georgia in the league's title game, Miles and the Tigers re-grouped, this time to beat No. 9 Miami, 40-3, in the Chick-fil-A Peach Bowl. The win gave the Tigers 11 victories for the year, making Miles the winningest first-year coach in school history.

### **Oklahoma State Years**

In four short years, Miles turned the Oklahoma State football program into one that was nationally competitive, despite competing in-state against one of the country's dominant programs.

Miles honed his head coaching skills at Oklahoma State where he posted a 28-21 mark in four years with the Cowboys. Under Miles' direction, the Cowbovs were the only team in the nation to beat Oklahoma twice in the fouryear period, and he was also the first coach in Oklahoma State history to post wins over Nebraska and Oklahoma in the same season.

Miles led the Cowboys to three-straight bowl appearances, an accomplishment Oklahoma State had not achieved since Jimmy Johnson started a string of three-straight post-season games beginning in 1983. In addition, Oklahoma State's appearance in the Cotton Bowl to cap the 2003 season marked the first time in 55 years that the Cowboys appeared in a January bowl

As head coach at Oklahoma State, he built a consistent winner out of a program that had recorded only one winning season since 1988, and had posted a record of 13-20 in the three years prior to his arrival at OSU. After going 4-7 in his first year as head coach in 2001, he took the Cowboys to consecutive winning marks of 8-5 in 2002, 9-4 in 2003 and 7-5 in 2004.

Miles led Oklahoma State to a four-year record of 28-21 for a winning percentage of 57.1, the best career winning percentage for an OSU coach since Jim Lookabaugh ended his career in Stillwater in 1949.

Miles was the 2002 Big 12 Conference Coach of the Year after directing his second Oklahoma State team to an 8-5 record and the school's first bowl appearance since 1997.

The Cowboys, who averaged 34.4 points per game, closed the 2002 season with wins in six of their last seven games, including a 38-28 victory over then-No. 3 ranked Oklahoma in the regularseason finale. The Cowboys capped the 2002 season with a 33-23 win over Southern Miss in the Houston Bowl.

#### **Assistant Coach Years**

Prior to his tenure as head coach at Oklahoma State, Miles was the tight ends coach for the Dallas Cowboys for three seasons from 1998-2000. During his three years with the Cowboys, Dallas won one divisional title, while participating in the playoffs twice. In Dallas, Miles learned of LSU and the charm of the school from tight end David LaFleur, who starred for the Tigers in the 1990s. In three years of coaching tight ends for

the Cowboys, Miles' players combined for 136 receptions for 1,287 yards and 16 touchdowns. LaFleur, a former LSU All-America selection, had his best year under Miles in 1999, starting 16 games and catching 35 passes for 322 yards and seven touchdowns.

Before going to Dallas, Miles served as Oklahoma State's offensive coordinator for three seasons from 1995-97, including an 8-3 season and an Alamo Bowl berth in 1997.

Miles' college playing and coaching career includes experience under some of the most noted coaches in college football. At Michigan, he played for legendary coach Bo Schembechler and later served on Schembechler's staff. He also worked with Gary Moeller at Michigan and Bill McCartney at Colorado.

Success has followed Miles at every stop of both his playing and professional career. He was a two-year letterman at Michigan (1974-75). During those two seasons, Michigan was a combined 18-3-2, had final Associated Press national rankings in the top 10 and participated in the Orange Bowl.

He joined Schembechler's Michigan coaching staff in 1980 for the first of two stints as a coach in Ann Arbor. In 1980 and 1981, Michigan combined for 19 wins and just five losses, won the Big 10 title in 1980 and played in the Rose and Bluebonnet Bowls, respectively. Miles left Michigan for Colorado, where he served on McCartney's staff from 1982 through 1986. In his final two years at Colorado, the Buffs earned bids



# Les Miles - Head Coach COACHES

to the Freedom Bowl and Bluebonnet Bowl.

In 1987, he returned to Michigan, where he would spend the next eight years as part of one of the most successful eras in Michigan football history. From 1987 to 1994, Michigan won 71 games, made eight straight bowl appearances, including four trips to the Rose Bowl, and finished no lower than No. 21 in final Associated Press national rankings.

The 1989 Michigan squad finished 10-2, won the Big 10 championship and finished ranked No. 7 in the country. That would be Coach Bo Schembechler's final season as Michigan's head

When Moeller took over the Michigan program prior to the 1990 season. Miles remained on the staff. The 1990 team finished 9-3, winning the Big 10 title and the Gator Bowl. The following season (1991), Michigan finished 10-2 and with a No. 6 national ranking. Miles coached some of the best players to wear the Michigan uniform, including eight first-team All-Americans, 10 total All-Americans and 12 players from Wolverine offensive lines that were NFL draftees.

#### Media Darling

Another thing that tends to set Miles apart from many of his peers is that of his personality and his ability to have fun, while at the same time running an elite football program. Miles has twice been involved in commercials for ESPN's College GameDay. He delivers memorable lines during his press conferences, has a tendency to "taste" grass from the field during games, and has become a viral star on the Internet. He's twice been part of the NFL Network's coverage of the NFL Draft.

During the spring of 2013, Miles had the leading role in LSU's version of "The Harlem Shake", which has nearly 2 million views on YouTube. His running dialogue with ESPN personality Scott Van Pelt and the exchange of "gifts" between the two resulted in Miles shooting a basketball video dubbed "It Must Have Been The Shoes" in the summer of 2011 that has over 150 000 views on the Internet. He's the most followed college football coach on Twitter with over 200,000 followers and he's one of the most quotable coaches in the game.

## Philanthropist At Heart

One of Les Miles' most impressive qualities is that of the time he spends giving to and helping causes that benefit others. He often calls or visits sick LSU fans in the hospital, many times showing up unannounced and without even being asked. Each year, Miles and his wife Kathy host an event that generates over \$100,000 for the Children's Miracle Network in Baton Rouge. In addition, he is active in other community service events such as the Mary Bird Perkins Cancer Center annual fundraiser, the Special Olympics and the Baton Rouge Children's Advocacy Center Celebrity Waiter Event. In the summer of 2013, Miles rappelled down a 24-story building in downtown Baton Rouge to help bring awareness to adoption in Louisiana.

Miles spent a week in June of 2006 taking part in the USO Tour, where the Tiger head coach visited American Troops serving in Kuwait and Irag. Miles was joined on the tour, which serves as a morale booster for the troops serving abroad, by former Notre Dame coach Lou Holtz

and Tampa Bay Rays owner Vincent Naimoli.

The week-long trip took Miles to several U.S. bases in Kuwait and then on to Iraq, where he visited with hundreds of American troops and even flew over the city of Baghdad in a Black Hawk helicopter.

#### The Family Man

When Miles isn't overseeing his LSU football family, he can most likely be found in the bleachers supporting his wife and kids at their sporting events. His oldest daughter Kathryn, who is commonly referred to as "Smacker," is a swimmer at the University of Texas. His oldest

son Manny led University High School to a state football title in 2014 and is a backup guarterback at the University of North Carolina. His youngest son Ben is a starter on the football team at Catholic High School where he helped lead the Cubs to a state title in 2015, while his youngest daughter Macy is a youth softball pitching standout on one of the top teams in Louisiana.

Coach Miles' wife Kathy played point guard at Central Michigan and later served as an assistant coach at Michigan, where the couple first met.

## LSU'S FOURTH-QUARTER COMEBACKS UNDER LES MILES

LSU has won 24 games under Les Miles despite trailing in the fourth quarter. Of the 24 wins, 16 have come against Top 25 teams. The following is a look at LSU's fourth quarter comebacks under Miles, how many points the Tigers had to overcome in the final frame to win and the quarterback who engineered the comeback:

YEAR	OPPONENT	SITUATION	RESULTS	QB
2005	at Arizona State	scored TD with 1:13 left	W, 35-31	Russell
		(LSU trailed 17-7 entering 4Q & scored 28 4Q points)		
2005	Florida	scored TD with 12:35 left	W, 21-17	Russell
		(LSU trailed 17-14 in 4Q)		
2005	Auburn	kicked FG with 1:40 left to force OT	W, 20-17	Russell
		(LSU trailed 17-14 with less than 5 minutes to play)		
2006	at Tennessee	scored TD with 9 seconds left	W, 28-21	Russell
		(LSU trailed 24-21 with less than 8 minutes left in 4Q)		
2006	Ole Miss	scored TD with 14 sec. left to force OT	W, 23-20 C	T Russell
		(LSU trailed 20-7 with less than 9 minutes left in 4Q)		
2007	Florida	scored TD with 1:06 left	W, 28-24	Flynn
		(LSU trailed 24-14 to start 4Q)		
2007	Auburn	scored TD with :01 left	W, 30-24	Flynn
		(LSU trailed 24-23 with 3:12 left in the 4Q)		
2007	Alabama	scored TD with 1:26 left	W, 41-34	Flynn
		(LSU trailed 34-27 with 4:53 left in 4Q)		
2007	Tennessee	scored TD with 9:54 left	W, 21-14	Perrilloux
		(LSU trailed 14-13 with less than 10 minutes left in 4Q)		
2008	at Auburn	scored TD with 1:03 left	W, 26-21	Lee
		(LSU trailed 21-20 with 4:00 left in 4Q)		
2008	Troy	scored go-ahead TD with 4:50 left	W, 40-31	Lee
		(LSU trailed 31-10 to start 4Q)		
2009	at Georgia	scored go ahead TD with 0:46 left	W, 20-13	Jefferson
		(LSU trailed 13-12 with 1:09 left)		
2009	Arkansas	kicked FG w/ 4 sec. left to force OT	W, 33-30	Jefferson
		(LSU trailed 30-27 with 1:18 left)		
2010	Tennessee	scored TD with 0:00 left in 4Q	W, 16-14	Lee/Jefferson
		(LSU trailed from 11:34 left in game to final play)		
2010	at Florida	scored TD with 0:06 left in 4Q	W, 33-29	Lee
		(LSU trailed 29-26 with 3:21 left in game)		
2010	Alabama	scored go ahead TD w/ 8:13 left in 4Q	W, 24-21	Jefferson
2010	Ole Miss	(LSU trailed 36-35 with 4:57 left in game)	W, 43-36	Jefferson
2011	at Alabama	trailed 6-3 to start 4Q	W, 9-6 OT	Jefferson
2012	South Carolina	kicked FG with 6:37 left to take lead	W, 23-21	Mettenberger
		(LSU trailed 14-10 entering 4Q)		
2012	Ole Miss	scored go ahead TD w/15 seconds left in 4Q	W, 41-35	Mettenberger
		(LSU trailed 28-20 entering 4Q & 35-28 with 11:11 to pla	ay)	
2013	Arkansas	scored go-ahead TD w/1:15 left in 4Q	W, 31-27	Jennings
		(LSU trailed 27-21 to start 4Q)		
2014	vs. Wisconsin	scored go-ahead TD w/9:41 left in 4Q	W, 28-24	Jennings
		(LSU trailed 24-13 to start 4Q)		
2014	at Florida	kicked FG w/ 3 sec. left to take lead	W, 30-27	Jennings
		(LSU trailed 24-20 w/ 6:10 left in 4Q)		
2014	Ole Miss	scored go ahead TD w/5:07 left in 4Q	W, 10-7	Jennings
		(LSU trailed 7-3 to start 4Q)		

# COACHES Assistant Coaches



Dave Aranda Defensive Coordinator/Inside Linebackers

YEAR AT LSU: BIRTHDATE: WIFE: CHILDREN: HIGH SCHOOL: COLLEGE:

First (appointed Jan. 1, 2016) Sept. 29, 1976 Redlands, Calif. Dione Jaelvn. Jordvn. Ronin

Redlands High School (1994) California Lutheran (1999) POSTGRADUATE: Texas Tech (2002)

@CoachDaveAranda

#### COACHING EXPERIENCE

1995	Redlands (Calif.) High School (defensive coordinator, linebackers, offensive line)
1996-99	California Lutheran (linebackers)
2000-02	Texas Tech (graduate assistant)
2003-04	Houston (linebackers)
2005-06	California Lutheran (defensive coordinator/linebackers)
2007	Delta State (co-defensive coordinator/secondary)
2008-11	Hawaii (defensive line, 2008-09; defensive coordinator, 2010-11)
2012	Utah State (defensive coordinator)
2013-15	Wisconsin (defensive coordinator/inside linebackers)
2016	LSU (defensive coordinator/inside linebackers)

#### **BOWL EXPERIENCE**

Season	Bowl	Team	Opponent	Results
2000	Galleryfurniture.c	om Texas Tech	East Carolina	L, 40-27
2001	Alamo	Texas Tech	lowa	L, 19-16
2002	Tangerine	Texas Tech	Clemson	W, 55-15
2003	Hawaii	Houston	Hawaii	W, 54-48
2008	Hawaii	Hawaii	Notre Dame	L, 49-21
2010	Hawaii	Hawaii	Tulsa	L, 62-35
2012	Famous Idaho	Utah State	Toledo	W, 41-15
2013	Capital One	Wisconsin	South Carolina	L, 34-24
2014	Outback	Wisconsin	Auburn	W,34-31 (OT)
2015	Holiday	Wisconsin	Southern Cal	W. 23-21

Dave Aranda, who guided Top 10 defenses at Wisconsin for the past three years, is in his first year as LSU's defensive coordinator and inside linebackers coach after being named to the position in January.

In three years as the Wisconsin defensive coordinator and inside linebackers coach, Aranda led a Badger defense that combined to rank among the top 5 in the nation in the four major defensive categories – scoring, total yards, passing yards and rushing yards.

From 2013-15, Aranda's defense allowed an average of 289.4 yards per game - which ranks first in the nation over that span. His defense allowed 16.9 points (No. 2 nationally), 179.9 passing yards (No. 3 nationally) and 109.6 rushing yards (No. 4 nationally) over the three years, a span that saw Wisconsin post a 30-10 record, reach the Big Ten title game in 2014 and play in two New Year's Day bowl games.

In three years at Wisconsin, Aranda's defense pitched five shutouts (2 in 2013 and 2015, 1 in 2014) and didn't allow opponents to score more than a single touchdown in 18 games over that stretch.

Aranda's 2015 defense capped the regular season leading the nation in points allowed at 13.1 points a contest. Wisconsin ranked No. 3 in the nation in total defense (268.5 yards per game), No. 4 in rushing defense (95.4 yards per game) and No. 7 in passing defense (173.2 yards per game).

LSU opened the 2014 season against Aranda and Wisconsin, winning 28-24. However. Aranda's defense limited the Tigers to 126 rushing yards as LSU used a fourth-quarter rally to beat the Badgers in Houston. LSU opens the 2016 season against Wisconsin at Lambeau Field in Green Bay, Wis.

Aranda will take over an LSU defense that returns nine starters from a unit that allowed 24.2 points and 347.2 total yards (122.9 rushing, 224.2 passing) a contest. During the spring, Aranda transitioned LSU to a 3-4 defense as the Tigers will look to take better advantage of its personnel. LSU will still use variations of the 4-3 defense in certain situations.

Aranda's top defensive product at Wisconsin was linebacker Chris Borland, who was named 2014 Big Ten Defensive Player of the Year and a first-team All-American as a senior. Borland was a third-round draft pick of the San Francisco 49ers. Aranda also saw noseguard Beau Allen (Philadelphia) and safety Dezmen Southward (Atlanta) selected in the 2013 NFL Draft.

Aranda spent the 2012 season at Utah State where he helped the Aggies to a school record 11 wins (2 losses) and a 41-15 victory over Toledo in the Famous Idaho Potato Bowl. As the defensive coordinator at USU, he oversaw an Aggies defense that ranked eighth in the country in scoring defense, allowing just 15.4 points per game.

In addition to scoring defense, Utah State also ranked among the top 15 nationally in sacks (eighth), pass efficiency defense (10th), rush defense (12th) and total defense (15th). In the red zone, the Aggies were particularly effective,



Dave and his wife Dione with Children Jaclyn, Jordyn, and Ronin.

allowing opponents to score on just 63.6 percent of their trips inside the 20-yard line, a mark that tied them for third in the country in red zone defense. USU opponents scored just 13 TDs in 44 red zone opportunities (29.5 percent).

Prior to his season at Utah State, Aranda spent four years at Hawai'i, the last two as the Warriors' defensive coordinator after coaching the defensive line his first two years.

During the 2011 season at Hawai'i, Aranda's defense led the Western Athletic Conference and was tied for 15th in the FBS in sacks with 35.

In 2010, Aranda's Hawai'i defense led the nation in turnovers caused (38), while ranking second in the nation in interceptions (23) and ninth in fumbles recovered (15), as well as tying the school record for most defensive touchdowns with five.

Prior to Hawai'i, Aranda coached at Delta State University in 2007, where he served as co-defensive coordinator and secondary coach. Following the season, he signed on to become Southern Utah's defensive coordinator for new head coach Ed Lamb and was on the job for one month before head coach Greg McMackin called and asked Aranda to join the Hawai'i staff.

In one year at Delta State, Aranda helped the school win the Gulf South Conference and lead NCAA Division II in pass efficiency defense, ranking second in total and scoring defense, and third in run defense.

Before Delta State, Aranda spent two years as the defensive coordinator and linebackers coach at his alma mater. California Lutheran, where the Kingsmen led the conference in scoring defense and total defense. It was his second go-around with California Lutheran after serving as an assistant from 1996-99, while finishing his degree.

From 2003-04, Aranda was the linebackers coach at the University of Houston under head coach Art Briles, Prior to that, he was a graduate assistant at Texas Tech. After he graduated from Redlands High School in California in 1994, numerous surgeries followed and ended his playing career. In 1995, he started his coaching resume at Redlands as an assistant coach. Aranda graduated from California Lutheran in 1999 with a bachelor's degree in philosophy. In 2002, he earned his master's degree in interdisciplinary studies at Texas Tech. Aranda and his wife, Dione, have two daughters, Jaelyn and Jordyn, and a son, Ronin,

# Assistant Coaches COACHES



Cam Cameron

Offensive Coordinator/Quarterbacks

YEAR AT LSU: Fourth (appointed Feb. 15, 2013) BIRTHDATE: Feb. 6, 1961 in Chapel Hill, N.C. Missy

CHILDREN:

Tommy, Danny, Christopher, Elizabeth

HIGH SCHOOL: South Vigo (Terre Haute, Ind.), '79

COLLEGE: Indiana, '83 @LSUCoachCam

PLAYING EXPERIENCE

Indiana (football and basketball)

#### COACHING EXPERIENCE

1984-85	Michigan (graduate assistant)
1986-93	Michigan (quarterbacks/wide receivers)
1994-96	Washington Redskins (quarterbacks)
1997-2001	Indiana (head coach)
2002-06	San Diego Chargers (offensive coordinator)
2007	Miami Dolphins (head coach)
2008-12	Baltimore Ravens (offensive coordinator)
2013-16	LSLL (offensive coordinator/quarterbacks)

#### **BOWL EXPERIENCE**

Season	Bowl	Team	Opponent	Results
1987	Outback	Michigan	Alabama	W, 28-24
1988	Rose	Michigan	Southern Cal	W, 22-14
1989	Rose	Michigan	Southern Cal	L, 17-10
1990	Gator	Michigan	Ole Miss	W, 35-3
1991	Rose	Michigan	Washington	L, 34-14
1992	Rose	Michigan	Washington	W, 38-31
1993	Outback	Michigan	N.C. State	W, 42-7
2013	Outback	LSU	lowa	W, 21-14
2014	Music City	LSU	Notre Dame	L, 31-28
2015	Texas	LSU	Texas Tech	W. 56-27

Cam Cameron, whose career includes head coaching positions at the NFL and collegiate levels, goes into his fourth season as offensive coordinator and quarterbacks coach for the Tigers in 2016. In his first three years at LSU, Cameron's offenses have been record-setting both on the ground and through the air while featuring some of the top playmakers in school history.

In 38 games with the Tigers, Cameron's offense has featured a 100-yard rusher 29 times, including four games with two players over the 100-yard mark. During that 38-game span, LSU quarterbacks have thrown for 200 yards or more 16 times and on 10 occasions, the Tigers have had a 100-yard rusher and a 200-yard passer in the same game. LSU has also outgained 26 of its 38 opponents since Cameron took over

In his first year at LSU in 2013 and with a veteran guarterback in Zach Mettenberger, Cameron's offense had one of the most prolific seasons in school history, racking up a school-record 453.3 total yards per game, while scoring 35.8 points a contest.

With first-time starters at quarterback in both 2014 and 2015, LSU relied heavily on its ground game and All-America running back Leonard Fournette. Fournette, the first player in LSU history to rush for 1,000 yards in his first two seasons, set school records for rushing yards (1,953), rushing TDs (22) and total TDs (23) in 2015 as the Tigers led the SEC with 256.8 rushing yards a game. LSU has averaged over 200yards rushing a game for three straight seasons, marking just the third time in school history that's ever happened (1976-78 and 1971-74).

First-year starter Brandon Harris continued to develop as the season progressed in 2015, capping his sophomore season by leading the Tigers to a 56-27 win over Texas Tech in the Texas Bowl. With Cameron calling the plays from the field for the first time since joining the Tigers, Harris engineered an LSU offense that racked up an LSU bowl record 638 total yards in the win over the Red Raiders. Harris completed his first season as LSU's starter by throwing for 2,165 yards, 13 touchdowns and only six interceptions.

In 2014, Anthony Jennings was the first of two straight first-year starters for Cameron. Jennings and the Tigers relied on Fournette and the Tiger running game to go 8-5 overall. LSU averaged 225 yards rushing and 387.5 total yards a game in 2014.

A native of Chapel Hill, N.C., Cameron joined the Tigers' staff in February of 2013 after spending 14 seasons in the NFL where he coached some of the league's top offensive players including Drew Brees, Philip Rivers and LaDainian Tomlinson. Cameron has coached a combined 31 years at the collegiate and NFL levels, which includes a five-year stint as the head coach at Indiana and one season as the head coach of the Miami Dolphins.

In his first year at LSU in 2013, Cameron's offense racked up the second-highest yardage total in school history with 5,893 yards and the Tigers set the school record for rushing TDs with 37. LSU also combined to run and pass for 60 touchdowns, just four shy of tying the school mark set in 2011.

Individually, LSU became the first team in SEC history with a 3,000-yard passer (Zach Mettenberger), two 1,000-yard receivers (Jarvis Landry and Odell Beckham Jr.) and a 1,000-yard rusher (Jeremy Hill) in the same season. Landry and Beckham Jr.



Cam and his wife Missy with children Tommy, Christopher, Elizabeth and Danny.

also became the first pair of receivers in LSU history to have 1,000 receiving yards in the same season

Mettenberger became the first LSU guarterback to throw for 2,500-yards in backto-back seasons, and he joined Rohan Davey and JaMarcus Russell as the only 3,000yard passers in school history. Hill's 1,401 rushing yards at the time stood as the second-highest single-season

total in school history, while his 6.9 yards per carry in 2013 were the most by a running back in SEC history. At the time, Hill tied the LSU record with seven 100-yard rushing games, which has since been broken by Fournette (10 in 2015).

All four of LSU's 2013 starters at offensive skill positions were selected in the 2014 NFL Draft with Beckham Jr. going 12th overall to the New York Giants, Landry (Miami Dolphins) and Hill (Cincinnati Bengals) both going in the second round and Mettenberger (Tennessee Titans) going in the sixth round. LSU had a total of seven offensive players picked in the 2014 NFL Draft.

Miles and Cameron served together on the Michigan coaching staff for seven years from 1987-93. Miles coached the offensive line for the Wolverines during that span, while Cameron coached quarterbacks and wide receivers.

Prior to joining the LSU staff, Cameron helped develop Baltimore Ravens quarterback Joe Flacco into one of the best at his position in the NFL. Flacco was named Super Bowl MVP after leading the Ravens to a 34-31 win over San Francisco in the Super Bowl in February of 2013. He also became the first quarterback in NFL history to lead his team to the playoffs in each of his first five seasons, all of which came under Cameron's watch.

Prior to his five years in Baltimore. Cameron served as the head coach of the Miami Dolphins in 2007 going 1-15 in his only season as a NFL head coach.

Cameron had tremendous success as the offensive coordinator of the San Diego Chargers from 2002-06, helping the franchise to the playoffs twice, going 14-2 in 2006 and 12-4 in 2004.

In 2006, Cameron's play-calling helped the Chargers lead the NFL in scoring with 492 points, and Tomlinson was named the NFL's MVP by the Associated Press after setting a franchise record with 1,815 rushing yards and 31 total touchdowns. Six members of the Charger offensive unit were named to the Pro Bowl that year.

Future Hall of Fame quarterback Brees got his first NFL start under Cameron as he spent four of his first five years in the league with the LSU offensive coordinator, Cameron was named the NFL Offensive Assistant Coach of the Year by SportsIllustrated.com in 2004 as Brees was selected to the Pro Bowl along with being picked the NFL Comeback Player of the Year and Most Improved Player of the Year.

In four years under Cameron, Brees threw for over 12,000 yards and 79 touchdowns, while Tomlinson rushed for over 1,300 yards each season.

As head coach at Indiana from 1997-2001, Cameron helped create guarterback Antwaan Randle El into one of the most dynamic players in college football history. Randle El became the first player in NCAA Division I history to pass for 40 career touchdowns and rush for 40 career TDs. He finished fifth on the NCAA all-time total yardage list with 11,364 yards (7,469 passing, 3,895 rushing) and was sixth in the Heisman Trophy balloting as a senior in 2001.

Cameron's five-year record with the Hoosiers was 18-37 with his best season coming in 2001 when Indiana won four of its last five games and posted a 5-6 mark with wins over Wisconsin and Michigan State.

A 1983 graduate of Indiana with a degree in business, Cameron broke into coaching in 1984 serving as a graduate assistant under legendary Michigan coach Bo Schembechler, After two years as a graduate assistant with the Wolverines, Cameron was elevated to wide receivers coach in 1986. He held that role for four years before adding quarterbacks to his list of responsibilities in 1990. Cameron served on the Michigan staff through 1993 when he moved to the NFL as the quarterbacks coach for the Washington Redskins.

As a collegiate player, Cameron played both football and basketball at Indiana. He appeared in 22 football games as a quarterback and in 30 games for the basketball team. Cameron earned two letters as a quarterback for the Hoosiers, playing for Lee Corso in 1982 and Sam Wyche in 1983, before a knee injury cut his senior season short. He also played basketball for Bobby Knight, earning a pair of letters in 1981-82 and 1982-83. Cameron was a member of Indiana's 1983 Big Ten Championship Team in basketball.

# COACHES Assistant Coaches



## **Dameyune Craig** Wide Receivers

YEAR AT LSU: BIRTHDATE: CHILDREN: HIGH SCHOOL:

First (appointed Feb. 14, 2016) April 19, 1974 in Prichard, La. Devin Chanse, Drake Christian

COLLEGE:

Blount Auburn, 2002



#### PLAYING EXPERIENCE

1994-97	Auburn (quarterback)
1998-01	Carolina Panthers (guarterback)
1999	Scottish Claymores (NFL Europe)
2002	Indiana Firebirds (Arena Football League)

#### COACHING EXPERIENCE

COACILITO	- EXI ENTERVOL	
2003	Blount (Ala.) High School (assistant coach)	
2004	LSU (graduate assistant)	_
2005	Miami Dolphins (special teams assistant)	
2006-07	Tuskegee University (quarterbacks)	_
2008-09	South Alabama (wide receivers)	_
2010-12	Florida State (quarterbacks/recruiting coordinator)	_
2013-15	Auburn (co-offensive coordinator/wide receivers)	_
2016	LSU (wide receivers)	

#### **BOWL EXPERIENCE**

#### As a player

Season	Bowl	Team	Opponent	Results
1995	Outback	Auburn	Penn State	L, 43-14
1996	Independence	Auburn	Army	W, 32-29
1997	Peach	Auburn	Clemson	W, 21-17

### As a coach

Season	Bowl	Team	Opponent	Results
2010	Chick-fil-A	Florida State	South Carolina	W, 26-17
2011	Champs Sports	Florida State	Notre Dame	W, 18-14
2012	Orange	Florida State	Northern Illinois	W, 31-10
2013	BCS	Auburn	Florida State	L, 34-31
2014	Outback	Auburn	Wisconsin	L, 34-31
2015	Birmingham	Auburn	Memphis	W, 31-10

Record-setting quarterback Dameyune Craig filled the final coaching vacancy on the 2016 LSU staff when he was named wide receivers coach for the Tigers on February 14.

Craig comes to LSU with credentials of developing both quarterbacks and wide receivers at the collegiate level, while also having proven himself as an outstanding recruiter. He was named ACC Recruiter of the Year in 2012 and three quarterbacks who he either recruited or coached ended up being first round NFL

Craig joins LSU after serving on the Auburn staff as co-offensive coordinator and wide receivers coach for three years. In 2013, Craig helped Auburn to the SEC title and an appearance in the BCS National Championship game that year.

In 2013, Auburn had the second biggest turnaround in college football history according to NCAA records at +8.0 games as the Tigers went from a 3-9 record in 2012 to a 12-2 mark in 2013. Sophomore Sammie Coates ranked third nationally with 21.48 yards per reception, 42 catches for 902 yards and seven touchdowns.

In 2014, Coates finished his three-year career with 82 receptions for 1,757 vards and 13 touchdowns. He is ranked 10th in Auburn history in receiving yards and ninth in receiving touchdowns. His career average of 21.43 yards per catch is second all-time at Auburn.

Craig played quarterback at Auburn from 1994-97, where he still holds numerous Auburn passing records, including completions (216), attempts (403) and passing yards (3,227) in a season as well as the single-game record for most net yards gained (445 vs. Army in 1996; 75 rush, 370 pass). Craig, who led Auburn to an 18-7 mark in 25 career starts, was an exceptional student-athlete on and off the field, earning Academic All-SEC honors as a senior in 1997.

He was named offensive most valuable player in the 1996 Independence Bowl and then again the following year in the Peach Bowl. He capped his collegiate career by earning MVP honors at the Senior Bowl when he led the South to a 31-8 win over the North.

In three seasons at Florida State from 2010-12, Craig helped the Seminoles to a 31-10 record, including a 12-2 mark in 2012. FSU won the 2012 Atlantic Coast Conference championship and defeated Northern Illinois in the Discover Orange Bowl. The Seminoles were 10-4 in Craig's first year on the staff in 2010 and then followed that with a 9-4 mark in 2011.

Charged with coordinating FSU's recruiting efforts, Craig's time in that role helped produce the No. 1 and No. 2 recruiting classes in 2011-12 and recruited 2013 Heisman Trophy winner Jameis Winston to the Seminoles. Craig was recognized as the 2012 Scout/FoxSportsNet ACC Recruiter of the Year as well as



Dameyune and his wife Neke with sons Devin Chanse & Drake Christian.

the Rivals com ACC Recruiter of the Year

In addition to his recruiting duties, Craig served as quarterbacks coach, where he helped develop E.J. Manuel and Christian Ponder, both of which ended up being NFL first round draft picks. Ponder was a first round pick of the Minnesota Vikings in 2011, while Manuel was selected by the Buffalo Bills in the first round of the 2013 NFL Draft.

Craig went to Florida State after a two-year run at South Alabama, where he directed the wide receivers for head coach Joey Jones. Craig was Jones' first hire when he was charged with starting the Jaguars' football program, which played its first season in 2009.

At South Alabama, Craig was instrumental in implementing a run-based, spread offense that put up prolific numbers during its seven-game inaugural season in 2009. The Jaguars (7-0) averaged 45.9 points and 439 yards of total offense in

The Prichard, Ala., native began his collegiate coaching career as an offensive graduate assistant at LSU in 2004 and worked as a special teams assistant with the Miami Dolphins in 2005. Craig returned to the college ranks in 2006 and helped Tuskegee to a two-year record of 22-2.

As the Golden Tigers' quarterbacks coach he helped the program win a pair of SIAC titles and defeat Virginia Union in the Pioneer Bowl X to cap a 12-0 season in 2007 by winning the Black College National Championship. Craig began his coaching career at his high school alma mater, Blount, near Mobile, Ala., where he was an assistant coach in 2003.

He signed as a free agent quarterback with the NFL's Carolina Panthers and appeared in six games over a four-year stretch. Craig gained his greatest acclaim on the field as a pro with the Scottish Claymores in NFL Europe, where he passed for a single-game league record 611 yards against Frankfort and matched another league mark with five touchdown passes in a game. He finished his professional playing career in 2002 with Indiana of the Arena Football League. Craig and his wife, Neke, have two sons, Devin Chanse and Drake Christian.

# Assistant Coaches COACHES



# Steve Ensminger

Tight Ends

CHILDREN:

COLLEGE:

YEAR AT LSU: BIRTHDATE:

Sixth (appointed Feb. 25, 2010) September 15, 1958 in Baton Rouge.

former Amy Gonzales

Krystalin, Brittany Rose, and Steven

LSU, 1982

@SteveEnsminger

PLAYING EXPERIENCE LSU (quarterback)

# COACHING EXPERIENCE

1982-83	Nicholls State (receivers)
1984-86	McNeese State (offensive coordinator/quarterbacks)
1988-90	Louisiana Tech (offensive coordinator/quarterbacks)
1991-93	Georgia (quarterbacks/passing game coordinator)
1994-96	Texas A&M (offensive coordinator/quarterbacks)
1997-98	Clemson (offensive coordinator/quarterbacks)
2000-02	Central High School (head coach/athletics director)
2002	West Monroe High School (wide receivers)
2003-08	Auburn (quarterbacks, 2003; tight ends 2004-08)
2009	Smiths Station High School (passing game coordinator)
2010-16	LSU (tight ends)

### BOWL EXPERIENCE

As	а	p	lay	/er	
----	---	---	-----	-----	--

Season	Bowl	Team	Opponent	Results
1977	Sun	LSU	Stanford	L, 24-14
1978	Liberty	LSU	Missouri	L, 20-15
1979	Tangerine	LSU	Wake Forest	W. 34-10

	CO		

1991         Independence         Georgia         Arkansas         W, 24-           1992         Citrus         Georgia         Ohio State         W, 21-           1995         Alamo         Texas A&M         Michigan         W, 22-           1997         Peach         Clemson         Auburn         L, 21-           2003         Music City         Auburn         Wisconsin         W, 28-           2005         Sugar         Auburn         Virginia Tech         W, 16-           2006         Capital One         Auburn         Wisconsin         L, 24-           2007         Cotton         Auburn         Nebraska         W, 17-           2007         Chick-fil-A         Auburn         Clemson         W, 23-           2010         Cotton         LSU         Texas A&M         W, 41-           2011         BCS         LSU         Alabama         L, 21-C           2012         Chick-fil-A         LSU         Clemson         L, 25-Z           2013         Outback         LSU         Iowa         W, 21-           2014         Music City         LSU         Notre Dame         L, 31-Z	Season	Bowl	Team	Opponent	Results
1992         Citrus         Georgia         Ohio State         W, 21-           1995         Alamo         Texas A&M         Michigan         W, 22-           1997         Peach         Clemson         Auburn         L, 21-           2003         Music City         Auburn         Wisconsin         W, 28-           2005         Sugar         Auburn         Virginia Tech         W, 16-           2006         Capital One         Auburn         Wisconsin         L, 24-           2007         Cotton         Auburn         Nebraska         W, 17-           2007         Chick-fil-A         Auburn         Clemson         W, 23-           2010         Cotton         LSU         Texas A&M         W, 41-           2011         BCS         LSU         Alabama         L, 21-           2012         Chick-fil-A         LSU         Clemson         L, 25-           2013         Outback         LSU         lowa         W, 21-           2014         Music City         LSU         Notre Dame         L, 31-	1990	Independence	Louisiana Tech	Maryland	T, 34-34
1995         Alamo         Texas A&M         Michigan         W, 22-1997           1997         Peach         Clemson         Auburn         L, 21-7           2003         Music City         Auburn         Wisconsin         W, 28-2           2005         Sugar         Auburn         Virginia Tech         W, 16-2           2006         Capital One         Auburn         Wisconsin         L, 24-7           2007         Cotton         Auburn         Nebraska         W, 17-2           2007         Chick-fil-A         Auburn         Clemson         W, 23-2           2010         Cotton         LSU         Texas A&M         W, 41-2           2011         BCS         LSU         Alabama         L, 21-6           2012         Chick-fil-A         LSU         Clemson         L, 25-2           2013         Outback         LSU         lowa         W, 21-2           2014         Music City         LSU         Notre Dame         L, 31-2	1991	Independence	Georgia	Arkansas	W, 24-15
1997         Peach         Clemson         Auburn         L, 21-           2003         Music City         Auburn         Wisconsin         W, 28-           2005         Sugar         Auburn         Virginia Tech         W, 16-           2006         Capital One         Auburn         Wisconsin         L, 24-           2007         Cotton         Auburn         Nebraska         W, 17-           2007         Chick-fil-A         Auburn         Clemson         W, 23-           2010         Cotton         LSU         Texas A&M         W, 41-           2011         BCS         LSU         Alabama         L, 21-           2012         Chick-fil-A         LSU         Clemson         L, 25-           2013         Outback         LSU         lowa         W, 21-           2014         Music City         LSU         Notre Dame         L, 31-2	1992	Citrus	Georgia	Ohio State	W, 21-14
2003         Music City         Auburn         Wisconsin         W, 28-           2005         Sugar         Auburn         Virginia Tech         W, 16-           2006         Capital One         Auburn         Wisconsin         L, 24-           2007         Cotton         Auburn         Nebraska         W, 17-           2007         Chick-fil-A         Auburn         Clemson         W, 23-           2010         Cotton         LSU         Texas A&M         W, 41-           2011         BCS         LSU         Alabama         L, 21-f           2012         Chick-fil-A         LSU         Clemson         L, 25-f           2013         Outback         LSU         lowa         W, 21-           2014         Music City         LSU         Notre Dame         L, 31-f	1995	Alamo	Texas A&M	Michigan	W, 22-20
2005         Sugar         Auburn         Virginia Tech         W, 16-           2006         Capital One         Auburn         Wisconsin         L, 24-           2007         Cotton         Auburn         Nebraska         W, 17-           2007         Chick-fil-A         Auburn         Clemson         W, 23-           2010         Cotton         LSU         Texas A&M         W, 41-           2011         BCS         LSU         Alabama         L, 21-           2012         Chick-fil-A         LSU         Clemson         L, 25-           2013         Outback         LSU         lowa         W, 21-           2014         Music City         LSU         Notre Dame         L, 31-2	1997	Peach	Clemson	Auburn	L, 21-17
2006         Capital One         Auburn         Wisconsin         L, 24-           2007         Cotton         Auburn         Nebraska         W, 17-           2007         Chick-fil-A         Auburn         Clemson         W, 23-           2010         Cotton         LSU         Texas A&M         W, 41-           2011         BCS         LSU         Alabama         L, 21-           2012         Chick-fil-A         LSU         Clemson         L, 25-           2013         Outback         LSU         lowa         W, 21-           2014         Music City         LSU         Notre Dame         L, 31-2	2003	Music City	Auburn	Wisconsin	W, 28-14
2007         Cotton         Auburn         Nebraska         W, 17-           2007         Chick-fil-A         Auburn         Clemson         W, 23-           2010         Cotton         LSU         Texas A&M         W, 41-           2011         BCS         LSU         Alabama         L, 21-           2012         Chick-fil-A         LSU         Clemson         L, 25-           2013         Outback         LSU         lowa         W, 21-           2014         Music City         LSU         Notre Dame         L, 31-2	2005	Sugar	Auburn	Virginia Tech	W, 16-13
2007         Chick-fil-A         Auburn         Clemson         W, 23-2010           2010         Cotton         LSU         Texas A&M         W, 41-2011           2011         BCS         LSU         Alabama         L, 21-2012           2012         Chick-fil-A         LSU         Clemson         L, 25-2013           2013         Outback         LSU         lowa         W, 21-2014           2014         Music City         LSU         Notre Dame         L, 31-2014	2006	Capital One	Auburn	Wisconsin	L, 24-10
2010         Cotton         LSU         Texas A&M         W. 41-           2011         BCS         LSU         Alabama         L, 21-           2012         Chick-fil-A         LSU         Clemson         L, 25-           2013         Outback         LSU         lowa         W, 21-           2014         Music City         LSU         Notre Dame         L, 31-2	2007	Cotton	Auburn	Nebraska	W, 17-14
2011         BCS         LSU         Alabama         L, 21-           2012         Chick-fil-A         LSU         Clemson         L, 25-           2013         Outback         LSU         Iowa         W, 21-           2014         Music City         LSU         Notre Dame         L, 31-2	2007	Chick-fil-A	Auburn	Clemson	W, 23-20
2012         Chick-fil-A         LSU         Clemson         L, 25-           2013         Outback         LSU         lowa         W, 21-           2014         Music City         LSU         Notre Dame         L, 31-2	2010	Cotton	LSU	Texas A&M	W, 41-24
2013         Outback         LSU         lowa         W, 21-           2014         Music City         LSU         Notre Dame         L, 31-2	2011	BCS	LSU	Alabama	L, 21-0
2014 Music City LSU Notre Dame L, 31-2	2012	Chick-fil-A	LSU	Clemson	L, 25-24
	2013	Outback	LSU	lowa	W, 21-14
2015 Texas LSU Texas Tech W, 56-	2014	Music City	LSU	Notre Dame	L, 31-28
	2015	Texas	LSU	Texas Tech	W, 56-27

Steve Ensminger, a former starting quarterback for LSU, enters his seventh year as the Tigers' tight ends coach in 2016.

A 1982 graduate of LSU, Ensminger played quarterback for the Tigers under head coach Charlie McClendon from 1976-79. Ensminger played in three bowl games (Sun, Liberty, Tangerine) at LSU and has followed that by coaching in 16 bowl games as an assistant at the collegiate level.

The tight end position continues to be a major part of LSU's offensive success whether it be in the running or passing game. In the running game, LSU's tight ends have played a key role in the Tigers' dominant rushing attack, which led the SEC a year ago with 256.8 yards a game. In the passing game, LSU's tight ends have proven to be sure-handed and reliable pass-catchers. In 2015, Colin Jeter led all LSU tight ends with 12 catches for 132 yards and a TD, followed by DeSean Smith with four catches for 82 yards. As a unit, LSU tight ends accounted for 18 catches for 223 yards and a touchdown.

In 2014, LSU tight ends combined for 12 catches, including the game-winning TD against Ole Miss, while also playing a prominent role in the Tigers averaging 225 rushing yards a game.

LSU's group of 2013 tight ends played a key role in a Tiger offense that set a school-record with 37 rushing touchdowns. LSU averaged 453.3 total yards per game, which included 202.3 yards on the ground. In the passing game, LSU tight ends combined for 12 receptions for 211 yards with first-time starter Dillon Gordon leading the way with six catches for 88 yards.

Ensminger's tight ends combined for 16 catches for 182 yards in 2012 in the passing game and they helped pave the way for a 173.7 yards per game rushing attack as the Tigers went 10-3 and finished the year ranked No. 12 in the nation.

In 2011, LSU tight ends combined for 28 receptions for 294 yards and three touchdowns. Deangelo Peterson led all tight ends with 18 catches for 179 yards and a score as the Tigers posted a 13-0 regular season record, claimed the SEC title and reached the BCS National Championship game that year.

In 2010, Ensminger coached a versatile group of tight ends who combined for 24 catches for 301 yard with Peterson leading the way with 16 receptions for 198



The Ensmingers: daughter Krystalin, Amy, Steve, daughter Brittany Rose and son Steven, Jr.

yards despite missing three games with an injury.

Ensminger joined the LSU staff after serving as an assistant coach at Auburn from 2003-08. Ensminger spent the 2009 season as the passing game coordinator at Smiths Station High School in Auburn, Ala.

During his six seasons at Auburn, Ensminger coached the quarterbacks one year (2003), followed by five years as the tight ends coach from 2004-08. As the quarterback coach at Auburn, Ensminger helped develop Jason Campbell, who went on to become an NFL first round draft pick.

While at Auburn, the Tigers led the SEC in scoring offense in both 2004 (32.1) and 2005 (32.2), and they were first in the league in total offense in 2005 (409.8).

Ensminger has also had major college coaching stops at Georgia (1991-93), Texas A&M (1994-96) and Clemson (1997-98).

At Georgia, he served as the quarterbacks coach as well as the passing game coordinator. In 1992, Georgia posted a 10-2 overall record and led the SEC in both scoring (32.0) and total offense (450.4).

Ensminger followed that with a three-year stint at Texas A&M where he was the offensive coordinator and guarterbacks coach for the Aggies. The Aggies were 25-9-1 during Ensminger's three years in College Station, which included a 10-0-1 mark in 1994 and a 9-3 record in 1995.

Following his three years at Texas A&M, Ensminger coached for two seasons at Clemson, holding the title of offensive coordinator and quarterbacks coach.

Ensminger returned to Louisiana in 2000, serving as head coach and athletic director at Central High School for nearly three years before taking the wide receivers job at West Monroe High School for the 2002

season.



After a brief career in the NFL and CFL, Ensminger got his start in coaching in 1982 at Nicholls State as the receivers coach. After two years at Nicholls State. he

moved to McNeese State as the offensive coordinator and quarterbacks coach from 1984-86 followed by three years from 1988-90 at Louisiana Tech in the same capacity.

As a player at LSU, Ensminger threw for 2,770 yards and 16 touchdowns during his career with the Tigers. He was named Freshman All-SEC in 1976. Ensminger finished his career with the Tigers with an 11-6 mark as a starting quarterback, which includes a 7-4 record in 1977.

Ensminger, a native of Baton Rouge, is married to the former Amy Gonzales and the couple has three children -Krystalin, Brittany Rose and Steven - and one grandchild.

# COACHES Assistant Coaches



Jeff Grimes Offensive Line/Running Game

YEAR AT LSU: BIRTHDATE: WIFE: CHILDREN: HIGH SCHOOL: COLLEGE:

Coordinator

Third (appointed Jan. 21, 2014) Sept. 23, 1968 in Garland, Texas Sheri Grimes Bailey, Jada, Garrison, Greydon Lakeview Centennial Texas-El Paso (B.S., 1991) Texas A&M (M.S., 1997)



#### PLAYING EXPERIENCE

Texas-El Paso (offensive tackle)

#### **COACHING EXPERIENCE**

1993-94	Riverside (Texas) High School (offensive coordinator/offensive line)
1995	Rice (graduate assistant)
1996-97	Texas A&M (graduate assistant)
1998-99	Hardin-Simmons (offensive line)
2000	Boise State (offensive line)
2001-03	Arizona State (offensive line/running game coordinator)
2004-06	Brigham Young (offensive line)
2007-08	Colorado (asst. head coach/offensive line/running game coordinator)
2009-12	Auburn (offensive line)
2013	Virginia Tech (offensive line/running game coordinator)
2014-16	LSU (offensive line/running game coordinator)

#### **BOWL EXPERIENCE**

Season	Bowl	Team	Opponent	Results
2000	Humanitarian	Boise State	Texas-El Paso	W, 38-23
2002	Holiday	Arizona State	Kansas State	L, 34-27
2005	Las Vegas	BYU	California	L, 35-28
2006	Las Vegas	BYU	Oregon	W, 38-8
2007	Independence	Colorado	Alabama	L, 30-24
2009	Outback	Auburn	Northwestern	W, 38-35
2010	BCS Title	Auburn	Oregon	W, 22-19
2011	Chick-fil-A	Auburn	Virginia	W, 43-24
2013	Sun Bowl	Virginia Tech	UCLA	L, 42-12
2014	Music City	LSU	Notre Dame	L, 31-28
2015	Texas	LSU	Texas Tech	W. 56-27

Jeff Grimes enters his third year as LSU's offensive line coach and running game coordinator in 2016 and the impact he's made on the program has been nothing short of remarkable, establishing the Tigers' line as one of the best in the country. In the two years Grimes has been part of the program, LSU has produced the school's single-season rushing leader (Leonard Fournette, 1,853 yards in 2015), led the SEC in rushing (256.8 yards per game in 2015), scored 61 rushing touchdowns, and produced two NFL Draft picks.

In 25 games as LSU's offensive line coach and running game coordinator, LSU has had at least one running back rush for 100 or more yards in a game 19 times, which includes four 200-yard games by Fournette in 2015. Under Grimes, LSU is 13-2 when featuring a 100-yard rusher.

In 2015, Grimes' offensive line yielded just 17 sacks as the Tigers ranked No. 3 in the SEC in that category. The Tigers also produced a second-team All-America offensive lineman for the second straight year as Vadal Alexander earned the honor. Alexander followed his senior season by being picked in the seventh round of the NFL Draft. He was joined in the draft by left tackle Jerald Hawkins, who was taken in the fourth round by the Steelers.

In his first year at LSU in 2014, the addition of Grimes to the staff paid off immediately as he helped produce one of the top rushing attacks in the SEC as the Tigers averaged 224.5 yards per game. His standout on the offensive line during his first year at LSU was offensive tackle La'el Collins, who was named the winner of the Jacobs Blocking Trophy as the top lineman in the SEC as well as being a second team All-America selection.

Grimes joined the Tigers in the spring of 2014, coming from Virginia Tech where he served in the same capacity. In his one season with the Hokies, Virginia Tech posted an 8-5 overall mark and averaged 356 yards a contest.

During Auburn's 2010 national championship season, Grimes' coached an offensive line that helped set school records for total yards of offense (6,989) and points (577) for a second consecutive season. The Tigers led the Southeastern Conference and were No. 5 nationally in rushing yards per game (284.8) and led the SEC in scoring (41.2).

Auburn's 2010 team set school records for rushing touchdowns (41), passing touchdowns (31), rushing yards (3,987) and had three offensive linemen earn individual honors. Tackle Lee Ziemba was a consensus All-America selection and earned the Jacobs Trophy as the SEC's best blocker before he was selected by the Carolina Panthers in the seventh round of the 2011 NFL Draft. Guard Byron Isom was named second-team All-SEC and center Ryan Pugh earned third-team All-America honors

Following the 2011 season, tackle Brandon Mosley was selected by the New York Giants in the fourth round of the 2012 NFL Draft after earning All-SEC honors his senior season.

In his first season at Auburn in 2009, Grimes helped an offense that set



Jeff with wife Sheri and their children Bailey, Jada, Garrison, and Greydon.

numerous school records that year, including points in a season (433), total yards of offense in a season (5,613) and plays in a season (914). Auburn's 266 first downs in 2009 was the second-best total in school history, and its average of 431.8 yards per game ranked fourth.

In addition, Grimes coached both Pugh and Ziemba to second-team All-SEC honors during the 2009 season.

Prior to his stint at Auburn, Grimes served as the assistant head coach, running game coordinator and offensive line coach at Colorado for two seasons from 2007-08. Tyler Polumbus, a guard for Grimes in 2007 at Colorado, signed with the Atlanta Falcons after spending the last four seasons as the starting left tackle for the Washington Redskins, while Edwin Harrison is a starting tackle for the Calgary Stampeders in the Canadian Football League.

A 20-year coaching veteran, Grimes went to Colorado from Brigham Young, where he coached the offensive line for three seasons from 2004-06. His 2006 BYU linemen were a large part of the Cougars' Mountain West Conference championship team, which finished 11-2.

Grimes' success continued at Arizona State as four of his 2001 seniors were drafted into the NFL, marking just the second time that had been done at any school since the NFL adopted the seven-round draft format in 1993. Tackle Levi Jones was the 10th overall pick in the 2002 NFL Draft by the Cincinnati Bengals, followed by Scott Peters and Travis Scott in the fourth round and Kyle Kosier in the seventh round

In one season at Boise State in 2000, Grimes' offensive line helped the Broncos lead the nation in scoring offense with an average of 44.9 points per game. That year, the Broncos went 10-2 and beat Texas-El Paso in the Humanitarian Bowl.

Grimes began his coaching career in 1993 as a high school coach at Riverside High School in El Paso. After two years there, he moved

graduate assistant at Rice (1995) and then at Texas A&M (1996-97). Grimes earned four letters as an offensive tackle for UTEP between 1987 and 1990, including three years under former Boise State and Arizona State head coach Dirk Koetter when he was UTEP's offensive coordinator. He also spent two years playing for current Kansas City Chiefs' head coach Andy Reid.

on to the college ranks, first working as a

He was in training camp with both the Los Angeles Raiders of the NFL and the San Antonio Riders of the World Football League before enterina coachina.

Grimes, a native of Garland, Texas, and his wife, Sheri, have four children, daughters Bailey and Jada and sons, Garrison and Greydon.





# Assistant Coaches COACHES

# Jabbar Juluke

Running Backs

YEAR AT LSU: BIRTHDATE: WIFF. CHILDREN: HIGH SCHOOL:

First (appointed Feb. 13, 2016) April 23, 1972 in Garland, Texas Denise

Jahmad, Jamari, Dyrius Smith St. Augustine High School (New Orleans, La.) Southern University (La.), 1999

COLLEGE:

@CoachJuluke

#### PLAYING EXPERIENCE

1990-91	Tyler Junior College
1992-93	Southern University (safety)

#### COACHING EXPERIENCE

1995	McKinley High School (assistant coach)
1995	O.P. Walker High School (defensive backs/special teams coordinator)
1996-97	St. Augustine High School (linebackers)
1998	Brother Martin High School (wide receivers)
1999-03	Frederick Douglas High School (defensive coordinator)
2003-12	Edna Karr High School (head coach)
2013-15	Louisiana Tech (running backs)
2016	LSU (running backs)

#### **BOWL EXPERIENCE**

Season	Bowl	Team	Opponent	Results
2014	Heart of Dallas	Louisiana Tech	Illinois	W, 35-18
2015	New Orleans	Louisiana Tech	Arkansas State	W, 47-28

Jabbar Juluke, a coach with strong ties to New Orleans and a reputation of developing running backs, enters his first season on the Tiger coaching staff as he was appointed running backs coach on Feb. 13, 2016.

Juluke came to LSU after a brief one month stint at Texas Tech, which was preceded by three years as running backs coach at Louisiana Tech from 2013-15.

Juluke, a graduate of Southern University and a native of New Orleans, served as the head coach at Edna Karr High School for nine years where he led his team to one state title and three consecutive appearances in the state championship game.

At Louisiana Tech, he coached record-setting running back Kenneth Dixon for three years. Dixon finished his career with the Bulldogs as the NCAA's all-time leader in touchdowns (87), points scored (522) and games played in which he scored a touchdown (38). As a senior in 2015, Dixon led the nation in scoring (14.2 points per game) and was second nationally in touchdowns scored (26). Dixon was selected in the fourth round of the 2016 NFL Draft by the Baltimore Ravens.

Overall, Juluke's stable of Tech running backs contributed to 2,075 rushing yards and 27 touchdowns in 2015, averaging 4.8 yards per carry and 159.6 rushing yards per game. That helped lead Louisiana Tech to rank 19th in scoring offense (37.5 points per game) and 21st in total offense (482.8 yards per game) as the Bulldogs won back-to-back bowl games for the first time in school history. Under his guidance, the 2015 squad ranked fifth in school history in rushing touchdowns (27).

In 2014, Tech's running backs totaled more than 2,000 rushing yards as Juluke helped guide Louisiana Tech to a 35-18 victory over Illinois in the Zaxby's Heart of Dallas Bowl. The Bulldogs also captured the 2014 Conference USA West Division title following a 9-5 season in Ruston.

Juluke helped lead Kenneth Dixon to his second 1,000-yard rushing season of his career in 2014 as the junior racked up 1,299 yards on the ground, while ranking sixth in the nation with 22 rushing touchdowns. With the help of Juluke, Dixon became the all-time leader at Louisiana Tech with 53 rushing touchdowns and 3,410 career rushing yards over the course of the 2014 campaign.

In his first season with the Bulldogs in 2013, Juluke helped guide Kenneth Dixon to 917 rushing yards over 10 games played and over 1,900 yards among Tech's tailbacks as a whole.

Juluke joined Louisiana Tech following nine years at Edna Karr High School in New Orleans where he compiled a record of 80-39, capped off with a 14-0 mark and a Louisiana state championship in 2012.

Over his final four years at Karr, Juluke led his team to a 49-8 mark and three appearances in the state championship game. During his nine years at Karr, Juluke had over 70 players sign college football scholarships.

Prior to serving as head coach at Edna Karr, Juluke was the defensive coordinator for four years at Frederick Douglas High School (1999-2003) in New Orleans and was a wide receivers coach at Brother Martin (1998) for one year hefore that

He got his start in coaching in 1995, first as an assistant coach at McKinley High School and then as defensive backs coach and special teams coordinator at O.P. Walker High School in New Orleans, where he spent one year before moving over to St. Augustine High School (1996-97) where he was a linebackers coach for

Juluke helped lead Southern to a Black National Championship in 1993 as a senior safety for the Jaguars. In 1993, the Jaguars went 11-1 overall, beat Grambling, 31-13, in the Bayou Classic and then posted an 11-0 win over South



Jabbar with wife Denise

Carolina State in the Heritage Bowl. In addition to his football success at Southern, Juluke also lettered in men's basketball for the Jaguars during the 1994-95 season. He earned his Bachelor of Arts degree in sociology from Southern in 1999.

Juluke is married to the former Denise Smith and the couple has three children - Jahmad and Jamari, Juluke is also stepfather to Dyrius Smith, the son of his wife Denise.



# COACHES Assistant Coaches



Ed Orgeron

Defensive Line/Recruiting Coordinator

YEAR AT LSU: BIRTHDATE: WIFF-CHILDREN: HIGH SCHOOL: Second (appointed Jan. 14, 2015) July 27, 1961 in Larose, La.

Kelly Tyler, Parker, Cody South Lafourche High School

(Galliano, La.)

Northwestern State (La.), 1984



#### PLAYING EXPERIENCE

Northwestern (La.) State (defensive line)

#### COACHING EXPERIENCE

1984	Northwestern (La.) State (graduate assistant)
1985	McNeese State (graduate assistant)
1986-87	Arkansas (assistant strength coach)
1988-92	Miami (Fla.) (graduate assistant, 1988; defensive line 1989-92)
1994	Nicholls State (linebackers)
1995-97	Syracuse (defensive line)
1998-2004	Southern Cal (defensive line, 1998-2002; recruiting coordinator, 2001-04)
2005-07	Ole Miss (head coach)
2008	New Orleans Saints (defensive line)
2009	Tennessee (defensive line/recruiting coordinator)
2010-12	Southern Cal (defensive coordinator/defensive line/recruiting coordinator,
	2010-12; interim head coach, 2012)
2015-14	LSU (defensive line: recruiting coordinator, 2016)

#### **BOWL EXPERIENCE**

Season	Bowl	Team	Opponent	Results
1986	Orange	Arkansas	Oklahoma	L, 42-8
1987	Liberty	Arkansas	Georgia	L, 20-17
1988	Orange	Miami	Nebraska	W, 23-3
1989	Sugar	Miami	Alabama	W, 33-25
1990	Cotton	Miami	Texas	W, 46-3
1991	Orange	Miami	Nebraska	W, 22-0
1992	Sugar	Miami	Alabama	L, 34-13
1995	Gator	Syracuse	Clemson	W, 41-0
1996	Liberty	Syracuse	Houston	W, 30-17
1997	Fiesta	Syracuse	Kansas State	L, 35-18
1998	Sun	Southern Cal	TCU	L, 28-19
2001	Las Vegas	Southern Cal	Utah	L, 10-6
2002	Orange	Southern Cal	lowa	W, 38-17
2003	Rose	Southern Cal	Michigan	W, 28-14
2004	Orange	Southern Cal	Oklahoma	W, 55-19
2013	Outback	LSU	lowa	W, 21-14
2009	Chick-fil-A	Tennessee	Virginia Tech	L, 37-14
2012	Sun	Southern Cal	Georgia Tech	L, 21-7
2015	Texas	LSU	Texas Tech	W, 56-27

Ed Orgeron, one of the premier defensive line coaches and recruiters in college football, enters his second year with the Tigers in 2016. Organon joined the LSU staff in 2015 as defensive line coach and has since added the title of recruiting coordinator to his list of duties.

In his first year with the Tigers in 2015, Orgeron's defensive front served as a catalyst for a Tiger defense that ranked No. 3 in the SEC in both rushing yards (122.9 yards per game) and sacks (34). Six times in 2015 LSU's defense held opponents to fewer than 100 yards rushing in a game, including limiting Mississippi State to 43 yards in the season-opener and Texas Tech to 29 in the Texas Bowl.

Under Orgeron's tutelage, defensive end Lewis Neal ranked among the SEC leaders with 8.0 sacks in 2015 after accumulating just a half-sack in his first two years with the Tigers. Orgeron also pressed true freshman Arden Key into duty and the rookie earned Freshman All-America honors after picking up 41 tackles and 5.0 sacks for the Tigers in 2015.

Prior to joining the LSU staff, Orgeron's last coaching stop came at Southern Cal where he served as recruiting coordinator and defensive line coach for the Trojans for four years (2010-13). Orgeron was elevated to interim head coach at USC for the final eight games of the 2013 season, leading the Trojans to a 6-2 mark over that span.

While at Southern Cal, Orgeron was named by Sporting News as the nation's No. 2 recruiter in 2012. A year earlier, Scout.com named him the National Recruiter of the Year, ESPNU/ESPN The Magazine named him the top recruiter in college football (and third-best in all of collegiate athletics) and Rivals.com ranked  $\dot{\text{him}}$  as the second-best recruiter of the previous 10 years (2002-11) in college football.

Orgeron served two stints at Southern Cal, the first as the Trojan's defensive line coach from 1998 to 2004. He added the title of recruiting coordinator for USC in 2001 and helped the Trojans to top five signing classes for three-straight years from 2002-04. Rivals.com and Sporting News named him the 2004 National Recruiter of the Year.

Orgeron left USC in 2005 to become the head coach at Ole Miss, where he went 10-25 in three years with Rebels from 2005-07. Oregon has a head coaching mark of 16-27 in three-plus years with the Rebels and USC.

Orgeron spent the 2008 season coaching the defensive line for the New Orleans Saints and then joined Tennessee as defensive line coach and recruiting coordinator in 2009. He returned to Southern Cal following the 2009 season.

Orgaron made a name for himself as a top defensive line coach at the University of Miami from 1988-92, where he coached eight All-Americans, including NFL first rounders Cortez Kennedy, Russell Maryland and Warren Sapp. In 1988, he was a graduate assistant at Miami, working with the defensive line. During his tenure, the Hurricanes won the national championship twice (1989 and 1991), finished second in the AP poll once (1988) and third twice (1990 and 1992) while appearing in five New Year's Day bowls (1989 Orange, 1990 Sugar, 1991 Cotton, 1992 Orange, 1993 Sugar).

Orgeron also was a graduate assistant at Northwestern (La.) State, his alma mater, in 1984 and McNeese State in 1985, working with the defensive line at both schools, then was an assistant strength coach at Arkansas for two years (1986-87). The Razorbacks were in the 1987 Orange Bowl and 1987 Liberty Bowl. He worked in private business in 1993.

As a player, Orgeron was a four-year starter on the defensive line for Northwestern State, captaining the Demons as a senior. He received his bachelor's degree in liberal arts from Northwestern State in 1984.

He starred in football, basketball and track at South Lafourche High in Galliano, La. On the big screen, Orgeron played himself in the 2009 Oscar-nominated movie, "The Blind Side.

Born July 27, 1961, he and his wife, Kelly, have 3 sons, Tyler, and twins Parker and Cody. Tyler is a member of the LSU football support staff, while twins Parker and Cody are in their first year as part of the McNeese State football team.



# Assistant Coaches COACHES



# **Bradley Dale Peveto**

Special Teams Coordinator/Outside

Linebackers

YEAR AT LSU: Seventh

BIRTHDATE: Dec. 28, 1962 in Beaumont, Texas WIFF. Melissa CHILDREN: Payton Marie, Jake

HIGH SCHOOL: Orangefield (Texas)

COLLEGE: SMU. '87

@CoachPeveto

## PLAYING EXPERIENCE

SMU (defensive back)

#### COACHING EXPERIENCE

1987	Trinity Valley Community College (secondary)
1988-91	Stephen F. Austin (defensive line, linebacker, secondary, special teams
	coordinator)
1992-93	Southern Miss (outside linebackers, special teams coordinator)
1994-95	Arkansas (linebackers, special teams coordinator)
1996-98	Northwestern (La.) State (defensive coordinator, linebackers)
1999-2002	Houston (secondary/co-defensive coordinator)
2003-04	Middle Tennessee (defensive coordinator, secondary, linebackers)
2005-08	LSU (special teams coordinator, linebackers, 2005-07; co-defensive
	coordinator/linebackers, 2008)
2009-12	Northwestern State (Head Coach)
2013	Kentucky (special teams coordinator/safeties)
2014-16	LSU (special teams coordinator/defensive assistant; special teams
	coordinator/linebackers, 2015)

#### BOWL EXPERIENCE

#### As a plaver

Season	Bowl	Team	Opponent	Results
1983	Cotton	SMU	Pittsburgh	W, 7-3
1983	Sun	SMU	Alabama	L, 28-7
1984	Aloha	SMU	Notre Dame	W. 27-20

#### As a coach

Season	Bowl/Playoff	Team	Opponent	Results
1988	FCS Playoffs First Round	Stephen F. Austin	Jackson State	W, 55-25
	FCS Playoffs Quarterfinals	Stephen F. Austin	Ga. Southern	L, 27-6
1989	FCS Playoffs First Round	Stephen F. Austin	Grambling	W, 59-56
	FCS Playoffs Quarterfinals	Stephen F. Austin	SW Missouri	W, 55-25
	FCS Playoffs Semifinals	Stephen F. Austin	Furman	W, 21-19
	FCS Playoffs Championship	Stephen F. Austin	Ga. Southern	L, 37-34
1995	Carquest	Arkansas	North Carolina	L, 20-10
1997	FCS Playoffs First Round	Northwestern State	E. Washington	L, 40-10
1998	FCS Playoffs First Round	Northwestern State	Illinois State	W, 48-28
1998	FCS Playoffs Quarterfinals	Northwestern State	Appalachian State	W, 31-10
1998	FCS Playoffs Semifinals	Northwestern State	Massachusetts	L, 41-31
2005	Peach	LSU	Miami	W, 40-3
2007	Sugar	LSU	Notre Dame	W, 41-14
2008	BCS Championship Game	LSU	Ohio State	W, 38-24
2014	Music City	LSU	Notre Dame	L, 31-28
2015	Texas	LSU	Texas Tech	W, 56-27

Bradley Dale Peveto, who was a member of the LSU coaching staff during its run to the 2007 national title, is in his second stint with the Tigers after rejoining the staff in 2014. Overall, Peveto is in his seventh season with the Tigers in 2016 where he oversees LSU special teams, while also coaching outside linebackers on defense.

Peveto re-joined the LSU staff for the 2014 season after serving as the special teams coordinator and safeties coach for Kentucky in 2013. Prior to that, Peveto was the head coach at Northwestern State University for four years.

Peveto was a member of Miles' first staff at LSU as he joined the Tigers originally in the spring of 2005 as special teams coordinator and linebackers coach. He remained in that position until the 2008 season when he was promoted to co-defensive coordinator. LSU went a combined 42-11 during Peveto's first stretch with the Tigers, a span that saw LSU claim a national title and win at least 11 games in a season three times. With Peveto on staff, LSU has posted a 59-19 overall mark and won five bowl games.

In 2015, LSU featured two of the most dynamic return men in the SEC as Tre'Davious White ranked among the league leaders by averaging 11.4 yards on punt returns and true freshman Derrius Guice was equally as dangerous in kickoff returns with a 23.6 average. White also returned a punt for a touchdown for the second straight year, while Guice had a 75-yard kickoff return that setup a LSU touchdown, First-year starter Trent Domingue connected on 13-of-17 field goals for the Tigers, while punter Jamie Keehn averaged 40.7 yards a punt to finish his career among the school's all-time punting leaders.

On defense, Peveto oversaw a group of linebackers that were among the best in the SEC led by Butkus Award finalist Deion Jones and Kendell Beckwith. Jones led the Tigers with 100 tackles and was a second round pick in the 2016 NFL Draft by the Falcons. Beckwith is a preseason All-America in 2016 and will be the anchor for a Tiger defense that returns nine starters this year.



#### The Peveto family - Bradley and Melissa with daughter Payton and son Jacob.

In his first year back with the Tigers in 2014, LSU's special teams accounted for one touchdown in both the kickoff and punt return game, while punter Jamie Keehn ranked No. 2 in the league in punting with a 44.9 average. LSU was first in the SEC in kickoff returns (26.7 average) and No. 3 in net punting (41.4 average). In Peveto's five years as LSU's special teams coordinator, the Tigers have scored 10 special teams touchdowns and blocked six kicks.

Peveto left LSU following the 2008 season to become the head coach at Northwestern State, where he posted a 14-30 mark in four seasons from 2009-12 with the Demons.

In his first stint on the Tiger staff, Peveto's development of linebackers was critical to the LSU defense rating among the top five in the nation in for three straight years from 2005-07. During that three-year stretch, the LSU defense held opponents to averages of 266.7 total yards and 15.7 points per game.

In 2007, linebacker Ali Highsmith earned first-team All-America honors from CBSsports.com, while also being named a second-team All-American by the Associated Press.

As LSU's special teams coordinator from 2005-07, Peveto had both his punter (Patrick Fisher) and placekicker (Colt David) earn first-team All-SEC honors in 2007. It marked the first time in school history that LSU had the All-SEC punter and kicker on its roster in the same season. Fisher averaged a league-best 44.5 yards per punt in 2007, while David kicked a school-record 26 field goals and led the SEC in scoring with a league record 147 total points.

Peveto joined the Tigers after two years at Middle Tennessee State, where he served as secondary coach in 2003 before a promotion to defensive coordinator/ linebacker coach in 2004. A native of Orangefield, Texas, Peveto led a Blue Raider defense that ranked second in the Sun Belt Conference in rushing defense.

Prior to his arrival at Middle Tennessee, Peveto spent four years (1999-2002) at Houston as the Cougars' co-defensive coordinator and secondary coach. During his stay in Houston, he had four players earn five all-conference awards while three were placed on the league's all-freshman squad.

Peveto served as the defensive coordinator and linebackers coach at Northwestern State (La.) University for three years from 1996 to 1998, helping the Demons capture back-to-back Southland Conference Championships and NCAA

Peveto's "Purple Swarm" defense at Northwestern State was ranked nationally in several statistical categories during each of his three seasons and four of his players earned All-America honors. In addition, four Demon players were selected in the NFL draft. The 1998 Northwestern State team went 11-3, reached the I-AA semifinals, and ranked third nationally.

Prior to Northwestern State, Peveto spent two seasons on Danny Ford's staff at Arkansas, while the Razorbacks won the SEC Western Division title with an 8-5 overall mark and played in the Carquest Bowl in 1995. While at Arkansas, Peveto served as special teams coordinator and linebackers coach

Peveto coached the outside linebackers and special teams at Southern Miss in 1992 and 1993. He also coached the defensive line, linebackers and secondary at Stephen F. Austin from 1988 to 1991, serving as the special teams coordinator all four years, as the Lumberjacks led the nation in punt returns in 1989. SFA also won the Southland Conference and advanced to the 1989 I-AA championship game. His secondary was nationally ranked in passing efficiency defense in 1990 and 1991.

A 1987 graduate of SMU, Peveto began his coaching career as a secondary coach at Trinity Valley Community College.

Peveto was a four-year letterman for the Mustangs, played in four bowl games (Cotton, Sun, Aloha and Mirage), and was a team captain as a senior in 1986. During his playing career, SMU won two Southwest Conference championships (1982 and 1984) and had a combined record of 43-14-1.

Peveto comes from a family with a rich football coaching tradition. His late father, Ed, coached high school football in the southeast Texas area and was inducted into the Greater Houston Coaches Hall of Honor in 1993 and into the Golden Triangle Coaches Hall of Fame in 1997. His two brothers were also high school coaches in Texas.

Peveto is married to the former Melissa Weser, and the couple has a daughter, Payton Marie and a son Jacob Edward.

# COACHES Assistant Coaches



# Corey Raymond

Defensive Backs

YEAR AT LSU-BIRTHDATE: CHILDREN: HIGH SCHOOL: COLLEGE:

Fifth (appointed Feb. 28, 2012) Sept. 28, 1969 in New Iberia, La. Chris New Iberia (La.) High School



@LSUCoachRaymond

#### PLAYING EXPERIENCE

1988-91	LSU		
1992-94	New York Giants		
1995-97	Detroit Lions		

#### COACHING EXPERIENCE

2003	New Iberia (La.) High School (defensive coordinator)
2004-05	Westgate (La.) High School (defensive coordinator)
2006-08	LSU (intern, 2006; assistant strength coach, 2007-08)
2009-10	Utah State (cornerbacks)
2011	Nebraska (secondary)
2012-16	LSII (defensive hacks)

#### BOWL EXPERIENCE

#### As a player

Season	Bowl	Team	Opponent	Results
1988	Hall of Fame	LSU	Syracuse	L, 23-10

#### As a coach

Season	Bowl	Team	Opponent	Results
2006	Sugar Bowl	LSU	Notre Dame	W, 41-14
2007	BCS National Championship	LSU	Ohio State	W, 38-24
2008	Chick-fil-A	LSU	Georgia Tech	W, 38-3
2011	Capital One	Nebraska	South Carolina	L, 30-13
2012	Chick-fil-A	LSU	Clemson	L, 25-24
2013	Outback	LSU	lowa	W, 21-14
2014	Music City	LSU	Notre Dame	L, 31-28
2015	Texas	LSU	Texas Tech	W, 56-27

Corey Raymond, a former LSU standout who spent six years playing in the NEL, enters his fifth season coaching the defensive backs for his alma mater. During his four years on the LSU staff, the Tiger secondary has consistently been one of the strengths of the team and has only enhanced the school's claim of being "DBU".

Under Raymond, LSU's secondary has produced five NFL Draft picks, including first rounder Eric Reid in 2013, second rounder Jalen Collins in 2015 and most recently, seventh-round pick Jalen Mills, who was selected by the Eagles.

For the third time in four years under Raymond, LSU's 2015 secondary featured a true freshman in the starting lineup as cornerback Kevin Toliver started eight games for the Tigers. Toliver followed cornerback Tre'Davious White, who started 11 games in 2013, and safety Jalen Mills, who started all 13 games as a rookie in 2012, as first-year Tigers who broke into the lineup under Raymond.

LSU's 2015 secondary featured Mills, who earned first team All-America honors despite missing the first five games of the season with a broken ankle. Mills was joined in the secondary by White and safety Jamal Adams, who were both second team All-SEC selections. Adams led all defensive backs with 67 tackles and four interceptions.

In 2014, LSU's secondary featured another young, but talented group as the starting lineup included a true freshman, one sophomore, two juniors and a senior. The play of LSU's secondary was prominent in the Tigers leading the SEC in total defense (316.8 yards per game), pass defense (164.2 yards per game) and pass efficiency defense (101.6 rating). LSU allowed an SEC-best 10 passing touchdowns in 2014 and the Tigers were the only team in the league to hold teams to fewer than 200 completions.

LSU ranked No. 4 in the SEC in pass defense in 2013, allowing 197.5 yards per game. The Tigers limited opponents to 15 touchdown passes and ranked second in the league in yards allowed per attempt (6.4) and third in the conference in completion percentage at 56.0 percent.

In his first year back with the Tigers in 2012, Raymond coached safety Reid to first team All-America honors. Reid was later chosen in the first round (18th overall) of the NFL Draft by the San Francisco 49ers. Starting cornerback Tharold Simon was picked in the fifth round by the Seattle Seahawks.

As a unit in 2012, LSU's secondary, despite using a pair of first-time starters, combined for 15 interceptions and helped the Tigers rank No. 11 nationally in pass efficiency defense.

Raymond returned to LSU after spending the 2011 season as the secondary coach at Nebraska. In his one season with the Cornhuskers, Raymond coached a Nebraska secondary that featured the 2011 Big Ten Defensive Back of the Year in Alfonzo Dennard. Despite inheriting a group that lost four starters from the season before, including three NFL Draft picks, Raymond's secondary helped Nebraska rank No. 18 in the nation in pass defense in 2011.



#### Corev Raymond

Prior to his one-year stay in Lincoln, Raymond served as the cornerbacks coach for two seasons at Utah State, Raymond's top pupil at Utah State was that of Curtis Marsh, who earned All-WAC honors and later went on to become a thirdround pick in the NFL Draft.

Raymond served on Miles' LSU staff for three years from 2006-08 before taking the job at Utah State.

During his three years on the LSU staff from 2006-08, Raymond was part of two BCS bowl victories, including a 38-24 win over Ohio State in the BCS National Championship. LSU's defense ranked No. 3 nationally in both 2006 and 2007 as the Tigers combined to post a 23-4 record during that span.

Prior to joining the LSU staff in 2006, Raymond coached at the high school level for three years in his hometown of New Iberia. Raymond was the defensive coordinator at New Iberia High School in 2003 and then held the same position at Westgate High School in 2004-05.

Raymond was a three-year starter in the secondary for the Tigers from 1989-91. He capped his LSU career with 185 tackles and eight interceptions. Following his career with the Tigers, Raymond spent six seasons in the NFL - three with the New York Giants and three with the Detroit Lions. In 90 games in the NEL. Raymond started 60 times and intercepted 11 passes to go with 258 tackles.

Raymond, who earned his undergraduate degree from LSU in 1992, has one son, Chris, who recently graduated from University High School.





# Support Staff COACHES COACHES



Dr. Sam Nader Assistant AD/Football Operations

The longest standing member of the LSU football staff, Sam Nader enters his 41st year with the program in 2016. Nader is LSU's assistant athletic director for football operations, a position he was elevated to during the summer of 2000. During his time at LSU, Nader has been part of two national championships, six SEC titles and 28 bowl games.

Nader is responsible for overseeing all of the day-today administrative duties for the LSU football team. Nader joined the LSU staff as a graduate assistant in

1975 and was hired by head coach Charles McClendon as a full-time assistant coach in 1977. He was named recruiting coordinator in 1980 and served in that role through the 1993 season

When the NCAA eliminated the recruiting coordinator's position. Nader assumed the position of administrative assistant for football operations in 1994 and remained in that role, where he handled a myriad of responsibilities for the LSU football program, until his promotion to assistant athletic director in 2000.

Nader was a quarterback for the Auburn Tigers from 1963-67. From 1968-69, he served as assistant coach at Jordan High School in Columbus, Ga., and was promoted to head coach and athletics director in 1970. He served in that capacity until 1974.

In his role as recruiting coordinator, Nader spearheaded the recruiting efforts of 32 players who developed into All-SEC First-Team players, plus seven who became All-

Nader is married to the former Ann Gardner of Montgomery, Ala., and they have three children, Breaux, Lauren and John Ryan, and five granddaughters, Brooks Claire, Mary Holland, Grace Ann, and Sarah Jane, who are the daughters of Breaux and his wife Holland, and Alyssa, who is the daughter of John Ryan.



### Sharon Lewis Assistant AD/Football Recruiting and Alumni Relations

Sharon Lewis enters her 16th season with the LSU football program this year, serving as the assistant athletic director with oversight of football recruiting and alumni

Lewis joined the LSU football program in 2002 as  $\,$ coordinator for recruiting. She was elevated to her current role during the spring of 2007 becoming the first female in the Southeastern Conference to hold the title of Assistant Athletic Director for Football Recruiting.

Lewis has played a huge part in LSU's continued

recruiting success. Her role with the football department is to coordinate all official and unofficial recruiting visits with duties including but not limited to travel arrangements, accommodations, meals, tours, compliance documentation and expense reports. Lewis also oversees all special events associated with recruiting, such as pregame and postgame events, dinners, banquets and social outings for official visits.

She also organizes and oversees all special events associated with football recruiting and alumni relations. Her role also involves fostering and maintaining good relationships with former Tigers. She also is President-Elect for LSU's National L-Club, the school's letterwinner organization.

Lewis has been a part of LSU Athletics for many years as she was an All-SEC heptathlete and high jumper for LSU's national championship women's track and field program, and worked as a student assistant in recruiting during her undergraduate days in Baton Rouge.

The multi-skilled Lewis began her career in athletics working for Career Sports International, where she coordinated recruiting efforts and implemented personal development plans for clients. She also spent four years working for the Alamo Bowl in San Antonio as the sponsorship coordinator and assistant to the executive director

A native of San Antonio, Lewis earned her Bachelor's degree from LSU in 1991 and added a Master's degree from Southern University in 2003. She has a son, Sean.



Tamara Davis Coordinator of Defensive



**Emily Dixon** Coordinator of Offensive Operations



Carter Blount III



**Blaine Gauthier** 



**Leon Wright** 



Dennis Johnson



Offensive Analyst



Coordinator of Football



Graduate Assistant



Rob Snyder Analyst



Keava Soil-Cormier Administrative Analyst



Lois Stuckey Administrative



Lead Defensive Analyst



# **COACHES** Support Staff



DOUG AUCOIN Videography Director

Doug Aucoin, widely considered one of the most respected in his profession at the national level, enters his 20th season as LSU's Videography Director in 2016. Aucoin has claimed SEC Video Coordinator of the Year four times, most recently in 2011 when the Tigers posted a 13-0 regular season mark and reached the BCS National Championship Game. Aucoin was also named the 2010 Bob Matey National Video Coordinator of the Year by the Collegiate Sports Video

Association. The award, which is voted on by other video coordinators in the profession, is presented to the individual who possesses the qualities and attributes of the late Bob Matey, the former video coordinator at Texas A&M.

Aucoin, who joined the Tigers in 1997 after a stint with Tulane, is responsible for analytical support of computer and video technologies including the taping of games and practices, opponent video exchange, self-scout and opponent breakdowns, and tape cut-ups used as a teaching tool.

Aucoin also manages the computer network that the football coaches use for statistical analysis as well as self-scouting and the scouting of opponents. Another of Aucoin's responsibilities is the production of a weekly highlight and motivational video for the football team.

Aucoin oversees a staff of nine people, which includes two full-time assistants, one graduate assistant and six student assistants

Prior to working for Tulane, Aucoin was employed by the New Orleans Saints as an assistant to his brother, Albert, who was video director for the Saints. Their father, Erby, is a member of the Saints Hall of Fame for his pioneering analytical film work in the early years of the National Football League.

A native of New Orleans, Aucoin graduated from Riverdale High School and the University of New Orleans, earning his degree in business administration in 1995. In the summer of 1998, Aucoin married the former Angela Bordelon and the couple has three children, Ryan, Shane and Chanler.



CHARLES BAGLIO

Director of External Football Relations

Charles Baglio, one of the most successful high school football coaches in Louisiana over the last 20 years of his coaching career, enters his 14th season with the LSU athletics department as the director of external relations for the

Baglio came to LSU in 2002 after coaching at Independence High School for 34 years, 22 of which as head coach. While at Independence, Baglio posted a

head coaching record of 205-69. He won nine district titles and led his team to the state championship

Baglio also had numerous players go on to play collegiate football, including former Tiger running back LaBrandon Toefield, who spent several seasons in the NFL with the Jacksonville Jaguars and the

Baglio, who goes by the nickname of "Coach Bags", graduated from Southeastern Louisiana University in 1967 with a degree in health and physical education and followed that with a master's degree from SLU in 1973 in supervision and administration.

Baglio, an avid golfer who regularly shoots in the 70s, is a native of Independence, La.



**ALEX BARRAS** 

**Assistant Video Coordinator** 

Alex Barras enters his fourth season as LSU's assistant video coordinator in 2016. Barras has been part of the video staff for the LSU football team since 2007, first as an undergraduate student and as a graduate assistant.

Barras is responsible for all post-production video work for the Tigers, including motivational and highlight videos, recruiting presentations, website features and website management for LesMiles.net.

In addition to football, Barras also assists with the LSU baseball team and has served as their primary video coordinator for the past four years.

Barras, who is a native of New Iberia, La., was married to his wife, Emily, in June of 2014.



LOUIS BOURGEOIS

Assistant Equipment Manager

Louis Bourgeois begins his sixth year as a full-time member of the LSU equipment staff in 2016. In addition to his duties with the LSU football team, Bourgeois is also responsible for overseeing the day-to-day equipment operations for LSU's tennis program, along with the cheerleaders and the Tiger

Overall, Bourgeois is in his 11th year as part of the LSU equipment staff as he served as a student assistant from 2006-10.

Bourgeois graduated from LSU in 2010 with a degree in sports administration. He's married to the



**DEREK CALVERT** 

Associate Athletic Trainer

After two years with the LSU track & field team and cross country teams, Derek Calvert enters his first season as a football athletic trainer and third season as an Associate Athletic Trainer.

Prior to rejoining LSU in January of 2014, Calvert worked with Dr. Williams Meyers at the Vincera Institute in Philadelphia as a Certified Athletic Trainer assisting with patients who had sustained core muscle injuries.

He earned his master's degree in sports management from LSU in 2013 while working with the gymnastics and football teams.

Calvert gained additional experience with the Minnesota Vikings as a seasonal assistant athletic trainer from 2009-10. He graduated from the University of Illinois in 2008 with a degree in kinesiology.

Calvert is a native of Blue Mound, Illinois, and is a member of the National Athletic Trainer's Association as well as the Southeast Athletic Trainers Association.

**DEAN DINGMAN** 

**Assistant Director of Football Operations** 

Dean Dingman, a former All-America offensive lineman at Michigan, enters his fifth year as assistant director of football operations at LSU in 2016. Dingman originally joined the LSU staff in July of 2011, serving as an intern in the weight room before being elevated to his current role prior to the 2012 season.

In his current position, Dingman works with Dr. Sam Nader on the day-today football operations, with emphasis on player development, and academics

while also serving as the NFL liaison for the Tigers. He's also responsible for overseeing LSU Pro Day and the LSU Football Coaches Clinic. During the summer months, Dingman organizes a speaker series for the football team.

A 1992 graduate of Michigan in sports management and communications, Dingman was a four-year starter at offensive guard for the Wolverines from 1987-90. During that span, Michigan won three Big 10 titles, playing in the Rose Bowl twice and the Gator Bowl one time. Dingman twice earned All-Big 10 honors and was named to the America Football Coaches Association and Sporting News All-America

A native of East Troy, Wis., Dingman was named to the prestigious USA Today All-USA Football Team in 1986 as an offensive lineman at East Troy High School. He then went on to become just the third true freshman in Michigan history to start on the offensive line for the Wolverines.

Dingman was drafted by the Pittsburgh Steelers in the eighth round of the 1991 NFL Draft. He spent the 1991 season on Pittsburgh's injured reserve list.



SPENCER FARLEY

Assistant Equipment Manager

Spencer Farley enters his fourth season at LSU in 2016 where he serves as an assistant equipment manager. Farley works with the LSU football team as well as overseeing the day-to-day equipment operations for LSU baseball, softball, soccer and swimming and diving.

Farley earned two degrees from Arkansas, which includes a bachelor's degree in business management in 2009 followed by a master's degree in sports

management in 2011. Farley spent the 2012 season with the Kansas City Royals as the clubhouse manager.



## **JEFF GRIGUS**

Assistant Equipment Manager

Jeff Grigus begins his sixth season as an assistant equipment manager with LSU in 2016. Grigus oversees the day-to-day operation of the Jeff Boss Equipment Room in Tiger Stadium, while also working directly with the sports of men's and women's basketball, track and field, volleyball, beach volleyball. and gymnastics. Grigus also manages LSU's letter award program for student-

A native of Lake Charles, La., Grigus graduated from LSU in 2010 with a degree in construction management. Grigus served as a student assistant on the equipment staff for five years before being elevated to his current role in 2011.



## STEVE KRAGTHORPE

Special Assistant to Head Coach/Chief of Staff

Steve Kragthorpe, who spent seven years as the head coach at Tulsa and Louisville, enters his sixth year on the LSU staff in 2016. After serving as quarterbacks coach during his first two years with the Tigers, Kragthorpe moved to the role of special assistant to the head coach and chief of staff for the LSU football program in 2013, a capacity that he continues to serve in.

Kragthorpe joined the Tigers in January of 2011 and was originally tabbed as LSU's offensive coordinator. However, Kragthorpe relinquished that role before the start of fall practice after being diagnosed with Parkinson's disease. Kragthorpe remained as LSU's quarterbacks coach in 2011 and 2012 helping the Tigers to the school's first 13-0 regular season in school history in 2011 followed by a 10-3 mark in 2012.

Kragthorpe broke into the head coaching ranks in 2003 at Tulsa where he resurrected the Golden Hurricane program. Prior to his arrival in 2003, Tulsa had suffered through 11 straight seasons with a losing record. In his first year, Kragthorpe guided Tulsa to an 8-5 record and an appearance in the Humanitarian Bowl, which was the first post-season game for the Golden Hurricane since 1991.

He was named WAC Coach of the Year in 2003, a season that saw Tulsa post the biggest turnaround in college football, going from 1-11 in 2002 to 8-5 in 2003. Kragthorpe was also a finalist for the Bear Bryant and Bobby Dodd Coach of the Year Awards in 2003.

Two years later in 2005, Kragthorpe led Tulsa to the Conference USA title with a 9-4 record and a 44-27 win over UCF in the C-USA Championship Game. Tulsa capped the 2005 season with a 31-24 victory over Fresno State in the Liberty Bowl, the first bowl victory for the Golden Hurricane since a 28-17 win over San Diego State in the 1991 Freedom Bowl.

In his fourth and final season at Tulsa in 2006, the Golden Hurricane went 8-5 and earned a berth in the Armed Forces Bowl. In four years at Tulsa, Kragthorpe went 29-22 and became only the second coach in school history to lead the Golden Hurricane to three bowl games.

Kragthorpe took over as head coach at Louisville in 2007, coaching the Cardinals for three years, going 15-21. In seven years as a collegiate head coach, Kragthorpe has a 44-43 overall mark.

As a player, Kragthorpe spent two years at Eastern New Mexico before transferring to West Texas

State. As a senior at West Texas State in 1987, he started 11 games and threw for 1,980 yards and nine touchdowns. Kragthorpe graduated from West Texas State (now West Texas A&M) in 1988 and then added a master's degree in business administration from Oregon State in 1989. Kragthorpe, a native of Missoula, Mont., has three sons — Chris, Brad and Nik. Chris is a member of

the LSU football staff, while Brad graduated from LSU last year and is currently as graduate assistant at Utah State.



# Support Staff COACHES



JACK MARUCCI

Director of Athletic Training

A leader in the field of athletic training, Jack Marucci enters his 21st season as director of athletic training at LSU. Since joining the Tigers, Marucci's leadership and vision has moved LSU to the forefront of athletic training at the collegiate level.

As director of athletic training, Marucci oversees the athletic training operation for all 21 varsity sports, which includes supervising a staff of six full-

time trainers and 10 graduate assistants. An experienced trainer with a strong background in collegiate athletics, Marucci helped design

the Broussard Center for Athletic Training at Tiger Stadium as well as the one located in the Football Operations Building, which the football team operates out of on a daily basis. At LSU, Marucci has been part of two national titles in football and four SEC Championships.

Marucci served as an assistant athletic trainer at Florida State from 1988-96, a stint that included eight bowl trips with the Seminoles. While in Tallahassee, he also served as the host trainer for two NCAA regional baseball tournaments.

Marucci graduated from West Virginia in 1986 with a bachelor's degree in athletic training and then gained his master's from Alabama in 1988, serving as a graduate assistant trainer for the Crimson Tide from 1986-88. He also worked with the Tampa Bay Buccaneers in 1987 and the Cleveland Browns in 1985.

Off the field, Marucci has mastered the art of crafting wooden baseball bats and founded his own company, the Marucci Bat Company. The bat company, which originally started with a workshop in his backyard, now has hundreds of Major Leaguers swinging its bats, including Albert Pujols and the 2006 NL MVP and home run champion Ryan Howard. Marucci's bats, which now include a line of aluminum bats for both baseball and softball, are the fastest-growing bat in baseball. The Marucci Bat Company has also been represented in both the Major League All-Star Game and the World Series in recent years with numerous Major Leaguers swinging the Marucci Bat.

Marucci has a son, Gino, who is a member of the baseball team at the University of Houston, and a daughter, Sarah, who is a freshman at LSU.



**TOMMY MOFFITT** 

Strength & Conditioning Coordinator

Considered by many in college football to be one of the nation's premier strength and conditioning coaches, Tommy Moffitt enters his 17th season at LSU after coming to the Tiger staff from the University of Miami.

In 16 years with the Tigers from 2000-15, Moffitt helped strength train and condition an LSU football team that won 160 games during that span, easily the best stretch in school history. It was Moffitt's offseason program that helped

pave the way to national titles in 2003 and 2007 for the Tigers and LSU's undefeated regular-season in 2011.

Moffitt was named the 2003 College Strength and Conditioning Coach of the Year by America Football Monthly. Moffitt has been part of national championship football teams at LSU (twice), Miami and Tennessee.

Moffitt was appointed LSU's strength and conditioning coordinator on Jan. 10, 2000. In February 2000, Moffitt was named the 1999 Collegiate Football Strength and Conditioning Coach of the Year by the Professional Football Strength and Conditioning Coaches Society.

In 16 years with the Tigers, Moffitt has developed LSU into one of the most durable teams around by combining a program that focuses on both strength and speed. Moffitt has also incorporated yoga and karate routines in the Tigers' offseason program, which increases the player's flexibility, while forcing the team to stay focused for a lengthy period of time.

Moffitt served as the head strength and conditioning coach at Miami for two years, helping head coach Butch Davis rebuild the Hurricane program. While at Miami, Moffitt was named the 1998 Big East Strength Coach of the Year. Moffitt went to Miami after four seasons, 1994-97, as associate head strength and conditioning coach at Tennessee.

A 1986 graduate of Tennessee Tech, Moffitt started his career as an assistant football coach at John Curtis High School in River Ridge, La., from 1987-94, earning the 1992 National High School Strength Coach of the Year award given by the Professional Football Strength and Conditioning

Born in Springfield, Tenn., Moffitt is married to the former Jill Beron and they have three children, Clay, who is a pitcher at LSU-Eunice, Aaron, who is an all-state defensive lineman for state champion Catholic High School, and Brady.



SHELLY MULLENIX

Senior Associate Athletic Trainer

Shelly Mullenix began at LSU in 1997 as part of the LSU Athletic Training Staff, coming to Baton Rouge from Florida State, where she worked as a graduate assistant athletic trainer from 1992-1993. She was promoted to assistant athletic trainer at FSU in 1993 and served in that capacity until December 1996. As LSU's senior associate athletic trainer, Mullenix plays a key role in servicing the athletic training needs of the football team on a day-to-day basis. She also serves the Department of Kinesiology as a clinical

supervisor for the Athletic Training Education Program.

In addition to Mullenix's role as an athletic trainer with the Football program, she also was given the title of director of wellness in the spring of 2009. As the director of wellness, Mullenix's duties are very diverse. She serves as the athletic training liaison to the Athletic Department Assistance Program (ADAP) which helps to maintain the physical and psychological well-being of the studentathlete and is the athletic training liaison to the Academic Center for Student-Athletes assisting in the identification and treatment of academic and behavioral issues. She works collaboratively with the Athletic Department's sports dieticians by working with the student-athletes in providing nutritional guidance given in both team format as well as one-on-one individualized counseling. Administratively, she assists with the recruitment of athletic training students, serves as co-coordinator of graduate athletic trainer development, and provides leadership and guidance in the development of athletic training administrative policies.

Mullenix also owns Integrated Sports Management, LLC, a consulting company that provides a unique system of program administration integrating four critical components of successful

collegiate athletics: drug testing, mental health services, peer leadership and proper nutrition. Through ISM, Mullenix has consulted with several Division I programs and worked three seasons as a contracted consultant for the Miami Dolphins providing support services in the area of nutritional and psychological consultation.

She is married to Matthew Mullenix and has twin daughters, Maggie and Briana.



## GREG STRINGFELLOW

**Equipment Manager** 

Greg Stringfellow enters his 12th season as LSU's equipment manager after being elevated to the position in the spring of 2004. Stringfellow served as the interim equipment manager during LSU's National Championship season in 2003, stepping in for longtime equipment manager Jeff Boss, who passed away in the fall of 2003 after a lengthy battle with cancer.

Stringfellow, one of the many equipment managers who learned the trade under Boss, enters his 18th season overall with the Tigers. He previously served as a student assistant in the LSU equipment room for five years.

As a member of the equipment staff, Stringfellow is responsible for the ordering and maintaining of equipment and facilities for the LSU football team as well as LSU's 20 other sports.

Stringfellow lettered two years in football at McGill-Toolen High School in Mobile, Ala., before coming to LSU, where he earned a degree in construction management in 1997.

An avid golfer, Stringfellow is a member of the Athletic Equipment Managers Association and annually works the Senior Bowl in Mobile.

He is married to the former Ashley Mitnick, a former LSU soccer standout. The couple has four children, Sarah Elizabeth, Lily Grace, Harper and Blakely.



# FERRELL SHILLINGS

Assistant Equipment Manager

Ferrell Shillings is now in his 25th season on the LSU equipment staff after joining the Tigers in 1991.

A native of St. Amant, La., Shillings oversees the LSU athletics central receiving department. He is also responsible for the daily delivery of overnight packages within the athletics department, while also working closely with the Tiger football team.

Shillings lettered four years in football, four years in basketball and once in baseball at St. Amant High. He worked for 33 years as a supervisor at South Central Bell Telephone in Baton Rouge before he turned his attention to the field of athletic equipment.

Shillings is a member of the Athletic Equipment Managers Association and the SEC Equipment Managers Association. He is also a lifetime member of the Telephone Pioneers.



## AUSTIN THOMAS

Assistant Athletic Director/Player Personnel

Austin Thomas joined the Tiger football staff in April of 2013 and serves as LSU's Director of Player Personnel. Thomas was promoted to assistant athletic director in late spring of 2016 after returning to Baton Rouge following a brief stay at Southern Cal.

Among Thomas' primary responsibilities include prospect evaluation, managing recruiting events as well as maintaining LSU's recruiting database and updating the recruiting board. In Thomas' first two seasons at LSU, he helped the Tigers claim back-to-back Top 5 signing classes in 2014 and 2015, which included signing the nation's top overall player in 2014.

. Thomas, who also assists with the overall management of LSU's current roster, was one of three finalist for the 2014 Football Scoop Director of Player Personnel of the Year Award.

Thomas, who received his undergraduate degree from Lipscomb in 2008 and followed that with a master's degree in sport management from Tennessee, is also responsible for maintaining LesMiles net

Thomas joined LSU after a brief stint at Bowling Green, where he served as the Falcons' director of recruiting and player personnel.

Thomas got his start in college athletics in the fall of 2008 when he served as a recruiting intern at Tennessee. He then served as a defensive assistant for a year under Monte Kiffin at Tennessee from June 2009 to May 2010.

Thomas joined the Southern Cal staff in June of 2010, first serving as a defensive and recruiting assistant for a year before moving into operations in April of 2011. He was promoted to assistant director of operations/recruiting in April of 2012, a post he held until March of 2013.

Thomas is a native of Franklin, Tenn., and is married to the former Brittney Piper. The couple has a one-year-old son, Paul Austin Thomas III, who was born in June 2015.



**BRIAN SQUEGLIA** 

Lead Player Personnel Analyst

Brian Squeglia enters his first season as LSU's lead personnel analyst. Squeglia assists in the strategic planning and execution of prospect

Squeglia comes to Baton Rouge after two seasons as a football recruiting specialist at Mississippi State. Squeglia was heavily involved with the Bulldogs' 2015 class, which was rated 16th nationally for the highest ranking in Mississippi State history.

Prior to his stint at Mississippi State, Squeglia served as a defensive assistant coach and assistant director of football operations at Jacksonville University for two seasons.

Squeglia earned his bachelor's degree in sport management from the University of North Florida in May 2011 and his master's in leadership and organizational development in spring 2014. Squeglia is engaged to Amarilys Torres of Chicago, Illinois.



# **Fournette Shines** in Record-**Breaking Season**

LSU running back **Leonard Fournette** completed the finest season for an LSU rusher in school history as a sophomore. Fournette tied or broke 12 LSU single-game, bowl game or single-season records in 2015, including rushing yards in a season (1,953), rushing yards per game (162.8), rushing touchdowns in a season (22), 200-yard rushing games in a season (4), 100-yard rushing games in a season (10), consecutive 150-yard rushing games in a season (7) and overall touchdowns in a game (5). Fournette also led the Southeastern Conference and the nation in rushing at 162.8 yards per game, averaging 6.5 yards per carry. He became the first player in LSU and SEC history and only the 10th in FBS history to reach 1,000 rushing yards in the first five games of a season. After a dominant year Fournette sits in fourth place in LSU career rushing yards (2,987) and rushing touchdowns (32) entering his junior season. Here is a list of the Top 5 single-season rushing totals in LSU history:

Rank	Player	Rushing Yards	Season
1.	Leonard Fournette	1,953	2015
2.	Charles Alexander	1,686	1977
3.	Jeremy Hill	1,401	2013
4.	Kevin Faulk	1,282	1996
5.	Kevin Faulk	1,279	1998

# LSU Extends Streak of **Consecutive Seasons of** 8 Wins or More to 16

With a 19-7 victory over Texas A&M in the regular season finale, LSU extended its streak of consecutive seasons with at least eight wins to 16. The streak ranks second behind Boise State (17) as the longest in college football.

# Four Tigers Named **Permanent Team Captains**

LSU named four players as the National L-Club Permanent Team Captains for 2015. The group included: RT Vadal Alexander and RB Leonard Fournette on offense, LB **Deion Jones** on defense and P Jamie Keehn on special teams.

# **Fournette Wins Charles** McClendon Award as LSU's MVP in 2015

Sophomore running back Leonard Fournette was named the recipient of the Charles McClendon Award as LSU's most valuable player in 2015. Fournette shattered several longstanding LSU single-season rushing records as he finished with 1,953 yards and 22 touchdowns.

# **Leonard Fournette** and Jalen Mills Earned First-Team All-America Honors

Leonard Fournette was selected as a consensus first-team All-America running back by the Associated Press, Football Writers Association of America and Walter Camp. Senior safety Jalen Mills was chosen as a firstteam All-America by CBSsports. com. They became the 21st and 22nd first-team All-America selections for LSU under Les Miles dating back to the 2005 season, and they are the 78th and 79th overall All-Americans in school history. Fournette is the fifth player in LSU history to earn First-Team All-America distinction as a "back," joining Billy Cannon (1958, 1959), Jerry Stovall (1962), Charles Alexander (1977, 1978) and Jimmy Taylor (1957). Mills is the fifth safety to earn First-Team All-America honors, joining Greg Jackson (1988), LaRon Landry (2006), Craig Steltz (2007) and Eric Reid (2012).

# LSU Led the SEC and Ranked Top 10 Nationally in Rushing

LSU led the Southeastern Conference and ranked No. 7 nationally in rushing offense by averaging 256.8 yards per game. The Tigers averaged more than 30 yards better than the second-place SEC team Tennessee (223.7 ypg).

# LSU Made a School-**Record 16th Straight Bowl Game and** Captured Its 24th Bowl **Victory**

For a school-record 16th straight year, LSU earned a berth in a bowl game as the Tigers took on Texas Tech in the 2015 Texas Bowl, LSU trounced the Red Raiders, 56-27, to claim the program's 24th overall bowl victory and the seventh under Les Miles. LSU's 16th consecutive bowl appearance ranks fifth nationally, and the 24 bowl victories are the ninth-most in FBS history. The bowl appearance was the 47th in program history, a figure that ranks as the eighthmost nationally.

# Tigers Improved to 49-3 in Non-Conference Games under Les Miles

With the 56-27 victory over Texas Tech in the Texas Bowl, LSU ran its record to 49-3 in non-conference games under **Les Miles**. The only three losses for LSU during the Miles era came in bowl games - Penn State (2010 Capital One Bowl), Clemson (2012 Peach Bowl) and Notre Dame (2014 Music City Rowl)

# Clapp, Key, Teuhema and Toliver II Earn Freshman All-America **Honors**

LSU OG William Clapp, DE Arden Kev. OG Maea Teuhema and CB Kevin Toliver II were each tabbed as a 2015 First Team Freshman All-America selection, Clapp was chosen by Sporting News and USA Today, Key was selected by ESPN.com and 247Sports.com, Teuhema was chosen by ESPN. com and Toliver II was selected by 247Sports.com.

# LSU Football Rated **Fourth Most Valuable** College Football Team by Forbes

For the fourth straight year, Forbes Magazine has ranked the LSU football program in the Top 5 of the nation's most valuable college football teams with a worth of \$111 million. LSU trails only Texas

(\$152 million). Notre Dame (\$127 million) and Tennessee (\$121 million).

# Five Tigers on Coaches' **All-SEC Teams**

LSU senior right tackle **Vadal** Alexander, sophomore RB Leonard Fournette, junior C Ethan Pocic. iunior CB Tre'Davious White and sophomore S Jamal Adams were named All-SEC by a vote of the league's coaches. Alexander and Fournette earned first team honors, while Pocic, White and Adams were listed as second team memhers

# LSU Placed Four on the **AP All-SEC Team**

LSU senior right tackle Vadal Alexander, sophomore RB Leonard Fournette, junior CB Tre'Davious White and sophomore safety Jamal Adams were selected to the Associated Press All-SEC teams. Alexander and Fournette earned first team honors, while White and Adams earned second team distinction.

# **Three Tigers Earned** Freshman All-SEC Recognition

LSU OG William Clapp, RB Derrius Guice and DE Arden Kev claimed spots on the All-SEC Freshman Team as voted on by the league's coaches. Clapp posted 88 knockdowns and did not give up a sack all season. Guice finished second on the team with 436 rushing yards and three touchdowns on 51 carries and he averaged a staggering 8.5 yards per rushing attempt. Guice also finished ninth in the SEC in kickoff returns with a 23.6-yard average per return. Key collected 41 tackles, 6.5 tackles for a loss. 5.0 sacks and a team-best nine auarterback hurries.

# **Eleven Tigers Took** Home Honors in 2015

LSU RB Leonard Fournette. C Ethan Pocic, OT Vadal Alexander, RB Derrius Guice, DE Lewis Neal, LB Deion Jones and DE Arden Key all earned at least one SEC Player of the Week honor in 2015. OG William Clapp, S Jamal Adams, CB Tre'Davious White and S Jamal Adams earned individual nostseason honors

# 2015 Season Review REVIEW

# LSU Owns FBS Record For Consecutive Non-Conference Regular Season Wins with 52

LSU extended the Football Bowl Subdivision (FBS) record for the longest non-conference regular season winning streak to 52 straight when the Tigers crushed Western Kentucky, 48-20, on Oct. 24, 2015. The Tigers haven't lost a non-conference regular-season game since a 26-8 decision at Virginia Tech to open the 2002 season. Les Miles has accounted for 42 of the 52 wins during the streak. The 52game non-conference winning streak broke the previous mark held by Kansas State. Here's a look at the top three non-conference regular season winning streaks in FBS history.

TEAM 1. LSU	YEARS 2002-Present	WIN STREAK 52
2. Kansas St.	1993-2003	39
3. Miami	1985-88	36

# **Tracking the Tigers**

WEEK	AP	COACHES	CFP
Preseason	14	13	
Week 2 (9/8)	14	15	
Week 3 (9/13)	13	14	
Week 4 (9/20)	8	9	
Week 5 (9/27)	9	8	
Week 6 (10/4)	7	5	
Week 7 (10/11)	6	5	
Week 8 (10/18)	5	5	
Week 9 (10/25)	4	4	
Week 10 (11/1)	4	4	2
Week 11 (11/8)	9	9	9
Week 12 (11/15)	17	17	15
Week 13 (11/22)	RV	RV	NR
Week 14 (11/29)	23	23	21
Week 15 (12/6)	22	21	NR
Final	16	17	20

# 2015 SEC Standings

### **Eastern Division**

Team	SEC	Pct.	Overall	
Florida	7-1	.875	10-4	
Tennessee	5-3	.625	9-4	
Georgia	5-3	.625	10-3	
Vanderbilt	2-6	.250	4-8	
Kentucky	2-6	.250	5-7	
Missouri	1-7	.125	5-7	
South Carolina	1-7	.125	3-9	

## **Western Division**

Team	SEC	Pct.	Overall	
Alabama	7-1	.875	14-1	
Ole Miss	6-2	.750	10-3	
Arkansas	5-3	.625	8-5	
LSU	5-3	.625	9-3	
Texas A&M	4-4	.500	8-5	
Mississippi State	4-4	.500	9-4	
Auburn	2-6	250	7-6	

# 2015 Honors

### Jamal Adams • 33 • S

- Honorable Mention All-America (Sports Illustrated)
- All-SEC Second Team (Coaches, AP)

#### Vadal Alexander • 74 • OT

- All-America Second Team (Walter Camp, Sporting News, Sports Illustrated)
- All-America Third Team (AP)
- All-SEC First Team (Coaches, AP)

### William Clapp • 64 • 0G

- Freshman All-America (Sporting News, USA Today)
- SEC All-Freshman Team (Coaches)

#### Leonard Fournette • 7 • RB

- All-America First Team (AP, FWAA, Walter Camp, CBSsports.com, ESPN.com)
- Doak Walker Award Finalist
- All-America Second Team (Sporting News, Sports Illustrated)
- SEC Men's Sportsmanship Award Recipient
- All-SEC First Team (Coaches, AP)

### Derrius Guice • 5 • RB

• SEC All-Freshman Team (Coaches)

### Deion Jones • 45 • LB

- · Butkus Award Finalist
- Honorable Mention All-America (Sports Illustrated)

### Arden Key • 49 • DE

- SEC All-Freshman Team (Coaches)
- True Freshman All-America (ESPN.com, 247Sports.com)

### Jalen Mills • 28 • S

• All-America First Team (CBSsports.com)

### Ethan Pocic • 77 • C

- Honorable Mention All-America (Sports Illustrated)
- All-SEC Second Team (Coaches)

### Maea Teuhema • 75 • 0G

• True Freshman All-America (ESPN.com)

#### Kevin Toliver II • 2 • CB

• True Freshman All-America (247Sports.com)

## Tre'Davious White • 18 • CB

- Honorable Mention All-America (Sports Illustrated)
- All-SEC Second Team (Coaches, AP)

# REVIEW 2015 Final Stats

### 2015 LSU Football Results

Overall Record: 9-3 • SEC Record: 5-3

AP Ranking: 16 DATE	6 • USA Today Coaches Poll Ranking: 17 OPPONENT	W-L/SCORE	ATTENDANCE
Sept. 5	McNeese State (SECN-Alt)	%No Contest	
Sept. 12	at #25 Mississippi State * (ESPN)	W, 21-19	62,531
Sept. 19	#18 Auburn * (CBS) (GG)	W, 45-21	102,321
Sept. 26	at Syracuse (ESPN)	W, 34-24	43,101
Oct. 3	Eastern Michigan (ESPNU)	W, 44-22	102,321
Oct. 10	South Carolina * # (ESPN)	W, 45-24	42,058
Oct. 17	#8 Florida * (ESPN)	W, 35-28	102,321
Oct. 24	Western Kentucky (ESPNU) (HC)	W, 48-20	101,561
Nov. 7	at #4 Alabama * (CBS)	L, 30-16	101,821
Nov. 14	Arkansas * (ESPN)	L, 31-14	101,699
Nov. 21	at #22 Ole Miss * (CBS)	L, 38-17	60,705
Nov. 28	Texas A&M * (SECN)	W, 19-7	101,803
AdvoCare V100	Texas Bowl • Houston, Texas		
Dec. 29	vs. Texas Tech (ESPN)	W, 56-27	71,307

- $^{\star}$  Denotes SEC Game | GG Gold Game | HC Homecoming | OT Overtime % Game canceled due to weather # Game moved to Baton Rouge due to flooding in Columbia, S.C.

## **Team Statistics**

	LSU	OPP
SCORING	394	291
Points Per Game	32.8	24.2
FIRST DOWNS	246	233
Rushina	140	89
Passing	85	127
Penalty	21	17
RUSHING YARDAGE	3082	1475
Yards Gained Rushing	3363	1830
Yards Lost Rushing	281	355
Rushing Attempts	505	387
Average Per Rush	6.1	3.8
Average Per Game	256.8	122.9
TDs Rushing	36	14
PASSING YARDAGE	2165	2691
Comp-Att-Int	149-278-6	236-419-10
Average Per Pass	7.8	6.4
Average Per Catch	14.5	11.4
Average Per Game	180.4	774.7
TDs Passing	13	77
TOTAL OFFENSE	5247	4166
Total Plays	783	806
Average Per Play	6.7	5.2
Average Per Game	437.2	347.2
KICK RETURNS: #-Yards	35-714	56-1140
PUNT RETURNS: #-Yards	24-235	11-208
INT RETURNS: #-Yards	10-77	6-63
KICK RETURN AVERAGE	20.4	20.4
PUNT RETURN AVERAGE	9.8	18.9
INT RETURN AVERAGE	7.7	10.5
FUMBLES-LOST	16-4	20-7
PENALTIES-Yards	97-784	72-600
Average Per Game	65.3	50.0
PUNTS-Yards	58-2359	64-2826
Average Per Punt	40.7	44.2
Net punt average	35.4	38.9
KICKOFFS-Yards	75-4353	57-3458
Average Per Kick	58.0	60.7
Net kick average	51.3	39.4
TIME OF POSSESSION/Game	31:20	28:40
3RD-DOWN Conversions	59/148	60/168
3RD-DOWN Percentage	40%	36%
4TH-DOWN Conversions	5/9	12/26
4th-DOWN Percentage	56%	46%
SACKS BY-Yards	34-236	17-119
MISC YARDS	0	0
TOUCHDOWNS SCORED	51	38
FIELD GOALS-ATTEMPTS	13-17	9-13
ON-SIDE KICKS	0-0	1-2
RED-ZONE SCORES	(39-46) 85%	(31-36) 86%
RED-ZONE TOUCHDOWNS	(30-46) 65%	(25-36) 69%
PAT-ATTEMPTS	(49-50) 98%	(34-35) 97%
ATTENDANCE	654084	268158
Games/Avg Per Game	7/93441	4/67040
Neutral Site Games	1/71307	

## **Score by Quarters**

	1st	2nd	3rd	4th	OT	Total
LSU	83	92	134	85	0	394
Onnonents	33	96	104	58	n	291

	100		···	0.4		7411		•	iotat
LSU	83	92		134		85	0		394
Opponents	33	96	1	104		58	0		291
Individual		ics							
RUSHING	GP	ATT	GAIN	LOSS	NET	AVG	TD	LONG	AVG/G
Leonard Fournette	12-12	300	2045	92	1953	6.5	22	87	162.8
Derrius Guice	12-0	51	445	9	436	8.5	3	50	36.3
Darrel Williams	12-0	60	304	8	296	4.9	4	40	24.7
Brandon Harris	12-12	67	378	152	226	3.4	4	33	18.8
D.J. Chark	5-0	1	79	0	79	79.0	1	79	15.8
Nick Brossette	9-0	12	65	0	65	5.4	0	10	7.2
Trent Domingue	12-0	1	16	0	16	16.0	1	16	1.3
Donte Jackson	12-1	1	14	0	14	14.0	0	14	1.2
Travin Dural	11-8	3	17	4	13	4.3	0	17	1.2
William Clapp	12-12	0	0	0	0	0.0	1	0	0.0
TEAM	7-0	9	0	16	-16	-1.8	0	0	-2.3
Total	12	505	3363	281	3082	6.1	36	87	256.8
Opponents	12	387	1830	355	1475	3.8	14	80	122.9
PASSING	GP-GS	EFFIC	CMP-	ATT-INT	PCT	YARDS	TD	LONG	AVG/G
Brandon Harris	12-12	130.6	149-2	77-6	53.8	2165	13	67	180.4
TEAM	7-0	0.0	0-1-0		0.0	0	0	0	0.0
Total	12	130.1	149-2	78-6	53.6	2165	13	67	180.4
Opponents	12	122.8	236-4	19-10	56.3	2691	22	57	224.2
RECEIVING	GP	NO.	YARDS	;	AVG	TD	LON	IG	AVG/G
Malachi Dupre	12-8	43	698		16.2	6	55		58.2
Travin Dural	11-8	28	533		19.0	3	67		48.5
Leonard Fournette	12-12	19	253		13.3	1	46		21.1
John Diarse	12-5	13	137		10.5	0	30		11.4
Colin Jeter	12-9	12	132		11.0	1	28		11.0
Tyron Johnson	9-0	9	150		16.7	2	61		16.7
Trey Quinn	12-2	5	83		16.6	0	46		6.9
Derrius Guice	12-0	5	20		4.0	0	10		1.7

Opponents	12	236	2691	11.4	22	57	224.2
Total	12	149	2165	14.5	13	67	180.4
D.J. Chark	5-0	0	11	0.0	0	0	2.2
Nick Brossette	9-0	1	-1	-1.0	0	0	-0.1
J.D. Moore	6-5	1	1	1.0	0	1	0.2
Jerald Hawkins	11-11	1	2	2.0	0	2	0.2
David Ducre	3-0	1	4	4.0	0	4	1.3
Dillon Gordon	3-3	1	8	8.0	0	8	2.7
Bry'Kiethon Mouton	11-5	2	21	10.5	0	16	1.9
Darrel Williams	12-0	4	31	7.8	0	18	2.6
DeSean Smith	9-0	4	82	20.5	0	26	9.1
Derrius Guice	12-0	5	20	4.0	0	10	1.7
Trey Quinn	12-2	5	83	16.6	0	46	6.9
Tyron Johnson	9-0	9	150	16.7	2	61	16.7
Colin Jeter	12-9	12	132	11.0	1	28	11.0
John Diarse	12-5	13	137	10.5	0	30	11.4
Leonard Fournette	12-12	19	253	13.3	1	46	21.1
Iravin Dural	11-8	28	533	19.0	3	67	48.5

PUNT RETURNS	NO.	YARDS	AVG	TD	LONG
Tre'Davious White	20	229	11.4	1	69
Donte Jackson	4	6	1.5	0	6
Total	24	235	9.8	1	69
Opponents	11	208	18.9	1	72
INTERCEPTIONS	NO.	YARDS	AVG	TD	LONG
Jamal Adams	4	30	7.5	0	23
Deion Jones	2	26	13.0	1	26
Kevin Toliver II	1	0	0.0	0	0
Donte Jackson	1	0	0.0	0	0
Rickey Jefferson	1	21	21.0	0	21
John Battle	1	0	0.0	0	0
Total	10	77	7.7	1	26
Opponents	6	63	10.5	0	36
KICK RETURNS	NO.	YARDS	AVG	TD	LONG
Derrius Guice	20	472	23.6	0	75
Donte Jackson	8	164	20.5	0	27
Darrel Williams	4	49	12.2	0	21
Foster Moreau	2	27	13.5	0	14
Lamar Louis	1	2	2.0	0	2

Total	35	714	20.4	0	75
Opponents	56	1140	20.4	1	96
FUMBLE RETURNS	NO.	YARDS	AVG	TD	LONG
Total	0	0	0.0	0	0
Opponents	2	18	9.0	0	14



**Running Back Leonard Fournette** 

			PATs						
SCORING	TD	FGs	KICK	RUSH	RCV	PASS	DXP	SAF	POINTS
Leonard Fournette	23	0-0	0-0	0-0	0	0-0	0	0	138
Trent Domingue	1	13-17	49-50	0-0	0	0-0	0	0	94
Malachi Dupre	6	0-0	0-0	0-0	0	0-0	0	0	36
Darrel Williams	4	0-0	0-0	0-0	0	0-0	0	0	24
Brandon Harris	4	0-0	0-0	0-0	0	0-1	0	0	24
Travin Dural	3	0-0	0-0	0-0	0	0-0	0	0	18
Derrius Guice	3	0-0	0-0	0-0	0	0-0	0	0	18
Tyron Johnson	2	0-0	0-0	0-0	0	0-0	0	0	12
Colin Jeter	1	0-0	0-0	0-0	0	0-0	0	0	6
D.J. Chark	1	0-0	0-0	0-0	0	0-0	0	0	6
William Clapp	1	0-0	0-0	0-0	0	0-0	0	0	6
Deion Jones	1	0-0	0-0	0-0	0	0-0	0	0	6
Tre'Davious White	1	0-0	0-0	0-0	0	0-0	0	0	6
Total	51	13-17	49-50	0-0	0	0-1	0	0	394
Opponents	38	9-13	34-35	0-0	1	1-3	0	0	291

TOTAL OFFENSE	GP	PLAYS	RUSH	PASS	TOTAL	AVG/G
Brandon Harris	12	344	226	2165	2391	199.2
Leonard Fournette	12	300	1953	0	1953	162.8
Derrius Guice	12	51	436	0	436	36.3
Darrel Williams	12	60	296	0	296	24.7
D.J. Chark	5	1	79	0	79	15.8
Nick Brossette	9	12	65	0	65	7.2
Trent Domingue	12	1	16	0	16	1.3
Donte Jackson	12	1	14	0	14	1.2
Travin Dural	11	3	13	0	13	1.2
TEAM	7	10	-16	0	-16	-2.3
Total	12	783	3082	2165	5247	437.2
Opponents	12	806	1475	2691	4166	347.2

FIELD GOALS	MADE-ATT	PCT	01-19	20-29	30-39	40-49	50-99	LONG	BLKD
Trent Domingue	13-17	76.5	0-0	4-6	6-6	3-4	0-1	45	0

<b>FG SEQUENCE</b> Mississippi State	LSU -	<b>OPPONENTS</b> (43),(24),52
Auburn	(32)	-
Syracuse	(21),(37)	(43),31
Eastern Michigan	(26),(45),(22)	53
South Carolina	(29)	(21)
Florida	-	-
Western Kentucky	(34),(43)	-
Alabama	(39)	(22),(55),(29)
Arkansas	-	(25)
Ole Miss	27,(43)	(32)
Texas A&M	(32),(38),25,50,46	54
Texas Tech	-	-
Numbers in (parenthes	ses) indicate field goal was	s made.



Wide Receiver Malachi Dupre

PUNTING	NO.	YARDS	AVG	LONG	TB	FC	120	50+	BLKD
Jamie Keehn	58	2359	40.7	63	5	21	18	6	0
Total	58	2359	40.7	63	5	21	18	6	0
Opponents	64	2826	44.2	64	5	17	20	18	0
KICKOFFS	NO.	YARDS	AVG	ТВ	OB	RE	ΓN	NET	YDLN
Cameron Gamble	43	2484	57.8	5	2				
Trent Domingue	32	1869	58.4	7	2				
Total	75	4353	58.0	12	4	20.	4	38.8	26

KICKUFF5	NU.	YAKU5	AVU	IR	UB	KEIN	NEI	YULN
Cameron Gamble	43	2484	57.8	5	2			
Trent Domingue	32	1869	58.4	7	2			
Total	75	4353	58.0	12	4	20.4	38.8	26
Opponents	57	3458	60.7	20	1	20.4	39.4	25
ALL PURPOSE	GP	RUSH	RCV	PR	KR	IR	TOTAL	AVG/G
Leonard Fournette	12	1953	253	0	0	0	2206	183.8
Derrius Guice	12	436	20	0	472	0	928	77.3
Malachi Dupre	12	0	698	0	0	0	698	58.2
Travin Dural	11	13	533	0	0	0	546	49.6
Darrel Williams	12	296	31	0	49	0	376	31.3
Tre'Davious White	11	0	0	229	0	0	229	20.8
Brandon Harris	12	226	0	0	0	0	226	18.8
Donte Jackson	12	14	0	6	164	0	184	15.3
Tyron Johnson	9	0	150	0	0	0	150	16.7
John Diarse	12	0	137	0	0	0	137	11.4
Colin Jeter	12	0	132	0	0	0	132	11.0
D.J. Chark	5	79	11	0	0	0	90	18.0
Trey Quinn	12	0	83	0	0	0	83	6.9
DeSean Smith	9	0	82	0	0	0	82	9.1
Nick Brossette	9	65	-1	0	0	0	64	7.1
Jamal Adams	12	0	0	0	0	30	30	2.5
Foster Moreau	12	0	0	0	27	0	27	2.2
Deion Jones	12	0	0	0	0	26	26	2.2
Rickey Jefferson	12	0	0	0	0	21	21	1.8
Bry'Kiethon Mouton	11	0	21	0	0	0	21	1.9
Trent Domingue	12	16	0	0	0	0	16	1.3
Dillon Gordon	3	0	8	0	0	0	8	2.7
David Ducre	3	0	4	0	0	0	4	1.3
Jerald Hawkins	11	0	2	0	0	0	2	0.2
Lamar Louis	12	0	0	0	2	0	2	0.2
J.D. Moore	6	0	1	0	0	0	1	0.2
TEAM	7	-16	0	0	0	0	-16	-2.3
Total	12	3082	2165	235	714	77	6273	522.8
Opponents	12	1475	2691	208	1140	63	5577	464.8

# 2015 Final Stats - Defense





Linebacker Deion Jones

**Defensive Back Jamal Adams** 

			TA	CKLES		SACKS	PASS	DEFENSE			- FUMBLE	S -	BLKD	
	GP -GS	SOLO	AST	TOTAL	TFL-YDS	NO-YDS	INT-YDS	BU	PD	QBH	RCV-YDS	FF	KICK	SAF
45 Deion Jones	12-11	57	43	100	13.5 - 56	5.0 - 37	2 - 26	3	5	6		1		
52 Kendell Beckwith	12-12	50	34	84	10.0 - 40	3.5 - 28		1	1	1		2		
33 Jamal Adams	12-12	47	20	67	5.0 - 7		4 - 30	6	10	1	1 - 0	1		
92 Lewis Neal	12-12	23	25	48	9.5 - 52	8.0 - 50		6	6	8		1		
18 Tre'Davious White	11-11	30	14	44	1.5 - 7			7	7					
49 Arden Key	12-9	20	21	41	6.5 - 36	5.0 - 33		1	1	9	1 - 0			
57 Davon Godchaux	12-12	12	29	41	9.0 - 40	6.0 - 35		1	1	4	1 - 0	1		
29 Rickey Jefferson	12-9	21	15	36	1.0 - 7	1.0 - 7	1 - 21	3	4					
91 Christian LaCouture	11-10	7	28	35	2.5 - 15	1.0 - 12		1	1	1		1		
2 Kevin Toliver II	12-8	24	11	35	2.0 - 5		1 - 0	5	6					
13 Dwayne Thomas	10-9	24	10	34	3.0 - 7			6	6					
11 Lamar Louis	12-2	13	17	30	1.0 - 1									
28 Jalen Mills	7-6	25	5	30	1.0 - 10	1.0 - 10		3	3					
1 Donte Jackson	12-1	21	5	26	0.5 - 5		1 - 0	2	3		1 - 0			
40 Duke Riley	12-0	12	12	24	0.5 - 1									
97 Frank Herron	12-0	9	14	23	2.0 - 13	1.0 - 9				1	1 - 0	1		
46 Tashawn Bower	9-3	6	12	18	4.0 - 18	1.5 - 7		1	1	1		1		
23 Corey Thompson	9-3	8	7	15										
99 Greg Gilmore	12-1	4	9	13	1.5 - 10	1.0 - 8				1				
58 Sione Teuhema	7-0	7	6	13	2.0 - 2					1	<u> </u>			
48 Donnie Alexander	12-1	6	6	12							1 - 0			
35 Devin Voorhies	12-0	4	2	6								1		
5 Derrius Guice	12-0	4	2	6				-						
26 John Battle	12-0	1	4	5	<u>.</u>	· · · · · · · · · · · · · · · · · · ·	1 - 0	1	2	1	·	•	•	
24 Ed Paris	12-0	3	1	4		· · · · · · · · · · · · · · · · · · ·		<u>.</u>	-	<u> </u>	•	•		
4 Nick Brossette	9-0	2	1	3		•	•				1 - 0	1	•	
94 Isaiah Washington	6-0	2	1	3	•	•	•	•	•			1		
34 Darrel Williams	12-0	1	2	3	<u> </u>	•		•	· ·		•	<u>.</u>	•	
36 Cameron Gamble	9-0	2		2		•		· · ·		•	•	•	•	•
22 Ronnie Feist	5-0		 1	1		•		· · ·	•	•	•	•	•	•
43 Tommy LeBeau	2-0		1	1		•		•		•	•	•	•	•
98 Deondre Clark	4-0	· · · · · ·	1	1				· · · · ·	· · ·	<u> </u>	•	<u> </u>		•
8 Trey Quinn	12-2		1	1		•					•	•		
81 Colin Jeter	12-9	1	1	1	•	•	•	•	•	•	•	•	•	
9 John Diarse	12-9	1	•	1	•	•	•	•	•	•	•	•		
6 Brandon Harris	12-12	1	•	1	•	•	•	•	•		•	•	•	•
7 Leonard Fournette	12-12	1	•	1	•	•	•	•	•	•	•	•	•	
Total	12-12	449	360	809	76 - 332	34 - 236	10 - 77	47	57	35	7 - 0	. 12		
Opponents	12	378	520	898	66 - 262	17 - 119	6 - 63	37	43	17	4 - 18	7	 1	

# 2015 Final Stats - Individual REVIEW

Tackles (UT-AT-TOT)	AT MSU	<b>AU</b>	AT CUSE	EMU	<b>SC</b>	<b>UF</b>	<b>WKU</b>	<b>AT BAMA</b> 6-3-9	<b>ARK</b>	AT OM	<b>A&amp;M</b>	vs. TTU	TOTALS
Deion Jones	3-9-12	4-4-8	5-0-5	1-3-4	1-1-2	6-4-10	6-4-10		5-2-7	12-2-14	3-8-11	5-3-8	57-43-100
Kendell Beckwith	5-6-11	2-2-4	4-1-5	4-4-8	4-1-5	4-4-8	7-3-10	8-3-11	3-2-5	2-1-3	2-4-6	5-3-8	50-34-84
lamal Adams	2-2-4	2-4-6	4-1-5	1-3-4	2-0-2	2-0-2	10-1-11	10-0-10	3-4-7	4-0-4	1-4-5	6-1-7	47-20-67
ewis Neal	1-4-5	0-3-3	6-1-7	2-0-2	2-1-3	4-6-10	0-2-2	3-1-4	1-3-4	1-1-2	3-3-6	0-0-0	23-25-48
Tre'Davious White	5-1-6	2-4-6	4-0-4	1-0-1	3-0-3	1-1-2	DNP	3-2-3	1-2-3	3-2-5	3-0-3	4-2-6	30-14-44
Arden Key	2-1-3	2-0-2	3-1-4	0-3-3	2-1-3	0-3-3	0-1-1	4-2-6	1-2-3	2-0-2	1-7-8	3-0-3	20-21-41
Davon Godchaux	1-4-5	2-2-4	1-2-3	2-4-6	0-0-0	0-4-4	2-2-4	0-2-2	0-2-2	1-3-4	0-4-4	3-0-3	12-29-41
Rickey Jefferson	3-4-7	5-1-6	2-0-2	2-6-8	2-0-2	1-1-2	2-0-2	0-1-1	0-1-1	0-0-0	0-0-0	4-1-5	21-15-36
Christian LaCouture	0-6-6	0-4-4	0-1-1	1-3-4	0-2-2	0-2-2	DNP	3-1-4	3-3-6	0-2-2	0-4-4	0-0-0	7-28-35
Kevin Toliver	6-1-7	1-0-1	3-0-3	0-2-2	1-0-1	3-1-4	4-0-4	1-1-2	0-2-2	0-1-1	1-2-3	4-1-5	24-11-35
Owayne Thomas	2-8-10	1-0-1	2-0-2	2-0-2	4-0-4	5-1-6	5-0-5	3-1-4	0-0-0	DNP	DNP	0-0-0	24-10-34
Jalen Mills	DNP	DNP	DNP	DNP	DNP	0-0-0	2-0-2	9-0-9	3-4-7	6-0-6	5-1-6	0-0-0	25-5-30
amar Louis	0-1-1	1-3-4	0-0-0	0-2-2	2-1-3	1-0-1	0-0-0	3-1-4	2-7-9	0-1-1	3-0-3	1-1-2	13-17-30
Oonte Jackson	1-0-1	1-1-2	3-1-4	2-1-3	1-0-1	0-1-1	2-0-2	1-0-1	1-0-1	4-0-4	2-0-2	3-1-4	21-5-26
Ouke Riley	2-1-3	2-3-5	3-0-3	1-6-7	1-0-1	0-0-0	0-0-0	2-0-2	1-0-1	0-0-0	0-1-1	0-1-1	12-12-24
rank Herron	1-0-1	1-1-2	0-0-0	0-0-0	0-0-0	0-3-3	2-0-2	1-0-1	1-4-5	1-0-1	2-6-3	0-0-0	9-14-23
Tashawn Bower	1-3-3	1-3-4	0-0-0	DNP	DNP	1-2-3	0-1-1	1-0-1	DNP	0-0-0	0-0-0	2-3-5	6-12-18
Corey Thompson	0-0-0	0-3-3	0-0-0	DNP	DNP	DNP	2-1-3	2-1-3	0-0-0	2-1-3	0-0-0	2-1-3	8-7-15
Greg Gilmore	0-1-1	1-0-1	1-0-1	0-0-0	0-1-1	0-1-1	1-1-2	0-0-0	0-1-1	1-0-1	0-4-4	0-0-0	4-9-13
	0-1-1	0-0-0	3-0-3	3-4-7	1-2-3	0-1-1	0-0-0	DNP	DNP	DNP	DNP	DNP	7-6-13
Sione Teuhema													
Donnie Alexander	0-0-0	0-2-2	1-0-1	2-1-3	1-0-1	0-1-1	2-1-3	0-1-1	0-0-0	0-0-0	0-0-0	0-0-0	6-6-12
Devin Voorhies	0-0-0	0-0-0	1-0-1	0-0-0	0-1-1	0-1-1	0-0-0	0-0-0	0-0-0	2-0-2	1-0-1	0-0-0	4-2-6
Derrius Guice	0-0-0	0-1-1	0-0-0	0-0-0	1-0-1	0-0-0	1-0-1	0-0-0	2-0-2	0-0-0	0-0-0	0-1-1	4-2-6
ohn Battle	0-0-0	0-1-1	0-0-0	1-1-2	0-0-0	0-0-0	0-1-1	0-0-0	0-0-0	0-0-0	0-0-0	0-1-1	1-4-5
d Paris	0-0-0	0-0-0	0-0-0	1-0-1	0-0-0	0-0-0	2-0-2	0-0-0	0-0-0	0-0-0	0-0-0	0-1-1	3-1-4
Oarrel Williams	0-0-0	0-0-0	1-0-1	0-2-2	0-0-0	0-0-0	0-0-0	0-0-0	0-0-0	0-0-0	0-0-0	0-0-0	1-2-3
Vick Brossette	DNP	0-0-0	0-0-0	0-0-0	0-0-0	0-0-0	1-0-1	0-0-0	0-1-1	1-0-1	DNP	DNP	2-1-3
saiah Washington	DNP	DNP	DNP	0-0-0	DNP	DNP	DNP	0-0-0	0-0-0	2-0-2	0-0-0	0-1-1	2-1-3
tonnie Feist	DNP	DNP	DNP	0-0-0	0-1	DNP	DNP	DNP	DNP	0-0-0	0-0-0	0-0-0	0-1-1
Tommy LeBeau	DNP	DNP	0-0-0	DNP	DNP	DNP	DNP	DNP	DNP	DNP	DNP	0-1-1	0-1-1
Deondre Clark	DNP	0-0-0	0-0-0	0-0-0	DNP	DNP	DNP	DNP	DNP	DNP	DNP	0-1-1	0-1-1
FL-YARDS	AT MSU	AU	AT CUSE	EMU	SC	UF	WKU	AT BAMA	ARK	AT OM	A&M	vs. TTU	TOTALS
Deion Jones	1.0-1	0.5-1	-	0.5-0	0.5-1	2.5-14	1.0-10	-	2.0-8	2.0-6	1.5-7	2.0-8	13.5-56
Kendell Beckwith	-	-	-	2.0-3	-	1.0-3	2.0-3	-	-	-	1.0-6	4.0-25	10.0-40
ewis Neal	1.0-7	-	-	2.0-11	1.0-6	3.5-18	0.5-2	-	0.5-0	-	1.0-8	-	9.5-52
Davon Godchaux	1.0-12	2.0-5	1.0-2	1.0-2	-	-	1.0-1	-	-	1.0-4	-	2.0-14	9.0-40
Arden Key	1.0-9	_	-	-	0.5-0	0.5-4	_	1.0-9	1.0-3	1.0-3	1.5-8	_	6.5-36
lamal Adams	-	1.0-1	1.0-2	-	_	_	-	_	1.5-2	1.0-1	0.5-1	-	5.0-7
Tashawn Bower	1.0-5	0.5-2	-	DNP	DNP	1.5-6			DNP		0.0 1		4.0-18
Owayne Thomas		0.0 2								-	-	1.0-5	
wayiic iiiuiiias			1 በ_2	_						- DNP	- DNP	1.0-5	
	-	-	1.0-2	-	1.0-1	-	-	1.0-4	-	DNP	DNP	-	3.0-7
hristian LaCouture	-	-	-	-	1.0-1 -	-	- DNP	1.0-4 2.0-15	-	DNP -	DNP 0.5-0	-	3.0-7 2.5-15
Christian LaCouture Frank Herron	-	- 1.0-9	-	-	1.0-1 - -	- - -	- DNP -	1.0-4 2.0-15 -	- - 1.0-4	DNP - -	DNP 0.5-0 -	- - -	3.0-7 2.5-15 2.0-13
Christian LaCouture rank Herron Sione Teuhema	- - -	- 1.0-9 -	- - -	- - 1.0-1	1.0-1 - - 1.0-1	- - - -	- DNP - -	1.0-4 2.0-15 - DNP	- 1.0-4 DNP	DNP - - DNP	DNP 0.5-0 - DNP	- - - DNP	3.0-7 2.5-15 2.0-13 2.0-2
Christian LaCouture Frank Herron Bione Teuhema Kevin Toliver	-	- 1.0-9 - 1.0-1	-	- - 1.0-1	1.0-1 - -	- - -	- DNP - - 1.0-4	1.0-4 2.0-15 -	- - 1.0-4	DNP - -	DNP 0.5-0 -	- - - DNP -	3.0-7 2.5-15 2.0-13 2.0-2 2.0-5
christian LaCouture rank Herron rione Teuhema kevin Toliver re'Davious White	- - - -	- 1.0-9 - 1.0-1	- - - -	- 1.0-1 - 1.0-2	1.0-1 - - 1.0-1 -	- - - -	- DNP - - 1.0-4 DNP	1.0-4 2.0-15 - DNP -	- 1.0-4 DNP -	DNP DNP	DNP 0.5-0 - DNP -	- - - DNP - 0.5-5	3.0-7 2.5-15 2.0-13 2.0-2 2.0-5 1.5-7
christian LaCouture rank Herron cione Teuhema kevin Toliver re'Davious White oreg Gilmore	- - - -	- 1.0-9 - 1.0-1 -	- - - - - 1.0-8	- 1.0-1 - 1.0-2	1.0-1 - - 1.0-1 - -	- - - - -	- DNP - - 1.0-4 DNP 0.5-2	1.0-4 2.0-15 - DNP - -	- 1.0-4 DNP - -	DNP - - DNP - - -	DNP 0.5-0 - DNP - -	- - - DNP - 0.5-5	3.0-7 2.5-15 2.0-13 2.0-2 2.0-5 1.5-7 1.5-10
christian LaCouture rank Herron cione Teuhema devin Toliver re'Davious White dieg Gilmore lickey Jefferson	- - - - -	- 1.0-9 - 1.0-1 - - 1.0-7	- - - - - 1.0-8	- 1.0-1 - 1.0-2 -	1.0-1 - - 1.0-1 - - -	- - - -	- DNP - - 1.0-4 DNP	1.0-4 2.0-15 - DNP - -	- 1.0-4 DNP -	DNP DNP	DNP 0.5-0 - DNP -	- - - DNP - 0.5-5	3.0-7 2.5-15 2.0-13 2.0-2 2.0-5 1.5-7 1.5-10 1.0-7
christian LaCouture irank Herron iione Teuhema kevin Toliver ire'Davious White ireg Gilmore lickey Jefferson alen Mills	- - - -	- 1.0-9 - 1.0-1 -	- - - - - 1.0-8	- 1.0-1 - 1.0-2	1.0-1 - - 1.0-1 - -	- - - - -	- DNP - - 1.0-4 DNP 0.5-2	1.0-4 2.0-15 - DNP - - - - 1.0-10	- 1.0-4 DNP - -	DNP DNP	DNP 0.5-0 - DNP - -	- - - DNP - 0.5-5	3.0-7 2.5-15 2.0-13 2.0-2 2.0-5 1.5-7 1.5-10 1.0-7 1.0-10
Christian LaCouture Frank Herron Sione Teuhema Kevin Toliver Fre Davious White Greg Gilmore Rickey Jefferson Jalen Mills Lamar Louis	- - - - -	- 1.0-9 - 1.0-1 - - 1.0-7	- - - - - 1.0-8	- 1.0-1 - 1.0-2 -	1.0-1 - - 1.0-1 - - -	- - - - - -	- DNP - - 1.0-4 DNP 0.5-2	1.0-4 2.0-15 - DNP - -	- 1.0-4 DNP - - -	DNP DNP	DNP 0.5-0 - DNP - - -	- - - DNP - 0.5-5 - -	3.0-7 2.5-15 2.0-13 2.0-2 2.0-5 1.5-7 1.5-10 1.0-7 1.0-10
christian LaCouture irank Herron iione Teuhema kevin Toliver ire'Davious White ireg Gilmore lickey Jefferson alen Mills amar Louis	- - - - - - DNP	- 1.0-9 - 1.0-1 - - 1.0-7 DNP	- - - - 1.0-8 - DNP	- 1.0-1 - 1.0-2 - - DNP	1.0-1 - - 1.0-1 - - - - DNP	- - - - - -	- DNP 1.0-4 DNP 0.5-2	1.0-4 2.0-15 - DNP - - - - 1.0-10	- 1.0-4 DNP - - - -	DNP - DNP	DNP 0.5-0 - DNP - - - -	- - DNP - 0.5-5 - -	3.0-7 2.5-15 2.0-13 2.0-2 2.0-5 1.5-7 1.5-10 1.0-7 1.0-10
hristian LaCouture rank Herron ione Teuhema evin Toliver re'Davious White ireg Gilmore ickey Jefferson alen Mills amar Louis lonte Jackson	- - - - - - DNP	- 1.0-9 - 1.0-1 - - 1.0-7 DNP	- - - - 1.0-8 - DNP	- 1.0-1 - 1.0-2 - - DNP	1.0-1 - - 1.0-1 - - - DNP		- DNP 1.0-4 DNP 0.5-2	1.0-4 2.0-15 - DNP - - - - 1.0-10	- 1.0-4 DNP - - - - -	DNP DNP	DNP 0.5-0 - DNP - - - -	- - - DNP - 0.5-5 - -	3.0-7 2.5-15 2.0-13 2.0-2 2.0-5 1.5-7 1.5-10 1.0-7 1.0-10
hristian LaCouture rank Herron ione Teuhema evin Toliver re'Davious White reg Gilmore ickey Jefferson alemar Louis ionte Jackson uke Riley	DNP AT MSU	- 1.0-9 - 1.0-1 - - 1.0-7 DNP - -	- - - - 1.0-8 - DNP	- 1.0-1 - 1.0-2 - - DNP - 0.5-1	1.0-1 1.0-1 DNP SC	- - - - - - - - - - -	- DNP 1.0-4 DNP 0.5-2	1.0-4 2.0-15 - DNP - - - - 1.0-10 1.0-1	- 1.0-4 DNP - - - - -	DNP DNP	DNP 0.5-0 - DNP	- - - DNP - 0.5-5 - - - 0.5-5	3.0-7 2.5-15 2.0-13 2.0-2 2.0-5 1.5-7 1.5-10 1.0-7 1.0-10 1.0-1 0.5-5 0.5-1
hristian LaCouture rank Herron ione Teuhema evin Toliver re'Davious White reg Gilmore ickey Jefferson alen Mills and Mills onte Jackson uke Riley  ACKS-YARDS ewis Neal	- - - - - - DNP - - - - AT MSU 1.0-7	- 1.0-9 - 1.0-1 - - 1.0-7 DNP - -	- - - - 1.0-8 - DNP -	- 1.0-1 - 1.0-2 - - - DNP - - 0.5-1	1.0-1 - 1.0-1 - - - - DNP - -	- - - - - - - - - -	- DNP 1.0-4 DNP 0.5-2	1.0-4 2.0-15 - DNP - - - 1.0-10 1.0-1	- 1.0-4 DNP - - - - -	DNP DNP	DNP 0.5-0 - DNP	- - - - - 0.5-5 - - - - 0.5-5 - - - - - - - - - - - - - - - - - -	3.0-7 2.5-15 2.0-13 2.0-2 2.0-5 1.5-7 1.5-10 1.0-7 1.0-10 0.5-5 0.5-1
hristian LaCouture rank Herron ione Teuhema evin Toliver re'Davious White ireg Gilmore ickey Jefferson alen Mills anam Louis ionte Jackson luke Riley  ACKS-YARDS ewis Neal	DNP AT MSU	- 1.0-9 - 1.0-1 - - 1.0-7 DNP - -	- - - 1.0-8 - DNP - -	- 1.0-1 - 1.0-2 - - DNP - 0.5-1	1.0-1 1.0-1 DNP SC	- - - - - - - - - - -	- DNP 1.0-4 DNP 0.5-2 WKU	1.0-4 2.0-15 - DNP - - - 1.0-10 1.0-1	- 1.0-4 DNP - - - - - - -	DNP DNP	DNP 0.5-0 - DNP	- - - DNP - 0.5-5 - - - 0.5-5	3.0-7 2.5-15 2.0-13 2.0-2 2.0-5 1.5-7 1.5-10 1.0-7 1.0-10 1.0-1 0.5-5 0.5-1
hristian LaCouture rank Herron ione Teuhema evin Toliver re'Davious White reg Gilmore ickey Jefferson alen Mills aant Louis ionte Jackson luke Riley  ACKS-YARDS ewis Neal lavon Godchaux	- - - - - - DNP - - - - AT MSU 1.0-7	- 1.0-9 - 1.0-1 - - 1.0-7 DNP - -	- - - 1.0-8 - DNP - - -	- 1.0-1 - 1.0-2 DNP 0.5-1	1.0-1 1.0-1	- - - - - - - - - - - - - - - - - - -	- DNP	1.0-4 2.0-15 - DNP - - - 1.0-10 1.0-1 - - - AT BAMA	- 1.0-4 DNP - - - - - - - - - -	DNP DNP	DNP 0.5-0 - DNP 1 - 1	- - - - - 0.5-5 - - - - 0.5-5 - - - - - - - - - - - - - - - - - -	3.0-7 2.5-15 2.0-13 2.0-2 2.0-5 1.5-7 1.5-10 1.0-7 1.0-10 0.5-5 0.5-1
hristian LaCouture rank Herron ione Teuhema evin Toliver re'Davious White reg Gilmore ickey Jefferson alen Mills annat Louis onte Jackson uke Riley  ACKS-YARDS ewis Neal avon Godchaux eion Jones	- - - - - - DNP - - - - <b>AT MSU</b> 1.0-7 1.0-12	- 1.0-9 - 1.0-1 1.0-7 DNP	- - - 1.0-8 - DNP - - - -	- 1.0-1 - 1.0-2 DNP 0.5-1	1.0-1 1.0-1 DNP	- - - - - - - - - - - - - - - 1 - - - -	- DNP 1.0-4 DNP 0.5-2	1.0-4 2.0-15 - DNP - - - 1.0-10 1.0-1 - - AT BAMA	- 1.0-4 DNP	DNP DNP 1.0-4	DNP 0.5-0 - DNP	- - - - - 0.5-5 - - - - 0.5-5 - - - - - 0.5-5	3.0-7 2.5-15 2.0-13 2.0-2 2.0-5 1.5-7 1.5-10 1.0-7 1.0-10 0.5-5 0.5-1 TOTALS 8.0-50 6.0-35 5.0-37
hristian LaCouture rank Herron ione Teuhema evin Toliver re'Davious White reg Gilmore ickey Jefferson alen Mills amar Louis onte Jackson uke Riley  ACKS-YARDS ewis Neal avon Godchaux eion Jones rden Key	- - - - - - DNP - - - - <b>AT MSU</b> 1.0-7	- 1.0-9 - 1.0-1 1.0-7 DNP 2.0-5 0.5-1	- - - 1.0-8 - DNP - - - - AT CUSE	- 1.0-1 - 1.0-2 DNP 0.5-1 EMU 2.0-11	1.0-1 1.0-1 1.0-1 DNP SC 1.0-6	- - - - - - - - - - - - - - - - - - -	- DNP - 1.0-4 DNP 0.5-2	1.0-4 2.0-15 - DNP - - - 1.0-10 1.0-1 - - - TAT BAMA	- 1.0-4 DNP - - - - - - - - - - -	DNP	DNP 0.5-0 - DNP	- DNP - 0.5-5 0.5-5 2.0-14 1.0-3	3.0-7 2.5-15 2.0-13 2.0-2 2.0-5 1.5-7 1.5-10 1.0-7 1.0-10 0.5-5 0.5-1
hristian LaCouture rank Herron ione Teuhema evin Toliver re'Davious White ireg Gilmore ickey Jefferson alen Mills amar Louis lonte Jackson luke Riley  ACKS-YARDS ewis Neal lavon Godchaux leion Jones rden Key endell Beckwith	- - - - - DNP - - - - <b>AT MSU</b> 1.0-7 1.0-12 - 1.0-9	- 1.0-9 - 1.0-1 1.0-7 DNP 	- - - - 1.0-8 - - DNP - - - - - <b>AT CUSE</b> - - -	- 1.0-1 - 1.0-2 DNP 0.5-1 EMU 2.0-11	1.0-1 1.0-1	- - - - - - - - - - - - - - - - - - -	- DNP - 1.0-4 DNP 0.5-2	1.0-4 2.0-15 - DNP 1.0-10 1.0-1  AT BAMA 1.0-9 -	- 1.0-4 DNP	DNP	DNP 0.5-0 - DNP		3.0-7 2.5-15 2.0-13 2.0-2 2.0-5 1.5-7 1.5-10 1.0-7 1.0-10 0.5-5 0.5-1  TOTALS 8.0-50 6.0-35 5.0-37 5.0-33 3.5-28
christian LaCouture crank Herron cione Teuhema cevin Toliver fre Davious White creg Gilmore citckey Jefferson alen Mills amar Louis conte Jackson cluke Riley  CACKS-YARDS cevis Neal clusion Jones creden Key cendell Beckwith cashawn Bower		- 1.0-9 - 1.0-1 1.0-7 DNP 2.0-5 0.5-1 0.5-2	- - - 1.0-8 - DNP - - - - - AT CUSE - - - -	- 1.0-1 - 1.0-2 DNP 0.5-1 - EMU 2.0-11 DNP	1.0-1 1.0-1 1.0-1 DNP 1.0-6 DNP	- - - - - - - - - - - - - - - - - - -	- DNP - 1.0-4 DNP 0.5-2	1.0-4 2.0-15 - DNP - - - 1.0-10 1.0-1 - - - AT BAMA - - - 1.0-9 -	- 1.0-4 DNP	DNP	DNP 0.5-0 - DNP		3.0-7 2.5-15 2.0-13 2.0-2 2.0-5 1.5-7 1.5-10 1.0-7 1.0-10 0.5-5 0.5-1  TOTALS 8.0-50 6.0-35 5.0-37 5.0-33 3.5-28 1.5-7
hristian LaCouture rank Herron ione Teuhema evin Toliver re'Davious White reg Gilmore ickey Jefferson alen Mills amar Louis ionte Jackson luke Riley  ACKS-YARDS ewis Neal lavon Godchaux leion Jones rden Key endell Beckwith ashawn Bower ickey Jefferson		- 1.0-9 - 1.0-1 1.0-7 DNP		- 1.0-1 - 1.0-2 DNP 0.5-1 EMU 2.0-11	1.0-1 1.0-1 DNP DNP DNP DNP DNP -	- - - - - - - - - - - - - - - - - - -	- DNP - 1.0-4 DNP 0.5-2	1.0-4 2.0-15 - DNP 1.0-10 1.0-1 1.0-9	- 1.0-4 DNP	DNP DNP	DNP 0.5-0 - DNP		3.0-7 2.5-15 2.0-13 2.0-2 2.0-5 1.5-7 1.5-10 1.0-7 1.0-10 0.5-5 0.5-1  TOTALS 8.0-50 6.0-35 5.0-37 5.0-33 3.5-28 1.5-7 1.0-7
hristian LaCouture rank Herron ione Teuhema evin Toliver re Davious White ireg Gilmore cickey Jefferson alaen Mills amar Louis ionte Jackson luke Riley  AACKS-YARDS ewis Neal lavon Godchaux leion Jones rden Key endell Beckwith ashawn Bower cickey Jefferson ireg Gilmore		- 1.0-9 - 1.0-1 1.0-7 DNP		- 1.0-1 - 1.0-2 DNP 0.5-1 EMU 2.0-11 DNP DNP	1.0-1 1.0-1 DNP DNP DNP DNP	- - - - - - - - - - - - - - - - - - -	- DNP	1.0-4 2.0-15 - DNP - - - 1.0-10 1.0-1 - - - AT BAMA - - 1.0-9 - -	- 1.0-4 DNP	DNP	DNP 0.5-0 - DNP		3.0-7 2.5-15 2.0-13 2.0-2 2.0-5 1.5-7 1.5-10 1.0-7 1.0-10 1.0-1 0.5-5 0.5-1  TOTALS 8.0-50 6.0-35 5.0-37 5.0-33 3.5-28 1.5-7 1.0-7 1.0-8
christian LaCouture crank Herron cione Teuhema cevin Toliver fre Davious White creg Gilmore clickey Jefferson alen Mills amar Louis clonte Jackson cluke Riley  CACKS-YARDS ewis Neal clavon Godchaux cleion Jones creden Key credell Beckwith ashawn Bower clickey Jefferson creg Gilmore christian LaCouture		- 1.0-9 - 1.0-1 1.0-7 DNP		- 1.0-1 - 1.0-2 DNP 0.5-1 EMU 2.0-11 DNP	1.0-1 1.0-1 1.0-1 DNP SC 1.0-6 DNP		- DNP - 1.0-4 DNP 0.5-2	1.0-4 2.0-15 - DNP 1.0-10 1.0-1  AT BAMA 1.0-9 1.0-12	- 1.0-4 DNP	DNP DNP	DNP 0.5-0 - DNP		3.0-7 2.5-15 2.0-13 2.0-2 2.0-5 1.5-7 1.5-10 1.0-7 1.0-10 1.0-1 0.5-5 0.5-1  TOTALS 8.0-50 6.0-35 5.0-37 5.0-33 3.5-28 1.5-7 1.0-7 1.0-8 1.0-12
Christian LaCouture Frank Herron Sione Teuhema Kevin Toliver Fre'Davious White Greg Gilmore Rickey Jefferson Jalen Mills Lamar Louis Donte Jackson Duke Riley  SACKS-YARDS Lewis Neal Davon Godchaux Deion Jones Arden Key Kendell Beckwith Fashawn Bower Rickey Jefferson Greg Gilmore Christian LaCouture Frank Herron Jalen Mills		- 1.0-9 - 1.0-1 1.0-7 DNP		- 1.0-1 - 1.0-2 DNP 0.5-1 EMU 2.0-11 DNP DNP	1.0-1 1.0-1 DNP DNP DNP DNP	- - - - - - - - - - - - - - - - - - -	- DNP	1.0-4 2.0-15 - DNP - - - 1.0-10 1.0-1 - - - AT BAMA - - 1.0-9 - -	- 1.0-4 DNP	DNP DNP	DNP 0.5-0 - DNP		3.0-7 2.5-15 2.0-13 2.0-2 2.0-5 1.5-7 1.5-10 1.0-7 1.0-10 1.0-1 0.5-5 0.5-1  TOTALS 8.0-50 6.0-35 5.0-37 5.0-33 3.5-28 1.5-7 1.0-7 1.0-8

# REVIEW 2015 Final Stats - Individual

Ы		C	C	П	n	q
	a	3	3			ч
						•

Brandon Harris	ATT	CMP	INT	YDS	TD	LNG
at #25 Mississippi St.	14	9	0	71	0	23
#18 Auburn	17	12	0	74	1	14
at Syracuse	16	8	0	157	1	51
Eastern Michigan	15	4	0	80	0	28
South Carolina	28	18	0	228	2	62
#8 Florida	19	13	0	202	2	52
Western Kentucky	20	11	0	286	3	67
at #4 Alabama	19	6	1	128	1	40
Arkansas	35	21	1	271	1	33
at #22 Ole Miss	51	26	2	324	1	32
Texas A&M	21	7	1	83	0	22
vs. Texas Tech	23	14	1	261	1	46
TOTALS	277	149	6	2165	13	67

# Rushing

Leonard Fournette	ATT	GAIN	LOSS	NET	TD	LNG
at #25 Mississippi St.	28	163	4	159	3	26
#18 Auburn	19	228	0	228	3	71
at Syracuse	26	261	17	244	2	62
Eastern Michigan	26	242	9	233	3	75
South Carolina	20	163	5	158	1	87
#8 Florida	31	193	13	180	2	25
Western Kentucky	26	154	4	150	1	18
at #4 Alabama	19	43	12	31	1	18
Arkansas	19	99	8	91	1	13
at #22 Ole Miss	25	119	11	108	0	32
Texas A&M	32	164	5	159	1	23
vs. Texas Tech	29	216	4	212	4	43
TOTALS	300	2045	92	1953	22	87

Derrius Guice	ATT	GAIN	LOSS	NET	TD	LNG
at #25 Mississippi St.	0	0	0	0	0	0
#18 Auburn	6	55	0	55	0	29
at Syracuse	4	13	0	13	0	8
Eastern Michigan	3	34	0	34	0	18
South Carolina	16	161	0	161	1	39
#8 Florida	2	5	0	5	0	3
Western Kentucky	3	51	3	48	1	47
at #4 Alabama	0	0	0	0	0	0
Arkansas	2	6	0	6	0	5
at #22 Ole Miss	1	2	0	2	0	2
Texas A&M	10	79	6	73	1	50
vs. Texas Tech	4	39	0	39	0	21
TOTALS	51	445	9	436	3	50

Darrel Williams	ATT	GAIN	LOSS	NET	TD	LNG
at #25 Mississippi St.	12	50	5	45	0	12
#18 Auburn	8	41	0	41	0	9
at Syracuse	2	8	0	8	0	7
Eastern Michigan	11	91	2	89	0	40
South Carolina	10	61	0	61	2	27
#8 Florida	2	6	0	6	0	4
Western Kentucky	3	15	0	15	1	6
at #4 Alabama	1	5	0	5	0	5
Arkansas	1	6	0	6	0	6
at #22 Ole Miss	6	15	1	14	0	8
Texas A&M	0	0	0	0	0	0
vs. Texas Tech	2	6	0	6	1	4
TOTALS	60	304	8	296	4	40

Brandon Harris	ATT	GAIN	LOSS	NET	TD	LNG
at #25 Mississippi St.	5	53	5	48	0	18
#18 Auburn	8	66	0	66	2	33
at Syracuse	6	24	21	3	0	19
Eastern Michigan	6	35	17	18	1	21
South Carolina	6	26	15	11	0	14
#8 Florida	5	17	3	14	0	7
Western Kentucky	5	1	25	-24	0	1
at #4 Alabama	5	29	9	20	0	16
Arkansas	8	2	46	-44	0	2
at #22 Ole Miss	6	68	8	60	0	24
Texas A&M	4	16	3	13	0	10
vs. Texas Tech	3	41	0	41	1	26
TOTALS	67	378	152	226	4	33

Nick Brossette	ATT	GAIN	LOSS	NET	TD	LNG
#18 Auburn	4	13	0	13	0	4
at Syracuse	1	5	0	5	0	5
Eastern Michigan	3	18	0	18	0	10
South Carolina	1	6	0	6	0	5
Western Kentucky	3	23	0	23	0	19
TOTALS	12	65	0	65	0	10

Travin Dural	ATT	GAIN	LOSS	NET	TD	LNG
at #25 Mississippi St.	2	17	3	14	0	17
at Syracuse	1	0	1	-1	0	0
TOTALS	3	17	4	13	0	17

D.J. Chark	ATT	GAIN	LOSS	NET	TD	LNG
vs. Texas Tech	1	79	0	79	1	79
TOTALS	1	79	0	79	1	79

Trent Domingue	ATT	GAIN	LOSS	NET	TD	LNG
#8 Florida	1	16	0	16	1	16
TOTALS	1	16	0	16	1	16

Donte Jackson	ATT	GAIN	LOSS	NET	TD	LNG
#18 Auburn	1	14	0	14	0	14
TOTALS	1	14	0	14	0	14

William Clapp	ATT	GAIN	LOSS	NET	TD	LNG
at #22 Ole Miss	0	0	0	0	1	0
TOTALS	0	0	0	0	1	0

# Receiving

Malachi Dupre	REC	YDS	TD	LNG	
at #25 Mississippi St.	2	22	0	20	
#18 Auburn	1	8	0	8	
at Syracuse	4	73	1	42	
Eastern Michigan	1	19	0	19	
South Carolina	6	74	1	28	
#8 Florida	4	115	2	52	
Western Kentucky	3	86	1	55	
at #4 Alabama	2	23	0	13	
Arkansas	8	109	1	33	
at #22 Ole Miss	6	55	0	20	
Texas A&M	2	18	0	11	
vs. Texas Tech	4	96	0	39	
TOTALS	43	698	6	55	

Travin Dural	REC	YDS	TD	LNG
at #25 Mississippi St.	4	15	0	9
#18 Auburn	4	27	0	11
at Syracuse	1	51	0	51
Eastern Michigan	1	27	0	27
South Carolina	4	109	1	62
#8 Florida	5	65	0	19
Western Kentucky	3	132	1	67
at #4 Alabama	2	77	1	40
Arkansas	2	30	0	25
at #22 Ole Miss	0	0	0	0
Texas A&M	DNP			
vs. Texas Tech	0	0	0	0
TOTALS	28	533	3	67

Leonard Fournette	REC	YDS	TD	LNG	
at #25 Mississippi St.	0	0	0	0	
#18 Auburn	1	9	0	9	
at Syracuse	1	7	0	7	
Eastern Michigan	0	0	0	0	
South Carolina	3	25	0	15	
#8 Florida	1	15	0	15	
Western Kentucky	1	2	0	2	
at #4 Alabama	0	0	0	0	
Arkansas	3	36	0	20	
at #22 Ole Miss	4	72	0	46	
Texas A&M	4	43	0	20	
vs. Texas Tech	1	44	1	44	
TOTALS	10	252	1	1.6	

Colin Jeter	REC	YDS	TD	LNG
at #25 Mississippi St.	1	2	0	2
#18 Auburn	2	15	1	14
Eastern Michigan	1	28	0	28
#8 Florida	1	-5	0	0
Arkansas	2	37	0	24
at #22 Ole Miss	4	46	0	16
vs. Texas Tech	1	9	0	9
TOTALS	12	132	1	28
Turan Jahuaan		VDO		

TOTALS	9	150	2	61	
at #22 Ole Miss	5	83	1	39	
Western Kentucky	1	61	1	61	
South Carolina	2	6	0	6	
#18 Auburn	1	0	0	0	

John Diarse	REC	YDS	TD	LNG	
at #25 Mississippi St.	1	9	0	9	
#18 Auburn	1	10	0	10	
at Syracuse	1	12	0	12	
Arkansas	4	42	0	15	
at #22 Ole Miss	2	19	0	12	
vs. Texas Tech	4	45	0	30	
TOTALS	13	137	0	30	

DeSean Smith	REC	YDS	TD	LNG	
at #25 Mississippi St.	1	23	0	23	
South Carolina	1	11	0	11	
at #4 Alabama	1	26	0	26	
Texas A&M	1	22	0	22	
TOTALS	4	82	0	26	

# 2015 Final Stats - Individual REVIEW

Trey Quinn	REC	YDS	TD	LNG	
at Syracuse	1	14	0	14	
Arkansas	1	11	0	11	
at #22 Ole Miss	2	12	0	7	
vs. Texas Tech	1	46	0	46	
TOTALS	5	83	0	46	
Darrel Williams	REC	YDS	TD	LNG	
#8 Florida	1	4	0	4	
Arkansas	1	6	0	6	
at #22 Ole Miss	2	21	0	18	
TOTALS	4	31	0	18	
Derrius Guice	REC	YDS	TD	LNG	
#18 Auburn	1	6	0	6	
Eastern Michigan	1	6	0	6	
South Carolina	1	2	0	2	
vs. Texas Tech	2	6	0	10	
TOTALS	5	20	0	10	
Bry'Keithon Mouton	REC	YDS	TD	LNG	
Western Kentucky	1	5	0	5	
at #22 Ole Miss	1	16	0	16	
TOTALS	2	21	0	16	
Dillon Gordon	REC	YDS	TD	LNG	
#8 Florida	1	8	0	8	
TOTALS	1	8	0	8	
David Ducre	REC	YDS	TD	LNG	
vs. Texas Tech	1	4	0	4	
TOTALS	1	4	0	4	
Jerald Hawkins	Rec	Yds	TD	Lng	
at #4 Alabama	1	2	0	2	
TOTALS	1	2	0	2	
John David Moore	REC	YDS	TD	LNG	
South Carolina	1	1	0	1	
TOTALS				1	
	1	1	0	1	
Nick Brossette	REC	YDS	TD	LNG	
Nick Brossette #18 Auburn	REC 1	YDS -1	<b>TD</b> 0	<b>LNG</b>	
Nick Brossette #18 Auburn	REC	YDS	TD	LNG	
Nick Brossette #18 Auburn TOTALS	REC 1	YDS -1	<b>TD</b> 0	<b>LNG</b>	
Nick Brossette	REC 1	YDS -1 -1	TD 0	LNG O	

Vadal Alexander	ine	NUChromine
vadat Alexander at #25 Mississippi St.	SNAPS 65	KNOCKDOWNS
it #25 Mississippi 5t. ‡18 Auburn	66	10 13
	59	9
at Syracuse		
Eastern Michigan	61	5
South Carolina	80	17
#8 Florida	61	13
Western Kentucky	66	15
at #4 Alabama	47	5
Arkansas	69	7
at #22 Ole Miss	92	12
Texas A&M	68	9.5
vs. Texas Tech	66	3.5
TOTALS	800	119
Ethan Pocic	SNAPS	KNOCKDOWNS
at #25 Mississippi State	64	16
#18 Auburn	66	15
at Syracuse	59	9
Eastern Michigan	62	6
South Carolina	80	17
#8 Florida	61	13.5
Western Kentucky	65	7
at #4 Alabama	47	8
Arkansas	68	5
at #22 Ole Miss	91	18
exas A&M	67	14
rs. Texas Tech	66	4
TOTALS	796	132.5
		KNOCKDOWNS
	SNAPS	
at #25 Mississippi State	SNAPS 65	6
at #25 Mississippi State #18 Auburn		9.5
at #25 Mississippi State #18 Auburn	65	
at #25 Mississippi State #18 Auburn at Syracuse	65 61	9.5
at #25 Mississippi State #18 Auburn at Syracuse Eastern Michigan	65 61 58	9.5 5.5
at #25 Mississippi State #18 Auburn at Syracuse Eastern Michigan South Carolina	65 61 58 61	9.5 5.5 3
at #25 Mississippi State #18 Auburn at Syracuse Eastern Michigan South Carolina #8 Florida Vestern Kentucky	65 61 58 61 80	9.5 5.5 3
at #25 Mississippi State #18 Auburn at Syracuse Eastern Michigan South Carolina #8 Florida Western Kentucky	65 61 58 61 80	9.5 5.5 3 8 5.5
at #25 Mississippi State #18 Auburn at Syracuse Eastern Michigan South Carolina #8 Florida Western Kentucky at #4 Alabama	65 61 58 61 80 61 65	9.5 5.5 3 8 5.5 4
at #25 Mississippi State #18 Auburn at Syracuse Eastern Michigan South Carolina #8 Florida Western Kentucky at #4 Alabama Arkansas	65 61 58 61 80 61 65 47	9.5 5.5 3 8 5.5 4
at #25 Mississippi State #18 Auburn at Syracuse Eastern Michigan South Carolina #8 Florida Western Kentucky at #4 Alabama Arkansas at #22 Ole Miss	65 61 58 61 80 61 65 47	9.5 5.5 3 8 5.5 4 3
at #25 Mississippi State #18 Auburn at Syracuse Eastern Michigan South Carolina #8 Florida Western Kentucky at #4 Alabama Arkansas at #22 Ole Miss Fexas A&M	65 61 58 61 80 61 65 47 69	9.5 5.5 3 8 5.5 4 3 9
William Clapp at #25 Mississippi State #18 Auburn at Syracuse Eastern Michigan South Carolina #8 Florida Western Kentucky at #4 Alabama Arkansas at #22 Ole Miss Texas A&M vs. Texas Tech	65 61 58 61 80 61 65 47 69 91	9.5 5.5 3 8 5.5 4 3 9 15
at #25 Mississippi State #18 Auburn at Syracuse Eastern Michigan South Carolina #8 Florida Western Kentucky at #4 Alabama Arkansas at #22 Ole Miss Fexas A&M vs. Texas Tech	65 61 58 61 80 61 65 47 69 91 67 51	9.5 5.5 3 8 5.5 4 3 9 15 13 6.5
at #25 Mississippi State #18 Auburn at Syracuse Eastern Michigan South Carolina #8 Florida Western Kentucky at #4 Alabama Arkansas at #22 Ole Miss Fexas A&M vs. Texas Tech FOTALS Maea Teuhema	65 61 58 61 80 61 65 47 69 91 67 51 <b>776</b> <b>SNAPS</b>	9.5 5.5 3 8 5.5 4 3 9 15 13 6.5 <b>88</b>
at #25 Mississippi State #18 Auburn at Syracuse Fastern Michigan Fouth Carolina #8 Florida Vestern Kentucky at #4 Alabama Arkansas at #22 Ole Miss Fexas A&M S. Texas Tech  OTALS  Maea Teuhema at #25 Mississippi State	65 61 58 61 80 61 65 47 69 91 67 51 <b>776</b> <b>SNAPS</b>	9.5 5.5 3 8 5.5 4 3 9 15 13 6.5 88 KNOCKDOWNS 3
t #25 Mississippi State #18 Auburn t Syracuse astern Michigan bouth Carolina #8 Florida Vestern Kentucky t #4 Alabama rkansas t #22 Ole Miss exas A&M s. Texas Tech OTALS  Maea Teuhema t #25 Mississippi State #18 Auburn	65 61 58 61 80 61 65 47 69 91 67 51 <b>776</b> <b>SNAPS</b> 39 66	9.5 5.5 3 8 5.5 4 3 9 15 13 6.5 <b>88</b> <b>KNOCKDOWNS</b> 3
at #25 Mississippi State #18 Auburn at Syracuse Eastern Michigan South Carolina #8 Florida Western Kentucky at #4 Alabama Arkansas at #22 Ole Miss Fexas A&M vs. Texas Tech FOTALS  Maea Teuhema at #25 Mississippi State #18 Auburn at Syracuse	65 61 58 61 80 61 65 47 69 91 67 51 <b>776</b> <b>SNAPS</b> 39 66 59	9.5 5.5 3 8 5.5 4 3 9 15 13 6.5 88 KNOCKDOWNS 3 8 3.5
at #25 Mississippi State #18 Auburn at Syracuse Eastern Michigan South Carolina #8 Florida Western Kentucky at #4 Alabama Arkansas at #22 Ole Miss Fexas A&M for Texas Tech TOTALS  Maea Teuhema at #25 Mississippi State #18 Auburn at Syracuse Feastern Michigan	65 61 58 61 80 61 65 47 69 91 67 51 <b>776</b> <b>SNAPS</b> 39 66 59 62	9.5 5.5 3 8 5.5 4 3 9 15 13 6.5 88 KNOCKDOWNS 3 8 3.5
at #25 Mississippi State #18 Auburn at Syracuse Eastern Michigan Fouth Carolina #8 Florida Vestern Kentucky at #4 Alabama Arkansas at #22 Ole Miss Fexas A&M St. Texas Tech FOTALS  Maea Teuhema at #25 Mississippi State #18 Auburn at Syracuse Fastern Michigan Fouth Carolina	65 61 58 61 80 61 65 47 69 91 67 51 <b>776</b> <b>SNAPS</b> 39 66 59 62 69	9.5 5.5 3 8 5.5 4 3 9 15 13 6.5 88 KNOCKDOWNS 3 8 3.5 9
at #25 Mississippi State #18 Auburn at Syracuse Eastern Michigan South Carolina #8 Florida Western Kentucky at #4 Alabama Arkansas at #22 Ole Miss Texas A&M vs. Texas Tech TOTALS  Maea Teuhema at #25 Mississippi State #18 Auburn at Syracuse Eastern Michigan South Carolina #8 Florida	65 61 58 61 80 61 65 47 69 91 67 51 <b>776</b> <b>SNAPS</b> 39 66 59 62 69 47	9.5 5.5 3 8 5.5 4 3 9 15 13 6.5 88  KNOCKDOWNS 3 8 3.5 9 7 5
at #25 Mississippi State #18 Auburn at Syracuse Eastern Michigan South Carolina #8 Florida Western Kentucky at #4 Alabama Arkansas at #22 Ole Miss Texas A&M vs. Texas Tech TOTALS  Maea Teuhema at #25 Mississippi State #18 Auburn at Syracuse Eastern Michigan South Carolina #8 Florida Western Kentucky	65 61 58 61 80 61 65 47 69 91 67 51 <b>776</b> <b>SNAPS</b> 39 66 59 62 69 47 52	9.5 5.5 3 8 5.5 4 3 9 15 13 6.5 88  KNOCKDOWNS 3 8 3.5 9 7 5 4
at #25 Mississippi State #18 Auburn at Syracuse Eastern Michigan South Carolina #8 Florida Western Kentucky at #4 Alabama Arkansas at #22 Ole Miss Texas A&M vs. Texas Tech TOTALS  Maea Teuhema at #25 Mississippi State #18 Auburn at Syracuse Eastern Michigan South Carolina #8 Florida Western Kentucky at #4 Alabama	65 61 58 61 80 61 65 47 69 91 67 51 <b>776</b> <b>SNAPS</b> 39 66 59 62 69 47 52 38	9.5 5.5 3 8 5.5 4 3 9 15 13 6.5 88  KNOCKDOWNS 3 8 3.5 9 7 5 4 2
at #25 Mississippi State #18 Auburn at Syracuse Eastern Michigan South Carolina #8 Florida Western Kentucky at #4 Alabama Arkansas texas A&M vs. Texas Tech TOTALS  Maea Teuhema at #25 Mississippi State #18 Auburn at Syracuse Eastern Michigan South Carolina #8 Florida Western Kentucky at #4 Alabama Arkansas	65 61 58 61 80 61 65 47 69 91 67 51 <b>776</b> <b>SNAPS</b> 39 66 59 62 69 47 52 38 54	9.5 5.5 3 8 5.5 4 3 9 15 13 6.5 88  KNOCKDOWNS 3 8 3.5 9 7 5 4 2 3
at #25 Mississippi State #18 Auburn at Syracuse Eastern Michigan South Carolina #8 Florida Western Kentucky at #4 Alabama Arkansas at #22 Ole Miss TOTALS  Maea Teuhema at #25 Mississippi State #18 Auburn at Syracuse Eastern Michigan South Carolina #8 Florida Western Kentucky at #4 Alabama Arkansas at #20 Ole Miss	65 61 58 61 80 61 65 47 69 91 67 51 <b>776</b> <b>SNAPS</b> 39 66 59 62 69 47 52 38 54 91	9.5 5.5 3 8 5.5 4 3 9 15 13 6.5 88  KNOCKDOWNS 3 8 3.5 9 7 5 4 2 3 9
t #25 Mississippi State 18 Auburn t Syracuse astern Michigan outh Carolina 18 Florida Vestern Kentucky t #4 Alabama rkansas t #22 Ole Miss exas A&M s. Texas Tech OTALS  Iaea Teuhema t #25 Mississippi State 18 Auburn t Syracuse astern Michigan outh Carolina 18 Florida Vestern Kentucky t #4 Alabama rkansas	65 61 58 61 80 61 65 47 69 91 67 51 <b>776</b> <b>SNAPS</b> 39 66 59 62 69 47 52 38 54	9.5 5.5 3 8 5.5 4 3 9 15 13 6.5 88  KNOCKDOWNS 3 8 3.5 9 7 5 4 2 3

at #25 Mississippi State         65         6           #18 Auburn         66         5           at Syracuse         58         3.5           Eastern Michigan         62         2           South Carolina         75         5.5           #8 Florida         61         2           Western Kentucky         65         5           at #A Alabama         47         5           Arkansas         22         1           Texas A&M         67         3           vs. Texas Tech         66         0           TOTALS         654         38           Toby Weathersby         SNAPS         KNOCKDOWNS           Eastern Michigan         6         3           South Carolina         8         2           #8 Florida         16         3           Western Kentucky         15         2           at #4 Alabama         12         0           Arkansas         15         1           at #24 In Mississippi State         2         0           TOTALS         167         20           Josh Boute         SNAPS         KNOCKDOWNS           at #25 Missi			
#18 Auburn 66 5 at Syracuse 58 3.5 Eastern Michigan 62 2 South Carolina 75 5.5 #8 Florida 61 2 Western Kentucky 65 5 at #A Alabama 47 5 Arkansas 22 1 Texas A&M 67 3 vs. Texas Tech 66 0 TOTALS 654 38  Toby Weathersby SNAPS KNOCKDOWNS Eastern Michigan 6 3 South Carolina 8 2 #8 Florida 16 3 Western Kentucky 15 2 at #A Alabama 12 0 Arkansas 15 1 at #A Alabama 12 0 Arkansas 15 1 at #A Alabama 12 0 Arkansas 15 1 at #B Alabama 12 0 Arkansas 15 1 at #22 Ole Miss 93 9 vs. Texas Tech 2 0 TOTALS 167 20  Josh Boutte SNAPS KNOCKDOWNS at #25 Mississippi State 26 2 #18 Auburn 5 0 at Syracuse 1 0 Eastern Michigan 7 1 South Carolina 17 4 Texas A&M 4 1 vs. Texas Tech 15 0 TOTALS 75 8  K.J. Malone SNAPS KNOCKDOWNS at Syracuse 1 0 Eastern Michigan 5 2 South Carolina 10 0 Arkansas 46 5 TOTALS 62 7  Andy Dodd SNAPS KNOCKDOWNS at #25 Mississippi State 1 0 Eastern Michigan 5 2 South Carolina 10 0 Arkansas 46 5 TOTALS 62 7  Andy Dodd SNAPS KNOCKDOWNS at #25 Mississippi State 1 0 Eastern Michigan 5 2 South Carolina 10 0 Arkansas 46 5 TOTALS 62 7  Andy Dodd SNAPS KNOCKDOWNS at #25 Mississippi State 1 0 Eastern Michigan 5 2 South Carolina 5 0 at #22 Ole Miss 6 0 TOTALS 17 2  Garrett Brumfield SNAPS KNOCKDOWNS Eastern Michigan 5 2 South Carolina 5 0 at #22 Ole Miss 6 0 TOTALS 17 2	Jerald Hawkins		KNOCKDOWNS
at Syracuse 58 3.5 Eastern Michigan 62 2 South Carolina 75 5.5 #8 Florida 61 2 Western Kentucky 65 5 at #4 Alabama 47 5 Arkansas 22 1 Texas A&M 67 3 vs. Texas Tech 66 0 TOTALS 654 38  Toby Weathersby SNAPS KNOCKDOWNS Eastern Michigan 6 3 South Carolina 8 2 #8 Florida 16 3 Western Kentucky 15 2 at #4 Alabama 12 0 Arkansas 15 1 at #22 Ole Miss 93 9 vs. Texas Tech 2 0 TOTALS 167 20  Josh Boutte SNAPS KNOCKDOWNS at #25 Mississippi State 26 2 #18 Auburn 5 0 at Syracuse 1 0 Eastern Michigan 7 1 South Carolina 17 4 Texas A&M 4 1 vs. Texas Tech 15 0 TOTALS 75 8  K.J. Malone SNAPS KNOCKDOWNS at #25 Mississippi State 1 0 Eastern Michigan 7 1 South Carolina 17 4 Texas A&M 4 1 vs. Texas Tech 15 0 TOTALS 75 8  K.J. Malone SNAPS KNOCKDOWNS at #25 Mississippi State 1 0 Eastern Michigan 5 2 South Carolina 10 0 Arkansas 46 5 TOTALS 62 7  Andy Dodd SNAPS KNOCKDOWNS at #25 Mississippi State 1 0 Eastern Michigan 5 2 South Carolina 5 0 at #22 Ole Miss 6 0 TOTALS 17 2  Garrett Brumfield SNAPS KNOCKDOWNS at #25 Mississippi State 1 0 Eastern Michigan 5 2 South Carolina 5 0 at #22 Ole Miss 6 0 TOTALS 17 2			-
Eastern Michigan         62         2           South Carolina         75         5.5           #8 Florida         61         2           Western Kentucky         65         5           at #4 Alabama         47         5           Arkansas         22         1           Texas A&M         67         3           vs. Texas Tech         66         0           TOTALS         654         38           Toby Weathersby         SNAPS         KNOCKDOWNS           Eastern Michigan         6         3           South Carolina         8         2           #8 Florida         16         3           Western Kentucky         15         2           at #A Alabama         12         0           Arkansas         15         1           at #22 Ole Miss         93         9           vs. Texas Tech         2         0           TOTALS         167         20           Josh Boutte         snaps         knockdowns           at #25 Mississippi State         26         2           #18 Auburn         5         0           Totals         1         0 <td></td> <td></td> <td></td>			
South Carolina         75         5.5           #8 Florida         61         2           Western Kentucky         65         5           at #4 Alabama         47         5           Arkansas         22         1           Texas A&M         67         3           vs. Texas Tech         66         0           TOTALS         654         38           Toby Weathersby         SNAPS         KNOCKDOWNS           Eastern Michigan         6         3           South Carolina         8         2           #8 Florida         16         3           Western Kentucky         15         2           at #4 Alabama         12         0           Arkansas         15         1           at #22 Ole Miss         93         9           vs. Texas Tech         2         0           TOTALS         167         20           Josh Boutte         SNAPS         KNOCKDOWNS           at #25 Mississippi State         26         2           #18 Auburn         5         0           at Syracuse         1         0           Eastern Michigan			
#8 Florida 61 2 Western Kentucky 65 5 at #4 Alabama 47 5 Arkansas 22 1 Texas A&M 67 3 vs. Texas Tech 66 0 TOTALS 654 38  Toby Weathersby SNAPS KNOCKDOWNS Eastern Michigan 6 3 South Carolina 8 2 #8 Florida 16 3 Western Kentucky 15 2 at #4 Alabama 12 0 Arkansas 15 1 at #22 Ole Miss 93 9 vs. Texas Tech 2 0 TOTALS 167 20  Josh Boutte SNAPS KNOCKDOWNS at #25 Mississippi State 26 2 #18 Auburn 5 0 at Syracuse 1 0 Eastern Michigan 7 1 South Carolina 17 4 Texas A&M 4 1 vs. Texas Tech 15 0 TOTALS 75 8  K.J. Malone SNAPS KNOCKDOWNS at Syracuse 1 0 Eastern Michigan 5 2 South Carolina 10 0 Arkansas 46 5 TOTALS 62 7  Andy Dodd SNAPS KNOCKDOWNS at #25 Mississispipi State 1 0 Eastern Michigan 5 2 South Carolina 10 0 Arkansas 46 5 TOTALS 62 7  Andy Dodd SNAPS KNOCKDOWNS at #25 Mississispipi State 1 0 Eastern Michigan 5 2 South Carolina 10 0 Arkansas 46 5 TOTALS 62 7  Andy Dodd SNAPS KNOCKDOWNS at #25 Mississispipi State 1 0 Eastern Michigan 5 2 South Carolina 5 0 at #22 Ole Miss 6 0 TOTALS 17 2  Garrett Brumfield SNAPS KNOCKDOWNS Eastern Michigan 5 2 South Carolina 5 0 at #22 Ole Miss 6 0 TOTALS 17 2			<del>_</del>
Western Kentucky         65         5           at #4 Alabama         47         5           Arkansas         22         1           Texas A&M         67         3           vs. Texas Tech         66         0           TOTALS         654         38           Toby Weathersby         SNAPS         KNOCKDOWNS           Eastern Michigan         6         3           South Carolina         8         2           #8 Florida         16         3           Western Kentucky         15         2           at #4 Alabama         12         0           Arkansas         15         1           at #42 Ole Miss         93         9           vs. Texas Tech         2         0           TOTALS         167         20           Josh Boutte         SNAPS         KNOCKDOWNS           at #25 Mississispipi State         26         2           #18 Auburn         5         0           at Syracuse         1         0           Eastern Michigan         7         1           South Carolina         17         4           Totals         5			
at #4 Alabama         47         5           Arkansas         22         1           Texas A&M         67         3           vs. Texas Tech         66         0           TOTALS         654         38           Toby Weathersby         SNAPS         KNOCKDOWNS           Eastern Michigan         6         3           South Carolina         8         2           #8 Florida         16         3           Western Kentucky         15         2           at #4 Alabama         12         0           Arkansas         15         1           at #22 Ole Miss         93         9           vs. Texas Tech         2         0           TOTALS         167         20           Josh Boutte         SNAPS         KNOCKDOWNS           at #25 Mississispipi State         26         2           #18 Auburn         5         0           at Syracuse         1         0           Eastern Michigan         7         1           South Carolina         17         4           Texas A&M         4         1           vs. Texas Tech         15			
Arkansas         22         1           Texas A&M         67         3           vs. Texas Tech         66         0           TOTALS         654         38           Toby Weathersby         SNAPS         KNOCKDOWNS           Eastern Michigan         6         3           South Carolina         8         2           #8 Florida         16         3           Western Kentucky         15         2           at #4 Alabama         12         0           Arkansas         15         1           at #22 Ole Miss         93         9           vs. Texas Tech         2         0           TOTALS         167         20           Josh Boutte         SNAPS         KNOCKDOWNS           at #25 Mississispipi State         26         2           #18 Auburn         5         0           at Syracuse         1         0           Eastern Michigan         7         1           South Carolina         17         4           Texas Tech         15         0           TOTALS         75         8           K.J. Malone         SNAPS         KNOCKDOWN			
Texas A&M   67   3			
vs. Texas Tech         66         0           TOTALS         654         38           Toby Weathersby         SNAPS         KNOCKDOWNS           Eastern Michigan         6         3           South Carolina         8         2           #8 Florida         16         3           Western Kentucky         15         2           at #4 Alabama         12         0           Arkansas         15         1           at #22 Ole Miss         93         9           vs. Texas Tech         2         0           TOTALS         167         20           Josh Boutte         SNAPS         KNOCKDOWNS           at #25 Mississippi State         26         2           #18 Auburn         5         0           at Syracuse         1         0           Eastern Michigan         7         1           South Carolina         17         4           Texas A&M         4         1           vs. Texas Tech         15         0           TOTALS         75         8           K.J. Malone         SNAPS         KNOCKDOWNS           at Syracuse         1         <	- IIII III III III III III III III III		•
TOTALS         654         38           Toby Weathersby         SNAPS         KNOCKDOWNS           Eastern Michigan         6         3           South Carolina         8         2           #8 Florida         16         3           Western Kentucky         15         2           at #4 Alabama         12         0           Arkansas         15         1           at #22 Ole Miss         93         9           vs. Texas Tech         2         0           TOTALS         167         20           Josh Boutte         SNAPS         KNOCKDOWNS           at #25 Mississippi State         26         2           #18 Auburn         5         0           at Syracuse         1         0           Eastern Michigan         7         1           South Carolina         17         4           Texas A&M         4         1           vs. Texas Tech         15         0           TOTALS         75         8           K.J. Malone         SNAPS         KNOCKDOWNS           at Syracuse         1         0           Eastern Michigan         5			
Toby Weathersby         SNAPS         KNOCKDOWNS           Eastern Michigan         6         3           South Carolina         8         2           #8 Florida         16         3           Western Kentucky         15         2           at #4 Alabama         12         0           Arkansas         15         1           at #22 Ole Miss         93         9           vs. Texas Tech         2         0           TOTALS         167         20           Josh Boutte         SNAPS         KNOCKDOWNS           at #25 Mississippi State         26         2           #18 Auburn         5         0           at Syracuse         1         0           Eastern Michigan         7         1           South Carolina         17         4           Texas A&M         4         1           vs. Texas Tech         15         0           TOTALS         75         8           K.J. Malone         snAPS         KNOCKDOWNS           at Syracuse         1         0           Eastern Michigan         5         2           South Carolina         10			-
Eastern Michigan         6         3           South Carolina         8         2           #8 Florida         16         3           Western Kentucky         15         2           at #4 Alabama         12         0           Arkansas         15         1           at #22 Ole Miss         93         9           vs. Texas Tech         2         0           TOTALS         167         20           Josh Boutte         snaps         knockbowns           at #25 Mississippi State         26         2           #18 Auburn         5         0           at Syracuse         1         0           Eastern Michigan         7         1           South Carolina         17         4           Texas A&M         4         1           vs. Texas Tech         15         0           TOTALS         75         8           K.J. Malone         snaps         knockbowns           at Syracuse         1         0           Eastern Michigan         5         2           South Carolina         10         0           Arkansas         46         <	TOTALS	654	38
South Carolina         8         2           #8 Florida         16         3           Western Kentucky         15         2           at #4 Alabama         12         0           Arkansas         15         1           at #22 Ole Miss         93         9           vs. Texas Tech         2         0           TOTALS         167         20           Josh Boutte         snaps         knockdowns           at #25 Mississippi State         26         2           #18 Auburn         5         0           at Syracuse         1         0           Eastern Michigan         7         1           South Carolina         17         4           Texas A&M         4         1           vs. Texas Tech         15         0           TOTALS         75         8           K.J. Malone         snaps         knockdowns           at Syracuse         1         0           Eastern Michigan         5         2           South Carolina         10         0           Arkansas         46         5           TOTALS         62         7	Toby Weathersby	SNAPS	KNOCKDOWNS
#8 Florida 16 3 Western Kentucky 15 2 at #4 Alabama 12 0 Arkansas 15 1 at #22 Ole Miss 93 9 vs. Texas Tech 2 0  TOTALS 167 20  Josh Boutte snaps knockdowns at #25 Mississippi State 26 2 #18 Auburn 5 0 at Syracuse 1 0 Eastern Michigan 7 1 South Carolina 17 4 Texas A&M 4 1 vs. Texas Tech 15 0 TOTALS 75 8  K.J. Malone snaps knockdowns at Syracuse 1 0 Eastern Michigan 5 2 South Carolina 10 0 Arkansas 46 5 TOTALS 62 7  Andy Dodd snaps knockdowns at #25 Mississippi State 1 0 Eastern Michigan 5 2 South Carolina 10 0 Arkansas 46 5 TOTALS 62 7  Andy Dodd snaps knockdowns at #25 Mississippi State 1 0 Eastern Michigan 5 2 South Carolina 5 0 at #25 Mississippi State 1 0 Eastern Michigan 5 2 South Carolina 5 0 at #25 Mississippi State 1 0 Eastern Michigan 5 2 South Carolina 5 0 at #22 Ole Miss 6 0 TOTALS 17 2	Eastern Michigan	6	3
Western Kentucky         15         2           at #4 Alabama         12         0           Arkansas         15         1           at #22 Ole Miss         93         9           vs. Texas Tech         2         0           TOTALS         167         20           Josh Boutte         SNAPS         KNOCKDOWNS           at #25 Mississippi State         26         2           #18 Auburn         5         0         0           at Syracuse         1         0         0           Eastern Michigan         7         1         0           South Carolina         17         4         1           vs. Texas Tech         15         0         0           TOTALS         75         8         8           K.J. Malone         SNAPS         KNOCKDOWNS         at Syracuse         1         0           Eastern Michigan         5         2         2         South Carolina         10         0           Arkansas         46         5         5         TOTALS         7           Andy Dodd         SNAPS         KNOCKDOWNS         at #25 Mississippi State         1         0 </td <td>South Carolina</td> <td>8</td> <td>2</td>	South Carolina	8	2
at #4 Alabama         12         0           Arkansas         15         1           at #22 Ole Miss         93         9           vs. Texas Tech         2         0           TOTALS         167         20           Josh Boutte         SNAPS         KNOCKDOWNS           at #25 Mississippi State         26         2           #18 Auburn         5         0           at Syracuse         1         0           Eastern Michigan         7         1           South Carolina         17         4           Texas A&M         4         1           vs. Texas Tech         15         0           TOTALS         75         8           K.J. Malone         SNAPS         KNOCKDOWNS           at Syracuse         1         0           Eastern Michigan         5         2           South Carolina         10         0           Arkansas         46         5           TOTALS         62         7           Andy Dodd         SNAPS         KNOCKDOWNS           at #25 Mississispipi State         1         0           Eastern Michigan         5 </td <td>#8 Florida</td> <td>16</td> <td>3</td>	#8 Florida	16	3
Arkansas         15         1           at #22 Ole Miss         93         9           vs. Texas Tech         2         0           TOTALS         167         20           Josh Boutte         SNAPS         KNOCKDOWNS           at #25 Mississippi State         26         2           #18 Auburn         5         0         at Syracuse         1         0           Eastern Michigan         7         1         4         1         1         4         1         1         4         1         1         4         1         1         4         1         1         4         1         1         4         1         1         4         1         1         4         1         1         4         1         1         4         1         1         2         1         0         1         1         4         1         1         1         1         1         2         1         0         1         2         3         2         3         3         3         3         3         3         3         3         3         3         3         4         1         2         3 <t< td=""><td>Western Kentucky</td><td>15</td><td>2</td></t<>	Western Kentucky	15	2
at #22 Ole Miss         93         9           vs. Texas Tech         2         0           TOTALS         167         20           Josh Boutte         SNAPS         KNOCKDOWNS           at #25 Mississippi State         26         2           #18 Auburn         5         0           at Syracuse         1         0           Eastern Michigan         7         1           South Carolina         17         4           Texas A&M         4         1           vs. Texas Tech         15         0           TOTALS         75         8           K.J. Malone         SNAPS         KNOCKDOWNS           at Syracuse         1         0           Eastern Michigan         5         2           South Carolina         10         0           Arkansas         46         5           TOTALS         62         7           Andy Dodd         SNAPS         KNOCKDOWNS           at #25 Mississispipi State         1         0           Eastern Michigan         5         2           South Carolina         5         0           at #22 Ole Miss         6	at #4 Alabama	12	0
vs. Texas Tech         2         0           TOTALS         167         20           Josh Boutte         SNAPS         KNOCKDOWNS           at #25 Mississippi State         26         2           #18 Auburn         5         0           at Syracuse         1         0           Eastern Michigan         7         1           South Carolina         17         4           Texas A&M         4         1           vs. Texas Tech         15         0           TOTALS         75         8           K.J. Malone         SNAPS         KNOCKDOWNS           at Syracuse         1         0           Eastern Michigan         5         2           South Carolina         10         0           Arkansas         46         5           TOTALS         62         7           Andy Dodd         SNAPS         KNOCKDOWNS           at #25 Mississispipi State         1         0           Eastern Michigan         5         2           South Carolina         5         0           at #22 Ole Miss         6         0           TOTALS         17 <td< td=""><td>Arkansas</td><td>15</td><td>1</td></td<>	Arkansas	15	1
TOTALS         167         20           Josh Boutte at #25 Mississippi State         SNAPS 26         KNOCKDOWNS           at #25 Mississippi State         26         2           #18 Auburn         5         0           at Syracuse         1         0           Eastern Michigan         7         1           South Carolina         17         4           Texas A&M         4         1           vs. Texas Tech         15         0           TOTALS         75         8           K.J. Malone         SNAPS         KNOCKDOWNS           at Syracuse         1         0           Eastern Michigan         5         2           South Carolina         10         0           Arkansas         46         5           TOTALS         62         7           Andy Dodd         SNAPS         KNOCKDOWNS           at #25 Mississipipi State         1         0           Eastern Michigan         5         2           South Carolina         5         0           at #22 Ole Miss         6         0           TOTALS         17         2           Garrett Brumfield	at #22 Ole Miss	93	9
Josh Boutte	vs. Texas Tech	2	0
at #25 Mississippi State         26         2           #18 Auburn         5         0           at Syracuse         1         0           Eastern Michigan         7         1           South Carolina         17         4           Texas A&M         4         1           vs. Texas Tech         15         0           TOTALS         75         8           K.J. Malone         SNAPS         KNOCKDOWNS           at Syracuse         1         0           Eastern Michigan         5         2           South Carolina         10         0           Arkansas         46         5           TOTALS         62         7           Andy Dodd         SNAPS         KNOCKDOWNS           at #25 Mississispipi State         1         0           Eastern Michigan         5         2           South Carolina         5         0           at #22 Ole Miss         6         0           TOTALS         17         2           Garrett Brumfield         SNAPS         KNOCKDOWNS           Eastern Michigan         5         2	TOTALS	167	20
#18 Auburn 5 0 at Syracuse 1 0 Eastern Michigan 7 1 South Carolina 17 4 Texas A&M 4 1 vs. Texas Tech 15 0 TOTALS 75 8  K.J. Malone SNAPS KNOCKDOWNS at Syracuse 1 0 Eastern Michigan 5 2 South Carolina 10 0 Arkansas 46 5 TOTALS 62 7  Andy Dodd SNAPS KNOCKDOWNS at #25 Mississippi State 1 0 Eastern Michigan 5 2 South Carolina 5 0 at #22 Ole Miss 6 0 TOTALS 17 2  Garrett Brumfield SNAPS KNOCKDOWNS Eastern Michigan 5 2	Josh Boutte	SNAPS	KNOCKDOWNS
#18 Auburn 5 0 at Syracuse 1 0 Eastern Michigan 7 1 South Carolina 17 4 Texas A&M 4 1 vs. Texas Tech 15 0 TOTALS 75 8  K.J. Malone SNAPS KNOCKDOWNS at Syracuse 1 0 Eastern Michigan 5 2 South Carolina 10 0 Arkansas 46 5 TOTALS 62 7  Andy Dodd SNAPS KNOCKDOWNS at #25 Mississippi State 1 0 Eastern Michigan 5 2 South Carolina 5 0 at #22 Ole Miss 6 0 TOTALS 17 2  Garrett Brumfield SNAPS KNOCKDOWNS Eastern Michigan 5 2	at #25 Mississippi State	26	2
Eastern Michigan         7         1           South Carolina         17         4           Texas A&M         4         1           vs. Texas Tech         15         0           TOTALS         75         8           K.J. Malone         SNAPS         KNOCKDOWNS           at Syracuse         1         0           Eastern Michigan         5         2           South Carolina         10         0           Arkansas         46         5           TOTALS         62         7           Andy Dodd         SNAPS         KNOCKDOWNS           at #25 Mississispipi State         1         0           Eastern Michigan         5         2           South Carolina         5         0           at #22 Ole Miss         6         0           TOTALS         17         2           Garrett Brumfield         SNAPS         KNOCKDOWNS           Eastern Michigan         5         2		5	0
Eastern Michigan         7         1           South Carolina         17         4           Texas A&M         4         1           vs. Texas Tech         15         0           TOTALS         75         8           K.J. Malone         SNAPS         KNOCKDOWNS           at Syracuse         1         0           Eastern Michigan         5         2           South Carolina         10         0           Arkansas         46         5           TOTALS         62         7           Andy Dodd         SNAPS         KNOCKDOWNS           at #25 Mississispipi State         1         0           Eastern Michigan         5         2           South Carolina         5         0           at #22 Ole Miss         6         0           TOTALS         17         2           Garrett Brumfield         SNAPS         KNOCKDOWNS           Eastern Michigan         5         2	at Syracuse	1	0
Texas A&M         4         1           vs. Texas Tech         15         0           TOTALS         75         8           K.J. Malone         SNAPS         KNOCKDOWNS           at Syracuse         1         0           Eastern Michigan         5         2           South Carolina         10         0           Arkansas         46         5           TOTALS         62         7           Andy Dodd         SNAPS         KNOCKDOWNS           at #25 Mississispipi State         1         0           Eastern Michigan         5         2           South Carolina         5         0           at #22 Ole Miss         6         0           TOTALS         17         2           Garrett Brumfield         SNAPS         KNOCKDOWNS           Eastern Michigan         5         2		7	1
vs. Texas Tech         15         0           TOTALS         75         8           K.J. Malone         SNAPS         KNOCKDOWNS           at Syracuse         1         0           Eastern Michigan         5         2           South Carolina         10         0           Arkansas         46         5           TOTALS         62         7           Andy Dodd         SNAPS         KNOCKDOWNS           at #25 Mississispipi State         1         0           Eastern Michigan         5         2           South Carolina         5         0           at #22 Ole Miss         6         0           TOTALS         17         2           Garrett Brumfield         SNAPS         KNOCKDOWNS           Eastern Michigan         5         2	South Carolina	17	4
TOTALS         75         8           K.J. Malone at Syracuse         SNAPS 1         KNOCKDOWNS 0           at Syracuse         1         0           Eastern Michigan         5         2           South Carolina         10         0           Arkansas         46         5           TOTALS         62         7           Andy Dodd at #25 Mississispipi State         1         0           Eastern Michigan         5         2           South Carolina at #22 Ole Miss         5         0           TOTALS         17         2           Garrett Brumfield Eastern Michigan         SNAPS 5         KNOCKDOWNS KNOCKDOWNS	Texas A&M	4	1
K.J. Malone         SNAPS         KNOCKDOWNS           at Syracuse         1         0           Eastern Michigan         5         2           South Carolina         10         0           Arkansas         46         5           TOTALS         62         7           Andy Dodd         SNAPS         KNOCKDOWNS           at #25 Mississispipi State         1         0           Eastern Michigan         5         2           South Carolina         5         0           at #22 Ole Miss         6         0           TOTALS         17         2           Garrett Brumfield         SNAPS         KNOCKDOWNS           Eastern Michigan         5         2	vs. Texas Tech	15	0
at Syracuse         1         0           Eastern Michigan         5         2           South Carolina         10         0           Arkansas         46         5           TOTALS         62         7           Andy Dodd         SNAPS         KNOCKDOWNS           at #25 Mississippi State         1         0           Eastern Michigan         5         2           South Carolina         5         0           at #22 Ole Miss         6         0           TOTALS         17         2           Garrett Brumfield         SNAPS         KNOCKDOWNS           Eastern Michigan         5         2	TOTALS	75	8
Eastern Michigan         5         2           South Carolina         10         0           Arkansas         46         5           TOTALS         62         7           Andy Dodd         SNAPS         KNOCKDOWNS           at #25 Mississispipi State         1         0           Eastern Michigan         5         2           South Carolina         5         0           at #22 Ole Miss         6         0           TOTALS         17         2           Garrett Brumfield         SNAPS         KNOCKDOWNS           Eastern Michigan         5         2	K.J. Malone	SNAPS	KNOCKDOWNS
South Carolina         10         0           Arkansas         46         5           TOTALS         62         7           Andy Dodd         SNAPS         KNOCKDOWNS           at #25 Mississispipi State         1         0           Eastern Michigan         5         2           South Carolina         5         0           at #22 Ole Miss         6         0           TOTALS         17         2           Garrett Brumfield         SNAPS         KNOCKDOWNS           Eastern Michigan         5         2	at Syracuse	1	0
Arkansas         46         5           TOTALS         62         7           Andy Dodd         SNAPS         KNOCKDOWNS           at #25 Mississispipi State         1         0           Eastern Michigan         5         2           South Carolina         5         0           at #22 Ole Miss         6         0           TOTALS         17         2           Garrett Brumfield         SNAPS         KNOCKDOWNS           Eastern Michigan         5         2	Eastern Michigan	5	2
TOTALS 62 7  Andy Dodd SNAPS KNOCKDOWNS at #25 Mississippi State 1 0  Eastern Michigan 5 2  South Carolina 5 0 at #22 Ole Miss 6 0  TOTALS 17 2  Garrett Brumfield SNAPS KNOCKDOWNS  Eastern Michigan 5 2	South Carolina	10	0
Andy Dodd SNAPS KNOCKDOWNS at #25 Mississippi State 1 0 Eastern Michigan 5 2 South Carolina 5 0 at #22 Ole Miss 6 0 TOTALS 17 2  Garrett Brumfield SNAPS KNOCKDOWNS Eastern Michigan 5 2	Arkansas	46	5
at #25 Mississippi State         1         0           Eastern Michigan         5         2           South Carolina         5         0           at #22 Ole Miss         6         0           TOTALS         17         2           Garrett Brumfield         SNAPS         KNOCKDOWNS           Eastern Michigan         5         2	TOTALS	62	7
at #25 Mississippi State         1         0           Eastern Michigan         5         2           South Carolina         5         0           at #22 Ole Miss         6         0           TOTALS         17         2           Garrett Brumfield         SNAPS         KNOCKDOWNS           Eastern Michigan         5         2		SNAPS	KNOCKDOWNS
Eastern Michigan         5         2           South Carolina         5         0           at #22 Ole Miss         6         0           TOTALS         17         2           Garrett Brumfield         SNAPS         KNOCKDOWNS           Eastern Michigan         5         2		1	0
South Carolina         5         0           at #22 Ole Miss         6         0           TOTALS         17         2           Garrett Brumfield         SNAPS         KNOCKDOWNS           Eastern Michigan         5         2		5	2
TOTALS 17 2  Garrett Brumfield SNAPS KNOCKDOWNS Eastern Michigan 5 2		5	0
Garrett BrumfieldSNAPSKNOCKDOWNSEastern Michigan52	at #22 Ole Miss	6	0
Eastern Michigan 5 2	TOTALS	17	2
	Garrett Brumfield		
Couth Carolina E 0	Eastern Michigan	SNAPS	KNOCKDOWNS
South Carotina 5 0			
TOTALS 10 2	South Carolina		

63

66

708

vs. Texas Tech

TOTALS

# **REVIEW 2015 Final Stats - Superlatives**

# **LSU SUPERLATIVES**

	Highs	
Points Scored	56 vs. Texas Tech (12/29)	
Total Yards	638 vs. Texas Tech (12/29)	
Rushing Yards	411 vs. Auburn (9/19)	
Rushing Attempts	54 vs. South Carolina (10/10)	
Rushing TDs	7 vs. Texas Tech (12/29)	
Passing Yards	286 vs. Western Kentucky (10/24)	
Passes Completed	26 at Ole Miss (11/21)	
Passes Attempted	51 at Ole Miss (11/21)	
Passing TDs	3 vs. Western Kentucky (10/24)	
Passes Intercepted	3 vs. Eastern Michigan	
First Downs	29 vs. South Carolina (10/10)	
Penalties	14 at Syracuse (9/26)	
Penalty Yards	120 at Syracuse (9/26)	
Sarks	6 vs. Texas Tech (12/29)	

	Lows
Points Scored	14 vs. Arkansas (11/14)
Total Yards	182 at Alabama (11/7)
Rushing Yards	54 at Alabama (11/7)
Rushing Attempts	26 at Alabama (11/7)
Rushing TDs	1 at Alabama (11/7) & vs. Arkansas (11/14)
Passing Yards	71 at Mississippi State (9/12)
Passes Completed	4 vs. Eastern Michigan (10/03)
Passes Attempted	14 at Mississippi State (9/12)
Passing TDs	0 at Miss. State (9/12) vs. EMU (10/03) & vs. TAMU (11/28)
Passes Intercepted	0 at MSU (9/12), vs. Fla. (10/17), at Bama (11/7), at OM (11/21)
First Downs	12 at Alabama (11/7)
Penalties	3 vs. Florida (10/17)
Penalty Yards	20 vs. Florida (10/17)
Sacks	1 at Cuse (9/26), vs. S.C. (10/10), vs. WKU (10/24), at DM (11/21)

	Individual
All-Purpose Yards	251 by Leonard Fournette at Syracuse (9/26)
Rushing Yards	244 by Leonard Fournette at Syracuse (9/26)
Rushing Carries	32 by Leonard Fournette vs. Texas A&M (11/28)
Rushing TDs	4 by Leonard Fournette vs Texas Tech (12/29)
Longest Rush	87 yards (TD) by Leonard Fournette vs. South Carolina (10/10)
Passing Yards	324 by Brandon Harris at Ole Miss (11/21)
Pass Completions	26 by Brandon Harris at Ole Miss (11/21)
Pass Attempts	51 by Brandon Harris at Ole Miss (11/21)
Passes Intercepted	2 by Brandon Harris at Ole Miss (11/21)
Passing TDs	3 by Brandon Harris vs. Western Kentucky (10/24)
Longest Pass	67 yards by Brandon Harris vs. Western Kentucky (10/24)
Receiving Yards	132 by Travin Dural vs. Western Kentucky (10/24)
Receptions	8 by Malachi Dupre vs. Arkansas (11/14)
Receiving TDs	2 by Malachi Dupre vs. Florida (10/17)
Longest Reception	67 yards by Travin Dural vs. Western Kentucky (10/24)
Field Goals Made	3 by Trent Domingue vs. Eastern Michigan (10/03)
Field Goals Attempted	5 by Trent Domingue vs. Texas A&M(11/28)
Longest Field Goal Made	45 yards by Trent Domingue vs. Eastern Michigan (10/03)
PATs	6 by Trent Domingue vs. multiple teams
Punts	9 by Jamie Keehn at Mississippi State (9/12)
Punts Average	44.3 by Jamie Keehn vs. Arkansas (11/14)
Longest Punt	63 by Jamie Keehn vs. Texas A&M (11/28)
Punt Return Yards	75 by Tre'Davious White at Syracuse (9/26)
Longest Punt Return	69 yards by Tre'Davious White at Syracuse (9/26)
Kickoff Return Yards	160 by Derrius Guice vs. Texas A&M (11/28)
Longest Kickoff Return	75 by Derrius Guice vs. Texas A&M (11/28)
Total Tackles	14 by Deion Jones at Ole Miss (11/21)
Tackles for Loss	4 by Kendell Beckwith vs. Texas Tech (12/29)
Sacks	3 by Lewis Neal vs. Florida (10/17)
Interceptions	1 by multiple players against multiple teams
Interception Return Yards	26 by Deion Jones vs. Eastern Michigan (10/03)

# **OPPONENT SUPERLATIVES**

	Highs
Points Scored	38 by Ole Miss (11/21)
Total Yards	440 by Alabama (11/14)
Rushing Yards	299 by Arkansas (11/14)
Rushing Attempts	55 by Alabama (11/7)
Rushing TDs	3 by Alabama (11/7) & by Arkansas (11/14)
Passing Yards	335 by Mississippi State (9/12)
Passes Completed	37 by Western Kentucky (10/24)
Passes Attempted	61 by Western Kentucky (10/24)
Passing TDs	3 by Syracuse (9/26) & Western Kentucky (10/24)
Passes Intercepted	2 by Ole Miss (11/21)
First Downs	28 by Alabama (11/7)
Penalties	11 by Texas A&M (11/28)
Penalty Yards	88 by Alabama (11/7)
Sacks	5 by Arkansas (11/14)

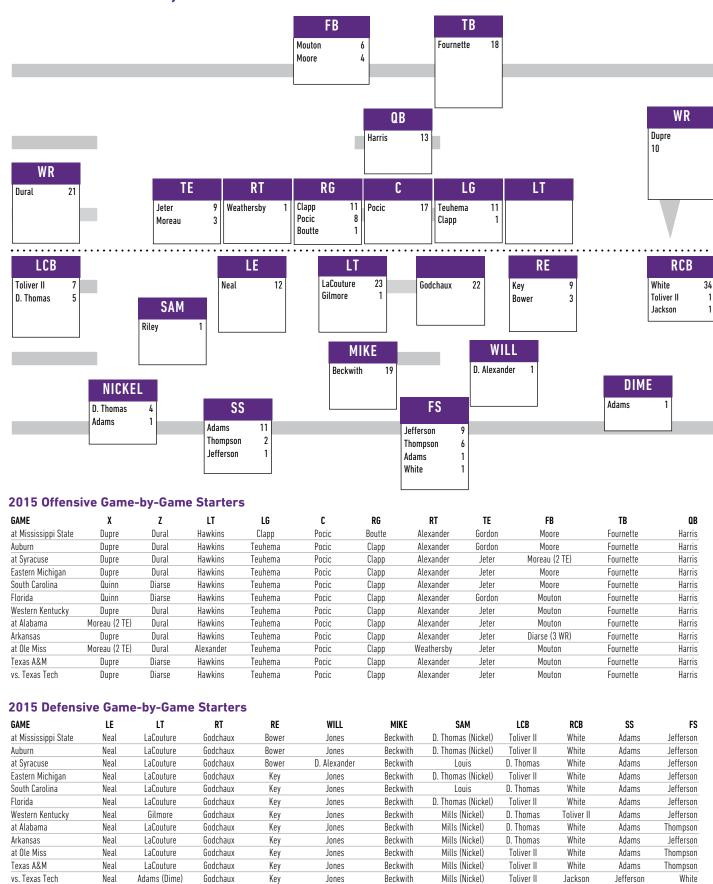
	Lows	
Points Scored	7 by Texas A&M (11/28)	
Total Yards	250 by Texas A&M (11/28)	
Rushing Yards	29 by Texas Tech (12/29)	
Rushing Attempts	20 by South Carolina (10/10)	
Rushing TDs	O by multiple teams	
Passing Yards	100 by Auburn (9/19)	
Passes Completed	9 by Arkansas (11/14)	
Passes Attempted	16 by Arkansas (11/14)	
Passing TDs	0 by Alabama (11/7)	
Passes Intercepted	O by multiple teams	
First Downs	12 by South Carolina (10/10)	
Penalties	2 by Arkansas (11/14)	
Penalty Yards	20 by Arkansas (11/14)	
Sacks	0 by Auburn (9/19), Florida (10/17) & Texas Tech (12/29)	

	Individual
All-Purpose Yards	261 by Brisly Estime for Syracuse (9/26)
Rushing Yards	213 by Derrick Henry for Alabama (11/7)
Rushing Carries	38 by Derrick Henry for Alabama (11/7)
Rushing TDs	3 by Derrick Henry for Alabama (11/7)
Longest Rush	80 yards by Alex Collins for Arkansas (11/14)
Passing Yards	370 by Patrick Mahomes for Texas Tech (12/29)
Pass Completions	37 by Brandon Doughty for Western Kentucky (10/24)
Pass Attempts	61 by Brandon Doughty for Western Kentucky (10/24)
Passes Intercepted	3 by Brogan Roback for Eastern Michigan (10/03)
Passing TDs	4 by Patrick Mahomes for Texas Tech (12/29)
Longest Pass	57 yards by Chad Kelly for Ole Miss (11/21)
Receiving Yards	125 yards by Jakeem Grant for Texas Tech (12/29)
Receptions	10 by Taywan Taylor for WKU (10/24) & Jakeem Grant for TTU (12/29)
Receiving TDs	3 by Jakeem Grant for Texas Tech (12/29)
Longest Reception	57 yards by Quincy Adeboyejo for Ole Miss (11/21)
Field Goals Made	3 by Adam Griffith for Alabama (11/7)
Field Goals Attempted	3 by Adam Griffith for Alabama (11/7)
Longest Field Goal Made	56 yards by Adam Griffith for Alabama (11/7)
PATs	5 by Gary Wunderlich for Ole Miss (11/21)
Punts	8 by Taylor Symmank for Texas Tech (12/29)
Punts Average	52.0 by Drew Kaser for Texas A&M (11/28)
Longest Punt	64 by Drew Kaser for Texas A&M (11/28)
Punt Return Yards	72 yards by Antonio Callaway for Florida (10/17)
Longest Punt Return	72 yards by Antonio Callaway for Florida (10/17)
Kickoff Return Yards	158 by Brisly Estime for Syracuse (9/26)
Longest Kickoff Return	96 (TD) by Rashad Fenton for South Carolina (10/10)
Total Tackles	17 by Micah Awe for Texas Tech (12/29)
Tackles for Loss	3.5 by Bryan Cox for Florida (10/17)
Sacks	2.5 by Deatrich Wise for Arkansas (11/14)
Interceptions	1 by multiple players for multiple teams
Interception Return Yards	36 by Christian Russell for Ole Miss (11/21)



# 2015 Final Stats - Starters/Career Starts REVIEW

## **Career Starts for 2016 Players**



#14/15 LSU	21
#25 Mississippi State	19

F

Sept. 12, 2015 **Davis Wade Stadium** Starkville, Miss. 62,531

None







RUSHING Leonard Fournette Brandon Harris Darrel Williams Travin Dural	<b>Att.</b> 28 5 12 2	<b>Gain</b> 163 53 50 17	<b>Lost</b> 4 5 3	Net 159 48 45 14	<b>TD</b> 3 0 0 0	<b>Long</b> 26 18 12 17	
<b>PASSING</b> Brandon Harris	<b>Att.</b> 14	Comp 9	Int O	<b>Yds</b> 71	<b>TD</b> 0	Long 23	Sacks 1
RECEIVING Travin Dural Malachi Dupre DeSean Smith John Diarse Colin Jeter	No. 4 2 1 1	<b>Yds.</b> 15 22 23 9	<b>TD</b> 0 0 0 0 0 0	<b>Long</b> 9 20 23 9			
<b>PUNTING</b> Jamie Keehn	<b>No.</b> 9	<b>Yds.</b> 351	<b>Avg.</b> 39.0	Long 58	<b>120</b> 5		
FIELD GOALS	Att.	Made	Long	KICKS			

	Punts	Punts Kickoffs				Interceptions			
ALL RETURNS	No.	Yds.	Lg.	No.	Yds.	Lg.	No.	Yds.	Lg.
Tre'Davious White	1	2	2	0	0	0	0	0	0
Lamar Louis	0	0	0	1	2	2	0	0	0
Donte Jackson	0	0	0	2	39	21	0	0	0
Darrel Williams	0	0	0	1	8	8	0	0	0

ALL KETUKNO	NO.	ras.	Lg.	NO.	ras.	Lg.	NO.	ras.
Tre'Davious White	1	2	2	0	0	0	0	0
Lamar Louis	0	0	0	1	2	2	0	0
Donte Jackson	0	0	0	2	39	21	0	0
Darrel Williams	0	0	0	1	8	8	0	0
Mississippi Sta	ate							
RUSHING	Att.	Gain	Lost	Net	TD	Long		
Brandon Holloway	5	37	0	37	0	11		
Ashton Shumpert	10	30	0	30	0	6		
Aeris Williams	1	0	5	-5	0	0		
Dak Prescott	10	9	28	-19	1	3		
		_				_		

Aeris Williams Dak Prescott	1 10	0 9	5 28	-5 -19	0 1	0	
PASSING Dak Prescott TEAM	<b>Att.</b> 52 2	<b>Comp</b> 34	<b>Int.</b> 0 0	<b>Yds.</b> 335	<b>TD</b> 1 0	<b>Long</b> 33 0	Sacks 3 0
RECEIVING Fred Ross De'Runnya Wilson Gus Walley Fred Brown Ashton Shumpert Brandon Holloway Justin Johnson Dontavian Lee	No. 9 8 7 3 2 1	<b>Yds.</b> 66 86 67 53 37 13 9	<b>TD</b> 0 1 0 0 0 0 0 0 0 0	Long 17 20 18 33 17 10 9			
PUNTING Devon Bell Brandon Holloway FIELD GOALS Westin Graves Devon Bell	No. 4 4 <b>Att.</b> 2 1	Yds. 169 128 Made 2 0	Avg. 42.2 32.0 Long 43 0	Long 54 36 KICKS Made: Missed			

**Punts** 

21 21

0

No. Yds. Lg. No.

# LSU Holds Off Late Mississippi State Rally To Win, 21-19, in 2015 Opener

LSU held off a late Mississippi State rally as the Bulldogs' last-second 52-yard field goal attempt sailed wide right allowing the 14th-ranked Tigers to open their 2015 season with a 21-19 win in Starkville. The missed field goal kept LSU's streak of consecutive season-opening wins intact at 13 straight, while the Tigers also beat the Bulldogs in Starkville for the eighth straight time. LSU coach Les Miles is now 10-1 against Mississippi State. Sophomore Leonard Fournette got his season off to a quick start, rushing for 159 yards and 3 TDs on a career-best 28 carries. Fournette helped ignite a guick first guarter start for the Tigers with TD runs of 1 and 26 yards as the Tigers built a 14-0 lead after 15 minutes. Fournette added his third TD of the game at the 6:48 mark in the third quarter on an 18-yard run to stretch the Tiger advantage to 21-6. LSU led 14-3 at halftime as the Bulldogs finally got on the scoreboard with a 43-yard field goal with 44 seconds remaining in the second quarter. The Bulldogs, behind the passing of Dak Prescott, started chipping away at the LSU lead in the fourth quarter. Prescott scored on a 1-yard run to cap a 14-play, 87-yard drive that pulled State to within 21-13 with 14:45 left in the game. Meanwhile, LSU's offense had difficulty sustaining any drives during the final quarter as all three fourth quarter possessions ended with a punt, the last one coming with 1:32 left in the game that pinned the Bulldogs at their own 11-yard line. From there, Prescott guided the Bulldogs inside the LSU 35-yard line with three seconds remaining where the attempt at a game-winning field goal for State sailed wide right. For the game, the Tigers racked up 266 rushing yards to go with 71 passing yards. Quarterback Brandon Harris completed 9-of-14 passes for 71 yards in just his second start. Harris added 48 rushing yards. The Tiger defense limited MSU to 43 rushing yards and held Prescott to a career-low minus-19 yards on the ground. The Bulldogs finished with 378 total yards. Linebacker Deion Jones led LSU with 12 tackles, while Kendell Beckwith added 11 and Dwayne Thomas 10. LSU had three sacks in the contest.

## Scoring

JUIL	ııy .					
	1	2	3	4	F	
LSU	14	0	7	0	21	
MSU	0	3	3	13	19	
LSU	4:37	10	Fourne	ette 1 yd run (Do	mingue kick)	
LSU	1:58	1Q	Fournette 26 yd run (Domingue Kick)			
MSU	00:44	2Q	Graves	43 yd FG		
MSU	10:04	3Q	Graves	24 yd FG		
LSU	6:48	30	Fourne	ette 18 yd run (D	omingue kick)	
MSU	14:45	40	Presco	itt 1 yd run (Grav	res Kick)	
MSU	4:00	40	Wilson	5 yd pass from	Prescott (Prescott pa	ss failed)

MOU

### **Team Stats**

	LSU	MSU
FIRST DOWNS	16	27
RUSHING	11	5
PASSING	3	19
PENALTY	2	3
RUSHING ATTEMPTS	47	26
YARDS GAINED RUSHING	283	76
YARDS LOST RUSHING	17	33
NET YARDS RUSHING	266	43
NET YARDS PASSING	71	335
PASSES ATTEMPTED	14	54
PASSES COMPLETED	9	34
HAD INTERCEPTED	0	0
TOTAL OFFENSIVE PLAYS	61	80
TOTAL NET YARDS	337	378
AVERAGE GAIN PER PLAY	5.5	4.7
FUMBLES/LOST	0/0	0/0
PENALTIES/YARDS	9/95	5/45
INTERCEPTIONS/YARDS	0/0	0/0
PUNTS/YARDS	9/351	8/297
AVERAGE PER PUNT	39.0	37.1
PUNT RETURNS/YARDS	1/2	1/21
KICKOFF RETURNS/YARDS	4/49	2/47
POSSESSION TIME	33:12	26:48
THIRD-DOWN CONVERSIONS	4/13	3/15
FOURTH-DOWN CONVERSIONS	0/0	1/1
SACKS BY	3/28	1/5

Interceptions

Yds. Lg.

0

No.

**ALL RETURNS** 

Brandon Holloway

Fred Ross

Yds.

47

Kickoffs

#18 Auburn	21
#13 LSU	45
	F

**September 19, 2015** Tiger Stadium Baton Rouge, La. 102,321







					W. T.	and other	ALC: NO	- Salaring	Str.
RUSHING Leonard Fournette Brandon Harris Derrius Guice Darrel Williams Donte Jackson Nick Brossette TEAM	Att. 19 8 6 8 1 4 2	<b>Gain</b> 228 66 55 41 14 13 0	Lost 0 0 0 0 0 0 0 0 6	Net 228 66 55 41 14 13 -6	<b>TD</b> 3 2 0 0 0 0 0	Long 71 33 29 9 14 4 0			
<b>PASSING</b> Brandon Harris	<b>Att.</b> 17	Comp 12	Int O	<b>Yds</b> 74	<b>TD</b> 1	<b>Long</b> 14	Sacks O		
RECEIVING Travin Dural Colin Jeter John Diarse Leonard Fournette Malachi Dupre Derrius Guice Tyron Johnson Nick Brossette	No. 4 2 1 1 1 1 1 1 1 1 1 1	<b>Yds.</b> 27 15 10 9 8 6 0 -1	<b>TD</b> 0 1 0 0 0 0 0 0 0 0	Long 11 14 10 9 8 6 0 -1					
<b>PUNTING</b> Jamie Keehn	<b>No.</b> 3	<b>Yds.</b> 121	<b>Avg.</b> 40.3	Long 45	<b>120</b> 2				
<b>FIELD GOALS</b> Trent Domingue	<b>Att.</b> 1	<b>Made</b> 1	Long 32	KICKS Made: 3	32				
<b>ALL RETURNS</b> Tre'Davious White Jamal Adams	<b>Punts No.</b> 2 0	<b>Yds.</b> 23	<b>Lg.</b> 23	Kickof No. O	fs Yds. O	<b>Lg.</b> 0 0	Interco No. O 1	eptions Yds. O	<b>Lg.</b> 0
Auburn RUSHING Jeremy Johnson Roc Thomas Peyton Barber Stanton Truitt Kerryon Johnson Ricardo Louis Jovon Robinson	Att. 12 8 7 2 4 2 2	<b>Gain</b> 94 37 35 24 15 6	Lost 53 0 1 0 1 0 0 0	Net 41 37 34 24 14 6	<b>TD</b> 1 0 0 0 0 0 0 0	Long 65 17 10 19 6 3 3			
<b>PASSING</b> Jeremy Johnson	<b>Att.</b> 19	Comp 9	<b>Int.</b> 1	<b>Yds.</b> 100	<b>TD</b> 2	Long 20	Sacks 5		
RECEIVING Kerryon Johnson Roc Thomas D'haquille Williams Stanton Truitt Melvin Ray Jason Smith Ricardo Louis	No. 3 2 2 1 1 1 1 1 1	Yds. 17 36 19 13 9 4	<b>TD</b> 0 0 1 0 1 0 0	Long 6 20 10 13 9 4 2					
<b>PUNTING</b> Kevin Phillips	<b>No.</b> 6	<b>Yds.</b> 300	<b>Avg.</b> 50.0	Long 56	<b>120</b> 2				
FIELD GOALS None	Att.	Made	Long	KICKS					

**Punts** 

27

0

0

No. Yds.

0

ALL RETURNS

Marcus Davis

Kamryn Pettway

Kerryon Johnson

**Kickoffs** 

Yds. Lg.

0

8

98

No.

## Fournette, Tigers Run Past Auburn, 45-21

Leonard Fournette rushed for a career-high 228 yards and three touchdowns in just three quarters of action as 13th-ranked LSU ran past 18th-ranked Auburn, 45-21, in Tiger Stadium. The win was LSU's seventh straight over Auburn in Death Valley as the Tigers improved to 2-0 overall. Fournette and LSU wasted little time in setting the tone for a contest that saw the Tigers dominate the line of scrimmage. On the first play of the game, Fournette raced nearly untouched for 71 yards to set up LSU's first score, a 2-yard run by QB Brandon Harris for a 7-0 lead. LSU forced Auburn to punt on its first possession, and the Tigers responded by going 78 yards on 13 plays to take a 14-0 advantage on a 1-yard pass from Harris to tight end Colin Jeter. LSU tacked on a field goal and then extended the margin to 24-0 at halftime on a 40-yard highlight-reel TD run by Fournette, who finished the first half with 169 yards and two TDs on 15 carries. Auburn scored on its opening possession of the second half to pull to within 24-7, but LSU, behind a dominant offensive line, stretched the lead to 31-7 on a 29-yard run by Fournette. Fournette added a 1-yard TD run late in the third quarter to give the Tigers a 38-7 advantage. Auburn scored a pair of fourth quarter TDs for the final margin of 45-21 in a contest that wasn't as close as the final score indicated. LSU finished with 411 rushing yards and five rushing TDs, while limiting Auburn to just 260 total yards. LSU sacked Auburn's QB Jeremy Johnson five times and held Johnson to just 100 yards passing. DT Davon Godchaux led the LSU defense with two sacks, while LB Deion Jones had eight tackles and S Rickey Jefferson added six tackles and a sack. Harris rushed for 66 yards and a pair of TDs and completed 12 of 17 passes for 74 yards and a score to win his first Tiger Stadium start.

5001111	9						
	1	2	3	4	F		
Auburn	0	0	14	7	21		
LSU	14	10	14	7	45		
LSU	13:19	1Q	Harris 2 yd run (Domingue Kick)				
LSU	1:39	1Q	Jeter 1 yd pass from Harris (Domingue Kick)				
LSU	6:54	2Q	Domingue 32 yd FG				
LSU	2:10	2Q	Fournette 40 yd run				
AU	13:19	3Q	Johnso	ın 65 yd run			
LSU	10:56	3Q	Fourne	tte 29 yd run			
LSU	4:14	3Q	Fourne	tte 1 yd run			
AU	1:03	3Q	Ray 9 y	d pass from Jo	hnson (Carlson Kick)		
LSU	11:23	40	Harris	1 yd run			
AU	5:47	4Q		,	om Johnson (Carlson Kick)		
				, , , , , ,			

### **Team Stats**

	AU	LSU
FIRST DOWNS	16	20
RUSHING	10	14
PASSING	5	5
PENALTY	1	1
RUSHING ATTEMPTS	37	48
YARDS GAINED RUSHING	215	417
YARDS LOST RUSHING	55	6
NET YARDS RUSHING	160	411
NET YARDS PASSING	100	74
PASSES ATTEMPTED	19	17
PASSES COMPLETED	11	12
HAD INTERCEPTED	1	0
TOTAL OFFENSIVE PLAYS	56	65
TOTAL NET YARDS	260	485
AVERAGE GAIN PER PLAY	4.6	7.5
FUMBLES/LOST	2/1	0/0
PENALTIES/YARDS	4/26	5/43
INTERCEPTIONS/YARDS	0/0	1/0
PUNTS/YARDS	6/300	3/121
AVERAGE PER PUNT	50.0	40.3
PUNT RETURNS/YARDS	1/27	2/23
KICKOFF RETURNS/YARDS	4/106	0/0
POSSESSION TIME	26:23	33:37
THIRD-DOWN CONVERSIONS	3/10	6/11
FOURTH-DOWN CONVERSIONS	1/1	0/0
SACKS BY	0/0	5/24

Interceptions

Yds. Lg.

0

0

0

0

No.

0

#8 LSU			;	34	SYR	ACUSE V	S. LSU/SE	25 20	15
Syracuse	••••	• • • • •	2	24 F	4			7	5
September 26, 2015 Carrier Dome Syracuse, N.Y. 43,101		L!	51 5	J	1200	l ors		MORE TOWN IN THE	がは、
RUSHING Leonard Fournette Derrius Guice Darrel Williams Nick Brossette Brandon Harris Travin Dural TEAM	Att. 26 4 2 1 6 1 2	<b>Gain</b> 261 13 8 5 24 0	Lost 17 0 0 0 21 1	Net 244 13 8 5 3 -1 -4	<b>TD</b> 2 0 0 0 0 0 0 0	Long 62 8 7 5 19 0			
<b>PASSING</b> Brandon Harris	<b>Att.</b> 16	Comp 8	Int O	<b>Yds</b> 157	<b>TD</b>	Long 51	Sacks 2		
RECEIVING Malachi Dupre Travin Dural Trey Quinn John Diarse Leonard Fournette	<b>No.</b> 4 1 1 1	<b>Yds.</b> 73 51 14 12 7	<b>TD</b> 1 0 0 0 0	Long 42 51 14 12 7					
<b>PUNTING</b> Jamie Keehn	<b>No.</b> 5	<b>Yds.</b> 188	<b>Avg.</b> 37.6	Long 49	<b>120</b> 0				
<b>FIELD GOALS</b> Trent Domingue	<b>Att.</b> 2	<b>Made</b> 2	Long 37	KICKS Made:	21, 37				
ALL RETURNS Tre'Davious White Deion Jones Donte Jackson	<b>Punts No.</b> 2 0	<b>Yds.</b> 75 0	<b>Lg.</b> 69 0	Kickof No. 0 0 3	fs Yds. 0 0 57	<b>Lg.</b> 0 0 27	Interce No. 0 1	yds. 0 0	<b>Lg</b> . 0 0
Syracuse RUSHING Zack Mahoney George Morris Jordan Fredericks Brisly Estime Devante McFarlane Dontae Strickland Riley Dixon Ben Lewis	Att. 6 7 7 2 4 2 1 2	<b>Gain</b> 48 37 25 9 8 7 5	Lost 8 2 2 0 0 0 0 0 2	Net 40 35 23 9 8 7 5	<b>TD</b> 0 0 0 0 0 0 0 0 0 0 0	Long 20 12 10 8 4 5 5			
PASSING Zack Mahoney	<b>Att.</b> 38	<b>Comp</b> 16	<b>Int.</b>	<b>Yds.</b> 154	<b>TD</b> 3	Long 40	Sacks 1		
RECEIVING Ben Lewis Steve Ishmael Josh Parris Brisly Estime Dontae Strickland PUNTING	No. 5 4 4 2 1 No.	Yds. 33 34 32 50 5	TD 1 0 1 1 1 1 Avg.	Long 12 14 11 40 5	120				
Riley Dixon  FIELD GOALS	5 Att.	228 Made	45.6 <b>Long</b>	56 KICKS	3				
Cole Murphy  ALL RETURNS  Brisly Estime  Poet to Strighland	Punts No.	1 <b>Yds.</b> 44	43 <b>Lg.</b> 28	Made: Mickof No.	43, Miss fs Yds. 158	Lg.	Interce No.	ptions Yds.	<b>Lg.</b> 0

# Fournette Has Another Career Outing As LSU Runs Past Syracuse, 34-24

**Leonard Fournette** rushed for a career-high 244 yards and a pair of touchdowns in leading No. 8 ranked LSU to a 34-24 win over Syracuse in what was a rare upstate New York trip for the Tigers. LSU improved to 3-0 overall and extended its non-conference regular-season winning streak to 50 straight games. LSU never trailed in the contest, taking a 7-0 lead late in the first quarter on a 14-yard run by Fournette. Syracuse scored midway through the second quarter on a 43-yard field goal to pull within 7-3. The score remained that way until **Trent Domingue** connected on a 21-yard field goal on LSU's opening possession of the second half to give the Tigers a 10-3 margin. After LSU's defense forced a 3-and-out for the Orange on their first possession of the second half, Tre'Davious White returned a punt 69 yards for a touchdowns – the second of his career – to extend the lead to 17-3. The Orange hung around, scoring on a 40-yard TD pass on the ensuing possession, to cut the margin to 17-10. Fournette carried the load on LSU's next possession, covering all 75 yards on four carries, capped with a 62-yard TD run for a 24-10 Tiger lead. A pair of 15-yard defensive penalties on LSU aided Syracuse on its next TD drive as the Orange got within 24-17 early in the fourth quarter. Brandon Harris helped set up LSU's final TD with a 51-yard completion to Travin Dural. The Tigers scored a play later when Harris found Malachi Dupre in the endzone for a TD and a 31-17 LSU lead. The Tigers tacked on a 37-yard field goal to stretch the lead to 34-17 before the Orange closed out the scoring with a 16-play, 75-yard touchdown drive to get to within 34-24. LSU ran out the clock after Fournette broke a 30-yard run to increase his rushing total to 244 yards. For the game, the Tigers racked up 268 rushing yards and 425 total yards (157 passing), while limiting the Orange to 281 total yards (127 rushing, 154 passing). LSU hurt itself with 14 penalties totaling 120 yards, one of which called back what would have been an 87-yard TD run by Fournette in the third quarter. Harris finished 8-of-16 for 157 yards and a TD. Dupre led the Tigers with four catches for 73 yards and a TD. DE Lewis Neal (7 tackles, 1 FF) and LB Deion Jones (5 tackles, 1 Int.) led the Tiger defense.

## **Scoring**

	1	2	3	4	F		
LSU	7	0	17	10	34		
Syracuse	0	3	7	14	24		
LSU	3:56	1Q	Fourne	ette 14 yd run (Do	omingue Kick)		
SU	6:58	2Q	Murphy 43 yd FG				
LSU	9:44	30	Domingue 21 yd FG				
LSU	7:48	30	White 69 yd punt return (Domingue Kick)				
SU	6:02	30	Estime	40 yd pass from	n Mahoney (Murphy Kick)		
LSU	4:09	3Q	Fourne	ette 62 yd run (Do	omingue Kick)		
SU	12:06	40	Lewis	2 yd pass from M	lahoney (Murphy Kick)		
LSU	9:14	4Q	Dupre	11 yd pass from	Harris (Domingue Kick)		
LSU	5:11	40	Domin	gue 37 yd FG			
SU	1:53	40	Strickl	and 5 yd pass fro	om Mahoney (Murphy Kick)		

ı cıı

CII

### **Team Stats**

	LSU	SU
FIRST DOWNS	17	20
RUSHING	10	8
PASSING	6	9
PENALTY	1	3
RUSHING ATTEMPTS	42	32
YARDS GAINED RUSHING	311	141
YARDS LOST RUSHING	43	14
NET YARDS RUSHING	268	127
NET YARDS PASSING	157	154
PASSES ATTEMPTED	16	38
PASSES COMPLETED	8	16
HAD INTERCEPTED	0	1
TOTAL OFFENSIVE PLAYS	58	70
TOTAL NET YARDS	425	281
AVERAGE GAIN PER PLAY	7.3	4.0
FUMBLES/LOST	1/0	1/0
PENALTIES/YARDS	14/120	4/36
INTERCEPTIONS/YARDS	1/0	0/0
PUNTS/YARDS	5/188	5/228
AVERAGE PER PUNT	37.6	45.6
PUNT RETURNS/YARDS	2/75	2/44
KICKOFF RETURNS/YARDS	3/57	7/176
POSSESSION TIME	29:52	30:08
THIRD-DOWN CONVERSIONS	3/10	6/17
FOURTH-DOWN CONVERSIONS	0/0	3/4
SACKS BY	1/8	2/21

Dontae Strickland

#9 LSU 44	Eastern Michigan								
		44							

October 3, 2015 **Tiger Stadium** Baton Rouge, La. 102,321





LSU RUSHING Leonard Fournette Darrel Williams Derrius Guice Brandon Harris Nick Brossette TEAM	Att. 26 11 3 6 3 1	<b>Gain</b> 242 91 34 35 18	<b>Lost</b> 9 2 0 17 0 1	Net 233 89 34 18 18	<b>TD</b> 3 0 0 1 0 0	Long 75 40 18 21 10	
<b>PASSING</b> Brandon Harris	<b>Att.</b> 14	Comp 4	Int O	Yds 80	<b>TD</b> 0	Long 28	Sacks 3
RECEIVING Colin Jeter Travin Dural Malachi Dupre Derrius Guice	<b>No.</b> 1 1 1 1	<b>Yds.</b> 28 27 19 6	<b>TD</b> 0 0 0 0	<b>Long</b> 28 27 19 6			
<b>PUNTING</b> Jamie Keehn	<b>No.</b> 2	<b>Yds.</b> 89	<b>Avg.</b> 44.5	Long 49	<b>120</b> 1		
FIELD GOALS Trent Domingue	<b>Att.</b> 3	Made 3	Long 45	KICKS Made:	22, 26, 45	i	

Punts			Kicko	ffs		Interceptions		
No.	Yds.	Lg.	No.	Yds.	Lg.	No.	Yds.	Lg.
1	2	0	0	0	0	0	0	0
0	0	0	0	0	0	1	0	0
0	0	0	0	0	0	1	26	26
0	0	0	0	0	0	1	0	0
0	0	0	2	48	25	0	0	0
					No.         Yds.         Lg.         No.         Yds.           1         2         0         0         0           0         0         0         0         0           0         0         0         0         0           0         0         0         0         0	No.         Yds.         Lg.         No.         Yds.         Lg.           1         2         0         0         0         0           0         0         0         0         0         0           0         0         0         0         0         0           0         0         0         0         0         0	No.         Yds.         Lg.         No.         Yds.         Lg.         No.           1         2         0         0         0         0         0           0         0         0         0         0         1         0         1           0         0         0         0         0         0         1         0         1           0         0         0         0         0         0         0         1         1	No.         Yds.         Lg.         No.         Yds.         Lg.         No.         Yds.           1         2         0         0         0         0         0         0           0         0         0         0         0         1         0         0           0         0         0         0         0         0         1         26           0         0         0         0         0         0         1         0

Eastern Michiga	an						
RUSHING	Att.	Gain	Lost	Net	TD	Long	
Darius Jackson	19	67	1	66	1	12	
Shaq Vann	4	32	0	32	1	13	
Brogan Roback	8	19	19	0	0	9	
Cody Tuttle	1	0	2	-2	Ō	0	
TEAM	•	1	Ō	2	-2	Ö	0
PASSING	Att.	Comp	Int.	Yds.	TD	Long	Sacks
Brogan Roback	24	17	3	161	1	33	2
RECEIVING	No.	Yds.	TD	Long			
Sam Browning	6	87	0	30			
Cody Tuttle	5	26	0	13			
Shaq Vann	3	30	0	33			
Dustin Creel	2	10	1	12			
Eddie Daugherty	1	8	0	8			
PUNTING	No.	Yds.	Avg.	Long	120		
Austin Barnes	4	148	37.0	44	0		
<b>FIELD GOALS</b> Dylan Mulder	<b>Att.</b>	<b>Made</b> 0	Long -	KICKS Missed	: 53		
ALL RETURNS	Punts No.	Yds.	Lg.	Kickof No.	fs Yds.	Lg.	Interceptions No. Yds.

0 5

0 0

0 0

0 0

Shaq Vann

Eddie Daughtery

G. Guilbee-Rodriguez

Luke Maclean

23

126 37

0 0

# Fournette, Tigers Run by Eastern Michigan, 44-22

Another 200-yard outing by Leonard Fournette powered LSU to its 51st straight non-conference regular season win as the eighth-ranked Tigers, behind 399 rushing yards, beat Eastern Michigan, 44-22, in Tiger Stadium. The win ran LSU's record to 4-0 overall and kept the nation's longest non-conference regular season winning streak intact at 51 straight. Fournette scored on runs of 3, 75, and 11 yards and became the first player in SEC history to have three straight 200-yard rushing games, finishing with 233 yards and three TDs on 26 carries. LSU jumped out to a quick 14-0 first quarter lead on TD runs by Fournette and quarterback **Brandon Harris**. The Tigers extended the advantage to 17-0 on a 26-yard **Trent Domingue** field goal. However, back-to-back TDs by Eastern Michigan in less than a minute got the Eagles to within 17-14 late in the first half. Domingue kicked a 45-yard field goal just before halftime for a 20-14 LSU lead at the break. Fournette took the opening snap of the second half 75 yards for a TD to stretch the lead to 27-14. The score remained that way until Domingue's third field goal gave the Tigers a 30-17 advantage. The pesky Eagles kept hanging around, getting to within a score at 30-22 with 52 seconds left in the third quarter following a TD and two-point conversion. Fournette scored on an 11-yard run a minute later after a failed onside kick attempt gave LSU the ball at the EMU 43-yard line. Leading 37-22 following the Fournette TD, the Tigers put the game out of reach when linebacker Deion Jones returned an interception 26 yards for a TD with 12:37 left in the game. For the contest, LSU racked up 479 total yards, while limiting Eastern Michigan to 255 yards (94 rushing, 161 passing). The Tigers also forced three turnovers. LSU did commit its first turnover of the season, but the Tigers extended its streak of consecutive quarters without trailing in a game to 16. LB **Kendell Beckwith** led LSU with eight tackles and 2.0 tackles for loss, while S Rickey Jefferson added eight tackles. DE Lewis Neal had two sacks for the Tigers.

## **Scoring**

	. 3					
	1	2	3	4	F	
E. Michigar	<b>n</b> 0	14	8	0	22	
LSU	14	6	10	14	44	
LSU	10:40	1Q	Fourne	ette 3 yd run (Do	mingue Kick)	
LSU	7:18	1Q	Harris	21 yd run (Domi	ngue Kick)	
LSU	6:45	2Q	Domin	gue 26 yd FG		
EMU	2:48	2Q	Vann 6	yd run (Mulder	Kick)	
EMU	2:10	2Q	Jackso	n 1 yd run (Mulo	der Kick)	
LSU	0:10	2Q	Domin	gue 45 yd FG		
LSU	14:48	3Q	Fourne	ette 75 yd run (D	omingue Kick)	
LSU	2:17	3Q	Domin	gue 22 yd FG	· ·	
EMU	0:52	3Q	Creel 1	12 yd pass from	Roback (Roback pass	from Daugh-
erty)						Ü
LSÚ	14:09	40	Fourne	ette 11 yd run (D	omingue Kick)	
LSU	12:37	4Q	Jones	26 yd interceptio	on return (Domingue Kid	ck)

### Toom State

leam Stats		
	EMU	LSU
FIRST DOWNS	16	28
RUSHING	7	22
PASSING	8	3
PENALTY	1	3
RUSHING ATTEMPTS	33	49
YARDS GAINED RUSHING	118	420
YARDS LOST RUSHING	24	21
NET YARDS RUSHING	94	399
NET YARDS PASSING	161	80
PASSES ATTEMPTED	24	15
PASSES COMPLETED	17	4
HAD INTERCEPTED	3	1
TOTAL OFFENSIVE PLAYS	57	64
TOTAL NET YARDS	255	479
AVERAGE GAIN PER PLAY	4.5	7.5
FUMBLES/LOST	2/0	1/0
PENALTIES/YARDS	7/70	7/51
INTERCEPTIONS/YARDS	1/13	3/26
PUNTS/YARDS	4/148	2/89
AVERAGE PER PUNT	37.0	44.5
PUNT RETURNS/YARDS	0/0	1/2
KICKOFF RETURNS/YARDS	7/149	2/48
POSSESSION TIME	31:31	28:29
THIRD-DOWN CONVERSIONS	5/11	1/6
FOURTH-DOWN CONVERSIONS	0/0	0/0
SACKS BY	2/9	2/11

Yds. Lg.

13 13

0

0 0

0

South Carolina			2	24	2015 SOUT	H			1
#7 LSU	••••	• • • •	4	45 F	CARC	PENALL PRALL			
October 10, 2015 Tiger Stadium Baton Rouge, La. 42,058			5  	J			ARO	INA	
RUSHING Derrius Guice Leonard Fournette Darrel Williams Brandon Harris Nick Brossette TEAM PASSING	Att. 16 20 10 6 1 1	<b>Gain</b> 161 163 61 26 6 0 <b>Comp</b>	Lost 0 5 0 15 0 1 Int	Net 161 158 61 11 6 -1 Yds	<b>TD</b> 1 1 2 0 0 0 <b>TD</b>	Long 39 87 27 14 5 0	Sacks		
Brandon Harris TEAM	28 1	18 0	0	228 0	2	62 0	1		
RECEIVING Malachi Dupre Travin Dural Leonard Fournette Tyron Johnson DeSean Smith Derrius Guice John David Moore	No. 6 4 3 2 1 1 1 1	Yds. 74 109 25 6 11 2	<b>TD</b> 1 1 0 0 0 0 0	Long 28 62 15 8 11 2					
<b>PUNTING</b> Jamie Keehn	<b>No.</b> 3	<b>Yds.</b> 115	<b>Avg.</b> 38.3	Long 42	<b>120</b>				
FIELD GOALS Trent Domingue	<b>Att.</b> 1	Made 1	Long 29	KICKS Made: 1	29				
ALL RETURNS Tre Davious White Donte Jackson John Battle Darrel Williams	<b>Punts No.</b> 1 0 0 0	<b>Yds.</b> -1 0 0	<b>Lg.</b> 0 0 0 0	<b>Kickof</b> <b>No.</b> 0 1 0	<b>Yds.</b> 0 20 0 21	<b>Lg.</b> 0 20 0 21	Interce No. 0 0 1	eptions Yds. 0 0 0	<b>Lg.</b> 0 0 0 0
South Carolina RUSHING Shon Carson David Williams Perry Orth Pharoh Cooper Michael Scarnecchia	<b>Att.</b> 6 7 4 2 1	<b>Gain</b> 26 27 22 7	Lost 0 2 6 0 0	Net 26 25 16 7	<b>TD</b> 0 0 0 0 0 0	<b>Long</b> 10 11 11 7 0			
PASSING Perry Orth Michael Scarnecchia Terry Googer	<b>Att.</b> 28 1	<b>Comp</b> 14 1 0	Int. 1 0 0	<b>Yds.</b> 200 9	<b>TD</b> 2 0 0	<b>Long</b> 43 9 0	<b>Sacks</b> 1 0 0		
RECEIVING Pharoh Coopper Shamier Jeffery David Williams Jerell Adams Matrick Belton Hayden Hurst	No. 7 3 2 1 1 1 1	Yds. 105 35 9 36 15	<b>TD</b> 1 0 0 1 0 0 1 0 0	Long 43 22 5 36 15 9					
<b>PUNTING</b> Sean Kelly	<b>No.</b> 3	<b>Yds.</b> 133	<b>Avg.</b> 44.3	Long 48	<b>120</b>				
<b>FIELD GOALS</b> Dylan Mulder	<b>Att.</b> 1	<b>Made</b> 1	Long 21	KICKS Made: 2	21				
ALL RETURNS Rashad Fenton Kevin Crosby	Punts No. 0	<b>Yds.</b> 0 0	<b>Lg.</b> 0	Kickof No. 2 2	fs Yds. 118 6	<b>Lg.</b> 96 6	Interce No. O	eptions Yds. O	<b>Lg.</b> 0 0

## Tigers Pound Out 624 Yards of Offense in 45-24 Win Over **South Carolina**

In one of the most unusual "road games" in school history, LSU racked up 624 yards of total offense and cruised to a 45-24 win over South Carolina in Tiger Stadium. The game was originally scheduled for Columbia, S.C., however devastating flooding in that area forced the game to be relocated to Tiger Stadium where it was considered South Carolina's home game. LSU's band played the South Carolina Alma Mater, USC's pre-game music and fight songs were pumped through the Tiger Stadium sound system and all ticket proceeds, minus expenses, were handed over to South Carolina. As for the game itself, LSU dominated from an offensive standpoint with 396 rushing yards and a season-best 228 passing yards. LSU spotted South Carolina a 3-0 lead on its opening possession of the game. However, the Tigers responded with a 4-yard **Darrel Williams** TD to take a 7-3 lead on their first possession and never trailed again. Brandon Harris connected with Malachi Dupre on a 10-yard TD pass to give the Tigers a 14-3 advantage midway through the second quarter. That advantage was short-lived as South Carolina returned the ensuing kickoff 96 yards for a TD to pull within 14-10. A **Trent Domingue** field goal as time expired in the first half gave the Tigers a 17-10 advantage at halftime. Just like the week before, **Leonard Fournette** blew open a tight game with a long TD run to open the second half. Fournette scampered 87 yards on the second play of the second half to give the Tigers a 24-10 cushion. The lead swelled to 31-10 on a 62-yard TD pass from Harris to Travin Dural. The Gamecocks got to within 14 points twice during the second half at 31-17 and 38-24, but LSU's running game and ability to extend drives allowed the Tigers to melt away the clock in the fourth quarter. For the game, LSU had the ball for 39:53 compared to just 20:03 for the Gamecocks. LSU's defense limited South Carolina to 74 rushing yards and 283 total yards. Fournette had his streak of consecutive 200-yard games snapped at three as he sat out the entire fourth guarter. He still managed to rush for 158 yards and a TD on 20 carries. Derrius Guice led the Tigers with 161 rushing yards and a TD, while Harris connected on 18-of-28 passes for 228 yards and a pair of scores.

## Scoring

000	9				
	1	2	3	4	F
South Ca	rolina 3	7	14	0	24
LSU	7	10	21	7	45
SC	11:02	1Q	Fry 21	yd FG	
LSU	5:15	1Q	William	ns 4 yd run (Dor	ningue Kick)
LSU	7:41	20	Dupre 1	10 yd pass from	Harris (Domingue Kick)
SC	7:27	2Q	Fenton	96 yd kickoff re	eturn (Fry Kick)
LSU	0:00	2Q	Doming	gue 29 yd FG	
LSU	14:01	30	Fourne	tte 87 yd run (D	omingue Kick)
LSU	6:29	3Q	Dural 6	2 yd pass from	Harris (Domingue Kick)
SC	5:02	3Q	Adams	36 yd pass fror	n Orth (Fry Kick)
LSU	1:55	30	William	ns 1 yd run (Dor	mingue Kick)
SC	0:39	3Q	Cooper	43 yd pass fror	m Orth (Fry Kick)
LSU	13:15	40	Guice 4	yd run (Domin	gue Kick)

### **Team Stats**

	SC	LSU
FIRST DOWNS	12	29
RUSHING	6	19
PASSING	6	9
PENALTY	0	1
RUSHING ATTEMPTS	20	54
YARDS GAINED RUSHING	82	417
YARDS LOST RUSHING	8	21
NET YARDS RUSHING	74	396
NET YARDS PASSING	209	228
PASSES ATTEMPTED	30	29
PASSES COMPLETED	15	18
HAD INTERCEPTED	1	0
TOTAL OFFENSIVE PLAYS	50	83
TOTAL NET YARDS	283	624
AVERAGE GAIN PER PLAY	5.7	7.5
FUMBLES/LOST	1/0	2/0
PENALTIES/YARDS	5/32	7/50
INTERCEPTIONS/YARDS	0/0	1/0
PUNTS/YARDS	3/133	3/115
AVERAGE PER PUNT	44.3	38.3
PUNT RETURNS/YARDS	0/0	1/-1
KICKOFF RETURNS/YARDS	4/124	2/41
POSSESSION TIME	20:07	39:53
THIRD-DOWN CONVERSIONS	5/12	9/15
FOURTH-DOWN CONVERSIONS	1/3	2/2
SACKS BY	1/12	1/6

#8 Florida	28
#6 LSU	35
	F

October 17, 2015 **Tiger Stadium** Baton Rouge, La. 102,321







RUSHING Leonard Fournette Trent Domingue Brandon Harris Darrel Williams Derrius Guice	Att. 31 1 5 2 2	<b>Gain</b> 193 16 17 6 5	Lost 13 0 3 0 0	Net 180 16 14 6 5	<b>TD</b> 2 0 0 0 0	Long 25 16 7 4 3			
<b>PASSING</b> Brandon Harris	<b>Att.</b> 19	Comp 13	Int O	<b>Yds</b> 202	<b>TD</b> 2	Long 52	Sacks 0		
RECEIVING Travin Dural Malachi Dupre Leonard Fournette Dillon Gordon Darrel Williams Colin Jeter	No. 5 4 1 1 1 1 1	<b>Yds.</b> 65 115 15 8 4 -5	<b>TD</b> 0 2 0 0 0 0 0 0	Long 19 52 15 8 4					
<b>PUNTING</b> Jamie Keehn	<b>No.</b> 6	<b>Yds.</b> 245	<b>Avg.</b> 40.8	Long 48	<b>120</b> 2				
FIELD GOALS None	Att.	Made	Long	KICKS					
<b>ALL RETURNS</b> Tre'Davious White Derrius Guice	Punts No. 2	<b>Yds.</b> 2	<b>Lg.</b> 7	Kickoff No. 0	<b>Yds.</b> 0 32	<b>Lg.</b> 0 32	Interce No. O	ptions Yds. O	<b>Lg.</b> 0
Florida RUSHING Kelvin Taylor Treon Harris Jordan Scarlett Brandon Powell	Att. 15 13 1 2	<b>Gain</b> 33 55 11	<b>Lost</b> 8 35 0	Net 25 20 11 -1	<b>TD</b> 1 0 0 0	<b>Long</b> 8 17 11 0			
<b>PASSING</b> Treon Harris	<b>Att.</b> 32	Comp 17	<b>Int.</b> 0	<b>Yds.</b> 271	<b>TD</b> 2	Long 48	Sacks 5		
RECEIVING Jake McGee Brandon Powell Antonio Callway Demarcus Robinson Kelvin Taylor DeAndre Golsby	No. 5 4 3 2 2 1	Yds. 43 42 100 41 15 30	<b>TD</b> 2 0 0 0 0 0 0	Long 19 18 48 38 16 30					
<b>PUNTING</b> Johnny Townsend	<b>No.</b> 6	<b>Yds.</b> 255	<b>Avg.</b> 42.5	<b>Long</b> 56	<b>120</b> 4				
FIELD GOALS None	Att.	Made	Long	KICKS					

**Punts** 

No.

0 0

Yds.

72 72 N

Lg.

0

**ALL RETURNS** 

Antonio Callaway

Brandon Powell

Valdez Showers

**Kickoffs** 

Yds.

N

27

Lg.

0

24

No.

Interceptions

No.

N

0

0

Yds.

N N

0

Lg.

0

0

# Fake Field Goal and Fournette Help LSU Past Florida,

A fake field goal that resulted in a touchdown early in the fourth quarter proved to be the difference as No. 6 LSU held off No. 8 Florida, 35-28, in Tiger Stadium. With the win, LSU improved to 6-0 overall and remained atop the SEC standings with a 4-0 league mark. With the game tied at 28-28 with 10:40 left in the contest and the Tigers facing a fourth-and-13 at the Florida 16-yard line, LSU lined up for what would have been a 33-yard field goal. However, holder Brad Kragthorpe threw a lateral to kicker Trent Domingue, who raced 16-untouched yards into the endzone for the go-ahead touchdown. That play, along with a stingy fourth-quarter LSU defense, was enough for the Tigers to beat a Top 10 team in Tiger Stadium for the eighth time under Les Miles. Florida took advantage of a special teams miscue to take a 7-0 lead in the first quarter when the Gators recovered a fumbled punt by **Tre'Davious White** at the LSU 13-yard line. The Gators scored four plays later to become the first team to score a TD on the Tigers in the first quarter this year. LSU exploded for 28 points in the second quarter as the passing of **Brandon Harris** and the running of **Leonard Fournette** sparked the Tiger offense. Fournette scored on a 2-yard run to tie the game at 7-7 at the 12:23 mark in the second quarter. After the LSU defense forced a 3-and-out for Florida, Harris directed the Tigers on a 9-play, 67-yard drive capped with a 9-yard TD pass to Malachi **Dupre** for a 14-7 LSU advantage. LSU scored on its next possession when a Harris-to-Dupre flea-flicker for 52 yards set up a 6-yard TD run for Fournette and a 21-7 Tiger lead. LSU led 28-14 at halftime when Harris connected with Dupre on a 50-yard TD pass. Florida scored on its opening possession of the second half to get to within 28-21, and then the Gators tied the game at 28-28 on a 72-yard punt return for a TD with 1:04 left in the third quarter. The scored remained that way until Domingue's fake field goal TD. Fournette led the Tigers with 180 yards and two TDs, while Harris completed 13-of-19 passes for 202 yards and a pair of scores. Lewis Neal led the Tigers on defense with 10 tackles, 3.5 tackles for loss and 3.0 sacks.

## **Scoring**

	1	2	3	4	F
Florida	7	7	14	0	28
LSU	0	28	0	7	35
UF	10:13	1Q	McGee	4 yd pass from	Harris (Powell Kick
LSU	12:23	2Q	Fourne	tte 2 yd run (Do	mingue Kick)
LSU	5:00	2Q	Dupre 9	yd pass from l	Harris (Domingue Kick)
LSU	2:24	2Q	Fourne	tte 6 yd run (Do	mingue Kick)
UF	1:34	2Q	McGee	19 yd pass fron	n Harris (Hardin Kick)
LSU	00:15	2Q	Dupre 5	50 yd pass from	Harris (Domingue Kick)
UF	8:01	3Q	Taylor 2	2 yd run (Hardir	ı Kick)
UF	1:04	30	Callawa	ay 72 yd punt re	eturn (Hardin Kick)
LSU	10:40	40	Doming	gue 16 yd run (C	Oomingue Kick)

### **Team Stats**

	UF	LSU
FIRST DOWNS	15	18
RUSHING	5	10
PASSING	10	8
PENALTY	0	0
RUSHING ATTEMPTS	31	41
YARDS GAINED RUSHING	99	237
YARDS LOST RUSHING	44	16
NET YARDS RUSHING	55	221
NET YARDS PASSING	271	202
PASSES ATTEMPTED	32	19
PASSES COMPLETED	17	13
HAD INTERCEPTED	0	0
TOTAL OFFENSIVE PLAYS	63	60
TOTAL NET YARDS	326	423
AVERAGE GAIN PER PLAY	5.2	7.1
FUMBLES/LOST	1/0	3/1
PENALTIES/YARDS	6/45	3/20
INTERCEPTIONS/YARDS	0/0	0/0
PUNTS/YARDS	6/255	6/245
AVERAGE PER PUNT	42.5	40.8
PUNT RETURNS/YARDS	1/72	2/2
KICKOFF RETURNS/YARDS	3/35	1/32
POSSESSION TIME	29:43	30:17
THIRD-DOWN CONVERSIONS	6/16	7/14
FOURTH-DOWN CONVERSIONS	2/4	1/1
SACKS BY	0/0	5/35

20 Western Kentucky #5 LSU 48

F

October 24, 2015 **Tiger Stadium** Baton Rouge, La. 101,561







		1	7						
RUSHING Leonard Fournette Derrius Guice Nick Brossette Darrel Williams TEAM Brandon Harris	<b>Att.</b> 26 3 5 1 5	<b>Gain</b> 154 51 23 15 0	Lost 4 3 0 1 25	Net 150 48 23 15 -1 -24	<b>TD</b> 1 1 0 1 0 0	Long 18 47 10 6 0 1			
<b>PASSING</b> Brandon Harris	<b>Att.</b> 20	Comp 11	Int O	<b>Yds</b> 286	<b>TD</b> 3	Long 67	Sacks 1		
RECEIVING Travin Dural Malachi Dupre Tyron Johnson Bry'Kiethon Mouton Leonard Fournette	<b>No.</b> 5 3 1 1 1	Yds. 132 86 61 5	<b>TD</b> 1 1 1 0 0	<b>Long</b> 67 55 61 5					
<b>PUNTING</b> Jamie Keehn	<b>No.</b> 4	<b>Yds.</b> 161	<b>Avg.</b> 40.2	Long 41	<b>120</b> 1				
FIELD GOALS Trent Domingue	<b>Att.</b> 2	Made 2	Long 43	KICKS Made: 3	34, 43				
ALL RETURNS Donte Jackson Jamal Adams Foster Moreau Darrel Williams	<b>Punts No.</b> 1 0 0 0	<b>Yds.</b> 4 0 0 0	<b>Lg.</b> 4 0 0	Kickof No. 0 0 2	fs Yds. 0 0 27 20	<b>Lg.</b> 0 0 14 20	Interce No. 0 1 0	eptions Yds. 0 7 0	<b>Lg</b> . 0 7 0 0
Western Kentuc RUSHING Anthony Wales D'Andre Ferby Darmontre Warr Anthony Davis Brandon Doughty	ky Att. 12 6 3 1	<b>Gain</b> 54 45 10 9	Lost 0 5 0 0 10	Net 54 40 10 9 -10	<b>TD</b> 0 0 0 0 0 0	Long 9 35 6 9			
<b>PASSING</b> Brandon Doughty	<b>Att.</b> 61	Comp 37	<b>Int.</b> 1	<b>Yds.</b> 325	<b>TD</b> 3	Long 39	Sacks 1		
RECEIVING Taywan Taylor Jared Dangerfield Nicholas Norris Antwane Grant Anthony Wales	<b>No.</b> 10 8 7 4 3	<b>Yds.</b> 103 75 52 66 5	<b>TD</b> 1 0 0 1 1	Long 18 16 13 39 7					

19 0

Yds.

234

No.

Att.

**Punts** 

No. Yds. Lg. No.

0

Avg. Long

Made Long KICKS

14

15

0

Kickoffs

Yds.

125

Lq.

# Harris Passes LSU Past Western Kentucky, 48-20, On Rainy Homecoming Night In Tiger Stadium

Brandon Harris threw for a career-high 286 yards and three TDs to lead LSU past Western Kentucky, 48-20, on a rain-soaked night in Tiger Stadium. The win was the 52nd straight non-conference regular season win for LSU and the 44th consecutive non-SEC victory in Tiger Stadium for the Tigers. LSU improved to 7-0 with the win, while WKU dropped to 6-2. LSU scored on its opening possession when Harris connected with Malachi Dupre for a 55-yard TD pass at the 12:13 mark in the first guarter. The score remained that way until WKU tied the game early in the second quarter. LSU took a 14-7 lead at halftime following a 2-yard TD run by Darrel Williams. A pair of Trent Domingue field goals in the third quarter kept the Tigers up by seven at 20-13 with 6:42 left in the contest. LSU stretched the lead to 27-13 on a 1-yard run by Leonard Fournette that was set up by a Nick Brossette fumble recovery on kickoff coverage. An interception by **Jamal Adams** helped set up a 61-yard TD pass from Harris to **Tyron Johnson** to give the Tigers a 34-13 lead late in the third quarter. LSU closed out the scoring in the fourth quarter with a 7-yard TD pass from Harris to **Travin Dural** followed by a 47-yard run by **Derrius Guice**. For the game, LSU racked up 497 yards, 211 on the ground and 286 through the air. Harris connected on 11-of-20 passes for 286 yards and three TDs, while Fournette had his ninth-straight 100-yard rushing game with 150 yards and one TD on 26 carries. Defensively, Adams led LSU with 11 tackles, a forced fumble and an interception, while linebackers **Deion Jones** and **Kendell Beckwith** each had 10 tackles. Jones added a sack for a 10-yard loss for the Tigers.

	1	2	3	4	F	
WKU	0	7	6	7	20	
LSU	7	7	20	14	48	
1.011	10	10.10		FF 1 (		
LSU	1Q	12:13	Dupre	55 yd pass from	Harris (Domingue Ki	CK)
WKU	2Q	10:55	Wales	7 yd pass from [	Doughty (Schwettmar	n Kick)
LSU	2Q	1:25	Willian	ns 2 yd run (Dom	ningue Kick)	
LSU	30	10:26	Domin	gue 34 yd FG		
WKU	3Q	8:36	Grant 3	39 yd pass from	Doughty (Schwettma	n Kick Failed)
LSU	3Q	6:42	Domin	gue 43 yd FG		
LSU	3Q	5:54	Fourne	tte 1 yd run (Doi	mingue Kick)	
LSU	30	2:06	Johnso	on 61 yd pass fro	m Harris (Domingue	Kick)
WKU	4Q	13:04	Taylor	9 yd pass from [	Ooughty (Schwettmar	n Kick)
LSU	4Q	8:46	Dural 1	7 yd pass from	Harris (Domingue Kic	k)
LSU	40	1:49	Guice 4	47 yd run (Domir	ngue Kick)	

### **Team Stats**

	WKU	LSU
FIRST DOWNS	24	21
RUSHING	7	11
PASSING	16	7
PENALTY	1	3
RUSHING ATTEMPTS	23	43
YARDS GAINED RUSHING	118	244
YARDS LOST RUSHING	15	33
NET YARDS RUSHING	103	211
NET YARDS PASSING	325	286
PASSES ATTEMPTED	61	20
PASSES COMPLETED	37	11
HAD INTERCEPTED	1	0
TOTAL OFFENSIVE PLAYS	84	63
TOTAL NET YARDS	428	497
AVERAGE GAIN PER PLAY	5.1	7.9
FUMBLES/LOST	3/1	2/0
PENALTIES/YARDS	7/62	7/65
INTERCEPTIONS/YARDS	0/0	1/7
PUNTS/YARDS	5/234	4/161
AVERAGE PER PUNT	46.0	38.2
PUNT RETURNS/YARDS	1/8	1/4
KICKOFF RETURNS/YARDS	7/125	3/47
POSSESSION TIME	29:11	30:49
THIRD-DOWN CONVERSIONS	5/15	6/12
FOURTH-DOWN CONVERSIONS	1/4	0/0
SACKS BY	1/11	1/10

Interceptions

Yds. Lg.

N

No.

Tim Gorski

Nacarius Fant

D'Andre Ferby

**PUNTING** 

Jake Collins

FIELD GOALS

**ALL RETURNS** 

Kylen Towner

None

# 2 LSU				16				7	
#4 Alabama	• • • • •	• • • •	;	30 F	7	III	ir 8		
November 7, 2015 Bryant-Denny Stadiu Tuscaloosa, Ala. 101,821	m	L!	51 A	J	LDCX00	ANN STATE OF THE PARTY OF THE P			
LSU RUSHING Leonard Fournette Brandon Harris Darrel Williams TEAM	<b>Att.</b> 19 5 1	<b>Gain</b> 43 29 5	<b>Lost</b> 12 9 0 2	Net 31 20 5	<b>TD</b> 1 0 0 0	<b>Long</b> 18 16 5			
<b>PASSING</b> Brandon Harris	<b>Att.</b> 19	Comp 6	Int 1	<b>Yds</b> 128	<b>TD</b>	Long 40	Sacks 2		
RECEIVING Travin Dural Malachi Dupre DeSean Smith Jerald Hawkins	<b>No.</b> 2 2 1 1	<b>Yds.</b> 77 23 26 2	<b>TD</b> 1 0 0 0	Long 40 23 26 2					
<b>PUNTING</b> Jamie Keehn	<b>No.</b> 7	<b>Yds.</b> 296	<b>Avg.</b> 42.3	Long 56	<b>120</b> 2				
FIELD GOALS Trent Domingue	<b>Att.</b>	<b>Made</b> 1	Long 39	KICKS Made:	39				
<b>ALL RETURNS</b> Donte Jackson Derrius Guice	Punts No. 2 0	<b>Yds.</b> 5	<b>Lg.</b> 6	Kickof No. 0 4	<b>fs Yds.</b> 0 43	<b>Lg.</b> 0 15	Interce No. O	eptions Yds. O	<b>Lg.</b> 0
Alabama RUSHING Derrick Henry Kenyan Drake TEAM Jake Coker	<b>Att.</b> 38 10 1	<b>Gain</b> 213 72 0 5	<b>Lost</b> 3 4 2 31	Net 210 68 -2 -26	<b>TD</b> 3 0 0 0	<b>Long</b> 40 24 0 3			
<b>PASSING</b> Jake Coker	<b>Att.</b> 24	Comp 18	<b>Int.</b> 0	<b>Yds.</b> 184	<b>TD</b> 0	Long 25	Sacks 3		
RECEIVING Calvin Ridley ArDarius Stewart Kenyan Drake Richard Mullaney O.J. Howard	No. 7 3 3 3 2	<b>Yds.</b> 51 47 40 28 18	<b>TD</b> 0 0 0 0 0 0	Long 15 19 25 11 15					
<b>PUNTING</b> JK Scott	<b>No.</b> 3	<b>Yds.</b> 135	<b>Avg.</b> 45.0	Long 50	<b>120</b>				
<b>FIELD GOALS</b> Adam Griffith	<b>Att.</b> 3	Made 3	Long 55	KICKS Made:	22, 29, 5	i5			
ALL RETURNS Cyrus Jones	Punts No. 2	<b>Yds.</b> 23	<b>Lg.</b> 12	Kickof No.	fs Yds.	<b>Lg.</b>	Interce No.	eptions Yds.	<b>Lg</b> .

Kenyan Drake

Dillon Lee

# Alabama Uses Big Second-Half To Beat LSU in Top 4 Matchup, 30-16

Fourth-ranked Alabama blew open a tight game at halftime with a pair of third quarter touchdowns in its 30-16 win over second-ranked LSU in Bryant-Denny Stadium. The loss was the first of the year for the Tigers, who fell to 7-1 overall and 4-1 in SEC play. Alabama improved to 8-1 overall and 5-1 in league action. It was the fifth consecutive loss for the Tigers to Alabama. After a scoreless first quarter, the Crimson Tide took a 10-0 lead on a field goal and a 2-yard run by Derrick Henry. The Tigers battled back, pulling to within 10-7 on a 39-yard TD pass from **Brandon Harris** to **Travin Dural** at the 6:12 mark in the second quarter. **Trent Domingue's** 39-yard field goal four minutes later tied the game at 10-10. Alabama regained the lead for good just before halftime when Adam Griffith connected on a 55-yard field goal for a 13-10 advantage. LSU got the ball to start the second half, but Harris threw his first interception of the season on the opening play of the second half. The Crimson Tide needed just four plays to score, extending the lead to 20-10. A third Henry TD pushed the margin to 27-10 late in the third quarter. Alabama pushed the lead to 30-10 early in the fourth quarter before Leonard Fournette scored on a 1-yard run at the 9:18 mark to pull LSU to within 30-16. LSU's offense never touched the ball again as the Crimson Tide ran out the last 9:18 of the game by converting three 3rd-down conversions to extend the drive. Henry led Alabama with 210 yards and three TDs, while Fournette was held to 31 yards and one score. LSU managed just 12 first downs and 182 yards of offense (54 rushing, 128 passing) on just 45 plays, while Alabama had 434 total yards on 79 plays (250 rushing, 184 passing). Alabama controlled the ball for 39:27, including 12:12 in the fourth quarter. LB Kendell Beckwith led LSU with 11 tackles, while S Jamal Adams had 10 tackles and S Jalen Mills nine tackles, including a sack for a 10-yard loss.

-				
5	c	٦r	ın	a
•	-	,		2
				_

	<b>9</b>							
	1	2	3	4	F			
LSU	0	10	0	6	16			
Alabama	0	13	14	3	30			
UA	2Q	11:08	Griffith	22 yd FG				
UA	2Q	8:51	Henry 2 yd run (Griffith Kick)					
LSU	2Q	6:12	Dural 40 yd pass from Harris (Domingue Kick)					
LSU	2Q	2:22	Doming	gue 39 yd FG				
UA	2Q	0:14	Griffith	55 yd FG				
UA	3Q	13:00	Henry 1	l yd run (Griffith	Kick)			
UA	3Q	2:47	Henry 7	7 yd run (Griffith	Kick)			
UA	4Q	12:45	Griffith	29 yd FG				
LSU	4Q	9:18	Fourne	tte 1 yd run (Doi	mingue Kick Failed)			

### **Team Stats**

	LSU	UA
FIRST DOWNS	12	28
RUSHING	3	14
PASSING	5	12
PENALTY	4	2
RUSHING ATTEMPTS	26	55
YARDS GAINED RUSHING	77	290
YARDS LOST RUSHING	23	40
NET YARDS RUSHING	54	250
NET YARDS PASSING	128	184
PASSES ATTEMPTED	19	24
PASSES COMPLETED	6	18
HAD INTERCEPTED	1	0
TOTAL OFFENSIVE PLAYS	45	79
TOTAL NET YARDS	182	434
AVERAGE GAIN PER PLAY	4.0	5.5
FUMBLES/LOST	0/0	2/1
PENALTIES/YARDS	7/48	9/88
INTERCEPTIONS/YARDS	0/0	1/4
PUNTS/YARDS	7/296	3/135
AVERAGE PER PUNT	42.3	45.0
PUNT RETURNS/YARDS	2/5	2/23
KICKOFF RETURNS/YARDS	4/43	3/55
POSSESSION TIME	20:33	39:27
THIRD-DOWN CONVERSIONS	3/11	7/15
FOURTH-DOWN CONVERSIONS	0/0	1/2
SACKS BY	3/31	2/9

0

0

55 33


0

Arkansas	31
#9 LSU	14
	F

November 14, 2015 Tiger Stadium Baton Rouge, La. 101,699







	Punts	6		Kickof	fs		Interce
FIELD GOALS None	Att.	Made	Long	KICKS			
<b>PUNTING</b> Jamie Keehn	<b>No.</b> 6	<b>Yds.</b> 266	<b>Avg.</b> 44.3	Long 54	<b>120</b> 2		
Darrel Williams	1	6	0	6			
Trey Quinn	1	11	0	11			
Travin Dural	2	30	Ō	25			
Colin Jeter	2	37	0	24			
Leonard Fournette	3	36	0	20			
Inhn Diarse	4	42	Ö	15			
RECEIVING Malchi Dupre	<b>No.</b> 8	<b>Yds.</b> 109	<b>TD</b>	Long 33			
Brandon Harris	35	21	1	271	1	33	5
PASSING	Att.	Comp	Int	Yds	TD	Long	Sacks
Brandon Harris	8	2	46	-44	0	2	
Darrel Williams	1	6	0	6	0	6	
Derrius Guice	2	6	Ō	6	Ó	5	
Leonard Fournette	19	99	8	91	1	13	
RUSHING	Att.	Gain	Lost	Net	TD	Long	
LSU							

None	71111	ridae	Long	mono					
ALL RETURNS Donte Jackson Darrel Williams Jamal Adams Derrius Guice	<b>Punts No.</b> 1 0 0 0	<b>Yds.</b> -3 0 0	<b>Lg.</b> 0 0 0 0	Kickoff No. 0 1 0 5	<b>Yds.</b> 0 0 0 132	<b>Lg.</b> 0 0 0 33	Interce No. 0 0 1	eptions Yds. 0 0 23	<b>Lg.</b> 0 0 23 0
Arkansas RUSHING Alex Collins Kody Walker Jared Cornelius Drew Morgan TEAM Brandon Allen	Att. 16 17 2 1 1 3	<b>Gain</b> 142 94 71 9 0	Lost 1 6 0 2 10	Net 141 88 71 9 -2	<b>TD</b> 2 0 1 0 0 0	Long 80 28 69 9 0			
<b>PASSING</b> Brandon Allen	<b>Att.</b> 16	Comp 9	<b>Int.</b> 1	<b>Yds.</b> 141	<b>TD</b> 1	Long 52	Sacks 2		
RECEIVING  Dominique Reed  Hunter Henry  Jared Cornelius  Drew Morgan	No. 3 3 2	<b>Yds.</b> 83 21 18 19	<b>TD</b> 1 0 0 0	<b>Long</b> 52 13 11 19					
<b>PUNTING</b> Toby Baker	<b>No.</b> 2	<b>Yds.</b> 87	<b>Avg.</b> 43.5	Long 45	<b>120</b>				
FIELD GOALS Cole Hedlund	<b>Att.</b> 1	<b>Made</b> 1	Long 25	KICKS Made: 2	25				

# Arkansas Uses Big Plays To Get Past No. 9 LSU, 31-14

Arkansas scored on runs of 80 and 69 yards and added a 52-yard TD pass as the Hogs upset No. 9 LSU, 31-14, in Tiger Stadium. LSU fell to 7-2 overall and 4-2 in league play, while the Razorbacks won their fourth straight and improved to 6-4 overall and 4-2 in SEC action. Arkansas raced out to a 21-0 lead in the first half thanks in part to a pair of big plays - the first a 52-yard TD pass from Brandon Allen to Dominique Reed and then an 80-yard run by Alex Collins. Following a fumble by **Brandon Harris** deep in LSU territory, the Hogs needed just two plays to go 11 yards to stretch the lead to 21-0 on a 5-yard run by Collins. LSU pulled to within 21-7 just before halftime when Harris connected with Malachi Dupre on a 5-yard TD pass. LSU opened the second half with an 8-play, 67-yard drive capped with a 2-yard run by **Leonard Fournette** to get the Tigers within 21-14. Arkansas regained the momentum on the ensuing kickoff with a 40-yard return midfield which led to 25-yard field goal and a 24-14 Arkansas advantage with 5:26 left in the third quarter. Arkansas put the game out of reach early in the fourth quarter on a 69-yard TD run to stretch the lead to what proved to be the final tally, 31-14. For the game, Fournette led LSU with 91 yards and a TD on 19 carries. Harris connected on 21-of-35 passes for 271 yards and a score. Dupre led the Tigers with eight catches for 109 yards and a TD. LSU held the SEC's No. 2 rated quarterback in Allen to just 9-of-16 passing for 141 yards. Arkansas rushed for 299 yards and finished with 440 total yards. LBs Lamar Louis (9 tackles) and Deion Jones (7 tackles, 1.0 sacks, 2.0 TFL) led the Tigers on defense.

F
31
14
s from Allen (Hedlund Kick)
n (Hedlund Kick)
(Hedlund Kick)
from Harris (Domingue Kick)
un (Domingue Kick)
G
run (Hedlund Kick)

### **Team Stats**

	AR	LSU
FIRST DOWNS	17	20
RUSHING	10	8
PASSING	7	11
PENALTY	0	1
RUSHING ATTEMPTS	40	30
YARDS GAINED RUSHING	318	113
YARDS LOST RUSHING	19	54
NET YARDS RUSHING	299	59
NET YARDS PASSING	141	271
PASSES ATTEMPTED	16	35
PASSES COMPLETED	9	21
HAD INTERCEPTED	1	1
TOTAL OFFENSIVE PLAYS	56	65
TOTAL NET YARDS	440	330
AVERAGE GAIN PER PLAY	7.9	5.1
FUMBLES/LOST	1/1	1/1
PENALTIES/YARDS	2/20	7.46
INTERCEPTIONS/YARDS	1/0	1/23
PUNTS/YARDS	2/87	6.266
AVERAGE PER PUNT	43.5	44.3
PUNT RETURNS/YARDS	1/15	1/-3
KICKOFF RETURNS/YARDS	3/79	6/132
POSSESSION TIME	29:43	30:17
THIRD-DOWN CONVERSIONS	3/10	6/14
FOURTH-DOWN CONVERSIONS	1/3	1/2
SACKS BY	5/27	2/10

Interceptions

Yds. Lg.

ALL RETURNS

Dominique Reed

DJ Dean

Punts

Yds.

14 14 0

Kickoffs

Yds.

0

79

No.

#15 LSU	17
#22 Ole Miss	38
	F/OT

November 21, 2015 Vaught-Hemingway Stadium Oxford. Miss. 60,705

ALL RETURNS

Collins Moore

Jaylen Walton

Carlos Davis

Zedrick Woods

Christian Russell

No. Yds. Lg.

-1 0

N N N

0 0

2

0 0 0 3

0

0

No.

Yds. Lg.

46

N 0

11 11

18

No.

0

0

0

Yds. Lg.

36

0

0 0


36

0 0 22

22







ALL DETIIDNG	Punts	Vda	l.	Kickoff	S	1	Interce	eptions	l a
<b>FIELD GOALS</b> Gary Wunderlich	<b>Att.</b> 1	<b>Made</b> 1	Long 32	KICKS Made: 3	32				
<b>PUNTING</b> Will Gleeson Gary Wunderlich	<b>No.</b> 6 2	<b>Yds.</b> 214 82	<b>Avg.</b> 35.7 41.0	<b>Long</b> 39 42	<b>120</b> 1				
RECEIVING Evan Engram Laquon Treadwell Quincy Adeboyejo Cody Core Damore'ea Stringfellow Jordan Wilkins Akeem Judd Jaylen Walton	No. 5 4 2 2 2 1 1 1	<b>Yds.</b> 58 58 62 36 34 17 16 -1	<b>TD</b> 1 1 0 0 0 0 0 0	Long 36 27 57 20 20 14 16					
<b>PASSING</b> Chad Kelly	<b>Att.</b> 34	<b>Comp</b> 19	<b>Int.</b> 0	<b>Yds.</b> 280	<b>TD</b> 2	Long 57	Sacks		
Ole Miss RUSHING Chad Kelly Akeem Judd Jaylen Walton Eugene Brazely Laquon Treadwell	Att. 12 12 5 1	<b>Gain</b> 86 64 15 0	<b>Lost</b> 5 3 0 0 5	Net 81 61 15 0 -5	<b>TD</b> 2 0 1 0 0	<b>Long</b> 20 17 8 0			
ALL RETURNS Tre'Davious White Derrius Guice	Punts No. 3 0	<b>Yds.</b> 41	<b>Lg.</b> 21	Kickoff No. 0 5	<b>Yds.</b> 0 91	<b>Lg.</b> 0 24	Interce No. O	eptions Yds. O	<b>Lg.</b> 0 0
FIELD GOALS Trent Domingue	<b>Att.</b> 2	Made 1	Long 43	KICKS Made: 4	3, Miss	ed: 27			
<b>PUNTING</b> Jamie Keehn	<b>No.</b> 5	<b>Yds.</b> 215	<b>Avg.</b> 43.0	Long 54	<b>120</b> 0				
RECEIVING Malchi Dupre Tyron Johnson Leonard Fournette Colin Jeter Darrel Williams John Diarse Trey Quinn Bry Kiethon Mouton	No. 6 5 4 4 2 2 2 1	<b>Yds.</b> 55 83 72 46 21 19 12 16	<b>TD</b> 0 1 0 0 0 0 0 0 0 0	Long 20 39 46 16 18 12 7 16					
<b>PASSING</b> Brandon Harris	<b>Att.</b> 51	Comp 26	Int 2	<b>Yds</b> 324	<b>TD</b> 1	Long 46	Sacks 1		
LSU RUSHING Leonard Fournette Brandon Harris Darrel Williams Derrius Guice William Clapp	<b>Att.</b> 25 6 6 1 0	<b>Gain</b> 119 68 15 2	<b>Lost</b> 11 8 1 0 0	Net 108 60 14 2	<b>TD</b> 0 0 0 0 1	Long 32 24 8 2			

## Big First Half Helps Ole Miss Past LSU, 38-17

Ole Miss used a 21-point second guarter to blow open a tight game as the 22nd-ranked Rebels knocked off 15th-ranked LSU, 38-17, in Oxford. The loss was the third straight for the Tigers as LSU fell to 7-3 overall and 4-3 in league play. Ole Miss improved to 8-3 overall and 5-2 with the win. Ole Miss took a 3-0 lead on its first possession with a 32-yard field and then used a 21-point second quarter to extend the lead to 24-0 after a Brandon Harris interception gave the Rebels the ball at the LSU 11-yard line. The Tigers capped the half with their best drive of the game, going 75-yards in six plays to pull to within 24-7 when Harris connected with **Tyron Johnson** on a 39-yard pass. LSU kicked a field goal on the opening possession of the second half to get to within, 24-10. LSU recovered an Ole Miss fumble on the ensuing kickoff that led to a TD (William Clapp recovered Leonard Fournette fumble in endzone) and got the Tigers to within 24-17 at the 10:04 mark in the third quarter. That was as close as LSU would get as Ole Miss scored on consecutive possessions to extend the margin to 38-17. After its touchdown to pull to within 24-17, LSU's last five possession ended in a punt, interception and three turnovers on downs. LSU racked up 508 yards of offense in the contest, including 324 through the air, while Ole Miss had 432 total yards. Harris completed 26-of-51 passes for 324 yards to lead the Tigers. Fournette had his eighth 100yard rushing game of the season with 108 yards on the ground. He added another 72 yards receiving on four catches. Deion Jones led LSU with 14 tackles, including two tackles for loss.

Scorin	g						
	1	2	3	4	F		
LSU	0	7	10	0	17		
Ole Miss	3	21	14	0	38		
OM	1Q	12:31	Wunde	rlich 32yd FG			
OM	2Q	12:30	Walton 2 yd run (Wunderlich Kick)				
OM	20	7:13	Kelly 5	yd run (Wunderli	ch Kick)		
OM	2Q	3:24	Treadw	ell 11 yd pass fro	om Kelly (Wunderlich Kic	k)	
LSU	2Q	1:14	Johnso	n 39 yd pass fror	n Harris (Domingue Kick	)	
LSU	3Q	12:54	Doming	gue 43 yd FG			
LSU	3Q	10:04	Clapp F	umble recovery i	n endzone (Domingue Ki	ick)	
OM	3Q	7:34	Kelly 1	1 yd run (Wunder	lich Kick)		
OM	3Q	3:32	Engram	n 36 yd pass from	Kelly (Wunderlich Kick)		

### **Team Stats**

	LSU	OM
FIRST DOWNS	25	21
RUSHING	10	6
PASSING	15	13
PENALTY	0	2
RUSHING ATTEMPTS	38	31
YARDS GAINED RUSHING	204	165
YARDS LOST RUSHING	20	13
NET YARDS RUSHING	184	152
NET YARDS PASSING	324	280
PASSES ATTEMPTED	51	34
PASSES COMPLETED	26	19
HAD INTERCEPTED	2	0
TOTAL OFFENSIVE PLAYS	89	65
TOTAL NET YARDS	508	432
AVERAGE GAIN PER PLAY	5.7	6.6
FUMBLES/LOST	4/1	2/1
PENALTIES/YARDS	13/95	7/39
INTERCEPTIONS/YARDS	0/0	2/58
PUNTS/YARDS	5/215	8/296
AVERAGE PER PUNT	43.0	37.0
PUNT RETURNS/YARDS	3/31	2/-1
KICKOFF RETURNS/YARDS	5/91	4/57
POSSESSION TIME	36:15	23:45
THIRD-DOWN CONVERSIONS	5/18	3/12
FOURTH-DOWN CONVERSIONS	1/4	0/0
SACKS BY	1/4	1/3

Texas A&M					
LSU	••••	• • • • • • •	19		

November 28, 2015 Tiger Stadium Baton Rouge, La. 101,803



F



ALL RETURNS	Punts No.	Yds.	Lg.	Kickof No.	fs Yds.	Lg.	Interce No.	ptio Yd:
<b>FIELD GOALS</b> Trent Domingue	<b>Att.</b> 5	Made 2	Long 38	KICKS Made:	32, 38 M	1issed: 25	i, 46, 50	
<b>PUNTING</b> Jamie Keehn	<b>No.</b> 4	<b>Yds.</b> 160	<b>Avg.</b> 40.0	Long 63	<b>120</b> 1			
RECEIVING Leonard Fournette Malchi Dupre DeSean Smith	<b>No.</b> 4 2 1	<b>Yds.</b> 43 18 22	<b>TD</b> 0 0 0	<b>Long</b> 20 20 22				
<b>PASSING</b> Brandon Harris	<b>Att.</b> 21	Comp 7	<b>Int</b> 1	Yds 83	<b>TD</b> 0	Long 22	Sacks 1	
<b>LSU RUSHING</b> Leonard Fournette Derrius Guice Brandon Harris TEAM	<b>Att.</b> 32 10 4	<b>Gain</b> 164 79 16 0	<b>Lost</b> 5 6 3 1	Net 159 73 13 -1	<b>TD</b> 1 1 0 0	<b>Long</b> 23 50 10		

ALL RETURNS	Punts No.	Yds.	Lg.	Kickoff: No.	s Yds.	Lg.	Interce No.	ptions Yds.
<b>FIELD GOALS</b> Tarylor Bertolet	<b>Att.</b> 1	<b>Made</b> 0	Long -	KICKS Missed:	54			
<b>PUNTING</b> Drew Kaser	<b>No.</b> 6	<b>Yds.</b> 312	<b>Avg.</b> 52.0	Long 64	<b>120</b> 1			
RECEIVING Josh Reynolds Christian Kirk Speedy Noil Ricky Seals-Jones Tra Carson James White	No. 5 3 3 2 1 1	Yds. 71 54 21 16 2 -3	<b>TD</b> 0 0 0 1 0 0	Long 47 31 9 8 2 0				
<b>PASSING</b> Kyle Allen Jake Hubenak	<b>Att.</b> 28 3	<b>Comp</b> 15	<b>Int.</b> 1 0	<b>Yds.</b> 161	<b>TD</b> 1 0	<b>Long</b> 47 0	Sacks 4 0	
Texas A&M RUSHING Tra Carson James White Christian Kirk TEAM Kyle Allen	Att. 19 6 1 1 6	<b>Gain</b> 69 26 10 0 13	Lost 0 0 0 3 26	Net 69 26 10 -3 -13	<b>TD</b> 0 0 0 0 0 0	Long 14 7 10 0 11		
ALL RETURNS Tre'Davious White Donte Jackson Derrius Guice	<b>Punts No.</b> 2 0 0	<b>Yds.</b> 27 0	<b>Lg.</b> 20 0	Kickoffs No. 0 0 2	<b>yds.</b> 0 0 97	<b>Lg.</b> 0 0 75	Interce No. 0 1	ptions Yds. 0 0
Trent Domingue	5	2	38	Made: 32, 38 Missed: 25, 46, 5				

0 0

0 0 0

## Fournette Sets LSU Single-Season Rushing Record As Tigers Beat Aggies, 19-7

Leonard Fournette set the school's single-season rushing record and the LSU defense turned in its best effort of the season as the Tigers beat Texas A&M, 19-7, in what was an emotional night in Tiger Stadium, LSU honored 15 seniors prior to the game, and then head coach Les Miles was carried off the field on the shoulders of some of his players in what many are calling one of the most memorable moments in Tiger Stadium history. LSU opened the scoring with back-to-back field goals on its first two possessions of the game. **Trent Domingue** connected on a 32-yard field goal for a 3-0 lead at the 10:58 mark and then followed that with a 38-yard field goal less than two minutes later for a 6-0 LSU advantage. The Aggies scored their only points of the game on a 7-play, 80-yard drive late in the first quarter when Kyle Allen hit Ricky Seals-Jones with an 8-yard TD pass for a 7-6 lead. The teams were scoreless in the second quarter, and the Aggies led 7-6 at halftime. Derrius Guice returned the second half kickoff 75 yards to the Aggie 25-yard line, but the Tigers weren't able to capitalize as Domingue's 46-yard field goal attempt sailed wide right. After the Aggies missed a 54-yard field goal, LSU regained the lead for good on a 50-yard run by Guice that gave the Tigers a 13-7 lead. The score remained that way until late in the fourth quarter when the Tigers burned 8:11 off the clock with a 13-play, 80-yard drive that was capped with a 4-yard TD run by Fournette to stretch the lead to 19-7. LSU's Donte **Jackson** intercepted an A&M pass at the 5-yard line to halt an Aggie drive that reached the Tiger 38-yard line. After a 30-yard punt by LSU, the Tigers forced the Aggies to turn the ball over on downs to end the contest. For the game, Fournette rushed for 159 yards and a TD, pushing his season total to 1,741 yards, which moved him past Charles Alexander as the school's single-season record holder. Alexander rushed for 1,686 yards in 1977. Deion Jones led LSU with 11 tackles as the Tigers had their best defensive effort of the year by allowing only seven points and 250 total yards to the Aggies.

Scorin	g					
	1	2	3	4	F	
Texas A&M	7	0	0	0	7	
LSU	6	0	17	6	19	
LSU	1Q	10:58	Doming	gue 32 yd FG		
LSU	1Q	9:11	Doming	gue 38 yd FG		
TAMU	1Q	3:26	Seals-J	lones 8-yd pass	from Allen (Bertolet Kic	k)
LSU	3Q	7:13	Guice 5	iO yd run (Domir	igue Kick)	
131	/ <sub>1</sub> 0	2.50	Fourne	tta / vd run (Nor	minaua Kick)	

TAMU

LSU

# **Team Stats**

Lg.

0

	1711-10	
FIRST DOWNS	15	17
RUSHING	7	10
PASSING	6	5
PENALTY	2	2
RUSHING ATTEMPTS	33	47
YARDS GAINED RUSHING	118	259
YARDS LOST RUSHING	29	15
NET YARDS RUSHING	89	244
NET YARDS PASSING	161	83
PASSES ATTEMPTED	31	21
PASSES COMPLETED	15	7
HAD INTERCEPTED	1	1
TOTAL OFFENSIVE PLAYS	64	68
TOTAL NET YARDS	250	327
AVERAGE GAIN PER PLAY	3.9	4.8
FUMBLES/LOST	2/2	1/0
PENALTIES/YARDS	11/84	8/65
INTERCEPTIONS/YARDS	1/0	1/0
PUNTS/YARDS	6/312	4/160
AVERAGE PER PUNT	52.0	40.0
PUNT RETURNS/YARDS	0/0	2/27
KICKOFF RETURNS/YARDS	5/82	2/97
POSSESSION TIME	27:27	32:33
THIRD-DOWN CONVERSIONS	4/15	5/15
FOURTH-DOWN CONVERSIONS	0/2	0/0
SACKS BY	1/3	4/26

Lg.

0

0

Christian Kirk

Speedy Noil

Justin Evans

66

16 16

19

0

0

0

#22 LSU				56	AS	BOY	VL G	AME EXA	c
Texas Tech			:	27 F	2000	T	XĄ	<b>)</b>	5
Dec. 29, 2015 NRG Stadium Houston, Texas 71,307			f	J		ECEMB F	ER 29	2015 LSI	
RUSHING Leonard Fournette DJ Chark Brandon Harris Derrius Guice Darrel Williams	<b>Att.</b> 29 1 3 4 2	<b>Gain</b> 216 79 41 39 6	Lost 4 0 0 0 0	Net 212 79 41 39 6	<b>TD</b> 4 1 1 0 1	<b>Long</b> 43 79 26 21 4			
<b>PASSING</b> Brandon Harris	<b>Att.</b> 23	Comp 14	Int 1	<b>Yds</b> 261	<b>TD</b> 1	Long 46	Sacks 0		
RECEIVING Malchi Dupre John Diarse Derrius Guice Trey Quinn Leonard Fournette Colin Jeter David Ducre D.J. Chark	No. 4 4 2 1 1 1 1 0	<b>Yds.</b> 96 45 6 46 44 9 4	<b>TD</b> 0 0 0 0 1 0 0 0 0	Long 39 30 10 46 44 9 4					
<b>PUNTING</b> Jamie Keehn	<b>No.</b> 4	<b>Yds.</b> 152	<b>Avg.</b> 38.0	Long 45	<b>120</b> 2				
FIELD GOALS None ALL RETURNS Derrius Guice Tre'Davious White Rickey Jefferson	Att. Punts No. 0 6	<b>Yds.</b> 0 58	<b>Lg.</b> 0 18 0	KICKS Kickoff No. 3 0	fs Yds. 77 0	<b>Lg.</b> 35 0	<b>Interce No.</b> 0 0	eptions Yds. 0 0 21	<b>Lg.</b> 0 0 21
Texas Tech RUSHING DeAndre Washington Justin Stockton Demarcus Felton Patrick Mahomes	<b>Att.</b> 10 2 1 13	<b>Gain</b> 42 30 0 18	<b>Lost</b> 5 10 0 46	Net 37 20 0 -28	<b>TD</b> 0 0 0 0 0	<b>Long</b> 22 30 0 12			

# Fournette Scores Bowl-Record 5 TDs as LSU Runs Past Texas Tech. 56-27

Leonard Fournette tied an NCAA bowl record with five touchdowns as the 20th-ranked Tigers had little trouble in their 56-27 Texas Bowl victory over Texas Tech. LSU set seven team bowl records, including points (56), rushing yards (384) and total yards (638) as the Tigers finished the season with a 9-3 record. Fournette rushed for 212 yards, his fourth 200-plus yard game of the season, and exploded for rushing TDs of 2, 43, 4, and 2 yards, while also scoring on a 44-yard reception to earn MVP honors. LSU never trailed in the game as the Tigers scored touchdowns on three of their first five possessions. The Tigers led 14-6 after the first guarter and then 21-13 at halftime. The Red Raiders pulled to within 21-20 on their first possession of the second half, however the Tigers responded with 21 unanswered points in the third quarter to stretch the lead to 42-20 on a 26-yard run by Brandon Harris. Texas Tech added a TD early in the fourth quarter to get within 42-27, but LSU answered with TDs on consecutive possessions to put the game away following a **Darrel Williams** score that pushed the margin to 56-27 with 4:24 left in the contest. LSU closed the game by scoring touchdowns on its final five possessions of the game. LSU's defense held Texas Tech's offense to 29 rushing yards and forced the Red Raiders to punt on eight of their 13 possessions. LSU averaged 9.7 yards per rush and a staggering 10.3 yards per play as the Tigers racked up 23 first downs in the victory. Other offensive standouts for LSU include Harris, who completed 14-of-23 passes for 261 yards and a TD; WR Malachi Dupre with four catches for 96 yards and WR D.J. Chark, who scored on a 79-yard run in the first half. Defensively, LB Kendell Beckwith led the Tigers with eight tackles, including 4.0 tackles for loss and 2.5 sacks. LB **Deion Jones** added eight tackles, 2.0 tackles for loss, and a sack in the win. DT Davon Godchaux had two sacks and forced a fumble, while DB Rickey Jefferson halted a Red Raider drive with an interception after Texas Tech had reached the LSU 16-yard line. Fournette finished the season with LSU records of 1,953 rushing yards and 22 rushing TDs.

Scoring								
	1	2	3	4	F			
LSU	14	7	21	14	56			
Texas Tech	6	7	7	7	27			
LSU	1Q	11:47	Fourne	ette 2 yd run (Doi	mingue Kick)			
TTU	1Q	0:53	Grant 4	46 yd pass from	Mahomes (Baton Pass Fa			
LSU	1Q	0:29	Chark	79 yd run (Domir	ngue Kick)			
LSU	2Q	6:41	Fourne	ette 44 yd pass fr	om Harris (Domingue Ki			
TTU	20	3:38	Grant 3	3 yd pass from M	lahomes (Hatfield Kick)			

LSU	1Q	11:47	Fournette 2 yd run (Domingue Kick)
TTU	1Q	0:53	Grant 46 yd pass from Mahomes (Baton Pass Failed)
LSU	1Q	0:29	Chark 79 yd run (Domingue Kick)
LSU	2Q	6:41	Fournette 44 yd pass from Harris (Domingue Kick)
TTU	2Q	3:38	Grant 3 yd pass from Mahomes (Hatfield Kick)
TTU	3Q	10:28	Davis 31 yd pass from Mahomes (Hatfield Kick)
LSU	3Q	8:17	Fournette 43 yd run (Domingue Kick)
LSU	3Q	4:07	Fournette 4 yd run (Domingue Kick)
LSU	3Q	0:09	Harris 26 yd run (Domingue Kick)
TTU	4Q	12:20	Grant 4 yd pass from Mahomes (Hatfield Kick)
LSU	4Q	8:16	Fournette 2 yd run (Domingue Kick)
LSU	4Q	4:24	Williams 2 yd run (Domingue Kick)

### **Team Stats**

	LSU	TTU
FIRST DOWNS	23	22
RUSHING	12	4
PASSING	8	16
PENALTY	3	2
RUSHING ATTEMPTS	39	26
YARDS GAINED RUSHING	381	90
YARDS LOST RUSHING	4	61
NET YARDS RUSHING	377	29
NET YARDS PASSING	261	370
PASSES ATTEMPTED	23	56
PASSES COMPLETED	14	28
HAD INTERCEPTED	1	1
TOTAL OFFENSIVE PLAYS	62	82
TOTAL NET YARDS	638	399
AVERAGE GAIN PER PLAY	10.3	4.9
FUMBLES/LOST	0/0	3/0
PENALTIES/YARDS	9/76	6/63
INTERCEPTIONS/YARDS	1/21	1/1
PUNTS/YARDS	4/152	8/401
AVERAGE PER PUNT	38.0	50.1
PUNT RETURNS/YARDS	6/58	0/0
KICKOFF RETURNS/YARDS	3/77	8/105
POSSESSION TIME	30:14	29:46
THIRD-DOWN CONVERSIONS	4/9	10/20
FOURTH-DOWN CONVERSIONS	0/0	1/2
SACKS BY	6/43	0/0

TD

Long

46

Sacks

Interceptions

No.

Yds.

Lg.

6

Yds.

370

Long

28

19

24

18

5

**Kickoffs** 

No.

Yds.

Comp Int.

Yds. TD

125 3

81 0

47 N

45 N

37 1 31

18 0

12 0 12

Yds.

Yds.

0 5

> Avg. Long

50.1 58

Made Long KICKS

Lq.

56 28 1

No

10

3

3

2

No.

Att.

**Punts** 

No.

**PASSING** 

RECEIVING

Ian Sadler

Jakeem Grant

Cameron Batson

Reginald Davis

Brad Pearson

Tony Brown

**PUNTING** 

Jonathan Giles

Taylor Symmank

FIELD GOALS

ALL RETURNS

None

DeAndre Washington

Patrick Mahomes



# HISTORY LSU Record Book - Rushing



Charles Alexander posted a LSU single season record when he rushed for 1,686 yards in 1977. He's also one of three running backs to surpass 4,000 yards and 40 touchdowns in school history.



# CAREER Kevin Faulk (856 • 41 games) 1995-98 20.9 20.0 Dalton Hilliard (882 • 44 games) 1982-85

# **VARDS GAINED**

Y A GAM		GAINED	
1.	250	Alley Broussard vs. Ole Miss (26 att.)	2004
2.	246	Kevin Faulk vs. Houston (21 att.)	1996
3.	244	Leonard Fournette vs. Syracuse (26 att.)	2015
4.	237	Charles Alexander vs. Oregon (31 att.)	1977
5.	234	Kevin Faulk vs. Michigan State (25 att.)	1995
6.	233	Leonard Fournette vs. E. Michigan (26 att.)	2015
7.	232	Cecil Collins vs. Auburn (27 att.)	1997
8.	231	Charles Alexander vs. Wyoming (43 att.)	1977
9.	228	Leonard Fournette vs. Auburn (19 att.)	2015
10.	222	Rondell Mealey vs. Notre Dame (34 att.)	1997
SEA	SON		
1.	1,953	Leonard Fournette (300 att.)	2015
2.	1,686	Charles Alexander (311 att.)	1977
3.		Jeremy Hill (203 att.)	2013
4.	, .	Kevin Faulk (248 att.)	1996
5.	.,=	Kevin Faulk (229 att.)	1998
6.	,	Dalton Hilliard (254 att.)	1984
7.	1,174	Charles Scott (217 att.)	2008
8.	1,172	Charles Alexander (281 att.)	1978
9.	1,147	Stevan Ridley (249 att.)	2010
10.	1,144	Kevin Faulk (205 att.)	1997
CAR			
1.	4,557	3	1995-98
2.	4,050	3	1982-85
3.	4,035		1975-78
4.	2,987	Leonard Fournette (25 games)	Active
5.	2,860	,	1986-90
6.	2,576		2001-05
7.	2,517	7 3.	1973-76
8.	2,317		2006-09
9.	2,238		1996-99
10.	2,217	Garry James (42 games)	1982-85
YA	RDS	PER GAME	



### DALTON HILLIARD

	DALION MILLIAND						
	CAF	REER					
	1.	119.5	Leonard Fournette (2,987 • 25 games)	Active			
	2.	111.2	Kevin Faulk (4,557 • 41 games)	1995-98			
	3.	93.7	Jeremy Hill (2,156 • 23 games)	2012-13			
	4.	92.0	Dalton Hilliard (4,050 • 44 games)	1982-85			
	5.	91.7	Charles Alexander (4,035 • 44 games)	1975-78			
	YA	RDS	PER RUSH				
			10 RUSHES)				
		19.6	Harvey Williams vs. Rice (10/196)	1987			
	2.	17.4	Billy Baggett vs. Ole Miss (11/192)	1950			
			15 RUSHES)	1700			
		12.0	Leonard Fournette vs. Auburn (19/228)	2015			
	2.	11.7	Kevin Faulk vs. Houston (21/246)	1996			
		11.2	Justin Vincent vs. Georgia (18/201)	2003			
			30 RUSHES)	2000			
	1.	7.6	Charles Alexander vs. Oregon (31/237)	1977			
			40 RUSHES)				
	1.	•	Charles Alexander vs. Wyoming (43/231)	1977			
			N. 200 RUSHES)				
	1.	6.9	Jeremy Hill (203/1,401)	2013			
	2.	6.5	Leonard Fournette (300/1,953)	2015			
	3.	5.585	Kevin Faulk (229/1,279)	1998			
	4.	5.580	Kevin Faulk (205/1,144)	1997			
	5.	5.421	Charles Alexander (311/1,686)	1977			
	6.	5.410	Charles Scott (217/1,174)	2008			
	CAF	REER (MI	N. 400 RUSHES)				
	1.	5.46	Charles Scott (424/2,317)	2006-09			
	2.	5.32	Kevin Faulk (856/4,557)	1995-98			
	3.	5.26	Joseph Addai (490/2,577)	2001-05			
	4.	4.94	Rondell Mealey (453/2,238)	1996-99			
	5.	4.86	Harvey Williams (588/2,860)	1986-90			
	YA	RDS	GAINED BY A QUARTERBACK				
	GAN	<b>ΛΕ</b>					
	1.	142	Alvin Dark vs. Ole Miss (11 att.)	1942			
	2.	139	Paul Lyons at Wisconsin (19 att.)	1971			
	3.	133	Carl Trimble vs. Colorado (8 att.)	1974			
	4.	119	Anthony Jennings at Texas A&M (14 att.)	2014			
	5.	118	Nelson Stokley vs. Kentucky (15 att.)	1965			
	6.	114	Lynn Amedee vs. Tulane (12 att.)	1961			
Ĺ		404	U I T I OL ME (4P)	4000			

Herb Tyler vs. Ole Miss (17 att.)

Jordan Jefferson vs. Tennessee (5 att.)

1997

2010

Leonard Fournette (1,953 • 12 games)

1977

2013

1996

1998

1984

101

Charles Alexander (1,686 • 11 games)

Jeremy Hill (1,401 • 12 games)

Kevin Faulk (1,282 • 11 games)

Kevin Faulk (1,279 • 11 games)

Dalton Hilliard (1,268 • 11 games)

3. 19.5

19.4

16.54

Leonard Fournette (487 • 25 games)

Charles Alexander (855 • 44 games)

Art Cantrelle (397 • 24 games)

Active

1975-78

1969-71

SEASON

3. 116.7

5.

162.8


153.3

116.5

116.3

115.3

# LSU Record Book - Rushing HISTORY



SEASON

8. 3

SEASON 1. 22

19

18

17

15

14

14

13 13

6. 15

10. 13

Last:

By many

**Leonard Fournette** 

LaBrandon Toefield

Charles Alexander

Charles Scott

Jeremy Hill

Kevin Faulk

Stevan Ridley

Dalton Hilliard

Kevin Faulk

Dalton Hilliard

Steve Van Buren

Charles Alexander





CHARLES SCOTT

Kevin Faulk

CAREER

1. 46

1.	450	Jordan Jefferson	2010
2.	449	Nelson Stokley	1965
3.	433	Alvin Dark	1942
4.	412	Fred Haynes	1967
5.	398	David Woodley	1978
6.	394	Paul Lyons	1971
7.	362	Alan Risher	1980
8.	348	Marcus Randall	2002
9.	299	Nelson Stokley	1967
10.	292	Anthony Jennings	2014
CAR	EER		
1.	1,018	Jordan Jefferson	2008-11
2.	938	Lee Hedges	1949-51
3.	890	Fred Haynes	1966-68
4.	829	David Woodley	1976-79
5.	821	Nelson Stokley	1965-67
6.	778	Herb Tyler	1995-98
7.	685	Al Doggett	1951-54
8.	671	Paul Lyons	1970-72
9.	617	Marcus Randall	2001-04
10.	566	Carl Otis Trimble	1974-76
		OWNS RUSHING	
GAN			
1.	5	Kevin Faulk vs. Kentucky	1997
2.	4	Leonard Fournette vs. Texas Tech	2015
	4	LaBrandon Toefield vs. Utah State	2001
	4	Rondell Mealey vs. New Mexico State	1996
	4	Harvey Williams vs. Miami (Ohio)	1990
	4	Dalton Hilliard vs. Kentucky	1984
	4	Charles Alexander vs. Oregon	1977

Leonard Fournette vs. Eastern Michigan 2015

2015

2001

2008

1977

1997

2010

1985 1978

1996

1984

1943

	46	Kevin Faulk	1995-98
2.	44	Dalton Hilliard	1982-85
3.	40	Charles Alexander	1975-78
4.	32	Leonard Fournette	Active
	32	Charles Scott	2006-09
6.	31	Terry Robiskie	1973-76
7.	29	Rondell Mealey	1996-99
8.	28	Jeremy Hill	2012-13
9.	27	Kenny Hilliard	2011-14
/.	27	Harvey Williams	1986-90
	27	Garry James	1982-85
D.		,	
<b>KU</b> GAN		G TDS BY A QUARTERBA	CK
1.	3	Herb Tyler vs. Kentucky	1998
	3	David Woodley vs. Tulane	1978
	3	Paul Lyons at Wisconsin	1971
	3	Nelson Stokley vs. Tulane	1967
5.	2	21 occasions	1707
٥.	Last:	Brandon Harris vs. Auburn	2015
SEA	SON		
1.	7	Jordan Jefferson	2010
	7	Herb Tyler	1998
	7	Herb Tyler	1997
	7	Herb Tyler	1996
	7	Jeff Wickersham	1983
	7	David Woodley	1979
7.	6	Alan Risher	1980
٠.	6	Steve Ensminger	1977
	6	Paul Lyons	1971
	6	Nelson Stokley	1967
	6	Nelson Stokley	1965
CVD	REER	Netson Stokicy	1700
1.	23	Herb Tyler	1995-98
2.	15	David Woodley	1977-79
3.	13	Alan Risher	1980-82
J.			
_	13	Nelson Stokley	1965-67
5.	12	Jordan Jefferson	2008-11
6.	10	Steve Ensminger	1976-79
7.	9	Jeff Wickersham	1982-85
	9	Paul Lyons	1970-72
		Al Doggett	1951-54
	9		
10.	9 8	Bert Jones Mike Hillman	1970-72

HARVEY WILLIAMS

**200-YARD GAMES** 

1995-98

L0	NGE	ST RUSHING TOUCHDOWNS	
1.	94	Sal Nicolo vs. Rice	1952
	94	Jesse Fatheree vs. Georgia	1935
3.	90	Cotton Milner vs. Auburn	1936
4.	89	Leonard Fournette vs. Notre Dame	2014
5.	88	Adrian Dodson vs. Tulane	1940
6.	87	Leonard Fournette vs. South Carolina	2015
	87	Jacob Hester vs. Louisiana Tech	2007
	87	Justin Vincent vs. Georgia	2003
9.	86	Jeff Burkett vs. Georgia Navy	1942
10.	83	Jordan Jefferson vs. Tennessee	2010
11.	81	Kevin Faulk vs. Idaho	1998
	81	Ripper Rowan vs. Alabama	1944
13.	80	Kevin Faulk vs. Houston	1996
14.	78	Russell Shepard vs. Towson	2012
15.	76	Harvey Williams at Ole Miss	1987
	76	Jimmy Barton vs. Southeastern Louisiana	1949

1.	4	leonard Fournette	2015
2.	2	Charles Alexander	1977
CAI	REER		
1.	4	Leonard Fournette	Active
	4	Kevin Faulk	1995-98
3	2	Charles Alexander	1975-78

J	L	Cildites Atexaliaei	1//3-/0
	<b>10-Y</b> Ason	ARD GAMES	
1.	10	Leonard Fournette	2015
	10	Charles Alexander	1977
3.	7	Jeremy Hill	2013
	7	Kevin Faulk	1996
	7	Charles Alexander	1978
6.	6	Charles Scott	2008
	6	Kevin Faulk	1997
	6	Dalton Hilliard	1984
	6	Steve Van Buren	1943
10.	5	Leonard Fournette	2014
	5	Joseph Addai	2005
	5	Justin Vincent	2003

Kevin Faulk

Dalton Hilliard

1998

# LSU Record Book - Rushing







IΔ	CN	R	Н	FS.	TER

CAR	EER		
1.	22	Kevin Faulk	1995-98
2.	20	Charles Alexander	1975-78
3.	19	Dalton Hilliard	1982-85
4.	15	Leonard Fournette	Active
5.	11	Jeremy Hill	2012-13
6.	8	Charles Scott	2006-09
	8	Harvey Williams	1986-90
8.	7	LaBrandon Toefield	2000-02
	7	Rondell Mealey	1996-99
10.	6	Justin Vincent	2003-06
	6	Joseph Addai	2001-05
	6	Steve Van Buren	1941-43

200-YARD R	USHING GAMES	
NAME	OPPONENT	YARDS (ATT.)
Alley Broussard	Ole Miss, 2004	250 (26)
Kevin Faulk	Houston, 1996	246 (21)
Leonard Fournette	Syracuse, 2015	244 (26)
Charles Alexander	Oregon, 1977	237 (31)
Kevin Faulk	Michigan State, 1995*	234 (25)
Leonard Fournette	E. Michigan, 2015	233 (26)
Cecil Collins	Auburn, 1997	232 (27)
Charles Alexander	Wyoming, 1977	231 (43)
Leonard Fournette	Auburn, 2015	228 (19)
Rondell Mealey	Notre Dame, 1997*	222 (34)
Jeremy Hill	lowa, 2013*	216 (28)
Harvey Williams	Kentucky, 1990	214 (28)
Terry Robiskie	Rice, 1976	214 (30)
Leonard Fournette	Texas Tech, 2015*	212 (29)
Kevin Faulk	Kentucky, 1997	212 (28)
Justin Vincent	Georgia, 2003	201 (18)
Kevin Faulk	Alabama, 1998	201 (30)

100-YARD RU	JSHING GAMES	
NAME	OPPONENT	YARDS (ATT.)
Charles Alexander	Tulane, 1977	199 (41)
Charles Alexander	Stanford, 1977 *	197 (31)
Harvey Williams	Rice, 1987	196 (10)
Billy Baggett	Ole Miss, 1950	192 (11)
Jeremy Hill	Auburn, 2013	184 (25)
LaBrandon Toefield	Utah State, 2001	183 (27)
Dalton Hilliard	Florida State, 1982	183 (36)
Charles Alexander	Vanderbilt, 1977	183 (26)
Harvey Williams	Tulane, 1987	181 (19)
Leonard Fournette	Florida, 2015	180 (31)
Kevin Faulk	Arkansas State, 1998	180 (17)
Cecil Collins	Akron, 1997	179 (20)
Kevin Faulk	Idaho, 1998	178 (13)
Dalton Hilliard	Tulane, 1985	174 (39)

JO	SE	PH	AD	DA

JOSEPH ADDAI		
LaBrandon Toefield	Arkansas, 2001	173 (30)
Kevin Faulk	Ole Miss, 1997	172 (25)
Cecil Collins	Mississippi State, 1997	172 (22)
Kevin Faulk	Mississippi State, 1995	171 (23)
Jimmy Taylor	Tulane, 1957	171 (19)
Kevin Faulk	Mississippi State, 1996	170 (32)
Dalton Hilliard	East Carolina, 1985	170 (26)
Charles Alexander	Florida, 1977	170 (31)
Jimmy Taylor	Arkansas, 1956	170 (20)
Kevin Faulk Dalton Hilliard	Alabama, 1997	168 (27)
	Wichita State, 1984 Tulane, 1982	166 (17)
Garry James Harvey Williams	Ole Miss, 1987	166 (18) 165 (14)
Dalton Hilliard	Kentucky, 1984	164 (31)
Derrius Guice	South Carolina, 2015	161 (16)
Rondell Mealev	Houston, 1996	161 (14)
Charles Scott	Appalachian State, 2008	160 (16)
Kevin Faulk	North Texas, 1995	160 (19)
Leonard Fournette	Mississippi State, 2015	159 (28)
Leonard Fournette	Texas A&M, 2015	159 (32)
Stevan Ridley	Vanderbilt, 2010	159 (17)
Kevin Faulk	Ole Miss, 1995	159 (23)
Leonard Fournette	South Carolina, 2015	158 (20)
Rondell Mealey	San Jose State, 1999	158 (24)
Jeremy Hill	Mississippi State, 2013	157 (16)
Joseph Addai	Florida, 2005	156 (32)
Harvey Williams	Tulane, 1990	156 (27)
Charles Alexander	Florida, 1978	156 (40)
Charles Alexander Brad Davis	Tulane, 1978 South Carolina, 1973	156 (28) 156 (25)
Charles Alexander	Rice, 1977	155 (16)
Don Schwab	Tulane, 1963	154 (20)
Dalton Hilliard	Vanderbilt, 1984	152 (25)
Charles Alexander	Vanderbilt, 1976	152 (17)
Dalton Hilliard	Colorado State, 1985	151 (25)
Leonard Fournette	Western Kentucky, 2015	150 (26)
Terrence Magee	Texas A&M, 2013	149 (13)
Kevin Faulk	Tulane, 1996	148 (27)
Dalton Hilliard	North Carolina, 1985	148 (31)
Jessie Myles	Florida, 1980	148 (21)
Charles Alexander	Ole Miss, 1978	147 (28)
Leonard Fournette	Texas A&M, 2014	146 (19)
Jeremy Hill	Arkansas, 2013	145 (20)
Dalton Hilliard	Arizona, 1984	145 (29)
Jim Dousay	Tulane, 1967	145 (29)
Charles Scott Charles Alexander	Georgia, 2008 Indiana, 1978	144 (21) 144 (32)
Charles Alexander	Rice, 1978	144 (32)
Steve Van Buren	Georgia, 1943	144 (24)
Leonard Fournette	•	1/4 (23)

	GARRY JAMES		
173 (30)	Jeremy Hill	Furman, 2013	143 (14)
172 (25)	Brad Davis	Alabama, 1973	143 (17)
172 (22)	Jermaine Sharp	Tulane, 1994	142 (15)
171 (23)	Lee Hedges	Tulane, 1949	142 (12)
171 (19)	Alvin Dark • QB	Ole Miss, 1942	142 (11)
170 (32)	Kenny Hilliard	North Texas, 2012	141 (13)
170 (26)	Charles Scott	Mississippi State, 2008	141 (27)
170 (31)	Charles Alexander	Utah, 1976	141 (22)
170 (20)	Leonard Fournette	Florida, 2014	140 (27)
168 (27)	Odell Beckham Sr.	Tulane, 1991	140 (23)
166 (17)	Billy Cannon	Alabama, 1957	140 (8)
166 (18)	Paul Lyons • QB	Wisconsin, 1971	139 (19)
165 (14)	Kevin Faulk	Arkansas, 1997	138 (28)
164 (31)	Kevin Faulk	Kentucky, 1996	138 (21)
161 (16)	Charles Alexander	Ole Miss, 1976	138 (16)
161 (14)	Jeff Burkett	Georgia Navy, 1942	138 (14)
160 (16)	Charles Alexander	Mississippi State, 1977	136 (29)
160 (19)	Don Schwab	Florida, 1964	136 (19)
159 (28)	Kevin Faulk	Vanderbilt, 1997	135 (31)
159 (32)	Robert Davis	Texas A&M, 1992	134 (15)
159 (17)	Harvey Williams	Georgia, 1986	133 (24)
159 (23)	Dalton Hilliard	Tulane, 1984	133 (24)
158 (20)	Dalton Hilliard	Oregon State, 1982	133 (18)
158 (24) 157 (16)	Charles Alexander Carl Otis Trimble • QB	Missouri, 1978 *	133 (24) 133 (8)
156 (32)	Charles Scott	Auburn, 2008	132 (21)
156 (27)	Harvey Williams	Georgia, 1990	132 (24)
156 (40)	Steve Van Buren	ASTU, 1943	132 (43)
156 (28)	Rondell Mealev	Kentucky, 1997	131 (13)
156 (25)	Joseph Addai	Miami (Fla.), 2005*	130 (24)
155 (16)	Jermaine Sharp	South Carolina, 1994	130 (23)
154 (20)	Dan Sandifer	Texas A&M, 1945	130 (11)
152 (25)	LaBrandon Toefield	Kentucky, 2001	129 (28)
152 (17)	Jermaine Sharp	Mississippi State, 1994	129 (23)
151 (25)	Terry Robiskie	Ole Miss, 1976	129 (24)
150 (26)	Dalton Hilliard	Florida State, 1983	128 (20)
149 (13)	Garry James	Oregon State, 1982	128 (12)
148 (27)	Terrence Magee	Kentucky, 2014	127 (9)
148 (31)	Jeremy Hill	Texas A&M, 2012	127 (17)
148 (21)	Justin Vincent	Auburn, 2003	127 (14)
147 (28)	Dalton Hilliard	Florida, 1982	127 (26)
146 (19)	Jacob Hester	Arkansas, 2007	126 (28)
145 (20)	Keiland Williams	Virginia Tech, 2007	126 (7)
145 (29)	Terry Robiskie	Kentucky, 1976	126 (24)
145 (29)	Adrian Dodson	Holy Cross, 1940	126 (26)
144 (21)	Kevin Faulk	Arkansas, 1996	125 (36)
144 (32)	James Jacquet	Ole Miss, 1991	125 (13)
144 (24)	Levi Johns	Ole Miss, 1953	125 (16)
144 (25)	Jeremy Hill	Clemson, 2012*	124 (12)
143 (11)	Jeremy Hill	South Carolina, 2012	124 (17)

Georgia, 1943 Leonard Fournette Notre Dame, 2014 \*

# LSU Record Book - Rushing HISTORY







	I M	

KUNDELL MEALET		
Shyrone Carey	Western Illinois, 2003	124 (21)
Dalton Hilliard	Mississippi State, 1985	124 (22)
Alfred Blue	North Texas, 2012	123 (16)
Stevan Ridley	Tennessee, 2010	123 (22)
Kevin Faulk	Mississippi State, 1998	123 (24)
Dalton Hilliard	Ole Miss, 1982	123 (23)
Charles Alexander	Wake Forest, 1978	123 (31)
Leroy Labat	Mississippi State, 1951	123 (29)
Gene Knight	Ole Miss, 1945	123 (13)
Leonard Fournette	New Mexico State, 2014	122 (18)
Domanick Davis	Mississippi State, 2002	122 (18)
Domanick Davis	Illinois, 2001*	122 (28)
Garry James	Wichita State, 1984	122 (21)
Billy Cannon	Tennessee, 1959	122 (22)
Jeremy Hill	Florida, 2013	121 (19)
Rondell Mealey	New Mexico State, 1996	121 (12)
Dalton Hilliard	Washington, 1983	121 (21)
Dalton Hilliard	South Carolina, 1983	121 (24)
Hokie Gajan	Rice, 1978	121 (21)
Ebert Van Buren	Texas A&M, 1949	121 (14)
Jacob Hester	Tennessee, 2007	120 (23)
LaBrandon Toefield	Auburn, 2001	120 (29)
LaBrandon Toefield	Tennessee, 2000	120 (15)
Anthony Jennings • QB	Texas A&M, 2014	119 (14)
Alfred Blue	Western Kentucky, 2011	119 (9)
LaBrandon Toefield	Mississippi State, 2000	119 (26)
Chris Dantin	Rice, 1972	119 (23)
Rondell Mealey	North Texas, 1999	118 (13)
Dalton Hilliard	Notre Dame, 1984	118 (13)
Dalton Hilliard	Tulane, 1983	118 (28)
Hokie Gajan	Rice, 1979	118 (19)
Allen Shorey	Alabama, 1969	118 (26)
Tommy Allen	Kentucky, 1967	118 (19)
Nelson Stokley • QB	Kentucky, 1965	118 (15)
Steve Van Buren	TCU, 1943	118 (23)
Jeremy Hill	Kent State, 2013	117 (11)
Justin Vincent	Oklahoma, 2003*	117 (16)
Kevin Faulk	Ole Miss, 1996	117 (28)
Gene Lang	Mississippi State, 1980	117 (11)
Charles Alexander	Indiana, 1977	117 (24)
Brad Davis	Tulane, 1974	117 (23)
Art Cantrelle	Ole Miss, 1970	117 (25)
Billy Cannon	Tulane, 1958	117 (15)
Jimmy Taylor	Ole Miss, 1957	117 (15)
Albin Collins	Mississippi State, 1947	117 (17)
Kenny Hilliard	Idaho, 2012	116 (11)
Stevan Ridley	West Virginia, 2010	116 (20)
Keiland Williams	Louisiana Tech, 2009	116 (15)
Eddie Fuller	Tennessee, 1988	116 (18)
Garry James	Florida State, 1982	116 (20)
*		

## STEVAN RIDLEY

	STEVAN RIDLEY		
124 (21)	Jacob Hester	Louisiana Tech, 2007	115 (11)
124 (22)	Chris Dantin	Wisconsin, 1972	115 (27)
123 (16)	Eddie Ray	Tulane, 1969	115 (21)
123 (22)	Johnny Robinson	Tennessee, 1959	115 (17)
123 (24)	Jerry Marchand	Tulane, 1952	115 (13)
123 (23)	Charles Scott	Tulane, 2008	114 (12)
123 (31)	Kevin Faulk	Vanderbilt, 1996	114 (19)
123 (29)	Eddie Fuller	Ole Miss, 1988	114 (21)
123 (13)	Lynn Amedee • QB	Tulane, 1961	114 (12)
122 (18)	Levi Johns	Arkansas, 1955	114 (15)
122 (18)	Steve Van Buren	Texas A&M, 1943	114 (22)
122 (28)	Leonard Fournette	Ole Miss, 2014	113 (23)
122 (21)	Domanick Davis	South Carolina, 2002	113 (26)
122 (22)	Art Cantrelle	Texas A&M, 1970	113 (26)
121 (19)	Dan Sandifer	Miami (Fla.), 1946	113 (11)
121 (12)	Bill Montgomery	Ole Miss, 1945	113 (11)
121 (21)	Steve Van Buren	Rice, 1943	113 (19)
121 (24)	Charles Scott	Tulane, 2009	112 (18)
121 (21)	Justin Vincent	Arkansas, 2003	112 (18)
121 (14)	Vincent Gonzales	Florida, 1955	112 (23)
120 (23)	LaBrandon Toefield	Miami (Ohio), 2002	111 (17)
120 (29)	Jermaine Sharp	Arkansas, 1994	111 (9)
120 (15)	Levi Johns	Texas Tech, 1954	111 (21)
119 (14)	James Roshto	Alabama, 1951	111 (11)
119 (9)	Kenny Hilliard	Wisconsin, 2014	110 (18)
119 (26)	Eddie Fuller	Ohio, 1989	110 (8)
119 (23)	Charles Alexander	Alabama, 1977	110 (22)
118 (13)	Spencer Ware	Florida, 2011	109 (24)
118 (13) 118 (28)	Joseph Addai Alley Broussard	Arizona State, 2005 Iowa, 2004*	109 (16) 109 (13)
118 (19)	Domanick Davis	North Texas, 1999	107 (13)
118 (26)	Terry Robiskie	South Carolina, 1975	107 (17)
118 (19)	Joe Labruzzo	TCU, 1963	107 (20)
118 (17)	Sal Nicolo	Rice, 1952	107 (12)
118 (23)	Leonard Fournette	Ole Miss. 2015	108 (25)
117 (11)	Terrence Magee	Kent State, 2013	108 (9)
117 (16)	Terrence Magee	Furman, 2013	108 (7)
117 (28)	Alley Broussard	South Carolina, 2003	108 (19)
117 (11)	Kevin Faulk	Notre Dame, 1998	108 (31)
117 (24)	Billy Cannon	Kentucky, 1958	108 (12)
117 (23)	Earl Gros	Mississippi State, 1961	108 (14)
117 (25)	Jeremy Hill	Alabama, 2012	107 (29)
117 (15)	Spencer Ware	Mississippi State, 2011	107 (22)
117 (15)	Keiland Williams	Notre Dame, 2006*	107 (14)
117 (17)	Joseph Addai	Ole Miss, 2004	107 (14)
116 (11)	Terry Robiskie	Vanderbilt, 1976	107 (17)
116 (20)	Jacob Hester	Florida, 2007	106 (23)
116 (15)	Alley Broussard	Louisiana Tech, 2003	106 (16)
116 (18)	Domanick Davis	Ole Miss, 2000	106 (25)
116 (20)	Odell Beckham Sr.	Colorado State, 1992	106 (7)

## LABRANDON TOEFIELD

Sam Martin	Georgia, 1986	106 (11)
Hokie Gajan	Florida State, 1979	106 (24)
Steve Rogers	Tulane, 1974	106 (22)
Jim Benglis	Texas A&M, 1971	106 (6)
Bill Schroll	Rice, 1947	106 (10)
Jabbo Stell	Loyola, 1937	106 (11)
Joseph Addai	Auburn, 2005	105 (24)
Stevan Ridley	Texas A&M, 2010*	105 (24)
Justin Vincent	Ole Miss, 2003	105 (22)
Kevin Faulk	Notre Dame, 1997	105 (26)
Jerry Murphree	Florida, 1977	105 (25)
Joe Labruzzo	Mississippi State, 1965	105 (15)
Jerry Marchand	Arkansas, 1953	105 (21)
Jay Johnson	Ole Miss, 1993	104 (15)
Hokie Gajan	Kentucky, 1979	104 (20)
Don Schwab	Tulane, 1964	104 (20)
Jimmy Taylor	Oklahoma A&M, 1956	104 (12)
Rondell Mealey	Akron, 1997	103 (15)
Gene Knight	Miami (Fla.), 1946	103 (18)
Bill Montgomery	Georgia Tech, 1945	103 (17)
Kenny Hilliard	Arkansas, 2011	102 (19)
Spencer Ware	Texas A&M, 2010*	102 (10)
Charles Scott	North Texas, 2008	102 (7)
Joseph Addai	Vanderbilt, 2005	102 (24)
Justin Vincent	Arkansas State, 2004	102 (13)
Kendall Cleveland	Arkansas, 1995	102 (24)
Eddie Ray	Alabama, 1969	102 (16)
Jim Dousay	Mississippi State, 1967	102 (19)
Don Schwab	Mississippi State, 1964	102 (22)
Danny LeBlanc	Kentucky, 1963	102 (23)
Don Schwab	TCU, 1963	102 (16)
O.K. Ferguson	Florida, 1955	102 (24)
Zollie Toth	Ole Miss, 1949	102 (18)
Alfred Blue	Washington, 2012	101 (14)
Charles Scott	Tulane, 2006	101 (15)
Herb Tyler • QB	Ole Miss, 1997	101 (17)
Arthur Cantrelle	Wisconsin, 1971	101 (11)
Edward Campbell	North Carolina, 1961	101 (10)
Billy Baggett	Vanderbilt, 1950	101 (19)
Steve Van Buren	Georgia Tech, 1943	101 (14)
Sulcer Harris	Louisiana Tech, 1941	101 (9)
Jordan Jefferson • QB		100 (5)
Harvey Williams	Florida State, 1990	100 (22)
Joe Labruzzo	Kentucky, 1965	100 (14)
Vincent Gonzales	Texas Tech, 1954	100 (18)
Bill Montgomery	Georgia, 1945	100 (11)

<sup>\* -</sup> Denotes bowl game

# HISTORY LSU Record Book - Rushing







LEONARD FOURNETTE



JUSTIN VINCENT

# CONSECUTIVE 100\_VADD DISCUING GAMES

CC	NSI	ECUTIVE 100-YARD RUSHING	GAMES
1.	9	Leonard Fournette 20	14-15
		146 vs. Texas A&M, 143 vs. Notre Dame*, 1	59 at #25
		Mississippi State, 228 vs. #18 Auburn, 244, a	t Syracuse,
		233 vs. Eastern Michigan, 158 vs. South Caroli	na, 180 vs.
		#8 Florida, 150 vs. Western Kentucky	
	9		977-78
		110 vs. #2 Alabama, 136 vs. Mississippi State	,
		199 at Tulane, 231 vs. Wyoming,	
		197 vs. Stanford*, 144 vs. Indiana,	
		123 vs. Wake Forest, 144 at Rice,	
		156 at Florida	
3.	5	Kevin Faulk	1997
		172 vs. Ole Miss, 212 at Kentucky,	
		168 at Alabama, 105 vs. Notre Dame,	
		138 vs. Arkansas	
4.	4	Charles Scott	2008
		160 vs. Appalachian State, 102 vs. North Texas	ŝ,
		132 at #10 Auburn, 141 vs. Mississippi State	
	4	Justin Vincent	2003
		105 at Ole Miss, 112 vs. Arkansas,	
		201 vs. #5 Georgia^, 117 vs. #1 Oklahoma*	
	4	Steve Van Buran	1943
		144 vs. Georgia, 113 vs. Rice,	
		114 vs. Texas A&M, 132 vs. Louisiana Army (S	TU)
7.	3	Leonard Fournette	2015
		108 at #22 Ole Miss, 159 vs. Texas A&M,	
		212 vs. Texas Tech*	
	3	Jeremy Hill	2012

		172 at Mississippi State, 232 vs. #12 Auburn,	
	3	179 vs. Akron Kevin Faulk 117 at Ole Miss, 148 vs. Tulane,	1996
	3	125 at Arkansas Dalton Hilliard 152 at #16 Kentucky, 164 vs. Notre Dame,	1984
	3	118 vs. Ole Miss Terry Robiskie 107 vs. Vanderbilt, 126 at Kentucky,	1976
	3	129 vs. Ole Miss Don Schwab 102 vs. Mississippi State, 104 at Tulane,	1964
15.	2	136 vs. Florida Jeremy Hill 145 vs. Arkansas, 216 vs. Iowa*	2013
	2	Jeremy Hill	2013
	2	157 at Mississippi State, 121 vs. #17 Florida Jeremy Hill 117 vs. Kent State, 185 vs. Auburn	2013
	2	Alfred Blue 123 vs. North Texas, 101 vs. Washington	2012
	2	Stevan Ridley	2010
	2	116 at #22 West Virginia, 123 vs. Tennessee Charles Scott	2008
	2	144 vs. #9 Georgia, 114 vs. Tulane Jacob Hester	2007
	2	126 vs. Arkansas, 120 vs. #14 Tennessee^ LaBrandon Toefield 173 vs. #24 Arkansas, 120 vs. #25 Auburn	2001
	2	Rondell Mealey	1999
	2	158 vs. San Jose State, 118 vs. North Texas Kevin Faulk 201 vs. Alabama, 108 at #10 Notre Dame	1998

2	Rondell Mealey	1997
	129 vs. #12 Auburn, 103 vs. Akron	
2	Kevin Faulk	1996
	138 vs. Kentucky, 170 vs. Mississippi State	
2	Kevin Faulk	1995-96
	234 vs. Michigan State*, vs. Houston	
2	Jermaine Sharp	1994
	142 at Tulane, 111 at Arkansas	
2	Harvey Williams	1990
	214 vs. Kentucky, 100 at #12 Florida State	
2	Dalton Hilliard	1985
	174 at Tulane, 170 vs. East Carolina	
2	Dalton Hilliard	1985
	148 at North Carolina, 151 vs. Colorado Stat	е
2	Dalton Hilliard	1984
	166 vs. Wichita State, 145 vs. Arizona	
2	Garry James	1982
	116 vs. #7 Florida State, 166 vs. Tulane	
2	Hokie Gajan	1979
	104 vs. Kentucky, 106 vs. #8 Florida State	
2	Charles Alexander	1977
	170 vs. #9 Florida, 183 at Vanderbilt	
2	Charles Alexander	1976-77
-	141 vs. Utah, 117 at Indiana	1770 77
2	Chris Dantin	1972
_	115 vs. Wisconsin, 119 at Rice	
2	Jim Dousay	1967
-	102 vs. Mississippi State, 145 vs. Tulane	1707
2	Billy Baggett	1950
-	192 vs. Ole Miss, 101 at Vanderbilt	1700
	,	

<sup>^ =</sup> Denotes SEC Championship Game; \* - Denotes bowl game

# **CONSECUTIVE 100-YARD RUSHING GAMES**

102 at Vanderbilt, 156 vs. #11 Florida,

124 vs. #3 South Carolina, 127 at #20 Texas A&M,

107 vs. #1 Alabama

105 vs. #16 Auburn

Joseph Addai

3 Cecil Collins

PLAYER	YEAR	STREAK
Leonard Fournette	2014-15	9
Charles Alexander	1977-78	9
Kevin Faulk	1997	5
Charles Scott	2008	4
Justin Vincent	2003	4
Steve Van Buren	1943	4
Leonard Fournette	2015	3
Jeremy Hill	2012	3
Joseph Addai	2005	3
Cecil Collins	1997	3
Kevin Faulk	1996	3
Dalton Hilliard	1984	3

Terry Robiskie	1976	3
Don Schwab	1964	3
Jeremy Hill	2013 (3x)	2
Alfred Blue	2012	2
Stevan Ridley	2010	2
Charles Scott	2008	2
Jacob Hester	2007	2
LaBrandon Toefield	2001	2
Rondell Mealey	1999	2
Kevin Faulk	1998	2
Rondell Mealey	1997	2
Kevin Faulk	1996	2
Kevin Faulk	1995-96	2

1994	2
1990	2
1985 (2x)	2
1984	2
1982	2
1979	2
1977	2
1976-77	2
1972	2
1967	2
1950	2
	1990 1985 (2x) 1984 1982 1979 1977 1976-77 1972 1967

# LSU Record Book - Rushing HISTORY

# **SAME GAME 100-YARD RUSHING PERFORMANCES**

NAMES (YARDS)	OPPONENT	COMBINED ATT./YDS.
Derrius Guice (16/161) and Leonard Fournette (20/158)	South Carolina, 2015	36/319
eonard Fournette (19/146) and Anthony Jennings (14/119)	Texas A&M, 2014	33/265
eremy Hill (14/143) and Terrence Magee (7/108)	Furman, 2013	21/251
eremy Hill (11/117) and Terrence Magee (9/108)	Kent State, 2013	20/225
enny Hilliard (13/141) and Alfred Blue (16/123)	North Texas, 2012	29/264
tevan Ridley (24/105) and Spencer Ware (10/102)	Texas A&M, 2010*	34/207
tevan Ridley (22/123) and Jordan Jefferson (5/100)	Tennessee, 2010	27/223
lley Broussard (26/250) and Joseph Addai (14/107)	Ole Miss, 2004	40/357
ondell Mealey (13/118) and Domanick Davis (17/109)	North Texas, 1999	30/227
evin Faulk (28/212) and Rondell Mealey (13/131)	Kentucky, 1997	41/343
vin Faulk (25/172) and Herb Tyler (17/101)	Ole Miss, 1997	42/273
ecil Collins (20/179) and Rondell Mealey (15/103)	Akron, 1997	35/282
evin Faulk (21/246) and Rondell Mealey (14/161)	Houston, 1996	35/407
arvey Williams (24/133) and Sam Martin (11/109)	Georgia, 1986	35/242
alton Hilliard (17/166) and Garry James (21/122)	Wichita State, 1984	38/288
alton Hilliard (36/183) and Garry James (20/116)	Florida State, 1982	56/299
alton Hilliard (18/133) and Garry James (12/128)	Oregon State, 1982	30/261
narles Alexander (24/144) and Hokie Gajan (21/121)	Rice, 1978	45/265
narles Alexander (31/170) and Jerry Murphree (25/105)	Florida, 1977	56/275
narles Alexander (16/138) and Terry Robiskie (24/129)	Ole Miss, 1976	40/267
rad Davis (23/117) and Steve Rogers (22/106)	Tulane, 1974	55/223
aul Lyons (19/139) and Arthur Cantrelle (11/101)	Wisconsin, 1971	30/240
elson Stokley (15/114) and Joe Labruzzo (14/100)	Kentucky, 1965	29/214
ne Labruzzo (12/109) and Don Schwab (16/102)	TCU, 1963	28/211
lly Cannon (22/122) and Johnny Robinson (17/115)	Tennessee, 1959	39/237
ncent Gonzales (23/112) and O.K. Ferguson (24/102)	Florida, 1955	47/214
evi Johns (21/111) and Vincent Gonzales (18/100)	Texas Tech, 1954	39/211
an Sandifer (11/113) and Gene Knight (18/103)	Miami (Fla.), 1946	29/216
ene Knight (13/123) and Bill Montgomery (11/113)	Ole Miss, 1945	24/236

<sup>\* -</sup> denotes bowl game

# 1,000-YARD RUSHERS • SEASON

PLAYER	YEAR	YARDS	CARRIES	AVG	GAMES TO 1,000
Leonard Fournette	2015	1,953	300	6.5	5
Charles Alexander	1977	1,686	311	5.4	7
Jeremy Hill *	2013	1,401	203	6.9	10
Kevin Faulk	1996	1,282	248	5.2	9
Kevin Faulk	1998	1,279	229	5.6	9
Dalton Hilliard	1984	1,268	254	5.0	9
Charles Scott	2008	1,174	217	5.4	10
Charles Alexander	1978	1,172	281	4.2	10
Stevan Ridley	2010	1,147	249	4.6	12
Kevin Faulk *	1997	1,144	205	5.6	8
Dalton Hilliard	1985	1,134	258	4.4	11
Terry Robiskie	1976	1,117	224	5.0	10
Jacob Hester	2007	1,103	225	4.9	13
Leonard Fournette	2014	1,034	187	5.5	13
Justin Vincent	2003	1,001	154	6.5	14
Harvey Williams	1987	1,001	154	6.5	11

<sup>\*</sup> Faulk did not play against Mississippi State and Auburn in 1997; Hill did not play versus TCU in 2013.

# **LONGEST RUSHING TOUCHDOWNS**

1.	94	Sal Nicolo vs. Rice	1952
	94	Jesse Fatheree vs. Georgia	1935
3.	90	Cotton Milner vs. Auburn	1936
4.	89	Leonard Fournette vs. Notre Dame	2014
5.	88	Adrian Dodson vs. Tulane	1940
6.	87	Leonard Fournette vs. South Carolina	2015
	87	Jacob Hester vs. Louisiana Tech	2007
	87	Justin Vincent vs. Georgia	2003
9.	86	Jeff Burkett vs. Georgia Navy	1942
10.	83	Jordan Jefferson vs. Tennessee	2010
11.	81	Kevin Faulk vs. Idaho	1998
	81	Ripper Rowan vs. Alabama	1944
13.	80	Kevin Faulk vs. Houston	1996
14.	78	Russell Shepard vs. Towson	2012
15.	76	Harvey Williams at Ole Miss	1987
	76	Jimmy Barton vs. Southeastern Louisiana	1949

# YEAR-BY-YEAR INDIVIDUAL 100-YARD RUSHING GAMES

1937	1	1957	3	1977	11	1997	13
1938	0	1958	2	1978	8	1998	5
1939	0	1959	2 0 3	1979	3	1999	3
1940	1	1960	0	1980	3 2 0	2000	3 3 5
1941	1	1961	3	1981	0	2001	5
1942	2	1962	0 4	1982	7	2002	3
1943	6	1963	4	1983	4	2003	8
1944	0	1964	3	1984	7	2004	
1945	5	1965	3 0 3 0	1985	5 2 3	2005	5 2 5
1946	2	1966	0	1986	2	2006	2
1947	2	1967	3	1987	3	2007	
1948	0	1968		1988	1	2008	6
1949	3	1969	3	1989	1	2009	2
1950	2	1970	2	1990	4	2010	6
1951	2	1971	3	1991	2	2011	4
1952	2	1972	3 2 3 2 2 2 3 1	1992	2 1	2012	8
1953	2	1973	2	1993	1	2013	10
1954	2	1974	3	1994	4	2014	8
1955	3	1975	1	1995	5	2015	11
1956	2	1976	7	1996	9	TOTAL	277

# 1,000-YARD RUSHERS • CAREER

PLAYER (YEARS)	YARDS
Kevin Faulk (1995-98)	4,557
Dalton Hilliard (1982-85)	4,050
Charles Alexander (1975-78)	4,035
Leonard Fournette (Active)	2,987
Harvey Williams (1986-90)	2,860
Joseph Addai (2001-05)	2,576
Terry Robiskie (1973-76)	2,517
Charles Scott (2006-09)	2,317
Rondell Mealey (1996-99)	2,238
Garry James (1982-85)	2,217
Brad Davis (1972-74)	2,163
Jeremy Hill (2012-13)	2,156
LaBrandon Toefield (2000-02)	2,149
Domanick Davis (1999-02)	2,056
Justin Vincent (2003-06)	2 በ21

Billy Cannon (1957-59)	1,867	
Eddie Fuller (1986-89)	1,816	
Jacob Hester (2004-07)	1,780	
Keiland Williams (2006-09)	1,699	
Art Cantrelle (1969-71)	1,644	
Hokie Gajan (1977-80)	1,563	
Kenny Hilliard (2011-14)	1,557	
Alley Broussard (2003-06)	1,537	
Chris Dantin (1970-72)	1,502	
Gene Knight (1943-46)	1,491	
Don Schwab (1963-65)	1,424	
Stevan Ridley (2008-10)	1,419	
Michael Ford (2011-12)	1,392	
Sammy Martin (1984-97)	1,359	
Billy Baggett (1948-50)	1,334	
Terrence Magee (2011-14)	1,330	

Jimmy Taylor (1956-57)	1,314	
Tommy Allen (1966-68)	1,284	
Joe Labruzzo (1963-65)	1,260	
Steve Rogers (1972-74)	1,260	
Alfred Blue (2010-13	1,253	
Spencer Ware (2010-12)	1,249	
Jimmy Dousay (1965-67)	1,223	
Chuck Johns (1952-55)	1,152	
Dan Sandifer (1944-47)	1,078	
Jerry Stovall (1960-62)	1,061	
Robert Toomer (1992-95)	1,030	
Jerry Marchand (1952-53)	1,027	
Jordan Jefferson (2008-11)	1,018	
Eddie Ray (1967-69)	1,011	



# HISTORY LSU Record Book - Passing



Tommy Hodson is LSU's career leader in all major passing categories which includes completions (674), attempts (1,163), yards (9,115) and touchdown passes (69).

AT	TEMP	TS		CAR			
GAM	1E			1.	1,163	Tommy Hodson (674 comp., 9,115 yards)	1986-89
1.	58	Josh Booty vs. Auburn	1999	2.	1,005	Jeff Wickersham (587 comp., 6,921 yards)	1982-85
		(29 comp., 285 yards)		3.	934	Jamie Howard (459 comp., 6,158 yards)	1992-95
2.	51	Brandon Harris vs. Ole Miss	2015	4.	797	JaMarcus Russell (493 comp., 6,625 yards)	2004-06
		(26 comp., 324 yards)		5.	715	Herb Tyler (434 comp., 5,876 yards)	1995-98
	51	Jeff Wickersham vs. Mississippi State	1983	6.	678	Jordan Jefferson (397 comp., 4,733 yards)	2008-11
		(33 comp., 368 yards)		7.	659	Zach Mettenberger (407 comp., 5,783 yards)	
4.	49	Tommy Hodson vs. Tennessee	1989	8.	623		999-2000
		(31 comp., 438 yards)		9.	615	Alan Risher (381 comp., 4,585 yards)	1980-82
5.	45	Marcus Randall vs. Texas	2003	10.	565	Jarrett Lee (317 comp., 3,949 yards)	2008-11
		(19 comp., 193 yards)		CO	MDLE	TIONE	
	45	Josh Booty vs. Georgia	1999			TIONS	
		(19 comp., 280 yards)		GAM			
	45	Jamie Howard vs. Florida	1995	1.	35	Rohan Davey vs. Alabama	2001
		(17 comp., 215 yards)			0.0	(44 atts., 528 yards)	4000
	45	Tommy Hodson vs. Ohio State	1987	2.	33	Jeff Wickersham vs. Mississippi State	1983
		(25 comp., 267 yards)			0.1	(51 atts., 368 yards)	1000
9.	44	Rohan Davey vs. Alabama	2001	3.	31	Tommy Hodson vs. Tennessee	1989
		(35 comp., 528 yards)			0.1	(49 atts., 438 yards)	1005
	44	Jesse Daigle vs. Mississippi State	1991		31	Jeff Wickersham vs. Notre Dame	1985
		(25 comp., 394 yards)		_	00	(42 atts., 294 yards)	1000
				5.	29	Josh Booty vs. Auburn	1999
SEA					29	(58 atts., 285 yards) Leff Wickersham vs. Florida	1984
1.	367	Rohan Davey (217 comp., 3,347 yards)	2001		29		1784
2.	359	Matt Flynn (202 comp., 2,407 yards)	2007	7.	28	(42 atts., 271 yards)	1993
3.	358	Matt Mauck (229 comp., 2,825 yards)	2003	/.	20	Chad Loup vs. Arkansas	1993
4.	352	Zach Mettenberger (207 comp., 2,609 yards)	2012	8.	27	(43 atts., 339 yards) Rohan Davey vs. Kentucky	2001
5.	346	Jeff Wickersham (209 comp., 2,145 yards)	1985	0.	LI	(38 atts., 383 vards)	2001
6.	342	JaMarcus Russell (232 comp., 3,129 yards)	2006	9.	26	Brandon Harris vs. Ole Miss	2015
7.	337	Jeff Wickersham (193 comp., 2,542 yards)	1983	7.	20		2013
8.	333	Josh Booty (162 comp., 1,830 yards)	1999		26	( <b>51 att., 324 yards</b> ) Rohan Davey vs. Middle Tennessee	2001
9.	317	Tommy Hodson (183 comp., 2,655 yards)	1989		Z0	(37 atts., 318 yards)	2001
10.	312	Jeff Wickersham (178 comp., 2,165 yards)	1984			(a/ atts., 310 yd105)	

1	SEAS	าดม		
	1. 2. 3. 4. 5. 6. 7. 8. 9. 10.	232 229 217 209 207 202 193 192 188 183	JaMarcus Russell (342 atts., 3,129 yards) Matt Mauck (358 atts., 2,825 yards) Rohan Davey (367 atts., 3,347 yards) Jeff Wickersham (346 atts., 2,145 yards) Zach Mettenberger (352 atts., 2,609 yards) Matt Flynn (359 atts., 2,407 yards) Jeff Wickersham (337 atts., 2,542 yards) Zach Mettenberger (296 atts., 3,082 yards) JaMarcus Russell (311 atts., 2,443 yards) Tommy Hodson (317 atts., 2,655 yards)	2006 2003 2001 1985 2012 2007 1983 2013 2005 1989
	CARI	EER		
	1. 2. 3. 4. 5. 6. 7. 8. 9.	674 587 493 459 434 407 397 381 317 310	Jeff Wickersham (1,005 atts., 6,921 yards)       15         JaMarcus Russell (797 atts., 6,625 yards)       20         Jamie Howard (934 atts., 6,158 yards)       15         Herb Tyler (715 atts., 5,876 yards)       20         Zach Mettenberger (659 atts., 5,783 yards)       20         Jordan Jefferson (678 atts., 4,733 yards)       20         Alan Risher (615 atts., 4,585 yards)       15         Jarrett Lee (565 atts., 3,949 yards)       20	286-89 282-85 204-06 292-95 295-98 211-13 208-11 280-82 208-11
	CO	NSECL	ITIVE COMPLETIONS	
	<ol> <li>4.</li> <li>8.</li> </ol>	14 14 14 12 12 12 12 12 11	JaMarcus Russell (vs. Mississippi State) Matt Mauck (vs. Louisiana Tech) Chad Loup (vs. Arkansas) Zach Mettenberger (at Mississippi State) Tommy Hodson (at Tennessee) Jeff Wickersham (at Tulane) Alan Risher (vs. Rice) Rohan Davey (vs. Western Carolina)	2006 2003 1993 2013 1988 1985 1981 2000
	CO GAM		TION PERCENTAGE	
	(Min. 1.	5 atts.) 100.0 100.0 100.0	Fred Haynes vs. Baylor (9-9) Matt Flynn vs. North Texas (7-7) Jordan Jefferson at Ole Miss (7-7)	1968 2005 2011
	1. 2. 3.	10 atts.) 100.0 91.7 90.9 . 20 atts.)	Rohan Davey vs. Western Carolina (11-11) Nelson Stokley vs. Mississippi State (11-12) Matt Mauck vs. Arizona (10-11)	2000 1967 2003
	1. 3. 4. 5.	90.0 90.0 87.5 86.2 80.8	JaMarcus Russell vs. Mississippi State (18-20) Matt Mauck vs. Louisiana Tech (18-20) JaMarcus Russell vs. Mississippi State (21-24) Zach Mettenberger vs. Mississippi State (25-29) Alan Risher at Ole Miss (21-26)	2006 2003 2005 2013 1981

SEASON

(Min. 50 atts.) 1. 67.8

65.2

64.9

64.4

64.0

64.0

63.7

63.0

10. 62.3

63.0

JaMarcus Russell (232-342)

Zach Mettenberger (192-296)

Herb Tyler (45-69)

Rohan Davey (38-59)

Matt Mauck (229-358)

Nelson Stokley (32-50)

Alan Risher (149-234)

Alan Risher (150-238)

Jarrett Lee (104-167)

Marcus Randall (102-162)

2006

1995

2013

2000

2003

1965 1982


2004

1981

# LSU Record Book - Passing HISTORY







## JAMARCUS RUSSELL

CAR	EER		
(Min	. 400 a	tts.)	
1.	62.0	Alan Risher (381-615)	1980-82
2.	61.9	JaMarcus Russell (493-797)	2004-06
3.	61.7	Zach Mettenberger (407-659)	2011-13
4.	60.7	Herb Tyler (434-715)	1995-98
5.	59.8	Rohan Davey (286-478)	1998-2001
6.	58.6	Matt Mauck (310-529)	2001-03
7.	58.4	Jeff Wickersham (587-1,005)	1982-85
8.	58.0	Tommy Hodson (674-1,163)	1986-89
9.	57.8	Jordan Jefferson (397-687)	2008-11
10.	57.1	Chad Loup (267-468)	1990-93
VA	DDC	CAINED	
		GAINED	
GAM	IE FOO	D 1 D 411 /05 //\	0001

1.	528	Rohan Davey vs. Alabama (35-44)	2001			
2.	438	Tommy Hodson vs. Tennessee (31-49)	1989			
3.	394	Jesse Daigle vs. Mississippi State (25-44)	1991			
4.	383	Rohan Davey vs. Kentucky (27-38)	2001			
5.	381	Tommy Hodson vs. Ole Miss (18-30)	1989			
6.	372	Zach Mettenberger vs. Georgia (23-27)	2013			
7.	368	Jeff Wickersham vs. Mississippi State (33-51)	1983			
8.	359	Rohan Davey vs. Arkansas (19-33)	2001			
9.	356	Rohan Davey vs. Tennessee (21-43)	2001			
	356	Jamie Howard vs. Rice (15-23)	1995			
	25.4001					

## SEASON 1. 3,347 Rohan Davey (217-367)

5. 5,876 5,783

4,733

4,585 4,415

10. 3,951

2.	3,129	JaMarcus Russell (232-343)	2006
3.	3,082	Zach Mettenberger (192-296)	2013
4.	2,825	Matt Mauck (229-358)	2003
5.	2,655	Tommy Hodson (183-317)	1989
6.	2,609	Zach Mettenberger (207-352)	2012
7.	2,542	Jeff Wickersham (193-337)	1983
8.	2,443	JaMarcus Russell (188-311)	2005
9.	2,407	Matt Flynn (202-359)	2007
10.	2,261	Tommy Hodson (175-288)	1986
CAR	EER		
1.	9,115	Tommy Hodson (674-1,163)	1986-89
2.	6,921	Jeff Wickersham (587-1,005)	1982-85
3.	6,625	JaMarcus Russell (493-797)	2004-06
4.	6,158	Jamie Howard (459-934)	1992-95

Herb Tyler (434-715)

Zach Mettenberger (407-659)

Jordan Jefferson (397-678)

Alan Risher (381-615)

Rohan Davey (286-478)

Josh Booty (307-623)

# HERB TYLER

# **TOUCHDOWN PASSES**

GAN	ΜE		
1.	5	Zach Mettenberger vs. UAB	2013
2.	4	Matt Flynn vs. Ohio State	2008
	4	Matt Mauck vs. Western Illinois	2003
	4	Matt Mauck vs. Louisiana Tech	2003
	4	Matt Mauck vs. Arkansas	2003
	4	Rohan Davey vs. Tennessee	2000
	4	Josh Booty vs. Alabama	2000
	4	Herb Tyler vs. Akron	1997
	4	Jamie Howard vs. Rice	1995
	4	Tommy Hodson vs. Ohio	1989
	4	Tommy Hodson vs. Tennessee	1989
	4	Steve Ensminger vs. Rice	1977

# SEASON

1.	28	JaMarcus Russell	2006
	28	Matt Mauck	2003
3.	22	Zach Mettenberger	2013
	22	Tommy Hodson	1989
5.	21	Matt Flynn	2007
6.	19	Tommy Hodson	1986
7.	18	Rohan Davey	2001
	18	Herb Tyler	1998
9.	17	Josh Booty	2000
	17	Jordan Jefferson	2009
	17	Alan Risher	1982

2001

CAF	REER		
1.	69	Tommy Hodson	1986-89
2.	52	JaMarcus Russell	2004-06
3.	40	Herb Tyler	1995-98
4.	37	Matt Mauck	2001-03
5.	35	Zach Mettenberger	2011-13
6.	34	Jamie Howard	1992-95
	34	Jordan Jefferson	2008-11
8.	32	Jarrett Lee	2008-11
9.	31	Matt Flynn	2004-07
	31	Alan Risher	1980-82
00	MCE	CUTIVE ATTEMPTS	

# CONSECUTIVE ATTEMPTS WITHOUT INTERCEPTION

1995-98

2011-13

2008-11

1980-82

1998-2001

1999-2000

GAME						
1.	49	Tommy Hodson vs. Tennessee	1989			
2.	44	Jesse Daigle vs. Mississippi State	1991			
3.	43	Rohan Davey vs. Tennessee	2001			
4.	40	Tommy Hodson vs. Ohio State	1988			
5.	39	Marcus Randall vs. Texas	2003			
	39	Tommy Hodson vs. Ole Miss	1986			

## JEFF WICKERSHAM

CAREER						
1.	137	Alan Risher	1982			
2.	131	Jarrett Lee	2010-11			
3.	130	Zach Mettenberger	2012			
4.	125	Rohan Davey	2000-01			
5.	124	Marcus Randall	2002-03			
6.	105	Tommy Hodson	1987-88			

6.	105	Tommy Hodson	1987-88
LO	NGES	ST PASSES	
1.	*94	Anthony Jennings to Travin Dural	
		vs. Sam Houston State	2014
2.	82	Steve Ensminger to Carlos Carson	
		vs. Georgia	1978
3.	81	Jamie Howard to Brett Bech	
		vs. Ole Miss	1994
4.	*80	Anthony Jennings to Travin Dural	
		vs. Wisconsin	2014
	*80	Josh Booty to Reggie Robinson	
		vs. Western Carolina	2000
	*80	Tommy Hodson to Sammy Martin	
		vs. Rice	1987
	*80	Jeff Wickersham to Eric Martin	
		vs. Alabama	1983
	*80	Norm Stevens to Al Doggett	
		vs. Kentucky	1952
	*80	Y.A. Tittle to Dan Sandifer	
		vs. Georgia Tech	1946
10.	*79	Chad Loup to Todd Kinchen	
		vs. Texas A&M	1990
11.	*76	Jamie Howard to Brett Bech	
		vs. Auburn	1994
	*76	Alan Risher to Orlando McDaniel	
		vs. Florida State	1981

<sup>\*-</sup>Denotes Touchdown

(240 yards • 22 plays)

PA GAI		ARDS GAINED PER PLAY:	
(Mi	n. 20 play	ys)	
1.	15.4	Jamie Howard vs. Rice (356 yards • 23 plays)	1995
2.	14.6	JaMarcus Russell vs. Mississippi State (321 yards • 22 plays)	2006
3.	13.7	Zach Mettenberger vs. Furman (328 yards • 24 plays)	2013
4.	11.4	Rohan Davey vs. Alabama (540 yards • 47 plays)	2001
5.	11.3	Brandon Harris vs. Texas Tech 2015* (261 yards • 23 plays)	
6.	10.9	Bert Jones vs. Auburn	1972



# LSU Record Book - Passing







JAMIE HOWARD



ZACH METTENBERGER

# **YARDS PER GAME**

SEA	EASON					
1.	279.2	Rohan Davey (3,351 • 12 games)	2001			
2.	256.8	Zach Mettenberger (3,082 • 12 games)	2013			
3.	240.7	JaMarcus Russell (3,129 • 13 games)	2006			
4.	236.7	Tommy Hodson (2,604 • 11 games)	1989			
5.	221.5	Jeff Wickersham (2,436 • 11 games)	1983			
6.	220.0	Herb Tyler (2,200 • 10 games)	1998			
7.	212.2	Josh Booty (2,121 • 10 games)	2000			
8.	208.7	Matt Mauck (2,922 • 14 games)	2003			
9.	203.6	JaMarcus Russell (2,443 • 12 games)	2005			
10.	201.8	Tommy Hodson (2,219 • 11 games)	1986			

## CAREER

1.	203.1	Tommy Hodson (8,938 • 44 games)	1986-89
2.	197.5	Josh Booty (3,951 • 20 games)	1999-2000
3.	184.8	Herb Tyler (6,654 • 36 games)	1995-98
4.	184.0	JaMarcus Russell (6,625 • 36 games)	2004-06
5.	182.3	Zach Mettenberger (5,470 • 30 games)	2011-13
6.	181.6	Matt Mauck (4,176 • 23 games)	2001-03
7.	179.7	Rohan Davey (4,492 • 25 games)	1998-2001
8.	176.4	Jeff Wickersham (6,705 • 38 games)	1982-85
9.	155.4	Alan Risher (5,127 • 33 games)	1980-82
10.	154.4	Jamie Howard (5,560 • 36 games)	1992-95

# **WINS BY A STARTING QUARTERBACK**

1.	31	Tommy Hodson (31-14-1)	1986-89
2.	27	Herb Tyler (27-11)	1995-98
3.	25	JaMarcus Russell (25-4)	2004-06
	25	Warren Rabb (25-7)	1957-59
5.	24	Jordan Jefferson (24-8)	2008-11
6.	23	Y.A. Tittle (23-11-3)	1944-47

# **300-YARD PASSING GAMES**

SE <i>F</i>	ASON		
1.	6	Rohan Davey	2001
2.	3	Zach Mettenberger	2013
3.	2	Matt Flynn	2007
	2	JaMarcus Russell	2006
	2	Matt Mauck	2003
	2	Jamie Howard	1995
	2	Tommy Hodson	1989
	2	Jeff Wickersham	1983

### CARFER

LAI	(CEK		
1.	7	Rohan Davey	1998-2001
2.	3	Zach Mettenberger	2011-13
	3	Jamie Howard	1992-95
4.	2	Matt Flynn	2004-07
	2	JaMarcus Russell	2004-06
	2	Matt Mauck	2001-03
	2	Tommy Hodson	1986-89
	2	Jeff Wickersham	1982-85

# **500-YARD PASSING GAMES**

NAME	OPPONENT	YARDS
Rohan Davey	Alabama, 2001	528

# **400-YARD PASSING GAMES**

NAME	OPPONENT	YARDS
Rohan Davey	Illinois, 2001*	444
Tommy Hodson	Tennessee, 1989	438

300-YARD P	ASSING GAMES	
NAME	OPPONENT	YARDS
Jesse Daigle	Mississippi State, 1991	394
Rohan Davey	Kentucky, 2001	383
Tommy Hodson	Ole Miss, 1989	381
Zach Mettenberger	Georgia, 2013	372
Jeff Wickersham	Mississippi State, 1983	368
Rohan Davey	Arkansas, 2001	359
Rohan Davey	Tennessee, 2001	356
Jamie Howard	Rice, 1995	356
Matt Flynn	Alabama, 2007	353
Jeff Wickersham	Alabama, 1983	344
Brandon Harris	Ole Miss, 2015	342
Zach Mettenberger	Mississippi State, 2013	340
Jamie Howard	Florida, 1995	339
Chad Loup	Arkansas, 1993	336
JaMarcus Russell	Notre Dame, 2006*	332
JaMarcus Russell	Mississippi State, 2006	330
Zach Mettenberger	Furman, 2013	328
Marcus Randall	Troy, 2004	328
Matt Flynn	Auburn, 2007	319

# Auburn, 2007 Middle Tennessee, 2001 Tennessee, 2000 Southern Miss, 1994 Louisiana Tech, 2003 Mississippi State, 1982

Western Illinois, 2003

318

318

314

311

308

305

# **CONSECUTIVE 300-YARD PASSING GAMES**

1.	3	Rohan Davey	2001
		528 at Alabama, 318 vs, Middle Tennessee,	
		359 vs. #24 Arkansas	
2.	2	Zach Mettenberger	2013
		372 at #9 Georgia, 340 at Mississippi State	
	2	Matt Flynn	2007
		319 vs. #18 Auburn, 353 at #17 Alabama	
	2	Tommy Hodson	1989
		438 vs. #11 Tennessee, 381 at Ole Miss	
	2	Jeff Wickersham	1983
		344 vs. #19 Alabama, 368 vs. Mississippi State	

### 200-YARD PASSING GAMES

ZUU-YAKU P	ASSING GAMES	
NAME	OPPONENT	YARDS
Tommy Hodson	Ohio State, 1988	299
Zach Mettenberger	Alabama, 2012	298
Ryan Perrilloux	Middle Tennessee, 2007	298
Jeff Wickersham	Notre Dame, 1985	294
Josh Booty	Western Carolina, 2000	291
Josh Booty	Ole Miss, 2000	290
Jarrett Lee	Georgia, 2008	287
Alan Risher	Florida State, 1982	287
Brandon Harris	Western Kentucky, 2015	286
JaMarcus Russell	Vanderbilt, 2005	285
Josh Booty	Auburn, 1999	285
Tommy Hodson	Kentucky, 1989	283
Zach Mettenberger	UAB, 2013	282
Zach Mettenberger	Ole Miss, 2012	282
Josh Booty	Georgia, 1999	280
Jamie Howard	Auburn, 1994	280
Josh Booty	Alabama, 2000	275
Zach Mettenberger	Ole Miss, 2013	274
Jeff Wickersham	Florida State, 1983	274
Zach Mettenberger	Mississippi State, 2012	273
Brandon Harris	Arkansas, 2015	271
Jamie Howard	South Carolina, 1995	271
Jeff Wickersham	Florida, 1984	271
Jeff Wickersham	Florida, 1983	271
JaMarcus Russell	Auburn, 2006	269
Chad Loup	Florida, 1990	269
Herb Tyler	Kentucky, 1998	268
Tommy Hodson	Ohio State, 1987	267
Tommy Hodson	Tulane, 1989	265
Zach Mettenberger	Kent State, 2013	264
Marcus Randall	Kentucky, 2002	264
Jeff Wickersham	Vanderbilt, 1985	262
Jarrett Lee	Mississippi State, 2008	261
Jeff Wickersham	Washington, 1983	259
	J .	

Rohan Davey

Rohan Davey

Matt Mauck

Alan Risher

Matt Mauck

Jamie Howard

# LSU Record Book - Passing HISTORY







### MATT FLYNN

### Matt Flynn Tulane, 2007 258 Chad Loup Kentucky, 1991 257 Josh Booty Ole Miss, 1999 256 255 Mississippi State, 2001 Rohan Davey Ole Miss, 1996 255 Herb Tyler Tommy Hodson Kentucky, 1986 255 Ole Miss, 2010 Jordan Jefferson 254 Jeff Wickersham Ole Miss, 1984 254 253 JaMarcus Russell Louisiana-Lafayette Rohan Davey Tulane, 2001 253 Zach Mettenberger TCU, 2013 251 Matt Mauck Alabama, 2003 251 Tommy Hodson Ole Miss, 1986 251 Tommy Hodson North Carolina, 1986 251 Jordan Jefferson Ole Miss, 2009 250 Tommy Hodson Ole Miss, 1988 249 Jamie Howard Mississippi State, 1993 248 Tommy Hodson 248 Notre Dame, 1986 Jeff Wickersham Mississippi State, 1985 248 247 JaMarcus Russell Tennessee, 2006 Jamie Howard Ole Miss, 1994 247 Josh Booty Mississippi State, 2000 246 Tennessee, 988 Tommy Hodson 246 245 Rohan Davey Auburn, 2001 JaMarcus Russell North Texas, 2005 244 Tommy Hodson Tulane, 1986 244 Alan Risher Florida, 1981 244 Ryan Perrilloux Tennessee, 2007 243 Auburn, 2009 Jordan Jefferson 242 Bert Jones Alabama, 1972 242 Zach Mettenberger Alabama, 2013 241 Jeff Wickersham Vanderbilt, 1984 240 Zach Mettenberger Towson, 2012 238 Miami (Fla.), 1988 Tommy Hodson 238 Matt Flynn Louisiana Tech, 2007 237 Jamie Howard Mississippi State, 1994 237 Jeff Wickersham 237 Tulane, 1984 Tulane, 1944 Y.A. Tittle 237 JaMarcus Russell Florida, 2005 236 236 Jamie Howard Utah State, 1993 Rohan Davey Arkansas, 1999 234 Herb Tyler Florida, 1998 234 Chad Loup Florida State, 1991 233 JaMarcus Russell Arizona State, 2005 232 Florida, 2003 231 Matt Mauck Tommy Hodson Mississippi State, 1986 231 Tommy Hodson Cal State Fullerton, 1987 230

Auburn, 2013

Alabama, 2005

Zach Mettenberger

JaMarcus Russell

229

Herb Tyler

## MATT MAUCK

Rohan Davey	Utah State, 2001	229
Brandon Harris	South Carolina, 2015	228
JaMarcus Russell	Florida, 2006	228
Tommy Hodson	Rice, 1987	228
JaMarcus Russell	Kentucky, 2006	226
Jamie Howard	Texas A&M, 1994	226
Josh Booty	Kentucky, 2000	225
Matt Mauck	Auburn, 2003	224
Tommy Hodson	South Carolina, 1987	224
Tommy Hodson	Ole Miss, 1987	224
Jamie Howard	Arkansas, 1994	223
Tommy Hodson	Florida, 1987	223
Zach Mettenberger	Idaho, 2012	222
Tommy Hodson	Florida State, 1989	222
Tommy Hodson	Alabama, 1988	222
Tommy Hodson	Kentucky, 1987	222
Jim Barton	Southern Miss, 1951	222
Tommy Hodson	Tulane, 1987	221
Jamie Howard	Auburn, 1995	220
Tommy Hodson	Tulane, 1988	220
Bert Jones	Tulane, 1971	219
Jamie Howard	Kentucky, 1992	218
Matt Flynn	Virginia Tech, 2007	217
JaMarcus Russell	Ole Miss, 2006	217
Jarrett Lee	Troy, 2008	216
Matt Mauck	Miami (Ohio), 2002	215
Herb Tyler	Florida, 1996	215
Jamie Howard	Florida, 1995	215
Josh Booty	Auburn, 2000	214
Herb Tyler	Alabama, 1998	214
Jeff Wickersham	Alabama, 1985	214
Jarrett Lee	Mississippi State, 2011	213
Josh Booty	Houston, 1999 Kentucky, 1997	213 213
Herb Tyler		217
Zach Mettenberger Jordan Jefferson	Arkansas, 2012 Georgia, 2009	217
Herb Tyler	Texas-El Paso, 1997	211
JaMarcus Russell	Fresno State, 2006	210
JaMarcus Russell	Arkansas, 2006	210
Jarrett Lee	Florida, 2008	209
Matt Flynn	Arkansas, 2007	209
Tommy Hodson	Georgia, 1987	209
Norm Stevens	Kentucky, 1952	207
Jordan Jefferson	Arkansas, 2011	208
JaMarcus Russell	Appalachian State, 2005	208
Herb Tyler	North Texas, 1995	208
Tommy Hodson	Mississippi State, 1989	208
JaMarcus Russell	Alabama, 2006	207
Jamareas Nassell	11.1. 1000	0.05

## ALAN RISHER

N KISHEK		
Jeff Wickersham	North Carolina, 198	35 206
JaMarcus Russell	Mississippi State, 2	2005 205
Herb Tyler	Georgia, 1998	205
Sol Graves	Mississippi State, 1	1990 204
Marcus Randall	Arkansas, 2002	203
Pat Screen	Alabama, 1965	203
Brandon Harris	Florida, 2015	202
Jordan Jefferson	Penn State, 2009	202 (Capital One Bowl)

Idaho, 1998

# LSU Record Book - Receiving



Not only is Josh Reed LSU's all-time leader in career receiving yards (3,001), he set SEC records for yards (293) and receptions (19) during the Tigers' 35-21 win over Alabama in 2001.

CAT	CHES
GAME	

ט	ΑI <sup>γ</sup> I E		
1	. *19	Josh Reed at Alabama (293 yards)	2001
2	. 14	Wendell Davis vs. Ole Miss (208 yards)	1986
3	. 13	Jerel Myers vs. Auburn (153 yards)	1999
4	. 12	Brandon LaFell vs. Troy (126 yards)	2008
	12	Michael Clayton at Alabama (130 yards)	2003
6	. 11	Wendell Davis at Georgia (123 yards)	1987
	11	Charles Alexander at Kentucky (94 yards)	1978
	11	Tommy Morel vs. Mississippi State (152 yards)	1967
9	. 10	Jarvis Landry at Georgia (156 yards)	2013
	10	Josh Reed at Mississippi State (146 yards)	2001
	10	Josh Reed vs. Auburn (186)	2001
	10	Josh Reed vs. Mississippi State (113 yards)	2000
	10	Reggie Robinson vs. Mississippi State (103 yards)	2000
	10	Larry Foster at Auburn (111 yards)	1998
	10	Abram Booty vs. Arkansas (116 yards)	1997
	10	Alvin Lee at Tennessee (128 yards)	1988
	10	Andy Hamilton vs. Baylor (165 yard)	1970
	10	Tommy Morel at Tulane (103 yards)	1968
*	CEC Door	ard	

## \* - SEC Record

SEASON

2EA	SUN		
1.	94	Josh Reed (1,740 yards)	2001
2.	80	Wendell Davis (1,244 yards)	1986
3.	78	Michael Clayton (1,079 yards)	2003
4.	77	Jarvis Landry (1,193 yards)	2013
5.	72	Wendell Davis (993 yards)	1987
6.	65	Josh Reed (1,127 yards)	2000
	65	Dwayne Bowe (990 yards)	2006
8.	64	Jerel Myers (854 yards)	1999
9.	63	Brandon LaFell (929 yards)	2008
10.	60	Sheddrick Wilson (845 yards)	1995
CAR	EER		
1.	183	Wendell Davis (2,708 yards)	1984-87
2.	182	Michael Clayton (2,582 yards)	2001-03
3.	175	Brandon LaFell (2,517 yards)	2006-09
4.	167	Josh Reed (3,001 yards)	1999-2001
5.	160	Early Doucet (2,046 yards)	2004-07
6.	154	Dwayne Bowe (2,403 yards)	2003-06
7.	152	Eric Martin (2,625 yards)	1981-84
8.	149	Jerel Myers (1,843 yards)	1999-2000
9.	143	Odell Beckham, Jr. (2,340 yards)	2011-13
10.	141	Craig Davis (2,107 yards)	2003-06

# **YARDS GAINED**

יוחט	L		
1.	293	Josh Reed at Alabama (19 catches)	2001
2.	248	Todd Kinchen vs. Mississippi State (9 catches)	1991
3.	239	Josh Reed vs. Illinois (14 catches)	2001
4.	209	Eric Martin vs. Alabama (8 catches)	1983
5.	208	Wendell Davis vs. Ole Miss (14 catches)	1986
6.	204	Odell Beckham, Jr. vs. Furman (6 catches)	2013
7.	201	Devery Henderson at Kentucky (5 catches)	2001
	201	Sheddrick Wilson vs. Rice (9 catches)	1995
	201	Carlos Carson vs. Rice (5 catches)	1977
10.	195	Eddie Kennison vs. Utah State (6 catches)	1993
054	2011		
SEAS			
1.	*1,740	Josh Reed (94 catches)	2001
1.	*1,740 1,244	Wendell Davis (80 catches)	1986
1. 2. 3.	*1,740 1,244 1,193	Wendell Davis (80 catches) Jarvis Landry (77 catches)	1986 2013
1. 2. 3. 4.	*1,740 1,244 1,193 1,152	Wendell Davis (80 catches)	1986 2013 2013
1. 2. 3. 4. 5.	*1,740 1,244 1,193 1,152 1,127	Wendell Davis (80 catches) Jarvis Landry (77 catches)	1986 2013 2013 2000
1. 2. 3. 4. 5.	*1,740 1,244 1,193 1,152	Wendell Davis (80 catches) Jarvis Landry (77 catches) Odell Beckham, Jr. (59 catches)	1986 2013 2013
1. 2. 3. 4. 5.	*1,740 1,244 1,193 1,152 1,127	Wendell Davis (80 catches) Jarvis Landry (77 catches) Odell Beckham, Jr. (59 catches) Josh Reed (65 catches)	1986 2013 2013 2000 2003 1983
1. 2. 3. 4. 5.	*1,740 1,244 1,193 1,152 1,127 1,079	Wendell Davis (80 catches) Jarvis Landry (77 catches) Odell Beckham, Jr. (59 catches) Josh Reed (65 catches) Michael Clayton (78 catches)	1986 2013 2013 2000 2003
1. 2. 3. 4. 5. 6. 7.	*1,740 1,244 1,193 1,152 1,127 1,079 1,064	Wendell Davis (80 catches) Jarvis Landry (77 catches) Odell Beckham, Jr. (59 catches) Josh Reed (65 catches) Michael Clayton (78 catches) Eric Martin (52 catches)	1986 2013 2013 2000 2003 1983
1. 2. 3. 4. 5. 6. 7.	*1,740 1,244 1,193 1,152 1,127 1,079 1,064 993	Wendell Davis (80 catches) Jarvis Landry (77 catches) Odell Beckham, Jr. (59 catches) Josh Reed (65 catches) Michael Clayton (78 catches) Eric Martin (52 catches) Wendell Davis (72 catches)	1986 2013 2013 2000 2003 1983 1987

## CAREER

\* - SEC Record

١.	3,001	Josh Reed (167 catches)	1999-200
2.	2,708	Wendell Davis (183 catches)	1984-87
3.	2,625	Eric Martin (152 catches)	1981-84
4.	2,582	Michael Clayton (182 catches)	2001-00
j.	2,517	Brandon LaFell (175 catches)	2006-09
5.	2,403	Dwayne Bowe (154 catches)	2003-0
7.	2,340	Odell Beckham, Jr. (143 catches)	2011-13
3.	2,196	Tony Moss (132 catches)	1986-89
9.	2,107	Craig Davis (141 catches)	2003-0
10.	2,046	Early Doucet (160 catches)	2004-07

# **YARDS PER GAME**

## SEASON

	0004
1. *145.0 Josh Reed (1,740 • 12 games)	2001
2. 113.1 Wendell Davis (1,244 • 11 games)	1986
3. 102.5 Josh Reed (1,127 • 11 games)	2000
4. 97.0 Eric Martin (1,064 • 11 games)	1983
* - SEC Record	

5 19

19

Devery Henderson

Wendell Davis

2000-03

1984-87

## **YARDS PER CATCH**

YA GAN		PER CATCH	
	n. 5 catch	nes)	
1.	40.2	Devery Henderson vs. Kentucky (5/201)	2002
	40.2	Carlos Carson vs. Rice (5/201)	1977
3.	34.0	Odell Beckham, Jr. vs. Furman (6/204)	2013
4.	32.5		1993
5.	31.0	Orlando McDaniel vs. Florida State (5/155)	1981
	SON		
	n. 25 cato		4000
1.	22.3	Andy Hamilton (39/870)	1970
2.	21.0	Carlos Carson (27/568)	1978
3.	<b>20.5</b> 20.5	Travin Dural (37/758) Eric Martin (52/1,064)	<b>2014</b> 1983
(Mir	20.3 n. 50 cato		1700
1.		Eric Martin (52/1,064)	1983
2.	19.5	Odell Beckham, Jr. (59/1,152)	2013
3.	18.5	Josh Reed (94/1,740)	2001
4.	17.3	Rueben Randle (53/917)	2011
	17.3	Josh Reed (65/1.127)	2000
6.	16.2	Devery Henderson (53/861)	2003
7.	16.1	Todd Kinchen (53/855)	1991
8.	15.8	Tony Moss (59/934)	1989
9.	15.6	Wendell Davis (80/1,244)	1986
10.	15.5	Jarvis Landry (77/1,193)	2013
(Mir	n. 75 cato	ches)	
1.	18.5	Josh Reed (94/1,740)	2001
2.	15.6	Wendell Davis (80/1,244)	1986
3.	15.5	Jarvis Landry (77/1,193)	2013
4.	13.8	Michael Clayton (78/1,079)	2003
	13.8	Wendell Davis (72/993)	1987
		DOWN CATCHES	
GAN 1.	<b>1E</b> 5	Carlos Carson vs. Rice	1977
2.	4	Tony Moss vs. Ohio	1989
3.	3	Travin Dural vs. Sam Houston State	2014
	3	Odell Beckham, Jr. vs. UAB	2013
	3	Terrence Toliver vs. Texas A&M	2010
	3	Dwayne Bowe vs. Kentucky	2006
	3	Devery Henderson at Kentucky	2002
	3	Josh Reed vs. Tennessee	2000
	3	Sheddrick Wilson vs. Rice	1995
	3	Wendell Davis at Ole Miss	1987
	3	Wendell Davis vs. South Carolina	1987
	3	Wendell Davis vs. Tulane	1986
	3	Gerald Keigley vs. Auburn	1972
	3	Andy Hamilton vs. Notre Dame	1971
	3	Tommy Morel vs. Mississippi State	1967
	3	Ken Kavanaugh at Holy Cross	1939
	SON		
1.	12	Dwayne Bowe	2006
2.	11	Brandon LaFell	2009
	11	Devery Henderson	2003
_	11	Wendell Davis	1986
5.	10	Jarvis Landry	2013
	10 10	Michael Clayton Josh Reed	2003 2000
	10	Carlos Carson	1977
9.	9	Dwayne Bowe	2005
7.	9	Eddie Fuller	1989
	9	Tony Moss	1989
CΔP	EER		
1.	26	Dwayne Bowe	2003-06
2.	25	Brandon LaFell	2006-09
3.	21	Michael Clayton	2001-03
4.	20	Early Doucet	2004-07
5	19	Nevery Henderson	2000-03

# LSU Record Book - Receiving HISTORY







MICHAEL CLAYTON

ODI	LLL	COMPANY SIG.	
7. 8.	18 17	Andy Hamilton Josh Reed	1969-71 1999-2001
Ö.			
	17	Ken Kavanaugh, Sr.	1937-39
10.	16	Tony Moss	1986-89
CO	NS	<b>ECUTIVE GAMES WIT</b>	TH A CATCH
1.	41	Brandon LaFell	2006-09
2.	40	Michael Clayton	2001-03
3.	35	Craig Davis	2004-06
	35	Eric Martin	1982-84
5.	33	Larry Foster	1996-98
6.	32	Eddie Kennison	1993-95
7.	29	Reggie Robinson	1998-2000

Z.	40	Michael Clayton	ZUU1-U3	
3.	35	Craig Davis	2004-06	
	35	Eric Martin	1982-84	
5.	33	Larry Foster	1996-98	
6.	32	Eddie Kennison	1993-95	
7.	29	Reggie Robinson	1998-2000	
8.	28	Dwayne Bowe	2004-06	
	28	Josh Reed	1999-2001	
10.	27	Odell Beckham Jr.	2011-13	
	27	Wendell Davis	1985-87	
CO	NS	ECUTIVE GAMES WI	TH RECEIVING TD	

1.	7 7 6	Jarvis Landry Dwayne Bowe Michael Clayton	2012-13 2005 2003
		TIONS BY A RUNNING E	BACK
	ASON	C	1005
1. 2.	50	Gary James Eddie Fuller	1985 1989
	38 35	Jacob Hester	2006
	34	Dalton Hilliard	1985
	34 32		1983
J.	JZ	Eddie Fuller	1700
CAF	REER		
1.	122	Garry James	1982-85
2.	100	Dalton Hilliard	1982-85
3.	76	Sammy Martin	1984-87
4.	75	Eddie Fuller	1986-89
5.	66	Joseph Addai	2001-05
6.	64	Harvey Williams	1986-90
7.	62	Jacob Hester	2004-07
		TIONS BY A TIGHT END	
SEA	SON		
1.	34	Mitch Andrews	1985
	34	Malcolm Scott	1981

3. 32

31

30

28

7. 27

8. 26

Richard Dickson

Richard Dickson

David LaFleur

Malcolm Scott

Brian Kinchen

Mitch Andrews

9.	25	Ken Kavanaugh, Jr.	1970
10.	24	Mitch Andrews	1984
	24	Malcolm Scott	1985
CAR	EER		
1.	90	Richard Dickson	2006-09
2.	87	Mitch Andrews	1982-85
3.	75	Malcolm Scott	1979-82
4.	71	David LaFleur	1993-96
5.	59	Robert Royal	1998-01
6.	56	Brad Boyd	1971-74
7.	52	Chris Hill	1992-95
8.	48	Brian Kinchen	1984-87
9.	45	Ken Kavanaugh, Jr.	1968-71
10.	43	Harold Bishop	1990-93
V/ A	<b>DD</b> 0	DECEMBED BY A TIOU	T END
ΥA	KD2	<b>RECEIVING BY A TIGH</b>	I END

2Eh	120M		
1.	439	David LaFleur	1996
2.	433	Malcolm Scott	1981
3.	375	Richard Dickson	2007
4.	340	Robert Royal	2000
5.	337	Mitch Andrews	1983
CAF	REER		
1.	952	Richard Dickson	2006-09
2.	881	David LaFleur	1993-96
3.	877	Malcolm Scott	1982-85
4.	865	Mitch Andrews	1982-85
5.	832	Brad Boyd	1972-74

	) RI	CEPTIONS BY A TIGHT END
1.	5	Richard Dickson

Richard Dickson

2007

2008 1996

1982

1986

1983

	5 5	Robert Royal Brad Boyd	2000 1972
5.	4	Brian Kinchen	1986
	4	Ken Kavanaugh, Jr.	1971
	4	Billy Hendrix	1958
CAR	REER		
1.	10	Richard Dickson	2006-09
	10	Brad Boyd	1972-74
3.	7	Robert Royal	1998-01
4.	6	Eric Edwards	2000-03
	6	Brian Kinchen	1984-87

# QUARTERBACK-RECEIVER TD COMBINATIONS

	OOLID	IIIAIIOIIO
1.	23	JaMarcus Russell-Dwayne Bowe
2.	21	Tommy Hodson-Wendell Davis
3.	15	Zach Mettenberger-Jarvis Landry
4.	14	Tommy Hodson-Tony Moss
	14	Matt Mauck-Devery Henderson
6.	13	Tommy Hodson-Eddie Fuller
	13	Rohan Davey-Josh Reed
8.	12	JaMarcus Russell-Early Doucet
9.	11	Jordan Jefferson-Brandon LaFell
10.	10	Zach Mettenberger-Odell Beckham, Jr.

# **100-YARD GAMES**

SEA	SON		
1.	11	Josh Reed	2001
2.	6	Josh Reed	2000
	6	Wendell Davis	1987
	6	Wendell Davis	1986
5.	5	Odell Beckham, Jr.	2013
	5	Jarvis Landry	2013
	5	Tony Moss	1988
	5	Eric Martin	1983
	5	Andy Hamilton	1971
10.	4	Rueben Randle	2011
	4	Michael Clayton	2003
	4	Todd Kinchen	1990
	4	Tony Moss	1989
	4	Eric Martin	1982
	4	Andy Hamilton	1970
	4	Tommy Morel	1968

	4	Andy Hamilton	1970
	4	Tommy Morel	1968
CAR	EER		
1.	18	Josh Reed	1999-2001
2.	13	Wendell Davis	1984-87
3.	11	Eric Martin	1981-84
4.	9	Tony Moss	1986-89
	9	Andy Hamilton	1969-71
6.	8	Todd Kinchen	1989-91
7.	7	Odell Beckham, Jr.	2011-13
	7	Michael Clayton	2001-03
9.	6	Jarvis Landry	2011-13
10.	5	Rueben Randle	2009-11
	5	Terrence Toliver	2007-10
	5	Abram Booty	1997-99

Tommy Morel


1966-68

2008

# HISTORY LSU Record Book - Receiving







WENDELL DAVIS

## 200-YARD RECEIVING GAMES

ZUU-TAND N	LULIVINO UMPILO	
NAME	OPPONENT	YARDS (REC.)
Josh Reed	Alabama, 2001	293 (19)
Todd Kinchen	Mississippi State, 1991	248 (9)
Josh Reed	Illinois, 2001 *	239 (14)
Eric Martin	Alabama, 1983	209 (8)
Wendell Davis	Ole Miss, 1986	208 (14)
Odell Beckham Jr.	Furman, 2013	204 (6)
Devery Henderson	Kentucky, 2002	201 (5)
Sheddrick Wilson	Rice, 1995	201 (9)
Carlos Carson	Rice, 1977	201 (5)

100-YARD R	<b>ECEIVING GAMES</b>	
NAME	OPPONENT	YARDS (REC.)
Eddie Kennison	Utah State, 1993	195 (6)
Josh Reed	Auburn, 2001	186 (10)
Wendell Davis	North Carolina, 1986	184 (9)
Josh Reed	Arkansas, 2001	183 (7)
Odell Beckham Jr.	Mississippi State, 2013	179 (9)
Josh Reed	Ole Miss, 2000	173 (8)
Orlando McDaniel	Mississippi State, 1979	172 (3)
Josh Reed	Auburn, 2000	167 (8)
Andy Hamilton	Iowa State, 1971*	165 (6)
Andy Hamilton	Baylor, 1970	165 (10)
Michael Clayton	Western Illinois, 2003	162 (11)
Andy Hamilton	Tulane, 1971	161 (6)
Josh Reed	Kentucky, 2001	160 (8)
Jarvis Landry	Georgia, 2013	156 (10)
Orlando McDaniel	Florida State, 1981	155 (5)
Reggie Robinson	Arkansas, 1999	154 (5)
Jerel Myers	Auburn, 1999	153 (13)
Abram Booty	Notre Dame, 1998	153 (8)
Andy Hamilton	Notre Dame, 1971	153 (7)
Michael Clayton	Louisiana-Monroe, 2003	152 (6)
Tommy Morel	Mississippi State, 1967	152 (11)
Travin Dural	Wisconsin, 2014	151 (3)
Wendell Davis	Cal State Fullerton, 1987	151 (8)
Brett Bech	Ole Miss, 1994	149 (6)
Andy Hamilton	Ole Miss, 1971	148 (9)
Josh Reed	Mississippi State, 2001	146 (10)
Josh Reed	Tennessee, 2000	146 (7)
Andy Hamilton	Nebraska, 1970*	146 (9)
Todd Kinchen	Miami (Ohio), 1990	145 (5)
Demetrius Byrd	Alabama, 2007	144 (6)
Eric Martin	Kentucky, 1983	143 (7)
Warren Virgets	Vanderbilt, 1950	143 (4)
Travin Dural	Sam Houston State, 2014	140 (3)
Josh Reed	Western Carolina, 2000	137 (5)
Larry Foster	Kentucky, 1998	137 (5)

RKANDON TAFFT	L
---------------	---

BRANDON LAFELL		
Odell Beckham Jr.	UAB, 2013	136 (3)
Josh Reed	Tulane, 2001	135 (6)
Carlos Carson	Georgia, 1978	135 (5)
Rueben Randle	Arkansas, 2011	134 (9)
Brett Bech	Arkansas, 1993	134 (9)
Todd Kinchen	Texas A&M, 1990	133 (5)
Tony Moss	Alabama, 1988	133 (6)
Wendell Davis	Ole Miss, 1987	133 (6)
Travin Dural	Western Kentucky, 2015	132 (3)
Wendell Davis	South Carolina, 1987*	132 (9)
Wendell Davis	Texas A&M, 1986	132 (9)
Michael Clayton	Alabama, 2003	130 (12)
Josh Reed	Alabama, 2000	129 (8)
Eddie Kennison	South Carolina, 1995	129 (9)
Andy Hamilton	Wisconsin, 1971	129 (5)
Dan Sandifer	Tulane, 1944	129 (4)
Odell Beckham Jr.	Towson, 2012	128 (5)
Alvin Lee	Tennessee, 1988	128 (10)
Tony Moss	Ole Miss, 1988	128 (6)
Rueben Randle	Florida, 2011	127 (4)
Brandon LaFell	Troy, 2008	126 (12)
Michael Clayton	Alabama, 2001	126 (7)
Eric Martin	Mississippi State, 1983	126 (9)
Rueben Randle	Alabama, 2010	125 (3)
Brandon LaFell	Virginia Tech, 2007	125 (7)
Josh Reed	Tennessee, 2001	125 (7)
Scott Ray	Florida, 1992	125 (8)
Carlos Carson Travin Dural	Alabama, 1978	125 (5)
Josh Reed	Mississippi State, 2014 Utah State, 2001	<b>124 (6)</b> 124 (5)
Jerel Myers	Ole Miss, 1999	124 (3)
Eddie Kennison	Michigan State, 1995*	124 (7)
Josh Reed	Florida, 2001	123 (6)
Larry Foster	Texas-El Paso, 1997	123 (7)
Tony Moss	Ohio, 1989	123 (7)
Wendell Davis	Georgia, 1987	123 (11)
Eric Martin	Mississippi State, 1984	123 (6)
Dwayne Bowe	lowa, 2004*	122 (8)
Jarvis Landry	Ole Miss. 2013	121 (7)
Rueben Randle	Northwestern State, 2011	121 (5)
Wendell Davis	Notre Dame, 1986	121 (7)
Eric Martin	Florida State, 1982	121 (3)
Malachi Dupre	Mississippi State, 2014	120 (4)
Michael Clayton	Illinois, 2001*	120 (8)
Josh Reed	Middle Tennessee, 2001	120 (9)
Terrence Toliver	Louisiana Tech, 2007	119 (3)
Wendell Davis	Alabama, 1985	119 (3)
Odell Beckham Jr.	Georgia, 2013	118 (6)
Adall Backham Ir	TCU 2013	110 (5)

N/E		-
ERIC MARTIN		
Jarvis Landry	Auburn, 2013	118 (7
Terrence Toliver	Washington, 2009	117 (4
Jerel Myers	Western Carolina, 2000	117 (6
Sheddrick Wilson	Auburn, 1995	117 (8
Tony Moss	Florida State, 1989	117 (6
Tony Moss	Ohio State, 1988	117 (6
Abram Booty	Arkansas State, 1998	116 (7
Abram Booty	Arkansas, 1997	116 (10
Malachi Dupre	Florida, 2015	115 (4
Early Doucet	Notre Dame, 2006*	115 (8
Tony Moss	Miami, 1988	115 (7
Devery Henderson	Mississippi State, 2003	114 (7
Jerel Myers	Houston, 1999	114 (8
Jarvis Landry	Arkansas, 2013	113 (8
Josh Reed	Mississippi State, 2000	113 (10
Eddie Kennison	Rice, 1995	113 (4
Odell Beckham Jr.	Arkansas, 2012	112 (4
Terrence Toliver	Texas A&M, 2010*	112 (5
Eric Martin Malcolm Scott	Mississippi State, 1982 Florida State, 1981	112 (5 112 (8
Tony Moss	Tulane, 1988	112 (0
Terrence Toliver	Florida, 2010	112 (3
Dwayne Bowe	Kentucky, 2006	111 (6
Larry Foster	Auburn, 1998	111 (10
Eric Martin	Florida, 1984	111 (9
Tommy Morel	Mississippi State, 1968	111 (6
Brett Bech	Arkansas, 1994	110 (5
Lonny Myles	Kentucky, 1969	110 (7
Tommy Morel	Ole Miss, 1968	110 (6
Malachi Dupre	Arkansas, 2015	109 (8
Travin Dural	South Carolina, 2015	109 (4
Jarvis Landry	TCU, 2013	109 (8
Jarvis Landry	Mississippi State, 2012	109 (9
Michael Clayton	Arizona, 2003	109 (6
Devery Henderson	Florida, 2003	109 (5
Eric Martin	Kentucky, 1982	109 (6
Abner Wimberly	Ole Miss, 1948	109 (2
Abram Booty	Idaho, 1998	108 (7
Sheddrick Wilson	Florida, 1995	108 (7
Todd Kinchen	Ole Miss, 1989	108 (5
Alvin Lee	Ohio State, 1988	108 (6
Wendell Davis	Georgia, 1986	108 (8
Eric Martin	Tennessee, 1982	108 (6
Lee Hedges	Pacific, 1950	108 (3
Terrence Toliver	Ole Miss, 2009	107 (5
Rueben Randle	Auburn, 2011	106 (5
Dwayne Bowe	Fresno State, 2006	106 (4
Eric Martin	Florida, 1983	106 (5
Michael Clayton	Kentucky, 2001	105 (9
Tony Moss	Mississippi State, 1989	105 (3

TCU, 2013

Florida State, 1991

118 (5)

118 (7)

Eric Martin

Washington, 1983

137 (7)

Odell Beckham Jr.

Todd Kinchen

# LSU Record Book - Receiving HISTORY







### **CRAIG DAVIS**

Carlos Carson	Rice, 1979	105 (6)
Brett Bech	Auburn, 1994	104 (3)
Chris Hill	Southern Miss, 1994	104 (5)
Herman Fontenot	Vanderbilt, 1984	104 (6)
Dwayne Bowe	Oregon State, 2004	103 (5)
Skyler Green	Louisiana Tech, 2003	103 (9)
Todd Kinchen	Kentucky, 1990	103 (4)
Rogie Magee	Ohio State, 1987	103 (5)
Gerald Keigley	Auburn, 1972	103 (5)
Andy Hamilton	Mississippi State, 1970	103 (2)
Andy Hamilton	Texas A&M, 1970	103 (4)
Lonny Myles	Mississippi State, 1969	103 (8)
Tommy Morel	Tulane, 1968	103 (10)
Tommy Morel	Florida State, 1968	103 (6)
Wendell Davis	Florida, 1987	102 (8)
Reggie Robinson	Mississippi State, 2000	102 (10)
Eddie Fuller	Ole Miss, 1989	102 (5)
Wendell Davis	Mississippi State, 1986	102 (6)
Brandon LaFell	Mississippi State, 2009	101 (6)
Early Doucet	Alabama, 2006	101 (7)
Craig Davis	Mississippi State, 2006	101 (6)
Devery Henderson	Auburn, 2003	101 (6)
Abram Booty	Florida, 1997	101 (4)
Todd Kinchen	Alabama, 1991	101 (7)
Tony Moss	Tulane, 1989	101 (5)
Wendell Davis	Alabama, 1987	101 (9)
Doug Moreau	Texas A&M, 1964	101 (6)
Dilton Richmond	Louisiana Normal, 1942	101 (3)
Brandon LaFell	Mississippi State, 2008	101 (7)
Josh Reed	Houston, 1999	100 (5)
Todd Kinchen	Georgia, 1990	100 (6)
Ken Kavanaugh	Vanderbilt, 1939	100 (5)

\*- Denotes bowl game

EARLY DOUCET

7.

		ECUTIVE 100-YARD IVING GAMES
1.	6	Josh Reed

- (	)	Josh Keed	2001
		135 vs. Tulane, 124 vs. Utah State,	
		125 at #7 Tennessee, 123 vs. #2 Florida	
		160 at Kentucky, 146 at Mississippi State	
l	+	Josh Reed	2001
		293 at Alabama, 120 vs. Middle Tennessee	
		183 vs. #24 Arkansas, 186 vs. #25 Auburn	
	}	Michael Clayton	2003
	J	152 vs. Louisiana-Monroe, 109 at Arizona,	2000
		162 vs. Western Carolina	
-	}	Josh Reed	2000
		113 vs. #13 Mississippi State, 129 at Alabama,	
		173 at Ole Miss	
-	}	Andy Hamilton	1971
		153 vs. #7 Notre Dame, 161 vs. Tulane,	
		165 vs. Iowa State*	
	}	Tommy Morel	1968
	,	111 vs. Mississippi State, 103 at Tulane,	1700
		103 vs. #19 Florida State	
	,		2017
•	2		2014
		151 vs. #14 Wisconsin, 140 vs. Sam Houston	
-	2	Odell Beckham Jr.	2013
		118 at #9 Georgia, 179 at Mississippi State	
-	2	Jarvis Landry	2013
		118 vs. Auburn, 156 at #9 Georgia	
-	2	Odell Beckham Jr.	2013
		118 vs. #20 TCU, 136 vs. UAB	
-	2	Dwayne Bowe	2004
		111 vs. Kentucky, 106 vs. Fresno State	
	2	Devery Henderson	2003
	-	114 at Mississippi State, 109 at Florida	2000
	)	Eddie Kennison	1995
4	_		1990
	,	113 vs. Rice, 129 at South Carolina	4005
-	2	Sheddrick Wilson	1995
		117 vs. #5 Auburn, 201 vs. Rice	
-	2	Todd Kinchen	1991
		101 vs. #6 Alabama, 248 vs. Mississippi State	
-	2	Todd Kinchen	1990
		100 vs. Georgia, 145 vs. Miami (Ohio)	
	)	Tony Moss	1989
		105 vs. Mississippi State, 101 at Tulane	
	)	Tony Moss	1989
	-	117 vs. Florida State, 123 vs. Ohio	1707
	)		1988
4	_	Tony Moss	1700
	,	115 vs. #3 Miami (Fla.), 112 vs. Tulane	4000
-	2	Tony Moss	1988
		128 vs. Ole Miss, 133 at #18 Alabama	
- 4	2	Alvin Lee	1988
		128 at Tennessee, 108 at #18 Ohio State	

## ANDY HAMILTON

2001

2	Wendell Davis	1987
L	133 at Ole Miss, 101 vs. #13 Alabama	1/0/
2	Wendell Davis	1987
	102 vs. #19 Florida, 123 at #16 Georgia	
2	Wendell Davis	1986
	102 at Mississippi State, 121 vs. Notre Dame	
2	Wendell Davis	1986
	184 vs. North Carolina, 133 vs. Ole Miss	
2	Eric Martin	1983
	209 vs. #19 Alabama, 126 vs. Mississippi State	
2	Eric Martin	1983
0	137 vs. #9 Washington, 106 vs. #12 Florida	1000
2	Eric Martin	1982
2	112 at Mississippi State, 121 vs. #7 Florida State Fric Martin	e 1982
L	108 vs. Tennessee, 109 at Kentucky	1702
	100 vo. ronneouce, 107 at Nentacky	

<sup>\*-</sup> Denotes bowl game


# CONSECUTIVE 100-YARD RECEIVING GAMES


PLAYER	YEAR	STREAK
osh Reed	2001	6
osh Reed	2001	4
Michael Clayton	2003	3
osh Reed	2000	3
ndy Hamilton	1971	3
ommy Morel	1968	3
ravin Dural	2014	2
Idell Beckham Jr.	2013 (2x)	2
arvis Landry	2013	2
wayne Bowe	2004	2
levery Henderson	2003	2
ddie Kennison	1995	2
heddrick Wilson	1995	2
odd Kinchen	1991	2
odd Kinchen	1990	2
ony Moss	1989 (2x)	2
lvin Lee	1988	2
ony Moss	1988 (2x)	2
Vendell Davis	1987 (2x)	2
Vendell Davis	1986 (2x)	2
ric Martin	1983 (2x)	2
ric Martin	1982 (2x)	2



# LSU Record Book - Receiving







TONY MOSS

DEVERY HENDERSON

1 NNN\_VADD DECEIVEDS . SEASON

I,UUU-TARD RECEIVERS • SEASUN					
PLAYER	YEAR	YARDS	CATCHES	AVG	GAMES TO 1,000
Josh Reed	2001	1,740	94	18.5	8
Wendell Davis	1986	1,244	80	15.6	9
Jarvis Landry	2013	1,193	77	15.5	11
Odell Beckham, Jr.	2013	1,152	59	19.5	9
Josh Reed	2000	1,127	65	17.3	10
Michael Clayton	2003	1,079	78	13.8	13
Eric Martin	1983	1,064	52	20.5	10



# **SAME GAME 100-YARD RECEIVING PERFORMANCES**

NAMES (REC./YDS.)	OPPONENT, SEASON	COMBINED REC./YDS.
Travin Dural (6/124) and Malachi Dupre (4/120)	Mississippi State, 2014	10/244
Jarvis Landry (10/156) and Odell Beckham, Jr. (6/118)	Georgia, 2013	16/274
Odell Beckham, Jr. (5/118) and Jarvis Landry (8/109)	TCU, 2013	13/227
Josh Reed (14/239) and Michael Clayton (8/120)	Illinois, 2001*	22/359
Josh Reed (19/293) and Michael Clayton (7/126)	Alabama, 2001	26/419
Josh Reed (8/160) and Michael Clayton (9/105)	Kentucky, 2001	17/265
Josh Reed (10/113) and Reggie Robinson (10/102)	Mississippi State, 2000	20/215
Josh Reed (5/137) and Jarel Myers (6/117)	Western Carolina, 2000	11/254
Jerel Myers (8/114) and Josh Reed (5/100)	Houston, 1999	13/214
Sheddrick Wilson (9/201) and Eddie Kennison (4/113)	Rice, 1995	13/314
Tony Moss (6/117) and Alvin Lee (6/108)	Ohio State, 1998	12/225
Todd Kinchen (5/108) and Eddie Fuller (5/102)	Ole Miss, 1989	10/210
Orlando McDaniel (5/155) and Malcolm Scott (8/112)	Florida State, 1981	13/267

<sup>\* -</sup> denotes bowl game



1939	1
1940-41	0
1942	1
1943	0
1944	1
1945-47	0
1948	1
1949	0
1950	2
1951-63	0
1964	11
1965-66	0_
1967	1
1968	5_
1969	2
1970	4
1971	5
1972	1
1973-76	0
1977	1

100-TAND RECEIVING	UAITL
1978	2
1979	2
1980	0
1981	2
1982	4
1983	5
1984	3
1985	1
1986	6
1987	7
1988	7
1989	6
1990	4
1991	3
1992	1
1993	2
1994	4
1995	6
1996	0
1997	3

TOTAL	177
2015	4
2014	4
2013	10
2012	3
2011	4
2010	3
2009	3
2008	2
2007	3
2006	5
2005	0
2004	2
2003	8
2002	1
2001	14
2000	8
1999	5
1998	5



JARVIS LANDRY

# LSU Record Book - Total Offense HISTORY

<b>PL</b> GAM	AYS IE			TOTA GAME	L YARDS		AVERAG SEASON	GE YARDS GAINED	
1.	61	Josh Booty vs. Auburn (3 rush, 58 pass)	1999	1. 54	40 Rohan Davey at Alabama (12 rush, 528 pass)	2001	1. 279.2	Rohan Davey (3,351 in 12 games)	2001
2.	57	Brandon Harris at Ole Miss (6 rush, 51 pass)	2015	2. 43	Tommy Hodson vs. Tennessee (-5 rush, 438 pass)	1989	2. 251.6	JaMarcus Russell (3,271 in 13 games)	2006
3.	56	Matt Flynn vs. Arkansas (9 rush, 47 pass)	2007	3. 40	DO Jesse Daigle vs. Mississippi State (6 rush, 394 pass)	1991	3. 245.8	Zach Mettenberger (2,949 in 12 games)	2013
	56	Marcus Randall vs. Texas* (11 rush, 45 pass)	2002	4. 38	Tommy Hodson at Ole Miss (-1 rush, 381 pass)	1989	4. 236.7	Tommy Hodson (2,604 in 11 games)	1989
5.	55	Tommy Hodson vs. Tennessee (6 rush, 49 pass)	1989	5. 37	72 Matt Flynn at Alabama (19 rush, 353 pass)	2007	5. 221.5	Jeff Wickersham (2,436 in 11 games)	1983
6.	54	Matt Flynn at Alabama (10 rush, 44 pass)	2007	6. 36	Jeff Wickersham vs. Mississippi State (-2 rush, 368 pass)	1983	6. 220.0	Herb Tyler (2,200 in 10 games)	1998
7.	53	Herb Tyler at Ole Miss (14 rush, 39 pass)	1998	7. 36	62 Rohan Davey at Kentucky (-21 rush, 383 pass)	2001	7. 218.5	Matt Flynn (2,622 in 12 games)	2007
	53	Jeff Wickersham vs. Mississippi State (2 rush, 51 pass)	1983	8. 35	56 Jamie Howard vs. Rice (O rush, 356 pass)	1995	8. 212.2	Josh Booty (2,121 in 10 games)	2000
9.	51	Chad Loup vs. Arkansas (8 rush, 43 pass)	1993	9. 35	53 Rohan Davey vs. Arkansas (-6 rush, 359 pass)	2001	9. 208.7	Matt Mauck (2,922 in 14 games)	2003
	51	Jesse Daigle vs. Mississippi State (7 rush, 44 pass)	1991	10. 34		2006	10. 201.8	JaMarcus Russell (2,421 in 12 games)	2005
SEA	SON			SEASON			201.8	Tommy Hodson (2,219 in 11 games)	1986
1.	459	Matt Flynn	2007	1. 3,35		2001	AVERAG	GE YARDS GAINED	
2.	437	(100 rush, 359 pass) Matt Mauck	2003	2. 3,27		2006	CAREER		
3.	414	(79 rush, 358 pass) Jeff Wickersham	1985	3. 2,94	(142 rush, 3,129 pass) 49 Zach Mettenberger	2013	1. 203.1	Tommy Hodson (8,938 in 44 games)	1986-89
		(68 rush, 346 pass)	2009		(-133 rush, 3,082 pass)	2003	2. 197.5	Josh Booty (3,951 in 20 games)	1999-00
4.	408	Jordan Jefferson (112 rush, 296 pass)		4. 2,97	(97 rush, 2,825 pass)		3. 186.2	JaMarcus Russell	2004-06
5.	405	Rohan Davey (38 rush, 367 pass)	2001	5. 2,67	(215 rush, 2,407 pass	2007	4. 184.8	(6,704 in 36 games) Herb Tyler	1995-98
6.	399	Zach Mettenberger (47 rush, 352 pass)	2012	6. 2,60	(-51 rush, 2,655 pass)	1989	5. 182.3	(6,654 in 20 games) Zach Mettenberger	2011-13
7.	395	Jeff Wickersham (58 rush, 337 pass)	1983	7. 2,43	36 Jeff Wickersham (-106 rush, 2,542 pass)	1983	6. 181.6	(5,470 in 30 games) Matt Mauck	2001-03
8.	394	JaMarcus Russell (52 rush, 342 pass)	2006	8. 2,42	21 JaMarcus Russell (-22 rush, 2,443 pass)	2005	7. 179.7	(4,176 in 23 games) Rohan Davey	1998-01
9.	373	Tommy Hodson (56 rush, 317 pass)	1989	9. 2,40	O1 Zach Mettenberger (-208 rush, 2,609 pass)	2012	8. 176.4	(4,492 in 25 games) Jeff Wickersham	1982-85
10.	372	JaMarcus Russell (61 rush, 311 pass)	2005	10. 2,39		2015	9. 155.4	(6,705 in 38 games) Alan Risher	1980-82
CAD	ren.			CADEED	, , , ,			(5,127 in 33 games)	1992-95
<b>CAR</b> 1.	1,307	Tommy Hodson (144 rush, 1,163 pass)	1986-89	<b>CAREER</b> 1. 8,90	38 Tommy Hodson (-177 rush, 9,115 pass)	1986-89	10. 154.4	Jamie Howard (5,560 in 36 games)	1992-93
2.	1,181	Jeff Wickersham (176 rush, 1,005 pass)	1982-85	2. 6,70		1982-85	MOST T GAME	OUCHDOWNS RESPONSIBLE	FOR
3.	1,063	Jamie Howard (129 rush, 934 pass)	1992-95	3. 6,70		2004-06	1. 5	Leonard Fournette vs. Texas Tech (scored 5) *	2015
4.	1,037	Jordan Jefferson (359 rush, 678 pass)	2008-11	4. 6,65		1995-98	5	Brandon Harris vs. New Mexico State (rushed 2, passed 3)	2014
5.	1,006	Herb Tyler (291 rush, 715 pass)	1995-98	5. 5,75		2008-11	5	Zach Mettenberger vs. UAB (passed 5)	2013
6.	992	Alan Risher (377 rush, 615 pass)	1980-82	6. 5,50		1992-95	5	Herb Tyler vs. Kentucky (rushed 3, passed 2)	1998
7.	936	JaMarcus Russell (139 rush, 797 pass)	2004-06	7. 5,47		2011-13	5	Kevin Faulk at Kentucky (scored 5)	1997
8.	884	Dalton Hilliard (882 rush, 2 pass)	1982-85	8. 5,12		1980-82	5	Tommy Hodson vs. Tennesee (scored 1, passed 4)	1989
9.	859	Kevin Faulk (856 rush, 3 pass)	1995-98	9. 4,49		1998-2001	5	Carlos Carson vs. Rice (scored 5)	1977
10.	857	Charles Alexander (855 rush, 2 pass)	1975-78	10. 4,11	· · · · · ·	2001-03	* - Denotes I		



# **LSU Record Book - Total Offense**

MOST SEASON	TOUCHDOWNS RESPONSE	BLE FOR
1. 29	JaMarcus Russell (scored 1, passed 28)	2006
29	Matt Mauck (scored 1, passed 28)	2003
3. 25	Matt Flynn (scored 4, passed 21)	2007
25	Herb Tyler (scored 7, passed 18)	1998
5. 24	Tommy Hodson (scored 2, passed 22)	1989
6. 23	Leonard Fournette (scored 23)	2015
7. 22	Zach Mettenberger (passed 22)	2013
8. 21	Alan Risher (scored 4, passed 17)	1982
9. 19	Tommy Hodson (passed 19)	1986
19	LaBrandon Toefield (scored 19)	2001

# MOST TOUCHDOWNS RESPONSIBLE FOR

MOSI	IOOCHDOWNS KESPONSIBLE FOR		
CAREER			
1. 71	Tommy Hodson	1986-89	
	(scored 2, passed 69)		
2. 63	Herb Tyler	1995-98	
2. 00	(scored 23, passed 40)	1770 70	
3. 56	JaMarcus Russell	2004-06	
J. JU	(scored 4, passed 52)	2004-00	
/ 50		1005.00	
4. 53	Kevin Faulk	1995-98	
	(scored 53)		
5. 50	Dalton Hilliard	1982-85	
	(scored 50)		
6. 46	Jordan Jefferson	2008-11	
	(scored 12, 34 passed)		
7. 44	Alan Risher	1980-82	
	(scored 13, passed 31)		
8. 40	Matt Mauck	2001-03	
0. 40	(5 scored, 35 passed)	2001 00	
40	Charles Alexander	1975-78	
40		17/3-/0	
	(scored 40)		
9. 34	Leonard Fournette	Active	
	(scored 34)		
34	Jeff Wickersham	1982-85	
	(scored 9, passed 25)		

# LSU'S ALL-TIME STARTING QUARTERBACK CAREER RECORD (SINCE 1957)

YEARS	STARTING QB	CAREER RECORD (BY WINS)
1986-89	Tommy Hodson	31-14-1
1995-98	Herb Tyler	27-11
2004-06	JaMarcus Russell	26-4
1957-59	Warren Rabb	25-7
2008-11	Jordan Jefferson	24-8
1983-85	Jeff Wickersham	21-12-2
1960-62	Jimmy Field	20-6-2
2011-13	Zach Mettenberger	19-6
2001-03	Matt Mauck	18-2
1980-82	Alan Risher	17-14-2
2008-11	Jarrett Lee	14-4
1977-79	David Woodley	14-7
1963-65	Pat Screen	13-3-1
1970-72	Bert Jones	12-4-1
1999-01	Rohan Davey	12-5
1992-95	Jamie Howard	12-19-1
2004-07	Matt Flynn	11-2
1967-69	Mike Hillman	11-2
1966-68	Fred Haynes	11-5-1
1976-79	Steve Ensminger	11-6
1972-73	Mike Miley	9-3

1969-70	Buddy Lee	9-3
2014-15	Brandon Harris	9-4
2013-15	Anthony Jennings	9-4
1965-67	Nelson Stokley	9-5-1
1975-77	Pat Lyons	9-8-1
1999-00	Josh Booty	8-10
1963-65	Billy Ezell	7-5
1990-93	Chad Loup	7-10
1970-72	Paul Lyons	6-1
2002-04	Marcus Randall	6-7
1960-62	Lynn Amedee	4-0-1
1973-74	Billy Broussard	4-5-1
2008	Andrew Hatch	3-0
1990	Sol Graves	3-2
2007	Ryan Perrilloux	2-0
1990-92	Jesse Daigle	2-4
2002	Rick Clausen	1-0
1979-80	Robert Mahfouz	1-0
1974-76	Carl Otis Trimble	1-0
1967-69	Jimmy Gilbert	1-0
1998-99	Craig Nall	1-1
1975-77	Bobby Moreau	1-1
1985-88	Mickey Guidry	0-1
1995-97	Melvin Hill	0-3

1983

# LSU'S ALL-TIME STARTING QUARTERBACK RECORD BY SEASON (SINCE 1957)

## (SINCE 1957)

YEAR	STARTING QUARTERBACK	RECORD
1957	Warren Rabb	5-5
1958	Warren Rabb	11-0
1959	Warren Rabb	9-2
1960	Jimmy Field	2-4
	Lynn Amedee	3-0-1
1961	Jimmy Field	10-1
1962	Jimmy Field	8-1-1
	Lynn Amedee	1-0
1963	Billy Ezell	4-3
	Pat Screen	3-1
1964	Pat Screen	5-0-1
	Billy Ezell	3-2
1965	Pat Screen	5-2
	Nelson Stokley	3-1
1966	Fred Haynes	4-3-1
	Nelson Stokley	1-1
1967	Nelson Stokley	5-3-1
	Fred Haynes	2-0
1968	Fred Haynes	5-2
	Mike Hillman	2-1
	Jimmy Gilbert	1-0
1969	Mike Hillman	9-1
1970	Buddy Lee	9-3
1971	Paul Lyons	6-1
	Bert Jones	3-2
1972	Bert Jones	9-2-1
1973	Mike Miley	9-3
1974	Billy Broussard	4-5-1
	Carl Otis Trimble	1-0
1975	Pat Lyons	4-5
	Bobby Moreau	1-1
1976	Pat Lyons	5-3-1
	Steve Ensminger	2-0
1977	Steve Ensminger	7-4
	David Woodley	1-0
1978	David Woodley	8-4
1979	David Woodley	5-3
	Steve Ensminger	2-2
1980	Alan Risher	6-4
	Robert Mahfouz	1-0
1981	Alan Risher	3-7-1
1982	Alan Risher	8-3-1

2005 J 2006 J 2007 N 2008 J 2009 J 2010 J 2011 J 2012 Z 2013 Z 2014 A	Matt Mauck Marcus Randall lick Clausen Matt Mauck aMarcus Russell Marcus Russell Matt Flynn aMarcus Russell Matt Flynn Ryan Perrilloux arrett Lee undrew Hatch ordan Jefferson ordan Jefferson arrett Lee ordan Jefferson arrett Len ordan Jefferson arrett Leo ordan Jefferson	5-1 2-4 1-0 13-1 5-0 4-3 10-2 1-0 11-2 10-2 2-0 4-4 3-0 1-1 8-4 1-0 11-2 9-0 4-1 10-3 9-3 1-0 8-4 0-1
2005 J 2006 J 2007 N 2008 J 2009 J 2009 J 2010 J 2011 J 2012 Z 2013 Z	Marcus Randall lick Clausen Matt Mauck aMarcus Russell Marcus Randall aMarcus Russell Matt Flynn aMarcus Russell Matt Flynn Ryan Perrilloux arrett Lee undrew Hatch oordan Jefferson arrett Lee ordan Jefferson arrett Lee	2-4 1-0 13-1 5-0 4-3 10-2 1-0 11-2 10-2 2-0 4-4 3-0 1-1 8-4 1-0 11-2 9-0 4-1 10-3 9-3 1-0
2005 J 2006 J 2007 N 2008 J 2008 J 2009 J 2010 J 2011 J 2012 Z 2013 Z 2013 Z	Marcus Randall Rick Clausen Matt Mauck aMarcus Russell Marcus Randall aMarcus Russell Matt Flynn aMarcus Russell Matt Flynn Ryan Perrilloux arrett Lee undrew Hatch ordan Jefferson arrett Lee	2-4 1-0 13-1 5-0 4-3 10-2 1-0 11-2 10-2 2-0 4-4 3-0 1-1 8-4 1-0 11-2 9-0 4-1 10-3 9-3
2005 J 2006 J 2007 N E 2008 J 2009 J 2010 J 2011 J 2012 Z 2012 Z	Marcus Randall Rick Clausen Matt Mauck aMarcus Russell Marcus Randall aMarcus Russell Matt Flynn aMarcus Russell Matt Flynn Ryan Perrilloux arrett Lee undrew Hatch ordan Jefferson ordan Jefferson arrett Lee	2-4 1-0 13-1 5-0 4-3 10-2 1-0 11-2 10-2 2-0 4-4 3-0 1-1 8-4 1-0 11-2 9-0 4-1 10-3
2005 J 2006 J 2007 N E 2008 J 2009 J 2010 J 2011 J	Marcus Randall Rick Clausen Matt Mauck Amarcus Russell Marcus Russell Matt Flynn Amarcus Russell Matt Flynn Ma	2-4 1-0 13-1 5-0 4-3 10-2 1-0 11-2 10-2 2-0 4-4 3-0 1-1 8-4 1-0 11-2 9-0 4-1
2005 J 2006 J 2007 N F 2008 J 2009 J 2010 J 2011 J	Marcus Randall Rick Clausen Matt Mauck AMarcus Russell Marcus Russell Matt Flynn AMarcus Russell Matt Flynn Ryan Perrilloux Arrett Lee Aundrew Hatch Ordan Jefferson Arrett Lee	2-4 1-0 13-1 5-0 4-3 10-2 1-0 11-2 10-2 2-0 4-4 3-0 1-1 8-4 1-0 11-2 9-0
2005 J 2006 J 2007 M 2008 J 2009 J 2009 J	Marcus Randall Rick Clausen Matt Mauck AMarcus Russell Marcus Russell Matters Russell Matt Flynn AMarcus Russell Matt Flynn Matt Fly	2-4 1-0 13-1 5-0 4-3 10-2 1-0 11-2 10-2 2-0 4-4 3-0 1-1 8-4 1-0 11-2
2005 J 2006 J 2007 M 2008 J 2008 J 2009 J	Marcus Randall Rick Clausen Matt Mauck AMarcus Russell Marcus Randall AMarcus Russell Matt Flynn AMart Flynn Matt Flynn M	2-4 1-0 13-1 5-0 4-3 10-2 1-0 11-2 10-2 2-0 4-4 3-0 1-1 8-4
2005 J 2006 J 2007 M E 2008 J 2009 J	Marcus Randall lick Clausen Matt Mauck aMarcus Russell Marcus Russell Matt Flynn aMarcus Russell Matt Flynn tyan Perrilloux arrett Lee undrew Hatch ordan Jefferson	2-4 1-0 13-1 5-0 4-3 10-2 1-0 11-2 10-2 2-0 4-4 3-0 1-1 8-4
2005 J 2006 J 2007 M F 2008 J	Marcus Randall lick Clausen Matt Mauck aMarcus Russell Marcus Russell Matt Flynn aMarcus Russell Matt Flynn tyan Perrilloux arrett Lee undrew Hatch ordan Jefferson	2-4 1-0 13-1 5-0 4-3 10-2 1-0 11-2 10-2 2-0 4-4 3-0 1-1
2005 J 2006 J 2007 M F 2008 J	Marcus Randall lick Clausen Matt Mauck aMarcus Russell Marcus Randall aMarcus Russell Matt Flynn aMarcus Russell Matt Flynn tyan Perrilloux arrett Lee	2-4 1-0 13-1 5-0 4-3 10-2 1-0 11-2 10-2 2-0 4-4 3-0
2005 J 2006 J 2007 M F 2008 J	Marcus Randall lick Clausen Matt Mauck aMarcus Russell Marcus Randall aMarcus Russell Matt Flynn aMarcus Russell Matt Flynn att Flynn tyan Perrilloux arrett Lee	2-4 1-0 13-1 5-0 4-3 10-2 1-0 11-2 10-2 2-0 4-4
2005 J N 2006 J 2007 M	Marcus Randall lick Clausen Matt Mauck aMarcus Russell Marcus Randall aMarcus Russell Matt Flynn aMarcus Russell Matt Flynn att Flynn Matt Flynn	2-4 1-0 13-1 5-0 4-3 10-2 1-0 11-2 10-2 2-0
2005 J 2006 J 2007 M	Marcus Randall lick Clausen Matt Mauck aMarcus Russell Marcus Randall aMarcus Russell Matt Flynn aMarcus Russell Matt Flynn Matt Flynn	2-4 1-0 13-1 5-0 4-3 10-2 1-0 11-2 10-2
2005 J 2006 J	Marcus Randall tick Clausen Matt Mauck aMarcus Russell Marcus Randall aMarcus Russell Matt Flynn aMarcus Russell	2-4 1-0 13-1 5-0 4-3 10-2 1-0
2005 J	Marcus Randall lick Clausen Matt Mauck aMarcus Russell Marcus Randall aMarcus Russell Matt Flynn	2-4 1-0 13-1 5-0 4-3 10-2 1-0
2005	Marcus Randall Rick Clausen Matt Mauck aMarcus Russell Marcus Randall aMarcus Russell	2-4 1-0 13-1 5-0 4-3 10-2
	Marcus Randall Rick Clausen Matt Mauck aMarcus Russell Marcus Randall	2-4 1-0 13-1 5-0 4-3
N.	Marcus Randall Rick Clausen Matt Mauck aMarcus Russell	2-4 1-0 13-1 5-0
	Marcus Randall Rick Clausen Matt Mauck	2-4 1-0 13-1
	Marcus Randall lick Clausen	2-4
	Marcus Randall	2-4
		Г 1
	Aatt Mauak	IU-J
	Rohan Davey	10-3
	osh Booty	7-3 1-1
	osh Booty	1-7
	lohan Davey	1-1
	raig Nall	1-0
	raig Nall	0-1
	Herb Tyler Crain Mall	4-6
	lerb Tyler	9-3
	Herb Tyler	10-2
	Melvin Hill	0-1
	amie Howard	3-3-1
	lerb Tyler	4-0
	Melvin Hill	0-2
	amie Howard	4-5
	Chad Loup	0-1
	amie Howard	5-5
	esse Daigle	0-1
	amie Howard	0-6
	had Loup	2-2
	esse Daigle	2-3
1991 (	had Loup	3-3
(	had Loup	2-4
1990 9	ol Graves	3-2
	ommy Hodson	4-7
	ommy Hodson	8-4
	Mickey Guidry	0-1
	ommy Hodson	10-0-1
	ommy Hodson	9-3
	eff Wickersham	9-2-1
	eff Wickersham eff Wickersham	4-7 8-3-1

2015

# LSU Record Book - All Purpose HISTORY

<b>AL</b>		RPOSE YARDS	
1.	376	Kevin Faulk vs. Houston	1996
2.	338	(246 rush, 8 rec., 106 PR, 16 KOR) Josh Reed at Alabama	2001
3.	331	(293 rec., 5 PR, 40 KOR) Odell Beckham, Jr. vs. UAB	2013
4.	300	(15 rush, 136 rec., 59 PR, 21 KOR, 100 FGR) Cecil Collins vs. Auburn	
		(232 rush, 11 rec., 57 KOR)	
5.	298	Devery Henderson at Kentucky (10 rush, 201 rec., 87 KOR)	2002
6.	290	Odell Beckham, Jr. at Mississippi State (179 rec., 111 KOR)	2013
7.	289	Odell Beckham, Jr. at Georgia (118 rec., -4 PR, 175, KOR)	2013
8.	286	Domanick Davis vs. Mississippi State (122, rush, 128 PR, 36 KOR)	2002
9.	272	Odell Beckham, Jr. vs. TCU	2013
	272	(18 rush, 118 rec., 136 KOR) Kevin Faulk at Kentucky	1997
		(212 rush, 43 rec., 17 KOR)	
SEA 1.	<b>SON</b> 2,315	Odell Beckham, Jr.	2013
		(58 rush, 1,152 rec., 160 PR, 845 KOR, 100	FGR)
2.	2,206	Leonard Fournette (1,953 rush, 253 rec.)	2015
3.	2,120	Domanick Davis (31 rush, 130 rec., 499 PR, 560 KOR)	2002
4.	2,109	Kevin Faulk (1,279, rush, 287 rec., 265 PR, 278 KOR)	1998
5.	2,104	Kevin Faulk	1996
6.	1,860	(1,282 rush, 134 rec., 375 PR, 313 KOR) Josh Reed	2001
7.	1,786	(7 rush, 1,740 rec., 5 PR, 108 KOR) <b>Leonard Fournette</b>	2014
8.	1.766	(1,034 rush, 127 rec., 625 KOR) Charles Alexander	1977
9.	,	(1,686 rush, 80 rec.) Kevin Faulk	1997
	,	(1,144 rush, 93 rec., 192 PR, 217 KOR)	
10.	1,582	Jeremy Hill (1,401 rush, 181 rec.)	2013
CAR	EER		
1.	*6,883	Kevin Faulk (4,557 rush, 600 rec., 832 PR, 844 KOR)	1995-98
2.	5,743	Domanick Davis	1999-2002
3.	5,326	(2,056 rush, 393 rec., 1,126 PR, 2,168 KOR) Dalton Hilliard	1982-85
4.	4,513	(4,050 rush, 1,133 rec., 143 KOR) Charles Alexander	1975-78
5.	4,118	(4,035 rush, 431 rec., 47 KOR) Odell Beckham, Jr.	2011-13
6.	4.066	(77 rush, 2,340 rec., 557 PR, 1,044 KOR, 10 Harvey Williams	0 FGR) 1986-90
		(2,860 rush, 674 rec., 532 KOR)	
7.	3,772	Leonard Fournette (2,987 rush, 380 rec., 625 KOR)	Active
8.	3,833	Eric Martin (357 rush, 2,625 rec., 851 KOR)	1981-84
9.	3,819	Eddie Kennison (140 rush, 1,554 rec., 947 PR, 1,178 KOR)	1993-95
10.	3,798	Garry James	1982-85
* - (	SEC Reco	(2,225 rush, 1,003 rec., 1 PR, 569 KOR) rrd	

# **ALL PURPOSE YARDS PER GAME**

OLA	0011		
1.	191.7	Kevin Faulk	1998
		(1,279 rush, 287 rec., 265 PR, 278 KOR in 11	games)
2.	191.3	Kevin Faulk	1996
		(1,282 rush, 134 rec., 375 PR, 313 KOR in 11	games)
3.	183.8	Leonard Fournette	2015
		(1,953 rush, 253 rec. in 12 games)	
4.	182.9	Kevin Faulk	1997
		(1,144 rush, 93 rec., 192 PR, 217 KOR in 9 g.	ames)
5.	178.1	Odell Beckham Jr.	2013

(58 rush, 1,152 rec., 160 PR, 845 KOR in 13 games)

# **ALL PURPOSE YARDS PER GAME**

## CAREER

1.	166.7	Kevin Faulk	1995-98
		(6,833 yards in 41 games)	
2.	159.7	Leonard Fournette	Active
		(3,992 yards in 25 games)	
3.	137.2	Odell Beckham Jr.	2011-13
		(4,118 yards in 30 games)	

# **SCORING • POINTS**

108 Charles Scott (18 TD) 107 Drew Alleman (21 FG, 44 PAT)

9. 102 Kevin Faulk (16 TDs)


104 Charles Alexander (17 TD, 1 2-PT Conv.)

Steve Van Buren (14 TDs, 14 PAT)

	SCURING • PUINTS				
	GAME				
1.	30	Leonard Fournette vs. Texas Tech (5 TDs)	2015		
	30	Kevin Faulk at Kentucky (5 TDs)	1997		
	30	Carlos Carson vs. Rice (5 TDs)	1977		
4.	26	Harvey Williams vs. Miami (Ohio)	1990		
		(4 TDs, 1 2-PT Conv.)			
	26	Wendell Harris vs. Tulane	1961		
		(3 TDs, 1 FG, 2 PAT)			
6.	24	10 players			
	Last:	Odell Beckham, Jr. vs. UAB	2013		
		(3 TDS, 1 FG Return TD)			
SEA	SON				
1.	147	Colt David (1 TD, 26 FG, 63 PAT)	2007		
2.	138	Leonard Fournette (34 TDs)	2015		
3.	120	Josh Jasper (28 FG, 36 PAT)	2010		
4.	114	LaBrandon Toefield (19 TD)	2001		
5.	110	Drew Alleman (16 FG, 62 PAT)	2011		

# 10. 98 CARFER

LAK	EEK		
1.	369	Colt David (54 FG, 201 PAT, 1 TD)	2005-08
2.	318	Kevin Faulk (53 TDs)	1995-98
3.	302	Dalton Hilliard (50 TDs, 1 2-PT Conv.)	1982-85
4.	292	David Browndyke (61 FG, 109 PAT)	1986-89
5.	279	John Corbello (50 FG, 129 PAT)	1999-02
6.	254	Charles Alexander (42 TDs, 1 2-PT Conv.)	1975-78
7.	217	Drew Alleman (37 FG, 106 PAT)	2011-12
8.	216	Josh Jasper (47 FG, 75 PAT)	2008-10
9.	210	Charles Scott (35 TDs)	2006-09
10.	204	Leonard Fournette (34 TDs)	Active



Kevin Faulk

# **SCORING • TOUCHDOWNS**

Leonard Fournette vs. Texas Tech

### GAME

2008


2012

1977 1998

	5	Kevin Faulk at Kentucky	1997
	5	Carlos Carson vs. Rice	1977
4.	4	Odell Beckham, Jr. vs. UAB	2013
	4	LaBrandon Toefield vs. Utah State	2001
	4	Rondell Mealey vs. New Mexico State	1996
	4	Harvey Williams vs. Miami (Ohio)	1990
	4	Dalton Hilliard at Kentucky	1984
	4	Charles Alexander vs. Oregon	1977
	4	Ken Kavanaugh at Holy Cross	1939
SEA	SON	, , , , , , , , , , , , , , , , , , ,	
1.	23	Leonard Fournette	2015
2.	19	LaBrandon Toefield	2001
3.	18	Charles Scott	2008
4.	17	Kevin Faulk	1997
	17	Charles Alexander	1997
6.	16	Dalton Hilliard	1982
	16	Charles Alexander	1978
	16	Jeremy Hill	2013
9.	15	Stevan Ridley	2010
	15	Kevin Faulk	1997
CAF	REER		
1.	53	Kevin Faulk	1995-98
2.	50	Dalton Hilliard	1982-85
3.	42	Charles Alexander	1975-78
4.	35	Charles Scott	2006-09
5.	34	Leonard Fournette	Active
6.	33	Rondell Mealey	1996-99
7.	30	Garry James	1982-85

LC	INGE	ST SCORING PLAYS • RETUR	NS
١.	100	Leonard Fournette, Kickoff vs. Notre Dan	ne 2014
	100	Odell Beckham, Jr., FG vs. UAB	2013
	100	Craig Loston, INT vs. Ole Miss	2012
	100	Eddie Kennison, Punt vs. Mississippi State	1994
	100	Greg Jackson, INT at Mississippi State	1988
	100	Eric Martin, Kickoff vs. Kentucky	1981
	100	Sammy Grezaffi, Kickoff at Tennessee	1967
	100	White Graves, INT at Kentucky	1964
	100	Ken Kavanaugh, Fumble at Rice	1937

# LSU Record Book - Special Teams







COLT DAVID

DAVID BROWNDYKE

# **Kicking** FIELD GOAL ATTEMPTS

SE/	ASON		
1.	34	Josh Jasper (28/34)	2010
2.	33	Colt David (26/33)	2007
3.	29	Drew Alleman (21/29)	2012
4.	24	John Corbello (17/24)	2002
5.	23	John Corbello (14/23)	2001
	23	David Browndyke (19/23)	1988
7.	21	Colt David (16/21)	2008
	21	Doug Moreau (13/21)	1964
9.	20	Josh Jasper (17/20)	2009
	20	David Browndyke (14/20)	1987
	20	Juan Betanzos (12/20)	1984
CAF	REER		

CAR	EER		
1.	77	John Corbello (50/77)	1999-02
2.	75	David Browndyke (61/75)	1986-89
3.	72	Colt David (54/72)	2005-08
4.	56	Josh Jasper (47/56)	2008-10
5.	55	Juan Betanzos (36/55)	1982-84
6.	50	André LaFleur (37/50)	1993-95
7.	48	Mike Conway (33/48)	1975-78
8.	47	Drew Alleman (37/47)	2011-12
9.	45	Pedro Suarez (33/45)	1990-92
10.	44	Chris Jackson (26/44)	2003-06

# **FIELD GOALS MADE**

ME		
5	Josh Jasper vs. Mississippi State	2010
4	Mike Conway at Kentucky	1978
4	David Browndyke vs. Ole Miss	1986
4	David Browndyke at Mississippi State	1986
4	David Browndyke at Georgia	1987
4	David Browndyke at Ohio State	1988
4	André LaFleur at Auburn	1994
4	John Corbello vs. Miami (Ohio)	2002
4	Josh Jasper vs. Arkansas	2009
4	Drew Alleman at Mississippi State	2011
ASON		
28	Josh Jasper (34 att.)	2010
26	Colt David (33 att.)	2007
21	Drew Alleman (29 att.)	2012
19	David Browndyke (23 att.)	1988
17	John Corbello (24 att.)	2002
	5 4 4 4 4 4 4 4 4 4 4 4 2 8 8 8 8 8 8 8 8	Josh Jasper vs. Mississippi State Mike Conway at Kentucky David Browndyke vs. Ole Miss David Browndyke at Mississippi State David Browndyke at Georgia David Browndyke at Ohio State André LaFleur at Auburn John Corbello vs. Miami (Ohio) Josh Jasper vs. Arkansas Drew Alleman at Mississippi State  ASON Josh Jasper (34 att.) Colt David (33 att.) Drew Alleman (29 att.) David Browndyke (23 att.)

Josh Jasper (20 att.)

Drew Alleman (18 att.)

Colt David (21 att.)

10.	14	John Corbello (23 att.)	2001
	14	André LaFleur (17 att.)	1993
	14	David Browndyke (14 att.)	1989
	14	David Browndyke (20 att.)	1987
	14	David Browndyke (18 att.)	1986
	14	Juan Betanzos (18 att.)	1983
	14	Mike Conway (15 att.)	1978
CAF	REER		
1.	61	David Browndyke (75 att.)	1986-89
2.	54	Colt David (72 att.)	2005-08
3.	50	John Corbello (77 att.)	1999-2002
4.	47	Josh Jasper (56 att.)	2008-10
5.	37	André LaFleur (50 att.)	1993-95
	37	Drew Alleman (47 att.)	2011-12
7.	36	Juan Betanzos (55 att.)	1982-1984
8.	33	Mike Conway (48 att.)	1975-78
	33	Pedro Suarez (45 att.)	1990-92
10.	26	Chris Jackson (44 att.)	2003-06

Pedro Suarez (17 att.)

## **LONG FIELD GOALS** GAME

0,			
1.	54	Wade Richey vs. Kentucky	199
	54	Ron Lewis at North Carolina	198
3.	53	Josh Jasper vs. Louisiana-Monroe	2010
	53	Colt David vs. Georgia Tech	200
	53	Chris Jackson at Arkansas	2004
	53	Juan Roca at Rice	197
7.	52	Josh Jasper vs. Louisiana-Lafayette	200
	52	Colt David vs. Ole Miss	200
	52	Colt David vs. Troy	200
	52	David Browndyke vs. Ole Miss	198
	52	Juan Roca vs. Mississippi State	1973
	52	Juan Roca vs. Wisconsin	197
13.	51	Josh Jasper vs. Mississippi State	2010
	51	Colt David vs. Georgia	200
	51	Chris Jackson vs. Ole Miss	2004
	51	André LaFleur at Mississippi State	199
	51	Pedro Suarez vs. Ole Miss	1991
	51	Juan Betanzos vs. Rice	198

JOSH JASPER

# FIELD GOAL PERCENTAGE

## CAREER:

(Min. 20 attempts) 1. .839 Josh Jasper (47-56) 2008-10 Colby Delahoussaye (24-29) 2. .828 Active .813 David Browndyke (61-75) 1986-89 3. 4. .800 David Johnston (16-20) 1980-81 .787 Drew Alleman (37-47) 2011-12 .750 Colt David (54-72) 2005-08 .740 André LaFleur (37-50) 1993-95 1990-92 8. .733 Pedro Suarez (33-45) 9. .714 Trent Domingue (15-21) 2014-15 10. .688 Mike Conway (33-48) 1975-78

## **PAT KICKS MADE**

## GAME

9. 81

10. 78

Rusty Jackson

André LaFleur

1972-74

1993-95

GAN	1E		
1.	10	Bobby Moreau vs. Rice	1977
2.	9	Colby Delahoussaye vs. New Mexico State	2014
	9	Wade Richey vs. New Mexico State	1996
	9	Drew Alleman vs. Idaho	2012
5.	8	Colby Delahoussaye at Mississippi State	2013
	8	Colby Delahoussaye vs. UAB	2013
	8	Colt David vs. North Texas	2005
	8	Mark Lumpkin vs. Ole Miss	1970
	8	Mike Conway vs. Oregon	1977
	8	David Browndyke vs. Cal State Fullerton	1987
SEA	SON		
1.	63	Colt David	2007
2.	62	Drew Alleman	2011
3.	56	Colby Delahoussaye	2013
4.	50	Colt David	2006
5.	49	Trent Domingue	2015
6.	48	Juan Betanzos	1982
7.	45	Colt David	2005
8.	44	Colt David	2008
	44	Drew Alleman	2012
10.	42	Wade Richey	1996
CAR	EER		
1.	201	Colt David 2	005-08
2.	129	John Corbello 199	9-2002
3.	109	David Browndyke 1	986-89
4.	106	Drew Alleman 2	011-12
5.	92	Mark Lumpkin 1	968-70
6.	91	Juan Betanzos 1	982-84
7.	90	Colby Delahoussaye	Active
8.	88	Mike Conway 1	975-78

17 17

16

2009

2008

# LSU Record Book - Special Teams HISTORY

CC	INSE	CUTIVE PAT KICKS MADE	
1.	109	David Browndyke	1986-8
2.	106	Drew Alleman	2011-1
3.	77	Colt David	2005-0
ļ.	72	Colt David	2006-0
5.	69	André LeFleur	1993-9
5.	56	Josh Jasper	2008-1
7.	47	John Corbello	1999-0
В.	43	Juan Betanzos	198
9.	42	Trent Domingue	201
	42	Mike Conway	1976-7
	42	Pedro Suarez	1989-9
TO	TAL	POINTS SCORED BY KICKING	;
GAN	ME		
1.	17	Josh Jasper vs. Mississsippi State (5 FG, 2	PAT) 201
	17	David Browndyke at Mississippi State (4 FG, 5	5 PAT) 198
3.	15	Josh Jasper vs. Louisiana-Monroe (3 FG, 6	PAT) 201
	15	Josh Jasper vs. Arkansas (4 FG, 3 PAT)	200
	15	John Corbello vs. Miami (Ohio) (4 FG, 3 PA	T) 200
	15	David Browndyke at Ohio State (4 FG, 3 PA	T) 198
	14	André LaFleur at Auburn (4 FG, 2 PAT)	199
7.	14		

SEA	SON		
1.	*141	Colt David (26 FG, 63 PAT)	2007
2.	120	Josh Jasper (28 FG, 36 PAT)	2010
3.	110	Drew Alleman (16 FG, 62 PAT)	2011
4.	107	Drew Alleman (21 FG, 44 PAT)	2012
5.	95	Colby Delahoussaye (13 FG, 56 PAT)	2013
6.	91	Colt David (16 FG, 44 PAT)	2008
7.	88	Trent Domingue (13 FG, 49 PAT)	2015
8.	85	Josh Jasper (17 FG, 34 PAT)	2009
	85	John Corbello (17 FG, 34 PAT)	2002
10.	83	David Browndyke (14 FG, 41 PAT)	1987
* - (	SEC Reco	rd	

CAF	CAREER					
1.	363	Colt David (54 FG, 201 PAT)	2005-08			
2.	292	David Browndyke (61 FG, 109 PAT)	1986-89			
3.	279	John Corbello (33 FG, 95 PAT)	1999-02			
4.	217	Drew Alleman (37 FG, 106 PAT)	2011-12			
5.	216	Josh Jasper (47 FG, 75 PAT)	2008-10			
6.	198	Juan Betanzos (36 FG, 90 PAT)	1982-84			
7.	187	Mike Conway (33 FG, 88 PAT)	1975-78			

# **Punting MOST PUNTS**

SEA	ASUN		
1.	81	Al Doggett (38.9 avg.)	1952
2.	75	Jim Barton (36.0 avg.)	1951
3.	73	Steve Jackson (40.0 avg.)	1975
4.	71	Jamie Keehn (44.9 avg.)	2014
5.	67	James Wagner (40.0 avg.)	1981
6.	66	David Johnston (39.0 avg.)	1980
7.	65	Donnie Jones (42.4 avg.)	2003
8.	64	Donnie Jones (44.0 avg.)	2002
	64	Wayne Dickinson (37.5 avg.)	1970
	64	Jerry Stovall (42.1 avg.)	1960

CAR	EER		
1.	233	Donnie Jones (42.1 avg.)	2000-0
2.	186	Chad Kessler (42.9 avg.)	1994-9
3.	184	Jamie Keehn (42.6 avg.)	2012-1
4.	180	Clay Parker (40.6 avg.)	1981-8
5.	167	Rusty Jackson (39.5 avg.)	1972-7
6.	165	Jerry Stovall (39.3 avg.)	1960-6
7.	160	Al Doggett (38.1 avg.)	1951-5
8.	153	Eddie Ray (41.2 avg.)	1967-6
9.	140	Chris Jackson (41.0 avg.)	2003-0
10.	136	Brian Griffith (40.5 avg.)	1988-9

# **GAME WINNING FIELD GOALS**

DATE	OPPONENT	PLACEKICKER	GAME WINNING FG	FINAL
Oct. 11, 2014	at Florida	Colby Delahoussaye	50-yarder with 0:03 left in 4th Quarter	W, 30-27
Nov. 5, 2011	at #2 Alabama	Drew Alleman	25-yarder in OT	W, 9-6 (OT)
Nov. 28, 2009	Arkansas	Josh Jasper	36-yarder in OT	W, 33-30 (OT)
Nov. 18, 2006	Ole Miss	Colt David	26-yarder in OT	W, 23-20 OT
Oct. 22, 2005	#16 Auburn	Chris Jackson	30-yarder in OT	W, 20-17 OT
Sept. 11, 1993	at Mississippi State	Andre' Lafleur	26-yarder with 0:10 left in 4th Quarter	W, 18-16
Sept. 21, 1991	Vanderbilt	Pedro Suarez	31-yarder with 7:28 left in 4th Quarter	W, 16-14
Nov. 5, 1988	at #18 Alabama	David Browndyke	34-yarder with 0:28 left in 4th Quarter	W, 19-18
Oct. 3, 1987	#19 Florida	David Browndyke	24-yarder with 5:34 left in 4th Quarter	W, 13-10
Sept. 20, 1980	Colorado	David Johnston	17-yarder with 0:35 left in 4th Quarter	W, 23-20
Nov. 12, 1977	Mississippi State	Mike Conway	28-yarder with 2:40 left in 4th Quarter	W, 27-24
Oct. 26, 1968	TCU	Mark Lumpkin	37-yarder with 5:25 left in 4th Quarter	W, 10-7
Sept. 26, 1964	at Rice	Doug Moreau	28-yarder with 2:29 left in 4th Quarter	W, 3-0
Oct. 6, 1962	at #5 Georgia Tech	Lynn Amedee	24-yarder with 4:35 left in 4th Quarter	W, 10-7
Oct. 25, 1958	Florida	Tommy Davis	19-yarder with 2:53 left in 4th Quarter	W, 10-7
Oct. 25, 1941	Florida	Bernie Lipkis	Yards not available with 0:08 left in 4th Quarte	r W, 10-7

LO	NGES	ST PUNTS	
1.	86	Donnie Jones at Kentucky	2002
2.	82	Derek Helton at Arkansas	2010
3.	73	Brad Wing at Alabama	2011
4.	71	Matt DeFrank vs. Notre Dame	1986
5.	69	Donnie Jones vs. UAB	2000
	69	Brad Wing at Arkansas	2012
7.	68	Donnie Jones at Kentucky	2001
8.	67	Brad Wing vs. Georgia	2011
	67	Donnie Jones vs. Auburn	2003
	67	Matt DeFrank vs. Kentucky	1987
	67	James Parker vs. South Carolina	1982
12.	66	Chad Kessler at Vanderbilt	1997
	66	Mitch Worley vs. Miami (Fla.)	1966
W A	DDO	DUNTED	

# YARDS PUNTED

	IIVDO	OHILD	
SEA	SON		
1.	3,189	Jamie Keehn (71 punts)	2014
2.	3,147	Al Doggett (81 punts)	1952
3.	2,936	Steve Jackson (73 punts)	1975
4.	2,813	Donnie Jones (64 punts)	2002
5.	2,757	Donnie Jones (65 punts)	2003
6.	2,696	Jerry Stovall (64 punts)	1960
7.	2,696	Jim Barton (75 punts)	1951
8.	2,682	James Wagner (67 punts)	1981
9.	2,643	Brad Wing (59 punts)	2012
10.	2,627	Patrick Fisher (59 punts)	2007

CAR	EER		
1.	9,798	Donnie Jones (233 punts)	2000-03
2.	7,976	Chad Kessler (186 punts)	1994-97
3.	7,837	Jamie Keehn (184 punts)	2012-15
4.	7,304	Clay Parker (180 punts)	1981-84
5.	6,603	Rusty Jackson (167 punts)	1972-74
6.	6,477	Jerry Stovall (165 punts)	1960-62
7.	6,309	Eddie Ray (153 punts)	1967-69
8.	6,099	Al Doggett (160 punts)	1951-54
9.	5,739	Chris Jackson (140 punts)	2003-06
10.	5,511	Brian Griffith (136 punts)	1988-91
DI	INTIN	C AVEDACE	

10.	5,511	Brian Griffith (136 punts)	1988-91
		AVERAGE	
SEAS	SON		
1.	50.28	Chad Kessler (39/1,961)	1997
2.	45.73	Derek Helton (34/1,555)	2010
3.	44.92	Jamie Keehn (71/3,189)	2014
4.	44.80	Brad Wing (59/2,643)	2012
5.	44.52	Patrick Fisher (59/2,627)	2007
6.	44.37	Brad Wing (59/2,618)	2011
7.	44.09	Chad Kessler (47/2,072)	1995
8.	43.97	Rene Bourgeois (39/1,715)	1989
9.	43.95	Donnie Jones (64/2,813)	2002
10.	43.71	Corey Gibbs (28/1,224)	1998

CAR	EER		
1.	44.6	Brad Wing (118/5,261)	2011-12
2.	44.1	Patrick Fisher (65/2,865)	2004-07
3.	42.9	Chad Kessler (186/7,976)	1994-97
4.	42.6	Jamie Keehn (184/7,837)	2012-15
5.	42.4	Derek Helton (80/3,397)	2009-10
6.	42.0	Donnie Jones (233/9,788)	2000-03
7.	41.2	Eddie Ray (153/6,309)	1967-69
8.	41.1	Chris Jackson (146/5,994)	2003-06
9.	40.6	Clay Parker (180/7,304)	1981-84
10.	40.5	Brian Griffith (136/5,511)	1988-91
	40.5	Matt DeFrank (124/5,023)	1984-87

# **Punt Returns MOST RETURNS**

UAI	YIΕ		
1.	7	Eddie Kennison vs. Kentucky	1994
	7	Norman Jefferson vs. Miami (Ohio)	1986
	7	Norman Jefferson vs. Ole Miss	1983
	7	Sammy Grezaffi vs. Ole Miss	1967
	7	Young Bussey vs. Tulane	1939
SEA	ASON		
1.	41	Sammy Grezaffi (369 yards)	1967
2.	37	Young Bussey (465 yards)	1937
3.	36	Domanick Davis (499 yards)	2002
	36	Eddie Kennison (438 yards)	1994
	36	Todd Kinchen (339 yards)	1991

CAF	REER		
1.	94	Domanick Davis (1,126 yards)	1999-2002
2.	79	Sammy Grezaffi (905 yards)	1965-67
3.	77	Skyler Green (1,064 yards)	2002-05

<b>PU</b> GAM		RETURN YARDS	
1.	169	Norman Jefferson at Ole Miss (7 ret.)	1983
2.	157	Patrick Peterson vs. North Carolina (4 ret.)	2010
3.	145	Joe Labruzzo vs. Rice (3 ret.)	1965
4.	141	Eddie Kennison vs. Mississippi State (3 ret.)	1994
	141	Tommy Casanova vs. Ole Miss (3 ret.)	1970
6.	128	Domanick Davis vs. Mississippi State (4 ret.)	2002
7.	127	Craig Burns vs. Mississippi State (3 ret.)	1970
8.	125	Kenny Konz at Tulane (3 ret.)	1949
9.	123	Skyler Green vs. Florida (4 ret.)	2003
10.	122	Sammy Grezaffi vs. Tulane (4 ret.)	1965

# LSU Record Book - Special Teams



1993-95

1965-67

1995-98 1963-65

2006-09

1983-86

1968-70

1968-70

1970



## DOMANICK DAVIS

	FΜ		

SEA	SON		
1.	539	Pinky Rohm (35 ret.)	1937
2.	499	Domanick Davis (36 ret.)	2002
3.	465	Young Bussey (37 ret.)	1937
4.	462	Skyler Green (25 ret.)	2003
5.	438	Eddie Kennison (36 ret.)	1994
6.	421	Tyrann Mathieu (27 ret.)	2011
7.	418	Patrick Peterson (26 ret.)	2010
8.	375	Kevin Faulk (24 ret.)	1996
9.	369	Sammy Grezaffi (41 ret.)	1967
10.	362	Trindon Holliday (20 ret.)	2009
CAR	EER		
1.	1,126	Domanick Davis (94 ret.)	1999-2002
2.	1,064	Skyler Green (77 ret.)	2002-05

### 10. 517 Tommy Casanova (44 ret.) **PUNT RETURN TOUCHDOWNS**

Craig Burns (42 ret.)

3. 947 Eddie Kennison (75 ret.)

Sammy Grezaffi (79 ret.)

Kevin Faulk (61 ret.)

Joe Labruzzo (48 ret.) Trindon Holliday (43 ret.)

Norman Jefferson (78 ret.)

Tommy Casanova vs. Ole Miss

4. 905

5. 832

7. 647

9. 570

1937 102-05
102-05
1994
2009
2011
2008
1949
1970
1959
2012
2010
2009

# LONGEST MISSED FIELD GOAL RETURNS

1.	*100	Odell Beckham, Jr. vs. UAB	2013
*	NCAA Ren	nrd	

# **Kickoff Returns MOST RETURNS**

GAN	ΜE		
1.	7	Odell Beckham, Jr. at Georgia	2013
	7	Trindon Holliday vs. Georgia	2008
	7	Trindon Holliday at Florida	2008
4	6	Eddie Kennison at Texas A&M	1995
5.	5	Leonard Fournette vs. Wisconsin	2014
	5	Odell Beckham, Jr. at Mississippi State	2013
	5	Morris Claiborne at Alabama	2011
	5	Domanick Davis vs. Alabama	2002
	5	Domanick Davis vs. Arkansas	2001
	5	Robert Dow vs. Vanderbilt	1976
SEA	ASON		
1.	32	Odell Beckham, Jr. (845 yards)	2013
	32	Patrick Peterson (932 yards)	2010
3.	27	Trindon Holliday (609 yards)	2008
4.	25	Domanick Davis (618 yards)	1999
5.	24	Leonard Fournette (625 yards)	2014
	24	Domanick Davis (560 yards)	2002
	24	Domanick Davis (572 yards)	2000
8.	23	Robert Dow (598 yards)	1975
v.	DDO	DETUDUED	

## YARDS RETURNED

GAME

1.	164	Trindon Holliday vs. Georgia (7 ret.)	2008
2.	163	Patrick Peterson at Arkansas (4 ret.)	2010
3.	155	Eddie Kennison at Texas A&M (6 ret.)	1995
4.	154	Morris Claiborne at West Virginia (3 ret.)	2011
5.	145	Eric Martin vs. Kentucky (2 ret.)	1981
6.	141	Trindon Holliday at Florida (7 ret.)	2008
7.	137	Hokie Gajan vs. Wyoming (3 ret.)	1978
8.	136	Odell Beckham, Jr. vs. TCU (4 ret.)	2013
	<b>ISON</b> Ice 1937)		
		Patrick Peterson (32 ret.)	2010
(Sin	ice 1937)	Patrick Peterson (32 ret.) Odell Beckham, Jr. (32 ret.)	2010 2013
(Sin	932 932		
(Sin 1. 2.	932 845	Odell Beckham, Jr. (32 ret.)	2013
(Sin 1. 2. <b>3.</b>	932 845 <b>625</b>	Odell Beckham, Jr. (32 ret.) Leonard Fournette (24 ret.)	2013 <b>2014</b>
(Sin 1. 2. <b>3.</b> 4.	932 845 <b>625</b> 618	Odell Beckham, Jr. (32 ret.) <b>Leonard Fournette (24 ret.)</b> Domanick Davis (25 ret.)	2013 <b>2014</b> 1999

## CAREER

Officer						
	1.	2,168	Domanick Davis (95 ret.)	1999-2002		
	2.	1,806	Trindon Holliday (73 ret.)	2006-09		
	3.	1,780	Robert Dow (70 ret.)	1973-76		
	4.	1,178	Eddie Kennison (51 ret.)	1993-95		
	5.	1,066	Sammy Martin (43 ret.)	1984-87		
	6.	1,044	Odell Beckham, Jr. (42 ret.)	2011-13		

## I UNGEST KICKUFE BETIIRNS

LUNUESI KICKUFF KETUKNS						
1.	*100	Leonard Fournette vs. Notre Dame • TD	2014			
	*100	Eric Martin vs. Kentucky • TD	1981			
	*100	Sammy Grezaffi at Tennessee • TD	1967			
4.	99	Morris Claiborne at West Virginia • TD	2011			
	99	Hokie Gajan vs. Wyoming • TD	1978			
	99	J.W. Brodnax at Florida • TD	1957			
7.	98	Trindon Holliday at Ole Miss • TD	2007			
	98	Jerry Stovall at Georgia Tech • TD	1962			
9.	97	Billy Cannon at Texas Tech • TD	1957			
10.	95	Joe May vs. Kentucky • TD	1955			
* - NCAA Record						

# Miscellaneous Records **CAREER STARTS**

1.	53	Ciron Black	2006-09
2.	52	Andrew Whitworth	2002-05
3.	48	LaRon Landry	2003-06
	48	Jerel Myers	1999-02
	48	Rodney Reed	2000-03

## **CONSECUTIVE STARTS**

1.	53	Ciron Black	2006-09
2.	52	Andrew Whitworth	2002-05
3.	48	LaRon Landry	2003-06
	48	Rodney Reed	2000-03

Domanick Davis (24 ret.)

2002

8. 560

### LSU Record Book - Special Teams HISTORY

#### ALL-TIME KICKOFF RETURNS FOR TOUCHDOWNS

#### YARDS PLAYER

#### Leonard Fournette vs. Notre Dame (Dec. 30, 2014) - Music City Bowl

- 100 Eric Martin vs. Kentucky (Oct. 17, 1981)
- 100 Sammy Grezaffi at #4 Tennessee (Oct. 28, 1967)
- 99 Morris Claiborne at #16 West Virginia (Sept. 24, 2011)
- 99 Hokie Gajan vs. Wyoming (Dec. 2, 1978)
- J. W. Broadnax at Florida (Oct. 26, 1957)
- 98 Trindon Holliday at Ole Miss (Nov. 17, 2007)
- 98 Jerry Stovall at #5 Georgia Tech (Oct. 6, 1962)
- Billy Cannon at Texas Tech (Oct. 5, 1957)
- 95 Joe May vs. Kentucky (Sept. 17, 1955)
- 93 Pinky Rohm vs. Louisiana Normal (Nov. 20, 1937)
- Trindon Holliday at #5 Arkansas (Nov. 24, 2006) 92
- 92 Eddie Kennison vs. Michigan St. (Dec. 29, 1995) – Independence Bowl
- 92 Robert Dow vs. Utah (Nov. 30, 1974)
- Kevin Faulk at #10 Notre Dame (Nov. 21, 1998)
- 87 Kenny Konz at Vanderbilt (Nov. 6, 1948)
- Pinky Rohm vs. Loyola-New Orleans (Oct. 30, 1937)

#### ALL-TIME PUNT RETURNS FOR TOUCHDOWNS

#### YARDS PLAYER

- Eddie Kennison vs. Mississippi State (Sept. 10, 1994)
- 93 Chad Jones at Mississippi State (Sept. 18, 2009)
- 92 Tyrann Mathieu vs. Arkansas (Nov. 25, 2011)
- 92 Trindon Holliday vs. North Texas (Sept. 13, 2008)
- 92 Ken Konz at #10 Tulane (Nov. 26, 1949)
- 90 Craig Burns vs. Mississippi State (Nov. 14, 1970)
- 99 Odell Beckham Jr. vs. Ole Miss (Nov. 17, 2012)
- 89 Billy Cannon vs. #3 Ole Miss (Oct. 31, 1959)
- 87 Patrick Peterson vs. #18 North Carolina (Sept. 4, 2010)
- Trindon Holliday vs. Arkansas (Nov. 28, 2009) 87
- Norman Hodgins vs. Rice (Oct. 2, 1971)
- 83 Joe Labruzzo vs. Texas A&M (Sept. 21, 1963)
- 82 Joe Labruzzo vs. Rice (Sept. 25, 1965)
- 80 Skyler Green vs. Florida (Oct. 11, 2003)
- R٨ Sammy Grezaffi at Kentucky (Oct. 15, 1966)
- 78 Domanick Davis vs. Mississippi State (Sept. 28, 2002)
- 78 Kevin Faulk vs. Houston (Sept. 7, 1996)
- 78 Sammy Grezaffi vs. Tulane (Nov. 20, 1965)
- Craig Davis vs. Fresno State (Oct. 21, 2006)
- 76 Kenny Konz vs. Georgia Tech (Oct. 14, 1950)
- 75 Norman Jefferson vs. Baylor (Dec. 27, 1985) - Liberty Bowl
- Todd Kinchen vs. Kentucky (Oct. 19, 1991)
- 7/ Tommy Casanova vs. #16 Ole Miss (Dec. 5, 1970)
- Todd Kinchen vs. Arkansas State (Oct. 12, 1991) 73
- Domanick Davis vs. Ole Miss (Oct. 27, 2001)
- 70 Odell Beckham Jr. vs. North Texas (Sept, 1, 2012)

#### 69 Tre'Davious White at Syracuse (Sept. 26, 2015)

Tommy Casanova at Rice (Sept. 27, 1969)

#### 67 Tre'Davious White vs. Kentucky (Oct. 18, 2014)

- 66 Skyler Green vs. #16 Auburn (Oct. 22, 2005)
- 65 Skyler Green vs. Vanderbilt (Oct. 30, 2004)
- 65 Norman Jefferson at Ole Miss (Oct. 29, 1983)
- Tyrann Mathieu vs. #12 Georgia (Dec. 3, 2011) SEC Championship Game
- 62 Skyler Green at Arizona (Sept. 6, 2003)
- Wendell Harris vs. Texas A&M (Sept. 30, 1961) 62
- Tommy Casanova vs. #16 Ole Miss (Dec. 5, 1970) 61
- Craig Burns vs. #16 Ole Miss (Dec. 5, 1970) 61
- 60 Patrick Peterson vs. West Virginia (Sept. 25, 2010)
- 60 Chris Williams at Tulane (Nov. 19, 1977)
- 60 Pinky Rohm vs. Texas (Oct. 2, 1937)
- 58 Kevin Faulk vs. Arkansas State (Sept. 12, 1998)
- 54 Clinton Burrell vs. Ole Miss (Nov. 2, 1974)
- 53 J.W. Brodnax at #14 Ole Miss (Nov. 9, 1957)
- 53 Pinky Rohm vs. Mississippi State (Nov. 6, 1937)
- 50 Larry Foster vs. Idaho (Sept. 26, 1998)
- Craig Burns vs. #19 Florida State (Dec. 30, 1968) Peach Bowl
- 35 Pinky Rohm vs. Loyola-New Orleans (Oct. 30, 1937)
- 34 Johnny Robinson at Tulane (Nov. 22, 1958)
- Derwood Graham vs. #18 Mississippi State (Nov. 12, 1955)



TRINDON HOLLIDAY

### ALL-TIME RETURN/RECOVERY OF BLOCKED PUNT FOR TOUCHDOWN

#### YARDS PLAYER

- 33 Paul Ziegler at Florida (Oct. 15, 1955)
- 29 Craig Steltz at #15 Arizona State (Sept. 10, 2005)
- 19 Ernie Maggiorie vs. Texas A&M (Sept. 18, 1965)
- Blythe Clark vs. Mississippi State (Nov. 6, 1937)
- 13 Tommy Fussell at Miami (Fla) (Oct. 9, 1965)
- 4 Tommy Fussell vs. Texas A&M (Sept. 19, 1964)
- 3 David Lee vs. Florida (Oct. 6, 1973)
- 0 Ryan Clark at #12 Mississippi State (Oct. 23, 1999)
- 0 Kenny Mixon at Ole Miss (Oct. 29, 1994)
- 0 Alex Knight vs. #11 Texas A&M (Sept. 20, 1975)
- 0 George Bevan vs. South Carolina (Sept. 17, 1966)
- 0 Gene Sykes vs. #7 Colorado (Jan. 1, 1962) - Orange Bowl
- Billy West at Georgia (Oct. 20, 1951)

### HISTORY LSU Record Book - Defense





1994

1975



ANTHONY	MCFARLAND
---------	-----------

### **TACKLES**

	CKLE	5	
GAN	1E		
1.	21	Al Richardson vs. South Carolina	1982
2.	20	Kevin Minter at Florida	2012
	20	Chuck Wiley at Kentucky	1995
	20	Rudy Harmon at Florida	1988
	20	Toby Caston vs. Georgia	1986
SEA	SON		
1.	154	Bradie James	2002
2.	150	Al Richardson	1981
3.	144	Lawrence Williams	1981
4.	130	Kevin Minter	2012
5.	129	Al Richardson	1980
6.	123	Lawrence Williams	1982
7.	122	Steve Cassidy	1975
8.	121	Al Richardson	1982
9.	119	Trev Faulk	2001
	119	Lawrence Williams	1980
11.	116	Kelvin Sheppard	2010
CAR	EER		
1.	452	Al Richardson	1979-82
2.	418	Bradie James	1999-02
3.	386	Lawrence Williams	1979-82
4.	346	Steve Cassidy	1972-75
5.	336	Shawn Burks	1983-85
6.	316	Lyman White	1977-80
7.	315	LaRon Landry	2003-06
	315	Ryan Clark	1998-01
9.	311	Kelvin Sheppard	2007-10
10.	305	Toby Caston	1983-86

## **TACKLES FOR LOSS**

Gabe Northern

Kenny Bordelon

SEASON (SINCE 1972)

23

21

2.

۷.	21	Kenny Bordelon	1975
3.	18	Anthony McFarland	1998
4.	17	Marcus Spears	2004
	17	Jarvis Green	1998
6.	16	Chad Lavalais	2003
	16	Michael Brooks	1985
	16	John Adams	1978
9.	15	Kevin Minter	2012
	15	Barkevious Mingo	2011
	15	Chuck Wiley	1995
CAR	EER		
1.	55	Anthony McFarland	1995-98
2.	43	Chuck Wiley	1994-97
3.	40	Gabe Northern	1992-95
4.	39	Jarvis Green	1998-01
5.	38	Michael Brooks	1983-86
6.	37	Ron Sancho	1985-88
7.	34.5	Marcus Spears	2001-04
8.	32.5	Chad Lavalais	2000-03
	32.5	Sam Montgomery	2010-12
10.	30	Kenny Bordelon	1972-75
11.	29	Barkevious Mingo	2010-12
SA	CKS		
SA GAN			
		Chuck Wiley at South Carolina	1995
GAN	1E	Chuck Wiley at South Carolina Many Times	1995
<b>GAN</b> 1.	<b>1E</b> 4	Chuck Wiley at South Carolina Many Times Last: Gabe Northern vs. North Texas	1995 1995
<b>GAN</b> 1. 2.	<b>1E</b> 4	Many Times	
<b>GAN</b> 1. 2.	<b>1E</b> 4 3	Many Times	
1. 2. SEA	4 3 SON	Many Times Last: Gabe Northern vs. North Texas	1995
5EA 1.	4 3 <b>SON</b>	Many Times Last: Gabe Northern vs. North Texas Oliver Lawrence	1995 1989
GAN 1. 2. SEA 1. 2.	1E 4 3 SON 12 11	Many Times Last: Gabe Northern vs. North Texas  Oliver Lawrence Gabe Northern	1995 1989 1994
GAN 1. 2. SEA 1. 2. 3.	<b>SON</b> 12 11 10	Many Times Last: Gabe Northern vs. North Texas  Oliver Lawrence Gabe Northern Rydell Malancon	1995 1989 1994 1981
GAN 1. 2. SEA 1. 2. 3.	## A SON	Many Times Last: Gabe Northern vs. North Texas  Oliver Lawrence Gabe Northern Rydell Malancon Sam Montgomery	1995 1989 1994 1981 2011
GAN 1. 2. SEA 1. 2. 3.	<b>SON</b> 12 11 10 9	Many Times Last: Gabe Northern vs. North Texas  Oliver Lawrence Gabe Northern Rydell Malancon Sam Montgomery Melvin Oliver	1995 1989 1994 1981 2011 2005
GAN 1. 2. SEA 1. 2. 3.	<b>SON</b> 12 11 10 9 9	Many Times Last: Gabe Northern vs. North Texas  Oliver Lawrence Gabe Northern Rydell Malancon Sam Montgomery Melvin Oliver Marcus Spears	1995 1989 1994 1981 2011 2005 2004
GAN 1. 2. SEA 1. 2. 3.	SON 12 11 10 9 9 9 9 9	Many Times Last: Gabe Northern vs. North Texas  Oliver Lawrence Gabe Northern Rydell Malancon Sam Montgomery Melvin Oliver Marcus Spears Gabe Northern	1989 1989 1994 1981 2011 2005 2004 1995
GAN 1. 2. SEA 1. 2. 3. 4.	SON 12 11 10 9 9 9 9 9 9 9	Many Times Last: Gabe Northern vs. North Texas  Oliver Lawrence Gabe Northern Rydell Malancon Sam Montgomery Melvin Oliver Marcus Spears Gabe Northern Ron Sancho	1989 1989 1994 1981 2011 2005 2004 1995 1987
<b>SEA</b> 1. 2. 3. 4.	4 3 3 SON 12 11 10 9 9 9 9 8.5	Many Times Last: Gabe Northern vs. North Texas  Oliver Lawrence Gabe Northern Rydell Malancon Sam Montgomery Melvin Oliver Marcus Spears Gabe Northern Ron Sancho Tyson Jackson	1989 1989 1994 1981 2011 2005 2004 1995 1987 2006
<b>SEA</b> 1. 2. 3. 4.	SON 12 11 10 9 9 9 8.5 8	Many Times Last: Gabe Northern vs. North Texas  Oliver Lawrence Gabe Northern Rydell Malancon Sam Montgomery Melvin Oliver Marcus Spears Gabe Northern Ron Sancho Tyson Jackson Lewis Neal	1989 1989 1994 1981 2011 2005 2004 1995 1987 2006 <b>2015</b>
<b>SEA</b> 1. 2. 3. 4.	SON 12 11 10 9 9 9 8.5 8 8	Many Times Last: Gabe Northern vs. North Texas  Oliver Lawrence Gabe Northern Rydell Malancon Sam Montgomery Melvin Oliver Marcus Spears Gabe Northern Ron Sancho Tyson Jackson Lewis Neal Sam Montgomery	1989 1994 1981 2011 2005 2004 1995 1987 2006 <b>2015</b>
<b>SEA</b> 1. 2. 3. 4.	4 3 3 SON 12 11 10 9 9 9 8.5 8 8 8 8	Many Times Last: Gabe Northern vs. North Texas  Oliver Lawrence Gabe Northern Rydell Malancon Sam Montgomery Melvin Oliver Marcus Spears Gabe Northern Ron Sancho Tyson Jackson Lewis Neal Sam Montgomery Barkevious Mingo	1995  1989 1994 1981 2011 2005 2004 1995 1987 2006 2015 2012
<b>SEA</b> 1. 2. 3. 4.	4 3 3 SSON 12 11 10 9 9 9 9 9 9 8.5 8 8 8 8 8 8	Many Times Last: Gabe Northern vs. North Texas  Oliver Lawrence Gabe Northern Rydell Malancon Sam Montgomery Melvin Oliver Marcus Spears Gabe Northern Ron Sancho Tyson Jackson Lewis Neal Sam Montgomery Barkevious Mingo Kirston Pittman	1989 1994 1981 2011 2005 2004 1995 1987 2006 <b>2015</b> 2012 2011

-		
CHUCK	WILEY	
8	Michael Brooks	1984
8	Rydell Malancon	1982
8	Lyman White	1980
CAREER		
1. 25	Rydell Malancon	1980-83
2. 23	Ron Sancho	1985-88
3. 21	Gabe Northern	1992-95
4. 20	Melvin Oliver	2002-05
20	Jarvis Green	1998-01
6. 19	Sam Montgomery	2010-12
19	Marcus Spears	2001-04
19	Chuck Wiley	1994-97
9. 18.		2006-09
10. 18 18	James Gillyard Michael Brooks	1992-95
		1983-86
<b>INTEF</b> Game	RCEPTIONS	
1. 3	Craig Steltz at Mississippi State	2007
3	Corey Webster at Florida	2002
3	Chris Williams at Rice	1978
3	Clinton Burrell at Tulane	1975
3	Craig Burns vs. Ole Miss	1970
3	Jerry Joseph vs. Kentucky	1965
3	Kenny Konz at Tulane	1949
SEASON		
1. 8	Chris Williams (72 yards)	1978
8	Craig Burns (117 yards)	1970
3. 7	Corey Webster (60 yards)	2003
7	Corey Webster (75 yards)	2002
7	Cedric Donaldson (192 yards)	1997
7	Greg Jackson (219 yards)	1988
7. 6	Morris Claiborne (173 yards)	2011
6	Craig Steltz (153 yards)	2007
6 6	Chris Carrier (98 yards)	1986 1984
6	Liffort Hobley(66 yards) Chris Williams (8 yards)	1980
6	Jerry Joseph (64 yards)	1965
U	Jeny Joseph (04 yarus)	1700
CAREER	OL : WIF (01	1077.00
1. 20 2. 16	Chris Williams (91 yards) Corey Webster (181 yards)	1977-80 2001-04
2. 16 3. 12	LaRon Landry (151 yards)	2001-04
12	Craig Burns (139 yards)	1968-70
12	Charles Oakley (251 yards)	1951-53
6. 11	Morris Claiborne (274 yards)	2009-11
11	Craig Steltz (286 yards)	2004-07
11	Tory James (110 yards)	1992-95
11	Cros Indiana (2/0 moda)	1005.00

**TACKLES FOR LOSS** 

Marcus Spears vs. Troy

Drake Nevis at Florida

Gabe Northern at Ole Miss

Claude Wroten vs. Alabama

Jarvis Green vs. San Jose State

Anthony McFarland vs. Georgia

Leonard Marshall vs. Oregon State

Charles Miciotto vs. Texas A&M

Bobby Williams vs. Alabama

Michael Brooks at Kentucky

Lyman White at Colorado

Bobby Conn vs. Florida

Anthony McFarland vs. Arkansas State

Kendell Beckwith vs. Texas Tech

GAME (SINCE 1971)

1. 6.0

3. 5.0

5. 4.0

6.0

4.5

4.0

4.0 4.0

4.0

4.0

4.0

4.0 4.0

4.0

8

2004

1994

1998 2010

2015

2004 1999

1998

1992

1984

1981

1979

1975

1972

1989

1985

11

Greg Jackson (260 yards)

1985-88

Oliver Lawrence

Michael Brooks

### LSU Record Book - Defense HISTORY







#### LARON LANDRY

10.	10	Mark Roman (263 yard0	1996-99
	10	Chris Carrier (144 yards)	1984-87
	10	Kevin Guidry (54 yards)	1984-87
	10	Norman Jefferson (58 yards)	1983-86
	10	Liffort Hobley (120 yards)	1980-84
	10	Willie Teal (120 yards)	1976-79

IN	TERCE	PTION RETURN YARDS	
GAM	1E		
1.	100	Craig Loston vs. Mississippi State (1 INT)	2012
	100	Craig Steltz at Mississippi State (3 INTs)	2007
	100	Greg Jackson at Mississippi State (1 INT)	1988
	100	White Graves at Kentucky (1 INT)	1964
5.	99	Cedric Donaldson vs. Florida (2 INTs)	1997
6.	89	Morris Claiborne at Tennessee (1 INT)	2011
	89	Wayne Williams vs. Vanderbilt (2 INTs)	1991
8.	85	Patrick Peterson vs. Louisiana-Monroe (1 INT)	2010
	85	Mark Roman vs. Tulane (1 INT)	1996
	85	Clinton Burrell vs. Tulane (2 INTs)	1974
11.	77	Billy Cannon vs. TCU (1 INT)	1959
SFA	SON		
1.	219	Greg Jackson (7 INTs)	1988
2.	192	Cedric Donaldson (7 INTs)	1997
3.	173	Morris Claiborne (6 INTs)	2011
4.	153	Craig Steltz (6 INTs)	2007
5.	145	Billy Cannon (4 INTs)	1959
6.	141	Charles Oakley (6 INTs)	1952
7.	134	Patrick Peterson (4 INTs)	2010
8.	125	George Brancato (7 INTs)	1952
9.	117	Craig Burns (8 INTs)	1970

10. 116 Mark Roman (4 INTs)

CAR	EER		
1.	286	Craig Steltz (11 INTs)	2004-07
2.	274	Morris Claiborne (11 INTs)	2009-11
3.	263	Mark Roman (10 INTs)	1996-99
4.	260	Greg Jackson (11 INTs)	1985-88
5.	251	Charles Oakley (12 INTs)	1951-53
6.	199	Cedric Donaldson (8 INTs)	1996-97
7.	181	Corey Webster (16 INTs)	2001-04
8.	171	Patrick Peterson (7 INTs)	2008-10
9.	170	Jonathan Zenon (9 INTs)	2003-07
10.	168	Damien James (9 INTs)	1999-02

#### TYRANN MATHIEU

### **PASSES DEFENDED**

SON		
32	Corey Webster	2003
28	Travis Daniels	2003
21	Chevis Jackson	2007
17	Demetrius Hookfin	2002
17	Corey Webster	2002
16	Chevis Jackson	2006
16	Jonathan Zenon	2006
15	Patrick Peterson	2009
15	Norman LeJeune	2002
13	Tharold Simon	2012
13	Craig Steltz	2007
	32 28 21 17 17 16 16 15 15	32 Corey Webster 28 Travis Daniels 21 Chevis Jackson 17 Demetrius Hookfin 17 Corey Webster 16 Chevis Jackson 16 Jonathan Zenon 15 Patrick Peterson 15 Norman LeJeune 13 Tharold Simon

CAR	EEK		
1.	62	Corey Webster	2001-04
2.	44	Chevis Jackson	2004-07
3.	40	LaRon Landry	2003-06
4.	35	Travis Daniels	2001-04
5.	34	Morris Claiborne	2009-11
	34	Jonathan Zenon	2004-07
7.	31	Patrick Peterson	2008-10
8.	29	Tharold Simon	2010-12
	29	Demetrius Hookfin	1999-02
10.	27	Ryan Clark	1998-01

### **FUMBLE RECOVERIES**

#### SEASON

1996

1.	6	Alex Knight	1976
2.	5	Tyrann Mathieu	2011
	5	Greg Dubroc	1981
4.	4	Trev Faulk	2000
	4	Ramsey Dardar	1980
	4	Lyman White	1978
	4	Sammy Grezaffi	1967
CAI	REER		
1.	11	Greg Dubroc	1981-84
2	Ω	Inffary Dala	1001 0/

CVE	REER		
1. 2. 3.	11 9 8 8	Greg Dubroc Jeffery Dale Tyrann Mathieu Lyman White	1981-84 1981-84 2010-11 1977-80
	8	Alex Knight	1974-76
6.	7	Ron Sancho	1985-88
	7	Sammy Grezaffi	1965-67
8.	6	Al Richardson	1979-82
	6	Ramsey Dardar	1980-82
	6	John Adams	1976-79
	6	Rand Dennis	1972-74

COREY WEBSTER

### **FORCED FUMBLES**

#### SEASON

)E	AOUN		
1.	6	Tyrann Mathieu	2011
2.	5	Tyrann Mathieu	2010
	5	Mark Roman	1998
4.	3	Drake Nevis	2010
	3	Harry Coleman	2009
	3	Craig Steltz	2007
	3	Danny McCray	2006
	3	Ali Highsmith	2005
	3	Jarvis Green	1999
	3	Ryan Clark	1999
	3	Joe Wesley	1998
	3	Mike Sutton	1996
	3	Gabe Northern	1995
	3	Ricardo Washington	1991
		-	

#### CAREER

LAI	KEEK		
1.	*11	Tyrann Mathieu	2010-11
2.	7	Ali Highsmith	2004-07
3.	6	Kelvin Sheppard	2007-10
	6	Clarence LeBlanc	1996-99
5.	5	Mark Roman	1996-99
	5	Gabe Northern	1992-95
	5	Eric Hill	1985-88
8.	4	Ronald Martin	2011-14
	4	Barkevious Mingo	2010-12
	4	Drake Nevis	2007-10
	4	Harry Coleman	2006-09

\* - SEC record

#### **ALL-TIME FUMBLE RETURNS FOR TDS** YARDS PLAYER

100	Ken Kavanaugh at Rice (Oct. 9, 1937)
37	Gabe Northern vs. Michigan St. (Dec. 29, 1995) – Indy Bowl
36	Kenny Konz vs. Texas A&M (Oct. 9, 1948)
29	Lavar Edwards vs. UL-Monroe (Nov. 13, 2010)
25	Danielle Hunter vs. Mississippi State (Sept. 20, 2014)
25	Eric Alexander vs. Arkansas (Nov. 28, 2003)
25	Dwight Robinson at Florida (Oct. 28, 1961)

Chris Hawkins vs. Tulane (Nov. 1, 2008)

Tyrann Mathieu vs. Kentucky (Oct. 1, 2011) Ali Highsmith at Vanderbilt (Oct. 8, 2005)

Jason LeDoux at South Carolina (Oct. 18, 2003)

Cameron Vaughn vs. Alabama (Nov. 13, 2004) Tyrann Mathieu vs. #3 Oregon (Sept. 3, 2011)

Johnny Robinson vs. Tulane (Nov. 30, 1957) 0 Kevin Minter at Ole Miss (Nov. 19, 2011)

Chuck Wiley at Alabama (Nov. 8, 1997) 0 Mike Williams vs. Kentucky (Oct. 20, 1973)

Walter Barnes vs. Mississippi State (Oct. 5, 1946)





## LSU Record Book - Defense



MORRIS CLAIBORNE

#### **ALL-TIME INTERCEPTION RETURNS FOR TOUCHDOWNS**

YARDS	PLAYER
100	Craig Loston vs. #22 Mississippi State (Nov. 10, 2012)
100	Greg Jackson at Mississippi State (Nov. 12, 1988)
99	White Graves at Kentucky (Oct. 17, 1964)
85	Mark Roman vs. Tulane (Nov. 23, 1996)
85	Larry King vs. #18 Mississippi State (Nov. 12, 1955)
83	Jabbo Stell vs. Louisiana Normal (Nov. 20, 1937)
82	Dan Sandifer vs. Alabama (Nov. 9, 1946)
78	Lou Deutschmann vs. #18 Ole Miss (Oct. 31, 1953)
76	Jim Barton vs. Southeastern Louisiana (Nov. 19, 1949)
73	John Aubrey Adams vs. Indiana (Sept. 16, 1978)
72	Tommy Casanova vs. Mississippi State (Nov. 12, 1977)
71	Greg Jackson vs. Tulane (Nov. 26, 1988)
66	Johnny Mitchell at #12 Alabama (Nov. 6, 1998)
66	Pat Rogers at Kentucky (Oct. 14, 1995)
65	Y.A. Tittle vs. Alabama (Nov. 9, 1946)
56	Damien James vs. Houston (Sept. 9, 2000)
53	Mark Roman at #10 Notre Dame (Nov. 21, 1998)
51	Jim Cason vs. Rice (Sept. 29, 1945)
50	Fred Booker vs. San Jose State (Sept. 4, 1999)
50	Billy Cannon vs. Baylor (in Shreveport, La.) (Oct. 3, 1959)
48	Travis Daniels at Mississippi State (Sept. 27, 2003)
46	Ron Brooks at Ole Miss (Nov. 19, 2011)
45	Ronald Martin vs. Idaho (Sept. 15, 2012)
45	Morris Claiborne vs. #12 Georgia (Dec. 3, 2011) – SEC Championship Game
45	Corey Webster at #16 Florida (Oct. 12, 2002)
45	Norman Hodgins vs. Texas A&M (Sept. 23, 1973)
44	Carlton Buckels vs. Arkansas State (Oct. 12, 1991)
44	James Britt vs. Tennessee (Oct. 9, 1982)
43	Duane Leopard vs. Tulane (Nov. 30, 1957)
42	Lloyd Frye at Rice (Sept. 27, 1969)
42	Gerry Kent vs. Baylor (Oct. 5, 1968)
42	John Garlington at Rice (Sept. 24, 1966)
41	Jonathan Zenon vs. Arizona (Sept. 9, 2006)
39	Raion Hill at #14 Auburn (Sept. 21, 1996)
37	Patrick Peterson at Mississippi State (Sept. 26, 2009)
37	Jeffrey Dale vs. Ole Miss (Nov. 3, 1984)
36	Johnny Mitchell vs. Idaho (Sept. 26, 1998)
36	Corey Raymond (TD, 30)/Anthony Marshall (INT, 6) vs. Arkansas State (Oct. 12, 1991)
36	Michael Brooks vs. #7 Texas A&M (Sept. 13, 1986)
ΩE	M C Minimal (C. ) (C. ) (C. ) (C. )



PATRICK PETERSON

#### YARDS PLAYER

IAKDO	PLATER
32	Ron Brooks vs. Louisiana-Monroe (Nov. 13, 2010)
32	Damien James vs. The Citadel (Sept. 7, 2002)
31	Mark Roman vs. North Texas (Sept. 11, 1999)
31	Cedric Donaldson vs. #1 Florida (Oct. 11, 1997)
31	Cedric Donaldson vs. Texas-El Paso (Sept. 6, 1997)
31	David Walkup vs. Arkansas State (Oct. 12, 1991)
31	Jimmy Taylor vs. Kentucky (Oct. 19, 1957)
30	Jeff Burkett vs. Ole Miss (Nov. 2, 1946)
30	Albert Sanders at #12 Georgia (Oct. 20, 1945)
29	Kendell Beckwith vs. New Mexico State (Sept. 27, 2014)
29	Jacob Cutrera at Washington (Sept. 5, 2009)
29	Jack Hunt vs. Louisiana Tech (Nov. 1, 2003)
28	Ron Brooks vs. #19 Auburn (Oct. 22, 2011)
27	Jim Gainey vs. Colorado (Sept. 11, 1971)
27	Bob Ziegler vs. Arkansas (in Shreveport, La.) (Nov. 24, 1956)
26	Norman Jefferson at Vanderbilt (Oct. 12, 1985)
25	Joseph Wesley vs. North Texas (Oct. 21, 1995)
25	Gary Champagne vs. #10 Colorado (Sept, 15, 1973)
24	Tory James vs. #15 Texas A&M (Sept. 3, 1994)
24	Greg Jackson at Florida (Oct. 4, 1986)
23	Lavar Edwards vs. Idaho (Sept. 15, 2002)
22	Rodney Young at Tulane (Nov. 19, 1994)
22	Wendall Nealy vs. Villanova (in Shreveport, La.) (Nov. 24, 1951)
21	Clarence LeBlanc at Auburn (Sept. 19, 1998)
21	Wilbert Abney vs. Vanderbilt (Oct. 27, 1945)
20	Jonathan Zenon vs. Louisiana-Lafayette (Sept. 2, 2006)
20	Marcus Spears vs. #3 Oklahoma (Jan. 4, 2004) — BCS National Championship Game
20	Ron Sancho vs. #10 Texas A&M (Sept. 3, 1988)
18	Jonathan Zenon vs. #14 Tennessee (Dec. 1, 2007) – SEC Championship Game
18	Lionel Turner vs. #5 Georgia (Dec. 6, 2003) — SEC Championship Game
18	Abner Wimberly at Georgia (Oct. 4, 1947)
12	William Gunnels vs. Rice (Sept. 24, 1977)
10	Demetrius Hookfin vs. South Carolina (Oct. 19, 2002)
8	Don Addison at Miami (Fla.) (Oct. 10, 1969)
3	Kenneth Hollis vs. #10 Tennessee (Sept. 26, 2005)
1	Travis Daniels vs. Arkansas State (Sept. 11, 2004)
1	Ricardo Washington vs. Vanderbilt (Sept. 21, 1991)

Record for TD Returns: 3 vs. Arkansas St., Oct. 12, 1991

Games with 2 TD Returns: 2 vs. Idaho, Sept. 15, 2012; 2 vs. Alabama, Nov. 9, 1946

Al Doggett vs. Tulane (Nov. 28, 1953)

Marcus Spears vs. Mississippi State (Sept. 25, 2004)

## LSU Record Book - Team Records HISTORY

<b>T</b>		SEASON	1	SEASON	
Total Offense		1. 675 (2,622 yards)	1973	1. 256 (442 atts.)	2007
		2. 674 (3,352 yards)	1977	2. 255 (401 atts.)	2003
GAME		3. 663 (3,041 yards)	1976	3. 245 (368 atts.)	2006
1. 99 vs. Tulane	1969	4. 655 (2,525 yards)	1974	4. 238 (411 atts.)	2001
2. 98 at Tulane	1968	5. 621 (2,919 yards)	2014	5. 220 (366 atts.)	1985
3. 97 vs. Illinois*	2001				
4. 95 vs. Florida	1977	YARDS GAINED		HIGHEST PERCENTAGE	
95 at Florida	1978	GAME		PASSES COMPLETED	
95 vs. Texas*	2002	1. 503 vs. Oregon (69 atts.)	1977	GAME	
95 vs. Arkansas	2007	2. 502 vs. Rice (72 atts.)	1977	(Min. 10 atts.)	
0510011		3. 475 vs. Wyoming (83 atts.)	1977	1846 at Tulane (11-13)	1945
SEASON	0007	4. 437 vs. Colorado (74 atts.)	1974	2842 vs. Akron (16-19)	1997
1. 1,054 (6,152 total yards)	2007	5. 436 vs. Rice (43 atts.)	1987	(Min. 20 atts.)	
<ol> <li>994 (5,857 total yards)</li> <li>897 (5,037 total yards)</li> </ol>	2003 2014			1862 vs. Mississippi State (25-29)	2013
4. 886 (4,785 total yards)	2014	SEASON	1077	2857 vs. Alabama (18-21)	2006
5. 883 (4,550 total yards)	2000	1. 3,352 (674 atts.)	1977	.857 vs. North Texas (24-28)	2005
883 (4,865 total yards)	2012	2. 3,082 (505 atts.)	2015	(Min. 30 atts.)	
000 (4,000 total yards)	2012	3. 3,041 (663 atts.) 4. 2,998 (612 atts.)	1976 2007	1813 at South Carolina (26-32)	2003
YARDS GAINED		4. 2,970 (612 dits.) 5. 2,919 (621 atts.)	2007	2806 vs. Louisiana Tech (25-31)	2003
GAME		J. Z,717 (UZ1 dllS.)	ZU14	CLACON	
1. 746 vs. Rice (502 rush, 244 pass)	1977	YARDS GAINED PER RUSH		SEASON (Min. 200 atts.)	
2. 680 vs. Western Carolina (195 rush, 485 pass)	2000	GAME			2007
3. 672 vs. Furman (332 rush, 340 pass)	2013	1. 10.1 vs. Rice (43/436)	1987	1666 (245-368) 2636 (255-401)	2006 2003
4. 664 vs. Rice (436 rush, 228 pass)	1987		1707	2636 (255-401) 3635 (162-255)	2003 1982
5. 653 vs. Louisiana Tech (281 rush, 372 pass)	2003	SEASON		3635 (162-255) 4629 (205-326)	2013
		1. 6.8	1945	4629 (205-326) 5620 (173-279)	2013
SEASON				5020 (170 Z17)	2011
1. 6,152 (2,998 rush, 3,154 pass)	2007	YARDS GAINED PER GAME		MOST PASS ATTEMPTS	
2. 5,893 (2,630 rush, 3,263 pass)	2013	SEASON		W/O AN INTERCEPTION	
3. 5,857 (2,600 rush, 3,257 pass)	2003	1. 304.7 (3,352 yards)	1977	GAME	
4. 5,427 (2,155 rush, 3,272 pass)	2006	2. 274.5 (3,041 yards)	1976	1. 53 vs. Illinois*	2001
5. 5,418 (1,840 rush, 3,578 pass)	2001	3. 256.8 (3,082 yards)	2015	2. 49 vs. Tennessee	1989
YARDS GAINED PER PLAY		4. 256.6 (2,823 yards)	1997	3. 47 vs. Arkansas	2007
GAME		5. 243.5 (2,678 yards)	1978	4. 44 vs. Mississippi State	1991
1. 11.1 vs. Kentucky	2006	RUSHING TOUCHDOWNS		5. 43 at Tennessee	2001
2. 10.8 vs. Furman	2006	GAME		DACCEC HAD INTEDCEDED	
2 0.0 vo. i ailliuli	2010	1. 8 at Kentucky	1997	PASSES HAD INTERCEPTED	
SEASON		8 vs. Baylor	1969	GAME	1007
1. 6.9	2013	8 vs. Tulane	1961	1. 6 at Auburn 6 vs. Tennessee	1994 1939
2. 6.7	2015			3. 5 vs. Alabama	1975
6.7	1945	SEASON		5 vs. Ole Miss	1954
4. 6.6	2006	1. 37	2013	5 at Georgia Tech	1943
5. 6.5	1987	2. 36	2015	a. accigia recii	1/10
VADDO CAINED DED OASSE		3. 35	2011	SEASON	
YARDS GAINED PER GAME		35	2007	1. 25	1999
SEASON		35	1977	2. 21	1994
1. 453.3	2013			3. 19 5 times (1956, 1954, 1951	, 1941, 1940)
2. 451.5	2001	Passing			
3. 440.3	1987			FEWEST PASSES INTERCEPTED	
4. 439.4 5. 437.2	2007 2015	PASSES ATTEMPTED		SEASON	
5. 437.2	ZUID	GAME		1. 4	1962
TD'S BY RUSHING AND PASSING		1. 69 vs. Auburn (33 comp.)	1999	2. 5	2011
SEASON		2. 56 at Tulane (26 comp.)	1979	3. 6 3 times (1990)	
1. 64 (35 rush, 29 pass)	2007	3. 53 vs. Illinois* (31 comp.)	2001	4. 7 4 times (2012, 1997	', 1980, 1974)
2. 60 (37 rush, 23 pass)	2013	4. 52 vs. Florida (20 comp.)	1995	YARDS GAINED PASSING	
3. 56 (35 rush, 21 pass)	2013	5. 51 vs. Mississippi State (33 comp.)	1993	GAME	
4. 55 (25 rush, 30 pass)	2006	CLACON			2001
5. 54 (24 rush, 30 pass)	2003	<b>SEASON</b> 1. 442 (256 comp.)	2007	1. 528 at Alabama 2. 485 vs. Western Carolina	2001 2000
A CONTRACTOR OF THE CONTRACTOR		1. 442 (256 comp.) 2. 411 (238 comp.)	2007	2. 485 vs. western cardina 3. 456 vs. Rice	2000 1995
B. Althor		2. 411 (238 comp.) 3. 405 (200 comp.)	1999	4. 438 vs. Tennessee	1989
Rushing		4. 401 (255 comp.)	2003	5. 394 vs. Mississippi State	1991
RUSHES		5. 391 (206 comp.)	2008	2. O/ . To Photoorppi otato	1771
GAME			2000	SEASON	
1. 83 vs. Wyoming (487 yards)	1977	PASSES COMPLETED		1. 3,578 (238-411)	2001
2. 82 vs. Florida (385 yards)	1977	GAME		2. 3,272 (245-268)	2006
3. 79 at Florida (315 yards)	1977	1. 35 at Alabama (44 atts.)	2001	3. 3,263 (205-326)	2013
4. 76 vs. Ole Miss (426 yards)	1976	2. 33 vs. Auburn (69 atts.)	1999	4. 3,257 (255-401)	2003
5. 75 vs. Tulane (334 yards)	1974	33 vs. Mississippi State (51 atts.)	1983	5. 3,154 (256-442)	2007
o o vo. rotalio (004 yaras)	1774	4. 31 vs. Tennessee (51 atts.)	1989		***
		31 at Notre Dame (//2 atts.)	1985		



at Notre Dame (42 atts.)

31



1985

## HISTORY LSU Record Book - Team Records

YARDS GAINED PER GAME PASSING SEASON		28 28			YARDS PUNTED GAME	
1. 298.2 (3,578 yards)	2001				I. 664 vs. Mississippi State (17 punts)	1940
2. 258.1 (2,839 yards)	1989		TOUCHDOWNS		2710011	
3. 251.7 (3,272 yards) 4. 251.0 (3,263 yards)	2006 2013	GAME	0: 40		<b>SEASON</b> I. 4,010	1941
4. 231.0 (3,263 yards) 5. 245.3 (2,698 yards)	2000	1. 11 2. 9	vs. Rice, 19 Several: Last vs. New Mexico State, 20	· · · ·		1741
5. 21010 (21070 Julius)	2000	Z. 7	Several. East vs. New Mexico State, 20		PUNTING YARDS PER GAME  GAME	
TOUCHDOWN PASSES		SEASON			Min. 5 Punts)	
GAME		1. 66		007		1997
1. 7 vs. Ohio	1989	2. 65			2. 51.3 at Ole Miss (7/359)	1957
2. 5 vs. UAB	2013	3. 63 4. 61		111 I	Min. 10 Punts)	10/0
5 vs. Tulane 5 vs. Rice	1946 1977	5. 59		006	I. 47.3 at Ole Miss (10-473)	1960
5 vs. Cal State Fullerton	1987				SEASON	
5 vs. Akron	1997	PAT'S	BY KICKING		1. 46.0 (54/2,486)	1997
5 vs. Western Carolina	2000	GAME				
CEACON		1. 11	vs. Rice, 19		Kickoff Returns	
<b>SEASON</b> 1. 30	2006	2. 9	Several: Last vs. New Mexico State, 20	914		
30	2003	SEASON			RETURNS	
3. 29	2007	1. 63	20	107	GAME I. 9 vs. Florida (168 yards)	2008
4. 26	1989	2. 62	20			2008
5. 24	2000	3. 60		013	9 ,	1994
		4. 57 57		006	8 vs. Florida (166 yards)	1993
Scoring		37	20		PERCON	
POINTS		CUNCE	CUTIVE PAT'S		SEASON  . 54	2008
GAME		SEASON	CONVETATO			1989
1. 93 vs. Louisiana-Lafayette	1936	1. 63	20	007		
2. 77 vs. Rice	1977	2. 59		006 '	YARDS RETURNED	
3. 70 vs. Arkansas State 4. 66 vs. Wyoming	1991 1977	59	20		GAME	
5. 63 vs. New Mexico State	2014	OVERALL			3	2008
63 vs. Idaho	2012		lleman 106, Delahoussaye 41) 2011-	-13	2. 178 vs. Alabama	1983
63 at Kentucky	1997		rowndyke 109, Lewis 1) 1986-	00	SEASON	
63 vs. New Mexico State	1996	3. 106 ([	avid 104, Gaudet 2) 2006-	00		2010
63 vs. Baylor	1969					
SEASON		FIELD (	GOALS		Punt Returns	
1. 541	2007	GAME	W			
2. 500	2011	1. 5 2. 4	1.1	011	RETURNS	
3. 475 4. 465	2003 2013	4		חחר '	GAME I. 13 at Tulane	1937
5. 438	2006	4		994	i. 15 di luidhe	1737
o	2000	4	5	987	SEASON	
POINTS PER GAME		4			I. 72	1937
SEASON		4		986 978 .		
1. 38.6	2007		at nontony	'	YARDS RETURNED	
2. 35.8	2013	SEASON			GAME	1070
3. 35.7 4. 34.9	2011 1969	1. 28		010	I. 205 vs. Ole Miss	1970
5. 34.1	1977	2. 26 3. 21		007 012   1	SEASON	
		4. 19			I. 1,004	1937
POINTS IN A HALF		5. 18	20	800		
1. 56 at Tulane (2nd)	1958				Miscellaneous	
2. 52 vs. Louisiana-Lafayette (1st)	1936	Pun	tina		GAMES PLAYED	
3. 49 vs. Louisiana Tech (1st) 49 vs. Rice (2nd)	2003 1977	MOST			GEASON	
47 VS. NICE (ZIIU)	17//	GAME	TUNIS			2011
MOST POINTS IN A QUARTER		1. 17	vs. Mississippi State 19	940		2007
1. 35 vs. Rice (3rd)	1977	17		942		2003
35 at Tulane (4th)	1958			'		times
3. 30 vs. Troy (4th)	2008	<b>SEASON</b> 1. 104	10	941	2014, '13, '12, '10, '08, '06, '05, '0	Z, Ul
4. 28 vs. New Mexico State (2nd)	2014	1. 104 2. 87			WINS	
28 at Mississippi State (4th) 28 vs. Georgia Tech* (2nd)	2013 2008	3. 83			OF ASON	
28 at Arizona State (4th)	2005	4. 82		952		2011
28 vs. Louisiana Tech (1st)	2003	5. 80		950	13	2003
vs. New Mexico State (2nd)	1996	80	19			2007
vs. Ole Miss (4th)	1970			'	4. 11 4 times (2010, 2006, 2005,	1958



## LSU Record Book - Team Records HISTORY

	L30 Kecolu Book -	HISTORY
CONSECUTIVE WINS SEASON 1. 13 2011	FEWEST YARDS ALLOWED PER GAME SEASON 1. 123.6 1	MOST INTERCEPTIONS RETURNED FOR TOUCHDOWNS GAME
2. 11 1958 3. 10 1961 4. 9 2005 9 1973	3. 170.3 1 4. 175.7 1	1. 3 vs. Arkansas State
9 1935 <b>OVERALL</b> 1. 19 1957-59 2. 15 1907-09	Rushing Defense	MOST DEFENSIVE TOUCHDOWNS GAME
3. 14 2010-11 4. 13 2006-07 5. 11 1971-72		1. 3 vs. Arkansas State 1991  SEASON 140 1. 7 2003
SEC WINS SEASON	<b>SEASON</b> 1. 389 1	MOST SACKS SEASON
1. 8 2011 2. 7 2003 7 2005 4. 6 11 times	4. 794 1	Scoring Defense
2013, 12, '10, '07, '06, '04, 1997, '96, '88, '61, '58, '36  CONSECUTIVE SEC WINS	FEWEST YARDS ALLOWED PER GAME SEASON 1. 38.9 1	FEWEST POINTS ALLOWED GAME 1. 0 vs. many opponents
OVERALL       1. 13     1935-37       2. 11     1960-62       3. 10     1957-59	2.     52.2       3.     62.5       4.     67.0	Control   Cont
4. 9 2011-12 1969-71 <b>MOST FIRST DOWNS</b>	Passing Defense FEWEST YARDS ALLOWED	3. 29 1959 4. 33 1936 5. 34 1962
GAME 1. 35 vs. Mississippi State 1969	0 vs. Ole Miss 1	FEWEST POINTS ALLOWED PER GAME SEASON 1. 2.7 1937
SEASON       1. 316     2007       2. 298     2003	0 vs. Texas Tech 1 0 vs. Ole Miss 1 0 vs. Louisiana Normal 1	FEWEST TOUCHDOWNS ALLOWED SEASON
MOST YARDS PENALIZED  GAME  1. 184 at Florida 1961	0 vs. Texas 1	139 1. 3 1959 137 <b>MOST SHUTOUTS</b>
SEASON       1. 880     2007       2. 790     1989		SEASON  1. 6 1937 6 1933 959 6 1962 937 4. 5 5 times (1961, '59, '38, '36, '35)
MOST FUMBLES LOST GAME  1. 6 vs. Rice 1974	3. 64.2 4. 65.1	75.5 5.7.5 5
6 vs. Georgia 1952 6 vs. Texas 1952 6 at Rice 1951	MOST INTERCEPTIONS  GAME  1. 8 vs. Villanova 1	251
<b>SEASON</b> 1. 29 1974		)84 186
Total Defense FEWEST YARDS ALLOWED GAME	3. 25 1 25 1 5. 23 1	553 970 945 946
1. 26 vs. Mercer 1940  SEASON 1. 1,236 1937	23 1	751 1007
	1	I .



# LSU Record Book - Yearly Offensive Stats

0045	G	PLAYS	YDS	YPG	RUSHING RUSH	YDS	YPG	TDS	PASSING ATT	COMP.	YDS	YPG	COMP%	TDS	INTS.	POINTS	PPG
2015 2014	12	783 897	5,247 5,037	437.2 387.5	505 621	3,082 2,919	256.8 224.5	36 25	278 276	149 138	2,165 2,118	180.4 162.9	53.6 50.0	13 17	9	394 359	32.8 27.6
2013	13	849	5,893	453.3	523	2,630	202.3	37	326	205	3,263	251.0	62.9	23	9	465	35.8
2012	13	883	4,865	374.2	527	2,258	173.7	29	356	208	2,607	200.5	58.4	12	7	387	29.8
2011	14	870	4,971	355.1	591	2,836	202.6	35	279	173	2,135	152.5	62.0	21	5	500	35.7
2010 2009	13 13	839 771	4,437 3,959	341.3 304.5	538 435	2,414 1,596	185.7 122.8	29 15	301 336	173 198	2,023 2,363	155.6 181.8	57.4 58.9	10 19	11 8	386 323	29.7 24.8
2008	13	886	4,785	368.1	495	2,168	166.8	27	391	206	2,617	201.3	52.7	21	18	402	30.9
2007	14	1,054	6,152	439.4	612	2,998	214.1	35	442	256	3,154	225.3	57.9	29	13	541	38.6
2006	13	818	5,427	417.5	450	2,155	165.8	25	368	245	3,272	251.7	66.6	30	9	438	33.7
2005	13 12	869 825	4,863 4,747	374.1 395.6	509 506	1,951 2,326	150.1 193.8	21 20	360 319	216 179	2,912 2,421	224.0	60.0 56.1	22 19	10	383 344	29.5 28.7
2003	14	994	5,857	418.4	593	2,600	185.7	24	401	255	3,257	201.8	63.6	28	14	475	33.9
2002	13	883	4,550	350.0	558	2,560	196.9	19	325	155	1,990	153.1	47.7	16	8	323	24.8
2001	12	862	5,418	451.5	451	1,840	153.3	28	411	238	3,578	298.2	57.9	18	12	371	30.9
2000 1999	11	746 713	4,140 3,319	376.4	393 308	1,442 907	131.1 82.5	13 13	353	183	2,698	245.3 219.3	51.8	24	16	292 223	26.5
1999	11	740	4,231	301.7 384.6	432	1,853	168.5	23	405 348	200 188	2,412 2,378	216.2	49.4 54.0	11 18	<b>25</b>	337	20.3
1997	11	746	4,517	410.6	521	2,823	256.6	34	225	137	1,694	154.0	60.9	11	7	346	31.5
1996	11	737	4,399	399.9	488	2,322	211.1	33	249	131	2,077	188.8	52.6	8	11	325	29.5
1995	11	727	3,924	356.7	410	1,635	148.6	18	317	175	2,289	208.1	55.2	14	8	279	25.4
1994 1993	11	753 759	3,791 3,451	344.6 313.7	418 418	1,756 1,449	159.6 131.7	13 12	335 341	175 161	2,426	220.5 182.0	52.2 47.2	17 9	21 16	270 190	24.6 17.3
1992	11	696	3,309	300.8	381	1,322	120.2	14	315	161	1,987	180.6	51.1	8	20	175	15.9
1991	11	711	3,561	323.7	396	1,710	155.5	10	315	174	2,147	195.2	55.2	14	13	248	22.6
1990	11	730	3,447	313.4	464	1,982	180.2	10	266	133	1,755	159.5	50.0	10	6	183	16.6
1989 1988	11	728 764	4,293	390.3 345.1	401 425	1,454 1,581	132.2 143.7	10 9	327 339	188	2,839	258.1	57.5 53.7	26	12	295 239	26.8
1987	11	747	3,796 4,843	440.3	436	2,289	208.1	24	311	182 187	2,439 2,554	221.7	60.1	14 18	12 10	335	30.5
1986	11	800	4,544	413.1	465	2,110	191.8	11	335	207	2,623	238.5	61.8	21	12	291	26.5
1985	11	882	4,284	389.5	516	2,405	218.6	22	366	220	2,267	206.1	60.1	6	10	220	20.0
1984	11	821	4,243	385.7	497	1,984	180.4	24	324	183	2,259	205.4	56.5	12	14	305	27.7
1983 1982	11	788 839	4,129 4,544	375.4 413.1	584 584	1,583 2,526	143.9 229.6	22	340 255	194 162	2,546 2,018	231.5 183.5	57.1 63.5	7 21	18 8	251 365	22.8 33.2
1981	11	763	3,403	309.4	496	1,493	135.7	26	267	163	1,910	173.6	61.0	6	12	169	15.4
1980	11	743	3,185	289.5	564	1,952	177.5	19	179	99	1,233	112.1	55.3	9	7	213	19.4
1979	11	791	3,919	356.3	496	1,858	168.9	26	295	137	2,061	187.4	46.4	7	14	241	21.9
1978 1977	11	837 872	4,127 4,542	375.2 412.9	613 674	2,678 <b>3,352</b>	243.5 <b>304.7</b>	25 35	224 198	111 85	1,449	131.7	49.6 42.9	5 12	6	264 375	24.0 34.1
1976	11	840	3,972	361.1	663	3,041	276.5	29	177	72	931	84.6	40.7	3	10	255	23.2
1975	11	771	3,001	272.8	575	1,935	175.9	15	196	83	1,066	96.9	42.3	4	17	159	14.5
1974	11	799	3,438	312.5	655	2,525	229.5	23	144	59	913	83.0	41.0	2	7	202	18.4
1973	11	818	3,832	348.4	675	2,622	238.4	21	143	76	1,210	110.0	53.1	9	13	258	23.5
1972 1971	11	856 832	3,942 4,263	358.4 387.5	609 590	2,241 2,501	203.7 227.4	11 21	247 242	125 123	1,701 1,762	154.6 160.2	50.6 50.8	17 20	12 11	235 320	21.4 29.1
1970	11	840	3,738	339.8	599	1,702	154.7	21	241	126	2,036	185.1	52.3	11	14	277	25.2
1969	10	860	4,089	408.9	591	2,202	220.2	30	269	139	1,887	188.7	51.7	14	13	349	34.9
1968	10	796	3,507	350.7	567	1,962	196.2	19	229	121	1,545	154.5	52.8	6	13	190	19.0
1967 1966	10	741	3,605	360.5	554 537	2,361 1,859	236.1 185.9	27 11	187 132	95 56	1,244 607	124.4	50.8 42.4	6 4	9	248 135	24.8 13.5
1965	10	669	2,466 3,073	246.6 307.3	497	2,077	207.7	23	148	73	996	99.6	49.3	8	9	251	25.1
1964	10	665	2,639	263.9	483	1,694	169.4	4	182	86	945	94.5	47.3	5	11	115	11.5
1963	10	612	2,499	249.9	518	2,087	208.7	16	94	42	412	41.2	44.7	2	8	135	13.5
1962	10	644	2,679	267.9	536	1,960	196.0	16	108	40	719	71.9	37.0	3	4	162	16.2
1961 1960	10	636	2,900 2,429	290.0 242.9	516 484	2,196 1,709	219.6 170.9	23 9	120 124	52 57	704 720	70.4 72.0	43.3 46.0	4	9	234 105	23.4 10.5
1959	10	641	2,429	260.0	510	1,866	186.6	15	131	59	734	73.4	45.0	8	9	164	16.4
1958	10	583	2,787	278.7	441	1,965	196.5	28	142	62	822	82.2	43.7	11	8	275	27.5
1957	10	570	2,447	244.7	477	1,936	193.6	16	93	34	511	51.1	36.6	3	8	159	15.9
1956	10	653	2,533	253.3	505	1,803	180.3	11	148	54	730	73.0	36.5	3	19	104	10.4
1955 1954	10	655 654	2,516 2,547	251.6 231.5	491 507	1,670 1,803	167.0 163.9	9	164 147	65 54	846 744	84.6 67.6	39.6 36.7	<u>8</u> 5	18 20	139 125	13.9
1953	11	693	2,933	266.6	518	2,059	187.2	21	175	77	874	79.5	44.0	5	14	194	17.6
1952	10	614	2,681	268.1	436	1,827	182.7	17	178	76	854	85.4	42.7	4	13	148	14.8
1951	11	794	2,962	269.3	602	1,977	179.7	15	192	79	985	89.5	41.1	2	19	128	11.6
1950	11	690	2,866	260.5	518	1,981	180.1	16	172	62	885	80.5	36.0	7	12	168	15.3

NOTE: Bowl games are not included in stats until 2002.

**BOLD**: Indicates school record





# LSU Record Book - Yearly Defensive Stats MISTORY

					RUSHING			PASSING								
	G	PLAYS	YDS	YPG	YDS	YPG	TDS	ATT	COMP.	YDS	YPG	COMP%	TDS	INTS.	POINTS	PPG
2015	12	806	4,166	347.2	1,475	122.9	14	419	236	2,691	224.2	56.3	22	10	291	24.2
2014	13	845	4,119	316.8	1,985	152.6	16	385	199	2,134	164.2	51.7	10	10	228	17.5
2013 2012	13	872 897	4,429 3,999	340.7 307.6	1,862 1,321	143.2 101.6	15 14	398 457	223 254	2,567 2,678	197.5 206.0	56.0 55.6	15 15	11 18	286 228	22.0 17.5
2012	14	897	3,661	261.5	1,321	90.1	7	437	229	2,400	171.4	52.4	7	18	158	11.3
2010	13	822	3,993	307.2	1,785	137.3	15	344	196	2,208	169.8	56.9	15	19	237	18.2
2009	13	910	4,259	327.6	1,734	133.4	6	416	222	2,525	194.2	53.4	13	13	211	16.2
2008	13	846	4,232	325.5	1,432	110.2	17	425	227	2,800	215.4	53.4	15	8	314	24.2
2007	14	915	4,043	288.8	1,485	106.1	14	451	212	2,558	182.7	47.0	19	23	279	19.9
2006	13	764	3,156	242.8	1,262	97.1	7	364	172	1,894	145.7	47.3	11	16	164	12.6
2005	13	833	3,469	266.8	1,190	91.5	8	431	204	2,279	175.3	47.3	12	10	185	14.2
2004	12	743	3,083	256.9	1,197	99.8	7	333	160	1,886	157.2	48.0	16	14	205	17.1
2003	14	877	3,528	252.0	938	67.0	5	477	213	2,590	185.0	44.7	12	21	154	11.0
2002	13	825	3,728	286.8	1,743	134.1	16	361	163	1,985	152.7	45.1	13	17	238	18.3
2001	12	832	4,752	396.0	1,399	116.6	9	457	261	3,353	279.4	57.1	25	18	268	22.3
2000	11	788	3,861	351.0	1,483	134.8	9	401	220	2,378	216.2	54.9	15	9	221	20.1
1999	11	800	3,840	349.1	1,675	152.3	18	200	188	2,165	196.8	94.0	11	17	259	23.5
1998	11	760	4,496	408.7	1,462	132.9	12	339	213	3,034	275.8	62.8	23	9	279	25.4
1997 1996	11	788 740	3,821 3,533	347.4 321.2	1,274 1,686	115.8 153.3	13 16	404 306	203 150	2,547 1,847	231.5 167.9	50.2 49.0	9	14 10	179 203	16.3 18.5
1995	11	789	3,398	308.9	1,491	135.5	11	343	158	1,907	173.4	46.1	8	13	160	14.6
1994	11	711	3,211	291.9	1,874	170.4	14	299	162	1,707	158.7	54.2	9	15	271	24.6
1993	11	734	4,353	395.7	2,149	195.4	20	300	176	2,204	200.4	58.7	20	13	308	28.0
1992	11	830	4,110	373.6	2,332	212.0	21	279	149	1,778	161.6	53.4	8	11	261	23.7
1991	11	789	4,229	384.5	2,676	243.3	22	241	125	1,782	162.0	51.9	11	11	263	23.9
1990	11	755	3,739	339.9	2,528	229.8	20	244	122	1,395	126.8	50.0	8	19	238	21.6
1989	11	800	4,172	379.3	2,166	196.9	23	296	173	2,006	182.4	58.4	5	14	252	22.9
1988	11	729	3,216	292.4	1,463	133.0	9	339	168	1,956	177.8	49.6	6	15	181	16.5
1987	11	749	3,530	320.9	1,726	156.9	8	310	169	1,804	164.0	54.5	9	11	171	15.5
1986	11	748	3,528	320.7	1,672	152.0	8	320	181	2,112	192.0	56.6	9	26	155	14.1
1985	11	751	3,336	303.3	1,428	129.8	6	363	185	2,158	196.2	51.0	6	20	113	10.3
1984	11	842	3,812	346.5	1,771	161.0	12	359	178	2,041	185.5	49.6	7	27	198	18.0
1983	11	751	3,589	326.3	1,863	169.4	19	262	145	1,726	156.9	55.3	11	16	253	23.0
1982	11	704	2,707	246.1	1,004	91.3	6	298	157	1,703	154.8	52.7	12	13	170	15.5
1981	11	762	3,698	336.2	2,096	190.5	26	201 226	105	1,602	145.6	52.2	16 7	11	272 193	24.7 17.5
1980 1979	11	763 793	3,067	278.8 303.3	1,925 1,784	175.0 162.2	16 7	265	91 120	1,142 1,552	103.8 141.1	40.3 45.3	10	15 14	141	12.8
1979	11	749	3,122	283.8	1,704	142.7	9	257	114	1,552	141.1	44.4	8	20	173	15.7
1977	11	735	3,504	318.5	2,024	184.0	15	231	105	1,480	134.5	45.5	7	15	196	17.8
1976	11	702	2,564	233.1	1,568	142.5	11	198	82	996	90.5	41.4	6	13	149	13.5
1975	11	771	3,121	283.7	1,919	174.5	13	213	89	1,202	109.3	41.8	10	13	202	18.4
1974	11	728	2,934	266.7	1,960	178.2	13	173	75	974	88.5	43.4	5	6	168	15.3
1973	11	662	3,021	274.6	1,554	141.3	10	202	91	1,467	133.4	45.0	9	14	153	13.9
1972	11	674	2,853	259.4	1,561	141.9	9	212	91	1,292	117.5	42.9	3	15	121	11.0
1971	11	695	2,798	254.4	1,690	153.6	12	223	101	1,108	100.7	45.3	4	17	138	12.5
1970	11	746	2,689	244.5	574	52.2	2	390	187	2,115	192.3	47.9	8	25	96	8.7
1969	10	714	2,802	280.2	906	90.6	5	361	166	1,896	189.6	46.0	8	18	91	9.1
1968	10	693	2,779	277.9	1,096	109.6	6	292	134	1,683	168.3	45.9	10	13	144	14.4
1967	10	683	2,777	277.7	1,460	146.0	8	224	109	1,317	131.7	48.7	6	10	114	11.4
1966	10	611	2,306	230.6	1,077	107.7	8	213	105	1,229	122.9	49.3	6	11	124	12.4
1965	10	628	2,452	245.2	997	99.7	12	255	126	1,455	145.5	49.4	8	16	157	15.7
1964	10	532 575	1,757	175.7	1,068	106.8	6	<b>142</b> 171	61	689	68.9	43.0	2	9	79 98	7.9 9.8
1963 1962	10	575 579	2,163 2,062	216.3	1,013 832	101.3 83.2	-	230	91 114	1,150 1,230	115.0 123.0	53.2 49.6	-	14	34	3.4
1962	10	564	1,703	170.3	794	79.4	-	178	81	909	90.9	49.6	-	18	50	5.0
1960	10	581	1,703	197.9	1,199	119.9	-	147	62	780	78.0	42.2	-	17	50	5.0
1959	10	625	1,432	143.2	908	90.8	-	169	56	524	52.4	33.1	-	13	29	2.9
1958	10	623	1,914	191.4	1,131	113.1	5	163	69	783	78.3	42.3	3	16	54	5.4
1957	10	654	2,726	272.6	1,876	187.6	11	123	67	850	85.0	54.5	5	14	110	11.0
1956	10	583	2,414	241.4	1,773	177.3	11	103	40	648	64.1	38.8	8	7	149	14.9
1952	10	731	3,108	310.8	1,910	191.0	18	225	85	1,198	119.8	37.8	10	22	214	21.4

NOTE: Bowl games are not included in stats until 2002.

**BOLD:** Indicates school record

# HISTORY LSU vs. All Opponents

OPPONENT	SERIES RECORD	FIRST, LAST GAME
Akron	1-0-0 <b>25-50-5</b>	1997
Alabama Appalachian State	<b>25-50-5</b> 2-0-0	1895, 2015 2005, 2008
Arizona Arizona	3-0-0	1984, 2006
Arizona State	1-0-0	2005
Arkansas	37-22-2	1901, 2015
Arkansas State	3-0-0	1991, 2004
Army	0-1-0	1931
Auburn	28-21-1	1901, 2015
Baylor	8-3-0	1907, 1985
Boston College	2-0-0	1947, 1953
Cal State Fullerton	1-0-0	1987
Centenary	3-1-1 1-0-0	1895, 1933 1954
Chattanooga Cincinnati	0-1-0	1897
Citadel	1-0-0	2002
Clemson	2-1-0	1959, 2012
Colorado	5-1-0	1962, 1980
Colorado State	1-1-0	1985, 1992
Cumberland	0-1-0	1903
Dakota Wesleyan	1-0-0	1930
Duke	1-1-0	1929, 1958
East Carolina	1-0-0	1985
Eastern Michigan	1-0-0	2015
Florida	28-31-3	1937, 2015
Florida State	2-7-0	1968, 1991
Fordham Fresno State	2-0-0 1-0-0	1942, 1946 2006
Furman	1-0-0	2013
George Washington	1-0-0	1934
Georgia	16-13-1	1928, 2013
Georgia Tech	7-12-0	1915, 2008
Hardin-Simmons	1-0-0	1958
Haskell Indian Nations	1-1-0	1908, 1914
Havana University	1-0-0	1907
Holy Cross	2-1-0	1939, 1941
Houston	2-1-0	1996, 2000
Howard	1-0-0	1907
Idaho	2-0-0	1998, 2012
Illinois Indiana	1-0-0 2-1-0	2002
lowa	1-1-0	1924, 1978 2004, 2013
lowa State	1-0-0	1971
Jacksonville State	First Meeting	1771
Jefferson College	6-0-0	1913, 1920
Kansas State	1-0-0	1980
Kentucky	40-16-1	1949, 2014
Kent State	1-0-0	2013
Louisiana College	2-0-0	1928, 1929
1 - Louisiana-Lafayette	22-0-0	1902, 2009
2 - Louisiana-Monroe	3-0-0	2003, 2014
Louisiana Tech	18-1-0	1901, 2009
Loyola (New Orleans) Manhattan	4-1-0	1922, 1939
Maryland	1-0-0	1935 1951, 1955
McNeese State	0-3-0 1-0-0	2010
Mercer State	1-0-0	1940
Miami (Fla.)	9-3-0	1946, 2005
Miami (Ohio)	2-1-0	1986, 2002
Michigan State	1-0-0	1995
Middle Tennessee	2-0-0	2001, 2007
Millsaps	2-1-0	1900, 1933
Mississippi	59-41-4	1894, 2015
Mississippi College	9-0-1	1910, 1923
Mississippi State	72-34-3 *	1896, 2015
Missouri	0-1-0	1978
Nebraska New Maying State	0-5-1	1971, 1987
New Mexico State North Carolina	2-0-0	1996, 2014
3 - Northwestern State	6-1-0 11-0-0	1948, 2010 1911, 2011
Notre Dame	5-6-0	1970, 2014

OPPONENT	SERIES RECORD	FIRST, LAST GAME
North Texas	4-0-0	1995, 2012
Ohio	1-0-0	1989, 1989
Ohio State	1-1-1	1987, 2007
Oklahoma	1-1-0	1950, 2004
Oklahoma State	1-0-0	1956
Oregon	3-1-0	1932, 2011
Oregon State	4-0-0	1976, 2004
Pacific	3-0-0	1950, 1972
Penn State	0-1-0	1974
Rice	37-13-5	1915, 1995
Rutgers	0-1-0	1922
Sam Houston State	1-0-0	2014
San Jose State	1-0-0	1999
Santa Clara	0-2-0	1937, 1938
Sewanee	3-6-0	1899, 1932
SMU	0-1-1	1922, 1934
South Alabama	First Meeting	·
South Carolina	18-2-1	1930, 2015
Southeastern Louisiana	1-0-0	1949
Southern California	1-1-0	1979, 1984
Southern Mississippi	1-1-0	1951, 1994
Southwestern (Tenn.)	1-0-0	1908
Southwestern Texas	1-0-0	1911
Spring Hill	8-0-0	1920, 1932
Stanford	0-1-0	1977
Syracuse	2-1-0	1965, 2015
TCU	6-2-1	1931, 2013
Tennessee	9-20-3	1925, 2011
Texas	7-9-1	1896, 2003
Texas A&M	31-20-3	1899, 2015
Texas-El Paso	1-0-0	1997
Texas Tech	3-0-0	1954, 2015
Towson	1-0-0	2012
Transylvania	1-0-0	1909
Troy	2-0-0	2004, 2008
Tulane	69-22-7	1893, 2009
UAB	1-1-0	2000, 2013
Utah	2-0-0	1974, 1976
Utah State	2-0-0	1993, 2001
Vanderbilt	22-7-1	1902, 2010
Virginia Tech	1-1-0	2002, 2007
Wake Forest	3-0-0	1960, 1979
Washington	3-0-0	1983, 2012
West Virginia	2-0-0	2010, 2011
Western Carolina	1-0-0	2010, 2011
Western Illinois	1-0-0	2000
Western Kentucky	2-0-0	2011. 2015
Wichita State	2-U-U 1-0-0	2011, 2015
Wisconsin	1-U-U <b>3-0-0</b>	1971. 2014
	<b>3-U-U</b> 3-0-0	
Wyoming	J-U-U	1968, 1978

#### 2016 opponents in bold.

- \* 1975 and 1976 games forfeited to LSU by NCAA
- 1 Formerly Southwestern Louisiana
- 2 Formerly Northeast Louisiana
- 3 Formerly Louisiana Normal

LSU's all-time record is 770-404-47. In addition to each of the opponents listed above, LSU has fashioned an 18-4 record against a group of opponents consisting of military and club teams, which balances the all-time won-lost record with the aforementioned total.

# Year-by-Year Records HISTORY

YEAR	OVERAL W-L-T		W-L-T	CONFER PCT.	COACH	HIGHLIGHTS
1893	0-1-0	.000	0-1-0	.000	C.E Coates	monition
1894	2-1-0	.667	0-1-0	.000	A.P. Simmons	
895	3-0-0	1.000	2-0-0	1.000	A.P. Simmons	1st Undefeated Season
896	6-0-0	1.000	3-0-0	1.000	A.W. Jeardeau	SIAA Co-Champio
897	1-1-0	.500	0-0-0		A.W. Jeardeau	
898	1-0-0	1.000	1-0-0	1.000	E.A. Chavanne	
899	1-4-0	.250	1-2-0	.333	J.P. Gregg	
900	2-2-0	.500	0-1-0	.000	E.A. Chavanne	
901	5-1-0	.834	2-1-0	.667	W.S. Borland	
902	6-1-0	.857	4-1-0	.800	W.S. Borland	SIAA Co-Champio
903	4-5-0	.445	0-4-0	.000	W.S. Borland	
904	3-4-0	.429	1-2-0	.333	D.A. Killian	
905	3-0-0	1.000	2-0-0	1.000	D.A. Killian	
906	2-2-2 7-3-0	.500 .700	0-1-1 2-1-0	.000 .667	D.A. Killian	
908	10-0-0	1.000	2-0-0	1.000	Edgar R. Wingard Edgar R. Wingard	SIAA Champion, 1st 10-Win Season
909	6-2-0	.750	3-1-0	.750	J.G. Pritchard/J.W. M	•
910	1-5-0	.167	0-3-0	.000	J.W. Mayhew	dyllew
911	6-3-0	.667	1-1-0	.500	J.K. Dwyer	
912	4-3-0	.571	1-3-0	.250	J.K. Dwyer	
913	6-1-2	.857	1-1-1	.500	J.K. Dwyer	
914	4-4-1	.500	0-1-1	.000	E.T. McDonald	
915	6-2-0	.750	3-1-0	.750	E.T. McDonald	
916	7-1-2	.785	2-1-1	.667	E.T. McDonald/I.R. Pr	ay/D.X. Bible
917	3-5-0	.375	1-3-0	.275	W. Sutton	•
918			rld War I			
919	6-2-0	.750	2-2-0	.500	Irving R. Pray	
920	5-3-1	.625	0-3-0	.000	Branch Bocock	
921	6-1-1	.857	2-1-1	.667	Branch Bocock	
922	3-7-0	.300	1-2-0	.333	Irving R. Pray	
923	3-5-1	.375	0-3-0	.000	Mike Donahue	
924	5-4-0	.556	0-3-0	.000	Mike Donahue	
925	5-3-1	.625	0-2-1	.000	Mike Donahue	
1926	6-3-0	.667	3-3-0	.500	Mike Donahue	
1927	4-4-1	.500	2-3-1	.400	Mike Donahue	
928	6-2-1	.750	3-1-1	.750	Russ Cohen	
929	6-3-0	.667	3-1-0	.750	Russ Cohen	
1930	6-4-0	.600	2-3-0	.400	Russ Cohen	
1931	5-4-0 6-3-1	.556 .667	2-2-0 3-0-0	.500 1.000	Russ Cohen Biff Jones	SIC Co-Champio
1932 1933	7-0-3	.850	3-0-0	.800	Biff Jones	SIC CO-CHAINPION
1934	7-0-3	.800	4-2-0	.667	Biff Jones	
1935	9-2-0	.818	5-0-0	1.000	Bernie Moore	SEC Champion, Sugar Bow
936	9-1-1	.864	6-0-0	1.000	Bernie Moore	SEC Champion, Sugar Bow
937	9-2-0	.818	5-1-0	.833	Bernie Moore	Sugar Bow
938	6-4-0	.600	2-4-0	.333	Bernie Moore	Jugai Duw
939	4-5-0	.444	1-5-0	.167	Bernie Moore	
1940	6-4-0	.600	3-3-0	.500	Bernie Moore	
1941	4-4-2	.500	2-2-2	.500	Bernie Moore	
1942	7-3-0	.700	3-2-0	.600	Bernie Moore	
1943	6-3-0	.667	2-2-0	.500	Bernie Moore	Orange Bow
944	2-5-1	.313	2-3-1	.417	Bernie Moore	J. ay 2011
945	7-2-0	.778	5-2-0	.714	Bernie Moore	
946	9-1-1	.864	5-1-0	.833	Bernie Moore	Cotton Bow
947	5-3-1	.611	2-3-1	.417	Bernie Moore	
948	3-7-0	.300	1-5-0	.167	Gaynell Tinsley	
949	8-3-0	.727	4-2-0	.667	Gaynell Tinsley	Sugar Bow
950	4-5-2	.455	2-3-2	.429	Gaynell Tinsley	
951	7-3-1	.682	4-2-1	.643	Gaynell Tinsley	
952	3-7-0	.300	2-5-0	.286	Gaynell Tinsley	
953	5-3-3	.590	2-3-3	.438	Gaynell Tinsley	
954	5-6-0	.455	2-5-0	.286	Gaynell Tinsley	
1955	3-5-2	.400	2-3-1	.417	Paul Dietzel	
1956	3-7-0	.300	1-5-0	.167	Paul Dietzel	
1957	5-5-0	.500	4-4-0	.500	Paul Dietzel	
1958	11-0-0	1.000	6-0-0	1.000	Paul Dietzel	SEC and National Champion Sugar Bow
959	9-2-0	.818	5-1-0	.833	Paul Dietzel	Sugar Bow
0.40	5-4-1	.550	2-3-1	.417	Paul Dietzel	-
1960	0 7 1					

	OVERAL	L		CONFERE	ICE	
YEAR	W-L-T		W-L-T	PCT.	COACH	HIGHLIGHTS
1962	9-1-1	.864	5-1-0	.833	Charles McClendon	Cotton Bowl
1963	7-4-0	.636	4-2-0	.667	Charles McClendon	Bluebonnet Bowl
1964	8-2-1	.772	4-2-1	.643	Charles McClendon	Sugar Bowl
1965	8-3-0	.727	3-3-0	.500	Charles McClendon	Cotton Bowl
1966	5-4-1	.550	3-3-0	.500	Charles McClendon	
1967	7-3-1	.682	3-2-1	.583	Charles McClendon	Sugar Bowl
1968	8-3-0	.727	4-2-0	.667	Charles McClendon	Peach Bowl
1969	9-1-0	.900	4-1-0	.800	Charles McClendon	
1970	9-3-0	.750	5-0-0	1.000	Charles McClendon	SEC Champion, Orange Bowl
1971	9-3-0	.750	3-2-0	.600	Charles McClendon	Sun Bowl
1972	9-2-1	.792	4-1-1	.750	Charles McClendon	Bluebonnet Bowl
1973	9-3-0	.750	5-1-0	.833	Charles McClendon	Orange Bowl
1974	5-5-1	.500	2-4-0	.250	Charles McClendon	g
1975	5-6-0	.454	2-4-0	.250	Charles McClendon	
1976	7-3-1	.682	3-3-0	.500	Charles McClendon	
1977	8-4-0	.667	4-2-0	.667	Charles McClendon	Sun Bowl
1978	8-4-0	.667	3-3-0	.500	Charles McClendon	Liberty Bowl
1979	7-5-0	.583	4-2-0	.667	Charles McClendon	Tangerine Bowl
1980	7-4-0	.636	4-2-0	.667	Jerry Stovall	. angerme sont
1981	3-7-1	.318	1-4-1	.250	Jerry Stovall	
1982	8-3-1	.708	4-1-1	.750	Jerry Stovall	Orange Bowl
1983	4-7-0	.364	0-6-0	.000	Jerry Stovall	Ordinge Don't
1984	8-3-1	.708	4-1-1	.750	Bill Arnsparger	Sugar Bowl
1985	9-2-1	.792	4-1-1	.750	Bill Arnsparger	Liberty Bowl
1986	9-3-0	.750	5-1-0	.833	Bill Arnsparger	SEC Champion, Sugar Bowl
1987	10-1-1	.875	5-1-0	.833	Mike Archer	Gator Bowl
1988	8-4-0	.667	6-1-0	.857		o-Champion, Hall of Fame Bowl
1989	4-7-0	.364	2-5-0	.286	Mike Archer	- champion, natt of Fame bowt
1990	5-6-0	.455	2-5-0	.286	Mike Archer	
1991	5-6-0	.455	3-4-0	.429	Curley Hallman	
1992	2-9-0	.182	1-7-0	.125	Curley Hallman	
1993	5-6-0	.455	3-5-0	.375	Curley Hallman	
1994	4-7-0	.364	3-5-0	.375	Curley Hallman	
1995	7-4-1	.625	4-3-1	.563	Gerry DiNardo	Independence Bowl
1996	10-2	.833	6-2	.750		Vest Co-Champion, Peach Bowl
1997	9-3	.750	6-2	.750	Gerry DiNardo	SEC West Co-Champion,
1777	/-J	.730	0-2	.730	ocity billardo	Independence Bowl
1998	4-7	.364	2-6	.250	Gerry DiNardo	macpenaence bowe
1999	3-8	.273	1-7	.125	Gerry DiNardo/Hal Hur	ntor
2000	8-4	.667	5-3	.625	Nick Saban	Peach Bowl
2001	10-3	.769	5-3	.625	Nick Saban	SEC Champion, Sugar Bowl
2002	8-5	.615	5-3	.625	Nick Saban	Cotton Bowl
2003	13-1	.928	7-1	.875	Nick Saban	SEC and National Champions
2000	13-1	.720	7-1	.073	NICK Japan	Sugar Bowl
2004	9-3	.750	6-2	.750	Nick Saban	
2004	11-2	.846	7-1	.875		Capital One Bowl EC West Champion, Peach Bowl
2006	11-2	.846	6-2	.750	Les Miles	Sugar Bowl
2007	12-2	.857	6-2	.750	Les Miles	SEC & National Champions
2007	12 2	.007	0 2	., 00	LCS PIRCS	BCS Championship Game
2008	8-5	.615	3-5	.375	Les Miles	Chick-fil-A Bowl
2009	9-4	.692	5-3	.625	Les Miles	Capital One Bowl
2010	11-2	.846	6-2	.750	Les Miles	Cotton Bowl
2011	13-1	.929	8-0	1.000		Champions, National Runner-up
2011	13-1	.///	0-0	1.000	Les Miles SEC C	BCS Championship Game
2012	10-3	.769	6-2	.750	Les Miles	Chick-fil-A Bowl
2012	10-3	.769	5-3	.625	Les Miles	Outback Bowl
2014	8-5	.615	4-4	.500	Les Miles	Music City Bowl
2014	9-3	.750	5-3	.625	Les Miles	Texas Bowl
201J	/-J	./ JU	J-J	.UZJ	בבט ויוונלט	
1893-192		SIAA	37-38-5		.494	3 SIAAC Championships
1923-193	32	SIC	18-21-3		.464	1 SIC Championship
1933-pre	sent	SEC	313-217-	22	.587	11 SEC Championships
Conferen	ce Totals	3	368-276-	30		5 Conference Championships
Overall T	otals		770-404-	47	.650	47 Bowl Appearances

1893				
Record: 0-1-0 Coach Dr. Char	les E. Coates	H: 0-0	A: 0-1	N:0-0
•	n G. Pleasant (QB) at Tulane *	L 0-34		
1894				
1074 Record: 2-1-0	SIAA: 0-1-0	H: 1-1	A: 1-0	N: 0-0
Coach Albert P.	. Simmons			
•	el Marmaduke Dinwidie			
Nov. 30	at Natchez AC	W 26-0		
Dec. 3 Dec. 21	Ole Miss * Centenary	L 6-26 W 30-0		
Dec. 21	Centenary	W 30-0		
1895	CIAA- 0 0 0	11-0-0	4.00	W-1-0
Record: 3-0-0 Coach Albert P.		H: 2-0	A: 0-0	N: 1-0
Captain: J.E. S				
Oct. 26	Tulane *	W 8-4		
Nov. 2	vs. Centenary (1)	W 16-6		
Nov. 18	Alabama *	W 12-6		
1896				
1070 Record: 6-0-0	SIAA: 3-0-0	H: 3-0	A: 1-0	N: 2-0
Coach Allen W.			-	-
Captain: Edwin	Allen (Ned) Scott (T)			
Oct. 10	Centenary	W 46-0		
Oct. 24	at Tulane *	W 6-0		
Nov. 13	vs. Ole Miss * (2)	W 12-4		
Nov. 16	Texas	W 14-0		
	Mississippi State * vs. Southern AC (3)	W 52-0 W 6-0		
Nov. 28 1897 Record: 1-1-0 Coach Allen W.	vs. Southern AC (3)  SIAA: 0-0-0  Jeardeau		A: 0-0	N: 0-0
Nov. 28 1897 Record: 1-1-0 Coach Allen W. Captain: Edwin	vs. Southern AC (3)  SIAA: 0-0-0  Jeardeau  Allen (Ned) Scott (T)	W 6-0	A: 0-0	N: 0-0
Nov. 28 1897 Record: 1-1-0 Coach Allen W. Captain: Edwin Dec. 20	vs. Southern AC (3)  SIAA: 0-0-0  Jeardeau  Allen (Ned) Scott (T)  Montgomery AC	W 6-0 H: 1-1 W 28-6	A: 0-0	N: 0-0
Nov. 28 1897 Record: 1-1-0 Coach Allen W. Captain: Edwin	vs. Southern AC (3)  SIAA: 0-0-0  Jeardeau  Allen (Ned) Scott (T)	W 6-0	A: 0-0	N: 0-0
Nov. 28  1897  Record: 1-1-0  Coach Allen W.  Captain: Edwin  Dec. 20  Jan. 8	vs. Southern AC (3)  SIAA: 0-0-0  Jeardeau  Allen (Ned) Scott (T)  Montgomery AC	W 6-0 H: 1-1 W 28-6	A: 0-0	N: 0-0
Nov. 28  1897  Record: 1-1-0  Coach Allen W.  Captain: Edwin  Dec. 20  Jan. 8	vs. Southern AC (3)  SIAA: 0-0-0  Jeardeau  Allen (Ned) Scott (T)  Montgomery AC  Cincinnati	W 6-0 H: 1-1 W 28-6	A: 0-0 A: 0-0	N: 0-0 N: 0-0
Nov. 28  1897  Record: 1-1-0  Coach Allen W.  Captain: Edwin  Dec. 20  Jan. 8  1898  Record: 1-0-0	vs. Southern AC (3)  SIAA: 0-0-0  Jeardeau Allen (Ned) Scott (T)  Montgomery AC  Cincinnati  SIAA: 1-0-0	W 6-0  H: 1-1  W 28-6 L 0-26		
Nov. 28  1897  Record: 1-1-0  Coach Allen W.  Captain: Edwin  Dec. 20  Jan. 8  1898  Record: 1-0-0  Coach Edmond	vs. Southern AC (3)  SIAA: 0-0-0  Jeardeau Allen (Ned) Scott (T)  Montgomery AC  Cincinnati  SIAA: 1-0-0	W 6-0  H: 1-1  W 28-6 L 0-26		
Nov. 28  1897  Record: 1-1-0  Coach Allen W.  Captain: Edwin  Dec. 20  Jan. 8  1898  Record: 1-0-0  Coach Edmond  Captain: Edmo	SIAA: 0-0-0 Jeardeau Allen (Ned) Scott (T) Montgomery AC Cincinnati SIAA: 1-0-0 A. Chavanne	W 6-0  H: 1-1  W 28-6 L 0-26		
Nov. 28  1897  Record: 1-1-0  Coach Allen W.  Captain: Edwin  Dec. 20  Jan. 8  1898  Record: 1-0-0  Coach Edmond  Captain: Edmo  Dec. 14	SIAA: 0-0-0 Jeardeau Allen (Ned) Scott (T) Montgomery AC Cincinnati  SIAA: 1-0-0 A. Chavanne nd A. Chavanne (T)	W 6-0  H: 1-1  W 28-6  L 0-26  H: 1-0		
Nov. 28  1897  Record: 1-1-0  Coach Allen W.  Captain: Edwin  Dec. 20  Jan. 8  1898  Record: 1-0-0  Coach Edmond  Captain: Edmo  Dec. 14	SIAA: 0-0-0 Jeardeau Allen (Ned) Scott (T) Montgomery AC Cincinnati  SIAA: 1-0-0 A. Chavanne nd A. Chavanne (T) Tulane *	W 6-0  H: 1-1  W 28-6  L 0-26  H: 1-0		
Nov. 28  1897  Record: 1-1-0  Coach Allen W.  Captain: Edwin  Dec. 20  Jan. 8  1898  Record: 1-0-0  Coach Edmond  Captain: Edmo  Dec. 14  1899  Record: 1-4-0	SIAA: 0-0-0 Jeardeau Allen (Ned) Scott (T) Montgomery AC Cincinnati  SIAA: 1-0-0 A. Chavanne nd A. Chavanne (T) Tulane *	W 28-6 L 0-26  H: 1-0  W 37-0	A: 0-0	N: 0-0
Nov. 28  1897  Record: 1-1-0  Coach Allen W.  Captain: Edwin  Dec. 20  Jan. 8  1898  Record: 1-0-0  Coach Edmond  Captain: Edmo  Dec. 14  1899  Record: 1-4-0  Coach John P. (  Captain: Hulet	SIAA: 0-0-0 Jeardeau Allen (Ned) Scott (T) Montgomery AC Cincinnati  SIAA: 1-0-0 A. Chavanne nd A. Chavanne (T) Tulane *  SIAA: 1-2-0 Gregg te F. Aby (T)	W 28-6 L 0-26  H: 1-0 W 37-0 H: 1-1	A: 0-0	N: 0-0
Nov. 28  1897 Record: 1-1-0 Coach Allen W. Captain: Edwin Dec. 20 Jan. 8  1898 Record: 1-0-0 Coach Edmond Captain: Edmo Dec. 14  1899 Record: 1-4-0 Coach John P. ( Captain: Hulet Nov. 3	SIAA: 0-0-0 Jeardeau Allen (Ned) Scott (T) Montgomery AC Cincinnati  SIAA: 1-0-0 A. Chavanne nd A. Chavanne (T) Tulane *  SIAA: 1-2-0 Gregg te F. Aby (T) vs. Ole Miss * (4)	W 28-6 L 0-26  H: 1-0  W 37-0  H: 1-1	A: 0-0	N: 0-0
Nov. 28  1897 Record: 1-1-0 Coach Allen W. Captain: Edwin Dec. 20 Jan. 8  1898 Record: 1-0-0 Coach Edmond Captain: Edmo Dec. 14  1899 Record: 1-4-0 Coach John P. I Captain: Hulet Nov. 3 Nov. 10	SIAA: 0-0-0 Jeardeau Allen (Ned) Scott (T) Montgomery AC Cincinnati  SIAA: 1-0-0 A. Chavanne nd A. Chavanne (T) Tulane *  SIAA: 1-2-0 Gregg te F. Aby (T) vs. Ole Miss * (4) Lake Charles HS ^	W 28-6 L 0-26  H: 1-0  W 37-0  H: 1-1  L 0-11  W 48-0	A: 0-0	N: 0-0
Nov. 28  1897 Record: 1-1-0 Coach Allen W. Captain: Edwin Dec. 20 Jan. 8  1898 Record: 1-0-0 Coach Edmond Captain: Edmo Dec. 14  1899 Record: 1-4-0 Coach John P. I Captain: Hulet Nov. 3 Nov. 10 Nov. 12	SIAA: 0-0-0 Jeardeau I Allen (Ned) Scott (T) Montgomery AC Cincinnati  SIAA: 1-0-0 A. Chavanne Ind A. Chavanne (T) Tulane *  SIAA: 1-2-0 Gregg Ite F. Aby (T) Vs. Ole Miss * (4) Lake Charles HS ^ Sewanee *	W 28-6 L 0-26  H: 1-0  W 37-0  H: 1-1  L 0-11 W 48-0 L 0-34	A: 0-0	N: 0-0
Nov. 28  1897 Record: 1-1-0 Coach Allen W. Captain: Edwin Dec. 20 Jan. 8  1898 Record: 1-0-0 Coach Edmond Captain: Edmo Dec. 14  1899 Record: 1-4-0 Coach John P. I Captain: Hulet Nov. 3 Nov. 10 Nov. 12 Nov. 30	SIAA: 0-0-0 Jeardeau Allen (Ned) Scott (T) Montgomery AC Cincinnati  SIAA: 1-0-0 A. Chavanne nd A. Chavanne (T) Tulane *  SIAA: 1-2-0 Gregg te F. Aby (T) ys. Ole Miss * (4) Lake Charles HS ^ Sewanee * at Texas	W 28-6 L 0-26  H: 1-0  W 37-0  H: 1-1  L 0-11  W 48-0 L 0-34 L 0-29	A: 0-0	N: 0-0
Nov. 28  1897 Record: 1-1-0 Coach Allen W. Captain: Edwin Dec. 20 Jan. 8  1898 Record: 1-0-0 Coach Edmond Captain: Edmo Dec. 14  1899 Record: 1-4-0 Captain: Hulet' Nov. 3 Nov. 10 Nov. 12 Nov. 30 Dec. 2	SIAA: 0-0-0 Jeardeau Allen (Ned) Scott (T) Montgomery AC Cincinnati  SIAA: 1-0-0 A. Chavanne nd A. Chavanne (T) Tulane *  SIAA: 1-2-0 Gregg te F. Aby (T) vs. Ole Miss * (4) Lake Charles HS ^ Sewanee * at Texas at Texas	W 28-6 L 0-26  H: 1-0  W 37-0  H: 1-1  L 0-11  W 48-0 L 0-34 L 0-29 L 0-52	A: 0-0	N: 0-0
Nov. 28  1897  Record: 1-1-0  Coach Allen W.  Captain: Edwin  Dec. 20  Jan. 8  1898  Record: 1-0-0  Coach Edmond  Captain: Edmo  Dec. 14  1899  Record: 1-4-0  Coach John P. (Captain: Hulet'  Nov. 3  Nov. 10  Nov. 12  Nov. 30  Dec. 2  Dec. 8	SIAA: 0-0-0 Jeardeau Allen (Ned) Scott (T) Montgomery AC Cincinnati  SIAA: 1-0-0 A. Chavanne nd A. Chavanne (T) Tulane *  SIAA: 1-2-0 Gregg te F. Aby (T) vs. Ole Miss * (4) Lake Charles HS ^ Sewanee * at Texas at Texas A&M Tulane *	W 28-6 L 0-26  H: 1-0  W 37-0  H: 1-1  L 0-11  W 48-0 L 0-34 L 0-29	A: 0-0	N: 0-0
Nov. 28  1897  Record: 1-1-0  Coach Allen W.  Captain: Edwin  Dec. 20  Jan. 8  1898  Record: 1-0-0  Coach Edmond  Captain: Edmo  Dec. 14  1899  Record: 1-4-0  Coach John P. 10  Captain: Hulet'  Nov. 3  Nov. 10  Nov. 12  Nov. 30  Dec. 2  Dec. 8  A - Exhibition ga	SIAA: 0-0-0 Jeardeau Allen (Ned) Scott (T) Montgomery AC Cincinnati  SIAA: 1-0-0 A. Chavanne nd A. Chavanne (T) Tulane *  SIAA: 1-2-0 Gregg te F. Aby (T) vs. Ole Miss * (4) Lake Charles HS ^ Sewanee * at Texas at Texas A&M Tulane *	W 28-6 L 0-26  H: 1-0  W 37-0  H: 1-1  L 0-11  W 48-0 L 0-34 L 0-29 L 0-52	A: 0-0	N: 0-0
Nov. 28  1897 Record: 1-1-0 Coach Allen W. Captain: Edwin Dec. 20 Jan. 8  1898 Record: 1-0-0 Coach Edmond Captain: Edmo Dec. 14  1899 Record: 1-4-0 Coach John P. (Captain: Hulet' Nov. 3 Nov. 10 Nov. 12 Nov. 30 Dec. 2 Dec. 8 A - Exhibition ga	SIAA: 0-0-0 Jeardeau Allen (Ned) Scott (T) Montgomery AC Cincinnati  SIAA: 1-0-0 A. Chavanne nd A. Chavanne (T) Tulane *  SIAA: 1-2-0 Gregg te F. Aby (T) vs. Ole Miss * (4) Lake Charles HS ^ Sewanee * at Texas at Texas at Texas A&M Tulane *	W 28-6 L 0-26  H: 1-0  W 37-0  H: 1-1  L 0-11  W 48-0 L 0-34 L 0-29 L 0-52 W 38-0	A: 0-0 A: 0-2	N: 0-0 N: 0-1
Nov. 28  1897  Record: 1-1-0  Coach Allen W.  Captain: Edwin  Dec. 20  Jan. 8  1898  Record: 1-0-0  Coach Edmond  Captain: Edmo  Dec. 14  1899  Record: 1-4-0  Coach John P. 1  Captain: Hulett  Nov. 3  Nov. 10  Nov. 12  Nov. 30  Dec. 2  Dec. 8  A - Exhibition gates  1900  Record: 2-2-0	SIAA: 0-0-0 Jeardeau Allen (Ned) Scott (T) Montgomery AC Cincinnati  SIAA: 1-0-0 A. Chavanne nd A. Chavanne (T) Tulane *  SIAA: 1-2-0 Gregg te F. Aby (T) vs. Ole Miss * (4) Lake Charles HS ^ Sewanee * at Texas at Texas A&M Tulane *	W 28-6 L 0-26  H: 1-0  W 37-0  H: 1-1  L 0-11  W 48-0 L 0-34 L 0-29 L 0-52	A: 0-0	N: 0-0
Nov. 28  1897  Record: 1-1-0  Coach Allen W.  Captain: Edwin  Dec. 20  Jan. 8  1898  Record: 1-0-0  Coach Edmond  Captain: Edmo  Dec. 14  1899  Record: 1-4-0  Coach John P. 1  Captain: Hulet  Nov. 3  Nov. 10  Nov. 12  Nov. 30  Dec. 2  Dec. 8  ^ - Exhibition gates  1900  Record: 2-2-0  Coach Edmond	SIAA: 0-0-0 Jeardeau Allen (Ned) Scott (T) Montgomery AC Cincinnati  SIAA: 1-0-0 A. Chavanne nd A. Chavanne (T) Tulane *  SIAA: 1-2-0 Gregg te F. Aby (T) vs. Ole Miss * (4) Lake Charles HS ^ Sewanee * at Texas at Texas A&M Tulane *  SIAA: 0-1-0 A. Chavanne	W 28-6 L 0-26  H: 1-0  W 37-0  H: 1-1  L 0-11  W 48-0 L 0-34 L 0-29 L 0-52 W 38-0	A: 0-0 A: 0-2	N: 0-0 N: 0-1
Nov. 28  1897  Record: 1-1-0  Coach Allen W.  Captain: Edwin  Dec. 20  Jan. 8  1898  Record: 1-0-0  Coach Edmond  Captain: Edmo  Dec. 14  1899  Record: 1-4-0  Coach John P. 1  Captain: Hulet  Nov. 3  Nov. 10  Nov. 12  Nov. 30  Dec. 2  Dec. 8  ^ - Exhibition gates  1900  Record: 2-2-0  Coach Edmond	SIAA: 0-0-0 Jeardeau Allen (Ned) Scott (T) Montgomery AC Cincinnati  SIAA: 1-0-0 A. Chavanne nd A. Chavanne (T) Tulane *  SIAA: 1-2-0 Gregg te F. Aby (T) vs. 0le Miss * (4) Lake Charles HS ^ Sewanee * at Texas at Texas A&M Tulane *  SIAA: 0-1-0 A. Chavanne chwing (QB) Millsaps	W 28-6 L 0-26  H: 1-0  W 37-0  H: 1-1  L 0-11  W 48-0 L 0-34 L 0-29 L 0-52 W 38-0	A: 0-0 A: 0-2	N: 0-0 N: 0-1
Nov. 28  1897  Record: 1-1-0  Coach Allen W.  Captain: Edwin  Dec. 20  Jan. 8  1898  Record: 1-0-0  Coach Edmond  Captain: Edmo  Dec. 14  1899  Record: 1-4-0  Coach John P. (  Captain: Hulet  Nov. 3  Nov. 10  Nov. 12  Nov. 30  Dec. 2  Dec. 8  A - Exhibition ga  1900  Record: 2-2-0  Coach Edmond  Captain: I.H. So  Nov. 11  Nov. 17	SIAA: 0-0-0 Jeardeau Allen (Ned) Scott (T) Montgomery AC Cincinnati  SIAA: 1-0-0 A. Chavanne nd A. Chavanne (T) Tulane *  SIAA: 1-2-0 Gregg te F. Aby (T) vs. 0le Miss * (4) Lake Charles HS ^ Sewanee * at Texas at Texas at Texas A&M Tulane *  SIAA: 0-1-0 A. Chavanne chwing (QB) Millsaps at Tulane *	W 28-6 L 0-26  H: 1-0  W 37-0  H: 1-1  L 0-11  W 48-0 L 0-34 L 0-52 W 38-0  H: 2-0  W 70-0 L 0-29	A: 0-0 A: 0-2	N: 0-0 N: 0-1
Nov. 28  1897  Record: 1-1-0  Coach Allen W.  Captain: Edwin  Dec. 20  Jan. 8  1898  Record: 1-0-0  Coach Edmond  Captain: Edmo  Dec. 14  1899  Record: 1-4-0  Coach John P. I  Captain: Hulet  Nov. 3  Nov. 10  Nov. 12  Nov. 30  Dec. 2  Dec. 8  A - Exhibition gate  1900  Record: 2-2-0  Coach Edmond  Captain: I.H. So  Nov. 11	SIAA: 0-0-0 Jeardeau Allen (Ned) Scott (T) Montgomery AC Cincinnati  SIAA: 1-0-0 A. Chavanne nd A. Chavanne (T) Tulane *  SIAA: 1-2-0 Gregg te F. Aby (T) vs. 0le Miss * (4) Lake Charles HS ^ Sewanee * at Texas at Texas A&M Tulane *  SIAA: 0-1-0 A. Chavanne chwing (QB) Millsaps	W 28-6 L 0-26  H: 1-0  W 37-0  H: 1-1  L 0-11  W 48-0 L 0-34 L 0-29 L 0-52 W 38-0  H: 2-0	A: 0-0 A: 0-2	N: 0-0 N: 0-1

1901					
Record: 5-1-0		H: 3-1	A: 2-0	N: 0-0	
Coach W. S. Bo					
Oct. 28	ornam (HB) at Louisiana Tech	W 57-0			
Nov. 7	Ole Miss *	W 37-0 W 46-0			
Nov. 7	at Tulane *	W 11-0			
Nov. 20	Auburn *	L 0-28			
Nov. 28	YMCA-New Orleans	W 38-0			
Dec. 5	Arkansas	W 15-0			
1902					
Record: 6-1-0	0 SIAA: 4-1-0	H: 1-1	A: 3-0	N: 2-0	
Coach W.S. Bo	rland				
Captain: Henr	y E. Landry (FB)				
Oct. 16	at Louisiana-Lafayette	W 42-0			
Oct. 18	vs. Texas (16)	W 5-0			
Oct. 27	Auburn *	W 5-0			
Nov. 8	vs. Ole Miss * (3)	W 6-0			
Nov. 17	Vanderbilt *	L 5-27			
Nov. 27	at Mississippi State *	W 6-0			
Nov. 29	at Alabama *	W 11-0			
4000					
1903					
Record: 4-5-0		H: 2-1	A: 2-3	N: 0-1	
Coach W. S. Bo					
Captain: J.J. (		W 16-0			
Oct. 14 Oct. 24	LSU Alumni Eagles-New Orleans	W 16-0 W 33-0			
Oct. 24	at Louisiana Tech	W 16-0			
Oct. 31	at Shreveport AC	W 5-0			
Nov. 7	at Mississippi State *	L 0-11			
Nov. 9	at Alabama *	L 0-18			
Nov. 11	at Auburn *	L 0-12			
Nov. 16	Cumberland	L 0-41			
Nov. 21	vs. Ole Miss * (3)	L 0-11			
1904					
Record: 3-4-6	O SIAA: 1-2-0	H: 3-1	A: 0-3	N: 0-0	
Coach Dan A.	Killian				
Captain: E.L.	Klock (T)				
Oct. 16	Louisiana Tech	W 17-0			
Oct. 22	at Shreveport AC	L 0-16			
Oct. 23	at Louisiana Tech	L 0-6			
Nov. 5	Ole Miss *	W 5-0			
Nov. 10	Nashville Medical	W 16-0			
Nov. 19	at Tulane *	L 0-5			
Dec. 1	Alabama *	L 0-11			
4005					
1905	0 0144-000	U- 0 0	4.1.0	N- 0- 0	
Record: 3-0-0 Coach Dan A.		H: 2-0	A: 1-0	N: 0-0	
	k M. Edwards (G)				
Nov. 18	Louisiana Tech	W 16-0			
Nov. 25	at Tulane *	W 5-0			
Dec. 1	Mississippi State *	W 15-0			
- • • • •					
1906					
Record: 2-2-2	2 SIAA: 0-1-1	H: 2-2-1	A: 0-0-1	N: 0-0	
Coach Dan A.			• • •	•	
Captain: E.E.					
Oct. 19	Monroe AC	W 5-0			
Oct. 20	Ole Miss *	L 0-9			
Oct. 26	vs. Mississippi State * [1	IO] T 0-0			
Nov. 9	Louisiana Tech	W 17-0			
Nov. 19	Texas A&M	L 12-21			
Nov. 29	Arkansas	T 6-6			

# Year-by-Year Results HISTORY

1907	0144 0 1 0		•		
Record: 7-3-0 Coach Edgar R.	SIAA: 2-1-0 Wingard	H: 5	-0	A: 2-2	N: 0-1
•	. Wingard W. Brannon (QB)				
Oct. 11	Louisiana Tech	W	28-0		
Oct. 19	at Texas	L	5-12		
Oct. 21	at Texas A&M	L	5-11		
Oct. 28	Howard	W	57-0		
Nov. 6	Arkansas	W	17-12		
Nov. 9	Mississippi State *	W	23-11		
Nov. 16	at Ole Miss * (20)	W	23-0		
Nov. 23	vs. Alabama * (5)	L	4-6		
Nov. 30	Baylor	W	48-0		
Dec. 25	at Havana, Cuba	W	56-0		
1908					
	pions (National Champion	•			
Record: 10-0-		H: 5	-0	A: 3-0	N: 2-0
oach Edgar R.	•				
-	hall H. (Cap) Gandy (T)		/1.0		
Oct. 3	YMGC-New Orleans	W	41-0		
Oct. 11 Oct. 17	Jackson BrNew Orleans	W	81-5 26-0		
Oct. 17	vs. Texas A&M (3) Southwestern (Tenn.)	W	26-U 55-0		
Oct. 26	at Auburn *	W	55-U 10-2		
Nov. 7	Mississippi State *	W	50-0		
Nov. 7	Baylor	W	89-0		
Nov. 16	vs. Haskell (3)	W	32-0		
Nov. 23	at Louisiana Tech	W	22-0		
Nov. 26	at Arkansas (6)	W	36-4		
	at minanda (a)	•••			
	SIAA: 3-1-0	H: 4	-0	A: 1-0	N: 1-2
Record: 6-2-0 Coaches Joe G. Captain: R.L. (	Pritchard / John W. Mayh Big) Stovall (C)	ew		A: 1-0	N: 1-2
Captain: R.L. ( Oct. 2	Pritchard / John W. Mayh Big) Stovall (C) Jackson B.RN.O.	ew W	70-0	A: 1-0	N: 1-2
Record: 6-2-0 Coaches Joe G. Captain: R.L. ( Oct. 2 Oct. 9	Pritchard / John W. Mayh Big) Stovall (C) Jackson B.RN.O. Ole Miss *	w W	70-0 10-0	A: 1-0	N: 1-2
Record: 6-2-0 Coaches Joe G. Captain: R.L. ( Oct. 2 Oct. 9 Oct. 16	Pritchard / John W. Mayh Big) Stovall (C) Jackson B.RN.O. Ole Miss * Mississippi State *	w W W	70-0 10-0 15-0	A: 1-0	N: 1-2
Record: 6-2-0 Coaches Joe G. Captain: R.L. ( Oct. 2 Oct. 9 Oct. 16 Oct. 30	Pritchard / John W. Mayh Big) Stovall (C) Jackson B.RN.O. Ole Miss * Mississippi State * vs. Sewanee * (3)	W W W L	70-0 10-0 15-0 6-15	A: 1-0	N: 1-2
Record: 6-2-0 Coaches Joe G. Captain: R.L. ( Oct. 2 Oct. 9 Oct. 16 Oct. 30 Nov. 4	Pritchard / John W. Mayh Big) Stovall (C) Jackson B.RN.O. Ole Miss * Mississippi State * vs. Sewanee * (3) vs. Louisiana Tech (7)	W W W L	70-0 10-0 15-0 6-15 23-0	A: 1-0	N: 1-2
Record: 6-2-0 Coaches Joe G. Captain: R.L. ( Oct. 2 Oct. 9 Oct. 16 Oct. 30 Nov. 4 Nov. 13	Pritchard / John W. Mayh Big) Stovall (C) Jackson B.RN.O. Ole Miss * Mississippi State * vs. Sewanee * (3) vs. Louisiana Tech (7) vs. Arkansas (8)	W W W L W	70-0 10-0 15-0 6-15 23-0 0-16	A: 1-0	N: 1-2
Record: 6-2-0 Coaches Joe G. Captain: R.L. ( Oct. 2 Oct. 9 Oct. 16 Oct. 30 Nov. 4	Pritchard / John W. Mayh Big) Stovall (C) Jackson B.RN.O. Ole Miss * Mississippi State * vs. Sewanee * (3) vs. Louisiana Tech (7)	W W W L	70-0 10-0 15-0 6-15 23-0	A: 1-0	N: 1-2
Record: 6-2-0 Coaches Joe G. Captain: R.L. ( Oct. 2 Oct. 9 Oct. 16 Oct. 30 Nov. 4 Nov. 13 Nov. 18 Nov. 25	Pritchard / John W. Mayh Big) Stovall (C) Jackson B.RN.O. Ole Miss * Mississippi State * vs. Sewanee * (3) vs. Louisiana Tech (7) vs. Arkansas (8) Transylvania	W W W L W	70-0 10-0 15-0 6-15 23-0 0-16 52-0	A: 1-0	N: 1-2
Record: 6-2-0 Coaches Joe G. Captain: R.L. ( Oct. 2 Oct. 9 Oct. 16 Oct. 30 Nov. 4 Nov. 13 Nov. 18 Nov. 25	Pritchard / John W. Mayh Big) Stovall (C) Jackson B.RN.O. Ole Miss * Mississippi State * vs. Sewanee * (3) vs. Louisiana Tech (7) vs. Arkansas (8) Transylvania at Alabama * (9)	W W W L W L	70-0 10-0 15-0 6-15 23-0 0-16 52-0 12-6		
Record: 6-2-0 Coaches Joe G. Captain: R.L. ( Oct. 2 Oct. 9 Oct. 16 Oct. 30 Nov. 4 Nov. 13 Nov. 18 Nov. 25	Pritchard / John W. Mayh Big) Stovall (C) Jackson B.RN.O. Ole Miss * Mississippi State * vs. Sewanee * (3) vs. Louisiana Tech (7) vs. Arkansas (8) Transylvania at Alabama * (9)	W W W L W	70-0 10-0 15-0 6-15 23-0 0-16 52-0 12-6	A: 1-0 A: 0-3	N: 1-2 N: 0-2
Record: 6-2-0 Coaches Joe G. Captain: R.L. ( Oct. 2 Oct. 9 Oct. 16 Oct. 30 Nov. 4 Nov. 13 Nov. 18 Nov. 25	Pritchard / John W. Mayh Big) Stovall (C) Jackson B.RN.O. Ole Miss * Mississippi State * vs. Sewanee * (3) vs. Louisiana Tech (7) vs. Arkansas (8) Transylvania at Alabama * (9)  SIAA: 0-3-0 Mayhew	W W W L W L	70-0 10-0 15-0 6-15 23-0 0-16 52-0 12-6		
Record: 6-2-0 Coaches Joe G. Captain: R.L. (	Pritchard / John W. Mayh Big) Stovall (C) Jackson B.RN.O. Ole Miss * Mississippi State * vs. Sewanee * (3) vs. Louisiana Tech (7) vs. Arkansas (8) Transylvania at Alabama * (9)  SIAA: 0-3-0 Mayhew	W W W L W L	70-0 10-0 15-0 6-15 23-0 0-16 52-0 12-6		
Record: 6-2-0 Coaches Joe G. Captain: R.L. (	Pritchard / John W. Mayh Big) Stovall (C) Jackson B.RN.O. Ole Miss * Mississippi State * vs. Sewanee * (3) vs. Louisiana Tech (7) vs. Arkansas (8) Transylvania at Alabama * (9)  SIAA: 0-3-0 Mayhew eip (E)	W W W L W W W W W W W W W W W W W W W W	70-0 10-0 15-0 6-15 23-0 0-16 52-0 12-6		
Record: 6-2-0 Coaches Joe G. Captain: R.L. (	Pritchard / John W. Mayh Big) Stovall (C) Jackson B.RN.O. Ole Miss * Mississippi State * vs. Sewanee * (3) vs. Louisiana Tech (7) vs. Arkansas (8) Transylvania at Alabama * (9)  SIAA: 0-3-0 Mayhew eip (E) Mississippi College	W W W L W W W W W W W W W W W W W W W W	70-0 10-0 15-0 6-15 23-0 0-16 52-0 12-6		
Record: 6-2-0 Coaches Joe G. Captain: R.L. (	Pritchard / John W. Mayh Big) Stovall (C) Jackson B.RN.O. Ole Miss * Mississippi State * vs. Sewanee * (3) vs. Louisiana Tech (7) vs. Arkansas (8) Transylvania at Alabama * (9)  SIAA: 0-3-0 Mayhew eip (E) Mississippi College vs. Mississippi State * (10	W W W L W W W W W W W W W W W W W W W W	70-0 10-0 15-0 6-15 23-0 0-16 52-0 12-6		
Captain: R.L. (	Pritchard / John W. Mayh Big) Stovall (C) Jackson B.RN.O. Ole Miss * Mississippi State * vs. Sewanee * (3) vs. Louisiana Tech (7) vs. Arkansas (8) Transylvania at Alabama * (9)  SIAA: 0-3-0 Mayhew eip (E) Mississippi State * (10 vs. Sewanee * (3)	W W U U U U U U U U U U U U U U U U U U	70-0 10-0 15-0 6-15 23-0 0-16 52-0 12-6  40-0 0-3 5-31		
Record: 6-2-0 Coaches Joe G. Captain: R.L. (	Pritchard / John W. Mayh Big) Stovall (C) Jackson B.RN.O. Ole Miss * Mississippi State * vs. Sewanee * (3) vs. Louisiana Tech (7) vs. Arkansas (8) Transylvania at Alabama * (9)  SIAA: 0-3-0 Mayhew eip (E) Mississippi State * (10 vs. Sewanee * (3) at Vanderbilt *	W W L W W W W L W W W W W W W W W W W W	70-0 10-0 15-0 6-15 23-0 0-16 52-0 12-6 -0		
Record: 6-2-0 Coaches Joe G. Captain: R.L. (	Pritchard / John W. Mayh Big) Stovall (C) Jackson B.RN.O. Ole Miss * Mississippi State * vs. Sewanee * (3) vs. Louisiana Tech (7) vs. Arkansas (8) Transylvania at Alabama * (9)  SIAA: 0-3-0 Mayhew eip (E) Mississippi College vs. Mississippi State * (10 vs. Sewanee * (3) at Vanderbilt * at Texas at Arkansas (6)	W W L W W W W W L L W W W W W W W W W W	70-0 10-0 15-0 6-15 23-0 0-16 52-0 12-6 <b>4</b> 0-0 0-3 5-31 0-22 0-12	A: 0-3	N: 0-2
Record: 6-2-0 Coaches Joe G. Captain: R.L. (	Pritchard / John W. Mayh Big) Stovall (C) Jackson B.RN.O. Ole Miss * Mississippi State * vs. Sewanee * (3) vs. Louisiana Tech (7) vs. Arkansas (8) Transylvania at Alabama * (9)  SIAA: 0-3-0 Mayhew eip (E) Wississippi College vs. Mississippi State * (10 vs. Sewanee * (3) at Vanderbilt * at Texas at Arkansas (6)	W W L W W W W W W W W W W W W W W W W W	70-0 10-0 15-0 6-15 23-0 0-16 52-0 12-6 <b>4</b> 0-0 0-3 5-31 0-22 0-12		
Captain: R.L. ( Oct. 2 Oct. 9 Oct. 16 Oct. 30 Nov. 4 Nov. 13 Nov. 18 Nov. 25  1910  Captain: Bill S Oct. 15 Oct. 21 Oct. 29 Nov. 5 Nov. 19 Nov. 24	Pritchard / John W. Mayh Big) Stovall (C) Jackson B.RN.O. Ole Miss * Mississippi State * vs. Sewanee * (3) vs. Louisiana Tech (7) vs. Arkansas (8) Transylvania at Alabama * (9)  SIAA: 0-3-0 Mayhew eip (E) Wississippi College vs. Mississippi State * (10 vs. Sewanee * (3) at Vanderbilt * at Texas at Arkansas (6)  SIAA: 1-1-0 (c. (Pat) Dwyer	W W L W W W W W L L W W W W W W W W W W	70-0 10-0 15-0 6-15 23-0 0-16 52-0 12-6 <b>4</b> 0-0 0-3 5-31 0-22 0-12	A: 0-3	N: 0-2
Captain: R.L. (	Pritchard / John W. Mayh Big) Stovall (C) Jackson B.RN.O. Ole Miss * Mississippi State * vs. Sewanee * (3) vs. Louisiana Tech (7) vs. Arkansas (8) Transylvania at Alabama * (9)  SIAA: 0-3-0 Mayhew eip (E) ws. Mississippi College vs. Mississippi State * (10 vs. Sewanee * (3) at Vanderbilt * at Texas at Arkansas (6)  SIAA: 1-1-0 G. (Pat) Dwyer or J. (Tommy) Thomas (G)	W W L W W W W W L L W W W W W W W W W W	70-0 10-0 15-0 6-15 23-0 0-16 52-0 12-6 -0  40-0 0-3 5-31 0-22 0-12 0-51	A: 0-3	N: 0-2
Captain: R.L. ( Oct. 2 Oct. 9 Oct. 16 Oct. 30 Nov. 4 Nov. 13 Nov. 18 Nov. 25  1910 Captain: Bill S Oct. 15 Oct. 21 Oct. 29 Nov. 5 Nov. 19 Nov. 24  1911 Record: 6-3-0 Coach James K Captain: Arthu Oct. 7	Pritchard / John W. Mayh Big) Stovall (C) Jackson B.RN.O. Ole Miss * Mississippi State * vs. Sewanee * (3) vs. Louisiana Tech (7) vs. Arkansas (8) Transylvania at Alabama * (9)  SIAA: 0-3-0 Mayhew eip (E) Mississippi College vs. Mississippi State * (10 vs. Sewanee * (3) at Vanderbilt * at Texas at Arkansas (6)  SIAA: 1-1-0 G. (Pat) Dwyer or J. (Tommy) Thomas (G) Louisiana-Lafayette	W W L W W W W W W W W W W W W W W W W W	70-0 10-0 15-0 6-15 23-0 0-16 52-0 12-6 -0 40-0 0-3 5-31 0-22 0-51	A: 0-3	N: 0-2
Captain: R.L. ( Oct. 2 Oct. 9 Oct. 16 Oct. 30 Nov. 4 Nov. 13 Nov. 18 Nov. 25  1910 Captain: Bill S Oct. 15 Oct. 21 Oct. 29 Nov. 5 Nov. 19 Nov. 24  1911 Record: 6-3-0 Coach James K Captain: Arthu Oct. 7 Oct. 14	Pritchard / John W. Mayh Big) Stovall (C) Jackson B.RN.O. Ole Miss * Mississippi State * vs. Sewanee * (3) vs. Louisiana Tech (7) vs. Arkansas (8) Transylvania at Alabama * (9)  SIAA: 0-3-0 Mayhew eip (E) Mississippi College vs. Mississippi State * (10 vs. Sewanee * (3) at Vanderbilt * at Texas at Arkansas (6)  SIAA: 1-1-0 (c. (Pat) Dwyer or J. (Tommy) Thomas (G) Louisiana-Lafayette Northwestern State	W W L W W W W W W W W W W W W W W W W W	70-0 10-0 15-0 6-15 23-0 0-16 52-0 12-6  -0 40-0 0-3 5-31 0-22 0-12 0-51	A: 0-3	N: 0-2
Captain: R.L. ( Oct. 2 Oct. 9 Oct. 16 Oct. 30 Nov. 4 Nov. 13 Nov. 18 Nov. 25  1910 Captain: Bill S Oct. 21 Oct. 29 Nov. 5 Nov. 19 Nov. 24  1911 Captain: Arthu Oct. 7 Oct. 14 Oct. 20	Pritchard / John W. Mayh Big) Stovall (C) Jackson B.RN.O. Ole Miss * Mississippi State * vs. Sewanee * (3) vs. Louisiana Tech (7) vs. Arkansas (8) Transylvania at Alabama * (9)  SIAA: 0-3-0 Mayhew eip (E) Mississippi College vs. Mississippi State * (10 vs. Sewanee * (3) at Vanderbilt * at Texas at Arkansas (6)  SIAA: 1-1-0 (c. (Pat) Dwyer or J. (Tommy) Thomas (G) Louisiana-Lafayette Northwestern State Mississippi College	W W L W W W W W W W W W W W W W W W W W	70-0 10-0 15-0 6-15 23-0 0-16 52-0 12-6  -0 40-0 0-3 5-31 0-22 0-51	A: 0-3	N: 0-2
Record: 6-2-0 Coaches Joe G. Captain: R.L. (	Pritchard / John W. Mayh Big) Stovall (C) Jackson B.RN.O. Ole Miss * Mississippi State * vs. Sewanee * (3) vs. Louisiana Tech (7) vs. Arkansas (8) Transylvania at Alabama * (9)  SIAA: 0-3-0 Mayhew eip (E) Mississippi College vs. Mississippi State * (10 vs. Sewanee * (3) at Vanderbilt * at Texas at Arkansas (6)  SIAA: 1-1-0 (c. (Pat) Dwyer or J. (Tommy) Thomas (G) Louisiana-Lafayette Northwestern State Mississippi College Meteor AC	W W U U U U U U U U U U U U U U U U U U	70-0 10-0 15-0 6-15 23-0 0-16 52-0 12-6  -0 40-0 0-3 5-31 0-22 0-12 0-51	A: 0-3	N: 0-2
Record: 6-2-0 Coaches Joe G. Captain: R.L. (	Pritchard / John W. Mayh Big) Stovall (C) Jackson B.RN.O. Ole Miss * Mississippi State * vs. Sewanee * (3) vs. Louisiana Tech (7) vs. Arkansas (8) Transylvania at Alabama * (9)  SIAA: 0-3-0 Mayhew eip (E) Mississippi College vs. Mississippi State * (10 vs. Sewanee * (3) at Vanderbilt * at Texas at Arkansas (6)  SIAA: 1-1-0 G. (Pat) Dwyer or J. (Tommy) Thomas (G) Louisiana-Lafayette Northwestern State Mississippi College Meteor AC at Baylor	W W W W W W W W W W W W W W W W W W W	70-0 10-0 15-0 6-15 23-0 0-16 52-0 12-6  -0  40-0 0-3 5-31 0-22 0-12 0-51	A: 0-3	N: 0-2
Captain: Arthu Oct. 29 Nov. 4 Nov. 15 Nov. 25  Captain: R.L. ( Oct. 2 Oct. 9 Oct. 16 Oct. 30 Nov. 4 Nov. 13 Nov. 18 Nov. 25  1910 Record: 1-5-0 Coach John W. Captain: Bill S Oct. 15 Oct. 21 Oct. 29 Nov. 5 Nov. 19 Nov. 24  1911 Record: 6-3-0 Coach James K Captain: Arthu Oct. 7 Oct. 14 Oct. 20 Oct. 28 Nov. 4 Nov. 12	Pritchard / John W. Mayh Big) Stovall (C) Jackson B.RN.O. Ole Miss * Mississippi State * vs. Sewanee * (3) vs. Louisiana Tech (7) vs. Arkansas (8) Transylvania at Alabama * (9)  SIAA: 0-3-0 Mayhew eip (E) Mississippi College vs. Mississippi State * (10 vs. Sewanee * (3) at Vanderbilt * at Texas at Arkansas (6)  SIAA: 1-1-0 (C. (Pat) Dwyer or J. (Tommy) Thomas (G) Louisiana-Lafayette Mississippi College Meteor AC at Baylor vs. Mississippi State * (11	W W U U U U U U U U U U U U U U U U U U	70-0 10-0 15-0 6-15 23-0 0-16 52-0 12-6  40-0 0-3 5-31 0-22 0-12 0-51  -0  42-0 46-0 40-0 40-0 6-0 0-6	A: 0-3	N: 0-2
Record: 6-2-0 Coaches Joe G. Captain: R.L. (	Pritchard / John W. Mayh Big) Stovall (C) Jackson B.RN.O. Ole Miss * Mississippi State * vs. Sewanee * (3) vs. Louisiana Tech (7) vs. Arkansas (8) Transylvania at Alabama * (9)  SIAA: 0-3-0 Mayhew eip (E) Mississippi College vs. Mississippi State * (10 vs. Sewanee * (3) at Vanderbilt * at Texas at Arkansas (6)  SIAA: 1-1-0 (C. (Pat) Dwyer or J. (Tommy) Thomas (G) Louisiana-Lafayette Mississippi College Meteor AC at Baylor vs. Mississippi State * (11 vs. Southwestern Texas (	W W U U U U U U U U U U U U U U U U U U	70-0 10-0 15-0 6-15 23-0 0-16 52-0 12-6  40-0 0-3 5-31 0-22 0-12 0-51  -0  42-0 46-0 40-0 6-0 0-6 L	A: 0-3	N: 0-2
Captain: Arthu Oct. 29 Nov. 4 Nov. 15 Nov. 25  Captain: R.L. ( Oct. 2 Oct. 9 Oct. 16 Oct. 30 Nov. 4 Nov. 13 Nov. 18 Nov. 25  1910 Record: 1-5-0 Coach John W. Captain: Bill S Oct. 15 Oct. 21 Oct. 29 Nov. 5 Nov. 19 Nov. 24  1911 Record: 6-3-0 Coach James K Captain: Arthu Oct. 7 Oct. 14 Oct. 20 Oct. 28 Nov. 4 Nov. 12	Pritchard / John W. Mayh Big) Stovall (C) Jackson B.RN.O. Ole Miss * Mississippi State * vs. Sewanee * (3) vs. Louisiana Tech (7) vs. Arkansas (8) Transylvania at Alabama * (9)  SIAA: 0-3-0 Mayhew eip (E) Mississippi College vs. Mississippi State * (10 vs. Sewanee * (3) at Vanderbilt * at Texas at Arkansas (6)  SIAA: 1-1-0 (C. (Pat) Dwyer or J. (Tommy) Thomas (G) Louisiana-Lafayette Mississippi College Meteor AC at Baylor vs. Mississippi State * (11	W W U U U U U U U U U U U U U U U U U U	70-0 10-0 15-0 6-15 23-0 0-16 52-0 12-6  40-0 0-3 5-31 0-22 0-12 0-51  -0  42-0 46-0 40-0 40-0 6-0 0-6	A: 0-3	N: 0-2

1912						
Record: 4-3-0	SIAA: 1-3-0	H: 2-	-2	A: 2-0	N: 0-1	
Coach James K	. (Pat) Dwyer					
Captain: Charle						
Oct. 5	Louisiana-Lafayette	W	85-3			
Oct. 11	Mississippi College	W	45-0			
Oct. 19	Ole Miss *	L	7-10			
Nov. 2	Mississippi State *	L	0-7			
Nov. 9	vs. Auburn * (5)	L	0-7			
Nov. 16	at Arkansas (6)	W	7-6			
Nov. 28	at Tulane *	W	21-3			
1913						
Record: 6-1-2	SIAA: 1-1-1	H: 3	-0	A: 2-0-1	N: 1-1-1	
Coach James K	•					
•	Tom) Dutton (C)					
Oct. 4	at Louisiana Tech	W	20-2			
Oct. 11	at Louisiana-Lafayette	W	26-0			
Oct. 18	Jefferson College	W	45-6			
Oct. 23	Baylor	W	50-0			
Nov. 1	vs. Auburn * (5) vs. Arkansas (13)	L W	0-7 12-7			
Nov. 8 Nov. 15	at Mississippi State *	T	0-0			
Nov. 22	Tulane *	W	40-0			
Nov. 27	vs. Texas A&M (12)	T	7-7			
14UV. Z/	13. IGAGS ACIT! (12)	'	1-1			
1914						
Record: 4-4-1	SIAA: 0-1-1	H: 4-	_1	A: 0-0-1	N: 0-3	
Coach E.T. Mac		11. 4	- 1	A. U-U-1	N. U-J	
	je B. Spencer (T)					
Sept. 27	Louisiana-Lafayette	W	54-0			
Oct. 3	Louisiana Tech	W	60-0			
Oct. 10	Mississippi College	W	14-0			
Oct. 17	Ole Miss *	L	0-21			
Oct. 24	Jefferson College	W	14-13			_
Oct. 31	vs. Texas A&M (14)	L	9-63			
Nov. 7	vs. Arkansas (13)	L	12-20			
Nov. 14	vs. Haskell (3)	L	0-31			
Nov. 26	at Tulane *	T	0-0			
1915						
Record: 6-2-0	SIAA: 3-1-0	H: 4	-0A: 1-1	N:1-1		
Coach E.T. Mac	Donnell					
Captain: Alfred	d J. Reid (FB)					
Oct. 1	Jefferson College	W	42-0			
Oct. 8	Mississippi College	W	14-0			
Oct. 15	at Ole Miss *	W	28-0			
Oct. 22	vs. Georgia Tech * (3)	L	7-36			
Oct. 29	Mississippi State *	W	10-0			
Nov. 5	vs. Arkansas (13)	W	13-7			
Nov. 17	at Rice	L	0-6			
Nov. 25	Tulane *	W	12-0			
101/						
1916	0144. 0 4 4		0.1	A. 0. 0. 4	N. 9. 4	
Record: 7-1-2		H: 3	-U- I	A: 2-0-1	N: 2-1	
Captain: Philli	Donnell / I.R. Pray / D.X.	DING				
Sept. 30	at Louisiana-Lafayette	W	24-0			
Oct. 7	Jefferson College	W	59-0			
Oct. 14	vs. Texas A&M (15)	W	13-0			
Oct. 21	Mississippi College	W	50-7			
Oct. 28	vs. Sewanee * (3)	Ľ	0-7			_
Nov. 5						
	vs. Arkansas (13)	W	17-7			
Nov. 12	vs. Arkansas (13) at Mississippi State *	W	17-7 13-3			
Nov. 12 Nov. 19			13-3 41-0			
	at Mississippi State * Ole Miss * Rice	W W T	13-3 41-0 7-7			
Nov. 19	at Mississippi State * Ole Miss *	W W	13-3 41-0			

rear-by	<b>y</b> – `	rea	ir ke	Sutts
SIAA: 1-3-0	H: 2	-2	A: 1-0	N: 0-3
		00 1		
	_			
SIAA: 2-2-0	H: 4	-1	A: 1-1	N: 1-0
Louisiana-Lafayette	W	39-0		
Jefferson College	W	38-0		
Ole Miss *	W	13-0		
vs. Arkansas (13)	W	20-0		
at Mississippi State *	L	0-6		
at Iulane *	W	27-6		
Benoit (QB)	w	81_N		
<u> </u>				
	÷	7-12		
Mississippi College	W	41-9		
vs. Arkansas (13)	W	3-0		
at Alabama *	L	0-21		
Tulane *	L	0-21		
	H: 4	-0	A: 1-1	N: 1-0-1
Northwestern State	W	78-0		
Texas A&M	W	6-0		
Spring Hill	W	41-7		
vs. Alabama * (3)	T	7-7		
vs. Arkansas (13)	W	10-7		
Ole Miss *	W	21-0		
at Tulane *	L	0-21		
at Mississippi State *	W	17-14		
	H: 3	-2	A: 0-3	N: 0-2
Northwestern State	W	13-0		
Loyola	L	0-7		
at SMU	ī	0-51		
at Texas A&M	L	0-47		
vs. Arkansas (13)	L	6-40		
Spring Hill	W	25-7		
vs. Rutgers (17)	L	0-25		
at Alabama *	L	3-47		
Mississippi State *	L	0-7		
Tulane * (HC)	W	25-14		
	SIAA: 1-3-0  utton  r (Mickey) O'Quinn (E)  Louisiana-Lafayette at Ole Miss *  vs. Sewanee * (3)  vs. Texas A&M (16)  vs. Arkansas (13)  Mississippi College Mississippi State *  Tulane *  D WAR I)  SIAA: 2-2-0  Pray  utton (C)  Louisiana-Lafayette  Jefferson College Ole Miss *  vs. Arkansas (13) at Mississippi College  Alabama * at Tulane *  SIAA: 0-3-0  locock  Benoit (QB)  Jefferson College Northwestern State  Spring Hill at Texas A&M Mississippi State * Mississippi College vs. Arkansas (13) at Alabama * at Tulane *  SIAA: 2-1-1  locock  Fritz) Spence (E)  Northwestern State  Spring Hill vs. Alabama * Tulane *  SIAA: 1-2-0  Pray  utbyl Ewen (E)  Northwestern State  *  SIAA: 1-2-0  Pray  utbyl Ewen (E)  Northwestern State  Tulane *  at Mississippi State *  Mississippi State *  Mississippi State *  Alabama *  at Tulane *  at Mississippi State *  Mississippi State *  Mississippi State *  Alabama *  at Mississippi State *	SIAA: 1-3-0  utton  r (Mickey) O'Quinn (E)  Louisiana-Lafayette at Ole Miss * W  vs. Sewanee * (3) L  vs. Texas A&M (16) L  vs. Arkansas (13) L  Mississippi College W  Mississippi State * L  Tulane * L  D WAR I)  SIAA: 2-2-0  Pray  utton (C)  Louisiana-Lafayette W  Jefferson College W  Ole Miss * W  vs. Arkansas (13) W  at Mississippi College W  Alabama * L  at Tulane * W  SIAA: 0-3-0 H: 4  Ococok  Benoit (QB)  Jefferson College W  Northwestern State W  Spring Hill W  at Texas A&M T  Mississippi State * L  Mississippi College W  vs. Arkansas (13) W  at Texas A&M T  Mississippi State * L  Mississippi College W  vs. Arkansas (13) W  at Texas A&M T  Mississippi State * L  Vs. Arkansas (13) W  at Alabama * L  Tulane * L  SIAA: 1-2-0 H: 3  Pray  uthy) Ewen (E)  Northwestern State  Lougla L  at Mississippi State * W  Vs. Arkansas (13) L  Spring Hill W  vs. Alabama * (13) T  vs. Arkansas (13) L  Spring Hill W  vs. Alabama * (13) T  vs. Arkansas (13) L  Spring Hill W  vs. Alabama * (13) T  vs. Arkansas (13) L  Spring Hill W  vs. Alabama * (13) T  vs. Arkansas (13) L  Spring Hill W  vs. Alabama * L  at Mississippi State * L  Mississippi State * L	SIAA: 1-3-0  Itton  (Mickey) O'Quinn (E)  Louisiana-Lafayette at Ole Miss * W 52-7  vs. Sewanee * (3) L 0-3  vs. Texas A&M (16) L 0-27  vs. Arkansas (13) L 0-14  Mississippi College W 34-0  Mississippi State * L 0-9  Tulane * W 13-0  Jefferson College W 38-0  Ole Miss * W 13-0  vs. Arkansas (13) W 20-0  at Mississippi College W 24-0  Alabama * L 0-23  at Tulane * W 27-6  SIAA: 0-3-0 H: 4-2  Jocock  Benoit (QB)  Jefferson College W 81-0  Northwestern State W 34-0  Spring Hill W 40-0  at Texas A&M T 0-0  Mississippi State * L 7-12  Mississippi State * L 7-12  Mississippi College W 41-9  vs. Arkansas (13) W 30-0  at Alabama * L 0-21  Tulane * L 0-21  Alabama * L 0-21  Tulane * L 0-21  Tulane * L 0-21  Tulane * L 0-21  Alabama * L 0-21  Tulane * L 0-21  Tulane * L 0-21  Tulane * L 0-21  Alabama * L 0-21  Tulane * L 0-21  Tulane * L 0-21  Tulane * L 0-21  Tulane * L 0-21  Alabama * L 0-21  Tulane * L 0-21  Alabama * L 0-21  Tulane *	r (Mickey) 0'Quinn (E) Louisiana-Lafayette

1923						
Record: 3-5-1	SIC: 0-3-0	H: 3-	-1	A: 0-2	N: 0-2-1	
Coach Mike Do						
•	Tubby) Ewen (E)		40.0			
Sept. 29 Oct. 6	Northwestern State Louisiana-Lafayette	W	40-0 7-3			
Oct. 13	Spring Hill	W	33-0			
Oct. 70	Texas A&M	Ë	0-28			
Oct. 27	vs. Arkansas (13)	L	13-26			
Nov. 2	vs. Mississippi College (2)	T	0-0			
Nov. 16	vs. Alabama * (18)	L	3-30			
Nov. 24	at Tulane *	L	0-20			
Dec. 1	at Mississippi State *	L	7-14			
1924						
Record: 5-4-0	SIC: 0-3-0	H: 3-	-1	A: 1-1	N: 1-2	
Coach Mike Do		•	•			
Captain: C.C. (	Cliff) Campbell (T)					
Sept. 27	Spring Hill	W	7-6			
Oct. 4	Louisiana-Lafayette	W	31-7			
Oct. 11	vs. Indiana (19)	W	20-14			
Oct. 18	at Rice	W	12-0			
Oct. 25 Nov. 1	vs. Auburn * (9) vs. Arkansas (13)	L	0-3 7-10			
Nov. 1	vs. Arkansas (13) at Georgia Tech *	L I	7-10			
Nov. 15	Northwestern State	W	40-0			
Nov. 13	Tulane * ^ (HC)	"	0-13			
^ - First game i	n Tiger Stadium					
1925						
Record: 5-3-1	SIC: 0-2-1	H: 4-	-2	A: 1-0-1	N: 0-1	
Coach Mike Do						
•	than Edward Steele (G)					
Sept. 26 Oct. 3	Northwestern State	W	27-0 38-0			
Oct. 10	Louisiana-Lafayette Alabama * (HC)	L	0-42			
Oct. 17	LSU Freshman	W	6-0			
Oct. 24	at Tennessee *	Ť	0-0			
Oct. 31	vs. Arkansas (13)	L	0-12			
Nov. 7	Rice	W	6-0			
Nov. 14	at Loyola	W	13-0			
Nov. 21	Tulane *	L	0-16			
1926			_			
Record: 6-3-0		H: 3-	-1	A: 1-2	N: 2-0	
Coach Mike Do	nanue Babe) Godfrey (HB)					
Sept. 25	Northwestern State	W	47-0			
Oct. 2	Louisiana-Lafayette	W	34-0			
Oct. 9	Tennessee *	Ĺ	7-14			
Oct. 16	vs. Auburn * (18)	W	10-0			
Oct. 23	vs. Mississippi State * (20	) L	6-7			
Oct. 30	at Alabama *	L	0-24			
Nov. 6	vs. Arkansas (13)	W	14-0			
Nov. 13	Ole Miss * (HC)	W	3-0			
Nov. 25	at Tulane *	W	7-0			
1027						
1927 Record: 4-4-1	SIC: 2-3-1	H: 2-	_1	A: 1-2-1	N: 1-1	
Recoru: 4-4-1 Coach Mike Do		11. 2	•	A. 1-4-1	n. 1-1	
	Babe) Godfrey (FB)					
Sept. 24	Louisiana Tech	W	45-0			
Oct. 1	Louisiana-Lafayette	W	52-0			
Oct. 8	at Alabama * (9)	T	0-0			
Oct. 15	vs. Auburn * (18)	W	9-0			
Oct. 22	at Mississippi State * (20)	W L	9-7			
0 . 00			11 '70			
Oct. 29	vs. Arkansas (13)		0-28			
Nov. 5	at Ole Miss *	L	7-12			

SIC- 3_1_1	H· /-	-N	Δ· 2-1-1	N: 0-1
	п: 4	-U	A: Z-I-I	N: U-1
• • •	W	46-0		
<u> </u>	•••			
at Alabama * (9)	L	0-13		
SIC+ 3_1_0	H· 5.	_1	A· 1_1	N: 0-1
	II. J	-1	A. 1-1	N. U-1
Ellis (T)				
Louisiana College	W	58-0		
Louisiana-Lafayette	W	58-0		
Sewanee * (HC)	W	27-14		
	W	31-6		
Louisiana Tech	W	53-7		
	Ĺ	0-32		
		6-32		
	W	13-6		
Tulane *	L	0-21		
<b></b>		_		
SIC: 2-3-0	H: 5	-0	A: 0-4	N: 1-0
ien				
r (Dobie) Reeves (HB)				
South Dakota Wesleyan	W	76-0		
Louisiana Tech	W	71-0		
Louisiana-Lafayette	W	85-0		
at South Carolina	L	6-7		
	Т	6-8		
at Mississippi State * (20)				
	W	12-0		
at Mississippi State * (20) Sewanee * (HC) vs. Arkansas (13)		12-0 27-12		
Sewanee * (HC)	W W	27-12		
Sewanee * (HC) vs. Arkansas (13) Ole Miss *	W W W	27-12 6-0		
Sewanee * (HC) vs. Arkansas (13)	W W	27-12		
Sewanee * (HC) vs. Arkansas (13) Ole Miss * at Alabama * (18)	W W W L	27-12 6-0 0-33		
Sewanee * (HC) vs. Arkansas (13) Ole Miss * at Alabama * (18) at Tulane *	W W L L	27-12 6-0 0-33 7-12	A: 1-3	N: 1-0
Sewanee * (HC) vs. Arkansas (13) Ole Miss * at Alabama * (18) at Tulane *	W W W L	27-12 6-0 0-33 7-12	A: 1-3	N: 1-0
Sewanee * (HC) vs. Arkansas (13) Ole Miss * at Alabama * (18) at Tulane *  SIC: 2-2-0	W W L L	27-12 6-0 0-33 7-12	A: 1-3	N: 1-0
Sewanee * (HC) vs. Arkansas (13) Ole Miss * at Alabama * (18) at Tulane *  SIC: 2-2-0 nen rd Khoury (T)	W W L L	27-12 6-0 0-33 7-12	A: 1-3	
Sewanee * (HC) vs. Arkansas (13) Ole Miss * at Alabama * (18) at Tulane *  SIC: 2-2-0 nee rd Khoury (T) at TCU	W W L L	27-12 6-0 0-33 7-12	A: 1-3	D
Sewanee * (HC) vs. Arkansas (13) Ole Miss * at Alabama * (18) at Tulane *  SIC: 2-2-0 nen rd Khoury (T) at TCU Spring Hill ^	W W L L L	27-12 6-0 0-33 7-12 -1	A: 1-3	D N
Sewanee * (HC) vs. Arkansas (13) Ole Miss * at Alabama * (18) at Tulane *  SIC: 2-2-0 nen rd Khoury (T) at TCU Spring Hill ^ South Carolina (HC)	W W U L L L	27-12 6-0 0-33 7-12 -1 0-3 35-0 19-12	A: 1-3	D N N
Sewanee * (HC) vs. Arkansas (13) Ole Miss * at Alabama * (18) at Tulane *  SIC: 2-2-0 nen rd Khoury (T) at TCU Spring Hill ^ South Carolina (HC) Mississippi State *	W W W L L L	27-12 6-0 0-33 7-12 -1 0-3 35-0 19-12 31-0	A: 1-3	D N N
Sewanee * (HC) vs. Arkansas (13) Ole Miss * at Alabama * (18) at Tulane *  SIC: 2-2-0 nen rd Khoury (T) at TCU Spring Hill ^ South Carolina (HC) Mississippi State * vs. Arkansas (13)	W W L L L H: 3-	27-12 6-0 0-33 7-12 -1 0-3 35-0 19-12 31-0 13-6	A: 1-3	D N N N
Sewanee * (HC) vs. Arkansas (13) Ole Miss * at Alabama * (18) at Tulane *  SIC: 2-2-0 nen rd Khoury (T) at TCU Spring Hill ^ South Carolina (HC) Mississippi State * vs. Arkansas (13) Sewanee *	W W W L L L W W W	27-12 6-0 0-33 7-12 -1 0-3 35-0 19-12 31-0 13-6 6-12	A: 1-3	D N N N D
Sewanee * (HC) vs. Arkansas (13) Ole Miss * at Alabama * (18) at Tulane *  SIC: 2-2-0  The Country (T) at TCU  Spring Hill ^ South Carolina (HC) Mississippi State * vs. Arkansas (13) Sewanee * at Army	W W L L H: 3-	27-12 6-0 0-33 7-12 -1 0-3 35-0 19-12 31-0 13-6 6-12 0-20	A: 1-3	D N N N N D D
Sewanee * (HC) vs. Arkansas (13) Ole Miss * at Alabama * (18) at Tulane *  SIC: 2-2-0  sen rd Khoury (T) at TCU Spring Hill ^ South Carolina (HC) Mississippi State * vs. Arkansas (13) Sewanee * at Army at Ole Miss * (20)	W W L L W W W U W W W W W U U U W W W W	27-12 6-0 0-33 7-12 -1 0-3 35-0 19-12 31-0 13-6 6-12 0-20 26-3	A: 1-3	D N N N D D D D
Sewanee * (HC) vs. Arkansas (13) Ole Miss * at Alabama * (18) at Tulane *  SIC: 2-2-0  ten  rd Khoury (T) at TCU  Spring Hill ^  South Carolina (HC) Mississippi State * vs. Arkansas (13)  Sewanee * at Army at Ole Miss * (20) at Tulane *	W W L L H: 3-	27-12 6-0 0-33 7-12 -1 0-3 35-0 19-12 31-0 13-6 6-12 0-20	A: 1-3	D N N N N D D
Sewanee * (HC) vs. Arkansas (13) Ole Miss * at Alabama * (18) at Tulane *  SIC: 2-2-0  sen rd Khoury (T) at TCU Spring Hill ^ South Carolina (HC) Mississippi State * vs. Arkansas (13) Sewanee * at Army at Ole Miss * (20)	W W L L W W W U W W W W W U U U W W W W	27-12 6-0 0-33 7-12 -1 0-3 35-0 19-12 31-0 13-6 6-12 0-20 26-3	A: 1-3	D N N N D D D D
Sewanee * (HC) vs. Arkansas (13) Ole Miss * at Alabama * (18) at Tulane *  SIC: 2-2-0  ten  rd Khoury (T) at TCU  Spring Hill ^  South Carolina (HC) Mississippi State * vs. Arkansas (13)  Sewanee * at Army at Ole Miss * (20) at Tulane *	W W L L W W W U W W W W W U U U W W W W	27-12 6-0 0-33 7-12 -1 0-3 35-0 19-12 31-0 13-6 6-12 0-20 26-3	A: 1-3	D N N N D D D D
Sewanee * (HC) vs. Arkansas (13) Ole Miss * at Alabama * (18) at Tulane *  SIC: 2-2-0  nen d Khoury (T) at TCU Spring Hill ^ South Carolina (HC) Mississippi State * vs. Arkansas (13) Sewanee * at Army at Ole Miss * (20) at Tulane * ame in Tiger Stadium	W W L L W W L L L W W L L L W W L L L W W L L L W W L L L W M L L W M L L W M L L W M L M M M M	27-12 6-0 0-33 7-12 -1 0-3 35-0 19-12 31-0 13-6 6-12 0-20 26-3	A: 1-3	D N N N D D D D
Sewanee * (HC) vs. Arkansas (13) Ole Miss * at Alabama * (18) at Tulane *  SIC: 2-2-0  nen d Khoury (T) at TCU Spring Hill ^ South Carolina (HC) Mississippi State * vs. Arkansas (13) Sewanee * at Army at Ole Miss * (20) at Tulane * ame in Tiger Stadium  SIC: 3-0-0 e M. (Biff) Jones	W W L L W W L L L W W L L L W W L L L W W L L L W W L L L W M L L W M L L W M L L W M L M M M M	27-12 6-0 0-33 7-12 -1 0-3 35-0 19-12 31-0 13-6 6-12 0-20 26-3 7-34		D N N N D D D D D
Sewanee * (HC) vs. Arkansas (13) Ole Miss * at Alabama * (18) at Tulane *  SIC: 2-2-0  nen rd Khoury (T) at TCU Spring Hill ^ South Carolina (HC) Mississippi State * vs. Arkansas (13) Sewanee * at Army at Ole Miss * (20) at Tulane * ame in Tiger Stadium  SIC: 3-0-0 e M. (Biff) Jones r Fleming (E)	W W L L W W W L L W W W L L W W W L L W W W L L W W L L W L W L W L W M M M M	27-12 6-0 0-33 7-12 -1 0-3 35-0 19-12 31-0 13-6 6-12 0-20 26-3 7-34		D N N N D N D D D
Sewanee * (HC) vs. Arkansas (13) Ole Miss * at Alabama * (18) at Tulane *  SIC: 2-2-0  nen rd Khoury (T) at TCU Spring Hill ^ South Carolina (HC) Mississippi State * vs. Arkansas (13) Sewanee * at Army at Ole Miss * (20) at Tulane * ame in Tiger Stadium  SIC: 3-0-0 e M. (Biff) Jones r Fleming (E) TCU	W W L L W W L L T	27-12 6-0 0-33 7-12 -1 0-3 35-0 19-12 31-0 13-6 6-12 0-20 26-3 7-34		D N N N D D D D D D D N: 2-0
Sewanee * (HC) vs. Arkansas (13) Ole Miss * at Alabama * (18) at Tulane *  SIC: 2-2-0  nen rd Khoury (T) at TCU Spring Hill ^ South Carolina (HC) Mississippi State * vs. Arkansas (13) Sewanee * at Army at Ole Miss * (20) at Tulane * ame in Tiger Stadium  SIC: 3-0-0 e M. (Biff) Jones r Fleming (E) TCU at Rice	W W L L W W L L T L W T L	27-12 6-0 0-33 7-12 -1 0-3 35-0 19-12 31-0 13-6 6-12 0-20 26-3 7-34		D N N N D D D D D D D D D D D D D D D D
Sewanee * (HC) vs. Arkansas (13) Ole Miss * at Alabama * (18) at Tulane *  SIC: 2-2-0 nen rd Khoury (T) at TCU Spring Hill ^ South Carolina (HC) Mississippi State * vs. Arkansas (13) Sewanee * at Army at Ole Miss * (20) at Tulane * ame in Tiger Stadium  SIC: 3-0-0 e M. (Biff) Jones r Fleming (E) TCU at Rice Spring Hill	W W U L L W W L L W W T L L W W T L L W W T L L W W T L L W T L W T L W W W W	27-12 6-0 0-33 7-12 -1 0-3 35-0 19-12 31-0 13-6 6-12 0-20 26-3 7-34 -1-1 3-3 8-10 80-0		D N N N D D D D D N: 2-0 N D D N
Sewanee * (HC) vs. Arkansas (13) Ole Miss * at Alabama * (18) at Tulane *  SIC: 2-2-0  nen rd Khoury (T) at TCU Spring Hill ^ South Carolina (HC) Mississippi State * vs. Arkansas (13) Sewanee * at Army at Ole Miss * (20) at Tulane * ame in Tiger Stadium  SIC: 3-0-0 e M. (Biff) Jones r Fleming (E) TCU at Rice	W W U L L W W L L W W T L L W W T L L W W T L L W W T L L W T L W T L W W W W	27-12 6-0 0-33 7-12 -1 0-3 35-0 19-12 31-0 13-6 6-12 0-20 26-3 7-34		D N N N D D D D D D D D D D D D D D D D
	Spring Hill vs. Arkansas (13) Ole Miss * (HC) at Georgia * at Tulane * at Alabama * (9)  SIC: 3-1-0  The Sic: 3-1-0  The Sic: 3-1-0  The Sewanee * (HC) at Mississippi State * (20)  Louisiana Tech vs. Arkansas (13) at Duke Ole Miss *  Tulane *  SIC: 2-3-0  The Tr (Dobie) Reeves (HB)  South Dakota Wesleyan  Louisiana Tech  Louisiana Tech  Louisiana Tech  South Dakota Wesleyan  Louisiana Tech  Louisiana Tech	Tinsley (T) Louisiana-Lafayette W Louisiana College W at Mississippi State * (20) W Spring Hill W vs. Arkansas (13) L Ole Miss * (HC) W at Georgia * W at Tulane * T at Alabama * (9) L  SIC: 3-1-0 H: 5-  THEN TO THE THEN TO THE THEN TO THEN TO THE THEN TO THE TO THEN TO THE THEN THEN	Company	Company

Oct. 29

Nov. 5

Nov. 12

Nov. 26

Dec. 17

Sewanee \* (HC)

at Centenary

Tulane \*

Oregon

at South Carolina

W 38-0

W 6-0

L 0-12

14-0

L 0-6 D

D

D

1933 Record: 7-0-3 Coach Lawrenc Captain: Jack	e M. (Biff) Jones	H: 5	-0-2	A: 0-0-1	N: 2-0
Sept. 30	Rice	W	13-0		N
Oct. 7	Millsaps	W	40-0		N
Oct. 14	Centenary	T	0-0		N
Oct. 21	vs. Arkansas (13)	W	20-0		D
Oct. 28	Vanderbilt * (HC)	T	7-7		N
Nov. 4	South Carolina	W	30-7		D
Nov. 18	Ole Miss *	W	31-0		D
Nov. 25	vs. Mississippi State * (21)	W	21-6		D
Dec. 2	at Tulane *	T	7-7		D
Dec. 9	Tennessee *	W	7-0		D

1934 Record: 7-2-2 Coach Lawrenc Captain: Bert	e M. (Biff) Jones	Н: 3-	-1-1	A: 3-1-1	N: 1-0	
Sept. 29	at Rice	T	9-9		D	
Oct. 6	SMU	T	14-14		N	
Oct. 13	Auburn * (HC)	W	20-6		N	
Oct. 20	vs. Arkansas (13)	W	16-0		D	
Oct. 27	at Vanderbilt *	W	29-0		D	
Nov. 3	Mississippi State *	W	25-3		N	
Nov. 10	at George Washington	W	6-0		D	
Nov. 17	at Ole Miss * (20)	W	14-0		D	
Dec. 1	Tulane *	L	12-13		D	
Dec. 8	at Tennessee *	L	13-19		D	
Dec. 15	Oregon	W	14-13		D	

1935						
	pions (Williamson)					
SEC CHAMPION						
Record: 9-2-0		H: 4	-1	A: 4-0	N: 1-1	
Coach Bernie H	. Moore					
Captain: W.J. E	Barrett (E)					
Sept. 28	Rice	L	7-10		N	
Oct. 5	Texas	W	18-6		N	
Oct. 12	at Manhattan	W	32-0		D	
Oct. 19	vs. Arkansas (13)	W	13-7		D	
Oct. 26	at Vanderbilt *	W	7-2		D	
Nov. 2	Auburn * (HC)	W	6-0		D	
Nov. 9	Mississippi State *	W	28-13		D	
Nov. 16	at Georgia *	W	13-0		D	
Nov. 23	Louisiana-Lafayette	W	56-0		D	
Nov. 30	at Tulane *	W	41-0		D	
Sugar Bowl • N	lew Orleans, Louisiana					
Jan. 1	vs. TCU	L	2-3	35,000	D	

19	36						
Nati	onal Cham	pions (Williamson, Sagar	in)				
SEC	CHAMPION	S					
Reco	ord: 9-1-1	SEC: 6-0-0	H: 6	-0	A: 1-0-1	N: 2-1	
Coad	:h Bernie H	. Moore					
Capt	tain: Bill M	lay (QB-FB)					
	Sept. 26	Rice	W	20-7		N	
	Oct. 3	at Texas	T	6-6		D	
	Oct. 10	Georgia *	W	47-7		N	
	Oct. 17	Ole Miss *	W	13-0		N	
#13	Oct. 24	vs. Arkansas (13)	W	19-7		D	
#8	Oct. 31	at Vanderbilt *	W	19-0		D	
#7	Nov. 7	Mississippi State * (HC)	W	12-0		D	
#7	Nov. 14	vs. Auburn * (9)	W	19-6		D	
#5	Nov. 21	Louisiana-Lafayette	W	93-0		D	
#2	Nov. 28	#19 Tulane *	W	33-0		D	
Suga	ar Bowl • N	lew Orleans, Louisiana					
#2	Jan. 1	vs. #6 Santa Clara	L	14-21	38,483	D	

SEC: 5-1-0	H: 7	-0	A: 2-1	N: 0-1	1941 Record: 4-4-2	SEC: 2-2-2	H: 3-3
Moore							
ick) Morton (HB-TB)					Captain: Leo B	ird (HB)	
Florida *	W	19-0		N	Sept. 20	Louisiana Tech	W
Texas						•	L
							L
* * * * * * * * * * * * * * * * * * * *							T
							W
.,							W
11							L
							L
							T
	W	20-7		D	Nov. 29	at Tulane *	W
				_			
vs. #9 Santa Clara	L	0-6	40,000	D	1942		
					Record: 7-3-0	SEC: 3-2-0	H: 6-0
					Coach Bernie H	. Moore	
SEC: 2-4-0	H: 5	-2	A: 1-1	N: 0-1	Captain: Willie	Miller (G)	
Moore					Sept. 19	Northwestern State	W
end (T)					Sept. 26	Texas A&M	W
Ole Miss *	L	7-20		N	Oct. 3	at Rice	L
at Texas	W	20-0		D	Oct. 10	Mississippi State *	W
Rice	W	3-0		N	Oct. 17	Ole Miss * (HC)	W
Loyola	W	47-0		N	Oct. 24	Georgia Navy	W
#16 Vanderbilt * (HC)	W	7-0		N	#19 Oct. 31	at #20 Tennessee *	L
at #8 Tennessee *	L	6-14		D	Nov. 7	at Fordham	W
Mississippi State *	W	32-7		D	Nov. 14	vs. Auburn * (9)	L
vs. Auburn * (9)	L	6-28		D	Nov. 26	Tulane *	W
Louisiana-Lafayette	W	32-0		D			
Tulane *	L	0-14		D	1943		
					Record: 6-3-0	SEC: 2-2-0	H: 4-1
					Coach Bernie H	. Moore	
SEC: 1-5-0	H: 2	-4	A: 2-1	N: 0-0	Captain: Steve	Van Buren (HB)	
Moore					Sept. 25	Georgia *	W
Bussey (HB)					Oct. 2	Rice	W
Ole Miss *	L	7-14		N	#17 Oct. 9	Texas A&M	L
at Holy Cross	W	26-7		D	Oct. 16	Louisiana Army (STU)	W
Rice	W	7-0		N	Oct. 23	vs. Georgia * (22)	W
Loyola	W	20-0		N	Oct. 30	TCU	W
at Vanderbilt *	W	12-6		D	#20 Nov. 6	at Georgia Tech *	
					#ZU NUV. 0	at bedryla rech	L
#1 Tennessee * (HC)	L	0-20		D	Nov. 20	at Tulane *	L
#1 Tennessee * (HC) Mississippi State *	L L	0-20 12-15				at Tulane *	
				D	Nov. 20	at Tulane *	
Mississippi State *	L	12-15		D N	Nov. 20  Orange Bowl •	at Tulane * Miami, Florida	L
Mississippi State * Auburn *	L L	12-15 7-21		D N D	Nov. 20 Orange Bowl • Jan. 1	at Tulane * Miami, Florida	L
Mississippi State * Auburn *	L L	12-15 7-21		D N D	Nov. 20 Orange Bowl • Jan. 1	at Tulane * <b>Miami, Florida</b> vs. Texas A&M	W
Mississippi State * Auburn * at #5 Tulane *	L L	12-15 7-21 20-33	A. 0. 2	D N D	Nov. 20 Orange Bowl • Jan. 1  1944 Record: 2-5-1	at Tulane * Miami, Florida vs. Texas A&M  SEC: 2-3-1	W
Mississippi State * Auburn * at #5 Tulane *	L L	12-15 7-21 20-33	A: 0-2	D N D	Nov. 20 Orange Bowl • Jan. 1  1944 Record: 2-5-1 Coach Bernie H	at Tulane * Miami, Florida vs. Texas A&M  SEC: 2-3-1 I. Moore	W
Mississippi State * Auburn * at #5 Tulane *  SEC: 3-3-0 Moore	L L	12-15 7-21 20-33	A: 0-2	D N D	Nov. 20 Orange Bowl • Jan. 1  1944  Record: 2-5-1 Coach Bernie H Captain: Al Ca	at Tulane * Miami, Florida vs. Texas A&M  SEC: 2-3-1 I. Moore vigga (G)	L W H: 1-4
Mississippi State * Auburn * at #5 Tulane *  SEC: 3-3-0 Moore s Anastasio (HB)	L L H: 5	12-15 7-21 20-33	A: 0-2	D N D D D N: 1-0	Nov. 20 Orange Bowl • Jan. 1  1944 Record: 2-5-1 Coach Bernie H Captain: Al Ca Sept. 30	at Tulane * Miami, Florida vs. Texas A&M  SEC: 2-3-1 I. Moore vigga (G) Alabama *	L W <b>H: 1-4</b>
Mississippi State * Auburn * at #5 Tulane *  SEC: 3-3-0 Moore s Anastasio (HB) Louisiana Tech	L L H: 5	12-15 7-21 20-33 -2	A: 0-2	D N D D N: 1-0	Nov. 20 Orange Bowl • Jan. 1  1944 Record: 2-5-1 Coach Bernie H Captain: Al Ca Sept. 30 Oct. 7	at Tulane * Miami, Florida vs. Texas A&M  SEC: 2-3-1 I. Moore vigga (G) Alabama * at Rice	L W H: 1-4
Mississippi State * Auburn * at #5 Tulane *  SEC: 3-3-0 Moore s Anastasio (HB) Louisiana Tech Ole Miss *	L L L <b>H: 5</b>	12-15 7-21 20-33 2 39-7 6-19	A: 0-2	D N D D D N: 1-0	Nov. 20 Orange Bowl • Jan. 1  1944 Record: 2-5-1 Coach Bernie H Captain: Al Ca Sept. 30 Oct. 7 Oct. 14	at Tulane * Miami, Florida vs. Texas A&M  SEC: 2-3-1  Moore vigga (G) Alabama * at Rice Texas A&M	H: 1-4
Mississippi State * Auburn * at #5 Tulane *  SEC: 3-3-0 Moore s Anastasio (HB) Louisiana Tech Ole Miss * Holy Cross	L L H: 5	12-15 7-21 20-33 -2 39-7 6-19 25-0	A: 0-2	D N D D D N: 1-0 N N N N N	Nov. 20 Orange Bowl • Jan. 1  1944 Record: 2-5-1 Coach Bernie H Captain: Al Ca Sept. 30 Oct. 7 Oct. 14 Oct. 21	at Tulane * Miami, Florida vs. Texas A&M  SEC: 2-3-1  Moore vigga (G) Alabama * at Rice Texas A&M  Mississispipi State *	H: 1-4
Mississippi State * Auburn * at #5 Tulane *  SEC: 3-3-0 Moore s Anastasio (HB) Louisiana Tech Ole Miss * Holy Cross at Rice	L L L H: 5	12-15 7-21 20-33 -2 39-7 6-19 25-0 0-23	A: 0-2	D N D D D N: 1-0 N N N N N N N	Nov. 20 Orange Bowl • Jan. 1  1944 Record: 2-5-1 Coach Bernie H Captain: Al Ca Sept. 30 Oct. 7 Oct. 14 Oct. 21 Oct. 28	at Tulane * Miami, Florida vs. Texas A&M  SEC: 2-3-1  Moore vigga (G) Alabama * at Rice Texas A&M Mississippi State * at Georgia *	H: 1-4
Mississippi State * Auburn * at #5 Tulane *  SEC: 3-3-0 Moore s Anastasio (HB) Louisiana Tech Ole Miss * Holy Cross at Rice Mercer	L L L H: 5	12-15 7-21 20-33 -2 39-7 6-19 25-0 0-23 20-0	A: 0-2	D	Nov. 20 Orange Bowl • Jan. 1  1944  Record: 2-5-1 Coach Bernie H Captain: Al Ca Sept. 30 Oct. 7 Oct. 14 Oct. 21 Oct. 28 Nov. 4	at Tulane * Miami, Florida vs. Texas A&M  SEC: 2-3-1  Moore vigga (G) Alabama * at Rice Texas A&M Mississippi State * at Georgia * #16 Tennessee * (HC)	H: 1-4
Mississippi State * Auburn * at #5 Tulane *  SEC: 3-3-0 Moore s Anastasio (HB) Louisiana Tech Ole Miss * Holy Cross at Rice Mercer Vanderbilt * (HC)	L L L H: 5	12-15 7-21 20-33 -2 39-7 6-19 25-0 0-23 20-0 7-0	A: 0-2	D	Nov. 20 Orange Bowl • Jan. 1  1944 Record: 2-5-1 Coach Bernie H Captain: Al Ca Sept. 30 Oct. 7 Oct. 14 Oct. 21 Oct. 28 Nov. 4 Nov. 18	at Tulane * Miami, Florida vs. Texas A&M  SEC: 2-3-1  Moore vigga (G) Alabama * at Rice Texas A&M Mississippi State * at Georgia * #16 Tennessee * (HC) #9 Georgia Tech *	H: 1-4
Mississippi State * Auburn * at #5 Tulane *  SEC: 3-3-0 Moore s Anastasio (HB) Louisiana Tech Ole Miss * Holy Cross at Rice Mercer Vanderbilt * (HC) at #7 Tennessee *	L L L H: 5	12-15 7-21 20-33 -2 39-7 6-19 25-0 0-23 20-0 7-0 0-28	A: 0-2	D	Nov. 20 Orange Bowl • Jan. 1  1944  Record: 2-5-1 Coach Bernie H Captain: Al Ca Sept. 30 Oct. 7 Oct. 14 Oct. 21 Oct. 28 Nov. 4	at Tulane * Miami, Florida vs. Texas A&M  SEC: 2-3-1  Moore vigga (G) Alabama * at Rice Texas A&M Mississippi State * at Georgia * #16 Tennessee * (HC)	H: 1-4
Mississippi State * Auburn * at #5 Tulane *  SEC: 3-3-0 Moore s Anastasio (HB) Louisiana Tech Ole Miss * Holy Cross at Rice Mercer Vanderbilt * (HC) at #7 Tennessee * #19 Mississispipi State *	H: 5	12-15 7-21 20-33 -2 39-7 6-19 25-0 0-23 20-0 7-0 0-28 7-22	A: 0-2	D D N D D D D D D D D D D D D D D D D D	Nov. 20 Orange Bowl • Jan. 1  1944 Record: 2-5-1 Coach Bernie H Captain: Al Ca Sept. 30 Oct. 7 Oct. 14 Oct. 21 Oct. 28 Nov. 4 Nov. 18 Nov. 30	at Tulane * Miami, Florida vs. Texas A&M  SEC: 2-3-1  Moore vigga (G) Alabama * at Rice Texas A&M Mississippi State * at Georgia * #16 Tennessee * (HC) #9 Georgia Tech *	H: 1-4
Mississippi State * Auburn * at #5 Tulane *  SEC: 3-3-0 Moore s Anastasio (HB) Louisiana Tech Ole Miss * Holy Cross at Rice Mercer Vanderbilt * (HC) at #7 Tennessee * #19 Mississippi State * vs. Auburn * (9)	H: 5	12-15 7-21 20-33 -2 39-7 6-19 25-0 0-23 20-0 7-0 0-28 7-22 21-13	A: 0-2	D D N D D D D D D D D D D D D D D D D D	Nov. 20 Orange Bowl • Jan. 1  1944 Record: 2-5-1 Coach Bernie H Captain: Al Ca Sept. 30 Oct. 7 Oct. 14 Oct. 21 Oct. 28 Nov. 4 Nov. 18	at Tulane * Miami, Florida vs. Texas A&M  SEC: 2-3-1  Moore vigga (G) Alabama * at Rice Texas A&M Mississippi State * at Georgia * #16 Tennessee * (HC) #9 Georgia Tech *	H: 1-4
Mississippi State * Auburn * at #5 Tulane *  SEC: 3-3-0 Moore s Anastasio (HB) Louisiana Tech Ole Miss * Holy Cross at Rice Mercer Vanderbilt * (HC) at #7 Tennessee * #19 Mississispipi State *	H: 5	12-15 7-21 20-33 -2 39-7 6-19 25-0 0-23 20-0 7-0 0-28 7-22	A: 0-2	D D N D D D D D D D D D D D D D D D D D	Nov. 20 Orange Bowl • Jan. 1  1944 Record: 2-5-1 Coach Bernie H Captain: Al Ca Sept. 30 Oct. 7 Oct. 14 Oct. 21 Oct. 28 Nov. 4 Nov. 18 Nov. 30	at Tulane * Miami, Florida vs. Texas A&M  SEC: 2-3-1  I. Moore vigga (G) Alabama * at Rice Texas A&M Mississippi State * at Georgia * #16 Tennessee * (HC) #9 Georgia Tech * Tulane *	H: 1-4
Mississippi State * Auburn * at #5 Tulane *  SEC: 3-3-0 Moore s Anastasio (HB) Louisiana Tech Ole Miss * Holy Cross at Rice Mercer Vanderbilt * (HC) at #7 Tennessee * #19 Mississippi State * vs. Auburn * (9)	H: 5	12-15 7-21 20-33 -2 39-7 6-19 25-0 0-23 20-0 7-0 0-28 7-22 21-13	A: 0-2	D D N D D D D D D D D D D D D D D D D D	Nov. 20 Orange Bowl • Jan. 1  1944 Record: 2-5-1 Coach Bernie H Captain: Al Ca Sept. 30 Oct. 7 Oct. 14 Oct. 21 Oct. 28 Nov. 4 Nov. 18 Nov. 30	at Tulane * Miami, Florida vs. Texas A&M  SEC: 2-3-1  I. Moore vigga (G) Alabama * at Rice Texas A&M Mississippi State * at Georgia * #16 Tennessee * (HC) #9 Georgia Tech * Tulane *	H: 1-4
Mississippi State * Auburn * at #5 Tulane *  SEC: 3-3-0 Moore s Anastasio (HB) Louisiana Tech Ole Miss * Holy Cross at Rice Mercer Vanderbilt * (HC) at #7 Tennessee * #19 Mississippi State * vs. Auburn * (9)	H: 5	12-15 7-21 20-33 -2 39-7 6-19 25-0 0-23 20-0 7-0 0-28 7-22 21-13	A: 0-2	D D N D D D D D D D D D D D D D D D D D	Nov. 20 Orange Bowl • Jan. 1  1944  Record: 2-5-1 Coach Bernie H Captain: Al Car Sept. 30 Oct. 7 Oct. 14 Oct. 21 Oct. 28 Nov. 4 Nov. 18 Nov. 30  1945 Record: 7-2-0	at Tulane * Miami, Florida vs. Texas A&M  SEC: 2-3-1 I. Moore vigga (G) Alabama * at Rice Texas A&M Mississippi State * at Georgia * #16 Tennessee * (HC) #9 Georgia Tech * Tulane *  SEC: 5-2-0 I. Moore	H: 1-4
Mississippi State * Auburn * at #5 Tulane *  SEC: 3-3-0 Moore s Anastasio (HB) Louisiana Tech Ole Miss * Holy Cross at Rice Mercer Vanderbilt * (HC) at #7 Tennessee * #19 Mississippi State * vs. Auburn * (9)	H: 5	12-15 7-21 20-33 -2 39-7 6-19 25-0 0-23 20-0 7-0 0-28 7-22 21-13	A: 0-2	D D N D D D D D D D D D D D D D D D D D	Nov. 20 Orange Bowl • Jan. 1  1944  Record: 2-5-1 Coach Bernie H Captain: Al Carsept. 30 Oct. 7 Oct. 14 Oct. 21 Oct. 28 Nov. 4 Nov. 18 Nov. 30  1945  Record: 7-2-0 Coach Bernie H	at Tulane * Miami, Florida vs. Texas A&M  SEC: 2-3-1 I. Moore vigga (G) Alabama * at Rice Texas A&M Mississippi State * at Georgia * #16 Tennessee * (HC) #9 Georgia Tech * Tulane *  SEC: 5-2-0 I. Moore	H: 1-4  T L L W L W
	Moore ick) Morton (HB-TB) Florida * Texas at Rice Ole Miss * at #20 Vanderbilt * Loyola Mississispipi State * (HC) #14 Auburn * Northwestern State at Tulane * iv Orleans, Louisiana vs. #9 Santa Clara  SEC: 2-4-0 Moore end (T) Ole Miss * at Texas Rice Loyola #16 Vanderbilt * (HC) at #8 Tennessee * Mississippi State * vs. Auburn * (9) Louisiana-Lafayette Tulane *  SEC: 1-5-0 Moore Bussey (HB) Ole Miss * at Holy Cross Rice Loyola	Moore   ick) Morton (HB-TB)	Moore   ick)   Morton (HB-TB)	Moore ick) Morton (HB-TB) Florida * W 19-0 Texas W 9-0 at Rice W 13-0 Ole Miss * W 13-0 at #20 Vanderbilt * L 6-7 Loyola W 52-6 Mississippi State * (HC) W 41-0 #14 Auburn * W 9-7 Northwestern State W 52-0 at Tulane * W 20-7 IN Orleans, Louisiana vs. #9 Santa Clara L 0-6 40,000  SEC: 2-4-0 H: 5-2 A: 1-1  Moore end (T) Ole Miss * L 7-20 at Texas W 20-0 Rice W 3-0 Loyola W 47-0 #16 Vanderbilt * (HC) W 7-0 at #8 Tennessee * L 6-14 Mississippi State * W 32-7 vs. Auburn * (9) L 6-28 Louisiana-Lafayette W 32-0 Tulane * L 0-14  SEC: 1-5-0 H: 2-4 A: 2-1  Moore Bussey (HB) Ole Miss * L 7-14 at Holy Cross W 26-7 Rice W 7-0 Loyola W 7-0 Rice	Moore   Ick)   Morton (HB-TB)	Moore   Ick)   Morton (HB-TB)   Florida *   W   19-0   N   Sept. 20   Sept. 27   Oct. 4   Oct. 11   Oct. 18   Oct. 25   Nov. 1   Oct. 18   Oct. 25   Nov. 1   Oct. 25   Oct. 4   Oct. 25   Oct. 26   Oct. 3   Oct. 30   Oct. 30	Moore   Cach Bernie H. Moore   Captain: Lee Bird (HB)

19	. 1						
			H: 3-	-3-2	A: 1-1	N: 0-0	
	h Bernie H.						
Capt	ain: Leo Bi	rd (HB)					
	Sept. 20	Louisiana Tech	W	25-0		N	
	Sept. 27	Holy Cross	L	13-19		N	
	Oct. 4	at Texas	L	0-34		D	
	Oct. 11	#19 Mississippi State *	Т	0-0		N	
	Oct. 18	Rice	W	27-0		N	
	Oct. 25	Florida *	w	10-7		N	
	Nov. 1	Tennessee * (HC)	T.	6-13		D	
						N	
	Nov. 8	#16 Ole Miss *	L	12-13			
	Nov. 15	Auburn *	T	7-7		D	
	Nov. 29	at Tulane *	W	19-0		D	
19	42						
Reco	rd: 7-3-0	SEC: 3-2-0	H: 6-	-0	A: 1-2	N: 0-1	
	h Bernie H.						
	ain: Willie						
capt	Sept. 19	Northwestern State	W	40-0		N	
	Sept. 26	Texas A&M	W	16-7		N	
	Oct. 3	at Rice	L	14-27		D	
	Oct. 10	Mississippi State *	W	16-6		N	
	Oct. 17	Ole Miss * (HC)	W	21-7		N	
	Oct. 24	Georgia Navy	W	34-0		N	
#19	Oct. 31	at #20 Tennessee *	Ĺ	0-26		D	
	Nov. 7	at Fordham	W	26-13		D	
	Nov. 14	vs. Auburn * (9)	-ï'	7-25		D	
	Nov. 14	Tulane *	W	18-6		D	
	NOV. ZO	rutane *	VV	10-0		U	
19	43						
Reco	rd: 6-3-0	SEC: 2-2-0	H: 4-	-1	A: 0-2	N: 2-0	
Coac	h Bernie H.	. Moore					
		Van Buren (HB)					
	Sept. 25	Georgia *	W	34-27		N	
	Oct. 2	Rice	w	20-7		N	
U 1 7						••	
#1/	Oct. 9	Texas A&M	L	13-28		N	
	Oct. 16	Louisiana Army (STU)	W	28-7		D	
	Oct. 23	vs. Georgia * (22)	W	27-6		N	
	001. 20	To. Ocorgia (LL)	**				
	Oct. 30	TCU	W	14-0		N	
#20		•		14-0 7-42		N D	
#20	Oct. 30 Nov. 6	TCU at Georgia Tech *	W				
	Oct. 30 Nov. 6 Nov. 20	TCU at Georgia Tech * at Tulane *	W	7-42		D	
	Oct. 30 Nov. 6 Nov. 20 ge Bowl •	TCU at Georgia Tech * at Tulane * Miami, Florida	W L L	7-42 0-27		D D	
	Oct. 30 Nov. 6 Nov. 20 ge Bowl •	TCU at Georgia Tech * at Tulane *	W	7-42		D	
Oran	Oct. 30 Nov. 6 Nov. 20 Ige Bowl • Jan. 1	TCU at Georgia Tech * at Tulane * Miami, Florida	W L L	7-42 0-27		D D	
Oran	Oct. 30 Nov. 6 Nov. 20 ge Bowl • Jan. 1	TCU at Georgia Tech * at Tulane * Miami, Florida	W L L	7-42 0-27		D D	
Oran	Oct. 30 Nov. 6 Nov. 20 Ige Bowl • Jan. 1	TCU at Georgia Tech * at Tulane * Miami, Florida	W L L	7-42 0-27 19-14	A: 1-1	D D	
Oran 19	Oct. 30 Nov. 6 Nov. 20 ge Bowl • Jan. 1	TCU at Georgia Tech * at Tulane *  Miami, Florida vs. Texas A&M	W L L	7-42 0-27 19-14	A: 1-1	D D	
Oran 19 Reco	Oct. 30 Nov. 6 Nov. 20 ge Bowl • Jan. 1  44 ord: 2-5-1 th Bernie H.	TCU at Georgia Tech * at Tulane * Miami, Florida vs. Texas A&M  SEC: 2-3-1 Moore	W L L	7-42 0-27 19-14	A: 1-1	D D	
Oran 19 Reco	Oct. 30 Nov. 6 Nov. 20 ge Bowl • Jan. 1  44 ord: 2-5-1 ch Bernie H. ain: Al Cav	TCU at Georgia Tech * at Tulane * Miami, Florida vs. Texas A&M  SEC: 2-3-1 Moore	W L L	7-42 0-27 19-14	A: 1-1	D D	
Oran 19 Reco	Oct. 30 Nov. 6 Nov. 20 ge Bowl • Jan. 1  44 ord: 2-5-1 th Bernie H. ain: Al Cav Sept. 30	TCU at Georgia Tech * at Tulane * Miami, Florida vs. Texas A&M  SEC: 2-3-1 Moore iigga (G) Alabama *	W L L W W H: 1-	7-42 0-27 19-14 -4-1	A: 1-1	D D D N: <b>0-0</b>	
Oran 19 Reco	Oct. 30 Nov. 6 Nov. 20 gge Bowl • Jan. 1  44  crd: 2-5-1 ch Bernie H. ain: Al Cav Sept. 30 Oct. 7	TCU at Georgia Tech * at Tulane * Miami, Florida vs. Texas A&M  SEC: 2-3-1 Moore iigga (G) Alabama * at Rice	W L L W W H: 1-	7-42 0-27 19-14 -4-1 27-27 13-14	A: 1-1	D D D N: 0-0	
Oran 19 Reco	Oct. 30 Nov. 6 Nov. 20 gg Bowl • Jan. 1  44 ord: 2-5-1 th Bernie H. ain: Al Cav Sept. 30 Oct. 7 Oct. 14	TCU at Georgia Tech * at Tulane * Miami, Florida vs. Texas A&M  SEC: 2-3-1 Moore rigga (G) Alabama * at Rice Texas A&M	W L L W W H: 1-	7-42 0-27 19-14 -4-1 27-27 13-14 0-7	A: 1-1	D D D N: 0-0 N D N N D N	
Oran 19 Reco	Oct. 30 Nov. 6 Nov. 20 ge Bowl • Jan. 1  44 ord: 2-5-1 th Bernie H. ain: Al Cav Sept. 30 Oct. 7 Oct. 14 Oct. 21	TCU at Georgia Tech * at Tulane * Miami, Florida vs. Texas A&M  SEC: 2-3-1 Moore rigga (G) Alabama * at Rice Texas A&M  Mississippi State *	W L L W W H: 1-	7-42 0-27 19-14 -4-1 27-27 13-14 0-7 6-13	A: 1-1	D D D N: 0-0 N N N N N	
Oran 19 Reco	Oct. 30 Nov. 6 Nov. 20 gg Bowl • Jan. 1  44  ord: 2-5-1 th Bernie H. ain: Al Cav Sept. 30 Oct. 7 Oct. 14 Oct. 21 Oct. 28	TCU at Georgia Tech * at Tulane * Miami, Florida vs. Texas A&M  SEC: 2-3-1 Moore igga (G) Alabama * at Rice Texas A&M Mississippi State * at Georgia *	W L L W W H: 1-	7-42 0-27 19-14 -4-1 27-27 13-14 0-7 6-13 15-7	A: 1-1	D D D N: 0-0 N D N N D D N D D D D D D D D D D D D	
Oran 19 Reco	Oct. 30 Nov. 6 Nov. 20 ge Bowl • Jan. 1  44 ord: 2-5-1 th Bernie H. ain: Al Cav Sept. 30 Oct. 7 Oct. 14 Oct. 21	TCU at Georgia Tech * at Tulane * Miami, Florida vs. Texas A&M  SEC: 2-3-1 Moore rigga (G) Alabama * at Rice Texas A&M Mississippi State * at Georgia * #16 Tennessee * (HC)	W L L W W H: 1-	7-42 0-27 19-14 -4-1 27-27 13-14 0-7 6-13	A: 1-1	D D D N: 0-0 N N N N N	
Oran 19 Reco	Oct. 30 Nov. 6 Nov. 20 gg Bowl • Jan. 1  44  ord: 2-5-1 th Bernie H. ain: Al Cav Sept. 30 Oct. 7 Oct. 14 Oct. 21 Oct. 28	TCU at Georgia Tech * at Tulane * Miami, Florida vs. Texas A&M  SEC: 2-3-1 Moore igga (G) Alabama * at Rice Texas A&M Mississippi State * at Georgia *	W L L W W H: 1-	7-42 0-27 19-14 -4-1 27-27 13-14 0-7 6-13 15-7	A: 1-1	D D D N: 0-0 N D N N D D N D D D D D D D D D D D D	
Oran 19 Reco	Oct. 30  Nov. 6  Nov. 20  ge Bowl •  Jan. 1  444  ord: 2-5-1  th Bernie H.  ain: Al Cav  Sept. 30  Oct. 7  Oct. 14  Oct. 21  Oct. 28  Nov. 4	TCU at Georgia Tech * at Tulane * Miami, Florida vs. Texas A&M  SEC: 2-3-1 Moore rigga (G) Alabama * at Rice Texas A&M Mississippi State * at Georgia * #16 Tennessee * (HC)	W L L W H: 1-	7-42 0-27 19-14 -4-1 27-27 13-14 0-7 6-13 15-7 0-13	A: 1-1	D D D N: 0-0 N D N N N N D N N N N N D N N N N D N N N N D N N N N D N N N N N D N N N N D N N N N N D N N N N N D N N N N N D N N N N N D N N N N N D N N N N N D N N N N N D N N N N N D N N N N D N N N N N D N N N N N D N N N N N D N N N N N D N N N N N D N N N N N D N N N N N D N N N N N D N N N N D N N N N D N N N N D N N N N D N N N N D N N N N D N N N N D N N N N D N N N N D D N N N N D D N N N N D D N N N N D D N N N N D D N N N N D D N N N N D D N N N N D D N N N N D D N N N N D D N N N D D N N N D D N N N N D D N N D D N N N D D N D D N N D D D N N D D D N N D D D N D D D N D D D N D D D N D D D D N D	
Oran 19 Reco	Oct. 30 Nov. 6 Nov. 20 gg Bowl • Jan. 1  44  ord: 2-5-1 th Bernie H. ain: Al Cav Sept. 30 Oct. 7 Oct. 14 Oct. 21 Oct. 28 Nov. 4 Nov. 18	TCU at Georgia Tech * at Tulane * Miami, Florida vs. Texas A&M  SEC: 2-3-1 Moore rigga (G) Alabama * at Rice Texas A&M Mississippi State * at Georgia * #16 Tennessee * (HC) #9 Georgia Tech *	W L L L W L L L L L L L L L L L L L L L	7-42 0-27 19-14 27-27 13-14 0-7 6-13 15-7 0-13 6-14	A: 1-1	D D D N: 0-0 N D N N N N N N N N N N N N N N N N N	
19 Reco Coac	Oct. 30 Nov. 6 Nov. 20 Ige Bowl • Jan. 1  A.A.  Ard: 2-5-1 th Bernie H. ain: Al Cav Sept. 30 Oct. 7 Oct. 14 Oct. 21 Oct. 28 Nov. 4 Nov. 18 Nov. 30	TCU at Georgia Tech * at Tulane * Miami, Florida vs. Texas A&M  SEC: 2-3-1 Moore rigga (G) Alabama * at Rice Texas A&M Mississippi State * at Georgia * #16 Tennessee * (HC) #9 Georgia Tech *	W L L L W L L L L L L L L L L L L L L L	7-42 0-27 19-14 27-27 13-14 0-7 6-13 15-7 0-13 6-14	A: 1-1	D D D N: 0-0 N D N N N N N N N N N N N N N N N N N	
196 Reco Coac Capt	Oct. 30 Nov. 6 Nov. 20 ge Bowl • Jan. 1  44 ord: 2-5-1 th Bernie H. ain: Al Cav Sept. 30 Oct. 7 Oct. 14 Oct. 21 Oct. 28 Nov. 4 Nov. 18 Nov. 30	TCU at Georgia Tech * at Tulane * Miami, Florida vs. Texas A&M  SEC: 2-3-1 .Moore iigga (G) Alabama * at Rice Texas A&M Mississippi State * at Georgia * #16 Tennessee * (HC) #9 Georgia Tech * Tulane *	W L L W W L L L W W L L L W W	7-42 0-27 19-14 27-27 13-14 0-7 6-13 15-7 0-13 6-14 25-6		D D D N: 0-0 N D N N N D N N N D N N D D N N N D D N N N D D N N N D D N N N D	
19 Reco Coac Capt	Oct. 30 Nov. 6 Nov. 20 Ige Bowl • Jan. 1  44  Ard: 2-5-1 th Bernie H. ain: Al Cav Sept. 30 Oct. 7 Oct. 14 Oct. 28 Nov. 4 Nov. 18 Nov. 30  45 ord: 7-2-0	TCU at Georgia Tech * at Tulane * Miami, Florida vs. Texas A&M  SEC: 2-3-1 .Moore igga (G) Alabama * at Rice Texas A&M Mississippi State * at Georgia * #16 Tennessee * (HC) #9 Georgia Tech * Tulane *	W L L L W L L L L L L L L L L L L L L L	7-42 0-27 19-14 27-27 13-14 0-7 6-13 15-7 0-13 6-14 25-6	A: 1-1	D D D N: 0-0 N D N N N N N N N N N N N N N N N N N	
194 Reco Coac Capt	Oct. 30 Nov. 6 Nov. 20 Ige Bowl • Jan. 1  44 Ird: 2-5-1 th Bernie H. ain: Al Cav Sept. 30 Oct. 7 Oct. 14 Oct. 21 Oct. 28 Nov. 4 Nov. 18 Nov. 30  45 Ird: 7-2-0 Ch Bernie H. Oct. 7-2-0 Ch Bernie H.	TCU at Georgia Tech * at Tulane * Miami, Florida vs. Texas A&M  SEC: 2-3-1 .Moore rigga (G) Alabama * at Rice Texas A&M Mississippi State * at Georgia * #16 Tennessee * (HC) #9 Georgia Tech * Tulane *  SEC: 5-2-0 .Moore	W L L W W L L L W W L L L W W	7-42 0-27 19-14 27-27 13-14 0-7 6-13 15-7 0-13 6-14 25-6		D D D N: 0-0 N D N N N D N N N D N N D D N N N D D N N N D D N N N D D N N N D	
194 Reco Coac Capt	Oct. 30 Nov. 6 Nov. 20 Ige Bowl • Jan. 1  44  Ird: 2-5-1 th Bernie H. ain: Al Cav Sept. 30 Oct. 7 Oct. 14 Oct. 28 Nov. 4 Nov. 18 Nov. 30  45 ord: 7-2-0 th Bernie H. ain: Andy	TCU at Georgia Tech * at Tulane * Miami, Florida vs. Texas A&M  SEC: 2-3-1 .Moore rigga (G) Alabama * at Rice Texas A&M Mississippi State * at Georgia * #16 Tennessee * (HC) #9 Georgia Tech * Tulane *  SEC: 5-2-0 .Moore Kosmac (QB)	W L L W W H: 1- L W W L L W W L L W W H: 4-	7-42 0-27 19-14 -4-1 27-27 13-14 0-7 6-13 15-7 0-13 6-14 25-6		D D D N: 0-0  N D N N N N D N N N D N N N N D D N N N N D D N N N D D N N N D D N N N D D D N N N N D D D N N N D D N N N D D D N N N D D N N D D N N D D N N D D N N D D D N N D D D N N D D D N N D D D N N D D D N D D D N D	
194 Reco Coac Capt	Oct. 30 Nov. 6 Nov. 20 Ige Bowl • Jan. 1  44 Ird: 2-5-1 th Bernie H. ain: Al Cav Sept. 30 Oct. 7 Oct. 14 Oct. 21 Oct. 28 Nov. 4 Nov. 18 Nov. 30  45 Ird: 7-2-0 Ch Bernie H. Oct. 7-2-0 Ch Bernie H.	TCU at Georgia Tech * at Tulane * Miami, Florida vs. Texas A&M  SEC: 2-3-1 .Moore rigga (G) Alabama * at Rice Texas A&M Mississippi State * at Georgia * #16 Tennessee * (HC) #9 Georgia Tech * Tulane *  SEC: 5-2-0 .Moore	W L L W W L L L W W L L L W W	7-42 0-27 19-14 27-27 13-14 0-7 6-13 15-7 0-13 6-14 25-6		D D D N: 0-0 N D N N N D N N N D N N D D N N N D D N N N D D N N N D D N N N D	
194 Reco Coac Capt	Oct. 30 Nov. 6 Nov. 20 Ige Bowl • Jan. 1  44  Ird: 2-5-1 th Bernie H. ain: Al Cav Sept. 30 Oct. 7 Oct. 14 Oct. 28 Nov. 4 Nov. 18 Nov. 30  45 ord: 7-2-0 th Bernie H. ain: Andy	TCU at Georgia Tech * at Tulane * Miami, Florida vs. Texas A&M  SEC: 2-3-1 .Moore rigga (G) Alabama * at Rice Texas A&M Mississippi State * at Georgia * #16 Tennessee * (HC) #9 Georgia Tech * Tulane *  SEC: 5-2-0 .Moore Kosmac (QB)	W L L W W H: 1- L W W L L W W L L W W H: 4-	7-42 0-27 19-14 -4-1 27-27 13-14 0-7 6-13 15-7 0-13 6-14 25-6		D D D N: 0-0  N D N N N N D N N N D N N N N D D N N N N D D N N N D D N N N D D N N N D D D N N N N D D D N N N D D N N N D D D N N N D D N N D D N N D D N N D D N N D D D N N D D D N N D D D N N D D D N N D D D N D D D N D	
194 Reco Coac Capt	Oct. 30 Nov. 6 Nov. 20 Ige Bowl • Jan. 1  444  Ird: 2-5-1 Inh Bernie H. ain: Al Cav Sept. 30 Oct. 7 Oct. 14 Oct. 28 Nov. 4 Nov. 18 Nov. 30  45 Ird: 7-2-0 Inh Bernie H. ain: Andy Sept. 29	TCU at Georgia Tech * at Tulane * Miami, Florida vs. Texas A&M  SEC: 2-3-1 .Moore igga (G) Alabama * at Rice Texas A&M  Mississippi State * at Georgia * #16 Tennessee * (HC) #9 Georgia Tech * Tulane *  SEC: 5-2-0 .Moore Kosmac (QB) Rice Alabama *	W L L W W H: 1- W W W W W	7-42 0-27 19-14 -4-1 27-27 13-14 0-7 6-13 15-7 0-13 6-14 25-6		D D D N: 0-0 N D N N D N N D N N D N N N D N N N D N N N D D N N N D D N N N D D N N N D D N N N D D N N N D D N N N D D N N N D D N N D D N N D D N N D D N N D D N N D D N N D D N N D D N N D D N N D D N N D D N D D N D D N D D N D D N D D N D D N D D N D D N D D N D D D N D	
194 Reco Coac Capt	Oct. 30 Nov. 6 Nov. 20 Ige Bowl • Jan. 1  44  vrd: 2-5-1 th Bernie H. ain: Al Cav Sept. 30 Oct. 7 Oct. 14 Oct. 21 Nov. 4 Nov. 18 Nov. 30  45 vrd: 7-2-0 th Bernie H. ain: Andy I Sept. 29 Oct. 6 Oct. 13	TCU at Georgia Tech * at Tulane * Miami, Florida vs. Texas A&M  SEC: 2-3-1 Moore igga (G) Alabama * at Rice Texas A&M  Mississippi State * at Georgia * #16 Tennessee * (HC) #9 Georgia Tech * Tulane *  SEC: 5-2-0 Moore Kosmac (QB) Rice Alabama * #17 Texas A&M	W L L W W L L W W L L W W L L W W L L W W L L W W L L W W L L W W L L W W L L W W L L W W L L W W L L W W L L W W M L W W M L W W M L W W M L W W M L W W M L W W M L W M M M M	7-42 0-27 19-14 27-27 13-14 0-7 6-13 15-7 0-13 6-14 25-6 25-6		D D D N: 0-0 N D N D N D N D N N D D N N N D D N N N D D N N N D D N N N D D N	
196 Reco Coac Capt	Oct. 30 Nov. 6 Nov. 20 Ige Bowl • Jan. 1  444  ord: 2-5-1 th Bernie H. ain: Al Cav Sept. 30 Oct. 7 Oct. 14 Oct. 21 Nov. 4 Nov. 30  45 ord: 7-2-0 th Bernie H. ain: Andy Sept. 29 Oct. 6 Oct. 13 Oct. 20	TCU at Georgia Tech * at Tulane * Miami, Florida vs. Texas A&M  SEC: 2-3-1 Moore igga (G) Alabama * at Rice Texas A&M Mississippi State * at Georgia * #16 Tennessee * (HC) #9 Georgia Tech * Tulane *  SEC: 5-2-0 Moore Kosmac (QB) Rice Alabama * #17 Texas A&M at #12 Georgia *	W L L W W L L W W W W W	7-42 0-27 19-14 27-27 13-14 0-7 6-13 15-7 0-13 6-14 25-6 25-6		D D D N: 0-0 N N N N N N N D D N N N N D D N N N N	
190 Reco Coac Capt	Oct. 30 Nov. 6 Nov. 20 Ige Bowl • Jan. 1  44  vrd: 2-5-1 th Bernie H. ain: Al Cav Sept. 30 Oct. 7 Oct. 14 Oct. 21 Nov. 18 Nov. 30  45  vrd: 7-2-0 th Bernie H. ain: Andy Sept. 29 Oct. 6 Oct. 13 Oct. 20 Oct. 27	TCU at Georgia Tech * at Tulane * Miami, Florida vs. Texas A&M  SEC: 2-3-1 Moore igga (G) Alabama * at Rice Texas A&M Mississippi State * at Georgia * #16 Tennessee * (HC) #9 Georgia Tech * Tulane *  SEC: 5-2-0 Moore Kosmac (QB) Rice Alabama * #17 Texas A&M at #12 Georgia * Vanderbilt *	W L L W W L L W W W W W W	7-42 0-27 19-14 27-27 13-14 0-7 6-13 15-7 0-13 6-14 25-6 25-6 42-0 7-26 31-12 32-0 39-7		D D D N: 0-0  N: 0-0  N N N N N N N N N N N N N N N N N N N	
190 Reco Coac Capt	Oct. 30 Nov. 6 Nov. 20 Ige Bowl • Jan. 1  44  Ard: 2-5-1 The Bernie H. ain: Al Cav Sept. 30 Oct. 7 Oct. 14 Oct. 21 Oct. 28 Nov. 18 Nov. 30  45  Ard: 7-2-0 The Bernie H. ain: Andy Sept. 29 Oct. 6 Oct. 13 Oct. 20 Oct. 27 Nov. 3	TCU at Georgia Tech * at Tulane * Miami, Florida vs. Texas A&M  SEC: 2-3-1 Moore igga (G) Alabama * at Rice Texas A&M Mississippi State * at Georgia * #16 Tennessee * (HC) #9 Georgia Tech * Tulane *  SEC: 5-2-0 Moore Kosmac (QB) Rice Alabama * #17 Texas A&M at #12 Georgia * Vanderbilt * Ole Miss *	W L L W W L L W W W W W W	7-42 0-27 19-14 27-27 13-14 0-7 6-13 15-7 0-13 6-14 25-6 25-6 42-0 7-26 31-12 32-0 39-7 32-13		D D D N: 0-0 N N N N N N N N N N N N N N N N N N	
190 Reco Coac Capt	Oct. 30 Nov. 6 Nov. 20 Ige Bowl • Jan. 1  44  Ard: 2-5-1  The Bernie H.  ain: Al Cav  Sept. 30 Oct. 7 Oct. 14 Oct. 21 Oct. 28 Nov. 18 Nov. 30  45  Ard: 7-2-0  The Bernie H.  ain: Andy I  Sept. 29 Oct. 6 Oct. 13 Oct. 20 Oct. 27 Nov. 3 Nov. 10	TCU at Georgia Tech * at Tulane * Miami, Florida vs. Texas A&M  SEC: 2-3-1 Moore igga (G) Alabama * at Rice Texas A&M Mississippi State * at Georgia * #16 Tennessee * (HC) #9 Georgia Tech * Tulane *  SEC: 5-2-0 Moore Kosmac (QB) Rice Alabama * #17 Texas A&M at #12 Georgia * Vanderbilt * Ole Miss * Mississippi State * (HC)	W L L W H: 1-L L W W L L W W W W W W L L	7-42 0-27 19-14 27-27 13-14 0-7 6-13 15-7 0-13 6-14 25-6 2 42-0 7-26 31-12 32-0 39-7 32-13 20-27		D D D N: 0-0 N N N N N N N N N N N N N N N N N N	
190 Reco Coac Capt	Oct. 30 Nov. 6 Nov. 20 Ige Bowl • Jan. 1  44  Ard: 2-5-1 The Bernie H. ain: Al Cav Sept. 30 Oct. 7 Oct. 14 Oct. 21 Oct. 28 Nov. 18 Nov. 30  45  Ard: 7-2-0 The Bernie H. ain: Andy Sept. 29 Oct. 6 Oct. 13 Oct. 20 Oct. 27 Nov. 3	TCU at Georgia Tech * at Tulane * Miami, Florida vs. Texas A&M  SEC: 2-3-1 Moore igga (G) Alabama * at Rice Texas A&M Mississippi State * at Georgia * #16 Tennessee * (HC) #9 Georgia Tech * Tulane *  SEC: 5-2-0 Moore Kosmac (QB) Rice Alabama * #17 Texas A&M at #12 Georgia * Vanderbilt * Ole Miss *	W L L W W L L W W W W W W	7-42 0-27 19-14 27-27 13-14 0-7 6-13 15-7 0-13 6-14 25-6 25-6 42-0 7-26 31-12 32-0 39-7 32-13		D D D N: 0-0 N N N N N N N N N N N N N N N N N N	



# Year-by-Year Results HISTORY

194 Reco	rd: 9-1-1	SEC: 5-1-0	H: 6	-1	A: 3-0	N: 0-0-1	
	h Bernie H		0	•	7 0		
		n Richmond (E)					
	Sept. 28	at Rice	W	7-6		N	
	Oct. 5	Mississippi State *	W	13-6		N	
#13	Oct. 12	Texas A&M	W	33-9		N	
#12	Oct. 19	Georgia Tech * (HC)	L	7-26		N	
	Oct. 26	at Vanderbilt *	W	14-0		D	
	Nov. 2	Ole Miss *	W	34-21		N	
	Nov. 9	Alabama *	W	31-21		N	
	Nov. 15	at Miami (Fla.)	W	20-7		N	
	Nov. 23	Fordham	W	40-0		N	
	Nov. 30	Tulane *	W	41-27		D	
		Dallas, Texas	т.	0.0	20.000	n	
#8	Jan. 1	vs. #16 Arkansas	T	0-0	38,000	D	
10/	77						
194	<b>4 /</b> rd: 5-3-1	CEC. 0 0 1			4.101	N. O. O	
	ra: 5-3-1 h Bernie H	SEC: 2-3-1	H: 4	-1	A: 1-2-1	N: 0-0	
	n bernie n ain: Jim C						
•	Sept. 27	Rice	W	21-14		N	
	Oct. 4	at Georgia *	L	19-35		D	
	Oct. 11	Texas A&M	W	19-13		N	
	Oct. 17	at Boston College	W	14-13		N	
	Oct. 25	#19 Vanderbilt* (HC)	W	19-13		N	
#17	Nov. 1	Ole Miss *	L	18-20		N	
	Nov. 15	Mississippi State *	W	21-6		D	
	Nov. 22	at #8 Alabama *	L	12-41		D	
			-			D	
194		at Tulane *	T	6-6		U	
<b>194</b> Recor Coacl	48 rd: 3-7-0 h Gaynell	SEC: 1-5-0 Tinsley	H: 3		A: 0-3	N: 0-0	
194 Recor Coacl Capta	48 rd: 3-7-0 h Gaynell ain: Ed Cla	SEC: 1-5-0 Tinsley aunch (C)	Н: 3	-4		_	n
194 Recor Coacl Capta	48 rd: 3-7-0 h Gaynell ' ain: Ed Cla Sept. 18	SEC: 1-5-0 Tinsley aunch (C) at Texas	H: 3	<b>-4</b> 0-33	47,500	_	D
194 Recor Coacl Capta	48 rd: 3-7-0 h Gaynell ain: Ed Cla Sept. 18 Oct. 2	SEC: 1-5-0 Tinsley aunch (C) at Texas at Rice	H: 3	<b>0-33 26-13</b>	47,500 29,000	_	N
194 Recor Coacl Capta	48 rd: 3-7-0 h Gaynell ain: Ed Cla Sept. 18 Oct. 2 Oct. 9	SEC: 1-5-0 Tinsley aunch (C) at Texas at Rice Texas A&M	H: 3	0-33 26-13 14-13	47,500 29,000 35,000	_	N N
194 Recor Coacl Capta	48 rd: 3-7-0 h Gaynell ain: Ed Cla Sept. 18 Oct. 2 Oct. 9 Oct. 16	SEC: 1-5-0 Tinsley aunch (C) at Texas at Rice Texas A&M #16 Georgia *	H: 3	0-33 26-13 14-13 0-22	47,500 29,000 35,000 36,000	_	N N N
194 Recor Coacl Capta	48 rd: 3-7-0 h Gaynell ain: Ed Cla Sept. 18 Oct. 2 Oct. 9 Oct. 16 Oct. 23	SEC: 1-5-0 Tinsley aunch (C) at Texas at Rice Texas A&M #16 Georgia * at #3 North Carolina	H: 3	0-33 26-13 14-13 0-22 7-34	47,500 29,000 35,000 36,000 40,000	_	N N N D
194 Recor Coacl Capta	48 rd: 3-7-0 h Gaynell 'ain: Ed Cla Sept. 18 Oct. 2 Oct. 9 Oct. 16 Oct. 23 Oct. 30	SEC: 1-5-0 Tinsley aunch (C) at Texas at Rice Texas A&M #16 Georgia * at #3 North Carolina Ole Miss * (HC)	H: 3	0-33 26-13 14-13 0-22 7-34 19-49	47,500 29,000 35,000 36,000 40,000 45,000	_	N N N D
194 Recor Coacl Capta	48 rd: 3-7-0 h Gaynell ain: Ed Cla Sept. 18 Oct. 2 Oct. 9 Oct. 16 Oct. 23 Oct. 30 Nov. 6	SEC: 1-5-0 Tinsley aunch (C) at Texas at Rice Texas A&M #16 Georgia * at #3 North Carolina Ole Miss * (HC) at Vanderbilt *	H: 3	0-33 26-13 14-13 0-22 7-34	47,500 29,000 35,000 36,000 40,000 45,000 22,000	_	N N N D
194 Recor Coacl Capta	48 rd: 3-7-0 h Gaynell ' ain: Ed Cla Sept. 18 Oct. 2 Oct. 9 Oct. 16 Oct. 23 Oct. 30	SEC: 1-5-0 Tinsley aunch (C) at Texas at Rice Texas A&M #16 Georgia * at #3 North Carolina Ole Miss * (HC)	H: 3	0-33 26-13 14-13 0-22 7-34 19-49 7-48	47,500 29,000 35,000 36,000 40,000 45,000	_	N N N D N
194 Recor Coacl Capta	48 rd: 3-7-0 h Gaynell ain: Ed Cla Sept. 18 Oct. 2 Oct. 9 Oct. 16 Oct. 23 Oct. 30 Nov. 6 Nov. 13	SEC: 1-5-0 Tinsley aunch (C) at Texas at Rice Texas A&M #16 Georgia * at #3 North Carolina Ole Miss * (HC) at Vanderbilt * Mississippi State *	H: 3	0-33 26-13 14-13 0-22 7-34 19-49 7-48 0-7	47,500 29,000 35,000 36,000 40,000 45,000 22,000 30,000	_	N N N D N D
194 Recor Coacl Capta	48 rd: 3-7-0 h Gaynell ' ain: Ed Cla Sept. 18 Oct. 2 Oct. 9 Oct. 16 Oct. 23 Oct. 30 Nov. 6 Nov. 13 Nov. 20 Nov. 27	SEC: 1-5-0 Tinsley aunch (C) at Texas at Rice Texas A&M #16 Georgia * at #3 North Carolina Ole Miss * (HC) at Vanderbilt * Mississippi State * Alabama *	H: 3	0-33 26-13 14-13 0-22 7-34 19-49 7-48 0-7 26-6	47,500 29,000 35,000 36,000 40,000 45,000 22,000 30,000 25,000	_	N N D N D
194 Record Coact Capta	48 rd: 3-7-0 h Gaynell ' ain: Ed Cla Sept. 18 Oct. 2 Oct. 9 Oct. 16 Oct. 23 Oct. 30 Nov. 6 Nov. 13 Nov. 20 Nov. 27	SEC: 1-5-0 Tinsley aunch (C) at Texas at Rice Texas A&M #16 Georgia * at #3 North Carolina Ole Miss * (HC) at Vanderbilt * Mississippi State * Alabama * #14 Tulane *	H: 3	0-33 26-13 14-13 0-22 7-34 19-49 7-48 0-7 26-6 0-46	47,500 29,000 35,000 36,000 40,000 45,000 22,000 30,000 25,000	_	N N D N D
194 Record Coacl Capta	48 rd: 3-7-0 h Gaynell 'ain: Ed Cla Sept. 18 Oct. 2 Oct. 9 Oct. 16 Oct. 23 Oct. 30 Nov. 6 Nov. 13 Nov. 20 Nov. 27	SEC: 1-5-0 Tinsley aunch (C) at Texas at Rice Texas A&M #16 Georgia * at #3 North Carolina Ole Miss * (HC) at Vanderbilt * Mississippi State * Alabama * #14 Tulane *	H: 3	0-33 26-13 14-13 0-22 7-34 19-49 7-48 0-7 26-6 0-46	47,500 29,000 35,000 36,000 40,000 45,000 22,000 30,000 25,000 46,000	N: 0-0	N N D N D
194 Record Coacla Capta	48 rd: 3-7-0 h Gaynell ' ain: Ed Cla Sept. 18 Oct. 2 Oct. 9 Oct. 16 Oct. 23 Oct. 30 Nov. 6 Nov. 13 Nov. 20 Nov. 27	SEC: 1-5-0 Tinsley aunch (C) at Texas at Rice Texas A&M #16 Georgia * at #3 North Carolina Ole Miss * (HC) at Vanderbilt * Mississippi State * Alabama * #14 Tulane *	H: 3	0-33 26-13 14-13 0-22 7-34 19-49 7-48 0-7 26-6 0-46	47,500 29,000 35,000 36,000 40,000 45,000 22,000 30,000 25,000 46,000	N: 0-0	N N D N D
194 Recoi Coact Capta 194 Recoi Coact Capta	48 rd: 3-7-0 h Gaynell ' ain: Ed Cla Sept. 18 Oct. 2 Oct. 9 Oct. 16 Oct. 23 Oct. 30 Nov. 6 Nov. 13 Nov. 20 Nov. 27  49 rd: 8-3-0 h Gaynell '	SEC: 1-5-0 Tinsley aunch (C) at Texas at Rice Texas A&M #16 Georgia * at #3 North Carolina Ole Miss * (HC) at Vanderbilt * Mississippi State * Alabama * #14 Tulane *	H: 3	0-33 26-13 14-13 0-22 7-34 19-49 7-48 0-7 26-6 0-46	47,500 29,000 35,000 36,000 40,000 45,000 22,000 30,000 25,000 46,000	N: 0-0	N N D N D
194 Record Coact Capta 194 Record Coact Capta	48 rd: 3-7-0 h Gaynell iain: Ed Cla Sept. 18 Oct. 2 Oct. 9 Oct. 16 Oct. 23 Oct. 30 Nov. 6 Nov. 13 Nov. 20 Nov. 27  49 rd: 8-3-0 h Gaynell iain: Mel L	SEC: 1-5-0 Tinsley aunch (C) at Texas at Rice Texas A&M #16 Georgia * at #3 North Carolina Ole Miss * (HC) at Vanderbilt * Mississippi State * Alabama * #14 Tulane *	H: 3	0-33 26-13 14-13 0-22 7-34 19-49 7-48 0-7 26-6 0-46	47,500 29,000 35,000 36,000 40,000 45,000 22,000 30,000 25,000 46,000	N: 0-0	N N D N D N D
194 Record Coapta 194 Record Coacta	48 rd: 3-7-0 h Gaynell ain: Ed Cla Sept. 18 Oct. 2 Oct. 9 Oct. 16 Oct. 23 Oct. 30 Nov. 6 Nov. 13 Nov. 20 Nov. 27  49 rd: 8-3-0 h Gaynell ain: Mel L Sept. 24	SEC: 1-5-0 Tinsley aunch (C) at Texas at Rice Texas A&M #16 Georgia * at #3 North Carolina Ole Miss * (HC) at Vanderbilt * Mississippi State * Alabama * #14 Tulane *  SEC: 4-2-0 Tinsley yle (E) Kentucky *	H: 3  L  W  L  L  L  L  L	0-33 26-13 14-13 0-22 7-34 19-49 7-48 0-7 26-6 0-46	47,500 29,000 35,000 36,000 40,000 45,000 22,000 30,000 25,000 46,000  A: 1-1	N: 0-0	N N N D N D D
194 Recoi Coact Capta 194 Recoi Coact Capta	48 rd: 3-7-0 h Gaynell ain: Ed Cla Sept. 18 Oct. 2 Oct. 9 Oct. 16 Oct. 23 Oct. 30 Nov. 6 Nov. 13 Nov. 20 Nov. 27  49 rd: 8-3-0 h Gaynell ain: Mel L Sept. 24 Oct. 1	SEC: 1-5-0 Tinsley aunch (C) at Texas at Rice Texas A&M #16 Georgia * at #3 North Carolina Ole Miss * (HC) at Vanderbilt * Mississippi State * Alabama * #14 Tulane *  SEC: 4-2-0 Tinsley yle (E) Kentucky * Rice	H: 3  L  W  L  L  L  L  W  L	0-33 26-13 14-13 0-22 7-34 19-49 7-48 0-7 26-6 0-46	47,500 29,000 35,000 36,000 40,000 45,000 22,000 30,000 25,000 46,000  A: 1-1	N: 0-0	N N N D N D N D
194 Record Coacl Capta	48 rd: 3-7-0 h Gaynell ain: Ed Cla Sept. 18 Oct. 2 Oct. 9 Oct. 16 Oct. 23 Oct. 30 Nov. 6 Nov. 13 Nov. 20 Nov. 27  49 rd: 8-3-0 h Gaynell ain: Mel L Sept. 24 Oct. 1 Oct. 8	SEC: 1-5-0 Tinsley aunch (C) at Texas at Rice Texas A&M #16 Georgia * at #3 North Carolina Ole Miss * (HC) at Vanderbilt * Mississippi State * Alabama * #14 Tulane *  SEC: 4-2-0 Tinsley yte (E) Kentucky * Rice Texas A&M	H: 3	0-33 26-13 14-13 0-22 7-34 19-49 7-48 0-7 26-6 0-46	47,500 29,000 35,000 36,000 40,000 45,000 22,000 30,000 25,000 46,000  A: 1-1  35,000 32,000 30,000	N: 0-0	N N N N D D D D N N N N N N N N N N
194 Record Capta	48 rd: 3-7-0 h Gaynell ain: Ed Cla Sept. 18 Oct. 2 Oct. 9 Oct. 16 Oct. 23 Oct. 30 Nov. 6 Nov. 13 Nov. 20 Nov. 27  49 rd: 8-3-0 h Gaynell ain: Mel L Sept. 24 Oct. 1 Oct. 8 Oct. 14	SEC: 1-5-0 Tinsley aunch (C) at Texas at Rice Texas A&M #16 Georgia * at #3 North Carolina Ole Miss * (HC) at Vanderbilt * Mississippi State * Alabama * #14 Tulane *  SEC: 4-2-0 Tinsley yle (E) Kentucky * Rice Texas A&M at Georgia *	H: 3	0-33 26-13 14-13 0-22 7-34 19-49 7-48 0-7 26-6 0-46 -1 0-19 14-7 34-0 0-7	47,500 29,000 35,000 36,000 40,000 45,000 22,000 30,000 25,000 46,000  A: 1-1  35,000 32,000 30,000 22,000	N: 0-0	N N N N N N N N N N N N N N N N N N N
194 Record Coacl Capta	48 rd: 3-7-0 h Gaynell ain: Ed Cla Sept. 18 Oct. 2 Oct. 9 Oct. 16 Oct. 23 Oct. 30 Nov. 6 Nov. 13 Nov. 20 Nov. 27  49 rd: 8-3-0 h Gaynell ain: Mel L Sept. 24 Oct. 1 Oct. 8 Oct. 14 Oct. 22	SEC: 1-5-0 Tinsley aunch (C) at Texas at Rice Texas A&M #16 Georgia * at #3 North Carolina Ole Miss * (HC) at Vanderbilt * Mississippi State * Alabama * #14 Tulane *  SEC: 4-2-0 Tinsley yle (E) Kentucky * Rice Texas A&M at Georgia * #6 North Carolina Ole Miss * Vanderbilt *	H: 3  U W W L L L U W U U W U U W W U U W W W W	0-33 26-13 14-13 0-22 7-34 19-49 7-48 0-7 26-6 0-46 -1 0-19 14-7 34-0 0-7 13-7	47,500 29,000 35,000 36,000 40,000 45,000 22,000 30,000 25,000 46,000  A: 1-1  35,000 32,000 30,000 22,000 43,000	N: 0-0	N N N N N N N N N N N N N N N N N N N
194 Recoil Coacl Capta 194 Recoil Coacl Capta	48 rd: 3-7-0 h Gaynell ain: Ed Cla Sept. 18 Oct. 2 Oct. 9 Oct. 16 Oct. 23 Oct. 30 Nov. 6 Nov. 13 Nov. 20 Nov. 27  49 rd: 8-3-0 h Gaynell ain: Mel L Sept. 24 Oct. 8 Oct. 14 Oct. 22 Oct. 29 Nov. 5 Nov. 12	SEC: 1-5-0 Tinsley aunch (C) at Texas at Rice Texas A&M #16 Georgia * at #3 North Carolina Ole Miss * (HC) at Vanderbilt * Mississippi State * Alabama * #14 Tulane *  SEC: 4-2-0 Tinsley yle (E) Kentucky * Rice Texas A&M at Georgia * #6 North Carolina Ole Miss *	H: 3	0-33 26-13 14-13 0-22 7-34 19-49 7-48 0-7 26-6 0-46 -1 0-19 14-7 34-0 0-7 13-7 34-7	47,500 29,000 35,000 36,000 40,000 45,000 22,000 30,000 25,000 46,000  A: 1-1  35,000 32,000 30,000 22,000 43,000 37,000 34,000 32,000 32,000	N: 0-0	N N N N N N N N N N N N N N N N N N N
194 Recoil Coacl Capta 194 Recoil Coacl Capta #17 #17 #16 #13	48 rd: 3-7-0 h Gaynell ain: Ed Clasept. 18 Oct. 2 Oct. 9 Oct. 16 Oct. 23 Oct. 30 Nov. 6 Nov. 13 Nov. 20 Nov. 27  49 rd: 8-3-0 h Gaynell ain: Mel L Sept. 14 Oct. 8 Oct. 14 Oct. 22 Oct. 29 Nov. 5 Nov. 19	SEC: 1-5-0 Tinsley aunch (C) at Texas at Rice Texas A&M #16 Georgia * at #3 North Carolina Ole Miss * (HC) at Vanderbilt * Mississippi State * Alabama * #14 Tulane *  SEC: 4-2-0 Tinsley yle (E) Kentucky * Rice Texas A&M at Georgia * #6 North Carolina Ole Miss * Vanderbilt * Mississippi State * (HC) Southeastern Louisiana	H: 3  L  W  L  L  L  L  W  L  L  W  W  U  W  W  W  W  W  W  W  W	0-33 26-13 14-13 0-22 7-34 19-49 7-48 0-7 26-6 0-46 -1 0-19 14-7 34-0 0-7 13-7 34-7 33-13 34-7 48-7	47,500 29,000 35,000 36,000 40,000 45,000 22,000 30,000 25,000 46,000  A: 1-1  35,000 32,000 30,000 22,000 43,000 37,000 34,000 32,000 19,000	N: 0-0	N N N N N N N N N N N N N N N N N N N
194 Recoil Coacl Capta #17 #17 #16 #13 #13	48 rd: 3-7-0 h Gaynell ain: Ed Cla Sept. 18 Oct. 2 Oct. 9 Oct. 16 Oct. 23 Oct. 30 Nov. 6 Nov. 13 Nov. 20 Nov. 27  49 rd: 8-3-0 h Gaynell ain: Mel L Sept. 24 Oct. 1 Oct. 8 Oct. 14 Oct. 22 Oct. 29 Nov. 5 Nov. 12 Nov. 19 Nov. 26	SEC: 1-5-0 Tinsley aunch (C) at Texas at Rice Texas A&M #16 Georgia * at #3 North Carolina Ole Miss * (HC) at Vanderbilt * Mississippi State * Alabama * #14 Tulane *  SEC: 4-2-0 Tinsley yle (E) Kentucky * Rice Texas A&M at Georgia * #6 North Carolina Ole Miss * Vanderbilt * Mississippi State * (HC) Southeastern Louisiana at #10 Tulane *	H: 3  L  W  L  L  L  L  W  L  L  W  L  W  W	0-33 26-13 14-13 0-22 7-34 19-49 7-48 0-7 26-6 0-46 -1 0-19 14-7 34-0 0-7 13-7 34-7 33-13 34-7	47,500 29,000 35,000 36,000 40,000 45,000 22,000 30,000 25,000 46,000  A: 1-1  35,000 32,000 30,000 22,000 43,000 37,000 34,000 32,000 32,000	N: 0-0	N N N N N N N N N N N N N N N N N N N
194 Recoil Coacl Capta #17 #17 #16 #13 #13 Sugai	48 rd: 3-7-0 h Gaynell ain: Ed Cla Sept. 18 Oct. 2 Oct. 9 Oct. 16 Oct. 23 Oct. 30 Nov. 6 Nov. 13 Nov. 20 Nov. 27  49 rd: 8-3-0 h Gaynell ain: Mel L Sept. 24 Oct. 1 Oct. 8 Oct. 14 Oct. 22 Oct. 29 Nov. 5 Nov. 12 Nov. 19 Nov. 26 r Bowl • M	SEC: 1-5-0 Tinsley aunch (C) at Texas at Rice Texas A&M #16 Georgia * at #3 North Carolina Ole Miss * (HC) at Vanderbilt * Mississippi State * Alabama * #14 Tulane *  SEC: 4-2-0 Tinsley yle (E) Kentucky * Rice Texas A&M at Georgia * #6 North Carolina Ole Miss * Vanderbilt * Mississippi State * (HC) Southeastern Louisiana at #10 Tulane *  Jew Orleans, Louisiana	H: 3  L  W  W  L  L  L  W  W  L  W  W  W  W	0-33 26-13 14-13 0-22 7-34 19-49 7-48 0-7 26-6 0-46 -1 0-19 14-7 34-0 0-7 13-7 34-7 33-13 34-7 48-7 21-0	47,500 29,000 35,000 36,000 40,000 45,000 22,000 30,000 25,000 46,000  A: 1-1  35,000 32,000 30,000 22,000 43,000 37,000 34,000 32,000 19,000 81,000	N: 0-0	N N N N N N N N N N N N N N N N N N N
194 Reconces to the control of the c	48 rd: 3-7-0 h Gaynell ain: Ed Cla Sept. 18 Oct. 2 Oct. 9 Oct. 16 Oct. 23 Oct. 30 Nov. 6 Nov. 13 Nov. 20 Nov. 27  49 rd: 8-3-0 h Gaynell ain: Mel L Sept. 24 Oct. 1 Oct. 8 Oct. 14 Oct. 22 Oct. 29 Nov. 5 Nov. 12 Nov. 19 Nov. 26	SEC: 1-5-0 Tinsley aunch (C) at Texas at Rice Texas A&M #16 Georgia * at #3 North Carolina Ole Miss * (HC) at Vanderbilt * Mississippi State * Alabama * #14 Tulane *  SEC: 4-2-0 Tinsley yle (E) Kentucky * Rice Texas A&M at Georgia * #6 North Carolina Ole Miss * Vanderbilt * Mississippi State * (HC) Southeastern Louisiana at #10 Tulane *	H: 3  L  W  L  L  L  L  W  L  L  W  W  U  W  W  W  W  W  W  W  W	0-33 26-13 14-13 0-22 7-34 19-49 7-48 0-7 26-6 0-46 -1 0-19 14-7 34-0 0-7 13-7 34-7 33-13 34-7 48-7	47,500 29,000 35,000 36,000 40,000 45,000 22,000 30,000 25,000 46,000  A: 1-1  35,000 32,000 30,000 22,000 43,000 37,000 34,000 32,000 19,000	N: 0-0	N N N N N N N N N N N N N N N N N N N

ecord: 4-5-2		H: 3	-2-1	A: 1-3-1	N: 0-0	
oach Gaynell	Tinsley : Van Buren (HB)					
aptain: Ebert Sept. 23	at #13 Kentucky *	L	0-14	35.500		N
Sept. 23	Pacific	W	19-0	30,000		N
Oct. 7	at Rice	-¦'	20-35	52,000		N
Oct. 14	Georgia Tech * (HC)	Ē	0-13	42,000		N
Oct. 21	Georgia *	Ť	13-13	25,000		N
Nov. 4	Ole Miss *	W	40-14	30,000		N
Nov. 11	at Vanderbilt *	W	33-7	27,000		D
Nov. 18	Mississippi State *	L	7-13	33,000		N
Nov. 24	Villanova	W	13-7	10,000		N
Dec. 2	at #20 Tulane *	Т	14-14	74,000		D
Dec. 9	at #3 Texas	L	6-21	35,000		D
951						
ecord: 7-3-1	SEC: 4-2-1	H: 4	-2-1	A: 1-1	N: 2-0	
oach Gaynell antains: Pay	Tinsley Potter (T), Chester Freen	nar (F	NB/			
Sept. 22	Southern Miss	nan (K W	<b>нь)</b> 13-0	24.000		N
Sept. 22	vs. #9 Alabama * (5)	W	13-7	32,000		D
Oct. 6	Rice	W	7-6	44,000		N
Oct. 13	at #8 Georgia Tech *	<u>"</u>	7-25	30,000		D
Oct. 10	at Georgia *	W	7-0	18,000		N
Oct. 27	#5 Maryland	-Ľ	0-27	38,000		N
Nov. 3	Ole Miss * (HC)	Ť	6-6	40,000		N
Nov. 10	Vanderbilt *	Ė	13-20	18,000		N
Nov. 17	Mississippi State *	W	3-0	20,000		N
Nov. 24	vs. Villanova (13)	W	45-7	13,000		D
Dec. 1	Tulane *	W W H: 0	14-13	13,000 45,000 <b>A: 3-2</b>	N: 0-0	
Dec. 1  1952 ecord: 3-7-0 oach Gaynell aptains: Norn	Tulane *  SEC: 2-5-0 Tinsley n Stevens (QB), Joe Modio	H: O	14-13 -5 G), Bill La	45,000 A: 3-2	N: 0-0	D
Dec. 1 1952 ecord: 3-7-0 oach Gaynell aptains: Norn eroy Labat (H	Tulane *  SEC: 2-5-0 Tinsley n Stevens (QB), Joe Modio B), Jim Sanford (T), Ralp	H: O	14-13 -5 G), Bill La eod (LE)	45,000 A: 3-2 nsing (RG),	N: 0-0	D
Dec. 1  1952  ecord: 3-7-0 oach Gaynell aptains: Norn eroy Labat (H Sept. 20	Tulane *  SEC: 2-5-0  Tinsley n Stevens (QB), Joe Modie B), Jim Sanford (T), Ralp #11 Texas	H: 0 cut (L( h McL	14-13 -5 G), Bill La eod (LE) 14-35	45,000  A: 3-2  nsing (RG),  42,000	N: 0-0	D N
Dec. 1  1952  decord: 3-7-0  coach Gaynell aptains: Norn eroy Labat (H  Sept. 20  Sept. 27	Tulane *  SEC: 2-5-0  Tinsley n Stevens (QB), Joe Modie B), Jim Sanford (T), Ralp #11 Texas Alabama *	H: 0 cut (L( h McL L	14-13 -5 G), Bill Lar eod (LE) 14-35 20-21	45,000  A: 3-2  nsing (RG),  42,000  34,000	N: 0-0	N N
Dec. 1  1952  decord: 3-7-0  coach Gaynell  aptains: Norn  eroy Labat (H  Sept. 20  Sept. 27  Oct. 4	Tulane *  SEC: 2-5-0 Tinsley n Stevens (QB), Joe Modie B), Jim Sanford (T), Ralp #11 Texas Alabama * at #17 Rice	H: 0 cut (LC h McL L W	14-13 -5 G), Bill Lared (LE) 14-35 20-21 27-7	45,000  A: 3-2  nsing (RG),  42,000  34,000  45,000	N: 0-0	N N
Dec. 1  1952 ecord: 3-7-0 oach Gaynell aptains: Norn eroy Labat (H Sept. 20 Sept. 27 Oct. 4 Oct. 11	Tulane *  SEC: 2-5-0  Tinsley n Stevens (QB), Joe Modie B), Jim Sanford (T), Ralp #11 Texas Alabama * at #17 Rice at Kentucky *	H: 0 cut (L( h McL L L W	14-13 -5 3), Bill Lar eod (LE) 14-35 20-21 27-7 34-7	45,000  A: 3-2  nsing (RG),  42,000  34,000  45,000  28,000	N: 0-0	N N N
Dec. 1  1952  lecord: 3-7-0 oach Gaynell aptains: Norn eroy Labat (H Sept. 20 Sept. 27 Oct. 4 Oct. 11 Oct. 18	Tulane *  SEC: 2-5-0  Tinsley n Stevens (QB), Joe Modie B), Jim Sanford (T), Ralp #11 Texas Alabama * at #17 Rice at Kentucky * Georgia *	H: 0  cut (LC h McL L W W	14-13 -5 6), Bill La eod (LE) 14-35 20-21 27-7 34-7 14-27	45,000  A: 3-2  nsing (RG),  42,000  34,000  45,000  28,000  38,000	N: 0-0	N N N
Dec. 1  1952 ecord: 3-7-0 oach Gaynell aptains: Norn eroy Labat (H Sept. 20 Sept. 27 Oct. 4 Oct. 11 Oct. 18 Oct. 25	Tulane *  SEC: 2-5-0  Tinsley n Stevens (QB), Joe Modie B), Jim Sanford (T), Ralp #11 Texas Alabama * at #17 Rice at Kentucky * Georgia * at #2 Maryland	H: 0  cut (L0  h McL  L  W  W  L	-5 -5, Bill La eod (LE) 14-35 20-21 27-7 34-7 14-27 6-34	45,000  A: 3-2  msing (RG),  42,000  34,000  45,000  28,000  38,000  30,000	N: 0-0	N N N D
Dec. 1  1952 ecord: 3-7-0 oach Gaynell aptains: Norn eroy Labat (H Sept. 20 Sept. 27 Oct. 4 Oct. 11 Oct. 18 Oct. 25 Nov. 1	Tulane *  SEC: 2-5-0  Tinsley n Stevens (QB), Joe Modie B), Jim Sanford (T), Ralp #11 Texas Alabama * at #17 Rice at Kentucky * Georgia * at #2 Maryland at Ole Miss *	H: 0  cut (LC h McL L W W L L	-5 G), Bill La eod (LE) 14-35 20-21 27-7 34-7 14-27 6-34 0-28	45,000  A: 3-2  msing (RG),  42,000  34,000  45,000  28,000  38,000  30,000  23,000	N: 0-0	N N N D D D
Dec. 1  1952 ecord: 3-7-0 oach Gaynell aptains: Norn eroy Labat (H Sept. 20 Sept. 27 Oct. 4 Oct. 11 Oct. 18 Oct. 25 Nov. 1 Nov. 8	Tulane *  SEC: 2-5-0  Tinsley n Stevens (QB), Joe Modic B), Jim Sanford (T), Ralp #11 Texas Alabama * at #17 Rice at Kentucky * Georgia * at #2 Maryland at Ole Miss * #8 Tennessee * (HC)	H: 0  H: 0  H: 0  W  W  U  L  L  L	-5 3), Bill Laleod (LE) 14-35 20-21 27-7 34-7 14-27 6-34 0-28 3-22	45,000  A: 3-2  nsing (RG),  42,000  34,000  45,000  28,000  38,000  30,000  23,000  35,000	N: 0-0	N N N N N D D D D D
Dec. 1  1952  lecord: 3-7-0 oach Gaynell aptains: Norn eroy Labat (H Sept. 20 Sept. 27 Oct. 4 Oct. 11 Oct. 18 Oct. 25 Nov. 1	Tulane *  SEC: 2-5-0  Tinsley n Stevens (QB), Joe Modie B), Jim Sanford (T), Ralp #11 Texas Alabama * at #17 Rice at Kentucky * Georgia * at #2 Maryland at Ole Miss *	H: 0  cut (LC h McL L W W L L	-5 G), Bill La eod (LE) 14-35 20-21 27-7 34-7 14-27 6-34 0-28	45,000  A: 3-2  msing (RG),  42,000  34,000  45,000  28,000  38,000  30,000  23,000	N: 0-0	N N N D D D
Dec. 1  1952  lecord: 3-7-0 oach Gaynell aptains: Norn eroy Labat (H Sept. 20 Sept. 27 Oct. 4 Oct. 11 Oct. 18 Oct. 25 Nov. 1 Nov. 8 Nov. 15 Nov. 29	Tulane *  SEC: 2-5-0  Tinsley n Stevens (QB), Joe Modic B), Jim Sanford (T), Ralp #11 Texas Alabama * at #17 Rice at Kentucky * Georgia * at #2 Maryland at Ole Miss * #8 Tennessee * (HC) Mississispi State *	H: 0  H: 0  H: 0  W  W  U  U  U  U  U  U  U	-5 6), Bill Laleod (LE) 14-35 20-21 27-7 34-7 14-27 6-34 0-28 3-22 14-33	45,000  A: 3-2  msing (RG),  42,000  34,000  45,000  28,000  30,000  23,000  23,000  20,000	N: 0-0	N N N N D D D D D D
Dec. 1  1952  lecord: 3-7-0 oach Gaynell aptains: Norn eroy Labat (H Sept. 20 Sept. 27 Oct. 4 Oct. 11 Oct. 18 Oct. 25 Nov. 1 Nov. 8 Nov. 15 Nov. 29	Tulane *  SEC: 2-5-0  Tinsley n Stevens (QB), Joe Modie B), Jim Sanford (T), Ralp #11 Texas Alabama * at #17 Rice at Kentucky * Georgia * at #2 Maryland at Ole Miss * #8 Tennessee * (HC) Mississippi State * at Tulane *	H: 0  H: 0  H: 0  H: 0  H: 0	-5 S), Bill La eod (LE) 14-35 20-21 27-7 34-7 14-27 6-34 0-28 3-22 14-33 16-0	45,000  A: 3-2  nsing (RG),  42,000  34,000  45,000  28,000  30,000  23,000  20,000  55,000		N N N N D D D D D D
Dec. 1  1952  ecord: 3-7-0  oach Gaynell aptains: Norn eroy Labat (H Sept. 20 Sept. 27 Oct. 4 Oct. 11 Oct. 18 Oct. 25 Nov. 1 Nov. 8 Nov. 15 Nov. 29	Tulane *  SEC: 2-5-0  Tinsley n Stevens (QB), Joe Modio B), Jim Sanford (T), Ralp #11 Texas  Alabama * at #17 Rice at Kentucky * Georgia * at #2 Maryland at 0le Miss * #8 Tennessee * (HC) Mississippi State * at Tulane *	H: 0  H: 0  H: 0  H: 0  H: 0	-5 6), Bill Laleod (LE) 14-35 20-21 27-7 34-7 14-27 6-34 0-28 3-22 14-33	45,000  A: 3-2  msing (RG),  42,000  34,000  45,000  28,000  30,000  23,000  23,000  20,000	N: 0-0	N N N N D D D D D D
Dec. 1  1952 ecord: 3-7-0 oach Gaynell aptains: Norn eroy Labat (H Sept. 20 Sept. 27 Oct. 4 Oct. 11 Oct. 18 Oct. 25 Nov. 1 Nov. 8 Nov. 15 Nov. 29  1953 ecord: 5-3-3 oach Gaynell	Tulane *  SEC: 2-5-0  Tinsley n Stevens (QB), Joe Modio B), Jim Sanford (T), Ralp #11 Texas  Alabama * at #17 Rice at Kentucky * Georgia * at #2 Maryland at 0le Miss * #8 Tennessee * (HC) Mississippi State * at Tulane *	H: 0  Cut (LC  L  W  W  L  L  L  W  H: 3	-5 6), Bill Lar eod (LE) 14-35 20-21 27-7 34-7 14-27 6-34 0-28 3-22 14-33 16-0	45,000  A: 3-2  nsing (RG),  42,000  34,000  45,000  28,000  30,000  23,000  20,000  55,000		N N N N D D D D D D
Dec. 1  1952 ecord: 3-7-0 oach Gaynell aptains: Norn eroy Labat (H Sept. 20 Sept. 27 Oct. 4 Oct. 11 Oct. 18 Oct. 25 Nov. 1 Nov. 8 Nov. 15 Nov. 29  1953 ecord: 5-3-3 oach Gaynell	Tulane *  SEC: 2-5-0  Tinsley n Stevens (QB), Joe Modio B), Jim Sanford (T), Ralp #11 Texas Alabama * at #17 Rice at Kentucky * Georgia * at #2 Maryland at 0le Miss * #8 Tennessee * (HC) Mississippi State * at Tulane *  SEC: 2-3-3  Tinsley	H: 0  Cut (LC  L  W  W  L  L  L  W  H: 3	-5 6), Bill Lar eod (LE) 14-35 20-21 27-7 34-7 14-27 6-34 0-28 3-22 14-33 16-0	45,000  A: 3-2  nsing (RG),  42,000  34,000  45,000  28,000  30,000  23,000  20,000  55,000		N N N N D D D D D D
Dec. 1  1952 ecord: 3-7-0 oach Gaynell aptains: Norn eroy Labat (H Sept. 20 Sept. 27 Oct. 4 Oct. 11 Oct. 18 Oct. 25 Nov. 1 Nov. 8 Nov. 15 Nov. 29  1953 ecord: 5-3-3 oach Gaynell aptains: Jerr	Tulane *  SEC: 2-5-0  Tinsley n Stevens (QB), Joe Modio B), Jim Sanford (T), Ralp #11 Texas Alabama * at #17 Rice at Kentucky * Georgia * at #2 Maryland at Ole Miss * #8 Tennessee * (HC) Mississippi State * at Tulane *  SEC: 2-3-3  Tinsley y Marchand (LHB), Charlo	H: 0  Cut (LC  h MCL  U  W  U  L  L  U  W  H: 3	-5 6), Bill Lareod (LE) 14-35 20-21 27-7 34-7 14-27 6-34 0-28 3-22 14-33 16-0	45,000  A: 3-2  nsing (RG),  42,000  34,000  45,000  28,000  30,000  23,000  23,000  20,000  55,000  A: 2-1-1		N N N N D D D D D D D
Dec. 1  1952 ecord: 3-7-0 oach Gaynell aptains: Norn eroy Labat (H Sept. 20 Sept. 27 Oct. 4 Oct. 11 Oct. 18 Oct. 25 Nov. 1 Nov. 8 Nov. 15 Nov. 29  1953 ecord: 5-3-3 oach Gaynell aptains: Jerr Sept. 19 Sept. 26 19 Oct. 3	Tulane *  SEC: 2-5-0  Tinsley n Stevens (QB), Joe Modio B), Jim Sanford (T), Ralp #11 Texas  Alabama * at #17 Rice at Kentucky * Georgia * at #2 Maryland at Ole Miss * #8 Tennessee * (HC) Mississippi State * at Tulane *  SEC: 2-3-3  Tinsley y Marchand (LHB), Charle #11 Texas	H: 0  H: 0  H: 0  H: 0  H: 0  W  W  L  L  W  H: 3	-5 S), Bill Lareod (LE) 14-35 20-21 27-7 34-7 14-27 6-34 0-28 3-22 14-33 16-0	45,000  A: 3-2  nsing (RG),  42,000  34,000  45,000  28,000  30,000  23,000  20,000  55,000  A: 2-1-1		N N N D D D D D D
Dec. 1  1952 ecord: 3-7-0 oach Gaynell aptains: Norn eroy Labat (H Sept. 20 Sept. 27 Oct. 4 Oct. 11 Oct. 18 Oct. 25 Nov. 1 Nov. 8 Nov. 15 Nov. 29  1953 ecord: 5-3-3 oach Gaynell aptains: Jerr Sept. 19 Sept. 26 19 Oct. 3	Tulane *  SEC: 2-5-0 Tinsley n Stevens (QB), Joe Modie B), Jim Sanford (T), Ralp #11 Texas Alabama * at #17 Rice at Kentucky * Georgia * at #2 Maryland at 01e Miss * #8 Tennessee * (HC) Mississippi State * at Tulane *  SEC: 2-3-3 Tinsley y Marchand (LHB), Charle #11 Texas vs. #5 Alabama * (5) Boston College	H: 0  H: 0  H: 0  H: 0  H: 0  H: 0	-5 S), Bill Lai eod (LE) 14-35 20-21 27-7 34-7 14-27 6-34 0-28 3-22 14-33 16-0 -2-1 kley (FB) 20-7 7-7	45,000  A: 3-2  nsing (RG),  42,000  34,000  45,000  28,000  30,000  23,000  20,000  55,000  A: 2-1-1  40,000  32,000  24,000		N N N D D D D D D N N N N N N N N N N N
Dec. 1  1952  Lecord: 3-7-0  Loach Gaynell Laptains: Norn Leroy Labat (H Sept. 20 Sept. 27 Oct. 4 Oct. 11 Oct. 18 Oct. 25 Nov. 1 Nov. 8 Nov. 15 Nov. 29  1953  Lecord: 5-3-3  Loach Gaynell Laptains: Jerr Sept. 19 Sept. 26  19 Oct. 3  14 Oct. 10	Tulane *  SEC: 2-5-0  Tinsley  n Stevens (QB), Joe Modie B), Jim Sanford (T), Ralp #11 Texas  Alabama * at #17 Rice at Kentucky * Georgia * at #2 Maryland at Ole Miss * #8 Tennessee * (HC) Mississippi State * at Tulane *  SEC: 2-3-3  Tinsley y Marchand (LHB), Charle #11 Texas vs. #5 Alabama * (5) Boston College Kentucky *	H: 0  H: 0  H: 0  H: 0  H: 0  H: 0	-5 S), Bill Lai eod (LE) 14-35 20-21 27-7 34-7 14-27 6-34 0-28 3-22 14-33 16-0 -2-1 kley (FB) 20-7 7-7 42-6	45,000  A: 3-2  nsing (RG),  42,000 34,000 45,000 28,000 30,000 23,000 20,000 55,000  A: 2-1-1  40,000 32,000 24,000 34,000		N N N N D D D D D D D N N N N N N N N N
Dec. 1  1952  Lecord: 3-7-0  Loach Gaynell Laptains: Norn Leroy Labat (H Sept. 20 Sept. 27 Oct. 4 Oct. 11 Oct. 18 Oct. 25 Nov. 1 Nov. 8 Nov. 15 Nov. 29  1953  Lecord: 5-3-3  Loach Gaynell Laptains: Jerr Sept. 19 Sept. 26  19 Oct. 3  14 Oct. 10 Oct. 17	Tulane *  SEC: 2-5-0  Tinsley n Stevens (QB), Joe Modie B), Jim Sanford (T), Ralp #11 Texas  Alabama * at #17 Rice at Kentucky * Georgia * at #2 Maryland at Ole Miss * #8 Tennessee * (HC) Mississippi State * at Tulane *  SEC: 2-3-3  Tinsley y Marchand (LHB), Charle #11 Texas vs. #5 Alabama * (5) Boston College Kentucky * at Georgia *	H: 0  H: 0  H: 0  H: 0  H: 0  W  W  L  L  W  H: 3	-5 S), Bill Lai eod (LE) 14-35 20-21 27-7 34-7 14-27 6-34 0-28 3-22 14-33 16-0 -2-1  cley (FB) 20-7 7-7 42-6 6-6	45,000  A: 3-2  nsing (RG),  42,000  34,000  45,000  28,000  30,000  23,000  20,000  55,000  A: 2-1-1  40,000  32,000  24,000		N N N N D D D D D D D N N N N N N N N N
Dec. 1  1952  Lecord: 3-7-0  Loach Gaynell Laptains: Norn Leroy Labat (H Sept. 20 Sept. 27 Oct. 4 Oct. 11 Oct. 18 Oct. 25 Nov. 1 Nov. 8 Nov. 15 Nov. 29  1953  Lecord: 5-3-3  Loach Gaynell Laptains: Jerr Sept. 19 Sept. 26  19 Oct. 3  14 Oct. 10 Oct. 17  14 Oct. 24	Tulane *  SEC: 2-5-0  Tinsley n Stevens (QB), Joe Modie B), Jim Sanford (T), Ralp #11 Texas  Alabama * at #17 Rice at Kentucky * Georgia * at #2 Maryland at Ole Miss * #8 Tennessee * (HC) Mississippi State * at Tulane *  SEC: 2-3-3  Tinsley y Marchand (LHB), Charle #11 Texas vs. #5 Alabama * (5) Boston College Kentucky * at Georgia * at Florida *	H: 0  H: 0  H: 0  H: 0  H: 3	-5 S), Bill La eod (LE) 14-35 20-21 27-7 34-7 14-27 6-34 0-28 3-22 14-33 16-0 -2-1 cley (FB) 20-7 7-7 42-6 6-6 14-6 21-21	45,000  A: 3-2  nsing (RG),  42,000  34,000  45,000  28,000  30,000  23,000  20,000  55,000  A: 2-1-1  40,000  32,000  24,000  34,000  20,000  39,000		N N N D D D D D D D N N N N N N N N N N
Dec. 1  1952  Lecord: 3-7-0  Loach Gaynell  Laptains: Norn  Leroy Labat (H  Sept. 20  Sept. 27  Oct. 4  Oct. 11  Oct. 18  Oct. 25  Nov. 1  Nov. 8  Nov. 15  Nov. 29  1953  Lecord: 5-3-3  Loach Gaynell  Laptains: Jerr  Sept. 19  Sept. 26  Lecord: 3  Lecord: 4  Lecor	Tulane *  SEC: 2-5-0  Tinsley n Stevens (QB), Joe Modie B), Jim Sanford (T), Ralp #11 Texas  Alabama * at #17 Rice at Kentucky * Georgia * at #2 Maryland at Ole Miss * #8 Tennessee * (HC) Mississippi State * at Tulane *  SEC: 2-3-3  Tinsley y Marchand (LHB), Charle #11 Texas vs. #5 Alabama * (5) Boston College Kentucky * at Georgia *	H: 0  H: 0  H: 0  H: 3  H: 3	-5 S), Bill Lareod (LE) 14-35 20-21 27-7 34-7 14-27 6-34 0-28 3-22 14-33 16-0  -2-1  sley (FB) 20-7 7-7 42-6 6-6 14-6 21-21 16-27	45,000  A: 3-2  nsing (RG),  42,000 34,000 45,000 28,000 30,000 23,000 20,000 55,000  A: 2-1-1  40,000 32,000 24,000 34,000 20,000 40,000		N N N D D D D D D D D D D D D D D D D D
Dec. 1  1952  Lecord: 3-7-0  Loach Gaynell Laptains: Norn Leroy Labat (H Sept. 20 Sept. 27 Oct. 4 Oct. 11 Oct. 18 Oct. 25 Nov. 1 Nov. 8 Nov. 15 Nov. 29  1953  Lecord: 5-3-3  Loach Gaynell Laptains: Jerr Sept. 19 Sept. 26  19 Oct. 3  14 Oct. 10 Oct. 17  14 Oct. 24 Oct. 31 Nov. 7	Tulane *  SEC: 2-5-0  Tinsley In Stevens (QB), Joe Modie B), Jim Sanford (T), Ralp #11 Texas  Alabama * at #17 Rice at Kentucky * Georgia * at #2 Maryland at Ole Miss * #8 Tennessee * (HC)  Mississippi State * at Tulane *  SEC: 2-3-3  Tinsley In Marchand (LHB), Charle #11 Texas vs. #5 Alabama * (5) Boston College Kentucky * at Georgia * at Florida * #18 Ole Miss * at Tennessee *	H: 0  H: 0  H: 0  H: 3	-5 S), Bill La eod (LE) 14-35 20-21 27-7 34-7 14-27 6-34 0-28 3-22 14-33 16-0 -2-1 cley (FB) 20-7 7-7 42-6 6-6 14-6 21-21	45,000  A: 3-2  nsing (RG),  42,000  34,000  45,000  28,000  30,000  23,000  20,000  55,000  A: 2-1-1  40,000  32,000  24,000  34,000  20,000  39,000  20,000  39,000  23,000  24,000  24,000  24,000  23,000  23,000  24,000  23,000  24,000  23,000  24,000  24,000  23,000  23,000  23,000		N N N N D D D D D D D D D D D D D D D D
Dec. 1  1952  Lecord: 3-7-0  Loach Gaynell  Laptains: Norn  Leroy Labat (H  Sept. 20  Sept. 27  Oct. 4  Oct. 11  Oct. 18  Oct. 25  Nov. 1  Nov. 8  Nov. 15  Nov. 29  1953  Lecord: 5-3-3  Loach Gaynell  Laptains: Jerr  Sept. 19  Sept. 26  Lecord: 3  Lecord: 4  Lecor	Tulane *  SEC: 2-5-0  Tinsley n Stevens (QB), Joe Modie B), Jim Sanford (T), Ralp #11 Texas  Alabama * at #17 Rice at Kentucky * Georgia * at #2 Maryland at Ole Miss * #8 Tennessee * (HC) Mississippi State * at Tulane *  SEC: 2-3-3  Tinsley y Marchand (LHB), Charle #11 Texas vs. #5 Alabama * (5) Boston College Kentucky * at Georgia * at Florida * #18 Ole Miss *	H: 0  H: 0  H: 0  H: 3	-5 S), Bill Lareod (LE) 14-35 20-21 27-7 34-7 14-27 6-34 0-28 3-22 14-33 16-0  -2-1  cley (FB) 20-7 7-7 42-6 6-6 14-6 21-21 16-27 14-32	45,000  A: 3-2  nsing (RG),  42,000 34,000 45,000 28,000 30,000 23,000 20,000 55,000  A: 2-1-1  40,000 32,000 24,000 34,000 20,000 40,000		N N N N D D D D D D D D D D D D D D D D

Record: 5-6-	O SEC: 2-5-0	H: 3	-3	A: 1-3	N: 1-0	
Coach Gaynel	•					
Captain: Sid I						
Sept. 18	at #4 Texas	L	6-20	36,000		D
Sept. 25	Alabama *	L	0-12	40,000		N
Oct. 2	at Kentucky *	L	6-7	33,000		N
Oct. 9	at Georgia Tech *	L	20-30	28,000		D
Oct. 16	#20 Texas Tech	W	20-13	25,000		N
Oct. 23	#18 Florida *	W	20-7	25,000		N
Oct. 30	#12 Ole Miss * (HC)	L	6-21	46,000		N
Nov. 6	Chattanooga	W	26-19	11,000		N
Nov. 13	Mississippi State *	L	0-25	20,000		N
Nov. 20	vs. Arkansas (13)	W	7-6	33,000		D
Nov. 27	at Tulane *	W	14-13	40,477		D
1955						
Record: 3-5-	2 SEC: 2-3-1	H: 2	-2-1	A: 1-2-1	N: 0-1	
oach Paul Di						
-	Tuminello (E), O.K. Ferg					
Sept. 17	Kentucky *	W	19-7	42,000		N
16 Sept. 24	vs. Texas A&M (14)	L	0-28	17,000		N
Oct. 1	at #11 Rice	T	20-20	51,000		N
Oct. 8	#4 Georgia Tech *	L	0-7	60,000		N
Oct. 15	at Florida *	L	14-18	30,000		D
Oct. 29	Ole Miss *	L	26-29	43,000		N
Nov. 5	at #1 Maryland	L	0-13	28,000		D
N 10	#18 Mississippi State *	(HC)	W	34-7	40,000	
Nov. 12	ii io iiississippi otate					
Nov. 12 Nov. 19 Nov. 26	at Arkansas (6) Tulane *	W	13-7 13-13	35,000 60,000		D D
Nov. 19 Nov. 26	at Arkansas (6)	W				
Nov. 19 Nov. 26	at Arkansas (6) Tulane *	W T	13-13	60,000	N. 1 O	
Nov. 19 Nov. 26 1956 Record: 3-7-	at Arkansas (6) Tulane *  O SEC: 1-5-0	W	13-13		N: 1-0	
Nov. 19 Nov. 26 1956 Record: 3-7- Coach Paul Di	at Arkansas (6) Tulane *  O SEC: 1-5-0 etzel	W T	13-13	60,000	N: 1-0	
Nov. 19 Nov. 26 1956 Record: 3-7- Coach Paul Di Captain: Don	at Arkansas (6) Tulane *  O SEC: 1-5-0 etzel Scully (6)	W T H: 1	13-13 -4	60,000 A: 1-3	N: 1-0	D
Nov. 19 Nov. 26 1956 Record: 3-7- Coach Paul Di Captain: Don Sept. 29	at Arkansas (6) Tulane *  O SEC: 1-5-0 etzel Scully (G) #11 Texas A&M	W T H: 1	13-13 <b>-4</b> 6-9	60,000 <b>A: 1-3</b>	N: 1-0	D
Nov. 19 Nov. 26 1956 Record: 3-7- Coach Paul Di Captain: Don Sept. 29 Oct. 6	at Arkansas (6) Tulane *  O SEC: 1-5-0 etzel Scully (G) #11 Texas A&M at Rice	W T H: 1	13-13 - <b>4</b> 6-9 14-23	60,000 <b>A: 1-3</b> 61,000 55,000	N: 1-0	D N N
Nov. 19 Nov. 26 1956 Record: 3-7- Coach Paul Di Captain: Don Sept. 29 Oct. 6 Oct. 13	at Arkansas (6) Tulane *  O SEC: 1-5-0 etzel Scully (G) #11 Texas A&M at Rice at #3 Georgia Tech *	W T H: 1	13-13 - <b>4</b> 6-9 14-23 7-39	60,000 <b>A: 1-3</b> 61,000 55,000 39,500	N: 1-0	D N N D
Nov. 19 Nov. 26 1956 Record: 3-7- Coach Paul Di Captain: Don Sept. 29 Oct. 6 Oct. 13 Oct. 20	at Arkansas (6) Tulane *  O SEC: 1-5-0 etzel Scully (G) #11 Texas A&M at Rice at #3 Georgia Tech * at Kentucky *	W T H: 1	13-13 - <b>4</b> 6-9 14-23 7-39 0-14	60,000 <b>A: 1-3</b> 61,000 55,000 39,500 28,000	N: 1-0	N N D
Nov. 19 Nov. 26 1956 Record: 3-7- Coach Paul Di Captain: Don Sept. 29 Oct. 6 Oct. 13 Oct. 20 Oct. 27	at Arkansas (6) Tulane *  O SEC: 1-5-0 etzel Scully (G) #11 Texas A&M at Rice at #3 Georgia Tech * at Kentucky * Florida * (HC)	W T H: 1	13-13  -4  6-9  14-23  7-39  0-14  6-21	60,000 <b>A: 1-3</b> 61,000  55,000  39,500  28,000  35,000	N: 1-0	N N N D
Nov. 19 Nov. 26 1956 tecord: 3-7- toach Paul Di taptain: Don Sept. 29 Oct. 6 Oct. 13 Oct. 20 Oct. 27 Nov. 3	at Arkansas (6) Tulane *  O SEC: 1-5-0 etzel Scully (G) #11 Texas A&M at Rice at #3 Georgia Tech * at Kentucky * Florida * (HC) Ole Miss *	W T H: 1	6-9 14-23 7-39 0-14 6-21 17-46	60,000 <b>A: 1-3</b> 61,000  55,000  39,500  28,000  35,000  35,000	N: 1-0	N N D N N
Nov. 19 Nov. 26  1956 Record: 3-7- Coach Paul Di Captain: Don Sept. 29 Oct. 6 Oct. 13 Oct. 20 Oct. 27 Nov. 3 Nov. 10	at Arkansas (6) Tulane *  O SEC: 1-5-0 etzel Scully (G) #11 Texas A&M at Rice at #3 Georgia Tech * at Kentucky * Florida * (HC) Ole Miss * Oklahoma State	W T H: 1	6-9 14-23 7-39 0-14 6-21 17-46 13-0	60,000  A: 1-3  61,000  55,000  39,500  28,000  35,000  25,000	N: 1-0	N N N N N N N
Nov. 19 Nov. 26  1956  lecord: 3-7- loach Paul Di laptain: Don Sept. 29 Oct. 6 Oct. 13 Oct. 20 Oct. 27 Nov. 3 Nov. 10 Nov. 17	at Arkansas (6) Tulane *  O SEC: 1-5-0 etzel Sculty (G) #11 Texas A&M at Rice at #3 Georgia Tech * at Kentucky * Florida * (HC) Ole Miss * Oklahoma State Mississispipi State *	W T H: 1	6-9 14-23 7-39 0-14 6-21 17-46 13-0 13-32	60,000  A: 1-3  61,000  55,000  39,500  28,000  35,000  25,000  25,000	N: 1-0	N N N D N N N
Nov. 19 Nov. 26  1956 Record: 3-7- Coach Paul Di Captain: Don Sept. 29 Oct. 6 Oct. 13 Oct. 20 Oct. 27 Nov. 3 Nov. 10	at Arkansas (6) Tulane *  O SEC: 1-5-0 etzel Scully (G) #11 Texas A&M at Rice at #3 Georgia Tech * at Kentucky * Florida * (HC) Ole Miss * Oklahoma State	W T H: 1	6-9 14-23 7-39 0-14 6-21 17-46 13-0	60,000  A: 1-3  61,000  55,000  39,500  28,000  35,000  25,000	N: 1-0	N N N N N N N
Nov. 19 Nov. 26  1956 Record: 3-7- Coach Paul Di Captain: Don Sept. 29 Oct. 6 Oct. 13 Oct. 20 Oct. 27 Nov. 3 Nov. 10 Nov. 17 Nov. 24 Dec. 1	at Arkansas (6) Tulane *  O SEC: 1-5-0 etzel Scully (6) #11 Texas A&M at Rice at #3 Georgia Tech * at Kentucky * Florida * (HC) Ole Miss * Oklahoma State Mississippi State * vs. Arkansas (13)	W T  H: 1  L  L  L  L  L  W  L  W	6-9 14-23 7-39 0-14 6-21 17-46 13-0 13-32 21-7	60,000  A: 1-3  61,000  55,000  39,500  28,000  35,000  25,000  25,000  28,000  28,000	N: 1-0	N N N D N N N
Nov. 19 Nov. 26  1956 Record: 3-7- Coach Paul Di Captain: Don Sept. 29 Oct. 6 Oct. 13 Oct. 20 Oct. 27 Nov. 3 Nov. 10 Nov. 17 Nov. 24 Dec. 1	at Arkansas (6) Tulane *  O SEC: 1-5-0 etzel Scully (6) #11 Texas A&M at Rice at #3 Georgia Tech * at Kentucky * Florida * (HC) Ole Miss * Oklahoma State Mississippi State * vs. Arkansas (13) at Tulane *	H: 1	6-9 14-23 7-39 0-14 6-21 17-46 13-0 13-32 21-7 7-6	60,000  A: 1-3  61,000  55,000  39,500  28,000  35,000  25,000  25,000  28,000  60,000		N N N D N N N N
Nov. 19 Nov. 26  1956 Record: 3-7- Coach Paul Di Captain: Don Sept. 29 Oct. 6 Oct. 13 Oct. 20 Oct. 27 Nov. 3 Nov. 10 Nov. 17 Nov. 24 Dec. 1	at Arkansas (6) Tulane *  O SEC: 1-5-0 etzel Scully (6) #11 Texas A&M at Rice at #3 Georgia Tech * at Kentucky * Florida * (HC) Ole Miss * Oklahoma State Mississippi State * vs. Arkansas (13) at Tulane *	W T  H: 1  L  L  L  L  L  W  L  W	6-9 14-23 7-39 0-14 6-21 17-46 13-0 13-32 21-7 7-6	60,000  A: 1-3  61,000  55,000  39,500  28,000  35,000  25,000  25,000  28,000  28,000	N: 1-0 N: 0-0	N N N D N N N N
Nov. 19 Nov. 26  1956 Record: 3-7- Coach Paul Di Captain: Don Sept. 29 Oct. 6 Oct. 13 Oct. 20 Oct. 27 Nov. 3 Nov. 10 Nov. 17 Nov. 24 Dec. 1  1957 Record: 5-5- Coach Paul Di	at Arkansas (6) Tulane *  O SEC: 1-5-0 etzel Scully (G) #11 Texas A&M at Rice at #3 Georgia Tech * at Kentucky * Florida * (HC) Ole Miss * Oklahoma State Mississippi State * vs. Arkansas (13) at Tulane *  O SEC: 4-4-0 etzel	H: 1	6-9 14-23 7-39 0-14 6-21 17-46 13-0 13-32 21-7 7-6	60,000  A: 1-3  61,000  55,000  39,500  28,000  35,000  25,000  25,000  28,000  60,000		N N N D N N N N
Nov. 19 Nov. 26  1956 Record: 3-7- Coach Paul Di Captain: Don Sept. 29 Oct. 6 Oct. 13 Oct. 20 Oct. 27 Nov. 3 Nov. 10 Nov. 17 Nov. 24 Dec. 1  1957 Record: 5-5- Coach Paul Di Captain: Alvin Captain: Alvin Captain: Alvin	at Arkansas (6) Tulane *  O SEC: 1-5-0 etzel Scully (G) #11 Texas A&M at Rice at #3 Georgia Tech * at Kentucky * Florida * (HC) Ole Miss * Oklahoma State Mississippi State * vs. Arkansas (13) at Tulane *  O SEC: 4-4-0 etzel 1 Aucoin (LT)	W T T L L L L L W W W W W	6-9 14-23 7-39 0-14 6-21 17-46 13-0 13-32 21-7 7-6	60,000  A: 1-3  61,000 55,000 39,500 28,000 35,000 25,000 25,000 25,000 60,000  A: 1-3		N N N N N N N D D D
Nov. 19 Nov. 26  1956 Record: 3-7- Coach Paul Di Captain: Don Sept. 29 Oct. 6 Oct. 13 Oct. 20 Oct. 27 Nov. 3 Nov. 10 Nov. 17 Nov. 24 Dec. 1  1957 Record: 5-5- Coach Paul Di Captain: Alvi Sept. 21	at Arkansas (6) Tulane *  O SEC: 1-5-0 etzel Scully (G) #11 Texas A&M at Rice at #3 Georgia Tech * at Kentucky * Florida * (HC) Ole Miss * Oklahoma State Mississippi State * vs. Arkansas (13) at Tulane *  O SEC: 4-4-0 etzel n Aucoin (LT) Rice	W T  H: 1  L  L  L  W  W  W  H: 4	6-9 14-23 7-39 0-14 6-21 17-46 13-0 13-32 21-7 7-6	60,000  A: 1-3  61,000 55,000 39,500 28,000 35,000 25,000 25,000 26,000 60,000  A: 1-3		N N N N N N D D D
Nov. 19 Nov. 26  1956 Record: 3-7- Coach Paul Di Captain: Don Sept. 29 Oct. 6 Oct. 13 Oct. 20 Oct. 27 Nov. 3 Nov. 10 Nov. 17 Nov. 24 Dec. 1  1957 Record: 5-5- Coach Paul Di Captain: Alvi Sept. 21 Sept. 28	at Arkansas (6) Tulane *  O SEC: 1-5-0 etzel Scully (G) #11 Texas A&M at Rice at #3 Georgia Tech * at Kentucky * Florida * (HC) Ole Miss * Oklahoma State Mississippi State * vs. Arkansas (13) at Tulane *  O SEC: 4-4-0 etzel n Aucoin (LT) Rice Alabama *	W T  L L L L W W W  H: 4	6-9 14-23 7-39 0-14 6-21 17-46 13-0 13-32 21-7 7-6	60,000  A: 1-3  61,000 55,000 39,500 28,000 35,000 25,000 25,000 60,000  A: 1-3		N N N N N D D D N N N N N N N N N N N N
Nov. 19 Nov. 26  1956 Record: 3-7- Coach Paul Di Captain: Don Sept. 29 Oct. 6 Oct. 13 Oct. 20 Oct. 27 Nov. 10 Nov. 17 Nov. 24 Dec. 1  1957 Record: 5-5- Coach Paul Di Captain: Alvii Sept. 21 Sept. 28 Oct. 5	at Arkansas (6) Tulane *  O SEC: 1-5-0 etzel Scully (G) #11 Texas A&M at Rice at #3 Georgia Tech * at Kentucky * Florida * (HC) Ole Miss * Oklahoma State Mississippi State * vs. Arkansas (13) at Tulane *  O SEC: 4-4-0 etzel n Aucoin (LT) Rice Alabama * at Texas Tech	W T  L L L L W W W  H: 4	6-9 14-23 7-39 0-14 6-21 17-46 13-0 13-32 21-7 7-6 -2	60,000  A: 1-3  61,000 55,000 39,500 28,000 35,000 25,000 25,000 60,000  A: 1-3  50,912 33,728 19,278		N N N N N N N N N N N N N N N N N N N
Nov. 19 Nov. 26  1956 Record: 3-7- Coach Paul Di Captain: Don Sept. 29 Oct. 6 Oct. 13 Oct. 20 Oct. 27 Nov. 3 Nov. 10 Nov. 17 Nov. 24 Dec. 1  1957 Record: 5-5- Coach Paul Di Captain: Alvi Sept. 21 Sept. 28 Oct. 5 Oct. 12	at Arkansas (6) Tulane *  O SEC: 1-5-0 etzel Scully (G) #11 Texas A&M at Rice at #3 Georgia Tech * at Kentucky * Florida * (HC) Ole Miss * Oklahoma State Mississippi State * vs. Arkansas (13) at Tulane *  O SEC: 4-4-0 etzel n Aucoin (LT) Rice Alabama * at Texas Tech #17 Georgia Tech *	H: 1  L  L  L  L  W  W  W  W  W	6-9 14-23 7-39 0-14 6-21 17-46 13-0 13-32 21-7 7-6 -2 14-20 28-0 19-14 20-13	60,000  A: 1-3  61,000 55,000 39,500 28,000 35,000 25,000 25,000 60,000  A: 1-3  50,912 33,728 19,278 59,476		N N N N N N N N N N N N N N N N N N N
Nov. 19 Nov. 26  1956 Record: 3-7- Coach Paul Di Captain: Don Sept. 29 Oct. 6 Oct. 13 Oct. 20 Oct. 27 Nov. 3 Nov. 10 Nov. 17 Nov. 24 Dec. 1  1957 Record: 5-5- Coach Paul Di Captain: Alvi Sept. 21 Sept. 28 Oct. 5 Oct. 12  #17 Oct. 19	at Arkansas (6) Tulane *  O SEC: 1-5-0 etzel Scully (G) #11 Texas A&M at Rice at #3 Georgia Tech * at Kentucky * Florida * (HC) Ole Miss * Oklahoma State Mississippi State * vs. Arkansas (13) at Tulane *  O SEC: 4-4-0 etzel n Aucoin (LT) Rice Alabama * at Texas Tech #17 Georgia Tech * Kentucky * (HC)	H: 1  L  L  L  L  W  W  W  W  W	6-9 14-23 7-39 0-14 6-21 17-46 13-0 13-32 21-7 7-6  -2  14-20 28-0 19-14 20-13 21-0	60,000  A: 1-3  61,000 55,000 39,500 28,000 35,000 25,000 25,000 60,000  A: 1-3  50,912 33,728 19,278 59,476 53,824		N N N N N N N N N N N N N N N N N N N
Nov. 19 Nov. 26  1956 Record: 3-7- Coach Paul Di Captain: Don Sept. 29 Oct. 6 Oct. 13 Oct. 20 Oct. 27 Nov. 3 Nov. 10 Nov. 17 Nov. 24 Dec. 1  1957 Record: 5-5- Coach Paul Di Captain: Alvii Sept. 21 Sept. 28 Oct. 5 Oct. 12  #17 Oct. 19 #10 Oct. 26	at Arkansas (6) Tulane *  O SEC: 1-5-0 etzel Scully (G) #11 Texas A&M at Rice at #3 Georgia Tech * at Kentucky * Florida * (HC) Ole Miss * Oklahoma State Mississippi State * vs. Arkansas (13) at Tulane *  O SEC: 4-4-0 etzel n Aucoin (LT) Rice Alabama * at Texas Tech #17 Georgia Tech * Kentucky * (HC) at Florida *	H: 1  L  L  L  W  W  W  W  W  W  U  W  W  W  W  W  W	6-9 14-23 7-39 0-14 6-21 17-46 13-0 13-32 21-7 7-6  -2  14-20 28-0 19-14 20-13 21-0 14-22	60,000  A: 1-3  61,000  55,000  39,500  28,000  25,000  25,000  26,000  60,000  A: 1-3  50,912  33,728  19,278  59,476  53,824  27,740		N N N N N N N N N N N N N N N N N N N
Nov. 19 Nov. 26  1956 Record: 3-7- Coach Paul Di Captain: Don Sept. 29 Oct. 6 Oct. 13 Oct. 20 Oct. 27 Nov. 3 Nov. 10 Nov. 17 Nov. 24 Dec. 1  1957 Record: 5-5- Coach Paul Di Captain: Alvii Sept. 21 Sept. 28 Oct. 5 Oct. 12  17 Oct. 19 10 Oct. 26 Nov. 2	at Arkansas (6) Tulane *  O SEC: 1-5-0 etzel Scully (G) #11 Texas A&M at Rice at #3 Georgia Tech * at Kentucky * Florida * (HC) Ole Miss * Oklahoma State Mississippi State * vs. Arkansas (13) at Tulane *  O SEC: 4-4-0 etzel n Aucoin (LT) Rice Alabama * at Texas Tech #17 Georgia Tech * Kentucky * (HC) at Florida * at Vanderbilt *	H: 1  L  L  L  U  W  W  W  W  W  U  L  L  W  W  W  W  W  W  W  L  L	13-13  -4  6-9  14-23  7-39  0-14  6-21  17-46  13-0  13-32  21-7  7-6  -2  14-20  28-0  19-14  20-13  21-0  14-22  0-7	60,000  A: 1-3  61,000  55,000  39,500  28,000  35,000  25,000  25,000  60,000  A: 1-3  50,912  33,728  19,278  59,476  53,824  27,740  18,500		N N N N N N N N N N N N N N N N N N N
Nov. 19 Nov. 26  1956 Record: 3-7- Coach Paul Di Captain: Don Sept. 29 Oct. 6 Oct. 13 Oct. 20 Oct. 27 Nov. 3 Nov. 10 Nov. 17 Nov. 24 Dec. 1  1957 Record: 5-5- Coach Paul Di Captain: Alvii Sept. 21 Sept. 28 Oct. 5 Oct. 12  #17 Oct. 19 #10 Oct. 26	at Arkansas (6) Tulane *  O SEC: 1-5-0 etzel Scully (G) #11 Texas A&M at Rice at #3 Georgia Tech * at Kentucky * Florida * (HC) Ole Miss * Oklahoma State Mississippi State * vs. Arkansas (13) at Tulane *  O SEC: 4-4-0 etzel n Aucoin (LT) Rice Alabama * at Texas Tech #17 Georgia Tech * Kentucky * (HC) at Florida *	H: 1  L  L  L  W  W  W  W  W  W  U  W  W  W  W  W  W	6-9 14-23 7-39 0-14 6-21 17-46 13-0 13-32 21-7 7-6  -2  14-20 28-0 19-14 20-13 21-0 14-22	60,000  A: 1-3  61,000  55,000  39,500  28,000  25,000  25,000  26,000  60,000  A: 1-3  50,912  33,728  19,278  59,476  53,824  27,740		N N N N N N N N N N N N N N N N N N N

Reco	ord: 11-0-	O SEC: 6-0-0	H: 5	-0	A: 5-0	N: 1-0	
Coad	ch Paul Die	tzel	vs. 1	op 25: 2-	-0		
Capt	tain: Billy I	Hendrix (E)					
	Sept. 20	at Rice	W	26-6	45,000		N
#15	Sept. 27	at Alabama * (5)	W	13-3	34,000		N
#13	Oct. 4	Hardin-Simmons	W	20-6	45,000		N
#11	Oct. 10	at Miami (Fla.)	W	41-0	40,614		N
#9	Oct. 18	Kentucky *	W	32-7	65,000		N
#3	Oct. 25	Florida * (HC)	W	10-7	62,000		N
#1	Nov. 1	#6 Ole Miss *	W	14-0	68,000		N
#1	Nov. 8	Duke	W	50-18	63,000		N
#1	Nov. 15	at Mississippi State * (20)	W	7-6	26,000		N
#1	Nov. 22	at Tulane *	W	62-0	83,221		D
Suga	ar Bowl • N	lew Orleans, Louisiana					
#1	Jan. 1	vs. #12 Clemson	W	7-0	80,331	NBC	D

19	759						
Rec	ord: 9-2-0	SEC: 5-1-0	H: 6	-0	A: 2-1	N: 1-1	
Coa	ch Paul Die	etzel	vs. 1	Top 25: 2	-2		
Сар	tain: Lynn	LeBlanc (T)					
#1	Sept. 19	Rice	W	26-3	48,613	NBC	D
#1	Sept. 26	#9 TCU	W	10-0	65,694		N
#1	Oct. 3	vs. Baylor (13)	W	22-0	32,308		D
#1	Oct. 10	Miami (Fla.)	W	27-3	64,864		N
#1	Oct. 17	at Kentucky *	W	9-0	33,230		N
#1	Oct. 24	at Florida *	W	9-0	47,578		D
#1	Oct. 31	#3 Ole Miss * (HC)	W	7-3	67,327		N
#1	Nov. 7	at #13 Tennessee *	L	13-14	45,682		D
#3	Nov. 14	Mississippi State *	W	27-0	63,272		N
#3	Nov. 21	Tulane *	W	14-6	65,057		D
Sug	jar Bowl • I	New Orleans, Louisiana					
#3	Jan. 1	vs. #2 Ole Miss	L	0-21	81,141	NBC	D

Coacl	60 rd: 5-4-1 SEC: 2- n Paul Dietzel vs. Top nin: Charles (Bo) Stran	25: 0-0·	H: 4-2 -1	A: 1-2-1	N: 0-0
Sept. 17	Texas A&M	W	9-0	58,346	N
Oct. 1	Baylor	L	3-7	57,662	N
Oct. 8	at Georgia Tech *	L	2-6	44,176	D
Oct. 15	at Kentucky *	L	0-3	28,000	N
Oct. 22	Florida *	L	10-13	51,528	N
Oct. 29	at #2 Ole Miss *	T	6-6	34,000 ABC	D
Nov. 5	South Carolina (HC)	W	35-6	52,650	N
Nov. 12	Mississippi State *	W	7-3	48,804	N
Nov. 19	Wake Forest	W	16-0	49,909	N
Nov. 26	at Tulane *	W	17-6	74,000	D

SU	Recor Coach	HAMPIONS d: 10-1-0 SEC: 6-0- Paul Dietzel vs. Top 25 in: Roy (Moonie) Winston	: 3-0	H: 6-0	A: 3-	-1	N: 1-0
#5	Sept. 23	at Rice	L	3-16	73,000		N
	Sept. 30	Texas A&M	W	16-7	63,367		N
	Oct. 7	#3 Georgia Tech *	W	10-0	64,702		N
	Oct. 14	at South Carolina	W	42-0	19,275		D
#10	Oct. 21	Kentucky * (HC)	W	24-14	65,208		N
#7	Oct. 28	at Florida *	W	23-0	47,490		D
#6	Nov. 4	#2 Ole Miss *	W	10-7	68,071		N
#4	Nov. 11	at North Carolina	W	30-0	14,173	ABC	D
#4	Nov. 18	Mississippi State *	W	14-6	59,341		N
#4	Nov. 25	Tulane *	W	62-0	60,808		D
Oran	ge Bowl •	Miami, Florida					
#4	Jan. 1	vs. #7 Colorado	W	25-7	62,391	NBC	D



N: 0-0

## Year-by-Year Results HISTORY

	200	rd: 9-1-1	0	H: 4-1-1 vs. Top 2		-0	N: 1-0
	Capta	nin: Fred Miller (RT)					
#5	Sept. 22	Texas A&M	W	21-0	68,618		N
#5	Sept. 29	Rice	T	6-6	64,457		N
	Oct. 6	at #5 Georgia Tech *	W	10-7	49,744	CBS	D
#6	Oct. 13	Miami (Fla.)	W	17-3	66,175		N
#4	Oct. 20	at Kentucky *	W	7-0	24,474		N
#6	Oct. 27	Florida * (HC)	W	23-0	66,611		N
#4	Nov. 3	#6 Ole Miss *	L	7-15	68,571		N
#9	Nov. 10	TCU	W	5-0	63,269		N
#10	Nov. 17	at Mississippi State * (20)	W	28-0	39,651		N
#8	Nov. 24	at Tulane *	W	38-3	37,811		D
Cott	on Bowl •	Dallas, Texas					
#7	Jan. 1	vs. #4 Texas	W	13-0	75,504	CBS	D

196 Ls	3					
Coach	d: 7-4-0 SEC: 4-2-0 Charles McClendon in: Billy Truax (E)	0	H: 5-1 vs. Top 25	A: 2-2 5: 1-1	2	N: 0-1
Sept. 21	Texas A&M	W	14-6	68,000		N
Sept. 28	at Rice	L	12-21	64,000		N
Oct. 5	#7 Georgia Tech *	W	7-6	68,000		N
Oct. 11	at Miami (Fla.)	W	3-0	45,986		N
Oct. 19	Kentucky * (HC)	W	28-7	68,000		N
Oct. 26	at Florida *	W	14-0	48,000		D
Nov. 2	#3 Ole Miss *	L	3-37	68,000	CBS	D
Nov. 9	TCU	W	28-14	67,000		N
Nov. 16	at Mississippi State * (20)	L	6-7	46,500		D
Nov. 23	Tulane *	W	20-0	55,000		D
Bluebonnet Bov	vl • Houston, Texas					
Dec. 21	vs. Baylor	L	7-14	50,000	CBS	D

ı	N	ε	v	٨.	l
ı	w	Ř١	٥	ś.	l
ľ	ŋ	1/	á	ø	l
h	Ó	ñ	7	ì	l
ľ	ч	M.	T)	ď	l
L	100	200	z		1

1964 Record: 8-2-1 SEC: 4-2-1 H: 4-1-1 N: 1-0 A: 3-1 Coach Charles McClendon vs. Top 25: 0-1

	capi	aili: Kicilaru Orallier (C)									
	Sept. 19	Texas A&M	W	9-6	68,000		N				
	Sept. 26	at Rice	W	3-0	64,000		N				
	Oct. 10	North Carolina	W	20-3	63,000		N				
#9	Oct. 17	at Kentucky *	W	27-7	38,000		N				
#7	Oct. 24	Tennessee * (HC)	T	3-3	59,000	NBC	D				
#9	Oct. 31	Ole Miss *	W	11-10	68,000		N				
#8	Nov. 7	at #3 Alabama * (9)	L	9-17	68,000		D				
#9	Nov. 14	Mississippi State *	W	14-10	68,000		N				
#8	Nov. 21	at Tulane *	W	13-3	55,000		D				
#7	Dec. 5	Florida *	L	6-20	62,000		N				
Sug	Sugar Bowl • New Orleans, Louisiana										



1965

#7 Jan. 1 vs. Syracuse

Record: 8-3-0 H: 6-1 A: 1-2 N: 1-0 **Coach Charles McClendon** vs. Top 25: 1-1

W 13-10

Ì	Capt	ains: Billy Ezell (QB), J	ohn Aar	on (RG)			
#8	Sept. 18	Texas A&M	W	10-0	68,000		N
#7	Sept. 25	Rice	W	42-14	67,500		N
#5	Oct. 2	at Florida *	L	7-14	47,592		D
	Oct. 9	at Miami (Fla.)	W	34-27	43,367		N
	Oct. 16	Kentucky * (HC)	W	31-21	68,000		N
#9	Oct. 23	South Carolina	W	21-7	66,000		N
#5	Oct. 30	at Ole Miss * (20)	L	0-23	46,616		D
	Nov. 6	#5 Alabama *	L	7-31	58,000	NBC	D
	Nov. 13	Mississippi State *	W	37-20	60,000		N
	Nov. 20	Tulane *	W	62-0	65,000		N
Cot	ton Bowl •	Dallas, Texas					
	Jan. 1	vs. #2 Arkansas	W	14-7	76.200	CBS	D



LSU 1966 Record: 5-4-1 H: 3-2-1 A: 2-2 Coach Charles McClendon vs. Top 25: 0-2

Captains: Leonard Neumann (TB), Gawain DiBetta (FB)										
	Sept. 17	South Carolina	W	28-12	67,512		N			
	Sept. 24	at Rice	L	15-17	63,000		N			
	Oct. 1	Miami (Fla.)	W	10-8	67,500		N			
	Oct. 8	Texas A&M	T	7-7	67,500		N			
	Oct. 15	at Kentucky *	W	30-0	35,000		N			
	Oct. 22	#8 Florida * (HC)	L	7-28	67,500		N			
	Oct. 29	Ole Miss *	L	0-17	67,500		N			
	Nov. 5	at #4 Alabama * (9)	L	0-21	66,500	ABC	D			
	Nov. 12	Mississippi State *	W	17-7	55,000	ABC	D			
	Nov. 19	at Tulane ^	W	21-7	82,307		N			

 $<sup>^{\</sup>Lambda}$  - Designated as a conference game by the SEC



Record: 7-3-1 SEC: 3-2-1 H: 5-2 A: 1-1-1 N: 1-0 Coach Charles McClendon vs. Top 25: 1-1

FOOTBALL				P =		
Capta	ains: Barry Wilson (C), B	enny G	riffin (LB)			
Sept. 23	Rice	W	20-14	66,000		N
Sept. 30	Texas A&M	W	17-6	66,000		N
Oct. 7	at Florida *	W	37-6	59,261		D
Oct. 14	Miami (Fla.)	L	15-17	67,000		N
Oct. 21	Kentucky * (HC)	W	30-7	66,000		N
Oct. 28	at #4 Tennessee *	L	14-17	54,596		D
Nov. 4	at Ole Miss * (20)	T	13-13	46,000	ABC	D
Nov. 11	Alabama *	L	6-7	65,500		N
Nov. 18	Mississippi State *	W	55-0	57,000		N
Nov. 25	Tulane	W	41-27	62,500		N
Sugar Bowl • I	New Orleans, Louisiana					
Jan. 1	vs. #6 Wyoming	W	20-13	78,963	NBC	D



Record: 8-3-0 A: 2-2 vs. Top 25: 2-0 Coach Charles McClendon Captains: Barton Frye (CB), Jerry Guillot (RG)

#20	Sept. 21	#13 Texas A&M	W	13-12	68,000		N		
#14	Sept. 28	at Rice	W	21-7	60,000		N		
#10	Oct. 5	Baylor	W	48-16	68,000		N		
#8	Oct. 11	at Miami (Fla.)	L	0-30	40,000		N		
#20	Oct. 19	Kentucky *	W	13-3	66,000		N		
#18	Oct. 26	TCU ^ (HC)	W	10-7	66,000		N		
#14	Nov. 2	Ole Miss *	L	24-27	69,337		N		
#20	Nov. 9	at Alabama * (9)	L	7-16	67,000		D		
	Nov. 16	Mississippi State *	W	20-16	58,000		N		
	Nov. 23	at Tulane ^	W	34-10	55,000		N		
Peac	Peach Bowl • Atlanta, Georgia								
	Dec. 30	vs. #19 Florida State	W	31-27	35,545	TVS	N		

 $^{\mbox{\sc h}}$  - Designated as a conference game by the SEC



NBC

60.322

1969 A: 3-1 Record: 9-1-0 SEC: 4-1-0 N: 0-0 Coach Charles McClendon vs. Top 25: 1-0 Captains: George Bevan (LB), Robert (Red) Ryder (OT)

	Sept. 20	Texas A&M	W	35-6	67,478		N
	Sept. 27	at Rice	W	42-0	55,219		N
#16	Oct. 4	Baylor	W	63-8	64,151		N
#14	Oct. 10	at Miami (Fla.)	W	20-0	41,972		N
#9	Oct. 18	at Kentucky *	W	37-10	37,500		N
#9	Oct. 25	#14 Auburn * (HC)	W	21-20	63,516	ABC	D
#8	Nov. 1	at Ole Miss * (20)	L	23-26	46,332	ABC	D
#12	Nov. 8	Alabama *	W	20-15	67,590		N
#12	Nov. 15	Mississippi State *	W	61-6	59,746		N
#10	Nnv 22	Tulane	W	27-N	65 980		N

170	Reco	rd: 9-3-0 SEC: 5-0	)-0	H: 6-1	A: 3-	1	N: 0-1
122	Coacl	h Charles McClendon		vs. Top	25: 3-2		
	Capta	ains: Buddy Lee (QB), Jo	hn Sag	je (T)			
#12	Sept. 19	Texas A&M	L	18-20	67,590		N
	Sept. 26	Rice	W	24-0	65,000		N
	Oct. 3	Baylor	W	31-10	60,000		N
#19	Oct. 10	Pacific	W	34-0	48,000		N
#15	Oct. 17	Kentucky * (HC)	W	14-7	67,508		N
#14	Oct. 24	at #6 Auburn *	W	17-9	62,301		D
#11	Nov. 7	at #19 Alabama * (9)	W	14-9	60,371	ABC	D
#9	Nov. 14	Mississippi State *	W	38-7	64,000		N
#6	Nov. 21	at #2 Notre Dame	L	0-3	59,075		D
#6	Nov. 28	at Tulane	W	26-14	81,233		N
#8	Dec. 5	#16 Ole Miss *	W	61-17	67,590	ABC	N
Oran	ige Bowl •	Miami, Florida					
#5	Jan. 1	vs. #3 Nebraska	L	12-17	80,699	NBC	N

100	197	1					
8	Recor	d: 9-3 SEC: 3-2-0	0	H: 5-2	A: 3-1	l	N: 1-0
A.		Charles McClendon		vs. Top 25	5: 1 <b>-</b> 1		
C.Press	Captai	ins: Louis Cascio (LB), Mil	ke De	marie (OG)			
#9	Sept. 11	Colorado	L	21-31	70,099		N
	Sept. 18	Texas A&M	W	37-0	68,576		N
#18	Sept. 25	at Wisconsin	W	38-28	78,535		D
#16	Oct. 2	Rice	W	38-3	65,976		N
#16	Oct. 9	Florida * (HC)	W	48-7	67,055		N
#12	Oct. 16	at Kentucky *	W	17-13	35,000		N
#11	Oct. 30	at Ole Miss * (20)	L	22-24	47,122		D
#18	Nov. 6	#4 Alabama *	L	7-14	64,892	ABC	N
#20	Nov. 13	at Mississippi State * (20)	W	28-3	35,000		N
#14	Nov. 20	#7 Notre Dame	W	28-8	66,996	ABC	N
#10	Nov. 27	Tulane	W	36-7	59,897		N
Sun	Bowl • El P	aso, Texas					
#11	Dec. 18	vs. Iowa State	W	33-15	33,530	CBS	D

LSU FOOTBALL	1972	

Record: 9-2-1 SEC: SEC: 4-1-1 H: 7-0 N: 0-1 A: 2-1-1 vs. Top 25: 1-2

10.10(0.00)	Name of Street						
	Capt	ains: Paul Lyons (QB), Pe	pper	Rutland (LE	3)		
#9	Sept. 16	Pacific	W	31-13	66,574		N
#8	Sept. 23	Texas A&M	W	42-17	68,538		N
#9	Sept. 30	Wisconsin	W	27-7	69,142		N
#8	Oct. 7	at Rice	W	12-6	60,000		N
#8	Oct. 14	#9 Auburn *	W	35-7	70,132		N
#7	Oct. 21	Kentucky *	W	10-0	64,601		N
#6	Nov. 4	Ole Miss *	W	17-16	70,502		N
#6	Nov. 11	at #2 Alabama * (9)	L	21-35	72,039	ABC	D
#8	Nov. 18	Mississippi State * (HC)	W	28-14	60,589		N
#8	Nov. 25	at Florida *	T	3-3	46,391		D
#11	Dec. 2	at Tulane	W	9-3	85,372		N
Actr	o_Rluchon	not Rowl - Houston Toys					



#### 1973

#10 Dec. 30 vs. #11 Tennessee

Record: 9-3-0 SEC: 5-1-0 H: 6-1 A: 3-1 N: 0-1 **Coach Charles McClendon** vs. Top 25: 1-2

17-24

Hughes

	Captains: Tyler Lafauci (OG-DT), Binks Miciotto (DE)											
#15	Sept. 15	#10 Colorado	W	17-6	71,239		N					
#11	Sept. 22	Texas A&M	W	28-23	68,394		N					
#10	Sept. 29	Rice	W	24-9	66,226		N					
#10	Oct. 6	Florida *	W	24-3	66,974		N					
#10	Oct. 13	at Auburn *	W	20-6	64,331		D					
#9	Oct. 20	Kentucky *	W	28-21	66,991		N					
#9	Oct. 27	at South Carolina	W	33-29	51,039		N					
#7	Nov. 3	at Ole Miss * (20)	W	51-14	47,222	ABC	D					
#7	Nov. 17	Mississippi State * (HC)	W	26-7	66,536		N					
#7	Nov. 22	#2 Alabama *	L	7-21	67,748	ABC	N					
#8	Dec. 1	at Tulane	L	0-14	86,598		N					
Oran	ige Bowl •	Miami, Florida										
#13	Jan. 1	vs. #6 Penn State	L	9-16	60,477	NBC	N					



Record: 5-5-1 A: 0-4-1 Coach Charles McClendon vs. Top 25: 0-1 Captains: Brad Boyd (TE), Steve Lelekacs (LB)

#9	Sept. 14	Colorado	W	42-14	70,274		N
#7	Sept. 21	Texas A&M	L	14-21	69,088		N
#17	Sept. 28	at Rice	T	10-10	55,000		N
	Oct. 5	at #13 Florida	L	14-24	56,570		D
	Oct. 12	Tennessee (HC)	W	20-10	67,907		N
	Oct. 19	at Kentucky	L	13-20	57,000		N
	Nov. 2	Ole Miss	W	24-0	66,728		N
	Nov. 9	at Alabama (9)	L	0-30	70,364	ABC	D
	Nov. 16	at Mississippi State (20)	L	6-7	37,000		D
	Nov. 23	Tulane	W	24-22	66,017		N
	Nov. 30	Utah	W	35-10	55 573		N



Record: 5-6-0 SEC: 2-4-0 H: 3-3 A: 1-3 N: 1-0 Coach Charles McClendon vs. Top 25: 1-5 Captains: Greg Bienvenu (C), Steve Cassidy (OT)

Sept. 13	at #6 Nebraska	L	7-10	70,259		D
Sept. 20	#11 Texas A&M	L	8-39	69,445		N
Sept. 27	vs. Rice (13)	W	16-13	41,826		N
Oct. 4	#20 Florida (HC)	L	6-34	67,494		N
Oct. 11	at #19 Tennessee	L	10-24	75,276		D
Oct. 18	Kentucky	W	17-14	61,083		N
Oct. 25	#20 South Carolina	W	24-6	61,445		N
Nov. 1	at Ole Miss (20)	L	13-17	40,438	ABC	D
Nov. 8	#5 Alabama	L	10-23	65,047		N
Nov. 15	Mississippi State *	W	6-16	61,483		N
Nov. 22	at Tulane	W	42-6	70,850		N

<sup>\* -</sup> Forfeited to LSU by NCAA



Record: 7-3-1 A: 1-3 N: 0-0 Coach Charles McClendon vs. Top 25: 0-2 Captains: Roy Stuart (OG), Butch Knight (DE)

Sept. 11	#1 Nebraska	T	6-6	70,746	N
Sept. 18	Oregon State	W	28-11	68,057	N
Sept. 25	Rice	W	31-0	67,260	N
Oct. 2	at #19 Florida *	L	23-28	57,119	D
Oct. 9	Vanderbilt * (HC)	W	33-20	66,835	N
Oct. 16	at Kentucky *	L	7-21	57,695	N
Oct. 30	Ole Miss *	W	45-0	67,350	N
Nov. 6	at #15 Alabama * (9)	L	17-28	71,018	D
Nov. 13	at Mississippi State *^ (20)	) W	13-21	40,000	D
Nov. 20	Tulane	W	17-7	64,318	N
Nov. 27	Utah	W	35-7	48,355	N
	Sept. 18 Sept. 25 Oct. 2 Oct. 9 Oct. 16 Oct. 30 Nov. 6 Nov. 13 Nov. 20	Sept. 18         Oregon State           Sept. 25         Rice           Oct. 2         at #19 Florida *           Oct. 9         Vanderbilt * (HC)           Oct. 16         at Kentucky *           Oct. 30         Ole Miss *           Nov. 6         at #15 Alabama * (9)           Nov. 13         at Mississippi State *^ (20)           Nov. 20         Tulane	Sept. 18         Oregon State         W           Sept. 25         Rice         W           Oct. 2         at #19 Florida*         L           Oct. 9         Vanderbilt* (HC)         W           Oct. 16         at Kentucky*         L           Oct. 30         Ole Miss*         W           Nov. 6         at #15 Alabama* (9)         L           Nov. 13         at Mississippi State *^ (20) W           Nov. 20         Tulane         W	Sept. 18         Oregon State         W         28-11           Sept. 25         Rice         W         31-0           Oct. 2         at #19 Florida *         L         23-28           Oct. 9         Vanderbilt * (HC)         W         33-20           Oct. 16         at Kentucky *         L         7-21           Oct. 30         Ole Miss *         W         45-0           Nov. 6         at #15 Alabama * (9)         L         17-28           Nov. 13         at Mississispipi State *^ (20) W         13-21           Nov. 20         Tulane         W         17-7	Sept. 18         Oregon State         W         28-11         68,057           Sept. 25         Rice         W         31-0         67,260           Oct. 2         at #19 Florida *         L         23-28         57,119           Oct. 9         Vanderbilt * (HC)         W         33-20         66,835           Oct. 16         at Kentucky *         L         7-21         57,695           Oct. 30         Ole Miss *         W         45-0         67,350           Nov. 6         at #15 Alabama * (9)         L         17-28         71,018           Nov. 13         at Mississippi State *^ (20) W         13-21         40,000           Nov. 20         Tulane         W         17-7         64,318

<sup>^ -</sup> Forfeited to LSU by NCAA



Record: 8-4-0 H: 5-2 A: 3-1 N: 0-1 vs. Top 25: 1-2 Coach Charles McClendon Captains: Kelly Simmons (FB), Steve Ripple (LB)

	Sept. 17	at Indiana	L	21-24	30,067		D
	Sept. 24	Rice	W	77-0	67,844		N
	Oct. 1	#9 Florida *	W	36-14	68,029		N
#18	Oct. 8	at Vanderbilt *	W	28-15	24,000		D
#16	Oct. 15	#12 Kentucky * (HC)	L	13-33	71,495		N
	Oct. 22	Oregon	W	56-17	59,017		N
	Oct. 29	at Ole Miss * (20)	W	28-21	47,200	ABC	D
#18	Nov. 5	#2 Alabama *	L	3-24	65,377	ABC	D
	Nov. 12	Mississippi State *	W	27-24	61,333		N
	Nov. 19	at Tulane	W	20-17	72,025		N
	Nov. 26	Wyoming	W	66-7	52,388		N
Sun	Bowl • El F	aso, Texas					
	Dec. 31	vs. Stanford	L	14-24	31,318	CBS	D



### Year-by-Year Results HISTORY

Districts 100		' <b>8</b> d: 8-4-0 SEC: 3-:	3-0	H: 5-1	A: 3-	-2	N: 0-1
	Coach	Charles McClendon		vs. Top	25: 0-2		
<b>有性</b> 。	Capta Capta	ins: Charles Alexander	(TB), T	had Minald	i (LB)		
#13	Sept. 16	Indiana	W	24-17	78,534		N
#10	Sept. 23	Wake Forest	W	13-11	77,197		N
#11	Sept. 30	at Rice	W	37-7	50,000		N
#11	Oct. 7	at Florida *	W	34-21	55,457		N
#11	Oct. 14	Georgia * (HC)	L	17-24	77,158		N
#16	Oct. 21	at Kentucky *	W	21-0	57,918		N
#12	Nov. 4	Ole Miss *	W	30-8	73,120	ABC	D
#10	Nov. 11	at #3 Alabama * (9)	L	10-31	76,831	ABC	D
#17	Nov. 18	at Mississippi State * (2	0) L	14-16	44,200		D
	Nov. 25	Tulane	W	40-21	75,876		N
	Dec. 2	Wyoming	W	24-17	64,458		N
Libe	rty Bowl •	Memphis, Tenn.					
	Dec. 23	vs. #18 Missouri	L	15-20	53,064	ABC	D



#### 1979

Record: 7-5-0 SEC: 4-2-0 H: 4-3 A: 2-2 N: 1-0 Coach Charles McClendon vs. Top 25: 0-3 Captains: John Ed Bradley (C), Willie Teal (CB), Rusty Brown (S)

	Sept. 15	at Colorado	W	44-0	46,642		D
	Sept. 22	Rice	W	47-3	74,934		N
#20	Sept. 29	#1 Southern Cal	L	12-17	78,322		N
#17	Oct. 6	Florida *	W	20-3	73,073		N
#13	Oct. 13	at Georgia *	L	14-21	61,000		D
	Oct. 20	Kentucky *	W	23-19	71,296		N
	Oct. 27	#8 Florida State (HC)	L	19-24	67,197	ABC	D
	Nov. 3	at Ole Miss * (20)	W	28-24	45,548		D
	Nov. 10	#1 Alabama *	L	0-3	73,708		N
	Nov. 17	Mississippi State *	W	21-3	69,454		N
	Nov. 24	at #18 Tulane	L	13-24	73,496	ABC	D

Tangerine Bowl • Orlando, Florida

Dec. 22 vs. Wake Forest 34-10 38,666 Mizlou



#### 1980

Record: 7-4-0 SEC: 4-2-0 H: 5-1 A: 2-3 N: 0-0 Coach Jerry Stovall vs. Top 25: 1-3 Captains: Hokie Gajan (FB), Lyman White (OLB)

oupti	ums. monic oujum (i b),	-yu.ii	milite (OLD	,		
Sept. 6	#13 Florida State	L	0-16	77,535		N
Sept. 13	Kansas State	W	21-0	75,405		N
Sept. 20	Colorado	W	23-20	74,999		N
Sept. 27	at Rice	L	7-17	41,000		N
Oct. 4	at #19 Florida *	W	24-7	59,299		D
Oct. 11	Auburn * (HC)	W	21-17	76,094		N
Oct. 18	at Kentucky *	W	17-10	57,800		N
Nov. 1	Ole Miss *	W	38-16	71,422	ABC	D
Nov. 8	at #6 Alabama *	L	7-28	60,210		D
Nov. 15	at #19 Mississippi State	* (20)	L	31-55	48,863	D
Nov. 22	Tulane	W	24-7	69.248		N



Oct. 31

Nov. 14

Nov. 28

at Ole Miss \* (20)

Mississippi State \*

at Tulane

#### 1981

Record: 3-7-1 SEC: 1-4-1 A: 0-3-1 N: 0-0 Coach Jerry Stovall vs. Top 25: 0-3 Captains: James Britt (CB), Tom Tully (OG)

27-27

9-17

7-48

46,324

71,303

71.546

Sept. 5 #4 Alabama \* 78,066 Sept. 12 9-27 at #4 Notre Dame 59,075 27-24 Sept. 19 Oregon State 74,962 Sept. 26 Rice 28-14 71,869 Oct. 3 10-24 73.665 Florida ' Oct. 10 at Auburn \* 7-19 61,000 Oct. 17 Kentucky \* 24-10 69,169 Oct. 24 #20 Florida State (HC) 14-38 74.816

Ш	ESU
Ш	
Ш	是他是
Ш	No.
Ш	
ш	

#### 1982

Record: 8-3-1 SEC: 4-1-1 H: 5-1-1 A: 3-1 N: 0-1 Coach Jerry Stovall vs. Top 25: 3-1

Captains: Alan Risher (QB), James Britt (CB)

	Sept. 18	Oregon State	W	45-7	78,425		N
	Sept. 25	Rice	W	52-13	75,040		N
	Oct. 2	at #4 Florida *	W	24-13	73,152		D
#18	Oct. 9	Tennessee *	T	24-24	77,448		N
#16	Oct. 16	at Kentucky *	W	34-10	55,107		N
#14	Oct. 23	South Carolina (HC)	W	14-6	78,944	TigerVision	N
#13	Oct. 30	Ole Miss *	W	45-8	74,404	TigerVision	N
#11	Nov. 6	at #8 Alabama * (9)	W	20-10	77,230	TigerVision	D
#6	Nov. 13	at Mississippi State *	L	24-27	31,556	ABC	D
#12	Nov. 20	#7 Florida State	W	55-21	76,637	TigerVision	N
#7	Nov. 27	Tulane	L	28-31	76,114	TigerVision	N
Orar	nge Bowl •	Miami, Florida					
#13	Dec 1	ve #3 Nahraeka	- 1	20_21	5/, /,07	NRC	n



#### 1983

Record: 4-7-0 SEC: 0-6-0 H: 2-5 A: 2-2 N: 0-0 Coach Jerry Stovall vs. Top 25: 1-3

Captains: John Fritchie (ILB), Mike Gambrell (C)

#13	Sept. 10	#12 Florida State	L	35-40	79,665	ABC	D
	Sept. 17	at Rice	W	24-10	34,000	TigerVision	N
	Sept. 24	#9 Washington	W	40-14	82,390	TigerVision	N
#16	Oct. 1	#12 Florida *	L	17-31	78,616	TigerVision	N
	Oct. 8	at Tennessee *	L	6-20	94,497	TBS	N
	Oct. 15	Kentucky * (HC)	L	13-21	77,765	TigerVision	N
	Oct. 22	South Carolina	W	20-6	71,951	TigerVision	N
	Oct. 29	at Ole Miss * (20)	L	24-27	49,383	TigerVision	D
	Nov. 5	#19 Alabama *	L	26-32	70,606	ABC	D
	Nov. 12	Mississippi State *	L	26-45	74,439	TigerVision	N
	Nov. 24	at Tulane	W	20-7	51,765	TBS	N



#### 1984

Record: 8-3-1 SEC: 4-1-1 H: 5-1 A: 3-1-1 N: 0-1 Coach Bill Arnsparger vs. Top 25: 2-1 Captains: Gregg Dubroc (OLB), Liffort Hobley (FS), Kevin Langford (OG),

Jeff Wickersham (QB)

	Sept. 8	at Florida *	ı	21-21	70,197	IBS	U
	Sept. 15	Wichita State	W	47-7	78,026	TigerVision	N
	Sept. 22	Arizona	W	27-26	78,052	TigerVision	N
	Sept. 29	at #15 Southern Cal	W	23-3	60,128	TigerVision	D
#12	Oct. 13	Vanderbilt * (HC)	W	34-27	78,003	ESPN	N
#10	Oct. 20	at #16 Kentucky *	W	36-10	57,252	ABC	D
#7	Oct. 27	Notre Dame	L	22-30	78,033	ABC	D
#15	Nov. 3	Ole Miss *	W	32-29	77,649	TigerVision	N
#12	Nov. 10	at Alabama * (9)	W	16-14	74,301		D
#9	Nov. 17	at Mississippi State *	L	14-16	30,556	TigerVision	D
#16	Nov. 24	Tulane	W	33-15	77,983	TigerVision	N
Sug	ar Bowl • N	ew Orleans, Louisiana					
#11	Jan. 1	vs. #5 Nebraska	L	10-28	75.608	ABC	N



N

D

N

N

D

N

N

ABC

#### 1985

Record: 9-2-1 SEC: 4-1-1 A: 5-0 N: 0-1 H: 4-1-1 Coach Bill Arnsparger vs. Top 25: 0-1-1 Captains: Shawn Burks (ILB), Dalton Hilliard (RB), Jeff Wickersham (QB),

	Karl \	Vilson (DE)					
#12	Sept. 14	at North Carolina	W	23-13	50,866	TigerVision	D
#9	Sept. 21	Colorado State	W	17-3	78,491	TigerVision	N
#8	Oct. 5	#11 Florida *	L	0-20	78,598	TigerVision	N
#20	Oct. 12	at Vanderbilt *	W	49-7	40,962	TigerVision	N
#17	Oct. 19	Kentucky * (HC)	W	10-0	78,562	ESPN	N
#16	Nov. 2	at Ole Miss * (20)	W	14-0	45,000	TBS	D
#15	Nov. 9	#20 Alabama *	T	14-14	76,772	ABC	D
#19	Nov. 16	Mississippi State *	W	17-15	76,099	TigerVision	N
#17	Nov. 23	at Notre Dame	W	10-7	59,075	USA	D
#13	Nov. 30	at Tulane	W	31-19	64,194	TigerVision	N
#12	Dec. 7	East Carolina	W	35-15	65,660	TigerVision	N
Libe	rty Bowl •	Memphis, Tennessee					
#12	Dec. 27	vs. Baylor	L	7-21	40,186	Katz	N

	29973	cord: 9-3-0 SEC: 5-1-0	0	H: 5-2	A: 4	-0 N: 0	1-1
		ach Bill Arnsparger		vs. Top 2		(07)	
		otains: Eric Andolsek (OG)	, Mic	chael Brooks	(ULB), John	Hazard (UI),	
		rl Wilson (DE)		05.45	70.440	FORM	
	Sept. 13	#7 Texas A&M	W	35-17	79,113	ESPN	N
#8	Sept. 20	Miami (Ohio)	L	12-21	75,777	TigerVision	Ν
#18	Oct. 4	at Florida *	W	28-17	74,221	TigerVision	
#16	Oct. 11	Georgia *	W	23-14	78,252	TigerVision	N
#12	Oct. 18	at Kentucky *	W	25-16	57,201	TigerVision	N
#12	Oct. 25	North Carolina (HC)	W	30-3	78,301	TigerVision	N
#12	Nov. 1	Ole Miss *	L	19-21	77,758	ABC	[
#18	Nov. 8	at #6 Alabama * (9)	W	14-10	75,808	ESPN	N
#12	Nov. 15	at Mississippi State * (20)	W	47-0	48,000	TigerVision	N
#8	Nov. 22	Notre Dame	W	21-19	78,197		N
#5	Nov. 29	Tulane	W	37-17	78,131	TigerVision	N



#### 1987 Record: 10-1-1 SEC: 5-1-0 H: 5-1-1 A: 4-0 N: 1-0 Coach Mike Archer vs. Top 25: 4-1-1 Captains: Eric Andolsek (OG), Tommy Clapp (DE), Wendell Davis (SE), Nicky Hazard (ILB)

		ny marana (mrs)					
#6	Sept. 5	at #15 Texas A&M	W	17-3	71,292	ESPN	N
#6	Sept. 12	Cal State Fullerton	W	56-12	73,452	TigerVision	N
#4	Sept. 19	Rice	W	49-16	73,558	TigerVision	N
#4	Sept. 26	#7 Ohio State	T	13-13	79,263	CBS	D
#7	Oct. 3	#19 Florida *	W	13-10	79,313	ESPN	N
#7	Oct. 10	at #16 Georgia *	W	26-23	82,122	ESPN	D
#6	Oct. 17	Kentucky *	W	34-9	77,084	TBS	D
#5	Oct. 31	at Ole Miss * (20)	W	42-13	56,500	TigerVision	N
#5	Nov. 7	#13 Alabama *	L	10-22	79,379	ESPN	N
#10	Nov. 14	Mississippi State * (HC)	W	34-14	79,258	TigerVision	N
#9	Nov. 21	at Tulane	W	41-36	70,158	TigerVision	N
Gato	r Bowl • Ja	acksonville, Florida					
#7	Dec. 31	vs. #8 South Carolina	W	30-13	82,119	CBS	D



#### 1988 SEC CHAMPIONS Record: 8-4-0 SEC: 6-1 Coach Mike Archer

H: 5-1 vs. Top 25: 3-4

Captains: Tommy Hodson (QB), Todd Coutee (C), Ralph Norwood (OT), Eric Hill (OLB), Greg Jackson (WS)

#18	Sept. 3	#10 Texas A&M	W	27-0	79,018	TigerVision	N
#9	Sept. 17	at Tennessee *	W	34-9	92,849	TBS	D
#9	Sept. 24	at #18 Ohio State	L	33-36	90,584	ABC	D
#14	Oct. 1	at #17 Florida *	L	6-19	74,264	CBS	D
	Oct. 8	#4 Auburn *	W	7-6	79,431	ESPN	N
#19	Oct. 15	Kentucky *	W	15-12	71,418	TigerVision	N
#13	Oct. 29	Ole Miss * (HC)	W	31-20	79,114	TBS	D
#13	Nov. 5	at #18 Alabama *	W	19-18	70,123	CBS	D
#12	Nov. 12	at Mississippi State *	W	20-3	30,019	TBS	D
#11	Nov. 19	#3 Miami (Fla.)	L	3-44	79,528	ESPN	N
#16	Nov. 26	Tulane	W	44-14	75,497	TigerVision	N
Hall	of Fame Bo	wl • Tampa, Florida					
#16	Jan. 2	vs. #17 Syracuse	L	10-23	51.112	NBC	D



### 1989

Record: 4-7-0 SEC: 2-5 H: 2-4 A: 2-3 N: 0-0 vs. Top 25: 0-3 Coach Mike Archer

Captains: Tommy Hodson (QB), Karl Dunbar (DT)

#7	Sept. 2	at Texas A&M	L	16-28	61,733	ESPN	N
#21	Sept. 16	Florida State	L	21-31	75,524	ESPN	N
	Sept. 30	Ohio	W	57-6	63,860	TigerVision	N
	Oct. 7	Florida *	L	13-16	74,527	TigerVision	N
	Oct. 14	at #12 Auburn *	L	6-10	85,214	CBS	D
	Oct. 21	at Kentucky *	L	21-27	53,967	TigerVision	N
	Oct. 28	#11 Tennessee * (HC)	L	39-45	71,634	TBS	D
	Nov. 4	at Ole Miss *	W	35-30	42,354	TigerVision	D
	Nov. 11	#4 Alabama *	L	16-32	77,197	ESPN	N
	Nov. 18	Mississippi State *	W	44-20	62,592	TigerVision	N
	Nov. 25	at Tulane	W	27-7	41,573	TigerVision	N



#### 1990

Record: 5-6-0 SEC: 2-5 H: 5-1 N: 0-0 A: 0-5 Coach Mike Archer vs. Top 25: 1-3

Captains: Sol Graves (QB), Marc Boutte (DT)

Sept. 8	Georgia *	W	18-13	76,751	TigerVision	N
Sept. 15	Miami (Ohio)	W	35-7	63,237	TigerVision	N
Sept. 22	at Vanderbilt *	L	21-24	33,149	TBS	D
Sept. 29	#11 Texas A&M	W	17-8	77,703	TigerVision	N
Oct. 6	at #10 Florida *	L	8-34	75,063	ESPN	N
Oct. 20	Kentucky *	W	30-20	64,720	TigerVision	N
Oct. 27	at #12 Florida State	L	3-42	60,111	TBS	D
Nov. 3	#17 Ole Miss * (HC)	L	10-19	79,634	TigerVision	N
Nov. 10	at Alabama *	L	3-24	70,123	TigerVision	D
Nov. 17	at Mississippi State * (20)	L	22-34	22,509		D
Nov. 24	Tulane	W	16-13	67,435	TigerVision	N



#### 1991

Record: 5-6-0 SEC: 3-4 H: 2-4 A: 3-2 N: 0-0 Coach Curley Hallman vs. Top 25: 0-4 Captains: Todd Kinchen (SE), Marc Boutte (DT), Darrell Williams (FB)

Sept. 7	at Georgia *	L	10-31	85,434	ABC	D
Sept. 14	at #20 Texas A&M	L	7-45	66,281	TigerVision	D
Sept. 21	Vanderbilt *	W	16-14	64,341		N
Oct. 5	#13 Florida *	L	0-16	72,019		N
Oct. 12	Arkansas State	W	70-14	62,024		N
Oct. 19	at Kentucky *	W	29-26	53,650	TBS	D
Oct. 26	#1 Florida State	L	16-27	71,019	ESPN	N
Nov. 2	at Ole Miss * (20)	W	25-22	41,000	TigerVision	D
Nov. 9	#8 Alabama *	L	17-20	78,838	ABC	D
Nov. 16	Mississippi State * (HC)	L	19-28	67,724	TigerVision	N
Nov 23	at Tulano	W	30_20	38 38%		N



#### 1992

Record: 2-9-0 SEC: 1-7 H: 2-5 N: 0-0 Coach Curley Hallman vs. Top 25: 1-3 Captains: Darron Landry (OG), Anthony Williams (LB), Carlton Buckels (CB)

Sept. 5	#7 Texas A&M	L	22-31	69,313	ABC	D
Sept. 12	#22 Mississippi State *	W	24-3	68,888	TigerVision	N
Sept. 19	at Auburn *	L	28-30	76,637	JP-TV	D
Sept. 26	Colorado State	L	14-17	69,654	TigerVision	N
Oct. 3	#7 Tennessee *	L	0-20	68,318	ESPN	N
Oct. 10	at #23 Florida *	L	21-28	83,401	TigerVision	D
Oct. 17	Kentucky *	L	25-27	57,641	TigerVision	N
Oct. 31	at Ole Miss * (20)	L	0-32	47,000	TigerVision	N
Nov. 7	#3 Alabama *	L	11-31	76,813	ABC	D
Nov. 21	Tulane (HC)	W	24-12	59,919		N
Nov. 27	at Arkansas *	L	6-30	32,721	ESPN	D



#### 1993

Record: 5-6-0 SEC: 3-5 N: 0-0 H: 3-3 A: 2-3 Coach Curley Hallman vs. Top 25: 1-3

Captains: Chad Loup (QB), Anthony Marshall (FS), Scott Holstein (P), Gabe Northern (DE)

Sept. 4	at #5 Texas A&M	L	0-24	61,307	ABC	D
Sept. 11	at Mississippi State *	W	18-16	33,324	ABC	D
Sept. 18	Auburn *	L	10-34	71,936		N
Sept. 25	at #13 Tennessee *	L	20-42	95,931	JP-TV	D
Oct. 2	Utah State	W	38-17	57,316		N
Oct. 9	#5 Florida *	L	3-58	60,060	ESPN	N
Oct. 16	at Kentucky *	L	17-35	54,750	TigerVision	N
Oct. 30	Ole Miss * (HC)	W	19-17	61,470		N
Nov. 6	at #5 Alabama *	W	17-13	70,123	JP-TV	D
Nov. 20	Tulane	W	24-10	58,190		N
Nov. 27	Arkansas *	L	24-42	54,239	ESPN	D

N: 0-0

### Year-by-Year Results HISTORY



1994

Record: 4-7-0 SEC: 3-5 H: 2-4 N: 0-0 A: 2-3 Coach Curley Hallman vs. Top 25: 0-4 Captains: Brett Bech (SE), Ivory Hilliard (FS), Jonny Fayard (TE),

Troy Twillie (FS)

Sept. 3	#15 Texas A&M	L	13-18	75,504		N
Sept. 10	Mississippi State *	W	44-24	63,029		N
Sept. 17	at #11 Auburn *	L	26-30	84,754	JP-TV	D
Oct. 1	South Carolina * (HC)	L	17-18	63,281		N
Oct. 8	at #1 Florida *	L	18-42	85,385	JP-TV	D
Oct. 15	Kentucky *	W	17-13	61,764		N
Oct. 29	at Ole Miss *	L	21-34	40,157		D
Nov. 5	#6 Alabama *	L	17-35	75,453	ESPN	N
Nov. 12	Southern Miss	L	18-20	51,710		N
Nov. 19	at Tulane	W	49-25	32,067		N
Nov 26	at Arkansas * (6)	W	30-12	45 633		D



1995

Record: 7-4-1 SEC: 4-3-1 H: 5-1 A: 1-3-1 N: 1-0 **Coach Gerry DiNardo** vs. Top 25: 2-3

1.0	Сар	rtain: Sheddrick Wilson (	WR)				
	Sept. 2	at #3 Texas A&M	L	17-33	70,057	ABC	D
	Sept. 9	at Mississippi State *	W	34-16	36,110	JP-TV	D
	Sept. 16	#5 Auburn *	W	12-6	80,559		N
#18	Sept. 23	Rice (HC)	W	52-7	73,342		N
#14	Sept. 30	at South Carolina *	T	20-20	67,902	JP-TV	D
#21	Oct. 7	#3 Florida *	L	10-28	80,583	JP-TV	D
	Oct. 14	at Kentucky *	L	16-24	51,500		N
	Oct. 21	North Texas	W	49-7	66,870		N
	Nov. 4	at #16 Alabama *	L	3-10	70,123	ABC	D
	Nov. 11	Ole Miss *	W	38-9	78,246		N
	Nov. 18	#14 Arkansas *	W	28-0	66,548	ABC	D
Inde	pendence E	Bowl • Shreveport, Louisia	ana				
	Dec. 29	vs. Michigan State	W	45-26	48,835	ESPN	D



1996

Record: 10-2 SEC: 6-2 A: 3-1 N: 1-0 H: 6-1 **Coach Gerry DiNardo** vs. Top 25: 1-2 Captains: Ben Bordelon (OT), Allen Stansberry (LB)

#17	Sept. 7	Houston	W	35-34	80,303		N
#21	Sept. 21	at #14 Auburn *	W	19-15	85,214	ESPN	N
#17	Sept. 28	New Mexico State (HC)	W	63-7	77,676		N
#14	Oct. 5	Vanderbilt *	W	35-0	80,142		N
#12	Oct. 12	at #1 Florida *	L	13-56	85,567	CBS	D
#17	Oct. 19	Kentucky *	W	41-14	79,660		N
#13	Oct. 26	Mississippi State *	W	28-20	79,594	JP-TV	D
#11	Nov. 9	#10 Alabama *	L	0-26	80,290	ESPN	N
#17	Nov. 16	at Ole Miss *	W	39-7	44,436	TigerVision	D
#18	Nov. 23	Tulane	W	35-17	78,966		N
#19	Nov. 29	at Arkansas * (6)	W	17-7	22,329	CBS	D
Peac	:h Bowl • A	tlanta, Georgia					
#17	Dec. 28	vs. Clemson	W	10-7	63,622	ESPN	N



1997

SEC: 6-2 N: 1-0 Record: 9-3 H: 4-3 A: 4-0 Coach Gerry DiNardo vs. Top 25: 1-1 Cantains: Adam Perry (OG), Chuck Wiley (DT)

_	Lap	ILAIIIS. AUAIII FEITY (00/, I	LIIULE	Wiley (DI)			
#10	Sept. 6	UTEP	W	55-3	80,015		N
#10	Sept. 13	at Mississippi State *	W	24-9	40,030	ESPN	N
#10	Sept. 20	#12 Auburn *	L	28-31	80,538	ESPN	N
#13	Sept. 27	Akron (HC)	W	56-0	79,772		N
#13	Oct. 4	at Vanderbilt *	W	7-6	37,045	TigerVision	D
#14	Oct. 11	#1 Florida *	W	28-21	80,677	ESPN	N
#8	Oct. 18	Ole Miss *	L	21-36	80,442	JP-TV	D
#16	Nov. 1	at Kentucky *	W	63-28	58,450	ESPN2	N
#14	Nov. 8	at Alabama *	W	27-0	70,123	CBS	D
#11	Nov. 15	Notre Dame	L	6-24	80,566	CBS	D
#17	Nov. 28	Arkansas *	W	31-21	79,619	CBS	D
Inde	pendence E	Bowl • Shreveport, Louisia	ına				
#15	Dec. 28	vs. Notre Dame	W	27-9	50,459	ESPN	N



Record: 4-7 SEC: 2-6 H: 3-3 A: 1-4 Coach Gerry DiNardo vs. Top 25: 1-4 Captains: Todd McClure (C), Anthony McFarland (NG), Joe Wesley (ILB)

#7	Sept. 12	Arkansas State	W	42-6	80,051		N
#7	Sept. 19	at Auburn *	W	31-19	85,214	ESPN	D
#6	Sept. 26	Idaho (HC)	W	53-20	80,466		N
#6	Oct. 3	#12 Georgia *	L	27-28	80,792	ESPN	N
#11	Oct. 10	at #6 Florida *	L	10-22	85,407	ESPN	N
#21	Oct. 17	Kentucky *	L	36-39	80,524	ESPN2	N
	Oct. 24	#24 Mississippi State *	W	41-6	80,040	ESPN2	N
	Oct. 31	at Ole Miss *	L	31-37 (OT)	50,577	TigerVision	D
	Nov. 7	Alabama *	L	16-22	80,522	CBS	D
	Nov. 21	at #10 Notre Dame	L	36-39	80,012	NBC	D
	Nov. 27	at #13 Arkansas * (6)	L	14-41	55,831	CBS	D



1999

Record: 3-8 SEC: 1-7 H: 3-4 A: 0-4 Coach Gerry DiNardo/Hal Hunter (Arkansas game) vs. Top 25: 0-5 Captains: Rondell Mealey (TB), Johnny Mitchell (DT),

Charles Smith (ILB)

Onu	ites official (IED)					
Sept. 4	San Jose State	W	29-21	76,753		N
Sept. 11	North Texas (HC)	W	52-0	76,845		N
Sept. 18	Auburn *	L	7-41	80,562	ESPN	D
Oct. 2	at #10 Georgia *	L	22-23	86,117	JP-TV	D
Oct. 9	#8 Florida *	L	10-31	80,255	CBS	D
Oct. 16	at Kentucky *	L	5-31	67,370	JP-TV	D
Oct. 23	at #12 Mississippi State *	L	16-17	41,274	ESPN2	N
Oct. 30	#25 Ole Miss *	L	23-42	80,084		N
Nov. 6	at #12 Alabama *	L	17-23	83,818	JP-TV	D
Nov. 13	Houston	L	7-20	76,671		N
Nov. 26	#17 Arkansas *	W	35-10	77,610	CBS	D



2000

Record: 8-4 SEC: 5-3 H: 6-1 A: 1-3 N: 1-0 Coach Nick Saban vs. Top 25: 3-2

Captains: Rohan Davey (QB), Trev Faulk (LB), Louis Williams (OT) Sept. 2 Western Carolina W 58-0 87.188 N Sept. 9 Houston 28-13 82,469 at #24 Auburn \* 17-34 85,612 **ESPN** Sept. 23 UAB (HC) 10-13 85,339 #11 Tennessee \* 38-31 (OT) 91,682 **ESPN** Sept. 30 at #12 Florida \* JP-TV Oct. 7 L 9-41 85,365 Kentucky \* 34-0 Oct. 14 85,664 Oct. 21 #13 Mississippi State \* 45-38 (OT) 90,584 Alabama \* 30-28 91,778 CBS Nov. 4 W D Nov. 11 at Ole Miss \* W 20-9 52,476 ESPN2 N #24 Nov. 24 at Arkansas \* (6) 3-14 43,982 CBS D

Peach Bowl • Atlanta, Georgia Dec. 29 vs. #15 Georgia Tech 28-14 73.614 **ESPN** N



2001

**SEC CHAMPIONS** Record: 10-3 SEC: 5-3 H: 5-2 A: 3-1 N: 2-0 Coach Nick Saban vs. Top 25: 4-2

		cazan 10. 10 <b>p</b> 20.					
	Cap	tains: Rohan Davey (QB),	Trev	Faulk (LB), R	obert Royal	(TE)	
#14 5	Sept. 1	Tulane	W	48-17	91,782		N
#13 5	Sept. 8	Utah State	W	31-14	87,756		N
#14 5	Sept. 29	at #7 Tennessee *	L	18-26	108,472	ESPN	N
#18 (	Oct. 6	#2 Florida *	L	15-44	92,010	CBS	D
(	Oct. 13	at Kentucky *	W	29-25	52,471	TigerVision	N
(	Oct. 20	at Mississippi State *	W	42-0	45,514	ESPN2	N
(	Oct. 27	Ole Miss *	L	24-35	91,941	ESPN2	N
1	Nov. 3	at Alabama *	W	35-21	83,818	CBS	D
1	Nov. 10	Middle Tennessee (HC)	W	30-14	88,249		N
1	Nov. 23	#24 Arkansas *	W	41-38	89,560	CBS	D
#22 [	Dec. 1	#25 Auburn *	W	27-14	92,141	ESPN	N
SEC C	hampionsh	nip Game • Atlanta, Georg	ia				
#21 [	Dec. 8	vs. #2 Tennessee	W	31-20	74,843	CBS	N
Sugar	Bowl • Ne	ew Orleans, Louisiana					
#12	lan 1	vs #7 Illinnis	W	47-34	77 688	ΔRC	N

944	on said	Dant	панн	1
1/7		SÝ.		ı
mi.	1		21	ı
	d)		ei.	ı
а	90	能	7	ı
		в	36	1
		B.		

2002

Record: 8-5 SEC: 5-3 A: 2-3 N: 0-1 Coach Nick Saban vs. Top 25: 1-3

Captains: Bradie James (LB), LaBrandon Toefield (RB)

#14	Sept. 1	at #16 Virginia Tech	L	8-26	65,049	ABC	D
#24	Sept. 7	The Citadel	W	35-10	85,022		N
#25	Sept. 14	Miami (Ohio)	W	33-7	90,010		N
#22	Sept. 28	Mississippi State *	W	31-13	90,793	JP-TV	D
#21	Oct. 5	Louisiana-Lafayette (HC)	W	48-0	91,357	TigerVision	N
#18	Oct. 12	at #16 Florida *	W	36-7	85,252	ESPN	N
#14	Oct. 19	South Carolina *	W	38-14	91,340	ESPN2	N
#10	Oct. 26	at Auburn *	L	7-31	85,366	JP-TV	D
#16	Nov. 9	at Kentucky *	W	33-30	66,262	JP-TV	D
#14	Nov. 16	#10 Alabama *	L	0-31	92,012	ESPN	N
#21	Nov. 23	Ole Miss *	W	14-13	91,613	ESPN2	N
#17	Nov. 29	at Arkansas * (6)	L	20-21	55,553	CBS	D
Cott	on Bowl • [	Dallas, Texas					
	Jan. 1	vs. #9 Texas	L	20-35	70,817	FOX	D



2003

NATIONAL CHAMPIONS

**SEC CHAMPIONS** Record: 13-1 SEC: 7-1 A: 5-0 Coach Nick Saban vs. Top 25: 5-0

Captains: Chad Lavalais (DT), Matt Mauck (QB), Rodney Reed (OT),

	Mic	chael Clayton (WR)					
#14	Aug. 30	Louisiana-Monroe	W	49-7	89,148		N
#13	Sept. 6	at Arizona	W	59-13	46,110	TBS	N
#12	Sept. 13	Western Illinois	W	35-7	87,164		N
#11	Sept. 20	#7 Georgia *	W	17-10	92,251	CBS	D
#7	Sept. 27	at Mississippi State *	W	41-6	45,835	ESPN2	N
#6	Oct. 11	Florida *	L	7-19	92,077	CBS	D
#10	Oct. 18	at South Carolina *	W	33-7	82,525	ESPN2	N
#9	Oct. 25	#17 Auburn *	W	31-7	92,085	ESPN	N
#7	Nov. 1	Louisiana Tech (HC)	W	49-10	91,879	TigerVision	N
#4	Nov. 15	at Alabama *	W	27-3	83,818	ESPN	N
#3	Nov. 22	at #15 Ole Miss *	W	17-14	62,552	CBS	D
#3	Nov. 28	Arkansas *	W	55-24	92,213	CBS	D
SEC	Champions	hip Game • Atlanta, Geo	orgia				
#3	Dec. 6	vs. #5 Georgia	W	34-13	74,913	CBS	N



#2 Jan. 4

2004

vs. #3 Oklahoma

Record: 9-3 SEC: 6-2 H: 7-0 A: 2-2 N: 0-1 Coach: Nick Saban vs. Top 25: 1-3 Captains: Marcus Spears (DE), Marcus Randall (QB), Corey Webster (CB),

79,342

W 21-14

Andrew Whitworth (OT)

Sugar Bowl • BCS National Championship Game • New Orleans, Louisiana

#4	Sept. 4	Oregon State	W	22-21 OT	91,828	ESPN	N
#6	Sept. 11	Arkansas State	W	53-3	91,611		N
#5	Sept. 18	at #14 Auburn *	L	9-10	87,451	CBS	D
#13	Sept. 25	Mississippi State *	W	51-0	91,431	JP-TV	D
#13	Oct. 2	at #3 Georgia *	L	16-45	92,746	CBS	D
#24	Oct. 9	at #12 Florida *	W	24-21	90,377	ESPN	N
#18	Oct. 23	Troy (HC)	W	24-20	89,493	TigerVision	N
#19	Oct. 30	Vanderbilt *	W	24-7	90,825	TigerVision	N
#17	Nov. 13	Alabama *	W	26-10	91,861	ESPN	N
#14	Nov. 20	Ole Miss *	W	27-24	91,413	TigerVision	N
#14	Nov. 26	at Arkansas * (6)	W	43-14	55,829	CBS	D
Capi	ital One Bov	vl • Orlando, Florida					
#12	Jan. 1	vs. #11 lowa	L	25-30	70,229	ABC	D



2005

Record: 11-2 SEC: 7-1 A: 5-0 N: 1-1 Coach: Les Miles vs. Top 25: 5-2

Captains: Joseph Addai (RB), Skyler Green (WR), Andrew Whitworth (OT), Kyle Williams (DT)

	,						
#5	Sept. 10	at #15 Arizona State	W	35-31	63,210	ESPN	N
#4	Sept. 26	#10 Tennessee *	L	27-30 (OT)	91,986	ESPN2	N
#4	Oct. 1	at Mississsippi State *	W	37-7	48,344	TigerVision	D
#11	Oct. 8	at Vanderbilt *	W	34-6	37,309	ESPN2	N
#10	Oct. 15	#11 Florida *	W	21-17	92,402	CBS	D
#7	Oct. 22	#16 Auburn *	W	20-17 (OT)	92,664	ESPN	N
#7	Oct. 29	North Texas	W	56-3	88,887	TigerVision	N
#6	Nov. 5	Appalachian State (HC)	W	24-0	91,414		N
#5	Nov. 12	at #4 Alabama *	W	16-13 (OT)	81,018	CBS	D
#4	Nov. 19	at Ole Miss *	W	40-7	59,543	ESPN2	N
#3	Nov. 25	Arkansas *	W	19-17	92,127	CBS	D
SEC	Champion	ship Game • Atlanta, Geo	rgia				
#3	Dec. 3	vs. #13 Georgia	L	14-34	73,717	CBS	N
Peac	ch Bowl •	Atlanta, Georgia					
#10	Dec 30	vs #9 Miami	W	ΔN-3	65 620	ESPN	N



N: 2-0

2006

Record: 11-2 SEC: 6-2 H: 8-0 A: 2-2 N: 1-0 Coach: Les Miles vs. Top 25: 3-2

Captains: JaMarcus Russell (QB), LaRon Landry (FS), Chris Jackson (P/PK)

	#8	Sept. 2	Lou	isiana-Lafayet	te	W	45-3
92,3	62	TigerVision	N	•			
#8	Sept. 9	Arizona	W	45-3	92,221	ESPN2	N
#6	Sept. 16	at #3 Auburn *	L	3-7	87,451	CBS	D
#10	Sept. 23	Tulane (HC)	W	49-7	92,135	TigerVision	N
#9	Sept. 30	Mississippi State *	W	48-17	91,960	LFS	D
#9	Oct. 7	at #5 Florida *	L	10-23	90,714	CBS	D
#14	Oct. 14	Kentucky *	W	49-0	92,148		N
#14	Oct. 21	Fresno State	W	38-6	91,833	ESPN2	N
#13	Nov. 4	at #8 Tennessee *	W	28-24	106,333	CBS	D
#12	Nov. 11	Alabama *	W	28-14	92,588	ESPN	N
#9	Nov. 18	Ole Miss *	W	23-20 (OT)	92,449	TigerVision	N
#9	Nov. 24	at #5 Arkansas * (6)	W	31-26	55,833	CBS	D
Sug	ar Bowl • N	lew Orleans, Louisiana					
#4	Jan. 3	vs. #11 Notre Dame	W	41-14	77.781	FOX	N



N

2007

NATIONAL CHAMPIONS **SEC CHAMPIONS** 

Record: 12-2 N: 2-0 H: 6-1 A: 4-1 Coach: Les Miles vs. Top 25: 7-1

	Ca	ptains: Matt Flynn (QB),	Jacob I	lester (RB), G	lenn Dorse	ey (DT),	
	Cra	aig Steltz (S), Patrick Fis	her (P)				
#2	Aug. 30	at Mississippi State *	W	45-0	50,112	ESPN	N
#2	Sept. 8	#9 Virginia Tech	W	48-7	92,739	ESPN	N
#2	Sept. 15	Middle Tennessee	W	44-0	92,407	TigerVision	N
#2	Sept. 22	#12 South Carolina *	W	28-16	92,530	CBS	D
#2	Sept. 29	at Tulane	W	34-9	58,769	ESPN2	D
#1	Oct. 6	#9 Florida *	W	28-24	92,910	CBS	N
#1	Oct. 13	at #17 Kentucky *	L	37-43 (30T)	70,902	CBS	D
#5	Oct. 20	#18 Auburn *	W	30-24	92,630	ESPN	N
#3	Nov. 3	at #17 Alabama *	W	41-34	92,138	CBS	D
#2	Nov. 10	Louisiana Tech (HC)	W	58-10	92,512	TigerVision	N
#1	Nov. 17	at Ole Miss *	W	41-24	61,118	CBS	D
#1	Nov. 23	Arkansas *	L	48-50 (30T)	92,606	CBS	D
SEC	Champion	ship Game – Atlanta, Geo	orgia				
#5	Dec. 1	vs. #14 Tennessee	W	21-14	73,832	CBS	D
BCS	National C	hampionship Game – Ne	w Orle	ans, Louisiana	1		
#2	Jan. 7	vs. #1 Ohio State	W	38-24	79,651	FOX	N

### Year-by-Year Results HISTORY



2008

Record: 8-5 SEC: 3-5 H: 5-3 A: 2-2 N: 1-0 Coach: Les Miles vs. Top 25: 2-3

Captains: Herman Johnson (OG), Quinn Johnson (FB), Tyson Jackson (DE), Colt David (PK)

#6	Aug. 30	Appalachian State	W	41-13	91,922	ESPNC	D
#7	Sept. 13	North Texas	W	41-3	91,602	TigerVision	N
#6	Sept. 20	at #9 Auburn *	W	26-21	87,451	ESPN	N
#5	Sept. 27	Mississippi State *	W	34-24	92,710	ESPN2	N
#3	Oct. 11	at #11 Florida *	L	21-51	90,684	CBS	N
#13	Oct. 18	at South Carolina *	W	24-17	82,477	ESPN	N
#11	Oct. 25	#9 Georgia *	L	38-52	92,904	CBS	D
#15	Nov. 1	Tulane	W	35-10	92,136	TigerVision	N
#15	Nov. 8	#1 Alabama *	L	21-27 OT	93,039	CBS	D
#19	Nov. 15	Troy (HC)	W	40-31	92,130	TigerVision	N
#18	Nov. 22	Ole Miss *	L	13-31	92,649	CBS	D
	Nov. 28	at Arkansas * (6)	L	30-31	55,325	CBS	D
Chic	k-fil-A Bov	vl • Atlanta, Georgia					

2009

Dec. 31 vs. #14 Georgia Tech

Record: 9-4 SEC: 5-3 A: 3-2 N: 0-1 Coach: Les Miles vs. Top 25: 1-3

38-3

71,423

**ESPN** 

Captains: Ciron Black (OT), Harry Coleman (LB), Josh Jasper (PK)

	- Captains: On the black (01), harry coleman (ED), 30311 343per (11)											
#11	Sept. 5	at Washington	W	31-23	69,161	ESPN	N					
#11	Sept. 12	Vanderbilt *	W	23-9	91,556	ESPNU	N					
#9	Sept. 19	Louisiana-Lafayette	W	31-3	92,443	ESPNU	N					
#7	Sept. 26	at Mississippi State *	W	30-26	53,612	SEC-TV	D					
#4	Oct. 3	at #14 Georgia *	W	20-13	92,746	CBS	D					
#4	Oct. 10	#1 Florida *	L	3-13	93,129	CBS	N					
#9	Oct. 24	Auburn *	W	31-10	92,654	ESPN	N					
#9	Oct. 31	Tulane	W	42-0	92,031	TigerVision	N					
#9	Nov. 7	at #3 Alabama *	L	15-24	92,012	CBS	D					
#9	Nov. 14	Louisiana Tech (HC)	W	24-16	92,584	ESPNU	N					
#10	Nov. 21	at Ole Miss *	L	23-25	61,752	CBS	D					
#17	Nov. 28	Arkansas *	W	33-30 (OT)	93,013	ESPN	N					
Capi	tal One Bov	vl • Orlando, Florida										
#12	Jan. 1	vs. #13 Penn State	L	17-19	63,025	ABC	D					



2010

Record: 11-2 SEC: 6-2 H: 7-0 A: 2-2 N: 2-0 Coach: Les Miles vs. Top 25: 5-2

Captains: Stevan Ridley (RB), Drake Nevis (DT), Kelvin Sheppard (LB), Josh Jasper (PK)

#21	Sept. 4	vs. #18 North Carolina (2	3)W	30-24	68,919	ABC	N
#19	Sept. 11	at Vanderbilt *	W	27-3	36,940	ESPNU	N
#15	Sept. 18	Mississippi State *	W	29-7	92,538	ESPNU	N
#15	Sept. 25	#22 West Virginia	W	20-14	92,575	ESPN2	N
#12	Oct. 2	Tennessee *	W	16-14	92,932	CBS	D
#12	Oct. 9	at #14 Florida *	W	33-29	90,721	ESPN	N
#9	Oct. 16	McNeese State	W	32-10	92,576	FSN	N
#6	Oct. 23	at #5 Auburn *	L	17-24	87,451	CBS	D
#12	Nov. 6	#5 Alabama *	W	24-21	92,969	CBS	D
#5	Nov. 13	Louisiana-Monroe (HC)	W	51-0	92,518	TigerVision	N
#5	Nov. 20	Ole Miss *	W	43-36	92,915	CBS	D
#6	Nov. 27	at #12 Arkansas *	L	23-31	55,808	CBS	D
AT&	T Cotton Bo	wl • Arlington, Texas					
#11	Jan. 7	vs. #18 Texas A&M	W	41-24	83,514	FOX	N



Record: 13-1 SEC: 8-0

A: 5-0 N: 2-1

Coach: Les Miles vs. Top 25: 8-1

Captains: Will Blackwell (OG), Jordan Jefferson (QB), Brandon Taylor (S),

	Morris Claiborne (CB), Tyrann Mathieu (ST)							
#4	Sept. 3	vs. #3 Oregon (14)	W	40-27	87,111	ABC	N	
#2	Sept. 10	Northwestern State	W	49-3	92,405	TigerVision	N	
#3	Sept. 15	at #25 Mississippi State *	W	19-6	56,924	ESPN	N	
#2	Sept. 24	at #16 West Virginia	W	47-21	62,056	ABC	N	
#1	Oct. 1	Kentucky *	W	35-7	92,660	SEC-TV	D	
#1	Oct. 8	#17 Florida *	W	41-11	93,022	CBS	D	
#1	Oct. 15	at Tennessee *	W	38-7	101,822	CBS	D	
#1	Oct. 22	#19 Auburn *	W	45-10	93,098	CBS	D	
#1	Nov. 5	at #2 Alabama *	W	9-6 (OT)	101,821	CBS	N	
#1	Nov. 12	Western Kentucky (HC)	W	42-9	92,917	ESPNU	N	
#1	Nov. 19	at Ole Miss *	W	52-3	59,877	ESPN	N	
#1	Nov. 25	#3 Arkansas *	W	41-17	93,108	CBS	D	
SEC	SEC Championship Game • Atlanta, Georgia							
#1	Dec. 3	vs. #12 Georgia	W	42-10	74,515	CBS	D	
BCS	BCS National Championship Game • New Orleans, Louisiana							
#1	Jan. 9	vs. #2 Alabama	L	0-21	78,237	ESPN	N	



2012

Record: 10-3 SEC: 6-2 H: 7-1 A: 3-1 N: 0-1 Coach: Les Miles vs. Top 25: 3-3

Captains: Zach Mettenberger (QB), Josh Dworaczyk (OT), Kevin Minter (LB), Eric Reid (S). Drew Alleman (PK)

	LI	ic neiu (3), Diew Alleilie	111 (FK <i>)</i>				
#3	Sept. 1	North Texas	W	41-14	92,059	ESPNU	N
#3	Sept. 8	Washington	W	41-3	92,804	ESPN	N
#3	Sept. 15	ldaho	W	63-14	92,177	TigerVision	N
#2	Sept. 22	at Auburn *	W	12-10	86,721	ESPN	N
#3	Sept. 29	Towson	W	38-22	92,154	ESPNU	N
#4	Oct. 6	at #10 Florida *	L	6-14	90,824	CBS	D
#9	Oct. 13	#3 South Carolina *	W	23-21	92,734	ESPN	N
#6	Oct. 20	at #20 Texas A&M *	W	24-19	87,429	ESPN	D
#5	Nov. 3	#1 Alabama *	L	17-21	93,374	CBS	N
#9 N	Nov. 10	#22 Mississippi State *	(HC)	W	37-17	92,831	ESPN
#8	Nov. 17	Ole Miss *	W	41-35	92,872	CBS	D
#8	Nov. 23	at Arkansas *	W	20-13	71,117	CBS	D
Chic	:k-fil-A Bo	wl • Atlanta, Georgia					
#9	Dec. 31	vs. #14 Clemson	L	24-25	68,027	ESPN	N



2013

Record: 10-3 A: 1-3 N: 2-0 Coach: Les Miles vs. Top 25: 3-2 Captains: Zach Mettenberger (QB), Jarvis Landry (WR), Lamin Barrow (LB),

James Wright (ST) **ESPN** #12 Aug. 31 vs. #20 TCU (24) W 37-27 80,320 #9 Sept. 7 UAB W 56-17 90.037 **ESPNU** #8 Sept. 14 Kent State 45-13 89,113 **ESPNU** #6 Sept. 21 W **ESPN** Auburn \* 35-21 92,638 #6 Sept. 28 at #9 Georgia \* 41-44 92,746 CBS #10 Oct. 5 at Mississippi State \* W 59-26 57,113 **ESPN** #10 Oct. 12 #17 Florida \* W 17-6 92.980 CBS D #6 Oct. 19 at Ole Miss \* 24-27 ESPN2 61,160 #13 Oct. 26 Furman (HC) W 48-16 92,554 **TigerVision** N #10 Nov. 9 at #1 Alabama 17-38 101.821 CBS N L #18 Nov. 23 #9 Texas A&M \* W 34-10 92,949 CBS D #15 Nov. 29 Arkansas \* W 31-27 89,656 CBS D Outback Bowl • Tampa, Florida

21-14

51,296

#14 Jan. 1

**ESPN** 

D



2014

Record: 8-5 Coach: Les Miles vs. Top 25: 2-2

Record: 9-3 SEC: 5-3

2015

A: 2-2

N: 1-0

Captains: La'el Collins (LT), Terrence Magee (RB), Jermauria Rasco (DE), Kwon Alexander (LB), Jamie Keehn (P)

MOII ACAUIUCI (ED), Juillic				NCCIII	/			
	#13	Aug. 30	vs. #14 Wisconsin (12)	W	28-24	71,599	ESPN	N
	#12	Sept. 6	Sam Houston State	W	56-0	100,338	SECN	N
	#10	Sept. 13	Louisiana-Monroe	W	31-0	101,194	ESPNU	N
	#8	Sept. 20	Mississippi State *	L	29-34	102,321	ESPN	N
	#17	Sept. 27	New Mexico State	W	63-7	101,987	SECN	N
	#15	Oct. 5	at #5 Auburn *	L	7-41	87,451	ESPN	N
		Oct. 11	at Florida *	W	30-27	88,014	SECN	N
		Oct. 18	Kentucky *	W	41-3	101,581	SECN	N
	#24	Oct. 25	#3 Ole Miss * (HC)	W	10-7	102,321	ESPN	N
	#14	Nov. 8	#4 Alabama *	L	13-20 (OT)	102,321	CBS	N
	#20	Nov. 15	at Arkansas *	L	0-17	70,165	ESPN2	N
		Nov. 27	at Texas A&M *	W	23-17	105,829	ESPN	N
	Musi	c City Bowl	Nashville, Tennessee					
	#22	Dec. 30	vs. Notre Dame	L	28-31	60,419	ESPN	D

Coach: Les Miles vs. Top 25: 3-2 Captains: Vadal Alexander (RT), Leonard Fournette (RB), Deion Jones (LB), Jamie Keehn (P)

#14	Sept. 5	McNeese State	No C	ontest (game	canceled due	to weather)	N
#14	Sept. 12	at #25 Mississippi State *	W	21-19	62,531	ESPN	N
#13	Sept. 19	#18 Auburn *	W	45-21	102,321	CBS	D
#8	Sept. 26	at Syracuse	W	34-24	43,101	ESPN	D
#9	Oct. 3	Eastern Michigan	W	44-22	102,321	ESPNU	N
#7	Oct. 10	South Carolina *	W	45-24	42,058	ESPN	D
#6	Oct. 17	#8 Florida *	W	35-28	102,321	ESPN	N
#5	Oct. 24	Western Kentucky (HC)	W	48-20	101,561	ESPNU	N
#2	Nov. 7	at #4 Alabama *	L	16-30	101,821	CBS	N
#9	Nov. 14	Arkansas *	L	14-31	101,699	ESPN	N
#15	Nov. 21	at #22 Ole Miss *	L	17-38	60,705	CBS	D
	Nov. 28	Texas A&M *	W	19-7	101,803	SECN	N
Advo	AdvoCare V100 Texas Bowl • Houston, Texas						
#20	Dec. 29	vs. Texas Tech	W	56-27	71,307	ESPN	N

Far left rankings indicate LSU's Associated Press ranking. AP Rankings are from 1936-present. Number in parentheses after opponent indicates neutral or off-campus site.

\* - Conference Game (HC) - Homecoming

(ESPNC) - ESPN Classic

(JP-TV, SEC-TV) - Formerly Raycom Sports, Lincoln Financial Sports, Jefferson Pilot Sports

(1) Jackson, Louisiana

(4) Meridian, Mississippi

(7) Alexandria, Louisiana

(10) Columbus, Mississippi

(13) Shreveport, Louisiana

(16) San Antonio, Texas (19) Indianapolis, Indiana

(22) Columbus, Georgia

(2) Vicksburg, Mississippi

(5) Mobile, Alabama

(8) Memphis, Tennessee

(11) Gulfport, Mississippi

(14) Dallas, Texas

(17) New York, New York (20) Jackson, Mississippi

(23) Atlanta, Georgia

(3) New Orleans, Louisiana

(6) Little Rock, Arkansas

(9) Birmingham, Alabama (12) Houston, Texas

(15) Galveston, Texas

(18) Montgomery, Alabama (21) Monroe, Louisiana

(24) Arlington, Texas



### LSU Notes HISTORY

DATE	OPPONENT	HALFTIME	LARGEST 2ND HALF	2ND HALI	F FINAL
Aug. 30, 2014	vs. #14 Wisconsin	DEFICIT 17-7	DEFICIT 17	POINTS 21	28-24
Oct. 11, 2014	at Florida	17-14	4	16	30-27
Oct. 25, 2014	#3 Ole Miss	7-3	4	7	10-7
Nov. 29, 2013	Arkansas	17-14	6 (2x)	17	31-27
Sept. 22, 2012	at Auburn	10-9	1	3	12-10
Oct. 13, 2012	#3 South Carolina	7-3	4 (2x)	20	23-21
Nov. 17, 2012	Ole Miss	21-17	8	24	41-35
Dec. 3, 2011 Nov. 6, 2010	vs. #12 Georgia #5 Alabama	10-7 7-3	3 4 (2x)	35 21	42-10 24-21
Nov. 14, 2009	Louisiana Tech	13-10	3	14	24-21
Sept. 20, 2008	at #9 Auburn	14-3	11	23	26-21
Oct. 18, 2008	at South Carolina	17-10	7	14	24-17
Nov. 15, 2008	Troy	24-3	28	37	40-31
Oct. 6, 2007	#9 Florida	17-7	10 (2x)	21	28-24
Oct. 20, 2007	#18 Auburn	17-7	10	23	30-24
Nov. 3, 2007	at #17 Alabama	20-17	10	24	41-34
Dec. 1, 2007	vs. #14 Tennessee	7-6	1 (2x)	15	21-14
Nov. 4, 2006	at #8 Tennessee	10-7	10	21	28-24
Nov. 18, 2006 Sept. 10, 2005	Ole Miss at #15 Arizona State	14-7 10-7	13 10	16 28	23-20 (OT) 35-31
Nov. 12, 2005	at #4 Alabama	10-7	10		16-13 (OT)
Sept. 4, 2004	Oregon State	9-0	9		22-21 (OT)
Oct. 9, 2004	at #12 Florida	21-14	7	10	24-21
Nov. 13, 2004	Alabama	10-6	4	20	26-10
Oct. 19, 2002	South Carolina	14-6	8	32	38-14
Nov. 23, 2002	Ole Miss	10-7	6	7	14-13
Dec. 1, 2001	vs. #2 Tennessee	17-10	7	21	31-20
Oct. 21, 2000	#13 Mississippi State		14		45-38 (OT)
Dec. 29, 2000	vs. #15 Georgia Tech		11	25	28-14
Nov. 1, 1997	at Kentucky	21-20	1	43	63-28
Dec. 28, 1997 Sept. 7, 1996	vs. Notre Dame Houston	6-3 20-7	3 20	24 28	27-9 35-34
Dec. 29, 1995	vs. Michigan State	24-21	3	24	45-26
Sept. 11, 1993	at Mississippi State	10-9	1 (2x)	9	18-16
Oct. 30, 1993	Ole Miss	14-7	7	12	19-17
Sept. 12, 1992	#22 Mississippi State		3	24	24-3
Sept. 21, 1991	Vanderbilt	7-3	4 (2x)	13	16-14
Oct. 19, 1991	at Kentucky	14-9	8	20	29-26
Nov. 2, 1991	at Ole Miss	14-3	11	22	25-22
Nov. 23, 1991	at Tulane	14-10	4	29	39-20
Sept. 8, 1990	Georgia	10-6	4	12	18-13
Nov. 20, 1990 Oct. 8, 1988	Tulane #4 Auburn	10-6 3-0	6	10 7	16-13 7-6
Oct. 15, 1988	Kentucky	6-0	6	, 15	7-0 15-12
Nov. 5, 1988	at #19 Alabama	15-7	8	12	19-18
Oct. 3, 1987	#19 Florida	10-3	7	10	13-10
Oct. 11, 1986	Georgia	14-10	4	13	23-14
Nov. 23, 1985	at Notre Dame	7-3	4	7	10-7
Sept. 22, 1984	Arizona	20-13	7	14	27-26
Nov. 3, 1984	Ole Miss	10-6	4 (3x)	23	32-29
Nov. 10, 1984	at Alabama	14-10	4	6	16-14
Nov. 24, 1983	at Tulane	7-3	4	17	20-7
Oct. 6, 1979 Oct. 20, 1979	Florida Kentucky	3-0	3 16	20 20	20-3
Nov. 3, 1979	at Ole Miss	13-3 17-7	10 (2x)	21	23-19 28-24
Dec. 2, 1978	Wyoming	17-14	3	10	24-17
Oct. 8, 1977	at Vanderbilt	9-0	15	28	28-15
Oct. 29, 1977	at Ole Miss	21-7	14	21	28-21
Nov. 19, 1977	at Tulane	17-7	10	13	20-17
Oct. 9, 1976	Vanderbilt	10-7	3	26	33-20
Oct. 12, 1974	Tennessee	10-7	3	13	20-10
Sept. 29, 1973	Rice	9-3	6	21	24-9
Oct. 20, 1973	Kentucky	21-14	7	14	28-21
Oct. 27, 1973	at South Carolina	12-9	3 (3x)	24	33-29
Dec. 2, 1972	at Tulane	3-0	3	9	9-3
Sept. 25, 1971	at Wisconsin #13 Texas A&M	14-10	4	28	38-28
	# LO TEXAS AVIVI	12-6	6	7	13-12
Sept. 21, 1968 Oct. 19, 1968	Kentucky	3-0	3	13	13-3

DATE	OPPONENT	HALFTIME Deficit	LARGEST 2ND HALF Deficit	2ND HALF Points	FINAL
Sept. 23, 1967	Rice	7-0	7	20	20-14
Jan. 1, 1968	vs. #6 Wyoming	13-0	13	20	20-13
Oct. 31, 1964	Ole Miss	7-3	7	8	11-10
Jan. 1, 1965	vs. Syracuse	10-2	8	11	13-10
Nov. 9, 1963	TCU	14-7	7	21	28-14
Sept. 30, 1961	Texas A&M	7-2	5	14	16-7
Nov / 1961	#2 NIa Micc	7_3	4	7	10_7

#### LSU 2ND HALF COMEBACKS TO TIE • SINCE 1960

DATE	OPPONENT	HALFTIME Deficit	LARGEST 2ND HALF Deficit	2ND HALF Points	FINAL
Sept. 30, 1995	at South Carolina	17-10	7 (2x)	10	20-20
Nov. 9, 1985	#20 Alabama	7-0	7	14	14-14
Sept. 8, 1984	at Florida	14-10	4	11	21-21
Oct. 31, 1981	at Ole Miss	14-7	14	20	27-27
Sept. 11, 1976	vs. #1 Nebraska	6-0	6	6	6-6
Sept. 28, 1974	at Rice	10-0	10	10	10-10
Sept. 29, 1962	Rice	6-0	6	6	6-6

#### LSU LARGEST 2ND HALF COMEBACKS • SINCE 1960

DATE	OPPONENT	LARGEST 2ND HALF DEFICIT	FINAL
Nov. 15, 2008	Troy	28 (31-3 with 11:13 in 3rd Quarter)	40-31
Oct. 29, 1977	vs. Ole Miss (Jackson)	21 (21-0 with 7:00 in 2nd Quarter)	28-21
Sept. 7, 1996	Houston	20 (34-14 with 5:57 in 3rd Quarter)	35-34
Aug. 30, 2014	vs. #14 Wisconsin (Houston)	17 (24-7 with 12:24 in 3rd Quarter)	28-24
Nov. 3, 1979	vs. Ole Miss (Jackson)	17 (17-0 with 10:48 in 2nd Quarter)	28-24

#### 2ND HALF COMEBACKS TO WIN BY SEASON

1961	2
1962	0
1963	1
1964	2
1965-66	0
1967	2
1968	3
1969-70	0
1971	1
1972	2
1973	3
1974	1
1975	0
1976	1
1977	3
1978	1
1979	3
1980-82	0
1983	1
1984	3
1985	1
1986	1
1987	1
1988	3
1989	0
1990	2
1991	4
1992	1
1993	2
1994	0
1995	1

1996	1
1997	1
1998-99	0
2000	2
2001	1
2002	2
2003	0
2004	3
2005	2
2006	2
2007	4
2008	3
2009	1
2010	1
2011	1
2012	3
2013	1
2014	3
2015	0
TOTAL	76

### BY COACH

Charles McClendon (1962-79)	23
Les Miles (2005-Present)	21
Nick Saban (2000-04)	8
Curley Hallman (1991-94)	7
Mike Archer (1987-90)	6
Bill Arnsparger (1984-86)	5
Gerry DiNardo (1995-99)	3
Paul Dietzel (1955-61)	2
Jerry Stovall (1980-83)	1



### HISTORY LSU Notes

#### LSU AS THE NATION'S NO. 1 RANKED TEAM

LSU is 24-4 all-time when ranked No. 1 in the nation. LSU played a school-record 10 straight games as the nation's No. 1-ranked team in 2011, posting a 9-1 record during that span.

DATE	OPPONENT	RESULT
1958 (5-0)		
Nov. 1	#6 Ole Miss	W, 14-0
Nov. 8	Duke	W, 50-18
Nov. 15	at Mississippi State	W, 7-6
Nov. 22	at Tulane	W, 62-0
Jan. 1	vs. #12 Clemson	W, 7-0
1959 (7-1)		
Sept. 19	Rice	W, 26-3
Sept. 26	#9 TCU	W, 10-0
Oct. 3	vs. Baylor	W, 22-0
Oct. 10	Miami (Fla.)	W, 27-3
Oct. 17	at Kentucky	W, 9-0
Oct. 24	at Florida	W, 9-0
Oct. 31	#3 Ole Miss	W, 7-3
Nov. 7	at #13 Tennessee	L, 14-13
2007 (2-2)		
Oct. 6	#9 Florida	W. 28-24
Oct. 13	at #17 Kentucky	L, 43-37 (3 OT)
Nov. 17	at Ole Miss	W. 41-24
Nov. 23	Arkansas	L, 50-48 (3 OT)
2011 (9-1)		
Oct. 1	Kentucky	W, 35-7
Oct. 8	#17 Florida	W, 41-11
Oct. 15	at Tennessee	W, 38-7
Oct. 22	#19 Auburn	W. 45-10
Nov. 5	at #2 Alabama	W, 9-6 (OT)
Nov. 12	Western Kentucky	W. 42-9
Nov. 19	at Ole Miss	W, 52-3
Nov. 25	#3 Arkansas	W, 41-17
Dec. 3	vs. #12 Georgia	W, 42-10
Jan. 9	vs. #2 Alabama	L, 21-0
2012 (1-0)		
Sept. 1*	North Texas	W. 41-14
•		11, 41-14
* Coaches po	oll	

#### LSU VS. THE NATION'S NO. 1 RANKED TEAM

LSU is 2-11-1 all-time against teams ranked No. 1 in the nation in the Associated Press poll.

III LIIE ASSO	in the Associated Press polt.			
DATE 1939	OPPONENT	RESULT		
	#1 Tennessee	L, 20-0		
<b>1955</b> Nov. 5	at #1 Maryland	L, 13-0		
<b>1976</b> Sept. 11	at #1 Nebraska	T, 6-6		
<b>1979</b> Sept. 29 Nov. 10	#1 Southern Cal #1 Alabama	L, 17-12 L, 3-0		
<b>1991</b> Oct. 26	#1 Florida State	L, 31-21		
<b>1994</b> Oct. 8	at #1 Florida	L, 42-18		
<b>1996</b> Oct. 12	at #1 Florida	L, 56-13		
<b>1997</b> Oct. 11	#1 Florida	W, 28-21		
<b>2007</b> Jan. 7	vs. #1 Ohio State	W, 38-24		
<b>2008</b> Nov. 8	#1 Alabama	L, 27-21 (OT)		
<b>2009</b> Oct. 10	#1 Florida	L, 13-3		
<b>2012</b> Nov. 3	#1 Alabama	L, 21-17		
<b>2013</b> Nov. 9	at #1 Alabama	L, 38-17		

#### **LSU IN THE FINAL POLLS**

n				
	YEAR	AP	UPI	COACHES
	1936	2		
Г	1937	8		
	1945	15		
)	1946	8		
	1949	9		
	1958	1	1	
)	1959	3	3	
	1961	4	3	
	1962	7	8	
5	1964	7	7	
	1965	8	14	
	1968	19		
2	1969	10	7	
)	1970	7	6	
	1971	11	10	
	1972	11	10	
1	1973	13	14	
	1982	11	11	11
	1984	15	16	13
3	1985	20	20	21
	1986	10	11	10
	1987	5	5	6
3	1988	19		22
	1995		25	25
	1996	12		13
1	1997	13		13
	2000	22		
	2001	7		8
4	2003	2		1
	2004	16		16
	2005	6		5
)	2006	3		3
	2007	1		1
	2009	17		17
3	2010	8		8
	2011	2		2
	2012	14		12
7	2013	14		14
	2014			
	2015	16		17
7		• •		



Brandon Harris led LSU to touchdowns on seven straight possessions as the Tigers defeated New Mexico State, 63-7, in 2014.

#### **LSU'S HIGHEST SCORING GAMES**

OPPONENT	DATE	SCORE	SITE
Southwestern Louisiana	Nov. 21, 1936	93-0	Baton Rouge
Baylor	Nov. 10, 1908	89-0	Baton Rouge
Southwestern Louisiana	Oct. 4, 1930	85-0	Baton Rouge
Southwestern Louisiana	Oct. 5, 1912	85-3	Baton Rouge
Jefferson College	Oct. 2, 1920	81-0	Baton Rouge
Jackson BrN.O.	Oct. 11, 1908	81-5	Baton Rouge
Spring Hill	Oct. 8, 1932	80-0	Baton Rouge
Louisiana Normal	Oct. 8, 1921	78-0	Baton Rouge
Rice	Sept. 24, 1977	77-0	Baton Rouge
S.D. Wesleyan	Sept. 20, 1930	76-0	Baton Rouge
Louisiana Tech	Sept. 27, 1930	71-0	Baton Rouge
Jackson BrN.O.	Oct. 2, 1909	70-0	Baton Rouge
Millsaps	Nov. 11, 1900	70-0	Baton Rouge
Arkansas State	Oct. 12, 1991	70-14	Baton Rouge
Wyoming	Nov. 26, 1977	66-7	Baton Rouge
New Mexico State	Sept. 27, 2014	63-7	Baton Rouge
ldaho	Sept. 15, 2012	63-14	Baton Rouge
Kentucky	Nov. 1, 1997	63-28	Lexington, Ky.
New Mexico State	Sept. 28, 1996	63-7	Baton Rouge
Baylor	Oct. 4, 1969	63-8	Baton Rouge
Tulane	Nov. 20, 1965	62-0	Baton Rouge
Tulane	Nov. 25, 1961	62-0	Baton Rouge
Tulane	Nov. 22, 1958	62-0	New Orleans

### LSU Notes HISTORY

#### **LSU IN OVERTIME GAMES**


LSU is 8-6 all-time in overtime games, including a 6-4 record in Tiger Stadium. LSU has gone to overtime with Alabama four times - the most of any school - with the road team winning each time.

DATE OPPONENT	RESULT (OT'S)	DATE OPPONENT	RESULT (OT'S)	DATE OPPONENT	RESULT (OT'S)	DATE OPPONENT	RESULT (OT'S)
1998 (0-1)		2005 (2-1)		2007 (0-2)		2011 (1-0)	
Oct. 31 at Ole Miss	L, 37-31 (OT)	Sept. 26 Tennessee	L, 30-27 (OT)	Oct. 13 at #17 Kentucky	L, 43-37 (3 OT)	Nov. 5 at #2 Alabama	W, 9-6 (OT)
2000 (2-0)		Oct. 22 #16 Auburn	W, 20-17 (OT)	Nov. 23 Arkansas	L, 50-48 (3 OT)	2014 (0-1)	
Sept. 30 Tennessee	W, 38-31 (OT)	Nov. 12 at #4 Alabama	W, 16-13 (OT)	2008 (0-1)		Nov. 8 #4 Alabama	L, 20-13 (OT)
Oct. 21 #13 Mississippi S	St. W, 45-38 (OT)	2006 (1-0)		Nov. 8 #1 Alabama	L, 27-21 (OT)		
2004 (1-0)		Nov. 18 Ole Miss	W, 23-20 (OT)	2009 (1-0)			
Sept. 4 Oregon State	W, 22-21 (OT)			Nov. 28 Arkansas	W, 33-30 (OT)		

LSU'S RECORD WHEN SCENARIO	GAMES	RECORD	PCT.	LAST
All games	1,221	770-404-47		Dec. 29, 2015 vs. Texas Tech
Home games	678	491-167-20		Nov. 28, 2015 vs. Texas A&M
Road games	407	208-178-21		Nov. 21, 2015 at Ole Miss
Neutral games	136	71-59-6	.544	Dec. 29, 2015 vs. Texas Tech
Tiger Stadium		7. 07 0		200. 27, 2010 10. 10.400 100
Night Games	438	320-105-13	.745	Nov. 28, 2015 vs. Texas A&M
Day Games	135	88-42-5	.670	Oct. 10, 2015 vs. South Carolina
Since 1931	100	00 42 0	.070	561. 16, 2010 16. Godin Gardina
Road/Neutral Night Games	149	102-44-3	.695	Dec. 29, 2015 vs. Texas Tech
Road/Neutral Day Games	263	123-127-13		Nov. 21, 2015 at Ole Miss
Since 1978		120 127 10		
White Jerseys	329	210-116-3	.643	Dec. 29. 2015 vs. Texas Tech
Purple Jerseys	123	83-37-3	.687	Oct. 24, 2015 vs. Western Kentucky
Gold Jerseys	3	2-1	.667	Oct. 10, 1998 at Florida
All Other Uniforms	6	4-2	.667	Nov. 21, 2015 at Ole Miss
Saturday Games	1,059	673-348-38		Nov. 28, 2015 vs. Texas A&M
Sunday Games	1,007	9-4	.692	Jan. 4, 2004 vs. Oklahoma
Sunday Games Monday Games	24	9-4 13-11	.672 .542	Dec. 31, 2012 vs. Clemson
Monday Games Tuesday Games	24 8	13-11 4-4	.542 .500	Dec. 29, 2015 vs. Texas Tech
ruesday Games Wednesday Games	8 15	4-4 9-5-1	.633	Jan. 1, 2014 vs. Iowa
•				
Thursday Games	41	24-12-5	.646	Nov. 27, 2014 at Texas A&M
Friday Games	61	38-20-3	.648	Nov. 29, 2013 vs. Arkansas
August	5	5-0	1.000	Aug. 30, 2014 vs. Wisconsin
September	228	160-58-10	.724	Sept. 26, 2015 at Syracuse
October 	461	297-145-19		Oct. 24, 2015 vs. Western Kentucky
November	439	260-165-14		Nov. 28, 2015 vs. Texas A&M
December	58	35-20-3	.629	Dec. 29, 2015 vs. Texas Tech
January	30	13-16-1	.450	Jan. 1, 2014 vs. Iowa
From 1893-99	21	14-7	.667	Dec. 8, 1899 vs. Tulane
From 1900-09	70	48-20-2	.700	Nov. 25, 1909 at Alabama
From 1910-19	74	43-26-5	.615	Nov. 22, 1919 at Tulane
From 1920-29	90	49-35-6	.578	Nov. 28, 1929 vs. Tulane
From 1930-39	102	68-27-7	.701	Dec. 2, 1939 vs. Tulane
From 1940-49	96	57-34-5	.620	Nov. 26, 1949 at Tulane
From 1950-59	106	55-43-8	.557	Nov. 21, 1959 vs. Tulane
From 1960-69	108	76-27-5	.727	Nov. 22, 1969 vs. Tulane
From 1970-79	117	76-38-3	.662	Dec. 22, 1979 vs. Wake Forest
From 1980-89	116	70-41-5	.625	Nov. 25, 1989 at Tulane
From 1990-99	113	54-58-1	.482	Nov. 26, 1999 vs. Arkansas
From 2000-09	129	99-30	.767	Nov. 28, 2009 vs. Arkansas
From 2010-15	79	61-18	.772	Dec. 29, 2015 vs. Texas Tech
Playing on Natural Grass	1,122	713-365-44		Nov. 28, 2015 vs. Texas A&M
Playing on Artificial Turf	99	57-39-3	.591	Dec. 29, 2015 vs. Texas Tech
Season Openers	122	88-29-5	.742	Sept. 12, 2015 at Mississippi State
Home Season Openers	88	70-15-3	.813	Sept. 1, 2012 vs. North Texas
Away Season Openers	29	14-13-2	.517	Sept. 12, 2015 at Mississippi State
Neutral Season Openers	5	4-1	.800	Aug. 30, 2014 vs. Wisconsin
Homecoming Games	89	62-24-3	.713	Oct. 24, 2015 vs. Western Kentucky
Bowl Games	47	24-22-1	.521	Dec. 29, 2015 vs. Texas Tech
SEC Championship Games	5	4-1	.800	Dec. 3, 2011 vs. Georgia
Coming Off In-Season Bye	106	60-43-3	.580	Nov. 7, 2015 at Alabama
Ranked by AP	463	335-117-11	.735	Dec. 29, 2015 vs. Texas Tech Nov. 21, 2015 at #25 Ole Miss
Playing AP Ranked Opponent AP Ranked vs.	280 155	119-152-9 83-69-3	.441 .545	Nov. 21, 2015 at #25 Ole Miss

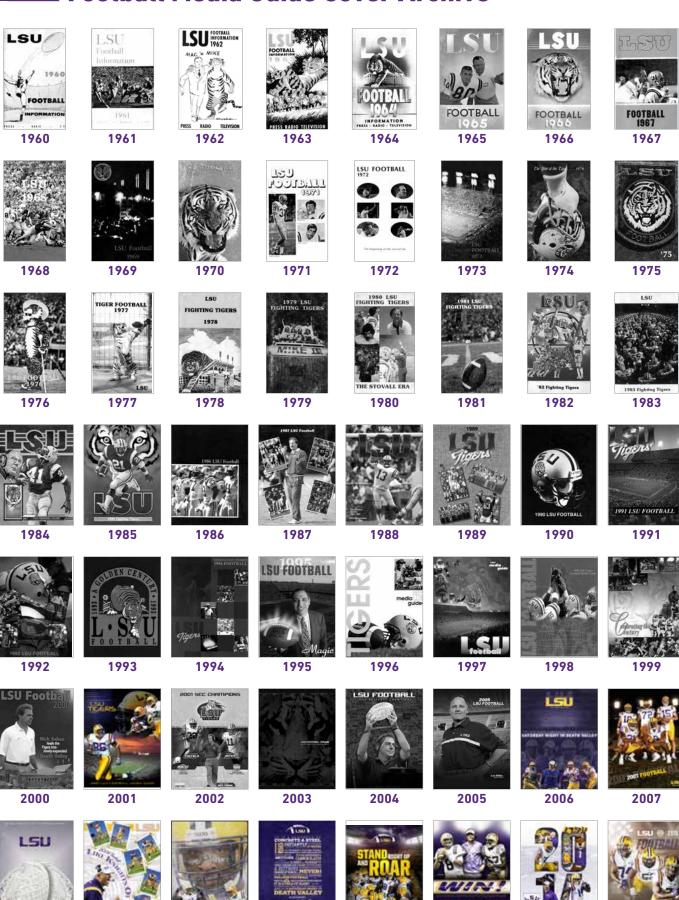
LSU'S LARGEST COMEBACK WINS • SINCE 1960					
SCENARIO	DEFICIT	DATE	OPPONENT	RESULT	
Overall	28 (31-3)	Nov. 15, 2008	Troy	40-31	
At Home	28 (31-3)	Nov. 15, 2008	Troy	40-31	
At Home vs. SEC	16 (19-3)	Oct. 20, 1979	Kentucky	23-19	
On the Road	21 (21-0)	Oct. 29, 1977	vs. Ole Miss ^	28-21	
On the Road vs. SEC	21 (21-0)	Oct. 29, 1977	vs. Ole Miss ^	28-21	
On the Road vs. Non-Conf.	17 (24-7)	Aug. 30, 2014	vs. Wisconsin	28-24	
At SEC Opp. Campus	15 (15-0)	Nov. 5, 1988	at Alabama	19-18	
In a Bowl Game	13 (13-0)	Dec. 30, 1968	Florida State (Peach)	31-27	
	13 (13-0)	Jan. 1, 1968	Wyoming (Sugar)	20-13	
End of 1st Quarter (H)	11 (14-3)	Nov. 15, 2008	Troy	40-31	
End of 1st Quarter (A/N)	14 (14-0)	Oct. 9, 2004	at Florida	24-21	
End of 2nd Quarter (H)	21 (24-3)	Nov. 15, 2008	Troy	40-31	
End of 2nd Quarter (A/N)	14 (21-7)	Oct. 29, 1977	vs. Ole Miss ^	28-21	
End of 3rd Quarter (H)	21 (31-10)	Nov. 15, 2008	Troy	40-31	
End of 3rd Quarter (A/N)	11 (24-13)	Aug. 30, 2014	vs. Wisconsin	28-24	
To Force Overtime (H)	14 (31-17)	Oct. 21, 2000	Mississippi State	45-38 (OT)	
To Force Overtime (A/N)	10 (10-0)	Nov. 12, 2005	at Alabama	16-13 (OT)	

^ - Game in Jackson, Miss.



In 2008, Brandon LaFell's 12 catches for 126 yards helped LSU overcome the largest deficit in school history as the Tigers rallied from down 28 points to claim a 40-31 victory over Troy.

### Football Media Guide Cover Archive



# Homecoming Games HISTORY

LSU HUMECUMING	GAMES • 62-24-3
DATE	ODDONENT

TOO HOWELOWING G		DEOU! T
DATE	OPPONENT	RESULT
Oct. 10, 1925	Alabama	L, 42-0
Nov. 13, 1926	Ole Miss	W, 3-0
Nov. 10, 1928	Ole Miss	W, 19-6
Oct. 12, 1929	Sewanee	W, 27-14
Oct. 25, 1930	Sewanee	W, 12-0
Oct. 10, 1931	South Carolina	W, 19-12
Oct. 29, 1932	Sewanee	W, 38-0
Oct. 28, 1933	Vanderbilt	T, 7-7
Oct. 13, 1934	Auburn	W, 20-6
Nov. 2, 1935	Auburn	W, 6-0
Nov. 7, 1936	Mississippi State	W, 12-0
Nov. 6, 1937	Mississippi State	W, 41-0
Oct. 22, 1938	#16 Vanderbilt	W, 7-0
Nov. 4, 1939	#1 Tennessee	L, 20-0
Oct. 26, 1940	Vanderbilt	W, 7-0
Nov. 1, 1941	Tennessee	L, 13-6
Oct. 17, 1942	Ole Miss	W, 21-7
Nov. 4, 1944	#16 Tennessee	L, 13-0
Nov. 10, 1945	Mississippi State	L, 27-20
Oct. 19, 1946	Georgia Tech	L, 26-7
Oct. 25, 1947	#19 Vanderbilt	W, 19-13
Oct. 30, 1948	Ole Miss	L, 49-19
Nov. 12, 1949	Mississippi State	W, 34-7
Oct. 14, 1950	Georgia Tech	L, 13-0
Nov. 3, 1951	Ole Miss	T, 6-6
Nov. 8, 1952	#8 Tennessee	L, 22-3
Nov. 14, 1953	Mississippi State	L, 26-13
Oct. 30, 1954	#12 Ole Miss	L, 21-6
Nov. 12, 1955	#18 Mississippi State	W, 34-7
Oct. 27, 1956	Florida	L, 21-6
Oct. 19, 1957	Kentucky	W, 21-0
Oct. 25, 1958	Florida	W, 10-7
Oct. 31, 1959	#3 Ole Miss	W, 7-3
Nov. 5, 1960	South Carolina	W, 35-6
Oct. 21, 1961	Kentucky	W, 24-14
Oct. 27, 1962	Florida	W, 23-0
Oct. 19, 1963	Kentucky	W, 28-7
Oct. 24, 1964	Tennessee	T, 3-3
Oct. 16, 1965	Kentucky	W, 31-21
Oct. 22, 1966	#8 Florida	L, 28-7
Oct. 21, 1967	Kentucky	W, 30-7
Oct. 26, 1968	TCU	W, 10-7
Oct. 25, 1969	#14 Auburn	W, 21-20
Oct. 17, 1970	Kentucky	W, 14-7
Oct. 9, 1971	Florida	W, 14-7 W, 48-7
UUL 7, 1771	i toriua	¥¥, 40-7

DATE	OPPONENT	RESULT
Nov. 18, 1972	Mississippi State	W, 28-14
Nov. 17, 1973	Mississippi State	W, 26-7
Oct. 12, 1974	Tennessee	W, 20-10
Oct. 4, 1975	#20 Florida	L, 34-6
Oct. 9, 1976	Vanderbilt	W, 33-20
Oct. 15, 1977	#12 Kentucky	L, 33-13
Oct. 14, 1978	Georgia	L, 24-17
Oct. 27, 1979	#8 Florida State	L, 24-19
Oct. 11, 1980	Auburn	W, 21-17
Oct. 24, 1981	#20 Florida State	L, 38-14
Oct. 23, 1982	South Carolina	W, 14-6
Oct. 15, 1983	Kentucky	L, 21-13
Oct. 13, 1984	Vanderbilt	W, 34-27
Oct. 19, 1985	Kentucky	W, 10-0
Oct. 25, 1986	North Carolina	W, 30-3
Nov. 14, 1987	Mississippi State	W, 34-14
Oct. 29, 1988	Ole Miss	W, 31-20
Oct. 28, 1989	#11 Tennessee	L, 45-39
Nov. 3, 1990	#17 Ole Miss	L, 19-10
Nov. 16, 1991	Mississippi State	L, 28-19
Nov. 21, 1992	Tulane	W, 24-12
Oct. 30, 1993	Ole Miss	W, 19-17
Oct. 1, 1994	South Carolina	L, 18-17
Sept. 23, 1995	Rice	W, 52-7
Sept. 28, 1996	New Mexico State	W, 63-7
Sept. 27, 1997	Akron	W, 56-0
Sept. 26, 1998	Idaho	W, 53-20
Sept. 11, 1999	North Texas	W, 52-0
Sept. 23, 2000	UAB	L, 13-10
Nov. 10, 2001	Middle Tennessee	W, 30-14
Oct. 5, 2002	Louisiana-Lafayette	W, 48-0
Nov. 1, 2003	Louisiana Tech	W, 49-10
Oct. 23, 2004	Troy	W, 24-20
Nov. 5, 2005	Appalachian State	W, 24-0
Sept. 23, 2006	Tulane	W, 49-7
Nov. 10, 2007	Louisiana Tech	W, 58-10
Nov. 15, 2008	Troy	W, 40-31
Nov. 14, 2009	Louisiana Tech	W, 24-16
Nov. 13, 2010	Louisiana-Monroe	W, 51-0
Nov. 12, 2011	Western Kentucky	W, 42-9
Nov. 10, 2012	#22 Mississippi State	W, 37-17
Oct. 26, 2013	Furman	W, 48-16
Oct. 25, 2014	#3 Ole Miss	W, 10-7
Oct. 24, 2015	Western Kentucky	W, 48-20

Notes: Though celebrations were held prior to 1925, the first "official" Homecoming game at LSU was held in 1925. There were no Homecoming celebrations in 1927 and 1943.



2015 LSU Homecoming King and Queen • Michael Panther Mayen and Bianca Webb

# SEC Openers/Milestones

#### LSU SEC OPENERS • 50-28-5

LSU SEC OPENERS •	50-28-5	
DATE	OPPONENT	RESULT
Oct. 28, 1933	Vanderbilt	T, 7-7
Oct. 13, 1934	Auburn	W, 20-6
Oct. 26, 1935	at Vanderbilt	W, 7-2
Oct. 10, 1936	Georgia	W, 47-7
Sept. 25, 1937	Florida	W, 19-0
Sept. 24, 1938	Ole Miss	L, 20-7
Sept. 30, 1939	Ole Miss	L, 14-7
Sept. 28, 1940	Ole Miss	L, 19-6
Oct. 11, 1941	#19 Mississippi State	T, 0-0
Oct. 10, 1942	Mississippi State	W, 16-6
Sept. 25, 1943	Georgia	W, 34-27
Sept. 30, 1944	Alabama	T, 27-27
Oct. 6, 1945	Alabama	L, 27-6
Oct. 5, 1946	Mississippi State	W, 13-6
Oct. 4, 1947	at Georgia	L, 35-19
Oct. 16, 1948	#16 Georgia	L, 22-0
Sept. 24, 1949	Kentucky	L, 19-0
Sept. 23, 1950	at Kentucky	L, 14-0
Sept. 29, 1951	vs. #9 Alabama (Mobile)	W, 13-7
Sept. 27, 1952	Alabama	L, 21-20
Sept. 26, 1953	vs. #5 Alabama [Mobile]	T, 7-7
Sept. 25, 1954	Alabama	L, 12-0
Sept. 17, 1955	Kentucky	W, 19-7
Oct. 13, 1956	at #3 Georgia Tech	L, 39-7
Sept. 28, 1957	Alabama	W, 28-0
Sept. 27, 1958	vs. Alabama [Mobile]	W, 13-3
Oct. 17, 1959	at Kentucky	W, 9-0
Oct. 8, 1960	Georgia Tech	L, 6-2
Oct. 7, 1961	#3 Georgia Tech	W, 10-0
Oct. 6, 1962	at #5 Georgia Tech	W, 10-7
Oct. 5, 1963	#7 Georgia Tech	W, 7-6
Oct. 17, 1964	at Kentucky	W, 27-7
Oct. 2, 1965	at Florida	L, 14-7
Oct. 15, 1966	at Kentucky	W, 30-0
Oct. 7, 1967	at Florida	W, 37-6
Oct. 19, 1968	Kentucky	W, 13-3
Oct. 18, 1969	at Kentucky	W, 37-10
Oct. 17, 1970	Kentucky	W, 14-7
Oct. 9, 1971	Florida	W, 48-7
Oct. 14, 1972	#9 Auburn	W, 35-7
Oct. 6, 1973	Florida	W, 24-3
Oct. 5, 1974	at #13 Florida	L, 24-14
·		

DATE	OPPONENT	RESULT
Oct. 4, 1975	#20 Florida	L, 34-6
Oct. 2, 1976	at #19 Florida	L, 28-23
Oct. 1, 1977	#9 Florida	W, 36-14
Oct. 7, 1978	at Florida	W, 34-21
Oct. 6, 1979	Florida	W, 20-3
Oct. 4, 1980	at #19 Florida	W, 24-7
Sept. 5, 1981	#4 Alabama	L, 24-7
Oct. 2, 1982	at #4 Florida	W, 24-13
Oct. 1, 1983	#12 Florida	L, 31-17
Sept. 8, 1984	at Florida	T, 21-21
Oct. 5, 1985	#11 Florida	L, 20-0
Oct. 4, 1986	at Florida	W, 28-17
Oct. 3, 1987	#19 Florida	W, 13-10
Sept. 17, 1988	at Tennessee	W, 34-9
Oct. 7, 1989	Florida	L, 16-13
Sept. 8, 1990	Georgia	W, 18-13
Sept. 7, 1991	at Georgia	L, 31-10
Sept. 12, 1992	#22 Mississippi State	W, 24-3
Sept. 11, 1993	at Mississippi State	W, 18-16
Sept. 10, 1994	Mississippi State	W, 44-24
Sept. 9, 1995	at Mississippi State	W, 34-16
Sept. 21, 1996	at #14 Auburn	W, 19-15
Sept. 13, 1997	at Mississippi State	W, 24-9
Sept. 19, 1998	at Auburn	W, 31-19
Sept. 18, 1999	Auburn	L, 41-7
Sept. 16, 2000	at #24 Auburn	L, 34-17
Sept. 29, 2001	at #7 Tennessee	L, 26-18
Sept. 28, 2002	Mississippi State	W, 31-13
Sept. 20, 2003	#7 Georgia	W, 17-10
Sept. 18, 2004	at #14 Auburn	L, 10-9
Sept. 26, 2005	#10 Tennessee	L, 30-27 (OT)
Sept. 16, 2006	at #3 Auburn	L, 7-3
Aug. 30, 2007	at Mississippi State	W, 45-0
Sept. 20, 2008	at #9 Auburn	W, 26-21
Sept. 12, 2009	Vanderbilt	W, 23-9
Sept. 11, 2010	at Vanderbilt	W, 27-3
Sept. 15, 2011	at #24 Mississippi State	W, 19-6
Sept. 22, 2012	at Auburn	W, 12-10
Sept. 21, 2013	Auburn	W, 35-21
Sept. 20, 2014	Mississippi State	L, 34-29
Sept. 12, 2015	at #25 Mississippi State	W, 21-19

#### **MILESTONES**

FIRSTS A	AND L	ASTS
----------	-------	------

First Game:	1893 vs. Tulane (L, 34-0) at New Orleans, La.
First Victory:	1894 vs. Natchez AC (W, 36-0) at Natchez, Miss.
First Loss:	1893 vs. Tulane (L, 34-0) at New Orleans, La.
First Perfect Season	1895, 3-0
Last Perfect Season	1958, 11-0 (NATIONAL CHAMPION)
GAMES	
50th Game:	1904 vs. Shreveport AC (L, 16–0) at Shreveport, La.
100th Game:	1911 vs. Louisiana Normal (W, 46-0) at Baton Rouge
200th Game:	1923 vs. Mississippi State (L, 14-7) at Starkville, Miss.
300th Game:	1934 vs. George Washington (W, 6-0) at Washington, D.C.
400th Game:	1944 vs. Georgia (W, 15-7) at Atlanta, Ga.
500th Game:	1954 vs. Georgia Tech (L, 30-20) at Atlanta, Ga.
600th Game:	1963 vs. Mississippi State (L, 7-6) at Jackson, Miss.
700th Game:	1972 vs. Mississippi St. (W, 28-14) at Baton Rouge
800th Game:	1981 vs. Florida (L, 24-10) at Baton Rouge
900th Game:	1989 vs. Tulane (W, 27-7) at New Orleans, La.
1,000th Game:	1998 vs. Alabama (L, 22-16) at Baton Rouge
1,100th Game:	2006 vs. Alabama (W, 28-14) at Baton Rouge
1,200th Game:	2014: vs. Mississippi State (L, 34-29) at Baton Rouge
VICTORIES	
1st Victory:	1894 vs. Natchez AC (36-0) at Natchez, Miss.
50th Victory:	1908 vs. Southwestern (Tenn.) (55-0) at Baton Rouge
100th Victory:	1919 vs. Southwestern La. (39-0) at Baton Rouge

150th Victory:	1929 vs. Southwestern La. (58-0) at Baton Rouge
200th Victory:	1936 vs. Mississippi State (12-0) at Baton Rouge
250th Victory:	1945 vs. Georgia (32-0) at Athens, Ga.
300th Victory:	1954 vs. Florida (20-7) at Baton Rouge
350th Victory:	1962 vs. Texas A&M (21-0) at Baton Rouge
400th Victory:	1968 vs. Tulane (34-10) at New Orleans, La.
450th Victory:	1974 vs. Tulane (24-22) at Baton Rouge
500th Victory:	1982 vs. Kentucky (34-10) at Lexington, Ky.
550th Victory:	1988 vs. Alabama (19-18) at Tuscaloosa, Ala.
600th Victory:	1997 vs. Kentucky (63-28) at Lexington, Ky.
650th Victory:	2004 vs. Oregon State (22–21) at Baton Rouge
700th Victory:	2008 vs. Georgia Tech (38-3) at Atlanta, Ga.
750th Victory:	2013 vs. Furman (48-16) at Baton Rouge
LOSSES	
50th Loss:	1917 vs. Mississippi State (9-0) at Baton Rouge
100th Loss:	1934 vs. Tulane (13-12) at Baton Rouge
150th Loss:	1950 vs. Oklahoma (Sugar Bowl) (35-0) at New Orleans, La.
200th Loss:	1963 vs. Rice (21-12) at Houston, Texas
250th Loss:	1977 vs. Stanford (Sun Bowl) (24-14) at El Paso, Texas
300th Loss:	1990 vs. Florida (34-8) at Gainesville, Fla.
350th Loss:	1999 vs. Georgia (23-22) at Athens, Ga.
400th Loss:	2014 vs. Arkansas (17-0) at Fayetteville, Ark.

#### LSU'S RECORD ON TELEVISON BY NETWORK

NETWORK	GAMES	RECORD	WIN PCT	LAST PLAYED	TEAM (RESULT)
CBS	84	45-38-1	.542	Nov. 21, 2015	at #25 Ole Miss (L, 38-17)
ESPN	83	57-26	.687	Dec. 29, 2015	vs. Texas Tech ^ (W, 56-27)
ABC	52	18-31-3	.375	Sept. 24, 2011	at #16 West Virginia (W, 47-21)
ESPN2	22	16-6	.727	Nov. 15, 2014	at Arkansas (L, 17-0)
SEC-TV*	20	8-11-1	.425	Oct. 1, 2011	vs. Kentucky (W, 35-7)
ESPNU	13	13-0	1.000	Oct. 24, 2015	vs. Western Kentucky (W, 48-20)
TBS	13	8-4-1	.654	Sept. 6, 2003	at Arizona (W, 59-13)
NBC	13	5-7-1	.423	Nov. 21, 1998	at #10 Notre Dame (L, 39-36)
SEC Network	5	5-0	1.000	Nov. 28, 2015	vs. Texas A&M (W, 19-7)
FOX	4	3-1	.750	Jan. 7, 2010	vs. #18 Texas A&M (W, 41-24)
USA	2	1-1	.500	Nov. 23, 1985	at Notre Dame (W, 10-7)
FSN	1	1-0	1.000	Oct. 16, 2010	vs. McNeese State (W, 32-10)
ESPN Classic	1	1-0	1.000	Aug. 30, 2008	vs. Appalachian State (W, 41-13)
TVS	1	1-0	1.000	Dec. 30, 1968	vs. #19 Florida State (W, 31-27)
Mizlou	1	1-0	1.000	Dec. 22, 1979	vs. Wake Forest (W, 32-10)
Katz	1	0-1	.000	Dec. 27, 1985	vs. Baylor (L, 21-7)
Hughes	1	0-1	.000	Dec. 30, 1972	vs. #11 Tennessee (L, 24-17)
TOTALS	317	183-127-7	.588		



<sup>\* -</sup> Formerly Raycom Sports, Lincoln Financial Sports, Jefferson Pilot Sports

#### **LSU ON ESPN COLLEGE GAMEDAY**

LOU UN LOI	N COLLLOL UNITEDAT				
DATE	LOCATION	LSU	OPPONENT	RESULT	
Nov. 9, 1996	Baton Rouge • PMAC ramps	#11	#10 Alabama	L, 26-0	
Oct. 11, 1997	Baton Rouge • PMAC ramps	#14	#1 Florida	W, 28-21	
Sept. 20, 2003	Baton Rouge • PMAC ramps	#11	#7 Georgia	W, 17-10	
Jan. 4, 2004	New Orleans, La.	#2	#3 Oklahoma	W, 21-14	
Sept. 4, 2004	Baton Rouge • Parade Grounds	#4	Oregon State	W, 22-21 (OT)	
Nov. 12, 2005	Tuscaloosa, Ala.	#5	#4 Alabama	W, 16-13 (OT)	
Oct. 7, 2006	Gainesville, Fla.	#9	#5 Florida	L, 23-10	
Sept. 8, 2007	Baton Rouge • Parade Grounds	#2	#9 Virginia Tech	W, 48-7	
Oct. 6, 2007	Baton Rouge • Parade Grounds	#1	#9 Florida	W, 28-24	
Jan. 7, 2008	New Orleans, La.	#2	#1 Ohio State	W, 38-24	
Sept. 20, 2008	Auburn, Ala.	#6	#9 Auburn	W, 26-21	
Nov. 8, 2008	Baton Rouge • Old Front Nine	#15	#1 Alabama	L, 27-21 (OT)	
Oct. 10, 2009	Baton Rouge • Parade Grounds	#4	#1 Florida	L, 13-3	
Sept. 4, 2010	Atlanta, Ga.	#21	#18 North Carolina	W, 30-24	
Sept. 3, 2011	Arlington, Texas	#4	#3 Oregon	W, 40-27	
Sept. 24, 2011	Morgantown, W. Va.	#2	#16 West Virginia	W, 47-21	
Nov. 5, 2011	Tuscaloosa, Ala.	#1	#2 Alabama	W, 9-6 (OT)	
Dec. 3, 2011	Atlanta, Ga.	#1	#12 Georgia	W, 42-10	
Jan. 9, 2012	New Orleans, La.	#1	#2 Alabama	L, 21-0	
Nov. 3, 2012	Baton Rouge • Parade Grounds	#5	#1 Alabama	L, 21-17	
Sept. 28, 2013	Athens, Ga.	#6	#9 Georgia	L, 44-41	
Nov. 9, 2013	Tuscaloosa, Ala.	#10	#1 Alabama	L, 38-17	
Oct. 25, 2014	Baton Rouge • Parade Grounds	#24	#3 Ole Miss	W, 10-7	
Nov. 7, 2015	Tuscaloosa, Ala.	#4	#7 Alabama	L, 30-16	

#### Appearances: 24

Times Hosted: 10	Road Appearances: 8
Home Record: 6-4	Road Record: 4-4
Alabama: 0-3	Alabama: 2-2
Florida: 2-1	Auburn: 1-0
Georgia: 1-0	Florida: 0-1
Oregon State: 1-0	Georgia: 0-1
Virginia Tech: 1-0	West Virginia: 1-0
Ole Miss: 1-0	

#### Overall Record: 15-9

Neutral Site Appearances: 6 Neutral Record: 5-1 Alabama: 0-1 Georgia: 1-0 North Carolina: 1-0 Ohio State: 1-0 Oklahoma: 1-0 Oregon: 1-0








**NATIONAL AWARD WINNERS** 

LSU has produced 14 national individual award winners, including a stellar 11 during Les Miles' tenure as head coach. During the past six seasons, Tiger players have combined to claim five individual trophies. LSU has recently been the proud home of the **National Defensive Player** of the Year. Prior to four straight Pro Bowl seasons in the NFL, Patrick Peterson took home two trophies in 2010. A year later, Tyrann Mathieu captured the Bednarik Award, giving LSU more Bednarik Award winners than any school in SEC history.





#### **ODELL BECKHAM JR. 2013 HORNUNG AWARD WINNER**

Odell Beckham Jr. became the first LSU player to win the Paul Hornung Award in 2013. The award is presented to college football's most versatile player.





### LSU's Elite College Football Hardware

#### **MORRIS CLAIBORNE**



LSU is one of only two schools to win the Thorpe Award in consecutive seasons as Morris Claiborne took home the honor as the nation's best defensive back in 2011.

#### **TYRANN MATHIEU**



Tyrann Mathieu was the 2011 National Defensive Player of the Year after capturing the Bednarik Award. Mathieu became the first LSU football player to be invited to New York City as a Heisman Trophy finalist since 1977.



**OUTLAND TROPHY** Glenn Dorsey 2007



**LOMBARDI AWARD** Glenn Dorsey 2007



**BEDNARIK AWARD** Tyrann Mathieu 2011 Patrick Peterson 2010



**MANNING AWARD** JaMarcus Russell 2006



**RIMINGTON TROPHY** Ben Wilkerson 2004



**CAMPBELL TROPHY** Rudy Niswanger 2005



**THORPE AWARD** Morris Claiborne 2011 Patrick Peterson 2010



**BILETNIKOFF AWARD** Josh Reed 2001



**HORNUNG AWARD** Odell Beckham Jr. 2013



**HEISMAN TROPHY** Billy Cannon 1959




**LOTT TROPHY** Glenn Dorsey 2007



**NAGURSKI TROPHY** Glenn Dorsey 2007



**NATIONAL COACH OF THE YEAR** Les Miles 2011 Nick Saban 2003 Jerry Stovall 1982 Charles McClendon 1970 Paul Dietzel 1958





### ODELL BECKHAM JR. WR/RS **2013 HORNUNG AWARD WINNER**

After shattering the LSU single-season record for all-purpose yards, wide receiver/

return specialist Odell Beckham Jr. won the 2013 Paul Hornung Award that is presented annually to college football's most versatile

Beckham Jr. turned in arguably the most explosive season in LSU football history, racking up 2,315 all-purpose yards to break Domanick Davis' school record of 2,120 yards set in 2002. The 2,315 all-purpose yards also rank as the second-highest total in SEC history.

In the 2013 season Beckham Jr. caught 59 passes for 1,152 yards and eight touchdowns. He also recorded the second-most kick return yardage in LSU history with 845 yards on 32 returns. Beckham Jr. added 18 punt returns for 160 yards. In week 2 against UAB, he returned a missed field goal 100 yards for a touchdown.

After his junior season, Beckham Jr. earned First-Team All-America recognition as a kick returner by the Football Writers Association of America, and he was also a First-Team selection as an all-purpose player by CBSSports.com.

In addition, the SEC coaches voted Beckham Jr. as a First-Team All-SEC member as an allpurpose player and as a return specialist.

Beckham Jr. finished his career with 4,118 all-purpose yards, including 2,340 receiving and 1,044 in kickoff returns. He went on to be selected 12th overall in the first round of the 2014 NFL Draft by the New York Giants.

#### **BECKHAM JR.'S HONORS** 2013

- Hornung Award Winner Nation's Most Versatile Player (Louisville Sports Commission)
- First-Team All-American Kick Returner (Football Writers Association of America)
- First-Team All-American All-Purpose (CBSSports.com)
- Second-Team All-American All-Purpose (Sports Illustrated)

- First-Team All-SEC All-Purpose (AP, SEC Coaches)
- First-Team All-SEC Return Specialist (SEC Coaches)
- First-Team All-SEC Wide Receiver (Athlon)
- First-Team All-SEC Kick Returner (Sporting News)
- SEC Special Teams Player of the Week (vs. UAB)

#### 2012

• SEC Special Teams Player of the Week (vs. Ole Miss)

#### 2011

- SEC Coaches' All-Freshman Team
- SEC Freshman of the Week (vs. Mississippi State)

#### **BECKHAM JR.'S CAREER OFFENSIVE STATISTICS**

		RECEI	VING		RUSH			
YEAR	G-GS	REC.	YDS.	TD	ATT.	YDS.	TD	
2011 Fr.	14-9	41	475	2	2	19	0	
2012 So.	13-12	43	713	2	0	0	0	
2013 Jr.	13-13	59	1,152	8	5	58	0	
TOTAL S	39-34	143	2.340	12	7	77	n	

### **BECKHAM JR.'S CAREER RETURN STATISTICS**

	KICK	OFF RETI	JRNS			PUNT RETURNS				
YEAR	NO.	YDS.	AVG.	TD	LG	NO.	YDS.	AVG.	TD	LG
2011 Fr.	5	120	24.0	0	34	9	77	8.6	0	36
2012 So.	5	79	15.8	0	34	35	320	9.1	2	89 (TD)
2013 Jr.	32	845	26.4	0	82	18	160	8.9	0	60
TOTALS	42	1.044	24.6	0	82	62	557	9.0	2	89 (TD)

### BECKHAM JR.'S CAREER ALL-PURPOSE STATISTICS

YEAR	RUSH	REC.	PUNT RET.	KO RET.	MISC.	TOTAL	AVG./GM.
2011 Fr.	19	475	77	120	0	691	49.4
2012 So.	0	713	320	79	0	1,112	85.5
2013 Jr.	58	1,152	160	845	100	2,315	178.1
TOTALS	77	2 3/10	557	1 በ///	100	<b>/</b> 118	105.6





## **MORRIS CLAIBORNE** CB

## **2011 THORPE AWARD WINNER**

Morris Claiborne cemented his legacy as one of the top cornerbacks in LSU

history after he wrapped up a stellar career in 2011. As a junior, Claiborne took home the prestigious Jim Thorpe Award that annually goes to the nation's top defensive back, becoming the second straight LSU player to earn the award after Patrick Peterson claimed the honor in 2010.

Widely recognized as one of the top defensive players in the nation as a junior, the Shreveport, La., native earned unanimous consensus All-America honors when he led LSU to a 13-1 record, SEC title and a spot in the national championship game. Claiborne

led the nation in interception return yards with 173 on six interceptions, and he showed his athleticism and playmaking ability by scoring two touchdowns in 2011 - one on a pivotal 99yard kickoff return at West Virginia and one on a 45-yard INT return that cemented LSU's SEC championship game victory over Georgia.

In addition to earning All-America honors, Claiborne was named the SEC Defensive Player of the Year by the SEC coaches in 2011, and he also earned First-Team All-SEC recognition and finished as a Nagurski Award finalist. Following his outstanding junior season, Claiborne was chosen with the sixth overall selection in the 2012 NFL Draft by the Dallas Cowboys.

Claiborne ended his career with 95 tackles,

12 pass breakups and 11 interceptions, ranking inside the LSU top 10 in career interceptions and interception return yards.

## **CLAIBORNE'S HONORS**

## 2011

- Thorpe Award Winner Nation's Most Outstanding Defensive Back (Jim Thorpe Association)
- First-Team All-American (unanimous consensus)
- SEC Defensive Player of the Year (SEC Coaches)
- First-Team All-SEC (Coaches, AP)
- Nagurski Trophy Finalist
- Walter Camp National Defensive Player of the Week (vs. Mississippi State)

### 2010

• Second-Team All-SEC (AP, Coaches)

## CLAIBORNE'S CAREER RETURN STATISTICS

KICKOFF RETURNS					PUNT RETURNS						
YEAR	NO.	YDS.	AVG.	TD	LG	NO.	YDS.	AVG.	TD	LG	
2009 Fr.	0	0		0		0	0		0		
2010 So.	2	57	28.5	0	32	0	0		0		
2011 Jr.	22	552	25.1	1	99 (TD)	0	0		0		
TOTALS	24	609	25.4	1	99 (TD)	0	0		0		

## CLAIBORNE'S DEFENSIVE CAREER STATISTICS

YEAR	G-GS	UT	ΑT	TT	TFL	SACKS	INT	PBU	QBH	FR	FF	
2009 Fr.	7-0	3	4	7	0-0	0	0	0	0	0-0	0	
2010 So.	12-12	19	18	37	1.0-4	0	5-101	6	1	1-0	0	
2011 Jr.	14-14	32	19	51	1.0-1	0	6-173	6	1	0-0	0	
TOTALS	33-26	54	41	95	2.0-5	0	11-274	12	2	1-0	0	



## TYRANN MATHIEU CB/RS

## **2011 BEDNARIK AWARD WINNER**

An outstanding player with tremendous heart and talent, Tyrann Mathieu collected the 2011

Bednarik Award, an honor given annually to the nation's top defensive player. Gifted with some of the best pure football instincts ever seen in an LSU uniform, the cornerback/return specialist became LSU's first Heisman Trophy finalist to travel to New York City since Charles Alexander in 1977.

In two seasons at LSU, the New Orleans, La., native created a total of 14 turnovers in 26 career games while shattering the school record with 11 forced fumbles, a figure that is tied for the SEC record and ranks seventh in NCAA history.

In 2011, Mathieu helped LSU finish with a 13-1 record, an SEC title and a berth in the national championship game as he led the team with 76 total tackles, led the nation with five fumble recoveries and finished fourth nationally in punt return average at 15.6 yards per return.

Mathieu was a consensus All-American as a sophomore at cornerback and return specialist. He finished his career accumulating 133 total tackles, 16 tackles for loss, 16 pass breakups, 11 forced fumbles, eight fumble recoveries, six sacks, four interceptions and four touchdowns - two on punt returns and two on fumble returns. He was taken in the third round with the No. 69 overall pick in the 2013 NFL Draft by the Arizona Cardinals, joining former teammate Patrick Peterson.

## MATHIEU'S HONORS 2011

- Bednarik Award Winner Defensive Player of the Year (Maxwell) Football Club)
- Heisman Memorial Trophy Finalist
- · Walter Camp National Player of the Year Finalist

• First-Team All-American at Cornerback (consensus)

- First-Team All-American at Return Specialist (CBSSports.com, Rivals.com, Sl.com)
- National Defensive Player of the Year (FoxSportsNext.com, Rivals com)
- SEC Defensive Player of the Year (AP)
- First-Team All-SEC (SEC Coaches, AP)
- SEC Championship Game Most Valuable Player
- Walter Camp National Defensive Player of the Week (Sept. 24 at West Virginia, Nov. 25 vs. Arkansas)
- SEC Defensive Player of the Week (Sept. 3 vs. Oregon, Nov. 25 vs. Arkansas)
- · Rivals.com National and SEC Player of the Week (Nov. 25 vs. Arkansas)
- Jim Thorpe Defensive Back of the Week (Sept. 3 vs. Oregon)
- Rivals.com SEC Player of the Week (Sept. 3 vs. Oregon)

- First-Team Freshman All-America (Football Writers, Rivals.com)
- Cotton Bowl Defensive Most Outstanding Player
- Freshman All-SEC (Coaches)

## **MATHIEU'S CAREER RETURN STATISTICS**

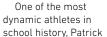
KICKOFF RETURNS						PUNT I	PUNT RETURNS				
YEAR	NO.	YDS.	AVG.	TD	LG	NO.	YDS.	AVG.	TD	LG	
2010 Fr.	0	0		0		0	0		0		
2011 So.	0	0		0		27	421	15.6	2	92 (TD)	
TOTALS	0	0		0		27	421	15.6	2	92 (TD)	

## **MATHIEU'S CAREER DEFENSIVE STATISTICS**

YEAR	G-GS	UT	ΑT	TT	TFL	SACKS	INT	PBU	QBH	FR	FF	
2010 Fr.	13-1	34	23	57	8.5-45	4.5-38	2-0	7	1	3-13	5	
2011 So.	13-13	59	17	76	7.5-45	1.5-10	2-16	9	3	5-39	6	
TOTALS	26-14	93	40	133	16.0-90		6.0-48	4-16	16	4	8-52	11

## PATRICK PETERSON CB/RS

**2010 BEDNARIK AWARD WINNER** 2010 THORPE AWARD WINNER



Peterson established himself as the premiere defensive back as well as one of the top return specialists in the country in 2010. Peterson captured the Chuck Bednarik Award given annually to the nation's top defender, and he also received the Jim Thorpe Award as the country's top defensive back. He became the first player in LSU history to win those two prestigious awards.

Peterson earned consensus First Team All-America recognition, and he also became the first player in conference history to earn both the Southeastern Conference Defensive Player of the Year and SEC Special Teams Player of the Year honors. A three-year starter for the Tigers, he was selected fifth overall by the

Arizona Cardinals after his junior season.

Peterson played in 39 career games with 30 starts on defense, and he racked up 135 total tackles, 22 pass breakups and seven interceptions. In just one season as a return specialist, Peterson set the school record for kickoff return yards with 932 on 32 returns, and he led the SEC in punt and kickoff returns and ranked in the top five nationally in punt returns and top 10 in kick returns.

## **PETERSON'S HONORS** 2010

- Bednarik Award Winner Defensive Player of the Year (Maxwell Football Club)
- Thorpe Award Winner Nation's Most Outstanding Defensive Back (Jim Thorne Association)
- Lott IMPACT Trophy Finalist





- · Nagurski Trophy Finalist
- First-Team All-American (consensus)
- SEC Defensive Player of the Year (SEC Coaches)
- SEC Special Teams Player of the Year (SEC Coaches)
- First-Team All-SEC (SEC Coaches, AP)
- First-Team All-SEC Special Teams (SEC Coaches)
- Second-Team All-SEC All-Purpose (AP)
- SEC Special Teams Player of the Week (Sept. 4 vs. North Carolina, Sept. 25 vs. West Virginia)
- Lott IMPACT Player of the Week (Sept. 4 vs. North Carolina, Nov. 6 vs. Alabama)
- Hornung Award Versatile Performance (Sept. 4 vs. North Carolina)
- Jim Thorpe Award Player of the Week (Sept. 18 vs. Mississippi State)

### 2009

- Second-Team All-American (Sporting News)
- · First-Team All-SEC (ESPN)
- · Second-Team All-SEC (AP. Coaches)

## PETERSON'S CAREER RETURN STATISTICS

KICKUFF RETURNS				PUNT RETURNS							
YEAR	NO.	YDS.	AVG.	TD	LG	NO.	YDS.	AVG.	TD	LG	
2008 Fr.	0	0		0		0	0		0		
2009 So.	0	0		0		0	0		0		
2010 Jr.	32	932	29.1	0	55	26	418	16.1	2	87 (TD)	
TOTALS	32	932	29.1	0	55	26	418	16.1	2	87	

## PETERSON'S CAREER DEFENSIVE STATISTICS

YEAR	G-GS	UT	ΑT	TT	TFL	SACKS	INT	PBU	QBH	FR	FF
2008 Fr.	13-4	32	9	41	1.5-7	0	1-0	3	1	0	1
2009 So.	13-13	43	9	52	0-0	0	2-37	13	0	1-0	0
2010 Jr.	13-13	29	13	42	1.5-5	0	4-134	6	1	0	0
TOTALS	39-30	104	31	135	3.0-12	0	7-171	22	2	1-0	1



honors.

Glenn Dorsey became

the most decorated defender in school history

as he won four national awards on his way to

leading LSU to the national title. As a senior,

first player in LSU history to win any of these

A tremendous team leader, Dorsey was

also named the SEC Defensive Player of the

season. Dorsey, who opted to return to LSU for

his senior season despite being projected as a

first-round NFL Draft pick following his junior

campaign, was taken with the fifth overall pick

Year in 2007 as well as earning first-team

All-America honors for a second straight-

Dorsey captured the Lombardi, Outland, Nagurski, and Lott Awards, becoming the

# **GLENN DORSEY**

2007 OUTLAND TROPHY WINNER **2007 LOMBARDI AWARD WINNER 2007 NAGURSKI AWARD WINNER 2007 LOTT TROPHY WINNER** 

> starting 31 times. For his career, Dorsey registered 179 tackles, 27 tackles for loss and 13 sacks.

# He finished his career playing in 52 games,

## **DORSEY'S HONORS** 2007

- Nagurski Award Winner Outstanding Defensive Player (Charlotte Touchdown Club)
- Lombardi Award Winner Nation's Lineman of the Year (Rotary Club of Houston)
- Outland Trophy Winner Outstanding Interior Lineman (Greater Omaha Sports Committee)
- Lott Award Winner Defensive IMPACT Player of the Year (The Pacific Club IMPACT Foundation)
- · Rednarik Award Finalist
- First-Team All-American (consensus)







- SEC Defensive Player of the Year (SEC Coaches, AP)
- First-Team All-SEC (SEC Coaches, AP)
- SEC Defensive Lineman of the Week (Sept. 22 vs. South Carolina)
- SEC Defensive Player of the Week (Nov. 3 vs. Alabama)
- SEC Community Service Team Player of the Week (Nov. 3 vs. Alabama)

## 2006

- First-Team All-American (AP, AFCA, CBSSportsline.com, Sl.com, Rivals com)
- First-Team All-SEC (AP, SEC Coaches)
- SEC Defensive Lineman of the Week (Sept. 9 vs. Arizona)
- SEC Defensive Lineman of the Week (Sept. 16 vs. Auburn)
- First-Team All-American (AP, AFCA, CBSSportsline.com, Sl.com, Rivals.com)
- First-Team All-SEC (AP, SEC Coaches)
- SEC Defensive Lineman of the Week (Sept. 9 vs. Arizona)
- SEC Defensive Lineman of the Week (Sept. 16 vs. Auburn)

## **DORSEY'S CAREER STATISTICS**

YEAK	6-65	UI	ΑI	Ш	IFL	SALKS	INI	<b>LR</b> O	UBH	FK	H
2004 Fr.	12-3	6	12	18	2-4	0	0	1	1	1-0	0
2005 So.	13-1	16	12	28	4-24	3-23	0	0	1	0	0
2006 Jr.	13-13	22	42	64	8.5-42	3-25	0	0	1	0	0
2007 Sr.	14-14	43	26	69	12.5-53	7-45	0	4	4	0	1
TOTALS	52-31	87	92	179	27-123	13-93	0	5	7	1-0	1





in the 2008 NFL Draft.





## JAMARCUS RUSSELL QB

## **2006 MANNING AWARD WINNER**

JaMarcus Russell capped a magnificent LSU career by winning the Manning Award as

the nation's top quarterback at the completion of the 2006 season. Russell went on to be selected with the No. 1 overall pick in the 2007 NFL Draft by the Oakland Raiders. He joined Billy Cannon in 1960 as the only football players in school history to be selected with the first overall pick in the NFL Draft.

Russell completed his LSU career as one of the top quarterbacks in school history as he posted a 25-4 overall mark as a starter, which included an 11-2 record as a junior in 2006. He finished his career ranked among the top five in every career passing category kept at LSU, including No. 2 all-time in completion percentage (61.9) and TD passes (52). He also ranks third in completions (493), passing yards (6,625), and total offense (6,704) and fourth in attempts (797).

A first-team All-SEC pick in 2006, Russell tied the school-record for TD passes with 28 during his junior season and set the school's single-season mark for completions (232) and completion percentage (67.8). He was

the first quarterback in school history to lead the Tigers to at least 10 wins in back-to-back

## **RUSSELL'S HONORS**

## 2006

- No. 1 overall pick in 2007 NFL Draft by Oakland Raiders
- Manning Award Winner (Sugar Bowl Committee)
- · Allstate Sugar Bowl Most Valuable Player
- First Team All-SEC (AP, SEC Coaches)
- SEC Offensive Player of the Week (Sept. 30 vs. Mississippi State)
- SEC Offensive Player of the Week (Oct. 14 vs. Kentucky)
- SEC Offensive Player of the Week (Nov. 4 vs. Tennessee)

- SEC Player of the Year (Columbus (Ohio) Touchdown Club)
- SEC Player of the Week (Oct. 8 vs. Vanderbilt)



## **RUSSELL'S CAREER STATS**

		PASSING	PASSING						RUSHING				
YEAR	G-GS	ATTCOMPINT.	YDS.	TD	LG	ATT.	YDS.	TD	LG				
2004 Fr.	11-4	144-73-4	1,053	9	42	26	-41	1	13				
2005 So.	12-12	311-188-9	2,443	15	50	61	-22	2	22				
2006 Jr.	13-13	342-232-8	3,129	28	58	52	142	1	34				
TOTALS	36-29	797-493-21	6,625	52	58	139	79	4	34				



## RUDY NISWANGER



By picking up national awards in the Campbell

Trophy and the Wuerffel Trophy, along with being named the SEC Scholar-Athlete of Year in football and McWhorter Scholar-Athlete Award, center Rudy Niswanger became the most decorated student-athlete in school

Niswanger is the first player in LSU history to be named the recipient of the Campbell Trophy, known as the Academic Heisman. An award that goes to the top student-athlete in all divisions of college football, the Campbell Trophy carries a \$25,000 post-graduate scholarship.

In addition, Niswanger became the inaugural recipient of the Wuerffel Trophy, which goes to the college football player who best combines exemplary community service with outstanding academic and athletic achievement. The award is named after former Heisman Trophy winner Danny Wuerffel, who led the Florida Gators to the 1996 national championship. Niswanger capped his career with the Tigers by being named the recipient of the McWhorter Award, which goes to the top student-athlete in the SEC.

Niswanger, who opted to return to LSU for his senior season of football in 2005,

graduated with a 4.0 grade point average in kinesiology with emphasis on pre-medicine. He graduated with honors, receiving the University Medal as well as graduating Summa Cum Laude. Niswanger was accepted to LSU Medical School in Shreveport after scoring a 33 on the MCAT, which placed him among the top eight percent in the nation.

## **NISWANGER'S HONORS**

## 2005

- · Campbell Trophy "Academic Heisman" Recipient (National Football Foundation)
- Wuerffel Trophy Recipient (All Sports Foundation)
- · McWhorter Award Recipient as SEC Scholar-Athlete of the Year
- SEC Football Scholar-Athlete of the Year (SEC Coaches)
- National Football Foundation National Scholar-Athlete
- First-Team Academic All-America (CoSIDA)
- CBS Scholar-Athlete of the Week (vs. Florida, vs. Alabama)
- Second-Team All-SEC (SEC Coaches, AP)

## 2004

- First-Team Academic All-America (CoSIDA)
- First-Team Academic All-District (CoSIDA)
- · CBS Scholar-Athlete of the Week (Nov. 26 vs. Arkansas)
- SEC Academic Honor Roll

## 2003

· SEC Academic Honor Roll

## 2002

· SEC Academic Honor Roll







# **BEN WILKERSON**



### 2004 RIMINGTON AWARD WINNER

Ben Wilkerson put together one of the best careers for a center in LSU history, leading

the Tigers to a 33-8 mark in 41 starts at the position during his four years. During his career with the Tigers, Wilkerson helped lead LSU to a pair of SEC Championships as well as the 2003 BCS National Championship.

Wilkerson, a native of Hemphill, Texas, had his career cut short as a senior, suffering a knee injury during the eighth week of the season. Despite the injury, Wilkerson still went on to be named the co-recipient, along with David Baas of Michigan, of the Rimington Trophy in 2004, which goes annually to college football's top center. In addition, Wilkerson was named a First-Team All-American by the American Football Coaches Association and The Sporting News even though he missed LSU's final four games of the season.

Wilkerson graduated with a degree in general studies in May of 2005. He served as a graduate assistant on the LSU staff during the 2011 season.

## **WILKERSON'S HONORS**


### 2004

- · Rimington Trophy Winner
- First-Team All-American (American Football Coaches Association, The Sporting News)
- Second-Team All-American (Walter Camp)
- First-Team All-SEC (AP, SEC Coaches, Collegefootballnews.com)
- SEC Good Works Team

## 2003

- · Rimington Trophy Finalist
- Second-Team All-American (Associated Press, Sporting News)
- First-Team All-SEC (AP, ESPN.com)
- SEC Academic Honor Roll

- Freshman All-SEC (Knoxville News-Sentinel, Coaches)
- Second-Team Freshman All-American (The Sporting News)





# **JOSH REED**

## 2001 BILETNIKOFF AWARD WINNER

When one thinks of some of the finest players in the history of the Southeastern Conference,

Josh Reed's name is included on that list. Reed, who is one of the most decorated players in school history, virtually re-wrote both the LSU and SEC receiving record books despite playing only 28 games at wide receiver.

Originally signed out of Rayne (La.) High School as a tailback, Reed moved to wide receiver in week 9 of the 1999 season out of a necessity. The results were immediate as he caught five passes for 100 yards against Houston in just his second game at the

A year later, in 2000, Reed earned first-team All-SEC honors after catching 65 passes for 1,127 yards and 10 touchdowns for the 8-4 Tigers. His 102.5 yards receiving a contest led the SEC, and he ranked second in the league with just under six catches a game.

Reed put together the finest year for a receiver in SEC history in 2001 as he shattered the league's single-season yardage mark with 1,740 yards on a school-record 94 catches. Reed set a pair of league marks in a 35-21 road victory over Alabama as he hauled in

19 passes for 293 yards and a touchdown. He capped his record-setting career in grand fashion, setting a pair of Sugar Bowl records with 14 receptions for 239 yards and two touchdowns in leading the Tigers to a 47-34 victory over Illinois.

At the conclusion of his junior season, Reed was named the winner of the Biletnikoff Award, which is presented annually to the nation's top collegiate receiver. Reed was drafted with the fourth pick of the second round of the 2002 NFL Draft by the Buffalo Bills.

## **REED'S HONORS**

## 2001

- · Biletnikoff Award Winner
- First-Team All American (Walter Camp, AP, Football Writers Association, CNNSI.com, ABC Sports online, Collegefootballnews.com, The Sporting News)
- Second-Team All American (Football News)
- All-Bowl Team (Sports Illustrated)
- First Team All-SEC (AP, SEC Coaches)
- SEC Offensive Player of the Week (Nov. 4 vs. Alabama)
- · National Player of the Week (Nov. 4 The Sporting News)

## 2000

• First-Team All-SEC (AP, SEC Coaches)

## REED'S CAREER STATS (REGULAR SEASON)

		RECEIVI	NG		RUSH	RUSHING			
YEAR	G-GS	REC.	YDS.	TD	ATT.	YDS.	TD		
1999 Fr.	8-0	8	134	0	6	58	1		
2000 So.	11-3	65	1,127	10	1	-2	0		
2001 Jr.	12-12	94	1,740	7	2	7	0		
TOTALS	31-15	167	3,001	17	9	63	1		







# **BILLY CANNON**



1959 HEISMAN TROPHY WINNER

Even by today's standards Billy Cannon was a rare athlete, combining sprinter speed

with brute strength. Cannon could consistently run a 9.5 in the 100-yard dash and, at 6-1, 210 pounds, he had the size to overpower his opponents as well as outrun them. In 1957, he was an immediate standout as a sophomore, offensively and defensively.

As a junior, Cannon was the driving force behind the Fighting Tigers as they carved out a perfect season and captured the 1958 national championship. He passed for a touchdown and kicked the extra point in LSU's 7-0 win over Clemson in the Sugar Bowl and earned MVP honors

Cannon's most memorable performance came in 1959 against Ole Miss. Top-ranked LSU trailed the third-ranked Rebels 3-0 early in the fourth quarter, when Cannon fielded a punt at the LSU 11-yard-line and broke seven tackles on his way to paydirt. LSU won the contest 7-3. Considered one of the best collegiate backs of his era, Cannon was awarded the Heisman Trophy at the conclusion of the 1959 season. In 2008, the legendary Cannon was inducted into the National Football Foundation Hall of Fame.

## **CANNON'S HONORS**

## 1959

- Heisman Trophy Winner (Downtown Athletic Club of New York)
- · AP Player of the Year
- · UPI Player of the Year
- The Sporting News Player of the Year
- All-American (Consensus)
- Outstanding College Player (Columbus (Ohio) Touchdown Club)
- Walter Camp Memorial Trophy (Washington, D.C., TD Club)
- College Back of the Year (Los Angeles Times)
- AP Back of the Year
- UPI Back of the Year
- SEC Player of the Year (Nashville Banner)
- SEC Player of the Year (Atlanta Touchdown Club)
- SEC Player of the Year (Birmingham Touchdown Club)
- All-SEC (AP and UPI)

### 1958

- · UPI Player of the Year
- The Sporting News Player of the Year
- Outstanding College Player (Columbus (Ohio) Touchdown Club)
- AP Back of the Year
- . IIPI Rack of the Year
- All-American (consensus)
- SEC Player of the Year (Nashville Banner)
- SEC Back of the Year (Atlanta Touchdown Club)
- SEC Back of the Year (Birmingham Touchdown Club)
- All-SEC (AP and UPI)
- Louisiana VFW Award (Louisiana Outstanding Athlete)

- Second-Team All-SEC (UPI)
- All-SEC Sophomore Team





Billy Cannon was presented with the 1959 Heisman Trophy by then Vice President Richard Nixon.

## **CANNON'S CAREER STATS**

## 1959

	NO.	YDS.	AVG.
Rice	15	66	4.4
TCU	9	35	3.9
Baylor	8	73	9.1
Miami	17	90	5.3
Kentucky	11	11	1.0
Florida	15	55	3.7
Ole Miss	12	48	4.0
Tennessee	22	122	5.5
Mississippi State	16	32	2.0
Tulane	14	66	4.7
Totals	139	598	4.3
Ole Miss (Sugar Bowl)	6	8	1.3

## 1958

	NO.	YDS.	AVG.
Rice	9	53	5.9
Alabama	12	86	7.2
Hardin-Simmons	11	83	7.5
Miami	9	34	3.8
Kentucky	12	108	9.0
Florida	15	61	4.1
Ole Miss	11	34	3.1
Duke	8	53	6.6
Mississippi State	13	57	4.4
Tulane	15	117	7.8
Totals	115	686	5.9
Clemson (Sugar Bowl)	13	51	3.9

## 1957

	NO.	YDS.	AVG.
Rice	6	71	11.8
Alabama	8	140	17.5
Texas Tech	13	36	2.8
Georgia Tech	17	98	5.8
Kentucky	11	70	6.4
Florida	11	22	2.0
Vanderbilt	11	46	4.2
Ole Miss	3	5	1.7
Mississippi State	11	27	2.5
Tulane	14	68	4.8
TOTALS	105	583	5.5

## **CANNON'S CAREER STATISTICS**

	RUSHING		RECEIVING		PASS	PASSING			PUNT RETURNS		KICKOFF RETURNS							
	ATT	YDS.	AVG.	TD	REC.	YDS.	TD	ATT.	CMP.	HI	YDS.	TD	NO.	YDS.	TD	NO.	YDS.	TD
1957 So.	105	583	5.5	4	11	199	1	16	7	1	84	0	7	39	0	11	343	1
1958 Jr.	115	686	5.9	10	9	162	1	4	3	0	14	0	9	89	0	3	82	0
1959 Sr.	139	598	4.3	5	11	161	0	6	2	2	20	0	15	221	1	8	191	0
TOTALS	359	1867	5.2	19	31	522	2	26	12	3	118	0	31	349	1	22	616	1

Punting: 111 for 37.8 average • Pass Interceptions: 7 for 165 return yards, one TD • Scoring: 24 TDs, four one-point conversions, three two-point conversions, 154 total points





## LSU'S SEC Award Winners

## **SEC AWARDS**

## SEC MOST VALUABLE PLAYER

## (Selected annually by The Nashville Banner)

1939 Ken Kavanaugh, Sr., E Billy Cannon, HB 1958 1959 Billy Cannon, HB Jerry Stovall, HB 1962 1977 Charles Alexander, TB 1987 Wendell Davis, SE

## SEC MOST VALUABLE PLAYER

## (Selected annually by the Birmingham Quarterback Club)

1954 Sid Fournet, OG 1957 Jimmy Taylor, FB 1958 Billy Cannon, HB Jerry Stovall, HB 1962 Terry Robiskie, RB 1976

## SEC PLAYER OF THE YEAR

## (Selected annually by the Atlanta Touchdown Club)

1957 Jimmy Taylor, FB 1958 Billy Cannon, HB 1961 Roy "Moonie" Winston, G Jerry Stovall, HB 1962

### SEC DEFENSIVE MVP

## (Selected annually by the Knoxville News-Sentinel)

1985 Michael Brooks, OLB

## SEC DEFENSIVE PLAYER OF THE YEAR

## (Selected annually by the SEC Head Coaches)

2003 Chad Lavalais, DT Glenn Dorsey, DT 2007 2010 Patrick Peterson, CB Morris Claiborne, DB 2011

## SEC DEFENSIVE PLAYER OF THE YEAR

## (Selected annually by the Associated Press)

2007 Glenn Dorsey, DT

## SEC SPECIAL TEAMS PLAYER OF THE YEAR

(Selected by the SEC Head Coaches)

2005 Skyler Green 2010 Patrick Peterson

## JACOBS AWARD (OUTSTANDING SEC BLOCKER) (Selected annually by the SEC Head Coaches)

Bill May, QB/FB 1958 J.W. Brodnax, FB/HB Robert Dugas, OT 1997 Alan Faneca, OG 2009 Ciron Black, OT La'el Collins, OT 2014

## SEC DEFENSIVE LINEMAN OF THE YEAR

## (Selected annually by the Atlanta Touchdown Club)

1982 Ramsey Dardar, NG

## SEC SENIOR PLAYER OF THE YEAR

(Selected annually by the Birmingham Touchdown Club)

Wendell Davis, SE

## SEC FRESHMAN OF THE YEAR

## (Selected annually by the Knoxville News-Sentinel)

Tommy Hodson, QB

1995 Kevin Faulk, TB (Offense), Anthony McFarland, DT (Defense)

1996 Mark Roman, FS (Defense)

## SEC ROOKIE OF THE YEAR

## (Selected annually by the Florida Times Union)

1986 Tommy Hodson, QB

## SEC COACH OF THE YEAR

1949 Gaynell Tinsley (Nashville Banner) 1958 Paul Dietzel (Nashville Banner) 1969 Charles McClendon (Nashville Banner) 1970 Charles McClendon (Nashville Banner) 1984 Bill Arnsparger (Nashville Banner) 1986 Bill Arnsparger (Nashville Banner, Birmingham

News)

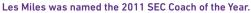
2001 Nick Saban (Birmingham News) 2003 Nick Saban (Associated Press)

2011 Les Miles (Associated Press, SEC Coaches)

## SEC CHAMPIONSHIP GAME MOST VALUABLE PLAYER

Matt Mauck 2001 2003 Justin Vincent 2007 Ryan Perrilloux 2011 Tyrann Mathieu







Glenn Dorsey was the 2007 SEC Defensive Player of the Year.



## LSU All-Time SEC Players of the Week HISTORY

## **AS SELECTED BY SEC OFFICE SINCE 1985**

Oct.11 QB Jeff Wickersham (Offense) vs. Florida

Oct. 18 LB Michael Brooks (Defense) vs. Kentucky

Nov. 16 LB Michael Brooks (Defense) vs. Mississippi State

Nov. 23 QB Jeff Wickersham (Offense) vs. Notre Dame LB Ron Sancho (Defense) vs. Notre Dame DE Henry Thomas (Defense) vs. Notre Dame

### 1986

Sept. 13 LB Michael Brooks (Defense) vs. Texas A&M

Oct. 4 S Greg Jackson (Defense) vs. Florida

Oct. 11 LB Toby Caston (Defense) vs. Georgia

Oct. 26 WR Wendell Davis (Offense) vs. North Carolina

Nov. 8 S Greg Jackson (Defense) vs. Alabama

Nov. 15 QB Tommy Hodson (Offense) vs. Mississippi State

Nov. 22 QB Tommy Hodson (Offense) vs. Notre Dame WR Wendell Davis (Offense) vs. Notre Dame

Oct. 10 LB Ron Sancho (Defense) vs. Georgia

Oct. 17 QB Tommy Hodson (Offense) vs. Kentucky

Oct. 31 WR Wendell Davis (Offense) vs. Ole Miss

Nov. 21 RB Harvey Williams (Offense) vs. Tulane

## 1988

Sept. 3 LB Ron Sancho (Defense) vs. Texas A&M

Sept. 27 LSU Team (Defense) vs. Tennessee

Oct. 29 RB Eddie Fuller (Offense) vs. Ole Miss

Oct. 14 LB Oliver Lawrence (Defense) vs. Auburn

Oct. 28 QB Tommy Hodson (Offense) vs. Tennessee

Nov. 4 QB Tommy Hodson (Offense) vs. Ole Miss

Nov. 25 QB Tommy Hodson (Offense) vs. Tulane

## 1990

Sept. 8 LB Mike Hewitt (Defense) vs. Georgia

Sept. 29 WR Todd Kinchen (Offense) vs. Texas A&M DB Derriel McCorvey (Defense) vs. Texas A&M

Oct. 20 RB Harvey Williams (Offense) vs. Kentucky

## 1991

Sept. 21 LB Ricardo Washington (Defense) vs. Vanderbilt

Nov. 16 WR Todd Kinchen (Offense) vs. Mississippi State

## 1992 Nnne

Nov. 6 DB Ivory Hilliard (Defense) vs. Alabama

1994 Nnne

## 1995

Nov. 11 RB Kevin Faulk (Offense) vs. Ole Miss

Nov. 18 DE Gabe Northern (Defense) vs. Arkansas

Sept. 7 RB Kevin Faulk (Offense) vs. Houston

Nov. 30 RB Kevin Faulk (Offense) vs. Arkansas

Oct. 11 CB Cedric Donaldson (Defense) vs. Florida

Nov. 8 DT Chuck Wiley (Defense) vs. Alabama

Sept. 19 QB Herb Tyler (Offense) vs. Auburn

Oct. 24 RB Kevin Faulk (Offense) vs. Mississippi State

Nov. 27 QB Rohan Davey (Offense) vs. Arkansas

Sept. 30 QB Rohan Davey (Offense) vs. Tennessee

Oct. 21 RB LaBrandon Toefield (Offense) vs. Mississippi State

Nov. 2 QB Josh Booty (Offense) vs. Alabama

### 2001

Oct. 20 LB Trev Faulk (Defense) vs. Mississippi State

Nov. 3 WR Josh Reed (Offense) vs. Alabama

Nov. 24 RR LaBrandon Toefield (Offense) vs. Arkansas

Dec. 1 DE Jarvis Green (Defense) vs. Auburn

### 2002

Sept. 14 PK John Corbello (Special Teams) vs. Miami (Ohio)

Oct. 12 CB Corey Webster (Defense) vs. Florida

Oct. 19 CB Demetrius Hookfin (Defense) vs. South Carolina

Nov. 9 WR Devery Henderson (Offense) vs. Kentucky

Nov. 23 QB Marcus Randall (Offense) vs. Ole Miss

Sept. 20 CB Corey Webster (Defense) vs. Georgia

Oct. 25 DT Chad Lavalais (Defense) vs. Auburn

Nov. 22 DT Chad Lavalais (Defense) vs. Ole Miss

Nov. 28 QB Matt Mauck (Offense) vs. Arkansas

## 2004

Sept. 25 CB Corey Webster (Defense) vs. Mississippi State

Oct. 9 QB Marcus Randall (Offense) vs. Florida

Oct. 30 DT Claude Wroten (Defensive Lineman) vs. Vanderbilt

Nov. 13 DE Marcus Spears (Defensive Lineman) vs. Alabama

Nov. 20 RB Alley Broussard (Offense) vs. Ole Miss

Nov. 26 DE Marcus Spears (Defensive Lineman) vs. Arkansas PK Chris Jackson (Special Teams) vs. Arkansas

### 2005

Sept. 10 DT Claude Wroten (Defensive Lineman) vs. Arizona State

Oct. 1 WR Skyler Green (Special Teams) vs. Mississippi State

Oct. 8 QB JaMarcus Russell (Offense) vs. Vanderbilt

Oct. 15 LB Ali Highsmith (Defense) vs. Florida

Oct. 22 DT Claude Wroten (Defensive Lineman) vs. Auburn

Nov. 12 DT Kyle Williams (Defense) vs. Alabama

Nov. 19 PK Chris Jackson (Special Teams) vs. Ole Miss

Nov. 25 DE Melvin Oliver (Defensive Lineman) vs. Arkansas

## 2006

Sept. 9 DT Glenn Dorsey (Defensive Lineman) vs. Arizona

Sept. 16 DT Glenn Dorsey (Defensive Lineman) vs. Auburn

Sept. 23 DE Chase Pittman (Defensive Lineman) vs. Tulane

Sept. 30 QB JaMarcus Russell (Offense) vs. Mississippi State

Oct. 14 QB JaMarcus Russell (Offense) vs Kentucky

Oct. 21 WR Dwayne Bowe (Offense) vs. Fresno State

Nov. 4 QB JaMarcus Russell (Offense) vs. Tennessee

Nov. 11 DE Tyson Jackson (Defensive Lineman) vs. Alabama

Nov. 24 RS Trindon Holliday (Special Teams) vs. Arkansas

## 2007

Sept. 8 DE Kirston Pittman (Defensive Lineman) vs. Virgnia Tech

Sept. 22 DT Glenn Dorsey (Defensive Lineman) vs. South Carolina

Oct. 6 RB Jacob Hester (Offense) vs. Florida

Oct. 20 QB Matt Flynn (Offense) vs. Auburn

Nov. 3 DT Glenn Dorsey (Defense) vs. Alabama

Nov. 17 S Craig Steltz (Defense) vs. Ole Miss

RS Trindon Holliday (Special Teams) vs. Ole Miss

## 2008

Sept. 13 RS Trindon Holliday (Special Teams) vs. North Texas

Sept. 20 RB Charles Scott (Offense) vs. Auburn

Sept. 27 QB Jarrett Lee (Freshman) vs. Mississippi State

Oct. 18 DE Tyson Jackson (Defensive Lineman) vs. South Carolina

Sept. 14 DE Rahim Alem (Defense) vs. Vanderbilt

Sept. 28 S Chad Jones (Special Teams) vs. Mississippi State

Oct. 5 RB Charles Scott (Offense) vs. Georgia Oct. 26 LB Harry Coleman (Defense) vs. Auburn

Nov. 30 PK Josh Jasper (Special Teams) vs. Arkansas

Sept. 4 CB Patrick Peterson (Special Teams) vs. North Carolina

Sept. 11 DT Drake Nevis (Defensive Lineman) vs. Vanderbilt

Sept. 18 DT Drake Nevis (Defensive Lineman) vs. Mississippi State PK Josh Jasper (Special Teams) vs. Mississippi State

Sept. 25 CB Patrick Peterson (Special Teams) vs. West Virginia

Oct. 2 RB Stevan Ridley (Offense) vs. Tennessee

Oct. 9 DT Drake Nevis (Defensive Lineman) vs. Florida

Nov. 6 LB Kelvin Sheppard (Defense) vs. Alabama DT Drake Nevis (Defensive Lineman) vs. Alabama

Nov. 20 QB Jordan Jefferson (Offense) vs. Ole Miss

PK Josh Jasper (Special Teams) vs. Ole Miss

Sept. 3 DB Tyrann Mathieu (Defense) vs. Oregon

Sept. 15 WR Odell Beckham Jr. (Freshman) vs. Mississippi State DT Bennie Logan (Defensive Lineman) vs. Mississippi State

Sept. 24 P Brad Wing (Special Teams) vs. West Virginia

Oct. 1 DE Sam Montgomery (Defensive Lineman) vs. Kentucky

Oct. 8 OG Will Blackwell (Offensive Lineman) vs. Florida

Oct. 15 OT Chris Faulk (Offensive Lineman) vs. Tennessee

Oct. 22 DE Barkevious Mingo (Defensive Lineman) vs. Auburn P Brad Wing (Special Teams) vs. Auburn

Nov. 5 S Eric Reid (Defense) vs. Alabama

DE Sam Montgomery (Defensive Lineman) vs. Alabama

Nov. 19 CB Ron Brooks (Defense) vs. Ole Miss

OG Will Blackwell (Offensive Lineman) vs. Ole Miss Nov. 25 DB Tyrann Mathieu (Defense) vs. Arkansas

RB Kenny Hilliard (Freshman) vs. Arkansas

## 2012

Sept. 8 DE Sam Montgomery (Defensive Lineman) vs. Washington

S Jalen Mills (Freshman) vs. Washington

Sept. 22 DE Sam Montgomery (Defense) vs. Auburn

Oct. 6 LB Kevin Minter (Defense) vs. Florida Oct. 13 DE Sam Montgomery (Defensive Lineman) vs. South

RB Jeremy Hill (Freshman) vs. South Carolina Oct. 20 LB Kevin Minter (Defense) vs. Texas A&M

Nov. 10 S Craig Loston (Defense) vs. Mississippi State

Nov. 17 WR Odell Beckham Jr. (Special Teams) vs. Ole Miss

C P.J. Lonergan (Offensive Lineman) vs. Ole Miss

Aug. 31 OT La'el Collins (Offensive Lineman) vs. TCU Sept. 7 WR Odell Beckham Jr. (Special Teams) vs. UAB

Sept. 14 DT Ego Ferguson (Defense) vs. Kent State

Sept. 21 RB Jeremy Hill (Offense) vs. Auburn

Oct. 5 QB Zach Mettenberger (Offense) vs. Mississippi State

Oct. 12 DE Danielle Hunter (Defensive Lineman) vs. Florida

Nov. 23 RB Terrence Magee (Offense) vs. Texas A&M

2014 Sept. 27 QB Brandon Harris (Freshman) vs. New Mexico State

Oct. 11 OG Vadal Alexander (Offensive Lineman) vs. Florida

RB Leonard Fournette (Freshman) vs. Florida Oct. 25 RB Leonard Fournette (Freshman) vs. Ole Miss

LB Kendell Beckwith (Defense) vs. Ole Miss Nov. 27 RB Leonard Fournette (Freshman) vs. Texas A&M

Sept. 12 RB Leonard Fournette (Offense) vs. Mississippi State

C Ethan Pocic (Offensive Lineman) vs. Mississippi State

Sept. 19 RB Leonard Fournette (Offense) vs. Auburn OT Vadal Alexander (Offensive Lineman) vs. Auburn

Sept. 26 RB Leonard Fournette (Offense) vs. Syracuse Oct. 10 C Ethan Pocic (Offensive Lineman) vs. South Carolina RB Derrius Guice (Freshman) vs. South Carolina

Oct. 17 OT Vadal Alexander (Offensive Lineman) vs. Florida DE Lewis Neal (Defense) vs. Florida

Nov. 28 LB Deion Jones (Defense) vs. Texas A&M

DE Arden Key (Freshman) vs. Texas A&M

## HISTORY LSU All-Americans

LSU has been the home of some of college football's greatest players. A total of 68 LSU players have earned the distinction of first-team All-America in the 122-year history of the program. Gaynell Tinsley was the first All-American in school history after earning the recognition as an end in 1935. Tommy Casanova, arguably the most versatile player in school history, is LSU's only three-time first-team All-American. **GAYNELL TINSLEY** 1935, 1936 TOMMY CASANOVA 1969, 1970, 1971

**JIMMY TAYLOR** 1957

**Jimmy Taylor** and Billy Cannon were the faces of LSU's

successful

teams of the 1950s. Taylor. who went on to a legendary pro career with the Green Bay Packers, was the first fullback in LSU history to earn All-America honors. Cannon, now a member of the National Football Foundation College Hall of Fame, was the national player of the year in 1958 and 1959.

**BILLY CANNON** 

1958, 1959

Bert Jones, 1972

**OHARTERRACK** 

HAI FRACK

Billy Cannon, 1958, 1959 Jerry Stovall, 1962 Charles Alexander, 1977, 1978 Leonard Fournette, 2015

FULLBACK

Jimmy Taylor, 1957

WIDE RECEIVER

Eric Martin, 1983 Wendell Davis, 1986, 1987 Josh Reed, 2001

TIGHT FND

Ken Kavanaugh, Sr., 1939 Doug Moreau, 1965 David LaFleur, 1996

OFFENSIVE LINEMEN

Fred Miller, 1962 Billy Truax, 1963

Remi Prudhomme, 1964 George Rice, 1965 Tyler LaFauci, 1973 Robert Dugas, 1978 Lance Smith, 1984 Alan Faneca, 1997 Stephen Peterman, 2003 Herman Johnson, 2008 Will Blackwell, 2011

CENTER

Marvin "Moose" Stewart, 1935, 1936 George Tarasovic, 1951 Max Fugler, 1958 Nacho Albergamo, 1987 Todd McClure, 1998 Ren Wilkerson, 2004

FND

Gavnell "Gus" Tinsley, 1935, 1936 (both sides)

TACKLE

Sid Fournet, 1954 (both sides)

DEFENSIVE LINEMEN

FIRST-TEAM ALL-AMERICANS BY POSITION

Roy "Moonie" Winston, 1961 John Garlington, 1967 Ronnie Estay, 1971 Anthony McFarland, 1998 Chad Lavalais, 2003 Marcus Spears, 2004 Kyle Williams, 2005 Claude Wroten, 2005 Glenn Dorsey, 2006, 2007 Drake Nevis, 2010 Sam Montgomery, 2011

LINEBACKER

George Bevan, 1969 Mike Anderson, 1970 Warren Capone, 1972, 1973 Albert Richardson, 1982 Michael Brooks, 1985 Bradie James, 2002 Ali Highsmith, 2007 Kevin Minter, 2012

Tommy Casanova, 1969, 1970, 1971

Mike Williams, 1974 James Britt, 1982 Corey Webster, 2003, 2004 Patrick Peterson, 2010 Morris Claiborne, 2011 Tyrann Mathieu, 2011

SAFETY

Greg Jackson, 1988 LaRon Landry, 2006 Craig Steltz, 2007 Eric Reid, 2012 Jalen Mills, 2015

PUNTER

Chad Kessler, 1997 Brad Wing, 2011

KICKER


Josh Jasper, 2010


RETURN SPECIALIST

Kevin Faulk 1996 Skyler Green, 2003, 2005 Odell Beckham Jr., 2013



JERRY STOVALL 1962







WENDELL DAVIS 1986, 1987

## **PATRICK PETERSON**

Patrick Peterson began a streak of three cornerback All-Americans from LSU in two seasons.



MORRIS **CLAIBORNE** 2011



**ERIC REID** 2012

In 2012, Eric Reid became the fifth safety in LSU history to be named a first-team All-American.

1963

Billy Truax, end

1964

Doug Moreau, split end George Rice, tackle

Gaynell "Gus" Tinsley, end Marvin "Moose" Stewart, center

1936 Gaynell "Gus" Tinsley, end Marvin "Moose" Stewart, center

1939

1935

Ken Kavanaugh, Sr., end

George Tarasovic, center

1954 Sid Fournet, tackle

1957 Jimmy Taylor, fullback

1958 Billy Cannon, halfback Max Fugler, center

1959 Billy Cannon, halfback

Roy "Moonie" Winston, guard

1962

Fred Miller, tackle Jerry Stovall, halfback

Remi Prudhomme, tackle

1985

FIRST-TEAM ALL-AMERICANS BY YEAR

Michael Brooks, linebacker

1986

Wendell Davis, split end

1987

Wendell Davis, split end Nacho Albergamo, center

1988

Greg Jackson, safety

1996

Kevin Faulk, all-purpose David LaFleur, tight end

1997

Alan Faneca, offensive quard Chad Kessler, punter

1998

Todd McClure, center Anthony McFarland, nosequard

2001

Josh Reed, wide receiver

2002

Bradie James, linebacker

2003

Stephen Peterman, offensive guard Chad Lavalais, defensive tackle Skyler Green, return specialist Corey Webster, cornerback

2004

Corey Webster, cornerback Marcus Spears, defensive end Ben Wilkerson, center

2005

Skyler Green, return specialist Kyle Williams, defensive tackle Claude Wroten, defensive tackle

2006

LaRon Landry, free safety Glenn Dorsey, defensive tackle

2007

Glenn Dorsey, defensive tackle Ali Highsmith, linebacker Craig Steltz, safety

2008

Herman Johnson, offensive guard

2010

Patrick Peterson, cornerback Josh Jasper, placekicker Drake Nevis, defensive tackle

2011

Will Blackwell, offensive guard Morris Claiborne, cornerback Tyrann Mathieu, cornerback Sam Montgomery, defensive end Brad Wing, punter

2012

Kevin Minter, linebacker Eric Reid, safety

2013

Odell Beckham Jr., return specialist

2015

Leonard Fournette, running back Jalen Mills, safety

LSU has produced 22 first-team All-Americans since Les Miles' first season in 2005.



In 2011, Tyrann Mathieu and Morris Claiborne became the first cornerback tandem from the same team to earn Associated Press All-America honors in the same season.





**JOSH REED** 2001



1967 John Garlington, end

## 1969

George Bevan, linebacker Tommy Casanova, cornerback

Tommy Casanova, cornerback Mike Anderson, linebacker

Tommy Casanova, cornerback Ronnie Estay, tackle

## 1972

Bert Jones, quarterback Warren Capone, linebacker

## 1973

Warren Capone, linebacker Tyler LaFauci, guard

## 1974

Mike Williams, cornerback

## 1977

Charles Alexander, tailback

Charles Alexander, tailback Robert Dugas, offensive tackle

## 1982

James Britt, cornerback Albert Richardson, linebacker

## 1983

Eric Martin, split end

Lance Smith, offensive tackle

**KEVIN FAULK** 1996

Wendell Davis, Kevin Faulk and Josh Reed all impacted the SEC record books during their careers. Reed holds the league record for single-season

receiving yards per game (145.0), while Davis ranks sixth in SEC annals in that category (113.1). Faulk remains the SEC's all-time leader in career all-purpose yards (6,833).

## HISTORY LSU All-Americans

## FIRST-TEAM ALL-AMERICANS

Nacho Albergamo, center, 1987 Charles Alexander, tailback, 1977, 1978 Mike Anderson, linebacker, 1970

Odell Beckham Jr., return specialist, 2013 George Bevan, linebacker, 1969 Will Blackwell, offensive guard, 2011 James Britt, cornerback, 1982 Michael Brooks, linebacker, 1985

Billy Cannon, halfback, 1958, 1959 Warren Capone, linebacker, 1972, 1973 Tommy Casanova, safety, 1969, 1970, 1971 Morris Claiborne, cornerback, 2011

Wendell Davis, split end, 1986, 1987 Glenn Dorsey, defensive tackle, 2006, 2007 Robert Dugas, offensive tackle, 1978

Ronnie Estay, tackle, 1971

Alan Faneca, offensive guard, 1997 Kevin Faulk, all-purpose, 1996 Sid Fournet, tackle, 1954 Leonard Fournette, running back, 2015 Max Fugler, center, 1958

John Garlington, end, 1967 Skyler Green, return specialist, 2003, 2005

Ali Highsmith, linebacker, 2007

Greg Jackson, safety, 1988 Bradie James, linebacker, 2002 Josh Jasper, place kicker, 2010 Herman Johnson, offensive guard, 2008 Bert Jones, quarterback, 1972

Ken Kavanaugh Sr., end, 1939 Chad Kessler, punter, 1997

Tyler LaFauci, guard, 1973 David LaFleur, tight end, 1996 LaRon Landry, safety, 2006 Chad Lavalais, defensive tackle, 2003

Tyrann Mathieu, cornerback, 2011 Todd McClure, center, 1998 Anthony McFarland, noseguard, 1998 Eric Martin, split end, 1983 Fred Miller, tackle, 1962 Jalen Mills, safety, 2015 Kevin Minter, linebacker, 2012 Doug Moreau, end, 1965 Sam Montgomery, defensive end, 2011

Drake Nevis, defensive tackle, 2010

Patrick Peterson, cornerback, 2010 Remi Prudhomme, tackle, 1964 Stephen Peterman, guard, 2003

## R

Josh Reed, wide receiver, 2001 Eric Reid, safety, 2012 George Rice, tackle, 1965 Albert Richardson, linebacker, 1982

Lance Smith, offensive tackle, 1984 Marcus Spears, defensive end, 2004 Marvin "Moose" Stewart, center, 1935, 1936 Craig Steltz, safety, 2007 Jerry Stovall, halfback, 1962

George Tarasovic, center, 1951 Jimmy Taylor, fullback, 1957 Gaynell "Gus" Tinsley, end, 1935, 1936 Billy Truax, end, 1963

Corey Webster, cornerback, 2003, 2004 Ben Wilkerson, center, 2004 Kyle Williams, defensive tackle, 2005 Mike Williams, cornerback, 1974 Brad Wing, punter, 2011 Roy "Moonie" Winston, guard, 1961 Claude Wroten, defensive tackle, 2005



## **GAYNELL (GUS) TINSLEY** END - 1935, 1936

The Tigers' first consensus All-American, Gaynell (Gus) Tinsley was a unanimous selection in both 1935 and 1936. He played both ways as an end and led LSU to two SEC titles and three Sugar Bowl appearances. After earning three letters with the Tigers from 1934-36, he went on to a successful NFL career where he was twice named an All-Pro selection while playing for the Chicago Cardinals. Tinsley later

returned to LSU where he served as the Tigers' head coach from 1948-54. During the 1949 season he led LSU to an 8-2-0 season that included wins over the Southern, Southeastern and Southwest Conference champions and a Sugar Bowl tilt versus Oklahoma. He was a charter member of the LSU Athletics Hall of Fame.



## **MARVIN (MOOSE) STEWART**

CENTER - 1935, 1936 HELMS FOUNDATION

A three-year letterwinner for the Tigers (1934-36), Marvin (Moose) Stewart was selected to the Helms Foundation All-American team in 1935. Later named an All-SEC selection by the Associated Press in 1936, he helped the Tigers to back-to-back SEC titles in 1935 and 1936. Stewart was a charter member of the LSU Athletics Hall of Fame.



KEN KAVANAUGH, SR.

FND - 1939 ASSOCIATED PRESS

A standout receiver for the Tigers from 1937-39, Ken Kavanaugh, Sr., was selected as an All-American by the Associated Press and finished seventh in the Heisman balloting during his senior season. A two-time AP first-team All-SEC selection (1938-39), Kavanaugh was known for scoring all four touchdowns in the Tigers' 28-7 victory over Holy Cross in 1939. He went on to an outstanding professional career with the New York Giants, where he continued with the organization as a scout after his playing

career. A superb athlete, Kavanaugh also enjoyed a brief stint in baseball's professional ranks after lettering on the diamond at LSU. His son, Ken, Jr., lettered at LSU from 1969-71 as a receiver on the football team.



## **GEORGE TARASOVIC**

**CENTER - 1951** 

NATIONAL EDITORIAL ALLIANCE

George Tarasovic was a junior college transfer who, although playing and lettering only one year at LSU, was named both an All-America and All-SEC selection that season. An all-around athlete in high school, Tarasovic's college career was abbreviated because of military service during the Korean War. However, after returning from the service Tarasovic resumed his playing career at the professional

level where he saw over a dozen years of action in the NFL and AFL.



## **SID FOURNET**

TACKLE - 1954

ASSOCIATED PRESS, UPI, LOOK, FOOTBALL WRITERS ASSOCIATION OF AMERICA, NATIONAL EDITORIAL ALLIANCE, WILLIAMSON, INS

An extremely durable performer, Sid Fournet played guard and tackle on both sides of the ball. Earning All-America distinction in 1954, Fournet was credited with seeing action in 83 percent of the Tigers' total plays that season. Also a two-time first-team All-SEC selection, he was honored by both AP and UPI in 1953 and 1954.



JIMMY TAYLOR

FIII I BACK - 1957 FOOTBALL WRITERS ASSOCIATION OF AMERICA-LOOK

Viewed as one of the most complete football players to have ever played the game, Jimmy Taylor was named a All-American by the Football Writers Association of America-Look in 1957. Voted the MVP of the 1958 Senior Bowl, he went on to a legendary pro career with the Green Bay Packers (1958-66) and New Orleans Saints (1967) and was later inducted into the Pro Football Hall of Fame in 1976. Taylor is also a member of the Louisiana Sports Hall of Fame and the LSU Athletics Hall of Fame.



## **BILLY CANNON**

HALFBACK - 1958, 1959 1959 HEISMAN TROPHY

ASSOCIATED PRESS (1958-59), UPI (1958-59), NATIONAL EDITORIAL ALLIANCE (1958-59), CENTRAL PRESS (1958-59), AMERICAN FOOTBALL COACHES ASSOCIATION (1958-59), THE SPORTING NEWS (1958-59), FOOTBALL WRITERS ASSOCIATION OF AMERICA-LOOK (1958-59), NEW YORK DAILY NEWS (1958-59). NBC (1958-59), TIME (1958), LEAHY (1958), HEARST (1959).

The greatest football player ever to don the Purple and Gold, Billy Cannon was awarded the Heisman Trophy in 1959. He was given virtually every honor that could be bestowed on an individual, including All-America accolades in 1958 and 1959. Cannon was considered almost as valuable on defense as he was on offense. His 89-yard punt return in 1959 against Ole Miss has become a gridiron legend, but few remember that he and Warren Rabb stuffed Ole Miss at the goal line of a fourth and inches to preserve the dramatic 7-3 victory. A three-year letterwinner for the Tigers (1957-59), he was also a two-time first-team All-SEC selection (1958-59).



## **MAX FUGLER**

**CENTER - 1958** 

FOOTBALL WRITERS ASSOCIATION OF AMERICA-LOOK, NBC

A bulwark for the White Team, Max Fugler was instrumental in the Tigers' 1958 national championship run. Named an All-American by the Football Writers Association of America-Look and NBC that same year, he was heralded as an outstanding blocker on offense and incomparable down lineman on defense. His defensive work was exemplified by the number of goal line and fourth down stands

the Tigers had during the glory years of 1958 and 1959. He was also named a first-team All-SEC selection by UPI in 1958.

## LSU All-Americans HISTORY



## **ROY (MOONIE) WINSTON**

GUARD - 1961

ASSOCIATED PRESS, UPI, NATIONAL EDITORIAL ALLIANCE, CENTRAL PRESS, FOOTBALL WRITERS ASSOCIATION OF AMERICA LOOK, KODAK/AMERICAN FOOTBALL COACHES ASSOCIATION, NEW YORK DAILY NEWS, THE SPORTING NEWS, TIME

A 1961 All-America selection at guard, Roy (Moonie) Winston excelled on defense with a strong initial charge, plus speed and agility. Soft-spoken, Winston was a born leader that was elected by his teammates as the Tigers' team captain in 1961. Winston

also earned first-team All-SEC honors from the AP and UPI that same year. In addition, he played on LSU's SEC champion baseball team in the early 1960's before enjoying a brilliant NFL career in Minnesota.



**FRED MILLER** 

TACKLE - 1962

ALL AMERICA ORGANIZATION

A stellar lineman for the great LSU teams of the early 1960s, Fred Miller originally signed with Tulane after finishing at Homer High School, but he found out he was one English credit short, so he was bound for Texas A&M until Paul Dietzel sold his family on LSU. He played alongside Moonie Winston in 1961 and was a blocker for Heisman runner-up Jerry Stovall in 1962. In his three seasons, LSU played in two bowls, the

Orange (25-7 over Colorado) and Cotton (13-0 over Texas). He was drafted by the Colts and later earned All-Pro honors. He is a member of LSU's Modern Day Team of the Century.



**JERRY STOVALL** 

HALFBACK - 1962

ASSOCIATED PRESS, UPI, NATIONAL EDITORIAL ALLIANCE, CENTRAL PRESS, FOOTBALL WRITERS ASSOCIATION OF AMERICA LOOK, KODAK/AMERICAN FOOTBALL COACHES ASSOCIATION, NEW YORK DAILY NEWS, THE SPORTING NEWS, TIME, CBS

Ironically, Jerry Stovall was the last recruit signed by LSU after he graduated from high school. Once with the Tigers he earned All-America accolades and finished second in the 1962 Heisman Trophy balloting. Also a two-time All-SEC selection,

Stovall went on to play nine seasons with the St. Louis Cardinals before becoming an assistant coach at South Carolina. He later returned to LSU as assistant coach and was named head coach after the tragic death of Bo Rein in 1980. He took LSU to the 1983 Orange Bowl and was named National Coach of the Year by the Walter Camp Football Foundation after the 1982 season.



**BILLY TRUAX** 

FND - 1963 FOOTBALL NEWS

Billy Truax was an excellent blocker, but LSU's offense in that era was geared towards the run and, consequently, his talents as a pass receiver were never exploited. Football News honored him as an All-American in 1963, the same year the UPI recognized him as a first-team all-conference honoree. Truax's son, Chris, was an offensive lineman at LSU from 1988-91.



**REMI PRUDHOMME** 

**TACKLE - 1964** 

NATIONAL EDITORIAL ALLIANCE. NEW YORK DAILY NEWS. FOOTBALL NEWS

A stalwart of the Chinese Bandits, Remi Prudhomme was an unusually strong player. His size and weight made him unique and his aggressive temperament was ideal for the role in which he was cast. Named a 1964 All-American by the National Editorial Alliance, the New York Daily News and the Football News, he also garnered all-conference honors from the UPI. Prudhomme went on to a brilliant pro career with the Buffalo Bills, Kansas City Chiefs and New Orleans Saints.



**DOUG MOREAU** 

SPLIT END - 1965 FOOTBALL NEWS

Doug Moreau's pass-catching ability was heralded, but his place kicking had to be recognized. In his junior season, his talented toe was responsible for the first two victories of the year, a 9-6 win over the Texas Aggies and 3-0 victory against Rice. The AP named him a first-team All-SEC pick in 1964 before he earned All-America honors from the Football News in 1965. Moreau went on to play professional ball with the

Miami Dolphins, earned a law degree and served as a district judge in Baton Rouge. He currently serves as the color analyst for the LSU Sports Radio Network.



**GEORGE RICE** 

TACKI F - 1965

TIME, THE SPORTING NEWS

A local lad, George Rice's prowess in high school overlapped three sports: football, basketball and track. Extremely powerful, his specialty in track was the shot put. On the gridiron he was a devastating blocker and tackler who played in three bowl games during his career. Rice was named a first-team All-SEC selection by UPI in 1964 and an All-American by Time and The Sporting News a year later. He participated in the Hula Bowl and went on to a long, successful career in the NFL before returning to LSU as a graduate assistant.



JOHN GARLINGTON

END - 1967

KODAK/AMERICAN FOOTBALL COACHES ASSOCIATION

An incredible athlete whose talents typified his play and teamwork, John Garlington had excellent speed and lateral pursuit. Opponents were timid when it came to attacking his side of the defensive line. Even with his size, he was a speed merchant. In the 1966 Rice encounter, Garlington picked off an errant pass and returned it 42 yards for a touchdown. A 1967 Kodak/AFCA All-American, he was also a two-time first-team All-SEC selection (1966 and 1967).



**GEORGE BEVAN** 

LINEBACKER - 1969

FOOTBALL WRITERS ASSOCIATION OF AMERICA-LOOK, KODAK/AMERICAN FOOTBALL COACHES ASSOCIATION

Possibly the finest all-around linebacker ever to play at LSU, George Bevan's size had absolutely nothing to do with his desire, competitiveness, leadership and commitment. In the first game of his junior year, he injured his Achilles tendon to such an extent that he underwent several surgeries and spent 32 months on crutches.

There was little hope he would ever play football again, but by the summer of 1969, his determination had earned him a starting role. Although Bevan had many notable moments, his blocked extra point against Auburn in the classic 21-20 victory by LSU had to be his crowning achievement. He was named both an All-America and All-SEC (AP and UPI) selection in 1969. Bevan earned his law degree from LSU.



## **TOMMY CASANOVA**

CORNERBACK - 1969, 1970, 1971

ASSOCIATED PRESS (1969-70), KODAK/AMERICAN FOOTBALL COACHES ASSOCIATION (1969-70), UPI (1971), CENTRAL PRESS (1971), FOOTBALL WRITERS ASSOCIATION OF AMERICA (1971), WALTER CAMP (1971), FOOTBALL NEWS (1971), TIME (1971)

Versatility personified might be the best description of the myriad talents of Tommy Casanova. During his three-year LSU career, he played offense and defense, returned punts and kickoffs, and did everything except handle the water cart. A fearless

competitor, he led the team by example through three brilliant seasons and entered immortality as a result of his actions, both on and off the field. A three-time All-American, Casanova is one of just six three-time All-SEC performers in LSU history (1969-70-71). Following his collegiate career, Casanova played several seasons with the Cincinnati Bengals while pursuing his medical degree. He is now is an ophthalmologist in his hometown of Crowley, La.



## **MIKE ANDERSON**

LINEBACKER - 1970

ASSOCIATED PRESS, UPI, CENTRAL PRESS, FOOTBALL WRITERS ASSOCIATION OF AMERICA-LOOK, KODAK/AMERICAN FOOTBALL COACHES ASSOCIATION, FOOTBALL

Mike Anderson started every game during his three years as a linebacker at LSU. In fact, he was the second of three straight All-America linebackers produced by the Tigers: George Bevan in 1969; Anderson in 1970; and Warren Capone in 1973.

Anderson was noted for one great play -- at Auburn in 1970, LSU was leading 17-9, the Plainsmen had the ball, fourth and one inch and 6-2, 225-pound fullback Wallace Clark drove for the TD. Anderson met him head-on short of pay dirt and his feat became that of which legends are made. Named an All-American in 1970, he was also recognized as a first-team All-SEC pick by the AP and UPI that same year.



**RONNIE ESTAY** 

TACKLE - 1971

KODAK/AMERICAN FOOTBALL COACHES ASSOCIATION

One of the quickest defensive linemen ever to play at LSU, Ronnie Estay, a true Cajun, anchored a defense that allowed the fewest yards in the nation. During his junior year, he tackled both guarterbacks Pat Sullivan of Auburn and Archie Manning of Ole Miss for safeties. In 1971, he was recognized as a Kodak/AFCA All-American as well as a first-team All-SEC selection by the AP and UPI.





## HISTORY LSU All-Americans



**BERT JONES** 

OLIARTERRACK - 1972

UPI, NATIONAL EDITORIAL ALLIANCE, KODAK/AMERICAN FOOTBALL COACHES ASSOCIATION, TIME, THE SPORTING NEWS

Bert Jones possessed as strong an arm as any quarterback in college history. He finished fourth in the balloting for the 1972 Heisman Trophy, won an SEC title as a sophomore and played in three bowl games while compiling a 26-6-1 career mark. He started only two games prior to the next-to-last game of his junior season, but started every one after that. Jones' most notable feats came against Notre Dame in 1971

(28-8), and Ole Miss in 1972 when, with time expired, he threw a touchdown pass to Brad Davis for the 17-16 LSU victory, A 1972 All-American and first-team All-SEC selection, he was the first pick in the 1973 NFL Draft by the Baltimore Colts



WARREN CAPONE

LINEBACKER - 1972, 1973

FOOTBALL WRITERS ASSOCIATION OF AMERICA (1972-73), KODAK/AMERICAN FOOTBALL COACHES ASSOCIATION (1973)

Warren Capone was another in the long line of Baton Rouge natives who starred at LSU. He played in the Sun, Bluebonnet and Orange Bowls during his years as a starting linebacker. For his efforts, he was named an All-American in 1972 and 1973 as well as first-team All-SEC by the AP in 1972 and both the AP and UPI in 1973.

Capone played for Birmingham in the World Football League and the Dallas Cowboys in the Super Bowl. He is the past president of the National "I" Club.



TYLER LAFAUCI

GUARD - 1973

ASSOCIATED PRESS, NATIONAL EDITORIAL ALLIANCE, WALTER CAMP

During Tyler LaFauci's three-year career, LSU compiled a 27-8-1 mark and participated in three bowl games: Sun, Bluebonnet and Orange. His lack of height didn't inhibit his determination and competitiveness as he excelled both as a pass blocker and a pulling blocker. A 1973 All-American, he was also a first-team All-SEC pick as voted on by the AP and UPI that year. Also a brilliant student, LaFauci went on to postgraduate work and earned a physical therapist degree, a profession he practices in Baton Rouge.



MIKE WILLIAMS

CORNERBACK - 1974

KODAK/AMERICAN FOOTBALL COACHES ASSOCIATION, THE SPORTING NEWS, TIME

Feisty, aggressive, determined and unyielding; those were the adjectives that best described the play of Mike Williams, Named Sports Illustrated's Back-of-the-Week for his play against Kentucky in 1973, he was also named an All-American by Kodak/AFCA, The Sporting News and Time during the 1974 season.



## CHARLES ALEXANDER

TAILBACK - 1977, 1978

UPI (1977), KODAK/AMERICAN FOOTBALL COACHES ASSOCIATION (1977-78). FOOTBALL WRITERS ASSOCIATION OF AMERICA (1977-78), WALTER CAMP (1977-78), THE SPORTING NEWS (1978), NATIONAL EDITORIAL ALLIANCE (1978)

At the end of a stellar career that included a pair of All-America and All-SEC (AP and UPI) honors, Charles Alexander's name sat atop nine SEC categories, tied for another conference mark and topped 27 LSU records. In two bowl games, he was responsible for 330 yards. Alexander still holds the school records for most rushes in a game (43),

most yards in a season (1686) and most yards gained per game in a season (153.3). He was drafted in the first round by Cincinnati and played in the Super Bowl. Alexander was selected to the College Football Hall of Fame



**ROBERT DUGAS** 

OFFENSIVE TACKLE - 1978 FOOTBALL NEWS

Suffice it to say, Robert Dugas' academic prowess surpassed his athletic ability, which was considerable. He was a member of the self-named "Root Hogs" which cleared the way for many of Charles Alexander's record setting performances. Dugas was named to the Football News' All-America team in 1978, the CoSIDA Academic All-America Team in 1977 and to All-SEC teams both in 1977 and 1978.



JAMES BRITT

CORNERBACK - 1982 NATIONAL EDITORIAL ALLIANCE

After three seasons, James Britt appeared ready to blossom. But in the second game of the 1981 season against Notre Dame, he intercepted a pass to set up a field goal, and a few minutes later, a broken arm ended his year. He went on to have an outstanding senior season in 1982 that was capped with All-America honors from the National Editorial Alliance. Britt was a second-round pick by the Atlanta Falcons and played there several years before entering a successful business career in the Georgia capital. Named an Academic All-American by CoSIDA in 1982, he was also a first-team All-SEC pick by the AP in 1982.



**ALBERT RICHARDSON** 

LINEBACKER - 1982 FOOTBALL NEWS

Albert Richardson still holds the LSU records for most tackles in a game (21 vs. South Carolina, 1982) and a career (952) and for 21 years, he also held LSU's single-season record for tackles (150, 1981). Named an All-American by the Football News in 1982, Richardson was also selected as a first-team All-SEC performer by the AP and UPI that same year. His genes fitted him for a role in football as his father, Albert, Sr., was a Baton Rouge High School assistant coach.



**ERIC MARTIN** 

SPLIT END - 1983

THE SPORTING NEWS

A converted running back, Eric Martin compiled a brilliant record during his four years in varsity competition. At one time he was the school record holder in season (52) and career (105) receptions, yards in a single game (209) and most yards in a season (1,064). As a freshman, he was second in the nation in kickoff returns, a total that included a 100-yarder for a touchdown against Kentucky. A 1983 Sporting News All-American, he was also a two-time first-team All-SEC selection. He was inducted into the Louisiana Sports Hall of Fame in 2006.



**LANCE SMITH** 

OFFENSIVE TACKLE - 1984

UPI, KODAK/AMERICAN FOOTBALL COACHES ASSOCIATION, FOOTBALL NEWS

Lance Smith's size and guickness ideally suited him as he was named to the SEC All-Freshman team. Smith matured both physically and emotionally during his first two years in Tigertown and was strong as a bull by the time his junior season came around. He earned All-America honors from UPI, Kodak/AFCA and Football News in 1984, in addition to first-team All-SEC honors from the AP and UPL Later, a third round. choice by Phoenix, Smith quickly earned a starting role with the Cardinals.



MICHAEL BROOKS

LINEBACKER - 1985

ASSOCIATED PRESS, SCRIPPS-HOWARD NEWS SERVICE

Michael Brooks stepped in from the very first game and showed his potential. His impressive play on the field earned him All-America honors as a junior and it was thought he would be a cinch to become one of the few two-time All-Americans in LSU history. But a knee injury in the Florida game sidelined Brooks for the remainder of the season. He was named first-team All-SEC in 1985 by the AP, UPI and SEC Coaches. The Denver Broncos drafted him in the third round.



WENDELL DAVIS

SPLIT END - 1986, 1987

FOOTBALL WRITERS ASSOCIATION OF AMERICA (1986-87), THE SPORTING NEWS (1986-87), WASHINGTON POST (1986), COLLEGE AND PRO FOOTBALL NEWSWEEKLY (1986), UPI (1987), KODAK/AMERICAN FOOTBALL COACHES ASSOCIATION (1987), FOOTBALL NEWS (1987), SCRIPPS-HOWARD NEWS SERVICE (1987)

One of the most prolific receivers in LSU history, two-time All-American Wendall Davis had 100 or more receiving yards in 12 games during his career. He finished his career with a then SEC record 2,708 yards receiving, a mark that still ranks second in LSU

history and 17th in SEC history. Davis also still ranks among the top 15 in the SEC in single season receiving yards (1,244), single season receptions (80) and career receptions (183). He was also named a first-team All-SEC pick by the AP, UPI and SEC Coaches in 1987 and 1988 and was later drafted by the Chicago Bears.

## LSU All-Americans HISTORY



## **NACHO ALBERGAMO**

CENTER - 1987

ASSOCIATED PRESS, UPI, WALTER CAMP, KODAK/AMERICAN FOOTBALL COACHES ASSOCIATION, FOOTBALL WRITERS ASSOCIATION OF AMERICA, THE SPORTING NEWS. FOOTBALL NEWS. SCRIPPS-HOWARD NEWS SERVICE

Nacho Albergamo was LSU's most decorated player in 1987. Along with guard Eric Andolsek, they comprised LSU's "A" team which anchored the fearsome Tiger offensive line that helped pave the way to a school record 4,843 offensive yards. Also a quality student, Albergamo was named the 1987 Toyota Leader of the Year and was one

of 11 recipients of the 1987 National Football Foundation and Hall of Fame Scholar-Athlete awards. He was twice named an Academic All-American by CoSIDA (1986 and 1987), Also a member of Omicron Delta Kappa leadership fraternity, he maintained a near 3.5 GPA in pre-med/zoology and attended LSU Medical School. Albergamo was also named a first-team All-SEC selection by the AP, UPI and SEC Coaches in 1987. He is currently a doctor of internal medicine in Baton Rouge.



## **GREG JACKSON**

SAFETY - 1988

GANNETT NEWS SERVICE

Greg Jackson led the nation in interception return yardage in 1988 after tying the NCAA record with a 100-vard return versus Mississippi State and later adding a 71-yard return for a TD against Tulane. Jackson's 219 interception return yards for the season have only ever been exceeded once in SEC history, by Mississippi's Joe Brodsky's 244 yards in 1956. He also returned punts for LSU, taking back 11 for 99

yards in 1988. Named first-team All-SEC by the AP and SEC Coaches, he was later drafted by the New York Giants



## **KEVIN FAULK**

ALL-PURPOSE - 1996 ASSOCIATED PRESS

LSU's all-time leading rusher and a three-time All-SEC choice, Kevin Faulk led the SEC in all-purpose yards and ranked No. 2 in the league in rushing as a sophomore. Named an AP All-American as an all-purpose player that year, his 246 yards in the season opener against Houston set an LSU single-game record. Faulk was a consensus All-SEC choice in 1996, 1997 and 1998, and the SEC Freshman Offensive

Player of the Year in 1995. He led the SEC in rushing during both his junior and senior seasons and also topped the league in scoring as a senior. He was selected by the New England Patriots in the 1999 NFL draft and was a member of their 2002, 2004 and 2005 Super Bowl Champion teams.



**DAVID LAFLEUR** 

TIGHT END - 1996 WALTER CAMP

An imposing figure who was both a punishing blocker and a fine pass catcher, David LaFleur helped lead a resurgence of LSU football in the 1990s. The Tigers' receptions leader as a senior in 1996, he earned All-America honors from the Walter Camp Foundation that same year and was named All-SEC during both his sophomore and senior seasons. He finished his career with 71 catches for 881 yards and five

touchdowns, but he was also instrumental in LSU's place as the top rushing team in the SEC in 1996 because of his blocking abilities. Following his graduation from LSU, he was chosen in the first round of the NFL draft by the Dallas Cowbovs.



## **ALAN FANECA**

OFFENSIVE GUARD - 1997

ASSOCIATED PRESS, FOOTBALL WRITERS ASSOCIATION OF AMERICA, WALTER CAMP. THE FOOTBALL NEWS, THE SPORTING NEWS

A dominating run blocker, Alan Faneca was the first Outland Trophy finalist in LSU history and LSU's first winner of the Jacobs Trophy (given to the best blocker in the SEC) since 1978. Faneca, a 1997 All-America selection, anchored a heralded offensive line that helped pace LSU to SEC rushing titles in 1996 and 1997. Following his junior

season, Faneca chose to enter the NFL draft where he was selected in the first round by Pittsburgh and went on to win the 2007 Super Bowl with the Steelers. He retired from the NFL following the 2010 season.



## **CHAD KESSLER**

**PUNTER - 1997** 

ASSOCIATED PRESS, AMERICAN FOOTBALL COACHES ASSOCIATION, THE FOOTBALL NEWS. WALTER CAMP. THE SPORTING NEWS

Chad Kessler became the first player in college football history to average over 50.0 yards per punt for a full season. He was an All-SEC choice his sophomore year and, after an average junior season, he exploded onto the national scene as the country's top punter. An excellent student, he finished his career with a 3.91 GPA and was

named a first-team Academic All-American. Kessler signed a free agent contract with Tampa Bay out of LSU and then decided to pursue a career in medicine. He is now a doctor of Otolaryngology in Charlotte, N.C.



## TODD MCCLURE

CENTER - 1998

AMERICAN FOOTBALL COACHES ASSOCIATION

An All-American and two-time All-SEC center, Todd McClure also served as LSU's offensive team captain. LSU rolled to a 25-12 record with McClure as the starting center, a role he assumed beginning midway through his freshman year. He played an integral role in LSU's team rushing in 1996 and 1997. McClure was selected by the Atlanta Falcons in the 1999 NFL Draft.



## **ANTHONY MCFARLAND**

NOSEGUARD - 1998

ASSOCIATED PRESS. THE FOOTBALL NEWS

One of LSU's most outstanding and colorful linemen in 1998, Anthony McFarland earned All-America honors from the Associated Press and Football News that year. A four-year starter and a defensive co-captain as a senior, he finished his career ranked sixth in LSU history in quarterback sacks with 17. He was a first-team All-SEC pick as a senior, a second-team selection as a sophomore, the Defensive MVP of the 1996

Peach Bowl and the 1995 SEC Freshman Co-Defensive Player of the Year. McFarland was drafted as the 15th overall pick in the 1999 NFL Draft by Tampa Bay and won two Super Bowl rings - one with the Buccaneers and one with the Indianapolis Colts.



## **JOSH REED**

WIDE RECEIVER - 2001

WALTER CAMP, ASSOCIATED PRESS, FOOTBALL WRITER'S ASSOCIATION, AMERICAN FOOTBALL COACHES ASSOCIATION. THE SPORTING NEWS, ABC SPORTS ONLINE. SPORTSILLUSTRATED.COM

Josh Reed re-wrote both the LSU and SEC record books in 2001 as he caught a school-record 94 passes for an SEC-record 1,740 yards on his way to becoming a consensus first-team All-American. Reed led the nation in both receiving yards and yards per game. Reed, who won the Biletnikoff Award as a junior in 2001, wrapped

up his career as the SEC's all-time leader in receiving vards. In his final game in an LSU uniform, Reed set Sugar Bowl records with 14 receptions for 239 yards and a pair of touchdowns in the Tigers' 47-34 victory over Illinois. Reed capped his career by setting 17 school, SEC or Sugar Bowl records as a junior. He was drafted by the Buffalo Bills in the second round.



## **BRADIE JAMES**

LINEBACKER - 2002

AMERICAN FOOTBALL COACHES ASSOCIATION, THE SPORTING NEWS, CBS SPORTSLINE

Bradie James capped his career as one of the most outstanding student-athletes in LSU football history. As a senior in 2002, James earned first-team All-America honors and was named a National Scholar-Athlete by the National Football Foundation. He finished his career ranked second in LSU history with 418 tackles, which included a school-record 154 in 2002. James earned first-team All-SEC honors twice and was also named the Defensive MVP of the 2000 Peach Bowl. He was drafted by the Dallas Cowboys in the fourth round.



## STEPHEN PETERMAN

OFFENSIVE GUARD - 2003

SPORTSILLUSTRATED.COM, ESPN.COM, THE SPORTING NEWS

One of the nation's top offensive linemen as a senior in 2003, Stephen Peterman put the finishing touches on his LSU career by being selected a first-team All-American by three publications - SportsIllustrated.com, ESPN.com and The Sporting News. A three-year starter on the offensive line, Peterman played in 48 games, including 29 starts. In a season that culminated with LSU winning the national title, Peterman

allowed only one sack while being whistled for just nine penalties in all of 2003. He was drafted in the third round by the Dallas Cowboys.



## **CHAD LAVALAIS**

DEFENSIVE TACKLE - 2003

WALTER CAMP, ASSOCIATED PRESS, FOOTBALL WRITER'S ASSOCIATION OF AMERICA. SPORTSILLUSTRATED.COM. ESPN.COM. THE SPORTING NEWS

The anchor on the LSU defense in 2003, Chad Lavalais was the driving defensive force behind the Tigers' run to the 2003 BCS National Championship. Lavalais, a finalist for both the Nagurski and Outland Awards, earned first-team All-America honors from six publications, while also being named the SEC's Defensive Player of the Year by the league's coaches. Lavalais earned National Defensive Player of the

Year honors from The Sporting News after leading an LSU defense that ranked first in the country in scoring and total defense. He went on to be drafted in the fifth round by the Atlanta Falcons.



## HISTORY LSU All-Americans



## SKYLER GREEN

RETURN SPECIALIST - 2003, 2005

SPORTSILLUSTRATED.COM, ESPN.COM (2003), RIVALS.COM (2005)

The first punt Skyler Green returned in college resulted in a 62-yard touchdown against Arizona in week two of the 2003 season. By the time Green's career had come to an end, he had set an LSU record by returning four punts for touchdowns on his way to earning first-team All-America honors in both 2003 and 2005. Green led the nation in punt returns as a sophomore in 2003 with an 18.5 average. For his career, Green finished first in LSU history in punts returned for a TD (4) and second in punt return yards (1,064). He was drafted in the fourth round by the Dallas Cowboys.



## **COREY WEBSTER**

CORNERBACK - 2003, 2004

AMERICAN FOOTBALL COACHES ASSOCIATION (2003-04). THE SPORTING NEWS (2004)

One of the nation's top cover cornerbacks as a junior and senior, Corey Webster became LSU's first two-time first-team All-American since Wendell Davis in 1986-87. Webster capped his career in 2004 by earning first-team All-America honors from the American Football Coaches Association and The Sporting News. As a senior, Webster recorded 33 tackles and two interceptions for the nation's No. 3 rated defense.

Originally signed as a wide receiver, Webster played his first season with the Tigers on offense before making the switch to the secondary prior to his sophomore season. Webster tied an LSU single game record with three interceptions against Florida in 2002 and he holds the school record in passes defended with 49. He was drafted in the second round by the New York Giants and has won two Super Bowl rings.



## **MARCUS SPEARS**

**DEFENSIVE END - 2004** 

WALTER CAMP, ASSOCIATED PRESS, AMERICAN FOOTBALL COACHES ASSOCIATION

Marcus Spears capped his LSU career in grand fashion, earning first-team All-America honors from the Walter Camp Foundation, the Associated Press and the American Football Coaches Association in 2004. As a senior, Spears led a Tiger defense that ranked No. 3 in the nation with 17 tackles for losses and nine sacks. He also recorded 49 tackles for LSU in 2004 and returned an interception 35 yards for a touchdown. Spears' LSU career concluded with 19 sacks, which ranks fifth in school history, and 34.5 tackles for loss, which ranks seventh at the school. He was the 20th overall pick by the Dallas Cowboys.



## **BEN WILKERSON**

CENTER - 2004 AMERICAN FOOTBALL COACHES ASSOCIATION, THE SPORTING NEWS

A starter at center for the best four-year stretch in school history, Ben Wilkerson capped his career with the Tigers by earning first-team All-America honors in 2004 from both the American Football Coaches Association and The Sporting News. In addition to his All-America honors, Wilkerson was also named the co-recipient of the

Rimington Trophy, which is presented annually to the top center in college football. Wilkerson did all of this as a senior despite having his final season with the Tigers cut short due to a knee injury. In four years with the Tigers, Wilkerson was a mainstay on the offensive line, helping LSU to a 33-8 mark in his 41 career starts at



## **KYLE WILLIAMS**

DEFENSIVE TACKLE - 2005

RIVALS.COM

The anchor on the LSU defensive line as a senior in 2005, Kyle Williams earned first-team All-America honors from Rivals.com. In 2005, Williams recorded 61 tackles, 7.5 tackles for losses and 4.5 sacks. He also had 21 QB hurries and batted down five passes at the line of scrimmage. He was drafted in the fifth round by the Buffalo Bills.



## **CLAUDE WROTEN**

DEFENSIVE TACKLE - 2005 COLLEGEFOOTBALLNEWS.COM

Considered one of the most dominant defensive linemen in college football in 2005, Claude Wroten teamed with fellow defensive tackle Kyle Williams to give LSU a pair of All-America defensive tackles. Wroten capped his senior year with 49 tackles and a team-best 10.5 tackles for loss. He was a third round pick of the St. Louis Rams in the NFL Draft.



## **LARON LANDRY**

FRFF SAFFTY - 2006

ASSOCIATED PRESS, AMERICAN FOOTBALL COACHES ASSOCIATION

Considered one of the best defensive backs in all of college football in 2006, LaRon Landry became LSU's then-highest drafted defensive player in school history when he was selected as the No. 6 overall pick in the 2007 NFL Draft. A four-year starter that capped his career with 48 consecutive starts, Landry was named a first-team All-American and a semifinalist for the Thorpe Award during his senior season. Landry finished his LSU career ranked No. 2 in school history in passes broken up and tied for No. 3 in interceptions with 40 and 12, respectively.



## **GLENN DORSEY**

DEFENSIVE TACKLE - 2006, 2007

ASSOCIATED PRESS (2006, 2007), AMERICAN FOOTBALL COACHES ASSOCIATION (2006, 2007) CBSSPORTSLINE.COM (2006, 2007), SPORTSILLUSTRATED.COM (2006, 2007), RIVALS.COM (2006), WALTER CAMP (2007), ESPN.COM (2007), THE SPORTING NEWS (2007), FOOTBALL WRITERS ASSOCIATION OF AMERICA (2007)

Glenn Dorsey capped his career as the most decorated defender in school history, earning numerous national awards and All-America honors as both a junior and senior before becoming the highest drafted defensive player in school history as the fifth

pick of the 2008 NFL Draft by the Kansas City Chiefs. A consensus All-American in 2007, Dorsey anchored an LSU defense that rated No. 3 nationally in yards allowed in both 2006 and 2007. Dorsey was also named the winner of the Outland, Nagurski, Lombardi and Lott Awards following his senior season in 2007. Dorsey led the Tigers to the 2007 national title.



## **ALI HIGHSMITH**

LINEBACKER - 2007 CBSSPORTSLINE COM

A three-year starter, Ali Highsmith earned first-team All-America honors from CBSsportsline.com following his senior season in 2007. Highsmith played a key role for an LSU defense that ranked among the top 10 in the nation in total defense, pass defense and turnovers gained. For the year, Highsmith recorded 101 tackles and 9.0 tackles for loss



## **CRAIG STELTZ**

**SAFETY - 2007** 

ASSOCIATED PRESS, WALTER CAMP, FOOTBALL WRITERS ASSOCIATION OF AMERICA, CBSSPORTSLINE.COM. SI.COM. RIVALS.COM

Craig Steltz made the most of his first full season as a starter at safety, earning numerous All-America honors as well as being named one of three finalists for the Thorpe Award in 2007. Steltz tied an LSU record with three interceptions against Mississippi State in 2007. Steltz went on to lead the Tigers with 101 tackles and his six interceptions ranked first in the SEC. He was a fourth-round draft pick of the Chicann Bears



## **HERMAN JOHNSON**

OFFENSIVE LINE - 2008

Herman Johnson capped his career at LSU by being named a first team All-America by the Associated Press following his senior season in 2009. As a senior, Johnson started all 13 games at left guard for the Tigers as he helped anchor an offensive line that blocked for 1,000-yard rusher Charles Scott. Johnson played a total of 889 snaps from scrimmage and finished second on the team with 62 knockdowns.



## **PATRICK PETERSON**

CORNERBACK - 2010

ASSOCIATED PRESS (2010). AMERICAN FOOTBALL COACHES ASSOCIATION (2010). FOOTBALL WRITERS ASSOCIATION OF AMERICA (2010), SPORTING NEWS (2010), WALTER CAMP (2010), CBSSPORTS.COM (2010), SI.COM (2010)

The most decorated defensive back in school history, Patrick Peterson was a consensus All-America as a junior for the Tigers in 2010. Peterson, who also won both the Thorpe and Bednarik Awards, led an LSU defense that ranked among the top

10 nationally in four categories. Peterson was also a special teams standout, earning SEC Player of the Year honors for his return ability. Peterson, who helped the Tigers to an 11-2 overall mark and a Cotton Bowl victory in 2010, was picked fifth overall in the 2011 NFL Draft by the Arizona Cardinals.



## LSU All-Americans HISTORY



**JOSH JASPER** 

PLACEKICKER - 2010

## FOOTBALL WRITERS ASSOCIATION OF AMERICA (2010), SPORTING NEWS (2010)

The first consensus All-America placekicker in school history, Josh Jasper led the nation in field goals with 28 as a senior in 2010. Jasper set the LSU single-game record for field goals with five against Mississippi State in 2010 on his way to earning first-team All-SEC honors. Jasper finished his career as the all-time LSU leader in field goal percentage (.839). His 28 field goals in 2010 shattered the LSU single-season



**DRAKE NEVIS** 

DEFENSIVE TACKLE - 2010 CBSSPORTS.COM (2010)

Drake Nevis continued an LSU defensive line tradition by being named first-team All-America by CBSsports.com after leading the Tigers to an 11-2 mark and a Cotton Bowl victory over Texas A&M. Nevis, a first-team All-SEC pick as a senior, recorded 56 tackles, 13.0 tackles for losses and six sacks for an LSU defense that ranked among

the best in the nation. Nevis became the fifth LSU defensive tackle since 2001 to earn first-team All-America honors. He was selected in the third round of the 2011 NFL Draft by the Indianapolis Colts.



WILL BLACKWELL

**OFFENSIVE GUARD - 2011** 

ESPN.COM, RIVALS.COM, SPORTING NEWS, YAHOO SPORTS (2011)

Will Blackwell became the first LSU offensive lineman in four years to earn first team All-America honors, anchoring a line that spearheaded one of the nation's most prolific rushing attacks. Blackwell earned a spot on Sporting News and Yahoo Sports' All-America teams. He made 10 starts at left guard and four at right guard, recording team highs in snaps (833) and knockdowns (112.5).



## **MORRIS CLAIBORNE**

CORNERBACK - 2011

AFCA, ASSOCIATED PRESS, COLLEGE FOOTBALL NEWS, CBSSSPORTS.COM, ESPN. COM, FWAA, SI,COM, SPORTING NEWS, WALTER CAMP, YAHOO SPORTS (2011)

For the second year in a row, LSU was the home of the nation's top cornerback as Morris Claiborne claimed the Thorpe Award in 2011. A consensus first-team All-American, Claiborne tallied 51 tackles and six interceptions as a senior while leading the nation in interception return yards with 173. Claiborne also doubled

as a return specialist. He finished his career tied for sixth in LSU career interceptions (11) and second in interception return yards (274). Claiborne was LSU's highest drafted player in 2012, going No. 6 overall to the Dallas Cowboys. It marked the first time since the NFL's merger that a school produced the top defensive back selection in consecutive drafts.



## TYRANN MATHIEU

CORNERBACK, RETURN SPECIALIST - 2011

ASSOCIATED PRESS, COLLEGE FOOTBALL NEWS, CBSSPORTS.COM, ESPN.COM, FWAA, SI.COM, SPORTING NEWS, WALTER CAMP, YAHOO SPORTS (2011)

An electrifying player with tremendous heart, Tyrann Mathieu became a fan favorite in 2011 with his uncanny ability to make big plays. Mathieu earned first-team All-America honors as both a cornerback and return specialist in helping LSU reach the BCS National Championship Game. The winner of the Bednarik Award as the nation's top defender, Mathieu led the Tigers with 76 tackles to go with six forced fumbles, five

fumble recoveries and two interceptions. He also returned punts for touchdowns in wins over Arkansas and Georgia. Mathieu finished fifth in the Heisman Trophy balloting.



**SAM MONTGOMERY** 

DEFENSIVE END - 2011 FWAA (2011)

An intimidating presence at defensive end, Sam Montgomery had a breakout season as a sophomore in 2011. Coming off a knee injury a season prior, Montgomery ranked sixth in the SEC in sacks (9.0) and eighth in tackles for loss (15.0). He finished the year with 49 total tackles and four quarterback hurries. Montgomery was a standout on a run defense that led the SEC in sacks and tackles for loss and ranked in the top 15 nationally in those categories as well. He was drafted in the third round by the Houston Texans following his junior year of 2012.



## **BRAD WING**

PIINTER - 2011

## ASSOCIATED PRESS, CBSSPORTS.COM, SI.COM, SPORTING NEWS (2011)

In his first collegiate season, Brad Wing became just the second first-team All-America punter for LSU and the first since 1997. The Australian native led the SEC in percentage of punts downed inside the 20-yard line as he placed 27-of-59 (46 percent) inside the 20. He allowed only six return yards during the regular season and he boomed the third-longest punt in school history with a 73-yarder at Alabama.



## **KEVIN MINTER**

I INFRACKER - 2012 SPORTS ILLUSTRATED (2012)

In 2012, Kevin Minter delivered one of the best seasons by a linebacker in LSU history. The first-team All-American finished his junior year with 130 tackles, representing the fourth-highest total in program history and 14th nationally. Minter tallied a team-best 15.0 tackles for loss, which ranked ninth in LSU single-season annals. He concluded his career with an LSU bowl game record 19 tackles in the Chick-fil-A Bowl, which

ranked eighth in college bowl game history. His 17 solo tackles earlier in the season at Florida shattered an LSU record and were the most by an NCAA player all season. He was taken in the second round (No. 45) of the 2013 NFL Draft by the Arizona Cardinals.



**ERIC REID** 

SAFFTY - 2012

## AFCA, AT&T ESPN, ESPN, COM, FWAA, SCOUT, COM (2012)

Eric Reid – a standout player on and off the field – was recognized by six media outlets as a first-team All-American, becoming the first LSU safety since Craig Steltz (2007) to do so. Reid finished third on the team in tackles in 2012 with 91, and he was the leader of the Tiger secondary that ranked among the nation's best in points allowed and total yards. He concluded his career with 10 tackles and a recovered

fumble in the Chick-Fil-A Bowl. Following his junior season, Reid was chosen in the first round of the 2013 NFL Draft by the San Francisco 49ers with the No. 18 overall pick.



## ODELL BECKHAM JR.

KICK RETURNER. ALL-PURPOSE - 2013 FWAA, CBSSPORTS.COM (2013)

One of the most dynamic players in LSU history, Odell Beckham Jr. established himself as a threat to score every time he touched the football. As a junior in 2013 he shattered the LSU single-season record for most all-purpose yards with 2,315, breaking the previous best of 2,120 by Domanick Davis in 2002. Beckham Jr. recorded 1,152 receiving yards, 845 yards on kickoff returns, 160 punt return yards, 100 yards on a missed field goal return for a touchdown and 58 rushing yards during the 2013

season. He was recognized as a first-team All-America kick returner by the Football Writers Association of America and a first-team All-America all-purpose player by CBSSports.com. Beckham Jr. was selected with the 12th overall pick in the first round of the 2014 NFL Draft.



## **LEONARD FOURNETTE**

RUNNING BACK - 2015

## ASSOCIATED PRESS. CBSSPORTS.COM. ESPN.COM. FWAA. WALTER CAMP (2015)

Leonard Fournette staked his claim as one of the nation's best players with a record-breaking sophomore season in 2015. Fournette led the nation with an LSU single-season record 162.8 yards rushing per game. He also set LSU single-season rushing records with 1,953 yards and 22 touchdowns as he averaged 6.5 yards per carry. Fournette became a consensus All-American when honored by the AP, FWAA and Walter Camp as a first-team running back.



**JALEN MILLS** 

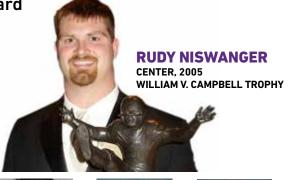
SAFETY - 2015 CBSSPORTS.COM (2015)

A four-year starter in the LSU secondary, Jalen Mills made his mark at both cornerback and safety with 46 career starts during his career, finishing with 216 tackles, 8.0 tackles for loss, six interceptions, 16 pass breakups and 4.0 sacks. Limited by injury in his senior season, Mills still recorded 30 tackles, including a season-best nine at Alabama. He was selected in the seventh round of the 2016 NFL Draft by the Philadelphia Eagles.

## HISTORY LSU Academic All-Americans

## National Football Foundation Scholar-Athlete Award

In 1959, The National Football Foundation unveiled an entirely new concept in college football -- it's National Scholar-Athlete program. In the history of American sports, this was the first time an organization honored football players, not only for their athletic ability, but also for their academic and civic leadership. The Foundation's National Scholar-Athlete Awards program consists of graduate fellowships that are awarded on an annual basis to a select group of college football players in their senior year of eligibility who have demonstrated outstanding academic success, exemplary community leadership and superior football performance. LSU has had eight players named as a National Football Foundation Scholar-Athlete, including Rudy Niswanger, who claimed the 2005 William V. Campbell Trophy, which goes to college football's most outstanding student-athlete.





**ROBERT DUGAS OFFENSIVE TACKLE. 1978** 



CORNERBACK, 1982



JAMES BRITT NACHO ALBERGAMO **CENTER. 1987** 



**SOL GRAVES** QUARTERBACK, 1990



**CHAD KESSLER PUNTER. 1997** 



**BRADIE JAMES** LINEBACKER, 2002

PRESENTED BY:

College Sports Information



**RODNEY REED OFFENSIVE TACKLE. 2003** 

## Academic All-Americans



**MICKEY MANGHAM** 1959 - First Team



**CHARLES "BO" STRANGE** CENTER 1960 - First Team



**BILLY BOOTH** TACKLE 1961 - First Team



JAY MICHAELSON **KICKER** 1971 - First Team



**TOMMY BUTAUD** DEFENSIVE TACKLE 1971 - Second Team



**CHARLES WILLIAMSON** TIGHT END 1972 - Second Team




**TYLER LAFAUCI GUARD** 1973 - First Team



**JOE WINKLER** DEFENSIVE BACK 1973 - First Team



**BRAD DAVIS** RUNNING BACK 1974 - First Team



**ROBERT DUGAS** OFFENSIVE TACKLE 1977 - First Team



**BENJY THIBODEAUX** DEFENSIVE TACKLE 1980 - Second Team



**JAMES BRITT** CORNERBACK 1982 - Second Team



**ALAN RISHER** QUARTERBACK 1982 - Second Team



**JUAN BETANZOS** PLACEKICKER 1984 - First Team



Matt Mauck is interviewed by Lynn Swann following LSU's 21-14 win over Oklahoma to claim the 2003 BCS National Championship.



**NACHO ALBERGAMO** CENTER 1986-87 - Second Team



**RODNEY REED** OFFENSIVE TACKLE 2001 - Second Team 2002, 2003 - First Team





QUARTERBACK 2003 - Second Team



PUNTER 1997 - First Team



**RUDY NISWANGER** OFFENSIVE LINE 2004, 2005 - First Team



## LSU Academic All-SEC HISTORY

### 1957

Al Aucoin, T (Sr.)

### 1958

Mickey Mangham, E (Fr.) Charles Strange, T (So.)

### 1959

Mickey Mangham, E (So.) Charles Strange, T (Jr.)

### 1960

Mickey Mangham, E (Jr.) Charles Strange, C (Sr.)

### 1961

Billy Booth, T (Sr.) Tommy Neck, B (Sr.)

## 1962

Bob Flurry, E (Sr.)

## 1963

Danny Neuman, E (Sr.)

### 1964

White Graves, S (Sr.)

## 1965

Charles Moore, HB (Sr.)

### 1966

Jerry Joseph, S (Sr.)

## 1967

Jerry Guillot, G (Jr.) Jack Dyer, T (Sr.)

Jerry Guillot, G (Sr.) John Sage, G (So.)

## 1969

Lonnie Myles, E (Sr.) James Earley, HB (Sr.)

## 1970

John Sage, T (Sr.) Ronnie Estay, T (Jr.) Lloyd Frye, LB (Jr.) Bill Norsworthy, S (Sr.)

## 1971

Chuck Williamson, TE (Jr.) Charles Stuart, T (Sr.) Jay Michaelson, KS (Sr.) Tommy Butaud, T (Jr.) Lloyd Frye, LB (Sr.)

## 1972

Chuck Williamson, TE (Sr.) Lloyd Daniel, G (Sr.) Brad Davis, RB (So.) Tommy Butaud, T (Sr.) Pepper Rutland, LB (Sr.)

## 1973

Tom Strickland, T (Sr.) Tyler LaFauci, G (Sr.) Logan Killen, C (Sr.) Joe Winkler, S (Sr.)

## 1974

Brad Davis, RB (Sr.) Ron Daily, E (Sr.) Jimmy Knecht, CB (Jr.)

Bruce Hemphill, E (Jr.) Greg Bienvenu, C (Sr.) Steve Cassidy, T (Sr.) A.J. Duhe, T (Jr.) Clinton Burrell, DB (So.)

## 1976

Roy Stuart, OG (Sr.) Terry Robiskie, RB (Sr.) Mike Leonard, CB (Sr.) Ronnie Barber, S (Sr.)

## 1977

Robert Dugas, T (Jr.) Chris Rich, G (Sr.) Steve Ripple, LB (Sr.)

## 1978

Robert Dugas, T (Sr.) Chris Rich, G (Sr.) Jay Whitley, C (Sr.)

## 1979

John Ed Bradley, C (Sr.) James Britt, DB (So.) Tom Tully, OG (So.)

## 1980

James Britt, CB (Jr.) Tracy Porter, FLK (Jr.) Benjy Thibodeaux, DT (Sr.)

Gene Lang, TB (So.) David Koch, OG (Sr.) Bob Smith, OT (Sr.)

Juan Betanzos, PK (So.) James Britt, CB (Sr.) Alan Risher, QB (Sr.)

## 1983

John Fritchie, OLB (Sr.) Juan Betanzos, PK (Jr.)

## 1984

Juan Betanzos, PK (Sr.) John Hazard, OT (So.) Brian Kinchen, TE (So.) Keith Melancon, OG (Jr.)

## 1985

Keith Melancon, OG (Sr.) Nacho Albergamo, C (So.) Jeff Wickersham, QB (Sr.)

## 1986

Nacho Albergamo, C (Jr.) Jamie Bice, S (So.) Keith Melancon, OG (Sr.)

## 1987

Nacho Albergamo, C (Sr.) Jamie Bice, S (Jr.) Sol Graves, QB (Fr.)

## 1988

Jamie Bice, S (Sr.) Jay Egloff, FB (Jr.) Sol Graves, QB (So.)

## 1989

Paul Ernst, TE (So.) Jav Egloff, FB (Sr.) Sol Graves, QB (Jr.) Oliver Lawrence, OLB (Sr.) John Morgan, DL (So.) Reggie Walker, ILB (So.) Scott Wharton, NG (So.)

## 1990

Paul Ernst, TE (So.) Sol Graves, QB (Sr.) Mike Hewitt, OLB (So.) Chad Loup, QB (So.) John Morgan, DT (Jr.) Scott Wharton, NG (Jr.)

### 1991

Harold Bishop, TE (So.) Mike Blanchard, C (Fr.) Mike Hewitt, OLB (So.) Chad Louin, OR (So.) Mike Marix, OL (Jr.) Derriel McCorvey, S (Jr.) John Morgan, DT (Jr.) Jason Rector, S (So.) Brad Strohm, QB (So.) Pedro Suarez, PK (Jr.) Reggie Walker, ILB (Sr.) Scott Wharton, NG (Sr.)

1992 Mike Blanchard, C (So.) Michael Garrett, RB (Sr.) Frank Godfrey, C (Sr.) Mike Hewitt, ILB (Jr.) Chad Loup, QB (Jr.) John Mawae, DT (Sr.) Derriel McCorvey, S (Sr.) John Morgan, DT (Sr.) Gary Pegues, CB (Jr.)

## 1993

Mike Blanchard, C (Jr.) John Booker, OLB (Grad.) Mike Hewitt, ILB (Sr.) Chad Loup, QB (Sr.) John Malagarie, ILB (Sr.)

## 1994

Mike Blanchard, C (Sr.) Andre Guerin, FB (Fr.) Chad Kessler, P (Fr.) Gabe Northern, DE (Jr.) Adam Perry, OG (Fr.) Casey Taber, QB (Fr.) Mark Walker, P (Fr.) Marc Workman, DS (Fr.) Rodney Young, CB (Sr.)

## 1995

Chad Kessler, P (So.) Andre' Lafleur, PK (Sr.) Gabe Northern, DE (Sr.) Kris Perret, TE (So.) Adam Perry NG (Ir) Casev Taber, QB (So.) Tom Turner, OT (Graduate)

## 1996

Melvin Hill, F-B (Jr.) Chad Kessler, P (Sr.) Kris Perret, SN (Sr.) Adam Perry, OG (Jr.) Wade Richey, PK (Jr.) Brandon Smith, PK (Jr.) Casev Taber, F-B (Jr.) Denard Walker, CB (Sr.) Chuck Wiley, DT (Jr.)

### 1997

Joseph Barreca, DT (Jr.) Danny Boyd, PK (So.) Chad Kessler, P (Sr.) Adam Perry, OG (Sr.) Thomas Rathmann, DB (Jr.) Wade Richey, PK (Sr.) Brandon Smith, P (Sr.) Casey Taber, F-B (Sr.)

### 1998

Tommy Banks, FB (So.) Danny Boyd, PK (Jr.) Daniel Desselle, WR (Jr.) Kris Kessler, PK (So.) Brandon Smith, PK (Sr.) Andy Stroup, WR (Jr.) Louis Williams, OT (So.) Jeremy Witten, P (Jr.)

## 1999

Tommy Banks, FB (Jr.) Muskingum Barnes, NG (So.) Danny Boyd, PK (Sr.) Billy Dressler, P (Jr.) Kris Kessler, PK (Jr.) Andy Stroup, WR (Sr.) Charles Thomas, DT (Jr.) Louis Williams, OT (Jr.) Jeremy Witten, P (Sr.) Bob Wynne, OT (So.)

## 2000

Tommy Banks, FB (Sr.) Trev Faulk, LB (So.) Donnie Jones, P (Fr.) Kris Kessler, P (Sr.) Kyle Kipps, DE (Jr.) Chad Lewis, PK (So.) Rodney Reed, OL (Fr.) Oliver Smith, CB (Sr.) Charles Thomas, DE (Jr.) Louis Williams, C (Sr.) Bob Wynne, OL (So.) Wendell York, SNP (So.) John Young, OL (So.)

2001 Trev Faulk, LB (Jr.) Bradie James, LB (Jr.) Donnie Jones, P (So.) Kris Kessler, PK (Sr.) Chad Lewis, PK (Jr.) Rodney Reed, OT (So.) Charles Thomas, DL (Sr.) Roger Williams, WR (Sr.) Bob Wynne, OL (Jr.) Wendell York, SNP (Jr.)

## 2002

Ross Cockrell, P (Sr.) Jimmy Courtenay, OL (Sr.) Trev Faulk, LB (Sr.)

Randall Gay, CB (Jr.) Jack Hunt, FS (Jr.) Brandon Hurley, FB (So.) 2005

Donnie Jones, P (Jr.) Kris Kessler, PK (Sr.) Kyle Kipps, DE (Sr.) Chad Lewis, PK (Sr.) Matt Mauck, QB (Jr.) Ryan Miles, P (Sr.) Rudy Niswanger, OL (So.) Ryan O'Neal, FB (Sr.) Rodney Reed, OT (Jr.) Jeremy Shealy, DB (Sr.)

Wendell York, SNP (Sr.)

### 2003

Ty Barrett, WR (Sr.) Harold Bicknell, OL (Jr.) Andre Boagni, PK (So.) Alley Broussard, RB (Fr.) Dorsett Buckels, LB (Jr.) Michael Clayton, WR (Jr.) Steve Damen, SNP (Jr.) Leo Desselle, OL (So.) Josh Dicharry, OL (So.) Peter Dyakowski, OL (Fr.-RS) Patrick Fisher, P (Fr.) Ryan Gaudet, PK (Fr.-RS) Gino Giambelluca, WR (Jr.) Kory Hebert, TE (Jr.) Jack Hunt, SS (Sr.) Brandon Hurley, OL (Jr.) Darius Ingram, LB (Fr.) Chris Jackson, PK (Fr.) Donnie Jones, P (Sr.) Shawn Jordan, FB (Fr.) Chris McCauley, LB (Sr.) Matt Mauck, QB (Sr.) Sean Merrill, DE (Fr.) Rudy Niswanger, OL (Jr.) Brandon Nowlin, FB (Sr.) Stephen Peterman, OG (Sr.) Gant Petty, SNP (Jr.) Rodney Reed, OT (Graduate) Cameron Vaughn, LB (So.) Brian West, DE (Fr.) Ben Wilkerson, C (Jr.) Ryan Willis, DE (So.) Keith Zinger, TE (Fr.)

## 2004

Harold Bicknell, OL (Sr.)

Andre Boagni, PK (Jr.) Terrell Clayton, WR (So.) Mit Cole, TE (Fr.) Josh Dicharry, OL (Jr.) Early Doucet, WR (Fr.) Peter Dyakowski, OL (Jr.) Schirra Fields, WR (Sr.) Ryan Gaudet, PK (Jr.) Brett Helms, OG (Fr.) Greg Hercules, DB (Sr.) Shawn Jordan, FB (So.) LaRon Landry, FS (So.) Ryan Miller, OL (Fr.) Rudy Niswanger, OL (Sr.) Gant Petty, SNP (Sr.) Luke Sanders, LB (Fr.) Craig Steltz, DB (Fr.) Justin Vincent, RB (So.) Brian West DE (Sn.) Garett Wibel, OL (Jr.) Ryan Willis, DE (Jr.) Andrew Wright, TE (So.)

Keith Zinger, TE (So.)

Rahim Alem, DE (Fr.)

Kyle Anderson, TE (Fr.)

Darry Beckwith, LB (Fr.) Ciron Black, OL (Fr.) Andre Boagni, PK (Sr.) Dwayne Bowe, WR (Jr.) Mit Cole, TE (So.) Dave Davis, OL (Jr.) Josh Dicharry, OL (Jr.) Schirra Fields, WR (Sr.) Matt Flynn, QB (So.) Ryan Gaudet, PK (Jr.) Lyle Hitt, DT (Fr.) Max Holmes, C (So.) R.J. Jackson, RB (Fr.) Shawn Jordan, FB (So.) Brandon Lafell, WR (Fr.) Brandon Ledgister, FB (So.) Alonzo Manuel, DE (Jr.) Micah Metrailer, LB (So.) Rudy Niswanger, C (Graduate) Gant Petty, Snapper (Jr.) JaMarcus Russell, QB (So.) Luke Sanders, LB (So.) Robert Smith II, OL (So.) Ryan Willis, DE (Jr.) Andrew Wright, TE (So.) Anthony Zehyoue, LB (Jr.)

2006 Jeremy Bunting, QB (So.) Mit Cole, TE (Jr.) Peter Dyakowski, OT (Sr.) Ryan Gaudet, PK (Sr.) Josh Graham, PK (So.) Lyle Hitt, DT (So.) Max Holmes, OL (Jr.) Chris Jackson, PK (Sr.) Tremaine Johnson, DE (So.) ID Intt TE (Fr.) Cole Louiviere, OL (Jr.) Micah Metrailer, LB (Jr.) Carlos Rachel, WR (Sr.) Robert Smith, OL (Jr.) Mark Snyder, OL (Fr.) Josh Stoltz, LB (So.) Ryan Willis, DE (Sr.) Andrew Wright, TE (Sr.)

Keith Zinger, TE (Sr.) 2007 Caleb Angelle, DE (Jr.) Jeremy Bunting, WR (Jr.) Donnie Chaucer, WR (Sr.) Mit Cole, TE (Sr.) Colt David, PK (Jr.) Richard Dugas, OL (So.) Sean Gaudet, PK (Sr.) Donald Hains, DL (Jr.) T-Bob Hebert, OL (Fr.) Lyle Hitt, OL (So.) Max Holmes, OL (Jr.) J.D. Lott, TE (Fr.) Luke Sanders, LB (Sr.) Robert Smith, OL (Sr.) Anthony Zehyoue, DE (Graduate)

## 2008

Rahim Alem, DE (Jr.) Caleb Angelle, TE (Sr.)

Joey Crappell, SNP (So.) Richard Dickson, TE (Jr.) Richard Dugas, FB (Jr.) Josh Dworaczyk, OL (So.) Ace Foyil, LB (Jr.) Josh Graham, PK (Sr.) Orlando Gunn, RB (Jr.) T-Bob Hebert, C. (So.) Trent Hebert, PK (So.) Lyle Hitt, OL (Jr.) Joe Maltempi, DB (Jr.) Adam McClure, WR (Jr.) Chad Moody, DB (Sr.)

### 2009

Jake Bryan, TE (Fr.) David Detz, DB (Fr.) Richard Dugas, FB (Jr.) Zachary Elkins, DB (Sr.) R.J. Gillen, WR (So.) Lyle Hitt, OG (Sr.) David Impastato, LB (Sr.) Austin Kinchen, SNP (Fr.) Patrick Lipoma, RB (Sr.) Patrick Lonergan, C (Fr.) Joseph Maltempi, DB (Sr.) Jordan Newell, WR (Sr.)

### 2010

Alex Bonnette, OT (Fr.) Tayler Debusk, DB (So.) David Detz, DB (So.) Ben Domingue, C (Fr.) Richard Dugas, FB (Sr.) Josh Dworaczyk, OG (Jr.) Zach Elkins, DB (Sr.) Seth Fruge, LB (Fr.) Daniel Graff, S (Sr.) DJ Howard, P (Jr.) Austin Kinchen, SNP (So.) T.C. McCartney, QB (Jr.) Jordan Newell, WR (Sr.) Jonathan Nixon, DE (Sr.) Alex Russian, TE/SNP (Jr.)

## 2011

Alex Bonnette, OT (So.) Taylor DeBusk, DB (Sr.) David Detz, DB (Sr.) Travis Dickson, TE (Fr.) Ben Domingue, C (So.) Seth Fruge, LB (So.) D.J. Howard, P (Sr.) Mitch Joseph, TE (Sr.) Austin Kinchen, SNP (Sr.) Hunter Kinchen, WR (So.) Eric Reid, S (So.) Nick Rice, LB (So.) Alex Russian, TE (Grad.) Jason Slaydon, FB (So.) James Stampley, FB (Sr.) Chris Wells, RB (So.)

## 2012

Logan Boudreaux, SNP (Fr.) Chase Clement, TE (Sr.) Cleveland Davis, DT (Sr.) Ben Domingue, C (Sr.) Joshua Dworaczyk, OT (Sr.) Seth Fruge, LB (Jr.) James Hairston, PK (So.) Grant Leger, LB (Fr.) Kevin Minter, LB (Jr.) Eric Reid, S (Jr.)

Nick Rice, LB (Sr.) Jason Slaydon, FB (So.) Clayton Spencer, OL (Sr.) Paul Turner, WR (Fr.) Tahari Williams, RB (Sr.)

### 2013

Colby Delahoussave, PK (Fr.-RS) Seth Fruge, LB (Sr.) James Hairston, PK (Jr.) Jamie Keehn, P (So.) Chris LaBorde, WR (So.) Tommy LeBeau, S (So.) Grant Leger, LB (So.) Christian Pittman, LB (So.)

## 2014

Kwon Alexander, LB (Jr.) Luke Boyd, DB (Sr.) Micah Dickens, CB (Fr.-RS) Trent Domingue, PK/P (So.) Jevonte Domond, OT (So.) Kenny Hilliard, RB (Sr.) Colin Jeter, TE (So.) Jamie Keehn, P (Jr.) Brad Kragthorpe, QB (Jr.) Chris LaBorde, WR (Sr.) Christian LaCouture, DT (So.) Tommy LeBeau, S (Jr.) Grant Leger, LB (Jr.) John David Moore, TE (Fr.-RS) Connor Neighbors, FB (Sr.) Myles O'Brien, LB (Sr.) Christian Pittman, LB (Jr.) Bennett Schiro, FB (Fr.-RS) Austin Suits, S (Fr.-RS) Corey Thompson, S (Jr.) Cody Townsend, OL (So.) Jordan Triche, DB (Jr.)

## 2015

Brandon Bergeron, QB (Jr.) Josh Boutte, OG (Jr.) Deondre Clark, DE (So.) John Diarse, WR (So.) Jevonte Domond, OT (Jr.) Blake Ferguson, SNP (Fr.) Reid Ferguson, SNP (Sr.) Jack Gonsoulin, K (Fr.) Josh Growden, P (Fr.) Deven Hammond, DB (Fr.) Reshaud Henry, RB (So.) Colin Jeter, TE (Jr.) Jamie Keehn, P (Sr.) Brad Kragthorpe, QB (Sr.) Christian LaCouture, DT (Jr.) Trey LaForge, QB (Fr.) Ronnie Lamarque, FB (Fr.) Tommy LeBeau, S (Sr.) Grant Leger, LB (Sr.) Caleb Lewis, QB (Fr.) Lamar Louis, LB (Sr.) Rory Luke OL (Fr.) J.D. Moore, FB (So.) Michael Ostrom, WR (Fr.) Christian Pittman, LB (Sr.) Ethan Pocic, C (Jr.) Bennett Schiro, FB (So.) Brandon Surtain, DB (Jr.) Josh Tharp, TE (So.) Devin Voorhies, LB (So.) Toby Weathersby, OT (Fr.) Tre'Davious White, CB (Jr.)

## HISTORY LSU All-SEC First Team

1933		1946	
Jack Torrance, T (Sr.)	AP	Wren Worley, G (So.)	AP
1934		1947	
Justin Rukas, T (Jr.)	AP	Rip Collins, FB (Jr.)	AP
Abe Mickal, B (Jr.)	AP		
		1949	
1935		Allen Hover, G (Jr.)	AP
Gaynell Tinsley, E (Jr.)	AP	Sam Lyle, E (Sr.)	AP
Jesse Fatherree, B (Sr.)	AP	4050	
Bill Crass, B (Jr.)	AP	1950	
1936		Ken Konz, B (Sr.)	AP
Gaynell Tinsley, E (Sr.)	AP	1951	
Wardell Leisk, G (Sr.)	AP	George Tarasovic, C (Jr.)	AP
Waluett Leisk, U (Sl.)	AI	Debige Idiasovic, C (31.)	AI
1937		1953	
Eddie Gatto, T (Jr.)	AP	Sid Fournet, T (Jr.)	AP, UPI
1938		1954	
Eddie Gatto, T (Sr.)	AP	Sid Fournet, T (Sr.)	AP, UPI
Ken Kavanaugh, Sr., E (Jr.)	AP		
		1955	
1939		Joe Tuminello, E (Sr.)	AP, UPI
Ken Kavanaugh, Sr., E (Sr.)	AP	Earl Leggett, T (Jr.)	AP, UPI
John Goree, G (Jr.)	AP		
		1957	
1943		Jimmy Taylor, FB (Sr.)	AP, UPI
Joe Hartley, T (Jr.)	AP		
Steve Van Buren, B (Sr.)	AP	1958	
		Johnny Robinson, HB (Jr.)	AP
1945		Max Fugler, C (Jr.)	UPI
Felix Trapani, G (Sr.)	AP	Billy Cannon, HB (Jr.)	AP, UPI
Gene Knight, B (Jr.)	AP	Warren Rabb, QB (Jr.)	AP



**TOMMY CASANOVA** 

10/1	
1961 Roy Winston, G (Sr.)	AP, UPI
Wendell Harris, HB (Sr.)	AP
Jerry Stovall, HB (Jr.)	UPI
1962	
Jerry Stovall, HB (Sr.)	AP, UPI
Fred Miller, T (Sr.)	AP, UPI
1963	LIDI
Billy Truax, E (Sr.) Robbie Hucklebridge, G (Sr.)	UPI AP
Robbie Hacklebridge, & (St.)	AF
1964	
Doug Moreau, E (Jr.)	AP
Richard Granier, C (Sr.) Mike Vincent, LB (Jr.)	AP
Remi Prudhomme, G (Sr.)	AP UPI
George Rice, T (Jr.)	AP
1965	40 1101
Dave McCormick, T (Sr.)	AP, UPI
1966	
John Garlington, DE (Jr.)	AP
George Bevan, LB (So.)	AP
Mike Robichaux, DE (Sr.)	UPI
1967	
John Garlington, DE (Sr.)	AP, UPI
Sammy Grezaffi, DB (Sr.)	AP, UPI
Eddie Ray, FB/P (So.)	AP
1968	
Bill Fortier, T (Sr.)	AP, UPI
<b>1969</b> George Bevan, LB (Sr.)	AP, UPI
Eddie Ray, FB/P (Sr.)	AF, UFT
Godfrey Zaunbrecher, C (Sr.)	UPI
Tommy Casanova, CB (So.)	AP, UPI
1970	
Tommy Casanova, CB (Jr.)	AP, UPI
Mike Anderson, LB (Sr.)	AP, UPI
John Sage, DT, (Sr.)	AP, UPI
1071	
<b>1971</b> Tommy Casanova, CB (Sr.)	AP, UPI
Ronnie Estay, DT (Sr.)	AP, UPI
Andy Hamilton, FL (Sr.)	AP
Art Cantrelle, TB (Sr.)	AP
Mike Demarie, OG (Sr.)	UPI
1972	
John Wood, DT (Sr.)	AP, UPI
Bert Jones, QB (Sr.)	UPI
Gerald Keigley, SE (Sr.) Warren Capone, LB (Jr.)	UPI AP
waiten capone, LD (Jl.)	Ar
1973	
Warren Capone, LB (Sr.)	AP, UPI
Brad Boyd, TE (Jr.) Tyler LaFauci, OG (Sr.)	AP AP, UPI
Binks Miciotto, DE (Sr.)	AF, UFT
Brad Davis, TB (Jr.)	UPI
407/	
1974 Steve Cassidy, DT (Jr.)	AP
otere easolay, DT (JL.)	AF

1959 Billy Cannon, HB (Sr.)

AP, UPI

1975 Steve Cassidy, DT (Sr.) Kenny Bordelon, DE (Sr.)	AP, UPI AP
1976 Terry Robiskie, TB (Sr.) A.J. Duhe, DT (Sr.) Lew Sibley, DE (Jr.) Clinton Burrell, CB (Jr.)	AP, UPI AP, UPI AP AP
1977 Robert Dugas, OT (Jr.) Charles Alexander, TB (Jr.) Craig Duhe, G (Sr.)	AP, UPI AP, UPI UPI
1978 Robert Dugas, OT (Sr.) Charles Alexander, TB (Sr.) John Adams, DE (Jr.) Chris Williams, DB (So.)	AP, UPI AP, UPI UPI UPI
1979 Lyman White, DE (Jr.) Willie Teal, DB (Sr.) John Adams, DE (Sr.) Benjy Thibodeaux, T (Jr.)	AP AP UPI UPI
<b>1980</b> Lyman White, OLB (Sr.) Chris Williams, FS (Sr.)	AP, UPI AP
1981 Malcolm Scott, TE (Jr.)	AP
1982 James Britt, CB (Sr.) Ramsey Dardar, NG (Sr.) Dalton Hilliard, TB (Fr.) Albert Richardson, ILB (Sr.) Lance Smith, OT (So.)	AP AP, UPI AP AP, UPI AP
1983 Eric Martin, SE (Jr.)	AP
1984 Lance Smith, OT (Sr.) Datton Hilliard, RB (Jr.) Liffort Hobley, FS (Sr.) Eric Martin, SE (Sr.)	AP, UPI AP, UPI AP, UPI UPI
1985 Dalton Hilliard, RB (Sr.) AP, U Michael Brooks, LB (Jr.) AP, U Roland Barbay, DE (Jr.) Norman Jefferson, CB (Jr.)	JPI, Coaches
Tommy Hodson, QB (Fr.) Brian Kinchen, TE (Jr.) Roland Barbay, DE (Sr.) Toby Caston, ILB (Sr.) Karl Wilson, DE (Sr.)	JPI, Coaches JPI, Coaches AP, Coaches AP, Coaches Coaches Coaches Coaches
1987	

Wendell Davis, SE (Sr.) AP, UPI, Coaches Nacho Albergamo, C (Sr.) AP, UPI, Coaches Eric Andolsek, OG (Sr.) AP, UPI, Coaches Tommy Hodson, QB (So.) AP, UPI, Coaches

Coaches

Coaches

Chris Carrier, WS (Sr.)

Darrell Phillips, NG (Jr.)

## LSU All-SEC First Team HISTORY

David Browndyke, PK (Sc Matt DeFrank, P (Sr.)	ı.)	UP AF
1988 David Browndyke, PK (Jr.) Eddie Fuller, TB (Jr.) Eric Hill, OLB (Sr.) Tommy Hodson, QB (Jr.) Greg Jackson, WS (Sr.) Tony Moss, FL (Jr.) Darrell Phillips, NG (Sr.) Ralph Norwood, OT (Sr.) Ron Sancho, OLB (Sr.)	AP, AP, UPI,	Coaches Coaches Coaches Coaches Coaches
<b>1989</b> Tony Moss, FL (Sr.) Tommy Hodson, QB (Sr.) David Browndyke, PK (Sr.		Coaches UPI UPI
<b>1990</b> Todd Kinchen, SE (Jr.) Blake Miller, C (Sr.) Harvey Williams, TB (Sr.) Marc Boutte, DT (Sr.)	AP,	Coaches Coaches UPI UPI
<b>1991</b> Todd Kinchen, SE (Sr.) Kevin Mawae, OT (So.)		Coaches Coaches
<b>1994</b> David LaFleur, TE (So.) Gabe Northern, DE (Jr.)		Coaches Coaches
<b>1995</b> Chad Kessler, P (So.) Gabe Northern, DE (Sr.)		Coaches Coaches
1996		

Chad Kessler, P (Sr.)

Todd McClure, C (Jr.)

Chuck Wiley, DT (Sr.)

Todd McClure, C (Sr.)

Josh Reed, WR (So.)

Robert Royal, TE (Jr.)

Louis Williams, C (Sr.)

Bradie James, LB (Jr.)

Josh Reed, WR (Jr.)

Stephen Peterman, OG (Jr.)

Anthony McFarland, NG (Sr.) AP, Coaches

LaBrandon Toefield, TB (So.) AP, Coaches

Corey Webster, CB (So.) AP, Coaches

1998 Kevin Faulk, TB (Sr.)

2000 Josh Booty, QB (Jr.)

2001 Trev Faulk, LB (Jr.)

2002 Bradie James, LB (Sr.) AP, Coaches

Coaches

AP, Coaches

AP, Coaches

AP, Coaches

Coaches

AP, Coaches

Coaches

AP, Coaches

AP, Coaches

AP, Coaches

Coaches

Coaches

AP

Darrell Phillips, NG (Sr.) Ralph Norwood, OT (Sr.) Ron Sancho, OLB (Sr.)	Coaches	Corey Webster, CB (Sr.) Andrew Whitworth, OT (Jr.) Ben Wilkerson, C (Sr.)	AP Coaches AP, Coaches
1989 Tony Moss, FL (Sr.) Al Tommy Hodson, QB (Sr.) David Browndyke, PK (Sr.)	P, UPI, Coaches UPI UPI	2005 Skyler Green, RS (Sr.) LaRon Landry, FS (Jr.) Andrew Whitworth, OT (Sr.) Kyle Williams, DT (Sr.) Claude Wroten, DT (Sr.)	Coaches Coaches AP, Coaches AP
Todd Kinchen, SE (Jr.) Blake Miller, C (Sr.) Harvey Williams, TB (Sr.) Marc Boutte, DT (Sr.)	AP, Coaches Coaches UPI UPI	2006 Dwayne Bowe, WR (Sr.) Glenn Dorsey, DT (Jr.) LaRon Landry, FS (Sr.) JaMarcus Russell, QB (Jr.)	Coaches AP, Coaches AP, Coaches AP, Coaches
Todd Kinchen, SE (Sr.) Kevin Mawae, OT (So.)  1994 David LaFleur, TE (So.) Gabe Northern, DE (Jr.)  1995 Chad Kessler, P (So.)	AP, Coaches AP, Coaches AP, Coaches AP, Coaches AP, Coaches	2007 Colt David, PK (Jr.) Glenn Dorsey, DT (Sr.) Patrick Fisher, P (Sr.) Ali Highsmith, LB (Sr.) Chevis Jackson, CB (Sr.) Herman Johnson, OG (Jr.) Craig Steltz, S (Sr.)	AP, Coaches AP, Coaches AP, Coaches AP, Coaches Coaches AP, Coaches
Gabe Northern, DE (Sr.)  1996  Alan Faneca, OG (So.)  Kevin Faulk, TB (So.)  David LaFleur, TE (Sr.)  Chuck Wiley, DT (Jr.)	AP, Coaches AP, Coaches AP, Coaches AP, Coaches AP, Coaches	2008 Rahim Alem, DE (Jr.) Colt David, PK, (Sr.) Herman Johnson, OG (Sr.) Brandon LaFell, WR (Jr.) Charles Scott, RB (Jr.)	AP Coaches AP, Coaches AP Coaches
1997 Cedric Donaldson, CB (Sr.) Alan Faneca, OG (Jr.) Kevin Faulk, TB (Jr.)	Coaches AP, Coaches AP, Coaches	2009 Ciron Black, OT (Sr.)	AP, Coaches

2003

2004

Michael Clayton, WR (Jr.) Chad Lavalais, DT (Sr.)

Stephen Peterman, OG (Sr.)

Marcus Spears, DE (Jr.)

Corey Webster, CB (Jr.)

Marcus Spears, DT (Sr.)

Lionel Turner, LB (Sr.)

AP, Coaches

AP, Coaches

AP, Coaches

Coaches

AP

AP AP, Coaches

2010 Josh Jasper, PK (Sr.) Drake Nevis, DT (Sr.) Patrick Peterson, CB (Jr.) Patrick Peterson, RS (Jr.) Stevan Ridley, RB (Jr.) Kelvin Sheppard, LB (Sr.)	AP AP, Coaches AP, Coaches Coaches Coaches AP, Coaches
2011 Will Blackwell, OG (Sr.) Morris Claiborne, CB (Jr.) Alex Hurst, OT (Jr.) Tyrann Mathieu, CB (So.) Sam Montgomery, DE (So.) Rueben Randle, WR (Jr.) Brad Wing, PK (Fr.)	AP, Coaches AP, Coaches Coaches AP, Coaches AP, Coaches Caoches AP
<b>2012</b> Kevin Minter, LB (Jr.) Sam Montgomery, DE (Jr.) Eric Reid, S (Jr.)	AP, Coaches Coaches AP, Coaches
<b>2013</b> Odell Beckham Jr., All-Purpos Odell Beckham Jr., RS (Jr.) Jeremy Hill, RB (So.)	e (Jr.)AP, Coache Coaches AP
<b>2014</b> La'el Collins, OT (Sr.)	AP, Coaches
<b>2015</b> Vadal Alexander, OT (Sr.) Leonard Fournette, TB (So.)	AP, Coaches AP, Coaches








## LSU All-SEC - Second Team

<b>1935</b> Justin Rukas, G (Sr.) Abe Mickal, B (Sr.)	AP AP	1949 Ray Collins, T (Sr.) Zollie Toth, FB (Sr.)	AP AP
<b>1936</b> Marvin Stewart, C (Sr.) Pat Coffee, B (Sr.)	AP AP	1951 Sid Fournet, T (Fr.) Jim Roshto, B (Sr.)	AP, UPI AP
<b>1937</b> Pinky Rohm, B (Sr.)	АР	1953 George Brancato, B. (Sr.) Joe Tuminello, E. (So.)	AP AP
1938 J.W. Goree, G (So.) 1941	AP	<b>1954</b> Joe Tuminello, E (Jr.)	AP
Bernie Lipkis, C (Sr.)	AP	<b>1956</b> Paul Ziegler, G (Sr.)	AP
Charles Webb, E (Jr.) Carl Janneck, G (Jr.)	AP AP	1957 Billy Cannon, HB (So.)	AP
<b>1945</b> Clyde Lindsey, E (Jr.)	AP	1958 Billy Hendrix, E (Sr.) Charles (Bo) Strange, T-C (So.)	AP, UPI AP
1946 Ed Champagne, T (Sr.) Y.A. Tittle, QB (Jr.)	AP AP	1959 Charles (Bo) Strange, T-C (Jr.) Warren Rabb, QB (Sr.)	UPI UPI
<b>1947</b> Y.A. Tittle, QB (Sr.) Abner Wimberly, E (Jr.)	AP AP	Johnny Robinson, HB (Sr.) Mickey Mangham, E (Jr.)	UPI AP
1948 Abner Wimberly, E (Sr.)	АР	1960 Charles (Bo) Strange, T-C (Sr.)	AP, UPI

1961 Wendell Harris, B (: Billy Joe Booth, T (: Monk Guillot, G (Sr. Jerry Stovall, B (Jr.	Sr.) AP .) AP	
<b>1962</b> Robbie Hucklebridg Dennis Gaubatz, C		
1965 Joe Labruzzo, HB (S George Rice, T (Sr.)		
<b>1966</b> Sammy Grezaffi, DB	(Jr.) AP	
<b>1967</b> Barry Wilson, C (Sr.	.) AP	
1968 Godfrey Zaunbreche Mike Anderson, LB Garry Kent, DB (Sr.)	(So.) AP	
1969 Mark Lumpkin, PK	(Sr.) AP	
<b>1970</b> Mike Demarie, G(J Art Cantrelle, TB(Ji		

Ronnie Estay, DT (Jr.)

Craig Burns, S (Sr.)



AP

AP

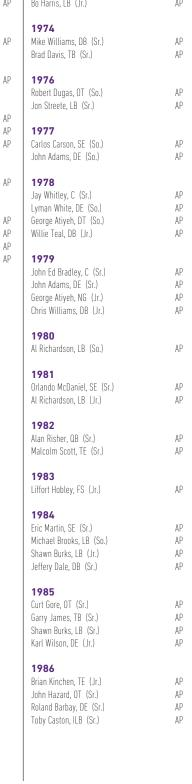
AΡ

AP

AP AP



Y.A. TITTLE



## LSU All-SEC - Second Team HISTORY

2008

1987	
Chris Carrier, WS (Sr.) Ron Sancho, OLB (Jr.)	AP AP
David Browndyke, PK (So.)	AP AP
Brian Kinchen, TE (Sr.)	AP
1988	
Eddie Fuller, TB (Jr.)	AP
Tommy Hodson, QB (Jr.) Darrell Phillips, NG (Sr.)	AP AP
Ralph Norwood, OT (Sr.)	AP AP
Ruffin Rodrigue, OG (Jr.),	AP
1989	
Tommy Hodson, QB (Sr.)	AP
David Browndyke, PK (Sr.)	AP
Karl Dunbar, DT (Sr.) Rene' Bourgeois, P (Sr.)	AP AP
Nelle bourgeois, i (oi.)	AI
1990	
Blake Miller, C (Sr.)	AP
Harvey Williams, TB (Sr.)	AP
Marc Boutte, DT (Jr.)	AP
Derriel McCorvey, S (So.) Marc Boutte, DT (Sr.)	AP AP
Maic boutle, DT (St.)	AP
1991	
Marc Boutte, DT (Sr.)	AP
1992	
Bo Davis, NG (Sr.)	AP
Kevin Mawae, OT (Jr.)	AP. Coaches
,	,
1993	
Harold Bishop, TE (Sr.)	Coaches
Anthony Marshall, FS (Sr.)	AP Casabas
Kevin Mawae, C (Sr.)	AP, Coaches
1995	
Sheddrick Wilson, FL (Sr.)	Coaches
Eddie Kennison, SE (Jr.)	Coaches
Chuck Wiley, DT (So.)	AP
1996	
Ben Bordelon, OT (Sr.)	AP, Coaches
Anthony McFarland, DT (So.)	AP, Coaches
1997	AΡ
Cedric Donaldson, CB (Sr.)	AΡ

1998 Mark Roman, FS (Jr.)

1999 Corey Gibbs, P (Sr.)

2000 Fred Booker, CB (Sr.)

2001

Ryan Clark, FS (Jr.)

Trev Faulk, LB (So.)

Bradie James, LB (So.)

Brandon Winey OL (Sr.)

Jason Baggett, OT (Sr.)

Rohan Davey, QB (Sr.)

Jarvis Green, DE (Sr.)

Damien James, DB (Jr.)

Robert Royal, TE (Sr.)

Domanick Davis, RS (Jr.)

Coaches

Coaches

Coaches

Coaches

Coaches

Coaches

Coaches

AP, Coaches

AP

AP

AP, Coaches

AP, Coaches

AP

Coaches Coaches Coaches AP Coaches AP
Coaches
Coaches Coaches AP Coaches Coaches
Coaches Coaches Coaches Coaches
Coaches AP AP Coaches Coaches
AP Coaches Coaches Coaches Coaches AP
Coaches Coaches

thes thes thes AP thes AP	Darry Beckwith, LB (Sr.) Ciron Black, OT (Jr.) Colt David, PK (Sr.) Richard Dickson, TE (Jr.) Tyson Jackson, DE (Sr.)	AP AP, Coaches AP Coaches AP
hes hes AP	Brandon LaFell, WR (Sr.) Chad Jones, FS (Jr.) Patrick Peterson, CB (So.)	AP, Coaches AP, Coaches AP, Coaches
hes hes hes	Joseph Barksdale, OT (Sr.) Morris Claiborne, CB (So.) Josh Jasper, PK (Sr.) Patrick Peterson, All-Purpose (Jr.) Stevan Ridley, RB (Jr.)	AP, Coaches AP, Coaches Coaches AP AP
thes thes thes thes thes thes thes thes	2011 Drew Alleman, PK (Jr.) Ryan Baker, LB (Sr.) Michael Brockers, DT (So.) Chris Faulk, OT (So.) Barkevious Mingo, DE (So.) Rueben Randle, WR (Jr.) Eric Reid, S (So.) Spencer Ware, RB (So.) Brad Wing, P (Fr.)	AP, Coaches Coaches AP AP AP AP Coaches Coaches
AP hes hes hes	2012 Drew Alleman, PK (Sr.) Bennie Logan, DT (Jr.) Craig Loston, S (Jr.) Barkevious Mingo, DE (Jr.) Sam Montgomery, DE (Jr.)	Coaches AP AP AP, Coaches AP
AP  thes thes thes AP	2013 Lamin Barrow, LB (Sr.) La'el Collins, OT (Jr.) Jeremy Hill, RB (So.) Anthony Johnson, DT, (Jr.) Jarvis Landry, WR, (Jr.) Trai Turner, OG, (So.)	AP, Coaches Coaches Coaches AP, Coaches AP, Coaches AP

AP Coaches AP Coaches AP	201 Kwon Vadal Jamie Ronal
Coaches Coaches Coaches	Ethan Tre'Da Jama
Coaches Coaches Coaches AP AP	
Coaches AP AP AP AP AP Coaches Coaches	
Coaches AP AP Coaches AP	
Coaches Coaches	

<b>2014</b> Kwon Alexander, LB (Jr.) Vadal Alexander, OG (Jr.) Jamie Keehn, P (Jr.) Ronald Martin, S (Sr.)	Coaches Coaches Coaches AP
<b>2015</b> Ethan Pocic, C (Jr.) Tre'Davious White, CB (Jr.) Jamal Adams, S (So.)	Coaches AP, Coaches AP, Coaches











 $\mathsf{LSU} \ \mathsf{is} \ \mathsf{a} \ \mathsf{springboard} \ \mathsf{to} \ \mathsf{those} \ \mathsf{players} \ \mathsf{aspiring} \ \mathsf{to} \ \mathsf{play} \ \mathsf{in} \ \mathsf{the} \ \mathsf{NFL} \ \mathsf{when} \ \mathsf{their} \ \mathsf{college} \ \mathsf{careers} \ \mathsf{are}$ complete. Under head coach Les Miles, the Tigers have produced 13 first round choices, which ranks sixth nationally. Odell Beckham Jr. (above) was the latest to be selected in the first round of the NFL Draft. Beckham Jr. was taken 12th overall by the New York Giants in the 2014 draft.



# NFLTIGERS

## THE NFL DRAFT UNDER LES MILES

Since the arrival of Les Miles, LSU has produced an unprecedented amount of NFL Draft picks with 69 in an 11-year span. Miles is the only coach in LSU history to produce at least five NFL Draft picks in nine-straight drafts.



## **FIRST ROUND PICKS**

Alabama	18
Ohio State	18
Florida	15
Florida State	14
Southern Cal	14
LSU	13
Tennessee	9



## **SEC NFL DRAFT PICKS**

LSU	69
Alabama	63
Georgia	59
Florida	58
South Carolina	38
Arkansas	38
Auburn	37
Tennessee	31



## NCAA NFL DRAFT

Southern Cal	7
LSU	6
Ohio State	6
Alabama	6
Georgia	51
Florida	5
Florida State	5'
Oklahoma	5
Clemson	5

• Totals since 2006 NFL Draft.

## 2013 & 2014: LSU MAKES NFL DRAFT HISTORY

- LSU led the nation with a total of nine draft picks in the 2014 NFL Draft.
- LSU's 18 players taken in the '13 & '14 drafts tied for the most in the nation during that
- Six LSU defensive players were taken in the first three rounds of the 2013 draft, the most selected from any school in modern NFL Draft history. The Tigers' six picks in the first three
- Conference, which had seven.
- LSU broke the NFL record for number of underclassmen selected from one school with eight in 2013.
- Odell Beckham Jr. was the highest drafted wide receiver in LSU history when he went 12th overall to the New York Giants in 2014.
- rounds were just one shy of the entire Big Ten Les Miles has now produced at least five NFL Draft picks in 10 of 11 drafts since he has been at LSU.
  - LSU led the nation with seven offensive players selected in the 2014 draft. No other school had more than four offensive players nicked

## total NFL First Round picks in LSU history with Odell Beckham Jr. becoming the latest in 2014

Les Miles has coached 69 players who have gone on to be picked in the NFL Draft in his 11 seasons at LSU. That figure ranks second nationally.

## NFL Draft by the Numbers

No. 1 overall picks in LSU history, including Billy Cannon (1960) and JaMarcus Russell (2007)

straight years of at least four LSU players being taken in the NFL Draft

Total LSU players taken in the 2014 Draft, the most of any school

LSU players who have been selected in the NFL Draft since 2000

out of the past 13 years that LSU has produced an NFL first-round draft pick

out of the past 13 years that at least one LSU defensive lineman being taken in the NFL Draft

defensive players selected from LSU in 2013, the most defensive players selected from any school within the first five rounds of an NFL Draft

In 2011 and 2012, LSU produced the first defensive back selected in consecutive drafts, a first by any school since the NFL's merger in 1970





Since 2007, LSU leads the nation in number of defensive backs selected in the NFL Draft with 15. Alabama is the next closest with 13. The Tigers have produced a defensive back selection in nine of the last 10 drafts.



## **PRO DAY AT LSU**



LSU's NFL prospects spend one day each spring showcasing their talents in front of nearly 100 NFL representatives, including scouts, coaches and general managers who converge on the LSU campus for Pro Day. In addition, the NFL Network and SEC Network sent personnel to cover the event live on television





## **SUPER BOWL TIGERS**

A total of 55 former LSU players have played in pro football's ultimate game. At least one former LSU player has won a Super Bowl title in 12 of the last 15 Super Bowls dating back to 2002. Brandon LaFell caught a touchdown pass in the New England Patriot's victory in Super Bowl XLIX over Seattle. LaFell and running back Stevan Ridley were on the Patriot's roster. Seattle featured former LSU cornerback Tharold Simon.

## **SUPER BOWL TIGERS BY THE NUMBERS**

Straight years of having a former player in the Super Bowl, the longest streak in the SEC

Former Tigers who have won a Super Bowl ring

Number of Super Bowl rings for retired New England Patriot Kevin Faulk, the most in school history

Number of former players who have won multiple Super Bowl rings

of the 50 Super Bowls played have included one former LSU Tiger in the game



## HISTORY Tigers in the NFL

HISTORY	9	
A		
PLAYER (POSITION)	NFL TEAM	SEASONS
Adams, John (B)	Bears	1959-62
Addai, Joseph (RB)	Colts	2006-11
Alexander, Charles (RB)	Bengals	1979-85
Alexander, Dan (G)	Jets	1977-89
Alexander, Eric (LB)	Patriots	2004-09
	Jaguars	2010
Alexander, Kwon (LB)	Browns	2010
Allen, Kenderick (DT)	Buccaneers Saints	2015
Allell, Kelluelick (DT)	Giants	2004-05
	Packers	2004 03
Andolsek, Eric (G)	Lions	1988-91
Andrews, Mitch (TE)	Broncos	1987
В		
Baggett, Billy (B)	Texans	1952
Barbay, Roland (NT)	Seahawks	1987
Barksdale, Joe (OT)	Raiders	2011-12
	Rams	2012-14
	Chargers	2015
Barnes, Walter (G)	Eagles	1948-51
Barrow, Lamin (LB)	Broncos	2014
	Bears	2015
Bech, Brett (WR)	Saints	1997-99
Beckham, Odell Jr. (WR)	Giants	2014-15
Bishop, Harold (TE)	Buccaneers	1994
	Browns	1995
	Ravens	1996
Blue, Alfred (RB)	Steelers	1998 2014-15
Booker, Fred (DB)	Texans Saints	2005
Booty, Josh (QB)	Browns	2003
Boyd, Danny (PK)	Jaguars	2002
Bordelon, Ben (OG)	Chargers	1997
Bordelon, Ken (LB)	Saints 1976-77	, 1979-82
Boutte, Marc (DT)	Rams	1992-93
	Redskins	1994-99
Bowe, Dwayne (WR)	Chiefs	2007-14
	Browns	2015
Branch, Mel (DE)	Chiefs	1960-65
	Dolphins	1966-68
Brazell, Bennie (WR)	Bengals	2006
Breaux, Delvin	Saints	2015
Britt, James (DB) Brockers, Michael (DT)	Falcons Rams	1983-87 2012-15
Brodnax, John "Red" (FB)		1960
Brooks, Michael (LB)	Broncos	1987-92
brooks, Michael (ED)	Giants	1993-95
	Lions	1996
Brooks, Ron (CB)	Bills	2012-15
Burkett, Jeff (E)	Cardinals	1947
Burks, Shawn (LB)	Redskins	1986
Burrell, Clinton (DB)	Browns	1979-84
Bussey, Young (QB)	Bears	1940-41
C		
Cannon, Billy (RB-TE)	Oilers	1960-63
. , , , ,	Raiders	1964-69
	Chiefs	1970
Capone, Warren (LB)	Cowboys	1975
	Saints	1976
Carson, Carlos (WR)	Chiefs	1980-89
	Eagles	1989
Casanova, Tommy (S)	Bengals	1972-77
Cason, Jim (HB)		-52, 1954
Cooles T.L. /LD\	Rams	1955-56
Caston, Toby (LB)	Oilers Linns	1987-88 1989-93
	LIBRIS	1707-73

Chatman, Ricky (LB)	Colts	1987
Claiborne, Morris (CB)	Cowboys	2012-15
lapp, Tommy (LB) lark, Ryan (S)	Buccaneers	1988 2002-03
ldik, kydii (5)	Giants Redskins 2	2002-03 2014-05, 2014
	Steelers	2006-13
Clayton, Michael (WR)	Buccaneers	2004-09
tayton, Phonact (WIII)	Giants	2010-11
Coates, Ray (B)	Giants	1948-49
offee, Pat (B)	Cardinals	1937-38
	0.11	4050
follins, Al (B)	Colts	1950
)-II' I-I (CD)	Packers	1951
Collins, Jalen (CB) Collins, La'el (OL)	Falcons Cowboys	2015 2015
Collins, Ray (T)	49ers	1950-52
ottilis, itay (1)	Giants	1730 32
	Chiefs	1960-61
Crass, Bill (B)	Cardinals	1937
Cutrera, Jacob (LB)	Jaguars	2010
	Buccaneers	2011-12
D		
Dale, Jeff (S)		985-86, 1988
Daniel, Eugene (CB)	Colts	1984-96
	Ravens	1997
Daniels, Travis (DB)	Dolphins	2005-07
	Browns	2008
Dardar Dansan (DT)	Chiefs	2009-12
Dardar, Ramsey (DT) Davey, Rohan (QB)	Cardinals Patriots	1984 2002-04
Javey, Kullali (UB)	Cardinals	2002-04
Davidson, Kenny (DE)	Steelers	1990-93
Javiason, Italiny (DE)	Oilers	1994-95
	Bengals	1996
Davis, Brad (RB)	Falcons	1975-76
Davis, Craig (WR)	Chargers	2007-10
Davis, Domanick (RB)	Texans	2003-06
Davis, Tommy (PK)	49ers	1959-69
Davis, Wendell (WR)	Bears	1988-93
	Colts	1995
Demarie, John (G-T)	Browns	1967-75
0. (0.7)	Seahawks	1976
Oorsey, Glenn (DT)	Chiefs	2008-12
)	49ers	2013-15
Doucet, Early (WR) Duhe, A.J. (DE-LB)	Cardinals	2008-12 1977-84
Dunbar, Karl (DE)	Dolphins Saints	1993
outibal, Natt (DE)	Cardinals	1994-95
E		
dwards, Eric (TE)	Cardinals	2004-05
dwards, Lavar (DE)	Titans	2013
	Cowboys	2014
The Dill /NT\	Raiders	2015
ilko, Bill (NT)	Chargers Colts	1983-84 1987
stes, Don (G)	Chargers	1966
•	J	
aneca, Alan (G)	Steelers	1998-2007
	Jets	2008-09
	Cardinals	2010
aulk, Kevin (RB)	Patriots	1999-2011
aulk, Trev (LB)	Cardinals	2002-03
	Rams	2004-05
erguson, Ego (DT)	Bears	2014-15
lynn, Matt (QB)		18-11, 2013-14
	Seahawks	2012
	Raiders	2013
	Rills	2013

Fontenot, Herman (RB)	Browns	1985-88
5	Packers	1989-90
Ford, Michael (RB)	Bears	2013
Foster, Larry (WR)	Lions Cardinals	2000-02 2003
Fournet, Sid (G)	Rams	1955-56
rounict, sia (o)	Steelers	1957
	Chiefs	1960-61
	Jets	1962-63
Fuller, Eddie (RB)	Bills	1991-93
Fussell, Tommy (DE)	Patriots	1967
G		
Gajan, Hokie (FB)	Saints	1982-85
Garlington, John (LB)	Browns	1968-77
Gaubatz, Dennis (LB)	Lions Colts	1963-64 1965-69
	00110	1700 07
Gay, Randall (CB)	Patriots	2004-07
•	Saints	2008-10
Glamp, Joe (B)	Steelers	1947-49
Gorinski, Walt (B)	Steelers	1946
Graves, White (S)	Patriots	1965-67
0 11 1/07	Bengals	1968
Green, Howard (DT)	Ravens	2002
	Saints	2003-04
	Seahawks Jets	2007-08 2009, 2010
	Packers	2010-11
Green, Jarvis (DE)	Patriots	2002-09
orcen, sarvio (BE)	Texans	2010
Green, Skyler (WR)	Cowboys	2006
	Bengals	2007
	Saints	2008
Gros, Earl (RB)	Packers	1962-63
	Eagles	1964-66
	Steelers	1967-69
Guidry, Kevin (CB)	Saints Broncos	1970 1988
ouldry, Nevill (CD)	Cardinals	1989
Н		
Haliburton, Ronnie (TE)	Broncos	1990-91
Hamilton, Andy (WR)	Chiefs	1973-74
	Saints	1975
Harris, Bo (LB)	Bengals	1975-82
Harris, Wendell (DB)	Colts	1962-65
Hawkins, Chris (DB)	Giants Titans	1966-67 2011
Henderson, Devery (WR)	Saints	2004-12
Hester, Jacob (FB)	Chargers	2008-11
	Broncos	2012
Highsmith, Ali (LB)	Cardinals	2008-09
Hill, Eric (LB)	Cardinals	1989-97
	Rams	1998
1011 1 (56)	Chargers	1999
Hill, Jeremy (RB)	Bengals	2014-15
Hill, Marquise (DE) Hill, Raion (DB)	Patriots Bills	2004-06 2000-01
Hilliard, Dalton (RB)	Saints	1986-93
Hobley, Liffort (DB)	Cardinals	1985
	Dolphins	1987-93
Hodgins, Norm (DB)	Bears	1974
Hodson, Tommy (QB)	Patriots	1990-92
	Dolphins	1993
	Cowboys	1994
Hallidan, T.S. J. (1918)	Saints	1995-96
Holliday, Trindon (WR)	Texans	2011-12
	Broncos 49ers	2012-13 2014
	〒/し13	/ 1114
	Buccaneers	
Hunter, Danielle (DE)	Buccaneers Vikings	2014 2015

J		
Jackson, Al (G)	Cowboys	2000-01
Jackson, Chevis (CB)	Falcons	2008-09
	Jaguars	2010
	Patriots	2010 2010
Jackson, Greg (DB)	Broncos Giants	1989-93
Jackson, oled (DD)	Eagles	1994-95
	Saints	1996
	Chargers	1997-2000
Jackson, Rusty (P)	Rams	1976
	Bills	1978-79
Jackson, Steve (DB)	Raiders	1977
Jackson, Tyson (DE)	Chiefs	2009-13
	Falcons	2014-15
James, Bradie (LB)	Cowboys	2003-11
I (DD)	Texans	2012
James, Garry (RB)	Lions	1986-88
James, Tory (CB)	Broncos Raiders	1996-99 2000-02
	Bengals	2000-02
Jean Batiste, Garland (R		Saints
1987	-1.0	2000 40
Jean-Francois, Ricky (D1		2009-12
Infference No. (DO)	Colts	2013-14
Jefferson, Norman (DB)	Packers	1987-88
Johnson, Anthony (DT)	Dolphins Cardinals	2014
Johnson, Herman (G)	Bears	2009 2010
Johnson, Quinn (FB)	Packers	2009-10
Juliisuli, Qullili (LD)	Titans	2011-13
Joiner, Tim (LB)	Oilers	1983-84
Joiner, Till (EB)	Broncos	1987
Jones, Bert (QB)	Colts	1973-81
, (,	Rams	1982
Jones, Donnie (P)	Seahawks	2004
	Dolphins	2005-06
	Rams	2007-11
	Texans	2012
	Eagles	2013-15
Jones, Reggie (WR)	Chargers	2000-01
Jones, Victor (RB)	Oilers	1990-91
	Broncos	1992
	Steelers Chiefs	1993-94
	Cilleis	1994
<b>K</b>	D 10	/O /1 10/E EO
Kavanaugh, Ken Sr. (E)		40-41, 1945-50
Kennison, Eddie (WR)	Rams Saints	1996-98, 2008 1999
	Saints Bears	2000
	Broncos	2000
	Chiefs	2001-07
Kinchen, Brian (TE)	Dolphins	1988-90
Milenen, brian (12)	Browns	1991-95
	Ravens	1996-98
	Panthers	1999-2000
	Patriots	2003
Kinchen, Todd (WR)	Rams	1992-95
	Broncos	1996
	Falcons	1997-98
Konz, Ken (DB)	Browns	1953-59
L LaFell, Brandon (WR)	Panthers	2010-13
Lai Cit, Didiluuli (WIV)	Patriots	2010-13
LaFleur, David (TE)	Cowboys	1997-2000
LaFleur, Greg (TE)	Cardinals	1981-85
, 5.0g (1L)	Colts	1986
Landry, Jarvis (WR)	Dolphins	2014-15
Landry, LaRon (S)	Redskins	2007-11
Landry, LaRon (S)	Jets	2007-11

Lions

Champagne, Ed (T)

1989-93

1947-50

Bills

2013

## Tigers in the NFL HISTORY

Lang, Gene (RB)		
Larry, Octic (ND)	Broncos	1984-87
	Falcons	1988-90
Lavalais, Chad (DT)	Falcons	2004-05
LeBlanc, Clarence (S)	Giants	2003
Lee, Buddy (QB)	Bears	1971
Leggett, Earl (DT)	Bears	1957-65
Loggott, Latt (D1)	Rams	1966
		1967
1 1 N (DD)	Saints	
LeJeune, Norman (DB)	Dolphins	2005-06
Levingston, Lazarius (DE)		2011
	Buccaneers	2012
Livings, Nate (G)	Bengals	2008-11
	Cowboys	2012
Logan, Bennie (DT)	Eagles	2013-15
M		
Magee, Terrence (RB)	Ravens	2015
Malancon, Rydell (LB)	Falcons	1984
, , , , , , ,	Packers	1987
Marshall, Anthony (DB)	Bears	1994-97
maranatt, mithony (DD)	Eagles	1998
Marshall, Leonard (DE)	Giants	1983-92
maisiidii, Leulidfü (DE)		
	Jets	1993
	Redskins	1994
Martin, Eric (WR)	Saints	1985-93
	Chiefs	1994
Martin, Ronald (S)	Jets	2015
Martin, Sammy (WR)	Patriots	1988-91
	Colts	1991
Masters, Billy (TE)	Bills	1967-69
	Broncos	1970-74
	Chiefs	1975-76
Mathieu, Tyrann (S)	Cardinals	2013-15
Mauck, Matt (QB)	Broncos	2004
	Titans	2005-06
Mawae, Kevin (G-C)	Seahawks	1995-97
	Jets	1998-2005
	Titans	2006-09
May, Bill (B)	Cardinals	1937-38
Mayes, Adrian (DB)	Cardinals	2004-05
Mayes, Mike (CB)	Saints	1989
	Jets	1990
	Vikings	1991
McClure, Todd (C)	Falcons	2000-12
MaCarmial Dava (T)	49ers	
McCormick, Dave (T)		1966
	Saints	1966 1967-68
McCray, Danny (S)		1966
McCray, Danny (S)	Cowboys Bears	1966 1967-68 2010-13, 2015 2014
McCray, Danny (S)  McDaniel, Orlando (WR)	Cowboys Bears Broncos	1966 1967-68 2010-13, 2015 2014 1982
McCray, Danny (S)	Cowboys Bears	1966 1967-68 2010-13, 2015 2014 1982 s 1999-2005
McCray, Danny (S) McDaniel, Orlando (WR) McFarland, Anthony (DT)	Cowboys Bears Broncos	1966 1967-68 2010-13, 2015 2014 1982
McCray, Danny (S) McDaniel, Orlando (WR) McFarland, Anthony (DT) Mealey, Rondell (RB)	Cowboys Bears Broncos Buccaneers	1966 1967-68 2010-13, 2015 2014 1982 s 1999-2005
McCray, Danny (S)  McDaniel, Orlando (WR) McFarland, Anthony (DT)  Mealey, Rondell (RB) Mettenberger, Zach (QB)	Cowboys Bears Broncos Buccaneers Colts	1966 1967-68 2010-13, 2015 2014 1982 5 1999-2005 2006-07 2001-02 2014-15
McCray, Danny (S) McDaniel, Orlando (WR) McFarland, Anthony (DT) Mealey, Rondell (RB)	Cowboys Bears Broncos Buccaneers Colts Packers	1966 1967-68 2010-13, 2015 2014 1982 s 1999-2005 2006-07 2001-02
McCray, Danny (S)  McDaniel, Orlando (WR) McFarland, Anthony (DT)  Mealey, Rondell (RB) Mettenberger, Zach (QB)	Cowboys Bears Broncos Buccaneers Colts Packers Titans	1966 1967-68 2010-13, 2015 2014 1982 5 1999-2005 2006-07 2001-02 2014-15
McCray, Danny (S)  McDaniel, Orlando (WR) McFarland, Anthony (DT)  Mealey, Rondell (RB) Mettenberger, Zach (QB) Miller, Arnold (DE) Miller, Blake (C) Miller, Fred (DT)	Cowboys Bears Broncos Buccaneers Colts Packers Titans Browns Lions Colts	1966 1967-68 2010-13, 2015 2014 1982 5 1999-2005 2006-07 2001-02 2014-15 1999-2000 1992
McCray, Danny (S)  McDaniel, Orlando (WR) McFarland, Anthony (DT)  Mealey, Rondell (RB) Mettenberger, Zach (QB) Miller, Arnold (DE) Miller, Blake (C)	Cowboys Bears Broncos Buccaneers Colts Packers Titans Browns Lions	1966 1967-68 2010-13, 2015 2014 1982 5 1999-2005 2006-07 2001-02 2014-15 1999-2000
McCray, Danny (S)  McDaniel, Orlando (WR) McFarland, Anthony (DT)  Mealey, Rondell (RB) Mettenberger, Zach (QB) Miller, Arnold (DE) Miller, Blake (C) Miller, Fred (DT)	Cowboys Bears Broncos Buccaneers Colts Packers Titans Browns Lions Colts	1966 1967-68 2010-13, 2015 2014 1982 5 1999-2005 2006-07 2001-02 2014-15 1999-2000 1992
McCray, Danny (S)  McDaniel, Orlando (WR) McFarland, Anthony (DT)  Mealey, Rondell (RB) Mettenberger, Zach (QB) Miller, Arnold (DE) Miller, Blake (C) Miller, Fred (DT) Miller, Nate (G)	Cowboys Bears Broncos Buccaneers Colts Packers Titans Browns Lions Colts Falcons	1966 1967-68 2010-13, 2015 2014 1982 5 1999-2005 2006-07 2001-02 2014-15 1999-2000 1992 1963-72
McCray, Danny (S)  McDaniel, Orlando (WR) McFarland, Anthony (DT)  Mealey, Rondell (RB) Mettenberger, Zach (OB) Miller, Arnold (DE) Miller, Blake (C) Miller, Fred (DT) Miller, Nate (G) Miller, Paul (DE)	Cowboys Bears Broncos Buccaneers Colts Packers Titans Browns Lions Colts Falcons Rams	1966 1967-68 2010-13, 2015 2014 1982 6 1999-2005 2006-07 2001-02 2014-15 1999-2000 1992 1963-72 1997 1954-57
McCray, Danny (S)  McDaniel, Orlando (WR) McFarland, Anthony (DT)  Mealey, Rondell (RB) Mettenberger, Zach (OB) Miller, Arnold (DE) Miller, Blake (C) Miller, Fred (DT) Miller, Paul (DE)  Mingo, Barkevious (LB)	Cowboys Bears Broncos Buccaneers Colts Packers Titans Browns Lions Colts Falcons Rams Chiefs	1966 1967-68 2010-13, 2015 2014 1982 6 1999-2005 2006-07 2001-02 2014-15 1999-2000 1992 1963-72 1997 1954-57
McCray, Danny (S)  McDaniel, Orlando (WR) McFarland, Anthony (DT)  Mealey, Rondell (RB) Mettenberger, Zach (OB) Miller, Arnold (DE) Miller, Blake (C) Miller, Fred (DT) Miller, Nate (G) Miller, Paul (DE)	Cowboys Bears Broncos Buccaneers Colts Packers Titans Browns Lions Colts Falcons Rams Chiefs Chargers	1966 1967-68 2010-13, 2015 2014 1982 6 1999-2005 2006-07 2001-02 2014-15 1999-2000 1992 1963-72 1997 1954-57 1960-61
McCray, Danny (S)  McDaniel, Orlando (WR) McFarland, Anthony (DT)  Mealey, Rondell (RB) Mettenberger, Zach (OB) Miller, Arnold (DE) Miller, Blake (C) Miller, Fred (DT) Miller, Paul (DE)  Mingo, Barkevious (LB)	Cowboys Bears Broncos Buccaneers Colts Packers Titians Browns Lions Colts Falcons Rams Chiefs Chargers Browns Cardinals Dolphins	1966 1967-68 2010-13, 2015 2014 1982 5 1999-2005 2006-07 2001-02 2014-15 1999-2000 1992 1963-72 1997 1954-57 1960-61 1962 2013-15
McCray, Danny (S)  McDaniel, Orlando (WR) McFarland, Anthony (DT)  Mealey, Rondell (RB) Mettenberger, Zach (DB) Miller, Arnold (DE) Miller, Blake (C) Miller, Fred (DT) Miller, Paul (DE)  Mingo, Barkevious (LB) Minter, Kevin (LB)	Cowboys Bears Broncos Buccaneers Colts Packers Titians Browns Lions Colts Falcons Rams Chiefs Chargers Browns Cardinals Dolphins	1966 1967-68 2010-13, 2015 2014 1982 5 1999-2005 2006-07 2001-02 2014-15 1999-2000 1992 1963-72 1997 1954-57 1960-61 1962 2013-15
McCray, Danny (S)  McDaniel, Orlando (WR) McFarland, Anthony (DT)  Mealey, Rondell (RB) Mettenberger, Zach (OB) Miller, Arnold (DE) Miller, Blake (C) Miller, Fred (DT) Miller, Nate (G) Miller, Paul (DE)  Mingo, Barkevious (LB) Mingo, Kenny (DE)  Montgomery, Bill (B)	Cowboys Bears Broncos Buccaneers Colts Packers Titans Browns Lions Colts Falcons Rams Chiefs Chargers Browns Cardinals	1966 1967-68 2010-13, 2015 2014 1982 5 1999-2005 2006-07 2001-02 2014-15 1999-2000 1992 1963-72 1977 1954-57 1960-61 1962 2013-15 2013-15
McCray, Danny (S)  McDaniel, Orlando (WR) McFarland, Anthony (DT)  Mealey, Rondell (RB) Mettenberger, Zach (OB) Miller, Arnold (DE) Miller, Blake (C) Miller, Fred (DT) Miller, Nate (G) Miller, Paul (DE)  Mingo, Barkevious (LB) Minter, Kevin (LB) Mixon, Kenny (DE)  Montgomery, Bill (B) Montgomery, Sam (LB)	Cowboys Bears Broncos Buccaneers Colts Packers Titians Browns Lions Colts Falcons Rams Chiefs Chargers Browns Cardinals Dolphins Vikings	1966 1967-68 2010-13, 2015 2014 1982 5 1999-2005 2006-07 2001-02 2014-15 1999-2000 1992 1963-72 1977 1954-57 1960-61 1962 2013-15 2013-15
McCray, Danny (S)  McDaniel, Orlando (WR) McFarland, Anthony (DT)  Mealey, Rondell (RB) Mettenberger, Zach (OB) Miller, Arnold (DE) Miller, Blake (C) Miller, Fred (DT) Miller, Nate (G) Miller, Paul (DE)  Mingo, Barkevious (LB) Minter, Kevin (LB) Mixon, Kenny (DE)  Montgomery, Bill (B) Montgomery, Sam (LB)	Cowboys Bears Broncos Buccaneers Colts Packers Titans Browns Lions Cotts Falcons Rams Chiefs Chargers Browns Cardinals Dolphins Vikings Cardinals Texans	1966 1967-68 2010-13, 2015 2014 1982 5 1999-2005 2006-07 2001-02 2014-15 1999-2000 1992 1963-72 1997 1954-57 1960-61 1962 2013-15 1998-2001 2002-04 1946
McCray, Danny (S)  McDaniel, Orlando (WR) McFarland, Anthony (DT)  Mealey, Rondell (RB) Mettenberger, Zach (OB) Miller, Arnold (DE) Miller, Blake (C) Miller, Fred (DT) Miller, Nate (G) Miller, Paul (DE)  Mingo, Barkevious (LB) Mingo, Kenny (DE)  Montgomery, Bill (B)	Cowboys Bears Broncos Buccaneers Colts Packers Titans Browns Lions Colts Falcons Rams Chiefs Chargers Browns Cardinals Dolphins Vikings Cardinals	1966 1967-68 2010-13, 2015 2014 1982 5 1999-2005 2006-07 2001-02 2014-15 1999-2000 1992 1963-72 1997 1954-57 1960-61 1962 2013-15 2013-15 2013-15 1998-2001 2002-04 1946 2013
McCray, Danny (S)  McDaniel, Orlando (WR) McFarland, Anthony (DT)  Mealey, Rondell (RB) Mettenberger, Zach (OB) Miller, Arnold (DE) Miller, Blake (C) Miller, Fred (DT) Miller, Nate (G) Miller, Paul (DE)  Mingo, Barkevious (LB) Minter, Kevin (LB) Mixon, Kenny (DE)  Montgomery, Bill (B) Montgomery, Sam (LB) Moreau, Doug (TE)	Cowboys Bears Broncos Buccaneers Colts Packers Titans Browns Lions Cotts Falcons Rams Chiefs Chargers Browns Cardinals Dolphins Vikings Cardinals Texans Dolphins	1966 1967-68 2010-13, 2015 2014 1982 5 1999-2005 2006-07 2001-02 2014-15 1999-2000 1992 1963-72 1997 1954-57 1960-61 1962 2013-15 2013-15 1998-2001 1946 2013 1966-69
McCray, Danny (S)  McDaniel, Orlando (WR) McFarland, Anthony (DT)  Mealey, Rondell (RB) Mettenberger, Zach (OB) Miller, Arnold (DE) Miller, Blake (C) Miller, Fred (DT) Miller, Nate (G) Miller, Paul (DE)  Mingo, Barkevious (LB) Minter, Kevin (LB) Mixon, Kenny (DE)  Montgomery, Bill (B) Montgomery, Sam (LB) Moreau, Doug (TE)	Cowboys Bears Broncos Buccaneers Colts Packers Titans Browns Lions Cotts Falcons Rams Chiefs Chargers Browns Cardinals Dolphins Vikings Cardinals Texans Dolphins Eagles	1966 1967-68 2010-13, 2015 2014 1982 5 1999-2005 2006-07 2001-02 2014-15 1999-2000 1992 1963-72 1997 1954-57 1960-61 1962 2013-15 2013-15 1998-2001 2002-04 2013 1966-69 1966-69
McCray, Danny (S)  McDaniel, Orlando (WR) McFarland, Anthony (DT)  Mealey, Rondell (RB) Mettenberger, Zach (OB) Miller, Arnold (DE) Miller, Blake (C) Miller, Fred (DT) Miller, Nate (G) Miller, Paul (DE)  Mingo, Barkevious (LB) Minter, Kevin (LB) Mixon, Kenny (DE)  Montgomery, Bill (B) Montgomery, Sam (LB) Moreau, Doug (TE)	Cowboys Bears Broncos Buccaneers Colts Packers Titans Browns Lions Colts Falcons Rams Chiefs Chargers Browns Cardinals Dolphins Vikings Cardinals Texans Dolphins Eagles Redskins	1966 1967-68 2010-13, 2015 2014 1982 \$ 1999-2005 2006-07 2001-02 2014-15 1999-2000 1992 1963-72 1997 1954-57 1960-61 1962 2013-15 2013-15 1998-2001 2002-04 1946 2013 1966-69 1964-67

N		
Neal, Ed (G)	Bears	1951
Neck, Tommy (HB)	Bears	1962-63
Nevis, Drake (DT)	Colts	2011-12
	Chargers	2013
	Cowboys	2013
	Jaquars	2013
Niswanger, Rudy (C)	Chiefs	2006-10
Northern, Gabe (DE)	Bills	1996-99
11011110111, 0000 (82)	Vikings	2000
Norwood, Ralph (T)	Falcons	1989
Nunnery, R.B. (DT)	Chiefs	1960
0		
Oliver, Melvin (DE)	49ers	2006
P		
Peterman, Stephen (G)	Cowboys Lions	2004-05 2006-12
Peterson, Patrick (CB/RS)		2000-12
Porter, Tracy (WR)	Lions	1981-82
unter, maty (WK)		1981-82
Price, Marcus (T)	Colts	1983-84
riice, Maicus (1)	Chargers	
	Saints	2000-01
	Bills	2002-04
	Cowboys	2005
Prude, Ronnie (DB)	Ravens	2006-07
Prudhomme, Remi (C-G)	Bills	1966-67, 1972
	Chiefs	1968-69
	Saints	1971-72
<b>Q</b> Quinn, Marcus (DB)	Buccaneer	s 1987
Rabb, Warren (QB)	Lions Bills	1960 1961-62
Randall, Marcus (LB)	Titans	2005
Randle, Rueben (WR)	Giants	2012-15
Ray, Eddie (RB-P)	Patriots	1970
,, ( ,	Chargers	1971
	Falcons	1972-74
	Bills	1976
Raymond, Corey (S)	Giants	1992-94
Nayillullu, Culey (3)		1995-97
D   J /D\	Lions	
Reed, Joe (B)	Cardinals	1937, 1939
Reed, Josh (WR)	Bills	2002-09
Rehage, Steve (S)	Giants	1987
Reid, Eric (S)	49ers	2013-15
Reid, Joe (LB)	Rams	1951
Reynolds, M.C. (QB)	Cardinals	1958-59
	Redskins	1960
	Bills	1961
	Raiders	1962
Rice, George (DT)	Oilers	1966-69
Richards, Bobby (DE)	Eagles	1962-65
	Falcons	1966-67
Richey, Wade (PK)	49ers	1998-2000
•	Chargers	2001-02
	Ravens	2003-04
Ridley, Stevan (RB)	Patriots	2011-14
y	Jets	2015
Riley, Perry Jr. (LB)	Redskins	2010-15
Risher, Alan (QB)	Buccaneers	
, (40)	Packers	1987
Robinson, Johnny (S)	Chiefs	1960-71
Robiskie, Terry (RB)	Raiders	1977-79
NODISKIC, ICITY (ND)		
Pagare Stave (DD)	Dolphins Saints	1980-81
Rogers, Steve (RB)		1975 1976
Doman Mark (DD)	Jets	2000 02
Roman, Mark (DB)	Bengals	2000-03
	Packers 40ore	2004-05

49ers

2006-09

Royal, Robert (TE)	Redskins	2003-05
	Bills	2006-08
	Browns	2009-10
Rukas, Justin (T)	Brooklyn Dodg	
Russell, JaMarcus (QB)	Raiders	2007-09
nadocii, Janareao (ab)	Malacio	2007 07
S		
Sandifer, Dan (B)	Redskins	1948-49
	Lions	1950
	49ers	1950
	Eagles	1950-51
	Packers	1952-53
0 1 10 1 (75)	Cardinals	1953
Savoie, Nicky (TE)	Saints	1997
0       0     /0	1.5	1050
Schroll, Charles (B)	Lions	1950
	Packers	1951
Scott, Malcolm (TE)	Giants	1983
	Saints	1987
Shepard, Russell (WR)	Buccaneers	2013-15
Sheppard, Kelvin (LB)	Bills	2011-12
**	Colts	2013
	Dolphins	2014-15
Shurtz, Hubert (T)	Steelers	1948
Simon, Tharold (CB)	Seahawks	2014-15
Smith, Lance (G)	Cardinals	1985-93
JIIIIII, LAIICE (b)	ouramuto	
0 D 1/0\	Giants	1994-96
Smoot, Raymond (G)	Chargers	1993
Spears, Marcus (DE)	Cowboys	2005-12
	Ravens	2013
Steltz, Craig (S)	Bears	2008-13
Stovall, Jerry (DB)	Cardinals	1963-71
Sutton, Mike (DL)	Oilers	1998
Sykes, Gene (DB)	Bills	1963-65
ojkco, oche (bb)	Broncos	1967
Tarasovic, George (DE)	Steelers 1952-5 Eagles Broncos	1963-63 1963-65 1967
Taylor, Brandon (S)		
	Chargers	2012-13
Taylor, Curtis (S)	49ers	2009-10
*Taylor, Jim (FB)	Packers	1958-66
T 1 11/11/1 (OD)	Saints	1967
Teal, Willie (CB)	Vikings	1980-86
	Raiders	1987
Thomas, Henry (DT)	Vikings	1987-94
	Lions	1995-96
		1997-2000
Tinsley, Gaynell (E)	Cardinals 193	7-38, 1940
Tinsley, Jess (T)	Cardinals	1929-33
*Tittle, Y.A. (QB)	Colts	1950
	49ers	1951-60
	Giants	1961-64
Toefield, LaBrandon (RB)		2003-07
Torrance, Jack (T)	Bears	1939-40
Toth, Zollie (RB)	New York Yanke	
. out, come (ND)	Colts	1953-54
Truax, Billy (TE)	Rams	1964-70
ridax, billy (TL)	Cowboys	1971-73
Turner, Trai (G)	Panthers	2014-15
rumer, mar (0)	i dillile15	ZU14-13
V		
Van Buren, Ebert (RB)	Eagles	1951-53
*Van Buren, Steve (RB)	Eagles	1944-51
	-	
W		
Walker, Denard (CB)		1997-2000
	Broncos	2000-02
	Vikings	2003-04
	Raiders	2005
Ware, Spencer (FB)	Seahawks	2013
	Chinfo	2015

Webster, Corey (CB)	Giants	2005-13
Wesley, Joe (LB)	49ers	1999-2001
White, James (DE)	Browns	1985
White, Lyman (LB)	Falcons	1981-82
Whitlatch, Blake (LB)	Jets	1978
Whitworth, Andrew (OT)	Bengals	2006-15
Wiley, Chuck (DT)	Panthers	1999
	Falcons	2000-01
	Vikings	2002-04
Wilkerson, Ben (C)	Bengals	2005-06
	Falcons	2007-08
Williams, Chris (CB)	Bills	1981-83
Williams, Harvey (RB)	Chiefs	1991-93
	Raiders	1994-98
Williams, Keiland (RB)	Redskins	2010, 2012
	Lions	2011, 2012
Williams, Kyle (DT)	Bills	2006-15
Williams, Louis (OL)	Panthers	2001-02
Williams, Mike (CB)	Chargers	1975-82
	Rams	1983
Williams, Willie (T)	Cardinals	1991
	Saints	1994
Wilson, Karl (DE)	Chargers	1987-88
	Cardinals	1989
	Dolphins	1990, 1993
	Rams	1991
	Jets	1992-93
	49ers	1993
	Buccaneers	1994
	Bills	1995
Wilson, Sheddrick (WR)	Oilers	1996
Wimberly, Abner (E)	Packers	1950-52
Winey, Brandon (T)	Broncos	2001
miney, Brandon (1)	Redskins	2003
	Giants	2004
Wing, Brad (P)	Steelers	2014
Winston, Roy "Moonie" (L		Vikings
1962-76	.u)	vikiliya
1/02 /0		
	Dolphins	1980-83
	Dolphins Steelers	1980-83 1984-85
Woodley, David (QB)		
Woodley, David (QB)	Steelers	1984-85
Woodley, David (QB)	Steelers Buccaneers	1984-85 2010
Woods, Al (NT)	Steelers Buccaneers Seahawks	1984-85 2010 2011 2011-13
Woodley, David (QB) Woods, Al (NT)	Steelers Buccaneers Seahawks Steelers	1984-85 2010 2011 2011-13 2014-15
Woodley, David (QB)  Woods, Al (NT)  Wright, James (WR)	Steelers Buccaneers Seahawks Steelers Titans	1984-85 2010 2011 2011-13 2014-15 2014-15
Woodley, David (QB) Woods, Al (NT)	Steelers Buccaneers Seahawks Steelers Titans Bengals	1984-85 2010 2011 2011-13 2014-15 2014-15
Woodley, David (QB)  Woods, Al (NT)  Wright, James (WR)  Wroten, Claude (DT)	Steelers Buccaneers Seahawks Steelers Titans Bengals Rams	1984-85 2010 2011 2011-13 2014-15 2014-15 2006-07
Woodley, David (QB)  Woods, Al (NT)  Wright, James (WR)  Wroten, Claude (DT)  Y  Young, Rodney (DB)	Steelers Buccaneers Seahawks Steelers Titans Bengals Rams Giants	1984-85 2010 2011 2011-13 2014-15 2014-15 2006-07
Woodley, David (QB)  Woods, Al (NT)  Wright, James (WR)  Wroten, Claude (DT)	Steelers Buccaneers Seahawks Steelers Titans Bengals Rams Giants	1984-85 2010 2011
Woodley, David (QB)  Woods, Al (NT)  Wright, James (WR)  Wroten, Claude (DT)  Y  Young, Rodney (DB)	Steelers Buccaneers Seahawks Steelers Titans Bengals Rams Giants	1984-85 2010 2011 2011-13 2014-15 2014-15 2006-07
Woodley, David (QB)  Woods, Al (NT)  Wright, James (WR) Wroten, Claude (DT)  Young, Rodney (DB) Youngblood, George (S)	Steelers Buccaneers Seahawks Steelers Titans Bengals Rams Giants Bears	1984-85 2010 2011 2011-13 2014-15 2014-15 2006-07

\* - indicates member of Pro Football Hall of Fame

Players active for at least one regular season game Compiled by Sheldon Mickles, Baton Rouge Advocate (Source: NFL media guides and NFL.com)

## TIGERS IN THE AAFC ALL-AMERICAN FOOTBALL CONFERENCE

Cason, Jim (HB) • San Francisco 49ers • 1948-49 Kingery, Wayne (B) • Baltimore Colts • 1949 Land, Fred (T) • San Francisco 49ers • 1948 Tittle, Y.A. (QB) • Baltimore Colts • 1948-49 (merged with NFL in 1950)

2015

Chiefs

## Tigers in the NFL Draft

MI HI	story ligers	in the NFL Draf	τ		
<b>1936 Rnd Pick</b> 6 53	Player Tean Abe Mickal, B Detro		1961 • NFL228Charles (Bo) Strange, CPhiladelphia15210Bobby Richards, TPhiladelphia	13 349 James Dousay, RB Expansion White Graves, DB	Houston Cincinnati
<b>1937</b> 2 12 2 18	Gaynell (Gus) Tinsley, E Chicago Cardina Marvin (Moose) Stewart, C Chicago Bea	3 21 Albin (Rip) Collins, B Cleveland Browns	1961 • AFL 3 17 Bo Strange, C Denver 1962 • NFL	6 136 Ken Newfield, RB 6 154 Bill Fortier, T Balt 8 206 Maurice LeBlanc, DB	Oakland timore Colts Kansas City New Orleans
1939 5 33 15 133 20 184	Eddie Gallo, T Cleveland Ram Ben Friend, T Cleveland Ram Dick Gormley, C Philadelph	10 120 Melvin Lyle, E New York Bulldogs 14 180 Al Hover, G Chicago Bears	1 9 Wendell Harris, B Baltimore Colts 1 14 Earl Gros, B Green Bay 4 45 Roy Winston, G Minnesota 7 93 Fred Miller, T Baltimore Colts 13 181 Billy Joe Booth, T New York Giants	1970 4 83 Eddie Ray, RB Bos 11 286 Godfrey Zaunbrecher, C 17 421 George Bevan, DB	ston Patriots Minnesota Buffalo
1940 3 22 20 187	Ken Kavanaugh, E Young Bussey, B Chicago Bear	1 7 Ebert Van Buren, B Philadelphia 1 14 Kenny Konz, B Cleveland	16 224 Jimmy Field, B Green Bay 18 245 Tommy Neck, B Chicago Bears 1962 • AFL	1971 7 167 Buddy Lee, QB 9 216 Mike Anderson, LB	Chicago Pittsburgh
1941 14 122 20 184	J.W. Goree, G Pittsburg Leo Barnes, T Cleveland Ram		2 15 Earl Gros, FB Houston 6 42 Roy Winston, G San Diego 7 51 Wendell Harris, DB San Diego 20 158 Tommy Neck, DB Boston Patriots	1972 2 29 Tom Casanova, DB	Philadelphia Cincinnati
1943 17 152 22 201 29 273 30 285	Walt Gorinski, B Philadelph Percy Holland, G Detro Bill Edwards, G Chicago Cardina Willie Miller, G Cleveland Ram	2 18 George Tarasovic, C Pittsburgh 12 141 Jim Roshto, B Detroit	26       201       Fred Miller, DT       Oakland         26       206       Jimmy Field, QB       Boston Patriots         32       249       Bob Richards, DE       Oakland         1963 • NFL	8 186 Ronnie Estay, DT-LB 15 367 Ken Kavanugh, Jr., TE New 1973	Kansas City Denver York Giants
<b>1944</b> 1 5 14 139	Steve Van Buren, B Philadelph Joe Hartley, T Chicago Beai		1 2 Jerry Stovall, B St. Louis Cardinals 4 45 Don Estes, T St. Louis Cardinals 8 106 Gene Sykes, B Philadelphia 8 111 Dennis Gaubatz, LB Detroit	3 70 John Wood, DT 1974	timore Colts Denver
14 140 18 186 23 241 31 323	Jim Talley, C Philadelph Reldon Bennett, T Boston Yank Dilton Richmond, E Boston Yank Jim McLeod, E Cleveland Ram	6 64 Paul Miller, T Los Angeles Rams 18 206 LeRoy Labat, B Baltimore Colts	18 239 Buddy Soefker, B Los Angeles Rams  1963 • AFL 1 3 Jerry Stovall, HB New York Jets	11 264 Norm Hodgins, DB 17 429 Collis Temple, DE 1975	Chicago Detroit
1945 3 25 10 98 11 101 15 151 26 265 26 266	Alvin Dark, B Philadelph Hal Helscher, B Green Ba Holley Heard, T Chicago Cardina Bill Montgomery, B Priladelph Felix Trapani, G Brooklyn Tige Gene (Red) Knight, B Chicago Cardina	1954 23 266 Charles Oakley, B Chicago Cardinals 24 281 William Harris, T New York Giants 25 290 Jerry Marchand, B Chicago Cardinals 1955	2 15 Don Estes, T Houston 19 148 Gene Sykes, DB Buffalo 20 154 Buddy Soefker, LB San Diego 25 199 Dennis Gaubatz, LB Boston Patriots  1964 • NFL 2 26 Billy Truax, TE Cleveland Browns 3 37 Remi Prudhomme, T St. Louis Cardinals	9 211 Brad Davis, RB 10 250 Brad Boyd, TE	San Diego Cincinnati New Orleans Atlanta Detroit uis Cardinals
1946 19 175 23 216 25 239	Tom Loflin, E New York Gian Andy Kosmac, C Green Ba Charlie Webb, E Washingto	21248Gary Dildy, CNew York Giants22260Al Dogget, BNew York Giants23269Elton Shaw, TGreen Bay	17 226 Mike Morgan, E Philadelphia 18 244 Willis Langley, T Detroit 1964 • AFL 2 14 Billy Truax, TE Houston		ngeles Rams Cleveland Seattle Houston
1947 • NF 3 17 17 152 18 163 20 179		12 134 Robert Nunnery, T Detroit 13 146 O.K. Ferguson, B Detroit 20 238 Vince Gonzales, B Washington  1957	14 108 Remi Prudhomme, C Buffalo  1965 • NFL 5 58 Dave McCormick, T San Francisco 10 139 Pat Screen, B Cleveland Browns	1977 1 13 A.J. Duhe, LB 8 200 Dan Alexander, G Ne 8 223 Terry Robiskie, RB	Miami ew York Jets Oakland
20 177 20 182 21 192 30 282	Fred Hall, G Philadelph Shelton Ballard, C Chicago Cardina Clyde Lindsey, E Chicago Cardina	11 128 Tommy Davis, B San Francisco 16 193 Lou Deutschmann, B New York Giants	1965 • AFL           1 (RS)         Dave McCormick, T         Boston Patriots           4 (RS)         Mickey Cox, T         Oakland           6 (RS)         Billy Ezell, DB         Boston Patriots	9 248 Blake Whitlatch, LB 12 325 Lew Sibley, LB 1979	San Diego Chicago
<b>1947 • AA</b> 7 54	Gene (Red) Knight San Francisc	1958 2 15 Jim Taylor, FB Green Bay 1959	8 (RS) Beau Colle, DB Boston Patriots 12 (RS) Pat Screen, QB New York Jets 17 135 White Graves, DB Boston Patriots	1 12 Charles Alexander, RB 6 151 Clinton Burrell, DB 10 269 Al Green, DB	Cincinnati Cleveland San Diego
1948 • NF 1 6 5 28 7 55 7 57 11 87 12 99 14 120 20 183	Y.A. Tittle, Q.B. Detro Dan Sandifer, B. Washingto Jim Cason, B. Chicago Cardina Ray Coates, B. New York Gian Fred Land, T. Detro Abner Wimberly, E. Bill Schroll, B. Los Angeles Ram Ed Claunch, C. Philadelph	13 148 Billy Shoemake, E Washington 15 175 J.W. (Red) Brodnax Pittsburgh  1960 • NFL 1 1 Billy Cannon, B Los Angeles Rams 1 3 Johnny Robinson, HB Detroit 2 15 Warren Rabb, QB Detroit	1966 • NFL 1 12 George Rice, T Chicago Expansion Bob Richards, DE Atlanta  1966 • AFL 3 21 George Rice, T Houston 11 98 Joe Labruzzo, HB Oakland 19 164 Doug Moreau, E-K Miami	1980 2 30 Willie Teal, DB 5 114 Carlos Carson, WR 5 126 John Adams, LB 8 214 David Woodley, QB  1981 2 49 Chris Williams, DB 2 54 Lyman White, LB	Minnesota Kansas City Oakland Miami Buffalo Atlanta
1948 • AA 3 17 4 19 6 27 17 59 19 66	AFC  Jim Cason, B  Dan Sandifer, B  Fred Land, T  Ray Coates, B  Abner Wimberly, E  San Francisc  San Francisc  Baltimore Col  San Francisc  Buffal  Los Angeles Dor	Mel Branch, T-G Denver Billy Cannon Houston Max Fugler, C Boston Patriots Warren Rabb, QB Dallas Texans	1967 3 77 Billy Masters, TE Kansas City 6 152 John DeMarie, DE Cleveland 8 206 Tom Fussell, DT Boston Patriots Expansion Earl Leggett, DT New Orleans	4 99 Tracy Porter, WR 10 249 Hokie Gajan, RB M 1982 2 50 Orlando McDaniel, WR	Philadelphia Detroit New Orleans Denver
		Johnny Robinson, HB Dallas Texans	1968 2 47 John Garlington, LB Cleveland Browns 7 184 Sammy Grezaffi, DB Kansas City	11 289 Willie Turner, WR Los Ange	eles Raiders



## Tigers in the NFL Draft HISTORY

198 2 2 3 3 5 7	37 43 58 71 124 192	Leonard Marshall, DT James Britt, DB Tim Joiner, LB Ramsey Dardar, G Malcolm Scott, TE Bill Elko, G	New York Giants Atlanta Houston St. Louis Cardinals New York Giants San Diego
198 4 8 11	94 205 298	Rydell Malancon, LB Eugene Daniel, DB Gene Lang, RB	Atlanta Indianapolis Denver
198 2 3 3 7 10	55 72 74 179 272	Jeffrey Dale, DB Lance Smith, G Liffort Hobley, DB Eric Martin, WR Gregg Dubroc, LB	San Diego St. Louis Cardinals Pittsburgh New Orleans New York Giants
198 2 2 10	29 31 274	Garry James, RB Dalton Hilliard, RB Jeff Wickersham, QB	Detroit New Orleans Miami
198 3 3 3 6 7 12	59 72 86 159 184 335	Karl Wilson, DE Henry Thomas, NT Michael Brooks, LB Toby Caston, LB Roland Barbay, DT Norman Jefferson, DB	San Diego Minnesota Denver Houston Seattle Green Bay
198 1 3 4 5 9 12 12	27 79 97 111 245 318 320	Wendell Davis, WR Kevin Guidry, CB Sam Martin, WR-RB Eric Andolsek, OG Rogie Magee, WR Chris Carrier, S Brian Kinchen, TE	Chicago Denver New England Detroit Chicago Phoenix Cardinals Miami
198	9		
1 2 3 4 7 9	10 38 78 106 171	Eric Hill, LB Ralph Norwood, OT Greg Jackson, DB Mike Mayes, DB Ron Sancho, LB Rudy Harmon, LB	Phoenix Cardinals Atlanta New York Giants New Orleans Kansas City San Francisco
199 2 3 4 4 6 8 9	43 59 88 100 164 209 246	Kenny Davidson, DE Tommy Hodson, QB Tony Moss, WR Eddie Fuller, RB Ronnie Haliburton, TE Karl Dunbar, DT Clint James, DT Willie Williams, TE	Pittsburgh New England Chicago Buffalo Denver Pittsburgh New York Giants Phoenix
199 1 7 11	1 21 168 285	Harvey Williams, RB Blake Miller, C Slip Watkins, WR	Kansas City New England Detroit
<b>199</b> 3 3	<b>2</b> 57 60		Los Angeles Rams Los Angeles Rams
199 2 3		Kevin Mawae, C Harold Bishop, TE	Seattle Tampa Bay
<b>199</b> 3 6		Rodney Young, S Marcus Price, OT	New York Giants Jacksonville
<b>199</b>	<b>6</b> 18	Eddie Kennison, WR	St. Louis Rams

2	44 53	Tory James, CB Gabe Northern, DE	Denver Buffalo
<b>199</b>	22	David Laflour TF	Dallas
3	75	David LaFleur, TE Denard Walker, CB	Houston
6	165	Nicky Savoie, TE	New Orleans
<b>199</b>	<b>18</b> 26	Alan Faneca, OL	Pittsburgh
2	49	Kenny Mixon, DL	Miami
3	62	Chuck Wiley, DL	Carolina
199			
1	15 46	Anthony McFarland, NG Kevin Faulk, TB	Tampa Bay New England
7	237	Todd McClure, C	Atlanta
200			
2 7	34 252	Mark Roman, DB Rondell Mealey, RB	Cincinnati Green Bay
		nulluell Medley, ND	OTEEH Day
<b>200</b>	1 <b>1</b> 164	Brandon Winey, OL	Miami
6	172	Josh Booty, QB	Seattle
7	211	Louis Williams, OL	Carolina
200		1 1 0 1 1110	5 // 1
2	36 117	Josh Reed, WR Rohan Davey, QB	Buffalo New England
4	126	Jarvis Green, DE	New England
5	160	Robert Royal, TE	Washington
6	190	Howard Green, DT	Houston
<b>200</b>	1 <b>3</b> 101	Domanick Davis, RB	Houston
4	103	Bradie James, LB	Dallas
4	132	LaBrandon Toefield, RB	
7	244	Norman LeJeune, DB	Philadelphia
200		We I I I CL I I WID	т р
1	15 50	Michael Clayton, WR Devery Henderson, WR	Tampa Bay New Orleans
2	63	Marquise Hill, DE	New England
3 5	83 142	Stephen Peterman, OG Chad Lavalais, DT	Dallas Atlanta
7	224	Donnie Jones, P	Seattle
7	225	Matt Mauck, QB	Denver
200	15		
1	20	Marcus Spears, DE	Dallas
2	43 104	Corey Webster, CB Travis Daniels, CB	New York Giants Miami
000			
<b>200</b>	30	Joseph Addai, RB	Indianapolis
2	55	Andrew Whitworth, OT	Cincinnati
3	68 125	Claude Wroten, DT	St. Louis Dallas
5	134	Skyler Green, WR Kyle Williams, DT	Dallas Buffalo
6	197	Melvin Oliver, DE	San Francisco
7	231	Bennie Brazell, WR	Cincinnati
200		JaMasa. D II OD	0.11
1	1	JaMarcus Russell, QB LaRon Landry, FS	Oakland Washington
1	23	Dwayne Bowe, WR	Kansas City
1 7	30 213	Craig Davis, WR Chase Pittman, DE	San Diego Cleveland
<b>200</b>	1 <b>8</b> 5	Glenn Dorsey, DT	Kansas City
3	68	Chevis Jackson, CB	Atlanta
3	69 81	Jacob Hester, RB Early Doucet, WR	San Diego Arizona
4	120	Craig Steltz, S	Chicago
7	209	Matt Flynn, QB	Green Bay
7	232	Keith Zinger, TE	Carolina

YEAR	PLAYER (POS	SITION)		TEA	M	OVERALL PICK
1944	Steve Van Bui	ren (B)		Phil	adelphia	5th
1948	Y.A. Tittle (QB	)		Chic	ago	6th
1951	Y.A. Tittle (QB	)		San	Francisco	3rd
	Ebert Van Bur	en (B)		Phil	adelphia	7th
	Kenny Konz (I	B)		Clev	eland	14th
1957	Earl Leggett (	T)		Chic	ago	13th
1960	Billy Cannon				Angeles	1st
	Johnny Robin			Detr		3rd
1962	Wendell Harri	s (B)			imore	9th
	Earl Gros (B)				en Bay	14th
1963	Jerry Stovall				ouis.	2nd
1966	George Rice (				ago	12th
1973	Bert Jones (Q				imore	2nd
1975	Mike Williams				Diego	22nd
1977	A.J. Duhe (DT			Miar		13th
1979	Charles Alexa				innati	12th
1988	Wendell Davis	s (WR)		Chic		27th
1989	Eric Hill (LB)			Pho		10th
1991	Harvey Willia				sas City	21st
1996	Eddie Kenniso			St. Louis		18th
1997		David LaFleur (TE)		Dallas		22nd
1998		Alan Faneca (OL)			sburgh	26th
1999	Anthony McFa			Tampa Bay		15th
2004	Michael Clayt				ipa Bay	15th
2005	Marcus Spear			Dallas		20th
2006	Joseph Addai				anapolis	30th
2007	JaMarcus Rus				land	1st
	LaRon Landry				hington	6th
	Dwayne Bowe				sas City	23rd
0000	Craig Davis (V				Diego	30th
2008	Glenn Dorsey				sas City	5th
2009	Tyson Jackso				sas City	3rd
2011	Patrick Peters			Ariz		5th
2012	Morris Claibo	- 1- 1		Dall		6th
0010	Michael Brock				ouis.	14th
2013	Barkevious M	ingo (DE)			eland	6th
001/	Eric Reid (S)	I. (WD)			Francisco	18th
2014	Odell Beckhar	n Jr. (WK)		Ivew	York Giants	12th
009			3	95	Sam Montgomery, D	IE Hous
3	Tyson Jackson, DE	Kansas City	5		Tharold Simon, CB	Sea
145	Quinn Johnson, FB	Green Bay	5		Lavar Edwards, DE	Tennes
167	Herman Johnson, OG	Arizona	6	194		Sea
219	Curtis Taylor, S	San Francisco			oponoor mare, no	000
224	Demetrius Byrd, WR	San Diego	20	14		
244	Ricky Jean-Francois, D1	3	1	12	Odell Beckham Jr., V	/R/RSNew York Gi
2.11	, 30011 1 1011010, 01		2	51	Ego Ferguson, DT	Chic
010			2	55	Jeremy Hill, RB	Cincin
76	Chad Jones, S	New York Giants	2	63	Jarvis Landry, WR	Mi
78	Brandon LaFell, WR	Carolina	3	92	Trai Turner, OG	Caro
103		Washington	5		Lamin Barrow, LB	Der

2	2007	JaMarcus Russ	ell (QB)		Oakl	1st	
		LaRon Landry (WR)			Was	6th	
		Dwayne Bowe (WR)			Kans	23rd	
		Craig Davis (WR)			San	Diego	30th
2	2008	Glenn Dorsey (	DT)		Kans	sas City	5th
2	2009	Tyson Jackson	(DE)		Kans	sas City	3rd
2	2011	Patrick Peterso	n (CB)		Arizo		5th
2	2012	Morris Claiborn	ie (CB)		Dall	as	6th
		Michael Brocke	ers (DT)		St. L	ouis	14th
2	2013	Barkevious Min				eland	6th
		Eric Reid (S)	J. 1		San	Francisco	18th
2	2014	Odell Beckham	Jr. (WR)			York Giants	12th
			, , ,				
20				3	95	Sam Montgomery, DE	Houston
1	3	Tyson Jackson, DE	Kansas City	5	138	Tharold Simon, CB	Seattle
5	145	Quinn Johnson, FB	Green Bay	5	142	Lavar Edwards, DE	Tennessee
5	167	Herman Johnson, OG	Arizona	6	194	Spencer Ware, RB	Seattle
7	219	Curtis Taylor, S	San Francisco				
7	224	Demetrius Byrd, WR	San Diego	201	4		
7	244	Ricky Jean-Francois, DT	San Francisco	1	12	Odell Beckham Jr., WR/R	SNew York Giants
				2	51	Ego Ferguson, DT	Chicago
20	10			2	55	Jeremy Hill, RB	Cincinnati
3	76		New York Giants	2	63	Jarvis Landry, WR	Miami
3	78	Brandon LaFell, WR	Carolina	3	92	Trai Turner, OG	Carolina
4	103	Perry Riley, LB	Washington	5	156	Lamin Barrow, LB	Denver
4	123	Al Woods, DT	New Orleans	6	178	Zach Mettenberger, QB	Tennessee
6	197	Trindon Holliday, RS	Houston	6	181	Alfred Blue, RB	Houston
6	200	Charles Scott, RB	Philadelphia	7	239	James Wright, WR	Cincinnati
20				201			
1	5	Patrick Peterson, CB	Arizona	2	42	Jalen Collins, DB	Atlanta
3	68	Kelvin Sheppard, LB	Buffalo	3	88	Danielle Hunter, DE	Minnesota
3	73	Stevan Ridley, RB	New England	4	124	Kwon Alexander, LB	Tampa Bay
3	87	Drake Nevis, DT	Indianapolis	7	235	Kenny Hilliard, RB	Houston
3	92	Joseph Barksdale, OT	Oakland				
7	205	Lazarius Levingston, DL	Seattle	201			
				2	52	Deion Jones, LB	Atlanta
20	12			4	123	Jerald Hawkins, OT	Pittsburgh
1	6	Morris Claiborne, CB	Dallas	4	133	Rashard Robinson, CB	San Francisco
1	14	Michael Brockers, DT	St. Louis	7	233	Jalen Mills, FS	Philadelphia
2	63	Rueben Randle, WR	N. Y. Giants	7	234	Vadal Alexander, OG	Oakland
3	73	Brandon Taylor, S	San Diego				
4	124	Ron Brooks, CB	Buffalo			tes "Redshirt Draft" by the	AFL in 1965
					1966		
2013				SUF	P - de	notes supplemental pick	
1	6	Barkevious Mingo, DE	Cleveland				
1	18	Eric Reid, S	San Francisco				
0	/ F	I/ ' M' I ID	A .	1			

2 45

Arizona Philadelphia

Arizona

Kevin Minter, LB

Bennie Logan, DT Tyrann Mathieu, CB

## HISTORY LSU's National Championship Teams - 1958





The legendary 1958 team compiled LSU's first perfect season since 1908 and became the first squad in school history to win the national title. Led by All-American Billy Cannon and coach Paul Dietzel's three-platoon system, the Tigers completed the unblemished season with a 7-0 shutout of Clemson in the Sugar Bowl.

## **STATISTICAL LEADERS**

JSH	

PLAYER	ATT.	YDS.	TD		
Billy Cannon	115	686	11		
Johnny Robinson	86	480	7		

## PASSING

PLAYER	ATT.	COMP.	YDS.	INT.	TD	
Warren Rabb	90	45	591	5	8	
Durel Matherne	38	9	160	4	3	

## RECEIVING

PLAYER	REC.	YDS.	TD	
Johnny Robinson	16	235	3	
Billy Cannon	9	162	1	







## **1958 SQUAD**

## WHITE TEAM

LE	85 Billy Hendrix	6-0	185	Rayville, La.
LT	70 Lynn LeBlanc	6-2	201	Crowley, La.
LG	64 Larry Kahlden	6-1	210	Weimar, Texas
C	51 Max Fugler	6-1	203	Ferriday, La.
RG	67 Ed McCreedy	6-1	195	Biloxi, Miss.
RT	72 Charles "Bo" Strange	6-1	202	Baton Rouge, La.
RE	86 Mickey Mangham	6-1	192	Kensington, Md.
QB	12 Warren Rabb	6-0	190	Baton Rouge, La.
LH	20 Billy Cannon	6-1	204	Baton Rouge, La.
RH	34 Johnny Robinson	6-0	185	Baton Rouge, La.
FB	40 J.W. Brodnax	6-0	202	Bastrop, La.

## **GO TEAM**

LE	83 Scott McLlain	6-2	180	Smackover, Ark.
LT	74 Dave McCarty	6-2	200	Rayville, La.
LG	63 Al Dampier	6-1	201	Clayton, La.
C	50 Bobby Greenwood	5-10	195	Lake Charles, La.
RG	66 Mike Stupka	6-0	205	Bogalusa, La.
RT	73 Jack Frayer	6-2	210	Toledo, Ohio
RE	82 Don Norwood	6-3	202	Baton Rouge, La.
QB	16 Durel Matherne	5-11	188	Lutcher, La.
LH	23 Don Purvis	5-7	160Cr	ystal Springs, Miss.
RH	33 Donnie Daye	5-10	184	Ferriday, La.
FB	44 Tommy Davis	6-0	204	Shreveport, La.

## CHINESE BANDITS

СВ	80 Andy Bourgeois	5-10	174	New Orleans, La.
LE	75 Mel Branch	6-1	210	DeRidder, La.
LT	65 Emile Fournet	5-11	195	Bogalusa, La.
LB	53 John Langan	6-3	183	Carbondale, Ill.
RG	61 Tommy Lott	5-9	188	Texarkana, Ark.
RT	71 Duane Leopard	6-2	205	Baton Rouge, La.
RE	81 Gaynell Kinchen	6-3	196	Baton Rouge, La.
S	10 Darryl Jenkins	6-1	163	Franklinton, La.
S	32 Lee Roberts	6-0	172	N. Little Rock, Ark.
CB	22 Hart Bourque	5-8	165	Gonzales, La.
LB	43 Merle Schexnaildre	5-9	182	Houma, La.
T	77 Carroll Bergeron	6-0	215	Houma, La.

## 1958 SEASON

## OVERALL RECORD: 11-0: SEC RECORD 6-0

OVERALL REC	LUND. 11-U, JEC NECUND 0-U	
Sept. 20	at Rice	W, 26-6
Sept. 27	at Alabama	W, 13-3
Oct. 4	Hardin-Simmons	W, 20-6
Oct. 10	at Miami (Fla.)	W, 41-0
Oct. 18	Kentucky	W, 32-7
Oct. 25	Florida	W, 10-7
Nov. 1	Ole Miss	W, 14-0
Nov. 8	Duke	W, 50-18
Nov. 15	at Mississippi State	W, 7-6
Nov. 22	at Tulane	W, 62-0
SUGAR BOWL	• NEW ORLEANS, LA.	
Jan. 1	Clemson	W, 7-0

## **1958 COACHING STAFF**

Head Coach: Paul Dietzel

Chief Assistant/Defensive Line: Charles McClendon

Offensive Backfield: Carl Maddox Offensive Line: William (Bill) Peterson Offensive Backfield: George J. Terry Ends: Abner Wimberly

Freshmen: Clarence M. (Pop) Strange Line Assistant and Scouting: Raymond Didier



## LSU's National Championship Teams - 2003 HISTORY





In 2003, LSU set a school record for single-season victories with 13 en route to defeating Oklahoma in the BCS Championship Game for the program's second national title. Four Tigers earned first-team All-America honors and LSU boasted the nation's No. 1 defense, allowing only 11.0 points and 252 yards per game.

## **2003 SEASON**

## OVERALL RECORD: 13-1; SEC RECORD 7-1

Aug. 30	Louisiana-Monroe	W, 49-7
Sept. 6	at Arizona	W, 59-13
Sept. 13	Western Illinois	W, 35-7
Sept. 20	Georgia	W, 17-10
Sept. 27	at Miss. State	W, 41-6
Oct. 11	Florida	L, 7-19
Oct. 18	at South Carolina	W, 33-7
Oct. 25	Auburn	W, 31-7
Nov. 1	Louisiana Tech	W, 49-10
Nov. 15	at Alabama	W, 27-3
Nov. 22	at Ole Miss	W, 17-14
Nov. 28	Arkansas	W, 55-24
SEC CHAMPI	ONSHIP GAME • ATLANTA, GA.	
Dec. 6	Georgia	W, 34-13
SUGAR BOW	L • NEW ORLEANS, LA.	
Jan. 4	Oklahoma	W, 21-14

## **2003 COACHING STAFF**

Head Coach: Nick Saban

Assistant Head Coach/Linebackers: Kirk Doll Special Teams Coordinator/Running Backs: Derek Dooley Offensive Coordinator/Quarterbacks: Jimbo Fisher Associate Head Coach/Wide Receivers: Stan Hixon

**Defensive Line:** Travis Jones **Defensive Coordinator:** Will Muschamp Offensive Line: Stacy Searels

Assistant Head Coach/Tight Ends/Recruiting Coordinator:

Lance Thompson

Defensive Backs: Tim Walton Administrative Assistant: Sam Nader



## **2003 SQUAD**

## OFFENSE

WR	9 Devery Henderson	6-0	190	Opelousas, La.
LT	76 Andrew Whitworth	6-7	325	West Monroe, La.
LG	71 Nate Livings	6-5	313	Lake Charles, La.
С	55 Ben Wilkerson	6-4	296	Hemphill, Texas
RG	72 Stephen Peterman	6-4	321	Waveland, Miss.
RT	60 Rodney Reed	6-4	287	West Monroe, La.
TE	82 David Jones	6-4	259	Silver Springs, Md.
TE	47 Eric Edwards	6-5	244	Monroe, La.
WR	14 Michael Clayton	6-4	200	Baton Rouge, La.
WR	5 Skyler Green	5-9	190	Westwego, La.
QB	18 Matt Mauck	6-2	213	Jasper, Ind.
RB	25 Justin Vincent	5-10	208	Lake Charles, La.
FB	44 Kevin Steltz	5-9	243	New Orleans, La.

## DEFENSE

LE	84 Marcus Spears	6-4	297	Baton Rouge, La.
LT	95 Kyle Williams	6-3	288	Ruston, La.
RT	93 Chad Lavalais	6-3	292	Marksville, La.
RE	94 Marquise Hill	6-7	295	New Orleans, La.
LB	27 Eric Alexander	6-3	223	Port Arthur, Tx.
LB	58 Lionel Turner	6-2	257	Walker, La.
LB	46 Cameron Vaughn	6-4	220	Terrytown, La.
LCB	13 Corey Webster	6-0	201	Vacherie, La.
SS	8 Jack Hunt	6-1	197	Ruston, La.
FS	30 LaRon Landry	6-2	180	Ama, La.
RCB	29 Travis Daniels	6-1	187	Hollywood, Fla.

## SPECIAL TEAMS

Р	80 Donnie Jones	6-3	217	Baton Rouge, La.
PK	41 Chris Jackson	5-11	179	New Orleans, La.
PK	39 Ryan Gaudet	5-6	155	New Orleans, La.
HOLD	87 Blain Bech	6-1	179	Slidell, La.
SNAP	70 Gant Petty	6-0	205	Baton Rouge, La.
PR	5 Skyler Green	5-9	190	Westwego, La.
KR	9 Devery Henderson	6-0	190	Opelousas, La.

## STATISTICAL LEADERS

RUSHING	UAL I	LADL	.NJ
PLAYER	ATT.	YDS.	TD
Justin Vincent	154	1,001	10
Joseph Addai	114	520	2

PASSING					
PLAYER	ATT.	COMP.	YDS.	INT.	TD
Matt Mauck	358	229	2,825	14	28
Marous Dandall	/. N	25	7.00	1	2

RECEIVING Player	REC.	YDS.	TD
Michael Clayton	78	1,079	10
Devery Henderson	53	861	11







## HISTORY LSU's National Championship Teams - 2007





Third-year LSU head coach Les Miles guided the Tigers to their third national title that culminated with a 38-24 win over Ohio State in the BCS Championship Game in New Orleans. Defensive tackle Glenn Dorsey became the most decorated defender in school history as the consensus national defensive player of the year.

## STATISTICAL LEADERS

RU	SHING

PLAYER	ATT.	YDS.	TD		
Jacob Hester	225	1,103	12		
Keiland Williams	70	478	6		

## PASSING

PLAYER	ATT.	COMP.	YDS.	INT.	TD	
Matt Flynn	359	202	2,407	11	21	
Ryan Perrilloux	75	51	694	2	8	

## RECEIVING

PLAYER	REC.	YDS.	TD	
Brandon LaFell	50	656	4	
Demetrius Byrd	35	621	7	
Early Doucet	57	525	5	







## **2007 SQUAD**

## OFFENSE

WR	1 Brandon LaFell	6-3	205	Houston, Texas
LT	70 Ciron Black	6-5	320	Tyler, Texas
LG	79 Herman Johnson	6-7	356	Olla, La.
С	74 Brett Helms	6-2	270	Stuttgart, Ark.
RG	65 Lyle Hitt	6-2	299	Baton Rouge, La.
RT	71 Carnell Stewart	6-5	320	River Ridge, La.
TE	82 Richard Dickson	6-3	235 0	Cean Springs, Miss.
WR	9 Early Doucet	6-0	207	St. Martinville, La.
WR	2 Demetrius Byrd	6-2	195	Miami, Fla.
QB	15 Matt Flynn	6-3	227	Tyler, Texas
RB	18 Jacob Hester	6-0	228	Shreveport, La.
RB	5 Keiland Williams	6-0	226	Lafayette, La.
RB	8 Trindon Holliday	5-5	160	Zachary, La.
FB	45 Quinn Johnson	6-2	238	Edgard, La.
FB	40 Shawn Jordan	5-11	254	El Paso, Texas

## DEFENSE

LL	75 TYSUII Jacksuii	0-0	Z71	Luyaiu, La.
LT	72 Glenn Dorsey	6-2	303	Gonzales, La.
RT	99 Marlon Favorite	6-1	302	Harvey, La.
RE	49 Kirston Pittman	6-4	252	Garyville, La.
LB	35 Luke Sanders	6-5	242	West Monroe, La.
LB	48 Darry Beckwith	6-1	230	Baton Rouge, La.
LB	7 Ali Highsmith	6-1	223	Miami, Fla.
LCB	19 Jonathan Zenon	6-0	180	Breaux Bridge, La.
SS	16 Craig Steltz	6-2	209	New Orleans, La.
FS	27 Curtis Taylor	6-3	204	Franklinton, La.
RCB	21 Chevis Jackson	6-0	184	Mobile, Ala.

## SPECIAL TEAMS

PK	6 Colt David	5-9	173	Grapevine, Texas
P	36 Patrick Fisher	6-5	253	Hyattsville, Md.
SNAP	51 Jacob O'Hair	6-2	237F	Rancho Cucamonga, Calif.
HOLD	15 Matt Flynn	6-3	227	Tyler, Texas
KR	8 Trindon Holliday	5-5	159	Zachary, La.
PR	3 Chad Jones	6-3	218	Baton Rouge, La.

## **2007 SEASON**

## OVERALL RECORD: 12-2; SEC RECORD: 6-2

Aug. 30	at Mississippi State	W, 45-0						
Sept. 8	#9/9 Virginia Tech	W, 48-7						
Sept. 15	Middle Tennessee	W, 44-0						
Sept. 22	#12/14 South Carolina	W, 28-16						
Sept. 29	at Tulane	W, 34-9						
Oct. 6	#7/9 Florida	W, 28-24						
Oct. 13	at #17/18 Kentucky	L, 43-37 (30T)						
Oct. 20	#18/19 Auburn	W, 30-24						
Nov. 3	at #17/18 Alabama	W, 41-34						
Nov. 10	Louisiana Tech	W, 58-10						
Nov. 17	at Ole Miss	W, 41-24						
Nov. 23	Arkansas	L, 50-48 (30T)						
SEC CHAMPI	SEC CHAMPIONSHIP GAME • ATI ANTA, GA.							

Dec. 1	#14/15 Tennessee	W, 21-14
BCS NATIONAL	CHAMPIONSHIP GAME •	NEW ORLEANS, LA.
Jan. 7	#1/1 Ohio State	W, 38-24

## **2007 COACHING STAFF**

Head Coach: Les Miles

Offensive Coordinator: Gary Crowton Tight Ends/Recruiting Coordinator: Josh Henson

Defensive Line: Earl Lane Defensive Backs: Doug Mallory Wide Receivers: D.J. McCarthy Defensive Coordinator: Bo Pelini

Special Teams Coordinator/Linebackers: Bradley Dale Peveto

Running Backs: Larry Porter Offensive Line: Greg Studrawa

Coordinator High School Relations: Charles Baglio Assistant AD/Football Administration: Mack Butler Assistant AD/Football Operations: Sam Nader





## LSU's SEC Championship Teams HISTORY



## **OVERALL RECORD: 13-1 • SEC RECORD: 8-0 COACH: LES MILES**

For the first time since 1958, LSU football completed a perfect regular season with a 12-0 mark before going on to claim its 11th SEC Championship with a 42-10 dominating win over No. 12 Georgia in the SEC title game in

It was a season of records for the 2011 team, posting a 13-0 mark for the first time in school history and spending 11 straight weeks as the nation's No. 1 team, the longest stretch in school history. The Tigers won 12 of their 13 games by double-digits, representing the most in LSU single-season history.

Led by Heisman Trophy finalist and Bednarik Award winner Tyrann Mathieu, LSU held opponents without a touchdown in 44 quarters. The Tigers set an NCAA record with eight victories over Top 25 teams during the season, with five of those wins coming away from Tiger Stadium.

LSU opened the year in the nation's most anticipated non-conference matchup of the season, rolling over No. 3 Oregon, 40-27, in front of 87,711 fans in the new, state-of-the-art Cowboys Stadium on Sept. 3. Mathieu's Heisman campaign began with a roaring start as he forced a fumble and recovered it for a touchdown in the second quarter, which gave LSU a 10-6 advantage. The Tigers scored 24 unanswered points against the Ducks and opened the season with a win over a top-five ranked non-conference squad for the first time in

LSU made its Tiger Stadium season debut on Sept. 10 with another brilliant defensive outing, holding Northwestern State to six first downs and 95 total yards in a 49-3 win. A week later, facing a short week, the Tigers posted a 19-6 win over No. 25 Mississippi State in a rare Thursday night tilt in Starkville on Sept. 15. It marked the second straight week LSU did not allow a touchdown.

The eyes of the nation were once again focused on the Tigers on Sept. 24 in Morgantown, W.V. With ESPN "College GameDay" on hand for the second time this season, LSU throttled No. 16 West Virginia, 47-21, in a primetime game. LSU's farthest trip to the Northeast since 1947 saw All-American Morris Claiborne race 99 yards on a kickoff return for a touchdown in the third quarter that sealed the victory.

Following a 35-7 win over Kentucky on Oct. 1, the Tigers posted their largest margin of victory over Florida since 1971 with a 41-11 thumping of the No. 17 Gators on Oct. 8 in Tiger Stadium. LSU's defense did the job again a week later at Tennessee on Oct. 15, pitching a second-half shutout in a 38-7 win in Knoxville

Quarterback Jarrett Lee threw for a pair of touchdowns in a 45-10 romp of No. 19 Auburn on Oct. 22 in Tiger Stadium, setting the stage for the "Game of the Century" two weeks later. Four quarters were not enough to decide a winner as the nation's top-two ranked teams battled on Nov. 5 in Tuscaloosa, Ala, Safety Eric Reid saved a score with an acrobatic interception and Drew Alleman's 25-yard field goal in overtime lifted No. 1 LSU past No. 2 Alabama, 9-6. The six points were the fewest total for the Tide in the Nick Saban era.

On Nov. 25, the Tigers put a punctuation on an unblemished regular season with a 41-17 win over No. 3 Arkansas in Tiger Stadium. After trailing 14-0, Mathieu sparked LSU with a spectacular 92-yard punt return touchdown in the second quarter. The Tigers posted 17 unanswered points in the fourth quarter highlighted by a 48-yard touchdown run from quarterback Jordan Jefferson.

For the second straight week, LSU had to recover from a double-digit deficit, but did so when it counted most to claim its fourth SEC Championship game victory. The Tigers trailed 10-0 to No. 12 Georgia and went the entire first half without a first down. In the second half, LSU pummeled the Bulldogs with 35 unanswered points to win 42-10 in the Georgia Dome.

Once again, it was Mathieu who provided the momentum. Mathieu scampered 62 yards for a punt return touchdown in the second quarter, while his electrifying 47-yard return weaving through defenders in the second half set up another score. Kenny Hilliard recorded three touchdowns and Alfred Blue raced 48 yards for a touchdown in the fourth guarter as the coronation was complete. For the second time in the Les Miles era, the LSU Tigers were the undisputed SEC champions.



## **2007**NATIONAL CHAMPIONS • OVERALL RECORD: 12-2 SEC RECORD: 6-2 • COACH: LES MILES

LSU fans across the world had to wait 45 years between the Tigers' first and second National Championships. They only had to wait four between the second and third, but the victory tasted just as sweet.

With a crushing 38-24 win over Ohio State in the Bowl Championship Series Championship Game, LSU left little doubt in the minds of those in the college football universe who the best team was during the 2007 season.

The Tigers (12-2) became the first two-time winner of the BCS Championship by dominating most of the game and outscoring the Buckeyes 31-0 over a 24-minute stretch.

Head coach Les Miles, in his third season at LSU, lifted the \$30,000 Waterford Crystal football-shaped trophy amid a cloud of purple and gold ticker tape.

As dominant as LSU's national championship game performance was, it matched how the Tigers opened the 2007 season.

LSU, ranked No. 2 in the preseason, lived up to the lofty ranking with a 45-0 whitewashing of Mississippi State in Starkville in the season opener, followed by a 48-7 pounding of No. 9 Virginia Tech in Tiger Stadium the following week.

The Tigers throttled Middle Tennessee (44-0), No. 12 South Carolina (28-16) and Tulane (34-9) in consecutive weeks, lifting the Bayou Bengals to No. 1 in the Associated Press rankings heading into a Top-10 matchup with defending national champion Florida.

In what has become one of the most memorable games in Tiger Stadium History, top-ranked LSU dueled all night by the Tim Tebow-led ninth-ranked Gators. Trailing 24-14 entering the fourth guarter, LSU outscored Florida 14-0 in the final frame to take a dramatic 28-24 victory. In fact, the Tigers converted 5-of-5 fourth down attempts, including two on a nine-minute drive late in the game that resulted in Jacob Hester's two-yard touchdown plunge. The Tigers batted down a last-second Hail Mary pass from Tebow that dropped harmlessly to the Tiger Stadium turf to seal the epic victory.

Still feeling the effects of the physical clash with the Gators, LSU stumbled the following week, falling 43-37 in three overtimes at No. 17 Kentucky.

Despite the heartbreaking defeat at the hands of the Wildcats, there was no rest for the weary as the Tigers returned to Baton Rouge to square off against No. 18 Auburn in a game that would come down to the final second.

After a slow start against the Tigers from the Plains, LSU roared back with 17 points in the fourth quarter, but it was the ending that stunned the nation. With the Tigers marching down to the Auburn 22-yard line and time running out, head coach Les Miles elected not to call timeout or kick a potential gamewinning field goal. Instead, guarterback Matt Flynn lobbed a perfectly-thrown pass to a well-guarded Demetrius Byrd who slid in the endzone to make the touchdown grab with exactly one second on the clock. Tiger Stadium erupted as LSU claimed a 30-24 victory over Auburn.

The Tigers posted another dramatic victory with a 41-34 triumph over Alabama in Tuscaloosa before rattling off a 58-10 win over Louisiana Tech and a 41-24 triumph at Ole Miss.

The top-ranked Tigers had sewn up the SEC Western Division title heading into the regular-season finale against Arkansas, but the upset-minded Razorbacks came into Tiger Stadium and escaped with a 50-48 victory in three overtimes, seemingly sinking the Tigers' hopes of playing for a national championship.

Under the leadership of Miles, LSU rallied the following week in the SEC Championship Game against No. 14 Tennessee. Even with starting QB Matt Flynn unavailable for the game with an injury, LSU turned to backup Ryan Perrilloux who earned game MVP honors by throwing for 243 yards and one touchdown while also adding a two-point conversion late in the game to seal the Tigers' 21-14 victory and give LSU its 10th SEC Championship in school history.

When the BCS pairings were announced, LSU had a date with destiny against Ohio State in the BCS National Championship Game in New Orleans, and the Tigers would return home with a third national championship in school history.



## HISTORY LSU's SEC Championship Teams



## **NATIONAL CHAMPIONS • OVERALL RECORD: 13-1** SEC RECORD: 7-1 • COACH: NICK SABAN

LSU stormed to its second Southeastern Conference title under Nick Saban in three years as the Tigers blew through the conference slate with a 7-1 record, which included five league wins of 21 points or better. Behind a suffocating defense and a balanced offensive attack, the Tigers earned a spot in the league's championship game for the second time under Saban with a 55-24 win over Arkansas in the regular-season finale in Baton Rouge.

LSU then followed that with a 34-13 trouncing of Georgia in the SEC title game, a contest that saw the Tigers pile up 293 yards rushing against the fifth-ranked Bulldogs with freshman Justin Vincent accounting for an SEC Championship Game record 201 of those yards.

The victory over Georgia propelled the Tigers in the BCS National Championship contest against Oklahoma, a game that LSU won by a 21-14 count to claim the school's second national title in football.



## OVERALL RECORD: 10-3 • SEC RECORD: 5-3 • **COACH: NICK SABAN**

Following a strong 8-4 2000 season under first-year coach Nick Saban, the 2001 Fighting Tigers were widely expected to capture the SEC Western Division championship and play in the school's first SEC

The Tigers got off to a flying start with home victories over Tulane and Utah State before the terrorist attacks of September 11 postponed LSU's SEC opener against Auburn until December 1.

Instead, the Tigers opened SEC play at Tennessee's Neyland Stadium in front of more than 107,000, the largest crowd ever to see LSU play, where the Volunteers got revenge for 2000 with a 26-18 victory, before LSU returned home and fell to 0-2 in the SEC with a 44-15 loss to Florida.

LSU then defeated Kentucky and Mississippi State on the road, but those wins were erased by a 35-24 home loss to Ole Miss that seemingly finished the Tigers' title hopes off, dropping LSU to 2-3 in the SEC.

But instead of folding, the Tigers fought back. First, Rohan Davey threw for 528 yards and Josh Reed caught 19 passes for 293 yards as the Tigers bombed Alabama in Tuscaloosa, 35-21. Home wins over Middle Tennessee and Arkansas closed November and set up the Western division title showdown with Auburn.

The showdown was no contest. LSU rolled to a 21-7 halftime lead and cruised home to a 27-14 victory, sending the Tigers to their first SEC Championship game against a Tennessee squad that would look to punch its ticket to the Rose Bowl and a national championship date with Miami with a second victory over LSU.

Most teams would have wilted under the pressure, especially after losing their starting running back (LaBrandon Toefield) and quarterback (Davey), but LSU didn't just survive; it thrived. Led by the steady play of backup Matt Mauck, the Tigers stunned the college football world by upending the Big Orange, 31-20, sending LSU to its first Sugar Bowl since 1986.

The Tigers capped off this glorious season with a 47-34 pasting of Illinois in the Sugar Bowl, as Davey earned MVP honors by throwing for a bowl record 444 yards and three touchdowns, while Reed caught 14 passes for 239 yards in front of a partisan LSU crowd of more than 77,000, leaving LSU in the top 10 for the first time since 1987.



## **OVERALL RECORD: 8-4 • SEC RECORD: 6-1** COACH: MIKE ARCHER

LSU looked to win its second SEC title in three years in 1988, and after a 10-1-1 season in 1987 under firstyear coach Mike Archer, the Tigers looked the part of champions in their first two games, thrashing Texas A&M 27-0 in Death Valley, then taking the school's first win ever in Knoxville with a 34-9 rout of Tennessee.

LSU would guickly find itself 2-2, though, as it squandered a 13-point lead in the final five minutes of a 36-33 loss at Ohio State, then dropped a 19-6 decision at Florida before heading into a critical showdown with fourth-ranked Auburn

In a classic defensive battle, two Auburn field goals gave the Tigers of the Plains a 6-0 lead late in the fourth quarter before Tommy Hodson hit Eddie Fuller in the endzone with less than one minute to play, tying the game and causing such a tremor that it was felt on a seismograph in the LSU Geology Department. David Browndyke then kicked the extra point to give the Bayou Bengals a 7-6 triumph in what will forever be known as the "Earthquake Game."

Tough home victories over Kentucky and Ole Miss followed, then came a trip to Alabama where LSU fell behind 15-0 late in the first half before the Tigers rallied and took a 19-18 victory on Browndyke's field goal in the waning seconds. The Tigers won the SEC title the following week with a 20-3 win over Mississippi State.

LSU split its final two regular season games, losing to Miami and defeating Tulane, before a loss to Syracuse in the Hall of Fame Bowl ended the Tigers' season at 8-4.



## **OVERALL RECORD: 9-3 • SEC RECORD: 5-1** COACH: BILL ARNSPARGER

The Tommy Hodson era began at LSU in 1986 in Bill Arnsparger's third and final season in Tigertown, which got off to a flying start with a 35-17 upset of Texas A&M.

The Tigers then dropped a shocking 21-12 decision to Arnsparger's alma mater, Miami of Ohio the following

The loss to Miami was only a temporary setback. The Tigers began to roll behind their new leader, defeating Florida 28-17 in Gainesville, then coming home for a 23-14 win over Georgia. The Tigers rolled to victories over Kentucky and North Carolina before Ole Miss came to Death Valley and won for the first time in Baton Rouge since Archie Manning's sophomore season of 1968, knocking the Tigers out of first place in the SEC.

Now came a trip to league leader Alabama in Birmingham. In a white-knuckle struggle, LSU prevailed 14-10, leaving the Tigers needing only to defeat Mississippi State the next week to win the Tigers' first league crown since 1970.

In front of a pro-LSU crowd in Jackson, the Tigers left little doubt as to who would be kings of the SEC, as they mauled the Bulldogs 47-0 to win at least a share of the league crown. LSU defeated Notre Dame and Tulane to close out the season, then Auburn upended Alabama in the Iron Bowl to give the Tigers the title all to themselves and secure the school's second Sugar Bowl berth in three years.

Arnsparger, who accepted the position of athletic director prior to LSU's game with Tulane, coached LSU for the final time on New Year's Day in a 30-15 loss to Nebraska in the Sugar Bowl.



## LSU's SEC Championship Teams HISTORY

## OVERALL RECORD: 9-3 • SEC RECORD: 5-0 COACH: CHARLES MCCLENDON


Archie Manning and Ole Miss left LSU three points shy of a perfect season and the chance to play Texas in the Cotton Bowl for the national championship in 1969. After refusing a bowl berth following a 9-1 season, LSU was determined to remedy this failure in 1970.

The Tigers' hopes took a serious hit on opening night, as Texas A&M came to town and pulled off a 20-18 upset. The loss left the Tigers bloodied but unbowed, as LSU then rattled off seven consecutive victories, including a 17-9 victory at Auburn over future Heisman Trophy winner Pat Sullivan, then a 14-9 triumph in Birmingham over Alabama, the Tigers' second straight over Bear Bryant's Crimson Tide.

LSU would have two big non-conference games before its December 5 showdown with Archie Manning's Ole Miss Rebels for the SEC championship. First was a visit to South Bend and second-ranked Notre Dame, where LSU limited Ara Parseghian's powerful offense led by Joe Theismann to under 250 yards, but the Tigers missed several chances to win the game and fell, 3-0. The Tigers now needed two wins to lock up an Orange Bowl berth opposite Big Eight champion Nebraska, and got the first at Tulane Stadium over a pesky Green Wave squad, 26-14, setting up the title match with the Rebels.

Manning would return to Death Valley with a cast on his left arm that severely limited his throwing motion. The way LSU played that warm December night, Manning could have been Superman himself and it probably wouldn't have mattered. Tommy Casanova and Craig Burns combined to return three punts for touchdowns, and Ronnie Estay nailed Manning for a safety as LSU brought Christmas to Tiger Stadium early with a 61-17 rout of the Rebels to send the Tigers to Miami.

In the Orange Bowl against a Nebraska team looking to win a share of the national championship, LSU held a 12-10 lead after three guarters before wilting under the charge of the powerful Cornhuskers, 17-12.



## **OVERALL RECORD: 10-1 • SEC RECORD: 5-0** COACH: PAUL DIETZEL

Coming off a 5-4-1 campaign in 1960, LSU wanted to get its 1961 campaign off to a flying start, but a 16-3 loss to Rice in the season opener signaled the beginning of what could have been a very difficult season. As it turned out, the loss to the Owls meant little.

Over the final nine games of the season, LSU would allow a measly 30 points, with 14 of those scored by Kentucky in a 24-14 Tiger triumph in the fifth game of the year. The Tigers blanked Florida, 23-0, then took a 10-7 win over Ole Miss to leave them needing only a win over archrival Tulane to win a share of the league title.

For the second time in four years, Andy Pilney and his Green Wave suffered a 62-0 humiliation at the hands of the Bayou Bengals, and SEC champion LSU was on to the Orange Bowl to face Big Eight champion Colorado. In what was Paul Dietzel's final game at LSU, the Tigers had little trouble in silencing the Buffaloes, 25-7.

## 🧮 🕜 NATIONAL CHAMPIONS • OVERALL RECORD: 11-0 **USEC RECORD: 6-0 • COACH: PAUL DIETZEL**

In the modern era of college football, many coaches, especially in the hyper-competitive world of the SEC, would not survive seasons of 3-5-2, 3-7 and 5-5, but LSU athletic director Jim Corbett showed patience with the Tigers' young innovator, 35-year-old Paul Dietzel, and for his fourth season in Baton Rouge, Dietzel would come up with the innovation that would revolutionize college football, and football on the bayou would never

Dietzel unveiled his three units--the White Team, the Go Team and the Chinese Bandits--in impressive road victories over Rice and Alabama (in its first game under Bear Bryant), before LSU returned home to defeat

After crushing Miami and Kentucky, LSU moved to third in the polls for a homecoming showdown against Florida in front of the first sellout crowd in Tiger Stadium history. The 67,500 in attendance weren't disappointed, as the Tigers won 10-7 to move to No. 1 in the Associated Press poll, and LSU then backed up that ranking with a 14-0 shutout of sixth-ranked Ole Miss.

A 50-18 victory over Duke moved LSU up to the top spot in the UPI coaches' poll, but the Tigers nearly lost it all the next week against Mississippi State in Jackson, falling behind 6-0 at halftime before a touchdown in the third quarter and Tommy Davis' extra point gave LSU a 7-6 triumph, leaving only nemesis Tulane standing between the Tigers and the brass ring.

The Green Wave held sway in the first half, limiting the Tigers to two field goals and a 6-0 lead at intermission, but in the second half the Wave was swallowed up, as the Tigers scored an incredible 56 points, including 35 in the fourth quarter, to win 62-0 and leave no doubt as to who was No. 1.

LSU then took its victory lap in the Sugar Bowl against Clemson with a 7-0 victory and the perfect ending to the first perfect season at LSU in exactly 50 years.

## **/** Overall record: 9-1-1 • Sec record: 6-0 COACH: BERNIE MOORE

LSU started off in fine fashion against a pair of SWC powers, defeating Rice, 20-7, at home then tying Texas at Austin, 6-6, before destroying Georgia in the SEC opener, 47-7, and shutting out Ole Miss, 13-0.

The Tigers beat border rival Arkansas in Shreveport, 19-7, blanked Vanderbilt in Music City and Mississippi State in Birmingham, then returned home to down Auburn 19-6 and Southwestern Louisiana 93-0.

LSU finished the regular season by whitewashing rival Tulane, 33-0, leaving the Tigers as the nation's highest scoring team with 281 points. The Tigers finished runner-up in the AP poll to Minnesota, but took national championship honors in the Williamson poll. The Tigers' season went sour again in the Sugar Bowl,

though, as coach Buck Shaw's Santa Clara club shocked LSU, 21-14.

## COVERALL RECORD: 9-2 • SEC RECORD: 5-0 • **COACH: BERNIE MOORE**

The start of the season proved to be tough for LSU as Rice came to Baton Rouge and handed the Tigers a

But led by the exploits of a freshman end named Gaynell Tinsley, the Tigers would not lose again in the regular season. It started with an 18-6 win over Texas in which the Tigers scored two fourth-quarter touchdowns for the victory, then continued all the way to New York City with a 32-0 rout of Manhattan, then to Shreveport for a win over Arkansas and on to Nashville with a 7-2 victory over Vanderbilt in the SEC opener.

Auburn would fall in a 6-0 tussle in Death Valley, but no opponent the rest of the way would be that close. The Tigers then disposed of Mississippi State and Georgia before crushing Southwestern Louisiana 56-0 and Tulane 41-0 to end the season 9-1 and send SEC champion LSU to its first bowl game ever, a Sugar Bowl date with Sammy Baugh's TCU Horned Frogs.

With heavy rains turning the Tulane Stadium field to slop, the expected passing matchup between Baugh and LSU's Abe Mickal never developed. Baugh threw an incomplete pass in the endzone for a safety that gave LSU a 2-0 lead, but the Frogs drove for a game-winning field goal and 3-2 triumph in front of an overflow crowd

## LSU's SEC Championship Game History



## **2001 LSU 31, TENNESSEE 20**

SCUBING STIMMARY

LSU, in its first appearance in the SEC Championship Game, stunned No. 2 Tennessee to win its first league title since 1986. QB Matt Mauck spelled an injured Rohan Davey and scored two rushing touchdowns to claim MVP honors.

Tennessee	0	17	0	3	20
LSU	7	3	6	15	31

<b>SCUKING</b>	20MI	MAKT						
LSU	8:14	11	Q		Mauck	k 4 run (C	orbello ki	ick)
UT	9:04	2	Q	Was	hington (	31 pass f	rom Clau:	sen
					-		(Walls ki	ick)
UT	6:18	2	Q Fle	eming 3 p	ass from	Clausen	(Walls ki	ick)
UT	3:52	2	Q				Walls 51	FG
LSU	0:29	2	Q			Co	rbello 45	FG
LSU	11:51	3	Q			Co	rbello 47	FG
LSU	2:45	31	Q			Co	rbello 45	FG
LSU	14:20	4	Q		Maud	ck 13 run	(Reed pa	iss)
UT	9:55	4	Q				Walls 21	FG
LSU	2:26	41	Q		Davis	s 1 run (C	orbello ki	ck)
LSU LEA	DERS							
RUSHING	i		ATT.	YARDS	TD	L	.G.	
Domanic	k Davi:	S	16	78	1		14	
Matt Mau	ck		12	43	2		13	
<b>PASSING</b>		ATT.	COMP	. INT	Γ. YAF	RDS -	TD	LG.
Rohan Da	ivey	20	9	(	)	84	0	24
Matt Mau	ck	15	5	(	)	67	0	21
RECEIVIN	IG		NO.	YARDS	TD	L	.G.	
Josh Ree	d		4	60	0		24	
Michael (	Claytor	) /	4	54	0		21	



## **2003 LSU 34, GEORGIA 13**

Georgia LSU

 $\ensuremath{\mathsf{RB}}$  Justin Vincent became the first freshman to be named  $\ensuremath{\mathsf{MVP}}$  as LSU shut down Georgia, 34-13. Vincent rushed for a then-SEC title game record 201 yards as the Tigers secured their first berth in the BCS Championship Game.

, , , , , , , , , , , , , , , , , , , ,			200
	ARY	NG SUMM	SCORII
Vincent 87 run (Jackson kick failed)	1Q	4:49	LSU
Team safety	10	3:11	LSU
Clayton 43 pass from Mauck	2Q	14:51	LSU
(Jackson kick blocked)			
Gaudet 35 FG	2Q	9:37	LSU
Bennett 51 FG	2Q	6:38	UGA
Bennett 49 FG	3Q	7:46	UGA
Turner 18 int return (Gaudet kick)	3Q	4:17	LSU
Watson 18 pass from Greene (Bennett kick)	3Q	3:40	UGA
Vincent 3 run (Gaudet kick)	4Q	14:54	LSU
Gaudet 22 FG	4Q	7:12	LSU

LSU LEADERS					
RUSHING	ATT.	YARDS	TD	LG.	
Justin Vincent	18	202	2	87	
Joseph Addai	8	60	0	16	
Alley Broussard	11	47	0	8	
PASSING ATT.	COMP.	INT.	YARDS	TD	LG.
Matt Mauck 22	14	1	151	1	43
RECEIVING	NO.	YARDS	TD	LG.	
Michael Clayton	5	81	1	43	
Devery Henderson	4	47	0	33	



## **2005 GEORGIA 34, LSU 14**

LSU was limited to 230 total yards of offense, including only 74 rushing yards, as Georgia handed the Tigers a 34-14 loss. WR Dwayne Bowe had a game-high five receptions for 74 yards and one touchdown.

Georgia		14	7	3	10	34
LSU		0	7	0	7	14
Scoring	g Sumi	nary				
UGA	10:19	10	Bailey 45 p	ass from St	nockley (Cou	tu kick)
UGA	6:12	10	Bailey 29 p	ass from Sh	nockley (Cou	tu kick)
LSU	13:53	20		Russe	ll 1 run (Dav	id kick)
UGA	8:23	20		Shockle	y 7 run (Cou	tu kick)
UGA	9:52	30			Cout	u 22 FG
UGA	14:40	40			Cout	u 51 FG
UGA	14:18	40	Jen	nings 15 in	t return (Cou	tu kick)
LSU	5:38	4Q	Bowe 1	19 pass fror	n Flynn (Dav	id kick)
LSU LEADERS						

ATT.	YARI	)S	TD	LG.	
10	43		0	14	
2	26		0	17	
8	15		0	7	
ATT.	COMP.	INT.	YARDS	TD	LG
19	11	1	120	0	2
11	3	1	36	1	11
NO.	YARI	)S	TD	LG.	
5	74		1	20	
2	28		0	26	
	10 2 8 <b>ATT.</b> 19 11 <b>NO.</b> 5	10 43 2 26 8 15 ATT. COMP. 19 11 11 3 NO. YARE 5 74	10 43 2 8 15 <b>ATT. COMP. INT.</b> 19 11 1 1 1 <b>NO. YARDS</b> 5 74	10     43     0       2     26     0       8     15     0       ATT.     COMP.     INT.     YARDS       19     11     1     120       11     3     1     36       NO.     YARDS     TD       5     74     1	10     43     0     14       2     26     0     17       8     15     0     7       ATT.     COMP.     INT.     YARDS     TD       19     11     1     120     0       11     3     1     36     1       NO.     YARDS     TD     LG.       5     74     1     20



## **2007 LSU 21, TENNESSEE 14**

Tennessee 7 0 7 0

Jonathan Zenon picked off a pass and returned it 18 yards for a touchdown to seal LSU's 10th all-time SEC title with a 21-14 win over No. 15 Tennessee. The victory propelled the Tigers into the BCS Championship Game for the second time in five seasons.

LSU		6	0	7	8	21
SCORI	NG SUMM	ARY				
UT	12:00	10	Brown 11 pass from Ainge (Lincoln kick)			
LSU	8:29	1Q			Davi	d 30 FG
LSU	3:07	10			Davi	d 30 FG
LSU	11:52	30	Byrd 27 pa	ass from Pe	rrilloux (Dav	vid kick)
UT	3:09	30	Briscoe 6	pass from .	Ainge (Linco	ıln kick)
LSU	9:54	4Q	Zeno	n 18 int retu	ırn (Perrillou	ux rush)

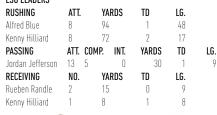
LSU LEADERS						
RUSHING AT	T.	Y/	ARDS	TD		LG.
Jacob Hester	23	12	20	0	20	
Trindon Holliday	6	58	}	0	19	
Keiland Williams	5	37	+	0	27	
PASSING	ATT.	COMP.	INT.	YARDS	TD	LG.
Ryan Perrilloux	30	20	1	243	1	48
RECEIVING	NO.	Y/	ARDS	TD	LG.	
Early Doucet	5	29	)	0	23	
Demetrius Byrd	4	72	2	1	27	
Brandon LaFell	3	65	1	N	48	



## **2011 LSU 42, GEORGIA 10**

Tyrann Mathieu dazzled the crowd with a punt return for a touchdown and set up two more scores with his fumble recovery and return as LSU clinched a BCS Championship Game berth with a 42-10 blowout of Georgia in the 2011 SEC Championship Game. The Tigers scored 35 unanswered points in the second half. 10 0 0 10

Coorgic	4				- 0	
LSU		0	7	21	14	42
SCORII	NG SUMM	ARY				
UGA	11:45	10			Walsh	1 40 FG
UGA	0:42	10	White 12 pass from Murray (Walsh kick)			
LSU	5:48	20	Mathieu 62 punt return (Alleman kick)			
LSU	12:51	30		Hilliard 15	run (Allema	ın kick)
LSU	10:37	30		Hilliard 4	run (Allema	n kick)
LSU	3:45	30	Hilliard 8 pass	from Jeffer	son (Allema	ın kick)
LSU	6:17	40	Blue 48 run (Alleman kick			
LSU	4:21	40	Claibor	ne 45 int ret	urn (Allema	n kick)
LSU LE	ADERS					
RUSHING A		AT	T. YARDS	TD	LG.	
Alfred Blue		8	94	1	48	
Kennv	Hilliard	8	8 72 2 17			







2011 • 2007 • 2003 2001 1988 • 1986 1970 • 1961 1958 1936 • 1935



## **SEC WESTERN** DIVISION

**CHAMPIONSHIPS** 2011 • 2007 • 2005 2003 • 2002 • 2001 1997 • 1996

## **SINCE 2001**

LSU	4	LSU	5	
Alabama	4	Alabama	5	
Auburn	3	Florida	4	
Florida	2	Georgia	4	
Georgia	2	Tennessee	3	
		Auburn	3	





## **BOWL GAMES**

LSU has appeared in 16 straight bowl games dating back to 2000. The Tigers have claimed two BCS national titles in that span and won four BCS bowls, which ranks fourth in the nation. Overall, LSU has played in 47 bowl games, which ranks eighth in the nation. All-American Glenn Dorsey and LSU players (above) celebrate the 2008 BCS National Championship Game win over Ohio State.





2008 BCS CHAMPIONSHIP GAME LSU 38

OHIO STATE 24

Offensive MVP Matt Flynn threw for 174 yards and tied a school record with four touchdown passes to propel LSU past Ohio State, 38-24, in the 2008 BCS National Championship Game.





JaMarcus Russell tossed for 332 yards and two TDs to earn MVP honors in the victory over Notre Dame in the 2007 Sugar Bowl.





MVP Justin Vincent ran for 117 yards and one touchdown in LSU's 21-14 Sugar Bowl victory in 2004 that gave the Tigers their first national title since 1958.





Rohan Davey passed for a Sugar Bowl-record 444 yards against Illinois to earn MVP honors in 2002 as LSU won in it's first ever BCS bowl.

## HISTORY LSU'S Bowl History

## **PPEARANCES**

BCS NATIONAL CHAMPIONSHIP GAME

2008 • 2012

SUGAR BOWL

1936 • 1937 • 1938 • 1950 1959 • 1960 • 1965 • 1968 1985 • 1987 • 2002 • 2004

1983

CHICK-FIL-A BOWL 1968 • 1996 • 2000 • 2005

2008 • 2012

ORANGE BOWL 1944 • 1962 • 1971 • 1974

COTTON BOWL

1947 • 1963 • 1966 • 2003 2011

CAPITAL ONE BOWL 1979 • 2005 • 2010

SUN BOWL

LIBERTY BOWL 1978 • 1985

INDEPENDENCE BOWL

1995 • 1997

OUTBACK BOWL 1989 • 2014

**BLUEBONNET BOWL** 1963 • 1972

MUSIC CITY BOWL

GATOR BOWL

TEXAS BOWL

2015

## **BOWL GAME VICTORIES UNDER LES MILES**

2005 CHICK-FIL-A PEACH BOWL

#10 LSU 40 #9 Miami 3

2007 SUGAR BOWL

#4 LSU 41 #11 Notre Dame 14

2008 BCS CHAMPIONSHIP GAME

#2 LSU 38 #1 Ohio State 24

2008 CHICK-FIL-A BOWL

#13 Georgia Tech 3 LSU 38

2011 COTTON BOWL

#17 Texas A&M 24 #11 LSU 41

2014 OUTBACK BOWL

#14 LSU 21 Iowa 14

2015 TEXAS BOWL

#22 LSH 56 Texas Tech 27

## **BOWL GAME SUCCESS UNDER LES MILES**

LSU owns a 7-4 record in bowl games under Les Miles. Miles is the only current coach in the SEC to have won his first four bowl games at a school. Since 2005, Miles is second in the SEC in bowl game victories. He is also the second-winningest coach in school history in terms of bowl games. LSU has been to a bowl game in every season under Miles.







LSU players hoist the Cotton Bowl trophy after winning the 2011 game against Texas A&M (top). Head coach Les Miles captured his first LSU BCS bowl victory with a 41-14 blowout of Notre Dame in the Sugar Bowl on Jan. 3, 2007 (above left). LSU dominated Georgia Tech, 38-3, to win its second Chick-fil-A Bowl in four seasons on Dec. 31, 2008 (above right).



# LSU's Bowl History & Records HISTORY

	UAL RECORDS		4.	34	JaMarcus Russell (21 comp., 332 yards)	2007 Sugar vs. Notre Dame	3. 1	46 Andy Hamilton (9 catches)	1971 Ora vs. Nebr
	ATTEMPTS Rondell Mealey	1997 Independence	5.	33	Tommy Hodson	1989 Hall of Fame	4. 1	32 Wendall Davis	1987 (
34	(222 yards)	vs. Notre Dame	0.	00	(16 comp., 192 yards)	vs. Syracuse	''	(9 catches)	vs. South Card
31	Charles Alexander	vs. Notice Daine 1977 Sun			(,,,)	,	5. 1	24 Eddie Kennison	1995 Independe
JI	(197 yards)	vs. Stanford	PAS	SING	COMPLETIONS			(5 catches)	vs. Michigan S
29	Leonard Fournette	2015 Texas	1.	31	Rohan Davey	2002 Sugar			· ·
	(212 yards)	vs. Texas Tech			(53 atts., 444 yards)	vs. Illinois		ING TOUCHDOWNS	
28	Jeremy Hill	2014 Outback	2.	21	JaMarcus Russell	2007 Sugar	1. 3	Wendall Davis	1987 0
	(216 yards)	vs. lowa			(34 atts., 332 yards)	vs. Notre Dame		(9-132)	vs. South Card
28	Domanick Davis	2002 Sugar	3.	20	Tommy Hodson	1987 Gator	1. 3		2011 Co
	(122 yards)	vs. Illinois	,	00	(32 atts., 224 yards)	vs. South Carolina		(5-112)	vs. Texas
	•		3.	20	Jeff Wickersham	1985 Sugar	3. 2	Five Times	2008 BCS Title G
JSHING Y		10051	5.	19	(37 atts., 221 yards) Matt Flynn	vs. Nebraska 2008 Sugar/BCS Title Game		Last: Richard Dicks	son vs. Ohio S
234	Kevin Faulk	1995 Independence	J.	17	(27 atts., 174 yards)	vs. Ohio State	LONGE	ST PASS PLAY	
000	(25 att.)	vs. Michigan State	5.	19	Marcus Randall	vs. Unio state 2003 Cotton	1. 7		Hamilton 1971
222	Rondell Mealey	1997 Independence	J.	17		ZUUJ CULLUII	'' '	bert solice to ringy	vs. lowa S
01/	(34 att.)	vs. Notre Dame			(45 atts., 193 yards)	vs. Texas	TOTAL	OFFENSE • ATTEM	
216	Jeremy Hill (28 att.)	2014 Outback					1. 5	6 Marcus Randall	2003 Cd
212	Leonard Fournette	vs. Iowa 2015 Texas Bowl		. 10 AT	ION PERCENTAGE			(271 passing yards	s) vs. T
212	(29 att.)	vs. Texas Tech			•	200E Capital Opa	TOTAL	OFFENSE • YARDS	
197	Charles Alexander	vs. iexas iecii 1977 Sun	1.	80.0	JaMarcus Russell (12-15, 128 yards)	2005 Capital One vs. Iowa		27 Rohan Davey	2002 S
1//	(31 att.)	vs. Stanford	(MIM)	. 20 AT		VS. IUWd	' '	(444 pass, -17 rusl	
	to rutt./	vs. stanioid	1.	. <b>ZU A</b> I 1 70.3	•	2008 BCS Title Game	TOTAL	OFFENSE • ALL PI	
JSHING 1	<b>FOUCHDOWNS</b>		1.	7 U.J	(19-27, 174 yards)	vs. Ohio State	101AL		URPUSE YARDS 1995 Indepedi
4	Leonard Fournette	2015 Texas	(MIN	. 30 AT		vs. onto state	1. 4	(234 rush, 4 rec., 3	· ·
	(29-212)	vs. Texas Tech	1.	62.5	Tommy Hodson	1987 Gator		(234 10311, 4 156., 3	o return/ vs. Michigan c
4	Domanick Davis	2002 Sugar	1.	02.0	(20-32, 224 yards)	vs. South Carolina	SCORIN	IG • POINTS/TOUC	HDOWNS
	(28-122)	vs. Illinois			(20 02, 224 juido)	vo. oddin odrotina	1. 3		2015 T
3	Charles Scott	2008 Chick-fil-A	PAS	SING	YARDS			(5 TDs)	vs Texas
	(15-65)	vs. Georgia Tech	1.	444	Rohan Davey	2002 Sugar			
2	10 Times				(31-53)	vs. Illinois	SCORI	IG • KICKING POIN	TS
	Last: Leonard Fournette	2014 Music City	2.	332	JaMarcus Russell	2007 Sugar	1. 1	2 David Browndyke	1987 0
	(11-143)	vs. Notre Dame			(21-34)	vs. Notre Dame		(3 FGs, 3 PATs)	vs. South Card
			3.	261	Brandon Harris	2015 Texas			
	R RUSH (MIN. 100 YA	ARDS)			(14-23)	vs. Texas Tech	1	IG • EXTRA POINTS	
IIN. 10 RUS 13.0	•	2017 Music City	4.	229	Mike Hilman	1968 Peach	1. 8	Trent Domingue	2015 T
13.0	Leonard Fournette (11-143)	2014 Music City vs. Notre Dame			(16-29)	vs. Florida State			vs. Texas
10.3	Jeremy Hill	2012 Chick-Fil-A	5.	227	Bert Jones	1971 Sun		IG • FIELD GOALS	000ED   W '/
10.3	(12-124)	vs. Clemson			(12-18)	vs. Iowa State	1. 3	Chris Jackson	2005 Peach • vs. Miami (
10.2	Spencer Ware	2011 Cotton					1. 3	David Browndyke	1987 Gator • vs. South Card
10.2	(10-102)	vs. Texas A&M			TOUCHDOWNS	0000 B00 TIV	LONGE	ST FIELD GOAL	
IIN. 15 RUS		VS. IEAGS ACIM	1.	4	Matt Flynn	2008 BCS Title Game	1. 5		2008 Chick-fil-A • vs. Georgia
9.4	Kevin Faulk	1995 Independence			(19-27, 174 yards)	vs. Ohio State	'. "	J COLL DAVID 2	2000 CHICK HEA . VS. OCUIGIA
7.4	(25-234)	vs. Michigan State	2.	3	Jordan Jefferson	2011 Cotton	TACKL	ES	
7.3	Leonard Fournette	2015 Texas	0	0	(31-53, 444 yards)	vs. Texas A&M	1. 1		2012 Chick-fil-A • vs. Clen
7.0	(29-212)	vs. Texas Tech	2.	3	Rohan Davey	2002 Sugar	·		
7.3	Justin Vincent	2004 Sugar/BCS Champ	0	n	(31-53, 444 yards)	vs. Illinois	INTERC	EPTIONS	
	(16-117)	vs. Oklahoma	2.	3	Rohan Davey	2000 Peach	1. 2	Greg Jackson	1987 Gator • vs. South Card
IN. 30 RUS		vo. o.kunomu	,	2	(17-25, 174 yards)	vs. Georgia Tech	1. 2	Liffort Hobley	1985 Sugar • vs. Nebr
6.5	Rondell Mealey	1997 Independence	2.	3	Tommy Hodson	1987 Gator	1. 2	Al Coffee	1971 Orange • vs. Nebr
	(34-222)	vs. Notre Dame	2.	n	(20-32, 224 yards)	vs. South Carolina 1971 Sun	1. 2	Benny Griffin	1968 Sugar • vs. Wyor
	/		۷.	3	Bert Jones				
NGEST F	RUSH				(12-18, 227 yards)	vs. Iowa State		EPTION YARDS	
89	Leonard Fournette	2014 Music City	РД	SES II	NTERCEPTED		1. 9	1 Greg Jackson	1987 Gator • vs. South Card
	(TD)	vs. Notre Dame	1.	4	Jeff Wickersham	1985 Sugar • Nebraska			
79	D.J. Chark	2015 Texas	"	•				ST INTERCEPTION	
	(TD)	vs. Texas Tech	CAT	CHES			1. 4	B Greg Jackson	1987 Gator • vs. South Card
78	Rondell Mealey	1997 Independence	1.	14	Josh Reed	2002 Sugar	DINE .	ETUDNE	
		vs. Notre Dame			(239 yards)	vs. Illinois		RETURNS	201E Toyon - yo Toyon
76	Marcus Randall	2003 Cotton	2.	9	Josh Reed	2000 Peach	1. 6	Tre'Davious White	2015 Texas • vs. Texas
		vs. Texas			(96 yards)	vs. Georgia Tech	DIINT	RETURN YARDS	
74	Alley Broussard	2005 Capital One	2.	9	Wendall Davis	1987 Gator	1. 7		1985 Liberty • vs. Ba
	(TD)	vs. lowa			(132 yards)	vs. South Carolina	'. /	/ INDITITION JEHEISUN	1700 LIDELLY • VS. Bo
			2.	9	Andy Hamilton	1971 Orange	LONGE	ST PUNT RETURN	
	ATTEMPTS	0000			(146 yards)	vs. Nebraska	1. 7		1985 Liberty • vs. Ba
53	Rohan Davey	2002 Sugar			,		'' '		. 700 Elbolty 13. DC
, -	(31 comp., 444 yards)	vs. Illinois			G YARDS		кіскої	F RETURNS	
45	Marcus Randall	2003 Cotton	1.	239	Josh Reed	2002 Sugar	1. 5	Morris Claiborne	2012 BCS Title • vs. Alab
	(19 comp., 193 yards)	vs. Texas			(14 catches)	vs. Illinois	5	Harvey Williams	1987 Sugar • vs. Nebr
		1005 Cugar	1 0	165	Andy Hamilton	1971 Sun	1	roj militario	o r ougur Vo. NUUI
37	Jeff Wickersham (20 comp., 221 yards)	1985 Sugar vs. Nebraska	2.	100	Alluy Hallilloll	1771 Juli			

# HISTORY LSU Bowl History & Records

#### **KICKOFF RETURN YARDS**

1. 138 Harvey Williams 1987 Sugar • vs. Nebraska

#### **LONGEST KICKOFF RETURN**

1. 100 Leonard Fournette 2014 Music City • vs. Notre Dame

#### **PUNTS**

2014 Outback • vs. Iowa 1. 10 Jamie Keehn

#### **PUNTING AVERAGE**

56.7 Patrick Fisher 2008 BCS Title • vs. Ohio State

#### LONGEST PUNT

1. 65 Donnie Jones

2003 Cotton • vs. Texas

## \_\_\_\_

TEAM RECORDS		
First Downs	32	2002 Sugar • vs. Illinois
Rushing Attempts	63	1977 Sun • vs. Stanford (332 yards)
Rushing Yards	337	2015 Texas • vs. Texas Tech (39 att.)
Avg. Per Rush	9.7	2015 Texas • vs. Texas Tech (39-377)
Rushing Touchdowns	7	2015 Texas • vs. Texas Tech
Passes Attempted	53	2002 Sugar • vs. Illinois (31 comp.)
Passes Completed	31	2002 Sugar • vs. Illinois (53 att.)
Completion Percentage	.727	1966 Cotton • vs. Arkansas (8-of-11)
Passing Yards	444	2002 Sugar • vs. Illinois (31-of-53)
Passes Had Intercepted	5	1985 Sugar • vs. Nebraska
Touchdown Passes	4	2008 BCS Title Game • vs. Ohio State
Total Offense Attempts	97	2002 Sugar • vs. Illinois (595 yards)
Total Offense Yards	638	2015 Texas • vs. Texas Tech (62 plays)
Avg. Gain per Play	10.3	2015 Texas • vs. Texas Tech (62-638)
Fumbles Lost	4	1950 Sugar • vs. Oklahoma, 1968 Peach • vs. Florida State
Total Turnovers	8	1950 Sugar • vs. Oklahoma (4 fumbles, 4 interceptions)
Points in a Quarter	28	2008 Chick-fil-a • vs. Georgia Tech (2nd quarter)

Points in a Half	35	2008 Chick-fil-a • vs. Georgia Tech (1st half)
	35	2015 Texas • vs. Texas Tech (2nd half)
Fewest Rushing Yards	-15	1960 Sugar • vs. Ole Miss (32 att.)
Fewest Passing Yards	13	1963 Bluebonnet • vs. Baylor (1-of-5)
Fewest Pass Attempts	5	1963 Bluebonnet • vs. Baylor (1 comp.)
Fewest Passes Completed	1	1963 Bluebonnet • vs. Baylor (5 att.)
Fewest Total Yards	74	1960 Sugar • vs. Ole Miss (-15 rush, 74 pass)
Most Points	56	2015 Texas • vs. Texas Tech
Fewest Points	0	1938 Sugar • vs. Santa Clara, 1947 Cotton • vs. Arkansas
		1950 Sugar • vs. Oklahoma, 1960 Sugar • vs. Ole Miss
		2012 BCS Title Game • vs. Alabama

## **COMBINED (LSU AND OPPONENT)**

Most Points	83	2015 Texas • vs. Texas Tech (LSU 56, Texas Tech 27)
Fewest Points	0	1947 Cotton • vs. Arkansas (LSU 0, Arkansas 0)
Most Total Yards	1,037	2015 Texas • vs. Texas Tech (LSU 638, Illinois 399)
Fewest Total Yards	248	1938 Sugar • vs. Santa Clara (LSU 158, Santa Clara 90)
Largest Margin of Victory	37	2005 Peach • vs. Miami (LSU 40, Miami 3)

## **BCS NATIONAL CHAMPIONSHIP GAME (2-1)**

OPPONENT	SCORE	DATE	LSU GAME MVP
vs. Oklahoma *	W, 21-14	Jan. 4, 2004	Justin Vincent, RB
vs. Ohio State	W, 38-24	Jan. 7, 2008	Matt Flynn, QB; Ricky Jean-Francois, DT
vs. Alabama	L, 21-0	Jan. 9, 2012	

<sup>\*</sup> Also listed under Sugar Bowl

## **BLUEBONNET (0-2) (FORMERLY ASTRO BLUEBONNET)**

UPPUNENI	SCURE	DAIL
vs. Baylor	L, 14-7	Dec. 21, 1963
vs. Tennessee	L, 24-17	Dec. 30, 1972

## **CAPITAL ONE (1-2) (FORMERLY TANGERINE)**

OPPONENT	SCORE	DATE	LSU GAME MVP
vs. Wake Forest	W, 34-10	Dec. 22, 1979	David Woodley, QB
vs. Iowa	L, 30-25	Jan. 1, 2005	
vs. Penn State	L, 19-17	Jan. 1, 2010	

## CHICK-FIL-A PEACH (5-1)

OPPONENT	SCORE	DATE	LSU GAME MVP
vs. Florida State	W, 31-27	Dec. 30, 1968	Mike Hillman, QB; Buddy Millican, DE
vs. Clemson	W, 10-7	Dec. 28, 1996	Herb Tyler, QB; Anthony McFarland, DT
vs. Georgia Tech	W, 28-14	Dec. 29, 2000	Rohan Davey, QB; Bradie James, LB
vs. Miami (Fla.)	W, 40-3	Dec. 30, 2005	Matt Flynn, QB; Melvin Oliver, DE
vs. Georgia Tech	W, 38-3	Dec. 31, 2008	Jordan Jefferson, QB; Perry Riley, LB
vs. Clemson	L, 25-24	Dec. 31, 2012	Kevin Minter, LB

## **COTTON (3-1-1)**

OPPONENT	SCORE	DATE	LSU GAME MVP
vs. Arkansas	T, 0-0	Jan. 1, 1947	Y.A. Tittle, QB
vs. Texas	W, 13-0	Jan. 1, 1963	Lynn Amedee, QB
vs. Arkansas	W, 14-7	Jan. 1, 1966	Joe LaBruzzo, RB; David McCormick, T
vs. Texas	L, 35-20	Jan. 1, 2003	
vs. Texas A&M	W, 41-24	Jan. 7, 2011	Terrence Toliver, WR; Tyrann Mathieu, DB

#### **GATOR (1-0)**

OPPONENT	SCORE	DATE	LSU GAME MVP
vs. South Carolina	W, 30-13	Dec. 31, 1987	Wendell Davis, WR

#### **INDEPENDENCE (2-0)** OPPONENT

OPPONENT	SCORE	DATE	LSU GAME MVP		
vs. Michigan State	W, 45-26	Dec. 29, 1995	Kevin Faulk, RB; Gabe Northern, DE		
ve Notra Dama	W 27_Q	Dec 28 1007	Rondoll Masley RR: Arnold Miller DE		

## LIBERTY (0-2)

OPPONENT	SCORE	DATE	
vs. Missouri	L, 20-15	Dec. 23, 1978	
vs. Baylor	L, 21-7	Dec. 27, 1985	

## MUSIC CITY (0-1)

OPPONENT	SCORE	DATE
vs. Notre Dame	L. 31-28	Dec. 30, 2014

#### ORANGE (2-3)

OPPONENT

OPPONENT	SCORE	DATE
vs. Texas A&M	W, 19-14	Jan. 1, 1944
vs. Colorado	W, 25-7	Jan. 1, 1962
vs. Nebraska	L, 17-12	Jan. 1, 1971
vs. Penn State	L, 16-9	Jan. 1, 1974
vs. Nebraska	1.21-20	Jan. 1, 1983

## **OUTBACK (FORMERLY HALL OF FAME) (1-1)**

SCORE

OI I OILLII	OCOILE	DAIL	LOU UNITE ITTI
vs. Syracuse	L, 23-10	Jan. 2, 1989	
vs. Iowa	W, 21-14	Jan. 1, 2014	Jeremy Hill, RB
SUGAR (6-7)			
OPPONENT	SCORE	DATE	LSU GAME MVP
vs. TCU	L, 3-2	Jan. 1, 1936	
vs. Santa Clara	L, 21-14	Jan. 1, 1937	
vs. Santa Clara	L, 6-0	Jan. 1, 1938	
vs. Oklahoma	L, 35-0	Jan. 1, 1950	
vs. Clemson	W, 7-0	Jan. 1, 1959	Billy Cannon, RB
vs. Ole Miss	L, 21-0	Jan. 1, 1960	
vs. Syracuse	W, 13-10	Jan. 1, 1965	Doug Moreau, FL
vs. Wyoming	W, 20-13	Jan. 1, 1968	Glenn Smith, HB
vs. Nebraska	L, 28-10	Jan. 1, 1985	
vs. Nebraska	L, 30-15	Jan. 1, 1987	
vs. Illinois	W, 47-34	Jan. 1, 2002	Rohan Davey, QB
vs. Oklahoma	W, 21-14	Jan. 4, 2004	Justin Vincent, RB
vs. Notre Dame	W, 41-14	Jan. 3, 2007	JaMarcus Russell, QB

DATE

LSU GAME MVP

**LSU GAME MVP** 

Charles Alexander, RB

Bert Jones, QB

## SUN (1-1) OPPONENT

OPPONENT	SCORE	DATE
vs. Iowa State	W, 33-15	Dec. 18, 1971
vs. Stanford	L, 24-14	Dec. 31, 1977

## **TEXAS (1-0)**

OPPONENT	SCORE	DATE	LSU GAME MVP
vs. Texas Tech	W, 56-27	Dec. 29, 2015	Leonard Fournette, RB

## LSU'S ILLUSTRIOUS FOOTBALL HISTORY

770 All-time wins

Academic All-America selections

430 Academic All-SEC honors

**Bowl Victories** 

**228** First-Team All-SEC selections

College Football Hall of Famers

First-Team All-America honors SEC Championships

**Bowl Games** 

SEC West Championships

38 NFL First Round Draft Picks

Pro Football Hall of Famers

358 All-Time SEC Wins

National Championships



## **1958 NATIONAL CHAMPIONS**

LSU claimed its first national championship in 1958. The Tigers compiled a perfect 11-0 season and defeated Clemson, 7-0, in the Sugar Bowl on Jan. 1, 1959.





## 2007 NATIONAL CHAMPIONS

Ricky Jean-Francois and Matt Flynn celebrate the national title with the 2007 Coaches' Trophy following the Tigers' 38-24 win over Ohio State.





## **2003 NATIONAL CHAMPIONS**

LSU celebrates the second national championship in program history after the Tigers defeated Oklahoma, 21-14, in the 2004 Nokia Sugar Bowl.

## **RINGS OF SUCCESS**

 $LSU's\ storied\ football\ success\ includes\ championship\ rings\ from\ three\ national\ championships, 11$ SEC titles and seven SEC Western Division championships. The 2007 national championship ring (front) commemorates the Tigers' most recent national title.



# HISTORY Great Moments in LSU History



CANNON'S HALLOWEEN RUN TIGER STADIUM • OCT. 31, 1959

Billy Cannon's 89-yard punt return for a touchdown against third-ranked Ole Miss is not only one of the most memorable plays in LSU football history, but it also ranks among the most memorable in college football. Trailing 3-0 late in the game, Cannon, the 1959 Heisman Trophy winner, fielded the punt at the Tiger 11-yard line and began his run into immortality. He eluded seven would-be tacklers down the east sideline and crossed the goal line of Tiger Stadium for the only touchdown of the game, giving the top-ranked LSU Tigers the 7-3 victory.



1966 COTTON BOWL **COTTON BOWL • JAN. 1, 1966** 

LSU entered the 1966 Cotton Bowl as a heavy underdog to the second-ranked Arkansas Razorbacks, but the Tigers knew they had nothing to lose and a lot of respect to gain. Arkansas, which entered the game riding a 22game win streak and knew a victory over LSU meant a possible national title, struck first, but LSU's Joe Labruzzo reached the endzone twice in the second guarter to give the Tigers a 14-7 lead that would stand and foil the Razorbacks' hopes of a title.



**JONES TO DAVIS** TIGER STADIUM • NOV. 4, 1972

In one of the most exciting endings to a game in LSU football history, QB Bert Jones connected with RB Brad Davis in the corner of the endzone as time expired and PK Rusty Jackson nailed the extra-point to give the Tigers a 17-16 victory over Ole Miss and keep an 11-game win streak alive.



THE EARTHQUAKE GAME TIGER STADIUM • OCT. 8, 1988

QB Tommy Hodson connected with TB Eddie Fuller in the back of the endzone for the touchdown that vaulted LSU to a 7-6 victory over Auburn on Oct. 8, 1988, to help lead the LSU Tigers to their seventh SEC crown. The moment will forever be known as the "Night the Tigers Moved the Earth." The play caused such a thunderous explosion from the 79,341 fans in Tiger Stadium, the LSU Geology Department registered vibrations on a seismograph machine at the exact moment the touchdown was scored.



NO. 1 FALLS! TIGER STADIUM • OCT. 11, 1997

Oct. 11, 1997, marked the first time LSU defeated the No. 1 ranked team in the nation when the Tigers upended top-ranked Florida, 28-21, in Tiger Stadium. LSU jumped out to an early lead, but the Gators would score a touchdown with 6:44 remaining in the fourth quarter to cut the lead to single digits. LSU's defense sealed the victory when Raion Hill intercepted a Florida pass with less than three minutes to play and the Tigers ran out the clock to set off one of the greatest celebrations in Tiger Stadium history.



**SEC CHAMPIONS!** GEORGIA DOME • DEC. 8, 2001

LSU, playing in its first SEC Championship Game, shocked No. 2 Tennessee to win its first SEC title since 1986 by a score of 31-20. Tiger starting QB Rohan Davey went down to injury and was spelled by redshirt freshman Matt Mauck, who scored two rushing touchdowns to claim MVP honors. The game was dedicated to the memory of former coach Charles McClendon, who passed away a day earlier while the Tigers were en route to Atlanta. The win secured LSU's first Sugar Bowl appearance since 1987.

## Great Moments in LSU History HISTORY



**BLUEGRASS MIRACLE COMMONWEALTH STADIUM • NOV. 9, 2002** 

Trailing 30-27 to Kentucky with 11 seconds to play in the game, LSU mounted a two-play 87-yard drive that will forever be known as, "The Bluegrass Miracle." QB Marcus Randall connected with WR Devery Henderson on the game-winning 75-yard pass as time expired to give the Tigers a 33-30 victory.



LET THE VALLEY SHAKE! TIGER STADIUM • SEPT. 20, 2003

Quarterback Matt Mauck rolled to his left, fired to the endzone and found wide receiver Skyler Green for an over-the-shoulder 34yard touchdown with 3:03 remaining as No. 11 LSU outlasted No. 7 Georgia, 17-10, in an early SEC thriller at a raucous Tiger Stadium. All-American Corey Webster sealed the victory with an interception in the final minute. With ESPN College GameDay on hand for the first time since 1997, the win catapulted the Tigers onto the national scene where they would eventually go on to claim their first national title since 1958.



2003 NATIONAL CHAMPIONS LOUISIANA SUPERDOME • JAN. 4, 2004

LSU, the No. 2 team in the Bowl Championship Series rankings, beat No. 1 BCS ranked Oklahoma in the Nokia Sugar Bowl to win the 2003 National Championship, the Tigers' first title since 1958. Freshman RB Justin Vincent, named the game's MVP after totaling 117 yards, scampered 64 yards on the first play of the game to set the tone as LSU never trailed, winning 21-14. The LSU defense, ranked No. 1 in the nation, stifled the Sooner's top-ranked offense, holding Oklahoma to 154 yards and sacking Heisman winning QB Jason White five




PRIMETIME DRAMA TIGER STADIUM • OCT. 6, 2007

In one of the most exciting games ever played in LSU's storied Tiger Stadium, No. 1-ranked LSU overcame a 10-point fourth-quarter deficit to beat defending national champion and ninth-ranked Florida, 28-24, in front of 92,910 emotionally spent fans. Tailback Jacob Hester plunged into the endzone from 1-yard out that gave LSU its first lead of the game and sent Tiger Stadium into pandemonium with 1:06 to go in the fourth quarter. It marked LSU's first national primetime game on CBS since 1981.



2007 NATIONAL CHAMPIONS LOUISIANA SUPERDOME • JAN. 7, 2008

LSU became the first school in the nation to win multiple BCS national titles as the secondranked Tigers downed top-ranked Ohio State, 38-24, in the 2008 BCS National Championship Game. LSU trailed 10-0 in the first guarter but rallied for 31 unanswered points on a school-record tying four TD passes from QB Matt Flynn to claim the third national title in program history. DT Ricky Jean-Francois garnered defensive Most Outstanding Player honors chiefly for blocking a second-quarter, 38-yard field goal attempt that kept the game tied at 10-10 and swung the momentum completely in LSU's favor the remainder of the game.



**GAME OF THE CENTURY BRYANT-DENNY STADIUM • NOV. 5, 2011** 

Billed as the "Game of the Century" after weeks of media hype, Drew Alleman's 25-yard field goal in overtime propelled No. 1 LSU past No. 2 Alabama, 9-6, in Bryant-Denny Stadium. With rosters featuring future NFL players, neither team was able to score a touchdown. With the Tide driving in the fourth quarter, safety Eric Reid made arguably the biggest play of the entire college football regular season, when he grabbed an acrobatic, diving interception at the 1-yard line that prevented an Alabama score.

## HISTORY LSU Football Traditions from A to Z

The rich history of LSU football is impossible to portray in only a few pages. However, below are tidbits from the Tiger Football annals that have contributed to the story that is LSU Football. These items are presented as background material with the hope that they will encourage a better understanding of the many traditions that are associated with Tiger football and LSU Athletics.



## **ALMA MATER**

In 2005, head coach Les Miles established a new tradition at LSU as the Tigers began singing the school's alma mater on the field following a victory. Miles and his team first sang the school song following LSU's dramatic 35-31 win at Arizona State in the aftermath of Hurricane Katrina on Sept. 10, 2005. For games involving an LSU victory, Miles and the team gather in front of the student section and join the student body in a rendition of the alma mater that has grown into quite a spectacle.

Where stately oaks and broad magnolias shade inspiring halls, There stands our dear Old Alma Mater who to us recalls Fond memories that waken in our hearts

a tender glow. And make us happy for the love

and the LSU Varsity Cheerleaders

are no exception in their role in

Tiger gridiron lore. Pregame

ceremonies feature the LSU

Tiger's mobile unit as it circles

the field. The cheerleaders also

cheerleaders atop Mike the

traditionally lead the Tigers

**CHEERLEADERS** Cheerleaders have long been a part of college football tradition, that we have learned to know. All hail to thee our Alma Mater, molder of mankind. May greater glory, love unending be forever thine. Our worth in life will be thy worth we pray to keep it true, And may thy spirit live in us, forever L-S-U.



The 1962 LSU cheerleaders onto the field before and after halftime of

every game. The 1989 Tiger cheerleaders captured the National Championship in the annual Universal Cheerleading Association competition. LSU has finished in the top 10 of that competition in each of the past 12 years.

LSUsports.net/cheerleading

## **BILLY CANNON, NO. 20**

The great Billy Cannon, two-time All-American and Heisman Trophy winner, played at LSU from 1957-59. He led the Tigers to the 1958 National Championship and is best known for his 89-yard punt return to beat Ole Miss in 1959. In his career, Cannon rushed for 1,867 yards on 359 carries, an average of 5.2 yards per carry and scored 19 rushing touchdowns. He also scored two touchdowns by receiving and one each by punt return, kickoff return and interception return. LSU went 24-7 during Cannon's stay on the Baton Rouge campus, including 19 straight victories from the end of the 1957 season to the eighth game of the 1959 campaign. Following that 1959 season, Cannon's jersey was retired into the LSU Athletics Hall of Fame. A sign honoring Cannon was unveiled in the southeast corner of Tiger Stadium during LSU's game against Ole Miss on Nov. 22, 2008. Cannon was enshrined into the College Football Hall of Fame in the summer of 2009.



## **CHINESE BANDITS**

The nickname of one of the three units utilized in Paul Dietzel's three-platoon system that vaulted the Tigers to the 1958 National Championship. That year, the first team was named the White Team, an offensive unit was named the Go Team and a defensive unit was tabbed the Chinese Bandits. The White Team, naturally, wore white jerseys and was so named. The Go Team wore gold jerseys as the word "gold" was eventually shortened to "go." The name "Chinese Bandits" actually originated when Dietzel recalled a line from the old "Terry and The Pirates" comic strip that referred to Chinese Bandits as the "most vicious people in the world." In their heyday, the Chinese Bandits were featured in Chinese masks in Life magazine. In 1980, the LSU band revived the "Bandit" tune played when the LSU defense stalls any opponent's drive.

# **COTTON BOWL (1966)**

One of the most notable games in LSU football history was the 1966 Cotton Bowl against powerful Arkansas. The Razorbacks went into the New Year's Day tilt ranked No. 2 in the country and riding a 22-game winning streak. LSU owned a meager 7-3 mark compared to the Hogs' perfect 10-0 record, but little Joe Labruzzo silenced many a disbeliever to spark the Bayou Bengals to their greatest bowl win. The Tigers left Dallas with a 14-7 win over the Southwest Conference host Razorbacks. The Tigers have appeared in four other Cotton Bowls, tying Arkansas 0-0 (1947), beating Texas 13-0 (1963), losing to Texas 35-20 (2003) and topping Texas A&M, 41-24 (2011).



Special thanks to Peter Finney of the New Orleans Times-Picayune who has documented the history of LSU football in his book "Fighting Tigers", the late Marty Mule of the New Orleans Times-Picayune who penned "Eye of the Tiger" in celebration of LSU's football centennial in 1993, and to the late historian H. Warren Taylor whose relentless pursuit of accurate information and record-keeping in the early years of LSU athletics has kept alive the accomplishments of Tiger athletes in football, basketball, track and boxing dating back to the late 1800s.

## LSU Football Traditions from A to Z HISTORY



## **CUBA: TIGERS ON FOREIGN SOIL**

LSU was the first college team to play on foreign soil when, in 1907, coach Edgar R. Wingard took his Tigers to Havana for an international gridiron bout. The University of Havana team had dominated every American service team it had played, but had never encountered football collegiate style. The finesse of the Tigers took the big Cuban team by surprise on Christmas Day at Almendares Park and LSU walked away with a convincing 56-0 victory before 10,000 fans.

#### **DORMITORIES**

Tiger Stadium once housed some 1,500 dorm rooms, home to many LSU students over the years. The concept was introduced in 1928 by T.P. "Skipper" Heard, who learned that LSU president James Smith proposed to use \$250,000 to build new dormitories on the LSU campus. Heard sold Smith on the idea of raising the stands on both the East and West sides of the stadium and extending them to the end zones, then constructing the dorms inside the stadium. Thus the University got its dorms and Tiger Stadium's capacity increased by 10,000 seats in 1931. Today, the dorms are used for storage.



## **EARTHQUAKE GAME (1988)**

QB Tommy Hodson connected with WR Eddie Fuller in the back of the endzone for the touchdown that vaulted LSU to a 7-6 victory over Auburn on Oct.



8, 1988, to help lead the LSU Tigers to their seventh SEC crown. The moment will forever be known as the "Night the Tigers Moved the Earth," as the play caused such a thunderous explosion from the 79,341 fans in Tiger Stadium, the LSU Department of Geology registered vibrations on a seismograph machine at the exact moment the touchdown was scored.

## FIGHTING TIGERS

In the fall of 1896, coach A.W. Jeardeau's LSU football team posted a perfect 6-0-0 record, and it was in that pigskin campaign that LSU first adopted its nickname, Tigers. "Tigers" seemed a logical choice since most collegiate teams in that year bore the names of ferocious animals, but the underlying reason why LSU

chose "Tigers" dates back to the Civil War. During the "War Between the States," a battalion of Confederate soldiers comprised of New Orleans Zouaves and Donaldsonville Cannoneers distinguished themselves at the Battle of Shenandoah. These Louisiana rebels had been known by their contemporaries as the fighting band of Louisiana Tigers. Thus, when LSU football teams entered the gridiron battlefields in their fourth year of intercollegiate competition, they tagged themselves as the "Tigers." The 1955 LSU "fourth-quarter ball club" helped the moniker "Tigers" grow into the nickname, "Fighting Tigers."

#### THE GOLDEN BAND FROM TIGERLAND

The grandest band in all the land, the Golden Band from Tigerland, is as much a part of Saturday nights in Tiger Stadium as the team itself. Among the many favorites of LSU fans is the band's traditional pregame march down North Stadium Drive from the Band Hall to the tune of "Hold That Tiger." That tradition is a carry-over from the old pregame parades through downtown Baton Rouge. Castro Carazo was the man handpicked by Louisiana Governor Huey Long in 1935 to revamp the Tiger band. Carazo and Long together wrote fan favorite "Touchdown for LSU," and two years later, Carazo also penned the official LSU fight song, "Fight For LSU." The tradition of the LSU Tiger Marching Band continues today. The LSU Tiger Marching Band is made up of some 325 musicians, Golden Girls and Colorguard members. In 1997, the band was selected as the top band in the Southeastern Conference by SEC band directors. In December 2001, the band was awarded the Sudler Trophy, the highest honor a collegiate marching band can receive. The award has been called "the Heisman Trophy of marching bands," according to Frank Wickes, former director of LSU bands. A new, state-of-the-art, 17,640 square foot band hall opened its doors on April 26, 2012.



## THE GOLDEN BOOT

The Golden Boot is a trophy awarded each year to the winner of the Battle for the Golden Boot football matchup between LSU and SEC rival Arkansas. The trophy was introduced to the series prior to the 1996 season. Molded from 24-karat gold in the shape of the states of Arkansas and Louisiana, the trophy stands four feet in height, weighs nearly 200 pounds and is valued at \$10,000. It is believed to be the heaviest trophy awarded in a college football rivalry. After a win in the series, the victorious team keeps the trophy until the following year's matchup.



## THE GOLDEN GIRLS

Taking the field with the Tiger Band at LSU for the first time in 1959, the prestigious LSU Golden Girls represent the oldest and most established danceline on the LSU campus. The line consists of a very talented group of young ladies who are chosen each spring by a special audition. The Golden Girls are one of the feature units with the LSU Tiger Band and perform for all home LSU football games and selected campus events, as well as, away games with the full Tiger Band. The 2009 season represented the 50th anniversary of the group's foundation.

LSUsports.net/goldenband

## **HALL OF FAMERS**

Thirteen members of the LSU football community have the distinction of being inductees into the National Football Foundation College Football Hall of Fame that was established in 1947. In 1956, former end Gaynell Tinsley was enshrined in South Bend, Ind., as LSU's first Hall of Famer. Ken Kavanaugh (1963), Abe Mickal (1967), Doc Fenton (1971), Tommy Casanova (1995), Billy Cannon (2009) and Jerry Stovall (2010) all have been inducted into the event that is annually held at New York City's Waldorf Astoria Hotel in December. Charles Alexander became the newest College Football Hall of Famer to receive the call when he did so in May 2012. Alexander was officially inducted in December 2012. Five LSU coaches are members of the NFF Hall of Fame, a list that includes the legendary Charles McClendon. Three former LSU players have earned the highest honor of being inducted into the Pro Football Hall of Fame in Canton, Ohio. Steve Van Buren was the first in 1965. Y.A. Tittle, who went on to become one of the greatest quarterbacks in history, was inducted in 1971 after a storied career with the Baltimore Colts, San Francisco 49ers and New York Giants. Four-time NFL championship winner and 1962 NFL MVP Jimmy Taylor was enshrined in 1976. Thirty LSU football players are also members of the Louisiana Sports Hall of Fame with Kevin Faulk as the most recent inductee in the summer of 2015.

## HISTORY LSU Football Traditions from A to Z

## H-STYLE CROSSBAR

Unknown to many Tiger fans, the LSU football team still runs onto the field under the same crossbar that stood as part of the north end zone goalpost in Tiger Stadium as early as 1955. It had long been a tradition that the LSU football team enters the field by running under the goalpost when the new "T-style" goalposts came into voque. By virtue of tradition, the old "H-style" posts stood on the field of Death Valley until they were finally removed in 1984. Part of the crossbar, however, was kept and mounted above the door of the Tiger Den through which the Tigers run onto the field each game. In 1993, in celebration of the centennial of LSU football, the "H-style" goalposts were returned to the end zones of Tiger Stadium. Today, Tiger Stadium is one of only three college stadiums in the nation who still use the "H-style" crossbar. Doak Campbell Stadium at Florida State and Martin Stadium at Washington State are the other two.



## **HALLOWEEN NIGHT**

Drama on Halloween is as traditional as pumpkins and goblins for LSU and Ole Miss. These schools have met seven times on Oct. 31 with the series tied at 3-3-1. The most notable game on All Hallow's Eve was the 1959 thriller that saw Billy Cannon return a punt 89 yards to spur a 7-3 Tiger victory. The Tigers and Rebels next met on Halloween in 1964. Ole Miss led 10-3 late in the fourth guarter in Death Valley when LSU scored a touchdown to make it 10-9. Quarterback Billy Ezell then threw to Doug Moreau in the front corner of the endzone on the twopoint conversion, at nearly the exact point where Cannon had crossed the goal line five years earlier for an 11-10 win. There was a 17-year drought before the teams played on Oct. 31 again, this time at Jackson in 1981. A seesaw battle ended with a 46-yard field goal off the foot of LSU's David Johnston as time expired for a 27-27 tie. In the most recent meeting, the teams engaged in the first overtime game in LSU history at Oxford in 1998, but Ole Miss emerged with a 37-31 win. LSU is 8-6-1 all-time on Halloween night, including a 42-0 shutout of Tulane in Tiger Stadium in 2009.



## **HALLOWEEN RUN**

There have been longer scoring plays in LSU football history, but Billy Cannon's 89-yard punt return against Ole Miss in 1959 is simply, and undeniably, the most famous play in Tiger gridiron records. In fact, some consider it one of the most memorable in college football history. It was an eerie, misty and humid Halloween night, and the Rebels of Mississippi took a 3-0 lead into the final quarter, threatening to end an 18-game LSU win streak. On third and 17 from the Ole Miss 42. the Rebels' Jake Gibbs

punted 47 yards to the Tiger 11 where Cannon hauled it in on the bounce. Cannon careened off seven tacklers down the east sideline and darted 89 yards to immortality. Some say it may have been that run that assured Cannon of the Heisman Trophy he received at season's end. LSU celebrated the 50-year anniversary of the legendary play in 2009 as Cannon was recognized on the field during the Tigers' game with Tulane on Halloween night.

## **ICE BOWL** (1946)

The Tigers of 1946, though not one of Bernie Moore's two SEC Championship teams, was surely one of Moore's finest squads. Only a 26-7 loss at the hands of SEC foe Georgia Tech spoiled the season and the Y.A. Tittle-led

Bayou Bengals landed in the

Cotton Bowl against Arkansas and star Razorback Smackover Scott. But ice, sleet and snow pelted Dallas on that Jan. 1 as LSU filled oil drums with charcoal and started fires for makeshift heaters on the field. Fans built fires in the stands and watched the Tigers roll to 271-54 advantage in total yardage and a 15-1 lead in first downs. Those numbers, however, didn't equate on the scoreboard that showed 0-0 at game's end. The Tigers finished the season with a 9-1-1 record in Moore's penultimate season as head coach.



Richard Murphy portrait for an LSU Football game program cover in 2010. (2012), Lamin Barrow (2013), Terrence Magee (2014), and Tre'Davious

## **JERSEY 18**

Jersey No. 18 was an LSU tradition born in 2003 when quarterback Matt Mauck guided the Tigers to their first national championship since 1958. His number became synonomous with success – both on and off the field – as well as a selfless attitude that has become the epitome of being an LSU football player. After his final year with the Tigers, Mauck passed jersey No. 18 down to running back Jacob Hester, who then helped LSU to another national title in 2007. Each season, a Tiger player is voted to wear the No. 18. Richard Dickson (2008, '09), Richard Murphy (2010), Brandon Taylor (2011), Bennie Logan

## **HELMETS**

LSU's helmet is a striking tradition that has seen its share of changes since the program's inception. From 1947-55, a dark gold helmet was used by the Tigers. Then in 1956, head coach Paul Dietzel entered his second season by introducing a new helmet design. The helmet was changed to a yellow gold, similar to that of the Green Bay Packers, that featured a white one-inch center stripe and purple three-quarter-inch flanking stripes. It is a look that has become synonymous and identified with LSU football since its unveiling. The 1957 Tigers had the addition of black two-inch "NCAA style" identifying numerals placed on each side of the helmet and that size expanded to three inches in 1958, the year of LSU's first national title. In 1972, a logo first appeared on the helmet. In 1977, the logo was modified, and that look remained until 2013. In 2014, the tiger head logo was updated with a fresh look.



pre-1947

1947-55







White (2015, 2016) have each had the honor of wearing the number.



1972-76

1977-2013 2014-present

## LSU Football Traditions from A to Z

## THE KINGFISH

No single person can be credited for building LSU football into the entity it is today, but one of the men who most influenced the popularity of Tiger football was neither a player nor a coach. The "Kingfish," Louisiana Governor Huey P. Long, never shied from using his political influence to aid the cause of LSU football. Two examples: In 1934, athletic director T.P. Heard reported low advance sales for the LSU-SMU game because of a circus coming to town the night of the game. Long contacted the proper Barnum and Bailey representatives and informed them of a near-forgotten animal-dipping law. The show was canceled and LSU-SMU ticket sales took off. Later that same year, Long used his influence to "entice" passenger agents of the Illinois Central Railroad to lower fares for LSU students traveling to a road football game. When Long threatened to reassess the value of railroad bridges in the state from \$100,000 to \$4 million, the railroad generously agreed to give LSU students a \$6 roundtrip fare for the Vanderbilt game that season.



## **NIGHT GAMES IN TIGER STADIUM**

The tradition of playing night games in Tiger Stadium began on Oct. 3, 1931, when LSU downed Spring Hill, 35-0, under the lights. The idea of night football was introduced by T.P. "Skipper" Heard, then graduate manager of athletics and later athletics director. Several reasons were cited for playing LSU games at night, including avoiding the heat and humidity of afternoon games, avoiding scheduling conflicts with Tulane and Loyola and giving more fans the opportunity to see the Tigers play. An immediate increase in attendance was noted, and night football soon became ingrained in LSU football lore. LSU has also traditionally played better at night than in the light of day. LSU is 320-105-13 (.745) under the lights of Tiger Stadium and 88-42-5 (.670) during the day at home. Since head coach Les Miles took over the program in 2005, the Tigers have been dominant at home and especially at night. Under Miles, LSU boasts a 45-4 Saturday Night record in Tiger Stadium.

## **NUMBERING SYSTEM**

LSU, in 1952, introduced a unique - and short-lived - jersey numbering system. The idea of coach Gaynell "Gus" Tinsley and publicity director Jim Corbett, the system utilized an abbreviation of the player's position on his jersey. Thus, ends, guards and tackles wore the letters "E", "G" and "T" followed by a single-digit number. The right side of the line wore even numbers, the left side odd numbers. In similar fashion the centers, quarterbacks, left halfbacks, right



halfbacks and fullbacks wore "C", "Q", "L", "R" and "F", respectively, followed by single-digit numerals. The 1953 LSU yearbook, the Gumbo, boldly predicted that the new system "may revolutionize the football jersey manufacturing industry." It didn't.



## **OLE WAR SKULE**

LSU began in 1860 as the Louisiana State Seminary of Learning and Military Academy, shortly before the beginning of the Civil War. In fact, LSU's first superintendent was Civil War commander William Tecumseh Sherman. "Ole War Skule" was formerly a

popular reference to LSU, as was the term "Old Lou."

#### PURPLE & GOLD

There is some discrepancy in the origin of Royal Purple and Old Gold as LSU's official colors. It is believed that those colors were worn for the first time by an LSU team in the spring of 1893 when the LSU baseball squad beat Tulane in the first intercollegiate contest played in any sport by Louisiana State University. Team captain E.B.



Young reportedly hand-picked those colors for

the LSU squad. Later that year, the first football game was played. On Nov. 25, 1893, football coach/chemistry professor Dr. Charles Coates and some of his players went into town to purchase ribbon to adorn their gray jerseys as they prepared to play the first LSU gridiron game. Stores were stocking ribbons in the colors of Mardi Gras -purple, gold, and green - for the coming Carnival season. However, none of the green had yet arrived at Reymond's Store at the corner of Third and Main streets. Coates and quarterback Ruffin Pleasant bought up all of the purple and gold stock and made it into rosettes and badges.

#### THE RAG

The Rag was the traditional spoils of victory in the LSU-Tulane rivalry for many years. This flag, decorated half in LSU's colors of purple and gold and the other half adorned in the green and white of Tulane, was held for one year by the victorious school until the game the following season. The whereabouts of the original flag are unknown; however, a new version of The Rag was awarded to the LSU squad after the Tigers defeated the Greenies, 48-17, in the 2001 season opener in Death Valley.

## THE RIVALRY: LSU VS. TULANE

LSU's rivalry with the Green Wave of Tulane was a natural from the game's infancy. The Greenies won LSU's first football game in 1893 by a 34-0 count, but over the ensuing seasons, the Tigers have dominated the series and own a 68-22-7 margin over their neighbors from New Orleans. The proximity of the schools made for the development of the rivalry in its early years and, by 1913, fans began to travel the distance by automobile instead of by train. Today's Tiger fan can traverse the distance from Tiger Stadium to the Louisiana Superdome in less than 90 minutes, but in the early years, according to the New Orleans Times-Picayune "with a good car, it can be negotiated in perfect comfort in six hours." The two schools renewed the series in 2007 as LSU defeated Tulane, 34-9, in the Superdome. The most recent meeting occurred in 2009 when the Tigers shutout the Green Wave, 42-0, on Halloween night in Tiger Stadium.

### PERFECT SEASONS

LSU has had six unblemished seasons in its history. The Tigers first went undefeated and untied in 1895 under head coach A. P. Simmons with a 3-0 record, but the first truly great LSU team is considered to be the 1908 squad led by one of the most legendary players to wear the Purple and Gold--Doc Fenton. That 1908 team, coached by Edgar R. Wingard, soared through a 10-game schedule without a loss or tie as Fenton scored an incredible 125 points on the year. It was 50 years before LSU would post another perfect season, winning the national championship in 1958 with an 11-0 mark



1896 Tigers







1905 Tigers 1908 Tigers





## HISTORY LSU Football Traditions from A to Z

## **SONGS OF LSU**

#### **HEY FIGHTIN' TIGERS**

Hey, Fightin' Tigers, fight all the way Play Fightin' Tigers, win the game today.

You've got the know how, you're doing fine, Hang on to the ball as you hit the wall And smash right through the line

You've got to go for a touchdown Run up the score. Make Mike the Tiger stand right up and roar. ROAR!

Give it all of your might as you fight tonight and keep the goal in view. Victory for L-S-U!

"Hey Fighting Tigers" was adapted from the Broadway show tine "Hey, Look Me Over" by Cy Coleman. Gene Quaw. then director of social recreation at LSU, wrote the lyrics. "Hey Fighting Tigers" was played publicly for the first time at the 1962 opening game with Texas A&M in legendary Coach Charles McClendon's first game at LSU. Athletics director Jim Corbett wanted to do something special for McClendon's first game and he borrowed a fight song from a Broadway musical. The song appeared in the musical Wildcat starring Lucille Ball. LSU obtained special permission to use the melody that can be heard in and around Tiger Stadium on Saturday nights in the fall.

#### **FIGHT FOR LSU**

(Official Fight Song)

Like Knights of old, Let's fight to hold The glory of the Purple Gold.

Let's carry through, Let's die or do To win the game for dear old LSU.

Keep trying for that high score; Come on and fight, We want some more, some more.

Come on you Tigers, Fight! Fight! Fight! for dear old L-S-U. RAH!

#### **TOUCHDOWN FOR LSU**

Tigers! Tigers! They've come to town, They fight! They fight! Call a first down, Just look them over, and how they can go, Smashing the line with runs and passes high and low.

Touchdown! Touchdown! It's Tigers' score. Give them hell and a little bit more. Come on you Tigers, Fight them, you Tigers, Touchdown for LSU. Rah! U. Rah!



Following a victory, the LSU football team sings "Hey Fightin' Tigers" in the locker room.

#### **TIGER RAG (HOLD THAT TIGER)**

Long ago, way down in the jungle Someone got an inspiration for a tune, And that jingle brought from the jungle Became famous mighty soon. Thrills and chills it sends thru you! Hot! so hot, it burns you too! Tho' it's just the growl of the tiger It was written in a syncopated way, More and more they howl for the "Tiger" Ev'ry where you go today They're shoutin' Where's that Tiger! Where's that Tiger! Where's that Tiger! Where's that Tiger! Hold that Tiger! Hold that Tiger! Hold that Tiger!

## **SOUTH END** ZONE

Whether it be the 1959 goal line stand that sealed victory for the Tigers against Ole Miss on the "Billy Cannon Run" night or Bert Jones' pass to Brad Davis as time expired to beat the Rebels in 1972, the south end zone of Tiger Stadium has become somewhat of an enigma for the sometimes strange and often memorable



Billy Cannon and Warren Rabb make a stop at the South End Zone.

plays in LSU football. The Tiger defenders have put together numerous goal line stands at the south end zone, including the following games: 1985 Colorado State, 1985 Florida, 1986 North Carolina, 1986 Notre Dame, 1988 Texas A&M, 1991 Florida State, 1992 Miss. State and 1996 Vanderbilt. In 1988, the Tigers stymied the Texas A&M Aggies at the LSU two-yard line despite the distraction of a bank of lights going dark midway through A&M's series of plays. For that series, LSU's defense was nicknamed the "Lights Out Defense." The first great goal line stand at that end of the field may have been in that 1959 game when Warren Rabb and Billy Cannon halted Ole Miss' Doug Elmore at the one-yard line for the 7-3 victory. Then, in 1971, the first and most memorable of LSU's three goal line stands against Notre Dame was at the one-yard line at the South end of the field as Louis Cascio and Ronnie Estay hit the Irish's Andy Huff at the goal en route to a 28-8 Tiger victory.



## **TAILGATING**

It has often been pondered whether the attraction of night football is because of the excitement of the atmosphere created by a game under the lights, the more pleasant weather of an evening after the sun has set, or because it allows more time for tailgating. If it is not football that people of South Louisiana crave, then it is food. Tiger fans arrive as early as Thursday evening for Saturday games, set up their motor homes and kick back for a weekend of cooking and enjoyment for two days until kickoff. A stroll across the LSU campus and through the parking lots is a veritable connoisseur's treat. Common entrees include crawfish, boiled shrimp and jambalaya and, on occasion, one will run across a cochonde-lait (pig roast). In 2008, ESPN.com ranked LSU as the top tailgating destination in America. In 2010, Sporting News, proclaimed "Saturday Night in Death Valley" and Tiger tailgating as the top traditions in all of college football. LSU's legendary tailgating experience was recently named No. 1 by the Associated Press in a September 2010 poll and by CNN in the network's November 2010 survey.

## **SUPER BOWL CHAMPIONS**

Super Bowl champion is a phrase that has become synonymous with former LSU football players. A total of 54 former Tigers have played in pro football's ultimate game and 31 have claimed a Super Bowl ring. At least one former LSU player has won a Super Bowl title in 12 out of the past 15 years dating back to 2002. LSU greats Jimmy Taylor of the Green Bay Packers and Johnny Robinson of the Kansas City Chiefs played in the first Super Bowl in 1967. Robinson and offensive lineman Remi Prudhomme were the first to win a Super Bowl as the Chiefs claimed Super Bowl IV with a 23-7 victory over the Minnesota Vikings. New England Patriots wide receiver Brandon LaFell became the most recent Super Bowl champion, earning his first ring when the Patriots beat the Seattle Seahawks in Super Bowl XLIX. Kevin Faulk has claimed more Super Bowl rings than any former Tiger in school history with three - all with the New England Patriots.

## LSU Football Traditions from A to Z



## **VICTORY** HILL

A pregame ritual for many Tiger fans is to line North Stadium Drive in the hours before kickoff to see the Tiger Marching Band in its walk from the band hall. The band pauses each

game on the hill next to the Journalism Building to play "Tiger Rag," to the delight of the LSU throngs. Former head coach Curley Hallman began the tradition in the early 1990s of leading the team by foot down Victory Hill from Broussard Hall two hours before the game. That practice became so popular that Gerry DiNardo, Nick Saban and Les Miles have continued the tradition, even though the team began to stay in a hotel the night before home games. The team buses drive from the on-campus Lod Cook Hotel to the top of Victory Hill between the Academic Center and Journalism Building in order for the players to make their traditional walk down.



The Tigers celebrated the 2007 national title on the South Lawn of the White House.

"I'm so honored and proud to welcome the LSU Tigers here as the national champs. God bless you. God bless LSU, and God bless America."

- President George W. Bush, April 7, 2008

## THE WHITE HOUSE

Winning national championships carries the privilege of visiting Washington D.C., and touring the White House. The Tigers have taken part in Champions Day at the White House following its two BCS titles. Head coach Les Miles and his team had the chance to meet President George W. Bush on the South Lawn in April 2008. Miles presented President Bush with a No. 7 jersey, in reference to the 2007 season, and Jacob Hester gave the 43rd president of the United States a bronze football. LSU also took a tour of the National Mall area which including visits to the Lincoln Memorial, the Washington Monument, the National World War II Memorial, the Korean War Veterans Memorial and the Vietnam Veterans Memorial. The Tigers visited the Walter Reed Army Medical Center, toured the Pentagon and witnessed the changing of the guard at the Tomb of the Unknowns at the Arlington National Cemetery.

"Billy Cannon watches it bounce, he takes it at his own 11, he comes back upfield to the 15, stumbles momentarily, he's at the 20, running hard at the 25, gets away from one man at the 30, still runs at the (inaudible) ... at the 35, at the 45... he's on the 50, he's in the clear on the 45, the 40 (inaudible due to crowd noise)...the 15, the 10, the 5 he scores!



### **WHITE JERSEYS**

LSU is one of the few college football teams that traditionally wear white jerseys for home games. The tradition originated when LSU won its first national championship in 1958. Head coach Paul Dietzel had a habit of tinkering with the uniform every year. In 1958, he chose to wear white jerseys for LSU's home games, and the Tigers subsequently won the national championship. A superstitious man, Dietzel didn't change the uniform after that season. LSU continued to wear white jerseys for home games throughout the Charlie McClendon Era. When Jerry Stovall took over as head coach in 1980, he said the Tigers would occasionally wear purple jerseys so that home fans could see a different color. In 1982, the NCAA changed its jersey rule, requiring teams to wear dark colored jerseys for home games. The Tigers wore purple jerseys for all home games from 1983 to 1994. When Gerry DiNardo became head coach in 1995, he vowed to change the NCAA jersey rule. After petitioning the rules committee of the American Football Coaches Association, he personally met with each member of the NCAA Football Rules Committee. DiNardo's efforts were successful and the Tigers were allowed to wear white jerseys again beginning in 1995. A stipulation of the new rule was that the visiting team would have to give the home team permission to wear the white jerseys. The first team to deny LSU's request was DiNardo's former team, Vanderbilt. Instead of going back to purple jerseys, the Tigers took to the field in new gold jerseys. The SEC later adopted a league rule stipulating that the home team has sole discretion in determining its jersey color. Nick Saban became LSU's head coach in 2000 and continued the white jersey tradition, but with a twist. Saban decided that LSU would wear purple jerseys for all non-SEC games, except the home opener. That tradition continues today.

## **VOICE OF THE TIGERS**

For more than 40 years, John Ferguson was known as the "Voice of the Tigers." Ferguson's distinctive baritone voice could be heard nationwide as few teams played night games during his tenure, which began in 1946. The most famous call of all plays, though, belongs to J.C. Politz who was the "Voice of the Tigers" in 1959 when Billy Cannon made his legendary 89-yard Halloween run. Ferguson later returned to the broadcast booth doing television for TigerVision broadcasts beginning in 1984. At that time, Jim Hawthorne took over the radio duties as the football, men's basketball and baseball "Voice of the Tigers." Hawthorne has called some of the greatest moments in LSU history, including playby-play for the Tigers' 2003 and 2007 national championship seasons. After 32 seasons as "Voice of the Tigers," Hawthorne retired at the conclusion of the 2015-16 basketball season. Ferguson passed away at the age of 86 on Dec. 19, 2005.





John Ferguson

Jim Hawthorne

"Billy Cannon raced some 89 yards for a touchdown. Listen to the cheers for Billy Cannon as he comes off the field...great All-American!" - J.C. Politz, "Voice of the Tigers", Oct. 31, 1959



## HISTORY All-Time Head Coaches/Records



**BIFF JONES** 1932-34 Three seasons Record: 20-5-6



**BERNIE MOORE** 1935-47 13 seasons Record: 89-39-6



**GAYNELL TINSLEY** 1948-54 Seven seasons Record: 35-34-6



**PAUL DIETZEL** 1955-61 Seven seasons Record: 46-24-3



**CHARLES MCCLENDON** 1962-79 18 seasons Record: 137-59-7



**BO REIN** 1980 Record: 0-0



**JERRY STOVALL** 1980-83 Four seasons Record: 22-21-2



**BILL ARNSPARGER** 1984-86 Three seasons Record: 26-8-2



1987-90 Four seasons Record: 27-18-1



**CURLEY HALLMAN** 1991-94 Four seasons Record: 16-28



**GERRY DINARDO** 1995-99 Five seasons Record: 32-24-1



**HAL HUNTER** 1999 (INTERIM) One game Record: 1-0

DCT



**NICK SABAN** 2000-2004 Five seasons Record: 48-16



**LES MILES** 2005-PRESENT 11 Seasons Record: 112-32

## **ALL-TIME LSU HEAD COACHING RECORDS** ALMA MATER TENLIRE NAME YRS

NO.	NAME	ALMA MATER	TENURE	YRS.	W	L	T	PCT.
1.	Dr. Charles E. Coates	Johns Hopkins	1893	1	0	1	0	.000
2.	Albert P. Simmons	Yale	1894-95	2	5	1	0	.833
3.	Allen W. Jeardeau	Harvard	1896-97	2	7	1	0	.875
4.	Edmond A. Chavanne	LSU	1898, 1900	2	3	2	0	.600
5.	John P. Gregg	Wisconsin	1899	1	1	4	0	.200
6.	W.S. Boreland	Allegheny	1901-03	3	15	7	0	.681
7.	D.A. Killian	Michigan	1904-06	3	8	6	2	.563
8.	Edgar R. Wingard	Susquehanna	1907-08	2	17	3	0	.850
9.	Joe G. Pritchard	Vanderbilt	1909	1	4	1	0	.750
10.	John W. Mayhew	Brown	1909-10	3	6	5	0	.167
11.	James K. (Pat) Dwyer	Penn	1911-13	3	16	7	2	.680
12.	E.T. MacDonnell	Colgate	1914-16	3	14	7	1	.659
13.	Dana X. Bible	Carson-Newman	1916	1	1	0	2	.667
14.	Wayne Sutton	Wash. State	1917	1	3	5	0	.375
15.	Irving R. Pray	MIT	1916,19,22	3	11	9	0	.550
16.	Branch Bocock	Georgetown	1920-21	2	11	4	2	.706
17.	Mike Donahue	Yale	1923-27	5	23	19	3	.544
18.	Russ Cohen	Vanderbilt	1928-31	4	23	13	1	.635
19.	Biff Jones	Army	1932-34	3	20	5	6	.741
20.	Bernie Moore	Carson-Newman	1935-47	13	83	39	6	.671
21.	Gaynell (Gus) Tinsley	LSU	1948-54	7	35	34	6	.507
22.	Paul Dietzel	Miami (Ohio)	1955-61	7	46	24	3	.651
23.	Charles McClendon**	Kentucky	1962-79	18	137	59	7	.692
24.	Bo Rein	Ohio State	***	0	0	0	0	.000
25.	Jerry Stovall	Missouri Baptist	1980-83	4	22	21	2	.511
26.	Bill Arnsparger	Miami (Ohio)	1984-86	3	26	8	2	.750
27.	Mike Archer	Miami (Fla.)	1987-90	4	27	18	1	.598
28.	Curley Hallman	Texas A&M	1991-94	4	16	28	0	.364
29.	Gerry DiNardo	Notre Dame	1995-99	5	32	24	1	.570
30.	Hal Hunter	Northwestern	1999 (interim)	0	1	0		1.000
31.	Nick Saban	Kent State	2000-2004	5	48	16		.750
32.	LES MILES	MICHIGAN	2005-PRESEN	T	11	112	32	.778
TOTALS	S -124 SEASONS			124	770	404	47	.650

<sup>\*\*\* –</sup> died in plane crash on Jan. 10, 1980 (appointed head coach Nov. 30, 1979); \*\* – includes 2 wins by forfeit

## **LSU HEAD COACHING TOP FIVES**

LONGE	ST TENURE (YEARS)	
1.	Charles McClendon	18
2.	Bernie Moore	13
3.	Les Miles	11
4.	Gaynell Tinsley	7
	Paul Dietzel	7

1.	Charles McClendon	137
2.	Les Miles	112
3.	Bernie Moore	83
4.	Nick Saban	48
5.	Paul Dietzel	46

BEST V	VINNING PERCENTAGE	
1.	Les Miles	.778
2.	Nick Saban	.750
	Bill Arnsparger	.750
4.	Biff Jones	.741
5.	Charles McClendon	.692

MOST	BOWL APPEARANCES	
1.	Charles McClendon	13
2.	Les Miles	11
3.	Nick Saban	5
	Bernie Moore	5
5.	Gerry DiNardo	3
	Paul Dietzel	3
	Bill Arnsparger	3

MOST	BOWL WINS	
1.	Charles McClendon	7
	Les Miles	7
3.	Nick Saban	3
	Gerry DiNardo	3
5.	Paul Dietzel	2

# All-Time Assistant Coaches HISTORY

NAME	YEARS	POSITION
Lynn Amedee	1975-78	Quarterbacks
	1993-94	Offensive Coordinator/Quarterbacks
Dave Aranda	2016	Defensive Coordinator
Mike Archer	1984-86	Defensive Backs
	1985-85	Defensive Coordinator
Jerry Baldwin	1993-94	Linebackers
	1995-97	Defensive Ends
	1998-99	Defensive Line
Tony Ball	2015	Wide Receivers
Bill Beall	1962-68	Defensive Backs
George Belu	1979-83	Offensive Coordinator/Offensive Line
Phil Bennett	1991-93	Outside Linebackers/Def. Ends
	1994	Defensive Coordinator/Defensive Backs
Steve Bernstein	1998-99	Defensive Backs
Mack Brown	1982	Quarterbacks
Jerry Bruner	1979	Offensive Line
Steve Buckley	1991-94	Running Backs
Mike Bugar	1991	Defensive Coordinator
ŭ	1991-93	Defensive Line
Charlie Butler	1982-83	Offensive Line
Mack Butler	2005-08	Asst. AD/Football Administration
Cam Cameron	2013-16	Offensive Coordinator/Quarterbacks
Kenny Carter	1999	Linebackers
Ron Case	1995	Defensive Backs
Inhn Chavis	2009-14	Defensive Coordinator/Linebackers
Charlie Coiner	1999	Special Teams
Jim Collier	1965-79	Wide Receivers
Mike Collins	2004	Linehackers
Ron Cooper	2004	Defensive Backs
Dameyune Craig	2016	Wide Receivers
Gary Crowton	2007-10	Offensive Coordinator/Quarterbacks
Joe Cullen	1999	Defensive Line
Jesse Daigle	1984-90	Running Backs
Art Davis	1960	Running Backs
Steve Davis	1991-93	Special Teams/Defensive Backs
Darrel Dickey	1991-93	Tight Ends
Mel Didier	1967-68	Freshman Coach
		Freshman Coach
Raymond Didier	1957-62	
Jack Doland		
	1965-69	Defensive Backs
Kirk Doll	2002-03	Defensive Backs Linebackers
	2002-03 2000-02	Defensive Backs Linebackers Tight Ends/Recruiting Coordinator
Kirk Doll Derek Dooley	2002-03 2000-02 2003-04	Defensive Backs Linebackers Tight Ends/Recruiting Coordinator Special Teams/Running Backs
Kirk Doll Derek Dooley Karl Dunbar	2002-03 2000-02 2003-04 2005	Defensive Backs Linebackers Tight Ends/Recruiting Coordinator Special Teams/Running Backs Defensive Line
Kirk Doll Derek Dooley Karl Dunbar Larry Edmonson	2002-03 2000-02 2003-04 2005 1991-94	Defensive Backs Linebackers Tight Ends/Recruiting Coordinator Special Teams/Running Backs Defensive Line Wide Receivers
Kirk Doll Derek Dooley Karl Dunbar	2002-03 2000-02 2003-04 2005 1991-94 1995	Defensive Backs Linebackers Tight Ends/Recruiting Coordinator Special Teams/Running Backs Defensive Line Wide Receivers Tight Ends
Kirk Doll Derek Dooley Karl Dunbar Larry Edmonson	2002-03 2000-02 2003-04 2005 1991-94 1995 1996-97	Defensive Backs Linebackers Tight Ends/Recruiting Coordinator Special Teams/Running Backs Defensive Line Wide Receivers Tight Ends Linebackers
Kirk Doll Derek Dooley Karl Dunbar Larry Edmonson Bill Elias	2002-03 2000-02 2003-04 2005 1991-94 1995 1996-97 1998-99	Defensive Backs Linebackers Tight Ends/Recruiting Coordinator Special Teams/Running Backs Defensive Line Wide Receivers Tight Ends Linebackers Outside Linebackers
Kirk Doll Derek Dooley Karl Dunbar Larry Edmonson	2002-03 2000-02 2003-04 2005 1991-94 1995 1996-97	Defensive Backs Linebackers Tight Ends/Recruiting Coordinator Special Teams/Running Backs Defensive Line Wide Receivers Tight Ends Linebackers Outside Linebackers Defensive Coordinator
Kirk Doll Derek Dooley  Karl Dunbar Larry Edmonson Bill Elias  Phil Elmassian  Steve Ensminger	2002-03 2000-02 2003-04 2005 1991-94 1995 1996-97 1998-99 2000 <b>2010-16</b>	Defensive Backs Linebackers Tight Ends/Recruiting Coordinator Special Teams/Running Backs Defensive Line Wide Receivers Tight Ends Linebackers Outside Linebackers Defensive Coordinator Tight Ends
Kirk Doll Derek Dooley  Karl Dunbar Larry Edmonson Bill Elias  Phil Elmassian	2002-03 2000-02 2003-04 2005 1991-94 1995 1996-97 1998-99 2000 <b>2010-16</b> 1988-90	Defensive Backs Linebackers Tight Ends/Recruiting Coordinator Special Teams/Running Backs Defensive Line Wide Receivers Tight Ends Linebackers Outside Linebackers Defensive Coordinator
Kirk Doll Derek Dooley  Karl Dunbar Larry Edmonson Bill Elias  Phil Elmassian  Steve Ensminger Kenny Ferro Jimbo Fisher	2002-03 2000-02 2003-04 2005 1991-94 1995 1996-97 1998-99 2000 <b>2010-16</b>	Defensive Backs Linebackers Tight Ends/Recruiting Coordinator Special Teams/Running Backs Defensive Line Wide Receivers Tight Ends Linebackers Outside Linebackers Defensive Coordinator Tight Ends Offensive Coordinator/Quarterbacks
Kirk Doll Derek Dooley  Karl Dunbar Larry Edmonson Bill Elias  Phil Elmassian  Steve Ensminger Kenny Ferro	2002-03 2000-02 2003-04 2005 1991-94 1995 1996-97 1998-99 2000 <b>2010-16</b> 1988-90	Defensive Backs Linebackers Tight Ends/Recruiting Coordinator Special Teams/Running Backs Defensive Line Wide Receivers Tight Ends Linebackers Outside Linebackers Defensive Coordinator Tight Ends Offensive Line
Kirk Doll Derek Dooley  Karl Dunbar Larry Edmonson Bill Elias  Phil Elmassian  Steve Ensminger Kenny Ferro Jimbo Fisher	2002-03 2000-02 2003-04 2005 1991-94 1995 1996-97 1998-99 2000 <b>2010-16</b> 1988-90 2000-06	Defensive Backs Linebackers Tight Ends/Recruiting Coordinator Special Teams/Running Backs Defensive Line Wide Receivers Tight Ends Linebackers Outside Linebackers Defensive Coordinator Tight Ends Offensive Coordinator/Quarterbacks
Kirk Doll Derek Dooley  Karl Dunbar Larry Edmonson Bill Elias  Phil Elmassian  Steve Ensminger Kenny Ferro Jimbo Fisher Lee Fobbs	2002-03 2000-02 2003-04 2005 1991-94 1995 1996-97 1998-99 2000 <b>2010-16</b> 1988-90 2000-06 1994	Defensive Backs Linebackers Tight Ends/Recruiting Coordinator Special Teams/Running Backs Defensive Line Wide Receivers Tight Ends Linebackers Outside Linebackers Defensive Coordinator Tight Ends Offensive Coordinator/Quarterbacks Defensive Ends
Kirk Doll Derek Dooley  Karl Dunbar Larry Edmonson Bill Elias  Phil Elmassian  Steve Ensminger Kenny Ferro Jimbo Fisher Lee Fobbs	2002-03 2000-02 2003-04 2005 1991-94 1995 1996-97 1998-99 2000 <b>2010-16</b> 1988-90 2000-06 1994 1987-88	Defensive Backs Linebackers Tight Ends/Recruiting Coordinator Special Teams/Running Backs Defensive Line Wide Receivers Tight Ends Linebackers Outside Linebackers Defensive Coordinator Tight Ends Offensive Coordinator/Quarterbacks Defensive Ends Defensive Backs
Kirk Doll Derek Dooley  Karl Dunbar Larry Edmonson Bill Elias  Phil Elmassian  Steve Ensminger Kenny Ferro Jimbo Fisher Lee Fobbs John Fontes	2002-03 2000-02 2003-04 2005 1991-94 1995 1996-97 1998-99 2000 2010-16 1988-90 2000-06 1994 1987-88 1989-90	Defensive Backs Linebackers Tight Ends/Recruiting Coordinator Special Teams/Running Backs Defensive Line Wide Receivers Tight Ends Linebackers Outside Linebackers Defensive Coordinator Tight Ends Offensive Line Offensive Line Defensive Ends Defensive Backs Inside Linebackers
Kirk Doll Derek Dooley  Karl Dunbar Larry Edmonson Bill Elias  Phil Elmassian  Steve Ensminger Kenny Ferro Jimbo Fisher Lee Fobbs John Fontes  Pete Fredenburg	2002-03 2000-02 2003-04 2005 1991-94 1995 1996-97 1998-99 2000 2010-16 1988-90 2000-06 1994 1987-88 1989-90 1994	Defensive Backs Linebackers Tight Ends/Recruiting Coordinator Special Teams/Running Backs Defensive Line Wide Receivers Tight Ends Linebackers Outside Linebackers Defensive Coordinator Tight Ends Offensive Line Offensive Coordinator/Quarterbacks Defensive Ends Defensive Backs Inside Linebackers
Kirk Doll Derek Dooley  Karl Dunbar Larry Edmonson Bill Elias  Phil Elmassian  Steve Ensminger Kenny Ferro Jimbo Fisher Lee Fobbs John Fontes  Pete Fredenburg	2002-03 2000-02 2003-04 2005 1991-94 1995 1996-97 1998-99 2000-06 1988-90 2000-06 1994 1987-88 1989-90 1994	Defensive Backs Linebackers Tight Ends/Recruiting Coordinator Special Teams/Running Backs Defensive Line Wide Receivers Tight Ends Linebackers Outside Linebackers Defensive Coordinator Tight Ends Offensive Coordinator/Quarterbacks Defensive Ends Defensive Backs Inside Linebackers
Kirk Doll Derek Dooley  Karl Dunbar Larry Edmonson Bill Elias  Phil Elmassian  Steve Ensminger Kenny Ferro Jimbo Fisher Lee Fobbs John Fontes  Pete Fredenburg Marty Galbraith	2002-03 2000-02 2003-04 2005 1991-94 1995 1996-97 1998-99 2000 2010-16 1988-90 2000-06 1994 1987-88 1989-90 1994 1987	Defensive Backs Linebackers Tight Ends/Recruiting Coordinator Special Teams/Running Backs Defensive Line Wide Receivers Tight Ends Linebackers Outside Linebackers Defensive Coordinator Tight Ends Offensive Coordinator/Quarterbacks Defensive Ends Defensive Backs Inside Linebackers Tight Ends Offensive Tackles Tight Ends Offensive Tackles

NAME	YEARS	POSITION
Jeff Grimes	2014-1601	fensive Line/Running Game Coordinator
George Haffner	1991-92	Offensive Coordinator/Quarterbacks
Brick Haley	2009-14	Defensive Line
Doug Hamley	1962-79	Linehackers
Charlie Harbison	2001-02	Defensive Backs
Bishop Harris	1979-83	Outside Linebackers
Michael Haywood	1995-2002	
Michael Hay wood	1997-2002	
Bruce Hemphill	1977-83	Junior Varsity Coach
John Hendrick	1989-90	Offensive Line
Adam Henry	2012-14	Wide Receivers
Josh Henson	2005-08	Tight Ends/Recruiting Coordinator
Stan Hixon	2000-03	Wide Receivers
Hal Hunter	1995-99	Offensive Line
Pat James	1964	Offensive Line
Pete Jenkins	1980-90	Defensive Line
	1982, 1987	'-89 Defensive Coordinator
	2000-01	Defensive Line
Bruce Johnson	1982-83	Defensive Backs
Larry Jones	1958-61	Wide Receivers/Offensive Line
Travis Jones	2003-04	Defensive Line
Jabbar Juluke	2016	Running Backs
David Kelly	1996-99	Tight Ends
Buddy King	1991-92	Offensive Line
Steve Kragthorpe	2011-12	Quarterbacks
Earl Lane	2006-08	Defensive Line
Lynn LeBlanc	1969-79	Defensive Line
Terry Lewis	1984-86	Tight Ends
Carl Maddox	1954-59	Running Backs
Doug Mallory	2005-07	Defensive Backs
,	2008	Co-Defensive Coordinator
Pete Mangurian	1983-87	Offensive Line
Ken Martin	1979	Running Backs
Joe May	1963-68	Freshman Coach
D.J. McCarthy	2007-09	Wide Receivers
Dave McCarty	1963-66	Freshman Coach
Dave Michally	1967-79	Offensive Line
Charles Ma Charles		
Charles McClendon	1953-61	Defensive Line
Bob McConnell	1995-98	Wide Receivers
	1999	Offensive Coordinator
Thomas McGaughey		Special Teams Coordinator
Taylor McNeel	1961-63	Running Backs
John Mitchell	1987-90	Outside Linebackers
	1990	Defensive Coordinator
Todd Monken	2005-06	Wide Receivers/Pass Game Coordinator
Darrel Moody	1979-83	Running Backs
Bobby Morrison	1979-81	Inside Linebackers
Will Muschamp	2001	Linebackers
ma masonamp	2001-04	Defensive Coordinator
Sam Nader	1975-80	
Salli Nauel		Junior Varsity Coach
	1980-93	Recruiting Coordinator
	1994-99	Administrative Assistant
	2000-16	Assistant AD/Football Operations
Buddy Nix	1981-83	Inside Linebackers
Mike Nolan	1986	Linebackers
John North	1962-64	Offensive Line
Ed Orgeron	2015	Defensive Line
		efensive Line/Recruiting Coordinator
Bo Pelini	2005-07	Defensive Coordinator

NAME	YEARS	POSITION
		Linebackers/Special Teams Coordinator
•		Linebackers/Co-Defensive Coordinator
	2014-1	Special Teams Coordinator/Linebackers
Charles Pevey	1960-79	Quarterbacks
Larry Porter	2005-09	Running Backs
Don "Scooter" Purvis	1961-66	Freshman Coach
	1970-79	Defensive Backs
Craig Randall	1965-75	Defensive Line
Corey Raymond	2012-1	6 Defensive Backs
Carl Reese	1995-97	Defensive Coordinator
	1995	Linebackers
	1996-97	Defensive Backs
Stephen Regan	1979-83	Wide Receivers
Joe Robinson	2008-10	Special Teams Coordinator/Defensive Line
Leroy Ryals	2004	Tight Ends
Kurt Schottenheimer	1983-85	Linebackers
Stacy Searels	2003-06	Offensive Line
Bill Shalosky	1960-61	Offensive Line
Kirby Smart	2004	Defensive Backs
Thielen Smith	1991-92	Inside Linebackers
Kevin Steele	2015	Defensive Coordinator/Linebackers
Nelson Stokley	1969-73	Freshman Coach
Jerry Stovall	1974-78	Running Backs
Greg Studrawa	2007-10	Offensive Line
orog otaarawa	2011-12	Offensive Coordinator/Offensive Line
	2013	Offensive Line
Pop Strange	1953-58	Freshman Coach
r op ottalige	1959-72	Recruiting Coordinator
Jerry Sullivan	1984-90	Wide Receivers
Sal Sunseri	2000	Linebackers
John Symank	1984	Defensive Coordinator
John Gymanic	1985-86	Linebackers
Lou Tepper	1998-99	Def. Coord./Inside Linebackers
George Terry	1954-61	Defensive Backs
Lance Thompson	2002	Defensive Line
Edilec Illollipsoil	2003	Tight Ends/Recruiting Coordinator
Mike Tolleson	1995-96	Defensive Tackles
Rick Trickett	2000	Offensive Line
Mel Tucker	2000	Defensive Backs
Rick Villarreal	1994	Tight Ends
Tim Walton	2003	Defensive Backs
Otis Washington	1979-80	Offensive Line
Morris Watts	1983	Quarterbacks
MOLLIS MATES	1995-98	Offensive Coord./Quarterbacks
Ine Wessel	1987-88	Inside Linebackers
JOE ME22EI		
Dixie White	1989-90 1962-63	Offensive Line
Bobby Williams	2004	Wide Receivers
Greg Williams	1979-81	Defensive Coord./Defensive Backs
Barry Wilson	1969-78	Offensive Line
Frank Wilson		Running Backs/Recruiting Coordinator
Abner Wimberly	2010-15 1953-59	Wide Receivers
Don Yanowsky	2009 2001-02	Tight Ends
George Yarno Ed Zaunbrecher		Offensive Line Offensive Coord./Quarterbacks
	1984-90	
Larry Zierlein	1993-94	Offensive Line

Bold - indicates current staff

## HISTORY Lettermen

AARON John (RG) Natchitoches, La., 1963-64-65 ABFL Len (FB) Baton Rouge, La., 1990-91 ABNEY, Wilbert (E) Sildell, La., 1945 ABRAMSON, Louis J. (Luke) (HB) Shreveport, La., 1923 ABY, Hulette F. (Red) (T) Natchez, Miss, 1898-99 ADAMS, Aaron (LB)
Metairie, La., 1997-98
ADAMS, Jamal (DB) Lewisville, Texas, 2014-15 ADAMS, Jeff (E) Memphis, Tenn., 1946-47-48-49 ADAMS, John Aubrey (DE)
DeRidder, La., 1976-77-78-79
ALI-SEC 1978-79
ADAMS, Kendrick (DE) Enterprise, Ala., 2010-11 ADAMS, Ray (CB) ADAMS, KAY (LB) Jasper, Texas, 1989-90-91-92 ADAMS, Yahmani (WR) Laurel, Miss., 1996-97 ADDAI, Joseph (RB) Houston, Texas 2002-03-04-05 ADDISON, Don (S) Springhill, La., 1968-69-70 ADDY, Ken (FB) Baton Rouge, La., 1972-73 ADSIT, John Jr. Decatur, Ga., 1943-44 AGHAYERE, Chancey Garland, Texas, 2009-10-11-12 ALBERGAMO, Joseph (Nacho) (C) Marrero, La., 1984-85-86-87 All-SEC 1986-87: All-America 1987 ALEBRIGHT, John G. (Jonnie) (QB) Memphis, Tenn., 1908-09 ALEM, Rahim (DE) New Orleans, La., 2006-07-08-09 ALEXANDER, Arnold (RE) Bear Creek, Ala., 1954-55 ALEXANDER, Charles (TB) Galveston, Texas, 1975-76-77-78 All-SEC 1977-78; All-America 1977-78 ALEXANDER, Charles (DT) Breaux Bridge, La., 2006-07-08-09 ALEXANDER, Dan (DT)
Houston, Texas, 1974-75-76
ALEXANDER, Dexter (DB) Baton Rouge, La., 2012 ALEXANDER, Donnie (LB) New Orleans, La., 2014-15 ALEXANDER, Eric (LB) ALEXANDER, Eric (LB)
Port Arthur, Texas 2001-02-03
ALEXANDER, Glenn (T)
Rayville, La., 1969-70
ALEXANDER, Kwon (LB)
Dxford, Ala., 2012-13-14
ALEXANDER, Ricky (ILB)
Pascagould, Miss., 1990-91
ALEXANDER, Ronnie (Bubba) (LB)
Shrownert 1a. 1999-90 Shreveport, La., 1998-99 ALEXANDER, Vadal (OT/OG) Buford, Ga., 2012-13-14-15 ALFORD, Andrew (Andy) (LG) Bogalusa, La., 1952-53 ALLEMAN, Drew (PK) Lafayette, La., 2011-12 ALLEN, Byron (FB) Lafayette, La., 1992-93 ALLEN, Jordan (DE) West Monroe, La, 2013 ALLEN, Kenderick Bogalusa, La., 1998-00-01-02 ALLEN, Tommy (Trigger) (TB) DeRidder, La., 1966-67-68 ALLEN, W. D. (Bill) (T) McComb, Miss., 1929-30-31 ALMOKARY, Joe (HB) Oil City, La., 1930-31-32 ALSTON, Francis H. (Frank) (HB) Logansport, La., 1927-28 AMEDEE, Lynn (QB)
Baton Rouge, La., 1960-61-62 ANASTASIO, Charles (HB)
White Castle, La., 1938-39-40
ANDERSON, Mike (LB) IDERSON, Mike (LB) Baton Rouge, La., 1968-69-70 All-SEC 1970; All-America 1970 ANDERSON, Roy Joe (FB) Shreveport, La., 1937-38-39 ANDING, Aubrey (E) Tyler, Texas, 1949 ANDOLSEK, Eric (OG) Thibodaux, La., 1984-85-86-87 AII-SEC 1986-87 ANDREAS, Herman (C)

ANDREWS Mitchell D (TE) Houma, La., 1982-83-84-85 ANGELLE, Caleb (TE) Breaux Bridge, 2008 ARNOLD, Will (OL) ARNOLD, Will (UL) Gloster, Miss., 2004-05-06-07 ARRIGHI, J. H. (Hughes) (T) Natchez, Miss., 1894-95-96 ATIYEH, George (DT-NG) All-SEC 1978-79 ATKINSON, James S. (QB) Ruston, La., 1896 ALICOIN Alvin (LT) Houma, La., 1955-56-57 AUSBERRY, Verge (ILB) New Iberia, La., 1986-87-88-89 AUSTIN, Jonah (OL) New Orleans, La., 2013 BABERS, Bertram (Bert) (T-G) Baton Rouge, La., 1926-27 BAGGETT, Billy (RHB) BAGGETT, Billy (RHB)
Beaumont, Texas, 1948-49-50
BAGGETT, Jason (OG)
Baytown, Texas, 1999-00-01
BAILEY, Robert L. (Bunkie) (HB)
Bunkie, La., 1926-27 BUNKIE, La., 1926-27 BAILEY, Scott (ILB) LaPlace, La., 1983-84-86 BAIN, Maquedius (DT) Ft. Lauderdale, Fla., 2014 BAIRD, Albert W. (Dub) (OB) Shreveport, La., 1916 BAIRD, Joe Garnett (Red) (T) Shreveport, La., 1946-47-48-49 BAKER, Ryan (LB) Grand Ridge, Fla., 2008-09-10-11 BALDWIN, Bob (C) Fort Worth, Texas, 1955 BALDWIN, Harry (G) Albion, Mich., 1907 BALDWIN, Marvin (T) DALLWIN, MARVIN (1)
Lake Charles, La., 1934-35-36
BALLARD, Shelton (C)
Bogalusa, La., 1946-47
BALLIS, Pete (DT) Chickamaunga, Ga., 1993-94 BAME, Abie A. (T) Toledo, Ohio, 1922 BANIECKI, Chad (RB) Seton, Ariz., 2009 BANKER, Eddie (LG) Jennings, La., 1964-65-66 BANKS, Tommy (FB)
West Monroe, La., 1997-98-99-00 BANNISTER Bobby (T) Bogalusa, La., 1931-32 BARBAY, Roland A. (DT) Chalmette, La., 1982-83-85-86 All-SEC 1985-86 All-SEC 1985-86 BARBER, Ronald J. (Ronnie) (S) Oil City, La., 1974-75-76 BARBIN, A. T. Marksville, La., 1896 BARHAM, Garnett E. (Joe) (HB) Oak Ridge, La., 1925 BARSKDALE, Joseph (OL)
Detroit, Mich., 2007-08-09-10 BARNES, Muskingum (NG) Moss Point, Miss., 1999-00-01 BARNES, Walter (Piggy) (T)
Parkersburg, W. Va., 1940-46-47
BARNEY, Charles (C) Shreveport, La., 1943 BARRECA, Joseph (FB) New Orleans, La., 1998 BARRETT, Jack (T) Houston, Texas, 1940 BARRETT, Ty (WR) BARRETT, IV (WK)
Bay St. Louis, Miss., 2003
BARRETT, W. Jeff (E)
Houston, Texas, 1933-34-35
BARRETT, Woodrow (C) San Antonio, Texas, 1940 BARRILLEAUX, Jim (LG) Amite. La., 1968 Baton Rouge, La., 1899 BARROW, Lamin (LB) Marrero, La., 2010-11-12-13 BARTHEL, Donald R. (PK)
Rayville, La., 1979-80
BARTON, James (Jim) (LHB)
Marshall, Texas, 1949-50-51 BARTRAM, Dave (G) Laurel, Miss., 1937-38-39 BASS, Aaron (OLB) Carencro, La., 1989 BASS, William (Bill) (C-LB) Lafayette, La., 1963-64-65

BATES William C (Re) Baton Rouge, La. BATTLE, John (DB) Hallandale, Fla., 2015 BAUER, Charles C. (HB) Winnfield, La., 1907 BAUER, F. Ogden (E) Cairo, Ill., 1937-38-39 BAZILE, Sterling (DT) Mt. Airy, La., 1979 BEALE, L. S. (Rusty) (HB) Baton Rouge, La., 1919-21 BEARD, Chris (WR) Shreveport, La., 1995-96-97 BEARD, James (RHB) Lake Providence, La., 1893-94 BECH, Blain (WR/HOLD) Slidell, La., 2001-02-03 BECH, Brett (WR) Slidell, La., 1992-93-94 BECKHAM, Odell (TB) Marshall, Texas, 1990-91-92 BECKHAM, Odell Jr. (WR)
New Orleans, La., 2011-12-13
All-SEC 2013; All-American 2013 AIL-SEL ZUTS, AIL-AMERICAN ZUTS
BECKWITH, Darry (LB)
Baton Rouge, La., 2005-06-07-08
BECKWITH, Kendell (LB)
Clinton, La., 2013-14-15
BEGUE, Dale (S)
Patro Bourge Lo. 1092 Baton Rouge, La., 1983 BENGLIS, Jim (FB) Lake Charles, La., 1970-71-72 Lake Charles, La., 1970-71-7
BENNETT, Reldon (T)
Lake Village, Ark., 1941
BENOIT, Robert L (Rabbit) (OB)
Shreveport, La., 1917-19-20
BENTLEY, Granville D. (OB)
New Orleans, La., 1903
BERGERON, Carroll (T) Houma, La., 1958 BERNHARD, James (T) Baton Rouge, La., 1943-44-45 BERNSTEIN, Dave (T) New Orleans, La., 1939-40 BERNSTEIN, Joe (FB) Elmira, N.Y., 1915-16-19 BERON, Phil Jr. (LG) New Orleans, La., 1952-54 BERRY, Clint (OT) BERRY, Clint. (0T)
Opelousas, La., 1981-82-83
BERTUCCI, Gerald. (6)
New Orleans, La., 1944-45
BESSELMAN, Tom (0T)
New Orleans, La., 1970
BETANZOS, Juan Carlos (PK)
Mexico City, Mex., 1982-83-84
BEVAN, George (LB)
Baton Rouge, La., 1966-67-69
All-SET (1967-41)-American 1984 All-SEC 1969; All-American 1969 BICE, Jamie (S) BILL, Jamie (S)
Lake Charles, La., 1985-86-87-88
BICKNELL, Harold (OL)
Shreveport, La., 2004
BIENVENU, Greg (C)
Lafayette, La., 1973-74-75
BIRD, Leo (HB)
Shreveport La., 1909 (n. (.) Shreveport, La., 1939-40-41 BISHOP, Clyde E. (SE) Houston, Texas, 1981 BISHOP, Harold (TE) Tuscaloosa, Ala., 1990-92-93 BLACK, Ciron (OT) Tyler, Texas, 2006-07-08-09 All-SEC 2009 BLACKETTER, Gary (S) Lake Charles, La., 1975-76-77 BLAKE, Jerry R. (OT) Gretna, La., 1982 BLACKWELL, Will (OL) West Monroe, La., 2008-09-10-11 All-SEC 2011; All-America 2011 BLAKEWOOD, Eldred G (Blake) (G) Kleinwood, La., 1922-23 BLANCHARD, Michael (C) Baton Rouge, La., 1991-92-93-94 BLASS, John P. (Jay) (DE) Metairie, La., 1977-78-79 BLUE, Alfred (RB) Boutte, La., 2010-11-13 BOFINGER, Bill (G) Baton Rouge, La., 1966-67 1910 BOND, Jimmy (E) Bogalusa, La., 1959 BOOKER, Fred (CB) Hammond, La., 1997-98-99-00 BOOKER, John (DE) Parkersburg, W.V., 1993 BOONE, Kadron (WR) Ocala, Fla., 2010-11-12-13 RNNTH, Barrett (QB) New Orleans, La., 1936-37-38 BOOTH. Billy Joe (T) Minden, La., 1959-60-61

ROOTY Ahram (WR) Shreveport, La., 1997-98-99 BOOTY, Josh (QB) Shreveport, La., 1999-00 All-SEC 2000 BORDELON, Ben (0G/OT) Mathews, La., 1993-94-95-96 All-SEC 1996 BORDELON, Kenny (DE) New Orleans, La., 1972-73-74-75 All-SEC 1974-75 AIL-SEC 1974-75 BOUDREAUX, Logan (SNP) St. Amant, La, 2014 BOUDREAUX, Tommy (FS) Montegut, La., 1980-81-82 BOUDREAUX, Wilfred (G-T) Sunset, La., 1893 BOURGEOIS, Andy (E) New Orleans, La., 1958-59-60 BOURGEOIS, Louis C., Jr. (C) Franklin, La., 1921-22-23-24 BOURGEOIS, Rene (P) Baton Rouge, La., 1988-89 All-SEC 1989 BOURQUE, Hart (HB) Gonzales, La., 1958-59-60 BOUTTE, Doug (OT) Sulphur, La., 1973-74-75 BOUTTE, Josh (OL) New Iberia, La., 2014-15 BOUTTE, Marc (NG-DT) Lake Charles, La., 1988-89-90-91 All-SEC 1990 BOWE, Dwayne (WR) Miami, Fla., 2003-04-05-06 All-SEC 2006 BOWER, Tashawn (DE) Somerville, N.J., 2013-14-15 BOWMAN, Drew (ILB) Greenville, Tenn., 1988-89 BOWMAN, George, Jr. (QB-HB) Hammond, La., 1932-35 BOWMAN, Jimmy (FL) Lake Charles, La., 1984 BOWMAN, Sidney S. (Stinkey) (HB) Hammond, La., 1929-30-31 BOWSER, Gregory M. (Greg) (NG) Franklin, La., 1979-80-81-82 BOYD, Brad (TE) Jennings, La., 1972-73-74 All-SEC 1973 BOYD, Danny (PK) Bradenton, Fla., 1996-97-98-99 BOYD, Luke (WR) Stafford, Va., 2014 BOZEMAN, Donnie (DT-DE) Baton Rouge, La., 1967-68-69 BRADLEY, John Edmund, Jr. (C) Opelousas, La., 1976-77-78-79 All-SEC 1979 BRADLEY, Josh (TE) Oak Grove, La., 1993 BRADLEY, Richard (Dick) (RG) Norristown, Pa., 1948-49 BRAINARD, Pete (G) Artesia N.M. 1931 BRANCATO, George (LHB) New York, N.Y., 1952-53 All-SEC 1953 BRANCH, Matt (OL) Monroe, La. 2009-10 BRANCH, Mel (LT) DeRidder, La., 1958-59 BRANNON, S. W. (Red) (QB) Pollock, La., 1905-06-07-09 BRAZELL, Bennie (WR) Houston, Texas, 2002-03-04-05 BREAUX, Michael W. (ILB) Lafavette, La., 1982 BRIAN, Alexis (Alex) (LT)
Montgomery, La., 1983-84
BRITT, James E. (CB) Minden, La., 1978-79-80-82 All-SEC 1982; All-America 1982 BROADDUS, Bryan (C)
Dallas, Texas, 1986
BROCK, Ray (C) Beaverton, Ore., 1984-85-86 BROCKERS, Michael (DT) Houston, Texas, 2010-11 BRODNAX, J. W. (Red) (FB-HB) Bastrop, La., 1956-57-58 BROGAN, John E. (C) New Orleans, La., 1901 BROGAN, Lawrence E. (G) New Orleans, La., 1904 BROHA, Max Kent (DE) New Orleans, La., 1976-78-79 BROMLEY, Scott (LB)
Pensacola, Fla., 1983-84-85-86
BROOKS, Kimojha (LB/DE)
DeRidder, La., 1992-93-94-95 BROOKS, Michael (OLB) Ruston, La., 1983-84-85-86 All-SEC 1984-85: All-America 1985 BROOKS, Richard (Bear) (OG-OT) Crowley, La., 1972-73-74

All-SEC 1973 BROOKS, Ron (DB) Irving, Texas 2008-09-10-11 BROSSETTE, Nick (RB)
Baton Rouge, La., 2015
BROUSSARD, Alley (RB)
Lafayette, La., 2003-04-06 BROUSSARD, Billy (QB) Jennings, La., 1973-74 BROUSSARD, Jeffrey (SS) Lake Charles, La., 1994 BROUSSARD, Ralph A. (HB) Abbeville, La., 1893-94 BROWN, A. D. (Andra) (G) Laurel, Miss., 1933-34-35 BROWN, Caswell (FB) New Orleans, La., 1951 BROWN, E. A. (Fuzzy) (C) Minden, La., 1929 BROWN, Gerald (Buster) (FB-P) Richlands, N.C., 1964-65 BROWN, Harry (E) BROWN, Harry (E) Alexandria, La., 1931-32 BROWN, Lobdell P. (Broncho) (HB) Baker, La., 1927-28-29-30 BROWN, Roland (HB) BROWN, Rotalid (HB) Monroe, La., 1932-34 BROWN, Russell Louis (Rusty) (S) Houston, Texas, 1977-78-79 BROWN, R. Tommy (RE) Baker, La., 1949-51 BROWN, Samuel P. (G-T) Carencro, La., 1893 BROWNDYKE, David (PK)
Dallas, Texas, 1986-87-88-89
All-SEC 1987-89 BRUE, Darryl (DT) New Orleans, La., 1975 BRUHL, S. Kyle (NG) Covington, La., 1979 BRUMFIELD, Garrett (OL) Baton Rouge, La., 2015 BRUNO, Phil (QB) New Orleans La 1940 BRYAN, Jack (HB) Starkville, Miss., 1943-44 BRYANT, Derrick (DB)
Lawrenceville, Ga., 2008-10-11
BRYANT, Willie (DB) Ft. Walton, Fla., 1984-85-86-87 BUCK, Gordon (Charlie) (HB) Marksville, La., 1906-07 RIICKELS, Carlton (CB) Amite, La., 1990-91-92 BUCKELS, Dorsett (LB) Amite, La., 2001-02-04 BUCKLES, William (C) Memphis, Tenn., 1944 BULLIARD, Ed (LE) St. Martinville, La., 1950-51 BULLOCK, Farris (C) El Dorado, Ark., 1944 BULLOCK, Ray (E) BULLUCK, KAY (E) EL Dorado, Ark., 1946-47-48-49 BUNDY, Charles (SE) Gulfport, Miss., 1965-66 BURAS, Leon (Buddy) (06-0T) Covington, La., 1973-74 BURGE, Pete (E) Poplarville, Miss., 1933 BURKETT, Jeff (FB) Laurel, Miss., 1941-42-46 Lauret, Miss., 1741-42-46 BURKS, Michael P. (Mike) (06) Baton Rouge, La., 1979-80-81-82 BURKS, Shawn S. (ILB) Baton Rouge, La., 1982-83-84-85 AII-SEC 1984-85 BURKS, Todd (WR) Denham Springs, La., 1992-94 BURNHAM, Jeremy (RB) Baton Rouge, La., 2002 BURNS, Craig (S) Baton Rouge, La., 1968-69-70 All-SEC 1970 BURNS, Matthew (QB) Lake City, Fla., 1954-55-56 BURRELL, Cinton (S) Franklin, La., 1974-75-76-78 All-SEC 1976 BUSSE, Bewrt M. (T-G) Alton, Ill., 1919-20-21 BUSSEY, Young (HB) Houston, Texas, 1937-38-39 BUTAUD, Tommy (DT) Crowley, La., 1971-72 BUTLER, David (TB/S/CB) Houma, La., 1992-93-95-96 BUTLER, W. E. (Bill) (HB) Ponchatoula, La., 1929-30-31 BYRAM, James E. (C) BYRAM, James E. (L)
Bossier City, La., 1900-01
BYRD, Demetrius (WR)
Miami, Fla., 2007-08
BYRD, Timothy G. (QB) LaPlace, La., 1981-82

All-SEC 1961

El Paso, Texas, 1930

Mer Rouge, La., 1893

BATEMAN, Inel B. (G)

Cairo. Ill., 1903

BATES, Oran P. (E)

Franklin, La., 1895-1898

CAGER, Waldon (FS) New Orleans, La., 1981-84-85 CAIN, Clay (OG) Sulphur, La., 1973-74 CAJOLEAS, Jimmy (QB)
New Orleans, La., 1937-38-39
CALAIS, Mike (MLB) Patterson, La., 1993-94-96 CALHOUN, Shelby (T) Bastrop, La., 1934 CAMBON, F. Joseph (G-T) Dulac, La., 1893 CAMP, Ivan (C) LAMM, Wan (L)
Haynesville, La., 1951-52-53-54
CAMPBELL, Cliff C. (Shorty) (T)
Liberty, Miss., 1921-22-23-24
CAMPBELL, Edward (Bo) (LHB) Shreveport, La., 1960-61-62 CAMPBELL, Eugene P. (E) Vidalia, La., 1893 CAMPBELL, Irving (T) Fayette, Ala., 1937-38-39 CAMPBELL, Raymond T. (Tommy) (C) Winnfield, La., 1981-82-83-84 CANCIENNE, Jeff (OT) Luling, La., 1991 CANGELOSI, Dale (CB) Baton Rouge, La., 1971-72-73 CANNON, Billy (HB)
Baton Rouge, La., 1977-58-59
All-SEC 1958-59; All-America 1958-59
Heisman Trophy, 1959 CANTRELLE, Arthur (TB) Biloxi, Miss., 1969-70-71 All-SEC 1970-71 CAPONE, Warren (LB) Baton Rouge, La., 1971-72-73 All-SEC 1972-73; All-America 1972-73 CARFY, Shyrone (RB) New Orleans, 2002-03-04-05 CARLIN, Kent (C) Sulphur, La., 1967 CARMONA, David (DT) Richardson, Texas, 1994 CARMOUCHE, Marcus (C) Lafayette, La., 1994-95 CARRIER, Chris (DB) Eunice, La., 1984-85-86-87 All-SEC 1987 CARRIERE, Oliver P. (Ike) (QB) New Orleans, La., 1923-24-25-26 CARROLL, Paul (T) Lake Charles, La., 1935-36-37 CARSON, Carlos (SE) West Palm Beach, Fla., 1977-78-79 All-SEC 1977 CARTER, Marcus (FL) Mansfield, La., 1990-91 CARTER, Xavier (WR) Palm Bay, Fla., 2004-05 CASANOVA Jackie (S) Crowley, La., 1975-76-77 CASANOVA, Tommy (CB/RB) Crowley, La., 1969-70-71 All-SEC 1969-70-71; All-America 1969-70-71 CASCIO, Louis (LB) Bossier City, La., 1969-70-71 CASON, Jim (HB) Victoria, Texas, 1944-45-46-47 CASSIDY, Ed (G) Bogalusa, La., 1955-56-57 CASSIDY, Francis (C) Bogalusa, La. 1940-41 CASSIDY, Steve (DT) Baton Rouge, La., 1972-73-74-75 All-SEC 1974-75 CASTON, Toby (ILB) Monroe, La., 1983-84-85-86 All-SEC 1986 CAVIGGA, Al (G) Jeanette, Pa., 1940-41-44 CENDOYA, Juan (ILB-OLB) Miami, Fla., 1989-90-91-92 CHADWICK, Gene (QB) Homer, La., 1941 CHAMBERLIN, W. Benjamin (Ben) (QB) DeVall, La., 1897-98-99 CHAMPAGNE, Ed (T) New Orleans, La., 1946 All-SEC 1946 CHAMPAGNE, Gary (LB) Nederland, Texas, 1971-72-73 CHAMPAGNE, Todd (OLB) Hammond, La., 1991 CHAMPAGNE, Trey (OT) Covington, La., 1995-96 CHAMPION. Ine (OT) Ferriday, La., 1986-87 CHANDLER, Walter B. (Teeter) Shreveport, La., 1925-26 CHAPMAN, Stanley (DB) Bay St. Louis, Miss., 1997 CHARK, D.J. (WR) Alexandria, La., 2015

CHATMAN Ricky I (LR) Winnfield, La., 1980-81-83-84 CHAUCER, Donnie (DB) Hammond, La., 2007 CHAVANNE Edmund A. M. (C) Lake Charles, La., 1896-97-98-99 CHILD, Nick (DB) CHILD, Nick (DB)
Metairie, La., 2004
CHILDERS, John (CB)
Orlando, Fla., 1985-86-87-88
CHRISTIAN, Nickey (DE)
Magnolia, Ark., 1967-68
CLAIBORNE, Morris (CB)
Shreveport, La., 2009-10-11
ALI-SEC 2011; ALI-America 2011 Thorpe Award 2011 CLAITOR, Otto (C)
Rayne, La., 1915
CLAPP, Tommy (DE/OLB) Gretna, La., 1984-85-86-87 CLAPP, William (OL) New Orleans, La., 2015 CLARK, Blythe (G) Frenchman Bayou, Ark., 1937-38 CLARK, Deondre (DE)
Oklahoma City, Okla., 2014 CLARK, N. Jackson (TB) Baton Rouge, La., 1976 CLARK, Ryan (S) Marrero, La., 1998-99-00-01 CLARK, Samuel M. D. (LE) DeVall, La., 1893-94 CLARK, Scott (WR) Oberlin, La., 1995 CLAUNCH, Ed (C) Haynesville, La., 1943-46-47-48 CLAY, Jack T. (FB) CLAT, Jack I. (FB)
White Castle, La., 1924-25-29
CLAYTON, Michael (WR)
Baton Rouge, La., 2001-02-03
All-SEC 2003 CLAYTON, Terrell (WR) Shreveport, La., 2006 CLEGG, Robert T. (Bobby) (LHB) Baton Rouge, La., 1947-48 CLEMENT, Chase (DE/TE) Thibodaux, La., 2009-10-11-12 CLEMONS, Shomari (LB) West Monroe, La., 2008 CLEVELAND, Kendall (TB/FB) Orange, Texas, 1995-96-97-98 COATES, Ray (HB) New Orleans, La., 1944-45-46-47 COBB, Michael (T) New Orleans, La., 1985 COCKRELL, Ross (P) Clinton, La., 2003 COCO, Walter A. (G) Marksville, La., 1898 COFFEE, Al (SB) Baton Rouge, La., 1970-72-73 COFFEE, Pat (HB) Minden, La., 1935-36 All-SEC 1936 COLE, F. E. (Estes) (C-G) Franklin, Texas, 1929-30 COLE, John R. (Jack) (0B) Bastrop, La., 1948-49-50 COLE, Mit (TE) Picayune, Miss., 2004-05-06-07 COLEMAN, Harry (DB)
Baldwin, La., 2006-07-08-09 COLEMAN, John J. (HB)

New Orleans, La., 1899-1900-01-02-03 COLLE, Beau (LHB) Pascagoula, Miss., 1963-64-65 COLLINS, Albin Harrell (Rip) (FB)
Baton Rouge, La., 1945-46-47-48 COLLINS, Cecil (TB) Leesville, La., 1997 COLLINS, D. W. (Dan) (FB) Shreveport, La., 1917 COLLINS, Jalen (DB) Olive Branch, Miss., 2012-13-14 COLLINS, La'el (OT) Baton Rouge, La., 2012-13-14 All-SEC 2014; Jacobs Blocking Trophy 2014 COLLINS, Ray (G) Shreveport, La., 1947-48-49 All-SEC 1949 COMEAUX, Kade (OG) Rayne, La., 2001 COMPTON, John (C) Baton Rouge, La., 1999-00 CONN, Bobby (CB) Lake Charles, La., 1975-76-77 CONNELL, Allen P. (T) White Creek, Tenn., 1924-25-26 CONNELL, George M. (C-T) White Creek, Tenn., 1922-25 CONNELLY, Edwin M. (HB) Houma, La., 1904 CONNER, John C. Monroe, La., 1894

CONWAY, Mike (PK)

Texarkana, Ark., 1975-76-77-78

COOK Dave (CB) Rayne, La., 1973-74-75 COOK, Frederick W. (Freddie) (E) Houma, La., 1901 COOLEY, Mike (DL) Satsuma, Ala., 1984-85 COOPER, Phillip (Chief) (G) Amite, La., 1913-14-15-16 COPELAND, J.C. (FB) LaGrange, Ga., 2011-12-13 COPES, Charles (FB) Tylertown, Miss., 1950 CORBELLO, John (PK)
Lafayette, La., 1999-00-01-02
CORE, Harvey (G) Covington, La., 1944-45-46-47 CORGAN, Bill (B) Sapulpa, Okla., 1943 Saputpa, Ukta., 1943 CORMIER, Ken (LHB) Jennings, La. 1963-64-65 CORMIER, Thomas (Skip) (DE) Opelousas, La., 1971-72 Upelousas, La., 1971-72 COURTENAY, Jimmy (OL) New Orleans, La., 2003 COUTEE, Todd (C) Eunice, La., 1985-86-87-88 COX, Mickey (RT) Monroe, La., 1962-64 COYNE, Edward (Ed) (LT) Bemis, Tenn., 1949-50-51 CRANFORD, Charles (FB) Minden, La., 1960-61-62 CRAPPELL, Joey (SNP) Patterson, La., 2009-10-11 CRASS, Bill (HB) Electra, Texas, 1935-36 All-SEC 1935 CRAWFORD, John Egan (G) Liberty Hill, La., 1911-12-13 CRAWFORD, Talvi (CB/S) Orlando, Fla., 1993-95 CROWELL, William (NG/DT) Meridian, Miss., 1991-92-93-94 CRUTCHFIELD, Andrew (PK) COLORINELL, ANDREW (PK)
CONCORD, N.C., 2007
CRUZ, Chris (DB)
Pensacola, Fla., 1983-84-85-86
CRYLER, Charles E. (DT)
Shreveport, La., 1981-82
CUMMINGS, Chris (WR/CB) Dothan, Ala., 1995-96-97-98 CUNNINGHAM, Ed (G) Wilmington, N.C. 1937 CUPID, George D. (LB) Vidalia, La., 1976-77-78 CURTIS, Arthur M. (Jeff) (E) New Orleans, La., 1921 CURTIS, Earl L. (TE) Lafayette, La., 1982-83-84 CUSIMANO, Charles (G) New Orleans, La. 1945-48-49 CUTRIRTH Rob (DB) Metairie, La., 1984-85 CUTRERA. Jacob (LB) Lafayette, La., 2006-07-08-09

DABADIE, J. Levy (HB) New Roads, La., 1944 DAIGLE, Jesse (QB) Baton Rouge, La., 1990-91-92 DAILY, Ron (DE) Houston, Texas, 1972-73-74 DALE, Brandon (CB) Slidell La 1998 DALE, Jeffery D. (SS) Winnfield, La., 1981-82-83-84 All-SEC 1984 DALFREY, Brady (P) Carencro, La., 2008 DAMEN, Steve (SNP) Baton Rouge, La., 2003 DAMOND, Erin (CB) Bogalusa, La. 2000 DAMPIER, Al (FB) Sicily Island, La., 1958 DANGERFIELD, Ed (WR) Morgan City, La., 1999 DANIEL, Eugene Jr. (CB) Batton Rouge, La., 1981-82-83 DANIEL, Loyd (OG) Franklinton, La., 1970-71-72 DANIEL, Steve (G) North Little Rock, Ark., 1966-67 DANIELS, Jessie (DB)
Breaux Bridge, La., 2003-04-05-06 DANIELS, Travis (CB) Hollywood, Fla., 2003-04 DANTIN, Chris (TB) Baton Rouge, La., 1970-71-72 DARK Alvin (HR) Lake Charles, La., 1942 AII-SFC 1942 DARDAR, J. Ramsey (DT) Cecilia, La., 1980-81-82 All-SEC 1982

DASPIT Armand P. (HB) Houma, La., 1895-96-97-98 DASPIT, Justin C. (HB) Houma, La., 1895-96-97-98 DAVENPORT. Chris (OL) Mansfield, La., 2012 DAVEY, Rohan (QB) Miami, Fla., 1999-00-01 DAVID, Colt (PK) Grapevine, Texas, 2005-06-07-08 All-SEC 2007-08 DAVIDSON, Kenny (OT/TE/DT) Shreveport, La., 1987-88-89 DAVIS, Arthur (T)
Pine Bluff, Ark., 1944 DAVIS, Arthur (DE-MG) Sulphur, La., 1968-69-70 DAVIS, Brad (TB) Hammond, La., 1972-73-74 ALI-SEC 1973-74 DAVIS, Cleveland (DT) Baton Rouge, La., 2012 DAVIS, Craig (WR) New Orleans, La., 2003-04-05-06 DAVIS, Domanick (TB)
Breaux Bridge, La., 1999-00-01-02 DAVIS, Grady (LHB)
Haynesville, La., 1951-52 DAVIS, James "Bo" (NG) Mendenhall, Miss., 1990-92 All-SEC 1992 DAVIS, R. L. (Bebee) (E-T) Monroe, La., 1920-21 DAVIS, Robert (CB) Shreveport, La., 1998-99-00-01 DAVIS, Robert (TB) Birmingham, Ala., 1992 DAVIS, Tommy (FB-K) Shreveport, La., 1953-58 DAVIS, Wendell (WR) Shreveport, La., 1984-85-86-87 All-SEC 1986-87; All-America 1986-87 DAWSON, Byron (NG/DT)
Shreveport, La., 1999-00-01-02
DAYE, Daryl (G)
Ferriday, La., 1985 DAYE, Donnie (HB) Ferriday, La., 1958-59-60 DEBUSK, Tayler (DB) Tupelo, Miss., 2011 DECKER, Andew (OL) Holland, Ohio, 2006-07 DeCROSTA, Bob (FB) Hudson, N.Y., 1956-57 DeFRANK, Matt (P/PK) Ft. Walton, Fla., 1984-85-86-87 All-SEC 1987 DeLAUNAY, Louis F. (Lou) (OG) Neosho, Mo., 1976-77-78 DeLAHOUSSAYE, Colby (PK) New Iberia, La., 2013-14 DeLEE, Robert E., Jr. (TE-OT) Clinton, La., 1977-78-79-80 DELMORE, Jason (NG) Gonzales, La., 1987 DELVESCOVO, Anthony (S) Essex Falls, N.J. 1968 DEMARIE John (OT) Lake Charles, La., 1964-65-66 DEMARIE, Mike (OG) Lake Charles, La., 1969-70-71 All-SEC 1970-71 DENNIS, Gordon (A) Shreveport, La., 1893 DENNIS, Rand (S) Natchitoches, La., 1972-73-74 DeRUTTE, Robert (S)
Port Neches, Texas, 1978-79
DESHOTEL, Robert (ILB/MLB)
Lake Charles, La., 1991-92-93-95 DeSONIER, Richard (RE) Morgan City, La., 1953 DESORMEAUX. Ronald Bill. Jr. (TE) New Iberia, La. 1976 DESSELLE, Leo (DT) New Orleans, La., 2006 DESSELLES, Brian (P) White Castle, La., 1992 DETZ, David (DB) Leesville, La., 2011 DEUTSCHMANN, Lou (RHB) New Orleans, La., 1953-54 DeWITT, Michael E. (WS) Laurel, Miss., 1983-84-85-86 DIARSE, John (WR) Monroe, La., 2014-15 DIBETTA, Gawain (FB) New Orleans, La., 1964-65-66 New Orleans, La., 1794-03-06 DICKSON, Richard (TE) Ocean Springs, Miss., 2006-07-08-09 DICKSON, Travis (TE) Ocean Springs, Miss., 2012-13-14

DILDY, Gary (C) Bogalusa, La., 1951-52-53-54 DIMMICK, Opie (QB-FB) Shuteson, La., 1924-25-26 DINKLE, Gary Mitchell (Mitch) (TE) Silsbee, Texas, 1974-75-76 DIXON, Ricky (WR) LaPlace, La., 2008 DODD, Andy (OL) Lindale, Ga., 2014 DODSON, Adrian (HB) Columbus, Miss., 1940-41 DOGGETT, AI (HB-QB) Homer, La., 1951-52-53-54 DOLL, Shane (TE) Kenner, La., 1988 DOMINGEAUX, Joe (TE) Crowley, La., 1997-99-00-01 DOMINGUE, Ben (C) Lafayette, La., 2012 DOMINGUE, Rusty (LB) Port Arthur, Texas, 1975-76 DOMINGUE, Trent (PK)
Mandeville, La., 2014-15 DONAHUE, Patrick Michael (Pat) (OG) Baton Rouge, La., 1974 DONALDSON, Cedric (CB) Jackson, Miss., 1996-97 All-SEC 1997 DONELON, Tim (OT) New Orleans, La., 1999 DORSEY, Glenn (DT) Gonzales, La., 2004-05-06-07 All-America 2006-07; All-SEC 2006-07 Outland Trophy 2006; Lombardi Award 2006 Nagurski Award 2006; Lott Trophy 2006 DOUCET, Early (WR) St. Martinville, La., 2004-05-06-07 DOUSAY, Jim (TB) Baton Rouge, La., 1965-66-67 DOW, Robert (SE) lackson, Miss., 1973-74-75-76 DOWNS, Josh (DT)
Bastrop, La., 2009-10-11-12 DOYLE, Mike (DE) Houston, Texas, 1970 DREW, Harmon C. (G)
Minden, La., 1907-09
DRY, Ronald (RT)
Fairland, Okla., 1950 DUBROC, Gregg M. (LB) New Orleans, La., 1981-82-83-84 DUFRENE, Marty J. (C) Larose, La., 1979-80 DUGAS, Richard (FB) Lincoln, Neb., 2009-10 DUGAS, Robert W. (0T) Luling, La., 1976-77-78 All-SEC 1978; All-America 1978 DUHE, A. J. Adam (DT) Reserve, La., 1973-74-75-76 AII-SEC 1974-75 DUHE, Butch (QB) New Orleans, La., 1969 DUHE, Craig (OT) Lutcher, La., 1975-76-77 All-SEC 1977 DIJHON Mike (MG) Sulphur, La., 1964-65-66 DUHON, Steven J. (LB) Opelousas, La., 1981 DUMAS, Bernie (E) El Dorado, Ark., 1935-36-37 DUMAS, Jerry (E) Jennings, La., 1956 DUNBAR, Karl (DE) Opelousas, La., 1986-87-88-89 All-SEC 1989 DUNN, Lester, Jr. (FB) Covington, La., 1979-81 DUNPHY, Robert Francis (Bo) (TE)
Houston, Texas, 1973-74-75 DIINSON Thomas (LB) Spring, Texas, 1998-99 DUPLANTIS, Mike (OT/OG) Mathews, La., 1990-91-92 DUPLESSIS, Rocky (LB/S) Belle Chasse, La., 2010-11-12 DUPONT, John M. (E) Houma, La., 1911-12-13-14 DUPONT, Lawrence H. (Dutch) (QB-HB) Houma, La., 1910-11-12-13 DUPRE, Malachi (WR) New Orleans La 2014-15 DUPREE, Sam (G) Baton Rouge, La., 1893-94 DUPUIS, Michael (OL) Lafayette, La., 2002 DUPUY, Barrett (LB) Prairieville, La., 2003 DURAL, Junius E. (FL) Duson, La., 1982-83 DURAL, Travin (WR)



Breaux Bridge, La., 2013-14-15

Lafayette, La., 1981-82-84

DURKEE Todd G (LR)

DICKINSON, Wayne (SB-P) Hattiesburg, Miss., 1970

Baton Rouge, La., 1944-45

DIDIER, Melvin (C)

## HISTORY Lettermen

DURRETT, Bert E. Arcadia, La., 1925-26-27 DUTTON, John G. (Pete) (E) Minden, La., 1917-19-21 DUTTON, Thomas W. (T) Minden, La., 1912-13-19 DWORACZYK, Josh (DL) New Iberia, La., 2008-09-10-12 DYAKOWSKI, Peter (OL) Vancouver, Canada, 2005-06 DYER, Jack (T) Baton Rouge, La., 1965-66-67

Ε EARLEY, Jim (DB) Jonesboro, La., 1968-69-70 EASTMAN, Dan (T) New Orleans, La., 1939-40-41 EDICK, Tommy (DB) Houston, Texas, 1987 EDMONDS, Walter R. (Ray) (E) Lyon, N.Y., 1915-19 EDMONSON, Arthur T. (Shorty) (HB) Marshall, Texas, 1921-22-23 EDWARDS, Barrington (RB) Bowie, Md., 2003 EDWARDS, Bill (G) Little Rock, Ark., 1940-41-42 EDWARDS, David R. (Randy) (TE) Lake Charles, La., 1981 EDWARD, Eric (TE) Monroe, La. 2000-01-02-03 EDWARDS, Frank M. (Snake) (G) Amite, La., 1903-04-05 EDWARDS, Lavar (DE) Gretna, La., 2009-10-11-12

EDWARDS, Tyler (TE) Monroe, La., 2009-10-11 EDWARDS, William E., Jr. (LB) Metairie, La., 1976 EGAN, Raymond (G) New Orleans, La., 1934

EGLOFF, Jay (RB) Hanover, Pa., 1986-87-88-89 ELKINS, Brent Louis (CB)
Dallas, Texas, 1976-77-78 ELKINS, Jimmy (0G) Crowley, La., 1970-71-72 FLKINS, Zach (DB)

Bay St. Louis, Miss., 2010 ELKO, William (DT) Winder, Pa., 1981-82 ELLEN, Don (LG)

ELLEN, Jon (LG)
Monroe, La., 1963-64-65
ELLINGTON, Eric L. (RB)
Cincinnati, Ohio, 1980
ELLIS, Frank (T-G)

ELLIS, Frank (T-G)
Covington, La., 1927-28-29
ENSMINGER, Steven Craig (QB)
Baton Rouge, La., 1976-77-78-79
ERDMANN, Charles (HB)
New Orleans, La., 1938

ERNST, Paul (TE/LB) Slidell, La., 1989-90 ESTAY, Ronnie (DT) LaRose, La., 1969-70-71

Lartose, La., 1997-10-71 All-SEC 1970-71; All-America 1971 ESTES, Don (LT) Brookhaven, Miss., 1960-61-62 ESTES, Stephen Clayton (Steve) (C) Port Arthur, Texas, 1974-75-76 ESTHAY, Terry (LT) Lake Charles, La., 1965-66-67

EUGENE, Jai (DB) St. Rose, La., 2007-08-09-10 EUGENE, Micah (DB) Lafavette, La., 2012

EVANS, Miller (G) Vicksburg, Miss., 1941 EVANS, W. Morton (HB-E)
Baton Rouge, La., 1910-11-12-13

EWEN, Earl L. (Tubbo) (FB) Bertrand, Neb., 1920-21-22-23 F7FLL Billy (QB)

Greenville, Miss., 1963-64-65

FABACHER, Tom (DB)

River Ridge, La., 1988-89 FAHEY, John K. (G) FAHEY, John K. (6)
Opelousas, La., 1903
FAKIER, Joe (SE)
Thibodaux, La., 1971-72-73
FAMBROUGH, Larry (FB)
Springhill, La., 1964-65 FANAIKA, Fehoko (OL) Sacramento, Calif., 2013-14 FANECA, Alan (OG) Rosenberg, Texas, 1995-96-97 All-SEC 1996-97; All-America 1997 FARMER, Hermann (Red) (T) Shreveport, La., 1936-37-38 FARRELL, William Y. (DE) Pompano Beach, Fla., 1978-79

FATHERREE, Jesse L. (HB) Jackson, Miss., 1933-34-35 All-SEC 1935 FAULK, Chris (OT) Slidell La 2010-11

Soluti, La., 2010-11 FAULK, Kevin (TB) Carencro, La., 1995-96-97-98 All-SEC 1996-97-98; All-America 1996 FAULK, Trev (LB)

Lafayette, La., 1999-00-01 All-SEC 2001

AII-SEC 2001 FAVORITE, Marlon (DT) Harvey, La., 2005-06-07-08 FAY, Theodore D. (Red) (FB) Jeanerette, La., 1923-24-25 FAYARD, Jonny (TE) Marrero, La., 1992-93-94 FEIST, Ronnie (LB)

Edgard, La., 2012-14 FELIO, Paul (LB) League City, Texas, 2010 FENTON, George E. (Doc) (QB) Scranton, Pa., 1907-08-09 FERGUSON, Commodore (T)

Memphis, Tenn., 1937 FERGUSON, Ego (J.R) (DT) Frederick, Md., 2011-12-13 FERGUSON, Jazz (WR) St Francisville La 2015

FERGUSON, O. K. (FB) Woodville, Miss., 1955 FERGUSON, Pleasant L. (G) Leesville, La., 1907 FERGUSON, Reid (SNP) Buford, Ga., 2012-13-14-15

FERRER, Steve (DT-OG) Metairie, La., 1973-74-75 FIELD, Elmer (Bubba) (HB) Marshall, Texas, 1949 FIELD, Jimmy (QB) Baton Rouge, La., 1960-61-62

FIFLDS, Schirra (WR) Haynesville, La., 2005 FIFE, Robert (HB)

Waterproof, La., 1938 FISHER, Patrick (P)

Hyattsville, Md., 2007 All-SEC 2007 FLANAGAN, H. F. (Mike) (HB) New Britain, Conn., 1916 FLEMING, Walker (Goat) (E) Lake Charles, La., 1929-31-32 FI NOD, Martin T (G)

Shreveport, La., 1925 FLOYD, J. C. (Red) (T-G) Jena, La., 1915-16-19 FLUKER, H. V. (E) Monroe, La., 1913 FLURRY, Bob (LE)

FLURRY, Bob (LE) Homer, La., 1960-61-62 FLYNN, Matt (QB)

HLYNN, Matt (UB)
Tyler, Texas, 2004-05-06-07
FOBBS, Jarrett (RB)
Shreveport, La., 2013
FOGG, Ed (LT)
Slidell, La., 1953-55 FOLEY, Art (HB)

EuFala, Okla., 1931 FONTENOT, Ferdinand M. (FB) Crowley, La., 1903

FONTENOT, Herman J. (FL) Beaumont, Texas, 1981-82-83-84

FORD, Michael (RB) Leesville, La., 2010-11-12 FORDHAM, Jeff (OG) Radnor, Pa. 1983

FOREHAND, Sam (OT) Ocean Springs, Miss., 1999 FORET, John (OT)

Lake Charles, La., 1971-72 FORET, Lynn (C) Lake Charles, La., 1970 FORGEY, Charles W. M. (FB)

Berwick, La., 1923 FORTIER, Bill (T)

Jackson, Miss., 1966-67-68 All-SEC 1968 FOSTER, Larry (WR) Harvey, La., 1996-97-98

FOTI, Russ (LG) Ravenna, Ohio, 1946-47

FOURMY, James M. (QB) Franklin, La., 1903-04

FOURNET, Emile (G)
Bogalusa, La., 1958-59 FOURNET, John B (G) St. Martinville, La., 1917-19 FOURNET, Sidney (LG)

Bogalusa, La., 1951-52-53-54 All-SEC 1953-54; All-America 1954

FOURNETTE, Leonard (RB) New Orleans, La., 2014-15 All-America 2015; All-SEC 2015 FOYIL, Ace (LB)

Mandeville La 2008-09 FRANCIS, Daniel (DB)
Port Barre, La., 2003-04-05-06 FRANCIS Harrison (FR) Franklin, La., 1975-76 FRANCIS. Jerome N. (DE) Sulphur, La., 1979 FRANCOIS, Stefoin (DB/LB)

Reserve, La., 2009-10-11 FRANKLIN, Jake (TE) New Bern, N.C., 2014 FRANKLIN, Kevin (TB/WR)

Baton Rouge, La., 1993-94 FRAYER, Jack (T) Toledo, Ohio, 1958-59 FRAZIER, Tyrone (WR) Shreveport, La., 1996

FREEMAN, G. A. (Nubs) (G-E) Natchitoches, La., 1927 FREEMAN, G. Chester (RHB)

Baton Rouge, La., 1949-50-51 FREY, Ignatius (FB) New Orleans, La., 1941 FRIEND, Ben (T) Gulfport, Miss., 1936-37-38

FRIGO, Christopher P. (G) New Orleans, La., 1985-86 FRITCHIE, John A. (LB) Baton Rouge, La., 1980-81-82-83

FRIZZELL, Thos. N. (Tommy) (LB) Athens, Texas, 1978-79 FROECHTENICHT, W. H. (E)

Blue Point, N.Y., 1939 FRUGE, Seth (LB/HOLD/ST) Welsh, La., 2010-11-12-13 FRYE, Barton (CB)

Baton Rouge, La., 1966-67-68 FRYE, Lloyd (LB) Baton Rouge, La., 1969-70-71 FUCHS, George (G)

New Orleans, La., 1899-1900-01 FUGLER, Max (C) ьськ, мах (U) Ferriday, La., 1957-58-59 All-SEC 1958; All-America 1958

FULKERSON, Jack (E)
Hope, Ark., 1940-41-42
FULLER, Eddie (TB)
Leesville, La., 1986-87-88-89
All-SEC 1988

FULLER, Vincent (DB/TB) Leesville, La., 1988-90-91-92 FUSSELL, Tommy (RT) Baton Rouge, La., 1964-65-66

G

GAINEY, Jim (DE) Hammond, La., 1971-72 GAINEY, Tom (DB)

Hammond, La., 1974
GAJAN, Howard L. (Hokie) (TB)
Baton Rouge, La., 1977-78-79-80
GAMBLE, Cameron (PK)

Flower Mound, Texas, 2014-15 GAMBLE, Harry P. (E)

Natchitoches, La., 1894-95 GAMBRELL, Michael J. (C) Slidell, La., 1980-81-82-83

GANDY, Marshall H. (Cap) (T) Negreet, La., 1906-07-08 GARDNER, Dennis (OG) Crowley, La., 1975-76

GARDNER, Jim W. (E) Minden, La., 1956-57 GARLAND, Joseph M. (G-T) Opelousas, La., 1900

GARLINGTON, John (DE) Jonesboro, La., 1965-66-67 All-SEC 1966-67; All-America 1967

GARRETT, Mike (TB-WR) The Woodlands, Texas, 1989-90-91-92

GARY, Dexter (LG) Kaplan, La., 1960-61

GATES, Jack (RE) Lake Charles, La., 1960-61-62 GATLIN, Monte (LB) Magnolia, Miss., 1996

GATTO, Eddie (T) New Orleans, La., 1936-37-38 AII-SEC 1937-38

GAUBATZ, Dennis (LB) West Columbia, Texas, 1960-61-62

All-SEC 1962 GAUDET, Ryan (PK) New Orleans, La., 2003-04-06 GAUDET, Sean (PK)

New Orleans, La., 2007 GAUTREAUX, Russell (FB) Baton Rouge, La., 1952-53 GAY, Randall (DB)

Brusly, La., 2001-02-03 GAYDEN, George L. (Hack) (E) Gurley, La., 1926 GAYLE, Edwin F. (HB)

Legonier, La., 1893 GIACONE, Joe (HB) Bogalusa, La., 1941-42

GIAMBELLUCA, Gino (WR) New Orleans, La., 2003-04 GIANELLONI, Vivian J. (G)

Baton Rouge, La., 1939-40

GIBBS, Corey (P) Baton Rouge, La., 1998-99 GILBERT, Jimmy (QB-DB-TB) Bastrop, La., 1967-68-69 GILL, Audis (HB)

New Orleans, La., 1945 GILL, Reuben O. (Rube) (HB-E) Ruston, La., 1907-08-09 GILLYARD, James (OLB/DE)

Shreveport, La., 1992-93-94-95 GILMORE, Greg (DT)

Hope Mills, N.C., 2015 GIOVANNI, Charles (Tony) (G) Lake Charles, La., 1930-31 GIRON, Derrick (S) Port Arthur, Texas, 1988 GLADDEN, Sterling W. (Buck) (HB) Alexandria, La., 1919

GLAMP, Joe (HB) Mt. Pleasant, Pa., 1942

GODCHAUX, Davon (DT)
Plaquemine, La., 2014-15
GODCHAUX, Frank A. (QB)

Baton Rouge, La., 1897 GODFREY, Frank (C)
Pascagoula, Miss., 1989-90-91-92
GODFREY, Lola T. (Babe) (QB)

Willington, Texas, 1925-26-27 GONZALES, Vincent (Vince) (LHB)

New Orleans, La., 1952-53-54-55 GOODE, Burton (E) DeQuincy, La., 1943 GOODRUM, James F. (G)

Mathews, La., 1985 GORDON, Dillon (TE)

GORDON, DILLON (11) River Ridge, La., 2012-13-14-15 GORDON, Keron (DB) Tampa, Fla., 2003-04-05-06 GORE, Gary C. (Curt) (OG) Fairhope, Ala., 1982-83-84-85 AU-SEC 1985

GORFF I W (G)

Haynesville, La., 1938-39-40 All-SEC 1938-39 GORHAM, Edwin S. (E) Lake Charles, La., 1899-1900-01

GORINSKI, Walter (FB) Mutual, Pa., 1940-41-42 GORMLEY, Jack (E) Tyler, Texas, 1936-37-38 GORMLEY, Richard (C)

Tyler, Texas, 1936-37-38 GOSSERAND, M. L. (Goose) (FB)

New Roads, La., 1910-11-12 GOURRIER, Samuel A. (QB-HB) Baton Rouge, La., 1896 GRAFF, Daniel (DB)

Metairie, La., 2008-09-10 GRAHAM, Durwood (C) Vicksburg, Miss., 1955-56 GRANIER, Richard (C)

St. James, La., 1963-64 All-SEC 1964 GRAVES, Soloman "Sol" (QB) Monroe, La., 1990 GRAVES White (LHR)

Crystal Springs, Miss., 1962-63-64 GRAY, Dale (LHB)

El Dorado, Ark., 1946-47-48 GRAY, Willie (DT) New Orleans, La., 1999 GREEN, Chris (ILB/SS) Hahnville, La., 1994-97 GREEN, Howard (DT)

Donaldsonville, La. 2000-01 GREEN, Jarvis (DE) Donaldsonville, La., 1998-99-00-01 GREEN, Jason (LB) Donaldsonville, La., 1999

GREEN, Robby (S)
Gretna, La., 1989-90-91
GREEN, Skyler (WR/RS)
Westwego, La., 2002-03-04-05

All-SEC 2005; All-America 2003, 2005 GREEN, V. E. (Chick) (FB) DeRidder, La., 1914 GREEN, Winfred C. (Poss) (HB)

DeRidder, La., 1913-14-15-16 GREENWOOD, Bobby (C) Lake Charles, La., 1958-59 GREER, Ed (QB)

Minden, La., 1964 GREMILLION, F. V. (T) 1899-1900 GREVEMBERG, Albert (T)

Savannah, Ga., 1927 GREVEMBERG, Joseph H. (E) Savannah, Ga., 1926-27 GREZAFFI, Sammy (S) New Roads, La., 1965-66-67

All-SEC 1967 GRIFFIN, Benny (LB) Baton Rouge, La., 1965-66-67 GRIFFIN, John (K) Gloster, Miss., 1987

GRIFFITH, Brian (P)
Memphis, Tenn., 1988-89-90-91
GRIFFITH, Carroll (HB-0B)
N. Little Rock, Ark., 1943-47-48-49
GRIFFITH, J. H. (John) (E) Jackson, Mich., 1905 GRIVOT, Maurice New Orleans, La., 1894 GROS, Earl (FB)

Houna, La., 1959-60-61 GUENO, Albert J. (E) Crowley, La., 1901-02-03 GUERIN, Andre (FB) Lafayette, La., 1994 GUGLIELMO, AI (RE)

Lutcher, La., 1951-52-53 GUICE, Derrius (RB)

Baton Rouge, La., 2015 GUIDRY, J. W. (T) Opelousas, La., 1901-02-03 GUIDRY, Kevin (DB)

Lake Charles, La., 1984-85-86-87 GUIDRY, Mickey J. (QB) Gretna, La., 1985-86-87-88 GUILLOT, Jerry (RG) Thibodaux, La., 1966-67-68

GUILLOT, Rodney (T)
Baton Rouge, La., 1960-62 GUILLOT, Rodney (Monk) (RG) New Orleans, La., 1959-60-61

All-SEC 1961 GUILLOT, Stephen Roch (Rocky) (C) Shreveport, La., 1976-77-78 GUNN, Orlando (RB) Harker Heights, Texas, 2009

GUNNELS, William D., Jr. (DE) Hahnville, La., 1977

Н

HABERT, Ed (RG) Vicksburg, Miss. 1960-61-62 HAGUE, Perry G. (QB-HB) Baton Rouge, La., 1919-20 HAINS, Donald (DL)

Diamondhead, Miss., 2008 HAIRSTON, James (PK) Dallas, Texas, 2011-12-13 HALEY, Otis (B)

Tyler, Texas, 1943 HALIBURTON, Ronnie (TE) Port Arthur, Texas, 1986-87-88-89 HALL, Fred (Skinny) (E-T-G) Haynesville, La., 1941-42-46

HALL, J. O. (Doc) (E) Lake Charles, La., 1909-10-11-12 HALL, Marc (DL) Patterson, La., 1984

HAMIC, Garland (Buddy) (FB) Crowley, La., 1961-62-63 HAMIC, Jimmy (RG) Crowley, La., 1965-66 HAMILTON, Andy (SB) Ruston, La., 1969-70-71 All-SEC 1971

HAMILTON, W. J. (QB) Winnfield, La., 1907

WIMINIEU, La., 1907
HAMLETT, Bob (TE)
BOSSIER City, La., 1966-67-68
HAMMOND, M. R. (Bull) (HB-FB)
Jennings, La., 1910-11
HANDY, Beverly B. (Spaghetti) (QB)
Monroe, La., 1907

HANKTON, Furnell (F-B) New Orleans, La., 1996-97 HANLEY, William B. (Red) (G-T) Crowville, La., 1919 HARDING, Ian (WR)

New Orleans, La., 2010 HARDNETT, Jarrett (LB) Baton Rouge, La., 2013 HARE, Derik K. (WR) Milton, Fla. 1985 HARGETT, Dan (LG) Lafayette, La., 1960-61 HARMON, Rudy (LB)

Beaumont, Texas, 1987-88 HARP, James F. Bonita, La., 1896 HARRELL, John F., Jr. (OT) Alexandria, La., 1982-83-84 HARRELL, Louis (Tee-Tee) (QB) Baton Rouge, La., 1929

HARRIS, Bill (LT) Bossier City, La., 1953 HARRIS, Brandon (QB) Bossier City, La., 2014-15

HARRIS, Clinton (Bo) (LB) Shreveport, La., 1972-73-74 All-SEC 1973 HARRIS, L. B. (T) Denham Springs, La., 1904 HARRIS, Leonard (DT) Baton Rouge, La., 1989-90 HARRIS, Mickey (RB) Mandeville, La., 1984-85-86-87 HARRIS, Sulcer (HB)

Baton Rouge, La., 1941-42 HARRIS, Wendell (HB) Baton Rouge, La., 1959-60-61 All-SEC 1961 HARRISON, Pollard E. (E) Colfax, La., 1913 HARTLEY, Hugh (T-HB) Marksville, La., 1906 HARTLEY, Joe (T) St. Petersburg, Fla., 1943-44 AII-SEC 19//3 HATCH, Andrew (QB) Henderson Nev 2008 HATCHER, George R. (E) Clinton, La., 1927 HATCHER, Karnell (DB) Delray Reach, Fla., 2008-09-10-11 HAWKINS, Chris (DB) Walker, La., 2006-07-08-09 HAWKINS, Jerald (OT) Baldwin, La., 2013-14-15 HAYNES, Everette H. (Hinckley) (HB) Lineville, Ala., 1925-26-27 HAYNES, Fred (QB) Minden, La., 1966-67-68 HAYNES, George (LHB) Clinton, La., 1963-64-66 HAZARD John (DT) Metairie, La., 1983-84-85-86 All-SEC 1986 HAZARD, Nicky (LB) Metairie, La., 1984-85-86-87 HEALD, Russell (OT) Texas City, Texas, 1971-72-73 HEARD, Holley (RT) Haynesville, La., 1942-47 HEARD, T. J. (Fatty) (G) Marksville, La., 1904-05 HEBERT, Arthur W. (Doc) (G) Alexandria, La., 1916-17 HEBERT, Kory (TE) Lafayette, La., 2004 HEBERT, Mike (OLB) New Orleans, La., 1986-87-88 HEBERT Ryan (OG) Baton Rouge, La., 1998 HEBERT, Trent (DB) Cecilia, La., 2011 HEBERT, T-Bob (OG/C) Norcross, Ga., 2008-09-10-11 HEDGES, Lee (QB) Shreveport, La., 1949-50-51 HELM, Newton C. (Dirty) (E) Bunkie, La., 1919-20-21-22 HELMS, Brett (C-0G) Stuttgart, Ark., 2005-06-07-08 HELMS, Lee (HB) Holmwood, La. 1926 HELSCHER, Harold (HB) New Orleans, La., 1941 HELTON, Derek (P) Hoyt, Kan., 2009-10 HELVESTON, Osborn (Butch) (G) Biloxi, Miss., 1933-34-35 HEMPHILL, Don (E) Bogalusa, La., 1945-46-47 HEMPHILL, Fred Bruce (SE) Sulphur, La., 1974-75-76 HENDERSON, Devery (RB/WR) Opelousas, La. 2000-01-02-03 HENDRICK, Bruce (OB) Birmingham, Ala., 1938 HENDRIX, Billy R. (E) Rayville, La., 1956-57-58 All-SEC 1958 HENDRIX, Billy R., Jr. (NG) Bunkie, La., 1981-83-84 HENDRIX, John A. (Johnnie) (HB) Olla, La., 1928-29-30 HENDRIX, Seid W. (OB) Baton Rouge, La., 1922 HENRIQUEZ, George (DE/NG) New Orleans, La., 1984-85-86-87 HENRY, Pat (CB) New Orleans, La., 1994 HENRY, Thomas J. (HB-FB) Alton, III, 1916 HENSLEY, James Craig (LB) Lake Charles, La., 1976-77-78 HERCULES, Greg (DB) Palatine, Ill., 2004 HEREFORD, Robert M. (T) Lake Charles La. 1920-21 HERGET, George Caldwell (Warm-Up) (E) Baton Rouge, La., 1925-26 HERNANDEZ, Jude B. (FB) Baton Rouge, La., 1978-79-80-81 HEROMAN, Alfred (LHB) Baton Rouge, La., 1946-47-48 HERPIN, Joseph O. (E) Lafayette, La., 1899-1901 HERRINGTON, James (G) Lake Providence, La., 1944 HERRON Frank (DT) Memphis, Tenn., 2015

HFSTER, Jacob (FB)

Shrevenort La 2004-05-06-07 HFWFTT Lem F. (F) Lexington, Neb., 1920 HEWITT, Mike (OLB/DE) Slidell, La., 1990-91-92-93 HIGHSMITH, Ali (LB) Miami, Fla., 2004-05-06-07 All-SEC 2007 HIGHTOWER, Gerald (HR) Arcadia, La., 1939-40-41 HILL, Chris (TE/WR) Mansfield, La., 1992-93-94-95 HILL Eric D. (OLB) Galveston, Texas, 1985-86-87-88 All-SEC 1988 HILL, Greg (S) Mansfield, La., 1995-96 HILL, Jamal (LB) Mercer Island, Wash., 1998 HILL, Jeremy (RB) Baton Rouge, La., 2012-13 All-SEC 2013 HILL, Jerry D. (LB) Midwest City, Okla., 1978-79 HILL, Marquise (DE) New Orleans, La., 2001-02-03 HILL, Melvin (QB/FB) Mansfield, La., 1994-95-97 New Orleans, La., 1996-97-98 HILL, Terry (LB) Baton Rouge, La., 1973-74-75 HILLIARD, Dalton (TB) Patterson, La., 1982-83-84-85 AII-SEC 1982-84-85 HILLIARD, Ivory (SS/FS) Patterson, La., 1991-92-93-94 HILLIARD, Kenny (RB) Patterson, La., 2011-12-13-14 HILLMAN, Mike (QB) Lockport, La., 1967-68-69 HILLMAN, William A. (G) Minden, La., 1906-07-08-09 HIMES, Levi A. (Lee) (QB) Baton Rouge, La., 1906-07-08-09 HINTON, Lora (TB-RB) Chesapeake, Va., 1973-74-75 HITT, Lyle (OL) Baton Rouge, La., 2007-08-09 HOBLEY, Liffort W. (FS) Shreveport, La., 1980-82-83-84 All-SEC 1983-84 HODGE, Abner A. Natchez Miss 1894 HODGES, Harry (C) Baton Rouge, La., 1954-55 HODGES, Paris (OT) Vacaville, Calif., 2006 HODGINS, Leo M. (TE) Metairie, La., 1976 HODGINS, Norman (DB-SB) Metairie, La., 1971-72-73 HODSON, Tommy (QB) Mathews, La., 1986-87-88-89 All-SEC 1986-87-88-89 HOGAN, BILL (QB-C) Laurel, Miss., 1939-40-41 HOLDEN, T. D. (E) Picavune, Miss., 1929-30 HOLLAND, Pershing (G-E) Plain Dealing, La., 1941-42 HOLLAND, Woodrow (E) Plain Dealing, La., 1942 HOLLIDAY, Trindon (RS/RB) Zachary, La., 2006-07-08-09 HOLLIS, Kenneth (LB) Adamsville, Ala., 2004-05 HOLMES Kavahra (DR) Breaux Bridge, La., 2012 HOLSTEIN, Scott (P)
Baton Rouge, La., 1993
HOLT, Glenn (WR) Miami, Fla., 1984-85 HOOKFIN, Demetrius (CB) Kentwood, La., 1999-00-01-02 HORNE, Frank (RT) Favette La 1952 HOUSTON, Tony (DB) Ruston, La., 1987-88-89 HOVER, Allen (T) Memphis, Tenn., 1948-49-50 All-SEC 1949 HOWARD, Casey (SS/FS) Stonewall, La., 1993-94-95-96 HOWARD, Dennis (D.J.) (P/PK) Baton Rouge, La., 2011 HOWARD, Jamie (QB) Lafayette, La., 1992-93-94-95 HOWARD, Tommy (OLB) Columbus, Mo., 1983-85-86 HOWELL, Robert C. (E) Wilcox, La., 1903 HOWELL, Roland B. (Billiken) (QB) Thihodaux La 1909-11 HOWELL, William C. (E) St. Francisville, La., 1897

HIIRREI I Michael R (Mickey) (SR) Metairie, La., 1978 HIIBICZ. Jim (OT/OG) Sharon, Pa., 1986-87-88-89 HUCKLEBRIDGE, Robbie (LG) Bossier City, La., 1961-62-63 HUFRKAMP, Matt (PK) Shalimar, Fla., 1992 HUEY, James M. Ruston, La., 1893 HUFFMAN, Alva S. (Brute) (T)

DeRidder, La., 1926-27-28 HUFFMAN, Ryan (QB/FS) Houston, Texas, 1992-93 HIIGHES, Clyde B, (Red) (T) Baton Rouge, La., 1921-23 HUMBLE, John (C) Monroe, La., 1944 HUNSICKER, George R. (E) Shreveport, La., 1905 HUNT, Jack (WR/FS) Ruston, La. 2000-01-02-03 HUNT, Ralph (T) Shreveport, La., 1943 HUNTER, Danielle (DE) Katy, Texas, 2012-13-14 HUNTER, Guy N. Waterproof, La., 1894 HUNTER, Louis T. Waterproof, La., 1894 HUNTER, Robert (LE) Los Angeles, Cal., 1950 HURD, Roy (K) Covington, La., 1967 HURLEY, Brandon (FB/OL) Monroe, La., 2002-03 HURST, Alex (OG/OT) Bartlett, Tenn., 2009-10-11 All-SEC 2011 HUTCHINSON, Roger (OT) Gonzales, La., 1988-89 HUTCHINSON, Thos. C. (Chris) (CB) Monroe, La., 1981 HUYCK, Phillip P. (G) Baton Rouge, La., 1895-96-97-99 IPPOLITO, Mark A. (LB) New Orleans, La., 1978-79 INDEST Adalohe (G) New Orleans, La., 1944 IVES, Clarence A. (Fatty) (HB) Baton Rouge, La., 1917-19-20-21 JACKSON, Alcender (OT/OG) Moss Point, Miss., 1997-98-99 JACKSON, Augustus W. (Gus) (FB) LeCompte, La., 1922-23-24 JACKSON, Chevis (CB) Mobile, Ala., 2004-05-06-07 ALL-SEC 2007 JACKSON, Chris (PK) River Ridge, La., 2003-04-05-06 JACKSON, Dalton (Rusty) (PK) Chatom, Ala., 1972-73-74 All-SEC 1972 IACKSON Donte (DR) Metairie, La., 2015 JACKSON, Gregory A. (S) Miami, Fla., 1985-86-87-88 All-SEC 1988; All-America 1988 JACKSON, R.J. (WR) Houston, Texas, 2007-08-09 JACKSON, Steve Loran (S) Chatom, Ala., 1974-75-76 JACKSON, Tyson (DE) Edgard, La., 2005-06-07-08 IACOB. Wesley (FL) Crowley, La., 1989-90-91-92 IACQUET, James (TB) St. Martinville, La., 1991 JAMES, Albert (S) Covington, La., 1940-41 JAMES, Bradie (LB) West Monroe, La., 1999-00-01-02 All-SEC 2001-02; All-America 2002 IAMES Clint (DE) New Orleans, La., 1986-87-88-89 JAMES, Damien (FS/CB) Carencro, La., 1999-00-01 JAMES, Garry M. (TB) Gretna, La., 1982-83-84-85 All-SEC 1985 JAMES, Tory (WR/CB) Marrero, La., 1992-93-94-95 JANNECK, Carl (G) New Orleans, La., 1943-44 All-SEC 1943 JASPER, Josh (PK) Memphis, Tenn., 2007-08-09-10 All-SEC 2010; All-America 2010 JAUBERT, Jack (C)

JARRELL Chris (CB) Baton Rouge, La., 1995 IFAN BATISTE Garland (FB) St. Martinville, La., 1983-84-85-86 JEAN-ERANCOIS, Ricky (DL) Miami, Fla., 2006-07-08 JEFFERSON, Jordan (QB) St. Rose, La., 2008-09-10-11 JEFFERSON, Norman (S) Marrero, La., 1983-84-85-86 All-SEC 1985 JEFFERSON, Rickey (DB) St. Rose, La., 2013-14-15 JENKINS, Brian (TE) Palestine, Texas, 1990 JENKINS, Darryl (QB) Franklinton, La., 1958-59-60 JENKINS, Harry (E) Crowley, La., 1904 JENKINS, Kerry (OT) Tuscaloosa, Ala., 1994 JENKINS, Marvin (QB) Tupelo, Miss., 1939-4 JENNINGS, Anthony (QB) Marietta, Ga., 2013-14-15 JENNINGS, Joe Patrick (DE) Baker La 1974-75-76 JETER, Colin (TE) Longview, Texas, 2014-15 JETER, Ronald (G) Ferriday, La., 1965-66-67 JOFFRION, A. Bush (HB) LeCompte, La., 1904-05 JOHNS, Josh (LB) Baton Rouge, La., 2011 JOHNS, Levi (Chuck) (LHB) Rayville, La., 1953-54-55 JOHNSON, Anthony (DT) New Orleans, La., 2011-12-13 All-SEC 2013 JOHNSON, Brian (OL) Tallahassee, Fla., 2003-04-05-06 JOHNSON, Charles (E) Conroe, Texas, 1938-39-40 JOHNSON, Dennis (DT) Amory, Miss., 2009-10-11 JOHNSON, Edwin (LB) Baton Rouge, La., 2012 JOHNSON, Herman (OL) Olla, La., 2005-06-07-08 All-SEC 2007-08: All-America 2008 JOHNSON, Jay (TB) Waco, Texas, 1992-93 JOHNSON, LaVar (WR) Galena Park, Texas 2000-01 JOHNSON, Melvin F. (HB) Lake Charles, La., 1917 JOHNSON, Michael K. (LB) Franklin, La., 1970 JOHNSON, Mike (LB) Baton Rouge, La., 1984-85 JOHNSON, Phil (C) Shreveport, La., 1965-66 JOHNSON, Ray L. (C) Electra, Texas, 1932 JOHNSON, Tremaine (LB)
Galena Park, Texas, 2005-06-07-08
JOHNSON, Tyron (WR) New Orleans, La., 2015 JOHNSON, Quinn (FB) Edgard, La., 2006-07-08 JOHNSON, William C. (OT) Athens, Texas, 1976-77-78 JOHNSTON, Craig (OT) Crosby, Texas, 1990 JOHNSTON, David R. (PK) Tempe, Ariz., 1980-81 JOHNSTON, Jerry (HB) Wayneshoro, Miss., 1956 JOHNSTON, Mark A. (FL) Rayville, La., 1981-82 JOHNSTON, Ronnie (HB) Bastrop, La., 1956 JOINER, Timothy L. (LB) Baton Rouge, La., 1980-81-82 JONES, A-trey-U (DT) Tickfaw, La., 2013 JONES, Benjamin M. (Ben) (SE) Ruston, La., 1972-73-74 JONES, Bertram H. (Bert) (QB) Ruston, La., 1970-71-72 All-SEC 1972: All-America 1972 JONES, Carroll (HB) Ruston, La., 1941 JONES, Chad (DB) New Orleans, La., 2007-08 -09 JONES, David (DB) West Monroe, La., 1966-67 JONES, David (TE) Silver Springs, Md., 2002-03-04-05 JONES, Deion (LB) New Orleans, La., 2012-13-14-15 IONES, Donnie (P) Baton Rouge, La. 2000-01-02-03 INNES, Jarvis (OT)

Lafayette, La., 1969-70-71

Rosenburg, Texas, 2007 JONES, Keith F. (G) Winnfield, La., 1915-16-17 JONES, Larry (C) Little Rock, Ark., 1953-54 IONES, LeRoid F. (FB) Baton Rouge, La., 1977-80 JONES, LeRoyal A. (CB) Baton Rouge, La., 1977, 1980 JONES, Melvin (FB) Lake Charles, La., 2013 JONES, Mike (OG) Shreveport, La., 1975 JONES, Norwood (Chubby) (C) Lake Providence, La., 1927-28-29 JONES, Phelon (DB) Mobile, Ala., 2008 JONES, Richard (SE) West Monroe, La., 1965-66 JONES, Tahj (LB) Sulphur, La., 2010-11-12-13 JONES, Victor T. (RB) Zachary, La., 1985-87-88-89 JONES, William A. "Dub" (HB) Ruston, La., 1942 JORDAN, Jeff (G) Baton Rouge, La., 1985 INRNAN Shawn (FR) El Paso, Texas, 2005-06-07 JOSEPH, Jerry (DB) Baton Rouge, La., 1964-65-66 JOSEPH, Mitch (TE) New Iberia, La., 2008-09-10-11 JOSEPH, Sammy (DB) New Orleans, La., 2005-06 KAFFIE, Leopold (C) Natchitoches, La., 1897-98 KAHLDEN, Larry (G) Weimar, Texas, 1956-57-58 KAISER, Bradley (OT) New Orleans, La., 1975 KALIL, Emile (LT) McComb, Miss., 1952 KARAPHILLIS, John M. (S) Tarpon Springs, Fla., 1976 KAVANAUGH, Ken, Sr. (E) Little Rock, Ark., 1937-38-39 All-SEC 1938-39: All-America 1939 KAVANAUGH, Ken, Jr. (SE) Ft. Washington, Pa., 1969-70-71 KEIGLEY, Gerald (SB-SE) Greenville, Miss., 1970-71-72 All-SEC 1972 KEEHN, Jamie (P) Queensland, Australia, 2012-13-14-15 KELLER, Joe L. (HB) Reserve, La., 1930-31-32 KELLUM, Bill (E) Haynesville, La., 1945 KELLY, Angus H. (E) Colfax, La., 1906 KELLY, Charlie (RT) Natchez, Miss., 1951 KENDRICK, Herbert (T) Homer, La., 1939-40-41 KENDRICK, Robert (Bob) (FB) Homer, La., 1939 KENNEDY, Ralph M. (HB) Los Angeles, Calif., 1901-02-03 KENNISON, Eddie (WR) Lake Charles, La., 1993-94-95 All-SEC 1995 KENT, Gerry (CB) Jackson, Miss., 1966-67-68 All-SEC 1968 KENT, John (C) Amite, La., 1931-32-33 KENNON, Robert F. (C) Minden, La., 1924 KESSLER, Chad (P) Lake Mary, Fla., 1994-95-96-97 All-SEC 1995, 1997; All-America 1997 KESSLER Kris (PK) Lake Mary, Fla., 2001 KEY, Arden (DE) Atlanta, Ga., 2015 KHOURY, Ed (Big Ed) (T) Lake Charles, La., 1929-30-31 KILLEEN, Frank H. (CB) New Orleans, La., 1982 KILLEEN, Logan (C) McDade, La. 1971-72-73 KIMBLE, Dennis J. (S) Baton Rouge, La., 1977-78-79 KINCHEN, Austin (SNP) Baton Rouge, La., 2011 KINCHEN, Brian (TE) Baton Rouge, La., 1984-85-86-87 All-SEC 1986-87 KINCHEN, Gary (C)



Baton Rouge, La., 1960-61-62

Baton Rouge, La., 1958-59-60

KINCHEN, Gaynell (Gus) (E)

## HISTORY Lettermen

KINCHEN, Todd (WR) Baton Rouge, La., 1989-90-91 AII-SEC 1990-91 KING, Bobby Joe (DT) Shreveport, La., 1968-69-70 KING, Larry (E) New Orleans, La., 1937 KING, Larry (FB) Lake Charles, La., 1955 KING, Mark (OG) Houma, La., 1992-93-94-95 KING, Shawn (OLB) Monroe, La., 1990-91 KINGERY, Don (TB) Lake Charles, La., 1943 KINGERY, Wayne (HB) Lake Charles, La., 1945 KIPPS, Kyle (TE/DE) Lafayette, La., 1998-99-00-01 KITTO, Armand (RE) New Orleans, La., 1948-49-50 KITTOK, Eric D. (DT) New Orleans, La., 1982-83 KIZER, Roland C. (Chesty) (DB) Monticello, Ark., 1922 KLOCK, Arthur E. (G) Cheneyville, La., 1912-13-14-16 KLOCK, E. L. (G) KLUCK, E. L. (6) Cheneyville, La., 1902-03-04-05 KNECHT, Jason Doyle (CB) Natchitoches, La., 1972-73-74 KNIGHT, Alex A. (Butch) (DE) Baton Rouge, La., 1974-75-76 KNIGHT, Gene (Red) (FB) Bossier City, La., 1943-44-45-46 All-SEC 1945 KNIGHT, ROY (C) EL Dorado, Ark., 1935 KOBER, Jerry (E) Souderton, Pa., 1967-69 KOCK, David T. (OT) Houston, Texas, 1979-80-81 KONZ, Kenneth (LHB) Weimar, Texas, 1948-49-50 All-SEC 1950 KORTE, Steven (FB) Mandeville, La., 2006 KOSMAC, Andrew (QB) Plains, Pa., 1942-45 KRAGTHORPE, Brad (QB) Tulsa, Okla., 2014-15 KREMENTZ, F. B. (Freddy) (E) Baton Rouge, La., 1915-16 KUALE, E.J. (LB) Daytona Beach, Fla., 2004-05

LABAT, Leroy (HB) LaPlace, La., 1951-52 LaBORDE, Chris (WR) Lafayette, La., 2014 LABRUZZO, Joe (LHB) Lockport, La., 1963-64-65 All-SEC 1965

LaCOUTURE, Christian (DT) Lincoln. Neb., 2013-14-15

LaFAUCI, Tyler (0G-DT) New Orleans, La., 1971-72-73 All-SEC 1972-73; All-America 1973 LAFELL, Brandon (WR) Houston, Texas, 2006-07-08-09 All-SEC 2008

AII-3EL ZUUB LaFLEUR, André (PK) Lafayette, La., 1993-94-95 LaFLEUR, David (TE) Lake Charles, La., 1993-94-95-96 AII-SEC 1994-96; AII-America 1996

Alt-3EC 1774-76, Alt-America LaFLEUR, Gregory L. (SE) Ville Platte, La., 1977-79-80 LALLY, Michael F. (HB) Jessup, Pa., 1908-10

LAMBERT, James (Coot) (S) Canton, Miss., 1967-68 LAMBERT, Myron (OT)

Lutcher, La., 1996 I AMBERT, Sam (FB) Baton Rouge, La., 1895-96

LAND, Fred N. (T) N. Little Rock, Ark., 1944-45-46-47 LANDRY, Ben H. (T) Lake Charles, La., 1929

LANDRY, Darron (OG) LANDRY, Darron (UG)
Ponchatoula, La., 1989-90-91-92
LANDRY, Henry E. (FB)
Garyville, La., 1899-1900-02
LANDRY, Jarvis (WR)

LANDRY, Jarvis (WK)
Lutcher, La., 2011-12-13
LANDRY, LaRon (FS)
Ama, La., 2003-04-05-06
All-America 2006; All-SEC 2005-06 LANDRY M I (HR) Baton Rouge, La., 1945

LANDRY, Walter M. (Bud) (G) Westwego, La., 1921-22 LANDRY, Willard (LHB) Baton Rouge, La., 1945-46 Monroe, La., 1979 LANG. Gene E. (RB) Pass Christian, Miss., 1980-81-82-83 LANG, Jeff (WR) Benton, La., 2014 LANGAN, John (C)

Carbondale, Ill., 1957-58-59 LANGFORD, Kevin R. (OG) LANGFURD, Kevin R. (UG) Florence, Miss., 1982-83-84 LANGLEY, Leroy (HB) Jennings, La., 1932-33 LANGLEY, Trey (OT/OG) Eunice, La., 1997-98-99-00

LANE, Clifton R. (Clif) (TE) Monroe, La., 1976-77-78

LANE, Robert H. (OB-S)

LANGLEY, Willis (RT) Basile (Oberlin), La., 1962-63

LANOUX, Paul R., III (OT)

New Orleans, La., 1974-75-76 LANSING, Bill (RG) Magnolia, Miss., 1950-51-52

Baton Rouge, La., 1902 LATOUR, Brandon (LB) Baton Rouge, La., 1990 LAVALAIS, Chad (DT) Marksville, La. 2000-01-02-03

LaSUEUR, Leon J. (G)

All-SEC 2002-03; All-America 2003

LAVIN, Jim (T) New Orleans, La., 1956-57 LAWRASON, Charles M. (E) St. Francisville, La., 1899 LAWRENCE, Bob (LT) Brilliant, Ala. 1951-52

LAWRENCE, Jeremy (LB) Ferriday, La., 1999-00-01-02 LAWRENCE, Oliver C. (LB) Monroe, La., 1985-86-87-89 LAWRIE, Joe (QB)

St. Petersburg, Fla., 1933-34-35 LAWSON, Jamie (RB) Raceland, La., 1984-85 LAWTON, Jack E. Jr. (Jackie) (CB) Sulphur, La., 1976-77 LAY, Andrew (HB)

Homer, La., 1944 LEACH, Joe (E)

LEALH, Joe (E) Shreveport, La., 1946-47 LEAKE, Sam (RT) Woodville, Miss., 1953 LeBEAU, Tommy (DB)

Monroe, La., 2013-14-15 LeBLANC, Allen (T) New Iberia, La., 1965-66-67

LeBLANC, Clarence (SS/FS) River Ridge, La., 1996-97-98-99

LeBLANC, Danny (RHB) Lake Charles, La., 1962-63-65 LeBLANC, Lynn (T) Crowley, La., 1957-58-59

LeBLANC, Maurice (SB)
Lafayette, La., 1966-67-68
LeBLANC, Troy (RB)
Lafayette, La., 1989

LEBLEU, Claude A. (E) Lake Charles, La., 1929

LEDBETTER, Wiltz M. (G)
Summerfield, La., 1895-96
LEDOUX, Jason (LB)

West Monroe, La., 2002-03 LeDOUX, Jimmy (SE) Sulphur, La., 1970-71-72 LEE, Alvin (WR)

LEE, Avin (WK)
Beaumont, Texas, 1986-87-88-89
LEE, David (DE)
Bastrop, La., 1973
LEE, Felix (Buddy) (QB)
Zachary, La., 1969-70
LEE, Jarrett (QB)

Brenham, Texas, 2008-09-10-11 LEE, Solomon (FB) Bastrop, La., 2001

LEGER, Grant (LB) Metairie, La., 2015 LEGGETT, Earl (T) Jacksonville, Fla., 1955-56 All-SEC 1955

LEISK, Wardell (G)

Shreveport, La., 1935-36 All-SEC 1936 LeJEUNE, Norman (SS) Brusly, La., 1999-00-01-02 LELEKACS, Steve (LB)

Angleton, Texas, 1972-73-74 LEMAK, Charles W. (TB) Duquesne, Pa., 1937 LEMOINE, Hampton T. (Tick) (G) Marksville, La., 1899 LENTON, Clarence (SS)

Memphis, Tenn., 1994-95 LEONARD, Michael B. (Mike) (S) Shreveport, La., 1974-75-76 LEOPARD, Duane (C) Baton Rouge, La., 1957-58-59 LeSAGE, Joe (QB)

Homer, La., 1948

LESLIE. QUANTAVIUS (WR) Hogansville, Ga., 2014

LESTER, Gordon (T) Lockhart, Texas, 1935-37 LeSUEUR, George B. (Heck) (FB) Baton Rouge, La., 1897-98-99 LEVINGSTON, Lazarius "Pep" (DL)

Ruston, La., 2007-08-09-10 LEVY, Julius M.

LEVY, Julius M.
Evergreen, La., 1897
LEWIS, Chad
Thibodaux, La., 2002
LEWIS, Freddie L. (LB)
Lake Charles, La., 1981-83-84

LEWIS, James (LG) Tyler, Texas, 1943-47-48 LEWIS, John W. (Johnnie) (E) Opelousas, La., 1920-21

LEWIS, Ron (K) New Orleans, La., 1984-85-86-87

LEWIS, William J. (QB-HB) Ruston, La., 1894 LEWIS, William S. (Bill) (HB) DeRidder, La., 1915-16 LILLIE, Michael (F-B) River Ridge, La., 1999-00

LINDSEY, Clyde (E) Kilgore, Texas, 1944-45-46 LINHART, Bernd (WR) Towson, Md., 1995

LIPKIS, Bernie (C-E) New Orleans, La., 1939-40-41 All-SEC 1941

LIVINGS, Nate (OL) Lake Charles, La., 2003-04-05

Lake Charles, La., 2003-04-LOBDELL, W. Y. (Bitl) (OB) Baton Rouge, La., 1932-33 LOFLIN, Jim (E) New Orleans, La., 1946-47 LOFTIN, Billy (T)

DeRidder, La., 1967-68 LOFTON, Andy (WR) Hammond, La., 1988-89 LOGAN, Bennie (DT) Coushatta, La., 2010-11-12 LONERGAN, Patrick M. (Pat) (OG)

New Orleans, La., 1978 LONERGAN, Patrick "P.J." (C)

New Orleans, La., 2009-10-11-12 LOSTON, Craig (S) Aldine, Texas, 2010-11-12-13

Aldine, Texas, 2010-11-12-1. LOTT, Bobby (E) Texarkana, Ark., 1956 LOTT, Tommy (G) Texarkana, Ark., 1957-58-59

LOUIS, Lamar (LB) Breaux Bridge, La., 2012-13-14-15

LOUP, Chad (QB) Baton Rouge, La., 1990-91-92-93 LOUSTALOT, Albert L. (HB) Franklin, La., 1903

LOUSTALOT, Matthew L. (Matt) (C) Franklin, La., 1923 LOUVIERE, Cole (OL/DL)

River Ridge, La., 2007 LOUVIERE. William H. (Chick) (C) Houma, La., 1914 LUKER, J. B. (E)

Alexandria, La., 1928-29-30 LUMPKIN, Mark (PK) Erchin, mark (PK) Lake Charles, La., 1967-68-69 All-SEC 1969

LYLE, Jim (Egg) (LE) El Dorado, Ark., 1948-49-50 IYI F Mel (F) El Dorado, Ark., 1946-47-48-49

AII-SEC 1949 LYLES, William M. (Buffalo) (T) Leesville, La., 1904-07 LYONS, Frederick G. (QB)

New Orleans, La., 1893 LYONS, Pat (QB) Midland, Texas, 1975-76-77

LYONS, Paul (QB) Midland, Texas, 1970-71-72

M

MACKEY, Guy (SE) Lake Charles, La., 1983 MACLACHLAN, Mac (OL) Kinder, La., 2003 MACLIN, Justin (DE) Memphis, Tenn., 2014 MADDEN, Bryan (OT) MADUEN, Bryan (U1) Indianapolis, Ind., 1991-92 MAGEE, Rogie (WR) Bogalusa, La., 1984-85-86-87 MAGEE, Terrence (WR/RB) Franklinton, La., 2012-13-14 MAGGIORE, Ernest (LT) Norco, La., 1963-64-65 MAHFOUZ, Robert P. (QB) Lafayette, La., 1979-80 MAHTOOK, Michael A. (ILB)

Lafavette, La., 1982

MAHTOOK, Robert A., Jr. (LB) Lafayette, La., 1978-79 MALAGARIE, John (DT) Shalimar, Fla., 1993 MALANCON, Rydell J. (LB)

Vacherie, La., 1980-81-82-83 MAI BROUGH, Darren (LB) Metairie, La., 1984-86-87 MALONE, Jim (G-T)

Reform, Ala., 1930-31-32 MALONE, K.J. (OL)

Ruston, La., 2014-15 MALTEMPI, Joe (DB) Chester, Va., 2009 MAMOUDIS, Charles G. (Chuck) (FI)

Chesapeake, Va., 1974-75 MANGHAM, Mickey (E) Kensington, Md., 1958-59-60 All-SEC 1959 MANGIN, August (RB)

Lewisville, Texas, 2008-09 MANTON, Ronnie (G)

Brookhaven, Miss., 1965-66-67 MARCHAND, Jerry (LHB)

Baton Rouge, La., 1952-53 MARES, Steve (WR) Santa Rosa, Calif., 2004 MARIX, Michael (OL)

Plaquemine, La., 1990-91 MARSHALL, Anthony (S) Mobile, Ala., 1990-91-93 MARSHALL, Leonard A. (DT) Franklin, La., 1979-80-81-82

MARTIN, Andy (OT)
DeRidder, La., 1988-89-90-91
MARTIN, C. Y. (G)

Bowie, La., 1910 MARTIN, Curtis (SE) Golden Meadow, La., 1969

MARTIN, Eric W. (SE) Van Vleck, Texas, 1981-82-83-84 All-SEC 1983-84; All-America 1983

MARTIN, G. H. (G) Crowley, La., 1914 MARTIN, Jackie (FB) Haynesville, La., 1950

MARTIN, Ronald (S) White Castle, La., 2011-12-13-14 MARTIN, Sammy (TB)
New Orleans, La., 1984-85-86-87

MARTIN, Steve (DT-OG) Houston, Texas, 1968-70 MARTIN, Wade O. (Skinny) (E) Arnaudville, La., 1902-03-04

MASON, C. C. (Charlie) (QB) MASON, C. C. (charle) (ub) Shreveport, La., 1926-27-28 MASTERS, Billy (E-SB) Olla, La., 1964-65-66 MATHERNE, Durel (QB)

Lutcher, La., 1958-59 MATHIEU, Tyrann (DB)

New Orleans, La., 2010-11 All-SEC 2011; All-America 2011

Bednarik Award 2011 MATLOCK, Oscar (RG) Shreveport, La., 1936 MATTE, Frank (SB) Jennings, La., 1966-67-68 MATTHEWS, Lawrence R. (Tubbo) (FB) St. Francisville, La., 1922-23

MATTHEWS, Roshaun (DE/OLB) Baton Rouge, La., 1997-98

MAUCK, Matt (QB) Jasper, Ind., 2001-02-03 MAWAE, John (NG) Leesville, La., 1992

MAWAE, Kevin (0T/0G/C) Leesville, La., 1990-91-92-93 All-SEC 1992 MAXWELL, Philip (LB) Shreveport, La., 2004

MAY, Bill (QB-FB) El Dorado, Ark., 1934-35-36 MAY, William J. (Jon) (DT) Homer, La., 1977

MAY, Joe (HB) Shreveport, La., 1954-55-56 MAYES, Adrian (DB/LB) Houston, Texas 2000-01-02-03

MAYES, Michael O. (CB)
DeRidder, La., 1985-87-88 MAYET, Jay (LB) Galliano, La., 1986

McCABE, Raymond J., III (DT) Metairie, La., 1981 McCAGE, Samuel V. (TE) Baytown, Texas, 1977-78-79 McCALL, Henry L. (Mac) (E) Lake Charles, La., 1923-26 McCANN, John (RG)

McCANN, John (RG) Baton Rouge, La., 1968-69-70 McCANN, M. G. (Mickey) (HB) New Orleans, La., 1927 McCARSON, Paul (HB)

Batesville, Ark., 1944 McCARTNEY, T.C. (QB) Boulder, Colo.. 2010

McCARTY, Dave (T-F) Rayville, La., 1958-59

McCASKILL, Larry (T)
Baton Rouge, La., 1967-68

Baton Rouge, La., 1967-68 McCLAIN, Jess (C) Covington, La., 1930-31 McCLAIN, Scotty (E) Smackover, Ark., 1957-58-59 McCLELLAND, William (RG) Crowley, La., 1943-44-47-48 McCLURE, Todd (C)

Baton Rouge, La., 1995-96-97-98 All-SEC, 1997-98; All-America 1998 McCOLLAM Andrew M (HR) Houma, La., 1909

McCORKLE, Blaine (SNP) Pensacola, Fla, 1995-96-97-98 McCORMICK, Dave (LT) Rayville, La., 1963-64-65 All-SEC 1965

McCORVEY, Derriel (S) Pensacola, Fla., 1989-90-91-92

All-SEC 1990 McCRAY, Danny (DB)

Houston, Texas, 2006-07-08-09 McCREADY, James M. (QB) Metairie, La., 1982 MCCREEDY, Ed (G)
Biloxi, Miss, 1958-59-60
McDANIEL, Orlando K. (SE)
Lake Charles, La., 1978-79-80-81

All-SEC 1981 McDONALD, Robert (LE) Franklin, La., 1960 McDUFF, Chas, H. (OT)

Baton Rouge, La., 1978-79 McFARLAND, Anthony (DT/NG) Winnsboro, La., 1995-96-97-98 All-SEC 1996-98; All-America 1998

McFARLAND, Reggie A. (HB) Baton Rouge, La., 1919-20-21-22

McFERIN, Sherman S. (Mack) (G) Pleasant Hill, La., 1929 McGILL Terrell (OL) Miami, Fla., 2003-04-05 McHENRY, Barney G. (Mac) (T) Monroe, La., 1910-11 McINGVALE, Ralph C. (OT)

Dallas, Texas, 1977 McKINNEY, Billy (HB) Jackson, Tenn., 1939-41 McKINNEY, Jim (QB) Bogalusa, La., 1939 McLEOD, James (E) Laurel, Miss., 1941-42-47

McLEOD, Ralph (LE) Beaumont, Texas, 1950-51-52 McMANUS, JOSH (WR) New Orleans, La., 2006-07

McNAIR, Dan (OG) Monroe, La., 1973 McNEESE, Oswald W. (E) Lake Charles, La., 1900-01 McSHERRY, Robert (LB)

Monroe, La., 1967-68 MEALEY, Rondell (TB) Destrehan, La., 1996-97-98-99 MELANCON, Keith (OL) Hahnville, La., 1984-85-86 MENETRE, Ralph (LHB)

Covington, La., 1945 MERCER, John (RHB) Bossier City, La., 1961-62 MERO, Pershing (Joe) (CB) New Orleans, La., 1990-91 MESSA, Rene A. (FB)

MESSINA, Jake (G)
Port Arthur, Texas, 1937-38-39
MESTAYER, Otto (E)
New Iberia, La., 1914
METTENBERGER, Zach (DB)
Metticopillo Co. 2011 13: 13:

Watkinsville Ga 2011-12-13 MEULLION, Devante (FB)

Seattle, Wash., 2014 MICHAELSON, Fred (MG-T) Foley, Ala., 1967-68-69 MICHAELSON, Julius (Jay) (TE/K) Foley, Ala., 1969-70-71 All-SEC 1971

MICHEL, Brandon (MLB/ILB) Lutcher, La., 1994-97 MICIOTTO, Charles (Binks) (DE) Lafavette La 1971-72-73

MICKAL, Abe (HB) McComb, Miss., 1933-34-35 All-SEC 1934-35

MIDDLETON, Eric (ILB) Corsicana, Texas, 1988 MIHALICH, John (Mickey) (E) Lorain, Ohio, 1934-35-36

MILES, Ryan (P) St. Amant, La., 2001 MILEY Mike (NR) Metairie, La., 1972-73

MILLER Arnold (DE) New Orleans, La., 1995-96-97-98 MILLER, Ben R. (E) Shreveport, La., 1923-24-25 MILLER, Blake (OG/C) Alexandria, La., 1987-88-89-90 ALI-SEC 1990 MILLER, Charles (Chip) (DT) New Orleans, La., 1972-73 MILLER, Dale (FB) Franklinton, La., 1971 MILLER, Fred (RT) Homer, La., 1960-61-62 All-SEC 1962; All-America 1962 MILLER, Herd (T-G) Springfield, La., 1943-44-45-46 MILLER, Mark (SE) Fairfax Va 1994 MILLER, Nate (DT) Tuscaloosa, Ala., 1991-92-93-94 MILLER, Paul (LT) Baton Rouge, La., 1950-52-53 MILLER, Robert (DT) Hattiesburg, Miss., 1993-94 MILLER, Ryan (C) Lake Charles, La., 2006-07-08 MILLER, Willie (G) Minden, La., 1940-41-42 MILLET, Walter (CB) Pasadena, Texas, 1973 MILLICAN, Samuel (Buddy) (DE) Baton Rouge, La., 1968-69-70 MILNER, Guy (Cotton) (HB) Alexandria, La., 1936-37-38 MILLS, Jalen (DB) DeSoto, Texas, 2012-13-14-15 MINALDI, Thad (FB/SB/LB) Lake Charles, La., 1975-76-77-78 MINGO, Barkevious (DE) West Monroe, La., 2010-11-12
MINTER, Kevin (LB)
Suwanee, Ga., 2010-11-12
All-SEC 2012; All-America 2012 MISTRETTA Albert (T) Covington, La., 1943 MITCHELL, Chris (WR) Marrero, La., 2006-07-08-09 MITCHELL, George (Gee) (G) Rayville, La., 1932-33 MITCHELL, Jared (WR) New Iberia, La., 2006-07-08 MITCHELL, Jim (E) MITCHELL, Jim (E)
Baton Rouge, La., 1952-53-56
MITCHELL, Johnny (DT)
Marrero, La., 1996-97-98-99
MITCHELL, Kareem (DE) Moss Point, Miss., 1999-00 MITCHELL, Michael (PK) Shreveport, La., 1999 MIXON, Kenny (DE/DT) Pineville, La., 1994-95-97 MIXON, Neil (HB) Amite, La., 1931-32-33 MOBLEY, Larry (RE) Baton Rouge, La., 1952-54 MOBLEY, T. R. (Ray) (G-C) Coushatta, La., 1913-14 MODICUT, Joseph (LG) Baton Rouge, La., 1951-52 MONGET, Gayle (C) Baton Rouge, La., 1937-38-39 MONSOUR, Eli (Mike) (E) Shreveport, La., 1927 MONTGOMERY, Sam (LB) Greenwood, S.C., 2010-11-12 All-SEC 2011-12; All-America 2011 MONTGOMERY, William (FB) Murphysboro, Ill., 1942-43-45 MONTZ, Michael C. (RB) Lutcher, La., 1980-81-82 MOOCK, Chris (QB) Greenwell Springs, La., 1988-89-90 MOORE, Charles (E) Chattanooga, Tenn., 1964-65 MOORE, Charles F. (SB) Plaquemine, La., 1964-65 MOORE, D. Haywood (G-T) Jonesboro, La., 1928-29-31 MOORE, Frank E. (Specks) (E) Douglas, Ariz., 1932-33-34 MOORE, John David (TE) Ruston, La., 2014-15 MOORE, Sean B. (LB) Poplar Bluff, Mo., 1981-82 MOREAU, Doug (LE) Baton Rouge, La., 1963-64-65 All-SEC 1964; All-America 1965 MOREAU. Foster (TE) New Orleans, La., 2015 MOREAU, Kenneth R. (Bobby) (QB/LB/K) Alexandria, La., 1975-76-77 MOREHAM, Walter (LB) Houston, Texas, 1999-00-01 MOREL, Tommy (SE)

New Orleans, La., 1966-67-68

MORGAN, John (DT/NG) Rayne, La., 1989-90-91-92 MORGAN, Mike (RF) Natchez, Miss., 1961-62-63 MORGAN, Paul C. (FB-HB) Elba, Ala., 1927 MORGAN, Sam R. (T) Elba, Ala., 1924-25-26 MORRIS, John E. (T) West Monroe, La., 1895 MORTIMER, Eugene H. (HB) Laurel, Miss., 1900 MORTON, Arthur (Slick) (HB-TB) Tallulah, La., 1935-36-37 MOSES, Phil (C) Sulphur, La., 1972-73-74 MOSES, Travis (DB) Gonzales, La. 2000-01 MOSS, Tony (WR) Bossier City, La., 1986-87-88-89 All-SEC 1988-89 MOUTON, Bry'Keithon (FB) Lafayette, La., 2015 MOUTON, Clayton (DT) Beaumont, Texas, 1989-90-91-92 MULLER, J. C. (HB) Washington, La., 1904-05 MULLINS, William B. (E) Simsboro, La., 1894 MUNCIE, Luke (LB) Klein, Texas, 2010-11 MUNDINGER, Adam G. (Addie) (T) Baton Rouge, La., 1900-01-02 MURLA, Mike (LB) New Orleans, La., 1986-87-88-89 MURPHREE, Jerry D. (TB) Brimingham, Ala., 1977-78-79 MURPHY, Richard (RB) Rayville, La., 2007-08-10 MURPHY, Sammy (RE) Baker, La., 1952-53-54 MURRAY, Keith F. (P) Theodore, Ala., 1985 MIIRRAY Phil (NT) Franklinton, La., 1970-71-72 MYERS, Jerel (WR)
Houston, Texas, 1999-00-01-02 MYLES, Jesse J. (TB) Gray, La., 1979-80-81-82 MYLES, Lonny (SE) Franklinton, La., 1967-68 MYRICK, Basil (LE) El Dorado, Ark.. 1936 NAGATA, Joe (HB) Eunice, La., 1942-43 NAGLE, John (CB) Gloster, Miss., 1969-70-71 NALL, Craig (QB) Alexandria, La., 1998-99 NEAL, Lewis (DL) Wilson, N.C., 2013-14-15 NEALY, Wrendall (RE) Homer, La., 1951-52 NECK, Tommy (HB) Marksville, La., 1959-60-61 NEIGHBORS, Connor (FB) Huntsville, Ala., 2012-13-14 NELKEN, William Natchitoches, La., 1894 NELSON, Manson (G) Ferriday, La., 1958-59 NELSON, Robert J. Monroe, La., 1894 NEPHEW, Tony (ILB) Willis, Texas, 1983 NESOM, Guy W. (T) Tickfaw, La., 1926-27-28 NEUBAUER, David (OL) Baton Rouge, La., 2002 NEUMANN, Danny (E) Tallulah, La., 1961-62-63 NEUMANN, Leonard (TB) Tallulah, La., 1964-65-66 NEVILS, Ab (T) Lake Charles, La., 1931-32-33 NEVIS, Drake (DT) Marrero, La., 2007-08-09 All-SEC 2010 NEWELL, Edward T. J St. Joseph, La., 1894 NEWELL, Jordan (WR) Homer, La., 2010 NEWFIELD, Kenny (FB) New Orleans, La., 1966-67-68 NICAR, Randy (DT) Morgan City, La., 1971 NICHOLSON, Gordon B. (HB) Baton Rouge, La., 1894-95-96-97 NICOLO, Sal (HB) Saugus, Mass., 1952-54

NISWANGER, Rudy (OL)

Monroe, La., 2002-03-04-05

Academic All-America, 2004-05

Draddy Trophy 2005; Wuerffel Award 2005

NOBLETT, Oren H. (Bahe) (G) Denham Springs, La., 1904-05-07-08 NOONAN, James (DT) New Orleans, La., 1976 NORFLEET, Fred (FB) Memphis, Tenn., 1989 NORRIS, Craig (DE) Cicero, N.Y., 1988 NORSWORTHY, Bill (DB) New Orleans, La., 1968-69-70 NORTHERN, Gabe (OLB/DE) Baton Rouge, La., 1992-93-94-95 All-SEC 1994-95 NORWOOD Don (F) Baton Rouge, La., 1957-58-59 NORWOOD, Ralph E. (OT) New Orleans, La., 1985-86-87-88 All-SEC 1988 NOWLIN, Brandon (FB) Baton Rouge, La., 2003 NUNNERY, R. B. (RT) Summit, Miss., 1954-55 OAKLEY, Charles (FB) Lake Charles, La., 1951-52-53 O'BRIEN, Myles (LB) Metairie, La., 2014 O'BRIEN, Robert (Bob) (TE) New Orleans, La., 1964-65-66 O'BRYANT, Terrance (FS) New Waverly, Texas 2000 O'CALLAGHAN, Joe (HB) Summerville, Mass., 1952 ODOM, Sammy Joe (LB) Minden, La., 1961 O'DONNELL, Joe (HB) Ovett. Miss., 1940 O'DOWD, Mark (LB) Coral Gables, Fla., 1997 OGDEN, Don G. (QB) Baton Rouge, La., 1929-30 O'HAIR, Jacob (SNP) Rancho Cucamonga, Calif., 2006-07 OLIVER, George (RT) Little Rock, Ark., 1952 OLIVER, L. A. (E) Lafayette, La., 1901 OLIVER, Melvin (DE) Delkik, Melvin (UE)
Dpelika, Ala., 2002-03-04-05
O'NEAL, Ryan (LB)
New Orleans, La. 1999-00-01-02
O'Ulin, Arthur (Mickey) (E)
Shreveport, La., 1914-15-16-17
O'Ulin, Leon (QB) Natchitoches, La., 1914 OSBORNE, Clarence (DT) Baton Rouge, La., 1983-84 O'TOOLE, Shane (S) O TOULE, Shahe (5)
Oklahoma City, Okla., 1999
OUSTALET, Jimmy (C)
Lake Arthur, La., 1972-73-75
OWENS, Daryl W. (WR) Beaumont, Texas, 1985 OWENS, Richard (Ricki) (LB) Homer, La., 1967-68-69 PACK, Jamal (TE) Marrero, La., 1996-97-98-99 PACKNETT, Robert (OT) New Orleans, La., 1987-88-89 PARDO, Diego (QB) Panama, 1944 PARIS, Ed (CB) New Orleans, La., 2014-15 PARIS, Ted (C) Leesville, La., 1954-55-56 PARKER, Elice (RB) PARKER, Elice (RB)
Zachary, La. 2000-01
PARKER, Enos (T)
Mobile, Ala., 1953-54-55-56
PARKER, James C. (Clay) (KS)
Grayson, La., 1982-83-84

PETERMAN, Stephen (DE/OG) Waveland, Miss., 2000-01-02-03 All-SEC 2002-03; All-America 2003 PETERSON, Dave (LB) Bristol, Fla., 2001 PETERSON, Deangelo (WR/TE) New Orleans, La., 2008-09-10-11 PETERSON, Patrick (CB) Pompano Beach, Fla., 2008-09-10 All-SEC 2010; All-America 2010 Jim Thorpe Award, 2010 Chuck Bednarik Award, 2010 PETTAWAY, Chris (OG/OT) Miami, Fla., 1989 PETTY, Gant (SNP) Baton Rouge, La., 2003-04-05 PEVEY, Charles (QB) Jackson, Miss., 1946-47-48-49 PHARIS, Mike (C) Shreveport, La., 1965-66 PHELPS, Joe R. (Polly) (QB) Shreveport, La., 1927 PHILLIPS, Darrell P. (NG) Franklin, La., 1983-86-87-88 All-SEC 1987-88 PHILLIPS, Ivan J. (DT) New Orleans, La., 1977-78-79 PHILLIPS, Marty (DT) Baton Rouge, La., 1973-74 PHILLIPS, Terry (DT/OL) Houston, Texas 2000-01 PICKETT, Garland (E) Temple, Texas, 1933 PICOU, Richard (LB) Gonzales, La., 1969-70-71 PIERCE, Dwayne (OG) New Orleans, La., 1998-00-01 PIERCE, Spike (DB) Baton Rouge, La., 1965 PIERSON, James (DB) New Orleans, La., 1984-85-86-87 PIKE, Mike (S) Metairie, La., 1973-74-75 PILLOW, Dudley (E)
Greenwood, Miss., 1939-40 PILLOW, Walter (TE) Greenwood, Miss., 1963-64-65 PITALO, Alex M. (C) Biloxi, Miss., 1950 PITCHER, James E. (Jim) (HB) Hammond, La., 1917 PITCHER, William (HB) Hammond, La., 1922-23-24 PITTMAN, Albert (G) New Orleans, La., 1944
PITTMAN, Chase (DE)
Shreveport, La., 2005-06
PITTMAN, Christian (LB) New Orleans, La., 2015 PITTMAN, J. S. (Big Pitt) (G) Lake Providence, La., 1914-15 PITTMAN, Kirston (DE) Garyville, La., 2003-04-07-08 PITTMAN, Paul (T) Hot Springs, Ark., 1937 PLANCHARD, Doug (C-TE) Baton Rouge, La., 2003-04-05-06 PLATOU. R. (HB) Brooklyn, N.Y., 1915 PLEASANT, Ruffin G (QB) Farmerville, La., 1893 POCIC, Ethan (OL) Lemont, Ill., 2013-14-15 POLLOCK, William M. (Judge) (T) Bernice, La., 1908-09-10 POLOZOLA, Peter (OL) Baton Rouge, La., 1943 POLOZOLA, Steve (CB) Baton Rouge, La., 1967-68-69 POOLE, Brad (WR) Lafavette, La., 1997 POPE, Derek (FB) New Orleans, La., 1990-91 PORTA, Ray (Coon) (QB) Baton Rouge, La., 1948 PORTER, Elliott (C) Westwego, La., 2012-13-14 PORTER, Tracy R. (SB) Baton Rouge, La., 1979-80 POTTER, Ray (T) Peabody, Mass., 1949-50-51 POTTS, John H. (E) Baton Rouge, La., 1910 POWELL, Doug (QB) Houston, Texas, 1984-85-86 POWELL, R. H. (Bob) (T) Quitman, La., 1929-30-31 POWELL, Tommy (RT) Bogalusa, La., 1963-64-65 PRATHER, Trey (QB) Shreveport, La., 1966 PRATT, George K. (T) New Orleans, La., 1899 PRATT, Joel M. (E) Baton Rouge, La., 1893

PERRY, Boyd (LB) Orange, Texas, 1970-71

PRESCOTT, Aaron (RT) Washington, La., 1893 PRESCOTT, Dickie (HB) St. Francisville, La., 1951-52-54 PRESCRITT Willis B (ER) Washington, La., 1893-94 PRESSBURG, Joel W. (G) Baton Rouge, La., 1929-30 PRICE, Marcus (OT) Port Arthur, Texas, 1991-92-93-94 PRICE, T. J. (HB) Alexandria, La., 1939
PRICKETT, Greg (DE)
Houston, Texas, 1975-76
PRUDE, Ronnie (CB) Shreveport, La., 2002-03-04-05 PRUDHOMME, Remi (LG) Opelousas, La., 1962-63-64 All-SEC 1963; All-America 1964 PULLETT, Ike (DT) Baton Rouge, La., 1992-93 PURVIS, Don (Scooter) (HB) Crystal Springs, Miss., 1957-58-59 QUINN, Marcus (SB-SS) New Orleans, La., 1977-78-79-80 QUINN, Trey (WR) Lake Charles, La., 2014 QUINTELLA, Mike (SE) Port Arthur, Texas, 1975-76-77-78 QUIRK, Lewis A. W. (T) Washington, La., 1894-95

RABB, Carlos C. (DRT) Ferriday, La., 1966-67-68 RABB, Warren (QB) Baton Rouge, La., 1957-58-59 All-SEC 1958 RABENHORST, Oscar D. (Dudley) (QB) Baton Rouge, La., 1921-22 Baton Rouge, La., 1921–22 RACINE, Frank (S) Shrevport, La., 1971–72-73 RADECKER, Gary (OG) New Orleans, La., 1975–77-78 RAIFORD, Albert (Rock) (DT-OG) Destrehan, La., 1972-73-74-75 RANDALL, Marcus (QB) Baton Rouge, La., 2002-03-04 RANDLE, Rueben (WR) Bastrop, La., 2009-10-11 All-SEC 2011 RASCO Jermauria (DE) Shreveport, La., 2011-12-13-14 RATHJEN, Craig (FB) Houston, Texas, 1983-84-85-86 RAY, Eddie (FB) Vicksburg, Miss., 1967-68-69 All-SEC 1969 RAY, Scott (WR) Baton Rouge, La., 1990-91-92-93 RAYMOND, Corey (CB/S) New Iberia, La., 1988-89-90-91 RAYMOND, Gregory P. (OT) Metairie, La., 1979-80 READING, Steve (OL) Belle Chase, La., 1990 REAGAN, C. R. (Jerry) (HB) Jackson, La., 1915 REBSAMEN, Paul (QB) Eudora, Ark., 1955 REDHEAD, J. A. (T) Vicksburg, Miss., 1901 REDING, Joe (LT-G) Bossier City, La., 1966-67-68 REED, J. T. (Rock) (HB) Haynesville, La., 1934-35-36 REED, Josh (TB/WR) Rayne, La., 1999-00-01 All-SEC 2001; All-America 2001 Biletnikoff Award 2001 REED, Rodney (OG/OT) West Monroe, La. 2000-01-02-03 REEDY, Frank (T) Baton Rouge, La., 1929 REEVES, W. A. (Dobie) (HB) Lake Charles, La., 1928-29-30 REHAGE, Steve (CB) Metairie, La., 1983-84-85-86 REID, Alfred J. (Alf) (FB) Lake Charles, La., 1912-13-14-15



PARNHAM, Spencer (T)

PARSONS, Thomas (FB) Canyon Lake, Texas, 2009

PEEBLES, Leo (Les) (HB)

PEGLIES William T (T)

PERCY, Chaille (FB)

PERE, Rainh (IT)

Mansfield, La., 1900

Shreveport, La., 1928-29

PEGUES, Gary (SE/CB) Fort Walton, Fla., 1991-92-93-94

Baton Rouge, La., 1968-69

LaRose, La., 1961-62-63

Baton Rouge, La., 1995-96 PERRILLOUX, Ryan (QB)

Covington, La., 1994-95-96-97

PERRET, Kris (TE/DT/SNP)

LaPlace, La., 2007 PERRY, Adam (0G)

Hawthorne, N.J. 1945

REID, Eric (DB) Geismar, La., 2010-11-12

REID, Joseph (Joe) (C) Meridian, Miss., 1948-49-50

RENFROE, John C. (Cherry) (HB)

San Antonio, Texas, 1927

San Diego, Cal., 1929-30

REILY, Charles S. (T) Clinton, La., 1910-11-12

RENFROE, John C. (QB)

All-SEC 2012; All-America 2012

## HISTORY Lettermen

RENEROE, Olin (HB) Ft. Myers, Fla., 1956 REYNOLDS, Gerald (Jerry) (LG) Baton Rouge, La., 1947-48 REYNOLDS, M. C. (QB) Mansfield, La., 1955-56 RHODES, H. J. (G) Vicksburg, Miss., 1900-01-02 RICE, George (T) Baton Rouge, La., 1963-64-65 All-SEC 1965; All-America 1965 RICE, Nick (LB) Coppell, Texas, 2012 RICE, R. E. (Red) (C) West Plains, Mo., 1915-16 West Praints, Mu., 1713-16
RICE, Robert (T)
Lake Charles, La., 1962
RICH, Christopher J. (Chris) (OT)
San Antonio, Texas, 1976-77-78
RICHARDS, Bobby (T) Oak Ridge, Tenn., 1960-61 RICHARDSON, Albert J., III (LB) Baton Rouge, La., 1979-80-82 All-SEC 1980-83; All-America 1982 RICHARDSON, Lyman (FB) Shreveport, La., 1940-41-42 RICHEY, Wade (PK) Carencro, La., 1994-95-96-97 Carencro, La., 1994-95-96-97 RICHMOND, Dilton (E) Nacogdoches, Texas 1941-42-46 RICHTER, David (DG) Opelousas, La., 1987 RICKS, Michael (LB) Amite, La., 2006 RIDLEY, Stevan (FB/RB) Natchez, Miss., 2008-09-10 All-SEC 2010 RII FY Duke (I B) Buras, La., 2013-14-15 RILEY, Perry (LB) Ellenwood, Ga., 2006-07-08-09 RINAUDO, Martin (B) New Roads, La., 1943 RIPPLE, Steve (LB) Metairie, La., 1975-76-77 RISHER, Alan D. (OB) Slidell, La., 1980-81-82 All-SEC 1982 RITTINER, Chris M. (SB) New Orleans, La., 1976 RIVERO, V. Victor (HB-E) Monterey, Mex., 1904 RIVERS, Stephen (QB) Athens, Ala., 2012 ROANE, James A. (RG) Vienna, La., 1893 ROBERT, Jeff (PK) New Orleans, La., 1994 ROBERTS, Henry Lee (HB) North Little Rock, Ark., 1958 ROBERTSON, Archie Ed (FB) RUBERTSUN, ARCHIE ED (FB)
Plaquemine, La., 1896
ROBICHAUX, AI (T)
Taft, La., 1951-52-53
ROBICHAUX, Mike (E)
Raceland, La., 1965-66
AIL-SEC 1966 ROBINSON, Demetri (TE) Lake City, Fla., 2002-03 ROBINSON, Dwight (DB) Ponchatoula, La., 1961-62-63 ROBINSON, Johnny (HB) Baton Rouge, La., 1957-58-59 All-SEC 1958 ROBINSON, Rashard (CB) Pompano Beach, Fla., 2013 ROBINSON, Reggie (WR) Shreveport, La., 1998-99-00-02 ROBISKIE, Terry (RB-TB) Lucy, La., 1973-74-75-76 All-SEC 1976 ROCA, Juan (PK) Metairie, La., 1972-73-74 RODRIGUE, J. C. (Friday) (HB-FB) Duboin, La., 1915-16 RODRIGUE, Ruffin, Sr. (C)
Thibodaux, La., 1962-63-64
RODRIGUE, Ruffin, Jr. (OG)
Thibodaux, La., 1986-87-88-89 All-SEC 1988 ROGER, Don (LB) Garland, Texas, 1972-73-74 ROGERS, Pat (ILB) Shreveport, La., 1993-94-95-96 ROGERS, Steve (TB-RB) Ruston, La., 1972-73-74 ROHM, Charles (Pinky) (HB) New Orleans, La., 1935-36-37 All-SEC 1937 ROMAIN, Richard (FL) Gretna, La., 1973-74 ROMAN, Mark (FS) New Iberia, La., 1996-97-98-99 All-SEC 1998

ROSS, George (LB) Lake Charles, La., 1975 ROUSSELL, Terry (NG) Lutcher, La., 1983 ROUSSOS, George (G) Santa Ana, Cal., 1949-50 ROWAN, Elwyn (Rip) (FB) Memphis, Tenn., 1944 ROYAL, Robert (F-B/TE) New Orleans, La., 1998-99-00-01 All-SEC 2000 RUCKER, Jonathan (LB) Ponchatoula, La., 2015 RUKAS Justin (Ruke) (T) Gary, Ind., 1933-34-35 All-SEC 1934-35 RUSH, Gordy (DB) Gretna, La., 1988-89-90 RUSSELL, JaMarcus (QB) Mobile, Ala., 2004-05-06 All-SEC 2006 Manning Award 2006 RUSSELL, Randy (OT) West Monroe, La., 1971-72 RUSSELL, Tony (G) Tallulah, La., 1967-68-69 RUSSIAN, Alex (SNP) Round Rock, Texas, 2008-11 RUTLAND, James (Pepper) (LB) Baton Rouge, La., 1970-71-72 RUTLEDGE, D. H. (Don) (E) Robeline, La., 1917 RYAN, Mike (DB) Mooringsport, La., 1967 RYAN, Warren (Pat) (G-T) New Orleans, La., 1908-09 RYDER, Robert (Red) (OT) Alexandria, La., 1968-69 RYES, Jarvus (LB) Loreauville, La., 2004

SAGE, John (T) Houston, Texas, 1968-69-70 All-SEC 1970 SAIA, S. J. (LB) Baton Rouge, La., 1975-76
ST. DIZIER, Roger V. (Blue) (E-G)
New Roads, La., 1916-17
ST. JULIEN, Ryan (DB) St. Martinville, La., 2009-10 SALASSI, John R. (G) French Settlement, La., 1894-95-96 SALE, Rob (OG/C)

Monroe, La. 2000-01-02

SANCHEZ, A. C. (G)

Santa Lucia, Cuba, 1914 SANCHO, Ron (OLB) Avondale, La., 1985-86-87-88 All-SEC 1987-88 SANDERS, Al (Apple) (C) Baton Rouge, La., 1945-56 SANDERS, Allen (FB) Belle Chasse, La., 1994 SANDERS, James W. (C) Franklin, La., 1895 SANDERS, Luke (LB) West Monroe, La., 2005-06-07 SANDIFER, Dan (HB) Shreveport, La., 1944-45-46-47 SANDOLPH, Jerqwinick (DB) Boutte, La., 2012 SANDRAS, Jules (T) Westwego, La., 1956 SANFORD, James (Jim) (T) Covington, La., 1951-52 SANFORD, Joseph H. (QB) Baton Rouge, La., 1901 SAUCIER, Jeff (PK) New Orleans, La., 1991 SAULSBERRY, Derrick (WR) SAULESERRY, DEFICICK (WK)
Thibodaux, La., 1986
SAVOIE, Nicky (TE)
Cut Off, La., 1995-96
SCAVO, Charles (LB)
Carbondale, Pa., 1988
SCHEXNAILDRE, Merle (FB)

Houma, La., 1958-59 SCHNEIDER, Edward D. (Pete) (LG)

Lake Providence, La., 1920

SCHNEIDER, F. H. (Teddy) (G) Lake Providence, La., 1929-30

SCHROLL, Bill (FB) Alexandria, La., 1943-46-47-48

Thibodaux, La., 1963-64-65

Lake Charles, La., 1899-1900

SCHWALB, Gerald (Jerry) (G) Baton Rouge, La., 1954-57

SCHOENBERGER, George C. (E) Buras, La., 1893-96

SCHROLL, Charles (C)

SCHWING, Ivan H. (OB)

Alexandria, La., 1946 SCHWAB, Don (FB)

SCHNEIDER, Frederick H. (G) Lake Providence, La., 1894-95-96

SCOFIFLD Dale (OR) River Ridge, La., 1992 SCOTT, Charles (RB) Saline, La., 2006-07-08-09 ALL-SEC 2008 SCOTT, Edwin A. (Ned) (T-L) Wilson, La., 1895-96-97 SCOTT, E. E. (C) Kingston, La., 1893-94 SCOTT. Malcolm M. (TE) New Orleans, La., 1979-80-81-82 ΔII-SEC 1981 SCREEN, Pat (QB) New Orleans, La., 1963-64-65 SCULLY, Don (G) St. Petersburg, Fla., 1955-56 SEAGO, Ernest (Son) (FB) Temple, Texas, 1933-34-35 SEAMSTER, Sammy (FB) Minden, La., 1990-91-92 SEBSTIAN, James A. (HB-E) Spring Ridge, La., 1901 Spring Ridge, La., 1901 SEIP, John J. (E) Allentown, Pa., 1907-08-09-10 SESSIONS, Wayne (SE) Springhill, La., 1965-66 SETTERS, Ross (OT) Memphis, Mo., 1990-91-92-93 SHARP Jermaine (TR) Monroe, La., 1994 SHARP, Linden E. (C) Baton Rouge, La., 1902 SHAW, Elton (G) Kentwood, La., 1952 SHAW, Greg (OL) Hialeah, Fla., 2010-11 SHEALY, Jeremy (DB) Lafayette, La., 2002 SHEEHY, Billy (E) Mobile, Ala., 1956 SHEPARD, Leigh (ST) Rockdale, Texas, 1980 SHEPARD, Russell (QB/WR) Houston Texas 2009-10-11-12 SHEPPARD, Kelvin (LB) Stone Mountain, Ga., 2007-08-09-10 ALI-SEC 2010 SHERBURNE, Thomas L. (G) Baton Rouge, La., 1897-98 SHIRER, Joe (HB) SHIRER, Joe (HB)
New Orleans, La., 1950-51
SHOAF, James (Jim) (T)
Greensburg, Pa., 1948-49-50
SHOREY, Allen (TB)
Ruston, La., 1969-70-71
SHURTZ, Hubert (T)
Pinckneyville, Ill., 1946-47
SIBLEY, Llewellyn R. (Lew) (DE)
Longview, Texas, 1974-75-76-77
All-SET 1974 ALL-SEC 1976 SIGREST, Ed (E) Bogalusa, La., 1944-45 SIMES, Ashford (HB) Houston, Texas, 1938-39 SIMMONS, Charles (T) Moss Point, Miss., 1962-64 SIMMONS, Kelly (FB) Houston, Texas, 1975-76-77 SIMMONS, Ray (HB) El Dorado, Ark., 1952 SIMNICHT, Ronnie (DT/OT) Ocean Springs, Miss., 1990-91-92-93 SIMON, Phillip (OT) St. Martinville, La., 1991-92 SIMON, Tharold (DB) Eunice, La., 2010-11-12 EUNICE, LA., 2010-11-12 SKIDMORE, Claude (Skid) (QB) Winchester, Tenn., 1931-32 SKIDMORE, Jim (Big Skid) (T) Winchester, Tenn., 1930-31-32 SKINNER, Anthony (F-B) Patterson, La., 1997 SLAUGHTER, William S. (E) Port Hudson, La., 1894-95-96-97-98 SMALLING, Brad (OT) West Monroe, La., 1999-00-01 SMEDES, William C (C) Vicksburg, Miss., 1893-94 SMITH, Benny (Gunboat) (E) Bossier City, La., 1919
SMITH, Billy (E)
Ruston, La., 1955-56-57
SMITH, Brandon (P)
Baton Rouge, La., 1998
SMITH, Charles, (LB) New Orleans, La., 1996-97-98-99 SMITH, Charlie (C) El Dorado, Ark., 1950-51 SMITH, Clarence I. (HB) Albion, Mich., 1905-06-08 SMITH, David C. (SB) Natchez, Miss., 1976

SMITH Glenn (TR) New Orleans, La., 1967-68 SMITH, Guy (LE) Marshall, Texas, 1952 SMITH, John Hugh (G) Shreveport, La., 1936-37-38 SMITH, Lance (OT) Kannapolis, N.C., 1981-82-83-84 All-SEC 1982-84; All-America 1984 SMITH, Oliver (CB) New Orleans, La. 2000 SMITH, Robert (OL)

Bossier City, La., 2006-07

SMITH, Robert C. (OT) Cleveland, Ohio, 1981 SMITH, Rollis (E) Dubach, La., 1944 SMITH, Spencer L. (OG) Baton Rouge, La., 1976-77-78 SMITH, Thielen (LB) Metairie, La., 1973-74-75 SMITH, Tom (FB) Alexandria, La., 1929-30-31 SMITH, Tommy (LB) Brookhaven, Miss., 1970 SMITH, V. E. (Bob) (HB) Albion, Mich., 1905-08 SMOOT, Raymond (OT) Leesville, La., 1990-92 SMOTHERS, Jason (TE/OG) Destrehan, La., 1991-94 SNYDER, John E. (Texas) (QB) Georgetown, Texas, 1894-95 SNYDER, Rob (TE) Cleveland, Ohio, 2015 SOARES, Fred (ILB) Santa Ana, Cal., 1990 SOEFKER, Buddy (HB) Memphis, Tenn., 1961-62-63 SOILEAU, Danny L. (FB) Elton, La., 1977-78-79\ SOWELL, Claude (HB) Crowville, La., 1926 SPADONI, Jason (RB-LB) Kenner, La., 2002-04-05-06 SPARACINO, Bryan (QB) Denham Springs, La., 1996-97 SPEARS, Marcus (TE/DE) Baton Rouge, La., 2001-02-03-04 All-America, 2004; All-SEC 2003-04 SPEARS, Markeith (ILB/FB) Zachary, La., 1995-96-97-98 SPENCE, Ray (T) Shreveport, La., 1956-57 SPENCER Curtis (HR) Grove, La., 1925 SPENCER, Floyd W. (E) Grove, La., 1912-13 SPENCER, Fritz L. (C) Grove, La., 1919-20-21 SPENCER, George B. (G) Grove, La., 1911-13-14 SPENCER, Hugh Frank (T-G-C) Grove, La., 1916-17 SPERIER, Joseph (RB) Covington, La., 1988 STAFFORD, David Grove (HB-FB) Alexandria, La., 1919 STAGG, Jack (B) Eunice, La., 1943-44 STAGGS, John (S) Texas City, Texas, 1970-71-72 STAMPLEY, James (FB)
Baker, La., 2009-10-11
STANFORD, John T. Baton Rouge, La., 1898-99 STANSBERRY, Allen (ILB)
Baton Rouge, La., 1993-94-95-96
STANTON, Edward J. (OT) Friendswood, Texas, 1977-78 STAPLES, Duncan P. Alexandria, La., 1894-97 STAPLES, Jake (FB) Calhoun, La., 1937-38-39 STARNS, Roman (OG)
Baton Rouge, La., 1994
STAUDINGER, Louis P. (QB) New Orleans, La., 1904 STAYTON, William D. (Judge) (C) Keatchie, La., 1903-04 STEELE, John E. (Pug) (T) Yadkin Valley, N.C., 1921-23-24-25 STELL, J. H. (Jabbo) (HB) Shreveport, La., 1937-38 STELLY, Brandon (TE/FB) Opelousas, La., 1992-93-94 STELTZ, Craig (DB) New Orleans, La., 2005-06-07 All-American 2007; All-SEC 2007 STELTZ, Kevin (FB) New Orleans, La., 2003-04-05 STEPHENS, Harold (LB) Baton Rouge, La., 1966-67-68 STEPTEAU, Mike (CB) San Antonio, Texas. 1992 STEVENS, Ed (HB-QB) Picayune, Miss., 1930-31

STEVENS, Norman G. (Steve) (HB) Picayune, Miss., 1922-23-24-25 STEVENS, Norman (QB) Picayune, Miss., 1950-51-52 STEVENSON, Mario (DB) Memphis, Tenn. STEWART, Carnell (OT) River Ridge, La., 2006-07 STEWART, Marvin (Moose) (C) Picayune, Miss., 1934-35-36 All-SEC 1936; All-America 1935-36 STINSON, Don (HB) Shreveport, La., 1954-55 STORER BILL (F) Rockford, Ohio, 1967-68-69 STOKES, Logan (TE)
Muscle Shoals, Ala., 2013-14
STOKLEY, Nelson (QB) Crowley, La., 1965-66-67 STONECIPHER, Wade (E) Haynesville, La., 1939 STOVALL, Hefley H. (Hank) (QB) Dodson, La., 1927-28 STOVALL, Jerry (HB) West Monroe, La., 1960-61-62 All-SEC 1961-62; All-America 1962 STOVALL, Lloyd J. (C) Dodson, La., 1932-33-34 STOVALL, Robert L. (Strauss) (C) Dodson, La., 1906-07-08-09 STOVALL Rowson R. (HB) Dodson, La., 1907-08-09 STRANGE, Charles (Bo) (T) Baton Rouge, La., 1958-59-60 All-SEC 1958-59-60 STRANGE, Clarence (Pop) (T) El Dorado, Ark., 1935-36 STRANGE, David (G)
Baton Rouge, La., 1963-64-65
STREETE, Jon (LB) Lake Charles, La., 1974-75-76 All-SFC 1976 STREETE, Steve (OG-OT) Lake Charles La. 1971-72 STRICKLAND, Tom (OT) Houston, Texas, 1972-73 STRINGFIELD, Cliff (QB) Bogalusa, La., 1951-52-53 STROTHER, Howard (T)
Baton Rouge, La., 1945-48 STROUP, Andy (WR) LaPlace, La., 1999 STUART, Charles (OT) Sterlington, La., 1969-70-71 STUART, Roy J. (OG) Jackson, Miss., 1974-75-76 STUMPH, John C. (Shorty) (G) New Orleans, La., 1926 STUPKA, Frank (T) Bogalusa, La., 1934-35 STUPKA, Mike (G) Bogalusa, La., 1958-59 SUAREZ, Pedro (PK) Hialeah, Fla., 1989-90-91-92 SULLIVAN, Trey (DB) Donaldsonville, La., 2014 SULLIVAN, Walter (Sully) (HB) Hazelhurst, Miss., 1932-33-34 SUTTON, Mike (DE) New Orleans, La., 1996-97 SWAN, Roovelroe (OLB) Shreveport, La., 1990-91-92 SWANSON, A. E. (Nip) (E-T) Quitman, La., 1926-27-28 SWANSON, Arthur L. (Red) (G-FB-T) Quitman, La., 1923-24-25 SYKES, Gene (E) Covington, La., 1960-61-62

TABER, Casey (QB/WR/F-B) Schulenburg, Texas, 1995-96-97 TALBOT, Edward L. (HB) Napoleonville, La., 1912 TALLEY, Jim (C) Houston, Texas, 1941-42 TARASOVIC, George (C)
Bridgeport, Conn., 1951
All-SEC 1951; All-America 1951 TAYLOR, Brandon (DB) Franklinton, La., 2008-09-10-11 TAYLOR, Curtis (DB) Franklinton, La., 2005-06-07-08 TAYLOR, Jhyryn (WR) Franklinton, La., 2009 TAYLOR, Jimmy (FB) Baton Rouge, La., 1956-57 All-SEC 1957; All-America 1957 TAYLOR, Jimmy (CB) Shreveport, La., 1994 TEAL, Willie, Jr. (CB) Texarkana, Texas, 1976-77-78-79 AII-SEC 1978-79 TEUHEMA, Maea (OL) Keller, Texas, 2015



ROSHTO, James (Jimmy) (HB) Baton Rouge, La., 1949-50-51

All-SEC 1951

SMITH DeSean (TF)

Vero Beach, Fla., 1994

SMITH Eric (WR)

Lake Charles, La., 2013-14-15

TFIIHFMA. Sione (DL) Keller, Texas, 2014 TEXADA, James C. (G-T) Alexandria, La., 1906 THIBODEAUX, Chester B. (Benjy) (DT) Rayne, La., 1977-78-79-80 All-SEC 1979 Alt-SEL 19/9 THIBODEALD, Robert (DT) River Ridge, La., 1992-93 THOMAS, Arthur J. (Tommy) (G) Baton Rouge, La., 1908-09-10-11 THOMAS, Alvin J. (CB) Donaldsonville, La., 1979-80-81-82 Donaldsonville, La., 1979-80-81-THOMAS, Dwayne (DB) New Orleans, La., 2013-14-15 THOMAS, Henry (DT) Houston, Texas, 1983-84-85-86 All-SEC 1986 THOMAS, Lionel (FS/SS) Opelousas, La., 1998-99-00-01 THOMAS, Quentin (DT) Breaux Bridge, La., 2013-14-15 THOMAS, Stanley (DT) Marshall, Texas, 1990-91 THOMASON, Bill (LB) Sulphur, La., 1967-68-69 THOMASSIE, Ryan (0G) Galliano, La., 1995-96-97-98 THOMPSON, Corey (DB)
Missouri City, Texas, 2012-13-15
THOMPSON, Kyle (DB) Monroe, La., 2002 THOMPSON, Leon (TE) Shreveport, La., 1973 THOMPSON, Steve (FB) Winnsboro, La., 1956 THORNALL, Bill (C) Metechin, N.J. 1942 THORNTON, Sam B (T-G) Pitkin, La., 1922-23 THYMES, Derrick (WR) Maringouin, La., 1994 TILLY, L. R. (E) St. Martinville, La., 1909 TINSLEY, Gaynell (Gus) (E) Homer, La., 1934-35-36 All-SEC 1935-36; All-America 1935-36 TINSLEY, Jess D. (T) Haynesville, La., 1926-27-28 TISDALE, Charles H. (HB) New Orleans, La., 1893 TITTLE, Billy (Mgr.) New Orleans, La., 1976 TITTLE, Y. A. (QB-HB) Marshall, Texas, 1944-45-46-47 All-SEC 1946-47 TOCZYLOSKI, Edward (QB) 1940 TOEFIELD, LaBrandon (TB) Independence, La. 2000-01-02 All-SEC 2001 TOLBERT, Tyke (WR) Conroe, Texas, 1988-90 TOLER, Jack Baker, La., 1943-44 TOLIVER, Kevin (DB) Jacksonville, Fla., 2015
TOLIVER, Terrence (WR)
Houston, Texas, 2007-08-09-10 TOLLIVER, Chris (WR) Rayville, La., 2010 TOMLINSON, Todd (P) Miami Fla 1986 TOMS, Randy (TE) Hodge, La., 1969-70 TOOMER, Robert (FB/TB) Sylvester, Ga., 1992-93-94-95 TORRANCE, Jack (Baby Jack) (G-T-C)
Oak Grove La., 1931-32-33 All-SEC 1933 TOTH, Zollie (FB) Pocahontas, Va., 1945-47-48-49 All-SEC 1949 TOWNSEND, Cody (OL) Marrero, La., 2015 TRAPANI, Felix (G) Donaldsonville, La., 1943-45 ALL-SEC 1945 TRICHE, Phillip J. (LB) Metairie, La., 1975-76-77 TRICHEL, Walter S. (FB) Natchitoches, La., 1893 TRIMBLE, Carl Otis (QB-SB)
Tallulah, La., 1974-75-76 TROSCLAIR, Milton (T)
Thibodaux, La., 1962-63-64 TRUAX, Bill (E) New Orleans, La., 1961-62-63 All-SEC 1963; All-America 1963 TRUAX, Chris (OG) Richardson, Texas, 1988-89-90-91 TUCKER, Tim (NG) Meraux, La., 1987 TULLIER, Damien (DT) New Orleans, La., 1996 TULLOS, Earl R. (T) Bogalusa, La., 1943-44-45-46

TULLY, Thomas N. (OG) Baton Rouge, La., 1979-80-81 TUMINFLLO. Ine (F) Brookhaven, Miss., 1952-53-54-55 AII-SEC 1954-55 TURNER, J. Michael (Mike) (LB-OG) Shreveport, La., 1978-79-80-82 TURNER, Jim (G) Baton Rouge, La., 1962-63 TURNER, Lionel (LB) Walker, La., 2002-03-04 TURNER, Nathan (DT) Farmerville, La., 1998 TURNER, Tom (DT/OT) Bastrop, La., 1992-93-94-95 TURNER, Trai (OG) New Orleans, La., 2012-13 TURNER, Win (QB) Baton Rouge, La., 1953-54-56-57 TWILLIE, Troy (CB) Slidell, La., 1994-95-97 TYLER, Herb (QB) New Orleans, La., 1995-96-97-98 TYLER, Robert (FB) Cleveland, Miss., 1996-97 UNDERWOOD, Jason (C) Baton Rouge, La., 1999 UPCHURCH, Tony (FB) Pearland, Texas, 2015



VAIRIN, Kenny (E) New Orleans, La., 1963-64 VALENTINE, Leonard (QB) Marrero, La., 1987 VALENTINE, Miles S. (OG) Ft. Walton Beach, Fla., 1979 VALENTINO, Eric (OLB/DT) Houston, Texas, 1992-93-94-95 VAN BUREN, Ebert (HB) Metairie, La., 1948-49-50 VAN BUREN, Steve (HB) New Orleans, La., 1941-42-43 All-SEC 1943 VASTOLA, Tony (DB) River Ridge, La. 2000

VAUGHN, Cameron (LB) Terrytown, La., 2002-03-04-05 VENABLE, Jack Covington, La., 1943 VENABLE, John Camden, Ark., 1951 VENTRESS, Nigel (OLB) Port Arthur, Texas, 1989 VERNON, Benton R. (C) Ruston, La., 1923-24-25 VICKERS, Donald G. (C) Greenwell Springs, La.. 1979 VINCENT, Justin (RB) Lake Charles, La., 2003-04-05-06 VINCENT, Mike (LB) Sulphur, La., 1963-64-65 All-SEC 1964 VINEYARD, Hershal (Sleepy) (G)

Albertville, Ala., 1926-27 VINSON, Ronnie (DB) New Orleans, La., 2011 VIRGETS, Warren (E)

Baton Rouge, La., 1950-51

VOORHIES, Devin (DB) Woodville, Miss., 2014-15

Baton Rouge, La., 1948-49-50



WADDILL, George D. Baton Rouge, La., 1894 WAGNER, James, Jr., (PK) New Orleans, La., 1981 WALDEN, Henry E. (E) Marksville, La., 1913-14 WALES, Korey (FB) Kentwood, La., 1998 WALET, P. H. (HB) New Iberia, La., 1911 WALKER, Delmar (Del) (TB) Baton Rouge, La., 1969-70-71 WALKER, Denard (CB) Garland, Texas, 1993-94-95-96 WALKER, Jack (HB) Houma, La., 1936 WALKER, R. F. (Foots) (G-T) Dodson, La., 1913-16 WALKER, Reggie (ILB) New Orleans, La., 1989-90-91 WALKUP, David (ILB)
The Woodlands, Texas, 1989-90-91-92 WALL, Benjamin B. (HB) Alexandria, La., 1898-99 WALLIS Linnel L (SE)

Houma, La., 1977-78-79-80

WALSH, Ewell (G) Tempe, Ariz., 1949-50 WALTON, R. H. (Tough) (T-G) Albermarie, La., 1914-15 WARD Steve (FR) Baton Rouge, La., 1960-61-62 WARE, Spencer (RB) Cincinnati, Ohio, 2010-11-12 WARMBROD, James (C) Belvidere, Tenn., 1936-37 WARNER, Ambrose D. (HB) Robert, La., 1922-23-25 WASHINGTON, Brandon (DT) Tuscaloosa, Ala., 2002-03-04-05 WASHINGTON, Evan (OL) DeSoto, Texas, 2013-14 WASHINGTON, Isaiah (DE) New Orleans, La., 2015 WASHINGTON, Ricardo (TE/ILB) Bogalusa, La., 1990-91-92-93 WASHINGTON, Tim (DE) Sugar Land, Texas, 2005 WATERMEIER, Chris (SNP) Metairie, La., 1992-93 WATKINS, Slip (TB/FL) Ft. Lauderdale, Fla., 1988-89 WATSON, A. Scott (S) Pensacola, Fla., 1979-82 WATSON, John E. (OG) Bossier City, La., 1977-78-79-80 WEATHERSBY, Toby (OL) Houston, Texas, 2015
WEATHERSBY, Robert B. (Bob) (OT)
Athens, Ga., 1980-82
WEAVER, A. V. (Tubbo) (T) Natchitoches, La., 1924 WEAVER, Odell (HB) Homer, La., 1940-41 WEAVER, Otto L. (E) Natchitoches, La., 1924-25 WEBB, Charles (E) McComb. Miss., 1943-44 All-SEC 1943 WFRR Kendall (NT) Metairie, La., 1992 WEBER, S. R. (Chink) (F) Baton Rouge, La., 1924 WEBSTER, Corey (WR/CB) Vacherie, La., 2001-02-03-04 All-America 2003-04; All-SEC 2002-03-04 WEBSTER, Rene J. Jeanerette, La., 1894 WEIL, Edgar E. (FB) Alexandria, La., 1905-06 WEIMAR, John Baton Rouge, La., 1943 WEINSTEIN, John (DT) Opelousas, La., 1970 WELKER, Jimmy (QB) Tarzana, Calif., 2007 WELLS, Sean (OT)
Jenks, Okla., 1993-94-95-96
WELTER, D.J. (LB) Crowley, La., 2013-14 WESLEY, Joseph (ILB) Brookhaven, Miss., 1995-96-97-98 WEST, Billy (FB) Natchitoches, La., 1949-50-51 WEST, Brian (DE) West Monroe, La., 2003-04 WEST, Jim (SB) Bossier City, La., 1967-68-69 WEST, Kerry L. (OT) Pineville, La., 1979-80 WESTBROOK, John T. (E) Baton Rouge, La., 1894-95-96-97 WHARTON, Scott (NG) Baton Rouge, La., 1988-89-90-91 WHITE, Chad (DB) Hammond, La., 2001-03 WHITE, Clifton (SS) Hahnville, La., 1997 WHITE, Corey (OLB/DE) Shreveport, La., 1990-91-92-93 WHITE, James R. (TE) Rayville, La., 1981-84 WHITE, Lyman D., Jr. (DE) Franklin, La., 1977-78-79-80 All-SEC 1978-79-80 WHITE, Tre'Davious (CB)
Shreveport, La., 2013-14-15
WHITFILL, Steve (DE-LB)
Dallas, Texas, 1973-74

WIBFL Garret (OL) Metairie, La., 2006 WICKERSHAM, Jeff (OB) Merritt Island, Fla., 1983-84-85 WILBANKS T.F. (HR) Shreveport, La., 1917 WILEY, Samuel (Chuck) (DT)
Baton Rouge, La., 1994-95-96-97
All-SEC 1995-96-97 WILKERSON, Ben (C) Hemphill, Texas, 2001-02-03-04 All-America, 2004; All-SEC 2003-04 Rimington Award 2004 WILKINS, Ray (HB) Homer, La., 1960-61-62 WILLIAMS, Anthony (ILB/TE) Monroe, La., 1989-90-91-92 WILLIAMS, Armand (WR) Slidell, La., 2013 WILLIAMS, Bobby (ILB/OLB) Ruston, La., 1991-92-93-94 WILLIAMS, Chris A. (CB) Tioga, La., 1977-78-79-80 All-SEC 1978-80 WILLIAMS, Darrel (RB) New Orleans, La., 2014-15 WILLIAMS, Darrell (FB/TE)
Hempstead, Texas, 1988-90-91 Hempstead, IEARS, 1700-70-71
WILLIAMS, Germaine (FB)
Donaldsonville, La., 1990-91-92-93
WILLIAMS, Harvey (TB)
Hempstead, Texas, 1986-87-89-90
AII-SEC 1990 WILLIAMS, Henry L. (E)
Baton Rouge, La., 1906
WILLIAMS, John (WR)
Breaux Bridge, La., 2009 WILLIAMS, Keiland (RB) Lafayette, La., 2006-07-08-09 WILLIAMS, Kyle (DT)
Ruston, La., 2003-04-05 All-SEC 2005; All-America 2005 WILLIAMS, Lawrence (LB) Lake Charles La 1980-81-82 WILLIAMS, Lee (ILB) Monroe, La., 1992 WILLIAMS, Louis (OT) Ft. Walton Beach, Fla., 1997-98-99-00 WILLIAMS, Mike (CB) Covington, La., 1972-73-74 All-SEC 1973-74; All-America 1974 WILLIAMS, Roger (WR) Bay St. Louis, Miss. 2000 WILLIAMS, T. Demetri (DT) Plaquemine, La., 1978-79-80 WILLIAMS, Tabari (RB) Hiram, Ga., 2012 WILLIAMS, Theo (DE/OLB) Marrero, La., 1996-97-98 WILLIAMS, Torran (DT) Miami, Fla., 2002-03 WILLIAMS, Wayne (WR/CB) Brazoria, Texas, 1988-89-90-91 WILLIAMS, Willie (TE)
Houston, Texas, 1987-88-89 WILLIAMS, Wylin (FL) New Orleans, La., 1994 WILLIAMSON, Charles (Chuck) (TE) Baton Rouge, La., 1971-72 WILLIFORD, Josh (OG) Dothan, Ala., 2010-11-12-13 WILLIS, Ryan (DE) New Orleans, La., 2004-05-06 WILSON, Barry (C) New Orleans, La., 1965-66-67 All-SEC 1967 WILSON, Karl (DT) Baton Rouge, La., 1983-84-85-86 All-SEC 1985-86 WILSON, N. A. (Fatz) (G) Shreveport, La., 1926-27-28 WILSON, Roy (E-G) Bossier City, La., 1930-31-32 WILSON, Sheddrick (WR) Thomasville, Ga., 1992-93-94-95 All-SEC 1995 WIMBERLY, Abner (E) Oak Ridge, La., 1943-46-47-48 WINDOM, Calvin (TB) Orlando, Fla., 1988-89-90 WINEY, Brandon (OT) Lake Charles, La., 1998-99-00 WING, Brad (P) Melbourne, Australia, 2011-12 All-SEC 2011; All-America 2011 WINKLER, Joe (S) New Orleans, La., 1971-72-73 WINSTON, Roy (Moonie) (G) Baton Rouge, La., 1959-60-61 All-SEC 1961; All-America 1961 WINTLE, James V. (Wee Willie) (QB-HB) Leesville, La., 1921-22

WOOD, John (DE) Lake Charles, La., 1970-71-72 All-SEC 1972 WOOD, John (E) Lake City, Fla., 1954-55-56 WOODARD, Risdon E. (Red) (T) Dubberty, La., 1919-20-22 WOODLEY, David E. (QB) Shreveport, La., 1977-78-79 WOODS, Al (DT) Elton, La., 2006-07-08-09 WOODS, Damien (CB) Slidell, La., 1998-99 WORKMAN, Marc (SNP) Shreveport, La., 1994 WORKMAN, Tori (DT) Winston-Salem, N.C., 1992-93 WORLEY Mitch (LR-P) Dallas, Texas, 1966 WORLEY, Wren (G) El Dorado, Ark., 1946-47-48 All-SEC 1946 WRIGHT, Andrew (TE) Lake Charles, La., 2006 WRIGHT, James (WR) Belle Chasse, La., 2010-11-12-13 WRIGHT Mike (RT) Sulphur, La., 1968-69-70 WROTEN, Claude (DT) Bastrop, La., 2004-05 All-America 2005: All-SEC 2005 WYATT, Bryce (DE) Lake Charles La 2001-02-03 WYNNE, Bob (OL) New Orleans, La., 1999



YATES, Bertis (Bert) (FB) Haynesville, La., 1932-33-34 YATES, Jesse (E) N. Little Rock, Ark., 1949-50-51 YEAGER, Rudy (T) Philadelphia, Pa., 1951 YEARBY, Ronnie (OL) Columbia, La., 1984 YOKUBAITIS, Mark (LB) Houston, Texas, 1972 YORK, Wendell (SNP) Baton Rouge, La., 1999-01-02 YOUNG, Charles G. (T-G) Homer, La., 1893-94 YOUNG, Jerry (G) Lafayette, La., 1962-63 YOUNG, Jimmy (CB) San Antonio, Texas, 1987-88-89 YOUNG, John (C) Ruston, La., 1999-01-02 YOUNG, Rodney (S/CB) Grambling, La., 1991-92-93-94 YOUNGBLOOD, Tommy (DE) Shreveport, La., 1967-68

ZAUNBRECHER, Godfrey (C) Crowley, La., 1967-68-69 All-SEC 1968-69 ZEHYOUE, Anthony (DL) Liberia, 2007 ZENON, Jonathan (DB) Breaux Bridge, La., 2005-06-07 ZERINGUE, Brian (FB) Raceland, La., 1973 ZICK, Francis (T) Phillipsburg, N.J., 1941-42 ZIEGLER, Paul (G) Crowley, La., 1954-55-56 All-SEC 1956 ZIMMERMANN, P.J. (SNP) New Orleans, La., 2006 7INGER Keith (TE) Leesville, La., 2003-04-05-07

Bold - Player on 2016 Roster



WHITLATCH, Blake (LB)
Baton Rouge, La., 1975-76-77
WHITLEY, John (Jay) (C)
Baton Rouge, La., 1976-77-78

All-SEC 1978

WHITMAN, Ralph (T) Jennings, La., 1938-39 WHITTY, Marcus (TE)

Houston, Texas, 2002

AII-SEC. 2004-05

Tyler, Texas, 1943

WHYTE, Vernon

WHITWORTH, Andrew (OT) Monroe, La., 2002-03-04-05



WITTEN, Jeremy (P) Louisville, Ky., 1997-98-99

WOLF, Sidney K. (Izzy) (HB) Baton Rouge, La., 1920



# TIGER STADIUM



68-10

Home record under Les Miles

321-105-13

Night record

408-147-18

All-time record (.728)

49-5

Saturday night record under Les Miles

33-0

Record in non-conference home games under Les Miles

45

Consecutive home wins over non-conference teams dating back to 2001

50

Years ranked in the top 10 in national attendance

93rd

Year of LSU Football in Tiger Stadium dating back to 1924

14

Undefeated home seasons, including four under Les Miles

QQ

Times the crowd has exceeded 90,000 for a game

1,500

Old dorm rooms below the east and west stands

74-9

Saturday night record since 2000

10

Trips by the ESPN "College GameDay" crew

102,321

New stadium capacity and largest attendance set six times since 2014

22

School-record winning streak from Oct. 24, 2009 to Oct. 13, 2012

## THE FACTS

Year Built: 1924 Capacity: 102,321

Largest Crowd: 102,321 (six times since 2014)

First Game: vs. Tulane, 11/25/24

First Night Game: vs. Spring Hill, 10/3/31

## NATIONAL STADIUM CAPACITY

MALIONAL	SIADION OF	IIACIII
1. Michigan	Michigan	107,601
2. Penn State	Beaver	106,572
3. Ohio State	Ohio	104,944
4. Texas A&M	Kyle Field	102,733
5. Tennessee	Neyland	102,455
6. LSU	Tiger	102,321
7. Alabama	Bryant-Denny	101,821
8. Texas	Texas Memorial	100,119
9. USC	LA Coliseum	93,607
10. Georgia	Sanford	92.746

GO ONLINE: LSUsports.net/360








# THE PRESERVATION OF TIGER STADIUM

In August 2010, the LSU Athletic Department and the Tiger Athletic Foundation launched a campaign to preserve and restore the look of Tiger Stadium. The highly-successful campaign has enhanced the atmosphere in and around the iconic venue. With the expansion of the South End Zone, Tiger Stadium's capacity is now 102,321. All of the projects were privately funded by TAF.





## **WEST & NORTH STADIUM PLAZAS**

Prior to the start of the 2012 season, construction was completed on the first part of the west side plaza that includes new gates, All-American and Hall of Fame plazas and the National Championship plaza that showcases the past, present and future of LSU football. Construction on the north plaza of Tiger Stadium was completed prior to the 2013 season. This update maintains the great look and feel of Tiger Stadium while preserving the facility in a way that allows it to continue to function for years to come.



## TIGER STADIUM WINDOWS

On Nov. 1, 2012, all 428 windows on the North side of Tiger Stadium were replaced, marking the initial phase in the Preservation of Death Valley. The 300 remaining windows on the east and west sides of Tiger Stadium were also sponsored and replaced after the 2013 season. The new windows restore the original look of the stadium on the outside and provide interior protection from the elements.



## SOUTH END ZONE PROJECT

The south end zone expansion was completed before the 2014 season. The expansion included 66 suites, approximately 3,000 club seats and 1,400 general public seats above the current south end zone bowl. The addition also features two brand new HD corner scoreboards that are among the best in the SEC.



## **NEW LIGHTING**

A new, state-of-the-art lighting system was installed prior to the 2012 season that turns the upper archways of the north end of the stadium purple and gold and lights the iconic "LSU" on the stadium's north scoreboard. The visually outstanding system perpetuates the legend of the stadium's night games. Following an LSU win, the north end of the stadium lights up in "victory gold."

For more information visit www.PreserveDeathValley.com





Hearing those words from public address announcer Dan Borne' as the Tigers enter the stadium brings chills to even the casual LSU football fan and sends shivers to those on the opposing sideline. Seven days a year, Tiger Stadium becomes the fifth largest city in the state of Louisiana as over 100,000 fans pack the cathedral of college football to watch the Tigers play. For LSU fans, there's nothing better than spending a night in Tiger Stadium. LSU home football games are events talked

For opponents, however, it's another story as Tiger Stadium is an intimidating venue that has been called one of the most dreaded road playing sites in all of college football. Seating over 100,000 fans and nicknamed "Death Valley," poll after poll has proclaimed Tiger Stadium as one of the greatest sites anywhere for a football game -- college or professional.

## No Place Like Home

LSU enters the 2016 season having won 68 of its 78 games under coach Les Miles in Tiger Stadium, a stretch that dates back to the start of the 2005 season and includes wins over 20 Top 25 teams. Under Miles, the Tigers shattered the school record for consecutive home victories with 22 from Oct. 24, 2009 to Oct. 13, 2012. LSU is a perfect 33-0 against nonconference teams at home when Miles is on the sideline.

LSU is 98-15 at home since the 2000 season -- including perfect home records of 7-0 in 2004, 8-0 in 2006, 7-0 in 2010, 6-0 in 2011 and 7-0 in 2013. Only three times since 2000 have the Tigers lost more than one home game.

The Tigers in 2015 posted victories before three sell-out home crowds in excess of 102,000, including wins over 18th-ranked Auburn and eighth-

ranked Florida.

The 2015 home schedule was marked by a pair of unusual occurrences. The season opener versus McNeese State was stopped in the first quarter due to severe lightning and eventually canceled when the lightning persisted throughout the evening. And, LSU in 2015 held an impromptu home game against South Carolina in Tiger Stadium after severe flooding in Columbia, S.C., the week prior to the game forced the contest to be moved to Baton Rouge.

about year round and happenings in Tiger Stadium are passed down from generation to generation.

The 2014 season featured the opening of the South End Zone Expansion, increasing Tiger Stadium's seating capacity to 102,321. LSU averaged a school-record 101,723 fans for seven home games, recording sold-out attendance figures of 102,321 for its home games against Mississippi State, Ole Miss and Alabama.

LSU in 2013 was undefeated

(7-0) at home for the fourth time in the Miles Era. The home schedule was highlighted by wins over No. 17 Florida and No. 9 Texas A&M.


The 2012 season saw the Tigers shatter the school total attendance record, packing in a combined 741,005 fans for eight games. The Tigers knocked off third-ranked South Carolina, 23-21,with a spectacular fourth quarter on Oct. 13 in front of 92,734. The win was LSU's 22nd consecutive home triumph, representing a school record.

One of the most anticipated game in Tiger Stadium history occurred on Nov. 3, 2012, against top-ranked Alabama.

After weeks of buildup, a then school-record 93,374 fans and nearly 1,000 credentialed media saw the Tide escape with a 21-17 victory. However, the atmosphere that evening left an indelible image for many. ESPN personality Scott Van Pelt, attending his first LSU home game, said the following two days later on his radio show: "There is nothing I would put ahead of that, that I've ever seen in any sport. When you're there, you don't want to miss anything."

Fans and media came from across the globe to attend the event. Alex Ferguson of Sky Sports UK wrote, "This has been one of the greatest experiences of my life, and any self-respecting sports fan has to go to a game in Tiger Stadium."

In 2011, the Tigers capped a perfect 12-0 regular season with a 41-17 victory over No. 3 Arkansas. An attendance of 93,108 -- at the time the third-largest in the stadium's history -- watched LSU erase a 14-0 deficit by outscoring the Razorbacks 41-3 the rest of the way. In six home games during its SEC Championship run, LSU outscored its opponents





# "DRACULA AND LSU FOOTBALL ARE AT THEIR BEST AFTER THE SUN GOES DOWN."

-Beano Cook, ESPN

by a combined score of 253-57. It was the first time since the 1958-59 seasons that the Tigers posted consecutive undefeated seasons at home.

LSU averaged over 92,000 fans for the seventh straight year in 2011, as a then school-record average of 92,868 spectators piled into Tiger Stadium to see the Tigers play. The mark shattered the previous singleseason average attendance mark set during the 2010 campaign with 92,718 fans per contest.

On Nov. 8, 2008, LSU eclipsed the 93,000fan mark for the first time in school history when 93.039 spectators welcomed back former coach Nick Saban and top-ranked Alabama. LSU fell to the Crimson Tide, 27-21 in overtime, in what was then the most to ever see a game in Tiger Stadium. That mark was surpassed in 2009 when once again the nation's top-ranked team, the Florida Gators, played under the lights on Oct. 10. A then school-record 93,129 fans watched Florida defeat LSU, 13-3.

The Tigers posted a 6-1 home mark during their 2007 national championship season, including a thrilling 28-24 victory on Oct. 6 over Florida that was played before a crowd of 92,910 and a national primetime audience on CBS. Legendary CBS Sports announcer

Verne Lundquist to this day says it is the loudest he has ever heard a stadium during a broadcast.

The 2005 season saw Tiger Stadium play host to its first Monday night game as LSU dropped an overtime thriller to Tennessee after the game was postponed two days due to Hurricane Rita. The LSU-Tennessee contest was the most-watched college football game in the history of ESPN2 as 2.77 million homes tuned in.

Due to the devastation to New Orleans and the Louisiana Superdome by Hurricane Katrina, Tiger Stadium served as the playing site for four New Orleans Saints games in 2005, as well as hosting the Tulane-Southeastern Louisiana contest. In all, 11 games (seven NCAA and four NFL) were played in Tiger Stadium during the 2005 season.

Part of the lore of Tiger Stadium is the tradition of playing games at night, an idea that was introduced in 1931 against Spring Hill (a 35-0 LSU victory). In 2006, LSU celebrated its 75th year of playing night football in Tiger Stadium. Since that first night game in 1931, LSU has played the majority of its games at night and the Tigers have fared better under the lights than during the day. Since 1960, LSU is 240-64-4 (.786) at night in

Tiger Stadium compared to a 31-26-3 (.542) record during the day over that span. Since 2000, LSU is 74-9 in night games and head coach Les Miles is 49-5 in Saturday night games in Death Valley.

CBSSports.com's Dennis Dodd wrote in Oct. 2009 of LSU's fabled night history, "It has turned the knees of All-Americans to goo. It has caused coaches to lose their coaching minds. It only happens at a special space at a special time. LSU can be up, LSU can be down, but LSU's best weapon remains ... sunset."

LSU has averaged 78,389 spectators for each of its 376 contests in Tiger Stadium since the NCAA began compiling official attendance figures in 1957. Since the start of the NCAA's attendance compilations, LSU has finished in the nation's top 10 in average attendance in 52 of the past 59 seasons. The Tigers have drawn 29,474,332 fans since 1957. LSU passed the 25,000,000-mark in alltime attendance in 2009.

Tiger Stadium first opened its gates to fans in the fall of 1924 as LSU hosted Tulane in the season finale. Beginning with that first game in Tiger Stadium, LSU has posted a 409-147-18 (.728) mark in Death Valley. LSU's overall home record since the start of football in 1893 is 489-168-19 (.737).









# HISTORY Tiger Stadium









#### **Testimonials**

Tiger Stadium tradition and lore has seen its share of national publicity as one of the most talked about venues in all of sports.

In 1998, Sport Magazine named Tiger Stadium "the most feared road playing site in America," and in 1996, ESPN named LSU's pre-game party the best in all of America. Those surveys supported the previous polls by Gannett News Service in 1995, The Sporting News in 1989 and the College Football Association in 1987, that depict Tiger Stadium as the most difficult place for a visiting team to play.

Sports Illustrated's Rick Reilly, in a column comparing college football to professional football, penned that "College football is LSU's Tiger Stadium at night." ESPN's Chris Fowler called LSU his favorite gameday experience in the Sports Illustrated's On Campus issue in

In 2002, after a 33-10 nonconference win over Miami (Ohio), UM coach Terry Hoeppner said of Tiger Stadium, "that's as exciting an environment as you can have. I thought the crowd was a factor for us because we had communication problems we haven't had at Michigan and Ohio State."

After a victory before a national television audience on ESPN in 2001, ESPN sideline reporter Adrian Karsten said, "Death Valley in Baton Rouge is the loudest stadium I've ever been in. There are very few stadiums in America worth a touchdown, but the Bayou Bengals certainly have that advantage in Tiger Stadium."

In 2007, the acclaim continued when The Bleacher Report ranked "Death Valley" as the third toughest venue in the world to play in. LSU's

run to a national title and record crowds led ESPN.com to proclaim Tiger Stadium as "The Scariest Place to Play in America" for an opposing team in a list of stadium rankings.


Wright Thompson of ESPN.com wrote in 2008, "It was electric. When Death Valley is rocking, it seems as if it might actually take flight. On Saturday, I went back to Baton Rouge to see Alabama barely beat LSU, and was, once again, reminded that Tiger Stadium is the best place in the world to watch a sporting event."


The stadium's sheer noise and tradition has carried into a new decade. In 2010, The Sporting News proclaimed Tiger tailgating and "Saturday Night in Death Valley" as the top gameday tradition in all of college football. That same year, the Associated Press named Tiger Stadium as the top place to tailgate in college football.

Following the 2012 season, Athlon Sports wrote, "Be it the vast and unique tailgating menu or Richter Scale-inducing fans, few places in the nation can send chills down your spine like a game at Tiger Stadium. As one of the loudest and most rabid atmospheres in the nation, LSU boasts one of the most daunting home-field advantages in college football — especially at night."

#### **Great Moments**

The 2007 national championship season featured some of Tiger Stadium's most exciting moments, including a 28-24 win over Florida on Oct. 6. Top-ranked LSU overcame a 10-point fourth-quarter deficit to beat the ninth-ranked Gators in front of 92,910 fans - then the largest crowd in stadium history











**BAYOU COUNTRY** Tiger Stadium transforms into a country music cathedral each May with the three-day Bayou Country Superfest, an annual festival that is one of the top tourist destinations in Baton Rouge and the South. BCS has seen the likes of SUPERFEST Kenny Chesney, Zac Brown Band, Tim McGraw, Carrie Underwood, Rascal Flatts, Jason Aldean and Keith Urban.

- and a primetime CBS national television audience. Just two weeks later, Matt Flynn connected with Demetrius Byrd on a 22-yard TD pass with one second remaining to give LSU a 30-24 victory over Auburn in a game televised by ESPN. LSU rallied from deficits of 17-7 at halftime and 24-23 with three minutes left in the contest to capture the electrifying win.

Though already considered one of the most raucous stadiums in all of college football, the 2003 season saw Tiger Stadium take it to another level during LSU's national title run, as the team, along with the fans, captivated the national media almost on a weekly basis. CBS televised Matt Mauck's last-minute game-winning pass to Skyler Green against Georgia before a crowd of 92,251, while ESPN was on hand for a dominating 31-7 victory over Auburn. The Tigers closed out the 2003 home slate with a 55-24 win over Arkansas before what was then the second-largest crowd in school history (92,213). The contest was televised to a national audience by CBS and the win propelled LSU to the SEC Championship Game

In 2001, the Tigers clinched a berth in their first SEC Championship Game with a 27-14 victory over Auburn in the season finale in Tiger Stadium. After the contest, thousands of Tiger fans spilled onto the stadium floor to celebrate the victory. The Auburn game was traditionally played earlier in the season, but the attacks of September 11 postponed the contest until the final week of the regular season.

In 2000, the goal posts came down twice. Immediately after the Tigers upset then-No. 11 ranked Tennessee 38-31 in overtime, the capacity crowd of 91,682 flowed onto the field of Tiger Stadium to celebrate the victory. Hundreds of students lined the sidelines and the back of the north end zone as the Tigers held the Vols scoreless in overtime for the victory.

The goal posts came down again in the final home game of the 2000 season as the Tigers posted a 30-28 win over Alabama, their first victory over the Crimson Tide in Tiger Stadium since 1969.

The goal posts fell for the first time in 1997 as all of America witnessed one of the most explosive nights in the history of the grand stadium when the Tigers upended No. 1-ranked Florida before a national television audience. A sea of Tiger fans swamped the floor of Tiger Stadium as both goal posts came crashing down -- a scene that was replayed countless times on college football highlight shows.

One of the most famous moment in Death Valley history took place on "The Night The Tigers Moved the Earth," Oct. 8, 1988. When Tiger quarterback Tommy Hodson threw to Eddie Fuller for a winning touchdown against Auburn, the explosion of the crowd was so thunderous that it caused an earth tremor

that registered on a seismograph meter in LSU's Geology Department across campus.

Then there was the night the Tigers nearly upset No. 1-ranked Southern Cal before a sellout crowd on Sept. 28, 1979. The Tigers came up short, but the crowd roared from kickoff to final gun in a game many ardent LSU followers rank as the loudest in stadium

And of course there was Halloween night 1959, when Billy Cannon made his famous 89-yard punt return to lead No. 1 LSU past No. 3 Ole Miss. Legend has it that families living near the campus lakes came running out of their homes in fear of the noise erupting around them.

Those are the highlights, some of which have shaped the character of this great stadium. But week in and week out each fall, a new chapter unfolds in the history of Death Valley.

Aside from football, Tiger Stadium has served as a concert venue since 2010. Each spring for the past seven years, Death Valley has played host to "Bayou Country Superfest", a three-day country music festival that has featured the likes of Taylor Swift, Blake Shelton, Kenny Chesney, Tim McGraw, Zac Brown Band, Rascal Flatts, Keith Urban, Carrie Underwood, Jason Aldean and Luke Bryan.

## History

The home of one of football's proudest





traditions, Tiger Stadium once served as a dormitory for approximately 1,500 students, and while Broussard Hall, then LSU's athletics dormitory, was being renovated during the fall of 1986, the LSU football players lived in Tiger Stadium.

The original phase of construction was completed in 1924. This first phase included the east and west stands, which seated about 12,000. Seven years later (1931), the sides were extended upward to accommodate an additional 10,000 fans, raising the capacity to 22,000. In 1936, the stadium seating capacity was increased to 46,000, with the addition of 24,000 seats in the north end, making Tiger Stadium into a horseshoe configuration.

The next phase of construction took place in 1953 when the stadium's south end was closed to turn the horseshoe into a bowl, increasing the seating capacity to 67,720.

The original upper deck atop the west stands was completed in 1978, and it added 8,000 seats to the stadium's capacity.

Additional seating in two club level sections, which flanked the existing press box, brought the total addition to approximately 10,000 seats and raised the stadium's capacity to approximately 78,000.

Refurbishing began on the stadium in the summer of 1985, when the east and west stands were waterproofed, and 25,000 chair back seats were added to replace the older "bench" type seats. Another phase of improvements was completed in 1987 when the north and south stands were waterproofed and newer bleachers were again installed to replace the older ones.

The playing field was moved 11 feet south in 1986 to provide more room between the back line of the North End Zone and the curvature of the stadium fence, which surrounds the field. It also put the playing area in the exact center of the arena's grassy surface.

Prior to the 1987 season, more seats were installed at the upper portion of the west lower stands in Tiger Stadium. Also, the stadium's seating arrangement was renumbered to make all seats a uniform size. The addition of bleacher seating in 1988 brought the capacity to 80,150, but the elimination of some bleacher seating after the 1994 season dropped the capacity to 80,000.

Now the sixth-largest on-campus stadium in college football, Tiger Stadium continues to provide fans with the ultimate college football experience. Prior to the 2000 season, 11,600 seats were added with the installation of the east upper deck, bringing the capacity to nearly 92,000. In addition to the new east upper deck, 70 skyboxes, called "Tiger Dens," were built, giving Tiger fans luxury accommodations. The addition of the 11,600 seats in 2000 marked the first expansion to

Tiger Stadium since 1978, when the original west upper deck was completed.

The distinctive environment of Tiger Stadium became even more pronounced in 2005 as the ambitious West Upper Deck project was virtually completed. Construction on the project -- which began immediately after LSU's home finale against Ole Miss in November of 2004 - carried a \$60 million price tag and rebuilt over 3,200 special amenity seats as a well as a state-of-the-art press box to Tiger Stadium. The west side renovation, which included the removal and rebuilding of the upper deck to mirror the east side upper deck, was completely finished during the 2006 season.

In 2009, major technological advances were made when Tiger Stadium added an 80-foot wide high-definition video board to the north end zone of the facility. Called one of the largest video boards in all of college athletics, the HD board measures 27-feet high and 80-feet wide.

In August 2010, LSU Vice Chancellor and Director of Athletics Joe Alleva and the Tiger Athletic Foundation launched a campaign to preserve and restore the look of Tiger Stadium. The 428 windows on the north side of the stadium were completely refurbished. The 300 remaining windows on the east and west sides of the stadium were completed for the 2013 season.

# Tiger Stadium HISTORY

Prior to the 2012 season, construction was completed on the first part of the west side plaza that includes new gates, All-American and Hall of Fame plazas and the national championship plaza that showcases the past, present and future of LSU football. Construction on the north plaza of Tiger Stadium was completed prior to the 2013 season.

The 2012 season saw a new tradition established at Tiger Stadium. Following an LSU victory, the north end of the stadium lights up in "victory gold." The new unique look is a part of a state-of-the-art lighting system that was installed prior to the season that turns the upper archways of the north end of the stadium to purple and gold. Also prior to the 2012 campaign, letters spelling out Tiger Stadium were installed on the west side.

In April 2012, a new exciting era

of Tiger Stadium was unveiled by Alleva, as plans were announced for the South End Zone Expansion. Construction was completed prior to the 2014 season for 66 suites, approximately 3,000 club seats above the existing south end zone seats, and 1,400 general public seats above the new suite and club seating. The project, privately funded by Tiger Athletic Foundation, brought the capacity of Tiger Stadium to 102,321, making it the sixth-largest stadium in the nation.

For more information, visit www.preservedeathvalley.org.







# HISTORY Tiger Stadium Records

	LSU	OPPONENT
JSHING	250 kg. Allan Dannarad (Ola Mira 2004)	0041 01 11 1 (0.1 400
ds	250 by Alley Broussard (Ole Miss, 2004) 43 by Charles Alexander, 1977	291 by Shaun Alexander (Alabama, 199
empts chdowns	4- four times (last: LaBrandon Toefield (Utah State, 2001)	4 by Shaun Alexander (Alabama, 199
gest rush	88 yards by Adrian Dodson (Tulane, 1940)	4 by Ollutti Alexander (Aldubilla, 177
SSING		
S	438 by Tommy Hodson (Tennessee, 1989)	464 by Rex Grossman (Florida, 200
npletions	33 by Jeff Wickersham (Mississippi St., 1983)	37 (three times; last: Brandon Doughty, Western Kentucky, 201
empts	58 by Josh Booty (Auburn, 1999)	72 by Levi Brown (Troy, 200
ıchdowns	5 by Zach Mettenberger (UAB, 2013)	5 by Rex Grossman (Florida, 200
ngest Pass	94 yards - Anthony Jennings to Travin Dural (Sam Houston St., 2014)	93 yards - David Greene to Tyson Brownir (Georgia, 200
otal Offense		,
otat Offerise	61 by Josh Booty (Auburn, 1999)	74 by Levi Brown (Troy, 200
rds	433 by Tommy Hodson (Tennessee, 1989)	463 by Rex Grossman (Florida, 200
		*
ECEIVING ceptions	14 by Wendell Davis (Ole Miss, 1986)	12 by David Martin (Tennessee, 200
rds	248 by Todd Kinchen (Mississippi St., 1991)	175 by Brandon Middleton (Houston, 200
us uchdowns	5 by Carlos Carson (Rice, Sept. 24, 1977)	2 by mai
ышанна	ο ως συπου συπουπ (πιου, συμπ. 24, 1777)	Z uy IIIdi
TURNS	7 (twisse last Eddis Kansing - Katualus 1997)	
nt Returns nt Return Yards	7 (twice; last: Eddie Kennison, Kentucky, 1994) 163 by Trindon Holliday (North Texas, 2008)	
koff Returns	7 by Trindon Holliday (Worth Texas, 2006)	
koff Return Yards	164 by Trindon Holliday (Georgia, 2008)	
ng Punt Return	100 by Eddie Kennison (Mississippi St., 1994)	
ng Kickoff Return	100 by Eric Martin (Kentucky, 1981)	
ng Missed FG Return	100 by Odell Beckham Jr. (UAB, 2013)	
II. Dumasas		
All-Purpose	376 by Kevin Faulk (Houston, 1996)	
	5.5 Sf norm radio (nodoton, 1770)	
CORING nts	30 by Carlos Carson (Rice, 1977)	24 – twice (last: Peyton Hillis, Arkansas, 200
	· · · <b>,</b> · · · · · · · · · · · · · · · · · · ·	
EFENSE kles	21 by Al Richardson (South Carolina, 1982)	
cks	3 (by several; last: Lewis Neal, Florida, 2015)	
erceptions	3 (twice; last: Craig Burns, Ole Miss, 1970)	
ICKING	/ h., and and Jack Jack Jack Jack Jack Jack Jack Jack	
eld Goals	4 by several (last: Josh Jasper vs. Arkansas, 2009)	
ngest Field Goal Ts Made	54 yds. by Wade Richey (Kentucky, 1996) 10 by Bobby Moreau (Rice, 1977)	
ngest Punt	71 by Matt DeFrank (Notre Dame, 1986)	
-		
eam Records	LCU	OPPONENT
USHING	LSU	OPPONENT
shing Attempts	83 (Wyoming, 1977)	71 (Mississippi State, 199
shing Yards	503 (Oregon, 1977)	422 (Mississippi State, 199
shing TDs	8 (Tulane, 1961)	5 - three times (last: Arkansas, 200
ASSING	(0/4) 4000)	70 F
sses Attempted	69 (Auburn, 1999)	72 (Troy, 200
sses Completed mpletion Pct.	31 (Tennessee, 1989) 85% (UAB, 2013)	37 (three times; last: Western Kentucky, 201
mpletion Pct. ssing Yards	485 (Western Carolina, 2000)	80% (Florida, 199 504 (Florida, 200
ssing rarus sses Had Int.	6 (Tennessee, 1939)	504 (Florida, 200 5 (Texas A&M, 198
Passes	7 (Ohio University, 1989)	6 (Florida, 200
FENSE		
st Downs	35 (Mississippi State, 1969)	33 (Alabama, 198
al Offensive Att.	99 (Tulane, 1969)	89 - three times (last: Troy, 200
al Offensive Yards	746 (Rice, 1977)	644 (Alabama, 198
ibles Lost	5 - three times (last: Mississippi St., 1945)	
al Turnovers	8 (Tulane, 1944)	
CORING	2E (Dica 1077 - 2rd Quarter)	0/ /M:: 1000 /// 0
nts in a Quarter nts in a Half	35 (Rice, 1977 - 3rd Quarter)	24 (Miami, 1988 - 4th Quart
nts in a Half nts in First Half	49 (Louisiana Tech, 2003 - First Half); (Rice, 1977 - Second Half) 49 (Louisiana Tech, 2003)	
nts in Second Half	49 (Rice, 1977)	
nts in Second Hall st Points	49 (RICE, 1977) 77 (Rice, 1977)	58 (Florida, 199
st Point, Both Teams	98 (Arkansas def. LSU, 50-48 in 3 OTs, 2007)	Ju (i lüllüd, 177
ongost Tigor S	Stadium Winning Stroaks	
Jilyest Hyer S	tadium Winning Streaks	
WINS	YEARS BEGAN	SNAPPE
22	2009-12 Oct. 24 def. Auburn, 31-10 2005-07 Oct. 15 def. Florida, 21-17	Nov. 3 lost to Alabama, 21- Nov. 23 lost to Arkansas 50-48 (30

	WINS	YEARS	BEGAN	SNAPPED
1.	22	2009-12	Oct. 24 def. Auburn, 31-10	Nov. 3 lost to Alabama, 21-17
2.	19	2005-07	Oct. 15 def. Florida, 21-17	Nov. 23 lost to Arkansas, 50-48 (30T)
3.	17	1935-38	Oct. 5 def. Texas, 18-6	Sept. 24 lost to Ole Miss, 20-7
4.	15	1971-73	Sept. 18 def. Texas A&M, 37-0	Nov. 22 lost to Alabama, 21-7
5.	14	1957-60	Sept. 28 def. Alabama, 28-0	Oct. 1 lost to Baylor, 7-3
6.	11	2012-14	Nov. 10 def. Mississippi St., 37-17	Sept. 20 lost to Mississippi St., 34-29
7.	10	2003-05	Oct. 25 def. Auburn, 31-7	Sept. 26 lost to Tennessee, 30-27 (OT)







## **Top 25 Tiger Stadium Crowds**

n, 35-28 n, 44-22 n, 45-21 st, 20-13 (OT) n, 10-7 st, 34-29
n, 45-21 st, 20-13 (OT) n, 10-7
st, 20-13 (OT) n, 10-7
n, 10-7
+ 3/-20
ot, J4-∠7
n, 63-7
n, 19-7
st, 31-14
n, 41-3
n, 48-20
n, 31-0
n, 56-0
st, 21-17
st, 13-3
n, 41-17
n, 45-10
st, 27-21 (OT)
n, 41-11
n, 33-30 (OT)
st, 52-38
n, 17-6
n, 24-21
n, 34-10
n, 16-14



## There's Proof in the Polling

Athlon Sports ranks Tiger Stadium as the top venue in college football, proclaiming there is nothing better in the sport than a night game in "Death Valley"

## 2012

CNN reveals its top tailgating destinations in football and LSU's gameday experience is No. 1

## 2011

A CBSSports.com poll ranking America's best stadiums votes Tiger Stadium No. 1, ecompassing the venue's tradition, architecture, fans and atmosphere

#### 2010

The Sporting News and Associated Press proclaim Tiger tailgating and Saturday Night in Death Valley as the top gameday traditions in all of college football.

#### 2007

ESPN.com proclaims Tiger Stadium "The Scariest Place To Play in America" for an opposing team in a list of stadium rankings.

#### 2007

The Bleacher Report ranks Tiger Stadium as the third toughest venue in the world to play in. Death Valley was only one of three American venues to make the list, surpassing the likes of Lambeau Field and Yankee Stadium.

#### 1998

Sport Magazine names Tiger Stadium "the most feared road playing site in America."

#### 1996

ESPN proclaims LSU's pregame party to be the best in college football.

#### 1995

Gannett News Service, in a poll of college football head coaches, names Tiger Stadium as the most dreaded road playing site in America.

#### 1989

The Sporting News ranks Tiger Stadium No. 1 among "The 10 best places to attend a college football game.'

#### 1987

The College Football Association, in a poll of the nation's Division I-A head coaches, determines that Tiger Stadium is the most difficult place for a visiting team to

## LSU Win-Loss Records in Tiger Stadium

1924:	0-1-0	1943:	4-1-0
1925:	4-2-0	1944:	1-4-1
1926:	3-1-0	1945:	4-2-0
1927:	2-1-0	1946:	6-1-0
1928:	4-0-0	1947:	4-1-0
1929:	5-1-0	1948:	3-4-0
1930:	5-0-0	1949:	7-1-0
1931:	3-1-0	1950:	3-2-1
1932:	3-1-1	1951:	4-2-1
1933:	5-0-2	1952:	0-5-0
1934:	3-1-1	1953:	3-2-1
1935:	4-1-0	1954:	3-3-0
1936:	6-0-0	1955:	2-2-1
1937:	7-0-0	1956:	1-4-0
1938:	5-2-0	1957:	4-2-0
1939:	2-4-0	1958:	5-0-0
1940:	5-2-0	1959:	6-0-0
1941:	3-3-2	1960:	4-2-0
1942:	6-0-0	1961:	6-0-0

1962:	4-1-1
1963:	5-1-0
1964:	4-1-1
1965:	6-1-0
1966:	3-2-1
1967:	5-2-0
1968:	5-1-0
1969:	6-0-0
1970:	6-1-0
1971:	5-2-0
1972:	7-0-0
1973:	6-1-0
1974:	5-1-0
1975:	3-3-0
1976:	6-0-1
1977:	5-2-0
1///.	
1978:	5-1-0
	5-1-0 4-3-0
1978:	

1981:	3-4-0
1982:	5-1-1
1983:	2-5-0
1984:	5-1-0
1985:	4-1-1
1986:	5-2-0
1987:	5-1-1
1988:	5-1-0
1989:	2-4-0
1990:	5-1-0
1991:	2-4-0
1992:	2-5-0
1993:	3-3-0
1994:	2-4-0
1995:	5-1-0
1996:	6-1-0
1997:	4-3-0
1998:	3-3-0
1999:	3-4-0

Total	408-147-18
2015:	6-1-0
2014:	5-2-0
2013:	7-0-0
2012:	7-1-0
2011:	6-0-0
2010:	7-0-0
2009:	6-1-0
2008:	5-3-0
2007:	6-1-0
2006:	8-0-0
2005:	5-1-0
2004:	7-0-0
2003:	6-1-0
2002:	6-1-0
2001:	5-2-0
2000:	6-1-0

## Tiger Stadium Attendance (1957-2015)

YEAR	G	ATT.	AVG.	NCAA RANK	YEAR	G	ATT.	AVG.	NCAA RANK	YEAR	G	ATT.	AVG.	NCAA RANK
1957	6	297,953	49,659	8	1976	7	452,921	64,703	7	1995	6	446,148	74,358	11
1958	5	296,576	59,315	3	1977	7	455,433	65,062	9	1996	7	556,631	79,519	8
1959	7	408,727	58,390	3	1978	6	446,392	74,399	6	1997	7	561,629	80,233	9
1960	6	318,899	53,150	7	1979	7	507,984	72,569	7	1998	6	481,739	80,290	10
1961	6	381,409	63,568	3	1980	6	444,703	74,617	7	1999	7	551,780	78,826	11
1962	6	397,701	66,284	3	1981	7	513,850	73,407	8	2000	7	614,704	87,815	5
1963	6	396,846	66,141	2	1982	7	537,012	76,716	6	2001	7	633,440	90,491	5
1964	6	380,687	63,448	4	1983	7	535,432	76,490	6	2002	7	632,147	90,307	5
1965	7	457,733	65,390	4	1984	6	467,746	77,958	6	2003	7	636,817	90,974	6
1966	6	386,098	64,350	4	1985	6	454,182	75,697	9	2004	7	638,462	91,209	6
1967	7	454,101	64,872	4	1986	7	546,129	78,018	7	2005	6	549,480	91,580	6
1968	6	396,774	66,129	5	1987	7	541,307	77,330	7	2006	8	737,696	92,212	6
1969	6	388,461	64,744	7	1988	6	464,006	77,334	7	2007	7	648,334	92,619	6
1970	7	436,823	62,403	9	1989	6	425,334	70,889	12	2008	8	739,065	92,283	7
1971	7	463,491	66,213	5	1990	6	429,480	71,580	13	2009	7	647,420	92,489	7
1972	7	470,078	67,154	7	1991	6	412,476	68,746	16	2010	7	649,023	92,718	8
1973	7	474,108	67,730	5	1992	7	470,546	67,221	13	2011	6	557,210	92,868	7
1974	6	395,587	65,931	6	1993	6	361,632	60,272	20	2012	8	741,005	92,626	7
1975	6	386,171	64,362	9	1994	6	390,741	65,124	14	2013	7	639,927	91,418	8
										2014	7	712,063	101,723	3 4
										2015	7	654,084	102,004	4*
										Total:	376	29,474,332	78,389	

<sup>\*</sup> LSU's No. 4 NCAA ranking does not include the South Carolina game, which was moved to Baton Rouge due to the flooding in Columbia. Excluding the South Carolina game, LSU's six-game total was 612,026, an average of 102,004







# **CAMPUS** LIFE



LSU's Memorial Tower (top main photo) was one of the first structures completed on the present campus

and sits east of the quadrangle (above, left). It represents the University as a memorial to those who gave their lives during World War I. Although it currently houses the LSU Anglo-American Art Museum, plans are in process to return Memorial Tower to a military museum as originally intended. Students often enjoy concerts on the LSU Parade Ground (above, right).

# LSU

Location: Baton Rouge, La. Founded: January 2, 1860 Enrollment: 31,527

President: Dr. F. King Alexander Major Fields for Bachelor's Degrees: 72 Major Fields for Master's Degrees: 72

Major Fields for Master's Degrees: 72 Major Fields for Doctoral Degrees: 54

Louisiana State University and Agricultural & Mechanical College has, throughout its 156-year history, served the people of Louisiana, the region, the nation and the world. LSU is creating a revolution, one of pervasive change and advancement. The focus of the LSU community has been an increased commitment to excellence. Our progress has been dramatic and shows no sign of stopping.

Having witnessed many of yesterday's possibilities become today's tangible realities, the LSU community set forth to capitalize on its success. The goal was to improve our standing as a nationally competitive flagship university. Following intense discussions among the LSU Board of Supervisors, campus administrators, faculty and student leaders, the objectives required to reach this status crystallized, providing the impetus for LSU's National Flagship Agenda.

# Why LSU?

"LSU is my home. It was a place where I made my name and a place where I was able to come here and have fun. It was the best three years of my life. While you are here, have fun and become a master of time management. You need to do what you have to do to make it. Work hard. I have been blessed. Baton Rouge is the place that helped me become who I am. I will never forget this place."

"LSU has the greatest fans. Being a hometown girl from Baton Rouge, I knew LSU always took pride in its athletic program. You always hear about Tennessee and Connecticut, but I wanted to be able to help put LSU up there on the map with them. We accomplished a lot during my time. I wouldn't change it for anything. I got to play for one of the greatest coaches in history in Coach Gunter. I got to play with a group of women that became my family."

"As far back as I can remember (riding bicycles, playing little league baseball), I have literally bled purple and gold. It never crossed my mind that there was anywhere else to go other than LSU. The experiences and relationships that I developed at LSU have been an integral part of my life. No other colleges existed in my mind. I am fortunate to have attended a place that I considered a dream and look forward to my association with the University until the day I die."

"How could you put a price tag on the experience I had at LSU? You couldn't pay me enough money to take away the College World Series championship or the things I learned from (former LSU head coach) Skip Bertman to the relationships I have with guys like (former LSU teammates) Victor Brumfield and Blair Barbier. You meet all these guys and you have lifelong friends. I could go on and on about guys I still keep in close contact with."



Shaquille O'Neal LSU Basketball Player 1989-92 Four-time NBA Champion



Seimone Augustus
Guard (2002-06)
Two-time National Player of the Year
2011 LSU Athletic Hall of Famer
2011 & 2015 WNBA Champion



**David Toms** 2001 PGA Champion and LSU Graduate



Ryan Theriot LSU Baseball (1999-2001) Two-time MLB World Series Champion

# **Did You Know?**

- In the 2009, 2010, 2011, 2012, 2013, 2014 and 2015 editions of U.S. News & World Report's America's Best Colleges, LSU is ranked in the first tier for "Best National Universities."
- The LSU College of Engineering announced that more than 450 individual and corporate donors pledged \$52.5 million in private funds, fulfilling the college's commitment to a \$100 million public/private partnership to renovate Patrick F. Taylor Hall.
- LSU is the only public university in Louisiana with top-tier designation by *U.S. News and World Report* and "Very High Research Activity" designation by the Carnegie Foundation. LSU's commitment to coastal studies is world-renowned.
- According to a study published in the June 2014
   *Journal of Chemical Education*, LSU is the top
   university in the nation in granting PhD degrees
   in chemistry to women and underrepresented
   minority students.
- LSU ranks among the top 30 public universities in total research awards. The University's total federal funding -- from agencies such as the National Science Foundation, National Institutes of Health, and the Department of Homeland Security -- has increased 86 percent or more than \$90 million in recent years.
- LSU's student newspaper, *The Daily Reveille*, was recently awarded the prestigious Society of Professional Journalists' top honor, as it was named the "Best All-Around Daily Student Newspaper" in the United States.



- The E. J. Ourso College of Business was ranked in the Top 50 of the internationally known "Top Business Schools" in 2009 by Eduniversal and was recognized during the inaugural Eduniversal World Convention.
- Donors generously gave more than \$193 million in support of LSU in 2014-15, setting a record for giving to the university during a single year. Gifts this year included LSU's largest in-kind gift ever, premier geoscience and engineering software valued at \$62 million; an anonymous planned gift commitment of \$40 million split between the LSU Foundation and TAF; the largest unrestricted endowed gift in LSU's history as part of Roger Ogden's \$12 million Honors investment; and record membership in the LSU Alumni Association
- Thanks to generous donations from loyal supporters and continued capital outlay from the Louisiana Legislature, campus construction continues on a number of major projects, including the \$110 million College of Engineering renovation.

- For the second time, LSU researchers at LIGO in Livingston, La., observed gravitational waves - ripples in the fabric of spacetime.
   LIGO spokesperson and LSU physicist Gabriela Gonzalez made the announcement nationally and said it's a promising start to mapping black holes in the universe.
- LSU researchers have described a new genus and species of cavefish from Mexico - the Oaxaca Cave Sleeper. It has not been collected or seen in more than 20 years and lives in a cave system threatened by damming. LSU expert fish and TED Fellow Prosanta Chakrabarty recently spoke on the finding.
- Next year, LSU research associate and recent LSU Master of Public Administration graduate Alvaro Armas will be one of two Knauss Fellows from the Louisiana Sea Grant College Program serving in Washington, D.C.
- LSU microbiologists have concocted artificial seawater that can be used to successfully cultivate abundant marine microorganisms.



# **LSU Board of Supervisors**



Ronald Anderson Baton Rouge, La. Member-at-Large



**Scott Angelle** Breaux Bridge, La. District 3



**Glenn Armentor** Lafayette, La. District 3



**Scott Ballard** Covington, La. District 1 Chair-Elect



R. Blake Chatelain Alexandria, La. District 5



**Ann Duplessis** New Orleans, La. District 2 Past Chair



**Zachary Faircloth** Baton Rouge, La. Student Member



Stanley J. Jacobs New Orleans, La. District 1



**Raymond Lasseigne** Bossier City, La. District 4 Chair



Lee Mallett Iowa, La. Member-at-Large



**Rolfe McCollister** Baton Rouge, La. District 6



Jim McCrery Shreveport, La. District 4



**James Moore** Monroe, La. District 5



J. Stephen Perry New Orleans, La. Member-at-Large



James M. Williams Metairie, La. District 2



Robert Yarborough Baton Rouge, La. District 6



# Dr. F. King Alexander

President, LSU

## LSU

Dr. F. King Alexander is the President of Louisiana State University, which enrolls more than 45.000 students and includes institutions across Louisiana. He began at LSU on June 24, 2013. During his tenure as president, the university has seen consecutive record-breaking graduating classes in terms of both size and diversity and enrollment growth across all campuses.

Prior to this appointment, Dr. Alexander was president of California State University, Long Beach (2005-2013) one of the nation's largest public universities.

During his more than seven-year tenure at California State University, Long Beach, Dr. Alexander was twice named the California State University Student Association (CSSA) "President of the Year," which represents all 23 California State Universities and its more than 440,000 students.

Prior to becoming president of California State University. Long Beach, Dr. Alexander was president of Murray State University in Kentucky (2001-05) and was a faculty member at the University of Illinois, Champaign-Urbana, where he was the director of the graduate higher education program.

A Kentucky native who grew up in north Florida, Dr. Alexander received his Ph.D. from the University of Wisconsin-Madison in higher education administration with a focus on finance and educational policy analysis, and a Master of Science degree in comparative educational studies from the University of Oxford in Oxford, England.

As a teacher and administrator, Dr. Alexander has received many

honors, including the University of Wisconsin-Madison School of Education Alumni Achievement Award (2002) and has research university faculty affiliations at the University of Wisconsin-Madison Center for the Study of Postsecondary Education (WISCAPE) and Cornell University Higher Education Research Institute (CHERI).

Dr. Alexander also has been asked to represent public higher education colleges and universities on numerous occasions to the United State Congress on issues of college affordability, student indebtedness, and institutional efficiency and effectiveness in efforts to address many of the growing challenges facing American higher education. He has testified before the Senate Committee on Health, Education, Labor & Pensions (HELP), the U.S. Commission on Civil Rights, and the Advisory Committee on Student Financial Assistance, to name a few. Due to his national recognition and involvement in higher education issues, Dr. Alexander has served on numerous U.S. higher education and statewide organizational leadership boards, and remains very active in policy and planning discussions.

Dr. Alexander and his wife, Shenette, have three children: Kylie, Savannah and Madison.



# Dr. Bill Demastes

**Faculty Athletics Representative** 

Dr. Bill Demastes, a professor of English at LSU, is in his fifth year as Faculty Athletics Representative. Dr. Demastes earned his Ph.D. in English in 1986 from the University of Wisconsin-Madison with a Field of Study of Drama as Genre and a specialization in 20th-Century American and British Drama. He

earned his masters in English in June 1979 from the University of Georgia in Athens, where he specialized in 19th-Century American

At LSU, he served as Associate Dean of the College of Arts and

Sciences from 2001-04 and Director of Undergraduate Studies for the Department of English from 1999-2001 and 2010-11. He has also served as Associate Chair of the Department of English (1998-99); Director of the Master of Arts in Liberal Arts Program (1996-04); and Director of Graduate Studies in the Department of English (1992-94; 2005-06)

He was honored with the LSU Alumni Association Faculty Excellence Award in 2000, and in 2002 he won the LSU Distinguished Faculty Award. He was named in 2009 an LSU Rainmaker, which is given to the top 100 LSU Faculty. In 2010 and 2013 he received the Tiger Athletic Foundation Undergraduate Teaching Award, and in the summer of 2011, he was named the Harry Ransom Summer Fellowship recipient by the University of Texas.







# Joe Alleva

LSU Vice Chancellor/Director of Athletics



Joe Alleva continues to bring unprecedented national recognition to LSU as Vice Chancellor and Director of Athletics. Under Alleva's leadership, LSU enjoys one of the country's premier athletics programs with success on and off the field of competition. Now in his ninth year at LSU, Alleva is dedicated to athletic and academic excellence, and he is committed to providing the opportunities and the resources necessary for student-athletes to excel in competition, in the classroom and in the community. Alleva joined the LSU family on April 4, 2008 after a highly successful tenure as director of athletics at Duke University for 10 years. He was named vice chancellor at LSU in August of 2009, marking the first time in school history that the director of athletics has also held a vice chancellor position.

Alleva completed last spring a five-year term on the prestigious NCAA Men's Basketball Committee, enhancing his reputation as one of the most respected athletic administrators in the country. He has been appointed to numerous national committees throughout his career, including the Football Bowl Certification Committee, the NCAA Division I Championships/Competition Cabinet and several Southeastern Conference and Atlantic Coast Conference committees.

Upon his arrival at LSU, Alleva unveiled a strategic master plan for the LSU athletics program -- "LSU: Defined by Excellence" -- to confirm the advancement and future of LSU Athletics as an exemplary enterprise. The central mission of the plan is to create an environment for student-athletes to reach their ultimate potential, prepare them to be champions in life and to set goals and values for the entire

athletics program.

Living up to Alleva's mantra of "competition, classroom, community," a total of 83 proud Tigers received their degrees from the university during LSU commencement ceremonies in December and May. LSU's Graduation Success Rate as reported by the NCAA remains at an all-time high for the university with a score of 84. LSU student-athletes in 2015-16 logged 5,612 hours in community service work across 21 sports through LSU's "Geaux Givers" program.

Alleva's strong commitment to academics ensures that the Cox Communications Academic Center for Student-Athletes is a first-class facility that cultivates success in the classroom and the development of life skills. And with an emphasis on community outreach programs, the implementation under Alleva's direction of the "Geaux Givers" fosters a relationship between the local citizens and LSU student-athletes.

Alleva has also bolstered the L-Club program to connect with former student-athletes, and he has supervised the thriving "Project Graduation" program in which former student-athletes return to LSU to earn their degrees.

Alleva's tenure has been distinguished by a number of significant athletic achievements, including four 10-win seasons and 78 total victories by the football team. The Tigers have played in a bowl game in each of Alleva's eight gridiron seasons and LSU has finished in the Top 20 six times in that period. LSU under Alleva's leadership has claimed the 2009 baseball national championship and three College World Series berths, the 2015 men's golf national championship, two women's basketball Sweet 16 appearances, four gymnastics Super Six berths, three softball College World Series appearances and 18 NCAA Top 5 finishes indoors and outdoors by the men's and women's

# Vice Chancellor/Director of Athletics





track and field teams.

The Tigers in the past eight seasons have earned 37 individual NCAA championships in the sports of men and women's track and field, gymnastics, men's golf and women's golf. LSU has captured 14 Southeastern Conference team championships, and the Tigers have won 102 individual SEC titles during Alleva's term.

LSU in 2014-15 became the first school in SEC history to play in a football bowl game, have both its men's and women's basketball teams reach the NCAA Tournament, and advance to the College World Series in baseball and softball in the same athletic year.

LSU enjoyed another banner year in 2015-16, as the school produced five Top 5 NCAA finishes and earned a No. 19 national ranking in the annual Learfield Directors' Cup, which measures the overall excellence of collegiate athletic programs. Fifteen LSU teams competed in an NCAA championship event, and the Tigers finished in the Top 10 in seven sports.

The Fighting Tiger football squad played in a bowl game for a schoolrecord 16th straight season and finished the year ranked No. 17 in the nation after posting a dominating 56-27 win over Texas Tech in the Texas Rowl

The gymnastics team completed the season No. 2 in the nation, the highest finish in program history, and the softball squad appeared in the Women's College World Series for the second straight year, reaching the semifinals to finish No. 3 in the country.

LSU's storied track and field program produced three Top 10 finishes in 2015-16. The men's team placed fourth at the NCAA Indoor Championships and fifth at the NCAA Outdoor meet, while the Lady Tigers placed sixth outdoors. The men's golf team advanced to match play at the NCAA Championships for a school-record third straight season and the Tigers tied

LSU in 2016 became just the second baseball program in NCAA history to earn five straight NCAA Tournament National Seeds. The Tigers advanced to the NCAA Super Regionals and finished the year tied for ninth nationally.

LSU advanced to the NCAA Tournament second round in both men's and women's tennis, while also reaching NCAA postseason in women's golf, women's soccer, and men's and women's swimming and diving.

Alleva's vision keeps LSU among the nation's leaders in athletic facilities. Last year, LSU unveiled two new venues -- a magnificent Gymnastics Practice Facility and a tremendous Tennis Center featuring both indoor and outdoor courts. Construction will begin this year on a Nutrition Center within the expansive existing space at the South End of Tiger Stadium. The new facility will feature 30,000 square feet of dining and kitchen area and all of the elements necessary to ensure that the Tigers receive the absolute finest

in dietary support.

In the fall of 2014, LSU opened the expansion of the South End Zone of Tiger Stadium -- a project that added premium seating, general public seating and two state-of-the-art video boards -- continuing an effort to augment one of the most iconic venues in all of college sports. Since 2010, Alleva has directed an aggressive campaign to preserve and enhance the appearance of Tiger Stadium that has included the installation of new windows, lighting systems, gating systems, and championship plazas. The Football Operations Building is undergoing a significant renovation to maintain its status as a high-functioning workplace for coaches and players.

LSU's world-renowned track and field program in 2010 received a new running surface in Bernie Moore Stadium, and extensive renovations to the Maddox Field House in the spring of 2014 gave the Tigers a first-class indoor track and field venue. Alleva directed a major renovation to the University Club golf course that was completed in September 2010 and allows the LSU men's and women's golf teams to play on one of the most challenging courses in the country. An overhaul of the LSU soccer facility was completed in the fall of 2011, converting the stadium into fan-friendly venue

Alleva is an innovator with bold ideas that benefit all of Greater Baton Rouge. He has been instrumental in the planning of the Bayou Country Superfest, a three-day country music concert and festival held in Tiger Stadium each spring. The event attracts over 100,000 visitors to the LSU campus and makes a tremendous economic impact upon the local

Alleva became director of athletics at Duke in 1998 and his impressive tenure there propelled the university into the ranks of America's top allaround collegiate programs. Among his outstanding list of accomplishments includes the greatest 10-year period in Duke Athletics, winning more ACC and NCAA championships than in any other decade in school history.

Alleva, whose hometown is Suffern, N.Y., majored in finance at Lehigh University and received his bachelor's degree in 1975. While at Lehigh, Alleva was the guarterback of the football team and team captain in 1974. Alleva also played on the Lehigh baseball team. He served as a graduate assistant football coach and earned an MBA in 1976.

While at Duke, Alleva played a key role in Durham's community sports scene. He started Little League Baseball in Durham over 20 years ago, and he also began the American Legion baseball program.

He is a member of the North Carolina American Legion Hall of Fame, the Suffern High School Hall of Fame and the Rockland County Hall of Fame.

Alleva and his wife, Annie, have three children, J.D., Jeff, and Jenny, and four grandchildren.



# LSU Athletic Administration - Senior Staff



#### Verge Ausberry

Deputy Director of Athletics

A former LSU football standout, Verge Ausberry joined the athletics administrative staff in August 2001 as the Associate Athletics Director for Operations and was appointed to the position of Senior Associate Athletics Director in May 2006. He was named Deputy Director of Athletics in January of 2016.

Ausberry supervises and is responsible for football operations, football scheduling and football management. He also oversees the LSU men's and women's track and field programs, the equipment staff, the strength and

conditioning staff, the Dr. Martin Broussard training room, the video department and football game management. Ausberry, from New Iberia, La., played inside linebacker for the Tigers, lettering in 1986-89. He was part of two SEC championship teams, playing on teams that went to four bowl games.

Before joining the LSU athletic administration, he was very closely involved in the athletic program, first serving for almost seven years as a member of LSU's highly regarded Academic Center for Athletes.

After leaving the Academic Center, he moved in July 1999 to the Tiger Athletic Foundation staff as part of

Ausberry received his Bachelor of Science degree in education in May of 1990, his Master of Education degree in May of 1992 and his specialist in higher education administration in 2004. He is presently a doctoral candidate in higher education administration at LSU. He is married to the former Cheri Morial of New Orleans and they have two boys, Austin (11) and Jaiden (10).



#### **Bo Bahnsen**

Senior Associate AD/Compliance and Planning

Returning in 2009 to serve the department in the Compliance Office, Bahnsen is once again proving to be a very versatile member of the athletic department.

Before moving back to Compliance, Bahnsen served the previous five years, in a valuable role as Associate Athletics Director for Internal Relations, overseeing the ticket office and all customer service operations.

Prior to December of 2003, Bahnsen's primary responsibility for the previous 14 years was to serve as LSU's NCAA compliance officer.

Bahnsen served as manager of the LSU basketball team as an undergraduate

at LSU. In 1982, he became the administrative assistant for the men's basketball team, where he worked for five years.

In July 1987, he became administrative assistant to Athletics Director Joe Dean, overseeing the purchasing office and departmental travel operations until his promotion in 1989. In 1989, he was assigned his primary responsibility as NCAA compliance officer as assistant athletics director, and then was promoted to associate AD in 1996.

Bahnsen has been responsible for overseeing the successful implementation of LSU's Tradition Fund Program, a football-seating plan that requires contributions for the right to purchase approximately 45,000 seats in Tiger Stadium. In 2009, he helped organize the highly successful LSU celebration of the 100th anniversary of the Men's

A native of Wharton, Texas, Bahnsen attended Wharton County Junior College for two years before transferring to LSU in 1979. He earned his Bachelor of Science degree in physical education.

Bahnsen, 57, is married to the former Karen Mayson, a former LSU golfer and current head coach of the Lady Tigers golf program. The couple has two children, Darren and Devin.



#### Mark Ewing

Senior Associate AD/Business

Mark Ewing, a 32-year employee of Louisiana State University, is in his 16th year with the Athletics Department, and serves as the department's Senior Associate Athletics Director for Business and the department's Chief Financial Officer

His duties as the department's Chief Financial Officer includes oversight of the departments over \$126 million budget, management of the athletic business office, oversight of all travel, human resources, and purchasing. He also supervises the Athletic Ticket Office and serves as the liaison for concession

operations. He is responsible for the department's financial forecasting and provides the financial information necessary for funding athletic construction and maintenance projects. He also serves as the department's administrator for men's and women's golf.

Ewing came to athletics from LSU's Office of Budget and Planning. He served as LSU's Budget Director overseeing the development and management of the university operating budget.

Ewing, who is a native of Pointe Coupee Parish, received a bachelor's degree in finance from LSU in 1978 and a master's degree in public administration from LSU in 1995.

Ewing is married to the former Gail Ingram of Morgan City, Louisiana and they have three daughters, Andrea, Arleen and Molly Sue. He also has three grandaughters -- Ainsley Grace, Dorothy Claire and Evelyn McLain -- and



#### Ronnie Haliburton

Senior Associate AD/Athletic Facility Management

Ronnie Haliburton, who served as director of facility services in the LSU Athletics Department for three years, was promoted to Associate Athletics Director for Athletic Facility Management in March 2007

Haliburton came to the athletics department in December of 2003 from LSU's facility maintenance department, where he served as manager for five years. He was responsible for the overall management of custodial operations, special events crews, stock room inventory and equipment repair.

Haliburton played as a tight end for the LSII football team from 1986-89, and was a member of two Southeastern Conference championship teams. He later played

for the Denver Broncos for three years.

He first joined LSU in an administrative capacity in 1994 as resident assistant of Broussard Hall, then the school's athletic dormitory, before moving to the weight room as a student assistant strength coach.

Haliburton became a resident manager in 1996 before being named coordinator of residence life later that year. In 1998, he became Manager of Facility Maintenance at LSU.



#### **Eddie Nuñez**

**Deputy Director of Athletics** 

Eddie Nunez was named Deputy Director of Athletics in January of 2016. As a member of the Senior Management Team, Nuñez's responsibilities include assisting in the oversight of day to day operations of the athletic department and serves as the sport administrator for the men's basketball program, men's and women's tennis programs.

In his role, he also oversees the planning and management of the athletic strategic plan, the Marketing/Promotions, Athletic Communications, Social and Digital Media, Creative Services, Video and Network Broadcast Services

departments and directs all capital projects for the Athletic Department.

Nuñez also serves as the Athletic Department's liaison with LSU Sports Properties and the University Licensing and Brand Management as well as the Tiger Athletic Foundation.

Under his guidance, the athletic department has experienced over \$380 million dollars in renovations and construction of athletic facility projects. He also spearheaded the renegotiations of a 10 year multi-media rights agreement with Outfront Media Sports. During his time at LSU, he has been appointed to represent the department of athletics on various University and community committees.

Nuñez joined the Athletics Department in October 2003 and was promoted to Associate Athletics Director for Operations and Project Development in June of 2007 and Senior Associate Athletic Director in 2009.

Nuñez has 16 years of experience working in intercollegiate athletics. Nuñez came to LSU after two and half years as the Director of Game and Event Management at Vanderbilt University. At Vanderbilt, along with directing the Game and Event Management department, he also assisted in construction of numerous facilities. Prior to that, Nuñez served as men's basketball administrative assistant coach at Marquette University for one year and two years as men's basketball graduate assistant for coach Billy Donovan at the University of Florida.

Nuñez, played two seasons on the University of Florida basketball team in 1996-97 and 1997-98. He transferred to Florida after playing two years and obtaining a degree from Miami-Dade Community College.

The native of Miami, Fla., received his Associate degree in arts and architecture from Miami-Dade Community College in 1995, his Bachelor's in Sports Management and Masters in Sports Administration from the University of Florida in 1998 and 2000, respectively. He is married to the former Jane Hess and the couple has two daughters, Elizabeth Kendall (7) and Anna Caldwell (5).



#### Miriam Segar

Senior Associate AD/Senior Woman Administrator

Former LSU women's basketball player Miriam Segar has been a part of the athletics administration since June of 1995 and is now the Senior Associate AD and the department's Senior Woman Administrator after having served as Associate Athletics Director for Student Services since April 2007. She had served as Assistant Athletics Director since 2004.

As LSU's Senior Woman Administrator, Segar's responsibilities include oversight of the highly successful Tiger Olympic Sports program. She also supervises the Tiger baseball program and the LSU cheerleaders.

Segar began her administrative career at LSU as the compliance coordinator where she served for three years. Following that, in 1998, Segar was named the director of the CHAMPS/Life Skills Program where she worked until 2001 when she became the Director of Student Services.

While working with CHAMPS/Life Skills, Segar guided the program to the Division I Athletic Directors Program of Excellence Award in 2001.

Prior to returning to her alma mater, Segar spent one year at the SEC office as the championships assistant and the officiating assistant, assisting in the management of all SEC championships and tournaments and the coordination of women's basketball officials.

Segar, the 2006 Athletic Department Female Alumnus of the Year, was a three-year captain for the Lady Tigers basketball team and received four letters from 1990 to 1994. She earned the 1994 NCAA Post-graduate Scholarship and was a member of the 1994 NCAA All-Academic team.

Segar and her husband Jamie have four children -- Grant, Reid, Maggie and Hayes.



#### Brian Broussard

Associate AD/Ticket Sales and Operations

A 20-year veteran of the Athletics Department, including 16 years as ticket manager, Brian Broussard was promoted to Assistant Athletics Director for Ticket Operations in July 2007 and Associate AD in 2012.

Broussard is responsible for revenue in excess of \$50 million, which includes the management of ticket and parking sales and renewals for all sports, as well as Tradition Fund donations for football, men's basketball and baseball.

Broussard began at LSU in August 1996 as an assistant ticket manager responsible for men's basketball sales and the day-to-day operations of ticket

office. In March 2000, he was promoted to ticket manager, becoming responsible for the ticketing in all sports. Prior to joining the LSU staff, Broussard was the ticket manager at Northwestern State in 1996. He worked as a promotions assistant at the University of Miami in 1995 and was the gameday club manager for the New Orleans Saints in 1994.

The Gretna native earned his bachelor's degree in political science from LSU in 1993. He is married to the former Aimee Hodges of Alexandria.



# LSU Athletic Administration - Senior Staff



#### **Emmett David**

Associate AD/Facility and Project Development

Emmett David joined the LSU Athletics Department in 2012 after serving as Director of the Office of Planning Design and Construction at LSU since June

He assists in facility and project development for the Athletic Department including the South Stadium addition and the recently completed tennis stadium. the gymnastics practice facility and other property holding enhancements.

Among his responsibilities for the University was to serve as facility officer for Doctoral I Research Institution consisting of 11.2 million gross square

feet with 250 primary buildings. He also was responsible for the 5-year Capital Outlay project planning of some \$484 million, deferred maintenance reporting and funding; and, ADA and Life Safety Code deficiency projects, budgets and tracking of expenditures of some \$200 million. He was responsible for nearly \$800,000 in physical development on campus with projects such as Choppin Annex, Residential College, Business Education Complex, Raphael Semmes Parking Garage and numerous major maintenance, repair and restoration projects.

He also coordinated and implemented master plans for such departments as Parking and Traffic, Athletics, Veterinary Medicine, Student Health Center, Union, University Recreation, South Campus and Residential Life. David developed long range planning of future projects and the impact of associated displacement and

monitored and managed space inventory and he has served as a Staff Senator. David graduated from LSU with a Bachelor of Architecture in 1982 and his Master of Public Administration in 2006. He is a registered licensed architect by the state of Louisiana.

Emmett and his wife Maurine have two children Chloe and Gabe, who are both residents of Baton Rouge.



#### Neal Lamonica

Assistant AD/Fiscal Operations

Neal Lamonica, a member of the LSU Athletic Department staff since January 2000, was promoted to Assistant Athletic Director for Fiscal Operations in August 2013.

His primary duties include monitoring the Athletic Department's over \$125 million budget, and assisting coaches and administrators in formulating budgets for future years. He also serves as the liaison to the athletic department's retail sales operations and Tiger Booster Clubs.

Lamonica began his professional career at LSU in 2000 in the athletic

department compliance office before moving to the business office in June 2003. He served as Coordinator of Athletic Business until December 2005, when he was named Business Manager. Lamonica was promoted to Director of Fiscal Operations in November 2009.

Lamonica received a bachelor's degree in mass communications from LSU in 1998, and he earned an LSU master's degree in business administration in 2003.

Lamonica and his wife, Blythe, are the parents of three sons -- Davis, Sam Henry and Luke.



#### **Mathew Shanklin**

Assistant AD/Marketing

Mathew Shanklin is in his fifth year at LSU serving as the Assistant Athletic Director of Marketing and as the General Business Manager for LSU Sports Properties, the multi-media rights holder for Tiger Athletics. Previously, Shanklin served 20 years as the Associate Athletic Director of Marketing and Licensing at the University of Arkansas.

Shanklin supervises all operations and client services for LSU Sports Properties, while also managing the LSU Marketing efforts. Since joining LSU, he has implemented several new initiatives including the Bengal Brigade Street

team and the new band pre-game presentation for men's basketball. He also spearheaded the partnership with Halftime Live, coordinating the unique halftime concert with Grammy winners 3 Doors Down and the LSU Marching Band at the LSU-Texas A&M game in 2015.

While at Arkansas, Shanklin was in charge of all department marketing/promotions, corporate sponsorships, advertising sales and coordinated all sales and programming for the football, basketball and baseball video boards. He was instrumental in developing the HogPen, a tailgating area for fans inside Baum Stadium, the Hog Spa hot tub area at Baum Stadium and the RBI Girls. Shanklin was instrumental in establishing the school's first baseball radio network in 1992, one of the nation's largest with more than 25 affiliates statewide as well as creating the first Hispanic radio network for the University of Arkansas. In 1998, Shanklin became the university's licensing coordinator and under his direction, licensing revenues increased every quarter.

Shanklin was assistant marketing director at East Carolina University for a year before going to Arkansas. He had served as an intern at Arkansas for five months before joining the ECU staff.

A 1984 graduate of South Mecklenburg (N.C.) High School in Charlotte, N.C., where he lettered in baseball and soccer, Shanklin earned his degree in communications from North Carolina-Wilmington in 1988.

A graduate of Ohio University's highly respected sports administration program, Shanklin earned a master's degree in that program in the fall of 1989.

An avid golfer, Shanklin married the former Missy Emmerson of Jacksonville, Texas, in 2003. She has a daughter, Jordan (21) who attends LSU, and they are also the parents of Barbara Blake (11) and Izabella Grace (9).



#### **David Taylor**

Assistant AD/Game-Event Management

David Taylor, who has been a part of LSU's game management team since September 2005, was promoted in August 2014 to Assistant Athletic Director of Game and Event Management. Taylor handles all aspects regarding game management of athletic events while overseeing a staff that helps coordinate all events within the LSU Athletic Department grounds.

Taylor, who started as game management coordinator, was promoted to Assistant Director in 2006 and Associate Director in 2008. He assumed the directorship of Game and Event Management in September 2011.

Prior to that, Taylor served as Assistant Coordinator of Athletic Facilities and Game Operations at Texas State University from 2003 to 2005.

Taylor earned his B.S. degree from Texas-El Paso in 1999 and his Masters in Sports Management in 2003 from the University of Texas.



#### **Blair Napolitano**

Assistant AD/Compliance

Blair Napolitano, who is in her 10th year with the LSU athletic department. was promoted to assistant athletic director in October 2014. She directs the day-to-day-operations of the compliance office, and her primary duties include researching and communicating with coaches, counselors and prospective student-athletes regarding prospect's intital eligibility and amateurism status.

She also serves on the liaison for student-athletes to the LSU admissions office, and she researches and provides interpretations on NCAA rules and SEC bylaws to coaches, staff and student-athletes.

Napolitano began her LSU career as a compliance coordinator in October 2005, and she was named director of compliance in October 2009.

A native of Baton Rouge, she earned her bachelor's degree in kinesiology from LSU in 2005 while serving as a student manager for the track and field team from 2003-05. She received her Master's degree in business administration from LSU in August 2010.

Napolitano and her husband, Anthony, have one son, Carter, born in May 2015.



#### Wendy Nall

Assistant AD/Human Resources

Wendy Nall has served in the LSU Athletics Human Resources department since 2001. She was promoted to Manager in 2003 and named an Assistant AD in November of 2015.

Nall, graduated from Southeastern Louisiana University in Hammond in May 2000 with a major in kinesiology with a sports administration concentration. She completed her Masters of Science at LSU in August 2001.

Nall is married to husband Slater and they have two daughters: Kendall



#### Michael Bonnette

Associate AD/Communications

Michael Bonnette enters his 17th year as LSU's Communications Director and 10th as Associated Athletic Director, Bonnette was originally elevated to Sports Information Director in August of 2000 and the promoted to Assistant Athletic Director in July of 2004.

As Communications Director, Bonnette serves as the chief contact for LSU's nationally-ranked football team as well as overseeing all publicity activities for the 21 sports sponsored by the Athletic Department.

The 46-year-old Ronnette, who served as an Associate Sports Information

Director for seven years, is in his 23rd year with the LSU Athletic Department.

His 2012 LSU Football media guide as named "Best in the Nation" by CoSIDA, one of several awards he has received from the organization and in the Louisiana Sports Writers Association annual writing contests. His 2014 football media quide was ranked second in the nation.

The Lake Charles, La., native has been around the sports media profession his entire life as he is the son of retired McNeese State Sports Information Director Louis Bonnette, a member of the CoSIDA Hall of Fame. The field at Cowboy Stadium in Lake Charles is named "Louis Bonnette Field". His brother, Matthew, continued the family tradition at McNeese by being named Sports Information Director in July 2012, following his Dad, who held that position for 46 years.

Bonnette, who is a 1993 graduate of LSU, is past president of SIDs for the Southeastern Conference and is currently the vice-president for SIDs for the LSWA. He is married to the former Robin Arnaud of Onelousas. La and the couple has three sons: Peyton (18), Grant (17) and Max (11). Peyton recently graduated from University High and will be a freshman at LSU this fall.

# Athletics Administration

#### **ATHLETIC ADMINISTRATION**



**Wanda Carrier** Administrative Asst. to the Athletic Director



Kristen Cain L Club, Special Events & Community Relations Coordinator



**Jackie McClendon** Office Coordinator



**Andy Barker** Sr. Associate Athletic Trainer



Shawn Eddy Sr. Associate Athletic Trainer



Micki Collins Sr. Associate Athletic Trainer



**Cory Couture** Associate Athletic Trainer

**BUSINESS OFFICE** 



Associate Athletic Trainer



Assistant Athletic Trainer



**Hannah Roudebush** Assistant Athletic Trainer



Alisha Tolbert Assistant Athletic Trainer



Asst. Athletic Trainer & Drug Testing Coordinator



Lauren Reagan, RD Director of Sports Nutrition



**Matthew LaBorde** Business Manager



**Hunter Geisman** Assistant Business Manager



Terri Poleman Short's Travel



MaryJane Merrill Travel Manager



**Wanda Babin** Accountant Tech



**Wendy Carpenter** Accountant Tech



Jeff deVeer Director of IT Services - Athletics



Mo Carney Assistant Director of IT Services



**Lane Director** IT Analyst



**James Thomas** Mail Services Administrator

# **COMMUNICATIONS**



**Kent Lowe** Sr. Assoc. Communications Director (MB, WG)



**Bill Franques** Sr. Associate Communications Director (Baseball)



**Jennifer Rodrigues** Sr. Associate Communications Director (FB, WB)



Will Stafford Assoc Communications Director (SC, TF, MG)



**Clyde Verdin** Assoc. Communications Director (FB, SB)

**Brandon Berrio** Graduate Assistant (VB, Gym)



Pam LeBlanc Administrative Specialist

# COMPLIANCE



**Matt Jakoubek** Director of Compliance



**Taylor Jacobs** Compliance Coordinator



Shalini Gogawale Compliance Coordinator

**FACILITIES & GROUNDS** 



Jason Feirman Executive Director for Creative Services



**PJ Odom** Creative Services Manager



**Clint Self** Creative Services Coordinator



Amanda Qubty Creative Services Coordinator



**Steve Franz** Staff Photographer



**Chris Parent** Staff Photographer



**Todd Jeansonne** Director of Facilities & Grounds



**Terrance Bold** Asst. Director of Facilities & Grounds



Mark Lee Asst. Director of Facilities & Grounds

# Athletics Administration



Flo Williams Manager of Facilities and Grounds



**Hunter Sexton** Assistant Manager of Facilities & Grounds



Manager of Internal Projects and Facility Operations



**Katie Gerlach** External Events Coordinator



**Kelly Willie** Asst. Manager of Facilities and Grounds



**Julie Cribbs** Assoc. Director of Game/Event Management



**Richard Dempsey** Coordinator of Game/ Event Management



Coordinator of Game Event Management -Parking Ops



Graduate Assistant



**Aaron Boseman** Graduate Assistant



**Kaylee Aulds** Event Management Intern



Maddie Bray Event Management Intern



**SPORTS PROPERTIES** 

**Ward Wyatt** General Manager



**Lance Burgos** Assistant General Manager - Sales



**Kevin Burke** Director of Sales



Kevin Wagner Sr. Account Executive, Sales



Jake Sims Account Executive, Sales



**Todd Politz** Director of Digital Media

MARKETING/PROMOTIONS



**Wes Baylor** Account Executive, Client Services



**Emily Bloss** Account Executive. Client Services



Logan Schroeder Account Executive, Client Services



**Brad Morales** Account Executive, Operations



**Brooke Hochstetler** Administrative Asst., Client Services



**Chris Blair** Director of Radio Broadcasting



**Daniel Nunes** Director of Marketing



**Jason Suitt** Director of Fan Experience



Kyle Huber Assistant Marketing Director



**Pauline Zernott** Spirit Coordinator

#### **MARAVICH CENTER**



**Dreyfus Milstead** Operations Manager

## **STRENGTH & CONDITIONING**



Ben lannacchione Asst. Strength & Conditioning Coach (VB, MG)



**Earl Chevalier** Asst. Strength & Conditioning Coach (GYM, WG)



**Eric Donoval** Asst. Strength & Conditioning Coach (VB. MG)

TICKET OFFICE



Ricky Lefebvre Asst. Strength & Conditioning Coach (MB)



**Jake Riedel** Asst. Strength & Conditioning Coach (SD, TF, FB)



**Travis Roy** Asst. Strength & Conditioning Coach (BSB, FB)



Melissa Moore Seal Assoc. Strength & Conditioning Coach (SB, WB, WT)



Will Wright Asst. Strength & Conditioning Coach (SC, BSB)



**Emily Hairston** Strength & Conditioning GA



Tim Messa Director of Ticket Operations



**Eric Hummel** Assistant Ticket Manager



**Garrett Thibodeaux** Assistant Ticket Manager



**Elise Evans** Accounting Manager



**242 GRADUATES** 

The NCAA began reporting the Graduation Success Rate (GSR) in 2006 and LSU has shown consistent improvemen each year. In fact, a total of 242 student-athletes have graduated during Les Miles' tenure as head coach.

# ACADEMIC. —SUCCESS

# COX COMMUNICATIONS ACADEMIC CENTER FOR STUDENT-ATHLETES



Kenneth O. Miles
Assistant Vice Chancellor/
Executive Director



Walt Holliday
Director of
Academic Affairs



**Jason Shaw** Associate Director



**Calvin Marshall** Academic Advisor



#### MODELS OF EXCELLENCE

LSU, in particular the efforts of the Cox Communications Academic Center for Student-Athletes, is one of eight colleges and universities nationwide that was honored by *University Business* magazine in its Spring 2016 Models of Excellence recognition program. The Models of Excellence program recognizes innovative approaches to encouraging and nurturing student success on campus. "For student-athletes, pressure bears down from all angles - from classroom expectations to media scrutiny," says *University Business* senior editor Tim Goral. "LSU realizes the unique challenges this population faces, and offers a holistic solution that helps this group succeed outside of game day."

#### VALUES

#### Accountability

Exhibiting the willingness to accept responsibility for your actions.

#### Commitment

Pledging excellence every day, every meeting, every situation, every time.

#### Success

Achieving excellence in all that is desired, planned or attempted.

#### Integrity

Adhering to a strict moral and ethical code of behavior and action by consistently upholding rules, regulations and values.

#### Diversity

Embracing and valuing the differences we all bring to the table.

#### **Teamwork**

Valuing each other as members of our team and working together to achieve common, agreed upon goals.

#### Service

Individually and collectively, creating an environment of social awareness, establishing an appetite for helpfulness and discovering a world with issues greater than our own.

#### Education

Fostering a thirst for knowledge and promoting the discipline to pursue life-long learning.

# "ENTER TO LEARN, LEAVE TO SERVE"




#### STUDY AREA

Included in the 54,000 square feet of the Academic Center are individual study areas as well as 12 private computer rooms for student-athletes to work one-on-one with tutors or by themselves.




#### **BO CAMPBELL AUDITORIUM**

The 1,000-seat auditorium is used throughout the year as a classroom and lecture hall. Each seat in the auditorium has space for a laptop and a modem hookup, providing each student unlimited learning opportunities. The auditorium also contains a movie theatre size screen to aid professors with lectures and classroom activities.



#### THE LIBRARY

The library provides a perfect setting for individual study, or with a tutor as a group.



#### VISION

To be the premier provider of transformative student-athlete support services.

#### MISSION

Our team is committed to challenging studentathletes to achieve their highest level of intellectual and personal development.

#### GOALS

- Graduate our Student-Athletes
- Prepare Student-Athletes for Life after LSU
- Promote and Preserve Academic Integrity Through Education and Example
- Nurture the Personal Well-Being and Professional Aspirations of Our Team

# LSU Athletics - Championship Legacy

## The Nation's Elite Teams



#### **Gymnastics**

After winning its fourth straight NCAA Regional championship, the LSU gymnastics team easily qualified for its fifth NCAA Super Six appearance with an outstanding performance in the NCAA Semifinal on April 15, 2016. In a season of fantastic performances, none was more exciting than the Super Six. In that championship meet, the Tigers rallied from behind to finish as the 2016 National Runner-Up, the best finish in school history. With a second-place finish in the Super Six, LSU defeated rivals Alabama, Florida and Georgia by posting a 197.450. Not only was it the highest finish in school history, it marked the fifth Super Six appearances in nine years and the third Top-5 national finish in the last four years, cementing LSU as one of the nation's best gymnastics teams.

#### Track & Field

For the 15th time in 17 seasons, the Tigers cracked the Top 5 of the final men's team standings at the NCAA Outdoor Championships in 2016. The Tigers tallied 41 points to take fifth place. The Lady Tigers clinched sixth place at the Outdoor Championships, giving the LSU track & field teams one of the best finishes of any team in 2016.

#### Softball


The LSU softball team has made three of its five total appearances in the Women's College World Series in the last five years, qualifying for the postseason in each of the last 11 years which is a program-record run. In 2016 the Tigers finished third at the Women's College World Series for the second-straight season, and the Tigers wrapped up the year with a 52-18 record.

#### Men's Golf

One year after clinching the NCAA national title, the LSU men's golf team reached the quarterfinal round of match play at the NCAA Championships, making the 2016 season another rousing success. LSU is only the third team in the match-play era to qualify for "Match Play 8" in three-straight seasons, and the Tigers also earned a Top-5 finish for the third-consecutive season.

#### Women's Tennis

The 2015-16 season marked another year of firsts for the LSU women's tennis team under the direction of Julia and Michael Sell. LSU reached the ITA Team Indoor Championships for the first time in school history and also reached a program-best ranking on three separate occasions. The Lady Tigers cracked the Top 10 for the first time in program history, reaching No. 9 in March.



#### **Ashleigh Gnat**

Ashleigh Gnat had one of the finest seasons in LSU gymnastics history. The junior ranked No. 1 nationally on vault and floor and led the nation with an LSU single-season record six perfect 10.0 scores. An 11-time All-American, Gnat was named the 2016 SEC Specialist of the Year, the 2016 Central Region Gymnast of the Year, and she won the SEC floor exercise title with a perfect 10 at the SEC Championship. She was a major catalyst in LSU's national runner-up finish.



#### Nethaneel Mitchell-Blake

Before anchoring the Tigers to the NCAA title in the 4x100meter relay to end the 2016 season, Nethaneel Mitchell-Blake won the SEC Commissioner's Trophy as the top individual point scorer at the SEC Outdoor Championships. Mitchell-Blake was crowned the SEC Champion in the 100 meters, 200 meters and 4x100-meter relay to become the first Tiger to sweep all three events since three-time Olympic Silver Medalist Richard Thompson in 2008.



#### **Ben Simmons**

Ben Simmons was the consensus National Freshman of the Year and was named the SEC Freshman of the Year in 2015-16. The No. 1 overall draft pick of the Philadelphia 76ers, Simmons averaged 19.2 points, 11.8 rebounds and 4.8 assists per game, which ranked in the top five in the SEC in each category. Simmons also led all major conference players with 23 double-doubles and posted six of the SEC's eight 20-10-5 games during the season.



#### Sahvanna Jaquish

Sahvanna Jaquish became only the third player in LSU softball history to earn three All-America honors when she earned the distinction in 2016. She batted .343 with a team-high 19 doubles to go along with 13 home runs this past season. She tied her own school record of 76 RBI which also ranked fifth nationally. Jaquish started all but one of LSU's 70 games and served as a catalyst in LSU's run to a third-place national finish at the Women's College World Series.

# LSU Athletics - Championship Legacy

## **Elite Student-Athletes**



#### **Zach Wright** MEN'S GOLF

In his final season at LSU, Zach Wright led the Tigers back to match play at the NCAA Division I Men's Golf Championships for the third-straight season as they tied for fifth-place nationally in defense of their national championship from the spring of 2015. Wright was the team's leading scorer with a career-low 71.51 scoring average while finishing the 2015-16 season as the No. 13-ranked player in the country in the final Golfweek rankings. Wright was honored for that performance as a PING Second-Team All-American by the Golf Coaches Association of America, as well as a First-Team All-SEC performer for the first time in his career.



#### Alex Lange **BASEBALL**

Alex Lange in his first two seasons at LSU has established himself as one of the top pitchers in college baseball. The righthander was named the 2015 National Freshman Pitcher of the Year, the SEC Freshman of the Year and a First-Team All-American after posting a 12-0 mark and a 1.97 ERA with 131 strikeouts in 114 innings. He became the first freshman in LSU history to record over 100 strikeouts in a season, and he helped lead the Tigers to the College World Series. Lange fired 125 strikeouts in 111.2 innings in 2016, and he was named to the USA Baseball Collegiate National Team. Lange will enter the 2017 season with a 20-4 LSU career record in 34 starts with 256 strikeouts in 225.2 innings.



# Jordan Daigle

Jordan Daigle spent his junior season exclusively on court one for the Tigers. He was named to the 2016 All-SEC Second Team, which marked the second time in his career that he earned All-SEC honors. Daigle and doubles partner Boris Arias finished the season ranked 13th in the nation after compiling a 16-11 record overall after advancing to their secondstraight NCAA Round of 16. Arias and Daigle were named ITA All-Americans in their second-straight season, which marked the first time in LSU history that a pair earned honors in back-to-back years.



# Jorian Baucom

Jorian Baucom proved to be one of the most prolific strikers in college soccer throughout the 2015 season while scoring 15 goals in 22 appearances on the season to lead the Tigers back to the NCAA Tournament for the fifth time in program history. Among her 15 goals were a team-leading five game-winning goals, including a 1-0 win over 15th-ranked and eventual NCAA runner-up Duke. Baucom's performance earned her a First-Team All-SEC selection by the league's head coaches and a First-Team All-South Region selection by the National Soccer Coaches Association of America.

#### 47 National Team Championships

Baseball (6)	1991, 1993, 1996, 1997, 2000,
	2009
Men's Basketball (1)	1935
Boxing (1)	1949
Football (3)	1958, 2003, 2007
Men's Golf (5)	1940, 1942, 1947, 1955, 2015
Men's Indoor Track (2)	2001, 2004
Women's Indoor Track (11)	1987, 1989, 1991, 1993, 1994,
	1995, 1996, 1997, 2002, 2003,
	2004
Men's Outdoor Track (4)	1933, 1989, 1990, 2002
Women's Outdoor Track (14)	1987, 1988, 1989, 1990, 1991,
	1992, 1993, 1994, 1995, 1996,
	1997, 2000, 2003, 2008

#### 132 SEC Team Championships

Baseball (16)	1939, 1943, 1946, 1961, 1975,
	1986, 1990, 1991, 1992, 1993,
	1996, 1997, 2003, 2009, 2012,
	2015
Men's Basketball (10)	1935, 1953, 1954, 1979, 1981,
	1985, 1991, 2000, 2006, 2009
Women's Basketball (3)	2005, 2006, 2008
Boxing (4) *	1935, 1938, 1939, 1940
Football (11)	1935, 1936, 1958, 1961, 1970,
	1986, 1988, 2001, 2003, 2007,
	2011
Men's Golf (16)	1937, 1938, 1939, 1940, 1942,
	1946, 1947, 1948, 1953, 1954,
	1960, 1966, 1967, 1986, 1987,
	2015
Women's Golf (1)	1992
Gymnastics (1)	1981
Softball (5)	1999, 2000, 2001, 2002, 2004
Men's Swimming & Diving (1)	1988
Men's Tennis (4)	1976, 1985, 1998, 1999
Men's Indoor Track (4)	1957, 1963, 1989, 1990
Women's Indoor Track (12)	1985, 1987, 1988, 1989, 1991,
	1993, 1995, 1996, 1998, 1999,
	2008, 2011
Men's Outdoor Track (22)	1933, 1934, 1935, 1936, 1938,
	1939, 1940, 1941, 1942, 1943,
	1946, 1947, 1948, 1951, 1957,
	1958, 1959, 1960, 1963, 1988,
	1989, 1990
Women's Outdoor Track (13)	1985, 1987, 1988, 1989, 1990,
	1991, 1993, 1996, 2007, 2008
	2010, 2011, 2012
Volleyball (5)	1986, 1989, 1990, 1991, 2009
Wrestling (4) *	1970, 1971, 1978, 1979
* 41	

# Overall NCAA Championships

\* discontinued sports

I. UCLA	112
2. Stanford	109
3. USC	102
4. Kenyon	60
5. Abilene Christian	57
6. Oklahoma State	51
7. Penn State	48
8. Texas	44
Arkansas	44
10. LSU	43

# Overall Women's NCAA Championships (Division

<ol> <li>Stanford</li> </ol>	47
2. UCLA	39
3. North Carolina	30
4. LSU	25
5. Texas	23

<sup>\* -</sup> The NCAA does not recognize champions from the Division I Football Bowl Subdivision

#### Top 20 Director's Cup Finishes 10 of the Last 11 Years

LSU has garnered a top-20 finish in the Learfield Sports Director's Cup standings in ten of the last 11 years.



	,
2005-06	20th
2006-07	17th
2007-08	8th
2008-09	9th
2009-10	19th
2010-11	19th
2011-12	13th
2012-13	19th
2013-14	24th
2014-15	15th
2015-16	19th








#### **ON THE PROWL**

Mike the Tiger was recently ranked by ESPN as the best mascot in the SEC. Mike's habitat is one of the most visited attractions in the state of Louisiana, located in the shadows of the north endzone of Tiger Stadium.





# MIKE THE TIGER \_\_

#### HISTORY OF MIKE

Few mascots in the country are as admired as Mike the Tiger. LSU's live Bengal mascot serves as the graphic image of all LSU athletic teams. The school has had six mascots, with the most recent, Mike VI, taking over the reign prior to the 2007 national championship football season.

The Bengal/Siberian mix, formerly known as "Roscoe," turned 11 on July 23, 2016. He was donated to LSU by Great Cats of Indiana in Idaville, Ind., a nonprofit sanctuary and rescue facility for big cats and other large carnivores.

Traditionally, Mike rides through Tiger Stadium in a travel trailer topped by the LSU cheerleaders before home games. Before the field parade, Mike is parked next to the opponent's locker room in the southeast corner of the stadium. Opposing players must make their way past Mike's trailer to reach their locker room.

It was believed that the Tigers would score a touchdown for every growl issued by Mike before a football game. For many years, Mike was prompted to roar by pounding on the cage. Objections of cruel punishment brought about the use of recorded growls to play to the crowd before the games. That practice was discontinued shortly afterward.

In the mid-1980s, pranksters cut the



#### Trainer and namesake Mike Chambers with Mike I housed in City Park Zoo.

locks on Mike IV's cage and freed him in the early-morning hours just days before the annual LSU-Tulane clash. Mike roamed free, playfully knocking down several small pine trees in the area, before being trapped in the Bernie Moore Track Stadium where police used tranquilizer guns to capture and return the Bengal Tiger to his home.

The incident was reminiscent of a kidnapping of Mike I many years ago by Tulane students before a Tiger-Green Wave hattle.



Prior to kickoff, Mike the Tiger and the LSU cheerleaders parade around the field of Tiger Stadium.



1936-1956

#### MIKE I

The original Mike was purchased from the Little Rock Zoo in 1936 for \$750 with money contributed by the student body. Originally known as "Sheik" at the time of his purchase, his name was changed to Mike to honor Mike Chambers who served as LSU's athletic trainer when the first mascot was purchased. The first Mike was housed in the Baton Rouge Zoo for one year before a permanent home was constructed near Tiger Stadium. Mike I reigned for 20 years before dying of pneumonia.






#### **MIKE'S HABITAT**

In 2005, a new environment (above) was created for Mike that is 15,000 square feet with lush foliage, a large Live Oak tree, a beautiful waterfall and a stream evolving from a rocky backdrop overflowing with plants and trees. The habitat has, as a backdrop, an Italianate tower - a campanile - that creates a visual bridge to the Italianate architectural vernacular that is the underpinning of the image of the entire LSU campus. This spectacular habitat features state-of-the-art technologies, research, conservation and husbandry programs, as well as educational, interpretive and recreational activities. It is, in essence, one of the largest and finest Tiger habitats in the United States.



**SNEAUX DAY** 

On Dec. 11, 2008, a winter storm blanketed Baton Rouge that hadn't been seen in decades. The early white Christmas gave Mike VI, LSU's live Bengal/Siberian tiger, a chance to relax and play in nearly two inches of accumulation.





#### 1956-1958

#### MIKE II

The second Mike served a brief reign, lasting only through the 1957 season before dying of pneumonia in the spring of 1958. He was born at the Audubon Zoo in New Orleans and came to LSU on Sept. 28, 1956. The young tiger was held overnight in Tiger Stadium and unveiled Sept. 29, the opening day of the football season.



#### 1958-1976

#### MIKE III

Just in time for the 1958 national championship season, Mike III was purchased from the Woodland Park Zoo in Seattle, Wash., following a "national search" by then-athletic director Jim Corbett. The student body contributed \$1,500 for the purchase of the tiger. Mike III served as mascot for 18 seasons, dying after the only losing season of his reign, as LSU posted a 5-6 record in 1975.



#### 1976-1990

#### MIKE IV

Mike IV reigned over Tiger athletics for 14 years after being donated to the school by August A. Busch III from the Dark Continent Amusement Park in Tampa, Fla, on Aug. 29, 1976. Born on May 15, 1974, Mike's age and health were determining factors in his retirement to the Baton Rouge Zoo in 1990. Mike IV died of old age in March of 1995 at the age of 21.



#### 1990-2007

#### MIKE V

Mike V was donated by Dr. Thomas and Caroline Atchison of the Animal House Zoological Park in Moulton, Ala. Dr. Sheldon Bivin of the LSU School of Veterinary Medicine traveled to Alabama and brought the baby tiger back to Baton Rouge. Born Oct. 18, 1989, the new tiger was introduced to LSU fans at a basketball game against Alabama in February of 1990. He officially began his reign on April 30, 1990, when he was moved into the tiger habitat across from Tiger Stadium. Mike V died on May 18, 2007, at the age of 17.



#### 2007-present

#### MIKE VI

Mike VI arrived on Aug. 25, 2007, thanks to the donation by Great Cats of Indiana. He was designated as the successor to Mike V on Sept. 8, when SU played Virginia Tech. On Sept. 14, 2007, a ceremony was held to honor Mike V and dedicate the habitat to Mike VI. The 11-year-old Bengal/ Siberian mix, formerly known as "Roscoe," reigned over a football national title in his first year and a 2011 SEC championship and perfect regular season. Mike VI was diagnosed with a are form of cancer in May 2016 and underwent first-of-its-kind radiation treatment at Mary Bird Perkins Cancer Center at OLOL in Baton Rouge.





# **LSU** GREATS

The following ten individuals are the only athletes to have their jerseys retired by LSU. Men's basketball has retired the No. 23 for Pete Maravich, No. 50 for Bob Pettit, Jr., No. 33 for Shaquille O'Neal and No. 40 for Rudy Macklin. Women's basketball retired the No. 33 for Seimone Augustus. Football's only two retired jerseys are the No. 20 worn by Billy Cannon and the No. 37 worn by Tommy Casanova. Baseball retired the No. 15 in honor of longtime coach and former athletics director Skip Bertman, the No. 19 for Ben McDonald and the No. 36 for Eddy Furniss. Augustus became the first woman in LSU Athletics history to have her jersey retired in January 2010. Furniss joined the prestigious list in April 2016.



# **50** BOB PETTIT

Pettit led LSU to its first NCAA Final Four in 1953 and he later became the first player in NBA history to exceed the 20,000-plus point barrier. Pettit is a member of the NBA Hall of Fame, and in 1997, he was named as one of the top 50 players in NBA history.




#### **23** PETE MARAVICH

"Pistol Pete," Maravich still holds the NCAA record for career points with 3,667 and for career scoring average with 44.2 points a game. He was selected the National Player of the Year in 1970 after leading the Tigers to the NIT Final Four. He scored 50-plus points an amazing 28 times. He went on to a 10-year professional career and was selected as one of the NBA's 50 greatest players in 1997.



## **20** BILLY CANNON

One of the true legends of college football in the South, Billy Cannon was the 1959 Heisman Trophy winner and helped the Tigers to the 1958 national title. Cannon's most memorable performance came in 1959 against Ole Miss when No. 1 LSU trailed No. 3 Ole Miss 3-0 in the fourth quarter. He fielded a punt, broke seven tackles and returned it 89 yards for the 7-3 victory. He went on to a successful 11-year professional career.



### **33** SHAQUILLE O'NEAL

Shaquille O'Neal was the first pick in the 1992 NBA Draft. He was named MVP of the league in 2000 and was a three-time NBA Finals MVP after leading the Los Angeles Lakers to three World Championships. At LSU, O'Neal averaged 21.6 points and 13.6 rebounds for his career, and in 1991, he was named the World's Amateur Athlete of the Year as well as SEC Athlete of the Year and National Player of the Year. In 1997, he was named as one of the top 50 players in NBA history.



# 15 SKIP BERTMAN

A legend in the college baseball ranks, Skip Bertman created a dynasty at LSU, guiding the Tigers to five national titles in a 10-year stretch from 1991-2000. He also coached the United States to a bronze medal at the 1996 Olympics in Atlanta and was an assistant on the gold medal-winning U.S. squad in Seoul, Korea, in 1988. Bertman retired from coaching following the 2001 season and served as LSU's athletics director for seven years. Bertman was inducted into the College Baseball Hall of Fame in 2004.




# **40** RUDY MACKLIN

Rudy Macklin was a two-time basketball All-American selection during his Tiger career from 1976-81 during which time he became LSU's all-time leading rebounder with 1,276 boards and the second-leading scorer in school history behind only the legendary Pete Maravich with 2,080 points. He led the Tigers to two Elite Eight appearances and the 1981 Final Four in Philadelphia. He still holds the school single-game rebound record with 32, a mark like some of the great records in any sport that may never be broken.

#### ABOUT LSU RETIRED JERSEYS

The retirement of the jerseys of Casanova, Furniss, McDonald, Macklin and Augustus comes under a new provision of the LSU jersey retirement bylaws that says the retirement of an athlete's jersey in a particular sport does not preclude a current student-athlete in that sport from wearing the jersey number in that or any other sport, subject to the discretion of the head coach. This provision applies only to jerseys retired after January 1, 2007, so the numbers worn  $by\ Maravich,\ Pettit,\ O'Neal,\ Cannon\ and\ Bertman\ may\ never\ again\ be\ worn\ by\ future\ student-athletes\ in\ their\ respective\ sports.\ To\ have\ a\ jersey\ retired\ athletes\ in\ their\ respective\ sports\ To\ have\ a\ jersey\ retired\ athletes\ in\ their\ respective\ sports\ To\ have\ a\ jersey\ retired\ athletes\ in\ their\ respective\ sports\ To\ have\ a\ jersey\ retired\ athletes\ in\ their\ respective\ sports\ To\ have\ a\ jersey\ retired\ athletes\ in\ their\ respective\ sports\ To\ have\ a\ jersey\ retired\ athletes\ in\ their\ respective\ sports\ To\ have\ a\ jersey\ retired\ athletes\ in\ their\ respective\ sports\ To\ have\ a\ jersey\ retired\ athletes\ in\ their\ respective\ sports\ To\ have\ a\ jersey\ retired\ athlete\ sports\ and the sports\ and\ their\ sports\ athlete\ sports\ athlete\ sports\ and\ and\ sports\ and\ athlete\ sports\ athlete\ sports\ athlete\ sports\ and\ athlete\ sports\ athlete\ spo$ LSU, an athlete must have completed intercollegiate competition for LSU a minimum of five years prior to nomination. Athletes must have demonstrated truly unusual and outstanding accomplishments, exceeding and in addition to all criteria used for Hall of Fame selection. Nominees must have a unanimous vote of support from the Hall of Fame committee.



## **37** TOMMY CASANOVA

Tommy Casanova is the only three-time All-American in the history of LSU football and is a member of the College Football Hall of Fame. During his Tiger career from 1969-71. Casanova personified versatility for his myriad of talents as he played offense, defense, returned punts and kickoffs. One of just two threetime All-SEC performers at LSU, he played six seasons with the Cincinnati Bengals of the NFL while earning his medical degree.



# 19 BEN MCDONALD

Ben McDonald won the prestigious Golden Spikes Award, given annually to the nation's most outstanding player, in 1989 and is a member of the College Baseball Hall of Fame. He led LSU to two College World Series appearances. In 1989, McDonald was named National Player of the Year by Baseball America, The Sporting News and Collegiate Baseball. He was selected by the Baltimore Orioles as the No. 1 pick in the major league draft in 1989 and went on to enjoy a 10-year major league career with the Orioles and the Milwaukee Brewers



#### 33 SEIMONE AUGUSTUS

Seimone Augustus is the only women's basketball player in school history to earn State Farm Coaches Association All-America honors three times: 2004, 2005 and 2006. Augustus became LSU's first NCAA National Player of the Year, and she claimed the honor twice in 2005 and 2006, A 2006 graduate of LSU, Augustus was the 2012 WNBA Finals MVP after winning a world title. She also led the United States to Olympic gold medals at the 2008 Beijing and 2012 London Games.



# 36 EDDY FURNISS

Eddy Furniss enjoyed one of the best four-season stretches (1995-98) in college baseball history. Furniss is still the Southeastern Conference alltime leader in hits (352), home runs (80), RBI (308), doubles (87) and total bases (689). He was selected in the fourth round of the 1998 Major League Draft by the Pittsburgh Pirates and played five seasons in the minor leagues before retiring to concentrate on a career in medicine.

#### WORLD CLASS TIGERS



SYLVIA FOWLES

- Three-time All-American
- 2008, 2012 U.S. Olympic Gold Medalist
- WNBA Finals MVP (2015)



#### **RICHARD THOMPSON**

- · Eight-time track All-American
- 2012 Olympic Silver medalist · 2008 Olympic Silver medalist



#### SUSAN JACKSON

· Three-time NCAA individual champion • 2009-10 SEC Female Athlete of the



#### KIMBERLYN DUNCAN

- · 2012 Bowerman Award winner Seven-time NCAA Champion
- 14-time track All-American



#### **DAVID TOMS**

- Two-time SEC Golfer of the Year
- 2001 PGA Champion
- · 13-time PGA Tour winner



#### **PATRICK PETERSON**

- Five-time NFL Pro Bowler (2011, '12, 13 14 15)
- Three-time NFL All-Pro (2011, '13, '15)
- · NFL Record most punt return yards by a rookie in a season







#### SHAOUILLE O'NEAL

A four-time NBA champion and 15-time All-Star, Shaquille O'Neal was one of the most dominant centers in NBA history. He announced his retirement from the NBA in June 2010 after a brilliant Hall of Fame career and has since become a television analyst on TNT. One of the most quotable figures on the planet, O'Neal earned his bachelor's degree from LSU in December 2000. In 2011, he penned his own biography, "Shaq Uncut, My Story," and then received his doctorate degree from Florida's Barry University in May 2012.

# PROMINENT LSU ALUMNI \_\_\_\_\_



#### EDUARDO AGUIRRE, JR.

Named the first Director of U.S. Citizenship and Immigration Services (USCIS) for the Department of Homeland Security in 2003, Aguirre, Jr., was the U.S. Ambassador to Spain from 2005 until 2009.



#### **SEIMONE AUGUSTUS**

A two-time NCAA Women's Basketball National Player of the Year, Augustus graduated from LSU in 2006. She is a two-time U.S. Olympic gold medalist and continues an All-Star pro career with the WNBA's Minnesota Lynx. She was named WNBA Finals MVP in 2012 after winning a WNBA title. She was selected to the 2016 U.S. Olympic team



#### JAMES CARVILLE

Carville received both a bachelor's degree and law degree from LSU and gained fame in the 1990s as the chief campaign strategist for Bill Clinton and Al Gore. Carville also penned a best-selling memoir titled "All's Fair: Love, War and Running for President."



A three-time national champion hurdler at LSU, Lolo Jones continues to take the sporting world by storm. Jones became an inspirational figure as a two-time World Indoor Champion and the world record holder in the 60-meter hurdles with



a time of 7.72. She competed in both the 2008 Beijing and 2012 London Olympic Games and became the first LSU athlete to ever grace the cover of Time Magazine in July 2012. A 2005 graduate of LSU, Jones is now a two-sport star. She was named to the U.S. National Bobsled Team that went on to claim gold at the 2013 FIBT World Championships and compete at the 2014 Winter Olympics.



#### LOD

Cook graduated from LSU with a bachelor's degree in mathematics in 1955 and then earned his Master's degree in petro engineering in 1955. Cook served as CEO of ARCO for nine years.



#### **CARLOS ROBERTO FLORES**

The president of Honduras from 1998-2002, Flores helped the nation recover after Hurricane Mitch devastated the country in 1998. Flores is married to the former Mary Carol Flake, also an alumnus of LSU.



#### JIM FLORES

Flores graduated with two bachelor's of science degrees; one in corporate finance in 1981 and the second in petroleum land management in 1982. Flores serves as both chairman and CEO of Flores and Rucks, Inc., a publicly held independent oil and gas company.

# LSU's enrollment is more than 30,000 students, including more than 1,600 international students and nearly 5,000 graduate students.

Dr. Larry O. Arthur - AIDS researcher

Dr. Julian Bailes – expert in neurovascular disease. Chairman of the Department of Neurosurgery an Co-Director of the NorthShore Neurological Institute

**John Ed Bradley -** Former Sports Illustrated writer and novelist. Former LSU football player

**Donna Brazile -** Vice Chairwoman of the Democratic National Committee

John Breaux - U.S. Senator (1987-2005) and U.S. Congressman (1972-86) from Louisiana

Wil Calhoun - Executive Producer of television sitcom "Friends"

Cassandra Chandler - One of the Federal Bureau of Investigation's highest ranking African-American women as special agent in charge of the Norfolk Field office

"Lightning Joe" Lawton Collins - Chief of Staff for President Harry Truman

**Bill Conti** - Oscar-winning composer who has written theme music for several well-known movies, including "Rocky" and its sequels

Eric Arturo Delvalle - President of Panama (1985-1988)

Dr. Alexander William "Alex" Dunlap -Current chief veterinarian for NASA who is responsible for all NASA policies related to animal health and welfare

A. Wright Elliott - Retired executive vice president, Chase Manhattan Bank

**Dr. John Elstrott -** Chairman, Whole Foods Market

**Graves Erskine -** U.S. Marine Corps General in WWII

Maxime A. Faget - Designed Mercury and Gemini spacecrafts Mary Carol Flake Flores - Former first lady of Honduras

Murphy "Mike" Foster, Jr. - Former governor of Louisiana (1996-2004)

Kevin Griffin - Lead singer of the platinum-selling rock band "Better Than Fzra"

**Paul Groves -** Award-winning tenor with the Metropolitian Opera

Reinosuke Hara - Former president and CEO of Seiko Instruments

**Bill Harp -** Television set decorator for series including "L.A. Law" and "The Carol Burnett Show"

Pat Bodin - Former CIO of Exxon Mobil

**Walter Hitesman –** Former president, Reader's Digest

**Hubert Humphrey -** U.S. vice president (1965-69)

Adrian Mitchell - Chief Financial Officer and Chief Operating Officer of Crate & Barrel

W. Vernon Jones - Senior Scientist for Suborbital Research, NASA headquarters

Catherine D. "Kitty" Kimball - In 2009, was sworn in as first female to serve as chief justice of Louisiana's highest court

**Delos "Kip" Knight -** President of U.S. Retail Operations for H&R Block

Harry J. Longwell – Former Executive Vice President and Director of Exxon Mobil

**Ray Marshall -** Secretary of Labor under President Jimmy Carter

James E. Maurin - Founding partner and CEO of Stirling Properties, a national real estate services firm

Jake Lee Netterville - Former Managing Director of Postlethwaite & Netterville, the largest Louisiana-based public Edwin Newman - Former NBC News inurnalist and author

Carolyn Bennett Patterson - Former senior editor, National Geographic

J. Howard Rambin - Former CEO and Chairman of the Board Texaco

Rex Reed - Drama critic, syndicated columnist

Maj. Gen. Thomas Rhame - Led 1st Infantry Division against Iraq during Persian Gulf War

**Thomas O. Ryder -** Chairman of the Board, The Reader's Digest Association

Steve Scalise - U.S. House Majority whip

Frances Seghers – Senior VP of Sony Entertainment European Community Affairs, which includes Sony Music, Sony Pictures and Sony Playstation

**Dolores Spikes -** Former President of the Southern University System and the University of Maryland-Eastern Shore

Bernette Joshua Johnson - Louisiana Supreme Court Chief Justice; one of the first African-American women to attend LSU law school

David Suarez - President and CEO of The Atlantic Company of America. Architect who restored the Washington Monument and the National Archives Building among others

Olympia Vernon – Award-winning author and recipient of an American Academy of Arts and Letters Award for her debut novel, Eden

**Rebecca Wells -** Author of the novel and film "Devine Secrets of the Ya-Ya Sisterhood"

**Roger W. Jenkins -** President and CEO of Murphy Oil Corporation



#### **MIKE PAPAJOHN**

The starting centerfielder on LSU's inaugural College World Series team in 1986, Mike Papajohn today is a prominent actor in Hollywood. Papajohn was the only actor to star in four \$150 million movies in the same calendar year, doing so in 2009. The LSU alumnus has appeared in blockbuster films: Spiderman, Terminator Salvation, For the Love of the Game and most recently in Jurassic World.

#### DR. JAMES ANDREWS

Arguably, the world's most renowned orthopedic surgeon for knee and shoulder injuries, Andrews is a 1963 graduate of LSU and a 1967 graduate of LSU Medical School. He has worked on numerous all-star athletes, including Michael Jordan, Drew Brees, Brett Favre and Albert Pujols. Andrews is also the founder of the American Sports Medicine Institute (ASMI).





#### **SYLVIA FOWLES**

Fowles was a two-time WBCA first-team All-American before her pro career with the WNBA's Chicago Sky and Minnesota Lynx. She was named the WNBA Finals MVP in 2015. Fowles was a member of U.S. Olympic Gold Medal teams in 2008 Beijing and 2012 London, and was chosen again in 2016 to represent USA Basketball for the Rio Olympics.



#### JOHN HAVENS

A 1978 LSU graduate in geology, Havens is president of Seismic Exchange (SEI) and vice-chairman of the Houston Astros. He is also owner of Cal-a-Vie Health Spa in San Diego that was voted the No. 1 destination spa by "Travel + Leisure" magazine in 2013.



#### MARY L. LANDRIEU

Landrieu became the first woman from Louisiana selected to a full term in the United States Senate in 1996. In 2014 she was appointed chair of the Senate Energy and Natural Resources Committee.



#### SUZANNE PERRON

A 1991 LSU graduate, Perron is a rising star in the design world having worked with top designers Vera Wang and Carolina Herrera. Perron has designed dresses for Hollywood stars Jennifer Lopez, Mariska Hargitay and Holly Hunter, among others.



#### MARTY SIXKILLER

Senior Technical Director for PDI/DreamWorks' movies "Antz," "Shrek," "Shrek 2," "Shrek the Third," "Madagascar" and "Over the Hedge".



#### **DAVID STEINER**

A 1982 LSU graduate, Steiner has served as the CEO of Waste Management since 2004. Under Steiner's leadership, the Houston-based company was named one of the World's Most Ethical Companies by Ethisphere in 2008.







ABOVE: The 2015 LSU Athletic Hall of Fame induction class was joined on stage by the HOF members who attended the ceremony. RIGHT: In 2015, LSU Vice Chancellor/Athletics Director Joe Alleva presents Ebert Van Buren with his Hall of Fame plaque. Van buren played football from 1948-50 and was a team captain.

# LSU Athletics Hall of Fame



The LSU Athletics Hall of Fame showcases the finest student-athletes and coaches to wear the Purple and Gold. To be eligible for the LSU Hall of Fame in the Athlete category, an individual must have earned a college degree and gained national distinction through superlative performance. Hall of Fame candidates must also have established a personal reputation for character and citizenship.

To be eligible in the Coach/Administrator category, the individual must have made significant contributions to LSU Athletics and gained national distinction through exceptional accomplishments in his or her field of expertise while establishing an image that reflects favorably upon the University.

The LSU Athletics Hall of Fame presently includes 136 members, which includes the latest Class of 2015: gymnast April Burkholder; hurdler Kim Carson; javelin thrower and Olympian Laverne Eve; Olympic gold medalist in women's basketball Sylvia Fowles; swimmer Todd Torres; football NFL All-Pro Ebert Van Buren; athletic trainer Mike Chambers, for whom LSU's live mascot "Mike" The Tiger is named; and trainer Herman Lang, who worked with three generations of LSU athletes. The next class to the Hall will be inducted in 2017.

#### Nominations

Nominations for the LSU Athletics Hall of Fame are accepted each fall. Nomination forms may be obtained by calling (225) 578-3600, or may be downloaded at I SUsports.net/nominations.

#### **ADMINISTRATORS**

Jeff Boss, Equipment Manager Carl Maddox, Athletic Director

#### ATHLETIC COUNCIL

James F. Broussard

#### ATHLETIC TRAINING

Dr. Marty Broussard Mike Chambers Herman Lang

#### **BASEBALL**

Joe Bill Adcock Kurt Ainsworth Skip Bertman Alvin Dark Eddy Furniss Lloyd Peever Todd Walker

#### **MEN'S BASKETBALL**

Frank Brian Dale Brown Joe Dean

Durand "Rudy" Macklin Shaquille O'Neal Harry Rabenhorst Bob Pettit Malcolm "Sparky" Wade

#### **WOMEN'S BASKETBALL**

Seimone Augustus Dana "Pokey" Chatman Sylvia Fowles Sue Gunter Marie Ferdinand-Harris

#### **BOXING**

Calvin Clary Heston Danie Robert L. "Bobby" Freeman Henry Glaze J.L. Golsan Al Michael Wilbert Moss William Snyder Parham Edsel "Tad" Thrash

#### **FOOTBALL**

Nacho Albergamo Charles Alexander Billy Baggett George Bevan James Britt Percy Brown Billy Cannon Warren Capone Fommy Casanova Brad Davis Wendell Davis Paul Dietzel Robert Dugas \_awrence Dupont Fom Dutton Ronnie Estav Jesse Fatherree Kevin Faulk G.E. "Doc" Fenton Sid Fournet Newton C. Helm O.G. "Butch" Helveston Tommy Hodson R.B. Howell Clarence "Fatty" Ives Bert Jones Ken Kavanaugh, Sr. Kenny Konz Tvler LaFauci Clyde Lindsey Jerry Marchand Charlie Mason Kevin Mawae

Charles McClendon Anthony McFarland Abe Mickal Fred Miller Doug Moreau Guy Nesom "Bill" Pitcher Ruffin G. Pleasant Warren Rabb Archie Ed Robertson Johnny Robinson Charles "Pinky" Rohm John J. Seip Norman Stevens Marvin "Moose" Stewart Jerry Stovall Charles "Bo" Strange Jimmy Taylor Gaynell Tinsley Y.A. Tittle Joe Tuminello Ebert Van Buren Steve Van Buren Abner Wimberly

#### **GOLF**

Henry Castillo Gardner E. Dickinson, Jr. Fred Haas, Jr.

Roy "Moonie" Winston

J. Paul Leslie, Sr Jenny Lidback B.R. "Mac" McClendon

# Eddie Merrins **GYMNASTICS**

Jeanie Beadle-Staples April Burkholder Amy McClosky-McGinley Sandra Smith-Whitmire Jennifer Wood

#### SOFTBALL

Britni Sneed

#### **SWIMMING & DIVING**

Ashley Culpepper-Gluck Richard "Rick" Meador Bob Percy Todd Torres

#### **TENNIS**

Steve Faulk Donnie Leaycraft

**TRACK & FIELD** Nathan "Buddy" Blair Sidney Bowman Billy Brown Joseph T. Butler, Sr Harry Carpenter Kim Carson Oris "Arky" Erwin Laverne Eve Matt Gordy Billy Hardin Glenn "Slats" Hardin D'Andre Hill Esther Jones Suzette Lee Robert Lowther R Delmon McNahh Bernie Moore Al Moreau Eric Reid Rob Smith Lurline Struppeck Cheryl Taplin Jack Torrance Schowonda Williams

#### **VOLLEYBALL**

Dani Reis

# LSU in Louisiana, NFL, Other Halls of Fame



#### LOUISIANA SPORTS HALL OF FAME

Sponsored by and selected by the Hall of Fame located in Natchitoches. Years in parentheses indicate years participated in football.

#### **PLAYERS**

Charles Alexander (RB, 1975-78) inducted 1993
Michael Brooks (LB, 1983-86) inducted 2009
Billy Cannon (HB, 1957-59) inducted 1976
Tommy Casanova (DB, 1969-71) inducted 1985
Jim Cason (HB, 1944-47) inducted 2003
Tommy Davis (FB/K, 1953, 58) inducted 1988
A.J. Duhe (DT, 1973-76), inducted 2001
Tom Dutton (T, 1912-14) inducted 1969
Ronnie Estay (DE, 1969-71) inducted 2006
Alan Faneca (OL, 1995-97) inducted 2014
Kevin Faulk (RB, 1995-98) inducted 2015
G.E. "Doc" Fenton (QB, 1907-09) inducted 1968
Lee Hedges (QB, 1949-51) inducted 2010
Dalton Hilliard (RB, 1982-85) inducted 1997
Tommy Hodson (QB, 1986-89) inducted 2013
Bert Jones (QB, 1970-72) inducted 1986
Ken Kavanaugh (E, 1937-39) inducted 1970
Kenny Konz (HB, 1948-50) inducted 2000
Eric Martin (WR, 1981-84) inducted 2006
Kevin Mawae (OL, 1990-93) inducted 2013
Abe Mickal (HB, 1933-35) inducted 1970
Fred Miller (T, 1960-62) inducted 1990
Johnny Robinson (HB, 1957-59) inducted 1984
Terry Robiskie (RB, 1973-76) inducted 2012
Jerry Stovall (HB, 1960-62) inducted 1981
Jimmy Taylor (FB, 1956-57) inducted 1974
Gaynell Tinsley (E, 1934-36; head coach, 1948-54) inducted 1959
Y.A. Tittle (QB, 1944-47) inducted 1972
Steve Van Buren (HB, 1941-43) inducted 1961
Roy Winston (G, 1959-61) inducted 1991

#### COVCHES

COACILES
Paul Dietzel (1935-47) inducted 1988
Charles McClendon (1932-34) inducted 1982
Bernie Moore (1935-37) inducted 1963
Biff Jones (1932-34) inducted 1966
Arthur "Red" Swanson (1939-48) inducted 2016
Otis Washington (1980) inducted 2015

#### **NON-FOOTBALL MEMBERS**

Joe Adcock, baseball, basketball, inducted 1975	
Albert Belle, baseball, inducted 2005	
Skip Bertman, baseball coach, inducted 2002	
Buddy Blair, basketball, track, baseball, inducted 1981	
Pete Boudreaux, track, inducted 2014	
Sid Bowman, track, inducted 1976	
Frank Brian, basketball, inducted 1986	
Dr. Marty Broussard, athletic trainer, inducted 2009	
Billy Brown, track, inducted 1969	
Dale Brown, basketball, inducted 1999	
Jim Corbett, athletic director, inducted 1985	
Alvin Dark, baseball, inducted 1976	
Joe Dean, basketball, athletic director, inducted 2001	
Mel Didier, baseball, inducted 2003	
Moon Ducote, basketball, inducted 2014	
Eddy Furniss, baseball, inducted 2012	
Yvette Girouard, softball coach, inducted 2015	
Matt Gordy, track, inducted 1985	
Tad Gormley, track coach, inducted 1968	
Sue Gunter, women's basketball coach, inducted 2005	
Billy Hardin, track, inducted 1998	
Slats Hardin, track, inducted 1962	
Thomas Pinckney "Skipper" Heard, athletic director, 2011	
Dana Jenkins, track, inducted 1968	
Esther Jones, track, inducted 2007	
Bobby Lowther, basketball, track, inducted 1995	
Rudy Macklin, basketball, inducted 2005	
Carl Maddox, athletic director, inducted 1986	
Pete Maravich, basketball, inducted 1984	
Ben McDonald, baseball, inducted 2010	
Al Moreau, track, inducted 1963	
Shaquille O'Neal, basketball, inducted 2013	
Bob Pettit, basketball, inducted 1973	
Harry Rabenhorst, basketball coach, inducted 1970	
Jack Torrance, track, inducted 1961	
Sparky Wade, basketball, inducted 1962	
Joyce Walker, basketball, inducted 1997	
Todd Walker, baseball, inducted 2011	



#### PRO FOOTBALL HALL OF FAME

Located in Canton, Ohio. Year indicated is when indivdiual was inducted.

1965 -- Steve Van Buren, HB (played with the NFL's Philadelphia Eagles)

1971 -- Y. A. Tittle, QB (played with the NFL's Baltimore Colts, 1948-51; San Francisco 49ers, 1951-60; New York Giants, 1961-64)

1976 -- Jimmy Taylor, FB (played with the NFL's Green Bay Packers, 1958-66; New Orleans Saints, 1967)

#### **JAMES J. CORBETT MEMORIAL AWARD**

Presented annually by the New Orleans Mid-Winter Sports Association, to Louisiana's most outstanding athlete.

1967 - Nelson Stokley, QB
1972 - Bert Jones, QB
1976 - Terry Robiskie, RB
1978 - Charles Alexander, TB
1982 - Alan Risher, QB
2001 - Josh Reed, WR
2003 - Chad Lavalais, DT
2004 - Marcus Spears, DE
2011 - Patrick Peterson, CB/RS
2012 Marris Claibarna CP

#### NATIONAL FOOTBALL FOUNDATION HALL OF FAME

Located in South Bend, Indiana. Year indicated is when individual was inducted, and years in parentheses are those in which individual lettered or was a coach at LSU.

#### **PLAYERS**

1956	Gaynell "Gus" Tinley, E (1934-35-36, head coach 1948-54)	
1963	Ken Kavanaugh, Sr., E (1937-38-39)	
1967	Abe Mickal, HB (1933-34-35)	
1971	G. E. "Doc" Fenton, QB (1907-08-09)	
1995	Tommy Cassanova, S (1969-70-71)	
2008	Billy Cannon, HB (1957-58-59)	
2010	Jerry Stovall, HB (1960-61-62)	
2012	Charles Alexander, RB (1975-76-77-78)	

#### **COACHES**

OUNDILLO	
1951	Dana X. Bible (head coach, 1916)
	Mike Donahue (head coach, 1923-27)
1954	Lawrence M. "Biff" Jones (head coach, 1932-34)
	Bernie H. Moore (head coach, 1935-47)
1986	Charles McClendon (head coach, 1962-79)









# **JOIN TIGER ATHLETIC FOUNDATION TODAY**

Whether it's Tiger Stadium, Alex Box Stadium, or the Cox Communications Academic Center for Student-Athletes, members enhance the lives of every student-athlete on every team by providing financial support for programs and facilities that ensure the opportunity to win in the classroom, on the field, and in life.

www.LSUTAF.org









The Preservation of Tiger Stadium

**Tiger Park** 



**Football Operations Center** 



University Club Golf Course & Golf Practice Facility





Tennis Complex Gymnastics Training Facility



the exclusive marketing and multimedia rights partner of LSU Athletics



#### **TEAM LSU CORPORATE PARTNERS**

















#### **TIGER PARTNERS**











FOR MORE INFORMATION REGARDING SPONSORSHIP OPPORTUNITIES WITH LSU ATHLETICS, PLEASE CONTACT:

LSU Sports Properties

LSU Athletic Administration Building Baton Rouge, LA 70803 225.578.8883

# LSU Media Guidelines

#### **Credential and Access Guidelines For Media Covering LSU Athletics**

LSU's goal is to disseminate information as widely. uniformly and fairly as possible using normally accepted media standards.

Media must meet the following guidelines in order to be granted credentials. Only media that meet the criteria and have approved the SEC Media Policy through the request of credentials on the LSU media site at LSUsports.net/media will be allowed to move forward on the credential site to request credentials and receive consideration for access to I SU Athletic events. No credential requests by media will be accepted by either email or phone.

Past coverage and attendance at football games, football media luncheons, men's and women's basketball games, media sessions and baseball and softball games for the 2015-16 season will be taken into consideration for granting of credentials during the 2016-17 calendar year.

To receive credentials a media entity must have gone "live" to the public prior to March 15, 2016 and be able to document plans for future coverage of all major LSU sports.

Media affiliates and websites who have members who are members of the Louisiana Press Association and/or Louisiana Sports Writers Association are given priority.

The number of credentials issued is limited by available resources. Due to space and facility restrictions, access, seat assignments in the press area as well as sideline photographer will be made on a space available basis.

All credential policies are subject to change and final approval of all credentials is at the discretion of the Associate AD of Communications.

Each Bearer must be and hereby represents that he or she is acting on a specific assignment for an accredited media agency and has a legitimate working function in connection with the Event attended. The credential is not transferable and may be revoked at any time.

The rights and privileges granted to Bearer may be terminated if any term or condition for use of the Credential is breached. The unauthorized use of the Credential subjects the Bearer to ejection from the Event.

While within the Event venue, Bearer shall, at all times, adhere to the policies in place for the Event, abide by and respect access limitations, and accept and follow directions provided by the SEC or the SEC member institution(s) hosting the Event.

IDs will be required to pick up credentials and names must match the requested credential the person is picking

#### **PRINT**

Daily newspapers are eligible to apply for credentials and access to media opportunities. The granting and number of credentials will be based on newspaper's circulation on a space-available basis.

Those newspapers publishing more than twice a week, but less than six, will have priority after those in the daily newspaper category.

Weekly and non-daily newspapers that do not cover the team on a daily basis will be limited to non-conference games if space exists.

Specialty publications that cover college football or sports in the host site of the two participating schools are eligible on a space-available basis.

Student newspapers from the two teams are able to apply for credentials on basis of a maximum of two press box seats for dailies and one press box seat for weeklies.

#### **TELEVISION**

Television stations that have nightly news broadcasts that originate in the locale of the station that includes sports coverage are eligible to apply for credentials. All other stations will be filled on a space-available basis.

Student television stations from the two participating schools are eligible to apply on a space-available basis.

The Credential confers on Bearer a limited non-exclusive and non-transferable license (with no right of sublicense) to use broadcast video feeds of the Event only for regularly scheduled television newscasts aired only on television (but not on any form of television available or viewable on the internet, except for a single, non-archived only simulcast by Bearer) within the period expiring at midnight on the seventh day after the Event and NO video used for such purposes shall exceed three minutes. Bearer may not broadcast any video of game action that is "live" until the Event has been completed

#### **SEC AFFILIATE NETWORK**

The SEC now offers access to free licensed game highlights and other newsworthy event video, including select live streams, through the SEC Affiliate Network. This annual program is exclusively available to the accredited media. It covers all teams and all sports for both men's and women's teams. Video is delivered through a customizable digital video player immediately after televised games/ events conclude. Participating news affiliates can also select individual clips to insert directly into online stories. Television stations also have access to an FTP account to run content on-air. The SEC Affiliate Network is managed through XOS Digital. To join, please request a participation form from the program's director, Anna Marie Neri, at aneri@xosdigital.com or at 407-670-5049.

National and regional networks are eligible to apply for credentials.

Radio stations that employ a full-time sports director or regularly air sports news or locally-produced talk shows are eligible to apply for credentials. No talk show may have more than one credential and the maximum credentials a station may receive for a game, based on space availability,

Unless short (10 to 30 second) live updates are allowed by the SEC or its member hosting the Event, radio stations that have no licensed rights to the Event shall not broadcast any report from the venue on a live basis or broadcast any live description of any Event while it is still in progress.

Internet sites of the home and visiting school (as determined by the Media Relations/SID) are eligible to apply for credentials.

LSU's policy is to issue credentials only to those organizations whose primary purpose is to gather news and disseminating it and for which other commercial activities are ancillary

Other internet sites must meet each of the following guidelines in addition to meeting the above criteria to be eligible to apply for credentials and access as determined on a space-available basis.

- · Website must be a legal, corporate entity
- Website must provide daily coverage of LSU or the visiting team with its own full-time staff of reporters, photographers and equipment.
- · Website must travel to and cover a majority of away names and all major nost-season events.
- · Website must be accredited by the home university as working media.
- Websites that sponsor message boards, message centers or chat room as their primary function where people are allowed to post anonymous information will not be issued credentials.
- · The maximum number of credentials that a website may receive is two based on space available and the discretion of the communications staff or Associate AD of the Communications.

#### **BLOGGING**

By acceptance and use of an LSU media credential, the holder agrees to the following conditions as established by LSU and the Southeastern Conference:

Blogging, including periodic updates of scores, statistics or other brief descriptions of the competition throughout the Event, is acceptable provided that the Bearer conforms to the blogging policies separately published by the SEC, as such policies may be revised from time to time.

No Bearer may produce or disseminate in any form a "real-time" description or transmission of the Event in any manner that constitutes, or is intended to provide or is promoted or marketed as a substitute for television or video coverage of such Event. Bearer agrees that the determination of whether a blog is a real-time description or transmission shall be made by the SEC in its reasonable

#### **LIVE VIDEO FROM PRESS BOX PROHIBITED**

Any video shot for such apps as Instagram, Periscope. Snapchat, or Facebook is prohibited during the course of a televised game at any time based on rights between the televising entity and the SEC. The SEC has the discretion to determine what video may be in violation of this policy.

Video shots of a television monitor of replays shown to the public during the telecast is also in violation of this policy. This is in effect for all LSU home games, nonconference or SEC contests.

#### UNAUTHORIZED USE OF CREDENTIALS

Press credentials will be issued to working press only. Press credentials are not transferable and use by anyone other than members of the working media is unauthorized. Press credentials used in an unauthorized manner will be revoked immediately. News organizations allowing unauthorized individuals to use credentials will have their credentials revoked for the remainder of the year.

All press credentials remain the property of the LSU Athletics Department and must be returned on request.

# **Access Guidelines For Media Covering LSU Athletics**

#### **ENTRANCE**

The entrance to the Tiger Stadium press box is located through the marked entrance. located to the left of Gate A1 on the southwest side of Tiger Stadium, Media Will Call and the Media Entrance is located at this spot next to the Lawton Room and near the LSU Athletics Administration Building.

A marked media elevator will take media to the press area after credentials are picked up and proper identification shown. The elevator will be in operation three hours prior to kickoff.

#### RADIO/TELEVISION/COACHES

Located on the main press level, there is a primary live television broadcast booth. This level also accommodates booths for both home and visiting radio crews, national radio and the LSU and visiting coaches' booths.

#### PHOTO DECK

This level offers space for network TV cameras and coaches' video crews. Due to lack of space on the photo deck, NO video cameras will be allowed on the photo deck other than the originating network cameras. home and visitor coaches' video and scoreboard video cameras. Please contact Director of Television, Kevin Wagner, for setup information.

#### **SIDELINES**

LSU follows NCAA and SEC rules regarding media representatives on the

· All photographers/videographers on the sideline must be in a working capacity with professional equipment. Photographers are not permitted to shoot between the 25-vard lines. All photographers/videographers on the sideline must kneel while play is in

- No credentials will be issued to freelance photographers, cutline writers, equipment carriers or radio station representatives, except for the two teams' broadcast originating networks. Vests will not be mailed or otherwise issued prior to gameday. Photo vests must be picked up at Media Will Call, located at the south corner of the west side stands closest to the Athletics Administration Building, no earlier than three hours before kickoff. One vest will be issued per person at the press gate and identification will be requested. Affiliate TV stations are not allowed the services of a grip and vests will not be provided for them.
- · Due to the space restrictions, those media wearing vests will not have access to the press box at any time without other proper credentials. A box lunch will be served at ground level for photographers. No one

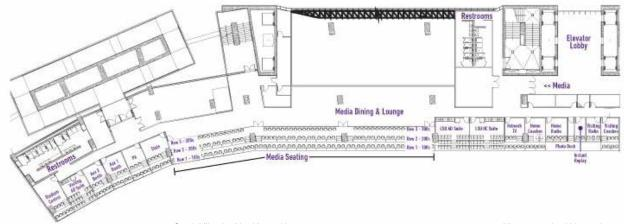
under age 18 will be issued a vest for sideline access without prior approval of the SID

- · A CAMERA PHONE, IPAD OR IPHONE will not be acceptable for receiving photo credentials on game day even if approved for credentials previously. A photographer may be removed from sidelines if using improper equipment.
- · Photographers or videographers are considered working members of the media and must refrain from cheering or talking to players, coaches or officials.
- · Photographers needing to send photos from the stadium may do so at the LSU Photo Office, located in the northeast corner of Tiger Stadium, inside Gate 10. Photographers should contact Steve Franz, LSU Staff Photographer, for further information at 225-578-4193 or 225-571-3532 to reserve space.



# Media Guidelines/Press Box Diagram

#### **TIGER STADIUM PRESS BOX DIAGRAM**



#### **PRESS BOX**

Tiger Stadium is equipped with power outlets at every seat with wireless Internet available throughout the press area and a limited number of Ethernet lines available. When ordering phone lines for the press box, the physical address for Tiger Stadium is 3800 Highland Road, Baton Rouge, La. 70803. Please allow two weeks for installation.

Quarterly play-by-play, offensive and defensive statistics and quotes from players and coaches of both teams will be passed out as soon as they are compiled. The Les Miles press conference and, when possible, portions of the visiting coach press conference will be played over the interior PA in the press box following the game.

Stats and play-by-play of LSU's games will be available on LSU's website, www. LSUsports.net within minutes of the conclusion of the game.

Because of limited space, requests for parking should be made with credential requests. It should NOT be assumed that parking passes will be provided with all media credentials.

#### **PRO SCOUTS**

Due to severe space limitations. scouts of professional football teams are not issued press credentials. Tickets will be made available to pro scouts at regular price. Tickets should be requested two weeks prior to the date of the game to guarantee availability and should be requested through LSU Sports Communications Administrative Secretary Pam LeBlanc at 225-578-8226.

#### **SATELLITE TRUCKS**

TV stations must request satellite truck access and must have a truck in place at least five hours prior to kickoff. Any satellite truck arriving less than five hours prior to kickoff may be denied access to the stadium. Requests for parking area for satellite trucks must be made by noon on Wednesday prior to Saturday games and must be confirmed through Director of Television Kevin Wagner (225-578-1797, jwagne2@lsu. edu). No other vehicles will be allowed to park with the satellite truck and all credentials for personnel must be included in the online request.

#### **HEAD COACH LES MILES**

Request for interviews with Les Miles should be coordinated through Communications Director Michael Bonnette at 225-578-8226 or mbonnet@ lsu.edu.

· Coach Miles, besides his weekly press luncheon and after Wednesday practice, is also available by request Tuesday through Friday during the season between 12:45 and 1:30 p.m. through Michael Bonnette.

Practices are closed to the media once the regular season starts.

#### **PLAYERS**

All player interviews must be coordinated through the LSU Sports Communications Office at least one day in advance. Player interviews will be held each Monday after Coach Miles' press luncheon at a time TBD and then following practice on Monday and Tuesday. All player interviews will be held at the Indoor Practice Facility.

- · Phone interviews should be requested through Sports Communications Director Michael Bonnette.
- · Players are available through Tuesday of game week. Team locker rooms and apartments are off limits to media representatives at all times.

#### **POSTGAME**

LSU is committed to a policy of egual access for both male and female reporters and photographers.

- · Les Miles will conduct his postgame news conference approximately 10 minutes after the game in the Media Interview Room located just off the chute area leading to the LSU locker room.
- The LSU locker room is closed. Players will be brought into the Media Interview Room following coach Miles' postgame news conference
- The opponents' coach will conduct his postgame news conference in the interview room located across from the visitors' locker room in the southeast portal of the stadium. TV lighting and adequate electrical outlets are available in the visitors' interview area

#### **CREDENTIALS**

All credential requests should be made at LSU's on-line credentialing website: www.LSUsports.net/media.

All requests should be made as early as possible and should be limited to working press only. The deadline for season credential requests is August 15. Individual game credentials must be requested two (2) weeks prior to the date of the game.

· The credential authorizes the use by an accredited organization for news coverage of the game. Any unauthorized use of credentials subjects the bearer to ejection from the stadium and subjects the accredited organization to revocation of its credentials for future LSU athletic events.

#### LOGO INFORMATION/RESTRICTIONS

Please note: the following logo is the primary mark for all of LSU athletic teams in regard to electronic media usage and in print or web placement. Please note that other media marks are consider secondary and in some cases, not a part of LSU Athletics Logo Library.

LSU



# **□□□■ LSU Sports Radio Network**



#### Radio Network History

The LSU Sports Radio Network, a division of LSU Sports Properties, brings Tiger football to LSU fans and alumni around the world. With four 50,000-watt affiliates, three 100,000-watt FM stations and two clear-signal 50,000 watt AM stations, LSU Fighting Tiger Football is distributed by satellite throughout the

South. The LSU Sports Radio Network is anchored by flagship WDGL Eagle 98.1 FM in Baton Rouge.

The LSU Sports Radio Network is one of the most progressive college radio networks in the country, utilizing an in-house radio studio to originate more than 250 live broadcasts of LSU football, men's and women's basketball, baseball and softball annually.

Eagle 98.1 is also the home of men's basketball and baseball. WYPY Talk 107.3 FM serves as a flagship station for women's basketball and softball.

In addition to live games, network programming includes a weekly live coaches' shows for football, men's and women's basketball, and baseball.



#### The Les Miles Show

The Les Miles Show presented by Capital One Bank, a one-hour radio program held on Wednesdays at 7 p.m. CT during football season, airs live from TJ Ribs on Acadian Thruway in Baton Rouge starting Aug. 24. First-year "Voice of the Tigers" Chris Blair serves as host. Fans are invited to enjoy dinner at TJ Ribs with opportunities for those in attendance to ask on-air questions to coach Les Miles. Those listening across the country may call-in at (800) 315-8255. The Les Miles Show airs on affiliates of the LSU Sports Radio Network (see adjacent list) and is streamed at LSUsports.net/live.



#### Tiger One

Tiger One, a mobile radio studio and hospitality center for LSU fans and corporate partners, originates the LSU Sports Radio Network's "LSU GameDay presented by CST" pregame show at home games throughout the 2016 season. Located between the Maravich Center and Tiger Stadium, Tiger One Village has become a hub for Tiger fans for 11 seasons. Prior to entering Tiger Stadium, fans are invited to watch a free concert, the football team's walk down Victory Hill and the first hour of the pregame broadcast featuring Chris Blair and Doug Moreau.



#### LSU Sixty

LSU Sixty, a 60-minute football recap show on the LSU Sport Radio Network, airs live on Sundays at 6 p.m. CT from Aug. 28 through Dec. 4, 2016. Listen at



#### Subway Fresh Take by Les Miles

Leading into LSU Football Head Coach Les Miles' Monday press conference, get a preview of the week's football opponent Subway Fresh Take by Les Miles. At 12:10 p.m. CT, Voice of the Tigers Chris Blair and sideline reporter Gordy Rush host the 20-minute preview before coach Miles takes the podium for this weekly press conference. Watch or listen online at LSUsports.net/live.

#### 2016 Radio Network Affiliates

CITY		SHOWS	CALL LETTERS	FREQ.
Baton Rouge (flag	gship)	FB, LMS	WDGL-FM	98.1
Baton Rouge		LSU Sixty	WBRP-FM	107.3
Alexandria	FB	, LSU Sixty	KZMZ-FM	96.9
Alexandria	FB, LMS	, LSU Sixty	KSYL-AM	970
Alexandria		LSU Sixty	KDBS-AM	1410
Bogalusa	FB, LMS	, LSU Sixty	WBOX-FM	92.9
Crossett, Ark.		FB, LMS	KWLT-FM	102.7
Ferriday		, LSU Sixty	KFNV-FM	107.1
Jackson, Miss.	FB, LMS	, LSU Sixty	WYAB-FM	103.9
Jena	FB, LMS	, LSU Sixty	KJNA-FM	102.7
Lafayette/Opelou	sas	FB, LMS	KLWB-FM	103.7
Lafayette/Opelou	sas	LSU Sixty	KOGM-FM	107.1
Lake Charles		FB	KKGB-FM	101.3
Lake Charles	LMS	, LSU Sixty	KXZZ-AM	1580
Leesville		, LSU Sixty	KJAE-FM	93.5
Morgan City	FB, LMS	, LSU Sixty	KBZE-FM	105.9
Morgan City	FB, LMS	, LSU Sixty	KFRA-AM	1390
New Orleans		FB, LMS	WWL-AM	870
New Orleans		LSU Sixty	WWWL-AM	1350
New Orleans (Spa	New Orleans (Spanish) FB KDDK-FM		105.5	
New Orleans (Spa	anish)	FB	KGLA-AM	1540
Ruston		FB, LMS	KNBB-FM	97.7
Ruston		LSU Sixty	FRUS-AM	1490
Shreveport	FB, LMS	, LSU Sixty	KWKH-AM	1130
Tylertown, Miss.	FB, LMS	, LSU Sixty	WFCG-FM	107.3
Vicksburg, Miss.	FB, LMS	, LSU Sixty	WBBV-FM	101.3
Ville Platte	FB, LMS	, LSU Sixty	KVPI-AM	1050
Ville Platte		FB	KVPI-FM	92.5
((Sirius)	(m))	Ch. 199,	200, 201	

FB – LSU Football Games; LMS – The Les Miles Show; Affiliates subject to change. Visit LSUsports.net/radioaffiliates for updates.





**CHRIS BLAIR** 

Director of Radio Broadcasting/Voice of the Tigers

Chris Blair enters his first football season as the "Voice of the Tigers" after joining the LSU Sports Network and calling his first season of baseball games at LSU in the spring.

Blair, Georgia Southern's radio voice for the past 10 seasons, was named in June 2015 as the next "Voice of the Tigers" and he officially joined the LSU Athletics Department

on Dec. 7, 2015

Blair's resume covers virtually all aspects of broadcasting, with broadcast management and marketing positions in Greenville and Columbia, South Carolina. Blair basically grew up inside a radio station, working at age 14 for his father, also a long-time broadcaster. His college broadcast experience includes working for the Clemson Tiger Sports Network and at Lander University.

Blair spent 10 years as play-by-play announcer for prep powerhouse Greenwood High School in South Carolina and handled the play-by-play for four state championship football games at Williams-Brice Stadium in Columbia,

Along with his play-by-play duties for Georgia Southern, Blair handled all the behind-the-scenes aspects with affiliate relations, network marketing plans and overall sound presentation of GSU Athletics on the air and on the Internet. He also hosted the weekly coaches radio shows and was the host for the weekly television show for GSU basketball.

Blair, 42, is married to the former Amber Anders and they have two children. Crafton Christopher and Rivers Elisabeth.



DOUG MOREAU

Color Analyst

Doug Moreau, a former Tiger football great, serves as color analyst for LSU football games. Moreau began his radio career with LSU by calling games

from 1972-81. He served on the TigerVision (pay-per-view) television broadcast crew from 1982-87 then returned to the radio booth in 1988. The LSU All-American is one of the school's all-time great scorers as a receiver and placekicker for the Tigers from 1963-65. Following his collegiate career, he was a tight end for the Miami. Dolphins from 1966-70 before completing his law degree in 1973. He then worked as an assistant district attorney and judge from 1974-90, and served as East Baton Rouge Parish District Attorney from 1991-



**GORDY RUSH** 

Sideline Reporter

Gordy Rush, an LSU football player from 1988-90, begins his sixth season as a sideline reporter for the LSU Sports Radio Network and his 22nd season

covering LSU football on the radio. The New Orleans native is strongly involved with his alma mater, currently serving as emcee of the Tiger Athletic Foundation's annual Tiger Tour, as a member of the TAF Executive Board since 2012, and as Vice President of the National L Club from 2010-13.

In addition to his duties with LSU, Rush is the VP/Market Manager of Guaranty Broadcasting which includes LSU flagship Eagle 98.1, 104.5/104.9 ESPN and Talk 107.3. A graduate of Jesuit High School, he is the son of Beth and the late Gordon Rush II. Rush is married to former LSU All-America softball pitcher Ashley Lewis and has two sons, Gordon "G" L. Rush IV (8) and Jax Michael (5), and a daughter, Jordyn Jean (3).



# LSU Sports Television Network



Head coach Les Miles is interviewed by Gordy Rush for the Inside LSU Football show.





#### **Inside LSU Football**

Inside LSU Football with Les Miles presented by Academy Sports + Outdoors provides a behind-the-scenes look into the LSU football program. Gordy Rush serves as host, joining LSU head coach Les Miles to break down highlights, provide in-depth analysis, and profile the 2016Tigers. Inside LSU Football is syndicated weekly (see affiliates list) throughout the state of Louisiana and across the south on Cox Sports Television and FOX Sports Net. Inside LSU Football debuts September 4. 2016, and will air each week until November 27.

#### 2016 TV Affiliates

Baton Rouge	WBRZ-TV (ABC), WBTR-TV
	Cox Sports Televsion, Cox 4
Alexandria	KLAX-TV (ABC)
Lafayette	KLAF-TV (UPN), KADN-TV (FOX)
Lake Charles	KLOC-TV
Monroe	KARD-TV (FOX)
Morgan City	KWBJ-TV (WB)
New Orleans	WWL-TV (CBS)
Northeast Alabama	FTC Cable
Pensacola, FL	WFBD-TV
Shreveport	KMSS-TV (FOX), KSHV-TV
Pascagoula, MS	WKFK-TV
Regional	Cox Sports TV
Regional	FOX Sports Southwest

Affiliates are subject to change. Visit LSUsports.net/tvaffiliates to view weekly air dates by affiliate.

#### **Video Productions**



**DAVID LANDRY** Director of Media Productions

David Landry begins his 10th season since returning to the Television Department in 2006

The Baton Rouge native spent 12 years in television production in the Baton Rouge area after serving as a full-time television producer

for LSU Athletics from 1990-94. He was also involved in LSU Athletics television production from 1988-90 during his time as a student at the University.

Landry graduated from LSU in 1990 with a bachelor's degree in broadcast journalism. He is married to the former Kim Segura of Baton Rouge and has two sons, Patrick and John.



LEE SCIONEAUX Video Production Coordinator

Lee Scioneaux starts his third year working with LSU Sports Productions, bringing his 26 years of experience in video production and marketing.

Scioneaux started his career in 1991 working at a Baton

Rouge based video production facility and then in 1998 co-founded and operated his own production operation.

In 2008, Scioneaux joined the corporate world as a marketing director focusing on online media & production.

A native of LaPlace, and a 1990 graduate in broadcast journalism at LSU, Scioneaux married the former Michele Doming of Lutcher and they have 3 children - Seth, Gabe, and Marie,



**ANDREW FRANZELLA** Video Production Specialist

Andrew Franzella is in his second year with the LSU Sports Productions team where he serves as a Video Production Specialist. Franzella helps produce all six television coaches shows for LSU and creates original video content for LSU Athletics' social media

Franzella and his wife, Lauren, are high school sweethearts from Mandeville, La. They both are LSU graduates who love living near the campus with their dog, Magnolia

#### LSU GameDay Live on CST

For the third straight season, Cox Sports Television teams with LSU Athletics to broadcast a one-hour, on-site pregame show starting at 11 a.m. CT on



all LSU Football gamedays in 2016. The show will feature LSU sideline reporter Gordy Rush, LSU national champion Jacob Hester, former LSU and NFL star Kevin Mawae, LSUsports.net reporter Emily Dixon and CST's Victor Howell. LSU GameDay Live will air on CST (HD channel 1037). Cox Communications, which delivers LSU athletics to fans in Louisiana, Texas, Mississippi, Arkansas, Georgia, Florida and Virginia, continues its long-standing relationship and support of the LSU Athletics Department

#### **SEC Network**



**KEVIN WAGNER** Assistant Athletic Director Network Operations

In April, 2014, Kevin Wagner was promoted to Assistant Athletic Director. Network Operations, and Wagner oversees the LSU Athletic Department's responsibilities for the SEC Television. Network.

Included in those responsibilities is production of all live digital sports events originating at LSU for the SEC Network. Wagner will also oversee and coordinate all other TV production projects for the LSU Athletic Department.

For 25 years before his involvement with the SEC Network, Wagner served as the Executive Producer/Director for LSU1s four major coaches' television shows and

he coordinated video production for LSU1s video scoreboards in Tiger Stadium, the Pete Maravich Assembly Center and Alex Box Stadium.

Wagner, 60, joined LSU's Television department as Assistant Coordinator in August of 1989, and was promoted to Coordinator of Electronic Media/Television in July of 1994.

A 1980 graduate of LSU in broadcast journalism, Wagner was a four-year Tiger letterman in diving (1975-79), earning All-Southeastern Conference honors in 1979 on the threemeter springboard.

A native of Houston with 38 years of TV production experience, Wagner and his wife Karen have two daughters -Allyson and Jennifer - and six grandchildren: Kaleigh, Randy, Conner, Tanner, Carson, and Kyndal.



JOHN SCHIERE Assistant Director Network Operations

John Schiebe begins his 23rd season in the LSU Athletics Television Department, He came to LSU in August of 1994 from the University of Mississippi where he served as post-production supervisor in the Teleproductions Center.

Schiebe served as a production assistant in Educational Television Services at Oklahoma State from 1984-87 before becoming a producer/director in Agricultural Communications at OSU from 1987-93 when he joined Ole

A 1986 graduate of Oklahoma State, he was born in Minneapolis, Minnesota and attended high school in Oxford, Mississippi.

Schiebe, who has been instrumental in videoboard direction in past years, is in his second year in the role assisting with production of athletic events in association with the SEC Network

Schiebe is married to the former Mollie Clements of Memphis, Tenn., and they have two children, Tom and Pat.



LSU Athletics, like all 14 schools in the Southeastern Conference, built state-of-the-art control rooms and purchased HD camera equipment to provide the same quality coverage for events that viewers were used to for years on ESPN family of network events.



# **SEC Network**

The first two years of the SEC Network have proven to be one of the most successful launches by a network in all of cable television. Plus, it has brought Southeastern Conference sports to audiences nationwide.

That was the vision when the SEC and ESPN signed a 20-year agreement through 2034 to create and operate a multiplatform network which launched on Aug. 14, 2014. The network and its accompanying digital platform carries SEC contest 24/7 including some 1,500 events each year.

The network televises 45 football games, more than 100 men's basketball games, 60 women's basketball games, 75 baseball games, and events from across the SEC's 21 sports annually.

Besides the volume of over the air events, thanks to

commitment by athletic departments like LSU, all 14 schools built state-of-the-art control rooms and purchased HD camera equipment to provide the same quality coverage for events that viewers were used to for years on ESPN family of network events.

These events were made exclusively through the WatchESPN site as part of SEC Network+ on computers, phones and tablets, allowing fans anywhere and almost anytime to watch their favorite teams play their favorite sports.

The SEC Network has also become known for its studio show "SEC Now" and its traveling weekly football pregame show "SEC Nation" besides its weekly coverage morning to night of Saturday SEC college football.





New for 2016

# LSU SPORTS MOBILE APPS

The Official iPad, iPhone and Android Apps of LSU Athletics



PRESENTED BY



Official news, schedules, scores, rosters and live stats.





www.LSUsports.net/apps

L5Usports.net

# Social Media Directory

Connect like never before to your favorite LSU Athletics teams, coaches and departments online and on your smartphone. LSU Athletics' complete Social Media Directory including Facebook pages, Twitter and Instagram accounts are available at LSUsports.net/connect.



TEAMS	TWITTER
LSU Baseball	@LSUBaseball
LSU Men's Basketball	@LSUBasketball
LSU Women's Basketball	@LSUwbkb
LSU Beach Volleyball	@LSUbeachVB
LSU Football	@LSUfootball
LSU Men's Golf	@LSUMensGolf
LSU Women's Golf	@LSUWomensGolf
LSU Gymnastics	@LSUGym
LSU Soccer	@LSUSoccer
LSU Softball	@LSUSoftball
LSU Swimming & Diving	@LSUSwimDive
LSU Men's Tennis	@LSUTennis
LSU Women's Tennis	@LSUwten
LSU Track & Field	@LSUTrackField
LSU Volleyball	@LSUVolleyball

COACHES	
Les Miles (FB)	@LSUCoachMiles
Dave Aranda (FB)	@CoachDaveAranda
Cam Cameron (FB)	@LSUCoachCam
Dameyune Craig (FB)	@CoachDCraig
Steve Ensminger (FB)	@SteveEnsminger
Jeff Grimes (FB)	@CoachGrimey
Jabbar Juluke (FB)	@CoachJuluke
Ed Orgeron (FB)	@Coach_EdOrgeron
Bradley Dale Peveto (FB)	@CoachPeveto
Corey Raymond (FB)	@LSUCoachRaymond
Nolan Cain (BSB)	@ncain39
Andy Cannizaro (BSB)	@cannizaroll
Johnny Jones (MBB)	@LSUCoachJones
Charlie Leonard (MBB)	@LSUCoachL
Brendan Suhr(MBB)	@Brendansuhr
Nikki Fargas (WBB)	@NikkiCaldwell
Tasha Butts (WBB)	@TashaButts
Mickie DeMoss(WBB)	@demossmickie
Russell Brock (BVB)	@RussLSUbeach
Garrett Runion (MG)	@GRUN1
Karen Bahnsen (WG)	@kbahnse
Alexis Rather (WG)	@Alexis_Rather
Jay Clark (GYM)	@jayclark886
Brian Lee (SOC)	@LSUBrianLee
Beth Torina (SB)	@BethTorina
Howard Dobson (SB)	@HWDobson
Quinlan Duhon (SB)	@LSUQuinlanDuhon
Lindsay Leftwich (SB)	@LLefty18
Dave Geyer (SD)	@LSUCoachGeyer
Jeana Kempe (SD)	@jfooch11
Steve Mellor (SD)	@StevMello
Jeff Brown (MT)	@LSUCoachJBrown
Martin Stiegwardt (MT)	@coachstiegwardt
Julia S. Sell (WT)	@LSUJuliaSell
Michael Sell (WT)	@_sellmichaell
Dennis Shaver (TF)	@LSUCoachShaver
Bennie Brazell (TF)	@LSUCoachBrazell
Todd Lane (TF)	@LSUToddLane

Debbie Parris-Thymes (TF)	@LSUCoachDebbie
Khadevis Robinson (TF/XC)	@khadevis
Derrek Yush (TF)	@LSUCoachYush
Fran Flory (VB)	@LSUCoachFran
Jill Lytle Wilson (VB)	@JillLSUVB
Ethan Pheister (VB)	@Epheister

DEPARTMENTS	
LSU Athletics	@LSUsports
LSUpix.net	@LSUpix
LSUsports.net News Feed	@LSUSportsNews
LSU Academic Center	@LSUAcademicCtr
LSU Athletic Training	@LSUAthTraining
LSU Cheerleading	@LSUCheer
LSU Compliance	@LSUCompliance
LSU Creative	@LSUcreative
LSU Event Management	@LSUEM
LSU Final Score	@LSUfinalscore
LSU Football Equipment	@LSUFBEquipment
LSU Football Video	@LSU_FB_Video
LSU Roar Corps	@LSUroarcorps
LSU Sports Properties	@LSUSP
LSU Sports Nutrition	@HealthyTigerLSU
LSU Ticket Office	@LSUtix
LSU Tiger Girls	@LSUTigerGirls
Mike The Tiger	@LSUMikeTiger
Mike's Kids Club	@LSUMKC
National L Club	@LSULclub
Tiger Athletic Foundation	@LSUTAF
Tiger Stadium	@LSUTigerStadium

#### UNIVERSITY

Official University	@LSU
President F. King Alexander	@LSUprez
University News	@LSUnews

#### **ADMINISTRATION**

Michael Bonnette	@LSUBonnette
Brian Broussard	@BroussardBrian
Emily Dixon	@EmilyVDixon
Jason Feirman	@jfeirman
Zach Kendrick	@zkendrick
Kent Lowe	@LSUKent
Tommy Moffitt	@TommyMoffitt
Eddie Nunez	@ENunez15
Chris Parent (PIX)	@ChrisJParent
Jennifer Rodrigues	@jrodtiger
Will Stafford	@WillStaffordLSU
Clyde Verdin	@CVerdin34

# PPELINE TO THE PROS



- For the second straight year, LSU led all of college football with 40 players on active NFL Rosters to start the 2015 season. LSU had more defensive backs (10) and defensive tackles (7) on opening day NFL rosters than any other college football program last year.
- LSU's Odell Beckham Jr. was named the NFL Offensive Rookie of the Year in 2014.
- Under Les Miles, LSU has had 69 players selected in the NFL Draft, that's the most of any school in the SEC over that span.
- LSU is DBU: Since 2007, LSU leads the nation in number of defensive backs selected in the NFL Draft with 15.
- > Five former LSU football players earned a spot in the 2016 Pro Bowl.
- LSU has produced at least one first round pick in the NFL Draft for 10 of the past 13 years.







ERIC REID 113 NFL DRAFT NO. 18 PICK SAFETY









# ALL HEART

2016 LSU FOOTBALL SCHEDULE



WISCONSIN LAMBEAU FIELD



JACKSONVILLE ST.



MISSISSIPPI ST. @



AUBURN®

JORDAN-HARE STADIUM



MISSOURI ®



FLORIDA ®
BEN HILL GRIFFIN STADIUM



SOUTHERN MISS



OLE MISS ®



ALABAMA ®
TIGER STADIUM | LSU SALUTES



ARKANSAS @
REYNOLDS RAZORBACK STADIUM



SOUTH ALABAMA
TIGER STADIUM | SENIOR TRIBUTE



TEXAS A&M®

BOLD INDICATES HOME GAMES | @INDICATES CONFERENCE GAMES

