
THISISLSU





Skip Bertman presents Ben McDonald with a plaque commemorating his spectacular LSU career.

Robbie Smith served as team captain of the 1985 LSU squad which won the SEC Western Division title.

No. 19 Honorees

McDonald, Smith Receive Permanent Recognition of Their Achievements

n February, 13,1999,two of the finest men to wear an LSU baseball uniform -- Ben McDonald and the late Robbie Smith -- were honored in a special Alex Box Stadium ceremony prior to the Tigers'game with Texas. LSU head coach Skip Bertman unveiled two insignias on the center field wall bearing each player's name above the No.19 -- the jersey number worn by

both McDonald and Smith during their LSU careers. The insignias were painted on the wall as a permanent tribute to two LSU student-athletes who brought honor to the university through their exploits as student-athletes, and through their accomplishments as vital citizens.

McDonald, a 6-7 right-hander from Denham Springs,La.,capped a magnificent 1989 season by receiving the Golden Spikes Award, given by the United States Baseball Federation to the nation's most outstanding amateur player. McDonald, who was also named National Player of the Year by *Baseball America, The Sporting News and Collegiate Baseball*, was the first player chosen in the free-agent amateur draft and made his major league debut with the Baltimere Orioles in Sentember

with the Baltimore Orioles in September, 1989.


McDonald, who set an LSU career mark with 373 Ks, established Southeastern Conference standards for single-season strikeouts (202), innings pitched (152.1) and consecutive scoreless innings (44.2). A two time All-American and a 1988 Olympic gold medalist, he finished his LSU career with a 29-14 record and a 3.24 ERA.

McDonald, who enjoyed an excellent 10-year major league career with the Orioles and Milwaukee Brewers, also lettered as an LSU basketball player. He was a member of the 1986-87 Tiger hoops squad which advanced to the Elite Eight of the NCAA Tournament.

McDonald has volunteered his time to several philanthropic endeavors, including Special Olympics, Sojourner Truth House (prevention of domestic violence) and Child Abuse Prevention. He has also made significant financial contributions during his professional career to the LSU Scholarship Fund

Smith, a trooper for the Florida Highway Patrol, was killed in Miami in July, 1997, when a man slammed his car into the back of Smith's parked police cruiser. Smith, 34, was trapped inside his car, which exploded on impact on Interstate 95.

Smith, a four-year veteran of the Florida Highway Patrol, had served with



Smith came to the LSU baseball program in the fall of 1983 as a transfer from Miami Dade South Junior College.He pitched for head coach Skip Bertman's first two LSU teams in 1984 and 1985, serving as the '85 team captain.Smith earned 1985 all-Southeastern Conference honors,post-


all-Southeastern Conference honors,posting a 6-1 record and a 3.83 ERA in 80 innings of work.He recorded 71 strikeouts and 35 walks in helping the '85 Tigers win the SEC Western Division and advance to an NCAA regional for the first time in 10 years.

Smith pitched in the Minnesota Twins organization from 1985 to 1989, and he earned his bachelor's degree from LSU in 1989.

Smith is survived by his wife Lisa; their twins, Todd Michael and Taylor Marie; his parents David and Brenda Smith; and his brother Danny Smith, a former Florida Highway Patrol trooper now employed by the Coral Gables (Fla.) Police Department.Danny Smith pitched at the University of Miami when Bertman worked as an assistant coach there.




Head Coach Skip Bertman joins the family of the late Robbie Smith in a 1999 pre-game ceremony honoring Robbie's achievements.



First-Team All-Americans

Allen Smith, LHP Maysville, Ky.	
1961 First-Team All-American	

1961 Fii				wille,	· · · ·								
		All-Ame											
		reer Stat											
YEAR	W-L	ERA	IP	н	R	ER	BB	S0					
1960	5-5	2.31	70.1	55	27	18	21	46					
1961	10-2	1.34	88.0	53	18	13	25	75					
1962	7-2	1.93	79.0	59	30	17	27	54					
TOTAL 22-9 1.82 237.1 167 75 48 73 175													
Mike I	Miley, I	NF I	Metairi	e, La.									
1974 Fii	rst-Team	All-Ame	rican										
		eer Stati											
YEAR	G	AB	R	н	AVG.	2B	3B	HR		I BB	S0	SB	
1972	39	120	27	40	.333	7	1	8	31	22	16	3	
1973	31	99	22	27	.273	4	2	2	11	21	28	3	
1974	35	102	19	28	.275	6	4	3	16	24	13	5	
TOTAL	105	321	68	95	.280	17	7	13	58	67	57	11	
Ben M	lcDona	ld, RH	P De	enhan	n Sprii	ngs, L	.a.						
1988 &	1989 Fir	st-Team .	All-Ame	rican •	1989 Go	lden Sp	ikes Aw	ard R	Recipie	ent			
McDona	ald's LSU	J Career	Statistic	5									
YEAR	G-GS	W-L	ERA	sv	CG	SH0	IP	Н	R	ER	BB	S0	
1987	14-4	2-3	4.06	1	0	0	37.2	43	19	17	4	27	
1988	22-14	13-7	2.65	1	10	0	118.2	96	46	35	27	144	
1989	26-21	14-4	3.49	4	8	3	152.1	124	68	59	40	202	
TOTAL	62-39	29-14	3.24	6	18	3	308.2	263	133	3 111	71	373	
Wes G	Fishan	n, OF -	- Norr	nan. (Okla.								
	rst-Team	All-Ame	rican										
1990 Fii	rst-Team n's LSU (All-Ame Career S											
1990 Fii				н	AVG.	2B	3B	HR	RB	I BB	S0	SB	
1990 Fii Grishan	n's LSU (Career S	tatistics	н 106	AVG . .364	2B 26	3B 6	HR 19	RB 85		SO 44	SB 11	
1990 Fii Grishan YEAR	n's LSU (G	Career S AB	tatistics R										
1990 Fii Grishan YEAR 1989	n's LSU G 72	Career S AB 291	tatistics R 68	106	.364	26	6	19	85 72	31	44	11	
1990 Fin Grishan YEAR 1989 1990 TOTAL	n's LSU G 72 73 145	Career S AB 291 278	tatistics R 68 65 133	106 100 206	.364 .360 . 362	26 18 44	6 4	19 11	85 72	31 34	44 41	11 5	
1990 Fin Grishan YEAR 1989 1990 TOTAL Lloyd	n's LSU G 72 73 145 Peevei	Career S AB 291 278 569	tatistics R 68 65 133 Stor	106 100 206 newal	.364 .360 .362 I, Okla	26 18 44	6 4 10	19 11 30	85 72 15	31 34 7 65	44 41 85	11 5	
1990 Fin Grishan YEAR 1989 1990 TOTAL Lloyd 1992 Fin	n's LSU (G 72 73 145 Peevel rst-Team	Career S AB 291 278 569 r, RHP	tatistics R 68 65 133 Stor rican • 1	106 100 206 newal	.364 .360 .362 I, Okla	26 18 44	6 4 10	19 11 30	85 72 15	31 34 7 65	44 41 85	11 5	
1990 Fin Grishan YEAR 1989 1990 TOTAL Lloyd 1992 Fin	n's LSU (G 72 73 145 Peevel rst-Team	Career S AB 291 278 569 r, RHP All-Ame	tatistics R 68 65 133 Stor rican • 1	106 100 206 newal	.364 .360 .362 I, Okla	26 18 44	6 4 10	19 11 30	85 72 15	31 34 7 65 f the Ye ER	44 41 85	11 5	
1990 Fin Grishan YEAR 1989 1990 TOTAL Lloyd 1992 Fin Peever YEAR 1992	n's LSU (G 72 73 145 Peevel rst-Team s LSU Ca G-GS 17-15	Career S AB 291 278 569 r, RHP All-Ame areer Sta W-L 14-0	tatistics R 68 65 133 Stor rrican • 1 tistics ERA 1.98	106 100 206 newal 1992 Co SV 0	.364 .360 <u>.362</u> I, Okla illegiate I CG 3	26 18 44 Basebal	6 4 10 I Nation	19 11 30 al Pla H	85 72 15 ayer o	31 34 7 65 f the Ye	44 41 85 ear	11 5 16	
1990 Fin Grishan YEAR 1989 1990 TOTAL Lloyd 1992 Fin Peever YEAR 1992	n's LSU (G 72 73 145 Peevel rst-Team s LSU Ca G-GS 17-15	Career S AB 291 278 569 r, RHP All-Ame areer Sta W-L	tatistics R 68 65 133 Stor rrican • 1 tistics ERA 1.98	106 100 206 newal 1992 Co SV 0	.364 .360 <u>.362</u> I, Okla illegiate I CG 3	26 18 44 Basebal	6 4 10 l Nation	19 11 30 al Pla H	85 72 15 ayer o R	31 34 7 65 f the Ye ER	44 41 85 ear BB	11 5 16 S0	
1990 Fin Grishan YEAR 1989 1990 TOTAL Lloyd 1992 Fin Peever' YEAR 1992 TOdd V	n's LSU (6 72 73 145 Peever rst-Team s LSU Ca 6-GS 17-15 Walker	Career S AB 291 278 569 r, RHP All-Ame areer Sta W-L 14-0	tatistics R 68 65 133 Stor rican • 1 tistics ERA 1.98 Bossie	106 100 206 newal 1992 Co SV 0 er City	.364 .360 .362 I, Okla Illegiate I CG 3 y, La.	26 18 44 Basebal SHO 1	6 4 10 <i>I Nation</i> <i>IP</i> 104.2	19 11 30 al Pla H 67	85 72 15 19 19 19 19 19 19 19 19 19 19 19 19 19	31 34 7 65 f the Ye ER 23	44 41 85 <i>ear</i> BB 20	11 5 16 50 116	
1990 Fin Grishan YEAR 1989 1990 TOTAL Lloyd 1992 Fin Peever' YEAR 1992 Todd V 1993 &	n's LSU G 72 73 145 Peevel rst-Team s LSU Ca G-GS 17-15 Valker 1994 Fir.	Career S AB 291 278 569 r, RHP All-Ame areer Sta W-L 14-0 , 2B	tatistics R 68 65 133 Stor rican • 1 tistics ERA 1.98 Bossie All-Ame	106 100 206 newal 1992 Co SV 0 er City rican •	.364 .360 .362 I, Okla Illegiate I CG 3 7, La. 1993 Co	26 18 44 Basebal SHO 1	6 4 10 I Nation IP 104.2	19 11 30 al Pla H 67 ies M	85 72 15 ayer o R 25 lost C	31 34 7 65 f the Ye ER 23	44 41 85 <i>ear</i> BB 20	11 5 16 50 116	
1990 Fin Grishan YEAR 1989 1990 TOTAL Lloyd 1992 Fin YEAR 1992 Todd V 1993 & 1992 Na Walker	n's LSU (6 72 73 145 Peever s LSU Ca 6-GS 17-15 Valker 1994 Fir. ational Fi s LSU Ca	Career S AB 291 278 569 r, RHP All-Ame areer Sta W-L 14-0 r, 2B st-Team areer Sta areer Sta	tatistics R 68 65 133 Stor rican • 1 tistics ERA 1.98 Bossie All-Amendo of the Yead tistics	106 100 206 newal 1992 Co SV 0 er City rican • ar • All	.364 .360 .362 I, Okla illegiate I CG 3 7, La. 1993 Co. -Time Co	26 18 44 Basebal SHO 1 llege W ollege W	6 4 10 I Nation IP 104.2 Vorld Ser	19 11 30 al Pla H 67 ies M ries T	85 72 15 19 19 25 10st C eam	31 34 7 65 f the Ye ER 23	44 41 85 ear BB 20 ding Pl	11 5 16 50 116	
1990 Fin Grishan YEAR 1989 1990 TOTAL Lloyd 1992 Fin Peever' YEAR 1992 Todd V 1993 & 1992 Na Walker' YEAR	n's LSU (G 72 73 145 Peever s LSU Ca G-GS 17-15 Valker 1994 Fira tional Fi s LSU Ca AB	Career S AB 291 278 569 r, RHP All-Ame areer Sta W-L 14-0 r, 2B st-Team reshman areer Sta R	tatistics R 68 65 133 Stor rican • 1 tistics ERA 1.98 Bossie All-Ameno of the Yea tistics H	106 100 206 newal 1992 Co SV 0 er City rican • ar • All RBI	.364 .360 .362 I, Okla illegiate I CG 3 7, La. 1993 Co .Time Co AVG.	26 18 44 Basebal SHO 1 Ilege W ollege W 2B	6 4 10 I Nation IP 104.2 Vorld Ser Vorld Ser BB HR	19 11 30 al Pla H 67 ies M ries T	85 72 15 15 15 10 10 10 10 10 10 10 10 10 10 10 10 10	31 34 7 65 f the Ye 23 Putstand SPCT.	44 41 85 20 ding Pl BB	11 5 16 50 116 <i>ayer</i> 50	SB
1990 Fin Grishan YEAR 1989 1990 TOTAL Lloyd 1992 Fin Peever' YEAR 1992 Todd V 1993 & 1992 Na Walker' YEAR 1992	n's LSU (G 72 73 145 Peever rst-Team s LSU (2 G-GS 17-15 Valker 1994 Fin ational Fis s LSU (2 G-GS 17-15 Valker 250	Career S AB 291 278 569 r, RHP All-Ame areer Sta W-L 14-0 , 2B st-Team A reshman a recer Sta R 72	tatistics R 68 65 133 Stor rican • 1 tistics ERA 1.98 Bossie All-Amerio of the Yea tistics H 100	106 100 206 newal 1992 Co sv 0 er City rican • ar • All RBI 76	.364 .360 .362 I, Okla illegiate I CG 3 V, La. 1993 Co .Time Co AVG. .400	26 18 44 Basebal SHO 1 Ulege W bilege W bilege W 2B 3 21	6 4 10 I Nation IP 104.2 Vorld Ser Vorld Ser Vorld Ser 3 B HR 3 12	19 11 30 <i>al Pla</i> <i>H</i> 67 <i>ies M</i> <i>ries T</i>	85 72 15 ayer o R 25 lost C eam TB 163	31 34 7 65 f the Ye 23 butstand SPCT. .652	44 41 85 20 <i>ding Pi</i> BB 38	11 5 16 SO 116 <i>Jayer</i> SO 28	18
1990 Fin Grishan YEAR 1989 1990 TOTAL Lloyd 1992 Fin Peever' YEAR 1992 Na Walker' YEAR 1992 Na Walker' YEAR 1992 Na	n's LSU (G 72 73 145 Peever s LSU Ca G-GS 17-15 Valker 1994 Fira tional Fi s LSU Ca AB	Career S AB 291 278 569 r, RHP All-Ame areer Sta W-L 14-0 , 2B st-Team resehman reseman R 72 85	tatistics R 68 65 133 Stor rican • 1 tistics ERA 1.98 Bossie All-American of the Yea tistics H	106 100 206 newal 1992 Co sv 0 er City rican • ar • All RBI 76	.364 .360 .362 I, Okla Illegiate I CG 3 V, La. 1993 Co -Time Co AVG. .400 .395	26 18 44 • Basebal 1 Ulege W billege W billege W 2B 21 21 21	6 4 10 I Nation IP 104.2 Vorld Ser Vorld Ser BB HR	19 11 30 <i>al Pla</i> <i>H</i> 67 <i>ies M</i> <i>ries T</i>	85 72 15 15 15 15 15 15 15 15 15 15 15 15 15	31 34 7 65 f the Ye 23 butstand SPCT. .652 .775	44 41 85 20 <i>ding Pl</i> 38 49	11 5 16 50 116 <i>Jayer</i> 50 28 35	
1990 Fin Grishan YEAR 1989 1990 TOTAL Lloyd 1992 Fin Peever' YEAR 1992 Todd V 1993 & 1992 Na Walker' YEAR 1992	n's LSU (G 72 73 145 Peever rst-Team s LSU (2 G-GS 17-15 Valker 1994 Fin ational Fis s LSU (2 G-GS 17-15 Valker 250	Career S AB 291 278 569 r, RHP All-Ame areer Sta W-L 14-0 , 2B st-Team A reshman a recer Sta R 72	tatistics R 68 65 133 Stor rican • 1 tistics ERA 1.98 Bossie All-Amerio of the Yea tistics H 100	106 100 206 newal 1992 Co SV 0 er City rican • ar • All RBI 76 102	.364 .360 .362 I, Okla Illegiate I CG 3 V, La. 1993 Co -Time Co AVG. .400 .395	26 18 44 Basebal SHO 1	6 4 10 I Nation IP 104.2 Vorld Ser Vorld Ser Vorld Ser 3 B HR 3 12	19 11 30 <i>al Plu</i> H 67 <i>ies M</i> <i>ries T</i>	85 72 15 ayer o R 25 lost C eam TB 163	31 34 7 65 f the Ye 23 butstand SPCT. .652	44 41 85 20 <i>ding Pi</i> BB 38	11 5 16 SO 116 <i>Jayer</i> SO 28	18
1990 Fin Grishan YEAR 1989 1990 TOTAL Lloyd 1992 Fin Peever' YEAR 1992 Na Walker' YEAR 1992 Na Walker' YEAR 1992 Na	n's LSU (G 72 73 145 Peever sst-Team s LSU (2 G-GS 17-15 Valker 1994 Firi stional Fi stional Fi s LSU (2 AB 250 276	Career S AB 291 278 569 r, RHP All-Ame areer Sta W-L 14-0 , 2B st-Team resehman reseman R 72 85	tatistics R 68 65 133 Stor rican • 1 tistics ERA 1.98 Bossic All-Amer. of the Yea tistics H 100 109	106 100 206 newal 1992 Co SV 0 er City rican • ar • All RBI 76 102	.364 .360 .362 I, Okla Illegiate I CG 3 V, La. 1993 Co -Time Co AVG. .400 .395	26 18 44 Basebal SHO 1 Ulege W billege W 21 21 23	6 4 10 1 Nation IP 104.2 Vorld Ser Vorld Ser Vorld Ser 88 HR 3 12 11 22	19 11 30 al Pla H 67 ites M rites Ta	85 72 15 15 23 25 10 25 10 21 10 3 21 4	31 34 7 65 f the Ye 23 butstand SPCT. .652 .775	44 41 85 20 <i>ding Pl</i> 38 49	11 5 16 50 116 <i>Jayer</i> 50 28 35	18 14



Mike Miley



Allen Smith



Lloyd Peever



Russ Johnson




THIS IS LSU

Brett Laxton, RHP -- Audubon, N.J. 1993 First-Team All-American • 1993 National Freshman of the Year Laxton's LSU Career Statistics IP YEAR G-GS W-L ERA CG SHO н R ER BB 50 S٧ 1993 19-17 1.98 5 109 32 24 47 98 12-1 0 1 67 1994 14-14 4-5 4.36 0 1 0 66 63 46 32 38 54 1995 0 68 65 44 33 42 13-13 4-4 4.37 0 0 65 29 22 28 55 1996 14-12 8-2 3.54 0 0 0 56 50 TOTAL 60-56 28-12 3.34 0 6 299 245 151 111 155 272 1 Russ Johnson, SS -- Denham Springs, La. 1994 First-Team All-American • 1994 SEC Player of the Year Johnson's LSU Career Statistics YEAR RBI G AB AVG. 2B HR BB S0 SB R н 3B 49 35 1992 63 240 61 81 .338 16 3 7 29 16 1993 71 259 92 .355 58 67 19 83 18 3 8 24 1994 234 96 .410 74 25 66 72 26 4 17 67 26 TOTAL 200 733 216 269 .367 60 10 32 181 163 84 61 Scott Schultz, RHP -- Sterling, Va. 1995 First-Team All-American Schultz' LSU Career Statistics YEAR G-GS W-L ERA SV CG SHO IP н R ER BB S0 1992 0 80 31 29 21-10 8-3 2.90 3 1 93.1 32 76 1993 23-12 7-3 4.91 3 0 0 66.0 76 43 36 33 52 1994 19-17 12-2 3.26 1 4 1 118.2 112 60 43 29 131 117.0 97 1995 16-15 11-4 3.46 0 0 49 45 27 150 6 TOTAL 79-54 38-12 3.51 4 13 2 398.0 365 184 155 118 409 Eddie Yarnall, LHP -- Coral Springs, Fla. 1996 First-Team All-American Yarnall's LSU Career Statistics YEAR IP BB G-GS W-L ERA SV CG SHO н R ER S0 1994 5-5 0-0 10.95 0 0 0 12.1 12 16 15 10 17 1995 16-10 5-0 3.45 60 46 29 23 87 0 1 0 36 1996 19-17 11-1 2.38 0 3 0 124.2 89 37 33 52 156 197 TOTAL 40-32 0 0 147 71 98 260 16-1 3.24 4 82 Eddy Furniss, 1B -- Nacogdoches, Texas 1996 & 1998 First-Team All-American • 1998 Dick Howser Award Recipient 1996 SEC Player of the Year Furniss' LSU Career Statistics YEAR AVG. н 2B 3B HR RBI BB S0 SB-A R G AB 9 52 15 2-2 1995 .326 62 215 30 70 14 1 44 1996 .374 238 69 89 21 103 46 66 26 43 1 - 21 1997 .378 70 259 77 98 25 0 17 77 58 56 0-3 95 1998 .403 67 236 85 27 3 28 76 72 40 0 - 3TOTAL .371 265 948 261 352 87 5 80 308 191 183 3-10 Patrick Coogan, RHP -- Baton Rouge, La. 1997 First-Team All-American Coogan's LSU Career Statistics YEAR G-GS W-L ERA SV CG SHO IP н R ER BB SO 1995 2 - 00 0 19.1 15 9 8 27 8-2 3.72 0 3 1996 26-10 4.13 0 0 80.2 88 48 37 28 95 6-0 1 1997 25-17 14-3 0 125 69 4.46 3 3 114 62 36 144 TOTAL 59-29 22-3 4.28 4 0 225 217 126 107 67 266 3 Brandon Larson, SS -- San Antonio, Texas 1997 First-Team All-American 1997 College World Series Most Outstanding Player Larson's LSU Career Statistics AVG. 2B HR RBI BB SO YEAR G AB R н 3B SB 1997 289 110 .381 2 21 57 9 69 82 16 40 118 Brad Cresse, C -- Seal Beach, Calif. 1998 & 2000 First-Team All-American • 2000 Johnny Bench Award Recipient Cresse's LSU Career Statistics YEAR AVG 2B 3B HR RBI BB S0 SB G AB R н 22 1997 45 122 25 27 .221 4 0 9 9 49 0 1998 232 55 75 .323 13 0 29 90 32 0 63 66 1999 215 52 .302 10 39 26 47 59 65 11 0 2 2000 69 273 73 106 .388 21 0 30 106 39 51 1 TOTAL 78 236 842 205 273 324 49 0 257 106 213 3 Kurt Ainsworth, RHP -- Baton Rouge, La.

1999 First-Team All-American • 2000 Olympic Gold Medalist

Ainswo	rth's LSU	Career	Statistics	;								
YEAR	G-GS	W-L	ERA	S٧	CG	SH0	IP	Н	R	ER	BB	S0
1998	6-0	0-0	4.50	0	0	0	8.0	10	5	4	7	14
1999	22-19	13-6	3.45	1	5	2	130.1	114	65	50	48	157
TOTAL	28-19	13-6	3.51	1	5	2	138.1	124	70	54	55	171





Scott Schultz

Wes Grisham



Eddie Yarnall



Brett Laxton



Patrick Coogan



Eddy Furniss




Brandon Larson



Brad Cresse

THISISLSU



Forty-two former LSU players have reached the major leagues, including 28 Tigers since 1985. Head coach Smoke Laval tutored 24 future major leaguers during his tenure as an LSU assistant coach from 1984-93.

Below is a complete listing of Tigers in the Major Leagues, spanning every era of LSU's 109-year baseball history.

Jim Bowie



Tigers in the Major Leagues



Kurt Ainsworth

Joe Bill Adcock, OF Coushatta,La.

LSU: 1947 Player Cincinnati Reds: 1950-52 Milwaukee Braves: 1953-62 Cleveland Indians: 1963 Los Angeles Angels: 1964 Cleveland Indians: 1965-66 Manager Cleveland Indians: 1967

Kurt Ainsworth, RHP

Baton Rouge,La. LSU: 1997-99 San Francisco Giants: 2001 **A.W. Baird, INF**

Cleburne, Texas LSU: 1916 New York Giants: 1917,1919

Albert Belle, OF

Shreveport,La. LSU: 1985-87 Cleveland Indians: 1989-96 Chicago White Sox: 1997-98 Baltimore Orioles: 1999-2000



Albert Belle

Buddy Blair, 3B Columbia,Miss. LSU: 1933-34,1936

Philadelphia Athletics: 1942 Jim Bowie, 1B Fairfield,Calif. LSU: 1986 Oakland Athletics: 1994-95 Paul Byrd, RHP Louisville, Ky. LSU: 1989-91 New York Mets: 1995-96 Atlanta Braves: 1997-98 Philadelphia Phillies: 1998-2001 Kansas City Royals: 2001 Walker Cress, P Ben Hur, Va. LSU: 1938-39

Cincinnati Reds: 1948-49 Alvin Dark, INF/OF/P Commanche,Okla. LSU: 1943 *Player* Boston Braves: 1946,1948-49 New York Giants: 1950-56 St.Louis Cardinals: 1956-58 Chicago Cubs: 1958-59 Philadelphia Phillies: 1960 Milwaukee Braves: 1960 Manager San Francisco Giants: 1961-64 Kansas City Athletics: 1966-67 Cleveland Indians: 1968-71 Oakland Athletics: 1974-75 San Diego Padres: 1977 John Fetzer, P Baton Rouge,La. LSU: 1944 Boston Braves: 1948 Mark Freeman, P Memphis, Tenn. LSU: 1949-51 Kansas City Athletics New York Yankees Chicago Cubs Rick Greene, RHP Miami,Fla. LSU: 1990-92 Cincinnati Reds: 1999 Minnesota Twins: 2000 Mark Guthrie, LHP

Paul Byrd

Venice,Fla. LSU: 1984-87 Minnesota Twins: 1989-95 Rick Greene



Los Angeles Dodgers: 1995-98 Boston Red Sox: 1999 Chicago Cubs: 1999-2000 Tampa Bay Devil Rays: 2000 Toronto Blue Jays: 2000

Toronto Blue Jays: 2000 Oakland Athletics: 2001 Eric Hetzel, RHP Crowley, La.

LSU: 1985 Boston Red Sox: 1989-90 Baltimore Orioles: 1991

Roland B. Howell, P

Napoleonville,La. LSU: 1910-12 St.Louis Cardinals: 1912 **Russ Johnson, SS**

Denham Springs,La.

LSU: 1992-94 Houston Astros: 1997-2000 Tampa Bay Devil Rays: 2000-01 Randy Keisler, LHP

Richards, Texas LSU: 1998 New York Yankees: 2000-01




Eric Hetzel




Russ Johnson



Randy Keisler



Brett Laxton





Curtis Leskanic

2002 LSU 🕥 BASEBALL

THISISLSU



Ben McDonald

Brandon Larson, INF San Antonio, Texas LSU: 1997 Cincinnati Reds: 2001 Brett Laxton, RHP Audubon,N.J LSU: 1993-96 Oakland Athletics: 1999 Kansas City Royals: 2000 Curtis Leskanic, RHP Munhall, Pa. Colorado Rockies: 1993-99 Milwaukee Brewers: 2000-01 Dave Madison, P Brooksville, Miss LSU: 1941,1943 New York Giants: 1950 St.Louis Cardinals: 1952 Detroit Tigers: 1952-53

Barry Manuel, RHP Mamou,La. LSU: 1985-87 Texas Rangers: 1991-93 Baltimore Orioles: 1994 Montreal Expos: 1995-96 New York Mets: 1997 Arizona Diamondbacks: 1998 Ben McDonald, RHP

Denham Springs,La. LSU: 1987-89 Baltimore Orioles: 1989-95 Milwaukee Brewers: 1996-97



Barry Manuel

Mike Miley, SS Metairie,La. LSU: 1972-74 California Angels: 1975-76 Joe Moock, 3B Plaquemine,La. LSU: 1964 New York Mets: 1967 Warren Morris, INF Alexandria.La. LSU: 1993-96 Pittsburgh Pirates: 1999-2001 Lyle Mouton, OF Lafayette,La. LSU: 1990-91 Chicago White Sox: 1995-97 Baltimore Orioles: 1998 Milwaukee Brewers: 1999-2000 Florida Marlins: 2001 John O'Donoghue, LHP Elkton,Md. LSU: 1988-90 Baltimore Orioles: 1993-94 Los Angeles Dodgers: 1994-96 Chad Ogea, RHP Lake Charles, La. LSU: 1989-91 Cleveland Indians: 1994-98 Philadelphia Phillies: 1999 Tampa Devil Rays: 1999-2000 Keith Osik, C Wading River, N.Y. LSU: 1988-90

Warren Morris

Pittsburgh Pirates: 1996-2001



Lyle Mouton

Clay Parker, RHP

Seattle Mariners: 1987 New York Yankees: 1988-89

Detroit Tigers: 1990-91

Oakland Athletics: 1991

Jeff Reboulet, INF

Minnesota Twins: 1992-96

Baltimore Orioles: 1997-99

Los Angeles Dodgers: 2001

San Francisco Giants: 1998-2001

Kansas City Royals: 2000

Armando Rios, OF

Pittsburgh Pirates: 2001

Connie Ryan, INF

New York Giants: 1942

Boston Braves: 1943-50

Cincinnati Reds: 1950-51

Cincinnati Reds: 1953-54

Seattle Mariners: 1996-97

Tampa Bay Devil Rays: 2001

San Diego Padres: 1998

Anaheim Angels: 1999

Boston Red Sox: 2000

Andy Sheets, INF

St.Amant,La.

LSU: 1991-92

Philadelphia Phillies: 1952-53

New Orleans,La.

LSU: 1941

Carolina.Puerto Rico

LSU: 1991-93

Grayson, La.

LSU: 1982-85

Kettering, Ohio

LSU: 1985-86



John O'Donoghue



Chad Ogea

Mike Sirotka, LHP Houston, Texas LSU: 1990-93 Chicago White Sox: 1995-2000 Russ Springer, RHP Pollock.La LSU: 1987-89 New York Yankees: 1992 California Angels: 1993-95 Philadelphia Phillies: 1995-96 Houston Astros: 1997 Arizona Diamondbacks: 1998 Atlanta Braves: 1998-99 Arizona Diamondbacks: 2000-01 Art Swanson, P Baton Rouge,La. LSU: 1954 Pittsburgh Pirates: 1955-57 Jack Voigt, OF

Venice,Fla. LSU: 1985-87 Baltimore Orioles: 1992-95 Texas Rangers: 1995-96 Milwaukee Brewers: 1997 Texas Rangers: 1998 Oakland Athletics: 1998

Todd Walker, INF

Bossier City, La. LSU: 1992-94 Minnesota Twins: 1996-2000 Colorado Rockies: 2000-01 Cincinnati Reds: 2001 Randy Wiles, LHP

New Orleans,La.

LSU: 1970-73 Chicago White Sox: 1977

Eddie Yarnall, LHP


Coral Springs,Fla. LSU: 1994-96 New York Yankees: 1999-2000 Cincinnati Reds: 2000-01



Keith Osik




Clay Parker



Jeff Reboulet



Armando Rios



Andy Sheets



Mike Sirotka



Russ Springer



Jack Voigt

2002 LSU 🕥 BASEBALL

Todd Walker



Eddie Yarnall

LSU Statistics of MLB Players (1985-2001)

Eric He	tzel, RHP																	
YEAR	A	GS	CG	W	L	ERA	IP 105	H	R	ER 4.4	BB	SO	HB	WP	BK	SHO	SV	
1985 Clay Da	23 Irker, RHP	17	2	10	4	3.77	105	86	53	44	60	99	2	8	1	0	0	
YEAR		GS	CG	w	L	ERA	IP	н	R	ER	BB	S0	HB	WP	BK	SH0	SV	
1982	18	9	4	4	4	4.96	65.3	61	50	36	50	42	1	4	-	1	-	
1983	13	8	1	0	5	8.20	45	58	48	41	35	40	3	1	-	0	-	
1984	21	13	4	7	5	4.04	91.3	95	56	41	30	67	2	6	-	0	-	
1985 TOTALS	21 73	15 45	4 13	8 19	2 16	4.13 4.90	94.3 296	99 313	54 208	43 161	34 149	98 247	5 11	9 20	1	1 2	1 1	
	boulet, IF	45	15	17	10	4.70	270	515	200	101	147	247		20		2		
YEAR	AB	R	н		RBI	AVG.	2B		3B	HR	ТВ		SPCT.	BB	S0	SB		
1985	211	58	65		33	.308	11		2	5	95		.450	46	33	34		
1986	254	63	74		38	.291	19		4	2	107		.421	47	29	24		
TOTALS	465 Belle, OF	121	139		71	.299	30		6	7	202		.434	93	62	58		
YEAR	AB	R	Н		RBI	AVG.	2B		3B	HR	ТВ		SPCT.	BB	S0	SB		
1985	150	32	41		40	.273	9		3	7	76		.507	20	35	2		
1986	243	63	86		66	.354	13		5	21	172		.708	40	55	17		
1987 TOTALS	192 585	62 1 57	67 1 94		66 172	.349 . 332	8 32		3 11	21 49	144		.750 . 670	49 109	50 140	19 38		
	pringer, R		174		172	.332	32			47	392		.070	107	140	30		
YEAR	G-GS	W-L	ERA	4	SV	CG	SHO		IP	Н	R		ER	BB	S0			
1987	14-6	3-0	4.4		0	0	0		42.7	33	28		21	28	68			
1988	21-15	7-7	2.9		4	4	0		119	98	48		39	73	156			
1989 TOTALS	21-14 56-35	9-3 19-10	3.4 3.39		2 6	1 5	0 0		90.3 252	75 206	43 119		35 95	40 141	89 313			
	uthrie, LH		0.07		0	Ū	Ŭ		202	200	,		,0	.4.	010			
YEAR	G-GS	CG	W-L		ERA	IP	Н		R	ER	BB		S0	HB	WP	SH0	SV	
1984	10-3	1	3-0		2.00	36	27		15	8	18		46	0	2	0	1	
1985 1986	26- 8 25-22	0 4	6-8 9-2		3.39 4.24	77.3 123.3	72 121		37 70	29 58	32 59		76 122	0 3	4 7	0 1	3 3	
1986	23-22	4 1	9-2 8-4		4.24 2.61	82.7	63		38	24	28		122 69	5	4	0	0	
TOTALS	82-47	6	26-		3.35	319.3	283		160	119	137		313	8	17	1	7	
	:Donald, R																	
YEAR	G-GS	W-L	ERA		SV	CG	SHO		IP	H 42	R 10		ER	BB	S0			
1987 1988	14-4 22-14	2-3 13-7	4.0 2.6		1 1	0 10	0 0		37.7 118.7	43 96	19 46		17 35	4 27	27 144			
1989	26-21	14-4	3.4		4	8	3		152.3	124	68		59	40	202			
TOTALS	62-39	29-14	3.24		6	18	3		308.7	263	133		111	71	373			
	∕lanuel, R⊦																	
108E	G-GS	W-L 0-0	ERA		SV	CG	SHO		IP 2.0	H	R		ER	BB	SO			
1985 1986	1-0 41-0	0-0 10-3	0.0 2.3		0 9	0 0	0 0		2.0 72.7	0 41	0 23		0 19	5 46	2 91			
1987	32-0	5-2	2.8		9	0	0		60.3	39	23		19	43	72			
TOTALS	74-0	15-5	2.53	3	18	0	0		135.0	80	46		38	94	165			
Jack Vo																		
YEAR 1985	AB 8	R 2	н 2		RBI 3	AVG. .250	2B 0		3B 0	HR 0	тв 2		SPCT. .250	BB 1	SO 3	SB 0		
1986	128	28	37		32	.289	8		0	9	72		.563	28	28	6		
1987	248	63	73		61	.294	12		3	16	139		.560	42	62	12		
TOTALS	384	93	112		96	.292	20		3	25	213		.555	71	93	18		
Curtis L YEAR	_eskanic, l		ERA		EV/	CG	CU 0		IP	u	D		ED	BB	S0			
YEAR 1988	G-GS 2-0	W-L 0-0	ERA 0.0		SV 0	CG 0	SHO 0		IP 1.3	Н 1	R 0		ER 0	ВВ 1	50 2			
1989	29-15	15-2	3.1		3	1	0		115.7	102	54		41	51	120			
TOTALS	31-15	15-2	3.15	5	3	1	0		117.0	103	54		41	52	122			
	Donoghue				<u>c)</u>	~~~	6 116		10		-		50	55	~~			
YEAR 1988	G-GS 10-2	W-L 1-0	ERA 3.7		SV 3	CG 0	SHO 0		IP 16.7	Н 12	R 13		ER 7	BB 23	SO 21			
1989	12-6	3-1	4.9		1	0	0		30.7	34	23		, 17	27	32			
1990	20-18	12-3	2.8	8	0	2	1		109.3	118	46		35	27	85			
TOTALS	42-26	16-4	3.39)	4	2	1		156.7	164	82		59	77	138			
Chad O YEAR	gea, RHP G-GS	W-L	ERA		SV	CG	SHO		IP	Н	Б		ER	BB	S0			
YEAR 1989	16-2	W-L 2-0	2.5		5 v 0	0	SHU 0		IP 31.7	н 19	R 11		ЕК 9	вв 15	33			
1990	23-20	14-2	3.6		0	5	0		131.7	100	64		53	44	123			
1991	25-20	14-5	3.0		1	1	0		131.3	117	59		45	48	140			
TOTALS	64-42 wie 1R	30-7	3.27	,	1	6	0		294.7	236	134		107	107	296			
YEAR	AB	R	Н		RBI	AVG.	2B		3B	HR	ТВ		SPCT.	BB	S0	SB		
1986	244	63	88		62	.361	18		2	16	158		.648	40	28	7		
	irotka,LHP																	
YEAR 1990	G-GS 21-1	W-L 1-2	ERA 3.1		SV 1	CG 0	SHO 0		IP 49.0	Н 51	R 22		ER 17	BB 24	SO 53			
1990 1991	21-1 31-1	1-2 11-0	2.8		1	2	1		49.0 99.7	51 86	41		31	24 43	53 96			
		-																

1992	22-10	6-3	4.48	2	0	0	78.3	77	50	39	26	72		
1993	13-16	12-6	1.99	0	10	2	145.0	121	42	32	35	105		
TOTALS	97-42	30-11	2.88	4	12	3	372.0	335	155	119	128	326		
Lyle Mo	outon, OF													
YEAR	AB	R	н	RBI	AVG.	2B	3B	HR	TB	SPCT.	BB	S0	SB	
1990	174	44	61	41	.351	23	6	9	111	.638	33	39	5	
1991	249	78	88	62	.355	17	2	13	148	.597	52	44	20	
TOTALS	422	122	149	103	.353	40	8	22	259	.614	85	83	25	
Paul By	rd, RHP/													
YEAR	G-GS	W-L	ERA	SV	CG	SHO	IP	Н	R	ER	BB	S0		
1989	27-10	6-2	3.38	1	0	0	90.7	70	46	34	45	73		
1990	29-19	17-6	3.84	1	6	1	140.7	147	74	60	52	130		
1991	21-18	8-3	4.66	2	1	0	102.3	113	64	53	50	116		
TOTALS	77-44	31-11	3.96	4	7	1	333.7	330	184	147	147	319		
Keith O														
YEAR	AB	R	Н	RBI	AVG.	2B	3B	HR	TB	SPCT.	BB	S0	SB	
1988	145	18	27	23	.186	7	1	2	42	.290	24	22	2	
1989	262	58	78	37	.298	14	1	3	103	.393	39	27	4	
1990	268	60	91	65	.340	23	4	8	146	.545	45	35	15	
TOTALS	675	136	196	125	.290	44	6	13	291	.431	108	84	21	
	heets, SS			.20	.270		•							
			Н	DDI	11/0	2B	28	HR	TB	SPCT.		S0	SB	
YEAR 1991	AB 238	R 48	н 65	RBI 42	AVG. .273	2В 11	3B 4	нк 3	93	.391	BB 39	50 45	эв 9	
1991	265	48 54	85		.321	17	4	7	125	.472	29	43 50	7	
TOTALS	203 503	54 102		43	.321 . 298					.472	29 68			
		102	150	85	.278	28	5	10	218	.433	00	95	16	
	alker, 2B													
YEAR	AB	R	H 100	RBI	AVG.	2B	3B	HR	TB	SPCT.	BB	SO	SB	
1992	250	72	100	76	.400	21	3	12	163	.652	38	28	18	
1993	276	85	109	102	.395	17	11	22	214	.775	49	35	14	
1994	257	77	101	68	.393	23	1	18	180	.700	52	28	19	
TOTALS	783	234	310	246	.396	61	15	52	557	.711	139	91	51	
	ohnson, S													
YEAR	G	AB	R	н	AVG.	2B	3B	HR	RBI	BB	S0	SB		
1992	63	240	61	81	.338	16	3	7	49	29	35	16		
1993	71	259	83	92	.355	18	3	8	58	67	24	19		
1994	66	234	72	96	.410	26	4	17	74	67	25	26		
TOTALS	200	733	216	269	.367	60	10	32	181	163	84	61		
Arman	do Rios, O	F												
YEAR	G	AB	R	н	AVG.	2B	3B	HR	RBI	BB	S0	SB		
1991	59	136	40	41	.301	11	0	4	20	33	21	4		
1992	58	197	49	47	.239	9	1	7	40	46	41	12		
1993	70	235	71	75	.319	13	4	9	61	64	33	20		
TOTALS	187	568	160	63	.278	33	5	20	101	143	95	36		
Warren	Morris, II	١F												
YEAR	G	AB	R	н	AVG.	2B	3B	HR	RBI	BB	S0	SB		
1994	64	229	58	65	.284	7	0	4	33	51	45	9		
1995	64	252	70	93	.369	17	3	8	50	49	31	18		
1996	28	75		20		3	0	1	19	11	12	4		
TOTALS		15	24	30	.400	5	0	1						
Drottle	156	556	24 1 52	30 187	.400 . 336	25	3	13	102	111	88	31		
Diell La	axton, RHI	556									88	31		
YEAR		556									88 BB	31 S0		
YEAR 1993	axton, RHI G-GS 19-17	556 W-L 12-1	152 ERA 1.98	187 SV 0	.336 CG 5	25 SH0 1	3 IP 109	13 H 67	102 R 32	111 ER 24	BB 47	SO 98		
YEAR 1993 1994	axton, RHI G-GS 19-17 14-14	556 W-L 12-1 4-5	ERA 1.98 4.36	187 SV 0 0	.336 CG 5 1	25 SHO 1 0	3 IP 109 66	13 H 67 63	102 R 32 46	111 ER 24 32	BB 47 38	SO 98 54		
YEAR 1993 1994 1995	axton, RHI 6-65 19-17 14-14 13-13	556 W-L 12-1 4-5 4-4	ERA 1.98 4.36 4.37	187 SV 0 0 0	.336	25 SHO 1 0 0	3 IP 109 66 68	13 H 67 63 65	102 R 32 46 44	111 ER 24 32 33	BB 47 38 42	so 98 54 65		
YEAR 1993 1994 1995 1996	axton, RHI G-GS 19-17 14-14 13-13 14-12	W-L 12-1 4-5 4-4 8-2	ERA 1.98 4.36 4.37 3.54	187 0 0 0 0 0	.336 CG 5 1 0 0	25 SHO 1 0 0 0	3 IP 109 66 68 56	13 H 67 63 65 50	102 R 32 46 44 29	111 ER 24 32 33 22	BB 47 38 42 28	SO 98 54 65 55		
YEAR 1993 1994 1995 1996 TOTALS	axton, RHI G-GS 19-17 14-14 13-13 14-12 60-56	W-L 12-1 4-5 4-4 8-2 28-12	ERA 1.98 4.36 4.37	187 SV 0 0 0	.336	25 SHO 1 0 0	3 IP 109 66 68	13 H 67 63 65	102 R 32 46 44	111 ER 24 32 33	BB 47 38 42	so 98 54 65		
YEAR 1993 1994 1995 1996 TOTALS Eddie Y	axton, RHI G-GS 19-17 14-14 13-13 14-12 60-56 Yarnall, LH	556 W-L 12-1 4-5 4-4 8-2 28-12	ERA 1.98 4.36 4.37 3.54 3.34	187 0 0 0 0 0 0	.336 CG 5 1 0 0 6	25 SHO 1 0 0 0 1	3 109 66 68 56 299	13 H 67 63 65 50 245	102 R 32 46 44 29 151	111 ER 24 32 33 22 111	BB 47 38 42 28 155	S0 98 54 65 55 272		
YEAR 1993 1994 1995 1996 TOTALS Eddie Y YEAR	axton, RHI G-GS 19-17 14-14 13-13 14-12 60-56 Yarnall, LH G-GS	556 W-L 12-1 4-5 4-4 8-2 28-12 P W-L	152 ERA 1.98 4.36 4.37 3.54 3.34 ERA	187 SV 0 0 0 0 0 0 SV	.336 CG 5 1 0 0 6 CG	25 SHO 1 0 0 0 1 SHO	3 IP 109 66 68 56 299 IP	13 H 67 63 65 50 245 H	102 R 32 46 44 29 151 R	111 ER 24 32 33 22 111 ER	BB 47 38 42 28 155 BB	S0 98 54 65 55 272 S0		
YEAR 1993 1994 1995 1996 TOTALS Eddie Y YEAR 1994	axton, RHI G-GS 19-17 14-14 13-13 14-12 60-56 (arnall, LH G-GS 5-5	556 W-L 12-1 4-5 4-4 8-2 28-12 P W-L 0-0	152 ERA 1.98 4.36 4.37 3.54 3.34 ERA 10.95	187 SV 0 0 0 0 0 0 SV 0	.336 CG 5 1 0 6 CG 0	25 SHO 1 0 0 1 SHO 0	3 IP 109 66 68 56 299 IP 12.1	13 H 67 63 65 50 245 H 12	R 32 46 44 29 151 R 16	111 ER 24 32 33 22 111 ER 15	BB 47 38 42 28 155 BB 10	S0 98 54 65 55 272 S0 17		
YEAR 1993 1994 1995 1996 TOTALS Eddie Y YEAR 1994 1995	axton, RHI G-GS 19-17 14-14 13-13 14-12 60-56 Yarnall, LH G-GS 5-5 16-10	556 W-L 12-1 4-5 4-4 8-2 28-12 P W-L 0-0 5-0	152 ERA 1.98 4.36 4.37 3.54 3.34 ERA 10.95 3.45	187 SV 0 0 0 0 0 SV 0 0 0		25 SHO 1 0 0 0 1 SHO 0 0 0 0	3 IP 109 66 68 56 299 IP 12.1 60	13 H 67 63 65 50 245 H 12 46	102 R 32 46 44 29 151 R 16 29	111 ER 24 32 33 22 111 ER 15 23	BB 47 38 42 28 155 BB 10 36	S0 98 54 65 55 272 S0 17 87		
YEAR 1993 1994 1995 1996 TOTALS Eddie Y YEAR 1994 1995 1996	axton, RHI 6-65 19-17 14-14 13-13 14-12 60-56 (arnall, LH 6-65 5-5 16-10 19-17	556 W-L 12-1 4-5 4-4 8-2 28-12 P W-L 0-0 5-0 11-1	152 ERA 1.98 4.36 4.37 3.54 3.34 ERA 10.95 3.45 2.38	187 SV 0 0 0 0 0 0 0 0 0 0 0 0 0	.336 CG 5 1 0 0 6 CG 0 1 3	25 SHO 1 0 0 0 1 SHO 0 0 0 0 0 0	3 IP 109 66 68 56 299 IP 12.1 60 124.2	13 H 67 63 65 50 245 H 12 46 89	102 R 32 46 44 29 151 R 16 29 37	ER 24 32 33 22 111 ER 15 23 33	BB 47 38 42 28 155 BB 10 36 52	S0 98 54 65 55 272 S0 17 87 156		
YEAR 1993 1994 1995 1996 TOTALS Eddie Y YEAR 1994 1995 1996 TOTALS	axton, RHI G-GS 19-17 14-14 13-13 14-12 60-56 /arnall, LH G-GS 5-5 16-10 19-17 40-32	556 W-L 12-1 4-5 4-4 8-2 28-12 P W-L 0-0 5-0 11-1 16-1	152 ERA 1.98 4.36 4.37 3.54 3.34 ERA 10.95 3.45	187 SV 0 0 0 0 0 SV 0 0 0		25 SHO 1 0 0 0 1 SHO 0 0 0 0	3 IP 109 66 68 56 299 IP 12.1 60	13 H 67 63 65 50 245 H 12 46	102 R 32 46 44 29 151 R 16 29	111 ER 24 32 33 22 111 ER 15 23	BB 47 38 42 28 155 BB 10 36	S0 98 54 65 55 272 S0 17 87		
YEAR 1993 1994 1995 1996 TOTALS Eddie Y YEAR 1994 1995 1996 TOTALS Rick Gr	axton, RHI G-GS 19-17 14-14 13-13 14-12 60-56 /arnall, LH G-GS 5-5 16-10 19-17 40-32 reene, RHI	556 W-L 12-1 4-5 4-4 8-2 28-12 P W-L 0-0 5-0 11-1 16-1 P	152 ERA 1.98 4.36 4.37 3.54 3.34 ERA 10.95 3.45 2.38 3.24	187 0 0 0 0 0 0 5V 0 0 0 0 0 0	.336 5 1 0 0 6 CG 0 1 3 4	25 SHO 1 0 0 1 SHO 0 0 0 0 0 0 0	3 IP 109 66 68 56 299 IP 12.1 60 124.2 197	13 H 67 63 65 50 245 H 12 46 89 147	102 R 32 46 44 29 151 R 16 29 37 82	111 ER 24 32 33 22 111 ER 15 23 33 71	 BB 47 38 42 28 155 BB 10 36 52 98 	50 98 54 65 55 272 50 17 87 156 260		
YEAR 1993 1994 1995 1996 TOTALS Eddie Y YEAR 1994 1995 1996 TOTALS Rick Gr YEAR	axton, RHI 6-65 19-17 14-14 13-13 14-12 60-56 7 6-65 5-5 16-10 19-17 40-32 reene, RHI 6-65	556 W-L 12-1 4-5 4-4 8-2 28-12 P W-L 0-0 5-0 11-1 16-1 W-L	152 ERA 1.98 4.36 4.37 3.54 3.34 ERA 10.95 3.45 2.38 3.24 ERA	187 SV 0 0 0 0 0 SV 0 0 0 0 0 SV SV	.336 CG 5 1 0 0 6 CG 2 CG	25 SHO 1 0 0 0 1 SHO 0 0 0 0 SHO	3 IP 109 66 68 56 299 IP 12.1 60 124.2 197 IP	13 H 67 63 65 50 245 H 12 46 89 147 H	102 R 32 46 44 29 151 R 16 29 37 82 R	111 ER 24 32 33 22 111 ER 15 23 33 71 ER	BB 47 38 42 28 155 BB 10 36 52 98 BB	50 98 54 65 55 272 50 17 87 156 260 50		
YEAR 1993 1994 1995 1996 TOTALS Eddie Y YEAR 1994 1995 1996 TOTALS Rick Gr YEAR 1990	axton, RHI 6-6S 19-17 14-14 13-13 14-12 60-56 Yarnall, LH 6-6S 5-5 16-10 19-17 40-32 reene, RHI 6-6S 34-2	556 W-L 12-1 4-5 4-4 8-2 28-12 P W-L 0-0 5-0 11-1 1-1 1-1 0-1 W-L 1-3	152 ERA 1.98 4.36 4.37 3.54 3.34 ERA 10.95 3.45 2.38 3.24 ERA 4.30	187 SV 0 0 0 0 0 0 0 0 0 0 0 0 0		25 SHO 1 0 0 0 1 SHO 0 0 0 0 SHO 0 0 0 0 0 0 0 0 0 0 0 0 0	3 IP 109 66 68 56 299 IP 12.1 60 124.2 197 IP 67	13 H 67 63 65 50 245 H 12 46 89 147 H 81	102 R 32 46 44 29 151 R 16 29 37 82 R 42	111 ER 24 32 33 22 111 ER 15 23 33 71 ER 32	BB 47 38 42 28 155 BB 10 36 52 98 BB 28	S0 98 54 65 55 272 S0 17 87 156 260 S0 38		
YEAR 1993 1994 1995 1996 TOTALS Eddie Y YEAR 1994 1995 1996 TOTALS Rick Gr YEAR 1990 1991	axton, RHI G-6S 19-17 14-14 13-13 14-12 60-56 Yarnall, LH G-6S 5-5 16-10 19-17 40-32 reene, RHI G-6S 34-2 41-0	556 W-L 12-1 4-5 4-4 8-2 28-12 P W-L 0-0 5-0 11-1 16-1 W-L 1-3 7-2	152 ERA 1.98 4.36 4.37 3.54 3.34 ERA 10.95 3.45 2.38 3.24 ERA 4.30 3.17	187 SV 0 0 0 0 0 0 0 0 0 0 0 0 0		25 SHO 1 0 0 0 1 SHO 0 0 0 0 SHO 0 0 0 0 0 0 0 0 0 0 0 0 0	3 IP 109 66 68 56 299 IP 12.1 60 124.2 197 IP 67 48.1	13 H 67 63 65 50 245 H 12 46 89 147 H 81 37	102 R 32 46 44 29 151 R 16 29 37 82 R 42 19	111 ER 24 32 33 22 111 ER 33 71 ER 32 17	BB 47 38 42 28 155 BB 10 36 52 98 BB 28 23	50 98 54 65 55 272 50 17 87 156 260 50 38 51		
YEAR 1993 1994 1995 1996 TOTALS Eddie Y YEAR 1994 1995 1996 TOTALS Rick Gr YEAR 1990 1991 1992	axton, RHI G-GS 19-17 14-14 13-13 14-12 60-56 Yarnall, LH G-GS 5-5 16-10 19-17 40-32 reene, RHI G-GS 34-2 41-0 28-0	556 W-L 12-1 4-5 4-4 8-2 28-12 P W-L 0-0 5-0 11-1 16-1 W-L 1-3 7-2 5-3	152 ERA 1.98 4.36 4.37 3.54 3.34 ERA 10.95 3.45 2.38 3.24 ERA 4.30 3.17 3.02	187 SV 0 0 0 0 0 0 0 0 0 0 0 0 0	.336 CG 5 1 0 0 6 CG 0 1 3 4 CG 0 0 0 0 0 0 0 0 0 0 0 0 0	25 SHO 1 0 0 0 1 SHO 0 0 0 SHO 0 0 0 0 0 0 0 0 0 0 0 0 0	3 IP 109 66 68 56 299 IP 12.1 60 124.2 197 IP 67 48.1 53.2	13 H 67 63 65 50 245 H 12 46 89 147 H 81 37 38	102 R 32 46 44 29 151 R 16 29 37 82 R 42 19 19 19	111 ER 24 32 33 22 111 ER 15 23 33 71 ER 32 17 18	BB 47 38 42 28 155 BB 10 36 52 98 BB 28 23 25	50 98 54 65 55 272 50 17 87 156 260 50 38 51 62		
YEAR 1993 1994 1995 1996 TOTALS Eddie Y YEAR 1994 1995 1996 TOTALS Rick Gr YEAR 1990 1991 1992 TOTALS	axton, RHI G-GS 19-17 14-14 13-13 14-12 60-56 /arnall, LH G-GS 5-5 16-10 19-17 40-32 reene, RHI G-GS 34-2 41-0 28-0 103-2	556 W-L 12-1 4-5 4-4 8-2 28-12 P W-L 0-0 5-0 11-1 16-1 V-L 1-3 7-2 5-3 13-8	152 ERA 1.98 4.36 4.37 3.54 3.34 ERA 10.95 3.45 2.38 3.24 ERA 4.30 3.17	187 SV 0 0 0 0 0 0 0 0 0 0 0 0 0		25 SHO 1 0 0 0 1 SHO 0 0 0 0 SHO 0 0 0 0 0 0 0 0 0 0 0 0 0	3 IP 109 66 68 56 299 IP 12.1 60 124.2 197 IP 67 48.1	13 H 67 63 65 50 245 H 12 46 89 147 H 81 37	102 R 32 46 44 29 151 R 16 29 37 82 R 42 19	111 ER 24 32 33 22 111 ER 32 33 71 ER 32 17	BB 47 38 42 28 155 BB 10 36 52 98 BB 28 23	50 98 54 65 55 272 50 17 87 156 260 50 38 51		
YEAR 1993 1994 1995 1996 TOTALS Eddie Y YEAR 1994 1995 1996 TOTALS Rick Gr YEAR 1990 1991 1992 TOTALS Randy I	axton, RHI G-GS 19-17 14-14 13-13 14-12 60-56 /arnall, LH G-GS 5-5 16-10 19-17 40-32 reene, RHI G-GS 34-2 41-0 28-0 103-2 Keisler, LI	556 W-L 12-1 4-5 4-4 8-2 28-12 P W-L 0-0 5-0 11-1 16-1 V W-L 1-3 7-2 5-3 13-8 HP	152 ERA 1.98 4.36 4.37 3.54 3.34 ERA 10.95 3.45 2.38 3.24 ERA 4.30 3.17 3.02 3.57	187 SV 0 0 0 0 0 0 0 0 0 0 0 5V 7 14 8 29	.336 CG 5 1 0 0 6 CG 0 1 3 4 CG 0 0 0 0 0 0 0 0 0 0 0 0 0	25 SHO 1 0 0 0 1 SHO 0 0 0 0 0 0 0 0 0 0 0 0 0	3 IP 109 66 68 56 299 IP 12.1 60 124.2 197 IP 67 48.1 53.2 169	13 H 67 63 65 50 245 H 12 46 89 147 H 81 37 38 156	102 R 32 46 44 29 151 R 16 29 37 82 R 42 19 19 80	111 ER 24 32 33 22 111 ER 15 23 33 71 ER 32 17 18 67	BB 47 38 42 28 155 BB 10 36 52 98 BB 28 23 25 76	50 98 54 65 55 272 50 17 87 156 260 50 38 51 62 151		
YEAR 1993 1994 1995 1996 TOTALS Eddie Y YEAR 1994 1995 1996 TOTALS Rick Gr YEAR 1990 1991 1992 TOTALS Randy J YEAR	axton, RHI G-GS 19-17 14-14 13-13 14-12 60-56 /arnall, LH G-GS 5-5 16-10 19-17 40-32 reene, RHI G-GS 34-2 41-0 28-0 103-2 Keisler, LI ERA	556 W-L 12-1 4-5 4-4 8-2 28-12 P W-L 0-0 5-0 11-1 1-3 7-2 5-3 13-8 HP W-L W-L	152 ERA 1.98 4.36 4.37 3.54 3.34 ERA 10.95 3.45 2.38 3.24 ERA 4.30 3.17 3.02 3.57 G	187 SV 0 0 0 0 0 0 0 0 0 0 0 0 0		25 SHO 1 0 0 0 1 SHO 0 0 0 0 0 0 0 0 0 0 0 0 0	3 IP 109 66 68 56 299 IP 12.1 60 124.2 197 IP 67 48.1 53.2 169 SV	13 H 67 63 65 50 245 H 12 46 89 147 H 81 37 38 156 IP	102 R 32 46 44 29 151 R 16 29 37 82 R 42 19 19 80 H	111 ER 24 32 33 22 111 ER 15 23 33 71 ER 32 17 18 67 R	BB 47 38 42 28 155 BB 10 36 52 98 BB 28 23 25 76 ER	50 98 54 65 55 272 50 17 87 156 260 50 38 51 62 151 BB	50	
YEAR 1993 1994 1995 1996 TOTALS Eddie Y YEAR 1994 1995 1996 TOTALS Rick Gr YEAR 1990 1991 1992 TOTALS Randy H YEAR 1998	axton, RHI 6-65 19-17 14-14 13-13 14-12 60-56 2arnall, LH 6-65 5-5 16-10 19-17 40-32 reene, RHI 6-65 34-2 41-0 28-0 103-2 Keisler, LI ERA 4.61	556 W-L 12-1 4-5 4-4 8-2 28-12 P W-L 0-0 5-0 11-1 1-3 7-2 5-3 1-3 7-2 5-3 HP W-L 9-5	152 ERA 1.98 4.36 4.37 3.54 3.34 ERA 10.95 3.45 2.38 3.24 ERA 4.30 3.17 3.02 3.57	187 SV 0 0 0 0 0 0 0 0 0 0 0 5V 7 14 8 29	.336 CG 5 1 0 0 6 CG 0 1 3 4 CG 0 0 0 0 0 0 0 0 0 0 0 0 0	25 SHO 1 0 0 0 1 SHO 0 0 0 0 0 0 0 0 0 0 0 0 0	3 IP 109 66 68 56 299 IP 12.1 60 124.2 197 IP 67 48.1 53.2 169	13 H 67 63 65 50 245 H 12 46 89 147 H 81 37 38 156	102 R 32 46 44 29 151 R 16 29 37 82 R 42 19 19 80	111 ER 24 32 33 22 111 ER 15 23 33 71 ER 32 17 18 67	BB 47 38 42 28 155 BB 10 36 52 98 BB 28 23 25 76	50 98 54 65 55 272 50 17 87 156 260 50 38 51 62 151	50 135	
YEAR 1993 1994 1995 1996 TOTALS Eddie Y YEAR 1994 1995 1996 TOTALS Rick Gr YEAR 1990 1991 1992 TOTALS Randy I YEAR 1998 Brando	axton, RHI G-6S 19-17 14-14 13-13 14-12 60-56 7arnall, LH G-6S 5-5 16-10 19-17 40-32 reene, RHI G-6S 34-2 41-0 28-0 103-2 Keisler, LI ERA 4.61 m Larson,	556 W-L 12-1 4-5 4-4 8-2 28-12 P W-L 0-0 5-0 11-1 1-3 7-2 5-3 13-8 HP W-L 9-5 INF	152 ERA 1.98 4.36 4.37 3.54 3.34 ERA 10.95 3.45 2.38 3.24 ERA 4.30 3.17 3.02 3.57 G 27	187 SV 0 0 0 0 0 0 0 0 0 0 0 0 0		25 SHO 1 0 0 1 SHO 0 0 0 0 SHO 0 0 0 0 0 1 SHO 1 1 SHO 0 0 0 0 0 0 0 1 SHO 0 0 0 0 0 0 0 0 0 0 0 0 0	3 IP 109 66 68 56 299 IP 12.1 60 124.2 197 IP 67 48.1 53.2 169 SV 2	13 H 67 63 65 50 245 H 12 46 89 147 H 81 37 38 156 IP 99.2	102 R 32 46 44 29 151 R 16 29 37 82 R 42 19 19 80 H 97	111 ER 24 32 33 22 111 ER 15 23 33 71 ER 32 17 18 67 R 65	BB 47 38 42 28 155 BB 10 36 52 98 BB 28 23 25 76 ER 51	50 98 54 65 55 272 50 17 87 156 260 50 38 51 62 151 88 33		
YEAR 1993 1994 1995 1996 TOTALS Eddie Y YEAR 1994 1995 1996 TOTALS Rick Gr YEAR 1990 1991 1992 TOTALS Randy I YEAR 1998 Brando YEAR	axton, RHI G-GS 19-17 14-14 13-13 14-12 60-56 Yarnall, LH G-GS 5-5 16-10 19-17 40-32 reene, RHI G-GS 34-2 41-0 28-0 103-2 Keisler, LI ERA 4.61 n Larson, G	556 W-L 12-1 4-5 4-4 8-2 28-12 P W-L 0-0 5-0 11-1 16-1 W-L 1-3 7-2 5-3 13-8 HP W-L 9-5 INF AB	152 ERA 1.98 4.36 4.37 3.54 3.34 ERA 10.95 3.45 2.38 3.24 ERA 4.30 3.17 3.02 3.57 G 27 R	187 SV 0 0 0 0 0 0 0 0 0 0 0 0 0		25 SHO 1 0 0 0 1 SHO 0 0 0 0 0 0 0 0 0 0 0 0 0	3 IP 109 66 68 56 299 IP 12.1 60 124.2 197 IP 67 48.1 53.2 169 SV 2 3B	13 H 67 63 65 50 245 H 12 46 89 147 H 81 37 38 156 IP 99.2 HR	102 R 32 46 44 29 151 R 16 29 37 82 R 42 19 19 80 H 97 RBI	111 ER 24 32 33 22 111 ER 15 23 33 71 ER 32 17 18 67 R 65 BB	BB 47 38 42 28 155 BB 10 36 52 98 BB 23 25 76 ER 50	50 98 54 65 55 272 50 17 87 156 260 50 38 51 62 151 BB 33 35		
YEAR 1993 1994 1995 1996 TOTALS Eddie Y YEAR 1994 1995 1996 TOTALS Eddie Y YEAR 1990 TOTALS Rick Gr YEAR 1990 1991 1992 TOTALS Randy I YEAR 1998 Brandoo YEAR 1997	axton, RHI G-GS 19-17 14-14 13-13 14-12 60-56 Yarnall, LH G-GS 5-5 16-10 19-17 40-32 Yeene, RHI G-GS 34-2 41-0 28-0 103-2 Keisler, LI ERA 4.61 n Larson, G 69	556 W-L 12-1 4-5 4-4 8-2 28-12 P W-L 0-0 5-0 11-1 16-1 W-L 1-3 7-2 5-3 13-8 HP W-L 9-5 INF AB 289	152 ERA 1.98 4.36 4.37 3.54 3.34 ERA 10.95 3.45 2.38 3.24 ERA 4.30 3.17 3.02 3.57 G 27	187 SV 0 0 0 0 0 0 0 0 0 0 0 0 0		25 SHO 1 0 0 1 SHO 0 0 0 0 SHO 0 0 0 0 0 1 SHO 1 1 SHO 0 0 0 0 0 0 0 1 SHO 0 0 0 0 0 0 0 0 0 0 0 0 0	3 IP 109 66 68 56 299 IP 12.1 60 124.2 197 IP 67 48.1 53.2 169 SV 2	13 H 67 63 65 50 245 H 12 46 89 147 H 81 37 38 156 IP 99.2	102 R 32 46 44 29 151 R 16 29 37 82 R 42 19 19 80 H 97	111 ER 24 32 33 22 111 ER 15 23 33 71 ER 32 17 18 67 R 65	BB 47 38 42 28 155 BB 10 36 52 98 BB 28 23 25 76 ER 51	50 98 54 65 55 272 50 17 87 156 260 50 38 51 62 151 88 33		
YEAR 1993 1994 1995 1996 TOTALS Eddie Y YEAR 1994 1995 1996 TOTALS Eddie Y YEAR 1990 TOTALS Rick Gr YEAR 1990 1991 1992 TOTALS Randy I YEAR 1998 Brandoo YEAR 1997	axton, RHI G-GS 19-17 14-14 13-13 14-12 60-56 Yarnall, LH G-GS 5-5 16-10 19-17 40-32 reene, RHI G-GS 34-2 41-0 28-0 103-2 Keisler, LI ERA 4.61 n Larson, G	556 W-L 12-1 4-5 4-4 8-2 28-12 P W-L 0-0 5-0 11-1 16-1 W-L 1-3 7-2 5-3 13-8 HP W-L 9-5 INF AB 289	152 ERA 1.98 4.36 4.37 3.54 3.34 ERA 10.95 3.45 2.38 3.24 ERA 4.30 3.17 3.02 3.57 G 27 R	187 SV 0 0 0 0 0 0 0 0 0 0 0 0 0		25 SHO 1 0 0 0 1 SHO 0 0 0 0 0 0 0 0 0 0 0 0 0	3 IP 109 66 68 56 299 IP 12.1 60 124.2 197 IP 67 48.1 53.2 169 SV 2 3B	13 H 67 63 65 50 245 H 12 46 89 147 H 81 37 38 156 IP 99.2 HR	102 R 32 46 44 29 151 R 16 29 37 82 R 42 19 19 80 H 97 RBI	111 ER 24 32 33 22 111 ER 15 23 33 71 ER 32 17 18 67 R 65 BB	BB 47 38 42 28 155 BB 10 36 52 98 BB 23 25 76 ER 50	50 98 54 65 55 272 50 17 87 156 260 50 38 51 62 151 BB 33 35		
YEAR 1993 1994 1995 1996 TOTALS Eddie Y YEAR 1994 1995 1996 TOTALS Eddie Y YEAR 1995 1996 TOTALS Rick Gr YEAR 1990 1991 1992 TOTALS Randy I YEAR 1998 Brandoo YEAR 1997	axton, RHI G-GS 19-17 14-14 13-13 14-12 60-56 Yarnall, LH G-GS 5-5 16-10 19-17 40-32 Yeene, RHI G-GS 34-2 41-0 28-0 103-2 Keisler, LI ERA 4.61 n Larson, G 69	556 W-L 12-1 4-5 4-4 8-2 28-12 P W-L 0-0 5-0 11-1 16-1 W-L 1-3 7-2 5-3 13-8 HP W-L 9-5 INF AB 289	152 ERA 1.98 4.36 4.37 3.54 3.34 ERA 10.95 3.45 2.38 3.24 ERA 4.30 3.17 3.02 3.57 G 27 R	187 SV 0 0 0 0 0 0 0 0 0 0 0 0 0		25 SHO 1 0 0 0 1 SHO 0 0 0 0 0 0 0 0 0 0 0 0 0	3 IP 109 66 68 56 299 IP 12.1 60 124.2 197 IP 67 48.1 53.2 169 SV 2 3B	13 H 67 63 65 50 245 H 12 46 89 147 H 81 37 38 156 IP 99.2 HR	102 R 32 46 44 29 151 R 16 29 37 82 R 42 19 19 80 H 97 RBI	111 ER 24 32 33 22 111 ER 15 23 33 71 ER 32 17 18 67 R 65 BB	BB 47 38 42 28 155 BB 10 36 52 98 BB 23 25 76 ER 50	50 98 54 65 55 272 50 17 87 156 260 50 38 51 62 151 BB 33 35		
YEAR 1993 1994 1995 1996 TOTALS Eddie Y YEAR 1994 1995 1996 TOTALS Eddie Y YEAR 1996 TOTALS Rick Gr 1990 1991 1992 TOTALS Randy I YEAR 1998 Brandoo YEAR 1997 Kurt Ain	axton, RHI G-GS 19-17 14-14 13-13 14-12 60-56 /arnall, LH G-GS 5-5 16-10 19-17 40-32 reene, RHI G-GS 34-2 41-0 28-0 103-2 Keisler, LI ERA 4.61 G 69 nsworth, I	556 W-L 12-1 4-5 4-4 8-2 28-12 P W-L 0-0 5-0 11-1 16-1 W-L 1-3 7-2 5-3 13-8 HP W-L 9-5 INF AB 289 RHP	152 ERA 1.98 4.36 4.37 3.54 3.34 ERA 10.95 3.45 2.38 3.24 ERA 4.30 3.17 3.02 3.57 G 27 R 82	187 SV 0 0 0 0 0 0 0 0 0 0 0 0 0	336 CG 5 1 0 0 6 CG 0 1 3 4 CG 0 0 0 0 0 0 0 0 CG 2 AVG. 381	25 SHO 1 0 0 0 1 SHO 0 0 0 0 0 0 0 0 0 0 0 0 0	3 IP 109 66 68 56 299 IP 12.1 60 124.2 197 IP 67 48.1 53.2 169 SV 2 3B 2	13 H 67 63 65 50 245 H 12 46 89 147 H 81 37 38 156 IP 99.2 HR 40	102 R 32 46 44 29 151 R 16 29 37 82 R 42 19 19 80 H 97 RBI 118	111 ER 24 32 33 22 111 ER 15 23 33 71 ER 32 17 18 67 R 65 BB 21	BB 47 38 42 28 155 BB 10 36 52 98 BB 23 25 76 ER 51 S0 57	S0 98 54 65 55 272 S0 17 87 156 260 S0 38 51 62 151 BB 33 SB 9		
YEAR 1993 1994 1995 1996 TOTALS Eddie Y YEAR 1994 1995 1996 TOTALS Rick Gr YEAR 1990 1991 1992 TOTALS Randy I YEAR 1998 Brando YEAR 1997 Kurt Aiit YEAR	axton, RHI G-GS 19-17 14-14 13-13 14-12 60-56 (arnall, LH G-GS 5-5 16-10 19-17 40-32 reene, RHI G-GS 34-2 41-0 28-0 103-2 Keisler, LI ERA 4.61 G 69 nsworth, F G-GS	556 W-L 12-1 4-5 4-4 8-2 28-12 P W-L 0-0 5-0 11-1 16-1 0 W-L 1-3 7-2 5-3 13-8 HP W-L 9-5 INF AB 289 289 289 289 W-L	152 ERA 1.98 4.36 4.37 3.54 3.34 ERA 10.95 3.45 2.38 3.24 ERA 4.30 3.17 3.02 3.57 G 27 R 82 ERA	187 SV 0 0 0 0 0 0 0 0 0 0 0 0 0		25 SHO 1 0 0 0 1 SHO 0 0 0 0 SHO 1 2B 16 SHO	3 IP 109 66 68 56 299 IP 12.1 60 124.2 197 IP 67 48.1 53.2 169 SV 2 3B 2 IP	13 H 67 63 65 50 245 H 12 46 89 147 H 81 37 38 156 IP 99.2 HR 40 H	102 R 32 46 44 29 151 R 16 29 37 82 R 42 19 19 80 H 97 RBI 118 R	111 ER 24 32 33 22 111 ER 15 23 33 71 ER 32 17 18 67 R 65 BB 21 ER	BB 47 38 42 28 155 BB 10 36 52 98 BB 28 25 76 ER 51 S0 57	50 98 54 65 55 272 50 17 87 156 260 50 38 51 62 151 51 BB 33 52 9 50		
YEAR 1993 1994 1995 1996 TOTALS Eddie Y YEAR 1994 1995 1996 TOTALS Rick Gr YEAR 1990 1991 1992 TOTALS Randy I YEAR 1998 Brando YEAR 1997 Kurt Ain YEAR 1998	axton, RHI G-6S 19-17 14-14 13-13 14-12 60-56 5-5 16-10 19-17 40-32 reene, RHI G-6S 34-2 41-0 28-0 103-2 Keisler, LI ERA 4.61 n Larson, F G-9 nsworth, F G-65	556 W-L 12-1 4-5 4-4 8-2 28-12 P W-L 0-0 5-0 11-1 16-1 P W-L 9-5 INF AB 289 RHP W-L 0-0 5-3 13-8 HP W-L 0-5 10-	152 ERA 1.98 4.36 4.37 3.54 3.34 ERA 10.95 3.45 2.38 3.24 ERA 4.30 3.17 3.02 3.57 G 27 R 82 ERA 4.50	187 SV 0 0 0 0 0 0 0 0 0 0 0 0 0		25 SHO 1 0 0 0 1 SHO 0 0 0 0 0 0 0 0 0 0 0 0 0	3 IP 109 66 68 56 299 IP 12.1 60 124.2 197 IP 67 48.1 53.2 169 SV 2 3B 2 IP 8.0	13 H 67 63 65 50 245 H 12 46 89 147 H 81 37 38 156 IP 99.2 HR 40 H 10	102 R 32 46 44 29 151 R 16 29 37 82 R 42 19 19 80 H 97 RBI 118 R 5	111 ER 24 32 33 22 111 ER 15 23 33 71 ER 32 17 18 67 R 65 BB 21 ER 4	BB 47 38 42 28 155 BB 10 36 52 98 BB 23 25 76 ER 51 S0 57 BB 7	S0 98 54 65 55 272 S0 17 87 156 260 S0 38 51 62 151 BB 33 SB 9 S0 14		

LSU in the MLB Draft

YEAR		DOCITION	DOLIND
	PLAYER	POSITION	ROUND
1965	Joe Moock	SS	3rd
1966	Bruce Baudier	RHP	31st
1967	Bruce Baudier	RHP	5th
	Richard Hicks	RHP	6th
1968	Richard Hicks	RHP	4th *
	William Hunt	SS	7th *
1969	William Hunt	SS	9th *
1970	Bill Bright	OF	2nd *
1972	Joel Sexton	RHP	27th
1973	Randy Wiles	LHP	5th
1974	Mike Miley	SS	1st
1975	Guy Hollingsworth	LHP	16th
	Pat Moock	RHP	22nd
1976	Wally McMakin	RHP	23rd
	Paul Stefan	RHP	24th
	Frank Toups	INF	26th
1979	Duane Dewey	C/1B	1st *
1982	Billy Wiesler	OF	14th
	Billy Donathon	RHP	15th
1983	Cal Santarelli	RHP	3rd
	Ronnie Robbins	RHP	14th
1984	Mark Howie	SS	3rd
	Tim Sossamon	OF	12th
	Tim Schneider	3B	15th
	Mark Cooper	C	16th
	Clay Parker	RHP	21st
1985	Eric Hetzel	RHP	1st *
1700	Robbie Smith	RHP	4th
	Marty Lanoux	3B	13th
	Clay Parker	RHP	15th
	Jeff Reboulet	SS	26th
1986	Mark Guthrie	LHP	4th
1700	Jeff Reboulet	SS	10th
	Rob Leary	C	12th
	Jeff Yurtin	3B	12th
	Jim Bowie	3B 1B	12th
1987	Albert Belle	OF	2nd
1907	Barry Manuel	RHP	2nd 2nd
	Gregg Patterson	LHP	5th
	Mark Guthrie	LHP	7th
		OF	
	Jack Voigt Stan Loewer	RHP	9th 16th
1000			
1988	Dan Kite	RHP	4th
1989	Ben McDonald	RHP	1st
	Russ Springer	RHP	7th
	Curtis Leskanic	RHP	8th
1000	Mike Bianco	C	40th
1990	Tim Clark	OF	8th
	Wes Grisham	OF	14th
	Keith Osik	C	23rd
1001	Scott Bethea	SS	28th
1991	Chad Ogea	RHP	3rd
	Paul Byrd	RHP	4th
	Lyle Mouton	OF	5th
	Mark LaRosa	LHP	8th
4000	Gary Hymel	С	14th
1992	Rick Greene	RHP	1st
	Lloyd Peever	RHP	4th
	Andy Sheets	SS	4th

TEAM New York Mets Washington Senators New York Yankees Washington Senators Houston Astros **Baltimore** Orioles **Cleveland Indians** St. Louis Cardinals Pittsburgh Pirates St. Louis Cardinals California Angels San Diego Padres **Texas Rangers** Minnesota Twins Chicago White Sox **Cleveland Indians** Kansas City Royals California Angels St.Louis Cardinals Cleveland Indians Toronto Blue Jays **Oakland Athletics** St. Louis Cardinals Seattle Mariners Toronto Blue Jays Minnesota Twins Boston Red Sox Minnesota Twins Minnesota Twins Seattle Mariners Houston Astros St.Louis Cardinals Minnesota Twins Montreal Expos San Diego Padres Seattle Mariners **Cleveland Indians Texas Rangers** Chicago Cubs Minnesota Twins **Baltimore** Orioles San Francisco Giants Boston Red Sox **Baltimore** Orioles New York Yankees **Cleveland Indians Detroit Tigers** Milwaukee Brewers Pittsburgh Pirates Pittsburgh Pirates Boston Red Sox **Cleveland Indians Cleveland Indians** New York Yankees Montreal Expos Montreal Expos **Detroit Tigers** Colorado Rockies Seattle Mariners



Head coach Smoke Laval worked with 24 future major leaguers - including Lyle Mouton - during his tenure as an LSU assistant coach from 1984-93.



Brandon Larson was the 1997 first-round pick of the Cincinnati Reds.

THIS IS LSU

1993	Harry Berrios	OF
	Matt Chamberlain	RHP
	Mike Sirotka	
		LHP
	Mike Neal	OF
	Trey Rutledge	RHP
	Will Hunt	LHP
1994	Todd Walker	2B
	Russ Johnson	SS
1005	Scott Schultz	RHP
1995		
	Mike Klostermeyer	1B
	Scott Fitterer	RHP
	Brett Laxton	RHP
	Brian Winders	RHP
1996	Eddie Yarnall	LHP
1770	Nathan Dunn	3B
	Warren Morris	2B
	Tim Lanier	С
	Justin Bowles	OF
	Jason Williams	SS
	Brett Laxton	RHP
	Patrick Coogan	RHP
1007	-	
1997	Brandon Larson	SS
	Patrick Coogan	RHP
	Casey Cuntz	INF
	Mike Koerner	OF
	Eddy Furniss	1B
	Kevin Shipp	RHP
	Tom Bernhardt	OF
1000		
1998	Randy Keisler	LHP
	Eddy Furniss	1B
	Jake Esteves	RHP
	Doug Thompson	RHP
	Chris Demouy	LHP
	Dan Guillory	RHP
1999	Kurt Ainsworth	RHP
1999		
	Jeff Leaumont	1B
	Josh Dalton	SS
	Bryan Grace	RHP
	Brian Tallet	LHP
	Brandon Bowe	RHP
2000	Brian Tallet	LHP
2000	Brad Cresse	C
	Ryan Jorgensen	С
	Cedrick Harris	OF
	Brad Hawpe	1B
	Heath McMurray	RHP
	Trey Hodges	RHP
	Billy Brian	RHP
2001	Mike Fontenot	2B
2001		
	Todd Linden	OF
	Ryan Theriot	SS
	Jason Scobie	RHP
	Bryan Moore	1B
	Shane Youman	LHP
	Sean Barker	OF
	Billy Brian	RHP
	Diny Dilan	1/1 11

8th

11th

15th

16th 19th

31st

1st

1st 5th

18th

22nd

24th

66th

3rd

4th 5th

10th

16th

16th 24th

48th

10th

11th

14th

33rd

45th

2nd

4th 6th

19th 24th

40th

1st

9th

12th

16th

19th 30th

2nd

5th

7th

10th

11th 12th

17th

25th

1st

1st

3rd

15th

22nd

43rd

46th 47th

1st 3rd Baltimore Orioles

Pittsburgh Pirates Chicago White Sox

Cleveland Indians

Cincinnati Reds

Houston Astros

Cleveland Indians

Oakland Athletics

Toronto Blue Jays

Seattle Mariners

New York Mets San Diego Padres

Texas Rangers San Diego Padres

Oakland Athletics

Oakland Athletics

St.Louis Cardinals

Oakland Athletics

Philadelphia Phillies

San Francisco Giants Colorado Rockies

Minnesota Twins

New York Yankees Pittsburgh Pirates

Anaheim Angels

Cleveland Indians

New York Yankees

New York Yankees Pittsburgh Pirates

Cleveland Indians

Arizona Diamondbacks

Arizona Diamondbacks Colorado Rockies

Milwaukee Brewers

Kansas City Royals

Baltimore Orioles San Francisco Giants

Florida Marlins

Chicago Cubs

Atlanta Braves

Chicago Cubs

New York Mets

St.Louis Cardinals

Pittsburgh Pirates

Toronto Blue Jays

Cleveland Indians

San Francisco Giants

Los Angeles Dodgers

Chicago Cubs

Arizona Diamondbacks Cincinnati Reds


Arizona Diamondbacks

Cincinnati Reds

Kansas City Royals

Detroit Tigers Minnesota Twins

* selected in the secondary phase of the draft



Mark Guthrie has enjoyed a 13-year major league career.



Ryan Theriot earned 2000 CWS all-tournament honors and was a 2001 third-round selection of the Chicago Cubs.

Kurt Ainsworth (right) was honored at the Louisiana Governor's Mansion by Gov. Mike Foster (left) after winning a gold medal in Sydney.

LSU in the Olympics

SU's profound success in Olympic competition began in 1988, when head coach Skip Bertman and right-hander Ben McDonald helped lead the United States to the gold medal in Seoul, South Korea. Bertman served as the pitching coach of the 1988 U.S. squad, and McDonald pitched the Americans to com-

plete-game victories over Korea and Puerto Rico. In the two wins,McDonald allowed just two earned runs in 18 innings, recording 17 strikeouts and four walks.

Reliever Rick Greene, LSU's all-time saves leader (29), continued the Tigers'Olympic tradition by pitching for the 1992 U.S. squad which competed in Barcelona, Spain.The '92 team, however, failed to advance to the medal round.

Skip Bertman (*pictured*,*right*) served as head coach of the 1996 United States Olympic team, guiding the Americans to the bronze medal in Atlanta.LSU standouts Warren Morris (second base) and Jason Williams (shortstop) were the starting middle infielders for Team USA, which



Ben McDonald 1988 U.S.Olympic Gold Medalist



defeated Nicaragua for the bronze medal in Atlanta's Fulton County Stadium.

Morris and Williams each enjoyed a spectacular summer of 1996 which culminated in the bronze-medal triumph.Morris was Team USA's leading hitter at the Olympics, batting .409 (9-for 22) in nine games with one double,five homers,11 RBI and 10 runs.

Williams hit .367 (11-for-30) with three homers, nine RBI and 10 runs.

Team USA's '96 pre-Olympic tour was highlighted by a stop at LSU's Alex Box Stadium on June 20. The game served as a homecoming for Bertman, Morris and Williams, as the Americans defeated Australia, 11-6, before a standing-room only crowd of 6,926.

LSU right-hander Kurt Ainsworth pitched the U.S. to two wins at the 2000 Olympics in Sydney, Australia, en route to the gold medal. Ainsworth defeated Holland and Australia with a pair of dominating performances. In the victories, Ainsworth worked a total of 11.2 innings, allowing just two earned runs on 10 hits with three walks and

10 strikeouts.



Jason Williams 1996 U.S.Olympic Bronze Medalist



Kurt Ainsworth 2000 U.S.Olympic Gold Medalist



LSU second baseman Warren Morris was Team USA's leading hitter in the '96 Olympics.

Rick Greene

1992 U.S.Olympian