The **Early Years** 

INTRO
THIS IS LSU
PREVIEW

TIGERS

REVIEW

HISTORY

RECORDS



LSU's 1939 SEC Champions

ouisiana State University has a colorful 113-year (110 seasons) baseball history which began with the first team in 1893 and has continued uninterrupted since 1905.

Although baseball was played at LSU prior to 1893, no contests had been scheduled with any clubs outside of Baton Rouge. The team of 1892 won all of its games against local competition.

On May 13, 1893, in connection with a military field day, LSU was engaged in its first intercollegiate athletic contest and defeated the nine from Tulane University.

That was the only game of 1893 and captain E.B. Young, in selecting materials for uniforms to be used for the May 13 contest, chose the colors of Old Gold and Purple. The baseball squad of 1893 had the honor of first wearing the colors that later were adopted as the official University colors.

In 1904, a game was scheduled to start the year against a local professional club. That game, however, was cancelled when the Tiger captain and manager resigned

upon the refusal of the university president to grant permission for the cadets to attend the contest. The team disbanded and no further contests were played that year.

In 1915 C.C. "Doc" Stroud took over as Tiger coach and eventually became the first man to lead LSU for more than two seasons. In 1919 Stroud led LSU to a 12-4 campaign, a mark that had been bettered only one time before and would not be surpassed again until 1936. In that 1919 season, the Tigers had a fine young pitcher named Tom Staples who threw a perfect game in a 9-0 win over Louisiana College. He also pitched and won both games of a doubleheader that same year.

In 1927 Harry Rabenhorst was named head coach and served in that capacity until 1956, with the exception of a three-year period from 1943-45. During that three-year span, A.L. Swanson was the Tigers' field manager. In Swanson's first year, the Tigers lost their first three games of the season, but bounced back to win 12 of the next 16 and LSU's second SEC championship.

THIS IS LSU PREVIEW

TIGERS

COACHES

REVIEW

HISTORY

RECORDS LSU

The first SEC title came back in 1939 under Rabenhorst. The '39 team was one of LSU's best as it posted a 22-5 record for an .815 winning percentage. The team was led by first baseman Paul Brotherton, outfielder Ken Kavanaugh, Sr. and pitcher Jesse Danna, and had a winning streak of 13 games before losing to Minnesota in a swing through the Western (Big 10) Conference.

Besides the 1939 and 1943 championships, LSU also won conference titles in 1946 - under Rabenhorst - and in 1961 under Ray Didier, but not again until 1975 under Jim Smith. During Smith's tenure, however, the Tigers won or tied for the SEC Western Division title on three occasions.

The 1975 team became the first LSU squad to participate in the NCAA Tournament, as the Tigers played in the South Regional at Starkville, Miss. LSU won its first regional game over Murray State, but was eliminated from the tournament after consecutive losses to Florida State and Miami (Fla.).

LSU coaches in the early years supplemented their collegiate schedules with competition

against profes-

Tom Staples (middle) fired a perfect game in 1919

against Louisiana College

sional opponents. This gave the Tigers excellent chances to gain experience, but rare chances for victory. Among the Tigers' most noteworthy losses was a 17-7 defeat at the hands of the Chicago White Sox in 1925. Other pro opponents included the Detroit, Cleveland, New York and St. Louis major league teams, Indianapolis of the American Association, Nashville and New Orleans of the Southern Association, plus several teams from Louisiana's celebrated Class "C" Evangeline League.

Through the early years, numerous Tigers made it into the professional ranks. A.W. Baird in 1916 was the first Tiger known to have signed a pro contract. Since then, many players from LSU made their mark in the major leagues, including Walker Cress, Cincinnati Reds; Dave Madison, Detroit Tigers; Buddy Blair, Philadelphia Athletics; Mark Freeman, New York Yankees; Connie Ryan, Boston Braves; Alvin Dark, New York Giants; Joe Bill Adcock, Milwaukee Braves; Art Swanson, Pittsburgh Pirates; Mike Miley, California Angels; and Randy Wiles, Chicago White Sox.

Those and other outstanding players performed on a number of diamonds on the LSU campus. In 1929, the Tigers' home games were played on a field located on the Campanile Parade Grounds. In 1936, the playing field was located north of the football stadium and was equipped with wooden bleachers. In 1938, LSU baseball moved into what



Joe Bill Adcock enjoyed a 17-year big league career.



Venerable Alex Box Stadium has served as the Tigers' home since 1938.



was later to be named Alex Box Stadium, the present home of the Fighting Tigers.

LSU's 1961 SEC Champions

THIS IS LSU PREVIEW

TIGERS

COACHES

REVIEW

HISTORY RECORDS

LSU

# The **Bertman Years** 1984-2001



n July 18, 2000, LSU baseball coach Skip Bertman announced that the 2001 season would be his 18th and final at the helm of the Fighting Tigers, the team he had built into the nation's premier collegiate baseball squad.

To Skip Bertman, striving for excellence isn't just a catchy motto or slogan; it's how he has approached every task he has undertaken in his life -- from his playing days at the University of Miami, to his highly-successful 11-year stint as head baseball coach at Miami Beach High School, to his eight years as associate head coach at UM, to his tenure in Baton Rouge.

Bertman, who now serves as LSU's athletics director, led the Tigers to a sterling 870-330-3 mark (.724) from 1984-2001, giving him the highest winning percentage of any SEC baseball coach and the fourth-highest percentage among active coaches at the time of his retirement, trailing only Wichita State's Gene Stephenson, Gary Ward of Oklahoma State and Florida State's Mike Martin. Bertman, USC legend Rod Dedeaux and Augie Garrido of Texas are the only coaches to win five national championships.

In addition to the five national championships (1991, 1993, 1996, 1997, 2000) Bertman's LSU teams captured, the Tigers also claimed seven SEC championships, nine 50-win seasons, 11 CWS berths and six SEC Tournament championships.

Bertman's jersey #15 has been retired by LSU - the first baseball number to receive that designation from the university - and the street in front of Alex Box Stadium has been re-named Skip Bertman Drive. Bertman was inducted into the American Baseball Coaches Hall of Fame in January, 2003.

As much as LSU's dominance can be attributed to Bertman, the players have also had a huge part in that success. During Bertman's tenure at LSU, more than 100 players were drafted into professional baseball, with 37 Tigers reaching the major leagues. Bertman produced 11 first-team All-America performers, and more importantly, nearly 100 percent of those who played four or five years in the Tiger program earned their LSU degrees.

Bertman came to LSU after a highly successful eightyear stint at Miami, where he was associate head coach and pitching coach under Hall of Fame coach Ron Fraser. The Bertman-Fraser partnership produced 427 wins and five berths in the CWS, including the Hurricanes' first national championship in 1982. Bertman's recruiting also laid much of the groundwork for Miami's second national championship in 1985, which was Bertman's second year at LSU.

Bertman was also an accomplished international coach. serving as pitching coach under Stanford's Mark Marquess on the United States' gold-medal winning 1988 squad, then leading the USA to the bronze medal at the Centennial Olympic Games in Atlanta in 1996.

In addition to becoming an accomplished coach, Bertman has authored two books (Coaching Youth League Baseball and Skip: The Man and the System), produced a motivational video (Motivation and Teamwork: Winning the Big One), and has been a featured speaker and clinician at banquets, civic organizations and youth groups around the country.

As athletics director, Bertman oversees a 20-sport program that has brought home 43 national championships, more than any other SEC school. With a diverse and talented coaching staff as well as some of the best facilities in the nation, Bertman should have no trouble keeping the LSU program near the top of the heap both in the SEC and on the national stage.

THIS IS LSU
PREVIEW


TIGERS

COACHES

HISTORY

RECORDS LSU

Bertman's Era of Excellence as LSU's baseball coach has ended, but his service to the university continues on a more







Skip Bertman was named LSU's athletics director on January 19, 2001.



Skip Bertman and his wife, Sandy, wave farewell to the Alex Box Stadium crowd after Bertman's final regular-season home game.



Skip Bertman's LSU program was characterized not only by winning championships, but also by its accessibility and courtesy to Tiger fans.



Two of the three men to win five College World Series titles: LSU's Skip Bertman and former Southern California coach Rod Dedeaux.

### **LSU Superlatives Under Bertman**

**Five NCAA College World Series Championships** 

1991 1993 1996 1997 2000

### 11 CWS Appearances

1986, 1987, 1989, 1990, 1991, 1993, 1994, 1996, 1997, 1998, 2000

### **16 NCAA Tournament Berths**

1985, 1986, 1987, 1989, 1990, 1991, 1992, 1993, 1994, 1995, 1996, 1997, 1998, 1999, 2000, 2001, 1997, 1998, 1999

### **Seven Southeastern Conference Championships**

1986, 1990, 1991, 1992, 1993, 1996, 1997

### **Six SEC Tournament Titles**

1986, 1990, 1992, 1993, 1994, 2000

### Nine SEC Western Division Championships

1985, 1992, 1993, 1994, 1996, 1997, 1998, 2000, 2001

### Nine 50-Win Seasons

1986, 1989, 1990, 1991, 1992, 1993, 1996, 1997, 2000

INTRO
THIS IS LSU
PREVIEW
TIGERS
COACHES
REVIEW
HISTORY
RECORDS
LSU

## **BERTMAN'S BIG LEAGUERS**

Here are the former Skip Bertman-coached LSU Tigers who appeared on 2005 major league rosters:

PLAYER	YEARS AT LSU	<b>MAJOR LEAGUE TEAM</b>
Russ Springer, RHP	1987-89	Houston Astros
Keith Osik, C	1988-90	Washington Nationals
Paul Byrd, RHP	1989-91	Los Angeles Angels
Todd Walker, INF	1992-94	Chicago Cubs
Russ Johnson, INF	1992-94	New York Yankees
Brian Tallet, LHP	1998-00	Cleveland Indians
Randy Keisler, LHP	1998	Cincinnati Reds
Brad Hawpe, OF	1999-00	Colorado Rockies
Ryan Theriot, INF	1999-01	Chicago Cubs
Ryan Jorgensen, C	2000	Florida Marlins
Mke Fontenot, INF	2000-01	Chicago Cubs
Todd Linden, OF	2001	San Francisco Giants
Aaron Hill, INF	2001-03	Toronto Blue Jays

Bertman coached 24 other major leaguers during his LSU tenure, including All-Star outfielder Albert Belle and the No. 1 pick in the 1989 draft, pitcher Ben McDonald.

### **BERTMAN YEAR-BY-YEAR**

SEASON	OVERALL RECORD	SEC RECORD	NATIONAL FINISH
1984	32-23	12-12 (3rd, West)	NR
1985	41-18	17-7 (1st, West)	20th
1986	55-14	22-5 (1st)	5th
1987	49-19	12-10 (5th)	4th
1988	39-21	16-11 (5th)	NR
1989	55-17	18-9 (2nd)	3rd
1990	54-19	20-7 (1st)	3rd
1991	55-18	19-7 (1st)	1st
1992	50-16	18-6 (1st)	6th
1993	53-17-1	18-8-1 (1st)	1st
1994	46-20	21-6 (2nd)	7th
1995	47-18	17-12 (5th)	14th
1996	52-15	20-10 (1st)	1st
1997	57-13	22-7 (1st)	1st
1998	48-19	21-9 (2nd)	3rd
1999	41-24-1	18-11-1 (3rd)	14th
2000	52-17	19-10 (2nd)	1st
2001	44-22-1	18-12 (2nd)	9th

Totals 870-330-3 (.724) 328-159-2 (.673)





Skip Bertman celebrates his first national title in 1991 (above) and his fifth national title in 2000 (below).



THIS IS LSU

PREVIEW

TIGERS

COACHES

REVIEW

HISTORY

RECORDS

LSU

### THE BERTMAN FAMILY COACHING TREE

A look at some of Skip's former players and assistants in college baseball:

YEARS UNDER BERTMAN NAME Smoke Laval LSU Assistant, 1984-93 Mike Bianco Player at LSU, 1988-89 Jim Wells G.A. at LSU, 1987-89 Player at LSU, 1985 Mitch Gaspard Dan Canevari LSU Assistant, 1991-2002 Randy Davis G.A. at LSU, 1988-90 Ray Tanner Olympic Assistant, 1996 Dave Snow Olympic Assistant, 1996 Jerry Weinstein Olympic Assistant, 1996

G

55

**Batting** YEAR (W-L-T)

1984 (32-23-0)

### **CURRENT POSITION/OTHER POSITIONS**

 $\label{thm:lead} \textit{Head coach at LSU; former head coach at Louisiana-Monroe}$ 

Head coach at Ole Miss; former head coach at McNeese St. and assistant at LSU

Head coach at Alabama; former head coach at Northwestern State

Head coach at Northwestern State

Former head coach at Southeastern Louisiana

Former head coach at Louisiana Tech and assistant at South Carolina Head coach at South Carolina; former head coach at North Carolina State

Former head coach at Long Beach State
Former head coach at Sacramento City College



1606

309

443

76



SB-ATT

92-139

SLG

.443

OBP

NA

AVG

.276

### YEAR-BY-YEAR STATISTICS OF BERTMAN'S LSU TEAMS

20


51

263

1985 (41-18-0)	59	1883	412	557	102	17	63	343	108-145	.468	NA	.29	6
1986 (55-14-0)	69	2272	542	696	135	27	83	455	153-188	.499	NA	.30	16
1987 (49-19-0)	68	2178	509	619	104	18	76	434	156-208	.453	.425	.28	4
1988 (39-21-0)	60	1823	390	490	92	19	41	331	69-104	.408	.443	.26	9
1989 (55-17-0)	72	2424	566	723	144	26	62	494	113-142	.456	.461	.29	8
1990 (54-19-0)	73	2480	587	807	156	27	63	515	95-135	.486	.470	.32	5
1991 (55-18-0)	73	2366	547	488	138	18	85	488	84-123	.478	.446	.29	7
1992 (50-16-0)	66	2261	509	681	132	17	67	438	125-159	.464	.447	.30	)1
1993 (53-17-1)	71	2385	603	737	152	37	85	527	122-151	.511	.414	.30	19
1994 (46-20-0)	66	2273	504	659	124	15	87	439	116-142	.473	.394	.29	0
1995 (47-18-0)	65	2259	506	680	146	21	81	458	95-128	.492	.397	.30	)1
1996 (52-15-0)	67	2384	648	759	143	18	131	585	99-120	.558	.419	.318	3
1997 (57-13-0)	70	2509	673	791	146	11	188	632	71-99	.607	.412	.315	5
1998 (48-19-0)	67	2314	583	692	132	12	157	542	64-85	.570	.409	.29	9
1999 (41-24-1)	66	2317	556	699	122	14	104	502	77-101	.501	.406	.30	2
2000 (52-17-0)	69	2542	652	864	194	16	96	598	73-94	.542	.432	.34	0
2001 (44-22-1)	67	2372	574	754	137	10	98	514	90-115	.508	.417	.318	8
Pitching													
YEAR (W-L-T)	G	IP	CG	SHO	SV	Н	R	ER	BB	SO	OBA	ERA	
1984 (32-23-0)	55	433.0	12	3	10	439	272	199	206	359	.259	4.13	
1985 (41-18-0)	59	484.2	10	3	9	452	273	221	245	442	.247	4.11	
1986 (55-14-0)	69	579.0	10	5	17	511	303	245	291	541	.236	3.81	
1987 (49-19-0)	68	577.1	13	8	14	502	266	197	223	552	.235	3.07	
1988 (39-21-0)	60	497.2	20	1	11	437	262	199	292	519	.236	3.60	
1989 (55-17-0)	72	629.0	10	5	20	546	326	254	278	655	.231	3.63	
1990 (54-19-0)	73	630.1	13	5	12	631	324	264	249	555	.258	3.77	
1991 (55-18-0)	73	621.0	5	6	19	613	330	253	259	626	.255	3.67	
1992 (50-16-0)	66	574.2	9	3	12	508	261	222	185	518	.238	3.48	
1993 (53-17-1)	71	620.0	15	7	7	586	318	257	246	511	.249	3.73	
1994 (46-20-0)	66	589.2	6	1	13	567	356	295	274	520	.253	4.50	
1995 (47-18-0)	65	579.0	9	4	10	517	323	261	245	623	.239	4.06	
1996 (52-15-0)	67	601.0	8	10	13	549	283	226	233	635	.241	3.38	
1997 (57-13-0)	70	621.0	7	3	13	653	380	319	206	682	.266	4.62	
1998 (48-19-0)	67	588.1	5	4	14	613	365	287	232	646	.265	4.39	
1999 (41-24-1)	66	580.0	8	2	12	651	402	329	212	591	.281	5.11	
2000 (52-17-0)	69	619.2	4	6	16	661	375	305	241	574	.272	4.43	
2001 (44-22-1)	67	595.2	6	2	12	640	388	314	279	446	.274	4.74	

INTRO
THIS IS LSU
PREVIEW
TIGERS
COACHES
REVIEW
HISTORY
RECORDS

LSU



Skip Bertman had a .690 (29-13) winning percentage in College World Series games.

LSU's Final National Rankings

F30 2	Fillal Na	LIUIIAI R	Maiikiiigs
	Collegiate	Baseball	ESPN/
Year	Baseball	America	Sports Weekly
1961	22		
1975	19		
1985	24	20	
1986	5	5	
1987	4	4	
1989	4	7	
1990	4	4	
1991	1	1	
1992	9	6	8
1993	1	1	1
1994	7	10	7
1995	18	15	14
1996	1	1	1
1997	1	1	1
1998	3	4	3
1999	14	16	16
2000	1	1	1
2001	10	9	9
2002	11	11	11
2003	7	5	6
2004	8	7	6
2005	19	18	18

**SEC Teams in the College World Series** 

TEAM	APP.	WON	LOST	PCT.	1ST	2ND	_
LSU	13	29	17	.631	5	0	
Miss. State	7	7	14	.333	0	0	
Alabama	5	11	10	.524	0	2	
Florida	5	8	11	.421	0	1	
Georgia	4	6	7	.462	1	0	
Ole Miss	4	3	8	.273	0	0	
Auburn	4	3	8	.273	0	0	
Tennessee	4	8	8	.500	0	1	
South Carolina	3	8	6	.571	0	1	
Arkansas	1	0	2	.000	0	0	
TOTALS	48	80	87	.479	6	4	
*Prior to SEC Membership							
South Carolina	5	9	10	.474	0	2	
Arkansas	4	7	8	.467	0	1	



Warren Morris' ninth-inning homer lifted LSU to the 1996 CWS title.

**SEC Teams in the NCAA Tournament** 

TEAM	APP.	WON	LOST	PCT.	
LSU	21	106	41	.721	
South Carolina	9	40	21	.656	
Alabama	17	42	24	.636	
Georgia	7	29	18	.617	
Tennessee	10	31	21	.596	
Miss. State	26	64	45	.587	
Florida	23	64	49	.566	
Ole Miss	11	28	24	.519	
Auburn	17	39	37	.513	
Arkansas	8	15	17	.469	
Kentucky	4	6	8	.429	
Vanderbilt	4	6	8	.429	
TOTALS	146	433	284	.604	
*Prior to SEC Membership					
South Carolina	12	40	25	.615	
Arkansas	10	25	21	.543	

 $<sup>{}^\</sup>star Note:$  Arkansas and South Carolina totals not counted in SEC totals prior to SEC membership

**College World Series Championships** 

concec mona senies	•
Southern California	12
Texas	6
LSU	5
Arizona State	5
Miami (Fla.)	4
Cal State Fullerton	4
Arizona	3
Minnesota	3
California	2
Michigan	2
Oklahoma	2
Stanford	2

**NCAA Tournament Winning Percentage** 

LSU	.721 (106-41)
Southern California	.718 (171-67)
Arizona State	.688 (128-58)
Miami (Fla.)	.684 (156-72)
Texas	.677 (201-96)
Stanford	.669 (117-58)

CWS Winning Percentage
------------------------

Southern California	74-26	.740
Minnesota	17-7	.708
Arizona State	58-32	.644
LSU	29-17	.630
Missouri	18-11	.621
Cal State Fullerton	32-21	.604
Texas	78-53	.595
Wichita State	16-11	.593
Stanford	38-27	.585
Miami (Fla.)	45-34	.570

### **CWS Appearances**

32
21
21
19
19
18
15
15
13
13

### **Coaches' CWS Winning Percentage**

coaches cars arining i cit	ciitage	
Rod Dedeaux, Southern California	.789 (60-16)	Ш
Bobby Winkles, Arizona State	.762 (16-5)	
Dick Siebert, Minnesota	.708 (17-7)	
Skip Bertman, LSU	.690 (29-13)	
Jerry Kindall, Arizona	.682 (15-7)	
Augie Garrido, CS-Fullerton/Texas	.680 (34-16)	
Toby Greene, Oklahoma State	.625 (15-9)	
Hi Simmons, Missouri	.621 (18-11)	
Jim Brock, Arizona State	.600 (36-24)	
Mark Marquess, Stanford	.596 (34-23)	
Cliff Gustafson, Texas	.595 (44-30)	
Jim Morris, Miami (Fla.)	.594 (19-13)	
Gene Stephenson, Wichita State	.593 (16-11)	
Ron Fraser, Miami (Fla.)	.553 (26-21)	
Bibb Falk, Texas	.541 (20-17)	

Coacnes' CWS Victories	
Rod Dedeaux, Southern California	60
Cliff Gustafson, Texas	44
Jim Brock, Arizona State	36
Augie Garrido, CS-Fullerton/Texas	34
Mark Marquess, Stanford	34
Skip Bertman, LSU	29
Ron Fraser, Miami (Fla.)	26
Bibb Falk, Texas	20
Gary Ward, Oklahoma State	19
Jim Morris, Miami (Fla.)	19
Hi Simmons, Missouri	18
Frank Sancet, Arizona	17
Dick Siebert, Minnesota	17
Bobby Winkles, Arizona State	16
Gene Stephenson, Wichita State	16

### **Current Consecutive Regional Appearances**

	9. o m b b om . m oo
Miami (Fla.)	33 (1973-2005)
Florida State	28 (1978-2005)
Clemson	19 (1987-2005)
LSU	17 (1989-2005)
Cal State Fullerton	14 (1992-2005)
Stanford	12 (1994-2005)
Rice	11 (1995-2005)

## **NCAA Super Regional Appearances**

Miami (Fla.)	7
Florida State	7
LSU	6
South Carolina	5
Stanford	5
Cal State Fullerton	5
Clemson	5
Rice	5
Southern California	5
Texas	5
Georgia Tech	4
Nebraska	4

# Draft Selections (1994-2003)

Prair Selections (19	74
Arizona State	83
Miami (Fla.)	74
Cal State Fullerton	72
Long Beach State	6
Stanford	6
LSU	6
Texas A&M	6
Southern California	6
Rice	6
Wichita State	5





Todd Walker was one of 13 former LSU players appearing on 2005 major league

rosters.

THIS IS LSU PREVIEW TIGERS COACHES REVIEW

INTRO

HISTORY RECORDS

LSU

INTRO THIS IS LSU

PREVIEW

COACHES

HISTORY

RECORDS

LSU

1991

### PLAYERS

Dale Adams, C Adrian Antonini, C Tim Bauer, C Harry Berrios, OF Tiger Blackwell, OF Paul Byrd, RHP Matt Chamberlain, RHP Keyaan Cook, INF Rich Cordani, OF Luis Garcia, INF Pat Garrity, DH Mike Graham, OF Rick Greene, RHP David Herry, RHP Gary Hymel, C Tookie Johnson, 2B Mark LaRosa, LHP Bhrett McCabe, RHP Chris Moock, 3B Gregg Moock, RHP Lyle Mouton, RF Jared Mula, OF Jeff Naguin, RHP Mike Neal, INF Chad Ogea, RHP Ronnie Rantz, LHP Armando Rios, CF Henri Saunders, RHP Andy Sheets, SS Mike Sirotka, LHP Johnny Tellechea, 1B

### COACHES

Skip Bertman - Head Coach Smoke Laval - Asst. Coach Beetle Bailey - Asst. Coach Dan Canevari - Asst. Coach Gregg Patterson - Student Asst. Coach

### MANAGERS

Russ Rome Mike Biandolillo

### TRAINERS

Andy Sonnier Scott Newman



SU completed a magnificent 1991 season with a 55-18 record as the Tigers captured their first baseball national title and the 19th overall national championship for the school.

Head coach Skip Bertman directed the Tigers to the 1991 NCAA title after having led his team to the College World Series in five of the past six seasons. Bertman was recognized as the National Coach of the Year by Collegiate Baseball magazine shortly after LSU's World Series victory.

The Tigers became the first team since Miami (Fla.) in 1982 to win the national title without a loss in the NCAA Tournament; LSU won eight consecutive games in the tournament, including four in the South Regional and four in the College World Series.

As a team, the Tigers set a College World Series record by averaging 12 runs per game, breaking the previous mark of 11 per contest established by Notre Dame in 1957.

LSU also set a new Series mark with a team fielding percentage of .993. The Tigers committed only one error in 148 chances.


LSU equaled the College World Series mark for most home runs with nine, tying the record set by Arizona State in 1981. Catcher Gary Hymel blasted four homers, rightfielder Lyle Mouton belted three, designated hitter Pat Garrity contributed one and centerfielder Armando Rios launched a two-run shot in the championship game win over Wichita State.

The Tigers outscored their four Series opponents, 48-15, while recording a team batting average of .329, including five doubles, four triples and nine home runs.

Hymel was named the Most Outstanding Player of the Series, as he batted .500 with four homers and 10 RBI. Hymel finished the season with a .310 batting average and a school-record



The June 9, 1991, headline of the Baton Rouge Sunday Advocate heralds LSU's CWS title.



All-American Chad Ogea pitched the Tigers to victory in the CWS final against Wichita State.

THIS IS LSU

PREVIEW

TIGERS

COACHES

REVIEW

HISTORY

RECORDS

LSU

25 home runs to go along with 79 RBI. Hymel, Mouton, pitcher Chad Ogea and first baseman Johnny Tellechea were named to the College World Series All-Tournament team.

Mouton batted .429 in the Series with three homers and 10 RBI; Ogea earned wins over Florida and Wichita State, compiling a 1.74 ERA in 10 1/3 innings; Tellechea hit .438 with two doubles, one RBI and five runs.

LSU culminated its championship year on July 9, 1991, with a trip to the White House. President George Bush recognized the Tigers in a special Rose Garden ceremony which also honored major league legends Joe DiMaggio and Ted Williams. LSU became only the third collegiate baseball team to receive an invitation to the White House.

### 1991 COLLEGE WORLD SERIES FACTS

### **CWS Records Set By LSU**

Team Series

Most Runs Per Game - 12 (48 runs in four games)

Highest Slugging Percentage - .603 (88 total bases/146 at-bats)

Highest Fielding Percentage - .993 (one error in 148 chances)

Team Single Game

Most Players Used (Both Teams) - 38, LSU vs. Florida (June 5)

Team Championship Game

Most Hit Batsmen - 3, LSU vs. Wichita State (June 8)

Championship Game Attendance 16.612 - LSU vs. Wichita State (June 8)

Individual Series

Highest Slugging Percentage - 1.357 (19 total bases/14 at-bats), Gary Hymel

### **CWS Records Tied By LSU**

Team Series

Most Home Runs - 9 (four games)

Team Championship Game

Most Sacrifice Flies - 1, LSU vs. Wichita State (June 8)

Most Sacrifice Flies (Both Teams) - 2, LSU (1) vs. Wichita St. (1) Most Hit Batters (Both Teams) - 3, LSU (0) vs. Wichita State (3)

Individual Series

Most Home Runs - 4, Gary Hymel (four games)

Most Hit by Pitch - 3, Gary Hymel (four games)

Individual Championship Game Most Sacrifice Flies - 1, Rich Cordani, LSU vs. Wichita State

Individual Career

Most Home Runs - 4, Gary Hymel (1990-91)

4, Lyle Mouton (1990-91)

### 1991 College World Series All-Tournament Team

1771 College World Series	All-Iournament ream
Catcher	Gary Hymel, LSU
First Base	Johnny Tellechea, LSU
Second Base	Mike McCafferty, Creighton
Third Base	Jason Giambi, Long Beach State
Shortstop	Kevin Polcovich, Florida
Outfield	Lyle Mouton, LSU
Outfield	Jim Audley, Wichita State
Outfield	Steve Hinton, Creighton
Designated Hitter	Mario Linares, Florida
Pitcher	Kennie Steenstra, Wichita State
Pitcher	Chad Ogea, LSU

### **Most Outstanding Player**

Gary Hymel, LSU

(Right) Pitcher Paul Byrd holds the championship trophy during the celebration at Alex Box Stadium.

(Below) President George Bush saluted the Tigers in a Rose Garden ceremony which also honored baseball legends Joe DiMaggio and Ted Williams. The Tigers gave the President an LSU jersey embroidered with the No. 2, Bush's jersey number as a college baseball player







Smoke Laval meets with President Bush.



LSU outscored its four CWS opponents, 48-15.

PREVIEW

COACHES

HISTORY

RECORDS

LSU

1993

#### **PLAYERS**

Kevin Ainsworth, OF Adrian Antonini, C Wade Bagley, C Scott Berardi, C Harry Berrios, OF Dustin Brandon, INF Matt Chamberlain, RHP Chad Cooley, OF Brian Daugherty, INF Jim Greely, OF Ryan Huffman, OF Will Hunt, LHP Kenny Jackson, 1B Russ Johnson, SS Tim Lanier, C Brett Laxton, RHP Antonio Leonardi-Cattolica, RHP Matt Malejko, RHP Bhrett McCabe, RHP Gregg Moock, RHP Warren Morris, INF Jeff Naquin, RHP Mike Neal, OF Ronnie Rantz, LHP Armando Rios, OF Trev Rutledge, RHP Henri Saunders, RHP Scott Schultz, RHP Tom Schwier, INF Mike Sirotka, LHP Mark Stocco, OF Sean Teague, RHP Todd Walker, 2B Kevin Ward, C Jason Williams, 3B Brad Wilson, INF Brian Winders, RHP

### COACHES

Skip Bertman - Head Coach Smoke Laval - Asst. Coach Mike Bianco - Asst. Coach Beetle Bailey - Admin. Assistant Rick Smith - Volunteer Asst. Coach

### MANAGERS

Dirck Decoteau Jason Decoteau

### TRAINERS

Jim Mensch Stacy LeCompte



century of baseball excellence was culminated in June, 1993, as LSU captured its second NCAA title in three years with an 8-0 victory over Wichita State in the College World Series final. In the 100th anniversary season of the Fighting Tiger program, head coach Skip Bertman and his players reinforced LSU's status as the nation's premier baseball power.


The Tigers began the 1993 campaign as the nation's No. 1 team in all three of the college baseball polls. The Tigers' pre-conference scheduled featured a 12-game winning streak which extended through the month of March as LSU prepared to defend its SEC title. The Tigers' drive to win their fourth straight league crown was spearheaded by Todd Walker, who established an SEC single-season record with a 33-game hitting streak. The regular-season also featured a "Turn Back the Clock" game against Tulane in Alex Box Stadium, as players from both teams wore old-

fashioned uniforms and used wooden bats. The Tigers defeated the Green Wave 6-3 in a game which commemorated LSU's 100-year baseball history.

LSU went on to become the first team in league annals to win four straight SEC championships and, after a 9-4 win over South Alabama in the NCAA South Regional final at Alex Box Stadium, the Tigers advanced to the College World Series for the sixth time in eight seasons.

The Tigers returned to Omaha's Rosenblatt Stadium for another National Championship crusade. The fifth-seeded Tigers disposed of fourth-seeded Long Beach State to open the Series as left fielder Jim Greely launched two home runs and collected a personal-best five RBI. Left-hander Mike Sirotka handcuffed the 49ers with a three-hit, nine strikeout performance.

LSU posted a furious rally against top-seeded Texas A&M in the next round, overcoming a 7-2 deficit and grabbing a 9-8 lead on an eighth inning single by Armando Rios. Then, with the bases loaded, Todd Walker provided one of the series' most scintillating moments, unloading his third grand slam of the season to cap the 13-8 tri-



The June 13, 1993, headline of the Baton Rouge Advocate heralds LSU's second CWS title.



Team captain Mike Neal proclaims LSU No. 1 after the Tigers' 8-0 victory over Wichita St.



(left) The 1993 National Champions were honored with a celebration in Tiger Stadium the morning after the CWS triumph.

(below) Todd Walker (left), Brett Laxton (center) and Skip Bertman met with CBS reporter Lesley Visser after the CWS title game.





Mike Sirotka recorded two complete-game victories in the 1993 CWS.

umph.

The momentum generated by the win over the Aggies was vanquished three days later as Long Beach State rallied for an improbable 10-8 victory, striking for four runs in their final at-bat.

Now LSU faced a third meeting with Long Beach, with the winner advancing to the World Series championship game. The Tigers, on the strength of a two-run double by Rios, tied the game 5-5 in the bottom of the ninth before Walker delivered the game-winning single for a thrilling 6-5 victory. LSU was one victory away from fulfilling a season-long dream.

LSU faced Wichita State in the national championship game for the second time in three years, and unlike the first meeting in 1991, this game offered little suspense. Todd Walker's two-run homer in



The Tigers won their second NCAA title in the 100th anniversary season of LSU Baseball.

the first inning began LSU's surge to another World Series title. LSU added three runs in the second inning as Armando Rios sandwiched a sacrifice fly between RBI singles by Walker and by Jason Williams.

While the Tigers bolted to the big lead, freshman right-hander Brett Laxton was in the process of making College World Series history. Relying primarily on an exploding fastball with an occasional paralyzing slider, Laxton set a CWS championship game record with 16 staggering strikeouts. Laxton limited Wichita State to a mere three hits while retiring 16 of the final 20 Shocker batters, including Wichita State's last hope, outfielder Carl Hall, who flied weakly to Harry Berrios in right field to conclude the Tigers' 8-0 triumph. For the second time in three years, an unquenchable desire for victory was LSU's most prominent characteristic as it catapulted the Tigers to college baseball's summit.

Todd Walker was named the Most Outstanding Player of the Series and was joined on the All-Tournament team by Mike Sirotka, Brett Laxton, Adrian Antonini, Jim Greely and Armando Rios. Walker, the 1993 SEC Player of the Year, recorded a conference-record 102 RBI on the season and surpassed Albert Belle as LSU's all-time RBI leader with 175.

Mike Sirotka ended a fantastic four-year career as LSU's career leader in innings pitched with 372. He tied Ben McDonald's school record with 10 complete games, including eight in his final nine starts. Laxton's dazzling performance in the national title game capped a phenomenal season as the National Freshman of the Year was 12-1 with an SEC-best 1.98 ERA.

The 1993 team was expertly guided by Skip Bertman, who for the third time in his 10-year career was named National Coach of the Year. The Tigers completed the year with a 53-17-1 record, marking LSU's fifth-straight 50-win season, a feat unmatched by any other school.

### 1993 COLLEGE WORLD SERIES FACTS

### **CWS Records Set By LSU**

Individual Championship Game
Most Strikeouts - 16, Brett Laxton, LSU vs. Wichita State
Most Sacrifice Flies - 2. Armando Rios. I SU vs. Wichita State

### **CWS Records Tied By LSU**

**Team Championship Game**Most Sacrifice Flies - 2, LSU vs. Wichita State
Most Strikeouts (Both Teams) - 22, LSU vs. Wichita State

### Individual Championship Game

Fewest Hits Allowed- 3, Brett Laxton, LSU vs. Wichita State Most Putouts - 16, Adrian Antonini, LSU vs. Wichita State

### 1993 College World Series All-Tournament Team

irro donege mond bene	o / iii Tournament Team
Catcher	Adrian Antonini, LSU
First Base	Hunter Triplett, Oklahoma State
Second Base	Todd Walker, LSU
Third Base	Casey Blake, Wichita State
Shortstop	Jason Adams, Wichita State
Outfield	Jim Greely, LSU
Outfield	Jason Heath, Oklahoma State
Outfield	Armando Rios, LSU
Designated Hitter	Jeff Liefer, Long Beach State
Pitcher	Brett Laxton, LSU
Pitcher	Mike Sirotka, LSU

### **Most Outstanding Player**

Todd Walker, LSU

COACHES REVIEW

INTRO

THIS IS ISII

PREVIEW

TIGERS

HISTORY RECORDS LSU INTRO THIS IS LSU

PREVIEW

COACHES

HISTORY

RECORDS

LSU

# 1996

### PLAYERS

Jason Albritton, RHP T.J. Arnett, RHP Tom Bernhardt, OF Eric Berthelot, LHP John Blancher, INF Justin Bowles, RF Matt Colvin, LHP Patrick Coogan, RHP Chad Cooley, LF Casey Cuntz, INF Brian Daugherty, RHP Chris Demouy, LHP Nathan Dunn, 3B Jake Esteves, RHP Eddy Furniss, 1B Dan Guillory, RHP Jeff Harris, RHP James Hemphill, OF Conan Horton, C Sonny Knoll, RHP Mike Koerner, CF Tim Lanier, C Brett Laxton, RHP Antonio Leonardi-Cattolica, RHP Trey McClure, INF Jeramie Moore, 1B Warren Morris, 2B Joey Painich, RHP Keith Polozola, INF Kevin Shipp, RHP Jeremy Tyson, RHP Kevin Ward, C Jason Williams, SS Brad Wilson, DH

### COACHES

Jeremy Witten, OF Eddie Yarnall, LHP

Skip Bertman - Head Coach Jim Schwanke - Assistant Coach Mike Bianco - Assistant Coach Dan Canevari - Admin. Assistant Daniel Tomlin - Volunteer Asst. Coach

### MANAGERS

Mike Boniol Jimmy Goins Wes Penn

### TRAINERS

Jim Mensch Lara McNeely



econd baseman Warren Morris launched a two-out, two-run homer in the bottom of the ninth inning to lift LSU to a pulsating 9-8 victory over Miami (Fla.) in the 1996 College World Series final. The blast marked the first time in the 50-year history of the CWS that a team had won the national championship with a homer in the bottom of the ninth.

As the ball cleared the right-field fence and landed in the third row of the bleachers, Morris raised his arms into the air triumphantly as he rounded first base. Upon reaching home plate, he was mobbed by his jubilant teammates and cheered by 23,905 fans who had just witnessed the greatest finish in CWS annals.

The LSU Tigers, for the third time in six seasons, were the champions of collegiate baseball.

Fittingly, it was the only home run of the season for Morris, as the Alexandria, La., native had missed 39 games due to a broken hamate bone in

his right hand. He returned to the LSU lineup for the NCAA South II Regional, and he led the Tigers to eight straight victories, with the final win giving his team the national title.


LSU became just the seventh school to win three or more CWS titles in the 50-year history of the event, and Skip Bertman became only the sixth coach to win three or more baseball national championships. LSU also became only the third school to win three national titles in one decade (1991, 1993, 1996.)

The CWS championship capped a long list of achievements for the 1996 Tigers, including establishing an SEC record with 131 home runs on the season. The Tigers posted a 52-15 record, marking LSU's sixth 50-win season in eight years and the seventh in school history. LSU recorded a 20-10 SEC mark, sharing the conference title with Florida and Alabama.

Shortstop Jason Williams became the SEC



The June 9, 1996, headline of the Baton Rouge Sunday Advocate heralds LSU's CWS title.



All-American Eddie Yarnall earned CWS victories over Wichita State and Florida.

THIS IS LSU

PREVIEW

TIGERS

COACHES

REVIEW

HISTORY

RECORDS

LSU



Seniors Chad Cooley (left) and Tim Lanier display the gold jersey LSU wore during its national title drive. The jerseys were later auctioned by the Tiger Athletic Foundation, raising \$38,000 for LSU Baseball.

career leader in runs scored (270), and he became LSU's all-time hits leader with 327. First baseman Eddy Furniss, a first-team all-America selection, set the SEC single-season mark for RBI (103) and the LSU single-season home run record (26). Pitcher Eddie Yarnall was also a first-team all-America choice, as he posted an 11-1 record, including two victories in the College World Series.

Furniss and pitcher Chris Demouy were named Academic all-Americans;

Furniss and pitcher Chris Demouy were named Academic all-Americans; Furniss had a 3.7 gpa in pre-medicine and Demouy a 3.8 gpa in management. Seven Tigers earned Academic all-SEC recognition, including Furniss, Demouy, Morris (3.5 gpa in zoology), catcher Tim Lanier (3.6 in kinesiology), designated hitter Brad Wilson (3.0 in general studies), catcher Kevin Ward (3.6 in electrical engineering) and pitcher Brian Daugherty (3.1 in kinesiology).

For the third time in six seasons, Bertman was named National Coach of the Year, an honor he received from *Collegiate Baseball, Baseball America* and the American Baseball Coaches Association.

LSU was No. 1 in the grandstand as well, as the Tigers led the nation in attendance by drawing a school-record 226,805 fans to Alex Box Stadium.

It was a remarkable season, culminated by arguably the greatest moment in LSU athletic history, a decisive swing of the bat by Warren Morris, who magnificently added his name to the list of Tiger legends.



Warren Morris presents his CWS home run bat to LSU athletic director Joe Dean as head coach Skip Bertman looks on. The presentation was made in Alex Box Stadium prior to Team USA's summer tour game versus Australia on June 20, 1996.



The LSU dugout erupts after Warren Morris' championship game-winning homer.

### 1996 COLLEGE WORLD SERIES FACTS

### **CWS Records Set By LSU**

Attendance

Session -- 23,905, LSU vs. Miami (Fla.)

Hits

Both Teams, Championship Game -- 29, LSU vs. Miami (Fla.)

Sacrifice Flies

Both Teams, Championship Game -- 5, LSU vs. Miami (Fla.)

Game Time

Championship Game (9-inning game) -- 3:19, LSU vs. Miami (Fla.)

### **CWS Records Tied By LSU**

Saves

Series -- 3, LSU

Doubles

Both Teams, Championship Game -- 6, LSU vs. Miami (Fla.)

### 1996 College World Series All-Tournament Team

1996 College World Series	All-Tournament Team
Catcher	Tim Lanier, LSU
First Base	Chris Moller, Alabama
Second Base	Rudy Gomez, Miami (Fla.)
Third Base	Pat Burrell, Miami (Fla.)
Shortstop	Alex Cora, Miami (Fla.)
Outfield	Justin Bowles, LSU
Outfield	Michael DeCelle, Miami (Fla.)
Outfield	Brad Wilkerson, Florida
Designated Hitter	Chuck Hazzard, Florida
Pitcher	J.D. Arteaga, Miami (Fla.)
Pitcher	Eddie Yarnall, LSU

### **Most Outstanding Player**

Pat Burrell, Miami (Fla.)

INTRO THIS IS LSU

PREVIEW

TIGERS

REVIEW

HISTORY

RECORDS

LSU

# 1997

#### PLAYERS

Kurt Ainsworth, RHP Jason Albritton, RHP Blair Barbier, 2B Bryon Bennett, OF Tom Bernhardt, OF Eric Berthelot, LHP John Blancher, INF Christian Bourgeois, 1B Matt Colvin, LHP Patrick Coogan, RHP Brad Cresse, C Casey Cuntz, 3B Mike Daly, INF Brian Daugherty, RHP Wes Davis, OF Chris Demouy, LHP Clint Earnhart, C Eddy Furniss, 1B Jamin Garidel, C Dan Guillory, RHP Cedrick Harris, OF Jeff Harris, RHP Cody Hartshorn, RHP Courtney Hernandez, C Danny Higgins, INF Conan Horton, C David Hughes, LHP Sonny Knoll, RHP Mike Koerner, CF Brandon Larson, SS

Antonio Leonardi-Cattolica, RHP
Jeff Lipari, 1B
Trey McClure, 3B
Joey Painich, RHP
Keith Polozola, INF
Kevin Shipp, RHP
Antoine Simon, OF
Johnnie Thibodeaux, INF
Doug Thompson, RHP
Drew Topham, INF
Jeremy Tyson, RHP

# Jeremy Witten, OF

Skip Bertman - Head Coach Jim Schwanke - Assistant Coach Mike Bianco - Assistant Coach Daniel Tomlin - Assistant Coach Kurt Hester - Strength Coach Dan Canevari - Admin. Assistant

### MANAGERS

Mike Boniol Wes Penn

### TRAINERS

Shawn Eddy Mike Eisen



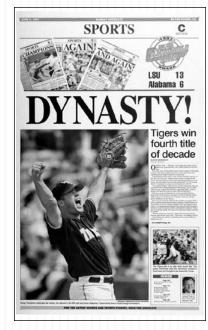
n June 7, 1997, the LSU Fighting Tigers justified the pre-season status bestowed upon them by *Baseball America* magazine as college baseball's "Team of the '90s" by defeating Southeastern Conference rival Alabama, 13-6, in the championship game of the College World Series. The game was witnessed by a record crowd of 24,401 in Omaha's Rosenblatt Stadium.

LSU won its fourth NCAA championship of the 1990s (1991, 1993, 1996, 1997), and the Tigers became the first team to win back-to-back titles since Stanford accomplished the feat in 1987-88. Head coach Skip Bertman joined Rod Dedeaux of Southern California as the only coaches to win four College World Series championships. Bertman was named the 1997 National Coach of the Year, receiving that designation for the fifth time in his storied 14-year career.


Ironically, a month before the title match, the Crimson Tide humiliated the Tigers, 28-2, the worst loss in LSU's 104-year baseball history. But in the CWS championship contest, the Tigers exploded to a 9-0 lead after two innings and never looked back. LSU won its eighth straight CWS game over two seasons, and the Tigers improved their mark in NCAA (regional and CWS) tournament championship games to a phenomenal 16-0.

Prior to the win over Alabama, the Tigers posted CWS victories over Rice (5-4) and Stanford (10-5 and 13-9). LSU batted .328 (45-for-137) in the Series with seven doubles and 10 home runs. The Tigers averaged better than 10 runs per game in the CWS, outscoring their opponents, 41-24.

The championship game completed a 57-13 campaign for Skip Bertman and his club, as the



The June 13, 1997, headline of the Baton Rouge Advocate heralds LSU's fourth CWS title.



Junior right-hander Patrick Coogan was the ace of the '97 staff as he posted a 14-3 record and a 4.46 ERA with 144 strikeouts in 125 innings.



Senior pitcher Brian Daugherty lifts the 1997 NCAA championship trophy at a special ceremony in the Pete Maravich Assembly Center. Nearly 8,000 fans welcomed the Tigers home the day after their triumph in Omaha, Neb.

Tigers established the Southeastern Conference record for most victories in a season. LSU, which returned only two starting position players from its 1996 national championship club, also claimed the '97 SEC championship, the school's sixth conference crown of the 1990s

LSU roared to a blistering 19-0 start, establishing the SEC mark for most consecutive victories. The Tigers, who began the season ranked No. 8 (Collegiate Baseball) and No. 13 (Baseball America) in the pre-season polls, ascended to No. 1 by March 10, holding that position for 10 consecutive weeks.

After claiming the SEC title, LSU played host to the NCAA South I Regional, where the Tigers, after suffering a third-round loss to South Alabama, battled back to claim their ninth CWS berth in 12 seasons. LSU posted a thrilling 14-7, 11-inning victory over Long Beach State in an elimination game to force a rematch with South Alabama in the regional championship round. Needing two victories over USA, the Tigers launched eight homers in a doubleheader sweep en route to the regional title. LSU hit .339 (82-for-242) in its six regional games, outscoring the opposition 76-29 while unloading 20 home runs. Third baseman Trey McClure was named the regional's Most Outstanding Player, as he hit .435 (10for-23) with five doubles, two homers and 10 RBI.

LSU completed the year with an NCAA-record 188 home runs, breaking the previous mark of 161 homers set by Brigham Young in 1988. The Tigers homered at least once in all 70 of their games.



Junior right-hander Doug Thompson was the winning pitcher in the 1997 national championship game, working the final 4.2 innings in the 13-6 win over Alabama.



Senior rightfielder Tom Bernhardt led LSU with a .615 batting average in the CWS.

All-American junior shortstop Brandon Larson enjoyed a remarkable season, batting .381 on the year with 40 homers and 118 RBI. He established SEC single-season records for homers, RBI and total bases (250), and he became just the fourth player in NCAA history to collect 40 or more homers in a season.

Patrick Coogan (14-3, 4.63 ERA, 144 K), a junior right-hander, earned first-team all-America honors, while first baseman Eddy Furniss (.378, 17 HR, 77 RBI) was a third-team all-America selection. Second baseman Blair Barbier (.353, 15 HR, 57 RBI) earned Freshman all-America recognition.

Also enjoying outstanding campaigns were junior center fielder Mike Koerner (.353, 22 HR, 69 RBI), senior right fielder Tom Bernhardt (.322, 17 HR, 49 RBI) and Doug Thompson (12-3, 4.63 ERA, 158 K), a junior right-hander who earned the victory in the national championship game.

The '97 Tigers magnificently maintained LSU's reign as the "Team of the '90s." Not since Southern California won five straight national titles in the 1970s was one school so dominant in the college baseball landscape.

### 1997 COLLEGE WORLD SERIES FACTS

### CWS Records Set By LSU

Most At-Bats (9-inn. game)
Both Teams, Championship Game -- 79, LSU vs. Alabama
Most Runs
Both Teams, Championship Game -- 19, LSU vs. Alabama

Most RBI
Both Teams, Championship Game -- 19, LSU vs. Alabama
Most Strikeouts (9-inn. game)
Both Teams, Championship Game -- 25, LSU vs. Alabama

### **CWS Records Tied By LSU**

Most Home Runs
Team, Game -- 5, LSU vs. Stanford
Most Pitchers Used
Team, Game -- 7, LSU vs. Stanford
Most Hit Batters
Reth Teage Games - A LSU vs. Stanford

Both Teams, Game -- 4, LSU vs. Stanford Most At-Bats (9-inn.game) Individual, Championship Game --

6, Brandon Larson, LSU vs. Alabama 6, Mike Koerner, LSU vs. Alabama

Most Wild Pitches

Individual, Game -- 3, Patrick Coogan, LSU vs. Alabama Team, Game -- 4, LSU vs. Alabama

Most Runs

Team, Championship Game -- 13, LSU vs. Alabama *Most RBIs* 

Team, Championship Game -- 13, LSU vs. Alabama Most Doubles

Both Teams, Championship Game -- 6, LSU vs. Alabama

### 1997 College World Series All-Tournament Team

is si donege mond benesi	III Iouillulliclic iculi
Catcher	Matt Frick, Alabama
First Base	.Eddy Furniss, LSU
Second Base	Joe Caruso, Alabama
Third Base	Andy Phillips, Alabama
Shortstop	.Brandon Larson, LSU
Outfield	Mike Koerner, LSU
Outfield	.Tom Bernhardt, LSU
Outfield	G.W. Keller, Alabama
Designated Hitter	Mark Peer, Alabama
Pitcher	Jeff Austin, Stanford
Pitcher	Jarrod Kingrey, Alabama

Most Outstanding Player Brandon Larson, LSU INTRO THIS IS LSU

PREVIEW TIGERS

COACHES

REVIEW

RECORDS

INTRO THIS IS LSU

PREVIEW TIGERS

COACHES REVIEW

HISTORY RECORDS

LSU

# 2000

### PLAYERS

Jeremy Alford, OF Blair Barbier, 3B Christian Bourgeois, OF Billy Brian P Victor Brumfield, INF Brad Cresse, C Mike Daly, INF Brad David, P Thomas Evans, INF Mike Fontenot, 2B Jamin Garidel, C Hunter Gomez, P Weylin Guidry, P Cedrick Harris, OF Brad Hawpe, 1B Trey Hodges, P Ryan Jorgensen, C Jeff Lipari, 1B Jeremy Loftice, P Billy McBride, OF Heath McMurray, P Nathan Meiners, C David Miller, P Tommy Morel, OF Tim Nugent, P Bo Pettit, P Wally Pontiff, OF David Raymer, OF Ryan Richard, P Ben Saxon, P Jason Scobie, P David Shank, P Antoine Simon, OF Chucky Son, P Brian Tallet, P Sam Taulli, P Ryan Theriot, SS Johnnie Thibodeaux, OF Chad Vaught, P Jeremy Witten, OF Ray Wright, OF Shane Youman, P

### COACHES


Skip Bertman - Head Coach Dan Canevari - Assistant Coach Turtle Thomas - Assistant Coach Bill Dailey - Assistant Coach Curtis Tsuruda - Strength Coach Bill Franques - Admin. Assistant

### MANAGERS

Jody Autery Mike Boniol Johnny Collins Joey Quilio

### TRAINERS

Shawn Eddy Shaun Duhe



railing Stanford 5-2 with one out in the bottom of the eighth inning of the 2000 national championship game, the LSU Tigers appeared to have little hope, especially with Cardinal ace Justin Wayne on the mound. Wayne had subdued LSU's bats, allowing no hits while recording seven strikeouts in 3.1 relief innings. In fact, Wayne and Stanford starter Jason Young had combined to hold the Tigers hitless since the second inning, when left field Jeremy Witten singled during a two-run LSU

LSU's only highlight after the second inning had come on defense, when right fielder Ray Wright robbed Stanford's Edmund Muth of a third-inning, two-run homer by leaping above the wall to make a sensational catch.

Thus, when LSU team captain Blair Barbier stepped to the plate with one out in the eighth, everything pointed toward a Stanford victory celebration. After all, the Cardinal were just five outs away from a national championship with arguably the best pitcher in the country on the mound.


Barbier, undaunted, envisioned a much different scenario. Prior to the inning, he had gathered his teammates in the dugout, imploring them to remain focused, asking them, "DO YOU BELIEVE?" He hoped his words would spark a positive reaction, yet he knew they would be meaningless should he fail in this atbat, likely the final at-bat of the senior third baseman's brilliant college career.

So, Barbier stood in against Wayne and battled for his team's survival. He stubbornly fouled off several two-strike offerings, before finally ripping a line drive over the left field wall of Rosenblatt Stadium. Barbier's solo shot was his third homer of the College World Series, and the Tigers had life, now down by two runs.

Wally Pontiff then drew a walk from Wayne, but the Stanford right-hander retired



The June 18, 2000, headline of the Baton Rouge Sunday Advocate heralds LSU's CWS title.



Pitcher Trey Hodges was voted the Most Outstanding Player of the 2000 CWS.



Team captain Blair Barbier displays the NCAA Championship trophy to the throng of fans which welcomed home the Tigers.

center fielder Cedrick Harris on a fly ball to right field for the second out. Witten, who was hitting just .200 (3-for-15) in the CWS, would be Wayne's next challenge.

In his only other at-bat against Wayne, Witten, a fifth-year senior, fanned on just three pitches. And, in this at-bat, Witten again quickly fell behind in the count. Knowing that this was perhaps the final at-bat of his college career, indeed the final at-bat of his entire baseball career, Witten would not succumb to Wayne's darting slider. Instead, he launched a soaring liner into the left-center field seats, just out of the reach of Cardinal left fielder Andy Topham.

The Rosenblatt Stadium crowd of over 24,000 erupted as Witten triumphantly rounded the bases, celebrating just his seventh homer of the season. LSU 5, Stanford 5 . . . and the drama

was just beginning.

Wayne retired Wright on a liner to left to end the eighth inning, but Stanford could not recover its lost momentum. LSU right-hander Trey Hodges, who had kept the Tigers in the game with three scoreless relief innings, easily retired the Cardinal in the top of the ninth, setting the stage for the game's final act.

LSU shortstop Ryan Theriot grounded Wayne's first pitch of the ninth into left field to place the winning run on first base. Head coach Skip Bertman, electing not to bunt Theriot down to second base, allowed second baseman Mike Fontenot to swing away. Fontenot skillfully drew a full-count walk from Wayne, placing the Tigers' destiny in the potent bat of catcher Brad Cresse.

Cresse, like Barbier and Witten before him, was standing at the plate for the final time in an LSU uniform. The nation's leader in home runs (30) and RBI (105), the senior was just 1-for-12 in the College World Series. He had struck out in his two previous at-bats against Wayne, who desperately needed a double play to work his way out of the jam.

As he had in his first two encounters with Cresse, Wayne opened with his devastating slider. Strike one. Wayne fired the slider again, but this time Cresse smashed it, sending the ball sharply into left field. Theriot raced around third base as Topham picked up the ball and heaved it toward home plate. But, the throw was up the line and Theriot slid safely across the plate as his teammates burst from the third-base dugout to embrace him. The wave of jubilant Tigers then moved to the infield, engulfing Cresse at first base.

LSU 6, Stanford 5. The Tigers had secured the school's fifth NCAA title since 1991 with a courageous effort, scoring four runs in their final two at-bats to erase a three-run deficit. Blair Barbier's eighth-inning challenge to his teammates was answered in resounding fashion. The 2000 LSU Tigers, without question, did believe.





The Tigers posted a 52-17 record, including a 13-0 post-season mark.

### 2000 COLLEGE WORLD SERIES FACTS

### **CWS Records Set or Tied by LSU**

Records Broken

Hit Batters, Game, Both Teams - 6, Stanford (4) vs. LSU (2), June 17

Balks, Series, Team - 3, LSU

Records Tied

Hit by Pitch, Series, Individual - 3, Blair Barbier, LSU

Balks, Series, Individual - 2, Trey Hodges, LSU

### 2000 College World Series All-Tournament Team

Catcher Beau Craig, Southern California
First Base Craig Thompson, Stanford
Second Base Mike Fontenot, LSU
Third Base Blair Barbier, LSU
Shortstop. Ryan Theriot, LSU

Outfield Steven Feehan, Louisiana-Lafayette
Outfield Edmund Muth, Stanford
Outfield Joe Borchard, Stanford
Designated Hitter Brad Hawpe, LSU
Pitcher Trey Hodges, LSU

Pitcher..... Jon McDonald, Florida State

Most Outstanding Player Trey Hodges, LSU TIGERS

COACHES

REVIEW

INTRO

THIS IS ISII

PREVIEW

HISTORY RECORDS LSU

INTRO
THIS IS LSU
PREVIEW
TIGERS
COACHES
REVIEW
HISTORY
RECORDS
LSU

### LSU 8, Florida 1 - May 31, 1991

ROSENBLATT STA	DIU	M - (	OMA	HA, N	EB.				
FLORIDA	AB	R	Н	RBI	LSU	AB	R	Н	RBI
Majeski, If	5	0	2	0	Johnson, 2b	3	2	1	0
Polcovich, ss	2	0	1	0	Rios, cf	5	1	1	0
Killen, 1b	4	0	0	0	Mouton, rf	4	3	3	5
Perry, 3b	4	1	0	0	Cordani, If	4	0	1	1
Purvis, rf	4	0	1	0	Hymel, c	2	0	1	1
Linares, c	3	0	0	0	Garrity, dh	3	1	1	1
Duva, cf	3	0	0	0	Tellechea, 1b	3	0	2	0
Bell, ph	1	0	1	0	C. Moock, 3b	4	0	1	0
Camposano, dh	4	0	0	0	Sheets, ss	3	1	0	0
Rich, 2b	4	0	1	0	Johnson, 2b	2	0	1	0
TOTALS	34	1	8	0	TOTALS	31	8	11	8
Florida	0	0	0	1	0 0 0	0 0	) -	1 8	1
LSU	1	0	0	2	1 0 4	0 x	-	8 11	0

E-Rich. DP-Florida 4, LSU 1. LOB-Florida 9, LSU 6. 2B-Perry (2) 17. 3B-Majeski (3). HR-Mouton 2 (12), Garrity (2). SB-Majeski (24). SF-Hymel.

FLORIDA	IP	Н	R	ER	BB	SO
Burke (L, 8-5)	4.0	6	3	3	1	3
Scott	2.0*	3	4	4	2	1
Pricher	1.0	2	1	1	1	0
Bonnano	1.0	0	0	0	0	0
LSU	IP	н	R	ER	BB	SO
<b>LSU</b> Byrd	<b>IP</b> 4.2	<b>H</b> 4	<b>R</b> 1	<b>ER</b> 1	<b>BB</b> 3	<b>SO</b> 2
			<b>R</b> 1 0	<b>ER</b> 1 0		
Byrd	4.2		1	1	3	2

<sup>\*</sup> Scott faced three batters in seventh.

HBP-Johnson by Scott, Hymel by Pricher. WP-Burke. PB-Linares. U-Yeast, Patch, Lopina, Hagler. T-2:59. A-12,403.

### LSU 15, Fresno State 3 - June 2, 1991

### ROSENBLATT STADIUM - OMAHA, NEB.

KOSENBLAI I STADIUM - OMAHA, NEB.										
LSU	AB	R	Н	RBI	FRESNO STATE	AB	R	Н	RBI	
Tk Johnson, 2b	3	0	0	1	Noel, cf	5	0	1	0	
Neal, 2b	1	0	0	1	Romero, 2b	4	0	0	0	
Rios, cf	5	0	0	0	Wood, ss	4	0	3	0	
Mula, ph-cf	0	0	0	0	Td Johnson, c 4	0	1	0		
Mouton, rf	3	1	1	1	Togher, 1b	4	0	0	0	
Berrios, ph-rf	2	0	0	0	Judice, rf	2	1	0	0	
Cordani, If	5	1	2	0	Champlin, dh	2	0	0	0	
Hymel, c	4	2	2	3	Bonifazio, ph	1	0	0	0	
Antonini, ph-c	2	0	0	0	E. Greene, ph	0	1	0	0	
Garrity, dh	3	3	1	0	Falco, 3b	4	1	2	2	
Cook, ph	1	1	1	0	Spearman, If	3	0	0	0	
Tellechea, 1b	5	3	3	1	Brown, ph	1	0	0	1	
C. Moock, 3b	3	1	3	3						
Garcia, 3b	0	1	0	0						
Sheets, ss	4	2	2	4						
TOTALS	41	15	15	14	TOTALS	34	3	7	3	
LSU	0	3	0	4	1 3 0 0	) 4	-	15 15	1	
Fresno State	0	2	0	0	0 0 0 0	) 1	-	3 7	5	

E-Tk Johnson, Spearman, Td Johnson, Judice, Togher, Patterson. DP-LSU 1, FSU 1. LOB-LSU 8, FSU 7. 2B-Tellechea 2 (23), C. Moock (7), Wood (17). 3B-C. Moock (3), Cook (1), Sheets (4). HR-Hymel 2 (23), Falco (11). CS-Mouton. SH-Sheets. SF-Tk Johnson.

LSU	IP	н	R	ER	BB	SO
Sirotka (W, 11-0)	6.0	5	2	2	2	2
LaRosa	2.0	1	0	0	0	0
R. Greene	1.0	1	1	1	1	1
FRESNO STATE	IP	Н	R	ER	BB	SO
Saitz (L, 8-6)	3.1	6	7	5	2	2
Salazar	2.1	5	4	4	2	1
Greenlee	0.1*	1	0	0	1	0
Minor	2.0*	3	4	3	1	0
Patterson	1.0	0	0	0	1	2

<sup>\*</sup> Greenlee pitcher to two batters in seventh.

Minor pitched to four batters in ninth. WP-Saitz, R. Greene. U-Rosenberry, Yeast, Pedersen, Lopina. T-2:55. A-16,329.

### LSU 19, Florida 8 - June 5, 1991

LSU	AB	R	Н	RBI	FLORIDA	AB	Н	R	RB
Johnson, 2b	5	4	3	2	Majeski, If	5	0	1	0
Rios, cf	3	3	0	1	Polcovich, ss	4	2	3	0
Mula, ph-cf	1	0	0	0	MacDonald, ss	0	0	0	0
Mouton, rf	3	2	2	4	Killen, 1b	4	2	2	1
Berrios, ph-rf	1	1	0	0	Knight, 1b	0	0	0	0
Cordani, If	3	1	0	1	Perry, 3b	4	1	3	1
Hymel, c	5	3	3	6	Russo, 3b	1	0	0	0
Garrity, dh	4	1	0	0	Purvis, rf	5	1	1	0
Cook, ph	1	0	0	0	Linares, c	4	2	3	6
Tellechea, 1b	5	2	2	0	Valdes, 2b	1	0	0	0
C. Moock, 3b	5	2	2	2	Duva, cf	4	0	0	0
Garcia, ph-3b	1	0	1	0	Camposano, dh	4	0	0	0
Sheets, ss	5	0	0	0	Rich, 2b	3	0	0	0
Neal, ph-ss	1	0	1	0	Bell, c	1	0	0	0
TOTALS	43	19	14	16	TOTALS	40	8	13	8
LSU	3	0	0	5	5 3 0	0 3	-	19 14	1 0
Florida	2	0	0	0	2 0 3	1 0	) -	8 13	3

E-Polcovich, Purvis, Valdes. LOB-LSU 10, Florida 8. 2B-C. Moock (8), Killen (15). HR-Hymel 2 (25), Linares 2 (14), Mouton (13). SB-Rios (4), Polcovich (20), Perry (9). SF-Cordani.

LSU	IP	н	R	ER	BB	SO
Byrd (W, 8-3)	5.0	9	4	4	2	5
Ogea	1.0	0	0	0	0	0
LaRosa	1.0	3	3	3	0	1
Herry	1.0	1	1	1	1	2
Greene	1.0	0	0	0	0	2
FLORIDA	IP	н	R	ER	BB	so
FLORIDA Corbitt (L, 2-1)	<b>IP</b> 3.1	<b>H</b> 6	<b>R</b> 8	<b>ER</b> 8	<b>BB</b> 4	<b>SO</b>
						<b>SO</b> 1 0
Corbitt (L, 2-1)	3.1		8	8		1
Corbitt (L, 2-1) Bonanno	3.1 0.2*	6 1	8 2	8 2	4 1	1

<sup>\*</sup> Bonanno pitched to two batters in fifth. Brennan pitched to three batters in ninth. HBP-Mouton and Hymel by Bonnano. WP-Herry, McClellan. PB-Hymel. U-Patch, Lopina, Rosenberry, Yeast. T-3:35. A-13,613.

### LSU 6, Wichita State 3 - June 8, 1991

### ROSENBLATT STADIUM - OMAHA, NEB.

LSU	AB	R	Н	RBI	WICHITA ST	TATE	AB	R	Н	RBI
Johnson, 2b	4	1	1	0	Hall, 2b		3	1	2	0
Rios, cf	3	3	2	2	Wimmer, s	S	4	0	1	0
Mouton, rf	4	2	0	0	Audley, cf		3	1	0	1
Cordani, If	4	0	1	3	Mirabelli, c		3	0	0	0
Hymel, c	3	0	1	0	T. Dreifort,	rf	3	0	1	1
Garrity, dh	4	0	2	1	Jones, 3b		3	0	0	0
Tellechea, 1b	3	0	0	0	McClghn, d	lh	1	0	0	0
C. Moock, 3b	3	0	0	0	D. Dreifort,	dh	3	0	0	0
Sheets, ss	3	0	1	0	White, 1b		4	0	0	0
					Tilma, If		3	1	1	1
TOTALS	31	6	8	6	TOTALS		30	3	5	3
LSU	2	2	0	2	0 0	0 0	0	- 6	8	0
Wichita State	1	0	0	1	0 0	0 1	0	- 3	5	1

E-Green. DP-LSU 1, WSU 3. LOB-LSU 7, WSU 5. 2B-Rios (11). 3B-Cordani (3). HR-Rios (4), Tilma (6). SB-Hall 3 (59), Wimmer (54). SF-Cordani, T. Dreifort.

LSU	IP	Н	R	ER	BB	SO
Ogea (W, 14-5)	7.0*	4	3	2	4	3
Greene (S, 14)	2.0	1	0	0	0	2
WICHITA STATE						
Green (L, 11-2)	3.0*	5	4	4	3	3
D. Dreifort	4.1	3	2	2	2	1
Bluma	1.2	0	0	0	0	2

<sup>\*</sup> Ogea pitched to two batters in eighth. Green pitched to one batter in fourth. HBP-Hymel by Green. Rios and C. Moock by D. Dreifort. PB-Hymel. U-Hagler, Patch, Rosenberry, Pedersen, Lopina, Yeast. T-2:54. A-16,612.

# LSU 7, Long Beach State 1 - June 4, 1993 ROSENBLATT STADIUM - OMAHA, NEB.

KOZENBLAI I ZIA	DIUM -	OIN	AHA,	NEB.					
LSU	AB	R	Н	RBI	LONG BEACH ST.	AB	R	Н	RBI
Williams, 3b	3	0	1	0	Cradle, cf	4	0	1	0
Rios, cf	4	1	0	0	Martins, 2b	3	0	1	0
Johnson, ss	5	1	3	2	Swanson, 1b	3	0	0	0
Walker, 2b	4	0	0	0	Davis, ph	1	0	0	0
Berrios, rf	4	0	1	0	Curtis, rf	3	0	0	0
Neal, dh	4	1	1	0	Smith, dh	3	0	0	0
Antonini, c	2	1	0	0	Rodriguez, ss	3	0	0	0
Huffman, pr	0	1	0	0	Davisson, If	3	0	0	0
Berardi, c	0	0	0	0	Whatley, c	3	1	1	0
Greely, If	4	2	2	5	Falsken, 3b	3	0	0	0
Jackson, 1b	4	0	0	0					
TOTALS	34	7	8	7	TOTALS	29	1	3	0
LSU	0	0	0	0	0 0 3	2 2	-	7 8	3 1
Long Beach St.	0	0	0	0	0 1 0	0 0	) -	1 3	3 1

E-Falsken, Sirotka. DP-LSU 1, LBS 2. LOB-LSU 6, LBS 2. 2B-Cradle (13), Whatley (8), Neal (19). HR-Greely 2 (5), Johnson (8). SB-Williams (12). CS-Martins.

<b>LSU</b> Sirotka (W, 11-5)	<b>IP</b> 9.0	<b>H</b> 3	<b>R</b> 1	<b>ER</b> 0	<b>BB</b> 0	<b>SO</b> 9
LONG BEACH STATE	IP	н	R	ER	BB	so
Choi (L, 16-2)	7.1	5	5	5	4	3
Gonzalez	0.2	1	0	0	0	0
Goldstein	0.1	1	2	2	2	1
Wise	0.2	1	0	0	0	0

WP-Choi, Gonzalez. U-Jenkins, Thompson, Garman, L'Heureux. T-2:40. A-16,963.

### LSU 13, Texas A&M 8 - June 6, 1993

TEXAS A&M	AB	R	Н	RBI	LSU	J		1	AΒ	R	Н	RBI	
Harlan, If	4	2	2	1	Wil	lliams,	3b	ī	5	2	0	0	
Harris, ss	5	1	1	1	Rio	s, cf		4	1	3	2	2	
Thomas, cf	5	1	2	1	Joh	inson,	SS	3	3	2	1	0	
Curl, 1b	5	2	1	0	Wa	lker, 2	b	4	1	3	1	6	
Lewis, c	5	1	1	1	Ber	rios, r	f	ī	5	0	1	2	
Trimble, dh	1	1	1	0	Nea	al, dh		3	3	1	1	1	
Minor, ph-dh	3	1	1	1	Gre	ely, If		3	3	0	2	0	
Gonzalez, 2b	4	0	1	0	Cod	oley, p	r-lf	(	)	0	0	0	
Fedora, 3b	3	1	3	3	Ant	tonini,	C	3	3	1	1	0	
Claybrook, rf	2	0	0	0	Jac	kson,	lb	4	1	1	1	1	
Smith, ph-rf	2	0	0	0									
TOTALS	39	8	13	8	TO	TALS		3	34	13	10	12	
Texas A&M	0	0	0	2	5	1	0	0	0	-	8	13	5
LSU	0	0	0	2	4	0	1	6	Х	-	13	10	2

E-Harris 2, Curl, Lewis, Greely, Moore, Walker, DP-A&M 2. LOB-A&M 14, LSU 4. 2B-Trimble (10), Harris (9), Jackson (17). HR-Walker (20). SB-Thomas (21). SF-Neal, Fedora.

TEXAS A&M Moore	<b>IP</b> 6.2	<b>H</b> 5	<b>R</b> 7	ER 3	<b>BB</b> 5	<b>SO</b>
Clemons (L, 6-2)	1.1	5	6	6	1	0
LSU	IP	н	R	ER	ВВ	so
Laxton	4+	7	4	4	3	4
Hunt	1.0	2	3	3	3	0
Malejko	1+	2	1	0	0	1
Schultz (W, 7-3)	2 +	2	0	0	1	4
Rutledge	1.0	0	0	0	0	0

Laxton pitched to two batters in fifth. Malejko pitched to one batter in seventh. Schultz pitched to one batter in ninth.

HBP-Curl by Hunt, Harlan by Malejko. WP-Moore 2, Laxton, Schultz. U-Graham, Jenkins, January, Garman. T-3:43. A-18,316.

### Long Beach State 10, LSU 8 - June 9, 1993

<b>ROSENBLATT ST</b>	ADIUM -	OM	AHA,	NEB.					
LSU	AB	R	Н	RBI	LONG BEACH ST.	AB	R	Н	RBI
Williams, 3b	4	0	0	0	Cradle, cf	5	0	1	0
Rios, cf	4	1	2	1	Martins, 2b	3	2	0	0
Johnson, ss	4	1	1	0	Swanson, If	3	2	2	1
Walker, 2b	3	1	0	0	Davis, ph-lf	1	1	1	2
Berrios, rf	5	1	1	0	Curtis, rf	4	2	2	2
Neal, dh	4	2	1	0	Liefer, dh	4	2	3	3
Greely, If	4	1	3	2	Rodriguez, ss	5	0	1	1
Antonini, c	3	0	1	1	Smith, 1b	3	1	2	1
Jackson, 1b	4	1	1	0	Whatley, c	3	0	1	0
					Falsken, 3b	2	0	1	1

TOTALS	35	8 10 4			TC	TOTALS			33 10 14 10				
LSU	0	2	0	0	0	6	0	0	0 -	8	10	1	П
Long Beach St	1	1	0	0	3	0	1	4	x -	10	14	2	

E-Johnson, Martins 2. DP-LSU 2, LBS 1. LOB-LSU 8, LBS 9. 2B-Berrios (22), Greely (9), Smith (8). 3B-Greely (1). HR-Liefer (12), Davis (5), Curtis (12). SB-Rios 2 (20), Liefer (8). CS-Rios, Smith 2, Antonini. SH-Whatley. SF-Smith.

LSU	IP	н	R	ER	BB	SO
Chamberlain	4.1	6	5	4	4	2
Hunt	2.2+	4	2	2	2	1
Sirotka (L, 11-6)	1.0	4	3	3	0	0
LONG BEACH STATE	IP	н	R	ER	BB	so
Fontes	2.0	2	2	2	2	1
Goldstein	3.2	7	5	3	4	5
Gonzalez (W, 4-2)	3.1	1	1	0	2	4

Hunt pitched to one batter in eighth.

HBP-Falsken by Chamberlain, Liefer by Hunt. WP-Goldstein. U-Graham, January, Jenkins, Garman. T-3:28. A-13,727.

### LSU 6, Long Beach State 5 - June 11, 1993

ROSENBLATT STA	DIUM -	OM	AHA,	NEB.						
LONG BEACH ST.	AB	R	Н	RBI	LSU	AB	R	Н	RBI	Т
Cradle, cf	2	1	0	0	Williams, 3b	4	2	2	0	
Martins, 2b	4	1	1	0	Rios, cf	5	2	3	3	
Davis, If	5	1	1	2	Johnson, ss	3	0	1	0	
Curtis, rf	4	0	1	0	Walker, 2b	5	1	4	3	
Smith, 1b	4	0	2	0	Berrios, rf	4	0	1	0	
Richardson, ph	1	1	0	0	Neal, dh	4	0	2	0	
Swanson, 1b	0	0	0	0	Greely, If	4	0	0	0	
Liefer, dh	4	1	2	0	Antonini, c	4	0	1	0	
Whatley, c	3	0	1	0	Huffman, pr	0	1	0	0	
Rodriguez, ss	3	0	0	0	Jackson, 1b	3	0	0	0	
Falsken, 3b	5	0	1	1	Stocco, ph	1	0	0	0	
TOTALS	35	5	9	3	TOTALS	37	6	14	6	
Long Beach St.	2	0	1	0	0 0 0	0 2	-	5 9	9 1	Γ
LSU	0	1	0	0	0 1 1	0 3	-	6 1	4 5	

One out when winning run scored.

E-Rios, Johnson, Sirotka, Whatley, Williams 2. DP-LBS 2. LOB-LBS 13, LSU 9. 2B-Smith 2 (10), Rios 2 (13). HR-Davis (6), Walker (21). SB-Curtis (5). CS-Cradle. SH-Whatley 2, Rodriguez 2.

LONG BEACH STATE	IP	н	R	ER	BB	SO
Fontana	6.2	10	3	3	1	3
Gonzalez (L, 4-3)	1.2	4	3	3	2	1
LSU	IP	н	R	ER	ВВ	so
Sirotka (W, 12-6)	9.0	9	5	2	6	8
WP-Gonzalez, U-January, I	Heureux.	Graham.	Thomps	on. T-3:12. A	-12.388.	

### LSU 8, Wichita State 0 - June 12, 1993

WICHITA STATE	AB	R	Н	RBI	LSU	AB	R	Н	RBI
Hall, rf	5	0	0	0	Williams, 3b	3	1	1	1
Adams, ss	4	0	1	0	Rios, cf	3	0	1	4
Taylor, cf	2	0	0	0	Johnson, ss	3	1	1	0
Smith, 1b	4	0	0	0	Walker, 2b	4	1	2	3
Dreifort, dh-p	3	0	1	0	Berrios, rf	4	0	2	0
J. Jackson, 2b	4	0	0	0	Neal, dh	4	1	1	0
Blake, 3b	3	0	0	0	Greely, If	2	2	1	0
Tilma, If	3	0	1	0	Huffman, If	0	0	0	0
McCollough, c	2	0	0	0	Antonini, c	2	1	0	0
Lewallen, ph	1	0	0	0	K. Jackson, 1b	3	1	1	0
Wheeler, c	0	0	0	0					
Mills, ph	1	0	0	0					
TOTALS	32	0	3	0	TOTALS	28	8	10	8
Wichita St. LSU	0	0	0	0	0 0 0 0 0 0 0	0 0 1 x	-	0 3	0 0

E-Greely, K. Jackson. DP-WSU 2. LOB-WSU 10, LSU 7. 2B-K. Jackson (18). HR-Walker (22). SB-Greely (3), Johnson (19). SH-K. Jackson, Williams. SF-Rios 2.

WICHITA STATE	IP	н	R	ER	BB	SO	
Wyckoff (L, 5-3)	1.1	3	5	5	3	0	
Dreifort	1.2	4	2	2	2	2	
Baird	5.0	3	1	1	1	4	
LSU	IP	н	R	ER	ВВ	so	
Laxton (W, 12-1)	9.0	3	0	0	5	16	
HBP-Antonini by Dreifor	rt. U-Garman,	January	, Graham	, Jenkins, Th	nompson,	L'Heureux. T-2:52	2. A-
20,268.							

THIS IS LSU
PREVIEW
TIGERS
COACHES
REVIEW
HISTORY
RECORDS
LSU

INTRO
THIS IS LSU
PREVIEW
TIGERS
COACHES
REVIEW
HISTORY
RECORDS
LSU

### LSU 9, Wichita State 8 - June 1, 1996

<b>ROSENBLATT STA</b>	DIU	M - (	<b>AMC</b>	HA, N	EB.				
LSU	AB	R	Н	RBI	WICHITA STATE	AB	R	Н	RBI
Williams, ss	4	1	1	1	Young, cf	4	2	1	0
Koerner, cf	5	0	2	0	Wyckoff, If/p	3	2	0	0
Dunn, 3b	5	1	1	0	Blake, 3b	6	1	1	0
Furniss, 1b	4	1	0	0	McCollough, 1b	4	0	1	1
Moore, 1b	0	0	0	0	Ryan, dh/lf	4	0	1	1
Cooley, If	4	1	2	0	Looper, p	0	0	0	0
Wilson, dh	5	1	1	1	Thomas, ph	1	0	0	0
Bowles, rf	2	3	1	0	Stine, rf	3	1	1	1
Lanier, c	4	1	2	5	Reese, c	5	0	0	0
Morris, 2b	3	0	1	2	Sorensen, ss	4	1	2	2
					Hooper, 2b	4	0	2	0
TOTALS	36	9	11	9	TOTALS	39	8	12	8
LSU	1	1	5	0	2 0 0	0 0	) -	9 11	4
Wichita State	0	0	1	0	2 1 1	2 1	-	8 12	2 1

E-Williams, Dunn, Esteves, McCullough. DP-LSU 1, Wichita State 1. LOB-LSU 8, Wichita State 15. 2B-Morris (2), McCullough (18), Stine (22). HR-Williams (6), Lanier (5), Blake (22), Sorensen (4). SB-Cooley (16), Bowles 2(12), Young 2(68), Ryan (3). CS-Young. SF-Morris, Stine

LSU	IP	н	R	ER	BB	so
Yarnall (W, 12-1)	5.2	9	4	3	5	5
Esteves	0.2	0	1	0	1	0
Demouy	0.2+	2	2	2	1	1
Coogan	1.0+	1	1	1	2	2
Shipp (S, 1)	1.0	0	0	0	1	1
WICHITA STATE	IP	н	R	ER	BB	so
Baird (L, 7-6)	2.2	5	6	2	3	3
Bauer	3.0	5	3	3	2	2
Wyckoff	3.0	1	0	0	2	6
Looper	0.1	0	0	0	0	1

Demouy pitched to two batters in the 8th. Coogan pitched to two batters in the 9th. WP-Shipp. PB-Reese. U-Christal, McKinney, Graham, Thompson. T-3:54. A-22,154.

### LSU 9, Florida 4 - June 3, 1996 ROSENBLATT STADIUM - OMAHA. NEB.

KUSENDLAI I SIA	ADIU	IVI - (	UIVIA	ΠA, N	ED.					
FLORIDA	AB	R	Н	RBI	LSU	AB	R	Н	RBI	Π
D. Eckstein, 2b	5	1	2	1	Williams, ss	3	1	0	0	
Ellis, 3b	3	0	0	0	Koerner, cf	3	1	1	3	
Rigdon, p	0	0	0	0	Dunn, 3b	5	1	1	1	
Medina, ph	1	0	0	1	Furniss, 1b	3	0	1	0	
Roll, p	0	0	0	0	Moore, 1b	0	0	0	0	
Wilkerson, rf/p	4	0	1	0	Cooley, If	5	1	2	2	
Hazzard, dh/1b	4	0	2	0	Wilson, dh	4	0	0	0	
Tamargo, ss	5	0	0	0	Bowles, rf	3	2	2	1	
Castaldo, c	4	0	0	0	Lanier, c	3	2	2	1	
Duncan, 1b	2	1	1	0	Morris, 2b	4	1	2	1	
Walsh, rf	1	0	0	0						
R. Eckstein, 3b	2	1	1	0						
Chism, cf	4	1	2	0						
Ogle, If	2	0	0	0						
TOTALS	37	4	9	2	TOTALS	33	9	11	9	
Florida	1	2	0	0	0 0 0	1 0	) -	4 9	1	
LSU	0	2	0	2	0 0 3	2 x	-	9 115		

E-Ellis, Williams, Dunn, Furniss, Laxton 2. DP-Florida 1, LSU 1. LOB-Florida 12, LSU 8. 2B-Lanier. 3B-Lanier. HR-D. Eckstein (9), Koerner (12), Cooley (14), Bowles (22). SB-Wilkerson (14), Chism (13), Williams (7), Morris (4). CS-Williams. S-Ogle. SF-Koerner.

FLORIDA	IP	Н	R	ER	BB	SO
Rodriguez (L, 4-1)	3.0+	7	4	4	1	0
Wilkerson	3.2	3	3	3	3	3
Rigdon	0.1	0	0	0	1	0
Roll	1.0	1	2	2	2	0
LSU	IP	н	R	ER	BB	SO
Laxton (W, 8-2)	5.1	6	3	1	4	4
Shipp (S, 2)	3.2	3	1	0	1	4
Rodriguez pitched to tv	vo batters in tl	ne fourt	h.			

WP-Roll, Wilkerson. U-Christal, McKinney, Jones, Gillmore. T-3:38. A-13,000.

# LSU 2, Florida 1 - June 6, 1996 ROSENRI ATT STADIUM - OMAHA, NER

FLORIDA	AB	R	н	RBI	LSU	AB	R	н	RBI
D. Eckstein, 2b	5	0	1	1	Williams, ss	4	0	0	0
Ellis, 3b	3	0	1	0	Koerner, cf	4	0	1	0
Wilkerson, rf	4	0	2	0	Dunn, 3b	4	1	1	0
Hazzard, dh	4	0	1	0	Furniss, 1b	4	1	1	0
Tamargo, ss	4	0	1	0	Moore, 1b	0	0	0	0
Castaldo, c	3	0	1	0	Cooley, If	3	0	1	0
Duncan, 1b	2	1	0	0	Wilson, dh	3	0	0	1
Haught, If	2	0	0	0	Bowles, rf	4	0	1	1
Ogle, If	1	0	0	0	Lanier, c	3	0	0	0
Chism, cf	3	0	0	0	Morris, 2b	2	0	0	0
Walsh, ph	1	0	0	0					
TOTALS	32	1	7	1	TOTALS	31	2	5	2
Florida	0	0	0	0	1 0 0	0 0	) -	1 7	7 3
LSU	0	1	0	0	0 1 0	0 x	-	2 5	5 1

E-Wilkerson, Duncan, Haught, Yarnall. LOB-Florida 9, LSU 9. 2B-Castaldo, Koerner. CS-Hazzard, Duncan

FLORIDA	IP	Н	R	ER	BB	SO
Kaufman (L, 11-5)	5.1	4	2	1	1	6
Rigdon	2.2	1	0	0	1	1
LSU	IP	Н	R	ER	BB	SO
Yarnall (W, 11-1)	7.2	7	1	1	5	8
Coogan	0.1	0	0	0	0	0
Demouy	0.1	0	0	0	0	0
Esteves (S, 2)	0.2	0	0	0	0	0

HBP-Morris by Kaufman, Wilson by Kaufman. U-Gillmore, Graham, McKinney, Thompson. T-3:06. A-17.212.

# LSU 9, Miami 8 - June 8, 1996

MIAMI	AB	R	Н	RBI	LSU		AB	R	Н	RBI
Grimmett, cf	3	2	0	0	Williams, ss		4	0	1	0
Gomez, 2b	5	1	3	0	Koerner, cf		4	1	2	2
Burrell, 3b	4	1	1	1	Dunn, 3b		4	1	2	2
Rivero, rf/lf	3	1	1	1	Furniss, 1b		4	0	2	1
DeCelle, If	4	0	2	3	Cooley, If		5	0	1	0
Moore, rf	0	0	0	0	Wilson, dh		5	1	1	0
Marcinczyk, 1b	5	2	2	0	Bowles, rf		5	0	2	0
Cora, ss	5	0	3	3	Lanier, c		3	2	1	0
Saggese, dh	5	0	2	0	Morris, 2b		4	4	3	2
Gargiulo, c	3	1	0	0						
TOTALS	37	8	14	8	TOTALS		38	9	15	7
Miami	2	0	0	0	3 2 0	0	1	_	8 1	4 2
LSU	0	0	3	0	0 0 2	2	2	-	9 1	5 2

Two outs, 1 runner on when game ended.

E-Burrell, Rivero, Dunn, Furniss. LOB-Miami 9, LSU 10. 2B-Marcinczyk, Cora, Saggese, Wilson, Bowles, Morris. 3B-Cora. HR-Morris (1). SB-Gomez (28), Koerner (24), Lanier (2). CS-Koerner. S-Grimmett, Morris. SF-Burrell, Rivero, DeCelle, Koerner, Dunn.

MIAMI	IP	н	R	ER	BB	SO
Arteaga	6.2	10	5	3	2	7
Morrison (L, 4-2)	2.0	5	4	4	2	2
LSU	IP	н	R	ER	ВВ	SO
Shipp	5.2	11	7	5	3	3
Coogan (W 6-0)	31	3	1	1	0	1

WP-Morrison. U-Graham, Christal, McKinney, Thompson, Gillmore, Jones. T-3:19. A-23,905.

### LSU 5, Rice 4 - May 30, 1997

ROSENBLATT STA	ROSENBLATT STADIUM - OMAHA, NEB.											
RICE (47-15)	AB	R	Н	RBI	LSU (54-13)	AB	R	Н	RBI			
Richards, 2b	4	0	1	0	Higgins, dh	3	0	0	0			
Cathey, ss	5	0	0	0	Barbier, 2b	2	1	1	0			
Berkman, 1b	4	1	1	0	Larson, ss	4	1	1	2			
Crosby, cf	4	1	0	0	Furniss, 1b	3	2	2	0			
Ford, rf	3	1	1	1	Koerner, cf	4	1	1	1			
McLaughlin, c	4	1	2	0	McClure, 3b	3	0	1	0			
Berg, dh	3	0	1	1	Bernhardt, rf	3	0	3	1			
Baker, 3b	3	0	2	2	Witten, pr/rf	0	0	0	1			
Savarino, If	3	0	0	0	Davis, If	3	0	0	0			
Mathews, ph	1	0	0	0	Horton, c	3	0	0	0			
TOTALS	34	4	8	4	TOTALS	28	5	9	5			
Rice	0	1	0	0	0 2 0	1 0	-	4 8	3 1			
LSU	0	1	0	1	0 0 0	3 x	-	5 9	) 1			

E—Richards, Larson. DP—Rice 4, LSU 1. LOB—Rice 7, LSU 5. 2B—Furniss. 3B—Berkman. HR—Larson (38). SB—Ford 2 (12), Higgins (7). S—Ford. SF-Witten.

RICE	IP	Н	R	ER	BB	SO
Nichols	6	7	2	2	3	0
Anderson (L, 10-2)	2	2	3	2	2	2
LSU	IP	Н	R	ER	BB	SO
Thompson	6	6	3	3	2	9
Demouy (W, 6-1)	3	2	1	0	0	2

Nichols faced one batter in the 7th.

WP—Nichols, Anderson, Thompson. PB—Horton 2. HBP—Baker by Thompson. U-Hernandez, Rodriguez, Davis, Magnussson. T—2:31. A—20,551.

### LSU 10, Stanford 5 - June 1, 1997

LSU (55-13)	AB	R	Н	RBI	STANFORD (44-19)	AB	R	н	RBI
Higgins, dh	3	1	1	0	Kilburg, If	3	1	0	0
Polozola, ph	1	0	0	0	Muth, rf	4	0	1	1
Barbier, 2b	4	0	0	0	Hochgesang, 3b	4	0	0	0
Larson, ss	5	3	3	3	Schaeffer, c	4	0	1	2
Furniss, 1b	4	3	2	2	Gall, dh	3	1	1	0
Koerner, cf	5	0	2	1	Gerut, cf	4	1	1	0
McClure, 3b	4	0	0	1	Quaccia, 1b	4	0	1	1
Bernahrdt, rf	4	0	1	0	Schrager, 2b	2	1	1	1
Witten, rf	0	0	0	0	Clark, ph	1	0	0	0
Davis, If	4	2	1	1	Pecci, ss	3	1	1	0
Earnhart, c	3	1	2	2					
Cresse, ph/c	1	0	0	0					
TOTALS	38	10	12	10	TOTALS	32	5	7	5
LSU	3	0	0	2	2 0 2	1 (	) -	10 12	1
Stanford	0	Ō	0	0		3 (	) -	5 70	)

E—Larson. DP—LSU 1. LOB—LSU 4, Stanford 3. 2B—Koerner 2, Bernhardt, Gerut. HR—Larson 2 (40), Furniss (17), Davis (16), Earnhart (6). SB—Larson (9), Koerner (16). CS—Kilburg. SF—Schrager.

LSU	IP	н	R	ER	BB	so
Coogan (W, 14-3)	7.1	6	5	3	1	6
Daugherty	1.2	1	0	0	0	0
STANFORD	IP	Н	R	ER	BB	SO
Peterson (L, 11-3)	5	9	7	7	1	4
Cogan	3	3	3	3	1	2
Koons	1	0	0	0	0	1

WP—Coogan. HBP—Barbier by Peterson, Kilburg by Coogan. U—Davis, Mascorro, Hernandez, Garman. T—2:42. A—23,867.

### LSU 13, Stanford 9 - June 4, 1997

STANFORD (45-20)	AB	R	Н	RBI	LSU (56-13)	AB	R	Н	RBI
Kilburg, lf/rf	3	2	1	1	Higgins, dh	3	2	0	0
Muth, rf	4	2	3	0	Barbier, 2b	3	2	2	2
Clark, ph/lf	1	0	0	0	Larson, ss	4	1	1	0
Salter, ph	1	0	0	0	Furniss, 1b	3	2	1	2
Hochgesang, 3b	5	1	3	5	Koerner, cf	3	3	2	5
Quaccia, 1b	5	0	1	0	McClure, 3b	3	0	0	1
Gall, dh	4	0	1	0	Cuntz, ph/3b	2	0	0	0
Gerut, cf	5	1	2	0	Bernhardt, rf	2	2	1	1
Schaeffer, c	4	1	0	0	Witten, rf	1	0	0	0
Schrager, 2b	4	0	1	1	Davis, If	3	1	1	0
Pecci, ss	5	2	4	1	Earnhart, c	4	0	1	1
TOTALS	41	9	16	8	TOTALS	31	13	9	12
Stanford	0	0	0	0	4 0 3	0 2	-	9 1	6 1
LSU	0	2	4	1	4 0 0	2 x	-	13	1

E—Hutchinson, Larson. DP—LSU 2. LOB—Stanford 11, LSU 6. 2B—Gall, Schrager, Davis. HR—Hochgesang (17), Koerner 2 (22). SB—Barbier (4), Koerner (17), Davis (12), Earnhart (7). SF—Koerner, Bernhardt.

STANFORD	IP	Н	R	ER	BB	so
Hutchinson (L, 8-4)	2	2	6	5	4	4
Cogan	2	3	2	2	1	1
Peterson	4	4	5	5	2	7
LSU	IP	н	R	ER	BB	SO
Thompson	4.1	8	4	4	1	3
Demouy	2	5	3	2	0	0
Shipp	0.2	0	0	0	2	1
Painich	0.1	0	0	0	1	0
Berthelot (W, 7-3)	1.1	1	1	1	0	3
Daugherty	0	2	1	1	0	0
Coogan (S, 3)	0.1	0	0	0	1	1

Cogan faced one batter in the 5th. Shipp faced one batter in the 8th. Daugherty faced three batters in the 9th

WP—Demouy. HBP—Bernhardt by Hutchinson, Larson by Hutchinson, Higgins by Cogan, Schaeffer by Daugherty. U—Rodriguez, Mascorro, Hernandez, Garman. T—3:18. A—22,218.

### LSU 13, Alabama 6 - June 7, 1997

ROSENBLATT ST ALABAMA (56-14)	AB	R	Н	RBI	LSU (57-13)	AB	R	н	RBI
Tidwell, cf	3	2	2	0	Higgins, dh	4	1	2	3
Caruso, 2b	4	1	3	4	Barbier, 2b	5	1	1	0
Phillips, 3b	5	0	1	0	Larson, ss	6	1	2	3
Mohr, rf	4	0	1	0	Furniss, 1b	5	1	3	0
Keller, If	4	1	0	0	Koerner, cf	6	2	2	1
Frick, c	5	1	1	0	McClure, 3b	3	1	0	0
Tucker, 1b	4	0	1	2	Bernhardt, rf	4	3	3	3
Peer, dh	4	1	1	0	Witten, rf	0	0	0	0
Duncan, ss	4	0	1	0	Davis, If	4	1	1	3
					Earnhart, c	2	0	0	0
					Horton, c	1	2	1	0
TOTALS	39	6	11	6	TOTALS	40	13	15	13

E—Caruso, Duncan, Henderson, McClure. DP—Alabama 1, LSU 1. LOB—Alabama 9, LSU 13. 2B—Caruso, Phillips, Tucker, Peer, Bernhardt, Davis. HR—Caruso (15), Higgins (11), Bernhardt (17). SB—Caruso (13).

ALABAMA	IP	н	R	ER	BB	so
Daniel (L, 5-1)	0.2	5	5	4	0	0
Kingrey	3.2	5	4	0	6	4
Henderson	2.1	4	3	2	1	4
Hurst	1.1	1	1	1	2	2
LSU	IP	н	R	ER	BB	so
Coogan	4.1	6	4	4	1	8
Thompson (W 12-3)	12	5	2	2	1	7

WP—Coogan 3, Thompson. PB—Earnhart, Horton. HBP—Keller by Coogan, McClure by Henderson. U—Davis, Garman, Magnusson, Hernandez, Mascorro, Rodriguez. T—3:15. A—24,401.

INTRO
THIS IS LSU
PREVIEW
TIGERS
COACHES
REVIEW
HISTORY
RECORDS

INTRO
THIS IS LSU
PREVIEW
TIGERS
COACHES
REVIEW
HISTORY
RECORDS

### LSU 13, Texas 5 - June 10, 2000

<b>ROSENBLATT STA</b>	ROSENBLATT STADIUM, OMAHA, NEB.											
TEXAS 5 (46-20)	AB	R	Н	RBI	LSU 13 (49-17)	AB	R	Н	RBI			
West, ss	4	1	0	0	Theriot, ss	5	2	2	0			
Nicholson, 2b	4	2	2	1	Fontenot, 2b	4	2	3	2			
Emond, cf	4	0	1	1	Cresse, c	3	1	0	1			
Anderson, c	3	1	1	2	Jorgensen, c	0	0	0	0			
Hubele, dh	3	0	0	0	Hawpe, 1b	4	2	1	1			
France, ph	1	0	0	0	Barbier, 3b	4	3	3	4			
Ontiveros, 1b	4	1	2	0	Pontiff, dh	3	1	2	1			
Brooks, 3b	3	0	1	0	Harris, cf	5	1	2	2			
Houser, ph	1	0	0	0	Witten, If	5	0	1	2			
Pumo, If	3	0	1	0	Wright, rf	4	1	0	0			
Carmichael, ph	1	0	1	0								
TOTALS	35	5	9	5	TOTALS	37	13	14	13			
Texas	0	1	0	0	1 1 0 2	2 0	-	5 9	9 1			
LSU	4	1	0	0	1 6 1 (	) x	-	13 14	4 1			

E—West (10), Jorgensen (5). DP-LSU 1. LOB-Texas 5, LSU 7. 2B-Emond (11), Ontiveros (22), Theriot (14), Fontenot (12), Hawpe (36), Barbier (14), Witten (15). HR-Anderson (1), Fontenot (17), Barbier 2 (8). SB-West (23), Theriot (7). SF-Anderson (5), Cresse (5).

TEXAS	IP	Н	R	ER	BB	SO
Hale (L, 12-6)	5.2	10	8	7	3	4
Tomlinson	0	0	3	3	3	0
Clark	2.1	4	2	2	0	2
LSU	IP	н	R	ER	BB	SO
Tallet (W, 15-3)	7.1	8	5	5	1	2
Gomez	1.2	1	0	0	0	2

Tomlinson faced three batters in the 6th

WP—Tallet (12). Umpires - Al Davis, David Wiley, Scott Graham, Joe Burleson. Start: 6:07 p.m. Time: 3:03 Att.-23975

# LSU 10, Southern California 4 - June 12, 2000 ROSENBLATT STADIUM, OMAHA, NEB.

KUSENDLAI I SIA	טועוּ	IVI, U	IVIAI	1A, NE	D.					
LSU 10 (50-17)	AB	R	Н	RBI	USC 4 (44-19)	AB	R	Н	RBI	
Theriot, ss	5	3	3	3	Davidson, ss	4	0	1	1	
Fontenot, 2b	4	2	1	0	Garibaldi, rf	3	0	1	0	
Cresse, c	3	0	0	0	Gemoll, 3b	4	1	1	0	
Hawpe, 1b	5	2	3	6	Craig, c	4	1	1	2	
Barbier, 3b	3	0	0	1	Lunetta, 2b	4	0	0	0	
Pontiff, dh	4	0	0	0	Persell, dh	4	0	2	0	
Harris, cf	5	1	1	0	Concepion, 1b	4	1	1	1	
Witten, If	5	1	1	0	Barre, cf	2	1	0	0	
Wright, rf	2	1	0	0	Peavey, ph	0	0	0	0	
Thibodeaux, ph	0	0	0	0	Montanez, If	3	0	0	0	
McBride, rf	0	0	0	0						
TOTALS	36	10	9	10	TOTALS	32	4	7	4	
LSU	0	0	0	0	0 3 2	5 C	) -	10	9 0	
USC	0	0	0	2	1 0 1	0 0	) -	4	7 4	

E—Gemoll (9), Lunetta (13), Prior 2 (1). DP-USC 1. LOB-LSU 7, USC 5. HR-Hawpe 2 (11), Craig (18), Concepion (8). SH Thibodeaux (1), Montanez (4).

LSU	IP	н	R	ER	BB	SO
Saxon	3	3	2	2	1	4
Hodges (W, 4-2)	6	4	2	2	1	3
USC	IP	н	R	ER	BB	SO
Prior (L, 10-7)	6.2	4	5	5	3	7
Flores	0.2	3	2	2	1	0
Petke	0	1	1	1	0	0
Todd	0	0	1	1	1	0
Montrenes	0.2	1	1	1	0	2
Bannister	1	0	0	0	0	0

Saxon faced two batters in the 4th. Petke faced one batter in the 8th. Todd faced one batter in the 8th.

BK-Hodges. HBP-by Prior (Barbier), by Prior (Pontiff), by Hodges (Peavey). Umpires - Scott Graham, Al Davis, David Wiley, Dan Mascorro. Start - 2:08 p.m. Time - 3:09 Att. - 16000

### LSU 6, Florida State 3 - June 15, 2000

FLA. ST. 3 (53-19)	AB	R	Н	RBI	LSU 6 (51-17)	AB	R	Н	RBI
Smith, rf	5	1	2	0	Theriot, ss	4	0	1	0
Griffin, If	4	0	2	2	Fontenot, 2b	2	2	1	0
McDougall, 2b	4	0	2	0	Cresse, c	4	1	1	0
Barthelemy, 1b	5	0	1	0	Hawpe, 1b	3	2	2	2
Jernigan, cf	2	1	0	0	Barbier, 3b	3	0	1	1
Balet, 3b	4	0	1	0	Pontiff, dh	4	0	0	0
Halliday, dh	3	0	0	0	Harris, cf	4	0	1	2
Futrell, ph	1	0	0	0	Witten, If	3	0	0	0
Boyd, ph	1	0	0	0	Wright, rf	3	1	2	1
Groves, ss	3	0	1	1					
McCaleb, c	1	1	0	0					
TOTALS	33	3	9	3	TOTALS	30	6	9	6
Florida State	0	0	0	0	0 1 0	2 C	) -	3 9	9 0
LSU	1	0	0	1	1 0 0	3 x	-	6	1

E—Barbier (17). DP-FSU 1, LSU 2. LOB-FSU 13, LSU 4. 2B-Smith (28), McDougall (23), Cresse (21). HR-Hawpe (12), Wright (4). SB-Jernigan (14), Fontenot (8). CS-Barbier (3), Wright (3).

FLORIDA STATE	IP	н	R	ER	BB	so
Varnes (L, 11-4)	7.1	8	6	6	3	2
Lynch	0.1	1	0	0	0	1
Whidden	0.1	0	0	0	0	0
LSU	IP	н	R	ER	BB	SO
Gomez	5.1	6	1	1	4	3
Brian	0.2	0	0	0	1	0
Youman	1.2	3	2	2	1	1
Guidry (W, 1-2)	0.2	0	0	0	2	0
Hodges (S, 2)	0.2	0	0	0	0	1

WP—Youman (4). PB-Cresse (4). BK-Gomez (2). HBP-by Gomez (Jernigan), by Youman (Jernigan), by Varnes (Barbier). Umpires - Tony Maners, Joe Burleson, Al Davis, David Wiley. Start - 6:22 p.m. Time - 3:09 Att. - 19209

### LSU 6, Stanford 5 - June 17, 2000

STANFORD 5 (50-16)	AB	R	Н	RBI	LSU 6 (52-17)	AB	R	Н	RBI
Thompson, 1b	5	1	3	4	Theriot, ss	5	1	1	1
Bruntlett, ss	4	0	1	0	Fontenot, 2b	3	0	1	0
Muth, cf	4	0	0	0	Cresse, c	3	0	1	1
Gall, 3b	5	0	2	1	Hawpe, 1b	3	0	0	0
Borchard, rf	4	0	0	0	Barbier, 3b	3	1	1	1
O'Riordan, 2b	5	1	2	0	Pontiff, dh	3	2	1	0
Topham, If	5	1	2	0	Harris, cf	4	1	1	1
VanZandt, dh	4	0	1	0	Witten, If	3	1	2	2
Alvarado, c	3	2	2	0	Wright, rf	3	0	0	0
TOTALS	39	5	13	5	TOTALS	30	6	8	6
Stanford	0	0	0	4	0 1 0	0 0	) -	5 1	3 0
LSU	0	2	0	0	0 0 0	3 1	-	6	8 0

DP-Stanford 1. LOB-Stanford 11, LSU 9. 2B-Thompson (21), VanZandt (6), Fontenot (13), Pontiff (20). HR-Thompson (12), Barbier (9), Witten (7). SB-Bruntlett (11). CS-O'Riordan (1). SH-Wright (2).

STANFORD	IP	н	R	ER	BB	SO
Young	4	4	2	2	1	2
Wayne (L, 15-4)	4	4	4	4	3	7
LSU	IP	н	R	ER	BB	SO
Tallet	5	11	5	5	1	4
Hodges (W, 5-2)	4	2	0	0	1	4

BK-Hodges (4). HBP-by Young (Cresse), by Tallet (Alvarado), by Young (Witten), by Hodges (Borchard), by Wayne (Barbier), by Wayne (Fontenot). Umpires - Scott Graham, Al Davis, Joe Burleson, Dan Mascorro, Tony Maners, David Wiley. Start - 1:40 p.m. Time - 3:42 Att. - 24282

# NCAA and SEC Statistical Champions

* SEC Dogo	rd   # - NCAA Reco	ud	Hits			Triples		
- SEC RECO	ru   # - NCAA Reco	ru	1961	John Bailey	32	1987	LSU	18
I SII's NCA	A Individual Leade		1989	Wes Grisham	106	1988	LSU	19
	A individual Leade	rs						
Home Runs			1990	Wes Grisham	100	1989	LSU	26
1996	Eddy Furniss	26	1992	Todd Walker	100	1990	LSU	27
2000	Brad Cresse	30	1993	Todd Walker	109	1993	LSU	37
			1997	Brandon Larson	110			
RBI						Doubles		
1993	Todd Walker	102	Runs Score	d		1990	LSU	156
1996	Eddy Furniss	103	1991	Lyle Mouton	78	1991	LSU	138
2000	Brad Cresse	106	1992	Todd Walker	72	1993	LSU	152
2000	Diau Clesse	100	1993	Todd Walker	85	2000	LSU	* 194
Doubles			1994	Todd Walker	77	2003	LSU	147
	D 111	11.24	1996	Nathan Dunn	95			
2000	Brad Hawpe	# 36	2000	Mike Fontenot	93			
			2000	Aaron Hill	68	Stolen Base		
Total Bases			2003	Adioniniii	00			157
1993	Todd Walker	214	B1. 11. 14.			1987	LSU	156
			Pitching Wi		40			
Walks			1961	Allen Smith	10	Hits		
1987	Andy Galy	77	1972	Randy Wiles	8	1986	LSU	696
			1975	Pat Moock	10	1990	LSU	807
Saves			1976	Paul Stefan	10	1993	LSU	737
1991	Rick Greene	14	1986	Stan Loewer	14	2000	LSU	864
1221	NICK GIEETIE	14	1989	Curtis Leskanic	15	2001	LSU	754
			1990	Paul Byrd	17	2003	LSU	777
LSU'S NCA	A Team Leaders		1991	Chad Ogea	14	2004	LSU	791
Hits			1992	Lloyd Peever	14	2004	LJU	/ /1
1990	LSU 807					D C		
			1996	Eddie Yarnall	11	Runs Scored		5.40
Runs Scored			1999	Kurt Ainsworth	13	1986	LSU	542
1993	LSU 603		2001	Lane Mestepey	11	1987	LSU	509
1773	L3U 0U3					1990	LSU	587
			ERA			1991	LSU	547
Home Runs			1961	Allen Smith	1.34	1993	LSU	603
1997	LSU # 188		1966	Bruce Baudier	0.88	1996	LSU	648
1998	LSU 157		1970	Rick Farizo	* 0.21	2000	LSU	652
			1980	Don Schneider	1.38	2000	LSU	574
I SII's SECT	Individual Leaders							
	III GIVIGUUI ECUUCIS		1986	Barry Manuel	2.37	2003	LSU	524
Home Runs			1993	Brett Laxton	1.98	2004	LSU	515
1964	Bob Stewart	7	2002	Lane Mestepey	2.59			
1987	Albert Belle	21				ERA		
1988	Craig Cala	15	Strikeouts I	Pitched		1987	LSU	3.07
1991	Gary Hymel	25	1972	Randy Wiles	116	1989	LSU	3.50
1993	Todd Walker	22	1975	Paul Stefan	73	1996	LSU	3.38
1996	Eddy Furniss	26	1976	Paul Stefan	83	1998	LSU	4.38
1997	Brandon Larson	*40			91			
1998	Brad Cresse	29	1983	Cal Santarelli		2002	LSU	3.42
			1986	Mark Guthrie	122			
2000	Brad Cresse	30	1988	Russ Springer	156	Strikeouts P		
			1989	Ben McDonald	* 202	1985	LSU	442
RBI			1991	Chad Ogea	140	1987	LSU	552
1987	Craig Faulkner	69	1995	Scott Schultz	150	1988	LSU	519
1988	Craig Cala	75	1999	Kurt Ainsworth	157	1989	LSU	621
1989	Wes Grisham	85				1990	LSU	555
1991	Gary Hymel	79	I CII'c CE	C Toom Loodors		1991	LSU	626
1992	Todd Walker	76		C Team Leaders		1996	LSU	633
1993	Todd Walker	102	Batting Ave					
			1990	LSU	.325	1997	LSU	681
1996	Eddy Furniss	106	1996	LSU	.318	1998	LSU	646
1997	Brandon Larson	*118	2000	LSU	.340	2000	LSU	574
1998	Brad Cresse	90	2001	LSU	.318	2003	LSU	515
2000	Brad Cresse	106	2004	LSU	.333			
2001	Todd Linden	76				Fielding Per	centage	
			Home Runs			1995	LSU	.970
Triples					30			
1981	Chip Moses	5	1993	LSU	85	Slugging Pe	rcentage	
1983	Mark Howie	7	1995	LSU	81	1990	LSU	.486
1989	Wes Grisham	6	1996	LSU	131	1990	LSU	
1990	Rich Cordani	6	1997	LSU	# 188			.511
			1998	LSU	157	1995	LSU	.491
1995	Mike Klostermeyer	6	2003	LSU	85	1996	LSU	.558
						2000	LSU	.542
Doubles			RBI			2001	LSU	.508
1986	Jeff Yurtin	24	1987	LSU	434	2004	LSU	.506
1994	Russ Johnson	26	1990	LSU	515			
2000	Brad Hawpe	# 36	1991	LSU	488			
2003	Aaron Hill	27						
			1993	LSU	527			
Stolen Bases			1995	LSU	457			
1972	Mike Sonderegger	19	1996	LSU	583			
			1997	LSU	* 632			
1975	Larry Wright	25	2000	LSU	598			
1987	Rob Hartwig	42	2001	LSU	514			
			2003	LSU	477			
			2004	LSU	473			