



vs. Air Force

February 20-21 (1 p.m. CT, 12 p.m. CT) Alex Box Stadium • Skip Bertman Field (10,326)



1991 • 1993 • 1996 • 1997 • 2000 • 2009

17 Southeastern Conference Championships 25 Seasons as Nation's Attendance Leader

18 College World Series Appearances

Air Force Falcons (0-0) at No. 7 LSU Tigers (0-0)

- LSU No. 7 Collegiate Baseball; No. 9 USA Today; No. 10 Baseball America
- AF— unranked

RADIO

- LSU Radio Network; 98.1 FM in Baton Rouge
- · Live audio at www.LSUsports.net/live; Live stats at www.LSUstats.com

ONLINE

SEC Network +, accessible at Watch ESPN.com and the Watch ESPN app, LSUStats.com - Live Stats

SERIES RECORD VS. AIR FORCE

LSU has a 5-0 advantage in the all-time series with Air Force, including a 17-5 win over the Falcons in the teams' last meeting in 2019 at Alex Box Stadium, Skip Bertman Field ... the Falcons are coached by Mike Kazlausky, who played at Air Force under Paul Mainieri when Mainieri was the AFA head coach ... Mainieri coached at Air Force from 1989-94.

PITCHING MATCHUPS

LSU - Jr. RH Jaden Hill (0-0, 0.00 ERA, 11.2 IP, 5 BB, 17 SO, 2 SV) AF – Jr. LH Stevan Fairburn (0-1, 4.91 ERA, 22.0 IP, 5 BB, 13 SO)

Game 2

LSU – Jr. RH Landon Marceaux (2-0, 2.70 ERA, 23.1 IP, 7 BB, 22 SO) AF – Sr. RH John Byrnes (2-1, 5.91 ERA, 10.2 IP, 4 BB, 8 SO)

ABOUT THE TIGERS

- LSU ended the pandemic-shortened 2020 season with a 12-5 record, and the Tigers completed the year riding a five-game win streak ... LSU ranked No. 5 in the SEC in team ERA at 2.38 and No. 3 in the league in opponent batting average at .186 ... the Tigers completed the season ranked No. 17 by Collegiate Baseball, No. 19 by USA Today and No. 20 by Baseball America.
- Junior centerfielder Giovanni DiGiacomo batted .471 (8-for-17) during LSU's five-game win streak that concluded the 2020 season ... he scored six runs in that five-game span while collecting two doubles, one triple and four RBI ... he also raised his cumulative batting average from .261 to .351in those five games ... in the Tigers' three-game series sweep of UMass Lowell on the final weekend of the 2020 season, DiGiacomo was 7-for-11 with two doubles, one triple, five runs, three RBI and two steals ... he tied his single-game high for hits last March versus UMass Lowell, going 3-for-3 at the plate with a
- Junior outfielder/designated hitter Gavin Dugas launched a pair of two-run homers last March to lift the Tigers to a 6-4 win over UMass Lowell ... the second dinger came with two outs in the bottom of the eighth inning and broke a 4-4 tie while providing the game-winning runs ... the effort marked Dugas' first career multi-homer game, and his four RBI also marked a career best.
- Sophomore second baseman Cade Doughty hit .500 (9-for-18) in the Tigers' final five games of 2020 with one homer, seven RBI and four runs.
- Senior right-hander Devin Fontenot posted a win and two saves in his last three appearances of 2020 ... he worked five scoreless and hitless innings in the three-game stretch with two walks and 11 strikeouts ... Fontenot earned 2020 Collegiate Baseball third-team All-America. recognition after recording a 1-0 mark on the year with a 0.90 ERA, four walks, 17 strikeouts and four saves in 10 innings.
- Junior right-hander Jaden Hill was named a 2020 third-team All-American by Collegiate Baseball after he allowed just one hit in 11.2 innings last season out of the bullpen ... Hill recorded 17 strikeouts, and opponents batted .028 (1-for-36) against Hill last season.

2021 SQUAD BREAKDOWN

Lettermen Returning/Lost: 22/12

Sr. Associate Communications Director

Pos. Players w/Starting Experience Returning/Lost: 10/6 Pitchers Recording Innings Returning/Lost: 10/6

Newcomers: 16 (14 high school players; 2 JUCO transfers)

Schedule/Results

Overall (0-0) • SEC: 0-0 • H: 0-0 • A: 0-0

FEBRUARY

20 (Sat.)	AIR FORCE	1 p.m.	SECN+
21 (Sun.)	AIR FORCE	12 p.m.	SECN+
22 (Mon.)	LOUISIANA TECH	6:30 p.m.	SECN+
24 (Wed.)	at UL Lafayette	6 p.m.	ESPN+
26 (Fri.)	YOUNGSTOWN STATE	7 p.m.	SECN+
27 (Sat.)	YOUNGSTOWN STATE	2 p.m.	SECN+
27 (Sat.)	NICHOLLS	6:30 p.m.	SECN+

MARCH

2 (Tue.)	NICHOLLS	6:30 p.m.	SECN+
3 (Wed.)	SOUTHERN	6:30 p.m.	SECN+
5 (Fri.)	ORAL ROBERTS	7 p.m.	SECN+
6 (Sat.)	ORAL ROBERTS	3 p.m.	SECN+
7 (Sun.)	ORAL ROBERTS	2 p.m.	SECN+
9 (Tue.)	TEXAS SOUTHERN	6:30 p.m.	SECN+
10 (Tue.)	at New Orleans	6:30 p.m.	CST
12 (Fri.)	UT SAN ANTONIO	7 p.m.	SECN+
13 (Sat.)	BAYLOR	7 p.m.	SECN
14 (Sun.)	UT SAN ANTONIO	1 p.m.	SECN+
16 (Tue.)	SOUTHEASTERN LA.	6:30 p.m.	SECN+
19 (Fri.)	MISSISSIPPI STATE	6 p.m.	SECN
20 (Sat.)	MISSISSIPPI STATE	6:30 p.m.	SECN+
21 (Sun.)	MISSISSIPPI STATE	2 p.m.	SECN+
23 (Tue.)	at Tulane	6 p.m.	ESPN+
26 (Fri.)	at Tennessee	5:30 p.m.	SECN+
27 (Sat.)	at Tennessee	5 p.m.	SECN+
28 (Sun.)	at Tennessee	12 p.m.	SECN+
30 (Tue.)	SOUTH ALABAMA	6:30 p.m.	SECN+

APRII

1 (Thu.)	VANDERBILT	6:30 p.m.	SECN+
2 (Fri.)	VANDERBILT	8 p.m.	ESPNU
3 (Sat.)	VANDERBILT	2 p.m.	SECN+
6 (Tue.)	McNEESE STATE	6:30 p.m.	SECN+
9 (Fri.)	at Kentucky	5:30 p.m.	SECN+
10 (Sat.)	at Kentucky	1 p.m.	SECN
11 (Sun.)	at Kentucky	12 p.m.	SECN+
13 (Tue.)	GRAMBLING STATE	6:30 p.m.	SECN+
15 (Thu.)	SOUTH CAROLINA	6:30 p.m.	ESPNU
16 (Fri.)	SOUTH CAROLINA	7 p.m.	SECN+
17 (Sat.)	SOUTH CAROLINA	2 p.m.	SECN+
20 (Tue.)	UL MONROE	6:30 p.m.	SECN+
22 (Thu.)	at Ole Miss	7 p.m.	ESPNU
23 (Fri.)	at Ole Miss	6:30 p.m.	SECN+
24 (Sat.)	at Ole Miss	1:30 p.m.	SECN+
30 (Fri.)	ARKANSAS	6 p.m.	SECN

MAY

1 (Sat.)	ARKANSAS	6:30 p.m.	SECN+
2 (Sun.)	ARKANSAS	2 p.m.	SECN+
4 (Tue.)	SOUTHERN	6:30 p.m.	SECN+
6 (Thu.)	at Auburn	6:30 p.m.	ESPNU
7 (Fri.)	at Auburn	7 p.m.	SECN
8 (Sat.)	at Auburn	1 p.m.	SECN+
11 (Tue.)	LOUISIANA TECH	6:30 p.m.	SECN+
14 (Fri.)	ALABAMA	7 p.m.	SECN+
15 (Sat.)	ALABAMA	2 p.m.	SECN
16 (Sun.)	ALABAMA	2 p.m.	SECN+
18 (Tue.)	NORTHWESTERN ST.	6 p.m.	ESPNU
20 (Thu.)	at Texas A&M	6 p.m.	SECN+
21 (Fri.)	at Texas A&M	6:30 p.m.	SECN+
22 (Sat.)	at Texas A&M	2 p.m.	SECN+
25-30	SEC Tournament	Hoover Ala	SECN

JUNE

4-7	NCAA Regional	Sites TBA
11-13/12-14	NCAA Super Regional	Sites TBA
19-29/30	College World Series	Omaha, Neb.

All dates and times are Central and subject to change Home games are indicated in ALL CAPS LSUsports.net - Latest schedule, radio and TV information

LSUstats.com - Live Stats









Next Week's Baseball Schedule

vs. La. Tech @ 6:30 p.m.

TUESDAY

at UL-Lafayette @6 p.m.

Zoom Media Availability Time TBA

vs. Youngstown State @7 p.m.

vs. Youngstown State @ 2 p.m.

vs. Nicholls @ 7 p.m.

OFF DAY

Baseball National Polls

As of Feb. 4, 2021

Tracking The Tigers

Week	D1	BA	CB	PG	UT	NCBWA
Preseason	12	10	7	8	9	13

Week	D1	BA	СВ	PG	UT	NCBWA

D1 - D1 Baseball

BA - Baseball America CB - Collegiate Baseball PG - Perfect Game UT - USA Today

D1 Baseball

1. Florida (16-1) 2. UCLA (13-2) 3. Vanderbilt (13-5) 4. Texas Tech (16-3) 5. Mississippi (16-1) 6. Louisville (13-4) 7. Mississippi State (12-4) 8. Arkansas (11-5) 9. LSU (12-5)

10. Texas (14-3)

11. TCU (11-4) 12. North Carolina State (14-3) 13. UC Santa Barbara (13-2) 14. Virginia (14-4)

15. Miami (12-4) 16. Tennessee (15-2)

17. Georgia Tech (11-5) 18. Oklahoma State (13-5)

19. Arizona (10-5) 20. South Carolina (12-4) 21. Florida State (12-5)

22. West Virginia (11-5)

23. East Carolina (13-4)

24. Georgia (14-4) 25. Wake Forest (10-8)

(last season's records)

Baseball America

. Florida (16-1) 2. UCLA (13-2) 3. Vanderbilt (13-5) 4. Texas Tech (16-3) 5. Mississippi (16-1) 6. Louisville (13-4) 7. Mississippi State (12-4)

9. LSU (12-5) 10. Texas (14-3) 11. TCU (11-4)

12. North Carolina State (14-3) 13. UC Santa Barbara (13-2)

14. Virginia (14-4) 15. Miami (12-4) 16. Tennessee (15-2)

17. Georgia Tech (11-5) 18. Oklahoma State (13-5) 19. Arizona (10-5)

20. South Carolina (12-4) 21. Florida State (12-5) 22. West Virginia (11-5)

24. Georgia (14-4) 25. Wake Forest (10-8)

(last season's records)

Collegiate Baseball

2. UCLA (13-2) 3. Vanderbilt (13-5) 4. Texas Tech (16-3) 5. Mississippi (16-1) 6. Louisville (13-4) 7. Mississippi State (12-4) 8. Arkansas (11-5)

9. LSU (12-5) 10. Texas (14-3)

11. TCU (11-4) 12. North Carolina State (14-3)

13. UC Santa Barbara (13-2) 14. Virginia (14-4) 15. Miami (12-4)

16. Tennessee (15-2) 17. Georgia Tech (11-5) 18. Oklahoma State (13-5)

19. Arizona (10-5) 20. South Carolina (12-4) 21. Florida State (12-5)

22. West Virginia (11-5) 23. East Carolina (13-4) 24. Georgia (14-4) 25. Wake Forest (10-8)

(last season's records)

Perfect Game

1. Florida (16-1) 2. UCLA (13-2) 3. Vanderbilt (13-5) 4. Texas Tech (16-3) 5. Mississippi (16-1) 6. Louisville (13-4) 7. Mississippi State (12-4)

9. LSU (12-5) 10. Texas (14-3)

11. TCU (11-4) 12. North Carolina State (14-3)

13. UC Santa Barbara (13-2) 14. Virginia (14-4)

15. Miami (12-4) 16. Tennessee (15-2)

17. Georgia Tech (11-5) 18. Oklahoma State (13-5) 19. Arizona (10-5)

20. South Carolina (12-4) 21. Florida State (12-5) 22. West Virginia (11-5)

24. Georgia (14-4) 25. Wake Forest (10-8)

(last season's records)

USA Today

1. Florida (16-1) 2. UCLA (13-2) 3. Vanderbilt (13-5) 4. Texas Tech (16-3) 5. Mississippi (16-1) 6. Louisville (13-4) 7. Mississippi State (12-4) 8. Arkansas (11-5)

9. LSU (12-5) 10. Texas (14-3)

11. TCU (11-4) 12. North Carolina State (14-3) 13. UC Santa Barbara (13-2)

14. Virginia (14-4) 15. Miami (12-4) 16. Tennessee (15-2)

17. Georgia Tech (11-5) 18. Oklahoma State (13-5) 19. Arizona (10-5)

20. South Carolina (12-4) 21. Florida State (12-5)

22. West Virginia (11-5) 23. East Carolina (13-4) 24. Georgia (14-4) 25. Wake Forest (10-8)

(last season's records)

NCBWA

NCBWA - National Collegiate Baseball Writers Association

1. Florida (16-1) 2. UCLA (13-2) 3. Vanderbilt (13-5)

4. Texas Tech (16-3) 5. Mississippi (16-1)

6. Louisville (13-4) 7. Mississippi State (12-4)

9. LSU (12-5) 10. Texas (14-3)

11. TCU (11-4) 12. North Carolina State (14-3) 13. UC Santa Barbara (13-2)

14. Virginia (14-4)

15. Miami (12-4) 16. Tennessee (15-2)

17. Georgia Tech (11-5) 18. Oklahoma State (13-5)

19. Arizona (10-5) 20. South Carolina (12-4) 21. Florida State (12-5)

22. West Virginia (11-5)

23. East Carolina (13-4) 24. Georgia (14-4)

25. Wake Forest (10-8)

(last season's records)



LSU Baseball History

National Championships: 6

(1991-93-96-97-2000-09)

All-Time Record: 2,641-1,630-31

(.618 - beginning in 1893)

NCAA Regional Appearances: 32

(1975-85-86-87-89-90-91-92-93-94-95-96-97-98-99-2000-01-02-03-04-05-08-09-10-12-13-14-15-16-17-18-19)

Regional Championships: 24

(1986-87-89-90-91-93-94-96-97-98-99-2000-01-02-03-04-08-09-12-13-15-16-17-19)

Super Regional Appearances: 12

(1999-2000-01-02-03-04-08-09-12-13-15-16-17-19)

Super Regional Championships: 8

(2000-03-04-08-09-13-15-17)

College World Series Appearances: 18

(1986-87-89-90-91-93-94-96-97-98-2000-03-04-08-09-13-15-17)

National Runners-Up Finishes: 1 (2017)

All-Time NCAA Tournament Record: 157-65

(.707); 99-24 in regionals, 18-14 in super regionals, 40-27 in CWS)

All-Time SEC Record: 985-782-9

(.557 – beginning in 1933)

SEC Championships: 17

(1939-43-46-61-75-86-90-91-92-93-96-97-2003-09-12-15-17)

SEC Tournament Appearances: 34

(1979-85-86-87-88-89-90-91-92-93-94-95-96-97-98-99-2000-01-02-03-04-05-06-08-09-10-12-13-14-15-16-17-18-19)

SEC Tournament Record: 89-44 (.669) SEC Tournament Championships: 12

(1986-90-92-93-94-2000-08-09-10-13-14-17)

LSU Quick Facts

School: Louisiana State University (LSU)

Location: Baton Rouge, La.

Founded: 1860 Enrollment: 34,290

Nickname: Fighting Tigers

Colors: Purple and Gold

Conference: Southeastern (Western Division) Interim President: Thomas Galligan (Stanford, 1977)

Faculty Representative: Dr. Lori Martin (Fordham, 1996)

Director of Athletics: Scott Woodward (LSU, 1985)

Athletic Department Phone: (225) 578-8001

Athletic Web Site: www.LSUsports.net

Facility Information

Home Stadium: Alex Box Stadium, Skip Bertman Field

Capacity: 10,326

Opening: February 20, 2009

Surface: Grass (artificial turf in foul territories)

Dimensions: LF-330; LC-365; CF-405; RC-365; RF-330

Press Box Phone: (225) 578-4149

Notes

PLAYERS TO WATCH

PRIMARY RETURNING PITCHERS

Player	R/L	ClExp.	W-L	ERA	IP	ВВ	SO	Notable
Jaden Hill	R	Jr2L	0-0	0.00	11.2	5	17	2020 Third-Team All-American
Devin Fontenot	R	Sr3L	1-0	0.90	10.0	4	17	2020 Third-Team All-American
Landon Marceaux	R	Jr2L	2-0	2.70	23.1	7	22	2019 NCAA Regional All-Tournament
AJ Labas	R	R-Jr2L	1-2	3.55	25.1	3	20	2018 Freshman All-American
Matthew Beck	R	Gr4L	1-0	0.00	12.0	7	11	.125 opp. BA in 2020
Ma'Khail Hilliard	R	Sr3L	1-0	0.00	1.0	1	1	2018 Freshman All-American
Trent Vietmeier	R	Sr3L	1-0	3.38	5.1	2	3	25 appearances, 1 save in 2019
Aaron George	R	Gr2L	0-0	5.14	7.0	3	11	.200 opp. BA in 2020
Brandon Kaminer	L	Sr1L	3-1	2.84	12.2	5	12	Primary midweek starter in 2020
Jacob Hasty	L	So1L	0-0	0.00	4.2	7	4	.071 opp. BA in 2020

PRIMARY RETURNING POSITION STARTERS

Player	Pos	. ClExp.	B/T	Avg.	HR	RBI	Notable
Cade Beloso	OF	Jr2L	L/L	.313	1	12	Tied for 2020 team lead in hits and RBI
Giovanni DiGiacomo	OF	Jr2L	L/L	.351	0	4	Batted .471 in final five games of 2020
Cade Doughty	2B	So1L	R/R	.278	2	12	Hit .500 in final five games of 2020
Collier Cranford	SS	So1L	R/R	.286	0	6	Batted .538 in final five games of 2020
Alex Milazzo	С	So1L	R/R	.186	1	6	Threw out 50% of steal attempts in 2020

HILL NAMED TO GOLDEN SPIKES AWARD WATCH LIST

LSU junior right-hander Jaden Hill is on the 55-player preseason Golden Spikes Award Watch List announced by USA Baseball on February 18, beginning the process of identifying the top amateur baseball player in the country for the 2021 season. The 43rd Golden Spikes Award will be presented in

Hill, a product of Ashdown, Ark., is slated to be LSU's No. 1 starting pitcher this year after excelling in the bullpen during the pandemic-shortened 2020 season. He has already been voted to numerous 2021 preseason All-America teams.

The 2021 preseason watch list features 55 of the nation's top amateur players from high school and college baseball. The Golden Spikes Award Advisory Board will maintain a rolling list of players, allowing athletes to play themselves into consideration for the award throughout the season.

HILL, FONTENOT EARN PRESEASON ALL-AMERICA RECOGNITION

LSU pitchers Jaden Hill and Devin Fontenot have each received Preseason All-America recognition from several college baseball publications.

Hill, a junior right-hander from Ashdown, Ark., allowed just one hit in 11.2 innings in the shortened 2020 season while recording 17 strikeouts. Opponents batted only .028 (1-for-36) against Hill during the

Hill made his first appearance in a game in nearly a year when he worked two relief innings versus Indiana on February 15. Hill, who was sidelined in 2019 by an elbow injury, was dominant in the outing, firing two shutout frames with no hits, one walk and three strikeouts.

Hill earned his first LSU career save in a February 28 win over Texas with a dominating three-inning performance. He fired three scoreless frames, allowing no hits with one walk and six strikeouts, preserving the Tigers' 4-3 victory.

Fontenot, a senior right-hander from The Woodlands, Texas, was 1-0 in 2020 with a 0.90 ERA, four walks, 17 strikeouts and four saves in 10 innings, and he ranked No. 3 in the SEC in saves.

He recorded a win and two saves in his final three appearances of the 2020 season, working five scoreless and hitless innings in that three-game stretch with two walks and 11 strikeouts.

Fontenot will enter the 2021 season with a 9-5 record and 11 saves in 64 career appearances (five starts) for the Tigers. He has registered 115 strikeouts in 100.1 career innings at LSU.

LSU BEGINS 2021 SEASON RANKED NO. 7

LSU is ranked No. 7 in the 2021 Collegiate Baseball newspaper preseason poll, marking the ninth time in 10 seasons the Tigers will begin the year among the Top 10 teams in the nation. LSU also appears in the Top 10 in the USA Today (No. 9) and Baseball America (No. 10 rankings).

LSU has a 38-man roster that includes a recruiting class ranked No. 2 in the country by Baseball America magazine. The Tigers also return 10 position players with starting experience and 10 pitchers who recorded innings last season.

LSU is one of 12 Southeastern Conference teams appearing in the Collegiate Baseball 2021 preseason Top 50, along with No. 1 Florida, No. 2 Vanderbilt, No. 5 Ole Miss, No. 9 Mississippi State, No. 12 Georgia, No. 21 South Carolina, No. 22 Arkansas, No. 26 Texas A&M, No. 27 Alabama, No. 35 Tennessee and No. 37 Auburn





PAUL MAINIERI

2008, 2009 & 2015 NATIONAL COACH OF THE YEAR



2014 ABCA
HALL OF FAME INDUCTEE

Spanning 14 seasons, the Paul Mainieri Era at LSU has been distinguished by tremendous success in all facets of the Fighting Tiger baseball program.

Mainieri has guided the Tigers to the 2009 College World Series national championship and five CWS appearances. During Mainieri's tenure, LSU has captured a remarkable 30 team championships, including the 2009 NCAA title, eight NCAA Regional championships, five NCAA Super Regional championships, four Southeastern Conference championships, six SEC Tournament titles and six SEC Western Division crowns.

Mainieri has a 1,467-752-8 (.661) record in 38 seasons of collegiate coaching at St. Thomas University (1984-88), Air Force (1989-94), Notre Dame (1995-2006) and LSU (2007-present). He is No. 1 on the career wins list for active NCAA coaches, No. 9 in all-time NCAA wins, and he is one of only six coaches in NCAA history to have won over 1,400 games and a national championship.

Mainieri is 603-260-3 (.698) at LSU, and he has the third-highest winning percentage in SEC history, trailing only former LSU coach Skip Bertman, who was 870-330-3 (.724) from 1984-2001, and former South Carolina coach Ray Tanner, who posted a 738-316 (.700) mark from 1997-2012.

Under Mainieri, the Tigers earned an NCAA Tournament National Seed in six consecutive seasons (2012-17), making LSU and Stanford (1999-2004) the only schools in NCAA history to capture six straight National Seeds. Since 2008, LSU has earned nine NCAA Tournament National Seeds, the second-best mark in the country over the past 13 seasons.

Mainieri's LSU players have earned First-

Team All-America recognition on 13 occasions, and 19 of his former Tigers have played Major League Baseball. LSU players have been chosen in the MLB Draft on 88 occasions during Mainieri's tenure, including a first-round selection in seven of the past 12 seasons.

He served as the head coach of the United States Collegiate National Team for its 2018 summer tour, and he led Team USA to a 12-3 record that included series victories over Chinese Taipei, Japan and Cuba.

His sincere commitment to everyday excellence was recognized in a substantial way on January 3, 2014, in Dallas when he was inducted into the American Baseball Coaches Association Hall of Fame.

Mainieri, a four-time National Coach of the Year, joined in the Hall of Fame his father, Demie Mainieri, who coached Miami-Dade North Community College to 1,012 wins and a national title in his 30-year career. Demie and Paul Mainieri are the only father-son combination in the ABCA Hall of Fame.

Mainieri's commitment to academic achievement has been illustrated by the Tigers' performance in the classroom, as 98 LSU baseball players have earned their degrees during his tenure. Twenty-five of the graduates were players who signed professional contracts before completing their college eligibility and returned to LSU to finish their degree requirements. In addition, LSU players have received SEC Academic Honor Roll recognition on 141 occasions over the past 14 seasons.

He has established an active community service function within the baseball program, as the Tigers regularly visit hospitals and schools in the Baton Rouge area. The team also participates in the ALS Walk -- promoting

The Mainieri File

Pronunciation: Muh-NAIR-eeCareer Record: 1467-752-8 (.661, 38 seasons)

at LSU:	603-260-3 (.698, 14 seasons)
at Notre Dame:	533-213-3 (.714, 12 seasons)
at Air Force:	152-158 (.490, six seasons)
at St. Thomas:	179-121-2 (.598, six seasons)
Birthdate:	August 29, 1957
Hometown:	Miami, Florida
Education:	1980 - B.S. in physical education
	from Florida International
	1982 - M.S. in sports administration
	from St. Thomas (Fla.)
Wife:	Married to the former Karen Fejes of
	New Orleans, La.
Children:	Nicholas, Alexandra,
	Samantha and Thomas
Grandchildren:	Holden, Jonathan, Wren and Rocco

Coaching Awards

Coa	cning Awards
2018	U.S. Collegiate National Team Head Coach
2018	USA Baseball Rod Dedeaux Award
2015	Skip Bertman Award - National Coach of the Year
2015	NCBWA National Coach of the Year
2015	Southeastern Conference Coach of the Year
2015	Louisiana Sportswriters Association Coach of the Year
2014	ABCA Hall of Fame Induction Class
2013	Louisiana Sportswriters Association Coach of the Year
2012	Louisiana Sportswriters Association Coach of the Year
2009	National Coach of the Year (ABCA, Baseball America,
	Collegiate Baseball, Rivals.com)
2009	Southeastern Conference Coach of the Year
2009	Louisiana Sportswriters Association Coach of the Year
2008	National Coach of the Year (Rivals.com,

Collegebaseballinsider.com)

2008 Louisiana Sportswriters Association Coach of the Year
2001, 2002 & 2006 ABCA Mideast Region Coach of
the Year

2001 Big East Coach of the Year

2000 National Coach of the Year (College Baseball Insider)

1984 Sunshine State Conference Coach of the Year



Head Coach Paul Mainieri



Paul and Karen Mainieri with grandchildren Jonathan, Wren, Holden and Rocco

awareness of the treatment of Lou Gehrig's Disease -- and in the Buddy Walk, which is designed to encourage acceptance and inclusion of people with Down Syndrome.

Mainieri is personally involved in several philanthropic causes, including Cancer Services of Baton Rouge, the ALS Association, the Baton Rouge Children's Advocacy Center, the Knock Knock Children's Museum, Prostate Cancer Awareness and the Kelli Leigh Richmond Ovarian Cancer Foundation.

When Mainieri was hired as LSU's coach in June 2006, he expressed a clear vision for the future of the Fighting Tiger program.

Just three years later, LSU occupied the pinnacle position in college baseball as the 2009 NCAA National Champions. Mainieri directed the '09 Tigers to the College World Series title, posting a 56-17 overall record, including a 10-1 mark in NCAA Tournament competition.


It is Mainieri's goal to finish his collegiate baseball career in the same place it began 45 years ago. He earned a letter in 1976 as a freshman outfielder at LSU, where he also met his future wife, Karen, then a Fighting Tiger cheerleader. He completed his playing career at the University of New Orleans, and, after enjoying great success as a head coach at St. Thomas (Fla.) University, the Air Force Academy and Notre Dame, Mainieri returned to Baton Rouge for the 2007 season.

A four-year letterwinner in college, Mainieri played one season at LSU, one season for his father - legendary JUCO coach Demie Mainieri - at Miami-Dade North Community College, and two seasons at the University of New Orleans. The second baseman helped the Privateers win two Sun Belt Conference titles and advance to the 1979 NCAA Tournament during his senior season.

After completing his undergraduate degree requirements at Florida International (1980), Mainieri played two minor-league seasons before earning a master's in sports administration from St. Thomas in 1982.

Mainieri's coaching career began at his alma mater, Columbus High School in Miami, where he served as assistant baseball and football coach for three years before taking over at St. Thomas in the fall of 1982. He also spent the final three years at St. Thomas as director of athletics. Mainieri was inducted into the Columbus High School Sports Hall of Fame in October 2009.

Born August 29, 1957, in Morgantown, W.Va., Mainieri and his wife, Karen, have four children – Nicholas, Alexandra, Samantha and Thomas – and four grandchildren – Holden, Jonathan, Wren



Paul Mainieri led the 2018 U.S. Collegiate National Team to series victories over Cuba, Japan and Chinese Taipei.



LSU coach Paul Mainieri (right) receives his American Baseball Coaches Association Hall of Fame plaque from Gene McArtor of the ABCA. Mainieri was inducted into the ABCA Hall of Fame on January 3, 2014, in Dallas.

Mainieri Coaching Record

_
2
it; school-
, 0011001
st
rnament
with

ntracts
. 6 final
season and
es Regional
nt
ica rankings
it title in
e nation
e nation
nament
lar Season
inal round
na Ida



38-year Head Coaching Record: 1,467-752-8 (.661)





Maurice Hampton Jr.

Year	avg	gp-gs	ab	r	h	2b	3b	hr	rbi	tb	slg%	bb	hbp	SO	gdp	ob%	sf	sh	sb-att	ро	а	е	fld%
2020	.231	10-7	26	5	6	1	0	0	3	7	.269	2	1	8	1	.310	0	0	2-4	15	0	0	1.000
TOTAL	.231	10-7	26	5	6	1	0	0	3	7	.269	2	1	8	1	.310	0	0	2-4	15	0	0	1.000

SINGLE-GAME HIGHS [all-time ranking]:

Hits: 2, Louisiana Tech, Feb 26, 2020 Doubles: 1, Louisiana Tech, Feb 26, 2020 Total bases: 3, Louisiana Tech, Feb 26, 2020 RBI: 2, Louisiana Tech, Feb 26, 2020

Runs scored: 3, Louisiana Tech, Feb 26, 2020

Walks: 1, Louisiana Tech, Feb 26, 2020; vs Texas, Feb 28, 2020

Hit by pitch: 1, Louisiana Tech, Feb 26, 2020

Struck out: 2, Eastern Kentucky, Feb 21, 2020; vs Texas, Feb 28, 2020; vs Baylor, Feb 29, 2020

At bats: 5, Southern, Feb 18, 2020

Stolen bases: 1, Eastern Kentucky, Feb 23, 2020; Louisiana Tech, Feb 26, 2020

Caught stealing: 1, Southern, Feb 18, 2020; vs Texas, Feb 28, 2020

Field chances: 5, Louisiana Tech, Feb 26, 2020 Putouts: 5, Louisiana Tech, Feb 26, 2020

Zach Arnold	

Year	avg	gp-gs	ab	r	h	2b	3b	hr	rbi	tb	slg%	bb	hbp	so	gdp	ob%	sf	sh	sb-att	ро	а	е	fld%
2020	.000	2-0	2	0	0	0	0	0	0	0	.000	0	0	0	0	.000	0	0	0-0	0	1	1	.500
TOTAL	.000	2-0	2	0	0	0	0	0	0	0	.000	0	0	0	0	.000	0	0	0-0	0	1	1	.500

SINGLE-GAME HIGHS [all-time ranking]:

At bats: 1, UMass Lowell, Mar 06, 2020; UMass Lowell, Mar 07, 2020 $\,$

Field chances: 2, UMass Lowell, Mar 06, 2020 Assists: 1, UMass Lowell, Mar 06, 2020





Matthew Beck	

Year	avg	gp-gs	ab	r	h	2b	3b	hr	rbi	tb	slg%	bb	hbp	SO	gdp	ob%	sf	sh	sb-att		ро	а	е	fld%
2017	.000	0-0	0	0	0	0	0	0	0	0	.000	0	0	0	0	.000	0	0	0-0		0	2	0	1.000
2018	.000	0-0	0	0	0	0	0	0	0	0	.000	0	0	0	0	.000	0	0	0-0		1	3	2	.667
2019	.000	0-0	0	0	0	0	0	0	0	0	.000	0	0	0	0	.000	0	0	0-0		1	6	2	.778
2020	.000	0-0	0	0	0	0	0	0	0	0	.000	0	0	0	0	.000	0	0	0-0		0	1	0	1.000
TOTAL	.000	0-0	0	0	0	0	0	0	0	0	.000	0	0	0	0	.000	0	0	0-0		2	12	4	.778
Year	era	w-l	арр	gs	cg	sho	SV	ip	h	1	r e	r bl) SO	2b	3b	hr		bf	bavg	wp	hbp	bk	sfa	sha
2017	3.65	1-0	20	2	0	0/0	0	24.2	14	. 1	1 10) 1	1 21	4	. 0	3	10	00	.167	2	3	0	0	1
2018	3.67	4-1	23	2	0	0/2	1	34.1	25	5 1	15 14	1 2	3 45	1	1	2	15	59	.195	2	6	0	0	2
2019	2.05	3-0	27	0	0	0/1	0	44.0	30) 1	3 10) 2	39	4	. 1	2	18	39	.195	4	4	0	2	4
2020	0.00	1-0	7	0	0	0/0	0	12.0	5	,	1 ()	7 11	1	0	0	4	48	.125	0	1	0	0	0
TOTAL	2.66	9-1	77	4	0	0/3	1	115.0	74	. 4	10 34	1 66	116	10	2	7	49	96	.182	8	14	0	2	. 7

SINGLE-GAME HIGHS [all-time ranking]:

Innings pitched: 4.0, vs Mississippi State, May 22, 2019; vs Florida, May 25, 2018

Walks allowed: 4, vs Florida, May 25, 2018 Strikeouts: 6, Northwestern State, May 15, 2018 Batters faced: 20, vs Florida, May 25, 2018 Field chances: 3, Texas A&M, Apr 06, 2019 Putouts: 1, Arkansas, May 06, 2018 Assists: 3, Texas A&M, Apr 06, 2019

Runners CS: 1, 4 times

Year	avg	gp-gs	ab	r	h	2b	3b	hr	rbi	tb	slg%	bb	hbp	so	gdp	ob%	sf	sh	sb-att	ро	а	е	fld%
2019	.279	62-58	219	30	61	3	0	10	52	94	.429	19	5	41	6	.339	8	0	1-2	338	23	4	.989
2020	.313	17-17	64	6	20	4	1	1	12	29	.453	4	0	6	2	.353	0	0	0-0	135	4	0	1.000
TOTAL	.286	79-75	283	36	81	7	1	11	64	123	.435	23	5	47	8	.342	8	0	1-2	473	27	4	.992

SINGLE-GAME HIGHS [all-time ranking]:

Hits: 3, 10 times

Doubles: 2 [t-3rd], Indiana, Feb 15, 2020 Triples: 1 [t-5th], Southern, Feb 18, 2020

Home runs: 2 [t-2nd], California, Mar 09, 2019; Ole Miss, May 05, 2019

Total bases: 9, Ole Miss, May 05, 2019

RBI: 4, vs UL Lafayette, Apr 16, 2019; Southern, Feb 27, 2019

Runs scored: 3, Ole Miss, May 05, 2019

Walks: 2, at Southern, Apr 09, 2019; at Alabama, Apr 27, 2019; Bryant, Feb 23, 2019

Hit by pitch: 1, 5 times

Struck out: 3, at Texas, Mar 03, 2019

Sac flies: 1, 8 times

At bats: 6, Ole Miss, May 05, 2019 Stolen bases: 1, Bryant, Feb 22, 2019

Caught stealing: 1, at Missouri, Apr 12, 2019; at Mizzou, Apr 12, 2019

Field chances: 14, 4 times

Putouts: 14, at Missouri, Apr 12, 2019; at Mizzou, Apr 12, 2019; Eastern Kentucky, Feb 22, 2020

Assists: 2, Kentucky, Mar 17, 2019





Drew Bianco	

Year	avg	gp-gs	ab	r	h	2b	3b	hr	rbi	tb	slg%	bb	hbp	so	gdp	ob%	sf	sh	sb-att	ро	а	е	fld%
2019	.176	39-16	68	16	12	3	0	3	14	24	.353	7	12	23	0	.348	2	2	1-1	51	15	4	.943
2020	.074	13-8	27	9	2	1	0	0	2	3	.111	7	1	10	0	.286	0	1	2-2	11	1	0	1.000
TOTAL	.147	52-24	95	25	14	4	0	3	16	27	.284	14	13	33	0	.331	2	3	3-3	62	16	4	.951

SINGLE-GAME HIGHS [all-time ranking]:

Hits: 2, Lamar, Apr 23, 2019

Doubles: 1, 4 times

Home runs: 1, Lamar, Apr 23, 2019; Air Force, Feb 17, 2019; Ole Miss, May 03, 2019

Total bases: 5, Lamar, Apr 23, 2019 RBI: 3, Lamar, Apr 23, 2019

Runs scored: 2, 6 times Walks: 3, UMass Lowell, Mar 06, 2020

Hit by pitch: 1, 12 times

Struck out: 3, Air Force, Feb 17, 2019

Sac flies: 1, Florida, Apr 20, 2019; vs Mississippi State, May 24, 2019

Sac bunts: 1, Holy Cross, Mar 06, 2019; UMass Lowell, Mar 07, 2020; Kentucky, Mar 16, 2019

At bats: 6, Air Force, Feb 17, 2019

Stolen bases: 1, Southern, Feb 18, 2020; UMass Lowell, Mar 07, 2020; Texas Southern, Mar 13, 2019

Field chances: 9, Southeastern La., Feb 19, 2019 Putouts: 8, Southeastern La., Feb 19, 2019

Assists: 4, at Missouri, Apr 13, 2019; at Mizzou, Apr 13, 2019

				[Col	lier (Cran	ford												
Year	avq	ap-as	ab	r	h	2b	3b	hr	rbi	tb	slg%	bb	hbp	so	adp	ob%	sf	sh	sb-att	ро	а	e	fld%
2020		15-11		5	8						.357										27	0	
TOTAL	.286	15-11	28	5	8	2	0	0	6	10	.357	2	3	7	1	.394	0	5	0-1	13	27	0	1.000

SINGLE-GAME HIGHS [all-time ranking]:

Hits: 3, UMass Lowell, Mar 07, 2020

Doubles: 1, Southeastern La., Mar 03, 2020 Total bases: 3, UMass Lowell, Mar 07, 2020

RBI: 2, UMass Lowell, Mar 06, 2020; UMass Lowell, Mar 07, 2020

Runs scored: 3, UMass Lowell, Mar 07, 2020

Walks: 1, vs Texas, Feb 28, 2020; vs Baylor, Feb 29, 2020

Hit by pitch: 1, vs Oklahoma, Mar 01, 2020; Southeastern La., Mar 03, 2020; UMass Lowell, Mar 08, 2020

Struck out: 2, Eastern Kentucky, Feb 23, 2020

Sac bunts: 1, 5 times

At bats: 4, Eastern Kentucky, Feb 23, 2020; UMass Lowell, Mar 07, 2020

Caught stealing: 1, vs Oklahoma, Mar 01, 2020

Field chances: 6, Louisiana Tech, Feb 26, 2020; UMass Lowell, Mar 08, 2020

Putouts: 3, Louisiana Tech, Feb 26, 2020 Assists: 5, UMass Lowell, Mar 08, 2020





Giovanni	DiGiacomo

Year	avg	gp-gs	ab	r	h	2b	3b	hr	rbi	tb	slg%	bb	hbp	so	gdp	ob%	sf	sh	sb-att	ро	а	е	fld%
2019	.275	53-33	138	31	38	3	1	1	15	46	.333	22	2	46	1	.376	3	1	6-8	40	0	0	1.000
2020	.351	13-12	37	9	13	2	1	0	4	17	.459	5	0	12	0	.429	0	1	5-6	33	0	0	1.000
TOTAL	.291	66-45	175	40	51	5	2	1	19	63	.360	27	2	58	1	.386	3	2	11-14	73	0	0	1.000

SINGLE-GAME HIGHS [all-time ranking]:

Hits: 3, vs Baylor, Feb 29, 2020; UMass Lowell, Mar 06, 2020

Doubles: 1, 5 times

Triples: 1 [t-5th], Texas A&M, Apr 06, 2019; UMass Lowell, Mar 08, 2020

Home runs: 1, vs Mississippi State, May 22, 2019

Total bases: 5, UMass Lowell, Mar 08, 2020; vs Mississippi State, May 22, 2019

RBI: 3, vs Mississippi State, May 22, 2019

Runs scored: 3, Bryant, Feb 22, 2019; UMass Lowell, Mar 06, 2020

Walks: 2, 4 times

Hit by pitch: 1, at Missouri, Apr 13, 2019; at Mizzou, Apr 13, 2019; Bryant, Feb 22, 2019

Struck out: 3, 6 times

Sac flies: 1, California, Mar 08, 2019; at Mississippi State, Mar 30, 2019; vs Mississippi State, May 22, 2019

Sac bunts: 1, Indiana, Feb 15, 2020; at Mississippi State, Mar 29, 2019

At bats: 6, vs Mississippi State, May 22, 2019

Stolen bases: 2, Louisiana Tech, Feb 26, 2020; UMass Lowell, Mar 07, 2020

Caught stealing: 1, Louisiana Tech, Feb 26, 2020; at Georgia, Mar 24, 2019; vs Mississippi State, May 22, 2019

Field chances: 9, at Missouri, Apr 14, 2019; at Miszou, Apr 14, 2019 Putouts: 9, at Missouri, Apr 14, 2019; at Miszou, Apr 14, 2019

				[Bra	den l	Dou	ghty												
Year	avg	gp-gs	ab	r	h	2b	3b	hr	rbi	tb	slg%	bb	hbp	so	qdp	ob%	sf	sh	sb-att	ро	а	е	fld%
2020	.000	4-0	2	0	0	0	0	0	0	0		0	0	1	0	.000	0	0	0-0	0	2	0	1.000
TOTAL	.000	4-0	2	0	0	0	0	0	0	0	.000	0	0	1	0	.000	0	0	0-0	0	2	0	1.000

SINGLE-GAME HIGHS [all-time ranking]: Struck out: 1, UMass Lowell, Mar 06, 2020

At bats: 1, UMass Lowell, Mar 06, 2020; UMass Lowell, Mar 07, 2020 Field chances: 1, Southern, Feb 18, 2020; UMass Lowell, Mar 07, 2020 Assists: 1, Southern, Feb 18, 2020; UMass Lowell, Mar 07, 2020





Cade Doughty

Year	avg	gp-gs	ab	r	h	2b	3b	hr	rbi	tb	slg%	bb	hbp	SO	gdp	ob%	sf	sh	sb-att	ро	а	е	fld%
2020	.278	16-16	54	7	15	1	0	2	12	22	.407	5	3	8	1	.365	1	0	4-5	19	27	4	.920
TOTAL	.278	16-16	54	7	15	1	0	2	12	22	.407	5	3	8	1	.365	1	0	4-5	19	27	4	.920

SINGLE-GAME HIGHS [all-time ranking]:

Hits: 3, UMass Lowell, Mar 06, 2020 Doubles: 1, vs Baylor, Feb 29, 2020

Home runs: 1, Indiana, Feb 14, 2020; Southeastern La., Mar 03, 2020

Total bases: 5, Southeastern La., Mar 03, 2020 RBI: 3, UMass Lowell, Mar 06, 2020 Runs scored: 2, Indiana, Feb 14, 2020

Walks: 2, Indiana, Feb 14, 2020

Hit by pitch: 1, Indiana, Feb 15, 2020; Southeastern La., Mar 03, 2020; UMass Lowell, Mar 07, 2020

Struck out: 2, Louisiana Tech, Feb 26, 2020; vs Oklahoma, Mar 01, 2020

Sac flies: 1, Indiana, Feb 15, 2020 At bats: 5, Southern, Feb 18, 2020

Stolen bases: 1, Indiana, Feb 15, 2020; at Nicholls, Feb 19, 2020; UMass Lowell, Mar 06, 2020

Caught stealing: 1, Southeastern La., Mar 03, 2020 Field chances: 7, vs Baylor, Feb 29, 2020 Putouts: 4, vs Baylor, Feb 29, 2020

Assists: 3, Southern, Feb 18, 2020; vs Baylor, Feb 29, 2020; UMass Lowell, Mar 08, 2020

								G	aviii	Dug	as												
Year	avg	gp-gs	ab	r	h	2b	3b	hr	rbi	tb	slg%	bb	hbp	so	gdp	ob%	sf	sh	sb-att	ро	а	е	fld%
2019	.186	19-10	43	1	8	2	0	0	6	10	.233	5	0	13	1	.265	1	0	1-1	25	15	0	1.000
2020	.286	13-7	28	6	8	0	0	3	5	17	.607	4	2	10	0	.412	0	0	0-1	11	11	0	1.000
TOTAL	225	20 17	71	7	16	2	Λ	2	11	27	200	0	2	22	4	205	4	^	1.0	26	26	Λ	1 000

Cavilla Durana

SINGLE-GAME HIGHS [all-time ranking]:

Hits: 2, at Alabama, Apr 27, 2019; UMass Lowell, Mar 08, 2020; Ole Miss, May 03, 2019

Doubles: 1, Bryant, Feb 23, 2019; Ole Miss, May 03, 2019 Home runs: 2 [t-2nd], UMass Lowell, Mar 08, 2020 Total bases: 8, UMass Lowell, Mar 08, 2020

RBI: 4, UMass Lowell, Mar 08, 2020

Runs scored: 2, Southern, Feb 18, 2020; UMass Lowell, Mar 08, 2020

Walks: 2, Southern, Feb 18, 2020; Bryant, Feb 24, 2019

Hit by pitch: 1, Southern, Feb 18, 2020; Eastern Kentucky, Feb 23, 2020

Struck out: 3, at Nicholls, Feb 19, 2020 Sac flies: 1, Ole Miss, May 03, 2019 At bats: 6, Ole Miss, May 05, 2019 Stolen bases: 1, at Alabama, Apr 28, 2019 Field chances: 8, Bryant, Feb 24, 2019 Putouts: 8, Bryant, Feb 24, 2019

Assists: 4, Indiana, Feb 15, 2020





Devin Fontenot

Year	avg	gp-gs	ab	r	h	2b	3b	hr	rbi	tb	slg%	bb	hbp	so	gdp	ob%	sf	sh	sb-att	t	ро	а	е	fld%
2018	.000	0-0	0	0	0	0	0	0	0	0	.000	0	0	0	0	.000	0	0	0-0		1	4	1	.833
2019	.000	0-0	0	0	0	0	0	0	0	0	.000	0	0	0	0	.000	0	0	0-0		4	4	0	1.000
2020	.000	0-0	0	0	0	0	0	0	0	0	.000	0	0	0	0	.000	0	0	0-0		0	1	0	1.000
TOTAL	.000	0-0	0	0	0	0	0	0	0	0	.000	0	0	0	0	.000	0	0	0-0		5	9	1	.933
Year	era	w-l	арр	gs	cg	sho	sv	ip	h		r er	bb	so	2b	3b	hr		bf	bavg	wp	hbp	bk	sfa	sha
2018	6.18	3-1	29	2	0	0/2	0	39.1	35	2	9 27	15	44	9	0	5	17	76	.232	1	7	0	0	3
2019	3.71	5-4	28	3	0	0/2	7	51.0	33	2	3 21	25	54	5	0	4	2	18	.180	4	9	0	0	1
2020	0.90	1-0	7	0	0	0/0	4	10.0	5		1 1	4	17	1	0	0	(39	.143	1	0	0	0	0
TOTAL	4.40	9-5	64	5	0	0/4	11	100.1	73	5	3 49	44	115	15	0	9	4:	33	.198	6	16	0	0	4

SINGLE-GAME HIGHS [all-time ranking]: Innings pitched: 5.0, Kentucky, Mar 16, 2019

Walks allowed: 3, 4 times

Strikeouts: 5, Southeastern La., Mar 03, 2020; at UL-Lafayette, Mar 07, 2018; Kentucky, Mar 16, 2019

Batters faced: 18, vs South Carolina, May 21, 2019

Field chances: 2, Kentucky, Mar 16, 2019; vs UL-Lafayette, Mar 27, 2018

Putouts: 1, 4 times

Assists: 2, Kentucky, Mar 16, 2019 Runners CS: 1, at Auburn, May 19, 2018

				Aaron George																					
Year	avg	gp-gs	ab	r	h	2b	3b	hr	rbi	tb	slg	ı%	bb	hbp	so	gdp	ob%	sf	sh	sb-att		ро	а	е	fld%
2019	.000	0-0	0	0	0	0	0	0	0	0	.00	00	0	0	0	0	.000	0	0	0-0		0	2	1	.667
TOTAL	.000	0-0	0	0	0	0	0	0	0	0	.00	00	0	0	0	0	.000	0	0	0-0		0	2	1	.667
Year	era	w-l	арр	gs	cg	sho	sv	ip) ł	1	r	er	bb	so_	2k	3 b	hr		bf	bavg	wp	hbp	bk	sfa	sha
2019	6.49	3-1	21	0	0	0/0	0	26.1	31	1 :	20	19	19	31	6	3 0	4	1	34	.292	1	6	1	2	1
2020	5.14	0-0	7	0	0	0/0	0	7.0) 5	5	4	4	3	11	() (0		30	.200	2	2	0	0	0
TOTAL	6 21	3-1	28	Ο	Λ	0/0	0	33 1	36	3	24	23	22	42	6	6 0	1	1	64	275	3	8	1	2	1

SINGLE-GAME HIGHS [all-time ranking]:

Innings pitched: 3.0, Louisiana Tech, May 07, 2019 Walks allowed: 4, Texas Southern, Mar 13, 2019

Strikeouts: 5, at Nicholls, Feb 19, 2020

Batters faced: 18, Louisiana Tech, May 07, 2019

Field chances: 1, Holy Cross, Mar 06, 2019; Texas Southern, Mar 13, 2019; vs Mississippi State, May 24, 2019

Assists: 1, Holy Cross, Mar 06, 2019; vs Mississippi State, May 24, 2019

Runners CS: 1, at Missouri, Apr 14, 2019; at Mizzou, Apr 14, 2019; McNeese State, Mar 26, 2019



Year 2019 2020 TOTAL

2021 LSU Baseball Individual Career History



Jacob Hasty	
-------------	--

Year	avg	gp-gs	ab	r	h	2b	3b	hr	rbi	tb	slg%	bb	hbp	so	gdp	ob%	sf	sh	sb-att		ро	а	е	fld%
2020	.000	0-0	0	0	0	0	0	0	0	0	.000	0	0	0	0	.000	0	0	0-0		0	1	0	1.000
TOTAL	.000	0-0	0	0	0	0	0	0	0	0	.000	0	0	0	0	.000	0	0	0-0		0	1	0	1.000
Year	era	w-l	арр	gs	cg	sho	sv	ip) h		r er	bb) so	2b	3b	hr		bf	bavg	wp	hbp	bk	sfa	sha
<u>Year</u> 2020	era 0.00	w-I 0-0	арр 7	gs 0	cg	sho 0/0	sv	ip 4.2		l <u> </u>	r er		so so 4	2 b		<u>hr</u>		bf 24	bavg .071	wp	hbp 1	bk	sfa 1	sha 1

SINGLE-GAME HIGHS [all-time ranking]:

Innings pitched: 1.0, Eastern Kentucky, Feb 23, 2020; UMass Lowell, Mar 06, 2020

Walks allowed: 2, Indiana, Feb 15, 2020; UMass Lowell, Mar 08, 2020 Strikeouts: 2, Louisiana Tech, Feb 26, 2020; UMass Lowell, Mar 06, 2020

Batters faced: 4, Indiana, Feb 15, 2020; Eastern Kentucky, Feb 23, 2020; UMass Lowell, Mar 06, 2020

Field chances: 1, UMass Lowell, Mar 08, 2020 Assists: 1, UMass Lowell, Mar 08, 2020

							,	Jage	n HI														
avg	gp-gs	ab	r	h	2b	3b	hr	rbi	tb	slg%	bb	hbp	so	gdp	ob%	sf	sh	sb-att		ро	а	е	fld%
.000	0-0	0	0	0	0	0	0	0	0	.000	0	0	0	0	.000	0	0	0-0		0	2	0	1.000
.000	0-0	0	0	0	0	0	0	0	0	.000	0	0	0	0	.000	0	0	0-0		2	0	0	1.000
.000	0-0	0	0	0	0	0	0	0	0	.000	0	0	0	0	.000	0	0	0-0		2	2	0	1.000
era	w-l	арр	gs	cg	sho	sv	j	р	h	r ei	· bl	b so	2b	3b	hr		bf	bavg	wp	hbp	bk	sfa	sha

Year 2019 1.80 1-0 2 2 0 0/0 0 10.0 6 2 2 3 2 0 0 40 .162 0 0 0 0 0 2020 0.00 0-0 4 0 0 0/0 2 11.2 1 0 0 5 17 1 0 0 41 .028 1 0 0 0 0 **TOTAL** 0.83 1-0 21.2 81 .096 0 1

Indon IIII

SINGLE-GAME HIGHS [all-time ranking]:

Innings pitched: 5.0, Air Force, Feb 17, 2019; Bryant, Feb 24, 2019

Walks allowed: 3, Eastern Kentucky, Feb 21, 2020

Strikeouts: 8, Air Force, Feb 17, 2019

Batters faced: 20, Air Force, Feb 17, 2019; Bryant, Feb 24, 2019

Field chances: 2, UMass Lowell, Mar 07, 2020 Putouts: 2, UMass Lowell, Mar 07, 2020

Assists: 1, Air Force, Feb 17, 2019; Bryant, Feb 24, 2019





Ma'Khail Hilliard

v						01										1.0/								fi 10/
Year	avg	gp-gs	ab	r	<u>h</u>	2b	3b	hr	rbi	tb	slg%	bb	hbp	SO	gdp	ob%	sf	sh	sb-att		ро	a	е	fld%
2018	.000	0-0	0	0	0	0	0	0	0	0	.000	0	0	0	0	.000	0	0	0-0		5	8	2	.867
2019	.000	0-0	0	0	0	0	0	0	0	0	.000	0	0	0	0	.000	0	0	0-0		3	4	0	1.000
2020	.000	0-0	0	0	0	0	0	0	0	0	.000	0	0	0	0	.000	0	0	0-0		1	0	0	1.000
TOTAL	.000	0-0	0	0	0	0	0	0	0	0	.000	0	0	0	0	.000	0	0	0-0		9	12	2	.913
Year	era	w-l	арр	gs	cg	sho	sv	ip	h	1	r e	r bl	so so	2b	3b	hr		bf	bavg	wp	hbp	bk	sfa	sha
2018	3.79	9-5	17	12	1	0/1	0	76.0	70) 3	32 32	2 3	70	17	0	4	3	29	.247	11	6	0	4	5
2019	5.32	0-4	21	6	0	0/1	0	44.0	43	3 2	29 26	6 16	5 57	5	0	6	1	95	.250	11	4	1	1	2
2020	0.00	1-0	1	0	0	0/0	0	1.0	0)	0 () ′	1	0	0	0		4	.000	0	0	0	0	0
TOTAL	4.31	10-9	39	18	1	0/2	0	121.0	113	3 6	51 58	3 48	3 128	22	2 0	10	5	28	.247	22	10	1	5	7

SINGLE-GAME HIGHS [all-time ranking]: Innings pitched: 7.1, at Auburn, May 18, 2018 Walks allowed: 5, Alabama, May 12, 2018 Strikeouts: 9, Mississippi State, Mar 31, 2018 Batters faced: 30, at Auburn, May 18, 2018

Field chances: 2, at Texas A&M, Apr 07, 2018; at Ole Miss, Apr 27, 2018; Hawaii, Mar 11, 2018

Putouts: 1, 10 times Assists: 1, 12 times

Runners CS: 1, Hawaii, Mar 11, 2018; Nicholls, Mar 20, 2019; vs Florida, May 23, 2018

								Bran	don	Kar	mine	r													
<u>Year</u>	avg	gp-gs	ab	r	h	2b	3b	hr	rbi	tb	slg	%	bb	hbp	so	gdp	ob%	sf	sh	sb-att		ро	а	е	fld%
2020	.000	0-0	0	0	0	0	0	0	0	0	.00	0	0	0	0	0	.000	0	0	0-0		2	3	1	.833
TOTAL	.000	0-0	0	0	0	0	0	0	0	0	.00	0	0	0	0	0	.000	0	0	0-0		2	3	1	.833
Year	era	w-l	арр	gs	cg	sho	sv	ij	p l	h	r	er	bb	so	2t	3b	hr		bf	bavg	wp	hbp	bk	sfa	sha
2020	2.84	3-1	7	4	0	0/0	0	12.2	2 12	2	8	4	5	12	3	3 0	1		60	.235	0	3	0	1	0
TOTAL	2.84	3-1	7	4	0	0/0	0	12.2	2 12	2	8	4	5	12	3	3 0	1		60	.235	0	3	0	1	0

SINGLE-GAME HIGHS [all-time ranking]:

Innings pitched: 3.0, Southeastern La., Mar 03, 2020

Walks allowed: 1, Indiana, Feb 14, 2020; Southern, Feb 18, 2020; Southeastern La., Mar 03, 2020 Strikeouts: 2, Southern, Feb 18, 2020; Eastern Kentucky, Feb 23, 2020; Southeastern La., Mar 03, 2020

Batters faced: 14, Southeastern La., Mar 03, 2020

Field chances: 4, Indiana, Feb 14, 2020

Putouts: 1, Indiana, Feb 14, 2020; Louisiana Tech, Feb 26, 2020

Assists: 2, Indiana, Feb 14, 2020

Runners CS: 1, Louisiana Tech, Feb 26, 2020





Α	J Labas

Year	avg	gp-gs	ab	r	h	2b	3b	hr	rbi	tb	slg%	bb	hbp	so	gdp	ob%	sf	sh	sb-att		ро	а	е	fld%
2018	.000	0-0	0	0	0	0	0	0	0	0	.000	0	0	0	0	.000	0	0	0-0		2	7	0	1.000
2020	.000	0-0	0	0	0	0	0	0	0	0	.000	0	0	0	0	.000	0	0	0-0		0	4	0	1.000
TOTAL	.000	0-0	0	0	0	0	0	0	0	0	.000	0	0	0	0	.000	0	0	0-0		2	11	0	1.000
Year	era	w-l	арр	gs	cg	sho	sv	ip	h		r er	bb) so	2b	3b	hr		bf	bavg	wp	hbp	bk	sfa	sha
2018	3.48	6-2	13	10	1	1/1	0	54.1	54	2	1 21	7	7 32	13	1	3	2	23	.256	3	2	0	1	2
2020	3.55	1-2	4	4	0	0/0	0	25.1	16	1	0 10	3	3 20	2	. 1	3	(96	.178	0	2	0	1	0
TOTAL	3.50	7-4	17	14	1	1/1	Λ	79.2	70	3	1 31	10	52	15	. 2	6	3.	19	.233	3	4	Λ	2	2

SINGLE-GAME HIGHS [all-time ranking]: Innings pitched: 9.0 [t-1st], Lamar, Apr 24, 2018

Walks allowed: 1, 11 times Strikeouts: 9, Lamar, Apr 24, 2018 Batters faced: 33, Lamar, Apr 24, 2018

Field chances: 2, at Tulane, Apr 18, 2018; Lamar, Apr 24, 2018; Indiana, Feb 15, 2020

Putouts: 1, Lamar, Apr 24, 2018; vs UL-Lafayette, Mar 27, 2018 Assists: 2, at Tulane, Apr 18, 2018; Indiana, Feb 15, 2020

								Land	lon N	/lar	cea	IJΧ														
Year	avg	gp-gs	ab	r	h	2b	3b	hr	rbi	tb	sl	g%	bb	hbp	so	gdp	ob%	sf	sh	sb-att		ро	а	е	fld%	
2019	.000	0-0	0	0	0	0	0	0	0	0	.0	00	0	0	0	0	.000	0	0	0-0		4	7	0	1.000	
2020	.000	0-0	0	0	0	0	0	0	0	0	.0	00	0	0	0	0	.000	0	0	0-0		0	1	0	1.000	
TOTAL	.000	0-0	0	0	0	0	0	0	0	0	.0	00	0	0	0	0	.000	0	0	0-0		4	8	0	1.000	
Year	era	w-l	арр	gs	cg	sho	sv	ij	p	h	r	er	bb	so_	2b	3b	hr		bf	bavg	wp	hbp	bk	sfa	sha	
2019	4.66	5-2	15	14	0	0/0	0	58.0	0 6	8	39	30	20	43	12	2 0	3	2	57	.293	7	3	0	0	2	
2020	2.70	2-0	4	4	0	0/0	0	23.	1 1	9	7	7	7	22	6	1	2	9	96	.224	2	1	0	2	. 1	
TOTAL	4.09	7-2	19	18	0	0/0	0	81.	1 8	7	46	37	27	65	18	1	5	3	53	.274	9	4	0	2	3	

SINGLE-GAME HIGHS [all-time ranking]:

Innings pitched: 8.0, Eastern Kentucky, Feb 22, 2020

Walks allowed: 4, at Texas, Mar 02, 2019 Strikeouts: 8, UMass Lowell, Mar 07, 2020

Batters faced: 28, Eastern Kentucky, Feb 22, 2020; vs Auburn, May 23, 2019

Field chances: 3, Army, Feb 16, 2019; at Arkansas, May 11, 2019

Putouts: 1, Bryant, Feb 23, 2019; at Arkansas, May 11, 2019; vs Auburn, May 23, 2019

Assists: 3, Army, Feb 16, 2019

Runners CS: 1, at Southern, Apr 09, 2019; Eastern Kentucky, Feb 22, 2020





Alex Milazzo	

Year	avg	gp-gs	ab	r	h	2b	3b	hr	rbi	tb	slg%	bb	hbp	SO	gdp	ob%	sf	sh	sb-att	ро	а	е	fld%
2020	.186	16-13	43	9	8	1	0	1	6	12	.279	9	1	9	0	.340	0	0	3-4	105	14	0	1.000
TOTAL	.186	16-13	43	9	8	1	0	1	6	12	.279	9	1	9	0	.340	0	0	3-4	105	14	0	1.000

SINGLE-GAME HIGHS [all-time ranking]:

Hits: 2, vs Texas, Feb 28, 2020 Doubles: 1, Indiana, Feb 15, 2020 Home runs: 1, vs Baylor, Feb 29, 2020 Total bases: 4, vs Baylor, Feb 29, 2020

RBI: 3, Indiana, Feb 15, 2020

Runs scored: 3, Eastern Kentucky, Feb 23, 2020 Walks: 3, UMass Lowell, Mar 06, 2020 Hit by pitch: 1, UMass Lowell, Mar 08, 2020

Struck out: 2, vs Texas, Feb 28, 2020

At bats: 4, 6 times

Stolen bases: 1, Indiana, Feb 15, 2020; Eastern Kentucky, Feb 21, 2020; Louisiana Tech, Feb 26, 2020

Caught stealing: 1, vs Baylor, Feb 29, 2020 Field chances: 17, vs Texas, Feb 28, 2020 Putouts: 16, vs Texas, Feb 28, 2020 Assists: 5, Eastern Kentucky, Feb 22, 2020

Runners CS: 1, 5 times

Mitchell Sanford	

Year	avg	gp-gs	ab	r	h	2b	3b	hr	rbi	tb	slg%	bb	hbp	so	gdp	ob%	sf	sh	sb-att	ро	а	е	fld%
2020	.250	9-4	12	5	3	0	0	0	2	3	.250	2	1	3	0	.400	0	1	1-1	2	0	0	1.000
TOTAL	.250	9-4	12	5	3	0	0	0	2	3	.250	2	1	3	0	.400	0	1	1-1	2	0	0	1.000

SINGLE-GAME HIGHS [all-time ranking]:

Hits: 1, UMass Lowell, Mar 06, 2020; UMass Lowell, Mar 07, 2020 Total bases: 1, UMass Lowell, Mar 06, 2020; UMass Lowell, Mar 07, 2020 RBI: 1, UMass Lowell, Mar 07, 2020; UMass Lowell, Mar 08, 2020

Runs scored: 2, UMass Lowell, Mar 07, 2020

Walks: 1, UMass Lowell, Mar 07, 2020; UMass Lowell, Mar 08, 2020

Hit by pitch: 1, UMass Lowell, Mar 07, 2020

Struck out: 1, Eastern Kentucky, Feb 22, 2020; UMass Lowell, Mar 07, 2020; UMass Lowell, Mar 08, 2020

Sac bunts: 1, UMass Lowell, Mar 07, 2020

At bats: 3, Eastern Kentucky, Feb 22, 2020; UMass Lowell, Mar 08, 2020

Field chances: 2, UMass Lowell, Mar 08, 2020 Putouts: 2, UMass Lowell, Mar 08, 2020





Hayden Travinski

Year	avg	gp-gs	ab	r	h	2b	3b	hr	rbi	tb	slg%	bb	hbp	SO	gdp	ob%	sf	sh	sb-att	ро	a	е	fld%
2020	.059	9-3	17	1	1	0	0	1	1	4	.235	0	0	7	1	.059	0	0	0-0	10	0	0	1.000
TOTAL	.059	9-3	17	1	1	0	0	1	1	4	.235	0	0	7	1	.059	0	0	0-0	10	0	0	1.000

SINGLE-GAME HIGHS [all-time ranking]:

Hits: 1, Southern, Feb 18, 2020 Home runs: 1, Southern, Feb 18, 2020 Total bases: 4, Southern, Feb 18, 2020 RBI: 1, Southern, Feb 18, 2020 Runs scored: 1, Southern, Feb 18, 2020 Struck out: 2, at Nicholls, Feb 19, 2020

At bats: 4, Indiana, Feb 14, 2020

Field chances: 4, Eastern Kentucky, Feb 23, 2020; UMass Lowell, Mar 06, 2020 Putouts: 4, Eastern Kentucky, Feb 23, 2020; UMass Lowell, Mar 06, 2020

								Trer	nt Vie	tme	eier				1										
V			-1-		_	O.L.	21-		:	41-	-10/					_	- I- O/	- 4	-1-	-144			_		£1-10/
Year	avg	gp-gs	ab	r	h	2b	3b	hr	rbi	tb	slg%	bb	hbp	S0	gd	р	ob%	sf	sh	sb-att		ро	a	е	fld%
2018	.000	0-0	0	0	0	0	0	0	0	0	.000	0	0	0	(0	.000	0	0	0-0		0	2	0	1.000
2019	.000	0-0	0	0	0	0	0	0	0	0	.000	0	0	0	(0	.000	0	0	0-0		2	3	1	.833
TOTAL	.000	0-0	0	0	0	0	0	0	0	0	.000	0	0	0	(0	.000	0	0	0-0		2	5	1	.875
Year	era	w-l	арр	qs	cq	sho	sv	ip	h		r e	ır b	ıb s	so 2	!b	3b	hr		bf	bavg	qw	hbp	bk	sfa	sha
				ys	cy		31									JU	- 1111				wp	пор	DΚ		3110
2018	4.91	1-0	16	0	0	0/0	0	22.0	21	1	12 1	2 1	3 1	9	3	1	4	10	00	.263	5	5	2	2	0
2019	5.24	3-1	25	0	0	0/1	1	34.1	36	2	21 2	0 1	1 3	34	4	0	4	1	55	.267	2	4	0	1	4
2020	3.38	1-0	4	0	0	0/0	0	5.1	5		3	2	2	3	2	0	2	:	23	.238	2	0	0	0	0
TOTAL	4.96	5-1	45	0	0	0/1	1	61.2	62	3	36 3	4 2	6 5	6	9	1	10	2	78	.263	9	9	2	3	4

SINGLE-GAME HIGHS [all-time ranking]: Innings pitched: 4.0, Kentucky, Mar 16, 2019 Walks allowed: 3, at Mississippi State, Mar 28, 2019

Strikeouts: 6, Kentucky, Mar 16, 2019 Batters faced: 18, Kentucky, Mar 16, 2019 Field chances: 2, Kentucky, Mar 16, 2019

Putouts: 1, California, Mar 09, 2019; Kentucky, Mar 16, 2019

Assists: 1, 6 times

Runners CS: 1, New Orleans, Feb 21, 2018; at Mississippi State, Mar 28, 2019; McNeese State, May 09, 2018



2020 LSU Baseball Overall Statistics for LSU (as of Mar 19, 2020) (All games Sorted by Batting avg)

Record: 12-5 Home: 11-2 Away: 0-1 Neutral: 1-2 SEC: 0-0

Player	avg	gp-gs	ab	r	h	2b	3b	hr	rbi	tb	slg%	bb	hp	so	gdp	ob%	sf	sh	sb-att	ро	а	е	fld%
7 Giovanni DiGiacomo	.351	13-12	37	9	13	2	1	0	4	17	.459	5	0	12	0	.429	0	1	5-6	33	0	0	1.000
8 Daniel Cabrera	.345	17-17	58	14	20	3	0	2	12	29	.500	14	0	12	2	.466	1	0	6-6	33	0	0	1.000
24 Cade Beloso	.313	17-17	64	6	20	4	1	1	12	29	.453	4	0	6	2	.353	0	0	0-0	135	4	0	1.000
4 Cade Doughty	.278	16-16	54	7	15	1	0	2	12	22	.407	5	3	8	1	.365	1	0	4-5	19	27	4	.920
17 Zack Mathis	.262	17-17	61	10	16	1	1	1	9	22	.361	10	2	15	1	.368	3	0	1-1	4	32	4	.900
13 Saul Garza	.229	14-14	48	9	11	1	1	3	12	23	.479	6	1	12	3	.321	1	0	0-0	40	2	0	1.000
20 Alex Milazzo	.186	16-13	43	9	8	1	0	1	6	12	.279	9	1	9	0	.340	0	0	3-4	105	14	0	1.000
16 Collier Cranford	.286	15-11	28	5	8	2	0	0	6	10	.357	2	3	7	1	.394	0	5	0-1	13	27	0	1.000
6 Gavin Dugas	.286	13-7	28	6	8	0	0	3	5	17	.607	4	2	10	0	.412	0	0	0-1	11	11	0	1.000
22 Mitchell Sanford	.250	9-4	12	5	3	0	0	0	2	3	.250	2	1	3	0	.400	0	1	1-1	2	0	0	1.000
14 Maurice Hampton Jr.	.231	10-7	26	5	6	1	0	0	3	7	.269	2	1	8	1	.310	0	0	2-4	15	0	0	1.000
9 Wes Toups	.222	9-2	9	1	2	2	0	0	0	4	.444	3	1	4	0	.462	0	0	0-0	5	0	0	1.000
3 Hal Hughes	.154	11-4	13	1	2	0	0	0	3	2	.154	1	0	3	0	.200	1	0	0-0	5	10	2	.882
5 Drew Bianco	.074	13-8	27	9	2	1	0	0	2	3	.111	7	1	10	0	.286	0	1	2-2	11	1	0	1.000
25 Hayden Travinski	.059	9-3	17	1	1	0	0	1	1	4	.235	0	0	7	1	.059	0	0	0-0	10	0	0	1.000
23 CJ Willis	.000	5-1	4	0	0	0	0	0	0	0	.000	1	0	3	0	.200	0	0	0-0	6	0	0	1.000
45 Braden Doughty	.000	4-0	2	0	0	0	0	0	0	0	.000	0	0	1	0	.000	0	0	0-0	0	2	0	1.000
2 Zach Arnold	.000	2-0	2	0	0	0	0	0	0	0	.000	0	0	0	0	.000	0	0	0-0	0	1	1	.500
Totals	.253	17	533	97	135	19	4	14	89	204	.383	75	16	130	12	.358	7	8	24-31	453	153	13	.979
Opponents	.186	17	531	49	99	20	2	11	47	156	.294	63	16	157	5	.287	10	5	13-20	423	148	26	.956

LOB - Team (119), Opp (123). DPs turned - Team (7), Opp (13). IBB - Team (1), Beloso 1, Opp (3). Picked off - Cabrera 1, DiGiacomo 1.

(All games Sorted by Earned run avg)

Player	era	w-l	арр с	gs	cg	sho	sv	ip	h	r	er	bb	so	2b	3b	hr	b/avg	wp	hp	bk :	sfa	sha
18 Cole Henry	1.89	2-1	4	4	0	0/0	0	19.0	15	6	4	6	23	1	0	1	.231	0	2	1	2	2
11 Landon Marceaux	2.70	2-0	4	4	0	0/0	0	23.1	19	7	7	7	22	6	1	2	.224	2	1	0	2	1
26 AJ Labas	3.55	1-2	4	4	0	0/0	0	25.1	16	10	10	3	20	2	1	3	.178	0	2	0	1	0
27 Matthew Beck	0.00	1-0	7	0	0	0/0	0	12.0	5	1	0	7	11	1	0	0	.125	0	1	0	0	0
44 Jaden Hill	0.00	0-0	4	0	0	0/0	2	11.2	1	0	0	5	17	1	0	0	.028	1	0	0	0	0
47 Jacob Hasty	0.00	0-0	7	0	0	0/0	0	4.2	1	0	0	7	4	0	0	0	.071	1	1	0	1	1
52 Ma'Khail Hilliard	0.00	1-0	1	0	0	0/0	0	1.0	0	0	0	1	1	0	0	0	.000	0	0	0	0	0
57 Michael Lagarrigue	0.00	0-0	1	0	0	0/0	0	0.0	1	0	0	1	0	0	0	0	1.000	0	0	0	0	0
28 Devin Fontenot	0.90	1-0	7	0	0	0/0	4	10.0	5	1	1	4	17	1	0	0	.143	1	0	0	0	0
21 Nick Storz	1.04	0-0	6	0	0	0/0	0	8.2	5	1	1	3	9	0	0	1	.172	1	1	0	0	1
37 Brandon Kaminer	2.84	3-1	7	4	0	0/0	0	12.2	12	8	4	5	12	3	0	1	.235	0	3	0	1	0
10 Eric Walker	3.18	0-1	5	1	0	0/0	0	5.2	3	3	2	4	4	1	0	0	.167	0	3	0	1	0
30 Trent Vietmeier	3.38	1-0	4	0	0	0/0	0	5.1	5	3	2	2	3	2	0	2	.238	2	0	0	0	0
32 Aaron George	5.14	0-0	7	0	0	0/0	0	7.0	5	4	4	3	11	0	0	0	.200	2	2	0	0	0
29 Chase Costello	7.71	0-0	3	0	0	0/0	0	2.1	5	2	2	1	1	2	0	0	.500	0	0	0	2	0
46 Rye Gunter	11.57	0-0	2	0	0	0/0	0	2.1	1	3	3	4	2	0	0	1	.125	0	0	0	0	0
Totals	2.38	12-5	17	17	0	0/0	6	151.0	99	49	40	63	157	20	2	11	.186	10	16	1	10	5
Opponents	5.04	5-12	17	17	1	2/1	3	141.0	135	97	79	75	130	19	4	14	.253	20	16	1	7	8

PB - Team (4), Garza 2, Milazzo 2, Opp (2). Pickoffs - Team (2), Milazzo 2, Opp (2). SBA/ATT - Milazzo (5-10), Garza (8-9), Walker (3-4), Henry (0-4), Gunter (2-2), Kaminer (1-2), Marceaux (1-2), Costello (1-1), Storz (1-1), Hill (1-1), Beck (1-1), George (1-1), Fontenot (1-1).



2020 LSU Baseball Game Results for LSU (as of Mar 19, 2020) (All games)

Date	Opponent		Score	Inns	Overall	SEC	Pitcher of record	Attend	Time
Feb 14, 2020	INDIANA	W	8-1	9	1-0-0	0-0-0	Henry (W 1-0)	11421	3:20
Feb 15, 2020	INDIANA-1	W	7-4	9	2-0-0	0-0-0	Vietmeier (W 1-0)	10859	3:07
Feb 15, 2020	INDIANA-2	L	2-7	9	2-1-0	0-0-0	Labas (L 0-1)	10508	3:18
Feb 18, 2020	SOUTHERN	W	8-3	9	3-1-0	0-0-0	Hilliard (W 1-0)	9761	3:04
Feb 19, 2020	at Nicholls	L	2-4	9	3-2-0	0-0-0	Walker (L 0-1)	2641	3:30
Feb 21, 2020	EASTERN KENTUCKY	L	0-2	9	3-3-0	0-0-0	Henry (L 1-1)	9806	3:35
Feb 22, 2020	EASTERN KENTUCKY	W	6-3	9	4-3-0	0-0-0	Marceaux (W 1-0)	10381	2:43
Feb 23, 2020	EASTERN KENTUCKY	W	10-2	9	5-3-0	0-0-0	Labas (W 1-1)	9868	2:34
Feb 26, 2020	LOUISIANA TECH	W	7-1	9	6-3-0	0-0-0	Kaminer (W 1-0)	9912	3:14
Feb 28, 2020	vs Texas	W	4-3	9	7-3-0	0-0-0	Henry (W 2-1)	15735	2:44
Feb 29, 2020	vs Baylor	L	4-6	9	7-4-0	0-0-0	Kaminer (L 1-1)	15972	3:13
^Mar 01, 2020	vs #22 Oklahoma	L	0-1	9	7-5-0	0-0-0	Labas (L 1-2)	11528	2:15
Mar 03, 2020	SOUTHEASTERN LA.	W	6-3	9	8-5-0	0-0-0	Kaminer (W 2-1)	10065	3:17
Mar 06, 2020	UMASS LOWELL	W	11-2	9	9-5-0	0-0-0	Beck (W 1-0)	10254	3:16
Mar 07, 2020	UMASS LOWELL	W	12-2	9	10-5-0	0-0-0	Marceaux (W 2-0)	10684	2:45
Mar 08, 2020	UMASS LOWELL	W	6-4	9	11-5-0	0-0-0	Fontenot (W 1-0)	10321	2:24
Mar 11, 2020	SOUTH ALABAMA	W	4-1	9	12-5-0	0-0-0	Kaminer (W 3-1)	10008	2:34

() extra inning game



Score by innings

2020 LSU Baseball Games Summary for LSU (as of Mar 19, 2020) (All games)

7 8

9

Total

6

5

LSU Opponen		,,,	10 3	16 3	22 7	11 3	13 9	11 8	0	12 3	2 7	97 49	
		C Non-C Hoi Aw N D Niç vs Î	d when Over conferen onferen me gam yay gam leutral s bay gam ght gam	rall ce ce es es ite es es ter	12-{ 0-(12-{ 11-; 0- 1-; 6-; 3-;) 5 2 1 1 2 3 3				Afte Afte	er 6 leac trai 7 leac trai er 8 leac trai	ling tied ding ling tied ding ling	11-1 1-3 0-1 11-0 1-4 0-1 12-0 0-5 0-0
		1-R 2-R 5+R	ght star tun gam tun gam tun gam tra innin	es es es	9-2 1-3 1-3 6-3 0-0	1 3 1					home r 1 home home r	run	5-3 4-1 3-1
			Shutor g 0-2 ru 3-5 ru	ns ns	0-2 0-4 2-7	4 1		0	ppo		home round to home 2+ h	run HRs	8-1 3-3 1-1
			6-9 ru . 10+ ru	ns	7-0 3-0)					de 0 err 1 e 2+ err	rror	6-1 4-3 2-1
			3-5 ru 6-9 ru . 10+ ru	ns ns	6-2 6-2 0-2 0-0	1 2			0	•••	de 0 err 1 e 2+ err	rror	2-1 6-3 4-1
	S			1st rst	7-0 2-1 7-1 5-4	1 1			Oı	ut-hit b	it oppon y oppon lits are	nent	9-0 2-4 1-1
Record v Runs W-L	vhen te 0 0-2	eam sco 1 0-0	res: 2 0-2	3 0-0	4 2-		5 0-0	6 3-0)	7 2-0	8 2-0	9 0-0	10+ 3-0
Record v Runs W-L	vhen o 0 0-0	pponent 1 3-1	t scores 2 3-1	3 4-0	4 2-		5 0-0	6 0-1		7 0-1	8 0-0	9 0-0	10+ 0-0
Record v Inn. W-L	vhen le 1 6-0	e ading a 2 9-1	fter: 3 10-1	4 11-1	5 10		6 11-1	7 11-0	0	8 12-0			
Record v Inn. W-L	vhen ti 1 1-1	railing af 2 1-1	iter: 3 0-3	4 1-3	5 2-		6 1-3	7 1-4		8 0-5			
Record v Inn. W-L	vhen ti 1 5-4	ed after: 2 2-3	3 2-1	4 0-1	5 0-		6 0-1	7 0-1		8 0-0			
Current v	vinnina	streak: 5	i										

1 2

3

Current winning streak: 5 Longest winning streak: 5 Longest losing streak: 2

Home attendance : 133848 (13 dates avg = 10296) Away attendance : 45876 (4 dates avg = 11469) Total attendance: 179724 (17 dates avg = 10572)

#2 Zach Arnold - 2 games (All games)

Date	Opponent	Pos	AB	R	Н	RBI	2B	3B	HR	BB	SB	CS	HBP	SAC	SF	GDP	K	PO	Α	Ε	Avg
Mar 06	ÚMASS LOWELL	2b	1	0	0	0	0	0	0	0	0	0	0	0	0	0	0	0	1	1	.00Ŏ
Mar 07	UMASS LOWELL	2b/ss	1	0	0	0	0	0	0	0	0	0	0	0	0	0	0	0	0	0	.000
Totals		0as	2	0	0	0	0	0	0	0	0	0	0	0	0	0	0	0	1	1	.000

On base pct. .000 • Slugging pct. .000

#27 Matthew Beck - 7 appearances (All games)

Date Feb 14	Opponent INDIANA	GS	IP 2.0	н 0	R 0	ER 0	BB	so 2	2B 0	3 B 0	HR 0	WP 0	BK 0	HBP 0	IBB 0	Score 8-1	W-L 0-0	Sv 0	ERA 0.00	NP 38
Feb 18	SOUTHERN		2.0	1	0	0	1	1	0	0	0	0	0	0	0	8-3	0-0	0	0.00	24
Feb 21	EASTERN KENTUCKY		1.1	0	0	0	1	1	0	0	0	0	0	1	0	0-2	0-0	0	0.00	21
Feb 26	LOUISIANA TECH		1.1	0	0	0	0	1	0	0	0	0	0	0	0	7-1	0-0	0	0.00	16
Feb 29	vs Baylor		1.1	2	0	0	1	1	0	0	0	0	0	0	0	4-6	0-0	0	0.00	28
Mar 06	UMASS LOWELL		3.0	2	1	0	2	4	1	0	0	0	0	0	0	11-2	1-0	0	0.00	50
<u>Mar 11</u>	SOUTH ALABAMA		1.0	0	0	0	1	1	0	0	0	0	0	0	0	4-1	1-0	0	0.00	21
Totals		0	12.0	5	1	0	7	11	1	0	0	0	0	1	0	42-16	1-0	0	0.00	-

#24 Cade Beloso - 17 games (All games)

Date Feb 14	Opponent INDIANA	Pos *1b	AB 5	R 0	H 2	RBI ()	2B	3B ()	HR ()	BB ()	SB ()	cs 0	HBP	SAC ()	SF ()	GDP ()	K 0	PO 7	A 0	E 0	Avg .400
Feb 15	INDIANA-1	*ĺĎ	4	Ĭ	3	Ĭ	2	Ŏ	Ŏ	Ŏ	Ŏ	Ŏ	Ŏ	Ŏ	Ŏ	Ĭ	Ŏ	13	Ĭ	Ŏ	.556
Feb 15	INDIANA-2	*1b	3	Ó	Ť	Ò	Ō	Ŏ	Ŏ	Ŏ	Ŏ	Ŏ	Ŏ	Ŏ	Ŏ	Ó	Ŏ	12	Ó	Ŏ	.500
Feb 18	SOUTHERN	*1b	5	0	2	1	0	1	0	0	0	0	Ó	0	0	Ó	0	5	1	0	.471
Feb 19	at Nicholls	*1b	3	0	0	0	0	0	0	1	0	0	0	0	0	0	1	7	0	0	.400
Feb 21	EASTERN KENTUCKY	*1b	4	0	1	0	0	0	0	0	0	0	0	0	0	0	1	10	0	0	.375
Feb 22	EASTERN KENTUCKY	*1b	4	0	1	3	1	0	0	0	0	0	0	0	0	0	1	14	0	0	.357
Feb 23	EASTERN KENTUCKY	*1b	3	1	3	3	0	0	0	1	0	0	0	0	0	0	0	7	0	0	.419
Feb 26	LOUISIANA TECH	*1b	4	Q	2	2	0	0	0	0	0	0	0	0	0	0	0	4	1	0	.429
Feb 28	vs Texas	*1b	4	1	Q	Q	Q	Q	Q	Q	Q	Q	Q	Q	Q	Q	0	5	Q	0	.385
Feb 29	vs Baylor	*1b	3	Q	0	0	Q	0	Q	1	Q	0	0	Q	Q	Q	2	9	Q	0	.357
Mar 01	vs Oklahoma	*1b	3	0	Q	Ō	0	0	0	0	0	0	0	0	0	1	0	5	0	0	.333
Mar 03	SOUTHEASTERN LA.	*1b	4	Ō	1	1	0	0	0	0	0	0	0	0	0	0	0	6	0	0	.327
Mar 06	UMASS LOWELL	*1b	4	1	1	0	Ō	0	0	Q	0	0	0	0	0	0	0	6	Q	0	.321
Mar 07	UMASS LOWELL	*1b	3	1	1	0	1	0	0	1	0	0	0	0	0	0	Q	.5	1	0	.321
Mar 08	UMASS LOWELL	*1b	4	Q	- 1	Q	Õ	Q	Q	Q	Q	Q	Q	Q	Q	Q	1	1 <u>3</u>	Q	Ō	.317
<u>Mar 11</u>	SOUTH ALABAMA	*1b	4_	_1_	1_	1_	<u> </u>	<u> </u>	_1_	<u> </u>	<u>0</u>	<u> 0</u>	<u> </u>	<u>0</u>	<u>0</u>	0	<u> 0</u>	7	<u> </u>	<u>Ŏ</u>	.312
Totals		17gs	64	6	20	12	4	1	1	4	0	0	0	0	0	2	6	135	4	U	.312

On base pct. .353 • Slugging pct. .453

#5 Drew Bianco - 13 games (All games)

Date Feb 14	Opponent INDIANA	Pos *of	AB	R 1	Н	RBI	2B ∩	3 B	HR ∩	BB 1	SB ∩	cs 0	HBP	SAC	SF ∩	GDP ∩	K 1	PO 1	A	E	Avg .000
Feb 15	INDIANA-1	*of	3	2	1	Ö	Ö	Ö	Ö	1	Ö	Ő	Ö	Ö	Ö	Ö	1	1	Ö	Ö	.167
Feb 18	SOUTHERN	*of	3	0	Ó	Ŏ	Ŏ	Ŏ	Ŏ	1	Ž	Ŏ	Ŏ	Ŏ	Ŏ	Ŏ	1	3	Ŏ	Ŏ	.111
Feb 19	at Nicholls	*of	3	0	0	0	0	0	0	0	0	0	0	0	0	0	2	0	0	0	.083
Feb 22	EASTERN KENTUCKY	of	0	0	0	0	0	0	0	0	0	0	0	0	0	0	0	0	0	0	.083
Feb 23	EASTERN KENTUCKY	*of	4	1	0	1	0	0	0	0	0	0	0	0	0	0	0	3	1	0	.062
Feb 26	LOUISIANA TECH	ph	1	0	0	0	0	0	0	0	0	0	0	0	0	0	0	0	0	0	.059
Mar 01	vs Oklahoma	ph/of	1	0	0	0	0	0	0	0	0	0	0	0	0	0	0	0	0	0	.056
Mar 03	SOUTHEASTERN LA.	*of	3	2	1	0	1	0	0	1	0	0	0	0	0	0	2	2	0	0	.095
Mar 06	UMASS LOWELL	*of	2	2	0	0	0	0	0	3	0	0	0	0	0	0	1	1	0	0	.087
Mar 07	UMASS LOWELL	*of	3	1	0	1	0	0	0	0	1	0	1	1	0	0	1	0	0	0	.077
Mar 08	UMASS LOWELL	of	0	0	0	0	0	0	0	0	0	0	0	0	0	0	0	0	0	0	.077
Mar 11	SOUTH ALABAMA	ph	1	0	0	0	0	0	0	0	0	0	0	0	0	0	1	0	0	0	.074
Totals		8gs	27	9	2	2	1	0	0	7	2	0	1	1	0	0	10	11	1	0	.074

On base pct. .286 • Slugging pct. .111

#8 Daniel Cabrera - 17 games (All games)

Date Feb 14 Feb 15 Feb 15 Feb 18	Opponent INDIANA INDIANA-1 INDIANA-2 SOUTHERN	Pos *of/of *of *of *of	AB 4 4 4 3	R 1 0 0 2	H 2 0 1	RBI 0 0 0 0 0	2B 1 0 0	3B 0 0 0	HR 0 0 0	BB 1 0 0 2	\$B 1 0 0 2	cs 0 0 0	0 0 0 0	0 0 0 0	SF 0 0 0 0 0 0	GDP 0 0 0	K 1 0 1	PO 1 2 2 1	A 0 0 0 0 0	0 0 0 0	.500 .250 .250 .250
Feb 19	at Nicholls	*of	2	0	Ŏ	1	Ŏ	0	0	2	0	Õ	0	0	1	Ŏ	0	1	Õ	Ŏ	.235
Feb 21	EASTERN KENTUCKY	*of	2	Ŏ	Ų	Ü	Ŭ	Ŭ	0	2	Ŭ	Ü	Ŭ	Ü	Ü	Ŭ	Ŏ	2	Ü	Ü	.211
Feb 22	EASTERN KENTUCKY	*of	3	2	1	2	Ŭ	Ŏ	1	1	Ų	Ŭ	Ŭ	Ŏ	Ŏ	Ŏ	2	4	Ŭ	Ŏ	.227
Feb 23	EASTERN KENTUCKY	*of	4	2	2	Ŏ	Ŏ	Ŏ	Ŏ	1]	Ŏ	Ŏ	Ŏ	Ŏ	Ŏ	4	4	Ŏ	Ŏ	.269
Feb 26	LO <u>U</u> ISIANA TECH	*of	5	Ũ	2	Ũ	Ũ	Ũ	Ų	Ũ	1	Ũ	Ũ	Ũ	Ũ	Ũ	1	3	Ũ	Ũ	.290
Feb 28	vs Texas	*of	4	2	3	2	Q	Q	1	Q	Q	Q	Q	Q	Q	Q	1	2	Q	Q	.343
Feb 29	vs Baylor	*of	4	2	2	0	0	0	0	0	0	0	0	0	0	0	0	1	0	0	.359
Mar 01	vs Oklahoma	*of	2	0	0	0	0	0	0	1	0	0	0	0	0	0	0	1	0	0	.341
Mar 03	SOUTHEASTERN LA.	*of	4	1	2	1	1	0	0	0	0	0	0	0	0	0	0	3	0	0	.356
Mar 06	UMASS LOWELL	*of	4	0	1	1	0	0	0	0	1	0	0	0	0	1	1	2	0	0	.347
Mar 07	UMASS LOWELL	*of	3	1	2	3	0	0	0	2	0	0	0	0	0	0	1	2	0	0	.365
Mar 08	UMASS LOWELL	*of	2	1	0	0	0	0	0	2	0	0	0	0	0	0	1	1	0	0	.352
Mar 11	SOUTH ALABAMA	*of	4	0	1	2	0	0	0	0	0	0	0	0	0	1	1	3	0	0	.345
Totals		17gs	58	14	20	12	3	0	2	14	6	0	0	0	1	2	12	33	0	0	.345

On base pct. .466 • Slugging pct. .500

#29 Chase Costello - 3 appearances (All games)

Date	Opponent	GS	IP	Н	R	ER	BB	so	2B	3B	HR	WP	BK	HBP	IBB	Score	W-L	Sv	ERA	NP
Feb 15	INDIANA-2		0.2	1	0	0	0	0	1	0	0	0	0	0	0	2-7	0-0	0	0.00	8
Feb 18	SOUTHERN		1.0	2	1	1	1	1	1	0	0	0	0	0	0	8-3	0-0	0	5.40	29
Mar 03	SOUTHEASTERN LA.		0.2	2	1	1	0	0	0	0	0	0	0	0	0	6-3	0-0	0	7.71	17
Totals	_	0	2.1	5	2	2	1	1	2	0	0	0	0	0	0	16-13	0-0	0	7.71	_

#16 Collier Cranford - 15 games (All games)

Date Feb 14	Opponent INDIANA	Pos ph/2b	AB 1	R 0	H	RBI ∩	2B ∩	3B ∩	HR ∩	BB ∩	SB ∩	cs 0	HBP ∩	SAC	SF ∩	GDP ()	K 1	PO ∩	A 0	E 0	Avg .000
Feb 15	INDIANA-2	SS	Ó	Ŏ	Ŏ	Õ	Õ	Ŏ	Ŏ	Ŏ	Ŏ	Ŏ	ŏ	Õ	Õ	ŏ	Ó	Õ	Õ	Ŏ	.000
Feb 18	SOUTHERN	2b	Ŏ	Ŏ	Ŏ	Ŏ	Ŏ	Ŏ	Ŏ	Ŏ	Ŏ	Ŏ	Ŏ	Ŏ	Ŏ	Ŏ	Ŏ	Ŏ	Ŏ	Ŏ	.000
Feb 21	EASTERN KENTUCKY	SS	0	0	0	0	0	0	0	0	0	0	0	0	0	0	0	0	1	0	.000
Feb 22	EASTERN KENTUCKY	*ss	3	0	0	0	0	0	0	0	0	0	0	0	0	0	0	2	3	0	.000
Feb 23	EASTERN KENTUCKY	*ss	4	0	0	1	0	0	0	0	0	0	0	0	0	0	2	1	1	0	.000
Feb 26	LOUISIANA TECH	*ss	3	0	1	0	0	0	0	0	0	0	0	1	0	1	0	3	3	0	.091
Feb 28	vs Texas	*ss	1	0	0	0	0	0	0	1	0	0	0	1	0	0	1	1	1	0	.083
Feb 29	vs Baylor	*ss	2	0	0	0	Q	0	0	1	0	0	Q	1	0	0	1	2	2	0	.071
Mar 01	vs Oklahoma	*ss	1	Q	Q	Q	Q	0	0	0	Q	1	1	Q	0	Q	Q	1	1	Q	.067
Mar 03	SOUTHEASTERN LA.	*ss	2	Q	1	1	1	0	0	0	0	0	1	1	0	0	1	Q	2	0	.118
Mar 06	UMASS LOWELL	*ss	2	1	1	2	0	0	0	0	0	0	0	1	0	0	0	1	3	0	.158
Mar 07	UMASS LOWELL	*ss	4	3	3	2	0	0	0	0	0	0	Ō	0	0	0	Q	Ō	3	0	.261
Mar 08	UMASS LOWELL	*ss	2	Q	0	0	Ō	0	0	0	0	0	1	0	0	0	1	1	5	0	.240
<u>Mar 11</u>	SOUTH ALABAMA	<u>*ss</u>	3	_1_	2	0	_1_	0	0	0	0	<u> 0</u>	0	0	0	<u> 0</u>	<u>0</u>	1_	2	0	.286
Totals		11gs	28	5	8	6	2	0	0	2	0	1	3	5	0	1	7	13	27	0	.286

On base pct. .394 • Slugging pct. .357

#7 Giovanni DiGiacomo - 13 games (All games)

Date	Opponent	Pos	AB	R	Н	RBI	2B	3B	HR	BB	SB	cs	HBP S	SAÇ	SF	GDP	K	PO	A	E	Avg
Feb 15	INDIANA-1	*of	1	1	Ŭ	Ŭ	Ŭ	Ų	Ŭ	1	Ų	Ų	Ŭ	ı	Ų	Ü	1	ا	Ü	Ü	.000
Feb 15	INDIANA-2	*of	3	Ū	Ū	Ų	Ū	Ū	Ū	Ū	Ū	Ū	Ū	Ū	Ū	Ū	<u>!</u>	Ş	Ū	Ū	.000
Feb 21	EASTERN KENTUCKY	ph	0	0	0	0	0	0	0	0	0	0	0	0	0	0	0	0	0	0	.000
Feb 22	EASTERN KENTUCKY	ph *of	3	0	1	0	0	0	0	0	1	0	0	0	0	0	0	2	0	0	.143
Feb 26	LOUISIANA TECH	*of	2	2	1	0	0	0	0	2	2	1	0	0	0	0	0	3	0	0	.222
Feb 28	vs Texas	*of	4	0	0	0	0	0	0	0	0	0	0	0	0	0	3	2	0	0	.154
Feb 29	vs Baylor	*of	4	0	3	0	0	0	0	0	0	0	0	0	0	0	1	0	0	0	.294
Mar 01	vs Okľahoma	*of	3	0	0	0	0	0	0	0	0	0	0	0	0	0	3	7	0	0	.250
Mar 03	SOUTHEASTERN LA.	*of	3	1	1	1	0	0	0	1	0	0	0	0	0	0	0	5	0	0	.261
Mar 06	UMASS LOWELL	*of	3	3	3	1	1	0	0	1	0	0	0	0	0	0	0	2	0	0	.346
Mar 07	UMASS LOWELL	*of	4	1	2	2	0	0	0	0	2	0	0	0	0	0	0	4	0	0	.367
Mar 08	UMASS LOWELL	*of	4	1	2	0	1	1	0	0	0	0	0	0	0	0	1	1	0	0	.382
<u>Mar 11</u>	SOUTH ALABAMA	*of	3	0	0	0	0	0	0	0	0	0	0	0	0	0	2	3	0	0	.351
Totals		12gs	37	9	13	4	2	1	0	5	5	1	0	1	0	0	12	33	0	0	.351

On base pct. .429 • Slugging pct. .459

#45 Braden Doughty - 4 games (All games)

Date	Opponent	Pos	AB	R	Н	RBI	2B	3B	HR	BB	SB	CS	HBP	SAC	SF	GDP	K	PO	Α	Ε	Avg
Feb 14	INDIANA	1b	0	0	0	0	0	0	0	0	0	0	0	0	0	0	0	0	0	0	.00Ŏ
Feb 18	SOUTHERN	1b	0	0	0	0	0	0	0	0	0	0	0	0	0	0	0	0	1	0	.000
Mar 06	UMASS LOWELL	ph	1	0	0	0	0	0	0	0	0	0	0	0	0	0	1	0	0	0	.000
<u>Mar 07</u>	UMASS LOWELL	ph/2b	1	0	0	0	0	0	0	0	0	0	0	0	0	0	0	0	1	0	.000
Totals		0gs	2	0	0	0	0	0	0	0	0	0	0	0	0	0	1	0	2	0	.000

On base pct. .000 • Slugging pct. .000

#4 Cade Doughty - 16 games (All games)

Date	Opponent	Pos	AB	R	Н	RBI	2B	3B	HR	ВВ	SB	cs	НВР	SAC	SF	GDP	K	РО	Α	Е	Avg
Feb 14	INDIANA	*2b	2	2	1	2	0	0	1	2	0	0	0	0	0	0	0	2	2	0	.500
Feb 15	INDIANA-1	*2b	3	1	1	0	0	0	0	0	1	0	1	0	0	0	0	2	1	0	.400
Feb 15	INDIANA-2	*dh	3	0	0	1	0	0	0	0	0	0	0	0	1	0	0	0	0	0	.250
Feb 18	SOUTHERN	*3b	5	0	0	0	0	0	0	0	0	0	0	0	0	0	0	0	3	1	.154
Feb 19	at Nicholls	*2b	4	0	1	0	0	0	0	1	1	0	0	0	0	0	0	0	1	1	.176
Feb 21	EASTERN KENTUCKY	*2b	4	0	0	0	0	0	0	1	0	0	0	0	0	0	1	2	2	0	.143
Feb 22	EASTERN KENTUCKY	*2b	1	0	0	0	0	0	0	0	0	0	0	0	0	0	0	1	1	2	.136
Feb 26	LOUISIANA TECH	*2b	4	0	0	0	0	0	0	0	0	0	0	0	0	0	2	0	1	0	.115
Feb 28	vs Texas	*2b	3	0	2	1	0	0	0	0	0	0	0	0	0	0	0	1	0	0	.172
Feb 29	vs Baylor	*2b	4	0	1	1	1	0	0	0	0	0	0	0	0	0	0	4	3	0	.182
Mar 01	vs Okľahoma	*2b	3	0	0	0	0	0	0	0	0	0	0	0	0	0	2	1	2	0	.167
Mar 03	SOUTHEASTERN LA.	*2b	3	1	2	2	0	0	1	0	0	1	1	0	0	0	0	2	1	0	.205
Mar 06	UMASS LOWELL	*2b	3	1	3	3	0	0	0	1	1	0	0	0	0	0	0	3	2	0	.262
Mar 07	UMASS LOWELL	*2b	4	1	1	1	0	0	0	0	0	0	1	0	0	0	1	0	1	0	.261
Mar 08	UMASS LOWELL	*2b	4	0	0	0	0	0	0	0	0	0	0	0	0	1	1	1	3	0	.240
Mar 11	SOUTH ALABAMA	*2b	4	1	3	1	0	0	0	0	1	0	0	0	0	0	1	0	4	0	.278
Totals		16gs	54	7	15	12	1	0	2	5	4	1	3	0	1	1	8	19	27	4	.278

On base pct. .365 • Slugging pct. .407

#6 Gavin Dugas - 13 games (All games)

Date Feb 14	Opponent INDIANA	Pos *of	AB	R ∩	Н	RBI	2B ∩	3B ∩	HR ∩	BB	SB	cs 0	HBP S	SAC	SF ∩	GDP ∩	K	P0 1	A	E	Avg .000
Feb 15	INDIANA-1	ph	1	0	0	Ö	Ö	0	0	0	0	Ö	Ö	Ő	Ö	Ö	1	Ó	0	Ö	.000
Feb 15	INDIANA-2	*2b	3	Ž	Ž	Ŏ	Ŏ	Ŏ	Ŏ	Ŏ	Ŏ	Ŏ	Ŏ	Ŏ	Ŏ	Ŏ	1	Ŏ	4	Ŏ	.125
Feb 18	SOUTHERN	*2b	1	2	1	1	0	0	1	2	0	0	1	0	0	0	0	5	2	0	.222
Feb 19	at Nicholls	*3b	4	0	0	0	0	0	0	0	0	0	0	0	0	0	3	1	1	0	.154
Feb 21	EASTERN KENTUCKY		0	0	0	0	0	0	0	1	0	0	0	0	0	0	0	0	0	0	.154
Feb 22	EASTERN KENTUCKY	ph 2b	2	1	1	0	0	0	0	0	0	0	0	0	0	0	1	0	1	0	.200
Feb 23	EASTERN KENTUCKY	*2b	3	0	0	0	0	0	0	0	0	0	1	0	0	0	1	0	3	0	.167
Mar 03	SOUTHEASTERN LA.	ph	0	0	0	0	0	0	0	1	0	0	0	0	0	0	0	0	0	0	.167
Mar 06	UMASS LOWELL	ph/1b	1	0	0	0	0	0	0	0	0	0	0	0	0	0	0	3	0	0	.158
Mar 07	UMASS LOWELL	ph/1b	1	0	1	0	0	0	0	0	0	0	0	0	0	0	0	1	0	0	.200
Mar 08	UMASS LOWELL	*ˈdh	4	2	2	4	0	0	2	0	0	0	0	0	0	0	1	0	0	0	.250
Mar 11	SOUTH ALABAMA	*of	4	0	2	0	0	0	0	0	0	1	0	0	0	0	0	0	0	0	.286
Totals		7gs	28	6	8	5	0	0	3	4	0	1	2	0	0	0	10	11	11	0	.286

On base pct. .412 • Slugging pct. .607

#28 Devin Fontenot - 7 appearances (All games)

Date Feb 15	Opponent INDIANA-1	GS	IP 2.0	Н 3	R 1	ER 1	вв 1	so 2	2B 0	3B 0	HR 0	WP 1	BK 0	HBP 0	IBB 0	Score 7-4	W-L 0-0	Sv 1	ERA 4.50	NP 38
Feb 22	EASTERN KENTUCKY		1.0	0	0	0	0	2	Ó	0	0	0	0	0	0	6-3	0-0	2	3.00	16
Feb 26	LOUISIANA TECH		1.0	1	0	0	1	1	0	0	0	0	0	0	0	7-1	0-0	2	2.25	21
Mar 01	vs Oklahoma		1.0	1	0	0	0	1	1	0	0	0	0	0	0	0-1	0-0	2	1.80	13
Mar 03	SOUTHEASTERN LA.		2.0	0	0	0	2	5	0	0	0	0	0	0	0	6-3	0-0	3	1.29	46
Mar 08	UMASS LOWELL		2.0	0	0	0	0	4	0	0	0	0	0	0	0	6-4	1-0	3	1.00	21
<u>Mar 11</u>	SOUTH ALABAMA		1.0	0	0	0	0	2	0	0	0	0	0	0	0	4-1	1-0	4	0.90	13
Totals		0	10.0	5	1	1	4	17	1	0	0	1	0	0	0	36-17	1-0	4	0.90	-

#13 Saul Garza - 14 games (All games)

D.1.	0	D	4.0	_		DD1	00	۵.	···	-	00	00	unn	040	0.5	000	17	ВО.		-	
Date	Opponent	Pos	AB	Ŗ	Ĥ	RBI	2B	3B	HŖ	BB	SB	CS	HBP	SAÇ	SF	GDP	Ķ	PO	A	Ě	Avg
Feb 14	INDIANA	*c	2	1	1	3	U	U	1	2	U	0	U	U	U	U	0	8	2	U	.50Ŏ
Feb 15	INDIANA-1	*dh	3	1	1	0	0	0	0	1	0	0	0	0	0	0	1	0	0	0	.400
Feb 15	INDIANA-2	*c	3	0	1	0	0	0	0	0	0	0	0	0	0	1	1	9	0	0	.375
Feb 18	SOUTHERN	*dh	4	2	3	4	0	0	1	0	0	0	0	0	0	1	0	0	0	0	.500
Feb 19	at Nicholls	*c	4	0	0	0	0	0	0	0	0	0	0	0	0	0	1	11	0	0	.375
Feb 21	EASTERN KENTUCKY	*dh	4	0	1	0	0	0	0	0	0	0	0	0	0	0	0	0	0	0	.350
Feb 22	EASTERN KENTUCKY	*dh	4	0	0	0	0	0	0	0	0	0	0	0	0	0	0	0	0	0	.292
Feb 23	EASTERN KENTUCKY	*dh	3	1	0	2	0	0	0	1	0	0	0	0	1	0	2	0	0	0	.259
Feb 26	LOUISIANA TECH	*dh/c	4	0	0	0	0	0	0	1	0	0	0	0	0	0	2	3	0	0	.226
Feb 28	vs Texas	*dh	4	1	1	1	0	1	0	0	0	0	0	0	0	0	3	0	0	0	.229
Feb 29	vs Baylor	*dh	3	1	1	2	0	0	1	1	0	0	0	0	0	0	2	0	0	0	.237
Mar 01	vs Okľahoma	*dh	2	0	0	0	0	0	0	0	0	0	1	0	0	0	0	0	0	0	.225
Mar 03	SOUTHEASTERN LA.	*c	4	1	1	0	0	0	0	0	0	0	0	0	0	1	0	9	0	0	.227
Mar 06	UMASS LOWELL	*dh	4	1	1	0	1	0	0	0	0	0	0	0	0	0	0	0	0	0	.229
Totals	-	14as	48	9	11	12	1	1	3	6	0	0	1	0	1	3	12	40	2	0	.229

On base pct. .321 • Slugging pct. .479

#32 Aaron George - 7 appearances (All games)

Date	Opponent	GS	IP	Н	R	ER	BB	SO	2B	3B	HR	WP	BK	HBP	IBB	Score	W-L	Sv	ERA	NP
Feb 14	INDIANA		1.1	0	0	0	0	2	0	0	0	0	0	1	0	8-1	0-0	0	0.00	15
Feb 15	INDIANA-2		0.2	0	0	0	0	1	0	0	0	0	0	0	0	2-7	0-0	0	0.00	8
Feb 19	at Nicholls		2.1	2	1	1	1	5	0	0	0	0	0	1	0	2-4	0-0	0	2.08	40
Feb 22	EASTERN KENTUCKY		0.0	2	3	3	2	0	0	0	0	1	0	0	0	6-3	0-0	0	8.31	20
Feb 26	LOUISIANA TECH		1.0	1	0	0	0	1	0	0	0	0	0	0	0	7-1	0-0	0	6.75	14
Mar 08	UMASS LOWELL		0.2	0	0	0	0	1	0	0	0	1	0	0	0	6-4	0-0	0	6.00	5
<u>Mar 11</u>	SOUTH ALABAMA		1.0	0	0	0	0	1	0	0	0	0	0	0	0	4-1	0-0	0	5.14	10
Totals		0	7.0	5	4	4	3	11	0	0	0	2	0	2	0	35-21	0-0	0	5.14	-

#46 Rye Gunter - 2 appearances (All games)

Date Feb 15 Feb 19 Totals	Opponent INDIANA-2 at Nicholls	GS	IP 0.2 1.2 2.1	H 1 0	R 3 0	ER 3 0	8B 2 2 4	so 0 2	2B 0 0	3B 0 0	HR 1 0	WP 0 0	BK 0 0	HBP 0 0	0 0 0	Score 2-7 2-4 4-11	W-L 0-0 0-0 0-0	Sv 0 0	ERA 40.50 11.57 11.57	NP 19 29
			#1	4 M	aurio	се На	mpto	on Jr	10 ga	ımes	(All g	james	s)							
Pate Feb 14 Feb 15 Feb 15 Feb 18 Feb 19 Feb 21 Feb 23 Feb 26 Feb 28 Feb 29 Totals On base	Opponent INDIANA INDIANA-1 INDIANA-2 SOUTHERN at Nicholls EASTERN KENTUCKY EASTERN KENTUCKY LOUISIANA TECH vs Texas vs Baylor pct310 • Slugging pct	Pos of of ph *of *of *of *of *of *of *of *of *of	AB 00 15 44 44 22 33 36))) 1) 1 3	0 0 1 1 1 1 2 0	0 0 0 0	BB 3B 0 0 0 0 0 0 0 0 0 0 0 0 0 0 0 0 0 0 1 0 0 0 0	0 0 0 0 0 0	8B 0 0 0 0 0 0 1 1 1	\$B 0 0 0 0 0 0 1 1 1 0 0	cs 0 0 0 1 0 0 0 0 1 0 2	HBP 0 0 0 0 0 0 1 0 0	SAC 0 0 0 0 0 0 0 0 0	\$F 0 0 0 0 0 0 0 0	GDP 0 0 0 0 0 0 0 0 0 1 1 1	K PO 0 0 0 0 0 0 0 2 1 3 2 2 1 3 0 5 2 0 2 0	A 0 0 0 0 0 0 0 0	0	Avg 000 000 000 167 200 214 222 300 261 231
			;	4 47 .	Jaco	b Ha	sty -	7 appe	earand	es (/	All ga	mes)								
Pate Feb 15 Feb 23 Feb 26 Mar 03 Mar 06 Mar 08 Mar 11 Totals	Opponent INDIANA-2 EASTERN KENTUCKY LOUISIANA TECH SOUTHEASTERN LA. UMASS LOWELL UMASS LOWELL SOUTH ALABAMA	GS	0.1 1.0 0.2 0.1 1.0 0.1 1.0 4.2	H 0 0 0 0 1 0 0	R 0 0 0 0 0 0	ER 0 0 0 0 0 0 0 0 0 0 0 0 0 0 0 0 0 0 0	BB 2 0 1 1 0 2 1 7	\$0 0 0 2 0 2 0 2	2B 0 0 0 0 0 0	3B 0 0 0 0 0 0 0	HR 0 0 0 0 0 0	WP 0 0 0 0 0 1 0 0 0 1 1	8K 0 0 0 0 0 0 0	HBP 0 1 0 0 0 0 0	1BB 0 0 0 0 0 1 0	Score 2-7 10-2 7-1 6-3 11-2 6-4 4-1 46-20	W-L 0-0 0-0 0-0 0-0 0-0 0-0 0-0	\$v 0 0 0 0 0 0 0 0 0 0 0 0 0 0 0 0 0 0 0	ERA 0.00 0.00 0.00 0.00 0.00 0.00 0.00	NP 15 12 11 9 16 9
Date	Opponent	GS	ΙP	#18 H	Cole	e Hen ER	ry - 4 BB	4 appea so	aranc 2B	es (A 3B	II gan HR	nes) WP	вк	НВР	IBB	Score	W-L	Sv	ERA	NP
Feb 14 Feb 21 Feb 28 Mar 06 Totals	INDIANA EASTERN KENTUCKY vs Texas UMASS LOWELL	* * * * * 4	4.0 5.0 6.0 4.0 19.0	3 4 5 15	0 2 3 1	0 1 2 1	0 3 2 1	8 3 10 2 23	0 0 0 1	0 0 0 0	0 0 1 0	0 0 0 0	1 0 0 0	1 0 1 0	0 0 0	8-1 0-2 4-3 11-2 23-8	1-0 1-1 2-1 2-1 2-1	0 0 0 0	0.00 1.00 1.80 1.89 1.89	71 87 92 60
				#44	Jad	len Hi	ill - 4	appea	rance	es (A	ll gam	nes)								
Date Feb 15 Feb 21 Feb 28 <u>Mar 07</u> Totals	Opponent INDIANA-2 EASTERN KENTUCKY vs Texas UMASS LOWELL	GS 0	2.0 2.2 3.0 4.0 11.2	H 0 1 0 0	R 0 0 0 0	ER 0 0 0 0 0	BB 1 3 1 0 5	so 3 5 6 3	2B 0 1 0 0	3B 0 0 0 0	HR 0 0 0 0	WP 0 1 0 0 1	8 K 0 0 0 0	HBP 0 0 0 0	0 0 0 0 0	Score 2-7 0-2 4-3 12-2 18-14	W-L 0-0 0-0 0-0 0-0 0-0	Sv 0 0 1 2	ERA 0.00 0.00 0.00 0.00 0.00	NP 28 45 36 37
								d - 1 ap	•				•							
Date Feb 18 Totals	Opponent SOUTHERN	GS	1.0 1.0	H 0	R 0	ER 0	1 1	SO 1	2B 0 0	3B 0	HR 0 0	WP 0	BK 0	0 0	0 0	Score 8-3 8-3	W-L 1-0 1-0	Sv 0 0	0.00 0.00	NP 19

#3 Hal Hughes - 11 games (All games)

Pate Feb 14 Feb 15 Feb 15 Feb 18 Feb 21 Feb 23 Feb 26 Feb 28 Mar 03 Mar 06 Mar 07	Opponent INDIANA INDIANA-1 INDIANA-2 SOUTHERN EASTERN KENTUCKY EASTERN KENTUCKY LOUISIANA TECH vs Texas SOUTHEASTERN LA. UMASS LOWELL UMASS LOWELL	Pos *ss *ss *ss ss pr/2b ph/2b 2b 2b ss 3b	AB 33 20 20 10 01 1	R 1 0 0 0 0 0 0 0	H 0 1 0 0 0 0 0 0 1	RBI 0 2 0 0 0 0 0 0 0	2B 0 0 0 0 0 0 0 0 0	3B 0 0 0 0 0 0 0	HR 0 0 0 0 0 0 0 0 0 0 0 0 0 0 0 0 0 0 0	8B 1 0 0 0 0 0 0 0	\$B 0 0 0 0 0 0 0 0 0	cs 0 0 0 0 0 0 0 0	HBP 0 0 0 0 0 0 0 0	SAC 0 0 0 0 0 0 0	\$F 0 1 0 0 0 0 0 0	GDP 0 0 0 0 0 0	K 0 0 0 0 0 0 0 0 1 0	PO 1 2 0 0 1 1 1 0 0 0 0 0 0 0	A 0 3 1 0 2 1 0 0 0 3 0	E 1 0 1 0 0 0 0 0 0	Avg .000 .167 .125 .125 .100 .100 .091 .091 .083 .154
Mar 07 Totals	UMASS LOWELL	3b 4gs	1 13	<u>0</u> 1	2	3	0	0	0	<u>0</u> 1	0	0	0	0	<u>0</u> 1	0	3	<u>0</u> 5	0 10	2	.1 <u>54</u> .154

On base pct. .200 • Slugging pct. .154

#37 Brandon Kaminer - 7 appearances (All games)

Date	Opponent	GS	IP	H	Ŗ	EŖ	BB	so	2B	3B	HR	WP	BK	HBP	IBB	Score	W-L	Sv	ERA	NP
Feb 14	INDIANA		1.2	U	1	U	1	U	U	U	U	U	U	U	U	8-1	0-0	U	0.00	30
Feb 18	SOUTHERN	*	2.0	2	2	0	1	2	0	0	0	0	0	0	0	8-3	0-0	0	0.00	30
Feb 23	EASTERN KENTUCKY		1.0	0	0	0	0	2	0	0	0	0	0	0	0	10-2	0-0	0	0.00	14
Feb 26	LOUISIANA TECH	*	2.0	1	0	0	0	1	0	0	0	0	0	0	0	7-1	1-0	0	0.00	17
Feb 29	vs Baylor		0.0	2	3	2	0	0	0	0	1	0	0	1	0	4-6	1-1	0	2.70	10
Mar 03	SOUTHEASTERN LA.	*	3.0	3	1	1	1	2	1	0	0	0	0	1	0	6-3	2-1	0	2.79	56
Mar 11	SOUTH ALABAMA	*	3.0	4	1	1	2	5	2	0	0	0	0	1	1	4-1	3-1	0	2.84	59
Totals		4	12.2	12	8	4	5	12	3	0	1	0	0	3	1	47-17	3-1	0	2.84	-

#26 AJ Labas - 4 appearances (All games)

Date	Opponent	GS	IP	Н	R	ER	ВВ	SO	2B	3B	HR	WP	BK	HBP	IBB	Score	W-L	Sv	ERA	NP
Feb 15	INDIANA-2	*	4.1	3	3	3	1	4	0	1	0	0	0	1	0	2-7	0-1	0	6.23	75
Feb 23	EASTERN KENTUCKY	*	7.0	4	2	2	1	6	2	0	0	0	0	0	0	10-2	1-1	0	3.97	76
Mar 01	vs Oklahoma	*	8.0	1	1	1	0	7	0	0	1	0	0	1	0	0-1	1-2	0	2.79	90
<u>Mar 08</u>	UMASS LOWELL	*	6.0	8	4	4	1	3	0	0	2	0	0	0	0	6-4	1-2	0	3.55	92
Totals		4	25.1	16	10	10	3	20	2	$\overline{1}$	3	0	0	2	0	18-14	1-2	0	3.55	_

#57 Michael Lagarrigue - 1 appearance (All games)

Date Feb 15	Opponent INDIANA-2	GS	IP 0.0	н 1	R 0	ER 0	ВВ 1	so 0	2B 0	3B 0	HR 0	WP 0	BK 1	НВР ()	IBB 0	Score 2-7	W-L 0-0	Sv 0	ERA 0.00	NP 7
Totals		0	0.0	1	0	0	1	0	0	0	0	0	0	0	0	2-7	0-0	0	0.00	_

#11 Landon Marceaux - 4 appearances (All games)

Date	Opponent	GS	IP	Н	R	ER	BB	SO	2B	3B	HR	WP	BK	HBP	IBB	Score	W-L	Sv	ERA	NP
Feb 15	INDIANA-1	*	4.1	6	3	3	2	2	1	1	1	0	0	1	0	7-4	0-0	0	6.23	73
Feb 22	EASTERN KENTUCKY	*	8.0	4	0	0	0	6	1	0	0	1	0	0	0	6-3	1-0	0	2.19	80
Feb 29	vs Baylor	*	6.0	5	2	2	2	6	2	0	1	0	0	0	0	4-6	1-0	0	2.45	80
<u>Mar 07</u>	UMASS LOWELL	*	5.0	4	2	2	3	8	2	0	0	1_	0	0	0	12-2	2-0	0	2.70	<u>71</u>
Totals		4	23.1	19	7	7	7	22	6	1	2	2	0	1	0	29-15	2-0	0	2.70	-

#17 Zack Mathis - 17 games (All games)

Date Feb 14	Opponent INDIANA	Pos *3b	AB 4	R 1	Н 2	RBI 2	2B 0	3B 0	HR 0	BB 0	SB 0	cs 0	HBP 0	SAC 0	SF 1	GDP 0	K 2	РО 1	A 1	E 0	Avg .500
Feb 15	INDIANA-1	*3b	4	0	1	0	0	0	0	0	0	0	0	0	0	0	1	1	6	1	.375
Feb 15	INDIANA-2	*3b	4	1	1	1	0	0	1	0	0	0	0	0	0	1	0	0	3	0	.333
Feb 18	SOUTHERN	*ss/3b	3	1	2	1	0	0	0	1	0	0	0	0	1	0	0	1	2	0	.400
Feb 19	at Nicholls	*ss	3	1	2	0	0	0	0	1	1	0	0	0	0	0	0	1	0	0	.444
Feb 21	EASTERN KENTUCKY	*3b	4	0	0	0	0	0	0	0	0	0	0	0	0	0	1	0	3	1	.364
Feb 22	EASTERN KENTUCKY	*3b	3	2	2	0	1	0	0	1	0	0	0	0	0	0	0	0	5	0	.400
Feb 23	EASTERN KENTUCKY	*3b	3	1	1	0	0	0	0	1	0	0	1	0	0	0	0	0	1	0	.393
Feb 26	LOUISIANA TECH	*3b	5	1	3	2	0	1	0	0	0	0	0	0	0	0	1	0	0	0	.424
Feb 28	vs Texas	*3b	4	0	1	0	0	0	0	0	0	0	0	0	0	0	0	0	2	1	.405
Feb 29	vs Baylor	*3b	4	0	0	0	0	0	0	1	0	0	0	0	0	0	2	0	2	1	.366
Mar 01	vs Oklahoma	*3b	4	0	0	0	0	0	0	0	0	0	0	0	0	0	2	0	2	0	.333
Mar 03	SOUTHEASTERN LA.	*3b	3	0	0	0	0	0	0	2	0	0	0	0	0	0	1	0	1	0	.312
Mar 06	UMASS LOWELL	*3b	3	0	0	3	0	0	0	0	0	0	1	0	1	0	0	0	0	0	.294
Mar 07	UMASS LOWELL	*3b	4	0	0	0	0	0	0	1	0	0	0	0	0	0	3	0	0	0	.273
Mar 08	UMASS LOWELL	*3b	2	1	0	Q	0	0	0	2	0	0	0	Q	0	Q	2	0	3	0	.263
<u>Mar 11</u>	SOUTH ALABAMA	*3b	4	_1_	1_	0	0	0	0	0	0	0	0	0	0	0	0	0	_1_	0	.262
Totals		17gs	61	10	16	9	1	1	1	10	1	0	2	0	3	1	15	4	32	4	.262

On base pct. .368 • Slugging pct. .361

#20 Alex Milazzo - 16 games (All games)

Date Feb 14	Opponent INDIANA	Pos	AB 1	R	H	RBI	2B ○	3B	HR	ВВ	SB	CS	НВР	SAC	SF	GDP ∩	K	PO	A	E	Avg 1.000
Feb 14	INDIANA INDIANA-1	*C	1	0	1	3	1	n	0	n	1	n	0	0	ñ	0	1	5	1	0	.400
Feb 15	INDIANA-2	ph	7	Õ	'n	Õ	'n	ñ	ñ	ñ	ó	ñ	Õ	Õ	ñ	ñ	1	Õ	Ó	ñ	.333
Feb 18	SOUTHERN	*C	4	Õ	ĭ	Ŏ	Ŏ	ŏ	ŏ	ŏ	ŏ	Õ	Õ	ŏ	ŏ	Õ	Ó	8	ĭ	Õ	.300
Feb 19	at Nicholls	ph	1	Ŏ	1	Ŏ	Ŏ	Ŏ	Ŏ	Ŏ	Ŏ	Ŏ	Ŏ	Ŏ	Ŏ	Ŏ	Ŏ	Ŏ	Ó	Ŏ	.364
Feb 21	EASTERN KENTUCKY	*C	2	Ŏ	Ó	Ŏ	Ŏ	Ŏ	Ŏ	2	Ť	Ŏ	Ŏ	Ŏ	Ŏ	Ŏ	Ŏ	9	1	Ŏ	.308
Feb 22	EASTERN KENTUCKY	*c	3	1	0	1	0	0	0	1	0	0	0	0	0	0	1	6	5	0	.250
Feb 23	EASTERN KENTUCKY	*C	2	3	1	0	0	0	0	1	0	0	0	0	0	0	0	4	1	0	.278
Feb 26	LOUISIANA TECH	*c	4	1	0	0	0	0	0	0	1	0	0	0	0	0	1	4	1	0	.227
Feb 28	vs <u>T</u> exas	*C	4	Ō	2	Ō	0	0	Ō	Ō	0	Ō	0	0	Q	0	2	16	1	0	.269
Feb 29	vs Baylor	*C	4	1	1	1	0	0	1	1	0	1	0	0	0	0	1	8	1	0	.267
Mar 01	vs Oklahoma	*c	4	Ō	0	0	0	0	0	0	0	0	0	0	0	0	1	8	Q	Ō	.235
Mar 06	UMASS LOWELL	*c	1	2	Ŏ	Ŏ	Ŏ	Ŏ	Ŏ	3	Ŏ	Ŏ	Q	Q	Ŏ	0	Q	4	_1_	Ŏ	.229
Mar 07	UMASS LOWELL	*c	3	1	Ŏ	Q	Ŏ	Ŏ	Ŏ	1	Ŏ	Ŏ	Q	Ŏ	Ŏ	Ŏ.	Ŏ	9	1	Ŏ	.211
Mar 08	UMASS LOWELL	*c	2	Ŏ	Ŏ	1	Ŏ	Ŏ	Ŏ	Ŏ	Ŏ	Ŏ	1	Ŏ	Ŏ	Ŏ	Q	.8	Ŏ	Ŏ	.200
<u>Mar 11</u>	SOUTH ALABAMA	*c	3	<u>0</u>	<u>0</u>	<u> 0</u>	<u> </u>	<u> 0</u>	<u> </u>	<u>0</u>	<u>0</u>	<u> </u>	<u> </u>	<u> 0</u>	<u> 0</u>	<u> 0</u>	_1_	13		<u>0</u>	.186
Totals		13gs	43	9	8	6	1	U	1	9	3	1	1	Ü	U	0	9	105	14	0	.186

On base pct. .340 • Slugging pct. .279

#22 Mitchell Sanford - 9 games (All games)

Date	Opponent	Pos	AB	R	H	RBI	2B	3B	HR	BB	SB	CS	нвр	SAC	SF	GDP	K	PO	A	E	Avg
Feb 14	INDIANA	pr/ot	Ū	Ţ	Ų	Ų	Ų	Ū	Ū	Ū	Ū	Ū	Ū	Ū	Ū	Ū	Ū	Ū	Ū	Ū	.000
Feb 15	INDIANA-1	pr	0	1	0	0	0	0	0	0	0	0	0	0	0	0	0	0	0	0	.000
Feb 18	SOUTHERN	pr	0	0	0	0	0	0	0	0	0	0	0	0	0	0	0	0	0	0	.000
Feb 21	EASTERN KENTUCKY	pr	0	0	0	0	0	0	0	0	0	0	0	0	0	0	0	0	0	0	.000
Feb 22	EASTERN KENTUCKY	*of	3	0	0	0	0	0	0	0	0	0	0	0	0	0	1	0	0	0	.000
Mar 06	UMASS LOWELL	ph/of	1	0	1	0	0	0	0	0	0	0	0	0	0	0	0	0	0	0	.250
Mar 07	UMASS LOWELL	*ḋh	2	2	1	1	0	0	0	1	0	0	1	1	0	0	1	0	0	0	.333
Mar 08	UMASS LOWELL	*of	3	1	0	1	0	0	0	1	0	0	0	0	0	0	1	2	0	0	.222
Mar 11	SOUTH ALABAMA	*dh	3	0	1	0	0	0	0	0	1	0	0	0	0	0	0	0	0	0	.250
Totals		4gs	12	5	3	2	0	0	0	2	1	0	1	1	0	0	3	2	0	0	.250

On base pct. .400 • Slugging pct. .250

#21 Nick Storz - 6 appearances (All games)

Date Feb 15	Opponent INDIANA-1	GS	ІР 1.0	н 1	R 0	ER 0	вв 1	so 0	2B 0	3B 0	HR 0	WP 0	BK 0	HBP 0	IBB 0	Score 7-4	W-L 0-0	Sv 0	ERA 0.00	NP 14
Feb 18	SOUTHERN		3.0	2	0	0	1	3	0	0	Ó	1	0	0	0	8-3	0-0	0	0.00	41
Feb 26	LOUISIANA TECH		1.0	0	0	0	0	1	0	0	0	0	0	0	0	7-1	0-0	0	0.00	14
Feb 29	vs Baylor		0.2	1	1	1	0	1	0	0	1	0	0	0	0	4-6	0-0	0	1.59	16
Mar 03	SOUTHEASTERN LA.		2.0	0	0	0	1	2	0	0	0	0	0	0	0	6-3	0-0	0	1.17	32
<u>Mar 11</u>	SOUTH ALABAMA		1.0	1	0	0	0	2	0	0	0	0	0	1	0	4-1	0-0	0	1.04	16
Totals		0	8.2	5	1	1	3	9	0	0	1	1	0	1	0	36-18	0-0	0	1.04	

#9 Wes Toups - 9 games (All games)

Date	Opponent	Pos	AB	R	Н	RBI	2B	3B	HR	ВВ	SB	cs	HBP	SAC	SF	GDP	K	PO	Α	Ε	Avg
Feb 14	INDIANA	of	0	0	0	0	0	0	0	0	0	0	0	0	0	0	0	1	0	0	.00ŏ
Feb 15	INDIANA-2	*of	3	0	1	0	1	0	0	1	0	0	0	0	0	0	1	1	0	0	.333
Feb 18	SOUTHERN	of	0	0	0	0	0	0	0	0	0	0	0	0	0	0	0	0	0	0	.333
Feb 19	at Nicholls	ph	0	0	0	0	0	0	0	1	0	0	0	0	0	0	0	0	0	0	.333
Feb 21	EASTERN KENTUCKY	*of	3	0	0	0	0	0	0	1	0	0	0	0	0	0	2	1	0	0	.167
Feb 29	vs Baylor	of	1	0	0	0	0	0	0	0	0	0	0	0	0	0	0	0	0	0	.143
Mar 01	vs Okľahoma	ph	1	0	0	0	0	0	0	0	0	0	0	0	0	0	1	0	0	0	.125
Mar 06	UMASS LOWELL	ph/of	1	0	1	0	1	0	0	0	0	0	0	0	0	0	0	1	0	0	.222
Mar 07	UMASS LOWELL	of	0	1	0	0	0	0	0	0	0	0	1	0	0	0	0	1	0	0	.222
Totals		2gs	9	1	2	0	2	0	0	3	0	0	1	0	0	0	4	5	0	0	.222

On base pct. .462 • Slugging pct. .444

#25 Hayden Travinski - 9 games (All games)

Date	Opponent	Pos	AB	R	Н	RBI	2B	3B	HR	BB	SB	CS	HBP	SAC	SF	GDP	K	PO	Α	Ε	Avg
Feb 14	INDIANA	*dh	4	0	0	0	0	0	0	0	0	0	0	0	0	0	1	0	0	0	.00Ŏ
Feb 15	INDIANA-2	ph	1	0	0	0	0	0	0	0	0	0	0	0	0	0	1	0	0	0	.000
Feb 18	SOUTHERN	рh	1	1	1	1	0	0	1	0	0	0	0	0	0	0	0	0	0	0	.167
Feb 19	at Nicholls	*ḋh	3	0	0	0	0	0	0	0	0	0	0	0	0	0	2	0	0	0	.111
Feb 21	EASTERN KENTUCKY	ph	1	0	0	0	0	0	0	0	0	0	0	0	0	0	0	0	0	0	.100
Feb 23	EASTERN KENTUCKY	Ċ	2	0	0	0	0	0	0	0	0	0	0	0	0	0	1	4	0	0	.083
Mar 03	SOUTHEASTERN LA.	*dh	3	0	0	0	0	0	0	0	0	0	0	0	0	1	1	0	0	0	.067
Mar 06	UMASS LOWELL	С	1	0	0	0	0	0	0	0	0	0	0	0	0	0	0	4	0	0	.062
Mar 07	UMASS LOWELL	ph/c	1	0	0	0	0	0	0	0	0	0	0	0	0	0	1_	2	0	0_	.059
Totals		3gs	17	1	1	1	0	0	1	0	0	0	0	0	0	1	7	10	0	0	.059

On base pct. .059 • Slugging pct. .235

#30 Trent Vietmeier - 4 appearances (All games)

Date Feb 15	Opponent INDIANA-1	GS	ІР 1.2	Н 0	R 0	ER 0	BB 0	so 2	2B 0	3B 0	HR 0	WP 1	вк 0	HBP 0	IBB 0	Score 7-4	W-L 1-0	Sv 0	ERA 0.00	NP 24
Feb 19	at Nicholls		1.1	3	2	1	2	1	1	0	1	0	0	0	1	2-4	1-0	0	3.00	40
Feb 26	LOUISIANA TECH		1.1	0	0	0	0	0	0	0	0	0	0	0	0	7-1	1-0	0	2.08	7
Mar 03	SOUTHEASTERN LA.		1.0	2	1	1	0	0	1	0	1	1	0	0	0	6-3	1-0	0	3.38	12
Totals		0	5.1	5	3	2	2	3	2	0	2	2	0	0	1	22-12	1-0	0	3.38	_

#10 Eric Walker - 5 appearances (All games)

Date	Opponent	GS	IΡ	Н	R	ER	BB	SO	2B	3B	HR	WP	BK	HBP	IBB	Score	W-L	Sv	ERA	NP
Feb 15	INDIANA-2		0.1	0	1	0	1	1	0	0	0	0	0	0	0	2-7	0-0	0	0.00	14
Feb 19	at Nicholls	*	2.2	1	1	1	3	2	0	0	0	0	0	2	0	2-4	0-1	0	3.00	60
Feb 26	LOUISIANA TECH		0.2	2	1	1	0	0	1	0	0	0	0	1	0	7-1	0-1	0	4.91	23
Mar 06	UMASS LOWELL		1.0	0	0	0	0	0	0	0	0	0	0	0	0	11-2	0-1	0	3.86	13
<u>Mar 11</u>	SOUTH ALABAMA		1.0	0	0	0	0	1	0	0	0	0	0	0	0	4-1	0-1	0	3.18	9
Totals		1	5.2	3	3	2	4	4	1	0	0	0	0	3	0	26-15	0-1	0	3.18	-

2020 LSU Baseball Team Game-by-Game for LSU (as of Mar 19, 2020) Batting (All games)

Date	Opponent	ab	r	h	rbi	2b	3b	hr	tb	bb	ibb	sb	cs	hbp	sac	sf	gdp	k	ро	а	е	lob	avg
Feb 14	INDIANA	33	8	9	7	1	0	2	16	7	0	1	0	0	0	1	0	8	27	7	2	9	.273
Feb 15	INDIANA	30	7	9	6	3	0	0	12	3	0	2	0	1	1	1	1	6	27	12	1	5	.286
Feb 15	INDIANA	31	2	6	2	1	0	1	10	1	0	0	0	0	0	1	2	7	27	11	1	4	.255
Feb 18	SOUTHERN	34	8	12	8	1	1	3	24	6	0	3	1	1	0	1	1	1	27	11	1	10	.281
Feb 19	at Nicholls	31	2	5	1	0	0	0	5	6	1	2	0	0	0	1	0	10	24	6	2	9	.258
Feb 21	EASTERN KENTUCKY	30	0	3	0	0	0	0	3	7	0	1	0	0	0	0	0	9	27	11	1	10	.233
Feb 22	EASTERN KENTUCKY	30	6	6	6	2	0	1	11	3	0	1	0	0	0	0	0	7	27	16	2	3	.228
Feb 23	EASTERN KENTUCKY	32	10	8	8	0	0	0	8	5	0	2	0	2	0	1	0	9	27	9	0	6	.231
Feb 26	LOUISIANA TECH	35	7	11	6	1	1	0	14	5	0	5	1	1	1	0	1	7	27	7	0	11	.241
Feb 28	vs Texas	31	4	9	4	0	1	1	14	2	0	0	1	0	1	0	0	12	27	5	1	6	.246
Feb 29	vs Baylor	32	4	8	4	1	0	2	15	5	0	0	1	0	1	0	1	11	24	8	1	7	.246
Mar 01	vs Oklahoma	26	0	0	0	0	0	0	0	1	0	0	1	2	0	0	1	11	27	5	0	2	.229
Mar 03	SOUTHEASTERN LA.	29	6	9	6	3	0	1	15	5	0	0	1	2	1	0	2	5	27	6	0	7	.235
Mar 06	UMASS LOWELL	33	11	12	10	3	0	0	15	8	0	2	0	1	1	1	1	4	27	11	1	9	.245
Mar 07	UMASS LOWELL	36	12	12	11	1	0	0	13	6	0	3	0	4	2	0	0	8	27	7	0	12	.252
Mar 08	UMASS LOWELL	27	6	5	6	1	1	2	14	5	0	0	0	2	0	0	1	9	27	14	0	4	.248
Mar 11	SOUTH ALABAMA	33	4	11	4	1	0	1	15	0	0	2	1	0	0	0	1	6	27	7	0	5	.253
Totals		533	97	135	89	19	4	14	204	75	1	24	7	16	8	7	12	130	453	153	13	119	.253

2020 LSU Baseball Team Game-by-Game for LSU (as of Mar 19, 2020) Pitching (All games)

Date	Opponent	ip	h	r	er	bb	so	2b	3b	hr	wp	bk	hbp	dp	ibb	score	w-l	sv	era
Feb 14	INDIANA	9.0	3	1	0	2	12	0	0	0	0	1	2	0	0	8-1	1-0	0	0.00
Feb 15	INDIANA	9.0	10	4	4	4	6	1	1	1	2	0	1	2	0	7-4	2-0	1	2.00
Feb 15	INDIANA	9.0	6	7	6	8	9	1	1	1	0	0	1	0	0	2-7	2-1	1	3.33
Feb 18	SOUTHERN	9.0	7	3	1	5	8	1	0	0	1	0	0	0	0	8-3	3-1	1	2.75
Feb 19	at Nicholls	8.0	6	4	3	8	10	1	0	1	0	0	3	0	1	2-4	3-2	1	2.86
Feb 21	EASTERN KENTUCKY	9.0	4	2	1	7	9	1	0	0	1	0	1	0	0	0-2	3-3	1	2.55
Feb 22	EASTERN KENTUCKY	9.0	6	3	3	2	8	1	0	0	2	0	0	0	0	6-3	4-3	2	2.61
Feb 23	EASTERN KENTUCKY	9.0	4	2	2	1	8	2	0	0	0	0	1	1	0	10-2	5-3	2	2.54
Feb 26	LOUISIANA TECH	9.0	5	1	1	2	7	1	0	0	0	0	1	1	0	7-1	6-3	2	2.36
Feb 28	vs Texas	9.0	4	3	2	3	16	0	0	1	0	0	1	0	0	4-3	7-3	3	2.33
Feb 29	vs Baylor	8.0	10	6	5	3	8	2	0	3	0	0	1	1	0	4-6	7-4	3	2.60
Mar 01	vs Oklahoma	9.0	2	1	1	0	8	1	0	1	0	0	1	0	0	0-1	7-5	3	2.46
Mar 03	SOUTHEASTERN LA.	9.0	7	3	3	5	9	2	0	1	1	0	1	0	0	6-3	8-5	4	2.50
Mar 06	UMASS LOWELL	9.0	8	2	1	3	8	2	0	0	1	0	0	2	0	11-2	9-5	4	2.40
Mar 07	UMASS LOWELL	9.0	4	2	2	3	11	2	0	0	1	0	0	0	0	12-2	10-5	5	2.37
Mar 08	UMASS LOWELL	9.0	8	4	4	3	8	0	0	2	1	0	0	0	1	6-4	11-5	5	2.47
Mar 11	SOUTH ALABAMA	9.0	5	1	1	4	12	2	0	0	0	0	2	0	1	4-1	12-5	6	2.38
Totals		151.0	99	49	40	63	157	20	2	11	10	1	16	7	3	97-49	12-5	6	2.38



2020 LSU Baseball Miscellaneous Stats for LSU (as of Mar 19, 2020) (All games)

Multiple Hit Games	2	3	4	5+	Total
8 Daniel Cabrera	6	1	-	-	7
24 Cade Beloso	3	2	-	-	5
17 Zack Mathis	4	1	-	-	5
7 Giovanni DiGiacomo	2	2	-	-	4
4 Cade Doughty	2	2	-	-	4
16 Collier Cranford	1	1	-	-	2
6 Gavin Dugas	2	-	-	-	2
13 Saul Garza	-	1	-	-	1
14 Maurice Hampton Jr.	1	-	-	-	1
20 Alex Milazzo	1	-	-	-	1
TEAM	22	10	0	0	32

Multiple RBI Games	2	3	4	5+	Total
13 Saul Garza	2	1	1	-	4
8 Daniel Cabrera	3	1	-	-	4
24 Cade Beloso	1	2	-	-	3
17 Zack Mathis	2	1	-	-	3
4 Cade Doughty	2	1	-	-	3
16 Collier Cranford	2	-	-	-	2
6 Gavin Dugas	-	-	1	-	1
7 Giovanni DiGiacomo	1	-	-	-	1
3 Hal Hughes	1	-	-	-	1
14 Maurice Hampton Jr.	1	-	-	-	1
20 Alex Milazzo	-	1	-	-	1
TEAM	15	7	2	0	24

Hitting Streaks	Longest	Current	Reached Base Streaks	Longest	Current
14 Maurice Hampton Jr.	5	-	8 Daniel Cabrera	15	15
24 Cade Beloso	5	5	16 Collier Cranford	9	9
8 Daniel Cabrera	5	1	24 Cade Beloso	9	5
17 Zack Mathis	5	1	13 Saul Garza	7	7
13 Saul Garza	4	2	14 Maurice Hampton Jr.	6	-
7 Giovanni DiGiacomo	4	-	20 Alex Milazzo	5	-
16 Collier Cranford	3	1	17 Zack Mathis	5	5
4 Cade Doughty	3	1	22 Mitchell Sanford	4	4
6 Gavin Dugas	3	3	6 Gavin Dugas	4	3
22 Mitchell Sanford	2	1	7 Giovanni DiGiacomo	4	-
20 Alex Milazzo	2	-	4 Cade Doughty	3	1
25 Hayden Travinski	1	-	5 Drew Bianco	3	-
5 Drew Bianco	1	-	9 Wes Toups	3	2
9 Wes Toups	1	1	3 Hal Hughes	2	1
3 Hal Hughes	1	1	25 Hayden Travinski	1	-
-			23 CJ Willis	1	-



2020 LSU Baseball Miscellaneous Stats for LSU (as of Mar 19, 2020) (All games)

Starting Lineup By Position (Team W-L record when starter)

Starting Lineup By Lineup Spot (Team W-L record when starter)

(-,		(
PITCHER:			LEADOFF:		
18 Cole Henry	4	(3-1)	17 Zack Mathis	8	(6-2)
37 Brandon Kaminer	4	(4-0)	8 Daniel Cabrera	5	(3-2)
26 AJ Labas	4	(2-2)	4 Cade Doughty	4	(3-2)
				4	(3-1)
11 Landon Marceaux	4 1	(3-1)	2ND SPOT:	7	/E 2\
10 Eric Walker	1	(0-1)	4 Cade Doughty	7	(5-2)
CATCHER:	40	(40.0)	20 Alex Milazzo	4 3	(2-2)
20 Alex Milazzo	13	(10-3)	17 Zack Mathis	3	(3-0)
13 Saul Garza	4	(2-2)	5 Drew Bianco	1	(1-0)
FIRST BASE:	47	(40.5)	8 Daniel Cabrera	1	(0-1)
24 Cade Beloso	17	(12-5)	7 Giovanni DiGiacomo	1	(1-0)
SECOND BASE:	4.4	(40.4)	3RD SPOT:	•	(= 4)
4 Cade Doughty	14	(10-4)	8 Daniel Cabrera	8	(7-1)
_6 Gavin Dugas	3	(2-1)	17 Zack Mathis	6	(3-3)
THIRD BASE:			24 Cade Beloso	3	(2-1)
17 Zack Mathis	15	(11-4)	CLEANUP:		
4 Cade Doughty	1	(1-0)	24 Cade Beloso	8	(6-2)
6 Gavin Dugas	1	(0-1)	13 Saul Garza	5	(3-2)
SHORTSTOP:			8 Daniel Cabrera	3	(2-1)
16 Collier Cranford	11	(9-2)	20 Alex Milazzo	1	(1-0)
3 Hal Hughes	4	(2-2)	5TH SPOT:		, ,
17 Zack Mathis	2	(1-1)	13 Saul Garza	8	(5-3)
LEFT FIELD:		` ,	24 Cade Beloso	6 2	(4-2)
5 Drew Bianco	8	(7-1)	22 Mitchell Sanford	2	(2-0)
14 Maurice Hampton Jr.	3	(2-1)	6 Gavin Dugas	1	(1-0)
9 Wes Toups	2	(0-2)	6TH SPOT:		(- /
22 Mitchell Sanford	8 3 2 2	(2-0)	20 Alex Milazzo	4	(3-1)
6 Gavin Dugas	1	(1-0)	4 Cade Doughty	4	(2-2)
23 CJ Willis	1	(0-1)	6 Gavin Dugas	4 3 2	(3-0)
CENTER FIELD:	•	(0 1)	14 Maurice Hampton Jr.	2	(1-1)
7 Giovanni DiGiacomo	12	(9-3)	22 Mitchell Sanford	1	(1-0)
14 Maurice Hampton Jr.	4	(2-2)	9 Wes Toups	<u>i</u>	(0-1)
8 Daniel Cabrera	i	(1-0)	5 Drew Bianco	1	(1-0)
RIGHT FIELD:	'	(10)	13 Saul Garza	i	(1-0)
8 Daniel Cabrera	16	(11-5)	7TH SPOT:	•	(10)
6 Gavin Dugas	1	(1-0)	7 Giovanni DiGiacomo	10	(7-3)
DESIGNATED HITTER:	1	(1-0)	25 Hayden Travinski	3	(2-1)
13 Saul Garza	10	(7-3)	14 Maurice Hampton Jr.	3	(2-1)
25 Hayden Travinski	3	(2-1)	20 Alex Milazzo	1	(1-0)
22 Mitchell Sanford	2	(2-1)	8TH SPOT:	•	(1-0)
6 Gavin Dugas	2 1	(1-0)	5 Drew Bianco	6	(5-1)
	1	(0-1)	20 Alex Milazzo	3	(3-1)
4 Cade Doughty	į	(0-1)		2	(1-1)
			14 Maurice Hampton Jr.		
			6 Gavin Dugas	1	(0-1)
			22 Mitchell Šanford	1	(1-0)
			23 CJ Willis	1	(0-1)
			9 Wes Toups	1	(0-1)
			4 Cade Doughty	1	(1-0)
			7 Giovanni DiGiacomo	1	(1-0)
			9TH SPOT:	4.4	(0.0)
			16 Collier Cranford	11	(9-2)
			3 Hal Hughes	4	(2-2)
			6 Gavin Dugas	2	(1-1)

2021 Fighting Tigers



JADEN HILL RH Pitcher • Jr. Ashdown, Ark.



ZACH ARNOLD Infield • So. Temecula, Calif.



DYLAN CREWS INF/OF • Fr. Longwood, Fla.



CADE DOUGHTY Infield • So. Denham Springs, La.



DREW BIANCO OF/INF • Jr. Oxford, Miss.



GAVIN DUGAS OF/INF • Jr. Houma, La.



GIOVANNI DIGIACOMO Outfield • Jr. Naples, Fla.



MATTHEW
BECK
RH Pitcher • Graduate Student
Alexandria. La.



TY FLOYD RH Pitcher • Fr. Rockmart, Ga.



BRODY DROST Outfield • Fr. Lake Charles, La.



LANDON MARCEAUX RH Pitcher • Jr. Destrehan, La.



JORDAN THOMPSON Infield • Fr. Chula Vista, Calif.



MAURICE HAMPTON JR. Outfield • So. Memphis, Tenn.



COLLIER CRANFORD Infield • So. Zachary, La.



WILL SAFFORD INF/OF • Fr. Baton Rouge, La.



TRE'
MORGAN
First Base • Fr.
New Orleans, La.



ALEX MILAZZO Catcher • So. Zachary, La.



MITCHELL SANFORD Outfield • So. Berwick, La.



CADE BELOSO OF / 1B • Jr. New Orleans, La.



HAYDEN TRAVINSKI Catcher • So. Shreveport, La.



AJ LABAS RH Pitcher • RS-Jr. Fleming Island, Fla.



JAKE WYETH Catcher • Jr. Lake Travis, Texas



DEVIN FONTENOTRH Pitcher • Sr.
The Woodlands, Texas



THEO MILLAS RH Pitcher • Fr. Burnaby, British Columbia




TRENT
VIETMEIER
RH Pitcher • Sr.
Pittsburgh, Pa.




2021 Fighting Tigers




GEORGE
RH Pitcher • Graduate Student
Monroe, La.




MICHAEL FOWLER RH Pitcher • Fr. Trussville, Ala.



BRANDON KAMINER LH Pitcher • Sr. Coral Springs, Fla.



ZACHARY MURRAY RH Pitcher • Fr. Buford, Ga



BROOKS RICE RH Pitcher • Fr. Madison, Miss.



GARRETT EDWARDS RH Pitcher • Fr. Pitkin, La



BLAKE MONEY RH Pitcher • Fr. Spring Hil, Tenn.



BRADEN DOUGHTY Catcher/UTIL • Sr. Denham Springs, La.



ALEX BRADY LH Pitcher • So. Longview, Wash.



JACOB HASTY LH Pitcher • So. Keller, Texas.



WILL HELLMERS RH Pitcher • Fr. Metairie, La.



JAVEN
COLEMAN
LH Pitcher • Fr.
Richmond, Texas



MA'KHAIL HILLIARD RH Pitcher • Sr. Central, La.



PAUL MAINIERI Head Coach



ALAN DUNN Pitching Coach



NOLAN CAIN Assistant Coach.



EDDIE SMITH Hitting Coach.



HUNTER KIEL Student Assistant Coach



NATE FURY Director of Operations



JAMIE TUTKO Director of Video/Scouting



TRAVIS ROY Strength & Conditioning Coach



CORY COUTURE Athletic Trainer



MATTHEW MONTGOMERY Equipment Manager



2021 LSU Baseball Numerical Roster



No.	Name	Pos.	В-Т	Ht.	Wt.	CI.	Hometown (High School/Previous School)
0	Jaden Hill	RHP	R-R	6-4	234	Jr.	Ashdown, Ark. (Ashdown HS)
2	Zach Arnold	INF	R-R	6-2	207	So.	Temecula, Calif. (Great Oak HS)
3	Dylan Crews	INF/OF	R-R	6-0	203	Fr.	Longwood, Fla. (Lake Mary HS)
4	Cade Doughty	INF	R-R	6-1	195	So.	Denham Springs, La. (Denham Springs HS)
5	Drew Bianco	OF/INF	R-R	6-0	203	Jr.	Oxford, Miss. (Oxford HS)
6	Gavin Dugas	OF/INF	R-R	5-10	204	Jr.	Houma, La. (Houma Christian HS)
7	Giovanni DiGiacomo	OF	L-L	6-1	187	Jr.	Naples, Fla. (Canterbury HS)
8	Matthew Beck	RHP	R-R	6-7	236	Gr.	Alexandria, La. (Alexandria HS)
9	Ty Floyd	RHP	R-R	6-2	194	Fr.	Rockmart, Ga. (Rockmart HS)
10	Brody Drost	OF	L-L	6-2	205	Fr.	Lake Charles, La. (Barbe HS)
11	Landon Marceaux	RHP	R-R	6-0	179	Jr.	Destrehan, La. (Destrehan HS)
13	Jordan Thompson	INF	R-R	6-1	176	Fr.	Chula Vista, Calif. (Helix HS)
14	Maurice Hampton Jr.	OF	R-R	6-0	217	So.	Arlington, Tenn. (Memphis University HS)
16	Collier Cranford	INF	R-R	6-0	184	So.	Zachary, La. (Zachary HS)
17	Will Safford	INF/OF	L-R	5-8	163	Fr.	Baton Rouge, La. (University HS)
18	Tre' Morgan	1B	L-L	6-1	191	Fr.	New Orleans, La. (Brother Martin HS)
20	Alex Milazzo	С	R-R	5-10	190	So.	Zachary, La. (Zachary HS)
22	Mitchell Sanford	OF	L-R	6-2	192	So.	Berwick, La. (Berwick HS)
24	Cade Beloso	OF/1B	L-L	6-0	216	Jr.	New Orleans, La. (John Curtis HS)
25	Hayden Travinski	С	R-R	6-3	218	So.	Shreveport, La. (Airline HS)
26	AJ Labas	RHP	R-R	6-3	223	JrRS	Fleming Island, Fla. (Trinity Christian HS)
27	Jake Wyeth	С	R-R	6-2	220	JrJC	
28	Devin Fontenot	RHP	R-R	6-1	181	Sr.	The Woodlands, Texas (The Woodlands HS)
29	Theo Millas	RHP	R-R	6-4	201	Fr.	Burnaby, British Columbia (Ecole Alpha HS)
30	Trent Vietmeier	RHP	R-R	6-3	207	Sr.	Pittsburgh, Pa. (Montour HS)
32	Aaron George	RHP	R-R	6-5	226	Gr.	Monroe, La. (Ouachita Christian HS/San Jacinto College)
33	Michael Fowler	RHP	R-R	6-3	185	Fr.	Trussville, Ala. (Hewitt-Trussville HS)
37	Brandon Kaminer	LHP	L-L	6-2	205	Sr.	Coral Springs, Fla. (Stoneman Douglas HS/Wallace CC)
38	Zachary Murray	RHP	R-R	6-0	173	Fr.	Buford, Ga. (Lanier HS)
41	Brooks Rice	RHP	R-R	6-3	197	Fr.	Madison, Miss. (Madison Central HS)
43	Garrett Edwards	RHP	R-R	6-5	195	Fr.	Pitkin, La. (Pitkin HS)
44	Blake Money	RHP	R-R	6-7	261	Fr.	Spring Hill, Tenn. (Summit HS)
45	Braden Doughty	C/UTIL	R-R	6-1	193	Sr.	Denham Springs, La. (Denham Springs HS)
46	Alex Brady	LHP	L-L	5-9	212		Longview, Wash. (R.A. Long HS/Lower Columbia College)
47	Jacob Hasty	LHP	L-L	6-2	219	So.	Keller, Texas (Liberty Christian HS)
48	Will Hellmers	RHP	R-R	6-4	203	Fr.	Metairie, La. (Jesuit HS)
49	Javen Coleman	LHP	L-L	6-2	173	Fr.	Richmond, Texas (Home Schooled)
52	Ma'Khail Hilliard	RHP	R-R	6-0	150	Sr.	Central, La. (Central HS)

Baseball Staff

- Paul Mainieri, Head Coach (Florida International, 1980 15th season at LSU)
- Alan Dunn, Associate Head Coach/Pitching Coach (Alabama-Birmingham, 1991 10th season at LSU) 34
- 39 Nolan Cain, Assistant Coach/Recruiting Coordinator (LSU, 2009 – 8th season at LSU)
- 55 Eddie Smith, Volunteer Assistant Coach/Hitting Coach (Notre Dame, 2006 – 2nd season at LSU)
- 40 Hunter Kiel, Student Assistant Coach

Nate Fury, Director of Operations (LSU, 2014 – 5th season at LSU)

Travis Roy, Strength & Conditioning Coach (LSU, 2012 – 6th season at LSU)

Jamie Tutko, Director of Video & Scouting (Saint Leo, 2011 – 5th season at LSU)

Cory Couture, Athletic Trainer (LSU, 2004 – 8th season at LSU)

Pronunciation Guide

Cade Beloso	buh-LO-so	Ma'Khail Hilliard	muh-KAIL
Drew Bianco	BEE-ank-o	Brandon Kaminer	CAM-uh-ner
Javen Coleman	JAY-ven	AJ Labas	LAY-biss
Giovanni DiGiacomo	DEE-JOCK-uh-mo	Paul Mainieri	muh-NAIR-ee
Braden & Cade Doughty	DOTE-ee	Landon Marceaux	MAR-so
Brody Drost	DRAWST	Alex Milazzo	muh-LAH-zo
Gavin Dugas	DOO-gahss	Theo Millas	MILL-us
Devin Fontenot	FONT-uh-know	Trent Vietmeier	VITT-myer
Jacob Hasty	HAY-stee	Jake Wyeth	WHY-eth
•			