

RV/RV SOUTH CAROLINA (2-2) -/RV LSU (1-2)

CAROLINA GAME NOTES

ON THE AIR

TELEVISION	
National Broadcast	ESPN
Play-by-Play	Bob Wischusen
Analyst	Dan Orlovsky
Sideline	Quint Kessenich
RADIO	
Gamecock IMG Sports Net	twork

National Radio	
Sideline	N/A
Analyst	Tommy Suggs
Play-by-Play	Todd Ellis

.....Sirius 81/XM 392 Satellite Radio.....

QUICK FACTS

Location	Columbia, S.C.
Founded	1801
Enrollment	34.795

COACHING STAFF

Head Coach	Will Muschamp
Alma Mater	Georgia (1994)
Record at South Carolina	28-27 (5th year)
Overall Record	56-48 (9th year)
Tight Ends	Bobby Bentley
Offensive Coord./QBs	Mike Bobo*
Wide Receivers	Joe Cox
Running Backs	Des Kitchings
Special Teams Coord./Asst. DBs.	Kyle Krantz*
Outside Linebackers	Mike Peterson
Defensive Coord./DBs	Travaris Robinson
Defensive Line	
Linebackers	Rod Wilson
Offensive Line	
Director - Strength & Conditioni	ngPaul Jackson
Head Football Athletic Trainer	Clint Haggard

^{*}Seated in the Press Box

COMMUNICATIONS

Assistant AD/Communica	tionsSteve Fink
Fink Email	finksc@mailbox.sc.edu
Fink Office	803-777-7987
Fink Cell	803-240-5268
Fink Twitter	@SteveFink_SID
Associate Communicatio	ns DirKent Reichert
Associate Communicatio	ns Dir Michael DeBates
Official Websitewww	w.gamecocksonline.com
Twitter	@GamecockFB
	@GamecockFBInfo



2020 SOUTH CAROLINA SCHEDULE



vs #16/21 TENNESSEE VOLUNTEERS: Sept. 26 - 7:30 pm ET - SECN Final: UT 31; SC 27 Williams-Brice Stadium (77,559), Columbia, S.C. SC Record: 0-1 Vols use 2 turnovers, including a pick-6, and hold off Gamecocks Attend: 15,009



Final: UF 38: SC 24 at #3/3 FLORIDA GATORS: Oct. 3 - Noon ET - ESPN Ben Hill Griffin Stadium (88,548), Gainesville, Fla. SC Record: 0-2 Trask throws for 268 yards and 4 scores as Gators outscore Gamecocks Attend: 15,120



Final: SC 41; VU 7 at VANDERBILT COMMODORES: Oct. 10 - Noon ET - SECN Vanderbilt Stadium (39,773), Nashville, Tenn. SC Record: 1-2 Harris runs for 171 yards as Gamecocks win 12th-straight over 'Dores. Attend: 1,288



vs #15/14 AUBURN TIGERS: Oct. 17 - Noon - ESPN Final: SC 30; AU 22 Williams-Brice Stadium (77,559), Columbia, S.C. SC Record: 2-2 Horn's 2 INT's help South Carolina win for first time since 1933 Attend: 15,766



at #-/RV LSU TIGERS: Oct. 24 - 7pm - ESPN

Tiger Stadium (102,321), Baton Rouge, La.

3rd-straight time the teams have met in Baton Rouge; LSU hasn't been to Cola since '08



vs #7/9 TEXAS A&M AGGIES: Nov. 7 - 7:30 pm - ESPN or SECN

Williams-Brice Stadium (77,559), Columbia, S.C.

Gamecocks looking for their first win ever against the Aggies, trail 6-0 in the series



at OLE MISS REBELS: Nov. 14 - TBA - TBA

Vaught Hemingway Stadium (64,038), Oxford, Miss.

Carolina has won 3-straight to even the all-time series at 8; Won a shootout here in '18



vs #-/RV MISSOURI TIGERS: Nov. 21 - TBA - TBA

Williams-Brice Stadium (77,559), Columbia, S.C.

Teams have split 10 games evenly in the annual battle for the Mayor's Cup



vs #4/4 GEORGIA BULLDOGS: Nov. 28 - TBA - TBA

Williams-Brice Stadium (77,559), Columbia, S.C.

Gamecocks upset No. 3 Georgia last year in 2-OT to snap a 4-game skid to the Dawgs



at #RV/RV KENTUCKY WILDCATS: Dec 5 - TBA - TBA

Kroger Field (61,000), Lexington, Ky.

SC won last year to snap a 5-game UK win streak after SC won 13 of 14 from 2000-13



HELMET STICKER: The South Carolina Football team will wear a "Dodie" sticker on its helmets during the 2020 season in honor of longtime Gamecock supporter Dolores "Dodie" Anderson, who passed away in July at the age of 92. Her giving to the University helped fund the athletic academic center, which bears her name, and is often called simply, "The Dodie." She was awarded the The Order of the Palmetto by South Carolina Governor Henry McMaster in 2019. Forever to Thee!





ISU

Record: 1-2

Head Coach	Ed Orgeron
Alma Mater	. Northwestern State (La.) (1984)
LSU Record	41-11 (5th year)
Career Record	57-38 (9th year)
Football Contact.	Michael Bonnette
Email	mbonnet@lsu.edu
Office	225-578-8226
Cell	225-241-4845
Official Website	www.LSUSports.com

Tigers Schedule

Sep. 26	Mississippi State	
Oct. 3	at Vanderbilt	VV, 41-7
Oct. 10	at Missouri	L, 41-45
Oct. 17	at Florida	ppd.
Oct. 24	vs South Carolina	7 pm
Oct. 31	at Auburn	3:30 pm
Nov 14	vs Alabama	9 pm
Nov. 21	at Arkansas	TBA
Nov. 28	at Texas A&M	TBA
Dec. 5	vs Ole Miss	TBA
Dec. 12	at Florida	TBA

Series Capsule

I CII landa 10 2 1
LSU leads 18-2-1
LSU 5-1-1
LSU leads 12-1-0
LSU leads 1-0-0
SC 7, LSU 6
10/11/30 in Columbia
LSU 45, SC 24
(10/10/15 in Baton Rouge)
LSU 24, SC 17 (10/18/08)
SC 18, LSU 17
(10/01/94 in Baton Rouge)
SC 7, LSU 6 (10/11/30)
LSU 5, SC 0
LSU 8, SC 1, TIE 1
1-3
olina0-0

Series Superlatives

Most Points - SC	29 (1973)
Most Points - LSU	45 (2015)
Most Points - Combined	69 (2015)
	LSU 45, SC 24
Biggest Margin Victory - SC	1 (1930 & 1994)
Biggest Margin Victory - LSU	42 (1961)
Longest Winning Streak - SC	1 (1930 & 1994)
Longest Winning Streak - LSU	12 (1931-1987)
Current StreakLSU ha	is won 6 in a row

ABOUT THE SERIES: This is the 22nd all-time meeting between South Carolina and LSU, with the Tigers holding a commanding 18-2-1 advantage in the series. The Bayou Bengals own a 12-1 mark when the game is played in Baton Rouge, hold a 5-1-1 lead in games played in Columbia, and won the only neutral site contest, taking the 1987 Gator Bowl in Jacksonville, Fla. LSU has won the last six meetings, including a 45-24 win at Tiger Stadium in 2015, the last time the schools played. South Carolina's last win came by an 18-17 margin in Death Valley on Oct. 1, 1994. The Gamecocks only home win over the Tigers was back in 1930 in the first meeting between the two schools, a 7-6 victory.

AS SEC OPPONENTS: South Carolina and LSU have met eight times on the gridiron as SEC rivals, with five of those eight games contested in Louisiana. LSU holds a 6-1-1 advantage in the series since Carolina joined the Southeastern Conference.

THREE IN A ROW: This will be the third-straight time the two teams have met in Baton Rouge. The 2015 game was originally scheduled for Columbia, but was moved the week of the game due to massive flooding in the Midlands. The teams have not played in Columbia since 2008.

THE LAST TIME THEY MET: In a game originally scheduled to be played in Columbia but moved to LSU's Tiger Stadium due to flooding, the No. 7/5 Bayou Bengals rolled to a 45-24 win over South Carolina on Oct. 10, 2015, in what would be Steve Spurrier's last game as the Carolina head coach. LSU logged 396 yards on the ground in the game, led by Leonard Fournette's 158 yards on 20 carries, as part of a 624-total yard performance. Perry Orth quarterbacked the Gamecocks, completing 14-of-25 passes for 200 yards, including seven to Pharoh Cooper for 105 yards. Rashad Fenton had a 96-yard kickoff return for a touchdown in that contest.

CAROLINA'S LAST WIN OVER LSU: South Carolina went into the Bayou on Oct. 1, 1994 and escaped with an 18-17 win. The Gamecocks trailed the entire contest until Stanley Pritchett plunged in from the one-yard line with 12:52 remaining in the game for the deciding points. Pritchett finished the day with 18 carries for 90 yards. LSU held a 14-12 lead at the intermission in front of 63,281 rainsoaked fans and built the lead to 17-12 entering the final stanza. Carolina quarterback Steve Taneyhill was 23-for-30 for 157 yards and a touchdown, as the Gamecocks rolled up 262 yards of offense compared to 209 for LSU. It was just the Gamecocks' second win over LSU in school history, the first coming in the first meeting between the two schools, a 7-6 win on Oct. 11, 1930 in Columbia.

CHAMP WITH THE TIGERS: South Carolina head coach Will Muschamp is very familiar with the LSU program. Muschamp joined Nick Saban's staff in Baton Rouge as the linebackers coach in 2001, before rising to become the LSU defensive coordinator in 2002, a position he held for three years. He helped the Tigers to the BCS National Championship by winning the 2004 Sugar Bowl over Oklahoma. That season, Muschamp's defense led the nation in both scoring defense (11.0 points per game) and total defense (252.0 yards per game).

CHAMP AGAINST THE TIGERS: Will Muschamp owns a 1-3 mark as a head coach when facing LSU, with all four contests coming while serving as the head coach of the Florida Gators. He was on the

By the Numbers				
	SC	LSU		
Record	2-2	1-2		
Points/Game	30.5	38.7		
Opp. Points/Game	24.5	32.0		
Rushing Attempts	153	90		
Yards Rushing/Game	162.0	96.7		
Yards Per Rush	4.2	3.2		
Opp. Rushing Attempts	126	92		
Opp. Yards Rush/Game	124.5	114.0		
Opp. Yards/Rush	4.0	3.7		
Passes Attempted	134	131		
Passes Completed	84	79		
Yards Pass/Game	210.5	370.7		
Opp. Passes Attempted	135	120		
Opp. Passes Completed	83	76		
Opp. Yards Pass/Game	243.5	380.7		
Total Plays	287	221		
Total Offense	1490	1402		
Avg. Yards/Game	372.5	467.3		
Avg. Yards/Play	5.2	6.3		
Opp. Total Plays	261	212		
Opp. Total Offense	1472	1484		
Opp. Total Yards/Game	368.0	494.7		
Opp. Total Yards/Play	5.6	7.0		
3rd Down Conv.	42%	23%		
Opp. 3rd Down Conv.	28%	47%		
4th Down Conv.	6-7	3-4		
Opp. 4th Down Conv.	0-5	1-3		
Avg. Poss. Time/Game	33:29	29:19		

Carolina vs. LSU

Year	Date	SC Result	Score	Site
1930	10/11	W	7-6	Н
1931	10/10	L	12-19	Α
1932	11/05	L	0-6	Н
1933	11/05	L	7-30	Α
1960	11/05	L	6-35	Α
1961	10/14	L	0-42	Н
1965	10/23	L	7-21	Α
1966	09/17	L	12-28	Α
1973	10/27	L	29-33	Н
1975	10/25	L	6-24	Α
1982	10/23	L	6-14	Α
1983	10/22	L	6-20	Α
1987	12/31	L	13-30	Ν
1994	10/01	W	18-17	Α
1995	09/30	T	20-20	Н
2002	10/19	L	14-38	Α
2003	10/18	L	7-33	Н
2007	09/22	L	16-28	Α
2008	10/18	L	17-24	Н
2012	10/13	L	21-23	Α
2015	10/10	L	24-45	Α

short end of a 41-11 decision in 2011 in Baton Rouge, won by a 14-6 count in Gainesville in 2012, dropped a 17-6 verdict in the Bayou in 2013, then fell by a 30-27 count in Gainesville in 2014.

HOMECOMING OF SORTS: Gamecock junior defensive back Israel Mukuamu will be returning to Louisiana this week. Izzy played his senior year of high school ball at Parkway High in Bossier City.



Auburn

Mississippi State

LSU Ole Miss

2020 SEC Standings

EASTERN DIVISION					
	REC	PCT	PF	PA	
Georgia	3-1	.750	132	78	
Florida	2-1	.667	127	100	
South Carolina	2-2	.500	122	98	
Kentucky	2-2	.500	112	80	
Tennessee	2-2	.500	94	117	
Missouri	1-2	.333	76	114	
Vanderbilt	0-3	.000	26	99	
WESTERN DIVISION					
***	REC	PCT	PF	PA	
Alabama	4-0	1.000	194	115	
Texas A&M	3-1	.750	110	116	
Arkansas	2-2	.500	92	102	

2-2

1-2

1-3

.500

.333

.250

.250

87

116

146

98

96

188

Last Week in the SEC

Games of October 17 South Carolina 30, Auburn 22

Kentucky 34, Tennessee 7 Arkansas 33, Ole Miss 21 Texas A&M 28, Mississippi State 14 Alabama 41, Georgia 24 LSU at Florida, ppd. to 12/12 Vanderbilt at Missouri, ppd. to 12/12

This Week in the SEC

Games of October 24 South Carolina at LSU, 7 pm

Auburn at Ole Miss, Noon Alabama at Tennessee, 3:30 pm Kentucky at Missouri, 4 pm

Next Week in the SEC

Games of October 31

Georgia at Kentucky, Noon LSU at Auburn, 3:30 pm Ole Miss at Vanderbilt, 4 pm Mississippi Sate at Alabama, 7 pm Arkansas at Texas A&M, 7:30 pm Missouri at Florida, 7:30 pm



A South Carolina win over LSU would...

- ◆ Snap a six-game losing streak and a seven-game winless streak against the Tigers. South Carolina's last win over LSU came in 1994. They are 0-6-1 since that '94 win against the Bayou Bengals.
- ◆ Give the Gamecocks three-consecutive SEC wins. The last time that happened was in 2017 when the Gamecocks defeated Arkansas, Tennessee and Vanderbilt in consecutive games.

QUICKLY: The South Carolina Gamecocks (2-2) are back on the road this week as they travel to the Bayou to face the defending national champion LSU Tigers (1-2) on Saturday, Oct. 24. Game time is set for 7 pm ET (6 pm in Baton Rouge) and the contest will be televised nationally on ESPN.

OVER THE AIRWAVES: Bob Wischusen will serve as the play-by-play voice for ESPN with Dan Orlovsky providing the analysis. Quint Kessenich will handle the sideline reporting. The familiar voices of Gamecock Greats Todd Ellis and Tommy Suggs handle the call for the Gamecock Radio Network.

A LITTLE HISTORY: 2020 marks the 127th season of intercollegiate football at the University of South Carolina, dating back to 1892. It is the 114th-consecutive year in which South Carolina has competed on the gridiron. The University did not field a team in either 1893 or 1906. Carolina owns an all-time record of 614-589-44 (.510).

IT JUST MEANS MORE: The 2020 season marks South Carolina's 29th year in the Southeastern Conference. South Carolina and Arkansas joined the league prior to the 1992 campaign. The Gamecocks earned the SEC Eastern Division title in the 2010 season. The Gamecocks are 99-128-1 (.436) all-time in SEC regular-season play, but are 44-40 (.524) in conference action since the start of the 2010 season.

HAPPY ANNIVERSARY: The 2020 season marks the 10th anniversary of the 2010 squad that captured the SEC Eastern Division title and went on to appear in the SEC Championship game in Atlanta against eventual national champion Auburn. It's the Gamecocks only division title since joining the Southeastern Conference.

ABOUT LAST WEEK: The Gamecocks forced three Bo Nix interceptions, including the first two of Jaycee Horn's career, as Carolina upset the No. 15/14 Auburn Tigers, 30-22, in Columbia last Saturday afternoon. Auburn dominated the team statistics, rolling up 481 on 83 plays compared to just 297 yards on 67 plays for the Gamecocks, but the three picks and being plus-2 in the turnover battle, along with solid red zone defense, helped Carolina rally from an early 9-0 deficit.

IT HAD BEEN AWHILE: The Gamecocks knocked off Auburn for their first win over the Tigers since 1933. The win snapped an eight-game losing streak in the all-time series.

SOUNDS FAMILIAR: The Gamecocks defeated Auburn by a 30-22 score for its first win over the Tigers since 1933. In 2005, South Carolina topped Florida by the same 30-22 margin, which marked the Gamecocks' first win over the Gators since 1939. Those are the only two 30-22 wins in school history.

BACK-TO-BACK: The Gamecocks have posted back-to-back SEC wins for the first time since knocking off Kentucky and Georgia in consecutive weeks

last year (Sept. 28 and Oct. 12). The last time the Gamecocks won three SEC games in a row was in 2017 when they defeated Arkansas, Tennessee and Vanderbilt in consecutive games.

BEATING THE WEST: After defeating Auburn last week, the Gamecocks have a chance this week to record a second win over an SEC Western Division team. Carolina has not posted a pair of wins over Western Division foes since the 2013 season when it defeated Arkansas and Mississippi State.

30 FOR 30: The Gamecocks tallied 41 points at Vanderbilt before scoring 30 against Auburn. It's the first time that Carolina has scored 30 or more points in back-to-back SEC games since 2018 when they scored 48 at Ole Miss before tallying 31 at Florida. They haven't put up 30 or more in three-consecutive SEC games since the 2014 season when they scored 38 at Kentucky, 35 at Auburn and 42 vs. Tennessee, ironically all losses.

CAROLINA PICKERS: The Gamecocks intercepted Auburn's Bo Nix three times, with all three leading to touchdowns. Jaycee Horn had the first pick at the Auburn 29 and five plays later, Kevin Harris reached paydirt on the three-yard run. After a Horn deflection led to a Jaylin Dickerson's first career interception at the Auburn 49, the Gamecocks needed 11 plays to score, with Collin Hill pushing it in from the 1. Horn's second pick was returned 34 yards to the Auburn eight, where Kevin Harris needed just one play to reach the end zone.

WALTER CAMP NOTICED: Junior cornerback Jaycee Horn was selected as the National Defensive Player of the Week by the Walter Camp Football Foundation. Horn had two interceptions and deflected another which led to a pick, in the' win over Auburn. In addition to the two interceptions, Horn was credited with four pass break ups and three tackles. Horn is the fifth South Carolina player to earn Walter Camp National FBS Player of the Week honors since 2004, and the first since Israel Mukuamu in 2019. The others were quarterback Stephen Garcia (2010), linebacker Melvin Ingram (2011) and safety D.J. Swearinger (2012).

GET OFF MY LAWN: The Gamecocks have held their opponents to just 13-of-47 on third-down conversions this season (27.7 percent), including 1-of-11 against both Tennessee and Vanderbilt. It was a point of emphasis for Carolina, as they allowed opponents to convert 38 percent of third-down opportunities last season. The Gamecocks lead the SEC and are eighth in the nation in third-down percentage defense. In addition, South Carolina has stopped all five of its opponents 4th-down attempts this year.

IOWI	i attempts triis year.			
Rk.	School	Conv.	Att.	Pct.
1.	Oklahoma State	7	43	.163
2.	Notre Dame	11	53	.208
3.	Marshall	10	47	.213
4.	Clemson	20	78	.256
5.	West Virginia	14	54	.259
6.	Houston	7	26	.269
7.	Liberty	18	66	.273
8.	South Carolina	13	47	.277



National Polls

Associated Press

	Associated	ress	
1.	Clemson (54)	5-0	1542
2.	Alabama (8)	4-0	1494
3.	Notre Dame	4-0	1337
4.	Georgia	3-1	1300
5.	Ohio State	0-0	1223
6.	Oklahoma State	3-0	1137
7.	Texas A&M	3-1	1054
8.	Penn State	0-0	1033
9.	Cincinnati	3-0	1028
10.	Florida	2-1	942
11.	Miami	4-1	887
12.	BYU	5-0	875
13.	Oregon	0-0	841
14.	North Carolina	3-1	677
	Wisconsin	0-0	677
16.	SMU	5-0	638
17.	Iowa State	3-1	511
18.	Michigan	0-0	489
19.	Virginia Tech	3-1	411
20.	Kansas State	3-1	399
21.	Minnesota	0-0	234
22.	Marshall	4-0	227
23.	North Carolina State	4-1	199
24.	Southern California	0-0	192
25.	Coastal Carolina	4-0	185
RV	South Carolina	2-2	8

	Coaches					
1.	Clemson (52)	5-0	1540			
2.	Alabama (8)	4-0	1494			
3.	Notre Dame	4-0	1351			
4.	Georgia	3-1	1295			
5.	Ohio State (2)	0-0	1254			
6.	Oklahoma State	3-0	1149			
7.	Penn State	0-0	1059			
8.	Florida	2-1	1002			
9.	Texas A&M	3-1	1001			
10.	Cincinnati	3-0	989			
11.	Miami	4-1	890			
	BYU	5-0	890			
13.	North Carolina	3-1	725			
14.	Wisconsin	0-0	698			
15.	Oregon	0-0	683			
16.	SMU	5-0	618			
17.	Michigan	0-0	507			
18.	Iowa State	3-1	485			
19.	Kansas State	3-1	395			
20.	Virginia Tech	3-1	373			
21.	Minnesota	0-0	209			
22.	North Carolina State	4-1	200			
23.	Southern California	0-0	186			
24.	Coastal Carolina	4-0	150			
25.	Marshall	4-0	139			
RV	South Carolina	2-2	12			

SEEING RED: The Gamecocks have been very effective in the red zone this season, scoring on 13 of 14 trips into the red zone (92.9 percent), second in the SEC and tied for 18th in the country. More importantly, the Gamecocks have scored touchdowns in 11 of their 14 trips (78.6 percent).

SEEING RED - THE SEQUEL: The Gamecock defense has been stingy in the red zone. Opponents have scored on 12-of-16 trips into the red zone (75.0 percent), but Carolina has surrendered a touchdown on just eight of those trips (50.0 per-

HOLD ON TO WHAT WE GOT: The Gamecocks have dominated the time of possession in each of their first four games. They held the ball for 34:40 against Tennessee, then logged 36:23 of possession time at Florida, the second-highest mark of a Will Muschamp-led Carolina team. They held it for 31:27 at Vanderbilt and for 31:17 vs. Auburn. Last season, Carolina averaged just 27:01 in TOP. The 36:23 at Florida marked the high mark for a Gamecock team since they notched 37:36 in TOP against Missouri in 2017. The Gamecocks rank ninth in the nation in time of possession at 33:29:

Rk.	School	Gms.	TOT	TOP
1.	Charlotte	3	104:19	34:46
2.	Oklahoma	4	138:57	34:44
3.	Liberty	5	172:53	34:34
4.	Marshall	4	136:34	34:08
5.	Air Force	1	34:08	34:08
6.	Coastal Carolina	4	135:38	33:54
7.	Georgia Southern	4	134:47	33:41
8.	UTEP	5	167:36	33:31
9.	South Carolina	4	133:57	33:29
10.	BYU	5	166:06	33:13

SEC LEADERS: Several Gamecocks dot the SEC's statistical leaders after four games

Statistical leader	s after four garries.	
	Rushing	
Kevin Harris	Scoring	5th (10.5)
Kevin Harris	Scoring (TDs)	4th (10.5)
Kevin Harris	All-Purpose	9th (123.8)
Shi Smith	Receptions/Game	3rd (8.5)
Shi Smith	Receiving Yards/Game	8th (86.8)
Parker White	Scoring (Kick)	5th (8.0)
Parker White	Field Goals	6th (1.50)
Parker White	Field Goal Pct	T5th (85.7)
Parker White	PAT Kicking Pct	T1st (100.0)
Ernest Jones	Tackles	10th (9.0)
Ernest Jones	Tackles for Loss	T10th (3.5)
Kingsley Enagbare	Sacks	1st (4.0)
Kingsley Enagbare	Tackles for Loss	6th (4.5)
Kingsley Enagbare	Fumbles Forced	T2nd (0.50)
Keir Thomas	Sacks	T3rd (3.0)
Jaycee Horn	Passes Defended	T1st (2.00)
Jaycee Horn	Interceptions	T3rd (2)

FOURTH QUARTER IS OUR QUARTER: The Gamecocks have outscored their opponents by a 30-10 margin in the fourth quarter this season, easily its best quarter. Last year, Carolina was outscored by a 107-64 margin in the fourth quarter, easily its worst quarter.

FIRST START: Nine players have made their first career starts this season, including four in the season opener against Tennessee. The quartet included quarterback Collin Hill (who made 11 starts at Colorado State), wide receiver Dakereon Joyner, running back Kevin Harris and safety Shilo Sanders. Senior linebacker Damani Staley made his first career start at Florida. Sophomore defensive tackle Zacch Pickens and freshman offensive tackle **Vershon Lee** both made their first career starts at Vanderbilt. JUCO transfer offensive tackle Jazston Turnetine and freshman defensive end Tonka Hemingway made their first starts against Auburn.

THAT'S MY COACH: Will Muschamp is in his fifth season at Carolina. He has a 28-27 record as Gamecocks' head coach. The 28 wins ranks in a tie for eighth on the school's all-time list with Warren Giese, five behind Lou Holtz, while his 55 games coached ranks in a tie for ninth in school history with Sparky Woods, one behind Brad Scott, Overall, Coach Muschamp is in his ninth season as a head coach, logging a 56-48 record, a .538 winning percentage, including a four-year stint at Florida (28-21, .571).

Most Games

No.	Coach Ga	mes
1.	Rex Enright	140
2.	Steve Spurrier	135
3.	Paul Dietzel	96
4.	Jim Carlen	82
5.	Billy Laval	71
6.	Lou Holtz	70
7.	Joe Morrison	69
8.	Brad Scott	56
9.	Sparky Woods	55
	Will Muschamp	55

Most Wins

	.050 1111	
No.	Coach	Wins
1.	Steve Spurrier	86
2.	Rex Enright	64
3.	Jim Carlen	45
4.	Paul Dietzel	42
5.	Billy Laval	39
	Joe Morrison	39
7.	Lou Holtz	33
8.	Warren Giese	28
	Will Muschamp	28
10.	Sol Metzger	26

NFL TIES: Jaycee Horn is the son of former NFL wide receiver Joe Horn. Damani Staley is the son of former Gamecock and NFL running back Duce Staley. Shilo Sanders is the son of former NFL and MLB standout Deion Sanders, a member of both the College and Pro Football Hall of Fame. Dylan Wonnum is the younger brother of former Gamecock, D.J. Wonnum, who is with the Minnesota Vikings. Fabian Goodman is the son of former Gamecock Andre Goodman, who logged 10 seasons in the NFL. Elisha Brooks is the son of former Gamecock and NFL star Robert Brooks. Nick Muse's older brother, Tanner, is a member of the Las Vegas Raiders.

OPTING OUT: The Gamecocks have had three players opt out for the 2020 season, including wide receivers Randrecous Davis and OrTre Smith, along with offensive lineman Mark Fox.

HE CHANGED HIS MIND: Offensive lineman Jordan Rhodes initially opted out for the 2020 season, but changed his mind and opted back in.

YOUR MONEY'S NO GOOD HERE: Prior to the start of the season, Will Muschamp placed senior defensive back Jaylan Foster on scholarship. Foster began his career at Gardner-Webb.

TOTING THE SHEEPSKIN: Thirteen Gamecock football players already have their diplomas in hand. Those who have earned undergraduate degrees include: Slade Carroll, Spencer Eason-Riddle, Jabari Ellis, Chandler Farrell, Jaylan Foster, Collin Hill, Sadarius Hutcherson, Christian Kinsley, Sean McGonigal, Adam Prentice, Keir Thomas, M.J. Webb and Parker White.

ACADEMICALLY SPEAKING: The Gamecocks placed 47 players on the 2019 SEC Fall Academic Honor Roll. Gamecock football student-athletes posted a combined 3.614 GPA in Spring 2020, the highest mark on record. The previous high was 3.084 in the spring of 2019. They fell just short of obtaining another combined GPA of 3.0 or better in the fall of 2019, coming in at 2.985, despite being in-season.



Career Start Chart

Player	'16	'17	'18	'19	'20	All
Sadarius Hutcherson	RS	4	13	12	4	33
Shi Smith	_	7	9	10	4	30
Keir Thomas	2	11	12	RS	3	28
Jaycee Horn	_	_	10	12	4	26
Sherrod Greene	_	2	13	9	1	25
R.J. Roderick	_	_	5	11	4	20
Aaron Sterling	_	0	4	11	3	18
Dylan Wonnum	-	-	7	7	4	18
Israel Mukuamu	-	-	2	12	3	17
Ernest Jones	_	_	0	12	4	16
Jovaughn Gwyn	_	_	RS	11	4	15
Ryan Hilinski	-	-	-	11	0	11
OrTre Smith	-	10	0	1	0	11
Jordan Rhodes	_	RS	0	10	0	10
Xavier Legette	_	_	_	3	4	7
Jammie Robinson	_	_	_	3	4	7
Eric Douglas	_	RS	0	1	4	5
Jabari Ellis	JC	JC	RS	1	4	5
Kingsley Enagbare	-	-	0	1	4	5
Nick Muse	-	WM	WM	1	4	5
Josh Vann	-	-	1	3	1	5
Kevin Harris	-	-	-	0	4	4
Collin Hill	CS	RS	CS	CS	4	4
Jakai Moore	-	-	-	2	2	4
Jaylen Nichols	-	-	-	4	0	4
Randrecous Davis	1/RS	2	0	0	0	3
John Dixon	-	-	-	1/RS	2	3
Brad Johnson	-	0	2	RS	1	3
Damani Staley	-	0	0	0	3	3
Dakereon Joyner	-	-	RS	0	2	2
Hank Manos	-	-	1/RS	1	0	2
Shilo Sanders	-	-	-	RS	2	2
Chandler Farrell	RS	0	0	1	0	1
Tonka Hemingway	-	-	-	-	1	1
Vershon Lee	-	-	-	-	1	1
Zacch Pickens	-	-	-	0	1	1
Adam Prentice	RS	CS	CS	CS	1	1
Jazston Turnetine	-	-	JC	JC	1	1
Note: South Carolina Star RS-Redshirt JC-Junior College WM-William & Mary CS-Colorado State	ts Onl	y				

WORKING OVERTIME: The Gamecocks are 3-4 in games decided in overtime, including a double-overtime win in Athens in 2020, a victory that earned them National Team of the Week honors.

Date	Opponent	W/L	Score	No. of OT
09/27/03	at Tennessee	L	20-23	1
10/27/07	at Tennessee	L	24-27	1
10/26/13	at Missouri	W	27-24	2
11/01/14	vs Tennessee	L	42-45	1
11/15/14	at Florida	W	23-20	1
12/29/16	USF (Birmingham)	L	39-46	1
10/12/19	at Georgia	W	20-17	2

UP NEXT: Carolina will enjoy its lone scheduled bye week next week. The Gamecocks will return to action on Saturday, Nov. 7, when they host the Texas A&M Aggies. Game time is set for 7:30 pm ET from Williams-Brice Stadium in Columbia.

Offense

BOBO DIALS IT UP: Mike Bobo, who spent the past five years as the head coach at Colorado State, serves as the offensive coordinator and quarterbacks coach at South Carolina. Bobo is well-versed with the SEC, as he spent 14 years as an assistant at Georgia, his alma mater. A 2012 Broyles Award finalist, he has coached on five SEC East and two SEC championship teams.

QB1: Collin Hill, a graduate transfer who played for Mike Bobo at Colorado State University, edged out sophomore incumbent Ryan Hilinski for the starting nod at quarterback. The 6-4, 222-pounder from Moore, S.C., appeared in 18 games including 11 starts at Colorado State while battling through three ACL injuries. While playing quarterback for the Rams, he completed 263-of-433 passes (60.7 pct.) for 3,323 yards with 23 touchdowns and 11 interceptions, including five career 300-yard passing games.

MORE ON HILL: Collin Hill logged a 3-8 record as a starter at CSU. He was 2-2 in four starts as a true freshman in 2016; was redshirted in 2017; was winless in four starts in 2018; and 1-2 in three starts in 2019. His last appearance came in a start against Arkansas on Sept. 14, 2019. All three of his seasons ended prematurely with an ACL injury.

HILL AS GAMECOCK: Collin Hill, who grew up in Moore, S.C. and prepped at Dorman High School, made his first collegiate start in the Palmetto State in the season opener against Tennessee. He responded with a 25-for-39, 290-yard effort with one touchdown and one interception. He had another solid outing at Florida completing 28-of-47 passes for 212 yards with a pair of touchdowns and no interceptions. He notched his first win as a Gamecock at Vandy when he completed 16of-24 passes for 196 yards, and scored two rushing touchdowns, the first Carolina QB to do that since Jake Bentley in 2017. He was 15-of-24 for 144 yards with a touchdown and an interception against Auburn. For the season, Hill is 2-2 as a starter, connecting on 84-of-134 passes (62.7 percent) for 842 yards with four touchdowns and two picks. He also has four rushing touchdowns.

QB2: For the second year in a row, sophomore **Ryan Hilinski** opened the season as the Gamecocks' backup quarterback. Hilinski was forced into a starting role in the second game of the 2019 season following a season-ending injury to starter Jake Bentley, and started the final 11 games of the campaign. He is 4-7 as a starting signal-caller. He set school freshmen records for pass completions and attempts in 2019, and set a school record with 180 consecutive passes without an interception. He saw his first action this season in mop-up duty at Vanderbilt, but did not throw a pass.

HOP ON THE BUS: The Gamecocks opened the season with a "running back by committee" approach after losing highly-touted freshman running back MarShawn Lloyd, who suffered an ACL injury early in fall camp. However, true sophomore Kevin Harris quickly turned it into primarily a oneman band. Known by his teammates as "The Bus," Harris had 13 carries for 55 yards and a touchdown against Tennessee, then went for 100 yards on 22 carries with a touchdown at Florida before putting up the best game of his career, a 21-carry, 171-yard

outing at Vanderbilt, including an 88-yard run. He toted the pigskin a career-high 25 times for 83 yards and two scores in the win over Auburn. For the season, he is third in the SEC and 17th in the country with 102.2 rushing yards per game. After just four games he is over 60 percent of the way to Tavien Feaster's team-high 672 yards rushing for the 2019 season. Harris has also scored seven of the Gamecocks' 15 touchdowns and ranks fifth in the SEC with 10.5 points per game. He has scored in all four games this season.

HURRAH FOR HARRIS: Sophomore running back Kevin Harris reached the 100-yard rushing mark in back-to-back weeks, rushing for 100 yards at Florida before carrying 21 times for a career-high 171 yards and two touchdowns in the win over Vandy. He became the first Gamecock to reach the 100-yard rushing plateau in back-to-back games since Rico Dowdle accomplished the feat in 2016 versus Tennessee and Missouri.

THE LONG RUN: Kevin Harris burst up the middle and raced 88 yards untouched to paydirt in the win over Vandy. It tied for the fourth-longest run from scrimmage in school history and is the longest run in FBS play this season. Harris also has a 75-yard run in his career, accounting for two of the 17 runs of 75-yards or longer in school history. Harris and Mike Davis (2013) are the only two players with two 75+ yard runs as a Gamecock.

127150
/27/50
/15/65
/05/91
/18/06
10/20
,

NEXT MAN UP: Redshirt sophomore **Deshaun Fenwick** is the "veteran" in the running backs' room. He is a bigger back who logged a pair of 100-yard games despite playing in just seven games and carrying the pigskin in just four contests in his first two seasons for the Garnet & Black. He is second on the squad with 159 yards on 29 carries this season, and is averaging 5.5 yards per carry.

CHECK DOWN: The Gamecock running back duo of **Kevin Harris** and **Deshaun Fenwick** has proved to be capable receivers this season as well. Harris and Fenwick rank third and fourth on the squad with 11 and nine catches, respectively.

HE'S SHI, BUT KNOW HIS NAME: Senior wide receiver Shi Smith is the No. 1 receiver for the Gamecocks after working in the shadows of Deebo Samuel and Bryan Edwards over the past three seasons and is the team's top playmaker. He stepped up in the opener with a 10-catch, 140-yard performance against Tennessee and followed that up with a

Career Receiving Leaders (by Receptions)

No.	PLAYER	YEARS	REC.	YDS
1.	Bryan Edwards	2016-19	234	3,045
2.	Kenny McKinley	2005-08	207	2,781
3.	Alshon Jeffery	2009-11	183	3,042
4.	Sterling Sharpe	1983-87	169	2,497
5.	Zola Davis	1995-98	164	2,354
6.	Robert Brooks	1988-91	156	2,211
7.	Jermale Kelly	1997-00	153	2,181
8.	Shi Smith	2017-20	151	1,918
9.	Deebo Samuel	2014-18	148	2,076
10.	Fred Zeigler	1967-69	146	1,876



career-best 12 catches for 85 yards and a score at Florida. He caught eight passes last week versus Auburn. He is third in the SEC with 32 receptions (8.5 per game) and is eighth with 86.8 receiving yards per game). He has 151 career receptions for 1,918 yards. He is eighth on the school's all-time list of receptions.

SHI LIGHTS - HAVE YOU SEEN HIM?: Senior wide receiver Shi Smith is off to a great start this season. In the season opener against Tennessee, the senior wide out caught 10 passes for 140 yards and a touchdown. It matched the second-best season opener for a Gamecock wide receiver and was the best effort in an opener since 1984. He followed that up with a career-best 12 receptions for 85 yards and a score at Florida. He became the first player in South Carolina history to record back-to-back games with double figures in pass receptions.

BACK-TO-BACK: Shi Smith recorded 22 receptions in the season's first two games, the second-highest two-game total in school history.

Player	Year	Opponents	Recs
Bryan Edwards	2019	Vandy/App St	14/9=23
Shi Smith	2020	Tenn/Florida	10/12=22
Bryan Edwards	2019	Tenn/Vandy	8/14=22
Kenny McKinley	2007	Tenn/Arkansas	14/7=21

2020 Carolina Rankings

Category Scoring Offense Rushing Offense Passing Offense Passing Efficiency Total Offense	Avg./No. 30.5 162.0 210.5 122.33 372.5	SEC 6 6 11 10 9	NCAA 38 42 54 54 55
Scoring Defense	24.5	3	24
Rushing Defense	124.5	6	24
Passing Defense	23.5	7	41
Pass Eff. Defense	131.79	5	35
Total Defense	368.0	6	27
Kickoff Returns	15.67	10	63
Opp. Kickoff Returns	21.40	8	44
Punt Returns	6.40	12	48
Opp. Punt Returns	15.60	13	71
Net Punting	36.41	11	56
Fumbles Recovered Fumbles Lost Passes Intercepted Passes Had Intercepte Turnovers Gained Turnovers Lost Turnover Margin	2 3 5 2 4 2 7 5 0.50	7 7 4 3 5 5 5	37 38 18 14 28 26 22
Sacks	2.50	5	32
Sacks Allowed	2.75	10	54
Tackles for Loss	5.5	6	49
Tackles for Loss Allow	ed 7.00	11	49
3rd Down Percentage	.424	8	38
Opp. 3rd Down Pct.	.277	1	8
4th Down Percentage	.857	2	7
Opp. 4th Down Pct.	.000	1	1
Penalties/Game	4.75	4	16
Penalty Yards/Game	38.50	5	14
Time of Possession	33:29	1	9

AMONG THE BEST: Shi Smith ranks sixth in the nation with an average of 8.5 receptions per game. Here are the NCAA leaders:

Rk.	Player	School	GM	Rec	Rec/Gr
1.	Marlon Williams	UCF	4	45	11.3
2.	Elijah Moore	Ole Miss	4	42	10.5
3.	DeVonta Smith	Alabama	4	38	9.5
4.	Jaelon Darden	North Texas	5	46	9.2
5.	Billy Kemp	Virginia	4	36	9.0
6.	Shi Smith	S. Carolina	4	34	8.5

THE X FACTOR: Sophomore **Xavier Legette** is considered the Gamecocks' second-best wide receiver. He has seven catches for 113 yards this season, a team-leading 16.1-yards per catch. Legette was a quarterback in his school and is still learning the nuances of the position, but is athletic and has a high ceiling.

THROW IT TO THE TIGHT END: Senior Nick Muse, the latest in a long line of standout Gamecock tight ends, is second on the team with 13 receptions for 185 yards, an average of 14.2 yards per catch. Muse, who was named to the preseason John Mackey Award watch list which recognizes the nation's top tight end, joined the Gamecocks at the start of fall camp in 2019 following a transfer from William & Mary.

A TALE OF ONE CITY: Tight end Nick Muse has had the best of times and the worst of times in his two games against Vanderbilt. In 2019, Muse suffered a season-ending ACL injury against the Commodores. This year, the senior had his best game as a Gamecock, catching five passes for 85 yards.

IN THE TRENCHES: The Gamecocks have probably their deepest and most experienced offensive line under head coach Will Muschamp. Four players - Sadarius Hutcherson, Eric Douglas, Jovaughn Gwyn and Dylan Wonnum have started each of the four games.

Fifth-year senior **Sadarius Hutcherson**, a preseason all-league selection and a member of the Outland Trophy Watch List, leads the unit. He has returned to his more natural guard position after playing left tackle last season. He has made 33 career starts, most on the squad, including 30-consecutive starts. He was recognized as the SEC's Offensive Lineman of the Week for his efforts at Vanderbilt when he graded out at 88 percent with seven knockdowns and no missed assignments.

Dylan Wonnum, a Freshman All-American two years ago, returns to man a tackle position after being hampered by an ankle injury for much of the 2019 campaign. He started each of the first three games at left tackle, but returned to right tackle against Auburn, his primary position over the past two years. A Freshman All-American in 2018, he is on the Wuerffel Trophy Watch List and a member of SAAC.

Junior **Eric Douglas** has earned the starting nod at center this season. He has appeared in 25 games during his career.

Redshirt sophomore **Jovaughn Gwyn**, who is considered one of the strongest players on the squad, starts at right guard. He has started 15-consecutive games.

The final spot, a tackle position, has been in flux. Redshirt freshman **Jakai Moore** earned the start in each of the first two contests at right tackle. He played in three games last season, making a pair of starts. True freshman **Vershon Lee** made the start at right tackle at Vanderbilt. JUCO transfer **Jazston Turnetine** earned the start at left tackle against Auburn, his first career start. Sophomore **Jaylen Nichols** and junior **Jordan Rhodes** have also been starters in their Carolina careers.

Defense

THE VETERANS UP FRONT: The Gamecock defensive line features three seniors and a junior in the starting lineup. Keir Thomas and Jabari Ellis work in the middle, while preseason All-SEC pick Aaron Sterling plays defensive end and junior Kingsley (JJ) Enagbare works at the BUCK. Sterling has logged the best numbers, entering the 2020 season with 16.0 tackles for loss and 9.0 sacks.

KINGSLEY HAS BEEN DY-NO-MITE: Regarded as the Gamecocks' top pass rusher, Kingsley "JJ" Enagbare has gotten off to an excellent start this season. In the opener against Tennessee, he recorded a career-high nine tackles, including a pair of sacks, and forced a fumble while making his debut at the BUCK position. He also notched sacks at Vanderbilt and versus Auburn. After four games he leads the SEC with 4.0 sacks. His 1.0 sacks per game is tied for 15th in the nation. His 4.5 tackles for loss rank sixth in the league.

NO DOUBTING THOMAS: Fifth-year senior **Keir Thomas** is putting together an excellent season. He is fourth on the team with 16 tackles, despite only playing in three games, and has 3.0 sacks, tying Enagbare for first in the SEC and 15th in the country at 1.0 sacks per game.

TALENT BEHIND THEM: The Gamecocks have a trio of highly-touted players right behind that veteran quartet up front. Sophomore **Zacch Pickens** is becoming a force in the middle of the line, **Jordan Burch** is a freshman BUCK who is the secondhighest ranked recruit to sign with Carolina behind only Jadeveon Clowney, and freshman defensive end **Tonka Hemingway** earned his first start in the win over Auburn. Pickens, who made his first start at Vanderbilt, has recorded eight tackles this season, Burch has 10 stops, including 2.0 tackles for loss and a fumble recovery, and Hemingway has a pair of pass breakups, a quarterback hurry and a forced fumble on his resume.

KEEPING UP WITH JONESES: Junior linebacker **Ernest Jones** is the vocal leader of the defense from the MIKE position. A preseason All-SEC selection, Jones led the team in tackles as a sophomore with

2020 Award Winners

SEC Offensive Lineman of the Week	.Sadarius Hutcherson	at Vanderbilt (10/10)
Walter Camp National Defensive		
Player of the Week	Jaycee Horn	vs Auburn (10/17)
SEC Defensive Player of the Week	Jaycee Horn	vs Auburn (10/17)
SEC Special Teams Player of the Week	Kai Kroeger	vs Auburn (10/17)



97 stops, 20 more than anyone else on the squad. He ranked fourth in the SEC with 8.1 tackles per game a year ago. He was the team leader again in the season opener against Tennessee with 11 stops and had five stops at Florida before matching his career high with 13 tackles at Vanderbilt, including a career-best 3.0 tackles for loss. He leads the team with 36 tackles, an average of 9.0 per game, 10th in the SEC, and is tied for 10th in the league with 3.5 tackles for loss.

GETTING IN THE SACK: The Gamecocks have recorded 10 sacks (2.5 per game) through four games. **Kingsley Enagbare** leads the team with 4.0, including a pair against Tennessee. **Keir Thomas** had 2.0 sacks against Auburn and is also averaging 1.0 per game. Carolina averaged 2.0 sacks per

Preseason Accolades

Eric Douglas

Rimington Trophy Watch List

Kingsley Enagbare

Phil Steele Fourth Team All-SEC

Jaycee Horn

Coaches Third Team All-SEC Phil Steele Second Team All-SEC Athlon's Third Team All-SEC

Sadarius Hutcherson

Coaches Second Team All-SEC Media Second Team All-SEC Outland Trophy Watch List Phil Steele Second Team All-SEC Athlon's Second Team All-SEC

Ernest Jones

Coaches Third Team All-SEC Phil Steele Third Team All-SEC Athlon's Third Team All-SEC

Israel Mukuamu

Coaches Second Team All-SEC Media Second Team All-SEC Jim Thorpe Award Watch List Phil Steele Fourth Team All-America Phil Steele Second Team All-SEC Lott IMPACT Trophy Watch List

Nick Muse

John Mackey Award Watch List Phil Steele Third Team All-SEC

Jammie Robinson

Athlon's Third Team All-SEC

Shi Smith

Phil Steele Fourth Team All-SEC

Aaron Sterling

Coaches Second Team All-SEC Media Third Team All-SEC Athlon's Second Team All-SEC

Parker White

Lou Groza Award Watch List Athlon's Fouth Team All-SEC William V. Campbell Trophy Watch List

Dylan Wonnum

Wuerffel Trophy Watch List

game a season ago. Here are the individual numbers:

SACKS	2020	CAREER
Aaron Sterling	0.5	9.5
Kingsley Enagbare	4.0	8.5
Kier Thomas	3.0	8.5
Brad Johnson	0.0	3.5
Jaycee Horn	0.0	3.0
Ernest Jones	1.0	2.0
Jabari Ellis	0.5	1.5
Rick Sandidge	1.0	1.5
R.J. Roderick	0.0	1.0
Sherrod Greene	0.0	0.5

TOOTING YOUR OWN HORN: Jaycee Horn is considered the best cover corner on the team. The junior rarely gets balls thrown his way, but Auburn challenged him last week and he was up to the task, intercepting two passes and breaking up four others, earning Walter Camp National Player of the Week and SEC Defensive Player of the Week honors. He is tied for second in the nation with 2.0 pass breakups per game.

DON'T PICK ON MUK: Israel Mukuamu has received his share of accolades after bursting on the national scene with a three-interception performance in the upset win at Georgia last season. At 6-4, Mukuamu has spent most of his time at cornerback, but started at safety at Florida. The junior preseason All-SEC defensive back owns six career interceptions, including one off Kyle Trask at Florida, and was listed on both the Thorpe and Lott IMPACT Trophy watch lists. He suffered a groin injury in the season opener against Tennessee and has been limited since then. He did not play last week against Auburn.

HERE'S TO YOU, JAMMIE ROBINSON: Sophomore Jammie Robinson is one of the hardest hitters on the team. He is second on the team with 25 tackles, including 18 solo stops after four games. Robinson earned Freshman All-SEC and second-team Freshman All-America honors in 2019.

SHILO WAS PRIME TIME: Redshirt freshman **Shilo Sanders** came up big against Auburn. Making his second career start, Sanders recorded a team-high 10 tackles, including nine solo stops. He is third on the team with 20 tackles.

PICK THIS: The Gamecocks have five interceptions through four games this season after picking off a dozen passes a season ago, led by **Israel Mukuamu's** four. Izzy got the team's first one at Florida and **Cam Smith** recorded his first career pick at Vanderbilt. The Gamecocks picked off Auburn's Bo Nix three times last week, including the first two

of Jaycee Horn's career	. Here are th	e numbers :
INTERCEPTIONS	2020	CAREER
Israel Mukuamu	1	6
Jaycee Horn	2	2
Ernest Jones	0	2
R.J. Roderick	0	2
Jaylin Dickerson	1	1
John Dixon	0	1
Jammie Robinson	0	1
Cam Smith	1	1

Special Teams

WHITE ON THE MONEY: Senior placekicker Parker White has worked his way into being a very consistent and productive placekicker for the Gamecocks. He has converted 51-of-70 field goals in his career, 72.9 percent, including 34-of-37 (91.9 pct.) from inside 40 yards. His 51 field goals made and 70 field goals attempted both rank third on the school's all-time list. He also ranks third on the school's all-time scoring list with 263 points. White owns a career long of 50 yards and has five fourthquarter or overtime game-winning field goals in his career. He is 6-for-7 in field goal attempts this season, with his only miss coming from 53-yards out, which snapped a string of 14-consecutive field goals made, one shy of the school record of 15, set by Collin Mackie from 1987-88.

WELL THAT BITES: Parker White fell one shy of matching the school record for consecutive field goals made when his 53-yard attempt in the rainy conditions at Vandy missed wide left. The 53-yarder would have been a career long. He had connected on 14-straight prior to that miss, one shy of the school record of 15, set by Collin Mackie from 1987-88. He has connected on 16 of his last 17 attempts and ranks sixth among FBS kickers with 51 career field goals made.

KICKING WITH KROEGER: True freshman punter **Kai Kroeger** has punted 17 times this season for a 42.2-yard average with five inside the 20 and a long of 53 yards. After punting six times for just 211 yards, a 35.2-yard average in his debut against Tennessee, he has punted 11 times over the past three games for 506 yards, a 46.0-yard average.

SEC HONORS: Freshman punter **Kai Kroeger** was recognized as the SEC Special Teams Player of the Week for his performance against Auburn. He punted five times for a 48.4-yard average, including a career-best 53-yarder. Three of his five punts were downed inside the 20, at the 2, 7 and 19-yard lines. He had a net punting average of 44.4 yards in the contest after entering the game with just a net of 33.1 yards per punt this season.

Tracking the 2020 Opponents

2 2 2 2 2 2 2 2 2 2 3 5 F 2 2 2 2 2 2 2 2 2 2 2 2 2 2 2 2 2 2						
Opponent (Date vs. SC)	2020	Last Week	This Week			
Tennessee (9/26)	2-2	L, 34-7 vs Kentucky	vs Alabama			
Florida (10/3)	2-1	ppd. vs LSU	Bye			
Vanderbilt (10/10)	0-3	ppd. at Missouri	Bye			
Auburn (10/17)	2-2	L, 30-22 at South Carolina	at Ole Miss			
LSU (10/24)	1-2	ppd. at Florida	vs South Carolina			
Texas A&M (11/7)	3-1	W, 28-14 at Mississippi State	Bye			
Ole Miss (11/14)	1-3	L, 33-21 at Arkansas	vs Auburn			
Missouri (11/21)	1-2	ppd. vs Vanderbilt	vs Kentucky			
Georgia (11/28)	3-1	L, 41-24 at Alabama	Bye			
Kentucky (12/5)	2-2	W, 34-7 at Tennessee	at Missouri			



Media Services

Weekly Press Conference:

Head Coach Will Muschamp conducts a weekly Zoom press conference at 12:30 pm ET on Tuesdays. The University of South Carolina communications office will make Coach Muschamp's weekly press conference available for the media via an FTP site. For more information, contact Matt Freed at mfreed@mailbox.sc.edu.

Weekly Teleconference:

Head Coach Will Muschamp conducts a weekly teleconference at 7 pm ET on Sundays. Please contact Steve Fink at finksc@mailbox.sc.edu for the phone number and passcode to participate.

SEC Teleconference:

The Southeastern Conference will host a weekly press teleconference each Wednesday from Sept. 23 through Dec. 2. The teleconference, open to the media, will feature the head coach from each team every week. Coach Muschamp's schedule time is 12:10 pm ET. Contact the SEC Media Relations office at for the number and passcode.

Carolina Calls:

Carolina Calls with Head Coach Will Muschamp is on the airwaves on most Thursdays throughout the season. Hosted by the voice of Carolina Football and Gamecock Hall of Famer, Todd Ellis, the show will originate from a new location this year – Backstreets Grill, located at 2400 Devine Street in Columbia. The show airs from 7-8 pm ET and is carried on the flagship station of the Gamecocks, WNKT-FM, across the Palmetto State on the Gamecock Radio Network and over the internet at GamecocksOnline.com.

Television Show:

The Will Muschamp Television Show airs at 11:30 a.m. on Sundays on Fox Sports Southeast.

Gamecocks in the NFL

Name	Team	Position
*Jerell Adams	Baltimore Ravens	Tight End
*Zack Bailey	Tampa Bay Buccaneers	Offensive Tackle
T.J. Brunson	New York Giants	Linebacker
Damiere Byrd	New England Patriots	Wide Receiver
A.J. Cann	Jacksonville Jaguars	Offensive Guard
Joseph Charlton	Carolina Panthers	Punter
Jadeveon Clowney	Tennessee Titans	Defensive End
Jared Cook	New Orleans Saints	Tight End
Pharoh Cooper	Carolina Panthers	Wide Receiver
Dennis Daley	Carolina Panthers	Offensive Tackle
Mike Davis	Carolina Panthers	Running Back
Rico Dowdle	Dallas Cowboys	Running Back
Bryan Edwards	Las Vegas Raiders	Wide Receiver
*Tavien Feaster	Detroit Lions	Running Back
Rashad Fenton	Kansas City Chiefs	Cornerback
*Elliott Fry	Atlanta Falcons	Placekicker
Stephon Gilmore	New England Patriots	Cornerback
Hayden Hurst	Atlanta Falcons	Tight End
Melvin Ingram	Los Angeles Chargers	Linebacker
Alshon Jeffery	Philadelphia Eagles	Wide Receiver
Johnathan Joseph	Tennessee Titans	Cornerback
Javon Kinlaw	San Francisco 49ers	Defensive Tackle
*Chris Lammons	Kansas City Chiefs	Cornerback
*Kyle Markway	Cleveland Browns	Tight End
**Skai Moore	Indianapolis Colts	Linebacker
Keisean Nixon	Las Vegas Raiders	Cornerback
Deebo Samuel	San Francisco 49ers	Wide Receiver
Brandon Shell	Seattle Seahawks	Offensive Tackle
Taylor Stallworth	Indianapolis Colts	Defensive Tackle
D.J. Swearinger	New Orleans Saints	Safety
Ryan Succop	Tampa Bay Buccaneers	Placekicker
<u>*Ťy'Son Williams</u>	Baltimore Ravens	Running Back
D.J. Wonnum	Minnesota Vikings	Defensive End

*Practice Squad **Opted out of the 2020 season

Carolina Football Radio Affiliates

			1		
Aiken/Edgefield	WKSX-FM	92.7	Lake City	WHYM-AM	1260
Allendale	WDOG-FM	93.5	Myrtle Beach	WSEA-FM	100.3
Camden	WCAM-AM	1590	Newberry	WKDK-AM	1240
Charleston	WWIK-FM	98.9	Rock Hill	WRHM-FM	107.1
Chesterfield	WVSZ-FM	107.3	Seneca	WSNW-AM	1150
Columbia	WNKT-FM	107.5	Seneca	WSNW-FM	94.1
Florence	WFRK-FM	95.3	Spartanburg	WSPG-AM	1400
Gaffney	WZZQ-AM	1500	Spartanburg	WSPG-FM	98.3
Gaffney	WZZQ-FM	104.3	Sumter	WIBZ-FM	95.5
Greenville	WROO-FM	104.9	Union	WBCU-AM	1460
Greenwood	WCZZ-AM	1090	Union	WBCU-FM	103.5
Greenwood	WCZZ-FM	102.7			

Weekly South Carolina Football Media Availability

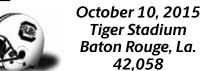
SUNDAY	MONDAY	TUESDAY	WEDNESDAY	THURSDAY	FRIDAY	SATURDAY
Practice is sched- uled for 5 pm. Head coach Will Muschamp holds a teleconference at 7 p.m. ET. No player availability.	The team is scheduled for its NCAA-mandated off day. No media availability for coaches or players.	Practice is sched- uled for 9 am. Selected players will be available following prac- tice via Zoom. All requests must be in to Steve Fink by 5 p.m. Sunday. Coach Muschamp holds a 12:30 pm Zoom press con- ference.	Practice is scheduled for 9 am. There is no post-practice availability. Coach Muschamp is on the SEC conference call at 12:10 p.m. ET.	Practice is sched- uled for 9 am. There is no post- practice avail- ability. Coach Will Muschamp's weekly radio show is from 7-8 p.m. ET from Backstreets Grille on Devine Street	Head coach Will Muschamp, of- fensive and de- fensive coordina- tors and selected players are avail- able for network television only.	Coach Muschamp and selected play- ers will be avail- able via Zoom fol- lowing the game. The Gamecocks' locker room is closed.





#7/5 LSU 45

South Carolina 24





BATON ROUGE, LA.— Few fans of Carolina football could have imagined they would call LSU's Tiger Stadium home, but after a tumultuous week in Columbia the Gamecocks went west to take on the seventh-ranked Tigers.

On the field, the Gamecocks faced one of the most potent offenses in the country and Heisman candidate Leonard Fournette. A relentless and physical ground game would be the difference for LSU, though, who won 45-24 behind 54 rushes for 396 yards. The Tigers are now 5-0 (3-0 SEC), the Gamecocks move back to 2-4 (0-4).

Perry Orth finished with 200 yards passing and a pair of touchdown throws. One would go to Pharoh Cooper, who hauled in seven passes for 105 yards. On defense, Marquavius Lewis had his best game in the Garnet and Black, with nine tackles and a sack.

The Gamecocks would open the scoring on their very first drive, using a big third-down conversion to set up a field goal. On their own 45, the Gamecocks faced a third and 11. Orth hooked up with Cooper for a 42 yard passing play to get the ball into the red zone, setting up Elliott Fry's 21-yard field goal.

LSU would immediately counter that score with a 13 play, 75-yard touchdown drive that was capped by a four-yard run by Darrel Williams. It would score again on its first drive of the second quarter to go ahead 14-3, but the Gamecocks would not run and hide from the early adversity. Instead, it would come up with their most explosive play of the day to ignite a small but passionate fanbase in the stadium.

After LSU's touchdown, freshman Rashad Fenton took the ensuing kickoff 96 yards to score on his first kick return ever for the team. It snapped a 13-year stretch without a kickoff return for the program, with the last coming from Matthew Thomas at Virginia in 2002.

LSU added a field goal as the half expired to take a 17-10 lead into intermission.

Through the first two quarters, the defense held Fournette to just 49 yards (3.3 per carry), but Harris responded to the run-focused Gamecock defense with 135 yards on 13 completions.

Fournette would nearly double his first-half rushing total on one carry. The sophomore went for an 87-yard touchdown run on his second touch of the third quarter and the Tigers would extend the lead to 24-10. After a three-and-out for Carolina, LSU went for another big play to make it 31-10. Facing a third-and-24 at its own 38, Harris appeared to overthrow his intended receiver, but a streaking Travin Dural caught the pass on the fly and went untouched for a 62-yard score.

Needing a quick answer, South Carolina got just that as it went 60 yards in just 90 seconds to score. Staring at fourth-and-eight and just out of field goal range at the 36, Perry Orth would hit Jerell Adams over the middle. The senior tight end broke an ankle tackle and went in for his second touchdown of the season on his longest reception of the season.

The third quarter would end with dueling touchdown drives, starting with LSU going 75 yards on just six plays right after Adams' touchdown that made it 38-17. Carolina responded through the air with a three-play drive that would also result in a touchdown. Orth started things off with a 15-yard strike to Matrick Belton, then hit Cooper on a slant and let the playmaker take it 43 yards for the score.

It appeared that the Gamecocks caught a break on the ensuing kickoff, as Landon Ard recovered his own onside kick, but the referees ruled that D.J. Smith was offsides on the kick. The Tigers would field the re-kick.

LSU's ground game continued to grind on the Gamecock defense, keeping the score at an arm's length with a touchdown on its fourth consecutive drive to begin the fourth quarter. This time it would be Derrius Guice, diving in from four yards out for the final score of a 45-24 game. Carolina would gain just 33 yards in the fourth, as the Tigers dominated possession through the run game.

South Carolina	3	7	14	0	24
LSU	7	10	21	7	45

				SCORING SUMMARY	
	1st	11:02	SC	Fry 21-yard field goal (13-62-3:58)	3-0
	1st	5:47	LSU	Williams 4-yard run (Domingue kick) (13-75-5:47)	3-7
•	2nd	7:41	LSU	Dupre 10-yard pass from Harris (Domingue kick) (11-6-5:42)	3-14
•	2nd	7:27	SC	Fenton 96-yard kickoff return (Fry kick)	10-14
•	2nd	0:00	LSU	Domingue 29-yard field goal (10-54-1:19)	10-17
	3rd	14:01	LSU	Fournette 87-yard run (Domingue kick) (2-90-0:51)	10-24
	3rd	6:29	LSU	Dural 62-yard pass from Harris (Domingue kick) (10-80-6:11)	10-31
	3rd	5:02	SC	Adams 36-yard pass from Orth (Fry kick (5-60-1:21)	17-31
	3rd	1:55	LSU	Williams 1-yard run (Domingue kick) (6-75-3:07)	17-38
	3rd	0:39	SC	P. Cooper 43-yard pass from Orth (Fry kick) (3-61-1:44)	24-38
4	4th	13:15	LSU	Guice 4-yard run (Domingue kick) (6-67-2:13)	24-45

TEAM STATISTICS					
-	SC	LSU			
First Downs	12	29			
Rushing	6	19			
Passing	6	9			
Penalty	0	1			
Net Yards Rushing	74	396			
Rushing Attempts	20	54			
Net Yards Passing	209	228			
CmpAttInt.	15-30-1	18-29-0			
Total Offense Yards	283	624			
Total Offense Plays	50	83			
Fumbles: NoLost	1-0	2-0			
Penalties: NoYards	5-32	7-50			
Punts-Yards	3-133	3-115			
Avg. Yards Per Punt	44.3	38.3			
Punt Returns: NoYards	0-0	1-(-1)			
Kickoff Returns: NoYards	3-124	2-41			
Interceptions: NoYards	0-0	1-0			
Possession Time	20:07	39:53			
Third Down Conversions	5-12	9-15			
Fourth Down Conversions	1-3	2-2			
Red Zone Scores-Chances	1-1	5-6			
Sacks By: NoYards	1-12	1-6			
PAT Kicks	3-3	6-6			
Field Goals	1-1	1-1			

INDIVIDUAL STATISTICS

RUSHING: SC: Carson 6-26; Da. Williams 7-25; Orth 4-16; P. Cooper 2-7; Scarnecchia 1-0. **LSU:** Guice 16-161; Fournette 20-158; Williams 10-61; Harris 6-11; Brossette 1-6; Team 1-(-1).

PASSING: SC: Orth 14-25-1-200; Scarnecchia 1-1-0-9; Googer 0-1-0-0. **LSU:** Harris 18-28-0-228; Team 0-1-0-0.

RECEIVING: SC: P. Cooper 7-105; Jeffery 3-35; Da. Williams 2-9; Adams 1-36; Belton 1-15; Hurst 1-9. **LSU:** Dupre 6-74; Dural 4-109; Fournette 3-25; Johnson 2-6; Smith 1-11; Guice 1-2; Moore 1-1.

PUNT RETURNS: SC: None. LSU: White 1-(-1).

KICKOFF RETURNS: SC: Fenton 2-118; Crosby 1-6. **LSU:** Williams 1-21; Jackson 1-20.

INTERCEPTION RETURNS: SC: None. LSU: Battle 1-0.

ALPHABETICAL ROSTER



No.Name	Pos. Ht. Wt.YrExp	Hometown (High/Last School)	No.Name	Pos. Ht. Wt.YrExp	Hometown (High/Last School)
16 Trey Adkins	WR 5-11 178 SO-1L	Simpsonville, S.C. (Hillcrest)	39 Kai Kroeger	P 6-3 195 FR-HS	Lake Forest, III. (Lake Forest)
25 Rashad Amos	RB 6-2 215 FR-HS	Fayetteville, Ga. (Sandy Creek)	77 Vershon Lee	OL 6-3 313 FR-HS	Woodbridge, Va. (Freedom)
93 Joseph Anderson	DL 6-3 275 FR-RS	Murfreesboro, Tenn. (Oakland)	17 Xavier Legette	WR 6-0 210 SO-1L	Mullins, S.C. (Mullins)
59 Matthew Bailey	LS 6-1 200 FR-RS	Deland, Fla. (Deland)	1 MarShawn Lloyd	RB 5-9 210 FR-HS	Wilmington, Del. (DeMatha)
23 Jaheim Bell	TE 6-2 230 FR-HS	Lake City, Fla. (Valdosta)	42 Rosendo Louis Jr.	LB 6-2 245 SO-1L	Deerfield Beach, Fla.
67 Gavin Bennett	OL 6-3 290 FR-RS	Rock Hill, S.C. (South Pointe)			(Deerfield Beach)
26 Elisha Brooks		Phoenix, Ariz. (Brophy College Prep)	27 Payton Mangrum	WR 6-0 188 FR-HS	Greenville, S.C. (Eastside)
81 Jalen Brooks	WR 6-3 190 JR-TR	Harrisburg, N.C. (Hickory Ridge/	70 Hank Manos		Chapin, S.C. (Chapin)
		Wingate/Tarleton State)	48 Sean McGonigal		Myrtle Beach, S.C. (Myrtle Beach)
8 Jahmar Brown	LB 6-1 215 SO-1L	Fort Lauderdale, Fla.	31 McKay Melnick		Bogart, Ga. (Prince Avenue Christian)
		(St. Thomas Aquinas)	55 Jakai Moore		Nokesville, Va. (Patriot)
3 Jordan Burch		Columbia, S.C. (Hammond School)	24 Israel Mukuamu		Bossier City, La. (Parkway)
89 Ger-Cari Caldwell		Rock Hill, S.C. (Northwestern)	80 Keveon Mullins		Memphis, Tenn. (Whitehaven)
68 Wyatt Campbell		Elgin, S.C. (Lugoff-Elgin)	74 Vincent Murphy	OL 6-2 300 FR-RS	Fort Lauderdale, Fla.
33 Slade Carroll		Lexington, S.C. (Lexington)	O. Nillada Mariana	TE 6 4 250 CD 41	(St. Thomas Aquinas)
97 Devontae Davis	DE 6-3 290 JR-SQ	New Ellenton, S.C. (Silver Bluff/	9 Nick Muse	TE 0-4 250 SK-1L	Belmont, N.C. (South Point/
8 Randrecous Davis*	WR 5-10 190 SR-2L	Georgia Military)	52 Jaylen Nichols	OL 6-5 315 CO-11	William & Mary) Charlotte, N.C. (Myers Park)
4 Jaylin Dickerson		Southern Pines, N.C. (Pinecrest)	6 Zacch Pickens		Anderson, S.C. (T.L. Hanna)
22 John Dixon		Tampa, Fla. (Chamberlain)	84 Rico Powers		Atlanta, Ga. (Hapeville Charter)
4 Luke Doty		Myrtle Beach, S.C. (Myrtle Beach)	46 Adam Prentice		Fresno, Calif. (Clovis/Colorado St.)
71 Eric Douglas		Charlotte, N.C. (Mallard Creek)	73 James Reedy		Columbia, S.C. (Cardinal Newman)
32 Bradley Dunn		Columbia, S.C. (Hammond School)	83 Patrick Reedy		Columbia, S.C. (Cardinal Newman)
28 Deon Eaddy		Woodbridge, Va. (Forest Park)	88 Will Register		Chapin, S.C. (Chapin)
,		Raleigh, N.C. (Leesville Road)	76 Jordan Rhodes		Fairburn, Ga. (Creekside)
55 Gilber Edmond		Fort Pierce, Fla. (Westwood)	7 Jammie Robinson		Leesburg, Ga. (Lee County)
29 Brandon Edwards		Blythewood, S.C. (Blythewood)	10 R.J. Roderick		Summerville, S.C. (Cane Bay)
99 Jabari Ellis		Vance, S.C. (Lake Marion/	78 Hunter Rogers		Columbia, S.C. (Spring Valley)
		Georgia Military)	57 Will Rogers		Hampton, Ga. (Lovejoy)
52 Kingsley Enagbare	DL 6-4 270 JR-2L	Atlanta, Ga. (Hapeville Charter)	19 Ben Rollins		Inman, S.C. (Chapman)
31 Chandler Farrell	DL 6-3 278 SR-2L	Summerville, S.C. (Summerville)	28 Darius Rush	DB 6-2 190 SO-1L	Kingstree, S.C. (C.E. Murray)
14 Deshaun Fenwick	RB 6-1 220 SO-1L	Bradenton, Fla. (Braden River)	90 Jesse Sanders	TE 6-3 235 FR-HS	Aiken, S.C. (South Aiken)
16 Rodricus Fitten	B/S 6-1 255 FR-RS	Atlanta, Ga. (Booker T. Washington)	21 Shilo Sanders	DB 6-0 195 FR-RS	Cedar Hill, Texas (Trinity Christian)
25 O'Donnell Fortune	DB 6-1 175 FR-HS	Sumter, S.C. (Sumter)	90 Rick Sandidge	DL 6-5 295 JR-2L	Concord, N.C. (Concord)
27 Jaylan Foster	DB 5-10 190 SR-SQ	Duncan, S.C. (Byrnes/Gardner-Webb)	96 Makius Scott	DL 6-4 305 FR-HS	Gainesville, Ga. (Gainesville)
58 Mark Fox*	OL 6-4 297 FR-RS	Miami, Fla. (Northwestern)	66 Dylan Sebuck	OL 6-4 310 FR-HS	Mount Pleasant, S.C.
23 Fabian Goodman	DB 5-10 170 FR-HS	Columbia, S.C. (Hammond School)			(Oceanside Collegiate Academy)
44 Sherrod Greene	LB 6-1 230 SR-3L	Rocky Mount, N.C. (Rocky Mount)	35 Eric Shaw	TE 6-4 220 FR-HS	Reeltown, Ala. (Reeltown)
26 Landon Grier	DB 5-9 175 FR-HS	Fort Lauderdale, Fla.	9 Cam Smith	DB 6-0 185 FR-RS	Blythewood, S.C. (Westwood)
		(St. Thomas Aquinas)	18 OrTre Smith*		Mount Pleasant, S.C. (Wando)
54 Jovaughn Gwyn		Charlotte, N.C. (Harding University)	13 Shi Smith		Union, S.C. (Union County)
47 Cole Hanna		Norcross, Ga. (Norcross)	22 Bruce Staley		West Columbia, S.C. (Airport)
20 Kevin Harris		Hinesville, Ga. (Bradwell Institute)	30 Damani Staley		Columbia, S.C. (Ridge View)
91 Tonka Hemingway		Conway, S.C. (Conway)	15 Aaron Sterling		Atlanta, Ga. (Tucker)
45 Alex Herrera		Columbia, S.C. (Spring Valley)	65 Chuck Strickland		Spartanburg, S.C. (Byrnes)
 Ryan Hilinski Collin Hill 		Orange, Calif. (Orange Lutheran) Moore, S.C. (Dorman/Colorado St.)	86 Chad Terrell 5 Keir Thomas		Bogue Chitto, Miss. (North Paulding) Miami, Fla. (Miami Central)
11 Dominick Hill		Orlando, Fla. (Jones)			
1 Jaycee Horn		Alpharetta, Ga. (Alpharetta)	82 KeShawn Toney 75 Jazston Turnetine		Williston, S.C. (Williston-Elko) Ellenwood, Ga. (Stockbridge/
12 Joey Hunter		Atlanta, Ga. (Sandy Creek)	73 Jazston lumetine	OL 0-7 330 3K3C	Hutchinson CC)
95 Alex Huntley		Blythewood, S.C. (Hammond School)	10 Jay Urich	OR 6-5 215 IR-11	Greenville, S.C. (Wren)
•		Huntingdon, Tenn. (Huntingdon)	6 Josh Vann		Tucker, Ga. (Tucker)
98 Mitch Jeter		Salisbury, N.C. (Cannon School)	46 Noah Vincent		Buford, S.C. (Buford)
19 Brad Johnson		Pendleton, S.C. (Pendleton)			St. Matthews, S.C. (Calhoun County)
92 Tyreek Johnson		Sumter, S.C. (Lakewood)	41 Darryle Ware		Charleston, S.C. (Fort Dorchester)
53 Ernest Jones		Waycross, Ga. (Ware County)	94 M.J. Webb		Rutledge, Ga. (Morgan County)
72 Trai Jones		Abbeville, S.C. (Abbeville)	43 Parker White		Mount Pleasant, S.C. (Wando)
18 Connor Jordan		Raleigh, N.C. (Millbrook)	11 ZaQuandre White		Cape Coral, Fla. (North Fort Myers/
5 Dakereon Joyner	WR 6-1 202 SO-1L	N. Charleston, S.C. (Fort Dorchester)			Iowa Western C.C.)
32 Mohamed Kaba	LB 6-2 227 FR-HS	Clinton, N.C. (Clinton)	79 Dylan Wonnum	OL 6-5 310 JR-2L	Tucker, Ga. (Tucker)
12 Traevon Kenion	TE 6-3 240 FR-RS	Monroe, N.C. (Wake Forest)	87 Mike Wyman	WR 6-2 200 FR-HS	Greensboro, N.C. (Dudley)
36 Christian Kinsley	P 6-2 220 SR-SQ	Lexington, S.C. (Lexington/			
		Kennesaw State)	*-Opted Out		



	7.				
No	o.Name	Pos. Ht.	Wt. YrExp	Hometown (High/Last School)	No.Name
1	Jaycee Horn			Alpharetta, Ga. (Alpharetta)	42 Rosendo Lou
	MarShawn Lloyd			Wilmington, Del. (DeMatha)	
	Ryan Hilinski			Orange, Calif. (Orange Lutheran)	43 Parker White
	Jordan Burch			Columbia, S.C. (Hammond School)	44 Sherrod Gree
_	Jaylin Dickerson			Southern Pines, N.C. (Pinecrest)	45 Spencer Easo
	Luke Doty			Myrtle Beach, S.C. (Myrtle Beach)	45 Alex Herrera
	Keir Thomas			Miami, Fla. (Miami Central)	46 Adam Prentic
	Dakereon Joyner			N. Charleston, S.C. (Fort Dorchester)	46 Noah Vincent
	Josh Vann			Tucker, Ga. (Tucker)	47 Cole Hanna
_	Zacch Pickens			Anderson, S.C. (T.L. Hanna) Leesburg, Ga. (Lee County)	48 Sean McGoni
	Jammie Robinson Randrecous Davis*			Atlanta, Ga. (Mays)	50 Sadarius Huto 52 Kingsley Enag
	Jahmar Brown			Fort Lauderdale, Fla.	52 Jaylen Nichols
Ü	Janina Brown	LD 01	213 30 11	(St. Thomas Aquinas)	53 Ernest Jones
9	Nick Muse	TE 6-4	250 SR-1L	Belmont, N.C. (South Point/	54 Jovaughn Gw
_				William & Mary)	55 Jakai Moore
9	Cam Smith	DB 6-0	185 FR-RS	Blythewood, S.C. (Westwood)	55 Gilber Edmor
) Jay Urich			Greenville, S.C. (Wren)	57 Will Rogers
	R.J. Roderick	DB 6-0	205 JR-2L	Summerville, S.C. (Cane Bay)	58 Mark Fox*
11	ZaQuandre White	RB 6-1	200 JR-JC	Cape Coral, Fla. (North Fort Myers/	59 Matthew Bail
				lowa Western C.C.)	62 Tyshawn Wan
11	. Dominick Hill	DB 6-0	195 FR-HS	Orlando, Fla. (Jones)	65 Chuck Strickla
12	? Traevon Kenion	TE 6-3	240 FR-RS	Monroe, N.C. (Wake Forest)	66 Dylan Sebuck
12	l Joey Hunter	DB 6-0	200 FR-HS	Atlanta, Ga. (Sandy Creek)	
13	Shi Smith	WR 5-10	190 SR-3L	Union, S.C. (Union County)	67 Gavin Bennet
14	Deshaun Fenwick	RB 6-1	220 SO-1L	Bradenton, Fla. (Braden River)	68 Wyatt Campl
15	Collin Hill	QB 6-4	222 GR-TR	Moore, S.C. (Dorman/Colorado St.)	70 Hank Manos
15	Aaron Sterling			Atlanta, Ga. (Tucker)	71 Eric Douglas
16	Rodricus Fitten			Atlanta, Ga. (Booker T. Washington)	72 Trai Jones
	Trey Adkins			Simpsonville, S.C. (Hillcrest)	73 James Reedy
	' Xavier Legette			Mullins, S.C. (Mullins)	74 Vincent Murp
	3 OrTre Smith*			Mount Pleasant, S.C. (Wando)	
_	S Connor Jordan			Raleigh, N.C. (Millbrook)	75 Jazston Turne
	Brad Johnson			Pendleton, S.C. (Pendleton)	
) Ben Rollins) Kevin Harris			Inman, S.C. (Chapman)	76 Jordan Rhode
	Shilo Sanders			Hinesville, Ga. (Bradwell Institute) Cedar Hill, Texas (Trinity Christian)	77 Vershon Lee 78 Hunter Roger
	! John Dixon			Tampa, Fla. (Chamberlain)	79 Dylan Wonni
_	Bruce Staley			West Columbia, S.C. (Airport)	80 Keveon Mulli
	Jaheim Bell			Lake City, Fla. (Valdosta)	81 Jalen Brooks
	Fabian Goodman			Columbia, S.C. (Hammond School)	of Juleit Brooks
	Israel Mukuamu			Bossier City, La. (Parkway)	82 KeShawn Ton
	Rashad Amos			Fayetteville, Ga. (Sandy Creek)	83 Patrick Reedy
25	O'Donnell Fortune			Sumter, S.C. (Sumter)	84 Rico Powers
26	Elisha Brooks			Phoenix, Ariz. (Brophy College Prep)	86 Chad Terrell
26	Landon Grier	DB 5-9	175 FR-HS	Fort Lauderdale, Fla.	87 Mike Wyman
				(St. Thomas Aquinas)	88 Will Register
27	' Jaylan Foster	DB 5-10	190 SR-SQ	Duncan, S.C. (Byrnes/Gardner-Webb)	89 Ger-Cari Cald
27	Payton Mangrum	WR 6-0	188 FR-HS	Greenville, S.C. (Eastside)	90 Rick Sandidge
28	Darius Rush	DB 6-2	190 SO-1L	Kingstree, S.C. (C.E. Murray)	90 Jesse Sanders
28	Deon Eaddy	WR 6-2	190 FR-HS	Woodbridge, Va. (Forest Park)	91 Tonka Hemin
29	Brandon Edwards	WR 6-0	200 FR-HS	Blythewood, S.C. (Blythewood)	92 Tyreek Johns
30	Damani Staley	LB 6-0	235 SR-3L	Columbia, S.C. (Ridge View)	93 Joseph Ande
_	Chandler Farrell			Summerville, S.C. (Summerville)	94 M.J. Webb
	McKay Melnick			Bogart, Ga. (Prince Avenue Christian)	95 Alex Huntley
	Mohamed Kaba			Clinton, N.C. (Clinton)	96 Makius Scott
	Bradley Dunn			Columbia, S.C. (Hammond School)	97 Devontae Da
	Slade Carroll			Lexington, S.C. (Lexington)	
_	Eric Shaw			Reeltown, Ala. (Reeltown)	98 Mitch Jeter
56	Christian Kinsley	P 6-2	22U SK-SQ	Lexington, S.C. (Lexington/	99 Jabari Ellis
70	l Kai Krooger	D 67	105 ED 116	Kennesaw State)	
	Kai Kroeger Darryle Ware			Lake Forest, III. (Lake Forest) Charleston, S.C. (Fort Dorchester)	*-Opted Out
41	. Durryic vvaic	ΓD 0-1	~~> 1 I/-1 I)	Charleston, s.c. (FOR DOICHESTEI)	pieu Out

No.Name			-	Hometown (High/Last School)
42 Rosendo Louis Jr.	LB	6-2	245 SO-1L	Deerfield Beach, Fla.
				(Deerfield Beach)
43 Parker White				Mount Pleasant, S.C. (Wando)
44 Sherrod Greene				Rocky Mount, N.C. (Rocky Mount)
45 Spencer Eason-Riddle				Raleigh, N.C. (Leesville Road)
45 Alex Herrera				Columbia, S.C. (Spring Valley)
46 Adam Prentice	FB	6-0	245 GR-TR	Fresno, Calif. (Clovis/Colorado St.)
46 Noah Vincent	LB	6-1	210 SO-SC	Buford, S.C. (Buford)
47 Cole Hanna	PK	5-7	180 SO-SC	Norcross, Ga. (Norcross)
48 Sean McGonigal	FB	6-1	240 JR-SQ	Myrtle Beach, S.C. (Myrtle Beach)
50 Sadarius Hutcherson	OL	6-4	320 SR-3L	Huntingdon, Tenn. (Huntingdon)
52 Kingsley Enagbare	DL	6-4	270 JR-2L	Atlanta, Ga. (Hapeville Charter)
52 Jaylen Nichols	OL	6-5	315 SO-1L	Charlotte, N.C. (Myers Park)
53 Ernest Jones	LB	6-2	230 JR-2L	Waycross, Ga. (Ware County)
54 Jovaughn Gwyn	OL	6-2	295 SO-1L	Charlotte, N.C. (Harding University)
55 Jakai Moore	OL	6-5	305 FR-RS	Nokesville, Va. (Patriot)
55 Gilber Edmond	B/S	6-5	230 FR-HS	Fort Pierce, Fla. (Westwood)
57 Will Rogers	OL	6-3	305 FR-RS	Hampton, Ga. (Lovejoy)
58 Mark Fox*	OL	6-4	297 FR-RS	Miami, Fla. (Northwestern)
59 Matthew Bailey	LS	6-1	200 FR-RS	Deland, Fla. (Deland)
62 Tyshawn Wannamake	r OL	6-3	335 FR-HS	St. Matthews, S.C. (Calhoun County)
65 Chuck Strickland	OL	6-1	254 FR-HS	Spartanburg, S.C. (Byrnes)
66 Dylan Sebuck	OL	6-4	310 FR-HS	Mount Pleasant, S.C.
				(Oceanside Collegiate Academy)
67 Gavin Bennett	OL	6-3	290 FR-RS	Rock Hill, S.C. (South Pointe)
68 Wyatt Campbell	OL	6-6	305 SO-SC	Elgin, S.C. (Lugoff-Elgin)
70 Hank Manos	OL	6-4	305 SO-SC	Chapin, S.C. (Chapin)
71 Eric Douglas	OL	6-4	315 JR-2L	Charlotte, N.C. (Mallard Creek)
72 Trai Jones	OL	6-2	300 FR-HS	Abbeville, S.C. (Abbeville)
73 James Reedy	OL	6-4	315 FR-HS	Columbia, S.C. (Cardinal Newman)
74 Vincent Murphy	OL	6-2	300 FR-RS	Fort Lauderdale, Fla.
				(St. Thomas Aquinas)
75 Jazston Turnetine	OL	6-7	330 JR-JC	Ellenwood, Ga. (Stockbridge/
				Hutchinson CC)
76 Jordan Rhodes	OL	6-4	325 JR-1L	Fairburn, Ga. (Creekside)
77 Vershon Lee	OL	6-3	313 FR-HS	Woodbridge, Va. (Freedom)
78 Hunter Rogers	DS	6-1	185 FR-HS	Columbia, S.C. (Spring Valley)
79 Dylan Wonnum	OL	6-5	310 JR-2L	Tucker, Ga. (Tucker)
80 Keveon Mullins	TE	6-1	245 FR-RS	Memphis, Tenn. (Whitehaven)
81 Jalen Brooks	WR	6-3	190 JR-TR	Harrisburg, N.C. (Hickory Ridge/
				Wingate/Tarleton State)
82 KeShawn Toney	TE	6-2	248 FR-RS	Williston, S.C. (Williston-Elko)
83 Patrick Reedy	TE	6-7	265 SO-SC	Columbia, S.C. (Cardinal Newman)
84 Rico Powers	WR	6-2	195 FR-HS	Atlanta, Ga. (Hapeville Charter)
86 Chad Terrell	WR	6-3	215 JR-2L	Bogue Chitto, Miss. (North Paulding)
87 Mike Wyman				Greensboro, N.C. (Dudley)
88 Will Register				Chapin, S.C. (Chapin)
89 Ger-Cari Caldwell				Rock Hill, S.C. (Northwestern)
90 Rick Sandidge	DL	6-5	295 JR-2L	Concord, N.C. (Concord)
90 Jesse Sanders				Aiken, S.C. (South Aiken)
91 Tonka Hemingway				Conway, S.C. (Conway)
92 Tyreek Johnson				Sumter, S.C. (Lakewood)
93 Joseph Anderson				Murfreesboro, Tenn. (Oakland)
94 M.J. Webb				Rutledge, Ga. (Morgan County)
95 Alex Huntley				Blythewood, S.C. (Hammond School)
96 Makius Scott				Gainesville, Ga. (Gainesville)
97 Devontae Davis				New Ellenton, S.C. (Silver Bluff/
20110				Georgia Military)
98 Mitch Jeter	PK	5-10	190 FR-HS	Salisbury, N.C. (Cannon School)
99 Jabari Ellis				Vance, S.C. (Lake Marion/
· · · · · · · · · · · · · · · · · · ·				Georgia Military)
				5 17
* Ontad Out				



		Offe	ens	se		
WR		Shi Smith Luke Doty				Union, S.C. Myrtle Beach, S.C.
WR		Xavier Legette Rico Powers	6-0 6-2			Mullins, S.C. Atlanta, Ga.
WR		Dakereon Joyner Ger-Cari Caldwell	6-1 6-5		SO-1L FR-HS	N. Charleston, S.C. Rock Hill, S.C.
LT		Dylan Wonnum Jazston Turnetine		310 330	JR-2L JR-JC	Tucker, Ga. Ellenwood, Ga.
LG		Sadarius Hutcherson Jordan Rhodes		320 325	SR-3L JR-1L	Huntingdon, Tenn. Fairburn, Ga.
OC		Eric Douglas Vincent Murphy		315 300	JR-2L FR-RS	Charlotte, N.C. Ft. Lauderdale, Fla.
RG	54 68	Jovaughn Gwyn Wyatt Campbell				Charlotte, N.C. Elgin, S.C.
RT	or 77	Jaylen Nichols Vershon Lee Jakai Moore	6-3	313		Charlotte, N.C. Woodbridge, Va. Nokesville, Va.
TE		Nick Muse KeShawn Toney			SR-1L FR-RS	Belmont, N.C. Williston, S.C.
TE		Keveon Mullins Will Register		245 245	FR-RS JR-1L	Memphis, Tenn. Chapin, S.C.
QB		Collin Hill Ryan Hilinski				Moore, S.C. Orange, Calif.
RB		Kevin Harris Deshaun Fenwick				Hinesville, Ga. Bradenton, Fla.
FB	46	Adam Prentice	6-0	245	GR-TR	Fresno, Calif.

	Specialists							
PK		Parker White Mitch Jeter	6-5 195 SR-3L Mt. Pleasant, S.C. 5-10 190 FR-HS Salisbury, N.C.					
P		Kai Kroeger Christian Kinsley	6-3 195 FR-HS Lake Forest, III. 6-2 220 SR-SQ Lexington, S.C.					
LS		Matthew Bailey Nick Muse	6-1 200 FR-RS Deland, Fla. 6-4 250 SR-1L Belmont, N.C.					
H		Kai Kroeger Christian Kinsley	6-3 195 FR-HS Lake Forest, III. 6-2 220 SR-SQ Lexington, S.C.					
KOR	or 13	Xavier Legette Shi Smith Jammie Robinson	6-0 210 SO-1L Mullins, S.C. 5-10 190 SR-3L Union, S.C. 5-11 195 SO-1L Leesburg, Ga.					
PR		Jammie Robinson Jaycee Horn	5-11 195 SO-1L Leesburg, Ga. 6-1 205 JR-2L Alpharetta, Ga.					

		Def	ens	se		
DE		Aaron Sterling Tonka Hemingway	6-1 6-3		SR-3L FR-HS	Atlanta, Ga. Conway, S.C.
DT		Keir Thomas Zacch Pickens			SR-3L SO-1L	Miami, Fla. Anderson, S.C.
DT		Jabari Ellis Rick Sandidge		285 295	SR-1L JR-2L	'
BUCK		Kingsley Enagbare Jordan Burch		270 275	JR-2L FR-HS	Atlanta, Ga. Columbia, S.C.
SLB		Brad Johnson Spencer Eason-Riddle			JR-2L SR-2L	
MLB		Ernest Jones Damani Staley		230 235	JR-2L SR-3L	Waycross, Ga. Columbia, S.C.
WLB		Sherrod Greene Damani Staley			SR-3L SR-3L	Rocky Mount, N.C. Columbia, S.C.
СВ		Israel Mukuamu Cam Smith			JR-2L FR-RS	Bossier City, La. Blythewood, S.C.
S		R.J. Roderick Shilo Sanders		205 195	JR-2L FR-RS	Summerville, S.C. Cedar Hill, Texas
S	-	Jammie Robinson Jaylin Dickerson			SO-1L JR-1L	O,
СВ		Jaycee Horn John Dixon			JR-2L SO-1L	Alpharetta, Ga. Tampa, Fla.
N		Jammie Robinson Jaycee Horn			SO-1L JR-2L	Leesburg, Ga. Alpharetta, Ga.
DIME	_	Jahmar Brown R.J. Roderick			SO-1L JR-2L	Ft. Lauderdale, Fla. Summerville, S.C.

Pronunciation Guide

Luka Datu	DOF to a
Luke Doty	
Kingsley Enagbare	
Chandler Farrell	FAIR-ul
Rodricus Fitten	rod-DREAK-cuss
Ryan Hilinski	huh-LIN-skee
Dakereon Joyner	duh-CARE-ee-on
Xavier Legette	ZAY-v-ur la-GET
Jakai Moore	juh-KIGH
Israel Mukuamu	moo-KWAH-moo
Keveon Mullins	KEE-vee-on
Jammie Robinson	JAY-me
Travaris Robinson	truh-VARR-us
Makius Scott	muh-KI-us
Chad Terrell	tur-ELL
Jazston Turnetine	JAZZ-tun TURN-uh-tine
Keir Thomas	KEER
Jay Urich	
Dylan Wonnum	





The Muschamp File

Full Name: William Larry Muschamp
Born: August 3, 1971
Hometown: Rome, Ga.
Wife: Carol

Children: Jackson and Whit College: Georgia (1994); Auburn (1996)

Coaching History

2016-20	South Carolina Head Coach
2015	Auburn Defensive Coord.
2011-14	Florida Head Coach
2008-10	Texas DC/Linebackers
2006-07	Auburn DC/Defensive Backs
2005	Miami (NFL) AHC/Defense
2001-04	LSU DC/Linebackers
2000	Valdosta State DC/DBs
1999	Eastern Kentucky Def. Backs
1998	West Georgia Def. Backs
1995-96	Auburn Graduate Assistant

Bowls Coached

2018	Belk
2018	Outback
2016	Birmingham
2013	Sugar
2012	Gator
2010	BCS National Championship
2009	Fiesta
2007	Chick-fil-A
2007	Cotton
2005	Capital One
2004	Sugar/National Championship
2003	Cotton
2002	Sugar
1996	Independence
1996	Outback
2004 2003 2002 1996	Sugar/National Championship Cotton Sugar Independence

WILL MUSCHAMP

Head CoachFifth Year at South Carolina

Will Muschamp is in his fifth season directing the Gamecocks' football program in 2020. Muschamp was introduced as the University of South Carolina's 34th head football coach on December 7, 2015.

Coach Muschamp owns a 28-27 mark since taking over in Columbia. He recorded more wins in his first three seasons (22) than any coach in school history, and trailed only Steve Spurrier (28) after four seasons at the helm. He is also the only coach to take the Gamecocks to bowl games in each of his first three seasons. His 28 wins ranks tied for eighth in school history and his 55 games coached at South Carolina is tied for ninth in school history.

Now in his ninth season as a college head coach, all in the Southeastern Conference, Coach Muschamp owns a 56-48 record, a .538 winning percentage.

In his first season in Columbia, Muschamp guided the Gamecocks to a 6-7 mark and a spot in the Birmingham Bowl. The Gamecocks doubled their win total from the previous season while increasing their SEC wins from one to three. The Gamecocks started as many true freshman (7) as any school in the country, and were the only Division I school to have true freshmen lead the team in both passing (Jake Bentley) and rushing (Rico Dowdle). Seventy-six of the Gamecocks' 113-man Birmingham Bowl roster (67.3 percent) were either freshmen or sophomores in his first campaign.

His second season brought more success, as the team won nine games for just the seventh time in school history, was the only Power 5 school to have a multiple win total increase in 2016 and 2017, finished second in the SEC East and earned a second-straight bowl appearance. The season culminated with an Outback Bowl victory over Michigan on New Year's Day.

Muschamp's third squad posted a 7-6 campaign and a third-straight bowl appearance despite being decimated by injuries on the defensive side of the ball. The return of Deebo Samuel, who earned All-America recognition, sparked an offense that logged five games of 500 or more yards.

In his fourth year, the Gamecocks slipped to 4-8, but the season was highlighted by an overtime win over third-ranked Georgia, the eventual SEC Eastern Division champion. Javon Kinlaw earned first-team All-America honors and Bryan Edwards became the school's all-time leading receiver.

Regarded as an outstanding defensive mind, Muschamp is a 25-year coaching veteran, including 17 years in the Southeastern Conference.

His previous head coaching experience came at the University of Florida where he posted a 28-21 record from 2011-14. He led the Gators to three bowl games in his four seasons in Gainesville and was recognized as the SEC Coach of the Year in 2012 after guiding Florida to an 11-2 record and a Top-10 finish.

As an assistant coach, the Rome, Ga., native has worked in two national championship games (2003 and 2009), winning with LSU in 2003, and coached in a pair of BCS bowl games following the 2008 and 2012 seasons. He has coached in and won three conference championship games, twice in the SEC and once in the Big 12. He was a finalist for the 2007 Broyles Award, presented to the nation's top assistant coach.

Prior to his arrival in Columbia, Muschamp most recently served as the defensive coordinator at Auburn University in 2015, his third stint as an SEC defensive coordinator. He also held that title at Auburn from 2006-07 and at LSU from 2002-04. In his six seasons as an SEC defensive coordinator, Muschamp's units ranked among the nation's Top-10 in total defense and in scoring defense five times.

Muschamp's first full-time coaching experience in the SEC came at LSU under Nick Saban. He was the Tigers' linebacker coach for one season before being elevated to defensive coordinator from 2002-04. His 2003 defense helped the Tigers to the national championship by leading the nation both in scoring defense (11.0 ppg) and total defense (252.0 ypg), while finishing second nationally in pass efficiency defense (89.8) and third in rushing defense (67.0 ypg).

Prior to taking the reins at Florida, Muschamp served as the defensive coordinator at Texas from 2008-10. Under his guidance, the Longhorn defense ranked No. 1 in the nation with 119 sacks and ranked in the Top-10 nationally allowing 2.9 yards per rushing attempt (third), 96.7 rushing yards per game (fourth) and 297.4 yards per game (seventh), all Big 12 bests during that span. In 2009, Texas played in the BCS National Championship game. Under Muschamp's tutelage, Brian Orakpo won the 2008 Rotary Lombardi, Bronko Nagurski and Ted Hendricks awards. In the 2009 and 2010 NFL Drafts, Muschamp had a combined eight players drafted, seven in the first four rounds, including first-rounders Brian Orakpo and Earl Thomas.

In four of his nine seasons as an FBS defensive coordinator, his teams allowed less than 100 rushing yards per game and twice led the nation in rushing defense. His 2003 LSU defense led the country by allowing 67 yards per game on the ground, the best mark by an SEC team in the 2000s, while Texas gave up just 73.1 yards on the ground

in 2009 to pace the nation.

A 1994 Georgia graduate, Muschamp moved immediately into coaching, working as a GA at Auburn from 1995-96, while earning his master's degree. He served as a secondary coach at West Georgia (1998) and Eastern Kentucky (1999) before moving into his first defensive coordinator position at Valdosta State for the 2000 season, where he helped the Blazers to a 10-2 record and the Gulf South title.

Muschamp also logged a stint in the NFL, working as the Miami Dolphins Assistant Head Coach for Defense in 2005 under Nick Saban.

During his playing career at Georgia, Muschamp earned his way from walk-on to scholarship player by the spring of his redshirt freshman season and eventually was named co-captain as a senior. A safety on the gridiron, he earned a spot on the SEC Academic Honor Roll in 1993.

Born August 3, 1971, Muschamp and his wife, the former Carol Davis, have two sons, Jackson and Whit. Jackson is a walk-on freshman quarterback at Georgia.





Muschamp Head Coach Year-by-Year						
Year	School	Overall Record	SEC Record	SEC Finish	Bowl	
2011	Florida	7-6	3-5	3rd in East	Taxslayer Gator	
2012	Florida	11-2	7-1	T1st in East	Sugar	
2013	Florida	4-8	3-5	5th in East	-	
2014	Florida	6-5	4-4	3rd in East	-	
2016	South Carolina	6-7	3-5	5th in East	Birmingham	
2017	South Carolina	9-4	5-3	2nd in East	Outback	
2018	South Carolina	7-6	4-4	T4th in East	Belk	
2019	South Carolina	4-8	3-5	T4th in East		
2020	South Carolina	2-2	2-2			
	Florida	28-21	17-15			
	South Carolina	28-27	17-19			
	Overall	E6 10	7/2/			

Muscham
0-3
2-0
1-1
1-4
2-6
5-3
1-3
1-0

np	vs. the SEC	
3	Mississippi State	0-1
)	Missouri	4-3
1	South Carolina	1-3
4	Tennessee	7-2
5	Texas A&M	1-4
3	Vanderbilt	8-1
3	TOTALS	34-34
_		

Mu	ıschamp
Akron	1-0
Alabama	0-3
Appalachian State	0-1
Arkansas	2-0
Auburn	1-1
Bowling Green	1-0
Charleston Southern	1-0
Chattanooga	
Clemson	
Coastal Carolina	1-0
East Carolina	
Eastern Kentucky	
Eastern Michigan	1-0
Florida Atlantic	
Florida	1-4
Florida State	1-3
Furman	
Georgia	2-6
Georgia Southern	
Jacksonville State	
Kentucky	
Louisiana	
LSU	

V:	s. Opponents	
)	Louisiana Tech	1-0
;	Louisville	0-1
	Massachusetts	1-0
)	Miami (Fla.)	0-1
	Michigan	1-0
)	Mississippi	
)	Mississippi State	0-1
)	Missouri	4-3
ŀ	North Carolina	0-1
)	NC State	1-0
)	Ohio State	1-0
)	South Carolina	1-3
)	Tennessee	7-2
)	Texas A&M	
Ļ	Toledo	1-0
;	UAB	1-0
)	USF	0-1
6	Vanderbilt	8-1
.	Virginia	0-1
)	Western Carolina	1-0
5	Wofford	1-0
)	TOTALS	56-48
5		

			NFL	Dra	ifted	Plavers Coa	ched by Wi	ll Muschamp
School	Player	Position				Team	School	Player
LSU	Bradie James	Linebacker	2003		103		Florida	Josh Evans
LSU	Norman Lejeune	Defensive Back	2003	7	244	Eagles	Florida	Dominique Easl
LSU	Marguise Hill	Defensive End	2004	2	63	Patriots	Florida	Javlen Watkins
LSU	Chad Lavalais	Defensive Tackle	2004	5	142	Falcons	Florida	Ronald Powell
LSU	Marcus Spears	Defensive End	2005	1	11	Cowboys	Florida	John Halapio
LSU	Corey Webster	Cornerback	2005	2	43	Giants	Florida	Dante Fowler Jr.
LSU	Travis Daniels	Defensive Back	2005	4	104	Dolphins	Florida	D.J. Humphries
LSU	Claude Wroten	Defensive Tackle	2006	3	68	Rams	Florida	Chaz Green
LSU	Kyle Williams	Defensive Tackle	2006	5	134	Bills	Florida	Matt Jones
LSU	Melvin Oliver	Defensive End	2006	6	197	49ers	Florida	Max Garcia
Auburn	Will Herring	Linebacker	2007	5	161	Seahawks	Florida	Neiron Ball
Auburn	David Irons	Cornerback	2007	6	194	Falcons	Florida	Andre Dubose
Auburn	Quentin Groves	Defensive End	2008	2	52	Jaguars	Florida	Trent Brown
Auburn	Patrick Lee	Cornerback	2008	2	60	Packers	Florida	Vernon Hargrea
Auburn	Pat Sims	Defensive Tackle	2008	3	77	Bengals	Florida	Keanu Neal
Auburn	Jonathan Wilhite	Cornerback	2008	4	129	Patriots	Florida	Jonathan Bullard
Auburn	Sen'Derrick Marks	Defensive Tackle	2009	2	62	Titans	Florida	Antonio Morriso
Auburn	Jerraud Powers	Cornerback	2009	3	92	Colts	Florida	Demarcus Robir
Auburn	Walter McFadden	Cornerback	2010	5	138	Raiders	Auburn	Blake Countess
Auburn	Nick Fairley	Defensive Tackle	2011	1	13	Lions	Florida	Kelvin Taylor
Auburn	Zach Clayton	Defensive Tackle	2011	7	212	Titans	Florida	Alex McCalister
Texas	Brian Orakpo	Defensive End	2009	1	13	Redskins	Florida	Jarrad Davis
Texas	Roy Miller	Defensive Tackle	2009	3	81	Buccaneers	Florida	Quincy Wilson
Texas	Henry Melton	Defensive End	2009	4	105	Bears	Florida	Teez Tabor
Texas	Earl Thomas	Safety	2010	1	14	Seahawks	Florida	Marcus Maye
Texas	Sergio Kindle	Defensive End	2010	2	43	Ravens	Florida	Alex Anzalone
Texas	Lamarr Houston	Defensive End	2010	2	44	Raiders	Auburn	Montravius Ada
Texas	Roddrick Muckelroy	Linebacker	2010	4	131	Bengals	Auburn	Carl Lawson
Texas	Aaron Williams	Cornerback	2011	2	34	Bills	Florida	David Sharpe
Texas	Curtis Brown	Cornerback	2011	3	95	Steelers	Florida	Caleb Brantley
Texas	Sam Acho	Defensive End	2011	4	103	Cardinals	Auburn	Rudy Ford
Texas	Chykie Brown	Cornerback	2011	5	164	Ravens	Florida	Joey Ivie
Florida	Jave Howard	Defensive Tackle	2012	4	114	Seahawks	Auburn	Joshua Holsey
Texas	Keenan Robinson	Linebacker	2012	4	119	Redskins	S. Carolina	Hayden Hurst
Florida	Chris Rainey	Running Back	2012	5	159	Steelers	Florida	Taven Bryan
Texas	Emmanuel Acho	Linebacker	2012	6	204	Browns	Florida	Duke Dawson
Texas	Kheeston Randall	Defensive Tackle	2012	7	215	Dolphins	Auburn	Carlton Davis
Texas	Kenny Vaccaro	Safety	2013	1	15	Saints	Florida	Johnny Townse
Florida	Sharrif Floyd	Defensive Tackle	2013	1	23	Vikings	Florida	Marcell Harris
Florida	Matt Elam	Safety	2013	1	32	Ravens	S. Carolina	Deebo Samuel
Florida	Jonathan Bostic	Linebacker	2013	2	50	Bears	S. Carolina	
Florida	Jordan Reed	Tight End	2013	3	85	Redskins	S. Carolina	Dennis Daley
Texas	Alex Okafor	Defensive End	2013	4	103	Cardinals	S. Carolina	
Florida	Jelani Jenkins	Linebacker	2013	4	104	Dolphins	S. Carolina	Bryan Edwards
Florida	Mike Gillislee	Running Back	2013	5	164	Dolphins	S. Carolina	D.J. Wonnum
Florida	Caleb Sturgis	Kicker	2013	5	166	Dolphins	S. Carolina	T.J. Brunson

School	Player	Position	Year	Rd.	Pick	Team
Florida	Josh Evans	Safety	2013	6	169	Jaguars
Florida	Dominique Easley	Defensive Tackle	2014	1	29	Patriots
Florida	Jaylen Watkins	Cornerback	2014	4	101	Eagles
Florida	Ronald Powell	Linebacker	2014	5	169	Saints
Florida	John Halapio	Offensive Guard	2014	6	179	Patriots
Florida	Dante Fowler Jr.	Linebacker	2015	1	3	Jaguars
Florida	D.J. Humphries	Offensive Tackle	2015	1	24	Cardinals
Florida	Chaz Green	Offensive Tackle	2015	3	91	Cowboys
Florida	Matt Jones	Running Back	2015	3	95	Redskins
Florida	Max Garcia	Center	2015	4	133	Broncos
Florida	Neiron Ball	Linebacker	2015	5	161	Raiders
Florida	Andre Dubose	Wide Receiver	2015	7	221	Raiders
Florida	Trent Brown	Offensive Tackle	2015	7	244	49ers
Florida	Vernon Hargreaves III	Cornerback	2016	1	11	Buccaneers
Florida	Keanu Neal	Safety	2016	1	17	Falcons
Florida	Jonathan Bullard	Defensive End	2016	3	72	Bears
Florida	Antonio Morrison	Linebacker	2016	4	125	Colts
Florida	Demarcus Robinson	Wide Receiver	2016	4	126	Chiefs
Auburn	Blake Countess	Cornerback	2016	6	196	Eagles
Florida	Kelvin Taylor	Running Back	2016	6	211	49ers
Florida	Alex McCalister	Linebacker	2016	7	240	Eagles
Florida	Jarrad Davis	Linebacker	2017	1	21	Lions
Florida	Quincy Wilson	Cornerback	2017	2	46	Colts
Florida	Teez Tabor	Cornerback	2017	2	53	Lions
Florida	Marcus Maye	Safety	2017	2	39	Jets
Florida	Alex Anzalone	Linebacker	2017	3	76	Saints
Auburn	Montravius Adams	Defensive Tackle	2017	3	93	Packers
Auburn	Carl Lawson	Outside Linebacker	2017	4	116	Bengals
Florida	David Sharpe	Offensive Tackle	2017	4	129	Raiders
Florida	Caleb Brantley	Defensive Tackle	2017	6	185	Browns
Auburn	Rudy Ford	Safety	2017	6	208	Cardinals
Florida	Joey Ivie	Defensive Tackle	2017	7	228	Cowboys
Auburn	Joshua Holsey	Defensive Back	2017	7	235	Redskins
S. Carolina	Hayden Hurst	Tight End	2018	1	25	Ravens
Florida	Taven Bryan	Defensive Tackle	2018	1	29	Jaguars
Florida	Duke Dawson	Cornerback	2018	2	56	Patriots
Auburn	Carlton Davis	Cornerback	2018	2	63	Buccaneers
Florida	Johnny Townsend	Punter	2018	5	173	Raiders
Florida	Marcell Harris	Safety	2018	6	184	49ers
S. Carolina	Deebo Samuel	Wide Receiver	2019	2	36	49ers
S. Carolina	Rashad Fenton	Cornerback	2019	6	201	Chiefs
S. Carolina	Dennis Daley	Offensive Tackle	2019	6	212	Panthers
S. Carolina	Javon Kinlaw	Defensive Tackle	2020	1	14	49ers
S. Carolina	Bryan Edwards	Wide Receiver	2020	3	81	Raiders
S. Carolina	D.J. Wonnum	Defensive End	2020	4	117	Vikings
S. Carolina	T.J. Brunson	Linebacker	2020	7	238	Giants

Did you know... Will Muschamp has coached 92 players who have been drafted in the NFL, including 16 first-round picks: Marcus Spears, Nick Fairley, Brian Orakpo, Earl Thomas, Kenny Vaccaro, Sharrif Floyd, Matt Elam, Dominique Easley, Dante Fowler Jr., D.J. Humphries, Vernon Hargreaves III, Keanu Neal, Jarrad Davis, Hayden Hurst, Taven Bryan and Javon Kinlaw. He has also coached a pair of players - Junior Seau and Jason Taylor - who have been inducted in the NFL Hall of Fame.



Muschamp Trends

Muschamp	шС	143	
	WM ALL	WM @SC	WM '20
Overall	56-48	28-27	2-2
Home	37-19		1-1
Road	15-22	7-13	1-1
Neutral	4-7	2-3	0-0
August	1-1	0-1	0-0
September October	21-1115-15	9-9 10-6	0-1 2-1
November	16-18	7-9	0-0
December	1-2	1-2	0-0
January	2-1	1-0	0-0
Leading after 1st Quarter	28-12	15-5	1-0
Tied after 1st Quarter	11-11	3-9	0-1
Trailing after 1st Quarter	17-25	10-13	1-1
Leading at Halftime	41-9	19-5	1-0
Tied at Halftime	3-3	2-2	0-0
Trailing at Halftime	12-36	7-20	1-2
Leading after 3rd Quarter	44-7	21-4	1-0
Tied after 3rd Quarter	3-2	2-2	0-0
Trailing after 3rd Quarter	9-39	5-21	1-2
When Scoring First	33-17	16-10	1-2
When Opp. Scores First	23-31	12-17	1-0
Largest Halftime Lead	41	41	10
Largest Halftime Deficit	35	35	10
>Come From Behind Win	16	16	9
Score 20-plus Points	50-17	25-10	
Score 30-plus Points	33-3	16-3	2-0
Opponents Score 20 or less Decided by 3 or less	40-7 7-4	17-2	1-0 0-0
Decided by 7 or less	20-17	6-1 13-8	
Decided by 7 or less	23-18		1-1
Decided by 10 or less	25-20	16-9	1-1
Rush for 100-plus Yards	F7 21	26-8	2-1
Rush for 150-plus Yards	53-21 41-5		2-1
Pass for 200-plus Yards	33-34		
Pass for 300-plus Yards	6-7	3-6	0-0
Total 400-plus Yards	26-4	11-3	1-0
Opp. Rush 100 yards or less	27-8	9-3	1-1
Opp. Pass 200 yards or less		12-9	1-0
Opp. Total 300 yards or less	27-9	11-1	1-0
Commit More Turnovers	10-28	6-13	0-1
Commit Fewer Turnovers	38-9	20-4	2-1
Commit Equal Turnovers	8-11	2-10	0-0
Lead in Time of Possession			
Trail in Time of Possession	20-33	13-20	0-0
*WM=Will Muschamp			
·			

Muschamp Superlatives at South Carolina

	ا	wiuschamp St	iperiat
		Most Points Scored	
1.	72	vs Charleston Southern	09/07/19
2.	49	vs Coastal Carolina	
4.	49 48	vs Chattanoogavs Arkansasvs	
	48	at Ole Miss	
		Fewest Points Allowed	
1.	3 7	vs Akron	12/01/18
2.		vs Kentucky	
	7 7	vs Vanderbiltat Vanderbilt	
		Most First Downs	
1.	33	vs Chattanooga	 11/17/18
2.	32	vs Coastal Carolina	09/01/18
3. 4.	31 29	vs Alabamaat Clemson	
4.	29	vs Charleston Southern	
	F	ewest First Downs Allowe	ed
1.	9	vs Kentucky	09/28/19
2.	11	vs Appalachian State	11/09/19
3.	12 12	vs Floridavs Vanderbilt	
	12	Most Rushing Attempts	11/02/15
1.	56	vs Western Carolina	11/10/16
2.	49	vs Tennessee	
	49	vs Missouri	
	49	vs Vanderbilt	
		op. Fewest Rushing Attem	
1. 2.	22 23	vs Floridavs Vanderbilt	
3.	24	vs Chattanooga	11/17/18
	24 24	vs Charleston Southern at Florida	
	24	Most Rushing Yards	10/03/20
1.	493	vs Charleston Southern	00/07/10
1. 2.	493	vs Western Carolina	
3.	289	at Vanderbilt	
4.	273	at Vanderbilt	
	Fe	west Rushing Yards Allow	
1. 2.	72 74	vs Charleston Southern vs Michigan (Tampa)	
3.	76	vs Alabama	
	76	at Vanderbilt	10/10/20
		Most Passes Attempted	
1.	58	vs Appalachian State	
2. 3.	57 51	vs Alabamaat Tennessee	
4.	50	at Clemson	
		Most Passes Completed	
1.	36	vs Alabama	09/14/19
2.	32	vs USF (Birmingham)	
	32 32	at Clemsonvs Appalachian State	
		onents Fewest Pass Atten	
1.	9	vs Wofford	
2.	17	vs Georgia	
3.	16	vs Appalachian State	
4.	18 18	vs Western Carolinavs Coastal Carolina	
	10	.s coastar caronna	0 3 , 0 1 , 10

Offense



MIKE BOBO Offensive Coordinator/ Quarterback Coach


- ◆ First year at South Carolina
- ◆ Five years as a collegiate head coach at Colorado State
- 14 years as an assistant in the Southeastern Conference
- ◆ Coached in 19 bowl games
- ◆ 2012 Broyles Award finalist
- Coached on five SEC East and two SEC championship teams



BOBBY BENTLEY

Tight Ends Coach

- ◆ Fifth year at South Carolina
- ♦ Rivals Top-25 recruiter in 2019
- Two years as a collegiate head coach at Presbyterian College
- One of the most successful high school coaches in the nation
- 2005 Nike National High School Coach of the Year
- Has three sons that played quarterback in college



JOE COX

Wide Receivers Coach

- ◆ First year at South Carolina
- ◆ Five years on the staff at Colorado State
- Helped the Rams to some of the most productive offensive seasons in school history
- Starting quarterback at Georgia in 2009
- 2004 North Carolina state high school Player of the Year



DES KITCHINGS = Running Backs Coach

◆ First year at South Carolina

- Spent the past eight seasons at
- NC State

 Produced three different 1,000yard rushers from 2016-18
- ◆ Has a 16-year coaching career
- ◆ Spent four years as a player in
- Youngest inductee into the Furman Athletics Hall of Fame



ERIC WOLFORD = Offensive Line Coach

- ◆ Fifth year at South Carolina
- Five years as a collegiate head coach at Youngstown State
- Spent two seasons as an NFL coach with San Francisco
- Rivals Top-25 National Recruiter in 2018 and a Rivals Top-20 National Recruiter in 2008
- ◆ Has spent time in the Big Ten, Big 12 and Pac-12 conferences

Defense



TRAVARIS ROBINSON = Defensive Coordinator/ Defensive Backs Coach

- ◆ Fifth year at South Carolina
- Has been with Coach Muschamp since 2011
- Nine of his 12 years as a full-time assistant coach have come in the Southeastern Conference
- Played two season in the NFL
- Was a first-team All-SEC selection and the MVP of the Iron Bowl



KYLE KRANTZ Special Teams Coordinator/ Asst. Defensive Backs Coach

- Fifth year at South Carolina
- Considered a rising star in the coaching profession
- Has been with Coach Muschamp since 2013
- Has logged nine years in the SEC including stops at Kentucky, Florida and Auburn
- ◆ Graduate of Northern Colorado



MIKE PETERSON

Outside Linebackers Coach

- ♦ Fifth year at South Carolina
- Logged 14 seasons in the NFL including stints with Indianapolis, Jacksonville and Atlanta
- Has been with Coach Muschamp since 2014
- ◆ A member of the 1996 Florida National Championship team
- Established the Mike Peterson Foundation in 2004



TRACY ROCKER

Defensive Line Coach

- ♦ First year at South Carolina
- Also coached in the SEC at Georgia, Auburn, Ole Miss and Arkansas
- Coached on four conference championship teams, including the National Champion Auburn Tigers in 2010
- Has coached six All-Americans and 15 NFL draft picks



ROD WILSON =

◆ First year at South Carolina

- ◆ Spent the last three seasons
- with the Kansas City Chiefs
- Earned a Super Bowl ring with the Chiefs in 2019
- Played six seasons in the NFL with Chicago and Tampa Bay
- Graduated from the University of South Carolina
- ◆ Gamecock captain in 2014



	SC	OPP
SCORING	122	98
Points Per Game	30.5	24.5
Points Off Turnovers	35	14
FIRST DOWNS	85	81
Rushing	33	31
Passing	44	45
Penalty	8	5
RUSHING YARDAGE	648	498
Yards gained rushing	740	609
Yards lost rushing	92	111
Rushing Attempts	153	126
Average Per Rush	4.2	4.0
Average Per Game	162.0	124.5
TDs Rushing	11	4
PASSING YARDAGE	842	974
Comp-Att-Int	84-134-2	83-135-5
Average Per Pass	6.3	7.2
Average Per Catch	10.0	11.7
Average Per Game	210.5	243.5
TDs Passing	4	7
TOTAL OFFENSE	1490	1472
Total Plays	287	261
Average Per Play	5.2	5.6
Average Per Game	372.5	368.0
KICK RETURNS: #-Yards	3-47	10-214
PUNT RETURNS: #-Yards	5-32	5-78
INT RETURNS: #-Yards	5-34	2-33
KICK RETURN AVERAGE	15.7	21.4
PUNT RETURN AVERAGE	6.4	15.6
INT RETURN AVERAGE	6.8	16.5
FUMBLES-LOST	6-3	5-2
PENALTIES-Yards	19-154	21-204
Average Per Game	38.5	51.0
PUNTS-Yards	17-717	16-674
Average Per Punt	42.2	42.1
Net punt average	36.4	38.9
KICKOFFS-Yards	25-1495	21-1207
Average Per Kick	59.8	57.5
Net kick average	37.2	42.1
TIME OF POSSESSION/Game	33:29	26:31
3RD-DOWN Conversions	25/59	13/47
3rd-Down Pct	42%	28%
4TH-DOWN Conversions	6/7	0/5
4th-Down Pct	86%	0%
SACKS BY-Yards	10-55	11-65
MISC YARDS	0	0
TOUCHDOWNS SCORED	15	12
FIELD GOALS-ATTEMPTS	6-7	5-7
ON-SIDE KICKS	0-0	0-0
RED-ZONE SCORES (1:	3-14) 93%	(12-16) 75%
RED-ZONE TOUCHDOWNS (1:		(8-16) 50%
PAT-ATTEMPTS (14-	-14) 100%	(11-11) 100%
ATTENDANCE	30775	16408
Games/Avg Per Game	2/15388	2/8204
Neutral Site Games		0/0

RUSHING	G	Att	Gain	Loss	Net		TD I	ong	Avg/G
Kevin Harris	4		417	8	409	5.0	6	88	102.2
Deshaun Fenwick	4	29	161	2	159	5.5	0	19	39.8
Dakereon Joyner	4	2	61	0	61	30.5	1	47	15.2
ZaQuandre White		9	53	5	48	5.3	0	21	16.0
Luke Doty	2	1	2	0	2		0	2	1.0
,	1	1	0	1	-1		0	0	-1.0
Ryan Hilinski									
Shi Smith	4	3	2	4	-2		0	2	-0.5
TEAM	2	2	0	6	-6		0	0	-3.0
Collin Hill	4		44	66	-22	-0.9	4	12	-5.5
Total	4	153	740	92	648	4.2	11	88	162.0
Opponents	4	126	609	111	498	4.0	4	30	124.5
PASSING	G	Eff	ic Cm	p-Att-	Int P	ct Yd:	TD.	Lng	Avg/G
Collin Hill	4	122.3	3 84	I-134-	2 62	2.7 842	2 4	42	210.5
Total	4:	122.3	3 84	-134-	2 62	.7 842	2 4	42	210.5
Opponents		131.7		-135-				57	243.5
.,,									
RECEIVING	G	No.	Yo	ls	Avg	TD	Lor	ıg	Avg/G
Shi Smith	4	34			10.2	3		52	86.8
Nick Muse	4	13	18		14.2	0		52	46.2
Kevin Harris	4			36	7.8	1		.4	
		11							21.5
Deshaun Fenwick		9		59	7.7	0		20	17.2
Xavier Legette	4	7		-	16.1	0	4	12	28.2
Josh Vann	4	3	2	22	7.3	0	1	.1	5.5
Rico Powers	4	2	1	.9	9.5	0	1	.4	4.8
Adam Prentice	4	1	1	.0	10.0	0	1	.0	2.5
Keveon Mullins	4	1		9	9.0	0		9	2.2
Dakereon Joyner	-	1		-3	-3.0	0		0	-0.8
ZaQuandre White		1		-4	-4.0	0		0	-1.3
•									
Collin Hill	4	1	-1		-11.0	0	_	0	-2.8
Total	4	84			10.0	4		2	210.5
Opponents	4	83	97	4	11.7	7	5	7	243.5
				_					
PUNT RETURNS		No.	Yo		Avg	TD	Lor	_	
Jammie Robinsor	1	4	3	3	8.2	0	1	.6	
Cam Smith		1	-	-1	-1.0	0		0	
Total		5	3	2	6.4	0	1	.6	
Opponents		5	7	8	15.6	0	2	6	
INTERCEPTIONS		No.	Yo	İs	Avg	TD	Lon	ıg	
Jaycee Horn		2	7	54	17.0	0		54	
Cam Smith		1	_	0	0.0	0		0	
Israel Mukuamu		1		0	0.0	0		0	
Jaylin Dickerson		1	_	0	0.0	0	_	0	
Total		5		4	6.8	0		4	
Opponents		2	3	3	16.5	1	3	2	

 SCORE BY QUARTERS
 1st 2nd
 3rd
 4th
 OT
 Total

 South Carolina
 17 28 47 30 - 122

 Opponents
 30 24 34 10 - 98



KICK RETURNS	No.	Yds	Avg	TE)	Long				TOTAL OFFENSE	G	Play	s F	Rush	Pass	To	otal	Avg/G
Shi Smith	3	47	15.7)	31				Collin Hill	4	-		-22	842		820	205.0
Total	3	47	15.7)	31				Kevin Harris	4			409	0		409	102.2
Opponents	10	214	21.4	()	40				Deshaun Fenwick	4			159	0		159	39.8
· F F · · ·										Dakereon Joyner	4		2	61	0		61	15.2
FUMBLE RETURNS	No.	Yds	Avg	TE)	Long				ZaQuandre White	3		9	48	0		48	16.0
Jordan Burch	1	7	7.0	(0	7				Luke Doty	2		1	2	0		2	1.0
Total	1	7	7.0	(0	7				Ryan Hilinski	1		1	-1	0		-1	-1.0
Opponents	0	0	0.0	(0	0				Shi Smith	4		3	-2	0		-2	-0.5
••										TEAM	2	:	2	-6	0		-6	-3.0
			PATs							Total	4	28	7	648	842	14	490	372.5
SCORING TD	FGs	Kick	Rush	Rcv	Pass	DXP :	Saf	Point	s	Opponents	4	26	1	498	974	14	472	368.0
Kevin Harris 7	0-0	0-0	0-0	0	0-0	0	0	42	2									
Parker White 0	6-7	14-14	0-0	0	0-0	0	0	32	2	ALL PURPOSE	G	Rush	Rec	PR	KOR	IR	Tot	Avg/G
Collin Hill 4	0-0	0-0	0-0	0	0-1	0	0	24	4	Kevin Harris	4	409	86	0	0	0	495	123.8
Shi Smith 3	0-0	0-0	0-0	0	0-0	0	0	18	8	Shi Smith	4	-2	347	0	47	0	392	98.0
Dakereon Joyner 1	0-0	0-0	0-0	0	0-0	0	0	(6	Deshaun Fenwick	4	159	69	0	0	0	228	57.0
Total 15	6-7	14-14	0-0	0	0-1	0	0	122	2	Nick Muse	4	0	185	0	0	0	185	46.2
Opponents 12	5-7	11-11	0-0	0	0-1	0	0	98	8	Xavier Legette	4	0	113	0	0	0	113	28.2
										Dakereon Joyner	4	61	-3	0	0	0	58	14.5
FIELD GOALS M-	A Pc	t 01-19	20-293	30-39	9 40-4	9 50+	٠L٤	g Blk		ZaQuandre White	3	48	-4	0	0	0	44	14.7
Parker White 6-3	7 85.7	7 0-0	0-0	2-2	4-4	0-1	45	5 0		Jaycee Horn	4	0	0	0	0	34	34	8.5
										Jammie Robinson	4	0	0	33	0	0	33	8.2
FG SEQUENCE	S	outh Ca			Oppo	onents	S			Josh Vann	4	0	22	0	0	0	22	5.5
Tennessee		(35),(4			46	,(27)				Rico Powers	4	0	19	0	0	0	19	4.8
Florida		(45)				26)				Adam Prentice	4	0	10	0	0	0	10	2.5
Vanderbilt		(42),53				29				Keveon Mullins	4	0	9	0	0	0	9	2.2
Auburn		(39)				38),(22	2)			Luke Doty	2	2	0	0	0	0	2	1.0
Numbers in (paren	theses) indica	te field	goal	was r	nade.				Ryan Hilinski	1	-1	0	0	0	0	-1	-1.0
										Cam Smith	3	0	0	-1	0	0	-1	-0.3
PUNTING No.	Yds	Avg I	_					Blkd		TEAM	2	-6	0	0	0	0	-6	-3.0
Kai Kroeger 17	717	42.2	53	1	5	5	3	0		Collin Hill	4	-22	-11	0	0	0	-33	-8.2
Total 17	717	42.2	53	1	5	5	3	0		Total	4	648	842	32	47		1603	
Opponents 16	674	42.1	56	1	5	7	5	0		Opponents	4	498	974	78	214	33	1797	449.2
		_	_	_														
KICKOFFS No.	Yds	o			B Ret	n Ne	et	YdLn										
Mitch Jeter 25	1495				1		_											
Total 25	1495			_	1 21			27										
Opponents 21	1207	57.5	11	1	1 4	7 42.	1	22										



100														
				-Tackles	'		-Sacks-		s Def		Fumb			
	. PLAYER	GP	Solo	Ast	Total	TFL/Yds		Int-Yds	BrUp	QBH	Rcv-Yds	FF	Kick	Saf
53	Ernest Jones	4	21	15	36	3.5-9	1.0-1	•	•	2	1-0			•
7	Jammie Robinson	4	18	7	25	1.0-2			1	•	•			
21	Shilo Sanders	4	15	5	20									
5	Keir Thomas	3	11	5	16	3.0-14	3.0-14							
52	Kingsley Enagbare	4	10	5	15	4.5-31	4.0-29		•	2		2		
10	R.J. Roderick	4	11	4	15	1.0-1	•		1	1	•			
30	Damani Staley	4	7	8	15	•	•			•	•			
22	John Dixon	4	9	2	11			•	4		•			
3	Jordan Burch	4	6	4	10	2.0-7					1-7			
1	Jaycee Horn	4	6	4	10			2-34	6					
4	Jaylin Dickerson	3	5	3	8	1.0-6		1-0						
6	Zacch Pickens	4	5	3	8	1.0-3				•	•			
99	Jabari Ellis	4	2	6	8	2.0-7	0.5-1							
27	Jaylan Foster	4	4	3	7	·					•			
15	Aaron Sterling	3	3	4	7	0.5-2	0.5-2			•	•			
24	Israel Mukuamu	3	3	3	6	·		1-0			•			
19	Brad Johnson	4	2	3	5						•			
28	Darius Rush	4	3	1	4	·					•			
90	Rick Sandidge	3	2	1	3	1.0-8	1.0-8							
9	Cam Smith	3	1	2	3			1-0						
32	Mohamed Kaba	3		2	2	0.5-3	÷	ě			•			
45	Spencer Eason-Riddle	4	2		2									
80	Keveon Mullins	4		2	2									
94	M.J. Webb	4	1	1	2	1.0-1								
44	Sherrod Greene	1	1		1				•					
9	Nick Muse	4		1	1									
91	Tonka Hemingway	4	1		1				2	1		1		
	Total	4	149	94	243	22-94	10-55	5-34	14	6	2-7	3		
	Opponents	4	160	120	280	28-104	11-65	2-33	15	22	3-0	2		
	• •			-					-					

2020 DEFENSIVE STATISTICS



TOTAL TACKLES	UA-A	тот	TENN	FLA	VANDY	AUB	LSU	A&M	MISS	MIZZ	UGA	UK
Ernest Jones	21-15	36	7-4	2-3	7-6	5-2						
Jammie Robinson	18-7	25	5-0	3-3	4-3	6-1						
Shilo Sanders	15-5	20	1-2	0-1	5-1	9-1						
Keir Thomas	11-5	16	2-0	1-5	DNP	8-0						
R.J. Roderick	11-4	15	3-0	2-2	1-2	5-0						
Kingsley Enagbare	10-5	15	5-4	2-1	1-0	2-0						
Damani Staley	7-8	15	2-0	0-2	1-4	4-2						
John Dixon	9-2	11	1-0	4-1	2-0	2-1						
Jordan Burch	6-4	10	1-0	2-0	3-2	0-2						
Jaycee Horn	6-4	10	1-0	2-3	1-0	2-1						
Jaylin Dickerson	5-3	8	2-0	2-3	DNP	1-0						
Zacch Pickens	5-3	8	4-1	0-1	1-0	0-1						
Jabari Ellis	2-6	8	2-1	0-2	0-2	0-1						
Aaron Sterling	3-4	7	1-0	0-3	2-1	DNP						
Jaylan Foster	4-3	7	1-0	0-1	3-2	-						
Israel Mukuamu	3-3	6	2-0	1-1	0-2	DNP						
Brad Johnson	2-3	5	1-0	0-1	-	1-2						
Darius Rush	3-1	4	-	-	3-1	-						
Rick Sandidge	2-1	3	-	DNP	2-1	-						
Cam Smith	1-2	3	-	1-1	0-1	DNP						
Spencer Eason-Riddle	2-0	2	-	-	2-0	-						
Keveon Mullins	0-2	2	-	0-1	0-1	-						
Mohamed Kaba	0-2	2	DNP	-	0-2	-						
M.J. Webb	1-1	2	-	-	1-1	-						
Tonka Hemingway	1-0	1	-	1-0	-	-						
Sherrod Greene	1-0	1	1-0	DNP	DNP	DNP						
Nick Muse	0-1	1	-	0-1	-	-						



		1st	Rushing	Passing	Total Offense	Punts	Fumbles	Penalties	KO Ret.	Punt Ret.	Int. Ret.	3rd	Time of
Team	Score	Downs	No-Yds-TD	C-A-I-Yds-TD	Play-Yds-TD	No-Avg	No-Lost	No-Yds	No-Yds	No-Yds	No-Yds	Dns	Poss
Tennessee	31	21	33-133-2	20-32-0-261-1	65-394-3	6-40.5	1-0	6-50	2-66	1-20	1-32	1-11	25:10
S. Carolina	27	22	35-89-2	25-39-1-290-1	74-379-3	6-35.2	2-1	4-40	0-0	1-(-1)	0-0	6-15	34:50
S. Carolina	24	25	36-117-1	28-47-0-212-2	83-329-3	4-41.8	2-1	6-55	1-0	0-0	1-0	6-17	36:23
Florida	38	18	24-80-1	21-29-1-268-4	53-348-5	2-49.5	1-1	4-44	2-21	2-42	0-0	4-9	23:37
S. Carolina	41	18	39-289-5	16-24-0-196-0	63-485-5	2-48.5	1-1	4-20	1-31	3-30	1-0	6-14	31:27
Vanderbilt	7	15	33-76-0	18-27-1-173-1	60-249-1	6-40.2	3-1	2-21	5-104	2-16	0-0	1-11	28:33
Auburn	22	27	36-209-1	24-47-3-272-1	83-481-2	2-45.5	0-0	9-89	1-23	0-0	1-1	7-16	28:43
S. Carolina	30	20	43-153-3	15-24-1-144-1	67-297-4	5-48.4	1-0	5-39	1-16	1-3	3-34	7-13	31:17
S. Carolina													
LSU													
Texas A&M													
S. Carolina													
S. Carolina													
Ole Miss													

Ole Miss

Missouri

S. Carolina

Georgia

S. Carolina

S. Carolina

Kentucky

2020 South Carolina Game-by-Game Starters

					Off	ense				
POS	. TENN	FLORIDA	VANDY	AUBURN	LSU	TAMU	OLE MISS	MIZZOU	GEORGIA	KENTUCKY
WR	S. Smith	S. Smith	S. Smith	S. Smith						
WR	Legette	Legette	Legette	Legette						
WR	Joyner	Vann	Joyner	Prentice (FB)						
TE	Muse	Muse	Muse	Muse						
LT	Wonnum	Wonnum	Wonnum	Turnetine						
LG	Hutcherson	Hutcherson	Hutcherson	Hutcherson						
C	Douglas	Douglas	Douglas	Douglas						
RG	Gwyn	Gwyn	Gwyn	Gwyn						
RT	Moore	Moore	Lee	Wonnum						
QB	C. Hill	C. Hill	C. Hill	C. Hill						
TB	Harris	Harris	Harris	Harris						
					Dofo					
					Dele	nse				
POS	. TENN	FLORIDA	VANDY	AUBURN	Defe	TAMU	OLE MISS	MIZZOU	GEORGIA	KENTUCKY
POS DE	. TENN Sterling	FLORIDA Sterling	VANDY Sterling	AUBURN Hemingway			OLE MISS	MIZZOU	GEORGIA	KENTUCKY
							OLE MISS	MIZZOU	GEORGIA	KENTUCKY
DE	Sterling	Sterling	Sterling	Hemingway			OLE MISS	MIZZOU	GEORGIA	KENTUCKY
DE DT	Sterling Ellis	Sterling Ellis	Sterling Ellis	Hemingway Ellis			OLE MISS	MIZZOU	GEORGIA	KENTUCKY
DE DT DT	Sterling Ellis Thomas	Sterling Ellis Thomas	Sterling Ellis Pickens	Hemingway Ellis Thomas			OLE MISS	MIZZOU	GEORGIA	KENTUCKY
DE DT DT DE	Sterling Ellis Thomas Enagbare	Sterling Ellis Thomas Enagbare	Sterling Ellis Pickens Enagbare	Hemingway Ellis Thomas Enagbare			OLE MISS	MIZZOU	GEORGIA	KENTUCKY
DE DT DT DE LB	Sterling Ellis Thomas Enagbare Jones	Sterling Ellis Thomas Enagbare Jones	Sterling Ellis Pickens Enagbare Jones	Hemingway Ellis Thomas Enagbare Jones			OLE MISS	MIZZOU	GEORGIA	KENTUCKY
DE DT DT DE LB LB	Sterling Ellis Thomas Enagbare Jones Greene	Sterling Ellis Thomas Enagbare Jones	Sterling Ellis Pickens Enagbare Jones D. Staley	Hemingway Ellis Thomas Enagbare Jones D. Staley			OLE MISS	MIZZOU	GEORGIA	KENTUCKY
DE DT DT DE LB LB	Sterling Ellis Thomas Enagbare Jones Greene	Sterling Ellis Thomas Enagbare Jones D. Staley	Sterling Ellis Pickens Enagbare Jones D. Staley Johnson	Hemingway Ellis Thomas Enagbare Jones D. Staley			OLE MISS	MIZZOU	GEORGIA	KENTUCKY
DE DT DT DE LB LB CB	Sterling Ellis Thomas Enagbare Jones Greene - Horn	Sterling Ellis Thomas Enagbare Jones D. Staley - Horn	Sterling Ellis Pickens Enagbare Jones D. Staley Johnson Horn	Hemingway Ellis Thomas Enagbare Jones D. Staley - Horn			OLE MISS	MIZZOU	GEORGIA	KENTUCKY
DE DT DT DE LB LB CB	Sterling Ellis Thomas Enagbare Jones Greene - Horn Roderick	Sterling Ellis Thomas Enagbare Jones D. Staley - Horn Roderick	Sterling Ellis Pickens Enagbare Jones D. Staley Johnson Horn Roderick	Hemingway Ellis Thomas Enagbare Jones D. Staley - Horn Roderick			OLE MISS	MIZZOU	GEORGIA	KENTUCKY

2020 South Carolina Game-by-Game Captains LSU **TENN FLORIDA** VANDY **AUBURN** TAMU **OLE MISS** MIZZOU **GEORGIA KENTUCKY** C. Hill Douglas Ellis Johnson Hutcherson Hutcherson Jones Horn Thomas Staley Prentice Muse P. White Thomas Sterling S. Smith



Individual Rushing (Att-Yds/TD)											
PLAYER	TOTAL	TENN	FLA	VANDY	AUB	LSU	A&M	MISS	MIZZ	UGA	UK
Kevin Harris	81-409/6	13-55/1	22-100/1	21-171/2	25-83/2						
Deshaun Fenwick	< 29-159/0	6-31/0	6-32/0	5-28/0	12-68/0						
Dakereon Joyner	2-61/1	-	-	1-47/1	1-14/0						
ZaQuandre White	9-48/0	7-19/0	DNP	2-29/0	-						
Luke Doty	1-2/0	DNP	-	1-2/0	DNP						
Ryan Hilinski	11/0	DNP	DNP	11/0	DNP						
Shi Smith	32/0	24/0	-	1-2/0	-						
TEAM	26/0	DNP	DNP	11/0	15/0						
Collin Hill	2522/4	712/1	815/0	6-12/2	47/1						

		Individu	al Passing
	DOTY	HILINSKI	HILL
Tennessee	DNP	DNP	25-39-1-290-1
Florida	0-0-0-0	DNP	28-47-0-212-2
Vanderbilt	0-0-0-0	0-0-0-0	16-24-0-196-0
Auburn	DNP	DNP	15-24-1-144-1
LSU			
Texas A&M			
Ole Miss			
Missouri			
Georgia			
Kentucky			

	Individual Receiving (Rec-Yds/TD)										
PLAYER	TOTAL	TENN	FLA	VANDY	AUB	LSU	A&M	MISS	MIZZ	UGA	UK
Shi Smith	34-347/3	10-140/1	12-85/1	4-46/0	8-76/1						
Nick Muse	13-185/0	4-50/0	2-21/0	5-85/0	2-29/0						
Xavier Legette	7-113/0	4-61/0	1-22/0	2-30/0	-						
Kevin Harris	11-86/1	1-9/0	4-27/1	4-29/0	2-21/0						
Deshaun Fenwick	9-69/0	4-45/0	5-24/0	-	-						
Josh Vann	3-22/0	-	1-5/0	1-6/0	1-11/0						
Rico Powers	2-19/0	-	2-19/0	-	-						
Adam Prentice	1-10/0	-	-	-	1-10/0						
Keveon Mullins	1-9/0	-	1-9/0	-	-						
Dakereon Joyner	13/0	-	-	-	13/0						
ZaQuandre White	14/0	14/0	DNP	-	-						
Collin Hill	111/0	111/0	-	-	-						

	Game-by-Game Leaders									
Opponent Tennessee Florida Vanderbilt Auburn LSU Texas A&M Ole Miss Missouri Georgia Kentucky	Rushing Harris 13-55/1 Harris 22-100/1 Harris 21-171-2 Harris 25-83/2	Passing C. Hill 25-39-1-290-1 C. Hill 28-47-0-212-2 c. Hill 16-24-0-196-0 C. Hill 15-24-1-144-1	Receiving (No.) S. Smith 10-140-1 S. Smith 12-85-1 Muse 5-85-0 S. Smith 8-76-1	Receiving (Yds.) S. Smith 10-140-1 S. Smith 12-85-1 Muse 5-85-0 S. Smith 8-76-1	Tackles Jones 7-4-11 Robinson 3-3-6/Thomas 1-5- Jones 7-6-13 S. Sanders 9-1-10					



South	Card	olina		T	
Tennessee	Qtr	Plays	Yards	TOP	Result
Harris 3-yard run	1	1 i	75	5:01	TD
S. Smith 29-yard pass from C. Hill	3	4	75	2:01	TD
C. Hill 1-yard run	3	10	71	3:22	TD
P. White 35-yard field goal	4	9	69	3:55	FG
P. White 45-yard field goal	4	9	57	3:55	FG
Florida	Qtr	Plays	Yards	TOP	Result
Harris 2-yard run	1	12	75	6:56	TD
S. Smith 3-yard pass from C. Hill	2	9	48	4:31	TD
P. White 45-yaerd field goal	3	11	47	4:16	FG
Harris 9-yard pass from C. Hill	4	11	39	3:49	TD
Vanderbilt	Qtr	Plays	Yards	TOP	Result
Vanderbilt P. White 43-yard field goal	1	Plays 13	Yards 42	TOP 6:58	Result FG
	1 2	13 12			
P. White 43-yard field goal	1 2 3	13	42	6:58	FG
P. White 43-yard field goal C. Hill 1-yard run	1 2 3 3	13 12	42 96	6:58 6:08	FG TD
P. White 43-yard field goal C. Hill 1-yard run Harris 25-yard run C. Hill 10-yard run P. White 40-yard field goal	1 2 3 3 3	13 12 2 9 7	42 96 34 75 26	6:58 6:08 0:29 4:39 2:52	FG TD TD TD FG
P. White 43-yard field goal C. Hill 1-yard run Harris 25-yard run C. Hill 10-yard run P. White 40-yard field goal Harris 88-yard run	1 2 3 3 3 4	13 12 2 9 7 1	42 96 34 75	6:58 6:08 0:29 4:39 2:52 0:12	FG TD TD TD FG TD
P. White 43-yard field goal C. Hill 1-yard run Harris 25-yard run C. Hill 10-yard run P. White 40-yard field goal	1 2 3 3 3	13 12 2 9 7	42 96 34 75 26	6:58 6:08 0:29 4:39 2:52	FG TD TD TD FG
P. White 43-yard field goal C. Hill 1-yard run Harris 25-yard run C. Hill 10-yard run P. White 40-yard field goal Harris 88-yard run	1 2 3 3 3 4	13 12 2 9 7 1	42 96 34 75 26 88	6:58 6:08 0:29 4:39 2:52 0:12	FG TD TD TD FG TD
P. White 43-yard field goal C. Hill 1-yard run Harris 25-yard run C. Hill 10-yard run P. White 40-yard field goal Harris 88-yard run Joyner 47-yard run	1 2 3 3 4 4 4 Qtr 2	13 12 2 9 7 1	42 96 34 75 26 88 47	6:58 6:08 0:29 4:39 2:52 0:12	FG TD TD TD FG TD TD
P. White 43-yard field goal C. Hill 1-yard run Harris 25-yard run C. Hill 10-yard run P. White 40-yard field goal Harris 88-yard run Joyner 47-yard run	1 2 3 3 3 4 4 Qtr 2 2	13 12 2 9 7 1 1	42 96 34 75 26 88 47	6:58 6:08 0:29 4:39 2:52 0:12 0:13	FG TD TD TD FG TD TD
P. White 43-yard field goal C. Hill 1-yard run Harris 25-yard run C. Hill 10-yard run P. White 40-yard field goal Harris 88-yard run Joyner 47-yard run Auburn Harris 3-yard run	1 2 3 3 3 4 4 4 Qtr 2 2 3	13 12 2 9 7 1 1 Plays 5	42 96 34 75 26 88 47 Yards 29	6:58 6:08 0:29 4:39 2:52 0:12 0:13 TOP 2:00	FG TD TD FG TD TD TD
P. White 43-yard field goal C. Hill 1-yard run Harris 25-yard run C. Hill 10-yard run P. White 40-yard field goal Harris 88-yard run Joyner 47-yard run Auburn Harris 3-yard run C. Hill 1-yard run	1 2 3 3 3 4 4 Qtr 2 2	13 12 2 9 7 1 1 Plays 5 11	42 96 34 75 26 88 47 Yards 29 49	6:58 6:08 0:29 4:39 2:52 0:12 0:13 TOP 2:00 4:28	FG TD TD FG TD TD TD TD TD

Opponents								
Tennessee	Qtr	Plays	Yards	TOP	Result			
Guarantano 1-yard run	1	7	90	2:34	TD			
Gray 12-yard run	3	8	74	2:32	TD			
Cimaglia 27-yard field goal	3	8	65	2:14	FG			
Palmer 32-yard pass from Guarantano	4	4	75	1:13	TD			
Florida	Qtr	Plays	Yards	TOP	Result			
Pierce 2-yard run	1	8	75	4:19	TD			
Pitts 18-yard pass from Trask	1	5	69	2:31	TD			
McPherson 26-yard field goal	2	13	54	5:53	FG			
Pitts 4-yard pass from Trask	2	5	52	1:46	TD			
Whittemore 4-yard pass from Trask	3	4	37	1:36	TD			
Toney 57-yard pass from Trask	3	3	58	1:22	TD			
Vanderbilt	Qtr	Plays	Yards	TOP	Result			
Johnson 22-yard pass from Seals	3	9	75	3:59	TD			
Auburn	Qtr	Plays	Yards	TOP	Result			
Carlson 35-yard field goal	1	14	62	4:57	FG			
Stove 11-yard pass from Nix	1	7	56	2:01	TD			
Bigsby 2-yard run	2	7	75	2:25	TD			
Carlson 38-yard field goal	3	11	54	4:38	FG			
Carlson 22-yard field goal	4	7	70	2:34	FG			



Running Plays (10+ Yards)

No.	Yds	Rusher	Opponent	Qtr	Play Result	Drive Result
1.	13	Fenwick	Tennessee	4	First Down	FG
2.	13	Harris	Tennessee	4	First Down	FG
3.	10	Harris	Tennessee	4	First Down	FG
4.	11	Harris	Florida	1	First Down	TD
5.	12	Fenwick	Florida	2	First Down	TD
6.	12	C. Hill	Florida	4	First Down	Downs
7.	19	Fenwick	Vanderbilt	2	First Down	Missed FG
8.	12	Harris	Vanderbilt	2	First Down	Half
9.	25	Harris	Vanderbilt	3	TD	TD
10.	10	Harris	Vanderbilt	3	First Down	TD
11.	10	C. Hill	Vanderbilt	3	TD	TD
12.	88	Harris	Vanderbilt	4	TD	TD
13.	47	Joyner	Vanderbilt	4	TD	TD
14.	21	Z. White	Vanderbilt	4	First Down	Fumble
15.	19	Harris	Auburn	3	First Down	TD
16.	19	Fenwick	Auburn	3	First Down	TD
17.	14	Joyner	Auburn	3	First Down	INT

Passing Plays (20+ Yards)

No.	Yds	Connection	Opponent	Qtr	Play Result	Drive Result
1.	20	C. Hill-S. Smith	Tennessee	1	First Down	TD
2.	20	C. Hill-S. Smith	Tennessee	1	First Down	TD
3.	42	C. Hill-Legette	Tennessee	3	First Down	TD
4.	29	C. Hill-S. Smith	Tennessee	3	TD	TD
5.	20	C. Hill-Fenwick	Tennessee	3	First Down	TD
6.	22	C. Hill-Legette	Florida	1	First Down	TD
7.	20	C. Hill-S.Smith	Florida	3	First Down	Fumble
8.	21	C. Hill-Legette	Vanderbilt	2	First Down	Missed FG
9.	32	C. Hill-Muse	Vanderbilt	2	First Down	TD
10.	29	C. Hill-Muse	Vanderbilt	3	First Down	TD
11.	20	C. Hill-S. Smith	Vanderbilt	3	First Down	TD
12.	20	C. Hill-Muse	Auburn	2	First Down	Punt
13.	32	C. Hill-S. Smith	Auburn	4	First Down	FG

INT/Fumble Returns (20+ yards)

No. YdsReturnerOpponentQtrPlayDrive Result1. 34HornAuburn3INTTD

Special Teams/Defensive Scores

No. Yds Player Opponent Qtr Play 1.

Kick Returns (30+ yards)

No.YdsReturnerOpponentQtrDrive Result1.31S. SmithVanderbilt1Punt

Punt Returns (20+ yards)

No. Yds Returner Opponent Qtr Drive Result

2020 Drive Chart Summary

South	Carolina	ı								
Орр.	Drives	TD	FG	MissFG	Punt	Downs	Fum	INT	Half	3-Out
TENN	13	3	2	0	6	0	0	1	1	4
FLA	11	3	1	0	4	1	1	0	1	3
VANDY	′ 13	5	2	1	2	0	1	0	2	2
AUB	12	2	3	0	2	1	0	3	1	2
LSU										
A&M										
MISS										
MIZ										
UGA										
UK										
TOT	49	13	8	1	14	2	2	4	5	11

Oppor	nents									
Орр.	Drives	TD	FG	MissFG	Punt	Downs	Fum	INT	Half	3-Out
TENN	13	3	1	1	6	1	0	0	1	4
FLA	11	5	1	0	2	0	1	1	1	3
VANDY	12	1	0	1	6	2	1	1	0	6
AUB	11	4	1	0	5	0	0	1	0	2
LSU										
A&M										
MISS										
MIZ						·				
UGA										
UK										
тот	47	13	3	2	19	3	2	3	2	15



Carolina Team Game Highs

13	vs Auburn (Oct 17, 2020)
	at Vanderbilt (Oct 10, 2020)
	at Vanderbilt (Oct 10, 2020)
	at Vanderbilt (Oct 10, 2020)
_	at Florida (Oct. 3, 2020)
	at Florida (Oct. 3, 2020)
	vs Tennessee (Sep 26, 2020)
	at Vanderbilt (Oct 10, 2020)
	at Florida (Oct. 3, 2020)
_	at Florida (Oct. 3, 2020)
	at Vanderbilt (Oct 10, 2020)
	at Vanderbilt (Oct 10, 2020)
	at Vanderbilt (Oct 10, 2020)
. –	at Vanderbilt (Oct 10, 2020)
3	vs Auburn (Oct 17, 2020)
25	
	at Florida (Oct. 3, 2020)
_	at Florida (Oct. 3, 2020)
	at Florida (Oct. 3, 2020)
_	vs Tennessee (Sep 26, 2020)
	vs Auburn (Oct 17, 2020)
_	vs Tennessee (Sep 26, 2020)
	at Vanderbilt (Oct 10, 2020)
	vs Auburn (Oct 17, 2020)
	vs Auburn (Oct 17, 2020)
16	at Vanderbilt (Oct 10, 2020)
	43 289 7.4 5 47 28 290 8.2 2 83 485 7.7 41 3 25 6 55 2 3 6 48.5 53 3

Carolina Individual Game Highs

Caroni	ıa ı	ilulviduai Gaille Filgiis
Rushes	25	Kevin Harris vs Auburn (Oct 17, 2020)
Yards Rushing	171	Kevin Harris at Vanderbilt (Oct 10, 2020)
TD Rushes	2	Kevin Harris at Vanderbilt (Oct 10, 2020)
		Collin Hill at Vanderbilt (Oct 10, 2020)
		Kevin Harris vs Auburn (Oct 17, 2020)
Long Rush	88	Kevin Harris at Vanderbilt (Oct 10, 2020)
Pass attempts	47	Collin Hill at Florida (Oct. 3, 2020)
Pass completions	28	Collin Hill at Florida (Oct. 3, 2020)
Yards Passing	290	Collin Hill vs Tennessee (Sep 26, 2020)
TD Passes	2	Collin Hill at Florida (Oct. 3, 2020)
Long Pass	42	Collin Hill vs Tennessee (Sep 26, 2020)
Receptions	12	Shi Smith at Florida (Oct. 3, 2020)
Yards Receiving	140	Shi Smith vs Tennessee (Sep 26, 2020)
TD Receptions	1	Shi Smith vs Tennessee (Sep 26, 2020)
		Shi Smith at Florida (Oct. 3, 2020)
		Kevin Harris at Florida (Oct. 3, 2020)
		Shi Smith vs Auburn (Oct 17, 2020)
Long Reception	42	Xavier Legette vs Tennessee (Sep 26, 2020)
Field Goals	2	Parker White vs Tennessee (Sep 26, 2020)
		Parker White at Vanderbilt (Oct 10, 2020)
Long Field Goal	45	Parker White vs Tennessee (Sep 26, 2020)
		Parker White at Florida (Oct. 3, 2020)
Punts	6	Kai Kroeger vs Tennessee (Sep 26, 2020)
Punting Avg	48.5	Kai Kroeger at Vanderbilt (Oct 10, 2020)
Long Punt	53	Kai Kroeger vs Auburn (Oct 17, 2020)
Punts inside 20	3	Kai Kroeger vs Auburn (Oct 17, 2020)
Long Punt Return	16	Jammie Robinson at Vanderbilt (Oct 10, 2020)
Long Kickoff Return		Shi Smith at Vanderbilt (Oct 10, 2020)
Tackles	13	Ernest Jones at Vanderbilt (Oct 10, 2020)
Sacks	2.0	Kingsley Enagbare vs Tennessee (Sep 26, 2020)
T 11 F 1	7.0	Keir Thomas vs Auburn (Oct 17, 2020)
Tackles For Loss	3.0	Ernest Jones at Vanderbilt (Oct 10, 2020)
Interceptions	2	Jaycee Horn vs Auburn (Oct 17, 2020)

Opponent Team Game Highs

Rushes	36	vs Auburn (Oct 17, 2020)
Yards Rushing	209	vs Auburn (Oct 17, 2020)
Yards Per Rush	5.8	vs Auburn (Oct 17, 2020)
TD Rushes	2	vs Tennessee (Sep 26, 2020)
Pass attempts	47	vs Auburn (Oct 17, 2020)
Pass completions	24	vs Auburn (Oct 17, 2020)
Yards Passing	272	vs Auburn (Oct 17, 2020)
Yards Per Pass	9.2	at Florida (Oct. 3, 2020)
TD Passes	4	at Florida (Oct. 3, 2020)
Total Plays	83	vs Auburn (Oct 17, 2020)
Total Offense	481	vs Auburn (Oct 17, 2020)
Yards Per Play	6.6	at Florida (Oct. 3, 2020)
Points	38	at Florida (Oct. 3, 2020)
Sacks By	4	vs Tennessee (Sep 26, 2020)
		at Florida (Oct. 3, 2020)
First Downs	27	vs Auburn (Oct 17, 2020)
Penalties	9	vs Auburn (Oct 17, 2020)
Penalty Yards	89	vs Auburn (Oct 17, 2020)
Turnovers	3	vs Auburn (Oct 17, 2020)
Interceptions By	1	vs Tennessee (Sep 26, 2020)
		vs Auburn (Oct 17, 2020)
Punts	6	vs Tennessee (Sep 26, 2020)
		at Vanderbilt (Oct 10, 2020)
Punting Avg	49.5	at Florida (Oct. 3, 2020)
Long Punt	56	at Vanderbilt (Oct 10, 2020)
Punts inside 20	5	vs Tennessee (Sep 26, 2020)
Long Punt Return	26	at Florida (Oct. 3, 2020)

Opponent Individual Game Highs

орро	.	marriadar came mgm
Rushes	16	Tank Bigsby, vs Auburn (Oct 17, 2020)
Yards Rushing	111	Tank Bigsby, vs Auburn (Oct 17, 2020)
TD Rushes	1	Eric Gray, vs Tennessee (Sep 26, 2020)
		Jarrett Guarantano, vs Tennessee (Sep 26, 2020)
		Dameon Pierce, vs Florida (Oct 03, 2020)
		Tank Bigsby, vs Auburn (Oct 17, 2020)
Long Rush	30	Tank Bigsby, vs Auburn (Oct 17, 2020)
Pass attempts	47	Bo Nix, vs Auburn (Oct 17, 2020)
Pass completions	24	Bo Nix, vs Auburn (Oct 17, 2020)
Yards Passing	272	Bo Nix, vs Auburn (Oct 17, 2020)
TD Passes	4	Kyle Trask, vs Florida (Oct 03, 2020)
Long Pass	57	Kyle Trask, vs Florida (Oct 03, 2020)
Receptions	7	Eli Stove, vs Auburn (Oct 17, 2020)
Yards Receiving	86	Kadarius Toney, vs Florida (Oct 03, 2020)
TD Receptions	2	Kyle Pitts, vs Florida (Oct 03, 2020)
Long Reception	57	Kadarius Toney, vs Florida (Oct 03, 2020)
Field Goals	3	Anders Carlson, vs Auburn (Oct 17, 2020)
Long Field Goal	38	Anders Carlson, vs Auburn (Oct 17, 2020)
Punts	6	Paxton Brooks, vs Tennessee (Sep 26, 2020)
		Harrison Smith, at Vanderbilt (Oct 10, 2020)
Punting Avg	49.5	Jacob Finn, vs Florida (Oct 03, 2020)
Long Punt	56	Harrison Smith, at Vanderbilt (Oct 10, 2020)
Punts inside 20	5	Paxton Brooks, vs Tennessee (Sep 26, 2020)
Long Punt Return	26	Kadarius Toney, vs Florida (Oct 03, 2020)
Long Kickoff Retur		Velus Jones, vs Tennessee (Sep 26, 2020)
Tackles	13	Zakoby McClain, vs Auburn (Oct 17, 2020)
Sacks	2.5	Deandre Johnson, vs Tennessee (Sep 26, 2020)
Tackles For Loss	2.5	Deandre Johnson, vs Tennessee (Sep 26, 2020)
Interceptions	1	Henry To'o To'o, vs Tennessee (Sep 26, 2020)
		Owen Pappoe, vs Auburn (Oct 17, 2020)



The Last Time South Carolina...

SHUT OUT AN OPPONENT: 34-0, vs NC State (8/28/08)

WAS SHUT OUT: 28-0, vs. Virginia (12/29/18)

SCORED ON A SAFETY: vs UCF (9/26/15)

ALLOWED A SAFETY: at Mississippi State (10/15/11)

FORCED 4+ TURNOVERS: 4, at Georgia (10/12/19)

FORCED 5+ TURNOVERS: 5, vs. Michigan (1/1/18)

FORCED 6+ TURNOVERS: 6, vs. Clemson (11/30/13)

RETURNED A KICKOFF FOR A TD: Deebo Samuel, 90 yards at Ole Miss (11/3/18)

ALLOWED KICK RET. FOR A TD: Detrez Newsome, 93 yards vs. Western Carolina (11/19/16)

ALLOWED 2 KICK RET. FOR TDs: Darrius Sims at Vanderbilt, 91 and 100 yards (9/20/14)

RETURNED A PUNT FOR A TD: Ace Sanders, 63 yards vs. Michigan (1/1/13)

ALLOWED A PUNT RET. FOR A TD: Daniel Bituli, Tennessee, 29 yards (10/26/19)

RETURNED AN INT FOR A TD: Israel Mukuamu, Georgia, 53 yards (10/12/19)

ALLOWED AN INT FOR A TD: Henry To'o To'o, Tennessee, 32 yards

(9/26/20)

(9/10/11)

RETURNED A FUMBLE FOR A TD: Deebo Samuel, 0 yards, Akron (12/1/18)

ALLOWED FUMBLE RET. FOR A TD: Cale Garrett, Missouri, 0 yards (9/21/19)

HAD A DEFENSIVE PLAYER SCORE TWO

TOUCHDOWNS IN A GAME: Melvin Ingram at Georgia, 68-yard fake punt & 5-yard fumble recovery

SCORED THREE DEFENSIVE TOUCHDOWNS IN A GAME:

vs. Arkansas (10/7/17)

HAD A PLAYER RUSH, PASS AND RECEIVE A TD IN A GAME:

Pharoh Cooper, vs. Tennessee (11/1/14)

RAN A FAKE PUNT FOR A TD: Melvin Ingram, 68 yards at Georgia (9/10/11)

HAD A PLAYER PASS FOR 300+ YDS: 325, Ryan Hilinski, vs. Appalachian State (11/9/19)

HAD A PLAYER PASS FOR 350+ YDS: 510, Jake Bentley, at Clemson (11/24/18)

HAD A PLAYER PASS FOR 400+ YDS: 510, Jake Bentley, at Clemson (11/24/18)

HAD A PLAYER PASS FOR 450+ YDS: 510, Jake Bentley, at Clemson (11/24/18)

HAD A PLAYER PASS FOR 500+ YDS: 510, Jake Bentley, at Clemson (11/24/18)

HAD A PLAYER COMP. 30+ PASSES: 32, Ryan Hilinski, vs. Appalachian State (11/9/19)

HAD A PLAYER ATT. 40+ PASSES: 57, Ryan Hilinski, vs. Appalachian State (11/9/19)

HAD A PLAYER ATT. 50+ PASSES: 57, Ryan Hilinski, vs. Appalachian State (11/9/19)

HAD A PLAYER RUSH FOR 150+ YDS: 171, Kevin Harris vs. Vanderbilt (10/10/20)

HAD A PLAYER RUSH FOR 200+ YDS: 226, Rico Dowdle, vs. Western Carolina (11/19/16)

HAD A PLAYER RUSH FOR 250+ YDS: 278. Brandon Bennett. vs. East Tennessee State (10/5/91)

HAD TWO PLAYERS RUSH FOR 100+ YARDS:

Tavien Feaster (107) and Rico Dowdle (102) vs. Kentucky (9/28/19)

HAD A PLAYER WITH 150+ YARDS RECEIVING:

156, Shi Smith, at Tennessee (10/26/19)

HAD A PLAYER WITH 200+ YARDS RECEIVING:

210, Deebo Samuel, at Clemson (11/24/18)

HAD TWO PLAYERS WITH 100 YARDS RECEIVING:

Deebo Samuel (210) and Shi Smith (109) at Clemson (11/24/18)

HAD TWO PLAYERS WITH 10+ **RECEPTIONS:**

Bruce Ellington (10) and Mike Davis (10), at Missouri (10/26/13)

HAD A PLAYER WITH 500+ YARDS **TOTAL OFFENSE:**

512, Steve Taneyhill vs. Mississippi State (10/14/95)

HAD A PLAYER RUSH AND PASS FOR 100 YARDS EACH:

Lorenzo Nuñez, vs. UCF, 123 rush, 184 pass (09/26/15)

HAD A PLAYER SCORE 4+ TDs: 5, Sidney Rice vs. FAU (9/23/06)

HAD A PLAYER PASS FOR 4 TDs: 5, Jake Bentley, at Clemson (11/24/18) HAD A PLAYER PASS FOR 5 TDs:

5, Jake Bentley, at Clemson (11/24/18)

HAD A PLAYER RUSH FOR 3 TDs: 3. Kevin Harris vs Charleston So. (9/7/19)

HAD A PLAYER CATCH 3+ TDs: 3, Deebo Samuel at Clemson (11/24/18)

HAD A PLAYER CATCH 4+ TDs:

5, Sidney Rice vs. Fla. Atlantic (9/23/06)

HAD A PLAYER CATCH 5+ TDs:

5, Sidney Rice vs. Fla. Atlantic (9/23/06)

HAD A PLAYER ACCOUNT FOR 4+ TDs: 4, 233, Pharoh Cooper, vs. Tennessee (11/1/14)

HAD A PLAYER KICK 4 FGs:

4, Elliott Fry vs. Vanderbilt (10/17/15)

HAD A PLAYER KICK 5+ FGs: 5, Spencer Lanning at Georgia (9/12/09)

HAD A PLAYER WITH 2 INTs: 2, Jaycee Horn vs. Auburn (10/17/20)

HAD A PLAYER WITH 3 INTs: 3, Israel Mukuamu at Georgia (10/12/19)

BLOCKED A FIELD GOAL ATT.:

DJ Wonnum at Georgia (10/12/19)

RETURNED A BLOCKED FIELD GOAL ATTEMPT FOR A TD:

Captain Munnerlyn at Kentucky, 81 yards, (10/11/08)

BLOCKED A PAT:

Kingsley Enagbare vs. Chattanooga (11/17/18)

RETURNED AN EXTRA POINT FOR A **DEFENSIVE PAT:**

Victor Hampton at Florida (10/20/12)

BLOCKED A PUNT:

Carlton Heard at Florida (11/15/14)

RETURNED A BLOCKED PUNT FOR A

Derek Watson vs Florida, 2 yds, (11/11/00)

BLOCKED A PUNT AND FIELD GOAL IN THE SAME GAME:

at Florida (11/15/14)

HAD A PUNT BLOCKED: at Tennessee (10/26/19)

HAD A FIELD GOAL BLOCKED:

vs. Michigan (1/1/13)

HAD A PAT BLOCKED: vs. Tennessee (10/27/18)

ALLOWED PAT TO BE RETURNED FOR 2 POINTS:

Denzil Ware, vs. Kentucky (9/12/15)

MISSED A PAT: vs. Kentucky (9/16/17)

FAILED A PAT ATTEMPT: vs. Tennessee (10/14/17)

MADE A 2-PT CONVERSION: Jake Bentley rush, Tennessee (10/27/18) MADE A PAIR OF 2-PT CONVERSIONS:

vs. Texas A&M (10/13/18)

ATTEMPTED A 2-PT CONVERSION: vs Auburn (10/17/20)

RECOVERED OWN ONSIDE KICK: at Auburn (10/25/14)

HAD LESS THAN 50 YDS RUSHING: 45, at Texas A&M (11/16/19)

HAD 300+ YARDS RUSHING: 493, vs. Charleston Southern (9/7/19)

HAD 600+ TOTAL NET YARDS: 775, vs Charleston Southern (9/7/19)

HAD A 50+ YARD RUN: 88, Kevin Harris vs. Vanderbilt (10/10/20)

HAD A 50+ YARD RECEPTION: 75, Ryan Hilinski to Shi Smith, at Tennessee (10/26/19)

> The Last an Opponent Had...

TEAM... LESS THAN 50 YARDS RUSHING:

26, vs UCF (9/26/15) 300+ YARDS RUSHING:

319, at Texas A&M (11/16/19)

LESS THAN 100 YARDS PASSING:

76, vs. Vanderbilt (11/2/19) 400+ YARDS PASSING:

495, vs. Alabama (9/14/19)

LESS THAN 200 TOTAL NET YARDS: 189, vs. Vanderbilt (11/2/19)

500+ TOTAL NET YARDS: 527. vs. Clemson (11/30/19)

600+ TOTAL NET YARDS:

744, at Clemson (11/24/18)

INDIVIDUAL... 350+ YARDS PASSING:

444, Tua Tagovailoa, Alabama (9/14/19) 400+ YARDS PASSING:

444, Tua Tagovailoa, Alabama (9/14/19)

150+ YARDS RUSHING: 159, Jordan Scarlett, Florida (11/10/18) 200+ YARDS RUSHING:

246, Mark Ingram, at Alabama (10/17/09)

250+ YARDS RUSHING: 321, Darren McFadden, Ark. (11/3/07)

300+ YARDS RUSHING: 321, Darren McFadden, Ark. (11/3/07)

200+ YARDS RECEIVING: 217, Darvin Adams, Auburn (12/4/10) 50+ YARD RUN:

75, Cordarrian Richardson, Texas A&M (11/16/19)

50+ YARD RECEPTION:

57, Kyle Trask to Kadarius Toney, Florida (10/3/20)

MADE 4+ FIELD GOALS:

4, Seth Small, Texas A&M (11/16/19)

RUSHED FOR 4+ TOUCHDOWNS: 4, Chad Jasmin, Clemson (11/21/03)

PASSED FOR 4+ TOUCHDOWNS: 4, Kyle Trask, Florida (10/3/20)

TWO PLAYERS WITH... 100+ YARDS RUSHING:

at Texas A&M, Cordarrian Richardson (130) and Isaiah Spiller (129), (11/16/19)

100+ YARDS RECEIVING: Clemson, Justyn Ross (111) & Tee Higgins (101), (11/30/19)





#16/21 Tennessee 31

South Carolina 27



September 26, 2020 Williams-Brice Stadium Columbia, S.C. 15,009



COLUMBIA, S.C. (AP) — Tennessee quarterback Jarrett Guarantano expected a difficult time at South Carolina. He also expected the 16th-ranked Vols to come out on top, no matter how hard things got.

The Vols squandered a two-touchdown lead in the second half and held on to defeat the Gamecocks 31-27 for their seventh straight victory.

The game wasn't decided until a Tennessee punt touched South Carolina's Cam Smith and the Vols' Jimmy Holiday recovered with 1:24 to go.

"When you go on the road in the SEC, nothing comes easy," Guarantano said. "You saw some of that today."

There was also plenty of Guarantano to see, as well. The fifth-year passer threw the tie-breaking touchdown to Josh Palmer with 9:35 left in the game, then stayed poised enough down the stretch to keep South Carolina at bay.

Tennessee looked to have the Southeastern Conference and season opener in hand when they went ahead 21-7 on Eric Gray's 12-yard scoring run on their opening drive of the third quarter.

But South Carolina rallied behind first-time starter quarterback Collin Hill with two touchdowns and a field goal to tie it at 24-all in the fourth quarter.

That's when Guarantano struck with back-to-back big plays for the deciding score.

Guarantano was heavily pressured when he got the ball to an all-alone Brandon Johnson for 33 yards inside South Carolina territory. The next play, Guarantano threw a picture perfect pass to Palmer for a 32-yard touchdown.

Palmer was grateful Guarantano trusted him with the play. "But it was just a traditional go route, beat the defender and caught it over the shoulder." he said.

South Carolina looked like it had a final chance when it forced a Tennessee punt with 90 seconds left. But the punt touched Cam Smith after it hit the ground, Holiday recovered and the Vols ran out the clock for the win.

Guarantano finished 19 of 31 for 259 yards. He also rushed for Tennessee's first touchdown.

South Carolina, with a new offensive coordinator in ex-Colorado State coach Mike Bobo and new quarterback in grad transfer Hill, showed some spark as it took the opening drive 75 yards for a touchdown on Kevin Harris' 3-yard run.

Linebacker Henry To'o To'o had a 32-yard interception return for a touchdown, catching the ball after it bounced off receiver Shi Smith's hands and tip-toeing down the sideline for the score.

Hill finished 25 of 39 passing for 290 yards and a touchdown. Smith had 10 catches for 140 yards for the Gamecocks.

Hill blamed himself for the interception, throwing the ball behind Smith where To'o To'o could make the defensive play.

"The play that sticks out to me is the pick six," Hill said. "You just can't turn the ball over."

GAME CHANGER

South Carolina was looking to get the ball back with a chance to win the game with a successful two-minute drill, but a fumble on a punt return gave the Volunteers the ball and clinched a 31-27 victory over the Gamecocks in both team's season opener.

KFY STAT

140 – Shi Smith had his second consecutive 100-yard game in a contest against Tennessee as he caught 10 passes for 140 yards and a touchdown in the 31-27 loss. Smith had 156 yards receiving against Tennessee last year, which is a career high.

Tennessee	7	7	10	7	31
South Carolina	7	0	14	6	27

SCORING SUMMARY						
1st	9::59	SC	Harris 3-yard run (P. White kick) (11-75-5:01)	7-0		
1st	3:07	UT	Guarantano 1-yard run (Cimaglia kick) (7-90-2:34)	7-7		
2nd	13:22	UT	To'o To'o 32-yard interception return (Cimaglia kick)	7-14		
3rd	12:28	UT	Gray 12-yard run (Cimaglia kick) (8-74-2:32)	7-21		
3rd	10:27	SC	S. Smith 29-yard pass from C. Hill (P. White kick) (4-75-2:01)	14-21		
3rd	4:32	SC	C. Hill 1-yard run (P. White kick) (10-71-3:22)	21-21		
3rd	2:18	UT	Cimaglia 27-yard field goal (8-65-2:14)	21-24		
4th	10:48	SC	P. White 35-yard field goal (9-69-3:55)	24-24		
4th	9:35	UT	Palmer 32-yard pass from Guarantano (Cimaglia kick) (4-75-1:13)	24-31		
4th	3:16	SC	P. White 45-yard field goal (9-57-3:55)	27-31		

TEAM STATISTICS							
	UT	SC					
First Downs	21	22					
Rushing	6	5					
<u>Passing</u>	13	15					
Penalty	2	2					
Net Yards Rushing	133	89					
Rushing Attempts	33	35					
Net Yards Passing	261	290					
CmpAttInt.	20-32-0	25-39-1					
<u>Total Offense Yards</u>	394	379					
Total Offense Plays	65	74					
Fumbles: NoLost	1-0	2-1					
Penalties: NoYards	6-50	4-40					
Punts-Yards	6-243	6-211					
Avg. Yards Per Punt	40.5	35.2					
Punt Returns: NoYards	1-20	1-(-1)					
Kickoff Returns: NoYards	2-66	0-0					
Interceptions: NoYards	1-32	0-0					
Possession Time	25:10	34:50					
Third Down Conversions	1-11	6-15					
Fourth Down Conversions	0-1	0-0					
Red Zone Scores-Chances	3-4	3-3					
Sacks By: NoYards	4-21	2-13					
PAT Kicks	4-4	3-3					
Field Goals	1-2	2-2					

INDIVIDUAL STATISTICS

RUSHING: UT: Chandler 13-86; Gray 12-40; Guarantano 5-12; Team 3-(-5). **SC**: Harris 13-55; Fenwick 6-31; Z. White 7-19; S. Smith 2-(-4); C. Hill 7-(-12).

PASSING: UT: Guarantano 19-31-0-259; Brooks 1-1-0-2. **SC**: C. Hill 25-39-1-290.

RECEIVING: UT: Palmer 6-85; Jones 5-29; Johnson 3-73; Keyton 2-20; Gray 1-31; Fant 1-11; Chandler 1-10; Albright 1-2. **SC**: S. Smith 10-140; Legette 4-61; Muse 4-50; Fenwick 4-45; Harris 1-9; Z. White 1-(-4); C. Hill 1-(-11).

PUNT RETURNS: UT: Gray 1-20. SC: C. Smith 1-(-1).

KICKOFF RETURNS: UT: Jones 2-66. SC: None.

INTERCEPTION RETURNS: UT: To'o To'o 1-32. SC: None.



GM 2

#3/3 Florida 38

South Carolina 24



October 3, 2020 Ben Hill Griffin Stadium Gainesville, Fla. 15,120



GAINESVILLE, FLA. (AP) — Kyle Trask and Kyle Pitts hooked up for two more touchdowns, continuing their hot start and leading No. 3 Florida to a 38-24 victory over South Carolina on Saturday.

Trask completed 21 of 29 passes for 268 yards, with four touchdowns and an interception. His second-quarter fumble kept the Gamecocks (0-2) in the game early.

Pitts finished with four receptions for 57 yards, commanding extra attention and beating South Carolina's top defenders. He nearly made a one-handed catch in the third quarter, but the ball slipped off his left fingertips.

The K2K connection now has six touchdowns in two games, one more than it notched in 2019. The next performance comes at Kyle Field, where Texas A&M will try to become the first Southeastern Conference opponent to slow down Trask and Pitts in 2020.

Some thought former Florida coach Will Muschamp and his Gamecocks would find a way. But the Gators (2-0) had their way with South Carolina for three quarters in front of 15,120 socially distant fans in the Swamp. They finished with 347 yards and punted twice.

Kadarius Toney put an exclamation point on the victory with a 57-yard touchdown catch late in the third. He somehow broke through three defenders, turning a 7-yard catch into Florida's biggest gain.

He ended with six receptions for 86 yards and a touchdown to go along with 42 yards on two punt returns.

Kevin Harris was one of the few bright spots for South Carolina, which flubbed a chance to make it a one-score game in the final minute. The sophomore ran 22 times for 100 yards and a score.

Collin Hill completed 28 of 47 passes for 212 yards and two touchdowns. He was sacked four times. He threw behind Shi Smith in the end zone on Carolina's final play, which ended an 18-play, 7-plus minute drive without any points.

GAME CHANGER

Kyle Trask connected with Kedarius Toney for a 57-yard touchdown reception that gave Florida a 38-14 lead with 4:44 left in the third quarter. The Gamecocks scored the final 10 points and had an 18-play drive on their final possession but did not score to fall by a pair of touchdowns.

KEY STAT

100 – Kevin Harris had 100 yards on the ground on 22 carries for the Gamecocks, his second 100-yard rushing performance in his career. He had a touchdown on the ground and in the air as his nine-yard touchdown pass from Collin Hill in the fourth quarter made it 38-24.

South Carolina	7	7	3	7	24
Florida	14	10	14	0	38

	SCORING SUMMARY					
1st	8:04	SC	Harris 2-yard run (P. White kick) (12-75-6:56)	7-0		
1st	3:45	UF	Pierce 2-yard run (kick) (McPherson kick) (8-75-4:19)	7-7		
1st	0:06	UF	Pitts 18-yard pass from Trask (McPherson kick) (5-69-2:31)	7-14		
2nd	9:31	SC	S. Smith 3-yard pass from C. Hill (P. White kick) (9-48-4:31)	14-14		
2nd	3:30	UF	McPherson 26-yard field goal (13-54-5:53)	14-17		
2nd	1:22	UF	Pitts 4-yard pass from Trask (McPherson kick) (5-52-1:46)	14-24		
3rd	7:47	UF	Whittemore 4-yard pass from Trask (McPherson kick) (4-37-1:36)	14-31		
3rd	4:44	UF	Toney 57-yard pass from Trask (McPherson kick) (3-58-1:22)	14-38		
3rd	0:28	SC	P. White 45-yard field goal (11-47-4:16)	17-38		
4th	10:21	SC	Harris 9-yard pass from C. HIII (P. White kick) (11-39-3:49)	24-38		

TEAM STATISTICS							
SC	UF						
25	18						
12	5						
12	11						
1	2						
117	80						
36	24						
212	268						
28-47-0	21-29-1						
329	348						
83	53						
2-1	1-1						
6-55	4-44						
4-167	2=99						
41.8	49.5						
0-0	2-42						
1-0	2-21						
1-0	0-0						
36:23	23:37						
6-17	4-9						
5-6	0-0						
3-4	5-5						
2-7	4-32						
3-3	5-5						
1-1	1-1						
	\$C 25 12 12 117 36 212 28-47-0 329 83 2-1 6-55 4-167 41.8 0-0 1-0 36:23 6-17 5-6 3-4 2-7 3-3						

INDIVIDUAL STATISTICS

RUSHING: SC: Harris 22-100; Fenwick 6-32; C. Hill 8-(-15). **UF**: Pierce 9-51; Trask 6-22; Davis 4-9; Wright 1-3; Team 2-(-1); Toney 2-(-4).

PASSING: SC: C. Hill 28-47-0-212. UF: Trask 21-29-1-268.

RECEIVING: SC: S. Smith 12-85; Fenwick 5-24; Harris 4-27; Muse 2-21; Powers 2-19; Legette 1-22; Mullins 1-9; Vann 1-5. **UF**: Toney 6-86; Pitts 4-57; Whittemore 2-30; Grimes 2-26; Shorter 2-16; Davis 2-13; Henderson 1-23; Copeland 1-12; Wright 1-5.

PUNT RETURNS: SC: None. UF: Toney 2-42.

KICKOFF RETURNS: SC: S.Smith 1-0. **UF**: Zipperer 2-21.

INTERCEPTION RETURNS: SC: Mukuamu 1-0. UF: None.





South Carolina 41 Vanderbilt 7



October 10, 2020 Vanderbilt Stadium Nashville, Tenn. 1,288



NASHVILLE, TENN. (AP) — The South Carolina Gamecocks ran the ball so well on a rainy, sloppy day that quarterback Collin Hill would not have minded if he never threw the ball.

Hill ran for two touchdowns and Kevin Harris ran for two TDs and a career-high 171 yards as the South Carolina Gamecocks beat Vanderbilt 41-7 Saturday for their first victory of the season.

"I just like winning," Hill said.

The Gamecocks (1-2, 1-2 SEC) won their 12th straight in this series by dominating Vanderbilt 486-249 in total offense and three sacks on a rainy day. South Carolina had more yards rushing (290) than the Commodores had total yards.

Harris, the sophomore running back limited last season by an injured groin, had himself a day. He ran for a 25-yard TD early in the third, and he added a career-long 88-yarder early in the fourth. South Carolina coach Will Muschamp said Harris gets better as the game goes on.

"You get tired of hitting him, and there's nothing really soft on his body," Muschamp said. "He's got a short stature but he's a very muscular guy. He runs with high knees, he gets behind his pads and when you take him on there's nothing there that's soft to hit. He's a guy that wears on people as the game continues to go."

Vanderbilt (0-3, 0-3) remains winless after having 56 scholarship players available for this game, just three above the limit set by the Southeastern Conference for a team to play a game. The Commodores already had six players opt out of this season.

Vanderbilt coach Derek Mason said he learned Thursday that his numbers would be limited by injuries and contact tracing during a pandemic.

"These are challenging times, and I think in challenging times what you've got to do is just take it one day at a time ..." Mason said.

Parker White kicked a pair of field goals, including a 43-yarder that gave the Gamecocks the lead for good in the first quarter.

Vanderbilt had its chances early to either tie or take a lead. Pierson Cooke missed a 29-yard field goal wide right for Vanderbilt and is now 1 of 4 this season.

In the second quarter, the Commodores went for it on fourth-and-2 at the South Carolina 3. Freshman Ken Seals rolled right and wound up being tackled, missing the chance to throw to a receiver in the end zone when open or run himself.

"We had a chip on our shoulder because we were 0-2," Gamecocks linebacker Ernest Jones said.

Hill hit Nick Muse with a 32-yard pass, starting a 12-play, 96-yard drive that the South Carolina quarterback capped himself for a 14-point swing. Hill went over the top for a 1-yard touchdown and a 10-0 lead with 2:09 left in the first half.

South Carolina scored the final 24 points. Hill ran for a 10-yard TD in the third, and Harris broke loose for his 88-yarder and Dakereon Joyner had a 47-yard TD, both in the fourth.

GAME CHANGER

Carolina scored the final 24 points of the game, starting with a 10-yard Collin Hill touchdown run with 4:22 left in the third quarter. Kevin Harris sealed the win with an 88-yard touchdown run with 13:07 left in the fourth, the longest run by a Carolina back since 2006.

KEY STAT

171- Harris has back-to-back 100-yard rushing performances after his 171 yards on 21 carries on the ground in the Vandy win. It was part of 289 rushing yards for the Gamecocks in the victory.

South Carolina	3	7	17	14	41
Vanderbilt	0	0	7	0	7

	SCORING SUMMARY	
1st 5:19 SC	P. White 43-yard field goal (13-42-6:58)	3-0
2nd 2:09 SC	C. Hill 1-yard run (P. White kick) (12-96-6:08)	10-0
3rd 13:00 SC	Harris 25-yard run (P. White kick) (2-34-0:29)	17-0
3rd 9:01 VU	Johnson 22-yard pass from Seals (Cooke kick) (9-75-3:59)	17-7
3rd 4:22 SC	C. Hill 10-yard run (P. White kick) (9-75-4:39)	24-7
3rd 0:21 SC	P. White 40-yard field goal (7-26-2:52)	27-7
4th 13:07 SC	Harris 88-yard run (P. White kick) (1-88-0:12)	34-7
4th 10:21 SC	Joyner 47-yard run (P. White kick) (1-47-0:13)	41-7

TEAM STATISTICS							
	sc	VU					
First Downs	18	15					
Rushing	8	7					
Passing	9	8					
Penalty	1	0					
Net Yards Rushing	289	76					
Rushing Attempts	39	33					
Net Yards Passing	196	173					
CmpAttInt.	16-24-0	18-27-1					
<u>Total Offense Yards</u>	485	249					
Total Offense Plays	63	60					
Fumbles: NoLost	1-1	3-1					
Penalties: NoYards	4-20	2-21					
<u>Punts-Yards</u>	2-97	6-241					
Avg. Yards Per Punt	48.5	40.2					
Punt Returns: NoYards	3-30	2-16					
Kickoff Returns: NoYards	1-31	5-104					
Interceptions: NoYards	1-0	0-0					
Possession Time	31:27	28:33					
Third Down Conversions	6-14	1-11					
Fourth Down Conversions	1-1	0-3					
Red Zone Scores-Chances	3-3	0-2					
Sacks By: NoYards	3-19	2-7					
PAT Kicks	5-5	1-1					
Field Goals	2-3	0-1					

INDIVIDUAL STATISTICS

RUSHING: SC: Harris 21-171; Joyner 1-47; D. White 2-29; Fenwich 5-28; C. Hill 6-12; S. Smith 1-2; Doty 1-2; Team 1-(-1); Hillinski (1-(-1). **VU**: Henry-Brooks 13-72; Wakefield 6-27; Hamilton 1-3; Griffin Jr. 2-1; Wright 5-(-1); Alexander 1-(-6); Seals 5-(-20).

PASSING: SC: C. Hill 16-24-0-196. **VU**: Seals 17-24-0-148;; Wright 1-3-1-25.

RECEIVING: SC: Muse 5-85; S. Smith 4-46; Harris 4-29; Legette 2-30; Vann 1-6. **VU**: Bresnahan 5-38; Johnson 4-43; Henry-Brooks 4-21; Abdur-Rahman 2-46; Harrison 1-25; Alexander 1-5; Wakefield 1-(-5)..

PUNT RETURNS: SC: Robinson 3-30. VU: Johnson 2-16.

KICKOFF RETURNS: SC: S.Smith 1-31. VU: Harrison 5-104.

INTERCEPTION RETURNS: SC: C. Smith 1-0. VU: None.



GM 4

South Carolina 30 #15/14 Auburn 22



October 17, 2020 Williams-Brice Stadium Columbia, S.C. 15,766



COLUMBIA, S.C. (AP) — South Carolina's Jaycee Horn was tired of hearing he didn't have the ball skills to be a truly exceptional cornerback.

His play against No. 15 Auburn proved he did — and led the Gamecocks to a breakthrough win over the Tigers on Saturday.

Horn had the first two interceptions of his career and his pass break up led to a third — all which South Carolina turned into touchdowns — for a 30-22 victory that was its first win over Auburn in 87 years.

Horn is a junior who's been a lockdown corner most of his career.

"If a team throws at him like that every game, he'll have a game like that every game," Gamecocks receiver Shi Smith said of Horn.

Horn was assigned to Auburn receiver Seth Williams, one of the best receivers in the Southeastern Conference, averaging 18 yards a catch. Williams finished with four catches for 74 yards, but no scores.

"I heard a lot of people saying I (don't) have any ball skills, which is crazy to me," Horn said. "I just knew the day would come when I'd have a lot of opportunities to make plays."

South Carolina made plenty of them throughout to beat Auburn for the first time in 87 years.

Kevin Harris ran for two touchdowns, Smith added a 10-yard TD catch and Horn and the defense did enough to stop Bo Nix and the Tigers' attack

Auburn (2-2) had won eight straight in the series and jumped out to a 9-0 lead in the opening 10 minutes. But Nix, the sophomore quarterback, threw three picks and the Gamecocks (2-2) cashed in each time to win consecutive games for the first time in more than a year.

Smith had eight catches including his score midway through the third quarter that put South Carolina ahead for good, 20-19.

Auburn was driving on its following series when Nix threw his third interception — and second to c Horn who brought the ball down the left sidelines to the Tigers' 8. Harris was in the end zone a play later for a 27-19 lead and Auburn could not recover.

The Tigers closed to 30-22 on Anders Carlson's 22 yard field goal with 6:39 left. Auburn got the ball back once more with 2:15 left and drove to the South Carolina 13. Nix, though, was called for intentional grounding trying to avoid a sack and the Gamecocks held on to beat the Tigers for the first time since 1933.

Auburn coach Gus Malzahn said his team will have to get past this quickly. "We're just going to have to be big boys and we're going to have to man up and put it behind us and go into next week and find a way to win," he said.

South Carolina had not won back-to-back games since defeating Kentucky and then-No. 3 Georgia last season. That win over the Bulldogs was the last time the Gamecocks had beaten a ranked opponent.

Auburn's offense looked unstoppable the first half and doubled up South Carolina in yardage (243-119) the first 30 minutes — except when Nix put the ball in danger.

Nix had 272 yards passing and was sacked three times.

Bigsby, the Auburn freshman, had 111 yards rushing and went past the century mark for a second straight game.

GAME CHANGER

Leading 30-22 with 2:15 left in the contest, Auburn took the ball and its own 32 and ran 11 plays to the 12-yard line with nine seconds left. Bo Nix tried to rush for the touchdown but Ernest Jones tackled him at the nine. Auburn had a hands to the face penalty on the play, ending the game.

KEY STAT

3 — The Gamecocks intercepted Nix three times on the day, leading to three touchdowns. Jaycee Horn had two picks, the first two of his career while Jaylin Dickerson added one.

Auburn	9	7	3	3	22
South Carolina	0	14	13	3	30

			SCORING SUMMARY	
1st	8:32	AU	Carlson 35-yard field goal (14-62-4:57)	0-3
1st	4:33	AU	Stove 11-yard pass from Nix (Loy pass failed) (7-56-2:01)	0-9
2nd 1	12:49	SC	Harris 3-yard run (P. White kick) (5-29-2:00)	7-9
2nd 1	10:24	AU	Bigsby 2-yard run (Carlson kick) (7-75-2:25)	7-16
2nd	0:35	SC	C. Hill 1-yard run (P. White kick) (11-49-4:28)	14-16
3rd 1	10:22	AU	Carlson 38-yard field goal (11-54-4:38)	14-19
3rd	6:31	SC	S. Smith 10-yard pass from C. HIII (C. Hill pass failed) (9-75-3:51)	20-19
3rd	0:54	SC	Harris 8-yard run (P. White kick) (1-8-0:05)	27-19
4th	9:13	SC	P. White 39-yard field goal (9-58-4:28)	30-19
4th	6:39	AU	Carlson 22-yard field goal (7-70-2:34)	30-22

TEAM STATISTICS							
	AU	SC					
First Downs	27	20					
Rushing	13	8					
Passing	13	8					
Penalty	1	4					
Net Yards Rushing	209	153					
Rushing Attempts	36	43					
Net Yards Passing	272	144					
CmpAttInt.	24-47-3	15-24-1					
<u>Total Offense Yards</u>	481	297					
Total Offense Plays	83	67					
Fumbles: NoLost	0-0	1-0					
Penalties: NoYards	9-89	5-39					
<u>Punts-Yards</u>	2-91	5-242					
Avg. Yards Per Punt	45.5	48.4					
Punt Returns: NoYards	0-0	1-3					
Kickoff Returns: NoYards	1-23	1-16					
Interceptions: NoYards	1-1	3-34					
Possession Time	28:43	31:17					
Third Down Conversions	7-16	7-13					
Fourth Down Conversions	0-1	0-1					
Red Zone Scores-Chances	4-5	4-4					
Sacks By: NoYards	1-5	3-16					
PAT Kicks	1-1	3-3					
Field Goals	3-3	1-1					

INDIVIDUAL STATISTICS

RUSHING: UA: Bigsby 16-111; Nix 15-69; D.J. Williams 4-17; Stove 1-12 **SC**: Harris 25-83; Fenwick 12-68; Joyner 1-14; Team 1-(-5); C. HIII 4-(-7).

PASSING: UA: Nix 24-47-3-272. **SC**: C. Hill 15-24-1-144.

RECEIVING: UA: Stove 7-60; Schwartz 6-59; S. Williams 4-74; Capers 3-40; D.J. Williams 2-26; Jackson 1-9; Deal 1-4. **SC**: S. Smith 8-76; Muse 2-29; Harris 2-21; Vann 1-11; Prentice 1-10; Joyner 1-(-3).

PUNT RETURNS: UA: None. SC: Robinson 1-3.

KICKOFF RETURNS: UA: Bigsby 1-23. SC: S. Smith 1-16.

INTERCEPTION RETURNS: UA: Pappoe 1-1. **SC**: Horn 2-34; Dickerson 1-0.





RYAN HILINSKI

QB | 6-3 | 225 | SO | 1L

Orange, Calif. (Orange Lutheran HS)

- SEC Freshman of the Week 9/16/19
- 2019-20 SEC First-Year Academic Honor Roll

QUICK HITS

- Made his 2020 season debut in fourth quarter of 41-7 win at Vanderbilt (10/10)
- Started 11 games as a freshman in 2019 and completed 236-of-406 passes (58.1 pct.) for 2,357 yards with 11 touchdowns and five interceptions
- Averaged 214.3 passing yards per game, which was sixth in the SEC overall and tops among SEC freshmen, and 209.3 yards of total offense, which was eighth in the conference overall and third among freshmen
- Tied the school's freshman quarterback records for starts (11), while setting new marks for pass completions and attempts.; also set the marks for a true freshman in passing yards and touchdowns
- Had 180 consecutive pass attempts without an interception, the longest streak in program history, surpassing Connor Shaw (2010-13) at 177
- Made Gamecock debut and first career start in a 72-10 win over Charleston Southern (9/7); was 24-for-30 for 282 yards with three touchdowns (two passing, one rushing); he became the sixth true freshman QB to start a game for Carolina since joining the SEC in 1992
- Was 36-of-57 (63.2%) for 324 yards and two touchdowns vs. No. 2/2 Alabama (9/14); his 57 attempts were second most all-time in program history and his 36 completions were the third-most all-time at Carolina; named SEC Freshman of the Week for his performance against the Crimson Tide

HILINSKI'S CAREER STATISTICS

HILINSK	I'S CAREE	K STATISTICS						
-Passing	3-							
Year	GP/GS	C-A-I	Pct.	Yds	TD	Lg		
2019	11/11	236-406-5	58.1	2,357	11	75T		
2020	1/0	-	-	-	-	-		
Total	12/11	236-406-5	58.1	2,357	11	75T		
-Rushin	g-							
Year	GP/GS	Rush	Yds	Avg	TD	Lg		
2019	11/11	33	-55	-1.7	1	14		
2020	1/0	1	-1	-1.0	-	-1		
Total	12/11	34	-56	-1.6	1	14		
-Receiving-								
Year	GP/GS	Rush	Yds	Avg	TD	Lg		
2019	11/11	2	-14	-7.0	-	-		
2020	-	-	-	-	-	-		
Total	11/11	2	-14	-7.0	-	-		
HILINSKI'S 2020 SEASON HIGHS								
Pass Att	empts							
Pass Completions -								

Pass Attempts	57 • vs. App. State (11/9)
	vs. Alabama (9/14)
Pass Completions	36 • vs. Alabama (9/14)
Passing Yards	325 • vs. App. State (11/9)
Passing Touchdowns	2 • 3x, last vs. Vanderbilt (11/2)
Long Pass	75T • at Tennessee (10/26)
	75T • at Missouri (9/21)
Carries	5 • twice, last vs. Florida (10/19)
Yards Rushing	14 • vs. Vanderbilt (11/2)
Rushing Touchdowns	1 • vs. Char. So. (9/7)
Long Rush	14 • vs. Vanderbilt (11/2)

HILINSKI'S 2020 GAME-BY-GAME STATISTICS

Opp. G	S	Com-Att-Int	Pct.	Yds	TD	Long	Rush-Yds-TD
vs. TENN (9/26)			-	DNP-			
at FLA (10/3)			-	DNP-			
at VAN (10/10)		-	-	-	-	-	1-(-)1-0
vs. AUB (10/17)				DNP-			
at LSU (10/24)							
BYE WEEK (10/31)							
vs. TA&M (11/7)							
at MISS (11/14)							
vs. MIZ (11/21)							
vs. UGA (11/28)							
at UK (12/5)							

HILINSKI IN THE CAROLINA RECORD BOOKS


۲i	n	σl	Δ.	Ga	m	۵
JI		씯	C-	ua		c

J 8. J. J		
Category	No. (Game)	Rank
Attempts	57 (vs. App. State, 11/9/19)	T-2nd
	57 (vs. Alabama, 9/14/19)	T-2nd
	51 (at Tennessee, 10/26/19)	T-5th
Completions	36 (vs. Alabama, 9/14/19)	3rd
	32 (vs. App. State, 11/9/19)	T-5th

Season

-1

Jeason.			
Category	No. (Games)	Ranl	C Up Next
Consecutive attempts	180 (9/21/19 at Missouri-	1st	
without an INT	11/9/19 vs. App State)		
Attempts	379	8th	7. Jake Bentley (2018) // 388
Completions	220	9th	8. Stephen Garcia (2010) // 224



Passing Yards
Passing Touchdowns

Rushing Touchdowns

Long Pass
Carries
Yards Rushing

Long Rush





COLLIN HII I

)B | 6-4 | 222 | GR | TR

Moore, S.C. (Dorman HS // Colorado State)

• 2018 Team Captain at Colorado State

QUICK HITS

- Scored twice on the ground (career high) in 41-7 win at Vanderbilt (10/10), becoming first Gamecock QB since Jake Bentley (11/18/17 vs. Wofford) to have mulitple rushing TDs in the same game; was 16-of-24 passing for 196 yards
- Was 28-of-47 for 212 yards and two TDs at No. 3/3 Florida (10/3)
- Started in his first career game in Garnet & Black vs. No. 16/21 Tennessee (9/26); was 25-of-39 (64.1 pct) for 290 yards with one TD and one INT; also had a 1-yard rushing TD with 4:32 remaining in the third quarter to tie the game, 21-21
- Grad transfer who returns home after spending four seasons (2016-19) at Colorado State; played under current Gamecock offensive coordinator Mike Bobo
- Played in 18 games (11 starts) for the Rams, going 263-of-433 (60.7 pct) while throwing for 3,233 yards with 23 TDs and 11 INTs
- Has five career 300-yard passing games
- Graduated from CSU with a business degree and is working on a master's in educational technology

HILL'S CAREER STATISTICS

-Passing	-						
Year	GP/GS	C-A-I	Pct.	Yds	TD	Lg	
2016^	5/4	75-129-2	58.1	1,096	8	60T	
2017*^	-	-	-	-	-	-	
2018^	10/4	119-202-7	58.9	1,387	7	58T	
2019^	3/3	69-102-2	67.6	840	8	77T	
2020	4/4	84-134-2	62.7	842	4	42	
Total	22/15	347-567-13	61.2	4.165	27	77T	

-Rushing-								
Year	GP/GS	Rush	Yds	Avg	TD	Lg		
2016	5/4	26	49	1.9	1	51T		
2017*^	-	-	-	-	-	-		
2018^	10/4	28	-10	-0.4	1	13		
2019^	3/3	10	0	-0.4	1	15		
2020	4/4	25	-22	-0.9	4	12		
Total	22/15	89	17	0.2	7	51T		

- * Granted a redshirt season
- ^ at Colorado State

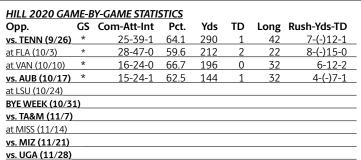
HILL'S 2020 SEASON HIGHS

Pass Completions	28 • at Florida (10/3)
Pass Attempts	47 • at Florida (10/3)
Passing Yards	290 • vs. Tennessee (9/26)
Passing Touchdowns	2 • at Florida (10/3)
Long Pass	42 • vs. Tennessee (9/26)
Carries	8 • at Florida (10/3)
Yards Rushing	12 • at Vanderbilt (10/10)
Rushing Touchdowns	2 • at Vanderbilt (10/10)
Long Rush	12 • at Florida (10/3)
_	


HILL'S CAREER HIGHS

Pass Completions	*34 • vs. Wyoming (10/26/18)
Pass Attempts	*54 • Wyoming (10/26/18)
Passing Yards	*374 • vs. Western Illinois (9/7/19)
Passing Touchdwons	*4 • 2x, last vs. Western Illinois (9/7/19)
Long Pass	*77T • Western Illinois (9/7/19)
Carries	*9 • at Minnesota (9/24/16)
Yards Rushing	*56 • vs. Northern Colorado (9/17/16)
Long Rush	*51T • vs. Northern Colorado (9/17/16)
Rushing Touchdowns	2 • at Vanderbilt (10/10/20)

*at Colorado State











RASHAD AMOS

25

RB | 5-10 | 215 | FR | HS

Fayetteville, Ga. (Sandy Creek HS)

QUICK HITS

- As a senior at Sandy Creek High School (Tyrone, Ga.) in 2019, ran for 1,324 yards and 30 TDs; added 478 yards receiving and six TDs; helped lead the team to a 12-2 record and a spot in the AAAA state semifinals
- Tallied 939 yards and and 12 TDs as a junior in 2018
- Finished with 2,681 rushing yards overall in high school with 56 (49 on the ground) TDs
- Top-50 running back (No. 39) in the country per Rivals

AMOS' CAREER STATISTICS

-Rushin	ıg-					
Year	GP/GS	Rush	Yds	Avg	TD	Lg
2020	-	-	-	-	-	-
-Receiv	ing-					
Year	GP/GS	Rec	Yds	Avg	TD	Lg
2020	-	-	-	-	-	-

AMOS' 2020 SEASON HIGHS

THINGS EDEC SERIOUTING IS
Carries
Yards Rushing
Long Rush
Rushing Touchdowns
Receptions
Receiving Yards
Long Reception

AMOS' 2020 GAME-BY-GAME STATISTICS

Орр.	GS	Rush	Yds	Avg	TD	Rec	Yds	Avg	TD
vs. TENN (9/26)				-	DNP-				
at FLA (10/3)				-	DNP-				
at VAN (10/10)				-	DNP-				
vs. AUB (10/17)				-	DNP-				
at LSU (10/24)									
BYE WEEK (10/31))								
vs. TA&M (11/7)									
at MISS (11/14)									
vs. MIZ (11/21)									
vs. UGA (11/28)									
at UK (12/5)									



DESHAUN FENWICK



RB | **6-1** | **220** | **RSO** | **1L** Bradenton, Fla. (Braden River HS)

QUICK HITS

- Has a pair of 100-yard rushing performances in only 11 career games
- Had 12 carries for 68 yards (both season highs) in win vs. No. 15/14 Auburn (10/17)
- Caught career-high five passes at No. 3/3 Florida; also had six carries for 32 yards (5.3 avg)
- Hauled in four catches for career-high 45 yards in season-opener vs. Tennessee (9/26); also had six carries for 31 yards (5.2 avg)
- Had his first carries of the 2019 season in a 24-7 win vs. Vanderbilt (11/2); had a breakout game leading the team with 18 rushes (career high) for 102 yards (5.7 avg)
- Made his collegiate debut in the second half of a win vs. Chattanooga (11/17/18) and responded with 112 yards on 17 carries with a touchdown; averaged 6.6 yards per carry with a long of 37 yards
- Became the first true freshman to rush for 100 yards in his debut since Derek Watson went for 118 at No. 24 NC State on Sept. 4, 1999

FENWICK'S CAREER STATISTICS

-Rushin	g-						
Year	GP/GS	Rush	Yds	Avg	TD	Lg	
2018*	2/0	21	115	5.5	1	37	
2019	5/0	22	111	5.0	-	18	
2020	4/0	29	159	5.5	-	19	
Total	11/0	72	385	5.3	1	37	
–Receivi	ng-						
Year	GP/GS	Rec	Yds	Avg	TD	Lg	
2018*	2/0	-	-	-	-	-	
2019	5/0	-	-	-	-	-	
2020	4/0	9	69	7.7	-	20	
Total	11/0	9	69	7.7	0	20	

* - Granted a redshirt season

FENWICK'S 2020 SEASON HIGHS

Carries	12 • vs. Auburn (10/17)
Yards Rushing	68 • vs. Auburn (10/17)
Long Rush	19 • vs. Auburn (10/17)
Rushing Touchdowns	
Receptions	5 • at Florida (10/3)
Receiving Yards	45 • vs. Tennessee (9/26)
Long Reception	20 • vs. Tennessee (9/26)

FENWICK'S CAREER HIGHS

Carries	18 • vs. Vanderbilt (11/2/19)
Yards Rushing	112 • vs. Chattanooga (11/17/18)
Long Rush	37 • vs. Chattanooga (11/17/18)
Rushing Touchdowns	1 • vs. Chattanooga (11/17/18)
Receptions	5 • at Florida (10/3/20)
Receiving Yards	45 • vs. Tennessee (9/26/20)
Long Reception	20 • vs. Tennessee (9/26/20)

FENWICK'S 2020 GAME-BY-GAME STATISTICS

Орр.	GS	Rush	Yds	Avg	TD	Rec	Yds	Avg	TD
vs. TENN (9/26)		6	31	5.2	-	4	45	11.3	-
at FLA (10/3)		6	32	5.3	_	5	24	4.8	
at VAN (10/10)		5	28	5.6	-	-	-	-	
vs. AUB (10/17)		12	68	5.7	_			-	
at LSU (10/24)									
BYE WEEK (10/31)								
vs. TA&M (11/7)									
at MISS (11/14)									
vs. MIZ (11/21)									
vs. UGA (11/28)									
at UK (12/5)									





KEVIN HARRIS

RB | 5-10 | 225 | SO | 1L

Hinesville, Ga. (Bradwell Institute)

QUICK HITS

- T-7th in the country in total TDs (7) and ranks 18th nationally in rushing yards (409)
- Tallied 104 all-purpose yards (83 rushing, 21 receiving) with two TDs in win vs. No. 15/14 Auburn (10/17)
- Had 21 carries for career-high 171 yards (8.1 avg) in 41-7 win at Vanderbilt (10/10) along with two TDs; had a career-long, 88-yard TD run in the fourth quarter; it was the longest run by a Gamecock since Bobby Wallace (11/18/06 vs. MTSU)
- Notched first career 100-yard game in SEC play with 22 carries for 100 yards and a TD at No. 3/3 Florida; also had four catches for 27 yards, including his first career receiving TD early in the fourth quarter
- Made first career start in season-opener vs. Tennessee (9/26); led team with 13 carries for 55 yards; had a 3-yard TD run on team's opening posession
- Saw action in six games as a true freshman after battlling a groin injury for most of the season; finished his first season with 20 carries for 178 yards (8.9 avg)
- Made his collegiate debut in a 72-10 win vs. Charleston Southern (9/7); went wild with six carries for 147 yards (24.5 avg) and three touchdowns, including a 75-yard TD run in the second half; became the first freshman to have three rushing TDs in a single game since Marcus Lattimore vs. Troy (11/20/10)

HARRIS' CAREER STATISTICS

-Rushin	ıg–						
Year	GP/GS	Rush	Yds	Avg	TD	Lg	
2019	6/0	21	179	8.5	4	75T	
2020	4/4	81	409	5.0	6	88T	
Total	10/4	102	588	<i>5.</i> 8	10	88T	
-Receiv	ing-						
Year	GP/GS	Rec	Yds	Avg	TD	Lg	
2019	6/0	3	26	8.7	-	11	
2020	4/4	11	86	7.8	1	14	
Total	10/4	14	112	8.0	1	14	

HARRIS' 2020 SEASON HIGHS

Carries	25 • vs. Auburn (10/17)
Yards Rushing	171 • at Vanderbilt (10/10)
Long Rush	88T • at Vanderbilt (10/10)
Rushing Touchdowns	2 • 2x, last vs. Auburn (10/17)
Receptions	4 • 2x, last at Vanderbilt (10/10)
Receiving Yards	29 • at Vanderbilt (10/10)
Long Reception	14 • at Vanderbilt (10/10)
Receiving Touchdowns	1 • at Florida (10/3)

HARRIS' CAREER HIGHS

Carries	25 • vs. Auburn (10/1//20)
Yards Rushing	171 • at Vanderbilt (10/10/20)
Long Rush	88T • at Vanderbilt (10/10/20)
Rushing Touchdowns	3 • vs. Char. So. (9/7/19)
Receptions	4 • 2x, last at Vanderbilt (10/10/20)
Receiving Yards	29 • at Vanderbilt (10/10/20)
Long Reception	14 • at Vanderbilt (10/10/20)
Receiving Touchdowns	1 • at Florida (10/3/20)

HARRIS' 2020 GAME-BY-GAME STATISTICS

Орр.	GS	Rush	Yds	Avg	TD	Rec	Yds	Avg	TD	
vs. TENN (9/26)	*	13	55	4.2	1	1	9	9.0	-	
at FLA (10/3)	*	22	100	4.5	1	4	27	6.8	1	
at VAN (10/10)	*	21	171	8.1	2	4	29	7.3	-	
vs. AUB (10/17)	*	25	83	3.3	2	2	21	10.5	-	
at LSU (10/24)										
BYE WEEK (10/31	L)									
vs. TA&M (11/7)										
at MISS (11/14)										
vs. MIZ (11/21)										
vs. UGA (11/28)										
at UK (12/5)										



ZaQUANDRE WHITE

11

21

RB | 6-1 | 200 | JR | TR

Cape Coral, Fla. (North Fort Myers HS // Iowa Western CC)

QUICK HITS

20

- Had two carries for 29 yards in 41-7 win at Vanderbilt (10/10), including a career-long, 21-yard run in the fourth quarter
- Made Gamecock debut in season-opener vs. Tennessee (9/26); had seven carries for 19 yards
- JUCO transfer who began his career at Florida State (2017-18) and played last season (2019) at lowa Western Community College
- Was a First Team NJCAA All-American for the Reivers after carrying the ball 137 times for 876 yards in eight games played; averaged 109.5 yards per game and 6.4 yards per carry with 10 TDs
- Top ranked JUCO prospect in the country by 247Sports
- After redshirting initial collegiate season for the Seminoles in 2017, moved to outside linebacker in 2018 and finished the season with 22 tackles (10 solo)

WHITE'S CAREER STATISTICS

14/0

14/0

Total

Total

-kusning	g-					
Year	GP/GS	Rush	Yds	Avg	TD	Lg
2017*^	-	-	-	-	-	-
2018^	11/0	-	-	-	-	-
2020	3/0	9	48	5.3	-	21

48

–Receivi	ng–					
Year	GP/GS	Rec	Yds	Avg	TD	Lg
2017*^	-	-	-	-	-	-
2018^	11/0	-	-	-	-	-
2020	3/0	1	-4	-4.0	-	-

5.3

-4.0

-Defensive- Year GP/GS		AT	TT	TFL	QBS	INT	PBU	QBH	FF	FR
2017*^ -	-	-	-	-	-	-	-	-	-	-
2018^ 11/0	10	12	22	-	-	-	-	-	-	-
2020 3/0	-	-	-	-	-	-	-	-	-	-
Total 14/0	10	12	22	0.0	0.0	0	0	0	0	0

- * Granted a redshirt season
- ^ at Florida State

WHITE'S 2020 SEASON HIGHS

Carries	7 • vs. Tennessee (9/26)
Yards Rushing	29 • at Vanderbilt (10/10)
Long Rush	21 • at Vanderbilt (10/10)
Rushing Touchdowns	
Receptions	1 • vs. Tennessee (9/26)
Receiving Yards	-4 • vs. Tennessee (9/26)
Long Reception	-4 • vs. Tennessee (9/26)

WHITE'S 2020 GAME-BY-GAME STATISTICS

Орр.	GS	Rush	Yds	Avg	TD	Rec	Yds	Avg	TD
vs. TENN (9/26)		7	19	2.7	-	1	-4	-4.0	-
at FLA (10/3)				_	DNP-				
at VAN (10/10)		2	29	14.5	-	-	-	-	-
vs. AUB (10/17)		-	-	-	-	-	-	-	-
at LSU (10/24)									
BYE WEEK (10/31)								
vs. TA&M (11/7)									
at MISS (11/14)									
vs. MIZ (11/21)									
vs. UGA (11/28)									
at UK (12/5)									





ADAM PRENTICE

FB | 6-0 | 245 | GR |

46

Fresno, Calif. (Clovis HS // Colorado State)

- 2018 Team Captain at Colorado State
- 2017, 2018, 2019 Academic All-Mountain West

QUICK HITS

- Had first career catch in Garnet and Black in win vs. No. 15/14 Auburn (10/17); also started for the first time at South Carolina
- Blocked for an offense that ammased 485 total yards (196 passing, 289 rushing) in 41-7 win at Vanderbilt (10/10)
- Helped block for 100-yard rusher Kevin Harris at No. 3/3 Florida (10/3)
- Made Gamecock debut vs. No. 16/21 Tennessee (9/26) but did not record any stats
- Graduate transfer who spent five seasons (2015-19) at Colorado State playing under current Gamecock offensive coordinator Mike Bobo
- Played in 37 games (14 starts) for the Rams, tallying 18 carries for 65 yards and hauling in 18 catches for 115 yards and a touchdown
- Oldest player on the Gamecocks roster this season at 23
- Graduated from Colorado State with a degree in civil engineering and is pursuing a graduate degree in the same field of study at South Carolina
- Dad, Gary, played football at UC Davis

PRENTICE'S CAREER STATISTICS

-Kus	nıng	-
Year		(

Year	GP/GS	Rush	Yds	Avg	TD	Lg	
2015*	-	-	-	-	-	-	
2016^	-	-	-	-	-	-	
2017	13/6	1	2	2.0	0	2	
2018	12/6	16	62	3.9	0	8	
2019	12/2	1	1	1.0	0	1	
2020	4/1	-	-	-	-	-	
Total	41/15	18	65	3.6	0	8	

-Receiving-

Year	GP/GS	Rec	Yds	Avg	TD	Lg
2015*'	-	-	-	-	-	-
2016^"	-	-	-	-	-	-
2017'	13/6	7	45	6.4	1	16
2018'	12/6	4	26	6.5	0	10
2019'	12/2	7	44	6.3	0	14
2020	4/1	1	10	10.0	-	-
Total	41/15	19	125	6.6	1	16

- * Granted a redshirt season
- ^ Granted a medical redshirt
- '- at Colorado State

PRENTICE'S 2020 SEASON HIGHS

I KLIVIICE J ZUZU JERJUNI IIIUI IJ	
Carries	
Yards Rushing	
Long Rush	
Rushing Touchdowns	
Receptions	1 • vs. Auburn (10/17)
Receiving Yards	10 • vs. Auburn (10/17)
Long Reception	10 • vs. Auburn (10/17)

PRENTICE'S CAREER HIGHS

Carries	*8 • vs. Utah State (11/17/18)
Yards Rushing	*29 • vs. Utah State (11/17/18)
Long Rush	*8 • at Air Force (11/22/18)
Receptions	*2 • 5x, last at Arkansas (9/14/19)
Receiving Yards	*20 • vs. Colorado (8/30/19)
Long Reception	*16 • at Utah State (10/7/17)
Receiving Touchdowns	*1 • vs. Air Force (10/28/17)

*at Colorado State

PRENTICE'S 2020 GAME-BY-GAME STATISTICS										
Орр.	GS	Rush	Yds	Avg	TD	Rec	Yds	Avg	TD	
vs. TENN (9/26)		-	-	-	_	-	-	-	-	_
at FLA (10/3)		-	-	-	-	-	-	-	-	
at VAN (10/10)		-	_	-	_	_	_	_	-	_
vs. AUB (10/17)	*		-	-	_	1	10	10.0	-	_
at LSU (10/24)										_
BYE WEEK (10/31)									_
vs. TA&M (11/7)										
at MISS (11/14)										
vs. MIZ (11/21)										
vs. UGA (11/28)										
at UK (12/5)										_









LUKE DOTY



QB/WR | 6-1 | 210 | FR

Myrtle Beach, S.C. (Myrtle Beach HS)

QUICK HITS

- Saw time in 41-7 win at Vanderbilt (10/10); lined up at QB and WR and had one carry for two yards
- Made Gamecock debut at WR at No. 3/3 Florida (10/3)
- Highly touted dual-threat player in high school; has been working at WR and QB throughout fall camp
- In 10 games as a senior in 2019 at Myrtle Beach High School, threw for 1,876 yards and 25 TDs while completing 64.0 percent of his passes; also rushed for 408 yards and four TDs
- •First Team All-State selection by the South Carolina coaches and also earned the state's Mr. Football award
- •Led the Seahawks to the 4A state championship as a junior in 2018 after throwing for 3,037 yards and 36 TDs against just six INTs; completed 242-of-381 passes (63.5 pct); also ran for 701 yards and seven TDs
- Played receiver initially and finished his high school career with 7,364 allpurpose vards while accouting for 83 totals TDs
- No. 83 overall player in the ESPN300 rankings and rated the second-best dual threat QB in the country by Rivals

DOTY'S CARFER STATISTICS

DOI 1 3 CAREER STATISTICS										
–Receivi	ng–									
Year	GP/GS	Rec	Yds	Avg	TD	Lg				
2020	2/0				-	_				
-Rushin	g-									
Year	GP/GS	Rush	Yds	Avg	TD	Lg				
2020	2/0	1	2	2.0	-	2				
-Passing	<u>z</u> –									
Year	GP/GS	C-A-I	Pct.	Yds	TD	Lg				
2020	2/0	-	-	-	-	_				

DOTY'S 2020 SEASON HIGHS	
Receptions	
Yards Receiving	
Long Reception	
Receiving Touchdowns	
Carries	1 • at Vanderbilt (10/10)
Yards Rushing	2 • at Vanderbilt (10/10)
Long Rush	2 • at Vanderbilt (10/10)
-	

DOTY'S 2020 GAME-BY-GAME STATISTICS

Орр.	GS	Rec	Yds	Avg	ID F	≀ush	Yds	Avg	ID
vs. TENN (9/26)				-[ONP-				
at FLA (10/3)		-	-	-	-	-	-	-	-
at VAN (10/10)		-	-	-	-	1	2	2.0	-
vs. AUB (10/17)				-[ONP-				
at LSU (10/24)									
BYE WEEK (10/31	BYE WEEK (10/31)								
vs. TA&M (11/7)									
at MISS (11/14)									
vs. MIZ (11/21)									
vs. UGA (11/28)									
at UK (12/5)	at UK (12/5)								



XAVIER LEGETTE

WR | 6-0 | 210 | SO Mullins, S.C. (Mullins HS)

QUICK HITS

- Hauled in two catches for 30 yards in 41-7 win at Vanderbilt (10/10)
- Started season-opener vs. Tennessee (9/26) and had four catches for a career-high 61 yards; had career-long 42-yard catch in the third quarter
- Saw action in 11 games (three starts) as a true freshman in 2019; finished the season with nine catches for 80 yards and a touchdown
- Had a career-long kickoff return of 50 yards at Texas A&M (11/16/19)
- Had five catches for 42 yards (both career highs) vs. App. State (11/9/19)
- Made first career start in a 24-7 win vs. Vanderbilt (11/2/19); had three catches for 34 yards including a career-long 20-yard TD reception midway through the second quarter; handled kickoff return duties for the first time in Garnet and Black
- Had first career catch in 24-7 win vs. Kentucky (9/28/19)
- Played quarterback Mullins High School; also played basketball and baseball

LEGETTE'S CAREER STATISTICS

–Receiv	ing-						
Year	GP/GS	Rec	Yds	Avg	TD	Long	
2019	11/3	9	80	8.9	1	20T	
2020	4/4	7	113	16.1	-	42	
Total	15/7	16	193	12.1	1	42	
-Kicoff	Returns-						
Year	GP/GS	No.	Yds	Avg	TD	Long	
2019	11/3	4	113	28.3	0	50	
2020	4/4	-	-	-	-	-	
Total	15/7	1	113	28 3	0	50	

LEGETTE'S 2020 SEASON HIGHS

Receptions	4 • vs. Tennessee (9/26)
Yards Receiving	61 • vs. Tennessee (9/26)
Long Reception	42 • vs. Tennessee (9/26)
Receiving Touchdowns	
Kickoff Return Yards	
Long Kickoff Return	

LEGETTE'S CAREER HIGHS

Receptions	5 • vs. App State (11/9/19)
Yards Receiving	61 • vs. Tennessee (9/26/20)
Long Reception	42 • vs. Tennessee (9/26/20)
Receiving Touchdowns	1 • vs. Vanderbilt (11/2/19)
Kickoff Return Yards	74 • at Texas A&M (11/16/19)
Long Kickoff Return	50 • at Texas A&M (11/16/19)

LEGETTE'S 2020 GAME-BY-GAME STATISTICS

Орр.	GS	Rec	Yds	Avg	TD	Rush	Yds	Avg	TD
vs. TENN (9/26)	*	4	61	15.3	-	-	-	-	-
at FLA (10/3)	*	1	22	22.0	-	-	-	-	-
at VAN (10/10)	*	2	30	15.0	-	_	_	-	-
vs. AUB (10/17)	*	_	_	-	-	_	-	_	-
at LSU (10/24)									
BYE WEEK (10/31	BYE WEEK (10/31)								
vs. TA&M (11/7)									
at MISS (11/14)									
vs. MIZ (11/21)									
vs. UGA (11/28)									
at UK (12/5)	at UK (12/5)								





DAKEREON JOYNER

5

WR | 6-1 | 202 | RSO | 1L

North Charleston, S.C. (Fort Dorchester HS)

2019 Strength & Conditioning Award
2019 Unselfish Teammate Award - Offense

QUICK HITS

- Had one carry for 14 yards in win vs. No. 15/14 Auburn (10/17)
- Took a reverse 47 yards to the house in a 41-7 win at Vanderbilt (10/10)
- Made first career start at wide receiver in season-opener vs. Tennessee (9/26)
- Came off the bench to play quarterback in relief of the injured Ryan Hilinksi early in the third quarter of 20-17, 2OT win at No. 3/3 Georgia (10/21/19) last season; went 6-for-12 for 39 yards and ran the ball six times for 28 yards
- Scored his first career TD, a six-yard run, vs. Charleston Southern (9/17/19)
- Primarily worked with the scout team while taking a redshirt his first year on campus in 2018; made his Gamecock debut vs. Chattanooga (11/17/18)

IOVA	IED'C	CARFER	CTAT	ICTICC

-Passing	<u>5</u> —						
Year	GP/GS	C-A-I	Pct.	Yds	TD	Lg	
2018*	1/0	1-2-0	50.0	1	0	Ĭ	
2019	8/0	16-28-0	57.1	168	0	25	
2020	4/2	-	-	-	-	-	
Total	13/2	17-30-0	56.7	169	0	25	

-Rushin	g–					
Year	GP/GS	Rush	Yds	Avg	TD	Long
2018*	1/0	3	24	8.0	0	11
2019	8/0	29	107	3.7	1	41
2020	4/2	2	61	30.5	1	47T
Total	13/2	34	192	5.6	2	47T

-Receivi	ng–					
Year	GP/GS	Rec	Yds	Avg	TD	Long
2018*	1/0	0	0	-	0	-
2019	8/0	6	46	7.7	0	13
2020	4/2	1	-3	-3.0	-	-
Total	13/2	7	43	6.1	0	13

* - Granted a redshirt season

JOYNER'S 2020 SEASON HIGHS

Receptions	1 • vs. Auburn (10/17)
Yards Receiving	-3 • vs. Auburn (10/17)
Long Reception	-3 • vs. Auburn (10/17)
Receiving Touchdowns	
Carries	1 • 2x, last vs. Auburn (10/17)
Yards Rushing	47 • at Vanderbilt (10/10)
Long Rush	47T • at Vanderbilt (10/10)
<u> </u>	

JOYNER'S CAREER HIGHS

SO THER S CHIRELEN THOUS	
Pass Completions	6 • twice, last at Georgia(10/12)
Pass Attempts	12 • at Georgia (10/12)
Passing Yards	89 • at Missouri (9/21/19)
Long Pass	25 • at Texas A&M (11/16/19)
Carries	6 • 2x, last vs. Vanderbilt (11/2/19)
Yards Rushing	53 • vs. Char. So. (9/7/19)
Long Rush	47T • at Vanderbilt (10/10/20)
Rushing Touchdowns	1 •2x, last at Vanderbilt (10/10/20)
Receptions	2 • twice, last vs. App. State (11/9)
Yards Receiving	17 • vs. App. State (11/9)
Long Reception	13 • vs. Alabama (9/14/19)

JOYNER'S 2020 GAME-BY-GAME STATISTICS

Орр.	GS	Rec	Yds	Avg	TD	Rush	Yds	Avg	TD	
vs. TENN (9/26)	*	-	-	-	-	-	-	-	-	
at FLA (10/3)		-	-	-	-	-	-	-	-	
at VAN (10/10)	*	-	-	-	-	1	47	47.0	1	
vs. AUB (10/17)	*	-	-	-	-	1	14	14.0	-	
at LSU (10/24)										
BYE WEEK (10/31	.)									
vs. TA&M (11/7)										
at MISS (11/14)										
vs. MIZ (11/21)										
vs. UGA (11/28)										
at UK (12/5)										



RICO POWERS

84

WR | 6-2 | 195 | FR | HS

Atlanta, Ga. (Hapeville Charter Academy)

QUICK HITS

- Hauled in two passes for 19 yards at No. 3/3 Florida (10/3), the first receptions of his career
- Made Gamecock debut in second half of season-opener vs. Tennessee (9/26)
- Helped lead Hapeville Charter to a 10-2-1 record and the AA state quarterfinals as a senior in 2019; hauled in 23 catches for 478 yards (20.8 avg) and four touchdowns
- Played running back his first three prep seasons at Benedictine High School in Savannah, Ga.
- •Named the 2018 Savannah Morning News Offensive Player of the Year after tallying 1,006 rushing yards and 17 touchdowns; averaged 8.7 yards per carry
- Had 842 rushing yards and 449 receiving yards with 16 total touchdowns as a sophmore
- Also played basketball and ran track

POWERS' CAREER STATISTICS

-keceivi	ing-					
Year	GP/GS	Rec	Yds	Avg	TD	Lg
2020	4/0	2	19	9.5	-	-
-Rushin	g-					
Year	GP/GS	Rush	Yds	Avg	TD	Lg
2020	4/0	2	19	9.5	-	

POWERS' 2020 SEASON HIGHS

Receptions	2 • at Florida (10/3)
Yards Receiving	19 • at Florida (10/3)
Long Reception	
Receiving Touchdowns	

POWERS' 2020 GAME-BY-GAME STATISTICS

Орр.	U3	rec	ius	Avg	טו	Rusii	ius	Avg	טו	
vs. TENN (9/26)		-	-	-	-	-	-	-	-	
at FLA (10/3)		2	19	9.5		_		_		
at VAN (10/10)		-	-	-	-	-	-	-	-	
vs. AUB (10/17)		-	-	-		-	-	-		
at LSU (10/24)										
BYE WEEK (10/31)									
vs. TA&M (11/7)										
at MISS (11/14)										
vs. MIZ (11/21)										
vs. UGA (11/28)										
at UK (12/5)										





SHI SMITH

<u>IH</u>

WR | **5-10** | **190** | **SR** | **3L** Union, S.C.

(Union, S.C. (Union County HS)

QUICK HITS

- Ranks sixth in the nation in recpetions per game (8.5)
- Had eight catches for 76 yards and a TD in win vs. No. 15/14 Auburn (10/17); moved into eighth on the all-time receptions list
- Recorded career-high 12 catches for 85 yards and a TD at No. 3/3 Florida (10/3); became the first player in program history to record double-digit receptions in back-to-back games
- Had big game in season-opener vs. Tennessee (9/26), leading the team with 10 catches for 140 yards; hauled in a 29-yard TD early in the second half
- Top returning receiver on the squad, moves into No. 1 slot after playing behind two of the best wideouts in school history in Bryan Edwards (2016-19) and Deebo Samuel (2015-18)
- Missed two games late (hamstring) in the 2019 season, but still managed to finish second on the team with 43 catches for 489 yards (11.4 avg) and a pair of touchdowns in 10 starts
- Had career day, leading the team with 11 catches for career-high 156 yards at Tennessee (10/26/19); had a career-long, 75-yard TD reception on the first play of the game
- Had five catches in 20-17, 2OT win at No. 3/3 Georgia (10/12/19)
- Led team with 90 yards on six receptions vs. No. 2/2 Alabama (9/14/19); caught a season-long, 31-yard touchdown pass in traffic late in the first quarter
- As a sophomore in 2018, hauled in 45 passes for 673 yards, good for a 15.0 avg, with four touchdowns in 12 games played (nine starts)

S. SMITH'S CAREER STATISTICS

-Receiv	ing–					
Year	GP/GS	Rec	Yds	Avg	TD	Long
2017	12/7	29	409	14.1	3	53T
2018	12/9	45	673	15.0	4	53T
2019	10/10	43	489	11.4	2	75T
2020	4/4	34	347	10.2	3	32
Total	38/30	151	1,918	12.7	12	75T
-Kick Ro	eturns–					
–Kick Ro Year	eturns– GP/GS	No.	Yds	Avg	TD	Long
		No. 5	Yds 76	Avg 15.2	TD 0	Long 25
Year	GP/GS			•		_
Year 2017	GP/GS 12/7	5	76	15.2	0	25
Year 2017 2018	GP/GS 12/7 12/9	5 1	76 62	15.2 62.0	0 0	25 62

S. SMITH'S 2020 SEASON HIGHS

Receptions	12 • at Florida (10/3)
Yards Receiving	140 • vs. Tennessee (9/26)
Long Reception	29T • vs. Tennessee (9/26)
Receiving Touchdowns	1 •3x, last vs. Auburn (10/17)
100-yard Receiving Games	1 • vs. Tennessee (9/26)
Kick Returns	1 • 3x, last vs. Auburn (10/17)
Kick Return Yards	31 • at Vanderbilt (10/10)
Long Kick Return	31 • at Vanderbilt (10/10)

S. SMITH'S CAREER HIGHS

Receptions	<u>12 • at Florida (10/3/20)</u>
Yards Receiving	156 • at Tennessee (10/26/19)
Long Reception	75T • at Tennessee (10/26/19)
Receiving Touchdowns	1 • 12x, last vs. Auburn (10/17/20)
100-yard Receiving Games	4 • vs. Tennessee (9/26/20)
Kick Returns	4 • twice, last vs. Florida (10/19/19)
Kick Return Yards	100 • vs. UNC (8/31/19)
Long Kick Return	62 • vs. Virginia (12/29/18)
_	_

S. SMITH'S 2020 GAME-BY-GAME STATISTICS TD Rush Yds Opp. GS Rec Yds Avg Avg vs. TENN (9/26) 10 140 14.0 -2.0at FLA (10/3) 7.1 11.5 at VAN (10/10) 46 vs. AUB (10/17) 8 76 9.5 at LSU (10/24) **BYE WEEK (10/31)**

<u>vs. iadivi (11/7)</u>	
at MISS (11/14)	
vs. MIZ (11/21)	
vs. UGA (11/28)	

CAROLINA CAREER LEADERS

- TAO NA /11/7

at UK (12/5)

REC	EPTIONS
1.	Bryan Edwards (2016-19)234
2.	Kenny McKinley (2005-08)207
3.	Alshon Jeffery (2009-11)183
4.	Sterling Sharpe (1983-87)169
5.	Zola Davis (1995-98)164
6.	Robert Brooks (1988-91)156
7.	Jermale Kelly (1997-00)153
8.	Shi Smith (2017-20)151
9.	Deebo Samuel (2014-18)148
10.	Fred Ziegler (1967-69)146









JOSH **VANN**

6

WR | 5-10 | 185 | JR | 2L

Tucker, Ga. (Tucker HS)

- 2019 Most Improved Player in the Spring Offense
- 2018-19 SEC First-Year Academic Honor Roll

QUICK HITS

- Made one catch for 11 yards in win vs. No. 15/14 Auburn (10/17)
- Had one catch for six yards in 41-7 win at Vanderbilt (10/10)
- Started at No. 3/3 Florida (10/3) and hauled in one catch for five yards
- \bullet Enters his third season with 37 catches for 289 yards and a touchdown in 22 career games played
- \bullet Caught a career-high 19 passes for 171 yards (9.0 avg) in nine games during the 2019 season
- \bullet Suffered a broken hand in the 24-7 win vs. Vanderbilt (11/2) and missed the final three games of the season
- Hauled in three passes for a career-high 33 yards vs. No. 9/9 Florida (10/19)
- Matched a career-high with four catches vs. No. 2/2 Alabama (9/14)

VANN'S CAREER STATISTICS

VAIVIV	CARLERSI	11131103					
-Receiv	ing–						
Year	GP/GS	Rec	Yds	Avg	TD	Long	
2018	13/1	18	118	6.6	1	16	
2019	9/3	19	171	9.0	0	19	
2020	4/1	3	22	7.3	-	11	
Total	26/5	40	311	7.8	1	19	
-Rushin	ıg-						
Year	GP/GS	Rush	Yds	Avg	TD	Long	
2018	13/1	1	5	5.0	0	5	
2019	9/3	1	5	5.0	0	5	
2020	4/1	-	-	-	-	-	
Total	26/5	2	10	5.0	0	5	
-Punt R	eturns–						
Year	GP/GS	No.	Yds	Avg	TD	Long	
2018	13/1	-	-	-	-	-	
2019	9/3	2	24	12.0	0	22	
2020	4/1	-	-	-	-	-	

VANN'S 2020 SEASON HIGHS

26/5

Total

Receptions	1 • 3x, last vs. Auburn (10/17)
Yards Receiving	11 • vs. Auburn (10/17)
Long Reception	11 • vs. Auburn (10/17)
Carries	
Yards Rushing	
Long Rush	
Punt Returns	
Punt Return Yards	
Long Punt Return	

24

12.0

22

VANN'S CAREER HIGHS

Receptions	4 • twice, last vs. Alabama (9/14/19)
Yards Receiving	33 • vs. Florida (9/19/19)
Long Reception	19 • twice, last at Tennessee (10/26/19)
Receiving Touchdowns	1 • at Ole Miss (11/3/18)
Carries	1 • 2x, last vs. Vanderbilt (11/2/19)
Yards Rushing	5 • 2x, last vs. Vanderbilt (11/2/19)
Long Rush	5 • 2x, last vs. Vanderbilt (11/2/19)
Punt Returns	2 • vs. Char. So. (9/7/19)
Punt Return Yards	24 • vs. Char. So. (9/7/19)
Long Punt Return	22 • vs. Char. So. (9/7/19)

VANN'S 2020 G	VANN'S 2020 GAME-BY-GAME STATISTICS								
Орр.	GS	Rec	Yds	Avg	TD	Rush	Yds	Avg	TD
vs. TENN (9/26)		-	-	-	-	-	-	-	-
at FLA (10/3)	*	1	5	5.0	_	_	-	_	-
at VAN (10/10)		1	6	6.0	-	-	-	-	-
vs. AUB (10/17)		1	11	11.0	-	_	-	-	-
at LSU (10/24)									
BYE WEEK (10/31	.)								
vs. TA&M (11/7)									
at MISS (11/14)									
vs. MIZ (11/21)									
vs. UGA (11/28)									
at UK (12/5)									









NICK MUSE

9

TE | 6-4 | 250 | SR | 1L

Belmont, N.C. (South Point HS // William & Mary)

- 2020 John Mackey Award Preseason Watch List
- 2019 SEC Academic Honor Roll

QUICK HITS

- Had two catches for 29 yards in win vs. No. 15/14 Auburn (10/17)
- Led team with five catches for 85 yards (both career highs at Carolina) in 41-7 win at Vanderbilt (10/10)
- Had two catches for 21 yards in start at No. 3/3 Florida (10/3)
- Started season-opener vs. Tennessee (9/26) and had four catches for 50 yards
- Appeared in eight games in 2019, hauling in 17 catches for 158 yards (9.3 avg)
- Tore his ACL in the first quarter of a 24-7 win vs. Vanderbilt (11/2/19), ending his first season in Garnet and Black early
- Had three catches for a season-high 31 yards, including two on key third down conversions, in a 20-17, 20T win at No. 3/3 Georgia (10/12/19)
- Started first career game and helped block for rushing attack that tallied 247 yards on 47 attempts (5.4 avg) in a 24-7 win vs. Kentucky (9/28)
- Made his South Carolina debut, catching two passess for 22 yards in a 72-10 win vs. Charleston Southern (9/7)
- Played two seasons at William & Mary, appearing in 13 games (four starts) and recording 34 catches for 508 yards (14.9 avg) with a pair of touchdowns
- Older brother, Tanner, plays for the Las Vegas Raiders

MUSE'S CAREER STATISTICS

Year	GP/GS	Rec	Yds	Avg	TD	Long
2017*	6/1	4	55	13.8	1	30
2018*	7/3	30	453	15.1	1	71
2019	8/1	17	158	9.3	-	21
2020	4/4	13	185	14.2	-	32
Total	25/9	64	851	13.3	2	71

* - at William & Mary

MUSE'S 2020 SEASON HIGHS

Receptions	5 • at Vanderbilt (10/10)
Yards Receiving	85 • at Vanderbilt (10/10)
Long Reception	32 • at Vanderbilt (10/10)
Receiving Touchdowns	

MUSE'S CAREER HIGHS

Receptions	*8 • vs. Maine (10/20/18)
Yards Receiving	*107 • vs. Maine (10/20/18)
Long Reception	*71 • at Virginia Tech (9/8/18)
Receiving Touchdowns	*1 • vs. Towson (11/11/17) & vs. Maine (10/20/18)

* - at William & Mary

MUSE'S 2020 GAME-BY-GAME STATISTICS

Орр.	GS	Rec	Yds	Avg	TD	Rush	Yds	Avg	TD	
vs. TENN (9/26)	*	4	50	12.5	-	-	-	-	-	_
at FLA (10/3)	*	2	21	10.5	-	_	-	-	-	
at VAN (10/10)	*	5	85	17.0	-	_	-	-	-	
vs. AUB (10/17)	*	2	29	14.5	_	_	-	-	-	_
at LSU (10/24)										
BYE WEEK (10/31	.)									
vs. TA&M (11/7)_										
at MISS (11/14)										
vs. MIZ (11/21)										_
vs. UGA (11/28)										
at UK (12/5)										_



KEVEON MULLINS

80

TE | 6-1 | 245 | Memphis, Tenn. (Whitehaven HS)

QUICK HITS

- Hauled in first career catch for nine yards at No. 3/3 Florida
- Made Gamecock debut in season-opener vs. Tennessee (9/26)
- Switched positions from receiver to tight end this season
- Did not see any game action in 2019, redshirting
- Finished prep career with 158 receptions for 2,321 yards and 20 touchdowns
- Was also a standout on the basketball court where he was a two-time allstate selection

MULLINS' CAREER STATISTICS

Year	GP/GS	Rec	Yds	Avg	TD	Long	
2019*	-	-	-	-	-	-	
2020	4/0	1	9	9.0	-	9	
Total	4/0	1	9	9.0	-	9	

* - Granted a redshirt season

MULLINS' 2020 SEASON HIGHS

Receptions	1 • at Florida (10/3)
Yards Receiving	9 • at Florida (10/3)
Long Reception	9 • at Florida (10/3)
Receiving Touchdowns	

MULLINS' 2020 GAME-BY-GAME STATISTICS

Орр.	GS	Rec	Yds	Avg	TD	Rush	Yds	Avg	TD	
vs. TENN (9/26)		-	-	-	-	_	-	-	-	
at FLA (10/3)		1	9	9.0	-	-	-	-	-	
at VAN (10/10)		-	-	-	-	_	-	_	-	
vs. AUB (10/17)		_	-	-		_	_	_	_	
at LSU (10/24)										
BYE WEEK (10/31)									
vs. TA&M (11/7)										
at MISS (11/14)										
vs. MIZ (11/21)										
vs. UGA (11/28)										
at UK (12/5)										





WILL REGISTER

88

TE | 6-4 | 245 | RJR | 1L

Chapin, S.C. (Chapin HS)

• 2017, 2018, 2019 SEC Academic Honor Roll

QUICK HITS

- \bullet Has played in each of the first three games of the 2020 season, but has not recorded any stats
- Played in all 12 games in 2019 but did not record any stats; contributed mostly on special teams
- Hauled in his first career catch for nine yards vs. Chattanooga (11/17/18)
- Made his Gamecock debut in the 2018 opener vs. Coastal Carolina (9/1/18)
- A local product, was the first player to commit to the Gamecocks in the 2017 signing class

REGISTER'S CAREER STATISTICS

Year	GP/GS	Rec	Yds	Avg	TD	Long
2017*	-	-	-	-	-	-
2018	4/0	1	9	9.0	-	9
2019	12/0	-	-	-	-	-
2020	4/0	-	-	-	-	-
Total	20/0	1	9	9.0	0	9

* - Granted a redshirt season

REGISTER'S 2020 SEASON HIGHS

KEGISTER 3 ZUZU SEASON FIURS	
Receptions	
Yards Receiving	
Long Reception	
Receiving Touchdowns	

REGISTER'S CAREER HIGHS

Receptions	1 • vs. Chattanooga (11/17/18)
Yards Receiving	9 • vs. Chattanooga (11/17/18)
Long Reception	9 • vs. Chattanooga (11/17/18)
Pecaiving Touchdowns	•

REGISTER'S 2020 GAME-BY-GAME STATISTICS

Орр.	GS	Rec	Yds	Avg	TD	Rush	Yds	Avg	TD	
vs. TENN (9/26)		-	-	-	_	-	-	-	_	
at FLA (10/3)		-	-	-	-	-	-	-	-	
at VAN (10/10)		_	-	-	-	-	-	-	-	
vs. AUB (10/17)		-	-	-	-	-	-	-	-	
at LSU (10/24)										
BYE WEEK (10/31	1)									
vs. TA&M (11/7)										
at MISS (11/14)										
vs. MIZ (11/21)										
vs. UGA (11/28)										
at UK (12/5)										



KESHAWN TONEY



TE | **6-2** | **248** | **FR** | **RS** Williston, S.C. (Williston-Elko HS)

QUICK HITS

- Has played in each of the first three games of the 2020 season, but has not recorded any stats
- Saw action in just four games during the 2019 season and was granted a redshirt year
- Played tight end and defensie end at Williston-Elko High School, catching 51 passes for 750 yards and nine touchdowns as a senior
- Finished prep career with 158 receptions for 2,321 yards and 20 touchdowns
- Was also a standout on the basketball court where he was a two-time allstate selection

TONEY'S CAREER STATISTICS

Year	GP/GS	Rec	Yds	Avg	TD	Long	
2019*	4/0	1	0	0.0	-	-	
2020	4/0	-	-	-	-	-	
Total	8/0	1	0	0.0	0	0	

* - Granted a redshirt season

TONEY'S 2020 SEASON HIGHS

Receptions	
Yards Receiving	
Long Reception	
Receiving Touchdowns	

TONEY'S CAREER HIGHS

Receptions	1 • vs. Char. So. (9/7/19)
Yards Receiving	
Long Reception	
Receiving Touchdowns	

TONEY'S 2020 GAME-BY-GAME STATISTICS

Орр.	GS	Rec	Yds	Avg	TD	Rush	Yds	Avg	TD	
vs. TENN (9/26)			-	-	-	_	-		-	
at FLA (10/3)		-	-	-	-	-	-	-	-	
at VAN (10/10)		-	-	-	-	-	-	-	-	
vs. AUB (10/17)		-	-	-	-	-	-	-	-	
at LSU (10/24)										
BYE WEEK (10/31	.)									
vs. TA&M (11/7)										
at MISS (11/14)										
vs. MIZ (11/21)										
vs. UGA (11/28)										
at UK (12/5)										





ERIC DOUGLAS

OL | 6-4 | 315 | RJR | 2L

Charlotte, N.C. (Mallard Creek HS)

- 2019 Co-Most Improved Player in the Spring Offense
- 2017, 2018, 2019 SEC Academic Honor Roll
- 2017 Offensive Scout Team Award

QUICK HITS

- Got starting nod at center and was part of OL that gave up just one sack in 30-22 comeback win vs. No. 15/14 Auburn (10/17); offense had three rushing TDs
- Started at center and blocked for an offense that ammased 485 total yards (196 passing, 289 rushing) in 41-7 win at Vanderbilt (10/10)
- Started at center and helped block for 100-yard rusher Kevin Harris at No. 3/3 Florida (10/3)
- Made first career start at center in opener vs. No. 16/21 Tennessee (9/26)
- Won the starting center job in fall camp
- Played in nine games (one start) in the 2019 season
- Made first career start at right guard in the season-opener vs. UNC (8/31/19)
- Saw action in 12 games in 2018, primarily on Carolina's kickoff return team
- Redshirted his initial collegiate season in 2017

DOUGLAS' CAREER STATISTICS



JOVAUGH GWYN

OL | 6-2 | 295 | RSO | 1L

Charlotte, N.C. (Harding University HS)

2018, 2019 SEC Academic Honor Roll

QUICK HITS

- Was part of OL that gave up just one sack in 30-22 win vs. No. 15/14 Auburn (10/17; offense had three rushing TDs in the game
- Blocked for an offense that ammased 485 total yards (196 passing, 289 rushing) in 41-7 win at Vanderbilt (10/10)
- Earned starting nod at right guard and helped block for 100-yard rusher Kevin Harris at No. 3/3 Florida (10/3)
- Started at right guard in opener vs. No. 16/21 Tennessee (9/26)
- •Played in all 12 games in 2019, making 11 starts
- Part of an offensive line that did not allow a sack in a 20-17, 2OT win at No. 3/3 Georgia (10/12/19)
- Earned first career start at right guard in a 72-10 win vs. Charleston Southern (9/7/19); blocked for an offense that set school records for total yards (775) and rushing yards (493)
- Made his Carolina debut in 2018 season-opening win vs. Coastal Carolina (9/1/18); suffered a foot injury in the game that required surgey, forcing him to sit out most of the season take a redshirt year

GWYN's CAREER STATISTICS

GP/GS: *2018: 1/0 | 2019: 12/11 | 2020: 4/4 Total: 16/15

* - Granted a redshirt season



SADARIUS <u>50</u> HUTCHERSON

OL | 6-4 | 320 | RSR | 3L

Huntingdon, Tenn. (Huntingdon HS)

- SEC Offensive Lineman of the Week 10/12/20
- 2020 Second Team Preseason All-SEC (Coaches)
- 2020 Outland Trophy Preseason Watch List
- 2018 Joe Morrison Co-Offensive Player of the Spring
- 2016, 2019 SEC Academic Honor Roll

OHICK HITS

- Has started 30-straight games for the Gamecocks
- Was part of OL that gave up just one sack in 30-22 comeback win vs. No. 15/14 Auburn (10/17); offense had three rushing TDs in the game
- Blocked for an offense that ammased 485 total yards (196 passing, 289 rushing) in 41-7 win at Vanderbilt (10/10)
- Started at left guard and helped block for 100-yard rusher Kevin Harris at No. 3/3 Florida (10/3)
- Started at left guard in opener vs. No. 16/21 Tennessee (9/26)
- Started all 12 games during the 2019 season, the first 11 at left tackle and the final game vs. Clemson (11/30/19) at left guard
- Part of an offensive line that did not allow a sack in a 20-17, 2OT win at No. 3/3 Georgia (10/12/19)
- Started at left tackle in 72-10 win vs. Charleston Southern (9/7/19); blocked for an offense that set school records for total yards (775) and rushing yards (493)
- Started at guard every game in 2018, making 11 starts at right guard and one start at left guard vs. Virginia (12/29/18) in the Belk Bowl
- \bullet Saw action in 10 games with four starts his redshirt freshman season in 2017
- Made his collegiate debut vs. La. Tech (9/23/17) and started for the first time at Texas A&M (9/30/17)
- Redshirted initial collegiate season in 2016

HUTCHERSON CAREER STATISTICS

GP/GS: 2017: 10/4 | 2018: 13/13 | 2019: 12/12 | 2020: 4/4 Total: 39/33



VERSHON LEE

77

OL | 6-3 | 313 | FR | HS

Woodbridge, Va. (Freedom HS)

QUICK HITS

- Earned first career start at right tackle and blocked for an offense that ammased 485 total yards (196 passing, 289 rushing) in 41-7 win at Vanderbilt (10/10)
- Saw action at right tackle in second half at No. 3/3 Florida (10/3); helped block for 100-yard rusher Kevin Harris
- Made Gamecock debut vs. Tennessee (9/26), seeing time at right tackle
- Enrolled in Jan. and went through abbreviated spring drills with the team
- Earned all-state honors and named first team all-district on both the offensive and defensive lines
- Also was an all-district basketball player in high school

LEE'S CAREER STATISTICS

GP/GS: 2020: 3/1 **Total:** 3/1





JAKAI MOORE

OL | 6-5 | 305 | FR |

Nokesville, Va. (Patriot HS)

2019 SEC Academic Honor Roll

QUICK HITS

- Saw significant time at right tackle and blocked for an offense that ammased 485 total yards (196 passing, 289 rushing) in 41-7 win at Vanderbilt (10/10)
- Earned second-straight start at right tackle at No. 3/3 Florida (10/3) and helped block for 100-yard rusher Kevin Harris
- Started at right tackle in opener vs. No. 16/21 Tennessee (9/26)
- Played in three games as true freshman in 2019 making a pair of starts
- Made first career start at right tackle vs. Vanderbilt (11/2/19) and was part of an offensive line that blocked for 440 yards of offense, including 205 rushing

MOORE'S CAREER STATISTICS

***2019**: 3/2 | **2020**: 3/2

Total: 6/4



JAYLEN NICHOLS

6-5 | 315 | SO |

Charlotte. N.C. (Myers Park HS)

QUICK HITS

- Played in five games as a true freshman in 2019, making four starts at right
- Part of an offensive line that did not allow a sack in a 20-17, 2OT win at No. 3/3 Georgia (10/12/19)
- Made first career start at right tackle and blocked for rushing attack that tallied 247 yards on 47 attempts (5.4 avg) in 24-7 win vs. Kentucky (9/28/19)

NICHOLS' CAREER STATISTICS

GP/GS: 2019: 5/4 | 2020: 4/0



JORDAN RHODES



Total: 9/4

OL | 6-4 | 325 | RJR

Fairburn, Ga. (Creekside HS)

• 2017 2018, 2019 SEC Academic Honor Roll

QUICK HITS

- •Saw action at left guard in second half at No. 3/3 Florida (10/3); helped block for 100-yard rusher Kevin Harris
- Played in all 12 games as a redshirt sophmore, making 10 starts at left guard
- Earned first career start at left guard in a 72-10 win vs. Charleston Southern (9/7/19); blocked for an offense that set school records for total yards (775) and rushing yards (493)
- Appeared in four games as redshirt freshman in 2018
- Did not play football until his junior year of high school; played basketball growing up

RHODES' CAREER STATISTICS

GP/GS: *2017: 0/0 | 2018: 4/0 | 2019: 12/10 2020: 3/0

* - Granted a redshirt season



JAZSTON TURNTINE

OL | 6-7 | 330 | JR | TR

Ellenwood, Ga. (Stockbridge HS // Hutchinson CC)

QUICK HITS

- Made first career start at LT and was part of OL that gave up just one sack in 30-22 comeback win vs. No. 15/14 Auburn (10/17); offense had three rushing TDs in the game
- Made his Gamecock debut in the season-opener vs. No. 16/21 Tennessee (9/26) • Junior college transfer who enrolled early back in January
- Played two seasons at Hutchinson Community College in Kansas
- Two-year starter at offensive tackle for the Blue Dragons; earned second team All-America honors his final season in 2019

TURNETINE'S CAREER STATISTICS

GP/GS: **2020**: 3/1

Total: 3/1



DYLAN WONNUM

79

OL | 6-5 | 310 | JR

Tucker, Ga. (Tucker HS)

- 2020 Wuerffel Trophy Nominee
- 2018 First Team Freshman All-American (247Sports)
- 2018 SEC All-Freshman Team (Coaches)
- 2018, 2019 SEC Academic Honor Roll

QUICK HITS

- Started at RT and was part of OL that gave up just one sack in 30-22 comeback win vs. No. 15/14 Auburn (10/17); offense had three rushing TDs in the game
- Blocked for an offense that ammased 485 total yards (196 passing, 289 rushing) in 41-7 win at Vanderbilt (10/10)
- Helped block for 100-yard rusher Kevin Harris at No. 3/3 Florida (10/3) in start at left tackler
- Started at left tackle in opener vs. No. 16/21 Tennessee (9/26)
- Started all seven games he played in during the 2019 season; missed five games due to an ankle injury
- Earned the starting nod at left tackle for the first time in his career vs. No. 3/3 Clemson (11/30/19)
- True freshman who played in nine games making seven starts at the right tackle spot in 2018
- Made his first-career start at right tackle in a win vs. Tennessee (10/27/18), becoming the second true freshman to start for the Gamecocks in 2018
- Made his collegiate debut in the win over Coastal Carolina (9/1/18)
- Younger brother of former Gamecock and current Minnesota Viking, D.J. Wonnum

D. WONNUM'S CAREER STATISTICS

GP/GS: 2018: 9/7 | 2019: 7/7 | 2020: 4/4

Total: 20/18





JORDAN BURCH



B/S | 6-6 | 275 | FR | HS

Columbia, S.C. (Hammond School)

- Under Armour All-American (team captain in the game)
- USA TODAY First Team All-American

QUICK HITS

- Had career-high five tackles and recorded his first career fumble recovery in 41-7 win at Vanderbilt (10/10)
- Tallied two tackles and 1.0 tackle for loss at No. 3/3 Florida (10/3)
- Had a tackle for loss in his Gamecock debut vs. No. 16/21 Tennessee (9/26)
- Consensus five-star prospect, is the highest ranked recruit signed by South Carolina since Jadeveon Clowney was the No. 1 player overall in 2011
- Top-ranked player in the state and the No. 2 defensive tackle (No. 8 overall) in the country by 247Sports; rated No. 4 overall in the ESPN300
- Helped the Hammond Skyhawks to their third-straight SCISA 3A title in 2019
- Coached by former Gamecock quarterback Erik Kimrey
- Also a standout basketball player
- High school teammates with fellow Gamecock Alex Huntley

BURCH'S CAREER STATISTICS

Year	GP/GS	UT	ΑT	TT	TFL	QBS	INT	PBU	QBH	FF	FR	
<u>2020</u>	4/0	6	4	10	2.0-7	-			-		1	_

BURCH'S 2020 SEASON HIGHS

<u>Tackles</u>	5 • at Vanderbilt (10/10)
Tackles for Loss	1.0 • 2x, last at Florida (10/3)
Sacks	
QB Hurries	
Fumble Recoveries	1 • at Vanderbilt (10/10)

BURCH'S 2020 GAME-BY-GAME STATISTICS

Орр.	GS	UT	ΑT	TT	TFL	QBS	Misc.	
vs. TENN (9/26)		1	0	1	1.0-3	-	-	
at FLA (10/3)		2	0	2	1.0-4	-	-	_
at VAN (10/10)		3	2	5	-	-	1 FR	
vs. AUB (10/17)		0	2	2	-	-	-	
at LSU (10/24)								_
BYE WEEK (10/31	1)							
vs. TA&M (11/17)								
at MISS (11/14)								_
vs. MIZ (11/21)								
vs. UGA (11/28)								_
at UK (12/5)								_



JABARI **ELLIS**



DL | 6-3 | 285 | RSR | 1L

Vance, S.C. (Lake Marion HS // Georgia Military)

QUICK HITS

- Had two tackles in 41-7 win at Vanderbilt (10/10)
- Credited with a 0.5 sack at No. 3/3 Florida (10/3), his first of the season
- •Started at defensive tackle in opener vs. No. 16/21 Tennessee (9/26) and had three tackles, one for a loss (tied career-high)
- Appeared in eight games as a redshirt junior in 2019; had seven tackles and one pass breakup
- Earned his first career start in the season finale vs. No. 3/3 Clemson (11/30/19); tallied a career-high four tackles and played more snaps (59) than he had the previous seven games combined (54)
- Played in four games his first season in Garnet and Black in 2019
- In two seasons at Georgia Military Academy (Milledgeville, Ga.), logged 36 tackles, 13.0 tackles for loss and 4.0 sacks

ELLIS' CAREER STATISTICS

Year	GP/GS	UT	ΑT	TT	TFL	QBS	INT	PBU	QBH	FF	FR	
2018*	4/0	2	4	6	1.5-4	1.0-3	-	-	-	-	-	
2019	8/1	6	1	7	-	-	-	1	-	-	-	
2020	4/4	2	6	8	2.0-7	0.5-1	-	-	-	-	-	
Total	16/5	10	11	21	3.5-11	1.5-4	0	1	0	0	0	

* - Granted a redshirt season

ELLIS' 2020 SEASON HIGHS

Tackles	3 • vs. Tennessee (9/26)
Tackles for Loss	1.0 • vs. Tennessee (9/26)
Sacks	0.5 • at Florida (10/3)
QB Hurries	
Pass Breakups	

ELLIS' CAREER HIGHS

Tackles	4 • 2x, vs. Clemson (11/30/19)
	vs. Virginia (12/29/18)
Tackles for Loss	1.0 • 2x, last vs. Tennessee (9/26)
Sacks	1.0 • vs. Virginia (12/29/18)

ORS

Misc

ELLIS' 2020 GAME-BY-GAME STATISTICS One GS LIT AT TT

Орр.	U3	UI	Αı		IFL	QD3	IVIISC.	
vs. TENN (9/26)	*	2	1	3	1.0-3	-	-	
at FLA (10/3)	*	0	2	2	0.5-1	0.5-1	-	
at VAN (10/10)	*	0	2	2	0.5-3	-	-	
vs. AUB (10/17)	*	0	1	1	-	-	-	
at LSU (10/24)								
BYE WEEK (10/31))							
vs. TA&M (11/17)								
at MISS (11/14)								
vs. MIZ (11/21)								
vs. UGA (11/28)								
at UK (12/5)								





KINGSLEY (JJ) **ENAGBARE**

6-4 | 270 |

Atlanta, Ga. (Hapeville Charter Academy)

QUICK HITS

- Leads the SEC in sacks (4.0) during the 2020 season
- Logged two tackles, a sack and two QBHs in win vs. No. 15/14 Auburn (10/17)
- Had one tackle, a sack and a forced fumble in 41-7 win at Vanderbilt (10/10)
- Started opener vs. No. 16/21 Tennessee (9/26) at BUCK and had huge game with career-high nine tackles, 2.5 tackles for loss, 2.0 sacks and a forced fumble
- Played in all 12 games (one start) as a sophomore in 2019, finishing the season with 27 tackles, 7.0 tackles for loss and 3.5 sacks
- Had four tackles, two QB hurries and a career-high 1.5 sacks at Texas A&M
- Tallied first sack of the year in a 20-17, 2OT win at No. 3/3 Georgia (10/12/19)
- Matched career highs with six tackles (all solo) and 2.0 tackles for loss at Missouri (9/21/19)
- Had one tackle and a quarterback hurry vs. No. 2/2 Alabama (9/14) and was part of a defense that held the Crimson Tide under 100 yards rushing for the first time since 2014
- Made first career start in a 72-10 win vs. Charleston Southern (9/7/19)
- Saw action in 12 games as a freshman, collecting 20 tackles with 3.0 tackles
- Posted career-highs for tackles (6) and tackles for loss (2.0) in a late-season win vs. Akron (12/1/18); also had first career sack in the game

ENAGBARE'S CAREER STATISTICS

Year GP/GS	UT	ΑT	TT	TFL	QBS	INT	PBU	QBH	FF	FR
2018 12/0	12	8	20	3.0-11	1.0-7	-	2	3	-	-
2019 12/1	16	11	27	7.0-32	3.5-18	-	-	3	-	-
2020 4/4	10	5	15	4.5-31	4.0-29	-	-	2	2	
Total 28/5	38	24	62	14.5-74	8.5-54	0	2	8	2	0

ENAGBARE'S 2020 SEASON HIGHS

<u>Tackles</u>	9 • vs. Tennessee (9/26)
Tackles for Loss	2.5 • vs. Tennessee (9/26)
Sacks	2.0 • vs. Tennessee (9/26)
QB Hurries	2 • vs. Auburn (10/17)
Forced Fumbles	1 • 2x, last at Vanderbilt (10/10)
Pass Breakups	

ENAGBARE'S CAREER HIGHS

Tackles	9 • vs. Tennessee (9/26/20)
Tackles for Loss	2.5 • vs. Tennessee (9/26/20)
Sacks	2.0 • vs. Tennessee (9/26/20)
QB Hurries	3 • vs. Akron (12/1/18)
Forced Fumbles	1 • 2x, last at Vanderbilt (10/10/20)
Pass Breakups	2 • vs. Chattanooga (11/17/18)
Blocked PATs	1 • vs. Chattanooga (11/17/18)

ENAGBARE'S 2020 GAME-BY-GAME STATISTICS

Орр.	GS	UT	ΑT	TT	TFL	QBS	Misc.	
vs. TENN (9/26)	*	5	4	9	2.5-15	2.0-13	1 FF	
at FLA (10/3)	*	2	1	3	-	-	-	
at VAN (10/10)	*	1	0	1	1.0-10	1.0-10	1 FF	
vs. AUB (10/17)	*	2	0	2	1.0-6	1.0-6	2 QBH	
at LSU (10/24)								
BYE WEEK (10/31	.)							
vs. TA&M (11/17)								
at MISS (11/14)								
vs. MIZ (11/21)								
vs. UGA (11/28)								
at UK (12/5)								



TONKA HEMINGWAY

DE | 6-3 | 265 | FR

Conway, S.C. (Conway HS)

QUICK HITS

- Made his first career start at South Carolina in win vs. No. 15/14 Auburn (10/17) and finished with one PBU and one QBH
- Had first career tackle and first career forced fumble at No. 3/3 Florida (10/3)
- Made Gamecock debut vs. No. 16/21 Tennessee (9/26); tallied one PBU
- Highly-touted, in-state player who was ranked No. 184 in the ESPN 300 • Played on both sides of the ball in high school and finished his career with
- 92 tackles, 24.0 tackles for loss and 4.0 sacks; also served as the team's punter • Three-time, first team all-state selection by USA TODAY, playing in the Shrine
- Bowl of the Carolinas in 2019 • Was one of just six finalists nationally for the 29th Annual Watkins Award given
- by The National Alliance of African American Athletes to the top African American male HS scholar-athlete • Also played basketball and baseball for the Conway Tigers; was a first team all-
- state selection after averaging 20.0 points per game • Older brother Junior played college ball at Michigan and three seasons in the NFL for the Kansas City Chiefs

HEMINGWAY'S CAREER STATISTICS

Year GP/GS UT AT TT TFL QBS INT PBU QBH FF FR 2020 4/1 1 0

HEMINGWAY'S 2020 SEASON HIGHS

<u>Tackles</u>	1 • at Florida (10/3)
Tackles for Loss	
Sacks	
QB Hurries	1 • vs. Auburn (10/17)
Forced Fumbles	1 • at Florida (10/3)
Pass Breakups	1 • 2x. last vs. Auburn (10/17)

HEMINGWAY'S 2020 GAME-BY-GAME STATISTICS

Орр.	GS	UT	ΑT	TT	TFL	QBS	Misc.
vs. TENN (9/26)		-	-	-	-	-	1 PBU
at FLA (10/3)		1	0	1	-	-	1 FF
at VAN (10/10)		-	-	-	-	-	-
vs. AUB (10/17)	*	-	-	-	-	-	1 PBU, 1QBH
at LSU (10/24)							
BYE WEEK (10/31)							
vs. TA&M (11/17))						
at MISS (11/14)							
vs. MIZ (11/21)							
vs. UGA (11/28)							
at UK (12/5)							





BRAD JOHNSON

19

B/S | 6-2 | 235 | RJR | 2L

Pendleton, S.C. (Pendleton HS)

QUICK HITS

- Had season-high three tackles in win vs. No. 15/14 Auburn (10/17)
- Logged one tackle in season-opener vs. No. 16/21 Tennessee (9/26)
- Played in four games in 2019 and took a redshirt season
- Saw action in all 13 games in 2018 making his first two career starts; had 24 tackles, 2.5 sacks and six QB hurries
- Made his first career start at Clemson (11/24/18) and matched career-high with four tackles
- Started again vs. Akron (12/1/18) and had a big game with four tackles, 1.5 sacks, a forced fumble and two QB hurries
- Played in 11 games as a true freshman; made debut vs. Kentucky (9/16/17) and notched first sack vs. Wofford (11/18/17)

JOHNSON'S CAREER STATISTICS

Year GP/GS	UT	ΑT	TT	TFL	QBS	INT	PBU	QBH	FF	FR
2017 11/0	4	1	5	1.0-12	1.0-12	-	-	2	0	0
2018 13/2	13	11	24	2.5-11	2.5-11	-	1	4	1	1
2019* 4/0	0	1	1	-	-	-	-	-	-	-
2020 4/0	2	3	5	-	-	-	-	_	-	-
Total 32/2	19	16	35	3.5-23	3.5-23	0	1	6	1	1

JOHNSON'S 2020 SEASON HIGHS

<u>Tackles</u>	3 • vs. Auburn (10/17)
Tackles for Loss	
Sacks	
QB Hurries	
Pass Breakups	

JOHNSON'S CAREER HIGHS

lackles	4 • 2x, at Clemson (11/24/18)
	vs. Akron (12/1/18)
Tackles for Loss	1.5 • vs. Akron (12/1/18)
Sacks	1.5 • vs. Akron (12/1/18)
Quarterback Hurries	2 • vs. Akron (12/1/18)
Pass Breakups	1 • vs. Akron (12/1/18)
Forced Fumbles	1 • vs. Akron (12/1/18)
Fumble Recoveries	1 • at Clemson (11/24/18)

JOHNSON'S 2020 GAME-BY-GAME STATISTICS

Орр.	GS	UT	ΑT	TT	TFL	QBS	Misc.
vs. TENN (9/26)		1	0	1	-	-	-
at FLA (10/3)		0	1	1	-	-	
at VAN (10/10)		-	-	-	-	-	
vs. AUB (10/17)		1	2	3	-	-	-
at LSU (10/24)							
BYE WEEK (10/31)						
vs. TA&M (11/17)							
at MISS (11/14)							
vs. MIZ (11/21)							
vs. UGA (11/28)							
at UK (12/5)							



ZACCH PICKENS

26

DL | 6-3 | 300 | SO | 1L

Anderson, S.C. (T.L. Hanna HS)

- 2019 Freshman Honorable Mention All-American (PFF)
- 2019 SEC All-Freshman Team (Coaches)
- 2019 SEC Academic Honor Roll

QUICK HITS

- Made first career start in 41-7 win at Vanderbilt (10/10) and had a tackle for loss, the first of his career
- Was active with five tackles in season opener vs. No. 16/21 Tennessee (9/26)
- \bullet Played in all 12 games as a true freshman in 2019, finishing with 16 tackles and a QB hurry
- Made Gamecock debut vs. UNC (8/31/19), saw significant action and notched a career-high six tackles
- Played on both sides of the ball at T.L. Hanna High School (Anderson, S.C.)
- Led the Yellow Jackets to South Carolina 5A state championship game as a senior in 2018, logging 87 tackles including 15.0 tackles for loss and 6.0 sacks in his final season of prep ball; had an interception return for a touchdown in the championship game
- Offensively as a senior, rushed 104 times for 889 yards, an average of 8.5 yards per carry, with a pair of 100-yard rushing games
- Rated as the top player in the Palmetto state, the No. 1-ranked defensive tackle in the country and No. 8 overall player by 247Sports

PICKENS' CAREER STATISTICS

Year GP/GS	UT	ΑT	TT	TFL	QBS	INT	PBU	QBH	FF	FR
2019 12/0	8	8	16	-	-	-	-	1	-	-
2020 4/1	5	3	8	1.0-3	-	-	-	-	-	-
Total 16/1	13	11	24	1.0-3	-	_	-	1	-	-

PICKENS' 2020 SEASON HIGHS

Tackles	5 • vs. Tennessee (9/26)
Tackles for Loss	1.0 • at Vanderbilt (10/10)
Sacks	
QB Hurries	

PICKENS' CAREER HIGHS

<u>Tackles</u>	6 • vs. UNC (8/31/19)
Tackles for Loss	1.0• at Vanderbilt (10/10/20)
Sacks	
QB Hurries	1 • vs. Char. So. (9/7/19)

OBS

Misc.

PICKENS' 2020 GAME-BY-GAME STATISTICS Opp. GS UT AT TT TI

vs. TENN (9/26)	4	11	5	-	-	-	
at FLA (10/3)	0	1	1	-	-	-	
at VAN (10/10)	1	0	1	1.0-3	-	-	
vs. AUB (10/17)	0	1	1	-	-	-	
at LSU (10/24)							
BYE WEEK (10/31)							
vs. TA&M (11/17)							
at MISS (11/14)							
vs. MIZ (11/21)							
vs. UGA (11/28)							
at UK (12/5)							





RICK **SANDIDGE**

| 6-5 | 300 | JR 21

Concord, N.C. (Concord HS)

- 2019 Most Improved Player in the Spring Defense
- 2018, 2019 SEC Academic Honor Roll

QUICK HITS

- Had three tackles and the first full sack of his career in a 41-7 win at Vanderbilt (10/10)
- Made season debut in opener vs. No. 16/21 Tennessee (9/26)
- Appeared in all 12 games in 2019, finishing the season with six tackles
- Key cog in the middle of the defense in 20-17, 2OT win at No. 3/3 Georgia (10/12); finished with season-high two tackles
- Was credited for a 1/2 sack in 24-7 win vs. Kentucky (9/28); was part of a defense that held the Wildcats to just nine first downs and 212 total yards (97 passing, 115 rushing)
- Played in all 13 games his first season for the Gamecocks in 2018, notching 19 tackles, 2.5 tackles for loss and a half-sack
- Was in on a career-best seven tackles, including one tackle for loss, at No. 2/2 Clemson (11/24/18)

SANDIDGE'S CAREER STATISTICS

Year GP/GS	UT	ΑT	TT	TFL	QBS	INT	PBU	QBH	FF	FR
2018 13/0	9	10	19	2.5-5	0.5-2	-	-	-	-	-
2019 12/0	4	2	6	0.5-1	-	-	-	1	-	1
2020 3/0	2	1	3	1.0-8	1.0-8	-	-	-	-	-
Total 28/0	15	13	28	4.0-14	1.5-10	0	0	1	0	1

SANDIDGE'S 2020 SEASON HIGHS

Tackles	3 • at Vanderbilt (10/10)
Tackles for Loss	1.0 • at Vanderbilt (10/10)
Sacks	1.0• at Vanderbilt (10/10)
OB Hurries	

SANDIDGE'S CAREER HIGHS

<u>Tackles</u>	7 • at Clemson (11/24/18)
Tackles for Loss	1.0 • vs. Georgia (9/8/18)
	1.0 • at Clemson (11/24/18)
Sacks	1.0 • at Vanderbilt (10/10/20)
Fumble Recoveries	1 • at Texas A&M (11/16/19)

SANDIDGE'S 2020 GAME-BY-GAME STATISTICS

Орр.	GS	UT	ΑT	TT	TFL	QBS	Misc.	
vs. TENN (9/26)		-	-	-	-	-	-	
at FLA (10/3)					-DNP-			
at VAN (10/10)		2	1	3	1.0-8	1.0-8	-	
vs. AUB (10/17)		-	-	-	-	-	-	
at LSU (10/24)								
BYE WEEK (10/31)							
vs. TA&M (11/17)								_
at MISS (11/14)								
vs. MIZ (11/21)								_
vs. UGA (11/28)								_
at UK (12/5)								



AARON STERLING



DL | 6-1 | 245 | SR Atlanta, Ga. (Tucker HS)

• 2020 Second Team Preseason All-SEC (Coaches)

QUICK HITS

90

- Had three tackles in 41-7 win at Vanderbilt (10/10)
- Credited with a 0.5 sack at No. 3/3 Florida in start at DE
- Started at DE and had one tackle in opener vs. No. 16/21 Tennessee (9/26)
- Had his best season as a Gamecock in 2019; played in all 12 games (11 starts) and finished the season with 40 tackles, 10.0 tackles for loss (led team) and 6.0 sacks (10th in the SEC); recorded at least 1.0 tackle for loss in eight games
- Notched first career multi-sack game with 2.0 sacks in a 24-7 win vs. Vanderbilt (11/2); part of a defense that limited the Commodores to just 189 total yards (76 passing, 113 rushing)
- 2018 season was cut short by a knee injury; played in eight games (four starts) and was credited with 15 tackles including 3.0 tackles for loss, a sack and three quarterback hurries
- Made his first career start vs. No. 3/3 Georgia (9/8/18) and logged three
- Played in all 13 games as a true freshman in 2017, making 23 stops with 3.0 tackles for loss and a pair of sacks

STERLING'S CAREER STATISTICS

Year GP/GS	UT	ΑT	TT	TFL	QBS	INT	PBU	QBH	FF	FR	
2017 13/0	12	11	23	3.0-18	2.0-16	-	-	2	-	-	
2018 8/4	13	2	15	3.0-13	1.0-10	-	-	3	-	1	
2019 12/11	19	21	40	10.0-44	6.0-34	-	2	4	1	1	
2020 3/3	3	4	7	0.5-2	0.5-2	-	-	-	-		
Total 36/18	47	38	85	16.5-77	9.5-65	0	2	9	1	2	

STERLING'S 2020 SEASON HIGHS

3 • 2x, last at Vanderbilt (10/10)
0.5 • at Florida (10/3)
0.5 • at Florida (10/3)

STERLING'S CAREER HIGHS

Tackles	7 • at Tennessee (10/26/19)
Tackles for Loss	2.0 • 3x, last vs. Vanderbilt (11/2/19)
Sacks	2.0 • vs. Vanderbilt (11/2/19)
QB Hurries	1 • 9x, last at Texas A&M (11/16/19)
Fumble Recoveries	1 • 2x, last vs. Kentucky (9/28/19)
Forced Fumbles	1 • at Missouri (9/21/19)
Pass Breakups	1 • 2x, last at Georgia (10/12/19)

STERLING'S 2020 GAME-BY-GAME STATISTICS

Орр.	GS	UT	ΑT	TT	TFL	QBS	Misc.
vs. TENN (9/26)	*	1	0	1	-	-	-
at FLA (10/3)	*	0	3	3	0.5-2	0.5-2	-
at VAN (10/10)	*	2	1	3	-	-	-
vs. AUB (10/17)				-D	NP Knee-		
at LSU (10/24)							
BYE WEEK (10/31	.)						
vs. TA&M (11/17)							
at MISS (11/14)							
vs. MIZ (11/21)							
vs. UGA (11/28)							
at UK (12/5)							





KEIR THOMAS

5

DL | 6-2 | 275 | RSR | 3L

Miami, Fla. (Miami Central Senior HS)

QUICK HITS

- Had big game with career-high eight tackles (all solo) and 2.0 sacks to help lead team to a 30-22 victory over No. 15/14 Auburn (10/17)
- Tied for the team lead with six tackles at No. 3/3 Florida (10/3); also recorded his first sack since 11/17/18 vs. Chattanooga
- Started opener vs. No. 16/21 Tennessee (9/26) and had two tackles
- Missed the first nine games of the 2020 season with a bad ankle; made his season debut on Senior Day vs. App. State (11/9) and had a tackle for loss
- Started all 12 games he played in during the 2018 season, finishing with 44 tackles with 3.5 tackles for loss and 1.5 sacks
- Played in all 13 games making 11 starts in 2017, when he was primarily used at defensive end, but also slid into the interior of the line
- \bullet Saw action in all 13 games with two starts as a freshman in 2016, credited with 24 tackles, 4.0 tackles for loss and 2.0 sacks



THOMAS' CAREER STATISTICS

Year GP/GS	UT	ΑT	TT	TFL	QBS	INT	PBU	QBH	FF	FR	
2016 13/2	15	9	24	4.0-15	2.0-7	-	-	1	1	-	
2017 13/11	17	21	38	4.5-11	2.0-3	-	-	3	1	-	
2018 12/12	22	22	44	3.5-17	1.5-13	-	-	4	-	-	
2019* 2/0	2	2	4	1.0-4	-	-	-	-	-	-	
2020 3/3	11	5	16	3.0-14	3.0-14	-	-	-	-	-	
Total 43/28	67	59	126	16.0-61	8.5-37	0	0	8	2	0	

* - Granted a redshirt season

THOMAS' 2020 SEASON HIGHS

<u>Tackles</u>	8 • vs. Auburn (10/17)
Tackles for Loss	2.0 • vs. Auburn (10/17)
Sacks	2.0 • vs. Auburn (10/17)
QB Hurries	

THOMAS' CAREER HIGHS

Tackles	8 • vs. Auburn (10/17/20)
Tackles for Loss	2.0 • 2x, last vs. Auburn (10/17/20)
Sacks	2.0 • vs. Auburn (10/17/20)
QB Hurries	2 • vs. Chattanooga (11/17/18)
Forced Fumbles	1 • at Tennessee (10/14/17)

THOMAS' 2020 GAME-BY-GAME STATISTICS

Орр.	GS	UT	ΑT	TT	TFL	QBS	Misc.
vs. TENN (9/26)	*	2	0	2	-	_	-
at FLA (10/3)	*	1	5	6	1.0-4	1.0-4	-
at VAN (10/10)					-DNP-		
vs. AUB (10/17)	*	8	0	8	2.0-10	2.0-10	-
at LSU (10/24)							
BYE WEEK (10/31	L)						
vs. TA&M (11/17)							
at MISS (11/14)							
vs. MIZ (11/21)							
vs. UGA (11/28)							
at UK (12/5)							







SHERROD GREENE



LB | 6-1 | 230 | SR | 3L

Rocky Mount, N.C. (Rocky Mount HS)

- 2019 Jim Carlen Special Teams Player of the Spring
- 2017, 2018, 2019 SEC Academic Honor Roll

QUICK HITS

- Started at LB vs. No. 16/21 Tennessee and had one tackle before leaving the game with injury
- Two-year starter, played in all 12 games (nine starts) in the 2019 season; finished with 35 tackles and 6.0 tackles for loss
- Had best game of the season with a career-high 3.0 tackles for loss vs. App. State (11/9/19); helped hold the Mountaineers to 202 total yards (105 passing, 97 rushing)
- Started all 13 games in 2018, ranking second on the team with 73 tackles
- Had a career-high 12 tackles vs. No. 22/22 Texas A&M (10/13/18)
- Made the biggest play of his career in a win vs. Missouri (10/6/18), intercepting a screen pass and returning it 12 yards for a TD
- Saw action in 10 games as a true freshman, logging 22 tackles

GREENE'S CAREER STATISTICS

Year GP/GS	UT	ΑT	TT	TFL	QBS	INT	PBU	QBH	FF	FR	
2017 10/2	18	4	22	-	-	-	-	-	-	-	
2018 13/13	32	41	73	3.0-6	-	1	2	1	1	1	
2019 12/9	24	11	35	6.5-18	0.5-0	-	-	2	-	-	
2020 1/1	1_	0	1_	_	-			_			
Total 36/25	75	56	131	9.5-24	0.5-0	1	2	3	1	1	

GREENE'S 2020 SEASON HIGHS

<u>Tackles</u>	1 • vs. Tennessee (9/26)
<u>Tackles for Loss</u>	
Sacks	
Interceptions	
Pass Breakups	

GREENE'S CAREER HIGHS

<u>Tackles</u>	12 • vs. Texas A&M (10/13/18)
Tackles for Loss	3.0 • vs. App. State (11/9/19)
Sacks	0.5 • vs. App. State (11/9/19)
Interceptions	1 • vs. Missouri (10/6/18)
Pass Breakups	1 • vs. Akron (12/1/18)
	vs. Texas A&M (10/13/18)
Forced Fumbles	1 • vs. Akron (12/1/18)
Fumble Recoveries	1 • vs. Akron (12/1/18)
QB Hurries	1 • twice, last vs. Kentucky (9/28/19)

GREENE'S 2020 GAME-BY-GAME STATISTICS

Орр.	GS	UT	ΑT	TT	TFL	QBS	Misc.			
vs. TENN (9/26)	*	1	-	1	-	-	-			
at FLA (10/3)				-D	NP hip inj	ury-				
at VAN (10/10)		-DNP hip injury-								
vs. AUB (10/17)				-D	NP hip inj	ury-				
at LSU (10/24)										
BYE WEEK (10/31	L)									
vs. TA&M (11/17)										
at MISS (11/14)										
vs. MIZ (11/21)										
vs. UGA (11/28)										
at UK (12/5)										



ERNEST JONES



LB | 6-2 | 230 | JR | 2 Waycross, Ga.

• 2020 Third Team Preseason All-SEC (Coaches)

QUICK HITS

• Had seven tackles and career-high two QBHs in win vs. No. 15/14 Auburn (10/17)

(Ware County HS)

- Matched career high with 13 tackles in 41-7 win at Vanderbilt (10/10); had 3.0 tackles for loss and a sack
- Had five tackles and his second career fumble recovery at No. 3/3 Florida (10/3)
- Started at MIKE in opener vs. No. 16/21 Tennessee (9/26) and paced team with 11 tackles (seven solo)
- Had breakout sophmore campaign in 2019, started all 12 games and led the team with 97 tackles; ranked fourth in the SEC with 8.1 tackles per game
- Notched career-high 13 tackles (nine solo) at Texas A&M (11/16/19); also had a tackle for loss and his second career forced fumble
- Led the team with 10 tackles (eight solo) vs. App. State (11/9/19); had 2.0 tackles for loss, the first sack of his career and his second INT of the season
- Led the team with 12 tackles (tied career high) and a career-high three pass breakups in 20-17, 2OT win at No. 3/3 Georgia (10/12/19)
- Had first career INT vs. Kentucky (9/24/19)
- Led the team with nine tackles (six solo) vs. No. 2/2 Alabama (9/14/19), had a career-high 2.0 tackles for loss and was part of a defense that held the Crimson Tide under 100 yards rushing for the first time since 2014
- Made first career start vs. UNC (8/31/19) and led team with 12 tackles
- True freshman linebacker in 2018, made debut vs. Coastal Carolina (9/1/18)

JONES' CAREER STATISTICS

Year GP/GS	UT	ΑT	TT	TFL	QBS	INT	PBU	QBH	FF	FR	
2018 5/0	10	6	16	0.0-0	0.0-0	-	-	2	1	1	
2019 12/12	59	38	97	5.5-23	1.0-16	2	7	1	1	-	
2020 4/4	21	15	36	3.0-7	1.0-1	-	-	2	-	1_	_
Total 21/16	90	59	149	9.0-32	2.0-17	2	7	5	2	2	

JONES' 2020 SEASON HIGHS

lerbilt (10/10)
lerbilt (10/10)
lerbilt (10/10)
uburn (10/17)
Florida (10/3)
derbilt (10, uburn (10,

JONES' CAREER HIGHS

Tackles	13 • 2x, last at Vanderbilt (10/10/20)
Tackles for Loss	3.0 • at Vanderbilt (10/10/20)
Sacks	1.0 • 2x, last at Vanderbilt (10/10/20)
Forced Fumbles	1 • 2x, last at Texas A&M (11/16/19)
Fumble Recoveries	1 • 2x, last at Florida (10/3/20)
Pass Breakups	3 • at Georgia (10/12/19)
Interceptions	1 • vs. App. State (11/9/19)
	vs. Kentucky (9/28/19)
OR Hurries	2 • vs. Auburn (10/17/20)

JONES' 2020 GAME-BY-GAME STATISTICS

Орр.	<i>G</i> 2	UI	ΑI	- 11	IFL	GR2	IVIISC.	
vs. TENN (9/26)	*	7	4	11	0.5-2	-	-	
at FLA (10/3)	*	2	3	5	-	-	1 FR	
at VAN (10/10)	*	7	6	13	3.0-7	1.0-1	-	
vs. AUB (10/17)	*	5	2	7	-	-	2 QBH	
at LSU (10/24)								
BYE WEEK (10/31	L)							
vs. TA&M (11/17)								
at MISS (11/14)								
vs. MIZ (11/21)								
vs. UGA (11/28)								
at UK (12/5)								





MOHAMED KABA

32

LB | 6-2 | 227 | FR | HS

Clinton, N.C. (Clinton HS)

QUICK HITS

- \bullet Had first two tackles of his career in 41-7 win at Vanderbilt (10/10)
- Made Gamecock debut on special teams at No. 3/3 Florida (10/3)
- Enrolled in January but was unable to participate in abbreviated spring workouts due to rehab from an ACL injury his senior year of high school
- Ranked the 13th-best inside linebacker in the country by 247Sports
- No. 227 in the ESPN300

KABA'S CAREER STATISTICS

 Year
 GP/GS
 UT
 AT
 TT
 TFL
 QBS
 INT
 PBU
 QBH
 FF
 FR

 2020
 3/0
 0
 2
 2
 0.5-3

KABA'S 2020 SEASON HIGHS

Tackles	2 • at Vanderbilt (10/10)
Tackles for Loss	0.5 • at Vanderbilt (10/10)
Sacks	
Interceptions	
Pass Breakups	

KABA'S 2020 GAME-BY-GAME STATISTICS

TONDA'S EUEU OF	WAIT D	,, 0/1	VIL JI	711311	<u></u>			
Орр.	GS	UT	ΑT	TT	TFL	QBS	Misc.	
vs. TENN (9/26)					-DNP-			
at FLA (10/3)		-	-	-	-	-	-	
at VAN (10/10)		0	2	2	0.5-3	-	-	
vs. AUB (10/17)		-	-	-	-	-	-	
at LSU (10/24)								
BYE WEEK (10/31	L)							
vs. TA&M (11/17)								
at MISS (11/14)								
vs. MIZ (11/21)								
vs. UGA (11/28)								
at UK (12/5)								



STALEY



LB | 6-0 | 235 | SR Columbia, S.C. (Ridge View HS)

QUICK HITS

- Logged season-high six tackles in win vs. No. 15/14 Auburn (10/17)
- Had five tackles in 41-7 win at Vanderbilt (10/10) in second career start
- Started first caeer game at No. 3/3 Florida (10/3) and had two tackles
- Had two tackles in season-opener vs. No. 16/21 Tennessee (9/26)
- Played in nine games during the 2019 season, finishing with 22 tackles
- \bullet Tallied career-high seven tackles at Texas A&M (11/16) after missing three games with an injury late in the season
- Saw action in all 13 games as a sophomore in 2018, finishing the season with 31 tackles and two fumble recoveries; collected 28 tackles over a six-game stretch after making just three tackles in 13 previous career games
- Made his first career tackle in the season-opening win vs. Coastal Carolina (9/1/18)

STALEY'S CAREER STATISTICS

Year	GP/GS	UT	ΑT	TT	TFL	QBS	INT	PBU	QBH	FF	FR	
2017	6/0	-	-	-	-	-	-	-	-	-	-	
2018	13/0	13	18	31	-	-	-	-	-	-	2	
2019	9/0	12	10	22	2.0-3	-	-	1	-	-	-	
2020	4/3	7	8	15	-	-	-	-	-	-	-	
Total	32/3	32	36	68	2.0-3	0.0-0	0	1	0	0	2	

STALEY'S 2020 SEASON HIGHS

<u>Tackles</u>	<u>6 • vs. Auburn (10/17)</u>
Tackles for Loss	
Sacks	
Interceptions	
Pass Breakups	

STALEY'S CAREER HIGHS

<u>Tackles</u>	7 • at Texas A&M (11/16)
Tackles for Loss	1.0 • twice, last at Missouri (9/21/19)
Fumble Recoveries	1 • vs. Virginia (12/29/18)
	1 • vs. Chattanooga (11/17/18)
Pass Breakups	1 • vs. Kentucky (9/28)

STALEY'S 2020 GAME-BY-GAME STATISTICS

Орр.	GS	UT	ΑT	TT	TFL	QBS	Misc.
vs. TENN (9/26)		2	0	2	-	-	-
at FLA (10/3)	*	0	2	2	-	-	-
at VAN (10/10)	*	1	4	5	-	-	-
vs. AUB (10/17)	*	4	2	6	-	-	-
at LSU (10/24)							
BYE WEEK (10/3:	1)						
vs. TA&M (11/17))						
at MISS (11/14)							
vs. MIZ (11/21)							
vs. UGA (11/28)							
at UK (12/5)							





JAYLIN DICKERSON

DB | 6-1 | 195 | RJR | 1L

Southern Pines, N.C. (Pinecrest HS)

QUICK HITS

- Made first career INT late in first half of win vs. No. 15/14 Auburn (10/17); came off a tipped ball by Jaycee Horn and led to Gamecock TD on ensuing drive
- \bullet Tallied five tackles, including his first career tackle for loss, at No. 3/3 Florida (10/3)
- Had two tackles in opener vs. No. 16/21 Tennessee (9/26); marked his first game action since the Belk Bowl vs. Virginia (12/29/18)
- Has been granted a waiver for a sixth-year of eligibility in 2020 after suffering two season-ending injuries in his first three years in Garnet and Black
- Had hip surgey and missed the entire 2019 season
- Played in 10 games in 2018 and finished the season with 13 tackles
- Logged career-high six tackles at Florida (11/10/18)
- Redshirted initial collegiate season in 2017 after having shoulder surgey

DICKERSON'S CAREER STATISTICS

Year GP/GS	UT	ΑT	TT	TFL	QBS	INT	PBU	QBH	FF	FR	
2017* -	-	-	-	-	-	-	-	-	-	-	
2018 10/0	7	6	13	-	-	-	-	-	-	-	
2019^ -	-	-	-	-	-	-	-	-	-	-	
2020 3/0	5	3	8	1.0-6	-	1	-	-	-	-	
Totals 13/0	12	9	21	1.0-6	-	1	-	-	-	-	

- * Granted a redshirt season
- ^ Granted a medical redshirt

DICKERSON'S 2020 SEASON HIGHS

Tackles	5 • at Florida (10/3)
Tackles for Loss	1.0 • at Florida (10/3)
Interceptions	1 • vs. Auburn (10/17)
Pass Breakups	

DICKERSON'S CAREER HIGHS

<u>Tackles</u>	6 • at Florida (11/10/18)
Tackles for Loss	1.0 • at Florida (10/3/20)
Interceptions	1 • vs. Auburn (10/17)
Pass Breakups	

DICKERSON'S 2020 GAME-BY-GAME STATISTICS

Орр.	GS	UT	ΑT	TT	TFL	QBS	Misc.	
vs. TENN (9/26)		2	0	2	-	-	-	
at FLA (10/3)		2	3	5	1.0-6	-	-	
at VAN (10/10)					-DNP-			
vs. AUB (10/17)		1	0	1	-	-	1 INT	
at LSU (10/24)								
BYE WEEK (10/31	١)							
vs. TA&M (11/17)								
at MISS (11/14)								
vs. MIZ (11/21)								
vs. UGA (11/28)								
at UK (12/5)								



DIXON

22

DB | 6-0 | 185 | SO | 1L

Tampa, Fla. (Chamberlain HS)

QUICK HITS

- Started in win vs. No. 15/14 Auburn (10/17) and had three tackles
- Had two tackles and a PBU in 41-7 win at Vanderbilt (10/10)
- Recorded career-high five tackles and two PBUs in his first start of the season at No. 3/3 Florida (10/3)
- Saw action at corner in season opener vs. No. 16/21 Tennessee (9/26); had one tackle and his first career pass breakup late in the game
- Played in all 12 games as a true freshman in 2019
- Notched first career tackle for loss vs. No. 2/2 Alabama (9/14/19)
- Had first career INT in a 72-10 win vs. Charleston Southern (9/7/19)
- Along with Jammie Robinson, started in the season opener vs. UNC (8/31/19), becoming just the eighth and ninth true freshmen to start a season opener for the Gamecocks since 2009, joining Stephon Gilmore (2009), Marcus Lattimore (2010), Jadeveon Clowney (2011), Bryson Allen-Williams (2014), Al Harris Jr. (2014), Bryan Edwards (2016) and Jaycee Horn (2018)

DIXON'S CAREER STATISTICS

Year GP/GS	UT	ΑT	TT	TFL	QBS	INT	PBU	QBH	FF	FR	
2019 12/1	2	1	3	1.0-2	-	1	-	-	-	-	
2020 4/3	9	2	11	-	-	-	4	-	-	-	
Totals 16/4	11	3	14	1 0-2	_	1	4	_	_	_	

DIXON'S 2020 SEASON HIGHS

<u>Tackles</u>	5 • at Florida (10/3)
Tackles for Loss	
Interceptions	
Pass Breakups	2 • at Florida (10/3)
•	• •

DIXON'S CAREER HIGHS

lackies	5 • at Florida (10/3/20)
Tackles for Loss	1 • vs. Alabama (9/14/19)
Interceptions	1 • vs. Char. So. (9/7/19)
Pass Breakups	2 • at Florida (10/3/20)

QBS

Misc.

TT

DIXON'S 2020 GAME-BY-GAME STATISTICS

UT AT

GS

vs. TENN (9/26)		1	0	1	-	-	1 PBU	
at FLA (10/3)	*	4	1	5	-	-	2 PBU	
at VAN (10/10)	*	2	0	2	-	-	1 PBU	
vs. AUB (10/17)	*	2	1	3	-	-	-	
at LSU (10/24)								
BYE WEEK (10/31	.)							
vs. TA&M (11/17)								
at MISS (11/14)								
vs. MIZ (11/21)								
vs. UGA (11/28)								
at UK (12/5)								





JAYCEE HORN



DB | 6-1 | 205 | JR | 2L

Alpharetta, Ga. (Alpharetta HS)

- Walter Camp FBS Defensive Player of the Week 10/19/20
- SEC Defensive Player of the Week 10/19/20
- 2020 Third Team Preseason All-SEC (Coaches)
- 2019 Rex Enright Defensive Player of the Spring
- 2018 SEC All-Freshman Team (Coaches)
- 2018, 2019 SEC Academic Honor Roll

QUICK HITS

- Had monster game with his first two INTs of his career in win vs. No. 15/14 Auburn; also had three tackles and a career-high four PBUs
- Recorded a tackle and a PBU in 41-7 win at Vanderbilt (10/10)
- Had five tackles and first PBU of season at No. 3/3 Florida (10/3)
- Started at CB in opener vs. No. 16/21 Tennessee (9/26) and had one tackle
- Started all 12 games as a sophomore in 2019, collecting 40 tackles, a teamhigh nine pass breakups and two forced fumbles
- Tallied seven tackles (tied career high) in 20-17, 2 OT win at No. 3/3 Georgia (10/12)
- Had five tackles, a career-high two forced fumbles, a sack and a pass breakup in season-opener vs. UNC (8/31/19)
- Played in 11 games (10 starts) as a true freshman in 2018; registered 45 tackles, 4.0 tackles for loss, 2.0 sacks and eight pass breakups (second on team)
- Tied for the SEC lead among freshmen with 4.0 tackles for loss
- Named SEC Freshman of the Week after a career-high four pass breakups in win vs. Missouri (10/6/18), also made a key, touchdown-saving tackle in the game
- Became the seventh true freshman all-time at Carolina to start in an opener vs. Coastal Carolina (9/1/18)

HORN'S CAREER STATISTICS

Year GP/GS	UT	ΑT	TT	TFL	QBS	INT	PBU	QBH	FF	FR	
2018 11/10	30	15	45	4.0-13	2.0-9	-	8	-	-	-	
2019 12/12	29	11	40	2.0-13	1.0-12	-	9	-	2	-	
2020 4/4	6	4	10	-	-	2	6	-	-	-	
Total 27/26	65	30	95	6.0-26	3.0-21	2	23	0	2	0	

HORN'S 2020 SEASON HIGHS

Tackles	5 • at Florida (10/3)
Tackles for Loss	
Sacks	
Interceptions	2 • vs. Auburn (10/17)
Pass Breakups	4 • vs. Auburn (10/17)
Forced Fumbles	

HORN'S CAREER HIGHS

<u>Tackles</u>	7 • 2x, last at Georgia (10/12/19)
Tackles for Loss	1.0 • five times, most recent vs. Char. So. (9/7)
Sacks	1.0 • 2x, last vs. UNC (8/31/19)
Interceptions	2 • vs. Auburn (10/17/20)
Pass Breakups	4 • 2x, last vs. Auburn (10/17/20)
Forced Fumbles	2 • vs. UNC (8/31/19)

HORN'S 2020 GAME-BY-GAME STATISTICS

Орр.	GS	UT	ΑT	TT	TFL	QBS	Misc.
vs. TENN (9/26)	*	1	0	1	-	-	-
at FLA (10/3)	*	2	3	5	-	-	1 PBU
at VAN (10/10)	*	1	0	1	-	-	1 PBU
vs. AUB (10/17)	*	2	1	3	-	-	2 INT, 4 PBU
at LSU (10/24)							
BYE WEEK (10/31	L)						
vs. TA&M (11/17)	1						
at MISS (11/14)							
vs. MIZ (11/21)							
vs. UGA (11/28)							
at UK (12/5)							



ISRAEL MUKUAMU

24

DB | 6-4 | 205 | JR |

Bossier City, La. (Parkway HS)

- 2020 Jim Thorpe Award Preseason Watch List
- 2020 Lott IMPACT Trophy Preseason Watch List
- 2020 Second Team Preseason All-SEC (Coaches)
- 2019 Second Team All-SEC (AP)
- Bednarik Award National Player of the Week 10/15/19
- Nagurski Trophy National Defensie Player of the Week 10/15/19
- Walter Camp FBS Defensive Player of the Week 10/15/19
- SEC Defensie Player of the Week 10/15/19
- 2018, 2019 SEC Academic Honor Roll

QUICK HITS

- Started at safety at No. 3/3 Florida (10/3) and had first INT of the season in the second half that helped setup a Gamecock touchdown
- Started at CB in opener vs. No. 16/21 Tennessee (9/26) and had two tackles before leaving the game late in the first half with a groin injury
- Started all 12 games as a sophomore in 2019 and finished with 59 tackles (fifth on team) and a team-high four INTs (T-2nd in the SEC)
- Had monster game to lead the Gamecocks to a 20-17, 2OT win at No. 3/3 Georgia (10/12/19); had a career-high 11 tackles (seven solo) and three interceptions; returned his first pick at the end of the opening half 53 yards for a TD; became first Carolina player since Patrick Hinton (10/29/88 at N.C. State) with a three-INT performance
- One of just four players nationally to have a three-interception game during the 2019 season
- Played in all 13 games, making two starts as a true freshman in 2018; finished the season with 17 tackles, 2.0 tackles for loss, one interception, one pass breakup and one forced fumble; made first career start in win vs. Akron (12/1/18)

MUKUAMU'S CAREER STATISTICS

Year GP/GS	UT	ΑT	TT	TFL	QBS	INT	PBU	QBH	FF	FR	
2018 13/2	13	4	17	2.0-5	-	1	1	-	1	-	
2019 12/12	45	14	59	2.0-3	-	4	9	-	-	-	
2020 3/3	3	3	6	-	-	1	-	-	-	-	
Total 28/17	61	21	82	4.0-8	0.0-0	6	10	0	1	0	

MUKUAMU'S 2020 SEASON HIGHS

Tackles	2 • 3x, last at Vanderbilt (10/10)
Tackles for Loss	
Interceptions	1 • at Florida (10/3)
Pass Breakups	

MUKUAMU'S CAREER HIGHS

<u>Tackles</u>	<u>11 • at Georgia (10/12/19)</u>
Tackles for loss	1.0 • 4x, last at Tennessee (10/26/19)
Interceptions	3 • at Georgia (10/12/19)
Pass Breakups	2 • vs. Florida (10/19/19)
Forced Fumbles	1 • vs. Akron (12/1/18)

MUKUAMU'S 2019 GAME-BY-GAME STATISTICS

Орр.	GS	UT	ΑT	TT	TFL	QBS	Misc.	
vs. TENN (9/26)	*	2	0	2	-	-	-	
at FLA (10/3)	*	1	1	2	-	-	1 INT	
at VAN (10/10)	*	0	2	2	-	-	-	
vs. AUB (10/17)					-DNP-			
at LSU (10/24)								
BYE WEEK (10/31)								
vs. TA&M (11/17)								
at MISS (11/14)								
vs. MIZ (11/21)								
vs. UGA (11/28)								
at UK (12/5)								
<u>ut OR (12/3)</u>								





JAMMIE ROBINSON



DB | 5-11 | 200 | FR | HS

Leesburg, Ga. (Lee County HS)

- 2019 Second Team Freshman All-American (PFF)
- 2019 SEC All-Freshman Team (Coaches)

QUICK HITS

- Matched season high with seven tackles (six solo) in win vs. No. 15/14 Auburn (10/17)
- Finished second on the team with seven tackles in 41-7 win at Vanderbilt (10/10); had 1.0 tackle for loss, a PBU and the first three punt returns of his career, including a long return of 16 yards
- Tied for the team lead with six tackles at No. 3/3 Florida (10/3)
- Started vs. No. 16/21 Tennessee (9/26) and led DBs with five tackles (all solo)
- Played in all 12 games (three starts) as a true freshman; finished third on the team with 62 tackles; his 5.2 tackles per game ranked fifth amongst SEC freshmen
- Posted career-high 15 tackles (12 solo) and had one pass breakup at Texas A&M (11/16); the 15 stops were the most by a freshman since Ben Washington had 15 tackles vs. Mississippi State on Oct. 15, 1994
- Along with John Dixon, started in the 2019 season opener vs. UNC (8/31/19), becoming just the eighth and ninth true freshmen to start a season opener for the Gamecocks since 2009, joining Stephon Gilmore (2009), Marcus Lattimore (2010), Jadeveon Clowney (2011), Bryson Allen-Williams (2014), Al Harris Jr. (2014), Bryan Edwards (2016) and Jaycee Horn (2018)

ROBINSON'S CAREER STATISTICS

Dof	۵n	ςiν	<i>ι</i> Δ-
Del	CII	311	ve-

Year GP	/GS UT	ΑT	TT	TFL	QBS	INT	PBU	QBH	FF	FR	
2019 12	2/3 46	16	62	1.5-7	-	1	4	-	1	-	
2020 4	/4 18	7	25	1.0-2	-	-	1	-	-	-	
Total 16	6/7 64	23	87	2.5-9	-	1	5	-	1	_	

-Punt Returns-

Year	GP/GS	No.	Yds	Avg	TD	Long	
2019	12/3	-	-	-	-	-	
2020	4/4	4	33	8.2	-	16	
Total	16/7	4	33	8.2	-	16	

ROBINSON'S 2020 SEASON HIGHS

<u>Tackles</u>	7 • 2x, last vs. Auburn (10/17)
<u>Tackles for Loss</u>	1.0 • at Vanderbilt (10/10)
Interceptions	
Pass Breakups	1 • at Vanderbilt (10/10)
Punt Returns	3 • at Vanderbilt (10/10)
Punt Return Yards	30 • at Vanderbilt (10/10)
Long Punt Return	16 • at Vanderbilt (10/10)

ROBINSON'S CAREER HIGHS

Tackles	15 • at lexas A&M (11/16/19)
Tackles for Loss	1.5 • vs. Clemson (11/30/19)
Interceptions	1 • vs. Florida (10/19/19)
Pass Breakups	2 • vs. Kentucky (9/28/19)
Forced Fumbles	1 • vs. Florida (10/19/19)

ROBINSON'S 2019 GAME-BY-GAME STATISTICS

Орр.	GS	UT	ΑT	TT	TFL	QBS	Misc.
vs. TENN (9/26)	*	5	0	5	-	-	-
at FLA (10/3)	*	3	3	6	-	-	-
at VAN (10/10)	*	4	3	7	1.0-2	-	1 PBU
vs. AUB (10/17)	*	6	1	7	-	-	-
at LSU (10/24)							
BYE WEEK (10/31	L)						
vs. TA&M (11/17)							
at MISS (11/14)							
vs. MIZ (11/21)							
vs. UGA (11/28)							
at UK (12/5)							



R.J. RODERICK

10

DB | 6-0 | 205 | JR | Summerville, S.C. (Cane Bay HS)

QUICK HITS

- Had season-high five tackles (all solo) in win vs. No. 15/14 Auburn (10/17)
- Logged three tackles and a PBU in 41-7 win at Vanderbilt (10/10)
- Had four tackles and a tackle for loss at No. 3/3 Florida (10/3)
- Started at safety in opener vs. No. 16/21 Tennessee (9/26) and had three tackles, including his first career QB hurry
- Started 11-of-12 contests in 2019, finishing sixth on the team with 55 tackles
- Had three tackles and his second INT of the season in a 24-7 win vs. Vanderbilt (11/2); was part of a secondary that limited the Commodores to just 76 passing yards
- Started at nickel and T-2nd on the team with eight tackles (five solo) vs. No. 2/2 Alabama (9/14), had first career sack on a third down in the first half
- Had his first career INT in the home opener vs. Charleston Southern (9/7/19)
- Played in all 13 games as a true freshman in 2018, starting the final five; had just 11 tackles through the season's first seven games (1.6 per game), but collected 47 stops over the last six contests (7.8 per game) to finish fifth on the team with 56 tackles
- Tied for the lead in the SEC amongst freshmen with two forced fumbles
- Gained his first significant playing time in the road win at Ole Miss (11/3/18) after injuries sidelined Jamyest Williams and Javon Charleston; battled through injury to set a career-high with 13 tackles, the most stops by a Gamecock freshman in a game since 1981

RODERICK'S CAREER STATISTICS

Year GP/GS	UT	ΑT	TT	TFL	QBS	INT	PBU	QBH	FF	FR	
2018 13/5	36	20	56	-	-	-	1	-	2	-	
2019 12/11	38	17	55	3.5-12	1.0-8	2	1	-	-	-	
2020 4/4	11	4	15	1.0-1	-	-	1	1	-		
Total 29/20	85	41	126	4.5-13	1.0-8	2	3	1	2	0	

RODERICK'S 2020 SEASON HIGHS

5 • vs. Auburn (10/17)
1.0 •at Florida (10/3)
1 • at Vanderbilt (10/10)
1 • vs. Tennessee (9/26)

RODERICK'S CAREER HIGHS

<u>Tackles</u>	13 • at Ole Miss (11/3/18)
Tackles for Loss	1.0 • 3x, last at Florida (10/3/20)
Sacks	1.0 • vs. Alabama (9/19)
Interceptions	1 • 2x, last vs. Vanderbilt (11/2/19)
Pass Breakups	1 • 3x, last at Vanderbilt (10/10/20)
Forced Fumbles	1 • vs. Virginia (12/29/18)
	1 • vs. Akron (12/1/18)
QB Hurries	1 • vs. Tennessee (9/26/20)

ORS

Misc

RODERICK'S 2020 GAME-BY-GAME STATISTICS

IIT AT

Орр.	U3	O1	Λ.		11 L	QD3	IVIISC.
vs. TENN (9/26)	*	3	0	3	-	-	1 QBH
at FLA (10/3)	*	2	2	4	1.0-1	-	-
at VAN (10/10)	*	1	2	3	-	-	1 PBU
vs. AUB (10/17)	*	5	0	5	-	-	-
at LSU (10/24)							
BYE WEEK (10/31)							
vs. TA&M (11/17)	l						
at MISS (11/14)							
vs. MIZ (11/21)							
vs. UGA (11/28)							
at UK (12/5)							





SHILO SANDERS

21

DB | 6-0 | 195 | FR | RS

Cedar Hill, Texas (Trinity Christian School)

2019 SEC Academic Honor Roll

QUICK HITS

- Led the team with career-high 10 tackles in win vs. No. 15/14 Auburn (10/17)
- Had six tackles in 41-7 win at Vanderbilt (10/10)
- Earned first career start at safety in opener vs. No. 16/21 Tennessee (9/26) and logged three tackles
- Played in four games as a true freshman in 2019
- Made Gamecock debut against Charleston Southern (9/7/19) and recorded first career tackle
- Son of Pro Football and College Football Hall of Famer Deion Sanders

SANDERS' CAREER STATISTICS

Year GP/GS	UT	ΑT	TT	TFL	QBS	INT	PBU	QBH	FF	FR	
2019* 4/0	1	-	1	-	-	-	-	-	-	-	
2020 4/2	15	5	20	-	-	-	-	-	-	-	
Total 8/2	16	5	21	_	_	_	_	_	_	_	

* - Granted a redshirt season

SANDERS' 2020 SEASON HIGHS

Tackles	10 • vs. Auburn (10/17)
Tackles for Loss	
Interceptions	
Pass Breakups	

SANDERS' CAREER HIGHS

Tackles	10 • vs. Auburn (10/17)
Tackles for Loss	
Interceptions	
Pass Breakups	
Forced Fumbles	

ROBINSON'S 2019 GAME-BY-GAME STATISTICS

NODINGON 5 ZU	, <u>, , , , , , , , , , , , , , , , , , </u>	TIVIL L	<i>,</i>	IVIL JII	11131103			
Орр.	GS	UT	ΑT	TT	TFL	QBS	Misc.	
vs. TENN (9/26)	*	1	2	3	-	-	-	
at FLA (10/3)		0	1	1	-	-	-	
at VAN (10/10)		5	1	6	-	-	-	
vs. AUB (10/17)	*	9	1	10	-	-	-	
at LSU (10/24)								
BYE WEEK (10/31	.)							
vs. TA&M (11/17)	l							
at MISS (11/14)								
vs. MIZ (11/21)								
vs. UGA (11/28)								
at UK (12/5)								



CAM SMITH



DB | **6-0** | **185** | **I** Blythewood, S.C. (Westwood HS)

QUICK HITS

- Notched first career INT in 41-7 win at Vanderbilt (10/10)
- Had first two tackles of the season at No. 3/3 Florida (10/3)
- Saw significant time at CB in second half of opener vs. Tennessee (9/26)
- Appeared in three games as a true freshman in 2019 and finished the season with seven tackles
- Made his Gamecock debut vs. Charleston Southern (9/7/19) and notched a career-high six tackles

SMITH'S CAREER STATISTICS

Year GP/GS	UT	ΑT	TT	TFL	QBS	INT	PBU	QBH	FF	FR	
2019* 3/0	5	2	7	-	-	-	-	-	-	-	
2020 3/0	1	2	3	-	-	1	-	-	-	-	
Total 6/0	6	4	10	_	_	1	_	_	_	_	

* - Granted a redshirt season

SMITH'S 2020 SEASON HIGHS

Tackles	2 • at Florida (10/3)
Tackles for Loss	
Interceptions	1 • at Vanderbilt (10/10)
Pass Breakups	

SMITH'S CAREER HIGHS

<u>Tackles</u>	6 • vs. Char. So. (9/7/19)
Tackles for Loss	
Interceptions	1 • at Vanderbilt (10/10/20)
Pass Breakups	
Forced Fumbles	

SMITH'S 2020 GAME-BY-GAME STATISTICS

Орр.	GS	UT	ΑT	TT	TFL	QBS	Misc.	
vs. TENN (9/26)		-	-	-	-	-	-	
at FLA (10/3)		1	1	2	-	-	-	
at VAN (10/10)		0	1	1	-	-	1 INT	
vs. AUB (10/17)					-DNP-			
at LSU (10/24)								
BYE WEEK (10/31)							
vs. TA&M (11/17)								
at MISS (11/14)								
vs. MIZ (11/21)								
vs. UGA (11/28)								
at UK (12/5)								





KAI KROEGER

39

P | 6-3 | 195 | FR | HS

Lake Forest, III. (Lake Forest HS)

• SEC Special Teams Player of the Week - 10/19/20

QUICK HITS

- Had five punts for 242 yards (48.4 avg) with three balls pinned inside the 20 in a 30-22, comeback win vs. No. 15/14 Auburn (10/17); performance earned him SEC Special Teams Player of the Week
- Punted just twice in 41-7 win at Vanderbilt (10/10); had his first career 50-yard punt in the fourth quarter
- Notched four punts for 167 yards at No. 3/3 Florida (10/3); had a career-long punt of 49 yards
- Had six punts for 211 yards (35.2 avg) in Gamecock debut vs. No. 16/21 Tennessee; had a long punt of 45 yards and pinned two inside the 20
- Highly touted freshman won the starting punter job
- Named to the 2019 IHSFCA honorable mention 6A all-state team
- Earned all-conference honors and a spot on the *News-Sun* and *Pioneer Press* all-area teams in 2018
- 2018 North Suburban Conference Special Teams Player of the Year
- No. 3 punter in the nation according to 247Sports

KROEGER'S CAREER STATISTICS

Year	GP	No.	Yards	Avg.	Long	TB	FC	120	50+	
2020	4	17	717	42.2	53	1	5	5	3	

KROEGER'S 2020 SEASON HIGHS

Punts	6 • vs. Tennessee (9/26)
Long Punt	53 • vs. Auburn (10/17)
Punting Average	48.5 • at Vanderbilt (10/10)

KROEGER'S 2020 GAME-BY-GAME STATISTICS

Орр.	Punts	Yards	Avg.	Long	TB	FC	120
vs. TENN (9/26)	6	211	35.2	45	0	3	2
at FLA (10/3)	4	167	41.8	49	0	1	0
at VAN (10/10)	2	97	48.5	52	0	0	0
vs. AUB (10/17)	5_	242	48.4	53	1	1	3
at LSU (10/24)							
BYE WEEK (10/31)							
vs. TA&M (11/17)	_						
at MISS (11/14)							
vs. MIZ (11/21)							
vs. UGA (11/28)							
at UK (12/5)							



MITCH JETER

98

PK | 5-10 | 190 | FR | HS
Salisbury, N.C.
(Cannon School)

QUICK HITS

- Team's kickoff specialist as a true freshman
- As a senior, went 8-for-10 on FGs with a long of 57 yards
- Also played soccer in high school; named all-conference and all-region
- Spent a week in England training inside Premier League stadiums (Arsenal, West Bromwich Albion and Nottingham Forest)

JETER'S CAREER STATISTICS

-Place	KICKING-								
Year	GP	F	-G-A	Pct	Lon	g PA	T-A	Pts.	
2020	4		-	-			-	-	
-Field	Goals-								
Year	M-A	Pct	01-19	20-29	30-39	40-49	50+	Lg	Blk
2020	-	-	-	-	-	-	-		
-Kicko	offs-								
Year	No.		Yds	Avg.	T	В	OB		
2020	25	1	.495	59.8	1	4	1		

JETER'S 2020 SEASON HIGHS

JETER S 2020 SEASON THORIS
Points
Extra Points Made
Field Goals Made
Field Goals Attempted
Long Field Goal

JETER'S 2020 GAME-BY-GAME STATISTICS

Орр.	FGM-A	1-19	20-29	30-39	40-49	50+	Lg	Blk	
vs. TENN (9/26) -	-	-	-	-	-	-	-	
at FLA (10/3)	-	-	-	-	-	-	-	-	
at VAN (10/10)	-	-	-	-	-	-	-	-	
vs. AUB (10/17)								
at LSU (10/24)									
BYE WEEK (10/	31)								
vs. TA&M (11/1	17)								
at MISS (11/14)									
vs. MIZ (11/21))								
vs. UGA (11/28	3)								
at UK (12/5)									





PARKER WHITE

PK | 6-5 | 195 | RSR |

Mount Pleasant, S.C. (Wando HS)

- 2020 Lou Groza Award Preseason Watch List
- SEC Special Teams Player of the Week 10/8/18
- 2017, 2018, 2019 SEC Academic Honor Roll

QUICK HITS

- Former walk-on, has been the starting kicker the last three seasons
- Has made 72.9 percent (51-of-70) of his kicks, including 91.9 percent (34-of-37) from inside 40 yards
- Had six points in win vs. No. 15/14 Auburn (10/17)
- Scored 11 points (2-for-3 FGs, 5-for-5 XPs) in 41-7 win at Vanderbilt (10/10)
- Had six points at No. 3/3 Florida with three XPs and a 45-yard FG
- Scored nine points vs. No. 16/21 Tennessee (9/26) with three XPs and a pair of fourth quarter FGs
- Made a career-high 18 FGs during the 2019 season
- Was 3-for-3 on FGs and made career long 50-yarder vs. App. State (11/9/19)
- Hit the eventual game-winning, 24-yard FG in the second overtime of a 20-17 victory at No. 3/3 Georgia (10/12); made a 49-yarder in the first half
- Had season-high 11 points (3 FGs, 2 XPs) vs. No. 2/2 Alabama (9/14)
- His 84 points scored in 2018 T-10th on Carolina's all-time single-season scoring list with George Rogers in his Heisman Trophy winning season of 1980
- Earned co-SEC Special Teams Player of the Week accolades after going 3-for-3 (tied career-high FGs made) in the win vs. Missouri (10/6/18)

WHITE'S CAREER STATISTICS

–Placeki	cking-
Year	GP

i iaccini	civilig						
Year	GP	FG-A	Pct	Long	PAT-A	Pts.	
2017	13	14-25	.560	47	26-26	68	
2018	13	13-16	.813	42	45-46	84	
2019	12	18-22	.818	50	25-25	79	
2020	4	6-7	.857	45	14-14	32	
Total	42	51-70	.729	50	110-111	263	

-Field Goals-

Year	M-A	Pct	01-19	20-29	30-39	40-49	50+	Lg	Blk
2017	14-25	.560	0-0	6-6	4-5	4-12	0-2	47	0
2018	13-16	.813	1-1	5-5	5-6	2-4	0-0	42	0
2019	18-22	.818	0-0	5-5	6-7	6-6	1-4	50	0
2020	6-7	.857	_	-	2-2	4-4	0-1	45	
Total	51-70	.729	1-1	16-16	17-20	16-26	1-7	50	0

-Kickoffs-

Year	No.	Yds	Avg.	TB	OB	
2017	65	4,172	.642	44	2	
2018	19	1,226	.645	12	0	
2019	-	-	-	-	-	
Total	84	5,398	.643	56	2	

WHITE'S 2020 SEASON HIGHS

Points	11 • at Vanderbilt (10/10)
Extra Points Made	5 • at Vanderbilt (10/10)
Field Goals Made	2 • 2x, last at Vanderbilt (10/10)
Field Goals Attempted	3 • at Vanderbilt (10/10)
Long Field Goal	45 • 2x, last at Florida (10/3)

WHITE'S CAREER HIGHS

13 • vs. Missouri (10/6/18)
at Vanderbilt (9/22/18)
7 • vs. Coastal Carolina (9/1/18)
3 • 5x, last vs. App. State (11/9/19)
4 • 2x, last at Georgia (10/12/19)
50 • vs. App. State (11/9/19)

WHITE'S 2020 GAME-BY-GAME STATISTICS

WITHE 3 2020 GAINE-DI-GAINE STATISTICS									
Орр.	FGM-A	1-19	20-29	30-39	40-49	50+	Lg	Blk	
vs. TENN (9/26)	2-2	-	-	1-1	1-1	-	45	-	
at FLA (10/3)	1-1	-	_	_	1-1	-	45	-	
at VAN (10/10)	2-3	-	-	-	2-2	0-1	42	-	
vs. AUB (10/17)	1-1	-	_	1-1	_	-	39	-	_
at LSU (10/24)									_
BYE WEEK (10/3	31)								_
vs. TA&M (11/1	7)								_
at MISS (11/14)									
vs. MIZ (11/21)									_
vs. UGA (11/28)								
at LIV (12/5)									



CAROLINA CAREER LEADERS

FIELD GOALS MADE

1.	Collin Mackie (1987-90)	72
2.	Elliott Fry (2013-16)	66
3.	Parker White (2017-20)	51
4.	Ryan Succop (2005-08)	49
T5.	Mark Fleetwood (1981-83)	39
	Reed Morton (1993-96)	39

FIELD GOALS ATTEMPTED

1.	Collin Mackie (1987-90)	8
2.	Elliott Fry (2013-16)	38
3.	Parker White (2017-20) 7	70
4.	Ryan Succop (2005-08)6	59
_	Reed Morton (1993-96)	

Э.	Reed Morton (1993-90)	54
ATs	MADE	
1.	Elliott Fry (2013-16)	161
2.	Scott Hagler (1983-86)	117
3.	Collin Mackie (1987-90)	114
4.	Parker White (2017-20).	110
5.	Ryan Succop (2005-08)	104

PATs ATTEMPTED

	1.	Elliott Fry (2013-16)	162
:	2.	Scott Hagler (1983-86)	118
	3.	Collin Mackie (1987-90)	115
4	4.	Parker White (2017-20)	111
-	5	Rvan Succop (2005-08)	106

PAT PERCENTAGE (Min. 40 Made)

1.	Adam Yates (2008-12)	1.000
2.	Elliott Fry (2013-16)	994
3.	Scott Hagler (1983-86)	992
Г4.	Parker White (2017-20)	991
	Collin Mackie (1987-90)	991

POINTS SCORED

1.	Elliott Fry (2013-16)	359
2.	Collin Mackie (1987-90)	330
3.	Parker White (2017-20)	260
4.	Ryan Succop (2005-08)	251
E	Marcus Lattimore (2010-12)	216

WHITE'S LATE-GAME HEROICS

DATE	OPPONENT	QTR	TIME	SCORE AT TIME	FG YDS.	FINAL
09/23/17	vs Louisiana Tech	4	0:04	14-16	31	17-16
10/14/17	at Tennessee	4	5:17	9-9	21	15-9
10/06/18	vs Missouri	4	0:02	34-35	33	37-35
10/27/18	vs Tennessee	4	5:52	24-24	25	27-24
10/12/19	at Georgia	2OT	-	17-17	24	20-17

