# 2019 FOOTBALL GAME NOTES



**NATIONAL CHAMPIONS** 

1958 • 2003 • 2007

### **SEC CHAMPIONS**

1935 • 1936 • 1958 • 1961 1970 • 1986 • 1988 • 2001 • 2003 • 2007 • 2011





Mercedes-Benz Stadium Atlanta, Ga. 3 p.m. CT • CBS

### **BREAKDOWN**



**LSU** 

Record 12-0, 8-0 SEC
Ranking No. 1 AP/Coaches, 2 CFP
Last Game November 30 vs. Texas A&M

Won. 50-7

Head Coach Ed Orgeron (3rd Season)

Career Record 53-36 LSU Record 37-9 SEC Champ. First Game

Georgia

Record 11-1, 7-1 SEC Ranking No. 4

Last Game November 30 at Georgia Tech

Lost, 13-19
Head Coach
Record at UGA
Career Record

Lost, 13-19
Kirby Smart
43-11
Career Record
Same

**COACH LOCATIONS** 

Dave Aranda, Defensive Coordinator

On The Field

Ed Orgeron, Head Coach

James Cregg, Offensive Line

Bill Johnson, Defensive Line

Mickey Joseph, Wide Receivers

Greg McMahon, Special Teams

Corey Raymond, Defensive Backs



### 2019 SCHEDULE

DATE	OPPONENT/TV	TIME (CT)	SERIES RECORD
Aug. 31	Georgia Southern [SECN]	Won, 55-3	LSU leads 1-0
Sept. 7	at No. 9 Texas [ABC]	Won, 45-38	Texas leads 9-8-1
Sept. 14	Northwestern State (Purple Game) [SECN]	Won, 65-14	LSU leads 12-0
Sept. 21	at Vanderbilt * [SECN]	Won, 66-38	LSU leads 23-7-1
Oct. 5	Utah State [SECN]	Won, 42-6	LSU leads 3-0
Oct. 12	No. 7 Florida * (Homecoming) [ESPN]	Won, 42-28	Florida leads 33-30-3
Oct. 19	at Mississippi State * [CBS]	Won, 36-13	LSU leads 75-35-3
Oct. 26	No. 9 Auburn * (Gold Game) [CBS]	Won, 23-20	LSU leads 31-22-1
Nov. 9	at No. 2 Alabama * [CBS]	Won, 46-41	Alabama leads 53-26-5
Nov. 16	at Ole Miss * [ESPN]	Won, 58-37	LSU leads 63-41-4
Nov. 23	Arkansas * [ESPN] (LSU Salutes)	Won, 56-20	LSU leads 41-22-2
Nov. 30	Texas A&M * [ESPN] (Senior Tribute)	Won, 50-7	LSU leads 34-20-3
Dec. 7	SEC Championship vs. No. 4 Georgia [CBS]	3 p.m.	LSU 4-1 in Title Game

### **NEXT UP**

- LSU (12-0, 8-0 SEC), winners of the SEC Western Division, returns to the SEC Championship Game for the first time since 2011 on Saturday when the Tigers face fourth-ranked Georgia (11-1, 7-1 SEC) at 3 p.m. CT in the Mercedes-Benz Stadium. The game will be televised by CBS.
- ▶ LSU will be making its sixth appearance in the SEC Championship Game. LSU is 4-1 overall in SEC title games and this year's contest will mark the fourth time the Tigers have faced Georgia in the championship game. LSU wins have come against Tennessee (31-20 in 2001), Georgia (34-13 in 2003), Tennessee (21-14 in 2007) and Georgia (42-10 in 2011) with the only setback coming against Georgia in 2005 (34-13).
- LSU is ranked No. 1 in the AP poll for the sixth straight week and the Tigers hold the top spot in the USA Today Coaches poll for the fourth consecutive week. LSU has been ranked either No. 1 or No. 2 in the first four College Football Playoff rankings.
- The Tigers are coming off a 50-7 win over Texas A&M on Saturday. LSU has won 13 straight games overall dating back to last year. The 13-game winning streak ties for the fourthlongest winning streak in school history.
- LSU is 12-0 for the second time in school history. The only other 12-0 start in school history came in 2011 when the Tigers went 13-0 before falling in the national championship game.
- Overall, LSU will be playing its 29th consecutive game as a Top 25 team on Saturday. LSU has been a Top 25 team for 41 of the 46 games under Coach 0 with 20 of those coming as a Top 10 team.
- ▶ LSU head coach Ed Orgeron brings a 37-9 mark in 46 games as the Tiger coach into the contest. Of his 37 wins with the Tigers, 28 have come by double-figures, nine have come against Top 10 teams and 15 have come against teams ranked in the Top 25.
- ➤ Coach O's 37 wins through 46 games ranks as the secondmost for any coach in LSU history over that span. Only Les Miles (39 wins in 46 games) won more games than Orgeron during the first 46 games of his LSU coaching career. Orgeron ranks ahead of Bernie Moore (35 wins in 46 games); Charles McClendon (33 wins in 46 games) and Nick Saban (33 wins in
- Orgeron's nine Top 10 wins ranks as the third-most for an LSU coach in school history, trailing only Les Miles (16 in 12 years) and Charles McClendon (10 in 18 years). Orgeron is 9-3 against Top 10 teams at LSU.
- ▶ LSU has won at least 8 games for 20 straight seasons. The 20-year streak is the longest among Power 5 schools along

- with Oklahoma, and ranks second to only Boise State (21) among all FBS schools.
- ▶ Under Orgeron, LSU is 22-1 when having a 100-yard rusher, including a 6-0 mark in 2019, and the Tigers are 35-2 when reaching the 20-point mark.
- ► LSU leads the SEC in scoring offense (48.7), total offense (560.4), passing offense (390.0), first downs (27.7) and redzone offense (59-of-61).
- ▶ LSU's defense, which held Texas A&M to season-lows for points (7) and total yards (169), ranks No. 4 in the SEC in rushing yards per game (124.5), No. 8 in scoring defense (22.1) and No. 9 in total defense (345.9)
- ➤ This year's LSU offense is the first in the history of the SEC to feature a 4,000-yard passer (Joe Burrow with 4,366 yards), a 1,000-yard rusher (Clyde Edwards-Helaire with 1,233), and two 1,000-yard receivers (Ja'Marr Chase with 1,457 and Justin Jefferson with 1,092).
- ▶ LSU QB Joe Burrow is first player in SEC history to throw for 4,000 yards and 40 TDs in a season. He's the SEC single-season record holder for passing yards (4,366) and he's tied the league mark for passing TDs (44).
- QB Joe Burrow leads the SEC and ranks No. 2 in the nation in passing yards (4,366), passing yards per game (363.8), passing TDs (44), total offense (384.5) and points responsible for (284).
- ▶ In 12 games, Burrow has completed 314-of-401 passes for 4,366 yards, 44 TDs and only six interceptions. He's thrown at least one TD pass in 16 straight games and he's gone over the 300-yard mark in 12 of the last 15 games.
- WRs Ja'Marr Chase (70 rec., 1,457 yards, 17 TDs) and Justin Jefferson (81 rec., 1,092 yards, 13 TDs) rank Nos.1-3 in the SEC in receiving yards per game. Chase holds the LSU record for receiving TDs in a season (17) and is one shy of tying the SEC mark.
- ➤ TE Thaddeus Moss holds the LSU single-season record for catches by a tight end with 36 for 423 yards.
- ▶ RB Clyde Edwards-Helaire leads the SEC in rushing TDs with 16 and he's No. 2 in the league in total TDs (17). He's rushed for 100+ yards in six of LSU's eight SEC games. Edwards-Helaire has rushed for 1,233 yards on 182 carries.
- ▶ LB Jacob Phillips ranks No. 2 in the SEC in total tackles (95), while OLB K'Lavon Chaisson is No. 8 in the league in tackle for loss (10.5).
- ▶ CB Derek Stingley leads the SEC in passes defended (18) and he's tied for the lead league in interceptions (4).

# Tommie Robinson, Running Backs In The Press Box

Joe Brady, Passing Game Coordinator Bill Busch, Safeties Steve Ensminger, Offensive Coordinator, QBs

### **ON THE AIR**



Chris Blair, Play-By-Play Doug Moreau, Analyst Gordy Rush, Reporter



Brad Nessler, Play-by-Play Gary Danielson, Analyst Jamie Erdahl, Reporter

### **LSU Media Central**

Media can access the current media guide, updated statistics and game notes all in one location at **www.LSUsports.net/media**.

### **BY THE NUMBERS**

4

Number of Top 10 wins for LSU in 2019. It's the most Top 10 wins for an LSU team during the regular season in school history. Last year, LSU won 4 games against Top 10 teams with the fourth coming against UCF in the Fiesta Bowl

**57** 

Of LSU's 74 offensive touchdowns, 57 have come on drives of less than 3 minutes. 45

LSU has scored points in 45 of a possible 48 quarters this year.

# EVERYBOPY EATS

### **584**

LSU has scored 584 points in 12 games. The Tigers broke the record of 541 set by the 2007 team.

### 44

Joe Burrow has thrown 44 touchdown passes in 2019. Burrow set the school record for touchdown passes in a season against Mississippi State with 29. He is tied with Missouri's Drew Lock for the SEC record.

### 20

Burrow has 20 or more completions in 15-straight games for a school record.

### 4,366

Burrow's passing yards this season, which broke the school record set by Rohan Davey. He is the fourth player in SEC history to throw for 4,000 yards and owns the league record for yards in a season.

### 19

A total of 19 players have at least one reception in 2019 already, including all five running backs.

### Justin Jefferson

81 Receptions, 1,092 Yards, 13 Touchdowns

### **Ja'Marr Chase**

70 Receptions, 1,457 Yards, 15 Touchdowns

### Terrace Marshall Jr.

32 Receptions, 456 Yards, 8 Touchdowns

### 9

LSU is 59-for-61 in the redzone this season, the most redzone scores in the country and the 96.6 percent conversion is third in the nation.

### 17

Ja'Marr Chase has 17 toucdown receptions this season, one shy of the SEC record. Chase surpassed Dwayne Bowe's record of 12 set in 2006 against Ole Miss.

### 78.3

Burrow's completion percentage, which is first in the country and on pace to break the NCAA record of 76.7 set by Texas QB Colt McCoy in 2008

### 1,000

Ja Marr Chase and Justin Jefferson became the fourth duo from the same school with 1,000 receiving yards in SEC history

### 6,725

182 Attempts

The LSU offense set the record for yards in a season against Arkansas, beating the record of 6,152 set in 2007

**Clyde Edwards- Helaire** 

1,233 Yards, 16 Touchdowns

### 489

Quarterback Joe Burrow threw for 489 yards at Ole Miss for the second most in a game in school history.

LSU put up 714 yards of total

most in an SEC game.

offense against Ole Miss for the second most in school history and

### 3

Wide receivers Justin Jefferson, Ja'Marr Chase and Terrace Marshall Jr. became the first trio in school history with 100 or more receiving yards in a game at Texas.

### 6

Burrow set the school record for touchdown passes in a game with six at Vanderbilt.

### 66

The most points in regulation of an SEC game in school history.

### **JOE BURROW**

# TALKING TIGERS

"Anybody can do it when there's a clean pocket and guys are wide open. The great quarterbacks — when they get knocked down, when they're getting sacked a bunch, when they're getting pressures — it doesn't faze them one bit. That's what Joe Burrow is doing for LSU this season."

### Danny Kanell, CBS Sports

"If you didn't watch it (LSU vs. Texas), then you better be ready for old LSU. Joey Burrow has a new offense. He's got great receivers. I walk out of here tonight with this different approach from LSU. They are attacking. This quarterback is for real. In the year of quarterbacks all around the country, you better add Joe Burrow. This kid is a fighter. It's going to be a lot of fun to watch LSU as they get ready for the SEC West."

- Kirk Herbstreit, ESPN

"You look at the confidence that the rest of the team feels because (Joe's) their quarterback, you can tell. Being on the sideline when he runs out, it's different. It's the first time in a long time LSU fans feel like that guy's special at that position."

### - Marcus Spears, SEC Network

Joe Burrow has made the most incredible transformation from one year to the next that I have seen."

### - Paul Finebaum, ESPN

"To outsiders, Burrow might sound cocky, brash or even arrogant. For the people who know him best, his self-confidence is simply a product of his preparation and determination to outwork everyone else."

### -Mark Schlabach, ESPN Senior Writer

"Joe burrow has shown up time and time again on the biggest stages in the biggest games when they needed him most."

- Reggie Bush, FOX Sports

# **SEC Championship Week**

1

### **MONDAY**

Orgeron Press Conference 12:30 p.m. - Tiger Stadium Lawton Room SEC Championship

Player Teleconference 12:30 p.m. SEC Office Practice

3:40 p.m. - McClendon Practice Facility (Open to Media)

Player Interviews 4:45 p.m. -Indoor Field at the McClendon Practice Facility

TUESDAY

Practice

4 p.m. - McClendon Practice Facility (Open to Media) 3

### WEDNESDAY

Practice

3:30 p.m. - McClendon Practice Facility (Open to Media) THURSDAY

Practice

No Media Availability

**Travel to Atlanta**No Media Availability

5 FRIDAY

Pre-SEC Championship Press Conference

1:30 p.m. - Post-Game Interview Room at Mercedes-Benz Stadium 6

SATURDAY Gameday

LSU vs. Georgia SEC Championship 3 p.m. CT | CBS



SUNDAY CFP Playoff Release 11 a.m. | ESPN Availability - TBA

# **LSU Media Services**

# **Ed Orgeron Interviews**

### Monday Press Luncheon:

LSU head coach Ed Orgeron meets with the media each Monday of game week in the Lawton Room at Tiger Stadium. Lunch is served at 11:30 a.m. followed by comments from the Coach Orgeron at 12:30 p.m. CT. Media members can park in Lot 104 (formerly Lot F) on campus, which is located off Nicholson Drive in front of the track stadium. A transcript of Coach Orgeron's opening statement as well as the question and answer session can be found on www.LSUsports.net.

# Listen To Ed Orgeron's Weekly Press Conference

Members of the media can access the audio portion of Coach Orgeron's Weekly Press Luncheon each Monday starting at 12:30 p.m. CT at www.LSUsports.net/live or over the radio in the Baton Rouge area on 104.5 FM.

### **SEC Teleconference**

The 14 SEC coaches are featured on a weekly teleconference each Wednesday at 10 a.m. CT during the regular season. Coach Orgeron speaks for 10 minutes starting at 10 a.m. Contact the LSU Sports Information Department to obtain the phone number to access the call.

### **Thursday Post-Practice**

Coach Orgeron meets with the media at approx. 5:30 p.m. each Thursday during the regular season in the indoor facility at the LSU Operations Center.

### **LSU Player Interviews**

LSU players are available to the media during a typical game week on Monday at 5:30 p.m. on the indoor field at the Football Operations Building. Interview requests for the Monday media opportunity should be made at least 24 hours in advance and emailed to Michael Bonnette (mbonnet@lsu.edu) and Brandon Berrio (bberri1@lsu.edu). Members of the media are not permitted to contact players on their cell phones under any circumstance.

### **LSU Video Newsfeed**

LSU will be distributing video interviews and other highlights via FTP during the 2018 season. A link to download -the newsfeed will be emailed to members of the media each Monday afternoon during the season. Email Michael Bonnette at mbonnet@lsu.edu to be placed on the distribution list.

### WHO TO CONTACT

Communications Office • (225) 578-8226 Michael Bonnette • Assoc. AD/Communications

Coach Orgeron and Player Interview Requests | E-mail: mbonnet@lsu.edu

Brandon Berrio • Asst. Communications Director

Player Interview Requests |E-mail: bberri1@lsu.edu

### LSU Director of Digital Media

Todd Politz - todd@lsusp.com

#### LSU Creative Services

Jason Feirman - jfeirman@lsu.edu (Logos) Chris Parent - cparen3@lsu.edu (Photos)

### Network Operations/SEC Network

Kevin Wagner - jwagne2@lsu.edu

### **LSU Sports Productions**

David Landry - david@lsusp.com

### I SU Radio

Chris Blair - chris@lsusp.com

### **LSU Sports Information Mailing Address**

LSU Athletic Administration Building Baton Rouge, LA 70803

### ON THE INTERNET

### www.LSUsports.net/media

The Official Website of LSU Athletics is home to all the football information you need. Schedules, results, rosters, bios, statistics and game notes can be found and are always up to date. The GAMEDAY section, updated daily, has all relevant info for the upcoming game.

### CollegePressBox.com

Collegepressbox.com is the official media website for SEC Football. Access and download weekly game notes, quotes, statistics, media guides, headshots, logos, flip cards and more for the conference and each of its member schools. Login information will be distributed to accredited media or you can apply for a password by sending an e-mail to password@ collegepressbox.com.

### **LSU Football on Twitter & Facebook**



facebook.com/LSUfootball twitter.com/LSUfootball instagram.com/LSUfootball twitter.com/Coach\_EdOrgeron twitter.com/LSUMediaAlerts LSUsports.net/connect



# **Ed Orgeron**

### **Head Coach**

@Coach\_EdOrgeron
Overall Record: 53-36
LSU Record: 37-9
(Fourth year)

#### **THE ORGERON FILE**

Year at LSU: Fifth (Third as head coach)
Birthdate: July 27, 1961, in Larose, La.
Wife: Kelly
Children: Tyler, Parker, Cody
High School: South Lafourche High School (Galliano, La.)
College: Northwestern State (La.), 1984

#### **YEAR-BY-YEAR HEAD COACHING RECORD**

YEAR	SCHOOL	OVERALL RECORD
2005	Ole Miss	3-8
2006	Ole Miss	4-8
2007	Ole Miss	3-9
2013	Southern Cal	6-2
2016	LSU	6-2
2017	LSU	9-4
2018	LSU	10-3
2019	LSU	12-0
Overall		53-36

#### **PLAYING EXPERIENCE**

1981-84 Northwestern (La.) State (defensive line)

#### **COACHING EXPERIENCE**

1984	Northwestern (La.) State (graduate assistant)
1985	McNeese State (graduate assistant)
1986-87	Arkansas (assistant strength coach)
1988-92	Miami (Fla.) (graduate assistant, 1988;
	defensive line 1989-92)
1994	Nicholls State (linebackers)
1995-97	Syracuse (defensive line)
1998-2004	Southern Cal (defensive line, 1998-2002;
	recruiting coordinator, 2001-04)
2005-07	Ole Miss (head coach)
2008	New Orleans Saints (defensive line)
2009	Tennessee (defensive line/recruiting
	coordinator)
2010-12	Southern Cal (defensive coordinator/
	defensive line/recruiting coordinator, 2010-13;
	interim head coach, 2013
2015-pres.	LSU (defensive line; recruiting coordinator,
	2016; interim head coach, Sept. 25, 2016, head
	coach, Nov. 26, 2016)

### **BOWL EXPERIENCE**

SEASON	BOWL	TEAM	OPPONENT	RESULTS
<b>AS ASS</b>	ISTANT C	DACH		
1986	Orange	Arkansas	Oklahoma	L, 42-8
1987	Liberty	Arkansas	Georgia	L, 20-17
1988	Orange	Miami	Nebraska	W, 23-3
1989	Sugar	Miami	Alabama	W, 33-25
1990	Cotton	Miami	Texas	W, 46-3
1991	Orange	Miami	Nebraska	W, 22-0
1992	Sugar	Miami	Alabama	L, 34-13
1995	Gator	Syracuse	Clemson	W, 41-0
1996	Liberty	Syracuse	Houston	W, 30-17
1997	Fiesta	Syracuse	Kansas State	L, 35-18
1998	Sun	Southern Cal	TCU	L, 28-19
2001	Las Vegas	Southern Cal	Utah	L, 10-6
2002	Orange	Southern Cal	lowa	W, 38-17
2003	Rose	Southern Cal	Michigan	W, 28-14
2004	Orange	Southern Cal	Oklahoma	W, 55-19
2009	Chick-fil-A	Tennessee	Virginia Tech	L, 37-14
2012	Sun	Southern Cal	Georgia Tech	L, 21-7
2015	Texas	LSU	Texas Tech	W, 56-27
<b>AS HEA</b>	D COACH			
2016	Citrus	LSU	Louisville	W, 29-9
2017	Citrus	LSU	Notre Dame	L, 21-17
2018	Fiesta	LSU	UCF	W. 40-32

Ed Orgeron grew up a Tiger fan. He developed a passion for the Tigers at an early age, becoming a fan of some of the all-time LSU greats in the 1970s. Players like Bert Jones, Ronnie Estay, Tommy Casanova and Charles Alexander ignited a purple and gold fire under Orgeron that still burns today.

Now as he enters his third full season as head coach of the Tigers, Orgeron has leveraged his passion and love for LSU into a determination and drive that sees him spend nearly every waking moment focused on LSU football and his vision for the program.

With a "One Team, One Heartbeat" motto and high-energy practices that focus on being crisp and efficient, the players have bought into the Orgeron system, both on and off the field and the results are hard to ignore.

Orgeron has guided the Tigers to a 37-9 overall mark in his 46 games as the LSU head coach. Of his 37 victories, 15 have come against teams ranked in the Top 25, including nine over Top-10 opponents. Furthermore, of Coach O's 37 wins, 23 have come against SEC foes and 28 have come by double-digits.

Under Orgeron, the Tigers have played 41-of-46 games ranked in the Top 25, including all 13 games in 2018.

In 2018, Orgeron guided a young and inexperienced LSU team to a 10-3 overall mark and a final ranking of No. 6 nationally. It marked LSU's first 10-win season since 2013 and the highest final ranking for the Tigers since 2011. The Tigers capped the year with a 40-32 victory over No. 7 ranked Central Florida in the Fiesta Bowl, LSU's first New Year's Six Bowl victory since the new format was put in place in 2014.

For the first time in school history, Orgeron directed the Tigers to four wins over Top-10 teams beginning with a season-opening victory over No. 8 Miami. LSU followed that with a road victory over No. 7 Auburn, a home win over No. 3 Georgia and the bowl win over No. 7 UCF. Overall, LSU had five wins over Top 25 teams, which also included a victory over No. 22 Mississippi State.

With a 10-3 mark, Orgeron extended LSU's streak of consecutive years with at least eight victories to 19, the longest current streak among Power 5 schools. The Tigers have also appeared in a bowl game for 19-straight seasons.

Individually, Orgeron's 2018 team produced the school's first Butkus Award winner in Devin White along with three first-team all-Americas in White, cornerback Greedy Williams, and safety Grant Delpit. Delpit became only the ninth unanimous All-America in school history in 2018.

### THE COACH O WAY

With the "One Team. One Heartbeat" motto, the Tigers seemingly became a different team overnight under Orgeron and the results that LSU sought soon followed.

As the head coach of the Tigers, Orgeron said he was going to "flip the script" and he assigned a theme for the daily practices. The purpose of the descriptive practice themes for each day during the week is one of the ways that Orgeron and his staff hold the players accountable and focused both prior to and during the workout. The daily practice nicknames are as follows: Tell the Truth Monday, Competition Tuesday, Turnover/No Turnover Wednesday, No Repeat Thursday, and Focus Friday.

Orgeron has also opened the doors for former LSU players to come back and be active in the program. Having former players actively involved is a way for the current Tigers to get a better understanding of who helped build the foundation

for the program, while also letting them see firsthand what it means to be a LSU Tiger and the responsibility that goes along with it.

#### **ORGERON COACHING HISTORY**

Orgeron, a native of Larose, Louisiana, is LSU's 33rd head football coach, and the first Louisiana native to serve as head coach of the Tigers since West Monroe native Jerry Stovall held the position for four seasons in the early 1980s.

Orgeron, who has also served as head coach at Ole Miss and Southern Cal, is 25-9 at LSU. His career mark as a collegiate head coach is 41-36, however he's 31-11 over his last 42 games. Orgeron went 6-2 as Southern Cal's interim head coach in 2013, taking over a USC team that stumbled to a 3-2 mark over the first five games of the year. Orgeron rallied the Trojans as USC closed out the regular season with wins in six of its final eight games.

Orgeron originally joined the Tiger staff in 2015 as defensive line coach, before adding the title of recruiting coordinator in the spring of 2016.

Prior to joining the LSU staff, Orgeron's last coaching stop came at Southern Cal where he served as recruiting coordinator and defensive line coach for the Trojans for four years (2010-13). Orgeron was elevated to interim head coach at USC for the final eight games of the 2013 season.

Orgeron served two stints at Southern Cal, the first as the Trojans' defensive line coach from 1998 to 2004. Orgeron coached under Paul Hackett at USC for three years from 1998 to 2000 and was one of just a handful of coaches retained by Pete Carroll when he took over as the Trojans' head coach in 2001.

Orgeron left USC in 2005 to become the head coach at Ole Miss, where he went 10-25 in three years with Rebels from 2005-07.

Orgeron spent the 2008 season coaching the defensive line for the New Orleans Saints and then joined Tennessee as defensive line coach and recruiting coordinator in 2009. He returned to Southern Cal following the 2009 season.

Orgeron made a name for himself as a top defensive line coach at the University of Miami from 1988-92, where he coached eight All-Americans, including NFL first-rounders Cortez Kennedy, Russell Maryland and Warren Sapp. In 1988, he was a graduate assistant at Miami, working with the defensive line.

Orgeron also was a graduate assistant at Northwestern (La.) State, his alma mater, in 1984 and McNeese State in 1985, working with the defensive line at both schools, then was an assistant strength coach at Arkansas for two years (1986–87).

Born July 27, 1961, he and his wife, Kelly, have three sons, Tyler, and twins Parker and Cody. Tyler is a member of the LSU football coaching staff, while twins Parker and Cody just completed their second season as part of the McNeese State football team. Parker is a two-year starter at wide receiver for the Cowboys, while Cody enters his first season as the starting quarterback for the Cowboys in 2019.

Away from the field, Coach O and his wife Kelly are active in many community endeavors with most of their time being spent supporting "Basket of Hope", which has the mission of giving hope to children diagnosed with cancer or other serious illness through the delivery of a Basket of Hope filled with toys, games, craft items, stuffed animals, gift cards, and other items. Coach O and Kelly make several trips to local hospitals each year to hand deliver these baskets and to spend time with the children and their families.

### **ORGERON'S SUPERLATIVES AT LSU**

Мо	Most Points Scored			
1.	72	at Texas A&M	11/24/18	
2	66	at Vanderbilt	9/21/19	
3.	65	vs. Northwestern St.	9/14/19	
4.	58	at Ole Miss	11/16/19	
5.	56	vs. Arkansas	11/23/19	

_		
Fewest	<b>Points</b>	Allowed

1.	0	vs. Southeastern La.	9/8/18
	0	vs. BYU (in New Orleans)	9/2/17
3.	3	vs. Mississippi St.	10/20/18
	3	vs. Georgia Southern	8/31/19
5.	6	vs. Utah St.	10/5/19

#### **Most First Downs**

1.	35	at Ole Miss	11/16/19
2.	33	vs. Ole Miss	9/29/18
3.	32	vs. Utah St.	10/5/19
	32	vs. UCF (in Glendale, Ariz.)	1/1/19
5.	31	vs. Texas A&M	11/30/19
	31	vs. Northwestern St.	9/14/19
	31	at Texas A&M	11/24/18
	31	vs. Rice	11/17/18

### **Fewest First Downs Allowed**

1.	6	vs. BYU (in New Orleans)	9/2/17
2.	8	vs. Georgia Southern	8/31/19
3.	11	vs. Louisville (in Orlando)	12/31/16
4.	10	vs. Utah St.	10/5/19
4.	12	vs. Texas A&M	11/30/19
	12	at Tennessee	11/18/17
	12	vs. Chattanooga	9/9/17

### **Most Rushing Attempts**

I.	5/	vs. BYU (in New Orleans)	9/2/1/
2.	56	vs. Texas A&M	10/25/17
3.	55	at Ole Miss	10/21/17
4.	52 52	vs. UCF (in Glendale, Ariz.) vs. Missouri	1/1/19 10/1/16

### **Opponent's Fewest Rushing Attempts**

1.	14	vs. BYU (in New Orleans)	9/2/17
2.	19	at Arkansas	11/10/18
3.	22	vs. Utah St.	10/5/9
	22	vs. Missouri	10/1/16
5.	23	vs. Northwestern St.	9/14/19

### **Most Rushing Yards**

1.	418	vs. Missouri	10/1/16
2.	393	at Ole Miss	10/21/17
3.	390	at Arkansas	11/12/16
4.	311	vs. Ole Miss	10/22/16
5.	298	at Texas A&M	11/24/16

### **Fewest Rushing Yards Allowed**

1.	-5	vs. BYU (in New Orleans)	9/2/17
2.	16	at Arkansas	11/10/18
3.	19	vs. Utah St.	10/5/19
4.	38	at Tennessee	11/18/17
5.	46	vs. Northwestern St.	9/14/19

### **Most Passes Attempted**

1.	42	at Ole Miss	11/16/19
	42	vs. Auburn	10/26/19
3.	39	at Alabama	11/9/19
	39	vs. Utah St.	10/5/19
	39	at Texas	9/07/19
	39	at Texas A&M	11/24/18
	39	vs. Georgia Southern	8/31/19

### **Most Passes Completed**

1.	32	at Ole Miss	11/16/19
	32	vs. Auburn	10/26/19
2.	31	at Alabama	11/9/19
	31	at Texas	9/07/19
3.	30	vs. Georgia Southern	8/31/19
4.	29	vs. Northwestern St.	9/14/19
5	28	vs. Utah St.	10/5/19

### **Opponent's Fewest Pass Attempts**

1.	11	vs. Georgia Southern	8/31/19
2.	15	vs. Rice	11/17/18
3.	16	at Florida	10/7/17
4.	17	vs. Florida	11/19/16
5.	19	vs. Alabama	11/5/16

### **Opponent's Fewest Passes Completed**

1.	4	vs. Georgia Southern	8/31/19
2	7	vs. Rice	11/17/18
	7	vs. Florida	11/19/16
4.	8	vs. Mississippi St.	10/20/18
5.	9	vs. Auburn	10/14/17

### **Most Passing Yards**

1.	488	vs. Northwestern St.	9/14/19
2.	471	at Texas	9/07/19
3.	418	at Vanderbilt	9/21/19
4.	425	vs. Texas A&M	11/30/19
4	394	vs. UCF (in Glendale, Ariz.)	1/1/19

### **Opponent's Fewest Passing Yards**

1.	24	vs. Georgia Southern	8/31/19
2.	59	vs. Mississippi St.	10/20/18
3.	97	vs. Texas A&M	11/30/19
4.	101	vs. Rice	11/17/18
5.	102	vs. BYU (in New Orleans)	9/2/17

### **Most Yards of Total Offense**

1.	714	at Ole Miss	11/16/19
2.	634	vs. Missouri	10/1/16
3.	622	at Texas A&M	11/24/16
4.	612	vs. Arkansas	11/23/19
5	610	vs. Northwestern St.	9/14/19

### **Opponent's Fewest Yards of Total Offense**

Highest Punting Average (min. 3)				
5.	169	vs. Texas A&M	11/30/19	
4.	159	vs. Utah St.	10/5/19	
3.	198	vs. Rice	11/17/18	
2.	98	vs. Georgia Southern	8/31/19	
1.	97	vs. BYU (in New Orleans)	9/2/17	

	,		
1.	58.0	vs. Southern Miss	10/15/16
2	51.7	vs. Georgia Southern	8/31/19
3.	49.2	at Tennessee	11/18/17
4.	49.16	at Auburn	9/15/18
5.	47.7	vs. Missouri	10/1/16

### **Highest Time of Possession**

1.	44:31	vs. UCF (in Glendale, Ariz.)	1/1/19
2.	42:33	vs. Missouri	10/1/16
3.	41:03	vs. Utah St.	10/5/19
4.	40:21	vs. Arkansas	11/23/19
5.	37:40	at Ole Miss	10/21/17

### **Longest Scoring Drive (By Yards)**

1.	99	vs. Utah St. (13 plays)	10/5/19
2.	97	vs. Ole Miss (7 plays)	10/22/16
3.	96	vs. Southeastern La. (7 plays)	9/8/18
4.	95	at Arkansas (2 plays)	11/12/16
5.	93	vs. Missouri (5 plays)	10/1/16

### **Longest Scoring Drive (By Time)**

1.	7:24	at Arkansas (14-77)	11/10/18
2.	7:13	vs. BYU (in New Orleans) (13-66)	9/2/17
3.	7:12	vs. UCF (in Glendale, Ariz.) (12-78)	1/1/19
4.	6:55	at Arkansas (13-84)	11/12/16
5.	6:42	vs. Utah St. (13-99)	10/5/19

### **Longest Scoring Drive (By Plays)**

1.	17	at Ole Miss (66 yds.)	11/17/19
2.	15	at Texas A&M (90 yds.)	11/24/18
	15	vs. Mississippi St. (64 yds.)	10/20/18
	15	vs. Georgia (50 yds.)	10/13/18
5.	14	at Arkansas (77 yds.)	11/10/18
	14	at Auburn (52 yds.)	9/15/18

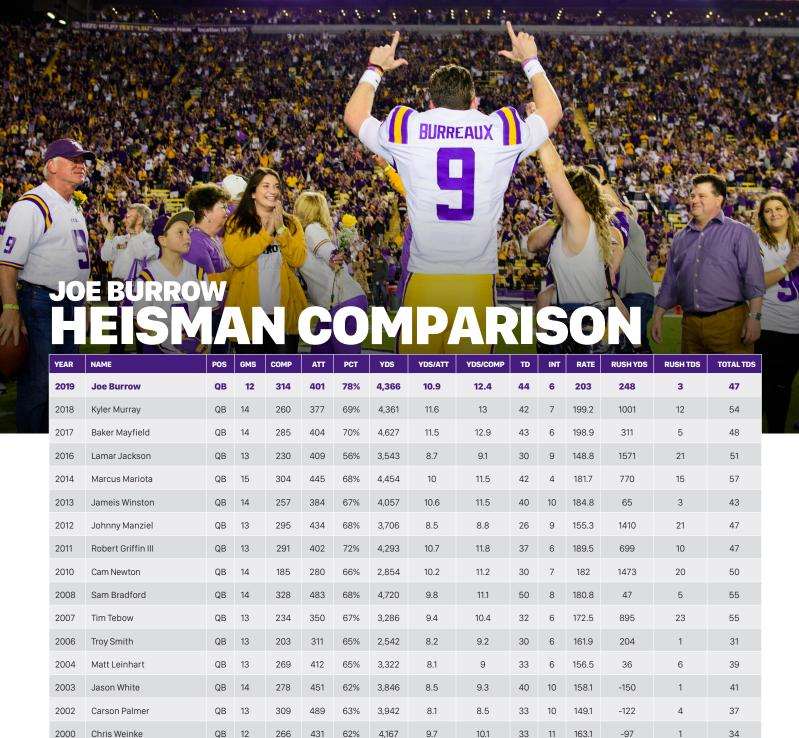
### **ORGERON'S RECORD VS. OPPONENTS**

Alabama	1-6
Arkansas	4-3
Auburn	3-3
Florida	2-3
Georgia	1-2
Kentucky	1-1
LSU	0-3
Mississippi State	3-3
Missouri	1-2
Ole Miss	4-0
South Carolina	0-0
Tennessee	1-1
Texas A&M	3-1
Vanderbilt	2-2
vs. SEC	26-30

vs. AAC	4-0
UCF	1-0
Memphis	3-0
vs. Big-12	1-0
Texas	1-0
vs. Pac-12	6-1
Utah	1-0
UCLA	0-1
Stanford	1-0
Oregon St.	1-0
Colorado	1-0
California	1-0
Arizona	1-0

Louisville	1-0
Miami	1-0
Syracuse	1-0
Wake Forest	0-1
vs. ACC	3-1
LA Tech	2-0
Rice	1-0
Southern Miss	1-0
vs. C-USA	4-0
BYU	1-0
Notre Dame	0-2
vs. Independent	1-2

vs. Sun Belt	1-1
Troy	0-1
Georgia Southern	1-0
vs. Southland	4-0
Southeastern LA	1-0
Northwestern LA	3-0
vs. Southern Conference 2-0	
The Citadel	1-0
Chattanooga	1-0
vs. MWC	1-1
Wyoming	0-1
Utah St.	1-0



### **Burrow's Toughness**

	3	
CATEGORY	STAT	NATIONAL RANK
Under Pressure	1,095 yards	1st
Under Pressure	14 TDs	1st
Under Pressure	77.6% adjusted completion	1st
Under Pressure	145.8 NFL Passer Rating	1st
After Opponent Scores	79.0% Completions	1st
After Opponent Scores	136.1 NFL Rating	3rd
QB Hit	154.4 NFL Rating	1st



Worsham Worsham

Pollow

Joe Burrow's stats on throws where he was hit this season:

24-of-33 72.7% completions

509 yards 4 touchdowns

4 touchdowns 15.4 yards per attempt

154.4 NFL Rating

All are tops in the country. The passer rating is 30 points better than any other QB while being hit in the last six seasons.

7:26 AM - 2 Dec 2019

125 Retweets 665





The SEC's most/least successful passers when up a touchdown or down a touchdown

### Most

- 1. Burrow 66.4%
- 2. Tagovailoa 58.9%

per Success Rate -min 25 att

- 3. Trask 50.9%
- 4. Smith 50% 5. Mond 49.3%

### 5. Mond 49.3

### Least

- 1. Shrader 28.1%
- 2. Plumlee 30.4%3. Bowden 31%
- 4. Hicks 37.8%
- 5. Hilinski 38.5% 8:35 AM - 28 Nov 2019



**Burrow's Efficiency** 

CATEGORY	STAT	NATIONAL RANK
Completion Percentage	78.30%	1st
Adjusted Completion Percentage	83.50%	1st
Non-Screen Completion Percentage	77.20%	1st
Passer Rating	202.98	2nd
Adjusted Completion Percentage (Not Under Pressure)	85.10%	1st
Completion Percentage Between the Numbers	85.10%	-
Red Zone Scoring %	95.83%	2nd
Team TD to INT per game ratio	5.8:1	-
Completion Percentage on 1st down	80.60%	1st
Passer Rating on 1st down	228.9	1st
1st downs on 1st down	103	1st

**Burrow's Explosiveness** 

CATEGORY	STAT	NATIONAL RANK
Total Offense	560 YPG	2nd
Scoring Offense	48.7 PPG	2nd
Total Offense	384 YPG	2nd
AVG Yds per Play	8 YPP	
Deep Passing Completion %	58.90%	1st
Deep Passing TDs	18	1st

**Burrow's Clutch Moments** 

CATEGORY	STAT	NATIONAL RANK
Close games	66.4% success rate	1st (SEC)
Close games	80.6% accuracy	1st (SEC)
3rd and long	233.5 Passer Rating	4th
Red zone	25 TDs	2nd
Red zone	0 INTs	1st
Tie Game	229.4 Passer Rating	3rd
Tie Game	0 INTs	1st
vs. Ranked Teams	80.0% completion	1st
One Score Game, 2nd half	80.8% completions	1st
One Score Game, 2nd half	11.8 YPA	1st
One Score Game, 2nd half	86.3% Adjusted Completions	1st
One Score Game, 2nd half	127.0 NFL Rating	1st

FOR JOE BURROW'S COMPLETE BIO:

**L5U**sports.net /JOE

44

Joe Burrow has thrown 44 touchdown passes in 2019. Burrow set the school record for touchdown passes in a season against Mississippi State with 29. He is tied with Missouri's Drew Lock for the SEC record.

20

Burrow has 20 or more completions in 15-straight games.

4,366

Burrow's passing yards this season, which broke the school record set by Rohan Davey. He is the fourth player in SEC history to throw for 4,000 yards and owns the league record for yards in a season.



**78.3** 

Burrow's completion percentage, which is first in the country and on pace to break the NCAA record of 76.7 set by Texas QB Colt McCoy in 2008.

489

Quarterback Joe Burrow threw for 489 yards at Ole Miss for the second most in a game in school history.

6

Burrow set the school record for touchdown passes in a game with six at Vanderbilt.

145.8

Joe Burrow's 2019 NFL Passer Rating is the best of any Heisman Winner in the modern era. Burrow is 28 points better than next best rating under pressure (Baker Mayfield, 117.8, 2016, since 2013).



### TRACKING THE TIGERS

WEEK	AP	COACHES	CFP
Preseason	6	6	
Week 2	6	6	
Week 3	4	5	
Week 4	4	5	
Week 5	5	6	
Week 6	5	6	
Week 7	5	6	
Week 8	2	3	
Week 9	2	3	
Week 10	1	2	
Week 11	1	2	2
Week 12	1	1	1
Week 13	1	1	1
Week 14	1	1	2
Week 15	1	1	

### **AMWAY COACHES POLL**

RK. 1	TEAM LSU (43)	REC. 12-0	POINTS 1577	PREV 1
2	Ohio State (17)	12-0	1548	2
3 4	Clemson (4)	12-0	1482	3
	Georgia	11-1	1394	4
5	Utah	11-1	1326	6
6	Oklahoma	11-1	1294	7
7	Florida	10-2	1135	8
8	Baylor	11-1	1117	10
9	Alabama	10-2	1068	5
10	Wisconsin	10-2	952	14
11	Penn State	10-2	946	12
12	Auburn	9-3	897	16
13	Oregon	10-2	878	13
14	Notre Dame	10-2	776	15
15	Minnesota	10-2	688	9
16	Memphis	11-1	630	18
17	Boise State	11-1	558	19
18	Michigan	9-3	542	11
19	lowa	9-3	502	20
20	Appalachian State	11-1	331	22
21	Cincinnati	10-2	283	17
22	Virginia	9-3	192	NR
23	Navy	9-2	188	24
24	USC	8-2	171	25
25	Air Force	10-2	129	NR

### AP POLI

AF	PULL			
RK.	TEAM	REC.	POINTS	PREV
1	LSU	12-0	1,528	1
2	Ohio State	12-0	1,498	2
3 4	Clemson	12-0	1,437	3
	Georgia	11-1	1,356	4
5	Utah	11-1	1,275	6
6	Oklahoma	11-1	1,257	7
7	Florida	10-2	1,135	8
8	Baylor	11-1	1,074	11
9	Alabama	10-2	995	5
10	Wisconsin	10-2	971	13
11	Auburn	9-3	957	16
12	Penn State	10-2	890	12
13	Oregon	10-2	799	14
14	Notre Dame	10-2	734	15
15	Minnesota	10-2	683	9
16	Memphis	11-1	615	17
17	Michigan	9-3	603	10
18	lowa	9-3	537	19
19	Boise State	11-1	463	20
20	Appalachian State	11-1	288	22
21	Cincinnati	10-2	237	18
22	Virginia	9-3	231	NR
23	Navy	9-2	216	24
24	USC	8-4	157	25
25	Air Force	10-2	65	NR

### NOTEBOOK

#### LSU Heads To Atlanta In Search Of 12th League Title

- ▶ Top-ranked LSU heads to the SEC Championship Game on Saturday in search of the school's 12th league title.
- ▶ Since the establishment of the SEC in 1933, LSU has won a total of 11 conference titles with the most recent one coming in 2011.
- LSU's SEC titles have come in 1935, '36, '58, 61, '62, '70, '86, '88, 2001, '03, '07 and 2011.

#### LSU In SEC Championship Game For Sixth Time; Tigers Are 4-1 In SEC Title Games

- LSU will be making its sixth appearance in the SEC Championship Game, all of which have come since 2001.
- ▶ LSU is 4-1 in SEC title games, beating Tennessee, 31-20, to claim the championship in 2001 followed by a 34-13 win over Georgia in 2003. Georgia beat the Tigers, 34-14, in the 2005 championship game. LSU beat Tennessee, 21-14, to claim the 2007 SEC title followed by a 42-10 win over Georgia in 2011 for its most recent league championship.
- ▶ LSU's four victories in the SEC Championship Game rank as the third-most in league history, trailing Alabama (8) and Florida (7). LSU ranks ahead of Georgia (3), Auburn (3) and Tennessee (2).

### The following is a look at LSU's SEC Championship Game History:

Year	Matchup	Results	LSU MVP	
2001	#21 LSU vs. #2 Tennessee	LSU won 31-20	QB Matt Mauck	
2003	#3 LSU vs. #5 Georgia	LSU won 34-13	RB Justin Vincent	
2005	#3 LSU vs. #13 Georgia	Georgia won 34-14		
2007	#5 LSU vs. #14 Tennessee	LSU won 21-14	QB Ryan Perrilloux	
2011	#1 LSU vs. #12 Georgia	LSU won 42-10	DB Tyrann Mathieu	

#### LSU's At Home In A Dome

- ▶ LSU will be making its 40th overall appearance in a domed stadium against Georgia in the SEC Championship Game at the Mercedes-Benz Stadium.
- ▶ LSU has won seven straight in domed venues dating back to a 37-27 season-opening victory over TCU in AT&T Stadium in 2013.
- ▶ The Tigers are 31-8 all-time in domed stadiums.
- ▶ LSU will be making its first appearance in the Mercedes Benz Stadium.
- ▶ Here's a look at LSU's record in domed stadiums and the last appearance at each venue:

Record	Last Appearance
14-5	Def. BYU, 27-0, in 2017 season-opener
9-2	Lost Clemson, 25-24, in 2012 Chick-fil-A Bowl
4-0	Def. Miami, 37-17, in 2018 season-opener
2-0	Def. Texas Tech, 56-27, in 2015 Texas Bowl
1-0	Def. UCF, 40-32, in 2019 Fiesta Bowl
1-0	Def. Syracuse, 34-24, in 2015
0-1	Lost Tennessee, 24-17, in 1972 Bluebonnet Bowl
	14-5 9-2 4-0 2-0 1-0

### LSU To Face Its Fifth Top 10 Opponent In 2019 - Ties For Most Top 10 Games In A Season

- ▶ LSU will face its fifth Top 10 opponent in 2019 on Saturday against No. 4 Georgia.
- ▶ The five Top 10 contests are tie for the most in school history in a single-season.
- ▶ LSU also faced five Top 10 opponents in 2018.
- ▶ LSU is 4-0 this year against Top 10 teams and the Tigers have won five straight and eight of their last nine against teams ranked in the Top 10.
- ▶ LSU is 9-3 against Top 10 teams under Ed Orgeron. The school-record for Top 10 wins in a season is four in 2018 and 2019.

### Orgeron Is 6-2 vs. SEC East As LSU Head Coach

- ▶ Ed Orgeron brings a 6-2 mark as LSU's head coach against teams from the SEC Eastern Division into the Georgia contest on Saturday.
- ▶ Coach O was 1-1 against the SEC Eastern Division in 2016, 2-0 in 2017, 1-1 in 2018 and 2-0 this year.
- ▶ Orgeron's SEC Eastern Division wins at LSU have come against Missouri (2016), Florida (2017 and 2019), Georgia (2018), Tennessee (2017) and Vanderbilt (2019). His two losses came at the hands of Florida in 2016 and 2018.

### LSU Has Only Trailed Four Times in 2019

- ▶ LSU goes into the Georgia game having trailed only four times in 2019 and the Tigers haven't trailed by more than a touchdown all season.
- ▶ LSU is currently riding a streak of 17 straight quarters without trailing an opponent. The last time LSU trailed in a game this year came in the third quarter of the Auburn contest on October 26.
- ▶ LSU hasn't been behind in the fourth quarter this year and the only four times the Tigers have trailed in a game came against Texas in week 2 (down 7-3 in 2Q), against Northwestern State (trailed 7-3 at end of 1Q), against Florida (trailed 28-21 in 3Q) and Auburn (trailed 13-10 in 3Q).
- ▶ The following is a look at how LSU responded in each of the four games they have trailed in this year:

### Game Score LSU Response

Texas	UT up 7-3 at 10:29 mark 2Q	LSU scored TD 2:59 later to take lead for good
NW State	NW State up 7-3 at 00:16 mark 2Q	LSU scored TD 2L:31 later to take lead for good
Florida	UF up 28-21 at 10:54 mark in 3Q	LSU scored 21 straight points to end the game
Auburn	AU up 13-10 at 11:42 mark in 3Q	LSU scored TD 7 minutes later to take lead for good

### LSU To Face Former Assistant For 18th Time on Saturday Against Georgia

- LSU will face one of its former assistant coaches for the 18th time on Saturday when the Tigers meet Kirby Smart and the Georgia Bulldogs
- ▶ Smart coached the defensive backs at LSU in 2004.
- ▶ LSU is 14-3 all-time against former assistant coaches. The only two former LSU assistants that have beat the Tigers are Mack Brown, Jimbo Fisher and Will Muschamp.
- ▶ LSU is 11-0 vs. former assistant coaches in Tiger Stadium and 3-3 away from Tiger Stadium.
- ▶ As head coach at Texas, Brown beat the Tigers, 35-20, in the 2003 Cotton Bowl in Dallas. Muschamp beat LSU as head coach at Florida in 2010 by a 14-6 count in Gainesville. Fisher's first meeting with LSU as head coach of Texas A&M came in 2018, a 74-72 win in seven overtimes.

#### LSU Will Make Its 32nd Appearance on ESPN's College GameDay This Saturday

- ▶ ESPN College GameDay will be in Atlanta for the SEC Championship between No. 2 LSU and No. 4 Georgia.
- ▶ It will be the 32nd time LSU is involved in a game with ESPN College GameDay on location.
- ▶ The Tigers have now made at least one appearance on the popular show in 16 of the last 17 seasons.
- ▶ LSU is 19-12 in games in which ESPN College GameDay is on hand.
- ▶ Lee Corso has picked LSU and put on the Mike the Tiger head 21 times. The Tigers are 15-6 overall when picked by Corso to win the game.
- ▶ Corso has picked the Tigers three times this season, with LSU winning all three of those games. Corso donned the Mike the Tiger head in Austin, in Baton Rouge for the Florida matchup and in Tuscaloosa for the game against Alabama.
- ▶ LSU last appeared on ESPN College Gameday for the Tigers' top-two matchup against the Crimson Tide in Tuscaloosa, a 46-41 victory.
- ▶ The following is a look at visits by ESPN College GameDay that involved an LSU game:

Year	Matchup	Location	Result
1996	#11 LSU vs. #10 Alabama	Baton Rouge - PMAC ramps	L, 26-0
1997	#14 LSU vs. #1 Florida	Baton Rouge - PMAC ramps	W, 28-21
2003	#11 LSU vs. #7 Georgia	Baton Rouge - PMAC ramps	W, 17-10
2003	#5 Georgia vs. No. 3 LSU	Atlanta, Ga.	W, 34-13
2003	#2 LSU vs. #3 Oklahoma	New Orleans, La.	W, 21-14
2004	#4 LSU vs. Oregon State	Baton Rouge - Parade Grounds	W, 21-14 W, 22-21 OT
2004	#5 LSU at #4 Alabama	Tuscaloosa, Ala.	W, 16-13 OT
2006	#9 LSU at #5 Florida	Gainesville, Fla.	L, 23-10
2007	#2 LSU vs. #9 Virginia Tech	Baton Rouge - Parade Grounds	W, 48-7
2007	#1 LSU vs. #9 Florida	Baton Rouge - Parade Grounds	W, 28-24
2007	#2 LSU vs. #1 Ohio State	New Orleans, La.	W, 38-24
2007	#6 LSU at #9 Auburn	Auburn, Ala.	W, 26-21
2008	#15 LSU vs. #1 Alabama	Baton Rouge - Old Front Nine	L, 27-21 OT
2009	#4 LSU vs. #1 Florida	Baton Rouge - Parade Grounds	L, 13-3
2010	#16 LSU vs. #18 North Carolina	Atlanta, Ga.	W, 30-24
2010	#4 LSU vs. #3 Oregon	Arlington, Texas	W, 40-27
2011	#2/3 LSU at #16 West Virginia	Morgantown, W.Va.	W, 40-27 W, 47-21
2011	#1 LSU vs. #2 Alabama	Tuscaloosa, Ala.	W, 9-6 (OT)
2011	#1 LSU vs. #12 Georgia	Atlanta, Ga.	W, 42-10
2011	#1 LSU vs. #2 Alabama	New Orleans, La.	L, 21-0
2012	#5 LSU vs. #1 Alabama	Baton Rouge – Parade Grounds	L, 21-17
2012	#6 LSU at #9 Georgia	Athens, Ga.	L, 44-41
2013	#10 LSU at #1 Alabama	Tuscaloosa, Ala.	L, 38-17
2013	#24/23 LSU vs. #3 Ole Miss	Baton Rouge - Parade Grounds	W, 10-7
2014	#2 LSU at #4 Alabama	Tuscaloosa, Ala.	L, 30-16
2016	#6 LSU vs. Wisconsin	Green Bay, Wisc	L, 16-14
2016	#19 LSU vs. #1 Alabama	Baton Rouge - LSU Quad	L, 10-14
2018	#4 LSU vs. #1 Alabama		<u> </u>
2019	#4 LSU vs. #1 Alabama #6 LSU at #10 Texas	Baton Rouge - LSU Quad Austin, Texas	L, 29-0
			W, 45-38
2019	#5 LSU vs. No. 7 Florida #1 LSU at No. 2 Alabama	Baton Rouge, La LSU Quad	W, 42-28
2019		Tuscaloosa, Ala.	W, 46-41
2019	#2 LSu vs. No. 4 Georgia	Atlanta, Ga.	

### LSU's Undefeated Regular Season is Fourth in School History

- $\blacktriangleright$  No. 1 LSU finished the regular season 12-0 for the fourth unbeaten regular season in school history.
- It marks the first undefeated regular season since 2011 and the fourth in school history.
- LSU went 10-0 in 1908, 10-0 in 1958 (finished 11-0; National Champions), and 12-0 in 2011 (13-1, National Championship Game Appearance).

### LSU Looks To Join Elite SEC Group At 13-0

- ▶ LSU looks to join an elite group of teams in the history of the SEC at 13-0 against Georgia on Saturday.
- ▶ With a 12-0 record, LSU is just one win shy of becoming only the ninth team in league history to reach the 13-0 mark
- ▶ Alabama has done it four times, Auburn twice, and both Tennessee and LSU have done it once.
- ▶ Alabama went 14-0 in 2009, 2016 and 2018 and 13-0 in 1992; Auburn went 14-0 in 2010 and 13-0 in 2004; Tennessee went 13-0 in 1998; LSU went 13-0 in 2011.

### LSU Matches School Record for Most 40-Point Games in School History

- ▶ With a 50-point game against Texas A&M, LSU has now scored 40 or more points 10 times this year for a new school record.
- ▶ The ten games with 40 or more points broke the record of nine set in 2011.
- ▶ LSU has scored 584 points in 12 games in 2019, which broke the record of 541 set in 2007.
- ▶ This is the third time in school history that LSU has scored more than 500 points in a season.
- ▶ The Tiger offense is in reach passing Florida for second in SEC history (611 points). The 2018 Alabama holds the league record with 684 points.
- LSU is averaging 48.5 points per game, which is on pace to break the record of 38 set in 2007.

### Tigers Finish Regular Season 8-0 in SEC Play for Second Time in School History

- ▶ LSU finished the regular season 8-0 in SEC play for the second time in school history with the other time coming in 2011.
- ▶ The perfect record against SEC teams gave the Tigers an undefeated season in the league for the 13th time in the program's 126 seasons: 2011, 1970, 1961, 1958, 1936, 1935, 1932, 1908, 1905, 1898, 1896, 1895

### Orgeron Named to Bear Bryant Award Watch List; Named Semifinalist for Munger Award

- LSU's Ed Orgeron, who has guided the Tigers to an 11-0 start and a No. 1 national ranking, has been named to the 2019 Bear Bryant Award Watch List and a semifinalist for the George Munger Coach of the Year Award.
- ▶ Orgeron, who is in his fourth season as head coach of the Tigers, has a 36-9 overall mark at LSU with nine of his victories coming against Top 10 opponents, including four in 2019.

TIGER TRENDS			
	2019	Orgeron	Streak
August	1-0	1-0	W1
September	3-0	11-2	W8
October	4-0	12-1	W6
November December-January	4-0	11-5	W4
LSU's Conference Record	0-0	2-1	W1
at home	4-0	12-3	W4
on the road	4-0	11-4	W4
LSU's Non-Conference Record			
at home	3-0	9-1	W6
on the road	1-0	1-0	W6
neutral	0-0	4-1	W2
LSU vs. Ranked Opponents			
at home	2-0	6-3	W2
on the road	2-0	6-3	W2
neutral	0-0	3-1	W2
LSU's Record in Games decided by 7 pts or less	3-0	7-3	W3
decided by 7 pts or less	1-0	3-2	W2
Away/neutral during day	3-0	6-2	W3
Away/neutral at night	2-0	10-3	W3
Home during day	2-0	5-1	W5
Home at night	5-0	15-3	W6
LSU's Record When Scoring			
less than 20 points	0-0	1-7	L1
20+ points	12-0	33-2	W12
30+ points LSU's Record When Allowing.	11-0	33-1	W12
14 or fewer points	5-0	16-1	W15
24 or fewer points	7-0	28-5	W15
25+ points	4-0	7-4	W10
LSU's Record When			
Leading after the 1st qtr	9-0	29-2	W13
Trailing after the 1st qtr	3-0	6-3	W3
Tied after the 1st qtr	1-0	2-3	W1
Leading at halftime	10-0	30-1	W28
Trailing at halftime	0-0	2-7	L3
Tied at halftime Leading after the 3rd qtr	2-0 12-0	5-1 35-1	W3 W21
Trailing after the 3rd qtr	0-0	2-6	L3
Tied after the 3rd qtr	0-0	0-1	L1
LSU's Record With			
less than 300 yds total offense	0-0	3-3	L1
300+ yards total offense	12-0	34-6	W13
400+ yards total offense	12-0	28-3	W13
500+ yards total offense	11-0	19-0	W20
600+ yards total offense	4-0 1-0	5-0 1-2	W19 W1
less than 100 yards rush 100+ yards rushing	11-0	36-7	W12
150+ yards rushing	7-0	30-6	W8
200+ yards rushing	4-0	17-2	W4
250+ yards rushing	1-0	10-0	W14
less than 200 yards pass	0-0	8-5	W1
200+ yards passing	12-0	28-4	W13
300+ yards passing	11-0	15-0	W15
350+ yards passing	9-0	12-0	W12
400+ yards passing LSU's Record When Allowing.	5-0	6-0	W6
less than 200 total yards	3-0	5-0	W21
less than 300 total yards	5-0	18-2	W13
less than 400 total yards	8-0	29-5	W13
400+ yards total offense	4-0	6-3	W4
less than 100 yards rush	4-0	17-0	W25
100+ yards rush	7-0	17-9	W7
less than 200 yards pass	5-0	20-5	W8
less than 300 yards pass 300+ yards pass	9-0 3-0	30-7 5-0	W10 W8
σσοτ γαιασ μασσ	3-0	5-0	VVO

### **2019 HONORS**

#### QB • Joe Burrow

Game 1 vs. Georgia Southern:

- ▶ SEC Offensive Player of the Week Game 2 vs. Texas:
- ▶ SEC Offensive Player of the Week
- ▶ Davey O'Brien National Quarterback of the Week
- Maxwell Award Offensive Player of the Week Game 4: at Vanderbilt
- ▶ SEC Offensive Player of the Week
- Game 7 vs. Florida:
- ▶ SEC Offensive Player of the Week
- ▶ Davey O'Brien National Quarterback of the Week Game 9 at Alabama:
- ▶ SEC Offensive Player of the Week
- ▶ Davey O'Brien National Quarterback of the Week
- ▶ Maxwell Award Offensive Player of the Week
- ▶ Walter Camp National Player of the Week

### WR • Ja'Marr Chase

Game 10 at Ole Miss

▶ SEC Offensive Player of the Week

### **RB • Clyde Edwards-Helaire**

Game 9 at Alabama

▶ SEC Offensive Player of the Week

### S • Mo Hampton Jr.

Game 11 vs. Arkansas

▶ SEC Defensive Player of the Week

#### DL • Rashard Lawrence

Game 9 at Alabama

### ▶ Lott IMPACT Player of the Week

LB/S • Jacoby Stevens

Game 8 at Mississippi State:

- ▶ SEC Defensive Player of the Week Game 9 vs. Auburn:
- ▶ SEC Defensive Player of the Week Game 11 vs. Arkansas
- ▶ SEC Defensive Player of the Week

### DB • Derek Stingley Jr.

Game 7 vs. Florida:

▶ SEC Freshman of the Week

### PK • Cade York

Game 2 at Texas:

▶ SEC Special Teams Player of the Week

### **HC** • Ed Orgeron

Week 2 at Texas:

▶ Dodd Trophy National Coach of the Week

### TIGERS IN THE SEC (NCAA)

HOLKS IN THE	DEO (
Total Offense	Yds./G
1. (2) Joe Burrow	384.5
Passing Yards	Yards
1. (2) Joe Burrow	4,366
Passing Touchdowns	Total
1. (2) Joe Burrow	44
<b>Completion Percentage</b>	Pct.
1. (1) Joe Burrow	78.3
Rushing Yards	Total
3. Clyde Edwards-Helaire	1,233
Rushing Touchdowns	Total
1. Clyde Edwards-Helaire	16
Receptions	Total
1. Justin Jefferson	81
4. Ja'Marr Chase	70
Receiving Yards	Yards
1. (2) Ja'Marr Chase	1,457
3. Justin Jefferson	1,092
Receiving Touchdowns	Total
1. (1) Ja'Marr Chase	17
2. (5) Justin Jefferson	13
5. Terrace Marshall	8
Tackles	Total
5. Jacob Phillips	95
Passes Defended	Total
1. (5) Derek Stingley Jr.	18
4. Kristian Fulton	12
Interceptions	Total
1. Derek Stingley Jr.	4

#### LSU's 13-game Win Streak Fourth-Longest in School History; Third in the Nation

- LSU's 13-game winning streak ranks as the nation's third-longest in the nation and fourth-longest streak in school
- ▶ LSU won a school-record 19 straight games over the 1957-58-59 seasons.
- ▶ The second-longest winning streak came from 1907-09 when the Tigers won 15 in a row.
- ▶ The 2010 team started the streak that the 2011 took over and pushed to 14 for third overall.
- LSU also won 13 straight from 2006-07, which ranks fourth in school history and tied with this current streak.
- The following is a look at the longest winning streaks in school history:

Length	First Win	Loss that Snapped Streak
19 games	def. Tulane, 25-6, on Nov. 30, 1957	lost Tennessee, 14-13, on Nov. 7, 1959
15 games	def. Baylor, 48-0, on Nov. 30, 1907	lost Sewanee, 15-6, on Oct. 30, 1909
14 games	def. Texas A&M, 41-24, on Jan. 7, 2011	lost Alabama, 21-0, on Jan. 9, 2012
13 games	def. UCF, 40-32 on Jan. 1, 2019	
13 games	def. Kentucky, 49-0, on Oct. 14, 2006	lost Kentucky, 43-37 (3ot), Oct. 13, 2007

#### LSU's No. 1 In AP Poll

- LSU is No.1 in the AP poll for a sixth-straight week. The Tigers were selected as the No.1 team by AP writers following its win over No. 9 Auburn.
- ▶ LSU will take on Georgia as the No. 1 team in the country, the 33rd time the Tigers will play as the top team.
- ▶ Head coach Ed Orgeron is the third coach in school history to have a team ranked No. 1 in the country. Les Miles and Paul Dietzel also had teams ranked No. 1 in the 1958, 1959, 2007, 2011 and 2012 seasons respectively.
- ▶ LSU first appeared at No. 1 in the AP Poll on Oct. 28, 1958 following a 10-7 win over Florida. LSU remained No.1 in the AP Poll for the remainder of the year on its way to claiming the national title in 1958.
- ▶ LSU was last ranked No. 1 in the AP poll heading into the BCS Championship Game in 2012.
- LSU has now been ranked for 35 straight weeks in the AP poll.

### LSU Is 28-4 In Games Played As No. 1 Ranked Team

- ▶ LSU is 28-4 all-time when ranked as the No. 1 team in the nation by the Coaches or AP polls.
- ▶ The Tigers are 4-0 in 2019 at No. 1 with wins over No. 2 Alabama, Ole Miss, Arkansas and Texas A&M.
- ▶ LSU played a school-record 10 straight games as the nation's No. 1-ranked team in 2011, posting a 9-1 record during that span
- LSU was 5-0 as the No. 1-ranked team in 1958, followed by a 7-1 record at the top spot in 1959.
- LSU was 2-2 as the No.1-ranked team in 2007 and finished 2011 with a record of 9-1.

#### Eight-Win Season Streak Extended to 20 - The Longest Streak Among Power 5 Schools

- ▶ With the win over No. 9 Auburn, LSU has now won at least eight games for 20 consecutive years, the most amongst Power 5 schools.
- ▶ Oklahoma also won its eighth game in 2019, joining LSU with streaks of eight wins for 20 consecutive years. ▶ Boise State is 10-1 and owns 21st straight seasons of eight wins, which leads the FBS.
- LSU's current streak of seasons with at least 8 wins dates back to 2000 when the Tigers finished 8-4.
- LSU's streak of seasons with at least 8 wins also ranks as the longest of its kind in the history of the SEC, bettering Tennessee 16 (1989-2004); Florida 14 (1990-2003); Georgia 13 (1997-2009); and Alabama 13 (1971-83).

### **Three Standouts Named Finalists for National Awards**

- ▶ Three members of the LSU football team quarterback Joe Burrow, wide receiver Ja'Marr Chase and safety Grant Delpit - have been named finalist for national awards.
- ▶ The trio will take part in the Home Depot College Football Awards Show on ESPN on Thursday, Dec. 12 at the College Football Hall of Fame in Atlanta. The winners of many of college football's national awards – along with the Walter Camp All-America Team – will be announced at the College Football Awards Show.
- ▶ Burrow, a senior from Athens, Ohio, is a finalist for the Maxwell Award (College Player of the Year) and the Davey O'Brien National Quarterback Award (Nation's Best Quarterback); Delpit, a junior from Houston, is a finalist for the Thorpe Award (Nation's Best Defensive Back), while Chase, a sophomore from Metairie, is a finalist for the Biletnikoff Award (Outstanding Receiver).
- ▶ Burrow, the record-setting quarterback for the 12-0 and top-ranked Tigers, currently leads the Southeastern Conference and ranks No. 2 in the nation in passing yards (4,366), passing yards per game (363.8), and passing TDs
- ▶ Chase owns the LSU single-season record for TD receptions with 17. He's first in the nation in receiving TDs (17) and he leads the SEC and ranks No. 2 in the nation in receiving yards (1,457). Chase is the first player in LSU history with two 200-yard receiving games during the regular season. He's also one TD away from tying the SEC single-season mark of 18 held by Reidel Anthony of Florida.
- ▶ Delpit, a unanimous All-America as a sophomore in 2018, ranks fourth on the LSU team in tackles with 53. He's also recorded two tackles for loss, has six pass breakups and two interceptions for the No. 1 ranked Tigers.

### **Brady Named Finalist for Broyles Award**

- ▶ LSU passing game coordinator and wide receiver coach Joe Brady has been selected as one of five finalists for the 2019 Broyles Award, which is presented to the top assistant coach in college football, the Frank and Barbara Broyles Foundation announced on Monday,
- ▶ Brady and offensive coordinator Steve Ensminger have transformed the LSU offense into the most explosive unit in college football. The Tigers are averaging 48.7 points per game (No.1 in the SEC and No. 2 in the nation) and 560.5 total yards per game (No. 1 in the SEC and No. 2 in the nation).
- ▶ LSU's passing offense ranks first in the conference and second in the nation with an average of 390.0 yards per game. The Tigers have already set the school marks for points in a season (584), total yards in a season (6,725) and passing yards in a season (4,680).
- ▶ Individually, LSU quarterback Joe Burrow the Heisman Trophy front-runner has re-written the school record books as he's the first quarterback in SEC history to throw for 4,000 yards and 40 TDs in a season.

#### Burrow, Edwards-Helaire, Chase and Jefferson Make SEC History

- ▶ LSU became the first team in SEC history to have a 4,000 yard passer (Joe Burrow), a 1,000-yard rusher (Clyde Edwards-Helaire, and two 1,000-yard receivers (Ja'Marr Chase and Justin Jefferson) in the same season.
- ▶ The 2013 LSU Tigers are the only other SEC team with a 3,000-yard passer (Zach Mettenberger, a 1,000-yard rusher (Jeremy Hill 1,401), and two 1,000-yard receivers (Jarvis Landry, 1,193 and Odell Beckham Jr., 1,152)
- ▶ The Tigers made SEC history against Arkansas when Burrow eclipsed the 4,000 yard mark in the air and Edwards-Helaire pushed past the 1,000 yard mark on the ground. Jefferson and Chase hit the 1,000-yard mark receiving against Ole Miss.

### Burrow Breaks 4,000 Passing Yards and 40 Passing Touchdown Marks

- LSU guarterback Joe Burrow has thrown for 4,366 yards and 44 touchdowns in 2019.
- Against Texas A&M, Burrow broke the SEC single-season passing record owned by Kentucky's Tim Couch (1998, 4.275).
- ▶ Burrow became the fourth player in SEC history to pass for more than 4,000 yards in a season against Arkansas.
- ▶ Burrow has also thrown 44touchdown passes in 2019. He is the fourth player in SEC history to throw 40 or more touchdown passes in a season. Against Texas A&M, Burrow tied Drew Lock for the SEC record for touchdown passes in a season.

		OWN PASSES EASON - SEC					
1.	44	Joe Burrow, LSU	2019	1.	4,366	Joe Burrow (314-401)	2019
	44	Drew Lock, Missouri	2017	2.	4,275	Tim Couch, Kentucky (400-553)	1998
2.	43	Tua Tagovailoa, Alabama	2018	3.	4,114	Johnny Manziel, TAMU (300-429)	2013
4.	40	Andre Woodson, Kentucky	2007	4.	4,042	Chad Kelly, Ole Miss (298-458)	2015

#### School Record for Total Offense Continues to Rise

- ▶ The LSU offense has rewritten nearly every school record in 2019.
- ▶ The Tigers have combined for 2,045 yards on the ground and 4,680 through the air in 12 games in 2019.
- ▶ LSU has 6,725 yards of total offense and against Arkansas beat the previous record of 6,125 set by the 2007 team
- ▶ The season passing number is a new LSu record, beating out the previous record of 3,578 set in 2001. ▶ In addition to the yards record set against Arkansas, this 2019 team also set the season record for total touchdowns against the Razorbacks with 68 (66, 2007).

### **Edwards-Helaire Named Finalist for Hornung Award**

- ▶ LSU running back Clyde Edwards-Helaire has been named one of four finalists for the Paul Hornung Award, which is presented annually to the most versatile player in college football. He is the first Hornung Award finalist for LSU since 2013 when Odell Beckham Jr. won the award.
- ▶ Edwards-Helaire has excelled in LSU's new offense, becoming a threat in both the running and passing games. He's also serves as LSU's kickoff return specialist. Edwards-Helaire ranks No. 2 in the SEC in all-purpose yards with 1,785total and an average of 148.8 a game.
- ▶ Edwards-Helaire sits atop the SEC in rushing touchdowns with 16. His 17 total touchdowns also ranks second. He's rushed for 1,233 yards and 16 touchdowns on 182 carries and he's caught 43 passes for 338 yards and a score.

### Offense Goes for 714 Yards of Total Offense at Ole Miss

- ▶ The LSU offense, led by quarterback Joe Burrow, registered 714 yards of total offense at Ole Miss for the most in an SEC game in school history.
- ▶ The total offense number is just behind the school record of 746 yards set against Rice in 1977.
- ▶ The yardage is the most in an SEC game since the 2016 team recorded 634 against Missouri in 2016.
- ▶ Burrow passed for 489 yards in Oxford and Clyde Edwards-Helaire led the rushing charge with 172 yards.

### Burrow Breaks LSU Single-Season Passing Record

- LSU quarterback Joe burrow is 314 of 401 with 4,366 yards and 44 touchdowns in 2019.
- ▶ Burrow broke the single-season passing yards record on an 18-yard pass to Ja'Marr Chase in the first quarter against Ole Miss. The previous record was set by Rohan Davey in 2001 with 3,347 yards.
- Burrow became the fourth quarterback in school history to throw for more than 3,000 yards in a season against Alabama. He is the only QB in LSU history and the fourth in SEC history to throw for more than 4,000 yards in a season.
- ▶ Burrow joined Zach Mettenberger (3,082, 2013), JaMarcus Russell (3,129, 2006) and Davey as the players to throw for more than 3,000.
- ▶ Burrow has thrown for 300 or more yards in 10 games this season. He broke the school record for 300-yard passing games in a season against Alabama.
- ▶ He's also thrown for 400 or more yards twice in 2019, tying Davey for the record in a season.

### Burrow Owns LSU Single Season Passing Touchdown Record and One Away From Sole Possession of SEC

- ▶ LSU quarterback Joe Burrow set the single-season passing touchdown record with 29 after his four-touchdown performance against Mississippi State.
- Burrow broke the LSU record of 28 set by Matt Mauck in 2003 and tied by JaMarcus Russell in 2006 on an 18-vard pass to Justin Jefferson on October 19 in Starkville.
- ▶ It took Burrow until his seventh game and on just his 204th attempt to hit 28 touchdown passes. Mauck set the record originally in 13 games and on his 319th attempt of the 2003 season. Russell then tied the record in his 13th game and on his 337th attempt of the 2006 season.
- ▶ In 12 games this season, Burrow has thrown for four or more touchdowns six times. He tied the school record for touchdown passes in a game with five in the season opener and went on to break the record with six at Vanderbilt
- ▶ He has thrown 44touchdowns in 2019 and is responsible for 47 total with three coming on the ground.
- Burrow broke the original record of 29 owned by Russell and Mauck on a 37-yard pass to Derrick Dillon in the third quarter of the Mississippi State game.
- ▶ Burrow has thrown 60 touchdown passes in his career. He passed JaMarcus Russell for second place against Ole Miss and trails Hodson who owns the record with 69.
- ▶ Burrow is tied with Drew Lock of Missouri for the SEC record for touchdown passes in a season with 44.

CFP RANKINGS						
RK.	TEAM	REC.	PREV			
1	Ohio State	11-0	2			
2	LSU	11-0	1			
3 4	Clemson	11-0	3			
4	Georgia	10-1	4			
5	Alabama	10-1	5			
6	Oregon	10-1	6			
7	Oklahoma	10-1	9			
8	Minnesota	10-1	10			
9	Baylor	10-1	14			
10	Penn State	9-2	8			
11	Florida	9-2	11			
12	Wisconsin	9-2	12			
13	Michigan	9-2	13			
14	Oregon	9-2	6			
15	Auburn	7-3	15			
16	Notre Dame	9-2	16			
17	lowa	8-3	17			
18	Memphis	10-1	18			
19	Cincinnati	10-1	19			
20	Boise State	10-1	20			
21	Oklahoma State	8-3	21			
22	USC	8-4	23			
23	Iowa State	7-4	22			
24	Virginia Tech	9-1	NR			
25	Appalachian State	10-1	24			

### **LSU RECORD WATCH**

### **PASSING YARDS**

#### **CAREER**

1.	9,115	Tommy Hodson (674-1,163) 1986-89	
3.	7,260	Joe Burrow (533-780)2018-Present	
2.	6,921	Jeff Wickersham (587-1,005) 1982-85	
4.	6,625	JaMarcus Russell (493-797) 2004-06	

### SEASON

1.	4366	Joe Burrow (314-401)	2019
2.	3,347	Rohan Davey (217-367)	2001
3.	3,129	JaMarcus Russell (232-343)	2006
4.	3,082	Zach Mettenberger (192-296)	2013
5.	2.894	Joe Burrow (219-379)	2018

### TOUCHDOWN CATCHES SEASON

1.	17	Ja'Marr Chase	2019
2.	13	Justin Jefferson	2019
3.	12	Dwayne Bowe	2006
4.	11	Brandon LaFell	2009
	11	Devery Henderson	2003
	11	Wendell Davis	1986
7.	10	Jarvis Landry	2013
	10	Michael Clayton	2003
	10	Josh Reed	2000
	10	Carlos Carson	1977
11.	9	Dwayne Bowe	2005
	9	Eddie Fuller	1989
	9	Tony Moss	1989
	9	Andy Hamilton	1971
	8	Terrace Marshall Jr.	2019

### **RECEIVING YARDS**

### SEASON

1.	*1,740	Josh Reed (94 catches)	2001
2.	1,457	Ja'Marr Chase (70 catches)	2019
3.	1,244	Wendell Davis (80 catches)	1986
4.	1,193	Jarvis Landry (77 catches)	2013
5.	1,152	Odell Beckham Jr. (59 catches)	2013
6.	1,127	Josh Reed (65 catches)	2000
7.	1,092	Justin Jefferson (81 catches)	2019
8.	1,079	Michael Clayton (78 catches)	2003
9.	1,064	Eric Martin (52 catches)	1983
10.	993	Wendell Davis (72 catches)	1987
5. 6. <b>7.</b> 8. 9.	1,152 1,127 <b>1,092</b> 1,079 1,064	Odell Beckham Jr. (59 catches) Josh Reed (65 catches) <b>Justin Jefferson (81 catches)</b> Michael Clayton (78 catches) Eric Martin (52 catches)	20 20 20 20 19

\*-SEC Record

### Chase Breaks Single-Season Receiving Touchdown Record; One Away from SEC Record

- LSU wide receiver Ja'Marr Chase has 17 touchdown receptions in 2019 for the most in a single season in school
- ▶ Chase broke Dwayne Bowe's record of 12 set in 2006 on a 61-yard pass from Joe Burrow in the fourth quarter.
- ▶ Chase is one touchdown away from tying the SEC record for touchdown receptions in a season with Florida's Reidel Anthony (1996)
- ▶ Junior wide receiver Justin Jefferson is behind Chase in the record books with 13 touchdowns this season.
- ▶ Jefferson and Chase's combined 30 touchdowns in 2019 are the most by a duo in school history. The pair passed Devery Henderson and Michael Clayton's record of 21 set in 2003.
- ▶ Jefferson and Chase join Chris Doering (17) and Ike Hilliard (15) of Florida (1995) as the only duo in SEC history with 12 or more touchdown receptions in the same season.

### Jefferson, Chase are Fourth Duo in SEC History with 1,000 Yard Seasons

- ▶ In the 10th game of the season against Ole Miss, LSU wide receivers Justin Jefferson and Ja'Marr Chase became the second duo in school history with more than 1,000 receiving yards in a season.
- ▶ Chase leads the Tigers in yards with 1,457on 70 catches and Jefferson is second with 1,092 yards on 81 receptions. Chase is first in the nation in yards and Jefferson is 16th in the nation and third in the SEC.
- ▶ Chase became the seventh player with 1,000 receiving yards in a season and Jefferson became the eighth when they did so at Ole Miss. The Louisiana natives now own the eighth and ninth 1,000 yard receiving season in school history. Josh Reed hit the 1,000 yard mark in both 2000 and 2001.

### 1,000-YARD RECEIVERS • SEASON

PLAYER	Year	Yards	Catches	AVG	Games to 1,000	
Josh Reed	2001	1,740	94	18.5	8	
Ja'Marr Chase	2019	1,457	70	20.8	10	
Wendell Davis	1986	1,244	80	15.6	9	
Jarvis Landry	2013	1,193	77	15.5	11	
Odell Beckham, Jr.	2013	1,152	59	19.5	9	
Josh Reed	2000	1,127	65	17.3	10	
Justin Jefferson	2019	1,092	75	13.5	10	
Michael Clayton	2003	1,079	78	13.8	13	
Eric Martin	1983	1,064	52	20.5	10	

- ▶ The duo joined Odell Beckham Jr. and Jarvis Landry with 1,152 and 1,193 yards respectively in 2013 as the only teammates to hit the 1,000 yard mark.
- ▶ Florida is the only other school in the SEC with a pair that hit 1,000 or more in the same season. Ike Hilliard (1,008) and Chris Doering (1,045) were the first set of teammates to do it in 1995. Jabar Gaffney (1,191) and Reche Caldwell (1,059) did it again in 2001 for the Gators.
- ▶ Jefferson and Chase are one of two sets of teammates with more than 1,000 yards receiving in the nation in
- ▶ The two have combined for 2549 yards and 30 touchdowns on 151 catches. They have combined for more receiving yards than seven SEC teams have passed for the entire season (Auburn, Arkansas, Ole Miss, Mississippi State, Vanderbilt and Kentucky).
- ▶ Ja'Marr Chase is the first LSU receiver with 4-straight 100-yard games in a single season since Josh Reed in 2001. Reed holds the record for consecutive 100-yard receiving games with six in 2001. Chase has now gone for five straight: 123 vs. Auburn, 140 at Alabama, 227 at Ole Miss, 144 vs. Arkansas and 197 vs. Texas A&M.
- ▶ Chase is the second receiver in LSU history to hit 200 or more receiving yards in a game twice in the same season. Josh Reed hit the 200-yard mark twice in 2001 with 293 at Alabama 239 vs. Illinois in the Sugar Bowl.
- ▶ Chase had 229 receiving yards at Vanderbilt and 227 at Ole Miss. He is the first LSU player with 200 or more receiving yards in a game since Odell Beckham Jr. went for 204 against Furman in 2013.

### Same Game 100-Yard Receiving Performances Names (Rec./yds.)

Names (Rec./yds.) Ja'Marr Chase (8/227) and Justin Jefferson (9/112)	Opponent, Season ( at Ole Miss, 2019	Combined rec./Yds. 17/339
Ja'Marr Chase (7/127) and Justin Jefferson (10/123)	vs. Florida, 2019	17/250
Justin Jefferson (9/163), Ja'Marr Chase (8/147), Terrace Marshall Jr. (	6/123)	at Texas, 2019
23/433		
Travin Dural (6/124) and Malachi Dupre (4/120)	Mississippi State, 2014	10/244
Jarvis Landry (10/156) and Odell Beckham, Jr. (6/118)	Georgia, 2013	16/274
Odell Beckham, Jr. (5/118) and Jarvis Landry (8/109)	TCU, 2013	13/227
Josh Reed (14/239) and Michael Clayton (8/120)	Illinois, 2001*	22/359
Josh Reed (19/293) and Michael Clayton (7/126)	Alabama, 2001	26/419
Josh Reed (8/160) and Michael Clayton (9/105)	Kentucky, 2001	17/265
Josh Reed (10/113) and Reggie Robinson (10/102)	Mississippi State, 2000	20/215
Josh Reed (5/137) and Jarel Myers (6/117)	Western Carolina, 2000	0 11/254
Jerel Myers (8/114) and Josh Reed (5/100)	Houston, 1999	13/214
Sheddrick Wilson (9/201) and Eddie Kennison (4/113)	Rice, 1995	13/314
Tony Moss (6/117) and Alvin Lee (6/108)	Ohio State, 1998	12/225
Todd Kinchen (5/108) and Eddie Fuller (5/102)	Ole Miss, 1989	10/210

\* - denotes bowl game

### Edwards-Helaire Hits 1,000 Yards Rushing in 2019

Orlando McDaniel (5/155) and Malcolm Scott (8/112)

LSU running back Clyde Edwards-Helaire is in the top-25 in the nation in rushing yards this season with 1,234.

Florida State, 1981

- ▶ Edwards-Helaire became the 13th player in school history to rush for 1,000 or more yards in a season.
- It's the 20th 1,000 yard season by LSU running backs in school history.
- ▶ Leonard Fournette set the LSU record for rushing yards in a season with 1,953 yards in 2015. It took Fournette just five games to reach the 1,000-yard mark.

### 1,000-Yard RUSHERS • Season

PLAYER	Year	Yards	Carries	AVG	Games to 1,000
Leonard Fournette	2015	1,953	300	6.5	5
Charles Alexander	1977	1,686	311	5.4	7

### **SEC RECORD WATCH**

### SINGLE-SEASON PASSING TOUCHDOWN LIST:

1.	44	Joe Burrow	LSU	2019
	44	Drew Lock	Missouri	2017
3.	43	Tua Tagovailoa	Alabama	2018
4.	40	André Woodson	Kentucky	2007
5.	39	Danny Wuerffel	Florida	1996
6.	37	Tim Couch	Kentucky	1997
7.	37	Johnny Manziel	Texas A&M	2013
8.	36	Peyton Manning	Tennessee	1997
	36	Tim Couch	Kentucky	1998
	36	Aaron Murray	Georgia	2012

#### SINGLE-SEASON PASSING YARDS LIST:

1.	4,366	Joe Burrow (314-401)	2019
2.	4,275	Tim Couch, Kentucky (400-553)	1998
3.	4,114	Johnny Manziel, TAMU (300-429)	2013
4.	4,042	Chad Kelly, Ole Miss (298-458)	2015
5.	3,966	Tua Tagovailoa, Alabama (245-355)	2018
6.	3,964	Drew Lock, Missouri (242-419)	2017
7.	3,896	Rex Grossman, Florida (259-395)	2001
8.	3,893	Aaron Murray, Georgia (249-386)	2012
9.	3,884	Tim Couch, Kentucky (363-547)	1997
10.	3,869	Ryan Mallet, Arkansas (266-411)	2010

### #NFLSU

- -Physically Unable to Perform
- \*\*-Injured Reserve

13/267

- \*\*\*-Non-football Injury
- \*\*\*\*-Practice Squad

Jeremy Hill *	2013	1,401	203	6.9	10	
Derrius Guice	2016	1,387	183	7.6	11	
Kevin Faulk	1996	1,282	248	5.2	9	
Kevin Faulk	1998	1,279	229	5.6	9	
Dalton Hilliard	1984	1,268	254	5.0	9	
Derrius Guice *	2017	1,251	237	5.3	10	
Clyde Edwards-Helaire	2019	1,234	182	6.8	10	
Charles Scott	2008	1,174	217	5.4	10	
Charles Alexander	1978	1,172	281	4.2	10	
Stevan Ridley	2010	1,147	249	4.6	12	
Kevin Faulk *	1997	1,144	205	5.6	8	
Dalton Hilliard	1985	1,134	258	4.4	11	
Terry Robiskie	1976	1,117	224	5.0	10	
Jacob Hester	2007	1,103	225	4.9	13	
Nick Brossette	2018	1,039	240	4.3	13	
Leonard Fournette	2014	1,034	187	5.5	13	
Justin Vincent	2003	1,001	154	6.5	14	
Harvey Williams	1987	1,001	154	6.5	11	

#### 1,000-Yard Rushing Streak Reaches Seven Years

- ▶ LSU is on a streak of seven consecutive years with a 1,000-yard rusher.
- ▶ Junior Clyde Edwards-Helaire owns 1,234 yards for the Tigers in 2019.
- Last year, Nick Brossette, in his first season as a starter, rushed for 1,039 yards and 14 TDs in helping the Tigers to a 10-3 mark
- ▶ Here's a look at LSU's 1,000-yard rushers during the seven-year streak:

2013	Jeremy Hill	1,401 yards
2014	Leonard Fournette	1,034 yards
2015	Leonard Fournette	1,953 yards (school record)
2016	Derrius Guice	1,387 yards
2017	Derrius Guice	1,153 yards
2018	Nick Brossette	1,039 yards
2019	Clyde Edwards-Helaire	1,234 yards

#### More on the LSU Offense

- LSU has scored 57 of its 74 offensive TDs on drives of less than 3 minutes.
- ▶ On 151 offensive possessions this year, LSU has gone 3-and-out only 19 times.
- ▶ QB Joe Burrow has thrown consecutive incomplete passes on the same drive only 13 times this year. He has thrown three-straight incompletion on the same drive only once this season (at Texas).
- ▶ He's only thrown consecutive incomplete passes in the fourth quarter twice this year.
- LSU's WR trio of Ja'Marr Chase (17 TDs)Justin Jefferson (13 TDs), and Terrace Marshall Jr. (8 TDs) have combined for 38 touchdowns.
- ▶ Burrow is averaging a TD pass for every 9 passes thrown.
- ▶ Eleven players have scored an offensive TD for LSU this year.
- ▶ RB Clyde Edwards-Helaire has eight, 100-yard rushing games in his career and LSU is 8-0 in those games.
- ▶ Edwards-Helaire rushed for 103 yards and three touchdowns and caught nine passes for 77 yards and one touchdown against Alabama.

### LSU's Wide Receiver Trio Make the Most of Their Catches

- ▶ LSU's wide receiver trio of Justin Jefferson, Ja'Marr Chase and Terrace Marshall Jr. have made the most of their catches this year.
- ▶ The trio has combined for 38 TD receptions with Chase leading the way with 17 followed by Jefferson with 13 and Marshall with eight.
- ▶ Of Jefferson's 81 receptions, 54 have either resulted in a touchdown or a first down.
  - ▶ 13 of Jefferson's receptions have been 20 yards or longer
- ▶ Of Chase's 70 receptions, 56 have resulted in either a touchdown or a first down.
  - ▶ 28 of Chase's receptions have been 20 yards or longer
- ▶ Of Marshall's 32 receptions, 27 have resulted in a first down or touchdown.
  - ▶ Eight of Marshall's 29 receptions have gone for 20 yards or more

### Moss Making Impact at Tight End

- ▶ Junior Thaddeus Moss is making his impact felt in the LSU offense as the tight end has caught 35 passes for 423 yards and a touchdown this year.
- ▶ Moss' 35 receptions are the most by a tight end in a season in school history. His 423 yards are third behind David LaFleur (439, 1996) and Malcolm Scott (433, 1981).
- ▶ Moss has caught at least one pass in nine of the 12 games he played in this year.
- ▶ Over the last seven games, Moss has combined to catch 22 passes for 222 yards.

### LSU Redzone Offense is Second in the Nation

- ▶ LSU is second in the nation in redzone offense at 96.7 percent success. The Tigers have converted 59 of 61 trips inside the opponent 20-yard line.
- Of the 61 trips inside the redzone, LSU has scored 47 touchdowns and kicked 12 field goals. LSU's touchdown breakdown in the redzone this year have been 25 passing and 22 rushing.
- ▶ LSU did not convert in the redzone for the first time against Auburn. The second time in 2019 came when the Tiger knelt the ball in the redzone at the end of the 58-37 win.

### Orgeron Owns NineTop-10 Wins Since Taking Over in 2016

- ▶ Since taking over as the LSU head coach in 2016, Ed Orgeron owns nine top-10 wins.
- ▶ Orgeron's top-10 wins are the most in the nation in that span.
- > Orgeron's teams have won seven of the last eight meetings against top-10 teams, including the Fiesta Bowl win over UCF.

### **FUTURE FOOTBALL SCHEDULE**

020	LSU	Football Schedule
ept.	5	UT-SAN ANTON

Sept. 5	UI-SAN ANTONIO
Sept. 12	TEXAS
Sept. 19	vs. Rice
	(in Houston – NRG Stadium)
Sept. 26	OLE MISS
Oct. 3	NICHOLLS STATE
Oct. 10	at Florida
Oct. 17	at Arkansas
Oct. 24	MISSISSIPPI STATE
Oct. 31	Open Date
Nov. 7	ALABAMA
Nov. 14	SOUTH CAROLINA
Nov. 21	at Auburn
Nov. 28	at Texas A&M

#### 2021 LSU Football Schedule

Sept. 4	at UCLA	
Sept. 11	MCNEESE STATE	
Sept. 25	CENTRAL MICHIGAN	
Oct. 9	UL-MONROE	

#### 2022 LSU Football Schedule

Sept. 4 NEW MEXICO

#### 2023 LSU Football Schedule

Oct. 21 ARMY

### 2024 LSU Football Schedule

Aug. 31	UCLA	
Sept. 7	RICE	
Sept. 28	SOUTH ALABAMA	

#### 2025 LSU Football Schedule

Aug. 30 at Clemson

### 2026 LSU Football Schedule

Sept. 5 CLEMSON

### 2027 LSU Football Schedule

Sept. 18 at Oklahoma

### 2028 LSU Football Schedule

Sept. 9 OKLAHOMA

### 2029 LSU Football Schedule

Sept. 8 ARIZONA STATE

### 2030 LSU Football Schedule

Sept. 7 at Arizona State

Home games in ALL CAPS

- ▶ Fifteen of Orgeron's 36 wins as the head coach of the Tigers have come against Top-25 teams.
- ▶ In 2017, LSU defeated No. 10 Auburn at home. In 2018, the Tigers defeated No. 8 Miami, No. 7 Auburn, No. 2 Georgia and No. 7 UCF.
- ▶ LSU has already defeated No. 9 Texas, No. 7 Florida, No. 9 Auburn and No. 2 Alabama in 2019

### Double-Digit Wins Under Coach O

- ▶ Ed Orgeron has won 37 games as head coach of the Tigers with 28 of those coming by double-digits.
- ▶ All six of LSU's wins under Orgeron in 2016 came by double-figures and in 2017 the Tigers won six of their nine games by at least 10 points.
- ▶ A year ago, eight of LSU's 10 wins came by double-figures, including a 20-point win over No. 2 Georgia.
- LSU won the 2019 season opener against Georgia Southern by 52 points, defeated Northwestern State by 51 points in week three, beat Vanderbilt by 28, defeated Utah State by 35, earned a top-10 victory over Florida by 14, went on the road at Mississippi State, won by 23 and defeated Ole Miss in Oxford by 21, defeated Arkansas by 36 and closed out the regular season with a win by 43 points over Texas A&M.

### Tigers Are Bowl Eligible For 20th Straight Season

- ▶ With the win over Florida in week seven, LSU is bowl-eligible for a school-record 20th consecutive season.
- ▶ The Tigers have reached a bowl game each year dating back to the 2000 season when LSU beat Georgia Tech, 28-14. in the Peach Bowl.
- ▶ LSU's current stretch of 20 straight bowl appearances rank as the nation's fourth-longest streak trailing only Virginia Tech (26), Georgia (23) and Oklahoma (21).

#### Five Named to Midseason All-America Teams

- ▶ QB Joe Burrow, DB Derek Stingley Jr., S Grant Delpit, WR Justin Jefferson and OG Damien Lewis were named to midseason All-America teams by various media outlets.
- ▶ Burrow was tabbed as first-team All-America as one of the nation's top quarterbacks. The senior has set the school record for touchdown passes and passing yards in a season.
- ▶ Stingley Jr. is one of the nation's top freshmen and an elite corner. The Baton Rouge native was selected to the first team by the Associated Press, The Athletic and ESPN. He own 13 PBUs and four interceptions in 2019.
- ▶ Delpit is a reigning unanimous All-American, the ninth in school history.
- ▶ Lewis is one of the most underrated players on the LSU roster. Lewis is a part of an LSU line that has allowed just 23 sacks, protected Burrow to more than 4,000 yards in the air and led running back Clyde Edwards-Helaire to 1,146 yards on the ground.

### Burrow's Streak of 20+ Completions Up to Fifteen Games

- ▶ LSU quarterback Joe Burrow has completed 20 or more passes in his last 15 games dating back to the 2018 season.
- ▶ Burrow became the first quarterback in school history to complete 20 or more passes in four-straight games in the season opener against Georgia Southern.
- ▶ Tommy Hodson finished with 20 or more completions in three straight games during the 1987 season.
- LSU as a team has only totaled 20 or more completions in three-straight games four times including Burrow's current streak (1985, 1986, 1987, 2019).
- ▶ Burrow's current streak is 20 vs. Rice, 25 vs. Texas A&M, 21 vs. UCF, 23 vs. Georgia Southern, 31 at Texas, 21 vs. Northwestern State, 25 at Vanderbilt, 27 vs. Utah State, 21 vs. Florida and 25 at Mississippi State, 32 vs. Auburn, 31 at Alabama, 32 at Ole Miss, 23 vs. Arkansas and 23 vs. Texas A&M.

### LSU's 22-1 Under Orgeron When Having A 100-Yard Rusher

- ▶ In 46 games under Ed Orgeron, LSU has posted a 22-1 mark when having a 100-yard rusher.
- ▶ The Tigers are 6-0 in 2019 when a player reaches the 100-yard mark. Clyde Edwards-Helaire rushed for 106 yards in LSU's win over Vanderbilt on Sept. 21, rushed for 134 in the win over No. 7 Florida on Oct. 12, rushed for 136 against No. 9 Auburn on Oct. 26, 103 yards against No. 2 Alabama on Nov. 9, rushed for 172 at Ole Miss, and a career high 188 vs. Arkansas.
- ▶ The only game that LSU lost when having a 100-yard rusher came in the 70T loss to Texas A&M last year when QB Joe Burrow accounted for 100 rushing yards.
- LSU was 5-1 in 2018 when having a 100-yard rusher, 5-0 in 2017 and 6-0 under Orgeron in 2016 when a player reaches the milestone.

### LSU Is 35-2 Under Orgeron When Reaching the 20-Point Mark

- LSU has a 35-2 mark in 46 games under Ed Orgeron when scoring at least 20 points in a game.
- ▶ The Tigers are 12-0 in 2019 when scoring at least 20 points. In games decided in regulation, LSU is 35-1 when scoring at least 20 points.
- LSU's only two losses during the Orgeron era when scoring 20 points came in 2017 against Troy (lost, 24-21) and in 2018 in a 70T loss to Texas A&M by a 74-72 count.
- LSU was 6-0 in 2016 under Orgeron when scoring at least 20 points, followed by an 8-1 mark in 2017 and a 9-1 record in 2018.

### Burrow-to-Chase TD Tandem Ranks No. 3 in LSU History

- ▶ LSU quarterback Joe Burrow has connected with WR Ja Marr Chase for 20 touchdowns in his career, which is the third-best touchdown combination in school history.
- ▶ Burrow and Chase have connected for 17 touchdowns in 2019 and totaled three in 2018.
- ▶ The school record for QB-to-WR TD combinations is held by JaMarcus Russell-Dwayne Bowe, who did it 23 times.

### Burrow Over 7,000 Career, 4,000 Season Passing Yards

- ▶ LSU quarterback Joe Burrow has thrown for 4,366 yards in 2019 and 7,260 yards in his career.
- ▶ Burrow became the fourth quarterback in school history with more than 3,000 yards in a season after throwing for 393 yards at Alabama. He is the only quarterback in school history with 4,000 yards in a season.
- ▶ Burrow also became the fifth quarterback in school history to throw for more than 6,000 yards in a career against the Crimson Tide.

### **ORGERON'S CAREER DRAFT PICKS**

ORGERON'S	CAF	REER	Dk	RAF	PICKS
MIAMI					
Bill Hawkins	DE	1989	1	21	Rams
Eric Smith	DE	1989	12	19	Giants
Cortez Kennedy Jimmie Jones	DT DT	1990 1990	1	3 11	Seahawks
Willis Pequese	DE	1990	3	19	Cowboys Oilers
Greg Mark	DE	1990	3	26	Giants
Russell Maryland	DT	1991	1	1	Cowboys
Shane Curry	DE	1991	2	13	Colts
Anthony Hamlet	DE	1992	10	11	Seahawks
Darren Krein	DE	1994	5	19	Chargers
Syracuse					
Antonio Anderson	DT	1997	4	5	Dallas
Eric Downing	DT	2001	3	13	Kansas City
USC Ennis Davis	DT	2001	7	21	Saints
Kenechi Udeze	DE	2001	1	20	Vikings
Mike Patterson	DT	2004	1	31	Eagles
Shaun Cody	DT	2005	2	5	Lions
Frostee Rucker	DE	2006	3	27	Bengals
LaJuan Ramsey	DT	2006	6	35	Eagles
OLE MISS					· ·
Tre' Stallings	OG	2006	6	186	Chiefs
Patrick Willis	LB	2007	1	11	49ers
Trumaine McBride	CB	2007	7	221	Bears
Michael Oher	OT	2009	1	23	Ravens
Peria Jerry	DT	2009	1	24	Falcons
Mike Wallace	WR DB	2009	3	84	Steelers
Jamarca Sanford Dexter McCluster	RB	2009 2010	7 2	221 36	Vikings Chiefs
John Jerry	OT	2010	3	73	Dolphins
Kendrick Lewis	S	2010	5	136	Chiefs
Greg Hardy	DE	2010	6	175	Panthers
Jerrell Powe	DT	2011	6	199	Chiefs
TENNESSEE					
Dan Williams	DT	2010	1	26	Cardinals
Jurrell Casey	DT	2011	3	77	Titans
USC					
Nick Perry	DE	2012	1	28	Packers
T.J. McDonald	S	2013	3	71	Rams
Marqis Lee Marcus Martin	WR C	2014 2014	2	39 39	Jaguars 49ers
Devon Kennard	LB	2014	5	39 174	Giants
Leonard Williams	DE	2015	1	6	Jets
Nelson Agholor	WR	2015	1	20	Eagles
Josh Shaw	СВ	2015	4	120	Bengals
Javorius Allen	RB	2015	4	125	Ravens
Hayes Pullard	TE	2015	6	198	Browns
Randall Telfer	LB	2015	7	219	Browns
Su'a Cravens	LB	2016	2	53	Redskin
Max Tuerk	С	2016	3	66	Chargers
Cody Kessler	QB	2016	3	93	Browns
Kevon Seymour	CB	2016	6	218	Bills
Zach Banner Leon McQuay	OG S	2017 2017	4 6	137 218	Colts Chiefs
LSU	3	2017	U	210	Cilleis
Leonard Fournette	RB	2017	1	4	Jaguars
Jamal Adams	DB	2017	1	6	Jets
Tre'Davious White	DB	2017	1	27	Bills
Ethan Pocic	С	2017	2	58	Seahawks
Duke Riley	LB	2017	3	75	Falcons
Kendell Beckwith	LB	2017	3	107	Buccaneers
Davon Godchaux	DT	2017	5	178	Dolphins
Malachi Dupre	WR	2017	7	247	Packers
Donte Jackson	DB	2018	2	55	Panthers
Derrius Guice	RB	2018	2	59	Redskins
DJ Chark	WR DE	2018	2	61 87	Jaguars Raiders
Arden Key Russell Gage	WR	2018 2018	6	194	Falcons
Danny Etling	QB	2018	7	219	Patriots
Will Clapp	C	2018	7	245	Saints
Devin White	LB	2019	1	5	Buccaneers
Greedy Williams	DB	2019	2	46	Browns
Foster Moreau	TE	2019	4	137	Raiders

▶ Burrow's career yards gained ranks third in school history. He's the second quarterback to throw for more than 7,000 yards in his career.

#### **Career Passing Yards Gained**

1.	9,115	Tommy Hodson (674-1,163)	1986-89
2.	7,260	Joe Burrow (510-748)	2018-Present
3.	6,921	Jeff Wickersham (587-1,005)	1982-85
4.	6,625	JaMarcus Russell (493-797)	2004-06
5.	6,158	Jamie Howard (459-934)	1992-95

### Edwards-Helaire Becomes 50th Tiger with 1,000 Career Rushing Yards

- ▶ Junior RB Clyde Edwards-Helaire rushed for 72 yards against Utah State, becoming the 50th player in school history to reach the 1,000-yard mark for his career.
- ▶ Edwards-Helaire currently has rushed for 1,835 yards in 37 games with the Tigers. He rushed for 31 yards as a true freshman in 2017, followed by 658 in 2018. He has rushed for 1,146 yards on 164 attempts in 11 games in 2019.
- ▶ Kevin Faulk, who is the director of player development for LSU football, holds the school record for rushing yards with 4,557.

#### Von Rosenberg Making Most of His Punts

- ▶ LSU punter Zach Von Rosenberg has only been called on to punt just 37 times this year, but the junior is making the most of his opportunities.
- ▶ On 37 punts, Von Rosenberg is averaging 42.6 yards a punt.
- ▶ Of his 37 punts, 18 have been downed inside the 20-yard line with 11 of those coming inside the 10-yard line.
- ▶ The LSU punt team did not make an appearance for the Tigers at Ole Miss. It marked the fifth time since 1960 that LSU has not punted in a game and the first time away from Tiger Stadium.

### Wide Receivers Own Two, Same Game 100-Yard Receiving Performances

- ▶ LSU wide receivers Justin Jefferson, Ja'Marr Chase and Terrace Marshall Jr. have combined for three same game 100-yard receiving games, which is the second most in a season in school history.
- ▶ Jefferson, Chase and Marshall Jr. became the first trio with 100-plus receiving yards in a season at Texas.
- ▶ Jefferson and Chase then totaled 123 and 127 yards respectively against Florida and then 112 and 227 at Ole Miss.
- LSU also had two same game 100-yard receiving performances in 2000 and 2013.
- ▶ The record for same game 100-yard receiving games was in 2001 when Josh Reed and Michael Clayton did it against Kentucky, Alabama and Illinois.

### Offense Tops Multiple SEC Offensive Categories, Among Best in the Nation

- ▶ The LSU offense leads the SEC and is second in the nation in total offense, first downs, scoring offense, and passing offense going into postseason.
- ▶ Joe Burrow is No. 1 in the nation in completion percentage (78.3 percent) and second in passing touchdowns (44) and passing yards (4,366).
- ▶ LSU wide receivers Justin Jefferson and Ja'Marr Chase are amongst the best receivers in the nation. Chase is first in the nation in receiving touchdowns and Jefferson at 15th. Chase also leads the SEC in receiving yards and is second in the nation. Jefferson is third in receiving yards and 16th in the country.

### Tigers Honored in 2019

- ▶ In 2019 season, QB Joe Burrow, WR Ja'Marr Chase, RB Clyde Edwards-Helaire, S JaCoby Stevens, DB Derek Stingley Jr. PK Cade York, and head coach Ed Orgeron have been recognized by the Southeastern Conference office and nationally.
- ▶ Burrow was named the SEC Offensive Player of the Week following the season opener against Georgia Southern when he went 23-for-27 with 278 yards and five touchdowns.
- ▶ Burrow added another SEC Offensive Player of the Week honor and was recognized nationally as the Davey O'Brien National Quarterback of the Week and Maxwell Offensive Player of the Week after leading the Tigers to a top-10 win at Texas. Burrow was 31-for-39 with four touchdowns and 471 yards, the second most in school history.
- ▶ Orgeron was named the Dodd Trophy National Coach of the Week after leading LSU to its first top-10 non-conference road win in school history.
- ▶ Burrow was named the SEC Offensive Player of the Week for a third time after setting the school record for touchdowns with six and throwing for 398 yards at Vanderbilt.
- ▶ Burrow added another SEC Offensive Player of the Week honor after going 21-for-24 with three touchdowns and 293 yards against Florida.
- Derek Stingley Jr. was named the SEC Freshman of the Year for the first time after totaling a PBU and interception against Florida.
- ▶ Stevens added SEC Defensive Player of the Week honors after games against Mississippi State and Auburn. The junior made eight tackles and a leaping one-handed interception against the Bulldogs. The following week against the Tigers, Stevens led the team with 10 tackles and helped limit Auburn to just 287 yards.
- ▶ Burrow along with running back Clyde Edwards-Helaire were named SEC Offensive Players of the Week after their performance at third-ranked Alabama. It's just the third time players from the same team have shared SEC Offensive Player of the Week honors since the league established the weekly player of the week honors in 1985.

- ▶ Chase was awarded the SEC Offensive Player of the Week honor following his 8 reception, 227-yard, three touchdown performance at Ole Mlss.
- ▶ Stevens once again earned SEC Defensive Player of the Week honors and Mo Hampton was named the SEC Freshman of the Week following the Tigers' win against Arkansas.

### LSU Under Louisiana's Own Ed Orgeron

- ▶ In his third full season as head coach of the Tigers, Orgeron continues to gain momentum on the field and on the recruiting trail.
- ▶ Orgeron has guided the Tigers to a 37-9 overall mark in his 47 games as the LSU head coach. Of his 37 victories, 15 have come against teams ranked in the Top 25, including nine over Top-10 opponents. Furthermore, of Coach O's 37 wins, 22 have come against SEC foes and 28 have come by double-digits.
- ▶ Under Orgeron, the Tigers have played 41-of-46 games ranked in the Top 25.

#### Consecutive Starts of 10 or More

- ▶ Eleven LSU players are riding a consecutive start streak of at least 10 games.
- ▶ C Lloyd Cushenberry III, OG Damien Lewis and QB Joe Burrow have each started 25 straight games, WR Justin Jefferson and S JaCoby Stevens have started 17 straight. RB Clyde Edwards-Helaire, CB Kristian Fulton, OG Adrian Magee, LB Jacob Phillips and CB Derek Stingley are all on streaks of 12-straight games starting. LB Patrick Queen is also on a streak of 10-straight games with a start.

### LSU on a 25-Game Home Winning Streak in October

- ▶ LSU wrapped up October with three wins in Tiger Stadium and extended its win streak to 25, a run that dates back to the 2009 season.
- ▶ The program owns 11 Top-25 wins in that span, which includes victories over No. 2 Georgia in 2018 and No. 3 South Carolina in 2012.
- $\blacktriangleright$  LSU last lost a home October game on Oct. 10, 2009, against No. 1 ranked Florida 13-3.
- ▶ Head coach Ed Orgeron owns a 12-1 overall record during the month of October since taking over in 2016.
- ▶ Seven of LSU's 12 October wins under Orgeron have come against Top 25 teams, which includes a 36-16 win over No. 2 Georgia and No. 22 Mississippi State last year. LSU defeated No. 7 Florida, 42-28, and No. 9 Auburn, 23-20, in 2019.
- $\blacktriangleright$  LSU's only October loss under Orgeron came at Florida last year by a 27-19 count.

### Chase, Burrow Shine in Nashville

- ▶ Quarterback Joe Burrow and wide receiver Ja'Marr Chase connected on four touchdowns to lead LSU to the win over Vanderbilt in Nashville.
- ▶ Burrow threw six touchdowns on the day to set the school record for touchdown passes in a game. Burrow beat the previous record he shared with Zach
- Burrow finished the day with 398 passing yards. His 357 yards in the air in the first half marked the most in school history.
- ▶ Chase led LSU with 229 yards and four touchdowns on 10 catches.
- ▶ The sophomore's 229 yards are fourth in school history. Chase became the first LSU player since Odell Beckham Jr. in 2013 with 200-plus receiving yards.
- ▶ Chase became the third player in school history with four-plus receiving touchdowns, joining Carlos Carson (1977 vs. Rice) and Tony Moss (1989 vs. Ohio).

### LSU Scored On Special Teams In Back-to-Back Games

- ▶ LSU scored on back-to-back games against Northwestern State and Vanderbilt.
- ▶ Freshman WR Trey Palmer returned a punt 54 yards for a touchdown against Northwestern State in Week 3 and sophomore LB Micah Baskerville recovered a punt he blocked in the endzone for a TD in the win over Vanderbilt in Week 4.
- ▶ Under Orgeron, the Tigers have scored four special teams touchdowns with DJ Chark being responsible for the other two: 65-yard punt return vs. Chattanooga in 2017 and a 70-yard punt return vs. Auburn in 2017.

### Trio of Wide Receivers Set Record in Win at Texas

- ▶ Wide receivers Justin Jefferson, Ja'Marr Chase and Terrace Marshall Jr. each totaled 100-plus receiving yards to become the first trio to reach that milestone in a game in school history.
- ▶ There have now been 15 same-game 100-yard receiving performances in school history with the last coming from Travin Dural (6/124) and Malachi Dupre (4/120) against Mississippi State in 2014.
- ▶ Jefferson led the group with 163 yards and three touchdowns on nine receptions. His final touchdown, a 61-yard pass from Joe Burrow on third-and-16, sealed the Tigers' Top 10 victory with 2:27 left in the game.
- ▶ Chase set career high numbers with 147 yards on eight receptions, including a long of 41 yards.
- ▶ Marshall Jr. had a career-high six receptions on six targets for 123 yards and a touchdown. Of his six receptions, five went for first downs and the other was a 26-yard touchdown.

#### Burrow Leads LSU to Top 10 Win with Record Performance

- ▶ Senior Quarterback Joe Burrow and the LSU offense delivered blow after blow and finished with 573 yards of total offense at Texas.
- ▶ Burrow was named the SEC Offensive Player of the Week for a second-straight week after his record performance. He finished the game 31-of-39 with four touchdowns and 471 vards
- ▶ His 471 passing yards rank second in school history, becoming the third quarterback in school history to pass for more than 400 yards in a game.
- ▶ In true-road non-conference games, Burrows' 471 yards are the third most in SEC history behind Jake Bentley (410, South Carolina at Clemson, 2018) and Tim Couch (492, UK at Louisville, 1998).
- ▶ The 31 completions rank third in school history and mark the most in a game for an LSU quarterback since Rohan Davey set the school record against Alabama with 35 in 2001.
- ▶ Led by Burrow, LSU finished with 573 yards of total offense for the fourth most against a top-10 opponent and sixth most against a rank opponent: 1. 622 at #22 Texas A&M 11/24/16; 2. 620 vs. #7 Florida St. 11/20/82; 3. 598 vs. #9 Virginia Tech 9/8/07; 4. 595 vs. #7 Illinois 1/1/02 (Sugar Bowl); 5. 577 vs. #11 Notre Dame 1/3/07 (Sugar Bowl); 6. 573 at #9 Texas 9/7/19

### Football Program Earns Victory Number 800

- ▶ With its win over Northwestern State on September 14, 2019, the LSU football program became the 12th FBS school to reach the 800-win milestone.
- ▶ With an overall record of 812-415-47, the LSU Football program ranks 12th amongst FBS programs for all-time wins.

### Everybody Eats - Offense Opens 2019 Season with New-Look

- ▶ A total of 14 players caught at least one pass against Georgia Southern, topping the previous high of 12 against North Texas in 2005.
- ▶ Of the 14 players, all five running backs had at least one catch.
- ▶ The LSU offense opened the season with a resounding offensive performance, scoring 55 points and totaling 472 yards.
- ▶ The Tigers scored touchdowns on their first five drives and scored on nine of 13
- ▶ The 55 points marked the second most in a season opener in the modern era, tying The 55-3 win vs. UTEP in 1997. It marked the most points in a season opener since the 2000 team's 58-0 victory over Western Carolina.
- ▶ The offense didn't let up and scored 42 points in the first half for the most points in a first half by LSU since scoring 49 to lead Louisiana Tech in 2003.

### Top-10 Win at Texas Makes History

- ▶ For the first time in school history, LSU defeated a Top 10 non-conference opponent in a true road game.
- ▶ The 45-38 victory marked the 14th true road win over an AP Top 10 team in school history and the second for Coach Orgeron (2018 at No. 7 Auburn)
- ▶ Coach Orgeron is now 13-6 against Top 25 teams and 8-3 against Top 10 teams.
- ▶ Orgeron's teams are 5-2 against AP-ranked opponents on the road.

### Burrow Adds to Record Book in Season Opener - Named SEC Player of the Week

- ▶ Senior quarterback Joe Burrow opened the 2019 season by going 23-for-27 for 278 yards and five touchdowns.
- ▶ Burrow was named the SEC Offensive Player of the Week following the performance, the third of his career. The Ohio native is now 11-3 as LSU's starting
- ▶ Burrow tied Zach Mettenberger (UAB, 2014) for the most touchdowns in a game in school history with five. He became the first LSU player to throw five touchdown passes in a half.
- ▶ It marked the third consecutive game dating back to last year that Burrow either set or tied a school record. Burrow set the LSU record for touchdowns accounted for with six against Texas A&M and then tied the school bowl record with four touchdown passes in the Fiesta Bowl win over Central Florida.
- ▶ Burrow's 85.2 completion percentage (23-of-27) against Georgia Southern ranks No. 5 in school history in a game for 20 or more attempts.

### Stingley Becomes 10th Defensive True Freshman to Start a Season Opener

- ▶ Cornerback Derek Stingley Jr. became the 10th true freshman on the defensive side of the ball to start a season opener in the last 33 seasons and the 17th overall.
- ▶ True freshmen make an impact at LSU as in three years with Ed Orgeron as head coach a total of 66 true freshmen have seen action during that span, including 19
- In 2017, 20 true freshmen saw action for the Tigers, a number that led the nation. In addition, eight true freshmen started at least one game for the Tigers that year.
- ▶ The following have started a season opener since 2000: Marshall Jr. (WR, 2018), Charles (RG, 2017), Chaisson (LB, 2017), Delpit (S, 2017), Taylor (LB, 2017), Kevin Toliver (CB, 2015), Trey Quinn (WR, 2014), Jalen Mills (CB, 2012), Jessie Daniels (Nickel, 2003), Jerel Myers (WR, 1999), Johnny Mitchell (DT, 1996), Theo Williams (DT, 1996), Booger McFarland (DT, 1995), Robert Davis (RB, 1992), and Sheddrick Wilson (WR, 1992).

#### Most True Freshmen Starters by Year Since 2005

8(Tory Carter, K'Lavon Chaisson, Saahdiq Charles, Grant Delpit, Ed Ingram, JaCoby Stevens, Tyler Taylor, Kary Vincent Jr.)

7 (Arden Key, Donte Jackson, Foster Moreau, Bry'Kiethon Mouton, Maea Teuhema, Kevin Toliver II, Toby Weathersby)

2014: 6 (Jamal Adams, Malachi Dupre, Leonard Fournette, Davon Godchaux, Brandon Harris, Trey Quinn)

2012: 6 (Kwon Alexander, Vadal Alexander, Reid Ferguson, Jeremy Hill, Lamar Louis, Jalen Mills)

5 (Rickey Jefferson, Anthony Jennings, Ethan Pocic, Rashard Robinson, 2013: Tre'Davious White)

4 (Derek Stingley Jr., Joseph Evans, Cordale Flott, Mo Hampton Jr.) 4 (Terrace Marshall Jr., Ja'Marr Chase, Micah Baskerville, Chasen Hines) 2018 2006: 4 (Jacob Cutrera, Richard Dickson, Charles Scott, Keiland Williams) 2010: 3 (Alfred Blue, Tyrann Mathieu, Eric Reid) 2011: 2 (Odell Beckham Jr., Jarvis Landry)

2 (Drake Nevis, Terrence Toliver) 2007:

2 (Jordan Jefferson, Patrick Peterson) 2008: 2009: 2 (Dominique Allen, Rueben Randle)

2016 1 (Dee Anderson)

### LSU Is 79-9 vs. Non-Conference Teams Dating Back to 2001

- ▶ Dating back to the 2001 season when LSU captured its first outright SEC title since 1986, the Tigers have done quite well against non-conference opponents, going 79-9 against non-SEC foes during that span.
- ▶ Of the 79 wins, 19 have come against top-25 teams.
- ▶ Of the nine losses, only three have come during the regular season (2002 at Virginia Tech, 2016 vs. Wisconsin at Lambeau Field and 2017 vs. Troy).
- ▶ The other six losses came in bowl games (2003 Cotton Bowl vs. Texas; 2005 Capital One Bowl vs. Iowa; 2009 Capital One Bowl vs. Penn State; 2012 Chick-Fil-A Bowl vs. Clemson; 2014 Music City Bowl vs. Notre Dame, 2018 Citrus Bowl vs. Notre Dame).

#### LSU with One of Most Experienced Teams in 2019

- LSU will play in 2019 with 12 seniors on its roster.
- ▶ The 12 seniors ties for sixth nationally in terms of smallest senior classes in college football for 2019.
- ▶ Texas A&M and Virginia Tech with six each led the way, followed by Penn State (10), Appalachian State (11) and Coastal Carolina (11).
- ▶ LSU is joined with 12 seniors by North Carolina State, Rice, and Wake Forest. All 12 of LSU's seniors have started at least one game during their LSU career.
- ▶ Against Texas, LSU stared 18 upperclassmen for the first time since game six of 2016 when the squad faced Southern Miss. LSU hasn't stared more than 18 upperclassmen in a game since 2012 against Washington in week two.

#### LSU Is 82-0 When Rushing For 100 Yards and Holding Opponents To Less Than 100 Yards

- ▶ In the last 177 games, LSU's success is easy to predict when it comes to net rushing yards. Get to 100 yards rushing and LSU will more than likely win as the Tigers are 145-22 when that happens.
- ▶ Hold the opponent to fewer than 100 yards and the Tigers are 84-5.
- An even more telling stat is that when LSU rushes for 100-plus yards and holds the opponents to fewer than 100 yards, the Tigers are 82-0.
- ▶ The following is a look at LSU's rushing numbers and have the Tigers have fared in those games:

Year	LSU 100+	LSU 100-	Opp 100+	Opp 100-	LSU 100+/0pp 100-
2005	10-0	1-2	3-1	8-1	7-0
2006	10-0	1-2	5-0	6-2	6-0
2007	11-2	1-0	3-2	9-0	8-0
2008	8-3	0-2	2-5	6-0	6-0
2009	8-0	1-4	7-4	2-0	2-0
2010	11-2	0-0	7-1	5-0	5-0
2011	13-0	0-1	4-1	9-0	9-0
2012	9-1	1-2	4-2	6-1	6-0
2013	10-1	0-2	6-3	4-0	4-0
2014	8-3	0-2	4-4	4-1	4-0
2015	9-1	0-2	3-3	6-0	6-0
2016	8-3	0-1	3-4	5-0	5-0
2017	9-4	0-0	4-4	5-0	5-0
2018	10-2	0-1	5-3	5-0	5-0
2019	11-0	1-0	8-0	4-0	4-0
Totals	145-22	6-21	68-37	84-5	82-0

#### **Burrow Brings Experience as Returning Starting Quarterback**

- ▶ Quarterback Joe Burrow provides valuable experience for the LSU offense and became the fifth LSU quarterback to start in consecutive season openers since
- ▶ Only Matt Mauck in 2002 and 2003, JaMarcus Russell in 2004 and 2005, Jordan Jefferson in 2009 and 2010, Zach Mettenberger in 2012 and 2013, and Brandon Harris in 2015 and 2016 have started consecutive openers for LSU.
- ▶ A year ago, Burrow burst onto the scene with an outstanding year for the Tigers, leading the squad to a 10-3 overall mark and No. 6 national ranking.
- ▶ Burrow went into 2019 with nine school records in his career and became the first quarterback in LSU history to throw for 2,500 yard and rush for 350 yards or more in a season
- ▶ In 2019, Burrow has joined JaMarcus Russell as the only quarterbacks in school history to lead the Tigers to 10 or more wins in back-to-back seasons.

### LSU Punter Von Rosenberg One of Nation's Oldest Players

- ▶ At 29 years old, punter Zach Von Rosenberg is the fourth-oldest player in college football in 2019.
- ▶ Rosenberg, who spent six years playing Minor League Baseball before joining the LSU program in 2016, turned 29 in September.
- ▶ The oldest player in college football is 32-year old Colorado placekicker James Stefanou. Wade Lees (P, Maryland) is 31, Houston punter Dane Roy is 30 and West Virginia tight end Jesse Beal is 29.

#### We are DBU:

- ▶ Since 2007, LSU leads the nation in number of defensive backs selected in the NFL draft with 19, including six in the first round.
- ▶ LSU produced two consensus All-America DBs in 2018 in Grant Delpit and Greedy Williams.
- LSU has produced 11 first team All-American defensive backs since 2000.
- ▶ LSU has also had defensive backs claim four national awards since 2010: Patrick Peterson 2010 Bednarik Award; Patrick Peterson 2010 Thorpe Award; Tyrann Mathieu 2011 Bednarik Award; Morris Claiborne 2011 Thorpe Award.
- ▶ Since the 2007 NFL Draft, LSU has had six DBs picked in the first round.

#### Four Tigers Play in 2019 As a College Graduate

- ▶ During the 2019 season, four Tigers take the field as a college graduate, four of which are LSU graduates.
- ▶ LSU's list of five college graduates includes one graduate transfers QB Joe Burrow (Ohio State).
- ▶ In addition to the five Tigers with diplomas in hand, ten are projected to graduate in Fall 2019 Connor Culp, Lloyd Cushenberry III, Derrick Dillon, Kristian Fulton, Rashard Lawrence, Damien Lewis, Adrian Magee, Ray Thornton, Badara Traore and Zach Von Rosenberg.
- ▶ Here's the list of college graduates on the LSU roster for 2019:

Name	Major (School) Gi	aduation Date
Joe Burrow	Consumer/Family Financial Services (Ohio State)	Spring, 2018
Breiden Fehoko	Communication Studies	Summer, 2019
Blake Ferguson	Marketing	Spring, 2018
Stephen Sullivan	Interdisciplinary Studies	Summer, 2019

### Chaisson, Cushenberry III Carry on No. 18 Tradition

- ▶ Two LSU standouts both in the classroom and on the football field have been awarded the prestigious No. 18 jersey by head coach Ed Orgeron.
- ▶ Center Lloyd Cushenberry III and linebacker K'Lavon Chaisson were presented the jerseys at the beginning of camp, marking just the second time since the tradition began in 2003 that two Tigers have been issued the No. 18 jersey in the same season.
- ▶ Cushenberry III is the first offensive lineman to be selected to wear the No. 18 jersey
- ▶ As an offensive lineman, the rules of college football prevent Cushenberry III from actually wearing the No. 18 jersey so instead his No. 79 jersey will be accompanied by a No. 18 patch. The Carville native, who played locally at Dutchtown High School, will wear the No. 18 jersey at practice.
- ▶ Jersey No. 18 was born when, in 2003, quarterback Matt Mauck guided LSU to its first national championship since 1958. His number became synonymous with success -- both on and off the field -- as well as a selfless attitude that has become the epitome of being an LSU football player. After his final year with the Tigers, Mauck passed the jersey number down to running back Jacob Hester, who then helped LSU to another national title in 2007.
- ▶ Here is a look at the players to wear No. 18:

Years	Player	Position
2003	Matt Mauck	QB
2004-07	Jacob Hester	RB
2008-09	Richard Dickson	TE
2010	Richard Murphy	RB
2011	Brandon Taylor	S
2012	Bennie Logan	DT
2013	Lamin Barrow	LB
2014	Terrence Magee	RB

2015-16	Tre'Davious White	CB
2017	Christian LaCouture	DL
2017	John David Moore	FB/TE
2018	Foster Moreau	TE
2019	Lloyd Cushenberry III	С
2019	K'Lavon Chaisson	LB

#### **Second Generation Tigers**

- ▶ LSU's roster features two players who are second generation Tigers.
- → True freshmen Thomas Perry and Brandon Hubicz are both following in their dads footsteps as LSU football players.
- ▶ Thomas Perry, an offensive lineman from Teurlings Catholic in Lafayette, is the son of Adam Perry, who played offensive guard for the Tigers from 1994-97
- ▶ Brandon Hubiz, a tight end from Catholic High School in Baton Rouge, is the son of Jim Hubicz, who played offensive tackle and guard for the Tigers from 1986-89.

#### **LSU Family Connections**

- ▶ LSU has some unique family-football connections on this year's team. The following is a look at those football-related connections with current Tigers:
- ▶ WR Justin Jefferson younger brother of former LSU starting QB Justin Jefferson (2008-11) and starting DB Rickey Jefferson (2013-16). Jordan is currently on the coaching staff at Colorado State.
- ▶ TE Aaron Moffitt son of LSU strength and conditioning coach Tommy Moffitt. Aaron's brother Clay just completed a two-year stint on the LSU baseball team.
- ▶ SNP Blake Ferguson younger brother of four-year LSU starting long snapper Reid Ferguson, who is currently in his third year with the Buffalo Bills.
- ▶ TE Thaddeus Moss son of Pro Football Hall of Famer and one of arguably the greatest receiver in NFL history in Randy Moss.
- ▶ CB Derek Stingley Jr. grandson of the late Darryl Stingley, a first round draft pick by the New England Patriots who had his NFL career tragically ended on August 12, 1978 with a spinal cord injury.

#### **Two-Sport Tigers**

- ▶ Two current LSU football players DB Kary Vincent Jr., and DB Mo Hampton Jr. – are two-sport athletes.
- ▶ Vincent Jr. ran the lead leg of LSU's 2018 SEC Championship 4x100 meter relay team
- ▶ Hampton Jr. is a member of the LSU baseball team. The Tennessee native was drafted in the 23rd round of the 2019 Major League Draft and elected to attend LSU. Hampton Jr. was the first player in Tennessee history to earn Mr. Football and Mr. Baseball honors in the same season.

### **LSU's SEC Championship Teams**

### 1935

### OVERALL RECORD: 9-2 • SEC RECORD: 5-0 COACH: BERNIE MOORE

The start of the season proved to be tough for LSU as Rice came to Baton Rouge and handed the Tigers a 10-7 defeat.

But led by the exploits of a freshman end named Gaynell Tinsley, the Tigers would not lose again in the regular season. It started with an 18-6 win over Texas in which the Tigers scored two fourth-quarter touchdowns for the victory, then continued all the way to New York City with a 32-0 rout of Manhattan, then to Shreveport for a win over Arkansas and on to Nashville with a 7-2 victory over Vanderbilt in the SEC opener.

Auburn would fall in a 6-0 tussle in Death Valley, but no opponent the rest of the way would be that close. The Tigers then disposed of Mississippi State and Georgia before crushing Southwestern Louisiana 56-0 and Tulane 41-0 to end the season 9-1 and send SEC champion LSU to its first bowl game ever, a Sugar Bowl date with Sammy Baugh's TCU Horned Frogs.

With heavy rains turning the Tulane Stadium field to slop, the expected passing matchup between Baugh and LSU's Abe Mickal never developed. Baugh threw an incomplete pass in the endzone for a safety that gave LSU a 2-0 lead, but the Frogs drove for a game-winning field goal and 3-2 triumph in front of an overflow crowd of 35,000

### 1936

### OVERALL RECORD: 9-1-1 • SEC RECORD: 6-0 COACH: BERNIE MOORE

LSU started off in fine fashion against a pair of SWC powers, defeating Rice, 20-7, at home then tying Texas at Austin, 6-6, before destroying Georgia in the SEC opener, 47-7, and shutting out Ole Miss, 13-0.

The Tigers beat border rival Arkansas in Shreveport, 19–7, blanked Vanderbilt in Music City and Mississippi State in Birmingham, then returned home to down Auburn 19–6 and Southwestern Louisiana 93–0.

LSU finished the regular season by whitewashing rival Tulane, 33-0, leaving the Tigers as the nation's highest scoring team with 281 points. The Tigers finished runner-up in the AP poll to Minnesota, but took national championship honors in the Williamson poll. The Tigers' season went sour again in the Sugar Bowl, though, as coach Buck Shaw's Santa Clara club shocked LSU, 21-14.

### 1958

### NATIONAL CHAMPIONS • OVERALL RECORD: 11-0 SEC RECORD: 6-0 COACH: PAUL DIETZEL

In the modern era of college football, many coaches, especially in the hyper-competitive world of the SEC, would not survive seasons of 3-5-2, 3-7 and 5-5, but LSU athletic director Jim Corbett showed patience with the Tigers' young innovator, 35-year-old Paul Dietzel, and for his fourth season in Baton Rouge, Dietzel would come up with the innovation that would revolutionize college football, and football on the bayou would never be the same.

Dietzel unveiled his three units--the White Team, the Go Team and the Chinese Bandits--in impressive road victories over Rice and Alabama (in its first game under Bear Bryant), before LSU returned home to defeat Hardin-Simmons.

After crushing Miami and Kentucky, LSU moved to third in the polls for a homecoming showdown against Florida in front of the first sellout crowd in Tiger Stadium history. The 67,500 in attendance weren't disappointed, as the Tigers won 10-7 to move to No. 1 in the Associated Press poll, and LSU then backed up that ranking with a 14-0 shutout of sixth-ranked Ole Miss.

A 50-18 victory over Duke moved LSU up to the top spot in the UPI coaches' poll, but the Tigers nearly lost it all the next week against Mississippi State in Jackson, falling behind 6-0 at halftime before a touchdown in the third quarter and Tommy Davis' extra point gave LSU a 7-6 triumph, leaving only nemesis Tulane standing between the Tigers and the brass ring.

The Green Wave held sway in the first half, limiting the Tigers to two field goals and a 6-0 lead at intermission, but in the second half the Wave was swallowed up, as the Tigers scored an incredible 56 points, including 35 in the fourth quarter, to win 62-0 and leave no doubt as to who was No. 1.

LSU then took its victory lap in the Sugar Bowl against Clemson with a 7-0 victory and the perfect ending to the first perfect season at LSU in exactly 50 years.

### 1961

### OVERALL RECORD: 10-1 • SEC RECORD: 5-0 COACH: PAUL DIETZEL

Coming off a 5-4-1 campaign in 1960, LSU wanted to get its 1961 campaign off to a flying start, but a 16-3 loss to Rice in the season opener signaled the beginning of what could have been a very difficult season. As it turned out, the loss to the Owls meant little.

Over the final nine games of the season, LSU would allow a measly 30 points, with 14 of those scored by Kentucky in a 24-14 Tiger triumph in the fifth game of the year. The Tigers blanked Florida, 23-0, then took a 10-7 win over Ole Miss to leave them needing only a win over archrival Tulane to win a share of the league title.

For the second time in four years, Andy Pilney and his Green Wave suffered a 62-0 humiliation at the hands of the Bayou Bengals, and SEC champion LSU was on to the Orange Bowl to face Big Eight champion Colorado.

In what was Paul Dietzel's final game at LSU, the Tigers had little trouble in silencing the Buffaloes, 25-7.

### 1970

### OVERALL RECORD: 9-3 • SEC RECORD: 5-0 COACH: CHARLES MCCLENDON

Archie Manning and Ole Miss left LSU three points shy of a perfect season and the chance to play Texas in the Cotton Bowl for the national championship in 1969. After refusing a bowl berth following a 9-1 season, LSU was determined to remedy this failure in 1970.

The Tigers' hopes took a serious hit on opening night, as Texas A&M came to town and pulled off a 20-18 upset. The loss left the Tigers bloodied but unbowed, as LSU then rattled off seven consecutive victories, including a 17-9 victory at Auburn over future Heisman Trophy winner Pat Sullivan, then a 14-9 triumph in Birmingham over Alabama, the Tigers' second straight over Bear Bryant's Crimson Tide.

LSU would have two big non-conference games before its December 5 showdown with Archie Manning's Ole Miss Rebels for the SEC championship. First was a visit to South Bend and second-ranked Notre Dame, where LSU limited Ara Parseghian's powerful offense led by Joe Theismann to under 250 yards, but the Tigers missed several chances to win the game and fell, 3-0. The Tigers now needed two wins to lock up an Orange Bowl berth opposite Big Eight champion Nebraska, and got the first at Tulane Stadium over a pesky Green Wave squad, 26-14, setting up the title match with the Rebels.

Manning would return to Death Valley with a cast on his left arm that severely limited his throwing motion. The way LSU played that warm December night, Manning could have been Superman himself and it probably wouldn't have mattered. Tommy Casanova and Craig Burns combined to return three punts for touchdowns, and Ronnie Estay nailed Manning for a safety as LSU brought Christmas to Tiger Stadium early with a 61-17 rout of the Rebels to send the Tigers to Miami.

In the Orange Bowl against a Nebraska team looking to win a share of the national championship, LSU held a 12-10 lead after three quarters before wilting under the charge of the powerful Cornhuskers, 17-12.

### 1986

### OVERALL RECORD: 9-3 • SEC RECORD: 5-1 COACH: BILL ARNSPARGER

The Tommy Hodson era began at LSU in 1986 in Bill Arnsparger's third and final season in Tigertown, which got off to a flying start with a 35-17 upset of Texas A&M.

The Tigers then dropped a shocking 21–12 decision to Arnsparger's alma mater, Miami of Ohio the following week.

The loss to Miami was only a temporary setback. The Tigers began to roll behind their new leader, defeating Florida 28-17 in Gainesville, then coming home for a 23-14 win over Georgia. The Tigers rolled to victories over Kentucky and North Carolina before Ole Miss came to Death Valley and won for the first time in Baton Rouge since Archie Manning's sophomore season of 1968, knocking the Tigers out of first place in the SEC.

Now came a trip to league leader Alabama in Birmingham. In a white-knuckle struggle, LSU prevailed 14-10, leaving the Tigers needing only to defeat Mississippi State the next week to win the Tigers' first league crown since 1970.

In front of a pro-LSU crowd in Jackson, the Tigers left little doubt as to who would be kings of the SEC, as they mauled the Bulldogs 47-0 to win at least a share of the league crown. LSU defeated Notre Dame and Tulane to close out the season, then Auburn upended Alabama in the Iron Bowl to give the Tigers the title all to themselves and secure the school's second Sugar Bowl berth in three years.

Arnsparger, who accepted the position of athletic director prior to LSU's game with Tulane, coached LSU for the final time on New Year's Day in a 30-15 loss to Nebraska in the Sugar Bowl

### 1988

### OVERALL RECORD: 8-4 • SEC RECORD: 6-1 COACH: MIKE ARCHER

LSU looked to win its second SEC title in three years in 1988, and after a 10-1-1 season in 1987 under first-year coach Mike Archer, the Tigers looked the part of champions in their first two games, thrashing Texas A&M 27-0 in Death Valley, then taking the school's first win ever in Knoxville with a 34-9 rout of Tennessee.

LSU would quickly find itself 2-2, though, as it squandered a 13-point lead in the final five minutes of a 36-33 loss at Ohio State, then dropped a 19-6 decision at Florida before heading into a critical showdown with fourth-ranked Auburn.

In a classic defensive battle, two Auburn field goals gave the Tigers of the Plains a 6-0 lead late in the fourth quarter before Tommy Hodson hit Eddie Fuller in the endzone with less than one minute to play, tying the game and causing such a tremor that it was felt on a seismograph in the LSU Geology Department. David Browndyke then kicked the extra point to give the Bayou Bengals a 7-6 triumph in what will forever be known as the "Farthquake Game"

Tough home victories over Kentucky and Ole Miss followed, then came a trip to Alabama where LSU fell behind 15-0 late in the first half before the Tigers rallied and took a 19-18 victory on Browndyke's field goal in the waning seconds. The Tigers won the SEC title the following week with a 20-3 win over Mississippi State.

LSU split its final two regular season games, losing to Miami and defeating Tulane, before a loss to Syracuse in the Hall of Fame Bowl ended the Tigers' season at 8-4.

### 2001

### OVERALL RECORD: 10-3 • SEC RECORD: 5-3 COACH: NICK SABAN

Following a strong 8-4 2000 season under first-year coach Nick Saban, the 2001 Fighting Tigers were widely expected to capture the SEC Western Division championship and play in the school's first SEC Championship Game.

The Tigers got off to a flying start with home victories over Tulane and Utah State before the terrorist attacks of September 11 postponed LSU's SEC opener against Auburn until December 1.

Instead, the Tigers opened SEC play at Tennessee's Neyland Stadium in front of more than 107,000, the largest crowd ever to see LSU play, where the Volunteers got revenge for 2000 with a 26-18 victory, before LSU returned home and fell to 0-2 in the SEC with a 44-15 loss to Florida.

LSU then defeated Kentucky and Mississippi State on the road, but those wins were erased by a 35-24 home loss to Ole Miss that seemingly finished the Tigers' title hopes off, dropping LSU to 2-3 in the SEC.

But instead of folding, the Tigers fought back. First, Rohan Davey threw for 528 yards and Josh Reed caught 19 passes for 293 yards as the Tigers bombed Alabama in Tuscaloosa, 35–21. Home wins over Middle Tennessee and Arkansas closed November and set up the Western division title showdown with Auburn.

The showdown was no contest. LSU rolled to a 21-7 halftime lead and cruised home to a 27-14 victory, sending the Tigers to their first SEC Championship game against a Tennessee squad that would look to punch its ticket to the Rose Bowl and a national championship date with Miami with a second victory over LSU.

Most teams would have wilted under the pressure, especially after losing their starting running back (LaBrandon Toefield) and quarterback (Davey), but LSU didn't just survive; it thrived. Led by the steady play of backup Matt Mauck, the Tigers stunned the college football world by upending the Big Orange, 31-20, sending LSU to its first Sugar Bowl since 1986

The Tigers capped off this glorious season with a 47-34 pasting of Illinois in the Sugar Bowl, as Davey earned MVP honors by throwing for a bowl record 444 yards and three touchdowns, while Reed caught 14 passes for 239 yards in front of a partisan LSU crowd of more than 77,000, leaving LSU in the top 10 for the first time since 1987.

### 2003

### NATIONAL CHAMPIONS • OVERALL RECORD: 13-1 SEC RECORD: 7-1 COACH: NICK SABAN

LSU stormed to its second Southeastern Conference title under Nick Saban in three years as the Tigers blew through the conference slate with a 7-1 record, which included five league wins of 21 points or better.

Behind a suffocating defense and a balanced offensive attack, the Tigers earned a spot in the league's championship game for the second time under Saban with a 55-24 win over Arkansas in the regular-season finale in Baton Rouge.

LSU then followed that with a 34-13 trouncing of Georgia in the SEC title game, a contest that saw the Tigers pile up 293 yards rushing against the fifth-ranked Bulldogs with freshman Justin Vincent accounting for an SEC Championship Game record 201 of those wards

The victory over Georgia propelled the Tigers in the BCS National Championship contest against Oklahoma, a game that LSU won by a 21-14 count to claim the school's second national title in football.

### 2007

### NATIONAL CHAMPIONS • OVERALL RECORD: 12-2 SEC RECORD: 6-2 COACH: LES MILES

LSU fans across the world had to wait 45 years between the Tigers' first and second National Championships. They only had to wait four between the second and third, but the victory tasted just as sweet.

With a crushing 38-24 win over Ohio State in the Bowl Championship Series Championship Game, LSU left little doubt in the minds of those in the college football universe who the best team was during the 2007 season.

The Tigers (12-2) became the first two-time winner of the BCS Championship by dominating most of the game and outscoring the Buckeyes 31-0 over a 24-minute stretch.

Head coach Les Miles, in his third season at LSU, lifted the \$30,000 Waterford Crystal football-shaped trophy amid a cloud of purple and gold ticker tape.

As dominant as LSU's national championship game performance was, it matched how the Tigers opened the 2007 season.

LSU, ranked No. 2 in the preseason, lived up to the lofty ranking with a 45-0 whitewashing of Mississippi State in Starkville in the season opener, followed by a 48-7 pounding of No. 9 Virginia Tech in Tiger Stadium the following week.

The Tigers throttled Middle Tennessee (44-0), No. 12 South Carolina (28-16) and Tulane (34-9) in consecutive weeks, lifting the Bayou Bengals to No. 1 in the Associated Press rankings heading into a Top-10 matchup with defending national champion Florida.

In what has become one of the most memorable games in Tiger Stadium History, top-ranked LSU dueled all night by the Tim Tebow-led ninth-ranked Gators. Trailing 24-14 entering the fourth quarter, LSU outscored Florida 14-0 in the final frame to take a dramatic 28-24 victory. In fact, the Tigers converted 5-of-5 fourth down attempts, including two on a nine-minute drive late in the game that resulted in Jacob Hester's two-yard touchdown plunge. The Tigers batted down a last-second Hail Mary pass from Tebow that dropped harmlessly to the Tiger Stadium turf to seal the epic victory.

Still feeling the effects of the physical clash with the Gators, LSU stumbled the following week, falling 43-37 in three overtimes at No. 17 Kentucky.

### **LSU's SEC Championship Teams**

Despite the heartbreaking defeat at the hands of the Wildcats, there was no rest for the weary as the Tigers returned to Baton Rouge to square off against No. 18 Auburn in a game that would come down to the final second.

After a slow start against the Tigers from the Plains, LSU roared back with 17 points in the fourth quarter, but it was the ending that stunned the nation. With the Tigers marching down to the Auburn 22-yard line and time running out, head coach Les Miles elected not to call timeout or kick a potential game-winning field goal. Instead, quarterback Matt Flynn lobbed a perfectly-thrown pass to a well-guarded Demetrius Byrd who slid in the endzone to make the touchdown grab with exactly one second on the clock. Tiger Stadium erupted as LSU claimed a 30-24 victory over Auburn.

The Tigers posted another dramatic victory with a 41-34 triumph over Alabama in Tuscaloosa before rattling off a 58-10 win over Louisiana Tech and a 41-24 triumph at Ole Miss.

The top-ranked Tigers had sewn up the SEC Western Division title heading into the regular-season finale against Arkansas, but the upset-minded Razorbacks came into Tiger Stadium and escaped with a 50-48 victory in three overtimes, seemingly sinking the Tigers' hopes of playing for a national championship.

Under the leadership of Miles, LSU rallied the following week in the SEC Championship Game against No. 14 Tennessee. Even with starting QB Matt Flynn unavailable for the game with an injury, LSU turned to backup Ryan Perrilloux who earned game MVP honors by throwing for 243 yards and one touchdown while also adding a two-point conversion late in the game to seal the Tigers' 21-14 victory and give LSU its 10th SEC Championship in school history.

When the BCS pairings were announced, LSU had a date with destiny against Ohio State in the BCS National Championship Game in New Orleans, and the Tigers would return home with a third national championship in school history.

### 2011

# OVERALL RECORD: 13-1 • SEC RECORD: 8-0 COACH: LES MILES

For the first time since 1958, LSU football completed a perfect regular season with a 12-0 mark before going on to claim its 11th SEC Championship with a 42-10 dominating win over No. 12 Georgia in the SEC title game in Atlanta.

It was a season of records for the 2011 team, posting a 13-0 mark for the first time in school history and spending 11 straight weeks as the nation's No. 1 team, the longest stretch in school history. The Tigers won 12 of their 13 games by double-digits, representing the most in LSU single-season history.

Led by Heisman Trophy finalist and Bednarik Award winner Tyrann Mathieu, LSU held opponents without a touchdown in 44 quarters. The Tigers set an NCAA record with eight victories over Top 25 teams during the season, with five of those wins coming away from Tiger Stadium.

LSU opened the year in the nation's most anticipated non-conference matchup of the season, rolling over No. 3 Oregon, 40-27, in front of 87,711 fans in the new, state-of-the-art Cowboys Stadium on Sept. 3. The Tigers scored 24 unanswered points against the Ducks and opened the season with a win over a top-five ranked non-conference squad for the first time in school history.

LSU made its Tiger Stadium season debut on Sept. 10 with another brilliant defensive outing, holding Northwestern State to six first downs and 95 total yards in a 49-3 win. A week later, facing a short week, the Tigers posted a 19-6 win over No. 25 Mississippi State in a rare Thursday night tilt in Starkville on Sept. 15. It marked the second straight week LSU did not allow a touchdown.

The eyes of the nation were once again focused on the Tigers on Sept. 24 in Morgantown, W.V. With ESPN "College GameDay" on hand for the second time this season, LSU throttled No. 16 West Virginia, 47-21, in a primetime game. LSU's farthest trip to the Northeast since 1947 saw All-American Morris Claiborne race 99 yards on a kickoff return for a touchdown in the third quarter that sealed the victory.

Following a 35-7 win over Kentucky on Oct. 1, the Tigers posted their largest margin of victory over Florida since 1971 with a 41-11 thumping of the No. 17 Gators on Oct. 8 in Tiger Stadium. LSU's defense did the job again a week later at Tennessee on Oct. 15, pitching a second-half shutout in a 38-7 win in Knoxville.

Quarterback Jarrett Lee threw for a pair of touchdowns in a 45-10 romp of No. 19 Auburn on Oct. 22 in Tiger Stadium, setting the stage for the "Game of the Century" two weeks later. Four quarters were not enough to decide a winner as the nation's top-two ranked teams battled on Nov. 5 in Tuscaloosa, Ala. Safety Eric Reid saved a score with an acrobatic interception and Drew Alleman's 25-yard field goal in overtime lifted No. 1 LSU past No. 2 Alabama, 9-6. The six points were the fewest total for the Tide in the Nick Saban era.

On Nov. 25, the Tigers put a punctuation on an unblemished regular season with a 41-17 win over No. 3 Arkansas in Tiger Stadium. After trailing 14-0, Mathieu sparked LSU with a spectacular 92-yard punt return touchdown in the second quarter. The Tigers posted 17 unanswered points in the fourth quarter highlighted by a 48-yard touchdown run from quarterback Jordan Jefferson.

For the second straight week, LSU had to recover from a double-digit deficit, but did so when it counted most to claim its fourth SEC Championship game victory. In the second half, LSU pummeled the Bulldogs with 35 unanswered points to win 42-10 in the Georgia Dome.

Once again, it was Mathieu who provided the momentum. Mathieu scampered 62 yards for a punt return touchdown in the second quarter, while his electrifying 47-yard return weaving through defenders in the second half set up another score. Kenny Hilliard recorded three touchdowns and Alfred Blue raced 48 yards for a touchdown in the fourth quarter as the coronation was complete.

LSU went on to face  $\dot{\rm A}$  labama in the 2012 BCS National Championship Game at the Superdome in New Orleans.

### **LSU's SEC Championship Game History**



#### SEC CHAMPIONSHIPS

1935 • 1936 • 1958 • 1961 • 1970 • 1986 1988 • 2001 • 2003 • 2007 • 2011





# SEC WESTERN DIVISION CHAMPIONSHIPS

1996 • 1997 • 2001 • 2002 • 2003

2005 • 2007 • 2011 • 2019

### 2001

### LSU 31, Tennessee 20

LSU, in its first appearance in the SEC Championship Game, stunned No. 2 Tennessee to win its first league title since 1986. QB Matt Mauck spelled an injured Rohan Davey and scored two rushing touchdowns to claim MVP honors.

Tenne:	ssee	0	17	0	3	20		
LSU		7	3	6	15	31		
SCOR	SCORING SUMMARY							
LSU	8:14	1Q		Mauck 4 r	un (Corbell	o kick)		

LSU	8:14	1Q	Mauck 4 run (Corbello kick)
UT	9:04	2Q	Washington 31 pass from Clausen
			(Walls kick)
UT	6:18	2Q	Fleming 3 pass from Clausen (Walls kick)
UT	3:52	2Q	Walls 51 FG
LSU	0:29	2Q	Corbello 45 FG
LSU	11:51	3Q	Corbello 47 FG
LSU	2:45	3Q	Corbello 45 FG
LSU	14:20	4Q	Mauck 13 run (Reed pass)
UT	9:55	4Q	Walls 21 FG
LSU	2:26	4Q	Davis 1 run (Corbello kick)

LSU LEADERS						
RUSHING	ATT.	YARDS	TD	LG.		
Domanick Davis	16	78	1	14		
Matt Mauck	12	43	2	13		
PASSING	ATT.	COMP.	INT.	YARDS	TD	
Rohan Davey	20	9	0	84	0	
Matt Mauck	15	5	0	67	0	
RECEIVING	NO.	YARDS	TD	LG.		
Josh Reed	4	60	0	24		
Michael Clayton	4	54	0	21		

### 2003

### LSU 34, Georgia 13

RB Justin Vincent became the first freshman to be named MVP as LSU shut down Georgia, 34-13. Vincent rushed for a then-SEC title game record 201 yards as the Tigers secured their first berth in the BCS Championship Game.

Georgia		0	3	10	) (	)	13
LSU		8	9	7	1	10	34
SCORIN	IG SUMN	IARY					
LSU	4:49	1Q	Vince	nt 87 r	un (Jacks	on kick	(failed)
LSU	3:11	1Q				Team	safety
LSU	14:51	2Q		Clayt	on 43 pas	s from	Mauck
					(Jackson	kick bl	locked)
LSU	9:37	2Q				Gaude	t 35 FG
UGA	6:38	2Q				Bennet	tt 51 FG
UGA	7:46	3Q				Bennet	t 49 FG
LSU	4:17	3Q	Tu	rner 18	int return	(Gaud	et kick)
UGA	3:40	3Q Wat	son 18 pa	ss fron	Greene	(Benne	tt kick)
LSU	14:54	4Q		Vino	cent 3 rur	(Gaud	et kick)
LSU	7:12	4Q				Gaude	t 22 FG
LSU LE	ADERS						
RUSHIN	IG	ATT.	YARDS	TD	LG.		
Justin V	/incent	18	202	2	87		
Joseph	Addai	8	60	0	16		
Alley Br	oussard	11	47	0	8		
PASSIN	G	ATT.	COMP.	INT.	YARDS	TD	LG.
Matt Ma	auck	22	14	1	151	1	43
RECEIVI	ING	NO.	YARDS	TD	LG.		
Michael	Clayton	5	81	1	43		
Devery I	Henderso	n4	47	0	33		

### 2005

### Georgia 34, LSU 14

LSU was limited to 230 total yards of offense, including only 74 rushing yards, as Georgia handed the Tigers a 34-14 loss. WR Dwayne Bowe had a game-high five receptions for 74 yards and one touchdown.

Georgia	14	7	3	10	34
LSU	0	7	0	7	14

### SCORING SUMMARY

) Bailey 45 pass from Shockley (Co	outu kick)
Bailey 29 pass from Shockley (Co	outu kick)
Russell 1 run (D	avid kick)
Shockley 7 run (Co	outu kick)
Q Cor	utu 22 FG
Q Co	utu 51 FG
Jennings 15 int return (Co	outu kick)
Bowe 19 pass from Flynn (D	avid kick)

### LSULFADERS

RUSHING	ATT.	YARDS	TD	LG.		
Shyrone Carey	10	43	0	14		
Skyler Green	2	26	0	17		
Justin Vincent	8	15	0	7		
PASSING	ATT.	COMP.	INT.	YARDS	TD	LG.
JaMarcus Russell	19	11	1	120	0	26
Matt Flynn	11	3	1	36	1	19
RECEIVING	NO.	YARDS	TD	LG.		
Dwayne Bowe	5	74	1	20		
David Jones	2	28	0	26		

### 2007

### LSU 21, Tennessee 14

Jonathan Zenon picked off a pass and returned it 18 yards for a touchdown to seal LSU's 10th all-time SEC title with a 21-14 win over No. 15 Tennessee. The victory propelled the Tigers into the BCS Championship Game for the second time in five seasons.

Tennessee	7	0	7	0	14
LSU	6	0	7	8	21

### SCORING SUMMARY

LSU	9:54	4Q	Zenon 18 int return (Perrilloux rush)				
UT	3:09	3Q	Briscoe 6 pass from Ainge (Lincoln kick)				
LSU	11:52	3Q	Byrd 27 pass from Perrilloux (David kick)				
LSU	3:07	1Q	David 30 FG				
LSU	8:29	1Q	David 30 FG				
UT	12:00	1Q	Brown 11 pass from Ainge (Lincoln kick)				

### **LSU LEADERS**

LOG LLADERO						
RUSHING	ATT.	YARDS	TD	LG.		
Jacob Hester	23	120	0	20		
Trindon Holliday	6	58	0	19		
Keiland Williams	5	34	0	27		
PASSING	ATT.	COMP.	INT.	YARDS	TD	LG
Ryan Perrilloux	30	20	1	243	1	48
RECEIVING	NO.	YARDS	TD	LG.		
Early Doucet	5	29	0	23		
Demetrius Byrd	4	72	1	27		
Brandon LaFell	3	65	0	48		

### 2011


24 21

### LSU 42, Georgia 10

Kenny Hilliard 1

Tyrann Mathieu dazzled the crowd with a punt return for a touchdown and set up two more scores with his fumble recovery and return as LSU clinched a BCS Championship Game berth with a 42-10 blowout of Georgia in the 2011 SEC Championship Game. The Tigers scored 35 unanswered points in the second half.

Georgia		10	0	0	0		10
LSU		0	7	21	14		42
SCOR	ING SUMN	IARY					
UGA	11:45	1Q			Wa	alsh 4	10 FG
UGA	0:42	1Q	White 12 pa	ss from	Murray (W	/alsh	kick)
LSU	5:48	2Q	Mathieu 6	2 punt re	eturn (Alle	man	kick)
LSU	12:51	3Q	H	Hilliard 18	ī run (Alle	man	kick)
LSU	10:37	3Q		Hilliard 4	4 run (Alle	man	kick)
LSU	3:45	3QHill	iard 8 pass fr	om Jeffe	rson (Alle	man	kick)
LSU	6:17	4Q		Blue 48	3 run (Alle	man	kick)
LSU	4:21	4Q	Claiborne	45 int re	eturn (Alle	man	kick)
LSU L	EADERS						
RUSHI	NG	ATT.	YARDS	TD	LG.		
Alfred	Blue	8	94	1	48		
Kenny Hilliard		8	72	2	17		
PASSII	NG	ATT.	COMP.	INT.	YARDS	TD	LG.
Jordar	n Jeffersor	า 13	5	0	30	1	9
RECEI	VING	NO.	YARDS	TD	LG.		
Ruebe	n Randle	2	15	0	9		



### **Kevin Faulk**

### **ATTEMPTS**

GA	ΜE		
1.	43	Charles Alexander vs. Wyoming (231 yards)	1977
2.	41	Charles Alexander vs. Tulane (199 yards)	1977
3.	40	Charles Alexander vs. Florida (156 yards)	1977
4.	39	Dalton Hilliard vs. Tulane (179)	1985
5.	37	Derrius Guice vs. Texas A&M (285 yards)	2016
6.	36	Kevin Faulk vs. Arkansas (138 yards)	1996
	36	Dalton Hilliard vs. Florida State (183 yards)	1982
8.	34	Rondell Mealey vs. Notre Dame (233 yards)	1997
9.	32	Leonard Fournette vs. Texas A&M (159 yards)	2015
	32	Joseph Addai vs. Florida (156 yards)	2005
	32	Kevin Faulk vs. Mississippi State (177 yards)	1996
	32	Charles Alexander vs. Indiana (144 yards)	1978
	32	Art Cantrelle vs. Auburn (95 yards)	1970

#### SEASON

1.	311	Charles Alexander (1,686 yards)	1977
2.	300	Leonard Fournette (1,953 yards)	2015
3.	281	Charles Alexander (1,172 yards)	1978
4.	258	Dalton Hilliard (1,134 yards)	1985
5.	254	Dalton Hilliard (1,268 yards)	1984
6.	249	Stevan Ridley (1,147 yards)	2010
7.	248	Kevin Faulk (1,282 yards)	1996
8.	247	Art Cantrelle (892 yards)	1970
9.	240	Nick Brossette (1,039 yards)	2018
10.	237	Derrius Guice (1,251 yards)	2017
	182	Clyde Edwards-Helaire (1,233 yards)	2019

### CAREER

1.	882	Dalton Hilliard (4,050 yards)	1982-85
2.	856	Kevin Faulk (4,557 yards)	1995-98
3.	855	Charles Alexander (4,035 yards)	1975-78
4.	616	Leonard Fournette (3,830 yards)	2014-16
5.	588	Harvey Williams (2,860 yards)	1986-90
6.	578	Terry Robiskie (2,517 yards)	1973-76
7.	511	LaBrandon Toefield (2,149 yards)	2000-02
8.	491	Garry James (2,217 yards)	1982-85
9.	490	Joseph Addai (2,576 yards)	2001-05
10.	471	Derrius Guice (3,074 yards)	2015-17

### **ATTEMPTS PER GAME**

### SEASON

JE	AJUN		
1.	28.3	Charles Alexander (311 • 11 games)	1977
2.	25.6	Charles Alexander (281 • 11 games)	1978
3.	25.0	Leonard Fournette (300 • 12 games)	2015
4.	23.5	Dalton Hilliard (258 • 11 games)	1985
5.	23.1	Dalton Hilliard (254 • 11 games)	1984
6.	22.8	Kevin Faulk (205 • 9 games)	1997
7.	22.6	Kevin Faulk (248 • 11 games)	1996
8.	22.5	Art Cantrelle (247 • 11 games)	1970
9.	20.8	Kevin Faulk (229 • 11 games	1998
10.	20.4	Terry Robiskie (224 • 11 games)	1976



### **Leonard Fournette**

### CAREER

-			
1.	20.88	Kevin Faulk (856 • 41 games)	1995-98
2.	20.02	Dalton Hilliard (882 • 44 games)	1982-85
3.	19.43	Charles Alexander (855 • 44 games)	1975-78
4.	19.25	Leonard Fournette (616 • 32 games)	2014-16
5.	16.54	Art Cantrelle (397 • 24 games)	1969-71
6.	16.48	LaBrandon Toefield (511 • 31 games)	2000-02
7.	15.00	Jeremy Hill (345 • 23 games)	2012-13
8.	14.70	Harvey Williams (588 • 40 games)	1986-90
9.	14.10	Terry Robiskie (578 • 41 games)	1973-76
10.	13.95	Jimmy Taylor (279 • 20 games)	1956-57

### **YARDS**

#### **GAME**

1.	285	Derrius Guice vs. Texas A&M (37 att.)	2016
2.	284	Leonard Fournette vs. Ole Miss (16 att.)	2016
3.	276	Derrius Guice at Ole Miss (22 att.)	2017
4.	252	Derrius Guice vs. Arkansas (21 att.)	2016
5.	250	Alley Broussard vs. Ole Miss (26 att.)	2004
6.	246	Kevin Faulk vs. Houston (21 att.)	1996
7.	244	Leonard Fournette vs. Syracuse (26 att.)	2015
8.	237	Charles Alexander vs. Oregon (31 att.)	1977
9.	234	Kevin Faulk vs. Michigan State (25 att.)	1995
10.	233	Leonard Fournette vs. E. Michigan (26 att.)	2015

### SEASON

1.	1,953	Leonard Fournette (300 att.)	2015
2.	1,686	Charles Alexander (311 att.)	1977
3.	1,401	Jeremy Hill (203 att.)	2013
4.	1,387	Derrius Guice (183 att.)	2016
5.	1,282	Kevin Faulk (248 att.)	1996
6.	1,279	Kevin Faulk (2e29 att.)	1998
7.	1,268	Dalton Hilliard (254 att.)	1984
8.	1,251	Derrius Guice (237 att.)	2017
9.	1,233	Clyde Edwards-Helaire (182 att.)	2019
10.	1,174	Charles Scott (217 att.)	2008

CA	CAREER					
1.	4,557	Kevin Faulk (41 games)	1995-98			
2.	4,050	Dalton Hilliard (44 games)	1982-85			
3.	4,035	Charles Alexander (44 games)	1975-78			
4.	3,830	Leonard Fournette (32 games)	2014-16			
5.	3,074	Derrius Guice (36 games)	2015-17			
6.	2,860	Harvey Williams (40 games)	1986-90			
7.	2,576	Joseph Addai (51 games)	2001-05			
8.	2,517	Terry Robiskie (42 games)	1973-76			
9.	2,317	Charles Scott (43 games)	2006-09			
10.	2,238	Rondell Mealey (46 games)	1996-99			



### **Dalton Hilliard**

### **YARDS PER GAME**

SE	ASON	(MIN. 7 GAMES)	
1.	162.8	Leonard Fournette (1,953 • 12 games)	2015
2.	153.3	Charles Alexander (1,686 • 11 games)	1977
3.	127.1	Kevin Faulk (1,144 • 9 games)	1997
4.	120.4	Leonard Fournette (843 • 7 games)	2016
5.	116.8	Jeremy Hill (1,401 • 12 games)	2013
6.	116.5	Kevin Faulk (1,282 • 11 games)	1996
7.	116.3	Kevin Faulk (1,279 • 11 games)	1998
8.	115.6	Derrius Guice (1,387 • 12 games)	2016
9.	115.3	Dalton Hilliard (1,268 • 11 games)	1984
10.	111.9	Steve Van Buren (1,007 • 9 games)	1943

### CAREER (MIN. 20 GAMES)

		= 0 0.11 1=0,	
1.	119.7	Leonard Fournette (3,830 • 32 games)	2014-16
2.	111.1	Kevin Faulk (4,557 • 41 games)	1995-98
3.	93.7	Jeremy Hill (2,156 • 23 games)	2012-13
4.	92.0	Dalton Hilliard (4,050 • 44 games)	1982-85
5.	91.7	Charles Alexander (4,035 • 44 games)	1975-78
6.	85.4	Derrius Guice (3,074 • 36 games)	2015-17
7.	71.5	Harvey Williams (2,860 • 40 games)	1986-90
8.	69.3	LaBrandon Toefield (2,149 • 31 games)	2000-02
9.	68.5	Art Cantrelle (1,644 • 24 games)	1969-71
10.	65.7	Jimmy Taylor (1,314 • 20 games)	1956-57

### **YARDS PER RUSH**

### **GAME (MIN. 10 RUSHES)**

97	/	in. io koorieo,	
1.	19.60	Harvey Williams vs. Rice (10/196)	1987
2.	17.75	Leonard Fournette vs. Ole Miss (16/284)	2016
3.	17.45	Billy Baggett vs. Ole Miss (11/192)	1950
4.	13.69	Kevin Faulk vs. Idaho (13/178)	1998
5.	13.09	Leonard Fournette vs. Notre Dame (11/144)	2014
6.	12.55	Derrius Guice at Ole Miss (22/276)	2017
7.	12.00	Derrius Guice at Arkansas (21/252)	2016
	12.00	Leonard Fournette vs. Auburn (19/228)	2015
9.	11.83	Lee Hedges vs. Tulane (12/142)	1949
10.	11.79	Harvey Williams vs. Ole Miss (14/165)	1987

### GAME (MIN. 15 RUSHES)

		,	
1.	17.75	Leonard Fournette vs. Ole Miss (16/284)	2016
2.	12.55	Derrius Guice at Ole Miss (22/276)	2017
3.	12.00	Derrius Guice at Arkansas (21/252)	2016
	12.00	Leonard Fournette vs. Auburn (19/228)	2015
5.	11.71	Kevin Faulk vs. Houston (21/246)	1996
6.	11.17	Justin Vincent vs. Georgia (18/201)	2003
7.	10.59	Kevin Faulk vs. Arkansas State (17/180)	1998
8.	10.13	Derrius Guice vs. Southern Miss (16/162)	2016
9.	10.06	Derrius Guice vs. South Carolina (16/161)	2015
10.	10.00	Charles Scott vs. Appalachian St. (16/160)	2008

### GAME (MIN. 40 RUSHES)

1.	5.37	Charles Alexander vs. Wyoming (43/231)	1977
2.	4.85	Charles Alexander vs. vs. Tulane (41/199)	1977

### GAME (MIN. 30 RUSHES)

1.	7.70	Derrius Guice vs. Texas A&M (37/285)	2016
2.	7.65	Charles Alexander vs. Oregon (31/237)	1977

### SEASON (MIN. 150 RUSHES)

-	AUUIT	(Pilit: 100 KOOTIEO)	
1.	7.579	Derrius Guice (183/1,387)	2016
2.	6.901	Jeremy Hill (203/1,401)	2013
3.	6.775	Clyde Edwards-Helaire (182/1233)	2019
1	6 510	Loopard Fournette (200/1052)	2015







### **Terry Robiskie**

5.	6.500	Harvey Williams (154/1,001)	1987				
6.	6.500	Justin Vincent (154/1,001)	2003				
7.	5.855	Steve Van Buren (172/1,007)	1943				
8.	5.652	Charles Alexander (155/876)	1976				
9.	5.585	Kevin Faulk (229/1,279)	1998				
10.	5.580	Kevin Faulk (205/1,144)	1997				
SE	ASON (	(MIN. 200 RUSHES)					
1.	6.901	Jeremy Hill (203/1,401)	2013				
2.	6.510	Leonard Fournette (300/1,953)	2015				
3.	5.585	Kevin Faulk (229/1,279)	1998				
4.	5.580	Kevin Faulk (205/1,144)	1997				
5.	5.421	Charles Alexander (311/1,686)	1977				
6.	5.410	Charles Scott (217/1,174)	2008				
7.	5.278	Derrius Guice (237/1,251)	2017				
8.	5.169	Kevin Faulk (248/1,282)	1996				
9.	4.992	Dalton Hilliard (254/1,268)	1984				
10.	4.987	Terry Robiskie (224/1,117)	1976				
CA	CAREER (MIN. 400 RUSHES)						

### **YARDS BY A QUARTERBACK**

6.53 Derrius Guice (471/3074)

Leonard Fournette (616,3830)

Alvin Dark vs. Ole Miss (11 att.)

Paul Lyons at Wisconsin (19 att.)

Carl Trimble vs. Colorado (8 att.)

Anthony Jennings at Texas A&M (14 att.)

Nelson Stokley vs. Kentucky (15 att.)

Charles Scott (424/2,317)

Kevin Faulk (856/4,557)

Joseph Addai (490/2,577)

### **GAME** 142

2. 3. 139

6.22

5.46

5.32

5.26

133

119

118

671

617 10. 542

8. 647

Paul Lyons

Joe Burrow Marcus Randall

Alan Risher

6.	114	Lynn Amedee vs. Tulane (12 att.)	1961
7.	101	Herb Tyler vs. Ole Miss (17 att.)	1997
8.	100	Joe Burrow at Texas A&M (29 att.)	2018
	100	Jordan Jefferson vs. Tennessee (5 att.)	2010
	.00	oraan on one to not not one of our of	20.0
SE	ASON		
1.	450	Jordan Jefferson	2010
2.	449	Nelson Stokley	1965
3.	433	Alvin Dark	1942
4.	412	Fred Haynes	1966
5.	399	Joe Burrow	2018
6.	398	David Woodley	1978
7.	394	Paul Lyons	1971
8.	362	Alan Risher	1980
9.	348	Marcus Randall	2002
10.	299	Nelson Stokley	1967
CA	REER		
1.	1,018	Jordan Jefferson	2008-11
2.	938	Lee Hedges	1949-51
3.	890	Fred Haynes	1966-68
4.	829	David Woodley	1976-79
5.	821	Nelson Stokley	1965-67
6.	778	Herb Tyler	1995-98
_			

### **Charles Scott**

### **TOUCHDOWNS RUSHING**

GA	ME		
1.	5	Kevin Faulk vs. Kentucky	1997
2.	4	Derrius Guice vs. Texas A&M	2016
	4	Leonard Fournette vs. Texas Tech	2015
	4	LaBrandon Toefield vs. Utah State	2001
	4	Rondell Mealey vs. New Mexico State	1996
	4	Harvey Williams vs. Miami (Ohio)	1990
	4	Dalton Hilliard vs. Kentucky	1984
	4	Charles Alexander vs. Oregon	1977
9.	3	By many	
	Last	: Clyde Edwards-Helaire vs. Arkansas	2019

#### SEASON 2015 Leonard Fournette 19 LaBrandon Toefield 2001 Charles Scott 2008 3. 18 1977 17 Charles Alexander Clyde Edwards-Helaire 2019 Jeremy Hill 2013 15 Derrius Guice 2016 15 Kevin Faulk 1997 Stevan Ridley 2010 15 Nick Brossette 2018 10. 14 Dalton Hilliard 1985

Charles Alexander

2015-17

2014-16

2006-09

1995-98

2001-05

1942

1971

1974

2014

1970-72 2018-present

2001-04

1980-82

1.	46	Kevin Faulk	1995-98
2.	44	Dalton Hilliard	1982-85
3.	40	Leonard Fournette	2014-16
	40	Charles Alexander	1975-78
5.	32	Charles Scott	2006-09
6.	29	Derrius Guice	2015-17
	29	Rondell Mealey	1996-99
	29	Terry Robiskie	1973-76
9.	28	Jeremy Hill	2012-13
10.	27	Kenny Hilliard	2011-14
	27	Harvey Williams	1986-90
	27	Garry James	1982-85
	23	Clyde Edwards-Helaire	2017-present

#### **RUSHING TDS BY A QUARTERBACK** GAME Joe Burrow vs. Texas A&M 2018

Herb Tyler vs. Kentucky

	3	David Woodley vs. Tulane	1978
	3	Paul Lyons at Wisconsin	1971
	3	Nelson Stokley vs. Tulane	1967
6.	2	22 occasions	
	Las	st: Joe Burrow vs. Georgia	2018
SE	ASC	ON	
1.	7	Joe Burrow	2018
	7	Jordan Jefferson	2010
	7	Herb Tyler	1998
	7	Herb Tyler	1997
	7	Herb Tyler	1996
	7	Jeff Wickersham	1983
	7	David Woodley	1979
8.	6	Alan Risher	1980
	6	Steve Ensminger	1977
	6	Paul Lyons	197
	6	Nelson Stokley	1967

### **Harvey Williams**

I		6	Nelson Stokley	1965
	CA	REE	R	
	1.	23	Herb Tyler	1995-98
	2.	15	David Woodley	1977-79
	3.	13	Alan Risher	1980-82
		13	Nelson Stokley	1965-67
	5.	12	Jordan Jefferson	2008-11
	6.	10	Joe Burrow	2018-Present
		10	Steve Ensminger	1976-79
	8.	9	Jeff Wickersham	1982-85
	9.	8	Bert Jones	1970-72
		8	Mike Hillman	1967-69

### **LONGEST RUSHING TOUCHDOWNS**

1.	96	Derrius Guice vs. Arkansas	2016
2.	94	Sal Nicolo vs. Rice	1952
	94	Jesse Fatheree vs. Georgia	1935
4	90	Cotton Milner vs. Auburn	1936
5.	89	Clyde Edwards-Helaire vs. Arkansas	2019
	89	Leonard Fournette vs. Notre Dame	2014
7.	88	Adrian Dodson vs. Tulane	1940
8.	87	Leonard Fournette vs. South Carolina	2015
	87	Jacob Hester vs. Louisiana Tech	2007
	87	Justin Vincent vs. Georgia	2003
11.	86	Jeff Burkett vs. Georgia Navy	1942
12.	83	Jordan Jefferson vs. Tennessee	2010
13.	81	Kevin Faulk vs. Idaho	1998
	81	Ripper Rowan vs. Alabama	1944
15.	80	Kevin Faulk vs. Houston	1996

### **200-YARD GAMES**

### SEASON

1978

1998

1.	4	Leonard Fournette	2015
2.	2	Derrius Guice	2016
	2	Charles Alexander	1977

### **CAREER**

1.	5	Leonard Fournette	2014-16
2.	4	Kevin Faulk	1995-98
3.	3	Derrius Guice	2015-17
4.	2	Charles Alexander	1975-78

#### **100-YARD GAMES** SEASON

3E	AJUN		
1.	10	Leonard Fournette	2015
	10	Charles Alexander	1977
3.	8	Steve Van Buren	1943
4.	7	Jeremy Hill	2013
	7	Kevin Faulk	1996
	7	Charles Alexander	1978
7.	6	Clyde Edwards-Helaire	2019
	6	Derrius Guice	2016
	6	Charles Scott	2008
	6	Kevin Faulk	1997
	6	Dalton Hilliard	1984







### Joseph Addai



### mes

171 (19)

170 (32) 170 (26)

170 (31)

170 (20) 168 (27) 166 (17) 166 (18)

165 (14) 164 (31)

163 (17)

162 (16)

161 (16) 161 (14) 160 (16)

160 (19) 160 (22)

159 (28)

159 (32)

159 (17) 159 (23)

158 (20) 158 (24) 157 (16)

156 (32) 156 (40)

156 (28)

156 (25)

155 (19) 155 (16)

154 (20) 152 (25) 152 (17) 151 (25)

150 (26)

149 (13) 148 (27) 148 (21) 147 (21) 147 (28)

147 (28) 146 (19) 145 (19) 145 (20) 145 (29)

145 (29) 144 (21) 144 (32) 144 (24) 144 (25) 143 (11) 143 (14) 143 (17) 142 (15)

142 (31)

142 (12) 142 (11) 141 (13)

141 (27)

141 (22)

140 (27)

140 (23)

140 (8)

139 (19)

138 (26)

Billy Cannon

Jeremy Hill

Rondell Mealey

### **100-YARD GAMES**

-	REER		
1.	22	Kevin Faulk	1995-98
2.	20	Charles Alexander	1975-78
3.	19	Leonard Fournette	2014-16
	19	Dalton Hilliard	1982-85
5.	12	Derrius Guice	2015-17
6.	11	Jeremy Hill	2012-13
7.	8	Clyde Edwards-Helaire	2017-present
7.	<b>8</b>		<b>2017-present</b> 2006-09
7.	-	Clyde Edwards-Helaire	
7.	8	Clyde Edwards-Helaire Charles Scott	2006-09
7.	8	Clyde Edwards-Helaire Charles Scott Rondell Mealey	2006-09 1996-99

### 200-VARD RUSHING GAMES (21)

200-YARD RUS	HING GAMES (	(21)
NAME	OPPONENT	YARDS (ATT.)
Derrius Guice	Texas A&M, 2016	285 (37)
Leonard Fournette	Ole Miss, 2016	284 (16)
Derrius Guice	Ole Miss, 2017	276 (22)
Derrius Guice	Arkansas, 2016	252 (21)
Alley Broussard	Ole Miss, 2004	250 (26)
Kevin Faulk	Houston, 1996	246 (21)
Leonard Fournette	Syracuse, 2015	244 (26)
Charles Alexander	Oregon, 1977	237 (31)
Kevin Faulk	Michigan State, 1995	* 234 (25)
Leonard Fournette	E. Michigan, 2015	233 (26)
Cecil Collins	Auburn, 1997	232 (27)
Charles Alexander	Wyoming, 1977	231 (43)
Leonard Fournette	Auburn, 2015	228 (19)
Rondell Mealey	Notre Dame, 1997*	222 (34)
Jeremy Hill	Iowa, 2013*	216 (28)
Harvey Williams	Kentucky, 1990	214 (28)
Terry Robiskie	Rice, 1976	214 (30)
Leonard Fournette	Texas Tech, 2015*	212 (29)
Kevin Faulk	Kentucky, 1997	212 (28)
Justin Vincent	Georgia, 2003	201 (18)
Kevin Faulk	Alabama, 1998	201 (30)

<b>100-YARD RUS</b>	HING GAMES (2	289)
NAME	OPPONENT	YARDS (ATT.)
Charles Alexander	Tulane, 1977	199 (41)
Charles Alexander	Stanford, 1977 *	197 (31)
Harvey Williams	Rice, 1987	196 (10)
Billy Baggett	Ole Miss, 1950	192 (11)
Clyde Edwards-Helaire	Arkansas, 2019	188 (6)
Jeremy Hill	Auburn, 2013	184 (25)
LaBrandon Toefield	Utah State, 2001	183 (27)
Dalton Hilliard	Florida State, 1982	183 (36)
Charles Alexander	Vanderbilt, 1977	183 (26)
Harvey Williams	Tulane, 1987	181 (19)
Leonard Fournette	Florida, 2015	180 (31)
Kevin Faulk	Arkansas State, 1998	180 (17)
Cecil Collins	Akron, 1997	179 (20)
Kevin Faulk	Idaho, 1998	178 (13)
Dalton Hilliard	Tulane, 1985	174 (39)
LaBrandon Toefield	Arkansas, 2001	173 (30)
Clyde Edwards-Helaire	Ole Miss, 2019	172 (23)
Kevin Faulk	Ole Miss, 1997	172 (25)
Cecil Collins	Mississippi State, 199	7 172 (22)
Kevin Faulk	Mississippi State, 199	5 171 (23)

Joseph Addai	
Jimmy Taylor	Tulane, 1957
Kevin Faulk	Mississippi State, 1996
Dalton Hilliard	East Carolina, 1985
Charles Alexander	Florida, 1977
Jimmy Taylor	Arkansas, 1956
Kevin Faulk	Alabama, 1997
Dalton Hilliard	Wichita State, 1984
Garry James	Tulane, 1982
Harvey Williams	Ole Miss, 1987
Dalton Hilliard	Kentucky, 1984
Derrius Guice	Missouri, 2016
Derrius Guice	Southern Miss, 2016
Derrius Guice	South Carolina, 2015
Rondell Mealey	Houston, 1996
Charles Scott	Appalachian State, 2008
Kevin Faulk	North Texas, 1995
Steve Van Buren	Texas A&M, 1943*
Leonard Fournette	Mississippi State, 2015
Leonard Fournette	Texas A&M, 2015
Stevan Ridley	Vanderbilt, 2010
Kevin Faulk	Ole Miss, 1995
Leonard Fournette	South Carolina, 2015
Rondell Mealey	San Jose State, 1999
Jeremy Hill	Mississippi State, 2013
Joseph Addai	Florida, 2005
Charles Alexander	Florida, 1978
Charles Alexander	Tulane, 1978
Brad Davis	South Carolina, 1973
Derrius Guice	Jacksonville State, 2016
Charles Alexander	Rice, 1977
Don Schwab	Tulane, 1963
Dalton Hilliard	Vanderbilt, 1984
Charles Alexander	Vanderbilt, 1976
Dalton Hilliard	Colorado State, 1985
Leonard Fournette	Western Kentucky, 2015
Terrence Magee	Texas A&M, 2013
Kevin Faulk	Tulane, 1996
Jessie Myles	Florida, 1980
Derrius Guice	Arkansas, 2017
Leonard Fournette	Mississippi State, 2016
Charles Alexander	Ole Miss, 1978
Leonard Fournette	Texas A&M, 2014
Clyde Edwards-Helaire	Georgia, 2018
Jeremy Hill	Arkansas, 2013
Dalton Hilliard	Arizona, 1984
Jim Dousay	Tulane, 1967
Charles Scott	Georgia, 2008
Charles Alexander	Indiana, 1978
Charles Alexander	Rice, 1978
Steve Van Buren	Georgia, Sept. 1943
Leonard Fournette	Notre Dame, 2014 *
Jeremy Hill	Furman, 2013
Brad Davis	Alabama, 1973
Jermaine Sharp	Tulane, 1994
Dalton Hilliard	North Carolina, 1985
Lee Hedges	Tulane, 1949
Alvin Dark • QB	Ole Miss, 1942
Kenny Hilliard	North Texas, 2012
Charles Scott	Mississippi State, 2008
Charles Alexander	Utah, 1976
Leonard Fournette	Florida, 2014
Odell Beckham Sr.	Tulane, 1991
Dilly Connon	

Billy Cannon

Paul Lyons • QB

Derrius Guice


Alabama, 1957

Wisconsin, 1971

Louisville, 2016 \*

<b>Garry James</b>
Leonard Fournette
Kevin Faulk
Kevin Faulk
Charles Alexander Jeff Burkett
Nick Brossette
Clyde Edwards-Helaire
Clyde Edwards-Helaire
Harvey Williams
Charles Alexander
Don Schwab Kevin Faulk
Clyde Edwards-Helaire
Robert Davis
Harvey Williams
Dalton Hilliard
Dalton Hilliard
Charles Alexander Carl Otis Trimble • QB
Charles Scott
Harvey Williams
Steve Van Buren
Rondell Mealey
Darrel Williams
Joseph Addai Jermaine Sharp
Dan Sandifer
LaBrandon Toefield
Rondell Mealey
Jermaine Sharp
Terry Robiskie Dalton Hilliard
Garry James
Derrius Guice
Terrence Magee
Jeremy Hill
Justin Vincent
Dalton Hilliard Jacob Hester
Keiland Williams
Terry Robiskie
Adrian Dodson
Nick Brossette
Kevin Faulk
James Jacquet Levi Johns
Jeremy Hill
Jeremy Hill
Shyrone Carey
Dalton Hilliard
Alfred Blue
Stevan Ridley Kevin Faulk
Dalton Hilliard
Charles Alexander
Leroy Labat
Gene Knight
Derrius Guice
Leonard Fournette Domanick Davis
Domanick Davis
Garry James

Wisconsin, 2016	138 (23)
Arkansas, 1997	138 (28)
Kentucky, 1996	138 (21)
Arkansas, 1997 Kentucky, 1996 Ole Miss, 1976	138 (16)
Georgia Navy, 1942	138 (14)
Southeastern La., 2018	137 (19)
Auburn, 2019	136 (26)
Louisiana Tech, 2018	136 (20)
Tulane, 1990	136 (27)
Mississippi State, 1977	136 (29)
Florida, 1964	136 (19)
Vanderbilt, 1997	135 (31)
Florida, 2019	134 (13)
Texas A&M, 1992	134 (15)
Georgia, 1986	133 (24)
Tulane, 1984	133 (24)
Oregon State, 1982	133 (18) 133 (24)
Missouri, 1978 * Colorado, 1974	133 (24)
Auburn, 2008	132 (21)
Georgia, 1990	132 (24)
ASTU, 1943	132 (43)
Kentucky, 1997	131 (13)
Missouri, 2016	130 (21)
Miami (Fla.), 2005*	130 (24)
South Carolina, 1994	130 (23)
Texas A&M, 1945	130 (11)
Kentucky, 2001	129 (28)
Auburn, 1997	129 (12)
Mississippi State, 1994	129 (23)
Ole Miss, 1976	129 (24)
Florida State, 1983	128 (20)
Oregon State, 1982	128 (12)
Texas A&M, 2017	127 (28)
Kentucky, 2014	127 (9)
Texas A&M, 2012	127 (17)
Auburn, 2003	127 (14)
Florida, 1982	127 (26)
Arkansas, 2007	126 (28)
Virginia Tech, 2007	126 (7)
Kentucky, 1976	126 (24)
Holy Cross, 1940	126 (26)
Miami, 2018	125 (22) 125 (36)
Λίκατισας, 1990 Λία Mice 1001	125 (30)
Arkansas, 1996 Ole Miss, 1991 Ole Miss, 1953	125 (16)
Clemson, 2012*	124 (12)
South Carolina, 2012	124 (17)
Western Illinois, 2003	124 (21)
Mississippi State, 1985	124 (22)
North Texas, 2012	123 (16)
Tennessee, 2010	123 (22)
Mississippi State, 1998	123 (24)
Ole Miss, 1982	123 (23)
Wake Forest, 1978	123 (31)
Mississippi State, 1951	123 (29)
Ole Miss, 1945	123 (13)
BYU, 2017	122 (27)
New Mexico State, 2014	122 (18)
Mississippi State, 2002	122 (18)
Illinois, 2001*	122 (28)
Wichita State, 1984	122 (21)
Tennessee, 1959	122 (22)
Florida, 2013	121 (19)
New Mexico State, 1996	121 (12)



North Texas, 1999



#### **Rondell Mealey**

Dalton Hilliard Dalton Hilliard Hokie Gajan Ebert Van Buren Jacob Hester LaBrandon Toefield LaBrandon Toefield Anthony Jennings • QB Alfred Blue LaBrandon Toefield Chris Dantin Rondell Mealey Dalton Hilliard Dalton Hilliard Hokie Gaian Allen Shorev Tommy Allen Nelson Stokley • QB Steve Van Buren Nick Brosette Jeremy Hill Justin Vincent Kevin Faulk Gene Lang Charles Alexander **Brad Davis** Art Cantrelle Billy Cannon Jimmy Taylor Albin Collins Kenny Hilliard Stevan Ridley Keiland Williams Eddie Fuller Garry James Jacob Hester Chris Dantin Eddie Ray Johnny Robinson Jerry Marchand Charles Scott Kevin Faulk Eddie Fuller Lvnn Amedee • QB Levi Johns Steve Van Buren Leonard Fournette Domanick Davis Art Cantrelle Dan Sandifer Bill Montgomery Steve Van Buren Charles Scott Justin Vincent Vincent Gonzales LaBrandon Toefield Jermaine Sharp Levi Johns James Roshto Kenny Hilliard Eddie Fuller Charles Alexander Steve Van Buren Spencer Ware

Joseph Addai

Alley Broussard

#### Washington, 1983 121 (21) South Carolina, 1983 121 (24) Rice, 1978 121 (21) Texas A&M, 1949 121 (14) Tennessee, 2007 120 (23) Auburn, 2001 120 (29)

Tennessee, 2000 Texas A&M, 2014 120 (15) 119 (14) Western Kentucky, 2011 119 (9) Mississippi State, 2000 119 (26) Rice, 1972 119 (23) North Texas, 1999 118 (13) Notre Dame, 1984 118 (13) Tulane, 1983 118 (28) Rice 1979 118 (19) 118 (26)

Alabama, 1969 Kentucky, 1967 118 (19) Kentucky, 1965 118 (15) TCU, 1943 118 (23) UCF 2018\* 117 (29) Kent State, 2013 117 (11) Oklahoma, 2003\* 117 (16) Ole Miss. 1996 117 (28) Mississippi State, 1980 117 (11)

117 (24)

117 (23)

117 (25)

117 (15)

117 (15)

117 (17)

116 (11)

116 (20)

116 (15

116 (18)

116 (20)

115 (11)

115 (27)

115 (21)

115 (17)

115 (13)

114 (12)

114 (19)

114 (21)

114 (12)

114 (15)

114 (22)

113 (23)

113 (26)

113 (26)

113 (11)

113 (11)

113 (19)

112 (18)

112 (18)

112 (23)

111 (17)

111 (9)

111 (21)

111 (11)

110 (18)

110 (8)

110 (22)

110 (22

109 (24)

109 (16)

109 (13)

Tulane, 1958 Ole Miss, 1957 Mississippi State, 1947 Idaho, 2012 West Virginia, 2010 Louisiana Tech, 2009 Tennessee, 1988 Florida State, 1982

Indiana, 1977

Tulane, 1974

Ole Miss, 1970

Tennessee, 1959 Tulane, 1952 Tulane, 2008 Vanderbilt, 1996 Ole Miss, 1988 Tulane, 1961 Arkansas, 1955 Texas A&M, 1943

Louisiana Tech, 2007

Wisconsin, 1972

Tulane, 1969

Ole Miss, 2014 South Carolina, 2002 Texas A&M, 1970 Miami (Fla.), 1946 Ole Miss, 1945 Rice. 1943 Tulane, 2009 Arkansas, 2003

Miami (Ohio), 2002 Arkansas, 1994 Texas Tech, 1954 Alabama, 1951 Wisconsin, 2014 Ohio, 1989 Alabama, 1977

Florida, 1955

Georgia, Oct. 1943 Florida, 2011 Arizona State, 2005 Iowa, 2004\*

### **Stevan Ridley**

Domanick Davis Terry Robiskie Joe Labruzzo Sal Nicolo Leonard Fournette Terrence Magee Terrence Magee Allev Broussard Kevin Faulk Billy Cannon Earl Gros Jeremy Hill Spencer Ware Keiland Williams Joseph Addai Terry Robiskie Clyde Edwards-Helaire Darrel Williams Jacob Hester Alley Broussard Domanick Davis Odell Beckham Sr. Sam Martin Hokie Gajan Steve Rogers Jim Benglis Bill Schroll Jabbo Stell Joseph Addai Stevan Ridley Justin Vincent

Kevin Faulk Jerry Murphree Joe Labruzzo Jerry Marchand Clyde Edwards-Helaire Jay Johnson Hokie Gajan Don Schwab Jimmy Taylor Darrel Williams

Rondell Mealey Gene Knight Bill Montgomery Derrius Guice Kenny Hilliard Spencer Ware Charles Scott Joseph Addai Justin Vincent Kendall Cleveland Eddie Ray Jim Dousay Don Schwab Danny LeBlanc Don Schwab O.K. Ferguson Zollie Toth

Leonard Fournette

Alfred Blue

Charles Scott

Billy Baggett

Herb Tyler • QB

Arthur Cantrelle

**Edward Campbell** 

Steve Van Buren

Ole Miss, 1949

Washington, 2012

Auburn, 2016

Tulane, 2006

Ole Miss, 1997

Wisconsin, 1971

Vanderhilt 1950

Georgia Tech, 1943

North Carolina, 1961

South Carolina, 1975 109 (26) TCU, 1963 109 (12) Rice, 1952 109 (4) Ole Miss, 2015 108 (25) Kent State, 2013 108 (9) Furman, 2013 108 (7) South Carolina, 2003 108 (19) Notre Dame, 1998 108 (31) Kentucky, 1958 108 (12) Mississippi State, 1961 108 (14) Alabama, 2012 107 (29) Mississippi State, 2011 107 (22) Notre Dame, 2006' 107 (14) Ole Miss, 2004 107 (14) Vanderbilt, 1976 107 (17) Vanderbilt, 2019 106 (14) Texas A&M, 2017 106 (12 Florida, 2007 106 (23) Louisiana Tech, 2003 106 (16) Ole Miss, 2000 106 (25) Colorado State, 1992 106 (7) Georgia, 1986 106 (11) Florida State, 1979 106 (24) Tulane, 1974 106 (22) Texas A&M, 1971 106 (6) Rice, 1947 106 (10) Loyola, 1937 106 (11) Auburn, 2005 105 (24) Texas A&M, 2010\* 105 (24) Ole Miss, 2003 105 (22) Notre Dame, 1997 105 (26) Florida, 1977 105 (25) Mississippi State, 1965 105 (15) Arkansas, 1953 105 (21) Alabama, 2019 104 (20) Ole Miss, 1993 104 (15) Kentucky, 1979 104 (20) Tulane, 1964 104 (20) Oklahoma A&M, 1956 104 (12) Ole Miss, 2017 103 (22) Akron, 1997 103 (15) Miami (Fla.), 1946 103 (18) Georgia Tech, 1945 Chattanooga, 2017 103 (17) 102 (15) Arkansas, 2011 102 (19) Texas A&M, 2010\* 102 (10) North Texas, 2008 102 (7) Vanderbilt, 2005 102 (24) Arkansas State, 2004 102 (13) Arkansas, 1995 102 (24) Alabama, 1969 102 (16) Mississippi State, 1967 102 (19) Mississippi State, 1964 102 (22) Kentucky, 1963 102 (23) TCU, 1963 102 (16) Florida, 1955 102 (24) **LaBrandon Toefield** 

Sulcer Harris Joe Burrow • QB Jordan Jefferson • QB Harvey Williams Joe Labruzzo Vincent Gonzales Bill Montgomery

109 (17)

Denotes bowl game

Louisiana Tech. 1941 101 (9) Texas A&M, 2018 Tennessee, 2010 Florida State, 1990 Kentucky, 1965

100 (29) 100 (5) 100 (22) 100 (14) Texas Tech. 1954 100 (18) Georgia, 1945 100 (11)





### **100 Yard History**

102 (18)

101 (16)

101 (14)

101 (15)

101 (17)

101 (11)

101 (10)

101 (19)

101 (14)

Darrel Williams became the first player in LSU history to record 100 yards rushing and receiving in the same game when he accomplished the feat in the 40-24 win over Ole Miss on Oct. 21, 2018 in Oxford, Miss. Williams put his name in the record books that night with 103 rushing yards and 105 receiving yards on four catches, which included a 63-yard







**Charles Alexander** 

**Derrius Guice** 

17.

**Justin Vincent** 

### **CONSECUTIVE 100-YARD RUSHING GAMES**

1.	9	Leonard Fournette 2014-	-15
		146 vs. Texas A&M, 143 vs. Notre Dame*,	
		159 at #25 Mississippi State, 228 vs. #18 Aubu	rn,
		244, at Syracuse, 233 vs. Eastern Michigan,	
		158 vs. South Carolina, 180 vs. #8 Florida,	
		150 vs. Western Kentucky	
	9	Charles Alexander 1977-	78
		110 vs. #2 Alabama, 136 vs. Mississippi State,	

199 at Tulane, 231 vs. Wyoming, 197 vs. Stanford\*, 144 vs. Indiana, 123 vs. Wake Forest, 144 at Rice, 156 at Florida

Leonard Fournette 2015-16 108 at #22 Ole Miss, 159 vs. Texas A&M, 212 vs. Texas Tech\*, 138 vs. Wisconsin, 147 vs. Mississippi State, 101 at Auburn, 284 vs. #23 Ole Miss

Steve Van Buran 144 vs. Georgia, 113 vs. Rice, 114 vs. Texas A&M, 132 vs. Louisiana Army (STU) 110 vs. Georgia, 118 vs. TCU, 101 vs. Georgia Tech

Kevin Faulk 172 vs. Ole Miss, 212 at Kentucky, 168 at Alabama, 105 vs. Notre Dame, 138 vs. Arkansas

6. 4 Clyde Edwards-Helaire 136 vs. #9 Auburn, 104 at No. 3 Alabama, 172 at Ole Miss, 188 vs. Arkansas

Derrius Guice 285 at Texas A&M, 138 vs. Louisville\*, 122 vs. BYU, 102 vs Chattanooga

4 Charles Scott 160 vs. Appalachian State, 102 vs. North Texas, 132 at #10 Auburn, 141 vs. Mississippi State
Justin Vincent 2003 4 Justin Vincent

9. 3 Jeremy Hill

105 at Ole Miss, 112 vs. Arkansas, 105 at Ole Miss, 112 vs. AFKatības, 201 vs. #5 Georgia^, 117 vs. #1 Oklahoma\* ..... 2012 124 vs. #3 South Carolina, 127 at #20 Texas A&M, 107 vs. #1 Alabama

3	Joseph Addai 102 at Vanderbilt, 156 vs. #11 Florida, 105 vs. #16 Auburn	2005
3	Cecil Collins 172 at Mississippi State, 232 vs. #12 Aubur 179 vs. Akron	1997 n,
3	Kevin Faulk 117 at Ole Miss, 148 vs. Tulane, 125 at Arkansas	1996
3	Dalton Hilliard 152 at #16 Kentucky, 164 vs. Notre Dame, 118 vs. Ole Miss	1984
3	Terry Robiskie	1976
	107 vs. Vanderbilt, 126 at Kentucky, 129 vs. Ole Miss	
3	Don Schwab 102 vs. Mississippi State, 104 at Tulane, 136 vs. Florida	1964
2	Nick Brossette 125 vs. Miami. 137 vs. Southeastern La.	2018
2	Derrius Guice 163 vs. Missouri, 162 vs. Southern Miss	2016
2	Jeremy Hill 145 vs. Arkansas, 216 vs. Iowa*	2013
2	Jeremy Hill 157 at Mississippi State, 121 vs. #17 Florida	2013
2	Jeremy Hill 117 vs. Kent State, 185 vs. Auburn	2013
2	Alfred Blue 123 vs. North Texas, 101 vs. Washington	2012
2	Stevan Ridley 116 at #22 West Virginia, 123 vs. Tennessee	2010
2	Charles Scott 144 vs. #9 Georgia, 114 vs. Tulane	2008
2	Jacob Hester	2007

		158 vs. San Jose State, 118 vs. North Texas	
2	2	Kevin Faulk	1998
,		201 vs. Alabama, 108 at #10 Notre Dame	1007
2	_	Rondell Mealey 129 vs. #12 Auburn, 103 vs. Akron	1997
-	,	Kevin Faulk	1996
-	-	138 vs. Kentucky, 170 vs. Mississippi State	1000
2	2		95-96
		234 vs. Michigan State*, vs. Houston	
2	2	Jermaine Sharp	1994
		142 at Tulane, 111 at Arkansas	
2	2	Harvey Williams	1990
-	,	214 vs. Kentucky, 100 at #12 Florida State Dalton Hilliard	1985
-	_	174 at Tulane, 170 vs. East Carolina	1985
-	)	Dalton Hilliard	1985
		148 at North Carolina, 151 vs. Colorado Stat	e
2	2	Dalton Hilliard	1984
		166 vs. Wichita State, 145 vs. Arizona	
2	2	Garry James	1982
		116 vs. #7 Florida State, 166 vs. Tulane	4070
2	_	Hokie Gajan	1979
-	,	104 vs. Kentucky, 106 vs. #8 Florida State Charles Alexander	1977
4	_	170 vs. #9 Florida, 183 at Vanderbilt	19//
-	,		76-77
		141 vs. Utah, 117 at Indiana	
2	2	Chris Dantin	1972
		115 vs. Wisconsin, 119 at Rice	
2	2	Jim Dousay	1967
		102 vs. Mississippi State, 145 vs. Tulane	4050
2	_	Billy Baggett	1950
		192 vs. Ole Miss, 101 at Vanderbilt	

<sup>^ =</sup> Denotes SEC Championship Game; \* - Denotes bowl game

### **CONSECUTIVE 100-YARD RUSHING GAMES**

PLAYER	YEAR	STREAK
Leonard Fournette	2014-15	9
Charles Alexander	1977-78	9
Leonard Fournette	2015-16	7
Steve Van Buren	1943	7
Kevin Faulk	1997	5
Clyde Edwards-Helaire	2019	4
Derrius Guice	2016-17	4
Charles Scott	2008	4
Justin Vincent	2003	4
Clyde Edwards-Helaire	2019	3
Jeremy Hill	2012	3
Joseph Addai	2005	3
Cecil Collins	1997	3
Kevin Faulk	1996	3

Terry Robiskie     1976       Don Schwab     1964       Nick Brossette     2018       Derrius Guice     2016       Jeremy Hill     2013 (3x)       Alfred Blue     2012       Stevan Ridley     2010       Charles Scott     2008       Jacob Hester     2007       LaBrandon Toefield     2001       Rondell Mealey     1999	PLAYER	YEAR	STREAK
Don Schwab         1964         3           Nick Brossette         2018         2           Derrius Guice         2016         2           Jeremy Hill         2013 (3x)         2           Alfred Blue         2012         2           Stevan Ridley         2010         2           Charles Scott         2008         2           Jacob Hester         2007         2           LaBrandon Toefield         2001         2           Rondell Mealey         1999         2	Dalton Hilliard	1984	3
Nick Brossette       2018         Derrius Guice       2016         Jeremy Hill       2013 (3x)         Alfred Blue       2012         Stevan Ridley       2010         Charles Scott       2008         Jacob Hester       2007         LaBrandon Toefield       2001         Rondell Mealey       1999	Terry Robiskie	1976	3
Derrius Guice     2016       Jeremy Hill     2013 (3x)       Alfred Blue     2012       Stevan Ridley     2010       Charles Scott     2008       Jacob Hester     2007       LaBrandon Toefield     2001       Rondell Mealey     1999	Don Schwab	1964	3
Jeremy Hill     2013 (3x)     2       Alfred Blue     2012     2       Stevan Ridley     2010     2       Charles Scott     2008     2       Jacob Hester     2007     2       LaBrandon Toefield     2001     2       Rondell Mealey     1999     2	Nick Brossette	2018	2
Alfred Blue 2012 2 Stevan Ridley 2010 2 Charles Scott 2008 2 Jacob Hester 2007 2 LaBrandon Toefield 2001 2 Rondell Mealey 1999 2	Derrius Guice	2016	2
Stevan Ridley         2010           Charles Scott         2008           Jacob Hester         2007           LaBrandon Toefield         2001           Rondell Mealey         1999	Jeremy Hill	2013 (3x)	2
Charles Scott         2008         2           Jacob Hester         2007         2           LaBrandon Toefield         2001         2           Rondell Mealey         1999         2	Alfred Blue	2012	2
Jacob Hester         2007         2           LaBrandon Toefield         2001         2           Rondell Mealey         1999         2	Stevan Ridley	2010	2
LaBrandon Toefield 2001 2 Rondell Mealey 1999 2	Charles Scott	2008	2
Rondell Mealey 1999 2	Jacob Hester	2007	2
	LaBrandon Toefield	2001	2
Kevin Faulk 1998 2	Rondell Mealey	1999	2
	Kevin Faulk	1998	2
Rondell Mealey 1997 2	Rondell Mealey	1997	2

126 vs. Arkansas, 120 vs. #14 Tennessee^

173 vs. #24 Arkansas, 120 vs. #25 Auburn

2001

LaBrandon Toefield

PLAYER	YEAR	STREAK
Kevin Faulk	1996	2
Kevin Faulk	1995-96	2
Jermaine Sharp	1994	2
Harvey Williams	1990	2
Dalton Hilliard	1985 (2x)	2
Dalton Hilliard	1984	2
Garry James	1982	2
Hokie Gajan	1979	2
Charles Alexander	1977	2
Charles Alexander	1976-77	2
Chris Dantin	1972	2
Jim Dousay	1967	2
Billy Baggett	1950	2

### **SAME GAME 100-YARD RUSHING PERFORMANCES (32)**

NAMES (YARDS) OPPONENT	COMBINED ATT./YDS.	
Derrius Guice (28/127) and Darrel Williams (12/106)	Texas A&M, 2017	40/233
Derrius Guice (22/276) and Darrel Williams (22/103)	Ole Miss, 2017	44/379
Derrius Guice (17/163) and Darrel Williams (21/130)	Missouri, 2016	38/293
Derrius Guice (16/161) and Leonard Fournette (20/158)	South Carolina, 2015	36/319
Leonard Fournette (19/146) and Anthony Jennings (14/119)	Texas A&M, 2014	33/265
Jeremy Hill (14/143) and Terrence Magee (7/108)	Furman, 2013	21/251
Jeremy Hill (11/117) and Terrence Magee (9/108)	Kent State, 2013	20/225
Kenny Hilliard (13/141) and Alfred Blue (16/123)	North Texas, 2012	29/264
Stevan Ridley (24/105) and Spencer Ware (10/102)	Texas A&M, 2010*	34/207
Stevan Ridley (22/123) and Jordan Jefferson (5/100)	Tennessee, 2010	27/223
Alley Broussard (26/250) and Joseph Addai (14/107)	Ole Miss, 2004	40/357
Rondell Mealey (13/118) and Domanick Davis (17/109)	North Texas, 1999	30/227
Kevin Faulk (28/212) and Rondell Mealey (13/131)	Kentucky, 1997	41/343
Kevin Faulk (25/172) and Herb Tyler (17/101)	Ole Miss, 1997	42/273
Cecil Collins (27/232) and Rondell Mealey (12/129)	Auburn 1997	39/36
Kevin Faulk (21/246) and Rondell Mealey (14/161)	Houston, 1996	35/407
Harvey Williams (24/133) and Sam Martin (11/109)	Georgia, 1986	35/242
Dalton Hilliard (17/166) and Garry James (21/122)	Wichita State, 1984	38/288
Dalton Hilliard (36/183) and Garry James (20/116)	Florida State, 1982	56/299
Dalton Hilliard (18/133) and Garry James (12/128)	Oregon State, 1982	30/26
Charles Alexander (24/144) and Hokie Gajan (21/121)	Rice, 1978	45/265
Charles Alexander (31/170) and Jerry Murphree (25/105)	Florida, 1977	56/275
Charles Alexander (16/138) and Terry Robiskie (24/129)	Ole Miss, 1976	40/267
Brad Davis (23/117) and Steve Rogers (22/106)	Tulane, 1974	55/223
Paul Lyons (19/139) and Arthur Cantrelle (11/101)	Wisconsin, 1971	30/240
Nelson Stokley (15/114) and Joe Labruzzo (14/100)	Kentucky, 1965	29/214
Joe Labruzzo (12/109) and Don Schwab (16/102)	TCU, 1963	28/21
Billy Cannon (22/122) and Johnny Robinson (17/115)	Tennessee, 1959	39/237
Vincent Gonzales (23/112) and O.K. Ferguson (24/102)	Florida, 1955	47/214
Levi Johns (21/111) and Vincent Gonzales (18/100)	Texas Tech, 1954	39/21
Dan Sandifer (11/113) and Gene Knight (18/103)	Miami (Fla.), 1946	29/216
Gene Knight (13/123) and Bill Montgomery (11/113)	Ole Miss, 1945	24/236
*- denotes bowl game		

### 1,000-YARD RUSHERS • SEASON (20)

PLAYER	YEAR	YARDS	CARRIES	AVG	<b>GAMES TO 1,000</b>
Leonard Fournette	2015	1,953	300	6.5	5
Charles Alexander	1977	1,686	311	5.4	7
Jeremy Hill *	2013	1,401	203	6.9	10
Derrius Guice	2016	1,387	183	7.6	11
Kevin Faulk	1996	1,282	248	5.2	9
Kevin Faulk	1998	1,279	229	5.6	9
Dalton Hilliard	1984	1,268	254	5.0	9
Derrius Guice *	2017	1,251	237	5.3	10
Clyde Edwards-Helaire	2019	1,233	182	6.8	11
Charles Scott	2008	1,174	217	5.4	10
Charles Alexander	1978	1,172	281	4.2	10
Stevan Ridley	2010	1,147	249	4.6	12
Kevin Faulk *	1997	1,144	205	5.6	8
Dalton Hilliard	1985	1,134	258	4.4	11
Terry Robiskie	1976	1,117	224	5.0	10
Jacob Hester	2007	1,103	225	4.9	13
Nick Brossette	2018	1,039	240	4.3	13
Leonard Fournette	2014	1,034	187	5.5	13
Justin Vincent	2003	1,001	154	6.5	14
Harvey Williams	1987	1,001	154	6.5	11

<sup>\*</sup> Faulk did not play against Mississippi State and Auburn in 1997; Hill did not play versus TCU in 2013; Guice did not play against Troy in 2017.

# YEAR-BY-YEAR INDIVIDUAL 100-YARD RUSHING GAMES

1979

3

1
0
0
1
1
2
8
0
5
2
2
0
3
2
2
2
2
2
3
2
3
2
2
0
3
0
4
3
3
0
3
0
3
2
3
2
2
3
1
7
11
8

TOTAL	310
2019	6
2018	6
2017	8
2016	10
2015	11
2014	8
2013	10
2012	8
2011	4
2010	6
2009	2
2008	6
2007	5
2006	2
2005	5
2004	4
2003	8
2002	3
2001	5
2000	3
1999	3
1998	5
1997	14
1996	9
1995	5
1994	4
1993	1
1992	2
1991	2
1990	4
1989	1
1988	2
1987	3
1986	2
1985	5
1984	7
1983	4
1982	7
1981	0
1980	2
1 13/3	3

### 1,000-YARD RUSHERS • CAREER (50)

.,	
PLAYER (YEARS)	YARDS
Kevin Faulk (1995-98)	4,557
Dalton Hilliard (1982-85)	4,050
Charles Alexander (1975-78)	4,035
Leonard Fournette (2014-16)	3,830
Derrius Guice (2015-17)	3,074
Harvey Williams (1986-90)	2,860
Joseph Addai (2001-05)	2,576
Terry Robiskie (1973-76)	2,517
Charles Scott (2006-09)	2,317
Rondell Mealey (1996-99)	2,238
Garry James (1982-85)	2,217
Brad Davis (1972-74)	2,163
Jeremy Hill (2012-13)	2,156
LaBrandon Toefield (2000-02)	2,149
Domanick Davis (1999-02)	2,056
Justin Vincent (2003-06)	2,021
Clyde Edwards-Helaire (2017-Pre	esent) 1,922

PLAYER (YEARS)	YARDS
Billy Cannon (1957-59)	1,867
Eddie Fuller (1986-89)	1,816
Jacob Hester (2004-07)	1,780
Keiland Williams (2006-09)	1,699
Darrel Williams (2014-17)	1,651
Art Cantrelle (1969-71)	1,644
Hokie Gajan (1977-80)	1,563
Kenny Hilliard (2011-14)	1,557
Alley Broussard (2003-06)	1,537
Chris Dantin (1970-72)	1,502
Gene Knight (1943-46)	1,491
Don Schwab (1963-65)	1,424
Stevan Ridley (2008-10)	1,419
Michael Ford (2011-12)	1,392
Sammy Martin (1984-97)	1,359
Nick Brossette (2015-18)	1,345
Billy Baggett (1948-50)	1,334

PLAYER (YEARS)	YARDS
Terrence Magee (2011-14)	1,330
Jimmy Taylor (1956-57)	1,314
Tommy Allen (1966-68)	1,284
Joe Labruzzo (1963-65)	1,260
Steve Rogers (1972-74)	1,260
Alfred Blue (2010-13)	1,253
Spencer Ware (2010-12)	1,249
Jimmy Dousay (1965-67)	1,223
Chuck Johns (1952-55)	1,152
Jesse Myers (1979-82)	1,118
Dan Sandifer (1944-47)	1,078
Jerry Stovall (1960-62)	1,061
Robert Toomer (1992-95)	1,030
Jerry Marchand (1952-53)	1,027
Jordan Jefferson (2008-11)	1,018
Eddie Ray (1967-69)	1,011



**Tommy Hodson** 



**Josh Booty** 

**SEASON** 



**Rohan Davey** 

#### **ATTEMPTS** GAME Josh Booty vs. Auburn (29 comp., 285 yards) Brandon Harris vs. Ole Miss 58 1999 2. 51 2015 (26 comp., 324 yards) Jeff Wickersham vs. Mississippi State (33 comp., 368 yards) 51 1983 49 Tommy Hodson vs. Tennessee 1989 (31 comp., 438 yards) Marcus Randall vs. Texas (19 comp., 193 yards) Josh Booty vs. Georgia 2003 5. 45 45 (19 comp., 280 yards) Jamie Howard vs. Florida (17 comp., 215 yards) 45 1995 45 Tommy Hodson vs. Ohio State 1987 (25 comp., 267 yards) Rohan Davey vs. Alabama (35 comp., 528 yards) 2001 44 Jesse Daigle vs. Mississippi State 1991 (25 comp., 394 yards)

26	:ASU	N	
1.	401	Joe Burrow (314 comp., 4,366 yards)	2019
2.	379	Joe Burrow (219 comp., 2,894 yards)	2018
3.	367	Rohan Davey (217 comp., 3,347 yards)	2001
4.	359	Matt Flynn (202 comp., 2,407 yards)	2007
5.	358	Matt Mauck (229 comp., 2,825 yards)	2003
6.	352	Zach Mettenberger (207 comp., 2,609 yards)	2012
7.	346	Jeff Wickersham (209 comp., 2,145 yards)	1985
8.	342	JaMarcus Russell (232 comp., 3,129 yards)	2006
9.	337	Jeff Wickersham (193 comp., 2,542 yards)	1983
10.	333	Josh Booty (162 comp., 1,830 yards)	1999

CA	REEF	R	
1.	1,163	Tommy Hodson (674 comp., 9,115 yards)	1986-89
2.	1,005	Jeff Wickersham (587 comp., 6,921 yards)	1982-85
3.	934	Jamie Howard (459 comp., 6,158 yards)	1992-95
4.	797	JaMarcus Russell (493 comp., 6,625 yards)	2004-06
5.	780	Joe Burrow (533 comp. 7,260 yards) 2018	-present
6.	716	Herb Tyler (434 comp., 5,876 yards)	1995-98
7.	678	Jordan Jefferson (397 comp., 4,733 yards)	2008-11
8.	659	Zach Mettenberger (407 comp., 5,783 yards	3) 2011-13
9.	623	Josh Booty (307 comp., 3,951 yards) 19	999-2000
10.	615	Alan Risher (381 comp., 4,585 yards)	1980-82

C	OMF	PLETIONS	
G/	<b>AME</b>		
1.	35	Rohan Davey vs. Alabama	2001
		(44 atts., 528 yards)	
2.	33	Jeff Wickersham vs. Mississippi State	1983
		(51 atts., 368 yards)	
3.	32	Joe Burrow at Ole Miss	2019
		(42 atts., 489 yards)	
	32	Joe Burrow vs. Auburn	2019
		(42 atts., 321 yards)	
5.	31	Joe Burrow at Alabama	2019
		(42 atts., 393 yards)	
	31	Joe Burrow at Texas	2019
		(39 atts,471 yards)	
	31	Tommy Hodson vs. Tennessee	1989
		(49 atts., 438 yards)	
	31	Jeff Wickersham vs. Notre Dame	1985
		(42 atts., 294 yards)	
9.	29	Josh Booty vs. Auburn	1999
		(58 atts., 285 yards)	
	29	Jeff Wickersham vs. Florida	1984
		(42 atts., 271 yards)	

	314	Joe Burrow (401 atts., 4,366 yards)
	232	JaMarcus Russell (342 atts., 3,129 yards)
<b>.</b>	229	Matt Mauck (358 atts., 2,825 yards)
l.	219	Joe Burrow (379 atts., 2,894 yards)
	017	D. L D (007 - H 0047

4.	219	Joe Burrow (379 atts., 2,894 yards)	2018
5.	217	Rohan Davey (367 atts., 3,347 yards)	2001
6.	209	Jeff Wickersham (346 atts., 2,145 yards)	1985
7.	207	Zach Mettenberger (352 atts., 2,609 yards)	2012
8.	202	Matt Flynn (359 atts., 2,407 yards)	2007
9.	193	Jeff Wickersham (337 atts., 2,542 yards)	1983
10.	192	Zach Mettenberger (296 atts., 3,082 yards)	2013

CA	REE	R	
1.	674	Tommy Hodson (1,163 atts., 9,115 yards)	1986-89
2.	587	Jeff Wickersham (1,005 atts., 6,921 yards)	1982-85
3.	533	Joe Burrow (780 atts., 7,260 yards) 2018	-Present
4.	493	JaMarcus Russell (797 atts., 6,625 yards)	2004-06
5.	459	Jamie Howard (934 atts., 6,158 yards)	1992-95
6.	434	Herb Tyler (715 atts., 5,876 yards)	1995-98
7.	407	Zach Mettenberger (659 atts., 5,783 yards)	2011-13
8.	397	Jordan Jefferson (678 atts., 4,733 yards)	2008-11
9.	381	Alan Risher (615 atts., 4,585 yards)	1980-82
10.	325	Danny Etling (544 att., 4,586 yards)	2016-17

### **CONSECUTIVE COMPLETIONS**

1.	17	Joe Burrow (at Ole Miss)	2019
2.	14	JaMarcus Russell (vs. Mississippi State)	2006
	14	Matt Mauck (vs. Louisiana Tech)	2003
	14	Chad Loup (vs. Arkansas)	1993
5.	13	Joe Burrow (at Alabama)	2019
6.	12	Joe Burrow (vs. Arkansas)	2019
	12	Joe Burrow (vs. Florida)	2019
	12	Joe Burrow (at Vanderbilt)	2019
	12	Zach Mettenberger (at Mississippi State)	2013
	12	Tommy Hodson (at Tennessee)	1988
	12	Jeff Wickersham (at Tulane)	1985
	12	Alan Risher (vs. Rice)	1981

### **COMPLETION PERCENTAGE**

#### **GAME** (Min. 5 atts.)

1.	100.0	Fred Haynes vs. Baylor (9-9)	1968		
	100.0	Matt Flynn vs. North Texas (7-7)	2005		
	100.0	Jordan Jefferson at Ole Miss (7-7)	2011		
(Mi	n. 10 at	ts.)			
1.	100.0	Rohan Davey vs. Western Carolina (11-11)	2000		
2.	91.7	Nelson Stokley vs. Mississippi State (11-12)	1967		
3.	90.9	Matt Mauck vs. Arizona (10-11)	2003		
(Mi	n. 20 at	ts.)			
1.	90.0	JaMarcus Russell vs. Mississippi St. (18-20)	2006		
	90.0	Matt Mauck vs. Louisiana Tech (18-20)	2003		
3.	87.5	Joe Burrow vs. Florida (21-24)	2019		
	87.5	Joe Burrow vs. Northwestern State (21-24	2019		
	87.5	JaMarcus Russell vs. Mississippi St. (21-24)	2005		
SE	SEASON				

SE	SEASON				
(Mi	(Min. 50 atts.)				
1.	78.3	Joe Burrow (314-401)	2019		
2.	68.0	Ryan Perrilloux (51-75)	2007		
3.	67.8	JaMarcus Russell (232-342)	2006		
4.	65.2	Herb Tyler (45-69)	1995		
5.	64.9	Zach Mettenberger (192-296)	2013		
6.	64.4	Rohan Davey (38-59)	2000		
7.	64.0	Nelson Stokley (32-50)	1965		
8.	63.9	Matt Mauck (229-358)	2003		
9.	63.7	Alan Risher (149-234)	1982		
10.	63.0	Alan Risher (150-238)	1981		

### **CAREER**

2019

2006 2003

(Mir	n. 400 a		
1.	68.3	Joe Burrow (533-780)	2018-present
2.	62.0	Alan Risher (381-615)	1980-82
3.	61.9	JaMarcus Russell (493-797)	2004-06
4.	61.7	Zach Mettenberger (407-659)	2011-13
5.	60.7	Herb Tyler (434-715)	1995-98
6.	59.8	Rohan Davey (286-478)	1998-2001
7.	59.7	Danny Etling (325-544)	2016-17
8.	58.6	Matt Mauck (310-529)	2001-03
9.	58.6	Jordan Jefferson (397-678)	2008-11
10.	58.4	Jeff Wickersham (587-1,005)	1982-85

### **YARDS**

UA.	1*II <b>L</b>		
1.	528	Rohan Davey at Alabama (35-44)	2001
2.	489	Joe Burrow at Ole Miss (32-42)	2019
3.	471	Joe Burrow at Texas (31-39)	2019
4.	438	Tommy Hodson vs. Tennessee (31-49)	1989
5.	398	Joe Burrow at Vanderbilt (25-34)	2019
6.	394	Joe Burrow vs. UCF (21-34)	2018
7.	394	Jesse Daigle vs. Mississippi State (25-44)	1991
8.	393	Joe Burrow at Alabama (31-39)	2019
9.	383	Rohan Davey at Kentucky (27-38)	2001
10.	381	Tommy Hodson at Ole Miss (18-30)	1989

SE/	SEASON					
1.	4,366	Joe Burrow 314-401)	2019			
2.	3,347	Rohan Davey (217-367)	200			
3.	3,129	JaMarcus Russell (232-343)	2006			
4.	3,082	Zach Mettenberger (192-296)	2013			
5.	2,894	Joe Burrow (219-379)	2018			
6.	2,825	Matt Mauck (229-358)	2003			
7.	2,655	Tommy Hodson (183-317)	1989			
8.	2,609	Zach Mettenberger (207-352)	2012			
9.	2,542	Jeff Wickersham (193-337)	1983			
10.	2,463	Danny Etling (165-275)	201			

### CAREER

CA	REER		
1.	9,115	Tommy Hodson (674-1,163)	1986-89
2.	7,260	Joe Burrow (533-780)	2018-Present
3.	6,921	Jeff Wickersham (587-1,005)	1982-85
4.	6,625	JaMarcus Russell (493-797)	2004-06
5.	6,158	Jamie Howard (459-934)	1992-95
6.	5,876	Herb Tyler (434-715)	1995-98
7.	5,783	Zach Mettenberger (407-659)	2011-13
8.	4,733	Jordan Jefferson (397-678)	2008-11
9.	4,586	Danny Etling (325-544)	2016-17
10.	4,585	Alan Risher (381-615)	1980-82

### **TOUCHDOWN PASSES**

GA	AME					
1.	6	Joe Burrow at Vanderbilt	2019			
2.	5	Joe Burrow at Ole Miss	2019			
	5	Joe Burrow vs. Utah State	2019			
	5	Joe Burrow vs. Georgia Southern	2019			
	5	Zach Mettenberger vs. UAB	2013			
6.	4	Joe Burrow vs. UCF	2018			
	4	Matt Flynn vs. Ohio State	2008			
	4	Matt Mauck vs. Western Illinois	2003			
	4	Matt Mauck vs. Louisiana Tech	2003			
	4	Matt Mauck vs. Arkansas	2003			
	4	Rohan Davey vs. Tennessee	2000			
	4	Josh Booty vs. Alabama	2000			
	4	Herb Tyler vs. Akron	1997			
	4	Jamie Howard vs. Rice	1995			
	4	Tommy Hodson vs. Ohio	1989			
	4	Tommy Hodson vs. Tennessee	1989			
	4	Steve Ensminger vs. Rice	1977			







**Herb Tyler** 



**Jeff Wickersham** 



Jordan Jefferson



**Jarrett Lee** 



**Danny Etling** 

SE	ASON		
1.	* 44	Joe Burrow	2019
2.	28	JaMarcus Russell	2006
	28	Matt Mauck	2003
4.	22	Zach Mettenberger	2013
	22	Tommy Hodson	1989
6.	21	Matt Flynn	2007
7.	19	Tommy Hodson	1986
8.	18	Rohan Davey	2001
	18	Herb Tyler	1998
10.	17	Josh Booty	2000
	17	Jordan Jefferson	2009
	17	Alan Risher	1982
* _ (	SEC Pace	ord	

7.	19	Tommy Hodson	1986				
8.	18	Rohan Davey	2001				
	18	Herb Tyler	1998				
10.	17	Josh Booty	2000				
	17	Jordan Jefferson	2009				
	17	Alan Risher	1982				
* - 9	SEC R	ecord					
CA	REE	R					
1.	69	Tommy Hodson	1986-89				
2.	60	Joe Burrow	2018-Present				
3.	52	JaMarcus Russell	2004-06				
4.	40	Herb Tyler	1995-98				
5.	37	Matt Mauck	2001-03				
6.	35	Zach Mettenberger	2011-13				
7.	34	Jamie Howard	1992-95				
	34	Jordan Jefferson	2008-11				
9.	32	Jarrett Lee	2008-11				
10.	31	Matt Flynn	2004-07				
	31	Alan Risher	1980-82				
CC	CONSECUTIVE ATTEMPTS						
W	WITHOUT INTERCEPTION						

#### GAME 49 44 Tommy Hodson vs. Tennessee Jesse Daigle vs. Mississippi State 1989 1991 43 40 2001 1988 Rohan Davey vs. Tennessee Tommy Hodson vs. Ohio State Joe Burrow at Alabama Marcus Randall vs. Texas Tommy Hodson vs. Ole Miss

### CAREER (MIN. 100)

**39** 

1.	159	Joe Burrow	2018
2	137	Alan Risher	1982
3.	131	Jarrett Lee	2010-11
4.	130	Zach Mettenberger	2012
5.	125	Rohan Davey	2000-01

# LONGEST PASSES 1. \*94 Anthony Jennin

1.	94	Anthony Jennings to Travin Durai	
_		vs. Sam Houston State	2014
2.	*87	Danny Etling to Drake Davis	
		vs. Syracuse	2017
3.	82	Steve Ensminger to Carlos Carson	
		vs. Georgia	1978
4.	81	Jamie Howard to Brett Bech	
		vs. Ole Miss	1994
5.	*80	Danny Etling to DJ Chark	
		vs. Southern Miss	2016
	*80	Anthony Jennings to Travin Dural	
		vs. Wisconsin	2014
	*80	Josh Booty to Reggie Robinson	
		vs. Western Carolina	2000
	*80	Tommy Hodson to Sammy Martin	
		vs. Rice	1987
	*80	Jeff Wickersham to Eric Martin	
		vs. Alabama	1983
	*80	Norm Stevens to Al Doggett	
		vs. Kentucky	1952
	*80	Y.A. Tittle to Dan Sandifer	
		vs. Georgia Tech	1946
12.	*79	Chad Loup to Todd Kinchen	
		vs. Texas A&M	1990
13.	*78	Joe Burrow to Ja'Marr Chase	2019
	, 0	vs. Texas A&M	20.0
	*76	Jamie Howard to Brett Bech	
	, 0	vs. Auburn	1994
	*76	Alan Risher to Orlando McDaniel	.004
	, 0	vs. Florida State	1981
		vs. i ioriua state	1001


<sup>\*-</sup>Denotes Touchdown


2019 2003

### **PASS YARDS PER PLAY**

### GAME

(Min. 20 plays)				
			• •	0040
	1.	15.54	Joe Burrow vs. Northwestern State	2019
		45.40	(373 yards 24 plays)	4005
	2.	15.48	Jamie Howard vs. Rice	1995
	_		(356 yards • 23 plays)	
	3.	14.59	JaMarcus Russell vs. Mississippi State	2006
			(321 yards • 22 plays)	
	4.	13.67	Zach Mettenberger vs. Furman	2013
			(328 yards • 24 plays)	
	5.	12.20	Joe Burrow vs. Florida	2019
			(293 yards • 23 plays)	
	6.	12.08	Joe Burrow at Texas	2019
			(471 yards • 39 plays	
	7.	11.68	Joe Burrow vs. Arkansas	2019
			(327 yards • 28 plays)	
		11.64	Joe Burrow at Ole Miss	2019
			(489 yards • 42 plays)	
	9.	11.59	Joe Burrow vs. UCF	2018
			(394 yards • 34 plays)	
	10.	11.57	Danny Etling vs. Texas A&M	2017
			(347 yards • 30 plays)	
		11.57	Danny Etling vs. Texas A&M	2016
			(324 yards • 28 plays)	_0.0
			(02 · jarao 20 p.ajo)	







**Zach Mettenberger** 

### **Warren Rabb**

#### **YARDS PER GAME** SEASON (MIN. 7 GAMES)

02	CLASCII (IIIII. / CAIILO)			
1.	363.8	Joe Burrow (4,366 • 12 games)	2019	
2.	278.9	Rohan Davey (3,347 • 12 games)	2001	
3.	256.8	Zach Mettenberger (3,082 • 12 games)	2013	
4.	241.4	Tommy Hodson (2,655 • 11 games)	1989	
5.	240.7	JaMarcus Russell (3,129 • 13 games)	2006	
6.	231.1	Jeff Wickersham (2,542 • 11 games)	1983	
7.	222.6	Joe Burrow (2,894 • 13 games)	2018	
8.	213.3	Jamie Howard (1493 • 7 games)	1995	
9.	212.2	Josh Booty (2,121 • 10 games)	2000	
10.	205.6	Tommy Hodson (2,261 • 11 games)	1986	

### CAREER (MIN. 20 GAMES)

1.	290.4	Joe Burrow (7,260 • 25 games) 20	18-present
2.	207.2	Tommy Hodson (9,115 • 44 games)	1986-89
3.	197.6	Josh Booty (3,951 • 20 games)	1999-2000
4.	192.8	Zach Mettenberger (5,783 • 30 games	2011-13
5.	191.1	Danny Etling (4,586 • 24 games)	2016-17
6.	184.0	JaMarcus Russell (6,625 • 36 games)	2004-06
7.	182.1	Jeff Wickersham (6,921 • 38 games)	1982-85
8.	176.6	Rohan Davey (4,415 • 25 games)	1998-2001
9.	171.1	Jamie Howard (6,158 • 36 games)	1992-95
10.	166.6	Matt Mauck (3,831 • 23 games)	2001-03

### WINS RV A STADTING OHADTEDRACK

	1110	DI A CIANTINO QUAN	ILIVDAGIN
1.	31	Tommy Hodson (31-14-1)	1986-89
2.	27	Herb Tyler (27-11)	1995-98
3.	25	JaMarcus Russell (25-4)	2004-06
	25	Warren Rabb (25-7)	1957-59
5.	24	Jordan Jefferson (24-8)	2008-11
6.	23	Y.A. Tittle (23-11-3)	1944-47

### **300-YARD PASSING GAMES**

### SEVEUN

36	SEASON			
1.	10	Joe Burrow	2019	
2.	6	Rohan Davey	200	
3.	3	Zach Mettenberger	2013	
4.	2	Joe Burrow	2018	
	2	Matt Flynn	2007	
	2	JaMarcus Russell	2006	
	2	Matt Mauck	2003	
	2	Jamie Howard	1995	
	2	Tommy Hodson	1989	
	2	Jeff Wickersham	1983	

### OADEED

CA	CAREER		
1.	12	Joe Burrow	2018-present
2.	7	Rohan Davey	1998-200
3.	3	Zach Mettenberger	2011-13
	3	Jamie Howard	1992-95
5.	2	Danny Etling	2016-17
	2	Matt Flynn	2004-07
	2	JaMarcus Russell	2004-06
	2	Matt Mauck	2001-03
	2	Tommy Hodson	1986-89
	2	Jeff Wickersham	1982-85

### **500-YARD PASSING GAMES (1)**

IVANIL	OFFORLINI	IANDS
Rohan Davey	Alabama, 2001	528
400-YARD P	ASSING GAMES (4	1)

400-TARD PASSING GAMES (4)				
NAME		OPPONENT	YARDS	
	Joe Burrow	Ole Miss, 2019	489	
	Joe Burrow	Texas, 2019	47	
	Rohan Davey	Illinois, 2001*	444	
	Tommy Hodson	Tennessee, 1989	438	

### **300-YARD PASSING GAMES (33)**

300-TARD PA	SSING CAMES (SS)	
NAME	OPPONENT	YARDS
Joe Burrow	Vanderbilt, 2019	398
Joe Burrow	UCF, 2018 *	394
Jesse Daigle	Mississippi State, 1991	394
Rohan Davey	Kentucky, 2001	383
Tommy Hodson	Ole Miss, 1989	381
Joe Burrow	Northwestern State, 2019	373
Zach Mettenberger	Georgia, 2013	372
Jeff Wickersham	Mississippi State, 1983	368
Rohan Davey	Arkansas, 2001	359
Rohan Davey	Tennessee, 2001	356
Jamie Howard	Rice, 1995	356
Matt Flynn	Alabama, 2007	353
Joe Burrow	Texas A&M, 2019	352
Danny Etling	Texas A&M, 2017	347
Jeff Wickersham	Alabama, 1983	344
Brandon Harris	Ole Miss, 2015	342
Zach Mettenberger	Mississippi State, 2013	340
Jamie Howard	Florida, 1995	339
Chad Loup	Arkansas, 1993	336
JaMarcus Russell	Notre Dame, 2006 *	332
JaMarcus Russell	Mississippi State, 2006	330
Zach Mettenberger	Furman, 2013	328
Marcus Randall	Troy, 2004	328
Joe Burrow	Arkansas, 2019	327
Danny Etling	Texas A&M, 2016	324
Matt Flynn	Auburn, 2007	319
Rohan Davey	Middle Tennessee, 2001	318
Rohan Davey	Tennessee, 2000	318
Jamie Howard	Southern Miss, 1994	314
Matt Mauck	Louisiana Tech, 2003	311
Alan Risher	Mississippi State, 1982	308
Joe Burrow	Rice, 2018	307
Matt Mauck	Western Illinois, 2003	305


### **CONSECUTIVE 300-YARD PASSING GAMES** Joe Burrow

		327 at Mississippi State, 321 vs. Au	ıburn,
		393 at Alabama, 489 at Ole Miss,	
		327 vs. Arkansas, vs. Texas A&M	
2.	4	Joe Burrow	2019
		471 at Texas, 373 vs. Northwesterr	n State,
		398 at Vanderbilt, 344 vs. Utah Sta	ate
3.	3	Rohan Davey	2001
		528 at Alabama, 318 vs, Middle Tenn	essee,
		2EO vo. #24 Arkonoco	

l.	2	Zach Mettenberger	2013
		372 at #9 Georgia, 340 at Mississippi Sta	ite
	2	Matt Flynn	200
		319 vs. #18 Auburn, 353 at #17 Alabama	
	2	Tommy Hodson	1989
		438 vs. #11 Tennessee, 381 at Ole Miss	
	2	Jeff Wickersham	1983
		344 vs. #19 Alabama, 368 vs. Mississippi	State

### **200-YARD PASSING GAMES (155)**

ZUU-TAKU PA	55IIU GAMES (155	"
NAME	OPPONENT	YARDS
Tommy Hodson	Ohio State, 1988	299
Zach Mettenberger	Alabama, 2012	298
Ryan Perrilloux	Middle Tennessee, 2007	298
Jeff Wickersham	Notre Dame, 1985	294
Joe Burrow	Ole Miss, 2019	293
Joe Burrow	Ole Miss, 2018	292
Josh Booty	Western Carolina, 2000	29
Josh Booty	Ole Miss, 2000	290
Jarrett Lee	Georgia, 2008	287
Alan Risher	Florida State, 1982	287
Brandon Harris	Western Kentucky, 2015	286
JaMarcus Russell	Vanderbilt, 2005	285
Josh Booty	Auburn, 1999	285
Tommy Hodson	Kentucky, 1989	283
Zach Mettenberger	UAB, 2013	282
Zach Mettenberger	Ole Miss, 2012	282
Josh Booty	Georgia, 1999	280
Jamie Howard	Auburn, 1994	280
Joe Burrow	Georgia Southern, 2019	278
Danny Etling	Southern Miss, 2016	276
Josh Booty	Alabama, 2000	275
Zach Mettenberger	Ole Miss, 2013	274
Jeff Wickersham	Florida State, 1983	274
Zach Mettenberger	Mississippi State, 2012	273
Brandon Harris	Arkansas, 2015	27
Jamie Howard	South Carolina, 1995	27
Jeff Wickersham	Florida, 1984	27
Jeff Wickersham	Florida, 1983	27
Joe Burrow	Texas A&M, 2018	270
JaMarcus Russell	Auburn, 2006	269
Chad Loup	Florida, 1990	269
Herb Tyler	Kentucky, 1998	268
Tommy Hodson	Ohio State, 1987	26
Tommy Hodson	Tulane, 1989	265
Zach Mettenberger	Kent State, 2013	264
Marcus Randall	Kentucky, 2002	264
Jeff Wickersham	Vanderbilt, 1985	262
Jarrett Lee	Mississippi State, 2008	26
Jeff Wickersham	Washington, 1983	259
Matt Flynn	Tulane, 2007	258
Chad Loup	Kentucky, 1991	25
Josh Booty	Ole Miss, 1999	256
Rohan Davey	Mississippi State, 2001	258
Herb Tyler	Ole Miss, 1996	258
Tommy Hodson	Kentucky, 1986	258
Jordan Jefferson	Ole Miss, 2010	254
Jeff Wickersham	Ole Miss, 1984	254
JaMarcus Russell	Louisiana-Lafayette	253
Rohan Davey	Tulane, 2001	253







Y.A. Tittle



**Chad Loup** 







### **Matt Flynn**

Zach Mettenberger Matt Mauck Tommy Hodson Tommy Hodson

Jordan Jefferson Joe Burrow Tommy Hodson Jamie Howard Tommy Hodson Jeff Wickersham JaMarcus Russell Jamie Howard Josh Booty Tommy Hodson Rohan Davey JaMarcus Russell Tommy Hodson Alan Risher Ryan Perrilloux Jordan Jefferson Bert Jones Zach Mettenberger Jeff Wickersham Zach Mettenberger Tommy Hodson Matt Flynn Jamie Howard Jeff Wickersham Y.A. Tittle JaMarcus Russell Jamie Howard Rohan Davey Herb Tyler Chad Loup JaMarcus Russell Matt Mauck Tommy Hodson

Tommy Hodson

TCU, 2013 251 251 Alabama, 2003 Ole Miss. 1986 North Carolina, 1986 251 Ole Miss, 2009 250 Auburn, 2018 249 Ole Miss. 1988 249 Mississippi State, 1993 248 Notre Dame, 1986 248 Mississippi State, 1985 248 Tennessee, 2006 247 Ole Miss, 1994 247 Mississippi State, 2000 246 Tennessee, 988 246 Auburn, 2001 245 North Texas, 2005 244 Tulane, 1986 Florida, 1981 244 244 Tennessee, 2007 243 Auburn, 2009 242 Alabama, 1972 242 Alabama, 2013 241 Vanderbilt, 1984 240 Towson, 2012 238 Miami (Fla.), 1988 238 Louisiana Tech, 2007 237 Mississippi State, 1994 Tulane, 1984 237 Tulane, 1944 237 Florida, 2005 236 Utah State, 1993 236 Arkansas, 1999 Florida, 1998 234 234 Florida State, 1991 233 Arizona State, 2005 232 Florida 2003 231 Mississippi State, 1986 231

Cal State Fullerton, 1987

### **Matt Mauck**

Zach Mettenberger JaMarcus Russell Rohan Davey Brandon Harris JaMarcus Russell Tommy Hodson Danny Etling JaMarcus Russell Jamie Howard Josh Booty Matt Mauck Tommy Hodson Jamie Howard Tommy Hodson Jamie Howard Tommy Hodson Jamie Howard Tommy Hodson Tach Mettenberger Tommy Hodson Tommy Hodson Tommy Hodson Jim Barton Tommy Hodson Jim Barton Tommy Hodson Jamie Howard Tommy Hodson Jamie Howard Tommy Hodson Jamie Howard Tommy Etling Danny Etling Danny Etling Jarrett Lee Danny Etling Matt Mauck Herb Tyler Jamie Howard Josh Booty	Danny Etling
Rohan Davey Brandon Harris JaMarcus Russell Tommy Hodson Danny Etling JaMarcus Russell Jamie Howard Josh Booty Matt Mauck Tommy Hodson Jamie Howard Tommy Hodson Jamie Howard Tommy Hodson Jim Barton Tommy Hodson Jamie Howard Tommy Hodson Jamie Howard Tommy Hodson Jamie Howard Tommy Hodson Bert Jones Jamie Howard Danny Etling Danny Etling Danny Etling Jamarcus Russell Danny Etling Jarrett Lee Danny Etling Matt Mauck Herb Tyler Jamie Howard	Zach Mettenberger
Brandon Harris JaMarcus Russell Tommy Hodson Danny Etling JaMarcus Russell Jamie Howard Josh Booty Matt Mauck Tommy Hodson Tommy Hodson Tommy Hodson Tach Mettenberger Tommy Hodson Tommy Hodson Tommy Hodson Tommy Hodson Tommy Hodson Tommy Hodson Jim Barton Tommy Hodson Jamie Howard Tommy Hodson Jamie Howard Tommy Hodson Bert Jones Jamie Howard Tommy Etling Danny Etling Danny Etling Danny Etling Jamarcus Russell Danny Etling Jarrett Lee Danny Etling Jarrett Lee Danny Etling Matt Mauck Herb Tyler Jamie Howard	JaMarcus Russell
JaMarcus Russell Tommy Hodson Danny Etling JaMarcus Russell Jamie Howard Josh Booty Matt Mauck Tommy Hodson Tommy Hodson Jamie Howard Tommy Hodson Jamie Howard Tommy Hodson Jim Barton Tommy Hodson Jamie Howard Tommy Hodson Bert Jones Jamie Howard Danny Etling Danny Etling Danny Etling Jach Mettenberger Matt Flynn JaMarcus Russell Danny Etling Jarrett Lee Danny Etling Jarrett Lee Danny Etling Matt Mauck Herb Tyler	Rohan Davey
Tommy Hodson Danny Etling JaMarcus Russell Jamie Howard Josh Booty Matt Mauck Tommy Hodson Jamie Howard Tommy Hodson Jamie Howard Tommy Hodson Tommy Hodson Tommy Hodson Tommy Hodson Tommy Hodson Tommy Hodson Jim Barton Tommy Hodson Jamie Howard Tommy Hodson Jamie Howard Tommy Hodson Jamie Howard Tommy Hodson Bert Jones Jamie Howard Danny Etling Danny Etling Tach Mettenberger Matt Flynn JaMarcus Russell Danny Etling Jarrett Lee Danny Etling Matt Mauck Herb Tyler Jamie Howard	Brandon Harris
Danny Etling JaMarcus Russell Jamie Howard Josh Booty Matt Mauck Tommy Hodson Jamie Howard Tommy Hodson Jamie Howard Tommy Hodson Tommy Hodson Tommy Hodson Tommy Hodson Tommy Hodson Jim Barton Tommy Hodson Jamie Howard Tommy Hodson Jamie Howard Tommy Hodson Jamie Howard Tommy Hodson Bert Jones Jamie Howard Danny Etling Danny Etling Zach Mettenberger Matt Flynn JaMarcus Russell Danny Etling Jarrett Lee Danny Etling Matt Mauck Herb Tyler Jamie Howard	JaMarcus Russell
JaMarcus Russell Jamie Howard Josh Booty Matt Mauck Tommy Hodson Tommy Hodson Jamie Howard Tommy Hodson Zach Mettenberger Tommy Hodson Tommy Hodson Tommy Hodson Jim Barton Tommy Hodson Jim Barton Tommy Hodson Jamie Howard Tommy Hodson Jamie Howard Tommy Etling Danny Etling Danny Etling Danny Etling Jamarcus Russell Danny Etling Jarrett Lee Danny Etling Matt Mauck Herb Tyler Jamie Howard	
Jamie Howard Josh Booty Matt Mauck Tommy Hodson Tommy Hodson Jamie Howard Tommy Hodson Zach Mettenberger Tommy Hodson Tommy Hodson Tommy Hodson Tommy Hodson Jim Barton Tommy Hodson Jamie Howard Tommy Hodson Jamie Howard Tommy Hodson Bert Jones Jamie Howard Danny Etling Danny Etling Danny Etling Tach Mettenberger Matt Flynn JaMarcus Russell Danny Etling Jarrett Lee Danny Etling Matt Mauck Herb Tyler Jamie Howard	
Josh Booty Matt Mauck Tommy Hodson Jamie Howard Tommy Hodson Jamie Howard Tommy Hodson Tach Mettenberger Tommy Hodson Tommy Hodson Tommy Hodson Jim Barton Tommy Hodson Jamie Howard Tommy Hodson Jamie Howard Tommy Hodson Bert Jones Jamie Howard Danny Etling Danny Etling Zach Mettenberger Matt Flynn JaMarcus Russell Danny Etling Jarrett Lee Danny Etling Matt Mauck Herb Tyler Jamie Howard	
Matt Mauck Tommy Hodson Tommy Hodson Jamie Howard Tommy Hodson Zach Mettenberger Tommy Hodson Tommy Hodson Tommy Hodson Tommy Hodson Jim Barton Tommy Hodson Jamie Howard Tommy Hodson Jamie Howard Tommy Etling Danny Etling Danny Etling Danny Etling JaMarcus Russell Danny Etling Jarrett Lee Danny Etling Matt Mauck Herb Tyler Jamie Howard	Jamie Howard
Tommy Hodson Tommy Hodson Jamie Howard Tommy Hodson Zach Mettenberger Tommy Hodson Tommy Hodson Tommy Hodson Jim Barton Tommy Hodson Jome Howard Tommy Hodson Jamie Howard Tommy Hodson Bert Jones Jamie Howard Danny Etling Danny Etling Danny Etling Tach Mettenberger Matt Flynn JaMarcus Russell Danny Etling Jarrett Lee Danny Etling Matt Mauck Herb Tyler Jamie Howard	Josh Booty
Tommy Hodson Jamie Howard Tommy Hodson Zach Mettenberger Tommy Hodson Tommy Hodson Tommy Hodson Jim Barton Tommy Hodson Jamie Howard Tommy Hodson Jamie Howard Tommy Hodson Bert Jones Jamie Howard Danny Etling Danny Etling Zach Mettenberger Matt Flynn JaMarcus Russell Danny Etling Jarrett Lee Danny Etling Matt Mauck Herb Tyler Jamie Howard	Matt Mauck
Jamie Howard Tommy Hodson Zach Mettenberger Tommy Hodson Tommy Hodson Tommy Hodson Jim Barton Tommy Hodson Jamie Howard Tommy Hodson Jamie Howard Tommy Etling Danny Etling Danny Etling Danny Etling JaMarcus Russell Danny Etling Jarrett Lee Danny Etling Matt Mauck Herb Tyler Jamie Howard	Tommy Hodson
Tommy Hodson Zach Mettenberger Tommy Hodson Tommy Hodson Tommy Hodson Jim Barton Tommy Hodson Jamie Howard Tommy Hodson Bert Jones Jamie Howard Danny Etling Danny Etling Danny Etling Danny Etling Jakarcus Russell Danny Etling Jarrett Lee Danny Etling Matt Mauck Herb Tyler Jamie Howard	
Zach Mettenberger Tommy Hodson Tommy Hodson Tommy Hodson Jim Barton Tommy Hodson Jim Barton Jamie Howard Tommy Hodson Jamie Howard Jamie Howard Danny Etling Danny Etling Zach Mettenberger Matt Flynn JaMarcus Russell Danny Etling Jarrett Lee Danny Etling Matt Mauck Herb Tyler Jamie Howard	Jamie Howard
Tommy Hodson Tommy Hodson Tommy Hodson Jim Barton Tommy Hodson Jamie Howard Tommy Hodson Bert Jones Jamie Howard Danny Etling Danny Etling Zach Mettenberger Matt Flynn JaMarcus Russell Danny Etling Jarrett Lee Danny Etling Matt Mauck Herb Tyler Jamie Howard	Tommy Hodson
Tommy Hodson Tommy Hodson Jim Barton Jim Barton Tommy Hodson Jamie Howard Tommy Hodson Bert Jones Jamie Howard Danny Etling Danny Etling Zach Mettenberger Matt Flynn JaMarcus Russell Danny Etling Jarrett Lee Danny Etling Matt Mauck Herb Tyler Jamie Howard	Zach Mettenberger
Tommy Hodson Jim Barton Tommy Hodson Jamie Howard Tommy Hodson Bert Jones Jamie Howard Danny Etling Danny Etling Danny Etling Tach Mettenberger Matt Flynn JaMarcus Russell Danny Etling Jarrett Lee Danny Etling Matt Mauck Herb Tyler Jamie Howard	
Jim Barton Tommy Hodson Jamie Howard Tommy Hodson Bert Jones Jamie Howard Danny Etling Danny Etling Zach Mettenberger Matt Flynn JaMarcus Russell Danny Etling Jarrett Lee Danny Etling Matt Mauck Herb Tyler Jamie Howard	
Tommy Hodson Jamie Howard Tommy Hodson Bert Jones Jamie Howard Danny Etling Danny Etling Zach Mettenberger Matt Flynn JaMarcus Russell Danny Etling Jarrett Lee Danny Etling Matt Mauck Herb Tyler Jamie Howard	
Jamie Howard Tommy Hodson Bert Jones Jamie Howard Danny Etling Danny Etling Zach Mettenberger Matt Flynn JaMarcus Russell Danny Etling Jarrett Lee Danny Etling Matt Mauck Herb Tyler Jamie Howard	
Tommy Hodson Bert Jones Jamie Howard Danny Etling Danny Etling Zach Mettenberger Matt Flynn JaMarcus Russell Danny Etling Jarrett Lee Danny Etling Matt Mauck Herb Tyler Jamie Howard	
Bert Jones Jamie Howard Danny Etling Danny Etling Zach Mettenberger Matt Flynn JaMarcus Russell Danny Etling Jarrett Lee Danny Etling Matt Mauck Herb Tyler Jamie Howard	
Jamie Howard Danny Etling Danny Etling Zach Mettenberger Matt Flynn JaMarcus Russell Danny Etling Jarrett Lee Danny Etling Matt Mauck Herb Tyler Jamie Howard	
Danny Etling Danny Etling Zach Mettenberger Matt Flynn JaMarcus Russell Danny Etling Jarrett Lee Danny Etling Matt Mauck Herb Tyler Jamie Howard	
Danny Etling Zach Mettenberger Matt Flynn JaMarcus Russell Danny Etling Jarrett Lee Danny Etling Matt Mauck Herb Tyler Jamie Howard	
Zach Mettenberger Matt Flynn JaMarcus Russell Danny Etling Jarrett Lee Danny Etling Matt Mauck Herb Tyler Jamie Howard	
Matt Flynn JaMarcus Russell Danny Etling Jarrett Lee Danny Etling Matt Mauck Herb Tyler Jamie Howard	
JaMarcus Russell Danny Etling Jarrett Lee Danny Etling Matt Mauck Herb Tyler Jamie Howard	
Danny Etling Jarrett Lee Danny Etling Matt Mauck Herb Tyler Jamie Howard	
Jarrett Lee Danny Etling Matt Mauck Herb Tyler Jamie Howard	
Danny Etling Matt Mauck Herb Tyler Jamie Howard	
Matt Mauck Herb Tyler Jamie Howard	
Herb Tyler Jamie Howard	
Jamie Howard	
Josh Booty	
	Josh Booty

Notre Dame, 2017 \* Auburn, 2013 229 Alabama, 2005 229 Utah State, 2001 229 South Carolina, 2015 228 Florida, 2006 Rice, 1987 228 228 Chattanooga, 2017 227 Kentucky, 2006 226 Texas A&M. 1994 226 Kentucky, 2000 225 Auburn, 2003 224 South Carolina, 1987 224 Ole Miss, 1987 Arkansas, 1994 224 223 Florida, 1987 223 Idaho, 2012 222 Florida State, 1989 222 Alabama, 1988 222 Kentucky, 1987 222 Southern Miss, 1951 222 Tulane, 1987 221 Auburn, 1995 220 Tulane, 1988 220 Tulane, 1971 219 Kentucky, 1992 218 Arkansas, 2017 217 Louisville, 2016 \* 217 217 Arkansas, 2012 Virginia Tech, 2007 217 Ole Miss, 2006 217 Missouri, 2016 Troy, 2008 216 216 Mississippi State, 2016 215 Miami (Ohio), 2002 215 Florida, 1996 215 Florida, 1995 215 Auburn, 2000 214


### **Alan Risher**

Herb Tyler Jeff Wickersham
Jarrett Lee
Josh Booty
Herb Tyler
Jordan Jefferson
Herb Tyler
JaMarcus Russell
JaMarcus Russell
Jarrett Lee
Matt Flynn
Tommy Hodson
Norm Stevens
Jordan Jefferson
JaMarcus Russell
Herb Tyler
Tommy Hodson
JaMarcus Russell
Herb Tyler
Danny Etling
Jeff Wickersham
JaMarcus Russell
Herb Tyler
Danny Etling
Danny Etling
Sol Graves
Marcus Randall
Pat Screen
Brandon Harris
Jordan Jefferson
Joe Burrow
Danny Etling
Dainly Lailing

Alabama, 1998 Alabama, 1985 214 Mississippi State, 2011 213 Houston, 1999 213 Kentucky, 1997 213 Georgia, 2009 Texas-El Paso, 1997 212 Fresno State, 2006 210 Arkansas, 2006 Florida, 2008 210 209 Arkansas, 2007 209 Georgia, 1987 209 Kentucky, 1952 209 Arkansas, 2011 Appalachian State, 2005 208 208 North Texas, 1995 208 Mississippi State, 1989 208 Alabama, 2006 207 Idaho, 1998 207 Auburn, 2017 206 North Carolina, 1985 206 Mississippi State, 2005 205 Georgia, 1998 205 Florida, 2016 204 Ole Miss, 2016 204 Mississippi State, 1990 204 Arkansas, 2002 Alabama, 1965 Florida, 2015 203 202 Penn State, 2009 \* Georgia, 2018 200 Ole Miss, 2017

211

\*- Denotes bowl game







### Josh Reed

### **CATCHES**

GAME			
1.	*19	Josh Reed at Alabama (293 yards)	2001
2.	14	Josh Reed vs. Illinois (239 yards)	2001
	14	Wendell Davis vs. Ole Miss (208 yards)	1986
4.	13	Jerel Myers vs. Auburn (153 yards)	1999
5.	12	Brandon LaFell vs. Troy (126 yards)	2008
	12	Michael Clayton at Alabama (130 yards)	2003
7.	11	Michael Clayton vs. West. Illinois (162 yards)	2003
	11	Wendell Davis at Georgia (123 yards)	1987
	11	Charles Alexander at Kentucky (94 yards)	1978
	11	Tommy Morel vs. Mississippi St. (152 yards)	1967

\* - SEC Record

### **SEASON**

1.	94	Josh Reed (1,740 yards)	2001
2.	81	Justin Jefferson (1,092 yards)	2019
3.	80	Wendell Davis (1,244 yards)	1986
4.	78	Michael Clayton (1,079 yards)	2003
5.	77	Jarvis Landry (1,193 yards)	2013
6.	72	Wendell Davis (993 yards)	1987
7.	70	Ja'Marr Chase (1,260)	2019
8.	65	Josh Reed (1,127 yards)	2000
	65	Dwayne Bowe (990 yards)	2006
10.	64	Jerel Myers (854 yards)	1999

### CADEED

UM	REER		
1.	183	Wendell Davis (2,708 yards)	1984-87
2.	182	Michael Clayton (2,582 yards)	2001-03
3.	175	Brandon LaFell (2,517 yards)	2006-09
4.	167	Josh Reed (3,001 yards)	1999-2001
5.	160	Early Doucet (1,943 yards)	2004-07
6.	154	Dwayne Bowe (2,403 yards)	2003-06
7.	152	Eric Martin (2,625 yards)	1981-84
8.	149	Jerel Myers (1,843 yards)	1999-2000
9.	143	Odell Beckham, Jr. (2,340 yards)	2011-13
10.	141	Craig Davis (2,117 yards)	2003-06
	135	Justin Jefferson (1,967 yards)	2017-present

### **YARDS**

### **GAME**

1.	293	Josh Reed at Alabama (19 catches)	2001
2.	248	Todd Kinchen vs. Mississippi St. (9 catches)	1991
3.	239	Josh Reed vs. Illinois (14 catches)	2001
4.	229	Ja'Marr Chase (at Vanderbilt, 10 catches)	2019
5.	227	Ja'Marr Chase (at Ole Miss, 8 catches)	2019
6.	209	Eric Martin vs. Alabama (8 catches)	1983
7.	208	Wendell Davis vs. Ole Miss (14 catches)	1986
8.	204	Odell Beckham, Jr. vs. Furman (6 catches)	2013
9.	201	Devery Henderson at Kentucky (5 catches)	2001
	201	Sheddrick Wilson vs. Rice (9 catches)	1995
	201	Carlos Carson vs. Rice (5 catches)	1977

SE	SEASON					
1.	*1,740	Josh Reed (94 catches)	2001			
2.	1,457	Ja'Marr Chase (70 catches)	2019			
3.	1,244	Wendell Davis (80 catches)	1986			
4.	1,193	Jarvis Landry (77 catches)	2013			
5.	1,152	Odell Beckham, Jr. (59 catches)	2013			
6.	1,127	Josh Reed (65 catches)	2000			
7.	1,092	Justin Jefferson (81 catches)	2019			
8.	1,079	Michael Clayton (78 catches)	2003			
9.	1,064	Eric Martin (52 catches)	1983			
10.	993	Wendell Davis (72 catches)	1987			
* - 5	SEC Reco	rd				

### **Jarvis Landry**

### CAREER

1.	3,001	Josh Reed (167 catches)	1999-2001
2.	2,708	Wendell Davis (183 catches)	1984-87
3.	2,625	Eric Martin (152 catches)	1981-84
4.	2,582	Michael Clayton (182 catches)	2001-03
5.	2,517	Brandon LaFell (175 catches)	2006-09
6.	2,403	Dwayne Bowe (154 catches)	2003-06
7.	2,340	Odell Beckham, Jr. (143 catches)	2011-13
8.	2,196	Tony Moss (132 catches)	1986-89
9.	2,117	Craig Davis (141 catches)	2003-06
10.	1,995	Andy Hamilton (100 catches)	1969-71
11.	1,967	Justin Jefferson (135 catches)	2017-present

### YARDS PER GAME

### SEASON

1.	*145.0	Josh Reed (1,740 • 12 games)	2001
2.	132.5	Ja'Marr Chase (1,457 • 11 games)	2019
3.	113.1	Wendell Davis (1,244 • 11 games)	1986
4.	102.5	Josh Reed (1,127 • 11 games)	2000
5.	96.7	Eric Martin (1,064 • 11 games)	1983
* - 5	SEC Reco	rd	

### **YARDS PER CATCH**

### GAME (Min. 5 catches)

(MIN. 5 Catches)						
1.	40.2	Devery Henderson vs. Kentucky (5/201)	2002			
	40.2	Carlos Carson vs. Rice (5/201)	1977			
3.	34.0	Odell Beckham, Jr. vs. Furman (6/204)	2013			
4.	32.5	Eddie Kennison vs. Utah State (6/195)	1993			
5.	31.0	Orlando McDaniel vs. Florida State (5/155)	1981			
SEASON						
SE	ASON					
	ASON n. 25 cato	hes)				
		rhes) Andy Hamilton (39/870)	1970			
(Mir	n. 25 cato		1970 2017			
(Mir 1.	n. 25 cato 22.3	Andy Hamilton (39/870)				
(Mir 1. 2.	25 cato 22.3 21.9	Andy Hamilton (39/870) DJ Chark (40/874)	2017			

5.	20.46	Eric Martin (52/1,064)	1983				
(Mi	(Min. 50 catches)						
1.	20.8	Ja'Marr Chase (70/1,457)	2019				
2.	*20.5	Eric Martin (52/1,064)	1983				
3.	19.5	Odell Beckham, Jr. (59/1,152)	2013				
4.	18.5	Josh Reed (94/1,740)	2001				
5.	17.4	Tony Moss (55/957)	1988				
6.	17.33	Josh Reed (65/1,127)	2000				
7.	17.3	Rueben Randle (53/917)	2011				
8.	16.24	Devery Henderson (53/861)	2003				
9.	16.20	Justin Jefferson (54/875)	2018				
10.	16.1	Todd Kinchen (53/855)	1991				
(Mi	n. 75 cat	ches)					
1.	*18.5	Josh Reed (94/1,740)	2001				
2.	15.6	Wendell Davis (80/1,244)	1986				
3.	15.5	Jarvis Landry (77/1,193)	2013				
4.	13.8	Michael Clayton (78/1,079)	2003				
5.	13.5	Justin Jefferson (81/1092)	2019				
	0F0 D	and the state of t					

2. 15.6 W 3. 15.5 Ja 4. 13.8 M **5. 13.5 J**a \*-SEC Record

### Odell Beckham Jr.

### **TOUCHDOWN CATCHES**

GA	ME		
1.	*5	Carlos Carson vs. Rice	1977
2.	2. 4 Ja'Marr Chase at Vanderbilt		2019
	4	Tony Moss vs. Ohio	1989
4.	3	Ja'Marr Chase at Ole Miss	2019
	3	Terrace Marshall Jr. vs. Georgia Sout	hern 2019
	3	Travin Dural vs. Sam Houston State	2014
	3	Odell Beckham, Jr. vs. UAB	2013
	3	Terrence Toliver vs. Texas A&M	2010
	3	Dwayne Bowe vs. Kentucky	2006
	3	Devery Henderson at Kentucky	2002
	3	Josh Reed vs. Tennessee	2000
	3	Sheddrick Wilson vs. Rice	1995
	3	Wendell Davis at Ole Miss	1987
	3	Wendell Davis vs. South Carolina	1987
	3	Wendell Davis vs. Tulane	1986
	3	Gerald Keigley vs. Auburn	1972
	3	Andy Hamilton vs. Notre Dame	1971
	3	Tommy Morel vs. Mississippi State	1967
	3	Ken Kavanaugh Sr. at Holy Cross	1939
* _	SEC Re	ecord	

SE	ASON		
1.	17	Ja'Marr Chase	2019
2.	13	Justin Jefferson	2019
3.	12	Dwayne Bowe	2006
4.	11	Brandon LaFell	2009
	11	Devery Henderson	2003
	11	Wendell Davis	1986
7.	10	Jarvis Landry	2013
	10	Michael Clayton	2003
	10	Josh Reed	2000
	10	Carlos Carson	1977

	10	Carlos Carson	1977
CAF	REER		
1.	26	Dwayne Bowe	2003-06
2.	25	Brandon LaFell	2006-09
3.	21	Michael Clayton	2001-03
4.	20	Ja'Marr Chase	2018-present
	20	Early Doucet	2004-07
6.	19	Justin Jefferson	2017-present
	19	Devery Henderson	2000-03
	19	Wendell Davis	1984-87
9.	18	Andy Hamilton	1969-71
10.	17	Josh Reed	1999-2001
	17	Ken Kavanaugh, Sr.	1937-39

### CONSECUTIVE GAMES WITH A CATCH

CU	MOEC	UTIVE GAMES	WIIHACAICH
1.	41	Brandon LaFell	2006-09
2.	40	Michael Clayton	2001-03
3.	35	Craig Davis	2004-06
	35	Eric Martin	1982-84
5.	33	Larry Foster	1996-98
6.	32	Eddie Kennison	1993-95
7.	29	Reggie Robinson	1998-2000
8.	28	Dwayne Bowe	2004-06
	28	Josh Reed	1999-2001
10.	27	Odell Beckham Jr.	2011-13
	27	Wendell Davis	1985-87

# CONSECUTIVE GAMES WITH RECEIVING TD

1.	7	Jarvis Landry	2012-13
	7	Dwayne Bowe	2005
3.	6	Michael Clayton	2003







### **Jerel Myers**

### **RECEPTIONS BY A RUNNING BACK** SEASON

1.	50	Garry James	1985
2.	43	Clyde Edwards-Halire	2019
3.	38	Eddie Fuller	1989
4.	35	Jacob Hester	2006
5.	34	Dalton Hilliard	1985

### CAREER

1.	122	Garry James	1982-85
2.	100	Dalton Hilliard	1982-85
3.	76	Sammy Martin	1984-87
4.	75	Eddie Fuller	1986-89
5.	66	Joseph Addai	2001-05

### **RECEPTIONS BY A TIGHT END SEASON**

1.	36	Thaddeus Moss	2019
2.	34	Mitch Andrews	1985
	34	Malcolm Scott	1981
4.	32	Richard Dickson	2007
5.	31	Richard Dickson	2008
6.	30	David LaFleur	1996
7.	28	Malcolm Scott	1982
8.	27	Brian Kinchen	1986
9.	26	Mitch Andrews	1983
10.	25	Ken Kavanaugh, Jr.	1970

CA	CAREER					
1.	90	Richard Dickson	2006-09			
2.	87	Mitch Andrews	1982-85			
3.	75	Malcolm Scott	1979-82			
4.	71	David LaFleur	1993-96			
5.	59	Robert Royal	1998-01			
6.	56	Brad Boyd	1971-74			
7.	52	Foster Moreau	2015-18			
	52	Chris Hill	1992-95			
9.	48	Brian Kinchen	1984-87			
10.	45	Ken Kavanaugh, Jr.	1968-71			

### **YARDS RECEIVING BY A TIGHT END**

David LaFleur

Malcolm Scott

Brad Boyd

### SEASON 439

۷.	433	Maicoitti Scott	1981
3.	423	Thaddeus Moss	2019
4.	375	Richard Dickson	2007
5.	340	Robert Royal	2000
CA	REER		
1.	952	Richard Dickson	2006-09
2.	881	David LaFleur	1993-96

### **TD RECEPTIONS BY A TIGHT END**

877

832

SE	ASON		
1.	5	Richard Dickson	2008
	5	Richard Dickson	2007
	5	Robert Royal	2000
	5	Brad Boyd	1972
5.	4	Brian Kinchen	1986
	4	Ken Kavanaugh, Jr.	1971
	4	Billy Hendrix	1958

#### **Dwayne Bowe**

### CAREER

1.	10	Richard Dickson	2006-09
	10	Brad Boyd	1972-74
3.	7	Robert Royal	1998-01
4.	6	Foster Moreau	2015-18
	6	Eric Edwards	2000-03
	6	Brian Kinchen	1984-87

### **QUARTERBACK-RECEIVER TD COMBINATIONS**

1.	23	JaMarcus Russell-Dwayne Bowe		
2.	21	Tommy Hodson-Wendell Davis		
3.	20	Joe Burrow-Ja'Marr Chase		
4.	19	Joe Burrow-Justin Jefferson		
5.	15	Zach Mettenberger-Jarvis Landry		
6.	14	Tommy Hodson-Tony Moss		
	14	Matt Mauck-Devery Henderson		
8.	13	Tommy Hodson-Eddie Fuller		
	13	Rohan Davey-Josh Reed		
10.	12	JaMarcus Russell-Early Doucet		

### **100-YARD GAMES**

SE	ASON		
1.	11	Josh Reed	2001
2.	8	Ja'Marr Chase	2019
3.	6	Josh Reed	2000
	6	Wendell Davis	1987
	6	Wendell Davis	1986
6.	5	Justin Jefferson	2019
	5	Odell Beckham, Jr.	2013
	5	Jarvis Landry	2013
	5	Tony Moss	1988
	5	Eric Martin	1983
	5	Andy Hamilton	1971

### CADEED

1996

1982-85 1982-85 1972-74

CA	KEEK		
1.	18	Josh Reed	1999-200
2.	13	Wendell Davis	1984-87
3.	11	Eric Martin	1981-84
4.	9	Tony Moss	1986-89
	9	Andy Hamilton	1969-7
6.	8	Todd Kinchen	1989-9
7.	8	Ja'Marr Chase	2018-present
8.	7	Justin Jefferson	2017-present
	7	Odell Beckham, Jr.	2011-13
	7	Michael Clayton	2001-03

### **200-YARD RECEIVING GAMES (11)**

200-YARD RECEIVING GAMES (11)					
NAME	OPPONENT	YARDS (REC.)			
Josh Reed	Alabama, 2001	293 (19)			
Todd Kinchen	Mississippi State, 1991	248 (9)			
Josh Reed	Illinois, 2001 *	239 (14)			
Ja'Marr Chase	Vanderbilt, 2019	229 (10)			
Ja'Marr Chase	Ole Miss, 2019	227 (8)			
Eric Martin	Alabama, 1983	209 (8)			
Wendell Davis	Ole Miss, 1986	208 (14)			
Odell Beckham Jr.	Furman, 2013	204 (6)			
Devery Henderson	Kentucky, 2002	201 (5)			
Sheddrick Wilson	Rice, 1995	201 (9)			
Carlos Carson	Rice, 1977	201 (5)			

### **Michael Clayton**

# 100-YARD RECEIVING GAMES (189) NAME OPPONENT YARDS (REC.)

NAME	OPPONENT	YARDS (REC.)
Ja'Marr Chase	Texas A&M, 2019	197 (7)
Eddie Kennison	Utah State, 1993	195 (6)
Josh Reed	Auburn, 2001	186 (10)
Wendell Davis	North Carolina, 1986	184 (9)
Josh Reed	Arkansas, 2001	183 (7)
Odell Beckham Jr.		179 (9)
Josh Reed	Ole Miss, 2000	173 (8)
	Mississippi State, 1979	172 (3)
Josh Reed	Auburn, 2000	167 (8)
Andy Hamilton	Iowa State, 1971*	165 (6)
Andy Hamilton	Baylor, 1970	165 (10)
Justin Jefferson	Texas, 2019	163 (9)
MICHAEL CIAYLON	Western Illinois, 2003	162 (11)
Andy Hamilton	Tulane, 1971	161 (6)
Josh Reed	Kentucky, 2001	160 (8)
Jarvis Landry	Georgia, 2013	156 (10)
Justin Jefferson	Vanderbilt, 2019 Florida State, 1981 Arkansas, 1999	155 (9)
Oriando McDaniei	Florida State, 1981	155 (5)
Reggie Robinson	Arkansas, 1999	154 (5)
Jerei Myers	Aubum, 1999	153 (13)
Abram Booty	Notre Dame, 1998	153 (8)
Andy Hamilton	Notre Dame, 1971	153 (7)
Michael Clayton	Louisiana-Monroe, 2003 Mississippi State, 1967	152 (6)
Tommy Morei	Mississippi State, 1967	152 (11)
Travin Dural	Wisconsin, 2014	151 (3)
	Cal State Fullerton, 1987	151 (8)
DJ Chark	Auburn, 2017	150 (5)
Brett Bech	Ole Miss, 1994	149 (6)
Andy Hamilton	Ole Miss, 1971	148 (9)
Ja'Marr Chase	Texas, 2019	147 (8)
Josh Reed	Mississippi State, 2001 Tennessee, 2000	146 (10)
Josh Reed	Nabrasla 1070*	146 (7) 146 (9)
Andy Hamilton	Miami (Ohio), 1990	145 (5)
Todd Kinchen Ja'Marr Chase	Arkaneae 2010	144 (6)
Ja'Marr Chase Demetrius Byrd	Alahama 2007	144 (6)
Eric Martin	Kentucky, 1983	143 (7)
Warren Virgets	Vanderhilt 1950	143 (4)
Warren Virgets Ja'Marr Chase	Vanderbilt, 1950 Auburn, 2019	140 (6)
Travin Dural Malachi Dupre	Sam Houston State, 2014	
Malachi Dupre	Louisville, 2016*	139 (7)
Josh Reed	Western Carolina, 2000	137 (5)
Larry Foster	Kentucky, 1998	137 (5)
Eric Martin	Washington, 1983	137 (7)
Odell Beckham Jr.		136 (3)
Josh Reed	Tulane, 2001	135 (6)
Carlos Carson	Georgia, 1978	135 (5)
Rueben Randle	Arkansas, 2011	134 (9)
Brett Bech	Arkansas, 1993	134 (9)
Todd Kinchen	Texas A&M, 1990	133 (5)
Tony Moss	Alabama, 1988	133 (6)
Wendell Davis	Ole Miss, 1987	133 (6)
Travin Dural	Western Kentucky, 2015	132 (3)
Wendell Davis	South Carolina, 1987*	132 (9)
Wendell Davis	Texas A&M, 1986	132 (9)
D.J Chark	Arkansas, 2017	130 (4)
Michael Clayton	Alabama, 2003	130 (12)
Josh Reed	Alabama, 2000	129 (8)
Eddie Kennison Andy Hamilton	South Carolina, 1995	129 (9)
Andy Hamilton	Wisconsin, 1971	129 (5)
	Tulane, 1944	129 (4)
Odell Beckham Jr.	Towson, 2012	128 (5)
AIVIII LEE	1611162266, 1900	128 (10)
Tony Moss	Ole Miss, 1988	128 (6)
Ja'Marr Chase	Florida, 2019	127 (7)
Rueben Randle	Florida, 2011	127 (4)















Arkansas, 1997

Fresno State, 2006

Florida, 2015

**Eric Martin** 



### **DJ Chark**

Brandon LaFell Michael Clayton Eric Martin Rueben Randle Brandon LaFell Josh Reed Scott Ray Carlos Carson Justin Jefferson Travin Dural Josh Reed Jerel Myers Eddie Kennison Ja'Marr Chase **Justin Jefferson** Terrace Marshall Jr. Texas, 2019 Josh Reed Larry Foster Tony Moss Wendell Davis Eric Martin Dwayne Bowe Jarvis Landry Rueben Randle Wendell Davis Fric Martin Malachi Dupre Michael Clayton Josh Reed Terrence Toliver Wendell Davis Odell Beckham Jr. Odell Beckham Jr. Todd Kinchen Jarvis Landry Justin Jefferson Terrence Toliver Jerel Myers Sheddrick Wilson Tony Moss Tony Moss

Abram Booty

Trov. 2008 126 (12) Alabama, 2001 126 (7) Mississippi State, 1983 126 (9) Alabama, 2010 125 (3) Virginia Tech, 2007 125 (7) Tennessee, 2001 125 (7) Florida, 1992 125 (8) Alabama, 1978 Northwestern State, 2019 125 (5) 124 (5) Mississippi State, 2014 124 (6) Utah State, 2001 Ole Miss, 1999 124 (5) 124 (9) Michigan State, 1995\* 124 (5) Auburn, 2019 123 (8) Florida, 2019 123 (10) 123 (6) Florida, 2001 123 (6) Texas-El Paso, 1997 123 (7) Ohio 1989 123 (7) Georgia, 1987 123 (11) Mississippi State, 1984 Iowa, 2004\* 122 (8) Ole Miss. 2013 121 (7) Northwestern State, 2011 121 (5) Notre Dame, 1986 121 (7) Florida State 1982 121 (3) Mississippi State, 2014 120 (4) Illinois, 2001\* 120 (8) Middle Tennessee, 2001 120 (9) Louisiana Tech, 2007 119 (3) Alabama, 1985 119 (3) Georgia, 2013 118 (6) TCU, 2013 118 (5) Florida State, 1991 118 (7) Auburn, 2013 118 (7) Arkansas, 2018 117 (6) Washington, 2009 117 (4) Western Carolina, 2000 117 (6) Auburn, 1995 117 (8) Florida State, 1989

117 (6)

116 (7)

Dwayne Bowe

Ohio State, 1988

Arkansas State, 1998

### **Foster Moreau**

Abram Booty

Malachi Dupre

Early Doucet Notre Dame, 2006\* Tony Moss Miami, 1988 Mississippi State, 2003 Devery Henderson Houston, 1999 Jerel Myers Jarvis Landry Arkansas, 2013 Josh Reed Mississippi State, 2000 Eddie Kennison Rice, 1995 Justin Jefferson Ole Miss, 2019 Arkansas, 2012 Texas A&M, 2010 Odell Beckham Jr. Terrence Toliver Eric Martin Mississippi State, 1982 Malcolm Scott Florida State, 1981 Tony Moss Tulane, 1988 Terrence Toliver Florida, 2010 Kentucky, 2006 Dwayne Bowe Larry Foster Auburn, 1998 Fric Martin Florida 1984 Tommy Morel Mississippi State, 1968 Brett Bech Arkansas, 1994 Lonny Myles Kentucky, 1969 Ole Miss. 1968 Tommy Morel Malachi Dupre Arkansas, 2015 Travin Dural South Carolina, 2015 Jarvis Landry TCU 2013 Jarvis Landry Mississippi State, 2012 Michael Clayton Arizona, 2003 Devery Henderson Florida, 2003 Eric Martin Kentucky, 1982 Ole Miss, 1948 Abner Wimberly Justin Jefferson Georgia, 2018 Abram Booty Idaho, 1998 Florida, 1995 Sheddrick Wilson Ole Miss, 1989 Todd Kinchen Alvin Lee Ohio State, 1988 Wendell Davis Georgia, 1986 Eric Martin Tennessee, 1982 Lee Hedges Pacific. 1950 Terrence Toliver Ole Miss, 2009 Rueben Randle Auburn, 2011

116 (10) 115 (4) 115 (8) 115 (7) 114 (7) 114 (8) 113 (8) 113 (10) 113 (4) 112 (9) 112 (4) 112 (5) 112 (5) 112 (8) 112 (5) 111 (6) 111 (6) 111 (10) 111 (9) 111 (6) 110 (5) 110 (7) 110 (6) 109 (8) 109 (4) 109 (8) 109 (9) 109 (6) 109 (5) 109 (6) 109 (2) 108 (6) 108 (7) 108 (7) 108 (5) 108 (6) 108 (8) 108 (6) 108 (3) 107 (5)


106 (5)

106 (4)

### **Richard Dickson**

\*- Denotes bowl game

Eric Martin Florida, 1983 106 (5) Darrel Williams Ole Miss, 2017 105 (4) DJ Chark Troy, 2017 105 (4) Michael Clayton Kentucky, 2001 105 (9) Tony Moss Mississippi State, 1989 105 (3) Carlos Carson Rice, 1979 105 (6) Brett Bech Auburn, 1994 104 (3) Chris Hill Southern Miss, 1994 104 (5) Vanderbilt, 1984 Herman Fontenot 104 (6) Chattanooga, 2017 103 (3) DJ Chark Dwayne Bowe Skyler Green Oregon State, 2004 103 (5) Louisiana Tech, 2003 103 (9) Todd Kinchen Kentucky, 1990 103 (4) Rogie Magee Ohio State, 1987 103 (5) Gerald Keigley Auburn, 1972 103 (5) Mississippi State, 1970 Andy Hamilton 103 (2) Texas A&M, 1970 103 (4) Andy Hamilton Lonny Myles Mississippi State, 1969 103 (8) Tommy Morel Tulane 1968 103 (10) Tommy Morel Florida State, 1968 103 (6) Wendell Davis Florida, 1987 102 (8) Reggie Robinson Mississippi State, 2000 102 (10) Eddie Fuller Ole Miss. 1989 102 (5) Wendell Davis Mississippi State, 1986 102 (6) Brandon LaFell Mississippi State, 2009 101 (6) Farly Doucet Alabama, 2006 101 (7) Craig Davis Mississippi State, 2006 101 (6) Devery Henderson Auburn, 2003 101 (6) Abram Booty Florida, 1997 101 (4) Todd Kinchen Alabama, 1991 101 (7) Tulane, 1989 Tony Moss 101 (5) Wendell Davis Alabama, 1987 101 (9) Doug Moreau Texas A&M, 1964 101 (6) Louisiana Normal, 1942 101 (3) Dilton Richmond Brandon LaFell Mississippi State, 2008 101 (7) Malachi Dupre Southern Miss, 2016 100 (3) Josh Reed Houston, 1999 100 (5) Todd Kinchen Georgia, 1990 100 (6) Ken Kavanaugh Vanderbilt, 1939 100 (5)







Ken Kavanaugh Sr.



**Travin Dural** 



**Andy Hamilton** 



**Craig Davis** 

#### **CONSECUTIVE 100-YARD RECEIVING GAMES** 2001 Josh Reed 135 vs. Tulane, 124 vs. Utah State, 125 at #7 Tennessee, 123 vs. #2 Florida 160 at Kentucky, 146 at Mississippi State **Ja'Marr Chase** 2. 5 2019 123 vs. #9 Auburn, 140 at #3 Alabama, 227 at Ole Miss, 144 vs. Arkansas, 197 vs. Texas A&M Josh Reed 3. 4 2001 293 at Alabama, 120 vs. Middle Tennessee 183 vs. #24 Arkansas, 186 vs. #25 Auburn Michael Clayton 2003 4. 3 152 vs. Louisiana-Monroe, 109 at Arizona, 162 vs. Western Carolina Josh Reed 2 113 vs. #13 Mississippi State, 129 at Alabama, 3 2000 173 at Ole Miss 3 Andy Hamilton 153 vs. #7 Notre Dame, 161 vs. Tulane, 165 vs. Iowa State\* 3 Tommy Morel 1968 111 vs. Mississippi State, 103 at Tulane, 103 vs. #19 Florida State Justin Jefferson 2 2019 155 vs. Utah State, 123 vs. #7 Florida Ja'Marr Chase 147 at #9 Texas, 229 at Vanderbilt 2019 2 Justin Jefferson 2019 at #9 Texas, 124 vs. Northwestern State 2014 Travin Dural 151 vs. #14 Wisconsin, 140 vs. Sam Houston State Odell Beckham Jr. 2013 118 at #9 Georgia, 179 at Mississippi State Jarvis Landry 118 vs. Auburn, 156 at #9 Georgia 2013

Odell Beckham Jr.

118 vs. #20 TCU, 136 vs. UAB

2013

\*- Denotes bowl game

**Early Doucet** 

••	ıy Düt	1061	
	2	Dwayne Bowe 111 vs. Kentucky, 106 vs. Fresno State	2004
	2	Devery Henderson	2003
	2	114 at Mississippi State, 109 at Florida Eddie Kennison	1995
	2	113 vs. Rice, 129 at South Carolina Sheddrick Wilson	1995
	2	117 vs. #5 Auburn, 201 vs. Rice Todd Kinchen	1991
	2	101 vs. #6 Alabama, 248 vs. Mississippi State Todd Kinchen	1990
	2	100 vs. Georgia, 145 vs. Miami (Ohio) Tony Moss	1989
	2	105 vs. Mississippi State, 101 at Tulane Tony Moss	1989
	2	117 vs. Florida State, 123 vs. Ohio Tony Moss	1988
	2	115 vs. #3 Miami (Fla.), 112 vs. Tulane Tony Moss	1988
	2	128 vs. Ole Miss, 133 at #18 Alabama Alvin Lee	1988
	2	128 at Tennessee, 108 at #18 Ohio State Wendell Davis	1987
	2	133 at Ole Miss, 101 vs. #13 Alabama Wendell Davis	1987
	2	102 vs. #19 Florida, 123 at #16 Georgia Wendell Davis	1986
		102 at Mississippi State, 121 vs. Notre Dame	
	2	Wendell Davis 184 vs. North Carolina, 133 vs. Ole Miss	1986
	2	Eric Martin 209 vs. #19 Alabama, 126 vs. Mississippi Sta	
	2	Eric Martin 137 vs. #9 Washington, 106 vs. #12 Florida	1983
	2	Eric Martin 112 at Mississippi State, 121 vs. #7 Florida Sta	1982 ate
	2	Eric Martin 108 vs. Tennessee, 109 at Kentucky	1982

**Devery Henderson** 

# CONSECUTIVE 100-YARD RECEIVING GAMES

PLAYER	YEAR	STREAK
Josh Reed	2001	6
Ja'Marr Chase	2019	5
Josh Reed	2001	4
Ja'Marr Chase	2019	3
Michael Clayton	2003	3
Josh Reed	2000	3
Andy Hamilton	1971	3
Tommy Morel	1968	3
Justin Jefferson	2019 (2x)	2
Ja'Marr Chase	2019 (Games3-4)	2
Travin Dural	2014	2
Odell Beckham Jr.	2013 (2x)	2
Jarvis Landry	2013	2
Dwayne Bowe	2004	2
Devery Henderson	2003	2
Eddie Kennison	1995	2
Sheddrick Wilson	1995	2
Todd Kinchen	1991	2
Todd Kinchen	1990	2
Tony Moss	1989 (2x)	2
Alvin Lee	1988	2
Tony Moss	1988 (2x)	2
Wendell Davis	1987 (2x)	2
Wendell Davis	1986 (2x)	2
Eric Martin	1983 (2x)	2
Eric Martin	1982 (2x)	2







**Todd Kinchen** 

**Devery Henderson** 

### 1,000-YARD RECEIVERS • SEASON (9)

PLAYER	YEAR	YARDS	CATCHES	AVG	<b>GAMES TO 1,000</b>
Josh Reed	2001	1,740	94	18.5	8
Ja'Marr Chase	2019	1,457	70	20.8	10
Wendell Davis	1986	1,244	80	15.6	9
Jarvis Landry	2013	1,193	77	15.5	11
Odell Beckham, Jr.	2013	1,152	59	19.5	9
Josh Reed	2000	1,127	65	17.3	10
Justin Jefferson	2019	1,092	81	13.5	10
Michael Clayton	2003	1,079	78	13.8	13
Eric Martin	1983	1,064	52	20.5	10

SAME GAME 100-YARD RECEIVING PERFOR	MANCES (16)

NAMES (REC./YDS.)	OPPONENT, SEASON COMBINED	REC./YDS.
Ja'Marr Chase (8/227) and Justin Jefferson (9/112)	at Ole Miss, 2019	17/339
Ja'Marr Chase (7/127) and Justin Jefferson (10/123)	vs. Florida, 2019	17/250
Justin Jefferson (9/163), Ja'Marr Chase (8/147), Terrace Marshall Jr. (6	6/123) at Texas, 2019	23/433
Travin Dural (6/124) and Malachi Dupre (4/120)	Mississippi State, 2014	10/244
Jarvis Landry (10/156) and Odell Beckham Jr. (6/118)	Georgia, 2013	16/274
Odell Beckham, Jr. (5/118) and Jarvis Landry (8/109)	TCU, 2013	13/227
Josh Reed (14/239) and Michael Clayton (8/120)	Illinois, 2001*	22/359
Josh Reed (19/293) and Michael Clayton (7/126)	Alabama, 2001	26/419
Josh Reed (8/160) and Michael Clayton (9/105)	Kentucky, 2001	17/265
Josh Reed (10/113) and Reggie Robinson (10/102)	Mississippi State, 2000	20/215
Josh Reed (5/137) and Jarel Myers (6/117)	Western Carolina, 2000	11/254
Jerel Myers (8/114) and Josh Reed (5/100)	Houston, 1999	13/214
Sheddrick Wilson (9/201) and Eddie Kennison (4/113)	Rice, 1995	13/314
Tony Moss (6/117) and Alvin Lee (6/108)	Ohio State, 1998	12/225
Todd Kinchen (5/108) and Eddie Fuller (5/102)	Ole Miss, 1989	10/210
Orlando McDaniel (5/155) and Malcolm Scott (8/112) * - denotes bowl game	Florida State, 1981	13/267



ILAK-DI-ILAK INL	TIVIDOF
1939	1
1940-41	0
1942	1
1943	0
1944	1
1945-47	0
1948	1
1949	0
1950	2
1951-63	0
1964	1
1965-66	0
1967	1
1968	5
1969	2
1970	4
1971	5
1972	1
1973-76	0
1977	1
1978	2


L 100-YARD RECEIVI	NG GAN
1979	2
1980	0
1981	2
1982	4
1983	5
1984	3
1985	1
1986	6
1987	7
1988	7
1989	6
1990	4
1991	3
1992	1
1993	2
1994	4
1995	6
1996	0
1997	3
1998	5
1999	5

2000	8
2001	14
2002	1
2003	8
2004	2
2005	0
2006	5
2007	3
2008	2
2009	3
2010	3
2011	4
2012	3
2013	10
2014	4
2015	4
2016	2
2017	5
2018	2
2019	14
TOTAL	201

**Tony Moss** 



**Travin Dural** 




**Eddie Kennison** 

### **LSU Record Book - Total Offense**

PLAYS			6.	418	Joe Burrow vs. UCF	2018			MIN. 20 GAMES)	
<b>GAME</b> 1. 67	Lee Burrey, ve. Teves AOM	2010	7	403	(24 rush, 394 pass) Joe Burrow vs. Northwest	ern State 2019	1.	316.3	Joe Burrow 2018- (7,907 in 25 games)	present
1. 67	Joe Burrow vs. Texas A&M (29 rush, 38 pass)	2018			(30 rush, 373 pass)	em state zois	2.	203.1	- · ·	1986-89
2. 61	Josh Booty vs. Auburn	1999	8.	400	Jesse Daigle vs. Mississippi (6 rush, 394 pass)	State 1991	3.	198.3	(8,938 in 44 games) Danny Etling	2016-17
3. 57	(3 rush, 58 pass) Brandon Harris at Ole Miss	2015	9.	386	Joe Burrow vs. Utah State	2019	٥.	190.3	(4760 in 24 games)	2010-17
	(6 rush, 51 pass)		10	200	(42 rush, 344 pass)	1989	4.	197.5	,	1999-00
4. 56	Matt Flynn vs. Arkansas (9 rush, 47 pass)	2007	10.	380	Tommy Hodson at Ole Miss (-1 rush, 381 pass)	1989	5.	186.2	(3,951 in 20 games) JaMarcus Russell	2004-06
56		2002					^	10.4.0	(6,704 in 36 games)	1005.00
6. 55	(11 rush, 45 pass)	2019		<b>ASON</b> 4,614	Joe Burrow	2019	6.	184.8	Herb Tyler (6,654 in 20 games)	1995-98
6. 55	Joe Burrow vs. Auburn (13 rush, 42 pass)	2019			(248 rush, 4,366 pass)		7.	182.3	Zach Mettenberger	2011-13
55	Tommy Hodson vs. Tennessee	1989	2.	3,351	Rohan Davey (4 rush, 3,347 pass)	2001	8.	181.6	(5,470 in 30 games) Matt Mauck	2001-03
8. 54	(6 rush, 49 pass) Matt Flynn at Alabama	2007	3.	3,293	Joe Burrow	2018			(4,176 in 23 games)	
0 50	(10 rush, 44 pass)	2010	4.	3,271	(399 rush, 2,894 pass) JaMarcus Russell	2006	9.	179.7	Rohan Davey (4,492 in 25 games)	1998-01
9. 53	Joe Burrow at Alabama (14 rush, 39 pass)	2019			(142 rush, 3,129 pass)		10.	176.4	Jeff Wickersham	1982-85
53	Herb Tyler at Ole Miss	1998	5.	2,949	Zach Mettenberger (-133 rush, 3,082 pass)	2013			(6,705 in 38 games)	
53	(14 rush, 39 pass) Jeff Wickersham vs. Mississippi St.	1983	6.	2,922	Matt Mauck	2003			OUCHDOWNS	
	(2 rush, 51 pass)		7	2 622	(97 rush, 2,825 pass) Matt Flynn	2007	RE:		ISIBLE FOR	
SEASON					(215 rush, 2,407 pass		1.	1E 6	Joe Burrow vs. Utah State	2019
1. 507		2018	8.	2,604	Tommy Hodson (-51 rush, 2,655 pass)	1989		•	(1 rush, 5 pass)	2010
2. 486	(128 rush, 379 pass) Joe Burrow	2019	9.	2,591	Danny Etling	2017		6	Joe Burrow at Vanderbilt (6 pass)	2019
	(85 rush, 401 pass)		10	2,436	(128 rush, 2,463 pass) Jeff Wickersham	1983		6	Joe Burrow vs. Texas A&M	2018
3. 459	Matt Flynn (100 rush, 359 pass)	2007	10.	2,400	(-106 rush, 2,542 pass)	1303	4.	5	(3 rush, 3 pass) Joe Burrow at Ole Miss	2019
4. 437	Matt Mauck	2003	CA	REER				_	(5 pass)	
5. 414	(79 rush, 358 pass) Jeff Wickersham	1985			Tommy Hodson	1986-89		5	joe Burrow vs. Georgia Southern (5 pass)	2019
	(68 rush, 346 pass)		2	7 907	(-177 rush, 9,115 pass) <b>Joe Burrow</b>	2018-present		5	Leonard Fournette vs. Texas Tech*	2015
6. 408	Jordan Jefferson (112 rush, 296 pass)	2009	۷.	7,307	(647 rush, 7,260 pass)	2010-present		5	(4 rush, 1 rec) Brandon Harris vs. New Mexico St.	2014
7. 405	Rohan Davey	2001	3.	6,705	Jeff Wickersham	1982-85		_	(3 pass, 2 rush)	
8. 399	(38 rush, 367 pass) Zach Mettenberger	2012	4.	6,704	(-216 rush, 6,921 pass) JaMarcus Russell	2004-06		5	Zach Mettenberger vs. UAB (5 pass)	2013
	(47 rush, 352 pass)		_	C CE A	(79 rush, 6,625 pass) Herb Tyler	1995-98		5	Herb Tyler vs. Kentucky	1998
9. 395	Jeff Wickersham (58 rush, 337 pass)	1983	Э.	0,004	(778 rush, 5,876 pass)	1995-96		5	(3 rush, 2 pass) Kevin Faulk at Kentucky	1997
10. 394		2006	6.	6,010	Jamie Howard	1992-95			(5 rush)	
	(52 rush, 342 pass)		7.	5,751	(-148 rush, 6,158 pass) Jordan Jefferson	2008-11		5	Tommy Hodson vs. Tennessee (4 pass, 1 rush)	1989
CAREER			0	E 470	(1,018 rush, 4,733 pass)	2011-13		5	Carlos Carson vs. Rice	1977
1. 1,307	Tommy Hodson 198 (144 rush, 1,163 pass)	36-89	0.	5,470	Zach Mettenberger (-313 rush, 5,783 pass)	2011-13			(5 rec)	
2. 1,181		32-85	9.	5,127	Alan Risher	1980-82		SON		
3. 1,063	(176 rush, 1,005 pass) Jamie Howard 199	92-95	10.	4,760	(542 rush, 4,585 pass) Danny Etling	2016-17			oe Burrow (3 rush, 44 pass) aMarcus Russell (1 rush, 28 pass)	<b>2019</b> 2006
3. 1,003	(129 rush, 934 pass)	92-99			(174 rush, 4,586 pass)			29 M	latt Mauck (1 rush, 28 pass)	2003
4. 1,037	Jordan Jefferson 20 (359 rush, 678 pass)	08-11	YA	RDS	PER GAME				latt Flynn (4 rush, 21 pass) Ierb Tyler (7 rush, 18 pass)	2007 1998
5. 1,006		95-98		ASON			6.	24 T	ommy Hodson (2 rush, 22 pass)	1989
6. 993	(291 rush, 715 pass) <b>Joe Brurow 2018-pre</b>	cont	1.	384.5	Joe Burrow (4,614 in 12 games)	2019	7.		oe Burrow (7 rush, 16 pass) eonard Fournette (22 rush, 1 rec)	<b>2018</b> 2015
0. 333	(213 rush, 780 pass)	350110	2.	279.3	Rohan Davey	2001	9.	22 Z	ach Mettenberger (22 pass)	2013
7. 992	Alan Risher 198 (377 rush, 615 pass)	30-82	3.	253.3	(3,351 in 12 games)  Joe Burrow	2018	10.	21 A	lan Risher (4 rush, 17 pass)	1982
8. 936		04-06			(3,293 in 13 games)			REER		
9. 884	(139 rush, 797 pass) Dalton Hilliard 198	22 05	4.	251.6	JaMarcus Russell (3,271 in 13 games)	2006	1. <b>2.</b>		ommy Hodson (2 rush, 69 pass) oe Burrow (10 rush, 60 pass)2018-	1986-89 -present
9. 004	(882 rush, 2 pass)	32-85	5.	245.8	Zach Mettenberger	2013	3.	63 H	lerb Tyler (23 rush, 40 pass)	1995-98
10. 859		95-98	6.	236.7	(2,949 in 12 games) Tommy Hodson	1989			aMarcus Russell (4 rush, 52 pass) evin Faulk (46 rush, 4 rec, 2 PR, 1 KOR)	2004-06
	(856 rush, 3 pass)				(2,604 in 11 games)		6.			1982-85
TOTAL	YARDS		7.	221.5	Jeff Wickersham (2,436 in 11 games)	1983			ordan Jefferson (12 rush, 34 pass) lan Risher (13 rush, 31 pass)	2008-11 1980-82
<b>GAME</b> 1. 540	Rohan Davey at Alabama	2001	8.	220.0	Herb Tyler	1998	9.	42 L	eonard Fournette (40 rush, 1 rec, 1 KOR)	2014-16
	(12 rush, 528 pass)		9.	218 5	(2,200 in 10 games) Matt Flynn	2007	10.		latt Mauck (5 rush, 35 pass) harles Alexander (40 rush)	2001-03 1975-78
2. 515	Joe Burrow at Ole Miss (26 rush, 489 pass)	2019			(2,622 in 12 games)			<b>4</b> 0 €	riaries Alexanuei (40 IUSII)	13/0-/0
3. 479	Joe Burrow at Texas	2019	10.	212.2	Josh Booty (2,121 in 10 games)	2000	* - [	enotes	s bowl game	
4. 457	(8 rush, 471 pass) Joe Burrow at Alabama	2019			(=,121 III 10 guilles)					
	(64 rush, 393 pass)									
5. 433	Tommy Hodson vs. Tennessee (-5 rush, 438 pass)	1989								
	r restrict									

## **LSU Record Book - Total Offense**







**Danny Etling** 

YEAR



**Jarrett Lee** 

### LSU'S ALL-TIME STARTING QUARTERBACK CAREER RECORD (SINCE 1957)

(SINCE 19	957)	
YEARS	QB CAREER RE	CORD BY WINS
1986-89	Tommy Hodson	31-14-1
1995-98	Herb Tyler	27-11
2004-06	JaMarcus Russell	26-4
1957-59	Warren Rabb	25-7
2008-11	Jordan Jefferson	24-8
2018-pres.	Joe Burrow	22-3
1983-85	Jeff Wickersham	21-12-2
1960-62	Jimmy Field	20-6-2
2011-13	Zach Mettenberger	19-6
2001-03	Matt Mauck	18-2
1980-82	Alan Risher	17-14-2
2016-17	Danny Etling	16-7
2008-11	Jarrett Lee	14-4
1977-79	David Woodley	14-7
1963-65	Pat Screen	13-3-1
1970-72	Bert Jones	12-4-1
1999-01	Rohan Davey	12-5
1992-95	Jamie Howard	12-19-1
2004-07	Matt Flynn	11-2
1967-69	Mike Hillman	11-2
1966-68	Fred Haynes	11-5-1
1976-79	Steve Ensminger	11-6
1972-73	Mike Miley	9-3
1969-70	Buddy Lee	9-3
2014-16	Brandon Harris	9-5
2013-15	Anthony Jennings	9-4
1965-67	Nelson Stokley	9-5-1
1975-77	Pat Lyons	9-8-1
1999-00	Josh Booty	8-10
1963-65	Billy Ezell	7-5
1990-93	Chad Loup	7-10
1970-72	Paul Lyons	6-1
2002-04	Marcus Randall	6-7
1960-62	Lynn Amedee	4-0-1
1973-74	Billy Broussard	4-5-1
2008	Andrew Hatch	3-0
1990	Sol Graves	3-2
2007	Ryan Perrilloux	2-0
1990-92	Jesse Daigle	2-4
2002	Rick Clausen	1-0
1979-80	Robert Mahfouz	1-0
1974-76	Carl Otis Trimble	1-0
1967-69	Jimmy Gilbert	1-0
1998-99	Craig Nall	1-1
1975-77	Bobby Moreau	1-1
1985-88	Mickey Guidry	0-1
1995-97	Melvin Hill	0-3

### LSU'S ALL-TIME STARTING QUARTERBACK RECORD BY SEASON (SINCE 1957)

STARTING QUARTERBACK RECORD

1957	Warren Rabb	5-5
1958	Warren Rabb	11-0
1959	Warren Rabb	9-2
1960	Jimmy Field	2-4
	Lynn Amedee	3-0-1
1961	Jimmy Field	10-1
1962	Jimmy Field	8-1-1
	Lynn Amedee	1-0
1963	Billy Ezell	4-3
	Pat Screen	3-1
1964	Pat Screen	5-0-1
	Billy Ezell	3-2
1965	Pat Screen	5-2
	Nelson Stokley	3-1
1966	Fred Haynes	4-3-1
	Nelson Stokley	1-1
1967	Nelson Stokley	5-3-1
	Fred Haynes	2-0
1968	Fred Haynes	5-2
	Mike Hillman	2-1
	Jimmy Gilbert	1-0
1969	Mike Hillman	9-1
1970	Buddy Lee	9-3
1971	Paul Lyons	6-1
	Bert Jones	3-2
1972	Bert Jones	9-2-1
1973	Mike Miley	9-3
1974	Billy Broussard	4-5-1
	Carl Otis Trimble	1-0
1975	Pat Lyons	4-5
	Bobby Moreau	1-1
1976	Pat Lyons	5-3-1
4077	Steve Ensminger	2-0
1977	Steve Ensminger	7-4
1070	David Woodley	1-0
1978	David Woodley	8-4
1979	David Woodley	5-3
1980	Steve Ensminger	2-2 6-4
1980	Alan Risher	
1981	Robert Mahfouz Alan Risher	1-0 3-7-1
	Alan Risher	8-3-1
1982 1983	Jeff Wickersham	4-7
1984	Jeff Wickersham	8-3-1
1985	Jeff Wickersham	9-2-1
1985	Tommy Hodson	9-2-1
1986	Tommy Hodson	10-0-1
130/	Mickey Guidry	0-1
1988	Tommy Hodson	8-4
1989	Tommy Hodson	4-7
1303	rollilly nousur	4-/

1990	Sol Graves Chad Loup	3-2 2-4
1991	Chad Loup	3-3
1991		
1992	Jesse Daigle Chad Loup	2-3 2-2
1992	•	
	Jamie Howard	0-6
1000	Jesse Daigle	0-1
1993	Jamie Howard	5-5
	Chad Loup	0-1
1994	Jamie Howard	4-5
	Melvin Hill	0-2
1995	Herb Tyler	4-0
	Jamie Howard	3-3-1
	Melvin Hill	0-1
1996	Herb Tyler	10-2
1997	Herb Tyler	9-3
1998	Herb Tyler	4-6
	Craig Nall	0-1
1999	Craig Nall	1-0
	Rohan Davey	1-1
	Josh Booty	1-7
2000	Josh Booty	7-3
	Rohan Davey	1-1
2001	Rohan Davey	10-3
2002	Matt Mauck	5-1
	Marcus Randall	2-4
	Rick Clausen	1-0
2003	Matt Mauck	13-1
2004	JaMarcus Russell	5-0
	Marcus Randall	4-3
2005	JaMarcus Russell	10-2
	Matt Flynn	1-0
2006	JaMarcus Russell	11-2
2007	Matt Flynn	10-2
	Ryan Perrilloux	2-0
2008	Jarrett Lee	4-4
	Andrew Hatch	3-0
	Jordan Jefferson	1-1
2009	Jordan Jefferson	8-4
	Jarrett Lee	1-0
2010	Jordan Jefferson	11-2
2011	Jarrett Lee	9-0
	Jordan Jefferson	4-1
2012	Zach Mettenberger	10-3
2013	Zach Mettenberger	9-3
	Anthony Jennings	1-0
2014	Anthony Jennings	8-4
	Brandon Harris	0-1
2015	Brandon Harris	9-3
2016	Danny Etling	7-3
	Brandon Harris	1-1
2017	Danny Etling	9-4
2018	Joe Burrow	10-3
2019	Joe Burrow	12-0

## **LSU Record Book - All Purpose**

AL	L PUR	RPOSE YARDS		S	CORIN	IG • POINTS	
GA					ME		
1.	376	Kevin Faulk vs. Houston	1996	1.	30	Leonard Fournette vs. Texas Tech (5 TDs)	2015
2	220	(246 rush, 8 rec., 106 PR, 16 KOR)	2001		30	Kevin Faulk at Kentucky (5 TDs)	1997
2.	338	Josh Reed at Alabama (293 rec., 5 PR, 40 KOR)	2001	4.	30 26	Carlos Carson vs. Rice (5 TDs) Harvey Williams vs. Miami (Ohio)	1977 1990
3.	331	Odell Beckham, Jr. vs. UAB	2013	7.	20	(4 TDs, 12-PT Conv.)	1000
		(15 rush, 136 rec., 59 PR, 21 KOR, 100 FGR)			26	Wendell Harris vs. Tulane	1961
4.	309	Leonard Fournette	2016			(3 TDs, 1 FG, 2 PAT)	
_		(285 rush, 25 rec.)		6.	24	13 players	
5.	300	Cecil Collins vs. Auburn	1997		Last:	Clyde Edwards-Helaire (4 TDs)	2019
6.	298	(232 rush, 11 rec., 57 KOR) Devery Henderson at Kentucky	2002	er	ASON		
0.	200	(10 rush, 201 rec., 87 KOR)	2002	1.	147	Colt David (1 TD, 26 FG, 63 PAT)	2007
7.	290	Odell Beckham, Jr. at Mississippi State	2013	2.	138	Leonard Fournette (34 TDs)	2015
		(179 rec., 111 KOR)		3.	129	Cole Tracy (29 FG, 42 PAT)	2018
8.	289	Odell Beckham, Jr. at Georgia	2013	4.	124	Cade York (18 FG, 70 PAT)	2019
9.	286	(118 rec., -4 PR, 175, KOR) Domanick Davis vs. Mississippi State	2002	5.	120	Josh Jasper (28 FG, 36 PAT)	2010
٥.	200	(122 rush, 128 PR, 36 KOR)	2002	6. 7.	114 110	LaBrandon Toefield (19 TD) Drew Alleman (16 FG, 62 PAT)	2001 2011
10.	285	Derrius Guice at Texas A&M	2016	8.	108	Charles Scott (18 TD)	2008
		(285 rush)		9.	107	Drew Alleman (21 FG, 44 PAT)	2012
				10.	104	Charles Alexander (17 TD, 12-PT Conv.)	1977
	ASON						
1.	2,315	Odell Beckham, Jr.	2013		REER		
2.	2,206	(58 rush, 1,152 rec., 160 PR, 845 KOR, 100 FGR) Leonard Fournette	2015	1. 2.	369 318	Colt David (54 FG, 201 PAT, 1 TD) Kevin Faulk (53 TDs)	2005-08 1995-98
۷.	2,200	(1,953 rush, 253 rec.)	2013	3.	302	Dalton Hilliard (50 TDs, 1 2-PT Conv.)	1982-85
3.	2,120	Domanick Davis	2002	4.	292	David Browndyke (61 FG, 109 PAT)	1986-89
		(31 rush, 130 rec., 499 PR, 560 KOR)		5.	279	John Corbello (50 FG, 129 PAT)	1999-02
4.	2,109	Kevin Faulk	1998	6.	254	Charles Alexander (42 TDs, 12-PT Conv.)	1975-78
E	0.10.4	(1,279, rush, 287 rec., 265 PR, 278 KOR)	1006	7.	252	Leonard Fournette (42 TDs)	2014-16
5.	2,104	Kevin Faulk (1,282 rush, 134 rec., 375 PR, 313 KOR)	1996	8.	235 217	Colby Delahoussaye (35 FG, 130 PAT) Drew Alleman (37 FG, 106 PAT)	2013-16 2011-12
6.	1,860	Josh Reed	2001		216	Josh Jasper (47 FG, 75 PAT)	2008-10
		(7 rush, 1,740 rec., 5 PR, 108 KOR)				,	
7.	1,786	Leonard Fournette	2014	S	CORIN	IG • TOUCHDOWNS	
_	4705	(1,034 rush, 127 rec., 625 KOR)	0040	G/	ME		
8.	1,785	Clyde Edwards-Helaire (1,233 rush, 388 rec., 214 KOR)	2019	1.	5	Leonard Fournette vs. Texas Tech	2015
9.	1,766	Charles Alexander	1977		5	Kevin Faulk at Kentucky	1997
	,	(1,686 rush, 80 rec.)		4.	5 <b>4</b>	Carlos Carson vs. Rice Clyde Edwards-Helaire at Alabama	1977 <b>2019</b>
10.	1,716	Derrius Guice	2016	4.	4	Ja'Marr Chase at Vanderbilt	2019
		(1,387 rush, 106 rec., 223 KOR)			4	Derrius Guice at Texas A&M	2016
					4	Odell Beckham, Jr. vs. UAB	2013
1.	*6.883	Kevin Faulk	1995-98		4	LaBrandon Toefield vs. Utah State	2001
1.	0,000	(4,557 rush, 600 rec., 832 PR, 844 KOR)	1000 00		4 4	Rondell Mealey vs. New Mexico State Harvey Williams vs. Miami (Ohio)	1996 1990
2.	5,743		1999-2002		4	Dalton Hilliard at Kentucky	1984
		(2,056 rush, 393 rec., 1,126 PR, 2,168 KOR)			4	Charles Alexander vs. Oregon	1977
3.	5,326	Dalton Hilliard	1982-85		4	Ken Kavanaugh Sr. at Holy Cross	1939
4.	4,981	(4,050 rush, 1,133 rec., 143 KOR) Leonard Fournette	2014-16				
4.	4,301	(3,830 rush, 526 rec., 625 KOR)	2014-10		ASON		0045
5.	4,513	Charles Alexander	1975-78	1. 2.	23 19	Leonard Fournette LaBrandon Toefield	2015 2001
		(4,035 rush, 431 rec., 47 KOR)		3.	18	Charles Scott	2008
6.	4,118	Odell Beckham, Jr.	2011-13	4.	17	Ja'Marr Chase	2019
7.	4,066	(77 rush, 2,340 rec., 557 PR, 1,044 KOR, 100 FGR) Harvey Williams	1986-90		17	Clyde Edwards-Helaire	2019
/.	4,000	(2,860 rush, 674 rec., 532 KOR)	1900-90		17	Kevin Faulk	1997
8.	4,019	Derrius Guice	2015-17	8.	17 16	Charles Alexander Dalton Hilliard	1997 1982
		(3,074 rush, 250 rec., 695 KOR)		0.	16	Charles Alexander	1978
9.	3,833	Eric Martin	1981-84		16	Jeremy Hill	2013
10.	3,819	(357 rush, 2,625 rec., 851 KOR) Eddie Kennison	1993-95				
10.	3,019	(140 rush, 1,554 rec., 947 PR, 1,178 KOR)	1993-95		REER		
* - 5	SEC Reco			1.	53	Kevin Faulk	1995-98
				2. 3.	50 42	Dalton Hilliard Leonard Fournette	1982-85 2014-16
AL	L PUR	POSE YARDS PER GAME		J.	42	Charles Alexander	1975-78
SE	ASON			5.	35	Charles Scott	2006-09
1.	191.7	Kevin Faulk	1998	6.	33	Rondell Mealey	1996-99
	404.0	(1,279 rush, 287 rec., 265 PR, 278 KOR in 11 games		7.	32	Derrius Guice	2015-17
2.	191.3	Kevin Faulk (1,282 rush, 134 rec., 375 PR, 313 KOR in 11 games	1996	8.	30 29	Garry James	1982-85 1986-90
3.	183.8	Leonard Fournette	2015	3.	29	Harvey Williams Terry Robiskie	1973-76
		(1,953 rush, 253 rec. in 12 games)			25	Terry Robiskie	1373 70
4.	182.9	Kevin Faulk	1997	14	NGE	ST SCORING PLAYS • RETURNS	
_	400	(1,144 rush, 93 rec., 192 PR, 217 KOR in 9 games)		1.	100	Leonard Fournette, Kickoff vs. Notre Dame	2014
5.	178.1	Odell Beckham Jr.	2013	"	100	Odell Beckham, Jr., FG vs. UAB	2014
		(58 rush, 1,152 rec., 160 PR, 845 KOR in 13 games)			100	Craig Loston, INT vs. Ole Miss	2012
CA	REER				100	Eddie Kennison, Punt vs. Mississippi State	1994
1.	166.7	Kevin Faulk	1995-98		100	Greg Jackson, INT at Mississippi State	1988
		(6,833 yards in 41 games)			100	Eric Martin, Kickoff vs. Kentucky	1981
2.	155.7	Leonard Fournette	2014-16		100 100	Sammy Grezaffi, Kickoff at Tennessee White Graves, INT at Kentucky	1967 1964
	407.0	(4,981 yards in 32 games)	0044 **		100	Ken Kavanaugh Sr., Fumble at Rice	1937
3.	137.2	Odell Beckham Jr.	2011-13		-	<u> </u>	
		(4,118 yards in 30 games)					







### **Cole Tracy**

### **Kicking FIELD GOAL ATTEMPTS**

97	***		
1.	6	David Browndyke (made 4) vs. Ole Miss	1986
	6	Juan Roca (made 1) vs. Florida	1972
3.	5	Cole Tracy (made 5) vs. Georgia	2018
	5	Trent Domingue (made 3) vs. Texas A&M	2015
	5	Josh Jasper (made 5) vs. Mississippi St.	2010
	5	Colt David (made 3) at Arkansas	2008
	5	John Corbello (made 3) vs. So. Carolina	2002
	5	David Lafleur (made 4) at Auburn	1994
	5	David Browndyke (made 4) at Mississippi St.	1986
	5	Mike Conway (made 4) at Kentucky	1978
	5	Carlos Rabb (made 3) at Florida	1967

#### **SEASON** 34 Josh Jasper (28/34) 2010 Cole Tracy (29/33) 33 Colt David (26/33) 2007 29 24 23 23 Drew Alleman (21/29) 2012 John Corbello (17/24) 2002 John Corbello (14/23) 2001 David Browndyke (19/23) 1988 8. 21 Cade York (18/21) 2019 9. 21 10. 21 Colt David (16/21) 2008 Doug Moreau (13/21) 1964

CA	CAREER					
1.	77	John Corbello (50/77)	1999-02			
2.	75	David Browndyke (61/75)	1986-89			
3.	72	Colt David (54/72)	2005-08			
4.	56	Josh Jasper (47/56)	2008-10			
5.	55	Juan Betanzos (36/55)	1982-84			
6.	50	André LaFleur (37/50)	1993-95			
7.	48	Mike Conway (33/48)	1975-78			
8.	47	Drew Alleman (37/47)	2011-12			
9.	45	Pedro Suarez (33/45)	1990-92			
10.	44	Colby Delahoussaye (35/44)	2013-16			
	44	Chris Jackson (26/44)	2003-06			

## **FIELD GOALS MADE**

GA	ME		
1.	5	Cole Tracy vs. Georgia	2018
	5	Josh Jasper vs. Mississippi State	2010
3.	4	Cole Tracy vs. UCF	2018
	4.	Cole Tracy vs. Mississippi State	2018
	4	Cole Tracy vs. Miami	2018
	4	Connor Culp at Ole Miss	2017
	4	Mike Conway at Kentucky	1978
	4	David Browndyke vs. Ole Miss	1986
	4	David Browndyke at Mississippi State	1986
	4	David Browndyke at Georgia	1987
	4	David Browndyke at Ohio State	1988
	4	André LaFleur at Auburn	1994
	4	John Corbello vs. Miami (Ohio)	2002
	4	Josh Jasper vs. Arkansas	2009
	4	Drew Alleman at Mississippi State	2011

### **Colt David**

SE	ASON					
1.	29	Cole Tracy (33 att.)	2018			
2.	28	Josh Jasper (34 att.)	2010			
3.	26	Colt David (33 att.)	2007			
4.	21	Drew Alleman (29 att.)	2012			
5.	19	David Browndyke (23 att.)	1988			
6.	18	Cade York (21 att.)	2019			
7.	17	John Corbello (24 att.)	2002			
	17	Josh Jasper (20 att.)	2009			
9.	16	Colt David (21 att.)	2008			
	16	Drew Alleman (18 att.)	2011			
0.0	CAREER					

CA	CAREER							
1.	61	David Browndyke (75 att.)	1986-89					
2.	54	Colt David (72 att.)	2005-08					
3.	50	John Corbello (77 att.)	1999-2002					
4.	47	Josh Jasper (56 att.)	2008-10					
5.	37	André LaFleur (50 att.)	1993-95					
	37	Drew Alleman (47 att.)	2011-12					
7.	36	Juan Betanzos (55 att.)	1982-84					
8.	35	Colby Delahoussaye (44 att.)	2013-16					
9.	33	Mike Conway (48 att.)	1975-78					
	33	Pedro Suarez (45 att.)	1990-92					

### **LONG FIELD GOALS** GAME

1.	54	Cole Tracy vs. Miami	2018
	54	Wade Richey vs. Kentucky	1996
	54	Ron Lewis at North Carolina	1985
4.	53	Josh Jasper vs. Louisiana-Monroe	2010
	53	Colt David vs. Georgia Tech	2008
	53	Chris Jackson at Arkansas	2004
	53	Juan Roca at Rice	1972
8.	52	Cade York at Ole Miss	2019
	52	Josh Jasper vs. Louisiana-Lafayette	2009
	52	Colt David vs. Ole Miss	2008
	52	Colt David vs. Troy	2008
	52	David Browndyke vs. Ole Miss	1986
			40=0
	52	Juan Roca vs. Mississippi State	1973
	52 52	Juan Roca vs. Mississippi State Juan Roca vs. Wisconsin	1973

### FIELD GOAL PERCENTAGE

	FILLD GOAL PLROENTAGE						
SE	SEASON						
iM)	n. 10 atte	empts)					
1.	100.0	David Browndyke (14 of 14)	1989				
2.	93.3	Mike Conway (14 of 15)	1978				
3.	92.9	Colby Delahoussaye (13 of 14)	2013				
4.	88.9	Drew Alleman (16 of 18)	2011				
5.	88.0	Pedro Suarez (15 of 17)	1990				
6.	87.9	Cole Tracy (29 of 33)	2018				
7.	85.7	Cade York (18 of 21)	2019				
8.	85.0	Josh Jasper (17 of 20)	2009				
9.	83.3	Johnston (10 of 12)	1981				
10.	83.0	David Browndyke (19 of 23)	1988				

### Josh Jasper

CA	REER:		
(Mi	n. 20 att	tempts)	
1.	.879	Cole Tracy (29-33)	2018
2.	.857	Cade York (18 of 21)	2019
3.	.839	Josh Jasper (47-56)	2008-10
4.	.813	David Browndyke (61-75)	1986-89
5.	.800	David Johnston (16-20)	1980-81
6.	.796	Colby Delahoussaye (35-44)	2014-16
7.	.787	Drew Alleman (37-47)	2011-12
8.	.750	Colt David (54-72)	2005-08
9.	.740	André LaFleur (37-50)	1993-95
10.	.733	Pedro Suarez (33-45)	1990-92

### PAT KICKS MADE

	PAT KIOKS MADE						
GA	ME						
1.	10	Bobby Moreau vs. Rice	1977				
2.	9	Cade York at Vanderbilt	2019				
	9	Colby Delahoussaye vs. New Mexico St.	2014				
	9	Wade Richey vs. New Mexico State	1996				
	9	Drew Alleman vs. Idaho	2012				
6.	8	Cade York vs. Arkansas	2019				
	8	Cade York vs. Northwestern State	2019				
	8	Colby Delahoussaye at Mississippi St.	2013				
	8	Colby Delahoussaye vs. UAB	2013				
	8	Colt David vs. North Texas	2005				
	8	Mark Lumpkin vs. Ole Miss	1970				
	8	Mike Conway vs. Oregon	1977				
	8	David Browndyke vs. Cal State Fullerton	1987				

SE	ASON					
1.	70	Cade York	2019			
2.	63	Colt David	2007			
3.	62	Drew Alleman	2011			
4.	56	Colby Delahoussaye	2013			
5.	50	Colt David	2006			
6.	49	Trent Domingue	2015			
7.	47	Juan Betanzos	1982			
8.	45	Colt David	2005			
9.	44	Colt David	2008			
	44	Drew Alleman	2012			
CA	CAREER					

CA	KEEK		
1.	201	Colt David	2005-08
2.	130	Colby Delahoussaye	2013-16
3.	129	John Corbello	1999-2002
4.	109	David Browndyke	1986-89
5.	106	Drew Alleman	2011-12
6.	92	Mark Lumpkin	1968-70
7.	90	Juan Betanzos	1982-84
8.	88	Mike Conway	1975-78
9.	81	Rusty Jackson	1972-74
10.	78	André LaFleur	1993-95

#### CONSECUTIVE PAT KICKS MADE

GU	MSEC	UTIVE PAT KICKS MADE	
1.	109	David Browndyke	1986-89
2.	106	Drew Alleman	2011-12
3.	77	Colt David	2005-06
4.	72	Colt David	2006-07
5.	69	André LeFleur	1993-95
6.	56	Josh Jasper	2008-10
7.	47	John Corbello	1999-02
8.	43	Juan Betanzos	1982
9.	42	Cole Tracy	2018
	42	Trent Domingue	2015
	42	Mike Conway	1976-77
	42	Pedro Suarez	1989-92

Donnie Jones at Kentucky

Donnie Jones vs. Auburn Matt DeFrank vs. Kentucky James Parker vs. South Carolina

Brad Wing vs. Georgia

TC	TAI	POINTS SCORED BY KICK	ING	CAME	WINNING FIELD C	CONIC				
	ME	POINTS SCORED BY RICK	ING	DATE	WINNING FIELD G OPPONENT	PLACEKICKER	GAN	4E WINNIN	IG EG	FINAL
1.	18	Cole Tracy vs. Georgia (5 FG, 3 PAT)	2018		2018 at #7 Auburn	Cole Tracy			th 0:00 left in 4th Quarter	W, 22-21
2.		Josh Jasper vs. Miss. St. (5 FG, 2 PAT)	2010	Oct. 11, 20					th 0:03 left in 4th Quarter	W, 30-27
	17	David Browndyke at Miss. St. (4 FG, 5 PA		Nov. 5, 20		Drew Alleman		yarder in		W, 9-6 (OT)
4.	16	Cade York at Ole Miss (3 FG, 7 PAT)	2019		2009 Arkansas	Josh Jasper		varder in		W. 33-30 (OT)
	16	Cole Tracy vs. UCF (4 FG, 4 PAT)	2018		006 Ole Miss	Colt David		yarder in		W, 23-20 OT
_	16	Connor Culp at Ole Miss (4 FG, 4 PAT)	2017		005 #16 Auburn	Chris Jackson		yarder in		W, 20-17 OT
7.	15	Cole Tracy vs. Miami (4 FG, 3 PAT)	2018		993 at Mississippi St.	Andre' Lafleur			th 0:10 left in 4th Quarter	W, 18-16
	15	Josh Jasper vs. UL-Monroe (3 FG, 6 PA			1991 Vanderbilt	Pedro Suarez			th 7:28 left in 4th Quarter	W, 16-14
	15 15	Josh Jasper vs. Arkansas (4 FG, 3 PAT John Corbello vs. Miami (Oh.) (4 FG, 3		Nov. 5, 19	88 at #18 Alabama	David Browndyke	34-	yarder wi	th 0:28 left in 4th Quarter	W, 19-18
	15	David Browndyke at Ohio St. (4 FG, 3 F		Oct. 3, 19	87 #19 Florida	David Browndyke	24-	yarder wi	th 5:34 left in 4th Quarter	W, 13-10
	10	David Browndyke at offic of. (410,01	7117 1000	Sept. 20,	1980 Colorado	David Johnston	17- <u>y</u>	arder wit	h 0:35 left in 4th Quarter	W, 23-20
SE	ASON			Nov. 12, 1	977 Mississippi St.	Mike Conway	28-	yarder wi	th 2:40 left in 4th Quarter	W, 27-24
1.	*141	Colt David (26 FG, 63 PAT)	2007	Oct. 26, 1	968 TCU	Mark Lumpkin	37-	yarder wi	th 5:25 left in 4th Quarter	W, 10-7
2.	129	Cole Tracy (29 FG, 42 PAT)	2018	Sept. 26,	1964 at Rice	Doug Moreau	28-	yarder wi	th 2:29 left in 4th Quarter	W, 3-0
3.	124	Cade York (18 FG, 70 PAT)	2019	Oct. 6, 19			24-	yarder wi	th 4:35 left in 4th Quarter	W, 10-7
4.	120	Josh Jasper (28 FG, 36 PAT)	2010		958 Florida	Tommy Davis			th 2:53 left in 4th Quarter	W, 10-7
5.	110	Drew Alleman (16 FG, 62 PAT)	2011	Oct. 25, 1	941 Florida	Bernie Lipkis	22-	yarder wi	th 0:04 left in 4th quarter	W, 10-7
6.	107 95	Drew Alleman (21 FG, 44 PAT)	2012	-						
7. 8.	91	Colby Delahoussaye (13 FG, 56 dPAT) Colt David (16 FG, 44 PAT)	2013 2008	VADDE	PUNTED		C	AREER (	MIN. 65 PUNTS)	
9.	88	Trent Domingue (13 FG, 49 PAT)	2008	GAME	PUNIED		1.		Brad Wing (118/5,261)	2011-12
10.	85	Josh Jasper (17 FG, 34 PAT)	2009	1. 519	Leo Bird vs. Tennessee	(13 punte) 10	941 2		Patrick Fisher (65/2,865)	2004-07
	85	John Corbello (17 FG, 34 PAT)	2002	2. 496	Rusty Jackson vs. Texa		/TI   2		Chad Kessler (186/7,976)	1994-97
* -	SEC Re			3. 489	Brian Griffith at Texas		91 4		Zach Von Rosenberg (124/5	
				489	Matt DeFrank at Ole Mi	, , ,	85	42.6	Jamie Keehn (184/7,837)	2012-15
CA	REER			5. 473	Jerry Stovall vs. Texas		60   6		Derek Helton (80/3,397)	2009-10
1.	363	Colt David (54 FG, 201 PAT)	2005-08	6. 469	Jamie Keehn vs. Iowa		)12   7.		Donnie Jones (233/9,788)	2000-03
2.	292	David Browndyke (61 FG, 109 PAT)	1986-89	7. 468	Al Doggett at Ole Miss		52 8		Eddie Ray (153/6,309)	1967-69
3.	279	John Corbello (33 FG, 95 PAT)	1999-02	8. 451	Brad Wing at Texas A8		)12 9		Chris Jackson (146/5,994)	2003-06
4.	235	Colby Delahoussaye (35 FG, 130 PAT)	2013-16	9. 445	Jim Barton vs. Marylan		/51	0. 40.6	Clay Parker (180/7,304)	1981-84
5.	217	Drew Alleman (37 FG, 106 PAT) Josh Jasper (47 FG, 75 PAT)	2011-12 2008-10	10. 439	Scott Holstein at Texa	s A&M (9 punts) 19	93			
6. 7.	216 198	Juan Betanzos (36 FG, 90 PAT)	1982-84	0540011				Punt	Returns	
8.	187	Mike Conway (33 FG, 88 PAT)	1975-78	<b>SEASON</b> 1. 3,189	Jamie Keehn (71 punts	.) 20	)14 N	AOST D	ETURNS	
0.	107	Mike conway (core, correr)	1070 70	2. 3,147	Al Doggett (81 punts)				EIORNS	
D		hi na er		3. 2,936				<b>AME</b> 7	Eddio Konnicon vo Kontucky	1994
	un	ting		4. 2,813				7	Eddie Kennison vs. Kentucky Norman Jefferson vs. Miami (	
M	OST	PUNTS		5. 2,757			03	7	Norman Jefferson vs. Ole Mis	. ,
	ME			6. 2,696			60	7	Sammy Grezaffi vs. Ole Miss	1967
1.	13	Matt DeFrank at Ole Miss (489 yards	s) 1985	7. 2,696	Jim Barton (75 punts)	19	51	7	Young Bussey vs. Tulane	1939
	13	Leo Bird vs. Tennessee (519 yards)	1941	8. 2,682			81			
3.	12	Rusty Jackson vs. Texas A&M (496)	yds) 1975	9. 2,643				EASON		
	12	Al Doggett vs. Tennessee	1952	10. 2,627	Patrick Fisher (59 puni	ts) 20			Sammy Grezaffi (369 yards)	1967
5.	11	Brian Griffith at Texas A&M (489)	1991				2		Young Bussey (465 yards)	1937
	11	Jerry Stovall at Georgia Tech (370)	1962	CAREER	Donnie Janes (222 nu	nts) 2000-	3		Domanick Davis (499 yards)	2002
	11 11	Jerry Stovall vs. Texas A&M (473)	1960	1. 9,798 2. 7,976				36	Eddie Kennison (438 yards)	1994
9.	10	Jim Barton at Mississippi State 9 times; Last: Jamie Keehn vs. Iowa	1951	3. 7,837				36	Todd Kinchen (339 yards)	1991
9.	10	9 tillies, Last. Jaillie Reellii vs. lowa	(409)2012	4. 7,304				AREER		
SF	ASON			5. 6,603					Domanick Davis (1,126 yards)	1999-2002
1.	81	Al Doggett (38.9 avg.)	1952	6. 6,477	Jerry Stovall (165 punt	s) 1960-			Sammy Grezaffi (905 yards)	1965-67
2.		Jim Barton (36.0 avg.)	1951	7. 6,309		1967-	69 3		Skyler Green (1,064 yards)	2002-05
3.	73	Steve Jackson (40.0 avg.)	1975	8. 6,099						
4.	71	Jamie Keehn (44.9 avg.)	2014	9. 5,739				<b>UNT R</b>	ETURN YARDS	
5.	67	James Wagner (40.0 avg.)	1981	10. 5,511	Brian Griffith (136 puni	rs) 1988-	<sup>-91</sup>   G	AME		
6.	66	David Johnston (39.0 avg.)	1980	DILLE	IO AVEDAGE		1.	169	Norman Jefferson at Ole Miss	s (7 ret.) 1983
7.	65	Donnie Jones (42.4 avg.)	2003		NG AVERAGE		2		Patrick Peterson vs. N. Carolii	. ,
8.	64 64	Donnie Jones (44.0 avg.) Wayne Dickinson (37.5 avg.)	2002 1970		IIN. 2 PUNTS)	00 (2/174)	16 3		Joe Labruzzo vs. Rice (3 ret.)	1965
	64	Jerry Stovall (42.1 avg.)	1960	1. 58.0 2. 56.7	Josh Growden vs. So. Mi Patrick Fisher vs. Ohio S				Eddie Kennison vs. Mississip	
	04	ocity otovan (+2.1 avg.)	1000	3. 55.5	Chad Kessler vs. Auburn			141	Tommy Casanova vs. Ole Mis	
CA	REER			4. 54.3	Brad Wing at Washingto				Domanick Davis vs. Miss. St. ( Craig Burns vs. Mississippi St	
1.	233	Donnie Jones (42.1 avg.)	2000-03	5. 53.2	Chad Kessler at Mississi				Kenny Konz at Tulane (3 ret.)	. ,
2.	186	Chad Kessler (42.9 avg.)	1994-97	6. 53.0	Chad Kessler vs. Tulane				Skyler Green vs. Florida (4 ret	
3.	184	Jamie Keehn (42.6 avg.)	2012-15	7. 52.8	Zach Von Rosenberg v	s. Auburn (4/211) 20			Sammy Grezaffi vs. Tulane (4	
4.	180	Clay Parker (40.6 avg.)	1981-84	52.8	Donnie Jones vs. The Cit		02			
5.	167	Rusty Jackson (39.5 avg.)	1972-74	9. 52.4	Corey Gibbs vs. Arkansa			EASON		
6.	165	Jerry Stovall (39.3 avg.)	1960-62	10. 52.0	Chris Jackson at Tennes		~-   "		Pinky Rohm (35 ret.)	1937
7. 8.	160 153	Al Doggett (38.1 avg.) Eddie Ray (41.2 avg.)	1951-54 1967-69	52.0	Patrick Fisher vs. Auburr	1 (4/208) 200	-		Domanick Davis (36 ret.)	2002
o. 9.	140	Chris Jackson (41.0 avg.)	2003-06	SEASON			3		Young Bussey (37 ret.)	1937
10.	136	Brian Griffith (40.5 avg.)	1988-91	1. 50.28	Chad Kessler (39/1,96	10	97   4		Skyler Green (25 ret.)	2003
.0.	.00	(		2. 45.73			97   5 010   6		Eddie Kennison (36 ret.) Tyrann Mathieu (27 ret.)	1994 2011
_				3. 45.69			18 7		Patrick Peterson (26 ret.)	2010
		ST PUNTS		4. 44.92			14 8		Kevin Faulk (24 ret.)	1996
1.	86	Donnie Jones at Kentucky	2002	5. 44.80			12 9		Sammy Grezaffi (41 ret.)	1967
2.	82	Derek Helton at Arkansas	2010	6. 44.52			07   10		Trindon Holliday (20 ret.)	2009
3.	73 71	Brad Wing at Alabama	2011	7. 44.37			011			
4. 5.	71 69	Matt DeFrank vs. Notre Dame Donnie Jones vs. UAB	1986 2000	8. 44.09			95			
٥.	69	Brad Wing at Arkansas	2012	9. 43.97 10. 43.95			89			
7.	68	Josh Growden vs. Southern Miss	2012	10. 43.95	Donnie Jones (64/2,81	J, 20	02			
	68	Donnie Jones at Kentucky	2001							





Tommy Casanova

**Domanick Davis** 

CA	REER		
1.	1,126	Domanick Davis (94 ret.)	1999-2002
2.	1,064	Skyler Green (77 ret.)	2002-05
3.	947	Eddie Kennison (75 ret.)	1993-95
4.	905	Sammy Grezaffi (79 ret.)	1965-67
5.	832	Kevin Faulk (61 ret.)	1995-98
6.	688	Tre'Davious White (31 ret.)	2014-16
7.	687	Joe Labruzzo (48 ret.)	1963-65
8.	673	Tre'Davious White (69 ret.)	2013-16
9.	647	Trindon Holliday (43 ret.)	2006-09
10.	597	Norman Jefferson (78 ret.)	1983-86
DΙ	INT R	ETURN TOUCHDOWNS	
	ME		
1	2	Tommy Casanova vs. Ole Miss	1970
	_	TOTTITTY Casariova vs. Ole Miss	1970
	ASON	B: 1 B 1	1007
1.	3	Pinky Rohm	1937
	REER		
1.	4	Skyler Green	2002-05
LO	NGES	ST PUNT RETURNS	
1.	*100	Eddie Kennison vs. Mississippi Stat	e 1994
2.	93	Chad Jones at Mississippi State	2009
3.	92	Tyrann Mathieu vs. Arkansas	2011
	00	Tale des Hellider Neath Terre	0000

3.	92	Tyrann Mathieu vs. Arkansas	2011			
	92	Trindon Holliday vs. North Texas	2008			
	92	Kenny Konz at Tulane	1949			
6.	90	Craig Burns vs. Mississippi State	1970			
7.	89	Billy Cannon vs. Ole Miss	1959			
	89	Odell Beckham Jr. vs. Ole Miss	2012			
9.	87	Patrick Peterson vs. North Carolina	2010			
	87	Trindon Holliday vs. Arkansas	2009			
* -	* - NCAA Record					

### **LONGEST MISSED FIELD** GOAL RETURNS

1. 100	Odeli Beckham, Jr. vs. UAB	2013
* - NCAA R	ecord	

### **Kickoff Returns**

### **MOST RETURNS**

æ	A	м	
u	M	V	

UM	(IVIE		
1.	7	Odell Beckham, Jr. at Georgia	2013
	7	Trindon Holliday vs. Georgia	2008
	7	Trindon Holliday at Florida	2008
4	6	Eddie Kennison at Texas A&M	1995
5.	5	Leonard Fournette vs. Wisconsin	2014
	5	Odell Beckham, Jr. at Mississippi State	2013
	5	Morris Claiborne at Alabama	2011
	5	Domanick Davis vs. Alabama	2002
	5	Domanick Davis vs. Arkansas	2001
	5	Robert Dow vs. Vanderbilt	1976

SEASON						
1.	32	Odell Beckham, Jr. (845 yards)	2013			
	32	Patrick Peterson (932 yards)	2010			
3.	27	Trindon Holliday (609 yards)	2008			
4.	25	Domanick Davis (618 yards)	1999			

5. 24 Leonard Fournette (625 yards) 2014 24 Domanick Davis (560 yards) 24 Domanick Davis (572 yards) 2000 8. 23 Robert Dow (598 yards) 1975

CA	REER		
1.	95	Domanick Davis (2,168 yards)	1999-2002
2.	73	Trindon Holliday (1,806 yards)	2006-09
3.	70	Robert Dow (1,780 yards)	1973-76
4.	51	Eddie Kennison (1,178 yards)	1993-95
5.	43	Sammy Martin (1,066 yards)	1984-87
6.	42	Odell Beckham Jr. (1,044 yards)	2011-13
7.	38	Skyler Green (792 yards)	2002-05
	38	Hokie Gajan (890 yards)	1977-80
9.	34	Kevin Faulk (744 yards)	1995-98
	34	David Butler (794 yards)	1992-95

### **YARDS RETURNED**

### **GAME**

1.	164	Trindon Holliday vs. Georgia (7 ret.)	2008
2.	163	Patrick Peterson at Arkansas (4 ret.)	2010
3.	155	Eddie Kennison at Texas A&M (6 ret.)	1995
4.	154	Morris Claiborne at West Virginia (3 ret.)	2011
5.	145	Eric Martin vs. Kentucky (2 ret.)	1981
6.	141	Trindon Holliday at Florida (7 ret.)	2008
7.	137	Hokie Gajan vs. Wyoming (3 ret.)	1978
8.	136	Odell Beckham, Jr. vs. TCU (4 ret.)	2013

### SEASON (SINCE 1937)

JL	<b>43011</b>	(SHIEL 1907)	
1.	932	Patrick Peterson (32 ret.)	2010
2.	845	Odell Beckham, Jr. (32 ret.)	2013
3.	625	Leonard Fournette (24 ret.)	2014
4.	618	Domanick Davis (25 ret.)	1999
5.	609	Trindon Holliday (27 ret.)	2008
6.	598	Robert Dow (23 ret.)	1975
7.	572	Domanick Davis (24 ret.)	2000
8.	560	Domanick Davis (24 ret.)	2002

### CAREER

1.	2,168	Domanick Davis (95 ret.)	1999-2002
2.	1,806	Trindon Holliday (73 ret.)	2006-09
3.	1,780	Robert Dow (70 ret.)	1973-76
4.	1,178	Eddie Kennison (51 ret.)	1993-95
5.	1,066	Sammy Martin (43 ret.)	1984-87
6.	1,044	Odell Beckham, Jr. (42 ret.)	2011-13

### LONGEST KICKOFF RETURNS

	HOLO	I KIOKOII KEIOKIO	
1.	*100	Leonard Fournette vs. Notre Dame • TD	2014
	*100	Eric Martin vs. Kentucky • TD	1981
	*100	Sammy Grezaffi at Tennessee • TD	1967
4.	99	Morris Claiborne at West Virginia • TD	2011
	99	Hokie Gajan vs. Wyoming • TD	1978
	99	J.W. Brodnax at Florida • TD	1957
7.	98	Trindon Holliday at Ole Miss • TD	2007
	98	Jerry Stovall at Georgia Tech • TD	1962
9.	97	Billy Cannon at Texas Tech • TD	1957
10.	95	Joe May vs. Kentucky • TD	1955

### \* - NCAA Record

### **Miscellaneous Records CAREER STARTS**

53	Ciron Black	2006-09
52	Andrew Whitworth	2002-05
48	LaRon Landry	2003-06
48	Jerel Myers	1999-02
48	Rodney Reed	2000-03
	52 48 48	52 Andrew Whitworth 48 LaRon Landry 48 Jerel Myers

### **CONSECUTIVE STARTS**

53	Ciron Black	2006-09
52	Andrew Whitworth	2002-05
48	LaRon Landry	2003-06
48	Rodney Reed	2000-03
	52 48	52 Andrew Whitworth 48 LaRon Landry

### **ALL-TIME KICKOFF RETURNS FOR TOUCHDOWNS**

#### YARDS PLAYER

100 Leonard Fournette vs. Notre Dame (Dec. 30, 2014) - Music City Bowl

Eric Martin vs. Kentucky (Oct. 17, 1981)

Sammy Grezaffi at #4 Tennessee (Oct. 28, 1967)

Morris Claiborne at #16 West Virginia (Sept. 24, 2011) 99

Hokie Gajan vs. Wyoming (Dec. 2, 1978) 99

J. W. Broadnax at Florida (Oct. 26, 1957) 99

98 Trindon Holliday at Ole Miss (Nov. 17, 2007)

Jerry Stovall at #5 Georgia Tech (Oct. 6, 1962) 97

Billy Cannon at Texas Tech (Oct. 5, 1957) Joe May vs. Kentucky (Sept. 17, 1955) 95

93 Pinky Rohm vs. Louisiana Normal (Nov. 20, 1937)

92 Trindon Holliday at #5 Arkansas (Nov. 24, 2006)

Eddie Kennison vs. Michigan St. (Dec. 29, 1995) – Independence Bowl

Robert Dow vs. Utah (Nov. 30, 1974)

Kevin Faulk at #10 Notre Dame (Nov. 21, 1998) 88

87 Kenny Konz at Vanderbilt (Nov. 6, 1948)

Pinky Rohm vs. Loyola-New Orleans (Oct. 30, 1937)

\* = most recent LSU kickoff return for TD in Tiger Stadium.

### **ALL-TIME PUNT RETURNS FOR TOUCHDOWNS**

#### YARDS PLAYER

100 Eddie Kennison vs. Mississippi State (Sept. 10, 1994)

Chad Jones at Mississippi State (Sept. 18, 2009)

Tyrann Mathieu vs. Arkansas (Nov. 25, 2011)

92 Trindon Holliday vs. North Texas (Sept. 13, 2008)

Ken Konz at #10 Tulane (Nov. 26, 1949) 92

90 Craig Burns vs. Mississippi State (Nov. 14, 1970)

89 Odell Beckham Jr. vs. Ole Miss (Nov. 17, 2012)

Billy Cannon vs. #3 Ole Miss (Oct. 31, 1959) 89

Patrick Peterson vs. #18 North Carolina (Sept. 4, 2010)

87 Trindon Holliday vs. Arkansas (Nov. 28, 2009)

84 Norman Hodgins vs. Rice (Oct. 2, 1971)

83 Joe Labruzzo vs. Texas A&M (Sept. 21, 1963)

82 Joe Labruzzo vs. Rice (Sept. 25, 1965)

Skyler Green vs. Florida (Oct. 11, 2003)

Sammy Grezaffi at Kentucky (Oct. 15, 1966)

78 Domanick Davis vs. Mississippi State (Sept. 28, 2002)

78 Kevin Faulk vs. Houston (Sept. 7, 1996)

78 Sammy Grezaffi vs. Tulane (Nov. 20, 1965)

77 Craig Davis vs. Fresno State (Oct. 21, 2006)

Kenny Konz vs. Georgia Tech (Oct. 14, 1950)

75 DJ Chark vs. #10 Auburn (Oct. 14, 2017) 75

Norman Jefferson vs. Baylor (Dec. 27, 1985) - Liberty Bowl

74 Todd Kinchen vs. Kentucky (Oct. 19, 1991)

74 Tommy Casanova vs. #16 Ole Miss (Dec. 5, 1970)

Todd Kinchen vs. Arkansas State (Oct. 12, 1991)

71 Domanick Davis vs. Ole Miss (Oct. 27, 2001)

70 Odell Beckham Jr. vs. North Texas (Sept, 1, 2012)

69 Tre'Davious White at Syracuse (Sept. 26, 2015) 68 Tommy Casanova at Rice (Sept. 27, 1969)

67 Tre'Davious White vs. Kentucky (Oct. 18, 2014)

Skyler Green vs. #16 Auburn (Oct. 22, 2005)

65 DJ Chark vs. Chattanooga (Sept. 9, 2017)

Skyler Green vs. Vanderbilt (Oct. 30, 2004) 65

65 Norman Jefferson at Ole Miss (Oct. 29, 1983)

62 Tyrann Mathieu vs. #12 Georgia (Dec. 3, 2011) – SEC Championship Game

62 Skyler Green at Arizona (Sept. 6, 2003)

62 Wendell Harris vs. Texas A&M (Sept. 30, 1961)

Tommy Casanova vs. #16 Ole Miss (Dec. 5, 1970) 61

61 Craig Burns vs. #16 Ole Miss (Dec. 5, 1970)

60 Tre'Davious White vs. Jacksonville State (Sept. 10, 2016)

60 Patrick Peterson vs. West Virginia (Sept. 25, 2010)

Chris Williams at Tulane (Nov. 19, 1977)

60 Pinky Rohm vs. Texas (Oct. 2, 1937)

58 Kevin Faulk vs. Arkansas State (Sept. 12, 1998)

#### Trey Palmer vs. Northwestern State (Sept. 14, 2019) 54

54 Clinton Burrell vs. Ole Miss (Nov. 2, 1974)

J.W. Brodnax at #14 Ole Miss (Nov. 9, 1957)

53 Pinky Rohm vs. Mississippi State (Nov. 6, 1937)

50 Larry Foster vs. Idaho (Sept. 26, 1998)

Craig Burns vs. #19 Florida State (Dec. 30, 1968) - Peach Bowl 39

35 Pinky Rohm vs. Loyola-New Orleans (Oct. 30, 1937)

Johnny Robinson at Tulane (Nov. 22, 1958)

Derwood Graham vs. #18 Mississippi State (Nov. 12, 1955)



### **Trindon Holliday**



#### **Kevin Faulk**

### **ALL-TIME RETURN/RECOVERY** OF BLOCKED PUNT FOR TOUCHDOWN

YARDS PLAYER

33 Paul Ziegler at Florida (Oct. 15, 1955)

Craig Steltz at #15 Arizona State (Sept. 10, 2005)

19 Ernie Maggiorie vs. Texas A&M (Sept. 18, 1965)

19 Blythe Clark vs. Mississippi State (Nov. 6, 1937) 13

Tommy Fussell at Miami (Fla) (Oct. 9, 1965)

4 Tommy Fussell vs. Texas A&M (Sept. 19, 1964)

3 David Lee vs. Florida (Oct. 6, 1973)

Micah Baskerville at Vanderbilt (Sept. 21, 2019)

0 Ryan Clark at #12 Mississippi State (Oct. 23, 1999)

Ω Kenny Mixon at Ole Miss (Oct. 29, 1994)

0 Alex Knight vs. #11 Texas A&M (Sept. 20, 1975)

0 George Bevan vs. South Carolina (Sept. 17, 1966) Gene Sykes vs. #7 Colorado (Jan. 1, 1962) - Orange Bowl

Billy West at Georgia (Oct. 20, 1951)

<sup>\* =</sup> most recent LSU punt return for TD in Tiger Stadium.

### **LSU Record Book - Defense**







### **Anthony McFarland**

### **TACKLES**

### **GAME**

1.	21	Al Richardson vs. South Carolina	1982
2.	20	Kevin Minter at Florida	2012
	20	Chuck Wiley at Kentucky	1995
	20	Rudy Harmon at Florida	1988
	20	Toby Caston vs. Georgia	1986
SF	ASON		

3E	ASUN		
1.	154	Bradie James	2002
2.	150	Al Richardson	1981
3.	144	Lawrence Williams	1981
4.	133	Devin White	2017
5.	130	Kevin Minter	2012
6.	129	Al Richardson	1980
7.	123	Devin White	2018
	123	Lawrence Williams	1982
9.	122	Steve Cassidy	1975
10.	121	Al Richardson	1982

CAI	CAREER					
1.	452	Al Richardson	1979-82			
2.	418	Bradie James	1999-02			
3.	386	Lawrence Williams	1979-82			
4.	346	Steve Cassidy	1972-75			
5.	336	Shawn Burks	1983-85			
6.	316	Lyman White	1977-80			
7.	315	LaRon Landry	2003-06			
	315	Ryan Clark	1998-01			
9.	311	Kelvin Sheppard	2007-10			
10.	305	Toby Caston	1983-86			

TACKLES FOR LOSS				
ME (SIN	ICE 1971)			
6.0	Marcus Spears vs. Troy	2004		
6.0	Gabe Northern at Ole Miss	1994		
5.0	Anthony McFarland vs. Arkansas St.	1998		
4.5	Drake Nevis at Florida	2010		
4.0	JaCoby Stevens vs. Arkansas	2019		
4.0	Rashard Lawrence vs. UCF*	2018		
4.0	Devin White at Texas A&M	2018		
4.0	JaCoby Stevens at Texas A&M	2018		
4.0	Kendell Beckwith vs. Texas Tech	2015		
4.0	Claude Wroten vs. Alabama	2004		
4.0	Jarvis Green vs. San Jose State	1999		
4.0	Anthony McFarland vs. Georgia	1998		
4.0	Bobby Williams vs. Alabama	1992		
4.0	Michael Brooks at Kentucky	1984		
4.0	Leonard Marshall vs. Oregon State	1981		
4.0	Lyman White at Colorado	1979		
4.0	Bobby Conn vs. Florida	1975		
4.0	Charles Miciotto vs. Texas A&M	1972		
	ME (SIN 6.0 6.0 5.0 4.5 4.0 4.0 4.0 4.0 4.0 4.0 4.0 4.0 4.0 4.0	ME (SINCE 1971) 6.0 Marcus Spears vs. Troy 6.0 Gabe Northern at Ole Miss 5.0 Anthony McFarland vs. Arkansas St. 4.5 Drake Nevis at Florida 4.0 JaCoby Stevens vs. Arkansas 4.0 Rashard Lawrence vs. UCF* 4.0 Devin White at Texas A&M 4.0 JaCoby Stevens at Texas A&M 4.0 Kendell Beckwith vs. Texas Tech 4.0 Claude Wroten vs. Alabama 4.0 Jarvis Green vs. San Jose State 4.0 Anthony McFarland vs. Georgia 4.0 Bobby Williams vs. Alabama 4.0 Michael Brooks at Kentucky 4.0 Leonard Marshall vs. Oregon State 4.0 Lyman White at Colorado 4.0 Bobby Conn vs. Florida		

### **Al Richardson**

#### **TACKLES FOR LOSS** SEASON (SINCE 1972)

JE			
1.	23	Gabe Northern	1994
2.	21	Kenny Bordelon	1975
3.	18	Anthony McFarland	1998
4.	17	Marcus Spears	2004
	17	Jarvis Green	1998
6.	16	Chad Lavalais	2003
	16	Michael Brooks	1985
	16	John Adams	1978
9.	15	Kevin Minter	2012
	15	Barkevious Mingo	2011
	15	Chuck Wiley	1995

### CAREER

CA	CAREER				
1.	55	Anthony McFarland	1995-98		
2.	43	Chuck Wiley	1994-97		
3.	40	Gabe Northern	1992-95		
4.	39	Jarvis Green	1998-01		
5.	38	Michael Brooks	1983-86		
6.	37	Ron Sancho	1985-88		
7.	34.5	Marcus Spears	2001-04		
8.	32.5	Chad Lavalais	2000-03		
	32.5	Sam Montgomery	2010-12		
10.	30	Kenny Bordelon	1972-75		
11.	29	Devin White	2016-18		
	29	Barkevious Mingo	2010-12		

### **SACKS**

GA	ME				
1.	4	Chuck Wiley at South Carolina	1995		
2.	3	Many Times			
		Last: JaCoby Stevens vs. Arkansa:	s 2019		
SE	ASON				
1.	12	Arden Key	2016		
2.	11	Gabe Northern	1994		

2.	11	Gabe Northern	1994
3.	10	Rydell Malancon	1981
4.	9	Sam Montgomery	2011
	9	Melvin Oliver	2005
	9	Marcus Spears	2004
	9	Gabe Northern	1995
	9	Ron Sancho	1987
9.	8.5	Tyson Jackson	2006
10.	8	Many Times	
		Last: Lewis Neal	2015
CA	REER		
1.	25	Rydell Malancon	1980-83
2.	23	Ron Sancho	1985-88
3.	21	Arden Key	2015-17

### Arden Key 21 Gabe Northern

1992-95 5. 20 Melvin Oliver 2002-05 20 Jarvis Green 1998-01 19 2010-12 Sam Montgomery 19 Marcus Spears 2001-04 19 Chuck Wiley 1994-97 2006-09 10. 18.5 Tyson Jackson

### **Chuck Wiley**

### **INTERCEPTIONS**

### GAME

1.	3	Craig Steltz at Mississippi State	2007
	3	Corey Webster at Florida	2002
	3	Chris Williams at Rice	1978
	3	Clinton Burrell at Tulane	1975
	3	Craig Burns vs. Ole Miss	1970
	3	Jerry Joseph vs. Kentucky	1965
	3	Kenny Konz at Tulane	1949
SE	ASON		
		et 1 11000 (me 1 )	


SEASON			
1.	8	Chris Williams (72 yards)	1978
	8	Craig Burns (117 yards)	1970
3.	7	Corey Webster (60 yards)	2003
	7	Corey Webster (75 yards)	2002
	7	Cedric Donaldson (192 yards)	1997
	7	Greg Jackson (219 yards)	1988
7.	6	Greedy Williams (32 yards)	2017
	6	Morris Claiborne (173 yards)	2011
	6	Craig Steltz (153 yards)	2007
	6	Chris Carrier (98 yards)	1986
	6	Liffort Hobley(66 yards)	1984
	6	Chris Williams (8 yards)	1980
	6	Jerry Joseph (64 yards)	1965

CA	REER		
1.	20	Chris Williams (91 yards)	1977-80
2.	16	Corey Webster (181 yards)	2001-04
3.	12	LaRon Landry (151 yards)	2003-06
	12	Craig Burns (139 yards)	1968-70
	12	Charles Oakley (251 yards)	1951-53
6.	11	Morris Claiborne (274 yards)	2009-11
	11	Craig Steltz (286 yards)	2004-07
	11	Tory James (110 yards)	1992-95
	11	Greg Jackson (260 yards)	1985-88
10.	10	Mark Roman (263 yard0	1996-99
	10	Chris Carrier (144 yards)	1984-87
	10	Kevin Guidry (54 yards)	1984-87
	10	Norman Jefferson (58 yards)	1983-86
	10	Liffort Hobley (120 yards)	1980-84
	10	Willie Teal (120 yards)	1976-79

### **INTERCEPTION RETURN YARDS** GAME

1.	100	Craig Loston vs. Mississippi St. (1 INT) 2012		
	100	Craig Steltz at Mississippi St. (3 INTs)	2007	
	100	Greg Jackson at Mississippi St. (1 INT	)1988	
	100	White Graves at Kentucky (1 INT)	1964	
5.	99	Cedric Donaldson vs. Florida (2 INTs)	1997	
6.	89	Morris Claiborne at Tennessee (1 INT)	2011	
	89	Wayne Williams vs. Vanderbilt (2 INTs	3)1991	
8.	85	Patrick Peterson vs. UL-Monroe (1 IN)	7)2010	
	85	Mark Roman vs. Tulane (1 INT)	1996	
	85	Clinton Burrell vs. Tulane (2 INTs)	1974	
11.	77	Billy Cannon vs. TCU (1 INT)	1959	

### **LSU Record Book - Defense**







### **Corey Webster**

### **LaRon Landry**

SEAS	ON				
1. 2	19 Greg Jackson (7 INTs)	1988			
2. 19	O2 Cedric Donaldson (7 INTs)	1997			
3. 17	73 Morris Claiborne (6 INTs)	2011			
4. 15	53 Craig Steltz (6 INTs)	2007			
5. 14	45 Billy Cannon (4 INTs)	1959			
6. 14	11 Charles Oakley (6 INTs)	1952			
7. 13	Patrick Peterson (4 INTs)	2010			
8. 12	25 George Brancato (7 INTs)	1952			
9. 11	7 Craig Burns (8 INTs)	1970			
10. 11	6 Mark Roman (4 INTs)	1996			
	040550				

CA	CAREER					
1.	286	Craig Steltz (11 INTs)	2004-07			
2.	274	Morris Claiborne (11 INTs)	2009-11			
3.	263	Mark Roman (10 INTs)	1996-99			
4.	260	Greg Jackson (11 INTs)	1985-88			
5.	251	Charles Oakley (12 INTs)	1951-53			
6.	199	Cedric Donaldson (8 INTs)	1996-97			
7.	181	Corey Webster (16 INTs)	2001-04			
8.	171	Patrick Peterson (7 INTs)	2008-10			
9.	170	Jonathan Zenon (9 INTs)	2003-07			

Damien James (9 INTs)

### **PASSES DEFENDED**

#### SEASON 1. 32

10. 168

1.	32	Corey Webster	2003
2.	28	Travis Daniels	2003
3.	21	Chevis Jackson	2007
4.	18	Derek Stingley Jr.	2019
5.	17	Greedy Williams	2017
	17	Demetrius Hookfin	2002
	17	Corey Webster	2002
8.	16	Chevis Jackson	2006
	16	Jonathan Zenon	2006
10.	15	Patrick Peterson	2009
	15	Norman LeJeune	2002
CA	REER		
1.	62	Corey Webster	2001-04
2	11	Chavic Jackson	2004.07

CA	CAREER				
1.	62	Corey Webster	2001-04		
2.	44	Chevis Jackson	2004-07		
3.	40	LaRon Landry	2003-06		
4.	35	Travis Daniels	2001-04		
5.	34	Tre'Davious White	2013-16		
	34	Morris Claiborne	2009-11		
	34	Jonathan Zenon	2004-07		
8.	31	Patrick Peterson	2008-10		
9.	29	Tharold Simon	2010-12		
	29	Demetrius Hookfin	1999-02		

### **Tyrann Mathieu**

### **FUMBLE RECOVERIES** SEASON

1.	6	Alex Knight	1976
2.	5	Tyrann Mathieu	2011
	5	Greg Dubroc	1981
4.	4	Trev Faulk	2000
	4	Ramsey Dardar	1980
	4	Lyman White	1978
	4	Sammy Grezaffi	1967

CA	CAREER				
1.	11	Greg Dubroc	1981-84		
2.	9	Jeffery Dale	1981-84		
3.	8	Tyrann Mathieu	2010-11		
	8	Lyman White	1977-80		
	8	Alex Knight	1974-76		
6.	7	Ron Sancho	1985-88		
	7	Sammy Grezaffi	1965-67		
8.	6	Al Richardson	1979-82		
	6	Ramsey Dardar	1980-82		
	6	John Adams	1976-79		
	6	Rand Dennis	1972-74		

### **FORCED FUMBLES** SEASON

1999-02

2003

1.	6	Tyrann Mathieu	2011
2.	5	Tyrann Mathieu	2010
	5	Mark Roman	1998
4.	3	Devin White	2018
	3	Arden Key	2016
	3	Drake Nevis	2010
	3	Harry Coleman	2009
	3	Craig Steltz	2007
	3	Danny McCray	2006
	3	Ali Highsmith	2005
	3	Jarvis Green	1999
	3	Ryan Clark	1999
	3	Joe Wesley	1998
	3	Mike Sutton	1996
	3	Gabe Northern	1995
	3	Ricardo Washington	1991

CA	CAREER				
1.	*11	Tyrann Mathieu	2010-11		
2.	7	Ali Highsmith	2004-07		
3.	6	Kelvin Sheppard	2007-10		
	6	Clarence LeBlanc	1996-99		
5.	5	Mark Roman	1996-99		
	5	Gabe Northern	1992-95		
	5	Eric Hill	1985-88		
8.	4	Devin White	2016-18		
	4	Arden Key	2015-17		
	4	Ronald Martin	2011-14		
	4	Barkevious Mingo	2010-12		
	4	Drake Nevis	2007-10		
	4	Harry Coleman	2006-09		
* - SEC record					

### **ALL-TIME FUMBLE RETURNS FOR TDS**

YDS	PLAYER
100	Ken Kavanaugh Sr. at Rice (Oct. 9, 1937)
58	Michael Divinity at Texas A&M (Nov. 24, 2018)
37	Gabe Northern vs. Michigan St. (Dec. 29, 1995) -
	Independence Bowl
36	Kenny Konz vs. Texas A&M (Oct. 9, 1948)
29	Lavar Edwards vs. UL-Monroe (Nov. 13, 2010)
25	Danielle Hunter vs. Mississippi St. (Sept. 20, 2014)
25	Eric Alexander vs. Arkansas (Nov. 28, 2003)
25	Dwight Robinson at Florida (Oct. 28, 1961)
24	Chris Hawkins vs. Tulane (Nov. 1, 2008)
23	Tyrann Mathieu vs. Kentucky (Oct. 1, 2011)
22	Ali Highsmith at Vanderbilt (Oct. 8, 2005)
15	Jason LeDoux at South Carolina (Oct. 18, 2003)
8	Cameron Vaughn vs. Alabama (Nov. 13, 2004)
3	Tyrann Mathieu vs. #3 Oregon (Sept. 3, 2011)
1	Johnny Robinson vs. Tulane (Nov. 30, 1957)
0	Kevin Minter at Ole Miss (Nov. 19, 2011)
0	Chuck Wiley at Alabama (Nov. 8, 1997)
0	Mike Williams vs. Kentucky (Oct. 20, 1973)
0	Walter Barnes vs. Mississippi State (Oct. 5, 1946)

## **LSU Record Book - Defense**



### **Morris Claiborne**

### **ALL-TIME INTERCEPTION RETURNS FOR TOUCHDOWNS**

YARDS	PLAYER
100	Craig Loston vs. #22 Mississippi State (Nov. 10, 2012)
100	Greg Jackson at Mississippi State (Nov. 12, 1988)
99	White Graves at Kentucky (Oct. 17, 1964)
85	Mark Roman vs. Tulane (Nov. 23, 1996)
85	Larry King vs. #18 Mississippi State (Nov. 12, 1955)
83	Jabbo Stell vs. Louisiana Normal (Nov. 20, 1937)
82	Dan Sandifer vs. Alabama (Nov. 9, 1946)
78	Lou Deutschmann vs. #18 Ole Miss (Oct. 31, 1953)
76 76	Jim Barton vs. Southeastern Louisiana (Nov. 19, 1949)
73	John Aubrey Adams vs. Indiana (Sept. 16, 1978)
73 72	
	Tommy Casanova vs. Mississippi State (Nov. 12, 1977)
71	Greg Jackson vs. Tulane (Nov. 26, 1988)
66	Johnny Mitchell at #12 Alabama (Nov. 6, 1998)
66	Pat Rogers at Kentucky (Oct. 14, 1995)
65	Y.A. Tittle vs. Alabama (Nov. 9, 1946)
56	Damien James vs. Houston (Sept. 9, 2000)
53	Mark Roman at #10 Notre Dame (Nov. 21, 1998)
51	Jim Cason vs. Rice (Sept. 29, 1945)
50	Fred Booker vs. San Jose State (Sept. 4, 1999)
50	Billy Cannon vs. Baylor (in Shreveport, La.) (Oct. 3, 1959)
48	Travis Daniels at Mississippi State (Sept. 27, 2003)
46	Ron Brooks at Ole Miss (Nov. 19, 2011)
45	Jacob Phillips vs. Miami (Sept. 2, 2018)
45	Ronald Martin vs. Idaho (Sept. 15, 2012)
45	Morris Claiborne vs. #12 Georgia (Dec. 3, 2011)
	SEC Championship Game
45	Corey Webster at #16 Florida (Oct. 12, 2002)
45	Norman Hodgins vs. Texas A&M (Sept. 23, 1973)
44	Carlton Buckels vs. Arkansas State (Oct. 12, 1991)
44	James Britt vs. Tennessee (Oct. 9, 1982)
43	Duane Leopard vs. Tulane (Nov. 30, 1957)
42	Lloyd Frye at Rice (Sept. 27, 1969)
42	Gerry Kent vs. Baylor (Oct. 5, 1968)
42	John Garlington at Rice (Sept. 24, 1966)
41	Jonathan Zenon vs. Arizona (Sept. 9, 2006)
39	Raion Hill at #14 Auburn (Sept. 21, 1996)
37	Patrick Peterson at Mississippi State (Sept. 26, 2009)
37	Jeffrey Dale vs. Ole Miss (Nov. 3, 1984)
36	Johnny Mitchell vs. Idaho (Sept. 26, 1998)
36	Corey Raymond (TD, 30)/Anthony Marshall (INT, 6)
	vs. Arkansas St. (Oct. 12, 1991)
36	Michael Brooks vs. #7 Texas A&M (Sept. 13, 1986)
35 35	Marcus Spears vs. Mississippi State (Sept. 15, 1980)
55	Maicus Speais vs. Mississippi State (Sept. 25, 2004)



### **Patrick Peterson**

YARDS	PLAYER
35	Al Doggett vs. Tulane (Nov. 28, 1953)
32	Ron Brooks vs. Louisiana-Monroe (Nov. 13, 2010)
32	Damien James vs. The Citadel (Sept. 7, 2002)
31	Mark Roman vs. North Texas (Sept. 11, 1999)
31	Cedric Donaldson vs. #1 Florida (Oct. 11, 1997)
31	Cedric Donaldson vs. Texas-El Paso (Sept. 6, 1997)
31	David Walkup vs. Arkansas State (Oct. 12, 1991)
31	Jimmy Taylor vs. Kentucky (Oct. 19, 1957)
30	Jeff Burkett vs. Ole Miss (Nov. 2, 1946)
30	Albert Sanders at #12 Georgia (Oct. 20, 1945)
29	Kendell Beckwith vs. New Mexico State (Sept. 27, 2014)
29	Jacob Cutrera at Washington (Sept. 5, 2009)
29	Jack Hunt vs. Louisiana Tech (Nov. 1, 2003)
28	Ron Brooks vs. #19 Auburn (Oct. 22, 2011)
27	Jim Gainey vs. Colorado (Sept. 11, 1971)
27	Bob Ziegler vs. Arkansas (in Shreveport, La.) (Nov. 24, 1956)
26	Norman Jefferson at Vanderbilt (Oct. 12, 1985)
25	Joseph Wesley vs. North Texas (Oct. 21, 1995)
25	Gary Champagne vs. #10 Colorado (Sept. 15, 1973)
24	Tory James vs. #15 Texas A&M (Sept. 3, 1994)
24	Greg Jackson at Florida (Oct. 4, 1986)
23	Lavar Edwards vs. Idaho (Sept. 15, 2002)
22	Rodney Young at Tulane (Nov. 19, 1994)
22	Wendall Nealy vs. Villanova (in Shreveport, La.) (Nov. 24, 1951)
21	Tre'Davious White vs. Wisconsin (in Green Bay, Wisc.) (Sept. 3, 2016)
21	Clarence LeBlanc at Auburn (Sept. 19, 1998)
21	Wilbert Abney vs. Vanderbilt (Oct. 27, 1945)
20	Jonathan Zenon vs. Louisiana-Lafayette (Sept. 2, 2006)
20	Marcus Spears vs. #3 Oklahoma (Jan. 4, 2004)
	BCS National Championship Game
20	Ron Sancho vs. #10 Texas A&M (Sept. 3, 1988)
18	Jonathan Zenon vs. #14 Tennessee (Dec. 1, 2007)
	SEC Championship Game
18	Lionel Turner vs. #5 Georgia (Dec. 6, 2003) – SEC Championship Game
18	Abner Wimberly at Georgia (Oct. 4, 1947)
12	William Gunnels vs. Rice (Sept. 24, 1977)
10	Demetrius Hookfin vs. South Carolina (Oct. 19, 2002)
8	Don Addison at Miami (Fla.) (Oct. 10, 1969)
3	Kenneth Hollis vs. #10 Tennessee (Sept. 26, 2005)
1	Travis Daniels vs. Arkansas State (Sept. 11, 2004)
1	Ricardo Washington vs. Vanderbilt (Sept. 21, 1991)

Record for TD Returns: 3 vs. Arkansas St., Oct. 12, 1991 Games with 2 TD Returns: 2 vs. Idaho, Sept. 15, 2012; 2 vs. Alabama, Nov. 9, 1946

### **LSU Record Book - Team Records**

<b>Total Offense</b>		Rushing	<b>SEASON</b> 1. 335 (438 atts.) 201	
PLAYS		RUSHES	2. 256 (442 atts.) 200 3. 255 (401 atts.) 200	
GAME		GAME	4. 245 (368 atts.) 200	
1. 99 vs. Tulane	1969	1. 83 vs. Wyoming (487 yards)	1977 5. 238 (411 atts.) 200	)1
2. 98 at Tulane 98 vs. Wyoming	1968 1977	2. 82 vs. Florida (385 yards) 3. 80 at Florida (315 yards)	1977 1978 HIGHEST PERCENTAGE	
98 vs. Wyoming 4. 97 vs. Illinois*	2001	4. 76 vs. Ole Miss (426 yards)	1976 PASSES COMPLETED	
97 vs. Kentucky	1985	5. 75 vs. Tulane (334 yards)	1974 <b>GAME</b>	
6. 96 vs. Baylor	1970	75 vs. Holy Cross (313 yards)	1945 (Min. 20 atts.)	
96 at Florida 8. 95 vs. Florida	1978 1977	SEASON	1879 vs. Northwestern State (29-33) 201 2875 vs. Florida (21-24) 201	
95 at Florida	1978	1. 675 (2,622 yards)	1973 3862 vs. Mississippi State (25-29) 201	
95 vs. Texas *	2002	2. 674 (3,352 yards)	1977 (Min. 30 atts.)	
95 vs. Arkansas	2007	3. 663 (3,041 yards)	1976 1879 vs. Northwestern State (29-33) 201	
SEASON		4. 655 (2,525 yards) 5. 621 (2,919 yards)	1974 <b>2875 vs. Florida (21-24) 201</b> 2014 3813 at South Carolina (26-32) 200	
1. 1,054 (6,152 total yards)	2007	3. 021 (2,919 yards)	2014 0010 at coath out of third (20 02)	0
2. 994 (5,857 total yards)	2003	YARDS	SEASON	
3. 959 (6,013 total yards)	2001	GAME	(Min. 200 atts.)	_
<ol> <li>957 (4,917 total yards)</li> <li>950 (5,227 total yards)</li> </ol>	1977 2018	1. 503 vs. Oregon (69 atts.) 2. 502 vs. Rice (72 atts.)	1977 <b>1765 (335-438) 201</b> 1977 2666 (245-368) 200	
6. 940 (4,371 total yards)	1985	3. 475 vs. Wyoming (83 atts.)	1977 3636 (255-401) 200	
7. 928 (4,219 total yards)	1972	4. 441 vs. Rice (69 (atts.)	1978 4635 (162-255) 198	
8. 917 (4,016 total yards) 9. 913 (4,491 total yards)	1970 1978	5. 437 vs. Colorado (74 atts.)	1974 5629 (205-326) 201	3
9. 913 (4,491 total yards) 10. 908 (4,677 total yards)	1976	SEASON	MOST PASS ATTEMPTS	
•		1. 3,352 (674 atts.)	1977 W/O AN INTERCEPTION	
YARDS		2. 3,082 (505 atts.)	2015 <b>GAME</b>	21
<b>GAME</b> 1. 746 vs. Rice (502 rush, 244 pass)	1977	3. 3,041 (663 atts.) 4. 2,998 (612 atts.)	1976 1. 53 vs. Illinois * 200 2007 2. 49 vs. Tennessee 198	
2. 714 vs. Ole Miss (212 rush, 489 pass)	2019	5. 2,973 (563 atts.)	2017 3. 47 vs. Arkansas 200	
3. 680 vs. W. Carolina (195 rush, 485 pass)			4. 44 vs. Mississippi State 199	
4. 672 vs. Furman (332 rush, 340 pass) 5. 664 vs. Rice (436 rush, 228 pass)	2013 1987	YARDS PER RUSH GAME	5. 43 at Tennessee 200	)1
5. 664 VS. Rice (436 lusti, 226 pass)	1907	1. ^16.3 vs. Arkansas (16/260)	2019 PASSES HAD INTERCEPTED	
SEASON		10.1 vs. Rice (43/436)	1987 <b>GAME</b>	
1. 6,725 (2,045 rush, 4,680 pass)	2019	3. 9.7 vs. Texas Tech * (39/377)	2015 1. 6 at Auburn 199 6 vs. Tennessee 193	
2. 6,152 (2,998 rush, 3,154 pass) 3. 6,013 (1,991 rush, 4,022 pass)	2007 2001	^ - SEC record	3. 5 at Auburn 193	
4. 5,893 (2,630 rush, 3,263 pass)	2013	SEASON	5 at Auburn 193	
5. 5,857 (2,600 rush, 3,257 pass)	2003	1. 6.8	1945 5 vs. Holy Cross 194	
YARDS PER PLAY		YARDS PER GAME	5 at Georgia Tech 194 5 vs. Ole Miss 195	
GAME		SEASON	5 vs. Alabama 197	
1. ^12.8 vs. Arkansas	2019	1. 304.7 (3,352 yards)	1977 5 vs. Nebraska * 198	4
2. 10.9 vs. Southern Miss	2016	2. 274.5 (3,041 yards)	1976 2015 <b>SEASON</b>	
3. 10.8 vs. Furman 4. 10.6 vs. Florida	2013 2019	3. 256.8 (3,082 yards) 4. 256.6 (2,823 yards)	2015   <b>SEASON</b> 1997   1. 25   199	9
5. 10.4 vs. Kent State	2013	5. 243.5 (2,678 yards)	1978 2. 21 199	
^ - SEC record			3. 19 195	
SEASON		RUSHING TOUCHDOWNS GAME	19 195 19 196	
1. 7.90	2019	1. 8 at Kentucky	1997 19 19	
2. 6.94	2013	8 vs. Baylor	1969 19 194	.0
3. 6.71 4. 6.70	2016	8 vs. Tulane	1961	
4. 6.70 6.70	2015 1945	SEASON	FEWEST PASSES INTERCEPTED	
	.0.0	1. 37	2013 SEASON	
YARDS PER GAME		2. 36	2015 1. 4 201 2011 4 196	
<b>SEASON</b> 1. 560.4	2019	3. 35 35	2011 4 196 2007 3. 5 201	
2. 453.3	2013	35	1977 5 20	
3. 451.5	2001		5. 6 199	
4. 440.3 5. 439.4	1987 2007	Passing	6 197 6 196	
5. 459.4	2007	i dooning	8. 7 201	
TD'S BY RUSHING AND PASSING		PASSES ATTEMPTED	7 201	
SEASON	2010	GAME	7 201 1999 7 199	
<b>1. 74 (29 rush, 45 pass)</b> 2. 64 (35 rush, 29 pass)	<b>2019</b> 2007	1. 69 vs. Auburn (33 comp.) 2. 56 at Tulane (26 comp.)	1999   7 1979   7 198	
3. 60 (37 rush, 23 pass)	2013	3. 53 vs. Illinois * (31 comp.)	2001 7 197	4
4. 56 (35 rush, 21 pass)	2011	4. 52 vs. Florida (20 comp.)	1995 VARDE BACCING	
5. 55 (25 rush, 30 pass)	2006	5. 51 vs. Mississippi State (33 comp.) 51 at Ole Miss (26 comp.)	1983 YARDS PASSING 2015 GAME	
TIME OF POSSESSION		31 at the Miles (20 comp.)	1. 528 at Alabama 200	
GAME (SINCE 1978)		SEASON	2. 489 at Ole Miss 201	
1. 42:33 vs. Missouri	2016	1. 442 (256 comp.)	2007 488 vs. Northwestern State 201 2019 3. 485 vs. Western Carolina 200	
<ol> <li>41:48 at Florida</li> <li>41:43 at South Carolina</li> </ol>	1978 2003	<b>2. 438 (335 Comp.)</b> 3. 411 (238 comp.)	2019 3. 485 vs. Western Carolina 200 2001 4. 471 at Texas 201	
4. 41:13 at Texas A&M	2014	4. 405 (200 comp.)	1999 5. 456 vs. Rice 199	
5. 41:06 at Tennessee	2006	5. 401 (255 comp.)	2003 SEASON	
<b>6. 41:03 vs. Utah State</b> 7. 40:19 Texas A&M	<b>2019</b> 2013	PASSES COMPLETED	<b>SEASON</b> 1. 4,680(355-438) 201	9
8. 39:53 South Carolina	2015	GAME	2. 3,578 (238-411) 200	01
9. 39:30 at Alabama	1982	1. 35 at Alabama (44 atts.)	2001 3. 3,272 (245-268) 200	
10. 39:16 vs. Illinois *	2001	2. 33 vs. Auburn (69 atts.)	1999 4. 3,263 (205-326) 201 1983 5. 3,257 (255-401) 200	
		33 vs. Mississippi State (51 atts.) 4. 32 at Ole Miss (42 atts.)	1983   5. 3,257 (255-401) 200 2019	J
		32 vs. Auburn (42 atts.)	2019	

### **LSU Record Book - Team Records**

	ARDS PER GAME PASSING		TOTAL TOUCHDOWNS YARDS PUNTED	
<b>SE</b> 1.	EASON 390.0 (4,680 yards)	2019	GAME         GAME           1. 11         vs. Rice, 1977         1. 664         vs. Mississippi State (17 punts)	1940
2.		2013	2. 9 Several: Last at Vanderbilt, 2019	1940
3.		1989	SEASON	
4.	251.7 (3,272 yards)	2006	<b>SEASON</b> 1. 4,010	1941
			1. 76 2019	
T	OUCHDOWN PASSES		2. 66 PUNTING YARDS PER GAME	
	AME		3. 65 2011 GAME 4. 63 2003 (Min 5 Bunts)	
1.		1989	(MIII. 5 Fulls)	
2. 3.		2019 2019	5. 61 2013   1. 53.2 at Mississippi State (5/266)   2. 52.4 vs. Arkansas (5/262)	1997 1999
٥.	5 vs. Utah State	2019	<b>PAT'S BY KICKING</b> 3. 51.3 at Ole Miss (7/359)	1957
	5 vs. Georgia Southern	2019	GAME (Min. 10 Punts)	1007
	5 vs. UAB	2013	1. 11 vs. Rice, 1977 1. 47.3 at Ole Miss (10-473)	1960
	5 vs. Western Carolina	2000	2. 9 Several: Last at Vanderbilt, 2019 SEASON	
	5 vs. Akron	1997	1. 46.0 (54/2,486)	1997
	5 vs. Cal State Fullerton 5 vs. Rice	1987 1982	<b>SEASON</b> 1. 70 2019	
	5 vs. Rice	1977	2. 63 <b>Kickoff Returns</b>	
	5 vs. Tulane	1946	3. 62	
			4. 60 2013	
	EASON		5. 57 2006 <b>RETURNS</b>	
1.		2019	57 2003 <b>GAME</b> 1. 9 vs. Florida (168 yards)	2008
2.	30 30	2006 2003	0 0 (100	2008
4.		2003	CONSECUTIVE PAT'S SEASON  2. 8 Vs. Georgia (193 yards) 8 vs. Florida (166 yards)	1993
5.		1989	1 63 2007 8 vs. Miami (190 yards)	1988
			2. 59 2006 8 vs. Tulane (185 yards)	1948
	Coring		59 2003	
3	Scoring		SEASON 1. 54	2008
			OVERALL	1989
P	OINTS		1. 147 (Alleman 106, Delanoussaye 41) 2011-13	.000
G/	AME (SEC ERA, SINCE 1933)		<ol> <li>110 (Browndyke 109, Lewis 1)</li> <li>1986-89</li> <li>106 (David 104, Gaudet 2)</li> <li>YARDS RETURNED</li> </ol>	
1.		1936	GAME	
2.		1977	FIELD GOALS 1. 193 vs. Georgia	2008
3. 4.	, ,	2018 1991	GAME 2. 178 vs. Alabama	1983
5.		2019	1. 5 vs. Georgia 2018 SEASON	
	66 vs. Wyoming	1977	5 VS. MISSISSIPPI State 2010 1 1100 (46 returns)	2010
7.	65 vs. Northwestern State	2019	2. 4 VS. UCF 2018	2010
	63 vs. New Mexico State	2014	4. vs. Mississippi State 2018 4 vs. Miami 2018	
	63 vs. Idaho	2012	4 vs. Miami 2018 4 at Ole Miss 2017 <b>Punt Returns</b>	
	63 at Kentucky 63 vs. New Mexico State	1997 1996	4 at Mississippi State 2011	
	63 vs. Baylor	1969	4 vs. Miami (Fla.)* 2005 <b>RETURNS</b>	
	co vo. Buyler	.000	4 vs. Arkansas 2009 GAME	
SE	EASON		4 at Kentucky 2007   1, 13 at Tulane	1937
1.		2019	4 vs. Miami (Ohio) 2002 4 at Auburn 1994	
2.		2007	4 ot Mississippi State 1002 SEASUN	
3. 5.		2011 2003	4 at Ohio State 1988 1. 72	1937
	465	2003	4 at Georgia 1987	
			4 vs. Ole Miss 1986 4 at Mississippi State 1986 GAME	
P	OINTS PER GAME		4 at Mississippi state 1900 1 205 vs Ole Miss (6 returns 2 TDs)	1970
	EASON		4 at Kentucky 1978 1. 205 vs. Ole Miss (6 returns, 3 rbs) 2. 192 vs. Baylor (5 returns 0 TDs)	1969
1.		2019	SEASON	
2.		2007	1. 29 2018 <b>SEASON</b>	46.5-
3. 4.		2013 2011	2. 28 2010 1. 1,004	1937
	34.9	1969	3. 26 2007	
٥.	-	- 30	4. 21 2012 5. 19 1986	
P	OINTS IN A HALF		_	
1.	56 at Tulane (2nd)	1958	Punting	
2.	The state of the s	1936		
3.	, ,	2003	MOST PUNTS	
	49 vs. Rice (2nd)	1977	GAME	
B.0	IOCT POINTS IN A CHARTER		1. 17 vs. Mississippi State 1940	
<b>M</b>	IOST POINTS IN A QUARTER  35 vs. Rice (3rd)	1977	17 at Tennessee 1942	
1.	35 vs. Rice (3rd) 35 at Tulane (4th)	1958	SEASON	
3.	, ,	2008	1. 104 1941	
4.		2019	2.     87       3.     83       1942       1951	
	vs. Southern Miss (3rd)	2016	4. 82 1952	
	28 vs. New Mexico State (2nd)	2014	5. 80 1950	
	28 at Mississippi State (4th) 28 vs. Georgia Tech* (2nd)	2013 2008	80 1948	
	28 at Arizona State (4th)	2005		
	28 vs. Louisiana Tech (1st)	2003		
	vs. New Mexico State (2nd)	1996		
	vs. Ole Miss (4th)	1970		
	28 vs. Tulane (1st)	1965		
	28 vs. Louisiana-Lafayette (3rd)	1936		

### **LSU Record Book - Team Records**

### **Miscellaneous**

### **GAMES PLAYED**

SE	ASON	
1.	14	2011
	14	2007
	14	2003
4.	13	11 times (Last: 2018)

#### **WINS SEASON**

1.	13	2011
	13	2003
_		
3.	12	2019, 2007

### **CONSECUTIVE WINS**

SE	ASON	
1.	13	2011
2.	12	2019
3.	11	1958
4.	10	1961
5.	9	2005
	9	1973
	9	1935

### **OVERALL**

1.	19	1957-59
2.	15	1907-09
3.	14	2010-11
4.	13	2018. 19: 2006-07

### **SEC WINS**

#### SEASON

1.	8	2019
	8	2011
	7	2003
	7	2005
5.	6	12 times
		2017, '13, '12, '10, '07, '06,
		'04, 1997, '96, '88, '61, '58, '36

### **CONSECUTIVE SEC WINS**

1.	13	1935-3/
2.	11	1960-62
3.	10	1957-59
4.	9	2011-12
	9	1969-71

### **MOST FIRST DOWNS**

### **GAME**

1.	35	at Ole Miss	2019
	35	vs. Mississippi State	1969
3.	34	vs. Rice	1978
	34	vs. Mississippi State	1967

## SEASON

1.	332	2019
2.	316	2007
3.	298	2003

### **MOST YARDS PENALIZED** at Florida

#### **GAME** 1. 184

SE	ASON	
1.	880	2007
2.	794	2018
3.	790	1989

### **MOST FUMBLES LOST**

### **GAME**

1.	6	vs. Rice	1974
	6	vs. Georgia	1952
	6	vs. Texas	1952
	6	at Rice	1951

#### SEASON

1. 29	1974
-------	------

### **Total Defense**

### **FEWEST YARDS ALLOWED**

GAME			
1. 26	vs. Mercer	1940	
SEASON			

### **FEWEST YARDS ALLOWED PER GAME**

SE	ASON	
1.	123.6	1937
2.	143.2	1959
3.	170.3	1961
4.	175.7	1964
5.	191.4	1958

### **Rushing Defense**

### **FEWEST YARDS ALLOWED** vs. Ole Miss

ve Mercer

GAM	E
-----	---

4. 794

-50

-13

1. 1,236

۷.	70	V3. IVICIOCI	1540
SE	ASON		
1.	389		1969
2.	574		1970
3.	687		1937

### **FEWEST YARDS ALLOWED PER GAME**

832

0	OLAGON		
1.	38.9	1969	
2.	52.2	1970	
3.	62.5	1937	
4.	67.0	2003	
5.	79.4	1961	

## **Passing Defense**

### **FEWEST YARDS ALLOWED**

### **GAME**

1.	0	vs. Alabama	1971
	0	vs. Ole Miss	1958
	0	at Alabama	1958
	0	vs. Texas Tech	1954
	0	vs. Ole Miss	1942
	0	vs. Louisiana Normal	1942
	0	vs. Auburn	1939
	0	vs. Texas	1937
	0	vs. Florida	1937

### **FEWEST YARDS ALLOWED PER GAME**

01	70011
1.	52.4
2.	54.9
3.	64.2
4.	65.1
5.	67.4

### **MOST INTERCEPTIONS**

#### GAME

1961

1.	8	vs. Villanova	1951
SE	ASON		
1.	27		1984
	27		1986
3.	25		1953
	25		1970
5.	23		1945
	23		1946
	23		1951
	23		2007

### **MOST INTERCEPTIONS RETURNED FOR TOUCHDOWNS**

vs. Arkansas State

#### **GAME** 1. 3

SE	ASON		
1.	4	•	1991

1991

1991

### **MOST DEFENSIVE TOUCHDOWNS**

vs. Arkansas State

#### GAME 1 3

1937

1982

10/10

1961

1962

SE	ASON	
4	7	0000

21	:ASUN	
1.	7	2003

### **MOST SACKS**

### GAME

1.	9	at Tulane	1994
2.	8	vs. Louisville	2016
3.	7	vs. South Carolina	1987
	7	at South Carolina	1995
	7	Alabama	1996
	7	vs. Notre Dame	1997
	7	Louisiana-Lafayette	2002
	7	at Alabama	2007
	7	Sam Houston State	2014

31	EASUN	
1.	44 (14 games)	2003
2.	41 (12 games)	1995
3.	40 (11 games)	1994
4.	39 (14 games)	2011
	39 (13 games)	2006
6.	38 (13 games)	2005
	38 (12 games)	1997
8.	37 (14 games)	2007
	37 (12 games)	2004
10	). 36 (12 games)	2016

## **Scoring Defense**

vs. many opponents

Last: vs. Southeastern La,

### **FEWEST POINTS ALLOWED**

#### GAME 1. 0

SE	ASON	
1.	27	1937
	27	1933
3.	29	1959
4.	33	1936
_	2.4	1000

2018 (31-0)

### **FEWEST POINTS ALLOWED PER GAME**

1.	2.7	1937

### **FEWEST TOUCHDOWNS ALLOWED SEASON**

#### 1. 3 1959

### **MOST SHUTOUTS**

### SEASON

1.	6	1937
	6	1933
	6	1962
4.	5	5 times (1961, '59, '38, '36, '35)

<sup>\*-</sup> Denotes bowl game

## **LSU Record Book - Yearly Offensive Stats**

					RUSHII	NG				PASSIN	IG						
	G	PLAYS	YDS	YPG	RUSH	YDS	YPG	TDS	ATT	COMP.	YDS	YPG	COMP%	TDS	INTS.	POINTS	PPG
2019	12	851	6,725	560.4	413	2,045	170.4	29	438	335	4,680	390.0		45	7	584	48.7
2018	13	950	5,227	402.1	563	2,257	173.6	29	387	224	2,970	228.5	57.8	17	5	421	32.4
2017 2016	13 12	863 757	5,344 5,077	411.1 423.1	563 459	2,699	207.6	25 30	300 298	179 174	2,645	203.5 190.1	60.0 58.4	17 12	7	354 340	27.2 28.3
2015	12	783	5,077	437.2	505	3,082	256.8	36	278	149	2,165	180.4	53.6	13	6	394	32.8
2014	13	897	5,037	387.5	621	2,919	224.5	25	276	138	2,118	162.9	50.0	17	9	359	27.6
2013	13	849	5,893	453.3	523	2,630	202.3	37	326	205	3,263	251.0	62.9	23	9	465	35.8
2012	13	883	4,865	374.2	527	2,258	173.7	29	356	208	2,607	200.5	58.4	12	7	387	29.8
2011	14	870	4,971	355.1	591	2,836	202.6	35	279	173	2,135	152.5	62.0	21	5	500	35.7
2010	13	839	4,437	341.3	538	2,414	185.7	29	301	173	2,023	155.6	57.4	10	11	386	29.7
2009 2008	13 13	771 886	3,959 4,785	304.5 368.1	435 495	1,596 2,168	122.8 166.8	15 27	336 391	198 206	2,363 2,617	181.8 201.3	58.9 52.7	19 21	8 18	323 402	24.8 30.9
2007	14	1,054	6,152	439.4	612	2,998	214.1	35	442	256	3,154	225.3	57.9	29	13	541	38.6
2006	13	818	5,427	417.5	450	2,155	165.8	25	368	245	3,272	251.7	66.6	30	9	438	33.7
2005	13	869	4,863	374.1	509	1,951	150.1	21	360	216	2,912	224.0	60.0	22	10	383	29.5
2004	12	825	4,747	395.6	506	2,326	193.8	20	319	179	2,421	201.8	56.1	19	10	344	28.7
2003	14	994	5,857	418.4	593	2,600	185.7	24	401	255	3,257	201.8	63.6	28	14	475	33.9
2002	13 12	883 862	4,550	350.0 451.5	558 451	2,560 1,840	196.9 153.3	19 28	325 411	155 238	1,990	153.1 298.2	47.7 57.9	16 18	8 12	323 371	24.8 30.9
2000	11	746	5,418 4,140	376.4	393	1,442	131.1	13	353	183	3,578 2,698	245.3	51.8	24	16	292	26.5
1999	11	713	3,319	301.7	308	907	82.5	13	405	200	2,412	219.3	49.4	11	25	223	20.3
1998	11	740	4,231	384.6	432	1,853	168.5	23	348	188	2,378	216.2	54.0	18	9	337	30.6
1997	11	746	4,517	410.6	521	2,823	256.6	34	225	137	1,694	154.0	60.9	11	7	346	31.5
1996	11	737	4,399	399.9	488	2,322	211.1	33	249	131	2,077	188.8	52.6	8	11	325	29.5
1995	11	727	3,924	356.7	410	1,635	148.6	18	317	175	2,289	208.1	55.2	14	8	279	25.4
1994 1993	11	753 759	3,791 3,451	344.6 313.7	418 418	1,756 1,449	159.6 131.7	13 12	335 341	175 161	2,426	220.5 182.0	52.2 47.2	17 9	21 16	270 190	24.6 17.3
1992	11	696	3,309	300.8	381	1,322	120.2	14	315	161	1,987	180.6	51.1	8	20	175	15.9
1991	11	711	3,561	323.7	396	1,710	155.5	10	315	174	2,147	195.2	55.2	14	13	248	22.6
1990	11	730	3,447	313.4	464	1,982	180.2	10	266	133	1,755	159.5	50.0	10	6	183	16.6
1989	11	728	4,293	390.3	401	1,454	132.2	10	327	188	2,839	258.1	57.5	26	12	295	26.8
1988	11	764	3,796	345.1	425	1,581	143.7	9	339	182	2,439	221.7	53.7	14	12	239	21.7
1987 1986	11 11	747 800	4,843 4,544	440.3 413.1	436 465	2,289	208.1 191.8	24 11	311 335	187 207	2,554	232.2	60.1 61.8	18 21	10	335 291	30.5 26.5
1985	11	882	4,284	389.5	516	2,405	218.6	22	366	220	2,023	206.1	60.1	6	10	220	20.0
1984	11	821	4,243	385.7	497	1,984	180.4	24	324	183	2,259	205.4	56.5	12	14	305	27.7
1983	11	788	4,129	375.4	448	1,583	143.9	22	340	194	2,546	231.5	57.1	7	18	251	22.8
1982	11	839	4,544	413.1	584	2,526	229.6	26	255	162	2,018	183.5	63.5	21	8	365	33.2
1981	11	763	3,403	309.4	496	1,493	135.7	26 19	267 179	163 99	1,910	173.6	61.0	6	7	169	15.4 19.4
1980 1979	11	743 791	3,185 3,919	289.5 356.3	564 496	1,952 1,858	177.5 168.9	26	295	137	2,061	112.1 187.4	55.3 46.4	9	14	213 241	21.9
1978	11	837	4,127	375.2	613	2,678	243.5	25	224	111	1,449	131.7	49.6	5	11	264	24.0
1977	11	872	4,542	412.9	674	3,352	304.7		198	85	1,190	108.2	42.9	12	6	375	34.1
1976	11	840	3,972	361.1	663	3,041	276.5	29	177	72	931	84.6	40.7	3	10	255	23.2
1975	11	771	3,001	272.8	575	1,935	175.9	15	196	83	1,066	96.9	42.3	4	17	159	14.5
1974	11	799	3,438	312.5	655	2,525	229.5	23	144	59	913	83.0	41.0	2	7	202	18.4
1973	11	818	3,832	348.4	675	2,622	238.4	21	143	76	1,210	110.0	53.1	9	13	258	23.5
1972 1971	11	856 832	3,942 4,263	358.4 387.5	609 590	2,241	203.7	11 21	247	125 123	1,701 1,762	154.6 160.2	50.6 50.8	17 20	12 11	235 320	21.4
1970	11	840	3,738	339.8	599	1,702	154.7	21	241	126	2,036	185.1	52.3	11	14	277	25.2
1969	10	860	4,089	408.9	591	2,202	220.2	30	269	139	1,887	188.7	51.7	14	13	349	34.9
1968	10	796	3,507	350.7	567	1,962	196.2	19	229	121	1,545	154.5	52.8	6	13	190	19.0
1967	10	741	3,605	360.5	554	2,361	236.1	27	187	95	1,244	124.4	50.8	6	9	248	24.8
1966	10	669 645	2,466	246.6	537	1,859	185.9 207.7	23	132	56	607	60.7	42.4	4	9	135	13.5 25.1
1965 1964	10	665	3,073 2,639	307.3 263.9	497 483	2,077 1,694	169.4	4	148 182	73 86	996 945	99.6 94.5	49.3 47.3	5	11	251 115	11.5
1963	10	612	2,499	249.9	518	2,087	208.7	16	94	42	412	41.2	44.7	2	8	135	13.5
1962	10	644	2,679	267.9	536	1,960	196.0	16	108	40	719	71.9	37.0	3	4	162	16.2
1961	10	636	2,900	290.0	516	2,196	219.6	23	120	52	704	70.4	43.3	4	6	234	23.4
1960	10	608	2,429	242.9	484	1,709	170.9	9	124	57	720	72.0	46.0	4	9	105	10.5
1959	10	641	2,600	260.0	510	1,866	186.6	15	131	59	734	73.4	45.0	8	9	164	16.4
1958 1957	10	583 570	2,787 2,447	278.7 244.7	441 477	1,965 1,936	196.5 193.6	28 16	142 93	62 34	822 511	82.2 51.1	43.7 36.6	11 3	8	275 159	27.5 15.9
1957	10	653	2,533	253.3	505	1,803	180.3	11	148	54	730	73.0	36.5	3	19	104	10.4
1955	10	655	2,516	251.6	491	1,670	167.0	9	164	65	846	84.6	39.6	8	18	139	13.9
1954	11	654	2,547	231.5	507	1,803	163.9	14	147	54	744	67.6	36.7	5	20	125	11.4
1953	11	693	2,933	266.6	518	2,059	187.2	21	175	77	874	79.5	44.0	5	14	194	17.6
1952	10	614	2,681	268.1	436	1,827	182.7	17	178	76	854	85.4	42.7	4	13	148	14.8
1951 1950	11 11	794 690	2,962	269.3	602 518	1,977	179.7	15 16	192	79 62	985 885	89.5 80.5	41.1 36.0	7	19 12	128	11.6 15.3
1900	11	090	2,866	260.5	518	1,981	180.1	10	172	OZ.	၀၀၁	00.5	30.0	/	IZ	168	15.3

NOTE: Bowl games are not included in stats until 2002.

**BOLD**: Indicates school record

## **LSU Record Book - Yearly Defensive Stats**

					RUSHI	NG			PASSIN	G						
	G	PLAYS	YDS	YPG	YDS	YPG	TDS	ATT	COMP.	YDS	YPG	COMP%	TDS	INTS.	POINTS	PPG
2019	12	813	4,151	345.9	1,494	124.5	12	407	210	2,657	221.4	51.6	19	14	265	22.1
2018	13	915	4,403	338.7	1,802	138.6	15	449	223	2,601	200.1	49.6	18	17	283	21.8
2017	13	811	4,108	316.0	1,669	128.4	16	202	378	2,439	187.6	53.4	11	12	246	18.9
2016	12	793	3,773	314.4	1,407	117.2	7	364	194	2,366	197.2	53.3	9	9	189	15.8
2015	12	806	4,166	347.2	1,475	122.9	14	419	236	2,691	224.2	56.3	22	10	291	24.2
2014	13	845	4,119	316.8	1,985	152.6	16	385	199	2,134	164.2	51.7	10	10	228	17.5
2013	13	872	4,429	340.7	1,862	143.2	15	398	223	2,567	197.5	56.0	15	11	286	22.0
2012	13	897	3,999	307.6	1,321	101.6	14 7	457	254	2,678	206.0	55.6	15 7	18	228	17.5
2011	14	897 822	3,661	261.5 307.2	1,261 1,785	90.1	15	437 344	229 196	2,400	171.4 169.8	52.4 56.9	15	18 19	158 237	11.3
2009	13	910	4,259	327.6	1,734	133.4	6	416	222	2,525	194.2	53.4	13	13	211	16.2
2008	13	846	4,232	325.5	1,432	110.2	17	425	227	2,800	215.4	53.4	15	8	314	24.2
2007	14	915	4,043	288.8	1,485	106.1	14	451	212	2,558	182.7	47.0	19	23	279	19.9
2006	13	764	3,156	242.8	1,262	97.1	7	364	172	1,894	145.7	47.3	11	16	164	12.6
2005	13	833	3,469	266.8	1,190	91.5	8	431	204	2,279	175.3	47.3	12	10	185	14.2
2004	12	743	3,083	256.9	1,197	99.8	7	333	160	1,886	157.2	48.0	16	14	205	17.1
2003	14	877	3,528	252.0	938	67.0	5	477	213	2,590	185.0	44.7	12	21	154	11.0
2002	13	825	3,728	286.8	1,743	134.1	16	361	163	1,985	152.7	45.1	13	17	238	18.3
2001	12	832	4,752	396.0	1,399	116.6	9	457	261	3,353	279.4	57.1	25	18	268	22.3
2000	11	788	3,861	351.0	1,483	134.8	9	401	220	2,378	216.2	54.9	15	9	221	20.1
1999	11	800	3,840	349.1	1,675	152.3	18	200	188	2,165	196.8	94.0	11	17	259	23.5
1998 1997	11 11	760 788	4,496 3,821	408.7 347.4	1,462 1,274	132.9 115.8	12 13	339 404	213 203	3,034 2,547	275.8 231.5	62.8 50.2	23 11	9 14	279 179	25.4 16.3
1997	11	740	3,533	321.2	1,686	153.3	16	306	150	1,847	167.9	49.0	9	10	203	18.5
1995	11	789	3,398	308.9	1,491	135.5	11	343	158	1,907	173.4	46.1	8	13	160	14.6
1994	11	711	3,211	291.9	1,874	170.4	14	299	162	1,746	158.7	54.2	9	15	271	24.6
1993	11	734	4,353	395.7	2,149	195.4	20	300	176	2,204	200.4	58.7	20	13	308	28.0
1992	11	830	4,110	373.6	2,332	212.0	21	279	149	1,778	161.6	53.4	8	11	261	23.7
1991	11	789	4,229	384.5	2,676	243.3	22	241	125	1,782	162.0	51.9	11	11	263	23.9
1990	11	755	3,739	339.9	2,528	229.8	20	244	122	1,395	126.8	50.0	8	19	238	21.6
1989	11	800	4,172	379.3	2,166	196.9	23	296	173	2,006	182.4	58.4	5	14	252	22.9
1988	11	729	3,216	292.4	1,463	133.0	9	339	168	1,956	177.8	49.6	6	15	181	16.5
1987	11	749	3,530	320.9	1,726	156.9	8	310	169	1,804	164.0	54.5	9	11	171	15.5
1986	11	748	3,528	320.7	1,672	152.0	8	320	181	2,112	192.0	56.6	9	26	155	14.1
1985	11	751	3,336	303.3	1,428	129.8	6	363	185	2,158	196.2	51.0	6	20	113	10.3
1984	11	842	3,812	346.5	1,771	161.0	12	359	178	2,041	185.5	49.6	7	27	198	18.0
1983	11	751	3,589	326.3	1,863	169.4	19	262	145	1,726	156.9	55.3	11	16	253	23.0
1982	11	704 762	2,707	246.1	1,004	91.3	6	298	157	1,703	154.8	52.7	12 16	13	170 272	15.5
1981 1980	11 11	763	3,698	336.2 278.8	2,096 1,925	190.5 175.0	26 16	201 226	105 91	1,602 1,142	145.6 103.8	52.2 40.3	7	11 15	193	24.7 17.5
1979	11	793	3,336	303.3	1,784	162.2	7	265	120	1,552	141.1	45.3	10	14	141	12.8
1978	11	749	3,122	283.8	1,570	142.7	9	257	114	1,552	141.1	44.4	8	20	173	15.7
1977	11	735	3,504	318.5	2,024	184.0	15	231	105	1,480	134.5	45.5	7	15	196	17.8
1976	11	702	2,564	233.1	1,568	142.5	11	198	82	996	90.5	41.4	6	13	149	13.5
1975	11	771	3,121	283.7	1,919	174.5	13	213	89	1,202	109.3	41.8	10	13	202	18.4
1974	11	728	2,934	266.7	1,960	178.2	13	173	75	974	88.5	43.4	5	6	168	15.3
1973	11	662	3,021	274.6	1,554	141.3	10	202	91	1,467	133.4	45.0	9	14	153	13.9
1972	11	674	2,853	259.4	1,561	141.9	9	212	91	1,292	117.5	42.9	3	15	121	11.0
1971	11	695	2,798	254.4	1,690	153.6	12	223	101	1,108	100.7	45.3	4	17	138	12.5
1970	11	746	2,689	244.5	574	52.2	2	390	187	2,115	192.3	47.9	8	25	96	8.7
1969	10	714	2,802	280.2	906	90.6	5	361	166	1,896	189.6	46.0	8	18	91	9.1
1968	10	693	2,779	277.9	1,096	109.6	6	292	134	1,683	168.3	45.9	10	13	144	14.4
1967	10	683	2,777	277.7	1,460	146.0	8	224	109	1,317	131.7	48.7	6	10	114	11.4
1966	10	611	2,306	230.6	1,077	107.7	8	213	105	1,229	122.9	49.3	6	11	124	12.4
1965	10	628	2,452	245.2	997	99.7	12	255	126	1,455	145.5	49.4	8	16	157	15.7
1964	10	532	1,757	175.7	1,068	106.8	6	142	61	689	68.9	43.0	2	9	79	7.9
1963	10	575	2,163	216.3	1,013	101.3 83.2	-	171	91 114	1,150	115.0	53.2	-	9 14	98 34	9.8
1962 1961	10	579 564	2,062 1,703	206.2 170.3	832 794	79.4	-	230 178	81	1,230 909	123.0 90.9	49.6 45.5	-	18	50	5.0
1960	10	581	1,703	197.9	1,199	119.9		147	62	780	78.0	42.2	-	17	50	5.0
1959	10	625	1,432	143.2	908	90.8	_	169	56	524	<b>52.4</b>	33.1	_	13	29	2.9
1959	10	623	1,914	191.4	1,131	113.1	5	163	69	783	78.3	42.3	3	16	54	5.4
1957	10	654	2,726	272.6	1,876	187.6	11	123	67	850	85.0	54.5	5	14	110	11.0
1956	10	583	2,414	241.4	1,773	177.3	11	103	40	648	64.1	38.8	8	7	149	14.9
1952	10	731	3,108	310.8	1,910	191.0	18	225	85	1,198	119.8	37.8	10	22	214	21.4
			-,.50	2.3.0	.,					.,						

NOTE: Bowl games are not included in stats until 2002.

**BOLD:** Indicates school record

TΩ	ПСН	DOWN PASSES		TE	АМ Р	ASSING YARDS	
		EASON - SEC				EASON - SEC	
j.	44	Joe Burrow, LSU	2019	1.		Alabama (301-438)	20
•	44	Drew Lock, Missouri	2017	2.		LSU (335-438)	20
3.	43	Tua Tagovailoa, Alabama	2018	3.		Texas A&M (339-489)	20
ŀ.	40	André Woodson, Kentucky	2007	4.	4,534	Kentucky (414-574)	19
).	39	Danny Wuerffel, Florida	1996	5.	4,457	Florida (299-464)	20
ò.	37	Tim Couch, Kentucky	1997	6.	4,351	Ole Miss (318-489)	20
	37	Johnny Manziel, Texas A&M	2013	7.	4,338	Arkansas (301-465)	20
3.	36	Peyton Manning, Tennessee	1997	8.	4,330	Florida (287-457)	19
	36	Tim Couch, Kentucky	1998	9.	4,114	Texas A&M (329-492)	20
	36	Aaron Murray, Georgia	2012	10.	4,113	Mississippi State (331-500)	20
ГО	UCH	DOWN PASSES		RE	CEIV	ING YARDS	
SIN	IGLE S	EASON - NCAA		SIN	IGLE S	EASON - SEC	
	58	Colt Brennan, Hawaii (14 games)	2006	1.	1,740	Josh Reed, LSU (94 catches)	20
2.	54	David Klinger, Houston (11 games)	1990	2.	1,727	Amari Cooper, Alabama (124 catches)	20
3.	52	B.J. Simmons, Texas Tech (13 games)	2003	3.	1,517	Alshon Jeffrey, USC (88 catches)	20
ŀ.	50	Dwayne Haskins, Ohio St. (14 games)	2018	4.	1,477	Jordan Matthews, Vandy (112 catches)	20
	50	Derek Carr, Fresson St. (13 games)	2013	5.	1,457	Ja'Marr Chase (70 catches)	20
	50	Sam Bradford, Oklahoma (14 games)	2008	5.	1,394	Mike Evans, TAMU (69 catches)	2
<b>'</b> .	49	Brandon Doughty, W. Kentucky (13 gam		6.	1,357	Travis McGriff, Florida (70 catches)	19
3.	48	Brandon Doughty, W. Kentucky (14 gam		7.	1,335	Cobi Hamilton, Arkansas (90 catches)	20
	48	Case Keenum, Houston (14 games)	2011	8.	1,329	Carlos Alvarez, Florida (88 catches)	19
	48	Graham Harrell, Texas Tech (13 games)		9.	1,323	Jordan Matthews, Vandy (94 catches)	20
-	44	Joe Burrow, LSU (12 games)	2019		1,315	Jerry Jeudy, Alabama (68 catches)	20
ГО	TAL	TOUCHDOWNS				Justin Jefferson (81 catches)	20
SIN	IGLE S	EASON - SEC		TO	UCH	DOWN CATCHES	
	55 Ti	m Tebow, Florida (23 rush, 32 pass)	2007	SIN	IGLE S	EASON - SEC	
2.	51 Ca	am Newton, Auburn (20 rush, 20 pass, 1 rec	.) 2010	1.	18	Reidel Anthony, Florida (12 games)	19
3.	48 Tu	ia Tagovailoa, Alabama (5 rush, 43 pass)	2018	2.	17	Ja'Marr Chase, LSU (12 games)	20
1.	47 Jo	e Burrow, LSU (3 rush, 44 pass)	2019		17	Chris Doering, Florida (12 games)	19
	47 Jo	hnny Manziel, TAMU (21 rush, 26 pass)	2012	3.	16	Amari Cooper, Alabama (14 games)	20
5.	46 Jo	hnny Manziel, TAMU (9 rush, 37 pass)	2013	4.	15	Ike Hilliard, Florida (11 games)	19
3.	45 Dr	ew Lock, Missouri (1 rush, 44 pass)	2017		15	Jack Jackson, Florida (12 games)	19
7.	43 Ar	ndre Woodson, Kentucky (3 rush, 40 pass	2007	6.	14	Allama Matthews, Vandy (11 games)	19
3.		m Tebow, Florida (12 rush, 30 pass)	2008		14	Craig Yeast, Kentucky (11 games)	19
9.	41 Ch	nad Kelly, Ole Miss (10 rush, 31 pass)	2015		14	Jabar Gaffney, Florida (12 games)	20
	41 Da	ak Prescott, Miss. St. (14 rush, 27 pass)	2014		14	Jerry Jeaudy , Alabama (15 games)	20
		anny Wuerffel, Florida (2 rush, 39 pass)	1996	10.	13	Justin Jefferson, LSU (12 games)	20
					13	Jabar Gaffney, Florida (11 games)	20
CO	MPL	ETION PERCENTAGE			13	Sidney Rice, USC (11 games)	20
		EASON - SEC (MIN. 200 COMP.)			13	Steve Johnson, Kentucky (13 games)	20
l.	78.3	Joe Burrow, LSU (314-401)	2019		13	Josh Reynolds, TAMU (13 games)	20
2.	72.3	Tim Couch, Kentucky (400-553)	1998		13	Marcus Nash, Tennessee (12 games)	19
3.	70.9	Greg McElroy, Alabama (222-315)	2010	l			
4.	69.9	Johnny Manziel, TAMU (300-429)	2013	P	T KIC	CKS MADE	
5.	69.0	Tua Tagovailoa, Alabama (245-355)	2018	SIN	IGLE S	EASON - SEC	
3.	68.0	Johnny Manziel, TAMU (295-434)	2012	1.	78	Jonathon Phillips, Florida (79 atts.)	20
7.	67.8	JaMarcus Russell, LSU (232-342)	2006	2.	75	Joeseph Bulovas, Alabama (81 atts.)	20
	67.8	Tim Tebow, Florida (213–314)	2009	3.	72	Joey Ijjas, Florida (73 atts.)	20
9.	67.7	Kenny Hill, TAMU (214-321)	2014		72	Wes Byrum, Auburn (73 atts.)	20
	07.7	(214 021)	2014	5.	71	Bart Edmiston, Florida (71 atts.)	19
	MDI	ETION DEDCENTACE		6	70	Cade York (66 atts.)	20
		ETION PERCENTAGE		7.	69	Jeremy Shelley, Alabama (69 atts.)	20
		MIN. 14 ATTS./GAME) - NCAA	0045	8.	67	Taylor Bertolet, TAMU (74 atts.)	20
l.	78.3	Joe Burrow, LSU (314-401)	2019		67	Marshall Morgan, Georgia (68 atts.)	20
2.	76.7	Colt McCoy, Texas (332-433)	2008	10.		Cody Parker, Auburn (67 atts.)	20
	74.3	Kellen Moore, Boise State (326-439)	2011	1	66	Andre Baggett, Missouri (69 atts.)	20
3.	73.8	Tyler Huntley, Utah (141-191)	2019		-	33 4 (	
		Daunte Culpepper, UCF (296-402)	1998				
4.	73.6		2004				
4. 5.		Stefan Lefors, Louisville (189-257)		1			
4. 5.	73.5	Stefan Lefors, Louisville (189-257)  Dan Persa, Northwestern (222-302)					
3. 4. 5. 6.	73.5 73.5	Dan Persa, Northwestern (222-302)	2010				
4. 5. 6.	73.5 73.5 73.4	Dan Persa, Northwestern (222-302) Dan Persa, Northwestern (218-297)	2010 2011				
1. 5. 6. 3.	73.5 73.5 73.4 73.3	Dan Persa, Northwestern (222-302) Dan Persa, Northwestern (218-297) Jalen Hurts, Oklahoma (151-206)	2010 2011 2019				
4. 5. 6. 8. 9.	73.5 73.5 73.4 73.3 73.2	Dan Persa, Northwestern (222-302) Dan Persa, Northwestern (218-297) Jalen Hurts, Oklahoma (151-206) Jack Coan, Wisconsin (153-209)	2010 2011				
4. 5. 6. 3. 9.	73.5 73.5 73.4 73.3 73.2	Dan Persa, Northwestern (222-302) Dan Persa, Northwestern (218-297) Jalen Hurts, Oklahoma (151-206) Jack Coan, Wisconsin (153-209)	2010 2011 2019				
4. 5. 6. 8. 9. 10. PA	73.5 73.5 73.4 73.3 73.2 ASSIN	Dan Persa, Northwestern (222-302) Dan Persa, Northwestern (218-297) Jalen Hurts, Oklahoma (151-206) Jack Coan, Wisconsin (153-209)	2010 2011 2019 2019				
4. 5. 6. 8. 9. 10. PA SIN	73.5 73.5 73.4 73.3 73.2 ASSIN IGLE SI 4,366	Dan Persa, Northwestern (222-302) Dan Persa, Northwestern (218-297) Jalen Hurts, Oklahoma (151-206) Jack Coan, Wisconsin (153-209)  IG YARDS  EASON - SEC Joe Burrow, LSU (314-401)	2010 2011 2019 2019 2019				
4. 5. 6. 3. 9. 10. PA SIN 1.	73.5 73.5 73.4 73.3 73.2 <b>ASSIN</b> <b>IGLE S</b> <b>4,366</b> 4,275	Dan Persa, Northwestern (222-302) Dan Persa, Northwestern (218-297) Jalen Hurts, Oklahoma (151-206) Jack Coan, Wisconsin (153-209)  IG YARDS  EASON - SEC Joe Burrow, LSU (314-401) Tim Couch, Kentucky (400-553)	2010 2011 2019 2019 2019				
4. 5. 6. 3. 9. 10. PA SIN 1. 2.	73.5 73.5 73.4 73.3 73.2 <b>ASSIN</b> <b>IGLE SI</b> <b>4,366</b> 4,275 4,114	Dan Persa, Northwestern (222-302) Dan Persa, Northwestern (218-297) Jalen Hurts, Oklahoma (151-206) Jack Coan, Wisconsin (153-209)  IG YARDS  EASON - SEC Joe Burrow, LSU (314-401) Tim Couch, Kentucky (400-553) Johnny Manziel, TAMU (300-429)	2010 2011 2019 2019 2019 2019				
1. 5. 6. 3. 9. 10. <b>PA</b> <b>SIN</b> 1.	73.5 73.5 73.4 73.3 73.2 <b>ASSIN</b> <b>IGLE SI</b> <b>4,366</b> 4,275 4,114 4,042	Dan Persa, Northwestern (222-302) Dan Persa, Northwestern (218-297) Jalen Hurts, Oklahoma (151-206) Jack Coan, Wisconsin (153-209)  IG YARDS  EASON - SEC Joe Burrow, LSU (314-401) Tim Couch, Kentucky (400-553) Johnny Manziel, TAMU (300-429) Chad Kelly, Ole Miss (298-458)	2010 2011 2019 2019 2019 2019 1998 2013 2015				
14. 5. 6. 33. 9. 10. PA 1. 2. 33. 14.	73.5 73.5 73.4 73.3 73.2 <b>ISSIN</b> <b>IGLE S</b> <b>4,366</b> 4,275 4,114 4,042 3,966	Dan Persa, Northwestern (222-302) Dan Persa, Northwestern (218-297) Jalen Hurts, Oklahoma (151-206) Jack Coan, Wisconsin (153-209)  IG YARDS EASON - SEC Joe Burrow, LSU (314-401) Tim Couch, Kentucky (400-553) Johnny Manziel, TAMU (300-429) Chad Kelly, Ole Miss (298-458) Tua Tagovailoa, Alabama (245-355)	2010 2011 2019 2019 2019 2019 2019 1998 2013 2015 2018				
14. 5. 6. 3. 9. 10. PA 1. 1. 5.	73.5 73.5 73.4 73.3 73.2 <b>ISSIN</b> <b>IGLE S</b> <b>4,366</b> 4,275 4,114 4,042 3,966 3,964	Dan Persa, Northwestern (222-302) Dan Persa, Northwestern (218-297) Jalen Hurts, Oklahoma (151-206) Jack Coan, Wisconsin (153-209)  IG YARDS  EASON - SEC Joe Burrow, LSU (314-401) Tim Couch, Kentucky (400-553) Johnny Manziel, TAMU (300-429) Chad Kelly, Ole Miss (298-458) Tua Tagovailoa, Alabama (245-355) Drew Lock, Missouri (242-419)	2010 2011 2019 2019 2019 2019 2019 1998 2013 2015 2018 2017				
14. 5. 6. 3. 9. 10. PA 14. 5. 14.	73.5 73.5 73.4 73.3 73.2 <b>SSIN</b> <b>IGLE S</b> <b>4,366</b> 4,275 4,114 4,042 3,966 3,964 3,896	Dan Persa, Northwestern (222-302) Dan Persa, Northwestern (218-297) Jalen Hurts, Oklahoma (151-206) Jack Coan, Wisconsin (153-209)  IG YARDS  EASON - SEC Joe Burrow, LSU (314-401) Tim Couch, Kentucky (400-553) Johnny Manziel, TAMU (300-429) Chad Kelly, Ole Miss (298-458) Tua Tagovailoa, Alabama (245-355) Drew Lock, Missouri (242-419) Rex Grossman, Florida (259-395)	2010 2011 2019 2019 2019 2019 1998 2013 2015 2018 2017 2001				
14. 5. 6. 3. 9. 10. PA 1. 1. 5.	73.5 73.5 73.4 73.3 73.2 <b>ISSIN</b> <b>IGLE S</b> <b>4,366</b> 4,275 4,114 4,042 3,966 3,964	Dan Persa, Northwestern (222-302) Dan Persa, Northwestern (218-297) Jalen Hurts, Oklahoma (151-206) Jack Coan, Wisconsin (153-209)  IG YARDS  EASON - SEC Joe Burrow, LSU (314-401) Tim Couch, Kentucky (400-553) Johnny Manziel, TAMU (300-429) Chad Kelly, Ole Miss (298-458) Tua Tagovailoa, Alabama (245-355) Drew Lock, Missouri (242-419)	2010 2011 2019 2019 2019 2019 2019 1998 2013 2015 2018 2017				

## LSU TIGERS DEPTH CHART

OFFENS	SE					DEFE	NSE				
LT	77	Saahdig Charles	6-4	295	Jr2L	OLB	35	Damone Clark	6-3	239	So1L
	51	Dare Rosenthal	6-7	314	FrRS	022	46	Andre Anthony	6-4	250	Jr1L
	-						43	Ray Thornton	6-3	227	Jr2L
LG	73	Adrian Magee	6-4	343	Sr3L			,			
	70	Ed Ingram	6-4	295	So1L	DE	97	Glen Logan	6-4	309	Jr2L
	57	Chasen Hines	6-3	336	So1L		92	Neil Farrell Jr.	6-4	298	Jr2L
С	79	Lloyd Cushenberry III	6-4	315	Jr2L	NT	72	Tyler Shelvin	6-3	346	So1L
	57	Chasen Hines	6-3	336	So1L		62	Siaki Ika	6-4	354	FrHS
							94	Joseph Evans	6-2	288	FrHS
RG	68	Damien Lewis	6-3	332	Sr1L						
	71	Donavaughn Campbell	6-5	360	Jr1L	DE	90	Rashard Lawrence	6-2	308	Sr3L
	75	Anthony Bradford	6-7	355	FrHS		91	Breiden Fehoko	6-2	291	Sr1L
RT	76	Austin Deculus	6-7	322	Jr2L	OLB	18	K'Lavon Chaisson	6-4	250	So1L
	74	Badara Traore	6-7	320	Sr1L		46	Andre Anthony	6-4	250	Jr1L
TE	81	Thaddeus Moss	6-3	249	JrSQ	MLB	8	Patrick Queen	6-1	227	Jr2L
	10	Stephen Sullivan	6-5	242	Sr3L	MILD	35	Damone Clark	6-3	239	So1L
	44	Tory Carter	6-1	250	Jr2L		00	Barriorie olark	0 0	200	00. IL
	77	Tory Garter	0 1	200	31. ZL	MLB	6	Jacob Phillips	6-4	233	Jr2L
WR	1	Ja'Marr Chase	6-1	200	So1L	11120	23	Micah Baskerville	6-1	228	So1L
	17	Racey McMath	6-3	221	Jr1L			mean Backer inc	٠.	220	00. 12
	5	Devonta Lee	6-1	223	FrHS	СВ	1	Kristian Fulton	6-0	200	Sr2L
							25	Cordale Flott	6-2	160	FrHS
WR	6	Terrace Marshall Jr.	6-4	200	So1L						
	10	Stephen Sullivan	6-5	242	Sr3L	s	7	Grant Delpit	6-3	203	Jr2L
	19	Derrick Dillon	5-11	186	Sr3L		14	Mo Hampton	6-0	214	FrHS
	83	Jaray Jenkins	6-4	195	FrRS						
						S	3	JaCoby Stevens	6-1	228	Jr2L
WR	2	Justin Jefferson	6-3	192	Jr2L		5	Kary Vincent Jr.	5-10	185	Jr2L
	33	Trey Palmer	6-1	180	FrHS						
	13	Jontre Kirklin	6-0	185	Jr2L	СВ	24	Derek Stingley Jr.	6-1	190	FrHS
							16	Jay Ward	6-2	167	FrHS
QB	9	Joe Burrow	6-4	216	Sr1L		29	Raydarious Jones	6-2	161	FrHS
	15	Myles Brennan	6-4	207	So1L						
RB	22	Clyde Edwards-Helaire	5-8	209	Jr2L						
	24	Chris Curry	6-0	215	FrRS						
-OR-	3	Tyrion Davis-Price	6-1	226	FrHS						
-OR-	4	John Emery Jr.	6-0	203	FrHS						
J.,	-	SS Ellioty of.	0 0	200	11.110	I					

SPECIA	AL TE	AMS									
PK	36 34	Cade York Connor Culp	6-2 5-10	189 187	FrHS Jr1L	SNP	<b>48</b> 47	Blake Ferguson Quentin Skinner	<b>6-3</b> 6-0	<b>235</b> 253	<b>Sr3L</b> FrHS
ко	32	Avery Atkins	5-11	217	So1L	HOLDER	38	Zach Von Rosenberg	6-5	240	Jr2L
P	38	Zach Von Rosenberg	6-5	240	Jr2L	KOR	22	Clyde Edwards-Helaire	5-8	209	Jr2L
•	32	Avery Atkins	5-11	217	So1L			,			
ROLD Indi	cates R	eturning Starter				PR	24	Derek Stingley Jr.	6-1	190	FrHS

### **ASSISTANT COACHES**



**Dave Aranda** Associate Head Coach Defensive Coordinator/Linebackers

YEAR AT LSU: Fourth

BIRTHDATE: Sept. 29, 1976, in Redlands, Calif.

WIFF: Dione

CHILDREN: Jaelyn, Jordyn, Ronin HIGH SCHOOL: Redlands HS, 1994 COLLEGE: California Lutheran, 1999 POSTGRADUATE: Texas Tech, 2002



**Joe Brady** Passing Game Coordinator/Wide Receivers

YEAR AT LSU: First

BIRTHDATE: September 23, 1989, in Pembroke Pines, Fla. HIGH SCHOOL: Everglades High School William & Mary, 2013 COLLEGE: POSTGRADUATE: Penn State, 2018



**Bill Busch** 

YEAR AT LSU: Second

April 27, 1965, in Pender, Neb. BIRTHDATE:

WIFE: Laura

CHILDREN: Sydney, Olivia and Gianna COLLEGE: Nebraska Wesleyan, 1993
POSTGRADUATE: Nebraska-Kearney, 1990



**James Cregg** Offensive Line

YEAR AT I SU: Second

BIRTHDATE: August 18, 1973, in Syracuse, N.Y. Dayna

CHILD: McKenzie

COLLEGE: Colorado State, 1997



**Steve Ensminger** Offensive Coordinator/Quarterbacks

YEAR AT LSU: Ninth

BIRTHDATE: Sept. 15, 1958, in Baton Rouge, La.

WIFE: Amy

CHILDREN: Krystalin, Brittany Rose and Steven

HIGH SCHOOL: Central HS COLLEGE: LSU, 1982



**Bill Johnson** 

**Defensive Line** 

COLLEGE:

YEAR AT LSU:

BIRTHDATE: June 23, 1955 in Monroe, Louisiana WIFF:

Dawn CHILDREN: HIGH SCHOOL:

Abbie, Billy Neville High School Northwestern State, 1980



**Mickey Joseph** 

Wide Receivers

YEAR AT LSU: Third

BIRTHDATE: March 5, 1968, in New Orleans, La. WIFE:

Priscilla

CHILDREN: Jacob, Zachary, Makiyah, Maya, Malania Archbishop Shaw HS

HIGH SCHOOL:

COLLEGE: Nebraska, 1993



**Greg McMahon** 

Special Teams

YEAR AT LSU: Third

BIRTHDATE: January 2, 1960, in Rantoul, III. WIFE:

Linda

CHILDREN: Drew, Lisa, Sam

HIGH SCHOOL: Rantoul Township High School COLLEGE:

Eastern Illinois, 1982



**Corey Raymond** 

Cornerbacks

YEAR AT I SU: Eighth

Sept. 28, 1969, in New Iberia, La. BIRTHDATE:

CHILDREN: Cody, Ariel, Christopher and Madison

HIGH SCHOOL: New Iberia HS LSU, 1992 COLLEGE:



**Tommie Robinson** 

**Assistant Head Coach/Running Backs** Recruiting Coordinator

YEAR AT LSU: Third

BIRTHDATE: April 4, 1963, in Phenix City, Ala.

WIFE:

Lartonyar Dantrell, Towanda, Trey CHILDREN: HIGH SCHOOL: Central HS (Phenix City, Ala.)

COLLEGE: Troy, 1985

THE LAS	ST MEETING
Georgia	16
LSU	36
	October 13, 2018 • Tiger Stadium • Baton Rouge, La.

### LSU Runs Over No. 2 Georgia in Overflow Tiger Stadium

Georgia walked into a raucous cage Tiger fans call Death Valley on Saturday afternoon wearing its SEC title belt, undefeated and ranked second in the nation. The 2017 national runners-up left with their first loss, an emphatic 36-16 beat down by an inspired 13th-ranked LSU football team. In front of a soldout Tiger Stadium which overflowed onto the field following the final whistle, LSU (6-1, 3-1 SEC) recorded its third AP Top-2 victory in stadium history - 1997 versus No. 1 Florida and 1961 versus No. 2 Ole Miss. After suffering its first loss on the road to then-No. 22 Florida last Saturday, LSU whipped Georgia to the tune of 475 yards - 275 on the ground and 200 through the air. The Tigers were plus-four in turnover margin, converted 4-of-4 fourth downs (for the first time since 2007 game vs. Florida) and possessed the ball for nearly 34 minutes. LSU quarterback Joe Burrow finished 15-of-30 passing and added 66 rushing yards on 13 attempts, including a 59-yarder to the Georgia 4 when the Tigers were attempting to run out the clock on the statement victory. Sophomore running back Clyde Edwards-Helaire had 145 rushing yards on 19 carries, while senior Nick Brossette had 64 yards on 16 carries including a 4-yard touchdown run that capped off Burrow's long scamper. Wide receiver Justin Jefferson had a career-high 108 receiving yards on six catches. Senior placekicker Cole Tracy scored half of LSU's 36 points, making all five of his field goals (33, 36, 39, 24, 30) and all three PAT's. His 18 kicking points are an LSU record (since 1949). LSU's defense stepped up with its most complete performance of the season, holding a powerful Georgia offense to 322 yards including 113 on the ground and 209 through the air. Linebacker Devin White had a game-high 13 tackles, safety John Battle added eight, and Kary Vincent Jr., Grant Delpit and Michael Divinity Jr. each had seven. Georgia managed only 36 rushing yards in the second half, as LSU built a 16-0 halftime advantage and forced Bulldogs quarterback Jake Fromm into passing situations. Fromm finished 16-of-34 passing for 209 yards with a 27-yard touchdown pass to Riley Ridley in the fourth quarter and two interceptions. Bulldogs running back D'Andre Świft had 72 rushing yards while Elijah Holyfield added 56 on seven carries including a 10-yard touchdown run in the third quarter that pulled Georgia within 10, 19-9. LSU's special teams also came through in a big way, forcing a fumble on a sniffed-out fake field goal in the first quarter and another recovered on a kickoff by Tigers freshman placekicker Avery Atkins at the Georgia 14.

Category         LSU           Record:         12-0           Conference:         8-0           3rd Down Conversion:         .500           Opp. 3rd Down Conversion:         .307           4th Down Conversion         .571           4th Down Conversion Defense         .400	) 1	JGA 1-1 7-1 437 280	2(8)	RANKING UGA
Record:         12-0           Conference:         8-0           3rd Down Conversion:         .500           Opp. 3rd Down Conversion:         .307           4th Down Conversion         .571	) 1	1-1 7-1 437 280	2(8)	
Conference: 8-0 3rd Down Conversion: .500 Opp. 3rd Down Conversion: .307 4th Down Conversion .571	7	7-1 437 280	. ,	3(33)
3rd Down Conversion: .500 Opp. 3rd Down Conversion: .307 4th Down Conversion .571	7	437 280	. ,	3(33)
Opp. 3rd Down Conversion: .307 4th Down Conversion .571	7	280	. ,	3(33)
4th Down Conversion .571			2(12)	<del>-,</del>
10.1 0 0 11.1 0 0 11.1 0 10.1 10.1			3(12)	1(6)
4th Down Conversion Defense 400		333	4(44)	13(123)
THE DOTTE CONTROL DOTCH DC	) .;	300	8(21)	2(4)
Fewest Penalties 73.0	) 6	67.0	7(66)	4(38)
Fewest Penalty Yards 724.	.0 5	586.0	12(93)	5(42)
1st Down Defense 224.	.0 1	75.0	5(33)	1(4)
1st Down Offense 332.	.0 2	256.0	1(2)	7(62)
Kickoff Return Defense 21.0	8 1	8.38	9(76)	6(25)
Kickoff Returns 20.8	35 1	8.77	7(61)	9(97)
Net Punting 37.8	4 4	12.94	9(76)	2(4)
Passing Offense 390.	.0 2	220.6	1(2)	7(76)
Passing Yards Allowed 221.4	4 1	86.0	9(56)	4(15)
Punt Returns 12.3	2 1	1.38	6(22)	8(28)
Punt Return Defense 16.7	1 8			5(69)
Red Zone Offense .967			· ·	2(3)
Red Zone Defense .750	). (	650	4(19)	2(3)
Rushing Defense 124.	5 7	71.0	4(28)	1(2)
Rushing Offense 170.	5 2	200.0	6(57)	5(33)
Sacks Allowed 2.25	5 0	).75	10(77)	1(3)
Scoring Defense 22.1	1	0.4	8(31)	1(2)
Scoring Offense 48.7	7 3		1(2)	5(40)
Passing Efficiency 196.	95 1	47.73	2(4)	4(36)
Passing Efficiency Defense 114.9	96 1	06.73	5(21)	1(3)
Sacks 2.50	) 2	2.17	4(37)	8(63)
Tackles for Loss 6.7	5	5.5	4(33)	10(84)
Time of Possession 29.3	31 3	32.45	9(76)	2(16)
Total Defense 345.	.9 2	257.0	9(35)	1(4)
Total Offense 560	.5 4	120.6	1(2)	6(55)
Turnover Margin 6	2	2	2(24)	6(49)
Turnovers Gained 18	1	3	5(45)	13(112)
Turnovers Lost 12	1	1	3(15)	2(8)

Series Notes: LSU and Georgia will meet for the 32nd time with LSU holding a 17-13-1 advantage in the series dating back to 1928. This will be the fourth time LSU and Georgia will face off for the SEC Championship. The first time came back in 2003 when the eventual National Champion Tigers knocked off the Bulldogs 34-13. The teams would meet up again for the conference crown in 2005 but this time it was the Bulldogs on top, 34-14. In 2011, LSU needed a win against the Bulldogs to stay undefeated and secure a trip to the BCS National Championship game. The Tigers dominated all four quarters to win by a final score of 42-10. LSU is looking to improve to 5-1 all time in the SEC Championship.

### The Series: LSU Leads 17-13-1

#### SEC Championship Game


2001 #21 LSU def. #2 Tennessee Dec. 8
 (Atlanta, Ga. – Georgia Dome)
 2003 #3 LSU def. #5 Georgia Dec. 6
 (Atlanta, Ga. – Georgia Dome)
 2005 #13 Georgia def. #3 LSU Dec. 3
 (Atlanta, Ga. – Georgia Dome)
 2007 #5 LSU def. #14 Tennessee Dec. 1
 (Atlanta, Ga. – Georgia Dome)
 2011 #1 LSU def. #12 Georgia Dec. 3
 (Atlanta, Ga. – Georgia Dome)

LSU Record in SEC Championship Game: 4-1

Georgi	ia Series
1000	1 01 1 10 10

1928	LSU, 13-12	NR/NR	Nov. 17 at Athens
1935	LSU, 13-0	NR/NR	Nov. 16 at Athens
1936	LSU, 47-7	NR/NR	Oct. 10 at Baton Rouge
1943	LSU, 34-27	NR/NR	Sept. 25 at Baton Rouge
1943	LSU, 27-6	NR/NR	Oct. 23 at Columbus, Ga.
1944	LSU, 15-7	NR/NR	Oct. 28 at Atlanta
1945	LSU, 32-0	NR/#12	Oct. 20 at Athens
1947	UGA, 35-19	NR/NR	Oct. 4 at Athens
1948	UGA, 22-0	NR/#16	Oct. 16 at Baton Rouge
1949	UGA, 7-0	NR/NR	Oct. 14 at Athens
1950	Tie, 13-13	NR/NR	Oct. 21 at Baton Rouge
1951	LSU, 7-0	NR/NR	Oct. 20 at Athens
1952	UGA, 27-14	NR/NR	Oct. 18 at Baton Rouge
1953	LSU, 14-6	NR/NR	Oct. 17 at Athens
1978	UGA, 24-17	#11/NR	Oct. 14 at Baton Rouge
1979	UGA, 21-14	#13/NR	Oct. 13 at Athens
1986	LSU, 23-14	#16/NR	Oct. 11 at Baton Rouge
1987	LSU, 26-23	#7/#16	Oct. 10 at Athens
1990	LSU, 18-13	NR/NR	Sept. 8 at Baton Rouge
1991	UGA, 31-10	NR/NR	Sept. 7 at Athens
1998	UGA, 28-27	#6/#12	Oct. 3 at Baton Rouge
1999	UGA, 23-22	NR/#10	Oct. 2 at Athens
2003	LSU, 34-13	#11/#7	Sept. 20 at Baton Rouge
2003	LSU 34-13	#3/#5	Dec. 6 at Atlanta
2004	UGA, 45-16	#13/#3	Oct. 2 at Athens
2005	UGA, 34-14	#3/#13	Dec. 3 at Atlanta
2008	UGA, 52-38	#11/#9	Oct. 25 at Baton Rouge
2009	LSU, 20-13	#4/14	Oct. 3 at Athens
2011	LSU, 42-10	#1/#12	Dec. 3 at Atlanta
2013	UGA, 44-41	#6/#9	Sept. 28 at Athens
2018	LSU, 36-16	#13/#2	Oct. 13 at Baton Rouge

At Baton Rouge: LSU leads 6-5-1 At Athens: Tied 7-7 At Other Sites: LSU leads 4-1 Ed Orgeron vs. Georgia: 1-2



## **GAME-BY-GAME PARTICIPATION**

##	PLAYER	GP/GS	GS	TEXAS	NSU	VANDY	USU	UF	MSU	AUB	UA	ОМ	ARK	TAMU	SEC	BOWL
4		9/-	XXX		XXX	XXX	XXX	XXX	XXX			XXX	XXX	XXX	OLO	DOWL
14	Mo Hampton Jr.	10/1	XXX		XXX	XXX	XXX	XXX	XXX	XXX	XXX		START	XXX		
22		12/12	START	START	START	START	START	START	START	START	START	START	START	START		
46 32		8/2 12/-	XXX	XXX	START	START	XXX	XXX	XXX	XXX	XXX	XXX	XXX	XXX		
23		10/-			XXX	XXX	XXX	XXX	XXX	XXX	XXX	XXX	XXX	XXX		
75		3/-			XXX	XXX							XXX			
15		8/-	XXX		XXX	XXX	XXX		XXX			XXX	XXX	XXX		
9		9/- 7/-	 XXX	XXX	 XXX	XXX	 XXX	XXX	XXX	XXX	XXX	XXX	XXX	XXX		
9		12/12	START	START	START	START	START	START	START	START	START	START	START	START		
71		6/-	XXX		XXX	XXX						XXX	XXX	XXX		
44		8/-	XXX	XXX	XXX			XXX	XXX	XXX	XXX	XXX				
18 77		10/10	START	START		 CTADT	START	START START	START	START START	START	START	START	START START		
1		6/6 11/11	 START	START START		START START	START	START	 START	START	START	 START	START	START		
55		3/-	XXX		XXX	XXX										
35	Damone Clark	12/2	START	XXX	START	XXX	XXX	XXX	XXX	XXX	XXX	XXX	XXX	XXX		
3		12/-	XXX	XXX	XXX	XXX	XXX	XXX	XXX	XXX	XXX	XXX	XXX	XXX		
30		3/- 11/-	XXX	XXX	XXX	XXX	 XXX	XXX	XXX	XXX	XXX	 XXX	XXX	XXX		
79		12/12	START	START	 START	START	START	START	START	START	START	START	START	START		
3		12/-	XXX	XXX	XXX	XXX	XXX	XXX	XXX	XXX	XXX	XXX	XXX	XXX		
76		10/10	START	START	START	START	START	START	START	START	START			START		
7		11/11	START	START	START	START	START	START	START	START	START	START		START		
19 45		11/3 5/3	XXX 	XXX START	START 	XXX START	START 	START	XXX	XXX START	XXX 		XXX 	XXX 		
94		4/1	XXX		XXX	START	XXX									
92	Neil Farrell	12/3	XXX	XXX	START	XXX	START	START	XXX	XXX	XXX	XXX	XXX	XXX		
4		1/-			XXX											
91		12/4 12/-	XXX	XXX	START	START XXX	START	START	XXX	XXX	XXX	XXX	XXX	XXX		
25		12/-	XXX	XXX	XXX	XXX	XXX		XXX	XXX	XXX	START	XXX	XXX		
_		2/-										XXX		XXX		
27		4/-	XXX	XXX	XXX	XXX										
87		5/-			XXX		XXX	XXX					XXX	XXX		
1		12/12 3/1	START START	START	START	START	START	START	START	START	START	START	START	START		
57		9/-	XXX		XXX	XXX	XXX		XXX	XXX		XXX	XXX	XXX		
82		2/-			XXX					XXX						
62		10/-	XXX		XXX		XXX	XXX	XXX	XXX	XXX	XXX	XXX	XXX		
70		8/2					XXX	XXX	XXX	XXX	XXX	START	START	XXX		
2		12/12 6/-	START	START 	START	START XXX	START	START 	START	START 	START 	START 	START	START 		
21		2/-		XXX	XXX											
29	Ray Jones	4/-	XXX		XXX	XXX	XXX									
13		11/-	XXX	XXX	XXX	XXX	XXX		XXX	XXX	XXX	XXX	XXX	XXX		
90		9/8 11/-	START	START XXX	 XXX		 XXX	XXX	START	START	START	START	START	START XXX		
31		12/-	XXX	XXX	XXX	 XXX	XXX	XXX	XXX	XXX	XXX	XXX	XXX	XXX		
68		12/12	START	START	START	START	START	START	START	START	START	START	START	START		
97		9/8	START	START				XXX	START	START	START	START	START	START		
73		12/12 9/9	START	START START	START START	START START	START	START	START	START START	START	START	START START	START START		
6 86		9/9 1/-	XXX									START				
26		2/-	XXX		XXX											
84		3/-	XXX	XXX		XXX										
17		11/-	XXX	XXX		XXX	XXX	XXX	XXX	XXX	XXX	XXX	XXX	XXX		
42 11		12/- 9/-	XXX	XXX	XXX	XXX	XXX	XXX	XXX	XXX	XXX	XXX 	XXX 	XXX 		
		1/-			XXX											
49	Travez Moore	2/-			XXX	XXX										
81		11/11	START	START		START	START	START	START	START	START	START	START	START		
33 80		8/- 12/-	XXX	 XXX	XXX	XXX	XXX	XXX	XXX	XXX	 XXX	 XXX	XXX	XXX		
		12/-	START	START	START	START	START	START	START	START	START		START	START		
8	Patrick Queen	12/9	XXX	XXX	XXX	START	START	START	START	START	START	START	START	START		
	Zach Von Rosenberg	11/-	XXX	XXX	XXX	XXX	XXX	XXX	XXX	XXX	XXX		XXX	XXX		
51		5/3	XXX		START	XXX	START		START							
65 72		10/- 12/11	XXX START	XXX START	XXX START	XXX	XXX START	XXX START	XXX START	 START	XXX START	START	XXX START	XXX START		
4		1/-			XXX											
	Jared Small	4/-	XXX	XXX	XXX								XXX			
41		6/-	XXX	XXX	XXX		XXX				XXX		XXX			
		1/-			 YYY		 YYY	 YYY						XXX		
3		3/- 12/12	START	START	XXX START	 START	XXX START	XXX START	 START	START	START	START	START	START		
		12/12	START		START	START	START	START	START	START	START		START	START		
10	Stephen Sullivan	12/2	XXX	XXX	START	XXX	XXX	XXX	START	XXX	XXX	XXX	XXX	XXX		
93		5/1		XXX		START	XXX	XXX	XXX							
43 74		11/- 10/3	XXX START	XXX	XXX	XXX		XXX	XXX	XXX	XXX	XXX START	XXX START	XXX		
		3/-	XXX		XXX	XXX										
5		12/8	XXX	START	START	XXX	START	START	START	XXX	START	XXX	START	START		
	Jay Ward	10/-			XXX	XXX	XXX	XXX	XXX	XXX	XXX	XXX	XXX	XXX		
61		5/-	XXX		XXX		XXX						XXX	XXX		
36	Cade York	12/-	XXX	XXX	XXX	XXX	XXX	XXX	XXX	XXX	XXX	XXX	XXX	XXX		

		Coin	Kickoff/	LSU	Game	Game		
Opponent	Captains	Toss	Receive	1st Poss.	Time (CT)	Length	Jerseys	Result
vs. Ga. Southern	Burrow, McMath, Chaisson, Cushenberry III	Loss	Receive	Touchdown	6:32 pm	3:02	White	55-3 (W)
at Texas	Vincent Jr., Burrow, Delpit, Lewis	Won	Kickoff	Field Goal	6:44 pm	3:46	White	45-38 (W
vs. NSU	Traore, Fehoko, Fournette, Sullivan	Won	Kickoff	Field Goal	6:39 pm	3:23	Purple	65-14 (W)
at Vanderbilt	Phillips, Stevens, Burrow, Ferguson	Won	Kickoff	Touchdown	11:03 am	4:02	Purple	66-38 (W
vs. Utah St.	Fehoko, Queen, Von Rosenberg, Dillon	Loss	Receive	Touchdown	11:03 am	3:15	Purple	42-6 (W)
vs. Florida	Burrow, Moss, Queen, Ferguson	Loss	Receive	Missed Field Goal	7:10 pm	3:18	White	42-28 (W)
at Mississippi St.	Stevens, Lewis, McMatch, Cushenberry, Phillips	Won	Kickoff	Field Goal	2:39 pm	3:17	White	36-13 (W)
/s. Auburn	Lawrence, Atkins, Edwards-Helaire, Cushenberry	Won	Kickoff	Punt	2:39 pm	3:52	White	23-20 (W)
at Alabama	Lawrence, Cushenberry, Burrow, Chaisson, Edwards, McMath	Won	Kickoff	Touchdown	2:42 pm	3:42	White	46-41 (W)
nt Ole Miss	Lewis, Phillips, Edwards-Helaire, Queen, Carter	Loss	Receive	Touchdown	6:05 pm	3:26	White	58-37 (W)
s. Arkansas	Moss, Fehoko, Fulton, Traore, Magee	Won	Receive	Touchdown	6:05 pm	3:16	White	56-20 (W)
s. Texas A&M	Sullivan, Fehoko, Lawrence, Burrow, Dillon	Loss	Receive	Touchdown	6:05 pm	3:24	White	50-7 (W)

GAME	LT	LG	C	RG	RT	TE	WR	WR	RB	WR	QB
vs. Ga. Southern	Traore	Magee	Cushenberry III	Lewis	Deculus	Moss	Chase	T. Marshall	EdHelaire	Jefferson	Burrow
at Texas	Charles	Magee	Cushenberry III	Lewis	Deculus	Moss	Chase	T. Marshall	EdHelaire	Jefferson	Burrow
vs. NSU	Rosenthal	Magee	Cushenberry III	Lewis	Deculus	Sullivan	Dillon	T. Marshall	EdHelaire	Jefferson	Burrow
at Vanderbilt	Charles	Magee	Cushenberry III	Lewis	Deculus	Moss	Chase	T. Marshall	EdHelaire	Jefferson	Burrow
vs. Utah St.	Rosenthal	Magee	Cushenberry III	Lewis	Deculus	Moss	Chase	Dillon	EdHelaire	Jefferson	Burrow
vs. Florida	Charles	Magee	Cushenberry III	Lewis	Deculus	Moss	Chase	Dillon	EdHelaire	Jefferson	Burrow
at Mississippi St.	Rosenthal	Magee	Cushenberry III	Lewis	Deculus	Moss	Chase	Sullivan	EdHelaire	Jefferson	Burrow
vs. Auburn	Charles	Magee	Cushenberry III	Lewis	Deculus	Moss	Chase	T. Marshall	EdHelaire	Jefferson	Burrow
at Alabama	Charles	Magee	Cushenberry III	Lewis	Deculus	Moss	Chase	T. Marshall	EdHelaire	Jefferson	Burrow
at Ole Miss	Magee	Ingram	Cushenberry III	Lewis	Traore	Moss	Chase	T. Marshall	EdHelaire	Jefferson	Burrow
vs. Arkansas	Magee	Ingram	Cushenberry III	Lewis	Traore	Moss	Chase	T. Marshall	EdHelaire	Jefferson	Burrow
vs. Texas A&M	Charles	Magee	Cushenberry III	Lewis	Deculus	Moss	Chase	T. Marshall	EdHelaire	Jefferson	Burrow
SEC Championship			-								

GAME	LE	NT	RE	OLB	MLB	MLB	OLB	CB	СВ	S	S
vs. Ga. Southern	Logan	Shelvin	Lawrence	Chaisson	Clark	Phillips	Stevens	Fulton	Stingley	Delpit	Harris
at Texas	Logan	Shelvin	Lawrence	Chaisson	Divinity	Phillips	Stevens (NICK)	Fulton	Stingley	Delpit	Vincent Jr.
vs. NSU	Farrell	Shelvin	Fehoko	Anthony	Clark	Phillips	Stevens	Fulton	Stingley	Delpit	Vincent Jr.
at Vanderbilt	Thomas	Evans	Fehoko	Anthony	Divinity	Phillips	Queen	Fulton	Stingley	Delpit	Stevens
/s. Utah St.	Farrell	Shelvin	Fehoko	Chaisson	Queen	Phillips	Vincent (NICK)	Fulton	Stingley	Delpit	Stevens
/s. Florida	Farrell	Shelvin	Fehoko	Chaisson	Queen	Phillips	Vincent (NICK)	Futlon	Stingley	Delpit	Stevens
at Mississippi St.	Logan	Shelvin	Lawrence	Chaisson	Queen	Phillips	Vincent (NICK)	Fulton	Stingley	Delpit	Stevens
vs. Auburn	Logan	Shelvin	Lawrence	Chaisson	Queen	Phillips	Divinity	Fulton	Stingley	Delpit	Stevens
at Alabama	Logan	Shelvin	Lawrence	Chaisson	Queen	Phillips	Vincent (NICK)	Fulton	Stingley	Delpit	Stevens
at Ole Miss	Logan	Shelvin	Lawrence	Chaisson	Queen	Phillips	Flott (NICK)	Fulton	Stingley	Delpit	Stevens
/s. Arkansas	Logan	Shelvin	Lawrence	Chaisson	Queen	Phillips	Vincent (NICK)	Fulton	Stingley	Hampton	Stevens
/s. Texas A&M	Logan	Shelvin	Lawrence	Chaisson	Queen	Phillips	Vincent (NICK)	Fulton	Stingley	Delpit	Stevens

## LSU'S 20-YARD PLAYS

Play Breakdown	
Pass	
Rush	
TOTAL	85
BY GAME	
vs. Georgia Southern	
at Texas	
vs. Northwestern St	
at Vanderbilt	
vs. Utah State	
vs. Florida	
at Mississippi State	
vs. Auburn	
at Alabama	
at Ole Miss	
vs. Arkansas	
vs. Texas A&M	
TOTAL	85
BY QUARTER	
1st	٥٦
2nd	
3rd 4th	
Overtime	
Overtime	
RUSHING	
Clyde Edwards-Helaire	12
John Emery Jr	
Joe Burrow	
Tyrion Davis-Price	
,	
PASSING	
Joe Burrow	64
Myles Brennan	
,	
RECEIVING	
Ja'Marr Chase	28
Justin Jefferson	13
Terrace Marshall	8
Thaddeus Moss	
Racey McMath	
Derrick Dillon	
Clyde Edwards-Helaire	
Jontre Kirklin	
Jaray Jenkins	
Devonta Lee	
Stephen Sullivan	1
20-Plus Yard Touchdowns	
Ja'Marr Chase	
Clyde Edwards-Helaire	
Justin Jefferson	
Racey McMath	
Terrace Marshall	
Tyrion Davis-Price	
Derrick Dillon	

20 Divo V	ordo Diovo	of 2010		
Yards	ards Plays Type	of 2019 Player	Орр.	Qtr.
89	Rush	Clyde Edwards-Helaire for a TD*	ARK	3
78	Pass	Ja'Marr Chase from Joe Burrow*	TAMU	1
65 64	Pass	Jontre Kirklin from Joe Burrow	NSU	1
61	Pass Pass	Ja'Marr Chase from Joe Burrow* Ja'Marr Chase from Joe Burrow*	VU MISS	4
61	Pass	Justin Jefferson from Joe Burrow*	UT	4
60	Pass	Racey McMath from Joe Burrow*	MSU	2
58	Pass	Racey McMath from Myles Brennan	TAMU	4
57	Rush	Clyde Edwards-Helaire for a first down	UF	1
54	Pass	Ja'Marr Chase from Joe Burrow*	UF	4
51 51	Pass Pass	Ja'Marr Chase from Joe Burrow* Ja'Marr Chase from Joe Burrow*	MISS VU	2
50	Pass	Ja'Marr Chase from Joe Burrow*	ARK	3
49	Rush	Clyde Edwards-Helaire for a TD*	MISS	4
48	Pass	Justin Jefferson from Joe Burrow	MISS	3
48	Pass	Justin Jefferson from Joe Burrow	NSU	3
46	Rush	Clyde Edwards-Helaire for a First Down	VU	1
45 44	Pass Pass	Ja'Marr Chase from Joe Burrow Justin Jefferson from Joe Burrow	AU GS	3
44	Pass	Thaddeus Moss from Joe Burrow	GS	2
41	Pass	Ja'Marr Chase from Joe Burrow	UT	3
39	Rush	John Emery for a TD*	ARK	3
39	Rush	Clyde Edwards-Helaire for a TD*	UF	2
39	Pass	Justin Jefferson from Joe Burrow*	USU	3
38	Pass	Justin Jefferson from Joe Burrow	USU	1
38	Pass	Terrace Marshall from Joe Burrow	UT	1
37 37	Pass Pass	Ja'Marr Chase from Joe Burrow* Justin Jefferson from Joe Burrow	ARK USU	2
37 37	Pass	Derrick Dillon from Joe Burrow*	MSU	3
36	Pass	Justin Jefferson from Joe Burrow	UF	2
35	Rush	Clyde Edwards-Helaire for a First Down	ARK	3
35	Pass	Ja'Marr Chase from Joe Burrow	UA	2
35	Pass	Jaray Jenkins from Myles Brennan	NSU	4
34	Pass	Ja'Marr Chase from Joe Burrow*	MISS	1
33	Pass	Ja'Marr Chase from Joe Burrow*	UA	1
33 32	Rush Pass	Tyrion Davis-Price for a TD* Racey McMath from Joe Burrow	UF MISS	3
32	Pass	Derrick Dillon from Joe Burrow	GS	3
30	Pass	Ja'Marr Chase from Joe Burrow	TAMU	1
30	Pass	Thaddeus Moss from Joe Burrow	ARK	2
30	Pass	Stephen Sullivan from Joe Burrow	VU	2
29	Pass	Ja'Marr Chase from Joe Burrow	UA	4
29	Pass	Terrace Marshall from Joe Burrow*	UA	1
29 28	Pass Pass	Terrace Marshall from Joe Burrow Ja'Marr Chase from Joe Burrow	VU VU	2
28	Pass	Devonta Lee from Myles Brennan	NSU	4
28	Pass	Justin Jefferson from Joe Burrow	NSU	2
27	Rush	Clyde Edwards-Helaire for a TD*	ARK	2
27	Pass	Ja'Marr Chase from Joe Burrow	AU	1
26	Pass	Clyde Edwards-Helaire from Joe Burrow	TAMU	3
26	Rush	Clyde Edwards-Helaire for a TD*	ARK	3
26 26	Rush Pass	Clyde Edwards-Helaire for a First Down Derrick Dillon from Joe Burrow	AU NSU	2
26	Pass	Ja'Marr Chase from Joe Burrow*	UT	3
26	Pass	Terrace Marshall from Joe Burrow	UT	3
25	Pass	Ja'Marr Chase from Joe Burrow	TAMU	2
25	Pass	Thaddeus Moss from Joe Burrow	UF	2
25	Pass	Ja'Marr Chase from Joe Burrow*	USU	2
25	Rush Pass	Clyde Edwards-Helaire for a First Down Ja'Marr Chase from Joe Burrow*	VU	3
25 24	Pass	Thaddeus Moss from Joe Burrow	VU MSU	1 1
24	Run	Clyde Edwards-Helaire for a First Down	UT	2
23	Pass	Thaddeus Moss from Joe Burrow	MISS	1
23	Pass	Ja'Marr Chase from Joe Burrow	UA	1
23	Pass	Justin Jefferson from Joe Burrow	UF	1
23	Pass	Terrace Marshall from Joe Burrow	UT	2
22	Rush	Joe Burrow for a First Down	ARK	2
22 22	Pass Pass	Ja'Marr Chase from Joe Burrow Ja'Marr Chase from Joe Burrow	ARK MISS	2
22	Rush	Clyde Edwards-Helaire for a first down	AU	3
22	Pass	Thaddeus Moss from Joe Burrow	MSU	1
21	Pass	Justin Jefferson from Joe Burrow	AU	3
21	Rush	Joe Burrow for a first down	USU	1
21	Rush	John Emery Jr. for a First Down	VU	4
21	Pass	Terrace Marshall from Joe Burrow	NSU	1
21 21	Pass Pass	Justin Jefferson from Joe Burrow Justin Jefferson from Joe Burrow*	NSU UT	2
20	Pass	Ja'Marr Chase from Joe Burrow	TAMU	3
20	Pass	Thaddeus Moss from Joe Burrow	ARK	2
20	Pass	Terrace Marshall from Joe Burrow*	AU	1
20	Pass	Ja'Marr Chase from Joe Burrow	USU	3
20	Pass	Racey McMath from Myles Brennan	VU	4
20	Pass	Terrace Marshall from Joe Burrow	VU	1
20	Pass	Ja'Marr Chase from Joe Burrow	VU UT	2
<u>*Danataa</u>	Pass	Ja'Marr Chase from Joe Burrow	UI	4

<sup>20</sup> Pass Ja'Marr Chase from Joe Burrow \*Denotes play resulted in touchdown.

LSU TEAM G	AME HIGHS	
Rushes	51	vs Utah St. (Oct 05, 2019)
Yards Rushing	260	vs Arkansas (Nov 23, 2019)
Yards Per Rush	16.2	vs Arkansas (Nov 23, 2019)
TD Rushes	6	vs Northwestern St. (Sep 14, 2019)
Pass attempts	42	vs Auburn (Oct 26, 2019)
		at Ole Miss (Nov 16, 2019)
Pass completions	32	vs Auburn (Oct 26, 2019)
		at Ole Miss (Nov 16, 2019)
Yards Passing	489	at Ole Miss (Nov 16, 2019)
Yards Per Pass	14.8	vs Northwestern St. (Sep 14, 2019)
TD Passes	6	at Vanderbilt (Sep 21, 2019)
Total Plays	90	vs Utah St. (Oct 05, 2019)
Total Offense	714	at Ole Miss (Nov 16, 2019)
Yards Per Play	12.8	vs Arkansas (Nov 23, 2019)
Points	66	at Vanderbilt (Sep 21, 2019)
Sacks By	6	vs Texas A&M (Nov 30, 2019)
First Downs	35	at Ole Miss (Nov 16, 2019)
Penalties	12	vs Auburn (Oct 26, 2019)
Penalty Yards	118	vs Auburn (Oct 26, 2019)
Turnovers	2	at Vanderbilt (Sep 21, 2019)
		vs Utah St. (Oct 05, 2019)
		vs Auburn (Oct 26, 2019)
		at Ole Miss (Nov 16, 2019)
Interceptions By	3	vs Utah St. (Oct 05, 2019)
		vs Texas A&M (Nov 30, 2019)
Punts	6	vs Auburn (Oct 26, 2019)
Punting Avg	51.7	vs Georgia Southern (Aug 31, 2019)
Long Punt	57	at Mississippi State (Oct 19, 2019)
Punts inside 20	3	vs Georgia Southern (Aug 31, 2019)
		vs Texas A&M (Nov 30, 2019)
Long Punt Return	54	vs Northwestern St. (Sep 14, 2019)

<b>LSU INDIV</b>	<b>IDUA</b>	L GAME HIGHS
Rushes	26	Clyde Edwards-Helaire vs Auburn (Oct 26, 2019)
Yards Rushing	188	Clyde Edwards-Helaire vs Arkansas (Nov 23, 2019)
TD Rushes	3	Clyde Edwards-Helaire at Alabama (Nov 09, 2019)
		Clyde Edwards-Helaire vs Arkansas (Nov 23, 2019)
Long Rush	89	Clyde Edwards-Helaire vs Arkansas (Nov 23, 2019)
Pass attempts	42	Joe Burrow vs Auburn (Oct 26, 2019)
		Joe Burrow at Ole Miss (Nov 16, 2019)
Pass completions	32	Joe Burrow vs Auburn (Oct 26, 2019)
·		Joe Burrow at Ole Miss (Nov 16, 2019)
Yards Passing	489	Joe Burrow at Ole Miss (Nov 16, 2019)
TD Passes	6	Joe Burrow at Vanderbilt (Sep 21, 2019)
Long Pass	78	Joe Burrow vs Texas A&M (Nov. 30, 2019)
Receptions	10	Ja'Marr Chase at Vanderbilt (Sep 21, 2019)
<u>'</u>		Justin Jefferson vs Florida (Oct 12, 2019)
Yards Receiving	229	Ja'Marr Chase at Vanderbilt (Sep 21, 2019)
TD Receptions	4	Ja'Marr Chase at Vanderbilt (Sep 21, 2019)
Long Reception	78	Ja'Marr Chase vs Texas A&M (Nov. 30, 2019)
Field Goals	3	Cade York at Texas (Sep 07, 2019)
		Cade York at Mississippi State (Oct 19, 2019)
		Cade York at Ole Miss (Nov 16, 2019)
Long Field Goal	52	Cade York at Ole Miss (Nov 16, 2019)
Punts	6	Z.Von Rosenberg vs Auburn (Oct 26, 2019)
Punting Avg	51.7	Z.Von Rosenberg vs Georgia Southern (Aug 31, 2019)
Long Punt	57	Z.Von Rosenberg at Mississippi State (Oct 19, 2019)
Punts inside 20	3	Z.Von Rosenberg vs Georgia Southern (Aug 31, 2019)
		Z.Von Rosenberg vs Texas A&M (Nov. 30, 2019)
Long Punt Return	54	Trey Palmer vs Northwestern St. (Sep 14, 2019)
Long Kickoff Return	46	Micah Baskerville at Vanderbilt (Sep 21, 2019)
Tackles	12	Jacob Phillips vs Arkansas (Nov 23, 2019)
Sacks	3.0	JaCoby Stevens vs Arkansas (Nov 23, 2019)
Tackles For Loss	4.0	JaCoby Stevens vs Arkansas (Nov 23, 2019)
Interceptions	1	JaCoby Stevens at Vanderbilt (Sep 21, 2019)
		Derek Stingley at Vanderbilt (Sep 21, 2019)
		Kary Vincent vs Utah St. (Oct 05, 2019)
		Grant Delpit vs Utah St. (Oct 05, 2019)
		Derek Stingley vs Utah St. (Oct 05, 2019)
		Derek Stingley vs Florida (Oct 12, 2019)
		Kristian Fulton at Mississippi State (Oct 19, 2019)
		JaCoby Stevens at Mississippi State (Oct 19, 2019)
		Derek Stingley vs Auburn (Oct 26, 2019)
		Patrick Queen at Alabama (Nov 09, 2019)
		Kary Vincent at Ole Miss (Nov 16, 2019)
		JaCoby Stevens vs Texas A&M (Nov 30, 2019)
		Kary Vincent vs Texas A&M (Nov 30, 2019)
		Grant Delpit vs Texas A&M (Nov 30, 2019)
		Ordin Delph vo Texas / Idiv (140 v 50, 2019)

<b>OPPONENT</b>	<b>TEAM GA</b>	ME HIGHS
Rushes	44	at Ole Miss (Nov 16, 2019)
Yards Rushing	402	at Ole Miss (Nov 16, 2019)
Yards Per Rush	9.1	at Ole Miss (Nov 16, 2019)
TD Rushes	4	at Ole Miss (Nov 16, 2019)
Pass attempts	48	at Texas (Sep 07, 2019)
Pass completions	32	at Texas (Sep 07, 2019)
Yards Passing	418	at Alabama (Nov 09, 2019)
Yards Per Pass	10.4	at Alabama (Nov 09, 2019)
TD Passes	4	at Texas (Sep 07, 2019)
		vs Florida (Oct 12, 2019)
		at Alabama (Nov 09, 2019)
Total Plays	85	at Texas (Sep 07, 2019)
Total Offense	614	at Ole Miss (Nov 16, 2019)
Yards Per Play	8.6	at Ole Miss (Nov 16, 2019)
Points	41	at Alabama (Nov 09, 2019)
Sacks By	5	at Alabama (Nov 09, 2019)
First Downs	30	at Texas (Sep 07, 2019)
Penalties	15	vs Auburn (Oct 26, 2019)
Penalty Yards	109	at Mississippi State (Oct 19, 2019)
Turnovers	3	vs Utah St. (Oct 05, 2019)
		at Mississippi State (Oct 19, 2019)
		vs Texas A&M (Nov 30, 2019)
Interceptions By	2	at Ole Miss (Nov 16, 2019)
Punts	10	vs Auburn (Oct 26, 2019)
Punting Avg	50.3	vs Texas A&M (Nov 30, 2019)
Long Punt	74	vs Georgia Southern (Aug 31, 2019)
Punts inside 20	4	vs Arkansas (Nov 23, 2019)
Long Punt Return	77	at Alabama (Nov 09, 2019)

- -

OPPONENT	IND	IVIDUAL GAME HIGHS
Rushes	21	John Rhys Plumlee at Ole Miss (Nov. 16, 2019)
Yards Rushing	212	John Rhys Plumlee at Ole Miss (Nov. 16, 2019)
TD Rushes	4	John Rhys Plumlee at Ole Miss (Nov. 16, 2019)
Long Rush	70	D.J Williams, vs Auburn (Oct 26, 2019)
Pass attempts	47	Sam Ehlinger, at Texas (Sep 07, 2019)
Pass completions	31	Sam Ehlinger, at Texas (Sep 07, 2019)
Yards Passing	418	Tua Tagovailoa, at Alabama (Nov. 9 2019)
TD Passes	4	Sam Ehlinger, at Texas (Sep 07, 2019)
		Tua Tagovailoa, at Alabama (Nov. 9 2019)
Long Pass	85	Tua Tagovailoa, at Alabama (Nov. 9 2019)
Receptions	12	Devin Duvernay, at Texas (Sep 07, 2019)
Yards Receiving	213	DeVonta Smith, at Alabama (Nov. 9 2019)
TD Receptions	2	Devin Duvernay, at Texas (Sep 07, 2019)
		Van Jefferson , vs. Florida (Oct. 12, 2019)
		DeVonta Smith, at Alabama (Nov. 9 2019)
Long Reception	85	DeVonta Smith, at Alabama (Nov. 9 2019)
Field Goals	2	Dominik Eberle, vs Utah State (Oct. 05 2019)
		Anders Carlson, vs Auburn (Oct 26, 2019)
		Connor Limpert, vs. Arkansas (Nov. 23, 2019)
Long Field Goal	47	Tyler Bass, vs Georgia Southern (Aug 31, 2019)
		Cameron Dicker, at Texas (Sep 07, 2019)
		Dominik Eberle, vs Utah State (Oct. 05 2019)
		Connor Limpert, vs. Arkansas (Nov. 23, 2019)
Punts	10	Arryn Siposs, vs Auburn (Oct 26, 2019)
Punting Avg	50.3	Braden Mann, vs. Texas A&M (Nov. 30 2019)
Long Punt	74	Anthony Beck II, vs Georgia Southern (Aug 31, 2019)
Punts inside 20	4	Sam Loy, vs. Arkansas (Nov. 23, 2019)
Long Punt Return	77	Jaylen Waddle, at Alabama (Nov. 9 2019)
Long Kickoff Return	32	Noah Igbinoghene, vs Auburn (Oct 26, 2019)
Tackles	16	Rashad Byrd, vs Georgia Southern (Aug 31, 2019)
		David Woodward, vs Utah State (Oct. 05 2019)
Sacks	2.0	B.J. Foster, at Texas (Sep 07, 2019)
		Xavier McKinney, at Alabama (Nov. 9 2019)
		Anfernee Jennings, at Alabama (Nov. 9 2019)
Tackles For Loss	3.5	Rashad Byrd, vs Georgia Southern (Aug 31, 2019)
Interceptions	1	Joseph Ossai, at Texas (Sep 07, 2019)
		Dylan Wilson, vs Northwestern St. (Sep 14, 2019)
		Randall Haynie, at Vanderbilt (Sep 21, 2019)
		Cameron Haney, vs. Utah State (Oct. 05, 2019)
		Roger McCreary, vs. Auburn (Oct 26, 2019)
		Deantre Price, at Ole Miss (Nov. 16, 2019)
		Keidron Smith, at Ole Miss (Nov. 16, 2019)

Longest Drive	LSU	Opponents
No. of Plays	17 vs. Ole Miss (11/16/19) results in a FG	19 vs. Texas (9/7/19) results in Touchdown
By No. of Yards	99 vs. Utah State (10/5/19) results in a TD	90 vs. Alabama (11/9/19) results in Touchdown
By Time of Possession	6:42 vs. Utah State (10/5/19) results in a TD	7:17 vs. Texas (9/7/19) results in Touchdown
Shortest Drive	LSU	Opponents
By No. of Plays	0 vs. Northwestern St., Vanderbilt, Auburn, and Texas A&M	0 vs. Vanderbilt (9/21/19) results in a TD
By No. of Yards	-10 vs. Vanderbilt (9/21/19) results in Halftime	-21 vs. Florida (10/12/19) results in a Punt
By Time of Possession	0:00 vs. Northwestern St., Vanderbilt, Auburn, and Texas A&M	0:00 vs. Vanderbilt, Alabama, and Texas A&M

SCORING DRIVE BREAKDOWN						
	LSU		Opponer			
Yardage	TD	FG	TD	FG		
No. Drive	2	-	2	-		
Neg. Yards	-	-	-	1		
0-9	1	2	0	-		
10-19	1	2	1	-		
20-29	3	-	1	-		
30-39	3	1	1	2		
40-49	3	3	1	4		
50-59	8	6	-	1		
60-69	13	3	1	-		
70-79	25	2	21	1		
80-89	12	1	2	-		
90-99	5	-	3	-		
TOTALS	76	20	34	9		

GAME-OPENING DRIVES							
	LSU PTS 1STS YDS			Opponent PTS 1STS YDS			
Georgia Southern	7	3	75	0	0	4	
at Texas	3	3	71	0	1	27	
Northwestern State	3	4	57	0	3	40	
at Vanderbilt	7	2	75	7	3	75	
Utah State	7	5	75	0	3	24	
Florida	0	2	49	3	0	-1	
at Mississippi State	3	3	42	0	1	20	
Auburn	0	0	7	0	1	13	
at Alabama	7	4	92	0	3	63	
at Ole Miss	7	4	75	0	2	54	
Arkansas	7	4	75	0	1	20	
Texas A&M	7	4	75	0	1	13	
TOTALS	58	38	768	10	19	352	

LSU DRIVE CHARTS									
GEORGIA SOUTHERN									
QTR	TIME	START	PL-YDS	TOP	RESULT				
1	15:00	LSU 25	6 - 75	2:24	TD				
1	10:23	GS 34	6 - 34	2:13	TD				
1	6:59	LSU 48	10 -52	3:50	TD				
1	0:10	GS 26	5 - 26	2:00	TD				
2	11:17	GS 25	4 - 25	1:19	TD				
2	5:13	LSU 25	3 - 5	1:08	Punt				
2	2:14	LSU 20	5 - 80	1:16	TD				
3	13:24	LSU 35	7 - 44	2:36	FG				
3	9:34	LSU 41	9 - 59	3:47	TD				
3	3:33	LSU 23	6 - 17	2:25	Punt				
4	14:47	GS 46	7 - 16	3:49	FG				
4	7:02	LSU 13	5 - 30	4:08	Punt				
4	0:33	LSU 19	1 - 1	0:33	Final				

THREE AND OUTS							
THR	LSU EE AND OUTS/DRIVES	Opponents THREE AND OUTS/DRIVES					
Georgia Southern	1/13 (7.7%)	8/13 (61.5%)					
at Texas	1/12 (8.3%)	1/12 (8.3%)					
Northwestern State	0/13 (0.0%)	6/13 (46.1%)					
at Vanderbilt	3/18 (16.7%)	7/18 (38.9%)					
Utah State	1/13(7.7%)	3/13 (23.1%)					
Florida	1/11 (9.1%)	3/10 (30.0%)					
at Mississippi State	4/13 (30.8%)	4/13 (30.8%)					
Auburn	3/16 (18.8%)	6/15 (40.0%)					
at Alabama	2/14 (14.2%)	3/14 (21.4%)					
at Ole Miss	0/14 (0.0%)	1/14 (7.1%)					
Arkansas	2/13 (15.4%)	4/14 (28.6%)					
Texas A&M	1/14 (7.1%)	3/13 (23.1%)					
TOTALS	17/163 (10.4%)	49/162 (30.2%)					

SECOND-HALF OPENING DRIVES						
On any in On although	PTS	LSU 1STS	YDS	PTS	YDS	
Georgia Southern at Texas	3	2	44 9	7	7	86
Northwestern State	7	2	74	0	0	5
at Vanderbilt	7	0	1	7	2	75
Utah State	7	4	53	0	0	-6
Florida	7	5	75	7	4	76
at Mississippi State	0	0	0	0	0	-6
Auburn	0	1	21	3	1	73
at Alabama	0	2	35	0	0	7
at Ole Miss	3	5	66	7	2	75
Arkansas	0	1	31	0	2	48
Texas A&M	0	3	29	0	1	11
TOTALS	34	25	434	31	19	445

GEORGIA	A SOUTHERN				
QTR	TIME	START	PL-YDS	TOP	RESULT
1	12:36	GS 25	3 - 4	2:13	Punt
1	8:10	GS 25	3 - 3	1:11	Punt
1	3:09	GS 25	5 - 11	2:59	Fumble
2	13:10	GS 25	3 - 0	1:53	Fumble
2	9:58	GS 25	10 - 45	4:45	FG
2	4:05	GS 32	3 - 2	1:51	Punt
2	0:58	GS 25	3 - 15	0:58	Halftime
3	15:00	GS 25	3 - 1	1:36	Punt
3	10:48	GS 25	3 - 3	1:14	Punt
3	5:47	GS 25	3 - 8	2:14	Punt
3	1:08	GS 10	3 - 3	1:21	Punt
4	10:52	GS 13	6-32	3:50	Punt
4	2:54	GS 05	3 - 2	2:21	Punt

LSU DRIVE CHARTS								
TEXAS								
QTR	TIME	START	PL-YDS	TOP	RESULT			
1	13:02	LSU 11	11-71	4:58	FG			
1	5:54	LSU 03	3-1	0:58	INT			
1	2:20	LSU 03	8-33	4:30	Punt			
2	10:29	LSU 25	8-75	2:59	TD			
2	4:35	LSU 20	10-65	2:54	FG			
2	1:13	LSU 42	3-58	0:26	TD			
3	15:00	LSU 25	3-9	0:52	Punt			
3	6:51	LSU 25	6-53	1:41	FG			
3	2:36	LSU 25	6-75	2:44	TD			
4	12:09	LSU 25	6-75	2:11	TD			
4	3:59	LSU 25	6-75	1:32	TD			
4	0:22	UT 49	1-(-2)	0:22	Final			

LSU DRIVE CHARTS									
NORTHWESTERN STATE									
QTR	TIME	START	PL-YDS	TOP	RESULT				
1	9:49	LSU 35	10-57	4:19	FG				
1	0:09	LSU 31	8-69	2:31	TD				
2	11:34	LSU 23	7-77	2:44	TD				
2	5:29	LSU 30	6-70	2:02	TD				
2	1:06	LSU 15	1-0	0:08	INT				
2	0:35	LSU 20	4-4	0:35	Half				
3	14:51	LSU 26	4-74	1:32	TD				
3	12:04	NSU 33	7-33	2:28	TD				
3	7:58	LSU 22	4-78	1:32	TD				
3	4:50	LSU 45	7-55	2:34	TD				
4	12:04	LSU 20	4-30	2:09	Punt				
4	7:22	NSU 00	0-0	0:00	TD				
4	5:35	LSU 38	7-62	3:23	TD				

LSU DRIVE CHARTS							
VANDER	BILT						
QTR	TIME	START	PL-YDS	TOP	RESULT		
1	11:04	LSU 25	5-75	1:13	TD		
1	8:49	LSU 36	1-64	0:11	TD		
1	6:54	LSU 33	5-67	1:56	TD		
1	2:06	LSU 30	4-70	1:15	TD		
2	12:14	LSU 25	6-36	3:02	Punt		
2	7:36	LSU 43	6-50	1:41	FG		
2	4:07	LSU 10	9-90	2:11	TD		
2	1:26	LSU 05	3-(-5)	0:37	Fumble		
2	0:49	LSU 25	1-(-10)	0:49	Halftime		
3	14:52	Vandy 01	1-1	0:04	TD		
3	13:25	LSU 25	11-75	3:56	TD		
3	7:22	Vandy 00	0-0	0:00	TD		
3	5:40	LSU 10	3-3	0:55	Punt		
3	1:01	LSU 35	3-7	1:51	Punt		
4	11:43	Vandy 36	5-36	2:06	TD		
4	8:36	LSU 18	6-25	2:29	Punt		
4	3:37	LSU 14	3-21	1:46	INT		
4	1:51	LSU 25	3-7	1:12	Punt		

OPPONENT DRIVE CHARTS							
TIME	START	PL-YDS	ТОР	RESULT			
15:00	UT 25	4-27	1:58	Punt			
8:04	UT 25	8-73	3:00	TOD			
4:06	LSU 04	4-1	1:46	TOD			
12:50	UT 22	8-78	2:21	TD			
7:30	UT 25	6-35	2:55	Punt			
1:41	UT 25	3-(-11)	0:28	Punt			
0:47	UT 25	2-5	0:47	Half			
14:08	UT 14	19-86	7:17	TD			
5:10	UT 25	7-75	2:34	TD			
14:52	UT 25	7-75	2:43	TD			
9:58	UT 25	10-46	5:59	FG			
2:27	UT 25	8-75	2:05	TD			
	TIME 15:00 8:04 4:06 12:50 7:30 1:41 0:47 14:08 5:10 14:52 9:58	TIME START 15:00 UT 25 8:04 UT 25 4:06 LSU 04 12:50 UT 22 7:30 UT 25 1:41 UT 25 0:47 UT 25 14:08 UT 14 5:10 UT 25 14:52 UT 25 9:58 UT 25	TIME         START         PL-YDS           15:00         UT 25         4-27           8:04         UT 25         8-73           4:06         LSU 04         4-1           12:50         UT 22         8-78           7:30         UT 25         6-35           1:41         UT 25         3-(-11)           0:47         UT 25         2-5           14:08         UT 14         19-86           5:10         UT 25         7-75           14:52         UT 25         7-75           9:58         UT 25         10-46	TIME         START         PL-YDS         TOP           15:00         UT 25         4-27         1:58           8:04         UT 25         8-73         3:00           4:06         LSU 04         4-1         1:46           12:50         UT 22         8-78         2:21           7:30         UT 25         6-35         2:55           1:41         UT 25         3-(-11)         0:28           0:47         UT 25         2-5         0:47           14:08         UT 14         19-86         7:17           5:10         UT 25         7-75         2:34           14:52         UT 25         7-75         2:43           9:58         UT 25         10-46         5:59			

OPPO	DNENT D	RIVE CHA	RTS					
NORTHWESTERN STATE								
QTR	TIME	START	PL-YDS	TOP	RESULT			
1	15:00	NSU 25	11-40	5:11	TOD			
1	5:30	NSU 25	8-75	5:14	TD			
2	12:38	NSU 25	3-3	1:04	Punt			
2	8:50	NSU 25	6-75	3:12	TD			
2	3:27	NSU 25	4-23	2:21	Punt			
2	0:58	LSU 17	4-0	0:23	FGA			
3	13:10	NSU 16	3-5	1:06	Punt			
3	9:33	NSU 25	3-4	1:35	Punt			
3	6:26	NSU 25	3-6	1:36	Punt			
3	2:16	NSU 25	11-55	5:12	TOD			
4	9:55	NSU 14	3-2	2:33	Punt			
4	7:22	NSU 25	3-0	1:47	Punt			
4	2:12	NSU 25	3-1	2:12	Final			

OPPO	DNENT D	RIVE CHAI	RTS		
VANDER	BILT				
QTR	TIME	START	PL-YDS	TOP	RESULT
1	15:00	Vandy 25	8-75	3:56	TD
1	9:51	Vandy 25	3-3	1:02	Punt
1	8:38	Vandy 25	3-3	1:44	Punt
1	4:58	Vandy 25	5-45	2:52	TOD
1	0:51	Vandy 25	11-52	3:37	FG
2	9:12	Vandy 08	3-3	1:36	Punt
2	5:55	Vandy 25	5-9	1:48	Punt
2	1:56	Vandy 25	3-7	0:30	Punt
2	0:49	LSU 00	0-0	0:00	TD
3	14:48	Vandy 25	3-75	1:23	TD
3	9:29	Vandy 25	3-(-2)	2:07	Punt
3	7:22	Vandy 25	5-27	1:42	INT
3	4:45	Vandy 39	7-61	3:39	TD
4	14:10	Vandy 07	3-(-6)	2:27	Punt
4	9:37	Vandy 25	3-0	1:01	Punt
4	6:07	Vandy 32	7-26	2:30	INT
4	1:51	LSU 00	0-0	0:00	TD
4	0:39	Vandy 23	2-11	0:39	Final

LSU DRIVE CHARTS									
UTAH STATE									
QTR	TIME	START	PL-YDS	TOP	RESULT				
1	15:00	LSU 25	12-75	4:19	TD				
1	8:12	LSU 04	3-4	0:49	INT				
1	6:15	LSU 41	7-24	3:38	TOD				
1	1:45	LSU 26	6-74	2:42	TD				
2	11:37	LSU 01	13-99	6:42	TD				
2	2:52	LSU 17	6-47	2:17	Punt				
3	14:10	LSU 47	11-53	4:15	TD				
3	8:16	LSU 20	8-61	3:13	Fumble				
3	4:23	LSU 37	4-63	1:29	TD				
3	2:03	USU 44	7-44	3:40	TD				
4	12:28	LSU 33	8-33	3:30	FGA				
4	7:39	LSU 25	3-9	2:11	Punt				
4	2:08	LSU 40	3-10	2:08	Final				

	RIVE CH	IARTS			
FLORIDA					
<b>QTR</b> 1	<b>TIME</b> 15:00	START LSU 25	<b>PL-YDS</b> 8-49	<b>TOP</b> 3:27	RESULT FGA
1	10:27	LSU 34	2-66	0:32	TD
1	3:34	LSU 25	3-9	1:42	Punt
2	14:53	LSU 18	5-82	2:09	TD
2	5:24	LSU 25	4-75	1:29	TD
2	0:04	LSU 25	1-(-1)	0:04	Half
3	10:54	LSU 25	8-75	3:42	TD
3	4:56	LSU 48	4-52	1:41	TD
3	1:31	LSU 23	8-37	3:59	Punt
4	7:26	LSU 20	4-80	1:43	TD
4	0:49	LSU 04	2-2	0:49	Final

LSU DRIVE CHARTS									
MISSISSIPPI STATE									
QTR	TIME	START	PL-YDS	TOP	RESULT				
1	12:09	MSU 45	12-42	4:17	FG				
1	1:02	LSU 11	10-84	3:35	FG				
2	11:37	MSU 44	6-37	3:04	FG				
2	5:17	LSU 40	1-60	0:10	TD				
2	1:53	LSU 45	5-55	1:03	TD				
3	15:00	LSU 25	3-0	1:32	Punt				
3	12:03	LSU 34	4-66	1:27	TD				
3	8:28	LSU 20	7-80	2:52	TD				
3	3:02	LSU 40	3-8	1:22	Punt				
4	13:19	LSU 23	3-(-6)	1:48	Punt				
4	8:56	LSU 50	3-6	1:05	Punt				
4	5:59	LSU 49	4-(-1)	2:18	Punt				
4	0:53	LSU 15	2-(-4)	0:53	Final				

LSU DI	RIVE CH	IARTS			
AUBURN					
QTR	TIME	START	PL-YDS	TOP	RESULT
1	14:03	LSU 12	3-7	1:17	Punt
1	8:39	LSU 25	11-41	5:39	Punt
1	1:02	LSU 11	10-89	3:34	TD
2	11:25	LSU 28	9-43	3:30	TOD
2	0:00	LSU 22	0-0	0:00	Fumble
2	3:06	LSU 25	10-73	2:33	FG
2	0:04	LSU 02	2-(-1)	0:04	Half
3	15:00	LSU 25	5-21	1:10	Punt
3	11:42	LSU 25	8-74	3:06	TOD
3	7:11	AU 38	3-12	0:38	INT
3	5:53	AU 45	4-45	0:55	TD
3	2:52	LSU 33	11-67	4:23	TD
4	10:48	LSU 06	4-30	2:00	Punt
4	8:08	LSU 22	3-6	0:41	Punt
4	4:26	LSU 04	3-4	1:00	Punt
4	2:31	LSU 48	3-(-5)	2:31	Final

OPPO	INENT D	RIVE CHA	RTS						
UTAH STATE									
QTR	TIME	START	PL-YDS	TOP	RESULT				
1	10:41	USU 25	8-24	2:29	Punt				
1	7:23	LSU 07	4-(-6)	0:58	FG				
1	2:37	USU 35	5-35	0:52	FG				
2	13:57	USU 21	8-50	2:20	INT				
2	4:55	USU 25	5-19	2:03	Punt				
2	0:35	USU 20	1-(-1)	0:35	Half				
3	15:00	USU 25	3-(-6)	0:50	Punt				
3	9:55	USU 25	4-20	1:39	Punt				
3	5:03	USU 19	3-8	0:40	Punt				
3	2:54	USU 25	3-12	0:51	INT				
4	13:23	USU 25	3-(-3)	0:55	INT				
4	8:58	USU 35	3-2	1:19	Punt				
4	5:28	USU 11	5-15	3:20	Punt				

OPPO	NENT D	RIVE CHA	RTS		
FLORIDA					
QTR	TIME	START	PL-YDS	TOP	RESULT
1	11:33	UF 26	3-(-1)	1:06	Punt
1	9:55	UF 25	12-75	6:21	TD
1	1:52	UF 17	4-32	1:59	Punt
2	12:44	UF 25	13-75	6:56	TD
2	3:55	UF 25	11-75	3:51	TD
3	15:00	UF 25	8-75	4:06	TD
3	7:12	UF 25	3-(-21)	2:16	Punt
3	3:15	UF 25	3-3	1:44	Punt
4	12:32	UF 08	12-76	5:06	INT
4	5:43	UF 25	15-71	4:54	TOD

OPPONENT DRIVE CHARTS								
MISSISS	SIPPI STATE							
QTR	TIME	START	PL-YDS	TOP	RESULT			
1	15:00	MSU 25	6-20	2:51	TOD			
1	7:52	MSU 25	11-30	6:50	Punt			
2	12:27	MSU 25	2-20	0:50	Fumble			
2	8:33	MSU 25	7-75	3:09	TD			
2	5:07	MSU 25	6-14	3:14	INT			
2	0:41	MSU 30	2-5	0:41	Half			
3	13:28	MSU 36	3-(-6)	1:25	Punt			
3	10:36	MSU 25	3-5	2:08	Punt			
3	5:36	MSU 25	5-24	2:34	INT			
3	1:40	MSU 20	7-57	3:21	TOD			
4	11:31	MSU 22	3-2	2:35	Punt			
4	7:51	MSU 08	3-(-3)	1:52	Punt			
4	3:41	MSU 10	7-90	2:42	TD			

OPPONENT DRIVE CHARTS							
AUBURN							
QTR	TIME	START	PL-YDS	TOP	RESULT		
1	15:00	AU 25	4-13	0:57	Punt		
1	12:46	AU 46	14-42	4:07	FG		
1	3:00	AU 20	4-20	1:58	Punt		
2	12:28	AU 25	3-(-4)	1:03	Punt		
2	7:55	AU 29	3-5	1:31	Punt		
2	6:24	LSU 22	7-22	3:18	TD		
2	0:26	AU 27	3-41	0:22	INT		
3	13:50	AU 21	5-73	2:08	FG		
3	8:36	AU 01	3-1	1:25	Punt		
3	6:33	AU 02	3-4	0:40	Punt		
3	4:58	AU 25	3-(-3)	2:06	Punt		
4	13:20	AU 37	3-2	2:32	Punt		
4	8:48	AU 36	4-(-1)	0:40	Punt		
4	7:27	AU 17	8-25	3:01	Punt		
4	3:26	LSU 49	4-49	0:54	TD		

LSU DE	RIVE CH	ARTS			
ALABAMA					
QTR	TIME	START	PL-YDS	TOP	RESULT
1	12:01	LSU 08	6-92	2:46	TD
1	8:05	UA 40	5-18	3:11	FG
1	3:31	LSU 28	3-3	2:17	Punt
1	1:14	LSU 25	8-75	3:11	TD
2	9:48	LSU 49	3-4	1:45	Punt
2	6:43	LSU 25	7-48	2:23	FG
2	2:39	LSU 39	8-61	2:13	TD
2	0:11	UA 13	1-13	0:05	TD
3	15:00	LSU 25	7-35	2:33	Fumble
3	11:08	LSU 20	5-29	2:47	Punt
3	4:51	LSU 25	5-24	1:41	Punt
4	14:33	LSU 25	12-75	4:26	TD
4	5:32	LSU 25	7-75	3:55	TD
4	1:21	UA 49	4-7	1:21	Final

LSU DRIVE CHARTS								
OLE MISS								
QTR	TIME	START	PL-YDS	TOP	RESULT			
1	15:00	LSU 25	7-75	2:04	TD			
1	11:03	LSU 21	9-49	3:11	FGA			
1	5:24	LSU 20	9-80	4:02	TD			
2	14:51	LSU 27	2-73	0:42	TD			
2	10:58	LSU 20	6-80	2:31	TD			
2	5:40	LSU 22	13-63	5:35	FG			
3	14:29	LSU 25	17-66	6:10	FG			
3	7:46	LSU 25	4-75	0:56	TD			
3	5:03	OM 39	4-5	1:38	FG			
4	14:20	LSU 20	2-3	0:44	INT			
4	13:25	LSU 31	4-32	2:12	INT			
4	5:35	LSU 35	3-65	0:24	TD			
4	3:18	OM 49	1-49	0:10	TD			
4	2:30	OM 31	4-19	2:30	Final			

LSU DF	RIVE CH	IARTS			
ARKANSAS	;				
QTR	TIME	START	PL-YDS	TOP	RESULT
1	15:00	LSU 25	6-75	2:27	TD
1	8:41	LSU 07	3-7	1:31	Punt
1	3:39	LSU 25	5-10	3:47	Punt
2	9:43	LSU 25	6-75	2:05	TD
2	5:17	LSU 38	5-62	2:00	TD
2	1:51	LSU 10	9-90	1:37	TD
3	12:00	LSU 27	2-31	0:44	Fumble
3	8:31	LSU 15	2-85	0:43	TD
3	5:56	ARK 26	1-26	0:09	TD
3	3:12	LSU 11	1-89	0:14	TD
3	1:37	LSU 32	5-67	1:45	TD
4	6:50	LSU 42	3-5	1:52	Punt

LSU DI	RIVE CH	IARTS			
<b>TEXAS A&amp;I</b>	М				
QTR	TIME	START	PL-YDS	TOP	RESULT
1	15:00	LSU 25	6-75	2:10	TD
1	11:06	LSU 20	11-80	4:06	TD
1	3:07	LSU 09	3-91	1:20	TD
1	0:01	LSU 45	11-55	4:15	TD
2	9:06	LSU 15	9-53	3:08	FG
2	4:27	LSU 49	4-(-5)	3:08	Punt
2	0:00	LSU 20	0-0	0:00	Half
3	13:06	LSU 06	7-29	3:38	Punt
3	9:28	TAMU 40	5-8	2:03	FG
3	4:06	LSU 15	7-85	2:35	TD
4	12:42	LSU 20	5-80	2:06	TD
4	7:31	LSU 46	5-15	3:13	Punt
4	3:25	LSU 24	3-4	1:56	Punt
4	0:46	LSU 43	1-(-1)	0:46	Final

<b>OPPON</b>	<b>IENT DRI</b>	<b>VE CHAR</b>	TS		
ALABAMA					
QTR	TIME	START	PL-YDS	TOP	RESULT
1	15:00	UA 29	7-63	2:59	Fumble
1	9:15	UA 25	5-15	1:10	TOD
1	4:54	UA 25	3-4	1:23	Punt
1	1:14	LSU 00	0-0	0:00	TD
2	13:03	UA 25	7-26	3:15	TOD
2	8:03	UA 10	4-90	1:20	TD
2	4:20	UA 28	3-0	1:41	Punt
2	0:26	UA 29	1-0	0:15	INT
2	0:06	UA 30	1-(-2)	0:06	Half
3	12:27	UA 42	3-7	1:19	Punt
3	8:21	UA 05	10-95	3:30	TD
3	3:10	UA 22	9-78	3:37	TD
4	10:07	UA 25	14-75	4:35	TD
4	1:37	UA 15	1-85	0:16	TD

		RIVE CHA	RTS		
OLE MIS	5 TIME	START	PL-YDS	ТОР	RESULT
1	12:56	OM 25	7-54	1:53	FGA
1	7:52	OM 30	5-20	2:28	Punt
1	1:22	OM 25	3-8	1:31	Punt
2	14:03	OM 30	8-28	3:05	Punt
2	8:27	OM 25	6-75	2:47	TD
2	0:05	OM 33	1-19	0:05	Half
3	15:00	OM 25	2-75	0:31	TD
3	8:19	OM 25	2-75	0:33	TD
3	6:50	OM 25	4-25	1:47	INT
3	3:25	OM 25	10-55	4:05	TOD
4	13:36	LSU 35	1-35	0:10	TD
4	11:13	OM 16	13-49	5:38	TOD
4	5:11	OM 25	6-75	1:52	TD
4	3:08	OM 25	4-6	0:38	TOD

<b>OPPON</b>	<b>ENT DRI</b>	VE CHART	rs		
ARKANSAS					
QTR	TIME	START	PL-YDS	TOP	RESULT
1	12:33	ARK 25	6-20	3:52	Punt
1	7:10	ARK 45	7-49	3:31	FG
2	14:52	ARK 39	10-32	5:09	FG
2	7:38	ARK 25	3-0	2:21	Punt
2	3:17	ARK 25	3-9	1:26	Punt
2	0:14	ARK 50	3-0	0:14	Half
3	15:00	ARK 25	6-48	3:00	FGA
3	11:16	ARK 43	4-5	2:45	Punt
3	7:40	ARK 16	3-(-6)	1:44	Punt
3	5:47	ARK 25	7-25	2:35	Punt
3	2:46	ARK 25	3-0	1:09	Punt
4	14:27	ARK 25	9-75	5:52	TD
4	8:07	ARK 25	2-11	1:05	TD
4	4:58	ARK 09	8-59	4:58	Final

OPPO	DNENT D	RIVE CHAI	RTS		
TEXAS A QTR	<b>TIME</b> 12:50	START TAMU 25	<b>PL-YDS</b> 5-13	<b>TOP</b> 1:44	<b>RESULT</b> Punt
1	7:00	TAMU 25	7-18	3:53	Punt
2	1:47	TAMU 17	3-(-8)	1:46	Punt
	10:46	TAMU 25	3-6	1:40	Punt
2	5:58	TAMU 25	3-(-10)	1:31	Punt
	1:19	TAMU 17	5-21	1:19	Punt
3	15:00	TAMU 36	5-11	1:54	Punt
	9:28	TAMU 13	1-0	0:00	INT
3	7:25	TAMU 25	6-75	3:12	TD
	1:31	TAMU 25	12-34	3:49	INT
4	10:36	TAMU 25	4-21	3:05	INT
	4:18	TAMU 01	2-(-1)	0:46	SAF
4	1:29	LSU 48	4-5	0:43	TOD

TURNOVERS										
	Forced	by LSU					Forced E	By Opponent		
Opponent	Fum	Int	Tot	Pts Off	Margin	Fum	Int	Tot	Pts Off	
vs. Georgia Southern	2	0	2	14	2	0	0	0	0	
at Texas	0	0	0	0	-1	0	1	1	0	
vs. Northwestern State	0	0	0	0	-1	0	1	1	0	
at Vanderbilt	0	2	2	0	0	1	1	2	14	
vs. Utah State	0	3	3	14	1	1	1	2	3	
vs. Florida	0	1	1	7	1	0	0	0	0	
at Mississippi State	1	2	3	10	3	0	0	0	0	
vs. Auburn	0	1	1	0	-1	1	1	2	7	
at Alabama	1	1	2	14	1	1	0	1	0	
at Ole Miss	0	1	1	3	-1	0	2	2	7	
vs. Arkansas	0	0	0	0	-1	1	0	1	0	
vs. Texas A&M	0	3	3	10	3	0	0	0	0	
SEC Championship										
TOTALS	4	14	18	72	6	5	7	12	31	

	Rushing				Passing				Special Teams	
Opponent	10-19	20-29	30-39	40+	20-29	30-39	40-49	50+	Block	Ret. TD
vs. Georgia Southern	2	1	0	0	0	1	2	0	0	0
at Texas	1	1	0	0	5	1	1	1	0	0
vs. Northwestern State	2	0	0	0	5	1	1	1	0	1
at Vanderbilt	0	2	0	1	5	1	0	2	1	1
vs. Utah State	6	1	0	0	2	3	0	0	0	0
vs. Florida	3	0	2	1	2	1	0	1	0	0
at Mississippi State	5	0	0	0	2	1	0	1	0	0
vs. Auburn	5	2	0	0	3	0	1	0	0	0
at Alabama	8	0	0	0	3	2	0	0	0	0
at Ole Miss	6	1	0	1	2	3	1	2	0	0
vs. Arkansas	1	3	2	1	2	2	0	1	0	0
vs. Texas A&M	5	0	0	0	3	1	0	2	0	0
SEC Championship										
TOTALS	44	11	4	4	34	17	6	11	1	2

OPPONENT BIG PLAYS											
<b>Opponent</b> vs. Georgia Southern	<b>Rushing</b> <b>10-19</b>	<b>20-29</b> 0	<b>30-39</b> 0	<b>40+</b> 0	<b>20-29</b> 0	<b>Passing 30-39</b> 0	<b>40-49</b> 0	<b>50+</b> 0	Special Teams Block	Ret. TD	
at Texas	4	0	0	0	2	1	1	1	0	0	
vs. Northwestern State	0	0	0	0	3	0	0	0	0	0	
at Vanderbilt	1	2	1	2	0	1	0	0	0	0	
vs. Utah State	0	0	0	0	0	1	0	0	0	0	
vs. Florida	6	0	0	0	6	0	0	0	0	0	
at Mississippi State	2	0	0	0	3	1	0	0	0	0	
vs. Auburn	1	0	0	2	0	1	0	0	0	0	
at Alabama	1	0	2	0	7	1	0	2	1	1	
at Ole Miss	6	1	1	3	1	1	0	1	0	0	
vs. Arkansas	4	0	1	0	2	2	0	0	0	0	
vs. Texas A&M	5	1	0	0	0	0	1	0	0	0	
SEC Championship											
TOTALS	31	4	5	7	24	9	2	4	1	1	

SPECIAL TEA	AMS T	ACKLES												
Player	GS	TEXAS	NSU	VANDY	USU	UF	MSU	AUB	UA	ОМ	ARK	TAMU	SEC	TOTALS
Cameron Lewis	0	0	1	0	0	0	1	1	1	1	0	1		6
Lloyd Cole	0	0	0	0	0	0	0	1	1	1	0	0		3
Eric Monroe	1	0	0	0	0	0	0	0	2	0	0	0		3
Aaron Moffitt	0	0	0	0	1	0	1	0	0	0	0	0		2
Tory Carter	0	0	0	0	0	0	1	0	1	0	0	0		2
Racey McMath	0	1	0	0	0	0	0	0	0	0	0	0		1
Carlton Smith	0	0	1	0	0	0	0	0	0	0	0	0		1
Lanard Fournette	0	0	0	1	0	0	0	0	0	0	0	0		1
Micah Baskerville	0	0	0	0	0	0	0	1	0	0	0	0		1
Derrick Dillon	0	0	0	0	0	0	0	1	0	0	0	0		1
Cordale Flott	0	0	0	0	0	0	0	0	1	0	0	0		1
Jontre Kirklin	0	0	0	0	0	0	0	0	0	0	1	0		1
Chris Curry	0	0	0	0	0	0	0	0	0	0	1	0		1

<b>OFFENSIVE LI</b>	NE S	SNAPS PL	AYED											
Player	GS	TEXAS	NSU	VANDY	USU	UF	MSU	AUB	UA	ОМ	ARK	TAMU	SEC	TOTALS
Lloyd Cushenberry	58	71	59	63	87	50	61	91	81	79	41	67		808
Damien Lewis	56	71	58	63	79	50	61	89	81	77	44	67		796
Austin Deculus	56	71	58	63	81	50	59	89	78	0	0	51		656
Adrian Magee	51	71	29	43	52	35	40	66	56	81	47	53		624
Saahdiq Charles	0	72	0	64	0	50	0	89	81	0	0	67		423
Ed Ingram	0	0	0	0	45	15	23	32	27	81	47	24		294
Badara Traore	43	0	25	12	0	0	5	0	0	81	49	21		235
Dare Rosenthal	30	0	38	12	92	0	57	0	0	0	0	0		229
Chasen Hines	22	0	22	36	13	0	0	0	0	3	9	8		113
Donavaughn Campbell	16	0	38	0	0	0	0	0	0	3	5	8		70
Charles Turner	16	0	11	9	0	0	0	0	0	0	0	0		36
Cameron Wire	16	0	11	0	0	0	0	0	0	0	3	3		33
Anthony Bradford	0	0	0	12	0	0	0	0	0	0	3	0		15
Jakori Savage	0	0	6	0	6	0	0	0	0	0	3	8		23
Michael Smith	0	0	0	0	0	0	0	0	0	0	0	3		3

<b>OFFENSIVE LI</b>	NE k	(NOCKD	OWNS											
Player	GS	TEXAS	NSU	VANDY	USU	UF	MSU	AUB	UA	ОМ	ARK	TAMU	SEC	TOTALS
Damien Lewis	5	5	4	1	2	1	0	3	1	5	2	2		31
Adrian Magee	2	1	0	7	0	0	2	2	1	5	0	0		20
Lloyd Cushenberry	1	1	0	1	1	1	2	3	0	3	0	0		13
Ed Ingram	0	0	0	0	1	0	1	2	0	5	2	1		12
Austin Deculus	2	3	0	0	0	2	0	3	0	0	0	0		10
Saahdiq Charles	0	1	0	1	0	2	0	3	0	0	0	2		9
Dare Rosenthal	0	0	2	0	0	0	4	0	0	0	0	0		6
Badara Traore	0	0	0	0	0	0	0	0	0	0	0	2		2
Donavaughn Campbell	0	0	1	0	0	0	0	0	0	0	0	0		1
Cameron Wire	0	0	0	0	0	0	0	0	0	0	0	1		1

<b>TEAM STATIS</b>	TICS				
		LSI	J	(	Орр.
SCORING		584			265
Points Per Game		48.7			22.1
Points Off Turnovers		72			31
FIRST DOWNS		332			224
Rushing		121			72
Passing		191			125
Penalty		20	_		27
RUSHING YARDAGE		2045			1494
Yards gained rushing		2299	)		1853
Yards lost rushing		254			359 406
Rushing Attempts Average Per Rush		413			
Average Per Rush		5.0 170.4	1		3.7
TDs Rushing		29	+		124.5
PASSING YARDAGE		4680	1		2657
Comp-Att-Int			438-7	210_	407-14
Average Per Pass		10.7	430-7	210-	6.5
Average Per Catch		14.0			12.7
Average Per Game		390.	n		221.4
TDs Passing		45	0		19
TOTAL OFFENSE		6725	;		4151
Total Plays		851	,		813
Average Per Play		7.9			5.1
Average Per Game		560.	4		345.9
KICK RETURNS: #-Yard	ls	13-2			13-274
PUNT RETURNS: #-Yar		19-2			7-117
INT RETURNS: #-Yards		14-70			7-82
KICK RETURN AVERAG	E	20.8	-		21.1
PUNT RETURN AVERAG	3E	12.3			16.7
INT RETURN AVERAGE		5.0			11.7
FUMBLES-LOST		10-5			8-4
PENALTIES-Yards		73-7	24		81-616
Average Per Game		60.3			51.3
PUNTS-Yards		37-15	577	73	3-3189
Average Per Punt		42.6			43.7
Net punt average		37.8			38.3
KICKOFFS-Yards		106-	6625	5	1-2621
Average Per Kick		62.5			51.4
Net kick average		39.2			38.2
TIME OF POSSESSION/		29:3			30:28
3RD-DOWN Conversio	ns	71/14	12		54/176
3rd-Down Pct		50%			31%
4TH-DOWN Conversio	ns	4/7			10/25
4th-Down Pct		57%	47		40%
SACKS BY-Yards		30-2	17		27-178
MISC YARDS	· D	0			0
TOUCHDOWNS SCORE		76	1		34
FIELD GOALS-ATTEMP	15	18-2	I		9-12
ON-SIDE KICKS		0-0	21) 070/	(0.4.0)	1-5
RED-ZONE SCORES	MNIC		61) 97%		2) 75% 2) 59%
RED-ZONE TOUCHDOV PAT-ATTEMPTS	CVIV		31) 77% 74) 95%	· ·	2) 59% 1) 97%
ATTENDANCE		7058			345711
Games/Avg Per Game			0842		69142
Neutral Site Games		0/0	JU42	3/	00142
Score by quarters	1st	2nd	3rd	4th OT	Total
LSU	124	197	153	110	584
Opponents	40	71	68	86	265
- 1- 16 - 11 - 11 - 12 - 13 - 13 - 13 - 13 - 13	. •				_00

SULTS				1		
vs Georgia Southern	W	55-3	1-0-0	0-0-0	3:02	97420
@ Texas	W	45-38	2-0-0	0-0-0	3:46	98763
vs Northwestern St.	W	65-14	3-0-0	0-0-0	3:23	100334
@ Vanderbilt	W	66-38	4-0-0	1-0-0	4:02	32048
vs Utah State	W	42-6	5-0-0	1-0-0	3:15	100266
vs Florida	W	42-28	6-0-0	2-0-0	3:18	102321
@ Mississippi St.	W	36-13	7-0-0	3-0-0	3:17	59282
vs Auburn	W	23-20	8-0-0	4-0-0	3:52	102160
@ Alabama	W	46-41	9-0-0	5-0-0	3:42	101821
@ Ole Miss	W	58-37	10-0-0	6-0-0	3:26	53797
vs Arkansas	W	56-20	11-0-0	7-0-0	3:16	101173
vs Texas A&M	W	50-7	12-0-0	8-0-0	3:24	102218
	vs Georgia Southern @ Texas vs Northwestern St. @ Vanderbilt vs Utah State vs Florida @ Mississippi St. vs Auburn @ Alabama @ Ole Miss vs Arkansas	vs Georgia Southern W @ Texas W vs Northwestern St. W @ Vanderbilt W vs Utah State W vs Florida W @ Mississippi St. W vs Auburn W @ Alabama W @ Ole Miss W vs Arkansas W	vs Georgia Southern W 55-3 @ Texas W 45-38 vs Northwestern St. W 65-14 @ Vanderbilt W 66-38 vs Utah State W 42-6 vs Florida W 42-28 @ Mississippi St. W 36-13 vs Auburn W 23-20 @ Alabama W 46-41 @ Ole Miss W 58-37 vs Arkansas W 56-20	vs Georgia Southern         W         55-3         1-0-0           @ Texas         W         45-38         2-0-0           vs Northwestern St.         W         65-14         3-0-0           @ Vanderbilt         W         66-38         4-0-0           vs Utah State         W         42-6         5-0-0           vs Florida         W         42-28         6-0-0           @ Mississippi St.         W         36-13         7-0-0           vs Auburn         W         23-20         8-0-0           @ Alabama         W         46-41         9-0-0           @ Ole Miss         W         58-37         10-0-0           vs Arkansas         W         56-20         11-0-0	vs Georgia Southern         W         55-3         1-0-0         0-0-0           @ Texas         W         45-38         2-0-0         0-0-0           vs Northwestern St.         W         65-14         3-0-0         0-0-0           @ Vanderbilt         W         66-38         4-0-0         1-0-0           vs Utah State         W         42-6         5-0-0         1-0-0           vs Florida         W         42-28         6-0-0         2-0-0           @ Mississippi St.         W         36-13         7-0-0         3-0-0           vs Auburn         W         23-20         8-0-0         4-0-0           @ Alabama         W         46-41         9-0-0         5-0-0           @ Ole Miss         W         58-37         10-0-0         6-0-0           vs Arkansas         W         56-20         11-0-0         7-0-0	vs Georgia Southern         W         55-3         1-0-0         0-0-0         3:02           @ Texas         W         45-38         2-0-0         0-0-0         3:46           vs Northwestern St.         W         65-14         3-0-0         0-0-0         3:23           @ Vanderbilt         W         66-38         4-0-0         1-0-0         4:02           vs Utah State         W         42-6         5-0-0         1-0-0         3:15           vs Florida         W         42-28         6-0-0         2-0-0         3:18           @ Mississippi St.         W         36-13         7-0-0         3-0-0         3:17           vs Auburn         W         23-20         8-0-0         4-0-0         3:52           @ Alabama         W         46-41         9-0-0         5-0-0         3:42           @ Ole Miss         W         58-37         10-0-0         6-0-0         3:26           vs Arkansas         W         56-20         11-0-0         7-0-0         3:16

SCORING									
			PATs	1					
	TD	FGs	Kick	Rush	Rcv	Pass	DXP	Saf	Points
Cade York	0	18-21	70-74	0-0	0	0-0	0	0	124
Ja'Marr Chase	17	0-0	0-0	0-0	1	0-0	0	0	104
Clyde Edwards-Helaire	17	0-0	0-0	0-0	0	0-0	0	0	102
Justin Jefferson	13	0-0	0-0	0-0	0	0-0	0	0	78
Terrace Marshall Jr.	8	0-0	0-0	0-0	0	0-0	0	0	48
Tyrion Davis-Price	6	0-0	0-0	0-0	0	0-0	0	0	36
Racey McMath	3	0-0	0-0	0-0	0	0-0	0	0	18
Joe Burrow	3	0-0	0-0	0-0	0	1-2	0	0	18
John Emery Jr.	3	0-0	0-0	0-0	0	0-0	0	0	18
Derrick Dillon	2	0-0	0-0	0-0	0	0-0	0	0	12
Thaddeus Moss	1	0-0	0-0	0-0	0	0-0	0	0	6
Micah Baskerville	1	0-0	0-0	0-0	0	0-0	0	0	6
Trey Palmer	1	0-0	0-0	0-0	0	0-0	0	0	6
Lanard Fournette	1	0-0	0-0	0-0	0	0-0	0	0	6
Team	0	0-0	0-0	0-0	0	0-0	0	1	2
Total	76	18-21	70-74	0-0	1	1-2	0	1	584
Opponents	34	9-12	30-31	1-1	1	1-2	0	0	265

<b>TOTAL OFFENSE</b>						
	GP	Plays	Rush	Pass	Total	Avg/G
Joe Burrow	12	486	248	4366	4614	384.5
Clyde Edwards-Helaire	12	182	1233	0	1233	102.8
Myles Brennan	8	46	41	314	355	44.4
Tyrion Davis-Price	12	56	260	0	260	21.7
John Emery Jr.	9	36	182	0	182	20.2
Chris Curry	11	17	73	0	73	6.6
Lanard Fournette	4	13	36	0	36	9.0
Adrian Magee	12	0	1	0	1	0.1
Team	10	15	-29	0	-29	-2.9
Total	12	851	2045	4680	6725	560.4
Opponents	12	813	1494	2657	4151	345.9

RUSHING									
	GP	Att	Gain	Loss	Net	Avg	TD	Long	Avg/G
Clyde Edwards-Helaire	12-12	182	1261	28	1233	6.8	16	89	102.8
Tyrion Davis-Price	12-0	56	266	6	260	4.6	6	33	21.7
Joe Burrow	12-12	85	416	168	248	2.9	3	22	20.7
John Emery Jr.	9-0	36	189	7	182	5.1	3	39	20.2
Chris Curry	11-0	17	77	4	73	4.3	0	20	6.6
Myles Brennan	8-0	9	43	2	41	4.6	0	9	5.1
Lanard Fournette	4-0	13	46	10	36	2.8	1	10	9.0
Adrian Magee	12-12	0	1	0	1	0.0	0	0	0.1
Team	10-0	15	0	29	-29	-1.9	0	0	-2.9
Total	12	413	2299	254	2045	5.0	29	89	170.4
Opponents	12	406	1853	359	1494	3.7	12	70	124.5

<b>PASSING</b>								
PASSING	GP	Effic	Cmp-Att-Int	Pct	Yards	TD	Long	Avg/G
Joe Burrow	12-12	203.0	314-401-6	78.3	4366	44	78	363.8
Myles Brennan	8-0	131.6	21-37-1	56.8	314	1	58	39.2
Total	12	196.9	335-438-7	76.5	4680	45	78	390.0
Opponents	12	115.0	210-407-14	51.6	2657	19	85	221.4

RECEIVING							
RECEIVING	GP	No.	Yards	Avg	TD	Long	Avg/G
Justin Jefferson	12-12	81	1092	13.5	13	61	91.0
Ja'Marr Chase	11-11	70	1457	20.8	17	78	132.5
Clyde Edwards-Helaire	12-12	43	338	7.9	1	26	28.2
Thaddeus Moss	11-11	36	423	11.8	1	44	38.5
Terrace Marshall Jr.	9-9	32	456	14.2	8	38	50.7
Racey McMath	11-0	15	264	17.6	3	60	24.0
Derrick Dillon	11-3	11	169	15.4	2	37	15.4
Stephen Sullivan	12-2	11	121	11.0	0	30	10.1
Tyrion Davis-Price	12-0	10	74	7.4	0	18	6.2
John Emery Jr.	9-0	6	60	10.0	0	17	6.7
Jaray Jenkins	6-0	5	67	13.4	0	35	11.2
Lanard Fournette	4-0	5	19	3.8	0	10	4.8
Jontre Kirklin	11-0	2	75	37.5	0	65	6.8
Devonta Lee	11-0	2	27	13.5	0	28	2.5
Chris Curry	11-0	2	14	7.0	0	9	1.3
TK McLendon	3-0	1	12	12.0	0	12	4.0
Tory Carter	8-0	1	7	7.0	0	7	0.9
Trey Palmer	8-0	1	6	6.0	0	6	0.8
Jamal Pettigrew	12-0	1	-1	-1.0	0	0	-0.1
Total	12	335	4680	14.0	45	78	390.0
Opponents	12	210	2657	12.7	19	85	221.4

<b>ALL-PURPOSE</b>								
	GP	Rush	Rcv	PR	KR	IR	Total	Avg/G
Clyde Edwards-Helaire	12	1233	338	0	214	0	1785	148.8
Ja'Marr Chase	11	0	1457	0	0	0	1457	132.5
Justin Jefferson	12	0	1092	0	0	0	1092	91.0
Terrace Marshall Jr.	9	0	456	0	0	0	456	50.7
Thaddeus Moss	11	0	423	0	0	0	423	38.5
Tyrion Davis-Price	12	260	74	0	0	0	334	27.8
Racey McMath	11	0	264	0	0	0	264	24.0
Joe Burrow	12	248	0	0	0	0	248	20.7
John Emery Jr.	9	182	60	0	0	0	242	26.9
Derrick Dillon	11	0	169	0	0	0	169	15.4
Derek Stingley Jr.	12	0	0	146	0	0	146	12.2
Stephen Sullivan	12	0	121	0	0	0	121	10.1
Chris Curry	11	73	14	0	0	0	87	7.9
Trey Palmer	8	0	6	65	11	0	82	10.2
Jontre Kirklin	11	0	75	0	0	0	75	6.8
Micah Baskerville	10	0	0	23	46	0	69	6.9
Jaray Jenkins	6	0	67	0	0	0	67	11.2
Lanard Fournette	4	36	19	0	0	0	55	13.8
Kary Vincent Jr.	12	0	0	0	0	45	45	3.8
Myles Brennan	8	41	0	0	0	0	41	5.1
Devonta Lee	11	0	27	0	0	0	27	2.5
Patrick Queen	12	0	0	0	0	16	16	1.3
TK McLendon	3	0	12	0	0	0	12	4.0
JaCoby Stevens	12	0	0	0	0	9	9	0.8
Tory Carter	8	0	7	0	0	0	7	0.9
Adrian Magee	12	1	0	0	0	0	1	0.1
Jamal Pettigrew	12	0	-1	0	0	0	-1	-0.1
Team	10	-29	0	0	0	0	-29	-2.9
Total	12	2045	4680	234	271	70	7300	608.3
Opponents	12	1494	2657	117	274	82	4624	385.3

<b>PUNT RETU</b>	RNS				
	No.	Yards	Avg	TD	Long
Derek Stingley Jr.	15	146	9.7	0	32
Trey Palmer	3	65	21.7	1	54
Micah Baskerville	1	23	23.0	1	0
Total	19	234	12.3	2	54
Opponents	7	117	16.7	1	77

<b>INTERCEPTI</b>	IONS				
	No.	Yards	Avg	TD	Long
Derek Stingley Jr.	4	0	0.0	0	0
Kary Vincent Jr.	3	45	15.0	0	40
JaCoby Stevens	3	9	3.0	0	9
Grant Delpit	2	0	0.0	0	0
Patrick Queen	1	16	16.0	0	16
Kristian Fulton	1	0	0.0	0	0
Total	14	70	5.0	0	40
Opponents	7	82	11.7	1	47

<b>Yards</b> 214	Avg	TD	Long
214	01.4		_09
	21.4	0	38
11	11.0	0	11
0	0.0	0	0
46	46.0	0	46
245	22.3	0	46
274	21.1	0	32
	0 46 <b>245</b>	0 0.0 46 46.0 <b>245 22.3</b> <b>274 21.1</b>	0 0.0 0 46 46.0 0 245 22.3 0 274 21.1 0

	No.	Yards	Avg	TD	Long
Patrick Queen	1	10	10.0	0	10
Rashard Lawrence	1	1	1.0	0	1
Total	2	11	5.5	0	10
Opponents	1	2	2.0	1	2

PUNTING										
	No.	Yards	Avg	Long	ТВ	FC	120	50+	Blkd	
Zach Von Rosenberg	37	1577	42.6	57	3	15	18	10	0	
Total	37	1577	42.6	57	3	15	18	10	0	
Opponents	73	3189	43.7	74	8	22	19	17	1	

KICKUF	<u> </u>								
	No.	Yards	Avg	ТВ	ОВ	Retn	Net	YdLn	
Avery Atkins	106	6625	62.5	88	1				
Total	106	6625	62.5	88	1	21.1	39.2	25	
Opponents	51	2621	51.4	16	1	20.8	38.2	26	

# FIELD GOALS FIELD GOALS FIELD GOALS Md-Att Pct 01-19 20-29 30-39 40-49 50-99 Long Blkd

18-21 85.7 0-0 7-7 4-4 4-6 3-4 52 0

FG SEQUENC	CE	
	LSU	Opponents
Georgia Southern	(39),(48)	(47)
Texas	(36),(33),(40)	(47)
Northwestern St.	(26)	34
Vanderbilt	(25)	(41)
Utah St.	53	(30),(47)
Florida	44	-
Mississippi State	(20),(23),(25)	-
Auburn	(20)	(30),(23)
Alabama	(40),(45)	-
Ole Miss	48,(33),(27),(52)	38
Arkansas	-	(24),(47),45

Texas A&M (51),(50) -Numbers in (parentheses) indicate field goal was made.

Cade York

DI	EFFENSIVE LE <i>F</i>	DERS													
			Tack	les			Sacks	Pas	s Defer	ise		Fum	oles	BII	kd
		GP	Solo	Ast	Total	TFL-Yds	No-Yds	Int-Yds	BU	PD	Qbh	Rcv-Yds	FF	Kick	Sa
6	Jacob Phillips	12-12	43	52	95	7.0-21	1.0-11		1	1	3		1		
3	JaCoby Stevens	12-12	40	35	75	8.5-42	5.0-28	3-9	5	8	2				
8	Patrick Queen	12-9	24	39	63	7.0-37	1.5-20	1-16	2	3	1	1-10			
7	Grant Delpit	11-11	30	23	53	2.0-3		2-0	6	8	1	1-0			
18	K'Lavon Chaisson	10-10	22	26	48	10.5-68	3.5-36		1	1	5		1		
35	Damone Clark	12-2	14	30	44	4.0-33	3.5-32								
92	Neil Farrell Jr.	12-3	14	28	42	6.5-17	3.0-12		1	1	4		1		
5	Kary Vincent Jr.	12-8	27	11	38	2.0-4		3-45	7	10					
72	Tyler Shelvin	12-11	12	24	36	3.0-5			2	2	1				
1	Kristian Fulton	12-12	20	10	30			1-0	11	12					
24	Derek Stingley Jr.	12-12	24	5	29	1.0-3		4-0	14	18					
45	Michael Divinity Jr.	5-3	16	7	23	4.0-26	3.0-24	1.			3		1		
90	Rashard Lawrence	9-8	8	11	19	4.0-25	2.5-19		3	3	1	1-1	1		
91	Breiden Fehoko	12-4	8	9	17	6.0-20	0.5-5	1.	1	1	2				
31	Cameron Lewis	12-0	6	11	17	0.5-3	0.5-3	1.	2	2					
97	Glen Logan	9-8	5	12	17	1.5-2	1.0-1	1.	2	2	2				
62	Siaki Ika	10-0	5	10	15	1.5-3		1.	-						
23	Micah Baskerville	10-0	10	5	15	4.0-10	1.0-1	1.	1	1				1	
25	Cordale Flott	11-1	9	5	14			1.	4	4	1				
46	Andre Anthony	8-2	4	5	9	1.0-2	1.0-2	1.	1	1					
43	Ray Thornton	11-0	3	6	9			i.		•	1	1-0	· ·		
14	Mo Hampton Jr.	10-1	5	4	9	•			1	1		1.0			
9	Marcel Brooks	9-0	2	6	8	1.5-13	1.5-13	1:		•	3				
93	Justin Thomas	5-1	6	2	8	2.0-8	1.0-7		<u> </u>						
94	Joseph Evans	4-1	2	5	7	2.0 0			<u> </u>						
11	Eric Monroe	9-0	5	1	6	1.0-1		†:			<u> </u>	<u> </u>	<u> </u>	<u> </u>	
16	Jay Ward	10-0	3	1	4	1.0 1	•	†:	1	1	1		· ·		
49	Travez Moore	2-0	2	1	3	0.5-3	0.5-3	†:	<u> </u>						
34	Lloyd Cole	12-0	2	1	3	0.0 0	0.0 0	†:				<u> </u>	<u> </u>	· ·	
4S	Todd Harris Jr.	3-1	3	<u>'</u>	3	1.0-4		i .		· ·	· ·		· ·		
42	Aaron Moffitt	12-0	1	1	2			i .	· ·	· · ·	· ·		· ·		
44	Tory Carter	8-0	1	1	2	· · · · · · · · · · · · · · · · · · ·				•			· ·		
13	Jontre Kirklin	11-0	1	1	2										
58	Jared Small	4-0		1	1	•				•			•		
2	Justin Jefferson	12-12	1	<u>'</u>	1	•				· · ·			•		
19	Derrick Dillon	11-3	1		1	•			•		•	•			
19	Ja'Marr Chase	11-11	1	•	1	•			•	•	•		•		
80	Jamal Pettigrew	12-0	-	1	1	•			•	•	•		•	· ·	
68	Damien Lewis	12-12	1		1	•	•		•	•	•	•	•		
41	Carlton Smith	6-0		1	1	•	•		•	•	•		•		
17	Racey McMath	11-0	1		1	•				•	•		•		
9	Joe Burrow	12-12	1	•	1	•	•		•	•	•	•	•		
9 27	Lanard Fournette	4-0	1	•	1	•			•		•		•		
											•				
10	Stephen Sullivan	12-2	1	. 1	1	•			•		•				
24	Chris Curry	11-0		1	11	•			•		•				
TM	Team	10-0													
Tota		12-0	385	392	777	80-353	30-217	14-70	66	80	31	4-11	5	1	
Opp	onents	12-0	439	482	921	61-247	27-178	7-82	38	45	19	5-2	8	1	

TACKLES														
(UT-AT-TOT)	TOTALS	GS	TEXAS	NSU	VANDY	USU	UF	MSU	AU	UA	ОМ	ARK	TAMU	BOWL
Jacob Phillips LB	43-52-95	3-7-10	6-1-7	3-5-8	6-4-10	2-3-5	4-5-9	5-3-8	2-5-7	2-5-7	5-6-11	5-7-12	0-1-1	
JaCoby Stevens DB	40-35-75	3-4-7	7-1-8	1-1-2	1-4-5	0-1-1	4-4-8	4-4-8	6-4-10	4-3-7	3-6-9	6-2-8	1-1-2	
Patrick Queen LB	24-39-63	0-2-2	1-5-6	0-4-4	0-2-2	5-1-6	5-1-6	2-1-3	3-4-7	4-3-7	0-9-9	2-5-7	2-2-4	
Grant Delpit	30-23-53	2-2-4	3-0-3	1-2-3	4-2-6	2-1-3	6-2-8	5-6-11	2-3-5	2-0-2	1-4-5	DNP	2-1-3	
K. Chaisson LB	22-26-48	1-4-5	4-1-5	DNP	DNP	1-0-1	5-3-8	0-2-2	2-4-6	5-5-10	0-1-1	1-3-4	3-3-6	
Damone Clark LB	14-30-44	1-8-9	1-2-3	2-4-6	2-2-4	0-1-1	1-2-3	2-1-3	1-0-1	1-0-1	0-3-3	1-5-6	2-2-4	
Neil Farrell DE	14-28-42	2-6-8	0-1-2	0-6-6	2-2-4	1-2-3	1-3-4	1-2-3	1-1-2	2-0-2	2-3-5	1-2-3	1-0-1	
Kary Vincent CB	27-11-38	0-1-1	4-1-5	4-2-6	1-1-2	1-0-1	1-0-1	7-1-8	1-1-2	2-0-2	2-2-4	2-0-2	2-2-4	
Tyler Shelvin NG	12-24-36	1-5-6	2-0-2	1-2-3	2-2-4	0-1-1	1-2-3	0-2-2	1-4-5	0-3-3	2-2-4	1-1-2	1-0-1	
Kristian Fulton CB	20-10-30	1-0-1	4-0-4	-	4-1-5	2-1-3	4-0-4	1-2-3	0-1-1	1-1-2	0-2-2	1-1-2	2-1-3	
Derek Stingley CB	24-5-29	-	3-0-3	1-1-2	5-0-5	2-0-2	5-1-6	-	3-1-4	1-0-1	0-1-1	2-0-2	2-1-3	
M. Divinity LB	16-7-23	DNP	8-2-10	DNP	0-1-1	DNP	1-2-3	3-1-4	4-1-4	DNP	DNP	DNP	DNP	
R. Lawrence DE	8-11-19	1-0-1	1-0-1	DNP	DNP	DNP	-	1-2-3	0-2-2	1-3-4	2-1-3	1-3-4	1-0-1	
Breiden Fehoko DE	8-9-17	-	-	0-2-2	2-2-4	3-0-3	0-1-1	1-1-2	0-1-1	-	-	1-1-2	1-1-2	
Cameron Lewis DB	6-11-17	1-0-1	-	1-4-5	1-0-1	-	1-0-1	0-2-2	0-1-1	1-1-2	0-1-1	0-2-2	1-0-1	
Glen Logan DE	5-12-17	0-3-3	1-2-3	DNP	DNP	DNP	2-0-2	0-1-1	1-2-3	-	0-3-3	-	1-1-2	
M. Baskerville LB	10-5-15	DNP	DNP	1-1-2	1-0-1	2-0-2	1-0-1	0-2-2	1-1-2	-	2-0-2	0-1-1	2-0-2	
Siaki Ika	5-10-15	1-0-1	DNP	1-1-2	DNP	1-1-2	1-0-1	0-1-1	-	0-1-1	1-2-3	0-3-3	0-1-1	
Cordale Flott CB	9-5-14	-	1-1-2	-	1-1-2	1-0-1	DNP	-	-	2-1-3	3-2-5	1-0-1	-	
Mo Hampton Jr. DB	5-4-9	-	DNP	-	-	1-0-1	-	-	-	-	DNP	3-3-6	1-1-2	
Ray Thornton LB	3-6-9	1-1-2	-	0-1-1	-	DNP	-	-	-	-	0-2-2	2-2-4	-	
Andre Anthony LB	4-5-9	1-1-2	1-0-1	1-2-3	1-1-2	0-1-1	DNP	DNP	DNP	DNP	-	-	-	
Marcel Brooks S	2-6-8	DNP	0-1-1	DNP	-	DNP	1-0-1	1-0-1	-	-	0-3-3	-	0-2-2	
Justin Thomas DE	6-2-8	DNP	1-0-1	DNP	1-1-2	4-0-4	-	0-1-1	DNP	DNP	DNP	DNP	DNP	
Joseph Evans DL	2-5-7	0-1-1	DNP	1-1-2	0-2-2	1-1-2	DNP	DNP	DNP	DNP	DNP	DNP	DNP	
Eric Monroe DB	5-1-6	1-0-1	-	1-1-2	-	1-0-1	-	-	-	2-0-2	DNP	DNP	DNP	
Jay Ward CB	3-1-4	DNP	DNP	-	-	-	1-0-1	1-0-1	-	1-0-1	-	0-1-1	-	
Todd Harris DB	3-0-3	1-0-1	1-0-1	1-0-1	DNP	DNP	DNP	DNP	DNP	DNP	DNP	DNP	DNP	
Travez Moore DE	2-1-3	DNP	DNP	2-1-3	-	DNP	DNP	DNP	DNP	DNP	DNP	DNP	DNP	
Lloyd Cole CB	2-1-3	-	-	-	-	-	-	-	1-0-1	1-0-1	0-1-1	-	-	
Jontre Kirklin	1-1-2	-	-	-	-	-	DNP	-	-	-	-	0-1-1	1-0-1	
Aaron Moffitt	1-1-2	-	-	-	-	1-0-1	-	0-1-1	-	-	-	-	-	
Tory Carter	1-1-2	-	-	-	DNP	DNP	-	1-0-1	-	0-1-1	-	DNP	DNP	
La. Fournette	1-0-1	-	-	-	1-0-1	DNP	DNP	DNP	DNP	DNP	DNP	DNP	DNP	
Steph. Sullivan	1-0-1	-	-	1-0-1	-	-	-	-	-	-	-	-	-	
Damien Lewis	1-0-1	-	1-0-1	-	-	-	-	-	-	-	-	-	-	
Racey McMath	1-0-1	-	1-0-1	DNP	-	-	-	-	-	-	-	-	-	
Joe Burrow	1-0-1	-	-	-	-	-	-	-	-	1-0-1	-	-	-	
Ja'Marr Chase	1-0-1	-	-	DNP	-	-	-	-	1-0-1	-	-	-	-	
Jared Small LB	0-1-1	0-1-1	-	-	DNP	DNP	DNP	DNP	DNP	DNP	DNP	-	DNP	
Chris Curry	0-1-1	-	-	DNP	-	-	-	-	-	-	-	0-1-1	-	
Jamal Pettigrew	0-1-1	-	-	-	-	-	-	-	-	0-1-1	-	-	-	

<b>TACKLES FOR</b>	LOSS													
	TOTALS	GS	TEXAS	NSU	VANDY	USU	UF	MSU	AU	UA	ОМ	ARK	TAMU	BOWL
K. Chaisson LB	8-10.5	-	1.0-12	DNP	DNP	-	3.0-12	-	0.5-1	3.5-23	-	1.0-5	1.5-15	
JaCoby Stevens DB	7-8.5	0.5-2	1.0-1	-	-	-	-	1.0-1	-	1.5-3	0.5-1	4.0-34	-	
Patrick Queen LB	5-7.0	-	0.5-1	-	-	3.0-13	-	1.0-1	-	0.5-4	1.0-2	-	1.0-16	
Jacob Phillips LB	6-7.0	-	-	-	3.0-4	-	-	-	1.0-11	0.5-1	-	2.5-5	-	
Neil Farrell DE	5-6.5	1.0-2	-	0.5-1	1.0-1	1.5-7	-	-	-	-	1.5-3	-	1.0-3	
Breiden Fehoko DE	5-6.0	-	-	0.5-1	2.5-11	1.0-1	-	1.0-6	-	-	-	1.0-1	-	
M. Baskerville LB	4-4.0	DNP	DNP	-	-	2.0-2	-	-	-	-	1.0-2	-	1.0-6	
M. Divinity LB	4-4.0	DNP	1.0-12	DNP	-	DNP	-	2.0-7	1.0-7	DNP	DNP	DNP	DNP	
Damone Clark LB	3-4.0	-	-	-	1.5-11	0.5-1	-	-	1.0-14	-	-	-	1.0-7	
R. Lawrence DE	3-4.0	1.0-12	-	DNP	DNP	DNP	-	-	-	0.5-5	-	1.5-6	1.0-2	
Tyler Shelvin NG	2-3.0	1.0-2	-	-	-	-	1.0-2	-	0.5-0	-	0.5-1	-	-	
Kary Vincent CB	2-2.0	-	-	-	-	1.0-2	-	-	-	-	-	1.0-2	-	
Justin Thomas DE	2-2.0	DNP	-	DNP	1.0-7	1.0-1	-	-	DNP	DNP	DNP	DNP	DNP	
Grant Delpit	1-2.0	1.5-3	-	-	-	-	-	-	-	-	0.5-0	DNP	-	
Glen Logan DE	1-1.5	-	1.5-2	DNP	DNP	DNP	-	-	-	-	-	-	-	
Marcel Brooks S	1-1.5	DNP	-	DNP	-	DNP	1.0-8	-	-	-	-	-	0.5-5	
Siaki Ika	1-1.5	-	DNP	1.0-2	DNP	-	-	-	-	0.5-1	-	-	-	
Todd Harris DB	1-1.0	-	1.0-4	-	DNP	DNP	DNP	DNP	DNP	DNP	DNP	DNP	DNP	
Derek Stingley CB	1-1.0	-	-	-	-	-	-	-	-	-	-	-	1.0-3	
Eric Monroe DB	1-1.0	-	-	1.0-1	-	-	-	-	-	-	DNP	DNP	DNP	

PASSING							
#9 Joe Burrow	Comp-Att-Int	Pct	Yards	TD	Long	Sack-Yds	Effic
Georgia Southern	23-27-0	85.2	278	5	44	0-0	232.79
Texas	31-39-1	79.5	471	4	61	4-25	209.65
Northwestern St.	21-24-1	87.5	373	2	65	1-5	237.22
Vanderbilt	25-34-0	73.5	398	6	64	2-20	230.09
Utah St.	27-38-1	71.1	344	5	39	2-9	185.25
Florida	21-24-0	87.5	293	3	54	0-0	231.30
Mississippi State	25-32-0	78.1	327	4	60	3-22	205.21
Auburn	32-42-1	76.2	321	1	45	3-16	143.49
Alabama	31-39-0	79.5	393	3	35	5-37	189.52
Ole Miss	32-42-2	76.2	489	5	61	3-15	203.75
Arkansas	23-28-0	82.1	327	3	50	0-0	215.60
Texas A&M	23-32-0	71.9	352	3	78	3-19	195.21
TOTALS	314-401-6	78.3	4366	44	78	26-168	202.98
#15 Myles Brennan	Comp-Att-Int	Pct	Yards	TD	Long	Sack-Yds	Effic
Georgia Southern	7-12-0	58.3	72	0	32	0-0	108.73
Northwestern St.	8-9-0	88.9	115	0	35	0-0	196.22
Vanderbilt	1-4-1	25.0	20	0	20	0-0	17.00
Utah St.	1-1-0	100.0	9	0	9	0-0	175.60
Mississippi State	0-3-0	0.0	0	0	0	0-0	0.00
Arkansas	2-4-0	50.0	25	0	16	0-0	102.50
Texas A&M	2-4-0	50.0	73	1	58	0-0	285.80
TOTALS	21-37-1	56.8	314	1	58	0-0	131.56

RUSHING														
	no-yds/td	GS	TEXAS	NSU	VANDY	USU	UF	MSU	AU	UA	ОМ	ARK	TAMU	BOWL
C. EdHelaire RB	182-1233/16	9-45/1	15-87/1	13-50/2	14-106/1	14-72/0	13-134/2	11-53/0	26-136/1	20-103/3	23-172/1	6-188/3	18-87/1	
Ty Davis-Price RB	56-260/6	5-11/0	1-0/0	7-29/2	4-19/0	11-53/0	3-40/1	6-49/0	4-22/0	3-4/0	3-8/1	2-1/1	7-24/1	
Joe Burrow QB	85-248/3	1-2/0	9-8/0	7-30/1	220/0	10-42/1	6-43/0	411/0	13-31/1	14-64/0	9-26/0	4-24/0	6-9/0	
John Emery Jr. RB	36-182/3	6-20/0	DNP	32/1	9-51/1	8-45/0	1-2/0	21/0	DNP	DNP	3-21/0	2-42/1	2-4/0	
Chris Curry RB	17-73/0	2-23/0	0-0/0	DNP	4-10/0	6-24/0	0-0/0	0-0/0	0-0/0	0-0/0	0-0/0	1-1/0	4-15/0	
Myles Brennan QB	9-41/0	3-3/0	DNP	1-9/0	2-14/0	2-11/0	DNP	0-0/0	DNP	DNP	0-0/0	1-4/0	0-0/0	
La. Fournette RB	13-36/1	6-19/1	3-9/0	3-7/0	1-1/0	DNP	DNP	DNP	DNP	DNP	DNP	DNP	DNP	
Team	1529/0	11/0	12/0	11/0	0-0/0	DNP	11/0	24/0	32/0	35/0	12/0	DNP	211/0	

RECEIVING														
	no-yds/td	GS	TEXAS	NSU	VANDY	USU	UF	MSU	AU	UA	ОМ	ARK	TAMU	BOWL
Ja'Marr Chase WR	70-1457/17	2-21/1	8-147/0	DNP	10-229/4	3-54/1	7-127/2	5-48/1	8-123/0	6-140/1	8-227/3	6-144/2	7-197/2	
Just. Jefferson WR	81-1092/13	5-87/1	9-163/3	5-124/0	2-18/1	9-155/2	10-123/1	8-89/1	7-60/0	7-79/0	9-112/2	4-27/1	6-55/1	
T. Marshall WR	32-456/8	4-31/3	6-123/1	6-75/2	4-75/0	DNP	DNP	DNP	2-29/1	2-45/1	4-32/0	1-12/0	3-34/0	
Thaddeus Moss TE	36-423/1	2-61/0	1-15/0	DNP	0-0/0	5-39/1	3-38/0	3-48/0	7-45/0	6-46/0	5-63/0	4-68/0	0-0/0	
C. EdHelaire RB	43-338/1	4-31/0	4-15/0	0-0/0	1-1/0	1-12/0	0-0/0	2-15/0	7-51/0	9-77/1	4-22/0	7-65/0	4-49/0	
Racey McMath WR	15-264/3	0-0/0	1-5/0	DNP	5-48/1	1-9/0	0-0/0	3-76/1	0-0/0	0-0/0	1-32/0	2-27/0	2-67/1	
Derrick Dillon WR	11-169/2	1-32/0	0-0/0	3-41/0	0-0/0	4-42/1	0-0/0	1-37/1	0-0/0	0-0/0	DNP	0-0/0	2-17/0	
Steph. Sullivan TE	11-121/0	0-0/0	0-0/0	4-51/0	3-48/0	1-8/0	1-5/0	2-9/0	0-0/0	0-0/0	0-0/0	0-0/0	0-0/0	
Jontre Kirklin WR	2-75/0	0-0/0	0-0/0	2-75/0	0-0/0	0-0/0	DNP	0-0/0	0-0/0	0-0/0	0-0/0	0-0/0	0-0/0	
Ty Davis-Price RB	10-74/0	2-24/0	0-0/0	2-20/0	11/0	0-0/0	0-0/0	1-5/0	1-13/0	1-6/0	1-1/0	0-0/0	1-6/0	
Jaray Jenkins WR	5-67/0	0-0/0	DNP	5-67/0	0-0/0	0-0/0	DNP	0-0/0	DNP	DNP	DNP	0-0/0	DNP	
John Emery Jr. RB	6-60/0	1-17/0	DNP	0-0/0	0-0/0	4-34/0	0-0/0	0-0/0	DNP	DNP	0-0/0	1-9/0	0-0/0	
Devonta Lee WR	2-27/0	11/0	0-0/0	1-28/0	DNP	0-0/0	0-0/0	0-0/0	0-0/0	0-0/0	0-0/0	0-0/0	0-0/0	
La. Fournette RB	5-19/0	3-16/0	2-3/0	0-0/0	0-0/0	DNP	DNP	DNP	DNP	DNP	DNP	DNP	DNP	
Chris Curry RB	2-14/0	2-14/0	0-0/0	DNP	0-0/0	0-0/0	0-0/0	0-0/0	0-0/0	0-0/0	0-0/0	0-0/0	0-0/0	
TK McLendon TE	1-12/0	1-12/0	0-0/0	DNP	0-0/0	DNP	DNP	DNP	DNP	DNP	DNP	DNP	DNP	
Tory Carter FB	1-7/0	0-0/0	0-0/0	1-7/0	DNP	DNP	0-0/0	0-0/0	0-0/0	0-0/0	0-0/0	DNP	DNP	
Trey Palmer WR	1-6/0	1-6/0	DNP	0-0/0	0-0/0	0-0/0	0-0/0	0-0/0	DNP	DNP	DNP	0-0/0	0-0/0	
Jamal Pettigrew TE	11/0	11/0	0-0/0	0-0/0	0-0/0	0-0/0	0-0/0	0-0/0	0-0/0	0-0/0	0-0/0	0-0/0	0-0/0	

TEAM STATISTICS																						
			Rus	hing			Receiv	ing		Pass	ing			Kick Ret					Pun	t Re	t	tot
Date	Opponent	no.	, , , , , ,				yds	td	lg	c-a-i	yds	td	lg	no.	yds	td	lg	no	. yds	td	lg	off
Aug 31, 2019	GEORGIA SOUTHERN	33	122	2	20	30	350	5	44	30-39-0	350	5	44	0	0	0	0	4	52	0	32	472
Sep 07, 2019	at Texas	29	102	1	24	31	471	4	61	31-39-1	471	4	61	0	0	0	0	1	11	0	11	573
Sep 14, 2019	NORTHWESTERN ST.	35	122	6	13	29	488	2	65	29-33-1	488	2	65	3	76	0	31	4	108	1	54	610
Sep 21, 2019	at Vanderbilt	36	181	2	46	26	418	6	64	26-38-1	418	6	64	2	68	0	46	4	25	1	1	599
Oct 05, 2019	UTAH ST.	51	248	1	21	28	353	5	39	28-39-1	353	5	39	1	38	0	38	1	10	0	10	601
Oct 12, 2019	FLORIDA	24	218	3	57	21	293	3	54	21-24-0	293	3	54	1	20	0	20	0	0	0	0	511
Oct 19, 2019	at Mississippi State	25	86	0	19	25	327	4	60	25-35-0	327	4	60	2	24	0	22	1	2	0	2	413
Oct 26, 2019	AUBURN	46	187	2	26	32	321	1	45	32-42-1	321	1	45	0	0	0	0	2	7	0	7	508
Nov 09, 2019	at Alabama	40	166	3	19	31	393	3	35	31-39-0	393	3	35	1	19	0	19	2	19	0	11	559
Nov 16, 2019	at Ole Miss	39	225	2	49	32	489	5	61	32-42-2	489	5	61	1	0	0	0	0	0	0	0	714
Nov 23, 2019	ARKANSAS	16	260	5	89	25	352	3	50	25-32-0	352	3	50	0	0	0	0	0	0	0	0	612
Nov 30, 2019	TEXAS A&M	39	128	2	18	25	425	4	78	25-36-0	425	4	78	2	26	0	15	0	0	0	0	553
LSU		413	2045	29	89	335	4680	45	78	335-438-7	4680	45	78	13	271	0	46	19	234	2	54	6725
Opponent		406	1494	12	70	210	2657	19	85	210-407-14	2657	19	85	13	274	0	32	7	117	1	77	4151

Games: 12 Avg/rush: 5.0 Avg/catch: 14.0 Pass effic: 196.95 KR avg: 20.8 PR avg: 12.3 All purpose avg/game: 608.3 Total offense avg/gm: 560.4

			Ta	ckles			Sac	ks	F	umb	le		Pass D	efense		blkd	P/	AT At	temp	ots		off	
Date	Opponent	solo	ast	total	tfl	yds	no.	yds	ff	fr	yds	no.	. yds	qbh	brup	kick	kick	1 2	ush	rcv	saf	t/o	pts
Aug 31, 2019	GEORGIA SOUTHERN	21	46	67	5.0	21	2.0	14	2	2	10	0	0	1	2	0	7-7	(	)	0	0	14	55
Sep 07, 2019	at Texas	51	18	69	7.0	34	5.0	28	1	0	0	0	0	3	5	0	4-4	(	)	1	0	0	45
Sep 14, 2019	NORTHWESTERN ST.	23	42	65	4.0	11	1.0	6	0	0	0	0	0	0	9	0	8-9	(	)	0	0	0	65
Sep 21, 2019	at Vanderbilt	35	28	63	9.0	34	3.0	23	0	0	0	2	0	3	9	1	9-9	(	)	0	0	0	66
Oct 05, 2019	UTAH ST.	31	14	45	10.0	27	2.0	8	0	0	0	3	5	1	2	0	6-6	(	)	0	0	14	42
Oct 12, 2019	FLORIDA	45	26	71	5.0	22	2.0	17	0	0	0	1	0	5	9	0	6-6	(	)	0	0	7	42
Oct 19, 2019	at Mississippi State	35	36	71	5.0	15	2.0	6	1	1	1	2	9	4	4	0	3-4	(	)	0	0	10	36
Oct 26, 2019	AUBURN	31	36	67	4.0	33	3.0	32	0	0	0	1	0	3	3	0	2-3	(	)	0	0	0	23
Nov 09, 2019	at Alabama	33	28	61	7.0	37	1.0	9	0	1	0	1	16	5	6	0	4-5	(	)	0	0	14	46
Nov 16, 2019	at Ole Miss	24	54	78	5.0	9	0.0	0	0	0	0	1	40	0	4	0	7-7	(	)	0	0	3	58
Nov 23, 2019	ARKANSAS	30	44	74	11.0	53	3.0	26	0	0	0	0	0	1	6	0	8-8	(	)	0	0	0	56
Nov 30, 2019	TEXAS A&M	26	20	46	8.0	57	6.0	48	1	0	0	3	0	5	7	0	6-6	(	)	0	1	10	50
LSU		385	392	777	80.0		30.0	217	5	4	11	14	70	31	66	1	70-7		)	1	1	72	584
Opponent		439	482	921	61.0	247	27.0	178	8	5	2	7	82	19	38	1	30-3	1 1	ı	1	0	31	265
										•	_		-				,						
									, ,	Ū	-	1 -	02										
							Pu	nting						F	ield G						koff		
Date	Opponent		no.	yds	av	_	Pu: long	nting blkd	tb	fo	: 50		in20	m-a	ield G	g blk	d	no.	yds	a	avg	tl	
Aug 31, 2019	GEORGIA SOUTHERN		3	155	51	.7	Pur long 53	nting blkd	<b>tb</b> 0	<b>f</b> o				<b>m-a</b> 2-2	ield Gor lor 48	ng blk	kd	<b>no.</b> 10	650	6	avg 65.0	<b>t</b> l	0
Aug 31, 2019 Sep 07, 2019	GEORGIA SOUTHERN at Texas		3	155 96	51 48	.7 3.0	Pur long 53 52	nting blkd 0 0	<b>tb</b> 0 0	<b>fo</b> 1	<b>5</b> 0 3 1		in20	m-a 2-2 3-3	Field G lor 48 40	0 0	kd	<b>no.</b> 10 9	650 585	6	<b>avg</b> 65.0 65.0	<b>tl</b> 9	0
Aug 31, 2019 Sep 07, 2019 Sep 14, 2019	GEORGIA SOUTHERN at Texas NORTHWESTERN ST.		3 2 1	155 96 36	51 48 36	.7 3.0 5.0	Pui long 53 52 36	nting blkd 0 0	<b>tb</b> 0 0	fo 1 1 0	<b>5</b> 6 3 1 0		in20 3 1	m-a 2-2 3-3 1-1	Field G lor 48 40 26	0 0 0	kd	<b>no.</b> 10 9	650 585 690	6	55.0 55.0 65.0	tl 9 9	0 0 0
Aug 31, 2019 Sep 07, 2019 Sep 14, 2019 Sep 21, 2019	GEORGIA SOUTHERN at Texas NORTHWESTERN ST. at Vanderbilt		3 2 1 5	155 96 36 211	51 48 36 42	.7 3.0 5.0	Pui long 53 52 36 56	blkd 0 0 0	<b>tb</b> 0 0	fo 1 1 0 2	50 3 1 0 2		in20 3 1 1 2	m-a 2-2 3-3 1-1 1-1	Field G lor 48 40 26 25	0 0 0 0	kd	<b>no.</b> 10 9 11	650 585 690 715	6	65.0 65.0 62.7 65.0	tl 9 9 9 1	0 0 0 0
Aug 31, 2019 Sep 07, 2019 Sep 14, 2019 Sep 21, 2019 Oct 05, 2019	GEORGIA SOUTHERN at Texas NORTHWESTERN ST. at Vanderbilt UTAH ST.		3 2 1 5 2	155 96 36 211 91	51 48 36 42 45	.7 3.0 5.0 2.2 5.5	Pui long 53 52 36 56 55	nting blkd 0 0 0 0	<b>tb</b> 0 0 0 0 1	fo 1 1 0 2	5 50 3 1 0 2 1		in20 3 1 1 2	m-a 2-2 3-3 1-1 1-1 0-1	Field G lor 48 40 26 25 0	0 0 0 0 0	ad	<b>no.</b> 10 9 11 11	650 585 690 715 455	6 6 6	65.0 65.0 62.7 65.0 65.0	tl 9 9 9 1	0 0 0 0 0
Aug 31, 2019 Sep 07, 2019 Sep 14, 2019 Sep 21, 2019 Oct 05, 2019 Oct 12, 2019	GEORGIA SOUTHERN at Texas NORTHWESTERN ST. at Vanderbilt UTAH ST. FLORIDA		3 2 1 5 2 2	155 96 36 211 91 81	51 48 36 42 45 40	.7 3.0 5.0 2.2 5.5	Pui long 53 52 36 56 55 49	blkd 0 0 0 0 0	<b>tb</b> 0 0 0 1 0	for 1 1 0 2 1 1	5 50 3 1 0 2 1 0		in20 3 1 1 2 1 2	m-a 2-2 3-3 1-1 1-1 0-1 0-1	Field G lor 48 40 26 25 0	0 0 0 0 0 0	cd	<b>no.</b> 10 9 11 11 7	650 585 690 715 455 455	66	55.0 65.0 62.7 65.0 65.0 65.0	tl 9 9 9 1 6 7	0 0 0 0 0
Aug 31, 2019 Sep 07, 2019 Sep 14, 2019 Sep 21, 2019 Oct 05, 2019 Oct 12, 2019 Oct 19, 2019	GEORGIA SOUTHERN at Texas NORTHWESTERN ST. at Vanderbilt UTAH ST. FLORIDA at Mississippi State		3 2 1 5 2 2 5	155 96 36 211 91 81 233	51 48 36 42 45 40 46	.7 8.0 6.0 2.2 6.5 0.5	Pullong 53 52 36 56 55 49 57	nting blkd 0 0 0 0 0 0	<b>tb</b> 0 0 0 0 1	for 1 1 0 2 1 1 1 1	50 3 1 0 2 1 0 2		in20 3 1 1 2 1 2 2	m-a 2-2 3-3 1-1 1-1 0-1 0-1 3-3	Field G lor 48 40 26 25 0 0 25	0 0 0 0 0 0 0	d	<b>no.</b> 10 9 11 11 7 7	650 585 690 715 455 455 518	6 6 6 6 6	55.0 65.0 65.0 65.0 65.0 65.0 65.0 64.8	tl 9 9 9 11 6 7	0 0 0 0 0 0
Aug 31, 2019 Sep 07, 2019 Sep 14, 2019 Sep 21, 2019 Oct 05, 2019 Oct 12, 2019 Oct 19, 2019 Oct 26, 2019	GEORGIA SOUTHERN at Texas NORTHWESTERN ST. at Vanderbilt UTAH ST. FLORIDA at Mississippi State AUBURN		3 2 1 5 2 2 5 6	155 96 36 211 91 81 233 229	51 48 36 42 45 40 46 38	5.7 6.0 6.2 6.5 6.5 6.6 6.2	Pullong 53 52 36 56 55 49 57 45	nting blkd 0 0 0 0 0 0	<b>tb</b> 0 0 0 1 0 1 1	fc 1 1 0 2 1 1 1 3	50 3 1 0 2 1 0 2 0		in20 3 1 1 2 1 2 2 0 0	m-a 2-2 3-3 1-1 1-1 0-1 0-1 3-3 1-1	Field G lor 48 40 26 25 0 0 25 20	0 0 0 0 0 0 0 0 0 0 0 0 0 0 0 0 0 0 0	xd	<b>no.</b> 10 9 11 11 7 7 8	650 585 690 715 455 455 518 325	66 66 66 66 66	65.0 65.0 62.7 65.0 65.0 65.0 64.8 65.0	tl 9 9 9 11 6 7 7	0 0 0 0 0 0 0
Aug 31, 2019 Sep 07, 2019 Sep 14, 2019 Sep 21, 2019 Oct 05, 2019 Oct 12, 2019 Oct 12, 2019 Oct 26, 2019 Nov 09, 2019	GEORGIA SOUTHERN at Texas NORTHWESTERN ST. at Vanderbilt UTAH ST. FLORIDA at Mississippi State AUBURN at Alabama		3 2 1 5 2 2 5 6 4	155 96 36 211 91 81 233 229 159	51 48 36 42 45 40 46 38	5.7 5.0 6.0 6.5 6.5 6.6 6.6 6.2	Pullong 53 52 36 56 55 49 57 45 46	nting blkd 0 0 0 0 0 0 0 0 0 0 0 0 0 0 0 0 0 0 0	<b>tb</b> 0 0 0 0 1 0 1 1 0	fo 1 1 0 2 1 1 1 3 2	50 3 1 0 2 1 0 2 0 0		in20 3 1 1 2 1 2 2 0 2 2	m-a 2-2 3-3 1-1 1-1 0-1 0-1 3-3 1-1 2-2	Field G lor 48 40 26 25 0 0 25 20 45	0 0 0 0 0 0 0 0 0 0 0 0 0 0 0 0 0 0 0	d	<b>no.</b> 10 9 11 11 7 7 8 5	650 585 690 715 455 455 518 325 545	66	55.0 65.0 65.0 65.0 65.0 65.0 65.0 64.8 65.0 60.6	tl 9 9 9 11 6 7 7 3 4	0 0 0 0 0 0 0
Aug 31, 2019 Sep 07, 2019 Sep 14, 2019 Sep 21, 2019 Oct 05, 2019 Oct 12, 2019 Oct 19, 2019 Oct 26, 2019 Nov 09, 2019 Nov 16, 2019	GEORGIA SOUTHERN at Texas NORTHWESTERN ST. at Vanderbilt UTAH ST. FLORIDA at Mississippi State AUBURN at Alabama at Ole Miss		3 2 1 5 2 2 5 6 4 0	155 96 36 211 91 81 233 229 159 0	51 48 36 42 45 40 46 38 39	3.0 3.0 3.2 3.5 3.5 3.5 3.2 3.8	Pullong 53 52 36 56 55 49 57 45 46 0	nting blkd 0 0 0 0 0 0 0 0 0 0 0 0 0 0 0 0 0 0 0	tb 0 0 0 1 0 1 0 0	fo 1 1 0 2 1 1 1 3 2 0	50 3 1 0 2 1 0 2 0 0 0		in20 3 1 1 2 1 2 2 0 0	m-a 2-2 3-3 1-1 1-1 0-1 0-1 3-3 1-1 2-2 3-4	Field G lor 48 40 26 25 0 0 25 20 45 52	0 0 0 0 0 0 0 0 0 0 0 0 0 0 0 0 0 0 0	d .	<b>no.</b> 10 9 11 11 7 7 8 5 9	650 585 690 715 455 455 518 325 545 662	6 6 6 6 6 6 6 6 6 6 6 6 6 6 6 6 6 6 6	65.0 65.0 65.0 65.0 65.0 65.0 64.8 65.0 60.6	ti 9 9 9 11 6 7 7 3 4 8	0 0 0 0 0 0 0
Aug 31, 2019 Sep 07, 2019 Sep 14, 2019 Sep 21, 2019 Oct 05, 2019 Oct 12, 2019 Oct 19, 2019 Oct 26, 2019 Nov 09, 2019 Nov 16, 2019 Nov 23, 2019	GEORGIA SOUTHERN at Texas NORTHWESTERN ST. at Vanderbilt UTAH ST. FLORIDA at Mississippi State AUBURN at Alabama at Ole Miss ARKANSAS		3 2 1 5 2 2 5 6 4 0 3	155 96 36 211 91 81 233 229 159 0	51 48 36 42 45 40 46 38 39 0.0	3.0 5.0 5.5 5.5 5.6 3.2 9.8	Pullong 53 52 36 56 55 49 57 45 46 0 44	nting blkd 0 0 0 0 0 0 0 0 0 0 0 0 0 0 0 0 0 0 0	tb 0 0 0 1 0 1 1 0 0 0	for 1 1 0 2 1 1 1 3 2 0 1	56 56 3 1 0 2 1 0 0 0 0 0 0 0 0		in20 3 1 1 2 1 2 2 0 2 0 1	m-a 2-2 3-3 1-1 1-1 0-1 3-3 1-1 2-2 3-4 0-0	Field G lor 48 40 26 25 0 0 25 20 45 52 0	0 0 0 0 0 0 0 0 0 0 0 0 0 0 0 0 0 0 0	cd	no. 110 99 111 117 7 7 88 55 99 111	650 585 690 715 455 455 518 325 545 662 440	6 6 6 6 6 6 6 6 6 6 6 6 6 6 6 6 6 6 6	55.0 65.0 65.0 65.0 65.0 65.0 65.0 60.6 60.2 48.9	ti 9 9 9 11 6 7 7 3 4 8	0 0 0 0 0 0 0 0 0
Aug 31, 2019 Sep 07, 2019 Sep 14, 2019 Sep 21, 2019 Oct 05, 2019 Oct 12, 2019 Oct 19, 2019 Oct 26, 2019 Nov 09, 2019 Nov 16, 2019 Nov 23, 2019 Nov 30, 2019	GEORGIA SOUTHERN at Texas NORTHWESTERN ST. at Vanderbilt UTAH ST. FLORIDA at Mississippi State AUBURN at Alabama at Ole Miss		3 2 1 5 2 2 5 6 4 0 3 4	155 96 36 211 91 81 233 229 159 0 111 175	51 48 36 42 45 40 46 38 39 0.0 37	3.0 3.0 3.2 5.5 5.6 3.2 3.8 3.8	Pull long 53 52 36 56 55 49 57 45 46 0 44 52	nting blkd 0 0 0 0 0 0 0 0 0 0 0 0 0 0 0 0 0 0 0	<b>tb</b> 0 0 0 1 0 1 1 0 0 0 0	fd 1 1 1 0 0 2 1 1 1 3 2 0 0 1 2	56 56 3 1 0 2 1 0 0 0 0 0 0 0 1	0+	in20 3 1 1 2 1 2 2 0 2 0 1 3	m-a 2-2 3-3 1-1 1-1 0-1 3-3 1-1 2-2 3-4 0-0 2-2	Field G lor 48 40 26 25 0 0 25 20 45 52 0 51	0 0 0 0 0 0 0 0 0 0 0	cd	no. 10 9 11 17 7 8 5 9 11 9	650 585 690 715 455 518 325 545 662 440 585	6 6 6 6 6 6 6 6 6 6 6 6 6 6 6 6 6 6 6	65.0 65.0 62.7 65.0 65.0 65.0 64.8 65.0 60.6 60.2 48.9 65.0	tl 99 99 11 66 77 33 48 66 9	0 0 0 0 0 0 0 0 0 0
Aug 31, 2019 Sep 07, 2019 Sep 14, 2019 Sep 21, 2019 Oct 05, 2019 Oct 12, 2019 Oct 19, 2019 Oct 26, 2019 Nov 09, 2019 Nov 16, 2019 Nov 23, 2019	GEORGIA SOUTHERN at Texas NORTHWESTERN ST. at Vanderbilt UTAH ST. FLORIDA at Mississippi State AUBURN at Alabama at Ole Miss ARKANSAS		3 2 1 5 2 2 5 6 4 0 3	155 96 36 211 91 81 233 229 159 0	51 48 36 42 45 40 46 38 39 0.0	3.0 3.0 3.0 3.2 5.5 5.6 3.2 3.8 3.0 3.8 2.6	Pullong 53 52 36 56 55 49 57 45 46 0 44	nting blkd 0 0 0 0 0 0 0 0 0 0 0 0 0 0 0 0 0 0 0	tb 0 0 0 1 0 1 1 0 0 0	for 1 1 0 2 1 1 1 3 2 0 1	5 50 3 1 0 2 1 0 0 0 0 0 0 0 1 5 10 5 10 0	0+	in20 3 1 1 2 1 2 2 0 2 0 1	m-a 2-2 3-3 1-1 1-1 0-1 3-3 1-1 2-2 3-4 0-0	Field G lor 48 40 26 25 0 0 25 20 45 52 0 51	0 0 0 0 0 0 0 0 0 0 0	cd	no. 110 99 111 117 7 7 88 55 99 111	650 585 690 715 455 455 518 325 545 662 440	6 6 6 6 6 6 6 6 6 6 6 6 6 6 6 6 6 6 6	55.0 65.0 65.0 65.0 65.0 65.0 65.0 60.6 60.2 48.9	ti 9 9 9 11 6 7 7 3 4 8	0 0 0 0 0 0 0 0 0 0

OPPONE	OPPONENT TEAM STATISTICS																						
OI I OIII	TEMPOTATI	1011	Rush	ning			Receivi	ing			Pas	sing			K	ick Re	t			Pun	t Ret		to
Date	Opponent	no.	yds	td	lg	no.	yds	td	lg	c-a-i		yds	td	lg	no	. yds	td	lg	no	o. yds	s to	l Ig	of
Aug 31, 2019	GEORGIA SOUTHERN	39	74	0	11	4	24	0	12	4-11-0		24	0	12	1	13	0	13	0	0	0	0	9
Sep 07, 2019	at Texas	37	121	1	17	32	409	4	55	32-48-	0	409	4	55	0	0	0	0	1	2	0	2	53
Sep 14, 2019	NORTHWESTERN ST.	23	46	0	7	23	232	2	28	23-41-	0	232	2	28	1	16	0	16	0	0	0	0	27
Sep 21, 2019	at Vanderbilt	34	145	2	52	19	229	1	36	19-39-2	2	229	1	36	0	0	0	0	1	11	0	11	37
Oct 05, 2019	UTAH ST.	22	19	0	8	16	140	0	35	16-31-3	3	140	0	35	1	21	0	21	0	0	0	0	15
Oct 12, 2019	FLORIDA	40	146	0	17	24	311	4	28	24-44-	1	311	4	28	0	0	0	0	0	0	0	0	45
Oct 19, 2019	at Mississippi State	37	102	1	12	17	238	1	29	17-28-2	2	238	1	29	1	28	0	28	2	3	0	7	34
Oct 26, 2019	AUBURN	33	130	1	70	15	157	1	34	15-36-	1	157	1	34	2	59	0	32	1	3	0	3	28
Nov 09, 2019	at Alabama	28	123	1	31	21	418	4	85	21-40-	1	418	4	85	5	91	0	29	1	77	1	77	54
Nov 16, 2019	at Ole Miss	44	402	4	60	15	212	1	55	15-27-1		212	1	55	1	30	0	30	0	0	0	0	61
Nov 23, 2019	ARKANSAS	43	114	1	30	13	190	1	38	13-28-0	С	190	1	38	1	16	0	16	0	0	0	0	30
Nov 30, 2019	TEXAS A&M	26	72	1	26	11	97	0	45	11-34-3	3	97	0	45	0	0	0	0	1	21	0	21	16
Opponent to	tals	406	1494	12	70	210	2657	19	85	210-40	7-14	2657	19	85	13	274	0	32	7	117	1	77	415
LSU		413	2045	29	89	335	4680	45	78	335-43	38-7	4680	45	78	13	271	0	46	19	234	4 2	54	672
			Tac	kles			Saci	ks		Fumble		Pass	s Def	ense		blkd	РА	T Att	emp	ıts		off	
Date	Opponent	solo	ast	total	tfl	yds	no.	yds	- 1		ds	no. yd			brup	kick	kicks		ısh		saf		pts
Aug 31, 2019	GEORGIA SOUTHERN	30	58	88	7.0	9	0.0	0	0	•		0 0		•	5	0	0-0	0		0	0	0	(
Sep 07, 2019	at Texas	44	12	56	6.0	32	4.0	25	0	0 0	)	1 8	1		2	0	5-5	0		0	0	0	3
Sep 14, 2019	NORTHWESTERN ST.	38	44	82	5.0	18	1.0	5	0	0 0		1 8	1		2	0	2-2	0		0	0	0	14
Sep 21, 2019	at Vanderbilt	36	40	76	6.0	29	2.0	20	0	1 0	)	1 47	2	2	2	0	5-5	0		0	0	14	38
Oct 05, 2019	UTAH ST.	60	30	90	4.0	17	2.0	9	2	1 0		1 19	2		2	0	0-0	0		0	0	3	(
Oct 12, 2019	FLORIDA	32	14	46	1.0	2	0.0	0	0	0 0	)	0 0	(		3	0	4-4	0		0	0	0	28
Oct 10, 2010	at Mississinni State	30	38	68	60	25	3.0	22	1	0 0	)	0 0	-	)	7	0	1_1	٥		0	n	0	11

Date	Opponent	solo	ast	total	tfl	yds	no.	yds	ff	fr	yds	no.	yds	qbh	brup	kick	kicks	rush	rcv	saf	t/o	pts
Aug 31, 2019	GEORGIA SOUTHERN	30	58	88	7.0	9	0.0	0	0	0	0	0	0	0	5	0	0-0	0	0	0	0	3
Sep 07, 2019	at Texas	44	12	56	6.0	32	4.0	25	0	0	0	1	8	1	2	0	5-5	0	0	0	0	38
Sep 14, 2019	NORTHWESTERN ST.	38	44	82	5.0	18	1.0	5	0	0	0	1	8	1	2	0	2-2	0	0	0	0	14
Sep 21, 2019	at Vanderbilt	36	40	76	6.0	29	2.0	20	0	1	0	1	47	2	2	0	5-5	0	0	0	14	38
Oct 05, 2019	UTAH ST.	60	30	90	4.0	17	2.0	9	2	1	0	1	19	2	2	0	0-0	0	0	0	3	6
Oct 12, 2019	FLORIDA	32	14	46	1.0	2	0.0	0	0	0	0	0	0	0	3	0	4-4	0	0	0	0	28
Oct 19, 2019	at Mississippi State	30	38	68	6.0	25	3.0	22	1	0	0	0	0	2	7	0	1-1	0	0	0	0	13
Oct 26, 2019	AUBURN	40	68	108	6.0	20	3.0	16	1	1	0	1	0	0	3	0	2-2	0	0	0	7	20
Nov 09, 2019	at Alabama	45	42	87	6.0	38	5.0	37	2	1	2	0	0	7	0	1	5-6	0	0	0	0	41
Nov 16, 2019	at Ole Miss	31	60	91	5.0	19	3.0	15	1	0	0	2	0	4	4	0	3-3	1	1	0	7	37
Nov 23, 2019	ARKANSAS	18	30	48	2.0	6	0.0	0	1	1	0	0	0	0	2	0	2-2	0	0	0	0	20
Nov 30, 2019	TEXAS A&M	35	46	81	7.0	32	4.0	29	0	0	0	0	0	0	6	0	1-1	0	0	0	0	7
Opponent total	als	439	482	921	61.0	247	27.0	178	8	5	2	7	82	19	38	1	30-31	1	1	0	31	265
LSU		385	392	777	80.0	353	30.0	217	5	4	11	14	70	31	66	1	70-74	0	1	1	72	584
							'		1			1				'	1					

					Pu	nting				Fie	eld Goa	als			Kickoffs			
Date	Opponent	no.	yds	avg	long	blkd	tb	fc	50+	in20	m-a	long	blkd	no.	yds	avg	tb	ob
Aug 31, 2019	GEORGIA SOUTHERN	9	396	44.0	74	0	0	3	2	2	1-1	47	0	2	105	52.5	1	0
Sep 07, 2019	at Texas	3	132	44.0	55	0	1	0	1	1	1-1	47	0	7	359	51.3	4	1
Sep 14, 2019	NORTHWESTERN ST.	7	290	41.4	49	0	0	1	0	1	0-1	0	0	3	184	61.3	0	0
Sep 21, 2019	at Vanderbilt	8	329	41.1	66	1	1	1	2	1	1-1	41	0	6	327	54.5	3	0
Oct 05, 2019	UTAH ST.	7	273	39.0	47	0	0	4	0	2	2-2	47	0	3	166	55.3	1	0
Oct 12, 2019	FLORIDA	4	171	42.8	49	0	0	2	0	1	0-0	0	0	5	245	49.0	1	0
Oct 19, 2019	at Mississippi State	5	214	42.8	70	0	1	1	1	1	0-0	0	0	3	179	59.7	1	0
Oct 26, 2019	AUBURN	10	462	46.2	55	0	0	5	3	3	2-2	30	0	4	235	58.8	3	0
Nov 09, 2019	at Alabama	3	146	48.7	51	0	1	0	2	0	0-0	0	0	6	259	43.2	0	0
Nov 16, 2019	at Ole Miss	3	132	44.0	50	0	2	0	1	0	0-1	0	0	5	197	39.4	0	0
Nov 23, 2019	ARKANSAS	7	292	41.7	57	0	0	4	1	4	2-3	47	0	4	168	42.0	1	0
Nov 30, 2019	TEXAS A&M	7	352	50.3	62	0	2	1	4	3	0-0	0	0	3	197	65.7	1	0
Opponent totals	s 73	3189	43.7	74	1	8	22	17	19	9-12	47	0	51	262	1 51.4	16	1	
LSU		37	1577	42.6	57	0	3	15	10	18	18-21	52	0	106	6625	62.5	88	1
LSU		37	1577	42.6	57	0	3	15	10	18	18-21	52	0	106	6625	62.5	88	1

## THE LAST TIME...

#### Games against Ranked Teams

Beat a top 25 team

#3 Alabama, 46-41, in Tuscaloosa (11/9/19)

Beat a top 10 team

#3 Alabama, 46-41, in Tuscaloosa (11/9/19)

Beat a top 5 team

#3 Alabama, 46-41, in Tuscaloosa (11/9/19)

Beat an FBS No. 1 team (AP or Coaches Poll)

#1 Ohio State, 38-24 (01/07/08 - BCS Championship Game)

Beat an FBS No. 1 team (AP or Coaches Poll) at home

#1 Florida, 28-21 (10/11/97)

Beat a ranked opponent at home

#9 Auburn, 23-20, in Baton Rouge (10/26/19)

Beat a ranked opponent on the road

#3 Alabama, 46-41, in Tuscaloosa (11/9/19)

Beat a ranked opponent at a neutral site

#8 UCF, 40-32, in Fiesta Bowl (1/1/19)

Beat back-to-back ranked opponents

#9 Auburn, 23-20, in Baton Rouge (10/26/19) & #3 Alabama, 46-41, in Tuscaloosa (11/9/19)

Beat a ranked team in three straight games

11/23/01 - 01/01/02 vs. #22 Arkansas, #24 Auburn, #2 Tennessee (SEC CG), #7 Illinois (Sugar Bowl)

Beat a ranked team in four straight games

11/23/01 - 01/01/02 vs. #22 Arkansas, #24 Auburn, #2 Tennessee (SEC CG), #7 Illinois (Sugar Bowl)

Lost to a ranked opponent at home

#1 Alabama, 29-0 (11/03/18)

Lost to a ranked opponent on the road

at #22 Texas A&M, 74-72 (11/24/18)

Lost to a ranked opponent at a neutral site

#14 Clemson, 25-24, in Chick-fil-A Bowl (12/31/12)

Lost to an unranked opponent at home

Troy, 24-21 (09/30/17)

Lost to an unranked opponent on the road

at Mississippi State, 27-7 (09/16/17)

#### Special Situations

Won on the last play of the game

at #7 Auburn (22-21, 09/15/17); 42 yard field goal by Cole Tracy as time expired Lost on the last play of the game

at Texas A&M (74-72, 11/24/18); in seventh overtime on 2-pt. conversion

Came back and won from 10 or more down in 4th quarter

vs. #14 Wisconsin, 28-24 (8/30/14); down 24-13 entering 4th quarter

Lost when leading by 10 or more in 4th quarter

#14 Clemson, 25-24 in Chick-fil-A Bowl (12/31/12); led 24-13 entering fourth

Lost when leading by 20 points of more

Tennessee, 30-27 OT (09/26/05); led 21-0 at halftime **Scored on the first play from scrimmage** 

Travin Dural (94-yard pass from QB Anthony Jennings) vs. Sam Houston State (9/6/14)

A QB caught a pass on a designed play

Matt Flynn (35-yards from WR Early Doucet) at Alabama (11/03/07)

A RB threw a TD pass on a designated play

Clyde Edwards-Helaire (11 yards to Tory Carter) at Texas A&M in fifth overtime

Had two RB rush for at least 100 yards each

Derrius Guice (127 yards) and Darrel Williams (106 yards) vs. Texas A&M

A player gained 100 yards receiving and 100 yards rushing

Darrel Williams (103 yards rushing, 105 yards receiving) vs. Ole Miss (10/21/17)

Had a player be responsible for six touchdowns

Joe Burrow (6) at Vanderbilt (09/21/19)

## Returns/Special Teams/Defense

Returned a KO for a TD

Leonard Fournette, 100 yards vs. Notre Dame (12/30/14- Music City Bowl)

Returned a Punt for a TD

Trey Palmer, 54 yards vs. Northwestern State (09/14/19)

Returned an INT for a TD

Jacob Phillips, 45 yards vs. #8 Miami (09/02/18-at AT&M Stadium, Arlington)

**Returned 2 INTs for TDs** 

Ronald Martin (45 yards) & Lavar Edwards (23 yards) vs. Idaho (09/15/12)

**Returned 3 INTs for TDs** 

3 vs. Arkansas State (C. Raymond, D. Walkup, C. Buckels) (10/12/91) Recovered a fumble in endzone for a TD

William Clapp at Ole Miss (11/21/15)

Returned a fumble for a TD

Mrichael Divinity Jr., 58-yard fumble recovery and return (forced by Devin White) at Texas A&M (11/24/18)

Scored two defensive TDs in a game

2 vs. UL-Monroe (R. Brooks, INT; L. Edwards, FUM) (11/13/10)

Faked a field goal for a touchdown Trent Domingue (kicker), 16-yard run (10/17/15 vs. Florida) Faked a punt for a first down

Kendell Beckwith, 5-yard run in third quarter vs. Wisconsin (8/30/14)

Faked a field goal for a first down

Josh Jasper, 5-yard run in 4th quarter (10/09/10 at Florida)

A player kicked the PAT after scoring the TD

Trent Domingue vs. Florida (10/17/15)

Blocked a FG

Austin Deculus, 45-yard Bubba Baxa attempt in second guarter vs. #8 Miami in Arlington (09/02/18)

Returned a blocked FG for a TD

Patrick Peterson, 53 yards on the block of Ole Miss' 47-yard FG attempt

Blocked a PAT (kick)

Austin Deculus, kick attempt by Joseph Bulovas (11/03/18 vs. No. 1 Alabama)

Returned a PAT for a Defensive Extra Point

Mark Roman, kick attempt by Seth Hanson (10/17/98 vs. Kentucky)

Blocked a punt

Micah Baskerville at Vanderbilt (09/21/19)

Blocked a punt for a safety

Jarvis Green, on an Andy Smith punt (10/16/99 at Kentucky)

Returned a blocked punt for TD

Micah Baskerville, 23 yards, off Micah Baskerville's block at Vanderbilt (09/21/19)

Recovered an onside kick

vs. Auburn (10/26/19); recovered by Derrick Dillon with 2:32 left in Fourth quar-

Recovered an onside kick to start the game

vs. Auburn (12/01/01)

Recorded a Safety (Team)

vs. Texas A&M (11/30/19); sacked by Neil Farrell Jr.

Recorded a Safety (Individual tackle)

Neil Farrell Jr. vs. Texas A&M (11/30/19) Recorded six interceptions (Team)

6 at Mississippi State (08/30/07)

Had a player record three interceptions

3 by Craig Steltz at Mississippi State (8/30/07)

Had a player record 15 tackles

17 by Devin White at Texas A&M (11/24/18)

Had six sacks as a team

8 vs. Louisville (12/31/16-Buffalo Wild Wings Citrus Bowl)

**Opponent Returns/Special Teams** 

Returned a KO for a TD

Rashad Fenton of South Carolina, 96 yards in 2nd Quarter (10/10/15)

Returned a Punt for a TD

Antonio Callaway of Florida, 72 yards in 3rd Quarter (10/17/15 in Baton Rouge) Returned an INT for a TD

Brad Stewart of Florida, 25 yards in 4th Quarter (10/06/18 at Florida)

**Returned 3 INTs for TDs** Ken Alvis, Fred Smith, and Brian Robinson of Auburn on Jamie Howard

(09/17/94 at Auburn) Recovered a fumble in endzone for a TD

Chris Shelling of Auburn recovered fumble by Jermaine Sharp in 2nd Quarter (09/17/94 at Auburn)

Returned a fumble for a TD

Elijah McAllister of Vanderbilt, 1 yard on Clyde Edwards-Helaire fumble in 2nd Quarter (09/21/19 at Vanderbilt)

Blocked a FG

Ronnie Harrison of Alabama on kick by Colby Delahoussaye in 1st Quarter (11/05/16 in Baton Rouge)

Blocked a punt

Solomon Patton of Florida on punt by Brad Wing in 4th quarter (10/08/11 in Baton Rouge)

**Blocked two punts** 

Justin Hamilton and Jason Lallis of Virginia Tech on punts by Donnie Jones (9/01/02 at Virginia Tech)

Blocked a punt for a safety

Justin Hamilton of Virginia Tech on punt by Donnie Jones (09/01/02 at Virginia

Recorded a Safety (Team)
Parris Bennett of Syracuse on rush by Darrel Williams in 3rd Quarter (09/23/17 in Baton Rouge)

Blocked a PAT (kick)

Johnathon Calvin of Mississippi State on PAT attempt by Colby Delahousse in 2nd Quarter (09/17/16 in Baton Rouge)

Returned a PAT for a Defensive Extra Point

Eric Kelly of Kentucky off a bad snap in the 2nd Quarter (10/17/98 in Baton Rouge)

Faked a field goal for a TD Damon Duval of Auburn 1 yard run in 1st Quarter (09/18/99 in Baton Rouge)

Recovered an onside kick

Dez Harris of Mississippi State in 4th Quarter (09/17/16 in Baton Rouge)

# THE LAST TIME...

Scoring

Scored 30 or more points

All Games: 50 vs. Texas A&M, (11/30/19) SEC Games: 50 vs. Texas A&M, (11/30/19)

Scored 40 or more points

All Games: 50 vs. Texas A&M, (11/30/19) SEC Games: 50 vs. Texas A&M, (11/30/19)

Scored 50 or more points

All Games: 50 vs. Texas A&M, (11/30/19) SEC Games: 50 vs. Texas A&M, (11/30/19)

Scored 60 or more points

All Games: 66 at Vanderbilt, (09/21/19) SEC Games: 72 at Texas A&M, 7 OTs (11/24/18)

Scored 70 or more points

All Games: 72 at Texas A&M, 7 OTs (11/24/18) SEC Games: 72 at Texas A&M, 7 OTs (11/24/18)

**Total Offense** 

Had more than 400 total yards

All Games: 553 vs. Texas A&M, (11/30/19) SEC Games: 553 vs. Texas A&M, (11/30/19)

Had more than 450 total yards

All Games: 553 vs. Texas A&M, (11/30/19) SEC Games: 553 vs. Texas A&M, (11/30/19)

Had more than 500 total yards

All Games: 553 vs. Texas A&M, (11/30/19) SEC Games: 553 vs. Texas A&M, (11/30/19)

Had more than 550 total yards

All Games: 553 vs. Texas A&M, (11/30/19) SEC Games: 553 vs. Texas A&M, (11/30/19)

Had more than 600 total yards

All Games: 612 vs. Arkansas, (11/23/19) SEC Games: 612 vs. Arkansas, (11/23/19)

Had More than 625 total yards

All Games: 714 at Ole Miss, (11/16/19) SEC Games: 714 at Ole Miss, (11/16/19) Had more than 650 total yards

All Games: 714 at Ole Miss, (11/16/19) SEC Games: 714 at Ole Miss, (11/16/19)

Had more than 700 total yards

All Games: 714 at Ole Miss, (11/16/19) SEC Games: 714 at Ole Miss, (11/16/19)

**Rushing Offense** 

Rushed for 150 or more yards

All Games: 260 vs. Arkansas, (11/23/19) SEC Games: 260 vs. Arkansas, (11/23/19)

Rushed for 200 or more yards

All Games: 260 vs. Arkansas, (11/23/19) SEC Games: 260 vs. Arkansas, (11/23/19)

Rushed for 250 or more yards

All Games: 260 vs. Arkansas, (11/23/19) SEC Games: 260 vs. Arkansas, (11/23/19)

Rushed for 300 or more yards

All Games: 393 vs Ole Miss (10/21/17) SEC Games: 393 vs Ole Miss (10/21/17)

Rushed for 350 or more yards

All Games: 393 vs Ole Miss (10/21/17) SEC Games: 393 vs Ole Miss (10/21/17)

Rushed for 400 or more yards

All Games: 418 vs. Missouri (10/01/16) SEC Games: 418 vs. Missouri (10/01/16)

Rushed for 425 or more yards

All Games: 433 vs. Houston (09/07/96) SEC Games: 426 vs. Ole Miss (10/30/76)

Rushed for 500 or more yards

All Games: 503 vs. Oregon (10/22/77)

SEC Games: Never

**Passing Offense** 

Passed for 250 or more yards

All Games: 425 vs. Texas A&M, (11/30/19) SEC Games: 425 vs. Texas A&M, (11/30/19)

Passed for 300 or more yards

All Games: 425 vs. Texas A&M, (11/30/19) SEC Games: 425 vs. Texas A&M, (11/30/19)

Passed for 350 or more yards

All Games: 425 vs. Texas A&M, (11/30/19) SEC Games: 425 vs. Texas A&M, (11/30/19)

Passed for 400 or more yards

All Games: 425 vs. Texas A&M, (11/30/19) SEC Games: 425 vs. Texas A&M, (11/30/19)

Passed for 450 or more yards

All Games: 489 at Ole Miss, (11/16/19) SEC Games: 489 at Ole Miss, (11/16/19)

Passed for 500 or more yards All Games: 528 at Alabama (11/03/01)

All Games: 528 at Alabama (11/03/01) SEC Games: 528 vs. Alabama (11/03/01)

**Scoring Defense** 

Allowed 0 points ......

All Games: 0 vs. Southeastern La. (09/08/18) SEC Games: 0 at Mississippi State (08/30/07)

Allowed 3 or fewer points....

All Games: 3 vs. Georgia Southern (08/31/19) SEC Games: 3 vs. Mississippi State (10/20/18)

Allowed 7 or fewer points....

All Games: 7 vs. Texas A&M, (11/30/19) SEC Games: 7 vs. Texas A&M, (11/30/19)

Allowed 10 or fewer points..

All Games: 7 vs. Texas A&M, (11/30/19) SEC Games: 7 vs. Texas A&M, (11/30/19)

Allowed 14 or fewer points

All Games: 7 vs. Texas A&M, (11/30/19) SEC Games: 7 vs. Texas A&M, (11/30/19)

**Total Defense** 

Allowed fewer than 75 total yards

All Games: 70 vs. Louisiana-Lafayette (10/05/02)

SEC Games: 69 at Kentucky (10/15/66)

Allowed fewer than 100 total yards

All Games: 98 vs. Georgia Southern (08/31/19) SEC Games: 90 vs. Auburn (10/13/73)

Allowed fewer than 125 total yards

All Games: 98 vs. Georgia Southern (08/31/19) SEC Games: 114 vs. Kentucky (10/19/85)

Allowed fewer than 150 total yards

All Games: 98 vs. Georgia Southern (08/31/19) SEC Games: 135 vs. Vanderbilt (09/11/10)

Allowed fewer than 175 total yards

All Games: 169 vs. Texas A&M, (11/30/19) SEC Games: 169 vs. Texas A&M, (11/30/19)

Allowed fewer than 200 total yards

All Games: 169 vs. Texas A&M, (11/30/19) SEC Games: 169 vs. Texas A&M, (11/30/19)

Allowed fewer than 225 total yards

All Games: 169 vs. Texas A&M, (11/30/19) SEC Games: 169 vs. Texas A&M, (11/30/19) Allowed fewer than 250 total yards

All Games: 169 vs. Texas A&M, (11/30/19) SEC Games: 169 vs. Texas A&M, (11/30/19)

Allowed fewer than 275 total yards

All Games: 169 vs. Texas A&M, (11/30/19) SEC Games: 169 vs. Texas A&M, (11/30/19)

Allowed fewer than 300 total yards

All Games: 169 vs. Texas A&M, (11/30/19) SEC Games: 169 vs. Texas A&M, (11/30/19) **Rushing Defense** 

Allowed fewer than 0 yards

All Games: -5 vs. BYU (09/02/17) SEC Games: 0 at South Carolina (10/18/03)

Allowed fewer than 10 yards

All Games: -5 vs. BYU (09/02/17)

SEC Games: 10 at Mississippi State (08/30/07)

Allowed fewer than 20 yards

All Games: 19 vs. Utah State (10/05/19) SEC Games: 16 at Arkansas (11/10/18))

Allowed fewer than 30 yards

All Games: 19 vs. Utah State (10/05/19) SEC Games: 16 at Arkansas (11/10/18)

Allowed fewer than 40 yards

All Games: 19 vs. Utah State (10/05/19) SEC Games: 16 at Arkansas (11/10/18)

All Games: 19 vs. Utah State (10/05/19)

SEC Games: 16 at Arkansas (11/10/18)

Allowed fewer than 60 yards

All Games: 19 vs. Utah State (10/05/19) SEC Games: 16 at Arkansas (11/10/18)

Allowed fewer than 70 yards

All Games: 19 vs. Utah State (10/05/19) SEC Games: 16 at Arkansas (11/10/18)

Allowed fewer than 80 yards

All Games: 72 vs. Texas A&M, (11/30/19) SEC Games: 72 vs. Texas A&M, (11/30/19)

Allowed fewer than 90 yards

All Games: 72 vs. Texas A&M, (11/30/19) SEC Games: 72 vs. Texas A&M, (11/30/19)

Allowed fewer than 100 yards

All Games: 72 vs. Texas A&M, (11/30/19) SEC Games: 72 vs. Texas A&M, (11/30/19)

Passing Defense

Allowed 0 passing yards

All Games: 0 vs. Alabama (11/06/71) SEC Games: 0 vs. Alabama (11/06/71)

Allowed 25 or fewer passing yards

All Games: 24 vs. Georgia Southern (08/31/19) SEC Games: 23 vs. Arkansas (11/27/93)

Allowed 50 or fewer passing yards

All Games: 24 vs. Georgia Southern (08/31/19) SEC Games: 47 at Ole Miss (11/19/11)

Allowed 75 or fewer passing yards

All Games: 24 vs. Georgia Southern (08/31/19) SEC Games: 59 vs. Mississippi State (10/20/18)

Allowed 100 or fewer passing yards

All Games: 97 vs. Texas A&M, (11/30/19) SEC Games: 97 vs. Texas A&M, (11/30/19)

Allowed 125 or fewer passing yards

All Games: 97 vs. Texas A&M, (11/30/19) SEC Games: 97 vs. Texas A&M, (11/30/19)

Allowed 150 or fewer passing yards All Games: 97 vs. Texas A&M, (11/30/19)

All Games: 97 vs. Texas A&M, (11/30/19) SEC Games: 97 vs. Texas A&M, (11/30/19)

Allowed 175 or fewer passing yards

All Games: 97 vs. Texas A&M, (11/30/19) SEC Games: 97 vs. Texas A&M, (11/30/19)

Allowed 200 or fewer passing yards All Games: 97 vs. Texas A&M, (11/30/19) SEC Games: 97 vs. Texas A&M, (11/30/19)

## THE LAST TIME...

#### Individual Rushing

#### Had a player rush for 100 or more yards

All Games: 188 by Clyde Edwards-Helaire vs. Arkansas (11/23/19) SEC Games: 188 by Clyde Edwards-Helaire vs. Arkansas (11/23/19)

#### Had a player rush for 150 or more yards

All Games: 188 by Clyde Edwards-Helaire vs. Arkansas (11/23/19) SEC Games: 188 by Clyde Edwards-Helaire vs. Arkansas (11/23/19)

## Had a player rush for 200 or more yards

All Games: 276 by Derrius Guice vs. Ole Miss (10/21/17) SEC Games: 276 by Derrius Guice vs. Ole Miss (10/21/17)

#### Had a player rush for 225 or more yards

All Games: 276 by Derrius Guice vs. Ole Miss (10/21/17) SEC Games: 276 by Derrius Guice vs. Ole Miss (10/21/17)

#### Had a player rush for 2 or more TDs

All Games: 3 by Clyde Edwards-Helaire vs. Arkansas (11/23/19) SEC Games: 3 by Clyde Edwards-Helaire vs. Arkansas (11/23/19)

## Had a player rush for 3 or more TDs

All Games: 3 by Clyde Edwards-Helaire vs. Arkansas (11/23/19) SEC Games: 3 by Clyde Edwards-Helaire vs. Arkansas (11/23/19)

#### Had a player rush for 4 or more TDs

All Games: 4 by Derrius Guice at Texas A&M (11/24/16) SEC Games: 4 by Derrius Guice at Texas A&M (11/24/16)

#### Had a player rush for 5 or more TDs

All Games: 5 by Kevin Faulk at Kentucky (11/01/97) SEC Games: 5 by Kevin Faulk at Kentucky (11/01/97)

## **Individual Passing**

#### Had a player pass for 200 or more yards

All Games: 352 by Joe Burrow vs. Texas A&M (11/30/19) SEC Games: 352 by Joe Burrow vs. Texas A&M (11/30/19)

### Had a player pass for 250 or more yards

All Games: 352 by Joe Burrow vs. Texas A&M (11/30/19) SEC Games: 352 by Joe Burrow vs. Texas A&M (11/30/19)

## Had a player pass for 300 or more yards.

All Games: 352 by Joe Burrow vs. Texas A&M (11/30/19) SEC Games: 352 by Joe Burrow vs. Texas A&M (11/30/19)

#### Had a player pass for 350 or more yards

All Games: 352 by Joe Burrow vs. Texas A&M (11/30/19) SEC Games: 352 by Joe Burrow vs. Texas A&M (11/30/19)

## Had a player pass for 400 or more yards

All Games: 489 by Joe Burrow at Ole Miss (11/16/19) SEC Games: 489 by Joe Burrow at Ole Miss (11/16/19)

## Had a player pass for 450 or more yards

All Games: 489 by Joe Burrow at Ole Miss (11/16/19) SEC Games: 489 by Joe Burrow at Ole Miss (11/16/19)

## Had a player pass for 500 or more yards

All Games: 528 by Rohan Davey at Alabama (11/03/01) SEC Games: 528 by Rohan Davey at Alabama (11/03/01)

## Had a player pass for 2 or more TDs

All Games: 3 by Joe Burrow vs. Texas A&M (11/30/19) SEC Games: 3 by Joe Burrow vs. Texas A&M (11/30/19)

## Had a player pass for 3 or more TDs

All Games: 3 by Joe Burrow vs. Texas A&M (11/30/19) SEC Games: 3 by Joe Burrow vs. Texas A&M (11/30/19)

#### Had a player pass for 4 or more TDs

All Games: 5 by Joe Burrow at Ole Miss (11/16/19) SEC Games: 5 by Joe Burrow at Ole Miss (11/16/19)

## Had a player complete 20 or more passes

All Games: 23 by Joe Burrow vs. Texas A&M (11/30/19) SEC Games: 23 by Joe Burrow vs. Texas A&M (11/30/19)

## Had a player complete 25 or more passes

All Games: 32 by Joe Burrow at Ole Miss (11/17/19) SEC Games: 32 by Joe Burrow at Ole Miss (11/17/19)

## Had a player complete 30 or more passes

All Games: 32 by Joe Burrow at Ole Miss (11/17/19) SEC Games: 32 by Joe Burrow at Ole Miss (11/17/19)

#### Had a player complete 35 or more passes

All Games: 35 by Rohan Davey at Alabama (11/03/01) SEC Games: 35 by Rohan Davey at Alabama (11/03/01)

#### Had a player complete 15 straight passes

All Games: 17 by Rohan Davey vs. Arkansas-6 (11/26/99), vs. Western Carolina-11 (09/02/00) and 17 by Matt Mauck vs. Arizona-11 (09/06/03), vs. Western Illinois-6 (09/13/03) and 17 by Joe Burrow at Ole Miss (11/16/19)

#### Had a player throw 30 or more passes

All Games: 32 by Joe Burrow vs. Texas A&M (11/30/19) SEC Games: 32 by Joe Burrow vs. Texas A&M (11/30/19)

#### Had a player throw 35 or more passes

All Games: 42 by Joe Burrow at Ole Miss (11/16/19) SEC Games: 42 by Joe Burrow at Ole Miss (11/16/19)

## Had a player throw 40 or more passes

All Games: 42 by Joe Burrow at Ole Miss (11/16/19) SEC Games: 42 by Joe Burrow at Ole Miss (11/16/19)

#### Had a player throw 45 or more passes

All Games: 51 by Brandon Harris at Ole Miss (11/21/15) SEC Games: 51 by Brandon Harris at Ole Miss (11/21/15)

#### Had a player throw 50 or more passes

All Games: 51 by Brandon Harris at Ole Miss (11/21/15) SEC Games: 51 by Brandon Harris at Ole Miss (11/21/15)

### **Individual Receiving**

## Had a player with 9 or more receptions in a game

All Games: 9 by Justin Jefferson at Ole Miss (11/16/19) SEC Games: 9 by Justin Jefferson at Ole Miss (11/16/19)

# Had a player with 10 or more receptions in a game $\,$

All Games: 10 by Justin Jefferson vs. Florida (10/12/19) SEC Games: 10 by Justin Jefferson vs. Florida (10/12/19)

#### Had a player with 11 or more receptions in a game

All Games: 12 by Brandon LaFell vs. Troy (11/15/08) SEC Games: 12 by Michael Clayton at Alabama (11/15/03)

#### Had a player with 12 or more receptions in a game

All Games: 12 by Brandon LaFell vs. Troy (11/15/08) SEC Games: 12 by Michael Clayton at Alabama (11/15/03)

## Had a player with 13 or more receptions in a game

All Games: 14 by Josh Reed vs. Illinois (01/01/02 - Sugar Bowl)

SEC Games: 19 by Josh Reed at Alabama (11/03/01)

## Had a player with 14 or more receptions in a game

All Games: 14 by Josh Reed vs. Illinois (01/01/02 - Sugar Bowl)

SEC Games: 19 by Josh Reed at Alabama (11/03/01)

## Had a player with 15 or more receptions in a game

All Games: 19 by Josh Reed at Alabama (11/03/01) SEC Games: 19 by Josh Reed at Alabama (11/03/01)

#### Had a player receive 100 or more yards

All Games: 197 by Ja'Marr Chase vs. Texas A&M (11/30/19) SEC Games: 197 by Ja'Marr Chase vs. Texas A&M (11/30/19)

#### Had a player receive 150 or more yards

All Games: 197 by Ja'Marr Chase vs. Texas A&M (11/30/19) SEC Games: 197 by Ja'Marr Chase vs. Texas A&M (11/30/19)

#### Had a player receive 200 or more yards

All Games: 227 by Ja'Marr Chase at Ole Miss (11/16/19) SEC Games: 227 by Ja'Marr Chase at Ole Miss (11/16/19)

## Had a player receive 250 or more yards

All Games: 293 by Josh Reed at Alabama (11/03/01) - school record SEC Games: 293 by Josh Reed at Alabama (11/03/01) - school record

#### Had a player receive for 2 or more TDs

All Games: 2 by Ja'Marr Chase vs. Texas A&M (11/30/19) SEC Games: 2 by Ja'Marr Chase vs. Texas A&M (11/30/19)

## Had a player receive for 3 or more TDs

All Games: 3 by Ja'Marr Chase at Ole Miss (11/16/19) SEC Games: 3 by Ja'Marr Chase at Ole Miss (11/16/19)

## Had a player receive for 4 or more TDs

All Games: 4 by Ja'Marr Chase at Vanderbilt (09/21/19) SEC Games: 4 by Ja'Marr Chase at Vanderbilt (09/21/19)

#### Had a player receive for 5 or more TDs

All Games: 5 by Carlos Carson vs. Rice (09/24/77)

SEC Games: Never



# **46 ANDRE ANTHONY**

**Outside Linebacker** 6-4 • 238 • Jr. • 1L New Orleans, La. **Edna Karr High School** 

#### **JUNIOR SEASON (2019)**

Has seen action in eight games with starts against Northwestern State and Vanderbilt ... Credited for a pair of tackles at Vanderbilt ... Finished with three tackles and PBU against Northwestern State ... Sacked Texas quarterback Sam Ehlinger in the fourth quarter ... Totaled a pair of tackles against Georgia Southern.

#### **ANDRE ANTHONY'S CAREER HIGHS**

Tackles: 5 at Auburn, 2018 Tackles for loss: 1 at Texas, 2019

Sacks: 1 at Texas, 2019

Quarterback Hurries: 1, 2x (Last: vs. Ole Miss, 2018) Fumble recoveries: 1 vs. Southeastern Louisiana, 2018

#### ANDRE ANTHONY'S CAREER STATISTICS

YEAR	G-GS	UT	ΑT	TT	TFL	Sacks	PD	QBH	INT	FF	FR
2017	0-0	0	0	0	0	0	0	0	0	0	0
2018	13-3	5	9	14	0.5-4	0.5-4	0	2	0	0	1
2019	8-2	4	5	9	1.0-2	1.0-2	1	0	0	0	0
Total	21-5	9	14	23	1.5-6	1.5-6	1	2	0	0	1



# **32 AVERY ATKINS**

Placekicker/Kickoff Specialist 6-1 • 210 • So. • 1L Auburn, Ala. **Auburn High School** 

#### 2018 SEC First-Year Academic Honor Roll

## **SOPHOMORE SEASON (2019)**

LSU's kickoff specialist who has kicked off 106 times with 88 touch backs to his credit ... A perfect nine for nine on kickoffs against Texas A&M ... Kicked six of nine balls for touch backs and allowed one return for 16 yards against Arkansas ... Matched his career high for kickoffs at Ole Miss with 11, hitting eight through the end zone ... At Alabama, kicked four of nine into the end zone ... Kicked off five times against Auburn and gave up two returns ... Allowed one return on eight kickoffs at Mississippi State ... A perfect sevenfor-seven on kickoffs against Florida ... Kicked six touch backs on seven kickoffs against Utah State ... Set a career high 11 kickoffs against Vanderbilt and Northwestern State ... Set a new career high with 11 touch backs and 715 yards at Vandy ... Kicked off 11 times with nine touch backs against Northwestern State ... Perfect on touch backs with nine against Texas ... Opened the season with 10 kickoffs for 650 yards against Georgia Southern.

## **ATKINS' CAREER HIGHS**

Kickoffs: 11, 3x (Last: at Ole Miss, 2019) Kickoff Yards: 715 at Vanderbilt. 2019 Touch backs: 11 at Vanderbilt, 2019

#### **ATKINS' CAREER KICKOFF STATISTICS**

YEAR	G	NO.	YDS.	AVG.	TB	ОВ
2018	13	79	5,014	63.5	71	0
2019	12	106	6,625	62.5	88	1
Total	25	185	11,639	62.9	159	1



# **MICAH BASKERVILLE**

Linehacker 6-1 • 228 • So. • 1L Shreveport, La. **Evangel Christian Academy** 

#### **SOPHOMORE SEASON (2019)**

Has played in 10 games in 2019, mostly on special teams ... Credited with at least one tackle in nine games and a tackle for loss in three games ... Had two tackles, including a tackle for loss at Ole Miss ... Credited for two tackles against Auburn with one on special teams ... Recorded a pair of tackles at Mississippi State ... Against Vanderbilt, blocked a punt and returned it for a touchdown ... Also recovered an onside kick and returned it to the Vandy 1-vard line

#### MICAH BASKERVILLE'S CAREER HIGHS

Tackles: 11 at Florida, 2018

Tackles for loss: 2 vs. Utah State, 2019

#### MICAH BASKERVILLE'S CAREER STATISTICS

YEAR	G-GS	UT	ΑT	TT	TFL	Sacks	PD	QBH	INT	FF	FR
2018	8-1	7	11	18	0.5-1	0.0-0	0	0	0	0	0
2019	10-0	10	5	15	4.0-10	1.0-1	1	0	0	0	0
Total	18-1	17	16	33	4.5-11	1.0-1	1	0	0	0	0



# **15 MYLES BRENNAN**

Quarterback 6-5 • 183 • So. • 1L Long Beach, Miss. St. Stanislaus High School

### **SOPHOMORE SEASON (2019)**

LSU's backup quarterback behind Joe Burrow ... Has seen action in 2019 against Texas A&M, Arkansas, Ole Miss, Mississippi State, Utah State, Vanderbilt, Northwestern State and Georgia Southern ... Connected with Racy McMath for a 58-yard touchdown in the regular-season finale against Texas A&M ... Completed a pair of passes against the Razorbacks ... Set career highs in completions with eight and yards for 115 against Northwestern State ... Completed seven passes on 12 attempts for 72 yards in the season opener against Georgia Southern.

#### **MYLES BRENNAN'S CAREER PASSING HIGHS**

Pass attempts: 12 vs. Georgia Southern, 2019 Pass completions: 8 vs. Northwestern State, 2019 Pass yards: 115 vs. Northwestern State, 2019 Pass TDs: 1, 2x (Last: vs. Texas A&M, 2019) Had intercepted: 1, 3x (Last: at Vanderbilt, 2019) Long pass: 58 vs. Texas A&M, 2019

#### **MYLES BRENNAN'S CAREER RUSHING HIGHS**

Rush attempts: 3, 2x (Last: vs. Georgia Southern, 2019)

Rush yards: 14 at Vanderbilt, 2019

Long rush: 9, 2x (Last: at Vanderbilt, 2019)

#### **MYLES BRENNAN'S CAREER STATISTICS**

#### **PASSING**

YEAR	G-GS	COMP	ATT	INT	YDS	TD	LONG
2017	6-0	14	24	2	182	1	48
2018	1-0	4	6	0	65	0	39
2019	8-0	21	35	1	355	1	58 (TD)
Total	15-0	39	67	3	561	2	58 (TD)

R	U	S	Н	N	G

YEAR	ATT	YDS	TD	LONG
2017	9	-6	0	6
2018	0	0	0	0
2019	9	41	0	9
Total	18	35	0	9



# **JOE BURROW**

Quarterback 6-4 • 216 • Sr. • 1L Athens, Ohio Athens HS/Ohio State

- 2019 Johnny Unitas Golden Arm Award Winner
- 2019 Davey O'Brien Award National Quarterback of the Week (at Texas, vs. Florida, at Alabama)
- 2019 Maxwell Award Player of the Week (vs. Texas, at Alabama)
- 2019 Walter Camp National Player of the Week (at Alabama)
- 2019 SEC Player of the Week (vs. Georgia Southern, at Texas, at Vanderbilt, vs. Florida, at Álabama)
- 2019 Davey O'Brien Great Eight List (at Vanderbilt, vs. Utah State)
- 2019 Fiesta Bowl Offensive Player of the Game (vs. UCF)
- 2018 LSU Permanent Team Captain
- 2018 SEC Academic Honor Roll
- 2018 Davey O'Brien Great Eight List (vs. Georgia, vs. Ole Miss)
- 2018 SEC Player of the Week (at Auburn, vs. Ole Miss)
- 2018 Ohio State University Graduate (B.A. Consumer & Family Financial Services)
- 2016 Academic All-Big Ten Conference
- 2016 Ohio State Scholar-Athlete

A finalist for the Maxwell, Walter Camp and Davey O'Brien Awards ... The winner of the Johnny Unitas Golden Arm Award ... In two seasons, is 22-3 overall as LSU's starting quarterback ... The second quarterback in school history with back-toback 10 win seasons ... His 78.3 percent completion percentage in 2019 is on pace to break the NCAA record set by Colt McCoy (76.7) of Texas set in 2008 ... Set the school record for passing yards in a season at Ole Miss, breaking the record of 3,347 set by Rohan Davey in 2001 ... Is the fourth player in SEC history to throw for 4,000 yards or more in a season ... Owns the SEC record for passing yards in a season ... Tied with Drew Lock for the most touchdown passes in a season with 44 ... Has directed LSU to eight wins over Top 10 teams during his career, the most of any quarterback in school history. ... Set the school record for passing touchdowns in a season in the seventh game of 2019, passing the previous record of 28 set by Matt Mauck (2003) and JaMarcus Russell (2006) ... is the first player in school history to have four or more touchdown passes in five games of a season ... Owns 7,260 career passing yards, the fifth quarterback in school history with 6,000-plus passing yards and second with 7,000 yards or more ... Has completed 20+ passes in 15-straight games, the first quarterback in school history with four or more ... Owns 12, 300yard career passing games and ten in 2019, which are both the most in school history ... Has thrown for five of the top-10 most passing yards in a game in school history ... Set the school record for touchdown passes in a game (6) at Vanderbilt)

## **SENIOR SEASON (2019)**

Set the SEC season passing yard record against Texas A&M after a 23-for-32 performance for 352 yards, three touchdowns and a career-long pass of 78 ... Threw for 327 yards and three touchdowns on 23 completions against Arkansas ... Set the school record for yards in a season with a 32-for-42 performance with 489 yards and five touchdowns at Ole Miss ... Matched his career high in completions and set a career high in yards against the Rebels .... Set the LSU record for consecutive completions at Ole Miss with 17  $\dots$  Went into Tuscaloosa and led the Tigers to the win over No. 2 Alabama with a 31-for-39 performance with 393 yards and three touchdowns ... Named the SEC Offensive Player of the Week, , Walter Camp National Player of the Week, Maxwell Award Player of the Week and Davey O'Brien Quarterback of the Week after his performance in Tuscaloosa ... Completed 32 of 42 passes for 321 yards and one touchdown against No. 9 Auburn ... Also rushed for 31 yards with a touchdown on 13 attempts against Auburn ... Threw for 327 yards and four touchdowns on a 25-for-32 day at Mississippi State ... Connected with Justin Jefferson on an 18-yard pass in the third quarter against Mississippi State to set the single-season touchdown record of 29 ... Against No. 7 Florida, completed 21-of-24 for 284 yard and three touchdowns ... Completed 12 straight passes at one stretch against the Gators, which ranks as the third-longest streak in school history ... Named the SEC Offensive Player of the Week and Davey O'Brien National Quarterback of the Week after his performance against the Gators ... Threw for five touchdowns and rushed for another against Utah State, tying the most touchdowns responsible for in a game in school history ... Totaled 344 yards through the air against the Aggies ... Threw for a school record six touchdowns against Vanderbilt, breaking the original record of five set by Zach Mettenberger and tied by Burrow against Georgia Southern and Ole Miss ... Was 25-of-24 for 398 yards against Vanderbilt ... His 357 passing yards in the first half against Vandy marked the most by an LSU player in a first half in school history .... Finished 21-of-24 with two touchdowns and 373 yards against Northwestern State ... His 87.5 completion percentage is third in school history ... Had a record day at Texas, leading LSU to its first top-10 non-conference road win in school history ... Finished 31-of 39 for 471 yards and four touchdowns in Austin for the third-most yards and completions in a game in school history ... Connected with Justin Jefferson (163), Ja'Marr Chase (147) and Terrace Marshall Jr. (123) against the Longhorns for the first game in school history with three receivers with more than 100 yards in a game  $\dots$ 

Hit Jefferson on a 61-yard TD on third-and-sixteen with 2:27 remaining in the game to seal the Tigers' victory ... Named the SEC Offensive Player of the Week, Davey O'Brien National Quarterback of the Week and Maxwell Award Player of the Week after his performance at Texas ... Opened the 2019 season against Georgia Southern by leading the LSU offensive to fives-straight touchdown drives ... Finished 23-of-27 for 278 yards and five touchdowns ... Tied the then school record for touchdown passes in a game with five against Georgia Southern ... Named the SEC Offensive Player of the Week.

#### JOE BURROW'S CAREER STATISTICS

- AUUIIIU								
YEAR	G-GS	COMP	ATT	PCT.	YDS	TD	INT	LONG
2018	13-13	219	379	57.8	2,894	16	5	71 (TD)
2019	12-12	314	401	78.3	4,614	44	6	78 (TD)
TOTAL	25-25	533	780	68.3	7.260	60	11	78 (TD)

#### **RUSHING**

YEAR	ATT	YDS	AVG.	TD	LONG
2018	128	399	3.1	7	59
2019	85	248	2.9	3	22
TOTAL	213	647	3.0	10	59

#### JOE BURROW'S CAREER PASSING HIGHS

Completions: 32, 2x (Last: at Ole Miss, 2019) Attempts: 42, 2x (Last: at Ole Miss, 2019)

Yards: 489 at Ole Miss, 2019 Long: 78 vs. Arkansas, 2019 Touchdowns: 6 at Vanderbilt, 2019

#### JOE BURROW'S CAREER RUSHING HIGHS

Attempts: 29 at Texas A&M, 2018 Yards: 100 at Texas A&M, 2018 Long: 59 vs. Georgia, 2018 Touchdowns: 3 at Texas A&M, 2018

## **JOE BURROW IN THE LSU RECORD BOOKS**

# **PASSING RECORDS**

**Passing Yards (Game)** 489 at Ole Miss, 2019 No. 2

No. 3 471 at Texas (2019) 398 at Vanderbilt (2019) No. 5

No. 6 394 vs. Central Florida (2019 Fiesta Bowl)

No. 8 393 at Alabama (2019)

## Passing Yards (Season)

No. 1 4,366 (2019) 2,984 (2018) **Passing Yards (Career)** 

#### No. 2 7,260 (2018-Present)

TD Passes (Game)

#### No. 1 6 at Vanderbilt (2019)

No. 2

5 vs. Georgia Southern (2019), vs. Utah State (2019) and at Ole Miss (2019)

## TD Passes (Season)

No 1 44 (2019) Attempts (Season)

401 (2019) No. 1

No. 2 379 (2018)

## **Completions (Game)**

32 vs. Auburn (2019) and at Ole Miss (2019) No 3 No 4 31 at Texas (2019) and at Alabama (2019)

No. 10 27 vs. Utah State (2019)

## Completions (Season)

No. 1 314 (2019) 219 (2018) No. 4

## Completion Percentage (Game)

No. 3 87.5, 21-24 vs. Northwestern State (2019) and vs. Florida (2019)

Consecutive Passes Without an Interception (Game) No 6 38 vs. Texas A&M

#### Consecutive Passes Without an Interception (Season)

158 (2018) No. 1

#### **Consecutive Completions** 17 at Ole Miss (2019) No. 1

No. 5 13 at Alabama (2019)

No. 6 12 at Vanderbilt (2019), vs. Florida (2019) and vs. Arkansas (2019)

#### Pass Yards Gained Per Play (Game) 11.58 vs. Central Florida (2019 Fiesta Bowl)

## Passing Yards Per Game (Season)

No. 5 222.6 (2018)

#### 300-Yard Passing Games (Season) No. 1 10 (2019)

# 300-Yard Passing Games (Career)

No. 1 12

#### **RUSHING RECORDS**

#### Rushing Touchdowns by a QB (Game)

3 vs. Texas A&M (2018) tNo.1

Rushing Touchdowns by a QB (Season)

tNo 1 7 (2018)

## Rushing Yards by a QB (Game)

tNo.8 100 vs. Texas A&M (2018) Rushing Yards by a QB (Season)

No. 5 399 (2018)



# **44 TORY CARTER**

Fullback 6-2 • 259 • Jr. • 2L Valdosta, Ga. Lee County High School

#### **JUNIOR SEASON (2019)**

Played in games against Georgia Southern, Texas, Northwestern State, Florida, Mississippi State, Auburn, Alabama and Ole Miss at tight end and on special teams ... Made his first catch of the season for seven yards against Northwestern State.

#### **TORY CARTER'S CAREER STATISTICS**

RUSHING					
YEAR	G-GS	ATT	YDS.	TD	LONG
2017	12-1	0	0	0	0
2018	12-4	2	4	0	2
2019	8-0	0	0	0	0
Total	32-5	2	4	Λ.	2

#### **RECEIVING**

YEAR	REC.	YDS.	TD	LONG
2017	6	61	1	28
2018	4	39	1	12
2019	1	7	0	7
Total	11	107	2	28



# **18 K'LAVON CHAISSON**

Outside Linebacker 6-4 • 238 • So. • 1L Houston, Texas North Shore High School



- 2019 No. 18 Jersey
- 2018 SEC Academic Honor Roll
- 2017 SEC Academic Honor Roll
- 2017 Freshman All-SEC

#### **SOPHOMORE SEASON (2019)**

A disruptor on the edge ... Fifth on the LSU team in tackles with 48 in ten games ... Also owns 10.5 tackles for loss, five QB hurries and 3.5 sacks ... LSU's leading tackler against Texas A&M with six tackles and 1.5 sacks ... Finished with four tackles and a TFL against Arkansas ... Set a career high in tackles with 10 and tallied 3.5 tackles for loss at Alabama ... Finished against No. 9 Auburn with six tackles and a QB hurry ... Credited with two QB hurries, a pass breakup and a pair of tackles at Mississippi State ... LSU's leading tackler against Florida with eight tackles, three tackles for loss and a sack ... Stopped Florida quarterback Kyle Trask on 4th and Goal for a loss of two yards with less than a minute remaining to seal the win for the Tigers ... Returned to the field against Utah State after missing games against Northwestern State and Vanderbilt ... Recorded five tackles at Texas ... Returned to the field for the season opener against Georgia Southern after missing the 2018 season with a torn ACL ... Totaled five tackles and recorded his first forced fumble against GS.

## **K'LAVON CHAISSON'S CAREER HIGHS**

Tackles: 10 at Alabama, 2019 Tackles for Loss: 3.5 at Alabama, 2019 Sacks: 2.0 vs. Chattanooga, 2017

Force Fumbles: 1 vs. Georgia Southern, 2019 Quarterback Hurries: 2 at Mississippi State, 2019

Interceptions: 0

Pass Breakups: 1, 3x (Last: at Mississippi State, 2019)

#### **K'LAVON CHAISSON'S CAREER STATS**

YEAR	G-GS	UT	AT	TT	TFL	Sacks	PD	QBH	INT	FF	FR
2017	12-3	9	18	27	4.5-20	2.0-15	2	2	0	0	0
2018	1-1	3	2	5	1.0-8	1.0-8	0	1	0	0	0
2019	10-10	22	26	48	10.5-68	3.5-36	1	5	0	1	0
Totals	23-14	34	46	80	16.0-96	6.5-59	3	8	0	1	0



# **SAAHDIQ CHARLES**

Offensive Tackle 6-5 • 305 • Jr. • 2L Jackson, Miss. Madison-Ridgeland Academy

#### **JUNIOR SEASON (2019)**

LSU's starting left tackle against Texas, Vanderbilt, Florida, Auburn and Alabama and Texas A&M ... Credited with a pair of finishes for the Tiger offense that put up 553 yards of offense ... Helped the Tigers to more than 559 yards, including 166 on the ground against Alabama ... Graded out at 88 percent against one of the top defenses in the nation in No. 9 Auburn, leading the way for Clyde Edwards-Helaire's 136 yards on the ground and another 300-yard passing game for Joe Burrow ... Played all 50 snaps against the vaunted Gators line and earned an overall grade of 91 percent and totaled a pair of finishes ... Had one knockdown in games against the Commodores and Longhorns... Helped pave the way for Clyde Edwards Helaire's 87 yards on the ground and quarterback Joe Burrow's 471 yards through the air at Texas.



# 1 JA'MARR CHASE

Wide Receiver 6-1 • 205 • So. • 1L Harvey, La. Archbishop Rummel High School

- LSU Record Holder for Receiving Touchdowns in a Season (17)
- 2019 Biletnikoff Award Finalist
- 2019 SEC Offensive Player of the Week (at Ole Miss)

#### **SOPHOMORE SEASON (2019)**

A finalist for the Biletnikoff Award ... Has teamed up in 2019 with quarterback Joe Burrow, running back Clyde Edwards-Helaire and wide receiver Justin Jefferson to become the first teammates in SEC history to have a 4,000 yard passer, a 1,000-yard rusher and two 1,000 yard receivers in the same season ... First on the squad in yards with 1,457 and touchdowns with 17 ... Second in receptions with 70 in 2019 ... Ranks second in school history in receiving yards in a season behind Josh Reed's SEC record of 1,740 set in 2001 ... The LSU record holder for receiving touchdowns in a season (17) ... Set the school record for receiving touchdowns in a season at Ole Miss, breaking Dwayne Bowe's record of 12 set in 2006 ... One away from the SEC record for receiving touchdowns in a season ... Surpassed 1,000 yards in a season at Ole Miss, the eighth 1,000 yard receiving season in school history ... Owns eight, 100-yard receiving games this season for the second most in school history ... On a streak of five-straight games with 100-plus receiving yards ... The leading receiver against Texas A&M with 197 yards, seven receptions and two touchdowns ... Caught six passes for 144 yards and two TDs against Arkansas ... Recorded his second, 200-yard receiving yard game at Ole Miss with eight receptions and three touchdowns for 227 yards ... Named the SEC Offensive Player of the Week after his performance at Ole Miss ... Totaled six receptions on 140 yards and a touchdown at No. 3 Alabama ... LSU's leading receiver against No. 9 Auburn with 123 yards on eight receptions ... Finished with 48 yards and one TD on five receptions at Mississippi State ... Led the Tigers with 127 yards on seven receptions and two touchdowns against No. 7 Florida ... Put the Tigers up 7-0 on a nine-yard touchdown from Joe Burrow ... Sealed the top-10 win with a 54-yard touchdown with 5:43 remaining in the game ... Totaled three receptions on 54 yards with one touchdown against Utah State ... Set career highs with 10 receptions for 229 yards and four touchdowns ... Became the third player in school history with four or more touchdowns in a game and the first since 1989 ... His 229 receiving yards against Vanderbilt marked the fourth most in school history ... The first LSU receiver with 200plus yards since Odell Beckham Jr. against Furman in 2013 ... Totaled a career high 147 yards on six receptions against Texas ... A part of the first trio in school history, along with Justin Jefferson and Terrace Marshall, to finish with 100 receiving yards in a game ... Started the season opener against Georgia Southern and made a pair of catches for 21 yards and a touchdown.

#### **JA'MARR CHASE'S CAREER HIGHS**

Receptions: 10 at Vanderbilt, 2019 Receiving yards: 229 at Vanderbilt, 2019 Touchdowns: 4 at Vanderbilt, 2019 Long reception: 78 vs. Texas A&M, 2019

#### **JA'MARR CHASE'S CAREER RECEIVING STATISTICS**

YEAR	G-GS	REC.	YDS.	TD	LONG
2018	13-7	23	313	3	45
2019	11-11	70	1,457	17	78 (TD)
TOTAL	24-18	93	1,770	20	78 (TD)



# **35 DAMONE CLARK**

Linebacker 6-4 • 238 • So. • 1L Baton Rouge, La. Southern Lab High School

#### **SOPHOMORE SEASON (2019)**

Sixth on the LSU defense in tackles with 48 ... Has seen action in all eight SEC games and started in the season opener against Georgia Southern and against Northwestern State ... Second on the defense in tackles against Texas A&M with four and a sack ... Finished fourth on the defense with six tackles against Arkansas ... Totaled three tackles at Ole miss ... Credited for a sack on Auburn quarterback Bo Nix for 14 yards ... Started against Northwestern State and finished third on the team in tackles with six ... Provided depth for the Tigers at Texas and finished with a pair of tackles at Texas... Made his first career start against Georgia Southern and finished second on the team in tackles with nine

#### **DAMONE CLARK'S CAREER HIGHS**

Tackles: 9 vs. Georgia Southern, 2019 Tackles for Loss: 1.5 at Vanderbilt, 2019 Sacks: 1.5 at Vanderbilt, 2019

#### **DAMONE CLARK'S CAREER STATISTICS**

YEAR	G-GS	UT	ΑT	TT	TFL	SACKS	PD	QBH	INT	FF	FR
2018	13-0	0	1	1	0-0	0-0	0	0	0	0	0-0
2019	12-2	14	30	44	4.0-33	3.5-32	0	0	0	0	0-0
Total	25-2	14	31	45	4.0-33	3.5-32	0	0	0	0	0-0



# **79** LLOYD CUSHENBERRY III

Center 6-4 • 309 • Jr. • 2L Carville, La. Dutchtown High School



- 2019 No. 18 Jersey
- 2016 SEC First-Year Academic Honor Roll

#### **JUNIOR SEASON (2019)**

LSU's starting center in 24-straight games ... Has played a team-leading 808 snaps and totaled 13 knockdowns in 13 games ... Led the way for Clyde Edward-Helaire's 1,000-yard rushing season in 2019 ... The highest graded lineman against Texas A&M ... Played 77 of 81 snaps in the win at Ole Miss and did not commit a penalty or allow a sack ... Led the way to LSU's 714 yards of total offense, the second most in a game and most in an SEC game in school history ... The Tigers top lineman at Alabama at 96 percent, leading the offense to more than 500 yards of total offense ... Graded out at 92 percent overall with three knockdowns for the Tigers against No. 9 Auburn ... The leading lineman that blocked for Clyde Edwards-Helaire's 136 yards on the ground ... LSU's top lineman against Mississippi State with a 94 percent overall grade and a pair of finishes ... Graded out 92 percent overall against Florida with a knockdown ... A part of the line that did not allow a sack and led the offense to 511 yards of total offense against the Gators ... Played 87 snaps and graded out as the top lineman with a finish against Utah State ... The center in all 59 snaps against Northwestern State and Vanderbilt ... Played all 71 snaps against Texas and earned a knockdown ... The anchor of the line that racked up 472 yards of total offense in the season opener against Georgia Southern.



# **TYRION DAVIS-PRICE**

Running Back 6-1 • 226 • Fr. • HS Baton Rouge, La. Southern Lab High School

#### **FRESHMAN SEASON (2019)**

Owns appearances in all 12 games ... Second on the team in rushing yards with 260 and six touchdowns ... Has at least one carry in every game of his debut season ... Scored from four yards out to move up 28-0 against Texas A&M ... Gave LSU a 14-6 lead on a two-yard run in the second quarter against Arkansas ... Carried the ball four times for 22 yards against No. 9 Auburn ... Rushed for 49 yards on six attempts at Mississippi State ... Entered the game in the third quarter against No. 7 Florida and gave LSU the lead with a career-long 33-yard run ... Ended with three rushes for 40 yards and the touchdown ... LSU's second-leading rusher with career high 54 yards on 11 carries against Utah State ... Ran for 19 yards and a touchdown on four carries in his first SEC game at Vanderbilt ... Scored his first career touchdown on a 1-yard run against Northwestern State ... Added another run with 2:12 left against the Demons on a 2-yard run ... Finished the night against NSU with 29 yards on seven carries ... Made his first career appearance against Georgia Southern and totaled five carries for 11 yards as well as a pair of catches for 24 yards.

#### **TYRION DAVIS PRICE'S CAREER RUSHING HIGHS**

Rush attempts: 11 vs. Utah State, 2019 Rushing yards: 53 vs. Utah State, 2019 Rushing TDs: 2 vs. Northwestern State, 2019

Longest Rush: 33 vs. Florida, 2019

#### TYRION DAVIS PRICE'S CAREER RECEIVING HIGHS

Receptions: 2, 2x (Last: vs. Northwestern State, 2019) Receiving yards: 24 vs. Northwestern State, 2019 Touchdowns: 0

Long reception: 18 vs. Northwestern State, 2019

## TYRION DAVIS PRICE'S CAREER RUSHING STATISTICS

YEAR G-GS Att. Yards TD Long 12-0 2019 67 260 6 33 (TD) **TOTAL** 12-0 33 (TD) 56 260 6



# 6 AUSTIN DECULUS

Offensive Tackle 6-7 • 321 • Jr. • 2L Mamou, La.

**Cy-Fair High School (Cypress, Texas)** 

## **JUNIOR SEASON (2019)**

LSU's starting right tackle in 21 games for his career and the first nine games of 2019 ... Missed games against Ole Miss and Arkansas with an injury ... Played 656 snaps in ten games and is fifth on the team in knockdowns with ten ... Led the Tigers to 500-plus yards of total offense against Texas A&M ... Graded out at 88 percent and totaled three knockdowns against No. 9 Auburn ... Put together the best game of his career and graded out as the top tiger lineman at 96 percent with a pair of finishes at Mississippi State ... A part of the line that did not allow a sack and led the offense to 511 yards of total offense against the Gators.



# **GRANT DELPIT**

Safety 6-3 • 203 • Jr. • 2L Houston, Texas **IMG Academy** 

- •2019 Thorpe Award Finalist
- •2018 Unanimous All-American
- •2018 First Team All-American
- (Walter Camp, AP, FWAA, Sporting News, AFCA, Sports Illustrated)
- •2018 Jack Tatum Award Winner (Columbus Ohio Touchdown Club)
- •2018 Nagurski Trophy Finalist
- •2018 Thorpe Award Semifinalist
- •2018 First Team All-SEC (Coaches, AP)
- •2018 SEC Defensive Player of the Week (vs. Mississippi State)
- •2018 Bednarik Award Player of the Week (vs. Mississippi State)

#### **JUNIOR SEASON (2019)**

LSU's starting safety in 11 games in 2019 ... Missed the Arkansas game with an injury ... Fourth on the team in tackles with 53 ... Intercepted Texas A&M quarterback Kellen Mond and totaled three tackles ... Finished with five tackles, a PBU and .5 tackle for loss at Ole Miss ... Credited with five tackles and a PBU against No. 9 Auburn ... Set a career high in tackles with 11 at Mississippi State ... LSU's leading tackler against No. 7 Florida with eight ... Credited for a pair of huge pass breakups against the Gators ... Intercepted Utah State guarterback Jordan Love and finished with three tackles ... Second on the team in tackles with six and added a PBU at Vanderbilt ... Finished with three tackles at Texas and against Northwestern State ... Totaled five tackles, 1.5 tackles for loss and a fumble recovery in the season opener against Georgia Southern.

#### **GRANT DELPIT'S CAREER HIGHS**

Tackles: 11 at Mississippi State, 2019 Tackles for loss: 2.5 vs. Ole Miss, 2018 Sacks: 1, 5x (Last: vs. Arkansas, 2018) Interceptions: 2, vs. Mississippi State, 2018 Pass breakups: 3 at Texas A&M, 2018

Fumble recoveries: 1, 2x (Last: vs. Georgia Southern, 2019)

#### **GRANT DELPIT'S CAREER STATISTICS**

YEAR	G-GS	UT	ΑT	TT	TFL	SACKS	PD	QBH	INT	FF	FR
2017	13-10	36	24	60	3.5-5	0.0-0	9	1	1-0	0	0-0
2018	13-13	46	28	74	9.5-53	5.0-44	14	4	5-1	1	1-0
2019	10-10	28	22	50	2.0-3	0-0	6	1	1-0	0	1-0
Total	36-33	110	74	184	15.0-61	5.0-44	29	6	7-1	1	2-0



#### 19 DERRICK DILLON

**Wide Receiver** 5-11 • 184 • Sr. • 3L Franklinton, La. Pine High School

#### **SENIOR SEASON (2019)**

The Tigers' starting wide receiver against Northwestern State, Utah State and Florida ... Has played in 11 games on special teams and at receiver ... Owns two touchdowns and 169 receiving yards on 11 catches in 2019 ... Connected with Joe Burrow on a 37-yard TD at Mississippi State, which tied Burrow for the single-season passing touchdown record and broke the record for touchdowns by a QB in a season ... Finished with 42 yards on four catches and his first TD of the season ... In the start against Northwestern State, totaled three receptions for 41 yards ... Made one reception for 32 yards in the season opener against Georgia Southern.

#### **DERRICK DILLON'S CAREER RECEIVING HIGHS**

Receptions: 5 vs. Rice, 2018

Receiving yards: 86 vs. UCF, 2019 Fiesta Bowl Receiving TDs: 1, 4x (Last: vs. Utah State, 2019) Long Reception: 71 (TD) vs. Auburn, 2018

#### **DERRICK DILLON'S CAREER RUSHING HIGHS**

Rushing attempts: 2, 4x (Last: at Alabama, 2017)

Rushing yards: 30 vs. Florida, 2017

Rushing TDs: 0

Long rush: 30 vs. Florida, 2017

#### **DERRICK DILLON'S CAREER RECEIVING STATISTICS**

YEAR	G-GS	REC.	YDS.	TD	LONG
2016	8-0	0	0	0	0
2017	13-3	14	125	0	16
2018	13-5	22	307	2	71 (TD)
2019	11-3	11	169	2	37 (TD)
<b>TOTALS</b>	45-11	47	601	4	71 (TD)

## **DERRICK DILLON'S CAREER RUSHING STATISTICS**

YEAR	ATT.	<b>YARDS</b>	TD	LONG
2016	0	0	0	0
2017	15	86	0	30
2018	3	1	0	1
2019	0	0	0	0
TOTALS	18	87	0	30



# 22 CLYDE EDWARDS-HELAIRE

**Running Back** 5-9 • 212 • Jr. • 2L Baton Rouge, La. **Catholic High School** 

- SEC Offensive Player of the Week (at Alabama)
- Paul Hornung Award Finalist

#### **JUNIOR SEASON (2019)**

LSU's starting running back in 12 games ... The team's leading rusher with 1,233 yards and 16 touchdowns ... The 20th player in LSU history to eclipse 1,000 yards on the ground ... Did so on an 89-yard touchdown run in the third quarter against Arkansas ... Became the 50th player in LSU to go over 1,000 career rushing yards against Utah State ... Owns six, 1000-yard rushing games in 2019 ... Has rushed for a touchdown in the last five games and against all top-25 teams faced in 2019 ... Finished with 87 yards on the ground and a touchdown on 18 carries against Texas A&M ... Set a career high for rushing yards with 188 yards and matched his high for touchdowns with three on six attempts against Arkansas ... Set a career-long rush of 89 yards for the score against the Razorbacks ... The run marked the-fifth longest touchdown run in school history ... Rushed for a then career-high 172 yards and a touchdown on 23 attempts at Ole Miss ... Named the SEC Offensive Player of the Week after totaling 103 yards on the ground and three touchdowns on 20 carries at Alabama ... Also had nine receptions for 77 yards and a touchdown against the Crimson Tide ... Ran for 136 yards and a touchdown on 26 attempts against No. 9 Auburn ... Scored from six yards out with 4:58 left in the third quarter to give the Tigers the lead ... Against No. 7 Florida, rushed for 134 vards and two touchdowns on 13 attempts for an average of 10.3 yards per attempt ... Ripped off runs of 10, 57 and 39 against the Gators ... Scored on a 39-yard run in the first half and 5-yard run in the second half against UF ... Finished with 72 yards on 14 attempts against Utah State ... Surpassed 100 yards for the third time in his career with 106 yards and one touchdown on 14 attempts at Vanderbilt ... Rushed for 50 yards and career-high two touchdowns on 13 attempts against Northwestern State ... Totaled 87 yards on 15 attempts against the Longhorn ... Scored a crucial 12-yard touchdown against UT with 9:58 remaining in the fourth guarter to extend LSU's lead to 9 ... Started his first career game in the season opener against Georgia Southern and was LSU's leading rusher with 45 yards and one touchdown on nine carries ... Also finished with a career high four receptions for 31 yards.

## **CLYDE EDWARDS-HELAIRE'S CAREER RUSHING HIGHS**

Rushing attempts: 26 vs. Auburn, 2019 Rushing yards: 188 vs. Arkansas, 2019 Rushing TDs: 3, 2x (Last: vs. Arkansas, 2019)

Long rush: 89 (TD) vs. Arkansas, 2019

## **CLYDE EDWARDS-HELAIRE'S CAREER RECEIVING HIGHS**

Receptions: 9 at Alabama, 2019 Receiving yards: 77 at Alabama, 2019 Receiving TDs: 1 at Alabama, 2019 Long reception: 30 vs. Alabama, 2018

#### **CLYDE EDWARDS-HELAIRE'S CAREER KICK RETURN HIGHS**

Kick returns: 3, 3x (Last: vs. Northwestern State, 2019) Kick return yards: 110 vs. UCF, 2019 Fiesta Bowl Long kick return: 77 vs. UCF, 2019 Fiesta Bowl

#### **CLYDE EDWARDS-HELAIRE'S CAREER RUSHING STATISTICS**

YEAR	G-GS	No.	Yards	TD	Long
2017	13-0	9	31	0	10
2018	13-0	146	658	7	47
2019	12-12	182	1,233	16	89 (TD)
TOTAL	38-12	337	1,922	23	89 (TD)

#### **CLYDE EDWARDS-HELAIRE'S CAREER RECEIVING STATISTICS**

YEAR	Rec.	Yards	TD	Long
2017	3	46	0	27
2018	11	96	0	30
2019	43	338	1	26
TOTAL	57	480	1	30

## **CLYDE EDWARDS-HELAIRE'S CAREER KICKOFF RETURNS STATISTICS**

YEAR	No.	Yards	TD	Lon
2017	13	247	0	26
2018	17	416	0	77
2019	10	214	0	38
<b>TOTAL</b>	40	877	0	77



# **4** JOHN EMERY JR.

Running Back 6-0 • 203 • Fr. • HS St. Rose, La. Destrehan High School

#### FRESHMAN SEASON (2019)

Has earned at least one touch in all nine games he's played in ... Rushed 36 times for 182 yards and three touchdowns ... Scored on a career-long 39-yard run against Arkansas to give LSU a 56-6 lead ... Finished with 21 yards on three attempts at Ole miss ... Rushed for 45 yards on eight attempts and caught four passes for 34 yards against Utah State ... Totaled a career high 51 yards on nine rushes and a touchdown in his first SEC game at Vanderbilt ... Scored his first career touchdown against Northwestern State ... Made his first career appearance in the season opener against Georgia Southern and totaled 20 yards on six carries and made one reception for 17 yards.

## **JOHN EMERY JR.'S CAREER RUSHING HIGHS**

Rushing attempts: 9 at Vanderbilt, 2019 Rushing yards: 51 at Vanderbilt, 2019 Rushing TDs: 1, 3x (Last: vs. Arkansas, 2019) Long rush: 39 vs. Arkansas, 2019

## **JOHN EMERY JR.'S CAREER RECEIVING HIGHS**

Receptions: 4 vs. Utah State, 2019 Receiving yards: 34 vs. Utah State, 2019

Receiving TDs: 0

Long reception: 17 vs. Georgia Southern, 2019

## **JOHN EMERY JR.'S CAREER RUSHING STATISTICS**

YEAR	G-GS	No.	Yards	TD	Long
2019	9-0	36	182	3	39 (TD)
<b>TOTAL</b>	9-0	36	182	3	39 (TD)

## **JOHN EMERY JR.'S CAREER RECEIVING STATISTICS**

YEAR	Rec.	Yards	TD	Long
2019	6	60	0	17
TOTAL	6	60	0	17



# 2 NEIL FARRELL JR.

Defensive End 6-5 • 295 • Jr. • 2L Mobile, Ala. Murphy High School

#### **JUNIOR SEASON (2019)**

LSU's starting defensive end in three games in 2019 ... The top defensive lineman in tackles and seventh overall on the team with 42 ... Also owns 6.5 tackles for loss and three sacks ... Sacked Texas A&M quarterback Kellen Mond and forced a fumble against the Aggies ... Fourth on the team at Ole Miss with five tackles and 1.5 tackles for loss ... Helped force No. 9 Auburn into a three-and-out with a pair of tackles in the third quarter ... Credited with three tackles at Mississippi State ... Started his first SEC game against No. 7 Florida and finished as the team's leading lineman with four tackles ... In his second carer start, sacked Utah State quarterback and ended the day with three tackles ... Finished with four tackles, 1.0 tackle for loss and three quarterback hurries at Vanderbilt ... Made his first career start against Northwestern State and finished as LSU's top lineman in tackles with six ... Finished as the top defensive lineman and third on the team in tackles with a career high of eight in the season opener against Georgia Southern.

#### **NEIL FARRELL JR.'S CAREER HIGHS**

Tackles: 8 vs. Georgia Southern, 2019

Tackles for Loss: 1.5, 2x (Last: vs. Utah State, 2019) Sacks: 1.5 vs. Southeastern Louisiana, 2018

#### **NEIL FARRELL JR.'S CAREER STATISTICS**

YEAR	G-GS	UT	AT TT	TFL	SACKS	PD	QBH	INT	FF	FR
2017	5-0	1	4 5	0.0-0	0.0-0	0	1	0	0	0
2018	10-0	10	13 23	4.0-22	1.5-14	1	2	0	0	0
2019	12-3	14	28 42	6.5-17	3.0-12	1	4	0	1	0
Total	27-3	25	45 70	10.5-3	6 4.5-26	2	7	0	1	0



# 91 BREIDEN FEHOKO

Defensive Line 6-4 • 291 • Sr. • 1L Honolulu, Hawaii Farrington High School/Texas Tech

#### SENIOR SEASON (2019)

Has played in 19 career games with 12 starts for LSU ... Owns 17 tackles in 2019 with six of those credited for tackles for loss ... Finished with two tackles against Arkansas ... Earned a tackle for loss on two tackles at Mississippi State ... Credited with a PBU and two tackles against No. 7 Florida ... Fourth on the team in tackles with three and also credited for a tackle for loss against Utah State ... Started at Vanderbilt and finished with four tackles and 2.5 tackles for loss ... Made his first start of 2019 against Northwestern State and earned a pair of tackles.

#### **BREIDEN FEHOKO'S CAREER HIGHS**

Tackles: 6 vs. Southeastern Louisiana, 2018 Tackles for Loss: 2.5, 2x (Last: vs. Auburn, 2019) Sacks: 1.0 vs. Southeastern Louisiana, 2018

#### BREIDEN FEHOKO'S CAREER STATISTICS

YEAR	G-GS	UT	ΑT	TT	TFL	Sacks	PD	QBH	INT	FF	FR
2018	8-8	2	14	16	3.0-25	1.5-15	1	2	0	0	0-0
2019	12-4	8	9	17	6.0-20	0.5-5	1	2	0	0	0-0
<b>Totals</b>	20-12	10	23	33	9.0-45	2.0-20	2	4	0	0	0-0



# **48 BLAKE FERGUSON**

Long Snapper 6-4 • 235 • Sr. • 3L Smyrna, Ga. Buford High School

- 2019 Campbell Award Semifinalist
- 2018 First Team All-America (Phil Steele Magazine)
- 2018 Permanent LSU Team Captain
- 2018 SEC Community Service Team
- 2018 SEC Football Leadership Council Chair
- 2018 LSU Graduate (B.A. Marketing)
- 2018 SEC Academic Honor Roll
- 2017 SEC Academic Honor Roll
- 2016 SEC Academic Honor Roll
- 2015 SEC First-Year Academic Honor Roll

## **SENIOR SEASON (2019)**

On a streak of 50-straight games as LSU's long snapper.



# **1 KRISTIAN FULTON**

Cornerback 6-0 • 192 • Sr. • 2L New Orleans, La. Archbishop Rummel High School

#### **SENIOR SEASON (2019)**

LSU's starting cornerback... Only allowed seven yards on four targets against Texas A&M .... Added two pass breakups and three tackles against the Aggies ... Targeted just once against Arkansas ... Was not targeted at Ole Miss ... Against No. 2 Alabama, allowed just one reception on two targets and added a PBU ... Allowed just three receptions on seven targets against No. 9 Auburn ... Targeted five times at Mississippi State and only allowed one reception ... Intercepted MSU QB Garrett Shrader and had two PBUs ... Credited with a PBU and totaled three tackles against No. 7 Florida ... Finished with three tackles against Utah State ... Third on the team with tackles and also credited for a PBU at Vanderbilt ... Totaled a pair of pass breakups at Texas.

#### **KRISTIAN FULTON'S CAREER HIGHS**

Tackles: 5, 2x (Last: at Vanderbilt, 2019) Tackles for Loss: 1.0 vs. Arkansas, 2018

Interceptions: 1, 2x (Last: at Mississippi State, 2019) Pass Breakups: 2, 6x (Last: vs. Texas A&M, 2019)

#### **KRISTIAN FULTON'S CAREER STATS**

YEAR	G-GS	UT	ΑT	TT	TFL	Sacks	PD	QBH	INT	FF	FR	
2016	3-0	1	1	2	0-0	0-0	0	0	0	0	0	
2017	0-0	0	0	0	0-0	0-0	0	0	0	0	0	
2018	10-10	20	5	25	1.0-7	0-0	10	0	1-0	1	0	
2019	11-11	18	9	27	0-0	0-0	10	0	1-0	0	0	
Totals	24-21	39	15	54	1.0-7	0-0	20	0	2-0	1	0	



# **4** TODD HARRIS JR.

Safety 5-11 • 186 • Jr. • 2L Maringouin, La. Plaquemine High School

# **JUNIOR SEASON (2019)**

Out for the season after suffering an injury against Northwestern State ... Was LSU's starting safety opposite of Grant Delpit ... Earned a tackle for loss at Texas ... Made his second career start in the season opener against Georgia Southern.



# **52 SIAKI IKA**

Nose Tackle 6-4 • 347 • Fr. • HS Salt Lake City, Utah East High School

#### **FRESHMAN SEASON (2019)**

Has played at nose tackle in ten games in 2019 ... Matched his career high in tackles against Arkansas ... Credited for three tackles at Ole Miss ... Had a tackle and half tackle for loss at Alabama ... Provided depth for the Tigers and helped clog the middle with a pair of tackles against the Gators ... Credited for a pair of tackles against Utah State ... Finished the game against Northwestern State with two tackles and tackle for loss ... Made his first career appearance in the season opener against Georgia Southern and recorded one tackle.

#### SIAKI IKA'S CAREER HIGHS

Tackles: 3, 2x (Last: vs. Arkansas, 2019) Tackles for Loss: 1.0 vs. Northwestern State, 2019 Sacks: 0

#### SIAKI IKA'S CAREER STATISTICS

YEAR	G-GS	UT	AT TT	TFL	Sacks	PBU	QBH	INT	FF	FR
2019	10-0	5	10 15	1.5-3	0-0	0	0	0	0	0
Total	10-0	5	10 15	1.5-3	0-0	0	0	0	0	0



# **ED INGRAM**

Offensive Guard 6-4 • 295 • So. • 1L Desoto, Texas Desoto High School

## **SOPHOMORE SEASON (2019)**

Reinstated to the team on Sept. 20 ... Started at left guard at Ole Miss and Arkansas ... A part of the line that has led the way for Clyde Edward-Helaire's 1,000-yard rushing season in 2019 ... Played 24 snaps and earned a finish against Texas A&M ... Earned a team-best pair of knockdowns against the Razorbacks ... Played all 81 snaps with a team-high five finishes against the Rebels ... Helped lead LSU to the most yards in an SEC game in school history and second most yards ever ... Entered the game against No. 2 Alabama and played 27 snaps ... Played 32 snaps and credited for a pair of finishes against no. 9 Auburn ... Saw the field for 23 snaps and earned a finish at Mississippi State ... Played 14 snaps against No. 7 Florida ... Returned to the field against Utah State and played 45 snaps for the Tigers at left guard.



# **2 JUSTIN JEFFERSON**

Wide Receiver 6-2 • 185 • Jr. • 2L St. Rose, La. Destrehan High School

## **JUNIOR SEASON (2019)**

Has teamed up in 2019 with quarterback Joe Burrow, running back Clyde Edwards-Helaire and wide receiver Ja'Marr Chase to become the first teammates in SEC history to have a 4,000 yard passer, a 1,000-yard rusher and two 1,000 yard receivers in the same season ... Owns seven career 100-yard receiving game, including five in 2019 ... Leads the team in receptions with 81 and second in yards with 1,092 and touchdowns with 13 ... Surpassed 1,000 yards at 0le Miss with a nine catch, 112 yard and two touchdown performance .... The ninth 1,000 yard receiving season in school history ... Made seven receptions for 79 yards on eight targets at No. 2 Alabama ... Five of his seven receptions went for first down against the Crimson Tide ... Caught seven passes for 60 yards against No. 9 Auburn ... LSU's leading receiver at Mississippi State with 89 yards and one touchdown on eight receptions ... Made history as he caught Joe Burrow's 29th touchdown pass

on the season for the most LSU history on an 18-yard TD in the third quarter at Mississippi State ... Totaled 123 yards and one touchdown on 10 receptions against No. 7 Florida ... Connected in the red zone on a 7-yard pass from Joe Burrow against the Gators ... Scored on consecutive drives with touchdowns of four and 39 yards out against Utah State ... LSU's leading receiver with 155 yards on nine receptions ... Tied the game at Vanderbilt with a 4-yd TD pass from Joe Burrow ... Topped 100 yards with 125 yards on five receptions against Northwestern State ... LSU's leading receiver at Texas with a career high 163 yards on nine receptions and three touchdowns ... Scored the game-clinching touchdown on third-and-sixteen with a 61-yard touchdown with 2:27 left in the game ... A part of the first trio in school history, along with Ja'Marr Chase and Terrace Marshall, to finish with 100 receiving yards in a game ... LSU's leading receiver in the season opener against Georgia Southern with 87 yards on five receptions and a touchdown.

#### **JUSTIN JEFFERSON'S CAREER HIGHS**

Receptions: 10 vs. Florida, 2019 Receiving Yards: 163 at Texas, 2019 Receiving TDs: 3 at Texas, 2019 Longest Reception: 65 vs. Ole Miss

Rush attempts: 1, 6x (Last: vs. UCF, 2019 Fiesta Bowl)

Rushing yards: 19 vs. Ole Miss, 2018

Rushing TDs: None

Longest Rush: 19 vs. Ole Miss, 2018

#### **JUSTIN JEFFERSON'S CAREER RECEIVING STATISTICS**

YEAR	G-GS	REC.	YDS.	TD	LONG
2017	7-0	0	0	0	0
2018	13-12	54	875	6	65 (TD)
2019	12-12	71	1,092	13	61 (TD)
TOTAL	31-24	135	1,967	19	65 (TD)

#### **JUSTIN JEFFERSON'S CAREER RUSHING STATISTICS**

YEAR	ATT.	YARDS	TD	LONG
2017	1	4	0	4
2018	5	26	0	19
2019	0	0	0	0
TOTAL	6	30	0	19



# 90 RASHARD LAWRENCE

Defensive End 6-3 • 317 • Sr. • 3L Monroe, La. Neville High School

# • 2019 Lott IMPACT Player of the Week (at Alabama) SENIOR SEASON

LSU's starting end in eight games, including the last six ... Missed games against Northwestern State, at Vanderbilt and against Utah State with an injury ... Matched a season best with four tackles and 1.5 tackles for loss against Arkansas ... Credited with three tackles at Ole Miss ... The top lineman against the Crimson Tide with four tackles and two crucial pass breakups ... In his first start since being out with an injury, Finished with three tackles and his first career fumble recovery against Mississippi State... Returned to the field against No. 7 Florida and credited with a QB hurry ... Forced his first career fumble and recorded a sack in the season opener against Georgia

#### **RASHARD LAWRENCE'S CAREER HIGHS**

Tackles: 8 vs. Mississippi State, 2018
Tackles for Loss: 4.0 vs. UCF, 2019 Fiesta Bowl
Sacks: 2.0 vs. UCF, 2019 Fiesta Bowl
Force Fumble: 1 vs. Georgia Southern, 2019
Fumble Recovery: 1 at Mississippi State, 2019

#### **RASHARD LAWRENCE'S CAREER STATISTICS**

YEAR	G-GS	UT	ΑT	TT	TFL	Sacks	PD	QBH	INT	FF	FR
2016	9-0	2	4	6	1.0-5	1.0-5	0	0	0	0	0-0
2017	10-10	11	21	32	3.5-20	1.5-12	1	3	0	0	0-0
2018	13-13	23	31	54	10.5-48	4.0-24	3	2	0	0	0-0
2019	9-8	8	11	19	4.0-25	2.5-19	3	1	0	1	1-0
Totals	41-31	44	67	111	19.0-98	9.0-60	7	6	0	1	0-0



# **DAMIEN LEWIS**

Guard
6-3 • 322 • Sr. • 1L
Canton, Miss.
Canton High School/Northwest Mississippi CC

#### **SENIOR SEASON (2019)**

Has started at right guard in every game of his career ... Owns 796 snaps in 2019 for second on the team... Leads the team in knockdowns with 31 in 12 games ... Has led the way for Clyde Edward-Helaire's 1,000-yard rushing season in 2019 ... The top lineman against Texas A&M with two finishes on all 67 snaps ... Finished with a team-high two knockdowns on 44 snaps against Arkansas ... Credited with a team-high five knockdowns at Ole Miss and led the offense to the most yards in an SEC game and second most in any game in school history .... Limited the dominant Alabama line and graded out at 93 percent overall with a finish ... Helped lead Clyde Edwards-Helaire to another 100-yard rushing game against No. 9 Auburn ... Played all 61 snaps against Mississippi State and finished as the second-best lineman ... Graded out at 93 percent overall against No. 7 Florida after not allowing the Gators a sack and leading the Tigers to more than 500 yards ... The second best overall grade against Utah State and totaled a team-high two finishes against Utah State ... Matched the season opener with five knockdowns against Texas ... Graded out as the highest rated lineman with five finishes on 56 snaps in the season opener against Georgia Southern.



# 97 GLEN LOGAN

Defensive End 6-4 • 297 • Jr. • 2L Kenner, La. Destrehan High School

#### **SENIOR SEASON (2019)**

Missed the games against Northwestern State and Vanderbilt with an injury ... Started games against Georgia Southern, Texas, Mississippi State, Auburn, Ole Miss, Arkansas and Texas A&M ... Totaled three tackles at Ole Miss ... Credited with three tackles, a PBU and hurry against No. 9 Auburn ... Returned to the field against No. 7 Florida and totaled a pair of tackles and PBU ... Had three tackles and sack at Texas ... Finished with three tackles in the season opener against Georgia Southern.

#### **GLEN LOGAN'S CAREER HIGHS**

Tackles: 7 vs. Florida, 2018
Tackles for Loss: 1., 2x (Last: at Texas, 2019)
Sacks: 1, 5x (Last: at Texas, 2019))
Quarterback Hurries: 2, 2x (Last: vs. Texas A&M, 2018)

#### **GLEN LOGAN'S CAREER STATISTICS**

YEAR	G-GS	UT	AT TT	TFL	SACKS	PD	QBH	INT	FF	FR
2017	12-2	0	17 17	1.0-2	0.5-2	0	1	0	0	0-0
2018	13-10	10	36 46	4.5-30	4.0-29	1	5	0	0	0-0
2019	9-8	5	12 17	1.5-2	1-1	2	2	0	0	0-0
Total	34-20	15	65 80	7.0-34	5.5-32	3	7	0	0	0-0



# **73 ADRIAN MAGEE**

Offensive Line 6-4 • 335 • Sr. • 3L Franklinton, La. Franklinton High School

#### **SENIOR SEASON (2019)**

Owns 17 career starts, including ten at left guard and two at left tackle in 2019 ... Second on the team in finishes with 20 ... Has led the way for Clyde Edward-Helaire's 1,000-yard rushing season in 2019 ... Started at left tackle at Ole Miss and totaled five finishes ... Also started at left tackle against Arkansas ... Led the LSU offense to the most yards in an SEC game and second most in any contest in school history ... Played 56 snaps against No. 2 Alabama and graded out at 90 percent with a finish ... Against No. 9 Auburn, played 66 snaps and earned a pair of finishes ... Totaled 40 snaps and finished with a pair of finishes at Mississippi State ... Played 35 snaps against No. 7 Florida and did not allow a sack and finished with 500-plus yards on offense ... Totaled 52 snaps against Utah State and graded out at 84 percent overall and did not allow a sack ... Played 43 snaps at Northwestern State and led the team in knockdowns with seven ... The Tigers' left guard for all 71 snaps at Texas and earned a finish ... Played 51 total snaps and earn the third-highest grade, highlighted by a pair of finishes.



# **6 TERRACE MARSHALL JR.**

Wide Receiver 6-4 • 209 • So. • 1L Bossier City, La. Parkway High School

#### **SOPHOMORE SEASON (2019)**

Suffered an injury against Vanderbilt and missed the Utah State, Florida and Mississippi State games ... Owns 456 receiving yards on 32 receptions with eight touchdowns ... Finished with four catches for 32 yards at Ole Miss .... Made two receptions for 45 yards and a touchdown at No. 2 Alabama ... Returned to the field after missing three games and connected with quarterback Joe Burrow for a pair of catches for 29 yards against No. 9 Auburn ... Finished with four receptions for 75 yards before leaving with the injury at Vandy ... Connected with Burrow for two touchdowns and finished with a total of 75 yards on six receptions against Northwestern State ... Provided crucial catches for LSU in the win over Texas ... Of his career high six receptions for 123 yards against the Longhorns, five went for first downs with the other going for a touchdown ... A part of the first trio in school history. along with Justin Jefferson and Ja'Marr Chase, to finish with 100 or more receiving yards in a game ... Recorded his first career score on an 8-yd pass from Burrow in the second quarter against Georgia Southern ... Went on to score on LSU's next two drives on passes from Burrow ... Became the first LSU receiver since Travin Dural against Sam Houston State in 2014 to have three touchdowns in a game.

## **TERRACE MARSHALL'S CAREER HIGHS**

Receptions: 6, 2x (Last: vs. Northwestern State, 2019)

Receiving Yards: 123 at Texas, 2019

Receiving TDs: 3 vs. Georgia Southern, 2019 Longest Reception: 52 vs. Ole Miss, 2018

## TERRACE MARSHALL'S CAREER RECEIVING STATISTICS

YEAR	G-GS	REC.	YDS.	TD	LONG
2018	13-1	12	192	0	52
2019	9-9	32	456	8	38
TOTAL	22-10	44	648	8	52



# **81 THADDEUS MOSS**

Tight End 6-3 • 225 • Jr. • RS Charlotte, N.C. Mallard Creek High School/North Carolina State

## **JUNIOR SEASON (2019)**

LSU's starting tight end in 10 games in 2019 ... Set the record for the most receptions by a tight end in a season against Arkansas with 36 ... Passed Mitch Andrews (1985) and Malcolm Scott (1981) who owned the record with 34 ... Fourth on the team in yards with 423 on 36 receptions ... Set a career high with 68 yards on four receptions against Arkansas ... Totaled five catches for 63 yards at Ole Miss ... Finished with six catches for 46 yards at No. 2 Alabama, including a stunning catch in the at the one-yard line that set up Clyde Edwards-Helaire for a rushing touchdown ... Made a career-high seven catches for 45 yards against No. 9 Auburn ... Connected with QB Joe Burrow for 48 yards on three receptions ... Finished with three receptions for 38 yards with two of the catches going for first down against the seventh-ranked Gators ... Made his first career touchdown reception against Utah State on an eight-yard pass from Joe Burrow ... Had one reception for 15 yards and a first down at Texas ... Made his debut for LSU and earned his first career start, totaling two receptions for 61 yards.

#### THADDEUS MOSS' CAREER HIGHS

Receptions: 7 vs. Auburn, 2019 Receiving Yards: 68 at Arkansas, 2019 Receiving TDs: 1 vs. Utah State, 2019

Longest Reception: 44 vs. Georgia Southern, 2019

#### THADDEUS MOSS' CAREER RECEIVING STATISTICS

 YEAR
 G-GS
 REC.
 YDS.
 TD
 LONG

 2019
 10-10
 36
 423
 1
 44

 TOTAL
 10-10
 36
 423
 1
 44

• 2018 SEC Defensive Player of the Week (vs. Miami)



# **JACOB PHILLIPS**

Linebacker 6-4 • 229 • Jr. • 2L Nashville, Tenn. East Nashville High School

#### **JUNIOR SEASON (2019)**

Starting linebacker in all 12 games ... LSU's leading tackler with 95 ... The top LSU tackler with 12 and 2.5 tackles for loss against Arkansas ... Added another double-digit tackle game with 11 at Ole Miss ... Totaled seven tackles for the Tigers at No. 2 Alabama ... Credited with seven tackles for second on the team along with a sack and QB hurry against No. 9 Auburn ... Second in tackles at Mississippi State with eight ... Finished with four tackles and a QB hurry against No. 7 Florida ... Second on the team in tackles against Utah State with five ... Hit double-digit tackles for the second time in 2019 with 10 and finished with three tackles for loss at Vanderbilt ... Totaled eight tackles against Northwestern State ... Third on the team at Texas in tackles with seven ... Opened the 2019 season against Georgia Southern as LSU's leading tackler with 10.

# **JACOB PHILLIPS' CAREER HIGHS**

Tackles: 13 vs. Louisiana Tech, 2018 Tackles for Loss: 3.0 at Vanderbilt, 2019 Sacks: 1., 2x (Last: vs. Auburn, 2019) Interceptions: 1 vs. Miami, 2018

## **JACOB PHILLIPS' CAREER STATISTICS**

YEAR	G-GS	UT	AT	TT	TFL	SACKS	PD	QBH	INT	FF	FR
2017	12-0	8	10	18	0.5-1	0.0-0	1	1	0	0	0-0
2018	12-11	32	55	87	5.5-13	1.0-6	4	5	1-45	0	0-0
2019	12-12	43	52	95	7.0-21	1.0-11	1	3	0-0	1	0-0
Total	36-23	83	117	200	13.0-35	2.0-17	6	9	1-45	1	0-0



# PATRICK QUEEN

Linebacker 6-2 • 232 • Jr. • 2L Ventress, La. Livonia High School

#### **JUNIOR SEASON (2019)**

Third on the team in 2019 with 63 tackles ... LSU's starting linebacker in the last nine games ... Second in tackles against Texas A&M with four tackles and a sack ... Finished with seven tackles and PBU against Arkansas ... Second on the team in tackles at Ole Miss with nine to match his career high ... Intercepted Alabama quarterback Tua Tagavailoa with 15 second left in the half to set up a Tiger touchdown ... Second on the team in tackles with seven against No. 9 Auburn ... Credited for three tackles and one tackle for loss at Mississippi State ... Led the squad in tackles against No. 7 Florida with eight ... LSU's leading tackler in the start against Utah State and totaled a career high three tackles for loss ... Made his first start of 2019 at Vanderbilt ... Finished with four tackles at Northwestern State ... Fourth on the team in tackles with six at Texas ... Totaled a pair of tackles and recovered a fumble for 10 yards in the season opener against Georgia Southern.

#### **PATRICK QUEEN'S CAREER HIGHS**

Tackles: 9, 3x (Last: at Ole Miss, 2019) Tackles for Loss: 3.0 vs. Utah State, 2019 Sacks: 1.0 vs. UFC, 2019 Fiesta Bowl

Fumble Recoveries: 1 vs. Georgia Southern, 2019

#### **PATRICK QUEEN'S CAREER STATISTICS**

YEAR	G-GS	UT	AT	TT	TFL	SACKS	PD	QBH	INT	FF	FR
2017	13-0	2	4	6	0.5 -1	0.0-0	0	0	0	0	0-0
2018	13-4	20	20	40	5.0-37	1.0-22	0	1	0	0	0-0
2019	12-9	24	39	63	7.0-37	1-5-20	3	0	1-16	0	1-10
Total	38-13	46	63	109	12.5-75	2.5-42	3	1	0	0	1-10



# **72 TYLER SHELVIN**

Nose Tackle 6-3 • 362 • So. • 1L Lafayette, La. Notre Dame High School

## **SOPHOMORE SEASON (2019)**

A big disruptor and LSU's starting nose tackle in 11 games in 2019 ... Owns 36 tackles in 2019, which is second amongst defensive linemen ... Credited with at least one tackle in every game ... Totaled four tackles at Ole Miss ... Finished with three tackles against No. 2 Alabama ... Stuffed No. 9 Auburn on the line with five tackles ... A non-stop presence against No. 7 Florida with three tackles, tackle for loss and QB hurry ... Credited for four tackles and two PBU's at Vanderbilt ... Finished with three tackles against Northwestern State ... Made his first career start against Georgia Southern and finished with a career-high six tackles and a tackle for loss.

#### **TYLER SHELVIN'S CAREER HIGHS**

Tackles: 6 vs. Georgia Southern, 2019 Tackles for loss: 1.0, 3x (Last: vs. Florida, 2019)

Sacks: 1.0 vs. Rice, 2018

#### **TYLER SHELVIN'S CAREER STATISTICS**

YEAR	G-GS	UT	AT	TT	TFL	Sacks	PD	QBH	INT	FF	FR
2018	6-0	2	7	9	1.5-7	1.5-7	0	0	0	0	0
2019	12-11	12	24	36	3.0-5	0.0-0	2	1	0	0	0
Total	18-11	13	31	44	4.5-12	1.5-7	2	1	0	0	0



# **JACOBY STEVENS**

Safety 6-2 • 225 • Jr. • 2L Murfreesboro, Tenn. Oakland High School

• 2019 SEC Defensive Player of the Week (at Mississippi State, vs. Auburn, vs. Arkansas)

#### **JUNIOR SEASON (2019)**

Started at linebacker in the first three games before moving to safety ... Has been named SEC Defensive Player of the Week three times - at Mississippi State, vs. Auburn and vs. Arkansas ... Second overall on the team with 75 tackles and first with five sacks in 2019 ... Intercepted Texas A&M guarterback Kellen Mond in the regular season finale ... Set a career high with four tackles for loss and three sacks against Arkansas ... Finished with nine tackles for second on the team at Ole Miss ... Second amongst the Tigers with seven tackles and 1.5 tackles for loss at No. 2 Alabama ... Second on the team in tackles with 56... Had his second-straight double-digit tackle game with 10 against No. 9 Auburn ... Named the SEC Player of the Week for the first time in his career after a sack, interception and eight-tackle game at Mississippi State ... Made a leaping one-handed catch to intercept Mississippi State quarterback Garrett Shrader, which ranked as the No.3 play on SportsCenter's Top-10 plays ... Finished second on the team in tackles with seven and a PBU against the Gators ... Returned home to Tennessee and finished with five tackles intercepted his second career pass ... Finished with a pair of tackles against Northwestern State ... Sacked Texas quarterback Sam Ehlinger and ended the night second in tackles with eight ... Finished with seven tackles against Georgia Southern.

#### **JACOBY STEVENS' CAREER HIGHS**

Tackles: 14 vs. Texas A&M, 2018 Tackles for Loss: 4.0 vs. Arkansas, 2019

Sacks: 3.0 vs. Arkansas, 2019

Interceptions: 1, 4x (Last: vs. Texas A&M, 2019)
Pass Breakups: 2, 2x (Last: vs. Florida, 2019)
Fumble Returns: 64 vs. Southeastern Louisiana, 2018

#### **JACOBY STEVENS' CAREER STATISTICS**

YEAR	G-GS	UT	ΑT	TT	TFL	SACKS	PD	QBH	INT	FF	FR
2017	6-1	0	0	0	0-0	0-0	0	0	0-0	0	0-0
2018	11-4	19	16	35	6.5-28	1.5-12	6	4	1-1	0	1-64
2019	12-12	40	35	76	8.5-42	5.0-28	7	2	3-9	0	0-0
Total	29-17	59	51	110	15.0-70	6.5-40	13	6	4-10	0	1-64



# **24 DEREK STINGLEY JR.**

Cornerback 6-1 • 195 • Fr. • HS Baton Rouge, La. The Dunham School

#### • 2019 SEC Freshman of the Week (vs. Florida)

#### **FRESHMAN SEASON (2019)**

LSU's starting cornerback and punt returner ... The only freshman in college football selected as a semifinalist for the Bednarik Award, which goes to the top defensive player in the nation ... Has four interceptions this season ... Ranks No. 1 in the SEC and fourth in the nation in passes defended with 18 ... Also ranks No. 1 in the SEC and ninth in the nation in interceptions with four ... Targeted five times against Texas A&M and allowed two receptions for three yards ... Targeted eight times against Arkansas and allowed just two receptions and credited with three pass breakups ... Did not allow a reception on two targets at Ole Miss ... Gave up just two receptions on 10 targets against No. 9 Auburn ... Was not targeted once at Mississippi State ... Against No. 7 Florida, finished with six tackles and intercepted Florida quarterback Kyle Trask in the forth quarter in the end zone to stop the Gators ... Named the SEC Freshman of the Week after his performance against the Gators ... Intercepted his second pass against Utah State and totaled two tackles and a PBU against Utah State ... Had his first career interception and finished with a career high three PBUs at Vanderbilt ... Totaled a pair of PBUs against Northwestern State and returned three punts for 54 yards, including a long of 26 ... Locked down his side of the field against Texas with a pair of pass breakups ... Became the first true freshman in the last 34 seasons to start on the LSU defense ... Returned four punts for 52 yards, including a long of 32 on his first return in the season opener against Georgia Southern.

#### **DEREK STINGLEY JR.'S CAREER HIGHS**

Tackles: 6 vs. Florida, 2019 Tackles for Loss: 0

Sacks: 0

Interceptions: 1, 3x (Last: vs. Auburn, 2019)
Pass Breakups: 3, 2x (Last: vs. Arkansas, 2019)
Punt Returns: 4 vs. Georgia Southern, 2019
Punt Return Yards: 54 vs. Northwestern State, 2019
Long Punt Return: 32 vs. Georgia Southern, 2019

## DEREK STINGLEY JR.'S CAREER DEFENSIVE STATISTICS

YEAR	G-GS	UT	ΑT	TT	TFL	SACKS	PD	QBH	INT	FF	FR
2019	12-12	24	5	29	0-0	0-0	18	0	4-0	0	0
Total	12-12	24	5	29	0-0	0-0	18	0	4-0	0	0

## **DEREK STINGLEY JR.'S CAREER PUNT RETURN STATISTICS**

 YEAR
 No.
 Yards
 TD
 Long

 2019
 15
 146
 0
 32

 TOTAL
 15
 146
 0
 32



# 38 ZACH VON ROSENBERG

Punter 6-5 • 245 • Jr. • 2L Zachary, La. Zachary High School

- 2018 Second Team All-SEC (AP)
- 2018 SEC Academic Honor Roll
- 2018 Ray Guy Award Ray's 8 (vs. Mississippi State)
- 2017 SEC Academic Honor Roll
- 2017 Freshman All-SEC
- 2017 SEC Special Teams Player of the Week (vs. Tennessee)

## **JUNIOR SEASON (2019)**

Has punted just 37 times in 2019 for an average of 42.6 ... Eighteen of his 37 punts have been placed inside the 20 with just three touch backs ... Punted three times with one inside the 10 against Arkansas ... Did not punt at Ole Miss ... Pinned Alabama inside its 10 twice ... Boomed six punts against No. 9

Auburn ... Punted five times for an average of 46.6 yards along with a long of 57 yards at Mississippi State ... Pinned Florida inside its own 20 on two punts, including a long of 49 yards ... Boomed a pair of punts, including a long of 55 against Utah State ... Punted five times for 211 yards, including a long of 56 at Vanderbilt ... Punted just once against Northwestern State for 36 yards and pinned it inside Northwestern State's 20 ... Totaled a pair of punts for 96 yards, including one inside Texas' 20 ... Boomed his three punts for 50-plus yards, pinning all three inside the 20 in the season opener against Georgia Southern.

#### **ZACH VON ROSENBERG'S CAREER HIGHS**

Punts: 7, 2x (Last: vs. Mississippi State, 2018) Punting yards: 306 vs. Mississippi State, 2018 Punting Average: 52.8 vs. Auburn, 2018 (4 punts) Longest punt: 65 vs. Louisiana Tech, 2018

Punts Downed Inside 20: 4 vs. Southeastern Louisiana, 2018

Punts of 50+ Yards: 3 vs. Georgia Southern, 2019

#### **ZACH VON ROSENBERG'S CAREER PUNTING STATISTICS**

YEAR	G	NO.	YARDS	AVG	LONG	TB	FC	120	50+
2017	11	36	1548	43.0	60	1	16	11	4
2018	13	51	2330	45.7	65	1	24	18	12
2019	11	37	1577	42.6	57	3	15	18	10
Total	35	124	5,455	44.0	65	5	55	47	26



# **6 CADE YORK**

Kicker
6-2 • 189 • Fr. • HS
McKinney, Texas
Prosper High School

#### • 2019 SEC Special Teams Player of the Week (at Texas)

## FRESHMAN SEASON (2019)

Has scored 124 points in 2019 ... His 124 total points in 2019 are the most in the SEC ... The total points also rank fourth in a season in school history ... Is 70-74 on PATS and 18-21 on field goals ... Six-for-six on PATs and connected on field goals of 50 and 51 ... The first kicker in LSU history to make two field goals of 50-plus yards in a game ... A perfect 8-for-8 on PATs against Arkansas ... Set a career high with a 52-yard kick at Ole Miss ... It marked the longest by a freshman kicker in school history and fourth longest by an LSU kicker on an opponent's field ... His 16 field goals are the most by a freshman in school history, breaking David Browndyke's previous high of 14 set in 1986 ... Connected on two crucial field goals in the first half against No. 2 Alabama from 40 and 45 yards out ... Made a 20-yard field goal to tie No. 9 Auburn going into the half ... Three-for-three on field goals at Mississippi State ... Connected on field goal from 25 yards out at Vanderbilt ... Made one field goal and was 8-for-9 against Northwestern State ... Was three-for-three from 36, 33 and 40 as well as a perfect 4-for-4 on PATs at Texas ... Made his debut against Georgia Southern and connected on both field goals from 39 and 48 yards out and 7-of-7 on PATs ... Became the first true freshman in the modern era to make a field goal in a season opener ... Also became the first true freshman to make his first two field goal attempts since David Browndyke made his first seven in 1986.

## CADE YORK'S CAREER HIGHS

Points scored: 16 at Ole Miss, 2019 Kick PATs: 8, 2x (Last: vs. Arkansas, 2019) Field goals made: 3, 3x (Last: at Ole Miss, 2019) Field goal attempts: 4 at Ole Miss, 2019 Longest field goal: 52 at Ole Miss, 2019

# CADE YORK'S CAREER STATISTICS FIELD GOALS

YEAR	G	FGM-FGA	<20	20-29	30-39	40-49	50+	LONG	PAT	POINTS
2019	12	18-21	0-0	7-7	4-4	4-6	3-4	52	70-74	124
<b>Totals</b>	12	18-21	0-0	7-7	4-4	4-6	3-4	52	70-74	124

Georgia South	ern			3	_	ıst 31, 2			
#6 LSU			5	5		r Stadiu n Roug 20			
LSU									
RUSHING	Att.	Gain	Lost	Net	TD	Long			
Clyde Edwards-Helair	e9	45	0	45	1	13			
Chris Curry	2	23	0	23	0	20			
John Emery Jr.	6	20	0	20	0	7			
Lanard Fournette	6	20	1	19	1	10			
Tyrion Davis-Price	5	13	2	11	0	8			
Myles Brennan	3	5	2	3	0	4			
Joe Burrow	1	2	0 1	2 -1	0	2			
Team	ı	0	1	-1	0	0			
PASSING	Att.	Com	р	Int	Yds	TD	_	Sacks	
Joe Burrow	23	27		0	278	5	44	0	
Myles Brennan	7	12		0	72	0	32	0	
RECEIVING	No.	Yds.	TD	Long					
Justin Jefferson	5	87	1	44					
Terrace Marshall Jr.	4	31	3	11					
Clyde Edwards-Helair	e4	31	0	15					
Lanard Fournette	3	16	0	10					
Thaddeus Moss	2	61	0	44					
Tyrion Davis-Price	2	24	0	15					
Ja'Marr Chase	2	21	1	13					
Chris Curry	2	14	0	9					
Derrick Dillon	1	32 17	0	32 17					
John Emery Jr. TK McLendon	1	12	0	12					
Trey Palmer	1	6	0	6					
Devonta Lee	1	-1	0	0					
Jamal Pettigrew	1	-1	0	0					
PUNTING	No.	Yds.	Avg.	Long	120	ТВ			
Zach Von Rosenberg	3	155	51.7	_	3	0			
<b>FIELD GOALS</b> Cade York	<b>Att.</b> 2	Made 2	Long 48	KICKS Made:	<b>3</b> 9, 4	8			
		2	_		39, 4	8	Inter	ceptions	
	2	2	48	Made	39, 4		Inter	ceptions Yds. Lg.	
Cade York	2 Punt	2 : <b>s</b>	48	Made:	: 39, 4 offs			-	
Cade York  ALL RETURNS  Derek Stingley Jr.	2 <b>Punt No.</b> 4	2 s Yds.	48 <b>Lg.</b>	Made: Kicko No.	39, 4 offs Yds.	Lg.	No.	Yds. Lg.	•
Cade York  ALL RETURNS Derek Stingley Jr.  Georgia Southe	Punt No. 4	2 <b>Yds.</b> 52	48 <b>Lg.</b> 32	Kicko No. 0	39, 40 offs Yds. 0	<b>Lg.</b> 0	No.	Yds. Lg.	
ALL RETURNS Derek Stingley Jr.  Georgia Souther RUSHING	Punt No. 4	2 ss Yds. 52 Gain	48 Lg. 32 Lost	Kicko No. 0	39, 40  offs     Yds.     O	Lg. O	No.	Yds. Lg.	•
ALL RETURNS Derek Stingley Jr.  Georgia Souther RUSHING Logan Wright	Punt No. 4	2 ss Yds. 52 Gain 37	48 <b>Lg.</b> 32 <b>Lost</b> 0	Kicko No. 0 Net	39, 40  offs     Yds.     0	<b>Lg.</b> 0 <b>Long</b> 11	No.	Yds. Lg.	•
ALL RETURNS Derek Stingley Jr.  Georgia Souther RUSHING	2 Punt No. 4 Prn Att. 13	2 ss Yds. 52 Gain	48 Lg. 32 Lost	Kicko No. 0	39, 40  offs     Yds.     O	Lg. O	No.	Yds. Lg.	
Cade York  ALL RETURNS Derek Stingley Jr.  Georgia Souther RUSHING Logan Wright JD King	2 Punt No. 4 Prn Att. 13 11	2 ss Yds. 52 Gain 37 23	48 <b>Lg.</b> 32 <b>Lost</b> 0 0	Kicko No. 0 Net 37 23	39, 40  offs     Yds.     0  TD     0     0	<b>Lg.</b> 0 <b>Long</b> 11 5	No.	Yds. Lg.	
Cade York  ALL RETURNS Derek Stingley Jr.  Georgia Souther RUSHING Logan Wright JD King Matt LaRoche	2 Punt No. 4 Prn Att. 13 11 5	2 ts Yds. 52 Gain 37 23 17	48 <b>Lg.</b> 32 <b>Lost</b> 0 0 0	<b>Kicko No.</b> 0 <b>Net</b> 37 23 17	39, 40  offs  Yds.  0  TD  0  0  0	<b>Lg.</b> 0 <b>Long</b> 11 5 7	No.	Yds. Lg.	
Cade York  ALL RETURNS Derek Stingley Jr.  Georgia Souther RUSHING Logan Wright JD King Matt LaRoche Justin Tomlin	2 Punt No. 4 Prn Att. 13 11 5 4	2 <b>SS Yds.</b> 52 <b>Gain</b> 37 23 17 8 10	48 <b>Lg.</b> 32 <b>Lost</b> 0 0 0 4 17	<b>Kicko No.</b> 0 <b>Net</b> 37 23 17 4	39, 44  offs     Yds.     0  TD     0     0     0     0	<b>Lg.</b> 0 <b>Long</b> 11 5 7 5	<b>No.</b> 0	Yds. Lg.	
ALL RETURNS Derek Stingley Jr.  Georgia Souther RUSHING Logan Wright JD King Matt LaRoche Justin Tomlin Shai Werts	2 Punt No. 4 Prn Att. 13 11 5 4 6	2 <b>SS Yds.</b> 52 <b>Gain</b> 37 23 17 8 10	48 <b>Lg.</b> 32 <b>Lost</b> 0 0 0 4 17	<b>Kicko No.</b> 0 <b>Net</b> 37 23 17 4 -7	39, 4: offs Yds. 0 TD 0 0 0 0	<b>Lg.</b> 0 <b>Long</b> 11 5 7 5 10	<b>No.</b> 0	Yds. Lg.	
Cade York  ALL RETURNS Derek Stingley Jr.  Georgia Souther RUSHING Logan Wright JD King Matt LaRoche Justin Tomlin Shai Werts  PASSING	2 Punt No. 4 Prn Att. 13 11 5 4 6 Att.	2 ts Yds. 52 Gain 37 23 17 8 10 Com	48 <b>Lg.</b> 32 <b>Lost</b> 0 0 0 4 17	<b>Kicko No.</b> 0 <b>Net</b> 37 23 17 4 -7 <b>Int.</b>	39, 44  offs Yds. 0  TD 0 0 0 0 7 Yds.	Lg. 0 Long 11 5 7 5 10	No. 0	Yds. Lg. 0 0 Sacks	
Cade York  ALL RETURNS Derek Stingley Jr.  Georgia Souther RUSHING Logan Wright JD King Matt LaRoche Justin Tomlin Shai Werts  PASSING Justin Tomlin Shai Werts	2 Punt No. 4 Prn Att. 13 11 5 4 6 Att. 3 1	2 <b>SS Yds.</b> 52 <b>Gain</b> 37 23 17 8 10 <b>Com</b>	48 <b>Lg.</b> 32 <b>Lost</b> 0 0 0 4 17	Made: Made: No. 0  Net 37 23 17 4 -7 Int. 0 0	39, 4: offs Yds. 0 TD 0 0 0 0 0 Vds. 24	Lg. 0  Long 11 5 7 5 10  TD 0	<b>No.</b> 0 <b>Long</b> 12	<b>Yds. Lg.</b> 0 0 <b>Sacks</b> 1	
Cade York  ALL RETURNS Derek Stingley Jr.  Georgia Souther RUSHING Logan Wright JD King Matt LaRoche Justin Tomlin Shai Werts  PASSING Justin Tomlin Shai Werts  RECEIVING	2 Punt No. 4 4 Pern Att. 13 11 5 4 6 Att. 3 1 No.	2 Yds. 52 Gain 37 23 17 8 10 Comp 8 3 Yds.	Lg. 32 Lost 0 0 0 4 17	Made: No. 0  Net 37 23 17 4 -7 Int. 0 0	39, 4: offs Yds. 0 TD 0 0 0 0 0 Vds. 24	Lg. 0  Long 11 5 7 5 10  TD 0	<b>No.</b> 0 <b>Long</b> 12	<b>Yds. Lg.</b> 0 0 <b>Sacks</b> 1	
Cade York  ALL RETURNS Derek Stingley Jr.  Georgia Souther RUSHING Logan Wright JD King Matt LaRoche Justin Tomlin Shai Werts  PASSING Justin Tomlin Shai Werts  RECEIVING Khaleb Hood	2 Punt No. 4 Prn Att. 13 11 5 4 6 Att. 3 1 No. 1	2 ss Yds. 52 Gain 37 23 17 8 10 Comp 8 3 Yds. 12	Lost 0 0 0 4 17 TD 0	Made: Kicko No. 0  Net 37 23 17 4 -7 Int. 0 0  Long 12	39, 4: offs Yds. 0 TD 0 0 0 0 0 Vds. 24	Lg. 0  Long 11 5 7 5 10  TD 0	<b>No.</b> 0 <b>Long</b> 12	<b>Yds. Lg.</b> 0 0 <b>Sacks</b> 1	
Cade York  ALL RETURNS Derek Stingley Jr.  Georgia Souther RUSHING Logan Wright JD King Matt LaRoche Justin Tomlin Shai Werts  PASSING Justin Tomlin Shai Werts  RECEIVING Khaleb Hood Cam Brown	2 Punt No. 4 Prn Att. 13 11 5 4 6 Att. 3 1 No. 1	2 (ss Yds. 52 Gain 37 17 8 10 Comp 8 3 Yds. 12 10	Lg. 32 Lost 0 0 0 4 17 TD 0 0 0	Made: Kicko No. 0  Net 37 23 17 4 -7  Int. 0 0  Long 12 10	39, 4: offs Yds. 0 TD 0 0 0 0 0 Vds. 24	Lg. 0  Long 11 5 7 5 10  TD 0	<b>No.</b> 0 <b>Long</b> 12	<b>Yds. Lg.</b> 0 0 <b>Sacks</b> 1	
Cade York  ALL RETURNS Derek Stingley Jr.  Georgia Souther RUSHING Logan Wright JD King Matt LaRoche Justin Tomlin Shai Werts  PASSING Justin Tomlin Shai Werts  RECEIVING Khaleb Hood	2 Punt No. 4 Prn Att. 13 11 5 4 6 Att. 3 1 No. 1	2 ss Yds. 52 Gain 37 23 17 8 10 Comp 8 3 Yds. 12	Lost 0 0 0 4 17 TD 0	Made: Kicko No. 0  Net 37 23 17 4 -7 Int. 0 0  Long 12	39, 4: offs Yds. 0 TD 0 0 0 0 0 Vds. 24	Lg. 0  Long 11 5 7 5 10  TD 0	<b>No.</b> 0 <b>Long</b> 12	<b>Yds. Lg.</b> 0 0 <b>Sacks</b> 1	
Cade York  ALL RETURNS Derek Stingley Jr.  Georgia Souther RUSHING Logan Wright JD King Matt LaRoche Justin Tomlin Shai Werts  PASSING Justin Tomlin Shai Werts  RECEIVING Khaleb Hood Cam Brown Malik Murray	2 Punt No. 4 4 Pern Att. 13 11 5 4 6 Att. 3 1 No. 1 1	2 (ss Yds. 52 Gain 37 23 17 8 10 Comp 8 3 Yds. 12 10 2	Lg. 32 Lost 0 0 0 4 17 TD 0 0 0 0	Made: Kicko No. 0  Net 37 23 17 4 -7  Int. 0 0  Long 12 10 2	39, 4: offs Yds. 0 TD 0 0 0 0 0 Vds. 24	Lg. 0  Long 11 5 7 5 10  TD 0	<b>No.</b> 0 <b>Long</b> 12	<b>Yds. Lg.</b> 0 0 <b>Sacks</b> 1	
Cade York  ALL RETURNS Derek Stingley Jr.  Georgia Souther RUSHING Logan Wright JD King Matt LaRoche Justin Tomlin Shai Werts  PASSING Justin Tomlin Shai Werts  RECEIVING Khaleb Hood Cam Brown Malik Murray	2 Punt No. 4 4 Pern Att. 13 11 5 4 6 Att. 3 1 No. 1 1	2 (ss Yds. 52 ) 52   Gain 37	Lg. 32  Lost 0 0 0 4 17  TD 0 0 0 0 0 0 0 0 0 0 0 0 0 0 0 0 0 0 0	Made: Kicko No. 0  Net 37 23 17 4 -7  Int. 0 0  Long 12 10 2 0  Long therefore the control of th	39, 4: ffs Yds. 0 TD 0 0 0 0 0 0 Vds.	Lg. 0  Long 11 5 7 5 10  TD 0	<b>No.</b> 0 <b>Long</b> 12	<b>Yds. Lg.</b> 0 0 <b>Sacks</b> 1	
Cade York  ALL RETURNS Derek Stingley Jr.  Georgia Souther RUSHING Logan Wright JD King Matt LaRoche Justin Tomlin Shai Werts  PASSING Justin Tomlin Shai Werts  RECEIVING Khaleb Hood Cam Brown Malik Murray Matt LaRoche  PUNTING	2 Punt No. 4  Pern Att. 13 11 5 4 6  Att. 3 1 No. 1 1 1 No. No.	2 (ss Yds. 52 ) 52   Gain 37 23 17 8 10   Comp 8 3 Yds. 12 10 2 0   Yds. 396	Lg. 32 Lost 0 0 0 4 17 TD 0 0 0 0 Avg. 44.0	Made: Kicko No. 0  Net 37 23 17 4 -7  Int. 0 0  Long 12 10 2 0  Long therefore the control of th	39, 4:  ffs Yds. 0  TD 0 0 0 0 Vds. 24 0	Lg. 0  Long 11 5 7 5 10  TD 0 0	<b>No.</b> 0 <b>Long</b> 12	<b>Yds. Lg.</b> 0 0 <b>Sacks</b> 1	
Cade York  ALL RETURNS Derek Stingley Jr.  Georgia Souther RUSHING Logan Wright JD King Matt LaRoche Justin Tomlin Shai Werts  PASSING Justin Tomlin Shai Werts  RECEIVING Khaleb Hood Cam Brown Malik Murray Matt LaRoche  PUNTING Anthony Beck II  FIELD GOALS	2 Punt No. 4  Pern Att. 13 11 5 4 6  Att. 3 1  No. 1 1 1 1 1 1 1 1 1 1 1 1 1 1 1 1 1 1 1	2 (ss Yds. 52 Gain 37 8 10 Comp 8 3 Yds. 12 10 2 0 Yds. 396 Made 1	Lg. 32 Lost 0 0 0 4 17 TD 0 0 0 0 Avg. 44.0	Made: Kicko No. 0 Net 37 23 17 4 -7 Int. 0 0 Long 12 10 2 0 Long 74 Kicks Made:	39, 4:  ffs yds. 0  TD 0 0 0 0  Yds. 24 0	Lg. 0  Long 11 5 7 5 10  TD 0 0	<b>Long</b> 12 0	Yds. Lg. 0 0 Sacks 1 1	
Cade York  ALL RETURNS Derek Stingley Jr.  Georgia Souther RUSHING Logan Wright JD King Matt LaRoche Justin Tomlin Shai Werts  PASSING Justin Tomlin Shai Werts  RECEIVING Khaleb Hood Cam Brown Malik Murray Matt LaRoche  PUNTING Anthony Beck II  FIELD GOALS Tyler Bass	2 Punt No. 4 4 Att. 3 1 No. 1 1 1 No. 9 Att.	2 (ss Yds. 52 ) 52   Gain 37	Lg. 32 Lost 0 0 0 4 17 TD 0 0 0 0 0 44.0	Made: Kicko No. 0  Net 37 23 17 4 -7  Int. 0 0 Long 12 10 2 0  Long 74  KICKS	39, 4:  ffs Yds. 0  TD 0 0 0 0  Yds. 24 0	<b>Lg.</b> 0 <b>Long</b> 11 5 7 5 10 <b>TD</b> 0 0	<b>Long</b> 12 0	Yds. Lg. 0 0  Sacks 1 1	
Cade York  ALL RETURNS Derek Stingley Jr.  Georgia Souther RUSHING Logan Wright JD King Matt LaRoche Justin Tomlin Shai Werts  PASSING Justin Tomlin Shai Werts  RECEIVING Khaleb Hood Cam Brown Malik Murray Matt LaRoche  PUNTING Anthony Beck II  FIELD GOALS	2 Punt No. 4 Pern Att. 13 15 4 6 Att. 3 1 No. 1 1 1 Punt No. 9 Punt No.	2 (ss Yds. 52 Gain 37 8 10 Comp 8 3 Yds. 12 10 2 0 Yds. 396 Made 1	Lg. 32 Lost 0 0 0 4 17 TD 0 0 0 0 0 44.0	Made: Kicko No. 0 Net 37 23 17 4 -7 Int. 0 0 Long 12 10 2 0 Kicko Made: Kicko	39, 4:  ffs yds. 0  TD 0 0 0 0  Yds. 24 0	<b>Lg.</b> 0 <b>Long</b> 11 5 7 5 10 <b>TD</b> 0 0	Long 12 0	Yds. Lg. 0 0 Sacks 1 1	
Cade York  ALL RETURNS Derek Stingley Jr.  Georgia Souther RUSHING Logan Wright JD King Matt LaRoche Justin Tomlin Shai Werts  PASSING Justin Tomlin Shai Werts  RECEIVING Khaleb Hood Cam Brown Malik Murray Matt LaRoche  PUNTING Anthony Beck II  FIELD GOALS Tyler Bass  ALL RETURNS	2 Punt No. 4 Pern Att. 13 15 4 6 Att. 3 1 No. 1 1 1 Punt No. 9 Punt No.	2 (ss Yds. 52 )   Gain 37	Lg. 32  Lost 0 0 0 4 17  TD 0 0 0 0 Avg. 44.0  Avg. 47  Lg.	Made: Kicko No. 0  Net 37 23 17 4 -7  Int. 0 0  Long 74  KICKS Made: Kicko No.	**************************************	Lg. 0  Long 11 5 7 5 10  TD 0 0	Long 12 0	Yds. Lg. 0 0  Sacks 1 1	

# No. 6 LSU Dominates Season Opener, 55-3

Joe Burrow tied a school record with five touchdown passes, as the sixth-ranked LSU football team scored on its first five possessions to batter Georgia Southern, 55-3, on Saturday night in Tiger Stadium. LSU (1-0) tied its second-most points in a season opener in the SEC era (since 1933), amassing 473 yards of total offense while holding the Georgia Southern (0-1) to only 98 in its first trip to Baton Rouge. Burrow, LSU's senior  $quarterback, was\,23-of-27\,for\,278\,yards\,and\,five\,touch downs, tying\,Zach\,Mettenberger's$ school record set in 2013. All five of Burrow's scoring passes came in the first half. Myles **Brennan** entered in the third guarter and finished 7-of-12 passing for 72 yards. Fourteen different Tigers caught passes in the contest, as Justin Jefferson led the way with 78 yards on five catches including LSU's first touchdown of the night. Sophomore Terrace Marshall Jr. scored on three of his four receptions, TD's of 8, 3 and 11 yards. LSU was balanced offensively, rushing 33 times for 122 net yards. Clyde Edwards-Helaire had team highs of 45 yards on nine carries including a 1-yard touchdown on the Tigers' second drive. Georgia Southern managed only eight first downs and was 1-of-12 on third down against a fast and furious LSU defense coach Ed Orgeron challenged prior to the season to dominate opponents. Rashard Lawrence and  $\mathbf{K'Lavon}$  Chaisson both forced fumbles recovered by Patrick Queen and Grant Delpit, respectively.

Scoring GS LSU		<b>1</b> 0 21	<b>2</b> 3 21	<b>3</b> 0 10	<b>4</b> 0 3	F 3 55
LSU LSU	1Q 1Q	12:36 8:10		13 yd pass from Is-Helaire 1 yd r		
LSU	1Q	3:09		on 9 yd pass fro		
LSU	2Q	13:10	Marsha	II 8 yd pass fro	m Burrow (Yo	k kick)
LSU	2Q	9:58	Marsha	II 3 yd pass fro	m Burrow (Yor	k kick)
GS	2Q	5:13	Bass 47	7 yd field goal		
LSU	2Q	0:58	Marsha	II 11 yd pass fro	m Burrow (Yo	rk kick)
LSU	3Q	10:48	York 39	yd field goal		
LSU	3Q	5:47	Fourne	tte 3 yd run (Yo	rk kick)	
LSU	4Q	10:58	York 48	yd field goal		

LSU	40	10.56	TOTK 46 yu nelu	guai	
Yards Gair Yards Los NET YARDS Completio Average F Average F Passing T	RUSHING attempts her Rush fouchdowns ned Rushing t Rushing PASSING ons-Attempt her Completiouchdowns	ts-Int	GS 8 8 8 3 2 3 74 39 1.9 0 95 21 24 4-11-0 2.2 6.0 0	22 22 8 13 1 1222 33 3.7 2 128 6 350 30-39-0 9.0 11.7 5	
Total offe Average C Fumbles: N Penalties: N PUNTS-YAF Average Y Net Yards Inside 20 50+ Yards Touchbac Fair catch KICKOFFS-' Average Y	eain Per Play umber-Lost Number-Yard RDS (ards Per Pu Per Punt	ds nt	98 50 2.0 2-2 5-20 9-396 44.0 38.2 2 2 0 3 2-105 52.5 40.0	472 72 6.6 0-0 7-70 3-155 51.7 51.7 3 3 0 1 10-650 65.0 41.2	
Average F Kickoff retu Average F Interceptio Interceptio Possession 1st Quarte 2nd Quart 3rd Quart 4th Quart Third-Dowr Fourth-Dov	n Yards s: Number- ver Return irns: Number ver Return ns: Number irns:	er-Yds-TD -Yds-TD er-Yds-TD	1 24 0-0-0 0.0 1-13-0 13.0 0-0-0 0-0-0 0 28:32 6:23 9:27 6:12 6:30 1 of 12 0 of 0	9 0 4-52-0 13.0 0-0-0 0.0 0-0-0 1-10-0 0 31:28 8:37 5:33 8:48 8:30 8 of 14 1 of 1	
Red-Zone S Touchdov Field goal	Scores-Char vns s lumber-Yard	nces	0-0 0-0 0-0 0-0 0-0 0-0 1-1 0	7-7 7-7 0-7 2-14 7-7 2-2 14	

#6 LSU

#6 LSU			4	5		ember Texas N	•		
#9 Texas			3	8	Aust	in, Texa			
					98,76	63			
LSU									
RUSHING	Att.		Lost		TD	Long			
Clyde Edwards-Helai		91	4	87	1	24			
Lanard Fournette	3	12	3	9	0	9			
Joe Burrow	9	33	25	8	0	16			
Tyrion Davis-Price Team	1 1	0	0	0 -2	0	0			
ream	'	U	2	-2	O	O			
PASSING	Att.	Com	р	Int	Yds	TD	_	Sacks	6
Joe Burrow	31	39		1	471	4	61*	4	
RECEIVING	No.	Yds.	TD	Long					
Justin Jefferson	9	163	3	61*					
Ja'Marr Chase	8	147	0	41					
Terrace Marshall Jr.	6	123	0	38					
Clyde Edwards-Helai	re4	15	0	6					
Lanard Fournette	2	3	0	2					
Thaddeus Moss	1	15	0	15					
Racey McMath	1	5	0	5					
PUNTING	No.	Yds.	Ava.	Long	120	ТВ			
Zach Von Rosenberg	2	96	48.0	_	1	0			
FIFE D COAL C		Mode	Lana	KIOK					
FIELD GOALS Cade York	Att.	<b>Made</b>	<b>4</b> 0	KICKS Made	• : 26, 33	3 40			
oudo rom	Ü	Ü			. 20, 0	3, .0			
	Punt			Kicko				ceptio	
ALL RETURNS	No.	Yds.	_	No.	Yds.	_	No.	Yds.	_
Derek Stingley Jr.	1	11	11	0	0	0	0	0	0
Texas									
RUSHING	Att.	Gain	Lost	Net	TD	Long			
	19	90	30	60	1	17			
Sam Elinger Roschon Johnson				60 32	1 0	17 7			
Sam Elinger	19	90	30						
Sam Elinger Roschon Johnson	19 7	90 32	30 0	32	0	7			
Sam Elinger Roschon Johnson Keaontay Ingram Devin Duvernay	19 7 10 1	90 32 29 0	30 0 0 0	32 29 0	0 0 0	7 7 0	Long	Sacks	
Sam Elinger Roschon Johnson Keaontay Ingram Devin Duvernay	19 7 10 1	90 32 29 0	30 0 0 0	32 29 0	0 0 0 0 <b>Yds.</b>	7 7 0 <b>TD</b>	_	Sacks	5
Sam Elinger Roschon Johnson Keaontay Ingram Devin Duvernay PASSING Sam Ehlinger	19 7 10 1	90 32 29 0	30 0 0 0	32 29 0	0 0 0 0 <b>Yds.</b> 401	7 7 0	55*	5	5
Sam Elinger Roschon Johnson Keaontay Ingram Devin Duvernay	19 7 10 1 <b>Att.</b> 31	90 32 29 0 <b>Com</b> l	30 0 0 0	32 29 0 <b>Int.</b>	0 0 0 0 <b>Yds.</b>	7 7 0 <b>TD</b> 4	_		6
Sam Elinger Roschon Johnson Keaontay Ingram Devin Duvernay PASSING Sam Ehlinger Devin Duvernay RECEIVING	19 7 10 1 <b>Att.</b> 31 1	90 32 29 0 <b>Com</b> <sub>1</sub> 47 1	30 0 0 0	32 29 0 <b>Int.</b> 0 0	0 0 0 0 <b>Yds.</b> 401	7 7 0 <b>TD</b> 4	55*	5	3
Sam Elinger Roschon Johnson Keaontay Ingram Devin Duvernay  PASSING Sam Ehlinger Devin Duvernay  RECEIVING Devin Duvernay	19 7 10 1 <b>Att.</b> 31 1 <b>No.</b> 12	90 32 29 0 <b>Comp</b> 47 1 <b>Yds.</b> 154	30 0 0 0 0 <b>TD</b> 2	32 29 0 <b>Int.</b> 0 0 <b>Long</b> 44	0 0 0 0 <b>Yds.</b> 401	7 7 0 <b>TD</b> 4	55*	5	5
Sam Elinger Roschon Johnson Keaontay Ingram Devin Duvernay  PASSING Sam Ehlinger Devin Duvernay  RECEIVING Devin Duvernay Brennan Eagles	19 7 10 1 <b>Att.</b> 31 1 <b>No.</b> 12 5	90 32 29 0 <b>Comp</b> 47 1 <b>Yds.</b> 154 116	30 0 0 0 0 <b>TD</b> 2 1	32 29 0 <b>Int.</b> 0 0 <b>Long</b> 44 55*	0 0 0 0 <b>Yds.</b> 401	7 7 0 <b>TD</b> 4	55*	5	6
Sam Elinger Roschon Johnson Keaontay Ingram Devin Duvernay  PASSING Sam Ehlinger Devin Duvernay  RECEIVING Devin Duvernay Brennan Eagles Keaontay Ingram	19 7 10 1 <b>Att.</b> 31 1 <b>No.</b> 12 5 5	90 32 29 0 <b>Com</b> <sub>1</sub> 47 1 <b>Yds.</b> 154 116 32	30 0 0 0 0 <b>TD</b> 2 1 0	32 29 0 <b>Int.</b> 0 0 <b>Long</b> 44 55* 19	0 0 0 0 <b>Yds.</b> 401	7 7 0 <b>TD</b> 4	55*	5	S
Sam Elinger Roschon Johnson Keaontay Ingram Devin Duvernay  PASSING Sam Ehlinger Devin Duvernay  RECEIVING Devin Duvernay Brennan Eagles Keaontay Ingram Collin Johnson	19 7 10 1 <b>Att.</b> 31 1 <b>No.</b> 12 5 5 3	90 32 29 0 <b>Com</b>   47 1 <b>Yds.</b> 154 116 32 49	30 0 0 0 0 <b>TD</b> 2 1 0 0	32 29 0 <b>Int.</b> 0 0 <b>Long</b> 44 55* 19	0 0 0 0 <b>Yds.</b> 401	7 7 0 <b>TD</b> 4	55*	5	5
Sam Elinger Roschon Johnson Keaontay Ingram Devin Duvernay  PASSING Sam Ehlinger Devin Duvernay  RECEIVING Devin Duvernay Brennan Eagles Keaontay Ingram Collin Johnson Roschon Johnson	19 7 10 1 <b>Att.</b> 31 1 <b>No.</b> 12 5 5 3 3	90 32 29 0 <b>Comp</b> 47 1 <b>Yds.</b> 154 116 32 49 17	30 0 0 0 0 <b>TD</b> 2 1 0 0	32 29 0 <b>Int.</b> 0 0 <b>Long</b> 44 55* 19 19 7	0 0 0 0 <b>Yds.</b> 401	7 7 0 <b>TD</b> 4	55*	5	5
Sam Elinger Roschon Johnson Keaontay Ingram Devin Duvernay  PASSING Sam Ehlinger Devin Duvernay  RECEIVING Devin Duvernay Brennan Eagles Keaontay Ingram Collin Johnson Roschon Johnson Jake Smith	19 7 10 1 <b>Att.</b> 31 1 <b>No.</b> 12 5 5 3 3 1	90 32 29 0 <b>Comp</b> 47 1 <b>Yds.</b> 154 116 32 49 17 20	30 0 0 0 0 <b>TD</b> 2 1 0 0 0	32 29 0 <b>Int.</b> 0 0 <b>Long</b> 44 55* 19 19 7 20*	0 0 0 0 <b>Yds.</b> 401	7 7 0 <b>TD</b> 4	55*	5	5
Sam Elinger Roschon Johnson Keaontay Ingram Devin Duvernay  PASSING Sam Ehlinger Devin Duvernay  RECEIVING Devin Duvernay Brennan Eagles Keaontay Ingram Collin Johnson Roschon Johnson Jake Smith Sam Ehlinger	19 7 10 1 <b>Att.</b> 31 1 <b>No.</b> 12 5 5 3 3 1 1 1	90 32 29 0 <b>Com</b> 47 1 <b>Yds.</b> 154 116 32 49 17 20 8	30 0 0 0 0 <b>TD</b> 2 1 0 0 0 1 0	32 29 0 <b>Int.</b> 0 0 <b>Long</b> 44 55* 19 19 7 20* 8	0 0 0 0 <b>Yds.</b> 401	7 7 0 <b>TD</b> 4	55*	5	\$
Sam Elinger Roschon Johnson Keaontay Ingram Devin Duvernay  PASSING Sam Ehlinger Devin Duvernay  RECEIVING Devin Duvernay Brennan Eagles Keaontay Ingram Collin Johnson Roschon Johnson Jake Smith	19 7 10 1 <b>Att.</b> 31 1 <b>No.</b> 12 5 5 3 3 1	90 32 29 0 <b>Comp</b> 47 1 <b>Yds.</b> 154 116 32 49 17 20	30 0 0 0 0 <b>TD</b> 2 1 0 0 0	32 29 0 <b>Int.</b> 0 0 <b>Long</b> 44 55* 19 19 7 20*	0 0 0 0 <b>Yds.</b> 401	7 7 0 <b>TD</b> 4	55*	5	3
Sam Elinger Roschon Johnson Keaontay Ingram Devin Duvernay  PASSING Sam Ehlinger Devin Duvernay  RECEIVING Devin Duvernay Brennan Eagles Keaontay Ingram Collin Johnson Roschon Johnson Jake Smith Sam Ehlinger Reese Leitao Cade Brewer	19 7 10 1 <b>Att.</b> 31 1 <b>No.</b> 12 5 5 3 3 1 1	90 32 29 0 <b>Comp</b> 47 1 <b>Yds.</b> 154 116 32 49 17 20 8 7 6	30 0 0 0 0 7 7 7 7 7 7 7 7 8 9 0 0 0 0 0 0 0 0 0 0 0 0 0 0 0 0 0 0	32 29 0 <b>Int.</b> 0 0 <b>Long</b> 44 55* 19 7 20* 8 7	0 0 0 <b>Yds.</b> 401 8	7 7 0 <b>TD</b> 4 0	55*	5	\$
Sam Elinger Roschon Johnson Keaontay Ingram Devin Duvernay  PASSING Sam Ehlinger Devin Duvernay  RECEIVING Devin Duvernay Brennan Eagles Keaontay Ingram Collin Johnson Roschon Johnson Jake Smith Sam Ehlinger Reese Leitao Cade Brewer	19 7 10 1 <b>Att.</b> 31 1 <b>No.</b> 12 5 5 3 3 1 1 1	90 32 29 0 <b>Com</b> / 47 1 <b>Yds.</b> 154 116 32 49 17 20 8 7 6	30 0 0 0 0 <b>TD</b> 2 1 0 0 0 0 1 0 0 0 <b>Avg.</b>	32 29 0 <b>Int.</b> 0 0 <b>Long</b> 44 55* 19 7 20* 8 7 6	0 0 0 <b>Yds.</b> 401 8	7 7 0 <b>TD</b> 4 0	55*	5	\$
Sam Elinger Roschon Johnson Keaontay Ingram Devin Duvernay  PASSING Sam Ehlinger Devin Duvernay  RECEIVING Devin Duvernay Brennan Eagles Keaontay Ingram Collin Johnson Roschon Johnson Jake Smith Sam Ehlinger Reese Leitao Cade Brewer	19 7 10 1 <b>Att.</b> 31 1 <b>No.</b> 12 5 5 3 3 1 1	90 32 29 0 <b>Comp</b> 47 1 <b>Yds.</b> 154 116 32 49 17 20 8 7 6	30 0 0 0 0 7 7 7 7 7 7 7 7 8 9 0 0 0 0 0 0 0 0 0 0 0 0 0 0 0 0 0 0	32 29 0 <b>Int.</b> 0 0 <b>Long</b> 44 55* 19 7 20* 8 7 6	0 0 0 <b>Yds.</b> 401 8	7 7 0 <b>TD</b> 4 0	55*	5	3
Sam Elinger Roschon Johnson Keaontay Ingram Devin Duvernay  PASSING Sam Ehlinger Devin Duvernay  RECEIVING Devin Duvernay Brennan Eagles Keaontay Ingram Collin Johnson Roschon Johnson Jake Smith Sam Ehlinger Reese Leitao Cade Brewer  PUNTING Anthony Beck II  FIELD GOALS	19 7 10 1 <b>Att.</b> 31 1 <b>No.</b> 12 5 5 3 3 1 1 1 <b>No.</b> 3 <b>No.</b>	90 32 29 0 <b>Comp</b> 47 1 154 116 32 49 17 20 8 7 6 <b>Yds.</b> 132 <b>Made</b>	30 0 0 0 0 7 7 7 7 7 7 7 8 9 9 9 9 9 9 9 9 9 9 9 9	32 29 0 Int. 0 0 0 Long 44 55* 19 7 20* 8 7 6 Long 55	0 0 0 7 <b>Yds.</b> 401 8	7 7 0 <b>TD</b> 4 0	55*	5	3
Sam Elinger Roschon Johnson Keaontay Ingram Devin Duvernay  PASSING Sam Ehlinger Devin Duvernay  RECEIVING Devin Duvernay Brennan Eagles Keaontay Ingram Collin Johnson Roschon Johnson Jake Smith Sam Ehlinger Reese Leitao Cade Brewer  PUNTING Anthony Beck II	19 7 10 1 <b>Att.</b> 31 1 <b>No.</b> 12 5 5 3 3 1 1 1 1 <b>No.</b> 3	90 32 29 0 <b>Com</b> p 47 1 154 116 32 49 17 20 8 7 6 <b>Yds.</b>	30 0 0 0 0 7 7 7 7 7 7 7 8 9 9 9 9 9 9 9 9 9 9 9 9	32 29 0 <b>Int.</b> 0 0 <b>Long</b> 44 55* 19 7 7 20* 8 7 6 <b>Long</b> 55	0 0 0 7 <b>Yds.</b> 401 8	7 7 0 <b>TD</b> 4 0	55*	5	3
Sam Elinger Roschon Johnson Keaontay Ingram Devin Duvernay  PASSING Sam Ehlinger Devin Duvernay  RECEIVING Devin Duvernay Brennan Eagles Keaontay Ingram Collin Johnson Roschon Johnson Jake Smith Sam Ehlinger Reese Leitao Cade Brewer  PUNTING Anthony Beck II  FIELD GOALS	19 7 10 1 <b>Att.</b> 31 1 <b>No.</b> 12 5 5 3 3 1 1 1 <b>No.</b> 3 <b>No.</b>	90 32 29 0 <b>Com</b> <sub>1</sub> 47 1 154 116 32 49 17 20 8 7 6 <b>Yds.</b> 132 <b>Made</b> 1	30 0 0 0 0 7 7 7 7 7 7 7 8 9 9 9 9 9 9 9 9 9 9 9 9	32 29 0 Int. 0 0 0 Long 44 55* 19 7 20* 8 7 6 Long 55	0 0 0 <b>Yds.</b> 401 8	7 7 0 <b>TD</b> 4 0	55* 8	5	
Sam Elinger Roschon Johnson Keaontay Ingram Devin Duvernay  PASSING Sam Ehlinger Devin Duvernay  RECEIVING Devin Duvernay Brennan Eagles Keaontay Ingram Collin Johnson Roschon Johnson Jake Smith Sam Ehlinger Reese Leitao Cade Brewer  PUNTING Anthony Beck II  FIELD GOALS	19 7 10 1 <b>Att.</b> 31 1 <b>No.</b> 12 5 5 3 3 1 1 1 1 <b>No.</b> 3 1 1	90 32 29 0 <b>Com</b> <sub>1</sub> 47 1 154 116 32 49 17 20 8 7 6 <b>Yds.</b> 132 <b>Made</b> 1	30 0 0 0 0 7 7 7 7 7 7 7 8 9 9 9 9 9 9 9 9 9 9 9 9	32 29 0 Int. 0 0 55* 19 7 20* 8 7 6 Long 55 KICKS	0 0 0 <b>Yds.</b> 401 8	7 7 0 <b>TD</b> 4 0	55* 8	5 0	ns
Sam Elinger Roschon Johnson Keaontay Ingram Devin Duvernay  PASSING Sam Ehlinger Devin Duvernay  RECEIVING Devin Duvernay Brennan Eagles Keaontay Ingram Collin Johnson Roschon Johnson Jake Smith Sam Ehlinger Reese Leitao Cade Brewer  PUNTING Anthony Beck II  FIELD GOALS Tyler Bass	19 7 10 1 <b>Att.</b> 31 1 <b>No.</b> 12 5 5 3 3 1 1 1 1 <b>No.</b> 3 1 1 1	90 32 29 0 <b>Com</b> <sub>1</sub> 47 1 <b>Yds.</b> 154 116 32 49 17 20 8 7 6 <b>Yds.</b> 132 <b>Made</b> 1	30 0 0 0 0 7 7 7 7 7 7 7 8 9 9 9 9 9 9 9 9 9 9 9 9	32 29 0 Int. 0 0 55* 19 19 7 20* 8 7 6 <b>KICKS</b> Made	0 0 0 <b>Yds.</b> 401 8	7 7 0 <b>TD</b> 4 0	55* 8	5 0	ns
Sam Elinger Roschon Johnson Keaontay Ingram Devin Duvernay  PASSING Sam Ehlinger Devin Duvernay  RECEIVING Devin Duvernay Brennan Eagles Keaontay Ingram Collin Johnson Roschon Johnson Jake Smith Sam Ehlinger Reese Leitao Cade Brewer  PUNTING Anthony Beck II  FIELD GOALS Tyler Bass  ALL RETURNS	19 7 10 1 <b>Att.</b> 31 1 <b>No.</b> 12 5 5 3 3 1 1 1 1 <b>No.</b> 3 1 1 1 1 1 1	90 32 29 0 <b>Com</b> <sub>1</sub> 47 1 <b>Yds.</b> 154 116 32 49 17 20 8 7 6 <b>Yds.</b> 132 <b>Made</b> 1	30 0 0 0 0 7 7 7 7 7 7 7 8 9 9 9 9 9 9 9 9 9 9 9 9	32 29 0 Int. 0 0 Long 44 55* 19 7 20* 8 7 6 Long 55 KICKS Made:	0 0 0 <b>Yds.</b> 401 8	7 7 0 <b>TD</b> 4 0	Intere No.	5 0 ception	ns Lg.
Sam Elinger Roschon Johnson Keaontay Ingram Devin Duvernay  PASSING Sam Ehlinger Devin Duvernay  RECEIVING Devin Duvernay Brennan Eagles Keaontay Ingram Collin Johnson Roschon Johnson Jake Smith Sam Ehlinger Reese Leitao Cade Brewer  PUNTING Anthony Beck II  FIELD GOALS Tyler Bass  ALL RETURNS Jake Smith	19 7 10 1 <b>Att.</b> 31 1 <b>No.</b> 12 5 5 3 3 1 1 1 1 <b>No.</b> 3 1 1 1 1 1	90 32 29 0 <b>Com</b> , 47 1 <b>Yds.</b> 154 116 32 49 17 20 8 7 6 <b>Yds.</b> 132 <b>Made</b> 1	30 0 0 0 0 7 7 7 7 7 7 7 8 9 9 9 9 9 9 9 9 9 9 9 9	32 29 0 Int. 0 0 Long 44 55* 19 7 20* 8 7 6 Long 55 KICKS Made.	0 0 0 <b>Yds.</b> 401 8	7 7 0 <b>TD</b> 4 0	Interc No. 0	5 0 ceptio Yds.	ns Lg.

45

September 7, 2019

# Burrow, LSU Make History in Win Over Texas Quarterback Joe Burrow passed for 471 yards, as No. 6 LSU earned its first non-

Quarterback **Joe Burrow** passed for 471 yards, as No. 6 LSU earned its first non-conference road victory over a AP Top-10 team in program history, 45-38, over No. 9 Texas. Burrow finished 31-of-39 passing for 471 yards and four touchdowns. LSU had three receivers record more than 100 yards in a single game for the first time in program history: **Justin Jefferson** had nine catches for 163 yards with three touchdowns; **Ja'Marr Chase** added eight catches for 147 yards; **Terrace Marshall Jr.** had six catches for 123 yards with a touchdown. Burrow's 471 passing yards rank second-most in LSU history behind Rohan Davey's 528 at Alabama in 2001. Running back **Clyde Edwards-Helaire** led the Tigers with 87 yards on 15 carries with a touchdown in the fourth quarter. LSU recorded five sacks and had two goal-line stands in the first quarter in which the Tigers turned Texas over on downs twice inside the 2-yard line.

Scoring LSU UT		<b>1</b> 3 0	<b>2</b> 17 7	<b>3</b> 3 14	<b>4</b> 22 17	<b>F</b> 45 38
LSU	1Q	8:04		6 yd field goal		
UT	2Q	10:29			om Ehlinger (D	
LSU	2Q	7:30			from Burrow (Y	
LSU	2Q	1:41	Cade Y	ork 33 yd field	d goal, 10-65 2:	54
LSU	2Q	0:47	Jeffers	on 21 yd pass	from Burrow (	York kick)
UT	3Q	6:51	Sam El	hlinger 2 yd ru	n (Dicker kick)	
LSU	3Q	5:10	Cade Y	ork 40 yd field	d goal	
UT	3Q	2:36	Smith	20 yd pass fro	m Ehlinger (Die	cker kick)
LSU	4Q	14:52	Marsha	all Ĵr. 26 yd pa	ss from Burrov	v (York kick)
UT	4Q	12:09	Duverr	nay 44 yd pass	from Ehlinger	(Dicker kick)
LSU	4Q	9:58	Edward	ds-Helaire 12 y	d run (York kic	:k)
UT	4Q	3:59	Camer	on Dicker 47 y	d field goal	
LSU	4Q	2:27		on 61 yd pass om Joe Burro	from Burrow (. w)	Ja'Marr Chase
UT	4Q	0:22	Duverr	nay 15 yd pass	from Ehlinger	(Dicker kick)

UI 4Q	0:22	Duvernay 15 yd p	ass from Ehlin
Team Stats		LSU	UT
FIRST DOWNS		28	30
Rushing		8	6
Passing		19	20
Penalty		1	4
NET YARDS RUSHIN	G	102	121
Rushing Attempts	_	29	37
Average Per Rush		3.5	3.3
Rushing Touchdox	wns	1	1
Yards Gained Rush		136	151
Yards Lost Rushin		34	30
NET YARDS PASSING		471	409
Completions-Atter		31-39-1	32-48-0
Average Per Attem		12.1	8.5
Average Per Comp		15.2	12.8
Passing Touchdov		4	4
TOTAL OFFENSE YAR		573	530
Total offense plays		68	85
Average Gain Per F		8.4	6.2
Fumbles: Number-L		0-0	1-0
Penalties: Number-		6-65	6-50
PUNTS-YARDS		2-96	3-132
Average Yards Per	Punt	48.0	44.0
Net Yards Per Pun		47.0	33.7
Inside 20		1	1
50+ Yards		1	1
Touchbacks		0	1
Fair catch		1	0
KICKOFFS-YARDS		9-585	7-359
Average Yards Per	Kickoff	65.0	51.3
Net Yards Per Kick	off	40.0	37.0
Touchbacks		9	4
Fair Catch Yards		0	43
Punt returns: Numb	er-Yards-TD	1-11-0	1-2-0
Average Per Retur	n	11.0	2.0
Kickoff returns: Nun	nber-Yds-TD	0-0-0	0-0-0
Average Per Retur	n	0.0	0.0
Interceptions: Number	per-Yds-TD	0-0-0	1-8-0
Fumble Returns: Nu	mber-Yds-TD	0-0-0	0-0-0
Miscellaneous Yard	S	0	0
Possession Time		26:07	33:53
1st Quarter		8:16	6:44
2nd Quarter		8:29	6:31
3rd Quarter		5:09	9:51
4th Quarter		4:13	10:47
Third-Down Convers		6 of 12	8 of 15
Fourth-Down Conve		0 of 0	1 of 3
Red-Zone Scores-C	hances	5-5	3-5
Touchdowns		2-5	3-5
Field goals		3-5	0-5
Sacks By: Number-\	′ards	5-28	4-25
PAT Kicks		4-4	5-5
Field Goals		3-3	1-1
Points off turnovers		0	0

Northwestern St.

Northwestern #4 LSU	St.		_	14 5	Tige	ember Stadiu n Roug 334	ım	9	
RUSHING Clyde Edwards-Helain Joe Burrow Tyrion Davis-Price Myles Brennan Lanard Fournette Team John Emery	Att. e13 7 7 1 3 1 3	<b>Gain</b> 51 35 29 9 13 0 4	Lost 1 5 0 0 6 1 6	Net 50 30 29 9 7 -1 -2	<b>TD</b> 1 1 2 0 0 1 1 1 1 1 1 1 1 1 1 1 1 1 1 1	<b>Long</b> 13 9 10 9 0 4			
PASSING Joe Burrow Myles Brennan	<b>Att.</b> 21 8	<b>Com</b> 24 9	р	<b>Int</b> 1 0	<b>Yds</b> 373 115	<b>TD</b> 2 0	<b>Long</b> 65 35	<b>Sack</b> 1 0	s
RECEIVING Terrace Marshall Jr. Justin Jefferson Jaray Jenkins Stephen Sullivan Derrick Dillon Jontre Kirklin Tyrion Davis-Price Devonta Lee Tory Carter	No. 6 5 5 4 3 2 2 1 1	Yds. 75 124 67 51 41 75 20 28 7	TD 2 0 0 0 0 0 0 0 0 0 0 0 0 0 0 0 0 0 0	Long 21 48 35 19 26 65 18 28 7	120	ТВ			
Zach Von Rosenberg	1	36	36.0		1	0			
FIELD GOALS Cade York	<b>Att.</b> 1	Made 1	26	<b>KICK</b> Made:					
<b>ALL RETURNS</b> Derek Stingley Jr. Trey Palmer Clyde Edwards-Helair	<b>Punt No.</b> 3 1 e0	<b>Yds.</b> 54 54 0	<b>Lg.</b> 26 54 0	No. 0 0 3	offs Yds. 0 0 76	<b>Lg.</b> 0 0 31	<b>No.</b> 0 0 0	Yds. 0 0	
Northwestern S RUSHING Stadford Anderson Jared Wedt Shelton Eppler JaQuan Jackson Trevor Morgan Kaleb Fletcher Bryce Rivers	Stat Att. 9 7 1 2 2 1	-	Lost 0 2 0 0 0 2 6	Net 30 16 4 2 1 -1 -6	<b>TD</b> 0 0 0 0 0 0 0 0	Long 7 6 4 2 1 1 0			
<b>PASSING</b> Shelton Eppler Bryce Rivers	<b>Att.</b> 21 2	<b>Com</b> <sub>1</sub> 38 3	р	<b>Int.</b> 0 0	<b>Yds.</b> 225	<b>TD</b> 2 0	<b>Long</b> 28 8	Sack 0 1	s
RECEIVING Quan Shorts David Fitzwater Akile Davis Gavin Landry Trevor Morgan Corey Smallwood Jared West Levar Gumms Tanner Ash Myles Ward	No. 8 3 2 2 1 1 1 1 1 1 1	<b>Yds.</b> 66 68 37 8 7 17 12 8 6 3	1 1 0 0 0 0 0 0 0 0 0 0 0 0 0 0 0 0 0 0	Long 17 27 28 4 8 17 12 8 6 3					
<b>PUNTING</b> Parker Pastorello	<b>No.</b> 7	<b>Yds.</b> 290	<b>Avg.</b> 41.4	Long 49	<b>120</b> 1	<b>TB</b> 0			
FIELD GOALS Scotty Roblow	<b>Att.</b> 1	<b>Made</b> 0	Long	KICKS Miss:					
<b>ALL RETURNS</b> Myles Ward Dylan Wilson	<b>Punt No.</b> 0 0	<b>Yds.</b> 0	<b>Lg.</b> 0 0	Kicko No. 1	offs Yds. 16 0	<b>Lg.</b> 16 0	<b>Interd No.</b> 0	<b>Yds.</b> 0 8	

**September 14, 2019** 

14

# **LSU Wins 800th Game in Big Win Over Demons**No. 4-ranked LSU Football amassed 610 yards of total offense to become the 12th program

No. 4-ranked LSU Football amassed 610 yards of total offense to become the 12th program in NCAA Division I history to win 800 games, as the Tigers defeated Northwestern State, 65-14, on Saturday in Tiger Stadium. LSU (3-0), which passed for at least 300 yards for the fourth-straight game, scored 48 unanswered points to end the contest including a 41-0 second-half shutout. Senior quarterback Joe Burrow led the way for the nearly unstoppable Tigers offense, completing 21-of-24 passes for 373 yards with two touchdowns and an interception that led the the Demons' second-quarter touchdown. Wide receiver Justin Jefferson led the way with 124 yards on five carries, while Terrace Marshall Jr. caught touchdown passes of 14 and 6 yards on his way to 75 receiving yards on a team-high six receptions. LSU's Clyde Edwards-Helaire and freshman Tyrion Davis-Price each scored a pair of rushing touchdowns, while Burrow scored from 5 yards with a third-quarter run.

Scoring		<b>1</b>	<b>2</b>	<b>3</b>	<b>4</b>	<b>F</b>
NSU		7	7	0	0	14
LSU		3	21	27	14	65
LSU NSU LSU NSU LSU LSU LSU LSU LSU LSU LSU LSU LSU L	1Q 1Q 2Q 2Q 2Q 2Q 3Q 3Q 3Q 3Q 4Q	5:30 0:16 12:38 8:50 5:38 3:27 13:19 9:36 6:26 2:16 7:22 2:12	Sho Edv Mar Fitz Edv Bur Mar Em Dav	vards-Helairi rshall 14 yd p water 26 yd vards-Helairi row 5 yd run rshall 6 yd pa ery 4 yd run ( vis-Price 1 yd mer 54 yd pu	ss from Eppler e 4 yd run (Yor ass from Burr pass from Epp e 3 yd run (Yor (York missed ass from Burro	ow (York kick) oler (Roblow kick) k kick) kick( w (York kick) k kick)

200 44 212	David Trice 2 ya fari (Tork Kick)
Team Stats	NSU LSU
FIRST DOWNS	15 31
Rushing	3 12
Passing	10 18
Penalty	2 1
NET YARDS RUSHING	46 122
Rushing Attempts	23 35
Average Per Rush	2.0 3.5
Rushing Touchdowns	0 6
Yards Gained Rushing	56 141
	10 19
Yards Lost Rushing	232 488
NET YARDS PASSING	232 488 23-41-0 29-33-1
Completions-Attempts-Int	
Average Per Attempt Average Per Completion	5.7 14.8 10.1 16.8
	2 2
Passing Touchdowns TOTAL OFFENSE YARDS	278 610
	64 68
Total offense plays	
Average Gain Per Play	
Fumbles: Number-Lost	0-0 0-0
Penalties: Number-Yards	3-34 4-55
PUNTS-YARDS	7-290 1-36
Average Yards Per Punt	41.4 36.0
Net Yards Per Punt	26.0 36.0
Inside 20	1 1
50+ Yards	0 0
Touchbacks	0 0 1 0
Fair catch	
KICKOFFS-YARDS	3-184 11-690 61.3 62.7
Average Yards Per Kickoff Net Yards Per Kickoff	36.0 40.8
Touchbacks Fair Catch Yards	0 9 0 0
Punt returns: Number-Yards-TD	
	0.0 27.0
Average Per Return Kickoff returns: Number-Yds-TD	
Average Per Return Interceptions: Number-Yds-TD	16.0 25.3 1-8-0 0-0-0
Fumble Returns: Number-Yds-TD	
Miscellaneous Yards	0 0
Possession Time	33:38 26:22
1st Quarter	10:25 4:35
2nd Quarter	7:00 8:00
	6:45 8:15
3rd Quarter 4th Quarter	9:28 5:32
Third-Down Conversions	6 of 17 5 of 7
Fourth-Down Conversions	0 of 2 0 of 0
Red-Zone Scores-Chances	1-3 9-9
Touchdowns	1-3 9-9
	0-3 1-9
Field goals Sacks By: Number-Yards	1-5 1-6
PAT Kicks	2-2 8-9
Field Goals	0-1 1-1
Points off turnovers	0 0
Folitio OII tulliovelo	U U

#4 LSU

#4 LSU			6	6		ember Ierbilt 9			
Vanderbilt			38 Nasi			Nashville, Tenn. 32,048			
LSU									
RUSHING	Att.		Lost		TD	Long			
Clyde Edwards-Helair		114	8	106	1	46			
John Emery Ty Davis-Price	9 4	51 20	0 1	51 19	1	21 9			
Myles Brennan	2	14	0	14	0	9			
Chris Curry	4	14	4	10	0	9			
Lanard Fournette	1	1	0	1	0	1			
Joe Burrow	2	0	20	-20	0	0			
PASSING Joe Burrow	<b>Att.</b> 25	Comp 34	)	Int O	<b>Yds</b> 398	<b>TD</b>	Long 64	Sack 2	s
Myles Brennan	1	4		1	20	0	20	0	
RECEIVING	No.	Yds.	TD	Long					
Ja'Marr Chase	10	229 48	4 1	64					
Racey McMath T. Marshall	5 4	46 75	0	20 29					
Stephen Sullivan	3	48	0	30					
Just. Jefferson	2	18	1	14					
C. EdHelaire	1	1	0	1					
Ty Davis-Price	1	-1	0	0					
<b>PUNTING</b> Zach Von Rosenberg	<b>No.</b> 5	<b>Yds.</b> 211	<b>Avg.</b> 42.2	Long	<b>120</b>	<b>TB</b>			
0						U			
FIELD GOALS Cade York	<b>Att.</b> 1	1	25	<b>KICK</b> Made					
	Punt	s		Kicko	ffs		Inter	ceptio	ns
ALL RETURNS	No.	Yds.	Lg.	No.	Yds.	Lg.	No.	Yds.	Lg.
C. EdHelaire	0	0	0	1	22	22	0	0	0
JaCoby Stevens	0	0	0	0	0	0	1	0	0
Micah Baskerville Derek Stingley	1	23 1	0 1	1 0	46 0	46 0	0 1	0	0
Trey Palmer	1	1	1	0	0	0	0	0	0
Vanderbilt									
RUSHING	Att.	Gain	Lost	Net	TD	Long			
Ke'Shawn Vaughn	20	138	8	130	2	52			
Ja'Veon Marlow	3	19	0	19	0	8			
Keyon Brooks	5	3	3	0	0	2			
Riley Neal	6	19	23	-4	0	11			
PASSING	Att.	Comp	)	Int.	Yds.		_	Sack	S
Riley Neal Deuce Wallace	15 4	31 8		1	206 23	1 0	36 12	3 0	
RECEIVING	No.	Yds.	TD	Long					
Kalija Lipscomb	5	68	1	36					
Jared Pinkney	4	47	0	30					
Cam Johnson	2	54	0	28					
Ke'Shawn Vaughn	2	21	0	19					
J SheltonMosley	2	11	0	9					
Ben Bresnahan	2	9	0	8					
James Bostic C.J. Bolar	1 1	12 7	0	12 7					
PUNTING	No.	Yds.	Avg.	Long	120	ТВ			
Harrison Smith	7	329	47.0	66	1	1			
TEAM	1	0	0.0	0	0	0			
FIELD GOALS	Att.		_	KICK					
Ryley Guay	1	1	41	Made	: 41				
	Punt			Kicko				ceptio	
ALL RETURNS	No.	Yds.	_	No.	Yds.	•	No.	Yds.	_
J SheltonMosley	1	11 0	11 0	0	0	0	0 1	0 47	0 47
Randall Haynie	U	U	U	U	U	U	1	4/	4/

September 21, 2019

66

# **Burrow, Chase Lead LSU to Big SEC Blowout**Joe Burrow and the fourth-ranked LSU Football team continued to set records, as the

Joe Burrow and the fourth-ranked LSU Football team continued to set records, as the Tigers defeated Vanderbilt, 66-38, on Saturday afternoon. Burrow completed 25-of-34 yards for 398 yards with a school-record six touchdowns. Chase became the third LSU receiver to score at least four touchdowns in a game while posting 229 receiving yards - fourth-most in LSU history. Chase caught a game-high 10 passes, while Terrace Marshall Jr. added four catches for 75 yards and Racey McMath had five catches for 48 yards and a touchdown. LSU's Clyde Edwards-Helaire earned his third career 100-yard rushing game with 106 yards on 14 carries including a 9-yard touchdown that capped the Tigers' 28-point first quarter. Jacob Phillips led the Tigers with 10 tackles, while freshman cornerback Derek Stingley Jr. and JaCoby Stevens each had interceptions. Micah Baskerville was the star of special teams, coming up with a 46-yard return of an onside kick to the Vanderbilt 1-yard line and blocking a punt and recovering the ball in the end zone for a touchdown.

Scoring LSU Vanderbilt		<b>1</b> 28 7	<b>2</b> 10 10	<b>3</b> 21 14	<b>4</b> 7 7	<b>F</b> 66 38		
Vandy	1Q	11:04	Vaughn 5 yd run (Guay kick)					
LSU LSU	1Q 1Q	9:51 8:38	Jefferson 4 yd pass from Burrow (York kicl Chase 64 yd pass from Burrow (York kick)					
LSU	1Q	4:58	Edwards-Helaire 9 yd run (York kick)					
LSU Vandy	1Q 2Q	0:51 12:14	Chase 25 yd pass from Burrow (York kick) Guay 41 yd field goal					
LSU	2Q	5:55	York	25 yd field (	goal	07 11:15		
LSU Vandy	2Q 2Q	1:56 0:49			s from Burrow umble recover			
LSU Vandy	3Q 3Q	14:48 13:25			ss from Burrow n (Guay kick)	(York kick)		
LSU	3Q	9:29	Chas	se 16 yd pas	s from Burrow			
LSU Vandv	3Q 3Q	7:22 1:06		,	blocked punt (' pass from Nea	,		
LSU Vandy	4Q 4Q	9:37 1:51	Emery 6 yd run (York kick) Haynie 47 yd interception (Rice kick)					
. ,	•		. ,	,		•		

Vandy	4Q	1:51	Haynie 47 yd inte	erception (Rice ki	Cl
Team Stat	-		LSU	Vandy	
FIRST DOW	NS		26	17	
Rushing			9	5	
Passing			15	10	
Penalty	DI IOI IINO		2	2	
NET YARDS			181	145	
Rushing A			36	34	
Average F			5.0	4.3	
	Fouchdowns		2 214	2 179	
	ned Rushing	9	33		
NET YARDS	t Rushing		418	34 229	
	ons-Attemp	to Int	26-38-1	19-39-2	
	Per Attempt	13-1111	11.0	5.9	
	Per Complet	ion	16.1	12.1	
Passing T	ouchdowns	:	6	1	
	ENSE YARDS		599	374	
Total offe			74	73	
Average (	Bain Per Play	/	8.1	5.1	
	lumber-Lost		1-1	0-0	
	Number-Yar		6-54	3-27	
PUNTS-YAF			5-211	8-329	
Average \	ards Per Pu	nt	42.2	41.1	
	Per Punt		40.0	35.5	
Inside 20			2	1	
50+ Yards	3		2	2	
Touchbad			0	1	
Fair catch			2	1	
KICKOFFS-			11-715	6-327	
Average \	ards Per Kid	ckoff	65.0	54.5	
	Per Kickoff		40.0	30.7	
Touchbac			11	3	
Fair Catch		V TD	0	45	
	s: Number-	Yards-1D	4-25-1	1-11-0	
	Per Return	v Vda TD	6.2	11.0	
	ırns: Numbe Per Return	er-rus-iD	2-68-0 34.0	0-0-0 0.0	
	ns: Number	Vdc TD	2-0-0	1-47-1	
	turns: Numb		0-0-0	0-0-1	
Miscellane		ici ius ib	0	0	
Possession			27:27	32:33	
1st Quarte			4:35	10:25	
2nd Quar			8:20	6:40	
3rd Quart			6:09	8:51	
4th Quart			8:23	6:37	
	n Conversion	าร	7 of 15	6 of 17	
	vn Conversi		1 of 1	1 of 2	
Red-Zone S	Scores-Char	nces	6-6	3-3	
Touchdov			5-6	2-3	
Field goal	ls		1-6	1-3	
	lumber-Yard	ds	3-23	2-20	
PAT Kicks			9-9	5-5	
Field Goals			1-1	1-1	
Points off t	urnovers		0	14	

Utah State #5 LSU			4	6 12	Tige	ber 5, 2 r Stadiu n Roug 266	ım		
RUSHING C. Edwards-Helaire Tyrion Davis-Price John Emery Joe Burrow Chris Curry Myles Brennan Adrian Magee	Att. 14 11 8 10 6 2 0	<b>Gain</b> 72 54 45 51 24 11	Lost 0 1 0 9 0 0 0 0	Net 72 53 45 42 24 11	<b>TD</b> 0 0 0 1 0 0 0	Long 11 11 13 21 7 6 0			
PASSING Joe Burrow Myles Brennan	<b>Att.</b> 27	<b>Com</b>   38	р	<b>Int</b> 1 0	<b>Yds</b> 344 9	<b>TD</b> 5	<b>Long</b> 39	Sack 2 0	(S
RECEIVING Justin Jefferson Ja'Marr Chase Derrick Dillon Thaddeus Moss John Emery C. Edwards-Helaire Racey McMath Stephen Sullivan	<b>No.</b> 9 3 4 5 4 1 1 1	<b>Yds.</b> 155 54 42 39 34 12 9 8	2 1 1 1 0 0 0	Long 39 25 19 13 12 12 9 8					
<b>PUNTING</b> Zach Von Rosenberg	<b>No.</b> 2	<b>Yds.</b> 91	<b>Avg.</b> 45.5	Long 55	<b>120</b>	<b>TB</b>			
FIELD GOALS Cade York	<b>Att.</b> 0	Made 1	Long	<b>KICK</b> Misse					
ALL RETURNS Trey Palmer C. Edwards-Helaire Kary Vincent Jr. Grant Delpit Derek Stingley Jr.  Utah State RUSHING	Punt No. 1 0 0 0	Yds. 10 0 0 0 0 0 Gain	10 0 0 0 0		Yds. 0 38 0 0 0 TD	0 38 0 0 0	Interes No. 0 0 1 1 1 1	ception Yds.  0 0 5 0 0	
Gerold Bright Enoch Nawahine Riley Burt Jordan Love TEAM	8 7 4 2 1	20 12 8 0	2 2 0 8 9	18 10 8 -8 -9	0 0 0 0	8 4 5 0			
<b>PASSING</b> Jordan Love Henry Columbi	<b>Att.</b> 15	<b>Com</b> <sub>1</sub> 30	<b>p</b> 130 10	<b>Int.</b> 0 0	<b>Yds.</b> 3 0	<b>TD</b> 35 10	Long 2 0	Sack	(S
RECEIVING Jordan Nathan Siaosi Mariner Savon Scarver Deven Thompkins Derek Wright Carson Terrell Caleb Repp Gerold Bright Enoch Nawahine	No. 4 2 2 2 1 1 1 1 2 1	<b>Yds.</b> 51 45 20 18 10 8 -2 -4	TD 0 0 0 0 0 0 0 0 0 0 0 0 0 0 0 0 0 0 0	Long 35 35 12 10 10 8 0 1 0					
<b>PUNTING</b> Pierce Callister	<b>No.</b> 7	<b>Yds.</b> 273	<b>Avg.</b> 39.0	Long 47	<b>120</b>	<b>TB</b> 0			
<b>FIELD GOALS</b> Dominik Eberle	<b>Att.</b> 2	Made 2	Long 47	KICK! Made	<b>s</b> : 30, 4	7			
ALL RETURNS Savon Scarver Cameron Haney	<b>Punt No.</b> 0 0	<b>Yds.</b> 0 0	<b>Lg.</b> 0 0	Kicko No. 1 0	offs Yds. 21 0	<b>Lg.</b> 21	<b>Intere No.</b> 0 1	ceptic Yds. 0 19	

# No. 5 LSU Dominates on Both Sides in 42-6

Fifth-ranked LSU out-gained Utah State, 601-159, on its way to a midday victory that wrapped up non-conference play for the Tigers, 42-6. Overcoming a pair of turnovers, LSU (5-0) was again led by quarterback **Joe Burrow**, who completed 27-of-38 passes for 344 yards with five touchdowns. Wide receiver **Justin Jefferson** led LSU with nine catches for 155 yards and two touchdowns, while tight end **Thaddeus Moss** caught five passes for 39 yards including an 8-yard TD. **Clyde Edwards-Helaire** carried a game-high 14 times for 72 net yards. LSU allowed only 1-of-12 on third downs, recorded 10 tackles for loss and interceptions by **Grant Delpit, Derek Stingley Jr.** and **Kary Vincent Jr.. Patrick Queen** led the Tigers with six tackles, as Utah State ran only 53 plays and tallied only 56 yards of total offense in the second half.

Scoring 1 2 3	4	F				
Utah State 6 0 0	0	6				
LSU 7 14 14	7	42				
LSU 1Q 10:41 7 yd pass from Burro	w to Dillo	on (York kick)				
USU 1Q 6:25 30 yd field goal from	30 yd field goal from Eberle					
USU 1Q 1:45 47 yd field goal from	Eberle					
LSU 2Q 14:03 1 yd run by Burrow (Y	ork kick)					
LSU 2Q 4:44 25 yd pass from Burr	ow to Ch	nase (York kick)				
LSU 3Q 9:55 4 yd pass from Burro	w to Jeff	erson (York kick)				
LSU 3Q 2:54 39 yd pass from Burr	ow to Je	fferson (York kick)				
LSU 4Q 13:23 8 yd pass from Burro	w to Mos	ss (York kick)				

First Downs Rushing Rushing 1 1 15 Passing Respansing Respansing Rushing Rushing Rushing Rutempts Rushing Rushing TD Rushing TDS Rushing T	Team Stats	USU	LSU
Passing         8         16           Penalty         1         1           Net Yards Rushing         19         248           Attempts         22         51           Avg. Per Rush         0.9         4.9           Rushing TDs         0         1           Yds. Gained         40         258           Yds. Lost         21         10           Net Yards Passing         140         353           CompAttInt.         16-31-3         28-39-1           Avg. / Att.         4.5         9.1           Avg. / Comp.         8.8         12.6           TDs         0         5           Otal Offense Yards         159         601           Plays         53         90           Avg. / Play         3.0         6.7           Fumbles - Lost         0-0         3-1           Penalties - Yds.         7-273         2-91           Avg. / Play         3.0         6.7           Fumbles - Lost         0-0         3-1           Penalties - Yds.         7-273         2-91           Avg. / Play         3.0         6.7           Funts - Yds.         7-273<	First Downs	10	32
Penalty         1         1           Net Yards Rushing         19         248           Attempts         22         51           Avg. Per Rush         0.9         4.9           Rushing TDs         0         1           Yds. Gained         40         258           Yds. Lost         21         10           Net Yards Passing         140         353           CompAttInt.         16-31-3         28-39-1           Avg. / Att.         4.5         9.1           Avg. / Att.         4.5         9.1           Avg. / Comp.         8.8         12.6           Tbs         0         5           Total Offense Yards         159         601           Plays         53         90           Avg. / Play         3.0         6.7           Fumbles - Lost         0-0         3-1           Penalties - Yds.         3-25         5-41           Punts - Yds.         7-273         2-91           Avg. / Punt         39.0         45.5           Inside 20         2         1           50+ Yds.         0         1           Touchbacks         0	Rushing	1	15
Net Yards Rushing         19         248           Attempts         22         51           Avg. Per Rush         0.9         4.9           Rushing TDs         0         1           Yds. Gained         40         258           Yds. Lost         21         10           Net Yards Passing         140         353           CompAttInt.         16-31-3         28-39-1           Avg. / Att.         4.5         9.1           Avg. / Comp.         8.8         12.6           TDs         0         5           Total Offense Yards         159         601           Plays         53         90           Avg. / Play         3.0         6.7           Fumbles - Lost         0-0         3-1           Penalties - Yds.         3-25         5-41           Punts - Yds.         7-273         2-91           Avg. / Punt         39.0         45.5           Inside 20         2         1           50+ Yds.         0         1           Touchbacks         0         1           Fair Catch         4         1           Kickoffs - Yds.         3-166	Passing	8	16
Attempts 22 51 Avg. Per Rush 0.9 4.9 Rushing TDS 0 1 Yds. Gained 40 258 Yds. Lost 21 10 Net Yards Passing 140 353 CompAttInt. 16-31-3 28-39-1 Avg. / Att. 4.5 9.1 Avg. / Comp. 8.8 12.6 TDs 0 5 Total Offense Yards 159 601 Plays 53 90 Avg. / Play 53 90 Avg. / Play 3.0 6.7 Fumbles - Lost 0-0 3-1 Penalties - Yds. 3-25 5-41 Punts - Yds. 7-273 2-91 Avg. / Punt 39.0 45.5 Inside 20 2 1 50+ Yds. 0 1 Touchbacks 0 1 Fair Catch 4 1 Kickoffs - Yds. 3-166 7-455 Avg. Yds. / Kickoff 55.3 65.0 Touchbacks 1 6 Punt Returns: Total - Yds TDs 1-21-0 Avg. / Return 10.0 Kickoff Returns: Total - Yds TDs 1-90-0 Avg. / Return 21.0 Kickoff Returns: Total - Yds TDs 1-90-0 Avg. / Return 11.7 Fumble: Total - Yds TDs 1-90-0 3-5-0 Fumble: Total - Yds TDs 1-190-0 3-5-0 Fumble: Total -	Penalty	1	1
Attempts 22 51 Avg. Per Rush 0.9 4.9 Rushing TDS 0 1 Yds. Gained 40 258 Yds. Lost 21 10 Net Yards Passing 140 353 CompAttInt. 16-31-3 28-39-1 Avg. / Att. 4.5 9.1 Avg. / Comp. 8.8 12.6 TDs 0 5 Total Offense Yards 159 601 Plays 53 90 Avg. / Play 53 90 Avg. / Play 3.0 6.7 Fumbles - Lost 0-0 3-1 Penalties - Yds. 3-25 5-41 Punts - Yds. 7-273 2-91 Avg. / Punt 39.0 45.5 Inside 20 2 1 50+ Yds. 0 1 Touchbacks 0 1 Fair Catch 4 1 Kickoffs - Yds. 3-166 7-455 Avg. Yds. / Kickoff 55.3 65.0 Touchbacks 1 6 Punt Returns: Total - Yds TDs 1-21-0 Avg. / Return 10.0 Kickoff Returns: Total - Yds TDs 1-9-0 3-5-0 Fumble: Total - Yds TDs 1-9-0 3-5-0 Fumble: Total - Yds TDs 0-0-0 0-0-0 Poss. Time 18:57 41:03 3rd. Down Conv. 10-16 Red-Zone: Scores - Chances 1-1 4-4 Sacks: Total - Yds TDs 1-11 4-4 Sacks: Total - Yds TDs 1-12 - Mag. 7 Red-Zone: Scores - Chances 1-1 4-4 Sacks: Total - Yds TDs 0-0-0 6-6 Field Goals: Total - Made 0-0 6-6 Field Goals: Total - Made	Net Yards Rushing	19	248
Rushing TDs Yds. Gained Yds. Lost Vds. Vds. Vds. Vds. Vds. Vds. Vds. Vds.		22	51
Rushing TDs         0         1           Yds. Gained         40         258           Yds. Lost         21         10           Net Yards Passing         140         353           CompAttInt.         16-31-3         28-39-1           Avg. / Att.         4.5         9.1           Avg. / Comp.         8.8         12.6           TDs         0         5           Total Offense Yards         159         601           Plays         53         90           Avg. / Play         3.0         6.7           Fumbles - Lost         0-0         3-1           Penalties - Yds.         3-25         5-41           Punts - Yds.         7-273         2-91           Avg. / Punt         39.0         45.5           Inside 20         2         1           50+ Yds.         0         1           Touchbacks         0         1           Fair Catch         4         1           Kickoffs - Yds.         3-166         7-455           Avg. / Kickoff         55.3         65.0           Touchbacks         1         6           Punt Returns: Total - Yds TDs	Avg. Per Rush	0.9	4.9
Yds. Gained         40         258           Yds. Lost         21         10           Net Yards Passing         140         353           CompAttInt.         16-31-3         28-39-1           Avg. / Att.         4.5         9.1           Avg. / Comp.         8.8         12.6           TDs         0         5           Total Offense Yards         159         601           Plays         53         90           Avg. / Play         3.0         6.7           Fumbles - Lost         0-0         3-1           Penalties - Yds.         3-25         5-41           Punts - Yds.         7-273         2-91           Avg. / Punt         39.0         45.5           Inside 20         2         1           50+ Yds.         0         1           Touchbacks         0         1           Fair Catch         4         1           Kickoffs - Yds.         3-166         7-455           Avg. / Kickoff         55.3         65.0           Touchbacks         1         6           Punt Returns: Total - Yds TDs         1-21-0         1-38-0           Avg. / Retur		0	1
Net Yards Passing         140         353           CompAttInt.         16-31-3         28-39-1           Avg. / Att.         4.5         9.1           Avg. / Comp.         8.8         12.6           TDs         0         5           Total Offense Yards         159         601           Plays         53         90           Avg. / Play         3.0         6.7           Fumbles - Lost         0-0         3-1           Penalties - Yds.         3-25         5-41           Punts - Yds.         7-273         2-91           Avg. / Punt         39.0         45.5           Inside 20         2         1           50+ Yds.         0         1           Touchbacks         0         1           Fair Catch         4         1           Kickoffs - Yds.         3-166         7-455           Avg. / Kickoff         55.3         65.0           Touchbacks         1         6           Punt Returns: Total - Yds TDs         1-21-0         1-38-0           Avg. / Return         0         10.0           Kickoff Returns: Total - Yds TDs         1-21-0         3-8.0 <td></td> <td>40</td> <td>258</td>		40	258
CompAttInt.         16-31-3         28-39-1           Avg. / Att.         4.5         9.1           Avg. / Comp.         8.8         12.6           TDs         0         5           Total Offense Yards         159         601           Plays         53         90           Avg. / Play         3.0         6.7           Fumbles - Lost         0-0         3-1           Penalties - Yds.         7-273         2-91           Avg. / Punt         39.0         45.5           Inside 20         2         1           50+ Yds.         0         1           Touchbacks         0         1           Fair Catch         4         1           Kickoffs - Yds.         3-166         7-455           Avg. / Kickoff         55.3         65.0           Touchbacks         1         6           Punt Returns: Total - Yds TDs         0-0-0         1-10-0           Avg. / Return         0         10.0           Nit. Total - Yds TDs         1-21-0         1-38-0           Pumble: Total - Yds TDs         1-19-0         3-5-0           Fumble: Total - Yds TDs         0-0-0         0	Yds. Lost	21	10
CompAttInt.         16-31-3         28-39-1           Avg. / Att.         4.5         9.1           Avg. / Comp.         8.8         12.6           TDs         0         5           Total Offense Yards         159         601           Plays         53         90           Avg. / Play         3.0         6.7           Fumbles - Lost         0-0         3-1           Penalties - Yds.         7-273         2-91           Avg. / Punt         39.0         45.5           Inside 20         2         1           50+ Yds.         0         1           Touchbacks         0         1           Fair Catch         4         1           Kickoffs - Yds.         3-166         7-455           Avg. / Kickoff         55.3         65.0           Touchbacks         1         6           Punt Returns: Total - Yds TDs         0-0-0         1-10-0           Avg. / Return         0         10.0           INT: Total - Yds TDs         1-21-0         1-38-0           Avg. / Return         21.0         38.0           INT: Total - Yds TDs         0-0-0         0-0-0	Net Yards Passing	140	353
Avg. / Att.       4.5       9.1         Avg. / Comp.       8.8       12.6         TDs       0       5         Total Offense Yards       159       601         Plays       53       90         Avg. / Play       3.0       6.7         Fumbles - Lost       0-0       3-1         Penalties - Yds.       3-25       5-41         Punts - Yds.       7-273       2-91         Avg. / Punt       39.0       45.5         Inside 20       2       1         50+ Yds.       0       1         Touchbacks       0       1         Fair Catch       4       1         Kickoffs - Yds.       3-166       7-455         Avg. / Kickoff       55.3       65.0         Touchbacks       1       6         Punt Returns: Total - Yds TDs       0-0-0       1-10-0         Avg. / Return       0       10.0         Kickoff Returns: Total - Yds TDs       1-21-0       1-38-0         Avg. / Return       21.0       38.0         INT: Total - Yds TDs       0-0-0       0-0-0         Fumble: Total - Yds TDs       0-0-0       0-0-0		16-31-3	
Avg. / Comp.         8.8         12.6           TDs         0         5           Total Offense Yards         159         601           Plays         53         90           Avg. / Play         3.0         6.7           Fumbles - Lost         0-0         3-1           Penalties - Yds.         3-25         5-41           Punts - Yds.         7-273         2-91           Avg. / Punt         39.0         45.5           Inside 20         2         1           50+ Yds.         0         1           Touchbacks         0         1           Fair Catch         4         1           Kickoffs - Yds.         3-166         7-455           Avg. / Kickoff         55.3         65.0           Touchbacks         1         6           Punt Returns: Total - Yds TDs         0-0-0         1-0-0           Avg. / Return         0         10.0           Kickoff Returns: Total - Yds TDs         1-21-0         1-38-0           Avg. / Return         21.0         38.0           INT: Total - Yds TDs         0-0-0         0-0-0           Fumble: Total - Yds TDs         0-0-0 <td< td=""><td></td><td>4.5</td><td>9.1</td></td<>		4.5	9.1
TDs         0         5           Total Offense Yards         159         601           Plays         53         90           Avg. / Play         3.0         6.7           Fumbles - Lost         0-0         3-1           Penalties - Yds.         3-25         5-41           Punts - Yds.         7-273         2-91           Avg. / Punt         39.0         45.5           Inside 20         2         1           50+ Yds.         0         1           Touchbacks         0         1           Fair Catch         4         1           Kickoffs - Yds.         3-166         7-455           Avg. / Keturn         55.3         65.0           Touchbacks         1         6           Punt Returns: Total - Yds TDs         0-0-0         1-10-0           Avg. / Return         0         10.0           Kickoff Returns: Total - Yds TDs         1-21-0         1-38-0           Avg. / Return         21.0         38.0           INT: Total - Yds TDs         1-19-0         3-5-0           Fumble: Total - Yds TDs         0-0-0         0-0-0           Poss. Time         18:57         <			12.6
Plays         53         90           Avg. / Play         3.0         6.7           Fumbles - Lost         0-0         3-1           Penalties - Yds.         3-25         5-41           Punts - Yds.         7-273         2-91           Avg. / Punt         39.0         45.5           Inside 20         2         1           50+ Yds.         0         1           Touchbacks         0         1           Fair Catch         4         1           Kickoffs - Yds.         3-166         7-455           Avg. / Kickoff         55.3         65.0           Touchbacks         1         6           Punt Returns: Total - Yds TDs         0-0-0         1-10-0           Avg. / Return         0         10.0           Kickoff Returns: Total - Yds TDs         1-21-0         1-38-0           Avg. / Return         21.0         38.0           INT: Total - Yds TDs         0-0-0         0-0-0           Fumble: Total - Yds TDs         0-0-0         0-0-0           Fumble: Total - Yds TDs         0-0-0         0-0-0           Poss. Time         18:57         41:03           3rd. Down Conv.		0	5
Plays         53         90           Avg. / Play         3.0         6.7           Fumbles - Lost         0-0         3-1           Penalties - Yds.         3-25         5-41           Punts - Yds.         7-273         2-91           Avg. / Punt         39.0         45.5           Inside 20         2         1           50+ Yds.         0         1           Touchbacks         0         1           Fair Catch         4         1           Kickoffs - Yds.         3-166         7-455           Avg. / Kickoff         55.3         65.0           Touchbacks         1         6           Punt Returns: Total - Yds TDs         0-0-0         1-10-0           Avg. / Return         0         10.0           Kickoff Returns: Total - Yds TDs         1-21-0         1-38-0           Avg. / Return         21.0         38.0           INT: Total - Yds TDs         0-0-0         0-0-0           Fumble: Total - Yds TDs         0-0-0         0-0-0           Fumble: Total - Yds TDs         0-0-0         0-0-0           Poss. Time         18:57         41:03           3rd. Down Conv.	Total Offense Yards		
Avg. / Play         3.0         6.7           Fumbles - Lost         0-0         3-1           Penalties - Yds.         3-25         5-41           Punts - Yds.         7-273         2-91           Avg. / Punt         39.0         45.5           Inside 20         2         1           50+ Yds.         0         1           Touchbacks         0         1           Fair Catch         4         1           Kickoffs - Yds.         3-166         7-455           Avg. Yds. / Kickoff         55.3         65.0           Touchbacks         1         6           Punt Returns: Total - Yds TDs         0-0-0         1-0-0           Avg. / Return         0         10.0           Kickoff Returns: Total - Yds TDs         1-21-0         1-38-0           Avg. / Return         21.0         38.0           INT: Total - Yds TDs         1-19-0         3-5-0           Fumble: Total - Yds TDs         0-0-0         0-0-0           Poss. Time         18:57         41:03           3rd. Down Conv.         10f 12         11 of 17           4th. Down Conversions         0 of 0         0 of 1	Plays		
Fumbles - Lost			
Penalties - Yds.       3-25       5-41         Punts - Yds.       7-273       2-91         Avg. / Punt       39.0       45.5         Inside 20       2       1         50+ Yds.       0       1         Touchbacks       0       1         Fair Catch       4       1         Kickoffs - Yds.       3-166       7-455         Avg. Yds. / Kickoff       55.3       65.0         Touchbacks       1       6         Punt Returns: Total - Yds TDs       0-0-0       1-10-0         Avg. / Return       0       10.0         Kickoff Returns: Total - Yds TDs       1-21-0       1-38-0         Avg. / Return       21.0       38.0         INT: Total - Yds TDs       1-19-0       3-5-0         Fumble: Total - Yds TDs       0-0-0       0-0-0         Poss. Time       18:57       41:03         3rd. Down Conv.       10 f12       11of 17         4th. Down Conversions       0 of 0       0 of 1         Red-Zone: Scores - Chances       1-1       4-4         Sacks: Total - Yds.       2-9       2-8         PAT: Total - Made       0-0       6-6         Field Go			3-1
Punts - Yds.         7-273         2-91           Avg. / Punt         39.0         45.5           Inside 20         2         1           50+ Yds.         0         1           Touchbacks         0         1           Fair Catch         4         1           Kickoffs - Yds.         3-166         7-455           Avg. Yds. / Kickoff         55.3         65.0           Touchbacks         1         6           Punt Returns: Total - Yds TDs         0-0-0         1-10-0           Avg. / Return         0         10.0           Kickoff Returns: Total - Yds TDs         1-21-0         1-38-0           Avg. / Return         21.0         38.0           INT: Total - Yds TDs         1-19-0         3-5-0           Fumble: Total - Yds TDs         0-0-0         0-0-0           Poss. Time         18:57         41:03           3rd. Down Conv.         10f 12         11of 17           4th. Down Conversions         0 of 0         0 of 1           Red-Zone: Scores - Chances         1-1         4-4           Sacks: Total - Yds.         2-9         2-8           PAT: Total - Made         0-0         6-6			5-41
Avg. / Punt   39.0   45.5   Inside 20   2   1   50+ Yds.   0   1   Touchbacks   0   1   Fair Catch   4   1   Kickoffs - Yds.   3-166   7-455   Avg. Yds. / Kickoff   55.3   65.0   Touchbacks   1   6   6   Punt Returns: Total - Yds TDs   0-0-0   1-10-0   Avg. / Return   0   10.0   Kickoff Returns: Total - Yds TDs   1-21-0   1-38-0   Avg. / Return   21.0   38.0   INT: Total - Yds TDs   1-19-0   3-5-0   Fumble: Total - Yds TDs   0-0-0   0-0-0   Poss. Time   18:57   41:03   3rd. Down Conv.   10 f 12   110 f 17   4th. Down Conversions   0 of 0   0 of 1   Red-Zone: Scores - Chances   1-1   4-4   Sacks: Total - Yds.   2-9   2-8   PAT: Total - Made   0-0   6-6   Field Goals: Total - Made   2-2   0-1	Punts - Yds.		2-91
Inside 20			
Touchbacks 0 1 Fair Catch 4 1 Kickoffs - Yds. 3-166 7-455 Avg. Yds. / Kickoff 55.3 65.0 Touchbacks 1 6 Punt Returns: Total - Yds TDs 0-0-0 Avg. / Return 0 10.0 Kickoff Returns: Total - Yds TDs 1-21-0 1-38-0 Avg. / Return 21.0 38.0 INT: Total - Yds TDs 1-19-0 3-5-0 Fumble: Total - Yds TDs 10-0-0 0-0-0 Poss. Time 18:57 41:03 3rd. Down Conv. 10 f 12 11 of 17 4th. Down Conversions 0 of 0 0 of 1 Red-Zone: Scores - Chances 1-1 4-4 Sacks: Total - Yds Tos 2-9 2-8 PAT: Total - Made 0-0 6-6 Field Goals: Total - Made 2-2 0-1		2	1
Fair Catch Kickoffs - Yds. 3-166 7-455 Avg. Yds. / Kickoff 55.3 65.0 Touchbacks 1 6 Punt Returns: Total - Yds TDs Avg. / Return 0 10.0 Kickoff Returns: Total - Yds TDs 1-21-0 Avg. / Return 21.0 38.0 INT: Total - Yds TDs 1-19-0 3-5-0 Fumble: Total - Yds TDs 0-0-0 0-0-0 Poss. Time 18:57 3rd. Down Conv. 10f 12 110f 17 4th. Down Conversions 0 of 0 Red-Zone: Scores - Chances 1-1 Sacks: Total - Yds. 2-9 2-8 PAT: Total - Made Field Goals: Total - Made 5-0 Field Goals: Total - Made	50+ Yds.	0	1
Kickoffs - Yds.         3-166         7-455           Avg. Yds. / Kickoff         55.3         65.0           Touchbacks         1         6           Punt Returns: Total - Yds TDs         0-0-0         1-10-0           Avg. / Return         0         10.0           Kickoff Returns: Total - Yds TDs         1-21-0         1-38-0           Avg. / Return         21.0         38.0           INT: Total - Yds TDs         1-19-0         3-5-0           Fumble: Total - Yds TDs         0-0-0         0-0-0           Poss. Time         18:57         41:03           3rd. Down Conv.         10 f12         11 of 17           4th. Down Conversions         0 of 0         0 of 1           Red-Zone: Scores - Chances         1-1         4-4           Sacks: Total - Yds.         2-9         2-8           PAT: Total - Made         0-0         6-6           Field Goals: Total - Made         2-2         0-1	Touchbacks	0	1
Avg. Yds. / Kickoff         55.3         65.0           Touchbacks         1         6           Punt Returns: Total - Yds TDs         0-0-0         1-10-0           Avg. / Return         0         10.0           Kickoff Returns: Total - Yds TDs         1-21-0         1-38-0           Avg. / Return         21.0         38.0           INT: Total - Yds TDs         1-19-0         3-5-0           Fumble: Total - Yds TDs         0-0-0         0-0-0           Poss. Time         18:57         41:03           3rd. Down Conv.         1 of 12         11 of 17           4th. Down Conversions         0 of 0         0 of 1           Red-Zone: Scores - Chances         1-1         4-4           Sacks: Total - Yds.         2-9         2-8           PAT: Total - Made         0-0         6-6           Field Goals: Total - Made         2-2         0-1	Fair Catch	4	1
Touchbacks         1         6           Punt Returns: Total - Yds TDs         0-0-0         1-10-0           Avg. / Return         0         10.0           Kickoff Returns: Total - Yds TDs         1-21-0         1-38-0           Avg. / Return         21.0         38.0           INT: Total - Yds TDs         1-19-0         3-5-0           Fumble: Total - Yds TDs         0-0-0         0-0-0           Poss. Time         18:57         41:03           3rd. Down Conv.         1 of 12         11 of 17           4th. Down Conversions         0 of 0         0 of 1           Red-Zone: Scores - Chances         1-1         4-4           Sacks: Total - Yds.         2-9         2-8           PAT: Total - Made         0-0         6-6           Field Goals: Total - Made         2-2         0-1	Kickoffs - Yds.	3-166	7-455
Punt Returns: Total - Yds TDs       0-0-0       1-10-0         Avg. / Return       0       10.0         Kickoff Returns: Total - Yds TDs       1-21-0       38.0         NT: Total - Yds TDs       1-19-0       3-5-0         Fumble: Total - Yds TDs       0-0-0       0-0-0         Poss. Time       18:57       41:03         3rd. Down Conv.       1 of 12       11 of 17         4th. Down Conversions       0 of 0       0 of 1         Red-Zone: Scores - Chances       1-1       4-4         Sacks: Total - Yds.       2-9       2-8         PAT: Total - Made       0-0       6-6         Field Goals: Total - Made       2-2       0-1	Avg. Yds. / Kickoff	55.3	65.0
Avg. / Return         0         10.0           Kickoff Returns: Total - Yds TDs         1-21-0         1-38-0           Avg. / Return         21.0         38.0           INT: Total - Yds TDs         1-19-0         3-5-0           Fumble: Total - Yds TDs         0-0-0         0-0-0           Poss. Time         18:57         41:03           3rd. Down Conv.         10f 12         11 of 17           4th. Down Conversions         0 of 0         0 of 1           Red-Zone: Scores - Chances         1-1         4-4           Sacks: Total - Yds.         2-9         2-8           PAT: Total - Made         0-0         6-6           Field Goals: Total - Made         2-2         0-1	Touchbacks	1	6
Kickoff Returns: Total - Yds TDs         1-21-0         1-38-0           Avg. / Return         21.0         38.0           INT: Total - Yds TDs         1-19-0         3-5-0           Fumble: Total - Yds TDs         0-0-0         0-0-0           Poss. Time         18:57         41:03           3rd. Down Conv.         1 of 12         11 of 17           4th. Down Conversions         0 of 0         0 of 1           Red-Zone: Scores - Chances         1-1         4-4           Sacks: Total - Yds.         2-9         2-8           PAT: Total - Made         0-0         6-6           Field Goals: Total - Made         2-2         0-1	Punt Returns: Total - Yds TDs	0-0-0	1-10-0
Avg. / Return         21.0         38.0           INT: Total - Yds TDs         1-19-0         3-5-0           Fumble: Total - Yds TDs         0-0-0         0-0-0           Poss. Time         18:57         41:03           3rd. Down Conv.         1 of 12         11 of 17           4th. Down Conversions         0 of 0         0 of 1           Red-Zone: Scores - Chances         1-1         4-4           Sacks: Total - Yds.         2-9         2-8           PAT: Total - Made         0-0         6-6           Field Goals: Total - Made         2-2         0-1	Avg. / Return	0	10.0
INT: Total - Yds TDs	Kickoff Returns: Total - Yds TDs	1-21-0	1-38-0
Fumble: Total - Yds TDs         0-0-0         0-0-0           Poss. Time         18:57         41:03           3rd. Down Conv.         10 f 12         11 of 17           4th. Down Conversions         0 of 0         0 of 1           Red-Zone: Scores - Chances         1-1         4-4           Sacks: Total - Yds.         2-9         2-8           PAT: Total - Made         0-0         6-6           Field Goals: Total - Made         2-2         0-1	Avg. / Return	21.0	38.0
Poss. Time         18:57         41:03           3rd. Down Conv.         1 of 12         11 of 17           4th. Down Conversions         0 of 0         0 of 1           Red-Zone: Scores - Chances         1-1         4-4           Sacks: Total - Yds.         2-9         2-8           PAT: Total - Made         0-0         6-6           Field Goals: Total - Made         2-2         0-1	INT: Total - Yds TDs	1-19-0	3-5-0
3rd. Down Conv.     1 of 12     11 of 17       4th. Down Conversions     0 of 0     0 of 1       Red-Zone: Scores - Chances     1-1     4-4       Sacks: Total - Yds.     2-9     2-8       PAT: Total - Made     0-0     6-6       Field Goals: Total - Made     2-2     0-1	Fumble: Total - Yds TDs	0-0-0	0-0-0
4th. Down Conversions         0 of 0         0 of 1           Red-Zone: Scores - Chances         1-1         4-4           Sacks: Total - Yds.         2-9         2-8           PAT: Total - Made         0-0         6-6           Field Goals: Total - Made         2-2         0-1	Poss. Time	18:57	41:03
Red-Zone: Scores - Chances     1-1     4-4       Sacks: Total - Yds.     2-9     2-8       PAT: Total - Made     0-0     6-6       Field Goals: Total - Made     2-2     0-1	3rd. Down Conv.	1 of 12	11 of 17
Sacks: Total - Yds.       2-9       2-8         PAT: Total - Made       0-0       6-6         Field Goals: Total - Made       2-2       0-1	4th. Down Conversions	0 of 0	0 of 1
PAT: Total - Made 0-0 6-6 Field Goals: Total - Made 2-2 0-1	Red-Zone: Scores - Chances	1-1	4-4
Field Goals: Total - Made 2-2 0-1	Sacks: Total - Yds.	2-9	2-8
	PAT: Total - Made	0-0	6-6
Points off Turnovers 3 14			0-1
	Points off Turnovers	3	14

#7 Florida

#5 LSU				12		Stadiu n Roug 21		
<b>LSU RUSHING</b> Clyde Edwards-Helaird Joe Burrow Tyrion Davis-Price John Emery Team	Att. e 13 6 3 1	<b>Gain</b> 136 43 40 2	<b>Lost</b> 2 0 0 1	Net 134 43 40 2 -1	<b>TD</b> 2 0 1 0 0	<b>Long</b> 57 19 33 2 0		
<b>PASSING</b> Joe Burrow	<b>Att.</b> 21	Comp 24	p	<b>Int</b> 0	<b>Yds</b> 293	<b>TD</b> 3	<b>Long</b> 54	Sacks 0
RECEIVING Ja'Marr Chase Justin Jefferson Thaddeus Moss Stephen Sullivan	<b>No.</b> 7 10 3 1	<b>Yds.</b> 127 123 38 5	<b>TD</b> 2 1 0 0	<b>Long</b> 54 36 25 5				
<b>PUNTING</b> Zach Von Rosenberg	<b>No.</b> 2	<b>Yds.</b> 81	<b>Avg.</b> 40.5	Long 49	<b>120</b> 2	<b>TB</b> 0		
FIELD GOALS Cade York	<b>Att.</b> 0	Made 1	Long	KICK! Misse				
ALL RETURNS Clyde Edwards-Helain Derek Stingley Florida	Punt No. e 0 0	<b>Yds.</b> 0 0	<b>Lg.</b> 0 0	Kicko No. 1 0	offs Yds. 20 0	<b>Lg.</b> 20	Interd No. 0 1	yds. Lg. 0 0 0 0
RUSHING Lamical Perine Emory Jones Kyle Trask Josh Hammond Freddie Swain Malik Davis	<b>Att.</b> 17 9 10 1 1 2	<b>Gain</b> 68 36 40 11 8 5	Lost 3 0 19 0 0	Net 65 36 21 11 8	<b>TD</b> 0 0 0 0 0 0 0	Long 17 12 12 11 8 4		
PASSING Kyle Trask Emery Jones Lamical Perine Team	<b>Att.</b> 23 1 0 0	<b>Comp</b> 39 3 1	p	Int. 1 0 0 0	<b>Yds.</b> 310 1 0 0	<b>TD</b> 3 1 0 0	<b>Long</b> 28 1 0 0	<b>Sacks</b> 2 0 0 0
RECEIVING Kyle Pitts Van Jefferson Freddie Swain Trevon Grimes Jacob Copeland Tyrie Cleveland Lamical Perine Josh Hammond	No. 5 8 2 3 2 1 2 1	Yds. 108 73 39 30 25 17 12 7	TD 0 2 0 1 0 0 1 0 0 0 1 0 0	28 20 21 19 13 17 11 7				
<b>PUNTING</b> Tommy Townsend	<b>No.</b> 4	<b>Yds.</b> 171	<b>Avg.</b> 42.8	Long 49	<b>120</b> 1	<b>TB</b> 0		
FIELD GOALS	Att.	Made	Long	KICKS	6			
ALL RETURNS	Punt No.	s Yds.	Lg.	Kicko No.	ffs Yds.	Lg.	Interd No.	ceptions Yds. Lg.

28

October 12, 2019

# Death Valley Comes Alive, as No. 5 LSU Tops No. 7 Florida

LSU quarterback Joe Burrow tossed three touchdowns and running back Clyde **Edwards-Helaire** ran for two more, as the fifth-ranked LSU Football team shutout No. 7 Florida in the final 25 minutes of a 42-28 victory. The Tigers defense stepped up its game for the duration, while its offense continued to operate like a surgeon - slicing Florida to the tune of 10.6 yards per play, third-most in school history and most against an SEC opponent. LSU ran only 48 plays against the Gators and scored 42 points while facing third down only four times, the fewest on record by a Tigers team (records since 1978). Edwards-Helaire and freshman running back Tyrion Davis-Price added third-quarter touchdowns of 5 and 33 yards to give LSU a lead it wouldn't relinquish with 3:15 remaining in the third quarter. Leading by a touchdown midway through the fourth quarter, Burrow connected on a 54-yard touchdown pass to Ja'Marr Chase that gave LSU an insurmountable two-score advantage. Burrow and the Tigers offense were a model of efficiency against the Gators. The LSU signal caller completed 21-of-24 passes for 293 yards with two touchdown passes to Chase and another to Justin Jefferson, who led LSU with 10 catches for 123 yards. Chase had a team-high 127 yards on seven receptions. Edwards-Helaire had 134 net rushing yards, while Burrow added 43 on six carries without being sacked. Davis-Price made the most of his three carries, totaling 40 yards. The Tigers defense overcame a frustrating first half - which included a dropped interception in the end zone which resulted in a Florida touchdown - to shutout the Gators with the game in the balance.

Scoring Florida LSU		-	2 14 14	3 7 14	4 0 7	F 28 42
LSU	1Q	9:55	9 yd pa	ss from Burrow	to Chase (Yo	rk PAT)
UF	1Q	3:34	5 yd pa	ss from Trask t	o Grimes (McI	Pherson PAT)
LSU	2Q	12:44	7 yd pa	ss from Burrow	to Jefferson	(York PAT)
UF	2Q	5:48	1 yd pas	ss from Jones t	o Perine (McP	Pherson PAT)
LSU	2Q	3:55	36 yd ru	ın by EdHelai	re (York PAT)	
UF	2Q	0:04	6 yd pa	ss from Trask t	o Jefferson (M	(cPherson PAT)
UF	3Q	10:54	2 yd pa	ss from Trask t	o Jefferson (M	(cPherson PAT)
LSU	3Q	7:12	5 yd rur	n by EdHelaire	e (York PAT)	
LSU	3Q	3:15	33 yd ru	ın by Davis-Pri	ce (York PAT)	
LSU	4Q	5:43	54 yd p	ass from Burro	w to Chase (Y	ork PAT)

Team Stats	USU	LSU
First Downs	28	22
Rushing	8	8
Passing	18	13
Penalty	2	1
Net Rushing Yards	146	218
Attempts	40	24
Avg. Per Rush	3.7	9.1
Rushing TDs	0	3
Yds. Gained	168	221
Yds. Lost	22	3
Net Yarss Passing	311	293
CompAttInt.	24-44-1	21-24-0
Avg. / Att.	7.1	12.2
Avg. / Comp.	13.0	14.0
TDs	4	3
Total Offense Yards	457	511
Plays	84	48
Avg. / Play	5.4	10.6
Fumbles - Lost	0-0	0-0
Penalties - Yds.	5-39	4-28
Punts - Yds.	4-171	2-81
Avg. / Punt	42.8	40.5
Inside 20	1	2
50+ Yds.	0	0
Touchbacks	0	0
Fair Catch	2	1
Kickoffs - Yds.	5-245	7-455
Avg. Yds. / Kickoff	49.0	65.0
Touchbacks	1	7
Punt Returns: Total - Yds TDs	0-0-0	0-0-0
Punt: Avg. / Return	0	0
Kickoff Returns: Total - Yds TDs	0-0-0	1-20-0
Kickoff: Avg. / Return	0	20.0
INT: Total - Yds TDs	0-0-0	1-0-0
Fumble: Total - Yds TDs	0-0-0	0-0-0
Poss. Time	38:19	21:41
3rd. Down Conv.	9 of 17	1 of 4
4th. Down Conversions	1 of 2	0 of 0
Red-Zone: Scores - Chances	4-6	3-3
Sacks: Total - Yds.	0-0	2-17
PAT: Total - Made	4-4	6-6
Field Goals: Total - Made	0-0	0-1
Points off Turnovers	0	7

#2 LSU Mississippi Sta	ate		_	86  3	Davis	ber 9, 2 s Wade kville, N 32	Stadiu	ım	
<b>LSU RUSHING</b> Clyde Edwards-Helair Tyrion Davis-Price John Emery Jr. Team Joe Burrow	Att. e 11 6 2 2 4	<b>Gain</b> 55 49 0 0 11	Lost 2 0 1 4 22	<b>Net</b> 53 49 -1 -4 -11	<b>TD</b> 0 0 0 0 0	<b>Long</b> 17 19 0 11			
<b>PASSING</b> Joe Burrow Myles Brennan	<b>Att.</b> 25 0	<b>Com</b> <sub>1</sub> 32 3	p	<b>Int</b> 0 0	<b>Yds</b> 327 0	<b>TD</b> 4 0	<b>Long</b> 60	Sack 3 0	s
RECEIVING Justin Jefferson Racey McMath Ja'Marr Chase Thaddeus Moss Derrick Dillon Clyde Edwards-Helair Steph. Sullivan Ty Davis-Price	No. 8 3 5 3 1 e 2 1	<b>Yds.</b> 89 76 48 48 37 15 9 5	1 1 1 0 1 0 0 0 0 0	Long 19 60 18 24 37 8 6 5					
<b>PUNTING</b> Zach Von Rosenberg	<b>No.</b> 5	<b>Yds.</b> 233	<b>Avg.</b> 46.6	<b>Long</b> 57	<b>120</b> 2	<b>TB</b> 1			
<b>FIELD GOALS</b> Cade York	<b>Att.</b> 3	Made 3	Long 25	<b>KICK</b> Made:	<b>s</b> : 20, 23	3, 25			
<b>ALL RETURNS</b> Derek Stingley Clyde Edwards-Helair Kristian Fulton JaCoby Stevens	Punt No. 1 e 0 0	Yds. 2 0 0	<b>Lg.</b> 2 0 0 0	<b>No.</b> 0 2 0 0	offs Yds. 0 24 0	<b>Lg.</b> 0 22 0 0	<b>Interd No.</b> 0 0 1 1	Yds. 0 0 0 9	
Mississippi Sta RUSHING Garrett Shrader Kylin Hill Deddrick Thomas Nick Gibson	19 15 1 2	<b>Gain</b> 72 41 5	<b>Lost</b> 6 7 0 4	<b>Net</b> 66 34 5 -3	<b>TD</b> 1 0 0 0	<b>Long</b> 12 11 5 1			
<b>PASSING</b> Garrett Shrader	<b>Att.</b> 17	Comp 28	р	<b>Int.</b> 2	<b>Yds.</b> 238	<b>TD</b>	Long 29	Sack 2	s
RECEIVING Stephen Guidry Isaiah Zuber Deddrick Thomas Nick Gibson Lee Witherspoon Farrod Green Kylin Hill	<b>No.</b> 6 3 3 1 2 1 1	<b>Yds.</b> 98 53 31 24 16 11 5	<b>TD</b> 1 0 0 0 0 0 0 0	Long 24 29 17 24 12 11 5					
<b>PUNTING</b> Tucker Day	<b>No.</b> 5	<b>Yds.</b> 214	<b>Avg.</b> 42.8	<b>Long</b> 70	<b>120</b>	<b>TB</b>			
FIELD GOALS No Stats	Att.	Made	Long	KICKS	S				
<b>ALL RETURNS</b> Malik Dear Isaiah Zuber	<b>Punt No.</b> 2 0	<b>Yds.</b> 3	<b>Lg.</b> 7	Kicko No. 0	offs Yds. 0 28	<b>Lg.</b> 0 28	No. 0	yds. 0	

# **Burrow Sets Single-Season Records in Win at State**

In only seven games, LSU quarterback **Joe Burrow** broke two LSU single-season touchdown records, as the No. 2 Tigers defeated Mississippi State, 36-13. Burrow, a senior who is putting an onslaught on the LSU record book, was 25-of-32 for 327 yards with four touchdowns. Burrow, who tied Rohan Davey (1998-2001) with seven 300-yard passing games in his career. With a 37-yard touchdown pass to wide receiver Derrick Dillon in the third quarter, Burrow set LSU's single-season record with his 30th touchdown responsible for (28 passing, 2 rushing). JaMarcus Russell (2006) and Matt Mauck (2003) held the record with 29. Later in the third quarter, an 18-yard touchdown pass to Justin Jefferson was Burrow's 29th of the season, breaking LSU's single-season record also held by Russell and Mauck. Jefferson led LSU with eight catches for 89 yards and a touchdowns, while Ja'Marr Chase added five catches for 48 yards and also scored. Racey McMath was on the receiving end of a 60-yard touchdown and finished with three catches for 76 yards, while **Thaddeus Moss** had three catches for 48 yards. Defensively, LSU forced three turnovers including interceptions by **JaCoby Stevens** and Kristian Fulton, and a fumble forced by Michael Divinity Jr. and recovered by Rashard Lawrence. Safety Grant Delpit led the Tigers with a career-high 11 tackles with a quarterback hurry, while Stevens, linebacker Jacob Phillips and safety Kary Vincent Jr. each added eight tackles.

Scoring LSU MSU		1 3 0	2 19 7	3 14 0	4 0 6	F 36 13		
LSU	1Q	7:52	20 y	d Field Goal	by Cade Yor	k		
LSU	2Q	12:27	23 y	d Field Goal	by Cade Yor	k		
LSU	2Q	8:33	25 yd Field Goal by Cade York					
MSU	2Q	5:24	12 y	d run by Shr	ader (Christr	mann kick)		
LSU	2Q	5:07	60 y	d pass from	Burrow to M	1cMath		
LSU	2Q	0:50	8 d	pass from B	urrow to Cha	ise (York kick)		
LSU	3Q	10:36	37 y	d pass from	Burrow to D	illon (York kick)		
LSU	3Q	5:36	18 y	d pass from	Burrow to Je	efferson (York kick)		
MSU	4Q	0:59	24 y	d pass from	Shrader to 0	Guidry (Failed Conv.)		

Team Stats	LSU	MSU
Total First Downs	21	21
Rushing	8	5
Passing	10	12
Penalty	3	4
Net Yards Rushing	86	102
Attempts	25	37
Avg. Per Rush	3.4	2.8
Rushing TDs	0	1
Yds. Gained	115	119
Yds. Lost	29	17
Net Yards Passing	327	238
CompAttInt.	25-35-0	17-28-2
Avg. / Att.	9.3	8.5
Avg. / Comp.	13.1	14.0
TDs	4	1
Total Offensive Yards	413	340
Plays	60	65
Avg. / Play	6.9	5.2
Fumbles - Lost	1-0	1-1
Penalties - Yds.	7-88	13-109
Punts - Yds.	5-233	5-214
Avg. / Punt	46.6	42.8
Inside 20	2	1
50+ Yds.	2	i
Touchbacks	1	i
Fair Catch	1	i
Kickoffs - Yds.	8-518	3-179
Avg. Yds. / Kickoff	64.8	59.7
Touchbacks	7	1
Punt Returns: Total - Yds TDs	1-2-0	2-3-0
Punt: Avg. / Return	2.0	1.5
Kickoff Returns: Total - Yds TDs	2-24-0	1-28-0
Kickoffs: Avg. / Return	12.0	28.0
INT: Total - Yds TDs	2-9-0	0-0-0
Fumble: Total - Yds TDs	1-1-0	0-0-0
Poss. Time	25:39	34:21
3rd. Down Conv.	3 of 11	3 of 12
4th. Down Conversions	0 of 0	0 of 2
Red-Zone: Scores - Chances	5-5	1-1
Sacks: Total - Yds.	2-6	3-22
PAT: Total - Made	3-4	1-1
Field Goals: Total - Made	3-3	0-0
Points off Turnovers	10	0
. Sto SII I GIII IOVOIO	10	0

#9 Auburn

#2 LSU			2	3		n Roug 60			
RUSHING Clyde Edwards-Helaird Joe Burrow Ty Davis-Price Team	<b>Att.</b> e 26 13 4 3	<b>Gain</b> 140 47 22 0	<b>Lost</b> 4 16 0 2	Net 136 31 22 -2	<b>TD</b> 1 1 0 0	<b>Long</b> 26 14 7 0			
<b>PASSING</b> Joe Burrow	<b>Att.</b> 32	Comp 42	р	Int 1	<b>Yds</b> 321	<b>TD</b> 1	Long 45	Sack 3	s
RECEIVING Ja'Marr Chase Just. Jefferson Clyde Edwards-Helaire Thaddeus Moss T. Marshall Ty Davis-Price	No. 8 7 e 7 7 2	<b>Yds.</b> 123 60 51 45 29 13	<b>TD</b> 0 0 0 0 1 0	Long 45 21 13 12 20 13					
<b>PUNTING</b> Zach Von Rosenberg	<b>No.</b> 6	<b>Yds.</b> 229	<b>Avg.</b> 38.2	Long 45	<b>120</b> 0	<b>TB</b> 1			
FIELD GOALS Cade York	<b>Att.</b> 1	Made 1	Long 20	KICK! Made:					
<b>ALL RETURNS</b> Derek Stingley	Punt No. 2	s <b>Yds.</b> 7	<b>Lg.</b> 7	Kicko No. O	offs Yds. O	<b>Lg.</b> 0	Inter No.	ceptic Yds. 0	
Auburn RUSHING D.J. Williams Shaun Shivers J. Whitlow Joey Gatewood Kam Martin Malik Miller Bo Nix TEAM	Att. 13 4 3 1 1 9 1	<b>Gain</b> 131 22 9 2 1 16 0	Lost 1 0 0 0 0 0 0 32 20	Net 130 22 9 2 2 1 -16 -20	<b>TD</b> 0 0 0 0 0 0 1 0	Long 70 13 5 2 1 6 0			
PASSING Bo Nix TEAM	<b>Att.</b> 15 0	<b>Com</b> <sub>1</sub> 35	p	<b>Int.</b> 1 0	<b>Yds.</b> 157 0	<b>TD</b> 1 0	<b>Long</b> 34 0	Sack 3 0	s
RECEIVING Seth Williams A. Schwartz D.J. Williams Eli Stove Malik Miller Jay Jay Wilson John Shenker	<b>No.</b> 4 3 2 1 1	<b>Yds.</b> 65 33 21 12 11 9 6	1 0 0 0 0 0 0 0 0 0 0 0	Long 34 18 13 11 11 5					
<b>PUNTING</b> Arryn Siposs	<b>No.</b> 10	<b>Yds.</b> 462	<b>Avg.</b> 46.2	Long 55	<b>120</b> 3	<b>TB</b> 0			
<b>FIELD GOALS</b> Anders Carlson	<b>Att.</b> 2	Made 2	Long 30	KICK! Made:	<b>3</b> 0, 2	3			
ALL RETURNS Christian Tutt N. Igbinoghene Shaun Shivers Roger McCreary	<b>Punt No.</b> 1 0 0 0	<b>Yds.</b> 3 0 0 0	<b>Lg.</b> 3 0 0	<b>Kicko No.</b> 0 1 0	offs Yds. 0 32 27 0	<b>Lg.</b> 0 32 27 0	Inter No. 0 0 0 1	ceptic Yds. 0 0 0	

October 26, 2019

**Tiger Stadium** 

20

# No. 2 LSU Earns 10th-Straight Home Win Over Auburn

No. 2 LSU had more than 500 yards of total offense and overcame a pair of turnovers to defeat No. 9 Auburn, 23-20, on Saturday afternoon in Tiger Stadium. LSU (8-0, 4-0 SEC) was again led by quarterback Joe Burrow, who posted career highs in passes (32) and attempts (42) for 321 yards with a touchdown passing and another rushing that put the home-standing Tigers ahead by 10 points early in the fourth quarter. Burrow's sixth 300-yard passing game tied Rohan Davey for LSU's single-season record. Running back Clyde Edwards-Helaire had a game-high 136 rushing yards on 26 carries including a 6-yard touchdown in the third quarter that put LSU up 16-13. Wide receiver Ja'Marr Chase had a game-high 123 receiving yards for LSU, while Edwards-Helaire, Justin Jefferson, and tight end Thaddeus Moss each caught seven passes from Burrow. LSU earned its third AP Top-10 victory in the 2019 season and head coach Ed Orgeron's eighth in his 42nd game as the Tigers' head coach. Defensively, LSU held Auburn to 287 yards, forced 10 punts and had three sacks. Safety **JaCoby Stevens** led LSU with 10 tackles, while linebackers Jacob Phillips and Patrick Queen added seven each. Phillips along with linebackers Michael Divinity Jr. and Damone Clark each had sacks. LSU freshman cornerback Derek Stingley Jr. came up with his fourth interception of the season. Though skies were overcast then clearing as the game progressed, the field at Tiger Stadium was slick following all-day rains on Friday from Tropical Storm Olga.

Scoring		1	2 3 4 F					
AU		3	7 3 7 20					
LSU		0	10 6 7 23					
AU LSU AU LSU	1Q 2Q 2Q 2Q	8:39 12:28 3:06 0:33	20 yd p 1 yd rui	ass from n by Nix (C	by AnderCarlso Burrow to Mar Carlson kick) by Cade York	on rshall (York kick)		
AU	3Q	11:42	23 yd field goal by Anders Carlson					
LSU	3Q	4:58	6 yd run by Edwards-Helaire (York failed kick)					
LSU	4Q	13:29	7 yd run by Burrow (York kick)					
AU	4Q	2:32	5 yd pass from Nix to S. Williams (Carlson kick)					

Team Stats	AU	LSU
Total First Downs	16	30
Rushing	4	13
Passing	9	14
Penalty	3	3
Net Yards Rushing	130	187
Attempts	33	46
Avg. Per Rush	3.9	4.1
Rushing TDs	1	2
Yds. Gained	183	209
Yds. Lost	53	22
Net Yards Passing	157	321
CompAttInt.	15-36-1	32-42-1
Avg. / Att.	4.4	7.6
Avg. / Comp.	10.5	10.0
TDs	1	1
Total Offesnive Yards	287	508
Plays	69	88
Avg. / Play	4.2	5.8
Fumbles - Lost	1-0	1-1
Penalties - Yds.	15-98	12-118
Punts - Yds.	10-462	6-229
Avg. / Punt	46.2	38.2
Inside 20	3	0
50+ Yds.	3	0
Touchbacks	0	1
Fair Catch	5	3
Kickoffs - Yds.	4-235	5-325
Avg. Yds. / Kickoff	58.8	65.0
Touchbacks	3	3
Punt Returns: Total - Yds TDs	1-3-0	2-7-0
Punt Return Avg. / Return	3.0	3.5
Kickoff Returns: Total - Yds TDs	2-59-0	0-0-0
Kickoff Return Avg. / Return	29.5	0
INT: Total - Yds TDs	1-0-0	1-0-0
Fumble: Total - Yds TDs	0-0-0	0-0-0
Poss. Time	26:58	33:02
3rd. Down Conv.	5 of 18	9 of 19
4th. Down Conversions	1 of 1	0 of 2
Red-Zone: Scores - Chances	4-4	4-5
Sacks: Total - Yds.	3-16	3-32
PAT: Total - Made	2-2	2-3
Field Goals: Total - Made	2-2	1-1
Points off Turnovers	7	0

#1LSU

#1 LSU #2 Alabama				16 11	Brya	mber 9 nt-Den aloosa, 21	ny Sta	dium	
<b>LSU RUSHING</b> Clyde Edwards-Helair Joe Burrow Ty Davis-Price Team	Att. e 20 14 3 3	<b>Gain</b> 104 96 4	<b>Lost</b> 1 32 0 5	<b>Net</b> 103 64 4 -5	<b>TD</b> 3 0 0 0	<b>Long</b> 18 19 2			
<b>PASSING</b> Joe Burrow	<b>Att.</b> 31	Comp 39	р	<b>Int</b> 0	<b>Yds</b> 393	<b>TD</b> 3	Long 35	Sacks 5	S
RECEIVING Ja'Marr Chase Just. Jefferson Clyde Edwards-Helair Thaddeus Moss T. Marshall Ty Davis-Price	No. 6 7 e 9 6 2 1	<b>Yds.</b> 140 79 77 46 45 6	1 0 1 0 1 0 0 0 0 0 0 0 0 0 0 0 0 0 0 0	Long 35 18 14 16 29 6					
<b>PUNTING</b> Z.Von Rosenberg	<b>No.</b> 4	<b>Yds.</b> 159	<b>Avg.</b> 39.8	Long 46	<b>120</b> 2	<b>TB</b> 0			
<b>FIELD GOALS</b> Cade York	<b>Att.</b> 2	<b>Made</b> 2	Long 45	KICK! Made:		5			
ALL RETURNS Derek Stingley Just. Jefferson C. EdHelaire Patrick Queen  Alabama RUSHING Najee Harris B. Robinson Jr. Slade Bolden	Punt No. 2 0 0 0 0 <b>Att.</b> 19 3 1	<b>Yds.</b> 19 0 0 0	<b>Lg.</b> 11 0 0 0 <b>Lost</b> 3 4 0	No. 0 1 1 0 Net 146 3 0	offs Yds. 0 1 19 0 <b>TD</b> 1 0	<b>Lg.</b> 0 1 19 0 <b>Long</b> 31 7 0	Interes No. 0 0 0 1	ceptio Yds. 0 0 0 16	
TEAM Tua Tagovailoa Ty Perine	1 3 1	0 4 0	2 9 19	-2 -5 -19	0 0	0 4 0			
<b>PASSING</b> Tua Tagovailoa	<b>Att.</b> 21	Comp 40	p	<b>Int.</b> 1	<b>Yds.</b> 418	<b>TD</b> 4	Long 85	Sacks	S
RECEIVING DeVonta Smith Jerry Jeudy Henry Ruggs III Najee Harris Jaylen Waddle	<b>No.</b> 7 5 3 3 3	<b>Yds.</b> 213 71 68 44 22	<b>TD</b> 2 1 0 1 0	<b>Long</b> 85 26 26 23 9					
<b>PUNTING</b> Ty Perine	<b>No.</b> 3	<b>Yds.</b> 146	<b>Avg.</b> 48.7	<b>Long</b> 51	<b>120</b> 0	<b>TB</b> 1			
ALL RETURNS Jaylen Waddle Henry Ruggs III B. Robinson Jr. Major Tennison	<b>Punt No.</b> 1 0 0 0	Yds. 77 0 0	<b>Lg.</b> 77 0 0 0	<b>Kicko No.</b> 0 3 1	offs Yds. 0 71 12 8	<b>Lg.</b> 0 29 12 8	Interes No. 0 0 0 0 0 0	yds. 0 0 0 0	

46

November 9, 2019

# Burrow, Edwards-Helaire Guide No. 1 LSU to End Bama Streaks

Joe Burrow had 393 yards passing with three touchdowns and Clyde Edwards-Helaire scored four times, as No. 1 LSU snapped No. 2 Alabama's 31-game home winning streak, 46-41, on Saturday night in Tuscaloosa. LSU, which improved to 5-0 in the SEC and 9-0 overall for the fifth time in school history (2011, 1973, 1958, 1908), tied a school record with its fourth top-10 victory of the season. LSU's senior quarterback Burrow finished 31-of-39 passing with touchdown passes to Edward-Helaire, Ja'Marr Chase and Terrace Marshall Jr. Edwards-Helaire had 180 yards of total offense, with three rushing touchdowns and 103 yards, along with nine catches for 77 and a score. Leading one of the most dynamic receiving corps in college football, Chase finished with six catches for a team-high 140 yards, while Justin Jefferson had seven catches for 79 yards and tight end Thaddeus Moss added six catches for 46 yards. LSU's defense was the star of the first-half show, holding the Tide offense to one big-play touchdown in the opening 30 minutes - a 64yard touchdown catch by Smith with 6:43 remaining in the half. The Tigers stopped two Alabama drives with turnovers on downs and **Patrick Queen** intercepted Tagovailoa late in the second quarter, allowing LSU to increase its halftime advantage to 20 with a receiving touchdown by Edwards-Helaire. Linebacker K'Lavon Chaisson was dominant all over the field for the Tigers, recording 10 tackles (3.5 for loss). Linebackers Jacob Phillips and Queen, along with safety **JaCoby Stevens** each added seven tackles.

Scoring LSU		1 10	2 23	3 0	4 13	F 46	
Alabama		7	6	7	21	41	
LSU	1Q	9:15	33 yo	d pass from	Burrow to Cha	ase (York kick)	
LSU	1Q	4:45	40 y	d field goal	by York		
UA	1Q	1:14	77 yo	d punt retur	n by Waddle (E	Bulovas kick)	
LSU	2Q	13:03	29 yo	d pass from	Burrow to Ma	rshall (PAT Blocked)	
UA	2Q	6:43	64 y	d pass from	Tagovailoa to	Smith (Missed PAT)	
LSU	2Q	4:20	45 y	d field goal	by York		
LSU	2Q	0:26	1 yd i	run by Edwa	ards-Helaire (Y	'ork kick)	
LSU	2Q	0:06	13 yc	d pass from	Burrow to Edv	vards-Helaire (York k	(ick)
UA	3Q	4:51	15 yc	d pass from	Tagovailoa to	Harris (Bulovas kick)	)
UA	4Q	14:33	1 yd i	run by Harri	is (Bulovas kicl	<)	
LSU	4Q	10:07	5 yd	run by Edw	ards-Helaire (F	Failed 2 pt. attempt)	
UA	4Q	5:32	5 yd	pass from	Tagovailoa to J	leudy (Bulovas kick)	
LSU	4Q	1:37	7 yd	run by Edw	ards-Helaire (\	/ork kick)	
UA	4Q	1:21	85 y	d pass from	n Tagovailoa to	Smith (Bulovas)	

Team Stats	LSU	UA
Total First Downs	29	22
Rushing	10	7
Passing	18	13
Penalty	1	2
Net Yards Rushing	166	123
Attempts	40	28
Avg. Per Rush	4.2	4.4
Rushing TDs	3	1
Yds. Gained	204	160
Yds. Lost	38	37
Net Yards Passing	393	418
CompAttInt.	31-39-0	21-40-1
Avg. / Att.	10.1	10.5
Avg. / Comp.	12.7	19.9
TDs	3	4
Total Offense Yards	559	541
Plays	79	68
Avg. / Play	7.1	8.0
Fumbles - Lost	2-1	2-1
Penalties - Yds.	4-35	7-53
Punts - Yds.	4-159	3-146
Avg. / Punt	39.8	48.7
Inside 20	2	0
50+ Yds.	0	2
Touchbacks	0	1
Fair Catch	2	0
Kickoffs - Yds.	9-545	6-259
Avg. Yds. / Kickoff	60.6	43.2
Touchbacks	4	0
Punt Returns: Total - Yds TDs	2-19-0	1-77-1
Punt: Avg. / Return	9.5	77.0
Kickoff: Total - Yds TDs	2-20-0	5-91-0
Kickoff: Avg. / Return	10.0	18.2
INT: Total - Yds TDs	1-16-0	0-0-0
Fumble: Total - Yds TDs	0-0-0	1-2-0
Misc. Yards	0	0
Poss. Time	34:34	25:26
3rd. Down Conv.	8 of 15	6 of 15
4th. Down Conversions	0 of 0	3 of 5
Red-Zone: Scores - Chances	5-5	3-4
Sacks: Total - Yds.	1-9	5-37
PAT: Total - Made	4-5	5-6
Field Goals: Total - Made	2-2	0-0
Points off turnovers	14	0

#1LSU

Ole Miss			3	<b>37</b>		rd, Mis 97		iy Sta	aium
RUSHING Clyde Edwards-Helair Joe Burrow John Emery Jr. Tyrion Davis-Price Team	<b>Att.</b> e 176 9 3 3 1	<b>Gain</b> 4 41 21 8 0	<b>Lost</b> 172 15 0 0 2	Net 1 26 21 8 -2	<b>TD</b> 49 0 0 1	<b>Long</b> 15 9 4 0			
<b>PASSING</b> Joe Burrow	<b>Att.</b> 32	Comp 42	р	Int 2	<b>Yds</b> 489	<b>TD</b> 5	<b>Long</b> 61	Sack 3	s
RECEIVING Ja'Marr Chase Justin Jefferson Thaddeus Moss Terrace Marshall Jr. Racey McMath Clyde Edwards-Helair Tyrion Davis-Price	1	Yds. 227 112 63 32 32 22 1	<b>TD</b> 3 2 0 0 0 0 0	Long 61 48 23 11 32 12 1					
FIELD GOALS Cade York	Att.	Made 4	Long 52	KICK! Made		7, 52 N	lissed:	48	
						,			
ALL RETURNS Jontre Kirklin Tory Carter Kary Vincent Jr.	<b>Punt No.</b> 0 0 0	Yds. 0 0 0	<b>Lg.</b> 0 0 0	Kicko No. 1 1 0	offs Yds. 0 0 0	<b>Lg.</b> 0 0 0	<b>No.</b> 0 0 1	yds. 0 0 40	
Ole Miss RUSHING John Rhys Plumlee Jerrion Ealy Snoop Conner Matt Corral Elijah Moore	<b>Att.</b> 21 13 8 1 1	<b>Gain</b> 217 143 45 6 0	<b>Lost</b> 5 2 0 0 2	Net 212 141 45 6 -2	<b>TD</b> 4 0 0 0 0	<b>Long</b> 60 49 12 6 0			
PASSING John Rhys Plumlee Matt Corral	<b>Att.</b> 9	<b>Com</b> 16 11	р	<b>Int.</b> 0 1	<b>Yds.</b> 123 89	<b>TD</b> 0 155	<b>Long</b> 30	Sack 0	s
RECEIVING Elijah Moore Octavious Cooley Dannis Jackson Jerrion Ealy Tylan Knight	<b>No.</b> 9 1 2 1 2	<b>Yds.</b> 143 29 24 9 7	<b>TD</b> 1 0 0 0 0 0	<b>Long</b> 55 29 19 9					
<b>FIELD GOALS</b> Luke Logan	<b>Att.</b> 1	<b>Made</b> 0	Long	<b>KICK</b> Misse					
<b>PUNTING</b> Mac Brown	<b>No.</b> 3	<b>Yds.</b> 132	<b>Avg.</b> 44.0	Long 50	<b>120</b> 0	<b>TB</b> 2			
	Punt	is		Kicko	ffs		Inter	ceptic	ns
ALL RETURNS Tylan Knight Deantre Prince Keidron Smith	<b>No.</b> 0 0 0	<b>Yds.</b> 0 0 0	<b>Lg.</b> 0 0 0	<b>No.</b> 1 0 0	<b>Yds.</b> 30 0	<b>Lg.</b> 30 0 0	<b>No.</b> 0 1	<b>Yds.</b> 0 0 0	<b>Lg.</b> 0 0 0

58

November 16, 2019

Vaught-Hemingway Stadium

# LSU Shatters Records in 58-37 Victory at Ole Miss

Joe Burrow set LSU's single-season passing record and tossed five touchdowns, as topranked LSU built a 31-7 halftime lead and held off Ole Miss, 58-37, on Saturday evening at Vaught-Hemingway Stadium. Burrow, LSU's senior quarterback, completed 32-of-42 passes for a career-best 489 yards to give the Tigers a 10th win in 2019. In the process, he broke Rohan Davey's 2001 yardage record (3,347) and stands at 3,687 through 10 games. Burrow, who had the second-most yards in game in LSU history, saw his favorite targets - wide receivers **Ja'Marr Chase** and **Justin Jefferson** - each eclipse 1,000 yards on the season during the contest. The duo became the third in SEC history to reach the milestone, joining LSU's Jarvis Landry and Odell Beckham Jr. in 2013, and Florida's Jabar Gaffney and Reche Caldwell in 2001. Burrow completed a school-record 17-straight passes - including his last 16 of the first half - for 244 yards. Chase caught eight passes for 227 yards - fourth-most in LSU history - and became the first Tiger to record three-straight 100-yard games since Michael Clayton in 2003. With three touchdowns tonight, Chase set LSU's single-season record with 13. Jefferson had a team-high nine catches for 112 yards with two touchdowns, while tight end Thaddeus Moss added five catches for 63 yards. Running back Clyde Edwards-Helaire added his third-straight 100-yard game with career-best 172 yards on 23 carries with a touchdown. LSU's 714 yards of total offense is its second-most in program history and most against an SEC opponent. The most by LSU was 746 against Rice in 1977. The teams combined for 1,328 yards, third most in an SEC game in history.

Scoring LSU Ole Miss		1 14 0	2 17 7	3 13 16	4 14 14	F 48 37
LSU	1Q	12:56	,		Burrow to Ch	,
LSU	1Q	1:22	-		is-Price (York k	
LSU	2Q	14:09	51 yc	d pass from	Burrow to Cha	ase (York kick)
LSU	2Q	8:27	12 yc	d pass from	Burrow to Jeff	ferson (York kick)
OM	2Q	5:40	5 yd	run by Rhy	s Plumlee (Log	an kick)
LSU	2Q	0:05	33 y	d field goal	by York	
OM	3Q	14:29	46 y	d run by Rh	ys Plumlee (2 p	ot. conv.)
LSU	3Q	8:19	27 y	d field goal	by York	
OM	3Q	7:46	60 y	d run by Rh	ys Plumlee (2 p	ot. conv.)
LSU	3Q	6:50	7 yd	pass from	Burrow to Jeffe	erson (York kick)
LSU	3Q	3:25	52 y	d field goal	by York	
OM	4Q	13:26	35 y	d run by Rh	ys Plumlee (Lo	gan kick)
LSU	4Q	5:11	61 yc	d pass from	Burrow to Cha	ase (York kick)
OM	4Q	3:19	55 y	d pass fron	n Corral to Moo	re (Logan kick)
LSU	4Q	3:08	49 y	d run by Ed	wards-Helaire	(York kick)

Team Stats	LSU	ОМ
First Downs	35	26
Rushina	13	17
Passing	20	9
Penalty	2	0
Net Yards Rushing	225	402
Attempts	39	44
Avg. Per Rush	5.8	9.1
Rushing TDs	2	4
Yds. Gained	246	411
Yds. Lost	21	9
Net Yards Passing	489	212
CompAttInt.	32-42-2	15-27-1
Avg. / Att.	11.6	7.9
Avg. / Comp.	15.3	14.1
TDs	5	1
Total Yards	714	614
Plays	81	71
Avg. / Play	8.8	8.6
Fumbles - Lost	1-0	0-0
Penalties - Yds.	4-35	5-50
Punts - Yds.	0-0	3-132
Avg. / Punt	0	44.0
Inside 20	0	0 1
50+ Yds.	0	2
Touchbacks Fair Catch	0	0
Kickoffs - Yds.	11-662	5-197
Avg. Yds. / Kickoff	60.2	39.4
Touchbacks	8	0
Punt Returns: Total - Yds TDs	0-0-0	0-0-0
Punt: Avg. / Return	0	0
Kickoff Returns: Total - Yds TDs	2-0-0	1-30-0
Kickoff: Avg. / Return	0.0	30.0
INT: Total - Yds TDs	1-40-0	2-0-0
Fumble: Total - Yds TDs	0-0-0	0-0-0
Misc. Yards	0	0
Poss. Time	32:51	27:09
3rd. Down Conv.	7 of 12	2 of 11
4th. Down Conversions	1 of 1	1 of 4
Red-Zone: Scores - Chances	5-6	1-1
Sacks: Total - Yds.	0-0	3-15
PAT: Total - Made	7-7	3-3
Field Goals: Total - Made	3-4	0-1
Points off turnovers	3	7

**Arkansas** 

#1LSU			5	6	_	Stadiu n Roug 73		
RUSHING Clyde Edwards-Helair John Emery Joe Burrow Myles Brennan Chris Curry Tyrion Davis-Price	Att. e 6 2 4 1 1 2	<b>Gain</b> 188 42 29 4 1	Lost 0 0 5 0 0 1	Net 188 42 24 4 1	<b>TD</b> 3 1 0 0 1	<b>Long</b> 89 39 22 4 1 2		
<b>PASSING</b> Joe Burrow Myles Brennan	<b>Att.</b> 23 2	<b>Com</b> 28 4	)	<b>Int</b> 0 0	<b>Yds</b> 327 25	<b>TD</b> 3 0	<b>Long</b> 50 16	Sacks 0 0
RECEIVING Ja'Marr Chase Thaddeus Moss Clyde Edwards-Helair Justin Jefferson Racey McMath Terrace Marshall Jr. John Emery FIELD GOALS	No. 6 4 e 7 4 2 1 1	Yds. 144 68 65 27 27 12 9	TD 2 0 0 1 0 0 0 0 0 0 0 0 0 0 0 0 0 0 0 0	Long 50 30 15 10 16 12 9	6			
N/A								
<b>PUNTING</b> Zach Von Rosenberg	<b>No.</b> 3	<b>Yds.</b> 111	<b>Avg.</b> 37.0	Long 44	<b>120</b> 1	<b>TB</b> 0		
ALL RETURNS N/A	Punt No.	s Yds.	Lg.	Kicko No.	ffs Yds.	Lg.	Intere	ceptions Yds. Lg.
Arkansas RUSHING Rakeem Boyd Jack Lindsey TJ Hammonds A'Montae Spivey Devwah Whaley Treylon Burks KJ Jefferson	Att. 13 3 5 4 5 1 12	<b>Gain</b> 43 31 26 10 13 7 27	Lost 10 1 0 0 5 0 27	Net 33 30 26 10 8 7	<b>TD</b> 0 0 0 0 1 0 0	<b>Long</b> 11 30 15 7 8 7		
PASSING KJ Jefferson Jack Lindsey Nick Starkel	<b>Att.</b> 7 3 3	<b>Comp</b> 14 4 10	)	Int. 0 0 0	<b>Yds.</b> 105 51 34	<b>TD</b> 0 1 0	<b>Long</b> 38 24 17	<b>Sacks</b> 3 0 0
RECEIVING Treylon Burks Mike Woods Rakeem Boyd John David White Hudson Henry KJ Jefferson	<b>No.</b> 3 3 2 2 2 1	<b>Yds.</b> 80 47 27 27 17 -8	<b>TD</b> 0 1 0 0 0 0 0	Long 38 24 29 14 14 0				
FIELD GOALS Connor Limpert	<b>Att.</b> 3	Made 2	Long 47	KICKS Made:		7 Misse	d: 45	
<b>PUNTING</b> Sam Loy	<b>No.</b> 7	<b>Yds.</b> 292	<b>Avg.</b> 41.7	<b>Long</b> 57	<b>I20</b>	<b>TB</b> 0		
<b>ALL RETURNS</b> Treylon Burks	Punt No.	s Yds. O	<b>Lg.</b> 0	Kicko No. 1	offs Yds. 16	<b>Lg.</b> 16	Interd No. O	ceptions Yds. Lg. 0 0

20

November 23, 2019

# **Quick Strikes Keep No. 1 LSU Perfect, 56-20 Over Hogs**

With a relentless up-tempo offensive attack, No. 1-ranked LSU scored 49-unanswered points and defeated Arkansas, 56-20, on Saturday night in Tiger Stadium. LSU, 11-0 for the third time in school history (1958, 2011), improved to 7-0 in SEC play and earned a berth in the SEC Championship game. In 2 1/2 quarters of action, LSU senior quarterback Joe Burrow completed 23-of-28 passes for 327 yards and three touchdowns, including a 50-yarder to wide receiver Ja'Marr Chase on Burrow's final play of the contest with 7:48 left in the third quarter. Chase led the Tigers with six catches for 144 yards, while running back **Clyde Edwards-Helaire** continued to show off his versatility. The Doak Walker Award semifinalist and Hornung Award finalist had seven catches for 65 yards - all in the first half and ran only six times for 188 yards and three touchdowns. Needing one yard for 100 on the evening, he took advantage of his last touch of the game, sprinting through the line, down the right sideline, eluding a tackler at 25, and high-stepped for an 89-yard touchdown. It was the fifth-longest rushing touchdown in LSU history. Burrow, who has touchdown passes in 15-straight games, became the fourth SEC quarterback to surpass 4,000 passing yards in a season and moved to third in league history with 41 touchdown passes. Edwards-Helaire became the 14th Tiger to rush for 1,000 yards in a season. Defensively, LSU had 11 tackles for loss including four by safety JaCoby Stevens, who had all three of LSU's sacks. Linebacker **Jacob Phillips** led the Tigers with 12 tackles.

Scoring Arkansas	<b>5</b>	1 3	2 3 4 F 3 0 14 20					
LSU		7	21	21	7	56		
LSU	1Q	12:33	37 y	d pass from	Burrow to Cha	se (York kick)		
AR	1Q	3:39	24 y	d field goal	by Limpert			
AR	2Q	9:43	47 y	d field goal	by Limpert			
LSU	2Q	7:38	2 yd run by Davis-Price (York kick)					
LSU	2Q	3:17	27 y	d run by Ed	wards-Helaire (	York kick)		
LSU	2Q	0:14	10 y	d pass from	Burrow to Jeff	erson (York kick)		
LSU	3Q	7:48	50 y	d pass from	n Burrow to Cha	ise (York kick)		
LSU	3Q	5:47	26 y	d run by Ed	wards-Helaire (	York kick)		
LSU	3Q	2:58	89 y	d run by Ed	wards-Helaire `	York kick)		
LSU	4Q	14:52	39 y	d run by Em	nery (York kick)			
AR	4Q	8:35	24 y	d pass from	n Lindsey to Wo	ods (Limpert kick)		
AR	4Q	7:02	2 yd	run by Wha	aley (Limpert kid	ck)		

Team Stats	AR	LSU
FIRST DOWNS	19	25
Rushing	6	7
Passing	11	16
Penalty	2	2
Rushing Yards	114	260
Attempts	43	16
Avg. Per Rush	2.7	16.3
Rushing TDs	1	5
Yds. Gained	157	266
Yds. Lost	43	6
Passing Yards	190	352
CompAttInt.	13-28-0	25-32-0
Avg. / Att.	6.8	11.0
Avg. / Comp.	14.6	14.1
TDs	1	3
Total Yards	304	612
Plays	71	48
Avg. / Play	4.3	12.8
Fumbles - Lost	0-0	1-1
Penalties - Yds.	7-50	5-63
Punts - Yds.	7-292	3-111
Avg. / Punt	41.7	37.0
Inside 20	4	1
50+ Yds.	1	0
Touchbacks	0	0
Fair Catch	4	1
Kickoffs - Yds.	4-168	9-440
Avg. Yds. / Kickoff	42.0	48.9
Touchbacks	1	6
Punt Returns: Total - Yds TDs	0-0-0	0-0-0
Punt Returns: Avg. / Return	0	0
Kickoff Returns: Total - Yds TDs	1-16-0	0-0-0
Kickoff Returns: Avg. / Return	16.0	0
INT Returns: Total - Yds TDs	0-0-0	0-0-0
Fumble: Total - Yds TDs	0-0-0	0-0-0
Misc. Yards	0	0
Poss. Time	40:29	19:31
3rd. Down Conv.	5 of 17	2 of 5
4th. Down Conversions	1 of 1	0 of 0
Red-Zone: Scores - Chances	2-2	2-2
Sacks: Total - Yds. PAT: Total - Made	0-0	3-26 8-8
Field Goals: Total - Made	2-2	
	2-3	0-0
Points off turnovers	0	0

**Texas A&M** 

**PUNTING** 

Braden Mann

**ALL RETURNS** 

Ainias Smith

#1 LSU			5	60		Stadiu n Roug 118			
<b>LSU RUSHING</b> Clyde Edwards-Helain Tyrion Davis-Price Chris Curry Joe Burrow John Emery Jr. Team	Att. e 18 7 4 6 2	<b>Gain</b> 89 25 15 28 4 0	Lost 2 1 0 19 0 11	Net 87 24 15 9 4 -11	<b>TD</b> 1 1 0 0 0 0	Long 18 10 11 14 4 0			
PASSING Joe Burrow Myles Brennan Team	<b>Att.</b> 23 2 0	<b>Comp</b> 32 4 0	)	Int 0 0 0	<b>Yds</b> 352 73 0	<b>TD</b> 3 1 0	<b>Long</b> 78 58 0	<b>Sack</b> : 3 0 1	s
RECEIVING Ja'Marr Chase Racey McMath Just. Jefferson Clyde Edwards-Helain Terrace Marshall Derrick Dillon Tyrion Davis-Price	No. 7 2 6 e 4 3 2 1	<b>Yds.</b> 197 67 55 49 34 17 6	<b>TD</b> 2 1 1 0 0 0 0	78 58 15 26 14 15 6					
FIELD GOALS Cade York	<b>Att.</b> 2	Made 2	<b>Long</b> 51	<b>KICK</b> MADE	<b>5</b> : 51, 50	)			
<b>PUNTING</b> Zach Von Rosenberg	<b>No.</b> 4	<b>Yds.</b> 175	<b>Avg.</b> 43.8	Long 52	<b>120</b> 3	<b>TB</b> 0			
<b>ALL RETURNS</b> Clyde Edwards-Helaire Trey Palmer	<b>Punt No.</b> e 0 0	<b>yds.</b> 0	<b>Lg.</b> 0 0	Kicko No. 1	offs Yds. 15 11	<b>Lg.</b> 15	<b>Interd No.</b> 0 0	ceptio Yds. 0 0	
JaCoby Stevens Kary Vincent Grant Delpit	0 0 0	0 0	0 0 0	0 0 0	0 0 0	11 0 0 0	1 1 1	0 0 0	0 0 0
Kary Vincent	0	0 0 0	0	0	0	0	1	0	0
Kary Vincent Grant Delpit  Texas A&M RUSHING Isaiah Spiller Braden Mann James Foster	0 0 0 <b>Att.</b> 11 1	0 0 0 0 <b>Gain</b> 72 15 2	0 0 <b>Lost</b> 6 0 3 53	0 0 <b>Net</b> 66 15 -1	0 0 0 <b>TD</b> 1 0	0 0 0 <b>Long</b> 26 15 2	1 1 1 1	0	0 0
Kary Vincent Grant Delpit  Texas A&M RUSHING Isaiah Spiller Braden Mann James Foster Kellen Mond  PASSING Kellen Mond	0 0 0 0 <b>Att.</b> 11 1 2 12 <b>Att.</b> 10	0 0 0 0 <b>Gain</b> 72 15 2 45 <b>Comp</b> 30	0 0 0 <b>Lost</b> 6 0 3 53	0 0 0 <b>Net</b> 66 15 -1 -8 <b>Int.</b> 3	0 0 0 7 <b>TD</b> 1 0 0 0 0 <b>Yds.</b> 92	0 0 0 26 15 2 18 <b>TD</b> 0	1 1 1 1 <b>Long</b> 45	0 0 0 0	0 0
Kary Vincent Grant Delpit  Texas A&M RUSHING Isaiah Spiller Braden Mann James Foster Kellen Mond  PASSING Kellen Mond James Foster  RECEIVING Isaiah Spiller Jhamon Ausbon Quartney Davis Jalyn Wydermyer	0 0 0 0 <b>Att.</b> 11 1 2 12 <b>Att.</b> 10 1 <b>No.</b> 3 2 2 3	0 0 0 0 <b>Gain</b> 72 15 2 45 <b>Comp</b> 30 4 <b>Yds.</b> 45 15 13 2	Dost 6 0 3 53 53 TD 0 0 0 0 0 0 0 0 0	0 0 Net 66 15 -1 -8 Int. 3 0 Long 45 16 13 5	0 0 0 <b>TD</b> 1 0 0 0 <b>Yds.</b> 92 5	0 0 0 26 15 2 18 <b>TD</b> 0	1 1 1 1 <b>Long</b> 45	0 0 0 0	0 0

No. Yds. Avg. Long I20 TB

**Kickoffs** 

No. Yds. Lg.

Interceptions

No. Yds. Lg.

352 50.3 62

21

No. Yds. Lg.

November 30, 2019

# Perfect Finale: No. 1 LSU Finishes 12-0 with 50-7 Win

On Senior Night, the most prolific quarterback in LSU history took his final bow on Saturday Night in Death Valley by setting a pair of SEC passing records. LSU's Joe Burrow threw for 352 yards and three touchdowns, as top-ranked LSU posted its most lopsided victory in the 58-game series history with Texas A&M, 50-7, to finish the regular season 12-0. Meanwhile, LSU's defense put forth its most complete performance of the season while holding Texas A&M to seven points, 169 total yards, and 2-of-13 on third down while coming up with a safety and six sacks for the first time in three seasons. The Tigers intercepted Kellen Mond three times, as the Aggies quarterback managed only 10-of-30 passing for 92 yards. Burrow, the Heisman Memorial Trophy front-runner, broke Kentucky quarterback Tim Couch's 1998 single-season passing yards SEC record (4,275), and tied Drew Lock's (Missouri) 2017 passing touchdowns record with his 44th of the season. Burrow, who has 4,366 passing yards this season, left to a standing ovation with 12 minutes remaining in the game. He also moved to second on LSU's career passing yards list with 7,257 - trailing only four-year starter Tommy Hodson (9,115). LSU wide receiver Ja'Marr Chase continued to be nearly impossible to defend, as the sophomore caught seven passes for 197 yards and two touchdowns. It was Chase's eighth 100-yard game in 11 appearances this season, as he moved to second on LSU's single-season receiving yards list behind SEC record holder Josh Reed with 1,457 yards. Clyde Edwards-Helaire scored his 16th rushing touchdown of the season while running for 87 yards on 18 carries. He also caught four passes for 49 yards.' Wide receiver Justin Jefferson also scored for LSU - a 12-yard catch in the 21-0 first quarter - and finished with six catches for 55 yards. Jefferson moved to second on LSU's single-season receptions list with 81 in 2019, trailing only Josh Reed (94 in 2001). Burrow's backup Myles Brennan tossed his first touchdown of the 2019 season when he connected with tight end Racey McMath for a 58-yard catch-and-run in the fourth quarter.

Scoring TAMU LSU		1 0 21	2 0 10	3 7 10	4 0 9	F 7 50		
LSU	1Q	12:50	5 yd	run by Edw	ards-Helaire (\	ork kick)		
LSU	1Q	7:00	12 y	d pass from	Burrow to Jeff	erson (York kick)		
LSU	1Q	1:47	78 yd pass from Burrow to Chase (York kick)					
LSU	2Q	10:46	4 yd	run by Davi	is-Price (York k	ick)		
LSU	2Q	5:58	51 y	d kick by Yo	rk			
LSU	3Q	7:25	50 y	d kick by Yo	ork			
TAMU	3Q	4:13	1 yd	run by Spill	er (Small kick)			
LSU	3Q	1:31	18 y	d pass from	Burrow to Cha	se (York kick)		
LSU	4Q	10:36	58 y	d pass from	Brennan to M	cMath (York kick)		
LSU	4Q	3:32	Team Safety					
LSU	4Q	3:32	,	•		,		

Team Stats	TAMU	LSU
First Downs	12	31
Rushing	7	10
Passing	3	19
Penalty	2	2
Net Yards Rushing	72	128
	26	39
Attempts	2.8	3.3
Avg. Per Rush	2.8 1	3.3 2
Rushing TDs		
Yds. Gained	134	161
Yds. Lost	62	33
Net Yards Passing	97	425
CompAttInt.	11-34-3	25-36-0
Avg. / Att.	2.9	11.8
Avg. / Comp.	8.8	17.0
TDs	0	4
Total Yards	169	553
Plays	60	75
Avg. / Play	2.8	7.4
Fumbles - Lost	1-0	0-0
Penalties - Yds.	9-61	9-72
Punts - Yds.	7-352	4-175
Avg. / Punt	50.3	43.8
Inside 20	3	3
50+ Yds.	4	1
Touchbacks	2	0
Fair Catch	1	2
Kickoffs - Yds.	3-197	9-585
Avg. Yds. / Kickoff	65.7	65.0
Touchbacks	1	9
Punt Returns: Total - Yds TDs	1-21-0	0-0-0
Punt Returns: Avg. / Return	21.0	0
Kickoff Returns: Total - Yds TDs	0-0-0	2-26-0
Kickoff Returns: Avg. / Return	0	13.0
INT Returns: Total - Yds TDs	0-0-0	3-0-0
Fumble Returns: Total - Yds TDs	0-0-0	0-0-0
MISCELLANEOUS	0	0
Poss. Time	25:22	34:38
3rd. Down Conv.	2 of 13	4 of 11
4th. Down Conversions	1 of 3	1 of 1
Red-Zone: Scores - Chances	1-2	4-4
Sacks: Total - Yds.	4-29	6-48
PAT: Total - Made	1-1	6-6
Field Goals: Total - Made	0-0	2-2
Points off Turnovers	0	10

2019	NII IN	ACD14	$\sim \Lambda I$	DOG	TED
2013	יוטוי	11 E K II	JAL.	KU:	PIEK

<b>NO.</b> 1*	NAME Ja'Marr Chase	POS. WR	<b>HT.</b> 6-1	<b>WT.</b> 200	CL./EXP. So1L	HOMETOWN (HS/PREVIOUS SCHOOL)  Metairie, La. (Rummel HS)
1*	Kristian Fulton	СВ	6-0	200	Sr1L	Metairie, La. (Rummel HS)
2	Justin Jefferson	WR	6-3	192	Jr2L	St. Rose, La. (Destrehan HS)
3*	AJ Aycock	QB	6-5	212	FrRS	Jonesboro, Ark. (Academies at Jonesboro HS)
3*	Tyrion Davis-Price	RB	6-1	226	FrHS	Baton Rouge, La. (Southern Lab HS)
3*	JaCoby Stevens	S	6-2	225	Jr2L	Murfreesboro, Tenn. (Oakland HS)
4*	John Emery Jr.	RB	6-0	203	FrHS	St. Rose, La. (Destrehan HS)
4*	Todd Harris Jr.	S	5-11	190	Jr2L	Maringouin, La. (Plaquemine HS)
5* 5*	Devonta Lee	WR CB	6-1 5-10	223	FrHS Jr2L	Fluker, La. (Amite HS) Houston, Texas (Port Arthur Memorial HS)
6*	Kary Vincent Jr. Terrace Marshall Jr.	WR	6-4	185 200	So1L	Bossier Clty, La. (Parkway HS)
6*	Jacob Phillips	LB	6-4	233	Jr2L	Nashville, Tenn. (East Nashville HS)
7	Grant Delpit	S	6-3	203	Jr2L	Houston, Texas (IMG Academy)
8*	Peter Parrish	QB	6-1	190	FrHS	Phenix City, Ala. (Central HS)
8*	Patrick Queen	LB	6-1	227	Jr2L	Ventress, La. (Livonia HS)
9*	Marcel Brooks	OLB	6-2	194	FrHS	Fort Worth, Texas (Marcus HS)
9*	Joe Burrow	QB	6-4	216	Sr1L	Athens, Ohio (Athens HS/Ohio State)
10	Stephen Sullivan	TE	6-5	242	Sr3L	Donaldsonville, La. (Donaldsonville HS)
11	Eric Monroe	S	6-1	208	Jr1L	Houston, Texas (North Shore HS)
12*	Walker Kinney	QB	6-2	218	FrHS	Stilwell, Kan. (Blue Valley HS)
12*	Donte Starks	LB	6-1	217	FrHS	Marrero, La. (John Ehret HS)
13	Jontre Kirklin	WR	6-0	185	Jr2L	Lutcher, La. (Lutcher HS)
14*	Mo Hampton Jr.	DB	6-0	214	FrHS	Memphis, Tenn. (University HS)
14*	John Gordon McKernan	QB	6-2	186	FrHS	Baton Rouge, La. (University HS)
15 16	Myles Brennan	QB	6-4 6-2	207	So1L FrHS	Long Beach, Miss. (St. Stanislaus HS)
17	Jay Ward Racey McMath	CB WR	6-3	167 221	Jr1L	Moultrie, Ga. (Colquitt County HS) New Orleans, La. (Edna Karr HS)
18	K'Lavon Chaisson	OLB	6-4	250	So1L	Houston, Texas (North Shore HS)
19	Derrick Dillon	WR	5-11	186	Sr3L	Franklinton, La. (Pine HS)
22*	Clyde Edwards-Helaire	RB	5-8	209	Jr2L	Baton Rouge, La. (Catholic HS)
22*	Zaven Fountain	S	6-3	171	FrRS	Marrero, La. (John Ehret HS)
23*	Micah Baskerville	LB	6-1	228	So1L	Shreveport, La. (Evangel Christian Academy)
23*	Corren Norman	RB	5-9	191	FrHS	Broussard, La. (Lafayette HS)
24*	Chris Curry	RB	6-0	215	FrRS	Lehigh Acres, Fla. (Lehigh HS)
24*	Derek Stingley Jr.	СВ	6-1	190	FrHS	Baton Rouge, La. (Dunham School)
25*	Cordale Flott	СВ	6-2	160	FrHS	Saraland, Ala. (Saraland HS)
25*	Josh Williams	RB	5-10	192	FrHS	Houston, Texas (The Kinkaid School)
29*	Alex Aucoin	WR	6-0	180	FrRS	Baton Rouge, La. (Parkview Baptist HS)
29* 30*	Raydarious Jones	CB	6-2	161	FrHS	Horn Lake, Miss. (Horn Lake HS)
30*	Cade Comeaux Jack Mashburn	DB TE	6-0 6-3	178 207	FrRS FrHS	New Orleans, La. (John Curtis HS) Covington, La. (St. Paul's HS)
31*	Cameron Lewis	S	6-2	197	JrSQ	Monroe, La. (Wossman HS)
31*	Thomas McGoey	WR	6-0	187	FrHS	Thibodaux, La. (E.D. White Catholic HS)
32	Avery Atkins	PK	5-11	217	So1L	Auburn, Ala. (Auburn HS)
33	Trey Palmer	WR	6-1	180	FrHS	Kentwood, La. (Kentwood HS)
34*	Lloyd Cole	СВ	6-0	200	JrRS	Bossier City, La. (Parkway HS/Grambling)
34*	Connor Culp	PK	5-10	187	Jr1L	Phoenix, Ariz. (Desert Vista HS)
35	Damone Clark	LB	6-3	239	So1L	Baton Rouge, La. (Southern Lab HS)
36	Cade York	PK	6-2	189	FrHS	McKinney, Texas (Prosper HS)
38	Zach Von Rosenberg	Р	6-5	240	Jr2L	Zachary, La. (Zachary HS)
39	Mason Bruns	PK	5-10	167	FrHS	Fort Walton Beach, Fla. (Choctawhatchee HS)
41	Carlton Smith	LB	6-3	243	SoSQ	Houston, Texas (Lamar HS)
42*	Hunter Faust	LB	6-1	232	FrRS	New Orleans, La. (Jesuit HS)
42*	Aaron Moffitt	TE	6-2	252	SoSQ	Baton Rouge, La. (Catholic HS)
43*	Preston Stafford	PK	5-11	164	FrRS	Pontotoc, Miss. (Catholic HS)
43* 44*	Ray Thornton Tory Carter	OLB	6-3	227	Jr2L	Killeen, Texas (Shoemaker HS) Valdosta, Ga. (Lee County HS)
44*	Dylan Thompson	FB OLB	6-1 6-1	250 258	Jr2L FrHS	Irving, Texas (Ranchview HS)
45*	Michael Divinity Jr.	OLB	6-2	241	Sr3L	Marrero, La. (John Ehret HS)
45*	Stephen King	TE	6-6	228	FrRS	Alexandria, Va. (Hayfield Secondary School)
46	Andre Anthony	OLB	6-4	250	Jr1L	New Orleans, La. (Edna Karr HS)
47*	Nelson Jenkins III	DL	6-4	286	FrRS	Maringouin, La. (Plaquemine HS)
47*	Quentin Skinner	SNP	6-0	253	FrHS	Buford, Ga. (Buford HS)
48	Blake Ferguson	SNP	6-3	235	Sr3L	Smyrna, Ga. (Buford HS)
49*	Jansen Mayea	TE	6-3	239	FrRS	New Iberia, La. (Westgate HS)
49*	Travez Moore	OLB	6-4	246	JrRS	Bastrop, La. (Bastrop HS/Copiah-Lincoln CC)
51	Dare Rosenthal	OT	6-7	314	FrRS	Ferriday, La. (Ferriday HS)
52	Tayte Langley	LB	6-3	245	FrHS	lota, La. (lota HS)
53	Soni Fonua	OLB	6-3	274	JrJC	Salt Lake City, Utah (East HS/Mesa CC)
54	Aaron Benfield	LB	6-2	230	FrHS	Thibodaux, La. (E.D. White Catholic HS)

# **ALPHABETICAL ROSTER**

Ne	Name	Dec
<b>No.</b> 46	Name Andre Anthony	Pos. OLB
32	Avery Atkins	PK
29*	Alex Aucoin	WR
3*	AJ Aycock	QB
23*	Micah Baskerville	LB
54	Aaron Benfield	LB
75 15	Anthony Bradford	OL
15 9*	Myles Brennan Marcel Brooks	QB OLB
89	Colby Brunet	WR
39	Mason Bruns	PK
9*	Joe Burrow	QB
71	Donavaughn Campbell	OL
44	Tory Carter	FB
18	K'Lavon Chaisson	OLB
77	Saahdiq Charles	OT
1*	Ja'Marr Chase	WR
55 35	Jarell Cherry Damone Clark	DE LB
34*	Lloyd Cole	CB
30*	Cade Comeaux	DB
34*	Connor Culp	PK
24*	Chris Curry	RB
79	Lloyd Cushenberry III	С
3*	Tyrion Davis-Price	RB
76	Austin Deculus	OT
7	Grant Delpit	S
19	Derrick Dillon	WR
45* 26	Michael Divinity Jr. Keenen Dunn	LB RB
22*	Clyde Edwards-Helaire	RB
4*	John Emery Jr.	RB
94	Joseph Evans	NT
92	Neil Farrell Jr.	DE
42*	Hunter Faust	LB
91	Breiden Fehoko	DE
48	Blake Ferguson	SNP
25*	Cordale Flott	CB
53 22*	Soni Fonua Zavon Fountain	OLB S
87	Evan Francioni	WR
1*	Kristian Fulton	СВ
14*	Mo Hampton Jr.	DB
64	Austin Harden	OL
4*	Todd Harris Jr.	S
57	Chasen Hines	OG
82	Brandon Hubicz	TE
62 70	Siaki Ika	NT
2	Ed Ingram Justin Jefferson	OG WR
83	Jaray Jenkins	WR
47*	Nelson Jenkins III	DL
29*	Raydarious Jones	СВ
45	Stephen King	TE
12*	Walker Kinney	QB
13	Jontre Kirklin	WR
52	Tayte Langley	LB
90 5*	Rashard Lawrence Devonta Lee	DE WR
31*	Cameron Lewis	S
68	Damien Lewis	OG
59	Desmond Little	OLB
97	Glen Logan	DE
73	Adrian Magee	OL
6*	Terrace Marshall Jr.	WR
86	Michael Martin	WR
30*	Jack Mashburn	TE
49	Jansen Mayea	TE
31*	Thomas McGoey	WR

55         Jarell Cherry         DE         6-3         264         FrRS         Dallas, Texas (Carter HS)           57         Chasen Hines         06         6-3         336         So1L         Marshall, Texas (Marshall HS)           58* Jared Small         LB         6-0         213         SoSQ         Baton Rouge, La. (Coatholic HS)           58* Kardell Thomas         OL         6-3         329         FrHS         Baton Rouge, La. (Coatholic HS)           59         Desmond Little         OLB         6-5         210         FrHS         Baton Rouge, La. (Coatholic HS)           61         Cameron Wire         OT         6-6         300         FrRS         Gonzales, La. (East Ascension HS)           62         Siaki Ika         NT         6-4         354         FrHS         Salt Lake City, Utal (East HS)           63         Michael Smith         OL         6-1         310         FrHS         Bay Minette, La. (East Ascension HS)           64         Austin Harden         OL         6-1         310         FrHS         Bay Minette, Ala. (Baldwin County HS)           65         Jakori Savage         OL         6-6         294         JrZL         Bay Minette, Ala. (Baldwin County HS)	201	9 NUMERICAL ROS	TER				
58*         Jared Small         LB         6-0         213         SoSQ         Baton Rouge, La. (Catholic HS)           58*         Kardell Thomas         OL         6-3         329         FrHS         Baton Rouge, La. (Southern Lab HS)           59         Desmond Little         OLB         6-5         210         FrHS         Baton Rouge, La. (Southern Lab HS)           61         Cameron Wire         OT         6-6         300         FrHS         Gonzales, La. (East Ascension HS)           62         Siaki Ika         NT         6-4         354         FrHS         Salt Lake City, Utah (East HS)           63         Michael Smith         OL         6-2         325         JrSQ         Killeen, Texas (Ellison HS)           64         Austin Harden         OL         6-1         310         FrHS         Patterson, La. (Patterson HS)           64         Austin Harden         OL         6-6         294         Jr2L         Bay Minette, Ala. (Baldwin County HS)           65         Jakori Savage         OL         6-6         294         Jr2L         Bay Minette, Ala. (Baldwin County HS)           68         Damien Lewis         OG         6-3         332         Sr1L         Canton, Miss. (Canton HS)	55	Jarell Cherry	DE	6-3	264	FrRS	Dallas, Texas (Carter HS)
58*         Kardell Thomas         OL         6-3         329         FrHS         Baton Rouge, La. (Southern Lab HS)           59         Desmond Little         OLB         6-5         210         FrHS         Prichard, Ala. (Vigor HS)           61         Cameron Wire         OT         6-6         300         FrRS         Gonzales, La. (East Ascension HS)           62         Siaki Ika         NT         6-4         354         FrHS         Salt Lake City, Utah (East HS)           63         Michael Smith         OL         6-2         325         JrSQ         Killeen, Texas (Ellison HS)           64         Austin Harden         OL         6-1         310         FrHS         Patterson, La. (Patterson HS)           65         Jakori Savage         OL         6-6         294         Jr2L         Bay Minete, Ala. (Baldwin County HS)           68         Damien Lewis         OG         6-3         332         Sr1L         Canton, Miss. (Canton HS/NW Mississippi CC)           69         Charles Turner         OL         6-4         266         FrHS         Canton, Ohio (IMG Academy)           70         Ed Ingram         OG         6-4         295         So1L         Desoto, Texas (Desoto HS)	57	Chasen Hines	OG	6-3	336	So1L	Marshall, Texas (Marshall HS)
59         Desmond Little         OLB         6-5         210         FrHS         Prichard, Ala. (Vigor HS)           61         Cameron Wire         OT         6-6         300         FrRS         Gonzales, La. (East Ascension HS)           62         Siaki Ika         NT         6-4         354         FrHS         Salt Lake City, Utah (East HS)           63         Michael Smith         OL         6-2         325         JrSQ         Killeen, Texas (Ellison HS)           64         Austin Harden         OL         6-1         310         FrHS         Patterson, La. (Patterson HS)           65         Jakori Savage         OL         6-6         294         Jr2L         Bay Minette, Ala. (Baldwin County HS)           68         Damien Lewis         OG         6-3         332         Sr1L         Canton, Miss. (Canton HS/NW Mississippi CC)           69         Charles Turner         OL         6-4         266         FrHS         Canton, Ohio (IMG Academy)           70         Ed Ingram         OG         6-4         295         So1L         DeSoto, Texas (DeSoto HS)           71         Donavaughn Campbell         OL         6-5         360         Dr1L         Ponchatoula, La. (Vinchtoula HS) <td>58*</td> <td>Jared Small</td> <td>LB</td> <td>6-0</td> <td>213</td> <td>SoSQ</td> <td>Baton Rouge, La. (Catholic HS)</td>	58*	Jared Small	LB	6-0	213	SoSQ	Baton Rouge, La. (Catholic HS)
61         Cameron Wire         OT         6-6         300         FrRS         Gonzales, La. (East Ascension HS)           62         Siaki Ika         NT         6-4         354         FrHS         Salt Lake City, Utah (East HS)           63         Michael Smith         OL         6-1         325         JrSQ         Killeen, Texas (Ellison HS)           64         Austin Harden         OL         6-1         310         FrHS         Patterson, La. (Patterson HS)           65         Jakori Savage         OL         6-6         294         Jr2L         Bay Minette, Ala. (Baldwin County HS)           68         Damien Lewis         OG         6-3         332         Sr1L         Canton, Miss. (Canton HS)/NW Mississippi CC)           69         Charles Turner         OL         6-4         266         FrHS         Canton, Ohio (IMG Academy)           70         Ed Ingram         OG         6-4         295         So1L         DeSoto, Texas (DeSoto HS)           71         Donavaughn Campbell         OL         6-5         360         Jr1L         Ponchatoula, La. (Ponchatoula HS)           72         Tyler Shelvin         NT         6-3         346         So1L         Lafayette, La. (Notre Dame HS)	58*	Kardell Thomas	OL	6-3	329	FrHS	Baton Rouge, La. (Southern Lab HS)
61         Cameron Wire         OT         6-6         300         FrRS         Gonzales, La. (East Ascension HS)           62         Siakil Ika         NT         6-4         354         FrHS         Salt Lake City, Utah (East HS)           63         Michael Smith         OL         6-2         325         JrSQ         Killeen, Texas (Ellison HS)           64         Austin Harden         OL         6-1         310         FrHS         Patterson, La. (Patterson HS)           65         Jakori Savage         OL         6-6         294         Jr2L         Bay Minette, Ala. (Baldwin County HS)           68         Damien Lewis         OG         6-3         332         Sr1L         Canton, Miss. (Canton HS/NW Mississipp) CC)           69         Charles Turner         OL         6-4         295         So1L         Canton, Ohio (IMG Academy)           70         Ed Ingram         OG         6-4         295         So1L         DeSoto, Texas (DeSoto HS)           71         Donavaughn Campbell         OL         6-5         360         Jr1L         Ponchatoula, La. (Ponchatoula HS)           72         Tyler Shelvin         NT         6-3         332         Sr1L         Boston, Mass. (Matignon HS/ASA College)	59	Desmond Little	OLB	6-5	210	FrHS	Prichard, Ala. (Vigor HS)
63         Michael Smith         OL         6-2         325         JrSQ         Killeen, Texas (Ellison HS)           64         Austin Harden         OL         6-1         310         FrHS         Patterson, La. (Patterson HS)           65         Jakori Savage         OL         6-6         294         JrZL         Bay Minette, Ala. (Baldwin County HS)           68         Damien Lewis         OG         6-3         332         SrTL         Canton, Miss. (Canton HS/NW Mississispip ICC)           69         Charles Turner         OL         6-4         266         FrHS         Canton, Ohio (IMG Academy)           70         Ed Ingram         OG         6-4         295         So1L         DeSoto, Texas (DeSoto HS)           71         Donavaughn Campbell         OL         6-5         360         JrIL         Ponchatoula, La. (Ponchatoula HS)           72         Tyler Shelvin         NT         6-3         346         So1L         Lafayette, La. (Notre Dame HS)           73         Adrian Magee         OT/OG         6-4         343         Sr3L         Franklinton, La. (Franklinton HS)           74         Badara Traore         OT         6-7         320         Sr1L         Boston, Mass. (Matignon HS/ASA	61	Cameron Wire	OT	6-6	300	FrRS	
64         Austin Harden         OL         6-1         310         FrHS         Patterson, La. (Patterson HS)           65         Jakori Savage         OL         6-6         294         Jr2L         Bay Minette, Ala. (Baldwin County HS)           68         Damien Lewis         OG         6-3         332         Sr1L         Canton, Miss. (Canton HS/NW Mississippi CC)           69         Charles Turner         OL         6-4         266         FrHS         Canton, Ohio (IMG Academy)           70         Ed Ingram         OG         6-4         295         So1L         DeSoto, Texas (DeSoto HS)           71         Donavaughn Campbell         OL         6-5         360         Jr1L         Ponchatoula, La. (Ponchatoula HS)           72         Tyler Shelvin         NT         6-3         346         So1L         Lafayette, La. (Notre Dame HS)           73         Adrian Magee         OT/OG         6-4         343         Sr3L         Franklinton, La. (Franklinton HS)           74         Badara Traore         OT         6-7         320         Sr1L         Boston, Mass. (Matignon HS/ASA College)           75         Anthony Bradford         OL         6-7         355         FrHS         Muskegon, Mich. (M	62	Siaki Ika	NT	6-4	354	FrHS	Salt Lake City, Utah (East HS)
65         Jakori Savage         OL         6-6         294         Jr2L         Bay Minette, Ala. (Baldwin County HS)           68         Damien Lewis         OG         6-3         332         Sr1L         Canton, Miss. (Canton HS/NW Mississippi CC)           69         Charles Turner         OL         6-4         266         FrHS         Canton, Ohio (IMG Academy)           70         Ed Ingram         OG         6-4         295         So1L         DeSoto, Texas (DeSoto HS)           71         Donavaughn Campbell         OL         6-5         360         Jr1L         Ponchatoula, La. (Ponchatoula HS)           72         Tyler Shelvin         NT         6-3         346         So1L         Lafayette, La. (Notre Dame HS)           73         Adrian Magee         OT/OG         6-4         343         Sr3L         Franklinton, La. (Franklinton HS)           74         Badara Traore         OT         6-7         320         Sr1L         Boston, Mass. (Matignon HS/ASA College)           75         Anthony Bradford         OL         6-7         355         FrHS         Muskegon, Mich. (Muskegon HS)           76         Austin Deculus         OT         6-7         322         Jr2L         Mamou, La. (Cy-Fa	63	Michael Smith	OL	6-2	325	JrSQ	Killeen, Texas (Ellison HS)
68         Damien Lewis         OG         6-3         332         SrIL         Canton, Miss. (Canton HS/NW Mississispipi CC)           69         Charles Turner         OL         6-4         266         FrHS         Canton, Ohio (IMG Academy)           70         Ed Ingram         OG         6-4         295         SoIL         DeSoto, Texas (DeSoto HS)           71         Donavaughn Campbell         OL         6-5         360         JrIL         Ponchatoula, La. (Ponchatoula HS)           72         Tyler Shelvin         NT         6-3         346         SoIL         Lafayette, La. (Notre Dame HS)           73         Adrian Magee         OT/OG         6-4         343         Sr3L         Franklinton, La. (Franklinton HS)           74         Badara Traore         OT         6-7         320         SrIL         Boston, Mass. (Matignon HS/ASA College)           75         Anthony Bradford         OL         6-7         355         FrHS         Muskegon, Mich. (Muskegon HS)           76         Austin Deculus         OT         6-7         322         Jr2L         Mamou, La. (Cy-Fair HS)           75         Saahdiq Charles         OT         6-4         295         Jr2L         Jackson, Miss. (Madison-Rid	64	Austin Harden	OL	6-1	310	FrHS	Patterson, La. (Patterson HS)
69         Charles Turner         OL         6-4         266         FrHS         Canton, Ohio (IMG Academy)           70         Ed Ingram         OG         6-4         295         So1L         DeSoto, Texas (DeSoto HS)           71         Donavaughn Campbell         OL         6-5         360         Jr1L         Ponchatoula, La. (Ponchatoula HS)           72         Tyler Shelvin         NT         6-3         346         So1L         Lafayette, La. (Notre Dame HS)           73         Adrian Magee         OT/OG         6-4         343         Sr3L         Franklinton, La. (Franklinton HS)           74         Badara Traore         OT         6-7         320         Sr1L         Boston, Mass. (Matignon HS/ASA College)           75         Anthony Bradford         OL         6-7         355         FrHS         Muskegon, Mich. (Muskegon HS)           76         Austin Deculus         OT         6-7         322         Jr2L         Jackson, Miss. (Madison-Ridgeland Academy)           78         Thomas Perry         OL         6-6         341         FrHS         Lafayette, La. (Teurlings Catholic HS)           79         Lloyd Cushenberry III         C         6-4         315         Jr2L         Caville, L	65	Jakori Savage	OL	6-6	294	Jr2L	Bay Minette, Ala. (Baldwin County HS)
70         Ed Ingram         OG         6-4         295         So1L         DeSoto, Texas (DeSoto HS)           71         Donavaughn Campbell         OL         6-5         360         Jr1L         Ponchatoula, La. (Ponchatoula HS)           72         Tyler Shelvin         NT         6-3         346         So1L         Lafayette, La. (Notre Dame HS)           73         Adrian Magee         OT/OG         6-4         343         Sr3L         Franklinton, La. (Franklinton HS)           74         Badara Traore         OT         6-7         320         Sr1L         Boston, Mass. (Matignon HS/ASA College)           75         Anthony Bradford         OL         6-7         322         Jr2L         Muskegon, Mich. (Muskegon HS)           76         Austin Deculus         OT         6-7         322         Jr2L         Mamou, La. (Cy-Fair HS)           77         Saahdiq Charles         OT         6-4         295         Jr2L         Jackson, Miss. (Madison-Ridgeland Academy)           78         Thomas Perry         OL         6-6         341         FrHS         Lafayette, La. (Teurlings Catholic HS)           79         Lloyd Cushenberry III         C         6-4         315         Jr2L         Caville, La.	68	Damien Lewis	OG	6-3	332	Sr1L	Canton, Miss. (Canton HS/NW Mississippi CC)
71         Donavaughn Campbell         OL         6-5         360         Jr1L         Ponchatoula, La. (Ponchatoula HS)           72         Tyler Shelvin         NT         6-3         346         So1L         Lafayette, La. (Notre Dame HS)           73         Adrian Magee         OT/OG         6-4         343         Sr3L         Franklinton, La. (Franklinton HS)           74         Badara Traore         OT         6-7         320         Sr1L         Boston, Mass. (Matignon HS/ASA College)           75         Anthony Bradford         OL         6-7         355         FrHS         Muskegon, Mich. (Muskegon HS)           76         Austin Deculus         OT         6-7         322         Jr2L         Mamou, La. (Cy-Fair HS)           77         Saahdiq Charles         OT         6-4         295         Jr2L         Jackson, Miss. (Madison-Ridgeland Academy)           78         Thomas Perry         OL         6-6         341         FrHS         Lafayette, La. (Teurlings Catholic HS)           79         Lloyd Cushenberry III         C         6-4         315         Jr2L         Carville, La. (Dutchtown HS)           80         Jamal Pettigrew         TE         6-6         258         Jr1L         New	69	Charles Turner	OL	6-4	266	FrHS	Canton, Ohio (IMG Academy)
72         Tyler Shelvin         NT         6-3         346         So1L         Lafayette, La. (Notre Dame HS)           73         Adrian Magee         OT/OG         6-4         343         Sr3L         Franklinton, La. (Franklinton HS)           74         Badara Traore         OT         6-7         320         Sr1L         Boston, Mass. (Matignon HS/ASA College)           75         Anthony Bradford         OL         6-7         355         FrHS         Muskegon, Mich. (Muskegon HS)           76         Austin Deculus         OT         6-7         322         Jr2L         Mamou, La. (Cy-Fair HS)           77         Saahdiq Charles         OT         6-4         295         Jr2L         Jackson, Miss. (Madison-Ridgeland Academy)           78         Thomas Perry         OL         6-6         341         FrHS         Lafayette, La. (Teurlings Catholic HS)           79         Lloyd Cushenberry III         C         6-4         315         Jr2L         Carville, La. (Dutchtown HS)           80         Jamal Pettigrew         TE         6-6         258         Jr1L         New Orleans, La. (Saint Augustine HS)           81         Thaddeus Moss         TE         6-3         249         JrSQ         Charl	70	Ed Ingram	OG	6-4	295	So1L	DeSoto, Texas (DeSoto HS)
73         Adrian Magee         OT/OG         6-4         343         Sr3L         Franklinton, La. (Franklinton HS)           74         Badara Traore         OT         6-7         320         Sr1L         Boston, Mass. (Matignon HS/ASA College)           75         Anthony Bradford         OL         6-7         355         FrHS         Muskegon, Mich. (Muskegon HS)           76         Austin Deculus         OT         6-7         322         Jr2L         Mamou, La. (Cy-Fair HS)           77         Saahdiq Charles         OT         6-4         295         Jr2L         Jackson, Miss. (Madison-Ridgeland Academy)           78         Thomas Perry         OL         6-6         341         FrHS         Lafayette, La. (Teurlings Catholic HS)           79         Lloyd Cushenberry III         C         6-4         315         Jr2L         Carville, La. (Dutchtown HS)           80         Jamal Pettigrew         TE         6-6         258         Jr1L         New Orleans, La. (Saint Augustine HS)           81         Thaddeus Moss         TE         6-3         249         JrSQ         Charlotte, N.C. (Mallard Creek HS/NC State)           82         Brandon Hubicz         TE         6-3         249         JrHS	71	Donavaughn Campbell	OL	6-5	360	Jr1L	Ponchatoula, La. (Ponchatoula HS)
74Badara TraoreOT6-7320Sr1LBoston, Mass. (Matignon HS/ASA College)75Anthony BradfordOL6-7355FrHSMuskegon, Mich. (Muskegon HS)76Austin DeculusOT6-7322Jr2LMamou, La. (Cy-Fair HS)77Saahdiq CharlesOT6-4295Jr2LJackson, Miss. (Madison-Ridgeland Academy)78Thomas PerryOL6-6341FrHSLafayette, La. (Teurlings Catholic HS)79Lloyd Cushenberry IIIC6-4315Jr2LCarville, La. (Dutchtown HS)80Jamal PettigrewTE6-6258JrILNew Orleans, La. (Saint Augustine HS)81Thaddeus MossTE6-3249JrSQCharlotte, N.C. (Mallard Creek HS/NC State)82Brandon HubiczTE6-2197FrHSBaton Rouge, La. (Catholic HS)83Jaray JenkinsWR6-4195FrRSJena, La. (Jena HS)84TK McLendonTE6-5263JrJCSoperton, Ga. (Treulton HS/Copiah-Lincoln CC)85Ray ParkerDE6-5233FrHSRuston, La. (Ruston HS)86Michael MartinWR5-9174FrRSWeslaco, Texas (University HS)87Evan FrancioniWR6-0194FrRSRiver Ridge, La. (Archbishop Rummel HS/UNO)89Colby BrunetWR6-0194Jr1LMetairie, La. (Archbishop Rummel HS) <td< td=""><td>72</td><td>Tyler Shelvin</td><td>NT</td><td>6-3</td><td>346</td><td>So1L</td><td>Lafayette, La. (Notre Dame HS)</td></td<>	72	Tyler Shelvin	NT	6-3	346	So1L	Lafayette, La. (Notre Dame HS)
Anthony Bradford OL 6-7 355 FrHS Muskegon, Mich. (Muskegon HS) Austin Deculus OT 6-7 322 Jr2L Mamou, La. (Cy-Fair HS) Saahdiq Charles OT 6-4 295 Jr2L Jackson, Miss. (Madison-Ridgeland Academy) Thomas Perry OL 6-6 341 FrHS Lafayette, La. (Teurlings Catholic HS) Lloyd Cushenberry III C 6-4 315 Jr2L Carville, La. (Dutchtown HS) Jamal Pettigrew TE 6-6 258 Jr1L New Orleans, La. (Saint Augustine HS) Thaddeus Moss TE 6-3 249 JrSQ Charlotte, N.C. (Mallard Creek HS/NC State) Brandon Hubicz TE 6-2 197 FrHS Baton Rouge, La. (Catholic HS) Jaray Jenkins WR 6-4 195 FrRS Jena, La. (Jena HS) TK McLendon TE 6-5 263 JrJC Soperton, Ga. (Treulton HS/Copiah-Lincoln CC) Ray Parker DE 6-5 233 FrHS Ruston, La. (Ruston HS) Michael Martin WR 5-9 174 FrRS Weslaco, Texas (University HS) Colby Brunet WR 6-0 194 FrRS River Ridge, La. (Archbishop Rummel HS/UNO) Rashard Lawrence DE 6-2 308 Sr3L Monroe, La. (Neville HS) Reiden Fehoko DE 6-2 291 SrIL Honolulu, Hawaii (Farrington HS/Texas Tech) Neil Farrell Jr. DE 6-4 298 Jr2L Mobile, Ala. (Murphy HS) Justin Thomas DE 6-5 256 JrIL Daphne, Ala. (Spanish Fort HS)	73	Adrian Magee	OT/OG	6-4	343	Sr3L	Franklinton, La. (Franklinton HS)
76Austin DeculusOT6-7322Jr2LMamou, La. (Cy-Fair HS)77Saahdiq CharlesOT6-4295Jr2LJackson, Miss. (Madison-Ridgeland Academy)78Thomas PerryOL6-6341FrHSLafayette, La. (Teurlings Catholic HS)79Lloyd Cushenberry IIIC6-4315Jr2LCarville, La. (Dutchtown HS)80Jamal PettigrewTE6-6258JrILNew Orleans, La. (Saint Augustine HS)81Thaddeus MossTE6-3249JrSQCharlotte, N.C. (Mallard Creek HS/NC State)82Brandon HubiczTE6-2197FrHSBaton Rouge, La. (Catholic HS)83Jaray JenkinsWR6-4195FrRSJena, La. (Jena HS)84TK McLendonTE6-5263JrJCSoperton, Ga. (Treulton HS/Copiah-Lincoln CC)85Ray ParkerDE6-5233FrHSRuston, La. (Ruston HS)86Michael MartinWR5-9174FrRSWeslaco, Texas (University HS)87Evan FrancioniWR6-0194FrRSRiver Ridge, La. (Archbishop Rummel HS)89Colby BrunetWR6-0194FrRSRiver Ridge, La. (Archbishop Rummel HS)90Rashard LawrenceDE6-2308Sr3LMonroe, La. (Neville HS)91Breiden FehokoDE6-2308Sr3LMobile, Ala. (Murphy HS)92Neil Far	74	Badara Traore	OT	6-7	320	Sr1L	Boston, Mass. (Matignon HS/ASA College)
77Saahdiq CharlesOT6-4295Jr2LJackson, Miss. (Madison-Ridgeland Academy)78Thomas PerryOL6-6341FrHSLafayette, La. (Teurlings Catholic HS)79Lloyd Cushenberry IIIC6-4315Jr2LCarville, La. (Dutchtown HS)80Jamal PettigrewTE6-6258JrILNew Orleans, La. (Saint Augustine HS)81Thaddeus MossTE6-3249JrSQCharlotte, N.C. (Mallard Creek HS/NC State)82Brandon HubiczTE6-2197FrHSBaton Rouge, La. (Catholic HS)83Jaray JenkinsWR6-4195FrRSJena, La. (Jena HS)84TK McLendonTE6-5263JrJCSoperton, Ga. (Treulton HS/Copiah-Lincoln CC)85Ray ParkerDE6-5233FrHSRuston, La. (Ruston HS)86Michael MartinWR5-9174FrRSWeslaco, Texas (University HS)87Evan FrancioniWR6-0194FrRSRiver Ridge, La. (Archbishop Rummel HS)89Colby BrunetWR6-0194Jr1LMetairie, La. (Archbishop Rummel HS)90Rashard LawrenceDE6-2308Sr3LMonroe, La. (Neville HS)91Breiden FehokoDE6-2308Sr3LMonroe, La. (Neville HS)92Neil Farriell Jr.DE6-4298Jr2LMobile, Ala. (Spanish Fort HS)94J	75	Anthony Bradford	OL	6-7	355	FrHS	Muskegon, Mich. (Muskegon HS)
Thomas Perry  OL 6-6 341 FrHS Lafayette, La. (Teurlings Catholic HS)  Jamal Pettigrew  TE 6-6 258 Jr1L New Orleans, La. (Saint Augustine HS)  Thaddeus Moss  TE 6-3 249 JrSQ Charlotte, N.C. (Mallard Creek HS/NC State)  Brandon Hubicz  TE 6-2 197 FrHS Baton Rouge, La. (Catholic HS)  TK McLendon  TE 6-5 263 JrJC Soperton, Ga. (Treulton HS/Copiah-Lincoln CC)  Ray Parker  DE 6-5 233 FrHS Ruston, La. (Ruston HS)  Michael Martin  WR 5-9 174 FrRS Weslaco, Texas (University HS)  Colby Brunet  WR 6-0 194 Jr1L Metairie, La. (Archbishop Rummel HS)  Rashard Lawrence  DE 6-2 308 Sr3L Monroe, La. (Neville HS)  New Orleans, La. (Teurlings Catholic HS)  New Orleans, La. (Dutchtown HS)  Lafayette, La. (Teurlings Catholic HS)  Je. (Catholic HS)  New Orleans, La. (Saint Augustine HS)  New Orleans, La. (Puttown HS)  New Orleans, La. (Parket HS)  New Orleans, La. (Puttown HS)  New Orleans, La. (Parket HS)  New Orleans, La. (Puttown HS)  New Orleans, La. (Parket HS)	76	Austin Deculus	OT	6-7	322	Jr2L	Mamou, La. (Cy-Fair HS)
79Lloyd Cushenberry IIIC6-4315Jr2LCarville, La. (Dutchtown HS)80Jamal PettigrewTE6-6258Jr1LNew Orleans, La. (Saint Augustine HS)81Thaddeus MossTE6-3249JrSQCharlotte, N.C. (Mallard Creek HS/NC State)82Brandon HubiczTE6-2197FrHSBaton Rouge, La. (Catholic HS)83Jaray JenkinsWR6-4195FrRSJena, La. (Jena HS)84TK McLendonTE6-5263JrJCSoperton, Ga. (Treulton HS/Copiah-Lincoln CC)85Ray ParkerDE6-5233FrHSRuston, La. (Ruston HS)86Michael MartinWR5-9174FrRSWeslaco, Texas (University HS)87Evan FrancioniWR6-0194FrRSRiver Ridge, La. (Archbishop Rummel HS)89Colby BrunetWR6-0194Jr1LMetairie, La. (Archbishop Rummel HS)90Rashard LawrenceDE6-2308Sr3LMonroe, La. (Neville HS)91Breiden FehokoDE6-2291Sr1LHonolulu, Hawaii (Farrington HS/Texas Tech)92Neil Farrell Jr.DE6-4298Jr2LMobile, Ala. (Murphy HS)93Justin ThomasDE6-5256Jr1LDaphne, Ala. (Spanish Fort HS)94Joseph EvansNT6-2288FrHSHaynesville, La. (Haynesville HS)	77	Saahdiq Charles	OT	6-4	295	Jr2L	Jackson, Miss. (Madison-Ridgeland Academy)
80Jamal PettigrewTE6-6258Jr1LNew Orleans, La. (Saint Augustine HS)81Thaddeus MossTE6-3249JrSQCharlotte, N.C. (Mallard Creek HS/NC State)82Brandon HubiczTE6-2197FrHSBaton Rouge, La. (Catholic HS)83Jaray JenkinsWR6-4195FrRSJena, La. (Jena HS)84TK McLendonTE6-5263JrJCSoperton, Ga. (Treulton HS/Copiah-Lincoln CC)85Ray ParkerDE6-5233FrHSRuston, La. (Ruston HS)86Michael MartinWR5-9174FrRSWeslaco, Texas (University HS)87Evan FrancioniWR6-0194FrRSRiver Ridge, La. (Archbishop Rummel HS/UNO)89Colby BrunetWR6-0194Jr1LMetairie, La. (Archbishop Rummel HS)90Rashard LawrenceDE6-2308Sr3LMonroe, La. (Neville HS)91Breiden FehokoDE6-2291Sr1LHonolulu, Hawaii (Farrington HS/Texas Tech)92Neil Farrell Jr.DE6-4298Jr2LMobile, Ala. (Murphy HS)93Justin ThomasDE6-5256Jr1LDaphne, Ala. (Spanish Fort HS)94Joseph EvansNT6-2288FrHSHaynesville, La. (Haynesville HS)	78	Thomas Perry	OL	6-6	341	FrHS	Lafayette, La. (Teurlings Catholic HS)
Thaddeus Moss TE 6-3 249 JrSQ Charlotte, N.C. (Mallard Creek HS/NC State) Brandon Hubicz TE 6-2 197 FrHS Baton Rouge, La. (Catholic HS) Jaray Jenkins WR 6-4 195 FrRS Jena, La. (Jena HS) FrRS Soperton, Ga. (Treulton HS/Copiah-Lincoln CC) Spray Parker DE 6-5 233 FrHS Ruston, La. (Ruston HS) Ruston, La. (Ruston HS) FrRS Weslaco, Texas (University HS) FrRS River Ridge, La. (Archbishop Rummel HS/UNO) Rashard Lawrence DE 6-2 308 Sr3L Monroe, La. (Neville HS) Reiden Fehoko DE 6-2 291 Sr1L Honolulu, Hawaii (Farrington HS/Texas Tech) Mosile Farrell Jr. DE 6-4 298 Jr2L Daphne, Ala. (Spanish Fort HS) Juseph Evans NT 6-2 288 FrHS Haynesville, La. (Haynesville HS)	79	Lloyd Cushenberry III	С	6-4	315	Jr2L	Carville, La. (Dutchtown HS)
82         Brandon Hubicz         TE         6-2         197         FrHS         Baton Rouge, La. (Catholic HS)           83         Jaray Jenkins         WR         6-4         195         FrRS         Jena, La. (Jena HS)           84         TK McLendon         TE         6-5         263         JrJC         Soperton, Ga. (Treulton HS/Copiah-Lincoln CC)           85         Ray Parker         DE         6-5         233         FrHS         Ruston, La. (Ruston HS)           86         Michael Martin         WR         5-9         174         FrRS         Weslaco, Texas (University HS)           87         Evan Francioni         WR         6-0         194         FrRS         River Ridge, La. (Archbishop Rummel HS/UNO)           89         Colby Brunet         WR         6-0         194         Jr1L         Metairie, La. (Archbishop Rummel HS)           90         Rashard Lawrence         DE         6-2         308         Sr3L         Monroe, La. (Neville HS)           91         Breiden Fehoko         DE         6-2         291         Sr1L         Honolulu, Hawaii (Farrington HS/Texas Tech)           92         Neil Farrell Jr.         DE         6-4         298         Jr2L         Mobile, Ala. (Murphy HS	80	Jamal Pettigrew	TE	6-6	258	Jr1L	New Orleans, La. (Saint Augustine HS)
83         Jaray Jenkins         WR         6-4         195         FrRS         Jena, La. (Jena HS)           84         TK McLendon         TE         6-5         263         JrJC         Soperton, Ga. (Treulton HS/Copiah-Lincoln CC)           85         Ray Parker         DE         6-5         233         FrHS         Ruston, La. (Ruston HS)           86         Michael Martin         WR         5-9         174         FrRS         Weslaco, Texas (University HS)           87         Evan Francioni         WR         6-0         194         FrRS         River Ridge, La. (Archbishop Rummel HS/UNO)           89         Colby Brunet         WR         6-0         194         Jr1L         Metairie, La. (Archbishop Rummel HS)           90         Rashard Lawrence         DE         6-2         308         Sr3L         Monroe, La. (Neville HS)           91         Breiden Fehoko         DE         6-2         291         Sr1L         Honolulu, Hawaii (Farrington HS/Texas Tech)           92         Neil Farrell Jr.         DE         6-4         298         Jr2L         Mobile, Ala. (Murphy HS)           93         Justin Thomas         DE         6-5         256         Jr1L         Daphne, Ala. (Spanish Fort HS)	81	Thaddeus Moss	TE	6-3	249	JrSQ	Charlotte, N.C. (Mallard Creek HS/NC State)
TK McLendon TE 6-5 Z63 JrJC Soperton, Ga. (Treulton HS/Copiah-Lincoln CC) Ray Parker DE 6-5 Z33 FrHS Ruston, La. (Ruston HS) Ruston, La. (Archbishop Rummel HS/UNO) Rashard Lawrence DE 6-0 DE 6-1 DE 6-2 DE 6-2 DE 6-2 DE 6-2 DE 6-2 DE 6-3 DE 6-3 DE 6-3 DE 6-4 DE 6-4 DE 6-4 DE 6-5 DE 6-	82	Brandon Hubicz	TE	6-2	197	FrHS	Baton Rouge, La. (Catholic HS)
Ray Parker  BE 6-5 233 FrHS Ruston, La. (Ruston HS) Robber HS Robber HS Robber HS Robber HS Ruston, La. (Ruston HS) Robber HS Robber HS Ruston, La. (Ruston HS) Robber HS Robber HS Robber HS Robber HS Robber HS Robber HS Ruston, La. (Ruston HS) Ruston, La. (Ruston HS) Ruston, La. (Ruston HS) Ruston, La. (Archbishop Rummel HS/UNO) Rashard Lawrence DE 6-0 194 Jr1L Metairie, La. (Archbishop Rummel HS) Monroe, La. (Neville HS) Robber HS Robber HS Ruston, La. (Ruston HS) Ruston HS/UNO) Ruston HS Robber HS Ruston, La. (Ruston HS) Ruston, La. (Ruston HS) Ruston, La. (Ruston HS) Ruston, La. (Ruston HS) Robber Richard HS/UNO) Robber HS Ruston, La. (Ruston HS) Ruston, La. (Rus	83	Jaray Jenkins	WR	6-4	195	FrRS	Jena, La. (Jena HS)
86Michael MartinWR5-9174FrRSWeslaco, Texas (University HS)87Evan FrancioniWR6-0194FrRSRiver Ridge, La. (Archbishop Rummel HS/UNO)89Colby BrunetWR6-0194Jr1LMetairie, La. (Archbishop Rummel HS)90Rashard LawrenceDE6-2308Sr3LMonroe, La. (Neville HS)91Breiden FehokoDE6-2291Sr1LHonolulu, Hawaii (Farrington HS/Texas Tech)92Neil Farrell Jr.DE6-4298Jr2LMobile, Ala. (Murphy HS)93Justin ThomasDE6-5256Jr1LDaphne, Ala. (Spanish Fort HS)94Joseph EvansNT6-2288FrHSHaynesville, La. (Haynesville HS)	84		TE	6-5	263	JrJC	Soperton, Ga. (Treulton HS/Copiah-Lincoln CC)
87Evan FrancioniWR6-0194FrRSRiver Ridge, La. (Archbishop Rummel HS/UNO)89Colby BrunetWR6-0194Jr1LMetairie, La. (Archbishop Rummel HS/UNO)90Rashard LawrenceDE6-2308Sr3LMonroe, La. (Neville HS)91Breiden FehokoDE6-2291Sr1LHonolulu, Hawaii (Farrington HS/Texas Tech)92Neil Farrell Jr.DE6-4298Jr2LMobile, Ala. (Murphy HS)93Justin ThomasDE6-5256Jr1LDaphne, Ala. (Spanish Fort HS)94Joseph EvansNT6-2288FrHSHaynesville, La. (Haynesville HS)	85	Ray Parker	DE	6-5	233	FrHS	Ruston, La. (Ruston HS)
89 Colby Brunet WR 6-0 194 Jr1L Metairie, La. (Archbishop Rummel HS) 90 Rashard Lawrence DE 6-2 308 Sr3L Monroe, La. (Neville HS) 91 Breiden Fehoko DE 6-2 291 Sr1L Honolulu, Hawaii (Farrington HS/Texas Tech) 92 Neil Farrell Jr. DE 6-4 298 Jr2L Mobile, Ala. (Murphy HS) 93 Justin Thomas DE 6-5 256 Jr1L Daphne, Ala. (Spanish Fort HS) 94 Joseph Evans NT 6-2 288 FrHS Haynesville, La. (Haynesville HS)	86	Michael Martin	WR	5-9	174	FrRS	Weslaco, Texas (University HS)
90Rashard LawrenceDE6-2308Sr3LMonroe, La. (Neville HS)91Breiden FehokoDE6-2291Sr1LHonolulu, Hawaii (Farrington HS/Texas Tech)92Neil Farrell Jr.DE6-4298Jr2LMobile, Ala. (Murphy HS)93Justin ThomasDE6-5256Jr1LDaphne, Ala. (Spanish Fort HS)94Joseph EvansNT6-2288FrHSHaynesville, La. (Haynesville HS)	87	Evan Francioni	WR	6-0	194	FrRS	River Ridge, La. (Archbishop Rummel HS/UNO)
91 Breiden Fehoko DE 6-2 291 Sr1L Honolulu, Hawaii (Farrington HS/Texas Tech) 92 Neil Farrell Jr. DE 6-4 298 Jr2L Mobile, Ala. (Murphy HS) 93 Justin Thomas DE 6-5 256 Jr1L Daphne, Ala. (Spanish Fort HS) 94 Joseph Evans NT 6-2 288 FrHS Haynesville, La. (Haynesville HS)	89	Colby Brunet	WR	6-0	194	Jr1L	Metairie, La. (Archbishop Rummel HS)
92         Neil Farrell Jr.         DE         6-4         298         Jr2L         Mobile, Ala. (Murphy HS)           93         Justin Thomas         DE         6-5         256         Jr1L         Daphne, Ala. (Spanish Fort HS)           94         Joseph Evans         NT         6-2         288         FrHS         Haynesville, La. (Haynesville HS)	90	Rashard Lawrence	DE	6-2	308	Sr3L	
93 Justin Thomas DE 6-5 256 Jr1L Daphne, Ala. (Spanish Fort HS) 94 Joseph Evans NT 6-2 288 FrHS Haynesville, La. (Haynesville HS)	91	Breiden Fehoko	DE	6-2	291	Sr1L	Honolulu, Hawaii (Farrington HS/Texas Tech)
94 Joseph Evans NT 6-2 288 FrHS Haynesville, La. (Haynesville HS)	92	Neil Farrell Jr.	DE	6-4	298	Jr2L	Mobile, Ala. (Murphy HS)
, , , , , , , , , , , , , , , , , , , ,	93	Justin Thomas	DE	6-5	256	Jr1L	Daphne, Ala. (Spanish Fort HS)
97 Glen Logan DE 6-4 309 Jr2L Kenner, La. (Destrehan HS)	94	Joseph Evans	NT	6-2	288	FrHS	Haynesville, La. (Haynesville HS)
	97	Glen Logan	DE	6-4	309	Jr2L	Kenner, La. (Destrehan HS)

**Pronunciation Guide** 

<b>ALPH</b>	ABETICAL ROSTER	
14*	John Gordon McKernan	QB
84	TK McLendon	TE
17	Racey McMath	WR
42*	Aaron Moffitt	TE
11	Eric Monroe	S
49	Travez Moore	DE
81	Thaddeus Moss	TE
23*	Corren Norman	RB
33	Trey Palmer	WR
85	Ray Parker	TE
8*	Peter Parrish	QB
78	Thomas Perry	OL
80	Jamal Pettigrew	TE
6*	Jacob Phillips	LB
8*	Patrick Queen	LB
51	Dare Rosenthal	OT
65	Jakori Savage	OL
72	Tyler Shelvin	NT
47*	Quentin Skinner	SNP
58	Jared Small	LB
41	Carlton Smith	LB
63	Michael Smith	OL
43*	Preston Stafford	PK
12*	Donte Starks	LB
3*	JaCoby Stevens	S
24*	Derek Stingley Jr.	CB
10	Stephen Sullivan	TE
93	Justin Thomas	DE
58	Kardell Thomas	OL
43*	Ray Thornton	OLB
74	Badara Traore	OT
69	Charles Turner	OL
5*	Kary Vincent Jr.	CB
38	Zach Von Rosenberg	Р
16	Jay Ward	CB
25*	Josh Williams	RB
61	Cameron Wire	OT
36	Cade York	PK

<sup>\*</sup> denotes duplicate number

#	Name	Pronunciation	#	Name	Pronunciation	#
89	Colby Brunet	Brew-nay	91	Breiden Fehoko	Bray-den	5
18	K'Lavon Chaisson	K-luh-von			fuh-Ho-ko	39
		Chase-on	53	Soni Funua	So-nee	17
77	Saahdiq Charles	Sah-deek			Fuh-new-uh	49
55	Jarell Cherry	juh-Rell	57	Chasen Hines	Chase-in	51
35	Damone Clark	duh-Moan	62	Siaki Ika	see-Ah-key	
3	Tyrion Davis-Price	Ty-ree-un			Eye-kuh	65
76	Austin Deculus	Deck-you-luss	83	Jaray Jenkins	juh-Ray	10
22	Clyde Edwards-Helaire	E-lair	29	Raydarious Jones	Ray-dare-ee-us	74
92	Neil Farrell Jr.	Fair-ull	13	Jontre Kirklin	Jon-tray	

90 Rashard Lawrence

onunciation	#	Name	Pronunciation
Bray-den	5	Devonta Lee	duh-VON-tay
fuh-Ho-ko	39	Jansen Mayea	My-yay
So-nee	17	Racey McMath	Race-ee
Fuh-new-uh	49	Travez Moore	Truh-vez
Chase-in	51	Dare Rosenthal	Dare (rhymes
see-Ah-key			with "care")
Eye-kuh	65	Jakori Savage	Juh-core-ee
juh-Ray	10	Stephen Sullivan	stuh-Fahn
-dare-ee-us	74	Badora Traore	buh-Dah-ruh
Jon-tray			Tray-or
Ruh-shard	COA	CHES	
	Dave	e Aranda	uh-Ran-duh

Listen to all pronunciations on the roster page at LSUsports.net/football