

3 National Championships // 8 SEC Championships // 745 All-Time Wins // 3 Heisman Trophy Winners 53 First-Round NFL Draft Picks // 71 First-Team All-Americans // 259 First-Team All-SEC Selections

#### 2021 SCHEDULE

SEPT. 4	FLORIDA ATLANTIC	W, 35-14
Sept. 11	at South Florida	W, 42-20
<b>SEPT. 18</b>	ALABAMA	L, 29-31
<b>SEPT. 25</b>	TENNESSEE	W, 38-14
Oct. 2	at Kentucky	L, 13-20
OCT. 9	VANDERBILT (Homecoming)	W, 42-0
Oct. 16	at LSU	12 PM
Oct. 23	Bye	
Oct. 30	vs. Georgia (Jacksonville)	3:30 PM

Nov. 6at South CarolinaTBANOV. 13SAMFORDTBA

Nov. 20 at Missouri TBA

NOV. 27 FLORIDA STATE TBA

Overall: 4-2 // Home: 3-1 // Away: 1-1 // Neutral: 0-0

#### TEAM INFORMATION

#### **FLORIDA**

Head Coach: Dan Mullen

Career Record: 102-57 (54-48 SEC) [13th season] Record at UF: 33-11 (21-9 SEC) [4th season]

Record vs. LSU 3-9 (1-2 at UF)
Rankings: 20 (AP) / 17 (Coaches)

2021 Record: 4-2, 2-2 SEC

#### LSU

Head Coach: Ed Orgeron

Career Record: 64-44 (32-35 SEC) [10th season]
Record at LSU: 48-17 (29-14 SEC) [6th season]

Record vs. UF: 3-3 (3-2 at LSU)
Rankings: NR (AP) / NR (Coaches)

2021 Record: 3-3, 1-2 SEC

#### **SERIES HISTORY**

Overall: Florida leads, 33-31-3
Last Meeting: LSU 37, No. 6 Florida 34
(December 12, 2020)

Recent History: LSU, W2
In Baton Rouge: Tied, 17-17

In Gainesville: Florida leads, 16-14-3

Neutral: N/A

#### **NUMBER OF NOTE**

#### 218.8

In Week 6, Florida quarterback **Emory Jones**' 218.8 passer rating ranked first in the SEC and fifth in the FBS. Jones completed 14-of-22 passes (63.6%) for a career-high 273 yards and recorded his first-career game of three-plus passing touchdowns by throwing four touchdown passes to four different receivers. Jones has now completed at least 63% of his passes and rushed for 40-plus yards in all-six games in 2021.







@GatorsFB // #WeChomp







#### #20 Florida Gators (4-2, 2-2 SEC)

VS

#### **LSU Tigers (3-3, 1-2 SEC)**

October 16 // 12 p.m. // Baton Rouge, La. Tiger Stadium (102,321)

#### **ESPN**

Play-by-Play: Sean McDonough Analyst: Todd Blackledge Reporter: Molly McGrath Channel (Cox): 26 / 1026 [HD] Channel (DirecTV): 206 [HD]

#### Gator IMG Sports Network

Play-by-Play: Mick Hubert Analyst: Shane Matthews Reporter: Tate Casey Station Freq.: Local Affiliates Sirius Channel: 138/191 [XM]/80 [Nat'l]

#### THE STORYLINE

- Florida visits LSU for the 35th time in the **68th all-time meeting** between the two prorgams.
- The Gators enter with a 33-31-3 record in the series and are 12-8 against LSU in Baton Rouge dating back to 1981.
- This year's matchup will break a 17-17 tie in the all-time series in games played in Baton Rouge.
- The last time these two teams faced off in Baton Rouge was on Oct. 12, 2019, with both teams being ranked in the AP top 10 (No. 5 Florida, No. 7 LSU) for the first time since 2012.
  - » LSU ultimately came out on top, 42-28.
- UF head coach **Dan Mullen** is 3-9 (1-2 at UF) vs. LSU in his career, although he led No. 22 Florida to a 27-19 upset win over No. 5 LSU in Gainesville during his debut season on Oct. 6, 2018. This was the Gators' last win over the Tigers.
- This weekend's game marks the fifth time Mullen and LSU's Ed Orgeron have faced off as head coaches, with Mullen
  owning a 2-2 (1-2 at UF) record against Orgeron. Mullen won the first-two meetings and Orgeron has claimed the last two.
- In three games vs. LSU under Mullen, LSU has outscored UF, 98-89 (+9.0, +3.0 PPG), while UF has out-gained LSU,
   1,457 to 1,301 yards (+156, +52 YPG). This includes a +79.0 pass YPG advantage and -27.0 rush YPG disadvantage for UF.
- **LSU has not recorded a 300-yard passing game against Florida in 29 years** -- since passing for 339 yards in a 28-21 Gators home win on Oct. 10, 1992.
- Over the last-two meetings, Florida has totaled 1,066 yards of offense and 785 passing yards against LSU.
  - » UF is coming off **back-to-back 450-plus yard games vs. LSU**. Prior to this, UF went 10 games without eclipsing 400-plus yards against the Tigers (2009-18).
- The Gators have rushed for 100-plus yards vs. LSU in five-straight games and in nine of the last-10 meetings.
- UF ranks **second in the FBS in total rushing yards** (1,642), **third in rush YPG** (273.7) and **10th with 504.0 YPG** (second in SEC).
  - » The Gators rank first in the SEC in total rush yards and rush YPG, as well as **first in the SEC in total yards (3,024)**.
  - » UF is the only SEC school and one of eight FBS programs with over 3,000 total yards of offense this season.
- Florida's 1,642 rushing yards is its highest total through six games of the season in the last 46 years since rushing for 1,940 yards through six games in 1975.
  - » Florida's 1,642 rushing yards is the team's second-highest total ever through six games.
- Florida's **3,024 total yards** is the team's **second-highest total through six games in the last 20 seasons**, trailing only the 2020 campaign.
- UF's 273.7 rush YPG represents an increase of 142.4 rush YPG from last year's mark of 131.3 YPG.
- UF's defense ranks tied-for-10th in the FBS and tied-for-second in the SEC with 20 sacks (3.33 sacks/game).
  - » The Florida offensive line has surrendured just 3.0 sacks all year, which is tied for the fourth fewest in the FBS.
- Florida has **scored in 416-consecutive games** dating back to 1988 -- which is **an NCAA record**.
- Florida is 11-3 in true-road games under Mullen (2018: 4-0 | 2019: 3-1 | 2020: 3-1 | 2021: 1-1).
  - » Mullen is 35-23 on the road as a head coach.

#### WEEK 7 MEDIA SCHEDULE

10 Sunday No Media Availability

Team's Designated Off Day

11 Monday 1 p.m. Dan Mullen Press Conference Select Student-Athletes (available via Zoom) Post-Practice

DC Todd Grantham Select Student-Athletes (available via Zoom) 12 Tuesday Post-Practice Select Student-Athletes (available via Zoom)

Wednesday
11:20 a.m. Dan Mullen on
SEC Teleconference

No Media Availability

Gator Talk with

Dan Mullen

(7-8 p.m.)

15 Friday No Media Availability

Post-Game
Dan Mullen Press Conference,
Student-Athlete Interviews

## **COACH MULLEN INTERVIEWS**

Please coordinate all requests for telephone and personal interviews with Coach Mullen through Rick Hurtado in the Communications Office. Coach Mullen is available Monday (weekly press conference at 1 p.m. ET) and Wednesday on the SEC Teleconference at 11:20 a.m. ET. Contact the SEC Office at (205)-458-3010 fpr phone number and passcode. Coach Mullen also hosts the Gator Talk show 9/24, 10/1, 10/8, 10/15, 10/22, 11/5, 11/12, and 11/19 from 7-8 p.m. ET. Additionally, Florida Football with Dan Mullen airs Mondays at 5 p.m. on FOX Sports Sun throughout the regular season.

## STUDENT-ATHLETE / ASSISTANT COACH INTERVIEWS

Please coordinate all student-athlete and assistant coach interviews through Rick Hurtado and Sullivan Bortner in the Communications Office. Select student-athletes will be available Monday at the weekly press conference, and post-practice availabilty sessions. Freshmen are not available for interviews until they appear in a game. All student-athlete interviews will conclude Wednesday during game weeks.

There will be weekly availabilities for coordinators and select student-athletes after practice. Additional assistant coaches are available upon request.

Telephone interviews should be booked at least one day in advance and are typically limited to the times reserved for general interview sessions. The Communications Office will not give out phone numbers for any student-athletes, and student-athletes may not be contacted directly by phone, text, e-mail, or social media. Members of the media are not permitted in team areas. Team locker room, training room, and strength complex are considered private areas. These areas, as well as student-athletes' housing (campus and off-campus) are off limits to media representatives.

#### **WEEKLY PRESS CONFERENCE**

Florida's weekly press conference will be each Monday during the season. Select student-athletes will address the media via Zoom following the team's evening practice, with Coach Mullen scheduled for 1 p.m. Video of the press conference will be posted on FloridaGators.com, and it will avaliable to download via XOS.

# XOS DIGITAL EXCHANGE

The Florida Athletics Department utilizes the XOS Digital XChanged media exchange platform to post press conferences and interviews from Coach Mullen, selected student-athletes, and assistant coaches on game weeks. For more information about XOS Digital XChange and how to access the service, contact GatorVision's Dennis Black (DennisB@gators.ufl.edu).

Please note these feeds are intended solely for regulary-scheduled news programs or news organizations' websites. Organizations are limited to posting three minutes of content per provided video. If any person or syndicator would like to use additional portions of these feeds, please contact the GatorVision Office at (352) 375-4683, ext. 6629, for rights, permission, and associated fees. In addition, use of organization-filmed video from weekly press conferences and post-practice media availabilities is limited to three minutes daily.

#### **MEDIA-ONLY INFORMATION SOURCES**

For credential requests, please utilize: http://www.SportsSystems.com/Florida.

To be added to the Gators Football e-mail list, please e-mail Rick Hurtado (RickH@gators.ufl.edu). To be added to the SEC Football e-mail list, please e-mail Chuck Dunlap (cdunlap@sec.org) of the SEC Media Relations Office.

For the most up to date media schedules and game week information, please utilize CollegePressBox.com -- which has rosters, depth charts, season stats, game notes, media guides, credential information, flip cards, box scores, and more. You can also visit www.FloridaGators.com/football-media to access more Florida media resources.

#### **COMMUNICATIONS OFFICE**

**Phone:** (352) 375-4683, ext. 6100 **Website:** FloridaGators.com

#### **Rick Hurtado | Assistant Director of Communications**

DAN MULLEN INTERVIEWS / ASSISTANT COACH INTERVIEWS

Office: (352) 375-4683, ext. 6199 Mobile: (786) 712-1484 E-Mail: RickH@gators.ufl.edu

#### Sullivan Bortner | Assistant Director of Communications

GAME RELEASE / STUDENT-ATHLETE INTERVIEWS

Office: (352) 375-4683, ext. 6175 Mobile: (352) 318-6680 E-Mail: SullivanB@gators.ufl.edu

#### Matthew Hutchison | Communications Assistant

STUDENT-ATHLETE INTERVIEWS

E-Mail: MatthewH@gators.ufl.edu

# Alesha Busch | Executive Assistant, Communications

CREDENTIALS

Office: (352) 375-4683, ext. 6123 E-Mail: AleshaB@gators.ufl.edu

#### 2021 Gators Sports Network

UZI Galuis Spuils Nelw Market	Station	Frequency
Belle Glade	WAFC-FM	92.5
Clearwater	WDCF-AM	1350
Clewiston	WAFC-FM	100.5
Сосоа	WFI F-AM	540
Davtona	WFLF-AM	540
Ft. Myers	WBCN-AM	770 AM & 104.3 FM
Ft. Myers/Naples/Marco Island	WWCN-FM	99.3
Ft. Pierce/PSL/Stuart	WSTU-AM	1450
Ft. Walton Beach	WTKE-FM	100.3
Gainesville	WRUF-FM	103.7
Gainesville	WRUF-AM	850 AM & 98.1 FM
Griffin, GA	WKEU-FM	88.9
Griffin, GA	WKEU-AM	1450
Jacksonville	WFXJ-FM	97.3
Jacksonville	WFXJ-AM	930
Key West	WKWF-AM	1600
LaBelle	WAFC-FM	105.1
Lake City	WRUF-FM	103.7
Lake City	WRUF-AM	850 AM & 98.1 FM
Lakeland	WONN-AM	1230
Melbourne/Sebastian	WFLF-AM	540
Miami	WINZ-AM	940
Miami	WIOD-AM	610
Okeechobee	WOKC-FM	100.9
Okeechobee	WOKC-AM	1570
Orlando	WFLF-FM	93.1
Orlando	WFLF-AM	540
Palatka	WIYD-AM	1260
Panama City	WTKP-FM	95.3
Port Saint Joe	WTKP-FM	93.5
Pensacola	WTKE-FM	97.1
Pensacola	WTKE-AM	1490
Sarasota	WWMI-AM	1380
Sebring	WWTK-AM	730
St. Augustine	WAOC-FM	96.5
St. Augustine	WAOC-AM	1420
Tallahassee	WVFT-FM	93.3
Tampa	WGUL-AM	860
Vienna, Ga.	WKTF-AM	1550
Wauchula	WAUC-FM	95.3
Wauchula	WAUC-AM	1310

WRI X-FM

94 3

West Palm Reach





#### **NEW-LOOK UF OFFENSE EYEING PROGRAM RECORD BOOKS**

- After leading the nation with 378.8 passing YPG in 2020 (fourth-highest total in SEC history), the Gator
  offense has flipped the script and come out of the gate as the No. 3 rushing offense in the FBS as well
  as the top rushing attack in the Power Five and in the SEC through Week 6 (1,642 yards, 273.7 YPG).
- Florida's offense is **on pace to rank second in school history in rushing YPG** (record: 302.4 in 1975) and **fourth in total yards per game** (currently averaging 504.0 YPG).
- With 181 rushing yards vs. Vanderbilt, Florida's 1,642 total rush yards is the Gators' most through the first-six games of the season since 1975.
  - » Florida's 1,642 rushing yards is the team's second-highest total through six games.
- With 479 total yards vs. Vanderbilt, Florida's 3,024 total yards is the team's second-most through the
  first-six games of the season in the last 20 years behind only the 2020 campaign (3,070 yards).
  - » Florida's 3,024 yards is the program's **sixth-highest total through six games since 1965.**
  - » UF's 3,024 total yards ranks first in the SEC, fourth in the Power Five and eighth in the FBS.
  - » Florida is the **only SEC team with 3,000-plus total yards** through Week 6 and is one of four Power Five teams and one of eight FBS schools to eclipse the total this year.
- Florida has surpassed 3,000 total yards through six games for the third time since 1997.
- The Gators open the season with six-straight games of 350-plus total yards for the first time since 2003.
- This is the first time since 1993 that Florida has rushed for 150-plus yards in each of the first six games
  of the season.
- Florida has four 200-plus yard rushing games through six games for the second time under Mullen (2018).
  - » This is just the **seventh time in the last 45 years** in which Florida has posted four games of 200-plus rushing yards thourgh the first-six weeks of the season.

#### JONES FINDING STRIDE AS A TOP DUAL-THREAT QB

- Through Week 6, Emory Jones ranks second among all FBS quarterbacks with 478 net rushing yards and third in the FBS with 79.7 rushing YPG.
- Jones' 478 rush yards already ranks fifth all-time for a single season among Florida quarterbacks, while his 992 career rush yards ranks second all-time (Tim Tebow: 2,947).
  - » With eight rush yards at LSU, Jones will become the second UF QB to rush for 1,000 career yards.
- Over Florida's last-three games, Jones has completed 72.5% of his passes (58-for-80) for 685 yards and seven touchdowns (two interceptions) and turned in a 168.3 passing efficiency.
- In Week 6 vs. Vanderbilt, Jones's 218.8 passer rating ranked first in the SEC and fifth in the FBS.
- Also in Week 6, Jones recorded his first-career game of three-plus passing touchdowns, throwing
  four touchdown passes the most of any SEC QB last week and also set a career high with 273 yards
  passing.
- Jones surpassed 1,000 passing yards for the 2021 season in Week 6 marking his first-career 1,000-yard passing season.
- By completing 21 of 27 passes in Week 4 vs. Tennessee, Jones finished with a 77.8 completion percentage tied for the 10th-highest completion percentage by a Gators quarterback with at least 25 pass attempts in a game since 1996.
- With 209 yards passing and 144 yards rushing in Week 4 vs. Tennessee, Jones became the first Gator to
  pass for 200-plus yards and rush for 100-plus yards in the same game since Tim Tebow accomplished
  the feat on Nov. 21, 2009 vs. FIU.
  - » Tebow and Jones are the only two Florida players to accomplish this feat over the last 25 years.
  - » Tebow accomplished the feat four times from 2007-09.
- Jones' 144 yards rushing vs. Tennessee was the fourth-most by a Gators quarterback in a single game in the last 25 years and tied for the fifth-most of any FBS quarterback this season.

# **QUICK FACTS**

#### **General Information**

Location: Gainesville, Fla.
Enrollment: 56,567
President: Dr. Kent Fuchs
Athletic Director: Scott Stricklin
Conference: Southeastern (SEC)

Nickname: Gators

Colors: Orange (PMS 172) & Blue (PMS 287)

Stadium (Capacity): Steve Spurrier-Florida Field
at Ben Hill Griffin Stadium (88,548)

Surface: Grass

Press Box Number: (352) 378-9590

#### **Football History**

All-Time Record: 745-426-40 (115th year)

First Season of Football: 1906

National Championships: 3 ('96, '06, '08)

SEC Championships: 8

('91, '93, '94, '95, '96, '00, '06, '08) **Bowl Games:** 46 appearances (24-22) **2020 Record:** 8-4 (8-2, 1st in SEC East)

2021 Record: 4-2 (2-2 SEC)

#### 2021 Coaching Staff

Head Coach: Dan Mullen

**Defensive Coordinator:** Todd Grantham **Assistant Head Coach / Tight Ends:** 

Tim Brewster

Running Game Coordinator / Offensive Line:

John Heves

Passing Game Coordinator / Wide Receivers:

Billy Gonzales

Running Backs / Special Teams Coordinator:

Greg Knox

Defensive Line: David Turner
Quarterbacks: Garrick McGee
Secondary: Wesley McGriff
Cornerbacks: Jules Montinar
Linebackers: Christian Robinson

Director of Strength & Conditioning: Nick Savage

#### **2021 GATORS CAPSULE**

Offense: Spread

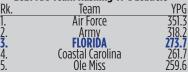
Defense: Multiple

STARTERS Offense	<b>Returned</b> 5	<b>Lost</b> 6
Defense	6	7
Specialty	0	3
TOTAL	11	16
<b>LETTERWINNERS</b> Offense	<b>Returned</b> 24	<b>Lost</b> 11
Offense	24	11

#### GATORS IN THE FBS/SEC RANKINGS (THROUGH WEEK 6)

# ZO21 FBS Team Rushing Leaders Team YPG Air Force 2,048 FLORIDA 1,642 Army 1,591 Coastal Carolina 1,570

# Nebraska 2021 FBS Team Rushing YPG Leaders



#### 2021 FBS Scrimmage YPG Leaders

LULI I DO SCIIIIIIII age I r u Leaucis	
Team	YPG
Ohio State	562.7
Ole Miss	561.6
Pittsburgh	554.4
COdStdl CdfOllfid	554.4 552.3 550.4 525.3 519.5
Virginia	575.4
Fresno State	519.5
Marshall	515 2
SMU	511.0
FLORIDA	504.0
	Ohio State Ole Miss Pittsburgh Coastal Carolina Western Kentucky Virginia Fresno State Marshall SMU

#### **2021 SEC Scrimmage Yards Leaders**

Rk.	Team	Yards
1.	_FLORIDA	3,024
<u>∠</u> .	Tennessee	2,845
3.	Alabama	2,835

#### **2021 SEC Individual Sack Leaders**

Rk.	Player, Team	Sacks
1.	<b>Zachary Ćarter, FLORIDA</b>	<b>5.5</b>
T2.	Sam Williams, Ole Miss	5.0
T2.	BJ Ojulari, LSU	5.0

#### 2021 FBS QB Rushing YPG Leaders

Rk.	Player, Team	YPG
<u>Į</u> .	Christian Ánderson, Army Malik Willis, Liberty	107.8
2. <b>3.</b> <b>4.</b>	Malik Willis, Liberty	83.0
<b>5</b> .	Emory Jones, FLORIDA Anthony Richardson, FLORIDA	<u>79.7</u>
	Anthony Richardson, FLURIDA	77.8
5.	Haaziq Daniels, Air Force	72.5

#### 2021 FBS QB Net Rushing Leaders

Rk.	Player, Team	Yards
1.	Malik Willis, Liberty	498
1. <b>2.</b> 3.	Emory Jones, FLORIDA	478
3.	Adrian Martinez, Nebraska (7 G)	437
4.	Haaziq Daniéls, Air Forcè	435
5.	Christian Anderson, Army (4 G)	431

#### 2021 Single-Game FBS QB Rushing Leaders

Rk.	Player, Team	Yards
1. 2.	Christian Anderson, Army (9/25/21) Garrett Shrader, Syracuse (10/9/21) Haaziq Daniels, Air Force (9/25/21)	236 178
1. 2. 3. 4. <b>15.</b>	Anthony Richardson Flukilla (9/4/71)	164 <b>160</b>
<b>T5.</b> T5.	Emory Jones, FLORIDA (9/25/21) Malik Willis, Liberty (10/2/21)	160 144 144

#### **UF All-Time Most Yards in Single Game**

Rk.	Date & Opponent	Yards
1.	1982 vs. West Texas State	774
2.	1997 vs. Central Michigan	708
3.	2008 vs. The Citadel	705
4.	1995 vs. Northern Illinois	695
4. <b>5.</b>	9/11/21 vs. South Florida	666

#### UF Most Rushing Yards in Game - Since 1996

Rk.	Date & Opponent	Yards
rn.	Date & Opponent	
1.	11/01/14 vs. Georgia	418
2.	9/24/11 at Kentucky	405
2. <b>3.</b>	9/4/21 vs. Florida Atlantic	400
4.	11/22/08 vs. Citadel	394
5.	9/5/09 vs. Charleston Southern	369

#### MULLEN'S HIGH-POWERED OFFENSE AT A GLANCE

- Since head coach Dan Mullen took over at Florida, the Gators rank seventh in the Power Five with 35.5
  points per game and ninth in the Power Five with 461.0 scrimmage yards per game.
  - » Those totals rank third and fourth in the SEC, respectively.
- Under Mullen, **UF ranks fourth in the P5 in passing efficiency (159.3) and eighth in TD-INT ratio (3.50).**
- Mullen has consistently shown an ability to adapt his offense based on the strengths of the team's
  personnel, as the Gators led the FBS with 378.8 pass YPG in 2020 and now rank third in the FBS with
  273.3 rush YPG in 2021.
- Florida has accumulated 400-plus total yards in 15 of its last 16 games and in 28 of its last 35 contests.
- Florida has amassed 400-plus total yards under Mullen 30 times in 44 games five more than the program's total of 25 400-yard outings from the 88 games comprising the 2011-17 seasons.
- Week 4 vs. Tennessee represented the 11th time in a 17-game span that the Gators totaled 500-plus vards.
- UF has **17 games of 500-plus total yards** in Dan Mullen's 44 games as head coach three more games than the team's combined total of 14 games from the 115 games comprising the 2009-17 seasons.
- Florida has rushed for 200-plus yards 17 times in 44 games under Mullen including in four of six games in 2021.
- The Gators have also rushed for 100-plus yards in 35 of Mullen's 44 games.
- Week 2 vs. USF was the 20th time Florida has reached 300 passing yards under Mullen, equaling its total from the 168 games comprising its 2005-17 seasons.
- Florida has scored 40 points 17 times under Mullen, which is five more 40-point games than the Gators accumulated from the 2010-17 seasons combined (101 games played).
- The Gators have scored **30-plus points 30 times in 44 games** under Mullen, including scoring 30-plus in **17 of the team's last 20 games.**

#### RISING TO THE OCCASION AGAINST THE TIDE

- In front of the fifth-largest crowd in Ben Hill Griffin Stadium history in Week 3, Florida hosted the AP No. 1 team for the first time since 2002 vs. Miami and welcomed Alabama to The Swamp for the first time since 2011.
- Florida out-gained Alabama in Week 3, 439-331 total yards. This was the first time Alabama has been outgained in terms of total vardage by an opponent since November 9, 2019 vs. LSU.
- Florida out-gained Alabama by a 108-yard margin, marking the most yards Alabama has been out-gained by in a single game since January 9, 2017 in the CFP National Championship game vs. Clemson (-135).
- Florida's 439 total yards were the most surrendered by Alabama since the Crimson Tide surrendered 462 yards of offense to Florida in the 2020 SEC Championship game on Dec. 19, 2020.
  - » The last time a team not named Florida totaled more yards against Alabama was on Oct. 10, 2020, when Ole Miss totaled 647 yards of offense against the Tide.
- Florida's **11-play, 99-yard touchdown drive** in the third quarter was the **longest** touchdown drive against Alabama **since** Texas A&M put together a 99-yard drive against the Crimson Tide on **Sept. 22, 2018**.
- From Alabama's Citrus Bowl victory over Michigan on Jan. 1, 2020 through Week 5 of the 2021 season, **Florida was the only team to play the Crimson Tide closer than 15 points**.
  - » The Gators did so in the 2020 SEC Championship game (46-52) and in Week 3 of this season (29-31).
  - » During that span, Alabama has won its 17 other games by an average of 30.9 points while defeating the Gators by an average of four points.

#### RICHARDSON SHINES IN WEEKS ONE AND TWO

- With 115 yards rushing and 152 yards passing (3-for-3) vs. USF in Week 2, quarterback **Anthony Richardson** became the first FBS player in the last 25 seasons to rush for 100+ yards, pass for 150+ yards and complete every pass he threw in a game.
- Richardson accounted for three touchdown scores of 70-plus yards in the first-two weeks of the season.
- Richardson's 80-yard touchdown rush in the fourth quarter vs. USF is tied for the ninth-longest touchdown rush in Florida football history. It is also the longest rush by a Florida quarterback in the last 25 years.
  - » Richardson also had a 73-yard TD run in Week 1 and a 75-yard TD pass in the first quarter in Week 2.
- Richardson's 80-yard TD rush is the second-longest rush and second-longest touchdown rush by an FBS quarterback this season and is also tied for the 12th-longest run overall in 2021.
- Richardson is the first Gators quarterback with a 70-plus yard touchdown run and 75-plus yard touchdown pass in the same season since Jeff Driskel in 2012.
- Richardson is one of two FBS quarterbacks to record a 70-plus yard touchdown rush and 70+ yard touchdown pass in the same season over the last two years and the only quarterback to do it so far in 2021.
- Richardson is the first FBS quarterback to have a 70-plus yard touchdown rush and 70-plus yard touchdown pass in back-to-back weeks since Jabari Laws (Army) in 2019.



## MORE ON MULLEN'S 100TH DUB, 40TH GAME AT UF

- In Week 2, Mullen celebrated his 100th career win by producing the most total yards (666) during his UF tenure.
  - » That total ranks fifth all-time in terms of total yards in a single game in Florida football history.
- Mullen became the 174th college head football coach to reach 100 career wins and the 18th to do so in the SEC.
- He owns a career record of 102-57 (.642). That includes a 33-11 record at UF (2018-21) and 69-46 mark at MSU (2009-17).
- Mullen went 31-9 in his first 40 games as UF head coach a mark that trailed only Steve Spurrier and Urban Meyer (both 32-8) among all UF head coaches.
- In Week 1, Mullen became the third-fastest (39 G) UF head coach to win 30 games behind Meyer (37) and Spurrier (38).

#### RECLAIMING DEFENSIVE DOMINANCE

- Florida's defense, which in 2020 ranked 74th in the FBS in points allowed per game (30.8), has been able to bounce back and prove its dominance it 2021. Such improvement has been evident throughout the first-six weeks of the season.
- Through six games, the Gators have held opponents to 16.5 points per game (30.0 in 2020), 114 first downs (132 in 2020), 31 third down conversions (35 in 2020), and 1,901 total yards (2,468 in 2020).
- One of Florida's most-notable improvements is the defense's ability to stop the rush. Through the first-six games of the season, the Gators have allowed 651 rushing yards (108.5 per game), ranking fifth in the SEC and improving from 905 rushing yards (150.8 per game) after six games in 2020.
- Florida ranks tied-for-second in the SEC in fourth down percentage (27.3), second in points allowed per game (16.5) and fifth in rushing defense (651 yds)

#### **GATORS DEFENSE THROUGH FIRST-SIX GAMES (2021 vs. 2020)**

Stat [Allowed]	2021	2020
Points per Game	16.5	30.0
1st Downs (total)	114	132
3rd Down Pct.	36.9	42.2
4th Down Pct.	27.3	61.5
Rushing Yds.	651	905
Pass. Yds.	1,250	1,563
Total Yds.	1,901	2,468

- Florida has only given up 37 points in its last-15 SEC quarters.
- After shutting out Vanderbilt in Week 6, the Gators **rank second in the SEC** and **15th in the nation** in points allowed per game with 16.5.
- Florida's **141 sacks since Mullen's debut 2018 season rank first in the SEC and third nationally** trailing only Clemson (160) and Pittsburgh (147).
- The Gators' **20 sacks this season rank tied-for-second in the SEC** and **tied-for-10th in the nation**.
- UF has **only allowed three sacks** on offense. UF's margin of **plus-17 sacks** is **tied for second in the FBS.**
- Meanwhile, Florida has juxtaposed it's third-ranked rushing offense with the FBS's 27th-ranked rushing defense (fifth in the SEC).
  - » The Gators have allowed just 108.5 rush yards per game while rushing for 273.7 YPG on the offensive end. UF has allowed under 150 rush yards in all-six games and under 100 in four games.
  - » This comes after allowing 170.5 rush YPG last season.
- Florida's defense has produced **71 turnovers since Mullen's debut** in 2018, which ranks **third in the conference** and tied for **14th in the FBS**.
- With just 324 yards of total offense allowed in Week 3, Florida held No. 1 Alabama to its lowest total
  yardage in a single game since November, 10, 2018 vs. Mississippi State (305 yards). It marked Alabama's
  fewest total yards in their last 34 games. Additionally, Florida held the Crimson Tide to 91 rushing yards,
  the fewest since South Carolina held them to 76 in 2019.
- Florida's 88 rushing yards allowed vs. Vanderbilt was the team's **lowest total so far this season** and **the Gators' fourth game holding an opponent under 100 yards rushing this year.**
- Florida has allowed 14 or fewer points 15 times under Mullen, including **three times already this season**. (Week 1 vs. FAU, Week 4 vs. Tennessee & Week 6 vs. Vanderbilt).
- In Week 5, the Gators held Kentucky to 224 total yards of offense, the Wildcats' fewest in their last seven games, and **the fifth-best defensive performance by Florida since Dan Mullen's debut 2018 season.**
- Florida held the Wildcats to just 87 total passing yards, Kentucky's fewest since passing for just 62 yards against the Gators on Nov. 28 of last season.

# GATORS OFFENSE THROUGH THE YEARS, AND HISTORICAL PERSPECTIVE FOR 2018–20

#### **Total Offense (Season Total)**

Year	Yards	Avg.
2020	6,118	509.8
2019	5,597	430.5
2018	5,547	426.7
2017	3,695	335.9
2016	4,472	344.0
2015	4,676	334.0
2014	4,411	367.6
2013	3,800	316.7
2012	4,342	334.4
2011	4,273	328.7
2010	4,561	350.8
2009	<b>6,410</b>	<b>457.9</b>
2008	<b>6,231</b>	<b>445.1</b>
2007	<b>5,943</b>	<b>457.2</b>
2006	5,545	396.1
2005	4,481	373.4
<b>2004</b> 2003 2002	<b>5,123</b> 5,088 <b>5,290</b>	<b>426.9</b> 391.4 <b>406.9</b>
2001	6,502	541.8

#### **Passing Offense (Season Total)**

_	•	•
<u>Year</u>	Yards	Avg.
2020	4,543	378.6
2019	3,910	300.8
2018	2,776	213.5
2017	1,975	179.5
2016	2,805	215.8
2015	2,899	207.1
2014	2,159	179.9
2013	2,051	170.9
2012	1,902	146.3
2011	2,414	185.7
2010	2,396	184.3
2009	3,305	236.1
2008	2,995	213.9
2007	3,341	257.0
2006	3,305	236.1
2005	2,720	226.7
2003	·	220.7
2004	3,253	271.1
2003	3,190	245.4
2002	3,519	270.7
2001	4,913	409.4

- In 2020, Florida logged the 10th season in school history in which it averaged 300-plus passing yards per game (2019, 2001, 2000, 1998, 1996, 1995, 1994, 1993, 1991).
- Florida also posted the ninth 4,000-yard passing season in school history (2001, 2000, 1998, 1996, 1995, 1994, 1993).

# 2020-21 OFFENSE LOST/RETURNING

#### **PASSING**

**2020: 4,543 total passing yards** 

Trask: 4,283 yards (94.3%)
E. Jones: 221 yards (4.9%)
Richardson: 27 yards (0.6%)
Toney: 12 yards (0.3%)

Florida lost 94.5% of passing offense

#### RUSHING

#### 2020: 1,575 total rushing yards

Pierce: 503 yards (31.9%) Davis: 310 yards (19.7%) E. Jones: 217 yards (13.8%)

Wright: 213 yards (13.5%)

Toney: 161 yards (10.2%)

Richardson: 61 yards (3.9%)

Trask: 50 yards (3.2%) Lingard: 32 yards (2.0%)

Clement: 29 yards (1.8%)

Copeland: 17 yards (1.1%)

Grimes: 4 yards (0.3%)

Whittemore: -2 yards (-0.1%) TEAM: -20 yards (-1.3%)

Florida returns 85.8% of rushing offense

# RECEIVING 4,543 total receiving yards

Toney: 984 yards (21.7%)

Pitts: 770 yards (16.9%)

Grimes: 589 yards (13.0%)

Copeland: 435 yards (9.6%)

Davis: 377 yards (8.3%)

Shorter: 268 yards (5.9%)

Wright: 219 yards (4.8%)

Gamble: 160 yards (3.5%)

Pierce: 156 yards (3.4%) Henderson: 148 yards (3.3%)

Zipperer: 145 yards (3.2%)

Whittemore: 128 yards (2.8%)

Wells: 120 yards (2.6%)

J. Pouncey: 27 yards (0.6%)

Weston: 13 yards (0.3%)

Fraziars: 4 yards (0.1%)

Florida lost 51.6% of receiving offense

Despite being without each of the team's topthree receivers from 2020, Florida returns 13 of 16 players who caught at least one pass last year.

#### FLORIDA RANKED TOP-FIVE PUBLIC UNIVERSITY

On Sept. 13, UF was ranked the No. 5 public university in the nation in the U.S. News & World Report's annual rankings. Florida is one of three schools to rank as a top-five university AND finish inside the top five of the 2020-21 Directors' Cup, which measures the overall strength of athletic programs across the country.

#### GATORS DEFENSE CHALLENGING ALL OVER THE FIELD

- Florida's defense has proved its mettle and shown its potential everywhere on the field, from the front line to its linebackers and defensive backs.
- DL Zachary Carter was named to the Chuck Bednarik Award Watch List on Oct. 6.
- Carter set a career high with three sacks in Week 1, becoming the first Gator with three sacks in a single game since Jonathan Greenard (vs. FSU) and Mohamoud Diabate (vs. Vanderbilt) accomplished the feat in 2019.
- Carter's 5.5 sacks this season rank first in the SEC and tied-for-ninth in the nation. Additionally, he ranks second in the conference and tied-for-eighth in the nation with 8.0 tackles-for-loss.
- The Gators' 20 sacks this season rank tied-forsecond in the SEC and t-10th in the nation.



- LB Mohamoud Diabate and DB Trey Dean III lead the Gators with 46 and 41 tackles, respectively, this
  season
- Diabate ranks **seventh in the SEC and first among juniors** with 41 tackles this season.
- Meanwhile, Dean's 41 tackles rank third in the SEC among defensive backs and 16th overall.
- Graduate-transfer additions Antonio Valentino (Penn State), Daquan Newkirk (Auburn) and Tyrone Truesdell (Auburn) have contributed a combined total of 21 tackles, 2.5 tackles-for-loss, 1.5 sacks, five quarterback hurries and one interception.
  - » Newkirk recorded his first-career interception against Vandervilt in Week 6.
- Florida's young talent continues to impress. Sophomore DL Gervon Dexter has recorded 2.0 sacks, 24 total tackles and two fumble recoveries through five games. Meanwhile, S Rashad Torrence II has the third-most tackles in the team with 33 and redshirt freshman Antwaun Powell got to the quarterback twice against Vanderbilt for 1.5 sacks.

#### **AWARDS HUB**

- In addition to DL Zachary Carter earning a spot on the Chuck Bednarik Award Watch List, QB Emory Jones
  was named a Top-25 Finalist for the Johnny Unitas Golden Arm Award and LB Jeremiah Moon was named
  a Mayo Clinic Combeack Player of the Year nomineee on top of being a semifinalist for the William V.
  Campbell Trophy (premier scholar-athlete award).
- The Gators had four representatives on the Media's Preseason All-SEC Team: DL **Zachary Carter** (first team), DB **Kaiir Elam** (first), LB **Ventrell Miller** (second) and WR **Jacob Copeland** (third).
- Carter, Elam and Miller all garnered preseason recognition for the second-straight season after recieving second team honors at their respective positions in 2020.
- Elam was named to the Coaches All-SEC First Team and AP Second Team as a defensive back in 2020 after finishing with 39 tackles (28 solo). 11 pass breakups and two interceptions.
- Florida also saw five Gators combine to appear on seven different NCFAA Watch Lists heading into the season.
   » Zachary Carter (Wuerfell Trophy), Jace Christmann (Lou Groza Award), Kaiir Elam (Chuck Bednarik Award, Jim Thor-

pe Award. Bronko Nagurski Award). Emory Jones (Johnny Unitas Golden Arm Award) and Ventrell Miller (Butkus Award)

#### ADDITIONAL ACTIVE / HISTORICAL STREAKS

- UF has scored in 416-consecutive games dating back to 1988 -- which is an NCAA record. The Gators broke Michigan's record of 365-consecutive games (1984-2014) against LSU on Oct. 7, 2017.
- Florida's FBS-leading 400-plus total yard streak of 14-straight games was snapped in Week 5. This had been the first time in the last 40 years that the Gators had as many 400-plus yard games consecutively.
- UF also had its streak of 11-straight games with 400-plus yards against SEC opponents snapped (school record).
- UF had its streak of 36-conesucity games with fewer than 10 penalties snapped in Week 5 (15 penalties).
- Since 2008, Florida and Alabama are the only FBS teams that have not lost to a team which finished the season with a losing record. Florida's last such loss was against Mississippi State (3-9) in 2004.



	In 2021	From 2018-20	From 2015-17	From 2011-14	From 2005-10	TITLE CENTRAL
Florida's Record Overall at Home on the Road at Neutral Sites in the State of Florida Jacksonville Miami Orlando Tallahassee Tampa in Overtime	4-2 3-1 1-1  4-1    1-0	29-9 15-3 10-2 4-5 19-5 1-2 1-0 1-0 1-0 	23-15 14-4 6-6 3-5 17-7 2-1  0-1 0-1 1-0	29-21 18-8 8-9 3-4 21-13 2-3 0-1  1-1	65-15 36-5 17-7 12-3 46-8 5-1 1-0 0-1 2-1 2-0 1-0	Florida is one of three schools to win three outright national titles since 1990. The 2006 and 2008 championships were won in the BCS National Championship Game, and the Gators were the unanimous pick in all four major polls in 1996.
Florida versus SEC Teams Overall at Home on the Road at Neutral Sites	2-2 2-1 0-1	19-8 9-3 9-2 1-3	16-10 8-2 6-5 2-3	17-15 9-5 7-7 1-3	38-13 16-5 15-6 7-2	NATIONAL TITLES (Since 1990)           Team         Years         Titles           Alabama         1992, 2009, '11, '12, '15, '17, '20         7
vs. Non-Conference Teams vs. Unranked Teams vs. Ranked Teams vs. Ranked Teams Home Away Neutral vs. Top-10 Teams Decided by 7 points or less Decided by 3 points or less	2-0 4-1 0-1 0-1   0-1 0-2 0-1	10-1 22-3 6-6 2-0 1-2 3-4 4-5 3-4	7-5 19-6 4-9 2-1 1-3 1-5 1-4 9-2 3-2	12-6 24-8 5-13 2-2 2-8 1-3 4-6 7-9	27-2 47-5 18-10 6-2 4-6 8-2 12-4 10-7 4-3	FLORIDA         1996, 2006, 2008         3           Florida State         1993, 1999, 2013         3           LSU         2003*, 2007, 2019         3           Nebraska         1994, 1995, 1997*         3           Clemson         2016, 2018         2           Miami         1991*, 2001         2           Ohio State         2002, 2014         2           Southern California         2003*, 2004         2
When Florida Scores First Opponents Score First Scores 30-plus points Scores 40-plus points Scores less than 21 points Allows 14 or fewer points Allows 20 or fewer points Allows 21-plus points	4-1 0-1 4-0 2-0 0-1 3-0 4-1 0-1	20-3 9-6 23-3 13-1 1-5 12-0 19-0	18-5 5-10 9-0 3-0 6-12 18-0 19-2 4-13	17-7 12-14 17-0 6-0 4-18 16-0 24-5 5-16	49-1 16-14 47-3 31-0 4-9 40-1 52-2 13-13	*Split Title  SEC CHAMPIONSHIP GAME WINS  Alabama 8 FLORIDA 7 LSU 5 Auburn 3
Leads at halftime Trails -or- Tied at halftime Leads after 3rd Quarter Trails -or- Tied after 3rd Qtr.	4-1 0-1 4-0 0-2	23-2 6-7 25-2 4-7	17-3 6-12 20-1 3-14	24-4 5-17 24-3 5-18	57-3 8-12 60-2 5-13	Georgia 3 Tennessee 2
Out-Rushes its Opponent is Out-Rushed by Opponent	4-2 	20-0 8-9	16-2 7-13	27-6 2-15	63-6 2-9	SEC CHAMPIONSHIP GAME APPEARANCES
When Florida Finishes with 300-plus Total Yards 400-plus Total Yards 500-plus Total Yards 150-plus Rushing Yards 200-plus Rushing Yards 250-plus Rushing Yards a 100-yard Rusher Less than 100 Rushing Yards 250-plus Passing Yards 300-plus Passing Yards Less than 200 Passing Yards Blocked a Kick / Punt	4-2 4-1 3-0  4-2 3-1 3-0 3-0  2-0 1-0 1-1 0-1	29-7 20-5 12-2 0-2 19-2 12-1 4-1 5-0 6-3 21-6 15-4 5-2 3-0	17-6 8-1 3-0 6-9 11-3 7-1 4-0 9-1 3-9 6-4 2-0 17-11	24-5 15-1 5-0 5-16 21-3 15-2 7-0 17-3 1-8 5-2 3-1 17-17 9-3	58-9 39-1 21-0 7-6 48-5 32-2 17-0 19-1 7-5 27-1 11-1 23-8 22-1	FLORIDA 13  Alabama 13  Georgia 8  Auburn 6  LSU 6  Tennessee 5  Arkansas 3  Missouri 2  Ole Miss 1  South Carolina 1
When Florida Allows Less than 200 Total Yards Less than 300 Total Yards 300-plus Total Yards 400-plus Total Yards Less than 100 Rushing Yards 100-plus Rushing Yards 150-plus Rushing Yards 200-plus Rushing Yards a 100-yard Rusher Less than 200 Passing Yards 200-plus Passing Yards 300-plus Passing Yards	2-1 2-1 1-0 3-1 1-1   2-1 2-1 0-0	2-0 14-0 15-9 5-8 13-0 16-9 9-8 3-5 4-7 14-1 14-8 3-3	6-0 15-2 8-13 3-8 12-2 11-13 5-12 3-11 6-9 16-7 7-8	5-3 17-7 12-14 4-6 18-5 11-16 2-13 1-6 2-12 16-13 13-8 3-2	12-0 40-3 25-12 5-4 44-1 21-14 3-8 1-4 7-7 38-7 27-8	RECORDS IN THE SWAMP (Since 1990)         Overall       167-32         vs. SEC       90-23         vs. SEC East       60-8         vs. SEC West       30-15         vs. Non-Conference       77-9         vs. Ranked Teams       29-17         vs. Top-10 Teams       17-10         vs. Top-5 Teams       12-8         vs. Unranked Teams       138-15

# RANKINGS / STANDINGS

# **Associated Press Top 25 Poll**

#### **'21 Record** Last Rank Team Georgia (62) 6-0 1. 2 2. 6-0 3 lowa 3. Cincinnati 5-0 5 4. **Oklahoma** 6-0 5. Alabama 5-1 1 6. Ohio State 5-1 7. Penn State 6-0 8. 9 Michigan 6-0 9. **Oregon** 4-1 Michigan State 10. 6-0 11 11. Kentucky 6-0 16 12. Oklahoma State 5-0 12 13. Ole Miss 4-1 17 5-1 14. Notre Dame 14 15. Coastal Carolina 15 6-0 16. Wake Forest 6-0 19 17. 13 4-2 Arkansas 18. 5-1 22 Arizona State 19. BYU 5-1 10 20. **FLORIDA** 4-2 20 21. Texas A&M 4-2 NR

# **USA Today / AFCA Coaches Poll**

Rank	Team	<b>'21 Record</b>	<u>Last</u>
1.	Georgia (64)	6-0	2
2.	lowa (1)	6-0	3
3.	Oklahoma	6-0	5
4.	Cincinnati	5-0	6
5.	Alabama	5-1	1
6.	Ohio State	5-1	7
7.	Michigan	6-0	8
8.	Penn State	5-1	4
9.	Michigan State	6-0	11
10.	Oregon	4-1	9
11.	Kentucky	6-0	14
12.	Oklahoma State	5-0	12
13.	Notre Dame	5-1	13
14.	Ole Miss	4-1	17
15.	Coastal Carolina	6-0	15
16.	Wake Forest	6-0	20
17.	<b>FLORIDA</b>	4-2	18
18.	Texas A&M	4-2	NR
19.	Arkansas	4-2	10
20.	BYU	5-1	10
21.	NC State	4-1	22
22.	Arizona State	5-1	25
23.	SMU	6-0	24
24.	SDSU	5-0	NR
25.	Clemson	3-2	21

# 2020 College Football Playoff

2020 College Football Playoff				
Rank	Team	<b>'20 Record</b>	Last	
1.	Alabama	13-0	1	
2.	Clemson	10-2	3	
3.	Ohio State	7-1	4	
4.	Notre Dame	10-2	3	
5.	Texas A&M	8-1	5	
6.	Oklahoma	8-2	10	
7.	FLORIDA	8-4	7	
8.	Cincinnati	9-1	9	
9.	Georgia	8-2	8	
10.	Iowa State	9-3	6	
11.	Indiana	6-2	11	
12.	Coastal Carolina	11-1	12	
13.	North Carolina	8-4	15	
14.	Northwestern	7-2	14	
15.	lowa	6-2	16	
16.	BYU	11-1	17	
17.	USC	5-1	13	
18.	Miami (FL)	8-3	18	
19.	Louisiana-Lafayette	10-1	19	
20.	Texas	7-3	20	
21.	Oklahoma State	8-3	21	
22.	San Jose State	7-1	24	
23.	NC State	8-4	22	
24.	Tulsa	6-3	23	
25.	Oregon	4-3	NR	

\*Updated Oct. 10, 2021

NC State

SMU

SDSU

Texas

22.

23.

24.

25.

# 2021 SEC Standings

23

24 25

21

4-1

6-0

5-0

4-2

Eastern Division					Western Division				
	Conf. Games		Overall			Conf. Games		Overall	
Georgia	4-0	1.000	6-0	1.000	Alabama	2-1	.667	5-1	.833
Kentucky	4-0	1.000	6-0	1.000	Auburn	1-1	.500	4-2	.667
Tennessee	2-1	.500	4-2	.667	Ole Miss	1-1	.500	4-1	.800
FLORIDA	2-2	.500	4-2	.667	Mississippi State	1-1	.500	3-2	.600
Missouri	0-2	.000	3-3	.500	Arkansas	1-2	.333	4-2	.667
South Carolina	0-3	.000	3-3	.500	LSU	1-2	.333	3-3	.500
Vanderbilt	0-2	.000	2-4	.333	Texas A&M	1-2	.333	4-2	.667

2021 SEC Championship Game December 4th - Mercedes-Benz Stadium Atlanta, Georgia

# SEC Regular Season Records Since Mullen's UF Arrival in 2018

Alabama	29-3 (.906)
Georgia	27-4 (.871)
FLORIDA	23-9 (.718)
Texas A&M	21-10 (.677)
LSU	21-11 (.656)
Auburn	18-14 (.562)
Kentucky	18-14 (.562)
Missouri	15-17 (.468)
Tennessee	15-17 (.468)
Mississippi State	13-18 (.419)
South Carolina	12-20 (.375)
Ole Miss	11-20 (.354)
Arkansas	7-25 (.218)
Vanderbilt	6-25 (.193)



## **TRACKING 2021 OPPONENTS**

Florida Atlantic (3-3)					
9/4	at Florida	L, 14-35			
9/11	Georgia Southern	W, 38-6			
9/18	Fordham	W, 45-14			
9/25	at Air Force	L, 7-31			
10/2	FIU	W, 58-21			
10/9	at UAB	L, 14-31			
10/16	BYE				
10/21	at Charlotte	7:30 PM			
10/30	UTEP	6 PM			
11/6	Marshall	6 PM			
11/13	at Old Dominion	3:30 PM			
11/20	at Western Kentucky	12 PM			
11/27	Middle Tennessee	7 PM			

Sou	<u>ıth Florida</u>	(1-4)
9/2	at NC State	L, 0-45
9/11	Florida	L, 42-20
9/18	Florida A&M	W, 38-17
9/25	at BYU	L, 27-35
10/2	at SMU	L, 17-4
10/9	BYE	

3/ 23	acoro	L, L, JJ
10/2	at SMU	L, 17-41
10/9	BYE	
10/16	Tulsa	TBA
10/23	Temple	TBA
10/28	at East Carolina	7:30 PM
11/6	Houston	TBA
11/12	Cincinnati	6 PM
11/20	Tulane	TBA
11/26	at UCF	TBA

## Alabama (5-1)

<u> Alak</u>	Jailla (J-I)	
9/4	vs. Miami	W, 44-13
9/11	Mercer	W, 48-14
9/18	at Florida	W, 31-29
9/25	Southern Miss	W, 63-14
10/2	Ole Miss	W, 42-21
10/9	at Texas A&M	L, 38-41
10/16	at Mississippi State	7 PM
10/23	Tennessee	TBA
10/30	BYE	
11/6	LSU	TBA
11/13	New Mexico State	TBA
11/30	Arkansas	TBA
11/27	at Auburn	TBA

<u> Ieni</u>	<u> 1essee (4-2)</u>	
9/2	Bowling Green	W, 38-6
9/11	Pittsburgh	L, 34-41
9/18	Tennessee Tech	W, 56-0
9/25	at Florida	L, 14-38
10/2	at Missouri	W, 62-24
10/9	South Carolina	W, 45-20
10/16	Ole Miss	7:30 PM
10/23	at Alabama	TBA
10/30	BYE	
11/6	at Kentucky	TBA
11/13	Georgia	TBA
11/20	South Alabama	TBA
11/27	Vanderbilt	TBA

9/4	Louisiana-Monroe	W, 45-10
9/11	Missouri	W, 35-28
9/18	Chattanooga	W, 28-23
9/25	at South Carolina	W, 16-10
10/2	Florida	W, 20-13
10/9	LSU	W, 42-21
10/16	at Georgia	3:30 PM
10/23	BYE	
10/30	at Mississippi State	TBA
11/6	Tennessee	TBA
11/13	at Vanderbilt	TBA
11/20	New Mexico State	TBA
11/27	at Louisville	TBA

#### Vanderbilt (2-4)

Vail	ACIDIIL (2-7)	
9/4	East Tennessee State	L, 23-3
9/11	at Colorado State	W, 24-21
9/18	Stanford	L, 23-41
9/25	Georgia	L, 62-0
10/2	UConn	W, 30-28
10/9	at Florida	L, 0-42
10/16	at South Carolina	4 PM
10/23	Mississippi State	TBA
10/30	Missouri	TBA
11/6	BYE	
11/13	Kentucky	TBA
11/20	at Ole Miss	TBA
11/27	at Tennessee	TBA

#### LSU (3-3)

9/4	at UCLA	L, 27-38
9/11	McNeese State	W, 34-7
9/18	Central Michigan	W, 49-21
9/25	at Mississippi State	W, 28-25
10/2	Auburn	L, 19-24
10/9	at Kentucky	L, 21-42
10/16	Florida	12 PM
10/23	Ole Miss	TBA
10/30	BYE	
11/6	at Alabama	TBA
11/13	Arkansas	TBA
11/20	Louisiana-Monroe	TBA
11/27	Texas A&M	TBA

#### Georgia (6-0)

Geo	rgia (6-0)	
9/4	vs. Clemson	W, 10-3
9/11	UAB	W, 57-7
9/18	South Carolina	W, 40-13
9/25	at Vanderbilt	W, 62-0
10/2	Arkansas	W, 37-0
10/9	at Auburn	W, 34-10
10/16	Kentucky	3:30 PM
10/23	BYE	
10/30	vs. Florida	3:30 PM
11/6	Missouri	TBA
11/13	at Tennessee	TBA
11/20	Charleston Southern	TBA
11/27	at Georgia Tech	TBA

#### Kentucky (6-0) South Carolina (3-3)

9/4	Eastern Illinois	W, 46-0
9/11	at East Carolina	W, 20-17
9/18	at Georgia	L, 13-40
9/25	Kentucky	L, 10-16
10/2	Troy	W, 23-14
10/9	at Tennessee	L, 20-45
10/16	Vanderbilt	4 PM
10/23	at Texas A&M	TBA
10/30	BYE	
11/6	Florida	TBA
11/13	at Missouri	TBA
11/20	Auburn	TBA
11/27	Clemson	TBA

Salli	iora (2-3)	
9/2	Tennessee Tech	W, 52-1
9/11	UT Martin	L, 27-33
9/18	at Western Carolina	
9/25	East Tennessee State L,	48-55 (OT
10/2	at Mercer	L, 42-4
10/9	BYE	
10/16	at Wofford	12:30 PN
10/23	Chattanooga	12 PN
10/30	at VMI	12:30 PN
11/6	Citadel	2 PN
11/13	at Florida	TB/
11/20	Furman	12 PN

#### Missouri (3-3)

141122	Ouri (3-3)	
9/4	Central Michigan	W, 34-24
9/11	at Kentucky	L, 28-35
9/18	SEM0	W, 59-28
9/25	at Boston College	L, 34-41 (OT)
10/2	Tennessee	L, 24-62
10/9	North Texas	W, 48-35
10/16	Texas A&M	12 PM
10/23	BYE	
10/30	at Vanderbilt	TBA
11/6	at Georgia	TBA
11/13	South Carolina	TBA
11/20	Florida	TBA
11/26	at Arkansas	3:30 PM

#### Florida State (2-4)

<u> FIOLI</u>	ua State (2	<del>-4</del> /
9/5	Notre Dame	L, 38-41 (OT)
9/11	Jacksonville State	L, 17-20
9/18	at Wake Forest	L, 14-35
9/25	Louisville	L, 23-31
10/2	Syracuse	W, 33-30
10/9	at North Carolina	W, 34-25
10/16	BYE	
10/23	UMass	TBA
10/30	at Clemson	TBA
11/6	NC State	TBA
11/13	Miami	TBA
11/20	at Boston College	TBA
11/27	at Florida	TBA



# **NFL GATORS #GatorMade**

Name (Year)	Positio	n Team
D.J. Humphries (7th)	OL.	Arizona Cardinals
Max Garcia (7th)	G	Arizona Cardinals
Marco Wilson (R)	СВ	Arizona Cardinals
Dante Fowler (7th)	DE	Atlanta Falcons
Kyle Pitts (R)	TE	Atlanta Falcons
Jonathan Bullard (6th)	DE	Atlanta Falcons
*Johnny Townsends (2nd)	P	Baltimore Ravens
Bryan Cox Jr. (5th)	DB	Buffalo Bills
*Jalen "Teez" Tabor (5th)	DB	Chicago Bears
Fred Johnson (3rd)	OG	Cincinnati Bengals
Evan McPherson (R)	K	Cincinnati Bengals
Keanu Neal (6th)	S	Dallas Cowboys
*Tyrie Cleveland (2nd)	WR	Denver Broncos
Duke Dawson Jr. (4th)	DB	Denver Broncos
Alex Anzalane (5th)	LB	Detroit Lions
T.J. Slaton (R)	DL	Green Bay Packers
*Jeff Driskel (6th)	QB	Houston Texans
Vernon Hargreaves (6th)	CB	Houston Texans
Jonathan Greenard (2nd)	LB	Houston Texans
*Shawn Davis (2nd)	5	Indianapolis Colts
Taven Bryan (4th)	DT	Jacksonville Jaguars
Lerentee McCray (7th)	LB	Jacksonville Jaquars
Jawaan Taylor (3rd)	OT	Jacksonville Jaguars
CJ Henderson (2nd)	СВ	Jacksonville Jaguars
*Josh Hammond (2nd)	WR	Jacksonville Jaquars
Demarcus Robinson (6th)	WR	Kansas City Chiefs
Tommy Townsend (2nd)	P	Kansas City Chiefs
Van Jefferson (2nd)	WR	Los Angeles Rams
*Brandon Powell (4th)	WR	Miami Dolphins
Trent Brown (7th)	OT	New England Patiots
Brian Poole (6th)	СВ	New Orleans Saints
CJ Gardner-Johnson (3rd)	S	New Orleans Saints
Quincy Wilson (5th)	СВ	New York Giants
Kadarius Toney (R)	WR	New York Giants
Marcus Maye (5th)	S	New York Jets
La'Mical Perine (2nd)	RB	New York Jets
Jabari Zuniga (2nd)	DE	New York Jets
Jarrad Davis (5th)	LB	New York Jets
Joe Haden (12th)	CB	Pittsburgh Steelers
*Donovan Stiner (R)	S	Pittsburgh Steelers
*Chaz Green (5th)	OT.	Pittsburgh Steelers
Freddie Swain (2nd)	WR	Seattle Seahawks
Carlos Dunlap (12th)	DE	Seattle Seahawks
Stone Forsythe (R)	0L	Seattle Seahawks
Marcell Harris (4th)	S	San Fancisco 49ers
Kyle Trask (R)	QB	Tampa Bay Buccaneers
Jon Bostic (9th)	LB	Washington Football Team
*Eddy Pineiro (4th)	P	Washington Football Team

48

## THE LAST TIME...

IHE LAS	of time
A Gators Player Had	Shut Out an Opponent: 42-0 vs. Vanderbilt (Oct. 9, 2021 / 0 games)
30+ Rushing Attempts: 34 - Mike Gillislee vs. LSU (Oct. 6, 2012 / 115 games)	Held Opponent Under 100 Yards Total Offense: 53 - vs. North Texas (Sept. 17, 2016 / 67 games)
40+ Rushing Attempts: 41 (school record) - Errict Rhett vs. Georgia (Oct. 30, 1993 / 358 games)	Held Opponent Under 50 Yards Passing: 3 - vs. Charleston Southern (Sept. 1, 2018 / 44 games)
100+ Yards Rushing: 147 - Emory Jones vs. Tennessee (Sept. 26, 2021 / 2 games)	Held Opponent Under 50 Yards Rushing: 40 - vs. Missouri (Oct. 31, 2020 / 15 games)
200+ Yards Rushing: 210 - Ciatrick Fason vs. Kentucky (Sept. 25, 2004 / 222 games)	Forced an Opponent to Have Five Drives of Negative Yards: 6 - vs. Eastern Kentucky
300+ Yards Rushing: 316 (school record) - Emmitt Smith vs. New Mexico (Oct. 21, 1989 / 406 games)	(Nov. 22, 2014 / 85 games)
5+ Touchdowns Rushing: 5 (tied school record) - Trey Burton vs. Kentucky (Sept. 25, 2010 / 142 games)	3+ Gators with an Interception: 3 - vs. Kentucky (Nov. 28, 2020 / 11 games) Shawn Davis, Mohamoud Diabate, Tre'Vez Johnson
20+ Pass Completions: 23 - Emory Jones at Kentucky (Oct. 2, 2021 / 1 game)	Multiple Defensive TDs: 2 Interception return TDs vs. Idaho (Nov. 17, 2018 / 34 games)
30+ Pass Completions: 35 - Kyle Trask at Tennessee (Dec. 5, 2020 / 10 games)	Multiple Interception Return TDs: 2 - vs. Idaho (Nov. 17, 2018 / 34 games)
40 + Pass Completions: 44 - Luke Del Rio vs. UMass (Sept. 3, 2016 / 67 games)	Ventrell Miller (82 yards), Chauncey Gardner-Johnson (26 yards)
300+ Yards Passing: 408 - Kyle Trask vs. Alabama (Dec. 19, 2020 / 8 games)	Converted a 2-Point Conversion: vs. Alabama, Dec. 19, 2020 / 8 games (Kyle Trask run)
400+ Yards Passing: 408 - Kyle Trask vs. Alabama (Dec. 19, 2020 / 8 games)	Recorded a Safety: vs. Tennessee, Sept. 23, 2018 / 33 games (Cece Jefferson, Adam Shuler TFL)
500+ Yards Passing: 400 Kyle mask vs. Alabama (Sec. 15, 2020 ) o games)	Blocked 2 Kicks (any combo): 2 - vs. Towson (Sept. 28, 2019 / 27 games) Zachary Carter (blocked punt), Adam Shuler (blocked FG)
5+ Touchdowns Passing: 6 - Kyle Trask vs. Arkansas (Nov. 14, 2020 / 13 games)	
Consecutive 300-Yard Passing Games: Kyle Trask vs. Tennessee-LSU-Alabama	Blocked 3 Kicks (any combo): 3 - vs. Kentucky (Oct. 25, 2008 / 168 games) William Green (blocked punt), Jeff Demps (blocked punt), Joe Haden (blocked FG)
(2020 / 8 games)	Blocked 2 Punts: at Vanderbilt, Nov. 6, 2010 / 137 games (Chris Rainey, both)
3+ Consecutive Games with 300+ Yards Passing: 3 - Kyle Trask	Blocked 2 Field Goals: vs. So. Carolina, Nov. 11, 2006 / 191 games (Ray McDonald; Jarvis Moss)
(Tennessee-LSU-Alabama (Dec. 5-12-19, 2020 / 8 games)	Touchdown on Opening Drive: vs. Vanderbilt (Oct. 9, 2021 / 0 games)
10+ Receptions: 15 (tied school record) - Demarcus Robinson vs. Kentucky (Sept. 13, 2014 / 95 games)	Touchdowns on First Three Possessions: vs. Texas A&M (Oct. 10, 2020 / 16 games)
150+ Receiving Yards: 175 - Jacob Copeland at South Florida (Sept. 11, 2021 / 5 games)	Touchdowns on First Four Possessions: vs. Texas A&M (Oct. 10, 2020 / 16 games)
3+ Receiving TDs: 3 - Kyle Pitts vs. Kentucky (Nov. 28, 2020 / 11 games)	Touchdowns on First Seven Possessions: vs. The Citadel (Nov. 22, 2008 / 163 games)
Kickoff Return TD: Antonio Callaway (44 yards) vs. Missouri (0ct. 15, 2016 / 62 games)	4 Freshmen Score TDs: vs. Western Carolina, Nov. 18, 2006 / 191 games
Punt Return TD: Kadarius Toney (50 yards) vs. Kentucky (Nov. 28, 2020 / 11 games)	Riley Cooper (3 rec.); Tim Tebow (2 rush); Jarrod Fayson (rush); Brandon James (punt return)
150+ Return Yards: 158 (kickoff) - Solomon Patton vs. Missouri (Oct. 19, 2013 / 90 games)	Time of Possession of 40+ Minutes: 42:04 - vs. UAB (Nov. 18, 2017 / 46 games)
Fake Field Goal TD: Michael McNeely (21 yards) vs. Georgia (Nov. 1, 2014 / 88 games)	Florida Intentionally Took Safety: John Brantley vs. Furman (Nov. 19, 2011 / 122 games)
Multiple Interceptions: 2 - Donovan Stiner vs. Vanderbit (Nov. 9, 2019 / 23 games)	Florida Player Allows Safety via Penalty: John Brantley vs. Furman (Nov. 19, 2011 / 122 games) Batted ball out of end zone after botched snap
Consecutive Multi-Interception Games: Ryan Smith, vs. Alabama (2), Sept. 30, 2006	Batted ball out of end zone after botched snap
vs. LSU (2), Oct. 7, 2006 / 194 games	Florida's Opponent Had
Interception Return TD: Chauncey Gardner-Johnson (30 yards) vs. Michigan (Dec. 29, 2018 / 31 games)	40+ Rushing Attempts: 44 - Derrick Henry, Alabama (Dec. 5, 2015 / 70 games)
Intercepted PAT Return for Defensive Extra Point:  Keiwan Ratliff vs. Kentucky	100+ Yards Rushing: R. Stevenson (186 yards), M. Major (110 yards) - Oklahoma (Dec. 30, 2020 / 7 games)
(Sept. 28, 2002 / 246 games)	200+ Yards Rushing: 212 - Marcus Lattimore, South Carolina (Nov. 13, 2010 / 137 games)
Fumble Return TD: Zachary Carter vs. Arkansas, 35 yards (Nov. 14, 2020 / 13 games)	2+ Players with 100+ Yards Rushing: Oklahoma (Dec. 30, 2020 / 7 games)
Fumble Recovery TD in End Zone: Nick Washington vs. Georgia (Oct. 31, 2015 / 75 games)	R. Stevenson (186 yards), M. Major (112 yards)
Blocked a Punt: Zachary Carter vs. Towson (Sept. 28, 2019 / 27 games)	3+ Rushing Touchdowns: 3 - Larry Rountree, Missouri (Nov. 4, 2017 / 48 games)
Blocked a Field Goal: Adam Shuler vs. Towson (Sept. 28, 2019 / 27 games)	20+ Pass Completions: 22 - Ken Seals, Vanderbilt (Oct. 9, 2021 / 0 games)
Blocked a PAT: Antonio Valentino at Kentucky (Oct. 2, 2021 / 1 game)	30+ Pass Completions: 33 - Mac Jones, Alabama (Dec. 19, 2020 / 8 games)
Blocked Multiple Kicks (any combo): Chris Rainey (2 punts) at Vanderbilt (Nov. 6, 2010 / 137 games)	40+ Pass Completions: 40 - Kyle Shurmur, Vanderbilt (Sept. 30, 2017 / 52 games)
Blocked Punt Return TD: vs. Colorado State (Sept. 15, 2018 / 42 games) James Houston IV block, Tyrie Cleveland 0-yard return	300+ Yards Passing: 418 - Mac Jones, Alabama (Dec. 19, 2020 / 8 games)
	400+ Yards Passing: 418 - Mac Jones, Alabama (Dec. 19, 2020 / 8 games)
Blocked Field Goal Return TD: vs. Florida State (Nov. 26, 2005 / 202 games) Marcus Thomas block, Reggie Lewis 52-yard return	100+ Yards Receiving: 184 - Devonta Smith, Alabama (Dec. 19, 2020 / 8 games)
Blocked PAT Return for Extra Point: vs. Charleston Southern (Sept. 1, 2018 / 44 games)	150+ Yards Receiving: 184 - Devonta Smith, Alabama (Dec. 19, 2020 / 8 games)
Jeremiah Moon block, Austin Perry return	200+ Yards Receiving: 227 - Elijah Moore, Ole Miss (Sept. 26, 2020 / 18 games)
Made a 50-Yard Field Goal: Jace Christmann (51) at Kentucky (Oct. 2, 2021 / 1 game)	2+ Players with 100+ Yards Receiving: LSU, Oct. 12, 2019 / 25 games Ja'Marr Chase (127), Justin Jefferson (123)
Made Multiple 50-Yard Field Goals: Evan McPherson (51 + 53 yards) vs. Georgia (Nov. 7, 2020 / 13 games)	3+ Receiving Touchdowns: 3 - Najee Harris, Alabama (Dec. 19, 2020 / 8 games)
Missed a PAT: Chris Howard vs. Alabama (Sept. 18, 2021 / 3 games)	300+ Yards Total Offense: Tennessee - 423 (148 rush/275 pass) (Sept. 25, 2021 / 2 games)
Missed a Field Goal: Jace Christmann (48-Blocked) at Kentucky (Oct. 2, 2021 / 1 game)	Kickoff Return Touchdown: Marcus Murphy (96 yards), Missouri (Oct. 18, 2014 / 89 games)
Played Both Ways: Cece Jefferson, Jordan Sherit vs. LSU (Oct. 7, 2017 / 51 games)	Punt Return Touchdown: Marcus Murphy (82 yards), Missouri (Oct. 18, 2014 / 89 games)
Started Both Ways: Loucheiz Purifoy (CB / RB) vs. Florida State (Nov. 24, 2012 / 108 games)	Fumble Return Touchdown: Davonte Robinson (30 yards), Kentucky (Sept. 8, 2018 / 43 games)
WR or RB Throw a TD Pass: Trent Whittemore vs. Tennessee (Sept. 25, 2021 / 2 games)	Interception Return Touchdown: Tre Norwood (45 yards), Oklahoma (Dec. 30, 2020 / 7 games)
TD by an Offensive Lineman: Thomas Moody (6-yard reception) vs. South Carolina (Nov. 11, 2000 / 266 games)	3+ Interceptions (one player): 3 - Corey Webster, LSU (Oct. 12, 2002 / 244 games)
Rushing & Receiving TDs: Dameon Pierce vs. Vanderbilt (Oct. 9, 2021 / 0 games)	50+ Yard Field Goal: Cade York (57 yards), LSU (Dec. 12, 2020 / 9 games)
	Blocked a Field Goal: Joshua Paschal, Kentucky (Oct. 2, 2021 / 1 game)  Rocked Field Goal Touchdown: Kentucky (Oct. 2, 2021 / 1 game)
Forced & Recovered Fumble: Taven Bryan vs. South Carolina (Nov. 12, 2016 / 60 games)	Blocked Field Goal Touchdown: Kentucky, (Oct. 2, 2021 / 1 game)  Joshua Paschal block, Trevin Wallace 76-yard return
The Gators Had	Fake Field Goal Touchdown: Trent Domingue (17-yard run), LSU (Oct. 17, 2015 / 76 games)
2 Gators with 100+ Yards Rushing: vs. Florida Atlantic (Sept. 4. 2021 / 5 games)	Blocked Punt: Cullen Gillaspia, Texas A&M (Oct. 14, 2017 / 50 games)
Anthony Richardson (160 yards), Malik Davis (107 yards)	Blocked Punt Return Touchdown: Josh Jacobs, Alabama (Dec. 3, 2016 / 57 games)
2 Gators with 100+ Receiving Yards: vs. Alabama (Dec. 19, 2020 / 8 games)	Fake Punt Touchdown: Tim Sesley (57 yards), SW Louisiana (Nov. 6, 1993 / 357 games)
Kadarius Toney (153 yards), Kyle Pitts (129 yards)	Missed a PAT: Matt Ruffolo, Kentucky (Oct. 2, 2021 / 1 game)
10. Diagraph 20. Varieties Compa	Blocked a PAT: Ni Internicola, Florida Atlantic (Nov. 21, 2015 / 72 games)
10+ Plays of 20+ Yards in a Game: 12 - at South Florida (Sept. 11, 2021 / 5 games)	Blocked PAT Return for Extra Point: Victor Hampston, South Carolina (Oct. 20, 2012 / 113 games)  Tackled Florida for a Safety: Chris Leak vs. South Carolina (Nov. 15, 2003 / 227 games)
C	I TALKHELI FIOLIDA TOLA MATERY LITTLE LEAK VS. NOLITH (ATOLINA (NOV. 15. 70115 / 77/1 NAMES)

5 for 5 - vs. Tennessee (Sept. 26, 2015 / 79 games)

Converted Five Fourth Downs in a Game:

Tackled Florida for a Safety:

Chris Leak vs. South Carolina (Nov. 15, 2003 / 227 games)





# 2021 STATISTICAL RANKINGS



FBS	SEC	Value	Category	FBS	SEC	Value
10	2	504.0	Total Offense	81	11	379.5
42	7	31.4	Scoring Offense		10	29.7
3	1	273.7	Rushing Offense	127	13	83.3
68	9	230.3	Passing Offense	22	5	296.2
44	7	147.0	Passing Efficiency	51	9	144.4
t-93	12	1.50 [12-8]	Touchdown-Interception Ratio	28	6	4.33 [17-4]
28	4	316.8	Total Defense	73	11	385.0
15	2	16.5	Scoring Defense	73	11	26.2
27	5	108.5	Rushing Defense	77	9	154.2
44	6	208.3	Passing Defense	72	11	230.8
29	3	116.7	Passing Efficiency Defense	83	11	139.7
t-107	12	-2	Turnover Margin	t-37	t-5	+3
t-86	t-86 <b>t-8</b> 6		Takeaways	t-86	t-8	6
t-59	9	4	Interceptions	t-88	t-12	3
23	3	73.3%	Opponent Red Zone %	t-88	t-7	87.5%
77	11	38.8	Net Punt Average	63	8	39.5
t-49	t-9	80% [4-5]	Field Goal Percentage	t-1	t-1	100% [8-8]
t-52	5	9.2	Punt Return Average	t-104	9	4.70
122	13	14.7	Kickoff Return Average	t-85	10	19.0
t-11	t-2	20 [3.33]	Sacks (per game)	t-11	t-2	20 [3.33]
t-57	8	36 [6.0]	Tackles for Loss (per game)	t-15	3	46 [7.7]

- For the sixth straight week, the Gators finish in the top-5 in rushing offense (273.7) in the country and continue to be the SEC leaders.
- » The two schools in front are Air Force (341.3) and Army (318.2), **who both have rushed over 325 times compared to Florida's 246 attempts.**
- Five different Gators have scored a rushing touchdown led by Dameon Pierce with seven, tied for third most in the SEC behind Mizzou's Tyler Badie (8) and Ole Miss' Matt Corral (8).
- » Pierce recorded his third multi rushing touchdown game of the season and career against Vanderbilt with two.

#### **CROSSING PATHS**

- Offensive line coach John Hevesy and Ed Orgeron worked together at Syracuse in 1997.
   Hevesy was a graduate assistant and Orgeron served as the defensive line coach.
- **Billy Gonzales** served as LSU's passing coordinator and receivers coach from 2010-2011.
- Florida cornerbacks coach Jules Montinar and LSU's offensive line coach Brad Davis both were on staff at James Madison in 2014. Montinar served in the same role he does now and Davis was the co-offensive coordinator/offensive line coach.
- Davis was the offensive line coach for Florida in the 2017 season.
- Quarterbacks coach Garrick McGee and Davis were both on staff at Mizzou from 2018-19.
   McGee was the wide receivers coach and Davis was the offensive line coach for the Tigers.
- Wesley McGriff and LSU special teams coordinator Greg McMahon were both with the New Orleans Saints from 2013-15. McGriff was the defensive backs coach and McMahon was in the same current position.
- Florida's **Coleman Crozier** ('18) **Kyle Engel** ('19), **Derek Wingo** ('20), **Tyreak Sapp** ('21) and LSU's Marcus Dumervil ('21) and Marlon Martinez ('20) all attended St. Thomas Aquinas High School.
- The Tigers have six players from the state of Florida, compared to the Gators, who have zero from Louisiana.

#### **Gators in the Weekly FBS Rankings**

After Week 1 2 3 4 5 6 7 8 9 10 11	Opp. Florida Atlantic at South Florida Alabama Tennessee at Kentucky Vanderbilt at LSU BYE vs. Georgia at South Carolina Samford	Total 12 3 8 9 10	Offense Rush 4 1 2 3 3 3	Pass 107 68 84 80 79 68	<b>Total</b> 59 57 49 62 44 28	<b>Rush</b> 46 t-40 t-32 31 34 27	Pass 84 40 82 90 51 44
12 13 14 Ga Ga Ga Ga Ga Ga Ga Ga Ga Ga	at Missouri Florida State SEC Championshi tors in 2020 tors in 2019 tors in 2018 tors in 2017 tors in 2016 tors in 2015 tors in 2014 tors in 2013 tors in 2012 tors in 2011 tors in 2010 tors in 2000 tors in 2008 tors in 2007 tors in 2006 tors in 2006 tors in 2006	9 45 42 110 116 112 96 115 104 105 83 <b>6</b> 15 14 19 61	96 107 27 75 113 113 43 88 39 73 44 <b>10</b> 10 24 38 56	1 16 83 102 79 t-86 106 109 118 89 t-88 41 61 38 28 52	83 9 28 31 5 8 15 8 9 4 9	71 <b>8</b> 65 50 37 25 13 33 <b>4</b> 40 31 12 15 <b>10</b> <b>5</b>	100 32 13 28 2 13 42 7 16 <b>t-6</b> 12 2 20 t-98 33

#### 2021 TEAM LEADEDS





#### Passing Yards (TDs / INTs)

Emory Jones...... 1144 (9-7) | Ken Seals ...... 1730 (17-4)

#### Attempts-Rushing Yards (TDs)

Emory Jones	. 75-478 (2)	Tyrion Davis-Price	67-288 (2)
Anthony Richardson	21-311 (2)	Corey Kiner	. 36-181 (2)
Malik Davis	49-279 (3)	Armoni Goodwin	11-56 (0)

## Receptions-Receiving Yards (TDs)

Jacob Copeland	21-370 (3)	Kayshon Boutte	38-509 (9)
Xzavier Henderson	. 11-163 (1)	Jack Bech	22-272 (1)
Rick Wells	13-149 (2)	Brian Thomas Jr	14-188 (0)

#### Interceptions (Return Yards / TDs)

Tre'Vez Johnson 1 (26	5/0)	Major Burns	1 (18/0)
Dean III 1 (12	2/0)	2 players Tied at	1

#### Total Tackles (Solo-Assisted)

Mohamoud Diabate 46 (13-33)	Damone Clark 68 (42-26)
Rashad Torrence II 33 (17-16)	Micah Baskerville 34 (15-19)
Jeremiah Moon 32 (13-19)	Cordale Flott 26 (17-9)

#### Tackles for Loss-Yards (Sacks-Yards)

Zachary Carter 8.0-38 (5.5-32)	BJ Ojulari 5-38 (5.5-40)
Brenton Cox Jr 3.5-5 (1.5-3)	Andre Anthony 3.5 (4-30)

# DAN MULLEN - FLORIDA HEAD COACH



# PREVIOUS COACHING EXPERIENCE

Florida	Head Coach (2018-Pr.)	
	Hiring Date: November 26, 2017	
Mississippi State	Head Coach (2009-17)	
Florida	Offensive Coordinator / QBs (2005-08)	
Utah	Quarterbacks (2003-04)	
Bowling Green	Quarterbacks (2001-02)	
Notre Dame	Graduate Assistant (1999-2000)	
Syracuse	Graduate Assistant (1998)	
Columbia	Wide Receivers (1996-97)	
Wagner	Wide Receivers (1994-95)	

#### YEAR-BY-YEAR HEAD COACH RECORDS

Year	School	Overall	SEC	SEC Finish
2009	Mississippi State	5-7	3-5	6th in SEC West
2010	Mississippi State	9-4	4-4	5th in SEC West
2011	Mississippi State	7-6	2-6	5th in SEC West
2012	Mississippi State	8-5	4-4	4th in SEC West
2013	Mississippi State	7-6	3-5	5th in SEC West
2014	Mississippi State	10-3	6-2	2nd in SEC West
2015	Mississippi State	9-4	4-4	6th in SEC West
2016	Mississippi State	6-7	3-5	6th in SEC West
2017	Mississippi State	8-4	4-4	4th in SEC West
2018	Florida	10-3	5-3	t-2nd in SEC East
2019	Florida	11-2	6-2	2nd in SEC East
2020	Florida	8-4	8-2	Won SEC East
2021	Florida	4-2	2-2	N/A
13th Se	eason	102-57	54-48	

#### COACH OF THE YEAR HONORS

2014 Maxwell Football Club National Coach of the Year 2014 Associated Press SEC Coach of the Year

#### THE MULLEN FILE

Birthdate:	April 27, 1972 (age 46)
Hometown:	Manchester, New Hampshire
Education:	Bachelor's Degree - Ursinus College ('94)
	Major: Exercise and Sport Science
	Master's Degree - Wagner College ('96)
	Major: Education
Family:	He and his wife, Megan, have two children
	(Canon and Breelyn)

- Dan Mullen's 31-9 record through 40 games represented the third-best start in school history behind only Steve Spurrier (32-8) and Urban Meyer (32-8).
- In 2020, UF beat four SEC opponents by at least 20 points for the first time since 2008 (seven times).

#### Offensive Upticks Continued in Mullen's Second Act

- Florida recorded seven games of 500-plus total yards in Mullen's first two seasons. In 75 games from 2012-17, UF had six 500-yard outings.
- Florida recorded 14 games of 400-plus total yards in Mullen's first 26 games as head coach. In the program's 50 games from 2014-17, UF had 400-plus yards just 14 times.
- The Gators had eight games of 400-plus total yards in 2019, their most such games in a season since 2008 -- Mullen's final year as O.C. -- when they did it 10 times.
- UF scored 40-plus points nine times in Mullen's first 26 games (three in 2019, six in 2018). In the 88 games spanning 2011-17, Florida scored 40 points on nine occasions.
- UF scored 105 offensive touchdowns in Mullen's first 26 games. In the three seasons prior to his arrival (2015-17), the Gators scored 93 offensive touchdowns in 38 games.

#### Mullen Revived Florida's Offense in Debut Season

- The Gators finished in the top 100 in scoring offense for the first time since 2014. They had not finished higher than 96th in total offense since 2010 (when they were 83rd), and their only passing offense to rank higher than 85th following the 2009 season checked in at 79th (2016).
- Florida's averages in each of the following categories were also its highest since 2009: scoring offense, total offense, rushing offense (and average), touchdown-interception ratio, passing touchdowns, and scrimmage touchdowns.
- Here is a look those massive improvements:

Category	2017	2018	Diff.
TD-INT Ratio	1.00 (t-111th)	4.67 (t-9th)	+102
Scoring Offense	22.1 (t-108th)	35.0 (22nd)	+86
Scrimmage TDs	25 (t-120th)	51 (t-35th)	+85
Passing Eff.	113.11 (113th)	145.76 (35th)	+78
Total Offense	335.9 (110th)	426.7 (42nd)	+68
3rd Down Pct.	32.5% (117th)	41.6% (48th)	+69
Rushing Offense	156.4 (75th)	213.2 (27th)	+48
Sacks Allowed	3.36 (124th)	1.39 (t-21st)	+103

 Florida also had its most games of 500-plus total yards (four), 400-plus total yards (six), and 350plus total yards (10) since 2009, when it had five, six, and 10, respectively.

- Mullen joined Stanford's Chuck Shaughnessy (1-7-1 in 1939; 10-0 in 1940) and Auburn's Gus Malzahn (3-9 in 2012; 12-2 in 2013) as the only other head coaches in history to win 10 games in a debut season at a current Power Five program after inherting a team that won less than five games the year prior.
- Oversaw the second-highest wins turnaround in school history (4-7 to 10-3 / +6), with it only being behind the 1980 Gators, who went 8-4 following a 0-10-1 campaign in 1979.

#### In Perspective: Mullen's Mississippi State Turnaround

- Mullen took over in Starkville with the Bulldogs coming off a 4-8 season and a nine-season stretch from 2000-08 in which they went 37-69 and made just two bowl appearances.
- The Bulldogs went 69-46 overall, 33-39 in SEC play, and made eight bowl games in Mullen's nine sesaons as head coach. Of his losses, 34 (or 74 percent of them) were to ranked opponents.

#### 2000-08 Mississippi State (9 seasons Pre-Mullen)

Category	Per Game Average	FBS Rank
Scoring Offense	19.1 points	115th
Total Offense	313.3 yards	114th
Passing Offense	103.5 yards	104th
Rushing Offense	131.4 yards	92nd
Passer Rating	103.5	119th
Touchdowns-Int.	0.72 ratio (101-141)	119th

#### 2009–17 Mississippi State (9 seasons with Mullen)

Category	Per Game Average	FBS Rank
Scoring Offense	30.1 points	t-48th (+67)
Total Offense	420.4 yards	42nd (+72)
Passing Offense	219.4 yards	77th (+37)
Rushing Offense	201.0 yards	20th (+72)
Passer Rating	133.9	55th (+64)
Touchdowns-Int.	1.86 ratio (197-106)	57th (+62)

#### Mississippi State Pre-Mullen vs. Mullen Era

Category	Pre-Mullen	w/ Mullen
Associated Press Top-15 Finishes	3	2
Wins over AP Top 10 Teams	6	4
4,500-total-yard seasons (team)	1	8
380-yards-per-game seasons (tean	n) 3	7
3,000-yard rushing seasons (team)	1	2
1,000-yard rushing seasons (ind.)	8	6
Bowl Game Appearances	13	8
Bowl Game Wins	7	5
Associated Press All-Americans	10	6
Davey O'Brien Award Finalists	0	2

Mullen made Mississippi State one of 11 FBS programs to produce six different 1,000-yard rushers from 2009-17. The others were: Auburn (9), Nevada (7), Alabama (6), Army (6), Baylor (6), Boise State (6), Georgia Tech (6), Navy (6), Ohio State (6), and Wisconsin (6).



# DAN MULLEN - FLORIDA HEAD COACH

- Mississippi State produced 26 NFL Draft picks in Mullen's tenure, including a pair
  of first-rounders. From 1996 through 2008, MSU had 27 NFL Draft picks.
- Seven of MSU's top nine (and all of its top four) highest total offense per game season averages were produced with Mullen as head coach
- MSU broke over 112 game, season, and career school records under Mullen.

#### In Perspective: Mullen Takes Mississippi State to No. 1

- Mullen led Mississippi State to a 9-0 start in 2014, allowing the Bulldogs to secure the No. 1 ranking in the Associated Press Top 25 for a five-week stretch from Oct. 12 through Nov. 9.
- MSU held the No. 1 ranking until after a 25-20 loss at No. 4 Alabama on Nov. 15.
- Since 2001, only 16 FBS programs -- predominantly "blueblood" schools -- have been ranked No. 1 in the AP Top 25. And 11 of those 16 were ranked No. 1 in the AP Top 25 at least five weeks: Alabama, Clemson, Florida, Florida State, LSU, Miami, Mississippi State, Oklahoma, Ohio State, Oregon, and Southern California.
- Since 2013, only six FBS programs have been the No. 1 team in the AP Top 25.

Program	Weeks at No. 1
Alabama	73
Clemson	23
Florida State	12
Ohio State	11
LSU	8
Mississippi State	5

#### In Perspective: Mullen as Florida's O.C.

- During Mullen's four seasons as the Gators offensive coordinator (2005-08), UF ranked 3rd in passer rating (155.9), 8th in scoring offense (36.3), 15th in total offense (418.9), 21st in rushing offense (185.6), 39th in passing offense (233.2).
- Coordinated an offense that ranked 4th nationally in points per game (43.6-also fourth in school history) and 15th in yards per game (445.1), eventually helping the Gators win the 2009 BCS National Championship Game.
- Coordinated a Gators offense that scored 41 points to rout Ohio State--which had the nation's top scoring defense--in the 2007 BCS National Champ. Game.
- Coordinated the 2007 offense to 457.2 total yards per game -- 8th in UF history.
- Helped Chad Jackson garner Biletnikoff Award semifinalist status after he set UF's single-season record with 88 receptions in 2005. Jackson led the SEC and ranked 6th nationally in receptions.
- Also in 2005, center Mike Degory was named a Rimington Trophy finalist.

#### In Perspective: Mullen's Quarterbacks Track Record

- In 2002 at Bowling Green, Mullen helped Josh Harris account for the 2nd-most total touchdowns (41) among FBS players and 3,213 total yards.
- In 2004 at Utah, Mullen helped Alex Smith account for the second-most total touchdowns (42) among FBS players, and amass 3,604 total yards.
- Smith finished fourth in the 2004 Heisman Trophy voting and was the No. 1 pick in 2005 NFL Draft.
- In 2007, Mullen helped Tim Tebow account for the 2nd-most total touchdowns (55 -- an SEC record) among FBS players, and amass 4,181 total yards.
- Tebow was the first quarterback in FBS history to pass for 20+ touchdowns and rush for 20+ touchdowns in a season (2007), and his 2007 season remains the

- only one in history of more than 30 passing and 20 rushing touchdowns.
- Tebow won the Heisman Trophy in 2007 (first-ever underclassman winner).
- Tebow's numbers dipped slightly in 2008, but he still ranked 7th nationally in total touchdowns (42) and accounted for 3,419 total yards.
- In 2014, Mullen helped Dak Prescott finish tied for fifth nationally in total touchdowns (42) in 2014, in addition to totaling 4,470 yards (3,449 pass / 986 rush / 35 receiving).
- Prescott was eighth in the Heisman voting and a Maxwell Award finalist in 2014.
- Prescott's rushing production dipped in 2015, but he increased his passing production and finished the season ranked 15th nationally in passing yards (3,793).
   He also ranked 11th nationally with 39 total touchdowns.
- In 2016, Mullen helped first-year starter Nick Fitzgerald, a redshirt sophomore, tie for 14th nationally with 37 total touchdowns. Fitzgerald also ran for 1,375 yards--ranking 3rd among FBS quarterbacks.
- In 2017, Fitzgerald accounted for 2,766 yards (1,782 passing, 984 rushing) and 29 touchdowns (15 passing, 14 rushing) despite missing nearly all of the Egg Bowl and Mississippi State's bowl game due to a gruesome ankle injury.
- Much of Florida's offensive success in 2018 could be attributed to Feleipe Franks' turnaround, which Mullen engineered. Franks finished the year tied for 17th nationally in touchdown-interception ratio, and his 24 touchdown passes (to six interceptions) were the highest season total since Tim Tebow threw 30 en route to the 2008 national title. Franks threw nine touchdowns and eight interceptions, and ranked 99th nationally with a 113.31 passer rating in 2017.

#### **Notable Seasons by Mullen Quarterabcks**

Year	Quarterback (Yr.)	Yards	Comp-Att (Pct.)	TD	INT	Rating	Record
2002	Josh Harris, BGSU (Jr)	2,425	198-353 (56.1)	19	11	124.4	9-3
2003	Alex Smith, Utah (So)	2,247	173-266 (65.0)	15	3	152.3	9-1
2004	Alex Smith, Utah (Jr)	2,952	214-317 (67.5)	32	4	176.5	12-0
2005	Chris Leak, Florida (Jr)	2,639	235-374 (62.8)	20	6	136.5	9-3
2006	Chris Leak, Florida (Sr)	2,942	232-365 (63.6)	23	13	144.9	13-1
2007	Tim Tebow, Florida (So)	3,286	234-350 (66.9)	32	6	172.5	9-4
2008	Tim Tebow, Florida (Jr)	2,746	192-298 (64.4)	30	4	172.4	13-1
2009	Tim Tebow, Florida (Sr)	2,895	213-314 (67.8)	21	5	164.2	13-1
2014	Dak Prescott, MSU (R-Jr)	3,449	244-396 (61.6)	27	11	151.7	10-3
2015	Dak Prescott, MSU (R-Sr)	3,793	316-477 (66.2)	29	5	151.0	9-4
2020	Kyle Trask, Florida (R-Sr)	4,283	301-437 (68.9)	43	8	180.0	8-4

#### **Notable Yearly Jumps by Mullen Starting Quarterabcks**

2	<b>'ear</b> :001 :002	<b>Quarterback (Yr.)</b> Josh Harris, BGSU (So) Josh Harris, BGSU (Jr)	<b>Yards</b> 1,022 2,425	<b>Comp-Att (Pct.)</b> 81-133 (60.9) 198-353 (56.1)	<b>TD</b> 9 18	<b>INT</b> 3 11	<b>Rush</b> 126 186	<b>Yards</b> 614 737	<b>TD</b> 8 20	
	:003 :004	Alex Smith, Utah (So) Alex Smith, Utah (Jr)	2,247 2,952	173-266 (65.0) 214-317 (67.5)	15 32	3 4	149 135	452 631	5 10	
	:011 :012	Tyler Russell, MSU (So) Tyler Russell, MSU (Jr)	1,034 2,897	69-129 (53.5) 231-394 (58.6)	8 24	4 10	33 43	45 (-5)	1	
2	1013 1014 1015	Dak Prescott (R-So) Dak Prescott (R-Jr) Dak Prescott (R-Sr)	1,940 3,449 3,793	156-267 (58.4) 244-396 (61.6) 316-477 (66.2)	10 27 29	7 11 5	134 210 160	829 986 588	13 14 10	
	:017 * :018	Feleipe Franks (R-Fr) Feleipe Franks (R-So)	1,438 2,457	125-229 (54.6) 188-322 (58.4)	9 24	8 6	58 110	20 776	0 7	
	.019 .020	Kyle Trask (R-Jr) Kyle Trask (R-Sr)	2,941 4,283	237-354 (66.9) 301-437 (68.9)	25 43	7 8	63 64	8 50	4	

\* - denotes season Mullen was not involved with

# FLORIDA GATORS.COM

# HOW THE GATORS RANK IN THE POWER 5 WITH DAN MULLEN AS HEAD COACH

#### Winning Percentage (2018-21)

Rk.	Team	Pct. (Record)
t1.	Alabama	.905 (38-4)
t1.	Ohio State	.905 (38-4)
3.	Clemson	.894 (42-5)
4.	Oklahoma	.867 (39-6)
5.	Georgia	.841 (37-7)
6.	lowa	.775 (31-9)
t7.	FLORIDA	.750 (33-11)
t7.	LSU	.750 (33-11)
9.	Oregon	.744 (29-10)
10.	Texas A&M	.714 (30-12)

#### Passing Efficiency (2018-21)

Rk.	Team	Rating
1.	Alabama	195.5
2.	Oklahoma	179.8
3.	Ohio State	178.1
4.	FLORIDA	159.3
5.	LSU	158.3
6.	Ole Miss	155.1
7.	Georgia	153.9
8.	Texas	153.0
9.	North Carolina	152.8
10.	Clemson	151.6

#### Touchdown-Interception Ratio (2018-21)

Rk.	Team	Ratio	TD / INT
1.	Alabama	7.81	164 / 21
2.	Ohio State	6.71	141 / 21
3.	LSU	4.76	119 / 25
4.	Texas	4.50	108 / 24
5.	Oklahoma	4.17	121 / 29
6.	Oregon	4.14	87 / 21
7.	Clemson	4.00	112 / 28
8.	FLORIDA	3.50	119 / 34
9.	Arizona State	3.40	51 / 15
10.	Georgia	3.32	93 / 28

#### Scoring Offense (2018-21)

Rk.	Team	PPG
1.	Alabama	46.7
2.	Ohio Stae	44.5
3.	Oklahoma	44.2
4.	Clemson	41.5
5.	LSU	37.4
6.	Texas	36.9
7.	FLORIDA	35.5
8.	Georgia	34.6
9.	Ole Miss	34.6
10.	Oregon	34.5

# CHAMPON CHAMPION THE MULLEN EFFECT

- Florida's offense has averaged over 33 points per game in each of Mullen's first three seasons, culminating with a 39.8 scoring average in the 2020 campaign.
  - » **Scoring Offense** 35.0 points per game in 2018 / 33.2 in 2019 / **39.8 in 2020** -- 2020 total marked the program's highest since 2008 (43.6) and seventh-highest all-time while ranking 13th nationally.

2020	2019	2018	Best From 2015-17	Best from 2010-14	Best from 2005-09	Best from 2002-04
39.8	33.2	35.0	23.9	30.3	43.6	31.8
(13th in FBS)	(t-28th in FBS)	(22nd in FBS)	(2016 - t-107th)	(2014 - 56th)	(2008 - 4th)	(2004 - 19th)

» **Total Offense** - 426.7 yards per game in 2018 / 430.5 in 2019 / **509.8 in 2020** -- 2020 marked highest national finish since 2009 (6th - 457.9) and top program mark since 2001 (527.5), while 2018 & 2019 rank behind 2020 as UF's best since 2009

2020	2019	2018	Best From 2015-17	Best from 2010-14	Best from 2005-09	Best from 2002-04
509.8	430.5	426.7	344.0	367.7	457.9	426.9
(9th in FBS)	(45th in FBS)	(42nd in FBS)	(2016 - 116th)	(2014 - 96th)	(2009 - 6th)	(2004 - 22nd)

**Scrimmage TDs** - 51 in 2018 / 54 in 2019 / **58 in 2020** -- all UF's most in past 11 seasons; UF has seven seasons of 50+ scrimmage touchdowns since 2002

2020	2019	2018	Best from 2015-17	Best From 2010-14	Best from 2005-09	Best from 2002-04
58	54	51	39	43	75	49
(6th in FBS)	(t-28th in FBS)	(t-35th in FBS)	(2015 - t-77th)	(2010 - t-51st)	(2008 - t-3rd)	(2004 - 16th)

» **Passing Offense** - led nation with 378.6 ypg, 10th season in school history averaging 300-plus passing yards per game (2019, 2001, 2000, 1998, 1996, 1995, 1994, 1993, 1991 -- counts bowl results).

_	2020	2019	2018	2015-17	Best From 2010-14	Best from 2005-09	2002-04
	378.6	300.8	213.5	215.8	185.7	257.0	271.1
	(1st in FBS)	(16th in FBS)	(83rd in FBS)	(2016 - 79th)	(2011 - 89th)	(2007 - 38th)	(2004 - 14th)

» **Passing TDs** - led nation with 46 in 2020, Florida's most since leading the nation with 48 in 1995 and second-highest total in school history

_	2020	2019	2018	Best from 2015-17	Best From 2010-14	Best from 2005-09	Best from 2002-04
	46	33	28	20	18	33	29
	(1st in FBS)	(t-15th in FBS)	(t-23rd in FBS)	(2015 - 61st)	(2014 - t-74th)	(2008 - t-12th)	(2004 - T9th)

» **Rushing Offense** - 213.2 yards per game in 2018 -- **10th in UF history**, best since 221.8 in 2009

2020	2019	2018	Best from 2015-17	Best From 2010-14	Best from 2005-09	Best from 2002-04
131.3	129.8	213.2	156.4	188.1	231.1	155.8
(T97th in FBS)	(107th in FBS)	(27th in FBS)	(2017 - 75th)	(2012 - 39th)	(2008 - 10th)	(2004 - 58th)



#### THE MULLEN EFFECT (cont'd)

(**Touchdown-Interception Ratio** - 4.67 [28 TDs to 6 INTs] in 2018 / 3.56 [32 TDs to 9 INTs] in 2019 / 4.60 in 2020 -- all UF's best since 5.60 [28 to 5] in 2009

2020	2019	2018	Best from 2015-17	Best From 2010-14	Best from 2005-09	Best from 2002-04
4.60 [46 - 10] (18th in FBS)	3.30 [33 - 10] (28th in FBS)	4.67 [28 - 6] (t-9th in FBS)		2.60 [13 - 5] (2012 - t-36th)		

» **Total Offense (SEC Play)** - 513.5 ypg in 2020 -- highest since 526.1 in 2001

2020	2019 2018		Best from 2015-17	Best From 2010-14	Best from 2005-09	Best from 2002-04	
513.5	414.0	399.6	354.9	353.0	436.5	428.8	
(2nd in SEC)	(4th in SEC)	(6th in SEC)	(2016 - 12th)	(2010 - 9th)	(2007 - 1st)	(2004 - 1st)	

» **Scoring Offense (SEC Play)** - 31.1 ppg in 2019 and 41.2 in 2020 -- highest averages since 44.9 in 2008, only the fourth time averaging 30-plus points in league play since start of 2005 (other year was 2007 - 38.1 ppg)

2020	2019	2018	Best from 2015-17	Best From 2010-14	Best from 2005-09	Best from 2002-04
41.2	31.1	26.1	24.5	28.0	44.9	31.4
(2nd in SEC)	(4th in SEC)	(7th in SEC)	(2016 - 9th)	(2010 - 4th)	(2008 - 1st)	(2004 - 1st)

» **Passing Offense (SEC Play)** - 386.4 ypg in 2020 -- Florida's top mark since 2001 and third-highest of any SEC team dating back to 1996

_	2020	2019	2018	Best from 2015-17	Best From 2010-14	Best from 2005-09	Best from 2002-04
	386.4	298.4	199.1	216.8	213.8	250.4	268.0
	(1st in SEC)	(3rd in SEC)	(11th in SEC)	(2015 - 5th)	(2010 - 7th)	(2007 - 3rd)	(2004 - 1st)

## 2018 POWER FIVE COACHING HIRES COMPARISON

- **Dan Mullen** boasts the most total wins among the 2018 Power Five hires and the most wins against Power Five teams among that group three more P5 wins than the next-closest coach.
- Mullen is also 4-6 against AP top-10 teams, sporting more top-10 wins than any other 2018 P5 hire.

Coach, Team	Overall (vs. Power 5)	vs. AP Top 10	vs. AP Top 25
Mario Cristobal, Oregon	29-10 (22-10)	3-2	5-4
Herm Edwards, Arizona State	22-14 (17-11)	1-1	5-6
Jimbo Fisher, Texas A&M	30-12 (22-12)	3-8	5-9
Scott Frost, Nebraska	15-23 (10-22)	0-5	0-9
Chip Kelly, UCLA	14-23 (12-18)	0-4	2-8
Matt Luke, Ole Miss [Fired]	9-15 (4-14)	0-4	0-7
Joe Moorhead, Miss. State [Fire	ed] 14-12 (8-12)	1-5	2-5
Chad Morris, Arkansas [Fired]	4-18 (0-14)	0-4	0-7
Dan Mullen, Florida	33-11 (25-11)	4-6	5-7
Jeremy Pruitt, Tennessee [Fire	d] 16-19 (11-17)	0-9	0-13
Jonathan Smith, Oregon State	13-24 (9-21)	1-1	1-4
Kevin Sumlin, Arizona [Fired]	9-20 (7-17)	0-3	1-4
Willie Taggart, Florida State [F	ired] 9-12 (6-10)	0-3	1-7

#### FOURTH-QUARTER COMEBACKS UNDER MULLEN

- In the first two seasons under Mullen, Florida won six games during which it trailed in the fourth quarter.
  - » Trailed No. 5 LSU, 19-14, with 11:14 remaining -- Won, 27-19 (Oct. 6, 2018)
  - » Trailed at Vanderbilt, 21-20, with 15:00 remaining -- Won, 37-27 (Oct. 13, 2018)
  - » Trailed South Carolina, 31-21, with 13:43 remaining -- Won, 35-31 (Nov. 10, 2018)
  - » Trailed Miami (in Orlando), 20-17, with 9:48 remaining -- Won 24-20 (Aug. 24, 2019)
  - » Trailed at Kentucky, 21-10, with 14:56 remaining -- Won 29-21 (Sept. 14, 2019)
  - » Trailed at South Carolina, 20-17, with 13:29 remaining -- Won, 38-27 (Oct. 19, 2019)

# HOW THE GATORS RANKED IN THE FBS WITH DAN MULLEN AS O.C.

#### Scrimmage Touchdowns (2005-08)

Rk.	Team	TDs
1.	Texas	261
2.	Tulsa	260
3.	Texas Tech	255
4.	Oklahoma	253
5.	Boise State	247
	Southern California	247
7.	Hawaii	241
8.	FLORIDA	238
9.	Houston	224
10.	Missouri	218

## Scoring Offense (2005-08)

Rk.	Team	PPG
1.	Texas	41.4
2.	Texas Tech	39.1
3.	Boise State	38.9
4.	Oklahoma	38.1
5.	Tulsa	37.5
6.	Southern California	37.4
7.	Hawaii	36.5
8.	FLORIDA	36.3
9.	Oregon	36.0
	Missouri	36.0

#### **Touchdown-Interception Ratio (2005-08)**

Rk.	Team	Ratio	TD / INT
1.	FLORIDA	3.56	114 / 32
	Texas Tech	3.56	171 / 48
3.	Ball State	3.09	102 / 33
4.	Oklahoma	3.05	122 / 40
5.	Ohio State	2.97	92 / 31

#### Passing Efficiency (2005–08)

Rk.	Team	Rating
1.	Hawaii	157.0
2.	Texas	156.9
<b>3.</b>	FLORIDA	155.9
4.	Tulsa	155.0
5.	Oklahoma	153.4

#### 3rd Down Conversion Percentage (2005-08)

		,
Rk.	Team	Pct.
1.	Tulsa	50.3
2.	BYU	50.2
3.	Missouri	49.0
4.	Texas	48.5
5.	Navy	47.9
6.	Southern California	47.5
7.	Boise State	46.7
	Ohio State	46.7
9.	FLORIDA	46.5
10.	West Virginia	46.1

# **DAN MULLEN - YEAR-BY-YEAR RESULTS**

MISSISSIPPI STATE (2009-17)				FLORIDA (2018-Present)			
2009 (5-7.	3-5 SEC)   H: 2-5 / A: 3-1 / N: 0-1 / vs. Ranked: 1-4	2014 (10-	-3, 6-2 SEC)   H: 7-0 / A: 3-2 / N:	0-1 / vs. Ranked: 3-3	2018 (10-	3, 5-3 SEC)   H: 5-2 / A: 4-0 / N: 1-1 / vs.	Ranked: 3-1
Sept. 5	JACKSON STATE W, 45-7	Aug. 30	SOUTHERN MISS	W, 49-0	Sept. 1	CHARLESTON SOUTHERN	W, 53-6
Sept. 12	* at Auburn L, 24-49	Sept. 6	UAB	W, 47-34	Sept. 8	* KENTUCKY	L, 16-27
Sept. 19	* at Vanderbilt W, 15-3	Sept. 13	at South Alabama	W, 35-3	Sept. 15	COLORADO STATE	W, 48-10
Sept. 26	* No. 7 LSU L, 26-30	Sept. 20	* at No. 8 LSU	W, 34-29	Sept. 22	* at Tennessee	W, 47-21
Oct. 3	No. 25 GEORGIA TECH L, 31-42	0ct. 4	* No. 6 TEXAS A&M	W, 48-31	Sept. 29	* at No. 23 Mississippi State	W, 13-6
Oct. 10	HOUSTON L, 24-31	Oct. 11	* No. 2 AUBURN	W, 38-23	0ct. 6	* No. 5 LSU	W, 27-19
Oct. 17	at Middle Tennessee W, 27-6	Oct. 25	* at Kentucky	W, 45-31	Oct. 13	* at Vanderbilt	W, 37-27
Oct. 24 Oct. 31	* No. 2 FLORIDA L, 19-29 * at Kentucky W, 31-24	Nov. 1	* ARKANSAS	W, 17-10	Oct. 27	* vs. No. 7 Georgia (in Jacksonville)	L, 17-36
Nov. 14	* No. 3 ALABAMA L, 3-31	Nov. 8 Nov. 15	UT MARTIN * at No. 4 Alabama	W, 45-16 L, 20-25	Nov. 3 Nov. 10	* MISSOURI * South Carolina	L, 17-38 W, 35-31
Nov. 21	* at Arkansas (in Little Rock) L, 21-42	Nov. 13	* VANDERBILT	L, 20-23 W, 51-0	Nov. 10 Nov. 17	IDAHO	W, 63-10
Nov. 28	* No. 20 OLE MISS W, 41-27	Nov. 22	* at No. 18 Ole Miss	L, 17-31	Nov. 17	at Florida State	W, 41-14
2010 (0.4		Dec. 31	vs. No. 10 Georgia Tech (Oran		Dec. 29	vs. No. 7 Michigan (Peach Bowl - Atlar	
	, <b>4-4 SEC)   H: 5-2 / A: 3-2 / N: 1-0 / vs. Ranked: 1-4</b> MEMPHIS W, 49-7		kings: No. 11 (AP) / No. 12 (Coac			kings: No. 7 (AP) / No. 6 (Coaches) / No.	10 (CFP)
Sept. 4 Sept. 9	* No. 22 AUBURN L, 14-17	2015 (0	4	1 0 / va Dankodi 0 4			
Sept. 18	* at No. 15 LSU L, 7-29	Sept. 5	<b>4, 4-4 SEC)   H: 4-3 / A: 4-1 / N:</b> at Southern Miss	W, 34-16	2019 (11-2	2, 6-2 SEC)   H: 6-0 / A: 3-1 / N: 2-1 / vs.	Ranked: 2-2
Sept. 25	* GEORGIA W, 24-12	Sept. 12	* No. 14 LSU	VV, 34-10 L, 19-21	Aug. 24	vs. Miami (in Orlando)	W, 24-20
Oct. 2	ALCORN STATE W, 49-16	Sept. 12	NORTHWESTERN STATE	W. 62-13	Sept. 7	UT-MARTIN	W, 45-0
Oct. 9	at Houston W, 47-24	Sept. 26	* at Auburn	W, 17-9	Sept. 14	* at Kentucky	W, 29-21
Oct. 16	* at No. 22 Florida W, 10-7	Oct. 3	* at No. 14 TEXAS A&M	L. 17-30	Sept. 21	* TENNESSEE	W, 34-3
Oct. 23	UAB W, 29-24	Oct. 10	TROY	W, 45-17	Sept. 28	* TOWSON	W, 38-0
Oct. 30	* KENTUCKY W, 24-17	Oct. 17	LOUISIANA TECH	W, 45-20	0ct. 5	* No. 7 AUBURN	W, 24-13
Nov. 13	* at No. 11 Alabama L, 10-30	Oct. 24	* KENTUCKY	W, 42-16	Oct. 12	* at No. 5 LSU	L, 28-42
Nov. 20	* No. 13 ARKANSAS L, 31-38 [20T] * at Ole Miss W. 31-23	Nov. 5	* at Missouri	W, 31-13	Oct. 19 Nov. 2	* at South Carolina  * vs. No. 9 Coorgia (in Jacksonville)	W, 38-27 L, 17-24
Nov. 27 Jan. 1	* at Ole Miss W, 31-23 vs. Michigan (Gator Bowl - Jacksonville) W, 52-14	Nov. 14	* No. 3 ALABAMA	Ĺ, 6-31	Nov. 2 Nov. 9	* vs. No. 8 Georgia (in Jacksonville)  * VANDERBILT	L, 17-24 W, 56-0
	tings: No. 15 (AP) / No. 17 (Coaches)	Nov. 21	* at Arkansas	W, 51-50	Nov. 16	* at Missouri	W, 30-0 W, 23-6
		Nov. 28	* No. 19 OLE MISS	L, 27-38	Nov. 30	FLORIDA STATE	W, 40-17
	2-6 SEC)   H: 3-3 / A: 3-2 / N: 1-1 / vs. Ranked: 0-5	Dec. 30	vs. N.C. State (Belk Bowl - Ch	arlotte) W, 51-28	Dec. 30	vs. No. 24 Virginia (Orange Bowl - Mia	
Sept. 1	at Memphis W, 59-17	2016 (6-7	7, 3-5 SEC)   H: 3-3 / A: 2-4 / N: 1	-0 / vs. Ranked: 1-2	Final Ranl	kings: No. 6 (AP) / No. 7 (Coaches) / No.	
Sept. 10	* at No. 23 Auburn L, 34-41	Sept. 3	SOUTH ALABAMA	L, 20-21		, (,,	,
Sept. 15	* at No. 3 LSU L, 6-19 LOUISIANA TECH W, 26-20 [OT]	Sept. 10	* SOUTH CAROLINA	W, 27-14	2020 (8-4	I, 8-2 SEC)   H: 4-1 / A: 3-1 / N: 1-2 / vs.	Ranked: 1-3
Sept. 25 Oct. 1	LOUISIANA TECH W, 26-20 [OT] * at Georgia L, 10-24	Sept. 17	* at No. 20 LSU	L, 20-23	Sept. 26	*at Ole Miss	W, 51-35
0ct. 8	at UAB W, 21-3	Sept. 24	at UMass (at Foxborough)	W, 47-35	0ct. 3	*SOUTH CAROLINA	W, 38-24
Oct. 15	* No. 15 SOUTH CAROLINA L, 12-14	0ct. 8	* AUBURN	L, 14-38	Oct. 10	*at No. 21 Texas A&M	Ĺ, 38-41
Oct. 29	* at Kentucky W, 28-16	Oct. 14	at BYU	L, 21-28 [20T]	Oct. 31	*MISSOURI	W, 41-17
Nov. 5	UT MARTIN W, 55-17	0ct. 22 0ct. 29	* at Kentucky SAMFORD	L, 38-40 W, 56-41	Nov. 7	*vs. No. 5 Georgia (in Jacksonville)	W, 44-28
Nov. 12	* No. 4 ALABAMA L, 7-24	Nov. 5	* No. 7 TEXAS A&M	W, 35-28	Nov. 14	*ARKANSAS	W, 63-35
Nov. 19	* at No. 6 Arkansas (at Little Rock) L, 17-44	Nov. 12	* at No. 1 Alabama	L, 3-51	Nov. 21	*at Vanderbilt	W, 38-17
Nov. 26	* OLE MISS W, 31-3	Nov. 19	* ARKANSAS	L, 42-58	Nov. 28	*KENTUCKY	W, 34-10
Dec. 30	vs. Wake Forest (Music City Bowl - Nashville) W, 23-17	Nov. 26	* at Ole Miss	W, 55-20	Dec. 5 Dec. 12	* at Tennessee LSU	W, 31-19 L, 34-37
2012 (8-5,	4-4 SEC)   H: 6-1 / A: 2-3 / N: 0-1 / vs. Ranked: 0-4	Dec. 26	vs. Miami [Ohio] (St. Petersbi		Dec. 12 Dec. 19	vs. No. 1 Alabama (SECCG in Atlanta)	L, 34-37 L, 46-52
Sept. 1	JACKSON STATE W, 56-9	2017 (0	1 4 4 CFC)   III. E 2 / A. 7 2 / No.	0 0 / us Dankadı 1 7	Dec. 30	vs. No. 6 Oklahoma (Cotton Bowl in Arli	
Sept. 8	* AUBURN W, 28-10	Sept. 2	4, 4-4 SEC)   H: 5-2 / A: 3-2 / N: Charleston Southern	<b>U-U / VS. Kalikeu. 1-5</b> W, 49-0		·	
Sept. 15	at Troy W, 30-24	Sept. 2	at Louisiana Tech	W, 49-0 W, 57-21	rilidi Kdili	kings: No. 13 (AP) / No. 12 (Coaches) / N	0. / (CFP)
Sept. 22	SOUTH ALABAMA W, 30-10	Sept. 16	* No. 12 LSU	W, 37-7	2021 /4 2	2 2 CFC   H- 7 1 / A- 1 1 / N- 0 0 / B	ambada 0 1
Oct. 6	* at Kentucky W, 27-14	Sept. 23	* at No. 11 Georgia	L, 3-31	ZUZI (4-2, Sept. 4	, <b>2-2 SEC)   H: 3-1 / A: 1-1 / N: 0-0 / vs. R</b> * Florida atlantic	W, 35-14
Oct. 13 Oct. 20	* TENNESSEE W, 41-31 MIDDLE TENNESSEE W, 45-3	Sept. 30	* at No. 13 Auburn	L, 10-49	Sept. 4 Sept. 11	at South Florida	w, 33-14 W, 42-20
Oct. 20	* at No. 1 Alabama L, 7-38	0ct. 14	BYU	W, 35-10	Sept. 18	* ALABAMA	L, 29-31
Nov. 3	* No. 16 TEXAS A&M L, 13-38	Oct. 21	* KENTUCKY	W, 45-7	Sept. 25	* TENNESSEE	W, 38-14
Nov. 10	* at No. 9 LSU L, 17-37	Oct. 28	* at Texas A&M	W, 35-14	Oct. 2	* at Kentucky	L, 13-20
Nov. 17	* ARKANSAS W, 45-14	Nov. 4	UMASS	W, 34-23	0ct. 9	* VANDERBILT	W, 42-0
Nov. 24	* at Ole Miss L, 24-41	Nov. 11	* No. 1 ALABAMA	L, 24-31	M	ullen's Record Versus SEC Oppon	ents
Jan. 1	vs. No. 20 Northwestern (Gator Bowl) L, 20-34	Nov. 18	* at Arkansas	W, 28-21 L, 28-31		(Overall / at UF)	
2013 (7-6	3-5 SEC)   H: 5-2 / A: 1-3 / N: 1-1 / vs. Ranked: 0-5	Nov. 23 Final Par	* OLE MISS ıkings: No. 19 (AP) / No. 20 (Coa		٨	labama 0-11/	<b>0-</b> 2
Aug. 31	vs. No. 13 Oklahoma State (in Houston) L, 3-21	i iliai kai	IKIII93. NO. 15 (AF) / NO. 20 (CO	(CIF)		rkansas 6-4/	
Sept. 7	ALCORN STATE W, 51-7	м.	llanta Cituatianal Dagarda	an a Hand Canah		uburn 4-6/	
Sept. 14	* at Auburn L, 20-24		Illen's Situational Records				<u> </u>
Sept. 21	TROY W, 62-7		Home: 58-25 / Away: 35-23 /			eorgia 2-4/	
0ct. 5	* No. 10 LSU L, 26-49		vs. Ranked Opponents:	13-41 16-24		entucky 10-3/	
Oct. 12	BOWLING GREEN W, 21-20		When Ranked: When Unranked:	16-24 6-17		SU 3-9 / lississippi State 1-0 /	
Oct. 24	* KENTUCKY W, 28-22	1	When Leading After 3rd Quarter:			lissouri 3-1/	
Nov. 2 Nov. 9	* at No. 14 South Carolina L, 16-34 * at No. 11 Texas A&M L, 41-51		When Rushing for 225+ Yards:	45-10		le Miss 6-4/	
Nov. 9 Nov. 16	* No. 1 ALABAMA L, 3-20		Games Decided by 7 Points or Les	is: 17-19		outh Carolina 4-2/	3-0
Nov. 10	* at Arkansas (at Little Rock) W, 24-17 [OT]		Games Decided by 3 Points or Les	is: 3-10	Te	ennessee 5-0/	4-0
Nov. 28	* OLE MISS W, 17-10 [0T]		Overtime:	3-2		exas A&M 3-4/	
Dec. 31	vs. Rice (Liberty Bowl - Memphis) W, 44-7	!	Bowl Games:	7-3	V	anderbilt 6-0/	<u>4-U</u>
			16				



# **DEFENSIVE ASSISTANT COACHES**



In-Game: Sideline

#### **Todd Grantham** - Defensive Coordinator (4th season)

- **The Mullen Connection:** defensive coordinator under Mullen at Mississippi State for the 2017 season.
- Developed 44 NFL Draft picks in his collegiate coaching career.
- Coached UF's defense to 65 takeaways in his three seasons, a total which tied for 11th among all FBS teams.
- Coached the Gators to an SEC-leading 49 sacks in 2019 (ranked fifth in FBS), a total which led the league by 12.
- Helped Jonathan Greenard lead the SEC in sacks (9.5) and TFLs (15.5), after which he was a third-round 2020 NFL Draft pick.
- Coached UF to +12 turnover margin in 2018 (tied 7th in FBS).
- Helped defensive end Jachai Polite tie the school record and lead all of FBS with six forced fumbles in 2018. Polite also finished eighth nationally with 11 sacks.
- Other Notable Stints as Defensive Coordinator: Louisville (2014-16), Georgia (2010-13), Cleveland Browns (2005-07)
- From 2014-16, Louisville's defense had 58 interceptions—tied for second most among FBS teams in his three years as DC.
- Louisville also ranked 4th in rushing defense (114.8 yards per game), 7th in third down defense (32.9 percent), and 10th in total defense (321.2 yards per game) among FBS teams.
- From 2010-13, Georgia tied for 9th in passing defense (189.6 yards per game), 14th in total defense (334.1 yards per game).
- Coached 11 seasons in the NFL with the Cowboys (2008-09), Browns (2005-07), Texans (2002-04), and Colts (1999-2001).

#### Grantham's Dramatic Turnaround at Mississippi State

Category Total Defense	'17 Stats 306.3	FBS Rank 10th	'16 Stats 459.1	FBS Rank 110th	Change +100
Pass Defense	174.7	12th	281.5	120th	+108
Rush Defense	131.62	28th	177.5	70th	+42
Scoring Defense	20.9	t-26th	31.8	93rd	+67
Yards Per Play	5.2	40th	6.2	103rd	+53
First Down Defense	13.2	2nd	22.9	98th	+96
Third Down Defense	30.4%	10th	41.1%	79th	+69
<b>Fumbles Forced</b>	17	t-4th	12	t-39th	+35
Sacks Per Game	2.77	t-22nd	1.92	t-75th	+53



In-Game: Sideline

## Wesley McGriff - Secondary (1st season)

- The Mullen Connection: coached against Mullen at Auburn (2016, 2019-21), Ole Miss (2012, 2016-18) and Vanderbilt (2012).
- McGriff coached Auburn defensive backs Noah Igbinoghene (1st rd.) and Daniel Thomas (5th rd.) into 2020 NFL Draft picks.
- Auburn's pass defense improved from No. 7 in the SEC in 2018 (prior to his arrival) to No. 3 during his final season in 2020.
- Coached Ole Miss linebacker Mohamed Sanogo to a 112-tackle season in 2018 -- one of two Rebel defenders to eclipse the 100-tackle threshold over the previous 12 seasons.
- Orchestrated a 2017 Ole Miss defense that saw Breeland Speaks (2nd rd.) and Marquic Haynes (4th rd.) become NFL Draft picks while combining for 14.5 sacks.
- Helped guide Auburn to a Sugar Bowl berth in his lone season as co-defensive coordinator/secondary coach in 2016.
- McGriff's Auburn defense went from the bottom-third of the SEC in 2015 to the top-third of the conference in 2016 in scoring defense, rushing defense and third-down defense.
- Also coached for the New Orleans Saints (2013-15), Miami (2007-10), Baylor (2003-06) and Kentucky (2001-02), among others.



In-Game: Booth

In-Game: Sideline

#### Jules Montinar – Cornerbacks (1st season)

- **The Mullen Connection:** coached against Mullen at Georgia in 2019 and as a GA at Alabama from 2012-13.
- Coached the USF secondary to the second-most interceptions (10) and fifth-best pass defense (229 ypg) in the American Athletic Conference in 2020.
- Helped coach Georgia to a Sugar Bowl victory and 12-2 season while finishing as a top-five team in 2019.
- Improved Texas State's kick return defense from 108th in the nation in 2017 to 14th in the country in 2018.
- Montinar's 2014 James Madison cornerback group led the FCS with four pick-sixes.
- Also coached at Purdue (2011), Lake Erie College (2010), Eastern Kentucky (2008-09) and with the NFL's Cincinnati Bengals (2007-08).

#### Christian Robinson - Linebackers (4th season)

- The Mullen Connection: graduate assistant for Mullen's coaching staff at Mississippi State in 2017.
- Florida linebackers accounted for seven of the top-eight sack leaders for the Gators in 2020.
- Helped David Reese II rank seventh in the SEC with 94 tackles in 2019.
- Coached Vosean Joseph to a career-high and team-leading 93 tackles in 2018; he was a fifth-round pick in the 2019 NFL Draft.
- Previous Coaching Stints (all as a GA): Mississippi State (2017), Ole Miss (2015-16), Georgia (2013-14)
- Worked with the defensive line at 0le Miss, helping Robert Nkemdiche become a 2015 Hornung Finalist, first-team All-American, and 29th overall pick in the 2016 NFL Draft.
- Played 51 games (17 starts) and had 159 tackles as a linebacker at Georgia from 2009-12.

#### **David Turner** - Defensive Line (3rd season)

- **The Mullen Connection:** defensive line coach for Mullen's first season (2009) and three others (2013-15) at Mississippi State.
- UF tied for the SEC lead and tied for seventh nationally with 35 sacks in 2020 while ranking second in the SEC with 73 TFLs.
- Coached Tedarrell Slaton into a fifth-round 2021 NFL Draft Pick.
- Helped defensive linemen account for 19 of UF's SEC-leading 49 sacks in 2019, with three sacks and seven tackles for loss coming from third-round 2020 NFL Draft pick Jabari Zuniga.
- Coached for a combined 18 seasons in the SEC at Texas A&M (2016-17), Mississippi State, Kentucky (2010-12; 1993-94), Alabama (2006), and Vanderbilt (2002-05).
- Helped develop Myles Garrett into the No. 1 overall pick of the 2017 NFL Draft while the run defense coordinator / defensive tackles coach at Texas A&M.
- In his final two seasons at Mississippi State (2014-15), the team piled up 180 tackles for loss and 68 sacks.
- Helped the 2014 Bulldogs to their first 10-win season since 1999 with the nation's No. 1-ranked red zone defense.

In-Game: Sideline

#### **Nick Savage** - Director of Strength & Conditioning (4th season)

- The Mullen Connection: headed Mississippi State's strength program for the final two seasons of Mullen's tenure. Also assisted on the strength staff from 2014-15.
- Gators averaged 3.5 percent loss in body fat Savage's first two months in Gainesville.
- Also worked at Bowling Green (January-May 2013), Ohio State (May 2013-January 2014), Toledo (January 2014-May 2014).

# **OFFENSIVE ASSISTANT COACHES**



In-Game: Sideline

# Tim Brewster - Assistant Head Coach / Tight Ends (2nd season)

- The Mullen Connection: coached receivers under Mullen at Mississipppi State in 2012.
- Coached Kyle Pitts to a record-breaking 2020 season in which he caught 43 passes for 770 yards and 12 TD en route to becoming Florida's second-ever Mackey Award recipient.
- Developed Pitts into the highest-drafted tight end in NFL history (1st round, 4th overall - Atlanta Falcons).
- Discovered Antonio Gates, then a basketball player at Kent State, and developed him during a stint with the Chargers.
- Produced 12 NFL tight ends, including Alge Crumpler.
- Previously coached at North Carolina (2019; 1989-97), Texas A&M (2018), Florida State (2013-17), Minnesota (2007-10), Texas (1998-2001), and the National Football League (2002-07).
- Two-time All-Big Ten selection at Illinois (captained 1983 team, which reached Rose Bowl).



In-Game: Sideline

# **John Hevesy** – Running Game Coordinator / Offensive Line (4th season)

- The Mullen Connection: member of Mullen's coaching staff for entirety of his 9-season tenure at Mississippi State (2009-17). Also worked with Mullen when both were assistants at Florida (2005-08), Utah (2003-04), and Bowling Green (2001-02).
- Coached the offensive line that anchored one of the most-prolific offenses in the nation in 2020, ranking eighth in yards per play (7.28) and ninth in yards per game (509.8)
- Co-coordinated Florida's 2018 offense to its best numbers since 2009 in numerous categories, including rushing offense (213.2 yards per game - 27th in FBS) and rushing average (5.3 yards per carry - tied 18th in FBS).
- From 2009-17, Mississippi State's rushing offense ranked 20th nationally (201.0 yards per game). The Bulldogs ranked 92nd (131.4 yards per game) in the prior 9-year stretch.
- Helped make Mississippi State one of 11 FBS programs to produce six different 1,000-yard rushers from 2009-17.
- Member of Florida's coaching staff for both 2006 and 2008 BCS National Championship Game wins. (Assistant offensive line coach for entire tenure, added tight ends in 2008).
- From 2005-08, UF's rushing offense ranked 21st nationally (185.6 ypg). The four seasons prior, UF was 78th (140.5 ypg).
- Credited with producing 19 NFL Draft picks, inlcuding first-rounders in Florida's Jawaan Taylor (2019), Mike and Maurkice Pouncey, and Mississippi State's Derek Sherrod (2011).



In-Game: Sideline

# Greg Knox – Running Backs / Special Teams Coordinator (4th season)

- The Mullen Connection: member of Mullen's coaching staff for entirety of his 9-season tenure at Mississippi State (2009-17). Knox coached running backs all nine years and took over as special teams coordinator in 2014.
- Coached running backs Dameon Pierce and Malik Davis to 4.7 yards per carry apiece in 2020 with the duo combining for 67 receptions for 752 yards
- Oversaw the development of kicker Evan McPherson, who went on to be selected in the fifth round of the 2020 NFL Draft
- Coached Lamical Perine to a dual-threat season in 2019, which led to his selection in the fourth round of the 2020 NFL Draft.
- Coached third running back duo in Gators history (Perine, Jordan Scarlett 2018) to rush for 775-plus yards in a season.
- Mentored five 1,000-yard running backs at Mississippi State.
- Mississippi State tied for the SEC lead and tied for third nationally in blocked kicks and punts (15) from 2014-17, when Knox was special teams coordinator.



In-Game: Sideline

# **Billy Gonzales** - Passing Game Coordinator / Wide Receivers (4th season)

- The Mullen Connection: member of Mullen's Mississippi State staff from 2013-17 (receivers coach all four seasons, co-OC final three). Also worked with Mullen when both were assistants at UF (2005-08), Utah (2003-04) and Bowling Green (2001-02).
- In 2020, Florida was the only FBS team featuring six players with at least three receiving TD.
- Oversaw the development of first-round NFL Draft pick Kadarius Toney in 2020 as he registered 984 receiving yards with 10 TD.
- Developed the only FBS receiving corps featuring eight pass catchers with 20-plus receptions, 250-plus yards, and a touchdown in 2019.
- Helped 11 different Gators catch a touchdown pass in 2018 (first time since 2009), followed by 10 Gators with a receiving touchdown in 2019.
- Co-coordinated UF's 2018 offense to its best numbers since 2009 in numerous categories, including passing touchdowns (28 - tied 23rd in FBS).
- Notable NFL Receivers Coached: Odell Beckham Jr. LSU -->
  Giants / Browns; Percy Harvin Florida --> Four teams; Jarvis
  Landry LSU --> Dolphins / Browns; Louis Murphy Florida
  --> Five teams
- Coached Mississippi State receivers to 18 100-yard games, and Fred Ross Jr. to a 1.000-yard season in 2015.
- Helped seven Gators become NFL Draft picks as receivers coach from 2005-09, a stint that saw UF win two national titles.
- Helped Utah's 2004 offense rank 3rd nationally (499.8 yards), coaching wide receiver Paris Warren to a 1,000-yard season.
- Coached Eugene Baker to consecutive seasons of 1,200-plus yards at Kent State, including the nation's 3rd-highest total (1,549 yards) in 1997 and 9th-highest total (1,215) in 1996.

#### Garrick McGee - Quarterbacks (1st season)



In-Game: Booth

- The Mullen Connection: coached against Mullen in the SEC during his tenure at Arkansas from 2008-11; McGee and his UAB staff were also invited to Mississippi State campus to talk football with Mullen and his staff during Mullen's tenure with the Bulldogs.
- Transitions into the role of quarterbacks coach in 2021 after serving as a defensive analyst during the 2020 season.
- Served as the head coach at UAB from 2012-13 and as the offensive coordinator at Illinois (2016-17), Louisville (2014-15), Arkansas (2008-11) and Northwestern (2004-07).
- McGee's 2018 Missouri offense ranked 13th nationally in total offense (481.8 ypg) and 18th nationally in scoring (36.6 ppg).
- McGee's Louisville offense averaged 28.7 points per game and 416.1 yards per game in 2015, a year after the Cardinals scored 30+ points eight times and passed for 3,276 yards with McGee as offensive coordinator.
- Helped Arkansas to final rankings of No. 12 in 2010 and No. 5 in 2011 during his two years as offensive coordinator for the Razorbacks.
- McGee's 2011 Arkansas offense led the SEC in total offense and ranked No. 29 nationally at 438.1 yards per game, while scoring 40+ points on six occasions.
- Spent two seasons in the NFL with the Jacksonville Jaguars (2000-01).



#### **#0 JA'QUAVION FRAZIARS**

Receptions: 2 (Vanderbilt, 2021) Receiving Yards: 10 (Vanderbilt, 2021) Receiving TDs: 1 (2x last vs. Vanderbilt, 2021) Long Catch: 7 (at Kentucky, 2021)

#### **#1 JACOB COPELAND**

Receptions: 6 (at Kentucky, 2021) Receiving Yards: 175 (USF, 2021) Receiving TDs: 2 (USF, 2021) Long Catch: 75 (USF, 2021)

Rushes: 2 (Towson, 2019) Rushing Yards: 17 (at Tennessee, 2020) Long Rush: 17 (at Tennessee, 2020)

Kick Returns: 1 (2x last vs. Vanderbilt, 2021) Kick Return Yards: 26 (Idaho, 2018) Kick Return Long: 26 (Idaho, 2018)

#### **#2 KEMORE GAMBLE**

Receptions: 5 (Alabama, 2021) Receiving Yards: 66 (at Vanderbilt, 2020) Receiving TDs: 2 (at Vanderbilt, 2020) Long Catch: 34 (at Vanderbilt, 2020)

#### **#3 XZAVIER HENDERSON**

Receptions: 4 (USF, 2021) Receiving Yards: 68 (USF, 2021) Long Catch: 43 (Arkansas, 2020) Receiving TDs: 1 (2x last vs. USF, 2021)

Punt Returns: 3 (Florida Atlantic, 2021) Punt Return Yards: 50 (Florida Atlantic, 2021) Punt Return Long: 33 (Florida Atlantic, 2021)

#### **#4 JUSTIN SHORTER**

Receptions: 5 (at Vanderbilt, 2020) Receiving Yards: 94 (at Vanderbilt, 2020) Receiving TDs: 1 (3x, last vs. Arkansas, 2020) Long Catch: 46 (at Vanderbilt, 2020)

Kick Returns: 2 (Oklahoma, 2020) Kick Return Yards: 34 (Oklahoma, 2020) Kick Return Long: 18 (Oklahoma, 2020)

#### **#5 EMORY JONES**

Pass Attempts: 31 (at Kentucky, 2021) Pass Completions: 23 (at Kentucky, 2021) Pass Yards: 273 (Vanderbilt, 2021) Passing TDs: 4 (Vanderbilt, 2021) Long Pass: 61 (Vanderbilt, 2021)

Rushes: 19 (Alabama, 2021) Rush Yards: 144 (Tennessee, 2021) Rushing TDs: 3 (Vanderbilt, 2019) Long Rush: 49 (Tennessee, 2021)

#### **OFFENSE CAREER HIGHS**

#### #6 NAY'QUAN WRIGHT

Rushes: 9 (Arkansas, 2020) Rush Yards: 58 (Alabama, 2021) Rushing TDs: 1 (3x, last vs. Tennessee, 2021) Long Rush: 34 (Vanderbilt, 2021)

Receptions: 5 (vs. Kentucky, 2020) Receiving Yards: 71 (Georgia, 2020) Long Catch: 51 (Vanderbilt, 2021)

Kick Returns: 2 (Oklahoma, 2020) Kick Return Yards: 40 (Oklahoma, 2020) Kick Return Long: 25 (Oklahoma, 2020)

#### **#9 KEON ZIPPERER**

Receptions: 4 (2x last vs. Alabama, 2021) Receiving Yards: 51 (Alabama, 2021) Receiving TDs: 2 (Arkansas, 2020) Long Catch: 39 (Georgia, 2020)

Kick Returns: 2 (South Carolina, 2020) Kick Return Yards: 21 (South Carolina, 2020) Kick Return Long: 13 (South Carolina, 2020)

#### **#12 RICK WELLS**

Receptions: 6 (Oklahoma, 2020) Receiving Yards: 43 (Oklahoma, 2020) Long Catch: 24 (UT-Martin, 2019) Receiving TDs: 1 (2x last vs. Tennessee, 2021)

#### **#14 TRENT WHITTEMORE**

Receptions: 4 (2x last at Kentucky, 2021) Receiving Yards: 47 (Oklahoma, 2020) Long Catch: 32 (Vanderbilt, 2021) Receiving TDs: 1 (2x last vs. Vanderbilt, 2021)

Rushes: 1 (Missouri, 2020) Rush Yards: -2 (Missouri, 2020)

Pass Attempts: 1 (Tennessee, 2021) Pass Completions: 1 (Tennessee, 2021) Pass Yards: 13 (Tennessee, 2021) Passing TDs: 1 (Tennessee, 2021) Long Pass: 13 (Tennessee, 2021)

#### **#15 ANTHONY RICHARDSON**

Pass Attempts: 8 (Florida Atlantic, 2021) Pass Completions: 4 (Vanderbilt, 2021) Pass Yards: 152 (USF, 2021) Pass TDs: 2 (USF, 2021) Long Pass: 75 (USF, 2021)

Rushes: 7 (Florida Atlantic, 2021) Rush Yards: 160 (Florida Atlantic, 2021) Rushing TDs: 1 (2x last vs. USF, 2021) Long Rush: 80 (USF, 2021)

#### **#20 MALIK DAVIS**

Rushes: 21 (at Kentucky, 2017) Rush Yards: 124 (Vanderbilt, 2017) Rushing TDs: 2 (Vanderbilt, 2017) Long Rush: 72 (Tennessee, 2017) Receptions: 5 (2x, last vs. LSU) Receiving Yards: 100 (Georgia, 2020) Long Catch: 37 (Georgia, 2020)

Kick Returns: 2 (Tennessee, 2021) Kick Return Yards: 42 (Tennessee, 2021) Kick Return Long: 22 (Tennessee, 2021)

#### **#21 LORENZO LINGARD**

Rushes: 5 (USF, 2021) Rush Yards: 21 (USF, 2021) Long Rush: 13 (Oklahoma, 2020)

Receptions: 1 (Vanderbilt, 2021) Receiving Yards: 9 (Vanderbilt, 2021) Long Catch: 9 (Vanderbilt, 2021)

#### **#23 DEMARKCUS BOWMAN**

Rushes: 6 (Wake Forest, 2020) Rushing Yards: 33 (USF, 2021) Long Rush: 26 (USF, 2021)

#### **#27 DAMEON PIERCE**

Rushes: 15 (Georgia, 2020) Rushing Yards: 87 (2x, last at South Carolina, 2019) Rushing TDs: 2 (3x last vs. Vanderbilt, 2021) Long Rush: 75 (at South Carolina, 2019) Receptions: 5 (Florida Atlantic, 2021)

Receptions: 5 (Florida Atlantic, 2021) Receiving Yards: 61 (Vanderbilt, 2021) Receiving TDs: 1 (3x, last vs. Vanderbilt, 2021) Long Catch: 61 (Vanderbilt, 2021)

#### **#81 DAEJON REYNOLDS**

Receptions: 1 (USF, 2021)

#### **#82 JA'MARKIS WESTON**

Receptions: 3 (Florida Atlantic, 2021) Receiving Yards: 44 (Florida Atlantic, 2021) Long Catch: 36 (Florida Atlantic, 2021)

Kick Returns: 2 (Alabama, 2021) Kick Return Yards: 16 (USF, 2021) Kick Return Long: 16 (USF, 2021)

#### **#85 JORDAN POUNCEY**

Receptions: 1 (Oklahoma, 2020) Receiving Yards: 27 (Oklahoma, 2020) Receiving TDs: 1 (Oklahoma, 2020) Long Catch: 27 (Oklahoma, 2020)

#### **DEFENSE CAREER HIGHS**

#### **#0 TREY DEAN III**

Tackles: 11 (Tennessee, 2021) Forced Fumble: 1 (vs. Miami, 2019)

Fumble Recoveries: 1 (Oklahoma, 2020)

Sacks: 1 (at Tennessee, 2020)

Interceptions: 1 (4x, last vs. Vanderbilt, 2021) Interception Return Yards: 44 (at Florida State, 2018) Interception Return Long: 44 (at Florida State, 2018)

#### #1 BRENTOX COX JR.

Tackles: 8 (at Ole Miss, 2020) Sacks: 1 (5x, last vs. Alabama, 2021) Fumble Recoveries: 1 (Missouri, 2020)

#### **#2 AMARI BURNEY**

Tackles: 10 (Alabama, 2020) Sacks: 1.0 (3x, last at Tennessee, 2020) Fumble Recoveries: 1 (Tennessee, 2019)

Interceptions: 1 (2x, last vs. Georgia, 2020)

#### **#3 JASON MARSHALL JR.**

Tackles: 3 (Tennessee, 2021)

#### **#4 DAVID REESE**

Tackles: 1 (USF, 2021)

#### **#5 KAIIR ELAM**

Tackles: 8 (South Carolina, 2020) Interceptions: 1 (6x last at USF, 2021) Fumble Recoveries: 1 (Oklahoma, 2020)

#### **#6 ZACHARY CARTER**

Tackles: 8 (South Carolina, 2020) Sacks: 3.0 (Florida Atlantic, 2021) Forced Fumbles: 1 (2x last vs. (Florida Atlantic, 2021) Fumble Recoveries: 1 (Arkansas, 2020)

#### **#7 JEREMIAH MOON**

Tackles: 7 (2x last vs. Tennessee, 2021) Sacks: 1.0 (5x, last at USF, 2021) Fumble Recoveries: 1 (2x, last vs. Auburn, 2018)

#### **#8 KHRIS BOGLE**

Tackles: 6 (USF, 2021) Sacks: 1.0 (6x, last vs. Florida Atlantic, 2021) Forced Fumbles: 1 (Oklahoma, 2020)

#### **#9 GERVON DEXTER**

Tackles: 9 (Alabama, 2021) Interceptions: 1 (at Ole Miss, 2020) Sacks: 1.0 (Alabama, 2021)

#### **#10 ANDREW CHATFIELD JR.**

Tackles: 3 (Vanderbilt, 2019) Sacks: 1.0 (2x, last vs. Alabama, 2020)

#### **#11 MOHAMOUD DIABATE**

Tackles: 11 (2x last at Kentucky, 2021) Sacks: 3.0 (Vanderbilt, 2019) Forced Fumbles: 1 (3x, last vs. Oklahoma, 2020) Interceptions: 1 (Kentucky, 2020)

#### **#13 DONOVAN MCMILLON**

Tackles: 2 (3x last vs. Vanderbilt, 2021)

#### **#15 DEREK WINGO**

Tackles: 3 (Vanderbilt, 2021)

#### **#16 TRE'VEZ JOHNSON**

Tackles: 5 (2x last vs. Florida Atlantic, 2021) Sacks: 1 (Florida Atlantic, 2021) Interceptions: 1 (2x last at Kentucky, 2021) Interception Return Yards: 26 (at Kentucky, 2021) Interception Return Long: 26 (at Kentucky, 2021)

#### **#18 DANTE ZANDERS**

Tackles: 4 (USF, 2021) Sacks: 0.5 (Florida Atlantic, 2021)

#### **#19 ELIJAH BLADES**

Tackles: 4 (Clemson, 2019) Sacks: 1 (Clemson, 2019)

#### **#21 DESMOND WATSON**

Tackles: 3 (Florida Atlantic, 2021)

#### **#22 RASHAD TORRENCE II**

Tackles: 15 (Vanderbilt, 2021)

#### **#23 JAYDON HILL**

Tackles: 4 (UT-Martin, 2019)

#### **#24 AVERY HELM**

Tackles: 5 (Vanderbilt, 2021)

#### **#25 ETHAN POUNCEY**

Tackles: 2 (2x last vs. Vanderbilt, 2021)

#### **#26 KAMAR WILCOXSON**

Tackles: 2 (Oklahoma, 2020) Fumble Recoveries: 1 (Missouri, 2020)

#### **#27 JADARRIUS PERKINS**

Tackles: 7 (Vanderbilt, 2021)
Fumble Recoveries: 1 (Coahoma Community College, 2019)

#### **#27 DAMEON PIERCE**

Tackles: 2 (3x, last vs. Missouri, 2020)

#### **#28 TY'RON HOPPER**

Tackles: 7 (2x last vs. Vanderbilt, 2021) Sacks: 0.5 (2x last vs. Vanderbilt, 2021)

#### **#30 DIWUN BLACK**

Tackles: 2 (USF, 2021)

#### **#32 MORDECAI MCDANIEL**

Tackles: 6 (Florida Atlantic, 2021)

#### **#33 PRINCELY UMANMIELEN**

Tackles: 4 (2x last vs. Tennessee, 2021) Sacks: 1.0 (2x last vs. Tennessee, 2021)

#### **#34 LACEDRICK BRUNSON**

Tackles: 6 (Vanderbilt, 2019) Sacks: 1.0 (UT-Martin, 2019)

#### **#37 PATRICK MOORER**

Tackles: 2 (Missouri, 2020)

#### #39 FENLEY GRAHAM JR.

Tackles: 3 (Tennessee, 2021)

#### **#44 DAQUAN NEWKIRK**

Tackles: 6 (2x last vs. Tennessee, 2020) Sacks: 1 (3x last vs. at Kentucky, 2021)

#### **#51 VENTRELL MILLER**

Tackles: 16 (LSU, 2020) Sacks: 2.0 (vs. Miami, 2019) Interceptions: 1 (Idaho, 2018) Interception Return Yards: 82 (Idaho, 2018)

#### **#52 ANTWAUN POWELL**

Tackles: 2 (Vanderbilt, 2021) Sacks: 1.5 (Vanderbilt, 2021)

#### **#55 ANTONIO VALENTINO**

Tackles: 3 (4x last vs. Maryland, 2020) Sacks: 1.5 (Michigan State, 2020)

#### **#91 JUSTUS BOONE**

Tackles: 2 (Vanderbilt, 2021) Sacks: 0.5 (Vanderbilt, 2021)

#### **#92 JALEN LEE**

Tackles: 1 (3x, last vs. Vanderbilt, 2021) Sacks: 1 (Missouri, 2020) Forced Fumbles: 1 (Missouri, 2020)

#### **#95 TYRONE TRUESDELL**

Tackles: 6 (Oregon, 2019) Sacks: 1.5 (Kent State, 2019)

#### **#99 LLOYD SUMMERALL III**

Tackles: 3 (Vanderbilt, 2021) Sacks: 1 (Oklahoma, 2020)

#### SPECIAL TEAMS CAREER HIGHS

#### **#26 JEREMY CRAWSHAW**

Punts: 5 (at Kentucky, 2021)
Punt Yards: 214 (at Kentucky, 2021)
Punt Average: 50.0 (Vanderbilt, 2021)
Punt Long: 69 (Vanderbilt, 2021)
Rushes: 1 (Vanderbilt, 2021)
Rush Yards: 28 (Vanderbilt, 2021)
Long Rush: 28 (Vanderbilt, 2021)

# #47 JACE CHRISTMANN

Field Goal Attempts: 4 (Auburn, 2018) Field Goals Made: 3 (3x last vs. Auburn, 2018) Field Goal Long: 51 (2x last at Kentucky, 2021) Kickoffs: 7 (2x last vs. Vanderbilt, 2021) Kickoff Yards: 439 (Tennessee, 2021) Kickoff Average: 64.2 (Alabama, 2021)

#### #71 CHRIS HOWARD

Field Goal Attempts: 2 (Missouri, 2020) Field Goals Made: 2 (Missouri, 2020) Field Goal Long: 32 (Missouri, 2020) Kickoffs: 8 (Missouri, 2020) Kickoff Yards: 412 (Missouri, 2020) Kickoff Average: 64.0 (Florida Atlantic, 2021)



# **GAME 1 SUMMARY**

#### No. 13 Florida 35. Florida Atlantic 14

Sept. 4 | Ben Hill Griffin Stadium | Gainesville, Fla. Attendance: 86, 840

Score By Quarters	11	2	3	4	Final
Florida (1-0)	14	0	7	14	35
Florida Atlantic (0-1)	0	0	0	14	14

#### Chris Harry's Quick Slant

WHAT HAPPENED: The first packed house at Spurrier/Florida Field in more than 21 months probably left the fans wanting more from the home team's new-look offense, but they settled for a 35-14 victory over Florida Atlantic and a long-awaited night of college-football atmosphere with a crowd of 86,840 celebrating the return of the "Swamp." Quarterback Emory Jones, in his first career start (and tasked with replacing 2020 Heisman Trophy finalist Kyle Trask), accounted for 187 yards of offense and passed for a touchdown. Senior tailback Malik Davis rushed for 102 yards and a score, while classmate Dameon Pierce ran for a couple TDs, as the 13thranked Gators took care of the Owls on a pretty September football night. Jones, the fourth-year junior from LaGrange, Ga., completed 17 of 27 passes for 113 yards, one touchdown and two interceptions (one coming in the end zone), while rushing 10 times for 74 yards. Redshirt freshman backup Anthony Richardson figures to be a topic of conversation this week, after relieving Jones and leading the Gators on two fourth-quarter touchdown drives, the second coming on his electrifying 73-yard run. Richardson, who ducked in for two series in the first half, completed all three of his seven passes for 40 yards and rushed seven times for 160 yards (all but 28 in the second half). He looked really good, but this was Jones' game all the way, though, and he'll come away from it knowing he and the Florida passing game have a lot of work to do after leading the nation in throwing the ball last season at 378.6 yards per game. Defensively, Florida gave up 351 yards and 23 first downs, but forced a pair of turnovers on the way to flirting with the unit's first shutout since 2019 -- and a year after finishing 89th nationally and allowing 30.8 points per game. UF scored on its first possession, with Jones leading an 11-play, 75-yard drive that ended with Pierce scoring on a 2-yard run. A 9-yard Jones-to-Rick Wells scoring toss gave the Gators a two-touchdown cushion in the first period. Pierce added a 3-yard score in the fourth period and Davis dove over for a 1-yard TD midway through the fourth quarter. The Owls staved off a shutout with an eight-play, 67-yard drive ended with a 2-yard scoring run by Johnny Ford. Florida Atlantic quarterback N'Kosi Perry completed 19 of his 33 passes for 261 yards, with his lone TD passing coming with 1:37 left in the game.

WHAT IT MEANS: Florida had a school-record string of 27 consecutive season-opening victories snapped in 2017 when the Gators fell to Michigan 33-17 in Arlington, Texas. They've now won four straight openers, all under Coach Dan Mullen, with the victory over the Owls the first season-opening home win since 2018. UF kicked off the last two seasons away from home, beating Miami 24-20 at Orlando in 2019 and Ole Miss on the road in 2020. The Gators have won 32 straight home openers, dating to 1990.

IN THE SPOTLIGHT: The easy and obvious pick would be Jones vs. Richardson, but Davis had a nice game running the football. Good for him. Davis took a lot of heat (too much, actually) last year for his late fumble at Texas A&M, so to start his fifth-year senior season and answer the call (with runs of 31, 17 and 21 yards in the first half). Davis, with the second 100-yard game of his career, became the first UF back to hit triple-digit rushing in a season opener since Matt Jones had 114 in 2014. On defense, linebacker Jeremiah Moon became the first player in school history to play in six different seasons (2017-22). Moon, who has struggled to stay healthy over his career, was a pass-rushing presence in finishing with six tackles (five in the first half) and a QB hurry.

**STAGGERING STATISTIC:** The communications staff will be sifting through the records this week to find the last time a Florida offense had nearly three time as many rushing yards (400) as passing yards (153) in a game.

**UP NEXT:** The Gators (1-0) will play a rare nonconference road game (against an opponent other than Florida State) when they travel to Tampa to face South Florida (0-1) at Raymond James Stadium. The Bulls, out of the American Athletic Conference, opened the 2021 season Thursday by getting drilled 45-0 at North Carolina State. The game will mark UF's first regular-season game in Tampa since beating Mississippi State 21 there on Sept. 30, 1989, although the Gators have played in Tampa five times since in the Outback Bowl.

Scor	ing Sum	mary	UF	-FAU
1st	11:27	UF	Dameon Pierce 2-yard run (Howard,Chris kick),	7-0
			11 plays, 75 yards, 3:33 TOP	
	1:52	UF	Rick Wells 9-yard pass from Emory Jones (Howard, Chris kick)	14-0
			10 plays, 80 yards, 4:07 TOP	
3rd	6:47	UF	Dameon Pierce 3-yard run (Howard,Chris kick),	21-0
			15 plays, 88 yards, 6:11 TOP	
	7:42	UF	Malik Davis 1-yard run (Howard,Chris kick),	28-0
			7 plays, 73 yards, 2:38 TOP	
	4:27	FAU	Johnny Ford 2-yard run (Shahriari,Aaron kick),	28-7

			8 plays, 68 yards, 3:08 TOP	
	3:43	UF	Anthony Richardson 73-yard run (Christmann, Jace kick),	35-7
			2 plays, 75 yards, 00:44 TOP	
4th	1:37	FAU	Brandon Robinson 13-yard pass from N'Kosi Perry (Shahriari, Aaron kick)	35-14
			6 plays, 75 yards, 2:06 TOP	

#### Individual Statistics

**Passing (C-A-I, Yd, TD) UF** - Emory Jones (17-27-2, 113, 1)

**UF** - Anthony Richardson (3-8-0, 40, 0)

**FAU** - N'Kosi Perry (19-33-0, 261, 1)

**Rushing (Att-Yd, TD) UF** - Anthony Richardson (7-160, 1), Malik Davis (14-107, 1),

Emory Jones (10-75, 0), Dameon Pierce (6-31, 1)

**FAU** - Johnny Ford (10-52, 1), Malcolm Davidson (9-52, 0)

**Receiving (Rec-Yd, TD) UF** - Ja'Markis Weston (3-44, 0), Rick Wells (5-36, 1)

**FAU** - D'Marcus Adams (2-85, 0), Brandon Robinson (4-60, 1), John Mitchell (4-51, 0)

**Leading Tacklers UF** - Ventrell Miller (7 Total, 2 Solo), Zachary Carter (4 Total, 3.0 TFL, 3 Sacks, 1 FF)

**FAU** - Jordan Helm (11 Total, 7 Solo), Teja Young (10 Total, 0.5 TFL, 1 INT)

**Sacks (Yds) UF** - Zachary Carter (3 Sacks, 23 Yards), Tre'Vez Johnson (1 Sack, 6 Yards),

Khris Bogle (1 Sack, 6 Yards), Gervon Dexter (0.5 Sacks), Dante Zanders (0.5 Sacks, 1 Yard)

FAU - N/A

**Fumbles (FF-FR (Yds)) UF** - Zachary Carter (1-0), Gervon Dexter (0-2)

FAU - N/A

Interceptions (Yds) UF - N/A

FAU - Teja Young (1-0), Diashun Moss (1-0)

Team Statistics	UF	FAU	
FIRST DOWNS	26	23	
NET YARDS RUSHING	400	92	
Rushing Attempts	46	37	
NET YARDS PASSING	153	261	
Completions-Attempts-Int	20-35-2	19-33-0	
TOTAL OFFENSE YARDS	553	353	
Total Offense Plays	81	70	
Fumbles: Number-Lost	0-0	2-2	
Penalties: Number-Yards	9-91	6-28	
PUNTS-YARDS	2-98	3-50	
KICKOFFS-YARDS	6-365	2-120	
Punt Returns: Number-Yards-TD	3-50-0	1-1-0	
Kickoff Returns: Number-Yards-TD	1-0-0	3-61-0	
TIME OF POSSESSION	30:13	29:42	
3rd Down Conversions	10 of 16	5 of 12	
4th Down Conversions	1 of 2	0 of 2	
Red-Zone: Scores-Chances	4-6	2-2	
Sacks By: Number-Yards	6-36	0-0	
PAT Kicks: Total-Made	5-5	2-2	
Field Goals: Total-Made	0-0	0-0	
Points Off Turnovers	7	0	

# **GAME 2 SUMMARY**

#### South Florida 20. No. 13 Florida 42

Sept. 11 | Raymond James Stadium | Tampa, Fla. Attendance: 66,646

Score By Quarters	11	2	3	4	Final
Florida (2-0)	14	21	0	7	42
South Florida (0-2)	3	0	10	7	20

#### **Chris Harry's Quick Slant**

WHAT HAPPENED: Dueling quarterbacks Emory Jones and Anthony Richardson accounted for 500 yards and five touchdowns Saturday, as the 13th-ranked Gators used a first-half QB stampede to overwhelm the host Bulls Saturday at Raymond James Stadium. Jones, the fourth-year junior and starter through two games, completed 14 of 22 passes for 156 yards and one touchdown, but also had a pair of second-half interceptions and failed to score after a first-and-goal from the USF 7 early in the fourth quarter. Richardson, the fab redshirt freshman, had the better allaround afternoon, adding another 152 yards and two scores through the air (on just three attempts, all completions), including bombs of 75 and 41 in the first half to help the Gators cruise to a 35-3 lead at intermission, thanks to TDs on five consecutive possessions, and a total-yards advantage of 373-128 through the two periods. The only UF scoring drive of the second half was an 80-yard touchdown run by ... wait for it ... Richardson, who a week ago had a 73-yard touchdown run in the season opener against Florida Atlantic. When the final gun sounded, UF had out-gained USF 666 yards to 283 in what was the Gators' first in-state road game against an opponent other than Florida State or Miami since coming here to play the University of Tampa in 1945. Jones had a 35-yard TD throw to sophomore Xzavier Henderson as well as 11 rushes for 82 yards, including a 33-yard run on an option keeper in the first half. Unfortunately, he also threw those two third-quarter picks that set up the Bulls for 10 points in the period. Richardson fired a 75-yard touchdown to Jacob Copeland on his first snap of the game and later in the second quarter faked a run and dropped to hoist a 41-yard touchdown to Copeland, who caught just one pass for 15 yards last week. He found Copeland again for a 36-yard completion to the USF 7 early in the fourth period, but by-rule had to leave the game after the play because his helmet came off. With Jones back in, the Gators failed to score on the drive. The next Florida score came on Richardson's 80-yard keeper with 10:29 to go in the game. He with four carries for 115 yards and a score before leaving the game after his TD run with what appeared to be a hamstring strain or cramp. Defensively, the Gators gave up some plays here and there, but it was a better showing than a week ago (when FAU tallied 386 yards and a couple TDs). For what it's worth, South Florida outscored Florida 17-7 after intermission.

**WHAT IT MEANS:** The Gators have won their first two games for the third straight season, including one on the road, but now turn their focus to college football's ultimate litmus test next week. Florida Atlantic or USF aren't walking through that door, people. Read on (as if you need to).

**IN THE SPOTLIGHT:** You just know that every Gator fan leaving RJS was weighing in on the Jones vs. Richardson debate. The statistics and big plays speak for themselves, but it only matters what Coach Dan Mullen has to say.

**STAGGERING STATISTIC:** Two weeks into the 2021 campaign, Florida is averaging 359.0 rushing yards per game. We'll see where that number stands after next week. Jammed in those numbers, Richardson has rushed 11 times for 275 yards, which converts to an average of 25.0 per carry.

Scor	ing Sum	mary		<b>UF-USF</b>
1st	11:06	UF	Dameon Pierce 7-yard run (Howard,Chris kick)	7-0
			4 plays, 63 yards, TOP 01:26	
	4:45	USF	Spencer Shrader 25-yard field goal	7-3
			17 plays, 75 yards, TOP 06:16	
	4:34	UF	Jacob Copeland 75-yard pass from Anthony Richardson (Howard	,Chris kick) 14-3
			1 plays, 75 yards, TOP 00:11	
2nd	12:36	UF	Xzavier Henderson 35-yard pass from Emory Jones (Howard	,Chris kick)21-3
			8 plays, 67 yards, TOP 03:36	
	9:18	UF	Jacob Copeland 41-yard pass from Anthony Richardson (Christman	n,Jace kick)28-3
			3 plays, 51 yards, TOP 01:20	
	6:41	UF	Emory Jones 33-yard run (Howard,Chris kick)	35-3
			8 plays, 68 yards, 3:08 TOP	
3rd	9:18	USF	Spencer Shrader 32-yard field goal	35-6
			4 plays, -19 yards, TOP 01:47	
	4:41	USF	Jaren Mangham 1-yard run (Shrader,Spencer kick)	35-13
			5 plays, 43 yards, TOP 01:31	
4th	10:29	UF	Anthony Richardson 80-yard run (Howard,Chris kick)	42-13
			1 plays, 80 yards, TOP 00:14	
	4:22	USF	Jaren Mangham 2-yard run (Shrader,Spencer kick)	42-20
			5 plays, 27 yards, TOP 01:46	

#### **Individual Statistics**

**Passing (C-A-I, Yd, TD) UF** - Emory Jones (14-22-2, 151, 0)

**UF** - Anthony Richardson (3-3-0, 152, 2)

**USF** - Cade Fortin (12-18-1, 91, 0)

**Rushing (Att-Yd, TD) UF** - Anthony Richardson (4-115, 1), Emory Jones (13-81, 1),

Dameon Pierce (5-55, 1)

**USF** - Darrian Felix (13-40, 0), Jaren Mangham (8-29, 2)

**Receiving (Rec-Yd, TD) UF** - Jacob Copeland (5-175, 2), Xzavier Henderson (4-68, 1)

USF - Xavier Weaver (2-68,0)

**Leading Tacklers UF** - Mohamoud Diabate (7 Total, 4 Solo), Khris Bogle (6 Total, 1.0 TFL)

USF - Vincent Davis (8 Total, 7 Solo), Dwayne Boyles (7 Total, 0.5 TFL)

**Sacks (Yds) UF** - Jeremiah Moon (1 Sack, 5 Yards)

**USF** - Blake Green (1 Sack, 8 Yards)

Fumbles (FF-FR (Yds)) UF - N/A

USF - N/A

**Interceptions (Yds) UF** - Kaiir Elam (1-0)

USF - Brock Nichols (1-38), Mekhi LaPointe (1-50)

Team Statistics	UF	USF	
FIRST DOWNS	26	20	
NET YARDS RUSHING	363	95	
Rushing Attempts	44	41	
NET YARDS PASSING	303	188	
Completions-Attempts-Int	17-25-2	17-30-1	
TOTAL OFFENSE YARDS	666	283	
Total Offense Plays	69	71	
Fumbles: Number-Lost	0-0	0-0	
Penalties: Number-Yards	4-45	2-30	
PUNTS-YARDS	3-137	7-278	
KICKOFFS-YARDS	7-432	5-315	
Punt Returns: Number-Yards-TD	0-0-0	2-48-0	
Kickoff Returns: Number-Yards-TD	2-30-0	3-40-0	
TIME OF POSSESSION	30:42	29:18	
3rd Down Conversions	4 of 12	5 of 17	
4th Down Conversions	1 of 3	0 of 2	
Red-Zone: Scores-Chances	1-2	4-4	
Sacks By: Number-Yards	1-5	1-8	
PAT Kicks: Total-Made	6-6	2-2	
Field Goals: Total-Made	0-0	2-2	
Points Off Turnovers	7	10	



# **GAME 3 SUMMARY**

#### No. 11 Florida 29, No. 1 Alabama 31

Sept. 18 | Ben Hill Griffin Stadium | Gainesville, Fla. Attendance: 90,887

Score By Quarters	1	2	3	4	Final
Alabama (3-0)	21	0	7	3	31
Florida (2-1)	3	6	14	6	29

#### Chris Harry's Quick Slant

WHAT HAPPENED: The Gators spotted the top-ranked Crimson Tide three first-quarter touchdowns and an early 18-point lead, then ran out of time during a furious comeback against the reigning national champions Saturday before nearly 91,000 at Spurrier-Florida Field. Bama sophomore quarterback Bryce Young passed for 233 yards and three touchdowns, while tailback Brian Robinson Jr. had a touchdown catch and run, the latter coming late in the third period and proving to be the difference on the scoreboard. For UF, the game fell to fourth-year junior quarterback Emory Jones and only Jones, as fab freshman backup Anthony Richardson, the Southeastern Conference's rushing leader coming in, was ruled out before the game due to a hamstring he pulled on his 80-yard touchdown run in last week's win at South Florida. Jones had an early interception to set up a Bama touchdown, but was up to the task on his way to completing 17 of 27 attempts for 181 yards, plus another 80 rushing yards and a score and leading three consecutive second-half touchdown drives. Young, in his first collegiate start in a true road environment, was unfazed by the deafening din of the "Swamp" and completed 22 of 35 passes, with all three of his TD throws coming in the first quarter on the way to a 21-3 lead. Young had TD tosses of 7, 26 and 7 yards, while UF managed just a 25-yard field goal on its first three series. A 26-yard touchdown run by UF tailback Malik Davis put the Gators in the end zone for the first time, although Chris Howard's point-after attempt was missed, leaving the score 21-9. It would matter. That's where it stood going into the third quarter when the two teams swapped scoring drives, with the Gators tallying a pair of touchdowns, the first on a 3-yard run by Dameon Pierce and the second on a 5-yarder from Jones that that capping a monumental 99-yard drive after a botched kickoff return. In between, Alabama had a 75-yard drive that ended with fourth-down run of three yards by Robinson. The Tide led 28-23 heading into fourth quarter, and upped the lead to eight points with a Will Reichard field goal of 24 yards after the UF defense bowed up on the goal line, keeping the margin at a one-possession game. Jones answer magnificently, moving his team 75 yards in 11 plays in 3:11, hitting a pair of third-down conversion passes, before Pierce sped off the left side for a 17yard touchdown that made the score 31-29 with 3:10 remaining. UF, smarting from the failed PAT in the second quarter, had to go for two and Davis was stuffed. Bama got one first down before punting the ball away with 10 seconds left. Not enough time (and too far to go) for the Gators.

UF senior tailback Malik Davis busts through the Bama defense for a 26-yard touch-down run in the first quarter. (Photo: Chris Kim/UAA Communications) WHAT IT MEANS: With the loss the Gators already are down a game in the SEC East Division standings, but history has taught Florida fans that defeats against West Division opponents definitely can be overcome. UF's job now is to stay in the picture, take care of business, and be in the hunt for the East when the annual Georgia game rolls around.

IN THE SPOTLIGHT: Fans would say Richardson, who didn't even play, but what about that Florida ground game? UF, remember, came into the game leading the nation in rushing yards per game at 381.5, and outgained Alabama 258-91. Of the Gators' 439 yards of total offense (more than a hundred over the Tide's 324), 73.8 percent came on the ground. For Florida, especially when Richardson returns, that's likely the way the offense will go.

**STAGGERING STATISTIC:** Florida went 59-for-59 on extra points last season, mostly courtesy of Evan McPherson, now with the Cincinnati Bengals. Howard made all seven of his attempts in 2020 and was 9-for-9 in '21.

Scori	ng Sum	mary		<b>UF-BAMA</b>
1st	11:21	BAMA	Jase McClellan 7-yard pass from Bryce Young (Reichard,	Will kick) 0-7
			8 plays, 75 yards, TOP 03:39	
	7:08	UF	Chris Howard 25-yard field goal	3-7
			111 plays, 75 yards, TOP 04:08	
	4:14	BAMA	Jahleel Billingsley 26-yard pass from Bryce Young (Reicha	rd,Will kick) 3-14
			7 plays, 75 yards, TOP 02:54	
	0:48	BAMA	Brian Robinson Jr. 7-yard pass from Bryce Young (Reicha	rd,Will kick)3-21
			1 plays, 75 yards, TOP 00:11	
2nd	6:34	UF	Malik Davis 26-yard run (missed PAT)	9-21
			6 plays, 79 yards, TOP 02:11	
3rd	10:20	UF	Dameon Pierce 3-yard run (Howard,Chris kick)	16-21
			10 plays, 75 yards, TOP 04:40	
	4:33	BAMA	Brian Robinson Jr. 3-yard run (Reichard,Will kick)	16-28
			13 plays, 75 yards, TOP 05:47	
	0:29	UF	Emory Jones 5-yard run (Howard,Chris kick)	23-28

			11 plays, 99 yards, TOP 04:04	
4th	9:30	BAMA	Will Reichard 24-yard field goal	23-31
			14 plays, 64 yards, TOP 05:53	
	3:10	UF	Dameon Pierce 17- yard run (2-point conversion no good)	29-31
			11 plays, 75 yards, TOP 06:20	

#### **Individual Statistics**

**Passing (C-A-I, Yd, TD) UF** - Emory Jones (18-28-1, 195, 0)

**BAMA** - Bryce Young (22-35-0, 240, 3)

**Rushing (Att-Yd, TD) UF** - Malik Davis (10-88, 1), Emory Jones (19-76, 1), Nay'Quan Wright (7-58, 0),

Dameon Pierce (7-24, 2)

BAMA - Brian Robinson Jr. (15-78, 1)

**Receiving (Rec-Yd, TD) UF** - Keon Zipperer (4-51, 0)

**BAMA** - Jameson Williams (4-61, 0), John Metchie (6-49, 0), Jase McClellan (4-41, 1)

**Leading Tacklers UF** - Gervon Dexter (9 Total, 1.0 TFL, 1.0 Sacks), Trey Dean (8 Total, 0.5 TFL),

Mohamoud Diabate (8 Total, 0.5 TFL)

**BAMA** - DeMarco Hellams (10 Total, 6 Solo), To'o To'o Henry (9 Total, 3 Solo),

Will Anderson Jr. (7 Total, 4 Solo, 3.5 TFL)

**Sacks (Yds) UF** - Gervon Dexter (1 Sack, 6 Yards), Brenton Cox Jr. (1 Sack, 3 Yards)

**BAMA** - Phidarian Mathis (0.5 Sacks, 1 Yard), Tim Smith (0.5 Sacks, 1 Yard)

Fumbles (FF-FR (Yds)) UF - N/A

BAMA - N/A

Interceptions (Yds) UF - N/A

BAMA - Jalyn Armour-Davis (1-4)

Team Statistics	UF	BAMA
FIRST DOWNS	25	19
NET YARDS RUSHING	246	91
Rushing Attempts	43	28
NET YARDS PASSING	193	240
Completions-Attempts-Int	17-27-1	22-35-0
TOTAL OFFENSE YARDS	439	331
Total Offense Plays	63	70
Fumbles: Number-Lost	0-0	0-0
Penalties: Number-Yards	7-67	11-75
PUNTS-YARDS	2-94	4-170
KICKOFFS-YARDS	6-385	6-381
Punt Returns: Number-Yards-TD	1-2-0	0-0-0
Kickoff Returns: Number-Yards-TD	2-15-0	2-51-0
TIME OF POSSESSION	31:55	28:05
3rd Down Conversions	3 of 12	7 of 13
4th Down Conversions	3 of 4	1 of 1
Red-Zone: Scores-Chances	4-4	4-4
Sacks By: Number-Yards	2-9	1-2
PAT Kicks: Total-Made	2-3	4-4
Field Goals: Total-Made	1-1	1-1
Points Off Turnovers	0	7

# **GAME 4 SUMMARY**

#### No. 11 Florida 38, Tennessee 14

Sept. 25 | Ben Hill Griffin Stadium | Gainesville, Fla.

Attendance: 88,478

Score By Quarters	1	2	3	4	Final
Tennessee (3-1)	7	7	0	0	14
Florida (3-1)	10	7	14	7	38

#### **Chris Harry's Quick Slant**

WHAT HAPPENED: Quarterback Emory Jones passed for 209 yards and a pair of touchdowns and also rushed for a career-high 144 yards, as the 11th-ranked Gators shook off a shaky first half and put away the visiting Volunteers in the second half for a 38-14 Southeastern Conference East Division win Saturday night at Spurrier/ Florida Field. With backup sophomore quarterback and team rushing leader Anthony Richardson again held out of the game to further heal his hamstring injury, Jones completed 21 of his 27 throws with touchdown passes of four yards to Malik Davis on the game's opening drive and nine to Rick Wells late in the third quarter to open up a 17-point lead. On the way, Jones become the first Florida quarterback to throw for 200 yards and rush for 100 in a game since Tim Tebow did it against Florida International in 2009. UF racked up 505 yards of offense, including 283 on the ground, and converted nine of 14 third-down opportunities to beat its SEC East rival for the 16th time in 17 meetings. Tennessee totaled 423 yards, with 221 passing and two touchdowns from senior Hendon Hooker. The Volunteers twice fell behind in the first half, but both times got even or better, tying the game at 7-all on a 47-yard screen pass from Hooker to Tiyon Evans and then on a 75-yard touchdown bomb to JaVonta Payton that gave the visitors a 14-10 lead. UF went back up on the next possession behind Nay'Quan Wright's 23-yard scoring run for a 17-14 lead and had a chance for more late in the half, but wideout Jacob Copeland fumbled at the UT 15 after making a first-down catch. The Gators, though, took the second half kickoff and scored in five plays, with Trent Whittemore catching a lateral and pitching a 13-yard touchdown off the double pass to tight end Kemore Gamble to go up 24-14. After the UF defense turned a promising UT drive away on downs, Jones accounted for all but 16 yards on an eight-play, 70-yard drive that ended with him rolling right and finding Wells for the three-score cushion, at 31-14, with 2:04 to go in the third period. Davis's 9-yard run with 1:39 remaining capped the scoring and gave the home team 28 unanswered points. Tennessee came into the game leading the SEC in run defense (fifth nationally), having allowed just 158 yards (just 52.7 per game) through its first three games. The Vols also were averaging 42.7 points per game.

WHAT IT MEANS: Despite the loss to Alabama last week, all the Gators' preseason goals are still out there, as long as they take care of business in the SEC East. Beating the Vols (and further extending their mastery of UT in the series) was the first step. The next one comes next weekend (read on).

**IN THE SPOTLIGHT:** Jones had the best game of his career in last week's 31-29 loss to No. 1-ranked Alabama. He was better this outing. Anytime you're doing things only Tebow did, well, you're doing something right.

STAGGERING STATISTIC: That's four straight games the Gators have surpassed 200 yards rushing. The last time UF did that was the final four games of the 2018 season against South Carolina (367), Idaho (201), at Florida State (282) and versus Michigan (257) in the Peach Bowl. The last time UF opened a season with at least 200 yards on the ground in the first four games was in 2009, Tebow's final season: Charleston Southern (369), Troy (291), Tennessee (208) and at Kentucky (362). UF's fewest rushing yards this season were the 246 they put up last week against Bama, which also the most surrendered by the Crimson Tide in seven years.

Scor	ing Sum	mary	U	F-TENN
1st	9:20	UF	Malik Davis 4-yard pass from Emory Jones (Christmann, Jac	e kick) 7-0
			10 plays, 66 yards, TOP 04:33	
	7:05	TENN	Tiyon Evans 47-yard pass from Hendon Hooker (McGrath,Cr	nase kick)7-7
			6 plays, 80 yards, TOP 02:05	
	1:07	UF	Jace Christmann 47-yard field goal	10-7
			10 plays, 45 yards, TOP 05:58	
2nd	11:31	TENN	JaVonta Payton 75-yard pass from Hendon Hooker (McGrath,Chase	kick) 10-14
			5 plays, 59 yards, TOP 02:22	
	4:15	UF	Nay'Quan Wright 23-yard run (Christmann, Jace kick)	17-14
			5 plays, 59 yards, TOP 02:22	
3rd	12:21	UF	Kemore Gamble 13-yard pass from Trent Whittemore (Christmann, Jaco	e kick) 24-14
			6 plays, 78 yards, TOP 02:33	
	2:04	UF	Rick Wells 9-yard pass from Emory Jones (Christmann, Jace	kick) 31-14
			8 plays, 70 yards, TOP 04:05	
4th	1:39	UF	Malik Davis 9-yard run (Christmann, Jace kick)	38-14
			12 plays, 80 yards, TOP 06:20	

**Individual Statistics** 

Passing (C-A-I, Yd, TD) UF - Emory Jones (21-27-0, 209, 2)

**TENN** - Hendon Hooker (13-23-0, 221, 2), Joe Milton III (2-8-0, 54, 0)

**Rushing (Att-Yd, TD) UF** - Emory Jones (15-144, 0), Dameon Pierce (8-62, 0)

**TENN** - Jabari Small (11-59, 0), Tiyon Evans (11-50, 0)

**Receiving (Rec-Yd, TD) UF** - Justin Shorter (3-54, 0), Rick Wells (4-39, 1)

**TENN** - JaVonta Payton (2-82, 1), Tiyon Evans (3-71, 1)

**Leading Tacklers UF** - Trey Dean (11 Total, 1.5 TFL, 1 PBU), Mohamoud Diabate (8 Total, 1 QBH)

TENN - Trevon Flowers (15 Total, 6 Solo, 1 OBH), Jeremy Banks (8 Total, 0.5

TFL), Ja'Quain Blakely (5 Total, 1.5 TFL, 1.0 Sacks, 1 QBH)

**Sacks (Yds) UF** - Ty'Ron Hopper (0.5 Sacks), Gervon Dexter (0.5 Sacks, 1 Yard), Princely Umanmielen

(1.0 Sacks, 7 Yards), Zachary Carter (1.0 Sacks, 3 Yards) **TENN** - Ja'Quain Blakely (1.0 Sacks, 2 Yards)

Fumbles (FF-FR (Yds)) UF - Princely Unmanmielen (1-0 (0))

TENN - Alontae Taylor (1-0 (0))

Interceptions (Yds) UF - N/A

TENN - N/A

Team Statistics	UF	TENN
FIRST DOWNS	25	20
NET YARDS RUSHING	283	148
Rushing Attempts	40	37
NET YARDS PASSING	222	275
Completions-Attempts-Int	22-28-0	15-31-0
TOTAL OFFENSE YARDS	505	423
Total Offense Plays	68	68
Fumbles: Number-Lost	1-1	1-0
Penalties: Number-Yards	6-45	10-85
PUNTS-YARDS	3-137	6-259
KICKOFFS-YARDS	7-439	3-190
Punt Returns: Number-Yards-TD	1-5-0	0-0-0
Kickoff Returns: Number-Yards-TD	2-42-0	4-82-0
TIME OF POSSESSION	35:29	24:31
3rd Down Conversions	9 of 14	5 of 13
4th Down Conversions	0 of 1	1 of 2
Red-Zone: Scores-Chances	5-5	0-1
Sacks By: Number-Yards	3-11	1-2
PAT Kicks: Total-Made	5-5	2-2
Field Goals: Total-Made	1-1	0-1
Points Off Turnovers	0	0



# **GAME 5 SUMMARY**

#### No. 10 Florida 13, Kentucky 20

Oct. 2 | Kroger Field | Lexington, Ky.

Attendance: 61,632

Score By Quarters	1	2	3	4	Final
Kentucky (5-0)	7	3	0	3	13
Florida (3-2)	7	0	6	7	20

#### **Chris Harry's Quick Slant**

WHAT HAPPENED: UK linebacker Trevin Wallace returned a blocked field goal 76 yards for the go-ahead score in the third quarter, tailback Chris Rodriguez Jr. had a 9-yard fourth-quarter touchdown run, and the Wildcats, backed by a wild and crazy Kroger Field crowd, upset the 10th-ranked Gators 20-13 Saturday night. Kentucky beat Florida for just the second time in 34 years (and for the first time in Lexington since 1986) despite just 211 yards of total offense. That's because the Gators aided the home team's cause with 15 penalties and a fourth-quarter interception by Emory Jones that led to the Rodriguez touchdown. Even so, UF had a chance to tie the game and force overtime after driving to the UK 5 with a first down inside a minute remaining. But a 4-yard loss on a pass play was followed by a false-start penalty, turning first-and-goal at the 5 into second-and-goal at the 14 with 31 seconds left. On fourth-and-goal from the 8, Jones' pass into the end zone fell incomplete and moments later the field was a sea of Big Blue as police let the fans empty onto the field to celebrate. Jones finished 23 of 31 for 203 yards, one touchdown and the one interception. Offensively, the Gators finished with 382 yards of total offense, including a season-low 171 on the ground. Even the return of backup quarterback Anthony Richardson couldn't help the UF cause. Richardson completed his only pass attempt for eight yards and rushed five times for 25. UK guarterback Will Levis completed just six of 15 passes for 74 yards a touchdown, while Rodriguez, the SEC's rushing leader coming in, carried 19 times for 99 yards and the put-away score. Florida led 10-7 midway into the third quarter and had a great chance to add to the lead after an interception by Tre'Vez Johnson set the Gators up with a first down at the UK 31. The drive, however, went nowhere and Jace Christmann's 48-yard field goal was blocked by defensive lineman Josh Paschal and taken the distance by Wallace to flip the scoreboard in Kentucky's favor at 13-10 (the point-after was blocked). On the Gators' ensuing possession, Jones tried to force a pass to tight end Kemore Gamble, who was double covered. The ball was intercepted by linebacker J.J. Weaver, who returned the play 20 yards to the UF 29. Four plays later, Rodriguez broke free and untouched off the right side for a 9-yard touchdown run and 10-point UK lead with 11:32 to play. A 33-yard field goal by Christmann made it a one-possession game with 6:23 left and set up the frantic final seconds.

WHAT IT MEANS: With the loss, UF tumbled to fifth place in the SEC East Division standings, two games behind No. 2 Georgia, which looked positively dominant in shutting out No. 8 Arkansas 37-0 at home earlier in the day, and two behind Kentucky, which will enter the Associated Press Top 25 next week. In losing to the Wildcats for the second time in four seasons (and just the second time since 1987), the Gators will be down a head-to-head tiebreaker against UK, for whatever that's worth.

IN THE SPOTLIGHT: The Wildcats. They're 5-0 and tied with Georgia for first place in the SEC East. A really, really big night in the Bluegrass State. That's a rarity during football season

STAGGERING STATISTIC: Fifteen Florida penalties for 115 yards, including eight false-start calls. Way too many miscues in a close road game when field position was paramount. Kentucky was flagged four times for 30 yards. UF's penalty yardage equaled more than half of the actual yardage gained by UK's offense. The 13 points equaled the fewest scored by the Gators in Coach Dan Mullen's four seasons.

Scor	ng Sum	mary		UF-UK
1st	7:57	UF	Ja'Quavion Fraziars 7-yard pass from Emory Jones (Christmann, Ja	ce kick) 7-0
			7 plays, 60 yards, TOP 03:08	
	5:19	UK	Wan'Dale Robinson 41-yard pass from Will Levis (Ruffolo, Ma	itt kick)7-7
			5 plays, 75 yards, TOP 02:38	
2nd	5:32	UF	Jace Christmann 51-yard field goal	10-7
			11 plays, 55 yards, TOP 06:14	
3rd	6:36	UK	Trevin Wallace 76-yard blocked field goal return	10-13
			6 plays, 78 yards, TOP 02:33	
4th	11:32	UK	Christopher Rodriguez Jr. 9-yard run (Ruffolo,Matt kick)	10-20
			5 plays, 29 yards, TOP 02:13	
1	6:23	UF	Jace Christmann 33-yard field goal	13-20
			13 plays, 59 yards, TOP 05:09	

**Individual Statistics** 

**Passing (C-A-I, Yd, TD) UF** - Emory Jones (23-31-1, 203, 1)

**UK** - Will Levis (7-17-1, 87, 1)

**Rushing (Att-Yd, TD) UF** - Emory Jones (13-63, 0), Dameon Pierce (8-54, 0)

**UK** - Christopher Rodriguez Jr. (19-99, 1)

**Receiving (Rec-Yd, TD)** UF - Jacob Copeland (6-59, 0), Trent Whittemore (4-36, 0)

**UK** - Wan'Dale Robinson (4-65, 1)

**Leading Tacklers UF** - Mohamoud Diabate (11 Total, 4 Solo), Trey Dean (8 Total, 1 PBU)

UK - DeAndre Square (13 Total, 5 Solo), Jacquez Jones (9 Total, 1 PBU, 1 TFL, 1 QBH)

**Sacks (Yds) UF** - Zachary Carter (1.0 Sacks, 6 Yards), Daquan Newkirk (1.0 Sacks, 7 Yards)

UK - N/A

Fumbles (FF-FR (Yds)) UF - N/A

UK - N/A

**Interceptions (Yds) UF** - Tre'Vez Johnson (1, 26 Yards)

UK - J.J. Weaver (1, 20 Yards)

Team Statistics	UF	UK
FIRST DOWNS	21	13
NET YARDS RUSHING	171	137
Rushing Attempts	39	30
NET YARDS PASSING	211	87
Completions-Attempts-Int	24-32-1	7-17-1
TOTAL OFFENSE YARDS	382	224
Total Offense Plays	71	47
Fumbles: Number-Lost	0-0	0-0
Penalties: Number-Yards	15-115	4-30
PUNTS-YARDS	5-214	6-255
KICKOFFS-YARDS	4-255	4-260
Punt Returns: Number-Yards-TD	1-13-0	1-6-0
Kickoff Returns: Number-Yards-TD	0-0-0	1-25-0
TIME OF POSSESSION	36:18	23:42
3rd Down Conversions	4 of 13	1 of 9
4th Down Conversions	0 of 1	0 of 1
Red-Zone: Scores-Chances	2-3	1-1
Sacks By: Number-Yards	2-13	0-0
PAT Kicks: Total-Made	1-1	2-3
Field Goals: Total-Made	2-3	0-0
Points Off Turnovers	0	13

# **GAME 6 SUMMARY**

#### No. 20 Florida 42, Vanderbilt 0

Oct. 9 | Ben Hill Griffin Stadium | Gainesville, Fla.

Attendance: 86,258

Score By Quarters	1	2	3	4	Final
Vanderbilt (2-4)	0	0	0	0	0
Florida (4-2)	14	7	21	0	42

#### **Chris Harry's Quick Slant**

WHAT HAPPENED: Quarterback Emory Jones threw a career-high four touchdown passes, tailback Dameon Pierce found the end zone three times, and the 20thranked Gators made homecoming bait out of the Commodores in Saturday's game at Spurrier/Florida Field. Jones, the fourth-year junior, completed 14 of 22 passes for 273 yards, including touchdown tosses of five and nine yards in the first, then 61 and 25 to start the second half and kick in the blowout. Pierce, the senior, had a pair of 1-yard scoring runs, but in between was on the receiving end of that 61-yard bomb from Jones. The Gators, looking to bounce back from last week's crushing defeat at Kentucky, scored on the first two drives of the game, but had their momentum stalled for a spell when backup quarterback Anthony Richardson had a turnover and a threeand-out on his scheduled possessions. UF got back on the board with just under four minutes to go in the first half, with Jones rolling left and finding Trent Whittemore for a score and 21-0 lead. The Gators needed barely six minutes of the second half to double that margin on three quick-strike TD drives. A tipped-ball interception by Jones midway through the third guarter set up Vandy at the UF 30 and looked to doom the Gators' quest for a shutout, but Vandy kicker Joseph Bulovas, who missed two field goals in the first half, was wide left for a third time and UF finished the goose egg, the program's first since beating Vanderbilt 56-0 in 2019. Florida finished with 479 yards of total offense, including 181 rushing (the second week in a row with less than 200). Vanderbilt managed just 287 yards, with minus-11 rushing yards in the second half. The Commodores came in ready to throw the football, with quarterback Ken Seals attempting 43 passes before giving way to his backup. Seals completed 22 for 192 yards and two interceptions.

WHAT IT MEANS: Make that eight straight wins over the Commodores, as well as 30 of the last 31 in the series, dating to 1989. The victory kept the Gators in their middling spot in the SEC East Division standings, where they've not only lost control of their destiny but must rely on not one but two teams (Georgia and Kentucky) to collapse.

IN THE SPOTLIGHT: Clearly, UF coach Dan Mullen wanted Jones to get in a rhythm and stay in it, opting to keep his starter in the game (as opposed to letting Richardson finish up) after going up 42-0. Jones had a career-best afternoon. As for Richardson, he got the last two offensive series, behind the backup offensive line, and finished 4 of 6 passing for 25 yards, plus five rushing attempts for 11 yards. Free safety Rashad Torrence II had a game- and career-high 15 tackles, including 1.5 for loss. He was all over edges, finishing Vandy plays. And let's give a shoutout to Pierce, who came into this season with 12 career touchdowns and now has eight in 2021.

STAGGERING STATISTIC: Vanderbilt ran 80 plays for the game, compared to Florida's 62. At halftime, that discrepancy was 49-31, and the Commodores had just 15 fewer yards of total offense (215 to 200) than the Gators. Go figure.

Scori	ng Summ	ary	UF-VAND	Υ
1st	11:16	UF	Dameon Pierce 1-yard run (Christmann, Jace kick) 7-	-0
			8 plays, 78 yards, TOP 02:17	
	5:23	UF	Ja'Quavion Fraziars 5-yard pass from Emory Jones (Christmann, Jace kick) 14-	-0
			7 plays, 49 yards, TOP 02:33	
2nd	3:55	UF	Trent Whittemore 9-yard pass from Emory Jones (Christmann, Jace kick) 21-	-0
			4 plays, 60 yards, TOP 01:09	
3rd	12:07	UF	Dameon Pierce 61-yard pass from Emory Jones (Christmann, Jace kick) 28-	-0
			6 plays, 79 yards, TOP 02:48	
	10:26	UF	Jacob Copeland 25-yard pass from Emory Jones (Christmann, Jace kick) 35	j-0
			2 plays, 72 yards, TOP 00:36	
	8:46	UF	Dameon Pierce 1-yard run (Christmann, Jace kick) 42-	-0
			TOP 00:40	

#### **Individual Statistics**

**Passing (C-A-I, Yd, TD) UF** - Emory Jones (14-22-1, 273, 4); Anthony Richardson (4-6-1, 25, 0)

**VANDY** - Ken Seals (22-43-2, 192, 0)

Rushing (Att-Yd, TD) **UF** - Nay'Quan Wright (7-46, 0), Emory Jones (5-40, 0), Dameon Pierce (7-12, 2)

**VANDY** - Patrick Smith (17-75,0)

**Receiving (Rec-Yd, TD)** UF - Jacob Copeland (5-79, 1), Dameon Pierce (1-61, 1), Nay'Quan Wright (2-57, 0),

Trent Whittemore (3-42, 1)

**VANDY** - Cam Johnson (4-49,0), Devin Boddie (5-49, 0), Will Sheppard (4-45, 0)

**Leading Tacklers** 

**UF** - Rashad Torrence (15 Total, 1.5 TFL), Mohamoud Diabate (9 Total, 1 QBH),

Trey Dean (7 Total, 1 INT, 2 PBU)

**VANDY** - Anfernee Orji (7 Total, 1 QBH), Ethan Barr (6 Total, 1 OBH, 0.5 TFL),

De'Rickey Wright (6 Total, 2 QBH, 2.0 TFL)

Sacks (Yds) **UF** - Antwaun Powell (1.5 Sacks, 12 yards), Ty'Ron Hopper (0.5 Sacks, 3 Yards),

Justus Boone (0.5 Sacks, 1 Yard), Lloyd Summerall (0.5 Sacks, 0 Yards)

VANDY - N/A

Fumbles (FF-FR (Yds)) UF - N/A

VANDY - N/A

Interceptions (Yds) **UF** - Trey Dean (1, 12 Yards), Daguan Newkirk (1-7 Yards)

VANDY - Dashaun Jerkins (1-0 Yards), Elijah McAllister (1, -3 Yards)

Team Statistics	VANDY	UF
FIRST DOWNS	18	<b>OF</b>
NET YARDS RUSHING	88	181
Rushing Attempts	34	34
NET YARDS PASSING	199	298
Completions-Attempts-Int	24-45-2	18-28-2
TOTAL OFFENSE YARDS	287	479
Total Offense Plays	79	62
Fumbles: Number-Lost	0-0	0-0
Penalties: Number-Yards	3-35	8-80
PUNTS-YARDS	6-235	4-200
KICKOFFS-YARDS	1-61	7-406
Punt Returns: Number-Yards-TD	1-10-0	4-26-0
Kickoff Returns: Number-Yards-TD	1-17-0	1-17-0
TIME OF POSSESSION	36:10	23:50
3rd Down Conversions	8 of 20	2 of 9
4th Down Conversions	1 of 3	3 of 3
Red-Zone: Scores-Chances	0-3	4-4
Sacks By: Number-Yards	0-0	3-16
PAT Kicks: Total-Made	0-0	6-6
Field Goals: Total-Made	0-3	0-0
Points Off Turnovers	0	14



# INDIVIDUAL SEASON/CAREER STATISTICS

SEASON CAREER

Rushing	gp att gain loss net avg td Ig avg/g	gp att gain loss net avg td lg avg/g
Jones,E.	gp att gain loss net avg td lg avg/g 6 75 497 19 478 6.4 2 49 79.7	gp att gain loss net avg td lg avg/g 30 167 1043 51 992 5.9 8 49 33.1
Richardson,A.	4 21 313 2 311 14.8 2 80 77.8	8 28 374 2 372 13.3 2 80 46.5
Davis,M.	5 49 295 16 279 5.7 3 31 55.8	39 241 1315 53 1262 5.2 6 72 32.4
Pierce,D.	6 41 243 5 238 5.8 7 20 39.7	43 270 1508 38 1470 5.4 17 75 34.2
Wright,N.	6 36 199 15 184 5.1 1 34 30.7	20 102 451 30 421 4.1 3 34 21.0
Bowman,D.	3 12 74 0 74 6.2 0 26 24.7	3 12 74 0 74 6.2 0 26 24.7
Lingard,L.	6 10 40 0 40 4.0 0 12 6.7	15 15 74 2 72 4.8 0 13 4.8
Crawshaw,J.	6 1 28 0 28 28.0 0 28 4.7	8 1 28 0 28 28.0 0 28 3.5
,		25 1 10 0 10 10.0 0 10 0.4
Wells,R. Total	6 1 10 0 10 10.0 0 10 1.7 6 246 1699 57 1642 6.7 15 80 273.7	25 1 10 0 10 10.0 0 10 0.4
Opponents	6 207 801 150 651 3.1 5 23 108.5	
Passing	gp effic comp-att-int pct yds td lg avg/g	gp effic comp-att-int pct yds td lg avg/g
Jones,E.	6 139.36 107-157-7 68.2 1144 9 61 190.7	30 142.55 162-243-8 66.7 1757 16 61 58.6
Richardson,A.	4 191.67 11-18-1 61.1 225 2 75 56.2	8 195.34 12-20-2 60.0 252 3 75 31.5
Whittemore, T.	6 539.20 1-1-0 100.0 13 1 13 2.2	17 539.20 1-1-0 100.0 13 1 13 0.8
Total	6 146.98 119-176-8 67.6 1382 12 75 230.3	17 333.20 1-1-0 100.0 13 1 10 0.0
Opponents	6 117.33 104-191-4 54.5 1250 7 75 208.3	
Opponents	0 117.33 104-191-4 34.3 1230 7 73 200.3	
Receiving Constant I	gp no. yds avg td lg avg/g	gp no. yds avg td lg avg/g
Copeland, J.	6 21 370 17.6 3 75 61.7	33 66 1094 16.6 8 75 33.2
Wells,R.	6 13 149 11.5 2 26 24.8	25 27 296 11.0 2 26 11.8
Whittemore,T.	6 13 134 10.3 1 32 22.3	17 23 262 11.4 2 32 15.4
Shorter, J.	6 13 116 8.9 0 33 19.3	18 38 384 10.1 3 46 21.3
Henderson,X.	6 11 163 14.8 1 35 27.2	17 20 311 15.6 2 43 18.3
Pierce,D.	6 10 109 10.9 1 61 18.2	43 36 315 8.8 3 61 7.3
Gamble,K.	6 10 74 7.4 1 21 12.3	42 27 292 10.8 4 34 7.0
Wright,N.	6 9 118 13.1 0 51 19.7	20 29 341 11.8 0 51 17.0
Davis,M.	5 6 31 5.2 1 10 6.2	39 53 540 10.2 1 39 13.8
Zipperer,K.	6 5 53 10.6 0 30 8.8	26 19 229 12.1 3 39 8.8
Weston,J.	4 3 44 14.7 0 36 11.0	17 4 57 14.2 0 36 3.4
Fraziars,J.	6 3 17 5.7 2 7 2.8	13 4 21 5.2 2 7 1.6
Lingard,L.	6 1 9 9.0 0 9 1.5	15 1 9 9.0 0 9 0.6
Reynolds,D.	1 1 -5 -5.0 0 0 -5.0	1 1 -5 -5.0 0 0 -5.0
Total	6 119 1382 11.6 12 75 230.3	
Opponents	6 104 1250 12.0 7 75 208.3	
Total Offonso	a playe ruch page total avala	a playe ruch page total avala
Total Offense  Jones,E.	g plays rush pass total avg/g 6 232 478 1144 1622 270.3	g plays rush pass total avg/g 30 410 992 1757 2749 91.6
Richardson.A.		
,		8 48 372 252 624 78.0
Davis,M.	5 49 279 0 279 55.8	39 241 1262 0 1262 32.4
Pierce,D.	6 41 238 0 238 39.7	43 270 1470 0 1470 34.2
Wright,N.	6 36 184 0 184 30.7	20 102 421 0 421 21.0
Bowman,D.	3 12 74 0 74 24.7	3 12 74 0 74 24.7
Lingard,L.	6 10 40 0 40 6.7	15 15 72 0 72 4.8
Crawshaw,J.	6 1 28 0 28 4.7	8 1 28 0 28 3.5
Whittemore,T.	6 1 0 13 13 2.2	17 2 -2 13 11 0.6
Wells,R.	6 1 10 0 10 1.7	25 1 10 0 10 0.4
Total	6 422 1642 1382 3024 504.0	
Opponents	6 398 651 1250 1901 316.8	
	PAT	PAT
Scoring	td fg kick rush rcv pass dxp saf pts	td fg kick rush rcv pass dxp saf pts
Pierce,D.	8 48	20 120
Davis,M.	4 -   - 0-1   24	7 0-1 42
Christmann,J.	- 3-4   14-14   23	- 3-4 14-14 23
Copeland, J.	3 18	8 48
Howard, C.	- 1-1   11-12   14	- 3-3 22-23 31
Wells,R.	2 12	2 12
Fraziars,J.	2 12	2 12
Richardson,A.	2 12	2 12
		_
Jones,E.		
Wright,N.	1 -   6	3 18
Whittemore,T.	1 -   6	2 12
Henderson,X.	1 -   6	2 12
Gamble,K.	1 6	4 24
Total	27 4-5 25-26 0-1 199	
Opponents	13 3-7   12-13   99	
-  -  -  -  -  -  -  -  -  -  -  -  -  -		

**27** 

# INDIVIDUAL SEASON/CAREER STATISTICS

inderson X.         10         92         92         2         33           and popenents         5         63         12.6         0         45           popenents         5         63         12.6         0         45           ck Returns         no.         yds         avg         Id         Ig           wisi, M.         3         56         18.7         0         22           sston, J.         3         11         0.3         0         16           speland, J.         1         17         17.0         0         17           order, J.         1         0         0.0         0         0           tatal         8         104         13.0         0         22           popenents         1         276         19.7         0         30           erceptions         no.         yds         avg         td         1g           an, T.         1         0         0.0         0         0           ank, D.         1         0         0.0         0         0           ank, D.         1         0         0.0         0         0					
10   92   92   0   33     11   10   92   92   0   33     12   10   92   92   0   33     13   10   92   92   0   33     14   10   92   92   0   33     15   10   92   92   0   33     15   10   92   92   0   33     15   10   94   94   94     16   17   17   17   94     17   17   17   17   17     18   17   17   17   17     19   17   17   17   17     10   17   17   17     10   17   17   17     10   17   17   17     10   17   17     10   17   17     10   17   17     10   17   17     10   17   17     10   17     10   17   17     10					
10   92   92   0   33     11   10   92   92   0   33     12   10   92   92   0   33     13   10   92   92   0   33     14   10   92   92   0   33     15   10   92   92   0   33     15   10   92   92   0   33     15   10   94   94   94     16   17   17   17   94     17   17   17   17   17     18   17   17   17   17     19   17   17   17   17     10   17   17   17     10   17   17   17     10   17   17   17     10   17   17     10   17   17     10   17   17     10   17   17     10   17   17     10   17     10   17   17     10	Poturne no vide ava tri la	no.	no. vds	no. vds avg	no. yds avg td
tel 10 92 9.2 0 33 apponents 5 63 12.6 0 45 tel. Returns no. yds awg td lag wisk. M. 3 56 18.7 0 22 aston,J. 3 31 10.3 0 16 peland,J. 1 17 17.0 0 17 order,J. 1 0 0.0 0 tel. B 104 13.0 0 22 apponents 14 276 19.7 0 30 tel. B 104 13.0 0 22 apponents 14 276 19.7 0 30 tel. B 104 13.0 0 0 0 tel. B 104 13.0 0 0 tel. B 104 13.0 0 0 tel. B 104 13.0 0 tel. B 104 13.		10			
1		10	10 32	10 32 3.2	10 52 5.2 0
1					
avis,M.         3         56         18.7         0         22           seton,J.         3         31         10.3         0         16           peland,J.         1         17         17         0         0         0         1           orter,J.         1         0         0.0         0         0         0         2         2         2         2         2         0         1         0 <td>510113 0 00 12.0 0 40</td> <td></td> <td></td> <td></td> <td></td>	510113 0 00 12.0 0 40				
aston,J.     3     31     10.3     0     16       peland,J.     1     17     17     0     0.1     0       onter,J.     1     0     0.0     0     0       tal     8     104     13.0     0     22       poponents     14     276     19.7     0     30       erceptions     no     vds     awg     td     Ig       aan,T.     1     0     0     0     0       wkirk,D.     1     0     0     0     0       hnson,T.     1     26     26.0     0     26       tal     4     26     5.0     26       tal     4     26     5.0     26       tal     4     26     5.0     26       mble Returns     no     vds     awg     td     Ig       van,T.     1     12     120     0     12       wkirk,D.     1     7     7.0     0     7       tal     2     19     9.5     0     12	Returns no. yds avg td Ig	no.	no. yds	no. yds avg	no. yds avg td
ppeland,J. 1 17 17.0 0 17 orter,J. 1 0 0.0 0 0 1 1 1 1 1 1 1 1 1 1 1 1 1	s,M. 3 56 18.7 0 22	4	4 78	4 78 19.5	4 78 19.5 0
1   0   0   0   0   0   0   0   0   0	ton,J. 3 31 10.3 0 16	3	3 31	3 31 10.3	3 31 10.3 0
tal 8 104 13.0 0 22 poponents 14 276 19.7 0 30 erceptions no yds avg td ld am. 1 0 0.0 0 0 0 0 0 0 0 0 0 0 0 0 0 0 0	eland,J. 1 17 17.0 0 17	2	2 43	2 43 21.5	2 43 21.5 0
276 19.7   30   30   30   30   30   30   30   3	ter,J. 1 0 0.0 0 0	3	3 34	3 34 11.3	3 34 11.3 0
Proceedings   Process	8 104 13.0 0 22				
nan,T	onents 14 276 19.7 0 30				
Nam.T.					
wekirk,D.         1         0         0.0         0         0           am,K.         1         0         0         0         0         0         0         0         0         0         0         0         26         0	ceptions no. yds avg td Ig	no.	no. yds	no. yds avg	
am,K. 1 0 0.0 0 0 0 hnson,T. 1 26 26.0 0 26 tal 4 26 6.5 0 26 0 ponents 8 108 13.5 0 50 mble Returns no. yds avg td lg ann,T. 1 12 12.0 0 12 wwirk,D. 1 7 7.0 0 7 tal 2 19 9.5 0 12					4 63 15.8 0
hnson,T.         1         26         26.0         0         26           tal         4         26         6.5         0         26           popenents         8         108         13.5         0         50           mble Returns         no         vds         avg         td         Iq           san,T.         1         12         12.0         0         12           wkirk,D.         1         7         7.0         0         7           tal         2         19         9.5         0         12	n,T. 1 0 0.0 0 0	4	4 63	4 63 15.8	4 b3 15.8 U
tal         4         26         6.5         0         26           opponents         8         108         13.5         0         50           mble Returns         no.         v/ds.         avg.         td.         Ig           san,T.         1         12         12.0         0         12           wwirk,D.         1         7         7.0         0         7           tal         2         19         9.5         0         12		4			
Deponents   8   108   13.5   0   50	kirk,D. 1 0 0.0 0 0	1 6	1 0 6 0	1 0 0.0 6 0 0.0	1 0 0.0 0 6 0 0.0 0
mble Returns   no. yds avg td   lq   lq   lq   lq   lq   lq   lq   l	kirk,D. 1 0 0.0 0 0 n,K. 1 0 0.0 0 0 nson,T. 1 26 26.0 0 26	1	1 0 6 0	1 0 0.0 6 0 0.0	1 0 0.0 0 6 0 0.0 0
ean,T. 1 12 12.0 0 12 ewkirk,D. 1 7 7.0 0 7 tal 2 19 9.5 0 12	kirk,D. 1 0 0.0 0 0 n,K. 1 0 0.0 0 0 nson,T. 1 26 26.0 0 26	1 6	1 0 6 0	1 0 0.0 6 0 0.0	1 0 0.0 0 6 0 0.0 0
ean,T. 1 12 12.0 0 12 ewkirk,D. 1 7 7.0 0 7 tal 2 19 9.5 0 12	kirk,D.     1     0     0.0     0     0       n,K.     1     0     0.0     0     0       alson,T.     1     26     26.0     0     26       I     4     26     6.5     0     26	1 6	1 0 6 0	1 0 0.0 6 0 0.0	1 0 0.0 0 6 0 0.0 0
ewkirk,D. 1 7 7.0 0 7 tal 2 19 9.5 0 12	kirk,D.     1     0     0.0     0     0       n,K.     1     0     0.0     0     0       alson,T.     1     26     26.0     0     26       I     4     26     6.5     0     26	1 6	1 0 6 0	1 0 0.0 6 0 0.0	1 0 0.0 0 6 0 0.0 0
tal 2 19 9.5 0 12	kirk,D.         1         0         0         0         0           N.K.         1         0         0         0         0         0         0         0         1         0         0         0         0         26         0         26         0         26         0         26         0         26         0         26         0         26         0         26         0         26         0         26         0         26         0         26         0         26         0         26         0         26         0         26         0         26         0         26         0         26         0	1 6	1 0 6 0 2 26	1 0 0.0 6 0 0.0 2 26 13.0	1 0 0.0 0 6 0 0.0 0 2 26 13.0 0
	kirk,D.         1         0 </td <td>1 6 2</td> <td>1 0 6 0 2 26</td> <td>1 0 0.0 6 0 0.0 2 26 13.0</td> <td>1 0 0.0 0 6 0 0.0 0 2 26 13.0 0</td>	1 6 2	1 0 6 0 2 26	1 0 0.0 6 0 0.0 2 26 13.0	1 0 0.0 0 6 0 0.0 0 2 26 13.0 0
	kirk,D.         1         0         0.0         26         0         26         0         26         0         26         0         26         0         26         0         26         0         26         0         26         0         26         0         26         0         26         0         26         0         26         0         26         0         26         0         26         0 </td <td>1 6 2</td> <td>1 0 6 0 2 26 no. yds 1 12</td> <td>1 0 0.0 6 0 0.0 2 26 13.0 no. yds avg 1 12 12.0</td> <td>1 0 0.0 0 6 0 0.0 0 2 26 13.0 0</td>	1 6 2	1 0 6 0 2 26 no. yds 1 12	1 0 0.0 6 0 0.0 2 26 13.0 no. yds avg 1 12 12.0	1 0 0.0 0 6 0 0.0 0 2 26 13.0 0
pponents 2 1 0.5 1 4	kirk,D.         1         0         0         0         0         0         N.K.         1         0         0         0         0         0         N.K.         1         0         0         0         0         0         0         0         0         0         0         0         0         0         0         26         0         26         0         26         0         26         0         26         0         26         0         26         0         50         0	1 6 2	1 0 6 0 2 26 no. yds 1 12	1 0 0.0 6 0 0.0 2 26 13.0 no yds avg 1 12 12.0	1 0 0.0 0 6 0 0.0 0 2 26 13.0 0

			SEA	SON							CAREE	R				
All Purpose	g	rush	rcv	pr	kr	ir	total	avg/g	g	rush	rcv	pr	kr	ir	total	avg/g
Jones,E.	6	478	0	0	0	0	478	79.7	30	992	0	0	0	0	992	33.1
Copeland, J.	6	0	370	0	17	0	387	64.5	33	45	1094	0	43	0	1182	35.8
Davis,M.	5	279	31	0	56	0	366	73.2	39	1262	540	0	78	0	1880	48.2
Pierce,D.	6	238	109	0	0	0	347	57.8	43	1470	315	0	0	0	1785	41.5
Richardson,A.	4	311	0	0	0	0	311	77.8	8	372	0	0	0	0	372	46.5
Wright,N.	6	184	118	0	0	0	302	50.3	20	421	341	0	40	0	802	40.1
Henderson,X.	6	0	163	92	0	0	255	42.5	17	0	311	92	0	0	403	23.7
Wells,R.	6	10	149	0	0	0	159	26.5	25	10	296	0	0	0	306	12.2
Whittemore, T.	6	0	134	0	0	0	134	22.3	17	-2	262	0	0	0	260	15.3
Shorter,J.	6	0	116	0	0	0	116	19.3	18	0	384	0	34	0	418	23.2
Weston,J.	4	0	44	0	31	0	75	18.8	17	0	57	0	31	0	88	5.2
Bowman,D.	3	74	0	0	0	0	74	24.7	3	74	0	0	0	0	74	24.7
Gamble,K.	6	0	74	0	0	0	74	12.3	42	0	292	0	0	0	292	7.0
Zipperer,K.	6	0	53	0	0	0	53	8.8	26	0	229	0	21	0	250	9.6
Lingard,L.	6	40	9	0	0	0	49	8.2	15	72	9	0	0	0	81	5.4
Crawshaw.J.	6	28	0	0	0	0	28	4.7	8	28	0	0	0	0	28	3.5
Johnson, T.	6	0	0	0	0	26	26	4.3	18	0	0	0	0	26	26	1.4
Fraziars,J.	6	0	17	0	0	0	17	2.8	13	0	21	0	0	0	21	1.6
Reynolds,D.	1	0	-5	0	0	0	-5	-5.0	1	0	-5	0	0	0	-5	-5.0
Total	6	1642	1382	92	104	26	3246	541.0								
Opponents	6	651	1250	63	276	108	2348	391.3								
Field Goals		a	itt good	d lon	g blk	d			att	good	long	blkd				
Christmann,J.			4 3	3 5	1	1			4	3	51	1				
Howard,C.			1 '	1 2	5	0			3	3	32	0				
Total						1										
Opponents			7 3	3 3	2	0										
Punting				no.			g blk		no.	yds	avg Ig					
Crawshaw,J.					880 46		9 0		21	978	46.6 69	0				
Total				19	880 4	6.3 69	9 0									
Opponents				34 1	1434 42	2.2 6	1 0									
Kickoffs		no.		vg tb					no.	yds	avg tb					
Christmann,J.			1808 54		0				33	1808	54.8 8					
Howard,C.			254 63						17	921	54.2 5	1				
Total		37 2	2062 55	.7 10	1											
			1287 58													

		SE	ASOI	N									C	CARE	ER								
##	Defensive Leaders	qp	ua	а	total	tfl	sack	int p	bu	fr	ff b	blk	qp	ua	а	total	tfl	sack	int p	bu	fr	ff b	olk
11	Diabate,M.	6	13	33	46	0.5							31	53	80	133	12.0	6.0	1	1		3	_
0	Dean,T.	6	14	27	41	2.0	0.5	1	5				43	67	60	127	7.0	3.5	4	12	1	1	
22	Torrence,R.	6	17	16	33	2.5							15	27	31	58	2.5						-
7	Moon,J.	6	13	19	32	2.5	1.0		1				44	53	81	134	13.0	7.0		4	2		1
28	Hopper,T.	6	8	18	26	2.5	1.0		1				21	14	29	43	4.0	1.5		1			
9D	Dexter, Gervon	6	4	20	24	2.0	2.0			2			6	4	20	24	2.0	2.0			2		
2	Burney,A.	6	7	14	21	1.0							38	63	58	121	6.0	3.0	2	5	1		
16	Johnson,T.	6	11	6	17	2.0	1.0	1	2				18	23	9	32	3.0	1.0	2	4			
1C	Cox Jr.,B.	6	6	10	16	3.5	1.5		1				18	27	30	57	13.0	4.5		3	1		
6	Carter,Z.	6	8	8	16	8.0	5.5				1		40	33	58	91	25.5	15.0		6	1	2	2
2P	Perkins,J.	6	5	9	14	0.0			1				6	5	9	14	0.0			1			
32	McDaniel,M.	6	5	8	13	0.0							17	8	9	17	0.0						
44	Newkirk,D.	6	5	8	13	1.5	1.5	1					6	5	8	13	1.5	1.5	1				
8B	Bogle,K.	6	5	8	13	2.0	1.0						30	22	37	59	10.5	7.5		2		1	
24	Helm,A.	6	7	5	12	0.0			3				7	8	5	13	0.0			3			_
3	Marshall Jr.,J.	6	5	6	11	1.0			1				6	5	6	11	1.0			1			
33	Umanmielen,P.	6	6	4	10	1.5	1.5				1		13	7	7	14	3.5	3.5				1	-
34	Brunson,L.	6	3	6	9	0.0							35	15	23	38	3.5	1.0					
51	Miller, V.	2	3	5	8	0.0							38	90	76	166	15.0	7.5	1	5	1		_
5E	Elam,K.	3	4	4	8	0.0		1	3				28	40	18	58	1.0		6	18	1		
18	Zanders,D.	6	2	4	6	0.5	0.5						8	2	4	6	0.5	0.5					_
2W	Watson,D.	6	1	5	6	0.5	0.5						6	1	5	6	0.5	0.5					
55	Valentino, A.	6	3	3	6	1.0							6	3	3	6	1.0						
13	McMillon,D.	6	4	2	6	0.0							6	4	2	6	0.0						
30	Black,D.	5	3	1	4	0.0							5	3	1	4	0.0						_
52	Powell,A.	5	2	2	4	1.5	1.5						7	2	2	4	1.5	1.5					
15	Wingo,D.	6		4	4	0.0							15		6	6	0.5						_
25	Pouncey,E.	4	2	2	4	0.0							4	2	2	4	0.0						
4	Shorter, J.	6	2	2	4	0.0							18	6	3	9	0.0						_
99	Summerall, Lloyd	6		4	4	0.5	0.5						6		4	4	0.5	0.5					
39	Graham,F.	5		3	3	0.0							11	1	3	4	0.0						-
19	Blades,E.	3	2	1	3	0.0			1				3	2	1	3	0.0			1			
91	Boone, Justus	1		2	2	0.5	0.5						1		2	2	0.5	0.5					_
0F	Fraziars,J.	6	2		2	0.0							13	3		3	0.0						
95	Truesdell,T.	6	1	1	2	0.0							6	1	1	2	0.0						_
92	Lee,Jalen	2		1	1	0.0							2		1	1	0.0						
77	White,E.	6	1		1	0.0							18	1		1	0.0						
9	Zipperer,K.	6	1		1	0.0							26	1		1	0.0						
82	Weston,J.	4	1		1	0.0							17	2		2	0.0						_
12	Wells,R.	6	1		1	0.0							25	1		1	0.0						
3H	Henderson, X.	6	1		1	0.0							17	1		1	0.0						
27	Pierce,D.	6	1		1	0.0							43	11	5	16	0.0						
20	Davis,M.	5	1		1	0.0							39	2		2	0.0						Ξ.
26	Crawshaw,J.	6		1	1	0.0							8		1	1	0.0						
	Total	6	180	272	452	37	20	4	19	2	2	_											
	Opponents	6	221	252	473	30	3	8	20	1	1	1											



# **GAME-BY-GAME STARTERS**

# Offense

Game	LT	LG	C	RG	RT	QB	RB	TE	WR	WR	UTIL
Florida Atlantic	R. Gouraige	E. White	K. Eguakun	S. Reese	J. Delance	E. Jones	M. Davis	K. Gamble	J. Copeland	J. Shorter	T. Whittemore (WR)
at South Florida	R. Gouraige	E. White	K. Eguakun	S. Reese	J. Delance	E. Jones	M. Davis	K. Gamble	J. Copeland	J. Shorter	T. Whittemore (WR)
Alabama	R. Gouraige	E. White	K. Eguakun	S. Reese	J. Delance	E. Jones	M. Davis	K. Gamble	J. Copeland	J. Shorter	T. Whittemore (WR)
Tennessee	R. Gouraige	E. White	K. Eguakun	J. Braun	J. Delance	E. Jones	M. Davis	K. Gamble	J. Copeland	J. Shorter	T. Whittemore (WR)
at Kentucky	R. Gouraige	E. White	K. Eguakun	J. Braun	J. Delance	E. Jones	M. Davis	K. Gamble	J. Copeland	J. Shorter	T. Whittemore(WR)
Vanderbilt	M. Tarquin	E. White	K. Eguakun	S. Reese	J. Delance	E. Jones	D. Pierce	K. Gamble	J. Copeland	J. Shorter	T. Whittemore(WR)
-+ I CII											

at LSU

vs. Georgia

at South Carolina

Samford

at Missouri

Florida State

# Defense

Game	DE	NT	DT	BUCK	LB	LB	CB	CB	SS	FS	<u>Star</u>
Florida Atlantic	Z. Carter	A. Valentino	D. Newkirk	B. Cox Jr.	V. Miller	J. Moon	K. Elam	A. Helm	M. McDaniel	R. Torrence	T. Johnson
at South Florida	Z. Carter	A. Valentino	D. Newkirk	B. Cox Jr.	V. Miller	J. Moon	K. Elam	A. Helm	T. Dean III	R. Torrence	T. Johnson
Alabama	Z. Carter	A. Valentino	D. Newkirk	B. Cox Jr.	M. Diabate	J. Moon	K. Elam	A. Helm	T. Dean III	R. Torrence	T. Johnson
Tennessee	Z. Carter	G. Dexter	D. Newkirk	B. Cox Jr.	M. Diabate	J. Moon	J. Marshall Jr.	A. Helm	T. Dean III	R. Torrence	T. Johnson
at Kentucky	Z. Carter	G. Dexter	D. Newkirk	B. Cox Jr.	M. Diabate	J. Moon	J. Marshall Jr.	A. Helm	T. Dean III	R. Torrence	T. Johnson
Vanderbilt	Z. Carter	G. Dexter	D. Newkirk	B. Cox Jr.	M. Diabate	J. Moon	J. Marshall Jr.	A. Helm	T. Dean III	R. Torrence	T. Johnson
at LSU											
vs Coordia											

vs. Georgia

at South Carolina

Samford

at Missouri

Florida State

# **CAREER STARTS**

<u>Offense</u>	2021	2020	2019	2018	2017	Total	<u>Streak</u>	<u>Defense</u>	2021	2020	2019	2018	2017	Total	<u>Streak</u>
Jean Delance, OL	6	12	13	-	-	31	31	Ventrell Miller, LB	2	10	11	-	-	23	-
Richard Gouraige, OL	5	12	5	-	_	22	21	Jeremiah Moon, LB	6	4	8	4	5	27	6
Jacob Copeland, WR	6	11	_	_	_	17	6	Trey Dean III, CB	5	1	6	9	-	21	5
Stewart Reese, OL	4	11	_	_	_	15	1	Kaiir Elam, DB	5	12	5	-	-	20	- 17
•	1						1	Zachary Carter, DL	6	11	Z	-	-	19	13
Dameon Pierce, RB	- 1	10	-	-	-	10	ı	Brenton Cox Jr., DL	6	12	-	-	-	18	18
Malik Davis, RB	5	2	-	-	2	9	5	Amari Burney, LB	-	4	3	-	-	7	-
Kemore Gamble, TE	6	4	-	-	-	9	7	Mohamoud Diabate, LB	4	6	1	-	-	11	4
Rick Wells	_	1	_	_	_	1	-	Jaydon Hill, DB	-	5	-	-	-	5	-
Justin Shorter	6	1				7	7	Khris Bogle, DL	-	4	-	-	-	4	-
	U		-	-	-	1	1	Rashad Torrence II, DB	6	3	-	-	-	9	6
Xzavier Henderson	-	1	-	-	-	1	-	Gervon Dexter, DL	3	2	-	-	-	5	3
Josh Braun, OL	2	1	-	-	-	3	2	Tre'Vez Johnson	6	-	-	-	-	6	6
Ethan White, OL	6	-	1	-	-	7	6	Avery Helm	6	-	-	-	-	6	6
Emory Jones, QB	6	-	-	-	-	6	6	Mordecai McDaniel	2	-	-	-	-	2	2
Trent Whittemore, WR	6	-	-	-	-	6	6	Daquan Newkirk	6	-	-	-	-	6	6
Kingsley Eguakun C	6	-	-	-	-	6	6	Antonio Valentino	3	-	-	-	-	3	-
Michael Tarquin	1	-	-	-	-	1	1								

# FLORIDA GATORS.COM

# **TAKEAWAYS**

<b>Opponent</b> Florida Atlantic	<b>Takeaway</b> Gervon Dexter FUMBLE RECOVERY Gervon Dexter FUMBLE RECOVERY	<b>Quarter</b> 1 4	0:05 10:20	<b>Yard-Line</b> Florida 41 Florida 27	Result No Return No Return	Result of Drive Interception Malik Davis 20-yard touchdown rush
at South Florida	Kaiir Elam INTERCEPTION	2	8:01	South Florida 36	No Return	Emory Jones 33-yard touchdown rush
Alabama						
Tennessee						
at Kentucky	Tre'Vez Johnson INTERCEPTION	3	9:12	Kentucky 20	26 yards	Field goal blocked
Vanderbilt	Daquan Newkirk INTERCEPTION Trey Dean INTERCEPTION	2	5:04 9:26	Florida 40 Vanderbilt 26	7-yards 12-yards	T. Whittemore 9-yard reception touchdown D. Pierce 1-yard rush touchdown
TOTAL	6 Takeaways (4 Interceptions and 2	fumble recov	veries)		4 Touchdowns, O Field	Goals 28 points

# **TURNOVERS**

Opponent	Takeaway	Quarter	Time	Yard-Line	Result	Result of Drive
Florida Atlantic	Diashun Moss INTERCEPTION	2	12:06	Florida Atlantic 20	No return	Turnover on Downs
	Teja Young INTERCEPTION	3	0:46	Florida Atlantic 43	No return	Punt
at South Florida	Mekhi LaPointe INTERCEPTION	3	11:05	Florida 10	50-yard	S. Shrader 32-yard field goal
	Brock Nichols INTERCEPTION	3	6:12	Florida 43	38-yard	J. Mangham 1-yard touchdown rush
Alabama	Jalyn Armour-Davis INTERCEPTION	l 1	3:12	Florida 38	4-yard	B. Robinson Jr. 7-yard touchdown reception
Tennessee	Aaron Beasley FORCED RECOVERY	2	3:16	Tennessee 15	No return	C. McGrath missed field goal
at Kentucky	J.J. Weaver INTERCEPTION	4	13:45	FLORIDA 29	20-YARD	C. Rodriguez Jr. 9-yard touchdown rush
Vanderbilt	Elijah McAllister INTERCEPTION	1	4:09	Vanderbilt 40	Loss 3-yard	J. Bulovas missed field goal
	Dashaun Jerkins INTERCEPTION	3	4:03	Florida 13	No return	J. Bulovas missed field goal
TOTAL	9 Turnovers (8 Interceptions, 1 fumble	recovery)			3 Touchdowns, 1 Fiel	ld Goal 24 points
	(				2	

6	TOTAL TURNOVERS	9
1	Fourth Quarter	1
2	Third Quarter	4
3	Second Half Turnovers	5
2	Second Quarter	2
1	First Quarter	2
3	First Half Turnovers	4
	3 1 2 3 2 1	1 First Quarter 2 Second Quarter 3 Second Half Turnovers 2 Third Quarter 1 Fourth Quarter

**TURNOVER MARGIN** -0.66



# **EXPLOSIVE PLAYS**

## Runs 10+ Yards (52 runs for 953 yards / 18.3 avg)

<u>Yards</u>	Player	Opponent
73 (TD)	Anthony Richardson	Florida Atlantic
31	Malik Davis	Florida Atlantic
26	Anthony Richardson	Florida Atlantic
23	Emory Jones	Florida Atlantic
22	Anthony Richardson	Florida Atlantic
21	Malik Davis	Florida Atlantic
20	Anthony Richardson	Florida Atlantic
17	Malik Davis	Florida Atlantic
15	Demarkcus Bowman	Florida Atlantic
13	Emory Jones	Florida Atlantic
11	Anthony Richardson	Florida Atlantic
10	Emory Jones	Florida Atlantic
10	Emory Jones	Florida Atlantic
80 (TD)	Anthony Richardson	South Florida
33 (TD)	Emory Jones	South Florida
26	Demarkcus Bowman	South Florida
20	Dameon Pierce	South Florida
18	Anthony Richardson	South Florida
16	Dameon Pierce	South Florida
12	Lorenzo Lingard	South Florida
11	Dameon Pierce	South Florida
11	Emory Jones	South Florida
30	Nay'Quan Wright	Alabama
26 (TD)	Malik Davis	Alabama
20	Malik Davis	Alabama
16	Nay'Quan Wright	Alabama
15	Malik Davis	Alabama
14	Emory Jones	Alabama
11	Emory Jones	Alabama
11	Nay'Quan Wright	_ Alabama
49	Emory Jones	Tennessee
24	Emory Jones	Tennessee
23 (TD)	Nay'Quan Wright	Tennessee
14	Dameon Pierce	Tennessee
14	Dameon Pierce	Tennessee
13	Emory Jones	Tennessee
12	Emory Jones	Tennessee
11	Emory Jones	Tennessee
11	Dameon Pierce	Tennessee
10 16	Malik Davis	Tennessee
13	Emory Jones Dameon Pierce	Kentucky
13	Dameon Pierce	Kentucky Kentucky
13	Dameon Pierce	Kentucky
11	Anthony Richardson	Kentucky
	•	•
10 34	Emory Jones	Kentucky
28	Nay'Quan Wright Jeremy Crawshaw	Vanderbilt Vanderbilt
16	Emory Jones	Vandervilt
11	Emory Jones	Vanderbilt
11	Demarkcus Bowman	Vanderbilt
10	Rick Wells	Vanderbilt

# Receptions 20+ Yards (16 catches for 591 yards/ 36.9 avg)

<u>Yards</u>	Player	Opponent
76 (TD) 41 (TD) 36 35 (TD) 20 26 21 33 22 61 (TD) 51 47 32	Ja'Markis Weston Jacob Copeland Jacob Copeland Jacob Copeland Jacob Copeland Xzavier Henderson Rick Wells Keon Zipperer Rick Wells Kemore Gamble Justin Shorter Xzavier Henderson Dameon Pierce Nay'Quan Wright Jacob Copeland Trent Whittemore	Florida Atlantic South Florida South Florida South Florida South Florida South Florida Alabama Alabama Alabama Tennessee Kentucky Vanderbilt Vanderbilt Vanderbilt
25 (TD)	Jacob Copeland	Vanderbilt

# Kickoff Returns 30+ Yards (0 returns for 0 yards)

<u>Yards</u>	Player	Opponent
	eturns 20+ Yards rns for 33 yards)	
<b>Yards</b>	Player	Opponent
33	Xzavier Henderson	Florida Atlantic
	ive Returns 20+ Yards rns for 26 yards)	
<b>Yards</b>	Player	Opponent
26	Tre'Vez Johnson	Kentucky

## **Opponent Big Plays**

TOTAL	36 for 829 yards / 23.0 avg
Defensive Returns (20+)	1 for 76 yards
Punt Returns (20+)	0 for 0 yards
Kick Returns (30+)	0 for 0 yards
Receiving (20+)	15 for 499 yards
Runs (10+)	20 for 254 yards

# FLORIDA GATORS. COM

## 100-YARD GAMES

100-Ya	rd Rushi	ng Game	S
2021	2020	2010	

Player	2021	2020	2019	2018	Career
Davis	1	-	-	-	2
Jones	1	-	-	-	1
Richardson	2	-	-	-	2
TOTALS	4	-	-	-	5

#### **100-Yard Receiving Games**

Player	2021	2020	2019	2018	Career
Copeland	1	1	-	-	2
Davis	-	1	-	-	1
ZIATOT	1	7	-	-	3

## 200-YARD GAMES

#### **200-Yard Passing Games**

Player	2021	2020	2019	2018	Career
Jones	3	-	-	-	3
TOTALS	3	-	-	-	3

## **300-YARD GAMES**

#### **300-Yard Passing Games**

Player	2021	2020	2019	2018	Career
-	-	-	-	-	-
TOTALS	-	-	-	-	-

# **NON-OFFENSIVE TDs**

#### FLORIDA - 0

n/a

#### **OPPONENTS - 1**

Kentucky - J. Paschal Blocked field goal - 76-yard touchdown

# RED ZONE

	FLORIDA							Fai	led	
	<u>Opponent</u>	No.	TDs	FG	Score Pct.	TD Pct.	TO	Downs	EOH	MFG
	Florida Atlantic	6	4	0	66.7%	66.7%	1	1	0	0
	at South Florida	2	1	0	50%	50%	1	0	0	0
	Alabama	4	3	1	100%	75%	0	0	0	0
	Tennessee	5	4	1	100%	100%	0	0	0	0
	at Kentucky	3	1	1	66.7%	33.3%	0	0	1	0
	Vanderbilt	4	4	0	100%	100%	0	0	0	0
_	at LSU									
	vs. Georgia									
	at South Carolina									
	Samford									
	at Missouri									
	Florida State									
r 7										
3	TOTAL	24	17	3	83%	71%	2	1	1	0
	OPPONENTS							Fai	iled	
	<u>Opponent</u>	No.	TDs	FG	Score Pct.	TD Pct.	TO	Downs	EOH	MFG
	Florida Atlantic	2	2	0	100%	100%	0	0	0	0

OPPONENTS							Fai	iled	
<u>Opponent</u>	No.	TDs	FG	Score Pct.	TD Pct.	TO	Downs	EOH	MFG
Florida Atlantic	2	2	0	100%	100%	0	0	0	0
at South Florida	4	2	2	100%	50%	0	0	0	0
Alabama	4	3	1	100%	75%	0	0	0	0
Tennessee	1	0	0	0%	0%	0	0	1	0
at Kentucky	1	1	0	100%	100%	0	0	0	0
Vanderbilt	3	0	0	0%	0%	0	1	0	2
at LSU									
vs. Georgia									
at South Carolina									
Samford									
at Missouri									
Florida State									

TO: Turnover; Downs: Turnover on Downs; EOH: End of Half/Game; MFG: Missed/Blocked Field Goal

61.5%

84.6%

3

# **EFFICIENCY TOTALS**

13

TOTAL

Team	1st Downs	Rush	Pass	Pen.	3rd Down Conv.	3rd Att.	3rd Down Pct.	4th Down Conv.	4th Att.	4th Down Pct.		
FLORIDA	142	69	64	9	33	76	43.4%	7	13	53.8%		
<b>Opponents</b>	114	41	56	17	31	84	36.9%	3	11	27.2%		
In 2020	In 2020 (through first six games)											
FLORIDA	162	48	100	14	36	69	52.1%	4	6	66.6%		
Opponents	132	57	68	7	35	83	42.1%	8	13	61.5%		

# **EFFICIENCY VS. SEC OPPONENTS**

Team	1st Downs	Rush	Pass	Pen.	3rd Down Conv.	3rd Att.	3rd Down Pct.	4th Down Conv.	4th Att.	4th Down Pct.		
FLORIDA	90	39	44	7	19	48	39.5%	5	8	62.5%		
<b>Opponents</b>	71	28	34	9	21	55	38.1%	3	7	42.8%		
In 2020	In 2020 vs. SEC (through four SEC games)											
FLORIDA	97	26	60	9	20	41	48.7%	3	3	100%		
<b>Opponents</b>	102	41	55	6	30	61	49.1%	7	9	77.7%		
					70							

**32** 



# SPECIAL TEAMS TACKLES

Player	UA	A	II
Diwun Black	3	1	4
Lacedrick Brunson	2	3	5
Fenley Graham	0	3	3
Dameon Pierce	1	0	1
Ja'Markis Weston	1	0	1
Ventrell Milller	0	1	1
David Reese	1	0	1
Dante Zanders	1	0	1
Justin Shorter	0	2	2
Ty'Ron Hopper	0	1	1
Derek Wingo	0	1	1
Mohamoud Diabate	1	0	1
Ja'Quavion Fraziars	2	0	2

# FLORIDA DRIVES SUPERLATIVES

**Total TD Drive Time:** 75:25 **Total Offensive TD:** 22 Average TD Time: 3:26 **Shortest TD Drive (Yards):** 3 plays, 30 yards, Vanderbilt Longest TD Drive (Yards): 11 plays, 99 yards, Alabama **Shortest TD Drive (Time):** 0:11, South Florida Longest TD Drive (Time): 6:20, Tennessee **Shortest TD Drive (Plays):** 1, South Florida Longest TD Drive (Plays): 15, Florida Atlantic

# **FIELD POSITION**

	FLORIDA	Opponents
Drives Started	73	70
Average Starting Field Position	Own 28	0wn 27
Times Started Inside Own 20	14	16
Drives Started in Opponent Territory	3	9

# **WEEKLY LEADERS**

FLOI	RID	Α
------	-----	---

Opponent	Rushes	<b>Rush Yards</b>	Receptions	<b>Receiving Yards</b>	Tackles	Tackles for Loss	Sacks
Florida Atlantic	14 - M. Davis	160 - A. Richardson	5 - R. Wells/D. Pierce	44 - J. Weston	7 - V. Miller	3.0 - Z. Carter	3.0 - Z. Carter
at South Florida	13 - E. Jones	115 - A. Richardson	5 - J. Copeland	175 - J. Copeland	7 - M. Diabate	2.5 - Z. Carter	1.0 - J. Moon
Alabama	19 - E. Jones	88 - M. Davis	5 - K. Gamble	51 - K. Zipperer	9 - G. Dexter	1.0 - Dexter/Cox Jr./Johnson/Valentino	1.0 - Dexter/Cox Jr.
Tennessee	15 - E. Jones	147 - E. Jones	4 - R. Wells	54 - J. Shorter	11 - T. Dean III	2.5 - B. Cox Jr. 1.0	- Carter/Umanmielen
at Kentucky	13 - E. Jones	63 - E. Jones	6 - J. Copeland	59 - J. Copeland	11 - M. Diabate	1.0 - Newkirk/Carter/Burney/Diabate	1.0 - Newkirk/Carter
Vanderbilt	7 - N. Wright	46 - N. Wright	5 - J. Copeland	79 - J. Copeland	15 - R. Torrence	1.5 - Torrence/Powell	1.5 - A. Powell

at LSU

vs. Georgia

at South Carolina

Samford

at Missouri

Florida State

## OPPONENTS

<b>Team</b> Florida Atlantic	<b>Rushes</b> 10 - J. Ford	<b>Rush Yards</b> 52 - J. Ford	<b>Receptions</b> 4 - B. Robinson	<b>Receiving Yards</b> 85 - D. Adams	<b>Tackles</b> 11 - J. Helm	<b>Tackles for Loss</b> 1.0 - C. Jones	Sacks -
at South Florida	13 - D. Felix	42 - D. Felix	4 - L. Williams	68 - X. Weaver	8 - V. Davis	2.0 - B. Green	1.0 - B. Green
Alabama Tennessee	15 - B. Robinson Jr. 13 - H. Hendon	78 - B. Robinson Jr. 60 - J. Small	6 - J. Metchie 3 - Evans/Jones Jr.	61 - J. Williams 72 - J. Payton	10 - D. Hellams 15 - T. Flowers	3.5 - W. Anderson Jr. 1.5 - J. Blakely	.05 - Mathis/Smith 1.0 - J. Blakely
at Kentucky	19- C. Rodriguez Jr.	99 - C. Rodriguez Jr	4 - W. Robinson	65 - W. Robinson	13 - D. Square	2.5 - J. Paschal	-
Vanderbilt	17 - P. Smith	76 - P. Smith	5 - D. Boddie	49 - Boddie/Johnson	7 - A. Orji	2.0 - D. Wright	-

at LSU

vs. Georgia

at South Carolina

Samford

at Missouri

Florida State

# FLORIDA GATORS.COM

# **FLORIDA SCORING DRIVES**

<b>Opponent</b>	Score	Plays	Yards	TOP	Qtr.	Obtained (Spot)	Scoring Play
Florida Atlanti	c TD	11	75	3:33	1	Kickoff (Own 25)	Dameon Pierce 2-yard run
	TD	10	80	4:07	1	Punt (0wn 20)	Rick Wells 9-yard reception from Emory Jones
	TD	15	88	6:11	3	Punt (0wn 12)	Dameon Pierce 3-yard run
	TD	7	73	2:38	4	Fumble Recovery (Own	27) Malik Davis 1-yard run
	TD	2	75	0:44	4	Kickoff (Own 10)	Anthony Richardson 73-yard run
South Florida	TD	4	63	1:26	1	Punt (0wn 37)	Dameon Pierce 7-yard run
	TD	1	75	0:11	1	Kickoff (0wn 25)	Jacob Copland 75-yard reception from Anthony Richardson
	TD	8	67	3:36	2	Turnover on Downs (Own	33) Xzavier Henderson 35-yard reception from Emory Jones
	TD	6	80	2:37	2	Punt (0wn 20)	Jacob Copland 41-yard reception from Anthony Richardson
	TD	3	51	1:20	2	Interception (0wn 49	·
	TD	1	80	0:14	4	Punt (0wn 20)	Anthony Richardson 80-yard run
Alabama	FG	11	75	7:08	1	Kickoff (Own 25)	Chris Howard 25-yard Field Goal
	TD	6	79	2:11	2	Punt (Own 21)	Malik Davis 26-yard run
	TD	10	75	4:40	3	Kickoff (Own 25)	Dameon Pierce 3-yard run
	TD	11	99	4:04	3	Kickoff (0wn 1)	Emory Jones 5-yard run
	TD	11	75	6:20	4	Kickoff (Own 25)	Dameon Pierce 17-yard run
Tennessee	TD	10	65	4:33	1	Punt (0wn 34)	Malik Davis 4-yard reception from Emory Jones
	FG	10	45	5:58	1	Kickoff (0wn 25)	Jace Christmann 47-yard field goal
	TD	5	59	2:22	2	Punt (0wn 41)	Nay'Quan Wright 23-yard run
	TD	6	78	2:33	3	Kickoff (0wn 22)	Kemore Gamble 13-yard reception from Trent Whittemroe
	TD	8	70	4:05	3	Turnover on Downs (0w	·
	TD	12	80	6:20	4	Punt (0wn 20)	Malik Davis 9-yard run
Kentucky	TD	7	60	3:08	1	Punt (0wn 40)	J. Fraziars 7-yard reception from E. Jones
	FG	11	65	6:14	2	Punt (0wn 12)	Jace Christmann 51-yard field goal
	FG	13	59	5:09	4	Kickoff (Own 25)	Jace Christmann 33-yard field goal
Vanderbilt	TD	8	78	2:17	1	Punt (Own 22)	Dameon Pierece 1-yard run
	TD	7	49	2:33	1	Turnover on Downs (Van	
	TD	4	60	1:09	2	Interception (Own 40	
	TD	6	79	2:48	3	Kickoff (Own 21)	Dameon Pierce 61-yard reception from E. Jones
	TD	2	72	0:36	3	Punt (0wn 28)	Jacob Copeland 25-yard reception from E. Jones
	TD	3	30	0:40	3	Interception (Van. 30	Dameon Pierece 1-yard run

Plays	s Pei	<i>Drive</i>	
FLORIDA			
<b>Opponent</b>	Plays	Drives	Avg.
Florida Atlantic	81	12	6.8
at South Florida	69	15	4.6
Alabama	71	10	7.1
Tennessee	68	10	6.8
at Kentucky	71	12	5.9
Vanderbilt	62	14	4.4
at LSU			
vs. Georgia			
at South Carolin	a		
Samford			
at Missouri			
Florida State			
TOTAL	422	73	5.7
ODDONENTS			
OPPONENTS			
<u>Opponent</u>		Drives	Avg.
<b>Opponent</b> Florida Atlantic	70	11	5.0
<b>Opponent</b> Florida Atlantic at South Florida	70 71	11 14	5.0 4.0
<b>Opponent</b> Florida Atlantic at South Florida Alabama	70 71 63	11 14 10	5.0 4.0 5.3
Opponent Florida Atlantic at South Florida Alabama Tennessee	70 71 63 68	11 14 10 11	5.0 4.0 5.3 6.2
Opponent Florida Atlantic at South Florida Alabama Tennessee at Kentucky	70 71 63 68 47	11 14 10 11 11	5.0 4.0 5.3 6.2 4.3
Opponent Florida Atlantic at South Florida Alabama Tennessee at Kentucky Vanderbilt	70 71 63 68	11 14 10 11	5.0 4.0 5.3 6.2
Opponent Florida Atlantic at South Florida Alabama Tennessee at Kentucky Vanderbilt at LSU	70 71 63 68 47	11 14 10 11 11	5.0 4.0 5.3 6.2 4.3
Opponent Florida Atlantic at South Florida Alabama Tennessee at Kentucky Vanderbilt at LSU vs. Georgia	70 71 63 68 47 79	11 14 10 11 11	5.0 4.0 5.3 6.2 4.3
Opponent Florida Atlantic at South Florida Alabama Tennessee at Kentucky Vanderbilt at LSU vs. Georgia at South Carolin	70 71 63 68 47 79	11 14 10 11 11	5.0 4.0 5.3 6.2 4.3
Opponent Florida Atlantic at South Florida Alabama Tennessee at Kentucky Vanderbilt at LSU vs. Georgia at South Carolin Samford	70 71 63 68 47 79	11 14 10 11 11	5.0 4.0 5.3 6.2 4.3
Opponent Florida Atlantic at South Florida Alabama Tennessee at Kentucky Vanderbilt at LSU vs. Georgia at South Carolin	70 71 63 68 47 79	11 14 10 11 11	5.0 4.0 5.3 6.2 4.3

#### 398 5.6 Offensive Touchdown Breakdown

70

TOTAL

<u>Yards</u>	# of TD	# of TD Drives
1-10	15	-
11-20	1	-
21-30	3	1
31-40	2	-
41-50	1	1
51-60	1	4
61-70	1	4
71-80	3	15
81-90	-	1
91-99	-	1

TOP	TD Drives	<b>Plays on TD Drives</b>
0:01-0:30	2	2
0:31-1:00	3	7
1:01-1:30	3	6
1:31-2:00	-	-
2:01-3:00	7	51
3:01-4:00	2	26
4:01-5:00	5	49
5:01-6:00	-	-
6:01-7:00	3	38
7:01+	-	-
OT TO		



# **OPPONENT SCORING DRIVES**

<b>Opponent</b>	Score	Plays	Net Yards	TOP	Quarter	Obtained (Spot Acquired)	Scoring Play
Florida Atlantic	TD	8	68	3:08	4	Kickoff (Own 32)	Johnny Ford 2-yard run
	TD	6	75	2:06	4	Kichoff (Own 25)	Brandon Robinson 13-yard reception from N'Kosi Perry
South Florida	FG	17	75	6:16	1	Kickoff (Own 17)	Spencer Shrader 25-Yard Field Goal
	FG	4	-19	1:47	3	Interception (0wn 45)	Spencer Shrader 32-Yard Field Goal
	TD	5	43	1:31	3	Interception (UF 43)	Jaren Mangham 1-yard run
	TD	5	27	1:46	4	Punt (UF 27)	Jaren Mangham 2-yard run
Alabama	TD	8	75	3:39	1	Kickoff (Own25)	Jas McClellan 7-yard reception from Bryce Young
	TD	7	75	2:54	1	Kickoff (Own 25)	Jahleel Billingsley 26-yard reception from Bryce Young
	TD	7	38	2:24	1	Interception (UF 38)	Brian Robinson Jr. 7-yard reception from Bryce Young
	TD	13	75	5:47	3	Kickoff (Own 25)	Brian Robinson Jr. 3-yard run
	FG	14	64	5:53	4	Kickoff (Own 30)	Will Reichard 24-yard Field Goal
Tennessee	TD	6	80	2:05	1	Kickoff (Own 20)	Tiyon Evans 47-yard reception from Hendon Hooker
	TD	4	89	1:17	2	Punt (Own 11)	JaVonta Payton 75-yard reception from Hendon Hooker
Kentucky	TD	5	75	2:38	1	Kickoff (Own 25)	W. Robinson 41-yard reception from W. Levis
	TD	0	76	0	3	Blocked Field Goal	T. Wallace 76-yard blocked FG return
	TD	5	29	2:13	4	Interception (UF 29)	C. Rodriguez 9-yard rush
Vanderbilt	-	-	-	-	-	-	-

# **DEPTH CHART**

#### **OFFENSE**

	WR
1	Jacob Copeland
	6-0 • 202 • R-JR
3	Xzavier Henderson
	6-3 • 195 • SO

	LT		LG
76	Richard Gouraige	77	Ethan White
	6-5 • 312 • R-JR		6-5 • 319 • JR
54	<b>Gerald Mincey</b>	74	Will Harrod
	6-6 • 320 • R-FR		6-5 • 325 • R-SO

	C
65	Kingsley Eguaku
	6-4 • 303 • R-S0
67	Richie Leonard
	6-2 • 310 • R-FR

	RG
51	Stewart Reese
	6-6 • 345 • GR
72	Josh Braun
	6-6-342-50

	1/1
56	Jean Delance
	6-5 • 307 • R-SR
70	Michael Tarquin
	6-5 • 302 • R-SO

	WR
ļ	Justin Shorter
	6-5 • 228 • R-JR

**82** Ja'Markis Weston 6-3 • 215 • R-S0

	TE
2	Kemore Gamble
	6-4 • 243 • R-SR
9	Keon Zipperer

6-3 • 242 • JR

33

18

	QB
5	Emory Jones
	6-2 • 211 • R-JR

6-2 • 211 • R-JR **27 Dar 15 Anthony Richardson** 5-10 6-4 • 236 • R-FR

27 Dameon Pierce 5-10 • 215 • SR -or-

5-10 • 207 • R-SR **6 Nay'Quan Wright**5-9 • 196 • R-S0

20 Malik Davis

WR
14 Trent Whittemore

6-4 • 211 • R-S0

12 Rick Wells
6-1 • 200 • R-SR

#### **DEFENSE**

	СВ
5	Kaiir Elam
	6-2 • 196 • JR
3	Jason Marshall Jr
	6-0 • 191 • FR

End		Nose
Zachary Carter	55	Antonio Valentin
6-4 • 285 • R-SR		6-3 • 312 • R-SR
Princely Umanmielen	9	<b>Gervon Dexter</b>
6-4 • 260 • SO		6-6 • 303 • SO
-or-		
Dante Zanders		
6-5 • 291 • R-JR		

44	Daquan Newkirk
	6-3 • 308 • R-SR
92	Jalen Lee
	6-2 • 305 • SO

Tackle

	Buck
1	Brenton Cox Jr.
	6-4 • 253 • R-JR
	-or-
7	Jeremiah Moon
	6-5 • 245 • R-SR
8	Khris Bogle
	6-4 • 242 • JR

	СВ
24	Avery Helm
	6-1 • 180 • R-FR
25	Ethan Pouncey
	6-1 • 175 • R-Fr

	LB		LB
11	Mohamoud Diabate	e 2	Amari Burney
	6-3 • 227 • JR		6-2 • 239 • SR
28	Ty'Ron Hopper		-or-
	6-2 • 228 • R-SO	7	Jeremiah Moon
			6-5 • 245 • R-SR
		28	Ty'Ron Hopper
			6-2 • 228 • R-SO

	Free Safety		Strong Safety
22	Rashad Torrence II	0	Trey Dean III
	6-0 • 205 • 50		6-3 • 206 • SR
13	Donovan McMillon	32	Mordecai McDaniel
	6-1 • 197 • FR		6-1 • 191 • \$0

	6-1 • 182 • JR			
	SPECIAL '	TEAN	4S	
71	Chris Howard	6-1	212	R-SR
47	Jace Christmann	6-1	200	GR
71	Chris Howard	6-1	212	R-SR
47	Jace Christmann	6-1	200	GR
26	Jeremy Crawshaw	6-4	193	R-FR
47	Jace Christmann	6-1	200	GR
45	Marco Ortiz	6-4	233	R-JR
42	Rocco Underwood	6-3	229	FR
26	Jeremy Crawshaw	6-4	193	R-FR
47	Jace Christmann	6-1	200	GR
1	Jacob Copeland	6-0	202	R-JR
82	Ja'Markis Weston	6-3	215	R-SO
3	Xzavier Henderson	6-3	195	SO
5	Kaiir Elam	6-2	196	JR
1	Jacob Copeland	6-0	202	R-JR
	47 71 47 26 47 45 42 26 47 1 82 3 5	SPECIAL  71 Chris Howard  47 Jace Christmann  71 Chris Howard  48 Jace Christmann  49 Jace Christmann  40 Jeremy Crawshaw  41 Jace Christmann  42 Rocco Underwood  43 Jeremy Crawshaw  44 Jace Christmann  45 Jace Christmann  46 Jeremy Crawshaw  47 Jace Christmann  48 Jace Christmann  49 Jace Christmann  40 Jace Christmann  41 Jacob Copeland  42 Ja'Markis Weston  43 Xzavier Henderson  44 Kaiir Elam	SPECIAL TEAN	SPECIAL TEAMS           71         Chris Howard         6-1         212           47         Jace Christmann         6-1         200           71         Chris Howard         6-1         212           47         Jace Christmann         6-1         200           26         Jeremy Crawshaw         6-4         193           47         Jace Christmann         6-1         200           45         Marco Ortiz         6-4         233           42         Rocco Underwood         6-3         229           26         Jeremy Crawshaw         6-4         193           47         Jace Christmann         6-1         200           1         Jacob Copeland         6-0         202           82         Ja'Markis Weston         6-3         215           3         Xzavier Henderson         6-3         195           5         Kaiir Elam         6-2         196

Star

16 Tre'vez Johnson
5-11 • 192 • \$0

27 Jadarrius Perkins



### **2021 FLORIDA GATORS ROSTER**

0	Doon III Troy	S	##	Name	Pos	Ht	Wt	Cl	Ехр	Hometown	High School/Previous School
0	Dean III, Trey Fraziars, Ja'Quavion	S WR	95	Alonso, Lucas	DL	6-2	272	RFR	SQ	Miami	Westminster Christian School
1	Copeland, Jacob	WR	18	Anders, Jack	ATH	6-1	203	RSO	SQ	Germantown, Md.	Northwest
1	Cox Jr., Brenton	OLB	58	Barber, Austin	0L	6-6	312	FR	HS	Jacksonville, Fla.	Trinity Christian Academy
2	Burney, Amari	LB	36	Barnes, Cornelius	ATH	6-0	172	FR	HS	Tallahassee, Fla.	Godby
2	Gamble, Kemore	TE	44	Becar, Brandon	ATH	6-2	239	RSR	SQ	Green Cove Springs, Fla.	Fleming / Davidson College
3	Henderson, Xzavier	WR	30	Black, Diwun	LB	6-3	228	JR	TR	Forest, Miss.	Mississippi Gulf Coast CC
3	Marshall Jr., Jason	CB	50	Boateng, Kaleb	0L	6-4	285	RS0	TR	Fort Lauderdale, Fla.	Fort Lauderdale / Clemson
4	Reese, David Shorter, Justin	OLB WR	8	Bogle, Khris	OLB	6-4	242	JR	2L	Fort Lauderdale, Fla.	Cardinal Gibbons
5	Elam, Kaiir	CB	91	Boone, Justus	DL	6-4	252	FR	HS	Sumter, S.C.	Sumter HS
5	Jones, Emory	QB	36	Borders, Chief	LB	6-4	241	FR	HS	Chicago	Heard County (Ga.)
6	Carter, Zachary	DL	23	Bowman, Demarkcus	RB	5-10	193	RFR	TR	Lakeland, Fla.	Lakeland / Clemson
6	Wright, Nay'Quan	RB	46	Brady, Jack	ATH	5-11	189	RS0	SQ	Tallahassee, Fla.	Bolles School
7	Moon, Jeremiah	OLB	72	Braun, Josh	0L	6-6	342	SO	1L	Live Oak, Fla.	Suwannee
8	Bogle, Khris	OLB	34	Brunson, Lacedrick	LB	6-2	229	RSR	2L	Miami	Miami Jackson
8	Del Rio-Wilson, Carlos	QB	88	Burke, Marcus	WR	6-4	187	FR	HS	Jacksonville, FL	Trinity Christian Academy
9	Dexter, Gervon	DL	2	Burney, Amari	LB	6-2	239	SR	3L	St. Petersburg, Fla	Calvary Christian
9 11	Zipperer, Keon Diabate, Mohamoud	TE LB	6	Carter, Zachary	DL	6-4	285	RSR	3L	Tampa, Fla.	Hillsborough
11	Kitna, Jalen	OB	47	Christmann, Jace	K	6-1	200	GR	TR	Houston	Memorial/Mississippi State
12	Wells, Rick	WR	79	Clem, Hayden	0L	6-2	290	FR	HS	Maitland, Fla.	Winter Park
13	Engel, Kyle	ATH	20	Collier Jr., Corey	S	6-1	176	FR	HS	Miami	Miami Palmetto
13	McMillon, Donovan	S	1	Copeland, Jacob	WR	6-0	202	RJR	2L	Pensacola, Fla.	Escambia
14	Whittemore, Trent	WR	1	Cox Jr., Brenton	OLB	6-4	253	RJR	1L	Stockbridge, Ga.	Stockbridge/Georgia
15	Richardson, Anthony	QB	26	Crawshaw, Jeremy	P	6-4	193	RFR	SQ	New South Wales, Australia	ProKick Australia
15	Wingo, Derek	LB	33	Cross, Daniel	ATH	6-0	178	RJR	SQ	Orlando, Fla.	East River
16	Johnson, Tre'vez	S	57	Crozier, Coleman	ATH	5-11	203	RJR	SQ	Plantation. Fla.	St. Thomas Aquinas
17	Williams, Scooby	LB	20	Davis, Malik	RB	5-10	207	RSR	3L	Tampa, Fla.	Jesuit Jesuit
18	Anders, Jack	ATH	0	Dean III, Trey	S	6-3	206	SR	3L	Hampton, Ga.	Dutchtown
18	Zanders, Dante	DL	8	Del Rio-Wilson, Carlos	QB	6-2	225	FR	HS	Atlanta	Cartersville
20 20	Collier Jr., Corey Davis, Malik	S RB	56	Delance, Jean	0L	6-5	307	RSR	2L	Mesquite, Texas	North Mestique / University of Texas
21	Lingard, Lorenzo	RB	31	DeMichele, Chase	ATH	6-0	186	RJR	SQ	Gainesville, Fla.	Gainesville/Santa Fe College
21	Watson, Desmond	DL	9	Dexter, Gervon	DL	6-6	303	SO	1L	Lake Wales, Fla.	Lake Wales
22	Jackson, Kahleil	ATH	11	Diabate, Mohamoud	LB	6-3	227	JR	2L	Auburn, Ala.	Auburn HS
22	Torrence II, Rashad	S	65	Eguakun, Kingsley	0L	6-4	303	RSO	1L	Jacksonville, Fla.	Sandalwood
23	Bowman, Demarkcus	RB	5	Elam, Kaiir	CB	6-2	196	JR	2L	Riviera Beach, Fla.	Benjamin
23	Hill, Jaydon	CB	<u>3</u> 84	Elksnis, Nick	TE	6-6	243	FR	HS	Jacksonville, Fla.	Episcopal
24	Helm, Avery	CB	13	Engel, Kyle	ATH	6-0	190	RSO	SQ	Fort Lauderdale, Fla.	St. Thomas Aquinas
25	Pouncey, Ethan	CB	0	Fraziars, Ja'Quavion	WR	6-3	220	S0	1L	Dunnellon, Fla.	Dunnellon
26 26	Crawshaw, Jeremy Wilcoxson, Kamar	P S	96	Freeman, Travis	ATH	5-11	192	RSO	SQ	Lakewood Ranch, Fla.	Lakewood Ranch
27	Perkins, Jadarrius	CB	2	Gamble, Kemore	TE	6-4	243	RSR	3L	Miami	Miami Southridge
27	Pierce, Dameon	RB	<u>2</u> 54	Goods, Lamar	DL	6-2	332	RFR	SQ	Fort McMurray, Canada	St. Thomas More
28	Hopper, Ty'Ron	LB	76	Gouraige, Richard	OL.	6-5	312	RJR	2L	Tampa, Fla.	Cambridge Christian
29	Ricks, Isaac	ATH	39		S	5-9	171	RFR	SQ	Lakeland, Fla.	Lakeland
30	Black, Diwun	LB	74	Graham, Fenley Harrod, Will	0L	6-5	325	RSO	3Q 1L	Clinton, Md.	National Christian Academy
30	Spierto, Taylor	ATH	24	Helm, Avery	CB	6-1			SQ	181	,
31	DeMichele, Chase	ATH	_				174	RFR		Missouri City, Texas	Fort Bend Marshall
31	Young, Jordan	CB	3	Henderson, Xzavier Hill, Jaydon	WR CB	6-3	195	SO	1L	Miami Huntsville, Ala.	Columbus
32	McDaniel, Mordecai	S	23	<u> </u>		6-0	182	JR RSO	2L		Bob Jones
33 33	Cross, Daniel Umanmielen, Princely	ATH DL	<u>28</u> 71	Hopper, Ty'Ron		6-2	228		SQ	Alpharetta, Ga. Ponte Vedra Beach, Fla.	Roswell Ponta Vadra
34	Brunson, Lacedrick	LB		Howard, Chris	K	6-1	212	RSR	SQ		Ponte Vedra
35	Mitchell, Dakota	DB	66	Humphries, Jaelin Jackson, Kahleil	DL	6-3	328 210	RSO RFR	SQ SQ	Lawrenceville, Ga.	Mountain View Hawthorne
35	Sawyer, William	ATH	22 85	Jackson, Kanieli Johnson, Kevin	ATH	6-3 5-10	199		SQ SQ	Hawthorne, Fla.	
36	Barnes, Cornelius	ATH	85 16	Johnson, Kevin Johnson, Tre'vez	ATH			RJR SO		Columbus, N.J. Jacksonville, Fla.	IMG Academy (Fla.) / Syracuse Bartram Trail
36	Borders, Chief	LB			S	5-11	192				
37	Moorer, Patrick	CB	5	Jones, Emory	QB	6-2	211	RJR	2L	LaGrange, Ga.	Heard County
37	Waxman, Tyler	ATH	38	Joseph, Carlson	RB	5-10	194	RFR	HS	Pompano Beach, Fla.	American Heritage
38	Joseph, Carlson	RB	48	Keeter, Noah	OLB	6-5	225	RSO_	SQ	Gainesville, Fla.	Buchholz / UCLA
38	Rackley, Cahron	ATH	11	Kitna, Jalen	QB	6-4	210	FR	HS	Tacoma, Wa.	Burleson (Texas)
39	Graham, Fenley	S P	92	Lee, Jalen	DL	6-2	305	SO	SQ	Watson, La.	Live Oak
40 42	Watkins, Jacob Underwood, Rocco	LS	67	Leonard, Richie	0L	6-2	310	RFR	SQ	Cocoa, Fla.	Cocoa High School
42	Sutton, Nicolas	DB	21	Lingard, Lorenzo	RB	6-0	203	RJR	1L	Orange City, Fla.	University / Miami
44	Sacton, Medias		3	Marshall Jr., Jason	CB	6-0	191	FR	HS	Miami	Miami Palmetto
		ALD			C	6-1	191	S0	1L	Washington	St. John's
	Becar, Brandon	ATH DL	32	McDaniel, Mordecai	S						
44 45		DL LS	97	McDowell, Griffin	DL	6-4	297	RJR	1L	Leesburg, Ga.	Lee
44	Becar, Brandon Newkirk, Daquan	DL									

*37* 

### FLORIDAGATORS.GOM

Milhalek, Adam	##	Name	Pos	Ht	Wt	Cl	Ехр	Hometown	High School /Previous School
State									•
Section	_								
35 Mirchell, Dakota   DB   5-11   182 FR   H5   Minter Park Fla,   Winter Park Fla,   W	_								
7   Moon, Jeremish   OLB   6-2   245   RSR   4L   Hoover, Ala.   Hoover	_								
37   Mougharbil, Yousef   Ol.   6-4   318   FR   HS   Murphy, N.C.   Murphy									
New									
Add   Newkirk, Daquan   Di   G-3   308   RSR   TR   Orlando, Fla.   The First Academy / Auburn   Fr   6-5   240   RFR   SQ   Tampa, Fla.   Jesuit	_								
87   Oldom, Jonathan   TE   6-5   240   RFR   SQ   Richmond, Va.   Benedictine	_								
45 Ortiz, Marco	_								
47 Pelic, Justin         ATH         5-11         218         RSO         SQ         Mourt Pleasant, S.C.         Wando           27 Perkins, Jadarrius         CB         6-1         125         SR         Balibridge, Ga.         Bainbridge           37 Pitts, Mark         OL         6-6         322         RFR         SQ         Gainesville, Fla.         Buchholz           27 Pierce, Dameon         RB         5-10         215         SR         3L         Bainbridge, Ga.         Bainbridge, Ga.         Bainbridge, Ga.           27 Pierce, Dameon         RB         6-1         175         RFR         SQ         Winter Park, Fla.         Winter Park           86 Pouncey, Jordan         MR         6-1         208         RSR         1L         Winter Park, Fla.         Winter Park         Winter Park           86 Pouncey, Jordan         MI         5-11         SR         SQ         Portsmouth, Va.         Indian           87 Pouncey, Jordan         MR         6-1         128         RS         Q         Portsmouth, Va.         Indian           88 Park, Jordan         MR         6-2         230         RJR         SQ         Portsmouth, Va.         Indian           81 Reynolds, Dajon         MR <td>_</td> <td></td> <td></td> <td></td> <td></td> <td></td> <td></td> <td></td> <td></td>	_								
Perkins, Jadarrius									
Pierce, Dameon									
Pitts, Mark	27		RB	5-10			3L		
25   Pouncey, Defan   CB   6-1   175   RFR   SQ   Winter Park, Fla.   Winter Park   B6   Pouncey, Jordan   WR   6-1   208   RSR   IL   Winter Park, Fla.   Winter Park   University of Texas   Powell, Antwaun   OLB   6-2   255   RFR   SQ   Portsmouth, Va   Indian River	73	Pitts, Mark	0L	6-6	322	RFR	SQ	Gainesville, Fla.	Buchholz
Reversidate   Pouncey, Jordan   WR   G-1   208   RSR   1L   Winter Park, Fla.   Winter Park / University of Texas   Portsmouth, Va.   Indian River	25		СВ	6-1	175	RFR	SQ		Winter Park
38         Rackley, Cahron         ATH         5-10         182         FR         HS         Miami         Miami Palmetto           4         Reese, David         OLB         6-2         230         RJR         SQ         Fort Pierce, Fla.         Vero Beach           51         Reese, Stewart         OL         6-3         45         GR         IL         Fort Pierce, Fla.         Fort Pierce Central / Miss. State           81         Reynolds, Daejon         WR         6-2         205         FR         HS         Springfield, III.         Grayson           15         Rickardson, Anthony         08         6-4         236         RFR         SQ         Gainesville, Fla.         Eastside           99         Ricks, Isaac         ATH         6-1         78         220         RSR         SQ         Jacksonville, Fla.         Eastside           99         Sapy, Fyreak         DL         6-3         228         RJR         NU         Mommouth Junction, NJ.         Suth Brunswick           45         Shorter, Justin         WR         6-5         228         RJR         L         Mommouth Junction, NJ.         Suth Grays           66         Slaughter, Jake         OL         6-5	86		WR	6-1		RSR	1L		Winter Park / University of Texas
Reese, David	52		OLB			RFR	SQ		
Reese, David								,	
See									
81         Reynolds, Daejon         WR         6-2         205         FR         HS         Springfield, III.         Grayson           15         Richardson, Anthony         QB         6-4         236         RFR         SQ         Gainesville, Fla.         Eastside           29         Ricks, Isaac         ATH         5-8         220         RSR         SQ         Jacksonville, Fla.         Terry Parker           94         Sapp, Tyreak         DL         6-3         251         FR         HS         Fort Lauderdale, Fla.         St. Thomas Aquinas           35         Sawyer, William         ATH         6-1         178         RSO         SQ         Gainesville, Fla.         Eastside           4         Shorter, Justin         WR         6-5         228         RJR         TL         Monmouth Junction, N.J.         South Brunswick           66         Slaughter, Jake         OL         6-5         303         FR         HS         Sparr, Fla.         Trinity Catholic           30         Spierto, Taylor         ATH         5-11         206         FR         HS         Franklin, Tenn.         Franklin           40         Sutori, Nicolas         DB         5-10         189	_								
The process of the									
29         Ricks, Isaac         ATH         5-8         220         RSR         SQ         Jacksonville, Fla.         Terry Parker           94         Sapp, Tyreak         DL         6-3         251         FR         HS         Fort Lauderdale, Fla.         St. Thomas Aquinas           35         Sawyer, William         ATH         6-1         178         RSO         SQ         Gainesville, Fla.         Eastside           4         Shorter, Justin         WR         6-5         228         RJR         IL         Monmouth Junction, N.J.         South Brunswick           64         Simonds, Riley         OL         6-3         303         RSO         SQ         Buford, Ga.         Buford           65         Slaughter, Jake         OL         6-5         303         RSO         SQ         Buford, Ga.         Buford           66         Slaughter, Jake         OL         6-5         303         RSO         SQ         Lakeland.         Lakeland           95         Surtin, Richard         OL         6-5         302         RSO         OL         Lakeland, Fla.         North Marion           90         Thomas Jr., Chris         DL         6-5         302         RSO									,
94         Sapp, Tyreak         DL         6-3         251         FR         HS         Fort Lauderdale, Fla.         St. Thomas Aquinas           35         Sawyer, William         ATH         6-1         178         RSO         SQ         Gainesville, Fla.         Eastside           44         Simonds, Riley         OL         6-5         303         RSO         SQ         Buford, Ga.         Buford           66         Slaughter, Jake         OL         6-5         303         RSO         SQ         Buford, Ga.         Buford           30         Spierto, Taylor         ATH         5-11         206         FR         HS         Franklin, Tenn.         Franklin           90         Summerall III, Lloyd         0LB         6-5         247         RSO         SQ         Lakeland, Fla.         Lakeland           43         Sutton, Nicolas         DB         5-10         189         RSR         SQ         Deltona, Fla.         North Marion           90         Thomas Jr., Chris         DL         6-5         302         RSO         1L         Ocala, Fla.         North Marion           95         Truesdell, Tyrone         DL         6-2         326         GR         R			_						
35         Sawyer, William         ATH         6-1         178         RSO         SQ         Gainesville, Fla.         Eastside           4         Shorter, Justin         WR         6-5         228         RJR         1L         Monmouth Junction, N.J.         South Brunswick           64         Simonds, Riley         OL         6-3         303         RSO         SQ         Buford, Ga.         Buford           66         Slaughter, Jake         OL         6-5         303         RF         HS         Sparr, Fla.         Trinity Catholic           30         Spierto, Taylor         ATH         5-11         206         FR         HS         Franklin, Tenn.         Franklin           99         Summerall III, Lloyd         OLB         6-5         247         RSO         SQ         Lakeland, Fla.         Lakeland           43         Sutton, Nicolas         DB         5-10         189         RSD         SQ         Deltona, Fla.         North Marion           90         Thomas Jr., Chris         DL         6-5         302         RSO         1L         Actala, Fla.         North Marion           22         Torrence II, Rashad         S         6-0         205         SO									
4         Shorter, Justin         WR         6-5         228         RJR         1         Monmouth Junction, N.J.         South Brunswick           64         Simonds, Riley         OL         6-3         303         RSO         SQ         Buford, Ga.         Buford           66         Slaughter, Jake         OL         6-5         303         FR         HS         Sparr, Fla.         Trinity Catholic           99         Summerall III, Lloyd         OLB         6-5         247         RSO         SQ         Lakeland, Fla.         Lakeland           43         Sutton, Nicolas         DB         5-10         189         RSR         SQ         Deltona, Fla.         Pine Ridge           70         Tarquin, Michael         OL         6-5         302         RSO         1L         Ocala, Fla.         North Marion           90         Thomas Jr., Chris         DL         6-5         314         FR         HS         Tallanssee, Fla.         Dunbar (Ft. Myers)           21         Torrence II, Rashad         S         6-0         205         SO         1L         Atlanta         Marietta           95         Truesdell, Tyrone         DL         6-2         2356         GR									
64         Simonds, Riley         OL         6-3         303         RSO         SQ         Buford, Ga.         Buford           66         Slaughter, Jake         OL         6-5         303         FR         HS         Sparr, Fla.         Trinity Catholic           30         Spierto, Taylor         ATH         5-11         206         FR         HS         Franklin, Tenn.         Franklin           99         Summerall Ill, Lloyd         OLB         6-5         247         RSO         SQ         Lakeland, Fla.         Lakeland           43         Sutton, Nicolas         DB         5-10         189         RSR         SQ         Deltona, Fla.         Pine Ridge           70         Tarquin, Michael         OL         6-5         302         RSO         1         Ocala, Fla.         North Marion           90         Thomas Jr., Chris         DL         6-5         314         FR         HS         Tallahassee, Fla.         Dunbar (Ft. Myers)           22         Torrence II, Rashad         S         6-0         205         SO         1         Atlanta         Marietta           95         Truesdell, Tyrone         DL         6-2         326         GR         TR <td></td> <td></td> <td></td> <td></td> <td></td> <td></td> <td></td> <td></td> <td></td>									
66         Slaughter, Jake         OL         6-5         303         FR         HS         Sparr, Fla.         Trinity Catholic           30         Spierto, Taylor         ATH         5-11         206         FR         HS         Franklin, Tenn.         Franklin           99         Summerall III, Lloyd         Ol. B         6-5         247         RSO         SQ         Lakeland, Fla.         Lakeland           43         Sutton, Nicolas         DB         5-10         189         RSR         SQ         Deltona, Fla.         Pine Ridge           70         Tarquin, Michael         OL         6-5         302         RSO         1L         Ocala, Fla.         North Marion           90         Thomas Jr., Chris         DL         6-5         314         FR         HS         Tallahassee, Fla.         Dunbar (Ft. Myers)           22         Torrence II, Rashad         S         6-0         205         SO         1L         Atlanta         Marietta           95         Truesdell, Tyrone         DL         6-2         326         GR         TR         Augusta, Ga.         Lucy Laney / Auburn           83         Tse, Joshua         ATH         5-9         193         RSR								,	
Spierto, Taylor	_								
99         Summerall III, Lloyd         OLB         6-5         247         RSO         SQ         Lakeland, Fla.         Lakeland           43         Sutton, Nicolas         DB         5-10         189         RSR         SQ         Deltona, Fla.         Pine Ridge           70         Tarquin, Michael         Ol.         6-5         302         RSO         1L         Ocala, Fla.         North Marion           90         Thomas Jr., Chris         DL         6-5         314         FR         HS         Tallahassee, Fla.         Dunbar (Ft. Myers)           22         Torrence II, Rashad         S         6-0         205         SO         1L         Atlanta         Marietta           95         Truesdell, Tyrone         DL         6-2         326         GR         TR         Augusta, Ga.         Lucy Laney / Auburn           83         Tse, Joshua         ATH         5-9         193         RSR         SQ         Port Orange, Fla.         Spruce Creek           33         Umanmielen, Princely         DL         6-4         260         SO         1L         Manor, Texas         Manor           42         Underwood, Rocco         LS         6-3         329         FR									
43         Sutton, Nicolas         DB         5-10         189         RSR         SQ         Deltona, Fla.         Pine Ridge           70         Tarquin, Michael         0L         6-5         302         RSO         1L         Ocala, Fla.         North Marion           90         Thomas Jr., Chris         DL         6-5         314         FR         HS         Tallahassee, Fla.         Dunbar (Ft. Myers)           22         Torrence II, Rashad         S         6-0         205         SO         1L         Atlanta         Marietta           95         Truesdell, Tyrone         DL         6-2         326         GR         TR         Augusta, Ga.         Lucy Laney / Auburn           95         Truesdell, Tyrone         DL         6-4         260         SO         1L         Manor           33         Umanmielen, Princely         DL         6-4         260         SO         1L         Manor, Texas         Manor           42         Underwood, Rocco         LS         6-3         329         FR         HS         Lake Mary, FL         Lake Mary           55         Valentino, Antonio (Shelton)DL         6-3         312         RSR         TR         Columbus, Ohio	_								
70         Tarquin, Michael         OL         6-5         302         RSO         1L         Ocala, Fla.         North Marion           90         Thomas Jr., Chris         DL         6-5         314         FR         HS         Tallahassee, Fla.         Dunbar (Ft. Myers)           22         Torrence II, Rashad         S         6-0         205         SO         1L         Atlanta         Marietta           95         Truesdell, Tyrone         DL         6-2         326         GR         TR         Augusta, Ga.         Lucy Laney / Auburn           83         Tse, Joshua         ATH         5-9         193         RSR         SQ         Port Orange, Fla.         Spruce Creek           33         Umanmielen, Princely         DL         6-4         260         SO         1L         Manor, Texas         Manor           42         Underwood, Rocco         LS         6-3         229         FR         HS         Lake Mary, FL         Lake Mary           55         Valentino, Antonio (Shelton)DL         6-3         312         RSR         TR         Columbus, Ohio         Westerville-North / Penn State           40         Watkins, Jacob         P         6-0         195         RSR </td <td></td> <td></td> <td></td> <td></td> <td></td> <td></td> <td></td> <td></td> <td></td>									
90         Thomas Jr., Chris         DL         6-5         314         FR         HS         Tallahassee, Fla.         Dunbar (Ft. Myers)           22         Torrence II, Rashad         S         6-0         205         SO         1L         Atlanta         Marietta           95         Truesdell, Tyrone         DL         6-2         326         GR         TR         Augusta, Ga.         Lucy Laney / Auburn           83         Tse, Joshua         ATH         5-9         193         RSR         SQ         Port Orange, Fla.         Spruce Creek           33         Umanmielen, Princely         DL         6-4         260         SO         1L         Manor, Texas         Manor           42         Underwood, Rocco         LS         6-3         329         FR         HS         Lake Mary, FL         Lake Mary           55         Valentino, Antonio (Shelton)DL         6-3         312         RSR         RR         Columbus, Ohio         Westerville-North / Penn State           40         Watkins, Jacob         P         6-0         195         RSR         SQ         Gainesville, Fla.         Buchholz           21         Watson, Desmond         DL         6-5         400         FR </td <td>_</td> <td></td> <td></td> <td></td> <td></td> <td></td> <td></td> <td></td> <td></td>	_								
22         Torrence II, Rashad         S         6-0         205         SO         1L         Atlanta         Marietta           95         Truesdell, Tyrone         DL         6-2         326         GR         TR         Augusta, Ga.         Lucy Laney / Auburn           83         Tse, Joshua         ATH         5-9         193         RSR         SQ         Port Orange, Fla.         Spruce Creek           33         Umanmielen, Princely         DL         6-4         260         SO         1L         Manor, Texas         Manor           42         Underwood, Rocco         LS         6-3         229         FR         HS         Lake Mary, FL         Lake Mary           55         Valentino, Antonio (Shelton)DL         6-3         312         RSR         TR         Columbus, Ohio         Westerville-North / Penn State           40         Watkins, Jacob         P         6-0         195         RSR         SQ         Gainesville, Fla.         Buchholz           21         Watson, Desmond         DL         6-5         400         FR         HS         Plant City, Fla.         Armwood           37         Waxman, Tyler         ATH         5-9         172         RSO <t< td=""><td></td><td></td><td></td><td></td><td></td><td></td><td></td><td></td><td></td></t<>									
95         Truesdell, Tyrone         DL         6-2         326         GR         TR         Augusta, Ga.         Lucy Laney / Auburn           83         Tse, Joshua         ATH         5-9         193         RSR         SQ         Port Orange, Fla.         Spruce Creek           33         Umanmielen, Princely         DL         6-4         260         SO         1L         Manor, Texas         Manor           42         Underwood, Rocco         LS         6-3         229         FR         HS         Lake Mary, FL         Lake Mary           55         Valentino, Antonio (Shelton)DL         6-3         312         RSR         TR         Columbus, Ohio         Westerville-North / Penn State           40         Watkins, Jacob         P         6-0         195         RSR         SQ         Gainesville, Fla.         Buchholz           21         Watson, Desmond         DL         6-5         400         FR         HS         Plant City, Fla.         Armwood           37         Waxman, Tyler         ATH         5-9         172         RSO         SQ         Pembroke Pines, Fla.         West Broward           12         Wells, Rick         WR         6-1         200         RSR	_							,	
83         Tse, Joshua         ATH         5-9         193         RSR         SQ         Port Orange, Fla.         Spruce Creek           33         Umanmielen, Princely         DL         6-4         260         SO         1L         Manor, Texas         Manor           42         Underwood, Rocco         LS         6-3         229         FR         HS         Lake Mary, FL         Lake Mary           55         Valentino, Antonio (Shelton)DL         6-3         312         RSR         TR         Columbus, Ohio         Westerville-North / Penn State           40         Watkins, Jacob         P         6-0         195         RSR         SQ         Gainesville, Fla.         Buchholz           21         Watson, Desmond         DL         6-5         400         FR         HS         Plant City, Fla.         Armwood           37         Waxman, Tyler         ATH         5-9         172         RSO         SQ         Pembroke Pines, Fla.         West Broward           12         Wells, Rick         WR         6-1         200         RSR         3.1         Jacksonville, Fla.         Raines           82         Weston, Ja'Markis         WR         6-3         215         RSO									
33         Umanmielen, Princely         DL         6-4         260         SO         1L         Manor, Texas         Manor           42         Underwood, Rocco         LS         6-3         229         FR         HS         Lake Mary, FL         Lake Mary           55         Valentino, Antonio (Shelton)DL         6-3         312         RSR         TR         Columbus, Ohio         Westerville-North / Penn State           40         Watkins, Jacob         P         6-0         195         RSR         SQ         Gainesville, Fla.         Buchholz           21         Watson, Desmond         DL         6-5         400         FR         HS         Plant City, Fla.         Armwood           37         Waxman, Tyler         ATH         5-9         172         RSO         SQ         Pembroke Pines, Fla.         West Broward           12         Wells, Rick         WR         6-1         200         RSR         3L         Jacksonville, Fla.         Raines           82         Weston, Ja'Markis         WR         6-3         215         RSO         1L         Clewiston, Fla.         Clewiston           77         White, Ethan         OL         6-5         319         JR <td< td=""><td></td><td></td><td></td><td></td><td></td><td></td><td></td><td></td><td></td></td<>									
42         Underwood, Rocco         LS         6-3         229         FR         HS         Lake Mary, FL         Lake Mary           55         Valentino, Antonio (Shelton)DL         6-3         312         RSR         TR         Columbus, Ohio         Westerville-North / Penn State           40         Watkins, Jacob         P         6-0         195         RSR         SQ         Gainesville, Fla.         Buchholz           21         Watson, Desmond         DL         6-5         400         FR         HS         Plant City, Fla.         Armwood           37         Waxman, Tyler         ATH         5-9         172         RSO         SQ         Pembroke Pines, Fla.         West Broward           12         Wells, Rick         WR         6-1         200         RSR         3L         Jacksonville, Fla.         Raines           82         Weston, Ja'Markis         WR         6-3         215         RSO         1L         Clewiston, Fla.         Clewiston           77         White, Ethan         OL         6-5         319         JR         2L         Clearwater, Fla.         Calvary Christian           53         Whitfield, Chase         ATH         6-0         232         RSO <td></td> <td></td> <td></td> <td></td> <td></td> <td></td> <td></td> <td></td> <td></td>									
55         Valentino, Antonio (Shelton)DL         6-3         312         RSR         TR         Columbus, Ohio         Westerville-North / Penn State           40         Watkins, Jacob         P         6-0         195         RSR         SQ         Gainesville, Fla.         Buchholz           21         Watson, Desmond         DL         6-5         400         FR         HS         Plant City, Fla.         Armwood           37         Waxman, Tyler         ATH         5-9         172         RSO         SQ         Pembroke Pines, Fla.         West Broward           12         Wells, Rick         WR         6-1         200         RSR         3L         Jacksonville, Fla.         Raines           82         Weston, Ja'Markis         WR         6-3         215         RSO         1L         Clewiston, Fla.         Clewiston           77         White, Ethan         OL         6-5         319         JR         2L         Clearwater, Fla.         Calvary Christian           53         Whitffield, Chase         ATH         6-0         232         RSO         SQ         Saint Cloud, Fla.         Harmony           14         Whittemore, Trent         WR         6-4         211         R									
40         Watkins, Jacob         P         6-0         195         RSR         SQ         Gainesville, Fla.         Buchholz           21         Watson, Desmond         DL         6-5         400         FR         HS         Plant City, Fla.         Armwood           37         Waxman, Tyler         ATH         5-9         172         RSO         SQ         Pembroke Pines, Fla.         West Broward           12         Wells, Rick         WR         6-1         200         RSR         3L         Jacksonville, Fla.         Raines           82         Weston, Ja'Markis         WR         6-3         215         RSO         1L         Clewiston, Fla.         Clewiston           77         White, Ethan         OL         6-5         319         JR         2L         Clearwater, Fla.         Calvary Christian           53         Whitffield, Chase         ATH         6-0         232         RSO         SQ         Saint Cloud, Fla.         Harmony           14         Whittemore, Trent         WR         6-4         211         RSO         1L         Gainesville, Fla.         Buchholz           80         Wilcox, Gage         TE         6-4         230         FR <t< td=""><td></td><td></td><td></td><td></td><td></td><td></td><td></td><td></td><td></td></t<>									
21         Watson, Desmond         DL         6-5         400         FR         HS         Plant City, Fla.         Armwood           37         Waxman, Tyler         ATH         5-9         172         RSO         SQ         Pembroke Pines, Fla.         West Broward           12         Wells, Rick         WR         6-1         200         RSR         3L         Jacksonville, Fla.         Raines           82         Weston, Ja'Markis         WR         6-3         215         RSO         1L         Clewiston, Fla.         Clewiston           77         White, Ethan         OL         6-5         319         JR         2L         Clearwater, Fla.         Calvary Christian           53         Whitffeld, Chase         ATH         6-0         232         RSO         SQ         Saint Cloud, Fla.         Harmony           14         Whittemore, Trent         WR         6-4         211         RSO         1L         Gainesville, Fla.         Buchholz           80         Wilcox, Gage         TE         6-4         230         FR         HS         Tampa, Fla.         Jefferson           26         Wilcox, Gage         TE         6-4         230         FR         SQ <td></td> <td></td> <td>_</td> <td></td> <td></td> <td></td> <td></td> <td></td> <td></td>			_						
37         Waxman, Tyler         ATH         5-9         172         RSO         SQ         Pembroke Pines, Fla.         West Broward           12         Wells, Rick         WR         6-1         200         RSR         3L         Jacksonville, Fla.         Raines           82         Weston, Ja'Markis         WR         6-3         215         RSO         1L         Clewiston, Fla.         Clewiston           77         White, Ethan         OL         6-5         319         JR         2L         Clearwater, Fla.         Calvary Christian           53         Whitfield, Chase         ATH         6-0         232         RSO         SQ         Saint Cloud, Fla.         Harmony           14         Whittemore, Trent         WR         6-4         211         RSO         1L         Gainesville, Fla.         Buchholz           80         Wilcox, Gage         TE         6-4         230         FR         HS         Tampa, Fla.         Jefferson           26         Wilcoxson, Kamar         S         6-1         200         RFR         SQ         Lithonia, Ga.         IMG Academy (Fla.)           17         Williams, Scooby         LB         6-2         230         FR	_								
12         Wells, Rick         WR         6-1         200         RSR         3L         Jacksonville, Fla.         Raines           82         Weston, Ja'Markis         WR         6-3         215         RSO         1L         Clewiston, Fla.         Clewiston           77         White, Ethan         OL         6-5         319         JR         2L         Clearwater, Fla.         Calvary Christian           53         Whitfield, Chase         ATH         6-0         232         RSO         SQ         Saint Cloud, Fla.         Harmony           14         Whittemore, Trent         WR         6-4         211         RSO         1L         Gainesville, Fla.         Buchholz           80         Wilcox, Gage         TE         6-4         230         FR         HS         Tampa, Fla.         Jefferson           26         Wilcoxson, Kamar         S         6-1         200         RFR         SQ         Lithonia, Ga.         IMG Academy (Fla.)           17         Williams, Scooby         LB         6-2         230         FR         HS         Birmingham, Ala.         Ramsay           15         Wingo, Derek         LB         6-1         224         SO         1L <td></td> <td></td> <td></td> <td></td> <td></td> <td></td> <td></td> <td></td> <td></td>									
82         Weston, Ja'Markis         WR         6-3         215         RSO         1L         Clewiston, Fla.         Clewiston           77         White, Ethan         OL         6-5         319         JR         2L         Clearwater, Fla.         Calvary Christian           53         Whitfield, Chase         ATH         6-0         232         RSO         SQ         Saint Cloud, Fla.         Harmony           14         Whittemore, Trent         WR         6-4         211         RSO         1L         Gainesville, Fla.         Buchholz           80         Wilcox, Gage         TE         6-4         230         FR         HS         Tampa, Fla.         Jefferson           26         Wilcoxson, Kamar         S         6-1         200         RFR         SQ         Lithonia, Ga.         IMG Academy (Fla.)           17         Williams, Scooby         LB         6-2         230         FR         HS         Birmingham, Ala.         Ramsay           15         Wingo, Derek         LB         6-1         224         SO         1L         Fort Lauderdale, Fla.         St. Thomas Aquinas           6         Wright, Nay'Quan         RB         5-9         196         RSO	_								
77         White, Ethan         OL         6-5         319         JR         2L         Clearwater, Fla.         Calvary Christian           53         Whitfield, Chase         ATH         6-0         232         RSO         SQ         Saint Cloud, Fla.         Harmony           14         Whittemore, Trent         WR         6-4         211         RSO         1L         Gainesville, Fla.         Buchholz           80         Wilcox, Gage         TE         6-4         230         FR         HS         Tampa, Fla.         Jefferson           26         Wilcoxson, Kamar         S         6-1         200         RFR         SQ         Lithonia, Ga.         IMG Academy (Fla.)           17         Williams, Scooby         LB         6-2         230         FR         HS         Birmingham, Ala.         Ramsay           15         Wingo, Derek         LB         6-1         224         SO         1L         Fort Lauderdale, Fla.         St. Thomas Aquinas           6         Wright, Nay'Quan         RB         5-9         196         RSO         1L         Miami Gardens, Fla.         Miami Garol City           31         Young, Jordan         CB         6-0         185         F									
53         Whitfield, Chase         ATH         6-0         232         RSO         SQ         Saint Cloud, Fla.         Harmony           14         Whittemore, Trent         WR         6-4         211         RSO         1L         Gainesville, Fla.         Buchholz           80         Wilcox, Gage         TE         6-4         230         FR         HS         Tampa, Fla.         Jefferson           26         Wilcoxson, Kamar         S         6-1         200         RFR         SQ         Lithonia, Ga.         IMG Academy (Fla.)           17         Williams, Scooby         LB         6-2         230         FR         HS         Birmingham, Ala.         Ramsay           15         Wingo, Derek         LB         6-1         224         SO         1L         Fort Lauderdale, Fla.         St. Thomas Aquinas           6         Wright, Nay'Quan         RB         5-9         196         RSO         1L         Miami Gardens, Fla.         Miami Carol City           31         Young, Jordan         CB         6-0         185         FR         HS         Tampa, Fla.         Gaither           18         Zanders, Dante         DL         6-5         291         RJR									
14         Whittemore, Trent         WR         6-4         211         RSO         1L         Gainesville, Fla.         Buchholz           80         Wilcox, Gage         TE         6-4         230         FR         HS         Tampa, Fla.         Jefferson           26         Wilcoxson, Kamar         S         6-1         200         RFR         SQ         Lithonia, Ga.         IMG Academy (Fla.)           17         Williams, Scooby         LB         6-2         230         FR         HS         Birmingham, Ala.         Ramsay           15         Wingo, Derek         LB         6-1         224         SO         1L         Fort Lauderdale, Fla.         St. Thomas Aquinas           6         Wright, Nay'Quan         RB         5-9         196         RSO         1L         Miami Gardens, Fla.         Miami Carol City           31         Young, Jordan         CB         6-0         185         FR         HS         Tampa, Fla.         Gaither           18         Zanders, Dante         DL         6-5         291         RJR         2L         Boca Raton, Fla.         Boca Raton									
80Wilcox, GageTE6-4230FRHSTampa, Fla.Jefferson26Wilcoxson, KamarS6-1200RFRSQLithonia, Ga.IMG Academy (Fla.)17Williams, ScoobyLB6-2230FRHSBirmingham, Ala.Ramsay15Wingo, DerekLB6-1224SO1LFort Lauderdale, Fla.St. Thomas Aquinas6Wright, Nay'QuanRB5-9196RSO1LMiami Gardens, Fla.Miami Carol City31Young, JordanCB6-0185FRHSTampa, Fla.Gaither18Zanders, DanteDL6-5291RJR2LBoca Raton, Fla.Boca Raton									
26Wilcoxson, KamarS6-1200RFRSQLithonia, Ga.IMG Academy (Fla.)17Williams, ScoobyLB6-2230FRHSBirmingham, Ala.Ramsay15Wingo, DerekLB6-1224SO1LFort Lauderdale, Fla.St. Thomas Aquinas6Wright, Nay'QuanRB5-9196RSO1LMiami Gardens, Fla.Miami Carol City31Young, JordanCB6-0185FRHSTampa, Fla.Gaither18Zanders, DanteDL6-5291RJR2LBoca Raton, Fla.Boca Raton									
17Williams, ScoobyLB6-2230FRHSBirmingham, Ala.Ramsay15Wingo, DerekLB6-1224SO1LFort Lauderdale, Fla.St. Thomas Aquinas6Wright, Nay'QuanRB5-9196RSO1LMiami Gardens, Fla.Miami Carol City31Young, JordanCB6-0185FRHSTampa, Fla.Gaither18Zanders, DanteDL6-5291RJR2LBoca Raton, Fla.Boca Raton	_								
15Wingo, DerekLB6-1224SO1LFort Lauderdale, Fla.St. Thomas Aquinas6Wright, Nay'QuanRB5-9196RSO1LMiami Gardens, Fla.Miami Carol City31Young, JordanCB6-0185FRHSTampa, Fla.Gaither18Zanders, DanteDL6-5291RJR2LBoca Raton, Fla.Boca Raton	_								
6         Wright, Nay'Quan         RB         5-9         196         RSO         1L         Miami Gardens, Fla.         Miami Carol City           31         Young, Jordan         CB         6-0         185         FR         HS         Tampa, Fla.         Gaither           18         Zanders, Dante         DL         6-5         291         RJR         2L         Boca Raton, Fla.         Boca Raton									
31         Young, Jordan         CB         6-0         185         FR         HS         Tampa, Fla.         Gaither           18         Zanders, Dante         DL         6-5         291         RJR         2L         Boca Raton, Fla.         Boca Raton	_								
18 Zanders, Dante DL 6-5 291 RJR 2L Boca Raton, Fla. Boca Raton									
18     Zanders, Dante     DL     6-5     291     RJR     2L     Boca Raton, Fla.     Boca Raton       9     Zipperer, Keon     TE     6-3     242     JR     2L     Lakeland, Fla.     Lakeland									
9 Zipperer, Keon TE 6-3 242 JR 2L Lakeland, Fla. Lakeland	_								
	9	Zipperer, Keon	TE	6-3	242	JR	2L	Lakeland, Fla.	Lakeland

7	Christmann, Jace	K
7	Pelic, Justin	ATH
8	Keeter, Noah	OLB
19	Mihalek, Adam	ATH
0	Boateng, Kaleb	0L
1	Miller, Ventrell	LB
1	Reese, Stewart	0L
2	Powell, Antwaun	OLB
3	Whitfield, Chase	ATH
4	Goods, Lamar	DL
4	Mincey, Gerald	0L
5	Valentino, Antonio (Shel	ton) DL
6	Delance, Jean	OL.
7	Crozier, Coleman	ATH
8	Barber, Austin	0L
4	Simonds, Riley	0L
55	Eguakun, Kingsley	0L
6	Humphries, Jaelin	DL
6	Slaughter, Jake	0L
57	Leonard, Richie	0L
0	Tarquin, Michael	0L
1	Howard, Chris	K
'2 '3	Braun, Josh	OL OL
'4	Pitts, Mark Harrod, Will	OL OL
4 6		OL OL
7	Gouraige, Richard White, Ethan	OL OL
8	Mugharbil, Yousef	OL OL
9	Clem, Hayden	OL OL
80	Wilcox, Gage	TE
31	Reynolds, Daejon	WR
32	Weston, Ja'Markis	WR
3	Tse, Joshua	ATH
4	Elksnis, Nick	TE
35	Johnson, Kevin	ATH
36	Pouncey, Jordan	WR
37	Odom, Jonathan	TE
88	Burke, Marcus	WR
0	Thomas Jr., Chris	DL
1	Boone, Justus	DL
2	Lee, Jalen	DL
13	Meeks, Dylan	OLB
4	Sapp, Tyreak	DL
95	Truesdell, Tyrone Freeman, Travis	DL
96	Freeman, Travis	ATH
7	McDowell, Griffin	DL
19	Summerall III, Lloyd	OLB

All listed numbers are subject to change ahead of UF's 2021 season opener.

### PRONUNCIATION GUIDE

Lacedrick Brunson la-SED-drick
Amari Burney ahh-MAR-ee
Gervon Dexter Jer-vOn

Mohamoud Diabate Kaiir Elam Kingsley Eguakun KINGS-lee EGG-W00-kahhn

Kemore Gamble<br/>Richard GouraigeKEY-MAR-ee<br/>GarageXzavier HendersonX-Zay-vierPrinceley Umanmielen00-man-me-ellenTrent WhittemoreWhit-uh-more

For pronunciation audio files, please contact Rick Hutado at RickH@gators.ufl.edu.

### **2021 COACHING STAFF**

 Dan Mullen
 Head Coach

 Todd Grantham
 Defensive Coordinator

 Tim Brewster
 Assistant Head Coach/Tight Ends

 Billy Gonzales
 Passing Game Coordinator/Wide Receivers

 John Hevesy
 Running Game Coordinator/Offensive Line

Wesley McGriff Secondary
Garrick McGee Quarterbacks
Jules Montinar Cornerbacks


Greg Knox Running Backs, Special Teams Coordinator

Christian Robinson Linebackers
David Turner Defensive Line

-



### STEVE SPURRIER - FLORIDA I



### at BEN HILL GRIFFIN STADIUM

June 9, 1992. Once The Gainesville Sun hit newstands that Tuesday, Ben Hill Griffin Stadium's fitting nickname came to life.

Steve Spurrier, entering season three as Gators head coach, called writer Mike Bianchi the day prior and pitched him the storyline. It was seven months after the Gators ended the 1991 regular season with consecutive wins over Kentucky (which clinched an undefeated SEC record and the first league title in school history) and a thrilling 14-9 defeat of No. 3 Florida State, snapping a four-game losing streak to the Seminoles. It also gave UF a perfect 12-0 home record under Spurrier.

"The 'Swamp' is where Gators live." Spurrier told Bianchi. "We feel comfortable there, but we hope our opponents feel tenative. A swamp is hot and sticky and can be dangerous."

Initially, the UF athletic department didn't embrace the nickname. No posters, bumper stickers or marketing campaigns were put together right away. But Spurrier continued to use it. Then he and then-UF communications director Norm Carlson did some research. Turns out, in 1930, UF President John J. Tigert selected the location for the school's football stadium and described the area as a "swampy depression." The school hired engineers to drain the area and install pipes that funneled water down the hill along North-South Drive and dumped it into what is now known as Graham Pond.

Needless to say, the nickname caught on, and Spurrier delivered the perfect quote for the athletic department to utilize once it eventually did embrace the moniker: "The 'Swamp' is a place where only Gators get out alive."

- Since 1990, Florida has outscored opponents 7,509 to 3,131 in 199 games inside The Swamp, putting the average outcome at 37.7 to 15.7 (22.0 points).
- The Gators had two significant win streaks in The Swamp in the 1990s: a 23game run from 1990-93, and a school-record 30-game streak from 1994-99.
- In 198 home games from 1990 through today, the Gators have...

Scored 50+ points.....51 times Scored 40+ points.....85 times Scored 30+ points......134 times Shut Out Opponents......17 times Allowed 3 points or less......32 times Allowed 14 points or less......109 times

- Florida's school-record crowd of 90,916 on Nov. 28, 2015 marked the largest crowd ever to watch a football game in the state of Florida. The state has hosted 16 Super Bowls, four BCS National Championship Games and the 2017 and 2021 College Football Playoff National Championship Game.
- The largest crowd for a home opener was 90,707 (Sept. 3, 2005 Wyoming). The 2009 opener (90,621) remains the second-largest.

### **Top Home Winning Percentages Since 1990** (FBS Programs)

	Team	Record	Win %
1.	Ohio State	185-25-1	.879
2.	FLORIDA	167-32	.839
3.	Oklahoma	159-31	.837
4.	Florida State	160-37-1	.811
5.	Nebraska	171-43	.799
6.	Michigan	164-44-1	.787
7.	Miami	155-44	.779
8.	Kansas State	164-47-1	.776







Date	Opponent		Score	Overall	Conference	Time	Attend
Sep 04, 2021	FLA. ATLANTIC	W	35-14	1-0	0-0	03:51	86840
Sep 11, 2021	at South Fla.	W	42-20	2-0	0-0	03:25	64692
* Sep 18, 2021	ALABAMA	L	29-31	2-1	0-1	03:29	90887
* Sep 25, 2021	TENNESSEE	W	38-14	3-1	1-1	03:13	88478
* Oct 02, 2021	at Kentucky	L	13-20	3-2	1-2	03:27	61632
* Oct 09, 2021	VANDERBILT	W	42-0	4-2	2-2	03:21	86258



### 2021 Florida Gators Football Florida Overall Team Statistics (as of Oct 11, 2021) All games



Team Statistics	UF	OPP
SCORING	199	99
Points Per Game	33.2	16.5
Points Off Turnovers	28	24
FIRST DOWNS	144	113
Rushing	70	41
Passing	64	55
Penalty	10	17
RUSHING YARDAGE	1642	651
Yards gained rushing	1699	801
Yards lost rushing	57	150
Rushing Attempts	246	207
Average Per Rush	6.7	3.1
Average Per Game	273.7	108.5
TDs Rushing	15	5
PASSING YARDAGE	1382	1250
Comp-Att-Int	119-176-8	104-191-4
Average Per Pass	7.9	6.5
Average Per Catch	11.6	12.0
Average Per Game	230.3	208.3
TDs Passing	12	7
TOTAL OFFENSE	3024	1901
Total Plays	422	398
Average Per Play	7.2 504.0	4.8
Average Per Game		316.8
KICK RETURNS: #-Yards PUNT RETURNS: #-Yards	8-104 10-92	14-276 5-63
INT RETURNS: #-Yards	4-26	8-108
KICK RETURN AVERAGE	13.0	19.7
PUNT RETURN AVERAGE	9.2	12.6
INT RETURN AVERAGE	13.0	18.0
FUMBLES-LOST	3-1	5-2
PENALTIES-Yards	49-443	36-335
Average Per Game	73.8	55.8
PUNTS-Yards	19-880	34-1434
Average Per Punt	46.3	42.2
Net punt average	38.8	37.7
KICKOFFS-Yards	37-2062	22-1287
Average Per Kick	55.7	58.5
Net kick average	41.5	41.3
TIME OF POSSESSION/Game	31:25	26:54
3RD-DOWN Conversions	33/76	31/83
3rd-Down Pct	43%	37%
4TH-DOWN Conversions	7/12	3/11
4th-Down Pct	58%	27%
SACKS BY-Yards	20-95	3-12
MISC YARDS	0	69
TOUCHDOWNS SCORED	27	13
FIELD GOALS-ATTEMPTS	4-5	3-7
ON-SIDE KICKS	0-0	0-0
RED-ZONE SCORES	(20-24) 83%	(11-15) 73%
RED-ZONE TOUCHDOWNS	(17-24) 71%	(8-15) 53%
PAT-ATTEMPTS	(25-26) 96%	(12-13) 92%
ATTENDANCE	352463	126324
Games/Avg Per Game	4/88116	2/63162
Neutral Site Games		0/0

Score by Quarters	1st	2nd	3rd	4th	ОТ	Total
Florida	62	44	56	37	0	199
Opponents	38	7	23	31	0	99



### 2021 Florida Gators Football Florida Overall Individual Statistics (as of Oct 11, 2021) All games



Rushing	gp	att	gain	loss	net	avg	td	lg	avg	<u>/g</u>
Jones,E.	6	75	497	19	478	6.4	2	49	79	.7
Richardson,A.	4	21	313	2	311	14.8	2	80	77	8.
Davis,M.	5	49	295	16	279	5.7	3	31	55	8.
Pierce,D.	6	41	243	5	238	5.8	7	20	39	.7
Wright,N.	6	36	199	15	184	5.1	1	34	30	.7
Bowman,D.	3	12	74	0	74	6.2	0	26	24	.7
Lingard,L.	6	10	40	0	40	4.0	0	12	6	.7
Crawshaw,J.	6	1	28	0	28	28.0	0	28	4	.7
Wells,R.	6	1	10	0	10	10.0	0	10	1	.7
Total	6	246	1699	57	1642	6.7	15	80	273	.7
Opponents	6	207	801	150	651	3.1	5	23	108	.5
Passing	gp			np-att-ir		oct	yds	td	lg	avg/g
Jones,E.	6	139.3		7-157-7			144	9	61	190.7
Richardson,A.	4	191.6		1-18-1	61		225	2	75	56.2
Whittemore,T.	6	539.20		1-1-0	100		13	1	13	2.2
Total	6	146.98		9-176-8			382	12	75	230.3
Opponents	6	117.3	3 10	4-191-4	1 54	1.5 1	250	7	75	208.3
Deschilen					4-1	1		1		
Receiving	gp	no.	yds	avg	td 3	lg 75	avg			
Copeland, J.	6	21	370	17.6		75 27	61.			
Wells,R.	6	13	149	11.5	2	26	24.			
Whittemore,T.	6	13	134	10.3	1	32	22			
Shorter, J.	6	13	116	8.9	0	33	19.			
Henderson,X.	6	11	163	14.8	1	35	27			
Pierce,D.	6	10	109	10.9	1	61	18			
Gamble,K.	6	10	74	7.4	1	21	12			
Wright,N.	6	9	118	13.1	0	51	19.			
Davis,M.	5	6	31	5.2	1	10	6			
Zipperer,K.	6	5	53	10.6	0	30	8			
Weston,J.	4	3	44	14.7	0	36	11.			
Fraziars,J.	6	3	17	5.7	2	7		.8		
Lingard,L.	6	1	9	9.0	0	9	1.			
Reynolds,D.	1	1	-5	-5.0	0	0	-5			
Total	6		1382	11.6	12	75	230			
Opponents	6	104	1250	12.0	7	75	208	.3		

no.	yds	avg	td	lg
10	92	9.2	0	33
10	92	9.2	0	33
5	63	12.6	0	45
no.	yds	avg	td	lg
1	0	0.0	0	0
1	0	0.0	0	0
1	26	26.0	0	26
1	0	0.0	0	0
4	26	6.5	0	26
8	108	13.5	0	50
0	100	13.5	U	50
0	100	13.3	U	30
no.	yds	avg	td	lg
no.	yds	avg	td	lg
no.	yds 56	avg 18.7	td 0	Ig 22
no. 3 3	yds 56 31	avg 18.7 10.3	td 0 0	lg 22 16
no. 3 3 1	yds 56 31 0	avg 18.7 10.3 0.0	td 0 0 0	lg 22 16 0
no. 3 3 1 1	yds 56 31 0 17	avg 18.7 10.3 0.0 17.0	td 0 0 0	lg 22 16 0
no. 3 3 1 1 8	yds 56 31 0 17	avg 18.7 10.3 0.0 17.0	td 0 0 0 0 0 0	lg 22 16 0 17 22
no. 3 3 1 1 8	yds 56 31 0 17	avg 18.7 10.3 0.0 17.0	td 0 0 0 0 0 0	lg 22 16 0 17 22 30
no. 3 3 1 1 8 14	yds 56 31 0 17 104 276	avg 18.7 10.3 0.0 17.0 13.0 19.7	td 0 0 0 0 0 0	lg 22 16 0 17 22
no. 3 3 1 1 8 14 no. 1 1	yds 56 31 0 17 104 276 yds	avg 18.7 10.3 0.0 17.0 13.0 19.7	td 0 0 0 0 0 0	lg 22 16 0 17 22 30 lg 12 7
no. 3 3 1 1 8 14 no.	yds 56 31 0 17 104 276 yds 12	avg 18.7 10.3 0.0 17.0 13.0 19.7 avg 12.0	td 0 0 0 0 0 0 td 0 0	lg 22 16 0 17 22 30 lg 12
	10 10 5 no. 1 1 1 1 4	10 92 10 92 5 63 no. yds 1 0 1 26 1 0 4 26	10 92 9.2 10 92 9.2 5 63 12.6 no. yds avg 1 0 0.0 1 0 0.0 1 26 26.0 1 0 0.0 4 26 6.5	10 92 9.2 0 10 92 9.2 0 5 63 12.6 0  no. yds avg td 1 0 0.0 0 1 0 0.0 0 1 26 26.0 0 1 0 0.0 0 4 26 6.5 0



### 2021 Florida Gators Football Florida Overall Individual Statistics (as of Oct 11, 2021) All games



			PAT							
Scoring	td	fg	kick	rush	rcv	pass	dxp	saf	pts	To
Pierce,D.	8	-	-	-	-	-	-	-	48	Jo
Davis,M.	4	-	-	0-1	-	-	-	-	24	Rie
Christmann, J.	-	3-4	14-14	-	-	-	-	-	23	Da
Copeland,J.	3	-	-	-	-	-	-	-	18	Pie
Howard, C.	-	1-1	11-12	-	-	-	-	-	14	Wı
Jones,E.	2	-	-	-	-	-	-	-	12	Во
Richardson,A.	2	-	-	-	-	-	-	-	12	Lir
Wells,R.	2	-	-	-	-	-	-	-	12	Cr
Fraziars,J.	2	-	-	-	-	-	-	-	12	W
Whittemore,T.	1	-	-	-	-	-	-	-	6	W
Henderson,X.	1	-	-	-	-	-	-	-	6	To
Gamble,K.	1	-	-	-	-	-	-	-	6	Op
Wright,N.	1	-	-	-	-	-	-	-	6	
Total	27	4-5	25-26	0-1	-	-	-	-	199	
Opponents	13	3-7	12-13	-	-	-	-	-	99	

Total Offense	g	plays	rush	pass	total	avg/g
Jones,E.	6	232	478	1144	1622	270.3
Richardson,A.	4	39	311	225	536	134.0
Davis,M.	5	49	279	0	279	55.8
Pierce,D.	6	41	238	0	238	39.7
Wright,N.	6	36	184	0	184	30.7
Bowman,D.	3	12	74	0	74	24.7
Lingard,L.	6	10	40	0	40	6.7
Crawshaw,J.	6	1	28	0	28	4.7
Whittemore,T.	6	1	0	13	13	2.2
Wells,R.	6	1	10	0	10	1.7
Total	6	422	1642	1382	3024	504.0
Opponents	6	398	651	1250	1901	316.8

Field Goals	īg	pct.	01-19	20-29	30-39	40-49	50-99	ıg	ומ
Howard,C.	1-1	100.0	0-0	1-1	0-0	0-0	0-0	25	(
Christmann,J.	3-4	75.0	0-0	0-0	1-1	1-2	1-1	51	
FG Sequence	Florida	a			Oppo	nents			
Fla. Atlantic	-				-				
South Fla.	-				(25),(	32)			
Alabama	(25)				(24)				
Tennessee	(47)				47				
Kentucky	(51),4	8.(33)			-				

39,41,33

Punting	no.	yds	avg	lg	tb	fc	i20	50+	blk
Crawshaw,J.	19	880	46.3	69	4	5	6	10	0
Total	19	880	46.3	69	4	5	6	10	0
Opponents	34	1434	42.2	61	3	10	9	4	0
Kickoffs	no.	yds	avg	tb	ob	retn	n	et y	/dln
Kickoffs Christmann,J.		yds 1808		tb 8	ob 0	retn	n	et y	<u>/dln</u>
		1808				retn	n	et y	<u>ydln</u>
Christmann,J.	33 4	1808	54.8 63.5	8 2	0 1	retn		-	<u>ydln</u> 23

Numbers in (parentheses) indicate field goal was made.

Vanderbilt



### 2021 Florida Gators Football Florida Overall Individual Statistics (as of Oct 11, 2021) All games



All Purpose	g	rush	rcv	pr	kr	ir	total	avg/g
Jones,E.	6	478	0	0	0	0	478	79.7
Copeland, J.	6	0	370	0	17	0	387	64.5
Davis,M.	5	279	31	0	56	0	366	73.2
Pierce,D.	6	238	109	0	0	0	347	57.8
Richardson,A.	4	311	0	0	0	0	311	77.8
Wright,N.	6	184	118	0	0	0	302	50.3
Henderson,X.	6	0	163	92	0	0	255	42.5
Wells,R.	6	10	149	0	0	0	159	26.5
Whittemore,T.	6	0	134	0	0	0	134	22.3
Shorter,J.	6	0	116	0	0	0	116	19.3
Weston,J.	4	0	44	0	31	0	75	18.8
Gamble,K.	6	0	74	0	0	0	74	12.3
Bowman,D.	3	74	0	0	0	0	74	24.7
Zipperer,K.	6	0	53	0	0	0	53	8.8
Lingard,L.	6	40	9	0	0	0	49	8.2
Crawshaw,J.	6	28	0	0	0	0	28	4.7
Johnson,T.	6	0	0	0	0	26	26	4.3
Fraziars,J.	6	0	17	0	0	0	17	2.8
Reynolds,D.	1	0	-5	0	0	0	-5	-5.0
Total	6	1642	1382	92	104	26	3246	541.0
Opponents	6	651	1250	63	276	108	2348	391.3



### 2021 Florida Gators Football Florida Overall Defensive Statistics (as of Oct 11, 2021) All games



			Ta	ickles		Sacks	Pass d	efense	Э	Fumbles		blkd	
# Defensive Leaders	gp	ua	а	tot	tfl/yds	no-yds	int-yds I		qbh	rcv-yds	ff	kick	saf
11 Diabate,M.	6	13	33	46	0.5-1				3				
o Dean,T.	6	14	27	41	2.0-2	0.5-1	1-0	5		0-12			
22 Torrence, R.	6	17	16	33	2.5-5								
7 Moon, J.	6	13	19	32	2.5-8	1.0-5		1	3				
28 Hopper,T.	6	8	18	26	2.5-17	1.0-3		1					
9D Dexter, Gervon	6	4	20	24	2.0-7	2.0-7			5	2-0			
2 Burney,A.	6	7	14	21	1.0-4								
16 Johnson,T.	6	11	6	17	2.0-8	1.0-6	1-26	2					
6 Carter, Z.	6	8	8	16	8.0-38	5.5-32			3		1		
1C Cox Jr.,B.	6	6	10	16	3.5-5	1.5-3		1	5				
2P Perkins,J.	6	5	9	14				1					
44 Newkirk, D.	6	5	8	13	1.5-8	1.5-8	1-0		2	0-7			
8B Bogle,K.	6	5	8	13	2.0-7	1.0-6			1				
32 McDaniel, M.	6	5	8	13					1				
24 Helm,A.	6	7	5	12				3			i		
3 Marshall Jr.,J.	6	5	6	11	1.0-2			1					
33 Umanmielen,P.	6	6	4	10	1.5-9	1.5-9	•	•	2	•	1		
34 Brunson,L.	6	3	6	9	1.0 /	1.0 /		•	_	•	i		·
51 Miller, V.	2	3	5	8			•	•		•	٠		
5E Elam,K.	3	4	4	8	i		1-0	3	•		•		·
55 Valentino, A.	6	3	3	6	1.0-2		1-0	J	4	•	•	•	
2 Watson, D.	6	1	5	6	0.5-1	0.5-1		•	7		•		·
13 McMillon, D.	6	4	2	6	0.5-1	0.5-1	•	•		•	•		
18 Zanders,D.	6	2	4	6	0.5-1	0.5-1				•	٠		
25 Pouncey,E.	4	2	2		0.5-1	0.5-1		•	•	•	٠		•
		2		4	0.5-0	0.5-0				•	•		
99 Summerall, Lloyd	6		4					•		•	•	•	
52 Powell, A.	5 5	2	2	4	1.5-12	1.5-12							
30 Black,D.		3	1	4							•		
15 Wingo,D.	6		4	4									
4 Shorter, J.	6	2	2	4						•	•		
19 Blades,E.	3	2	1	3				1					
39 Graham,F.	5		3	3									
OF Fraziars, J.	6	2		2									
91 Boone, Justus	1	•	2	2	0.5-1	0.5-1							
95 Truesdell,T.	6	1	1	2									
26 Crawshaw,J.	6	•	1	1									
12 Wells,R.	6	1		1									
3H Henderson, X.	6	1	•	1									
77 White,E.	6	1		1									
9 Zipperer, K.	6	1		1									
20 Davis,M.	5	1		1									
92 Lee, Jalen	2		1	1									
82 Weston, J.	4	1		1									
27 Pierce,D.	6	1		1									
Total	6	180	272	452	37-138	20-95	4-26	19	29	2-19	2		
Opponents	6	221	252	473	30-72	3-12	8-108	20	18	1-1	1	1	



### 2021 Florida Gators Football Florida Game Results (as of Oct 11, 2021) Conference games



Date	Opponent		Score	Overall	Conference	Time	Attend
* Sep 18, 2021	ALABAMA	L	29-31	0-1	0-1	03:29	90887
* Sep 25, 2021	TENNESSEE	W	38-14	1-1	1-1	03:13	88478
* Oct 02, 2021	at Kentucky	L	13-20	1-2	1-2	03:27	61632
* Oct 09, 2021	VANDERBILT	W	42-0	2-2	2-2	03:21	86258



### 2021 Florida Gators Football Florida Overall Team Statistics (as of Oct 11, 2021) Conference games



Team Statistics	UF	OPP
SCORING	122	65
Points Per Game	30.5	16.2
Points Off Turnovers	14	14
FIRST DOWNS	92	70
Rushing	40	28
Passing	44	33
Penalty	8	9
RUSHING YARDAGE	879	464
Yards gained rushing	920	526
Yards lost rushing	41	62
Rushing Attempts	156	129
Average Per Rush	5.6	3.6
Average Per Game	219.8	116.0
TDs Rushing	8	2
PASSING YARDAGE	926	801
Comp-Att-Int	82-116-4	68-128-3
Average Per Pass	8.0	6.3
Average Per Catch	11.3	11.8
Average Per Game	231.5	200.2
TDs Passing	8	6
TOTAL OFFENSE	1805	1265
Total Plays	272	257
Average Per Play	6.6	4.9
Average Per Game	451.2	316.2
KICK RETURNS: #-Yards	5-74	8-175
PUNT RETURNS: #-Yards	7-42	2-16
INT RETURNS: #-Yards	3-26	4-20
KICK RETURN AVERAGE	14.8	21.9
PUNT RETURN AVERAGE	6.0	8.0
INT RETURN AVERAGE	26.0	10.0
FUMBLES-LOST	3-1	1-0
PENALTIES-Yards	36-307	28-265
Average Per Game	76.8	66.2
PUNTS-Yards	14-645	22-919
Average Per Punt	46.1	41.8
Net punt average	40.6	38.0
KICKOFFS-Yards	24-1318	14-848
Average Per Kick	54.9	60.6
Net kick average	40.3	42.8
TIME OF POSSESSION/Game	31:53	25:37
3RD-DOWN Conversions	19/48	21/54
3rd-Down Pct	40%	39%
4TH-DOWN Conversions	5//	3//
4th-Down Pct	71%	43%
SACKS BY-Yards	11-50	2-4
MISC YARDS	0	69
TOUCHDOWNS SCORED	16 4-5	9 1-5
FIELD GOALS-ATTEMPTS ON-SIDE KICKS	0-0	0-0
RED-ZONE SCORES	(15-16) 94%	
RED-ZONE TOUCHDOWNS	(12-16) 75%	(5-9) 56%
PAT-ATTEMPTS	(14-15) 93%	(4-9) 44% (8-9) 89%
ATTENDANCE	265623	61632
Games/Avg Per Game	3/88541	1/61632
Neutral Site Games	3/00341	0/0
Negrial Site Gaines		0/0

Score by Quarters	1st	2nd	3rd	4th	ОТ	Total
Florida	34	23	49	16	0	122
Opponents	35	7	13	10	0	65



### 2021 Florida Gators Football Florida Overall Individual Statistics (as of Oct 11, 2021) Conference games



Rushing	gp	att	gain	loss	net	avg	td	lg	avç	J/g
Jones,E.	4	52	333	10	323	6.2	1	49		0.8
Davis,M.	3	28	165	12	153	5.5	2	26	51	.0
Pierce,D.	4	30	157	5	152	5.1	4	17	38	3.0
Wright,N.	4	26	155	12	143	5.5	1	34	35	8.8
Richardson,A.	2	10	38	2	36	3.6	0	11	18	3.0
Crawshaw,J.	4	1	28	0	28	28.0	0	28	7	'.0
Bowman,D.	1	5	21	0	21	4.2	0	11	21	.0
Lingard,L.	4	3	13	0	13	4.3	0	9	3	3.2
Wells,R.	4	1	10	0	10	10.0		10		<u>2.5</u>
Total	4	156	920	41	879	5.6		49	219	8.0
Opponents	4	129	526	62	464	3.6	2	23	116	0.0
Passing	gp			np-att-in	t p	ct	yds	td	lg	avg/g
Jones,E.	4	154.65		-108-3	70		880	7	61	220.0
Richardson,A.	2	82.46	, !	5-7-1	71	.4	33	0	9	16.5
Whittemore,T.	4	539.20		1-1-0	100		13	1	13	3.2
Total	4	153.61	82	!-116-4	70		926	8	61	231.5
Opponents	4	116.47	68	-128-3	53	.1	801	6	75	200.2
Receiving	gp	no.	yds	avg	td	lg				
Copeland, J.	4	15	180	12.0	1	47				
Whittemore,T.	4	12	116	9.7	1	32				
Gamble,K.	4	10	74	7.4	1	21	18.			
Wright,N.	4	7	114	16.3	0	51	28.			
Henderson,X.	4	7	95	13.6	0	22				
Wells,R.	4	7	93	13.3	1	26				
Shorter,J.	4	7	82	11.7	0	33	20.	5		
Zipperer,K.	4	5	53	10.6	0	30	13.:	2		
Pierce,D.	4	4	71	17.8	1	61	17.	8		
Davis,M.	3	4	22	5.5	1	10				
Fraziars,J.	4	3	17	5.7	2	7	4	2		
Lingard,L.	4	1	9	9.0	0	9				
Total	4	82	926	11.3	8	61	231.			
Opponents	4	68	801	11.8	6	75	200.	2		

Punt Returns	no.	yds	avg	td	lg
Henderson,X.	7	42	6.0	0	24
Total	7	42	6.0	0	24
Opponents	2	16	8.0	0	10
Interceptions	no.	yds	avg	td	lg
Newkirk,D.	1	0	0.0	0	0
Dean,T.	1	0	0.0	0	0
Johnson,T.	1	26	26.0	0	26
Total	3	26	8.7	0	26
Opponents	4	20	5.0	0	20
Kick Returns	no.	yds	avg	td	lg
Kick Returns Weston,J.	no.	yds 15	avg 7.5	td 0	<u>Ig</u> 14
Weston,J.	2	15 42	7.5	0	14
Weston,J. Davis,M.	2 2	15 42 17	7.5 21.0	0	14 22
Weston,J. Davis,M. Copeland,J.	2 2 1	15 42 17 74	7.5 21.0 17.0	0 0 0	14 22 17
Weston,J. Davis,M. Copeland,J. Total	2 2 1 5	15 42 17 74	7.5 21.0 17.0 14.8	0 0 0	14 22 17 22
Weston,J. Davis,M. Copeland,J. Total	2 2 1 5	15 42 17 74	7.5 21.0 17.0 14.8	0 0 0	14 22 17 22 30
Weston,J. Davis,M. Copeland,J. Total Opponents	2 2 1 5 8	15 42 17 74 175	7.5 21.0 17.0 14.8 21.9	0 0 0 0	14 22 17 22
Weston,J. Davis,M. Copeland,J. Total Opponents Fumble Returns	2 2 1 5 8 no.	15 42 17 74 175 yds	7.5 21.0 17.0 14.8 21.9	0 0 0 0 0 td	14 22 17 22 30
Weston,J. Davis,M. Copeland,J. Total Opponents  Fumble Returns Newkirk,D.	2 2 1 5 8 no.	15 42 17 74 175 yds	7.5 21.0 17.0 14.8 21.9 avg 7.0	0 0 0 0 0 td	14 22 17 22 30 Ig 7
Weston,J. Davis,M. Copeland,J. Total Opponents  Fumble Returns Newkirk,D. Dean,T.	2 2 1 5 8 no.	15 42 17 74 175 yds 7 12	7.5 21.0 17.0 14.8 21.9 avg 7.0 12.0	0 0 0 0 0 td 0	14 22 17 22 30 1g 7 12



### 2021 Florida Gators Football Florida Overall Individual Statistics (as of Oct 11, 2021) Conference games



				PAT	Г										
Scoring	td	fg	kick	rush	rcv pa	SS	dxp saf	pts	Total Offense	g	plays	rush	pass	total	avg/g
Pierce,D.	5	-	-	-				30	Jones,E.	4	160	323	880	1203	300.8
Christmann,J.	-	3-4	12-12	-				21	Davis,M.	3	28	153	0	153	51.0
Davis,M.	3	-	-	0-1				18	Pierce,D.	4	30	152	0	152	38.0
Fraziars,J.	2	-	-	-				12	Wright,N.	4	26	143	0	143	35.8
Copeland,J.	1	-	-	-				6	Richardson,A.	2	17	36	33	69	34.5
Wells,R.	1	-	-	-				6	Crawshaw,J.	4	1	28	0	28	7.0
Jones,E.	1	-	-	-				6	Bowman,D.	1	5	21	0	21	21.0
Gamble,K.	1	-	-	-				6	Lingard,L.	4	3	13	0	13	3.2
Wright,N.	1	-	-	-				6	Whittemore,T.	4	1	0	13	13	3.2
Whittemore,T.	1	-	-	-				6	Wells,R.	4	1	10	0	10	2.5
Howard,C.	-	1-1	2-3	-				5	Total	4	272	879	926	1805	451.2
Total	16	4-5	14-15	0-1				122	Opponents	4	257	464	801	1265	316.2
Opponents	9	1-5	8-9	-				65							
Field Goals	fg	pct.	01-19	20-29	30-39 4	0-49	50-99	lg blk	Punting	no.	yds	avg lo	ı tb	fc i20	50+ blk
Howard,C.	1-1	100.0	0-0	1-1	0-0	0-0	0-0	25 0	Crawshaw, J.	14	645 4	6.1 69	3	4 4	7 0
Christmann, J.	3-4	75.0	0-0	0-0	1-1	1-2	1-1	51 1	Total	14	645 4	6.1 69	3	4 4	7 0
									Opponents	22	919 4	1.8 61	2	7 6	2 0
FG Sequence	Florid	a			Opponei	nts									
Alabama	(25)				(24)				Kickoffs	no.	yds	avg tb	ob r	etn n	et ydln
Tennessee	(47)				47				Christmann, J.	24	1318 5	4.9 7	<sup>'</sup> 0		
Kentucky	(51),4	8,(33)			-				Total		1318 5	4.9 7	0 2	1.9 40	0.3 24
Vanderbilt	-	. ( /			39,41,33	3			Opponents	14		0.6 7		4.8 42	
									11.						

Numbers in (parentheses) indicate field goal was made.



### 2021 Florida Gators Football Florida Overall Individual Statistics (as of Oct 11, 2021) Conference games



All Purpose	g	rush	rcv	pr	kr	ir	total	avg/g
Jones,E.	4	323	0	0	0	0	323	80.8
Wright,N.	4	143	114	0	0	0	257	64.2
Pierce,D.	4	152	71	0	0	0	223	55.8
Davis,M.	3	153	22	0	42	0	217	72.3
Copeland,J.	4	0	180	0	17	0	197	49.2
Henderson,X.	4	0	95	42	0	0	137	34.2
Whittemore,T.	4	0	116	0	0	0	116	29.0
Wells,R.	4	10	93	0	0	0	103	25.8
Shorter, J.	4	0	82	0	0	0	82	20.5
Gamble,K.	4	0	74	0	0	0	74	18.5
Zipperer,K.	4	0	53	0	0	0	53	13.2
Richardson,A.	2	36	0	0	0	0	36	18.0
Crawshaw,J.	4	28	0	0	0	0	28	7.0
Johnson,T.	4	0	0	0	0	26	26	6.5
Lingard,L.	4	13	9	0	0	0	22	5.5
Bowman,D.	1	21	0	0	0	0	21	21.0
Fraziars,J.	4	0	17	0	0	0	17	4.2
Weston,J.	2	0	0	0	15	0	15	7.5
Total	4	879	926	42	74	26	1947	486.8
Opponents	4	464	801	16	175	20	1476	369.0



### 2021 Florida Gators Football Florida Overall Defensive Statistics (as of Oct 11, 2021) Conference games



			Ta	ickles		Sacks	Pass d	efense	Э.	Fumbles	5	blkd	
# Defensive Leaders	gp	ua	а	tot	tfl/yds	no-yds	int-yds l	orup	qbh	rcv-yds	ff	kick	saf
11 Diabate,M.	4	9	27	36	0.5-1				2				
0 Dean,T.	4	11	23	34	2.0-2	0.5-1	1-0	4		0-12			
22 Torrence,R.	4	11	14	25	1.5-2								
7 Moon,J.	4	9	12	21	1.5-3			1	2				
9D Dexter, Gervon	4	3	17	20	1.5-7	1.5-7			4				
28 Hopper, T.	4	2	16	18	1.5-3	1.0-3		1					
1C Cox Jr.,B.	4	5	9	14	3.5-5	1.5-3		1	3				
2 Burney, A.	4	4	10	14	1.0-4								
44 Newkirk, D.	4	4	7	11	1.0-7	1.0-7	1-0		1	0-7			
16 Johnson, T.	4	7	3	10	1.0-2		1-26	2					
24 Helm,A.	4	4	5	9				2					
6 Carter, Z.	4	3	6	9	2.5-10	2.0-9			3				
2P Perkins, J.	4	3	5	8									
3 Marshall Jr., J.	4	2	6	8	1.0-2			1					
34 Brunson,L.	4	2	5	7									
33 Umanmielen, P.	4	4	2	6	1.0-7	1.0-7			1		1		
32 McDaniel, M.	4	1	4	5									
55 Valentino, A.	4	1	3	4	1.0-2				3				
8B Bogle, K.	4	1	3	4					1				
15 Wingo, D.	4		4	4									
25 Pouncey, E.	4	2	2	4									
99 Summerall, Lloyd	4		3	3	0.5-0	0.5-0							
19 Blades, E.	2	2	1	3				1					
39 Graham,F.	4		3	3									
52 Powell, A.	3	1	2	3	1.5-12	1.5-12							
2 Watson, D.	4		2	2									
30 Black, D.	4	1	1	2									
13 McMillon, D.	4	1	1	2									
91 Boone, Justus	1		2	2	0.5-1	0.5-1							
4 Shorter, J.	4		2	2									
5E Elam,K.	1		2	2				3					
OF Fraziars, J.	4	2		2									
9 Zipperer, K.	4	1		1									
95 Truesdell,T.	4		1	1									
92 Lee, Jalen	2		1	1									
20 Davis,M.	3	1		1									
3H Henderson, X.	4	1		1									
Total	4	98	204	302	23-70	11-50	3-26	16	20	0-19	1		
Opponents	4	140	178	318	23-51	2-4	4-20	13	17	1-1	1	1	
In It is a second	- 1		-		1	- 1		-	'			-	





### INDIVIDUAL GAME HIGHS

Rushes	19	Jones, E. vs Alabama (Sep 18, 2021)
Yards Rushing	160	Richardson, A. vs Fla. Atlantic (Sep 04, 2021)
TD Rushes	2	Pierce, D. vs Fla. Atlantic (Sep 04, 2021)
	2	Pierce, D. vs Alabama (Sep 18, 2021)
	2	Pierce, D. vs Vanderbilt (Oct 09, 2021)
Long Rush	80	Richardson, A. at South Fla. (Sep 11, 2021)
Pass attempts	31	Jones, E. at Kentucky (Oct 02, 2021)
Pass completions	23	Jones, E. at Kentucky (Oct 02, 2021)
Yards Passing	273	Jones, E. vs Vanderbilt (Oct 09, 2021)
TD Passes	4	Jones, E. vs Vanderbilt (Oct 09, 2021)
Long Pass	75	Richardson, A. at South Fla. (Sep 11, 2021)
Receptions	6	Copeland, J. at Kentucky (Oct 02, 2021)
Yards Receiving	175	Copeland, J. at South Fla. (Sep 11, 2021)
TD Receptions	2	Copeland, J. at South Fla. (Sep 11, 2021)
Long Reception	75	Copeland, J. at South Fla. (Sep 11, 2021)
Field Goals	2	Christmann, J. at Kentucky (Oct 02, 2021)
Long Field Goal	51	Christmann, J. at Kentucky (Oct 02, 2021)
Punts	5	Crawshaw, J. at Kentucky (Oct 02, 2021)
Punting Avg	50.0	Crawshaw, J. vs Vanderbilt (Oct 09, 2021)
Long Punt	69	Crawshaw, J. vs Vanderbilt (Oct 09, 2021)
Punts inside 20	2	Crawshaw, J. vs Tennessee (Sep 25, 2021)
Long Punt Return	33	Henderson, X. vs Fla. Atlantic (Sep 04, 2021)
Long Kickoff Return	22	Davis,M. vs Tennessee (Sep 25, 2021)
Tackles	15	Torrence, R. vs Vanderbilt (Oct 09, 2021)
Sacks	3.0	Carter, Z. vs Fla. Atlantic (Sep 04, 2021)
Tackles For Loss	3.0	Carter, Z. vs Fla. Atlantic (Sep 04, 2021)
Interceptions	1	Elam, K. at South Fla. (Sep 11, 2021)
	1	Johnson, T. at Kentucky (Oct 02, 2021)
	1	Dean, T. vs Vanderbilt (Oct 09, 2021)
	1	Newkirk, D. vs Vanderbilt (Oct 09, 2021)





### TEAM GAME HIGHS

Rushes	46	vs Fla. Atlantic (Sep 04, 2021)
Yards Rushing	400	vs Fla. Atlantic (Sep 04, 2021)
Yards Per Rush	8.7	vs Fla. Atlantic (Sep 04, 2021)
TD Rushes	4	vs Fla. Atlantic (Sep 04, 2021)
	4	vs Alabama (Sep 18, 2021)
Pass attempts	35	vs Fla. Atlantic (Sep 04, 2021)
Pass completions	24	at Kentucky (Oct 02, 2021)
Yards Passing	303	at South Fla. (Sep 11, 2021)
Yards Per Pass	12.1	at South Fla. (Sep 11, 2021)
TD Passes	4	vs Vanderbilt (Oct 09, 2021)
Total Plays	81	vs Fla. Atlantic (Sep 04, 2021)
Total Offense	666	at South Fla. (Sep 11, 2021)
Yards Per Play	9.7	at South Fla. (Sep 11, 2021)
Points	42	at South Fla. (Sep 11, 2021)
	42	vs Vanderbilt (Oct 09, 2021)
Sacks By	6	vs Fla. Atlantic (Sep 04, 2021)
First Downs	26	vs Fla. Atlantic (Sep 04, 2021)
	26	at South Fla. (Sep 11, 2021)
	26	vs Alabama (Sep 18, 2021)
	26	vs Tennessee (Sep 25, 2021)
Penalties	15	at Kentucky (Oct 02, 2021)
Penalty Yards	115	at Kentucky (Oct 02, 2021)
Turnovers	2	vs Fla. Atlantic (Sep 04, 2021)
	2	at South Fla. (Sep 11, 2021)
	2	vs Vanderbilt (Oct 09, 2021)
Interceptions By	2	vs Vanderbilt (Oct 09, 2021)
Punts	5	at Kentucky (Oct 02, 2021)
Punting Avg	50.0	vs Vanderbilt (Oct 09, 2021)
Long Punt	69	vs Vanderbilt (Oct 09, 2021)
Punts inside 20	2	vs Tennessee (Sep 25, 2021)
Long Punt Return	33	vs Fla. Atlantic (Sep 04, 2021)





### OPPONENT INDIVIDUAL GAME HIGHS

Rushes	19	Rodriguez Jr.,C, at Kentucky (Oct 02, 2021)
Yards Rushing	99	Rodriguez Jr., C, at Kentucky (Oct 02, 2021)
TD Rushes	2	Mangham, Jaren, at South Fla. (Sep 11, 2021)
Long Rush	23	Robinson Jr., Br, vs Alabama (Sep 18, 2021)
Pass attempts	43	Seals, Ken, vs Vanderbilt (Oct 09, 2021)
Pass completions	22	Young, Bryce, vs Alabama (Sep 18, 2021)
	22	Seals, Ken, vs Vanderbilt (Oct 09, 2021)
Yards Passing	261	Perry, N'Kosi, vs Fla. Atlantic (Sep 04, 2021)
TD Passes	3	Young, Bryce, vs Alabama (Sep 18, 2021)
Long Pass	75	Hooker, Hendon, vs Tennessee (Sep 25, 2021)
Receptions	6	Metchie, John, vs Alabama (Sep 18, 2021)
Yards Receiving	85	Adams, D'Marcus, vs Fla. Atlantic (Sep 04, 2021)
TD Receptions	1	Robinson, Brando, vs Fla. Atlantic (Sep 04, 2021)
·	1	McClellan, Jase, vs Alabama (Sep 18, 2021)
	1	Billingsley, Jah, vs Alabama (Sep 18, 2021)
	1	Robinson Jr., Br, vs Alabama (Sep 18, 2021)
	1	Evans, Tiyon, vs Tennessee (Sep 25, 2021)
	1	Payton, JaVonta, vs Tennessee (Sep 25, 2021)
	1	Robinson, Wan'Da, at Kentucky (Oct 02, 2021)
Long Reception	75	Payton, JaVonta, vs Tennessee (Sep 25, 2021)
Field Goals	2	Shrader, Spencer, at South Fla. (Sep 11, 2021)
Long Field Goal	32	Shrader, Spencer, at South Fla. (Sep 11, 2021)
Punts	7	Stokes, Andrew, at South Fla. (Sep 11, 2021)
Punting Avg	47.4	Hayball, Matt, vs Fla. Atlantic (Sep 04, 2021)
Long Punt	61	Brooks, Paxton, vs Tennessee (Sep 25, 2021)
Punts inside 20	3	Goodfellow, Coli, at Kentucky (Oct 02, 2021)
Long Punt Return	45	Weaver, Xavier, at South Fla. (Sep 11, 2021)
Long Kickoff Return	30	Adams, D'Marcus, vs Fla. Atlantic (Sep 04, 2021)
· ·	30	Williams, Jameso, vs Alabama (Sep 18, 2021)
Tackles	15	Flowers, Trevon, vs Tennessee (Sep 25, 2021)
Sacks	1.0	Green, Blake, at South Fla. (Sep 11, 2021)
	1.0	Blakely, Ja'Quai, vs Tennessee (Sep 25, 2021)
Tackles For Loss	3.5	Anderson Jr., Wi, vs Alabama (Sep 18, 2021)
Interceptions	1	Moss, Diashun, vs Fla. Atlantic (Sep 04, 2021)
·	1	Young, Teja, vs Fla. Atlantic (Sep 04, 2021)
	1	Nichols, Brock, at South Fla. (Sep 11, 2021)
	1	LaPointe, Mekhi, at South Fla. (Sep 11, 2021)
	1	Armour-Davis, Ja, vs Alabama (Sep 18, 2021)
	1	Weaver, J. J., at Kentucky (Oct 02, 2021)
	1	Jerkins, Dashaun, vs Vanderbilt (Oct 09, 2021)
	1	McAllister, Elij, vs Vanderbilt (Oct 09, 2021)





### OPPONENT TEAM GAME HIGHS

Rushes	41	at South Fla. (Sep 11, 2021)
Yards Rushing	148	vs Tennessee (Sep 25, 2021)
Yards Per Rush	4.6	at Kentucky (Oct 02, 2021)
TD Rushes	2	at South Fla. (Sep 11, 2021)
Pass attempts	45	vs Vanderbilt (Oct 09, 2021)
Pass completions	24	vs Vanderbilt (Oct 09, 2021)
Yards Passing	275	vs Tennessee (Sep 25, 2021)
Yards Per Pass	8.9	vs Tennessee (Sep 25, 2021)
TD Passes	3	vs Alabama (Sep 18, 2021)
Total Plays	79	vs Vanderbilt (Oct 09, 2021)
Total Offense	423	vs Tennessee (Sep 25, 2021)
Yards Per Play	6.2	vs Tennessee (Sep 25, 2021)
Points	31	vs Alabama (Sep 18, 2021)
Sacks By	1	at South Fla. (Sep 11, 2021)
	1	vs Alabama (Sep 18, 2021)
	1	vs Tennessee (Sep 25, 2021)
First Downs	23	vs Fla. Atlantic (Sep 04, 2021)
Penalties	11	vs Alabama (Sep 18, 2021)
Penalty Yards	125	vs Tennessee (Sep 25, 2021)
Turnovers	2	vs Fla. Atlantic (Sep 04, 2021)
	2	vs Vanderbilt (Oct 09, 2021)
Interceptions By	2	vs Fla. Atlantic (Sep 04, 2021)
	2	at South Fla. (Sep 11, 2021)
	2	vs Vanderbilt (Oct 09, 2021)
Punts	7	at South Fla. (Sep 11, 2021)
Punting Avg	47.4	vs Fla. Atlantic (Sep 04, 2021)
Long Punt	61	vs Tennessee (Sep 25, 2021)
Punts inside 20	3	at Kentucky (Oct 02, 2021)
Long Punt Return	45	at South Fla. (Sep 11, 2021)



### 2021 Florida Gators Football Florida Team Game-by-Game (as of Oct 11, 2021) All games



### TEAM STATISTICS

			Rushin	g			Receivii	ng		Pas	sing			Kid	k Reti	urns		Pu	nt Ret	urns	.	tot
Date	Opponent	no.	yds	td	Ig	no.	yds	td	lg	cmp-att-int	yds	td	lg	no.	yds	td	Ig	no.	yds	td	Ig	off
Sep 04	FLA. ATLANTIC	46	400	4	73	20	153	1	36	20-35-2	153	1	36	1	0	0	0	3	50	0	33	553
Sep 11	at South Fla.	44	363	3	80	17	303	3	75	17-25-2	303	3	75	2	30	0	16	0	0	0	0	666
Sep 18	ALABAMA	43	244	4	30	18	195	0	30	18-28-1	195	0	30	2	15	0	14	1	-2	0	0	439
Sep 25	TENNESSEE	40	283	2	49	22	222	3	33	22-28-0	222	3	33	2	42	0	22	1	5	0	5	505
Oct 02	at Kentucky	39	171	0	16	24	211	211 1 22		24-32-1	211	1	22	0	0	0	0	1	13	0	13	382
Oct 09	VANDERBILT	34	181	2	34	18	298	4	61	18-28-2	298	4	61	1	17	0	17	4	26	0	24	479
Florida		246	1642	15	80	119	1382	12	75	119-176-8	1382	12	75	8	104	0	22	10	92	0	33	3024
		207	651	5	23	104	1250	7	75	104-191-4	1250	7	75	14	276	0	30	5	63	0	45	1901

Games: 6 • Avg/rush: 6.7 • Avg/catch: 11.6 • Pass effic: 146.98 • KR avg: 13.0 • PR avg: 9.2 • All purpose avg/game: 541.0 • Total offense avg/gm: 504.0

			Ta	ckles		Sacks	Fun	nble	Pass I	Defens	e	blkd	PAT A	Attempt	S		off	
Date	Opponent	ua	a	total	tfl-yds	no-yds	ff	fr-yds	int-yds	qbh	brup	kick	kick	rush	rcv	saf	t/o	pts
Sep 04	FLA. ATLANTIC	36	38	74	6.0-36	6.0-36	1	2-0	0-0	8	1	0	5-5	0	0	0	7	35
Sep 11	at South Fla.	46	30	76	8.0-32	3.0-9	0	0-0	1-0	1	2	0	6-6	0	0	0	7	42
Sep 18	ALABAMA	25	48	73	6.0-17	2.0-9	0	0-0	0-0	6	7	0	2-3	0	0	0	0	29
Sep 25	TENNESSEE	25	58	83	7.0-15	4.0-12	1	0-0	0-0	3	3	0	5-5	0	0	0	0	38
Oct 02	at Kentucky	22	30	52	4.0-19	2.0-13	0	0-0	1-26	1	2	0	1-1	0	0	0	0	13
Oct 09	VANDERBILT	26	68	94	6.0-19	3.0-16	0	0-19	2-0	10	4	0	6-6	0	0	0	14	42
Florida		180	272	452	37.0-138	20.0-95	2	2-19	4-26	29	19	0	25-26	0	0	0	28	199
		221	252	473	30.0-72	3.0-12	1	1-1	8-108	18	20	1	12-13	0	0	0	24	99

					Pun	iting					Field	Goals		Ki	ckoffs		
Date	Opponent	no.	yds	avg	long	blkd	tb	fc	50+	i20	md-att	long blkd	no.	yds	avg	tb	ob
Sep 04	FLA. ATLANTIC	2	98	49.0	55	0	1	0	1	1	0-0	0 0	6	332	55.3	1	0
Sep 11	at South Fla.	3	137	45.7	57	0	0	1	2	1	0-0	0 0	7	412	58.9	2	1
Sep 18	ALABAMA	2	94	47.0	53	0	0	1	1	1	1-1	25 C	6	385	64.2	4	0
Sep 25	TENNESSEE	3	137	45.7	58	0	1	1	1	2	1-1	47 C	7	395	56.4	1	0
Oct 02	at Kentucky	5	214	42.8	58	0	1	1	2	1	2-3	51 1	4	239	59.8	2	0
Oct 09	VANDERBILT	4	200	50.0	69	0	1	1	3	0	0-0	0 0	7	299	42.7	0	0
Florida		19	880	46.3	69	0	4	5	10	6	4-5	51 1	37	2062	55.7	10	<del>1</del>
		34	1434	42.2	61	0	3	10	4	9	3-7	32 0	22	1287	58.5	11	0



### 2021 Florida Gators Football Florida Opponent Game-by-Game (as of Oct 11, 2021) All games



### OPPONENT STATISTICS

			Rushin	g		ı	Receivir	ng		Pas	ssing			Kic	k Reti	urns		Pu	nt Reti	ırns		tot
Date	Opponent	no.	yds	td	lg	no.	yds	td	lg	cmp-att-int	yds	td	lg	no.	yds	td	Ig	no.	yds	td	Ig	off
Sep 04	FLA. ATLANTIC	37	92	1	20	19	261	1	46	19-33-0	261	1	46	3	61	0	30	1	-1	0	0	353
Sep 11	at South Fla.	41	95	2	13	17	188	0	44	17-30-1	188	0	44	3	40	0	18	2	48	0	45	283
Sep 18	ALABAMA	28	91	1	23	22	240	3	29	22-35-0	240	3	29	2	51	0	30	0	0	0	0	331
Sep 25	TENNESSEE	37	148	0	16	15	275	2	75	15-31-0	275	2	75	4	82	0	22	0	0	0	0	423
Oct 02	at Kentucky	30	137	1	16	7	87 1 41		7-17-1	87	1	41	1	25	0	25	1	6	0	6	224	
Oct 09	VANDERBILT	34	88	0	14	24			24-45-2	199	0	29	1	17	0	17	1	10	0	10	287	
Opponent	S	207	651	5	23	104	1250	7	75	104-191-4	1250	7	75	14	276	0	30	5	63	0	45	1901
		246	1642	15	80	119	1382	12	75	119-176-8	1382	12	75	8	104	0	22	10	92	0	33	3024

Games: 6 • Avg/rush: 3.1 • Avg/catch: 12.0 • Pass effic: 117.33 • KR avg: 19.7 • PR avg: 12.6 • All purpose avg/game: 391.3 • Total offense avg/gm: 316.8

		Ta	ckles	I	Sacks	Fun	nble	Pass I	Defens	е	blkd	PAT A	Attempt	s		off	
Date Opponent	ua	а	total	tfl-yds	no-yds	ff	fr-yds	int-yds	qbh	brup	kick	kick	rush	rcv	saf	t/o	pts
Sep 04 FLA. ATLANTIC	35	54	89	4.0-7	0.0-0	0	0-0	2-0	0	4	0	2-2	0	0	0	0	14
Sep 11 at South Fla.	46	20	66	3.0-14	1.0-8	0	0-0	2-88	1	3	0	2-2	0	0	0	10	20
Sep 18 ALABAMA	38	40	78	9.0-26	1.0-2	0	0-4	1-0	4	3	0	4-4	0	0	0	7	31
Sep 25 TENNESSEE	29	56	85	5.0-11	1.0-2	1	1-0	0-0	4	3	0	2-2	0	0	0	0	14
Oct 02 at Kentucky	42	40	82	6.0-11	0.0-0	0	0-0	1-20	3	3	1	2-3	0	0	0	7	20
Oct 09 VANDERBILT	31	42	73	3.0-3	0.0-0	0	03	2-0	6	4	0	0-0	0	0	0	0	0
Opponents	221	252	473	30.0-72	3.0-12	1	1-1	8-108	18	20	1	12-13	0	0	0	24	99
	180	272	452	37.0-138	20.0-95	2	2-19	4-26	29	19	0	25-26	0	0	0	28	199

					Pun	ting					Field	Goals		K	ickoffs		
Date Opponent		no.	yds	avg	long	blkd	tb	fc	50+	i20	md-att	long blk	d no	o. yds	avg	tb	ob
Sep 04 FLA. ATLA	NTIC	5	237	47.4	55	0	1	1	1	2	0-0	0	0	3 124	41.3	1	0
Sep 11 at South F	la.	7	278	39.7	52	0	0	2	1	1	2-2	32	0	5 315	63.0	3	0
Sep 18 ALABAMA		4	170	42.5	48	0	0	2	0	0	1-1	24	0	6 337	56.2	2	0
Sep 25 TENNESS	EE	6	259	43.2	61	0	1	3	1	1	0-1	0	0	3 190	63.3	1	0
Oct 02 at Kentuck	y	6	255	42.5	47	0	1	1	0	3	0-0	0	0	4 260	65.0	4	0
Oct 09 VANDERE	BILT	6	235	39.2	50	0	0	1	1	2	0-3	0	0	1 61	61.0	0	0
Opponents		34	1434	42.2	61	0	3	10	4	9	3-7	32	0 2	2 1287	58.5	11	0
		19	880	46.3	69	0	4	5	10	6	4-5	51	1 3	7 2062	55.7	10	1



# 2021 Florida Gators Football Florida Team Game-by-Game Comparison (as of Oct 11, 2021) All games



			First Downs	wns		Rushing		Passing		Total Offense	Return	Turn-
Opponent	Score	Total	Rush Pass	Pass	Pen	Number-Yards		Comp-Att-Int	Yards	Plays-Yards	Yards	Overs
FLA. ATLANTIC	35 - 14	26 / 23	35-14 26 / 23 17 / 5 8 / 13	8 / 13	1 / 5	46-400 / 37-92	7	10-35-2 / 19-33-0	153 / 261	81-553 / 70-353	20 / 90	2 / 2
South Fla.	42 - 20	26 / 20	42 - 20   26 / 20   13 / 8   12 / 9	12 / 9	1/3	44-363 / 41-95		7-25-2 / 17-30-1	303 / 188	69-666 / 71-283	30 / 176	2 / 1
ALABAMA	29 - 31	26 / 19	29-31 26 / 19 12 / 6 11 / 9	11/9	3 / 4	43-244 / 28-91		18-28-1 / 22-35-0	195 / 240	71-439 / 63-331	13 / 55	1 / 0
TENNESSEE	38 - 14	26 / 20	38-14 26 / 20 12 / 10 13 / 9	13 / 9	1 / 1	40-283 / 37-148		22-28-0 / 15-31-0	222 / 275	68-505 / 68-423	47 / 82	1 / 0
Kentucky	13 - 20	22 / 13	13-20 22 / 13 6 / 7 13 / 5	13 / 5	3 / 1	39-171 / 30-137		24-32-1 / 7-17-1	211 / 87	71-382 / 47-224	39 / 51	1 / 1
VANDERBILT	42 - 0	18 / 18	42-0   18 / 18   10 / 5   7 / 10	7 / 10	1/3	34-181 / 34-88		18-28-2 / 24-45-2	298 / 199	62-479 / 79-287	62 / 24	2/2
Totals	199 - 99	144 / 113	199 - 99   144 / 113 70 / 41 64 / 55 10	54 / 55	_	17   246-1642 / 207-651	_	119-176-8 / 104-191-4	1382 / 1250	1382 / 1250   422-3024 / 398-1901	241 / 448	9/6
	3rd [	3rd Down	4th Down		Time of	T0P	Avg	Avg	Avg	Punting	Penalties	
Opponent	Conve	Conversions	Conversions		Possession	Margin	Yds/Rush	Yds/Pass	Yds/Play	Number-Avg	Number-Yards	Sacks
FLA. ATLANTIC	10-16	10-16 / 5-12	1-2 / 0-2		30:18 / 29:42	.2 0:36	8.7 / 2.5	4.4 / 7.9	6.8 / 5.0	2-49.0 / 5-47.4	9-91 / 6-28	0 / 9

Note: Game totals are displayed in the format TEAM/OPPONENT for each category

49-443 / 36-335 | 20 / 3

19-46.3 / 34-42.2

7.2 / 4.8

7.9 / 6.5

6.7 / 3.1

27:06

188:32 / 161:26

7-12 / 3-11

33-76 / 31-83

4-13 / 1-8 2-9 / 8-20

VANDERBILT

Totals

Kentucky

TENNESSEE

5.3 / 2.6

4.4 / 4.6

36:18 / 23:42 23:50 / 26:08

0-1 / 0-1 3-3 / 1-3

35:29 / 24:31

2-3 / 1-1 0-0 / 1-2

4-45 / 2-42 7-67 / 11-75 6-45 / 10-125

3-45.7 / 7-39.7 2-47.0 / 4-42.5

9.7 / 4.0 6.2 / 5.3 7.4 / 6.2

12.1 / 6.3 7.0 / 6.9 7.9 / 8.9

5.7 / 3.2

1:24 3:50 10:58 12:36

30:42 / 29:18 31:55 / 28:05

4-12 / 5-17 4-12 / 7-13 9-14 / 5-13

South Fla. ALABAMA

8.2 / 2.3

15-115 / 4-30 8-80 / 3-35

3-45.7 / 6-43.2 5-42.8 / 6-42.5

5.4 / 4.8 7.7 / 3.6

6.6 / 5.1

7.1 / 4.0

4-50.0 / 6-39.2



### 2021 Florida Gators Football Florida By-Quarter Statistics (as of Oct 11, 2021) All games



### 3rd-Down Conversions

Date	Opponent		Score	Over	all	1st C	2tr	2nd C	Ωtr	3rd C	2tr	4th O	tr	Overtin	ne
Sep 04, 2021	FLA. ATLANTIC	W	35-14	10-16	62.5	4-4	100.0	1-3	33.3	3-4	75.0	2-5	40.0		
Sep 11, 2021	at South Fla.	W	42-20	4-12	33.3	0-1	0.0	2-5	40.0	1-2	50.0	1-4	25.0		
Sep 18, 2021	ALABAMA	L	29-31	4-12	33.3	0-2	0.0	1-5	20.0	2-3	66.7	1-2	50.0		
Sep 25, 2021	TENNESSEE	W	38-14	9-14	64.3	3-4	75.0	2-5	40.0	2-2	100.0	2-3	66.7		
Oct 02, 2021	at Kentucky	L	13-20	4-13	30.8	1-3	33.3	1-3	33.3	1-4	25.0	1-3	33.3		
Oct 09, 2021	VANDERBILT	W	42-0	2-9	22.2	1-3	33.3	1-2	50.0	0-2	0.0	0-2	0.0		
	Florida			33-76	43.4	9-17	52.9	8-23	34.8	9-17	52.9	7-19	36.8	0-0	0.0
	Opponents			31-83	37.3	10-21	47.6	7-23	30.4	5-20	25.0	9-19	47.4	0-0	0.0

### 4th-Down Conversions

Date	Opponent		Score	Over	all	1st (	2tr	2nd	Qtr	3rd	Qtr	4th (	2tr	Overtin	ne
Sep 04, 2021	FLA. ATLANTIC	W	35-14	1-2	50.0	0-0	0.0	0-1	0.0	0-0	0.0	1-1	100.0		
Sep 11, 2021	at South Fla.	W	42-20	1-3	33.3	0-0	0.0	1-1	100.0	0-1	0.0	0-1	0.0		
Sep 18, 2021	ALABAMA	L	29-31	2-3	66.7	0-0	0.0	0-1	0.0	1-1	100.0	1-1	100.0		
Sep 25, 2021	TENNESSEE	W	38-14	0-0	0.0	0-0	0.0	0-0	0.0	0-0	0.0	0-0	0.0		
Oct 02, 2021	at Kentucky	L	13-20	0-1	0.0	0-0	0.0	0-0	0.0	0-0	0.0	0-1	0.0		
Oct 09, 2021	VANDERBILT	W	42-0	3-3	100.0	1-1	100.0	0-0	0.0	1-1	100.0	1-1	100.0		
	Florida			7-12	58.3	1-1	100.0	1-3	33.3	2-3	66.7	3-5	60.0	0-0	0.0
	Opponents			3-11	27.3	0-1	0.0	1-4	25.0	2-4	50.0	0-2	0.0	0-0	0.0

### Time of Possession

Date	Opponent		Score	Overall	1st Qtr	2nd Qtr	3rd Qtr	4th Qtr	Overtime
Sep 04, 2021	FLA. ATLANTIC	W	35-14	30:18	7:45	6:43	8:05	7:45	
Sep 11, 2021	at South Fla.	W	42-20	30:42	3:48	9:25	8:45	8:44	
Sep 18, 2021	ALABAMA	L	29-31	31:55	6:03	10:44	8:44	6:24	
Sep 25, 2021	TENNESSEE	W	38-14	35:29	10:31	9:05	6:44	9:09	
Oct 02, 2021	at Kentucky	L	13-20	36:18	7:34	9:46	8:17	10:41	
Oct 09, 2021	VANDERBILT	W	42-0	23:50	6:27	3:43	6:24	7:16	
	Florida		Total	188:32	42:08	49:26	46:59	49:59	0:00
			Avg.	31:25	7:01	8:14	7:49	8:19	0:00
	Opponents		Total	161:26	47:52	34:07	43:01	36:26	0:00
			Avg.	26:54	7:58	5:41	7:10	6:04	0:00



### 2021 Florida Gators Football Florida Red-Zone Results (as of Oct 11, 2021) All games



### Florida Inside Opponent Red-Zone

				Times	Times	Total		Rush	Pass	FGs		Failed	to sco	re inside	RZ	
Date	Opponent		Score	In RZ	Scored	Pts	TDs	TDs	TDs	Made	FGA	Down	Int	Fumb	Half	Game
Sep 04, 2021	FLA. ATLANTIC	W	35-14	6	4	28	4	3	1	0	0	1	1	0	0	0
Sep 11, 2021	at South Fla.	W	42-20	2	1	7	1	1	0	0	0	1	0	0	0	0
Sep 18, 2021	ALABAMA	L	29-31	4	4	23	3	3	0	1	0	0	0	0	0	0
Sep 25, 2021	TENNESSEE	W	38-14	5	5	31	4	1	3	1	0	0	0	0	0	0
Oct 02, 2021	at Kentucky	L	13-20	3	2	10	1	0	1	1	0	1	0	0	0	0
Oct 09, 2021	VANDERBILT	W	42-0	4	4	28	4	2	2	0	0	0	0	0	0	0
	Totals			24	20	127	17	10	7	3	0	3	1	0	0	0
	20 of 24 (83.3%)															

### Opponents Inside Florida Red-Zone

				Times	Times	Total		Rush	Pass	FGs		Failed	to sco	re inside	· RZ	
Date	Opponent		Score	In RZ	Scored	Pts	TDs	TDs	TDs	Made	FGA	Down	Int	Fumb	Half	Game
Sep 04, 2021	FLA. ATLANTIC	W	35-14	2	2	14	2	1	1	0	0	0	0	0	0	0
Sep 11, 2021	at South Fla.	W	42-20	4	4	20	2	2	0	2	0	0	0	0	0	0
Sep 18, 2021	ALABAMA	L	29-31	4	4	24	3	1	2	1	0	0	0	0	0	0
Sep 25, 2021	TENNESSEE	W	38-14	1	0	0	0	0	0	0	0	0	0	0	1	0
Oct 02, 2021	at Kentucky	L	13-20	1	1	7	1	1	0	0	0	0	0	0	0	0
Oct 09, 2021	VANDERBILT	W	42-0	3	0	0	0	0	0	0	2	1	0	0	0	0
	Totals			15	11	65	8	5	3	3	2	1	0	0	1	0
	11 of 15 (73.3%)		•							•						



### 2021 Florida Gators Football Florida Passing Game-by-Game (as of Oct 11, 2021) All games



#5 Jones,E.	Comp	Att	Int	Pct	Yards	TD I	Long	Sacked	Effic
Fla. Atlantic	17	27	2	63.0	113	1	18	0-0	95.53
South Fla.	14	22	2	63.6	151	1	35	1-8	118.11
Alabama	18	28	1	64.3	195	0	30	1-2	115.64
Tennessee	21	27	0	77.8	209	2	33	1-2	167.24
Kentucky	23	31	1	74.2	203	1	22	0-0	133.39
Vanderbilt	14	22	1	63.6	273	4	61	0-0	218.78
TOTALS	107	157	7	68.2	1144	9	61	3-12	139.36
#1R Richardson,A.	Comp	Att	Int	Pct	Yards	TD I	Long	Sacked	Effic
Fla. Atlantic	3	8	0	37.5	40	0	36	0-0	79.50
South Fla.	3	3	0	100.0	152	2	75	0-0	745.60
Kentucky	1	1	0	100.0	8	0	8	0-0	167.20
Vanderbilt	4	6	1	66.7	25	0	9	0-0	68.33
TOTALS	11	18	1	61.1	225	2	75	0-0	191.67
#14 Whittemore,T.	Comp	Att	Int	Pct	Yards	TD I	Long	Sacked	Effic
Tennessee	1	1	0	100.0	13	1	13	0-0	539.20
TOTALS	1	1	0	100.0	13	1	13	0-0	539.20



# 2021 Florida Gators Football Florida Rushing/Receiving Game-by-Game (as of Oct 11, 2021) All games





### 2021 Florida Gators Football Florida Return Stats Game-by-Game (as of Oct 11, 2021) All games

ΛN	4-26	NN	DNP	DNP	1-17	,
NK	1-13	¥		DNP		
		T)	2-42			
NA	12	NA		2-15		
USF	ı	USF	1-14	1-16		
FAU	3-50	FAU				1-0
No-Yds FAU USF UA UT	10-92	No-Yds	3-26	3-31	1-17	1-0
PUNT RETURNS	Henderson, X.	KICK RETURNS	Davis, M.	Weston,J.	Copeland,J.	Shorter, J.

۸n	DNP		
NK	DNP	1-26	
T	DNP		
NA			
USF	1-0		
FAU			
No-Yds	1-0	1-26	
INT. RETURNS	Elam, K.	Johnson, T.	

VU	1-12	1-7
X		
IU		
NA		
USF		
FAU		
No-Yds	1-12	1-7
FUMBLE RETURNS	Dean,T.	Newkirk, D.





# 2021 Florida Gators Football Florida All-Purpose Yards Game-by-Game (as of Oct 11, 2021) All games

ALL-PURPOSE YARDS	Total	FAU	USF	NA	TN	NK	ΛN
Jones, E.	478	74	81	9/	144	63	40
Copeland, J.	387	15	175	10	32	26	96
Davis,M.	366	104	45	91	101	25	DNP
Pierce, D.	347	26	89	24	64	62	73
Richardson, A.	311	160	115	DNP	DNP	25	Ξ
Wright,N.	302	6	36	76	45	33	103
Henderson, X.	255	20	89	16	41	44	36
Wells,R.	159	36	70	26	39	6	29
Whittemore, T.	134	18	•	35	3	36	42
Shorter, J.	116	1	23		54	19	6
Weston,J.	75	44	16	15		DNP	DNP
Gamble,K.	74			32	29	13	
Bowman, D.	74	20	33	DNP	DNP	DNP	21
Zipperer, K.	53			51			2
Lingard,L.	46	9	21				22
Crawshaw,J.	28						28
Johnson,T.	26					76	
Fraziars,J.	17					7	10
Reynolds,D.	٠	DNP	-5	DNP	DNP	DNP	DNP





### 2021 Florida Gators Football Florida Total Tackles Game-by-Game (as of Oct 11, 2021) All games

Total Tookloo	<	- to + co +		131	<u> </u>	Ė	=	11/2
Dishate M	12 22	10101		200	5 6	- 1	2	0,
Diabate, Ivi. Dean T	14-27	404	2-7 2-4	 	, ç,	- <u>-</u> -	7-4	0 4-
Torrence, R.	17-16	33	2-1	4-1	2-3	) ·	- - - -	5-10
Moon,J.	13-19	32	1-5	3-2	2-3	3-4	1-2	3-3
Hopper,T.	8-18	26	-	2-1	0-1	0-7	1-2	1-6
Dexter, Gervon	4-20	24	<del>-</del>	0-5	<del>,</del>	0-2	2-1	0-3
Burney,A.	7-14	71	1-2	2-5	<u>, ,</u>	4-6	2-2	0 - 7
Johnson, T.	11-6	17	3-2	<u>;</u>		2-5	1-0	1-0
Carter, Z.	φ ; ∞ ;	9 ;	 	2-1	0-3	<del>-</del> :	2-1	0-1
Cox Jr.,B.	6-10	16	0-1	<del>-</del> 0	<del>1</del> -3	2-5	0-4	2-0
Perkins, J.	2-6	14	1-2	1-2		1-0		2-5
Newkirk, D.	2-8	73	1-0	0-1	1-4	2-3	1-0	ı
Bogle, K.	2-8	13	2-1	2-4	•	0-5	1-0	0-1
McDaniel,M.	2-8	73	3-3	<del>,</del>	0-3	0-1		1-0
Helm,A.	7-5	15		3-0	<u>-</u>	<del>-</del>		2-3
Marshall Jr.,J.	2-6	=	1-0	2-0	0-5	1-2	<u></u>	0-1
Umanmielen,P.	6-4	10		2-5		3-1		<u>_</u>
Brunson,L.	3-6	6	0-1	1-0	1-0	0-1		1-4
Elam,K.	4-4	∞	3-0	1-2	0-5	DNP	DNP	DNP
Miller,V.	3-5	∞	2-5	1-0	DNP	DNP	DNP	DNP
Valentino, A.	3-3	9	2-0		1-0	0-1	0-5	
McMillon,D.	4-2	9	2-0	<u>;</u>				<u>-</u> -
Watson,D.	1-5	9	1-2	0-1	0-1			0-1
Zanders,D.	2-4	9	0-5	2-5				1
Summerall, Lloyd	0-4	4	0-1				1	0-3
Black, D.	3-1	4	DNP	2-0	1-0	0-1		
Pouncey, E.	2-5	4	OND	AN I	. !	<del>.</del>		<del>-</del>
Powell,A.	2-2	4		<del>1</del> -0	DNP	0-1		<del>-</del>
Shorter,J.	2-2	4		2-0		0-1		0-1
Wingo,D.	0-4	4 (		' !	' !	0-1	. ;	0-3
Blades, E.	7-1			N N	N N	<u>-</u> -	Ξ	DNP
Graham,F.	 0-3	~ ·	J N			0-3	, ,	, (
Fraziars, J.	7-0	7 (	, ,				<u> </u>	0 <del>"</del>
iruesdell, I.	_ (	7	<u>-</u> :		. 4	. 4	. 4	  0
Boone, Justus	0-5	7	ON P	N N	DNP DNP	N N		0-2
Davis,M.	1-0						1-0	d NO
Lee,Jalen	0-1	<b>.</b>	DNP	DNP	OND		DNP	0-1
Crawshaw,J.	0-1	<u> </u>	•	0-1	•			ı
Pierce, D.	1-0	_	1-0					•
Zipperer,K.	1-0	<u> </u>						1-0
Weston,J.	1-0	_	1-0		•		DNP	DNP
White, E.	<u>-</u>	<del>,</del>	. (	1-0				•
Wells,R.	<u>-</u> 0-	,— <b>,</b>	<del>-</del> 0		, (			
Henderson, X.	1-0	<del>-</del>			1-0			



### 2021 Florida Gators Football Florida Tackle For Loss Game-by-Game (as of Oct 11, 2021) All games

TACKLES FOR LOSS	UA-A	Total	FAU	USF	NA	TN	NK	ΛN
Carter,Z.	7-2	8.0	3.0-23	2.5-5	0.5-1	1.0-3	1.0-6	,
Cox Jr.,B.	3-1	3.5		,	1.0-3	2.5-2	,	
Moon, J.	2-1	2.5		1.0-5	0.5-2	•		1.0-1
Hopper,T.	1-3	2.5		1.0-14	•	0.5-0		1.0-3
Torrence,R.	2-1	2.5		1.0-3				1.5-2
Dean,T.	1-2	2.0			0.5-0	1.5-2		
Dexter, Gervon	1-2	2.0	0.5-0		1.0-6	0.5-1		
Bogle, K.	2-0	2.0	1.0-6	1.0-1				
Johnson, T.	2-0	2.0	1.0-6		1.0-2			
Umanmielen, P.	<u> -</u>	1.5		0.5-2		1.0-7		
Newkirk,D.	1-1	1.5		0.5-1			1.0-7	
Powell, A.	1-1	1.5			DNP			1.5-12
Burney, A.	1-0	1.0					1.0-4	
Marshall Jr.,J.	1-0	1.0					1.0-2	
Valentino,A.	1-0	1.0			1.0-2			
Summerall, Lloyd	0-1	0.5						0.5-0
Zanders,D.	0-1	0.5	0.5-1					
Diabate,M.	0-1	0.5			0.5-1			
Boone, Justus	0-1	0.5	DNP	DNP	DNP	DNP	DNP	0.5-1
Watson,D.	0-1	0.5		0.5-1			ı	ı






# 2021 Florida Gators Football Florida Sacks Game-by-Game (as of Oct 11, 2021) All games

SACKS	UA-A	Total	FAU	USF	NA	TN	Ϋ́	ΛN
Carter,Z.	5-1	5.5	3.0-23	0.5-0		1.0-3	1.0-6	,
Dexter, Gervon	1-2	2.0	0.5-0	,	1.0-6	0.5-1		,
Umanmielen, P.	<u>-</u>	1.5	,	0.5-2		1.0-7		,
Newkirk,D.	<u>-</u>	1.5	,	0.5-1		,	1.0-7	,
Powell,A.	<u>-</u>	1.5	,	,	DNP	,		1.5-12
Cox Jr.,B.	<u>-</u>	1.5	,	,	1.0-3	0.5-0		,
Bogle, K.	1-0	1.0	1.0-6	,		,		,
Johnson,T.	1-0	1.0	1.0-6	,		,		,
Hopper, T.	0-2	1.0				0.5-0		0.5-3
Moon, J.	1-0	1.0		1.0-5				•
Watson, D.	0-1	0.5		0.5-1				•
Summerall,Lloyd	0-1	0.5						0.5-0
Boone, Justus	0-1	0.5	DNP	DNP	DNP	DNP	DNP	0.5-1
Zanders, D.	0-1	0.5	0.5-1					
Dean,T.	0-1	0.5				0.5-1		



### 2021 Florida Gators Football Florida Fumbles Game-by-Game (as of Oct 11, 2021) All games



 FUMBLES FORCED
 Number
 FAU
 USF
 UA
 UT
 VU

 Umanmielen, P.
 1

 Carter, Z.
 1
 1

 FUMBLES RECOVERED
 Number
 FAU
 USF
 UA
 UT
 VU

 Dexter, Gervon
 2
 2





PLAYER	/ER	GP-GS	FAU	USF	NA	ħ	¥	NU
중.	Black,D.	5/-	:: 3	×	×	X	X	×
<del>,</del> 8	Slades, E.	- 75	× >	: >	: *	×××	×××	: >>
¥ 5	in. Elistis	<u>'</u>	<b>*</b>	<b>*</b>	<b>*</b>	<b>\\</b>	<b>*</b>	××
ŏ	3orders, C.	:7-	X	×	: :	: :	: :	:
>	Bowman, D.	3/-	×	×	:	:	:	×
⋾	Braun, J.	1/9	××	×	X	START	X	XX
Ĕ	on,L.	-/9	XX	××	XX	XX	××	××
ĭ	Burney,A.	-/9	X	XX	X	X	X	XX
19	Carter, Z.	9/9	START	START	START	START	START	START
aff	Chatfield, A.	1/-	:	×	:	:	:	:
ris	Christmann, J.	-/9	××	××	×	×	××	××
=	Collier Jr., Cor	1/-	:	:	:	:	:	××
be	Sopeland, J.	9/9	START	START	START	START	START	START
χ,	Cox Jr.,B.	9/9	START	START	START	START	START	START
ĕ.	Crawshaw,J.	-/9	×	××	×	×	×	××
έŠ	Davis,M.	2/2	START	START	START	START	START	:
an	Dean,T.	9/9	×	START	START	START	START	START
a	Delance, J.	9/9	START	START	START	START	START	START
X	Jexter, Gervon	6/3	X	××	×	START	START	START
apg	Diabate,M.	6/4	×	×	START	START	START	START
ua	Eguakun,K.	9/9	START	START	START	START	START	START
Ē	Elam,K.	3/3	START	START	START	:	:	:
S	Elksnis, N.	4/-	×	×	×	×	:	:
Z	-raziars,J.	-/9	×	×	×	×	×	×
Ξ	Gamble,K.	9/9	START	START	START	START	START	START
Ħ	aige,R.	2/2	START	START	START	START	START	:
ah	Sraham,F.	2/-	:	×	×	×	×	×
Ξ	Harrod,W.	3/-	×	×	:	:	:	×
<u>=</u>	Helm,A.	9/9	START	START	START	START	START	START
2	lenderson, X.	-/9	×	×	×	×	×	×
pp	Hopper,T.	-/9	×	×	×	×	×	×
Š	Howard, C.	3/-	×	×	×	:	:	:
쏭	ackson, K.	1/-	XXX	TO A TO	 TO A TO	 TOATO	 TO A TO	TUVI
= 3	OIIIISOII, I .	0/0	STARI	STARI	STARI	STARI	STARI	STARI
ט פ	Olles, E.	0/0	SIAKI	SIAKI	SIARI	SIAR!	SIAKI	SIARI
ص 2	ee,Jalen	-/7	:: 5	: 3	:	XXX	:	XX
on	eonard, K.	-/5	××	××	:	××	:	×××
gg	-ingard,L.	-/9	×	×	×	×	××	×
LS	Marshall Jr.,J.	6/3	X	××	×	START	START	START
ŭ	McDaniel,M.	6/1	START	×	×	×	×	××
ŏ	AcDowell, G.	-/9	×	××	×	×	×	××
⋝	McMillon,D.	-/9	×	××	×	×	×	X
<u>e</u>	Miller,V.	2/2	START	START	÷	÷	:	:
ĕ	ey,G.	-/9	×	×	X	×	X	××
Moon, J.	٦,	9/9	START	START	START	START	START	START
Б	Moorer, P.	3/-	××	×	XX	÷	:	:





	START																																
X	START	:	×	×	×	÷	×	X	×	START	:	X	:	START	×	×	×	START	×	×	×	×	X	:	START	START	:	:	×	×	÷	X	XXX
I	START	÷	×	×	×	:	×	×	×	:	:	:	×	START	×	×	×	START	×	×	×	×	××	×	START	START	:	÷	×	×	:	××	X
NA	START	:	×	×	×	:	X	:	:	START	:	:	X	START	×	×	X	START	X	×	START	×	X	×	START	START	:	×	×	×	:	X	X
USF	START	×	X	×	X	X	:	XX	×	START	×	XX	X	START	:	×	X	START	X	×	START	×	X	×	START	START	X	×	X	×	X	X	××
FAU	START	×	×	×	×	×	÷	××	XX	START	÷	××	×	START	:	×	×	START	×	×	START	×	×	×	START	START	÷	:	×	×	:	××	××
GP-GS	9/9	3/-	-/9	-/9	1/9	7/-	4/-	2/-	2/-	2/2	1/-	-/4	-/4	9/9	-/4	-/9	1/9	9/9	-/9	-/9	6/3	-/9	-/9	-/4	9/9	9/9	1/-	2/-	-/9	-/9	7/-	-/9	-/9
PLAYER	Newkirk,D.	Odom,J.	Ortiz,M.	Perkins,J.	Pierce,D.	Pitts,M.	Pouncey, E.	Pouncey, J.	Powell, A.	Reese,S.	Reynolds,D.	Richardson, A.	Ricks,I.	Shorter, J.	Simonds,R.	Summerall, Lloyd	Tarquin,M.	Torrence,R.	Truesdell,T.	Umanmielen, P.	Valentino,A.	Watson,D.	Wells,R.	Weston,J.	White, E.	Whittemore, T.	Wilcox, G.	Williams, S.	Wingo,D.	Wright,N.	Young,J.	Zanders, D.	Zinnerer K.
##	44																															18	