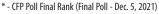
2021-22 SEC Postseason Bowls Southeastern Conference Communications Office SECsports.com • CollegePressBox.com Chuck Dunlap (Primary SEC Football Contact) • cdunlap@sec.org • @SEC_Chuck Ben Beaty (Secondary Football Contact) • bbeaty@sec.org • @BenBeaty Phone: (205) 458-3000

EASTERN DIVISION															
	<u>SEC</u>	<u>Pct.</u>	<u>PF</u>	<u>PA</u>	<u>Overall</u>	Pct.	<u>PF</u>	<u>PA</u>	<u>Home</u>	<u>Away</u>	Neutral	vs. Div.	<u>Top 25</u>	<u>Top 10</u>	Streak
#Georgia	8-0	1.000	321	66	12-1	.923	509	124	6-0	4-0	2-1	6-0	4-1	2-1	L1
Kentucky	5-3	.625	219	195	9-3	.750	406	265	6-1	3-2	0-0	4-2	1-1	1-1	W3
Tennessee	4-4	.500	278	269	7-5	.583	468	330	5-3	2-2	0-0	4-2	1-4	0-2	W2
Missouri	3-5	.375	181	288	6-6	.500	356	416	5-2	1-4	0-0	3-3	0-3	0-1	L2
South Carolina	3-5	.375	167	230	6-6	.500	256	291	5-2	1-4	0-0	2-4	0-3	0-1	L1
Florida	2-6	.250	211	212	6-6	.500	382	319	5-1	1-4	0-1	2-4	0-3	0-2	W1
Vanderbilt	0-8	.000	109	323	2-10	.167	189	436	1-6	1-4	0-0	0-6	0-3	0-2	L7
# - Eastern Division	n Champi	on													
						V	/ESTER	N DIVIS	ION						
	SEC	Pct.	<u>PF</u>	<u>PA</u>	<u>Overall</u>	Pct.	<u>PF</u>	<u>PA</u>	<u>Home</u>	<u>Away</u>	Neutral	vs. Div.	<u>Top 25</u>	<u>Top 10</u>	Streak
^Alabama	7-1	.875	298	195	12-1	.923	553	263	7-0	3-1	2-0	5-1	5-0	2-0	W7
Ole Miss	6-2	.750	246	224	10-2	.833	431	300	7-0	2-2	1-0	4-2	2-2	0-1	W4
Arkansas	4-4	.500	210	237	8-4	.667	378	288	6-1	1-3	1-0	3-3	3-3	1-2	W1
Mississippi State	4-4	.500	228	218	7-5	.583	371	303	4-3	3-2	0-0	2-4	3-2	0-2	L1
Texas A&M	4-4	.500	215	171	8-4	.667	352	191	6-1	1-2	1-1	2-4	2-2	1-0	L1
Auburn	3-5	.375	179	204	6-6	.500	355	266	4-3	2-3	0-0	3-3	2-3	1-4	L4
LSU	3-5	.375	188	224	6-6	.500	325	304	5-2	1-4	0-0	2-4	1-5	0-1	W2
^ - SEC Champion		.575	100	227	0 0	.500	323	304	<i>J</i>	1.7	0 0	4 T	1 3	0 1	***

NOTES: The SEC will send a record 13-teams to postseason bowl games in 2021-22. The SEC Champion has advanced to the national championship game all but once since 2006. vs. Top 25 - Record vs. teams in Top 25 (AP, USA Today) when game was played; Teams listed in alphabetical order unless tie-breaker applicable

2021-22 SEC BOWL SCHEDULE

Bowl Game	Date/Time (ET)	Stadium/Site	*Matchup	Network
Lockheed Martin Armed Forces Bowl	Dec. 22/ 8 p.m.	Amon G. Carter Stadium (45,000) / Fort Worth, Texas	Missouri (6-6, 3-5 SEC) vs. Army (8-4)	ESPN
Series History: Missouri leads, 3-1• Last Meeting: N	MIZ, 23-10 (1982 at Columbia)		SiriusXM: 84	
Union Home Mortgage Gasparilla Bowl	Dec. 23/ 7 p.m.	Raymond James Stadium (65,657) / Tampa, Fla.	Florida (6-6, 2-6 SEC) vs. Central Florida (8-4)	ESPN
Series History: UF leads, 2-0 • Last Meeting: UF, 42	-0 (2006 at Gainesville)		SiriusXM: 84	
TicketSmarter Birmingham Bowl	Dec. 28/ Noon	Protective Stadium (41,811)/ Birmingham, Ala.	Auburn (6-6, 3-5 SEC) vs. #20 Houston (11-2)	ESPN
Series History: Auburn leads, 5-1• Last Meeting: Al	J, 7-0 (1973 at Auburn)		SiriusXM: 84	
AutoZone Liberty Bowl	Dec. 28 / 6:45 p.m.	Liberty Bowl Memorial Stadium (57,266) / Memphis, Tenn.	Mississippi State (7-5, 4-4 SEC) vs. Texas Tech (6-6)	ESPN
Series History: Mississippi State leads, 4-2-1 • Last	Meeting: MSU, 20-16 (1970 a	t Jackson, Miss.)	SiriusXM: 80	
Duke's Mayo Bowl	Dec. 30 / 11:30 a.m.	Bank of America Stadium (75,412) / Charlotte, N.C.	South Carolina (6-6, 3-5 SEC) vs. North Carolina (6-6)	ESPN
Series History: North Carolina leads, 35-19-4 • Last	Meeting: UNC, 24-20 (2019 a	t Charlotte)	SiriusXM: 137/202	
TransPerfect Music City Bowl	Dec. 30 / 3 p.m.	Nissan Stadium (69,143) / Nashville, Tenn.	Tennessee (7-5, 4-4 SEC) vs Purdue (8-4)	ESPN
Series History: Purdue leads, 1-0 • Last Meeting: P	U, 27-22 (1979 at Astro-Blueb	onnet Bowl in Houston)	SiriusXM: 80	
TaxSlayer Gator Bowl	Dec. 31 / 11 a.m.	TIAA Bank Field (65,000) / Jacksonville, Fla.	#25 Texas A&M (8-4, 4-4 SEC) vs. #17 Wake Forest (10-3)	ESPN
Series History: Wake Forest leads, 1-0 • Last Meetin	g: WF, 55-52 (2017 at Belk Bo	wl in Charlotte)	SiriusXM: 137/202	
CFP Semifinal at the Goodyear Cotton Bowl Class	sic Dec. 31/ 3:30 p.m.	AT&T Stadium (72,088) / Arlington, Texas	#1 Alabama (12-1, 7-1 SEC) vs. #4 Cincinnati (12-0)	ESPN
Series History: Alabama leads, 5-0 • Last Meeting:	UA, 45-7 (1990 at Birminghan	n, Ala.)	SiriusXM: 80/80	
CFP Semifinal at the Capital One Orange Bowl	Dec. 31/ 7:30 p.m.	Hard Rock Stadium (66,500) / Miami Gardens, Fla.	#3 Georgia (12-1, 8-0 SEC) vs. #2 Michigan (12-1)	ESPN
Series History: Tied, 1-1 • Last Meeting: UGA, 15-7	(1965 at Ann Arbor, Mich.)		SiriusXM: 80/80	
Outback Bowl	Jan. 1 / Noon	Raymond James Stadium (65,657) / Tampa, Fla.	#21 Arkansas (8-4, 4-4 SEC) vs. Penn State (7-5)	ESPN2
Series History: First Meeting			SiriusXM: 80/80	
Vrbo Citrus Bowl	Jan. 1 / 1 p.m.	Camping World Stadium (65,000) / Orlando, Fla.	#22 Kentucky (9-3, 5-3 SEC) vs. #15 Iowa (10-3)	ABC
Series History: First Meeting			SiriusXM: 81/81	
Allstate Sugar Bowl	Jan. 1 / 8:45 p.m.	Caesar's Superdome (68,400) / New Orleans, La.	#8 Ole Miss (10-2, 6-2 SEC) vs. #7 Baylor (11-2)	ESPN
Series History: Baylor leads, 1-0 • Last Meeting: BU	, 20-10 (1975 at Waco)		SiriusXM: 80/80	
TaxAct Texas Bowl	Jan. 4 / 9 p.m.	NRG Stadium (70,000) / Houston, Texas	LSU (6-6, 3-5 SEC) vs. Kansas State (7-5)	ESPN
Series History: LSU leads, 1-0 • Last Meeting: LSU,	21-0 (1980 at Baton Rouge)		SiriusXM: 84/84	
* CED D II F: D /F: D D F 2024)				







Lockheed Martin Armed Forces Bowl



Missouri vs. Army

December 22 • 7 p.m. CT • Forth Worth, Texas • Amon G. Carter Stadium (45,000) TV: ESPN (Tiffany Greene, Jay Walker, Kris Budden)

XM Radio: 190



Missouri Tigers (6-6, 3-5 SEC)

Head Coach: Eliah Drinkwitz (Arkansas Tech '04)
Overall / Years: 23-12 / Third season
Missouri / Years: 11-11 / Second season

National Rankings: Not ranked Bowl Appearance: 35th Bowl Record: 15-18

Bowl Streak: L2 (last lost to Oklahoma State 38-33 in 2018 Liberty Bowl)

Key Players

DB Kris Abrams-Draine (5-11, 177, So., Mobile, Ala.)

Has 33 tackles, three interceptions and seven passes broken up in 12 games played in the secondary ... Season high of seven tackles came at Vanderbilt ... Scored on a 100-yard return against Tennessee ... On the season, has 18 returns for 430 yards.

RB Tyler Badie (5-8, 194, Sr., New Orleans, La.)

SEC Scholar-Athlete of the Year ... Doak Walker Award finalist ... Set a school record for single-season rushing yards (1,604) ... Final rushing touchdown of the regular season was his 14th and the 23rd of his career – good for ninth on Mizzou's single season and career top-10 lists.

OL Michael Maietti (6-1, 290, Gr., West Orange, N.J.)

Anchors the offensive line that blocks for Tyler Badie, who leads the SEC in rushing attempts (268), yards (1,604), touchdowns (18) and yards per game (133.7) ... In 2021, 14 players scored a total of 39 touchdowns to bolster Mizzou's offense.

K Harrison Mevis (5-11, 236, So., Warsaw, Ind.)

Two-time SEC Player of the Week in 2021 ... Hit a career-long 56-yard boot to send the game to overtime at Boston College ... 3-for-3 on the season and 6-for-7 in his career from beyond 50 yards ... On the season, 20-of-22 in field goals, including 11-of-13 from 40-49.

Army Black Knights (8-4)

Head Coach: Jeff Monken (Millikin '89)

Overall / Years: 93-59 / 13th season

Army / Years: 57-43 / Eighth season

National Rankings: Not ranked Bowl Appearance: 10th Bowl Record: 6-3

Bowl Streak: L1 (last lost to West Virginia 24-21 in 2020 Liberty Bowl)

Key Players

DB Marquel Broughton (5-10, 205, Jr., Lawrenceville, Ga.)

Phil Steele All-Independent Team ... 66 total tackles ... Registered interceptions against Western Kentucky and UConn ... Five pass break-ups ... 3.0 tackles for loss ... Season-high 11 tackles in games against Wisconsin and Air Force.

OLB Andre Carter II (6-7, 250, Jr., Missouri City, Texas)

Associated Press Third Team All-America ... Amassed 14.5 total sacks, 16.0 tackles-for-loss, forced four fumbles, blocked one kick and snared one interception in 12 games played ... Recorded 38 total tackles, of which 30 were solo tackles.

DL Nolan Cockrill (6-3, 290, Sr., Centreville, Va.)

Phil Steele All-Independent Team ... 39 total tackles ... 7,5 tackles for loss ... 2.5 sacks for 12 yards ... Five quarterback hurries ... Season-high eight tackles vs. Navy ... Has recorded 4.5 tackles in the last three games against UMass, Liberty and Navy.

RB Tyrell Robinson (5-9, 180, So., Dallas, Ga.)

Phil Steele All-Independent Team ... 603 rushing yards ... 298 receiving yards ... Six rushing and receiving touchdowns ... Season-high 137 rushing yards vs. UMass ... 118 receiving yards vs. Air Force ... Five kickoff returns for 112 yards.

2021 Statistical Comparison () - SEC Ranking; [] - NCAA Ranking					
	Missouri	Army			
Scoring Offense	29.7 (9) [55]	33.6 [27]			
Total Offense	411.2 (9) [59]	381.2 [82]			
Rushing Offense	178.5 (8) [50]	286.4 [2]			
Passing Offense	232.8 (9) [66]	94.8 [128]			
Scoring Defense	34.7 (13) [116]	22.3 [36]			
Total Defense	444.8 (13) [111]	319.7 [15]			
Rushing Defense	228.8 (14) [125]	110.8 [13]			
Passing Defense	216.1 (6) [47]	208.9 [37]			
Turnover Margin	0.33 (4) [41]	0.58 [23]			

Series/Game Notes

Record: Missouri leads 3-1 Last: Missouri, 23-10 (Sept. 11, 1982)

Series: Missouri owns a 3-1 series lead over the Black Knights, last winning 23-10 on Sept. 11, 1982 in Columbia. Mizzou last faced a service academy in the 2009 Texas Bowl and is 9-4 all-time against the Division I service academies.

Game Notes: Missouri is making its first appearance in the Lockeed Martin Armed Forces Bowl ... The Tigers were selected for the Music City Bowl last year before it was canceled ... Missouri is seeking its first bowl win since 2014.

Union Home Mortgage Gasparilla Bowl



UCF vs. Florida

December 23 • 7 p.m. ET • Tampa, Fla. • Raymond James Stadium (65,657)

TV: ESPN (Wes Durham, Roddy Jones, Taylor Davis)

XM Radio: 190



UCF Knights (8-4, 5-3 American)

Head Coach: Gus Malzahn (Henderson State '90) Overall / Years: 85-42 / Ninth season Auburn / Years: 8-4 / First season

National Rankings: Not ranked Bowl Appearance: 13th Bowl Record: 5-7

Bowl Streak: L1 (last lost to BYU 49-23 in 2020 Boca Raton Bowl)

Key Players

DL Big Kat Bryant (6-5, 245, Sr., Cordele, Ga.)

First Team All-America Athletic Conference ... UCF team leader in sacks (6 for 31 yards in losses), tackles for loss (14 for 59) and quarterback hurries (8) ... Started every game in 2021, had 50 tackles and finished third in the AAC in sacks.

WR Ryan O'Keefe (5-10, 175, Jr., Austin, Texas)

Appeared in all 12 regular season games, starting 11 times at wide receiver ... Led UCF in receiving in 2021 (77 for 727, 6 TDs—most catches by a UCF player since 2006) ... CoSIDA Academic All-District ... 6.4 receptions per game.

OL Lokahi Pauole (6-4, 305, Jr., Kapolei, Hawaii)

Appeared in and started all 12 regular season games at offensive guard ... Earned second-team All-AAC honors from the league's coaches and third-team All-AAC honors from Pro Football Focus ... Started eight games in 2020.

DB Divaad Wilson (6-0, 195, Jr., Miami, Fla.)

Started 11 games, finished fourth on the roster in tackles with 65 and shared the team lead with a pair of interceptions ... Earned second-team All-AAC honors from the league's coaches and third-team All-AAC accolades from Pro Football Focus

Florida Gators (6-6, 7-2 Big Ten)

Interim Head Coach: Greg Knox (Northeastern State '90)

Overall: 2-0 Florida: 1-0

National Rankings: Not ranked Bowl Appearance: 47th Bowl Record: 24-22

Bowl Streak: L1 (last lost to Oklahoma 55-20 in 2020 Cotton Bowl)

Key Players

P Jeremy Crawshaw (6-4, 193, RFr., New South Wales, Australia)

Ranks third in the SEC with an average of 44.02 yards per punt ... Has 18 punts of 50-yards and three of 61-yards plus en route to 19 landing inside the opponent's 20-yardline ... Career-long 69-yard punt vs. Vanderbilt ranks 12th all-time in program history.

S Trey Dean III (6-3, 206, Sr., Hampton, Ga.)

Appeared in all twelve games this season, starting in eleven of them... Collected nine tackles (two solo) and a pass breakup against Florida State ... Recorded 11 tackles (six solo) and one sack for a loss of nine yards against Georgia.

QB Anthony Richardson (6-4, 236, RFr., Gainesville, Fla.)

38-64 with 529 yards and six touchdowns through the air along with 401 rushing yards and three scores in 51 carries this season ... Became the first FBS player in the last 25 seasons to rush for 100-plus yards, pass for 150-plus yards and complete every pass he threw in a game vs. USF.

S Rashad Torrence II (6-0, 205, So., Atlanta, Ga.)

Started at safety in all 12 regular-season games, totaling 81 tackles (45 solo), 3.5 TFLs, three interceptions, one fumble recovery and one pass breakup ... Had a career-high 15 tackles (five solo) and added 1.5 TFLs vs. Vanderbilt, racking up 13 of those tackles in the first half alone.

2021 Statistical Comparison () - SEC Ranking; [] - NCAA Ranking **UCF** Florida Scoring Offense 32.2 [38] 31.8 (6) [41] **Total Offense** 399.7 [68] 470.1 (3) [11] **Rushing Offense** 188.7 [35] 209.0 (4) [21] **Passing Offense** 211.0 [89] 261.1 (5) [39] Scoring Defense 25.2 [55] 26.1 (11) [66] **Total Defense** 368.8 [55] 362.2 (7) [46] **Rushing Defense** 155.4 [72] 153.6 (9) [71] **Passing Defense** 213.3 [41] 208.6 (4) [36] Turnover Margin 0.50 [29] -0.75 (13) [121]

Series/Game Notes

Record: First Meeting Last: Florida, 42-0 (Sept. 9, 2006)

Series: The Gators and Knights have faced off twice in the history of the two programs, with Florida owning a 2-0 record in the series. The most-recent meeting came in the form of a 42-0 Florida victory in 2006, while the only other matchup in the series was in 1999, when the Gators prevailed, 58-27.

Game Notes: This marks the Gators' first-ever appearance in the Gasparilla Bowl, which began in 2008 with 2021 representing the 13th edition of the event.

TicketSmarter Birmingham Bowl



Houston vs. Auburn

December 28 • 11 a.m. CT • Birmingham, Ala. • Protective Stadium (41,811)

TV: ESPN (Wes Durham, Eric Mac Lain, Taylor Davis)

XM Radio: 190



Houston Cougars (11-2, 8-0 American)

Head Coach: Dana Holgorsen (Iowa Wesleyan '93) Overall / Years: 79-56 / 11th season Houston / Years: 18-15 / Third season

National Rankings: 20 CFP, 21 AP, 21 Coaches

Bowl Appearance: 29th Bowl Record: 11-51-1

Bowl Streak: L4 (last lost to Hawaii 28-14 in 2020 New Mexico Bowl)

Key Players

WR Nathaniel Dell (5-10, 155, So., Daytona Beach, Fla.)

All-American Athletic Conference First Team ... 71 receptions for 1,027 yards and 11 touchdowns ... Four games of 100 or more receiving yards ... Caught at least one touchdown pass in seven games this season ... Three touchdown receptions vs. SMU.

CB Marcus Jones (5-8, 195, Se., Enterprise, Ala.)

Winner of the 2021 Paul Hornung Award, given annually to the most versatile player in major college football ... the only player in the country with multiple punt return touchdowns and multiple kick return touchdowns.

RB Alton McCaskill (6-1, 210, Fr., Conroe, Texas)

American Athletic Conference Rookie of the Year ... All-AAC Second Team ... 844 rushing yards and 16 rushing touchdowns ... Three 100+ yard games ... Scored three rushing touchdowns in games at Tulsa and South Florida.

OL Patrick Paul (6-7, 315, RFr., Houston, Texas)

All-American Athletic Conference First Team ... Has helped pave the way for 1,881 rushing yards and 27 rushing touchdowns by Houston backs this season ... Has helped pass protect for an offense that has thrown for more than 3,500 yards this season.

Auburn Tigers (6-6, 3-5 SEC)

Head Coach: Bryan Harsin (Boise State '00)
Overall / Years: 82-30 / Ninth season
Auburn / Years: 6-6 / First season

National Rankings: Not ranked Bowl Appearance: 46th Bowl Record: 24-19-2

Bowl Streak: L2 (last lost to Northwestern 35-19 in 2021 Citrus Bowl)

Key Players

RB Tank Bigsby (6-0, 208, So., LaGrange, Ga.)

Rushed for 100 yards+ in the first three games this season; that gave him four consecutive 100-yard rushing games back through last season ... Has rushed for 1,003 yards this season with 10 rushing touchdowns ... 16 receptions for 116 yards

EDGE Derrick Hall (6-3, 251, Sr., Opelika, Ala.)

Leads Auburn with nine sacks and 12 tackles for loss in 2021 ... Recorded three sacks in the Iron Bowl ... Also forced two fumbles this season while logging 53 tackles ... Voted to the All-SEC Team by the league's coaches.

WR Kobe Hudson (6-1, 199, WR, Pine Mountain, Ga.)

40 receptions for 523 yards and three touchdowns ... Caught a touchdown pass in each of the last two games in which he played (vs. Mississippi State and Alabama) ... Season-high eight catches for 107 yards against Mississippi State.

DB Colby Wooden (6-5, 278, So., Lawrenceville, Ga.)

57 total tackles this season, including a season-high 11 against Alabama ... 8.0 solo stops against Alabama on Nov. 27 ... 8.5 tackles for loss and 5.0 sacks on the year ... Seven quarterback hurries ... Recorded 2.0 sacks at Arkansas.

2021 Statistical Comparison () - SEC Ranking; [] - NCAA Ranking Houston Auburn Scoring Offense 37.3 [14] 29.1 (11) [61] **Total Offense** 414.2 [58] 405.6 (10) [62] **Rushing Offense** 143.5 [84] 164.5 (9) [63] **Passing Offense** 270.7 [24] 241.1 (8) [58] Scoring Defense 21.0 [27] 22.2 (5) [33] **Total Defense** 297.2 [6] 371.8 (9) [59] **Rushing Defense** 105.7 [13] 129.2 (5) [35] **Passing Defense** 191.5 [16] 242.7 (11) [92] Turnover Margin 0.85 [7] -0.08 (10) [76]

Series/Game Notes

Record: Auburn leads 5-1 Last: Auburn, 7-0 (Oct. 27, 1973)

Series: This is the seventh meeting between Auburn and Houston. Auburn holds a 5-1 advantage in the series with the last meeting a 7-0 Tiger win in 1973 at Jordan-Hare Stadium.

Game Notes: Auburn will be making its ninth consecutive bowl appearance, tying the longest stretch in school history. The Tigers went to nine straight bowl games from 1982-90 ... This will be the 15th edition of the Birmingham Bowl. Auburn defeated Memphis, 31-10, in 2015.

AutoZone Liberty Bowl

Mississippi State vs. Texas Tech

December 28 • 5:45 p.m. CT • Memphis, Tenn. • Liberty Bowl Memorial Stadium (57,266)

TV: ESPN (Dave Neal, Deuce McAllister, Andraya Carter)

Radio: ESPN Radio (Sean Kelley, Barrett Jones, Ian Fitzsimmons)

Sirius Radio: 84



Mississippi State Bulldogs (7-5, 4-4 SEC)

Head Coach: Mike Leach (BYU '83)

Overall / Years: 150-102 / 20th season

Mississippi State / Years: 11-12 / Second season

National Rankings: Not ranked Bowl Appearance: 25th Bowl Record: 14-10

Bowl Streak: W1 (last def. Tulsa 28-26 in 2020 Armed Forces Bowl)

Key Players

OL Charles Cross (6-5, 310, RSo., Laurel, Miss.)

Started all 12 games for the Bulldogs this year, surrendering only two sacks in 919 snaps ... Received an 86.7 overall blocking grade from Pro Football Focus, which was the second-highest grade in the conference by an offensive tackle.

CB Emmanuel Forbes (6-0, 180, So., Grenada, Miss.)

Finished the regular season leading the team with three interceptions and was tied for fourth with 53 tackles. added 4.5 tackles for loss, one sack, five pass breakups and a forced fumble ... Eight career interceptions are tied for the second-most in the SEC.

LB Jett Johnson (6-2, 235, Jr., Tupelo, Miss.)

Topped MSU with 85 tackles while also posting six tackles for loss, two pass breakups, one interception, one forced fumble and two fumble recoveries ... Named to the Pro Football Focus All-SEC Third Team ... 49 tackles last year.

QB Will Rogers (6-2, 210, So., Brandon, Miss.)

Has connected on 473 of 630 throws (75.1 percent) for a single-season school record 4,449 yards and 35 touchdowns ... Leads the SEC averaging 370.9 yards passing per game and threw for 550 more yards than any other signal caller in the league during the regular season

Texas Tech Red Raiders (6-6, 3-6 Big 12)

Interim Head Coach: Sonny Cumbie (Texas Tech '14)

Overall / Years: 1-3 / First season as interim head coach

Texas Tech / Years: 1-3 / First season

National Rankings: Not ranked Bowl Appearance: 39th Bowl Record: 14-23-1

Bowl Streak: L2 (last lost to USF 38-34 in 2017 Birmingham Bowl)

Key Players

OL Dawson Deaton (6-6, 310, Sr., Frisco, Texas)

Started at center in 10 of 12 games ... Helped lead Tech to its third-most rushing yards in a season through 12 games since 2000, producing 1,808 yards on the ground ... Production on the ground also led to pay dirt 27 times, tied for the 26th most rushing touchdowns in the FBS.

WR Erik Ezukanma (6-3, 220, Jr., Fort Worth, Texas)

Ranks sixth in the Big 12 in receiving yards, totaling 705 yards ... Tied for the second-most 100-yard receiving games among his Big 12 peers with three ... Ranks fourth among all Big 12 receivers for single game receiving yard performances, totaling 179 in the season opener.

DB DaMarcus Fields (6-0, 200, Sr., Taylor, Texas)

Led Texas Tech with 10 pass breakups. and tied for the Big 12 lead in that category ... During the eighth game of the season, his pass breakup pushed him past Jamar Wall (2006-09) for the most pass defended by a Red Raider in a career since 2000.

PK Jonathan Garibay (6-1, 215, Sr., Rubidoux, Calif.)

Lou Groza Award semifinalist ... Tied a program record for consecutive made field goals with 13 during the 2021 season ... Finished regular season 13-of-14 with a long of 62 yards ... Converted all 12 attempts 50 yards or shorter.

2021 Statistical Comparison () - SEC Ranking; [] - NCAA Ranking						
	Mississippi State	Texas Tech				
Scoring Offense	30.9 (8) [48]	30.0 [53]				
Total Offense	449.6 (5) [22]	408.3 [61]				
Rushing Offense	63.9 (14) [130]	150.7 [75]				
Passing Offense	385.7 (1) [3]	257.7 [43]				
Scoring Defense	25.2 (9) [56]	32.1 [104]				
Total Defense	330.8 (4) [23]	410.1 [91]				
Rushing Defense	100.8 (3) [10]	143.7 [53]				
Passing Defense	230.1 (9) [68]	266.4 [118]				

0.08 (6) [61]

Turnover Margin

-0.58 [107]

Series/Game Notes

Record: Mississippi State leads 4-2-1 Last: Mississippi State, 20-16 (Oct. 17, 1970)

Series: Mississippi State has not met Texas Tech on the gridiron since 1970 and the two have never played one another in the postseason. The Bulldogs hold a 4-2-1 record in the all-time series and have won the last two meetings.

Game Notes: Mississippi State will be making its 25th bowl appearance overall, including a current streak of 12 straight. The Bulldogs are one of only eight programs in the country that have gone to 12 consecutive bowls.

Duke's Mayo Bowl




North Carolina vs. South Carolina

December 30 • 11:30 a.m. ET • Charlotte, N.C. • Bank of America Stadium (75,412)

TV: ESPN (Anish Shroff, Mike Golic Jr., Taylor McGregor)

XM Radio: 190



North Carolina Tar Heels (6-6, 3-5 ACC)

Head Coach: Mack Brown (Florida State '74)

Overall / Years: 265-137-1 / 33rd season

North Carolina / Years: 90-61-1 / 13th season

National Rankings: Not ranked Bowl Appearance: 36th Bowl Record: 15-20

Bowl Streak: L1 (last lost to Texas A&M 41-27 in 2021 Orange Bowl)

Key Players

RB Ty Chandler (6-0.25, 210, Gr., Nashville, Tenn.)

Rushed for 1,063 yards in his lone season in Chapel Hill ... Among ACC rushers, the Tennessee transfer is third in both yards gained on the ground and touchdowns with 13 ... First Team All-Atlantic Coast Conference

WR Josh Downs (5-10.25, 180, So., Suwanee, Ga.)

Set program records for receptions (98) and receiving yards (1,273), while also scoring eight touchdowns ... Leads the ACC and is second nationally in catches and is second in the league and eighth in the country in receiving yards.

QB Sam Howell (6-1,25, 220, Jr., Indian Trail, N.C.)

Accounted for 3,677 yards of total offense and 34 touchdowns during his junior season ... He is 205 of 327 for 2,851 passing yards and has thrown 23 touchdowns ... Ranks second nationally among quarterbacks with a career-high 826 rushing yards and scored 11 rushing touchdowns.

DL Myles Murphy (6-3.5, 305, So., Greensboro, N.C.)

Has started all 12 games and is second on the team with four sacks and 8.5 tackles for loss ... Also has 32 tackles and three pass breakups this season ... Earned Second Team All-Atlantic Coast Conference honors by the league coaches.

South Carolina Gamecocks (6-6, 3-5 SEC)

Head Coach: Shane Beamer (Virginia Tech '00)

Overall / Years: 6-6 / First season

South Carolina / Years: Same

National Rankings: Not ranked Bowl Appearance: 24th Bowl Record: 9-14

Bowl Streak: L1 (last lost to Virginia 28-0 in 2018 Belk Bowl)

Key Players

DB Jaylan Foster (5-10, 195, Sr., Duncan, S.C.)

All-American ... Tied for the NCAA lead with five interceptions, the most for a Gamecock since 2004 ... Leads the team with 90 tackles, ranking 12th in the SEC with 7.5 tackles per game ... Former walk-on ... Credited with 4.0 tackles for loss, a pair of sacks, two pass breakups.

RB Juju McDowell (5-9, 177, Fr., Leesburg, Ga.)

Fourth on the team with 47 carries for 196 yards and a touchdown ... Also caught eight passes out of the backfield for 45 yards ... Has returned 15 kickoffs (third in the SEC) for 394 yards (fourth in the SEC), for an average of 26.3-yards per return.

DB Cam Smith (6-1, 187, RSo., Blythewood, S.C.)

Collected 41 tackles, including a career-high 10 at Missouri, along with 11 pass breakups ... Intercepted three passes and now has five INTs in his career ... Ranks second in the SEC with 14 passes defended ... Second Team Associated Press All-SEC.

OL Tyshawn Wannamaker (6-4, 314, RFr., St. Matthews, S.C.)

SEC Coaches All-Freshman Team ... Played in all 12 games, including six starts, during the 2021 season ... Moved into the starting lineup at right tackle midway through the season following an injury to Dylan Wonnum and held that position throughout the remainder of the season.

2021 Statistical Comparison () - SEC Ranking; [] - NCAA Ranking North Carolina South Carolina Scoring Offense 36.4 [17] 21.3 (13) [109] **Total Offense** 479.5 [9] 319.6 (13) [16] **Rushing Offense** 219.6 [11] 121.8 (12) [104] 197.8 (13) [96] **Passing Offense** 259.9 [41] Scoring Defense 31.6 [101] 24.2 (7) [48] **Total Defense** 407.6 [87] 357.7 (6) [44] **Rushing Defense** 169.9 [94] 178.9 (11) [99] Passing Defense 237.7 [82] 178.8 (2) [9] Turnover Margin 0.17 [50] 0.08 (6) [61]

Series/Game Notes

Record: North Carolina leads 35-19-4 Last: North Carolina, 24-20 (Aug. 31, 2019)

Series: This will be the 59th all-time meeting between South Carolina and North Carolina. UNC leads the all-time series by a 35-19-4 margin, including a 3-1 mark when playing at a neutral site. However, the Gamecocks have won three of the last four and six of the last eight

Game Notes: This will be South Carolina's sixth appearance in the Queen City since 2011. The Gamecocks are 3-2 when playing in Charlotte, with four of the games being in a season opener and the other coming during the bowl season.

TransPerfect Music City Bowl



Tennessee vs. Purdue

December 30 • 2 p.m. CT • Nashville, Tenn. • Nissan Stadium (69,413)

TV: ESPN (Tom Hart, Jordan Rodgers, Cole Cubelic)

Radio: ESPN Radio (Dave Neal, Deuce McAllister, Jalyn Johnson)

XM Radio: 190



Tennessee Volunteers (7-5, 4-4 SEC)

Head Coach: Josh Heupel (Oklahoma '01)

Overall / Years: 35-13 / Fourth season

Tennessee / Years: 7-5 / First season

National Rankings: Not ranked Bowl Appearance: 54th Bowl Record: 29-24

Bowl Streak: W4 (last def. Indiana 23-22 in 2020 Gator Bowl)

Key Players

DB Theo Jackson (6-2, 203, Sr., Nashville, Tenn.)

Led all SEC defensive backs with a career-high nine tackles for loss and ranked third in the league with 12 passes defended, which was also a career high ... The Nashville native set career bests in tackles (73) and sacks (1.5).

WR Velus Jones, Jr. (6-0, 200, Sr., Saraland, Ala.)

Leads the SEC in punt return average (16.0) and ranks second in kickoff return average (28.1) ... His 2,851 career kickoff return yards lead all active FBS players ... Set career highs in receptions (52), receiving yards (722) and touchdown catches (six).

OL Cady Mays (6-6, 325, Sr., Knoxville, Tenn.)

Named the SEC Offensive Lineman of the Week twice this season following standout performances in wins at Missouri and Kentucky ... Helped anchor the Vols' offensive line as the team's starting right tackle ... Vols' highest-graded offensive lineman this season (PFF).

RB Jaylen Wright (5-11, 200, Fr., Durham, N.C.)

Earned SEC Freshman of the Week honors the final week of the regular season ... In the month of November, Wright led all SEC freshmen in rushing yards per game (64.75) and total rushing yards (259) ... 335 rushing yards with four touchdowns this season.

Purdue Boilermakers (8-4, 6-3 Big Ten)

Head Coach: Jeff Brohm (Texas Tech '14)

Overall / Years: 57-39 / Eighth season

Purdue / Years: 27-29 / Fifth season

National Rankings: Not ranked Bowl Appearance: 20th Bowl Record: 10-9

Bowl Streak: L1 (last lost to Auburn 63-14 in 2018 Music City Bowl)

Key Players

WR David Bell (6-2, 205, Jr., Indianapolis, Ind.)

Broke the 17-year drought of a Purdue wide receiver landing on the AP All-America team ... Leads the Big Ten in catches per game (8.5) and receiving yards per game (116.9), ranking second and fourth in the country, respectively ... 1,286 receiving yards on the year.

TE Payne Durham (6-5, 255, Jr., Suwanee, Ga.)

Has caught 40 passes for 382 yards and four touchdowns, ranking fourth on the team in all three categories ... Hauled in a personal-best nine receptions for 112 yards and a score against Wisconsin on Oct. 23 ... 120 yards and two touchdowns vs. Oregon State on Sept. 4.

DE George Karlaftis (6-4, 275, Jr., West Lafayette, Ind.)

Leads the Boilermakers in tackles for loss (11.5), sacks (5.0), forced fumbles (3), fumble recoveries (2) and quarterback hurries (8) ... All-American ... Consensus First Team All-Big Ten honoree, earning all-conference honors for the second time in his career.

QB Aidan O'Connell (6-3, 210, Sr., Long Grove, III.)

Has completed 73.5 percent of his passes to lead the Big Ten and rank third nationally ... Has thrown for 3,177 yards (17th nationally) and 23 touchdowns (25th nationally) ... Has produced five 300-yard games this season.

2021 Statistical Comparison () - SEC Ranking; [] - NCAA Ranking						
	Tennessee	Purdue				
Scoring Offense	39.0 (3) [8]	27.5 [74]				
Total Offense	459.0 (4) [16]	423.9 [49]				
Rushing Offense	212.0 (3) [19]	83.5 [127]				
Passing Offense	247.0 (7) [55]	340.4 [8]				
Scoring Defense	27.5 (12) [79]	20.5 [22]				
Total Defense	404.6 (11) [85]	341.7 [32]				
Rushing Defense	153.2 (8) [69]	147.1 [60]				
Passing Defense	251.4 (13) [103]	194.6 [21]				
Turnover Margin	0.17 (5) [50]	0.0 [69]				

Series/Game Notes

Record: Purdue leads 1-0 Last: Purdue, 27-22 (Dec. 31, 1979)

Series: The Volunteers and Boilermakers will square off for the second time and first since the 1979 Bluebonnet Bowl. Purdue won that contest by a score of 27-22 in Johnny Majors' third season.

Game Notes: This will be Tennessee's 54th all-time bowl appearance, which ranks fifth nationally. It will also be the Vols' third Music City Bowl appearance. UT topped Nebraska, 38-24, in the 2016 edition of the game. The Vols dropped a 30-27 double overtime game to North Carolina in the 2010 Music City Bowl.

TaxSlayer Gator Bowl



Wake Forest vs. Texas A&M

December 31 • 11 a.m. ET • Jacksonville, Fla. • TIAA Bank Field (65,000)

TV: ESPN (Taylor Zarzour, Matt Stinchcomb, Alyssa Lang)

Sirius: 134 / XM: 190



Wake Forest Demon Deacons (10-3, 7-1 SEC)

Head Coach: Dave Clawson (Williams '89)

Overall / Years: 140-128 / 23rd season

Wake Forest / Years: 50-48 / Eighth season

National Rankings: 17 CFP, 20 AP, 19 Coaches

Bowl Appearance: 16th Bowl Record: 9-6

Bowl Streak: L2 (last lost to Wisconsin 42-28 in 2020 Belk Bowl)

Key Players

QB Sam Hartman (6-1, 208, RSo., Charlotte, N.C.)

Over the past 10 games, Hartman has thrown the ball for 3,233 yards, 30 touchdowns while completing his passes at a 56.9 clip ... Ranks second on Wake Forest's all-time career passing yards list ... 11 rushing touchdowns is second most in a single season by a Wake Forest QB.

WR A.T. Perry (6-5, 206, RSo., Lake Worth, Fla.)

His 13 touchdowns ranks third in the NCAA and second in the ACC ... Ranks first all-time at Wake Forest in touchdown catches in a season and seventh all-time in the ACC with 14 this year ... Ranks second on Wake Forest's single season receiving yards list (1,166).

K Nick Sciba (5-9, 191, Jr., Clover, S.C.)

Unanimous Midseason First Team All-American, earning first-team honors from Associated Press, CBS Sports, The Athletic, ESPN and 247Sports ... Two-time ACC specialist of the week ... Connected on his first 12 field goals this season.

OL Zach Tom (6-5, 295, Jr., Prairieville, La.)

Semifinalist for the William V. Campbell Trophy ... Won the Jim Tatum Award ... Has appeared in 47 games, making 36 starts including all 35 over the last three seasons ... The only player in the country with a 90.0-plus pass blocking grade and a 75.0-plus run blocking rating (PFF).

Texas A&M Aggies (8-4, 4-4 SEC)

Head Coach: Jimbo Fisher (Salem '90)

Overall / Years: 117-37 / 12 season

Texas A&M / Years: 34-14 / Fourth season

National Rankings: 25 CFP, 23 AP, 23 Coaches

Bowl Appearance: 43rd Bowl Record: 20-22

Bowl Streak: W3 (last def. North Carolina 41-27 in 2020 Orange Bowl)

Key Players

DB Tyreek Chappell (5-11, 185, Fr., Philadelphia, Pa.)

One of five Aggies named to the SEC Coaches All-Freshman Team ... The Athletic Freshman All-America First Team ... Recorded his first career interception midway through the fourth quarter against South Carolina ... Recorded three tackles, 1.0 for loss, and a pass breakup at LSU.

OL Kenyon Green (6-4, 325, Jr., Humble, Texas)

Associated Press All-America First Team ... Has started in all 12 games at four different positions along the offensive line ... Earned SEC Offensive Lineman of the Week honors after games against Kent State, Missouri and South Carolina.

DB Antonio Johnson (6-3, 200, So., East St. Louis, III.)

Appeared in all 12 games, ranking second on the team with 79 tackles and posting a team-best 53 solo stops ... He was fourth on the team with 8.5 tackles for loss while also recording an interception and a forced fumble ... Pro Football Focus (PFF) All-America First Team.

DL DeMarvin Leal (6-4, 290, Jr., San Antonio, Texas)

2021 Ted Hendricks Award Finalist ... 2021 All-SEC First Team ... 2021 AP All-America First Team ... 58 total tackles, including 12.5 tackles for loss ... 8.5 sacks ... Two quarterback hurries and one forced fumble ... Four sacks in the last three games.

2021 Statistical Comparison () - SEC Ranking; [] - NCAA Ranking						
	Wake Forest	Texas A&M				
Scoring Offense	41.2 [5]	29.3 (10) [59]				
Total Offense	469.1 [12]	391.6 (11) [71]				
Rushing Offense	161.5 [67]	183.0 (7) [44]				
Passing Offense	307.6 [13]	208.6 (12) [90]				
Scoring Defense	30.3 [94]	15.9 (2) [3]				
Total Defense	423.8 [99]	327.5 (3) [20]				
Rushing Defense	202.0 [115]	134.8 (6) [41]				
Passing Defense	221.8 [60]	192.7 (3) [19]				
Turnover Margin	0.54 [27]	0.08 (6) [61]				

Series/Game Notes

Record: Wake Forest leads 1-0 Last: Wake Forest, 55-52 (Dec. 29, 2017)

Series: The bowl matchup will be the second in program history for the Aggies and Demon Deacons. Wake Forest claimed a 55-52 win in the previous matchup at the Belk Bowl in 2017

Game Notes: Texas A&M will play in the Gator Bowl for the third time in program history, playing there last in 2018 as the Aggies topped NC State, 52-13. It is the 13th straight season with a bowl game appearance for the Aggies, which is a school record. It is the seventh-longest streak among FBS programs.

CFP Semifinal at the Goodyear Cotton Bowl Classic

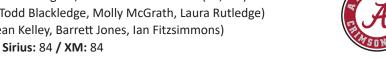


Cincinnati vs. Alabama

December 31 • 2:30 p.m. CT • Arlington, Texas • AT&T Stadium (72,088)

TV: ESPN (Sean McDonough, Todd Blackledge, Molly McGrath, Laura Rutledge)

Radio: ESPN Radio (Sean Kelley, Barrett Jones, Ian Fitzsimmons)



Cincinnati Bearcats (13-0, 8-0 AAC)

Head Coach: Luke Fickell (Ohio State '97)

Overall / Years: 54-21 / Sixth season

Cincinnati / Years: 48-14 / Fifth season

National Rankings: 4 CFP, 4 AP, 4 Coaches

Bowl Appearance: 21st Bowl Record: 10-10

Bowl Streak: L1 (last lost to Georgia 24-21 in 2021 Peach Bowl)

Key Players

CB Coby Bryant (6-1, 198, Gr., Cleveland, Ohio)

Second-team All-American by the Associated Press ... Hass played in 62 games in his career with 49 starts ... Career record is 48-14 at Cincinnati ... His 45 career passes defended ranks No. 2 in Cincinnati history and his 10 career interceptions is the fifth most among active players.

CB Ahmad Gardner (6-3, 200, Jr., Detroit, Mich.)

First Team Associated Press All-American ... unanimous American Athletic Conference Defensive Player of the Year ... allowed only 17 receptions and 117 yards on just 36 targets all season ... Has never allowed a touchdown pass in his career, spanning over 1,000 coverage snaps.

QB Desmond Ridder (6-4, 215, Sr., Louisville, Ky.)

3,190 passing yards and 30 passing touchdowns this season ... Five games with at least three touchdown passes this season ... 361 yards in 2021 with six rushing touchdowns ... Has accumulated 6,905 career passing yards.

DL Myjal Sanders (6-5, 255, Sr., Jacksonville, Fla.)

Unanimous selection on the All-American Athletic Conference First Team ... 34 total tackles with 7.5 tackles for loss this season ... 2.5 sacks and 10 quarterback hurries ... One fumble recovery this season and five pass break-ups.

Alabama Crimson Tide (12-1, 7-1 SEC)

Head Coach: Nick Saban (Kent State '73)

Overall / Years: 273-366-1 / 26th season Alabama / Years: 182-24 / 15th season

National Rankings: 1 CFP, 1 AP, 1 Coaches

Bowl Appearance: 69th Bowl Record: 40-25-3

Bowl Streak: W6 (last def. Notre Dame 31-14 in 2021 Rose Bowl)

Key Players

LB Will Anderson (6-4, 243, So., Hampton, Ga.)

Among the national leaders in tackles for loss (32.5) ... SEC Defensive Player of the Year ... Leads the team with 15.5 sacks and nine QB hurries ... Walter Camp All-America ... Associated Press First Team All-America honors.

LB Henry To'o To'o (6-2, 228, Jr., Sacramento, Calif.)

Leads the team with 101.0 total tackles, including 8.0 tackles for loss and 4.0 sacks ... Earned Walter Camp Defensive Player of the Week recognition for his output against Mississippi State and Arkansas ... 13 tackles in games against Mississippi State and Arkansas.

WR Jameson Williams (6-2, 189, Jr., St. Louis, Mo.)

One of 12 receivers in program history to eclipse the 1,000-yard receiving marker for a single season ... Ranks fifth on Alabama's single-season receiving yards list ... 184 yards receiving and two touchdowns in the SEC Championship Game.

QB Bryce Young (6-0, 194, So., Pasadena, Calif.)

Heisman Trophy winner ... Leads the SEC with 43 passing touchdowns ... Among the leaders in competion percentage at 68.0 ... 4,322 passing yards ... Eight games with at least three passing touchdowns ... Three rushing touchdowns

2021 Statistical Comparison () - SEC Ranking; [] - NCAA Ranking					
	Cincinnati	Alabama			
Scoring Offense	38.8 (9]	42.5 (1) [4]			
Total Offense	429.6 [44]	495.5 (2) [6]			
Rushing Offense	180.9 [47]	147.6 (10) [80]			
Passing Offense	248.7 [50]	347.9 (2) [7]			
Scoring Defense	16.1 [4]	20.2 (3) [20]			
Total Defense	305.8 [7]	306.1 (2) [8]			
Rushing Defense	137.5 [47]	82.8 (2) [4]			
Passing Defense	168.3 [2]	223.3 (8) [62]			
Turnover Margin	0.85 [7]	0.77 (2) [17]			

Series/Game Notes

Record: Alabama leads 5-0 Last: Alabama, 45-7 (Nov. 17, 1990)

Series: The Crimson Tide and Bearcats will meet for the sixth time in the history of the series that dates back to 1908. Alabama has won all five previous meetings, the last of which was played on Nov. 17, 1990 (45-7).

Game Notes: Alabama has now reached the College Football Playoff eight times. The Crimson Tide is making its ninth Cotton Bowl appearance. The most recent appearance was a 38-0 win over Michigan State in the semifinals of the 2015 College Football Playoff.

CFP Semifinal at the Capital One Orange Bowl



Georgia vs. Michigan

December 31 • 7:30 p.m. ET • Miami Gardens, Fla. • Hard Rock Stadium (66,500)

TV: ESPN (Chris Fowler, Kirk Herbstreit, Holly Rowe, Marty Smith)
Radio: ESPN Radio (Mark Jones, Robert Griffin III, Quint Kessenich)

Sirius: 84 / XM: 84



Georgia Bulldogs (12-1, 8-0 SEC)

Head Coach: Kirby Smart (Georgia '98)

Overall / Years: 64-15 / Sixth season

Georgia / Years: Same

National Rankings: 3 CFP, 3 AP, 3 Coaches

Bowl Appearance: 58th Bowl Record: 33-21-3

Bowl Streak: W2 (last def. Cincinnati 24-21 in 2021 Peach Bowl)

Key Players

QB Stetson Bennett (5-11, 190, Sr., Blackshear, Ga.)

One of three finalists for the 2021 Burlsworth Trophy, presented to country's most outstanding player who began his career as a walk-on ... Tied the school record with five TD passes vs. UAB ... 24 touchdown passes and 2,325 passing yards.

TE Brock Bowers (6-4, 230, Fr., Napa, Calif.)

Associated Press Second Team All-America ... SEC Freshman of the Year ... 791 receiving yards and 11 touchdown receptions ... 10 catches for 139 yards and a touchdown in the SEC Championship Game vs. Alabama.

DL Jordan Davis (6-6, 340, Sr., Charlotte, N.C.)

2021 Outland Trophy Winner ... 2021 Bednarik Award Winner ... Associated Press First Team All-American ... Has played in all 13 games to date, starting at DL in 12, and has 28 total tackles, including 3.5 tackles for loss.

LB Nakobe Dean (6-0, 225, Jr., Horn Lake, Miss.)

Butkus Award winner ... Bednarik Award semifinalist ... Associated Press First Team All-America ... 61 total tackles this season, with a season-high 11 at Tennessee ... 8.5 tackles for loss ... 2.0 TFLs in games against Clemson, Arkansas and Tennessee.

Michigan Wolverines (12-1, 8-1 Big Ten)

Head Coach: Jim Harbaugh (Michigan '86)

Overall / Years: 166-68-1 / 18th season Michigan / Years: 61-23 / Seventh season

National Rankings: 1 CFP, 1 AP, 1 Coaches

Bowl Appearance: 49th Bowl Record: 21-27

Bowl Streak: L4 (last lost to Alabama 35-16 in 2020 Citrus Bowl)

Key Players

RB Hassan Haskins (6-1, 220, Sr., St. Louis, Mo.)

Associated Press Third Team All-America ... Team captain ... Consensus first team All-Big Ten ... Broke program record for rushing touchdowns in a single season (20) ... Totaled 1,288 rushing yards, 19th-most single-season U-M history.

DE Aidan Hutchinson (6-6, 265, Sr., Plymouth, Mich.)

All-America ... Two-year team captain ... 2021 Big Ten Woodson-Nagurski Defensive Player of the Year and Smith-Brown Defensive Lineman of the Year ... Consensus first team All-Big Ten ... Broke single-season sack record with 14.0.

K Jake Moody (6-1, 211, Sr., Northville, Mich.)

Lou Groza Award winner ... Big Ten Bakken-Andersen Kicker of the Year ... First team All-Big Ten (coaches) and third team (media) ... No. 2 single-season scorer in Michigan history (123) ... Fifth-highest-scoring kicker (9.4 points per game) nationally.

LB David Ojabo (6-5, 250, Jr., Aberdeen, Scotland)

Associated Press Second Team All-America ... Consensus first team All-Big Ten ... Broke program record for forced fumbles in a single season with five ... Registered 11.0 sacks, tied-fourth-most in a single season in program history.

2021 Statistical Comparison () - SEC Ranking; [] - NCAA Ranking						
	Georgia	Michigan				
Scoring Offense	39.2 (2) [7]	37.7 [13]				
Total Offense	442.8 (6) [27]	451.9 [18]				
Rushing Offense	194.9 (6) [30]	223.8 [10]				
Passing Offense	247.9 (6) [53]	228.1 [67]				
Scoring Defense	9.5 (1) [1]	16.1 [4]				
Total Defense	254.4 (1) [2]	316.7 [13]				
Rushing Defense	81.7 (1) [3]	122.0 [22]				
Passing Defense	172.7 (1) [3]	194.7 [22]				
Turnover Margin	0.0 (9) [69]	0.38 [40]				

Series/Game Notes

Record: Tied, 1-1 Last: Georgia, 15-7 (Oct. 2, 1965)

Series: Georgia and Michigan have only met twice before with both meetings taking place in Ann Arbor: 1957 (Michigan 26, Georgia 0); and 1965 (Georgia 15, Michigan 7).

Game Notes: This will be Georgia's 58th bowl game appearance—second most of any team in the country. The Bulldogs' all-time bowl record is 33-21-3. Georgia is making its 25th consecutive bowl appearance, which ranks as the longest active streak in the country. Georgia has appeared in the Orange Bowl three other times.

Outback Bowl



Penn State vs. Arkansas

January 1 • 12 p.m. ET • Tampa, Fla. • Raymond James Stadium (65,657)

TV: ESPN2 (Dave Flemming, Rod Gilmore, Stormy Buonantony)

Sirius: 137 / XM: 191



Penn State Nittany Lions (7-5, 4-5 Big Ten)

Head Coach: James Franklin (East Stroudsburg '95)
Overall / Years: 91-48 / 11th season
Penn State / Years: 67-33 / Eighth season

National Rankings: Not ranked Bowl Appearance: 51st Bowl Record: 30-18-2

Bowl Streak: W1 (last def. Memphis 53-49 in 2019 Cotton Bowl)

Key Players

Turnover Margin

S Jaquan Brisker (6-1, 201, Sr., Pittsburgh, Pa.)

Associated Press All-America ... Has at least a half tackle for loss in eight of 12 games this season ... His 5.5 tackles for loss this season are tied for second among Big Ten defensive backs ... Since 2000, is just one of three Penn State DBs to record at least 5.5 tackles for loss in a season.

WR Jahan Dotson (5-11, 184, Sr., Nazareth, Pa.)

Associated Press All-America ... The only wide receiver who was a semifinalist for the Walter Camp Player of the Year Award ... Second in the Big Ten in 2021 in receptions (91, 7th nationally), is tied for second in receiving scores (12, T-5th), and is third in receiving yards (1,182, 13th).

DE Arnold Ebiketie (6-3, 256, Sr., Silver Springs, Md.)

At the conclusion of the regular season, 14.5 of Ebiketie's Big Ten-leading 17.0 tackles for loss and 8.5 of his 9.5 sacks (3rd in the Big Ten) have come against Big Ten opponents (nine games) ... FWAA All-America Second Team.

K/P Jordan Stout (6-3, 209, Sr., Cedar Bluff, Va.)

Associated Press All-America ... Ray Guy Award finalist ... Second specialist in Big Ten history to earn Special Teams Player of the Week in a season four times ... leads the country in PFF punting grade (93.1) and average hang time (4.36) and is second in net punting (45.08).

Arkansas Razorbacks (8-4, 4-4 SEC)

Head Coach: Sam Pittman (Pittsburg State '86)
Overall / Years: 11-11 / Second season

Arkansas / Years: Same

National Rankings: 21 CFP, 22 AP, 24 Coaches

Bowl Appearance: 43rd Bowl Record: 15-24-3

Bowl Streak: L1 (last lost to Virginia Tech 35-24 in 2016 Belk Bowl)

Key Players

QB K.J. Jefferson (6-3, 245, So., Sardis, Miss.)

Threw for 2,578 yards and 21 touchdowns with only three interceptions ... Three games of 300+ passing yards, including games against Ole Miss and Alabama ... 554 rushing yards and five rushing touchdowns ... season-high 85 rushing yards and three touchdowns at Ole Miss.

LB Grant Morgan (5-11, 235, Sr., Greenwood, Ark.)

Ranks second on the team in total tackles (96) and third in tackles for loss (7.0) to go along with 0.5 sacks, three pass breakups and an interception ... William V. Campbell Trophy finalist ... Jason Witten Collegiate Man of the Year finalist.

LB Bumper Pool (6-2, 230, Sr., Lucas, Texas)

Ranks second in the SEC and tied for 10th nationally, logging a career-high 120 tackles ... His seven games producing double-digit tackles is tied for third nationally ... Added 7.5 tackles for loss, which ranks second on the team, and two passes broken up.

OL Ricky Stromberg (6-4, 310, Jr., Tulsa, Okla.)

Anchored Arkansas' offensive line, starting a career-high 12 games at center and blocking for an offense that ranked second in the conference rushing for 217.3 yards per game ... 77.2 run blocking grade from Pro Football Focus.

2021 Statistical Comparison () - SEC Ranking; [] - NCAA Ranking Penn State Arkansas Scoring Offense 26.2 [82] 31.5 (7) [44] **Total Offense** 382.0 [81] 440.9 (7) [30] **Rushing Offense** 107.6 [118] 217.3 (2) [13] **Passing Offense** 223.6 (11) [73] 274.4 [22] Scoring Defense 16.8 [7] 24.0 (6) [46] **Total Defense** 344.3 [36] 371.4 (8) [58] **Rushing Defense** 136.0 [43] 155.9 (10) [73] **Passing Defense** 208.3 (34] 215.5 (5) [45]

0.50 [29]

0.42 (3) [35]

Series/Game Notes Record: First Meeting

Series Notes: First meeting.

Game Notes: Arkansas is 0-4 against the Big Ten all time in bowl games dating back to the 1999 Citrus Bowl – one of seven previous Florida bowls to host the Hogs. This is the Razorbacks' first appearance in a Florida bowl since January 2007. Arkansas will play in its first New Year's Day game since the 2008 Cotton Bowl.

Vrbo Citrus Bowl



Iowa vs. Kentucky

January 1 • 1 p.m. ET • Orlando, Fla. • Camping World Stadium (65,000)

TV: ABC (Dave Pasch, Dusty Dvoracek, Tom Luginbill)

Radio: ESPN Radio (Marc Kestecher, Ben Hartsock, Taylor Davis)

Sirius: 138 / XM: 190



Iowa Hawkeyes (10-3, 7-3 Big Ten)

Head Coach: Kirk Ferentz (UConn '78)

Overall / Years: 190-130 / 26th season lowa / Years: 178-109 / 23rd season National Rankings: 15 CFP, 17 AP, 16 Coaches

Bowl Appearance: 34th Bowl Record: 17-15-1

Bowl Streak: W3 (last def. USC 49-24 in 2019 Holiday Bowl)

Key Players

DB Dane Belton (6-1, 205, Jr., Tampa, Fla.)

Ranks second in the nation in interceptions (5), including two in lowa's win over Northwestern on Nov. 6 ... Has 43 tackles this season, including four tackles for loss ... Earned Second Team All-Big Ten accolades as voted on by the league's coaches.

OL Tyler Linderbaum (6-3, 290, Jr., Solon, Iowa)

12th Hawkeye to earn unanimous consensus All-America status ... has started 34 consecutive games at center after starting his Hawkeye career at defensive lineman as a true freshman ... Rimington-Pace Offensive Lineman of the Year in the Big Ten.

DB Riley Moss (6-1, 194, Sr., Ankeny, Iowa)

Ranks 11th in the country and third in the Big Ten with four interceptions ... Had two interceptions returns for touchdowns in Iowa's opening win over Indiana ... Tied for 11th in career interceptions (10-239-3 TDs).

K Caleb Shudak (5-8, 178, Sr., Council Bluffs, Iowa)

Connected on 23-27 field goals and all 34 PAT attempts in 2021, leading the Hawkeyes in scoring with 103 points, the eighth-best single season total in school history ... Named Third Team All-America by the Associated Press.

Kentucky Wildcats (9-3, 5-3 SEC)

Head Coach: Mark Stoops (Iowa '89)

Overall / Years: 58-53 / Ninth season

Kentucky / Years: Same

National Rankings: 22 CFP, 25 AP, 20 Coaches

Bowl Appearance: 21st Bowl Record: 11-9

Bowl Streak: W3 (last def. NC State 23-21 in 2021 Gator Bowl)

Key Players

OT Darian Kinnard (6-5, 345, Sr., Knoxville, Tenn.)

First Team All-America ... Winner of SEC Jacobs Blocking Trophy ... The Wildcats' offense is averaging 431.1 total yards per game, including 206.1 on the ground, and is averaging 6.57 yards per play, which would set a new school record for a season.

DE Josh Paschal (6-3, 278, Sr., Prince George's County, Md.)

The only three-time full-season team captain in Kentucky football history ... Having his best season yet in 2021, leading the team and ranking second in the SEC with 15.5 tackles for loss .. Also has 53 tackles, 5.5 sacks, a team-high eight quarterback hurries and a forced fumble.

WR Wan'Dale Robinson (5-11, 185, Jr., Frankfort, Ky.)

Second Team PFF All-America ... Has caught a team-high 94 passes, a school single-season record, and his 1,164 receiving yards are second on UK's single-season list ... Ranks sixth nationally in receptions per game and has 11 plays of 30+ yards.

RB Chris Rodriguez Jr. (5-11, 224, Jr., McDonough, Ga.)

First Team Associated Press All-SEC ... Ranks 12th nationally and second in the SEC in rushing this season, averaging 106.0 yards per game ... In 12 games this season, he has 1,272 rushing yards, which ranks seventh on UK's single-season list.

2021 Statistical Comparison () - SEC Ranking; [] - NCAA Ranking						
	lowa	Kentucky				
Scoring Offense	23.9 [95]	32.8 (5) [33]				
Total Offense	297.5 [123]	431.2 (8) [40]				
Rushing Offense	119.8 [111]	206.1 (5) [22]				
Passing Offense	177.7 [110]	225.1 (10) [71]				
Scoring Defense	19.2 [14]	22.1 (4) [32]				
Total Defense	326.8 [19]	336.4 (5) [25]				
Rushing Defense	113.8 [15]	117.2 (4) [17]				
Passing Defense	213.0 [41]	219.2 (7) [53]				
Turnover Margin	1.00 [2]	-1.08 (14) [128]				

Series/Game Notes Record: First Meeting

Series: First Meeting

Game Notes: Kentucky and Iowa enter the game tied for the nation's longest active non-conference win streak with 15 straight wins vs. non-league opponents. UK is also looking to match the 10-win season the Wildcats achieved the last time they played in the VRBO Citrus Bowl in 2018. The 2018 campaign was the only time UK claimed 10 victories since 1977. Kentucky will make its second appearance in the VRBO Citrus Bowl during the current run of six consecutive bowl appearances, which includes a three-game winning streak.

Allstate Sugar Bowl



Baylor vs. Ole Miss

January 1 • 7:45 p.m. CT • New Orleans, La. • Caesar's Superdome (68,400)

TV: ESPN (Joe Tessitore, Greg McElroy, Katie George)

Radio: ESPN Radio (Sean Kelley, Barrett Jones, Ian Fitzsimmons)

XM Radio: 84



Baylor Bears (11-2, 7-2 Big 12)

Head Coach: Dave Aranda (California Lutheran '99) Overall / Years: 13-9 / Second season

Baylor / Years: Same

National Rankings: 7 CFP, 6 AP, 6 Coaches

Bowl Appearance: 26th Bowl Record: 13-12

Bowl Streak: L1 (last lost to Georgia 26-14 in 2021 Sugar Bowl)

Key Players

CB Coby Bryant (6-1, 198, Gr., Cleveland, Ohio)

Second-team All-American by the Associated Press ... Hass played in 62 games in his career with 49 starts ... Career record is 48-14 at Cincinnati ... His 45 career passes defended ranks No. 2 in Cincinnati history and his 10 career interceptions is the fifth most among active players.

CB Ahmad Gardner (6-3, 200, Jr., Detroit, Mich.)

First Team Associated Press All-American ... unanimous American Athletic Conference Defensive Player of the Year ... allowed only 17 receptions and 117 yards on just 36 targets all season ... Has never allowed a touchdown pass in his career, spanning over 1,000 coverage snaps.

QB Desmond Ridder (6-4, 215, Sr., Louisville, Ky.)

3,190 passing yards and 30 passing touchdowns this season ... Five games with at least three touchdown passes this season ... 361 yards in 2021 with six rushing touchdowns ... Has accumulated 6,905 career passing yards.

DL Myjal Sanders (6-5, 255, Sr., Jacksonville, Fla.)

Unanimous selection on the All-American Athletic Conference First Team ... 34 total tackles with 7.5 tackles for loss this season ... 2.5 sacks and 10 quarterback hurries ... One fumble recovery this season and five pass break-ups.

Ole Miss Rebels (10-2, 6-2 SEC)

Head Coach: Lane Kiffin (Fresno State '98)

Overall / Years: 76-41 / 10th season

Ole Miss / Years: 14-7 / Second season

National Rankings: 8 CFP, 8 AP, 8 Coaches

Bowl Appearance: 39th Bowl Record: 24-13

Bowl Streak: W2 (last def. Indiana 26-20 in 2021 Outback Bowl)

Key Players

OL Eli Acker (6-5, 300, Fr., Columbus, Miss.)

Has appeared in eight contests this season with three starts at right guard ... Member of an offensive line group that has the Rebels ranked fourth in total offense (506.7 ypg), ninth in rushing offense (224.2 ypg) and seventh in first downs (318) ... Freshman All-SEC Team.

QB Matt Corral (6-2, 205, Jr., Ventura, Calif.)

Has completed 68 percent of his passes for 3,339 yards and 20 touchdowns, with just two interceptions ... 597 yards on the ground with 11 TDs ... The only player in the FBS with more than 3,000 yards passing and 500 yards rushing this season.

RB Jerrion Ealy (5-9, 185, Jr., Walnut Grove, Miss.)

Leads the Rebels with 703 rushing yards on the season, with five touchdowns on the ground ... Has also hauled in 30 catches for 214 yards and two TDs ... Averages 105.1 all-purpose yards per game. His 5.8 yards per rush ranks fourth in the SEC.

DL Sam Williams (6-4, 265, Sr., Montgomery, Ala.)

Has a school record 12.5 sacks on the season, which ranks fourth in the FBS ... His 56 total tackles are the most by a Rebel defensive lineman since 2018 ... Leads the Rebels in both tackles for loss (15.0) and forced fumbles (4).

2021 Statistical Comparison () - SEC Ranking; [] - NCAA Ranking Ole Miss **Baylor** Scoring Offense 32.5 [37] 35.9 (4) [18] **Total Offense** 430.7 [42] 506.7 (1) [4] **Rushing Offense** 214.7 [17] 224.2 (1) [9] **Passing Offense** 216.0 [80] 282.4 (3) [21] Scoring Defense 19.2 [14] 25.0 (8) [54] **Total Defense** 347.8 [39] 428.1 (12) [102] **Rushing Defense** 116.9 [16] 182.2 (12) [102] Passing Defense 230.8 [70] 245.8 (12) [95] Turnover Margin 0.85 [7] 0.83 (1) [10]

Series/Game Notes

Record: Baylor leads, 1-0 Last: Baylor, 20-10 (Sept. 6, 1975)

Series: This will be just the second-ever meeting between Ole Miss and Baylor on the football field. Baylor defeated the Rebels 20-10 in the 1975 season opener in Waco, Texas.

Game Notes: The Rebels lead the NCAA in bowl win percentage at .649. Ole Miss is 14th nationally in bowl wins and 21st in bowl appearances. The Rebels are making their second straight bowl appearance, and Ole Miss is 12-2 in its last 14 bowl games, including a streak of six straight victories from 2002 to 2013.

TaxAct Texas Bowl



LSU vs. Kansas State

January 4 • 8 p.m. CT • Houston, Texas • NRG Stadium (70,000)

TV: ESPN (Dave O'Brien, Tim Hasselbeck, Kelsey Riggs)

XM Radio: 190



LSU Tigers (6-6, 3-5 SEC)

Interim Head Coach: Brad Davis (Oklahoma '03)

Overall / Years: 0-0 / First season as interim head coach

LSU / Years: Same / First season on LSU staff

National Rankings: not ranked Bowl Appearance: 53rd Bowl Record: 28-23-1

Bowl Streak: W3 (last def. Clemson 42-25 in 2020 CFP Championship)

Key Players

LB Damone Clark (6-3, 240, Sr., Baton Rouge, La.)

Named second team All-America by Sporting News and Walter Camp ... His 135 tackles rank as the fourth-highest total in school history and his 15.5 tackles for loss are the most by a Tiger since 2012 ... 15.5 tackles for loss are the second-most by any linebacker in school history.

RB Tyrion Davis-Price (6-1, 223, Jr., Baton Rouge, La.)

Has rushed for more than 1,000 yards this season ... 287 yards rushing and three touchdowns vs. Florida ... Four games of 100+ rushing yards (Kentucky, Florida, Alabama, Arkansas) ... Averages 4.8 yards per carry this season.

WR Malik Nabers (6-1, 188, Fr., Youngsville, La.)

Voted to the SEC All-Freshman Team ... Played in eight games with three starts ... Opened the year at defensive tackle, but shifted to end as the season progressed ... Capped his true freshman campaign with 19 tackles, 5.0 tackles for loss and 4.0 sacks.

PK Cade York (6-1, 198, Jr., McKinney, Texas)

Has connected on 15-of-18 field goal attempts this year \dots 4-for-4 against Auburn, and kicked two field goals in games against Arkansas, ULM and Texas A&M \dots 54 career field goals made \dots 39-for-39 on PATs this season.

Kansas State Wildcats (7-5, 4-5 Big 12)

Head Coach: Chris Klieman (Northern Iowa '90)

Overall / Years: 91-29 / Ninth season

Kansas State / Years: 19-16 / Third season

National Rankings: Not ranked Bowl Appearance: 23rd Bowl Record: 9-13

Bowl Streak: L1 (last lost to Navy 20-17 in 2019 Liberty Bowl)

Key Players

DE Felix Anudike-Uzomah (6-3, 255, Sr., Wichita, Kan.)

Enters the bowl season ranked first in the nation in forced fumbles (6), while he is ninth in the nation and second in the Big 12 in sacks (11.0) and second in the Big 12 in tackles for loss (14.5) ... Tied a school record with 4.0 sacks against TCU.

OL Cooper Beebe (6-3, 320, So., Kansas City, Kan.)

The only underclassmen on the AP's first or second All-Big 12 Team as an offensive lineman as the other nine spots are comprised of seven seniors and two juniors ... He started all 12 regular-season games at left tackle.

WR Malik Knowles (6-3, 195, Jr., Mansfield, Texas)

Voted as an all-purpose player on the All-Big 12 Team due to his work as a wide receiver in addition to his kickoff-return abilities, as he enters the bowl season ranked fifth in the nation and tops in the Big 12 with a 32.9-yard average, which includes a pair of touchdowns.

RB Deuce Vaughn (5-6, 173, So., Round Rock, Texas)

Finished the regular season by ranking fifth in the nation in scrimmage yards per game (144.1) ... He is one of only two players with 1,000 rushing yards and 400 receiving yards this season ... Sporting News First Team All-America.

2021 Statistical Comparison () - SEC Ranking; [] - NCAA Ranking LSU Kansas State Scoring Offense 27.1 (12) [77] 26.3 [81] **Total Offense** 373.5 (12) [87] 355.7 [101] **Rushing Offense** 109.3 (13) [117] 160.7 [69] **Passing Offense** 195.0 [98] 264.2 (4) [32] Scoring Defense 25.3 (10) [59] 21.1 [29] **Total Defense** 372.2 (10) [62] 347.8 [38] **Rushing Defense** 137.2 (7) [46] 126.1 [28] Passing Defense 234.9 (10) [76] 221.7 [59] Turnover Margin -0.08 (10) [76] 0.25 [45]

Series/Game Notes

Record: LSU leads, 1-0 Last: LSU, 21-0 (Sept. 13, 1980)

Series: The matchup will be just the second meeting between the teams with LSU leading the series 1-0. LSU beat the Wildcats, 21-0, in the second game of the 1980 season in Tiger Stadium.

Game Notes: LSU will appear in the Texas Bowl for the second time as the Tigers beat Texas Tech, 56-27, in its other appearance in 2015. Overall, LSU has played in 52 bowl games, which includes a pair of games in the College Football Playoffs in 2019, and has an overall mark of 28-23-1 in postseason games.

2021 SOUTHEASTERN CONFERENCE TEAM SCHEDULES AND RESULTS

ALABAMA CRIMSON TIDE (12-1, 7-1 SEC) Home Stadium: Bryant-Denny Stadium (100,077)

Sept. 4 Sept. 11 Sept. 18 Sept. 25 Oct. 2 Oct. 9 Oct. 16 Oct. 23 Oct. 30	[1/1] vs. Miami (14/16) (Atlanta) W, 44-13 ABC [1/1] MERCER W, 48-14 SEC Network [1/1] at Florida (11/9) W, 31-29 CBS [1/1] SOUTHERN MISS W, 63-14 SEC Network [1/1] OLE MISS (12/12) W, 42-21 CBS [1/1] at Texas A&M (rv/rv) L, 38-41 CBS [5/5] at Mississippi State (rv/rv) W, 49-9 ESPN [4/4] TENNESSEE W, 52-24 ESPN Open Date	71,829 95,396 90,887 100,077 100,077 106,815 53,796 100,077
Nov. 6 Nov. 13 Nov. 20 Nov. 27 Dec. 4	[3/3] LSU W, 20-14 ESPN [3/3] LSU W, 20-14 ESPN [3/2] NEW MEXICO STATE W, 59-3 SEC Network [1/1] ARKANSAS (21/22) W, 42-35 CBS [3/2] at Auburn W, 24-22 4OT CBS [4/2] vs. Georgia (1/1) W, 41-24 CBS SEC Championship Game - Atlanta, Ga. [1/1] vs. Cincinnati (4/4) ESPN CFP Semifinal at the Goodyear Cotton Bowl - Arlingt	100,077 97,011 98,323 87,451 78,030 2:30 p.m. CT on, Texas

ARKANSAS RAZORBACKS (8-4, 4-4 SEC) Home Stadium(s): Reynolds Razorback (72,000); War Memorial (54,120)

Sept. 4 Sept. 11 Sept. 18 Sept. 25	[-/RV] RICE W, 38-17 SEC+/ESPN+ 64,065 [-/RV] TEXAS (15/15) W, 40-21 ESPN 75,531 [20/24] GEORGIA SOUTHERN W, 45-10 SEC Network 66,311 [16/18] vs. TEXAS A&M (7/5) (Allington) W, 20-10 CBS 57,992
Oct. 2	[8/11] at Georgia (2/2) L, 0-37 ESPN 92,746
0ct. 9	[13/16] at Ole Miss (17/17) L, 51-52 ESPN 60,256
0ct. 16	[17/19] AUBURN (rv/rv) L, 23-38 CBS 73,370
Oct. 23	[RV/RV] UAPB (Little Rock) W, 45-3 SEC Network 42,576
Oct. 30	Open Date
Nov. 6	[RV/RV] MISSISSIPPI STATE (rv/rv) W, 31-28 SEC Network 68,818
Nov. 13	[RV/RV] at LSU W, 16-13 OT SEC Network 98,772
Nov. 20	[21/22] at Alabama (2/2) L, 35-42 CBS 98,323
Nov. 26	[25/RV] MISSOURI W, 34-17 CBS 67,320
Jan. 1	[22/24] vs. Penn State ESPN2 11 a.m. CT Outback Bowl - Tampa, Fla.

AUBURN TIGERS (6-6, 3-5 SEC)
Home Stadium: Jordan-Hare Stadium (87,451)

Sept. 4 Sept. 11 Sept. 18 Sept. 25 Oct. 2 Oct. 9 Oct. 16 Oct. 23	[RV/RV] AKRON W, 60-10 SEC+/ESPN+ [25/RV] ALABAMA STATE W, 62-0 SEC Network [22/20] at Penn State (10/12) L, 20-28 ABC [23/23] GEORGIA STATE W, 34-24 SEC Network [22/22] at LSU (rv/rv) W, 24-19 ESPN [18/19] GEORGIA (2/2) L, 10-34 CBS [RV/RV] at Arkansas (17/19) W, 38-23 CBS Open Date	83,821 82,745 109,958 86,650 97,717 87,451 73,370
Oct. 30	[18/21] OLE MISS (10/9) W, 31-20 ESPN	87,451
Nov. 6	[12/14] at Texas A&M (13/12) L, 3-20 CBS	109,835
Nov. 13	[16/20] MISSISSIPPI STATE L, 34-43 ESPN	87,451
Nov. 20	[RV/RV] at South Carolina L, 17-21 ESPN	70,299
Nov. 27	ALABAMA (3/2) L, 22-24 CBS	87,451
Dec. 28	vs. Houston (21/21) ESPN 11 a.m. CT	Ī
	TicketSmarter Birmingham Bowl - Birmingham, Ala	Э.

FLORIDA GATORS (6-6, 2-6 SEC)
Home Stadium: Steve Spurrier-Florida Field at Ben Hill Griffin Stadium (88,548)

Sept. 4 Sept. 11 Sept. 18 Sept. 25 Oct. 2 Oct. 9 Oct. 16 Oct. 23	[13/11] FLORIDA ATLANTIC [13/9] at South Florida [11/9] ALABAMA (1/1) [11/11] TENNESSEE [10/9] at Kentucky (rv/23] [20/18] VANDERBILT [20/17] at LSU Open Date	W, 35-14 W, 42-20 L, 29-31 W, 38-14 L, 13-20 W, 42-0 L, 42-49	SEC Network ABC CBS ESPN ESPN SEC Network ESPN	86,840 64,692 90,887 88,478 61,632 86,258 96,012
Oct. 30	[RV/RV] vs. GEORGIA (1/1) (76,141
Nov. 6	at South Carolina L, 17-40			,131
Nov. 13		SEC+/ESP		,098
Nov. 20	at Missouri L 23-24 01	SEC Net	work 47	,818
Nov. 27	FLORIDA STATE W, 24-21	ESPN	88	,491
Dec. 23	vs. Central Florida	ESPN	7 p.m. ET	
	Union Home Mortgage Gasp	arilla Bowl -	Tampa, Fla.	

GEORGIA BULLDOGS (12-1, 8-0 SEC) Home Stadium: Sanford Stadium (92,746)

Sept. 4 Sept. 11	[5/5) vs. Clemson (3/2) (Charlotte) W, 10-3 ABC 74,817 [2/2] UAB (rv/rv) W, 56-7 ESPN2 92,746
Sept. 18	[2/2] SOUTH CAROLINA W, 40-13 ESPN 92,746
Sept. 25	[2/2] at Vanderbilt W, 62-0 SEC Network 32,178
0ct. 2	[2/2] ARKANSAS (8/11) W, 37-0 ESPN 92,746
0ct. 9	[2/2] at Auburn(18/19) W, 34-10 CBS 87,451
Oct. 16	[1/1] KENTUCKY (11/11) W, 30-13 CBS 92,746
Oct. 23	Open Date
Oct. 30	[1/1] vs. Florida (rv/rv) (Jacksonville) W, 34-7 CBS 76,141
Nov. 6	[1/1] MISSOURI W, 43-6 ESPN 92,746
Nov. 13	[1/1] at Tennessee (-/rv) W, 41-17 CBS 100,074
Nov. 20	[1/1] CHARLESTON SOUTHERN W, 56-7 Noon ET 92,746
Nov. 27	[1/1] at Georgia Tech W, 45-0 ABC 54,400
Dec. 4	[1/1] vs. Alabama (4/2) L, 24-41 CBS 78,030
Dec. 31	[3/3] vs. Michigan (2/2) ESPN 7:30 p.m. ET
	CFP Semifinal at the Capital One Orange Bowl - Miami Gardens, Fla.

KENTUCKY WILDCATS (9-3, 5-3 SEC) Home Stadium: Kroger Field (61,000)

Sept. 4 Sept. 11 Sept. 18	[-/RV] ULM W, 45-10 SEC Network 47,693 [RV/RV] MISSOURI (-/rv) W, 35-28 SEC Network 58,437 [RV/RV] CHATTANOOGA W, 28-23 SEC+/ESPN+ 55,214
Sept. 25	[RV/RV] at South Carolina W, 16-10 ESPN2 77,559
0ct. 2	[RV/23] FLORIDA (10/9) W, 20-13 ESPN 61,632
0ct. 9	[16/14] LSU W, 42-21 SEC Network 61,690
0ct. 16	[11/11] at Georgia (1/1) L, 13-30 CBS 92,746
Oct. 23	Open Date
Oct. 30	[12/12] at Mississippi State L, 17-31 SEC Network 49,487
Nov. 6	[18/17] TENNESSEE L, 42-45 ESPN2 61,690
Nov. 13	[RV/RV] at Vanderbilt W, 34-17 ESPN2 25,798
Nov. 20	[RV/RV] NEW MEXICO STATE W, 56-16 SEC Network 47,749
Nov. 27	[RV/25] at Louisville W, 52-21 ESPN2 55,018
Jan. 1	[25/20] vs. lowa (17/16) ABC 1 p.m. ET
	Vrbo Citrus Bowl - Orlando, Fla.

LSU TIGERS (6-6, 3-5 SEC)

Home Stadium: Tiger Stadium (102,321)

Sept. 4 Sept. 11 Sept. 18	[16/13] at UCLA (rv/rv) [RV/RV] McNEESE STATE [RV/RV] CENTRAL MICHI	W, 34-7 SEC- GAN W, 49-21	+/ESPN+ SEC Netw	ork 92,756
Sept. 25	[RV/RV] at Mississippi St	ate W, 28-2	5 ESPN	50,298
0ct. 2	[RV/RV] AUBURN (22/22) L, 19-24	ESPN	97,717
Oct. 9	at Kentucky (16/14) L	_, 21-42 SEC N	etwork	61,690
0ct. 16	FLORIDA (20/17) W, 49			
Oct. 23	[RV/RV] at Ole Miss (12)	/12) L, 17-31	CBS	64,523
Oct. 30	Open Date			
Nov. 6	at Alabama (1/1) L, 1	14-20 ESPN	100,0)77
Nov. 13	ARKANSAS (rv/rv) L	., 13-16 OT SE	C Network	98,772
Nov. 20	ULM \ \	N, 27-14 ES	PN2	92,790
Nov. 27	TEXAS A&M (14/14) V	N, 27-24 ES	PN	91,595
Jan. 4	vs. Kansas State	ESPN	8 p.m. CT	
	TaxAct Texas Bowl - Hou	ston, Texas	•	

OLE MISS REBELS (10-2, 6-2 SEC)

Home Stadium: Vaught-Hemingway Stadium (64,038)

Sept. 6 (Mon.) Sept. 11 Sept. 18	[RV/25] vs. Louisville (Atlanta) W, 43-24 ESPN 30,709 [20/20] AUSTIN PEAY W, 54-17 SEC+/ESPN+ 47,848 [17/16] TULANE W, 61-21 ESPN2 54,198
Sept. 25 Oct. 2	Open Date [12/12] at Alabama (1/1)
0ct. 9	[17/17] ARKANSAS W, 52-51 ESPN 60,256
Oct. 16	[13/14] at Tennessee (-/rv) W, 31-26 SEC Network 102,455
Oct. 23	[12/12] LSU (rv/rv) W, 31-17 CBS 64,523
0ct. 30	[10/9] at Auburn (18/21) L, 20-31 ESPN 87,451
Nov. 6	[15/15] LIBERTY W, 27-14 SEC Network 53,235
Nov. 13	[12/12] TEXAS A&M (11/11) W, 29-19 ESPN 64,425
Nov. 20	[10/10] VANDERBILT W, 31-17 SEC Network 50,819
Nov. 25	[8/8] at Mississippi State (rv/rv) W, 31-21 ESPN 55,601
Jan. 1	[8/8] vs. Baylor (6/6) ESPN 7:45 p.m. CT
	AllState Sugar Bowl - New Orleans, La.

2021 SOUTHEASTERN CONFERENCE TEAM SCHEDULES AND RESULTS

MISSISSIPPI STATE BULLDOGS (7-5, 4-4 SEC)

Home Stadium: Davis Wade Stadium at Scott Field (61,337)

Sept. 4 Sept. 11 Sept. 18 Sept. 25	[-/RV] LOUISIANA TECH [-/RV] NC STATE (rv/rv) [-/RV] at Memphis LSU (rv/rv)	W, 35-34 W, 24-10 L, 29-31 L, 25-28	ESPNU ESPN2 ESPN2 ESPN	44,669 45,834 43,461 50,298
Oct. 2	at Texas A&M [15/13)	W, 26-22		,
Oct. 9	Open Date	•		•
Oct. 16	[RV/RV] ALABAMA (5/5)	L, 9-49	ESPN	53,796
Oct. 23	at Vanderbilt	W, 45-6	SEC Networ	rk 22,036
Oct. 30	KENTUCKY (12/12)	W, 31-17	SEC Networ	rk 49,487
Nov. 6	[RV/RV] at Arkansas (rv/rv)	L, 28-31	SEC Netwo	rk 68,818
Nov. 13	at Auburn (16/20)	W, 43-34	ESPN	87,451
Nov. 20	[RV/RV] TENNESSEE STATE	W, 55-10	SEC+/ESPN	l+ 46,770
Nov. 25	[RV/RV] OLE MISS (8/8)	L, 21-31	ESPN	55,601
Dec. 28	vs. Texas Tech	ESPN	5:45 p.m. C	T
AutoZone Liberty Bowl - Memphis, Tenn.				

MISSOURI TIGERS (6-6, 3-5 SEC)

Home Stadium: Memorial Stadium - Faurot Field (62,621)

Sept. 4	[-/RV] CENTRAL MICI	HIGAN V	N, 34-24	SEC Networ	k	46,327
Sept. 11	[-/RV] at Kentucky (SEC Networ		58,437
Sept. 18	SE MISSOURI STATÉ	V	N, 59-28	SEC+/ESPN		46,598
Sept. 25	at Boston College (rv	//rv) L	., 34-41 OT	ESPN2		44,500
0ct. 2	TENNESSEE L,	24-62 S	EC Networ	k	45,	655
Oct. 9	NORTH TEXAS W,	48-35	SEC Netwo	ork	46,	985
Oct. 16	TEXAS A&M (21/18)	L, 14-35	SEC Ne	etwork	48,	139
Oct. 23	Open Date					
Oct. 30		N, 37-28			19,	821
Nov. 6	at Georgia (1/1)	L, 6-43	ESPN	92,746		
Nov. 13	SOUTH CAROLINA	W, 31-28	8 SEC Ne	twork		092
Nov. 20	FLORIDA		3 OT SEC			818
Nov. 26	at Arkansas (25/rv)		4 CBS		67,	320
Dec. 22	vs. Army		N			
	Lockheed Martin Arn	ned Forces	s Bowl - Fo	rt Worth, Te	xas	

SOUTH CAROLINA GAMECOCKS (6-6, 3-5 SEC)

Home Stadium: Williams-Brice Stadium (77,559)

Sept. 4 Sept. 11 Sept. 18	EASTERN ILLINOIS at East Carolina at Georgia (2/2)	W, 20-17 L, 13-40	ESPN2 ESPN	PN+	64,868 40,816 92,746
Sept. 25	KENTUCKY (rv/rv)		ESPN2		77,559
Oct. 2	TROY	W, 23-14	SEC Networ	k	60,686
0ct. 9	at Tennessee	L, 20-45	ESPN2		89,437
Oct. 16	VANDERBILT	W, 21-20	SEC Netwo	rk	64,695
Oct. 23	at Texas A&M (17	/17) L, 14-4	4 SEC Ne	twork	103,889
Oct. 30	Open Date				
Nov. 6	FLORIDA	W, 40-17	SEC Networ	k	70,131
Nov. 13	at Missouri	L, 28-31	SEC Networ	k	44,092
Nov. 20	AUBURN (rv/rv)	Ŵ, 21-17	ESPN		70,299
Nov. 27	CLEMSON (rv/rv)	L, 0-30	SEC Networ	k	79,897
Dec. 30	vs. North Carolina	a ESPI	V	11:30 a.m.	ET
	Duke's Mayo Bow	l - Charlotte	, N.C.		

TENNESSEE VOLUNTEERS (7-5, 4-4 SEC)

Home Stadium: Neyland Stadium (102,455)

Sept. 2 Sept. 11	BOWLING GREEN W, 38-6 SEC Network [-/RV] PITTSBURGH (-/rv) L,34-41 ESPN	84,314 82,203
Sept. 18 Sept. 25	TENNESSEE TECH W, 56-0 SEC+/ESPN+ [-/RV] at Florida (11/11) L, 14-38 ESPN	80,053 88,478
Oct. 2	at Missouri W, 62-24 SEC Network	45,655
		89,435
0ct. 9	SOUTH CAROLINA W, 45-20 ESPN2	,
0ct. 16	[-/RV] OLE MISS (13/14) L, 26-31 SEC Network	102,455
Oct. 23	at Alabama (4/4) L, 24-52 ESPN	100,077
Oct. 30	Open Date	
Nov. 6	at Kentucky (18/17) W, 45-42 ESPN2	61,190
Nov. 13	[-/RV] GEÓRGIA (1/1) L, 17-41 CBS	100,074
Nov. 20	SOUTH ALABAMA W, 60-14 ESPNU	75,203
Nov. 27	VANDERBILT W, 45-21 SEC Network	77,349
Dec. 30	vs. Purdue ESPN 3 p.m. ET	
	Transperfect Music City Bowl - Nashville, Tenn.	

TEXAS A&M AGGIES (8-4, 4-4 SEC)

Home Stadium: Kyle Field (102,733)

Sept. 4 Sept. 11	[6/6] KENT STATE W, 41-10 ESPNU 97,339 [5/5] vs. Colorado (Denver) W, 10-7 FOX 61,203
Sept. 18	[7/5] NEW MEXICO W, 34-0 SEC Network 84,748
Sept. 25	[7/5] vs. Arkansas (16/18) (Arlington) L, 10-20 CBS 57,992
0ct. 2	[15/13] MISSISSIPPI STATE L, 22-26 SEC Network 87,973
Oct. 9	[RV/RV] ALABAMA (1/1) W, 41-38 CBS 106, 815
Oct. 16	[21/18] at Missouri W, 35-14 SEC Network 48,139
Oct. 23	[17/17] SOUTH CAROLINA W, 44-14 SEC Network 103,889
Oct. 30	Open Date
Nov. 6	[13/12] AUBURN (12/14) W, 20-3 CBS 109,835
Nov. 13	[11/11] at Ole Miss (12/12) L, 19-29 ESPN 64,425
Nov. 20	[16/16] PRAIRIE VIEW W, 52-3 SEC+/ESPN+ 98,251
Nov. 27	[14/14] at LSU L, 24-27 ESPN 91,595
Dec. 31	[23/23] vs. Wake Forest (20/19) ESPN 10 a.m. CT
	TaxSlayer Gator Bowl - Jacksonville, Fla.

VANDERBILT COMMODORES (2-10, 0-10 SEC)

Home Stadium: Vanderbilt Stadium (40,350)

Sept. 4 Sept. 11 Sept. 18 Sept. 25	EAST TENNESSEE STA at Colorado State N STANFORD (rv/rv) GEORGIA (2/2)	N, 24-21 CBS L, 23-41		22,029 27,233 21,124 32,178
0ct. 2	UCONN W, 30-28	B ESPNU	21,218	
0ct. 9	at Florida (20/18)	L, 0-42 SI	EC Network	86,258
0ct. 16	at South Carolina	L 20-21	SEC Network	64,695
Oct. 23	MISSISSIPPI STATE	L, 6-45	SEC Network	22,036
Oct. 30	MISSOURI	L, 28-37 SI	EC Network	19,821
Nov. 6	Open Date			
Nov. 13	KĖNTUCKY (rv/rv)	L, 17-34	ESPN2	25,798
Nov. 20	at Ole Miss (10/10)	L, 17-31	SEC Network	50,819
Nov. 27	at Tennessee	L, 21-45	SEC Network	77,349

Team's AP & USA Today Rankings Listed Before Opponent's Name & Opponents' Rankings Listed after its Name (at time of game)

2021 SEC WEEK-BY-WEEK SCHEDULES AND RESULTS

September 2

Bowling Green (6) at Tennessee (38) [TV: 5-6] (84,314)

September 4

Alabama (44) vs. Miami (13) (Atlanta) [TV: 6-7] (71,829) Rice (17) at Arkansas (38) [TV: 10] (64,065) Akron (10) at Auburn (60) [TV: 10] (83,821) Florida Atlantic (14) at Florida (35) [TV: 5-6] (86,840) Georgia (10) vs. Clemson (3) (Charlotte) [TV: 6-7] (74,817) ULM (10) at Kentucky (45) [TV: 5-6] (47,693) LSU (27) at UCLA (38) [TV: 8] (68,123) Louisiana Tech (34) at Mississippi State (35) [TV: 4-6] (44,669) Central Michigan (24) at Missouri (34) [TV: 5-6] (46,327) Eastern Illinois (0) at South Carolina (46) [TV: 10] (64,868) Kent State (10) at Texas A&M (41) [TV: 4-6] (97,339) East Tennessee State (23) at Vanderbilt (3) [TV: 10] (22,029)

September 6

Ole Miss (43) vs. Louisville (24) (Atlanta) [TV: 2-6] (30,709)

September 11

Mercer (14) at Alabama (48) [TV: 5-6] (95,396) Texas (21) at Arkansas (40) [TV: 2-6] (75,531) Alabama State (0) at Auburn (62) [TV: 5-6] (82,745) Florida (42) at South Florida (20) [TV: 7] (64,692) UAB (7) at Georgia (56) [TV: 3-6] (92,746) Missouri (28) at Kentucky (35) [TV: 5-6] (58,437) McNeese State (7) at LSU (34) [TV: 10] (94,220) Austin Peay (17) at Ole Miss (54) [TV: 10] (47,848) NC State (10) at Mississippi State (24) [TV: 3-6] (45,834) South Carolina (17) at East Carolina (20) [TV: 3-6] (40,816] Pittsburgh (41) at Tennessee (34) [TV: 2-6] (82,203) Texas A&M (10) vs. Colorado (7) (Denver) [TV: 8] (61,203) Vanderbilt (24) at Colorado State (21) [TV: 11] (27,223)

September 18

Georgia Southern (10) at Arkansas (45) [TV: 5-6] (66,311) Auburn (20) at Penn State (28) [TV: 6-7] (109,958) Alabama (31) at Florida (29) [TV: 1] (90,887) South Carolina (13) at Georgia (40) [TV: 2-6] (92,746) Chattanooga (23) at Kentucky (28) [TV: 10] (55,214) Central Michigan (21) at LSU (49) [TV: 5-6] (92,547) Tulane (21) at Ole Miss (61) [TV: 3-6] (54,198) Mississippi State (29) at Memphis (31) [TV: 3-6] (43,461) SEMO (28) at Missouri (59) [TV: 10] (46,598) Tennessee Tech (0) at Tennessee (56) [TV: 10] (80,053) New Mexico (0) at Texas A&M (34) [TV: 5-6] (84,748) Stanford (41) at Vanderbilt (23) [TV: 4-6] (21,124)

September 25

Southern Miss (14) at Alabama (63) [TV: 5-6] (100,077) Texas A&M (10) vs. Arkansas (20) (Arlington) [TV: 1] (57,992) Georgia State (24) at Auburn (34) [TV: 5-6] (86,650) Tennessee (14) at Florida (38) [TV: 2-6] (88,478) LSU (28) at Mississippi State (25) [TV: 2-6] (50,298) Missouri (34) at Boston College (41) OT [TV: 3-6] (44,500) Kentucky (16) at South Carolina (10) [TV: 3-6] (77,559) Georgia (62) at Vanderbilt (0) [TV: 5-6] (32,178)

October 2

Ole Miss (21) at Alabama (42) [TV: 1] (100,077) Arkansas (0) at Georgia (37) [TV: 2-6] (92,746) Florida (13) at Kentucky (20) [TV: 2-6] (61,632) Auburn (24) at LSU (19) [TV: 2-6] (97,717) Tennessee (62) at Missouri (24) [TV: 5-6] (45,655) Troy (14) at South Carolina (23) [TV: 5-6] (60,686) Mississippi State (26) at Texas A&M (22) [TV: 5-6] (87,973) UConn (28) at Vanderbilt (30) [TV: 4-6] (21,218)

October 9

Georgia (34) at Auburn (10) [TV: 1] (87,451) Vanderbilt (0) at Florida (42) [TV: 5-6] (86,258) LSU (21) at Kentucky (42) [TV: 5-6] (61,690) Arkansas (51) at Ole Miss (52) [TV: 2-6] (60,256) North Texas (35) at Missouri (48) [TV: 5-6] (46,985) South Carolina (20) at Tennessee (45) [TV: 3-6] (89,437) Alabama (38) at Texas A&M (41) [TV: 1] (106,815)

October 16

Auburn (38) at Arkansas (23) [TV: 1] (73,370) Kentucky (13) at Georgia (30) [TV: 1] (92,746) Florida (42) at LSU (49) [TV: 2-6] (96,012) Alabama (49) at Mississippi State (9) [TV: 2-6] (53,796) Texas A&M (35) at Missouri (14) [TV: 5-6] (48,139) Vanderbilt (20) at South Carolina (21) [TV: 5-6] (64,695) Ole Miss (31) at Tennessee (26) [TV: 5-6] (102,455)

October 23

Tennessee (24) at Alabama (52) [TV: 2-6] (100,077) UAPB (3) at Arkansas (45) (Little Rock) [TV: 5-6] (42,576) LSU (17) at Ole Miss (31) [TV: 1] (64,523) South Carolina (14) at Texas A&M (44) [TV: 5-6] (103,889) Mississippi State (45) at Vanderbilt (6) [TV: 5-6] (22,036)

October 30

Ole Miss (20) at Auburn (31) [TV: 2-6] (87,451) Georgia (34) vs. Florida (7) (Jacksonville) [TV: 1] (76,141) Kentucky (17) at Mississippi State (31) [TV: 5-6] (49,487) Missouri (37) at Vanderbilt (28) [TV: 5-6] (19,821)

November 6

LSU (14) at Alabama (20) [TV: 2-6] (100,077) Mississippi State (28) at Arkansas (31) [TV: 5-6] (68,818) Missouri (6) at Georgia (43) [TV: 2-6] (92,746) Tennessee (45) at Kentucky (42) [TV: 3-6] (61,690) Liberty (14) at Ole Miss (27) [TV: 5-6] (53,235) Florida (17) at South Carolina (40) [TV: 5-6] (70,131) Auburn (3) at Texas A&M (20) [TV: 1] (109,835)

November 13

New Mexico State (3) at Alabama (59) [TV: 2-6] (97,011) Mississippi State (43) at Auburn (34) [TV: 2-6] (87,451) Samford (52) at Florida (70) [TV: 10] (70,098) Arkansas (16) at LSU (13) OT [TV: 5-6] (98,772) Texas A&M (19) at Ole Miss (29) [TV: 2-6] (64,425) South Carolina (28) at Missouri (31) [TV: 5-6] (44,092) Georgia (41) at Tennessee (17) [TV: 1] (100,074) Kentucky (34) at Vanderbilt (17) [TV: 3-6] (25,798)

November 20

Arkansas (35) at Alabama (42) [TV: 1] (98,323) Charleston Southern (7) at Georgia (56) [TV: 10] (92,746) New Mexico State (16) at Kentucky (56) [TV: 5-6] (47,749) ULM (14) at LSU (27) [TV: 3-6] (92,790) Vanderbilt (17) at Ole Miss (31) [TV: 5-6] (50,819) Tenn. St. (10) at Mississippi State (55) [TV: 10] (46,770) Florida (23) at Missouri (24) OT [TV: 5-6] (47,818) Auburn (17) at South Carolina (21) [TV: 2-6] (70,299) South Alabama (14) at Tennessee (60) [TV: 4-6] (75,203) Prairie View (3) at Texas A&M (52) [TV: 10] (98,251)

November 25

Ole Miss (31) at Mississippi State (21) [TV: 2-6] (55,601)

November 26

Missouri (17) at Arkansas (34) [TV: 1] (67,320)

November 27

Alabama (24) at Auburn (22) 40T [TV: 1] (87,451) Florida State (21) at Florida (24) [TV: 2-6] (88,491) Georgia (45) at Georgia Tech (0) [TV: 6-7] (54,400) Kentucky (52) at Louisville (21) [TV: 3-6] (55,018) Texas A&M (27) at LSU (24) [TV: 2-6] (91,595) Clemson (30) at South Carolina (0) [TV: 5-6] (79,897) Vanderbilt (21) at Tennessee (45) [TV: 5-6] (77,349)

Dec. 4

SEC Football Championship [TV: 1] (78,030) Alabama (41) vs. Georgia (24) - (Atlanta, Ga.) 2020 SEC Football Final

SEC IN POST-SEASON BOWLS

BCS NATIONAL CHAMPIONSHIP GAME (9-1)

Jan. 4, 1999 - Tennessee 23, Florida State 16

Jan. 4, 2004 - LSU 21, Oklahoma 14

Jan. 8, 2007 - Florida 41, Ohio State 14 (at Glendale, Ariz.)

Jan. 7, 2008 - **LSU 38**, Ohio State 24 (at New Orleans, La.)

Jan. 8, 2009 - **Florida 24**, Oklahoma 14 (at Miami, Fla.)

Jan. 7, 2010 - Alabama 37, Texas 21 (at Pasadena, Calif.)

Jan. 10, 2011 - **Auburn 22**, Oregon 19 (at Glendale, Ariz.)

Jan. 9, 2012 - **Alabama 21, LSU 0** (at New Orleans, La.)

Jan. 7, 2013 - **Alabama 42**, Notre Dame (at Miami, Fla.)

Jan. 6, 2014 - Florida State 34, **Auburn 31** (at Pasadena, Calif.)

COLLEGE FOOTBALL PLAYOFF (11-4)

Jan. 1, 2015 - Ohio State 42, **Alabama 35**

Allstate Sugar Bowl

Dec. 31, 2015 - Alabama 38, Michigan State 0

Goodyear Cotton Bowl

Jan. 11, 2016 - Alabama 45, Clemson 40

CFP National Championship Game

December 31, 2016 - Alabama 24, Washington 7

Chick-fil-A Peach Bowl

January 9, 2017 - Clemson 35, Alabama 31

CFP National Championship Game

January 1, 2018 - **Georgia 54**, Oklahoma 48 [2 0T]

Rose Bowl presented by Northwestern Mutual

January 1, 2018 - Alabama 24, Clemson 6

Allstate Sugar Bowl

January 8, 2018 - Alabama 26, Georgia 23 [OT]

CFP National Championship Game

December 29, 2018 - Alabama 45, Oklahoma 34

Capital One Orange Bowl

January 7, 2019 - Clemson 44, **Alabama 16**

CFP National Championship Game

December 28, 2019 - **LSU 63**, Oklahoma 28

Chick-fil-A Peach Bowl

January 13, 2020 - LSU 42, Clemson 25

CFP National Championship Game

January 1, 2021 - **Alabama 31**, Notre Dame 14

RoseBowl

January 11, 2021 - LSU 52, Ohio State 24

CFP National Championship Game

CFP National Championship Game (4-3)

January 11, 2016 - Alabama 45, Clemson 40

January 9, 2017 - Clemson 35, Alabama 31

January 8, 2018 - Alabama 26, Georgia 23 [OT]

January 7, 2019 - **Clemson 44**, Alabama 16

January 13, 2020 - LSU 42, Clemson 25

January 11, 2021 - Alabama 52, Ohio State 24

VRBO CITRUS BOWL (23-13-1)

Dec. 22, 1973 - Miami (OH) 16, **Florida 7**

Dec. 21, 1974 - Miami (OH) 21, Georgia 10

*Dec. 20, 1975 - Miami (OH) 20, South Carolina 7

Dec. 22, 1979 - **LSU 34**, Wake Forest 10

Dec. 20, 1980 - Florida 35, Maryland 20

Dec. 18, 1982 - **Auburn 33**, Boston College 26

Dec. 17, 1983 - **Tennessee 30**, Maryland 23

Dec. 22, 1984 - **Georgia 17**, Florida State 17

Jan. 1, 1987 - **Auburn 16**, Southern Cal 7

Jan. 1, 1993 - Georgia 21, Ohio State 14

Jan. 1, 1994 - Penn State 31, **Tennessee 13**

Jan. 2, 1995 - **Alabama 24**, Ohio State 17

Jan. 1, 1996 - **Tennessee 20**, Ohio State 14

Jan. 1, 1997 - **Tennessee 48**, Northwestern 28

Jan. 1, 1998 - **Florida 21**, Penn State 6

Jan. 1, 1999 - Michigan 45, Arkansas 31

Jan. 1, 2000 - Michigan State 37, Florida 34

Jan. 1, 2001 - Michigan 31, **Auburn 28**

Jan. 1, 2002 - **Tennessee 45**, Michigan 17

Jan. 1, 2003 - **Auburn 13**, Penn State 7

Jan. 1, 2004 - **Georgia 34**, Purdue 27 (OT)

Jan. 1, 2005 - Iowa 30, **LSU 25**

Jan. 2, 2006 - West Virginia 38, Georgia 35

Jan. 1, 2007 - Wisconsin 17, Arkansas 14

Jan. 1, 2008 - Michigan 41, Florida 35

Jan. 1, 2009 - **Georgia 24**, Michigan State 12

Jan. 1, 2010 - Penn State 19, LSU 17

Jan. 1, 2011 - **Alabama 49**, Michigan State 7

Jan. 2, 2012 - **South Carolina 30**, Nebraska 13

Jan. 1, 2013 - **Georgia 45**, Nebraska 31

Jan. 1, 2014 - South Carolina 34, Wisconsin 24

Jan. 1, 2015 - **Missouri 33**, Minnesota 17

Jan. 1, 2016 - Michigan 41, **Florida 7**

Dec. 31, 2016 - **LSU 29**, Louisville 9

Jan. 1, 2018 - Notre Dame 21, **LSU 17**

Jan. 1, 2019 - **Kentucky 27**, Penn State 23

Jan 1, 2020 - **Alabama 35,** Michigan 16

Jan. 1, 2021 - Northwestern 35, Auburn 19

OUTBACK BOWL (18-13)

Dec. 23, 1986 - Boston College 27, Georgia 24

Jan. 2, 1988 - Michigan 28, **Alabama 24**

Jan. 2, 1989 - Syracuse 23, **LSU 10**

Jan. 1, 1990 - **Auburn 31**, Ohio State 14

Jan. 1, 1993 - **Tennessee 38**, Boston College 23

Jan. 1, 1996 - Penn State 43, Auburn 14

Jan. 1, 1997 - **Alabama 17**, Michigan 14

Jan. 1, 1998 - **Georgia 33**, Wisconsin 6

Jan. 1, 1999 - Penn State 26, Kentucky 14

Jan. 1, 2000 - **Georgia 28**, Purdue 25 [OT]

Jan. 1, 2001 - **South Carolina 24**, Ohio State 7

Jan. 1, 2002 - **South Carolina 31**, Ohio State 28

Jan. 1, 2003 - Michigan 38, **Florida 30**

Jan. 1, 2004 - Iowa 37, **Florida 17**

Jan. 1, 2005 - **Georgia 24**, Wisconsin 21

Jan. 2, 2006 - **Florida 31**, Iowa 24

Jan. 1, 2007 - Penn State 20, **Tennessee 10**

Jan. 1, 2008 - **Tennessee 21**, Wisconsin 17

Jan. 1, 2009 - Iowa 31, **South Carolina 10**

Jan. 1, 2010 - **Auburn 38**, Northwestern 35 (OT)

Jan. 1, 2011 - Florida 37, Penn State 24

Jan. 2, 2012 - Michigan State 33, Georgia 30 (OT)

Jan. 1, 2013 - **South Carolina 33**, Michigan 28

Jan. 1, 2014 - LSU 21, Iowa 14

Jan. 1, 2015 - Wisconsin 34, **Auburn 31** (OT)

Jan. 1, 2016 - **Tennessee 45**, Northwestern 6

Jan. 2, 2017 - **Florida 30**, Iowa 3

Jan. 1, 2018 - South Carolina 26, Michigan 19

Jan. 1, 2019 - Iowa 27, Mississippi State 22

Jan. 1, 2020 - Minnesota 31, **Auburn 24**

Jan. 2, 2021 - Ole Miss 26, Indiana 20

CHICK-FIL-A PEACH BOWL (22-17)

Dec. 30, 1968 - **LSU 31**, Florida State 27

*Dec. 30, 1969 - West Virginia 14, South Carolina 3

Dec. 30, 1971 - **Ole Miss 41**, Georgia Tech 18

Dec. 28, 1973 - **Geogia 17**, Maryland 16

Dec. 28, 1974 - **Vanderbilt 6**, Texas A&M 6

Dec. 31, 1976 - **Kentucky 21**, North Carolina 0 Dec. 31, 1981 - West Virginia 26, **Florida 6**

Dec. 31, 1982 - Iowa 28, **Tennessee 22**

Jan. 2, 1988 - **Tennessee 27**, Indiana 22

Dec. 30, 1989 - Syracuse 19, Georgia 18

Dec. 29, 1990 - **Auburn 27**, Indiana 23

Jan. 2, 1993 - North Carolina 21, **Miss. State 17** Dec. 31, 1993 - Clemson 14, **Kentucky 13**

Jan. 1, 1995 - N.C. State 28, Miss. State 24

Dec. 30, 1995 - Virginia 34, Georgia 27

Dec. 28, 1996 - **LSU 10**, Clemson 7

Jan. 2, 1998 - **Auburn 21**, Clemson 17

Dec. 31, 1998 - **Georgia 35**, Virginia 33

Dec. 30, 1999 - **Miss. State 17**, Clemson 7

Dec. 29, 2000 - **LSU 28**, Georgia Tech 14

Dec. 31, 2001 - North Carolina 16, **Auburn 10**

Dec. 31, 2002 - Maryland 30, **Tennessee 3**

Jan. 2, 2004 - Clemson 27, **Tennessee 14**

Dec. 31, 2004 - Miami (Fla.) 27, Florida 10

Dec. 30, 2005 - **LSU 40**, Miami (Fla.) 3

Dec. 30, 2006 - **Georgia 31**, Virginia Tech 24

Dec. 31, 2007 - **Auburn 23**, Clemson 20

Dec. 31, 2008 - **LSU 38**, Georgia Tech 3 Dec. 31, 2009 - Virginia Tech 37, **Tennessee 14**

Dec. 31, 2010 - Florida State 26, **South Carolina 17**

Dec. 31, 2011 - **Auburn 43**, Virginia 24

Dec. 31, 2012 - Clemson 25, LSU 24

Dec. 31, 2013 - **Texas A&M 52**, Duke 48

Dec. 31, 2014 - TCU 42, **Ole Miss 3**

Dec. 31, 2014 - 100 42, **Ole Miss 5**Dec. 31, 2016 - **Alabama 24**, Washington 7

Jan. 1, 2018 - UCF 34, **Auburn 27**

Dec. 29, 2018 - **Florida 41**, Michigan 15

Dec. 28, 2019 - **LSU 63**, Oklahoma 28

Jan. 1, 2021 - **Georgia 24**, Cincinnati 21

AUTOZONE LIBERTY BOWL (19-9)

Dec. 19, 1959 - Penn State 7, **Alabama 0**

Dec. 21, 1963 - **Mississippi State 16**, N.C. State 12

Dec. 18, 1965 - **Ole Miss 13, Auburn 7**

Dec. 16, 1967 - N.C. State 14, **Georgia 7**

Dec. 14, 1968 - **Ole Miss 34**, Virginia Tech 17

Dec. 13, 1969 - Colorado 47, **Alabama 33**

Dec. 20, 1971 - **Tennessee 14**, Arkansas 13

Dec. 16, 1974 - **Tennessee 7**, Maryland 3 Dec. 20, 1976 - **Alabama 36**, UCLA 6

Dec. 23, 1978 - Missouri 20, **LSU 15**

Dec. 29, 1982 - **Alabama 21**, Illinois 15

Dec. 27, 1984 - **Auburn 21**, Arkansas 15 Dec. 27, 1985 - Baylor 21, **LSU 7**

Dec. 29, 1986 - **Tennessee 21**, Minnesota 14

Dec. 29, 1987 - **Georgia 20**, Arkansas 17

Dec. 28, 1989 - **Ole Miss 42**, Air Force 29

Dec. 29, 1991 - Air Force 38, Mississippi State 15

Dec. 31, 1992 - **Ole Miss 13**, Air Force 0

Dec. 29, 2006 - **South Carolina 44**, Houston 36 Dec. 29, 2007 - **Mississippi State 10**, Central Florida 3

Jan. 2, 2009 - **Kentucky 25**, East Carolina 19

Jan. 2, 2010 - **Arkansas 20**, East Carolina 17 (OT)

Dec. 31, 2010 - Central Florida 10, **Georgia 6** Dec. 31, 2011 - Cincinnati 31, **Vanderbilt 24**

Dec. 31, 2013 - **Mississippi State 44**, Rice 7 Dec. 29, 2014 - **Texas A&M 45**, West Virginia 37

Jan. 2, 2016 - Arkansas 45, Kansas State 23

Dec. 30, 2016 - **Georgia 31**, TCU 23 Dec. 31, 2018 - Oklahoma State 38, **Missouri 33**

MUSIC CITY BOWL (9-12)

Dec. 29, 1998 - Virginia Tech 38, **Alabama 7**

Dec. 29, 1999 - Syracuse 20, **Kentucky 13** Dec. 28, 2000 - West Virginia 49, **Ole Miss 38**

Dec. 28, 2001 - Boston College 20, **Georgia 16**

Dec. 30, 2002 - Minnesota 29, **Arkansas 14**

Dec. 31, 2003 - **Auburn 28**, Wisconsin 14 Dec. 31, 2004 - Minnesota 20, **Alabama 16**

Dec. 29, 2006 - **Kentucky 28**, Clemson 20

Dec. 31, 2007 - **Kentucky 35**, Florida State 28 Dec. 31, 2008 - **Vanderbilt 16**, Boston College 14 2020 SEC Football Final

SEC IN POST-SEASON BOWLS

Dec. 27, 2009 - Clemson 21, Kentucky 13

Dec. 30, 2010 - North Carolina 30, **Tennessee** 27 (OT)

Dec. 30, 2011 - Mississippi State 23, Wake Forest 17

Dec. 31, 2012 - Vanderbilt 38, N.C. State 24

Dec. 30, 2013 - **Ole Miss 25**, Georgia Tech 17

Dec. 30, 2014 - Notre Dame 31, LSU 28

Dec. 30, 2015 - Louisville 27, Texas A&M 21

Dec. 30, 2016 - Tennessee 38, Nebraska 24

Dec. 29, 2017 - Northwestern 24, **Kentucky 23**

Dec. 28, 2018 - Auburn 63, Purdue 14

Dec. 30, 2019 - Louisville 38, Mississippi State 28

INDEPENDENCE BOWL (13-4)

Dec. 10, 1983 - Air Force 9, Ole Miss 3

Dec. 20, 1986 - Ole Miss 20, Texas Tech 17

*Dec. 29, 1991 - Georgia 24, Arkansas 15

Dec. 29, 1995 - LSU 45, Michigan State 26

Dec. 31, 1996 - Auburn 32, Army 29

Dec. 28, 1997 - LSU 27, Notre Dame 9

Dec. 31, 1998 - **Ole Miss 35**, Texas Tech 18

bed 51, 1550 GIE MISS 55, Texas Teal 10

Dec. 31, 1999 - **Ole Miss 27**, Oklahoma 25

Dec. 31, 2000 - **Miss. State 43**, Texas A&M 41 [OT] Dec. 27, 2001 - **Alabama 14**, Iowa State 13

Pec. 27, 2001 Mabania 14, iowa state 15

Dec. 27, 2002 - **Ole Miss 27**, Nebraska 23

Dec. 31, 2003 - **Arkansas 27**, Missouri 14

Dec. 30, 2005 - Missouri 38, **South Carolina 31**

Dec. 28, 2006 - Oklahoma State 34, Alabama 31

Dec. 30, 2007 - Alabama 30, Colorado 24

Dec. 28, 2009 - **Georgia 44**, Texas A&M 20

Dec. 27, 2014 - **South Carolina 24**, Miami 21

Dec. 26, 2016 - N.C. State 41, Vanderbilt 17

TAXSLAYER GATOR BOWL (28-17)

Jan. 1, 1946 - Wake Forest 26, South Carolina 14

Jan. 1, 1948 - Georgia 20, Maryland 20

Jan. 1, 1953 - Florida 14, Tulsa 13

Jan. 1, 1954 - Texas Tech 35, **Auburn 13**

Dec. 31, 1954 - Auburn 33, Baylor 13

Dec. 31, 1955 - Vanderbilt 25, Auburn 13

Dec. 28, 1957 - Tennessee 3, Texas A&M 0

Dec. 27, 1958 - Ole Miss 7, Florida 3

Jan. 2, 1960 - **Arkansas 14**, Georgia Tech 7

Dec. 31, 1960 - Florida 13, Baylor 12

Dec. 29, 1962 - **Florida 17**, Penn State 7

Dec. 31, 1966 - **Tennessee 18**, Syracuse 12

Dec. 28, 1968 - Missouri 35, **Alabama 10**

Dec. 27, 1969 - Florida 14, Tennessee 13

Jan. 2, 1971 - Auburn 35, Ole Miss 28

Dec. 31, 1971 - **Georgia 7**, North Carolina 3

Dec. 30, 1972 - Auburn 24, Colorado 3

Dec. 29, 1973 - Texas Tech 28, **Tennessee 19**

Dec. 30, 1974 - Auburn 27, Texas 3

Dec. 29, 1975 - Maryland 13, Florida 0

Dec. 29, 1980 - Pittsburgh 37, South Carolina 9

Dec. 28, 1981 - North Carolina 31, Arkansas 27

Dec. 30, 1983 - Florida 14, Iowa 6

Dec. 28, 1984 - Oklahoma State 21, South Carolina 14

Dec. 31, 1987 - LSU 30, South Carolina 13

Jan. 1, 1989 - Georgia 34, Michigan State 27

Jan. 1, 1991 - Michigan 35, Ole Miss 3

Dec. 31, 1992 - Florida 27, N.C. State 10

Dec. 31, 1993 - Alabama 24, North Carolina 10

Dec. 30, 1994 - Tennessee 45, Virginia Tech 23

Jan. 1, 2011 - Mississippi State 52, Michigan 14

Jan. 2, 2012 - Florida 24, Ohio State 17

Jan. 1, 2013 - Northwestern 34, Mississippi State 20

Jan. 1, 2014 - Nebraska 24, Georgia 19

Jan. 2, 2015 - **Tennessee 45**, lowa 28

Jan. 2, 2015 - **Georgia 24**, Penn State 17

Dec. 31, 2016 - Georgia Tech 33, Kentucky 18

Dec. 30, 2017 - Mississippi State 31, Louisville 27

Dec. 31, 2018 - **Texas A&M 52**, N.C. State 13

Jan. 2, 2020 - **Tennessee 23**, Indiana 22

Jan. 2, 2021 - **Kentucky 23**, NC State 21

SUGAR BOWL (31-33)

Jan. 1, 1936 - TCU 3, **LSU 2**

Jan. 1, 1937 - Santa Clara 21, **LSU 14**

Jan. 1, 1938 - Santa Clara 6, **LSU 0**

Jan. 1, 1941 - Boston College 19, Tennessee 13

Jan. 1, 1943 - **Tennessee 14**, Tulsa 7

Jan. 1, 1945 - Duke 29, **Alabama 26**

Jan. 1, 1947 - Georgia 20, North Carolina 10

Jan. 1, 1948 - Texas 27, Alabama 7

Jan. 2, 1950 - Oklahoma 35, **LSU 0**

Jan. 1, 1951 - **Kentucky 13**, Oklahoma 7

Jan. 1, 1952 - Maryland 28, **Tennessee 13**

Jan. 1, 1953 - Georgia Tech 24, Ole Miss 7

Jan. 1, 1955 - Navy 21, Ole Miss 0

Jan. 1, 1957 - Baylor 13, **Tennessee 7**

Jan. 1, 1958 - Ole Miss 39, Texas 7

Jan. 1, 1959 - **LSU 7**, Clemson 0

Jan. 1, 1960 - Ole Miss 21, LSU 0

Jan. 2, 1961 - **Ole Miss 14**, Rice 6

Jan. 1, 1962 - Alabama 10, Arkansas 3

Jan. 1, 1963 - Ole Miss 17, Arkansas 13

Jan. 1, 1964 - **Alabama 12, Ole Miss 7**

Jan. 1, 1965 - **LSU 13**, Syracuse 10

Jan. 1, 1966 - Missouri 20, **Florida 18**

Jan. 2, 1967 - **Alabama 34**, Nebraska 7

Jan. 1, 1968 - **LSU 20**, Wyoming 13

Jan. 1, 1969 - Arkansas 16, Georgia 2

Jan. 1, 1970 - Ole Miss 27, Arkansas 22

Jan. 1, 1971 - **Tennessee 34**, Air Force 13

Jan. 1, 1972 - Oklahoma 40, **Auburn 22**

Dec. 31, 1973 - Notre Dame 24, **Alabama 23** Dec. 31, 1974 - Nebraska 13, **Florida 10**

Dec. 31, 1975 - **Alabama 13**, Penn State 6

Jan. 1, 1977 - Pittsburgh 27, Georgia 3

Jan. 2, 1978 - **Alabama 35**, Ohio State 6

Jan. 1, 1979 - **Alabama 14**, Penn State 7

Jan. 1, 1980 - **Alabama 24**, Arkansas 9

Jan. 1, 1981 - Georgia 17, Notre Dame 10

Jan. 1, 1982 - Pittsburgh 24, **Georgia 20**

Jan. 1, 1983 - Penn State 27, Georgia 23

Jan. 2, 1984 - **Auburn 9**, Michigan 7

Jan. 1, 1985 - Nebraska 28, **LSU 10**

Jan. 1, 1986 - **Tennessee 35**, Miami 7

Jan. 1, 1987 - Nebraska 30, **LSU 15**

Jan. 1, 1988 - **Auburn 16**, Syracuse 16

Jan. 2, 1989 - Florida State 13, **Auburn 7**

Jan. 1, 1990 - Miami 33, **Alabama 25**

Jan. 1, 1991 - Tennessee 23, Virginia 22 (19-22)

Jan. 1, 1992 - Notre Dame 39, Florida 28

Jan. 1, 1993 - **Alabama 34**, Miami 13

Jan. 1, 1994 - **Florida 41**, West Virginia 7

Jan. 2, 1995 - Florida State 23, **Florida 17**

Jan. 2, 1997 - **Florida 52**, Florida State 20

Jan. 2, 2001 - Miami (Fla.) 37, Florida 20

Jan. 1, 2002 - **LSU 47**, Illinois 34

Jan. 1, 2003 - **Georgia 26**, Florida State 13

Jan. 4, 2004 - **LSU 21**, Oklahoma 14

Jan. 3, 2005 - **Auburn 16**, Virginia Tech 13

Jan. 3, 2006 - **LSU 41**, Notre Dame 14

Jan. 1, 2008 - **Georgia 41**, Hawaii 10

Jan. 2, 2009 - Utah 31, **Alabama 17**

Jan. 1, 2010 - **Florida 51**, Cincinnati 24

Jan. 4, 2011 - Ohio State 31, **Arkansas 26**

Jan. 2, 2013 - Louisville 33, **Florida 23**

Jan. 2, 2014 - Oklahoma 45, **Alabama 31**

Jan. 1, 2015 - Ohio State 42, **Alabama 35** Jan. 1, 2016 - **Ole Miss 48**, Oklahoma State 20

Jan. 2, 2017 - Oklahoma 35, **Auburn 19**

Jan. 1, 2018 - **Alabama 24**, Clemson 6

Jan. 1, 2019 - Texas 28, **Georgia 21**

Jan. 1, 2020 - **Georgia 26**, Baylor 14

BIRMINGHAM BOWL (4-3)

Jan. 2, 2010 - Connecticut 20, South Carolina 7

Jan. 8, 2011 - Pittsburgh 27, **Kentucky 10**

Jan. 5, 2013 - Ole Miss 38, Pittsburgh 17

Jan. 4, 2014 - **Vanderbilt 41**, Houston 24

Jan. 3, 2015 - **Florida 28,** East Carolina 20 Dec. 30, 2015 - **Auburn 31**, Memphis 10

Dec. 29, 2016 - USF 46, **South Carolina 39** (OT)

2020 SEC Football Final

SEC IN POST-SEASON BOWLS

BELK BOWL (3-3)

Dec. 30, 2014 - Georgia 37, Louisville 14

Dec. 30, 2015 - Mississippi State 51, N.C. State 28

Dec. 29, 2016 - Virginia Tech 35, Arkansas 24

Dec. 29, 2017 - Wake Forest 55, **Texas A&M 52**

Dec. 29, 2018 - Virginia 28, South Carolina 0

Dec. 31, 2019 - Kentucky 37, Virgina Tech 30

TEXAS BOWL (3-3)

Dec. 29, 2014 - Arkansas 31, Texas 7

Dec. 29, 2015 - **LSU 56**, Texas Tech 27

Dec. 28, 2016 - Kansas State 33, Texas A&M 28

Dec. 27, 2017 - Texas 33, Missouri 16

Dec. 27, 2018 - Baylor 45, Vanderbilt 38

Dec. 27, 2019 - Texas A&M 24, Oklahoma State 21

ORANGE BOWL (17-15)

Jan. 1, 1936 - Catholic University 20, Ole Miss 19

Jan. 1, 1937 - Duquesne 13, Mississippi State 12

Jan. 1, 1938 - **Auburn 6**, Michigan State 0

Jan. 2, 1939 - **Tennessee 17**, Oklahoma 0

Jan. 1, 1941 - Mississippi State 14, Georgetown 7

Jan. 1, 1942 - **Georgia 40**, TCU 26

Jan. 1, 1943 - Alabama 37, Boston College 21

Jan. 1, 1944 - **LSU 19**, Texas A&M 14

Jan. 1, 1947 - Rice 8, **Tennessee 0**

Jan. 1, 1949 - Texas 41, Georgia 28

Jan. 2, 1950 - Santa Clara 21, Kentucky 13

Jan. 1, 1953 - **Alabama 61**, Syracuse 6

Jan. 1, 1960 - **Georgia 14**, Missouri 0

Jan. 1, 1962 - **LSU 25**, Colorado 7

Jan. 1, 1963 - **Alabama 17**, Oklahoma 0

Jan. 1, 1964 - Nebraska 13, **Auburn 7**

Jan. 1, 1965 - Texas 21, **Alabama 17**

Jan. 1, 1966 - **Alabama 39**, Nebraska 28

Jan. 2, 1967 - **Florida 27**, Georgia Tech 12

Jan. 1, 1968 - Oklahoma 26, Tennessee 24

Jan. 1, 1971 - Nebraska 17, **LSU 12**

Jan. 1, 1972 - Nebraska 38, **Alabama 12**

Jan. 1, 1974 - Penn State 16, **LSU 9**

Jan. 1, 1975 - Notre Dame 13, Alabama 11

Jan. 1, 1983 - Nebraska 21, **LSU 20**

Jan. 2, 1998 - Nebraska 42, **Tennessee 17**

Jan. 2, 1999 - **Florida 31**, Syracuse 10

Jan. 2, 2002 - **Florida 56**, Maryland 23

Dec. 31, 2014 - Georgia Tech 49, Mississippi State 34

Dec. 29, 2018 - **Alabama 45**, Oklahoma 34

Dec. 30, 2019 - **Florida 36**, Virginia 28

Jan. 2, 2021 - **Texas A&M 41**, North Carolina 27

ROSE BOWL (5-3)

Jan. 1, 1935 - **Alabama 29**, Stanford 13

Jan. 1, 1938 - California 13, **Alabama 0**

Jan. 1, 1940 - Southern Cal 14, Tennessee 0

Jan. 1, 1943 - Georgia 9, UCLA 0

Jan. 1, 1945 - Southern Cal 25, Tennessee 0

Jan. 1, 1946 - **Alabama 34**, Southern Cal 14

Jan. 1, 2018 - **Georgia 54**, Oklahoma 48 [2 0T]

Jan. 1, 2021 - Alabama 31, Notre Dame 14

ARMED FORCES BOWL (1-0)

Dec. 31, 2020 - Mississippi State 28, Tulsa 26

SEC SENDS NINE TO POSTSEASON BOWLS, INCLUDING THREE TO NEW YEAR'S SIX

Twelve Southeastern Conference football teams learned their post-season bowl destinations on Sunday, including No. 1-ranked Alabama which will play No. 4 Notre Dame in the Rose Bowl in Arlington, Texas, on January 1 in a semifinal game for the College Football Playoff. In addition, three other SEC teams will play in the CFP's New Year's Six Games.

On Sunday, the College Football Playoff committee first selected teams for the national semifinal games, the Allstate Sugar Bowl and the Rose Bowl presented by Capital One. The committee later announced the participants in the Chick-fil-A Peach Bowl, Playstation Fiesta Bowl, Capital One Orange Bowl and Goodyear Cotton Bowl.

In addition to Alabama's appearance in the CFP Semifinal Game, other New Year's Six games will feature Texas A&M versus North Carolina in the Orange Bowl, Florida versus Oklahoma in the Cotton Bowl and Georgia versus Cincinnati in the Peach Bowl.

Next, the VRBO Citrus Bowl selected Auburn from the SEC to play Northwestern of the Big Ten.

This marks the seventh year the Conference has assigned league schools to an "SEC Bowl Pool" that includes six postseason games. The Academy Sports + Outdoors Texas Bowl in Houston, the TransPerfect Music City Bowl in Nashville, the AutoZone Liberty Bowl in Memphis, the TaxSlayer Gator Bowl in Jacksonville and the Outback Bowl in Tampa have been in the SEC Bowl Pool all six years. This year, the Lockheed Martin Armed Forces Bowl joins the SEC Bowl Pool for only the 2020 postseason.

For assignment of bowl games, SEC teams were ranked, without regard to divisions, based on winning percentage and after application of tie breakers. Based upon this ranked order, each team was asked to select its bowl destination based on available remaining bowls.

Missouri will play in the TransPerfect Music City Bowl, Ole Miss will play in the Outback Bowl, Kentucky will play in the TaxSlayer Gator Bowl, Arkansas will play in the Academy Sports + Outdoors Texas Bowl, Tennessee was selected to play in the AutoZone Liberty Bowl and Mississippi State will play in the Armed Forces Bowl.

Following the SEC Bowl Pool, the Union Home Mortgage Gasparilla Bowl selected South Carolina. It was later announced that Tennessee and South Carolina would be unable to play in their respective games due to COVID-19 test results.

Most Bowl Appearances – Single Season

12 - SEC, 2014, 2016

11 - SEC, 2018

11 - ACC, 2013, 2014, 2016, 2018

10 - SEC, 2009, 2010, 2013, 2015

10 - ACC, 2008, 2017, 2019

10 - Big Ten, 2011, 2014, 2015, 2016

10 - Pac-12, 2015

9 - SEC, 2000, 2006, 2007, 2011, 2012, 2017, 2019

9 – ACC, 2010, 2015

9 – Big 12, 2012

9 - Pac 12, 2013, 2017

9 - Big Ten, 2018, 2019

9 - Conference USA, 2017

Most Bowl Wins – Single Season

9 - SEC, 2015 (9-2)

9 - ACC, 2016 (9-3)

8 - SEC, 2019 (8-2)

7 – SEC, 2007 (7-2); 2013 (7-3); 2014 (7-5); 2020 (7-2)

7 – Big Ten, 2017 (7-1)

2020 SEC Football **Final**

SEC IN POST-SEASON BOWLS

SEC IN THE BOWLS

BOWL APPEARANCES

(Following 2020 Bowl Season)

			2020 Bowl
1.	ALABAMA	70	Rose
2.	Texas	58	
3.	GEORGIA	56	Peach
4.	Oklahoma	54	
5.	Nebraska	53	
	TENNESSEE	53	
	Southern Cal	53	
8.	LSU	51	Peach
	Ohio State	51	
	Penn State	50	
11.	Michigan	48	
12.	Florida State	46	
	Clemson	46	
	FLORIDA	46	Cotton
	Georgia Tech	45	
	AUBURN	45	Citrus
17.	ARKANSAS	42	
	Miami	42	
19.	TEXAS A&M	41	Orange
20.	Washington	39	
21.	Texas Tech	38	
	BYU Notre Dame	38 38	
	OLE MISS	38	
25.	UCLA	36	
۷٦.	West Virginia	36	
	vvest viigiilia	30	

ROWL VICTORIES

	BOW	. VICTORIES		
1.	ALABAMA	42		
2.	Southern California	34		
3.	GEORGIA	33		
4.	Texas	31		
5.	Penn State	30		
	Oklahoma	30		
7.	TENNESSEE	29		
8.	LSU	28		
9.	Florida State	27		
10.	Nebraska	26		
	Clemson	26		
	Georgia Tech	25		
13.	OLE MISS	25		
	Ohio State	25		
15.	AUBURN	24		
	FLORIDA	24		
17.	Michigan	21		
18.	Oklahoma State	20		
	TEXAS A&M	20		
20.	Miami (FL)	19		
21.	Notre Dame	18		
	Washington	18		
23.	lowa	17		
	NC State	17		
	Utah	17		
	TCU	17		

SEC COACHES' BOWL RECORDS

Below is a recap of how each of the current SEC coaches have fared in previous post-season bowl games (alphabetical by school):

<u>Coach</u>	<u>G</u>	W-L-T	Pct.
Nick Saban, Alabama	26	17-10-0	.630
Sam Pittman, Arkansas	0	0-0-0	.000
Bryan Harsin, Auburn	5	3-2-0	.600
Dan Mullen, Florida	10	7-3-0	.700
Kirby Smart, Georgia	6	4-2-0	.667
Mark Stoops, Kentucky	5	3-2-0	.600
Ed Orgeron, LSU	5	4-1-0	.800
Lane Kiffin, Ole Miss	4	2-2-0	.500
Mike Leach, Miss. State	16	8-8-0	.500
Eliah Drinkwitz, Missouri	0	0-0-0	.000
Shane Beamer, South Carolina	0	0-0-0	.000
Josh Heupel, Tennessee	3	1-2-0	.333
Jimbo Fisher, Texas A&M	10	8-2-0	.800
Clark Lea, Vanderbilt	0	0-0-0	.000

SEC COMPOSITE BOWL RECORD

<u>School</u>	<u>W-L-T</u>	Pct.
Alabama	43-26-3	.618
Arkansas	15-24-3	.393
Auburn	24-19-2	.556
Florida	24-22-0	.522
Georgia	33-21-3	.605
Kentucky	11-9-0	.550
LSU	28-23-1	.548
Ole Miss	25-13-0	.658
Mississippi State	14-10-0	.583
Missouri	15-18-0	.455
South Carolina	9-14-0	.391
Tennessee	29-24-0	.547
Texas A&M	20-22-0	.476
Vanderbilt	4-6-1	.409
OVERALL	294-249-13	.540

LAST APPEARANCE IN BOWL GAMES

Alabama	2021 CFP Championship Game
Arkansas	2016 Belk
Auburn	2021 Citrus
Florida	2020 Cotton
Georgia	2021 Peach
Kentucky	2021 Gator
LSU	2020 CFP Championship Game
Ole Miss	2021 Outback
Mississippi State	2020 Armed Forces
Missouri	2018 Liberty
South Carolina	2018 Belk
Tennessee	2020 Gator
Texas A&M	2021 Orange
Vanderbilt	2018 Texas

SEC TOPS NATION IN BOWL APPEARANCES

The schools that currently comprise the SEC have appeared in 556 bowls (as of 2020-21 bowls). That is by far the most of any conference in the nation. Below is a look at how the various conferences have fared in bowl games in its history (using 2020 conference alignments):

Conference	Bowls	W-L-T	Pct.
SEC	556	294-249-13	.540
Sun Belt	51	32-18-1	.637
Pac-12	352	180-166-6	.520
ACC	441	219-217-5	.502
Conference USA	122	59-62-1	.488
Big 12	326	161-161-5	.500
Mountain West	191	90-99-2	.476
Big Ten	423	203-215-5	.486
American	189	83-103-3	.447
Mid-American	114	41-73-0	.360

SEC vs. OTHER CONFERENCES IN BOWL GAMES

(Using 2020 conference alignments)

Conference	Bowls	W-L-T	Pct.
Western Athletic	1	1-0-0	1.000
Conference USA	24	19-5-0	.792
Big Ten	105	66-39	.629
Pac-12	24	13-8-3	.619
ACC	109	64-43-2	.596
Mountain West	14	8-6-0	.571
Big 12	122	61-58-3	.512
American	34	15-18-1	.456
Mid-American	3	1-2-0	.333

SEC YEAR-BY-YEAR IN POST-SEASON BOWLS (Since 1992) W-L Pct. **Year Teams** 7-2 2020 8 .778 2019 8-2 .800 2018 11 6-6 .500 2017 9 5-6 .455 2016 12 6-7 .462 2015 10 9-2 .818 7-5 2014 12 .583 2013 10 7-3 .700 9 2012 6-3 .667 9 2011 6-3 .667 2010 10 5-5 .500 2009 10 6-4 .600 2008 8 6-2 .750 2007 9 7-2 .778 2006 9 6-3 .667 2005 6 3-3 .500 2004 6 3-3 .500 2003 7 5-2 .714 2002 7 3-4 .429 2001 8 5-3 .625 2000 9 4-5 .444 1999 8 4-4 .500 1998 4-4 .500 8 1997 5-1 .833 6 1996 5 5-0 1.000 1995 .333 6 2-4 1994 3-2 .600 5 1993 4 2-2 .500 1992 6 5-1 .833

2020 SEC Football **Final**

SEC BOWL RECORDS (INDIVIDUAL) (# - NCAA Record)

TOTAL OFFENSE

Most Plays 68 - Hines Ward, Georgia vs. Virginia (1995 Peach) 67 - Casey Clausen, Tennessee vs. Clemson (2004 Peach)

66 - Dak Prescott, Mississippi State vs. Georgia Tech (2014 Orange)

Most Total Yards

533 - Tim Tebow, Florida vs. Cincinnati (2010 Sugar)

521 - Joe Burrow, LSU vs. Clemon (2020 CFP National Championship) 516 - Johnny Manziel, Texas A&M vs. Oklahoma (2013 Cotton)

Highest Average Per Play

18.7 - Ke'Shawn Vaughn, Vanderbilt vs. Baylor (2018 Texas Bowl) 16.5 - Sony Michel, Georgia vs. Oklahoma (2018 Rose Bowl) **Most Touchdowns Responsible For**

8 - Joe Burrow, LSU vs. Oklahoma (2019 Peach) 6 - Joe Burrow, LSU vs. Clemson (2020 CFP National Championship) 5 - Mac Jones, Alabama vs. Ohio State (2021 CFP National Championship)

5 - Mac Jones, Alabama Vs. Unio State (2021 CFP National C 5 - Jarrett Stidham, Auburn vs. Purdue (2018 Music City) 5 - Kyle Allen, Texas A&M vs. West Virginia (2014 Liberty) 5 - Johnny Manziel, Texas A&M vs. Duke (2013 Chick-fil-A) 5 - Dak Prescott, Mississippi State vs. Rice (2013 Liberty) 5 - Aaron Murray, Georgia vs. Nebraska (2013 Capital One) 5 - Casey Clausen, Tennessee vs. Michigan (2002 Citrus)

RUSHING

Most Attempts
43 - Fred Taylor, Florida vs. Penn State (1998 Citrus)
39 - Errict Rhett, Florida vs. N.C. State (1992 Gator)
37 - Ronnie Brown, Auburn vs. Penn State (2003 Capital One)

Most Net Yards
266 - Nick Chubb, Georgia vs. Louisville (2014 Belk)
250 - Chuck Webb, Tennessee vs. Arkansas (1990 Cotton)
243 - Ke'Shawn Vaughn, Vanderbilt vs. Baylor (2018 Music City)
236 - Trayveon Williams, Texas A&M vs. N.C. State (2018 Gator)
234 - Kevin Faulk, LSU vs. Michigan State (1995 Independence)

234 - Fred Taylor, Florida vs. Penn State (1998 Citrus) **Highest Average per Rush**

18.7 - Ke'Shawn Vaughn, Vanderbilt vs. Baylor (2018 Texas Bowl) [13-243] 16.5 - Sony Michel, Georgia vs. Oklahoma (2018 Rose Bowl) [11-181] 16.0 - I'Tavius Mathers, Ole Miss vs. Pitt (2013 BBVA Compass) [6 for 96] 15.2 - Travin Dural, LSU vs. Notre Dame (2014 Music City) [4 for 61]

Most Rushing Touchdowns 4 - Domanick Davis, LSU vs. Illinois (2002 Sugar)

4 - Leonard Fournette, LSU vs. Texas Tech (2015 Texas)

All-Purpose Rushing Yards

#359 - Sherman Williams, Alabama vs. Ohio State (1995 Citrus) 267 - Jameon Lewis, Mississippi State vs. Rice (2013 Liberty) 266 - Nick Chubb, Georgia vs. Louisville (2014 Belk)

Most Attempts 63 - Nick Starkel, Texas A&M vs. Wake Forest (2017 Belk)

59 - Hines Ward, Georgia vs. Virginia (1995 Peach) 58 - Shane Matthews, Florida vs. Notre Dame (1992 Sugar)

58 - Shane Matthews, Florida vs. Notre Dame (1992 Sugar)

Most Completions
42 - Nick Starkel, Texas A&M vs. Wake Forest (2017 Belk)
38 - Whit Taylor, Vanderbilt vs. Air Force (1982 Hall of Fame)
36 - Mac Jones, Alabama vs. Ohio State (2021 CFP National Championship)
33 - David Smith, Alabama vs. Army (1988 Sun)
33 - Dak Prescott, Mississippi State vs. Georgia Tech (2014 Orange)

Most Consecutive Completions

#19 - Mike Roho. Georgia vs. Wisconsin (1998 Outback)

#19 - Mike Bobo, Georgia vs. Wisconsin (1998 Outback)
13 - Jeff Francis, Tennessee vs. Indiana (1988 Peach)
12 - Tim Tebow, Florida vs. Cincinnati (2010 Sugar)

Most Net Yards

499 - Nick Starkel, Texas A&M vs. Wake Forest (2017 Belk) 493 - Joe Burrow, LSU vs. Oklahoma (2019 Peach) 482 - Tim Tebow, Florida vs. Cincinnati (2010 Sugar)

Most Touchdown Passes Thrown
7 - Joe Burrow, LSU vs. Oklahoma (2019 Peach)
5 - Mac Jones, Alabama vs. Ohio State (2021 CFP National Championship)

5 - Aaron Murray, Georgia vs. Nebraska (2013 Capital One)

5 - Jarrett Stidham, Auburn vs. Purdie (2018 Music City) 5 - Joe Burrow, LSU vs. Clemson (2020 CFP National Championship)

4 - Mac Jones, Alabama vs. Notre Dame (202 Rose)
4 - Peyton Manning, Tennessee vs. Northwestern (1997 Citrus)
4 - Rex Grossman, Florida vs. Maryland (2002 Orange)
4 - Kyle Allen, Texas A&M vs. West Virginia (2014 Liberty)
4 - Dak Prescott, Mississippi State vs. N.C. State (2015 Belk)
4 - Chad Kelly, Ole Miss vs. Oklahoma State (2016 Sugar)
4 - Nick Starkel, Texas A&M vs. Wake Forest (2017 Belk)

Highest Completion Percentage

#929 (26-28) - Mike Bobo, Georgia vs. Wisconsin (1998 Outback) .889 (24-27) - Tua Tagovailoa, Alabama vs. Oklahoma (2018 Orange)

.886 (31-35) - Tim Tebow, Florida vs. Cincinnati (2010 Sugar)

.880 (22-25) - Connor Shaw, South Carolina vs. Wisconsin (2014 Capital One)

RECEIVING

Most Receptions

#20 - Norman Jordan, Vanderbilt vs. Air Force (1982 Hall of Fame)

14 - Josh Reed, LSU vs. Illinois (2002 Sugar)

14 - Deebo Samuel, South Carolina vs. USF (2016 Birmingham)

14 - Justin Jefferson, LSU vs. Oklahoma (2019 Peach)

239 – Josh Reed, LSU vs. Illinois (2002 Sugar) 227 – Justin Jefferson, LSU vs. Oklahoma (2019 Peach) 221 – Ja'Marr Chase, LSU vs. Clemson (2020 CFP National Championship)

Highest Average per Reception 68.0 (2-136) - Chris Conley, Georgia vs. Nebraska (2013 Capital One) 53.3 (3-160) - Darius Slayton, Auburn vs. Purdue (2018 Music City)

49.8 (4-199) - Peerless Price, Tennessee vs. Florida State (1999 Fiesta)

#4 - Justin Jefferson, LSU vs. Oklahoma (2019 Peach)
3 - Nine Times [Most Recent: DeVonta Smith, Alabama vs. Notre Dame, 2021 Rose]

Most Points
30 - Leonard Fournette, LSU vs. Texas Tech (2015 Texas)
24 - Domanick Davis, LSU vs. Illinois (2002 Sugar)
24 - Sony Michel, Georgia vs. Oklahoma (2018 Rose)
24 - Justin Jefferson, LSU vs. Oklahoma (2019 Peach)

Most Touchdowns

4 - Justin Jefferson, LSU vs. Oklahoma (2015 Texas)
Justin Jefferson, LSU vs. Oklahoma (2019 Peach)

KICKING

Most Field Goals Made

#5 - Tim Rogers, Mississippi State vs. N.C. State (1995 Peach) #5 - Arden Czyzewski, Florida vs. Notre Dame (1992 Sugar) #5 - Jeremy Shelley, Alabama vs. LSU (2012 BCS Championship)

#5 - Jeremy Sheiley, Alabama VS. LSU (2012 BGS Champ 4 - Marshall Morgan, Georgia vs. Nebraska (2014 Gator) 4 - Billy Bennett, Georgia vs. Florida State (2003 Sugar) 4 - Kanon Parkman, Georgia vs. Virginia (1995 Peach) 4 - Tim Davis, Alabama vs. Ole Miss (1964 Sugar) 4 - Cole Tracy, LSU vs. UCF (2019 Fiesta) Most Points by a Kicker

16 - Tim Rogers, Missispipi State vs. N.C. State (1995 Peach) [5 FG, 1 PAT] 16 - Arden Czyzewski, Florida vs. Notre Dame (1992 Sugar) [5 FG, 1 PAT] 16 - Cole Tracy, LSU vs. UCF (2019 Fiesta) [4 FG, 4 PAT] 15 - Jeremy Shelley, Alabama vs. LSU (2012 BCS Championship) [5 FGs]

PUNTING

Highest Average per Punt (min. 4 punts) 55.0 - JK Scott (Alabama) vs. Ohio State (2015 Sugar) [7-385]

54.0 - Johnny Townsend (Florida) vs. Michigan (2016 Citrus) [4-216]

52.3 - Chris Hogue, Tennessee vs. Nebraska (1998 Orange) [6-314] 50.0 - Dana Moore, Mississippi State vs. Nebraska (1980 Sun) [5-250]

RETURN YARDAGE

Most Kickoff Return Yards
196 - Kenyan Drake, Alabama vs. Clemson (2016 CFP National Championship)
174 - Noah Igbinoghene, Auburn vs. UCF (2018 Peach Bowl)
146 - Sherman Williams, Alabama vs. Miami (1993 Sugar)
Most Punt Return Yards
108 - Freddie Milons, Alabama vs. Michigan (2000 Orange)
106 - Marshay Green, Ole Miss vs. Oklahoma State (2010 Cotton)
95 - Sherman Williams, Alabama vs. Miami (1993 Sugar)

DEFENSE

Most Interceptions

3 - Bud McClinton, Auburn vs. Arizona (1968 Sun) 3 - Tommy Luke, Ole Miss vs. Texas (1966 Bluebonnet) 3 - Ray Brown, Ole Miss vs. Texas (1958 Sugar)

3 - Mark McLaurin, Mississippi State vs. Louisville (2017 TaxSlayer Bowl)

Most Total Tackles

#31 - Lee Roy Jordan, Alabama vs. Oklahoma (1963 Orange)

20 - Carl Zander, Tennessee vs. Maryland (1984 Sun) 19 - Kevin Minter, LSU vs. Clemson (2012 Chick-Fil-A)

4.5 - Reggie McKenzie, Tennessee vs. Maryland (1984 Sun)

3 - 11 Times [Most Recent: Azeez Ojulari, Georgia vs. Cincinnati (2021 Peach)]

4 - Five Players [Most Recent: Chris Cummings, LSU vs. Notre Dame, 1997 Independence]

2020 SEC Football Final

SEC BOWL RECORDS (TEAM) (# - NCAA Records)

Most Plays

97 - LSU vs. Illinois (2002 Sugar) 95 - Georgia vs. Virginia (1995 Peach)

95 - LSU vs. Texas (2003 Cotton)

Most Plays, Both Teams

191 - Texas A&M (94) vs. Wake Forest (97) (2017 Belk) 187 - Missouri (91) vs. Oklahoma State (96) (2014 Cotton)

171 - Auburn (82) vs. Arizona (89) (1968 Sun)

169 - Tennessee (77) vs. Purdue (92) (1979 Bluebonnet)

Most Yards

692 - LSU vs. Oklahoma (2019 Peach)

659 - Florida vs. Maryland (2002 Orange)

659 - Florida vs. Cincinnati (2010 Sugar)

Most Yards, Both Teams

1,260 - Texas A&M (614) vs. Wake Forest (660) (2017 Belk)

1,202 - Texas A&M (541) vs. Duke (661) (2013 Chick-fil-A)

1,182 - Mississippi State (605) vs. Georgia Tech (577) (2014 Orange)

1,139 - Missouri (637) vs. Oklahoma State (502) (2018 Liberty)

1,048 - Ole Miss (333) vs. Michigan (715) (1991 Gator)

Highest Average per Play

10.3 (62-638) - LSU vs. Texas Tech (2015 Texas)

9.6 (66-633) - Texas A&M vs. Oklahoma (2013 Cotton) 9.2 (62-573) - Vanderbilt vs. Baylor (2018 Texas)

TOTAL OFFENSE

Most Attempts

68 - Mississippi State vs. North Carolina (1974 Sun)

Most Attempts, Both Teams

#122 - Mississippi State (68) vs. North Carolina (54) (1974 Sun)

116 - Alabama (46) vs. Colorado (70) (1969 Liberty)

113 - Auburn (42) vs. Missouri (71) (1973 Sun)

Most Net Yards

455 - Mississippi State vs. North Carolina (1974 Sun)

423 - Auburn vs. Baylor (1954 Gator)

Most Net Yards, Both Teams

732 - Mississippi State (455) vs. North Carolina (277) (1974 Sun)

685 - Oklahoma (435) vs. Florida (250) (2020 Cotton)

681 - Tennessee (320) vs. Arkansas (361) (1990 Cotton)

628 - Alabama (155) vs. Colorado (473) (1969 Liberty)

Highest Rushing Average

12.0 (24-287) - Vanderbilt vs. Bayloe (2018 Texas)

11.8 (34-401) - Texas A&M vs. N.C. State (2018 Gator)

10.9 (40-435) - Oklahoma vs. Florida (2020 Cotton)

10.5 (31-326) - Texas A&M vs. Oklahoma (2013 Cotton)

PASSING

Most Attempts

63 - Texas A&M vs. Wake Forest (2017 Belk)

59 - Georgia vs. Virginia (1995 Peach)

58 - Florida vs. Notre Dame (1992 Sugar)

Most Attempts, Both Teams

112 - Texas A&M (63) vs. Wake Forest (49) (2017 Belk)

111 - Auburn (33) vs. Northwestern (78) (0T) (2010 Outback)

101 - Missouri (44) vs. Oklahoma State (57) (2014 Cotton)

100 - Kentucky (50) vs. Florida State (50) (2007 Music City)

Most Completions

42 - Texas A&M vs. Wake Forest (2017 Belk)

36 - Alabama vs. Ohio State (2021 CFP National Championship)

38 - Vanderbilt vs. Air Force (1982 Hall of Fame)

33 - Alabama vs. Army (1988 John Hancock)

33 - Florida vs. Maryland (2002 Orange)

33 - Mississippi State vs. Georgia Tech (2014 Orange)

Most Completions, Both Teams

74 - Texas A&M (42) vs. Wake Forest (32) (2017 Belk)

67 - Auburn (20) vs. Northwestern (47) (0T) (2010 Outback)

59 - Texas A&M (30) vs. Duke (29) (2013 Chick-fil-A)

Most Yards

532 - LSU vs. Oklahoma (2019 Peach)

499 - Texas A&M vs. Wake Forest (2017 Belk)

482 - Florida vs. Cincinnati (2010 Sugar)

Most Yards, Both Teams

899 - Texas A&M (499) vs. Wake Forest (400) (2017 Belk)

809 - Texas A&M (382) vs. Duke (427) (2013 Chick-fil-A)

774 - Florida (449) vs. Florida State (325) (1995 Sugar)

Highest Completion Percentage

.900 (9-10) - Ole Miss vs. Air Force (1992 Liberty)

.897 (26-29) - Georgia vs. Wisconsin (1998 Outback)

.885 (23-26) - South Carolina vs. Wisconsin (2014 Capital One)

SCORING

Most Touchdowns

9 - Alabama vs. Syracuse (1953 Orange)

9 - Auburn vs. Purdue (2018 Music City)

9 - LSU vs. Oklahoma (2019 Peach)

8 - LSU vs. Texas Tech (2015 Texas)

8 - Florida vs. Maryland (2002 Orange)

7 - LSU vs. Illinois (2002 Sugar)

7 - Florida vs. Cincinnati (2010 Sugar) 7 - Mississippi State vs. N.C. State (2015 Belk)

7 - Texas A&M vs. Wake Forest (2017 Belk)

7 - Georgia vs. Oklahoma (2017 Belk)

7 - Texas A&M vs. N.C. State (2018 Gator)

7 - Alabama vs. Ohio State (2021 CFP National Championship)

Most Touchdowns, Both Teams

14 - Texas A&M (7) vs. Wake Forest (7) (2017 Belk)

13 - Georgia (7) vs. Oklahoma (6) (2018 Rose)

13 - LSU (9) vs. Oklahoma (4) (2019 Peach)

Most Field Goals

#5 - Mississippi State vs. N.C. State (1995 Peach)

#5 - Florida vs. Notre Dame (1992 Sugar)

#5 - Alabama vs. LSU (2012 BCS Championship)

4 - Georgia vs. Nebraksa (2014 Gator)

4 - Alabama vs. Ole Miss (1964 Sugar)

4 - Georgia vs. Virginia (1995 Peach)

4 - Georgia vs. Florida State (2003 Sugar)

4 - LSU vs. Miami, Fla. (2006 Peach)

4 - LSU vs. UCF (2019 Fiesta)

Most Field Goals, Both Teams #7 - Mississippi State (5) vs. N.C. State (2) (1995 Peach)

6 - Tennessee (3) vs. Indiana (3) (2020 Gator)

6 - Georgia (4) vs. Virginia (2), (1995 Peach) 6 - Florida (5) vs. Notre Dame (1) (1992 Sugar)

6 - Auburn (3) vs. Syracuse (3) (1988 Sugar)

6 - Tennessee (1) vs. Maryland (5) (1983 Citrus)

Most Points Scored

63 - Auburn vs. Purdue (2018 Music City)

63 - LSU vs. Oklahoma (2019 Peach)

61 - Alabama vs. Syracuse (1953 Orange)

56 - LSU vs. Texas Tech (2015 Texas)

56 - Florida vs. Maryland (2002 Orange)

54 - Georgia vs. Oklahoma (2018 Rose) 52 - Texas A&M vs. Duke (2013 Chick-fil-A)

52 - Florida vs. Florida State (1997 Sugar)

52 - Texas A&M vs. Wake Forest (2017 Belk)

52 - Texas A&M vs. N.C. State (2018 Gator) 52 - Alabama vs. Ohio State (2021 CFP National Championship)

Most Points Scored, Both Teams

107 - Texas A&M (52) vs. Wake Forest (55) (2017 Belk) 102 - Georgia (54) vs. Oklahoma (48) (2018 Rose)

100 - Texas A&M (52) vs. Duke (48) (2013 Chick-fil-A)

SEC BOWL RECORDS (TEAM) (# - NCAA Records)

MISCELLANEOUS RECORDS

Most First Downs

- 33 Alabama vs. Ohio State (2021 CFP National Championship)
- 33 Mississippi State vs. Georgia Tech (2015 Orange)
- 32 LSU vs. İllinois (2002 Sugar)
- 32 Tennessee vs. Texas A&M (2005 Cotton)
- 32 Texas A&M vs. Wake Forest (2017 Belk)
- 32 LSU vs. UCF (2019 Fiesta)

Most Punts

- 16 Alabama vs. Texas A&M (1942 Cotton)
- 15 Tennessee vs. Rice (1947 Orange)
- 14 LSU vs. Santa Clara (1938 Sugar)

Highest Punting Average

- 55.0 (7-385) Alabama vs. Ohio State (2015 Sugar) 54.0 (4-216) Florida vs. Michigan (2016 Citrus)
- 52.3 (6-314) Tennessee vs. Nebraska (1998 Orange)

Most Fumbles

- #11 Ole Miss vs. Alabama (1964 Sugar)
- 7 Five Times

Most Fumbles Lost

- #6 Ole Miss vs. Alabama (1964 Sugar) (11 fumbles)
- 5 Georgia vs. Stanford (1978 Bluebonnet) (6 fumbles)
- 5 Auburn vs. Texas (1974 Gator) (7 fumbles)
- 5 Georgia vs. Arkansas (1969 Sugar) (7 fumbles)
- 5 Auburn vs. Vanderbilt (1955 Gator) (5 fumbles)

Most Penalties

- #21 Mississippi State vs. Clemson (1999 Peach)
- 18 Alabama vs. Michigan (2000 Orange)

Most Yards Penalized

- 188 Mississippi State vs. Clemson (1999 Peach)
- 140 Auburn vs. Northwestern (2010 Outback)
- 145 LSU vs. UCF (2019 Fiesta)
- 132 Alabama vs. Michigan (2000 Orange)

Fewest Rushing Yards Allowed

-48 - Alabama vs. Michigan State (28 attempts) (2011 Capital One)

Largest Deficit Overcome to Win

25 - Georgia (28) vs. Purdue (25) (2000 Outback) (UGA trailed 25-0 in 2nd guarter)

SEC IN THE POLLS

Associated Press (Dec. 5)

No.	Team	Points	Prev.
1	ALABAMA	1,535 (50) 4
2	Michigan	1,480 (9)	2
3	GEORGIA	1,408	1
4	Cincinnati	1,404 (3)	3
5	Notre Dame	1,280	6
6	Baylor	1,228	9
7	Ohio State	1,117	7
8	OLE MISS	1,101	8
9	Oklahoma State	1,106	5
10	Utah	929	14
11	Michigan State	895	11
12	BYU	866	12
13	Pittsburgh	838	17
14	Oklahoma	807	13
15	Oregon	594	10
16	Louisiana	490	20
17	lowa	446	15
18	NC State	404	21
19	Clemson	395	22
20	Wake Forest	393	18
21	Houston	358	16
22	ARKANSAS	279	23
23	TEXAS A&M	171	24
24	UTSA	146	NR
25	KENTUCKY	129	25

Others (SEC Only): Mississippi State (4).

USA Today Coaches' Poll (Dec. 5)

No.	Team (22.4)	Points	Prev.
1	ALABAMA (12-1)	1,540	2
2	Michigan (12-1)	1,474	3
3	GEORGIA (12-1)	1,420	1
4	Cincinnati (13-0)	1,392	4
5	Notre Dame (11-1)	1,266	6
6	Baylor (11-2)	1,204	9
7	Ohio State (10-2)	1,170	7
8	OLE MISS (10-2)	1,134	8
9	Oklahoma State (11-2)	1,036	5
10	Michigan State (10-2)	903	13
11	Utah (10-3)	893	17
12	Pittsburgh (11-2)	886	15
13	Oklahoma (10-2)	853	11
14	Brigham Young (10-2)	792	14
15	Oregon (10-3)	589	10
16	Iowa (10-3)	561	12
17	Louisiana-Lafayette (12-1)	444	21
18	North Carolina State (9-3)	436	20
19	Wake Forest (10-3)	389	18
20	KENTUCKY (9-3)	327	22
21	Houston (11-2)	315	16
22	Clemson (9-3)	252	24
23	TEXAS A&M (8-4)	239	23
24	ARKANSAS (8-4)	185	25
25	Texas-San Antonio (12-1)	146	NR

Others (SEC Only): Mississippi State (2).

College Football Playoff Rankings (Final)

No	. Team	Record	Last
1	ALABAMA	12-1	3
2	Michigan	12-1	2
3	GEORGIA	12-1	1
4	Cincinnati	13-0	4
5	Notre Dame	11-1	6
6	Ohio State	10-2	7
7	Baylor	11-2	9
8	OLE MISS	10-2	8
9	Oklahoma State	11-2	5
10	Michigan State	10-2	11
11	Utah	10-3	17
12	Pittsburgh	11-2	15
13	BYU	10-2	12
14	Oregon	10-3	10
15	lowa	10-3	13
16	Oklahoma	10-2	14
17	Wake Forest	10-3	16
18	NC State	9-3	18
19	Clemson	9-3	20
20	Houston	11-2	21
21	ARKANSAS	8-4	22
22	KENTUCKY	9-3	23
23	Louisiana	12-1	24
24	San Diego State	11-2	19
25	TEXAS A&M	8-4	25





SEC Network has proven time and again that it is one of the most successful launches by a network in all of cable television. It placed the Southeastern Conference, its member institutions and sports teams on an international stage with brand recognition in every corner of the country and around the globe.

That was the vision when the SEC and ESPN signed a 20-year agreement through 2034 to create and operate a multi-platform network, which launched on Aug. 14, 2014. The network and its accompanying digital platform, SEC Network+, carries SEC live events and programming 24/7.

Complementing the volume of network-produced programming, all 14 schools built state-of-the-art control rooms and purchased HD camera equipment to provide the same quality coverage for events that viewers have been accustomed to for years across ESPN networks.

These school-produced events are made available exclusively through the ESPN App as part of SEC Network+ on connected devices, allowing fans to watch their favorite teams anytime, anywhere.

SEC Network has also become known for its signature studio show, SEC Now, its traveling weekly football pregame show, SEC Nation, and of course, The Paul Finebaum Show, which welcomes callers and guests to share their thoughts on topics surrounding the SEC. On top of the network's wall-to-wall coverage of Saturday SEC football, SEC Network boasts three additional football-focused studio shows in the fall: Thinking Out Loud, SEC This Morning and Marty & McGee, as well as food and culture favorite, TrueSouth.



	SEC IN THE POLLS (AP / USA Today / CFP Ranking)													
	ALA	ARK	AUB	UF	UGA	UK	LSU	UM	MSU	MU	USC	<u>UT</u>	A&M	<u>VU</u> -/-/-
Preseason	1/1/-	-/RV/-	RV/RV/-	13/11/-	5/5/-	-/RV/-	16/13/-	RV/25/-	-/RV/-	-/RV/-	-/-/-	-/-/-	6/6/-	
Week 1	1/1/-	-/RV/-	25/RV/-	13/9/-	2/2/-	RV/RV/-	RV/RV/-	20/20/-	-/RV/-	-/-/-	-/-/-	-/RV/-	5/5/-	-/-/-
Week 2	1/1/-	20/24/-	22/20/-	11/9/-	2/2/-	RV/RV/-	RV/RV/-	17/16/-	-RV/-	-/-/-	-/-/-	-/-/-	7/5/-	-/-/-
Week 3	1/1/-	16/18/-	23/23	11/11/-	2/2/-	RV/RV/-	RV/RV/-	13/13/-	-/-/-	-/-/-	-/-/-	-/RV/-	7/5/-	-/-/-
Week 4	1/1/-	8/11/-	22/22/-	10/9/-	2/2/-	RV/23/-	RV/RV/-	12/12/-	-/-/-	-/-/-	-/-/-	-/-/-	15/13/-	-/-/-
Week 5	1/1/-	13/16/-	18/19/-	20/18/-	2/2/-	16/14/-	-/-/-	17/17/-	RV/RV/-	-/-/-	-/-/-	-/-/-	RV/RV/-	-/-/-
Week 6	5/5/-	17/19/-	RV/RV/-	20/17/-	1/1/-	11/11/-	-/-/-	13/14/-	RV/RV/-	-/-/-	-/-/-	-/RV/-	21/18/-	-/-/-
Week 7	4/4/-	RV/RV/-	19/22/-	RV/RV/-	1/1/-	15/14/-	RV/RV/-	12/12/-	-/-/-	-/-/-	-/-/-	-/-/-	17/17/-	-/-/-
Week 8	3/3	RV/RV/-	18/21/-	RV/RV/-	1/1/-	12/12/-	-/-/-	10/9/-	-/-/-	-/-/-	-/-/-	-/-/-	14/14/-	-/-/-
Week 9	3/3/2	RV/RV/-	12/14/13	-/-/-	1/1/1	18/17/18	-/-/-	15/15/16	RV/RV/17	-/-/-	-/-/-	-/-/-	13/12/14	-/-/-
Week 10	3/3/2	RV/RV/25	16/20/13	-/-/-	1/1/1	RV/RV/-	-/-/-	12/12/15	-/-/-	-/-/-	-/-/-	-/RV/-	11/11/11	-/-/-
Week 11	2/2/2	21/22/21	RV/RV/-	-/-/-	1/1/1	RV/RV/-	-/-/-	10/10/12	RV/RV/25	-/-/-	-/-/-	-/-/-	16/16/16	-/-/-
Week 12	3/2/3	25/RV/25	-/-/-	-/-/-	1/1/1	RV/25/-	-/-/-	8/8/9	RV/RV/-	-/-/-	-/-/-	-/-/-	14/14/15	-/-/-
SECCG	4/2/3	23/25/22	-/-/-	-/-/-	1/1/1	25/22/23	-/-/-	8/8/8	RV/RV/-	-/-/-	-/-/-	-/-/-	24/23/25	-/-/-
Bowls	1/1/1	22/24/21	-/-/-	-/-/-	3/3/3	25/20/22	-/-/-	8/8/8	RV/RV/-	-/-/-	-/-/-	-/-/-	23/23/25	-/-/-
FINAL														

School Stadium(s) Capacity Games 100%+ Total Att. Average Att. Pct. of Capacity							
Alabama	Bryant-Denny Stadium	100,077	7	100%±	691,578	98,797	98.72
	, ,		1	2	,	•	
Arkansas	Donald W. Reynolds Razorback (Fayetteville)	72,000	6	Z	415,415	69,326	96.16
	War Memorial (Little Rock)	54,120	I -	-	42,576	42,576	-
Auburn	Pat Dye Field at Jordan-Hare Stadium	87, 451	/	4	603,020	86,146	98.51
Florida	Steve Spurrier-Florida Field at Ben Hill Griffin Stadium	88,548	6	2	511,052	85,175	96.19
Georgia	Sanford Stadium	92,746	6	6	556,476	92,746	100.00
Kentucky	Kroger Field	61,000	7	3	394,105	56,301	92.30
LSU	Tiger Stadium	102,321	7	-	663,653	94,808	92.66
Ole Miss	Vaught-Hemingway/Hollingsworth Field	64,038	7	2	395,304	56,472	88,19
Mississippi State	Davis Wade Stadium at Scott Field	61,337	7	-	346,455	49,494	80.69
Missouri	Memorial Stadium / Faurot Field	62,621	7	-	325,614	46,516	74.28
South Carolina	Williams-Brice Stadium	77,559	7	2	488,135	69,734	89.91
Tennessee	Neyland Stadium/Shields-Watkins Field	102,455	8	1	691,088	86,383	84.31
Texas A&M	Kyle Field	102,733	7	3	688,850	98,407	95.79
Vanderbilt	Vanderbilt Stadium	40,350	7	-	164,204	23,458	58.14
TOTALS			97	28 (29%)	6,977,525	71,933	
Neutral Site Games	[Florida vs. Georgia, Jacksonville]		1	1	76,141		
	[Arkansas vs. Texas A&M, Arlington]		1	-	57,992		
	[SEC Championship Game, Atlanta]		1	1	78,030		

SEC OVERTIME RECORD	S
---------------------	---

<u>Team</u>	<u>Total</u>	<u>Pct.</u>	vs. Non-SEC	<u>Last Overtime Game</u>
Alabama	7-8	.467	0-1	Alabama 24, Auburn 22 (4) (2021)
Arkansas	13-7	.650	2-1	Arkansas 16, LSU 13 (1) (2021)
Auburn	8-8	.500	5-2	Alabama 24, Auburn 22 (4) (2021)
Florida	5-4	.556	1-0	Missouri 24, Florida 23 (1) (2021)
Georgia	8-7	.533	5-3	South Carolina 20, Georgia 17 (2) (2019)
Kentucky	3-7	.300	1-2	Ole Miss 42, Kentucky 41 (1) (2020)
LSU	8-8	.500	1-0	Arkansas 16, LSU 13 (1) (2021)
Ole Miss	7-9	.438	2-1	Ole Miss 42, Kentucky 41 (1) (2020)
Miss. State	5-5	.500	3-1	BYU 28, Mississippi State 21 (2) (2016)
Missouri	2-2	.500	0-1	Missouri 24, Florida 23 (1) (2021)
South Carolina	3-4	.429	0-1	South Carolina 20, Georgia 17 (2) (2019)
Tennessee	14-7	.667	3-3	BYU 29, Tennessee 26 (2) (2019)
Texas A&M	7-0	1.000	1-0	Texas A&M 74, LSU 72 (7) (2018)
<u>Vanderbilt</u>	<u>4-6</u>	<u>.400</u>	<u>2-2</u>	Vanderbilt 36, Ole Miss 29 (1) (2018)
TOTALS			24-18 (.571)	

BREAKDOWN OF LEN	GTH OF OVI	ERTIMES
Number/OTs	<u>Games</u>	<u>Last Game</u>
7	3	Texas A&M 74, LSU 72 (7) (2018)
6	1	Tennessee 41, Arkansas 38 (2002)
5	1	Tennessee 51, Alabama 43 (2003)
4	5	Alabama 24, Auburn 22 (4) (2021)
3	5	Florida 36, Kentucky 30 (2014)
2	18	South Carolina 20, Georgia 17 (2) (2019)
1	77	Missouri 24, Florida 23 (1) (2021)

NOTES:

First Overtime Game: Nov. 16, 1996 at Auburn (Georgia 56, Auburn 49 - 4 OT)
First Non-Conference Overtime Game: Aug. 30, 1997 at Oxford (Ole Miss 24, Central Florida 23)
Longest Current Consecutive Win Streaks in Overtime Games: 7 (Texas A&M)
Most Overtime Games in a Year: 12 (2014)

SEC FOOTBALL PLAYERS OF THE WEEK

2020 SEASON

Week 1 (Games of Sept. 26): Offense - K.J. Costello, QB, Mississippi State; Defense - Ventrell Miller, LB, Florida; Special Teams - Jake Camarda, P, Georgia; Offensive Lineman - Brett Heggie, C, Florida; Defensive Lineman - Deandre Johnson, Edge, Tennessee; Freshman - Jaylin Simpson, DB, Auburn.

Week 2 (Games of Oct. 3): Offense - Mac Jones, QB, Alabama; Defense - Bumper Pool, LB, Arkansas; Joe Foucha, DB, Arkansas; Special Teams - Mac Brown, P, Ole Miss; Offensive Lineman - Ben Cleveland, OG, Georgia; Defensive Lineman - Zachary Carter, DL, Florida; Freshman - Malachi Moore, DB, Alabama.

Week 3 (Games of Oct. 10): Offense - Kellen Mond, QB, Texas A&M; Najee Harris, RB, Alabama; Defense - Jordan Wright, LB, Kentucky; Special Teams - Max Duffy, P, Kentucky; Offensive Lineman - Sadarius Hutcherson, OG, South Carolina; Defensive Lineman - Azeez Ojulari, DL, Georgia; Freshman - Connor Bazelak, QB, Missouri.

Week 4 (Games of Oct. 17): Offense - Mac Jones, QB, Alabama; Defense - Grant Morgan, LB, Arkansas; Jaycee Horn, DB, South Carolina; Special Teams - Kai Kroeger, P, South Carolina; Offensive Lineman - Landon Young, OT, Kentucky; Defensive Lineman - Jayden Peevy, DT, Texas A&M; Freshman - Hudson Clark, DB, Arkansas.

Week 5 (Games of Oct. 24): Offense - Mac Jones, QB, Alabama; Seth Williams, WR, Auburn; Defense - Nick Bolton, LB, Missouri; Special Teams - Trey Palmer, RS, LSU; Offensive Lineman - Case Cook, OL, Missouri; Defensive Lineman - BJ Ojulari, DE, LSU; Freshman - Tank Bigsby, RB/RS, Auburn.

Week 6 (Games of Oct. 31): Offense - Matt Corral, QB, Ole Miss; Defense - Richard LeCounte, S, Georgia; Special Teams - Jake Camarda, P, Georgia; Offensive Lineman - Carson Green, OT, Texas A&M; Defensive Lineman - Derick Hall, DL, Auburn; Freshman - Malachi Moore, DB, Alabama.

Week 7 (Games of Nov. 7): Offense - Kyle Trask, QB, Florida; Defense - Jalen Catalon, DB, Arkansas; Special Teams - Evan McPherson, PK, Florida; Offensive Lineman - Dan Moore Jr., OT, Texas A&M; Defensive Lineman - Marquiss Spencer, DT, Mississippi State; Freshman - Devon Achane. RB. Texas A&M.

Week 8 (Games of Nov. 14): Offense - Kyle Trask, QB, Florida; Matt Corral, QB, Ole Miss; Defense - Jamin Davis, LB, Kentucky; Special Teams - Chance Poore, K, Kentucky; Offensive Lineman - Landon Young, OT, Kentucky; Nick Broeker, OL, Ole Miss; Defensive Lineman - Zachary Carter, DL, Florida; Freshman - J.J. Weaver, LB, Kentucky.

Week 9 (Games of Nov. 21): DeVonta Smith, WR, Alabama; JT Daniels, QB, Georgia; Defense - Smoke Monday, DB, Auburn; Special Teams - Grant McKinniss, P, Missouri; Offensive Lineman - Nick Brahms, OL, Auburn; Nick Broeker, OL, Ole Miss; Defensive Lineman - Andre Anthony, DE, LSU; Kyree Campbell, DE, Florida; Freshman - Jermaine Burton, WR, Georgia.

Week 10 (Games of Nov. 28): Mac Jones, QB, Alabama; Matt Corral, QB, Ole Miss; Defense – Buddy Johnson, LB, Texas A&M; Special Teams – Kadarius Toney, PR, Florida; Sarah Fuller, PK, Vanderbilt; Offensive Lineman – Ben Cleveland, OG, Georgia; Defensive Lineman – DeMarvin Leal, DL/DE, Texas A&M; Kyree Campbell, DE, Florida; Freshman – Connor Bazelak, QB, Missouri.

Week 11 (Games of Dec. 5): DeVonta Smith, WR, Alabama; Defense - Ventrell Miller, LB, Florida; Special Teams - Harrison Mevis, PK, Missouri; Offensive Lineman - Ryan McCollum, C, Texas A&M; Defensive Lineman - Phil Hoskins, DT, Kentucky; Freshman - Connor Bazelak, QB, Missouri.

Week 12 (Games of Dec. 12): Max Johnson, QB, LSU; Defense - Bryce Thompson, S, Tennessee; Eric Stokes, DB, Georgia; Special Teams - Cade York, PK, LSU; DeVonta Smith, WR, Alabama; Offensive Lineman - Alex Leatherwood, LT, Alabama; Defensive Lineman - Derick Hall, DL, Auburn; Freshman - Tank Bigsby, RB, Auburn.

2021 SEASON

Week 1 (Games of Sept. 2-5): Offense - Bryce Young, QB, Alabama; Defense - Christopher Smith, S, Georgia; Special Teams - Will Reichard, PK, Alabama; Offensive Lineman - Kenyon Green, OL, Texas A&M; Luke Fortner, C, Kentucky; Defensive Lineman - Jordan Davis, NG, Georgia; Zachary Carter, DL, Florida; Freshman - Debo Williams, LB, South Carolina; Caden Costa, PK, Ole Miss.

Week 2 (Games of Sept. 11): Offense - Chris Rodriguez Jr., RB, Kentucky; Stetson Bennett, QB, Georgia; Defense - Hayden Henry, LB, Arkansas; Special Teams - Parker White, PK, South Carolina; Joseph Bulovas, PK, Vanderbilt; Offensive Lineman - Charles Cross, Mississippi State; Defensive Lineman - Jayden Peevy, DL, Texas A&M; Freshman - Cam Little, PK, Arkansas.

Week 3 (Games of Sept. 18): Offense - Matt Corral, QB, Ole Miss; Defense - Will Anderson, LB, Alabama; Nolan Smith, OLB, Georgia; Special Teams - Nik Constantinou, P, Texas A&M; Offensive Lineman - Jeremy James, OL, Ole Miss; Ricky Stromberg, C, Arkansas; Defensive Lineman - BJ Ojulari, DE, LSU; Freshman - Adonais Mitchell, WR, Georgia.

Week 4 (Games of Sept. 25): Offense - Emory Jones, QB, Florida; Treylon Burks, WR, Arkansas; Defense - Damone Clark, LB, LSU; Special Teams - Jameson Williams, KR, Alabama; Offensive Lineman - Luke Fortner, C, Kentucky; Defensive Lineman - Tre Williams, DE, Arkansas; Freshman - Brock Bowers, TE, Georgia.

Week 5 (Games of Oct. 2): Offense - Brian Robinson, RB, Alabama; Will Rogers, QB, Mississippi State; Bo Nix, QB, Auburn; Defense - Jacquez Jones, LB, Kentucky; Will Anderson, LB, Alabama; Special Teams - Joe Bulovas, PK, Vanderbilt; Josh Paschal, DE, Kentucky; Offensive Lineman - Cade Mays, OT, Tennessee; Defensive Lineman - Devonte Wyatt, DL, Georgia; Freshman - Len'Neth Whitehead, RB, Tennessee; Jarquez Hunter, RB, Auburn.

Week 6 (Games of Oct. 9): Offense - Zach Calzada, QB, Texas A&M; Defense - Brandon Turnage, DB, Tennessee; Special Teams - Devon Achane, KR, Texas A&M; Offensive Lineman - Nick Broeker, OL, Ole Miss; Eli Cox, OG, Kentucky; Defensive Lineman - Tyree Johnson, DL, Texas A&M; Octavious Oxendine, DT, Kentucky; Freshman - Ladd McConkey, WR, Georgia.

Week 7 (Games of Oct. 16): Offense - Ty Davis-Price, RB, LSU; Matt Corral, QB, Ole Miss; Defense - Will Anderson Jr., LB, Alabama; Special Teams - Kai Kroeger, P, South Carolina; Offensive Lineman - Kenyon Green, OL, Texas A&M; Defensive Lineman - Colby Wooden, DL, Auburn; Jalen Carter, DL, Georgia; Freshman - Brock Bowers, TE, Georgia.

Week 8 (Games of Oct. 23): Offense - Bryce Young, QB, Alabama; Defense - Chance Campbell, LB, Ole Miss; Special Teams - Ainias Smith, PR, Texas A&M; Offensive Lineman - Kenyon Green, OL, Texas A&M; Charles Cross, LT, Mississippi State; Defensive Lineman - Sam Williams, DL, Ole Miss; Tyree Johnson, DL, Texas A&M; Freshman - RaRa Thomas, WR, Mississippi State.

Week 9 (Games of Oct. 30): Offense - Will Rogers, QB, Mississippi State; Tyler Badie, RB, Missouri; Defense - Zakoby McClain, LB, Auburn; Nolan Smith, LB, Georgia; Special Teams - Harrison Mevis, PK, Missouri; Offensive Lineman - LaQuinston Sharp, C, Mississippi State; Defensive Lineman - Colby Wooden, DL, Auburn; Freshman - Trevin Wallace, LB, Kentucky.

Week 10 (Games of Nov. 6): Offense - Hendon Hooker, QB, Tennessee; Defense - Will Anderson Jr., LB, Alabama; Special Teams - Seth Small, PK, Texas A&M; Parker White, PK, South Carolina; Offensive Lineman - Cade Mays, OT, Tennessee; Defensive Lineman - Tyree Johnson, DL, Texas A&M; Freshman - Cam Little, PK, Arkansas.

Week 11 (Games of Nov. 13): Offense - Will Rogers, QB, Mississippi State; Defense - Channing Tindall, ILB, Georgia; Special Teams - Cam Little, PK, Arkansas; Offensive Lineman - Caleb Warren, OL, Ole Miss; Darian Kinnard, OT, Kentucky; Defensive Lineman - Isaiah McGuire, DL, Missouri; Freshman - Caleb Warren, OL, Ole Miss.

Week 12 (Games of Nov. 20): Offense - Bryce Young, QB, Alabama; Defense - Henry ToʻoToʻo, LB, Alabama; Special Teams - Velus Jones Jr., KR/WR, Tennessee; Harrison Mevis, PK, Missouri; Offensive Lineman - Caleb Warren, OL, Ole Miss; Jovaughn Gwyn, RG, South Carolina; Defensive Lineman - Sam Williams, DL, Ole Miss; Freshman - Trai Jones, FB, South Carolina.

Week 13 (Games of Nov. 25-27): Offense - Treylon Burks, WR, Arkansas; Defense - Damone Clark, LB, LSU; Will Anderson, LB, Alabama; Special Teams - Cade York, PK, LSU; Offensive Lineman - Darian Kinnard, OT, Kentucky; Defensive Lineman - Trajan Jeffcoat, DL, Missouri; Freshman - Jaylen Wright, RB, Tennessee.

SEC FOOTBALL NOTES

SEC FOOTBALL INSTANT REPLAY STATISTICS

	Games Using SEC Replay	Play Stoppages	Plays Overturned	Ayerage Length of Review
2005	77	66	17 (25.76%)	1:53
2006	89	123	29 (23.58%)	1:41
2007	87	139	38 (27.34%)	1:36
2008	85	122	39 (31.97%)	1:24
2009	85	115	28 (24.35%)	1:26
2010	85	119	37 (31.09%)	1:36
2011	86	95	36 (37.89%)	1:37
2012	101	138	52 (37.68%)	1:28
2013	101	146	54 (36.99%)	1:22
2014	101	166	62 (37.35%)	1:28
2015	103	203	76 (37.44%)	1:22
2016	98	219	93 (42.47%)	1:28
2017	102	211	93 (44.08%)	1:17
2018	101	235	119 (50.64%)	1:07
2019	101	223	100 (44.84%)	1:11
2020	69	200	85 (42.50%)	1:19
TOTALS	1373	2301	864 (37.55%)	

2021 INSTANT REPLAY STATISTICS

Games Using SEC Replay	Play Stoppages	Plays Overturned	Average Length of Review
12	24	15 (62.50%)	1:31
9	19	11 (57.89%)	1:27
12	26	19 (73.08%)	1:15
8	12	5 (41.67%)	1:35
8	20	11 (55.00%)	1:25
7	21	8 (38.10%)	1:27
7	20	7 (35.00%)	1:32
5	11	6 (54.55%)	1:35
4	9	6 (66.67%)	1:18
7	14	7 (50.00%)	1:01
8	20	9 (45.00%)	1:12
10	20	12 (60.00%)	1:24
6	12	3 (25.00%)	1:08
1	1	1 (100.00%)	1:00
104	229	120 (52.40%)	1:23
	9 12 8 8 7 7 7 5 4 7 8 10 6	12 24 9 19 12 26 8 12 8 20 7 21 7 20 5 11 4 9 7 14 8 20 10 20 6 12 1 1	12 24 15 (62.50%) 9 19 11 (57.89%) 12 26 19 (73.08%) 8 12 5 (41.67%) 8 20 11 (55.00%) 7 21 8 (38.10%) 7 20 7 (35.00%) 5 11 6 (54.55%) 4 9 6 (66.67%) 7 14 7 (50.00%) 8 20 9 (45.00%) 10 20 12 (60.00%) 6 12 3 (25.00%) 1 1 (100.00%)

THIS IS SEC FOOTBALL

- Fourteen times in the last 15 seasons, a team from the SEC has advanced to the national championship game. The SEC has won 11 of those contests, with two of the losses coming in the game's final seconds. The winner of the SEC Championship Game has advanced to the National Championship Game all but once since 2006
- The SEC finished 7-2 in the postseason in 2020 to lead the nation in bowl wins, with all seven wins coming against Top-25 competition - the most in history for the conference. In the four bowl games where an unranked SEC team played a Top-25 opponent, the SEC went 3-1.
- Since Florida in January 2009, five different teams from the SEC have played for the national championship. Four of those five have multiple appearances and at least one victory since 2007.
- Not counting games versus each other, the SEC is 10-3 all-time in College Football Playoff games, playing in six of the seven CFP Championship Games (winning four of those six). Since 2006, the SEC has posted a 27-14 (.659) record in BCS/CFP games, more wins, appearances and winning percentage than any other A5 conference.
- More than 350 players from Southeastern Conference schools were listed on the initial 53-man NFL rosters to begin the 2020 season. Seven SEC schools were represented by at least 25 former players on active rosters, including Alabama with a league-high 57. In addition to the 53-man active rosters, more than 100 former SEC players are listed on reserve lists or practice squads for NFL teams. A total of 25 former SEC players were on active rosters of the Super Bowl between the Chiefs and Bucs.
- The SEC is 97-55 (.638) in bowl games since 2006, the only FBS league with a .600 or better winning percentage and 30 wins more than the next closest conference.
- The SEC has now won 47 games in the last seven postseasons and has sent no less than eight teams to post-season bowls in each of the last 14 seasons.
- In the seven seasons of the College Football Playoff era, only six programs nationally have been ranked No. 1 in the weekly CFP Top-25 Poll (which begins in late October each year) — four of those six programs (Alabama, Georgia, LSU, Mississippi State) are from the SEC.
- Nine different SEC teams, including all seven from the SEC Western Division, have made BCS/New Year's Six bowl game appearances since 2006: Alabama, Arkansas, Auburn, Florida, Georgia, LSU, Ole Miss, Mississippi State and Texas A&M. Since the formation of the College Football Playoff in 2014, six of the seven schools in the Western Division have advanced to a New Year's Six bowl.
- With Georgia and Alabama both earning victories in the CFP Semifinals in 2017, the national championship game featured two SEC teams for the second time in the last nine seasons.

2021 SEC FOOTBALL VIDEO REPLAY

THE OBJECTIVE

To allow for specific types of officiating calls to be immediately reviewed during all games hosted by SEC teams.

THE COACHES' CHALLENGE

The head coach may challenge the ruling of any reviewable play. He retains a challenge if his initial challenge is successful and thus results in a reversal by the replay official. The head coach will then have a single challenge that he may use anytime during the game if his team has not used all its timeouts. Thus a team may have a total of two challenges in the game, but only if the first results in a reversal of the on-field ruling. A head coach may not challenge an on-field ruling if all of the team's timeouts have been used for that half or extra period.

All reviewable video comes direct from either the television network broadcasting the game or other TV production facilities that meet established conference standards and the coach's high end zone and high 50 yard line cameras. The coach's video is also made available to the TV producer. The Southeastern Conference has used instant replay since 2005

THE PLAYS

Scoring Plays

- Reviewable plays involving a potential score include:
 a. A potential touchdown or safety. [Exception: Safety by penalty for fouls that are not specifically reviewable with the exception of the location of the passer when an intentional grounding foul
- b. Field goal attempts if and only if the ball is ruled (a) below or above the crossbar or (b) inside or outside the uprights when it is lower than the top of the uprights. If the ball is higher than the top of the uprights as it crosses the end line, the play may not be reviewed.

Reviewable plays involving passes include:

- a. Pass ruled complete, incomplete or intercepted anywhere in the field of play or an end zone.
 b. Forward pass touched by a player (eligible or ineligible) or an official, including whether the touching is behind or beyond the line of scrimmage.
 c. Forward pass or forward handing when a ball carrier is or has been beyond the neutral zone.
 d. A forward pass or forward handing after a change of team possession.
 e. Pass ruled forward or backward when thrown from behind the neutral zone.

- - 1. If the pass is ruled forward and is incomplete, the play is reviewable only if the ball goes out of bounds or if there is clear recovery of a loose ball in the immediate continuing football action after the loose ball or if the ball is out of bounds. If the replay official does not have indisputable video evidence as to which team recovers, the ruling of incomplete pass stands.

 2. If the replay official reverses an incomplete forward pass ruling and the ball is recovered, it belongs to the recovering team at the spot of the recovery and any advance is nullified.

Dead Ball and Loose Ball

- Reviewable plays involving potential dead balls and loose balls include:
 a. Loose ball by a potential passer ruled a fumble.
 b. Loose ball by a passer ruled incomplete forward pass when there is clear recovery in the immediate continuing action after the loose ball.
 b. Loose ball by a passer ruled incomplete forward pass when there is clear recovery in the immediate continuing action after the loose ball.
 - 1. If the replay official does not have indisputable video evidence as to which team recovers, the ruling of incomplete pass stands.
 2. If the replay official rules fumble, the ball belongs to the recovering team at the spot of the recovery and any advance is nullified.

c. Live ball not ruled dead in possession of a ball carrier.

2021 SEC Football

d. Loose ball ruled dead (Rule 4-1-2-b-2), or live ball ruled dead in possession of a ball carrier when the clear recovery of a loose ball occurs in the immediate continuing football action.

1. If the ball is ruled dead and the replay official does not have indisputable video evidence as to which team recovers, the dead-ball ruling stands.

2. If the replay official rules that the ball was not dead, it belongs to the recovering team at the spot of the recovery, and any advance is nullified.

2. If the replay official rules that the ball was not dead, it belongs to the recovering team at the spot of the recovery and any ade. Ball carrier's forward progress, spot of fumble, or spot of out of bounds backward pass, with respect to a first down or the goal line. f. Catch or recovery of a fumble by a Team A player other than the fumbler before any change of possession during fourth down or a try. g. Ball carrier in or out of bounds. If a ball carrier is ruled out of bounds, the play is not reviewable, except as in Rules 12-3-1-a and 12-3-3-d. h. Catch, recovery or touching of a loose ball by a player in bounds or out of bounds.

i. A loose ball touching on or beyond a sideline, goal line, or end line, touching a pylon, or breaking the plane of a goal line.

j. Catch or recovery of a loose ball in the field of play or an end zone.

k. Forward fumble that goes out of bounds with respect to a first down.

l. Live ball declared dead under Rule 4-1-2-b-2 and b-3 (inadvertent whistle).

Kicks

Reviewable plays involving kicks include: a. Touching of a kick.

a. Touching of a kick.
b. Player beyond the neutral zone when kicking the ball.
c. Kicking team player advancing a ball after a potential muffed kick/fumble by the receiving team.
d. Scrimmage kick crossing the neutral zone.
e. Blocking by Team A players before they are eligible to touch the ball on an on-side kick.

Targeting a. All targeting fouls shall be reviewed. The review includes all aspects of the targeting foul. For a Targeting foul to be confirmed, all elements of the Targeting foul must be confirmed. There is no option for stands as a part of the Targeting review. If any element of the Targeting foul cannot be confirmed, then the Replay Official shall overturn the targeting foul.

b. The Replay Official may create a targeting foul, but only when the targeting action is clear and obvious and the foul is not called by the officials on the field. Such a review may not be initiated by a coach's challenge.

Miscellaneous

Miscellaneous
Situations that may be addressed by the replay official:
a. The number of players on the field for either team during a live ball.
b. Clock adjustment and status when a ruling is reviewed.
c. With less than one minute in either half and a replay review results in the on-field ruling being reversed, and the correct ruling would not have stopped the game clock, then the clock will be reset to the time the ball is declared dead by replay. The referee will subtract 10 seconds from the game clock and the game clock will start on the referee's signal. Either team may use a team timeout to avoid the runoff.
d. Clock adjustment at the end of any quarter. If at the end of any quarter the game clock expires, either during a down in which it should be stopped by rule through play when the ball becomes dead or following the down upon a request for an available team timeout, the replay official may restore time only under these conditions:

1. The replay official has indisputable video evidence that time should have remained on the game clock when the ball became dead or when the team timeout was granted;
2. In the second and fourth quarters only, the team in possession when the ball became dead would next put the ball in play from scrimmage (not the try);
3. In the fourth quarter only, either the score is tied or the team that will next snap the ball is behind by eight points or fewer; and
4. The replay official's video evidence includes the timeout signal by an official in the case where the game clock should have stopped for a requested team timeout.

2. This includes the result of a penalty enforcement that includes an automatic first down or loss of down.

1. This includes the result of a penalty enforcement that includes an automatic first down or loss of down.
2. The correction may be made at any time within that series of downs or before the ball is legally put in play after that series.
f. Any person who is not a player interfering with live-ball action occurring in the field of play (Rule 9-2-3).
g. An injured player at the initiation of the medical observer.

Understand the control of the contro

Reviewable Fouls

The following plays are reviewable and the replay official may create a foul when there is no call by the on-field officials:

a. Player making a forward pass or forward handoff when beyond the neutral zone or after a change of possession.

b. Player beyond the neutral zone when kicking the ball.

b. Player beyond the neutral zone when kicking the ball.
c. Blocking by Team B players before they are eligible to touch the ball on an onside kick.
d. The number of players on the field for either team during a live ball.
e. Illegal touching of a forward pass by an originally eligible receiver who has gone out of bounds.
f. Player who is out of bounds touching a free kick that had not been touched inbounds.
g. Forward pass that becomes illegal as a second pass after an on-field ruling of a backward pass is reversed.
h. A clear, obvious and egregious targeting foul.

THE PROCESS

Each SEC football stadium has a secured replay booth equipped with the HD Instant Replay system provided by DVSport. Three individuals work in the booth for the duration of the game: 1. Replay Official, 2. Communicator, 3. Technician. The Replay Official and the Communicator are selected and assigned by the Conference Office.

A live HD video feed is sent directly to the replay booth from the TV truck. The Technician watches the feed on an input monitor while recording it into the DVSport Replay System. The Technician also marks the beginning of each play while the Communicator marks all incoming replays.

Each play and subsequent replay then appears on a touch screen in front of the Replay Technician. As the Technician and the Communicator mark the incoming video, each view will appear as a small picture on the computer touch screen. At any time, the Replay Technician can touch the thumbnail and immediately send that play or replay to the Replay Official.

With the Communicator's assistance, the Replay Official can quickly jump between replays while playing back the video. All replay video navigation is done via a jog shuttle remote controlled by the Replay Official. All video is viewed on an HD monitor that sits in front of the Replay Official. The touch screen is only used to select the replays and to log specific play data in the event a call is overturned.

While all plays are reviewed between the whistle and the beginning of the next play, the Replay Official can stop play on the field by using a pager system. Seven of the eight on-field officials wear pagers. If play is stopped the Referee announces on the stadium PA microphone that play has been stopped so the previous play can be reviewed. The Referee then proceeds to the sideline headset, which provides direct communication to the Replay Official in the booth. Once the play has been reviewed, the Replay Official notifies the Referee, who then announces the decision on the stadium PA system.

RECENT ADDITIONS

*For the 2016 season, the SEC will utilize the new experimental rule that allows personnel in a separate secure location identified by the conference to assist the Instant Replay Official at the stadium in making decisions. The SEC will locate 3 Instant Replay Officials in the SEC Video Center each week to collaborate with the onsite Replay Official during any replay stoppage. The 3 Replay Officials in the Video Center will have real time video and communications with the Replay Official in the stadium to aid in this collaboration. The goal of this process will be consistency in decision making and to help avoid incorrect out-

- * Monitors may be used to view a live telecast or webcast in the football coaching booth. The home team is responsible for assuring identical television capability in the coaches' booths of both teams. This capability may not include replay equipment or recorders.
- * If at the end of any quarter the game clock expires, either during a down in which it should be stopped by rule through play when the ball becomes dead or following the down upon a request for an available team timeout, the replay official may restore time only under these conditions:

 1. The replay official has indisputable video evidence that time should have remained on the game clock when the ball became dead or when the team timeout was granted;
 2. The team in possession when the ball became dead would next put the ball in play from scrimmage;
 3. In the fourth quarter only, either the score is tied or the team that will next snap the ball is behind by eight points or fewer; and
 4. The replay official's video evidence includes the timeout signal by an official in the case where the game clock should have stopped for a requested team timeout.

Each SEC member institution uses the new multi-view HD Replay System developed by DVSport. The replay systems are maintained by the home institution with technical support from DVSport.

SEC vs. NON-CONFERENCE TEAMS

2021 SEC NON-CONFERENCE RECORD [48-8]

(Includes Bowl Games)

	2021	2021		
Conference	App.	W-L	Pct.	Since 1995*
American	4	3-1	-	42-36 (.538) #
Atlantic Coast	10	7-3	-	133-89 (.599)
Big Ten	1	0-1	-	62-42 (.596)
Big 12	1	1-0	-	58-41-1 (.585)
Conference USA	6	6-0	-	166-29 (.851)
Mid-American	5	5-0	-	78-6 (.929)
Mountain West	2	2-0	-	29-11 (.725)
Pac-12	3	1-2	-	25-19 (.568)
Sun Belt	6	6-0	-	177-12 (.937)
Western Athletic	0	0-0	-	50-7 (.877)
FBS Independent	4	4-0	-	69-21 (.767)
Non-FBS	14	13-1	-	211-5 (.977)

^{*-}using alignment during year played.

SEC NON-CONFERENCE RECORD (Since 1992)

		Regular Seaso	n	
<u>Year</u>	App.	W-L	Pct.	Bowls
1992	36	27-9	.750	5-1
1993	36	28-7-1	.792	2-2
1994	36	27-8-1	.764	3-2
1995	36	29-7	.806	2-4
1996	36	27-9	.750	5-0
1997	36	32-4	.889	5-1
1998	36	27-9	.750	4-4
1999	36	28-8	.778	4-4
2000	36	27-9	.750	4-5
2001	36	29-7	.806	5-3
2002	49	37-12	.755	3-4
2003	46	31-15	.674	5-2
2004	36	25-11	.694	3-3
2005	36	27-9	.750	3-3
2006	48	41-7	.854	6-3
2007	48	40-8	.825	7-2
2008	48	37-11	.771	6-2
2009	48	42-6	.875	6-4
2010	48	41-7	.854	5-5
2011	48	42-6	.875	5-2
2012	56	48-8	.857	6-3
2013	56	47-9	.839	7-3
2014	55	48-7	.863	7-5
2015	55	45-10	.815	9-2
2016	54	42-12	.778	6-7
2017	55	45-10	.818	5-6
2018	56	50-6	.893	6-6
2019	56	42-14	.750	8-2
2020	-	conference-only sc		7-2
2021	56	48-8	.857	
TOTALS	1314	1,058-253-2	.806	141-95 (.597)
TOTAL w/ BOWLS	1587	1,226-359-2	.773	

Non-Conference Records (Does not include bowl games)

		SINCE	1933						SINCE 20	000	
School	Games	Won	Lost	Tied	Pct.	Games	Won	Lost	Tied	Pct.	Current Streak
Alabama	347	280	61	6	.816	80	69	11	0	.863	W48
Arkansas	104	82	22	0	.788	80	67	13	0	.838	W4
Auburn	350	266	76	8	.771	80	67	13	0	.838	W1
Florida	373	257	107	9	.701	78	62	16	0	.792	W12
Georgia	401	298	89	14	.761	80	72	8	0	.899	W16
Kentucky	360	249	102	9	.704	80	62	18	0	.772	W12
LSU	380	288	81	11	.772	78	73	5	0	.936	W3
Ole Miss	367	270	90	8	.747	80	61	19	0	.763	W5
Mississippi State	342	249	85	8	.740	80	59	21	0	.738	W1
Missouri	36	29	7	0	.806	36	29	7	0	.806	W1
South Carolina	104	75	29	0	.721	80	62	18	0	.785	L1
Tennessee	383	302	72	9	.800	80	65	15	0	.813	W2
Texas A&M	36	33	3	0	.917	36	33	3	0	.917	W6
Vanderbilt	343	209	125	9	.622	80	51	29	0	.638	W1
TOTALS	3926	2887	949	91	.747	1028	832	196	0	.809	

^{# -} formerly BIG EAST.

STATE OF THE SEC

Record Last Five Years (2017-Current)

SECCG SEC **National AP** App. W-L Pct. **Bowls** Champ Champ Top 25 63-5 .926 Alabama 5 3 .848 Georgia 56-10 5 4 1 45-18 LSU .714 1 1 1 3 41-20 Texas A&M .672 5 0 0 0 2 39-22 Florida .639 5 1 0 0 3 39-23 .629 0 Kentucky 0 0 39-24 Auburn .619 0 2 Mississippi State 34-28 .548 0 0 Missouri 32-28 .533 Ole Miss 30-28 .517 2 0 South Carolina 28-32 .467 4 0 0 0 0 27-32 .458 3 0 0 0 0 Tennessee 19-39 .328 0 0 0 Arkansas 2 0 Vanderbilt 16-42 .276 2 0 0 0

Record Last 10 Years (2012-Current)

				SECCG	SEC	National	AP
	W-L	Pct.	Bowls	Арр	Champ	Champ	Top 25
Alabama	127-12	.914	10	7	6	4	9
Georgia	104-28	.788	10	5	1	0	6
LSU	90-36	.714	10	1	1	1	7
Texas A&M	85-41	.675	10	0	0	0	4
Florida	80-45	.640	8	3	0	0	6
Auburn	77-51	.602	9	3	2	0	5
Mississippi State	74-53	.583	10	0	0	0	2
Ole Miss	72-53	.566	6	0	0	0	2
Missouri	69-55	.556	6	2	0	0	2
South Carolina	66-58	.532	8	0	0	0	2
Tennessee	62-60	.508	6	0	0	0	2
Kentucky	60-63	.488	6	0	0	0	1
Arkansas	48-73	.397	5	0	0	0	0
Vanderbilt	47-74	.388	4	0	0	0	2

SHUTOUTS IN THE SEC SINCE 1992

Which defenses in the SEC have posted the most shutouts since 1992:

Team	Total	Last
Alabama	35	10/31/20 vs. Mississippi State (41-0)
Tennessee	21	9/18/21 vs. Tennessee Tech (56-0)
Georgia	20	11/27/21 vs. Georgia Tech (45-0)
LSU	20	9/8/18 vs. Southeastern Louisiana (31-0)
Auburn	18	9/11/21 vs. Alabama State (62-0)
Florida	16	10/9/21 vs. Vanderbilt (42-0)
Ole Miss	13	11/8/14 vs. Presbyterian (48-0)
Missouri	12	11/28/20 vs. Vanderbilt (41-0)
Texas A&M	12	9/18/21 vs. New Mexico (34-0)
Mississippi State	10	9/2/17 vs. Charleston Southern (49-0)
Arkansas	9	10/20/17 vs. Tulsa (23-0)
South Carolina	8	9/4/21 vs. Eastern Illinois (46-0)
Kentucky	5	9/5/09 vs. Miami, Ohio (42-0)
Vanderbilt	5	11/23/19 vs. ETSU (38-0)

CURRENT CONSECUTIVE GAMES WITHOUT BEING SHUTOUT

Southeastern Conference	<u>Gms</u>	<u>Last Time Shutout</u>
1. *Florida	422	Oct. 29, 1988 (lost to Auburn, 16-0)
2. Georgia	338	Sept. 30, 1995 (lost to Alabama, 31-0)
3. Alabama	279	Nov. 18, 2000 (lost to Auburn, 9-0)
4. Auburn	114	Nov. 24, 2012 (lost to Alabama, 49-0)
5. Texas A&M	90	Oct. 18, 2014 (lost to Alabama, 59-0)
6. Ole Miss	84	Nov. 22, 2014 (lost to Arkansas, 30-0)
7. Tennessee	53	Sept. 30, 2017 (lost to Georgia, 41-0)
8. LSU	40	Nov. 3, 2018 (lost to Alabama, 29-0)
9. Kentucky	29	Oct. 19, 2019 (lost to Georgia, 21-0)
10. Missouri	25	Nov. 9, 2019 (lost to Georgia, 27-0)
11. Mississippi State	18	Oct. 31, 2020 (lost to Alabama, 41-0)
12. Arkansas	7	Oct. 2, 2021 (lost to Georgia, 37-0)
13. Vanderbilt	6	Oct. 9, 2021 (lost to Florida, 42-0)
14. South Carolina	-	Nov. 27, 2021 (lost to Clemson 30-0)

^{* -} Longest streak in NCAA FBS history.

SEC STATISTICAL TRENDS

Below are some statistical trends in the SEC since 2000 through the 2020 season (Averages per Game Only):

<u>Category</u>	2000	2001	2002	2003	2004	2005	2006	2007	2008	2009	2010	2011	2012	2013	2014	2015	2016	2017	2018	2019	2020
Scoring Offense	26.4	27.7	25.6	27.3	25.0	24.1	25.4	30.3	25.6	28.4	31.0	27.3	30.4	31.7	31.5	28.4	29.8	29.8	32.2	30.0	29.4
Total Offense	364.8	399.2	360.4	376.9	368.9	348.3	351.6	385.9	342.9	378.6	400.2	355.0	402.4	432.5	417.7	399.6	422.2	400.2	425.1	410.6	415.3
Rushing Offense	140.9	154.1	163.9	157.8	166.6	141.4	140.5	168.4	147.1	175.8	175.2	161.1	168.4	197.0	189.0	177.1	198.3	181.6	186.3	177.3	152.8
Passing Offense	223.9	245.1	196.5	219.1	202.3	206.9	211.1	217.5	195.8	202.8	225.0	193.9	234.0	235.5	228.7	222.4	224.0	218.6	238.8	233.3	262.6
Percent Run	38.6%	38.6%	45.5%	41.9%	45.2%	40.6%	39.9%	43.6%	42.9%	46.4%	43.8%	45.4%	41.8%	45.5%	45.2%	44.3%	47.0%	45.4%	43.8%	43.2%	36.8%
Percent Pass	61.4%	61.4%	54.5%	58.1%	54.8&	59.4%	60.1%	56.8%	57.1%	53.6%	56.2%	54.6%	58.2%	54.5%	54.8%	55.7%	53.0%	54.6%	56.2%	56.8%	63.2%
Scoring Defense	22.2	23.7	21.2	22.5	21.2	20.7	19.4	23.8	20.5	20.8	23.7	20.7	23.0	24.8	23.4	21.9	24.8	25.1	23.5	22.7	29.3
Total Defense	337.1	372.5	329.2	346.6	336.9	327.6	315.0	352.9	309.4	328.7	350.3	320.7	361.3	379.8	370.3	358.1	393.1	366.3	365.3	354.8	413.1
Rushing Defense	128.8	140.7	143.1	137.7	149.5	131.7	128.4	147.4	122.3	140.7	141.2	143.8	140.2	161.0	157.7	151.0	174.8	162.9	148.1	141.3	152.8
Passing Defense	208.3	231.8	186.1	208.9	187.4	195.9	186.6	205.5	187.1	188.0	209.1	176.9	221.2	218.7	212.6	207.1	218.4	203.5	217.2	213.5	260.3
Percent Run	38.2%	37.8%	43.5%	39.7%	44.4%	40.2%	40.8%	41.8%	39.5%	42.8%	40.3%	44.8%	38.7%	42.4%	42.6%	42.3%	44.5%	44.5%	40.5%	39.8%	37.0%
Percent Pass	61.8%	62.2%	56.5%	60.3%	55.6%	58.8%	59.2%	58.2%	60.5%	57.2%	59.7%	55.2%	61.3%	57.6%	57.4%	57.8%	55.5%	55.6%	59.5%	60.2%	63.0%

Touchdowns Scored 1. 57 - Tim Tebow, Florida2006-09		
	Career Statistical Leaders 1.528 - David Greene, Georgia	8. 472 - Kem Coleman, Ole Miss1974-77
	4. 11,213 - Chris Leak, Florida2003-06	9. 470 - Marty Moore, Kentucky
·		10. 467 - Scot Brantley, Florida
57 - Najee Harris, Alabama2017-20 3. 53 - Kevin Faulk, LSU1995-98	5. 11,201 - Peyton Manning, Tennessee1994-97 6. 11,153 - Eric Zeier, Georgia1991-94	467 - Ben Zambiasi, Georgia1974-77
4. 52 - Herschel Walker, Georgia1980-82	7. 10,875 - Danny Wuerffel, Florida1991-94	467 - Ray Costict, Mississippi State1973-76
		407 - Kdy COSLICL, MISSISSIPPI STATE1973-70
5. 50 - Dalton Hilliard, LSU	8. 10,354 - Jared Lorenzen, Kentucky2000-03	Interceptions
6. 50 - Shaun Alexander, Alabama	9. 10,119 - Eli Manning, Ole Miss2000-03	Interceptions
7. 48 - Nick Chubb, Georgia2014-17	10. 9,707 - Casey Clausen, Tennessee2000-03	1. 20 - Bobby Wilson, Ole Miss (379 yards)1946-49
48 - Benny Snell, Kentucky2016-18		20 - Chris Williams, LSU (91 yards)1977-80
9. 46 - Carnell Williams, Auburn2001-04	Passing Touchdowns	3. 19 - Glenn Cannon, Ole Miss (180 yards)1967-69
46 - Anthony Dixon, Mississippi State2006-09	1. 121- Aaron Murray, Georgia2010-13	19 - Antonio Langham, Alabama (229 yards)1990-93
46 - Mark Ingram, Alabama2008-10	2. 114 - Danny Wuerffel, Florida1993-96	5. 18 - Buddy McClinton, Auburn (251 yards)1967-69
46 - Nick Fitzgerald, Mississippi State2015-18	3. 99 - Drew Lock, Missouri2015-18	18 - Tim Priest, Tennessee (305 yards)1968-70
	4. 89 - Peyton Manning, Tennessee1994-97	7. 16 - Johnthan Banks, Mississippi State (318 yards) .2009-12
Total Offensive Yards	5. 88 - Chris Leak, Florida2003-06	16 - Bacarri Rambo, Georgia (293 yards)2009-12
1. 13,562 - Aaron Murray, Georgia2010-13	88 - Tim Tebow, Florida2006-09	16 - Harry Gilmer, Alabama (234 yards)1944-47
2. 12,630 - Drew Lock, Missouri2015-18	7. 85 - Tua Tagovailoa, Alabama2017-19	16 - Jake Scott, Georgia (315 yards)1967-68
3. 12,232 - Tim Tebow, Florida2006-09	8. 81 - Eli Manning, Ole Miss2000-03	16 - Mike Jones, Tennessee (305 yards)1967-69
4. 11,897 - Dak Prescott, Mississippi State2012-15	9. 79 - Andre' Woodson, Kentucky2004-07	16 - Harry Harrison, Ole Miss (242 yards)1971-73
5. 11,380 - Chris Leak, Florida2003-06	10. 78 - Jared Lorenzen, Kentucky2000-03	16 - Jeremiah Castille, Alabama (186 yards)1979-82
6. 11,270 - David Greene, Georgia2001-04	78 - Jake Fromm, Georgia2017-19	16 - John Mangum, Alabama (95 yards)1986-89
7. 11,269- Kellen Mond, Texas A&M2017-20	_	16 - Walter Harris, Mississippi State (162 yards)1992-95
8. 11,020 - Peyton Manning, Tennessee1994-97	Receptions	16 - Senguez Golson, Ole Miss (232 yards)2011-15
9. 10,841 - Eric Zeier, Georgia1991-94	1. 262- Jordan Matthews, Vanderbilt (3,759 yards)2010-13	16 - Dominick Sanders, Georgia (381 yards)2014-17
10. 10,637 - Jared Lorenzen, Kentucky2000-03	2. 236 - Earl Bennett, Vanderbilt (2,852 yards)2005-07	, , , , , , , , , , , , , , , , , , ,
,,,,,,	3. 235 - DeVonta Smith, Alabama (3,965 yards)2017-20	Points Scored
Rushing Yards Gained	T4. 234 - Christian Kirk, Texas A&M (2,856 yards)2015-17	1. 480 - Daniel Carlson, Auburn (198 PATs, 92 FGs, 1TD, 53 games) 2014-17
1. 5,259 - Herschel Walker, Georgia1980-82	T4. 234- Bryan Edwards, South Carolina (3,045 yards)2016-19	2. 440 - Rodrigo Blankenship, Georgia (220 PAT, 80 FGs, 55 games)2016-19
2. 4,769 - Nick Chubb, Georgia2014-17	6. 228 - Amari Cooper, Alabama (3,463 yards)2012-15	3. 412 - Blair Walsh, Georgia (184 PATs, 76 FGs, 53 games)2008-11
3. 4,590 - Darren McFadden, Arkansas2005-07	7. 224 - Calvin Ridley, Alabama (2,781 yards)2015-17	4. 409 - Billy Bennett, Georgia (148 PAT, 87 FGs, 50 games)2000-03
4. 4,557 - Kevin Faulk, LSU	8. 208 - Craig Yeast, Kentucky (2,899 yards)1995-98	5. 407 – Marshall Morgan, Georgia (215 PATs, 64 FGs, 51 games) 2012-15
5. 4,303 - Bo Jackson, Auburn	9. 207 - Kenny McKinley, South Carolina (2,781 yards) 2005-09	6. 385 - Leigh Tiffin, Alabama (136 PATs, 83 FGs, 46 games)
		7. 371 - Jeff Hall, Tennessee (188 PAT, 61 FGs, 46 games)1995-98
6. 4,178 - Ralph Webb, Vanderbilt	10. 204 - Terrence Edwards, Georgia (3,093 yards)1999-2002	
7. 4,163 - Errict Rhett, Florida	Desention Vendone	8. 369 - Colt David, LSU (201 PATs, 54 FGs, 1TD, 52 games)2005-09
8. 4,050 - Dalton Hilliard, LSU1982-85	Reception Yardage	9. 368 - Jeff Chandler, Florida (67 FGs, 167 PATs, 46 games) 1997-2001
9. 4,035 - Charles Alexander, LSU	1. 3,965 - DeVonta Smith, Alabama2017-20	10. 363 - Wes Byrum, Auburn (183 PATs, 60 FGs, 51 games) 2007-10
10. 3,994 - Anthony Dixon, Mississippi State2006-09	2. 3,759- Jordan Matthews, Vanderbilt2010-13	B :
n 1: + 11	3. 3,463 - Amari Cooper, Alabama2012-15	Points Scored by Kicking
Rushing Touchdowns	4. 3,093 - Terrence Edwards, Georgia1999-2002	1. 474 - Daniel Carlson, Auburn (198 PATs, 92 FGs, 53 games)2014-17
1. 55 - Tim Tebow, Florida2006-09	5. 3,045 - Bryan Edwards, South Carolina2016-19	2. 440 - Rodrigo Blankenship, Georgia (220 PAT, 80 FGs, 55 games)2016-19
2. 49 - Herschel Walker, Georgia	6. 3,042 - Alshon Jeffery, South Carolina2009-11	3. 412 - Blair Walsh, Georgia (184 PATs, 76 FGs, 53 games)
3. 48 - Benny Snell, Kentucky2014-18	7. 3,001 - Josh Reed, LSU1999-2001	4. 409 - Billy Bennett, Georgia (148 PAT, 87 FGs, 50 games) 2000-03
4 46 1/ 1 5 11 160	8. 2,984 - A.J. Brown, Ole Miss2016-18	5. 407 – Marshall Morgan, Georgia (215 PATs, 64 FGs, 51 games) 2012-15
4. 46 - Kevin Faulk, LSU1995-98	9. 2,964 - Boo Mitchell, Vanderbilt1985-88	1 (305 Lainh Tiffin Alahaman (120 DATa 02 FCa 40 manas) 2000 00
46 - Nick Fitzgerald, Mississippi State2014-18		6. 385 - Leigh Tiffin, Alabama (136 PATs, 83 FGs, 46 games) 2006-09
46 - Nick Fitzgerald, Mississippi State2014-18 6. 45 - Carnell Williams, Auburn2001-04	10. 2,934 - Jarius Wright, Arkansas2008-11	7. 371 - Jeff Hall, Tennessee (188 PAT, 61 FGs, 46 games)
46 - Nick Fitzgerald, Mississisppi State 2014-18 6. 45 - Carnell Williams, Auburn 2001-04 7. 44 - Dalton Hilliard, LSU 1982-85		7. 371 - Jeff Hall, Tennessee (188 PAT, 61 FGs, 46 games)1995-98 8. 368 - Jeff Chandler, Florida (67 FGs, 167 PATs, 46 games)1997-2001
46 - Nick Fitzgerald, Mississippi State 2014-18 6. 45 - Carnell Williams, Auburn 2001-04 7. 44 - Dalton Hilliard, LSU 1982-85 44 - Nick Chubb, Georgia 2014-17	Receiving Touchdowns	 371 - Jeff Hall, Tennessee (188 PAT, 61 FGs, 46 games)1995-98 368 - Jeff Chandler, Florida (67 FGs, 167 PATs, 46 games)1997-2001 363 - Colt David, LSU (201 PATs, 54 FGs, 52 games)2005-09
46 - Nick Fitzgerald, Mississippi State 2014-18 6. 45 - Carnell Williams, Auburn 2001-04 7. 44 - Dalton Hilliard, LSU 1982-85 44 - Nick Chubb, Georgia 2014-17 9. 43 - Bo Jackson, Auburn 1982-85		7. 371 - Jeff Hall, Tennessee (188 PAT, 61 FGs, 46 games)1995-98 8. 368 - Jeff Chandler, Florida (67 FGs, 167 PATs, 46 games)1997-2001
46 - Nick Fitzgerald, Mississippi State 2014-18 6. 45 - Carnell Williams, Auburn 2001-04 7. 44 - Dalton Hilliard, LSU 1982-85 44 - Nick Chubb, Georgia 2014-17	Receiving Touchdowns	 371 - Jeff Hall, Tennessee (188 PAT, 61 FGs, 46 games)1995-98 368 - Jeff Chandler, Florida (67 FGs, 167 PATs, 46 games)1997-2001 363 - Colt David, LSU (201 PATs, 54 FGs, 52 games)2005-09
46 - Nick Fitzgerald, Mississippi State 2014-18 6. 45 - Carnell Williams, Auburn 2001-04 7. 44 - Dalton Hilliard, LSU 1982-85 44 - Nick Chubb, Georgia 2014-17 9. 43 - Bo Jackson, Auburn 1982-85	Receiving Touchdowns 1. 46 - DeVonta Smith, Alabama (54 games)2017-20	 371 - Jeff Hall, Tennessee (188 PAT, 61 FGs, 46 games)1995-98 368 - Jeff Chandler, Florida (67 FGs, 167 PATs, 46 games)1997-2001 363 - Colt David, LSU (201 PATs, 54 FGs, 52 games)2005-09
46 - Nick Fitzgerald, Mississippi State 2014-18 6. 45 - Carnell Williams, Auburn 2001-04 7. 44 - Dalton Hilliard, LSU 1982-85 44 - Nick Chubb, Georgia 2014-17 9. 43 - Bo Jackson, Auburn 1982-85 10. 42 - Anthony Dixon, Mississippi State 2006-09	Receiving Touchdowns 1. 46 - DeVonta Smith, Alabama (54 games)2017-20 T2. 31 - Chris Doering, Florida (40 games)1992-95	7. 371 - Jeff Hall, Tennessee (188 PAT, 61 FGs, 46 games)
46 - Nick Fitzgerald, Mississippi State 2014-18 6. 45 - Carnell Williams, Auburn 2001-04 7. 44 - Dalton Hilliard, LSU 1982-85 44 - Nick Chubb, Georgia 2014-17 9. 43 - Bo Jackson, Auburn 1982-85 10. 42 - Anthony Dixon, Mississippi State 2006-09 42 - Derrick Henry, Alabama 2013-15	Receiving Touchdowns 1. 46 - DeVonta Smith, Alabama (54 games)	7. 371 - Jeff Hall, Tennessee (188 PAT, 61 FGs, 46 games)
46 - Nick Fitzgerald, Mississippi State 2014-18 6. 45 - Carnell Williams, Auburn 2001-04 7. 44 - Dalton Hilliard, LSU 1982-85 44 - Nick Chubb, Georgia 2014-17 9. 43 - Bo Jackson, Auburn 1982-85 10. 42 - Anthony Dixon, Mississippi State 2006-09 42 - Derrick Henry, Alabama 2013-15	Receiving Touchdowns 1. 46 - DeVonta Smith, Alabama (54 games)	7. 371 - Jeff Hall, Tennessee (188 PAT, 61 FGs, 46 games)
46 - Nick Fitzgerald, Mississippi State	Receiving Touchdowns 1. 46 - DeVonta Smith, Alabama (54 games)	7. 371 - Jeff Hall, Tennessee (188 PAT, 61 FGs, 46 games)
46 - Nick Fitzgerald, Mississippi State	Receiving Touchdowns 1. 46 - DeVonta Smith, Alabama (54 games)	7. 371 - Jeff Hall, Tennessee (188 PAT, 61 FGs, 46 games)
46 - Nick Fitzgerald, Mississippi State	Receiving Touchdowns 1. 46 - DeVonta Smith, Alabama (54 games)	7. 371 - Jeff Hall, Tennessee (188 PAT, 61 FGs, 46 games)
46 - Nick Fitzgerald, Mississippi State	Receiving Touchdowns 1. 46 - DeVonta Smith, Alabama (54 games)	7. 371 - Jeff Hall, Tennessee (188 PAT, 61 FGs, 46 games)
46 - Nick Fitzgerald, Mississippi State	Receiving Touchdowns 1. 46 - DeVonta Smith, Alabama (54 games)	7. 371 - Jeff Hall, Tennessee (188 PAT, 61 FGs, 46 games)
46 - Nick Fitzgerald, Mississippi State	Receiving Touchdowns 1. 46 - DeVonta Smith, Alabama (54 games)	7. 371 - Jeff Hall, Tennessee (188 PAT, 61 FGs, 46 games)
46 - Nick Fitzgerald, Mississippi State	Receiving Touchdowns 1. 46 - DeVonta Smith, Alabama (54 games)	7. 371 - Jeff Hall, Tennessee (188 PAT, 61 FGs, 46 games)
46 - Nick Fitzgerald, Mississippi State	Receiving Touchdowns 1. 46 - DeVonta Smith, Alabama (54 games)	7. 371 - Jeff Hall, Tennessee (188 PAT, 61 FGs, 46 games)
46 - Nick Fitzgerald, Mississippi State	Receiving Touchdowns 1. 46 - DeVonta Smith, Alabama (54 games)	7. 371 - Jeff Hall, Tennessee (188 PAT, 61 FGs, 46 games)
46 - Nick Fitzgerald, Mississippi State	Receiving Touchdowns 1. 46 - DeVonta Smith, Alabama (54 games)	7. 371 - Jeff Hall, Tennessee (188 PAT, 61 FGs, 46 games)
46 - Nick Fitzgerald, Mississippi State	Receiving Touchdowns 1. 46 - DeVonta Smith, Alabama (54 games)	7. 371 - Jeff Hall, Tennessee (188 PAT, 61 FGs, 46 games)
46 - Nick Fitzgerald, Mississippi State	Receiving Touchdowns 1. 46 - DeVonta Smith, Alabama (54 games)	7. 371 - Jeff Hall, Tennessee (188 PAT, 61 FGs, 46 games)
46 - Nick Fitzgerald, Mississippi State	Receiving Touchdowns 1. 46 - DeVonta Smith, Alabama (54 games)	7. 371 - Jeff Hall, Tennessee (188 PAT, 61 FGs, 46 games)
46 - Nick Fitzgerald, Mississippi State	Receiving Touchdowns 1. 46 - DeVonta Smith, Alabama (54 games)	7. 371 - Jeff Hall, Tennessee (188 PAT, 61 FGs, 46 games)

SEC ALL-AMERICANS (First Team Only)

American Football Coaches Association								
Pos.	Name	School	Ht.	Wt.	CI.	Hometown		
OL	Evan Neal	Alabama	6-7	350	Jr.	Okeechobee, Fla.		
OL	Darian Kinnard	Kentucky	6-5	345	Jr.	Knoxville, Tenn.		
DL	Jordan Davis	Georgia	6-6	340	Sr.	Charlotte, N.C.		
LB	Will Anderson	Alabama	6-4	243	So.	Hampton, Ga.		
LB	Nakobe Dean	Georgia	6-0	225	Jr.	Horn Lake, Miss.		
		Ü				,		
	iated Press							
Pos.	Name	School	Ht.	Wt.	Cl.	Hometown		
QB	Bryce Young	Alabama	6-0	194	So.	Pasadena, Calif.		
OL	Darian Kinnard	Kentucky	6-5	345	Jr.	Knoxville, Tenn.		
OT	Kenyon Green	Texas A&M	6-4	325	Jr.	Humble, Texas		
WR	Jameson Williams	Alabama	6-2	189	Jr.	St. Louis, Mo.		
DL	Jordan Davis	Georgia	6-6	340	Sr.	Charlotte, N.C.		
DL	DeMarvin Leal	Texas A&M	6-4	290	Jr.	San Antonio, Texas		
LB	Will Anderson	Alabama	6-4	243	So.	Hampton, Ga.		
LB	Nakobe Dean	Georgia	6-0	225	Jr.	Horn Lake, Miss.		
CB	Roger McCreary	Auburn	6-0	190	Sr.	Mobile, Ala.		
	all Writers Associa			-	-			
Pos.	Name	School	Ht.	Wt.	Cl.	Hometown		
QB	Bryce Young	Alabama	6-0	194	So.	Pasadena, Calif.		
OL	Darian Kinnard	Kentucky		345	Jr.	Knoxville, Tenn.		
OL	Evan Neal	Alabama		350	Jr.	Okeechobee, Fla.		
DL	Jordan Davis	Georgia	6-6	340	Sr.	Charlotte, N.C.		
LB	Will Anderson	Alabama	6-4	243	So.	Hampton, Ga.		
LB	Nakobe Dean	Georgia	6-0	225	Jr.	Horn Lake, Miss.		
C								
•	ng News	Cohool	LI+	\A/+	CI	Hamataun		
Pos.	Name Pruse Voung	School Alabama	Ht. 6-0	Wt.	Cl.	Hometown Passadona Calif		
QB WR	Bryce Young Jameson Williams		6-2	194	So.	Pasadena, Calif.		
				189	Jr.	St. Louis, Mo.		
OL	Evan Neal	Alabama		350	Jr.	Okeechobee, Fla.		
OT	Kenyon Green	Texas A&M		325	Jr.	Humble, Texas		
OT	Charles Cross	Miss. St.	6-5	310	RSo.	Laurel, Miss.		
DL	Jordan Davis	Georgia	6-6	340	Sr.	Charlotte, N.C.		
DL	DeMarvin Leal	Texas A&M		290	Jr.	San Antonio, Texas		
LB	Will Anderson	Alabama		243	So.	Hampton, Ga.		
LB	Nakobe Dean	Georgia	6-0	225	Jr.	Horn Lake, Miss.		
S	Lewis Cine	Georgia	6-1	200	Jr.	Cedar Hill, Texas		
K	Harrison Mevis	Missouri	5-11	236	So.	Warsaw, Ind.		
Walter Camp								
Pos.	Name	School	Ht.	Wt.	Cl.	Hometown		
OL	Evan Neal	Alabama	6-7	350	Jr.	Okeechobee, Fla.		
OL	Darian Kinnard	Kentucky	6-5	345	Jr.	Knoxville, Tenn.		
DL	Jordan Davis	Georgia	6-6	340	Sr.	Charlotte, N.C.		
LB	Will Anderson	Alabama	6-4	243	So.	Hampton, Ga.		
LB	Nakobe Dean	Georgia	6-0	225	Jr.	Horn Lake, Miss.		
		J				,		
	Consensus							
Pos.	Name	School	Ht.	Wt.	Cl.	Hometown		
OL	Darian Kinnard	Kentucky		345	Jr.	Knoxville, Tenn.		
OL	Evan Neal	Alabama		350	Jr.	Okeechobee, Fla.		
OT	Kenyon Green	Texas A&M	6-4	325	Jr.	Humble, Texas		
QB	Bryce Young	Alabama	6-0	194	So.	Pasadena, Calif.		
DL	Jordan Davis	Georgia	6-6	340	Sr.	Charlotte, N.C.		
DL	DeMarvin Leal	Texas A&M	6-4	290	Jr.	San Antonio, Texas		
LB	Will Anderson	Alabama	6-4	243	So.	Hampton, Ga.		
LB	Nakobe Dean	Georgia	6-0	225	Jr.	Horn Lake, Miss.		

POSTSEASON NATIONAL AWARDS

AFCA Good Works Team Nakobe Dean, Georgia Mac Brown, Ole Miss Kenneth Horsey, Kentucky Elijah McAllister, Vanderbilt

Heisman Trophy Bryce Young, Alabama

Maxwell Award Bryce Young, Alabama

Davey O'Brien Award Bryce Young, Alabama

Outland Trophy Jordan Davis, Georgia

Chuck Bednarik Award Jordan Davis, Georgia

Bronko Nagurski Award Will Anderson, Alabama

Dick Butkus Award Nakobe Dean, Georgia

Burlsworth Trophy Grant Morgan, Arkansas

SEC FOOTBALL AWARDS

Offensive Player of the Year Bryce Young, Alabama

Defensive Player of the Year Will Anderson Jr., Alabama

Special Teams Players of the Year Jameson Williams, Alabama Velus Jones Jr., Tennessee

Freshman of the Year Brock Bowers, Georgia

Scholar-Athlete of the Year Tyler Badie, Missouri

Jacobs Blocking Trophy
Darian Kinnard, Kentucky

Coach of the Year Kirby Smart, Georgia

2021 All-SEC Coaches' Team

Offense

QB Bryce Young, Alabama

--,,--

Tyler Badie, Missouri Brian Robinson Jr., Alabama

Jameson Williams, Alabama Treylon Burks, Arkansas

Brock Bowers, Georgia

OL Darian Kinnard, Kentucky Evan Neal, Alabama Kenyon Green, Texas A&M Charles Cross, Mississippi State

C Luke Fortner, Kentucky

AP Velus Jones Jr., Tennessee

Defense

Jordan Davis, Georgia Sam Williams, Ole Miss DeMarvin Leal, Texas A&M Devonte Wyatt, Georgia

LB Will Anderson Jr., Alabama Nakobe Dean, Georgia Damone Clark, LSU

Roger McCreary, Auburn Jordan Battle, Alabama Jaylan Foster, South Carolina Montaric Brown, Arkansas

Special Teams

Harrison Mevis, Missouri

P Jake Camarda, Georgia

RS Velus Jones Jr., Tennessee

Second Team All-SEC

Offense

Matt Corral, Ole Miss

RB Chris Rodriguez Jr., Kentucky Isaiah Spiller, Texas A&M WR
John Metchie III, Alabama
Wan'Dale Robinson, Kentucky

TE Jalen Wydermyer, Texas A&M

Jamaree Salyer, Georgia Ed Ingram, LSU Cade Mays, Tennessee Justin Shaffer, Georgia

Michael Maietti, Missouri

AP
Jerrion Ealy, Ole Miss

Defense

Phidarian Mathis, Alabama Derick Hall, Auburn Josh Paschal, Kentucky Jalen Carter, Georgia

LB Henry To'oTo'o, Alabama Bumper Pool, Arkansas Zakoby McClain, Auburn

DB
Derion Kendrick, Georgia
Theo Jackson, Tennessee
Jalyn Armour-Davis, Alabama
Lewis Cine, Georgia*
Emmanuel Forbes, Mississippi
State*

Special Teams

PK Cade York, LSU

P Nik Constantinou, Texas A&M

RS Jameson Williams, Alabama

FRESHMAN ALL-SEC

Offense

QB Anthony Richardson, Florida

RB Jarquez Hunter, Auburn Raheim Sanders, Arkansas

Ladd McConkey, Georgia Malik Nabers, LSU

Brock Bowers, Georgia

OL Broderick Jones, Georgia Reuben Fatheree II, Texas A&M Eli Acker, Ole Miss Tyshawn Wannamaker, South Carolina

Bryce Foster, Texas A&M

AP Juju McDowell, South Carolina

Defense

DL Maason Smith, LSU Shemar Turner, Texas A&M Mekhi Wingo, Missouri Alex Huntley, South Carolina

LB Dallas Turner, Alabama Trevin Wallace, Kentucky Edgerrin Cooper, Texas A&M

Kelee Ringo, Georgia
Tyreek Chappell, Texas A&M
Kool-Aid McKinstry, Alabama
Tysheem Johnson, Ole Miss

Special Teams

PK Cam Little, Arkansas

Jeremy Crawshaw, Florida

RS Juju McDowell, South Carolina* JoJo Earle, Alabama*

(* - Tie)

ASSOCIATED PRESS ALL-SEC TEAM

*denotes unanimous selection

First team

Offense

QB Bryce Young, Alabama

RB Tyler Badie*, Missouri

RB Chris Rodriguez, Kentucky

OL Darian Kinnard, Kentucky

OL Charles Cross, Mississippi St.

OL Kenyon Green, Texas A&M

2021 SEC Football

SEC Bowl Games

2021 SEC Football					
OL Evan Neal, Alabama	WR John Metchie III, Alabama				
C Michael Maietti, Missouri	PK Cade York, LSU				
TE Brock Bowers, Georgia	Defense				
WR Jameson Williams	DE Derick Hall, Auburn				
WR Treylon Burks, Arkansas	DE Tyree Johnson, Texas A&M				
K Harrison Mevis, Missouri	DT Devonte Wyatt, Georgia				
AP Velus Jones, Tennessee	DT Neal Farrell Jr., LSU				
Defense	LB Channing Tindall, Georgia				
DE Sam Williams, Mississippi	LB Zakoby McClain, Auburn				
DE Josh Paschal, Kentucky	LB Bumper Pool, Arkansas				
DT DeMarvin Leal, Texas A&M	DB Derion Kendrick, Georgia				
DT Jordan Davis, Georgia	DB Cam Smith, South Carolina				
LB Will Anderson, Alabama	DB AJ Finley, Mississippi				
LB Nakobe Dean, Georgia	DB Antonio Johnson, Texas A&M				
LB Damone Clark, LSU	P Jake Camarda, Georgia				
DB Roger McCreary, Auburn	AP Jameson Williams, Alabama				
DB Lewis Cine, Georgia	Offensive Player of the Year Bryce Young, QB, Alabama				
DB Jaylan Foster, South Carolina	Defensive Player of the Year				
DB Jordan Battle, Alabama	Will Anderson, LB, Alabama				
P Nik Constantinou, Texas A&M	Coach of the Year				
Second team	Kirby Smart, Georgia Newcomer of the Year B rock Browers, TE, Georgia				
Offense					
QB Matt Corral, Mississippi					
RB Isaiah Spiller, Texas A&M					
RB Brian Robinson, Alabama					
OL Jamaree Salyer, Georgia					
OL Layden Robinson, Texas A&M					
OL Justin Shaffer, Georgia					
OL Cade Mays, Tennessee					
C Ricky Stromberg, Arkansas					
TE Jalen Wydermyer, Texas A&M					
WR Wan'Dale Robinson, Kentucky					

INDIVIDUAL HONORS

Devon Achane, Texas A&M

SEC Special Teams Player of the Week (Oct. 11)

Eli Acker, Ole Miss

SEC Coaches All-Freshman Team

Christopher Allen, Alabama

Preseason Media Days All-SEC Team (Third Team)
Preseason Coaches All-SEC Team (Third Team)

Adam Anderson, Georgia

Athlon Sports Preseason All-America (Fourth Team)

Will Anderson, Alabama

Walter Camp Preseason All-America (First Team) Athlon Sports Preseason All-America (First Team) Sporting News Preseason All-America (First Team) CBS Sports Preseason All-America (First Team) Associated Press Preseason All-America (First Team)

Preseason Media Days All-SEC Team (First Team)
Preseason Coaches All-SEC Team (First Team)
SEC Co-Defensive Player of the Week (Sept. 20)
SEC Co-Defensive Player of the Week (Oct. 4)
SEC Defensive Player of the Week (Oct. 18)
SEC Defensive Player of the Week (Nov. 8)
SEC Co-Defensive Player of the Week (Nov. 29)
First Team Coaches All-SEC
SEC Defensive Player of the Year
Bronko Nagurski Award winner

Jalyn Armour-Davis, Alabama

Second Team Coaches All-SEC

Tyler Badie, Missouri

SEC Co-Offensive Player of the Week (Nov. 1) Doak Walker Award finalist First Team Coaches All-SEC SEC Scholar-Athlete of the Year

Jordan Battle, Alabama

Athlon Sports Preseason All-America (Second Team)

CBS Sports Preseason All-America (Second Team) Preseason Media Days All-SEC Team (Second Team)

Preseason Coaches All-SEC Team (Second Team) First Team Coaches All-SEC

Connor Bazelak, Missouri

Preseason Coaches All-SEC Team (Third Team)

Stetson Bennett, Georgia

SEC Co-Offensive Player of the Week (Sept. 13)

Tank Bigsby, Auburn

CBS Sports Preseason All-America (Second Team) Preseason Media Days All-SEC Team (First Team) Preseason Media Days All-SEC Team (Second Team)

Preseason Coaches All-SEC Team (First Team)

Jahleel Billingsley, Alabama

Preseason Media Days All-SEC Team (Second

Team)

Preseason Coaches All-SEC Team (Second Team)

Kayshon Boutte, LSU

Athlon Sports Preseason All-America (Second Team)

Preseason Media Days All-SEC Team (Second Team)

Preseason Coaches All-SEC Team (Second Team)

Brock Bowers, Georgia

SEC Freshman of the Week (Sept. 27) SEC Freshman of the Week (Oct. 18) First Team Coaches All-SEC SEC Freshman of the Year SEC Coaches All-Freshman Team

Nick Brahms, Auburn

Preseason Media Days All-SEC Team (First Team) Preseason Coaches All-SEC Team (Second Team)

Nick Broeker, Ole Miss

Athlon Sports Preseason All-America (Third Team) Preseason Media Days All-SEC Team (Third Team) Preseason Coaches All-SEC Team (Third Team) SEC Co-Offensive Lineman of the Week (Oct. 11)

Paxton Brooks, Tennessee

Preseason Media Days All-SEC Team (Second Team)

Preseason Coaches All-SEC Team (Second Team)

Ben Brown, Ole Miss

Preseason Media Days All-SEC Team (Third Team)

Mac Brown, Ole Miss

Preseason Media Days All-SEC Team (Third Team)
Preseason Coaches All-SEC Team (Second Team)

Montaric Brown, Arkansas

First Team Coaches All-SEC

Joseph Bulovas, Kentucky

SEC Co-Special Teams Player of the Week (Sept. 13)

SEC Co-Special Teams Player of the Week (Oct. 4)

Treylon Burks, Arkansas

Athlon Sports Preseason All-America (Second Team)

Preseason Media Days All-SEC Team (First Team) Preseason Coaches All-SEC Team (First Team) SEC Co-Offensive Player of the Week (Sept. 27) SEC Offensive Player of the Week (Nov. 29) First Team Coaches All-SEC

Jermaine Burton, Georgia

Preseason Coaches All-SEC Team (Third Team)

Zach Calzada, Texas A&M

SEC Offensive Player of the Week (Oct. 11)

Jake Camarda, Georgia

Walter Camp Preseason All-America (Second Team)

Athlon Sports Preseason All-America (First Team) CBS Sports Preseason All-America (Second Team) Associated Press Preseason All-America (First Team)

Preseason Media Days All-SEC Team (First Team)
Preseason Coaches All-SEC Team (First Team)
First Team Coaches All-SEC

Chance Campbell, Ole Miss

SEC Defensive Player of the Week (Oct. 25)

Jalen Carter, Georgia

SEC Co-Defensive Lineman of the Week (Oct. 18)

Jalen Catalon, Arkansas

Athlon Sports Preseason All-America (Second Team)

Associated Press Preseason All-America (Second Team)

Preseason Media Days All-SEC Team (Second Team)

Preseason Coaches All-SEC Team (Second Team)

Anders Carlson, Auburn

Walter Camp Preseason All-America (Second Team)

Athlon Sports Preseason All-America (Second Team)

Associated Press Preseason All-America (Second Team)

Preseason Media Days All-SEC Team (Third Team)
Preseason Coaches All-SEC Team (Second Team)

Jalen Carter, Georgia

Second Team Coaches All-SEC

Zachary Carter, Florida

Preseason Media Days All-SEC Team (First Team) Preseason Coaches All-SEC Team (First Team) SEC Co-Defensive Lineman of the Week (Sept. 7)

Tyreek Chappell, Texas A&M

SEC Coaches All-Freshman Team

Lewis Cine, Georgia

Preseason Media Days All-SEC Team (Third Team) Preseason Coaches All-SEC Team (Third Team) Second Team Coaches All-SEC

Damone Clark, LSU

SEC Defensive Player of the Week (Sept. 27) Butkus Award Finalist SEC Co-Defensive Player of the Week (Nov. 29) First Team Coaches All-SEC

Ty Clary, Arkansas

Preseason Coaches All-SEC Team (Third Team)

Nik Constantinou, Texas A&M

SEC Special Teams Player of the Week (Sept. 20) Second Team Coaches All-SEC

Jacob Copeland, Florida

Preseason Media Days All-SEC Team (Third Team)
Preseason Coaches All-SEC Team (Third Team)

INDIVIDUAL HONORS

Edgerrin Cooper, Texas A&M

SEC Coaches All-Freshman Team

Yusuf Corker, Kentucky

Preseason Media Days All-SEC Team (Third Team) Preseason Coaches All-SEC Team (Third Team)

Matt Corral, Ole Miss

Preseason Media Days All-SEC Team (First Team) Preseason Coaches All-SEC Team (First Team) SEC Offensive Player of the Week (Sept. 20) SEC Co-Offensive Player of the Week (Oct. 18) Second Team Coaches All-SEC

Caden Costa, Ole Miss

SEC Co-Freshman of the Week (Sept. 7) SEC Freshman of the Week (Nov. 15)

Eli Cox, Kentucky

SEC Co-Offensive Lineman of the Week (Oct. 11)

Jeremy Crawshaw, Florida

SEC Coaches All-Freshman Team

Charles Cross, Mississippi State

Preseason Media Days All-SEC Team (Third Team) Preseason Coaches All-SEC Team (Second Team) SEC Offensive Lineman of the Week (Sept. 13) SEC Offensive Lineman of the Week (Oct. 25) First Team Coaches All-SEC

Myron Cunningham, Arkansas

Preseason Media Days All-SEC Team (Third Team) Preseason Coaches All-SEC Team (Third Team)

JT Daniels, Georgia

Preseason Media Days All-SEC Team (Second Team)

Preseason Coaches All-SEC Team (Second Team)

DJ Dale, Alabama

Preseason Media Days All-SEC Team (Third Team)

Jordan Davis, Georgia

Walter Camp Preseason All-America (Second Team)

Athlon Sports Preseason All-America (Second Team)

Sporting News Preseason All-America (Second Team)

CBS Sports Preseason All-America (Second Team)
Associated Press Preseason All-America (Second

Preseason Media Days All-SEC Team (First Team)
Preseason Coaches All-SEC Team (First Team)
SEC Co-Defensive Lineman of the Week (Sept. 7)
First Team Coaches All-SEC
Outland Trophy winner
Bednarik Award winner

Ty Davis-Price, LSU

SEC Co-Offensive Player of the Week (Oct. 18)

Nakobe Dean, Georgia

Preseason Media Days All-SEC Team (Third Team) Preseason Coaches All-SEC Team (Third Team) Butkus Award Finalist

First Team Coaches All-SEC Dick Butkus Award winner

Austin Deculus, Arkansas

Preseason Media Days All-SEC Team (Second Team)

Preseason Coaches All-SEC Team (Third Team)

Jerrion Ealy, Ole Miss

Athlon Sports Preseason All-America (First Team) CBS Sports Preseason All-America (First Team) Associated Press Preseason All-America (Second Team)

Preseason Media Days All-SEC Team (First Team)
Preseason Coaches All-SEC Team (First Team)
Second Team Coaches All-SEC

JoJo Earle, Alabama

SEC Coaches All-Freshman Team

Emil Ekiyor, Jr., Alabama

Athlon Sports Preseason All-America (Fourth Team)

Associated Press Preseason All-America (Second Team)

Preseason Media Days All-SEC Team (Second Team)

Preseason Coaches All-SEC Team (Second Team)

Kaiir Elam, Florida

Walter Camp Preseason All-America (Second Team)

CBS Sports Preseason All-America (Second Team) Associated Press Preseason All-America (Second Team)

Preseason Media Days All-SEC Team (First Team) Preseason Coaches All-SEC Team (First Team)

Martin Emerson, Mississippi State

Athlon Sports Preseason All-America (Fourth Team)

Kingsley Enagbare, South Carolina

Preseason Media Days All-SEC Team (First Team) Preseason Coaches All-SEC Team (First Team)

Reuben Fatheree II, Texas A&M

SEC Coaches All-Freshman Team

Emmanuel Forbes, Mississippi State

Second Team Coaches All-SEC

Luke Fortner, Kentucky

Preseason Media Days All-SEC Team (Third Team) Preseason Coaches All-SEC Team (Third Team) SEC Co-Offensive Lineman of the Week (Sept. 7) SEC Offensive Lineman of the Week (Sept. 27) First Team Coaches All-SEC

Bryce Foster, Texas A&M

SEC Coaches All-Freshman Team

Jaylan Foster, South Carolina

First Team Coaches All-SEC

Ali Gaye, LSU

Preseason Media Days All-SEC Team (Second Team)

Preseason Coaches All-SEC Team (Second Team)

Kenyon Green, Texas A&M

Walter Camp Preseason All-America (First Team) Athlon Sports Preseason All-America (First Team) Sporting News Preseason All-America (First Team) CBS Sports Preseason All-America (First Team) Associated Press Preseason All-America (First Team)

Preseason Media Days All-SEC Team (First Team) Preseason Coaches All-SEC Team (First Team) SEC Co-Offensive Lineman of the Week (Sept. 7) SEC Offensive Lineman of the Week (Oct. 18) SEC Offensive Lineman of the Week (Oct. 25) First Team Coaches All-SEC

Jovaughn Gwyn, South Carolina

SEC Co-Offensive Lineman of the Week (Nov. 22)

Derrick Hall, Auburn

Preseason Media Days All-SEC Team (Third Team) Second Team Coaches All-SEC

Brodarious Hamm, Auburn

Preseason Coaches All-SEC Team (Third Team)

Christian Harris, Alabama

Athlon Sports Preseason All-America (First Team) CBS Sports Preseason All-America (Second Team) Associated Press Preseason All-America (Second Team)

Preseason Media Days All-SEC Team (First Team)
Preseason Coaches All-SEC Team (First Team)

Kevin Harris, South Carolina

Athlon Sports Preseason All-America (Fourth Team)

Sporting News Preseason All-America (Second Team)

Preseason Media Days All-SEC Team (Second Team)

Preseason Coaches All-SEC Team (Second Team)

Hayden Henry, Arkansas

SEC Defensive Player of the Week (Sept. 13)

Hendon Hooker, Tennessee

SEC Offensive Player of the Week (Nov. 8)

Jarquez Hunter, Auburn

SEC Co-Freshman of the Week (Oct. 4) SEC Coaches All-Freshman Team

Alex Huntley, South Carolina

SEC Coaches All-Freshman Team

Ed Ingram, LSU

Preseason Media Days All-SEC Team (Second Team)

INDIVIDUAL HONORS

Preseason Coaches All-SEC Team (Second Team) Second Team Coaches All-SEC

Kearis Jackson, Georgia

Preseason Media Days All-SEC Team (Third Team) Preseason Coaches All-SEC Team (Third Team)

Theo Jackson, Tennessee

Second Team Coaches All-SEC

Jeremy James, Ole Miss

SEC Co-Offensive Lineman of the Week (Sept. 20)

Trajan Jeffcoat, Missouri

Preseason Media Days All-SEC Team (Second Team)

Preseason Coaches All-SEC Team (Second Team) SEC Defensive Lineman of the Week (Nov. 22)

Josh Jobe, Alabama

Walter Camp Preseason All-America (Second Team)

Athlon Sports Preseason All-America (Third Team) Sporting News Preseason All-America (Second Team)

CBS Sports Preseason All-America (Second Team) Preseason Media Days All-SEC Team (First Team) Preseason Coaches All-SEC Team (First Team)

Tyree Johnson, Texas A&M

SEC Co-Defensive Lineman of the Week (Oct. 11) SEC Co-Defensive Lineman of the Week (Oct. 25) SEC Defensive Lineman of the Week (Nov. 8)

Tysheem Johnson, Ole Miss

SEC Coaches All-Freshman Team

Broderick Jones, Georgia

SEC Coaches All-Freshman Team

Jacquez Jones, Kentucky

SEC Co-Defensive Player of the Week (Oct. 4)

Emory Jones, Florida

SEC Co-Offensive Player of the Week (Sept. 27)

Mike Jones, LSU

Sporting News Preseason All-America (Second Team)

Trai Jones, South Carolina

SEC Freshman of the Week (Nov. 22)

Velus Jones, Tennessee

SEC Co-Special Teams Player of the Week (Nov. 22)

First Team Coaches All-SEC SEC Co-Special Teams Player of the Year

Derion Kendrick, Georgia

Second Team Coaches All-SEC

Darrian Kinnard, Kentucky

Walter Camp Preseason All-America (First Team) Athlon Sports Preseason All-America (First Team) Sporting News Preseason All-America (First Team) CBS Sports Preseason All-America (First Team) Associated Press Preseason All-America (Second Team)

Preseason Media Days All-SEC Team (First Team)
Preseason Coaches All-SEC Team (First Team)
SEC Co-Offensive Lineman of the Week (Nov. 15)
SEC Offensive Lineman of the Week (Nov. 29)
First Team Coaches All-SEC
Jacobs Blocking Trophy

Kai Kroeger, South Carolina

SEC Special Teams Player of the Week (Oct. 18)

DeMarvin Leal, Texas A&M

Walter Camp Preseason All-America (First Team) Athlon Sports Preseason All-America (First Team) Sporting News Preseason All-America (First Team) CBS Sports Preseason All-America (First Team) Associated Press Preseason All-America (First Team)

Preseason Media Days All-SEC Team (First Team) Preseason Coaches All-SEC Team (Second Team) First Team Coaches All-SEC

Cam Little, Arkansas

SEC Freshman of the Week (Sept. 13)
SEC Freshman of the Week (Nov. 8)
SEC Special Teams Player of the Week (Nov. 15)
SEC Coaches All-Freshman Team

Michael Maietti, Missouri

Preseason Media Days All-SEC Team (Third Team) Preseason Coaches All-SEC Team (Third Team) Second Team Coaches All-SEC

Phidarian Mathis, Alabama

Preseason Media Days All-SEC Team (First Team) Preseason Coaches All-SEC Team (First Team) Second Team Coaches All-SEC

Cade Mays, Tennessee

Preseason Media Days All-SEC Team (First Team) Preseason Coaches All-SEC Team (First Team) SEC Offensive Lineman of the Week (Oct. 4) SEC Offensive Lineman of the Week (Nov. 8) Second Team Coaches All-SEC

Zakoby McClain, Auburn

Athlon Sports Preseason All-America (Third Team)
Preseason Media Days All-SEC Team (Second
Team)

Preseason Coaches All-SEC Team (Second Team) SEC C0-Defensive Player of the Week (Nov. 1) Second Team Coaches All-SEC

Ladd McConkey, Georgia

SEC Freshman of the Week (Oct. 11) SEC Coaches All-Freshman Team

Roger McCreary, Auburn

Preseason Media Days All-SEC Team (Third Team) Preseason Coaches All-SEC Team (Third Team) First Team Coaches All-SEC

Juju McDowell, South Carolina

SEC Coaches All-Freshman Team

Isaiah McGuire, Missouri

SEC Defensive Lineman of the Week (Nov. 15)

Grant McKinnis, Missouri

Preseason Coaches All-SEC Team (Third Team)

KoolAid McKonstry, Alabama

SEC Coaches All-Freshman Team

John Metchie III, Alabama

Athlon Sports Preseason All-America (Second Team)

CBS Sports Preseason All-America (Second Team) Associated Press Preseason All-America (Second Team)

Preseason Media Days All-SEC Team (First Team) Preseason Coaches All-SEC Team (First Team) Second Team Coaches All-SEC

Harrison Mevis, Missouri

SEC Special Teams Player of the Week (Nov. 1) SEC Co-Special Teams Player of the Week (Nov. 22)

First Team Coaches All-SEC

Ventrell Miller, Florida

Preseason Media Days All-SEC Team (Second Team)

Preseason Coaches All-SEC Team (Second Team)

Adonais Mitchell, Georgia

SEC Freshman of the Week (Sept. 20)

Smoke Monday, Auburn

Athlon Sports Preseason All-America (Third Team) Preseason Media Days All-SEC Team (Second Team)

Preseason Coaches All-SEC Team (Second Team)

Malachi Moore, Alabama

Preseason Media Days All-SEC Team (First Team) Preseason Coaches All-SEC Team (First Team)

Grant Morgan, Arkansas

Athlon Sports Preseason All-America (Second Team)

Preseason Media Days All-SEC Team (Second Team)

Preseason Coaches All-SEC Team (First Team)

Nick Muse, South Carolina

Preseason Media Days All-SEC Team (Third Team)
Preseason Coaches All-SEC Team (Third Team)

Malik Nabers, LSU

SEC Coaches All-Freshman Team

Evan Neal, Alabama

Walter Camp Preseason All-America (First Team) Athlon Sports Preseason All-America (First Team) Sporting News Preseason All-America (First Team) CBS Sports Preseason All-America (First Team)

INDIVIDUAL HONORS

Associated Press Preseason All-America (First Team)

Preseason Media Days All-SEC Team (First Team) Preseason Coaches All-SEC Team (First Team) First Team Coaches All-SEC

Bo Nix, Auburn

Preseason Media Days All-SEC Team (Third Team) Preseason Coaches All-SEC Team (Third Team) SEC Co-Offensive Player of the Week (Oct. 4)

BJ Ojulari, LSU

SEC Defensive Lineman of the Week (Sept. 20)

Leon O'Neal, Jr., Texas A&M

Preseason Coaches All-SEC Team (Third Team)

Octavious Oxendine, Kentucky

SEC Co-Defensive Lineman of the Week (Oct. 11)

Owen Pappoe, Auburn

Preseason Media Days All-SEC Team (Third Team)
Preseason Coaches All-SEC Team (Third Team)

Josh Paschal, Kentucky

Preseason Media Days All-SEC Team (Second Team)

Preseason Coaches All-SEC Team (Second Team) SEC Co-Special Teams Player of the Week (Oct. 4) Second Team Coaches All-SEC

George Pickens, Georgia

Walter Camp Preseason All-America (Second Team)

Preseason Media Days All-SEC Team (Second Team)

Preseason Coaches All-SEC Team (Second Team) Preseason Coaches All-SEC Team (Third Team)

Jayden Peevy, Texas A&M

Preseason Media Days All-SEC Team (Third Team) Preseason Coaches All-SEC Team (Third Team) SEC Defensive Lineman of the Week (Sept. 13)

Bumper Pool, Arkansas

Second Team Coaches All-SEC

LaBryan Ray, Alabama

Preseason Media Days All-SEC Team (Second Team)

Preseason Coaches All-SEC Team (Third Team)

Will Reichard, Alabama

Sporting News Preseason All-America (Second Team)

Preseason Media Days All-SEC Team (Second Team)

Preseason Coaches All-SEC Team (Third Team) SEC Special Teams Player of the Week (Sept. 7)

Anthony Richardson, Florida

SEC Coaches All-Freshman Team

Eli Ricks, LSU

Walter Camp Preseason All-America (Second

Team)

Athlon Sports Preseason All-America (Third Team)
Preseason Media Days All-SEC Team (Second
Team)

Preseason Coaches All-SEC Team (Second Team)

Kelee Ringo, Georgia

SEC Coaches All-Freshman Team

Brian Robinson, Jr., Alabama

Preseason Media Days All-SEC Team (Third Team) Preseason Coaches All-SEC Team (Third Team) SEC Co-Offensive Player of the Week (Oct. 4) First Team Coaches All-SEC

Wan'Dale Robinson, Kentucky

Second Team Coaches All-SEC

Chris Rodriguez, Kentucky

Preseason Media Days All-SEC Team (Third Team)
Preseason Coaches All-SEC Team (Third Team)
SEC Co-Offensive Player of the Week (Sept. 13)
Second Team Coaches All-SEC

Will Rogers, Mississippi State

SEC Co-Offensive Player of the Week (Oct. 4) SEC Co-Offensive Player of the Week (Nov. 1) SEC Offensive Player of the Week (Nov. 15)

Jamaree Salyer, Georgia

Walter Camp Preseason All-America (Second Team)

Athlon Sports Preseason All-America (Second Team)

Sporting News Preseason All-America (Second Team)

CBS Sports Preseason All-America (Second Team) Associated Press Preseason All-America (Second Team)

Preseason Media Days All-SEC Team (Second Team)

Preseason Coaches All-SEC Team (Second Team) Second Team Coaches All-SEC

Raheim Sanders, Arkansas

SEC Coaches All-Freshman Team

Justin Shaffer, Georgia

Second Team Coaches All-SEC

LaQuinston Sharp, Mississippi State

SEC Offensive Lineman of the Week (Nov. 1)

Seth Small, Texas A&M

SEC Co-Special Teams Player of the Week (Nov. 8)

Ainias Smith, Texas A&M

Preseason Media Days All-SEC Team (Second Team)

Preseason Coaches All-SEC Team (Second Team) SEC Special Teams Player of the Week (Oct. 25)

Chris Smith, Georgia

SEC Defensive Player of the Week (Sept. 7)

Maason Smith, LSU

SEC Coaches All-Freshman Team

Nolan Smith, Georgia

SEC Co-Defensive Player of the Week (Sept. 20) SEC CO-Defensive Player of the Week (Nov. 1)

Tykee Smith, Georgia

Sporting News Preseason All-America (Second Team)

CBS Sports Preseason All-America (Second Team)

Isaiah Spiller, Texas A&M

Athlon Sports Preseason All-America (Third Team) Associated Press Preseason All-America (Second Team)

Preseason Media Days All-SEC Team (First Team)
Preseason Coaches All-SEC Team (First Team)
Second Team Coaches All-SEC

Derek Stingley, LSU

Walter Camp Preseason All-America (First Team) Athlon Sports Preseason All-America (First Team) Sporting News Preseason All-America (First Team) CBS Sports Preseason All-America (First Team) Associated Press Preseason All-America (First Team)

Preseason Media Days All-SEC Team (First Team)
Preseason Coaches All-SEC Team (First Team)

Ricky Stromberg, Arkansas

Preseason Media Days All-SEC Team (Second Team)

Preseason Coaches All-SEC Team (First Team) SEC Co-Offensive Lineman of the Week (Sept. 20)

Alontae Taylor, Tennessee

Preseason Media Days All-SEC Team (Third Team) Preseason Coaches All-SEC Team (Third Team)

RaRa Thomas, Mississippi State

SEC Freshman of the Week (Oct. 25)

Channing Tindall, Georgia

SEC Defensive Player of the Week (Nov. 15)

Henry To'o To'o, Alabama

Preseason Media Days All-SEC Team (First Team) Preseason Coaches All-SEC Team (Second Team) SEC Defensive Player of the Week (Nov. 22) Second Team Coaches All-SEC

Brandon Turnage, Tennessee

SEC Defensive Player of the Week (Oct. 11)

Dallas Turner, Alabama

SEC Coaches All-Freshman Team

Shemar Turner, Texas A&M

SEC Coaches All-Freshman Team

Trayvon Walker, Georgia

Preseason Media Days All-SEC Team (Third Team)
Preseason Coaches All-SEC Team (Third Team)

INDIVIDUAL HONORS

Trevin Wallace, Kentucky

SEC Freshman of the Week (Nov. 1) SEC Coaches All-Freshman Team

Tyshawn Wannamaker, South Carolina

SEC Coaches All-Freshman Team

Caleb Warren, Ole Miss

SEC Co-Offensive Lineman of the Week (Nov. 15) SEC Co-Offensive Lineman of the Week (Nov. 22)

Parker White, South Carolina

SEC Co-Special Teams Player of the Week (Sept. 13)

SEC Co-Special Teams Player of the Week (Nov. 8)

Zamir White, Georgia

Preseason Media Days All-SEC Team (Second Team)

Preseason Coaches All-SEC Team (Second Team)

Len'Neth Whitehead, Tennessee

SEC Co-Freshman of the Week (Oct. 4)

Debo Williams, South Carolina

SEC Co-Freshman of the Week (Sept. 7)

Jameson Williams, Alabama

SEC Special Teams Player of the Week (Sept. 27) Biletnikoff Award finalist First Team Coaches All-SEC SEC Co-Special Teams Player of the Year

Sam Williams, Ole Miss

SEC Co-Defensive Lineman of the Week (Oct. 25)
SEC Defensive Lineman of the Week (Nov. 29)
First Team Coaches All-SEC

Tre Williams, Arkansas

SEC Defensive Lineman of the Week (Sept. 27)

Mekhi Wingo, Missouri

SEC Coaches All-Freshman Team

Colby Wooden, Auburn

SEC Co-Defensive Lineman of the Week (Oct. 18) SEC Defensive Lineman of the Week (Nov. 1)

Jaylen Wright, Tennessee

SEC Freshman of the Week (Nov. 29)

Devonte Wyatt, Georgia

SEC Defensive Lineman of the Week (Oct. 4) First Team Coaches All-SEC

Jalen Wydermyer, Texas A&M

Walter Camp Preseason All-America (Second Team)

Athlon Sports Preseason All-America (Second Team)

CBS Sports Preseason All-America (Second Team) Associated Press Preseason All-America (Second Team)

Preseason Media Days All-SEC Team (First Team) Preseason Coaches All-SEC Team (First Team) Second Team Coaches All-SEC

Cade York, LSU

Walter Camp Preseason All-America (First Team) Athlon Sports Preseason All-America (First Team) Sporting News Preseason All-America (First Team) CBS Sports Preseason All-America (First Team) Associated Press Preseason All-America (First Team)

Preseason Media Days All-SEC Team (First Team) Preseason Coaches All-SEC Team (First Team) SEC Special Teams Player of the Week (Nov. 29) Second Team Coaches All-SEC

Bryce Young, Alabama

SEC Offensive Player of the Week (Sept. 7)
SEC Offensive Player of the Week (Oct. 25)
SEC Offensive Player of the Week (Nov. 22)
First Team Coaches All-SEC
SEC Offensive Player of the Year
Heisman Trophy winner
Maxwell Award winner
Davey O'Brien Award winner

PRESEASON HONORS

2021 Media Days All-SEC Team

OFFENSE

First-Team

QB - Matt Corral, Ole Miss

RB - Tank Bigsby, Auburn

RB - Isaiah Spiller, Texas A&M

WR - John Metchie III, Alabama

WR - Treylon Burks, Arkansas

TE - Jalen Wydermyer, Texas A&M

OL - Evan Neal, Alabama

OL - Darian Kinnard, Kentucky

OL - Kenyon Green, Texas A&M

OL - Cade Mays, Tennessee

C - Nick Brahms, Auburn

Second-Team

QB - JT Daniels, Georgia

RB - Kevin Harris, South Carolina

RB - Zamir White, Georgia

WR - Kayshon Boutte, LSU

WR - George Pickens, Georgia

TE - Jahleel Billingsley, Alabama

OL - Jamaree Salyer, Georgia

OL - Emil Ekiyor Jr., Alabama

OL - Ed Ingram, LSU

OL - Austin Deculus, LSU

C - Ricky Stromberg, Arkansas

Third-Team

QB - Bo Nix, Auburn

RB - Brian Robinson Jr., Alabama

RB - Chris Rodriguez Jr., Kentucky

WR - Ainias Smith, Texas A&M

WR - Jacob Copeland, Florida

TE - Nick Muse, South Carolina

OL - Charles Cross, Mississippi State

OL - Nick Broeker, Ole Miss

OL - Myron Cunningham, Arkansas

OL - Luke Fortner, Kentucky

*C - Michael Maietti, Missouri

*C - Ben Brown, Ole Miss

DEFENSE

First-Team

DL - Jordan Davis, Georgia

DL - Phidarian Mathis, Alabama

DL - Kingsley Enagbare, South Carolina

*DL - Zachary Carter, Florida

*DL - DeMarvin Leal, Texas A&M

LB - Henry To'o To'o, Alabama

LB - Christian Harris, Alabama

LB - Will Anderson Jr., Alabama

DB - Derek Stingley, LSU

DB - Josh Jobe, Alabama

DB - Malachi Moore, Alabama

DB - Kaiir Elam, Florida

Second-Team

DL - Josh Paschal, Kentucky

DL - LaBryan Ray, Alabama

DL - Ali Gaye, LSU

DL - Trajan Jeffcoat, Missouri

LB - Grant Morgan, Arkansas

LB - Ventrell Miller, Florida

LB - Zakoby McClain, Auburn

DB - Smoke Monday, Auburn

DB - Jordan Battle, Alabama

DB - Jalen Catalon, Arkansas

DB - Elias Ricks, LSU

Third-Team

DL - DJ Dale, Alabama

DL - Jayden Peevy, Texas A&M

DL - Travon Walker, Georgia

DL - Derick Hall, Auburn

LB - Owen Pappoe, Auburn

LB - Nakobe Dean, Georgia

LB - Christopher Allen, Alabama

DB - Roger McCreary, Auburn

DB - Lewis Cine, Georgia

DB - Alontae Taylor, Tennessee

DB - Yusuf Corker, Kentucky

SPECIALISTS

First-Team

P - Jake Camarda, Georgia

PK - Cade York, LSU

RS - Jerrion Ealy, Ole Miss

AP - Jerrion Ealy, Ole Miss

Second-Team

P - Paxton Brooks, Tennessee

PK - Will Reichard, Alabama

RS - Ainias Smith, Texas A&M

AP - Tank Bigsby, Auburn

Third-Team

P - Mac Brown, Ole Miss

PK - Anders Carlson, Auburn

RS - Kearis Jackson, Georgia

AP - Ainias Smith, Texas A&M

2021 Preseason Coaches All-**SEC Team**

First Team

OFFENSE

QB - Matt Corral, Ole Miss

RB - Isaiah Spiller, Texas A&M

RB - Tank Bigsby, Auburn

WR - John Metchie III, Alabama

WR - Treylon Burks, Arkansas

TE - Jalen Wydermyer, Texas A&M

OL - Evan Neal, Alabama

OL - Darian Kinnard, Kentucky

OL - Kenyon Green, Texas A&M

OL - Cade Mays, Tennessee

C - Ricky Stromberg, Arkansas

AP - Jerrion Ealy, Ole Miss

DEFENSE

DL - Kingsley Enagbare, South Carolina

DL - Jordan Davis, Georgia

DL - Zachary Carter, Florida

DL - Phidarian Mathis, Alabama

LB - Christian Harris, Alabama

LB - Grant Morgan, Arkansas

LB - Will Anderson Jr., Alabama

DB - Derek Stingley, LSU

DB - Kaiir Elam, Florida

DB - Malachi Moore, Alabama

DB - Josh Jobe, Alabama

SPECIAL TEAMS

PK - Cade York, LSU

P - Jake Camarda, Georgia

RS - Jerrion Ealy, Ole Miss

2021 Media Days Preseason Poll

Alabama was predicted to win the 2021 SEC Championship in a vote of media in attendance at SEC Media Days in Birmingham in July.

The Crimson Tide received 84 votes while Georgia was second with 45 votes.

Georgia was selected to win the SEC Eastern Division with 923 points, including 124 first-place votes, while Florida was second with 784 points and seven votes to win the division. Kentucky was third with 624 total points. Points were awarded on a 7-6-5-4-3-2-1 scale.

Alabama was picked to win the SEC Western Division with 932 total points, while Texas A&M was second with 760. Alabama received 130 first-place votes in the SEC West. LSU was third with 633 points.

Eight times since 1992 the predicted champion at SEC Media Days proceeded to win the SEC Championship.

2021 SEC Media Days Predicted Order of Finish

(1st Place votes in parenthesis)

EASTERN DIVISI	ON	WESTERN DIVIS	ION	SEC CHAMPION	
Georgia (124)	923	Alabama (130)	932	Alabama	84
Florida (7)	784	Texas A&M (1)	760	Georgia	45
Kentucky (2)	624	LSU (1)	633	Ole Miss	1
Missouri	555	Ole Miss (1)	529	Texas A&M	1
Tennessee	362	Auburn	440	Florida	1
South Carolina (1)	355	Arkansas (1)	241	Kentucky	1
Vanderbilt	149	Mississippi State	e 217	South Carolina	1

Second Team

OFFENSE QB - JT Daniels, Georgia

RB - Kevin Harris, South Carolina

RB - Zamir White, Georgia

WR - Kayshon Boutte, LSU

WR - George Pickens, Georgia

TE - Jahleel Billingsley, Alabama

OL - Ed Ingram, LSU

OL - Jamaree Salyer, Georgia

OL - Emil Ekiyor Jr., Alabama

OL - Charles Cross, Mississippi State

C - Nick Brahms, Auburn AP - Tank Bigsby, Auburn

DEFENSE

DL - DeMarvin Leal, Texas A&M DL - Ali Gaye, LSU

DL - Trajan Jeffcoat, Missouri

DL - Josh Paschal, Kentucky

LB - Henry To'o To'o, Alabama

LB - Zakoby McClain, Auburn

LB - Ventrell Miller, Florida DB - Elias Ricks, LSU

DB - Jordan Battle, Alabama

DB - Jalen Catalon, Arkansas DB - Smoke Monday, Auburn

SPECIAL TEAMS PK - Anders Carlson, Auburn

P - Paxton Brooks, Tennessee*

P - Mac Brown, Ole Miss* RS - Ainias Smith, Texas A&M

Third Team OFFENSE

QB - Bo Nix, Auburn*

OB - Connor Bazelak, Missouri*

RB - Chris Rodriguez, Jr., Kentucky

RB - Jerrion Ealy, Ole Miss* RB - Brian Robinson, Jr., Alabama*

WR - Ainias Smith, Texas A&M

WR - Jacob Copeland, Florida* WR - Jermaine Burton, Georgia*

TE - Nick Muse, South Carolina

OL - Austin Deculus, LSU

OL - Myron Cunningham, Arkansas

OL - Luke Fortner, Kentucky OL - Nick Broeker, Ole Miss*

OL - Brodarious Hamm, Auburn* OL - Ty Clary, Arkansas*

C - Michael Maietti, Missouri AP - Ainias Smith, Texas A&M

DEFENSE

DL - LaBryan Ray, Alabama DL - Travon Walker, Georgia

DL - Jayden Peevy, Texas A&M DL - Zacch Pickens, South Carolina

LB - Nakobe Dean, Georgia

LB - Owen Pappoe, Auburn LB - Christopher Allen, Alabama

DB - Roger McCreary, Auburn

DB - Alontae Taylor, Tennessee DB - Yusuf Corker, Kentucky

DB - Leon O'Neal Jr., Texas A&M* DB - Lewis Cine, Georgia*

SPECIAL TEAMS PK - Will Reichard, Alabama

P - Grant McKinniss, Missouri

RS - Kearis Jackson, Georgia

* - Indicates a tie

SEC PLAYERS ON AWARD WATCH LISTS

PRESEASON

Blaze Alldredge, Missouri Nagurski, Butkus Christopher Allen, Alabama **Butkus**

Adam Anderson, Georgia **Butkus**

Will Anderson, Alabama Bednarik, Nagurski, Butkus, Camp

Tyler Badie, Missouri Hornung, Wuerffel

Jordan Battle, Alabama Thorpe Connor Bazelak, Missouri O'Brien

Tank Bigsby, Auburn Walker, Maxwell, Hornung, Camp

Jahleel Billingsley, Alabama Mackey

Kayshon Boutte, LSU Biletnikoff, Maxwell

Outland, Rimington, Wuerffel Nick Brahms, Auburn

Outland Nick Broeker, Ole Miss Paxton Brooks, Tennessee Guy

Mac Brown, Ole Miss Guy, Wuerffel

Biletnikoff, Maxwell, Camp Treylon Burks, Arkansas

Matthew Butler, Tennessee Wuerffel Jake Camarda, Georgia Guy Groza Anders Carlson, Auburn Keldrick Carper, Texas A&M Wuerffel Zachary Carter, Florida Wuerffel

Bednarik, Nagurski, Thorpe Jalen Catalon, Arkansas

Jace Christmann, Florida Groza

Butkus, Wuerffel Damone Clark, LSU

Nik Constantinou, Texas A&M Guy

Matt Corral, Ole Miss O'Brien, Maxwell, Camp

D.J. Dale, Alabama Nagurski

JT Daniels, Georgia O'Brien, Maxwell, Camp Jordan Davis, Georgia Bednarik, Nagurski, Outland

ReMahn Davis, Vanderbilt Walker Tucker Day, Mississippi State Guv

Nakobe Dean, Georgia Bednarik, Nagurski, Butkus, Wuerffel

Bednarik, Nagurski, Hornung

Bednarik, Nagurski

Rimington

Bednarik

Jerrion Ealy, Ole Miss Walker, Maxwell, Hornung

Spencer Eason-Riddle, South Carolina Wuerffel

Kaiir Elam, Florida

Kingsley Enagbare, South Carolina

Warren Ericson, Georgia

Emmanuel Forbes, Mississippi State

Arik Gilbert, Georgia Mackey Kenyan Green, Texas A&M Outland Aaron Hansford, Texas A&M **Butkus**

Christian Harris, Alabama Nagurski, Butkus

Kevin Harris, South Carolina Maxwell Hudson Henry, Arkansas Mackey Lakia Henry, Ole Miss **Butkus** Kenneth Horsey, Kentucky Wuerffel Outland Ed Ingram, LSU McKinnley Jackson, Texas A&M Outland

Trajan Jeffcoat, Missouri Bednarik, Nagurski

Josh Jobe, Alabama Bednarik, Nagurski, Thorpe

Cam Johnson, Vanderbilt Hornung Walker Dillon Johnson, Mississippi State Velus Jones, Jr., Tennessee Hornung Darrian Kinnard, Kentucky Outland Kai Kroeger, South Carolina Guy

DeMarvin Leal, Texas A&M Bednarik, Nagurski, Camp

Michael Maietti, Missouri Rimington Joquavious Marks, Mississippi State Walker

Phidarian Mathis, Alabama Nagurski, Outland

Elijah McAllister, Vanderbilt Wuerffel

Zakoby McClain, Auburn Bednarik, Nagurski, Butkus

Chase McGrath, Tennessee Groza

John Metchie III, Alabama Biletnikoff, Maxwell, Camp

Harrison Mevis, Missouri Groza Ventrell Miller, Florida **Butkus**

Smoke Monday, Auburn Nagurski, Thorpe

Malachi Moore, Alabama Nagurski

Bednarik, Nagurski, Butkus Grant Morgan, Arkansas

Evan Neal, Alabama Outland Bo Nix, Auburn Maxwell

Anfernee Orji, Vanderbilt Bednarik, Butkus

Chris Owens, Alabama Wuerffel Jack Podlesny, Georgia Groza Bumper Pool, Arkansas **Butkus** Will Reichard, Alabama Groza

Eli Ricks, LSU Bednarik, Nagurski, Thorpe

Wandale Robinson, Kentucky Hornung Brian Robinson, Jr., Alabama Walker, Maxwell Walker, Maxwell Chris Rodriguez, Jr., Kentucky

Matt Ruffolo, Kentucky Groza Jamaree Salver, Georgia Outland Outland Justin Shaffer, Georgia Liam Shanahan, LSU Rimington

John Samuel Shenker, Auburn Mackey Jordan Silver, Arkansas Wuerffel Jabari Small, Tennessee Walker Ainias Smith, Texas A&M Hornung Trelon Smith, Arkansas Walker Tykee Smith, Georgia Nagurski

Isaiah Spiller, Texas A&M Walker, Maxwell

Derek Stingley, LSU Bednarik, Nagurski, Homung, Thorpe, Camp Jordan Strachan, South Carolina

Ricky Stromberg, Arkansas Quay Walker, South Carolina Jaden Walley, Mississippi State Darnell Washington, Georgia Austin Williams, Mississippi State Sam Williams, South Carolina

Jalen Wydermyer, Texas A&M

Cade York, LSU

Keon Zipperer, Florida

Butkus Rimington **Butkus** Biletnikoff Mackey Wuerffel **Butkus**

Biletnikoff, Mackey

Groza Mackey

SEC FOOTBALL BOWL AGREEMENTS

The Southeastern Conference has six-year agreements with nine football post-season bowls, which includes the addition of the Las Vegas Bowl and the Gasparilla Bowl in Tampa, beginning with the 2020 postseason. ESPN Events has the next selection to fill the Birmingham and Gasparilla Bowls. The nine bowls are in addition to bowl games in the College Football Playoff system for which SEC teams are eligible to qualify. Also, the SEC participates in the Allstate Sugar Bowl in years it is not a CFP semifinal game and the Capital One Orange Bowl in selected years.

The SEC has extended its current agreements through 2025 with the Citrus Bowl in Orlando, the Outback Bowl in Tampa, the TaxSlayer Gator Bowl in Jacksonville, the Transperfect Music City Bowl in Nashville, the Academy Sports + Outdoors Texas Bowl in Houston, the AutoZone Liberty Bowl in Memphis and the Birmingham Bowl.

In addition, the SEC will continue its relationship with the Duke's Mayo Bowl in Charlotte, participating in that bowl game in 2021, 2023 and 2025. For the remaining three years of the six-year cycle, SEC teams will participate in the Las Vegas Bowl against a Pac-12 opponent in 2022 and 2024. The SEC has also added a new bowl partnership with the Union One Gasparilla Bowl in Tampa through 2025.

The SEC will maintain its current bowl selection process in which the Citrus Bowl has the first selection of available SEC teams after any conference schools have qualified for the College Football Playoff, the Allstate Sugar Bowl or the Capital One Orange Bowl, after which the SEC assigns teams to a Pool of Six bowls.

The SEC Pool of Six consists of the Outback Bowl, Gator Bowl, Music City Bowl, Texas Bowl and Liberty Bowl, as well as the Las Vegas Bowl in 2022 and 2024, and the Duke's Mayo Bowl in 2021, 2023 and 2025. In consultation with SEC member institutions, as well as these six bowls, the conference will make assignments for the bowl games in the pool system. ESPN Events selects teams to participate in the Birmingham and Gasparilla Bowls after the Pool of Six have been assigned.

2021 SEC Bowl Selection Process

CFP BOWLS: Cotton (SF), Orange (SF), Sugar, Rose, Peach, Fiesta, CFP Championship

Contract Bowls: Sugar (SEC vs. Big 12 when Sugar is not a semifinal game)

Rose (Pac 12 vs. Big Ten when Rose is not a semifinal game)

Orange (ACC vs. highest ranked SEC/Big Ten non-champion or Notre Dame when Orange is not a semifinal game like in 2021)

Access Bowls: Fiesta

Peach

Cotton (Semifinal in 2021)

1) Which SEC Team qualifies for the CFP?

The winner of the SEC Championship Game automatically qualifies for a spot in the Sugar Bowl if that team is not selected to participate in the four-team playoff. If the SEC Champion is selected to participate in the four-team playoff it will play in the Cotton Bowl or Orange Bowl. The next highest-ranked SEC team not in the four-team playoff goes to the Sugar Bowl.

2) How can additional SEC teams be selected for the CFP?

Additional SEC teams may be selected for the CFP Semifinals (Cotton or Orange) or one of the CFP access bowls (Peach or Fiesta) based on its ranking in the final CFP Selection Committee rankings. There is no limit on the number of teams from any one conference that can be selected to participate in the CFP bowls.

3) How can a SEC Team be selected to participate in the Orange Bowl?

When the Orange Bowl is not a semifinal game and a SEC team is the highest ranked team by the CFP Selection Committee among the non-champions of the SEC and Big Ten and ranked higher than Notre Dame after the CFP semifinal games have been filled, then that team will participate in the Orange Bowl. There are eight years in which the Orange Bowl is not a semifinal game and the SEC is guaranteed three of the eight years, the Big Ten is guaranteed three of the eight years and the remaining two years can be filled by Notre Dame, the SEC or the Big Ten based on CFP Selection Committee rankings. The SEC Champion can never participate in the Orange Bowl unless it is a semifinal game, which it is in 2021.

4) How does the CFP selection process work in 2021-22?

The CFP Selection Committee ranks the top 25 teams and selects the four teams to participate in the semifinal games (Cotton and Orange). Then, after the contract bowls (Sugar and Rose) are filled based on conference agreements, the Committee will assign teams to fill the remaining access bowls (Peach and Fiesta). Each conference champion from the contract bowls (ACC, Big Ten, Big 12, SEC & Pac 12) has a guaranteed spot in its contracted bowl or in an access bowl (Peach or Fiesta) if the contracted bowl is a semifinal game and the conference champion is not selected to participate in a semifinal game. The highest ranked champion from the Mountain West, American, Conference USA, Sun Belt or MAC is guaranteed a spot in a CFP bowl and the remaining spots are filled based on the rankings of teams after the contract bowls have been filled.

SEC FOOTBALL BOWL AGREEMENTS

<u>Bowl</u>	Contract Teams	<u>Date</u>	<u>Time</u>	<u>Network</u>
Cotton Bowl	Semifinal	Dec. 31, 2021	3:30 or 7:30 p.m. ET	ESPN
Orange Bowl	Semifinal	Dec. 31, 2021	3:30 or 7:30 p.m. ET	ESPN
Peach Bowl	Filled by CFP Selection Committee	Dec. 30, 2021	7 p.m. ET	ESPN
Fiesta Bowl	Filled by CFP Selection Committee	Jan. 1, 2022	1 p.m. ET	ESPN
Rose Bowl	Big Ten vs. Pac-12	Jan. 1, 2022	5:00 pm ET	ESPN
Sugar Bowl	SEC vs. Big 12	Jan. 1, 2022	8:45 pm ET	ESPN
CFP NCG	Winners of Semifinals (Indianapolis, Ind.)	Jan. 10, 2022	8:00 pm ET	ESPN

SEC BOWLS

VRBO CITRUS BOWL

(Orlando, FL) vs. Big 10 January 1, 2020 – 1 p.m. ET – ABC

After the CFP selection process the Citrus Bowl gets the first selection of available SEC Teams.

POOL OF SIX BOWLS:

After the Vrbo Citrus Bowl selects a team, there will be a pool of six bowls and the Conference, in consultation with the institutions and the bowls, will make the assignments for these six bowl games from all eligible SEC teams.

The pool of six bowls for 2021-22 are as follows:

Texas Bowl (Houston, TX) vs. Big 12 - Jan. 4 - TBD - ESPN

Duke Mayo Bowl (Charlotte, NC) vs. ACC – December 30 – 11:30 a.m. ET – ESPN

Transperfect Music City Bowl (Nashville, TN) vs. Big Ten — December 30 — 3 p.m. ET — ESPN

TaxSlayer Gator Bowl (Jacksonville, FL) vs. ACC — Dec. 31 — 11 a.m. ET — ESPN

AutoZone Liberty Bowl (Memphis, TN) vs. Big 12 — December 28—6:45 p.m. ET — ESPN

Outback Bowl (Tampa, FL) vs. Big 10/ACC – January 1 – Noon ET – ESPN2

BOWLS AFTER THE POOL OF SIX:

TicketSmarter Birmingham Bowl (Birmingham, AL) vs. American December 28 — Noon ET — ESPN

Union Home Mortgage Gasparilla Bowl (Tampa, FL) vs. American December 23 — 7 p.m. ET — ESPN

ESPN Events selects teams to participate in the Birmingham and Gasparilla Bowls after the Citrus Bowl and Pool of Six





















SEC BOWL SUCCESS

NATIONAL CHAMPIONS SINCE 1992

Since the first SEC expansion in 1992, the SEC has the most national championships (AP, USA Today) with 15. During that time, the SEC has had more teams with national titles than any other conference (5). Here is a breakdown:

SEC (15) Florida (2008, 2006, 1996), LSU (2003, 2007, 2019), Tennessee (1998), Alabama (1992, 2009, 2011, 2012, 2015, 2017, 2020), Auburn (2010)

Big 12 (5) Texas (2005), Oklahoma (2000), Nebraska (1994, 1995, 1997)

ACC (5) Florida State (1993, 1999, 2013), Clemson (2016,18)

Big Ten (3) Ohio State (2002, 2014), Michigan (1997)

Pac-10 (2) Southern California (2003, 2004)

Big East (1) Miami, Fla. (2001)

The SEC was the first conference to claim four consecutive Associated Press (first poll - 1936), National Football Foundation and College Hall of Fame (first poll - 1959), Football Writers Association of America (first poll - 1954) and USA Today or UPI Coaches Poll (first poll - 1950) national championships.

SEC IN BOWL GAMES

• Since 2006, the SEC has accrued more bowl wins (90) and appearances (143) than any other conference. The conference's .629 bowl winning percentage is first among FBS leagues during that time.

SEC	97-55	.638
Sun Belt	32-20	.615
Mountain West	47-36	.566
Independents	18-15	.545
Big 12	56-52	.519
Pac-12	49-46	.516
American	45-45	.500
Conference USA	44-47	.484
ACC	63-76	.453
Big Ten	54-69	.439
MAC	22-54	.289

- The SEC is 10-3 in College Football Playoff games (not versus each other) and 3-2 in College Football Playoff National Championship Games (not versus each other). The SEC has appeared in six of the seven CFP National Championship Games, winning four. The SEC finished 9-2 in BCS National Championship Games (LSU 2-1, Florida 2-0, Alabama 3-0, Tennessee 1-0, Auburn 1-1), 8-1 vs. non-SEC competition. The SEC had the most wins (17) and the highest winning percentage of any conference that has three-or-more appearances in BCS bowl games. The SEC was 17-10 in BCS games (.630 percentage), 16-9 (.640) in non-conference. Since 2006, the SEC has posted a 26-14 (.650) record in BCS/CFP games, more wins, appearances and winning percentage than any other A5 conference.
- With conference limits being removed in 2014 with the College Football Playoff, the SEC became the first conference to place three teams in CFP/BCS postseason bowls:
 Ole Miss (Chick-fil-A); Mississippi State (Orange); Alabama (Sugar/National Semifinal).
- Eight different SEC teams, including all seven from the SEC Western Division, have made BCS/New Year's Six bowl game appearances since 2006: Alabama, Arkansas, Auburn, Florida, Georgia, LSU, Ole Miss, Mississippi State and Texas A&M.

SEC IN THE COLLEGE FOOTBALL PLAYOFF

Teams in the Playoff (Record-Winning %)

SEC: 8 (11-4; .733) (Includes 2018 All-SEC National Championship Game)

(10-3; .769 in games not versus each other)

ACC: 7 (6-5; .545)

Big Ten: 5 (3-4; .429)

Pac-12: 2 (1-2; .333)

Big 12: 4 (0-4; .000)

Independent: 2 (0-2; .000)

CFP National Championship Game Appearances

SEC: 7

ACC: 4

Big Ten: 2

Pac-12: 1

Big 12: 0

Since 2006, the SEC has posted 23 wins in BCS – now New Year's Six/Access bowls – more wins than any other conference. Here are the BCS/CFP bowl records of all conferences since 2006:

SEC	26-14	.650
Big Ten	17-16	.515
ACC	11-16	.407
Pac-12	10-11	.476
Big 12	10-14	.417
AAC	7-6	.538
Mountain West	3-1	.750
WAC	2-1	.667
MAC	0-2	.000
Independents	0-4	.000

CFP Era (2014-Present) (Includes CFP Championship Game)

SFC	1/-9	.654
Big Ten	12-8	.600
ACC	8-10	.444
Big 12	5-6	.455
Pac-12	3-6	.333
AAC	1-3	.250
Mountain West	1-0	1.000
MAC	0-1	.000
Independent	0-2	.000

Most Bowl Appearances – Single Season

1. 12 - SEC, 2014, 2016

2. 11 - SEC, 2018

11 - ACC, 2013, 2014, 2016, 2018

3. 10 – SEC, 2009, 2010, 2013, 2015

10 - ACC, 2008, 2017, 2019

10 - Big Ten, 2011, 2014, 2015, 2016

10 - Pac-12, 2015

Most Bowl Wins - Single Season

1. 9 - SEC, 2015 (9-2)

9 - ACC, 2016 (9-3)

3.8 - SEC, 2019(8-2)

SEC SUCCESS SINCE 2006

During the last 14 seasons (2006-20), Southeastern Conference football has experienced success that is unparalleled in its football history and in the history of college football. During this tenure, the SEC's achievements have been demonstrated by:

- Triumphs in major bowl games, including the National Championship Game
- Non-conference success in regular season and bowl games
- Defeating highly-ranked non-conference teams
- Success in the polls and rankings
- Individual awards and All-America Teams
- · Academic and Community Service Standouts
- Continued accomplishments of former SEC student-athletes in the NFL and NFL Draft

SEC IN THE CFP/BCS ERA (Since 1998)

- The SEC has won 11 of the last 15 national championships, 13 of the 23 BCS/CFP-era National Championships, five runner-up finishes and 27 overall national titles (AP, BCS, FWAA, coaches poll) in SEC history. The SEC has appeared in 14 of the last 15 National Championship Games and in 10 of the 16 BCS Championship Games, winning nine.
- Four different SEC schools have won the National Championship since 2006 (Auburn, 2010; Alabama, 2009, 2011, 2012, 2015, 2017, 2020; Florida, 2006, 2008; LSU, 2007, 2019). Five programs have advanced to the national championship game since 2008 as Georgia met Alabama in the 2018 CFP Championship Game. Tennessee (1998) and LSU (2003) have also won the former BCS crown. Auburn appeared in the 2013 BCS Championship Game, as did LSU in 2011. A team from the SEC Western Division had advanced to five consecutive national championship games prior to the 2014 season, when Alabama lost in the CFP semifinals. The ACC (Clemson, Miami and Florida State) has had three schools win titles since 1998, while the Big 12 (Texas and Oklahoma) has had two.
- Since 2006, over half of the slots in the National Championship Game have been taken by SEC teams (17 of 32). The ACC and Big Ten have four during that time, while the Big 12 and Pac-12 have two.
- The SEC has had more teams ranked in the BCS/CFP standings for the most times than any other conference since 2006. The league has had 13 of its 14 teams ranked at one time or another since 2006. Vanderbilt is the only team to not appear in the BCS/CFP rankings during this time, however, the Commodores finished ranked in the Top 25 in both 2012 and 2013 after bowl games with 9-4 records. The BCS/CFP does not produce a poll following bowl games.
- Since 2006, the SEC has posted 26 wins in BCS now New Year's Six/Access bowls more wins than any other conference.
- Three of the top 10 defensive performances in CFP/BCS history have been registered by SEC teams, more than any other conference. Alabama's shutout of LSU in the 2012 BCS National Championship Game was the first shutout in CFP/BCS history. Alabama defeated Michigan State soundly 38-0 in a CFP National Semifinal in 2015, while defeating Washington 24-7 in 2016 semifinal contest. Alabama dominated Clemson in the 2018 Sugar Bowl Semifinal, holding Clemson to just 188 yards, well short of their average 448 yards per game.
- The SEC has now won 47 games in the last six postseasons. With 12 teams advancing to bowl games in 2016, the SEC became the first conference to send at least 10 teams to postseason bowls in four consecutive seasons. The SEC also sent a NCAA-record 12 teams to participate in postseason bowl games in 2014 and has sent no less than eight teams to post-season bowls in each of the last 13 seasons. The SEC established a national-record with nine postseason victories in 2015 and owned the previous record for postseason bowl victories with seven wins in 2007, 2013 and 2014.
- The SEC is 97-55 (.638) in bowl games since 2006, the only FBS league with a .600 or better winning percentage and more than 30 wins than the next closest conference.

SEC vs. OTHER CONFERENCES

• Since 2006, the SEC has posted the highest non-conference winning percentage (regular season & bowls) than any other conference. The league has a 705-174 record, an 80.2 winning percentage. The SEC has won no less than 43 non-conference games (regular season & bowls) during the last 14 seasons (2006-2019) prior to Covid-19. Last season (2020), the SEC was 7-2 (.778) in bowl games, the only non-conference competition of the season.

SEC IN FINAL RANKINGS

- Since 2006, the SEC has had the most teams ranked in the final USA Today Coaches Poll. The conference has had 81 teams ranked in the final USA Today rankings.
- The SEC has either led or tied for the lead with the most teams ranked in the USA Today Top 25 for 13 of the last 15 seasons.

THIS IS SEC FOOTBALL

- Fourteen times in the last 15 seasons, a team from the SEC has advanced to the national championship game. The SEC has won 11 of those contests, with two of the losses coming in the game's final seconds. The winner of the SEC Championship Game has advanced to the National Championship Game all but once since 2006.
- •The SEC finished 7-2 in the postseason in 2020 to lead the nation in bowl wins, with all seven wins coming against Top-25 competition the most in history for the conference. In the four bowl games where an unranked SEC team played a Top-25 opponent, the SEC went 3-1.
- Since Florida in January 2009, five different teams from the SEC have played for the national championship. Four of those five have multiple appearances and at least one victory since 2007.
- Not counting games versus each other, the SEC is 10-3 all-time in College Football Playoff games, playing in six of the seven CFP Championship Games (winning four of those six). Since 2006, the SEC has posted a 27-14 (.659) record in BCS/CFP games, more wins, appearances and winning percentage than any other A5 conference.
- More than 350 players from Southeastern Conference schools were listed on the initial 53-man NFL rosters to begin the 2020 season. Seven SEC schools were represented by at least 25 former players on active rosters, including Alabama with a league-high 57. In addition to the 53-man active rosters, more than 100 former SEC players are listed on reserve lists or practice squads for NFL teams. A total of 25 former SEC players were on active rosters of the Super Bowl between the Chiefs and Bucs.
- The SEC is 97-55 (.638) in bowl games since 2006, the only FBS league with a .600 or better winning percentage and 30 wins more than the next closest conference.
- The SEC has now won 47 games in the last seven postseasons and has sent no less than eight teams to post-season bowls in each of the last 14 seasons.
- In the seven seasons of the College Football Playoff era, only six programs nationally have been ranked No.
 1 in the weekly CFP Top-25 Poll (which begins in late October each year) four of those six programs (Alabama, Georgia, LSU, Mississippi State) are from the SEC.
- Nine different SEC teams, including all seven from the SEC Western Division, have made BCS/New Year's Six bowl game appearances since 2006: Alabama, Arkansas, Auburn, Florida, Georgia, LSU, Ole Miss, Mississippi State and Texas A&M. Since the formation of the College Football Playoff in 2014, six of the seven schools in the Western Division have advanced to a New Year's Six bowl.
- With Georgia and Alabama both earning victories in the CFP Semifinals in 2017, the national championship game featured two SEC teams for the second time in the last nine seasons.

SEC INDIVIDUAL AWARDS AND ALL-AMERICANS

- In the 31 individual awards, the SEC has had at least one recipient in all but one of them since 2006. The SEC has only not had a winner of the Brian Burlsworth (walk-on) in the last 13 seasons.
- Since 2006, SEC football student-athletes and coaches have won 123 major individual awards, an average of nine per year. The league won 10 awards in 2008, 12 individual honors in 2020 and 2010 and an all-time high 15 in 2019.
- The SEC has won a national player of the year in the last 14 seasons with nine different players since 2007— Darren McFadden, Arkansas, and Tim Tebow, Florida; Tebow in 2008; Mark Ingram, Alabama, in 2009; Cam Newton, Auburn, in 2010; Johnny Manziel, Texas A&M, in 2012; Derrick Henry, Alabama, in 2015; Tua Tagovailoa, Alabama, in 2018; Joe Burrow, LSU, in 2019, DeVonta Smith, Alabama, in 2020. The SEC did not have a national player of the year in 2011, 2013, 2014, 2016 or 2017. Three of the Heisman finalists in 2013 were, however, from the SEC, as well as one of three in 2014.

SEC INDIVIDUAL AWARD WINNERS SINCE 2006

HEISMAN MEMORIAL TROPHY (Nation's best player) — DeVonta Smith, Alabama (2020); Joe Burrow, LSU (2019); Derrick Henry, Alabama (2015); Johnny Manziel, Texas A&M (2012); Cam Newton, Auburn (2010); Mark Ingram, Alabama (2009); Tim Tebow, Florida (2007)

CHUCK BEDNARIK AWARD (Nation's best defensive player) — Patrick Peterson, LSU (2010); Tyrann Mathieu, LSU (2011); Jonathan Allen, Alabama (2016); Minkah Fitzpatrick, Alabama (2017); Josh Allen, Kentucky (2018)

RAY GUY AWARD (Nation's best punter) — Max Duffy, Kentucky (2019); Brandon Mann, Texas A&M (2018); Chas Henry, Florida (2010); Drew Butler, Georgia (2009)

MAXWELL AWARD (Nation's best player) — DeVonta Smith, Alabama (2020); Joe Burrow, LSU (2019); Tua Tagovailoa, Alabama (2018); Derrick Henry, Alabama (2015); Cam Newton, Auburn (2010); Tim Tebow, Florida (2008); Tim Tebow, Florida (2007); AJ McCarron, Alabama (2013)

WALTER CAMP AWARD (Nation's best player) — DeVonta Smith, Alabama (2020); Joe Burrow, LSU (2019); Tua Tagovailoa, Alabama (2018); Derrick Henry, Alabama (2015); Cam Newton, Auburn (2010); Darren McFadden. Arkansas (2007)

DOAK WALKER AWARD (Nation's best running back) — Najee Harris, Alabama (2020); Derrick Henry, Alabama (2015); Trent Richardson, Alabama (2011); Darren McFadden, Arkansas (2007); Darren McFadden, Arkansas (2006)

DAVEY O'BRIEN AWARD (Nation's best quarterback) — Mac Jones, Alabama (2020); Joe Burrow, LSU (2019); Johnny Manziel, Texas A&M (2012); Cam Newton, Auburn (2010); Tim Tebow, Florida (2007)

JIM THORPE AWARD (Nation's best defensive back) — Grant Delpit, LSU (2019); DeAndre Baker, Georgia (2018); Minkah Fitzpatrick, Alabama (2017); Johnthan Banks, Mississippi State (2012); Morris Claiborne, LSU (2011); Patrick Peterson, LSU (2010); EriBerry, Tennessee (2009)

JOHN MACKEY AWARD (Nation's best tight end) — Kyle Pitts, Florida (2020); Hunter Henry, Arkansas (2015); D.J. Williams, Arkansas (2010); Aaron Hernandez, Florida (2009)

ROTARY LOMBARDI AWARD (Nation's outstanding lineman) — Nick Fairley, Auburn (2010); Glenn Dorsey, LSU (2007)

LOU GROZA AWARD (Nation's best placekicker) – Rodrigo Blakenship, Georgia (2019)

PAUL HORNUNG AWARD (Nation's most versatile player) -- DeVonta Smith, Alabama (2020); Lynn Bowden Jr., Kentucky (2019); Brandon Boykin, Georgia (2011); Odell Beckham, LSU (2013)

FRANK BROYLES AWARD (Nation's top assistant coach) — Steve Sarkisian, Alabama (2020); Joe Brady, LSU (2019); John Chavis, LSU (2011); Gus Malzahan, Auburn (2010); Kirby Smart, Alabama (2009)

JOHNNY UNITAS GOLDEN ARM (Outstanding senior quarterback) - Mac Jones, Alabama (2020); Joe Burrow, LSU (2019); AJ McCarron, Alabama (2013).

AFCA ASSISTANT COACH OF THE YEAR - Kirby Smart, Alabama (2012)

DISNEY SPIRIT AWARD (Top inspirational story) — Alabama Football Team (2011); D.J. Williams, Arkansas (2010)

HOME DEPOT COACH OF THE YEAR (National Coach of the Year) — Ed Orgeron, LSU (2019); Les Miles, LSU

(2011); Gene Chizik, Auburn (2010); Nick Saban, Alabama (2008); Gus Malzahn, Auburn (2013)

EDDIE ROBINSON FWAA COACH OF THE YEAR — Ed Orgeron, LSU (2019); Nick Saban, Alabama (2008); Gus Malzahn, Auburn (2013)

LIBERTY MUTUAL COACH OF THE YEAR — Ed Orgeron, LSU (2019); Nick Saban, Alabama (2008); Les Miles, LSU (2011); Gus Malzahn, Auburn (2013)

COSIDA/ESPN ACADEMIC ALL-AMERICAN OF THE YEAR — Barrett Jones, Alabama (2012); Greg McElroy, Alabama (2010); Tim Tebow, Florida (2009)

BUTKUS AWARD (Nation's best linebacker) — Rolando McClain, Alabama (2009); Patrick Willis, Ole Miss (2006); C.J. Mosley, Alabama (2013); Reuben Foster, Alabama (2016); Roquan Smith, Georgia (2017); Devin White, LSU (2018)

WILLIAM V. CAMPBELL TROPHY (Nation's top scholar-athlete) — Tim Tebow, Florida (2009); Barrett Jones, Alabama (2012)

RIMINGTON TROPHY (Nation's best center) — Landon Dickerson, Alabama (2020); Ryan Kelly, Alabama (2015); Reece Dismukes, Auburn (2014); Barrett Jones, Alabama (2012); Maurkice Pouncey, Florida (2009); Jonathan Luigs, Arkansas (2007)

LOWE'S SENIOR CLASS AWARD (Nation's top senior student-athlete) – Dak Prescott, Mississippi State (2015; Tim Tebow, Florida (2009); Derrick Brown, Auburn (2019)

WUERFFEL TROPHY (Community Service, Athletic and Academic Achievement) – Tim Tebow, Florida (2008); Barrett Jones, Alabama (2011); ; Trevor Knight, Texas A&M (2016); Courtney Love, Kentucky (2017)

BILETNIKOFF AWARD (Wide Receiver) - DeVonta Smith, Alabama (2020); Ja'Marr Chase, LSU (2019); Jerry Jeudy, Alabama (2018); Amari Cooper, Alabama (2014);

OUTLAND TROPHY (Nation's top lineman) — Alex Leatherwood, Alabama (2020); Barrett Jones, Alabama (2011); Andre Smith, Alabama (2008); Glenn Dorsey, LSU (2007); Cam Robinson, Alabama (2016); Quinnen Williams. Alabama (2018)

WALTER CAMP COACH OF THE YEAR - Ed Orgeron, LSU (2019); Nick Saban, Alabama (2008)

BRONKO NAGURSKI AWARD (Nation's top defensive player) — Glenn Dorsey, LSU (2007); Jonathan Allen, Alabama (2016); Josh Allen, Kentucky (2018)

LOTTTROPHY (Defensive IMPACT Player) — Derrick Brown, Auburn (2019); Josh Allen, Kentucky (2018); Glenn Dorsey, LSU (2007)

MANNING AWARD (Nation's top quarterback) — Mac Jones, Alabama (2020); Joe Burrow, LSU (2019); Johnny Manziel, Texas A&M (2012); Tim Tebow, Florida (2008); JaMarcus Russell, LSU (2006)

ASSOCIATED PRESS COLLEGE PLAYER OF THE YEAR — DeVonta Smith, Alabama (2020); Joe Burrow, LSU (2019); Derrick Henry, Alabama (2015); Johnny Manziel, Texas A&M (2012); Tim Tebow, Florida (2007)

ARA SPORTSMANSHIP AWARD -- Barrett Jones, Alabama (2011)

TED HENDRICKS TROPHY (Nation's best defensive ends) -- Jadeveon Clowney, South Carolina (2012)

POP WARNER AWARD - CJ Conrad, Kentucky (2017); Max Garcia, Florida (2014)

NFF LEGACY AWARD - Mike McNeely, Florida (2014)

SEC FOOTBALL ACADEMIC & COMMUNITY SERVICE STANDOUTS

• 42 SEC football student-athletes have won 38 national academic and community service awards since 2006. The SEC has had 1/3 of the last 12 CoSIDA/ESPN Academic All-Americas of the Year in football, two recipients of the William V. Campbell Trophy (known as the "Academic Heisman"), 19 first-team CoSIDA/ESPN Academic All-America first team recipients, two recipients of the Wuerffel Trophy, eight National Football Foundation Scholar-Athletes and 28 representatives on the AFCA Good Works Team, including team captain Malcolm Mitchell of Georgia in 2015 and captain D.T. Shackelford of Ole Miss in 2014. The SEC has seen a football student-athlete win three of the last six Lowe's Senior CLASS Awards.

2006

COSIDA/ESPN The Magazine Academic All-America First Team — Hayden Lane, OL, Kentucky National Football Foundation Scholar-Athlete — Chris Leak, QB, Florida

AFCA Good Works Team — William Brown, OL, South Carolina; Quentin Moses, DE, Georgia; Jacob Tamme, TE, Kentucky; James Wilhoit, PK, Tennessee

2007

National Football Foundation Scholar-Athlete — Jacob Tamme, TE, Kentucky
CoSIDA/ESPN The Magazine Academic All-America First Team — Tim Tebow, QB, Florida; Jacob
Tamme, TE, Kentucky

AFCA Good Works Team - Jason Cook, FB, Ole Miss; Kelin Johnson, SS, Georgia;

2008

COSIDA/ESPN The Magazine Academic All-America First Team — Tim Tebow, QB, Florida; Tim Masthay, P, Kentucky

COSIDA/ESPN The Magazine Academic All-America of the Year — Tim Tebow, QB, Florida AFCA Good Works Team — Tim Masthay, P, Kentucky Wuerrfel Trophy — Tim Tebow, QB, Florida

2009

 $National\ Football\ Foundation\ Scholar-Athlete-Tim\ Tebow,\ QB,\ Florida$

NFF William V. Campbell Trophy - Tim Tebow, QB, Florida

CoSIDA/ESPN The Magazine Academic All-America First Team — Tim Tebow, QB, Florida; Colin Peek, TE, Alabama

CoSIDA/ESPN The Magazine Academic All-America of the Year — Tim Tebow, QB, Florida AFCA Good Works Team — Tim Tebow, QB, Florida; Jeff Owens, DL, Georgia

2010

National Football Foundation Scholar-Athlete — Greg McElroy, QB, Alabama; Derek Sherrod, OT, Mississippi State

CoSIDA/ESPN Academic All-America First Team — Greg McElroy, QB, Alabama; Barrett Jones, OL, Alabama; Drew Butler, P, Georgia

2011

National Football Foundation Scholar-Athlete - Drew Butler, P, Georgia

Capital One/CoSIDA Academic All-America First-Team - Barrett Jones, OL, Alabama; Drew Butler, P, Georgia

AFCA Good Works Team - Aron White, TE, Georgia; Jacob Lewellen, DL, Kentucky ARA Sportsmanship Award -- Barrett Jones, OL, Alabama

2012

National Football Foundation Scholar-Athlete - Barrett Jones, C, Alabama NFF William V. Campbell Trophy - Barrett Jones, C, Alabama

Capital One/CoSIDA Academic All-America First-Team - Barett Jones, C, Alabama; Dylan Breeding, P, Arkanass

AFCA Good Works Team - Barrett Jones, C, Alabama; Philip Lutzenkirchen, TE, Auburn; Aaron Murray, QB, Georgia

2013

National Football Foundation Scholar-Athlete - Aaron Murray, QB, Georgia Capital One/CoSIDA Academic All-America First-Team - Aaron Murray, QB, Georgia; AFCA Good Works Team - Carey Spear, PK, Vanderbilt

2014

AFCA Good Works Team - Deterrian Shackelford, Ole Miss (Captain); Chris Conley, Georgia; Andrew East, Vanderbilt; Max Godby, Kentucky

Community Spirit Award - Dylan Thompson, South Carolina

Pop Warner Award - Max Garcia, Florida NFF Legacy Award - Mike McNeely, Florida

2015

Lowe's Senior CLASS Award - Dak Prescott, Mississippi State

AFCA Good Works Team - Jonathan Wallace, Auburn; Malcolm Mitchell, Georgia (Captain); Landon Foster, Kentucky

Community Spirit Award - Malcolm Mitchell, Georgia

2016

Lowe's Senior CLASS Award - O.J. Howard, Alabama

AFCA Good Works Team - Jeb Blazevich, Georgia; Oren Burks, Vanderbilt CoSIDA Academic All-America First-Team - Brooks Ellis, LB, Arkansas National Football Foundation Scholar-Athlete — Brooks Ellis, LB, Arkansas

2017

AFCA Good Works Team - Daniel Carlson, Auburn; Aaron Davis, Georgia; Courtney Love, Kentucky; Courtney Openshaw, Vanderbilt

CoSIDA Academic All-America First-Team - John David Moore, TE, LSU; Tyler Stovall, ST, Auburn Wuerffel Trophy - Courtney Love, Kentucky

2018

AFCA Good Works Team - Rodrigo Blankenship, Georgia

CoSIDA Academic All-America First-Team - Miles Butler, Kentucky

<u>2019</u>

Lowe's Senior CLASS Award - Derrick Brown, Auburn

AFCA Good Works Team - Jake Fromm, Georgia; Landon Young, Kentucky, Spencer Eason-Riddle, South Carolina.

CoSIDA Academic All-America First-Team - Rodrigo Blankenship, Georgia; Blake Best, Kentucky.

2020

AFCA Good Works Team - Luke Fortner, Kentucky

CoSIDA Academic All-America First-Team - Announced May of 2021.

Since the AFCA recognition program began, the SEC leads all conferences with 76 athletes, followed by the Atlantic Coast Conference with 46, and the Big 12 Conference with 38. Georgia is in first place with 20 honorees, followed by Kentucky with 16. Super Bowl XLII, XLVI and XLI champion quarterbacks Eli and Peyton Manning were members of the 2002 and 1997 Allstate AFCA Good Works Teams, respectively.

SEC IN THE NFL

- The Southeastern Conference led the nation yet again in 2021 with 363 former players on opening weekend 53-man active rosters, including injured reserve.
- The SEC has had more of its former players on NFL rosters in the last 10 seasons than any other conference. Since 2010, the SEC has averaged 356 players per year on NFL opening weekend ros-
- During the last 16 completed NFL seasons (2005-20), the SEC had had five of its former players named NFL MVP (2005, Shaun Alexander, RB, Alabama with Seattle; 2008-09-13, Peyton Manning, QB, Tennessee with Indianapolis and Denver; 2015, Cam Newton, QB, Auburn with
- During the last 15 Super Bowls (2006-20), three former SEC players have been named game MVP five times (2006 Hines Ward, WR, Georgia with Pittsburgh; 2007 Peyton Manning, QB, Tennessee with Indianapolis; 2008 and 2012 – Eli Manning, QB, Ole Miss with New York Giants. Von Miller of Texas A&M was named MVP of Super Bowl 50, although his final year was the Aggies final season prior to joining the SEC.

SEC ON NFL ROSTERS

2010	2011	2012	2013	2014	2015	2016	2017	2018	2019	2020
272	283	257	340	345	355	362	368	379	432	356

- The SEC led the nation's conferences in NFL Draft picks for the 15th consecutive year in 2021 with 65 selections, which establishes a new SEC and national record. The previous record was 64, also held by the SEC.
- This marks the seventh straight year for the SEC to see 50 or more players taken in the NFL Draft. Only twice in the last 26 years has another conference other than the SEC seen 50 or more players
- All 14 SEC teams had selections in the 2021 NFL Draft.
- This is the fifth consecutive year the SEC has seen 25 or more players selected through the first
- The SEC has averaged over 50 selections per draft since 2006.
- Alabama led the SEC and tied for the national lead with 10 players drafted. This is the fifth consecutive season for nine or more players drafted from the Crimson Tide.
- For the 10th time in the last 11 years, the SEC once again led the nation in First Round NFL Draft selections, as the league produced 12 opening-round draft picks, which tied for the second most in history.
- During the last 15 NFL Drafts, the SEC has a nation-leading 147 players taken in the opening round, an average of nearly 10 per season.
- The SEC had 10 of the first 20 selections of the 2021 NFL Draft.
- The SEC now has 123 First Round NFL Draft selections since 2010.
- Since 2010, the SEC has over double (123) the total amount of First Round selections than the next closest conference (ACC -60).
- Six different SEC teams (Alabama, Florida, Georgia, Kentucky, LSU, South Carolina) had a player taken in the First Round of the 2021 NFL Draft.
- The SEC now has 46 Top-10 picks since 2009 and 52 since 2007.
- In the first 20 picks of the 2021 NFL Draft, the SEC had as many players taken as all other conferences combined.
- Since 2009, Top 10 NFL picks by league: SEC (46); ACC (20); Big 12 (20); Pac-12 (19); B1G (12), Notre Dame (4), MAC (3); AAC (2); BYU (2); Mountain West (1).
- Alabama led the SEC and nation with a SEC and school record six First Round selections in the 2021 NFL Draft. The six opening round picks also tied the all-time national record.
- Alabama has had a First Round selection in each of the past 13 NFL Drafts, the longest streak in SEC History and 2nd-longest in college football history, as well as the most First Round picks nationally since 2007 with 39.

2021 FIRST-ROUND SELECTIONS BY CONFERENCE

SEC: 12 ACC: 6 B1G: 7 Big 12: 0 Pac-12: 3 $AA(\cdot)$ Independent: 1 FCS: 1

Big 12: 0

FIRST-ROUND SELECTIONS SINCE 2010

SEC: 123 ACC: 60 Big Ten: 57 Pac-12: 49 Big 12: 42

SEC FIRST ROUND SELECTIONS SINCE 2010

2021: 12 2020: 15 2019: 9 2018: 10 2017: 12 2016: 8 2015: 7 2014: 11 2013:12 2012: 9 2011: 11 2010: 7

Total 2021 NFL Draft Picks:

(Selections Per School in Parenthesis)

SEC: 65 (4.6)

ACC: 51 (3.6) Big Ten: 44 (3.1) Pac-12: 28 (2.3)

Big 12: 22 (2.2)

SEC IN THE NFL SUCCESS

• Former Southeastern Conference football players have had success in the National Football League. Here is a snapshot of that success since 2000.

2000s All-Decade Team

OG - Alan Faneca, LSU (Pittsburgh, N.Y. Jets, Arizona) C - Kevin Mawae, LSU (Seattle, N.Y. Jets, Tennessee)

QB - Peyton Manning, Tennessee (Indianapolis)

RB - Jamal Lewis, Tennessee (Baltimore, Cleveland)

RB - Shaun Alexander, Alabama (Seattle, Washington)

DT - Richard Seymour, Georgia (New England, Oakland)

CB - Champ Bailey, Georgia (Washington, Denver)

2003 - Peyton Manning, Indianapolis (Tennessee)

Jamal Lewis, Baltimore (Tennessee)

2004 - Peyton Manning, Indianapolis (Tennessee) 2005 - Shaun Alexander, Seattle (Alabama)

2008 - Peyton Manning, Indianapolis (Tennessee)

2009 - Peyton Manning, Indianapolis (Tennessee)

2013 - Peyton Manning, Denver (Tennessee)

2015 - Cam Newton, Carolina (Auburn)

Super Bowl MVPs

XL - Hines Ward, Pittsburgh (Georgia)

XLI - Peyton Manning, Indianapolis (Tennessee)

XLII - Eli Manning, New York Giants (Ole Miss)

XLVI - Eli Manning, New York Giants (Ole Miss) 50 - *Von Miller, Denver Broncos (Texas A&M)

*-Final season at Texas A&M was season prior to school joining the SEC.

A total of 25 former players from current Southeastern Conference institutions are on the active rosters of the Kansas City Chiefs and Tampa Bay Buccaneers, the two National Football League teams who will square off for Super Bowl LV on February 7. That number increases to 34 former players when including injured reserve and practice squad players.

This year's Super Bowl will be played at Raymond James Stadium in Tampa, marking the first time in NFL history for a team to play in a Super Bowl hosted at their home stadium.

LSU leads the SEC with seven former players represented in the Super Bowl, while Auburn and South Carolina are next with four each. Mississippi State has three.

Thirteen SEC schools will have at least one player represented in the Super Bowl.

A representative from a SEC institution has been named MVP of the Super Bowl on five occasions since 2006

SEC CHAMPIONSHIP GAME

SEC DIVISIONAL TIE-BREAKER

In the event of a tie for the division championship, the following procedures will be used to break all ties to determine the SEC Football Championship Game representative. All Conference versus Conference Games (both division and non-division) will be counted in the Conference Standings.

- 1. Two-Team Tie. In the event two teams are tied for a division title, the following procedure will be used in the following order:
 - A. Head-to-head competition between the two tied teams;
 - B. Records of the tied teams within the division;
- C. Head-to-head competition against the team within the division with the best overall (divisional and non-divisional) Conference record, and proceeding through the division (multiple ties within the division will be broken from first to last and a tie for first place will be broken before a tie for fourth place);
 - D. Overall record against non-divisional teams;
 - E. Combined record against all common non-divisional teams;
- F. Record against the common non-divisional team with the best overall Conference record (divisional or non-divisional) and proceeding through other common non-divisional teams based on their order of finish within their division;
- G. Best cumulative Conference winning percentage of non-divisional opponents; and

Example: Tied Teams Non-Divisional Opponents Cumulative Record

Western 1 Eastern Opponents: 14-2 Western 2 Eastern Opponents: 12-4 (Western 1 would be the representative)

H. Coin flip of the tied teams.

- 2. Three-Team Tie (or more). If three teams (or more) are tied for a division title, the following procedure will be used in the following order: (Note: If one of the procedures results in one team being eliminated and two remaining, the two-team tiebreaker procedure as stated in No. 1 above will be used):
 - A. Combined head-to-head record among the tied teams;
 - B. Record of the tied teams within the division;
- C. Head-to-head competition against the team within the division with the best overall Conference record (divisional and non-divisional) and proceeding through the division (multiple ties within the division will be broken from first to last and a tie for first place will be broken before a tie for fourth place);
 - D. Overall Conference record against non-divisional teams;
 - E. Combined record against all common non-divisional teams;
- F. Record against the common non-divisional team with the best overall Conference record (divisional and non-divisional) and proceeding through other common non-divisional teams based on their order of finish within their division; and
- G. Best cumulative Conference winning percentage of non-divisional opponents (Note: If two teams' non-divisional opponents have the same cumulative record, then the two-team tiebreaker procedures apply. If four teams are tied, and three teams' non-divisional opponents have the same cumulative record, the three-team tiebreaker procedures will be used beginning with 2.A.);

Example: Tied Teams Non-Divisional Opponents Cumulative Record

Western 1 Eastern Opponents: 14-2 Western 2 Eastern Opponents: 12-4 Western 3 Eastern Opponents: 8-8 (Western 1 would be the representative)

H. Coin flip of the tied teams with the team with the odd result being the representative (Example: If there are two teams with tails and one team with heads, the team with heads is the representative).

2021 SEC CHAMPIONSHIP GAME

The Southeastern Conference's Eastern and Western Division winners will meet in Atlanta's Mercedes-Benz Stadium to battle for the league championship and the right to represent the conference in the College Football Playoff. The 30th-annual title game is set for December 4 and will be televised nationally by CBS Sports.

The game was born as a result of 1992 conference expansion, which saw Arkansas and South Carolina become the first members added in SEC history. Under NCAA regulations, a conference with 12 members may play an additional football game to determine its champion, provided the regular season is played in divisions.

The participants of the game are determined each year during the eight-game regular-season conference schedule as the teams with the best overall SEC winning percentage in each division.

The 2018 SEC Championship Game was the most-watched and highest-rated regular-season college football game on any network in seven years with a 10.1/23 rating/share and 17.5 million viewers. It also marked the second most-watched SEC Championship ever in 26 years since the game debuted in 1992. Nearly 14 million viewers watched the 2019 contest. Shifting to primetime, the Alabama-Florida SEC Championship in 2020 averaged a 4.9 and 8.92 million viewers on CBS. It was the first primetime SEC Championship since the 2006 game.

The 2009 SEC Championship Game earned an 11.8 rating and a 24 share, marking the highestrated SEC Championship Game in history. The game matched the No. 1 Florida Gators (12-0) vs. the No. 2 Alabama Crimson Tide (12-0).

The SEC Championship Game has drawn 26 capacity crowds in its 28-year history. Only 1993 (Birmingham) and 1995 (Atlanta) were not sellouts.

The SEC, along with AMB Sports & Entertainment (AMBSE) and the Georgia World Congress Center Authority (GWCCA), have an agreement to host the SEC Championship Game at Mercedes-Benz Stadium in Atlanta through 2026. The new agreement allows the SEC the option of adding up to two successive five-year extensions. The Georgia Dome hosted the SEC Championship Game for 23 years beginning in 1994, with capacity crowds in the last 21 consecutive years. By the end of the new agreement, including options, the Championship will have been played in Atlanta a total of 43 years.

2015 Alabama 29, Florida 15 75,320 2016 Alabama 54, Florida 16 74,632 2017 Georgia 28, Auburn 7 76,534 2018 Alabama 35, Georgia 28 77,141 2019 LSU 37, Georgia 10 74,150 2020 Alabama 52, Florida 46 16,500	2011 L30 42, deorgia 10 74,513 2012 Alabama 32, Georgia 28 75,624 2013 Auburn 59, Missouri 42 75,632 2014 Alabama 42, Missouri 13 73,526	2010 Auburn 56, South Carolina 17 75,802 2011 LSU 42, Georgia 10 74,515	2008 Florida 31, Alabama 20 75,892 2009 Alabama 32, Florida 13 75,514	2007 LSU 21, Tennessee 14 73,832	2005 Georgia 34, LSU 14 73,717 2006 Florida 38, Arkansas 28 73,374	2004 Auburn 38, Tennessee 28 74,892	2002 Georgia 30, Arkansas 3	2001 LSU 31, Tennessee 20 74,843	1999	1997 Tennessee 30, Auburn 29 74,896 1998 Tennessee 24, Miss. State 14 74,795	1996 Florida 45, Alabama 30 74,132	1994 Florida 24, Alabama 23 74,751 1995 Florida 34, Arkansas 3 71,325	Year Score Attendance 1992 Alabama 28, Florida 21 83,091 1993 Florida 28, Alabama 13 76,345
---	---	--	--	----------------------------------	---	-------------------------------------	----------------------------------	----------------------------------	------	---	------------------------------------	--	---

Here's a chart of teal	m nistory in the SE	c Champions	nip Game:
<u>Team</u>	<u>Appearances</u>	W-L	<u>Pct.</u>
Alabama	13	9-4	.692
Florida	13	7-6	.538
Georgia	8	3-5	.375
Auburn	6	3-3	.500
LSU	5	4-1	.800
Tennessee	5	2-3	.400
Arkansas	3	0-3	.000
Missouri	2	0-2	.000
Mississippi State	1	0-1	.000
South Carolina	1	0-1	.000

SEC CHAMPIONSHIP GAME

SEC CHAMPIONSHIP GAME RACE RECAPS

- 1992 Both races decided before final weekend. Florida and Georgia (6-2 in the SEC) were co-champions in the Eastern Division. The Gators won the tie-breaker by virtue of a 26-24 win over the Bulldogs earlier in the season. Alabama (8-0) was the outright Western Division champion, even with a game against Auburn in the final weekend, which the Tide won, 17-0.
- 1993 Both races decided before final weekend. Florida won the Eastern Division and Alabama won the Western Division. The Gators finished 1/2 game ahead of Tennessee (UT tied Alabama, 17-17). Alabama, at 5-2-1, finished two games ahead second-place Arkansas. Auburn was 8-0 in the SEC, but was ineligible for the conference title.
- 1994 Both races decided before final weekend. Florida won the Eastern Division, finishing SEC play at 7-1, two games ahead of Tennessee. Alabama won the Western Division with an 8-0 SEC mark, three games ahead of Miss. State.
- 1995 Both races decided before final weekend. Florida won the Eastern Division, finishing SEC play at 8-0, one game ahead of Tennessee. Arkansas won the Western Division with a 6-2 SEC mark, one game ahead of Auburn and Alabama.
- 1996 Both races decided before final weekend. Florida won the Eastern Division, finishing SEC play at 8-0, one game ahead of Tennessee. Alabama won the Western Division with a 6-2 SEC mark, tying LSU. However, the Tide defeated the Tigers, 26-0, earlier in the year to win the tie-breaker.
- 1997 Eastern Division race not finalized until after the final weekend. Tennessee defeated Vanderbilt, 17-10, to win the division on the final weekend. Tennessee, at 7-1 in the SEC, finished one game ahead of Georgia and Florida. Auburn had won the Western Division with a 6-2 SEC mark, tying LSU. However, Auburn defeated LSU, 31-28, earlier in the year to win the tie-breaker.
- 1998 Western Division race not finalized until after the final weekend. Miss. State defeated Ole Miss, 28-6, on Thanksgiving night, to win division on final weekend. Arkansas and Miss. State finished in tie for the division title. However, Miss. State defeated Arkansas, 22-21, earlier that season to win the tie-breaker. Arkansas defeated LSU 41-14 on the final weekend, but when State defeated Ole Miss, the chase for the Championship Game had been won. Tennessee had clinched the Eastern Division before the final weekend and defeated Vanderbilt, 41-0, to finished the SEC at 8-0.
- 1999 Both races decided before final weekend. Florida won the Eastern Division, finishing SEC play at 7-1, one game ahead of Tennessee. Alabama won the Western Division with a 7-1 SEC mark, one game ahead of Miss. State.
- 2000 Both races decided before final weekend. Florida won the Eastern Division, finishing SEC play at 7-1, two games ahead of South Carolina, Georgia and Tennessee. Auburn won the Western Division with a 6-2 SEC mark, one game ahead of LSU. LSU lost to Arkansas in the final weekend, 14-3. Even if the Tigers would have beaten the Razorbacks, Auburn would have won the tie-breaker over LSU due to a 34-17 win earlier in the season.
- 2001 Both races go down to the final weekend. Due to game postponements on Sept. 15, games were reschedule for Dec. 1. On that weekend, Tennessee defeated Florida, 34-32, in Gainesville, and LSU defeated Auburn, 27-14, in Baton Rouge, to clinch berths in the SEC Championship Game. The Vols won the East with a 7-1 mark while LSU had a 5-3 mark and tied with Auburn for the West, but won the head-to-head tiebreaker.
- 2002 Western division race not finalized until after the final weekend. Georgia clinched the Eastern Division championship on Nov. 16 after defeating Auburn, 24-21, in Auburn. The 7-1 Bulldogs finish one game ahead of Florida, which was 6-2. Arkansas wins the Western Division on the season's final weekend, defeating LSU, 21-20, in Little Rock on Nov. 29. The Razorbacks, LSU Tigers and Auburn Tigers are tied at 5-3 but Arkansas wins the head-to-head tiebreakers.
- 2003 Both races decided on final weekend. Tennessee defeats Kentucky, 20-7, to force a three-way tie for Eastern Division championship between Vols, Georgia and Florida. Using tie-breaker involving the BCS standings, Georgia has the highest BCS ranking and has defeated Tennessee (next highest ranking) during regular season to secure SEC Championship Game berth. LSU defeats Arkansas, 55-24, and Ole Miss beats Mississippi State, 31-0, to force a tie for the Western Division championship. LSU's 17-14 win over Ole Miss the week before earns the Tigers the Western Division berth.
- 2004 Auburn clinches berth in the SEC Championship Game on Oct. 30, tying the earliest since the game began in 1992 (Alabama, 1993). The Tigers (8-0) finish two games ahead in the standings of second-place LSU (6-2). Tennessee clinches berth as Eastern Division representative with 38-33 win against Vanderbilt on Nov. 20. The Vols (7-1) would win their next game on the following weekend against Kentucky to claim the division title outright. Georgia was second in the Western Division with a 6-2 mark.
- 2005 Georgia (6-2) clinched Eastern Division Championship with a 45-13 win over Kentucky on Nov. 19. The Bulldogs finish one full game ahead of South Carolina and Florida in the standings. LSU clinched Western Division title with a 19-17 win over Arkansas on Nov. 25. The Tigers finished tied for the Western Division title (7-1), but defeated Auburn, 20-17, on Oct. 22, to win the tie-breaker.
- 2006 Florida (7-1) clinched Eastern Division Championship and berth in the SEC Championship Game on Nov. 4, by defeating Vanderbilt, 25-19. Arkansas clinched the Western Division title and SEC Championship Game berth with a 28-14 win over Mississippi State on Nov. 18.
- 2007 LSU (6-2) clinched Western Division berth in the SEC Championship Game on Week 11 after

- Alabama and Auburn both lose. Tennessee (6-2) gets Eastern Division berth with 52-50 four-over-time victory over Kentucky in Week 13. The Vols win the tie-breaker with Georgia (6-2), defeating the Bulldogs 35-14 in Week 6.
- 2008 Alabama (8-0) clinched Western Division berth in SEC Championship Game on Week 11 (Nov. 1) after defeating LSU, 27-21. Florida (7-1) clinched Eastern Division berth in SEC Championship Game on Week 12 (Nov. 8) after defeating Vanderbilt, 42-14.
- 2009 Florida (8-0) clinched Eastern Division berth in SEC Championship Game on Week 9 (Oct. 31) after defeating Georgia, 41-17. Alabama (8-0) clinched Western Division berth in SEC Championship Game on Week 11 (Nov. 14) after defeating Mississippi State, 31-3.
- 2010 Both spots in the SEC Championship Game were clinched on Week 11 (Nov. 13). Auburn (8-0) clinched Western Division berth with a 49-31 win against Georgia. South Carolina (5-3) clinched Eastern Division berth with a 36-14 win against Florida.
- 2011 Georgia (7-1) clinched a berth in the SEC Championship Game in Week 12 (Nov. 19) with a 19-10 win over Kentucky while LSU (8-0) clinched its berth in Week 13 (last weekend of the regular season) with a 41-17 win over Arkansas
- 2012 Georgia (7-1) clinched a berth in the SEC Championship Game in Week 11 (Nov. 10) with a 38-0 win over Auburn. Alabama clinched a berth in the SEC Championship Game in Week 13 (Nov. 24) with a 49-0 win over Auburn.
- 2013 For the first time since 2003, both races were determined on the final weekend. Auburn (7-1) clinched a berth in the SEC Championship Game with a dramtic 34-28 win off a 109-yard missed field goal return for a touchdown on the game's final play at Auburn. SEC newcomer Missouri (7-1) clinched a berth in the SEC Championship Game with a 28-21 home win over Texas A&M.
- 2014 For the second straight season, both divisional races were determined on the final weekend. Missouri won the SEC East outright by closing the season with three straight SEC wins, inlcuding two on the road for their second straight trip to Atlanta. Alabama won the Western Division outright as well, with Ole Miss defeating Mississippi State in the Egg Bowl, while Alabama topped Auburn in the Iron Bowl.
- 2015 Florida (7-1) won the Eastern Division, clinching a spot after defeating Vanderbilt on Nov. 7. Alabama (7-1) claimed the Western Division with a victory over Auburn in the Iron Bowl on the final day of the regular season. It was the fourth straight season where the Western Champion was the Iron Bowl winner.
- 2016 Florida (6-2) won the Eastern Division, clinching a spot after defeating LSU in Baton Rouge on Nov. 19. Alabama claimed the Western Division with a victory over Mississippi State on Nov. 12. This marked the first time since 2010 that saw the SEC Championship Game set prior to the final weekend of the regular season.
- 2017 Georgia (7-1) won the Eastern Division, clinching a spot on Nov. 4 after defeating South Carolina 24-10 in Athens. Georgia's clinching of a spot in the SEC Championship Game on Nov. 4 is the earliest a team has done so since Florida (Oct. 31) in 2009. Auburn (7-1) claimed the Western Division with a victory over Alabama the final day of the regular season. Alabama and Auburn were co-champions of the division, with Auburn representing the SEC Western Division in Atlanta due to head-to-head tiebreaker.
- 2018 Georgia won the Eastern Division, clinching a spot on Nov. 3 after defeating Kentucky 34-17 in Lexington. Alabama claimed the Western Division with a 29-0 victory over LSU in Baton Rouge later that same day. It is the earliest that both participants in the SEC Championship Game have ever been determined.
- 2019 Georgia won the Eastern Division for the third consecutive year, clinching a spot on Nov. 16 after defeating Auburn 21-14 in Auburn. LSU claimed the Western Division for the first time since 2011 with a 56-20 victory over Arkansas in Baton Rouge on Nov. 23.
- 2020- Florida clinched the Eastern Division while Alabama claimed the Western Division on Dec. 5, two weeks prior to the SEC Championship Game. Due to COVID-19, the regular season was derived of 10 conference games only.
- 2021- Georgia clinched the Eastern Division on Oct. 30, tying the earliest any division had ever been clinched. Alabama claimed the Western Division on Nov. 20, two weeks prior to the SEC Championship Game.

SEC CHAMPIONSHIP GAME RACE RECAP

The earliest a berth has been clinched in the SEC Championship Game is Oct. 30 (Georgia, 2020; Auburn, 2004; Alabama, 1993).

In 17 of 58 divisional races (including 2021), a championship game berth has not been decided until the weekend prior to the SEC Championship Game. That occurred in 1997 (Tennessee), 1998 (Mississippi State), 2001 (Tennessee and LSU), 2002 (Arkansas), 2003 (Georgia and LSU), 2005 (LSU), 2007 (Tennessee), 2011 (LSU), 2012 (Alabama), 2013 (Auburn and Missouri), 2014 (Alabama and Missouri), 2015 (Alabama) and 2017 (Auburn).

2022 SEC FOOTBALL WEEKLY SCHEDULE

August 27

Vanderbilt at Hawaii

September 3

Utah State at Alabama Cincinnati at Arkansas

Mercer at Auburn

Utah at Florida

Georgia vs. Oregon (Atlanta)

Miami (Ohio) at Kentucky

Troy at Ole Miss

Memphis at Mississippi State Missouri at Middle Tennessee State

Georgia State at South Carolina

Ball State at Tennessee

Sam Houston State at Texas A&M

Elon at Vanderbilt

September 4

LSU vs. Florida State (New Orleans)

September 10

Alabama at Texas

South Carolina at Arkansas

San Jose State at Auburn

Kentucky at Florida

Samford at Georgia

Southern at LSU

Central Arkansas at Ole Miss

Mississippi State at Arizona

Missouri at Kansas State

Tennessee at Pittsburgh

Appalachian State at Texas A&M

Wake Forest at Vanderbilt

September 17

UL-Monroe at Alabama

Missouri State at Arkansas

Penn State at Auburn

South Florida at Florida

Youngstown State at Kentucky

Mississippi State at LSU

Ole Miss at Georgia Tech

Abilene Christian at Missouri

Georgia at South Carolina

Akron at Tennessee

Miami (Florida) at Texas A&M

Vanderbilt at Northern Illinois

September 24

Vanderbilt at Alabama

Arkansas vs. Texas A&M (Arlington)

Missouri at Auburn

Kent State at Georgia

Northern Illinois at Kentucky

New Mexico at LSU

Tulsa at Ole Miss

Bowling Green at Mississippi State

Charlotte at South Carolina

Florida at Tennessee

October 1

Alabama at Arkansas

LSU at Auburn

Eastern Washington at Florida

Kentucky at Ole Miss

Texas A&M at Mississippi State

Georgia at Missouri

South Carolina State at South Carolina

October 8

Texas A&M at Alabama

Missouri at Florida

Auburn at Georgia

South Carolina at Kentucky

Tennessee at LSU

Arkansas at Mississippi State

Ole Miss at Vanderbilt

October 15

Arkansas at BYU

LSU at Florida

Vanderbilt at Georgia

Mississippi State at Kentucky

Auburn at Ole Miss

Alabama at Tennessee

October 22

Mississippi State at Alabama

Ole Miss at LSU

Vanderbilt at Missouri

Texas A&M at South Carolina

Tennessee-Martin at Tennessee

October 29

Arkansas at Auburn

Florida vs. Georgia (Jacksonville)

Missouri at South Carolina

Kentucky at Tennessee

Ole Miss at Texas A&M

November 5

Liberty at Arkansas

Tennessee at Georgia

Alabama at LSU

Auburn at Mississippi State

Kentucky at Missouri

Florida at Texas A&M

South Carolina at Vanderbilt

November 12

LSU at Arkansas

Texas A&M at Auburn

South Carolina at Florida

Vanderbilt at Kentucky

Alabama at Ole Miss

Georgia at Mississippi State

Missouri at Tennessee

November 19

Austin Peay at Alabama

Ole Miss at Arkansas

Western Kentucky at Auburn

Georgia at Kentucky

UAB at LSU

East Tennessee State at Mississippi State

New Mexico State at Missouri

Tennessee at South Carolina

UMass at Texas A&M

Florida at Vanderbilt

November 24

Mississippi State at Ole Miss

November 26

Auburn at Alabama

Florida at Florida State

Georgia Tech at Georgia

Louisville at Kentucky

Arkansas at Missouri

South Carolina at Clemson

LSU at Texas A&M

Tennessee at Vanderbilt

Dec. 3

SEC Football Championship (Atlanta)

2022 SEC FOOTBALL TEAM-BY-TEAM SCHEDULE

	2022 56	C FUUTBALL	TEAM-BY-TEAM S	PHEDOLE	
ALABAMA		KENTUCKY		SOUTH CAROLINA	
Sept. 3	UTAH STATE	Sept. 3	MIAMI (OHIO)	Sept. 3	GEORGIA STATE
Sept. 10	at Texas	Sept. 10	at Florida	Sept. 10	at Arkansas
Sept. 17	UL-MONROE	Sept. 17	YOUNGSTOWN STATE	Sept. 17	GEORGIA
Sept. 24 Oct. 1	VANDERBILT	Sept. 24 Oct. 1	NORTHERN ILLINOIS	Sept. 24 Oct. 1	CHARLOTTE SOUTH CAROLINA STATE
Oct. 8	at Arkansas TEXAS A&M	0ct. 8	at Ole Miss SOUTH CAROLINA	Oct. 8	at Kentucky
Oct. 15	at Tennessee	Oct. 15	MISSISSIPPI STATE	Oct. 15	Open Date
Oct. 13	MISSISSIPPI STATE	Oct. 22	Open Date	Oct. 22	TEXAS A&M
Oct. 29	Open Date	Oct. 29	at Tennessee	Oct. 29	MISSOURI
Nov. 5	at LSU	Nov. 5	at Missouri	Nov. 5	at Vanderbilt
Nov. 12	at Ole Miss	Nov. 12	VANDERBILT	Nov. 12	at Florida
Nov. 19	AUSTIN PEAY	Nov. 19	GEORGIA	Nov. 19	TENNESSEE
Nov. 26	AUBURN	Nov. 26	LOUISVILLE	Nov. 26	at Clemson
ARKANSAS		LSU		TENNESSEE	
Sept. 3	CINCINNATI	Sept. 4 (Sun.)	vs. Florida St. (New Orleans)	Sept. 3	BALL STATE
Sept. 10	SOUTH CAROLINA	Sept. 10	SOUTHERN	Sept. 10	at Pittsburgh
Sept. 17	MISSOURI STATE	Sept. 17	MISSISSIPPI STATE	Sept. 17	AKRON
Sept. 24	vs. Texas A&M (Arlington)	Sept. 24	NEW MEXICO	Sept. 24	FLORIDA
0ct. 1	ALABAMA	0ct. 1	at Auburn	0ct. 1	Open Date
0ct. 8	at Mississippi State	Oct. 8	TENNESSEE	Oct. 8	at LSU
Oct. 15 Oct. 22	at BYU	0ct. 15 0ct. 22	at Florida OLE MISS	0ct. 15 0ct. 22	ALABAMA TENNESSEE-MARTIN
Oct. 22 Oct. 29	Open Date at Auburn	0ct. 22 0ct. 29	Open Date	0ct. 22	KENTUCKY
Nov. 5	LIBERTY	Nov. 5	ALABAMA	Nov. 5	at Georgia
Nov. 12	LSU	Nov. 12	at Arkansas	Nov. 12	MISSOURI
Nov. 19	OLE MISS	Nov. 19	UAB	Nov. 19	at South Carolina
Nov. 26	at Missouri	Nov. 26	at Texas A&M	Nov. 26	at Vanderbilt
AUDUDU		OLF MICC		TEVAC A O M	
AUBURN	MEDCED	OLE MISS	TROY	TEXAS A&M	CAM HOUCTON CTATE
Sept. 3 Sept. 10	MERCER San Jose State	Sept. 3 Sept. 10	CENTRAL ARKANSAS	Sept. 3 Sept. 10	SAM HOUSTON STATE APPALACHIAN STATE
Sept. 17	PENN STATE	Sept. 17	at Georgia Tech	Sept. 17	MIAMI (FLORIDA)
Sept. 24	MISSOURI	Sept. 24	TULSA	Sept. 24	vs. Arkansas (Arlington)
0ct. 1	LSU	0ct. 1	KENTUCKY	0ct. 1	at Mississippi State
Oct. 8	at Georgia at Ole Miss	0ct. 8	at Vanderbilt	Oct. 8	at Alabama
Oct. 15	at Ole Miss	Oct. 15	AUBURN	Oct. 15	Open Date
Oct. 22	Open Date	Oct. 22	at LSU	Oct. 22	at South Carolina
Oct. 29 Nov. 5	ARKANSAS	Oct. 29	at Texas A&M	Oct. 29	OLE MISS Florida
Nov. 12	at Mississippi State TEXAS A&M	Nov. 5 Nov. 12	Open Date ALABAMA	Nov. 5 Nov. 12	at Auburn
Nov. 12 Nov. 19	WESTERN KENTUCKY	Nov. 12 Nov. 19	at Arkansas	Nov. 12 Nov. 19	UMASS
Nov. 26	at Alabama	Nov. 24 (Thur.)	MISSISSIPPI STATE	Nov. 26	LSU
FLORIDA	LITALI	MISSISSIPPI STATE	MEMDILIC	VANDERBILT	at Harris
Sept. 3	UTAH KENTUCKY	Sept. 3	MEMPHIS	Aug. 27	at Hawaii
Sept. 10 Sept. 17	SOUTH FLORIDA	Sept. 10 Sept. 17	at Arizona at LSU	Sept. 3 Sept. 10	ELON Wake Forest
Sept. 24	at Tennessee	Sept. 17	BOWLING GREEN	Sept. 17	at Northern Illinois
Oct. 1	EASTERN WASHINGTON	Oct. 1	TEXAS A&M	Sept. 24	at Alabama
Oct. 8	MISSOURI	0ct. 8	ARKANSAS	0ct. 1	Open Date
Oct. 15	LSU	Oct. 15	at Kentucky	Oct. 8	OLE MISS
Oct. 22	Open Date	Oct. 22	at Alabama	Oct. 15	at Georgia
0ct. 29	vs. Georgia (Jacksonville)	Oct. 29	Open Date	Oct. 22	at Missouri
Nov. 5 Nov. 12	at Texas A&M SOUTH CAROLINA	Nov. 5 Nov. 12	AÚBURN GEORGIA	Oct. 29 Nov. 5	Open Date SOUTH CAROLINA
Nov. 12 Nov. 19	at Vanderbilt	Nov. 12 Nov. 19	EAST TENNESSEE STATE	Nov. 12	at Kentucky
Nov. 26	at Florida State	Nov. 24 (Thur.)	at Ole Miss	Nov. 12	FLORIDA
		, ,		Nov. 26	TENNESSEE
GEORGIA	0 (11)	MISSOURI	AND TO SEE		
Sept. 3	vs. Oregon (Atlanta)	Sept. 3	at Middle Tennessee State		
Sept. 10	SAMFORD	Sept. 10	at Kansas State		
Sept. 17	at South Carolina	Sept. 17 Sept. 24	ABILENE CHRISTIAN at Auburn		
Sept. 24 Oct. 1	KENT STATE at Missouri	Oct. 1	GEORGIA		
Oct. 8	AUBURN	Oct. 8	at Florida		
Oct. 15	VANDERBILT	Oct. 15	Open Date		
Oct. 22	Open Date	Oct. 22	VÄNDERBILT		
Oct. 29	vs. Florida (Jacksonville)	0ct. 29	at South Carolina		
Nov. 5	TENNESSEE	Nov. 5	KENTUCKY		
Nov. 12	at Mississippi State	Nov. 12	at Tennessee		
Nov. 19 Nov. 26	at Kentucky GEORGIA TECH	Nov. 19 Nov. 26	NEW MEXICO STATE ARKANSAS		
1107. 40	GLUNUIA ILUII	1107. 20	רערוועוועו		



2022 SEC FOOTBALL SCHEDULE (As of September 21 - Tentative and Subject to Change)



Date Team	Aug. 27	Sept. 3	Sept. 10	Sept. 17	Sept. 24	Oct. 1	Oct. 8	Oct. 15	Oct. 22	Oct. 29	Nov. 5	Nov. 12	Nov. 19	Nov. 26
ALABAMA		UTAH STATE Tuscaloosa	TEXAS Austin	UL-MONROE Tuscaloosa	VANDERBILT Tuscaloosa	ARKANSAS Fayetteville	TEXAS A&M Tuscaloosa	TENNESSEE Knoxville	MISSISSIPPI STATE Tuscaloosa		LSU Baton Rouge	OLE MISS 0xford	AUSTIN PEAY Tuscaloosa	AUBURN Tuscaloosa
ARKANSAS		CINCINNATI Fayetteville	SOUTH CAROLINA Fayetteville	MISSOURI STATE Fayetteville	TEXAS A&M Arlington	ALABAMA Fayetteville	MISSISSIPPI STATE Starkville	BYU Provo		AUBURN Auburn	LIBERTY Fayetteville	LSU Fayetteville	OLE MISS Fayetteville	MISSOURI Columbia
AUBURN		MERCER Aubum	SAN JOSE STATE Auburn	PENN STATE Auburn	MISSOURI Aubum	LSU Auburn	GEORGIA Athens	OLE MISS 0xford		ARKANSAS Auburn	MISSISSIPPI STATE Starkville	TEXAS A&M Auburn	WESTERN KENTUCKY Auburn	ALABAMA Tuscaloosa
FLORIDA		UTAH Gainesville	KENTUCKY Gainesville	SOUTH FLORIDA Gainesville	TENNESSEE Knoxville	EASTERN WASHINGTON Gainesville	MISSOURI Gainesville	LSU Gainesville		GEORGIA Jacksonville	TEXAS A&M College Station	SOUTH CAROLINA Gainesville	VANDERBILT Nashville	FLORIDA STATE Tallahassee
GEORGIA		OREGON Atlanta	SAMFORD Athens	SOUTH CAROLINA Columbia	KENT STATE Athens	MISSOURI Columbia	AUBURN Athens	VANDERBILT Athens		FLORIDA Jacksonville	TENNESSEE Athens	MISSISSIPPI STATE Starkville	KENTUCKY Lexington	GEORGIA TECH Athens
KENTUCKY		MIAMI (OH) Lexington	FLORIDA Gainesville	YOUNGSTOWN STATE Lexington	NORTHERN ILLINOIS Lexington	OLE MISS 0xford	SOUTH CAROLINA Lexington	MISSISSIPPI STATE Lexington		TENNESSEE Knoxville	MISSOURI Columbia	VANDERBILT Lexington	GEORGIA Lexington	LOUISVILLE Lexington
ns1		FLORIDA STATE New Orleans (Sept. 4)	SOUTHERN Baton Rouge	MISSISSIPPI STATE Baton Rouge	NEW MEXICO Baton Rouge	AUBURN Auburn	TENNESSEE Baton Rouge	FLORIDA Gainesville	OLE MISS Baton Rouge		ALABAMA Baton Rouge	ARKANSAS Fayetteville	UAB Baton Rouge	TEXAS A&M College Station
OLE MISS		TROY 0xford	CENTRAL ARKANSAS Oxford	GEORGIA TECH Atlanta	TULSA Oxford	KENTUCKY Oxford	VANDERBILT Nashville	AUBURN 0xford	LSU Baton Rouge	TEXAS A&M College Station		ALABAMA 0xford	ARKANSAS Fayetteville	MISSISSIPPI STATE Oxford (Nov. 24)
MISSISSIPPI STATE		MEMPHIS Starkville	ARIZONA Tucson	LSU Baton Rouge	BOWLING GREEN Starkville	TEXAS A&M Starkville	ARKANSAS Starkville	KENTUCKY Lexington	ALABAMA Tuscaloosa		AUBURN Starkville	GEORGIA Starkville	ETSU Starkville	OLE MISS Oxford (Nov. 24)
MISSOURI		MIDDLE TENNESSEE Mufreesboro	KANSAS STATE Manhattan	ABILENE CHRISTIAN Columbia	AUBURN Aubum	GEORGIA Columbia	FLORIDA Gainesville		VANDERBILT Columbia	SOUTH CAROLINA Columbia, S.C.	KENTUCKY Columbia	TENNESSEE Knoxville	NEW MEXICO STATE Columbia	ARKANSAS Columbia
SOUTH		GEORGIA STATE Columbia	ARKANSAS Fayetteville	GEORGIA Columbia	CHARLOTTE Columbia	SOUTH CAROLINA ST. Columbia	KENTUCKY Lexington		TEXAS A&M Columbia	MISSOURI Columbia, S.C.	VANDERBILT Nashville	FLORIDA Gainesville	TENNESSEE Columbia	CLEMSON
TENNESSEE		BALL STATE Knoxville	PITT Pittsburgh	AKRON Knoxville	FLORIDA Knoxville		LSU Baton Rouge	ALABAMA Knoxville	TENNESSEE- MARTIN Knoxville	KENTUCKY Knoxville	GEORGIA Athens	MISSOURI Knoxville	SOUTH CAROLINA Columbia	VANDERBILT Nashville
TEXAS A&M		SAM HOUSTON STATE College Station	APPALACHIAN STATE College Station	MIAMI College Station	ARKANSAS Arlington	MISSISSIPPI STATE Starkville	ALABAMA Tuscaloosa		SOUTH CAROLINA Columbia	OLE MISS College Station	FLORIDA College Station	AUBURN Auburn	UMASS College Station	LSU College Station
VANDERBILT	HAWAII Honolulu	ELON Nashville	WAKE FOREST Nashville	NORTHERN ILLINOIS DeKalb, III.	ALABAMA Tuscaloosa		OLE MISS Nashville	GEORGIA Athens	MISSOURI Columbia		SOUTH CAROLINA Nashville	KENTUCKY Lexington	FLORIDA Nashville	TENNESSEE Nashville





2021 SEC CHAMPIONSHIP GAME • DECEMBER 4 • MERCEDES-BENZ STADIUM • ATLANTA, GA

2021 PRIMARY SEC FOOTBALL CONTACTS



Josh Maxson/ Assistant AD / Football Communications FAX: (205) 348-8841 E-Mail: jmaxson@ia.ua.edu

(205) 348-3631 P.O. Box 870391

Tuscaloosa, AL 35487-0391 Internet: http://www.rolltide.com



ARKANSAS

Kyle Parkinson, Associate AD/ Communications FAX: (479) 575-7481

E-Mail: kparkin@uark.edu

(479) 575-2752

350 N Razorback Road Favetteville, AR 72701

Internet: http://www.ArkansasRazorbacks.com



AUBURN

Shelly Poe, Assistant AD/Media Relations (slp0019@auburn.edu) Kirk Sampson, Associate AD/Communications (kirk@auburn.edu) FAX: (334) 844-9807

(334) 844-9800

392 S. Donahue Drive Auburn, AL 36849

Internet: http://www.auburntigers.com



FLORIDA

Rick Hurtado, Director of FB Communications

FAX: (352) 375-4809 E-Mail: RickH@gators.ufl.edu (352) 692-6803

P.O. Box 14485 Gainesville, FL 32604-2485

Internet: http://www.FloridaGators.com



GEORGIA

Claude Felton, Sr. Associate AD/Sports Communications

FAX: (706) 542-9339

E-Mail: cfelton@sports.uga.edu

(706) 542-1621

P.O. Box 1472 Athens, GA 30603-1472

Internet: http://www.georgiadogs.com



KENTUCKY

Susan Lax, Director/Communications & PR (Slax0@uky.edu) Tony Neely, Assistant AD/Communications & PR (tneely@uky.edu)

FAX: (859) 323-4310

(859) 257-3838

Joe Craft Center, 338 Lexington Avenue

Lexington, KY 40506

Internet: http://www.UKathletics.com



LSU

Michael Bonnette, Associate AD/Sports Information

FAX: (225) 578-1861

(225) 578-8226

LSU Athletic Administration Building Baton Rouge, LA 70803 Internet: http://www.LSUsports.net

E-Mail: mbonnet@lsu.edu

(662) 915-7522 908 All-American Drive

University, MS 38677 Internet: http://www.OleMissSports.com



OLE MISS Kyle Campbell, Associate AD/Communications

FAX: (662) 915-7006

E-Mail: kyle@olemiss.edu

MISSISSIPPI STATE Brandon Langlois, Associate AD/Communications

E-Mail: BLanglois@athletics.msstate.edu

(662) 325-0093

P.O. Box 5308

Mississippi State, MS 39762 Internet: http://www.hailstate.com



MISSOURI

Molly O'mara, Associate Director/Communications

FAX: (573) 882-4720

FAX: (662) 325-2563

E-Mail: momara@missouri.edu

(573) 882-0711

Hearnes Center, Suite 369 600 E. Stadium Blvd

Columbia, MO 65211 Internet: http://www.mutigers.com



SOUTH CAROLINA

Steve Fink, Assistant AD/Communications

FAX: (803) 777-2967

E-Mail: finksc@mailbox.sc.edu

(803) 777-7987

Rice Athletics Center, 1304 Heyward Street

Columbia, SC 29208

Internet: http://www.gamecocksonline.com



TENNESSEE

BIII Martin, Assistant AD/Football Communications

FAX: (865) 974-1269

E-Mail: billmartin@tennessee.edu

(865) 974-4167

Anderson Training Center, 1551 Lake Loudoun Blvd.

Knoxville, TN 37966

Internet: http://www.utsports.com



TEXAS A&M

Alan Cannon, Associate AD/Communication

FAX: (979) 458-2273

E-Mail: acannon@athletics.tamu.edu

E-Mail: michael.j.scholl@vanderbilt.edu

(979) 845-5725

Texas A&M Athletics Department, 1228 TAMU College Station, TX 77843-1228

Internet: http://www.12thMan.com



VANDERBILT

Michael Scholl, Director of Football Communications FAX: (615) 343-7064

Nashville, TN 37212 Internet: http://www.vucommodores.com

(615) 343-6811

2601 Jess Neely Drive

(205) 458-3000

2201 Arrington Blvd. North Birmingham, AL 35203-1103



SEC OFFICE

Chuck Dunlap, Director of Communications (cdunlap@sec.org) Ben Beaty, Assistant Director (bbeaty@sec.org) FAX: (205) 458-3030

Internet: http://www.SECsports.com

A YEAR LIKE NO OTHER

The events of 2020 posed a series of complex, unprecedented challenges for the entire sports world. However, the Southeastern Conference and its 14 members were some of the unquestioned leaders in all of sports for successfully navigating issues unique to competing in a healthy environment. The league's patient resolve, keen ability to listen to all constituencies while blocking out waves of societal and media noise and the unwavering determination to do what is best for the SEC and its student-athletes were put to the test throughout the year. And as is often the case with all things SEC, that test was front and center on the national stage.

The SEC's leadership through the COVID-19 pandemic served its student-athletes well. Thousands of student-athletes were able to participate in their lifelong passions in a healthy way. Memories were created that otherwise would have never come to pass. The SEC made no hasty decisions that could have torpedoed the fall sports season early. Under the constant spotlight on the SEC, the conference fostered a culture of extreme collaboration among the leaders of the league in order to allow the SEC's 14 schools to move together in lockstep through adversity, difficult decisions and unrelenting social pressures.

The SEC established a new start date to the 2020 season and re-engineered its football schedule to become the example of how to successfully operate — and still celebrate athletic achievement — during a global crisis.

While football garnered the most attention, the SEC also conducted fall championships in soccer and cross country. The conference also safely participated in volleyball, and men's and women's golf, providing the highest level of amateur competition to student-athletes who otherwise would have been sidelined in the fall, then continued through the winter and spring with a full slate of sports and championship events.

SEC INITIATIVES

SEC Council on Racial Equity and Social Justice

The Southeastern Conference moved quickly to formally launch The Council on Racial Equity and Social Justice. The league-wide council includes more than 60 athletes who are in the SEC's existing student-athlete engagement program, plus administrative leaders from each campus and head coaches from each sport. The Council has focused on five key areas:

- Increasing access and representation for underrepresented minorities
- Providing enhanced support for underrepresented minorities
- · Improving education on racial and social issues for all stakeholders
- Deepening commitments to local communities
- Raising awareness of racial inequity and social injustice

The Conference has teamed with the SEC Network to keep the topic top-of-mind. The Network continues to feature interviews, TV specials, and regular series with impactful content such as:

Beyond the Whiteboard

A Conversation with Black Head Women's Basketball Coaches

The Historic Change that United Mississippi Rivals A Look at the Creation of the New Flag

Black History Always
30-second vignettes on Significant Black SEC Historical Figures

Voices for Change Series Featuring SEC Student-Athletes

SEC Voter Education and Participation Program

On September 3, 2020, the SEC announced its first ever voter and civic engagement effort. Through the SEC Voter Education and Participation Program, all 14 member universities committed to support non-partisan engagement of SEC student-athletes, coaches and staff in the November 2020 general election and in future local, state and federal elections. "Voting is an important way to fulfill one's civic duty in America," Sankey said. "The SEC Voter Education and Participation Program focuses on creating an opportunity for our universities to help our student-athletes, coaches and staff understand and participate in the election process."

College Football Playoff Foundation Extra Yard for Teachers

The SEC earmarked funds it traditionally receives from the College Football Playoff Foundation's Extra Yard for Teachers program specifically to go to low resource schools in SEC communities.

SEC Student-Athlete Enhancement Grant

The SEC added racial equity, social justice and diversity and inclusion to the list of permissible types of programs funded by the conference's student-athlete enhancement grant facilitated through applicable campus units.

TOGETHER It Just Means More Public Service Announcements

In conjunction with the opening weekend of football games, the SEC launched a series of television public service announcements with the "TOGETHER, It Just Means More" message. The initial announcement was 60 seconds long and aired during every football game played on the September 26, 2020, opening day. Later, the SEC launched four 30-second announcements that featured all sponsored sports and universities.

Virtual Career Tour

For the fifth consecutive year, but this time with a different twist, the SEC conducted its successful Student-Athlete Career Tour. The pandemic could not stop this important student-athlete engagement initiative as it was conducted in a virtual format, hosting 68 student-athletes from all 14 SEC universities.

The program allows graduating student-athletes to connect with human resource recruiters in various careers and submit resumes for entry-level jobs and internships. The students also learn about interview preparation, and ways to build effective business relationships through authenticity, curiosity, and social media best practices. This year, the group met with executives at several corporations in the Atlanta area including Cox Communications, The Atlanta Hawks, and Chick-fil-A.

SEC Celebrates Academic Achievement with Graduate Patch

A total of 194 Southeastern Conference football student-athletes representing all 14 SEC universities will wear the SEC graduate patch during the 2021 season. The SEC introduced the patch in 2016 season for student-athletes in all sports who have already earned their degree but have not exhausted their eligibility. The SEC logo patch on their uniforms is replaced with a special patch with the word "Graduate" underneath the conference logo. The patch is similar in design for all conference schools, but it is school-specific in color.





EVERY GAME COUNTS

The College Football Playoff (CFP) is a postseason event to determine college football's national champion on the field, while emphasizing the significance of college football's unique regular season where every game counts.

RANKINGS

The selection committee ranks the teams based on the members' evaluation of the teams' performance on the field, using conference championships won, strength of schedule, head-to-head results, and comparison of results against common opponents to decide among teams that are comparable.

TRADITION

The New Year's holiday period belongs to college football, with two semifinal games rotating annually among the Cotton Bowl, Fiesta Bowl, Orange Bowl, Peach Bowl, Rose Bowl and Sugar Bowl.

CHAMPIONSHIP MONDAY

The two teams that win the Playoff Semifinals compete for the College Football Playoff National Championship. The national championship game is in a different city each year, always on a Monday night.

UNIVERSAL ACCESS

Every Football Bowl Subdivision (FBS) team has equal access to the College Football Playoff based on its performance during the regular season. No team automatically qualifies.

GOVERNANCE

University presidents and chancellors from all 10 FBS conferences and Notre Dame serve as the board of managers and govern the administrative operations, with commissioners and Notre Dame athletics director (the Management Committee) managing the event. A small staff in the CFP office in Irving, Texas, carries out the day-to-day responsibilities.

SELECTION COMMITTEE

A talented group of 13 high-integrity individuals with experience as coaches, student-athletes, college administrators and journalists, along with sitting athletics directors, comprise the selection committee. Members of the committee are Mitch Barnhart, Gary Barta (chair), Paola Boivin, Tom Burman, Charlie Cobb, Boo Corrigan, Chris Del Conte, Rick George, Will Shields, R.C. Slocum, Joe Taylor, John Urschel and Rod West.





SELECTION COMMITTEE RESPONSIBILITIES

- Rank the top 25 teams and assign the top four to semifinals sites.
- Assign teams to New Year's bowls.
 - Create competitive matchups.
 - Attempt to avoid rematches of regular-season games and repeat appearances in specific bowls.
 - Consider geography.

PARTICIPANTS IN THE NEW YEAR'S BOWLS

Both participants in the Orange, Rose and Sugar Bowls are contracted outside the playoff arrangement (Big Ten and Pac-12 to Rose Bowl; SEC and Big 12 to Sugar Bowl; ACC to Orange Bowl against the highest-ranked available team from the SEC, Big Ten and Notre Dame). If a conference champion qualifies for the playoff, then the bowl will choose a replacement from that conference. When those bowls host the semifinals and their contracted conference champions do not qualify, then the displaced champion(s) will play in one of the other New Year's bowls.

When not hosting semifinals, the Cotton, Fiesta and Peach Bowls will welcome the highest-ranked teams, any displaced conference champions, and the top-ranked champion from a non-contract conference. The highest-ranked available teams will fill any other berths. The selection committee will make the pairings.

SCHEDULE





2021-22 SCHEDULE





DEC. 17Nassau, Bahamas
12 PM | ESPN



DEC. 17 Orlando, FL

6 PM | ESPN2



DEC. 18
Boca Raton, FL
11 AM | ESPN

Cricket
CELEBRATION
BOWL

DEC. 18 Atlanta, GA 12 PM | ABC

NEW MEXICO BOWL

DEC. 18
Albuquerque, NM
2:15 PM | ESPN



DEC. 18 Shreveport, LA 3:30 PM | ABC



DEC. 18 Mobile, AL 5:45 PM | ESPN



DEC. 18 Los Angeles, CA 7:30 PM | ABC



DEC. 18 New Orleans, LA

9:15 PM | ESPN



DEC. 20Myrtle Beach, SC

2:30 PM | ESPN



DEC. 21 Boise, ID 3:30 PM | ESPN



DEC. 21
Frisco, TX
7:30 PM | ESPN



DEC. 22Fort Worth, TX
TBD | ESPN



Tampa, FL



DEC. 24 Honolulu, HI 8 PM | ESPN



DEC. 25 Montgomery, AL

2:30 PM | ESPN



DEC. 27 Detroit, MI



DEC. 27 Annapolis, MD 2:30 PM | ESPN



DEC. 28 Birmingham, AL 12 PM | ESPN



DEC. 28 University Park, TX 3:15 PM | ESPN



Memphis, TN 6:45 PM | ESPN



DEC. 28
San Diego, CA
8:00 PM | FOX



DEC. 28 Phoenix, AZ 10:15 PM | ESPN



DEC. 29 Boston, MA



DEC. 29 Bronx, NY 2:15 PM | ESPN



DEC. 29 Orlando, FL 5:45 PM | ESPN



DEC. 29 San Antonio, TX

9:15 PM | ESPN



DEC. 30 Charlotte, NC 11:30 AM | ESPN



Nashville, TN



DEC. 30 Atlanta, GA

7 PM | ESPN



Las Vegas

DEC. 30

Las Vegas, NV 10:30 PM | ESPN



DEC. 31Jacksonville, FL

11 AM | ESPN



El Paso, TX 12:30 PM | CBS



DEC. 31Miami, FL

3:30/7:30 PM | ESPN

CFP Semifinal



Arlington, TX 3:30/7:30 PM | ESPN



DEC. 31 Tuscon, AZ 4:30 PM | TBD



JAN. 1 Tampa, FL 12 PM | ESPN2



JAN. 1 Glendale, AZ 1 PM | ESPN



JAN. 1 Orlando, FL 1PM | ABC



JAN. 1 Pasadena, CA 5 PM | ESPN



JAN. 1 New Orleans, LA 8:45 PM | ESPN



CFP Semifinal

Houston, TX



San Francisco, CA



8 PM | ESPN