f /LSUsoftball

@ @LSUsoftball



SEC CHAMPIONS 1999 • 2000 • 2001 • 2002 • 2004 SEC TOURNAMENT CHAMPIONS 1999 • 2001 • 2002 • 2004 • 2007 WCWS APPEARACES

2001 • 2004 • 2012 2015 • 2016 • 2017

# **2022 SCHEDULE/RESULTS**

20	JZZ SCHEDU	LE/KE	SULI S
Date	Opponent	TV/StreamTim	ne (CT)/Result
	RUARY (12-5)		
11	South Alabama!	SECN+	W, 3-0
11	Illinois!	SECN+	W, 4-2
12	South Alabama!	SECN+	W, 8-1
12	Central Arkansas!	SECN+	L, 2-3
13	Illinois!	SECN+	L, 2-5
13	Central Arkansas!	SECN+	W, 2-1
18	vs. Oklahoma State\$	ESPNU	W, 10-2
18	vs. Washington\$	ESPN+	L, 4-9
19	vs. Notre Dame\$	SECN	L, 6-8
19	vs. Michigan\$	ESPN+	L, 1-6 W, 2-0
20 <b>25</b>	vs. Texas Tech\$	SECN	VV, Z-U
25 25	Stephen F. Austin% Drake%	SECN+ SECN+	W, 10-4 W, 12-4
26	Purdue%	SECN+	W, 12-4 W, 8-0
26	Drake%	SECN+	W, 3-0 W, 3-2
27	Purdue%	SECN+	W, 17-0
27	Stephen F. Austin%	SECN+	W, 5-0
	RCH (5-1)	SECINT	11, 5-0
3	at ULL	ESPN+	W, 4-0
4	Troy^	SECN+	L, 4-5
4	Troy^	SECN+	W, 10-2
5	ULL^	SECN+	W, 5-2
6	LA Tech^	SECN	W, 8-0
6	Central Connecticut St.@		W, 5-0
11	Alabama*	SECN+	6 p.m.
12	Alabama*	SECN	6 p.m.
13	Alabama*	SECN+	2 p.m.
15	Southeastern La.	SECN+	6 p.m.
18	at Texas	LHN	6 p.m.
19	at Texas	LHN	2 p.m.
19	at Texas	LHN	4:30 p.m.
22	Nicholls St.	SEC+	6 p.m.
26	at Arkansas*	ESPN2	7:30 p.m.
27	at Arkansas*	ESPN	Noon
28	at Arkansas*	SECN	6 p.m.
30	McNeese St.	SECN+	6 p.m.
	RIL (0-0)		_
1	Kentucky*	SECN+	6 p.m.
2	Kentucky*	ESPNU	5 p.m.
3	Kentucky*	SECN+	Noon
8	at Texas A&M*	SECN+	6 p.m.
9	at Texas A&M*	SECN+	2 p.m.
10 <b>14</b>	at Texas A&M* South Carolina*	SECN+ SECN+	Noon
15	South Carolina*	SECN+	6 p.m.
16	South Carolina*	SECNT	6 p.m. 11 a.m.
19	at McNeese St.	SECIA	6:30 p.m.
22	at Georgia*	SECN+	5 p.m.
23	at Georgia*	ESPNU	1 p.m.
24	at Georgia*	ESPNU	11 a.m.
29	Florida*	SECN+	6 p.m.
30	Florida*	ESPN2	11 a.m.
	/ (0-0)	LOTINE	
1	Florida*	ESPN2	11 a.m.
6	at Mississippi St.*	SECN+	6 p.m.
7	at Mississippi St.*	SECN+	2 p.m.
8	at Mississippi St.*	SECN+	Noon
	4 SEC Tournament	SECN	TBA
	22NCAA Regionals		TBA
	29NCAA Super Regional		TBA
	IE (0-0)		
	TOTAL TOTAL CONTRACTOR OF THE PARTY OF THE P		

All times are central and subject to change. Home games are bolded and played at Tiger Park. ! - Tiger Classic [Baton Rouge, La.]; \$ - St. Pete/Clearwater Invitational [Clearwater, Fla.]; % - Purple & Gold Challenge [Baton Rouge, La.]; ^ - LSU Invitational [Baton Rouge, La.]; \* - SEC Contest; SECN - SEC Network; SECN+-SEC Network; LHN - Longhorn Network

2-10 Women's College World Series



# NO. 21 LSU (17-6) VS. NO. 2 ALABAMA (20-0)

## **BREAKDOWN**

# LSU

2022 Record17-6, 0-0 SECHead CoachBeth TorinaLSU Record433-186 (11th Season)Overall Record/Years562-297 (15th Season)

# No. 2 Alabama



 2022 Record
 20-0

 Head Coach
 Patrick Murphy

 UA Record/Years
 1166-391-4 (24th Season)

LSU leads all-time series 43-40

# **Next Up:**

vs. Southeastern Louisiana Tiger Park (Baton Rouge, La.

#### **FAST FACTS**

- LSU is nationally ranked for the 113th consecutive week dating back to 2014. The Tigers are No. 21 in both the USA Today/ NFCA Division I Softball Poll and the ESPN/USA Softball Poll.
- No. 21 LSU will take on No. 2 Alabama in the opening week of SEC play.
- LSU is 2-4 when hosting a top 10 team as its SEC home opener. The last win was a 14 inning 3-2 victory over No. 10 Auburn on March 9, 2018.
- The Tigers are 43-40 all-time against Alabama despite losing the last six meetings.
- LSU picked up its first Top 10 victory of the 2022 season against then-ranked No. 7 Oklahoma State (Feb. 18). They added two more top 25 wins last weekend by defeating then No. 21 UL-Lafayette.
- The Tigers have been dominant in innings four and six. In the fourth inning, LSU outscores its opponent 36-12 and 25-3 in the sixth.
- The Tigers are 15-3 this season when scoring three or more runs, including an 8-1 mark when scoring 6 or more runs. They are 15-0 when holding its opponent to 0-2 runs.
- LSU is 12-1 in 2022 when they score first.
- Danieca Coffey has thrashed opposing pitchers all season long as she leads the team with a .440 batting average with 33 hits (No. 3 in the NCAA and SEC) and has 10 RBI on the season.
- Ciara Briggs has reached base in every game this season and is batting .432 with 32 hits (No. 5 in the NCAA and SEC), 24 runs, nine RBI and one home run
- Georgia Clark ranks No, 9 in the country with 26 RBI and leads the team with 13 two-out ribbies. Clark has six HR this season and is bating .277.
- Ali Kilponen (8-2) leads the pitching staff with 60.1 innings pitched. Her 55 strikeouts rank No. 7 in the SEC and her 17 strikeouts looking is the third most in the conference.
- Shelbi Sunseri who is 5-1 in the circle also leads the team with eight home runs this season. Sunseri is hitting .291 behind 16 hits and 22 RBIs, and has four complete games, one shutout and one save as a pitcher.

- Head coach Beth Torina is in her 11th season at the helm of LSU softball and has coached the Tigers to four Women's College World Series appearances, including three-straight, one of two teams (UCLA) in the nation to accomplish that feat from 2015-17.
- Under Torina, the Tigers are averaging 42
  wins per season. Torina currently has a total
  of 428 wins at LSU and 557 total wins as a
  NCAA D1 head coach. She earned her 500th
  career victory February 21, 2020 with a no-hitter
  against Sam Houston State, thrown by Shelby
  Wickersham. Torina picked up win No. 400 at
  LSU on March 30, 2021 against ULM.
- The No. 21 Tigers return 19 players from last year's squad who went 35-22 in what was the toughest strength of schedule among teams who completed a full season.
- The Tigers return five players on the pitching staff, highlighted by 2019 All-American Shelbi Sunseri and Ali Kilponen. Shelby Wickersham, Morgan Smith, Taylor Edwards and Redshirt freshman Emilee Casanova is on the staff joined by true freshman Raelin Chaffin.
- Ali Kilponen and Taylor Pleasants earned a spot on the Preseason All-SEC Team. Pleasants was also named to the Top 50 USA Softball Watch List and was named to the USA Softball National Team in early January.
- The Tigers were picked to finish sixth in the Southeastern Conference by the coaches. The Tigers are behind preseason favorite Alabama followed by Florida, Arkansas, Tennesee and Missouri to round out the top five.
- Eight states are represented on the roster this season: Louisiana (7), Texas (7), California (6), Georgia (3), Arizona (1), Colorado (1), Florida (1) and North Carolina (1).
- In Tiger Park, LSU has won 30 games in four of the last seven seasons. In 2018, the Tigers put together 35 victories in Tiger Park, which was the second-most home wins in a season in program history.

# 2022 Quick Facts

# **SOFTBALL STAFF**

JOI I DALL STATE	
Head Coach	Beth Torina
Alma Mater, Year	Florida, 2000
Record at LSU (Seasons)	416-180 (10)
Career Record (Seasons)	545-291 (14)
Year at LSU	11th Season
Year in Career	15th Season
Assistant Coach	Howard Dobson
Alma Mater, Year	McNeese State, 1997
Year at LSU	11th Season
Assistant Coach	Lindsay Leftwich
Alma Mater, Year	Northwesten State, 2005
Year at LSU	11th Season
Video Coordinator	Matt Karin
Alma Mater, Year	Alabama, 2016
Year at LSU	6th Season
Volunteer Coach	Sandra Simmons
Alma Mater, Year	LSU, 2016
Year at LSU	4th Season
Assistant Coach	Amanda Doyle
Alma Mater, Year	LSU, 2020
Year at LSU	1st Season
Director of Operations	Quinlan Duhon
Alma Mater, Year	LSU, 2008
Year at LSU	13th Season

## **TEAM INFORMATION**

2021 Overall Record	35-22
2021 SEC Record (Finish)	13-11 (T5th)
2021 SEC Tournament Finish	Second Round
2021 Postseason	Super Regionals
2021 Final Ranking (NFCA/USA Softball)	15/T-15
Starters Returning/Lost	7/2
Pitchers Returning/Lost	5/2
Newcomers	6

# **PROGRAM HISTORY**

All-Time Record	1221-436-1 (.737)
All-Time SEC Record	437-207-1 (.678)
SEC Western Division Titles	9
Seasons	1997-2002, 2004, 2007, 2013
SEC Regular Season Titles	5
Seasons	1999, 2000, 2001, 2002, 2004
All-Time SEC Tournament Record	45-24 (.652)
SEC Tournament Titles	5
Seasons	1999, 2001, 2002, 2004, 2007
NCAA Tournament Record	80-52 (.606)
NCAA Tournament Appearances	22
Seasons	1998-2004, 2006-2019, 2021
Women's College World Series Appearances	
Seasons	2001, 2004, 2012, 2015, 2016, 2017

# **UNIVERSITY**

Location	Baton Rouge, La.
Founded	1860
Enrollment	35,914
Nickname	Tigers or Fighting Tigers
Colors	Purple (PMS 268) & Gold (PMS 123)
Mascot	Mike (Bengal tiger)
Conference	Southeastern
President	William F. Tate IV
NCAA Faculty Representative	Dr. Lori Martin

# **ATHLETICS DEPARTMENT**

Director of Athletics	Scott Woodward
Executive Deputy AD/Executive Director of Externa	al Relations Verge Ausberry
Executive Deputy AD/COO	Stephanie Rempe
Deputy AD for Leadership & Strategy	Lori Williams
Sr, Assoc. AD/Athletics Facility Management	Dan Gaston
Sr. Assoc. AD/Health and Wellness	Shelly Mullenix
Sr. Assoc. AD/Student Services & SWA	Miriam Segar
Chief of Staff	Andrea Tepe
Associate AD/Communications	Michael Bonnette
Associate AD/Ticket Sales & Operations	Brian Broussard
Associate AD/Diversity, Equity and Inclusion	Ashleigh Clare-Kearney-Thigpen
Assoc. AD/Administration	John Daniel
Associate AD/Compliance	Matt Jakoubek
Associate AD/Chief Financial Officer	Matthew LaBorde
Associate AD/Business and Finance	Neal Lamonica
Associate AD/Human Resources	Wendy Nall
Assistant AD/Marketing	Dave Haskins
Assistant AD/Compliance	Blair Napolitano
Assistant AD/Athletics Equipment	Greg Stringfellow
Associate AD/Ticket Sales & Operations	Brian Broussard

# **COMMUNICATIONS**

Associate AD/Communications	Michael Bonnette
Sr. Assoc. Comm. Director	Bill Franques
Sr. Assoc. Comm. Director	Kent Lowe
Assoc. Director of Creative & Digital Content	Brandon Berrio
Asst. Comm. Director	Aaron Hyder
Asst. Comm. Director	Keonte' Herrera
Asst. Comm. Director	Grant Kauvar
Digital Media Writer	Cody Worsham
Herrera's Email Address	kkh@lsu.edu
Herrera's Office Phone	(225) 578-8204
Herrera's Cell Phone	(254) 338-7609
Administrative Specialist	Pam LeBlanc

# **CREATIVE CONTENT**

Executive Director of Creative Content	Emily Dixon
Director of Post-Production	Matt Tornquist
Video Production Specialist	Garrison Floyd

# **CREATIVE SERVICES**

Executive Director	Jason Feirman
Graphic Design Coordinator	Lindsey Thompson
Graphic Design Coordinator	Stephanie Lyles
Graphic Design Coordinator	Madison Leavelle
Photography Manager	Chris Parent
Photographer Coordinator	Gus Stark

# **LSU SPORTS PRODUCTIONS**

Director of Media Productions	David Landry
Director of SEC Network TV Operations	John Schiebe
Director of Video Boards/Live Events	Lee Scioneaux
Director of Broadcasting	Chris Blair
Director of Digital Media	Todd Politz
Softball Radio Play-by-Play	Patrick Wright
Network Phone Number	(225) 578-1882
Website	LSUsports.net

# **LSU Athletics Communications Mailing Address** Fifth Floor, Athletics Administration Building

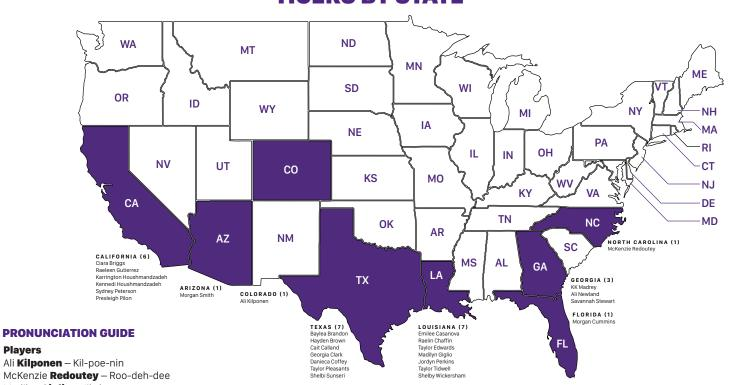
Baton Rouge, LA 70803

# 2022 Roster

	ER		
RIL	IEKI	LA	_

NO.	NAME	POS.	н-т	В-Т	CLEXPLETTERS	HOMETOWN (PREVIOUS SCHOOL)
1	Sydney Peterson	INF	5-5	R-R	FrHS	Stockton, Calif. (Franklin HS)
2	Ali Kilponen	P	6-0	R-R	R-Jr3L	Highlands Ranch, Colo. (Valor Christian HS
3	Taylor Tidwell	INF	5-11	R-R	R-Jr3L	Gonzales, La. (St. Amant HS)
4	McKenzie Redoutey	OF	5-6	L-L	Fr-HS	Franklin, N.C. (Franklin HS)
8	Savannah Stewart	OF	5-8	L-R	R-Jr3L	Marietta, Ga. (Hillgrove HS)
9	Madilyn Giglio	OF	5-3	L-R	FrHS	Metairie, La (Mount Carmel Academy)
10	Emilee Casanova	Р	6-2	R-R	R-FrRS	Amite, La. (Oak Forest Academy)
11	Shelby Wickersham	Р	5-10	R-R	R-Jr3L	Metairie, La. (Mount Carmel Academy)
13	Danieca Coffey	INF	5-6	L-R	So1L	Richwood, Texas (Angelton HS)
17	Taylor Pleasants	INF	6-0	L-R	R-So2L	Houston, Texas (J. Frank Dobie HS)
18	Kennedi Houshmandzadeh	INF	5-4	R-R	So1L	Cerritos, Calif. (Los Alamitos HS)
20	Jordyn Perkins	UTL	5-3	R-R	R-Jr3L	Metairie, La. (Mount Carmel Academy)
21	Taylor Edwards	Р	5-8	R-R	R-So2L	Marrero, La. (De La Salle HS)
23	Baylea Brandon	UTL	5-6	L-L	FrHS	Leander, Texas (Leander HS)
24	Hayden Brown	С	5-10	R-R	So1L	Colleyville, Texas (Keller HS)
25	Georgia Clark	INF	5-9	R-R	R-Jr3L	Houston, Texas (Stratford HS)
26	Morgan Cummins	С	5-8	R-R	R-Jr3L	Sarasota, Fla. (Lakewood Ranch HS)
27	Shelbi Sunseri	P/UTL	5-10	R-R	Sr3L	Santa Fe, Texas (Santa Fe HS)
34	Raelin Chaffin	Р	5-6	R-R	FrHS	Bossier City, La. (Airline HS)
37	Morgan Smith	Р	5-10	R-R	So1L	Phoenix, Ariz. (Pinnacle HS)
42	Kaylen Madrey	UTL	5-7	L-R	FrHS	Newnan, Ga. (Newnan HS)
44	Ali Newland	OF/C	5-4	L-R	So1L	Bremen, Ga. (Bremen HS)
47	Cait Calland	С	5-3	L-R	R-So2L	Katy, Texas (Katy HS)
55	Raeleen Gutierrez	UTL	5-10	L-L	R-So2L	Upland, Calif. (St. Lucy's Priory HS)
84	Karrington Houshmandzadeh	OF	5-9	L-R	R-Jr3L	Cerritos, Calif. (Los Alamitas HS)
88	Ciara Briggs	OF	5-5	L-R	R-So2L	Yorba Linda, Calif. (Orange Lutheran HS)
99	Presleigh Pilon	INF	5-8	L-R	R-FrRS	Murrieta, Calif. (Murrieta Mesa HS)

# **TIGERS BY STATE**



**Players** 

Ali **Kilponen** – Kil-poe-nin

McKenzie **Redoutey** – Roo-deh-dee

Madilyn **Giglio** – Jih-leo

Shelby **Wickersham** – Wik-err-sham

**Danieca** Coffey – Dan-eh-kuh

Kennedi **Houshmandzadeh** – who-sh-man-zah-duh

Shelbi **Sunseri** – Sun-ser-ree Raelin **Chaffin** — Chay-fin

Kaylen **Madrey** – Maa-dree

Cait **Calland** – Cah-land

 ${\sf Raeleen} \ \textbf{Gutierrez} - {\sf Goo-tee-eh-rez}$ 

Karrington **Houshmandzadeh** – who-sh-man-zah-duh

Presleigh **Pilon** – Pie-lawn

# **Coaching Staff**

Beth Torina - tohr-REE-na



Career Record: 562-297
Record at LSU: 433-186
Record at FIU: 129-111

# Head Coach – LSU

Year	Record
2012	40-25
2013	42-16
2014	38-24
2015	52-14
2016	52-18
2017	48-22
2018	45-17

Year	Record	
2019	43-19	
2020	21-3	
2021	35-22	
2022	17-6	
Head Coach - FIU		
Year	Record	

Record	
31-27	
38-21	
31-29	
29-34	
	31-27 38-21 31-29

YEARS	SCHOOL	NOTES
2012-Present	LSU Head Coach	Nine NCAA Regionals, 2012, 2015, 2016, 2017 Women's College World Series
2008-11	Florida International University Head Coach	2010 NCAA Regionals
2003-07	University of Houston Assistant Coach	Two NCAA Regionals, 2007 Conference USA Champions
2000-02	Stetson University Assistant Coach	2001 Atlantic Sun Regular Season Champions
1997-2000	University of Florida pitcher	1998 SEC Championship Team

# **TORINA VS. OPPONENTS**

<b>Opponent</b> Alabama	<b>LSU</b> 9-13	<b>FIU</b> 0-2	Totals 9-15
Alcorn State	1-0	0-0	1-0
Arizona	4-3	0-0	4-3
Arizona State	3-2	0-1	3-3
Arkansas	16-5	1-1	17-6
Auburn	11-9	0-1	11-10
Ball State	1-0	0-1	1-1
Baylor	3-1	0-2	3-3
Belmont	2-0	0-0	2-0
Bethune-Cookman	2-0	3-0	5-0
Bradley	0-0	0-1	0-1
Boston College	0-0	1-0	1-0
Boston University	1-0	1-1	2-1
Bucknell	2-0	0-0	2-0
Buffalo	1-0	0-0	1-0
BYU	3-0	0-0	3-0
Campbell	2-0	0-0	2-0
California	1-2	0-0	1-2
Cal State Fullerton	2-0	0-0	2-1
Cal State Northridge	2-0	0-0	2-0
Central Arkansas		0-0	9-1
	9-1		3-0
Central Connecticut State		0-0	1-0
Colorado State	1-0	0-0	1-0
Columbia	0-0	1-0	
Connecticut	1-0	2-0	3-0
Creighton	0-0	0-1	0-1
DePaul	0-1	0-1	0-2
Drake	2-0	0-1	2-1
Duke	0-1	0-0	0-1
East Tennessee State	0-0	0-1	0-1
Eastern Illinois	1-0	2-0	3-0
Eastern Michigan	0-0	1-0	1-0
Fairfield	1-0	0-0	1-0
Florida	7-17	1-4	8-21
Florida A&M	2-0	0-0	2-0
Florida Atlantic	5-0	7-5	12-5
Florida Gulf Coast	0-0	7-3	7-3
Florida State	5-6	0-2	5-8
Fordham	1-0	0-2	1-2
Fresno State	1-0	0-0	1-0
George Washington	2-0	3-0	5-0
Georgetown	0-0	1-0	1-0
Georgia	12-7	0-1	12-8
Georgia Southern	4-0	0-0	4-0
Georgia Tech	1-0	2-0	3-0
Hampton	1-0	0-0	1-0
Harvard	0-1	1-2	1-3
Hofstra	3-1	0-0	3-1
Houston	1-0	0-0	1-0
Illinois	2-1	0-3	2-4
Illinois-Chicago	1-0	1-0	2-0
Illinois State	7-0	1-1	8-1
Indiana	0-1	2-0	2-1
lowa	2-0	0-1	2-1
Iowa State	1-0	0-0	1-0
Jacksonville	0-0	1-0	1-0
GUCKOOTIVIIIC	0 0	1 0	1 0

Jackson State	1-0	0-0	1-0
James Madison	2-1	0-0	2-1
Kansas	2-0	0-0	2-0
Kentucky	9-13	0-1	9-14
Kent St.	1-0	0-0	1-0
Lamar	2-0	0-0	2-0
Liberty	2-0	0-0	2-0
Longwood	2-0	0-0	2-0
Long Beach State	2-0	1-0	3-0
Long Island	1-0	3-0	4-0
Louisiana-Lafayette	10-6	4-11	14-17
Louisiana-Monroe	7-0	10-4	17-4
Louisiana Tech	9-0	0-0	9-0
Louisville	1-1	0-1	1-2
Loyola Marymount	0-1	1-0	1-1
Massachusetts	1-0	0-2	1-2
McNeese State	14-1	0-0	14-1
Memphis	4-0	1-0	5-0
Michigan	3-4	0-0	3-4
Michigan State	0-0	2-1	2-1
	0-0		
Middle Tennessee	0-0	12-2	12-2
Minnesota		0-0	0-4
Mississippi State	14-5	0-0	14-5
Mississippi Valley State	2-0	0-0	2-0
Missouri	12-9	0-3	12-12
Monmouth	1-0	0-0	1-0
Murray State	1-0	0-0	1-0
Nebraska	2-0	0-0	2-0
Nevada	1-0	0-1	1-1
New Mexico	0-0	0-2	0-2
New Mexico State	1-0	0-0	1-0
Nicholls	9-0	0-0	9-0
Northwestern	2-0	0-0	2-0
Northwestern State	7-0	0-0	7-0
North Carolina	1-1	0-2	1-3
North Carolina State	4-0	1-0	5-0
North Dakota	2-0	0-0	2-0
North Dakota State	1-1	0-0	1-1
North Florida	1-0	4-0	5-0
North Texas	0-0	8-6	8-6
Notre Dame	2-1	0-0	2-1
Ohio State	3-0	1-2	4-2
Oklahoma	2-5	0-0	2-5
Oklahoma State	8-3	0-0	8-3
Ole Miss	14-7	0-0	14-7
Omaha	1-0	0-0	1-0
Oregon	0-5	0-0	0-5
Oregon State	2-0	1-1	3-1
Pacific	2-1	0-0	2-1
Pittsburgh	0-0	0-3	0-3
Penn State	4-3	2-1	6-4
Purdue	4-0	0-0	4-0
Providence	0-0	3-0	3-0
Quinnipiac	0-0	2-1	2-1
Radford	0-0	1-0	1-0
Robert Morris	0-0	1-0	1-0
Rutgers	0-0	0-1	0-1
nutyers	0-0	0-1	0-1

Samford	3-0	0-0	3-0
Sam Houston State	2-0	0-0	2-0
San Diego State	1-0	0-0	1-0
San Jose State	1-0	0-1	1-1
Stephen F. Austin	6-0	0-0	6-0
St. John's	0-0	0-1	0-1
St. Joseph's	0-0	0-1	0-1
South Alabama	10-2	6-7	16-9
South Carolina	14-5	0-0	14-5
South Florida	1-0	0-0	1-0
Southeast Missouri	1-0	0-0	1-0
Southeastern Louisiana	6-0	0-0	6-0
Southern Illinois	0-0	1-0	1-0
Southern Utah	1-0	0-0	1-0
SIUE	1-0	0-0	1-0
Southern Miss	5-0	0-0	5-0
Stanford	1-1	0-0	1-1
Stetson	0-0	4-1	4-1
Syracuse	1-0	1-0	2-0
Temple	0-0	1-0	1-0
Tennessee	9-13	0-0	9-13
Tennessee State	1-0	0-0	1-0
Tennessee Tech	2-0	2-0	2-0
Texas	3-2	0-0	3-2
Texas-Arlington	1-0	1-1	2-1
Texas A&M-CC	0-0	1-0	1-0
Texas A&M	14-7	0-0	14-7
Texas State	1-0	0-0	1-0
Texas Southern	1-0	0-0	1-0
Texas Tech	6-1	0-0	6-1
Troy	5-1	6-7	11-8
Tulsa	3-1	0-0	3-1
UCF	1-0	2-2	3-2
UCLA	2-3	0-1	2-4
UC Santa Barbara	1-0	0-0	1-0
UNLV	1-0	0-0	1-0
USC Upstate	1-0	0-0	1-0
Utah	0-1	0-0	0-1
Utah State	1-0 2-0	0-0	1-0
Virginia		0-0 0-1	2-0 0-1
Virginia Tech Washington	0-0 3-3	0-0	
	1-0	7-5	3-3 8-5
Western Kentucky Western Michigan	0-0	1-0	1-0
Wichita State	1-0	0-0	1-0
Wisconsin	0-0	0-0	0-1
WISCUISIII	0-0	0-1	0-1

LSU's Record	Whe	n
WIN-LOSS SUMMARY	2022	OVERALL
Overall	17-6	1,221-436-1
Non-Conference	17-6	728-190
SEC SEC	0-0	437-207-1
SEC Tournament	0-0	45-24
NCAA Tournament	0-0	81-50
Home	14-3	717-139-1
Away	1-0	287-172
Neutral	2-3	193-95
vs. Top 10	1-1	103-166
vs. Top 25	3-2	268-280-1
Louisiana Teams	3-0	197-17
Day Games	11-4	819-298-1
Night Games	6-2	340-109
February	12-5	334-82
March	5-1	357-106
April	0-0	312-104-1
May	0-0	167-110
Sunday	6-1	238-100-1
Monday	0-0	11-4
Tuesday	0-0	88-8
Wednesday	0-0	134-20
Thursday	1-0	65-16
Friday	6-2	246-104
Saturday	4-3	396-154
vs. RHP Starter	17-5	1064-108-1
vs. LHP Starter	0-1	112-49
Shutouts	8-0	494-134
Run-rule Games	6-0	297-30
Extra-inning Games	1-1	84-49
One-run Games	2-2	254-138
Two-run Games	2-1	141-76
Five-run + Games	10-2	723-169
Scored 0-2 Runs	2-3	177-296
Scored 3-5 Runs	7-2	409-103-1
Scored 6-9 Runs	3-1	396-10
Scored 10 + Runs	5-0	196-1
	45.0	
Opp. Scored 0-2 Runs	15-0	964-91
Opp. Scored 3-5 Runs	2-3	188-164-1
Opp. Scored 6-9 Runs	0-3	24-129
Opp. Scored 10 + Runs	0-0	3-24
Convent in 1st In-	0.0	E 4 4 E 4 4
Scored in 1st Inning	6-2	544-51-1
Opp. Scored in 1st Inning	2-3	172-147
Scored First	12-1	947-109-1
Opp. Scored First	5-5	232-300
Looding often 6 luminus	10.0	745 07
Leading after 6 Innings	10-0	745-27
Trailing after 6 Innings	1-3	36-296-1
Tied after 6 Innings	0-3	96-50
Out hit Opp	15.0	040 02 1
Out-hit Opp.	15-0 2.5	949-92-1
Out-hit by Opp. Hits are Tied	2-5	110-270
mits are fied	0-1	79-45

# **NEWS AND NOTES**

#### The Series

LSU has an all-time 43-40 record against Alabama despite falling in the last six meetings. LSU's last win over Bama was a 1-0 victory in Tuscaloosa on April 8, 2017.

The last home win for the Tigers over the Crimson Tide was an 8-1 decision on March 13, 2016.

#### Tigers in the Polls

LSU No. 21 in both the ESPN.com/USA Softball Top 25 Poll and the USA Today/ NFCA Division I Softball Poll.

The Tigers have been ranked since the end of the 2014 season, marking 113 consecutive weeks in the Top 25 Poll.

The Tigers opened the season ranked No. 14 in the USA Today/ NFCA Division I Softball Preseason Poll, and No. 15 in the ESPN.com/USA Softball Preseason Top 25 Poll.

#### It Just Means More

The SEC open's league play March 11-13. The Tigers are 20-4 all-time in SEC openers and 17-7 in SEC home openers. LSU is 8-2 in its last 10 SEC opening games and have won three consecutive league openers. The last time LSU opened SEC play against Alabama was six years to the day (March 11) at Tiger Park. LSU defeated then No. 6 Alabama, 6-2.

The Tigers have lost their last two home openers. The last home opening SEC win was a 14 inning 3-2 victory over No. 10 Auburn March 9, 2018.

#### **Tigers By The Numbers**

The LSU Tigers sit atop the league with 587 at bats and 95 drawn walks which is the second most in the NCAA. In the SEC, LSU ranks No. 6 with 174 hits that include 31 doubles (tied for 4th most), tied at No. 7 with 126 RBI, and No. 2 with 71 drawn walks.

In the circle, the Tigers are No. 17 in the country with a 1.71 ERA and No. 10 in the NCAA with eight shutouts this season (No. 4 in the SEC in both categories). LSU holds its opposing batters to a .194 average and has 145 total strikeouts (36 looking) in a league-high 156.0 innings pitched.

#### **Two Out Shots**

Ten of LSU's 23 home runs this season have come with two outs in the inning. LSU is 12-2 this season in games where a Tiger hits a home run and 5-1 in games where they hit multiple home runs.

#### Come On Home

Four LSU Tigers are batting over .300 with runners in scoring position, including Shelbi Sunseri (.478), Danieca Coffey (.381), Georgia Clark (.345) and Ciara Briggs (.318) with at least 20 at bats.

#### Last Time Out

LSU went 5-1 at the LSU Invitational highlighted by a pair of wins against in-state rival and then ranked No. 21 UL-Lafayette. The Tigers split two games against Troy and collected wins against Louisiana Tech and Central Conn. State.

Ciara Briggs had a .474 batting average on the weekend behind a team-high nine hits and drove in two runs and stole two bases. Danieca Coffey (.444) followed withe eight hits and added five walks, three RBI, and two stolen bases. Taylor Pleasants and Georgia Clark each hit .357 and Clark was one of five home run hitters last weekend, including Ali Newland who hit two home runs, Baylea Brandon, Morgan Cummins, and Shelbi Sunseri.

The Tigers' pitching staff recorded a 0.88 ERA and had three complete games three shutouts, and two saves. Frshman Raelin Chaffin turned in a season-high 12 strikeouts in the three-hit shutout against Central Conn. State.

#### Top of the Order

Third baseman and leadoff hitter Danieca Coffey leads the team with a .440 batting average and eight stolen bases, while centerfielder Ciarra Briggs follows with a .432 average. Coffey and Briggs rank No. 3 and No. 5 respectively in the NCAA and SEC with 33 and 32 hits. Briggs has reached base in every game this season, is on a four-game hitting streak, and her 24 runs rank No. 6 in the SEC. Coffey has a 21-game reached base streak going and a team-high five-game hitting streak. They both lead the Tigers with 10 multiple hit games this season.

## AK Leading in the Circle

Ali Kilponen has an 8-2 record in the circle this season in 12 appearances. She has a 1.16 ERA and leads the SEC three shutouts. Kilponen ranks No. 7 in the SEC with 55 strikeouts, including 17 K's looking, the third most in the SEC.

Kilponen tossed a season-high 11 strikeouts against SFA in what was one of her six complete games this season.

#### **Getting Back on Track**

After a slow start from the 2021 SEC Newcomer of the Year, Taylor Pleasants is finding her groove and her batting average has continued to trend upwards. After batting .111 on the opening weekend, Pleasants is now batting .231 entering SEC play.

#### The One-Two Punch

Shelbi Sunseri and Georgia Clark account for 14 of the 23 Tigers home runs this season. Sunseri leads the team with eight home runs, a mark that is tied for the third most in the SEC. She is also tied at No. 2 in the league with 16 walks and is tied at No. 10 with 22 RBI. Sunseri also deals in the circle and has a 5-1 record with 38 strikeouts and a 1.63 ERA in 51.2 innings pitched. Sunseri threw a carerr-high 11 strikeouts against Drake (Feb. 26), a game where she also hit a walkoff home run in the 10th inning.

Clark is No. 9 in the country and No. 3 in the SEC with 26 RBI. Clark has the second most HR on the team with six (No. 8 in the SEC) and on the defensive side of the field she leads the SEC with 156 chances and 143 putouts.

#### Pleasants Named to USA Softball Top 50 Watch List

LSU infielder Taylor Pleasants was named to the 2022 USA Softball Collegiate Player of the Year Top 50 "Watch List" announced by USA Softball.

Pleasants garnered several postseason awards in 2021 including being named a NFCA All-American, All-SEC First Team selection and SEC Newcomer of the Year after finishing the season with a .316 batting average, 56 hits, 49 RBI, 37 runs and 13 home runs. Earlier this month, Pleasants was selected to the 2022 USA Softball Women's National Team.

The Top 25 Finalists for the 2022 USA Softball Collegiate Player of the Year award will be announced April 20. While an athlete does not have to be on the "Watch List" to be considered for the Top 25, the eventual USA Softball Collegiate Player of the Year will come from the Top 25 Finalists. The Top 10 Finalists will be revealed May 4 with the Top 3 released May 18. The 2022 USA Softball Collegiate Player of the Year will be announced prior to the NCAA Women's College World Series.

# Two Tigers Named to Preseason All-SEC Softball Team

The Southeastern Conference announced the 2021 Preseason All-SEC Softball Team that featured two LSU softball players on the list. Ali Kilponen and Taylor Pleasants represented the Tigers.

The Tigers are one of eight SEC schools with multiple student-athletes listed. After Florida and Missouri with three players each, LSU along with Alabama, Arkansas, Kentucky, Tennessee, and Texas A&M each have two student-athletes mentioned. Auburn, Georgia, and Mississippi State each have one student-athlete selected.

The Preseason All-SEC Softball Team is voted on by the league's head coaches and consists of a minimum of 21 players. No ties were broken.

## **TIGERS IN THE POLLS**

# **USA Today/NFCA Coaches Poll (3/8/22)**

RK	TEAM (1ST VOTES)	PTS '22	2 Record	Previous
1	Oklahoma (32)	800	15-0	1
2	Alabama	768	20-0	2
3	Florida State	721	19-1	3
4	Florida	696	21-1	4
5	UCLA	680	17-3	5
6	Virgina Tech	628	14-3	6
7	Washington	575	15-5	7
8	Arizona	530	15-4	9
9	Kentucky	511	16-2	10
10	Oklahoma State	503	12-5	8
11	Oregon	470	16-3	12
12	Arkansas	445	14-4	11
13	Duke	417	16-3	13
14	Missouri	392	16-4	15
15	Georgia	343	19-2	16
16	Northwestern	331	15-4	17
17	Clemson	282	12-6	14
18	Tennessee	268	15-6	18
19	Michigan	255	13-6	19
20	Auburn	233	21-1	20
21	LSU	146	17-6	22
22	UL-Lafayette	101	12-4	21
23	Arizona State	94	13-5	23
24	Notre Dame	50	16-4	25
25	Charlotte	42	18-3	RV

Receiving Votes: UCF (38), USF (36), Stanford (25), Liberty (7), Texas (7), Boise State (2), Oregon State (2), USC Upstate (1), Wisconsin (1),

# ESPN com/USA Softhall Poll (3/8/22)

LOFN.COM/OOA SOTEDAM FOII (S/O/22)								
RK	TEAM (1ST VOTES)	'22 Record	PTS	Previous				
1.	Oklahoma (22)	15-0	620	1				
2.	Alabama (2)	20-0	599	2				
3.	Florida State	19-1	563	3				
4.	Florida	21-1	544	4				
5.	UCLA	17-3	536	5				
6.	Virgina Tech	14-3	509	6				
7.	Washington	15-5	427	7				
8.	Missouri	16-4	416	8				
9.	Duke	16-3	395	12				
10.	Oklahoma State	12-5	372	10				
11.	Arkansas	14-4	347	11				
12.	Kentucky	16-2	346	13				
13.	Northwestern	15-4	328	14				
14.	Oregon	16-3	305	15				
15.	Clemson	12-6	299	9				
16.	Arizona	15-4	252	16				
17.	Michigan	13-6	210	19				
18.	Tennessee	15-6	209	17				
19.	Georgia	19-2	204	18				
20.	Auburn	21-1	178	20				
21.	LSU	17-6	124	T-21				
22.	USF	17-3	94	24				
23.	Arizona State	13-5	77	23				
24.	Oregon State	17-3	44	RV				
25.	UL-Lafayette	12-4	37	T-21				

Others receiving votes: UCF (30), Charlotte (20), Stanford (11), Texas (10), Notre Dame (6), San Diego State (4), Southern Miss (3), Troy (2), USC Upstate (2), Boise State (1), Texas A&M (1).

# **NEWS AND NOTES**

#### LSU Picked Sixth in Preseason SEC Poll

The 2022 SEC Softball Preseason Coaches' Poll was released January 31 and the league's coaches have predicted the LSU softball team to finish sixth in the conference. Alabama, Florida, Arkansas, Tennessee and Missouri make up the top five of the SEC Poll. Points for the poll were awarded on a 1-2-3-4-5-6-7-8-9-10-11-12 basis. Coaches were not allowed to vote for their own team.

#### 2022 SEC Softball Preseason Coaches' Poll

(First-Place Votes in Parentheses)

#### Place, School, Points

- 1. Alabama (7), 138
- 2. Florida (3), 131
- 3. Arkansas (2), 124
- 4. Tennessee (1), 103
- 5. Missouri, 97
- 6. LSU, 93
- 7. Georgia, 78 Kentucky, 78
- 9. Ole Miss, 47
- 10. Texas A&M. 41
- 11. Auburn, 36
- 12 Mississippi State 35
- 13. South Carolina, 13

#### A Look at the 2022 Schedule

LSU ended the Tiger Classic with a 4-2 record with a pair of victories over South Alabama and one win each against Central Arkansas and Illinois. At the St. Pete/Clearwater Elite Invitational, LSU went 2-3 highlighted by a 10-2 six-inning win over No. 7 Oklahoma State. It was the Tigers first Top 10 victory of the season. The Tigers built momentum in their second home tournament, the Purple & Gold Challenge, by going 6-0 against Stephen F. Austin, Drake, and Purdue. LSU played each team twice and shutout half of its games in the tourney. The Tigers went 5-1 in its final tournament before SEC play, picking up two top 25 wins over in-state rivial and then-ranked No. 21 UL-Lafavette.

LSU will open SEC Play at home against No. 2 Alabama March 11-13 and will host a midweek game on March 15 against Southeastern Louisiana.

The Tigers will jump out of the SEC for a three-game series at Texas March 18-19, and will take on Nicholls State at Tiger Park in a midweek game on March 22.

Arkansas will be the first conference road series for LSU in 2022 on March 26-28 before returning home for the first installment of midweek competition against McNeese State March

LSU will challenge Kentuky in a three-game series in Baton Rouge April 1-3. April 2 contest will be the annual Strikeout Ovarian Cancer teal game and SEC's All in for Alex campaign.

The Fighting Tigers will make another trip to Texas for a series against Texas A&M April 8-10, and will then host South Carolina for a trio of games April 14-16.

The final midweek of the season at McNeese State on April 19 begins a stretch of four consecutive road games as the Tigers will travel to Athens, Ga. for a series at Georgia April 22-

The finl home series of the season will be against Florida April 29-May 1, and the regular season conludes at Mississippi State May 6-8. The 2022 SEC Softball Tournament is set for May 10-14 at Katie Seashole Stadium in

Gainsville, Fla.

NCAA Regional dates are set for May 20-22 with Super Regionals following May 26-29. The Women's College World Series, held in Oklahoma City, will be held June 2-10.

#### Four Trips in Nine Years Under Torina

The LSU softball program has advanced to the Women's College World Series four times under Torina and three out of the last six seasons. LSU and UCLA were the only programs that advanced to Oklahoma for three-straight years (2015-2017).

#### Softball Inks Six for 2023 Season

Head coach Beth Torina announced in the fall the signing of six during 2021 Signing Day. All will be freshman and eligible for the 2022-23 academic year.

Extra Inning Softball ranked the Tigers' class as No. 6 in the country for the second consecutive year as all signees are ranked in the Top 100 Prospect rankings.


The Tigers signed Maci Bergeron (Rayne, La.), Sydney Berzon (Buffalo, N.Y.), Alea Johnson (Fairhope, Ala.), Abigail Savoy (Branch, La.), Emma Strood (League City, Texas) and Maia Townsend (Morris, Ala.).

"This class is truly special, and we have been awaiting their arrival for a long time," said coach Torina. "They are the best of the best at their respective positions and will help us continue to compete at the absolute highest level. I fully expect that we will see an immediate impact on our program from this group. We are proud of all they have accomplished up to this point in their careers and we cannot wait to see what lies ahead for them as a part of our program."

#### Cummins, Stewart Earn Degrees in Fall 2021

Morgan Cummins and Savannah Stewart earned their degree this fall. Cummins graduated with a bachelor's degree in Interdisciplinary Studies, while Stewart received her bachelor'd degree in Sports Administration.

<sup>\*</sup>The Tigers have been ranked every week since the end of the 2014 season.



# Mike Moore Performance Center

# THE FIRST OF ITS KIND & A SOFTBALL PLAYER'S DREAM









#### FIRST-CLASS FACILITY

(Top left) Entrance into weight room & stairs to cardio equipment. (Top right) Cardio Room. (Bottom left) Five hitting lanes. (Bottom right) Weight & Cardio Room.

- The facility was named after the late Mike Moore, a longtime supporter of LSU softball. During his life, Mr. Moore was an avid and very active fan of LSU Athletics. Mr. Moore and his family were season ticket holders for multiple sports and often traveled across the country to watch the Tigers play.
- Mr. Moore tragically passed away while traveling with his wife supporting the LSU Softball team in Palm Springs, California in February of 2015. Before his passing, Mr. Moore and his family made a financial commitment to the LSU softball program for the performance center.
- This state-of-the-art facility features a fullsized infield, multiple hitting lanes and a team weight room, believed to be the first-ever exclusive weight room for a softball team in the nation.
- With a space of 14,500 square feet, 1,279 square feet is dedicated to the weight room to go along with 770 square feet on the second floor specifically for cardio equipment.
- Each hitting lane will has wired electricity which provides the staff and student-ath-letes the capability to set up multiple hitting machines throughout the facility. The facility is wired with a custom multi-camera system that provides a chance to immediately review film during practice.
- The building is also equipped with 517 square feet of storage space and a 240 square foot locker room area. Lighting is energy efficient with impact-resistant LED fixtures.
- A custom turf, that mirrors real grass in terms of playability and performance, was installed with LSU branding through the entire indoor. Graphics are placed throughout the interior of the facility that honors the history of LSU softball.

LAST TIME A TIGER	
Scored three runs in a game:	Danieca Coffey, Purdue, 02/27/22
Scored four runs in a game:	Aliyah Andrews & Morgan Smith, North Dakota 02/17/21
Had four hits in a game: Had five hits in a game:	Aliyah Andrews, Missouri, 04/11/21
Had five RBIs in a game:	Sahvanna Jaquish, at South Carolina, 04/19/14 Georgia Clark, Drake, 02/25/22
Had six RBIs in a game:	Taylor Pleasants, vs. Liberty, 02/21/21
Had seven RBIs in a game:	Amanda Doyle, North Dakota, 02/17/21
Had nine RBIs in a game:	Bianka Bell, at Louisiana Tech, 03/15/16
Had two doubles in a game:	Morgan Cummins, Stephen F. Austin, 02/25/22
Had three doubles in a game:	Raeleen Gutierrez, Ole Miss, 04/03/21
Had two triples in a game: Had two home runs in a game:	Constance Quinn, vs. Bethune-Cookman, 02/23/17 Shelbi Sunseri, Drake, 02/26/22
Had three home runs in a game:	Bianka Bell, Kellsi Kloss, at Louisiana Tech, 03/15/16
Hit a grand slam:	Ali Newland, vs. Notre Dame, 02/19/22
Lead off game with home run:	Kirsten Shortridge, at Hawai`i, 02/07/09
Lead off inning with home run:	Morgan Cummins, Louisiana Tech, 03/06/22
Hit an inside-the-park home run:	Raeleen Gutierrez, at Southeastern La., 03/16/21
Hit a walk-off home run to win regulation ga Hit a walk-off home run to win an extra innin	
Had eight total bases in a game:	Shelbi Sunseri, Drake, 02/26/22
Had nine total bases in a game:	Amanda Doyle, North Dakota, 02/17/21
Had 10 total bases in a game:	Taylor Pleasants, Liberty, 02/21/21
Had 13 total bases in a game:	Bianka Bell, at Louisiana Tech, 03/15/16
Had 14 total bases in a game:	Kellsi Kloss, at Louisiana Tech, 03/15/16
Drew three walks in a game: Drew four walks in a game:	Danieca Coffey, Troy, 03/04/22 Sahvanna Jaquish, Missouri, 04/29/17
Drew five walks in a game:	Taylor Pleasants, Sam Houston St., 02/22/20
Drew two intentional walks in a game:	Amanda Doyle, Auburn, 03/11/18
Drew three intentional walks in a game:	Shelbi Sunseri, USC Upstate, 03/01/19
Hit by pitch twice in a game:	Sydney Peterson, South Alabama, 02/12/22
Hit by pitch three times in a game: Struck out three times in a game:	Taylor Pleasants, vs. UL-Lafayette, 05/22/21
Struck out times in a game:	Cait Calland, No. 21 UL-Lafayette, 03/05/22 Taryn Antoine, Ole Miss, 04/06/18
Struck out five times in a game:	Ashley Lewis, Southern Miss, 05/20/00
Had two sacrifice hits in a game:	Emily Griggs, Auburn, 03/10/18
Had three sacrifice hits in a game:	Tara Asbill, at Alabama [Gm 1], 05/05/00
Had two sacrifice flies in a game:	Morgan Cummins, Sam Hosuton St., 02/22/20
Had two stolen bases in a game: Had three stolen bases in a game:	Danieca Coffey, Troy, 03/04/22 Ciara Briggs, Illinois State, 03/08/20
Had four stolen bases in a game:	Aliyah Andrews, Oregon State, 03/00/20
Seven-inning complete-game shutout:	Raelin Chaffin, Central Conn. St., 03/06/22
Extra-inning complete-game shutout:	Shelbi Suneri, Ole Miss [8 IP], 04/01/21
Tossed a perfect game:	Maribeth Gorsuch, Belmont [7 IP], 02/22/20
Tossed a no-hitter: Tossed a combined no-hitter:	Maribeth Gorsuch, Belmont [7 IP], 02/22/20 Kilponen, Edwards, Abrams, Florida A&M, 02/09/20
Seven-inning no-hitter:	Maribeth Gorsuch, Belmont, 02/22/20
Seven-inning complete-game one-hitter:	Ali Kilponen, Stephen F. Austin, 02/27/22
Recorded 13 strikeouts in a game:	Carley Hoover, at Tennessee, 04/14/18
Recorded 14 strikeouts in a game:	Ali Kilponen, Central Arkansas, 02/23/21
Recorded 15 strikeouts in a game:	Ali Kilponen, Campbell, 03/07/20
Recorded 16 strikeouts in a game: Recorded 17 strikeouts in a game:	Maribeth Gorsuch, Belmont, 02/22/20 Brittany Mack, at No. 10 Missouri [Gm 1], 05/27/11
Recorded 18 strikeouts in a game:	Rachele Fico, vs. Syracuse, 05/20/11
Recorded 19 strikeouts in a game:	Britni Sneed, vs. Oklahoma, 05/26/01
Recorded 22 strikeouts in a game:	Rachele Fico, at Mississippi State, 03/08/13
Pitched 10+ innings:	Shelbi Sunseri, Drake, 02/26/22
Pitched 11+ innings: Pitched 13+ innings:	Ashley Czechner, vs. Harvard, 02/28/14 Rachele Fico, at Mississippi State [14 IP], 03/08/13
Pitched 19+ innings:	Allie Walljasper, Ole Miss, 04/06/18
Had 18 putouts:	Morgan Russell, vs. Syracuse, 05/20/11
Had 19 putouts:	Jennifer Schuelke, vs. Oklahoma, 05/26/01
Had 23 putouts:	Lauren Houston, at Mississippi State, 03/08/13
Had 26 putouts:	Amanda Doyle, Ole Miss, 04/11/18
Had six assists: Had seven assists:	Taylor Pleasants, at Florida 03/27/21 Taylor Pleasants, vs. Kansas, 02/13/21
Had eight assists:	Taylor Tidwell, vs. UL-Lafayette, 05/23/21
Had 10 assists:	Becca Schulte, Ole Miss, 04/06/18
Had two errors:	Taylor Tidwell, vs. McNeese State, 05/21/21
Had three errors:	Amber Serrett, Missouri, 04/29/17
Had four errors:	Andrea Smith, vs. Arizona, 05/26/06

Inning-by-Inning											
SCORE BY INNINGS	1	2	3	4	5	6	7	8	9	10 +	TOTALS
LSU	18	17	18	36	18	25	2	0	0	1	135
Opponents	10	9	11	12	5	3	3	3	0	0	56

- HONORS & AWARDS
  Taylor Pleasants

   USA Softball Collegiate Player of the Year
  Top 50 Watch List

   Preseason All-SEC
- D1 Softball Preseason All-American (2nd Team)

**Ali Kilponen**• Preseason All-SEC

Record: 17-6 Home: 14-3 Away: 1-0 Neutral: 2-3 SEC: 0-0

Player	avg	gp-gs	ab	r	h	2b	3b	hr	rbi	tb	slg%	bb	hp	so	gdp	ob%	sf	sh	sb-att	ро	а	е	fld%
13 Danieca Coffey	.440	23-23	75	16	33	3	2	0	10	40	.533	10	0	13	0	.506	0	1	8-9	12	32	8	.846
88 Ciara Briggs	.432	23-23	74	24	32	4	1	1	9	41	.554	11	0	9	0	.506	0	4	7-7	20	0	0	1.000
26 Morgan Cummins	.381	9-8	21	2	8	4	0	1	4	15	.714	4	0	3	0	.480	0	0	0-0	58	7	0	1.000
20 Jordyn Perkins	.333	6-2	9	2	3	1	0	0	3	4	.444	1	0	1	0	.364	1	0	0-0	0	2	0	1.000
84 Ka. Houshmandzadeh	.333	9-0	3	2	1	0	0	0	0	1	.333	0	0	2	0	.333	0	0	1-1	0	0	0	.000
23 Baylea Brandon	.300	6-3	10	2	3	1	0	1	3	7	.700	1	0	2	0	.364	0	0	0-1	0	0	0	.000
24 Hayden Brown	.300	6-2	10	0	3	0	0	0	2	3	.300	0	0	1	0	.273	1	0	0-0	0	0	0	.000
27 Shelbi Sunseri	.291	22-22	55	12	16	2	0	8	22	42	.764	16	1	9	1	.458	0	1	0-0	0	11	2	.846
25 Georgia Clark	.277	23-23	65	12	18	2	0	6	26	38	.585	13	0	9	1	.392	1	1	0-0	143	8	5	.968
4 McKenzie Redoutey	.250	16-15	32	7	8	3	0	1	10	14	.438	14	0	8	0	.468	1	2	1-1	15	1	2	.889
37 Morgan Smith	.250	10-4	12	3	3	1	0	0	1	4	.333	0	0	4	0	.250	0	0	1-1	2	0	0	1.000
17 Taylor Pleasants	.231	23-23	65	13	15	3	1	2	14	26	.400	10	4	8	0	.358	2	2	3-3	43	48	6	.938
44 Ali Newland	.230	21-21	61	11	14	3	1	3	13	28	.459	5	1	3	0	.299	0	0	3-4	65	6	2	.973
47 Cait Calland	.211	10-8	19	2	4	1	0	0	1	5	.263	1	0	5	0	.250	0	0	2-2	41	5	0	1.000
99 Presleigh Pilon	.200	8-4	10	1	2	0	0	0	2	2	.200	1	0	0	0	.273	0	0	0-0	6	6	0	1.000
55 Raeleen Gutierrez	.188	12-4	16	2	3	0	0	0	4	3	.188	0	1	6	0	.235	0	0	0-0	13	0	0	1.000
1 Sydney Peterson	.188	21-17	16	7	3	1	0	0	0	4	.250	5	4	6	0	.480	0	1	2-2	32	25	0	1.000
8 Savannah Stewart	.138	12-10	29	4	4	2	0	0	1	6	.207	2	0	6	0	.194	0	0	2-2	12	0	1	.923
18 Ke. Houshmandzadeh	.000	8-2	4	2	0	0	0	0	1	0	.000	0	0	1	0	.000	1	0	0-0	5	1	0	1.000
9 Madilyn Giglio	.000	14-0	1	4	0	0	0	0	0	0	.000	0	0	0	0	.000	0	0	2-2	0	0	0	.000
42 KK Madrey	.000	12-0	0	7	0	0	0	0	0	0	.000	1	0	0	0	1.000	0	0	5-6	0	0	0	.000
Totals	.295	23	587	135	173	31	5	23	126	283	.482	95	11	96	2	.399	7	12	37-41	468	170	26	.961
Opponents	.194	23	573	56	111	17	1	9	53	157	.274	57	9	145	4	.277	0	7	13-20	426	136	23	.961

LOB - Team (151), Opp (123). DPs turned - Team (8), Opp (3). CI - Team (1), Newland 1. Picked off - Redoutey 1, Calland 1.

# (All games Sorted by Earned run avg)

Player	era	w-l	арр	gs	cg	sho	sv	ip	h	r	er	bb	so	2b	3b	hr	b/avg	wp	hp	bk	sfa	sha
10 Emilee Casanova	0.00	0-0	1	0	0	0/1	0	1.0	0	0	0	2	1	0	0	0	.000	0	1	0	0	0
2 Ali Kilponen	1.16	8-2	12	8	6	3/1	1	60.1	44	16	10	16	55	4	0	3	.197	6	2	0	0	2
27 Shelbi Sunseri	1.63	5-1	12	7	4	1/1	1	51.2	33	18	12	15	38	8	0	3	.178	3	3	0	0	4
11 Shelby Wickersham	2.01	2-3	7	5	1	1/1	0	24.1	15	12	7	17	27	4	0	0	.172	3	1	0	0	1
34 Raelin Chaffin	3.36	2-0	4	3	1	1/0	0	16.2	17	9	8	7	23	1	0	3	.250	1	2	0	0	0
21 Taylor Edwards	3.50	0-0	1	0	0	0/0	0	2.0	2	1	1	0	1	0	1	0	.286	0	0	0	0	0
Totals	1.71	17-6	23	23	12	8/2	2	156.0	111	56	38	57	145	17	1	9	.194	13	9	0	0	7
Opponents	5.37	6-17	23	23	9	0/0	0	142.0	173	135	109	95	96	31	5	23	.295	14	11	0	7	12

PB - Team (10), Calland 6, Newland 2, Cummins 2, Opp (8). Pickoffs - Team (0), Opp (2). SBA/ATT - Cummins (5-8), Sunseri (4-7), Wickersham (3-6), Newland (5-6), Calland (3-6), Kilponen (4-5), Chaffin (2-2).

# Starting Lineups

DATE	OPPONENT	1	2	3	4	5	6	7	8	9	# (RECORD)
FEB. 11	SOUTH ALABAMA	BRIGGS	PLEASANTS	SUNSERI	CLARK	NEWLAND	COFFEY	REDOUTEY	CUMMINS	STEWART	1-0
FEB. 11	ILLINOIS	BRIGGS	PLEASANTS	SUNSERI	CLARK	NEWLAND	COFFEY	M. SMITH	PILON	CALLAND	2-0
FEB. 12	SOUTH ALABAMA	BRIGGS	PLEASANTS	SUNSERI	CLARK	NEWLAND	COFFEY	GUTIERREZ	PETERSON	STEWART	3-0
FEB. 12	CENTRAL ARKANSAS	BRIGGS	PLEASANTS	SUNSERI	CLARK	NEWLAND	COFFEY	CUMMINS	REDOUTEY	KE. HOUSH.	3-1
FEB. 13	ILLINOIS	COFFEY	BRIGGS	PLEASANTS	SUNSERI	CLARK	NEWLAND	GUTIERREZ	PERKINS	STEWART	3-2
FEB. 13	CENTRAL ARKANSAS	COFFEY	BRIGGS	SUNSERI	CLARK	PLEASANTS	NEWLAND	REDOUTEY	CALLAND	PILON	4-2
FEB. 18	VS. #7 OKLAHOMA ST.	COFFEY	BRIGGS	PLEASANTS	SUNSERI	CLARK	STEWART	REDOUTEY	CALLAND	PILON	5-2
FEB. 18	VS. #5/6 WASHINGTON	COFFEY	BRIGGS	PLEASANTS	SUNSERI	CLARK	STEWART	REDOUTEY	CUMMINS	PETERSON	5-3
FEB. 19	VS. NOTRE DAME	COFFEY	BRIGGS	PLEASANTS	SUNSERI	CLARK	REDOUTEY	NEWLAND	BRANDON	CALLAND	5-4
FEB. 19	VS. #16/19 MICHIGAN	COFFEY	BRIGGS	SUNSERI	CLARK	PLEASANTS	NEWLAND	REDOUTEY	PETERSON	STEWART	5-5
FEB. 20	VS. TEXAS TECH	COFFEY	BRIGGS	CLARK	PLEASANTS	SUNSERI	NEWLAND	REDOUTEY	CUMMINS	PETERSON	6-5
FEB. 25	STEPHEN F. AUSTIN	COFFEY	BRIGGS	PLEASANTS	CLARK	SUNSERI	NEWLAND	REDOUTEY	CUMMINS	BRANDON	7-5
FEB. 25	DRAKE	COFFEY	BRIGGS	PLEASANTS	CLARK	SUNSERI	NEWLAND	REDOUTEY	CALLAND	PETERSON	8-5
FEB. 26	PURDUE	COFFEY	BRIGGS	PLEASANTS	CLARK	SUNSERI	NEWLAND	STEWART	M. SMITH	PETERSON	9-5
FEB. 26	DRAKE	COFFEY	BRIGGS	PLEASANTS	CLARK	SUNSERI	REDOUTEY	CUMMINS	BROWN	NEWLAND	10-5
FEB. 27	PURDUE	COFFEY	BRIGGS	PLEASANTS	SUNSERI	CLARK	NEWLAND	M. SMITH	CALLAND	KE. HOUSH.	11-5
FEB. 27	STEPHEN F. AUSTIN	COFFEY	BRIGGS	PLEASANTS	SUNSERI	CLARK	NEWLAND	REDOUTEY	PETERSON	STEWART	12-5
MARCH 3	AT #21 UL-LAFAYETTE	COFFEY	BRIGGS	PLEASANTS	SUNSERI	CLARK	NEWLAND	REDOUTEY	GUTIERREZ	CALLAND	13-5
MARCH 4	TROY	COFFEY	BRIGGS	PLEASANTS	SUNSERI	CLARK	REDOUTEY	NEWLAND	PETERSON	STEWART	13-6
MARCH 4	TROY	COFFEY	BRIGGS	PLEASANTS	CLARK	SUNSERI	NEWLAND	CUMMINS	BROWN	M. SMITH	14-6
MARCH 5	#21 UL-LAFAYETTE	COFFEY	BRIGGS	PLEASANTS	CLARK	SUNSERI	NEWLAND	<b>GUTIERREZ</b>	PETERSON	CALLAND	15-6
MARCH 6	LOUISIANA TECH	COFFEY	BRIGGS	PLEASANTS	CLARK	SUNSERI	NEWLAND	REDOUTEY	CUMMINS	PETERSON	16-6
MARCH 6	CENTRAL CONN. ST.	COFFEY	BRIGGS	PLEASANTS	CLARK	NEWLAND	BRANDON	PERKINS	PILON	STEWART	17-6

# **Starters By Position**

DATE	OPPONENT	C	1B	2B	3B	SS	LF	CF	RF	DP	SP
FEB. 11	SOUTH ALABAMA	CUMMINS	CLARK	PETERSON	COFFEY	PLEASANTS	NEWLAND	BRIGGS	REDOUTEY	STEWART	SUNSERI
FEB. 11	ILLINOIS	CALLAND	CLARK	PILON	COFFEY	PLEASANTS	NEWLAND	BRIGGS	M. SMITH	SUNSERI	KILPONEN
FEB. 12	SOUTH ALABAMA	NEWLAND	CLARK	PETERSON	COFFEY	PLEASANTS	STEWART	BRIGGS	GUTIERREZ	SUNSERI	KILPONEN
FEB. 12	CENTRAL ARKANSAS	CUMMINS	CLARK	KE. HOUSH.	COFFEY	PLEASANTS	NEWLAND	BRIGGS	REDOUTEY	SUNSERI	CHAFFIN
FEB. 13	ILLINOIS	NEWLAND	CLARK	PETERSON	COFFEY	PLEASANTS	STEWART	BRIGGS	<b>GUTIERREZ</b>	PERKINS	SUNSERI
FEB. 13	CENTRAL ARKANSAS	CALLAND	CLARK	PILON	COFFEY	PLEASANTS	NEWLAND	BRIGGS	REDOUTEY	SUNSERI	WICKERSHAM
FEB. 18	VS. #7 OKLAHOMA ST.	CALLAND	CLARK	PILON	COFFEY	PLEASANTS	STEWART	BRIGGS	REDOUTEY	SUNSERI	KILPONEN
FEB. 18	VS. #5/6 WASHINGTON	CUMMINS	CLARK	PETERSON	COFFEY	PLEASANTS	STEWART	BRIGGS	REDOUTEY	SUNSERI	WICKERSHAM
FEB. 19	VS. NOTRE DAME	CALLAND	CLARK	PETERSON	COFFEY	PLEASANTS	NEWLAND	BRIGGS	REDOUTEY	BRANDON	SUNSERI
FEB. 19	VS. #16/19 MICHIGAN	NEWLAND	CLARK	PETERSON	COFFEY	PLEASANTS	STEWART	BRIGGS	REDOUTEY	SUNSERI	WICKERSHAM
FEB. 20	VS. TEXAS TECH	CUMMINS	CLARK	PETERSON	COFFEY	PLEASANTS	NEWLAND	BRIGGS	REDOUTEY	SUNSERI	KILPONEN
FEB. 25	STEPHEN F. AUSTIN	CUMMINS	CLARK	PETERSON	COFFEY	PLEASANTS	NEWLAND	BRIGGS	REDOUTEY	BRANDON	SUNSERI
FEB. 25	DRAKE	CALLAND	CLARK	PETERSON	COFFEY	PLEASANTS	NEWLAND	BRIGGS	REDOUTEY	SUNSERI	CHAFFIN
FEB. 26	PURDUE	NEWLAND	CLARK	PETERSON	COFFEY	PLEASANTS	STEWART	BRIGGS	M. SMITH	SUNSERI	KILPONEN
FEB. 26	DRAKE	CUMMINS	CLARK	PETERSON	COFFEY	PLEASANTS	NEWLAND	BRIGGS	REDOUTEY	BROWN	SUNSERI
FEB. 27	PURDUE	CALLAND	CLARK	KE. HOUSH.	COFFEY	PLEASANTS	NEWLAND	BRIGGS	M. SMITH	SUNSERI	WICKERSHAM
FEB. 27	STEPHEN F. AUSTIN	NEWLAND	CLARK	PETERSON	COFFEY	PLEASANTS	STEWART	BRIGGS	REDOUTEY	SUNSERI	KILPONEN
MARCH 3	AT #21 UL-LAFAYETTE	CALLAND	GUTIERREZ	PETERSON	COFFEY	PLEASANTS	NEWLAND	BRIGGS	REDOUTEY	CLARK	SUNSERI
MARCH 4	I TROY	NEWLAND	CLARK`	PETERSON	COFFEY	PLEASANTS	STEWART	BRIGGS	REDOUTEY	SUNSERI	KILPONEN
MARCH 4	1 TROY	CUMMINS	CLARK	PETERSON	COFFEY	PLEASANTS	NEWLAND	BRIGGS	M. SMITH	BROWN	SUNSERI
MARCH 5	#21 UL-LAFAYETTE	CALLAND	CLARK	PETERSON	COFFEY	PLEASANTS	NEWLAND	BRIGGS	<b>GUTIERREZ</b>	SUNSERI	KILPONEN
MARCH 6	LOUISIANA TECH	CUMMINS	CLARK	PETERSON	COFFEY	PLEASANTS	NEWLAND	BRIGGS	REDOUTEY	SUNSERI	WICKERSHAM
MARCH 6	CENTRAL CONN. ST.	NEWLAND	CLARK	PILON	COFFEY	PLEASNATS	STEWART	BRIGGS	BRANDON	PERKINS	CHAFFIN

# Results

DATE	OPPONENT	RESULT	INN	LSU R-H-E	OPP. R-H-E	RECORD [SEC]	PITCHER OF RECORD	ATT	TIME
Feb. 11, 2022	South Alabama	W, 3-0	7	3-5-1	0-2-1	1-0 [0-0]	Sunseri [1-0]	1866	1:49
Feb. 11, 2022	Illinois	W, 4-2	7	4-4-0	2-6-2	2-0 [0-0]	Kilponen [1-0]	1866	1:48
Feb. 12, 2022	South Alabama	W, 8-1	7	8-8-0	1-4-1	3-0[0-0]	Kilponen [2-0]	2286	2:04
Feb. 12, 2022	Central Arkansas	L, 2-3	7	2-7-2	3-7-1	3-1[0-0]	Wickersham [0-1]	2286	2:21
Feb. 13, 2022	Illinois	L, 2-5	8	2-8-1	5-9-0	3-2 [0-0]	Kilponen [2-1]	1760	2:48
Feb. 13, 2022	Central Arkansas	W, 2-1	7	2-6-2	1-4-0	4-2 [0-0]	Sunseri [2-0]	1760	2:04
Feb. 18, 2022	vs. #7 Oklahoma St.	W, 10-2	6	10-7-1	2-8-0	5-2 [0-0]	Kilponen [3-1]	4864	2:20
Feb. 18, 2022	vs. #5/6 Washington	L, 4-9	7	4-9-1	9-10-0	5-3 [0-0]	Wickersham [0-2]	4864	3:29
Feb. 19, 2022	vs. Notre Dame	L, 6-8	7	6-3-2	8-8-1	5-4 [0-0]	Sunseri [2-1]	4853	1:30
Feb. 19, 2022	vs. #16/19 Michigan	L, 1-6	7	1-4-4	6-5-0	5-5 [0-0]	Wickersham [0-3]	4853	2:29
Feb. 20, 2022	vs. Texas Tech	W, 2-0	7	2-7-2	0-3-2	6-5 [0-0]	Kilponen [4-1]	4724	2:00
Feb. 25, 2022	Stephen F. Austin	W, 10-4	7	10-11-2	4-8-2	7-5 [0-0]	Kilponen [5-1]	1,580	2:33
Feb. 25, 2022	Drake	W, 12-4	5	12-10-0	4-6-1	8-5 [0-0]	Raelin Chaffin [1-0]	1,580	2:18
Feb. 26, 2022	Purdue	W, 8-0	5	8-8-0	0-2-2	9-5 [0-0]	Kilponen [6-1]	1,939	1:32
Feb. 26, 2022	Drake	W, 3-2	10	3-12-1	2-3-0	10-5 [0-0]	Sunseri [3-1]	1,939	2:50
Feb. 27, 2022	Purdue	W, 17-0	5	17-14-0	0-1-3	11-5 [0-0]	Wickersham [1-3]	1,553	2:13
Feb. 27, 2022	Stephen F. Austin	W, 5-0	7	5-4-0	0-1-3	12-5 [0-0]	Kilponen [7-1]	1,553	2:08
March 3, 2022	at #21 UL-Lafayette	W, 4-0	7	4-5-2	0-3-1	13-5 [0-0]	Sunseri [4-1]	2,689	2:37
March 4, 2022	Troy	L, 4-5	7	4-3-4	5-6-0	13-6 [0-0]	Kilponen [7-2]	1,631	2:39
March 4, 2022	Troy	W, 10-2	6	10-9-1	2-4-1	14-6 [0-0]	Sunseri [5-1]	1,631	2:00
March 5, 2022	#21 UL-Lafayette	W, 5-2	7	5-8-0	2-5-0	15-6 [0-0]	Kilponen [8-2]	2,142	2:31
March 6, 2022	Louisiana Tech	W, 8-0	6	8-12-0	0-3-1	16-6 [0-0]	Wickersham [2-3]	1,946	2:12
March 6, 2022	Central Conn. St.	W, 5-0	7	5-9-0	0-3-1	17-6 [0-0]	Chaffin [2-0]	1,946	1:52

Rankings reflect NFCA and USA Softball Top 25 on day of competition; Home games are bolded and played at Tiger Park; !-Tiger Classic; @-Purple and Gold Challenge; #-Judi Garman Classic; \$-LSU Invitational; &-LSU Round Robin; [SEC]-SEC contest; ^-SEC Tournament

# **HR Tracker**

# **HOME RUN TRACKER**

NO.	PLAYER	OPPONENT (DATE)	PITCHER	ON-BASE	INNING	OUTS	COUNT	SCORE	FINAL
1	Georgia Clark [1]	South Alabama (Feb. 11)	Hughen	1	1	2	1-1	0-0	W, 3-0
2	Shelbi Sunseri [1]	Illinois (Feb. 11)	Wiles	1	3	2	0-0	1-0	W, 4-2
3	Shelbi Sunseri [2]	South Alabama (Feb. 12)	Lackie	0	3	1	3-2	0-1	W, 8-1
4	Shelbi Sunseri [3]*	South Alabama (Feb. 12)	Lackie	2	4	2	2-1	3-1	W, 8-1
5	Georgia Clark [2]*	South Alabama (Feb. 12)	Lackie	0	4	2	3-2	6-1	W, 8-1
6	Georgia Clark [3]	South Alabama (Feb. 12)	Hardy	0	6	2	2-0	7-1	W, 8-1
7	McKenzie Redoutey [1]	vs. No. 7 Oklahoma St. (Feb. 18)	Day	2	5	2	2-2	4-2	W, 10-2
8	Shelbi Sunseri [4]	vs. No. 7 Oklahoma St. (Feb. 18)	Clopton	2	6	2	0-0	7-2	W, 10-2
9	Ali Newland [1]	vs. Notre Dame (Feb. 20)	Tidd	3	1	2	2-0	1-3	L, 6-8
10	Taylor Pleasants [1]&	Stephen F. Austin (Feb. 25)	Gainous	0	5	0	3-2	4-4	W, 10-4
11	Georgia Clark [4]	Drake (Feb. 25)	Bedsworth	1	5	1	3-1	10-4	W, 12-4
12	Taylor Pleasants [2]&	Purdue (Feb. 26)	Pinarski	0	3	0	2-0	2-0	W, 8-0
13	Ciara Briggs [1]	Purdue (Feb. 26)	Pinarski	1	4	1	3-2	4-0	W, 8-0
14	Shelbi Sunseri [5]	Purdue (Feb. 26)	Klochack	1	4	2	2-1	6-0	W, 8-0
15	Shelbi Sunseri [6]	Drake (Feb. 26)	Timmons	0	4	1	2-1	0-2	W, 3-2
16	Shelbi Sunseri [7]&	Drake (Feb. 26)	Timmons	0	10	0	3-1	2-2	W, 3-2
17	Georgia Clark [5]	Stephen F. Austin (Feb. 27)	Wilbur	2	5	1	3-2	1-0	W, 5-0
18	Georgia Clark [6]	Troy (March 4)	Johnson	2	5	2	0-2	0-3	L, 4-5
19	Ali Newland [2]&	Troy (March 4)	Johnson	0	6	0	0-0	3-5	L, 4-5
20	Shelbi Sunseri [8]	Troy (March 4)	Baker	2	6	0	0-0	3-2	W, 10-2
21	Morgan Cummins [1]&	Louisiana Tech (March 6)	Pickett	0	4	0	2-0	4-0	W, 8-0
22	Baylea Brandon [1]	Central Conn. St. (March 6)	Antonazzo	1	2	1	0-0	0-0	W, 5-0
23	Ali Newland [3]	Central Conn. St. (March 6)	Antonazzo	0	5	1	3-2	4-0	W, 5-0

Bold represents game tying or go-ahead home run \*Back-to-Back Home Runs & Leadoff Home Run

# Multi Hit Games, Multi RBI Games, Streaks

# Multiple-Hit Games (Career # in parentheses)

		,			
	2	3	4	5+	Total
Coffey	7 (12)	3 (3)	-	_	10 (15)
Briggs	7 (18)	3 (8)	-	-	10 (26)
Clark	3 (15)	0 (2)	-	_	3 (17)
Pleasants	2 (14)	1 (9)	-	_	3 (23)
Sunseri	3 (32)	0(2)	_	_	3 (34)
Cummins	3 (10)	0 (1)	_	_	3 (11)
Newland	2(2)	_	-	-	2 (2)
Calland	1(2)	-	-	_	1(2)
Brown	1 (1)	-	-	_	1 (1)
Perkins	1 (1)	_	_	_	1 (1)
Redoutey	1 (1)	_	_	_	1 (1)
Stewart	0 (8)	0 (1)	-	-	0 (9)
Gutierrez	0 (5)	0 (2)	_	_	0 (7)
Tidwell	0 (6)	_	_		0 (6)

# **Multiple-RBI Games**

(Career # in parentheses)

(		-,			
	2	3	4	5+	Total
Clark	5 (15)	2 (5)	0 (1)	1(2)	8 (23)
Sunseri	4 (22)	2 (13)	1(5)	-	7 (40)
Coffey	3 (4)	-	-	-	3 (4)
Pleasants	2 (13)	1(5)	0 (3)	0 (1)	3 (22)
Redoutey	2 (2)	1 (1)	-		3 (3)
Newland	0 (1)	-	2 (3)	-	2 (4)
Briggs	2 (4)	0 (1)	-	-	2 (5)
Cummins	0 (4)	1(4)	0 (1)	0 (1)	1 (10)
Gutierrez	1(3)	0 (2)	0 (1)	-	1(6)
Perkins	1(2)	0 (2)	-	-	1(4)
Brandon	1 (1)	-	-	-	1 (1)
Pilon	1 (1)	-	-	-	1 (1)
Tidwell	0 (5)	0 (2)	-	-	0 (7)
Stewart	0 (4)	-	-	-	0 (4)
Calland	0 (1)	_	-		0 (1)
Ka. Housh.	_	0 (1)	-	-	0 (1)
M. Smith	0 (1)	-	-	-	0 (1)

# Longest Hitting Streak Current 2022

	Current	2022	Career
Coffey	5	14	14 (2022)
Briggs	4	7	9 (2021)
Pleasants	4	4	6 (2020)
Clark	3	6	10 (2020)
Brandon	3	3	3 (2022)
Sunseri	3	4	12 (2019)
Cummins	2	2	8 (2020)
Gutierrez	2	2	5 (2021)
Newland	2	4	4 (2022)
Perkins	2	2	2 (2022)
Pilon	2	2	2 (2022)
Ka. Housh	1	1	1 (2019, 2020, 2022)
Peterson	1	1	1(2022)
Redoutey	-	3	3 (2022)
M. Smith	_	3	3 (2022)
Stewart	_	3	11 (2019)
Brown	_	2	2 (2022)
Calland	_	2	2 (2022)
Tidwell	-	-	2 (2020, 2021)
Ke. Housh.	_	-	1 (2021)
Edwards	_	-	1 (2021)

# **Longest Reached Based Streak**

	Current	2022	Career
Briggs	23	23	23 (2022)
Coffey	21	21	21 (2022)
Pleasants	14	14	14 (2022)
Sunseri	12	12	30 (2019)
Clark	8	8	15 (2021)
Redoutey	5	6	6 (2022)
Brandon	4	4	4 (2022)
Cummins	4	4	9 (2020)
Perkins	3	3	3 (2022)
Gutierrez	2	2	12 (2021)
Newland	2	9	9 (2022)
Pilon	2	2	2 (2022)
Peterson	1	2	2 (2022)
Ka. Housh	1	1	1 (2019, 2021, 2022)
Madrey	1	1	1 (2022)
Stewart	_	3	13 (2019)
M. Smith	_	3	3 (2022)
Calland	_	2	6 (2021)
Brown	-	2	2 (2022)
Tidwell	_	-	8 (2020)
Ke. Housh.	_	_	1 (2021)
Edwards	_	-	1 (2020)

# #23 Baylea Brandon - 6 games (All games)

Date	Opponent	Pos	AB	R	Н	RBI	2B	3B	HR	BB	SB	CS	HBP	SAC	SF	GDP	K	PO	Α	Ε	Avg
Feb 12	SÖUTH ALABAMA	ph	1	0	0	0	0	0	0	0	0	0	0	0	0	0	1	0	0	0	.00Ŏ
Feb 13	CENTRAL ARK.	ph	1	0	0	0	0	0	0	0	0	0	0	0	0	0	0	0	0	0	.000
Feb 19	vs Notre Dame	*ˈdh	3	0	1	0	0	0	0	0	0	1	0	0	0	0	0	0	0	0	.200
Feb 25	STEPHEN F. AUSTIN	*dh	2	0	1	1	1	0	0	0	0	0	0	0	0	0	1	0	0	0	.286
Feb 27	PURDUE	ph	0	1	0	0	0	0	0	1	0	0	0	0	0	0	0	0	0	0	.286
Mar 06	CENTRAL CONN. ST.	*of	3	1	1	2	0	0	1	0	0	0	0	0	0	0	0	0	0	0	.300
Totals		3qs	10	2	3	3	1	0	1	1	0	1	0	0	0	0	2	0	0	0	.300

On base pct. .364 • Slugging pct. .700

# #88 Ciara Briggs - 23 games (All games)

Date	Opponent	Pos	AB	R	H	RBI	2B	3B	HR	ВŖ	SB	CS	HBP SA	Ç S	F G	DP	K	PO	A	Ē	Avg
Feb 11	SOUTH ALABAMA	*of	2	Ų	Ų	1	Q	Q	Ū	1	Ų	Ū	Ū	1 (	Ú	Ū	Ų	Ü	Ũ	Ũ	.000
Feb 11	ILLINOIS	*of	3	1	1	1	0	0	0	0	1	0	0	) (	0	0	1	0	0	0	.200
Feb 12	SOUTH ALABAMA	*of	3	1	1	0	0	0	0	1	0	0	0	)	0	0	1	2	0	0	.250
Feb 12	CENTRAL ARK.	*of	4	1	3	0	0	0	0	0	0	0	0	0	0	0	0	0	0	0	.417
Feb 13	ILLINOIS	*of	4	1	2	0	0	0	0	0	1	0	0	0 (	0	0	1	1	0	0	.438
Feb 13	CENTRAL ARK.	*of	3	1	1	0	0	0	0	0	0	0	0	) (	0	0	0	1	0	0	.421
Feb 18	vs Oklahoma State	*of	2	2	1	Ó	Ó	Ó	Ó	2	0	Ó	0	Ó	Ó	Ó	Ó	0	Ó	0	.429
Feb 18	vs Washington	*of	4	0	1	1	1	Ŏ	Ŏ	1	Ŏ	Ŏ	Ō	Ō	Õ	Ŏ	Ž	2	Ŏ	Ŏ	.400
Feb 19	vs Notre Dame	*of	3	Õ	Ò	Ò	Ò	Õ	Ŏ	1	Ŏ	Ŏ	Ō	Ď	Ď	Õ	1	1	Õ	Ŏ	.357
Feb 19	vs Michigan	*of	3	Ŏ	Ĭ	Ŏ	Ŏ	Ŏ	Ŏ	Ò	Ŏ	Ŏ	Ŏ	Ĭ (	Ŏ	Ŏ	1	1	Ŏ	Ŏ	.355
Feb 20	vs Texas Tech	*of	š	Ĭ	ż	Ŏ	Ŏ	Ŏ	Ŏ	Ŏ	Ĭ	Ŏ	Ŏ	j i	Ď	Ŏ	Ò	3	Ŏ	Ŏ	.382
Feb 25	STEPHEN F. AUSTIN	*of	4	Ò	ō	Ŏ	Ŏ	Ŏ	Ŏ	ĭ	Ò	Ŏ	Ŏ	Ď	ň	Ŏ	Ŏ	ĭ	Ŏ	Ŏ	.342
Feb 25	DRAKE	*of	3	š	š	ĭ	ŏ	ŏ	ŏ	1	ĭ	ŏ	Ŏ	Ď	ň	ň	ŏ	ż	ŏ	ŏ	.390
Feb 26	PURDUE	*of	š	2	ĭ	ż	ň	ň	ĭ	Ò	Ò	ŏ	ň	Ď i	ň	ň	ň	1	ň	ň	.386
Feb 26	DRAKE	*of	ĭ	ñ	ત્રં	ń	1	ň	'n	ň	ň	ň	ň	1	ň	ň	ň	- 1	ň	ň	.417
Feb 27	PURDUE	*of	3	2	2	1	- 1	ň	ñ	ñ	ñ	ñ	ň	<u> </u>	ň	ň	ň	- 1	ñ	ñ	.431
Feb 27	STEPHEN F. AUSTIN	*of	ĭ	1	1	'n	'n	ň	ň	ň	1	ň	ň	ň	ň	ň	1	'n	ň	ň	.418
Mar 03	at UL-Lafayette	*of	7	- 1	2	ň	1	ň	ň	ň	'n	ň	ň	n i	ň	ň	- 1	ň	ň	ň	.424
Mar 04	TROY-1	*of	7	1	7	ň	Ų	ň	ň	2	Ŏ	0	0	n i	ň	ň	'n	1	ň	0	.410
Mar 04	TROY-2	*of	2	2	2	2	0	1	0	0	0	0	0 '	1	n n	0	0		0	0	.422
Mar 05			3	2	2	6	0	7	0	0	0	0	0	1	)	0	0	7	0	0	422
Mar 06	UL-LAFAYETTE	*of	4	2	2	V	Ŭ	0	Ŏ	0	0	Ŏ	0	0	Ú	Ŏ	Ŏ	Ŏ	0	Ŏ	.426
Mar 06	LOUISIANA TECH	*of	ာ	2	4	Ŏ	Ŭ	Ŭ	Ŏ	ı	ļ	Ŏ	Ů,	J	Ŭ	Ŏ	Ų	Ų	Ŏ	Ŏ	.437
<u>Mar 06</u>	CENTRAL CONN. ST.	*of	3	24	70	<u> 0</u>	<u> </u>	<u> </u>	<u> </u>	44	1	<u> 0</u>	0	J	<u> </u>	<u>V</u>	1	20	<u> </u>	<u> </u>	.432
Totals		23gs	74	24	32	9	4	1	Ί	11	1	U	0 4	4	0	0	9	20	U	U	.432

On base pct. .506 • Slugging pct. .554

# #24 Hayden Brown - 6 games (All games)

Date	Opponent	Pos	AB	R	Н	RBI	2B	3B	HR	BB	SB	CS	HBP	SAC	SF	GDP	K	PO	Α	Ε	Avg
Feb 12	CENTRAL ARK.	ph	1	0	0	0	0	0	0	0	0	0	0	0	0	0	0	0	0	0	.00Ŏ
Feb 20	vs Texas Tech	ph	1	0	1	1	0	0	0	0	0	0	0	0	0	0	0	0	0	0	.500
Feb 26	DRAKE	*ḋh	4	0	2	0	0	0	0	0	0	0	0	0	0	0	0	0	0	0	.500
Feb 27	STEPHEN F. AUSTIN	ph	1	0	0	0	0	0	0	0	0	0	0	0	0	0	0	0	0	0	.429
Mar 04	TROY-2	*ḋh	2	0	0	1	0	0	0	0	0	0	0	0	1	0	1	0	0	0	.333
<u>Mar 06</u>	CENTRAL CONN. ST.	ph	1_	0	0	0	0	0	0	0	0	0	0	0	0	0	0	0	0	0	.300
Totals		2gs	10	0	3	2	0	0	0	0	0	0	0	0	1	0	1	0	0	0	.300

On base pct. .273 • Slugging pct. .300

# #47 Cait Calland - 10 games (All games)

Date	Opponent	Pos	AB	R	Н	RBI	2B	3B	HR	BB	SB	CS	HBP :	SAC	SF	GDP	K	PO	Α	Ε	Avg
Feb 11	ILLINOIS	*c	2	0	0	0	0	0	0	0	0	0	0	0	0	0	0	4	1	0	.00Ō
Feb 12	CENTRAL ARK.	С	0	0	0	0	0	0	0	0	0	0	0	0	0	0	0	3	0	0	.000
Feb 13	CENTRAL ARK.	*c	1	0	0	0	0	0	0	0	0	0	0	0	0	0	1	6	3	0	.000
Feb 18	vs Oklahoma State	*c	2	1	1	0	1	0	0	1	0	0	0	0	0	0	0	2	0	0	.200
Feb 18	vs Washington	С	0	0	0	0	0	0	0	0	0	0	0	0	0	0	0	1	0	0	.200
Feb 19	vs Notre Dame	*c	2	0	0	0	0	0	0	0	0	0	0	0	0	0	0	5	0	0	.143
Feb 25	DRAKE	*c	3	0	1	0	0	0	0	0	1	0	0	0	0	0	0	7	0	0	.200
Feb 27	PURDUE	*c	3	1	2	1	0	0	0	0	1	0	0	0	0	0	0	7	0	0	.308
Mar 03	at UL-Lafayette	*c	3	0	0	0	0	0	0	0	0	0	0	0	0	0	1	4	1	0	.250
<u>Mar 05</u>	UL-LAFAYÉTTE	<u>*c</u>	3	0	0	0	0	0	0	0	0	0	0	0	0	0	3_	2_	0	0_	<u>.211</u>
Totals		8gs	19	2	4	1	1	0	0	1	2	0	0	0	0	0	5	41	5	0	.211

On base pct. .250 • Slugging pct. .263

Indiv	vidual Game-By-Ga	me																		
			#10	) Emi	lee Cas	sanov	/a - 1 a <sub>l</sub>	opear	ance	(All g	ames	s)								
Date Feb 27 Totals	Opponent PURDUE	<b>GS</b> 0	1.0 1.0	0	R ER 0 0 0 0	8B 2 2	<b>SO</b> 1	<b>2B</b> 0	3B 0	<b>HR</b> 0	<b>WP</b> 0	<b>BK</b> 0	HBP 1	1 <b>BB</b> 0	Score 17-0 17-0	0	<b>/-L</b> -0 -0	<b>Sv</b> 0	0.00 0.00	NP 27
				#34	Raelin	Cha	ffin - 1	game	(All g	game	s)									
Date Mar 06 Totals	Opponent CENTRAL CONN. ST.	<b>Pos</b> *p 1gs	<b>AB</b> 0	<b>R</b> 0	<b>H</b> R	BI 2 0	2 <b>B</b> 3 <b>B</b> 0 0 0	<b>HR</b> 0	<b>BB</b> 0	<b>SB</b> 0	<b>cs</b> 0	<b>HBP</b> 0	<b>SAC</b> 0	<b>SF</b> 0	<b>GDP</b> 0	<b>K</b> 0	PO 1	A 2 2	<b>E</b> 0	<b>Avg</b> .000
On base	pct000 • Slugging pct.	.000																		
			#3	4 Ra	elin Ch	affin	- 4 арр	earan	ces (	All ga	mes	)								
Date Feb 12 Feb 18 Feb 25 Mar 06 Totals	Opponent CENTRAL ARK. vs Washington DRAKE CENTRAL CONN. ST.	<b>GS</b> * * 3	1P 4.0 1.2 4.0 7.0 16.2	5 3 6 3	R ER 2 1 3 3 4 4 0 0	BB 2 1 2 2 7	<b>so</b> 5 3 3 12 23	2B 0 0 1 0	3B 0 0 0 0	HR 1 2 0 0	<b>WP</b> 0 0 0 1 1	8K 0 0 0 0	HBP 0 0 2 0	0 0 0 0 0	Score 2-3 4-9 12-4 5-0 23-16	0- 0- 1- 2-	<b>/-L</b> -0 -0 -0 -0	Sv 0 0 0 0 0 0	ERA 1.75 4.94 5.79 3.36 3.36	NP 63 43 95 99
				#25	Georgi	a Cla	rk - 23 (	game	s (All	gam	es)									
Date Feb 11 Feb 11 Feb 12 Feb 12	Opponent SOUTH ALABAMA ILLINOIS SOUTH ALABAMA CENTRAL ARK	Pos *1b *1b *1b	AB 3 2 4	R 1 0 2	•		2B 3B 0 0 0 0 0 0 1 0	HR 1 0 2	<b>BB</b> 0 1 0 0	<b>SB</b> 0 0 0 0 0	•	<b>HBP</b> 0 0 0	<b>SAC</b> 0 0 0 0 0	<b>SF</b> 0 0 0	<b>GDP</b> 0 0 0	<b>K</b> 0 0 1	<b>PO</b> 8 10 6	<b>A</b> 0 0 1 1 0	E 0 0 0	Avg .333 .400 .444 385

						•		•		•	•	•									
Date	Opponent OCUTION ADAMA	Pos	AB	R	H	RBI	2B	3B	HŖ	BB	SB	CS	HBP :	SAC	SF	GDP	K	PO	A	Ē	Avg
Feb 11	SÕUTH ALABAMA	*1b	3	Ţ	_]_	2	Ŏ	Ŏ	Ţ	Ų	Ŭ	Ŏ	Ŏ	Ŏ	Ŏ	Ŏ	Ŏ	.8	Ŏ	Ŏ	.333
Feb 11	ILLINOIS	*1b	2	Ũ	1	Ũ	Ũ	Ũ	Ũ	1	Ũ	Ũ	Ũ	Ũ	Ũ	Ũ	Ų	10	Ų	0	.400
Feb 12	SOUTH ALABAMA	*1b	4	2	2	2	Q	0	2	0	Q	0	0	0	0	0	1	6	1	0	.444
Feb 12	CENTRAL ARK.	*1b	4	0	1	0	1	0	0	0	0	0	0	0	0	0	1	7	0	0	.385
Feb 13	ILLINOIS	*1b	3	0	1	0	0	0	0	1	0	0	0	0	0	0	1	10	2	0	.375
Feb 13	CENTRAL ARK.	*1b	3	0	2	2	0	0	0	0	0	0	0	0	0	0	0	7	1	1	.421
Feb 18	vs Oklahoma State	*1b	4	1	0	1	0	0	0	0	0	0	0	0	0	0	0	7	0	0	.348
Feb 18	vs Washington	*1b	3	0	1	0	0	0	0	1	0	0	0	0	0	0	0	6	0	1	.346
Feb 19	vs Notre Dame	*1b	1	1	0	0	Ó	0	Ó	2	Ó	0	Ó	Ó	Ó	Ó	Ó	11	Ó	0	.333
Feb 19	vs Michigan	*1b	3	Ò	Ō	Ŏ	Ŏ	Õ	Ō	0	Õ	Õ	Ō	Õ	Ō	Ō	Ž	6	Ĭ.	1	.300
Feb 20	vs Texas Tech	*1Ď	ž	Ŏ	Ŏ	Ĭ	Ŏ	Ŏ	Ŏ	Ŏ	Ŏ	Ŏ	Ŏ	Ŏ	Ĭ	Ŏ	Ò	4	Ò	1	.281
Feb 25	STEPHEN F. AUSTIN	*1Ď	$\overline{4}$	Ŏ	Ŏ	Ó	Ŏ	Ŏ	Ŏ	Ŏ	Ŏ	Õ	Ŏ	Ŏ	Ò	Ŏ	Ŏ	5	Ĭ	Ò	.250
Feb 25	DRAKE	*1Ď	À	ž	ž	š	ĭ	ň	ĭ	ň	ŏ	ň	ŏ	ň	ň	ŏ	ň	ă	Ò	ŏ	.275
Feb 26	PURDUE	*1b	2	ō	ń	1	'n	ň	Ó	1	ň	ň	ň	ň	ň	ň	ĭ	Ö	ň	ň	.262
Feb 26	DRAKE	*1b	5	ñ	ň	'n	ň	ñ	ň	'n	ň	ň	ň	ñ	ň	ň	- 1	13	ň	ň	.234
Feb 27	PURDUE	*1b	1	1	1	1	ň	ñ	ň	1	ň	ň	Ŏ	ñ	ň	ň	ή.	10	ň	ň	.250
Feb 27	STEPHEN F. AUSTIN	*1b	, 1	1	1	7	ň	ň	1	1	0	ň	Ŏ	ň	0	1	ň	7	1	ň	.255
Mar 03		*dh/1b	3	١	1	S	Ŏ	0		١	0	0	0	0	0	ή.	1	4		Ŏ	.259
	at UL-Lafayette		၁	0	1	2	Ŏ	Ŏ	0	Ž	V	V	Ŭ	Ŏ	Ŏ	V	1	Ö	Ŏ	0	
Mar 04	TROY-1	*1b	2	ı	ı	Ş	Ŏ	Ŭ	ı	4	Ŭ	Ŭ	Ŏ	Ŭ	Ŭ	Ŏ		6	Ŏ	ı	.268
Mar 04	TROY-2	*1b	4	Ų	Ų	Ų	Ŏ	Ŏ	Ŭ	Ţ	Ŭ	Ŏ	Ŭ	Ũ	Ŏ	Ŏ	Ţ	5	Ŏ	Ŭ	.259
Mar 05	UL-LAFAYETTE	*1b	1	1	1	1	Ũ	Ũ	Ŏ	2	Ũ	Ũ	Ũ	Ų	Ŏ	Ũ	Ũ	13	Ų	Ü	.271
Mar 06	LOUISIANA TECH	*1b	3	Ų	1	2	Ū	Q	Q	Ũ	Q	Q	Ū	1	Ũ	Ū	Ũ	3	1	Ü	.274
Mar 06	CENTRAL CONN. ST.	*1b	3_	1_	1_	0_	0	0	0	0	0	0	0	0	0	0	0	4	0	0	<u>.277</u>
Totals		23gs	65	12	18	26	2	0	6	13	0	0	0	1	1	1	9	143	8	5	.277

On base pct. .392 • Slugging pct. .585

# #13 Danieca Coffey - 23 games (All games)

Date	Opponent	Pos	AB	Ŗ	Ĥ	RBI	2B	3B	HŖ	BB	SB	cs	HBP S	SAC	SF	GDP	K	PO	A	Ę	Avg
Feb 11	SOUTH ALABAMA	*3b	3	1	1	Ū	Q	Ũ	Q	Ū	Ū	Q	Ū	Ũ	Ũ	Ū	Ū	Ũ	3	1	.333
Feb 11	ILLINOIS	*3b	3	0	0	0	0	0	0	0	0	0	0	0	0	0	0	2	2	0	.167
Feb 12	SOUTH ALABAMA	*3b	2	1	2	0	0	0	0	1	1	0	0	0	0	0	0	0	2	0	.375
Feb 12	CENTRAL ARK.	*3b	2	0	1	0	0	1	0	1	0	0	0	0	0	0	1	0	2	1	.400
Feb 13	ILLINOIS	*3b	4	1	1	0	0	0	0	0	1	0	0	0	0	0	0	0	0	0	.357
Feb 13	CENTRAL ARK.	*3b	3	0	1	0	0	0	0	0	0	0	0	0	0	0	0	1	3	1	.353
Feb 18	vs Oklahoma State	*3b	4	1	2	1	0	0	0	0	0	0	0	0	0	0	0	0	0	0	.381
Feb 18	vs Washington	*3b	4	0	1	1	0	0	0	1	0	0	0	0	0	0	2	0	2	0	.360
Feb 19	vs Notre Dame	*3b	4	1	1	0	0	0	0	0	0	0	0	0	0	0	1	0	1	1	.345
Feb 19	vs Michigan	*3b	4	0	3	1	1	0	0	0	0	0	0	0	0	0	1	1	1	1	.394
Feb 20	vs Texas Tech	*3b	3	0	1	0	0	0	0	0	0	1	0	0	0	0	1	0	1	1	.389
Feb 25	STEPHEN F. AUSTIN	*3b	5	0	3	0	0	0	0	0	1	0	0	0	0	0	0	0	1	0	.415
Feb 25	DRAKE	*3b/dh	3	2	1	2	0	0	0	1	1	0	0	0	0	0	0	0	0	0	.409
Feb 26	PURDUE	*3b	3	1	2	2	1	0	0	0	1	0	0	0	0	0	0	1	0	0	.426
Feb 26	DRAKE	*3b	4	0	2	0	0	0	0	0	0	0	0	1	0	0	0	0	5	0	.431
Feb 27	PURDUE	*3b	3	3	3	0	1	0	0	0	1	0	0	0	0	0	0	0	1	0	.463
Feb 27	STEPHEN F. AUSTIN	*3b	3	0	0	0	0	0	0	1	0	0	0	0	0	0	1	2	1	0	.439
Mar 03	at UL-Lafayette	*3b	3	0	0	0	0	0	0	1	0	0	0	0	0	0	1	1	3	1	.417
Mar 04	TROY-1	*3b	1	1	1	0	0	0	0	3	2	0	0	0	0	0	0	0	2	0	.426
Mar 04	TROY-2	*3b	3	2	2	2	0	1	0	1	0	0	0	0	0	0	1	3	0	1	.438
Mar 05	UL-LAFAYETTE	*3b	4	1	2	0	0	0	0	0	0	0	0	0	0	0	2	0	2	0	.441
Mar 06	LOUISIANA TECH	*3b	4	1	2	0	0	0	0	0	0	0	0	0	0	0	1	1	0	0	.444
Mar 06	CENTRAL CONN. ST.	*3b	3	0	1	1	0	0	0	0	0	0	0	0	0	0	1	0	0	0	.440
Totals		23gs	75	16	33	10	3	2	0	10	8	1	0	1	0	0	13	12	32	8	.440

On base pct. .506 • Slugging pct. .533

# #26 Morgan Cummins - 9 games (All games)

Date	Opponent	Pos	AB	R	Н	RBI	2B	3B	HR	ВВ	SB	CS	HBP S	AC	SF	GDP	K	РО	Α	Ε	Avg
Feb 11	SÖUTH ALABAMA	*c	2	0	1	0	0	0	0	1	0	0	0	0	0	0	0	6	1	0	.50Ŏ
Feb 12	CENTRAL ARK.	*c	2	0	0	0	0	0	0	0	0	0	0	0	0	0	1	6	1	0	.250
Feb 18	vs Washington	*c	3	0	2	0	0	0	0	0	0	0	0	0	0	0	0	7	0	0	.429
Feb 19	vs Michigan	С	1	0	0	0	0	0	0	0	0	0	0	0	0	0	1	5	0	0	.375
Feb 20	vs Texas Tech	*c	2	0	0	0	0	0	0	0	0	0	0	0	0	0	1	7	2	0	.300
Feb 25	STEPHEN F. AUSTIN	*c	2	0	2	3	2	0	0	2	0	0	0	0	0	0	0	5	2	0	.417
Feb 26	DRAKE	*c	3	0	0	0	0	0	0	1	0	0	0	0	0	0	0	11	0	0	.333
Mar 04	TROY-2	*c	3	0	1	0	1	0	0	0	0	0	0	0	0	0	0	5	0	0	.333
Mar 06	LOUISIANA TECH	*c	3	2	2	1	1	0	1	0	0	0	0	0	0	0	0	6	1_	0	.381
Totals		8gs	21	2	8	4	4	0	1	4	0	0	0	0	0	0	3	58	7	0	.381

On base pct. .480 • Slugging pct. .714

# #21 Taylor Edwards - 1 appearance (All games)

Date	Opponent	GS	IP	Н	R	ER	ВВ	so	2B	3B	HR	WP	BK	HBP	IBB	Score	W-L	Sv	ERA	NP
Feb 18	vs Washington		2.0	2	1	1	0	1	0	1	0	0	0	0	0	4-9	0-0	0	3.50	24
Totals		0	2.0	2	1	1	0	1	0	1	0	0	0	0	0	4-9	0-0	0	3.50	_

# #9 Madilyn Giglio - 14 games (All games)

Date	Opponent	Pos	AB	R	Н	RBI	2B	3B	HR	ВВ	SB	CS	HBP	SAC	SF	GDP	K	PO	Α	Ε	Avg
Feb 11	SÖUTH ALABAMA	pr	0	0	0	0	0	0	0	0	0	0	0	0	0	0	0	0	0	0	.00Ō
Feb 12	CENTRAL ARK.	pr	0	0	0	0	0	0	0	0	0	0	0	0	0	0	0	0	0	0	.000
Feb 13	ILLINOIS	pr	0	0	0	0	0	0	0	0	0	0	0	0	0	0	0	0	0	0	.000
Feb 13	CENTRAL ARK.	pr	0	0	0	0	0	0	0	0	0	0	0	0	0	0	0	0	0	0	.000
Feb 18	vs Washington	pr	0	1	0	0	0	0	0	0	0	0	0	0	0	0	0	0	0	0	.000
Feb 19	vs Notre Dame	pr	0	0	0	0	0	0	0	0	1	0	0	0	0	0	0	0	0	0	.000
Feb 20	vs Texas Tech	pr	0	0	0	0	0	0	0	0	0	0	0	0	0	0	0	0	0	0	.000
Feb 25	STEPHEN F. AUSTIN	pr	0	1	0	0	0	0	0	0	0	0	0	0	0	0	0	0	0	0	.000
Feb 25	DRAKE	pr	0	1	0	0	0	0	0	0	0	0	0	0	0	0	0	0	0	0	.000
Feb 26	DRAKE	pr	0	0	0	0	0	0	0	0	0	0	0	0	0	0	0	0	0	0	.000
Feb 27	PURDUE	pr	0	1	0	0	0	0	0	0	1	0	0	0	0	0	0	0	0	0	.000
Mar 03	at UL-Lafayette	pr	0	0	0	0	0	0	0	0	0	0	0	0	0	0	0	0	0	0	.000
Mar 05	UL-LAFAYETTE	þr	0	0	0	0	0	0	0	0	0	0	0	0	0	0	0	0	0	0	.000
<u>Mar 06</u>	CENTRAL CONN. ST.	ph	1_	0	0	0	0	0	0	0	0	0	0	0	0	0	0	0	0	0	.000
Totals		0gs	1	4	0	0	0	0	0	0	2	0	0	0	0	0	0	0	0	0	.000

On base pct. .000 • Slugging pct. .000

# #55 Raeleen Gutierrez - 12 games (All games)

Date	Opponent	Pos	AB	R	Н	RBI	2B	3B	HR	BB	SB	CS	HBP	SAC	SF	GDP	K	PO	Α	Ε	Avg
Feb 12	SÖUTH ALABAMA	*of	2	0	0	0	0	0	0	0	0	0	1	0	0	0	1	0	0	0	.00Ŏ
Feb 13	ILLINOIS	*of	3	0	0	0	0	0	0	0	0	0	0	0	0	0	2	1	0	0	.000
Feb 18	vs Washington	ph	1	0	0	0	0	0	0	0	0	0	0	0	0	0	1	0	0	0	.000
Feb 25	STEPHEN F. AUSTIN	pr/1b	0	1	0	0	0	0	0	0	0	0	0	0	0	0	0	1	0	0	.000
Feb 26	PURDUE	ĺЪ	0	0	0	0	0	0	0	0	0	0	0	0	0	0	0	0	0	0	.000
Feb 27	PURDUE	ph/1b	2	0	1	1	0	0	0	0	0	0	0	0	0	0	0	1	0	0	.125
Feb 27	STEPHEN F. AUSTIN	Ίb	0	0	0	0	0	0	0	0	0	0	0	0	0	0	0	0	0	0	.125
Mar 03	at UL-Lafayette	*1b	3	0	0	0	0	0	0	0	0	0	0	0	0	0	2	7	0	0	.091
Mar 04	TROY-1	ph	1	0	0	0	0	0	0	0	0	0	0	0	0	0	0	0	0	0	.083
Mar 04	TROY-2	pr	1	1	1	1	0	0	0	0	0	0	0	0	0	0	0	0	0	0	.154
Mar 05	UL-LAFAYETTE	*of	3	0	1	2	0	0	0	0	0	0	0	0	0	0	0	1	0	0	.188
Mar 06	CENTRAL CONN. ST.	1b	0	0	0	0	0	0	0	0	0	0	0	0	0	0	0	2	0	0	.188
Totals		4gs	16	2	3	4	0	0	0	0	0	0	1	0	0	0	6	13	0	0	.188

On base pct. .235 • Slugging pct. .188

# #84 Ka. Houshmandzadeh - 9 games (All games)

Date	Opponent	Pos	AB	Ŗ	H	RBI	2B	3B	HŖ	BB	SB	CS	HBP S	SAC	SF	GDP	K	PO	A	Ē	Avg
Feb 12	SOUTH ALABAMA	of	0	0	0	0	0	0	0	0	0	0	0	0	0	0	0	0	0	0	.000
Feb 12	CENTRAL ARK.	pr	0	0	0	0	0	0	0	0	0	0	0	0	0	0	0	0	0	0	.000
Feb 18	vs Washington	pr/of	1	0	0	0	0	0	0	0	0	0	0	0	0	0	1	0	0	0	.000
Feb 25	DRAKE	of	1	0	0	0	0	0	0	0	0	0	0	0	0	0	1	0	0	0	.000
Feb 26	DRAKE	pr	0	0	0	0	0	0	0	0	0	0	0	0	0	0	0	0	0	0	.000
Feb 27	STEPHEN F. AUSTIN	pr	0	1	0	0	0	0	0	0	0	0	0	0	0	0	0	0	0	0	.000
Mar 04	TROY-2	pr	0	1	0	0	0	0	0	0	0	0	0	0	0	0	0	0	0	0	.000
Mar 05	UL-LAFAYETTE	pr	0	0	0	0	0	0	0	0	0	0	0	0	0	0	0	0	0	0	.000
Mar 06	CENTRAL CONN. ST.	of	1	0	1	0	0	0	0	0	1	0	0	0	0	0	0	0	0	0	.333
Totals		0gs	3	2	1	0	0	0	0	0	1	0	0	0	0	0	2	0	0	0	.333

On base pct. .333 • Slugging pct. .333

# #18 Ke. Houshmandzadeh - 8 games (All games)

Date Feb 12	Opponent CENTRAL ARK.	Pos *2b	<b>AB</b> 2	<b>R</b> 0	<b>H</b> 0	RBI 0	<b>2B</b> 0	<b>3B</b> 0	HR 0	<b>BB</b> 0	<b>SB</b> 0	<b>cs</b> 0	<b>HBP</b> 0	SAC 0	<b>SF</b> 0	GDP 0	<b>K</b> 1	<b>PO</b> 3	<b>A</b> 0	<b>E</b> 0	<b>Avg</b> .000
Feb 18	vs Washington	pr	0	0	0	0	0	0	0	0	0	0	0	0	0	0	0	0	0	0	.000
Feb 20	vs Texas Tech	pr	0	0	0	0	0	0	0	0	0	0	0	0	0	0	0	0	0	0	.000
Feb 25	STEPHEN F. AUSTIN	pr	0	1	0	0	0	0	0	0	0	0	0	0	0	0	0	0	0	0	.000
Feb 26	DRAKE	pr	0	0	0	0	0	0	0	0	0	0	0	0	0	0	0	0	0	0	.000
Feb 27	PURDUE	*2b	2	1	0	1	0	0	0	0	0	0	0	0	1	0	0	2	1	0	.000
Mar 04	TROY-1	pr	0	0	0	0	0	0	0	0	0	0	0	0	0	0	0	0	0	0	.000
<u>Mar 05</u>	UL-LAFAYETTE	pr	0	0	0	0	0	0	0	0	0	0	0	0	0	0	0	0	0	0	.000
Totals		2gs	4	2	0	1	0	0	0	0	0	0	0	0	1	0	1	5	1	0	.000

On base pct. .000 • Slugging pct. .000

# #2 Ali Kilponen - 7 games (All games)

Date	Opponent	Pos	AB	R	Н	RBI	2B	3B	HR	BB	SB	CS	HBP	SAC	SF	GDP	K	PO	Α	Ε	Avg
Feb 11	ILLINOIS	*p	0	0	0	0	0	0	0	0	0	0	0	0	0	0	0	0	2	0	.00ŏ
Feb 18	vs Oklahoma State	*p	0	0	0	0	0	0	0	0	0	0	0	0	0	0	0	0	1	0	.000
Feb 20	vs Texas Tech	*p	0	0	0	0	0	0	0	0	0	0	0	0	0	0	0	0	1	0	.000
Feb 25	STEPHEN F. AUSTIN	p	0	0	0	0	0	0	0	0	0	0	0	0	0	0	0	0	1	0	.000
Feb 27	STEPHEN F. AUSTIN	*p	0	0	0	0	0	0	0	0	0	0	0	0	0	0	0	0	1	0	.000
Mar 04	TROY-1	*p	0	0	0	0	0	0	0	0	0	0	0	0	0	0	0	0	1	0	.000
Mar 05	UL-LAFAYETTE	*p	0	0	0	0	0	0	0	0	0	0	0	0	0	0	0	0	1	0	.000
Totals		6gs	0	0	0	0	0	0	0	0	0	0	0	0	0	0	0	0	8	0	.000

On base pct. .000 • Slugging pct. .000

# #2 Ali Kilponen - 12 appearances (All games)

Date	Opponent	GŞ	ΙP	H	Ŗ	EŖ	BB	SO	2B	3B	HŖ	WP	BK	HBP	IBB	Score	W-L	Sy	ERA	NP
Feb 11	ILLINOIS	*	7.0	6	2	2	0	4	1	0	0	0	0	0	0	4-2	1-0	0	2.00	75
Feb 12	SOUTH ALABAMA	*	7.0	4	1	1	0	7	0	0	0	0	0	0	0	8-1	2-0	0	1.50	98
Feb 13	ILLINOIS		2.2	4	3	1	2	1	0	0	0	1	0	0	0	2-5	2-1	0	1.68	48
Feb 18	vs Oklahoma State	*	6.0	8	2	1	2	2	1	0	0	1	0	0	0	10-2	3-1	0	1.54	117
Feb 19	vs Michigan		3.1	3	1	0	0	4	1	0	0	0	0	1	0	1-6	3-1	0	1.35	48
Feb 20	vs Texas Tech	*	7.0	3	0	0	0	8	1	0	0	1	0	1	0	2-0	4-1	0	1.06	112
Feb 25	STEPHEN F. AUSTIN		3.0	2	0	0	3	2	0	0	0	0	0	0	0	10-4	5-1	0	0.97	56
Feb 26	PURDUE	*	5.0	2	0	0	0	6	0	0	0	0	0	0	0	8-0	6-1	0	0.85	62
Feb 27	STEPHEN F. AUSTIN	*	7.0	1	0	0	1	11	0	0	0	1	0	0	0	5-0	7-1	0	0.73	94
Mar 03	at UL-Lafayette		1.0	0	0	0	0	2	0	0	0	0	0	0	0	4-0	7-1	1	0.71	24
Mar 04	TROY-1	*	5.1	6	5	3	4	6	0	0	2	2	0	0	0	4-5	7-2	1	1.03	115
Mar 05	UL-LAFAYETTE	*	6.0	5	2	2	4	2	0	0	1	0	0	0	0	5-2	8-2	1	1.16	110
Totals		8	60.1	44	16	10	16	55	4	0	3	6	0	2	0	63-27	8-2	1	1.16	

# #37 Morgan Smith - 10 games (All games)

Date	Opponent	Pos	AB	R	Н	RBI	2B	3B	HR	BB	SB	CS	HBP :	SAC	SF	GDP	K	PO	Α	Ε	Avg
Feb 11	SOUTH ALABAMA	pr/of	0	0	0	0	0	0	0	0	0	0	0	0	0	0	0	Ō	0	0	.00ď
Feb 11	ILLINOIS	*of	3	0	0	0	0	0	0	0	0	0	0	0	0	0	1	1	0	0	.000
Feb 12	SOUTH ALABAMA	pr/of	0	0	0	0	0	0	0	0	0	0	0	0	0	0	0	1	0	0	.000
Feb 13	ILLINOIS	of	0	0	0	0	0	0	0	0	0	0	0	0	0	0	0	0	0	0	.000
Feb 20	vs Texas Tech	of	0	0	0	0	0	0	0	0	0	0	0	0	0	0	0	0	0	0	.000
Feb 25	STEPHEN F. AUSTIN	of	0	0	0	0	0	0	0	0	0	0	0	0	0	0	0	0	0	0	.000
Feb 26	PURDUE	*of	2	1	1	0	0	0	0	0	0	0	0	0	0	0	0	0	0	0	.200
Feb 27	PURDUE	*of	3	1	1	1	0	0	0	0	1	0	0	0	0	0	1	0	0	0	.250
Mar 04	TROY-2	*of	3	1	1	0	1	0	0	0	0	0	0	0	0	0	1	0	0	0	.273
Mar 05	UL-LAFAYETTE	ph	1	0	0	0	0	0	0	0	0	0	0	0	0	0	1	0	0	0	.250
Totals		4as	12	3	3	1	1	0	0	0	1	0	0	0	0	0	4	2	0	0	.250

On base pct. .250 • Slugging pct. .333

# #42 KK Madrey - 12 games (All games)

Date	Opponent	Pos	AB	R	Н	RBI	2B	3B	HR	BB	SB	CS	HBP :	SAC	SF	GDP	K	PO	Α	Ε	Avg
Feb 11	SÖUTH ALABAMA	pr	0	0	0	0	0	0	0	0	1	0	0	0	0	0	0	0	0	0	.00Ŏ
Feb 11	ILLINOIS	pr	0	1	0	0	0	0	0	0	0	0	0	0	0	0	0	0	0	0	.000
Feb 12	CENTRAL ARK.	pr	0	1	0	0	0	0	0	0	0	0	0	0	0	0	0	0	0	0	.000
Feb 13	ILLINOIS	pr	0	0	0	0	0	0	0	0	0	0	0	0	0	0	0	0	0	0	.000
Feb 13	CENTRAL ARK.	pr	0	0	0	0	0	0	0	0	1	0	0	0	0	0	0	0	0	0	.000
Feb 18	vs Oklahoma State	pr	0	1	0	0	0	0	0	0	1	0	0	0	0	0	0	0	0	0	.000
Feb 19	vs Michigan	pr	0	1	0	0	0	0	0	0	0	0	0	0	0	0	0	0	0	0	.000
Feb 26	PURDUĚ	pr	0	1	0	0	0	0	0	0	1	0	0	0	0	0	0	0	0	0	.000
Feb 26	DRAKE	pr	0	0	0	0	0	0	0	0	0	0	0	0	0	0	0	0	0	0	.000
Feb 27	PURDUE	ph/dh	0	1	0	0	0	0	0	1	0	0	0	0	0	0	0	0	0	0	.000
Feb 27	STEPHEN F. AUSTIN	pr	0	1	0	0	0	0	0	0	1	0	0	0	0	0	0	0	0	0	.000
Mar 04	TROY-1	pr	0	0	0	0	0	0	0	0	0	1	0	0	0	0	0	0	0	0	.000
Totals		0as	0	7	0	0	0	0	0	1	5	1	0	0	0	0	0	0	0	0	.000

On base pct. 1.000 • Slugging pct. .000

# #44 Ali Newland - 21 games (All games)

Date	Opponent	Pos	AB	R	H	RBI	2B	3B	HŖ	BB	SB	CS	HBP	SAC	SF	GDP	K	PO	A	Ē	Avg
Feb 11	SOUTH ALABAMA	*of	3	Q	Ų	Q	Q	Q	Q	Ų	Q	Ų	Ų	Ų	Ų	Ų	Ų	Ų	Ų	Ų	.000
Feb 11	ILLINOIS	*of	3	0	1	0	0	0	0	0	0	0	0	0	0	0	1	1	0	0	.167
Feb 12	SOUTH ALABAMA	*c	4	0	0	0	0	0	0	0	0	0	0	0	0	0	0	7	0	0	.100
Feb 12	CENTRAL ARK.	*of	3	0	1	1	1	Ó	0	Ó	Ó	0	Ó	0	Ó	Ó	Ó	1	0	0	.154
Feb 13	ILLINOIS	*c	4	Ó	2	0	0	Ó	Ó	Ó	1	Ó	Ó	Ó	Ó	Ó	Ó	4	3	Ó	.235
Feb 13	CENTRAL ARK.	*of	3	0	1	0	1	0	0	0	0	1	0	0	0	0	0	1	0	0	.250
Feb 19	vs Notre Dame	*of	3	1	1	4	0	0	1	0	0	0	0	0	0	0	0	1	0	0	.261
Feb 19	vs Michigan	*c	2	0	0	0	0	0	0	0	0	0	0	0	0	0	0	3	1	0	.240
Feb 20	vs Texaš Tech	*of	3	0	0	0	0	0	0	0	0	0	0	0	0	0	0	1	0	0	.214
Feb 25	STEPHEN F. AUSTIN	*of	2	1	0	1	0	0	0	2	0	0	0	0	0	0	0	1	0	0	.200
Feb 25	DRAKE	*of	2	1	2	1	0	0	0	0	0	0	0	0	0	0	0	0	0	0	.250
Feb 26	PURDUE	*c	2	0	0	0	0	0	0	1	0	0	0	0	0	0	0	6	1	0	.235
Feb 26	DRAKE	*of	4	1	1	0	1	0	0	0	0	0	0	0	0	0	0	0	0	0	.237
Feb 27	PURDUE	*of	4	2	1	4	0	1	0	0	0	0	0	0	0	0	1	0	0	0	.238
Feb 27	STEPHEN F. AUSTIN	*c	3	1	1	0	0	0	0	0	1	0	0	0	0	0	0	11	0	0	.244
Mar 03	at UL-Lafayette	*of	2	1	0	0	0	0	0	1	0	0	0	0	0	0	0	1	0	1	.234
Mar 04	TROY-1	*c	3	1	1	1	0	0	1	1	0	0	0	0	0	0	0	8	0	1	.240
Mar 04	TROY-2	*of	2	1	0	0	0	0	0	0	0	0	1	0	0	0	1	3	0	0	.231
Mar 05	UL-LAFAYETTE	*of	3	0	0	0	0	0	0	0	0	0	0	0	0	0	0	1	0	0	.218
Mar 06	LOUISIANA TECH	*of	3	0	1	0	0	0	0	0	1	0	0	0	0	0	0	4	1	0	.224
Mar 06	CENTRAL CONN. ST.	*c	3	1	1	1	0	0	1	0	0	0	0	0	0	0	0	11	0	0	.230
Totals		21gs	61	11	14	13	3	1	3	5	3	1	1	0	0	0	3	65	6	2	.230

On base pct. .299 • Slugging pct. .459

# #20 Jordyn Perkins - 6 games (All games)

Date Feb 12	Opponent CENTRAL ARK.	Pos pr/ph	<b>AB</b> 1	<b>R</b> 0	<b>H</b> 0	RBI 0	<b>2B</b> 0	<b>3B</b> 0	HR 0	<b>BB</b> 0	<b>SB</b> 0	cs 0	<b>HBP</b> 0	SAC 0	<b>SF</b> 0	GDP 0	<b>K</b> 0	<b>PO</b> 0	<b>A</b> 0	<b>E</b> 0	<b>Avg</b> .000
Feb 13	ILLINOIS	*ˈdhˈ	2	0	0	0	0	0	0	0	0	0	0	0	0	0	1	0	0	0	.000
Feb 18	vs Oklahoma State	ph	0	0	0	1	0	0	0	0	0	0	0	0	1	0	0	0	0	0	.000
Feb 25	DRAKE	ph/3b	1	0	0	0	0	0	0	1	0	0	0	0	0	0	0	0	1	0	.000
Feb 27	PURDUE	ph/3b	2	1	2	2	0	0	0	0	0	0	0	0	0	0	0	0	1	0	.333
Mar 06	CENTRAL CONN. ST.	*ḋh	3	1	1	0	1	0	0	0	0	0	0	0	0	0	0	0	0	0	.333
Totals		2qs	9	2	3	3	1	0	0	1	0	0	0	0	1	0	1	0	2	0	.333

On base pct. .364 • Slugging pct. .444

# #1 Sydney Peterson - 21 games (All games)

Date	Opponent	Pos	AB	R	Н	RBI	2B	3B	HR	BB	SB	CS	HBP	SAC	SF	GDP	K	PO	Α	Ε	Avg
Feb 11	SÖUTH ALABAMA	*2b	0	0	0	0	0	0	0	0	0	0	0	0	0	0	0	2	4	0	.00Ŏ
Feb 11	ILLINOIS	2b	0	0	0	0	0	0	0	0	0	0	0	0	0	0	0	1	2	0	.000
Feb 12	SOUTH ALABAMA	*2b/ss	1	1	0	0	0	0	0	0	1	0	2	0	0	0	0	3	1	0	.000
Feb 12	CENTRAL ARK.	2b	0	0	0	0	0	0	0	0	0	0	0	0	0	0	0	0	0	0	.000
Feb 13	ILLINOIS	*2b	0	0	0	0	0	0	0	0	0	0	0	0	0	0	0	4	0	0	.000
Feb 13	CENTRAL ARK.	2b	0	0	0	0	0	0	0	0	0	0	0	0	0	0	0	1	0	0	.000
Feb 18	vs Oklahoma State	2b	1	0	0	0	0	0	0	0	0	0	0	0	0	0	1	1	1	0	.000
Feb 18	vs Washington	*2b	1	1	1	0	0	0	0	1	0	0	1	0	0	0	0	1	0	0	.333
Feb 19	vs Notre Dame	*2b	0	0	0	0	0	0	0	0	0	0	0	0	0	0	0	2	3	0	.333
Feb 19	vs Michigan	*2b	1	0	0	0	0	0	0	2	0	0	0	0	0	0	0	0	2	0	.250
Feb 20	vs Texaš Tech	*2b	2	0	0	0	0	0	0	0	0	0	0	0	0	0	1	2	0	0	.167
Feb 25	STEPHEN F. AUSTIN	*2b	0	0	0	0	0	0	0	0	0	0	0	0	0	0	0	1	0	0	.167
Feb 25	DRAKE	*2b	1	2	1	0	1	0	0	2	1	0	0	0	0	0	0	1	0	0	.286
Feb 26	PURDUE	*2b	1	0	0	0	0	0	0	0	0	0	0	1	0	0	1	1	0	0	.250
Feb 26	DRAKE	*2b	0	0	0	0	0	0	0	0	0	0	0	0	0	0	0	3	3	0	.250
Feb 27	STEPHEN F. AUSTIN	*2b	2	0	0	0	0	0	0	0	0	0	0	0	0	0	0	0	1	0	.200
Mar 03	at UL-Lafayette	*2b	0	1	0	0	0	0	0	0	0	0	0	0	0	0	0	3	1	0	.200
Mar 04	TROY-1	*2b	2	0	0	0	0	0	0	0	0	0	0	0	0	0	2	3	2	0	.167
Mar 04	TROY-2	*2b	0	0	0	0	0	0	0	0	0	0	0	0	0	0	0	0	0	0	.167
Mar 05	UL-LAFAYETTE	*2b	2	0	0	0	0	0	0	0	0	0	0	0	0	0	1	1	4	0	.143
Mar 06	LOUISIANA TECH	*2b	2	2	1	0	0	0	0	0	0	0	1	0	0	0	0	2	1	0	.188
Totals	-	17as	16	7	3	0	1	0	0	5	2	0	4	1	0	0	6	32	25	0	.188

On base pct. .480 • Slugging pct. .250

# #99 Presleigh Pilon - 8 games (All games)

Date	Opponent	Pos	AB	R	Н	RBI	2B	3B	HR	BB	SB	CS	HBP	SAC	SF	GDP	K	PO	Α	Ε	Avg
Feb 11	ILLINOIS	*2b	2	1	0	0	0	0	0	0	0	0	0	0	0	0	0	1	1	0	.00Ŏ
Feb 12	SOUTH ALABAMA	2b	0	0	0	0	0	0	0	0	0	0	0	0	0	0	0	0	0	0	.000
Feb 13	ILLINOIS	2b	1	0	0	0	0	0	0	0	0	0	0	0	0	0	0	0	1	0	.000
Feb 13	CENTRAL ARK.	*2b	2	0	0	0	0	0	0	0	0	0	0	0	0	0	0	2	0	0	.000
Feb 18	vs Oklahoma State	*2b	1	0	0	0	0	0	0	0	0	0	0	0	0	0	0	0	3	0	.000
Feb 25	STEPHEN F. AUSTIN	2b	2	0	1	2	0	0	0	0	0	0	0	0	0	0	0	1	0	0	.125
Mar 04	TROY-1	pr	0	0	0	0	0	0	0	0	0	0	0	0	0	0	0	0	0	0	.125
<u>Mar 06</u>	CENTRAL CONN. ST.	*2b	2	0	1_	0	0	0	0	1_	0	0	0	0	0	0	0	2	1	0	.200
Totals		4gs	10	1	2	2	0	0	0	1	0	0	0	0	0	0	0	6	6	0	.200

On base pct. .273 • Slugging pct. .200

# #17 Taylor Pleasants - 23 games (All games)

Date	Opponent	Pos	AB	R	H	RBI	2B	3B	HŖ	BB	SB	CS	HBP SAC	SF	GDP	Ķ	PO	A	Ē	Avg
Feb 11	SOUTH ALABAMA	*ss	3	Ũ	Ũ	Ū	Q	Ũ	Ū	Ū	Ų	Ũ	Q (	Ü	Ų Ų	1	4	2	Ū	.000
Feb 11	ILLINOIS	*ss	3	Q	Q	Q	Q	Q	Q	Q	1	Q	O C	0	0	Q	1	3	Q	.000
Feb 12	SOUTH ALABAMA	*ss	4	1	1	2	1	0	0	0	0	0	0 0	0	0	1	0	3	0	.100
Feb 12	CENTRAL ARK.	*ss	3	0	0	0	0	0	0	0	0	0	0 1	0	0	0	1	2	0	.077
Feb 13	ILLINOIS	*ss	3	0	0	0	0	0	0	0	0	0	1 0	0	0	1	2	4	1	.062
Feb 13	CENTRAL ARK.	*ss	2	0	1	0	0	0	0	1	0	0	0 0	0	0	0	2	3	0	.111
Feb 18	vs Oklahoma State	*ss	4	0	0	0	0	0	0	0	0	0	0 0	0	0	2	1	0	1	.091
Feb 18	vs Washington	*ss	3	0	1	0	0	0	0	0	0	0	1 0	0	0	0	1	3	0	.120
Feb 19	vs Notre Dame	*ss	3	1	0	0	0	0	0	0	0	0	0 0	0	0	0	0	3	0	.107
Feb 19	vs Michigan	*ss	2	0	0	0	0	0	0	1	0	0	0 0	0	0	1	3	1	1	.100
Feb 20	vs Texaš Tech	*ss	3	0	1	0	0	0	0	0	0	0	0 0	0	0	0	4	1	0	.121
Feb 25	STEPHEN F. AUSTIN	*ss	4	2	2	1	0	1	1	0	0	0	0 0	0	0	0	6	3	1	.162
Feb 25	DRAKE	*ss	3	1	0	2	0	0	0	1	1	0	0 0	0	0	0	1	1	0	.150
Feb 26	PURDUE	*ss	3	1	3	1	0	0	1	0	0	0	0 0	0	0	0	4	0	0	.209
Feb 26	DRAKE	*ss	5	0	1	1	1	0	0	0	0	0	0 0	0	0	0	2	1	1	.208
Feb 27	PURDUE	*ss	1	2	0	1	0	0	0	2	0	0	0 1	0	0	0	0	0	0	.204
Feb 27	STEPHEN F. AUSTIN	*ss	2	0	0	1	0	0	0	1	0	0	0 0	1	0	0	1	0	0	.196
Mar 03	at UL-Lafayette	*ss	2	1	0	0	0	0	0	0	0	0	1 0	0	0	1	3	4	0	.189
Mar 04	TROY-1	*ss	3	0	0	0	0	0	0	1	0	0	0 0	0	0	1	1	2	1	.179
Mar 04	TROY-2	*ss	3	1	1	1	0	0	0	1	0	0	0 0	0	0	0	1	4	0	.186
Mar 05	UL-LAFAYETTE	*ss	1	1	1	1	0	0	0	2	0	0	0 0	0	0	0	3	4	0	.200
Mar 06	LOUISIANA TECH	*ss	2	1	2	3	1	0	0	0	0	0	1 0	1	0	0	2	1	0	.226
Mar 06	CENTRAL CONN. ST.	*ss	3	1	1	0	0	0	0	0	1	0	0 0	0	0	0	0	3	0	.231
Totals		23gs	65	13	15	14	3	1	2	10	3	0	4 2	2	. 0	8	43	48	6	.231

On base pct. .358 • Slugging pct. .400

# #4 McKenzie Redoutey - 16 games (All games)

Date	Opponent	Pos	AB	R	Н	RBI	2B	3B	HR	BB	SB	CS	HBP SAC	SF	GDP	K	PO	Α	Ε	Avg
Feb 11	SÖUTH ALABAMA	*of	3	0	1	0	0	0	0	0	0	0	0 0	0	0	1	1	0	0	.333
Feb 12	CENTRAL ARK.	*of	1	0	0	0	0	0	0	2	1	0	0 0	0	0	0	0	0	1	.250
Feb 13	CENTRAL ARK.	*of	2	0	0	0	0	0	0	1	0	0	0 0	0	0	1	0	0	0	.167
Feb 18	vs Oklahoma State	*of	2	1	1	3	0	0	1	1	0	0	0 0	0	0	0	6	0	0	.250
Feb 18	vs Washington	*of	2	1	1	2	0	0	0	2	0	0	0 0	0	0	1	1	0	0	.300
Feb 19	vs Notre Dame	*of	2	1	0	1	0	0	0	1	0	0	0 0	0	0	2	1	0	1	.250
Feb 19	vs Michigan	*of	3	0	0	0	0	0	0	0	0	0	0 0	0	0	1	1	0	0	.200
Feb 20	vs Texas Tech	*of	3	1	2	0	1	0	0	0	0	0	0 0	0	0	0	0	0	0	.278
Feb 25	STEPHEN F. AUSTIN	*of	2	3	0	2	0	0	0	1	0	0	0 0	1	0	0	0	0	0	.250
Feb 25	DRAKE	*of	2	0	0	0	0	0	0	0	0	0	0 1	0	0	0	0	1	0	.227
Feb 26	DRAKE	*of	3	0	1	0	1	0	0	1	0	0	0 0	0	0	0	0	0	0	.240
Feb 27	STEPHEN F. AUSTIN	*of	1	0	1	1	1	0	0	2	0	0	0 0	0	0	0	2	0	0	.269
Mar 03	at UL-Lafayette	*of	2	0	1	1	0	0	0	1	0	0	0 0	0	0	1	2	0	0	.286
Mar 04	TROY-1	*of	2	0	0	0	0	0	0	1	0	0	0 1	0	0	0	1	0	0	.267
Mar 05	UL-LAFAYETTE	of	0	0	0	0	0	0	0	0	0	0	0 0	0	0	0	0	0	0	.267
Mar 06	LOUISIANA TECH	*of	2	0	0	0	0	0	0	1_	0	0	0 0	0	0	1_	0	0	0	.250
Totals		15gs	32	7	8	10	3	0	1	14	1	0	0 2	. 1	0	8	15	1	2	.250

On base pct. .468 • Slugging pct. .438

# #8 Savannah Stewart - 12 games (All games)

Pate Feb 11 Feb 12 Feb 13 Feb 18 Feb 18 Feb 19 Feb 20 Feb 26 Feb 27	Opponent SOUTH ALABAMA SOUTH ALABAMA ILLINOIS vs Oklahoma State vs Washington vs Notre Dame vs Michigan vs Texas Tech PURDUE STEPHEN F. AUSTIN	Pos *dh *of *of *of *of fof ph *of ph *of *of *of	AB 2 2 3 3 4 1 2 1 3 3 3 3	R 0 0 0 2 1 0 0 0 1	H 1 0 1 1 1 0 0 0 0 0 0 0 0 0 0 0 0 0 0	RBI 0 0 0 0 0 0 0 0 0 0 0 0 0 0 0 0 0 0 0	2B 0 0 1 0 1 0 0 0 0	3B 0 0 0 0 0 0	HR 0 0 0 0 0 0 0 0 0 0 0 0 0 0 0 0 0 0 0	BB 1 0 0 0 0 0 1 0 0 0 0 0 0 0 0 0 0 0 0	SB 0 0 0 0 0 0 0 1 1 1 0	<b>cs</b> 0 0 0 0 0 0 0 0 0 0 0 0 0 0 0 0 0 0 0	HBP 5	0 0 0 0 0 0 0 0	SF 0 0 0 0 0 0 0	O O O O O O O O O O O O O O O O O O O	<b>K</b> 0 1 1 0 0 0 0 0 0 0 0 0 0 0 0 0 0 0 0	PO 0 2 2 1 2 0 1 0 2 1 1	A 0 0 0 0 0 0 0	E 0 0 0 0 0 0 0 0 0	Avg .500 .250 .286 .300 .286 .267 .235 .222 .190
Feb 27 Mar 04 Mar 06		*of *of *of	3	0	0	0	0	0	0	0	1	0	0	0	0	0	0	1	0	0	.167 .148 .138
Totals	OLIVITAL CONN. 31.	10gs	29	4	4	1	2	0	0	2	2	0	Ö	0	0	0	6	12	0	1	.138

On base pct. .194 • Slugging pct. .207

# #27 Shelbi Sunseri - 22 games (All games)

Date	Opponent	Pos	AB	R	Н	RBI	2B	3B	HR	ВВ	SB	CS	нвр :	SAC	SF (	GDP	K	PO	Α	Ε	Avg
Feb 11	SOUTH ALABAMA	*p	2	1	Q	0	0	0	Q	1	0	Q	Ō	0	0	0	0	0	0	0	.00ŏ
Feb 11	ILLINOIS	*dh	3	1	1	2	0	0	1	0	0	0	0	0	0	0	2	0	0	0	.200
Feb 12	SOUTH ALABAMA	*dh	3	2	2	4	Q	0	2	1	0	0	0	0	0	0	Q	0	0	0	.375
Feb 12	CENTRAL ARK.	*dh/p	4	0	1	1	1	0	0	Ō	0	0	0	0	0	0	1	0	Ō	0	.333
Feb 13	ILLINOIS	*p/dh	3	Ō	1	2	0	0	0	1	0	0	0	Ō	0	0	0	0	1	0	.333
Feb 13	CENTRAL ARK.	*dh/p	1	1	Q	0	0	0	Ō	1	0	0	0	1	0	0	0	0	0	0	.312
Feb 18	vs Oklahoma State	*dh	2	1	1	3	0	0	1	2	0	0	0	0	0	Ō	0	0	0	0	.333
Feb 18	vs Washington	*dh/p	3	Ó	0	Q	Q	Õ	Ō	1	Õ	Q	Q	Ō	Q	1	2	Q	Q	Q	.286
Feb 19	vs Notre Dame	*p	2	1	0	Q	Q	Q	Q	1	Q	Q	Q	Ō	Q	Q	Q	Q	2	Q	.261
Feb 19	vs Michigan	*dh	3	Q	0	Q	Q	Õ	Ō	Õ	Õ	Q	Ó	Ō	Q	Q	3	Q	Q	Q	.231
Feb 20	vs Texas Tech	*dh	2	Q	0	Ŏ	Q	Ŏ	Ŏ	Q	Ŏ	Q	1	Ŏ	Ŏ	Q	Q	Q	0	Q	.214
Feb 25	STEPHEN F. AUSTIN	*p/dh	3	1	2	Ŏ	1	Ŏ	Ŏ	1	Ŏ	Õ	Q	Ŏ	Ŏ	Ŏ	Ŏ	Ŏ	2	1	.258
Feb 25	DRAKE	<u>*</u> dh	Ü	Ų	Ų	Ü	Ũ	Ŏ	Ų	1	Ŏ	Ü	Ü	Ŏ	Ü	Ũ	Q	Ũ	Ũ	Ũ	.258
Feb 26	PURDUE	<u>*</u> dh	2	1	1	2	Ŏ	Ŏ	1	1	Ŏ	Q	Ŏ	Ŏ	Q	Ŏ	Ŏ	Ŏ	Ŏ	Ŏ	.273
Feb 26	DRAKE	*p	5	2	2	2	Ũ	Ŏ	2	Ų	Ŏ	Ü	Ü	Ŏ	Ü	Ũ	Q	Ũ	3	Ũ	.289
Feb 27	PURDUE	*dh	1	Ŏ	1	1	Ŏ	Ŏ	Ŏ	1	Ŏ	Q	Ŏ	Ŏ	Q	Ŏ	Ŏ	Ŏ	Ŏ	Ŏ	.308
Feb 27	STEPHEN F. AUSTIN	*dh	1	Ŏ	Ų	Ü	Ũ	Ŏ	Ŏ	3	Ŏ	Ü	Ü	Ŏ	Ü	Ũ	Ų	Ũ	Ũ	Ũ	.300
Mar 03	at UL-Lafayette	*p/dh	3	Ŏ	1	Ü	Ŏ	Ŏ	Ŏ	Ų	Ŏ	Q	Ŏ	Ŏ	Q	Ŏ	1	Ŏ	2	Ų	.302
Mar 04	TROY-1	<u>*</u> dh/p	3	Q	Q	Ŏ	Q	Ŏ	Q	1	Ŏ	Q	Q	Ŏ	Ŏ	Q	Q	Q	Q	1	.283
Mar 04	TROY-2	*p	3	1	1	3	Q	Õ	1	Õ	Õ	Ō	Q	Ō	Q	Q	Q	Q	Q	Q	.286
Mar 05	UL-LAFAYETTE	*dh/p	3	Q	1	1	Q	Q	Q	Q	Q	Q	Q	Ō	Q	Q	Q	Q	1	Q	.288
<u>Mar 06</u>	LOUISIANA TECH	<u>*dh</u>	<u>3</u> _	0	1	1_	0	0	0	0	0	0	<u>Ú</u>	<u> </u>	0	<u> </u>	0	0	0	0	.291
Totals		22gs	55	12	16	22	2	0	8	16	0	0	1	1	0	1	9	0	11	2	.291

On base pct. .458 • Slugging pct. .764

# #27 Shelbi Sunseri - 12 appearances (All games)

Date	Opponent	GS	IP	Н	R	ER	BB	SO	2B	3B	HR	WP	BK	HBP	IBB	Score	W-L	Sv	ERA	NP
Feb 11	SÖUTH ALABAMA	*	7.0	2	0	0	1	5	0	0	0	0	0	0	0	3-0	1-0	0	0.00	76
Feb 12	CENTRAL ARK.		0.1	0	0	0	0	1	0	0	0	0	0	0	0	2-3	1-0	0	0.00	3
Feb 13	ILLINOIS	*	5.1	5	2	2	0	5	3	0	0	0	0	0	0	2-5	1-0	0	1.11	79
Feb 13	CENTRAL ARK.		1.1	1	0	0	0	1	0	0	0	0	0	0	0	2-1	2-0	0	1.00	15
Feb 18	vs Washington		2.0	1	0	0	1	1	1	0	0	0	0	0	0	4-9	2-0	0	0.88	40
Feb 19	vs Notre Dame	*	7.0	8	8	7	4	4	1	0	2	1	0	1	0	6-8	2-1	0	2.74	126
Feb 25	STEPHEN F. AUSTIN	*	4.0	6	4	3	1	2	1	0	1	0	0	0	0	10-4	2-1	0	3.11	66
Feb 26	DRAKE	*	10.0	3	2	0	1	11	1	0	0	0	0	2	0	3-2	3-1	0	2.27	130
Mar 03	at UL-Lafayette	*	6.0	3	0	0	6	2	0	0	0	0	0	0	0	4-0	4-1	0	1.95	111
Mar 04	TROY-1		1.2	0	0	0	0	1	0	0	0	0	0	0	0	4-5	4-1	0	1.88	10
Mar 04	TROY-2	*	6.0	4	2	0	1	5	1	0	0	1	0	0	0	10-2	5-1	0	1.66	88
<u>Mar 05</u>	UL-LAFAYETTE		1.0	0	0	0	0	0	0	0	0	1	0	0	0	5-2	5-1	1	1.63	12
Totals		7	51.2	33	18	12	15	38	8	0	3	3	0	3	0	55-41	5-1	1	1.63	_

# #11 Shelby Wickersham - 6 games (All games)

Date	Opponent	Pos	AB	R	Н	RBI	2B	3B	HR	ВВ	SB	CS	HBP	SAC	SF	GDP	K	PO	Α	Ε	Avg
Feb 12	CENTRAL ARK.	р	0	0	0	0	0	0	0	0	0	0	0	0	0	0	0	0	1	0	.00Ō
Feb 13	CENTRAL ARK.	*p	0	0	0	0	0	0	0	0	0	0	0	0	0	0	0	0	1	0	.000
Feb 18	vs Washington	*p	0	0	0	0	0	0	0	0	0	0	0	0	0	0	0	0	1	0	.000
Feb 19	vs Michigan	*ˈp	0	0	0	0	0	0	0	0	0	0	0	0	0	0	0	0	2	0	.000
Feb 27	PURDUĚ	*b	0	0	0	0	0	0	0	0	0	0	0	0	0	0	0	0	2	0	.000
Mar 06	LOUISIANA TECH	*ˈp	0	0	0	0	0	0	0	0	0	0	0	0	0	0	0	0	1	0	.000
Totals		5gs	0	0	0	0	0	0	0	0	0	0	0	0	0	0	0	0	8	0	.000

On base pct. .000 • Slugging pct. .000

# #11 Shelby Wickersham - 7 appearances (All games)

Date	Opponent	GS	IP	Н	R	ER	ВВ	SO	2B	3B	HR	WP	BK	HBP	IBB	Score	W-L	Sv	ERA	NP
Feb 12	CENTRAL ARK.		2.2	2	1	0	0	4	1	0	0	0	0	0	0	2-3	0-1	0	0.00	43
Feb 13	CENTRAL ARK.	*	5.2	3	1	0	3	6	0	0	0	1	0	0	0	2-1	0-1	0	0.00	90
Feb 18	vs Washington	*	1.1	4	5	5	1	2	1	0	0	1	0	1	0	4-9	0-2	0	3.62	48
Feb 19	vs Michigan	*	3.2	2	5	2	3	2	1	0	0	0	0	0	0	1-6	0-3	0	3.68	75
Feb 25	DRAKE		1.0	0	0	0	0	2	0	0	0	1	0	0	0	12-4	0-3	0	3.42	14
Feb 27	PURDUE	*	4.0	1	0	0	3	5	0	0	0	0	0	0	0	17-0	1-3	0	2.67	71
Mar 06	LOUISIANA TECH	*	6.0	3	0	0	7	6	1	0	0	0	0	0	0	8-0	2-3	0	2.01	<u>115</u>
Totals		5	24.1	15	12	7	17	27	4	0	0	3	0	1	0	46-23	2-3	0	2.01	-

ree	r Sta	ats																					
		EY PET								_													
<b>YEAR</b> 2022		<b>GP-GS</b> 21-17	<b>AB</b> 16	<b>R</b> 7	<b>H</b> 3	<b>2B</b>	<b>3B</b>	HR 0	<b>RBI</b>	<b>TB</b>	.250	<b>BB</b> 5	<b>HBP</b> 4	<b>SO</b>	<b>GDP</b> 0	<b>OB%</b> .480	<b>SF</b> 0	<b>SH</b> 1	<b>SB-ATT</b> 2-2	<b>PO</b> 32	<b>A</b> 25	<b>E</b>	<b>FLD</b>
TOTAI		21-17	16	7	3	1	0	0	0	5	.250	5	4	6	0	.480	0	1	2-2	32	25	0	1.00
#2 <i>L</i>	VI I KI	LPONE	N'S C	:ΔR	FFR	STA	TIST	TICS	3														
YEAR	AVG	GP-GS	AB	R	Н	2B	3B	HR	RBI	ТВ	SLG%	ВВ		SO.	GDP	ОВ%	SF	SH	SB-ATT	PO	A	E	FLE
2019 2020	.000	2-2 0-0	0	0	0	0	0	0	0	0	.000	0	0	0	0	.000	0	0	0-0	0	5 3	0	1.0
2021	.000	33-16	0	0	0	0	0	0	0	0	.000	0	0	0	0	.000	0	0	0-0	3	33	5	.8
2022 <b>TOTA</b> I	.000 L. <b>000</b>	0-0 <b>35-18</b>	0	0	0	0 <b>0</b>	0 <b>0</b>	0	0	0	.000	0	0 <b>0</b>	0 <b>0</b>	0	.000	0	0	0-0 <b>0-0</b>	0 <b>3</b>	8 <b>49</b>	0 <b>5</b>	1.0
<b>YEAR</b> 2019	<b>ERA</b> 3.55	<b>W-L</b> 5-3	<b>APP-0</b> 15-7		CG SI 3	<b>HO/CE</b> 2/0	30 SV 0		<b>P</b> 7.1	<b>H</b> 41	<b>R</b> 26	<b>ER</b> 24	<b>BB</b> 20	<b>SO</b>	<b>2B</b> 9		<b>HR BI</b> 9 20		<b>AVG. WP</b> 228 2	<b>HBP</b> 5	<b>BK</b>	<b>SFA</b> 3	SI
2020 2021	0.58 2.00		9-6 33-16		4 10	2/2	2		6.0 9.2	15 100	3 62	3 40	15 46	49 124	5 13		0 13 13 58		125 4 195 5	1 8	0	0 5	
2021	1.16	8-2	12-8		6	3/1	1		0.1	44	16	10	16	55	4		3 24		197 6	2	0	0	
TOTAI	L 1.90	34-15	69-3	7 :	23	8/3	5	28	3.1	200	107	77	97	272	31	3	25 117	71 .1	193 17	16	0	8	
#2 1	ΓΔΥΙ (	OR TID	WFII	'S C	ΔΡΕ	FR 9	ста	TIST	rics														
YEAR	AVG	GP-GS	AB	R	H 1	2B	3B	HR	RBI	TB	SLG%	ВВ		SO.	GDP	OB%	SF	SH	SB-ATT	PO	A	<b>E</b>	FLI
2019 2020	.351	6-0 17-17	6 37	0 13	13	0	0	3	2 14	1 28	.167 .757	9	0	12	0	.333	0	0	0-0 1-1	30	2 14	2	1.0
2021	.154	49-36	65	14	10	1	0	5	10	26	.400	14	5	19	1	.341	1	1	3-3	85	63	10	.9
TOTAI	L.222	72-53	108	27	24	5	1	8	26	55	.509	25	6	35	1	.390	2	1	4-4	118	79	12	.9
#4 N	иске	NZIE F	REDOL	JTF	Y'S (	CAR	FFR	ST	ATIS	TICS													
YEAR		GP-GS	AB	R	. н	2B		HR		ТВ	SLG%	ВВ	НВР	so	GDP	ОВ%	SF	SH	SB-ATT	PO	Α	E	FLI
	.250	16-15	32	7	8	3	0	1	10	14	.438	14	0	8	0	.468	1	2	1-1	15	1	2 <b>2</b>	8.
IUIAI	L.250	16-15	32	7	8	3	0	1	10	14	.438	14	0	8	0	.468	1	2	1-1	15	1	- 2	.8
#8 9	SAVA	NNAH	STEW	/AR	T'S (	CAR	EER	STA	ATIS	TICS													
<b>YEAR</b> 2019	.362	<b>GP-GS</b> 44-40	<b>AB</b> 105	<b>R</b> 21	<b>H</b> 38	<b>2B</b>	<b>3B</b>	HR 0	<b>RBI</b>	<b>TB</b> 50	<b>SLG%</b> .476	<b>BB</b>	<b>HBP</b> 0	<b>SO</b> 18	<b>GDP</b> 0	<b>OB%</b> .419	<b>SF</b>	<b>SH</b> 3	SB-ATT 6-6	<b>PO</b> 60	<b>A</b> 2	<b>E</b> 4	<b>FLI</b>
2020		18-17	40	8	10	2	1	0	5	14	.350	3	0	10	0	.295	1	0	1-2	12	1	0	1.0
2021	.192	30-4	26	9	5	1	0	0	3	6	.231	3	0	7	0	.276	0	0	0-1	17	1	0	1.0
2022 <b>TOTA</b> I	.138 L <b>.285</b>	12-10 <b>104-71</b>	29 <b>200</b>	4 <b>42</b>	4 <b>57</b>	2 11	0 <b>4</b>	0 <b>0</b>	1 <b>17</b>	6 <b>76</b>	.207 .380	2 <b>19</b>	0 <b>0</b>	6 <b>41</b>	0 <b>0</b>	.194 . <b>344</b>	0 <b>2</b>	0 <b>3</b>	2-2 <b>9-11</b>	12 <b>101</b>	0 <b>4</b>	1 <b>5</b>	.9 <b>.9</b>
#0 N	44 DII	LYN GI	CL IO	s C	۸ DE	ED G	<b>.</b> TAT	тот	ICC														
YEAR		GP-GS	AB	R	H	2B		HR	RBI	ТВ	SLG%	вв	НВР	SO	GDP	ОВ%	SF	SH	SB-ATT	PO	Α	E	FLI
2022 <b>TOTA</b> I	.000 <b>L.000</b>	14-0 <b>14-0</b> `	1 1	4 <b>4</b>	0	0	0	0	0	0	.000	0	0	0	0	.000	0	0	2-2 <b>2-2</b>	0	0	0	.0
	EMIL AVG	EE CAS GP-GS	SANO AB	VA' R	S CA		ERS 3B	TAT HR		CS TB	SLG%	ВВ	НВР	so	GDP	OB%	SF	SH	SB-ATT	PO	Α	Е	FLC
	.000	0-0	0	0	0	0	0	0	0	0	.000	0	0	0	0	.000	0	0	0-0	0	0	0	.0
IUIA	L.000	0-0`	0	0	0	0	0	0	0	0	.000	0	0	0	0	.000	0	0	0-0	0	00	0	.0
<b>YEAR</b> 2022	<b>ERA</b> 0.00	<b>W-L</b> 0-0	<b>APP-0</b>		CG SI	<b>HO/CE</b> 0/1	30 SV 0		<b>P</b> .0	<b>H</b> 0	<b>R</b>	<b>ER</b>	<b>BB</b>	<b>SO</b>	<b>2B</b>		<b>HR BI</b>		<b>AVG. WP</b>	<b>HBP</b>	<b>BK</b>	SFA 0	SI
	L 0.00		1-0		0	0/1	0		.0	0	0	0	2	1	0		0 6		000 0	1	0	0	
#11 :	SHFI	BY WI	CKER	SHA	M'S	S CA	RFF	R S	ΓΔΤΙ	STIC	s												
YEAR	AVG	GP-GS	AB	R	Н	2B	3B	HR	RBI	ТВ	SLG%			SO	GDP	OB%	SF	SH	SB-ATT	PO	Α	E	FLI
	.000	1-1 0-0	0	0	0	0	0	0	0	0	.000	0	0	0	0	.000	0	0	0-0	1	21 4	0	1.0
	.000	17-10	0	0	0	0	0	0	0	0	.000	0	0	0	0	.000	0	0	0-0	1	9	1	.9
	.000 <b>L.000</b>	0-0 <b>18-11</b> `	0	0	0	0	0	0	0	0	.000	0	0	0	0	.000	0	0	0-0 <b>0-0</b>	0 <b>4</b>	8 <b>42</b>	0 <b>2</b>	1.0
<b>YEAR</b> 2019	<b>ERA</b> 2.29	<b>W-L</b> 10-2	APP-0		CG SI 7	<b>HO/CE</b> 4/0	30 SV 1		<b>P</b> 3.0	<b>H</b> 79	<b>R</b> 44	<b>ER</b> 32	<b>BB</b> 36	<b>SO</b> 48	<b>2B</b> 12		<b>HR BI</b> 9 41:		<b>AVG. WP</b> 221 5	<b>HBP</b> 11	<b>BK</b>	SFA 3	SI
2020	0.40		6-6		4	2/1	0	3!	5.1	18	5	2	10	31	0		2 13		149 2	1	0	0	
	3.68		16-10		2	1/0	0		3.1	60	39	28	37	43	8		3 26		275 7	10	0	1	
2021	0.01	2-3	7-5		1 <b>14</b>	1/1 <b>8/2</b>	0 1		4.1 <b>1.0</b>	15 <b>172</b>	12 100	7 <b>69</b>	17 <b>100</b>	27 <b>149</b>	4 <b>24</b>		0 10 <b>14 92</b>		172 3 <b>220 17</b>	23	0	4	
2021 2022	2.01 L <b>2.29</b>		53-3	О	14	0/2																	
2021 2022 <b>TOTAI</b>	L 2.29					•			STIC	S													
2021 2022 TOTAI #13 YEAR	DANI AVG	22-9 IECA C GP-GS	OFFE'	Y'S R	CAR H	REER 2B	STA 3B	ATIS HR	RBI	ТВ	<b>SLG%</b> 280		<b>HBP</b>	<b>SO</b>	GDP	<b>OB%</b>	<b>SF</b>	SH O	SB-ATT	<b>PO</b> 29	A	E	
2021 2022 TOTAI #13 YEAR 2021	2.29 <b>DAN</b> I	22-9 IECA C	OFFE	Y'S	CAR	REER	R STA	ATIS			<b>SLG%</b> .280 .533	<b>BB</b> 3 10	<b>HBP</b> 0 0	<b>SO</b> 13 13	<b>GDP</b> 0 0	<b>OB%</b> .247 .506	<b>SF</b> 1 0	<b>SH</b> 0 1	<b>SB-ATT</b> 6-6 8-9	<b>PO</b> 29 12			.8 .8

	er St	ats																				
#17 <sup>·</sup>	TAYL	OR PLE	ASAN	TS' (	CARI	ER S	STAT	ISTI	CS													
/EAR		GP-GS				В ЗВ			TB	SLG%		HBP	S0	GDP	OB%	SF	SH	SB-ATT	PO	Α	E	FLI
2020		24-24				3 1	4	21	40	.667	19	2	9	0	.530	2	0	0-0	21	45	6	.0
021	.316	57-57				2 0	13	49	107	.605	27	4	14	0	.416	1	2	3-3	88	120	14	.9
2022		23-23				3 1	2	14	26	.400	10	4	8	0	.358	2	2	3-3	43	48	6	.9
OTAL	311	104-104	302	73 9	94 1	8 2	19	84	173	.573	56	10	31	0	.429	5	4	6-6	152	213	26	.9
<b>410</b>	KEVII	NEDI H	าเเอนเ	MAN	D74	DELL	'S C/	\DEE	D CT	'ATIC	רורפ	•										
EAR	AVG	GP-GS	AB	R	H 2	в зв	HR	RBI	ТВ	SLG%	ВВ	НВР	so	GDP	OB%	SF	SH	SB-ATT	РО	Α	E	FLI
2021		7-0	2	-		0	0	0	1	.500	0	0	1	0	.500	0	0	1-1	1	0	0	1.0
2022		8-2	4			0	0	1	0	.000	0	0	1	0	.000	1	0	0-0	5	1	0	1.0
OTAL	167	15-2	6	5	1 (	0	0	1	1	.167	0	0	2	0	.143	1	0	1-1	6	1	0	1.0
#20	JOR	DYN PE	RKINS	S' CA	RFF	R ST	ATIS	TICS	3													
/EAR	AVG	GP-GS	AB	R	H 2	в зв	HR	RBI	ТВ	SLG%		НВР	SO	GDP	OB%	SF	SH	SB-ATT	PO	A	E	FL
2019		11-0	9			0 0	1	4	5	.556	2	0	3	0	.364	0	0	0-0	0	0	0	.(
2020		10-0	8		-	1 0	1	5	7	.875	2	0	2	0	.500	0	0	0-0	2	3	0	1.0
2021		9-0	9			1 0	0	3	3	.375	2	0	3	0	.400	0	0	0-0	0	1	0	1.0
2022 COTAL	.333 <b>294</b>	6-2 <b>36-2</b>				3 <b>0</b>	0 <b>2</b>	3 <b>15</b>	19	.444	1 7	0	1 9	0	.364 <b>.405</b>	1	0	0-0 <b>0-0</b>	0 <b>2</b>	2 <b>6</b>	0	1.0
UIAL	234	30-2	34	,		, ,		13	13	.555			3		.403	•	-	0-0				1.0
	TAYL AVG	OR ED				R S1			S TB	SLG%	ВВ	НВР	so	GDP	OB%	SF	SH	SB-ATT	PO	Α	Е	FL
2020		4-0	3			1 0	0	0	2	.667	1	0	0	0	.500	0	0	0-0	0	1	0	1.0
	.000	1-0				0	0	0	0	.000	0	0	0	0	.000	0	0	0-0	0	0	0	
	L.500	5-0	3			1 0	0	0	2	.667	1	0	0	0	.500	0	0	0-0	0	1	0	1.0
EAR		W-L	APP-GS		SHO/			IP	Н	R	ER	ВВ	so	2B	3B H			G. WP	НВР	ВК	SFA	5
2020	7.00	0-0	3-0	0	0/			3.0	2	3	3	3	2	0	0 0		.20		1	0	0	
2021	0.00	0-0	1-0	0	0/			.0	0	0	0	1	1	0	0 0		.00		0	0	0	
2022	3.50	0-0	1-0	0	0/			2.0	2 <b>4</b>	1 4	1 4	0 <b>4</b>	1 4	0 <b>0</b>	1 0		.28		0 1	0	0	
UIAL	4.67	0-0	5-0	0	0/	2 (	, 6	5.0	4	4	4	4	4	U	1 (	25	.20	0 3	- 1	U	U	
<b>‡23</b>	BAY	LEA BR	ANDO	N'S (	CARI	ER S	STAT	ISTI	cs													
	AVG	GP-GS				в зв			ТВ	SLG%	ВВ	HBP	SO	GDP	OB%	SF	SH	SB-ATT	PO	Α	Ε	FL
022	.300	6-3	10	2	3	1 0	1	3	7	.700	1	0	2	0	.364	0	0	0-1	0	0	0	
OTAL	L.300	6-3	10	2	3	1 0	1	3	7	.700	1	0	2	0	.364	0	0	0-1	0	0	0	.(
# <b>24</b> 'EAR		DEN BF GP-GS				R ST B 3B			<b>S</b> тв	SLG%	ВВ	НВР	so	GDP	OB%	SF	SH	SB-ATT	PO	Α	Е	FL
2021		5-2	7			0 0	0	0	1	.143	0	0	2	0	.143	0	0	0-0	4	1	0	1.
2022		6-2				0	0	2	3	.300	0	0	1	0	.273	1	0	0-0	0	0	0	
	L.235	11-4	17			0	0	2	4	.235	0	0	3	0	.222	1	0	0-0	4	1	0	1.
		RGIA C								CI C0/	DD	LIBB	60	CDD	OB9/	C.F.	CH	CD ATT	DO.		-	
<b>EAR</b> 2019		<b>GP-GS</b> 22-8				<b>B 3B</b>	<b>HR</b> 0	<b>RBI</b> 7	<b>TB</b>	SLG%	<b>BB</b> 7	<b>HBP</b>	SO	GDP 0	OB%	<b>SF</b> 0	<b>SH</b> 0	SB-ATT	<b>PO</b>	<b>A</b>	<b>E</b>	<b>FL</b>
2020		24-24	25 56			5 0	4	19	41	.360	16	0	9	1	.406 .548	1	0	0-0	82	1	1	١.
2020		56-56				1 0	10	32	72	.477	24	2	20	2	.356	3	1	0-0	181	6	1	-:
	.277	23-23				2 0	6	26	38	.585	13	0	9	1	.392	1	1	0-0	143	8	5	
	290	125-111				4 0	20		160	.539	60	2	42	4	.407	5	2	0-0	407	15	7	
01712		120 111	207	•,					100	.000					.407				407			•
<b>‡26</b>	MOR	GAN C	UMMII	NS' C	ARE	ER S	TAT	ISTIC	cs													
	AVG	GP-GS				В 3В			ТВ	SLG%	ВВ	HBP	so	GDP	ОВ%	SF	SH	SB-ATT	PO	Α	Е	FI
019	.267	47-25	15	3	4	0 0	0	2	4	.267	1	0	3	0	.313	0	0	0-0	122	5	3	
2020	.400	19-17	45	9 1	18	7 0	4	21	37	.822	5	1	8	0	.436	4	0	0-0	98	7	0	1.
021	.186	46-41	97	9 1	18	1 0	5	15	34	.351	6	7	18	0	.277	2	2	0-0	210	13	4	
022	.381	9-8	21	2	8	1 0	1	4	15	.714	4	0	3	0	.480	0	0	0-0	58	7	0	1.
OTAL	270	121-91	178	23 4	18 1	2 0	10	42	90	.506	16	8	32	0	.346	6	2	0-0	488	32	7	
		DICID	NSERI'			R ST B 3B			<b>S</b> тв	SLG%	ВВ	НВР	so	GDP	OB%	SF	SH	SB-ATT	PO	Α	Е	F
			AΚ			5 1	7	14	53	.576	14	0	21	0	.358	0	2	0-0	0	3	0	1.
'EAR	AVG	GP-GS 36-34		12 2			17	60	119	.748	37	5	33	0	.468	4	0	0-0	2	27	3	···
<b>EAR</b> 2018	<b>AVG</b> .261	GP-GS	92			4 0			29	.500	4	4	5	1	.386	4	1	0-1	1		0	
<b>YEAR</b> 2018 2019	.261 .340	<b>GP-GS</b> 36-34	92 159	30 5	54 1	4 0 5 1	1	18					07	0	.404	1				6	U	1.
<b>YEAR</b> 2018 2019 2020	.261 .340 .328	<b>GP-GS</b> 36-34 60-60	92 159 58	30 5 8 1	54 1 19		1	26	64	.500	32	5	27	U	.404	- 1	0	0-0	3	24	2	
2018 2019 2020 2021	.261 .340 .328 .234	<b>GP-GS</b> 36-34 60-60 24-24	92 159 58 128	30 5 8 1 14 3	54 1 19 30	5 1				.500 .764	32 16	5 1	9	1	.458	0	1					
2018 2019 2020 2021 2022	.261 .340 .328 .234	<b>GP-GS</b> 36-34 60-60 24-24 56-56	92 159 58 128 55	30 5 8 1 14 3 12 1	54 1 19 80	5 1	8	26 22	64		16	1						0-0	3	24	2	
/EAR 2018 2019 2020 2021 2022 FOTAL	.261 .340 .328 .234 .291 L.291	GP-GS 36-34 60-60 24-24 56-56 22-22 198-196 W-L	92 159 58 128 55 <b>492</b> APP-GS	30 5 8 1 14 3 12 1 <b>76 1</b> <b>6 CG</b>	54 1 19 80 1 6 <b>43 3</b> SHO/	5 1 6 2 2 0 <b>3 4</b>	8 8 <b>41</b> V	26 22 <b>140</b>	64 42 <b>307</b> H	.764 . <b>624</b>	16 <b>103</b> ER	1 <b>15</b> BB	9 <b>95</b> <b>SO</b>	1 2 2B	.458 .422 3B H	0 <b>9</b> R BF	1 <b>4</b> B/AV	0-0 0-0 <b>0-1</b> <b>/G.</b> WP	3 0 <b>6</b> HBP	24 11 <b>71</b> BK	2 2 7 SFA	
7EAR 2018 2019 2020 2021 2022 FOTAL 7EAR 2018	.261 .340 .328 .234 .291 L.291 ERA 3.68	GP-GS 36-34 60-60 24-24 56-56 22-22 198-196 W-L 1-0	92 159 58 128 55 <b>492</b> <b>APP-GS</b> 5-2	30 5 8 1 14 3 12 1 <b>76 1</b> 6 <b>CG</b>	54 1 19 30 16 <b>43 3</b> <b>SHO/</b>	5 1 6 2 2 0 <b>3 4</b> CBO S	8 8 <b>41</b> <b>V</b> 1	26 22 <b>140</b> IP 3.1	64 42 <b>307</b> <b>H</b>	.764 .624 R 7	16 <b>103</b> <b>ER</b> 7	1 <b>15</b> <b>BB</b> 9	9 <b>95</b> <b>SO</b> 6	1 2 2B 0	.458 .422 3B H	0 <b>9</b> <b>R BF</b> 63	1 <b>4</b> <b>B/AV</b>	0-0 0-0 <b>0-1</b> <b>/G. WP</b>	3 0 <b>6</b> HBP	24 11 <b>71</b> <b>BK</b> 0	2 2 7 SFA	
(EAR 2018 2019 2020 2021 2022 FOTAL (EAR 2018 2019	AVG .261 .340 .328 .234 .291 L.291 ERA 3.68 2.34	GP-GS 36-34 60-60 24-24 56-56 22-22 198-196 W-L 1-0 13-10	92 159 58 128 55 <b>492</b> <b>APP-GS</b> 5-2 32-19	30 5 8 1 14 3 12 1 <b>76 1</b> 6 <b>CG</b> 1	54 1 19 80 66 16 2 <b>SHO/</b> 0/ 5/	5 1 6 2 2 0 <b>3 4</b> CBO S	8 8 <b>41</b> V I D 1 5 13	26 22 <b>140</b> IP 3.1 37.2	64 42 <b>307</b> <b>H</b> 11 112	.764 .624 R 7 59	16 103 ER 7 46	1 <b>15 BB</b> 9 60	9 <b>95</b> <b>SO</b> 6 86	1 <b>2 2B</b> 0 12	.458 .422 3B H 0 0	0 <b>9</b> <b>R BF</b> 63 596	1 <b>4</b> <b>B/AV</b> .22	0-0 0-0 <b>0-1</b> <b>7G. WP</b> 4 0	3 0 <b>6</b> HBP 1 4	24 11 <b>71</b> <b>BK</b> 0	2 2 7 SFA 1 2	3. 9.
(EAR 2018 2019 2020 2021 2022 FOTAL (EAR 2018 2019 2020	AVG .261 .340 .328 .234 .291 L.291 ERA 3.68 2.34 1.20	GP-GS 36-34 60-60 24-24 56-56 22-22 198-196 W-L 1-0 13-10 6-0	92 159 58 128 55 <b>492</b> <b>APP-GS</b> 5-2 32-19 8-6	30 5 8 1 14 3 12 1 <b>76 1</b> 6 <b>CG</b> 1 12 2	54 1 19 : 30 : 16 : <b>43 3 SHO/</b> 0/ 5/ 1/	5 1 6 2 0 2 0 <b>3 4</b> CBO S	8 8 41 V I 0 1 5 13 0 3	26 22 <b>140</b> IP 3.1 37.2 5.0	64 42 <b>307</b> <b>H</b> 11 112 26	.764 .624 R 7 59	16 103 ER 7 46 6	1 <b>15 BB</b> 9 60 8	9 <b>95</b> <b>SO</b> 6 86 26	1 <b>2 2B</b> 0 12 4	.458 .422 3B H 0 0 0 9 0 1	0 <b>9</b> <b>R BF</b> 63 596 144	1 <b>4</b> <b>B/AV</b> .22 .210	0-0 0-0 <b>0-1</b> <b>76. WP</b> 4 0 8 9 2 0	3 0 <b>6</b> HBP 1 4	24 11 <b>71</b> <b>BK</b> 0 0	2 2 7 SFA 1 2 2	3. 9.
(EAR 2018 2019 2020 2021 2022 FOTAL 2018 2019 2020 2021 2020 2021	AVG .261 .340 .328 .234 .291 L.291 ERA 3.68 2.34 1.20 2.04	GP-GS 36-34 60-60 24-24 56-56 22-22 198-196 W-L 1-0 13-10 6-0 11-7	92 159 58 128 55 <b>492</b> APP-GS 5-2 32-19 8-6 26-18	30 5 8 1 14 3 12 1 <b>76 1</b> 6 <b>CG</b> 1 12 2	54 1 19 : 80 : 16 : 43 3 : SHO/ 5/ 1/ 2/	5 1 6 2 0 2 0 <b>3 4</b> CBO S	8 8 41 V I 0 1 5 13 0 3	26 22 <b>140</b> 3.1 87.2 5.0 66.2	64 42 <b>307</b> <b>H</b> 11 112 26 114	.764 .624 R 7 59 10 55	16 103 ER 7 46 6 37	1 <b>15 BB</b> 9 60 8 32	9 <b>95 SO</b> 6 86 26 84	1 <b>2 2B</b> 0 12 4 16	.458 .422  3B H 0 0 0 9 0 1 0 1	0 9 R BF 63 596 144 4 544	1 <b>B/AV</b> .22: .21: .20 .23	0-0 0-0 <b>0-1</b> <b>/G. WP</b> 4 0 8 9 2 0 2 4	3 0 <b>6</b> <b>HBP</b> 1 4 3	24 11 <b>71</b> <b>BK</b> 0 0 0	2 2 7 SFA 1 2 2 5	1.0 .9 .8
YEAR 2018 2019 2020 2021 2022 FOTAL YEAR 2018 2019 2020 2021 2022	AVG .261 .340 .328 .234 .291 L.291 ERA 3.68 2.34 1.20	6P-GS 36-34 60-60 24-24 56-56 22-22 <b>198-196</b> W-L 1-0 13-10 6-0 11-7 5-1	92 159 58 128 55 <b>492</b> <b>APP-GS</b> 5-2 32-19 8-6	30 5 8 1 14 3 12 1 <b>76 1</b> 6 <b>CG</b> 1 12 2	54 1 19 : 30 : 16 : <b>43 3 SHO/</b> 0/ 5/ 1/	5 1 1 2 2 0 2 0 3 4 CBO S	8 8 41 V I 0 1 5 13 0 3 0 12 1 5	26 22 <b>140</b> IP 3.1 37.2 5.0	64 42 <b>307</b> <b>H</b> 11 112 26	.764 .624 R 7 59	16 103 ER 7 46 6	1 <b>15 BB</b> 9 60 8	9 <b>95</b> <b>SO</b> 6 86 26	1 <b>2 2B</b> 0 12 4 16 8	.458 .422 3B H 0 0 0 9 0 1	0 9 R BF 63 596 144 1 544 207	1 <b>B/AV</b> .22 .21 .20 .23 .178	0-0 0-0 <b>0-1</b> <b>/G. WP</b> 4 0 8 9 2 0 2 4 8 3	3 0 <b>6</b> HBP 1 4 3	24 11 <b>71</b> <b>BK</b> 0 0	2 2 7 SFA 1 2 2	3. 9.

ree	r Sta	ats																					
#34	RAF	LIN CH	AFFII	N'S	CAR	PEFR	ST	ATIS	STICS														
YEAR		GP-GS	AB	R	Н		3B	HR		TB	SLG%	ВВ	НВР	so	GDP	OB%	SF	SH	SB-ATT	PO	Α	Е	FLD9
2022		0-0	0	0	0	0	0	0	0	0	.000	0	0	0	0	.000	0	0	0-0	1	2	0	1.00
TOTAL	.000	0-0	0	0	0	0	0	0	0	0	.000	0	0	0	0	.000	0	0	0-0	1	2	0	1.00
YEAR	ERA	W-L	APP-	GS /	CG S	HO/CE	30 SV	, ,	Р	н	R	ER	ВВ	so	2B	3B H	IR B	F B/	AVG. WP	НВР	вк	SFA	SH.
2022	3.36	2-0	4-3	i	1	1/0	0	16	5.2	17	9	8	7	23	1	0	3 7	7 .2	250 1	2	0	0	
TOTAL	. 3.36	2-0	4-3	}	1	1/0	0	16	6.2	17	9	8	7	23	1	0	3 7	7 .2	250 1	2	0	0	
		RGAN S									01.00/					0.00/						_	
<b>YEAR</b> 2021	.111	<b>GP-GS</b> 10-4	<b>AB</b> 9	<b>R</b> 5	1 1	<b>2B</b>	<b>3B</b>	<b>HR</b>	<b>RBI</b> 2	<b>TB</b>	.111	<b>BB</b> 5	<b>HBP</b>	<b>SO</b>	<b>GDP</b> 0	<b>OB%</b> .467	<b>SF</b> 0	<b>SH</b>	<b>SB-ATT</b> 0-0	<b>PO</b>	<b>A</b>	<b>E</b>	<b>FLD</b>
2021		10-4	12	3	3	1	0	0	1	4	.333	0	0	4	0	.250	0	0	1-1	2	0	0	1.00
TOTAL		18-7	21	8	4	1	0	0	3	5	.238	5	1	6	0	.370	0	0	1-1	2	6	0	1.00
YEAR	ERA	W-L	APP-	GS (	CG S	HO/CE	รด รง	, ,	Р	н	R	ER	ВВ	so	2B	3B H	IR B	F R/	AVG. WP	НВР	вк	SFA	A SH
2021	3.11	2-0	6-3		2	0/0	0		3.0	18	10	8	2	7	3		2 82		254 1	7	0	0	
TOTAL	. 3.11	2-0	6-3		2	0/0	0	18	3.0	18	10	8	2	7	3	0	2 8	2 .2	254 1	7	0	0	
# <b>42</b> YEAR 2022 TOTAL	<b>AVG</b> .000	MADRE GP-GS 12-0 12-0	Y'S C AB 0 0	ARE R 7 7	EER :	STA 0 0		FICS HR 0 0		<b>TB</b> 0 <b>0</b>	SLG% .000	<b>BB</b> 1	<b>HBP</b> 0 <b>0</b>	\$0 0 0	<b>GDP</b> 0 0	<b>OB%</b> 1.000	SF 0 0	SH 0 0	<b>SB-ATT</b> 5-6 <b>5-6</b>	PO 0 0	<b>A</b> 0 <b>0</b>	<b>E</b> 0 <b>0</b>	.00
# <b>44</b> YEAR		NEWLA GP-GS	ND'S	CA R	REE H		Г <b>АТІ</b> 3В	STIC HR		ТВ	SLG%	ВВ	НВР	so	GDP	OB%	SF	SH	SB-ATT	PO	A	E	FLC
	.200	25-14	40	6	8	1	1	3	8	20	.500	7	1	10	0	.333	0	0	0-0	9	0	0	1.00
2022 <b>TOTAL</b>		21-21 <b>46-35</b>	61 <b>101</b>	11 <b>17</b>	14 <b>22</b>	3 4	1 2	3 <b>6</b>	13 <b>21</b>	28 <b>48</b>	.459 <b>.475</b>	5 <b>12</b>	1 2	3 <b>13</b>	0	.299 .313	0	0	3-4 <b>3-4</b>	65 <b>74</b>	6 <b>6</b>	2 <b>2</b>	.9
IOIAL	210	40-33	101	- 17	22				- 21	40	.4/3	12		13		.515			3-4	/4	-		.57
YEAR		GP-GS 8-7	AND'S AB	S CA R 5	AREE H 4		<b>TAT</b> 3B	ISTI HR 0		<b>TB</b>	<b>SLG%</b> .545	<b>BB</b>	<b>HBP</b>	<b>SO</b>	<b>GDP</b>	<b>OB</b> %	<b>SF</b>	<b>SH</b> 0	<b>SB-ATT</b> 2-2	<b>PO</b> 64	<b>A</b>	<b>E</b>	<b>FLD</b>
2020	.125	15-15	16	5	2	0	0	1	2	5	.313	8	0	8	0	.417	0	0	0-0	81	3	1	.98
	.211	10-8	19	2	4	1	0	0	1	5	.263	1	0	5	0	.250	0	0	2-2	41	5	0	1.00
TOTAL	217	33-30	46	12	10	1	1	1	6	16	.348	13	1	16	0	.400	0	0	4-4	186	9	1	.99
#55	RAE	LEEN G	UTIE	RRE	EZ C	ARE	ER S	STA <sup>-</sup>	TIST	CS													
YEAR		GP-GS	AB	R	Н		3B	HR		ТВ	SLG%		HBP	SO	GDP	OB%	SF	SH	SB-ATT	PO	Α	E	FLD
2020		22-5	15	8	6	7	0	0	4	8 42	.533	11	0	1	0	.438	0	0	0-1	49	0	0	1.0
2021 2022	.250	52-37 12-4	104	16	26 3	0	0	3	18	3	.404	15 0	1	12	0	.341	3	0	4-4 0-0	195 13	10	3	1.0
TOTAL		86-46	135	26	35	9	0	3	26	53	.393	16	2	19	1	.340	3	0	4-5	257	10	3	.9
# <b>84</b> YEAR		RINGTO GP-GS	ON H	OUS R	SHM H		)ZAI 3B	DEH HR		AREE TB	R ST/			so	GDP	OB%	SF	SH	SB-ATT	PO	^	Е	FLO
		OF-03		12	1	0	0	0	1	1	.167	0	0	1	0	.167	0	0	3-3	0	<b>A</b>	0	.0
2019		25-0	6				_				.444	0	0	0	0	.222	0	0	0-0	3	0	0	1.0
	.167	25-0 10-2	9	2	2	0	1	0	4	4	.444	0						_					
2020	.167 .222			2	2	0	1	0	0	1	.200	0	0	1	0	.200	0	0	1-1	5	2	1	.8
2020 2021 2022	.167 .222 .200 .333	10-2 19-0 9-0	9 5 3	4	1	0	0	0	0	1	.200	0	0	2	0	.333	0	0	1-1	0	0	0	.0
2020 2021 2022	.167 .222 .200 .333	10-2 19-0	9 5	4	1	0	0	0	0	1	.200	0											.0
2020 2021 2022 <b>TOTAL</b>	.167 .222 .200 .333 217	10-2 19-0 9-0 <b>63-2</b>	9 5 3 <b>23</b>	4 2 20	1 1 5	0 0 0	0 0 1	0 0 0	0 0 5	1 1 7	.200 .333 <b>.304</b>	0 0 <b>0</b>	0	<b>4</b>	0	.333 .217	0	0	1-1 <b>5-5</b>	0 8	0 <b>2</b>	0 1	.0 .9
2020 2021 2022 TOTAL #88 YEAR	.167 .222 .200 .333 .217	10-2 19-0 9-0 <b>63-2</b> RA BRIC GP-GS	9 5 3 <b>23</b> <b>GGS'</b> AB	4 2 20 CAR R	1 1 5 <b>REEF</b> H	0 0 0	0 0 1 <b>ATIS</b> 3B	0 0 0	0 0 5 8	1 1 7	.200 .333 .304	0 0 0	0 0 HBP	2 4 \$0	0 0	.333 .217 OB%	0 0	0 0	1-1 5-5 SB-ATT	0 8	0 2 A	0 1	.0 .9
2020 2021 2022 TOTAL #88 YEAR 2020	.167 .222 .200 .333 .217 CIAF AVG .393	10-2 19-0 9-0 <b>63-2</b> RA BRIC GP-GS 24-22	9 5 3 <b>23</b> <b>3</b> <b>23</b> <b>6</b> <b>6</b>	4 2 <b>20</b> <b>CAR</b> <b>R</b> 19	1 1 5 <b>REEF</b> H 22	0 0 0 8 STA 2B	0 0 1 <b>ATIS</b> 3B	0 0 0 0 STIC HR	0 0 <b>5</b> <b>S</b> <b>RBI</b> 8	1 1 7 <b>TB</b> 26	.200 .333 .304 SLG%	0 0 <b>0</b> <b>BB</b> 9	0 <b>0</b> <b>HBP</b>	2 4 <b>SO</b> 6	0 0 GDP	.333 .217 OB% .485	0 0 SF 0	0 0 SH 5	1-1 <b>5-5</b> <b>SB-ATT</b> 9-9	0 8 <b>PO</b> 19	0 2 A 0	0 1 <b>E</b>	.00 .90
2020 2021 2022 FOTAL #88 YEAR 2020 2021	.167 .222 .200 .333 217 CIAF AVG .393 .339	10-2 19-0 9-0 <b>63-2</b> RA BRIC GP-GS	9 5 3 <b>23</b> <b>GGS'</b> AB	4 2 20 CAR R	1 1 5 <b>REEF</b> H	0 0 0 0 R STA 2B 2 7	0 0 1 <b>ATIS</b> 3B	0 0 0	0 0 5 8	1 1 7	.200 .333 .304	0 0 0	0 0 HBP	2 4 \$0	0 0	.333 .217 OB%	0 0	0 0	1-1 5-5 SB-ATT	0 8	0 2 A	0 1	.00 .90 FLC
2020 2021 2022 TOTAL #88 YEAR 2020 2021 2022	.167 .222 .200 .333 217 CIAF AVG .393 .339 .432	10-2 19-0 9-0 <b>63-2</b> <b>RA BRIO</b> <b>GP-GS</b> 24-22 57-57 23-23	9 5 3 <b>23</b> <b>3</b> <b>23</b> <b>6GS'</b> <b>AB</b> 56 171	4 2 20 CAR R 19 32	1 1 5 <b>REEF</b> H 22 58	0 0 0 <b>8 ST</b> 2B 2 7 4	0 0 1 <b>ATIS</b> 3B 1 3	0 0 0 0 STIC HR 0 4	0 0 <b>5</b> <b>S</b> <b>RBI</b> 8	1 1 7 <b>TB</b> 26 83	.200 .333 .304 SLG% .464 .485	0 0 0 <b>BB</b> 9	0 0 HBP 1	2 4 <b>SO</b> 6 23	0 0 <b>GDP</b> 0	.333 .217 OB% .485 .392	0 0 SF 0	0 0 SH 5	1-1 5-5 SB-ATT 9-9 11-12	0 8 PO 19 89	0 2 <b>A</b> 0 4	0 1 <b>E</b> 1 2	.00 .90 FLE .99
2020 2021 2022 TOTAL #88 YEAR 2020 2021 2022 TOTAL	.167 .222 .200 .333 217 CIAF AVG .393 .339 .432 372	10-2 19-0 9-0 <b>63-2</b> <b>RA BRIO</b> <b>GP-GS</b> 24-22 57-57 23-23	9 5 3 <b>23</b> <b>3</b> <b>23</b> <b>3</b> <b>6</b> 56 171 74 <b>301</b>	4 2 20 CAR R 19 32 24 75	1 1 5 <b>REEF</b> H 22 58 32 112	0 0 0 R STA 2B 2 7 4	0 0 1 <b>ATIS</b> 3B 1 3 1 5	0 0 0 STIC HR 0 4 1 5	0 0 5 <b>S</b> <b>RBI</b> 8 17 9 <b>34</b>	1 1 7 <b>TB</b> 26 83 41 <b>150</b>	.200 .333 .304 SLG% .464 .485	0 0 0 <b>BB</b> 9 15	0 0 HBP 1 0	2 4 <b>SO</b> 6 23 9	0 0 GDP 0 0	.333 .217 OB% .485 .392 .506	0 0 SF 0 0	0 <b>SH</b> 5 1 4	1-1 5-5 SB-ATT 9-9 11-12 7-7	0 8 PO 19 89 20	0 2 A 0 4 0	0 1 E 1 2 0	.00 .90 FLE .90 .90
YEAR 2020 2021 2022 TOTAL	.167 .222 .200 .333 .217 CIAF AVG .393 .339 .432 .372	10-2 19-0 9-0 <b>63-2</b> <b>RA BRIC</b> <b>GP-GS</b> 24-22 57-57 23-23 <b>104-102</b>	9 5 3 <b>23</b> <b>3</b> <b>23</b> <b>3</b> <b>6</b> 56 171 74 <b>301</b>	4 2 20 CAR R 19 32 24 75	1 1 5 <b>REEF</b> H 22 58 32 112	0 0 0 0 R STA 2B 2 7 4 13	0 0 1 <b>ATIS</b> 3B 1 3 1 5	0 0 0 STIC HR 0 4 1 5	0 0 5 S RBI 8 17 9 34	1 1 7 <b>TB</b> 26 83 41 <b>150</b>	.200 .333 .304 SLG% .464 .485	0 0 0 8BB 9 15 11 35	0 0 1 0 0 0	2 4 <b>SO</b> 6 23 9	0 0 GDP 0 0	.333 .217 OB% .485 .392 .506	0 0 SF 0 0	0 <b>SH</b> 5 1 4	1-1 5-5 SB-ATT 9-9 11-12 7-7	0 8 PO 19 89 20	0 2 A 0 4 0	0 1 E 1 2 0	.00 .90 .90 .95 .97
2020 2021 2022 TOTAL #88 YEAR 2020 2021 2022 TOTAL	.167 .222 .200 .333 217 CIAF AVG .393 .339 .432 372 PRES AVG	10-2 19-0 9-0 <b>63-2</b> RA BRIC GP-GS 24-22 57-57 23-23 104-102	9 5 3 <b>23</b> <b>36GS'</b> AB 56 171 74 <b>301</b>	4 2 20 CAR R 19 32 24 75	1 1 5 REEF H 22 58 32 112	0 0 0 0 R STA 2B 2 7 4 13	0 0 1 3B 1 3 1 5	0 0 0 0 STIC HR 0 4 1 5	0 0 5 S RBI 8 17 9 34	1 1 7 <b>TB</b> 26 83 41 <b>150</b>	.200 .333 .304 SLG% .464 .485 .554	0 0 0 8BB 9 15 11 35	0 0 1 0 0 0	2 4 80 6 23 9 38	0 0 0 0 0 0 0	.333 .217 OB% .485 .392 .506 .439	0 0 0 SF 0 0 0	0 0 SH 5 1 4	1-1 5-5 SB-ATT 9-9 11-12 7-7 27-28	0 8 PO 19 89 20 128	0 2 A 0 4 0 4	0 1 E 1 2 0 3	.87 .00 .90 .90 .91 .97 1.00 .97

# **Single-Game Highs**

#### #1 SYDNEY PETERSON'S CAREER HIGHS

Hits: 1, 3 times

Doubles: 1, Drake, Feb. 25, 2022 Total bases: 2, Drake, Feb. 25, 2022

Runs scored: 2, 2 times Walks: 2, 2 times

Hit by pitch: 2, South Alabama, Feb. 12, 2022

Struck out: 2, Troy, March 4, 2022 Sac bunts: 1, Purdue, Feb. 26, 2022

At bats: 2, 5 times Stolen bases: 1, 2 times Field Chances: 6, 2 times Putouts: 4, Illinois, Feb. 13, 2022 Assists: 4, South Alabama, Feb. 11, 2022

#### **#2 ALI KILPONEN'S CAREER HIGHS**

Innings pitched: 8.1, at Florida State, May 28, 2021

Walks allowed: 5, 4 times

Strikeouts: 15, Campbell, March 7, 2020 Batters faced: 36, at Florida State, May 28, 2021 Field chances: 4, vs. Liberty, Feb. 21, 2021

Putouts: 1, 3 times

Assists: 3, vs. Arkansas, May 3, 2021; vs. Liberty, Feb.

21, 2021

Runners CS: 1, 2 times

#### #3 TAYLOR TIDWELL'S CAREER HIGHS

Hits: 2, 6 times

Doubles: 2, Florida A&M, Feb. 9, 2020 Triples: 1, Florida A&M, Feb. 8, 2020

Home runs: 1, 8 times Total bases: 5, 3 times RBI: 3, 2 times

Runs scored: 2, 4 times Walks: 2, 5 times Hit by pitch: 1, 5 times Struck out: 2, 5 times Sac flies: 1, 2 times

At bats: 4, at Kentucky, April 23, 2021

Stolen bases: 1, 4 times Field chances: 9, 2 times Putouts: 6, 2 times

Assists: 8, UL-Lafayette, May 23, 2021

#### #4 MCKENZIE REDOUTEY'S CAREER HIGHS

Hits: 2, vs. Texas Tech, Feb. 20, 2022

Doubles: 1, 3 times

Home runs: 1, vs. Oklahoma State, Feb. 18, 2022 Total bases: 4, vs. Oklahoma State, Feb. 18, 2022 RBI: 3, vs. Oklahoma State, Feb. 18, 2022

Runs scored: 3, Stephen F. Austin, Feb. 25, 2022

Walks: 2, 3 times

Struck out: 2, vs. Notre Dame, Feb. 19, 2022 Sac flies: 1, Stephen F. Austin, Feb. 25, 2022

Sac bunts: 1, 2 times At bats: 3, 4 times

Stolen bases: 1, Central Arkansas, Feb. 12, 2022 Field chances: 6, vs. Oklahoma State, Feb. 18, 2022

Putouts: 6, vs. Oklahoma State, Feb. 18, 2022

Assists: 1, Drake, Feb. 25, 2022

#### #8 SAVANNAH STEWART'S CAREER HIGHS

Hits: 3, at Northwestern State, March 5, 2019

Doubles: 2, Alabama, May 3, 2019

Triples: 1, 4 times

Total bases: 5, South Alabama, March 10, 2020

RBI: 2, 4 times Runs scored: 2, 9 times Walks: 2, Iowa, Feb 8, 2019 Struck out: 2, 6 times Sac flies: 1, 2 times

Sac bunts: 1, 3 times At bats: 6, Texas Tech, May 18, 2019

Stolen bases: 1, 9 times Caught stealing: 1, 2 times

Field chances: 8, at Northwestern State, March 5, 2019

Putouts: 7, Texas Tech, May 18, 2019

Assists: 1, 4 times

#### **#9 MADILYN GIGLIO'S CAREER HIGHS**

Runs scored: 1, 4 times

At bats: 1, Central Conn. St., March 6, 2022

Stolen bases: 1, 2 times

#### **#10 EMILEE CASANOVA'S CAREER HIGHS**

Innings pitched: 1.0, Purdue, Feb. 27, 2022 Walks allowed: 2, Purdue, Feb. 27, 2022 Strikeouts: 1, Purdue, Feb. 27, 2022 Batters faced: 6, Purdue, Feb. 27, 2022

#### #11 SHELBY WICKERSHAM'S CAREER HIGHS

Innings pitched: 7.0, 7 times Walks allowed: 7, Louisiana Tech, March 6, 2022

Strikeouts: 8, vs Colorado State, Feb. 29, 2020 Batters faced: 29, Florida, March 18, 2019 Field chances: 4, USC Upstate, March 1, 2019

Putouts: 1, 4 times

Assists: 4, USC Upstate, March 1, 2019 Runners CS: 2, Central Arkansas, Feb. 13, 2022

#### **#13 DANIECA COFFEY'S CAREER HIGHS**

Hits: 3, 3 times Doubles: 1, 6 times Triples: 1, 3 times Total Bases: 4, 4 times RBI: 2. 4 times

Run scored: 3, Purdue, Feb. 27, 2022 Walks: 3, Troy, March 4, 2022

Struck out: 2, 4 times

Sac flies: 1, at NC State, April 17, 2021 Sac bunts: 1, Drake, Feb. 26, 2022

At bats: 5, Stephen F. Austin, Feb. 25, 2022 Stolen bases: 2, Troy, March 4, 2022

Caught stealing: 1, vs. Texas Tech, Feb.20, 2022 Field chances: 7, Louisiana Tech, April 6, 2021

Putouts: 5, Louisiana Tech, April 6, 2021 Assists: 5, Drake, Feb. 26, 2022

#### #17 TAYLOR PLEASANTS' CAREER HIGHS

Hits: 3, 10 times

Doubles: 2, Auburn, May 8, 2021

Triples: 1, 2 times

Home runs: 2, vs. Liberty, Feb. 21, 2021 Total bases: 10, vs. Liberty, Feb. 21, 2021

RBI: 6, vs. Liberty, Feb. 21, 2021

Runs scored: 4, Sam Houston State, Feb. 22, 2020 Walks: 5, Sam Houston State, Feb. 22, 2020 Hit by pitch: 3, UL-Lafayette, May 22, 2021

Struck out: 2, 4 times

Sac flies: 2, Illinois State, March 8, 2020

Sac bunts: 1, 4 times At bats: 5, 4 times Stolen bases: 1, 6 times

Field chances: 11, UL-Lafayette, Feb. 27, 2021 Putouts: 6, Stephen F. Austin, Feb. 25, 2022

Assists: 7, 2 times

# #18 KENNEDI HOUSHMANDZADEH'S CAREER HIGHS

Hits: 1, at Southeastern La., March 16, 2021 Total bases: 1, at Southeastern La., March 16, 2021

RBI: 1, Purdue, Feb. 27, 2022 Runs scored: 1, 5 times Struck out: 1, 2 times

Sac flies: 1, Purdue, Feb. 27, 2022

At bats: 2, 2 times

Stolen bases: 1, at Southeastern La., March 16, 2021

Field chances: 3, 2 times

Putouts: 3, Central Arkansas, Feb. 12, 2022

Assists: 1, Purdue, Feb. 27, 2022

#### #20 JORDYN PERKINS' CAREER HIGHS

Hits: 2, Purdue, Feb. 27, 2022 Doubles: 1, 3 times Home runs: 1, 2 times Total bases: 4, 2 times RBI: 3, 2 times

Runs scored: 1, 7 times

Walks: 1, 7 times

Struck out: 2, at NC State, April 16, 2021 Sac flies: 1, vs. Oklahoma State, Feb. 18, 2022 At bats: 3, Central Conn. St., March 6, 2022 Field chances: 3, Campbell, March 6, 2020 Putouts: 2, Campbell, March 6, 2020

Assists: 1, 6 times

## #21 TAYLOR EDWARDS' CAREER HIGHS

Hits: 1, Florida A&M, Feb. 9, 2020 Doubles: 1, Florida A&M, Feb. 9, 2020 Total bases: 2, Florida A&M, Feb. 9, 2020

Runs scored: 1, Sam Houston State, Feb. 22, 2020 Walks: 1, Sam Houston State, Feb. 22, 2020

At bats: 1, 3 times

Innings pitched: 2.0, vs. Washington, Feb. 18, 2022 Walks allowed: 2, Sam Houston State, Feb. 22, 2020

Strikeouts: 1, 4 times

Batters faced: 7, vs. Washington, Feb. 18, 2022 Field chances: 1, Florida A&M, Feb. 9, 2020 Assists: 1, Florida A&M, Feb. 9, 2020

#### #23 BAYLEA BRANDON'S CAREER HIGHS

Hits: 1, 3 times

Doubles: 1, Stephen F. Austin, Feb. 25, 2022 Home Runs: 1, Central Conn. St., March 6, 2022 Total bases: 4, Central Conn. St., March 6, 2022 RBI: 2, Central Conn. St., March 6, 2022

Runs scored: 1, 2 times Walks: 1, Purdue, Feb. 27, 2022

Struck out: 1, 2 times At bats: 3, 2 times

Caught stealing: 1, vs. Notre Dame, Feb. 19, 2022

#### **#24 HAYDEN BROWN'S CAREER HIGHS**

Hits: 2, Drake, Feb. 26, 2022 Total bases: 2, Drake, Feb. 26, 2022

RBI: 1, 2 times;

Runs scored: 1, ULM, March 30, 2021

Struck out: 1, 3 times

Stuck out. 1, 3 times Sac flies: 1, Troy March 4, 2022 At bats: 4, Drake, Feb. 26, 2022 Field chances: 3, ULM, March 30, 2021 Putouts: 3, ULM, March 30, 2021 Assists: 1, Louisiana Tech, April 6, 2021

# **Single-Game Highs**

#### #25 GEORGIA CLARK'S CAREER HIGHS

Hits: 3, at Florida State, May 28, 2021; Auburn, May 8, 2021

Doubles: 2, Sam Houston State, Feb. 22, 2020 Home runs: 2, South Alabama, Feb. 12, 2022 Total bases: 8, South Alabama, Feb. 12, 2022

RBI: 5, 2 times Runs scored: 2, 8 times

Walks: 3, Florida A&M, Feb. 9, 2020

Hit by pitch: 1, at Southeastern La., March 16, 2021; vs.

Liberty, Feb. 20, 2021 Struck out: 2, 4 times Sac flies: 1, 6 times Sac bunts: 1, 2 times

At bats: 5, Drake, Feb. 26, 2022 Field chances: 13, 2 times Putouts: 13, 2 times

Assists: 2, Illinois, Feb. 13, 2022

#### #26 MORGAN CUMMINS' CAREER HIGHS

Hits: 3, Iowa, Feb. 9, 2019 Doubles: 2, Stephen F. Austin Home runs: 1, 9 times Total bases: 6, 3 times

RBI: 6, Sam Houston State, Feb. 21, 2020

Runs scored: 2, 4 times Walks: 2, 2 times

Hit by pitch: 2, at Tennessee, March 13, 2021

Struck out: 2, 3 times

Sac flies: 2, Sam Houston State, Feb. 22, 2020

Sac bunt: 1, 2 times At bats: 4, 3 times

Field chances: 14, Lamar, March 20, 2019 Putouts: 14, Lamar, March 20, 2019 Assists: 3, at Florida State, May 28, 2021

Runners CS: 1, 13 times

# #27 SHELBI SUNSERI'S CAREER HIGHS

Hits: 3, UL-Lafayette, May 22, 2021; at Georgia, March 23, 2019

Doubles: 2, at Kentucky, April 25, 2021

Triples: 1, 5 times
Home runs: 2, 3 times
Total bases: 8, 3 times
RBI: 4, 5 times
Runs scored: 2, 12 times
Walks: 3, 7 times
Hit by pitch: 1, 15 times
Struck out: 3, 4 times
Sac flies: 1, 9 times
Sac bunts: 1, 4 times

At bats: 6, Ole Miss, April 6, 2018

Caught Stealing: 1, vs. Colorado State Feb. 29, 2020 Innings pitched: 13.0, Texas Tech, May 18, 2019

Walks allowed: 6, 3 times

Strikeouts: 11, Drake, Feb. 26, 2022 Batters faced: 53, Texas Tech, May 18, 2019 Field chances: 4, Kentucky, April 14, 2019

Putouts: 1, 6 times

Assists: 4, Kentucky, April 14, 2019

Runners CS: 1, 7 times

# #34 RAELIN CHAFFIN'S CAREER HIGHS

Innings pitched: 7.0, Central Conn. St., March 6, 2022 Walks allowed: 2, 3 times

Strikeouts: 12, Central Conn. St., March 6, 2022 Batters faced: 27, Central Conn. St., March 6,2022 Field chances: 3, Central Conn. St., March 6,2022 Putouts: 1, Central Conn. St., March 6,2022 Assists: 2, Central Conn. St., March 6,2022

#### #37 MORGAN SMITH'S CAREER HIGHS

Hits: 1, 4 times

Doubles: 1, Troy, March 4, 2022 Total bases: 2, Troy, March 4, 2022 RBI: 2, North Dakota, Feb. 17, 2021

Runs scored: 3, North Dakota, Feb. 17, 2021

Walks: 2, 2 times

Hit by pitch: 1, North Dakota, Feb. 17, 2021

Struck out: 1, 6 times At bats: 3, 4 times

Stolen bases: 1, Purdue, Feb. 27, 2022 Innings pitched: 7.0, Buffalo, Feb. 27, 2021

Walks allowed: 1, 2 times Strikeouts: 3, 2 times

Batters faced: 24, Buffalo, Feb. 27, 2021 Field chances: 4, Buffalo, Feb. 27, 2021

Putouts: 1, 2 times

Assists: 4, Buffalo, Feb. 27, 2021

#### #42 KK MADREY'S CAREER HIGHS

Runs scored: 1, 7 times Walks: 1, Purdue, Feb. 27, 2022 Stolen bases: 1, 5 times Caught stealing: 1, Troy, March 4, 2022

# #44 ALI NEWLAND'S CAREER HIGHS

Hits: 2, 2 times Doubles: 1, 4 times Triples: 1, 2 times Home runs: 1, 6 times Total bases: 4, 6 times RBI: 4, 3 times Runs scored: 2, 2 times

Walks: 2, Stephen F. Austin, Feb. 25, 2022 Hit by pitch: 1, Southern Miss, March 2, 2021 Struck out: 2, UL-Lafayette, May 22, 2021

At bats: 4, 4 times Stolen bases: 1, 3 times

Caught stealing: 1, Central Arkansas, Feb. 13, 2022

Field chances: 11, 2 times Putouts: 11, 2 times

Assists: 3, Illinois, Feb. 13, 2022 Runners CS: 1, Purdue, Feb. 26, 2022

#### #47 CAIT CALLAND'S CAREER HIGHS

Hits: 2, 2 times

Doubles: 1, vs. Oklahoma State, Feb. 18, 2022

Triples: 1, Florida A&M, Feb, 9, 2020 Home Runs: 1, Texas, March 6, 2021

Total bases: 4, 2 times

RBI: 2, Campbell, March 6, 2020

Runs scored: 3, Florida A&M, Feb. 9, 2020

Walks: 2, 3 times

Hit by pitch: 1, Belmont, Feb. 22, 2020 Struck out: 3, UL-Lafayette, March 5, 2022

At bats: 3, 8 times Stolen bases: 1, 4 times Field chances: 16, 2 times Putouts: 16, 2 times

Assists: 3, Central Arkansas, Feb. 13, 2022 Runners CS: 2, Central Arkansas, Feb. 13, 2022

#### **#55 RAELEEN GUTIERREZ'S CAREER HIGHS**

Hits: 3, UL-Lafayette, May 22, 2021; Ole Miss, April 3,

Doubles: 3, Ole Miss, April 3, 2021

Home runs: 1, UL-Lafayette, May 22, 2021; at NC State, April 17, 2021; at Southeastern La, March 16, 2021

Total bases: 7, UL-Lafayette, May 22, 2021 RBI: 4, at Southeastern La, March 16, 2021 Runs scored: 3, UL-Lafayette, May 22, 2021 Walks: 2, at Kentucky, April 25, 2021

Hit by pitch: 1, 2 times Struck out: 2, 3 times Sac flies: 1, 3 times At bats: 5, at Missouri Stolen bases: 1, 4 times

Caught stealing: 1, North Dakota, Feb. 16, 2020

Field chances: 10, Auburn, May 9, 2021

Putouts: 9, 4 times Assists: 1, 10 times

# #84 KARRINGTON HOUSHMANDZADEH'S CAREER HIGHS

Hits: 1, 5 times

Triples: 1, Florida A&M, Feb. 9, 2020 Total bases: 3, Florida A&M, Feb. 9, 2020

RBI: 3, Florida A&M, Feb. 9, 2020 Runs scored: 1, 20 times Struck out: 1, 4 times

At bats: 3, Belmont, Feb. 22, 2020

Stolen bases: 1, 5 times

Field chances: 2, ULM, March 30, 2021; North Dakota,

Feb. 17, 2021 Putouts: 1, 8 times

Assists: 1, ULM, March 30, 2021; at Florida, March 27,

202

#### #88 CIARA BRIGGS' CAREER HIGHS

Hits: 3, 8 times Doubles: 1, 14 times Triples: 1, 5 times Home runs: 1, 5 times Total bases: 5, 3 times

RBI: 3, McNeese St. Feb. 11, 2021

Runs scored: 3, 3 times

Walks: 3, Oklahoma St. Feb. 26, 2021 Hit by pitch: 1, Belmont, Feb. 22, 2020

Struck out: 2, 8 times Sac bunts: 1, 10 times

At bats: 5, UL-Lafayette, May 22, 2021; at Kentucky,

April 25, 2021

Stolen bases: 3, Illinois State, March 8, 2020 Caught stealing: 1, Auburn, May 9, 2021

Field chances: 4, 5 times Putouts: 4, 4 times

Assists: 2, at Alabama, Feb. 20, 2021

#### #99 PRESLEIGH PILON'S CAREER HIGHS

Hits: 1, 2 times Total bases: 1, 2 times

RBI: 2, Stephen F. Austin, Feb. 25, 2022 Runs scored: 1, Illinois, Feb. 11, 2022 Walks: 1, Central Conn. St., March 6, 2022

At bats: 2, 4 times Field chances: 3, 2 times Putouts: 2, 2 times

Assists: 3, vs. Oklahoma State, Feb. 18, 2022

# **Team Game Records**

03/08/19

at Texas A&M

31

RΔT	TING		T-BY-PITCHES			IS ALLOWED	
		7	South Alabama	03/05/10	14	California	02/19/12
AT-BA		6	Mississippi State	04/11/10	14	Arizona	02/27/06
51	Ole Miss	04/06/18 5	South Alabama	04/23/14	13	Six times	
48	Texas Tech	05/18/19	Ole Miss	04/22/11			
18	at Mississippi State	04/16/16   7	15 times	0 1,22,11	FΔR	NED RUNS ALLOWED	
18	at Louisiana Tech	03/15/16	10 111103		14	California	02/19/1
18	ULL	05/20/06	OLEN BASES		13	at No. 5 Alabama	02/13/1
48	Michigan	0 $1$ $2$ $1$ $1$ $1$		02/16/00	13		
	· ·	10	Nicholls State	02/16/08	_	Arizona	05/18/1
RUNS	SCORED	9	Bucknell	03/21/98	11	Four times	
30	at Louisiana Tech	03/15/16	Seven times		10	Five times	
21	Campbell	03/06/20					
			ACRIFICE FLIES		HITS	S ALLOWED	
20	Sam Houston State	02/22/20 3	Sam Houston State	02/22/20	18	California	02/26/1
20	Grambling State	02/15/06 3	Cal State Northridge	02/18/12	18	Arizona	02/27/0
20	Nicholls State	04/01/04 3	Texas Southern	02/22/06	17	Mississippi State	03/26/0
0	Alcorn State	02/20/04 3	Southeastern Louisiana	02/07/04	15	South Alabama	03/27/1
9	Four times				14	Arizona	05/18/1
		S	CRIFICE HITS		14	UCLA	02/17/0:
IITS		_		lu againet	14	OCLA	02/17/0.
27	at Louisiana Tech	$03/15/16 \mid \frac{4}{4}$	Eight times, most recen				
21	Alcorn State	00/00/04	Central Connecticut Sta			LKS ALLOWED	
21	Jackson State	02/20/02	Troy	02/25/07	11	Florida	03/14/14
21		02/02/00	Ole Miss	04/17/04	10	ULL	05/18/08
	Boston College	03/03/00 4	Georgia	04/16/99	9	at Missouri	04/25/1
9	Three times	4	ULL	03/16/99	9	Mississippi State	04/30/1
				, -,	9	Alabama	03/26/0
OUB		SI	RIKEOUTS		•	,	00/20/0
3	Grambling State	02/15/06		05/20/00	יחם	JBLES ALLOWED	
'	Tulsa	02/08/19		03/03/07	6	Florida	03/29/08
7	Jackson State	00/00/00 = -	<u> </u>				
7	Mississippi State	04/04/00		04/27/12	5	Alabama	04/06/08
5	Three times	10		05/25/07	5	Ole Miss	03/29/9
,	Tillee tillles	15	California	02/24/01	4	12 times	
FDIDI							
RIPL		RU	JNNERS LEFT ON-BASE		TRIE	PLES ALLOWED	
3	Eastern Illinois	02/06/15 20	Texas Tech	05/18/19	2	Five times most recently	against
3	Penn State	02/17/14		04/16/16	2	Florida State	04/03/13
3	Alcorn State	02/20/04   17		03/09/18	2	Auburn	04/23/0
3	Arkansas	04/22/03 16		04/17/04	2	Louisville	02/12/05
2	36 times	10	OIC WII33	04/17/04	~	Louisville	02/12/00
						AE DUNG ALLOWED	
НОМЕ	RUNS	D	ITCHING			ME RUNS ALLOWED	
7	at Louisiana Tech		NINGS PITCHED		5	Florida	03/09/1
5	at Texas A&M			04/00/10	5	Arizona	02/10/0
5	at McNeese State			04/06/18	4	Eight times	
-			- C	04/27/12			
5	Stanford	05/19/07 14	- ''	03/08/13			
5	Hawai`i	05/15/03 14	.0 Alabama	04/08/11	FIE	LDING	
5	Auburn	04/27/03			PUT	OUTS	
5	Cal Poly	02/15/03 B/	ATTERS FACED		57	Ole Miss	04/06/18
1	10 times	68	Ole Miss	04/06/18	45	Georgia	04/27/12
		62		04/27/12	42	Mississippi State	03/08/1
Мис	BATTED IN						
	at Louisiana Tech	03/15/16 5/		04/08/11	42	Alabama	04/08/1
27 20				05/20/00	39	Four Times	
	Nicholls State	04/01/04 53		05/18/19	_		
20	Sam Houston State	02/22/20 53	Missouri	05/27/12	ASS	SISTS	
20	Campbell	03/06/20			27	Ole Miss	04/06/18
19	Tulsa		RIKEOUTS		19	Alabama	04/08/1
9	Texas Southern	02/20/06 22		03/08/13	19	Stetson	03/22/9
9	Alcorn State	02/20/04 19	- ''	05/26/01	18	at Mississippi State	04/16/1
8	North Dakota	02/17/21 18		05/20/11	18	lowa	05/26/0
18	Grambling State				10	iOwa	03/26/0
U	oranibility state			05/27/12			
	•	17	Ole Miss	04/18/03		ORS	
VALK		17	Alabama	04/06/02	6	Alabama	03/12/1
4	Sam Houston State	02/22/20 17	Florida	03/09/02	5	Six times most recently	
2	North Dakota	02/17/21 17	Northwestern State	05/16/02	5	Florida Atlantic	02/28/1
12	at Mississippi State	04/16/16		03/12/00	5	Oregon	03/01/13
2	SIU Edwardsville	02/07/14		,, 00	5	Troy	03/09/1
 1	Kentucky		RIKEOUTS LOOKING			,	00/00/1
1	Mississippi State	00/00/00		04/10/00	DO:	IDI E DI AVE	
	mississippi state			04/18/03		JBLE PLAYS	05/00/5
OT -	DACEC	9	Mississippi State	03/08/13	3	ULL	05/22/1
	L BASES	8	Syracuse	05/20/11	3	Mississippi State	04/11/10
52	at Louisina Tech	03/15/16 8	Southern Miss	02/24/07	3	South Carolina	05/10/03
36	Alcorn State	02/20/04 8	Oklahoma	05/26/01	3	Ole Miss	04/01/00
32	Campbell	03/06/20			2	33 times	. ,
32	Southern Miss	02/22/04					
31	at Texas A&M	03/08/19					

# **Individual Game Records**

	<b>ITING</b>			3	RIFICE HITS	Alabama	OE IOE IO
T-B				٥	Tara Asbill	Aldudilid	05/05/0
1	Aliyah Andrews	Ole Miss	04/06/18	STRII	KEOUTS		
3	Amanda Doyle	Ole Miss	04/06/18	5	Ashley Lewis	Southern Miss	05/20/0
NUN!	SSCORED				,		
	19, most recently by.			PIT	CHING		
1	Taylor Pleasants	Sam Houston State	02/22/20		IGS PITCHED		
1	Bailey Landry	at Louisiana Tech	03/15/16	19.0	Allie Walljasper	Ole Miss	04/06/1
1	Bianka Bell	at Louisiana Tech	03/15/16	10.0	, and tranjacpo.	0.0 100	0 ., 00,
1	Kellsi Kloss	at Louisiana Tech	03/15/16	BATT	ERS FACED		
1	Jenna Kreamer	at Louisiana Tech	03/15/16	68	Allie Walljasper	Ole Miss	04/06/
ļ	Amber Serrett	at Louisiana Tech	03/15/16		7 tille vvalljasper	OIC MISS	0-1/00/
				STRII	KEOUTS		
RUNS	S BATTED IN			22	Rachele Fico	Mississippi State	03/08/
9	Bianka Bell	at Louisiana Tech	03/15/16				
)	Kellsi Kloss	vs. Bethune-Cookman	02/19/16	STRII	KEOUTS LOOKING		
				10	Kristin Schmidt	Ole Miss	04/18/0
HITS	Sahvanna Jaguish	South Carolina	04/10/14				
5			04/19/14		KEOUTS (SEVEN-INN		00/00/
5	Juliana Santos Lauren Castle	Arkansas Missississi State	04/01/11	17	Britni Sneed	Florida	03/09/0
)	Lauren Castie	Mississippi State	03/31/05				
	BLES				RUNS ALLOWED		00/00/
		Ole Miss	04/02/21	12	Tessa Lynam	Mississippi State	03/26/0
3	Raeleen Gutierrez	Ole Miss	04/03/21				
3	Amanda Sanchez	Tulsa	02/08/19		FEARNED RUNS ALLO		
3	Allison Falcon	Louisville	05/16/14	10	Baylee Corbello	Arizona	05/18/
3	Tessa Lynam	Jackson State	02/28/03				
5	Tyra Perry	Butler	03/11/98		THITS ALLOWED	Minning in the Charles	00/00/
rripi	IFS			15	Tessa Lynam	Mississippi State	03/26/0
<b>KIP</b>	13 times, most recen	tly by		MOC	FWALKE ALLOWED		
<u>-</u> 2	Constance Quinn	Bethune-Cookman	02/23/17		T WALKS ALLOWED	Florido	00/14/
<u>2</u> 2	A.J. Andrews	Stephen F. Austin	03/06/15	9	Baylee Corbello	Florida	03/14/
2		Eastern Illinois	02/06/15	9	Baylee Corbello	Arizona	05/18/
	A.J. Andrews			9	Dani Hofer	ULL	05/18/0
<u>2</u> 2	Allison Falcon	Penn State	02/17/14			_	
_	Leslie Klein	Alcorn State	02/20/04		T DOUBLES ALLOWED		00/00/
иом	E RUNS			6	Dani Hofer	Florida	03/29/0
3	Bianka Bell	at Louisiana Tech	03/15/16	MOC	T T DIDLEC ALLOWED		
3	Kellsi Kloss	at Louisiana Tech	03/15/16		TRIPLES ALLOWED	FI: -I - Ot - t -	04/00/
)	KEIISI KIUSS	at Louisiana Tech	03/13/16	2	Rachele Fico	Florida State	04/03/
гота	L BASES			2	Megan Jolly	Louisville	02/12/0
	Kellsi Kloss	at Lauisiana Taab	02/15/16	2	Brandi Landry	Alabama	03/09/9
3	Ashlee Ducote	at Louisiana Tech South Carolina	03/15/16 04/14/00	2	Brandi Landry	Alabama	05/09/9
3	Ashlee Ducote	South Carollila	04/14/00	MOC	THOME BUNG ALLOW	(ED	
NALI	<b>/</b> C				THOME RUNS ALLOW		00/00/
WALI	Taylor Pleasants	Sam Houston State	02/22/20	4	Emily Turner	Fresno State	02/26/0
,	layioi Ficasailis	Salli Houston State	02/22/20	MOS	WILD PITCHES		
NTE	NTIONAL WALKS			4	Carley Hoover	vs. Florida State	05/26/
3	Shelbi Sunseri	USC Upstate	03/01/19	-	Carley Hoover	vs. i lorida State	03/20/
3	Stephanie Hill	Ole Miss	04/17/04				
	otopiiaino i iii	0.0 100	0 ., , 0 .	FIE	LDING		
HIT-E	BY-PITCHES			PUTO			
3	Taylor Pleasants	ULL	05/22/21	26	Amanda Doyle	Ole Miss	04/06/
3	Lauren Houston	Mississippi Valley St.	03/10/12		,		,,
3	Anissa Young	Arizona	02/25/11	ASSI	STS		
	· ·			10	Becca Schulte	Ole Miss	04/06/
	EN BASES						
1	Aliyah Andrews	Oregon State	02/17/18	ERRO			
1	Cassie Trosclair	Sacred Heart	05/21/11	4	Andrea Smith	Arizona	05/26/0
1	Dee Dee Henderson	Texas-San Antonio	03/13/07	4	Andrea Smith	ULL	05/20/
				4	Tara Asbill	Alabama	05/03/
	RIFICE FLIES	lve leve					
2	9 times, most recent		00/00/00				
2	Taylor Pleasants	Illinois State	03/08/20				
2	Morgan Cummins	Sam Houston State	02/22/20				
2	Sahvanna Jaquish	vs. Arizona	02/20/15				
2	Sandra Simmons	Penn State	02/17/14				

04/29/11

03/14/10

Mississippi State

South Carolina

Juliana Santos

Anissa Young

BATTING		TOTAL BASES 884 2019
GAMES PLAYED		875 2004
72	2000	873 1998
72	1998	868 2016
70	2017	842 200
70	2016	2.2
70	2001	WALKS
69	2006	315 2016
69	2004	258 201
		238 2014
BATTING AVERAGE		234 2019
344	2020*	222 2003
335	2015	
334	1998	INTENTIONAL WALKS
316	2016	13 2000
314	2014	11 2003
310	2004	9 2004
310	2000	9 2003
		9 1999
SLUGGING PERCENT	AGE	
543	2020*	HIT-BY-PITCHES
523	2015	86 201
507	2019	80 2010
498	2014	60 201:
475	2016	57 2019
475	1998	57 201:
		47 200
ON-BASE PERCENTA	GE	
.440	2020*	SACRIFICE HITS
.425	2015	64 199
.423	2016	61 1999
.412	2014	56 2000
406	2019	55 1998
		52 2000
AT-BATS		
1951	2000	SACRIFICE FLIES
1879	2004	30 2000
1837	1998	27 1998
1828	2016	25 201
1799	2001	21 2019
		19 2000
RUNS SCORED		
428	2015	STOLEN BASES
405	2016	142 2000
385	2004	129 1998
377	1998	125 2010
365	2000	104 200
		102 1999
HITS		
613	1998	STOLEN BASE PERCENTAGE
305	2000	.926 (75-81) 2019
583	2004	.924 (61-66) 202
577	2016	.916 (77-84) 2018
565	2015	.912 (125-137) 2010
		.897 (35-39) 2020
DOUBLES		.892 (99-111) 2008
113	1998	ĺ
102	2007	STRIKEOUTS
102	2006	311 200
99	2003	299 201:
94	2016	284 201
		281 2003
TRIPLES		280 2004
33	1998	280 200
24	2002	ĺ
22	2015	STRIKEOUTS LOOKING
22	2000	101 201
22	1999	100 201:
21	1997	94 2004
		92 2003
HOME RUNS		88 200
74	2019	
65	2014	PITCHING
64	2021	MOST INNINGS PITCHED
62	2015	497.1 2000
60	2004	472.0 2004
58	2007	469.0 200
57	2008	466.0 2003
		164.2

464.2

2014

**RUNS BATTED IN** 

323

Tea	am S	eason R
MOST AT-BATS A	AGAINST 2004	27
1759	2004	MOST SAVES
		7
1715	2000	<u>-</u>
1705	1998	6
1697	2017	6
		5
LOWEST EARNEI	D RUN	5
AVERAGE		5
0.85	2001	
0.87	2002	FEWEST RUNS ALLO
0.95	2020*	29
1.11	2000	79
1.20	1999	84
1.22	2007	103
		104
LOWEST OPPON	ENT	106
AVERAGE		
.140	2001	FEWEST EARNED RU
.156	2020*	ALLOWED
.159	2002	20
.159	2000	57
.176	2007	58
.184	2018	76
		77
MOST STRIKEOU	ITS	79
696	2002	· -
602	2001	FEWEST HITS ALLOY
552	2007	80
552 491	2007	225
490		
490	2003	259
		272
MOST STRIKEOU		283
204	2002	285
197	2007	
184	2004	FEWEST DOUBLES A
179	2001	10
177	2003	25
		29
MOST STRIKEOU	ITS PER 7	33
INNINGS		34
10.45	2002	
8.99	2001	FEWEST TRIPLES AL
8.47	2011	0
8.42	2007	0
7.64	2008	0
		0
FEWEST WALKS	ALLOWED	1
43	2020*	2
54	1997	2
70	2002	_
76	1998	FEWEST HOME RUN
78	2004	ALLOWED
103	1999	4
103	1999	
EEWEST WALKS	DED 7	6 7
FEWEST WALKS	FER /	12
INNINGS	4007	
0.95	1997	14
1.05	2002	18
1.14	1998	
1.16	2004	FEWEST WILD PITC
1.61	1999	8
		9
FEWEST INTENT	IONAL	10
WALKS		10
0	2021	11
0	1998	12
0	1997	
0	2015	FEWEST HIT BATTE
1	2012	6
1	2011	14
1	2005	14
1	2014	17
	2014	17
MOST COMPLET	E GAMES	17 18
59	2004	"
56	2004	MOST NO-HITTERS
54	2008	6
51	2012	6
51	2002	5
MOOT	•	4
MOST SHUTOUT		3
35	2002	3
34	2001	3
31	2006	1

son Rec	cords	
20	oo7   FIELDING	3
SAVES	HIGHEST FIELD	
	PERCENTAGE	
	.976	2010
19	.975	2018
	.974 .973	2008 2011
	071	2002
IS	998 .971	_
ST RUNS ALLOWED	MOST CHANCE	<b>S</b> 2000
202	2087	1998
	2015	2017
	001 2001	2016
	1972	2004
	999	•
	MOST PUTOUTS	<b>5</b> 2000
ST EARNED RUNS	1415	2000
VED	1/107	2001
	1200	2002
	1204	1998
	002	
	MOST ASSISTS	i
	619	1998
20	583	1997
ST HITS ALLOWED	573	2017
202	20* 573	2000
	551	1999
	002	
20	FEWEST ERROF	
20	05 19	2020*
20	007 41	2010
	42	2008
ST DOUBLES ALLOW	<b>IED</b> $\frac{45}{40}$	2011
202	20* 48 50	2018 2014
20	015	2014
20	MOST DOUBLE	DI AVE
	002 31	1998
20	$\frac{31}{27}$	2000
CT TRIBLEC ALLOW	23	2004
ST TRIPLES ALLOWE 202	1 22	2021
	014 22	2010
	007 22	2017
	001	
	010   FEWEST STOLE	N BASES
	019 AGAINST	
20	017   12	2020*
	25	1998
ST HOME RUNS	27 27	2005 2006
VED	$\frac{27}{28}$	2006
	997	1999
	20* 29	2017
	199	
	MOST CAUGHT	STEALING
	99 22	1998
20	21	2012
ST WILD PITCHES	21	2004
	013 20	2007
	19	1999
	20* 18	2002
	004	
19	MOST RUNNER	
20	006 6	1999
	5	2007
ST HIT BATTERS	5	2004
202		2002
	98 5	2001 1998
	997 5	1998
	FEWEST PASSE	D BALLS
	1	2006
19	$\frac{1}{2}$	2006
	2	2003

2001

2007 2020\*


2008

2020\* 2015

\*2020 season cut short due to

the pandemic (24 games)

# **Team Season Records**



BATTING LOWS		
Fewest Games Played	24	2020
Lowest Batting Average	.220	2012
Lowest Slugging Percentage	.285	2012
Lowest On-Base Percentage	.329	1997
Fewest At-Bats	582	2020
Fewest Runs Scored	172	2020
Fewest Hits	200	2020
Fewest Doubles	40	2011
Fewest Triples	5	2010, 2013
Fewest Home Runs	13	2012
Fewest Runs Batted In	155	2020
Fewest Total Bases	316	2020
Fewest Walks	74	1997
Fewest Hit-by-Pitch	14	2020
Fewest Sacrifice Hits	9	2020
Fewest Sacrifice Flies	9	2001, 2009 & 2011
Fewest Stolen Bases	35	2020
Lowest Stolen Base Percentage	.765	2011
Fewest Strikeouts	80	2020
Fewest Strikeouts Looking	19	2020
PITCHING HIGHS		
Fewest Innings Pitched	148.0	2020
Fewest At-Bats Against	513	2020
Highest ERA	3.23	2014
Highest Opponent Batting Average	e .269	2021
Fewest Strikeouts	151	2020
Fewest Strikeouts Per 7 Innings	3.12	1997
Fewest Strikeouts Looking	38	2020

Most Walks	261	2014
Most Walks Per 7 Innings	4.56	2014
Most Intentional Walks	15	2008
Fewest Complete Games	15	2020
Fewest Shutouts	5	2021
Fewest Saves	1	2005 & 2014
Most Runs Allowed	220	2014
Most Earned Runs Allowed	185	2014
Most Hits Allowed	386	2016
Most Doubles Allowed	59	1997
Most Triples Allowed	11	1998
Most Home Runs Allowed	43	2008
Most Wild Pitches	42	1999
Most Hit Batters	59	2014
Fewest No-Hitters	0	1997, 2004, 2005, 2008
		2010, 2012 & 2021

# FIELDING LOWS

Lowest Fielding Percentage	.958	2016
Fewest Chances	601	2020
Fewest Putouts	444	2020
Fewest Assists	138	2020
Most Errors	84	2016
Fewest Double Plays Turned	7	2006, 2020
Most Stolen Bases Against	65	2012,2018
Fewest Caught Stealing	3	2020
Most Passed Balls	22	2000, 2021

# **Individual Season Records**

BATTING			ME RUNS	l	PITCHING			
	ES PLAYED	18	Bianka Bell	2015		RANCES		
72	Stephanie Hastings	2000 17	Shemiah Sanchez	2019	53	Kristin Schmidt	200	
72	Stacey Newton	2000 17	Shelbi Sunseri	2019	50	Kristin Schmidt	200	
72 72	Tara Asbill	17	Sahvanna Jaquish	2015	49			
		1998 17	Sahvanna Jaquish	2014		Britni Sneed	200	
72	Jodi Otten	1998	Bianka Bell	2016	46	Britni Sneed	200	
72	Stacey Newton	1998   14	Leslie Klein	2004	42	Britni Sneed	200	
GAMES STARTED		14	Bianka Bell	2014	GAMES	STARTED		
72	Stephanie Hastings	2000 13	Taylor Pleasants	2021	45	Kristin Schmidt	200	
72	Tara Asbill	1998		l	45	Kristin Schmidt	200	
71	Four with	RL	NS BATTED IN	l	41	Britni Sneed	200	
/ 1	1 our with	76	Sahvanna Jaquish	2016	41	Britni Sneed	200	
DATT	THE AVERAGE (MIN. 400 AT R	ATC) 76	Sahvanna Jaguish	2015	36			
	ING AVERAGE (MIN. 100 AT-BA	AIS) = 72	Bianka Bell	2015	36	Emily Turner	200	
.431	Ashlee Ducote	2000	Ashlee Ducote	2000				
.426	Bailey Landry	2015			COMP	LETE GAMES		
.426	Kirsten Shortridge	2009 62	Bianka Bell	2016	41	Kristin Schmidt	200	
.415	Bianka Bell	2015		l	39	Kristin Schmidt	200	
.410	Kirsten Shortridge	2010 <b>TO</b>	TAL BASES	l	35	Britni Sneed	200	
10	Misterionormage	16:	2 Bianka Bell	2015	32	Emily Turner	200	
CI 110	SOING DEDOENTAGE (MIN. 400	15:	B Leslie Klein	2004				
	GING PERCENTAGE (MIN. 100	AI-BAIS)		2000	31	Britni Sneed	200	
.790	Bianka Bell	2015		2007				
.748	Shelbi Sunseri	7019			INNIN	SS PITCHED		
.716	Ashlee Ducote	2000 13	2 Tara Asbill	1998	317.2	Kristin Schmidt	200	
.699	Sahvanna Jaquish	2014		l	306.1	Kristin Schmidt	200	
.667	Bianka Bell	2016 W	ALKS	ļ	281.0	Britni Sneed	200	
.007	Blarika Bell	62	Sahvanna Jaquish	2017	275.2	Britni Sneed	200	
0N D	A OF BOT (MIN 400 AT BATO)	56	Bianka Bell	2016				
	BASE PCT. (MIN. 100 AT-BATS)	17	A.J. Andrews	2015	239.1	Britni Sneed	200	
.541	Bianka Bell	2010	Sahvanna Jaquish	2016				
.529	Amanda Sanchez	// // /			WINS			
.526	Ashlee Ducote	2000 43		2019	38	Kristin Schmidt	200	
.500	Bianka Bell	2015 43	Ashley Langoni	2012	36	Britni Sneed	200	
.514	Sahvanna Jaquish	2017		l	34	Kristin Schmidt	200	
.514	Sanvanna Saquisin	2017   HI	F-BY-PITCHES	ļ	34			
		26	Anissa Young	2011	_	Britni Sneed	200	
AT-B/		21	Anissa Young	2010	28	Emily Turner	200	
240	LaDonia Hughes	2004						
231	Leslie Klein	/UUA I —	Lauren Houston	2011	WIN-L	OSS PERCENTAGE	(MIN. 2	
230	Emily Griggs	2017 18	Amanda Sanchez	2019	DECIS	IONS)		
229	Bailey Landry	2017 16	Camille Harris	2006	.888	Dani Hofer (24-3)	200	
228	Sara Fitzgerald	2003		l	.862	Ashley Lewis (25-4)	199	
220	Sara i itzgeraia	<sup>2003</sup> ∣ ST	OLEN BASES	ļ	.857	Britni Sneed (36-6)	200	
		47	Aliyah Andrews	2019				
	S SCORED	15	Kirsten Shortridge	2010	.844	Kristin Schmidt (38-7)	200	
70	Bianka Bell	2015	Dee Douglas	1999	.840	Sarah KnifeChief (21-4)	199	
65	A.J. Andrews	/UID I —						
65	Dee Douglas	1999 42	Aliyah Andrews	2018	SAVES			
61								
	Alivan Andrews	/1	Dee Douglas	2000	5	Shelbi Sunseri	201	
	Aliyah Andrews Stephanie Hastings	2019 41	Dee Douglas	2000	5	Shelbi Sunseri	201	
61	Stephanie Hastings	2019 2001	CRIFICE HITS	2000	5	Carley Hoover	201	
61		2019 41	CRIFICE HITS		5 5	Carley Hoover Rachele Fico	20° 20°	
61 60	Stephanie Hastings Bianka Bell	2019 2001 2016 SA 18	<b>CRIFICE HITS</b> Stephanie Hastings	2000	5 5 4	Carley Hoover Rachele Fico Britni Sneed	20° 20° 200	
61 60 HITS	Stephanie Hastings Bianka Bell	2019 2001 2016 8A 18 16	CRIFICE HITS Stephanie Hastings Aleshia Perry	2000	5 5 4 4	Carley Hoover Rachele Fico Britni Sneed Britni Sneed	20° 20° 200 199	
61 60 <b>HITS</b> 92	Stephanie Hastings Bianka Bell Bailey Landry	2019 2001 2016 38 18 16 2017 2017	CRIFICE HITS Stephanie Hastings Aleshia Perry Stephanie Hastings	2000 2001 1998	5 5 4	Carley Hoover Rachele Fico Britni Sneed	20° 20° 200	
61 60 <b>HITS</b> 92	Stephanie Hastings Bianka Bell	2019 41 2001 2016 SA 18 16 2017 15 2000 12	CRIFICE HITS Stephanie Hastings Aleshia Perry Stephanie Hastings Stephanie Hastings	2000	5 5 4 4	Carley Hoover Rachele Fico Britni Sneed Britni Sneed	20° 20° 200 199	
61 60 <b>HITS</b> 92 91	Stephanie Hastings Bianka Bell Bailey Landry Ashlee Ducote	2019 2001 2016 8 18 16 2017 2000 12	CRIFICE HITS Stephanie Hastings Aleshia Perry Stephanie Hastings	2000 2001 1998	5 5 4 4 4	Carley Hoover Rachele Fico Britni Sneed Britni Sneed Sarah KnifeChief	20° 20° 200 199	
61 60 <b>HITS</b> 92 91 89	Stephanie Hastings Bianka Bell  Bailey Landry Ashlee Ducote Bailey Landry	2019 2001 2016 8 18 16 2017 2000 2015	CRIFICE HITS Stephanie Hastings Aleshia Perry Stephanie Hastings Stephanie Hastings	2000 2001 1998	5 5 4 4 4 4	Carley Hoover Rachele Fico Britni Sneed Britni Sneed Sarah KnifeChief	20° 20° 200 199 199	
61 60 <b>HITS</b> 92 91 89	Stephanie Hastings Bianka Bell  Bailey Landry Ashlee Ducote Bailey Landry Kirsten Shortridge	2019 2001 2016 8A 18 16 2017 2000 2015 2010	CRIFICE HITS Stephanie Hastings Aleshia Perry Stephanie Hastings Stephanie Hastings	2000 2001 1998	5 5 4 4 4 4 EARNE 0.66	Carley Hoover Rachele Fico Britni Sneed Britni Sneed Sarah KnifeChief  ED RUN AVERAGE (MIN. 10 Britni Sneed	20° 20° 200 199 199 <b>200 IP)</b>	
61 60 <b>HITS</b> 92 91 89	Stephanie Hastings Bianka Bell  Bailey Landry Ashlee Ducote Bailey Landry	2019 41 2001 2016 SA 18 16 2017 2000 12 2015 11 2010 1998 SA	CRIFICE HITS Stephanie Hastings Aleshia Perry Stephanie Hastings Stephanie Hastings Three with  CRIFICE FLIES	2000 2001 1998 1999	5 5 4 4 4 4 <b>EARNE</b> 0.66 0.75	Carley Hoover Rachele Fico Britni Sneed Britni Sneed Sarah KnifeChief  ED RUN AVERAGE (MIN. 10 Britni Sneed Britni Sneed	20° 20° 200 199 199 200 IP)	
61 60 <b>HITS</b> 92 91 89 89	Stephanie Hastings Bianka Bell  Bailey Landry Ashlee Ducote Bailey Landry Kirsten Shortridge Tara Asbill	2019 2001 2016 2017 2000 2015 2010 1998 41 8 8	CRIFICE HITS Stephanie Hastings Aleshia Perry Stephanie Hastings Stephanie Hastings Three with  CRIFICE FLIES Sahvanna Jaquish	2000 2001 1998 1999	5 5 4 4 4 <b>EARNE</b> 0.66 0.75 0.84	Carley Hoover Rachele Fico Britni Sneed Britni Sneed Sarah KnifeChief  ED RUN AVERAGE (MIN. 10 Britni Sneed Britni Sneed Ashley Lewis	20' 20' 200 198 199 100 IP) 200 200 200	
61 60 <b>HITS</b> 92 91 89 89	Stephanie Hastings Bianka Bell  Bailey Landry Ashlee Ducote Bailey Landry Kirsten Shortridge Tara Asbill	2019 2001 2016 2017 2000 2015 2010 1998 41 18 16 15 12 12 12 11 2010 1998 8 7	CRIFICE HITS Stephanie Hastings Aleshia Perry Stephanie Hastings Stephanie Hastings Three with  CRIFICE FLIES Sahvanna Jaquish Vanessa Soto	2000 2001 1998 1999 2015 2006	5 5 4 4 4 4 <b>EARNE</b> 0.66 0.75	Carley Hoover Rachele Fico Britni Sneed Britni Sneed Sarah KnifeChief  ED RUN AVERAGE (MIN. 10 Britni Sneed Britni Sneed Ashley Lewis Emily Turner	20° 20° 200 199 199 200 IP)	
61 60 HITS 92 91 89 89 85	Stephanie Hastings Bianka Bell  Bailey Landry Ashlee Ducote Bailey Landry Kirsten Shortridge Tara Asbill	2019 41 2001 2016 SA 18 16 2017 15 2000 12 2015 11 2010 1998 8 7 2007 7	CRIFICE HITS Stephanie Hastings Aleshia Perry Stephanie Hastings Stephanie Hastings Three with  CRIFICE FLIES Sahvanna Jaquish Vanessa Soto AJ Andrews	2000 2001 1998 1999 2015 2006 2015	5 5 4 4 4 <b>EARNE</b> 0.66 0.75 0.84	Carley Hoover Rachele Fico Britni Sneed Britni Sneed Sarah KnifeChief  ED RUN AVERAGE (MIN. 10 Britni Sneed Britni Sneed Ashley Lewis	20' 20' 200 198 199 100 IP) 200 200 200	
61 60 HITS 92 91 89 89 85	Stephanie Hastings Bianka Bell  Bailey Landry Ashlee Ducote Bailey Landry Kirsten Shortridge Tara Asbill	2019 2001 2016 SA 18 16 2017 2000 12 2015 2010 1998 SA 7 7 6	CRIFICE HITS Stephanie Hastings Aleshia Perry Stephanie Hastings Stephanie Hastings Three with  CRIFICE FLIES Sahvanna Jaquish Vanessa Soto AJ Andrews Tara Asbill	2000 2001 1998 1999 2015 2006	5 5 4 4 4 <b>EARNE</b> 0.66 0.75 0.84 0.93	Carley Hoover Rachele Fico Britni Sneed Britni Sneed Sarah KnifeChief  ED RUN AVERAGE (MIN. 10 Britni Sneed Britni Sneed Ashley Lewis Emily Turner	20' 20' 200 198 199 100 IP) 200 200 200 200	
61 60 HITS 92 91 89 89 85 DOUE	Stephanie Hastings Bianka Bell  Bailey Landry Ashlee Ducote Bailey Landry Kirsten Shortridge Tara Asbill  BLES Leslie Klein Ashlee Ducote	2019 41 2001 2016 SA 18 16 2017 15 2000 12 2015 2010 1998 SA 7 2007 7 1999 2016 5	CRIFICE HITS Stephanie Hastings Aleshia Perry Stephanie Hastings Stephanie Hastings Three with  CRIFICE FLIES Sahvanna Jaquish Vanessa Soto AJ Andrews Tara Asbill Eight, most recently by	2000 2001 1998 1999 2015 2006 2015 1998	5 4 4 4 <b>EARNI</b> 0.66 0.75 0.84 0.93 0.99	Carley Hoover Rachele Fico Britni Sneed Britni Sneed Sarah KnifeChief  ED RUN AVERAGE (MIN. 10 Britni Sneed Britni Sneed Ashley Lewis Emily Turner Ashley Lewis	20' 20' 200 198 199 100 IP) 200 200 200 200 198	
61 60 HITS 92 91 89 89 85 DOUE 22 20	Stephanie Hastings Bianka Bell  Bailey Landry Ashlee Ducote Bailey Landry Kirsten Shortridge Tara Asbill  BLES Leslie Klein Ashlee Ducote Sahvanna Jaquish	2019 2001 2016 2017 2000 2015 2010 1998 8 7 2007 1999 2016 5	CRIFICE HITS Stephanie Hastings Aleshia Perry Stephanie Hastings Stephanie Hastings Three with  CRIFICE FLIES Sahvanna Jaquish Vanessa Soto AJ Andrews Tara Asbill	2000 2001 1998 1999 2015 2006 2015	5 5 4 4 4 0.66 0.75 0.84 0.93 0.99	Carley Hoover Rachele Fico Britni Sneed Britni Sneed Sarah KnifeChief  ED RUN AVERAGE (MIN. 10 Britni Sneed Britni Sneed Ashley Lewis Emily Turner Ashley Lewis NENT BATTING AVG. (MIN.	20' 20' 200 198 198 00 IP) 200 200 200 200 198	
61 60 HITS 92 91 89 89 85 <b>DOUE</b> 22 20 19	Stephanie Hastings Bianka Bell  Bailey Landry Ashlee Ducote Bailey Landry Kirsten Shortridge Tara Asbill  BLES Leslie Klein Ashlee Ducote Sahvanna Jaquish Leslie Klein	2019 2001 2016 2017 2000 2015 2010 1998 8 7 2007 1999 2016 5 5 5	CRIFICE HITS Stephanie Hastings Aleshia Perry Stephanie Hastings Stephanie Hastings Three with  CRIFICE FLIES Sahvanna Jaquish Vanessa Soto AJ Andrews Tara Asbill Eight, most recently by	2000 2001 1998 1999 2015 2006 2015 1998	5 5 4 4 4 0.66 0.75 0.84 0.93 0.99	Carley Hoover Rachele Fico Britni Sneed Britni Sneed Sarah KnifeChief  ED RUN AVERAGE (MIN. 10 Britni Sneed Britni Sneed Britni Sneed Ashley Lewis Emily Turner Ashley Lewis NENT BATTING AVG. (MIN. Britni Sneed	20° 20° 20° 198 199 200 200 200 200 200 199 100 IP)	
61 60 <b>HITS</b> 92 91 89 89 85 <b>DOUE</b> 22 20 19	Stephanie Hastings Bianka Bell  Bailey Landry Ashlee Ducote Bailey Landry Kirsten Shortridge Tara Asbill  BLES Leslie Klein Ashlee Ducote Sahvanna Jaquish Leslie Klein Tara Asbill	2019 2001 2016 2016 2004 1998 41 2004 2016 2004 1998 41 2016 2004 2016 2004 2016 2004 2016 2004 2016 2004 2016 2004 2016 2004 2016 2004 2016 2004 2016 2016 2016 2016 2016 2016 2016 2016	CRIFICE HITS  Stephanie Hastings Aleshia Perry Stephanie Hastings Stephanie Hastings Three with  CRIFICE FLIES Sahvanna Jaquish Vanessa Soto AJ Andrews Tara Asbill Eight, most recently by Amanda Doyle	2000 2001 1998 1999 2015 2006 2015 1998	5 5 4 4 4 0.66 0.75 0.84 0.93 0.99 <b>OPPOI</b>	Carley Hoover Rachele Fico Britni Sneed Britni Sneed Sarah KnifeChief  ED RUN AVERAGE (MIN. 10 Britni Sneed Britni Sneed Britni Sneed Ashley Lewis Emily Turner Ashley Lewis NENT BATTING AVG. (MIN. Britni Sneed Britni Sneed	20° 20° 198 199 200 200 200 200 200 200 198 100 IP)	
61 60 HITS 92 91 89 89 85 DOUE 22 20 19	Stephanie Hastings Bianka Bell  Bailey Landry Ashlee Ducote Bailey Landry Kirsten Shortridge Tara Asbill  BLES Leslie Klein Ashlee Ducote Sahvanna Jaquish Leslie Klein	2019 2001 2016 2016 2004 1998 2015 2015 5 2016 5 2014 1998 2016 5 2015 5 2015 5 2016 5 2016 5 2016 5 2015 5 2015 5 2016 5 2016 5 2016 5 2015 5 2015 5 2015 5 2016 5 2015 5 2015 5 2015 5 2015 5 2015 5 2015 5 2015 5 2015 5 2015 5 2015 5 2015 5 2015 5 2015 5 2015 201	CRIFICE HITS Stephanie Hastings Aleshia Perry Stephanie Hastings Stephanie Hastings Three with  CRIFICE FLIES Sahvanna Jaquish Vanessa Soto AJ Andrews Tara Asbill Eight, most recently by Amanda Doyle	2000 2001 1998 1999 2015 2006 2015 1998	5 5 4 4 4 0.66 0.75 0.84 0.93 0.99 <b>OPPOI</b> .119 .143 .143	Carley Hoover Rachele Fico Britni Sneed Britni Sneed Sarah KnifeChief  ED RUN AVERAGE (MIN. 10 Britni Sneed Britni Sneed Ashley Lewis Emily Turner Ashley Lewis NENT BATTING AVG. (MIN. Britni Sneed Britni Sneed Ashley Lewis	20° 20° 198 199 200 200 200 200 200 200 200 200 200 2	
61 60 <b>HITS</b> 92 91 89 85 <b>DOUE</b> 22 20 19 19	Stephanie Hastings Bianka Bell  Bailey Landry Ashlee Ducote Bailey Landry Kirsten Shortridge Tara Asbill  BLES Leslie Klein Ashlee Ducote Sahvanna Jaquish Leslie Klein Tara Asbill Bianka Bell	2019 41 2001 2016 2017 2000 2015 2010 1998 8 7 2007 1999 2016 2004 1998 2015 55	CRIFICE HITS Stephanie Hastings Aleshia Perry Stephanie Hastings Stephanie Hastings Three with  CRIFICE FLIES Sahvanna Jaquish Vanessa Soto AJ Andrews Tara Asbill Eight, most recently by Amanda Doyle  RIKEOUTS Julie Wiese	2000 2001 1998 1999 2015 2006 2015 1998 2019	5 5 4 4 4 0.66 0.75 0.84 0.93 0.99 <b>OPPOI</b> .119 .143 .143 .152	Carley Hoover Rachele Fico Britni Sneed Britni Sneed Sarah KnifeChief  ED RUN AVERAGE (MIN. 10 Britni Sneed Britni Sneed Britni Sneed Ashley Lewis Emily Turner Ashley Lewis NENT BATTING AVG. (MIN. Britni Sneed Britni Sneed	200 200 199 199 200 200 200 200 200 200 200 200 200 2	
61 60 <b>HITS</b> 92 991 889 885 <b>DOUE</b> 22 20 19 19	Stephanie Hastings Bianka Bell  Bailey Landry Ashlee Ducote Bailey Landry Kirsten Shortridge Tara Asbill  BLES Leslie Klein Ashlee Ducote Sahvanna Jaquish Leslie Klein Tara Asbill Bianka Bell	2019 41 2001 2016 18 18 16 2017 12 2000 12 2015 11 2010 1998 8 7 7 6 2007 1999 2016 2004 1998 2015 55 50 52	CRIFICE HITS  Stephanie Hastings  Aleshia Perry  Stephanie Hastings  Stephanie Hastings  Three with  CRIFICE FLIES  Sahvanna Jaquish  Vanessa Soto  AJ Andrews  Tara Asbill  Eight, most recently by  Amanda Doyle  RIKEOUTS  Julie Wiese  Tammy Wray	2000 2001 1998 1999 2015 2006 2015 1998 2019	5 5 4 4 4 0.66 0.75 0.84 0.93 0.99 <b>OPPOI</b> .119 .143 .143	Carley Hoover Rachele Fico Britni Sneed Britni Sneed Sarah KnifeChief  ED RUN AVERAGE (MIN. 10 Britni Sneed Britni Sneed Ashley Lewis Emily Turner Ashley Lewis NENT BATTING AVG. (MIN. Britni Sneed Britni Sneed Ashley Lewis	20° 20° 198 199 200 200 200 200 200 200 200 200 200 2	
61 60 HITS 92 991 889 885 DOUE 22 20 19 19 19	Stephanie Hastings Bianka Bell  Bailey Landry Ashlee Ducote Bailey Landry Kirsten Shortridge Tara Asbill  BLES Leslie Klein Ashlee Ducote Sahvanna Jaquish Leslie Klein Tara Asbill Bianka Bell	2019 41 2001 2016 18 16 2017 2000 2015 2010 1998 8 7 2007 1999 2016 2004 1998 2015 55 52 2002 49	CRIFICE HITS  Stephanie Hastings  Aleshia Perry  Stephanie Hastings  Stephanie Hastings  Three with  CRIFICE FLIES  Sahvanna Jaquish  Vanessa Soto  AJ Andrews  Tara Asbill  Eight, most recently by  Amanda Doyle  RIKEOUTS  Julie Wiese  Tammy Wray  Bailey Landry	2000 2001 1998 1999 2015 2006 2015 1998 2019 2001 2011 2011	5 5 4 4 4 0.66 0.75 0.84 0.93 0.99 <b>OPPOI</b> .119 .143 .143 .152	Carley Hoover Rachele Fico Britni Sneed Britni Sneed Sarah KnifeChief  ED RUN AVERAGE (MIN. 10 Britni Sneed Britni Sneed Britni Sneed Ashley Lewis Emily Turner Ashley Lewis NENT BATTING AVG. (MIN. Britni Sneed Britni Sneed Britni Sneed Ashley Lewis Britni Sneed Ashley Lewis Britni Sneed	200 200 199 199 200 200 200 200 200 200 200 200 200 2	
61 60 HITS 92 91 89 89 85 DOUE 22 20 19 19 19	Stephanie Hastings Bianka Bell  Bailey Landry Ashlee Ducote Bailey Landry Kirsten Shortridge Tara Asbill  BLES Leslie Klein Ashlee Ducote Sahvanna Jaquish Leslie Klein Tara Asbill Bianka Bell  LES Trena Peel	2019 41 2001 2016 SA 2017 15 2010 12 2015 2010 1998 8 7 2007 6 2004 1999 2016 5 2004 1998 2015 55 2002 49	CRIFICE HITS  Stephanie Hastings  Aleshia Perry  Stephanie Hastings  Stephanie Hastings  Three with  CRIFICE FLIES  Sahvanna Jaquish  Vanessa Soto  AJ Andrews  Tara Asbill  Eight, most recently by  Amanda Doyle  RIKEOUTS  Julie Wiese  Tammy Wray  Bailey Landry	2000 2001 1998 1999 2015 2006 2015 1998 2019 2001 2011 2011 2016 2013	5 5 4 4 4 0.66 0.75 0.84 0.93 0.99 <b>OPPOI</b> 119 143 .143 .152 .160	Carley Hoover Rachele Fico Britni Sneed Britni Sneed Sarah KnifeChief  ED RUN AVERAGE (MIN. 10 Britni Sneed Britni Sneed Ashley Lewis Emily Turner Ashley Lewis Britni Sneed Britni Sneed Britni Sneed Ashley Lewis	200 200 199 199 200 200 200 200 200 200 200 200 200 2	
61 60 HITS 92 91 89 88 85 DOUE 22 20 19 19 19 19	Stephanie Hastings Bianka Bell  Bailey Landry Ashlee Ducote Bailey Landry Kirsten Shortridge Tara Asbill  BLES Leslie Klein Ashlee Ducote Sahvanna Jaquish Leslie Klein Tara Asbill Bianka Bell  LES Trena Peel Bailey Landry	2019 41 2001 2016 2017 2000 2015 2010 1998 8 7 2007 1999 2016 2004 1998 2015 55 52 2002 2017 49	CRIFICE HITS  Stephanie Hastings  Aleshia Perry  Stephanie Hastings  Stephanie Hastings  Three with  CRIFICE FLIES  Sahvanna Jaquish  Vanessa Soto  AJ Andrews  Tara Asbill  Eight, most recently by  Amanda Doyle  RIKEOUTS  Julie Wiese  Tammy Wray  Bailey Landry  Tammy Wray	2000 2001 1998 1999 2015 2006 2015 1998 2019 2001 2011 2011	5 5 4 4 4 0.66 0.75 0.84 0.93 0.99 <b>OPPOI</b> 1119 143 143 152 160 <b>SHUTO</b>	Carley Hoover Rachele Fico Britni Sneed Britni Sneed Sarah KnifeChief  ED RUN AVERAGE (MIN. 10 Britni Sneed Britni Sneed Ashley Lewis Emily Turner Ashley Lewis Britni Sneed Britni Sneed Ashley Lewis Britni Sneed Britni Sneed Ashley Lewis Britni Sneed Ashley Lewis Britni Sneed Ashley Lewis Britni Sneed Ashley Lewis	200 200 199 199 199 200 200 200 200 199 100 IP) 200 200 200 200 200 200 200 200 200 20	
61 60 HITS 92 91 89 88 85 DOUE 22 20 19 19 19 19 19	Stephanie Hastings Bianka Bell  Bailey Landry Ashlee Ducote Bailey Landry Kirsten Shortridge Tara Asbill  BLES Leslie Klein Ashlee Ducote Sahvanna Jaquish Leslie Klein Tara Asbill Bianka Bell  LES Trena Peel Bailey Landry Jodi Otten	2019 41 2001 2001 2016  2017 2000 2015 2010 1998 8 7 2007 7 6 2004 1998 2016 5 502 2004 1998 2015 552 2002 2017 1998	CRIFICE HITS  Stephanie Hastings  Aleshia Perry  Stephanie Hastings  Stephanie Hastings  Three with  CRIFICE FLIES  Sahvanna Jaquish  Vanessa Soto  AJ Andrews  Tara Asbill  Eight, most recently by  Amanda Doyle  RIKEOUTS  Julie Wiese  Tammy Wray  Bailey Landry  Tammy Wray	2000 2001 1998 1999 2015 2006 2015 1998 2019 2001 2011 2011 2016 2013	5 5 4 4 4 0.66 0.75 0.84 0.93 0.99 <b>OPPOI</b> 119 143 143 152 160 <b>SHUTC</b> 23	Carley Hoover Rachele Fico Britni Sneed Britni Sneed Sarah KnifeChief  ED RUN AVERAGE (MIN. 10 Britni Sneed Britni Sneed Ashley Lewis Emily Turner Ashley Lewis Britni Sneed Britni Sneed Britni Sneed Ashley Lewis	200 200 199 199 199 200 200 200 200 200 200 200 200 200 2	
61 60 HITS 92 91 89 89 85 DOUE 22 20 19 19 19 19 19 19	Stephanie Hastings Bianka Bell  Bailey Landry Ashlee Ducote Bailey Landry Kirsten Shortridge Tara Asbill  BLES Leslie Klein Ashlee Ducote Sahvanna Jaquish Leslie Klein Tara Asbill Bianka Bell  LES Trena Peel Bailey Landry Jodi Otten A.J. Andrews	2019 41 2001 2001 2016  2017 2000 2015 2010 1998 8 7 2007 1999 2016 2004 1998 2015 55 2002 2017 1998 2016 552 2002 2017 1998 2015	CRIFICE HITS  Stephanie Hastings  Aleshia Perry  Stephanie Hastings  Stephanie Hastings  Three with  CRIFICE FLIES  Sahvanna Jaquish  Vanessa Soto  AJ Andrews  Tara Asbill  Eight, most recently by  Amanda Doyle  RIKEOUTS  Julie Wiese  Tammy Wray  Bailey Landry  Tammy Wray	2000 2001 1998 1999 2015 2006 2015 1998 2019 2001 2011 2011 2016 2013	5 5 4 4 4 0.66 0.75 0.84 0.93 0.99 <b>OPPOI</b> 119 143 143 152 160 <b>SHUTC</b> 23	Carley Hoover Rachele Fico Britni Sneed Britni Sneed Sarah KnifeChief  ED RUN AVERAGE (MIN. 10 Britni Sneed Britni Sneed Ashley Lewis Emily Turner Ashley Lewis Britni Sneed Britni Sneed Britni Sneed Ashley Lewis	200 200 199 199 199 200 200 200 200 200 200 200 200 200 2	
61 60 HITS 92 91 89 89 85 DOUI 22 20 19 19 19 19 14 9 9 8 8	Stephanie Hastings Bianka Bell  Bailey Landry Ashlee Ducote Bailey Landry Kirsten Shortridge Tara Asbill  BLES Leslie Klein Ashlee Ducote Sahvanna Jaquish Leslie Klein Tara Asbill Bianka Bell  LES Trena Peel Bailey Landry Jodi Otten A.J. Andrews Ashlee Ducote	2019 41 2001 2001 2016  2017 2000 2015 2010 1998 8 7 2007 1999 2016 2004 1998 2015 55 2002 2017 1998 2016 552 2002 2017 1998 2015 2000	CRIFICE HITS  Stephanie Hastings  Aleshia Perry  Stephanie Hastings  Stephanie Hastings  Three with  CRIFICE FLIES  Sahvanna Jaquish  Vanessa Soto  AJ Andrews  Tara Asbill  Eight, most recently by  Amanda Doyle  RIKEOUTS  Julie Wiese  Tammy Wray  Bailey Landry  Tammy Wray	2000 2001 1998 1999 2015 2006 2015 1998 2019 2001 2011 2011 2016 2013	5 5 4 4 4 4 EARNE 0.66 0.75 0.84 0.93 0.99 OPPOI .119 .143 .143 .152 .160 SHUTC 23 16 16	Carley Hoover Rachele Fico Britni Sneed Britni Sneed Sarah KnifeChief  ED RUN AVERAGE (MIN. 10 Britni Sneed Britni Sneed Ashley Lewis Emily Turner Ashley Lewis Britni Sneed Britni Sneed Ashley Lewis Britni Sneed Emily Turner Britni Sneed	200 200 199 199 199 200 200 200 200 200 200 200 200 200 2	
61 60 HITS 92 91 89 89 85 DOUE 22 20 19 19 19 19 19 19	Stephanie Hastings Bianka Bell  Bailey Landry Ashlee Ducote Bailey Landry Kirsten Shortridge Tara Asbill  BLES Leslie Klein Ashlee Ducote Sahvanna Jaquish Leslie Klein Tara Asbill Bianka Bell  LES Trena Peel Bailey Landry Jodi Otten A.J. Andrews	2019 41 2001 2001 2016  2017 2000 2015 2010 1998 8 7 2007 1999 2016 2004 1998 2015 55 2002 2017 1998 2016 552 2002 2017 1998 2015	CRIFICE HITS  Stephanie Hastings  Aleshia Perry  Stephanie Hastings  Stephanie Hastings  Three with  CRIFICE FLIES  Sahvanna Jaquish  Vanessa Soto  AJ Andrews  Tara Asbill  Eight, most recently by  Amanda Doyle  RIKEOUTS  Julie Wiese  Tammy Wray  Bailey Landry  Tammy Wray	2000 2001 1998 1999 2015 2006 2015 1998 2019 2001 2011 2011 2016 2013	5 5 4 4 4 0.66 0.75 0.84 0.93 0.99 <b>OPPOI</b> 119 143 143 152 160 <b>SHUTC</b> 23	Carley Hoover Rachele Fico Britni Sneed Britni Sneed Sarah KnifeChief  ED RUN AVERAGE (MIN. 10 Britni Sneed Britni Sneed Ashley Lewis Emily Turner Ashley Lewis Britni Sneed Britni Sneed Britni Sneed Ashley Lewis	200 200 199 199 199 200 200 200 200 200 200 200 200 200 2	

# **Individual Season Records**

Allie Walljasper

STRIK	CEOUTS	MO	ST WALKS ALLOWED		MOST	HOME RUNS ALLOWED	
478	Britni Sneed	2002 153	Baylee Corbello	2014	20	Baylee Corbello	2014
410	Britni Sneed	2001 98	Rachele Fico	2013	18	Emily Turner	200
362	Kristin Schmidt	2004 83	Rachele Fico	2012	17	Kristin Schmidt	200
345	Kristin Schmidt	2003 82	Dani Hofer	2008	16	Dani Hofer	2008
278	Britni Sneed	2000 83	Carley Hoover	2016	16	Rachele Fico	201
_, 0	2 6664	2000	cac, 1.100101	20.0	16	Cody Trahan	2008
STRIKEOUTS PER 7 INNINGS		WA	WALKS ALLOWED PER 7 INNINGS (MIN. 100		16	Kristin Schmidt	2004
11.91	Britni Sneed	2002 <b>IP</b> )	INO ALLOWED I EN 7 INVINI	00 (14114) 00	10	Kilstin Geniniat	200-
10.41	Britni Sneed	2001 0.51	Brandi Landry	1997		<b>D</b> 1110	
10.02	Dani Hofer	2008 0.58		1998		.DING	
9.52	Ali Kilponen	2020 1.01	Kristin Schmidt	2004	PUTO		
9.45	Dani Hofer	2007 1.05		2002	552	Jennie Reeves	2002
0.40	Danifiolei	1.06		2002	514	Shaunte' Fremin	199
EEWE	ST RUNS ALLOWED (MIN. 10		Kilstin Geriniat	2002	492	Killian Roessner	200
31	Rachele Fico	-	/EST DOUBLES ALLOWED (N	IIN 100 ID)	461	Killian Roessner	200
32	Kristin Schmidt	2002 5	Allie Walljasper	2015	448	Killian Roessner	2008
32 32	Britni Sneed	2002 8	Cody Trahan	2010			
32 33		2010 9	Maribeth Gorsuch	2010	ASSIS	TS	
33 37	Cody Trahan	1999 9		2019	156	Tara Asbill	1998
3/	Ashley Lewis	1999 9	Ashley Lewis Ashley Lewis	2000	152	Tara Asbill	1997
	EST EARNED DUNG ALLOWER		Shelbi Sunseri		138	Shemiah Sanchez	201
	ST EARNED RUNS ALLOWE			2019	137	Amanda Sanchez	2019
I <b>P)</b>	A ablas I assis	2000 12	Rachele Fico	2011	137	Tara Asbill	1999
21	Ashley Lewis	2000 13	Ali Kilponen	2021	133	Ashlee Ducote	1997
23	Kristin Schmidt	2002					
24	Ashley Lewis		ST DOUBLES ALLOWED	2000	ERRO	RS	
24	Sarah KnifeChief	1997 29	Kristin Schmidt	2003	29	Andrea Smith	2006
24	Ashley Lewis	1999 28	Brandi Landry	1998	26	Lauren Delahoussaye	2004
		26	Carley Hoover	2016	24	Hailey Smith	2003
	RUNS ALLOWED	25	Sarah KnifeChief	1997	21	Bianka Bell	2016
105	Baylee Corbello	2014 24	Britni Sneed	1999	20	Constance Quinn	2016
95	Ashley Czechner	2014				oonotaneo quim	20.0
93	Rachele Fico		/EST TRIPLES ALLOWED (MI	-	FIFLD	ING PERCENTAGE (MIN. 75	CHANCES)
84	Kristin Schmidt	2003 0	Shelbi Sunseri	2021	1.000	Morgan Cummins	2020
83	Carley Hoover	2016 0	Shelbi Sunseri	2019	1.000	Emily Griggs	201
		0	Carley Hoover	2018	1.000	Jacee Blades	201
	FEARNED RUNS ALLOWED	0	Carley Hoover	2017	1.000	Leslie Klein	2006
90	Baylee Corbello	2014 0	Baylee Corbello	2014	1.000		200
75	Ashley Czechner	2014 0	Ashley Czechner	2014	1.000	Jennie Reeves	200
75	Rachele Fico	2013 0	Cody Trahan	2010	1.000	Shaunte' Fremin	1999
64	Emily Turner	2005 0	Dani Hofer	2007	1.000	Kelly Mashburn	1998
63	Carley Hoover	2016 0	Emily Turner	2007	1.000	Keny Mashbarri	1550
		0	Ashley Lewis	2001			
FEWE	ST HITS ALLOWED (MIN. 100	IP)					
73	Brittany Mack	2009 <b>MO</b> S	ST TRIPLES ALLOWED				
79	Maribeth Gorsuch	2019 7	Brandi Landry	1998			
82	Sydney Smith	2017 5	Rachele Fico	2013			
84	Ashley Lewis	2000 4	Rachele Fico	2012			
94	Ashley Lewis	2001 4	Cody Trahan	2008			
		4	Emily Turner	2006			
MOST	HITS ALLOWED	4	Megan Jolly	2005			
245	Kristin Schmidt	2004 4	Kristin Schmidt	2003			
203	Kristin Schmidt	2003 4	Sarah KnifeChief	1997			
166	Rachele Fico	2013					
164	Ashley Czechner		EST HR ALLOWED (MIN. 10	) IP)			
162	Emily Turner	2006 0	Sarah KnifeChief	1997			
	<b>y</b>	1	Ashley Lewis	1999			
FEWF	ST WALKS ALLOWED (MIN. 1		Ashley Lewis	2000			
10	Ashley Lewis	2000 3	Ashley Lewis	2001			
15	Brandi Landry	1998		2001			
24	Kristin Schmidt	2002					
26	Cody Trahan	2010					
	COUNTINUIU						
20 27	Allie Walliasper	2016					



**Sydney Peterson** Infielder 5-5 · Fr.-HS · R/R Stockton, Calif.



**Ali Kiloponen** Pitcher 6-0 · R-Jr.-3Y · R/R Highlands Ranch, Colo



**Taylor Tidwell** Infielder 5-11 · R-Jr.-3Y · R/R Gonzales, La.



McKenzie Redoutey Outfielder 5-6 · Fr.-HS · L/L Franklin, N.C.



**Savannah Stewart** Outfielder 5-8 · R-Jr.-3Y · L/R Marietta, Ga.



**Madilyn Giglio** Outfielder 5-3 · Fr.-HS · L/R Metairie, La.



**Emilee Casanova**Pitcher
6-2 · R-Fr.-HS · R/R
Amite, La.



**Shelby Wickersham** Pitcher 5-10 · R-Jr.-3Y · R/R Metairie, La.



Danieca Coffey Infielder 5-6 · So.-1Y · L/R Richwood, Texas



**Taylor Pleasants** Infielder 6-0 · R-So.-2Y · L/R Houston, Texas.



**Kennedi Houshmandzadeh** Infielder 5-4 · So.-1Y · R/R Cerritos, Calif.



**Jordyn Perkins** Utility 5-3 · So.-2Y · R/R Metairie, La.



**Taylor Edwards**Pitcher
5-8 · R-So.-2Y · R/R
Marrero, La.



**Baylea Brandon** Utility 5-6 · Fr.-HS · L/L Leander, Texas



**Hayden Brown** Catcher 5-10 · So.-1Y · R/R Colleyville, Texas



**Georgia Clark** Infielder 5-9 · R-Jr.-3Y · R/R Houston, Texas



Morgan Cummins Catcher 5-8 · R-Jr.-3Y · R/R Sarasota, Fla.



**Shelbi Sunseri** Pitcher/Utility 5-10 · Sr.-5Y · R/R Santa Fe, Texas



**Raelin Chaffin** Pitcher 5-10 · Fr.-HS · R/R Bossier City, La.



Morgan Smith Pitcher 5-10 · So.-1Y · R/R Phoenix, Ariz.



**KK Madrey** Utility 5-7 · Fr.-HS · L/R Newnan, Ga.



**Ali Newland** Outfielder/Catcher 5-4 · So.-1L · L/R Bremen, Ga.



Cait Calland Catcher 5-3 · R-So.-2Y · L/R Katy, Texas



Raeleen Gutierrez Infielder 5-10 · R-So.-2Y · L/L Upland, Calif.



Karrington Houshmandzadeh Outfielder 5-9 · R-Jr.-3Y · L/R Cerritos, Calif.



**Ciara Briggs** Outfielder 5-5 · R-So.-2Y · L/R Yorba Linda, Calif.



Presleigh Pilon Infielder 5-8· R-Fr.-HS· L/R Murrieta, Calif.



Beth Torina Head Coach 11th Season



**Howard Dobson** Assistant Coach 11th Season



**Lindsay Leftwich** Assistant Coach 11th Season