#LSU

@LSUsoftball

@BethTorina

SEC CHAMPIONS 1999 • 2000 • 2001 • 2002 • 2004 **SEC TOURNAMENT CHAMPIONS** 1999 • 2001 • 2002 • 2004 • 2007 WCWS APPEARANCES 2001 • 2004 • 2012 2015 • 2016 • 2017

2022 SCHEDULE/RESULTS Date Opponent TV/StreamTime (CT)/Result

	Opponent	TV/Stream	[ime (CT)/Resu
	RUARY (12-5)		
11	South Alabama!	SECN+	W, 3-0
11	Illinois!	SECN+	W, 4-2
12	South Alabama!	SECN+	W, 8-1
12	Central Arkansas!	SECN+	L, 2-3
13	Illinois!	SECN+	L, 2-5
13	Central Arkansas!	SECN+	W, 2-1
18	vs. Oklahoma State\$	ESPNU	W, 10-2
18	vs. Washington\$	ESPN+	L, 4-9
19	vs. Notre Dame\$	SECN	L, 6-8
19	vs. Michigan\$	ESPN+	L, 1-6 W, 2-0
20	vs. Texas Tech\$	SECN	W, 2-0
25	Stephen F. Austin%	SECN+	W, 10-4
25	Drake%	SECN+	W, 12-4
26	Purdue%	SECN+	W, 8-0
26	Drake%	SECN+	W, 3-2
27	Purdue%	SECN+	W, 17-0
27	Stephen F. Austin%	SECN+	W, 5-0
	RCH (10-7)	FORM	
3	at ULL	ESPN+	W, 4-0
4	Troy^	SECN+	L, 4-5
4	Troy^	SECN+	W, 10-2
5	ULL^	SECN+	W, 5-2
6	LA Tech^	SECN	W, 8-0
6	Central Connecticut St.@		W, 5-0
11	Alabama*	SECN+	W, 13-6
12	Alabama*	SECN	W, 5-1
13	Alabama*	SECN+	L, 1-2
15	Southeastern La.	SECN+	W, 11-2
18	at Texas	LHN	L, 0-3
19	at Texas	LHN	L, 0-4
19	at Texas	LHN	L, 10-11
23	Nicholls St.	SECN+	W, 12-0
26	at Arkansas*	ESPN2	L, 7-8
27	at Arkansas*	ESPN	W, 7-4
28	at Arkansas*	SECN	L, 3-7
АРК 1	IL (0-0)	CEON .	6
	Kentucky*	SECN+	6 p.m.
2 3	Kentucky*	ESPNU	5 p.m.
э 8	Kentucky* at Texas A&M*	SECN+ SECN+	Noon
9	at Texas A&M*	SECN+	6 p.m.
9 10			2 p.m.
14	at Texas A&M* South Carolina*	SECN+	Noon
15	South arolina*	SECN+ SECN+	6 p.m.
16	South Carolina*	SECN	6 p.m. 11 a.m.
19	at McNeese St.	SECN	6:30 p.m.
22	at Georgia*	SECN+	5 p.m.
23	at Georgia*	ESPNU	1 p.m.
24	at Georgia*	ESPNU	11 a.m.
26	McNeese St.	SECN+	6 p.m.
29	Florida*	SECN+	6 p.m.
30	Florida*	ESPN2	11 a.m.
	(0-0)	LOI ILL	
1	Florida*	ESPN2	11 a.m.
6	at Mississippi St.*	SECN+	6 p.m.
7	at Mississippi St.*	SECN+	2 p.m.
8	at Mississippi St.*	SECN+	Noon
10-14		SECN	IBA
	4 SEC Tournament	SECN	TBA TBA
20-2	4 SEC Tournament 2NCAA Regionals	SECN	TBA
20-2 26-2	4 SEC Tournament 22NCAA Regionals 29NCAA Super Regional	SECN	
20-2 26-2 JUN	4 SEC Tournament 2NCAA Regionals		TBA

Ľ

All times are central and subject to change. Home games are bolded and played at Tiger Park. ! - Tiger Classic [Baton Rouge, La.]; \$ - St. Pete/Clearwater Invitational [Clearwater, Fla.]; % -Purple & Gold Challenge [Baton Rouge, La.]; ^ - LSU Invitational [Baton Rouge, La.]; * - SEC Contest; SECN - SEC Network; SECN+ - SEC Network+; LHN - Longhorn Network



NO. 20/21 LSU (22-12, 3-3 SEC) VS. NO. 8/12 KENTUCKY (22-8, 3-3 SEC)

BREAKDOWN		
DREARDOWN		
	LS	U.
	2022 Record Head Coach LSU Record Overall Record/Yeaı	22-12, 3-3 SEC Beth Torina 438-192 (11th Season) 567-303 (15th Season)
Kentucky	۲Ł.	Game Information Watch: SECN+ (Fri., Sun); ESPN (Sat.)
2022 Record Head Coach UK Record/Years LSU leads the all-time s	22-8, 3-3 SEC Rachel Lawson 517-305 (15th Season) series 44-16	PxP: Lyn Rollins (Fri., Sun.); Courtney Lyle (Sat.) Analyst: Yvette Girouard (Fri., Sun); Danielle Lawrie (Sat.) Listen: Patrick Wright - 107.3 FM Park: Tiger Park Location: Baton Rouge, La.
AST FACTS		
Tigers are No. 20 in Division I Softball PU USA Softball Poll. The Tigers are 44-1 Kentucky and are 4 LSU has four Top 10 season against the State (Feb. 18), two 2 Alabama (March 1 then No. 8/10 Arkar have a total of six t UL-Lafayette, Marc overall against nati 2022. The Tigers currentl ranking and has the strength of schedu The Tigers are 20-6 scoring three or mor mark when scoring 18-1 when holding In SEC play only, LS a .549 slugging per	dating back to 2014. The the USA Today/ NFCA oll and No. 21 in the ESPN/ 6 all-time against -1 in the last five games. D victories in the 2022 n-ranked No. 7 Oklahoma wins over former No. 12), and on victory over isas (March 27). They now op 25 wins (then No. 21 h 3, March 5) and are 6-5 onally ranked teams in y have a No. 18 RPI e 10th ranked toughest le in Division I softball. 5 this season when ore runs, including a 12-3 6 or more runs. They are its opponent to 0-2 runs. U is hitting .296 and has rcentage, both ranking The Tigers .386 on-base	 Ali Kilponen (11-4) leads the pitching staff with 91.2 innings pitched. She has a 2.06 ERA with 82 strikeouts, and threw her first career no-hitter this season vs. Nicholls (March 23), matching a season-high 11 strikeouts in the win. Freshman pitcher Raelin Chaffin was named SEC Freshman of the week after being one batter shy of a perfect game vs. then-No. 2 Alabama. Head coach Beth Torina is in her 11th season at the helm of LSU softball and has coached the Tigers to four Women's College World Series appearances, including three-straight, one of two teams (UCLA) in the nation to accomplish that feat from 2015-17. Under Torina, the Tigers are averaging 42 wins per season. Torina currently has a total of 428 wins at LSU and 557 total wins as a NCAA D1 head coach. She earned her 500th career victory February 21, 2020 with a no-hitter against Sam Houston State, thrown by Shelby Wickersham. Torina picked up win No. 400 at LSU on March 30, 2021 against ULM.
 Ciara Briggs leads average. Briggs has 35 runs (No. 2 in SE run. Danieca Coffey hits 	LSU with a .417 batting s 45 hits (No. 3 in SEC), EC), 17 RBIs and two home s .411 in the batter's box d has 14 RBIs on the	 Ali Kilponen and Taylor Pleasants earned a spot on the Preseason All-SEC Team. Pleasants was also named to the Top 50 USA Softball Watch List and was named to the USA Softball National Team in early January. The Tigers were picked to finish sixth in the Southeastern Conference by the coaches.
season. Her 46 hits No. 5 in the NCAA. Georgia Clark leads in the country with the team with 11 ho	rank No. 2 in the SEC and the SEC and ranks No. 3 44 RBIs. She also leads me runs and is batting	 The Tigers are behind preseason favorite Alabama followed by Florida, Arkansas, Tennesee and Missouri to round out the top five. Eight states are represented on the
as she is now batti .412 in conference Shelbi Sunseri has season and is hittir	ntinues to trend upward ng .305 this season and	 roster this season: Louisiana (7), Texas (7), California (6), Georgia (3), Arizona (1), Colorado (1), Florida (1) and North Carolina (1). In Tiger Park, LSU has won 30 games in four of the last seven seasons. In 2018, the Tigers put together 35 victories in Tiger Park, which

was the second-most home wins in a season

in program history.

season and is hitting .260 behind 20 hits and 24 RBIs. Sunseri is ranked No. 3 all-time with 42 career home runs. She is also 5-4 in the circle with a 2.38 ERA and 44 strikeouts.

SOFTBALL STAFF

Head Coach	Beth Torina
Alma Mater, Year	Florida, 2000
Record at LSU (Seasons)	416-180 (10)
Career Record (Seasons)	545-291 (14)
Year at LSU	11th Season
Year in Career	15th Season
Assistant Coach	Howard Dobson
Alma Mater, Year	McNeese State, 1997
Year at LSU	11th Season
Assistant Coach	Lindsay Leftwich
Alma Mater, Year	Northwesten State, 2005
Year at LSU	11th Season
Video Coordinator	Matt Karin
Alma Mater, Year	Alabama, 2016
Year at LSU	6th Season
Volunteer Coach	Sandra Simmons
Alma Mater, Year	LSU, 2016
Year at LSU	4th Season
Assistant Coach	Amanda Doyle
Alma Mater, Year	LSU, 2020
Year at LSU	1st Season
Director of Operations	Quinlan Duhon
Alma Mater, Year	LSU, 2008
Year at LSU	13th Season

TEAM INFORMATION

2021 Overall Record	35-22
2021 SEC Record (Finish)	13-11 (T5th)
2021 SEC Tournament Finish	Second Round
2021 Postseason	Super Regionals
2021 Final Ranking (NFCA/USA Softball)	15/T-15
Starters Returning/Lost	7/2
Pitchers Returning/Lost	5/2
Newcomers	6

PROGRAM HISTORY

All-Time Record	1226-442-1 (.735)
All-Time SEC Record	440-210-1 (.677)
SEC Western Division Titles	9
Seasons	1997-2002, 2004, 2007, 2013
SEC Regular Season Titles	5
Seasons	1999, 2000, 2001, 2002, 2004
All-Time SEC Tournament Record	45-24 (.652)
SEC Tournament Titles	5
Seasons	1999, 2001, 2002, 2004, 2007
NCAA Tournament Record	80-52 (.606)
NCAA Tournament Appearances	22
Seasons	1998-2004, 2006-2019, 2021
Women's College World Series Appea	rances 6
Seasons	2001, 2004, 2012, 2015, 2016, 2017

UNIVERSITY

Location	Baton Rouge, La.	
Founded	1860	
Enrollment	35,914	
Nickname	Tigers or Fighting Tigers	
Colors	Purple (PMS 268) & Gold (PMS 123)	
Mascot	Mike (Bengal tiger)	
Conference	Southeastern	
President	William F. Tate IV	
NCAA Faculty Representative	Dr. Lori Martin	

ATHLETICS DEPARTMENT

Director of Athletics	Scott Woodward
Executive Deputy AD/Executive Director of Externa	al Relations Verge Ausberry
Executive Deputy AD/COO	Stephanie Rempe
Deputy AD for Leadership & Strategy	Lori Williams
Sr, Assoc. AD/Athletics Facility Management	Dan Gaston
Sr. Assoc. AD/Health and Wellness	Shelly Mullenix
Sr. Assoc. AD/Student Services & SWA	Miriam Segar
Chief of Staff	Andrea Tepe
Associate AD/Communications	Michael Bonnette
Associate AD/Ticket Sales & Operations	Brian Broussard
Associate AD/Diversity, Equity and Inclusion	Ashleigh Clare-Kearney-Thigpen
Assoc. AD/Administration	John Daniel
Associate AD/Compliance	Matt Jakoubek
Associate AD/Chief Financial Officer	Matthew LaBorde
Associate AD/Business and Finance	Neal Lamonica
Associate AD/Human Resources	Wendy Nall
Assistant AD/Marketing	Dave Haskins
Assistant AD/Compliance	Blair Napolitano
Assistant AD/Athletics Equipment	Greg Stringfellow
Associate AD/Ticket Sales & Operations	Brian Broussard

COMMUNICATIONS

Associate AD/Communications	Michael Bonnette
Sr. Assoc. Comm. Director	Bill Franques
Sr. Assoc. Comm. Director	Kent Lowe
Assoc. Director of Creative & Digital Content	Brandon Berrio
Asst. Comm. Director	Aaron Hyder
Asst. Comm. Director	Keonte' Herrera
Asst. Comm. Director	Grant Kauvar
Digital Media Writer	Cody Worsham
Herrera's Email Address	kkh@lsu.edu
Herrera's Office Phone	(225) 578-8204
Herrera's Cell Phone	(254) 338-7609
Administrative Specialist	Pam LeBlanc

CREATIVE CONTENT

Executive Director of Creative Content	Emily Dixon
Director of Post-Production	Matt Tornquist
Video Production Specialist	Garrison Floyd

CREATIVE SERVICES

Jason Feirman
Lindsey Thompson
Stephanie Lyles
Madison Leavelle
Chris Parent
Gus Stark

LSU SPORTS PRODUCTIONS

Director of Media Productions	David Landry
Director of SEC Network TV Operations	John Schiebe
Director of Video Boards/Live Events	Lee Scioneaux
Director of Broadcasting	Chris Blair
Director of Digital Media	Todd Politz
Softball Radio Play-by-Play	Patrick Wright
Network Phone Number	(225) 578-1882
Website	LSUsports.net

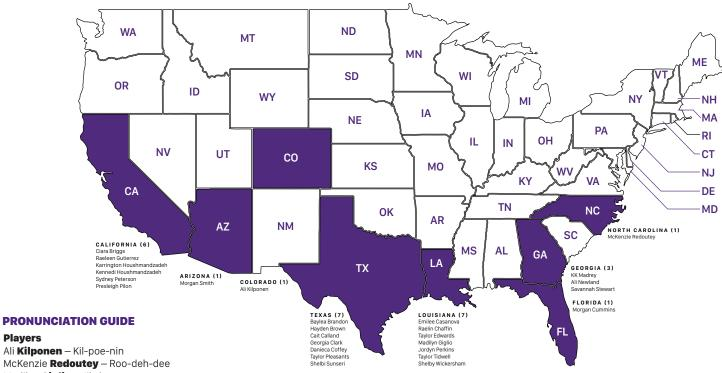
LSU Athletics Communications Mailing Address Fifth Floor, Athletics Administration Building

Baton Rouge, LA 70803

2022 Roster

NUM	IERICAL					
NO.	NAME	POS.	Н-Т	B-T	CLEXPLETTERS	HOMETOWN (PREVIOUS SCHOOL)
1	Sydney Peterson	INF	5-5	R-R	FrHS	Stockton, Calif. (Franklin HS)
2	Ali Kilponen	Р	6-0	R-R	R-Jr3L	Highlands Ranch, Colo. (Valor Christian HS)
3	Taylor Tidwell	INF	5-11	R-R	R-Jr3L	Gonzales, La. (St. Amant HS)
4	McKenzie Redoutey	OF	5-6	L-L	Fr-HS	Franklin, N.C. (Franklin HS)
8	Savannah Stewart	OF	5-8	L-R	R-Jr3L	Marietta, Ga. (Hillgrove HS)
9	Madilyn Giglio	OF	5-3	L-R	FrHS	Metairie, La (Mount Carmel Academy)
10	Emilee Casanova	Р	6-2	R-R	R-FrRS	Amite, La. (Oak Forest Academy)
11	Shelby Wickersham	Р	5-10	R-R	R-Jr3L	Metairie, La. (Mount Carmel Academy)
13	Danieca Coffey	INF	5-6	L-R	So1L	Richwood, Texas (Angelton HS)
17	Taylor Pleasants	INF	6-0	L-R	R-So2L	Houston, Texas (J. Frank Dobie HS)
18	Kennedi Houshmandzadeh	INF	5-4	R-R	So1L	Cerritos, Calif. (Los Alamitos HS)
20	Jordyn Perkins	UTL	5-3	R-R	R-Jr3L	Metairie, La. (Mount Carmel Academy)
21	Taylor Edwards	Р	5-8	R-R	R-So2L	Marrero, La. (De La Salle HS)
23	Baylea Brandon	UTL	5-6	L-L	FrHS	<u>Leander, Texas (Leander HS)</u>
24	Hayden Brown	С	5-10	R-R	So1L	Colleyville, Texas (Keller HS)
25	Georgia Clark	INF	5-9	R-R	R-Jr3L	Houston, Texas (Stratford HS)
26	Morgan Cummins	С	5-8	R-R	R-Jr3L	Sarasota, Fla. (Lakewood Ranch HS)
27	Shelbi Sunseri	P/UTL	5-10	R-R	Sr3L	Santa Fe, Texas (Santa Fe HS)
34	Raelin Chaffin	Р	5-6	R-R	FrHS	<u>Bossier City, La. (Airline HS)</u>
37	Morgan Smith	Р	5-10	R-R	So1L	Phoenix, Ariz. (Pinnacle HS)
42	KK Madrey	UTL	5-7	L-R	FrHS	<u>Newnan, Ga. (Newnan HS)</u>
44	Ali Newland	OF/C	5-4	L-R	So1L	<u>Bremen, Ga. (Bremen HS)</u>
47	Cait Calland	С	5-3	L-R	R-So2L	<u>Katy, Texas (Katy HS)</u>
55	Raeleen Gutierrez	UTL	5-10	L-L	R-So2L	Upland, Calif. (St. Lucy's Priory HS)
84	Karrington Houshmandzadeh	OF	5-9	L-R	R-Jr3L	Cerritos, Calif. (Los Alamitas HS)
88	Ciara Briggs	OF	5-5	L-R	R-So2L	Yorba Linda, Calif. (Orange Lutheran HS)
99	Presleigh Pilon	INF	5-8	L-R	R-FrRS	Murrieta, Calif. (Murrieta Mesa HS)





McKenzie Redoutey - Roo-deh-dee Madilyn **Giglio** – Jih-leo Shelby Wickersham - Wik-err-sham Danieca Coffey – Dan-eh-kuh Kennedi Houshmandzadeh – who-sh-man-zah-duh Shelbi Sunseri – Sun-ser-ree Raelin **Chaffin** – Chay-fin Kaylen **Madrey** – Maa-dree Cait **Calland** – Cah-land Raeleen **Gutierrez** – Goo-tee-eh-rez Karrington Houshmandzadeh - who-sh-man-zah-duh Presleigh **Pilon** – Pie-lawn **Coaching Staff**

Beth Torina - tohr-REE-na

Players

The Torina File

YEARS

2008-11

2003-07

2000-02

1997-2000

2012-Present



	Career Record: Record at LSU:	567-303 438-192	Year 2019	Record 43-19
	Record at FIU:	129-111	2020	21-3
			2021	35-22
	Head Coach – LSU		2022	22-12
	Year	Record	Head Coac	h — FIU
	2012	40-25	Year	Record
	2013	42-16	2011	31-27
	2014	38-24	2010	38-21
	2015	52-14	2009	31-29
	2016	52-18	2008	29-34
	2017	48-22		
	2018	45-17		
SCHOOL				NOTES
LSU Head Coach		Nine NCAA Regior	als, 2012, 2015, 2016, 20	17 Women's College World Series
Florida International U	Jniversity Head Coach			2010 NCAA Regionals
University of Houston	Assistant Coach		Two NCAA Regionals, 2	2007 Conference USA Champions
Stetson University As	sistant Coach		2001 Atlantic	c Sun Regular Season Champions

2001 Atlantic Sun Regular Season Champions

1998 SEC Championship Team

TORINA VS. OPPONENTS

University of Florida pitcher

Opponent	LSU	FIU	Totals	Jackson S
Alabama	11-14	0-2	11-16	James Ma
Alcorn State	1-0	0-0	1-0	Kansas
Arizona	4-3	0-0	4-3	Kentucky
Arizona State	3-2	0-1	3-3	Kent St.
Arkansas	17-7	1-1	18-8	Lamar
Auburn	11-9	0-1	11-10	Liberty
Ball State	1-0	0-1	1-1	Longwood
Baylor	3-1	0-2	3-3	Long Bea
Belmont	2-0	0-0	2-0	Long Islar
Bethune-Cookman	2-0	3-0	5-0	Louisiana
Bradley	0-0	0-1	0-1	Louisiana
Boston College	0-0	1-0	1-0	Louisiana
Boston University	1-0	1-1	2-1	Louisville
Bucknell	2-0	0-0	2-0	Loyola Ma
Buffalo	1-0	0-0	1-0	Massachu
BYU	3-0	0-0	3-0	McNeese
Campbell	2-0	0-0	2-0	Memphis
California	1-2	0-0	1-2	Michigan
Cal State Fullerton	2-0	0-1	2-1	Michigan
Cal State Northridge	2-0	0-0	2-0	Middle Te
Central Arkansas	9-1	0-0	9-1	Minnesot
Central Connecticut Stat	÷ .	0-0	3-0	Mississip
Colorado State	1-0	0-0	1-0	Mississip
Columbia	0-0	1-0	1-0	Missouri
Connecticut	1-0	2-0	3-0	Monmout
Creighton	0-0	0-1	0-1	
DePaul	0-0	0-1	0-1	Murray St
	2-0			Nebraska
Drake		0-1	2-1	Nevada
Duke	0-1	0-0	0-1	New Mexi
East Tennessee State	0-0	0-1	0-1	New Mexi
Eastern Illinois	1-0	2-0	3-0	Nicholls
Eastern Michigan	0-0	1-0	1-0	Northwes
Fairfield	1-0	0-0	1-0	Northwes
Florida	7-17	1-4	8-21	North Car
Florida A&M	2-0	0-0	2-0	North Car
Florida Atlantic	5-0	7-5	12-5	North Dak
Florida Gulf Coast	0-0	7-3	7-3	North Dak
Florida State	5-6	0-2	5-8	North Flor
Fordham	1-0	0-2	1-2	North Tex
Fresno State	1-0	0-0	1-0	Notre Dar
George Washington	2-0	3-0	5-0	Ohio State
Georgetown	0-0	1-0	1-0	Oklahoma
Georgia	12-7	0-1	12-8	Oklahoma
Georgia Southern	4-0	0-0	4-0	Ole Miss
Georgia Tech	1-0	2-0	3-0	Omaha
Hampton	1-0	0-0	1-0	Oregon
Harvard	0-1	1-2	1-3	Oregon St
Hofstra	3-1	0-0	3-1	Pacific
Houston	1-0	0-0	1-0	Pittsburg
Illinois	2-1	0-3	2-4	Penn Stat
Illinois-Chicago	1-0	1-0	2-0	Purdue
Illinois State	7-0	1-1	8-1	Providenc
Indiana	0-1	2-0	2-1	Quinnipia
lowa	2-0	()-1	/-1	Radioro
lowa Iowa State	2-0 1-0	0-1 0-0	2-1 1-0	Radford Robert Mo

1	Jackson State	1-0	0-0	1-0
	James Madison	2-1	0-0	2-1
	Kansas	2-0	0-0	2-0
	Kentucky	9-13	0-1	9-14
	Kent St.	1-0	0-0	1-0
	Lamar	2-0	0-0	2-0
	Liberty	2-0	0-0	2-0
	Longwood	2-0	0-0	2-0
	Long Beach State	2-0	1-0	3-0
	Long Island	1-0	3-0	4-0
			4-11	14-17
	Louisiana-Lafayette	10-6 7-0	10-4	14-17
	Louisiana-Monroe			
	Louisiana Tech	9-0	0-0	9-0
	Louisville	1-1	0-1	1-2
	Loyola Marymount	0-1	1-0	1-1
	Massachusetts	1-0	0-2	1-2
	McNeese State	14-1	0-0	14-1
	Memphis	4-0	1-0	5-0
	Michigan	3-4	0-0	3-4
	Michigan State	0-0	2-1	2-1
	Middle Tennessee	0-0	12-2	12-2
	Minnesota	0-4	0-0	0-4
	Mississippi State	14-5	0-0	14-5
	Mississippi Valley State	2-0	0-0	2-0
	Missouri	12-9	0-3	12-12
	Monmouth	1-0	0-0	1-0
	Murray State	1-0	0-0	1-0
	Nebraska	2-0	0-0	2-0
	Nevada	1-0	0-1	1-1
	New Mexico	0-0	0-2	0-2
	New Mexico State	1-0	0-0	1-0
	Nicholls	10-0	0-0	10-0
	Northwestern	2-0	0-0	2-0
	Northwestern State	7-0	0-0	7-0
	North Carolina	1-1	0-0	1-3
	North Carolina State	4-0	1-0	5-0
	North Dakota	2-0	0-0	2-0
		1-1		1-1
	North Dakota State		0-0	
	North Florida	1-0	4-0	5-0
	North Texas	0-0	8-6	8-6
	Notre Dame	2-1	0-0	2-1
	Ohio State	3-0	1-2	4-2
	Oklahoma	2-5	0-0	2-5
	Oklahoma State	8-3	0-0	8-3
	Ole Miss	14-7	0-0	14-7
	Omaha	1-0	0-0	1-0
	Oregon	0-5	0-0	0-5
	Oregon State	2-0	1-1	3-1
	Pacific	2-1	0-0	2-1
	Pittsburgh	0-0	0-3	0-3
	Penn State	4-3	2-1	6-4
	Purdue	4-0	0-0	4-0
	Providence	0-0	3-0	3-0
	Quinnipiac	0-0	2-1	2-1
	Radford	0-0	1-0	1-0
	Robert Morris	0-0	1-0	1-0
	Rutgers	0-0	0-1	0-1
1	nargers	0.0	01	0-1

Samford	3-0	0-0	3-0
Sam Houston State	2-0	0-0	2-0
San Diego State	1-0	0-0	1-0
San Jose State	1-0	0-1	1-1
Stephen F. Austin	6-0	0-0	6-0
St. John's	0-0	0-1	0-1
St. Joseph's	0-0	0-1	0-1
South Alabama	10-2	6-7	16-9
South Carolina	14-5	0-0	14-5
South Florida	1-0	0-0	1-0
Southeast Missouri	1-0	0-0	1-0
Southeastern Louisiana	7-0	0-0	7-0
Southern Illinois	0-0	1-0	1-0
Southern Utah	1-0	0-0	1-0
SIUE	1-0	0-0	1-0
Southern Miss	5-0	0-0	5-0
Stanford	1-1	0-0	1-1
Stetson	0-0	4-1	4-1
Syracuse	1-0	1-0	2-0
Temple	0-0	1-0	1-0
Tennessee	9-13	0-0	9-13
Tennessee State	1-0	0-0	1-0
Tennessee Tech	2-0	2-0	2-0
Texas	3-5	0-0	3-5
Texas-Arlington	1-0	1-1	2-1
Texas A&M-CC	0-0	1-0	1-0
Texas A&M	14-7	0-0	14-7
Texas State	1-0	0-0	1-0
Texas Southern	1-0	0-0	1-0
Texas Tech	6-1	0-0	6-1
Troy	5-1	6-7	11-8
Tulsa	3-1	0-0	3-1
UCF	1-0	2-2	3-2
UCLA	2-3	0-1	2-4
UC Santa Barbara	1-0	0-0	1-0
UNLV	1-0	0-0	1-0
USC Upstate	1-0	0-0	1-0
Utah	0-1	0-0	0-1
Utah State	1-0	0-0	1-0
Virginia	2-0	0-0	2-0
Virginia Tech	0-0	0-1	0-1
Washington	3-3	0-0	3-3
Western Kentucky	1-0	7-5	8-5
Western Michigan	0-0	1-0	1-0
Wichita State	1-0	0-0	1-0
Wisconsin	0-0	0-1	0-1

LSU's Record When....

LSU'S Record	wne	
WIN-LOSS SUMMARY	2022	OVERALL
Overall	22-12	1,226-442-1
Non-Conference	19-9	730-193
SEC	3-3	440-210-1
SEC Tournament	0-0	440-210-1
NCAA Tournament	0-0	
		81-50
Home	18-4	721-140-1
Away	2-5	288-177
Neutral	2-3	193-95
vs. Top 10	4-4	106-169
vs. Top 25	6-5	271-283-1
Louisiana Teams	5-0	199-17
Day Games	14-7	822-301-1
Night Games	8-5	342-112
Fohruory	10 5	224 02
February Mareh	12-5	334-82
March	10-7	362-112
April	0-0	312-104-1
Мау	0-0	167-110
Sunday	7-2	239-101-1
Monday	0-1	11-5
Tuesday	1-0	89-8
Wednesday	1-0	135-20
Thursday Friday	1-0	65-16
Friday	6-3	246-105
Saturday	6-6	398-157
vs. RHP Starter	22-10	1069-113-1
vs. LHP Starter	0-2	112-50
	0-2	112-50
Shutouts	9-2	495-136
Shutouts Run-rule Games	9-2 8-0	495-136 299-30
Shutouts Run-rule Games Extra-inning Games	9-2	495-136
Shutouts Run-rule Games Extra-inning Games	9-2 8-0 1-1	495-136 299-30 84-49
Shutouts Run-rule Games Extra-inning Games One-run Games	9-2 8-0 1-1 2-5	495-136 299-30 84-49 254-141
Shutouts Run-rule Games Extra-inning Games One-run Games Two-run Games	9-2 8-0 1-1 2-5 2-1	495-136 299-30 84-49 254-141 141-76
Shutouts Run-rule Games Extra-inning Games One-run Games Two-run Games	9-2 8-0 1-1 2-5	495-136 299-30 84-49 254-141
Shutouts Run-rule Games Extra-inning Games One-run Games Two-run Games Five-run + Games Scored 0-2 Runs	9-2 8-0 1-1 2-5 2-1	495-136 299-30 84-49 254-141 141-76
Shutouts Run-rule Games Extra-inning Games One-run Games Two-run Games Five-run + Games Scored 0-2 Runs	9-2 8-0 1-1 2-5 2-1 13-2	495-136 299-30 84-49 254-141 141-76 725-169
Shutouts Run-rule Games Extra-inning Games One-run Games Two-run Games Five-run + Games Scored 0-2 Runs Scored 3-5 Runs	9-2 8-0 1-1 2-5 2-1 13-2 2-6	495-136 299-30 84-49 254-141 141-76 725-169 177-299
Shutouts Run-rule Games Extra-inning Games	9-2 8-0 1-1 2-5 2-1 13-2 2-6 8-3	495-136 299-30 84-49 254-141 141-76 725-169 177-299 410-104-1
Shutouts Run-rule Games Extra-inning Games One-run Games Two-run Games Five-run + Games Scored 0-2 Runs Scored 3-5 Runs Scored 6-9 Runs Scored 10 + Runs	9-2 8-0 1-1 2-5 2-1 13-2 2-6 8-3 4-2 8-1	495-136 299-30 84-49 254-141 141-76 725-169 177-299 410-104-1 397-11 199-2
Shutouts Run-rule Games Extra-inning Games One-run Games Two-run Games Five-run + Games Scored 0-2 Runs Scored 0-2 Runs Scored 6-9 Runs Scored 10 + Runs Opp. Scored 0-2 Runs	9-2 8-0 1-1 2-5 2-1 13-2 2-6 8-3 4-2 8-1 18-1	495-136 299-30 84-49 254-141 141-76 725-169 177-299 410-104-1 397-11 199-2 967-92
Shutouts Run-rule Games Extra-inning Games One-run Games Two-run Games Five-run + Games Scored 0-2 Runs Scored 0-2 Runs Scored 6-9 Runs Scored 10 + Runs Opp. Scored 0-2 Runs Opp. Scored 3-5 Runs	9-2 8-0 1-1 2-5 2-1 13-2 2-6 8-3 4-2 8-1 18-1 3-5	495-136 299-30 84-49 254-141 141-76 725-169 177-299 410-104-1 397-11 199-2 967-92 189-166-1
Shutouts Run-rule Games Extra-inning Games One-run Games Two-run Games Five-run + Games Scored 0-2 Runs Scored 0-2 Runs Scored 6-9 Runs Scored 10 + Runs Opp. Scored 0-2 Runs Opp. Scored 3-5 Runs Opp. Scored 6-9 Runs	9-2 8-0 1-1 2-5 2-1 13-2 2-6 8-3 4-2 8-1 18-1	495-136 299-30 84-49 254-141 141-76 725-169 177-299 410-104-1 397-11 199-2 967-92 189-166-1 25-131
Shutouts Run-rule Games Extra-inning Games One-run Games Two-run Games Five-run + Games Scored 0-2 Runs Scored 0-2 Runs Scored 6-9 Runs Scored 10 + Runs Opp. Scored 0-2 Runs Opp. Scored 3-5 Runs	9-2 8-0 1-1 2-5 2-1 13-2 2-6 8-3 4-2 8-1 18-1 3-5	495-136 299-30 84-49 254-141 141-76 725-169 177-299 410-104-1 397-11 199-2 967-92 189-166-1
ShutoutsRun-rule GamesExtra-inning GamesExtra-inning GamesTwo-run GamesTwo-run GamesFive-run + GamesScored 0-2 RunsScored 0-2 RunsScored 3-5 RunsScored 6-9 RunsScored 10 + RunsOpp. Scored 0-2 RunsOpp. Scored 3-5 RunsOpp. Scored 3-5 RunsOpp. Scored 10 + RunsOpp. Scored 10 + RunsOpp. Scored 10 + Runs	9-2 8-0 1-1 2-5 2-1 13-2 2-6 8-3 4-2 8-1 18-1 3-5 1-5 0-1	495-136 299-30 84-49 254-141 141-76 725-169 177-299 410-104-1 397-11 199-2 967-92 189-166-1 25-131 3-25
Shutouts Run-rule Games Extra-inning Games One-run Games Two-run Games Five-run + Games Scored 0-2 Runs Scored 0-2 Runs Scored 3-5 Runs Scored 6-9 Runs Scored 10 + Runs Opp. Scored 0-2 Runs Opp. Scored 0-2 Runs Opp. Scored 0-9 Runs Opp. Scored 10 + Runs Scored in 1st Inning	9-2 8-0 1-1 2-5 2-1 13-2 2-6 8-3 4-2 8-3 4-2 8-1 18-1 3-5 1-5 0-1 7-4	495-136 299-30 84-49 254-141 141-76 725-169 177-299 410-104-1 397-11 199-2 967-92 189-166-1 25-131 3-25 545-53-1
Shutouts Run-rule Games Extra-inning Games Dne-run Games Two-run Games Five-run + Games Scored 0-2 Runs Scored 0-2 Runs Scored 3-5 Runs Scored 6-9 Runs Scored 10 + Runs Opp. Scored 0-2 Runs Opp. Scored 0-2 Runs Opp. Scored 10 + Runs Opp. Scored 10 + Runs Scored in 1st Inning Opp. Scored in 1st Inning	9-2 8-0 1-1 2-5 2-1 13-2 2-6 8-3 4-2 8-3 4-2 8-1 18-1 3-5 1-5 0-1 7-4 3-5	495-136 299-30 84-49 254-141 141-76 725-169 177-299 410-104-1 397-11 199-2 967-92 189-166-1 25-131 3-25 545-53-1 173-149
Shutouts Run-rule Games Extra-inning Games Dne-run Games Two-run Games Five-run + Games Scored 0-2 Runs Scored 0-2 Runs Scored 3-5 Runs Scored 6-9 Runs Scored 10 + Runs Opp. Scored 0-2 Runs Opp. Scored 0-2 Runs Opp. Scored 10 + Runs Opp. Scored 10 + Runs Scored in 1st Inning Opp. Scored in 1st Inning Scored First	9-2 8-0 1-1 2-5 2-1 13-2 2-6 8-3 4-2 8-3 4-2 8-1 18-1 3-5 1-5 0-1 7-4 3-5 14-3	495-136 299-30 84-49 254-141 141-76 725-169 177-299 410-104-1 397-11 199-2 967-92 189-166-1 25-131 3-25 545-53-1 173-149 949-111-1
Shutouts Run-rule Games Extra-inning Games Dne-run Games Two-run Games Five-run + Games Scored 0-2 Runs Scored 0-2 Runs Scored 3-5 Runs Scored 6-9 Runs Scored 10 + Runs Opp. Scored 0-2 Runs Opp. Scored 0-2 Runs Opp. Scored 10 + Runs Opp. Scored 10 + Runs Scored in 1st Inning Opp. Scored in 1st Inning Scored First	9-2 8-0 1-1 2-5 2-1 13-2 2-6 8-3 4-2 8-3 4-2 8-1 18-1 3-5 1-5 0-1 7-4 3-5	495-136 299-30 84-49 254-141 141-76 725-169 177-299 410-104-1 397-11 199-2 967-92 189-166-1 25-131 3-25 545-53-1 173-149
Shutouts Run-rule Games Extra-inning Games Dne-run Games Two-run Games Five-run + Games Scored 0-2 Runs Scored 0-2 Runs Scored 6-9 Runs Scored 10 + Runs Opp. Scored 0-2 Runs Opp. Scored 0-2 Runs Opp. Scored 0-2 Runs Opp. Scored 10 + Runs Scored in 1st Inning Opp. Scored in 1st Inning Scored First Opp. Scored First	9-2 8-0 1-1 2-5 2-1 13-2 2-6 8-3 4-2 8-3 4-2 8-1 18-1 3-5 1-5 0-1 7-4 3-5 14-3 8-9	495-136 299-30 84-49 254-141 141-76 725-169 177-299 410-104-1 397-11 199-2 967-92 189-166-1 25-131 3-25 545-53-1 173-149 949-111-1 235-304
Shutouts Run-rule Games Extra-inning Games Extra-inning Games Two-run Games Two-run Games Five-run + Games Scored 0-2 Runs Scored 0-2 Runs Scored 3-5 Runs Scored 6-9 Runs Scored 10 + Runs Opp. Scored 0-2 Runs Opp. Scored 0-2 Runs Opp. Scored 0-2 Runs Opp. Scored 10 + Runs Scored in 1st Inning Opp. Scored in 1st Inning Scored in 1st Inning Scored First Opp. Scored First	9-2 8-0 1-1 2-5 2-1 13-2 2-6 8-3 4-2 8-3 4-2 8-1 18-1 3-5 1-5 0-1 7-4 3-5 14-3 8-9 12-1	495-136 299-30 84-49 254-141 141-76 725-169 177-299 410-104-1 397-11 199-2 967-92 189-166-1 25-131 3-25 545-53-1 173-149 949-111-1 235-304 747-28
Shutouts Run-rule Games Extra-inning Games Extra-inning Games Two-run Games Five-run + Games Scored 0-2 Runs Scored 0-2 Runs Scored 3-5 Runs Scored 6-9 Runs Scored 10 + Runs Opp. Scored 0-2 Runs Opp. Scored 0-2 Runs Opp. Scored 10 + Runs Opp. Scored 10 + Runs Scored in 1st Inning Opp. Scored in 1st Inning Scored in 1st Inning Scored First Opp. Scored First Leading after 6 Innings Trailing after 6 Innings	9-2 8-0 1-1 2-5 2-1 13-2 2-6 8-3 4-2 8-3 4-2 8-1 18-1 3-5 1-5 0-1 7-4 3-5 1-5 0-1 7-4 3-5 14-3 8-9 12-1 1-8	495-136 299-30 84-49 254-141 141-76 725-169 177-299 410-104-1 397-11 199-2 967-92 189-166-1 25-131 3-25 545-53-1 173-149 949-111-1 235-304 747-28 36-301-1
Shutouts Run-rule Games Extra-inning Games Extra-inning Games Two-run Games Five-run + Games Scored 0-2 Runs Scored 0-2 Runs Scored 3-5 Runs Scored 6-9 Runs Scored 10 + Runs Opp. Scored 0-2 Runs Opp. Scored 0-2 Runs Opp. Scored 10 + Runs Opp. Scored 10 + Runs Scored in 1st Inning Opp. Scored in 1st Inning Scored in 1st Inning Scored First Opp. Scored First Leading after 6 Innings Trailing after 6 Innings	9-2 8-0 1-1 2-5 2-1 13-2 2-6 8-3 4-2 8-3 4-2 8-1 18-1 3-5 1-5 0-1 7-4 3-5 14-3 8-9 12-1	495-136 299-30 84-49 254-141 141-76 725-169 177-299 410-104-1 397-11 199-2 967-92 189-166-1 25-131 3-25 545-53-1 173-149 949-111-1 235-304 747-28
Shutouts Run-rule Games Extra-inning Games Extra-inning Games Two-run Games Five-run + Games Scored 0-2 Runs Scored 0-2 Runs Scored 3-5 Runs Scored 6-9 Runs Scored 10 + Runs Opp. Scored 0-2 Runs Opp. Scored 0-2 Runs Opp. Scored 0-2 Runs Opp. Scored 0-2 Runs Opp. Scored 10 + Runs Scored in 1st Inning Opp. Scored 10 + Runs Scored in 1st Inning Opp. Scored in 1st Inning Scored First Opp. Scored First Leading after 6 Innings Tied after 6 Innings	9-2 8-0 1-1 2-5 2-1 13-2 2-6 8-3 4-2 8-3 4-2 8-1 18-1 3-5 1-5 0-1 7-4 3-5 1-5 0-1 7-4 3-5 14-3 8-9 12-1 1-8 1-3	495-136 299-30 84-49 254-141 141-76 725-169 177-299 410-104-1 397-11 199-2 967-92 189-166-1 25-131 3-25 545-53-1 173-149 949-111-1 235-304 747-28 36-301-1 97-50
Shutouts Run-rule Games Extra-inning Games Extra-inning Games Extra-inning Games Two-run Games Two-run Games Five-run + Games Scored 0-2 Runs Scored 3-5 Runs Scored 6-9 Runs Scored 10 + Runs Opp. Scored 0-2 Runs Opp. Scored 0-2 Runs Opp. Scored 3-5 Runs Opp. Scored 10 + Runs Scored in 1st Inning Opp. Scored in 1st Inning Opp. Scored First Leading after 6 Innings Trailing after 6 Innings Tied after 6 Innings Out-hit Opp.	9-2 8-0 1-1 2-5 2-1 13-2 2-6 8-3 4-2 8-3 4-2 8-1 18-1 3-5 1-5 0-1 7-4 3-5 1-5 0-1 7-4 3-5 14-3 8-9 12-1 1-8 1-3 20-0	495-136 299-30 84-49 254-141 141-76 725-169 177-299 410-104-1 397-11 199-2 967-92 189-166-1 25-131 3-25 545-53-1 173-149 949-111-1 235-304 747-28 36-301-1 97-50 954-92-1
Shutouts Run-rule Games Extra-inning Games Extra-inning Games Two-run Games Five-run + Games Scored 0-2 Runs Scored 0-2 Runs Scored 3-5 Runs Scored 6-9 Runs Scored 10 + Runs Opp. Scored 0-2 Runs Opp. Scored 0-2 Runs Opp. Scored 0-2 Runs Opp. Scored 0-2 Runs Opp. Scored 10 + Runs Scored in 1st Inning Opp. Scored 10 + Runs Scored in 1st Inning Opp. Scored in 1st Inning Scored First Dpp. Scored First Leading after 6 Innings Tied after 6 Innings	9-2 8-0 1-1 2-5 2-1 13-2 2-6 8-3 4-2 8-3 4-2 8-1 18-1 3-5 1-5 0-1 7-4 3-5 1-5 0-1 7-4 3-5 14-3 8-9 12-1 1-8 1-3	495-136 299-30 84-49 254-141 141-76 725-169 177-299 410-104-1 397-11 199-2 967-92 189-166-1 25-131 3-25 545-53-1 173-149 949-111-1 235-304 747-28 36-301-1 97-50

NEWS AND NOTES

The Series

LSU leads the all-time series vs. Kentucky, 44-16. The Tigers have won four of the last five meetings and are on a two-game winning streak.

Tigers in the Polls

LSU ranks No. 20 in the USA Today/ NFCA Division I Softball Poll and No. 21 in the ESPN.com/USA Softball Top 25 Poll.

The Tigers have been ranked since the end of the 2014 season, marking 116 consecutive weeks in the Top 25 Poll.

The Tigers opened the season ranked No. 14 in the USA Today/ NFCA Division I Softball Preseason Poll, and No. 15 in the ESPN.com/USA Softball Preseason Top 25 Poll.

LSU is 4-4 against teams ranked in the top 10 this season and 6-5 overall against nationally ranked teams.

Last Time Out

LSU moved to 3-3 in SEC play after dropping the series at Arkansas, 1-2.

Clara Briggs led the team in the series with a .600 batting average behind six hits, including a tworun home run. She also had two RBIs and four runs scored. Taylor Pleasants followed with a .500 average and had two home runs and three RBIs with five hits.

Ali Kilponen led the way in the circle with one win in two appearances with a 3.00 ERA. Kilponen had six strikeouts in 11.2 innings pitched in the series.

Tigers By The Numbers

Overall this season, LSU ranks No. 9 in the SEC with a .299 batting average, No. 6 with 260 hits, including 50 doubles and 38 home runs which is No. 3 and No. 7 in the SEC, respetively. LSU's 191 RBIs is No. 6 in the conference and the Tigers rank No. 2 in the league with 128 walks.

In the circle, the Tigers have the fourth lowest ERA in the league at 2.43 and are holding opposing batters to a .219 average (No. 7 in SEC). LSU has a league-high 224.2 innings pitched, ranks No. 7 with 187 strikeouts, and leads the SEC with 959 chances and 674 putouts.

Two Out Shots

Fourteen of LSU's 38 home runs this season have come with two outs in the inning. LSU is 17-5 this season in games where a Tiger hits a home run and 8-4 in games where they hit multiple home runs. LSU has 86 two-out RBIs this season which ranks No. 2 in the SEC behind Tennessee's 87. Georgia

Clark leads the team with 21 two-out RBIs.

Come On Home

Four LSU Tigers are batting .400 of greater with runners in scoring position, including Ciara Briggs (.424), Danieca Coffey (.407), Georgia Clark (.405), and Shelbi Sunseri (.400) with at least 20 at bats. Clark is a perfect 4-for-4 this season when she comes to the plate with bases loaded and has one of the Tigers two grand slams this season (Ali Newland, Feb. 20).

Table Setters

Centerfielder Ciara Briggs bats second in the lineup and leads the team with a .417 batting average. Brigss also leads the team with 35 runs (No. 3 in SEC) and has totaled 45 hits (No. 3 in SEC). Briggs has 17 RBIs this season and two home runs to go along with seven stolen bases. Third baseman and leadoff hitter Danieca Coffey follows with a .411 batting average and team-high 46 hits and eight stolen bases. Coffey has 24 runs scored and 14 RBIs this season. Coffey and Briggs rank No. 5 and No. 7 in the NCAA in hits, respectively. Briggs leads the team with 15 multiple hit games and Coffey is behind her with 14 multiple hit games.

Clean Up Time

Clean up hitter Georgia Clark has a team-high 11 home runs this season and is the SEC leader with 44 RBIs this season. That mark also ranks No. 3 in the NCAA. She is batting .301 On the year and has gathered 66 total bases on 28 hits, has drew 119 walks with a .710 slugging percentage.

Getting Back on Track

After a slow start from the 2021 SEC Newcomer of the Year, Taylor Pleasants is finding her groove and her batting average has continued to trend upwards. After batting 111 on the opening weekend, Pleasants is now batting .305 with 29 hits, 23 RBIs and six home runs.

In SEC play, Pleasants is second on the team with a .412 batting average and has seven hits, including three home runs. In the last 10 games, Pleasants is hitting .444 with 12 hits and a .852 slugging percentage.

Pitchers who Rake

Shelbi Sunseri has nine home runs this season and has 24 RBIs. for her career, Shelby had 42 home runs, a mark that ranks No. 3 in the program's record book behind Sahvanna Jaquish (56).

Sunseri also deals in the circle and has a 5-4 record with 44 strikeouts and a 2.38 ERA in 67.2 innings pitched. Sunseri threw a carerr-high 11 strikeouts against Drake (Feb. 26), a game where she also hit a walkoff home run in the 10th inning.

AK Leading in the Circle

Ali Kilponen has an 11-4 record in the circle this season in 19 appearances. She has a 2.06 ERA, one no-hitter, four shutouts, and one save this season. Kilponen has 82 strikeouts (No. 7 in SEC) in 91.2 innings pitched and her 24 stikeouts looking is the third most in the conference. Kilponen has handed out 37 walks and allowed 75 hits. Kilponen tossed a season-high 11 strikeouts twice. Once in the no-hit shutout vs. Nicholls (March 23) and against SFA (Feb. 27).

Kilpo with the No-No

Ali Kilponen tossed her first career no-hitter on March 23 against Nicholls State. Kilponen matched a season-high 11 strikeouts and handed out two free passes in five innings of work. Kilponen's first career no-no for the Tigers since Maribeth Gorsuch vs. Belmont in Feb. 2020.

Raelin Chaffin earns SEC Freshman of the Week

Pitcher Raelin Chaffin earned her first SEC Freshman of the Week accolade on March 15.

Chaffin was one batter shy of a perfect game against No. 2 Alabama on March 12. She retired 21 of the 22 batters she faced and gave up just one hit, a home run in the second inning. Chaffin went on to sit down 17 consecutive batters after that home run and had five strikeouts in the 5-1 victory over the Crimson Tide. Chaffin held UA to a .045 batting average.

USA Today/NFCA Coaches Poll (3/29/22)

054	<u>i i uday/NFCA Cudi</u>	ches pu	II (3/23/2	<u></u>
RK	TEAM (1ST VOTES)	PTS '2	2 Record	Previous
1	Oklahoma (32)	800	29-0	1
2	Florida State	764	30-2	2
3	UCLA	739	28-3	3
4	Alabama	702	28-4	4
5	Virginia Tech	675	25-3	5
6	Oklahoma State	619	24-6	7
7	Florida State	586	27-5	6
8	Kentucky	538	22-7	8
9	Northwestern	530	22-4	11
10	Arkansas	508	21-6	10
11	Washington	467	20-10	9
12	Oregon	444	24-5	12
13	Tennessee	442	22-9	15
14	Duke	382	23-5	13
15	Georgia	330	29-5	17
16	Arizona State	315	25-5	20
17	Auburn	268	27-4	18
18	Clemson	259	21-10	16
19	Arizona	200	19-10	14
20	LSU	175	22-12	22
21	Texas	161	26-9-1	24
22	UCF	145	29-7	23
23	Michigan	131	18-9	19
24	Missouri	58	19-12	21
25	Notre Dame	55	23-6	RV

Receiving Votes: Louisiana (34), Boise State (22), Oregon State (18), Stanford (12), USF (7), Georgia Tech (4), California (3), USC Upstate (3), Ohio State (2), Western Kentucky (2).

ESPN.com/USA Softball Poll (3/29/22)

RK	TEAM (1ST VOTES)	'22 Record	PTS	Previous
1.	Oklahoma (24)	29-0	624	1
2.	UCLA (1)	28-3	593	2
3.	Florida State	30-2	572	3
4.	Alabama	28-4	552	4
5.	Virgina Tech	25-3	534	5
6.	Northwestern	22-4	447	9
7.	Florida	27-5	440	6
8.	Oklahoma State	24-6	419	10
9.	Arkansas	21-6	414	8
10.	Duke	23-5	403	7
11.	Tennessee	22-9	387	14
12.	Kentucky	22-7	327	13
13.	Oregon	24-5	302	12
14.	Washington	20-10	301	11
15.	Arizona State	25-5	276	20
16.	Clemson	21-10	243	15
17.	Auburn	27-4	234	18
18.	Georgia	29-5	207	21
19.	Texas	26-9-1	182	23
20.	UCF	29-7	147	24
21.	LSU	22-12	141	22
22.	Michigan	18-9	122	16
23.	Oregon State	25-8	64	RV
24.	Arizona	19-9	46	17
25.	Missouri	19-12	30	19

Others receiving votes: Notre Dame (26), Louisiana (18), Stanford (18), Mississippi State (12), UNI (11), Boise State (10), Ohio State (6), San Diego State (6), South Florida (5), Wisconsin (5), Georgia Tech (3), Ole Miss (2), Texas A&M (2), USC Upstate (2), Nebraska (1).

*The Tigers have been ranked every week since the end of the 2014 season.

NEWS AND NOTES

Pleasants Named to USA Softball Top 50 Watch List

LSU infielder Taylor Pleasants was named to the 2022 USA Softball Collegiate Player of the Year Top 50 "Watch List" announced by USA Softball.

Pleasants garnered several postseason awards in 2021 including being named a NFCA All-American, All-SEC First Team selection and SEC Newcomer of the Year after finishing the season with a .316 batting average, 56 hits, 49 RBI, 37 runs and 13 home runs. Earlier this month, Pleasants was selected to the 2022 USA Softball Women's National Team.

The Top 25 Finalists for the 2022 USA Softball Collegiate Player of the Year award will be announced April 20. While an athlete does not have to be on the "Watch List" to be considered for the Top 25, the eventual USA Softball Collegiate Player of the Year will come from the Top 25 Finalists. The Top 10 Finalists will be revealed May 4 with the Top 3 released May 18. The 2022 USA Softball Collegiate Player of the Year will be announced prior to the NCAA Women's College World Series.

Two Tigers Named to Preseason All-SEC Softball Team

The Southeastern Conference announced the 2021 Preseason All-SEC Softball Team that featured two LSU softball players on the list. Ali Kilponen and Taylor Pleasants represented the Tigers.

The Tigers are one of eight SEC schools with multiple student-athletes listed. After Florida and Missouri with three players each, LSU along with Alabama, Arkansas, Kentucky, Tennessee, and Texas A&M each have two student-athletes mentioned. Auburn, Georgia, and Mississippi State each have one studentathlete selected.

The Preseason All-SEC Softball Team is voted on by the league's head coaches and consists of a minimum of 21 players. No ties were broken.

LSU Picked Sixth in Preseason SEC Poll

The 2022 SEC Softball Preseason Coaches' Poll was released January 31 and the league's coaches have predicted the LSU softball team to finish sixth in the conference. Alabama, Florida, Arkansas, Tennessee and Missouri make up the top five of the SEC Poll. Points for the poll were awarded on a 1-2-3-4-5-6-7-8-9-10-11-12 basis. Coaches were not allowed to vote for their own team.

2022 SEC Softball Preseason Coaches' Poll

(First-Place Votes in Parentheses) **Place, School, Points** 1. Alabama (7), 138 2. Florida (3), 131 3. Arkansas (2), 124 4. Tennessee (1), 103 5. Missouri, 97 6. LSU, 93 7. Georgia, 78 Kentucky, 78 9. Ole Miss, 47 10. Texas A&M, 41 11. Auburn, 36 12. Mississippi State, 35 13. South Carolina, 13

A Look at the 2022 Schedule

LSU ended the Tiger Classic with a 4-2 record with a pair of victories over South Alabama and one win each against Central Arkansas and Illinois. At the St. Pete/Clearwater Elite Invitational, LSU went 2-3 highlighted by a 10-2 sixinning win over No. 7 Oklahoma State. It was the Tigers first Top 10 victory of the season. The Tigers built momentum in their second home tournament, the Purple & Gold Challenge, by going 6-0 against Stephen F. Austin, Drake, and Purdue. LSU played each team twice and shutout half of its games in the tourney. The Tigers went 5-1 in its final tournament before SEC play, picking up two top 25 wins over in-state rivial and then-ranked No. 21 UL-Lafayette.

LSU opened SEC play with a 2-1 three-game series win over No. 2 Alabama. After winning the series opener 13-6, LSU took game two 5-1 before falling 2-1 in the series finale.

The Tigers played a five-game stretch against non-SEC teams. After defeating Southeastern Louisiana 11-2 in five-innings, LSU dropped all three games at Texas before runruling Nicholls 12-0 in five innings.

The Tigers battled the Razorbacks in Arkansas but fell in the three-game series, 2-1 after dropping the first and last game in the series.

LSU is set for the first installment of midweek competition against McNeese State March 30.

LSU will challenge Kentuky in a three-game series in Baton Rouge April 1-3. April 2 contest will be the annual Strikeout Ovarian Cancer teal game and SEC's All in for Alex campaign.

The Fighting Tigers will make another trip to Texas for a series against Texas A&M April 8-10, and will then host South Carolina for a trio of games April 14-16.

The final midweek of the season at McNeese State on April 19 begins a stretch of four consecutive road games as the Tigers will travel to Athens, Ga. for a series at Georgia April 22-24.

The final home series of the season will be against Florida April 29-May 1, and the regular season conludes at Mississippi State May 6-8.

The 2022 SEC Softball Tournament is set for May 10-14 at Katie Seashole Stadium in Gainsville, Fla.

NCAA Regional dates are set for May 20-22 with Super Regionals following May 26-29. The Women's College World Series, held in Oklahoma City, will be held June 2-10.

Four Trips in Nine Years Under Torina

The LSU softball program has advanced to the Women's College World Series four times under Torina and three out of the last six seasons. LSU and UCLA were the only programs that advanced to Oklahoma for three-straight years (2015-2017).

SEC STANDINGS

TEAM	CONF	CONF %	OVERALL	OVERALL %	STRK
Alabama	6-3	.667	29-4	.879	W5
Auburn	6-3	.667	27-4	.871	L1
Georgia	4-2	.667	29-5	.853	L1
Arkansas	4-2	.667	22-6	.786	W1
Mississippi Stat	e4-2	.667	22-10	.688	W6
Tennessee	5-3	.625	22-9	.710	L1
Florida	5-4	.556	27-5	.844	W1
Ole Miss	3-3	.500	25-7	.781	W4
Kentucky	3-3	.500	22-8	.733	L1
LSU	3-3	.500	22-12	.647	L1
Texas A&M	2-7	.222	19-12	.613	W1
South Carolina	2-7	.222	18-13	.581	L5
Missouri	0-5	.000	19-12	.613	L3

RECORD WATCH

Individual Season:

BATTING AVERAGE (MIN. 100 AT-BATS)

.431	Ashlee Ducote	2000	
.426	Bailey Landry	2015	
.426	Kirsten Shortridge	2009	
.417	Ciara Briggs	2022	
.415	Bianka Bell	2015	
.411	Danieca Coffey	2022	
.410	Kirsten Shortridge	2010	

HOME RUNS

18	Bianka Bell	2015	
17	Shemiah Sanchez	2019	
17	Shelbi Sunseri	2019	
17	Sahvanna Jaquish	2015	
17	Sahvanna Jaquish	2014	
14	Bianka Bell	2016	
14	Leslie Klein	2004	
14	Bianka Bell	2014	
13	Taylor Pleasants	2021	
11	Georgia Clark	2022	

SACRIFICE FLIES

3	Georgia Clark	2022	
5	Amanda Doyle	2019	
5	Eight, most recently by		
6	Tara Asbill	1998	
7	AJ Andrews	2015	
7	Vanessa Soto	2006	
8	Sahvanna Jaquish	2015	

Individual Career:

HOME RUNS

58	Bianka Bell	2013-2016	
56 42	Sahvanna Jaquish	2014-2017	
42	Shelbi Sunseri	2018-Present	
37	Kellsi Kloss	2013-2016	
33 32	Rachel Mitchell	2007-2010	
32	Amanda Doyle	2017-2021	
32	Leslie Klein	2004-2007	

NEWS AND NOTES

Softball Inks Six for 2023 Season

Head coach Beth Torina announced in the fall the signing of six during 2021

Signing Day. All will be freshman and eligible for the 2022-23 academic year. Extra Inning Softball ranked the Tigers' class as No. 6 in the country for the second consecutive year as all signees are ranked in the Top 100 Prospect rankings.

The Tigers signed Maci Bergeron (Rayne, La.), Sydney Berzon (Buffalo, N.Y.), Alea Johnson (Fairhope, Ala.), Abigail Savoy (Branch, La.), Emma Strood (League

City, Texas) and Maia Townsend (Morris, Ala.). "This class is truly special, and we have been awaiting their arrival for a long time," said coach Torina. "They are the best of the best at their respective positions and will help us continue to compete at the best of the best at the nespective positions and will help us continue to compete at the absolute highest level. I fully expect that we will see an immediate impact on our program from this group. We are proud of all they have accomplished up to this point in their in their careers and we cannot wait to see what lies ahead for them as a part of our program."

Cummins, Stewart Earn Degrees in Fall 2021

Morgan Cummins and Savannah Stewart earned their degree this fall. Cummins graduated with a bachelor's degree in Interdisciplinary Studies, while Stewart received her bachelor'd degree in Sports Administration.



Mike Moore Performance Center

THE FIRST OF ITS KIND & A SOFTBALL PLAYER'S DREAM



FIRST-CLASS FACILITY

(Top left) Entrance into weight room & stairs to cardio equipment. (Top right) Cardio Room. (Bottom left) Five hitting lanes. (Bottom right) Weight & Cardio Room.

• The facility was named after the late Mike Moore, a longtime supporter of LSU softball. During his life, Mr. Moore was an avid and very active fan of LSU Athletics. Mr. Moore and his family were season ticket holders for multiple sports and often traveled across the country to watch the Tigers play.

• Mr. Moore tragically passed away while traveling with his wife supporting the LSU Softball team in Palm Springs, California in February of 2015. Before his passing, Mr. Moore and his family made a financial commitment to the LSU softball program for the performance center.

• This state-of-the-art facility features a fullsized infield, multiple hitting lanes and a team weight room, believed to be the first-ever exclusive weight room for a softball team in the nation.

• With a space of 14,500 square feet, 1,279 square feet is dedicated to the weight room to go along with 770 square feet on the second floor specifically for cardio equipment.

 Each hitting lane will has wired electricity which provides the staff and student-athletes the capability to set up multiple hitting machines throughout the facility. The facility is wired with a custom multi-camera system that provides a chance to immediately review film during practice.

• The building is also equipped with 517 square feet of storage space and a 240 square foot locker room area. Lighting is energy efficient with impact-resistant LED fixtures.

 A custom turf, that mirrors real grass in terms of playability and performance, was installed with LSU branding through the entire indoor.
 Graphics are placed throughout the interior of the facility that honors the history of LSU softball.

LAST TIME A TIGER.

LAST TIME A TIGER	
Scored three runs in a game:	Ciara Briggs, Nicholls, 03/23/22
Scored four runs in a game:	Aliyah Andrews & Morgan Smith, North Dakota 02/17/21
Had four nits in a game: Had five hits in a game:	Aliyah Andrews, Missouri, 04/11/21 Sahvanna Jaquish, at South Carolina, 04/19/14
Had five RBIs in a game:	Baylea Brandon, Southeastern Louisiana, 03/15/22
Had six RBIs in a game:	Taylor Pleasants, vs. Liberty, 02/21/21
Had seven RBIs in a game:	Amanda Doyle, North Dakota, 02/17/21
Had nine RBIs in a game:	Bianka Bell, at Louisiana Tech, 03/15/16
Had two doubles in a game:	Taylor Pleasants, at Texas, 03/19/22
Had three doubles in a game:	Raeleen Gutierrez, Ole Miss, 04/03/21
Had two triples in a game:	Constance Quinn, vs. Bethune-Cookman, 02/23/17
Had two home runs in a game:	Georgia Clark, No. 2 Alabama, 03/12/22
Had three home runs in a game: Hit a grand slam:	Bianka Bell, Kellsi Kloss, at Louisiana Tech, 03/15/16 Georgia Clark, No. 2 Alabama, 03/12/22
Lead off game with home run:	Kirsten Shortridge, at Hawai`i, 02/07/09
Lead off inning with home run:	McKenzie Redoutey, at Texas, 03/19/22
Hit an inside-the-park home run:	Raeleen Gutierrez, at Southeastern La., 03/16/21
Hit a walk-off home run to win regulation gam	Taylor Pleasants, No. 13 Oklahoma State, 02/08/20
Hit a walk-off home run to win an extra inning	
Had eight total bases in a game:	Georgia Clark, No. 2 Alabama, 03/12/22
Had nine total bases in a game:	Amanda Doyle, North Dakota, 02/17/21
Had 10 total bases in a game: Had 13 total bases in a game:	Taylor Pleasants, Liberty, 02/21/21 Bianka Bell, at Louisiana Tech, 03/15/16
Had 13 total bases in a game:	Kellsi Kloss, at Louisiana Tech, 03/15/16
Drew three walks in a game:	Danieca Coffey, Troy, 03/04/22
Drew four walks in a game:	Sahvanna Jaquish, Missouri, 04/29/17
Drew five walks in a game:	Taylor Pleasants, Sam Houston St., 02/22/20
Drew two intentional walks in a game:	Amanda Doyle, Auburn, 03/11/18
Drew three intentional walks in a game:	Shelbi Sunseri, USC Upstate, 03/01/19
Hit by pitch twice in a game:	Sydney Peterson, South Alabama, 02/12/22
Hit by pitch three times in a game: Struck out three times in a game:	Taylor Pleasants, vs. UL-Lafayette, 05/22/21 Ali Newland, No. 2 Alabama, 03/12/22
Struck out four times in a game:	Taryn Antoine, Ole Miss, 04/06/18
Struck out five times in a game:	Ashley Lewis, Southern Miss, 05/20/00
Had two sacrifice hits in a game:	Emily Griggs, Auburn, 03/10/18
Had three sacrifice hits in a game:	Tara Asbill, at Alabama [Gm 1], 05/05/00
Had two sacrifice flies in a game:	Morgan Cummins, Sam Hosuton St., 02/22/20
Had two stolen bases in a game:	Danieca Coffey, Troy, 03/04/22
Had three stolen bases in a game: Had four stolen bases in a game:	Ciara Briggs, Illinois State, 03/08/20 Aliyah Andrews, Oregon State, 02/17/18
Seven-inning complete-game shutout:	Raelin Chaffin, Central Conn. St., 03/06/22
Extra-inning complete-game shutout:	Shelbi Suneri, Ole Miss [8 IP], 04/01/21
Tossed a perfect game:	Maribeth Gorsuch, Belmont [7 IP], 02/22/20
Tossed a no-hitter:	Ali Kilponen, Nicholls [5 IP], 03/23/22
Tossed a combined no-hitter:	Kilponen, Edwards, Abrams, Florida A&M, 02/09/20
Seven-inning no-hitter:	Maribeth Gorsuch, Belmont, 02/22/20
Seven-inning complete-game one-hitter: Recorded 13 strikeouts in a game:	Ali Kilponen, Stephen F. Austin, 02/27/22
Recorded 14 strikeouts in a game:	Carley Hoover, at Tennessee, 04/14/18 Ali Kilponen, Central Arkansas, 02/23/21
Recorded 15 strikeouts in a game:	Ali Kilponen, Campbell, 03/07/20
Recorded 16 strikeouts in a game:	Maribeth Gorsuch, Belmont, 02/22/20
Recorded 17 strikeouts in a game:	Brittany Mack, at No. 10 Missouri [Gm 1], 05/27/11
Recorded 18 strikeouts in a game:	Rachele Fico, vs. Syracuse, 05/20/11
Recorded 19 strikeouts in a game:	Britni Sneed, vs. Oklahoma, 05/26/01
Recorded 22 strikeouts in a game:	Rachele Fico, at Mississippi State, 03/08/13
Pitched 10+ innings: Pitched 11+ innings:	Shelbi Sunseri, Drake, 02/26/22 Ashley Czechner, vs. Harvard, 02/28/14
Pitched 13+ innings:	Rachele Fico, at Mississippi State [14 IP], 03/08/13
Pitched 19+ innings:	Allie Walljasper, Ole Miss, 04/06/18
Had 18 putouts:	Morgan Russell, vs. Syracuse, 05/20/11
Had 19 putouts:	Jennifer Schuelke, vs. Oklahoma, 05/26/01
Had 23 putouts:	Lauren Houston, at Mississippi State, 03/08/13
Had 26 putouts:	Amanda Doyle, Ole Miss, 04/11/18
Had six assists:	Taylor Pleasants, at Florida 03/27/21
Had seven assists: Had eight assists:	Taylor Pleasants, vs. Kansas, 02/13/21 Taylor Tidwell, vs. UL-Lafayette, 05/23/21
Had 10 assists:	Becca Schulte, Ole Miss, 04/06/18
Had two errors:	Sydney Peterson, at Texas, 03/19/22
Had three errors:	Amber Serrett, Missouri, 04/29/17
Had four errors:	Andrea Smith, vs. Arizona, 05/26/06

			In	nning	-by-	Innir	ng				
SCORE BY INNINGS	1	2	3	4	5	6	7	8	9	10 +	TOTALS
LSU	26	30	38	44	24	36	5	0	0	1	204
Opponents	19	16	20	17	13	11	5	3	0	0	104

HONORS & AWARDS Taylor Pleasants

- USA Softball Collegiate Player of the Year Top 50 Watch List
- Preseason All-SEC
- D1 Softball Preseason All-American (2nd Team)

Ali Kilponen

• Preseason All-SEC

Raelin Chaffin

• SEC Freshman of the Week (March 15)

Record: 22-12 Home: 18-4 Away: 2-5 Neutral: 2-3 SEC: 3-3

Player	avg	gp-gs	ab	r	h	2b	3b	hr	rbi	tb	slg%	bb	hp	so	gdp	ob%	sf	sh	sb-att	ро	а	е	fld%
88 Ciara Briggs	.417	34-34	108	35	45	4	2	2	17	59	.546	13	0	12	0	.472	2	4	7-7	37	4	0	1.000
13 Danieca Coffey	.411	34-34	112	24	46	6	3	0	14	58	.518	14	0	14	0	.476	0	1	8-9	20	52	10	.878
84 Ka. Houshmandzadeh	.333	14-0	3	3	1	0	0	0	0	1	.333	0	0	2	0	.333	0	1	1-1	0	0	0	.000
17 Taylor Pleasants	.305	34-34	95	24	29	5	1	6	23	54	.568	17	5	11	0	.429	2	2	3-3	61	63	8	.939
25 Georgia Clark	.301	34-34	93	19	28	5	0	11	44	66	.710	19	0	17	1	.409	3	1	0-0	182	10	5	.975
23 Baylea Brandon	.300	11-6	20	4	6	2	0	2	9	14	.700	1	0	2	0	.333	0	0	0-1	1	0	0	1.000
4 McKenzie Redoutey	.278	26-23	54	15	15	6	0	2	13	27	.500	20	0	11	0	.467	1	2	1-1	23	1	3	.889
24 Hayden Brown	.273	7-2	11	0	3	0	0	0	2	3	.273	0	0	1	0	.250	1	0	0-0	0	0	0	.000
20 Jordyn Perkins	.273	8-2	11	2	3	1	0	0	3	4	.364	1	0	3	0	.308	1	0	0-0	0	2	0	1.000
27 Shelbi Sunseri	.260	30-30	77	13	20	2	0	9	24	49	.636	16	1	14	1	.389	1	1	0-0	3	14	2	.895
26 Morgan Cummins	.257	16-13	35	2	9	4	0	1	5	16	.457	4	2	6	0	.366	0	0	0-0	76	7	1	.988
1 Sydney Peterson	.250	31-27	32	8	8	1	0	0	0	9	.281	7	5	7	0	.455	0	2	2-2	41	51	2	.979
55 Raeleen Gutierrez	.233	21-10	30	8	7	2	0	0	7	9	.300	1	2	8	0	.303	0	0	1-1	47	0	0	1.000
44 Ali Newland	.232	32-32	95	16	22	7	1	4	19	43	.453	6	2	8	1	.291	0	0	4-5	97	6	4	.963
37 Morgan Smith	.231	13-4	13	5	3	1	0	0	1	4	.308	1	0	5	0	.286	0	0	1-1	2	0	0	1.000
47 Cait Calland	.200	17-13	25	4	5	2	0	0	2	7	.280	4	1	7	0	.333	0	0	2-2	59	6	0	1.000
99 Presleigh Pilon	.200	9-4	15	1	3	0	1	0	3	5	.333	1	0	3	0	.250	0	0	0-0	7	9	0	1.000
8 Savannah Stewart	.188	14-11	32	5	6	2	0	0	1	8	.250	2	0	6	0	.235	0	0	2-2	12	0	1	.923
18 Ke. Houshmandzadeh	.125	10-3	8	3	1	0	0	1	4	4	.500	0	0	3	0	.111	1	0	0-0	5	1	0	1.000
9 Madilyn Giglio	.000	15-0	1	4	0	0	0	0	0	0	.000	0	0	0	0	.000	0	0	2-2	0	0	0	.000
42 KK Madrey	.000	16-0	1	9	0	0	0	0	0	0	.000	1	0	1	0	.500	0	0	5-7	0	0	0	.000
Totals	.299	34	871	204	260	50	8	38	191	440	.505	128	18	141	3	.395	12	14	39-44	674	249	36	.962
Opponents	.219	34	846	104	185	28	1	19	97	272	.322	92	11	187	9	.303	1	9	20-27	633	209	30	.966

LOB - Team (206), Opp (182). DPs turned - Team (13), Opp (5). Cl - Team (1), Newland 1. IBB - Team (1), Pleasants 1. Picked off - Coffey 1, Calland 1, Redoutey 1.

(All games Sorted by Earned run avg)

Player	era	w-l	арр	gs	cg	sho	sv	ip	h	r	er	bb	so	2b	3b	hr	b/avg	wp	hp	bk	sfa	sha
10 Emilee Casanova	0.00	0-0	1	0	0	0/1	0	1.0	0	0	0	2	1	0	0	0	.000	0	1	0	0	0
2 Ali Kilponen	2.06	11-4	19	12	9	4/1	1	91.2	75	35	27	37	82	9	0	5	.219	10	3	0	0	4
27 Shelbi Sunseri	2.38	5-4	17	10	4	1/1	1	67.2	59	35	23	23	44	13	0	4	.230	4	4	0	0	4
11 Shelby Wickersham	2.50	2-3	10	5	1	1/1	0	28.0	18	15	10	19	27	5	0	2	.178	5	1	0	1	1
34 Raelin Chaffin	3.15	4-1	8	7	2	1/0	0	33.1	29	16	15	9	32	1	0	8	.223	1	2	0	0	0
21 Taylor Edwards	7.00	0-0	2	0	0	0/0	0	3.0	4	3	3	2	1	0	1	0	.333	0	0	0	0	0
Totals	2.43	22-12	34	34	16	9/2	2	224.2	185	104	78	92	187	28	1	19	.219	20	11	0	1	9
Opponents	5.74	12-22	34	34	13	2/0	2	211.0	260	204	173	128	141	50	8	38	.299	20	18	0	12	14

PB - Team (11), Calland 7, Newland 2, Cummins 2, Opp (11). Pickoffs - Team (0), Opp (3). SBA/ATT - Cummins (10-13), Kilponen (8-9), Calland (5-8), Sunseri (5-8), Wickersham (3-6), Newland (5-6), Chaffin (3-3), Edwards (1-1).

Record: 3-3 Home: 2-1 Away: 1-2 SEC: 3-3

Player	avg	gp-gs	ab	r	h	2b	3b	hr	rbi	tb	slg%	bb	hp	so	gdp	ob%	sf	sh	sb-att	ро	а	е	fld%
13 Danieca Coffey	.450	6-6	20	5	9	1	1	0	4	12	.600	4	0	1	0	.542	0	0	0-0	4	8	1	.923
17 Taylor Pleasants	.412	6-6	17	5	7	0	0	3	6	16	.941	5	0	2	0	.545	0	0	0-0	11	11	2	.917
88 Ciara Briggs	.400	6-6	20	6	8	0	0	1	3	11	.550	1	0	3	0	.409	1	0	0-0	10	2	0	1.000
25 Georgia Clark	.333	6-6	18	5	6	2	0	4	13	20	1.111	3	0	6	0	.409	1	0	0-0	20	1	0	1.000
1 Sydney Peterson	.333	6-6	9	1	3	0	0	0	0	3	.333	1	1	1	0	.455	0	1	0-0	4	18	0	1.000
55 Raeleen Gutierrez	.300	6-4	10	3	3	1	0	0	0	4	.400	0	0	1	0	.300	0	0	0-0	26	0	0	1.000
27 Shelbi Sunseri	.273	4-4	11	1	3	0	0	1	1	6	.545	0	0	3	0	.273	0	0	0-0	0	1	0	1.000
44 Ali Newland	.211	6-6	19	4	4	1	0	1	4	8	.421	1	1	4	1	.286	0	0	1-1	10	0	0	1.000
99 Presleigh Pilon	.200	1-0	5	0	1	0	1	0	1	3	.600	0	0	3	0	.200	0	0	0-0	1	3	0	1.000
4 McKenzie Redoutey	.176	6-6	17	4	3	2	0	0	1	5	.294	4	0	3	0	.333	0	0	0-0	7	0	1	.875
26 Morgan Cummins	.100	5-4	10	0	1	0	0	0	1	1	.100	0	1	1	0	.182	0	0	0-0	16	0	0	1.000
47 Cait Calland	.000	4-2	3	1	0	0	0	0	0	0	.000	2	1	1	0	.500	0	0	0-0	11	1	0	1.000
23 Baylea Brandon	.000	2-0	2	0	0	0	0	0	0	0	.000	0	0	0	0	.000	0	0	0-0	0	0	0	.000
8 Savannah Stewart	.000	1-0	1	0	0	0	0	0	0	0	.000	0	0	0	0	.000	0	0	0-0	0	0	0	.000
42 KK Madrey	.000	1-0	0	1	0	0	0	0	0	0	.000	0	0	0	0	.000	0	0	0-0	0	0	0	.000
84 Ka. Houshmandzadeh	.000	2-0	0	0	0	0	0	0	0	0	.000	0	0	0	0	.000	0	0	0-0	0	0	0	.000
9 Madilyn Giglio	.000	1-0	0	0	0	0	0	0	0	0	.000	0	0	0	0	.000	0	0	0-0	0	0	0	.000
37 Morgan Smith	.000	1-0	0	0	0	0	0	0	0	0	.000	0	0	0	0	.000	0	0	0-0	0	0	0	.000
Totals	.296	6	162	36	48	7	2	10	34	89	.549	21	4	29	1	.386	2	1	1-1	120	49	4	.977
Opponents	.277	6	159	28	44	6	0	7	25	71	.447	20	2	24	3	.363	1	1	4-4	120	39	2	.988

LOB - Team (34), Opp (35). DPs turned - Team (3), Opp (2). IBB - Team (1), Pleasants 1.

(SEC games only Sorted by Earned run avg)

Player	era	w-l	app	gs	cg	sho	sv	ip	h	r	er	bb	so	2b	3b	hr	b/avg	wp	hp	bk	sfa	sha
34 Raelin Chaffin	2.74	1-0	2	2	1	0/0	0	7.2	5	3	3	0	5	0	0	2	.179	0	0	0	0	0
2 Ali Kilponen	3.09	2-1	4	2	2	0/0	0	22.2	23	11	10	13	14	4	0	2	.261	3	1	0	0	1
27 Shelbi Sunseri	7.30	0-2	3	2	0	0/0	0	7.2	14	11	8	5	5	2	0	1	.389	0	1	0	0	0
11 Shelby Wickersham	10.50	0-0	1	0	0	0/0	0	2.0	2	3	3	2	0	0	0	2	.286	1	0	0	1	0
Totals	4.20	3-3	6	6	3	0/0	0	40.0	44	28	24	20	24	6	0	7	.277	4	2	0	1	1
Opponents	6.12	3-3	6	6	2	0/0	2	40.0	48	36	35	21	29	7	2	10	.296	3	4	0	2	1

PB - Team (0), Opp (2). SBA/ATT - Kilponen (4-4), Cummins (4-4).

Team Game By Game Batting

Date	Opponent	ab	r	h	rbi	2b	3b	hr	tb	bb	ibb	sb	cs	hbp :	sac	sf	gdp	k	ро	а	е	lob	avg
Feb 11	SOUTH ALABAMA	23	3	5	3	0	0	1	8	4	0	1	0	0	1	0	0	2	21	10	1	7	.217
Feb 11	ILLINOIS	24	4	4	3	0	0	1	7	1	0	2	0	0	0	0	0	5	21	11	0	3	.191
Feb 12	SOUTH ALABAMA	26	8	8	8	1	0	4	21	3	0	2	0	3	0	0	0	6	21	7	0	6	.233
Feb 12	CENTRAL ARK.	27	2	7	2	3	1	0	12	3	0	1	0	0	1	0	0	5	21	6	2	8	.240
Feb 13	ILLINOIS	30	2	8	2	1	0	0	9	2	0	3	0	1	0	0	0	7	24	11	1	7	.246
Feb 13	CENTRAL ARK.	21	2	6	2	1	0	0	7	3	0	1	1	0	1	0	0	2	21	11	2	5	.252
Feb 18	vs Oklahoma State	25	10	7	10	1	0	2	14	6	0	1	0	0	0	1	0	3	18	5	1	4	.256
Feb 18	vs Washington	29	4	9	4	2	0	0	11	7	0	0	0	2	0	0	1	8	21	6	1	13	.263
Feb 19	vs Notre Dame	24	6	3	5	0	0	1	6	5	0	1	1	0	0	0	0	4	21	9	2	2	.249
Feb 19	vs Michigan	24	1	4	1	1	0	0	5	4	0	0	0	0	1	0	0	11	21	8	4	7	.241
Feb 20	vs Texas Tech	25	2	7	2	1	0	0	8	0	0	1	1	1	0	1	0	3	21	5	2	7	.245
Feb 25	STEPHEN F. AUSTIN	30	10	11	10	4	1	1	20	7	0	1	0	0	0	1	0	1	21	10	2	10	.256
Feb 25	DRAKE	23	12	10	11	2	0	1	15	7	0	5	0	0	1	0	0	1	15	3	0	6	.269
Feb 26	PURDUE	21	8	8	8	1	0	3	18	3	0	3	0	0	1	0	0	2	15	1	0	5	.276
Feb 26	DRAKE	37	3	12	3	4	0	2	22	2	0	0	0	0	2	0	0	1	30	12	1	11	.280
Feb 27	PURDUE	25	17	14	14	2	1	0	18	6	0	4	0	0	1	1	0	2	15	5	0	4	.297
Feb 27	STEPHEN F. AUSTIN	23	5	4	5	1	0	1	8	8	0	4	0	0	0	1	1	2	21	4	0	9	.291
Mar 03	at UL-Lafayette	25	4	5	3	1	0	0	6	3	0	0	0	1	0	0	0	9	21	11	2	4	.286
Mar 04	TROY	22	4	3	4	0	0	2	9	11	0	2	1	0	1	0	0	5	21	7	4	9	.279
Mar 04	TROY	25	10	9	10	2	2	1	18	3	0	0	0	1	1	1	0	5	18	4	1	4	.283
Mar 05	UL-LAFAYETTE	25	5	8	5	0	0	0	8	4	0	0	0	0	0	0	0	7	21	12	0	6	.285
Mar 06	LOUISIANA TECH	25	8	12	7	2	0	1	17	2	0	2	0	2	1	1	0	2	18	6	0	8	.293
Mar 06	CENTRAL CONN. ST.	28	5	9	4	1	0	2	16	1	0	3	0	0	0	0	0	3	21	6	0	6	.295
*Mar 12	ALABAMA	32	13	15	11	3	1	2	26	8	0	1	0	1	0	0	0	8	21	8	0	10	.304
*Mar 12	ALABAMA	21	5	3	5	0	0	2	9	3	1	0	0	1	0	0	0	3	21	5	0	2	.298
*Mar 13	ALABAMA	22	1	3	1	0	0	0	3	1	0	0	0	0	1	1	0	10	21	9	0	3	.293
Mar 15	SOUTHEASTERN LA.	21	11	8	11	4	0	2	18	6	0	1	0	0	0	0	0	1	15	6	0	4	.296
Mar 18	at Texas	24	0	3	0	1	0	0	4	1	0	0	0	0	0	0	0	5	18	9	1	4	.290
Mar 19	at Texas	21	0	1	0	0	0	0	1	3	0	0	1	1	0	0	0	6	18	5	2	4	.283
Mar 19	at Texas	33	10	13	8	5	1	2	26	1	0	0	0	2	0	1	0	2	20	10	3	6	.288
Mar 23	NICHOLLS	23	12	14	12	2	0	1	19	1	0	0	0	0	1	2	0	2	15	0	0	3	.297
*Mar 26	at Arkansas	29	7	11	7	0	0	3	20	6	0	0	0	1	0	1	1	0	18	7	3	9	.300
*Mar 27	at Arkansas	31	7	10	7	4	0	1	17	2	0	0	0	1	0	0	0	5	21	9	0	6	.301
*Mar 28	at Arkansas	27	3	6	3	0	1	2	14	1	0	0	0	0	0	0	0	3	18	11	1	4	.299
Totals		871	204	260	191	50	8	38	440	128	1	39	5	18	14	12	3	141	674	249	36	206	.299

Team Game By Game Pitching

Date	Opponent	ір	h	r	er	bb	SO	2b	3b	hr	wp	bk	hbp	dp	ibb	score	w-l	sv	era
Feb 11	SOUTH ALABAMA	7.0	2	0	0	1	5	0	0	0	0	0	0	1	0	3-0	1-0	0	0.00
Feb 11	ILLINOIS	7.0	6	2	2	0	4	1	0	0	0	0	0	1	0	4-2	2-0	0	1.00
Feb 12	SOUTH ALABAMA	7.0	4	1	1	0	7	0	0	0	0	0	0	0	0	8-1	3-0	0	1.00
Feb 12	CENTRAL ARK.	7.0	7	3	1	2	10	1	0	1	0	0	0	0	0	2-3	3-1	0	1.00
Feb 13	ILLINOIS	8.0	9	5	3	2	6	3	0	0	1	0	0	0	0	2-5	3-2	0	1.36
Feb 13	CENTRAL ARK.	7.0	4	1	0	3	7	0	0	0	1	0	0	1	0	2-1	4-2	0	1.14
Feb 18	vs Oklahoma State	6.0	8	2	1	2	2	1	0	0	1	0	0	0	0	10-2	5-2	0	1.14
Feb 18	vs Washington	7.0	10	9	9	3	7	2	1	2	1	0	1	0	0	4-9	5-3	0	2.12
Feb 19	vs Notre Dame	7.0	8	8	7	4	4	1	0	2	1	0	1	0	0	6-8	5-4	0	2.67
Feb 19	vs Michigan	7.0	5	6	2	3	6	2	0	0	0	0	1	0	0	1-6	5-5	0	2.60
Feb 20	vs Texas Tech	7.0	3	0	0	0	8	1	0	0	1	0	1	0	0	2-0	6-5	0	2.36
Feb 25	STEPHEN F. AUSTIN	7.0	8	4	3	4	4	1	0	1	0	0	0	1	0	10-4	7-5	0	2.42
Feb 25	DRAKE	5.0	6	4	4	2	5	1	0	0	1	0	2	0	0	12-4	8-5	0	2.60
Feb 26	PURDUE	5.0	2	0	0	0	6	0	0	0	0	0	0	0	0	8-0	9-5	0	2.46
Feb 26	DRAKE	10.0	3	2	0	1	11	1	0	0	0	0	2	0	0	3-2	10-5	0	2.22
Feb 27	PURDUE	5.0	1	0	0	5	6	0	0	0	0	0	1	0	0	17-0	11-5	0	2.12
Feb 27	STEPHEN F. AUSTIN	7.0	1	0	0	1	11	0	0	0	1	0	0	1	0	5-0	12-5	0	1.99
Mar 03	at UL-Lafayette	7.0	3	0	0	6	4	0	0	0	0	0	0	1	0	4-0	13-5	1	1.88
Mar 04	TROY	7.0	6	5	3	4	7	0	0	2	2	0	0	0	0	4-5	13-6	1	1.94
Mar 04	TROY	6.0	4	2	0	1	5	1	0	0	1	0	0	0	0	10-2	14-6	1	1.85
Mar 05	UL-LAFAYETTE	7.0	5	2	2	4	2	0	0	1	1	0	0	1	0	5-2	15-6	2	1.86
Mar 06	LOUISIANA TECH	6.0	3	0	0	7	6	1	0	0	0	0	0	1	0	8-0	16-6	2	1.79
Mar 06	CENTRAL CONN. ST.	7.0	3	0	0	2	12	0	0	0	1	0	0	0	0	5-0	17-6	2	1.71
*Mar 12	ALABAMA	7.0	7	6	6	7	2	1	0	2	2	0	1	0	0	13-6	18-6	2	1.89
*Mar 12	ALABAMA	7.0	1	1	1	0	5	0	0	1	0	0	0	0	0	5-1	19-6	2	1.85
*Mar 13	ALABAMA	7.0	5	2	2	3	6	1	0	1	2	0	0	0	0	1-2	19-7	2	1.86
Mar 15	SOUTHEASTERN LA.	5.0	4	2	2	2	4	0	0	0	0	0	0	0	0	11-2	20-7	2	1.88
Mar 18	at Texas	6.0	7	3	2	4	0	2	0	0	1	0	0	2	0	0-3	20-8	2	1.90
Mar 19	at Texas	6.0	5	4	4	2	0	0	0	3	0	0	0	0	0	0-4	20-9	2	1.98
Mar 19	at Texas	6.2	14	11	8	5	3	3	0	0	2	0	0	0	0	10-11	20-10	2	2.20
Mar 23	NICHOLLS	5.0	0	0	0	2	11	0	0	0	0	0	0	0	0	12-0	21-10	2	2.14
*Mar 26	at Arkansas	6.0	12	8	5	5	3	2	0	1	0	0	0	1	0	7-8	21-11	2	2.25
*Mar 27	at Arkansas	7.0	7	4	4	3	5	2	0	1	0	0	0	0	0	7-4	22-11	2	2.30
*Mar 28	at Arkansas	6.0	12	7	6	2	3	0	0	1	0	0	1	2	0	3-7	22-12	2	2.43
Totals		224.2	185	104	78	92	187	28	1	19	20	0	11	13	0	204-104	22-12	2	2.43

Star	ting Lineups										
DATE	OPPONENT	1	2	3	4	5	6	7	8	9	# (RECORD)
FEB. 11	SOUTH ALABAMA	BRIGGS	PLEASANTS	SUNSERI	CLARK	NEWLAND	COFFEY	REDOUTEY	CUMMINS	STEWART	1-0
FEB. 11	ILLINOIS	BRIGGS	PLEASANTS	SUNSERI	CLARK	NEWLAND	COFFEY	M. SMITH	PILON	CALLAND	2-0
FEB. 12	SOUTH ALABAMA	BRIGGS	PLEASANTS	SUNSERI	CLARK	NEWLAND	COFFEY	GUTIERREZ	PETERSON	STEWART	3-0
FEB. 12	CENTRAL ARKANSAS	BRIGGS	PLEASANTS	SUNSERI	CLARK	NEWLAND	COFFEY	CUMMINS	REDOUTEY	KE. HOUSH	3-1
FEB. 13	ILLINOIS	COFFEY	BRIGGS	PLEASANTS	SUNSERI	CLARK	NEWLAND	GUTIERREZ	PERKINS	STEWART	3-2
FEB. 13	CENTRAL ARKANSAS	COFFEY	BRIGGS	SUNSERI	CLARK	PLEASANTS	NEWLAND	REDOUTEY	CALLAND	PILON	4-2
FEB. 18	VS. #7 OKLAHOMA ST.	COFFEY	BRIGGS	PLEASANTS	SUNSERI	CLARK	STEWART	REDOUTEY	CALLAND	PILON	5-2
FEB. 18	VS. #5/6 WASHINGTON	COFFEY	BRIGGS	PLEASANTS	SUNSERI	CLARK	STEWART	REDOUTEY	CUMMINS	PETERSON	5-3
FEB. 19	VS. NOTRE DAME	COFFEY	BRIGGS	PLEASANTS	SUNSERI	CLARK	REDOUTEY	NEWLAND	BRANDON	CALLAND	5-4
FEB. 19	VS. #16/19 MICHIGAN	COFFEY	BRIGGS	SUNSERI	CLARK	PLEASANTS	NEWLAND	REDOUTEY	PETERSON	STEWART	5-5
FEB. 20	VS. TEXAS TECH	COFFEY	BRIGGS	CLARK	PLEASANTS	SUNSERI	NEWLAND	REDOUTEY	CUMMINS	PETERSON	6-5
FEB. 25	STEPHEN F. AUSTIN	COFFEY	BRIGGS	PLEASANTS	CLARK	SUNSERI	NEWLAND	REDOUTEY	CUMMINS	BRANDON	7-5
FEB. 25	DRAKE	COFFEY	BRIGGS	PLEASANTS	CLARK	SUNSERI	NEWLAND	REDOUTEY	CALLAND	PETERSON	8-5
FEB. 26	PURDUE	COFFEY	BRIGGS	PLEASANTS	CLARK	SUNSERI	NEWLAND	STEWART	M. SMITH	PETERSON	9-5
FEB. 26	DRAKE	COFFEY	BRIGGS	PLEASANTS	CLARK	SUNSERI	REDOUTEY	CUMMINS	BROWN	NEWLAND	10-5
FEB. 27	PURDUE	COFFEY	BRIGGS	PLEASANTS	SUNSERI	CLARK	NEWLAND	M. SMITH	CALLAND	KE. HOUSH	11-5
FEB. 27	STEPHEN F. AUSTIN	COFFEY	BRIGGS	PLEASANTS	SUNSERI	CLARK	NEWLAND	REDOUTEY	PETERSON	STEWART	12-5
MARCH 3	AT #21 UL-LAFAYETTE	COFFEY	BRIGGS	PLEASANTS	SUNSERI	CLARK	NEWLAND	REDOUTEY	GUTIERREZ	CALLAND	13-5
MARCH 4	TROY	COFFEY	BRIGGS	PLEASANTS	SUNSERI	CLARK	REDOUTEY	NEWLAND	PETERSON	STEWART	13-6
MARCH 4	TROY	COFFEY	BRIGGS	PLEASANTS	CLARK	SUNSERI	NEWLAND	CUMMINS	BROWN	M. SMITH	14-6
MARCH 5	#21 UL-LAFAYETTE	COFFEY	BRIGGS	PLEASANTS	CLARK	SUNSERI	NEWLAND	GUTIERREZ	PETERSON	CALLAND	15-6
MARCH	LOUISIANA TECH	COFFEY	BRIGGS	PLEASANTS	CLARK	SUNSERI	NEWLAND	REDOUTEY	CUMMINS	PETERSON	16-6
	CENTRAL CONN. ST.	COFFEY	BRIGGS	PLEASANTS	CLARK	NEWLAND	BRANDON	PERKINS	PILON	STEWART	17-6
MARCH 1	2 #2 ALABAMA	COFFEY	BRIGGS	PLEASANTS	CLARK	SUNSERI	NEWLAND	GUTIERREZ	CUMMINS	REDOUTEY	18-6, 1-0
MARCH 1	2 #2 ALABAMA	COFFEY	BRIGGS	PLEASANTS	CLARK	NEWLAND	GUTIERREZ	REDOUTEY	CALLAND	PETERSON	19-6, 2-0
	3 #2 ALABAMA	COFFEY	BRIGGS	PLEASANTS	CLARK	NEWLAND	GUTIERREZ	REDOUTEY	CUMMINS	PETERSON	19-7, 2-1
MARCH 1	5 SOUTHEASTEN LA.	COFFEY	BRIGGS	PLEASANTS	CLARK	NEWLAND	GUTIERREZ	BRANDON	CALLAND	PETERSON	20-7, 2-1
MARCH 1	3 AT TEXAS	COFFEY	BRIGGS	PLEASANTS	CLARK	SUNSERI	NEWLAND	BRANDON	CALLAND	PETERSON	20-8, 2-1
	9 AT TEXAS	COFFEY	BRIGGS	PLEASANTS	CLARK	SUNSERI	NEWLAND	CUMMINS	GUTIERREZ	PETERSON	20-9, 2-1
MARCH 1	9 AT TEXAS	COFFEY	BRIGGS	PLEASANTS	CLARK	SUNSERI	NEWLAND	BRANDON	REDOUTEY	PETERSON	20-10, 2-1
	3 NICHOLLS	COFFEY	BRIGGS	PLEASANTS	CLARK	SUNSERI	REDOUTEY	NEWLAND	KE. HOUSH	STEWART	21-10, 2-1
	6 AT #8/10 ARKANSAS	COFFEY	BRIGGS	PLEASANTS	CLARK	SUNSERI	REDOUTEY	NEWLAND	CALLAND	PETERSON	21-11, 2-2
	7 AT #8/10 ARKANSAS	COFFEY	BRIGGS	PLEASANTS	CLARK	SUNSERI	REDOUTEY	NEWLAND	CUMMINS	PETERSON	22-11, 3-2
MARCH 2	8 AT #8/10 ARKANSAS	COFFEY	BRIGGS	PLEASANTS	CLARK	SUNSERI	REDOUTEY	NEWLAND	CUMMINS	PETERSON	22-12, 3-3

. .

Star	ters By Positi	on									
DATE	OPPONENT	с	1B	2B	3B	SS	LF	CF	RF	DP	SP
FEB. 11	SOUTH ALABAMA	CUMMINS	CLARK	PETERSON	COFFEY	PLEASANTS	NEWLAND	BRIGGS	REDOUTEY	STEWART	SUNSERI
FEB. 11	ILLINOIS	CALLAND	CLARK	PILON	COFFEY	PLEASANTS	NEWLAND	BRIGGS	M. SMITH	SUNSERI	KILPONEN
FEB. 12	SOUTH ALABAMA	NEWLAND	CLARK	PETERSON	COFFEY	PLEASANTS	STEWART	BRIGGS	GUTIERREZ	SUNSERI	KILPONEN
FEB. 12	CENTRAL ARKANSAS		CLARK	KE. HOUSH	COFFEY	PLEASANTS	NEWLAND	BRIGGS	REDOUTEY	SUNSERI	CHAFFIN
FEB. 13	ILLINOIS	NEWLAND	CLARK	PETERSON	COFFEY	PLEASANTS	STEWART	BRIGGS	GUTIERREZ	PERKINS	SUNSERI
FEB. 13	CENTRAL ARKANSAS	CALLAND	CLARK	PILON	COFFEY	PLEASANTS	NEWLAND	BRIGGS	REDOUTEY	SUNSERI	WICKERSHAM
FEB. 18	VS. #7 OKLAHOMA ST.	CALLAND	CLARK	PILON	COFFEY	PLEASANTS	STEWART	BRIGGS	REDOUTEY	SUNSERI	KILPONEN
FEB. 18	VS. #5/6 WASHINGTON	CUMMINS	CLARK	PETERSON	COFFEY	PLEASANTS	STEWART	BRIGGS	REDOUTEY	SUNSERI	WICKERSHAM
FEB. 19	VS. NOTRE DAME	CALLAND	CLARK	PETERSON	COFFEY	PLEASANTS	NEWLAND	BRIGGS	REDOUTEY	BRANDON	SUNSERI
FEB. 19	VS. #16/19 MICHIGAN	NEWLAND	CLARK	PETERSON	COFFEY	PLEASANTS	STEWART	BRIGGS	REDOUTEY	SUNSERI	WICKERSHAM
FEB. 20	VS. TEXAS TECH	CUMMINS	CLARK	PETERSON	COFFEY	PLEASANTS	NEWLAND	BRIGGS	REDOUTEY	SUNSERI	KILPONEN
FEB. 25	STEPHEN F. AUSTIN	CUMMINS	CLARK	PETERSON	COFFEY	PLEASANTS	NEWLAND	BRIGGS	REDOUTEY	BRANDON	SUNSERI
FEB. 25	DRAKE	CALLAND	CLARK	PETERSON	COFFEY	PLEASANTS	NEWLAND	BRIGGS	REDOUTEY	SUNSERI	CHAFFIN
FEB. 26	PURDUE	NEWLAND	CLARK	PETERSON	COFFEY	PLEASANTS	STEWART	BRIGGS	M. SMITH	SUNSERI	KILPONEN
FEB. 26	DRAKE	CUMMINS	CLARK	PETERSON	COFFEY	PLEASANTS	NEWLAND	BRIGGS	REDOUTEY	BROWN	SUNSERI
FEB. 27	PURDUE	CALLAND	CLARK	KE. HOUSH	COFFEY	PLEASANTS	NEWLAND	BRIGGS	M. SMITH	SUNSERI	WICKERSHAM
FEB. 27	STEPHEN F. AUSTIN	NEWLAND	CLARK	PETERSON	COFFEY	PLEASANTS	STEWART	BRIGGS	REDOUTEY	SUNSERI	KILPONEN
MARCH 3	AT #21 UL-LAFAYETTE	CALLAND	GUTIERREZ	PETERSON	COFFEY	PLEASANTS	NEWLAND	BRIGGS	REDOUTEY	CLARK	SUNSERI
MARCH 4		NEWLAND	CLARK`	PETERSON	COFFEY	PLEASANTS	STEWART	BRIGGS	REDOUTEY	SUNSERI	KILPONEN
MARCH 4		CUMMINS	CLARK	PETERSON	COFFEY	PLEASANTS	NEWLAND	BRIGGS	M. SMITH	BROWN	SUNSERI
	5 #21 UL-LAFAYETTE	CALLAND	CLARK	PETERSON	COFFEY	PLEASANTS	NEWLAND	BRIGGS	GUTIERREZ	SUNSERI	KILPONEN
	LOUISIANA TECH	CUMMINS	CLARK	PETERSON	COFFEY	PLEASANTS	NEWLAND	BRIGGS	REDOUTEY	SUNSERI	WICKERSHAM
	6 CENTRAL CONN. ST.	NEWLAND	CLARK	PILON	COFFEY	PLEASNATS	STEWART	BRIGGS	BRANDON	PERKINS	CHAFFIN
	2 #2 ALABAMA	CUMMINS	GUTIERREZ	PETERSON	COFFEY	PLEASANTS	NEWLAND	BRIGGS	REDOUTEY	CLARK	SUNSERI
	2 #2 ALABAMA	CALLAND	GUTIERREZ	PETERSON	COFFEY	PLEASANTS	NEWLAND	BRIGGS	REDOUTEY	CLARK	CHAFFIN
	3 #2 ALABAMA	CUMMINS	GUTIERREZ	PETERSON	COFFEY	PLEASANTS	NEWLAND	BRIGGS	REDOUTEY	CLARK	KILPONEN
	5 SOUTHEASTERN LA.	CALLAND	GUTIERREZ	PETERSON	COFFEY	PLEASANTS	NEWLAND	BRIGGS	BRANDON	CLARK	CHAFFIN
	3 AT TEXAS	CALLAND	CLARK	PETERSON	COFFEY	PLEASANTS	NEWLAND	BRIGGS	BRANDON	SUNSERI	KILPONEN
	9 AT TEXAS	CUMMINS	CLARK	PETERSON	COFFEY	PLEASANTS	NEWLAND	BRIGGS	GUTIERREZ	SUNSERI	CHAFFIN
	9 AT TEXAS		CLARK	PETERSON	COFFEY	PLEASANTS	NEWLAND	BRIGGS	REDOUTEY	BRANDON	SUNSERI
	SNICHOLLS		CLARK CLARK	KE. HOUSH PETERSON	COFFEY COFFEY	PLEASANTS PLEASANTS		BRIGGS BRIGGS		SUNSERI SUNSERI	KILPONEN CHAFFIN
	6 AT#8/10 ARKANSAS 7 AT #8/10 ARKANSAS	CUMMINS CUMMINS	CLARK	PETERSON	COFFEY	PLEASANTS	NEWLAND NEWLAND	BRIGGS	REDOUTEY REDOUTEY	SUNSERI	KILPONEN
	8 AT #8/10 ARKANSAS	CUMMINS	GUTIERREZ	PETERSON	COFFEY	PLEASANTS	NEWLAND	BRIGGS	REDOUTEY	CLARK	SUNSERI
	0 MI #0/ 10 AKNANSAS	COMMINING	GUTIERREZ	FEIEROUN	CUFFEI	PLEASAINIS	INEVILAIND	DRIGGO	REDUCTET	ULAKK	JUNJERI

DATE	OPPONENT	RESULT	INN	LSU R-H-E	OPP. R-H-E	RECORD [SEC]	PITCHER OF RECORD	ATT	TIME
Feb. 11, 2022	South Alabama!	W. 3-0	7	3-5-1	0-2-1	1-0[0-0]	Sunseri [1-0]	1866	1:49
Feb. 11, 2022	Illinois!	W, 4-2	7	4-4-0	2-6-2	2-0[0-0]	Kilponen [1-0]	1866	1:48
Feb. 12, 2022	South Alabama!	W, 8-1	7	8-8-0	1-4-1	3-0[0-0]	Kilponen [2-0]	2286	2:04
Feb. 12, 2022	Central Arkansas!	L, 2-3	7	2-7-2	3-7-1	3-1[0-0]	Wickersham [0-1]	2286	2:21
Feb. 13, 2022	Illinois!	L, 2-5	8	2-8-1	5-9-0	3-2 [0-0]	Kilponen [2-1]	1760	2:48
Feb. 13, 2022	Central Arkansas!	W, 2-1	7	2-6-2	1-4-0	4-2 [0-0]	Sunseri [2-0]	1760	2:04
Feb. 18, 2022	vs. #7 Oklahoma St.#	W, 10-2	6	10-7-1	2-8-0	5-2 [0-0]	Kilponen [3-1]	4864	2:20
Feb. 18, 2022	vs. #5/6 Washington#	L, 4-9	7	4-9-1	9-10-0	5-3 [0-0]	Wickersham [0-2]	4864	3:29
Feb. 19, 2022	vs. Notre Dame#	L, 6-8	7	6-3-2	8-8-1	5-4 [0-0]	Sunseri [2-1]	4853	1:30
Feb. 19, 2022	vs. #16/19 Michigan#	L, 1-6	7	1-4-4	6-5-0	5-5 [0-0]	Wickersham [0-3]	4853	2:29
Feb. 20, 2022	vs. Texas Tech#	W, 2-0	7	2-7-2	0-3-2	6-5 [0-0]	Kilponen [4-1]	4724	2:00
Feb. 25, 2022	Stephen F. Austin@	W, 10-4	7	10-11-2	4-8-2	7-5 [0-0]	Kilponen [5-1]	1580	2:33
Feb. 25, 2022	Drake@	W, 12-4	5	12-10-0	4-6-1	8-5 [0-0]	Raelin Chaffin [1-0]	1580	2:18
Feb. 26, 2022	Purdue@	W, 8-0	5	8-8-0	0-2-2	9-5 [0-0]	Kilponen [6-1]	1939	1:32
Feb. 26, 2022	Drake@	W, 3-2	10	3-12-1	2-3-0	10-5 [0-0]	Sunseri [3-1]	1939	2:50
Feb. 27, 2022	Purdue@	W, 17-0	5	17-14-0	0-1-3	11-5 [0-0]	Wickersham [1-3]	1553	2:13
Feb. 27, 2022	Stephen F. Austin@	W, 5-0	7	5-4-0	0-1-3	12-5 [0-0]	Kilponen [7-1]	1553	2:08
March 3, 2022	at #21 UL-Lafayette\$	W, 4-0	7	4-5-2	0-3-1	13-5 [0-0]	Sunseri [4-1]	2689	2:37
March 4, 2022		L, 4-5	7	4-3-4	5-6-0	13-6 [0-0]	Kilponen [7-2]	1631	2:39
March 4, 2022		W, 10-2	6	10-9-1	2-4-1	14-6 [0-0]	Sunseri [5-1]	1631	2:00
March 5, 2022		W, 5-2	7	5-8-0	2-5-0	15-6 [0-0]	Kilponen [8-2]	2142	2:31
March 6, 2022		W, 8-0	6	8-12-0	0-3-1	16-6 [0-0]	Wickersham [2-3]	1946	2:12
March 6, 2022		W, 5-0	7	5-9-0	0-3-1	17-6 [0-0]	Chaffin [2-0]	1946	1:52
March 12, 2022		W, 13-6	7	13-15-0	6-7-0	18-6 [1-0 SEC]	Kilponen [9-2]	2394	3:16
March 12, 2022		W, 5-1	7	5-3-0	1-1-0	19-6 [2-0 SEC]	Chaffin [3-0]	2628	1:51
March 13, 2022		L, 1-2	7	2-5-2	1-3-0	19-7 [2-1 SEC]	Kilponen [9-3]	2923	2:07
March 15, 2022		W, 11-2	5	11-8-0	2-4-1	20-7 [2-1 SEC]	Chaffin [4-0]	1880	1:49
March 18, 2022		L, 0-3	7	0-3-1	3-7-0	20-8 [2-1 SEC]	Kilponen [9-4]	1212	1:56
March 19, 2022		L, 0-4	7	0-1-2	4-5-0	20-9 [2-1 SEC]	Chaffin [4-1]	1242	2:12
March 19, 2022		L, 10-11	7	10-13-3	11-14-3	20-10 [2-1 SEC]	Sunseri [5-2]	1292	3:00
March 23, 202		W, 12-0	5	12-14-0	0-0-1	21-10 [2-1 SEC]	Kilponen [10-4]	1609	1:26
March 26, 2022		L, 7-8	7	7-11-3	8-12-0	21-11 [2-2 SEC]	Sunseri [5-3]	2991	2:39
March 27, 2022		W, 7-4	7	7-10-0	4-7-0	22-11 [3-2 SEC]	Kilponen [11-4]	2108	2:34
March 28, 2022	2 at #8/10 Arkansas*	L, 3-7	7	3-6-1	7-12-0	22-12 [3-3 SEC]	Sunseri [5-4]	1613	2:13

Rankings reflect NFCA and USA Softball Top 25 on day of competition; Home games are bolded and played at Tiger Park; !-Tiger Classic; #-St. Pete/Clearwater Invitational; @-Purple and Gold Challenge; \$-LSU Invitational/ULL Crossover; &-LSU Round Robin; *-SEC contest; ^-SEC Tournament

HR Tracker

NO.	PLAYER	OPPONENT (DATE)	PITCHER	ON-BASE	INNING	OUTS	COUNT	SCORE	FINAL
	Georgia Clark [1]	South Alabama (Feb. 11)	Hughen	1	1	2	1-1	0-0	W, 3-0
2	Shelbi Sunseri [1]	Illinois (Feb. 11)	Wiles	1	3	2	0-0	1-0	W, 4-2
3	Shelbi Sunseri [2]	South Alabama (Feb. 12)	Lackie	0	3	1	3-2	0-1	W, 8-1
4	Shelbi Sunseri [3]*	South Alabama (Feb. 12)	Lackie	2	4	2	2-1	3-1	W, 8-1
5	Georgia Clark [2]*	South Alabama (Feb. 12)	Lackie	0	4	2	3-2	6-1	W, 8-1
6	Georgia Clark [3]	South Alabama (Feb. 12)	Hardy	0	6	2	2-0	7-1	W, 8-1
7	McKenzie Redoutey [1]	vs. No. 7 Oklahoma St. (Feb. 18)	Day	2	5	2	2-2	4-2	W, 10-2
8	Shelbi Sunseri [4]	vs. No. 7 Oklahoma St. (Feb. 18)	Clopton	2	6	2	0-0	7-2	W, 10-2
9	Ali Newland [1]	vs. Notre Dame (Feb. 20)	Tidd	3	1	2	2-0	1-3	L, 6-8
10	Taylor Pleasants [1]&	Stephen F. Austin (Feb. 25)	Gainous	0	5	0	3-2	4-4	W, 10-4
11	Georgia Clark [4]	Drake (Feb. 25)	Bedsworth	1	5	1	3-1	10-4	W, 12-4
12	Taylor Pleasants [2]&	Purdue (Feb. 26)	Pinarski	0	3	0	2-0	2-0	W, 8-0
13	Ciara Briggs [1]	Purdue (Feb. 26)	Pinarski	1	4	1	3-2	4-0	W, 8-0
14	Shelbi Sunseri [5]	Purdue (Feb. 26)	Klochack	1	4	2	2-1	6-0	W, 8-0
15	Shelbi Sunseri [6]	Drake (Feb. 26)	Timmons	0	4	1	2-1	0-2	W, 3-2
16	Shelbi Sunseri [7]&	Drake (Feb. 26)	Timmons	0	10	0	3-1	2-2	W, 3-2
17	Georgia Clark [5]	Stephen F. Austin (Feb. 27)	Wilbur	2	5	1	3-2	1-0	W, 5-0
8	Georgia Clark [6]	Troy (March 4)	Johnson	2	5	2	0-2	0-3	L, 4-5
19	Ali Newland [2]&	Troy (March 4)	Johnson	0	6	0	0-0	3-5	L, 4-5
20	Shelbi Sunseri [8]	Troy (March 4)	Baker	2	6	0	0-0	3-2	W, 10-2
21	Morgan Cummins [1]&	Louisiana Tech (March 6)	Pickett	0	4	0	2-0	4-0	W, 8-0
22	Baylea Brandon [1]	Central Conn. St. (March 6)	Antonazzo	1	2	1	0-0	0-0	W, 5-0
23	Ali Newland [3]	Central Conn. St. (March 6)	Antonazzo	0	5	1	3-2	4-0	W, 5-0
24	Taylor Pleasants [3]	No. 2 Alabama (March 12)	Torrence	2	5	1	0-0	7-6	W, 13-6
25	Georgia Clark [7]	No. 2 Alabama (March 12)	Salter	1	6	2	2-2	11-6	W, 13-6
26	Georgia Clark [8]	No. 2 Alabama (March 12)	Kilfoyl	3	3	2	2-0	0-1	W, 5-1
27	Georgia Clark [9]&	No. 2 Alabama (March 12)	Kilfoyl	0	6	0	1-0	4-1	W, 5-1
28	Taylor Pleasants [4]	Southeastern Louisiana (March 15)	Zumo	1	3	0	0-0	2-0	W, 11-2
29	Baylea Brandon [2]	Southeastern Louisiana (March 15)	Romano	2	3	1	1-1	4-0	W, 11-2
30	Georgia Clark [10]	at Texas (March 19)	O'Leary	1	1	1	3-2	1-0	L, 10-11
31	McKenzie Redoutey [2]&	at Texas (March 19)	Day	0	2	0	1-1	3-0	L, 10-11
32	Kennedi Houshmandzadeh [1]	Nicholls (March 23)	Turner	2	2	2	2-2	8-0	W, 12-0
33	Georgia Clark [11]*	at No. 8/10 Arkansas (March 26)	Haff	0	3	1	3-1	2-4	L, 7-8
34	Shelbi Sunseri [9]*	at No. 8/10 Arkansas (March 26)	Haff	0	3	1	2-1	3-4	L, 7-8
35	Taylor Pleasants [5]	at No. 8/10 Arkansas (March 26)	Bloom	1	6	0	3-1	5-8	L, 7-8
36	Ali Newland [4]	at No. 8/10 Arkansas (March 27)	Delce	2	6	2	1-0	1-3	W, 7-4
37	Ciara Briggs [2]*	at No. 8/10 Arkansas (March 28)	Bloom	1	4	0	2-1	0-5	L, 3-7
38	Taylor Pleasants [6]*	at No. 8/10 Arkansas (March 28)	Bloom	0	4	0	0-1	2-5	L, 3-7

Bold represents game tying or go-ahead home run

*Back-to-Back Home Runs

& Leadoff Home Run

Multi Hit Games, Multi RBI Games, Streaks

Multiple-Hit Games (Career # in parentheses)

	2	3	4	5+	Total
Briggs	11 (22)	4 (9)	-	-	15 (31)
Coffey	11 (16)	3 (3)	-	-	14 (19)
Pleasants	3 (15)	4 (12)	-	-	7 (27)
Clark	5 (17)	1(3)	-	-	6 (20)
Newland	5 (5)	-	-	-	5 (5)
Sunseri	3 (32)	1(3)	-	-	4 (35)
Cummins	3 (10)	0 (1)	-	-	3 (11)
Redoutey	2 (2)	1 (1)	-	-	3 (3)
Stewart	1 (9)	0 (1)	-	-	1 (10)
Gutierrez	0 (5)	1(3)	-	-	1(8)
Calland	1(2)	-	-	-	1(2)
Brandon	-	1 (1)	-	-	1 (1)
Brown	1 (1)	-	-	-	1 (1)
Perkins	1 (1)	-	-	-	1 (1)
Tidwell	0 (6)	-	-	-	0 (6)

Multiple-RBI Games (Career # in parentheses)

	2	3	4	5+	Total	
Clark	7 (17)	5 (8)	0 (1)	2 (3)	14 (29))
Sunseri	4 (22)	2 (13)	1(5)	-	7 (40)	
Pleasants	4 (15)	2 (6)	0 (3)	0 (1)	6 (25)	
Briggs	5 (7)	0 (1)	-	-	5 (8)	
<u>Coffey</u>	5 (6)	-	-	-	5 (6)	
Newland	1(2)	-	3 (4)	-	4 (6)	
<u>Redoutey</u>	2 (2)	1 (1)	-	-	3 (3)	
<u>Gutierrez</u>	2 (4)	0 (2)	0 (1)	-	2 (7)	
Brandon	1 (1)	-	-	1 (1)	2 (2)	
<u>Cummins</u>	0 (4)	1(4)	0 (1)	0 (1)	1 (10)	
Perkins	1(2)	0 (2)	-	-	1(4)	
<u>Ke. Housh</u>	-	1 (1)	-	-	1 (1)	
Pilon	1 (1)	-	-	-	1 (1)	
Tidwell	0 (5)	0 (2)	-	-	0 (7)	
Stewart	0 (4)	-	-	-	0 (4)	
<u>Calland</u>	0 (1)	-	-	-	0 (1)	
<u>Ka. Housh.</u>	-	0 (1)	-	-	0 (1)	
<u>M. Smith</u>	0 (1)	-	-	-	0 (1)	

Longest Hitting Streak

Lungest	mung 5	ucar	
	Current	2022	Career
Coffey	5	14	14 (2022)
	5		9 (2021)
Pleasants	5	5	6 (2020)
Peterson	3	3	3 (2022)
Pilon	3	3	3 (2022)
Ka. Housh	1	1	1 (2019, 2020, 2022)
Ke. Housh	1	1	1 (2021, 2022)
Clark	-	6	10 (2020)
Sunseri	-	4	12 (2019)
Brandon	-	4	4 (2022)
Newland	_	4	4 (2022)
Stewart	-	3	11 (2019)
Gutierrez	-	3	5 (2021)
Redoutey	-	3	3 (2022)
M. Smith	-	3	3 (2022)
Cummins	_	2	8 (2020)
Brown	-	2	2 (2022)
Calland	_	2	2 (2022)
Perkins	-	2	2 (2022)
Tidwell	-	-	2 (2020, 2021)
Edwards	-	-	1 (2021)

Longest Reached Based Streak

•	. .		•
	Current	2022	Career
Briggs	6	24	24 (2022)
Coffey	5	25	25 (2022)
Pleasants	5	16	16 (2022)
Redoutey	5	6	6 (2022)
Peterson	3	3	3 (2022)
Pilon	3	3	3 (2022)
Calland	1	2	6 (2021)
Ke. Housh.	1	1	1 (2021, 2022)
Ka. Housh	1	01	1 (2019, 2021, 2022)
Sunseri	-	13	30 (2019)
Clark	-	12	15 (2021)
Newland	-	9	9 (2022)
Brandon	-	5	5 (2022)
Cummins	-	4	9 (2020)
Stewart	-	3	13 (2019)
Gutierrez	-	3	12 (2021)
Perkins	-	3	3 (2022)
M. Smith	-	3	3 (2022)
Brown	-	2	2 (2022)
Madrey	-	1	1 (2022)
Tidwell	-	-	8 (2020)
Edwards	-	-	1 (2020)

Individual Game-By-Game

#23 Baylea Brandon - 11 games (All games)

Date	Opponent	Pos	AB	R	н	RBI	2B	3B	HR	BB	SB	CS	HBP	SAC	SF	GDP	κ	PO	Α	Е	Avg
Feb 12	SOUTH ALABAMA	ph	1	0	0	0	0	0	0	0	0	0	0	0	0	0	1	0	0	0	.00Ō
Feb 13	CENTRAL ARK.	ph	1	0	0	0	0	0	0	0	0	0	0	0	0	0	0	0	0	0	.000
Feb 19	vs Notre Dame	*ḋh	3	0	1	0	0	0	0	0	0	1	0	0	0	0	0	0	0	0	.200
Feb 25	STEPHEN F. AUSTIN	*dh	2	0	1	1	1	0	0	0	0	0	0	0	0	0	1	0	0	0	.286
Feb 27	PURDUE	ph	0	1	0	0	0	0	0	1	0	0	0	0	0	0	0	0	0	0	.286
Mar 06	CENTRAL CONN. ST.	*of	3	1	1	2	0	0	1	0	0	0	0	0	0	0	0	0	0	0	.300
Mar 15	SOUTHEASTERN LA.	*of/dh	3	2	3	5	1	0	1	0	0	0	0	0	0	0	0	1	0	0	.462
Mar 18	at Texas	*of	3	0	0	0	0	0	0	0	0	0	0	0	0	0	0	0	0	0	.375
Mar 19	at Texas-2	*dh	2	0	0	1	0	0	0	0	0	0	0	0	0	0	0	0	0	0	.333
Mar 26	at Arkansas	ph	1	0	0	0	0	0	0	0	0	0	0	0	0	0	0	0	0	0	.316
Mar 27	at Arkansas	ph	1	0	0	0	0	0	0	0	0	0	0	0	0	0	0	0	0	0	.300
Totals		6gs	20	4	6	9	2	0	2	1	0	1	0	0	0	0	2	1	0	0	.300

On base pct. .333 • Slugging pct. .700

#88 Ciara Briggs - 34 games (All games)

Date	Opponent	Pos	AB	R	н	RBI	2B	3B	HR	BB	SB	CS	HBP SA	C S	SF G	DP	к	РО	Α	Е	Avg
Feb 11	SOUTH ALABAMA	*of	2	0	0	1	0	0	0	1	0	0	0	1	0	0	0	Ō	0	0	.00Ŏ
Feb 11	ILLINOIS	*of	3	1	1	1	0	0	0	0	1	0	0	0	0	0	1	0	0	0	.200
Feb 12	SOUTH ALABAMA	*of	3	1	1	0	0	0	0	1	0	0	0	0	0	0	1	2	0	0	.250
Feb 12	CENTRAL ARK.	*of	4	1	3	0	0	0	0	0	0	0	0	0	0	0	0	0	0	0	.417
Feb 13	ILLINOIS	*of	4	1	2	0	0	0	0	0	1	0	0	0	0	0	1	1	0	0	.438
Feb 13	CENTRAL ARK.	*of	3	1	1	0	0	0	0	0	0	0	0	0	0	0	0	1	0	0	.421
Feb 18	vs Oklahoma State	*of	2	2	1	0	0	0	0	2	0	0	0	0	0	0	0	0	0	0	.429
Feb 18	vs Washington	*of	4	0	1	1	1	0	0	1	0	0	0	0	0	0	1	2	0	0	.400
Feb 19	vs Notre Dame	*of	3	0	0	0	0	0	0	1	0	0	0	0	0	0	1	1	0	0	.357
Feb 19	vs Michigan	*of	3	0	1	0	0	0	0	0	0	0	0	1	0	0	1	1	0	0	.355
Feb 20	vs Texaš Tech	*of	3	1	2	0	0	0	0	0	1	0	0	0	0	0	0	3	0	0	.382
Feb 25	STEPHEN F. AUSTIN	*of	4	0	0	0	0	0	0	1	0	0	0	0	0	0	0	1	0	0	.342
Feb 25	DRAKE	*of	3	3	3	1	0	0	0	1	1	0	0	0	0	0	0	2	0	0	.390
Feb 26	PURDUE	*of	3	2	1	2	0	0	1	0	0	0	0	0	0	0	0	1	0	0	.386
Feb 26	DRAKE	*of	4	0	3	0	1	0	0	0	0	0	0	1	0	0	0	1	0	0	.417
Feb 27	PURDUE	*of	3	2	2	1	1	0	0	0	0	0	0	0	0	0	0	1	0	0	.431
Feb 27	STEPHEN F. AUSTIN	*of	4	1	1	0	0	0	0	0	1	0	0	0	0	0	1	0	0	0	.418
Mar 03	at UL-Lafayette	*of	4	1	2	0	1	0	0	0	0	0	0	0	0	0	1	0	0	0	.424
Mar 04	TROY-1	*of	2	1	0	0	0	0	0	2	0	0	0	0	0	0	0	1	0	0	.410
Mar 04	TROY-2	*of	3	2	2	2	0	1	0	0	0	0	0	1	0	0	0	1	0	0	.422
Mar 05	UL-LAFAYETTE	*of	4	2	2	0	0	0	0	0	0	0	0	0	0	0	0	0	0	0	.426
Mar 06	LOUISIANA TECH	*of	3	2	2	0	0	0	0	1	1	0	0	0	0	0	0	0	0	0	.437
Mar 06	CENTRAL CONN. ST.	*of	3	0	1	0	0	0	0	0	1	0	0	0	0	0	1	1	0	0	.432
Mar 12	ALABAMA-1	*of	5	2	2	0	0	0	0	0	0	0	0	0	0	0	1	3	0	0	.430
Mar 12	ALABAMA-2	*of	3	0	0	Q	0	0	0	0	0	0	0	0	Q	0	0	1	0	0	.415
Mar 13	ALABAMA	*of	2	0	0	1	0	0	0	0	0	0	0	0	1	0	0	3	0	0	.405
Mar 15	SOUTHEASTERN LA.	*of	3	1	1	1	0	0	0	0	0	0	0	0	0	0	0	3	0	0	.402
Mar 18	at <u>T</u> exas	*of	3	0	0	0	0	0	0	Q	0	0	0	0	0	0	0	1	0	0	.389
Mar 19	at <u>T</u> exas-1	*of	2	Q	Q	0	0	Q	0	1	0	0	0	0	Q	0	0	1	0	0	.380
Mar 19	at Texas-2	*of	3	1	1	2	0	1	0	0	0	0	0	0	1	0	0	1	2	0	.379
Mar 23	NICHOLLS	*of	3	3	3	2	0	0	0	Q	0	0	0	0	0	0	0	1	Q	0	.398
Mar 26	at Arkansas	*of	3	2	2	0	0	0	0	1	0	0	0	0	0	0	Q	2	1	0	.406
Mar 27	at Arkansas	*of	4	1	2	0	0	0	Q	0	0	0	Û	0	0	Q	1	Q	Q	0	.410
<u>Mar 28</u>	at Arkansas	*of	3	1	2	2	0	0	1	0	0	0	0	0	0	0			_1_		.417
Totals		34gs	108	35	45	17	4	2	2	13	1	0	0	4	2	0	12	37	4	0	.417

On base pct. .472 • Slugging pct. .546

#24 Hayden Brown - 7 games (All games)

Date Feb 12	Opponent CENTRAL ARK.	Pos	AB	R	Н	RBI	2B	3B	HR	BB	SB	cs	HBP :	SAC	SF	GDP	K	PO	A	E	Avg .000
Len 17		ph		U O	Ų	Ų	U U	U U	U U	U U	U U	U U	0	U U	U U	U U	U U	U U	U U	U U	
Feb 20	vs Texas Tech	ph	1	0	1	1	0	0	0	0	0	0	0	0	0	0	0	0	0	0	.500
Feb 26	DRAKE	*ḋh	4	0	2	0	0	0	0	0	0	0	0	0	0	0	0	0	0	0	.500
Feb 27	STEPHEN F. AUSTIN	ph	1	0	0	0	0	0	0	0	0	0	0	0	0	0	0	0	0	0	.429
Mar 04	TROY-2	*ḋh	2	0	0	1	0	0	0	0	0	0	0	0	1	0	1	0	0	0	.333
Mar 06	CENTRAL CONN. ST.	ph	1	0	0	0	0	0	0	0	0	0	0	0	0	0	0	0	0	0	.300
Mar 23	NICHOLLS	ph	1	0	0	0	0	0	0	0	0	0	0	0	0	0	0	0	0	0	.273
Totals		2qs	11	0	3	2	0	0	0	0	0	0	0	0	1	0	1	0	0	0	.273

On base pct. .250 • Slugging pct. .273

#47 Cait Calland - 17 games (All games)

Date Feb 11 Feb 12 Feb 13 Feb 18	Opponent ILLINOIS CENTRAL ARK. CENTRAL ARK. vs Oklahoma State	Pos *C C *C	AB 2 0 1	R 0 0	H 0 0	RBI 0 0	2B 0 0	3B 0 0	HR 0 0	BB 0 0	SB 0 0	cs 0 0	HBP 0 0	SAC 0 0	SF 0 0	GDP 0 0	K 0 1	PO 4 3 6	A 1 0 3	E 0 0	Avg .000 .000 .000 .200
Feb 18	vs Washington	*C C	Ó	Ó	Ó	Ő	Ó	ŏ	Ő	Ó	ŏ	ŏ	ŏ	Ő	ŏ	ŏ	Ő	1	ŏ	ŏ	.200
Feb 19	vs Notre Dame	*C	2	Ő	Õ	Ő	Õ	Ő	Õ	Ő	Ő	Ő	Ő	Õ	Õ	Ő	Ő	5	Õ	Ő	.143
Feb 25	DRAKE	*c	3	0	1	0	0	0	0	0	1	0	0	0	0	0	0	7	0	0	.200
Feb 27	PURDUE	*c	3	1	2	1	0	0	0	0	1	0	0	0	0	0	Q	7	Q	0	.308
Mar 03	at UL-Lafayette	*c	3	0	0	0	0	0	0	0	0	0	0	0	0	0	1	4	1	0	.250
Mar 05	UL-LAFAYETTE	*с	3	0	0	0	0	0	0	Q	0	0	0	0	0	0	3	2	0	0	.211
Mar 12	ALABAMA-1	C	1	0	0	0	0	0	0	1	0	0	0	0	0	0	Q	2	0	0	.200
Mar 12	ALABAMA-2	*C ,	2	0	0	0	0	0	0	0	0	0	0	0	0	0	1	5	0	0	.182
Mar 13	ALABAMA	_pr/c	0	0	Q	Q	Q	0	0	Q	0	0	0	0	0	0	0	2	0	0	.182
Mar 15	SOUTHEASTERN LA.	*C	2	0	1	1	1	0	0	1	0	0	0	Q	0	0	0	4	0	0	.208
Mar 18	at Texas	*C	1	Q	Q	Ŭ,	Q	Q	Q	Q	Q	0	0	0	Q	0	1	1	Q	0	.200
Mar 19	at Texas-2	*c	0	1	Q	0	Q	0	Q	0	0 0	0	Q	0	0	0	0 0	2	0	0	.200
<u>Mar 26</u>	at Arkansas	*C	<u> </u>	1	<u> <u> </u></u>	<u> </u>	<u> 0</u>	<u> </u>	<u> 0</u>	1	<u> </u>	<u> </u>	1	<u> </u>	<u> </u>	<u> </u>	<u> <u> </u></u>		1	<u> <u> </u></u>	.200
Totals		13gs	25	4	5	2	2	0	0	4	2	0	1	0	0	0	1	59	6	U	.200

On base pct. .333 • Slugging pct. .280

#10 Emilee Casanova - 1 appearance (All games)

Date	Opponent	GS	IP	н	R	ER	BB	SO	2B	3B	HR	WP	BK	HBP	IBB	Score	W-L	Sv	ERA	NP
Feb 27	PÜRDUE		1.0	0	0	0	2	1	0	0	0	0	0	1	0	17-0	0-0	0	0.00	27
Totals		0	1.0	0	0	0	2	1	0	0	0	0	0	1	0	17-0	0-0	0	0.00	-

#34 Raelin Chaffin - 1 game (All games)

Date	Opponent	Pos	AB	R	н	RBI	2B	3B	HR	BB	SB	CS	HBP	SAC	SF	GDP	Κ	PO	Α	Е	Avg
Mar 06	CENTRAL CONN. ST.	*р	0	0	0	0	0	0	0	0	0	0	0	0	0	0	0	1	2	0	.00Ō
Totals		1gs	0	0	0	0	0	0	0	0	0	0	0	0	0	0	0	1	2	0	.000

On base pct. .000 • Slugging pct. .000

#34 Raelin Chaffin - 8 appearances (All games)

Date	Opponent	GS	IP	н	R	ER	BB	SO	2B	3B	HR	WP	BK	HBP	IBB	Score	W-L	Sv	ERA	NP
Feb 12	CENTRAL ARK.	*	4.0	5	2	1	2	5	0	0	1	0	0	0	0	2-3	0-0	0	1.75	63
Feb 18	vs Washington		1.2	3	3	3	1	3	0	0	2	0	0	0	0	4-9	0-0	0	4.94	43
Feb 25	DRAKE	*	4.0	6	4	4	2	3	1	0	0	0	0	2	0	12-4	1-0	0	5.79	95
Mar 06	CENTRAL CONN. ST.	*	7.0	3	0	0	2	12	0	0	0	1	0	0	0	5-0	2-0	0	3.36	99
Mar 12	ALABAMA-2	*	7.0	1	1	1	0	5	0	0	1	0	0	0	0	5-1	3-0	0	2.66	81
Mar 15	SOUTHEASTERN LA.	*	4.0	2	0	0	0	4	0	0	0	0	0	0	0	11-2	4-0	0	2.28	49
Mar 19	at Texas-1	*	5.0	5	4	4	2	0	0	0	3	0	0	0	0	0-4	4-1	0	2.79	87
Mar 26	at Arkansas	*	0.2	4	2	2	0	0	0	0	1	0	0	0	0	7-8	4-1	0	3.15	21
Totals		7	33.1	29	16	15	9	32	1	0	8	1	0	2	0	46-31	4-1	0	3.15	-

#25 Georgia Clark - 34 games (All games)

Date Feb 11 Feb 12 Feb 12 Feb 13 Feb 13 Feb 13 Feb 13 Feb 18 Feb 19 Feb 19 Feb 19 Feb 20 Feb 25 Feb 26 Feb 26 Feb 26 Feb 27 Mar 03 Mar 04 Mar 05 Mar 06 Mar 12 Mar 13 Mar 15	Opponent SOUTH ALABAMA ILLINOIS SOUTH ALABAMA CENTRAL ARK. ILLINOIS CENTRAL ARK. VS Oklahoma State VS Washington VS Notre Dame VS Michigan VS Texas Tech STEPHEN F. AUSTIN DRAKE PURDUE DRAKE PURDUE DRAKE PURDUE STEPHEN F. AUSTIN at UL-Lafayette TROY-1 TROY-2 UL-LAFAYETTE LOUISIANA TECH CENTRAL CONN. ST. ALABAMA-1 ALABAMA-2 ALABAMA SOUTHEASTERN LA	Pos *1b *1b *1b *1b *1b *1b *1b *1b *1b *1b	AB 3244334313244251332221333321	R1020001010020001101012200	H112112010000200011111011122000	RBI 2 0 2 0 0 2 1 0 0 0 1 0 5 1 0 1 3 2 3 0 1 2 0 3 5 0 0	2B 0 0 0 0 0 0 0 0 0 0 0 0 0 0 0 0 0 0 0	3B 00 00 00 00 00 00 00 00 00 00 00 00 00	HR 10200000000000000000000000000000000000	BB 0 1 0 0 1 2 0 0 0 1 0 0 1 2 0 0 0 1 1 0 0 1 2 0 0 0 1 1 0 0 1 2 0 0 1 1 0 0 1 1 0 0 1 1 0 0 1 1 0 0 1 1 0 0 1 1 0 0 1 1 0 0 1 1 0 0 1 1 0 0 1 1 0 0 1 1 0 0 0 1 1 0 0 1 1 0 0 0 1 1 0 0 0 1 1 0 0 0 1 1 0 0 0 1 1 0 0 0 1 1 0 0 0 0 1 1 0 0 0 0 1 1 0	SB 000000000000000000000000000000000000	CS 000000000000000000000000000000000000	HBP SAC 0 0	SF 0 0 0 0 0 0 0 0 0 0 0 0 0 0 0 0 0 0 0	GDP 0 0 0 0 0 0 0 0 0 0 0 0 0 0 0 0 0 0 0	K 0011110000111000111100011110000111100001111	$\begin{array}{c} \textbf{P0} \\ 8 \\ 10 \\ 6 \\ 7 \\ 10 \\ 7 \\ 7 \\ 6 \\ 11 \\ 6 \\ 4 \\ 5 \\ 4 \\ 0 \\ 13 \\ 4 \\ 4 \\ 0 \\ 6 \\ 5 \\ 13 \\ 3 \\ 4 \\ 0 \\ 0 \\ 0 \\ 0 \\ 0 \\ 0 \\ 0 \\ 0 \\ 0$	A 00 1 02 1 0 0 0 1 0 0 0 0 1 0 0 0 0 1 0 0 0 0	E 0 0 0 0 1 0 1 1 0 0 0 0 0 0 0 0 0 0 0	Avg .333 .400 .444 .385 .375 .421 .348 .348 .348 .348 .348 .333 .300 .281 .250 .275 .262 .234 .250 .255 .259 .268 .259 .271 .274 .277 .294 .301 .297
Mar 06 Mar 06	LOUISIANA TECH CENTRAL CONN. ST.	*1b *1b	3	1	1 1 1 2	1 2 0 3	0 0 0 1	0	0 0 0 1	0 0	Ŭ 0	Ó	0 0 0 1 0 0 0 0	0	Ŭ 0	0 0 0 1	3 4	0 1 0 0	0 0 0	.274 .277
			3 2 1 3	2		5 0 0 0	0 0 0 0	•		0 1 1 0	0 0 0 0	0 0 0 0	0 0 0 0 0 0		•	1 1 0 1	0 0 0 6	0 0 0	•	
Mar 19 Mar 19 Mar 23 Mar 26	at Texas-1 at Texas-2 NICHOLLS at Arkansas	*1b *1b *1b *1b *1b	1 4 1 3	0 1 1	0 3 1 1	0 3 2 2	0 0 1 0	0 0 0 0	0 1 0 1	2 0 0 0	0 0 0 0	0 0 0 0	0 0 0 0 0 0 0 0	0 0 1 1	0 0 0 0	1 0 0 0	5 8 0 5	0 0 0 1	0 0 0 0	.282 .305 .313 .314
Mar 27 <u>Mar 28</u> Totals	at Arkansas at Arkansas	*1b <u>*dh/1b</u> 34gs	4 <u>3</u> 93	0 0 19	1 0 28	3 0 44	1 0 5	0 0 0	0 0 11	0 0 19	0 0 0	0 0 0	0 0 0 0 0 1	0 0 3	0 0 1	2 1 17	8 7 182	0 0 10	0 0 5	.311 <u>.301</u> .301

On base pct. .409 • Slugging pct. .710

#13 Danieca Coffey - 34 games (All games)

Date Feb 11 Feb 12 Feb 12 Feb 13 Feb 13 Feb 13 Feb 13 Feb 18 Feb 19 Feb 19 Feb 19 Feb 20 Feb 25 Feb 25 Feb 26 Feb 26 Feb 27 Mar 03 Mar 04 Mar 05	Opponent SOUTH ALABAMA ILLINOIS SOUTH ALABAMA CENTRAL ARK. ILLINOIS CENTRAL ARK. VS Oklahoma State VS Washington VS Notre Dame VS Michigan VS Texas Tech STEPHEN F. AUSTIN DRAKE PURDUE DRAKE PURDUE DRAKE PURDUE STEPHEN F. AUSTIN at UL-Lafayette TROY-1 TROY-2 UL-LAFAYETTE	Pos *3b *3b *3b *3b *3b *3b *3b *3b *3b *3b	AB 32243444353334333134	R1010101000210300121	H102111211313122300122	RBI 0 0 0 0 0 0 1 1 0 0 1 1 0 0 2 2 0 0 0 0	2B 0 0 0 0 0 0 0 0 0 0 0 0 0 0 0 0 0 0 0	3B 0 0 0 0 0 0 0 0 0 0 0 0 0 0 0 0 0 0 0	HR 000000000000000000000000000000000000	BB 0 1 1 0 0 0 0 0 0 0 0 1 0 0 0 1 3 1 0	SB 0 0 1 0 1 0 0 0 0 0 0 0 0 0 0 0 0 0 0	cs 000000000000000000000000000000000000	HBP SAC 0		GDP 0 0 0 0 0 0 0 0 0 0 0 0 0 0 0 0 0 0 0	K 000010002111100000111012	PO 0 2 0 0 0 1 0 0 0 1 0 0 0 1 0 0 0 1 0 0 2 1 0 3 0 0 0 0 0 0 0 0 0 0 0 0 0 0 0 0 0	A 322203021111005113202	E1000100000000000000000000000000000000	Avg 333 167 375 400 357 353 381 360 345 394 389 415 409 426 431 463 439 417 426 438 441
Feb 25		*3b/dh	3	2	1	2	0	ų,	•	1	1	0		•	•	0	Q	•	•	.409
Feb 26		*3b *3b	3	1	2	2	1			0	1	0		0		•	1	0	-	
Feb 20 Feb 27		"3D *3b	4	3	2	0	1	ų,	•	0	1	0	0	0	•	•	¥	2 1	¥	
Feb 27	STEPHEN F AUSTIN	*3b	3	0	0	ŏ	Ó			1	Ó	ŏ	• •			1	2	1		
Mar 03	at UL-Lafavette	*3b	3	ŏ	ŏ	ŏ	ŏ	ŏ	•	1	ŏ	ŏ		•	•	1	1	3	Ĭ	
Mar 04	TROY-1	*3b	1	1	1	0	0	0	•	3	2	0	0 0	0	•	0	0		0	.426
		*3b	3	2	2	2		1		1		0	• •			1	3		1	
		*3b *25	4	1	2	0	0	•	•	0	•	0	• •	•	•	2	0	_	•	
Mar 06 Mar 06	LOUISIANA TECH CENTRAL CONN. ST.	*3b *3b	4		2	1	0	0	0	0	0	0	0 0		0	1		0	0	.444 .440
Mar 12	ALABAMA-1	*3b	3	1	2	2	ŏ	ŏ	Ő	2	ŏ	Ő	0 0		Ő	Ó	1	1	ŏ	.440
Mar 12	ALABAMA-2	*3b	ž	1	1	ō	ŏ	ŏ	ŏ	1	ŏ	ŏ	ŏč		ŏ	ŏ	ò	1	ŏ	.450
Mar 13	ALABAMA	*3b	3	1	2	0	Ó	0	Ó	0	0	0	0 0	Ó	Ó	1	0	4	Ó	.458
Mar 15	SOUTHEASTERN LA.	*3b	3	1	1	0	1	0	0	0	0	0	0 0	0	0	0	Q	2	0	.453
Mar 18	at Texas	*3b	3	0	0	0	0	0	0	0	0	0	0 0	0	0	0	1	4	0	.438
Mar 19 Mar 19	at Texas-1	*3b	3	0	0	0	0	0	0	0	0	0	0 0	0	0	0	1	3	1	.424
Mar 19 Mar 23	at Texas-2 NICHOLLS	*3b *3b	2	1	2	0		0	0	0	0	0	0 0	0	0	0	2	3	0	.423 .420
Mar 26	at Arkansas	*3b	4	0	1	2	ő	ŏ	Ő	1	ŏ	Ő	0 0	ő	ŏ	Ő	2	ő	1	.420
Mar 27	at Arkansas	*3b	4	ĭ	1	Ō	1	ŏ	ŏ	Ó	ŏ	ŏ	ŏ č	ŏ	ŏ	ŏ	ō	1	Ó	.407
<u>Mar 28</u>	at Arkansas	*3b	4	1	2	Ŏ	Ó	Ĩ	Ŏ	Ŏ	Ŏ	Ŏ	Ŏ Č	Ŏ	Ŏ	Ŏ	1	1	Ő	.411
Totals		34gs	112	24	46	14	6	3	0	14	8	1	0 1	0	0	14	20	52	10	.411

On base pct. .476 • Slugging pct. .518

#26 Morgan Cummins - 16 games (All games)

Date Feb 11 Feb 12 Feb 18 Feb 19 Feb 20 Feb 25 Feb 26 Mar 04 Mar 06 Mar 12 Mar 13 Mar 19 Mar 19	Opponent SOUTH ALABAMA CENTRAL ARK. vs Washington vs Michigan vs Texas Tech STEPHEN F. AUSTIN DRAKE TROY-2 LOUISIANA TECH ALABAMA-1 ALABAMA at Texas-1 at Texas-2	Pos *c *c *c *c *c *c *c *c *c *c *c *c *c	AB 223 1223 3322 233	R 0 0 0 0 0 0 0 0 0 0 0 0 0 0 0 0 0 0	H1020020120100	RBI 0 0 0 0 3 0 0 1 1 0 0	2B 0 0 0 0 2 0 1 1 0 0 0	3B 0 0 0 0 0 0 0 0 0 0 0 0 0 0	HR 0 0 0 0 0 0 0 0 0 0 0 0 0 0 0	BB 1 0 0 0 2 1 0 0 0 0 0 0	SB 0 0 0 0 0 0 0 0 0 0 0 0 0 0	CS 0 0 0 0 0 0 0 0 0 0 0 0 0 0 0	HBP 5 0 0 0 0 0 0 0 0 0 0 0 0 0 0 1	AC 0 0 0 0 0 0 0 0 0 0 0 0 0 0	SF 0 0 0 0 0 0 0 0 0 0 0 0 0 0 0	GDP 0 0 0 0 0 0 0 0 0 0 0 0 0 0	K 0101100001020	PO 66757511560402	A 1 0 0 2 2 0 0 1 0 0 0	E 0 0 0 0 0 0 0 0 0 0 0 0 0 0 0	Avg .500 .250 .429 .375 .300 .417 .333 .333 .381 .348 .360 .321 .310
Mar 13	ALABAMA	*C	2 3 1 2 3 3 3 35	0 0 0 0 0 0 2	0 1 0 0 0 0 9	0 0 0 0 0 0 5	0 0 0 0 0 0 4		0 0 0 0 0 0	0 0 0 0 0 0 4	0 0 0 0 0 0	0 0 0 0 0 0 0	0 0 1 0 1 0 2	000000000000000000000000000000000000000	0 0 0 0 0 0		0 2 0 0 0 0 0	0 4 2 2 5 5 76	0 0 0 0 0 0 7	0 1 0 0 0 0	.360

On base pct. .366 • Slugging pct. .457

#21 Taylor Edwards - 1 game (All games)

Date	Opponent	Pos	AB	R	н	RBI	2B	3B	HR	BB	SB	CS	HBP	SAC	SF	GDP	к	PO	Α	Е	Avg
Mar 15	SÖUTHEASTERN LA.	р	0	0	0	0	0	0	0	0	0	0	0	0	0	0	0	0	1	0	.00Ŏ
Totals		0gs	0	0	0	0	0	0	0	0	0	0	0	0	0	0	0	0	1	0	.000

On base pct. .000 • Slugging pct. .000

Individual Game-By-Game

#21 Taylor Edwards - 2 appearances (All games)

Date Feb 18	Opponent vs Washington	GS	IР 2.0	н 2	R 1	er 1	вв 0	so 1	2B 0	3B 1	hr 0	WP 0	вк 0	нвр 0	ІВВ 0	Score 4-9	W-L 0-0	Sv 0	ERA 3.50	NР 24
Mar 15	SOUTHEASTERN LA.		1.0	2	2	2	2	Ó	Õ	Ó	Õ	Õ	Ő	Ő	Ő	11-2	0-0	Ő	7.00	26
Totals		0	3.0	4	3	3	2	1	0	1	0	0	0	0	0	15-11	0-0	0	7.00	-

#9 Madilyn Giglio - 15 games (All games)

Date Feb 11 Feb 12 Feb 13 Feb 13 Feb 18 Feb 20 Feb 25 Feb 25 Feb 26 Feb 27 Mar 03 Mar 05	Opponent SOUTH ALABAMA CENTRAL ARK. ILLINOIS CENTRAL ARK. vs Washington vs Notre Dame vs Texas Tech STEPHEN F. AUSTIN DRAKE DRAKE PURDUE at UL-Lafayette UL-LAFAYETTE	Pos pr pr pr pr pr pr pr pr pr pr pr pr	AB 0 0 0 0 0 0 0 0 0 0 0 0 0 0	R 0000100110001	H0000000000000000000000000000000000000	RBI 0 0 0 0 0 0 0 0 0 0 0 0 0 0 0	2B 0 0 0 0 0 0 0 0 0 0 0 0 0 0	3B 0 0 0 0 0 0 0 0 0 0 0 0 0 0	HR 0 0 0 0 0 0 0 0 0 0 0 0 0 0 0 0	BB 0 0 0 0 0 0 0 0 0 0 0 0 0	SB 0 0 0 0 0 1 0 0 0 0 0	CS 000000000000000000000000000000000000	HBP 0 0 0 0 0 0 0 0 0 0 0 0 0 0 0 0 0 0 0	SAC 0 0 0 0 0 0 0 0 0 0 0 0 0 0	SF 0 0 0 0 0 0 0 0 0 0 0 0 0 0 0 0 0 0	GDP 0 0 0 0 0 0 0 0 0 0 0 0	K 000000000000000000000000000000000000	PO 000000000000000000000000000000000000	A 000000000000000000000000000000000000		Avg .000 .000 .000 .000 .000 .000 .000 .0
Mar 03	at UL-Lafayette	pr	Ŏ	0	0	Ö	Ö	0	0 0	0	0	0	Ö	0	0	0 0	0	0 0	0	0	.000
Mar 06 <u>Mar 12</u> Totals	CENTRAL CONN. ST. ALABAMA-1	ph pr Ogs	1 0 1	0 0 4	0 0 0	0 0 0	0 0 0	0 0 0	0 0 0	0 0 0	0 0 2	0 0 0	0 0 0	0 0 0	0 0 0	0 0 0	0 0 0	0 0 0	0 0 0	0 0 0	.000 .000 .000

On base pct. .000 • Slugging pct. .000

#55 Raeleen Gutierrez - 21 games (All games)

On base pct. .303 • Slugging pct. .300

Individual Game-By-Game

#84 Ka. Houshmandzadeh - 14 games (All games)

Date	Opponent	Pos	AB	R	H	RBI	2B	3B	HR	BB	SB	cs	HBP	SAC	SF	GDP	K	PO	A	E	Avg
Feb 12	SOUTH ALABAMA	of	Q	Ũ	Ū	Ū	Ū	Ū	Ū	Ũ	Ū	U	Ũ	Ū	Ū	Ū	U	Ū	Ū	Ū	.00Ŏ
Feb 12	CENTRAL ARK.	pr	0	0	0	0	0	0	0	0	0	0	0	0	0	0	0	0	0	0	.000
Feb 18	vs Washington	pr/of	1	0	0	0	0	0	0	0	0	0	0	0	0	0	1	0	0	0	.000
Feb 25	DRAKE	of	1	0	0	0	0	0	0	0	0	0	0	0	0	0	1	0	0	0	.000
Feb 26	DRAKE	pr	0	0	0	0	0	0	0	0	0	0	0	0	0	0	0	0	0	0	.000
Feb 27	STEPHEN F. AUSTIN	pr	0	1	0	0	0	0	0	0	0	0	0	0	0	0	0	0	0	0	.000
Mar 04	TROY-2	pr	0	1	0	0	0	0	0	0	0	0	0	0	0	0	0	0	0	0	.000
Mar 05	UL-LAFAYETTE	pr	0	0	0	0	0	0	0	0	0	0	0	0	0	0	0	0	0	0	.000
Mar 06	CENTRAL CONN. ST.	of	1	0	1	0	0	0	0	0	1	0	0	0	0	0	0	0	0	0	.333
Mar 12	ALABAMA-1	pr	0	0	0	0	0	0	0	0	0	0	0	0	0	0	0	0	0	0	.333
Mar 18	at Texas	pr	0	0	0	0	0	0	0	0	0	0	0	0	0	0	0	0	0	0	.333
Mar 19	at Texas-2	pr	0	1	0	0	0	0	0	0	0	0	0	0	0	0	0	0	0	0	.333
Mar 23	NICHOLLS	ph/of	0	0	0	0	0	0	0	0	0	0	0	1	0	0	0	0	0	0	.333
Mar 26	at Arkansas	pr	0	0	0	0	0	0	0	0	0	0	0	0	0	0	0	0	0	0	.333
Totals		0ġs	3	3	1	0	0	0	0	0	1	0	0	1	0	0	2	0	0	0	.333

On base pct. .333 • Slugging pct. .333

#18 Ke. Houshmandzadeh - 10 games (All games)

Date	Opponent	Pos	AB	R	н	RBI	2B	3B	HR	BB	SB	CS	HBP	SAC	SF	GDP	κ	PO	Α	Е	Avg
Feb 12	CENTRAL ARK.	*2b	2	0	0	0	0	0	0	0	0	0	0	0	0	0	1	3	0	0	.00Ō
Feb 18	vs Washington	pr	0	0	0	0	0	0	0	0	0	0	0	0	0	0	0	0	0	0	.000
Feb 20	vs Texas Tech	pr	0	0	0	0	0	0	0	0	0	0	0	0	0	0	0	0	0	0	.000
Feb 25	STEPHEN F. AUSTIN	pr	0	1	0	0	0	0	0	0	0	0	0	0	0	0	0	0	0	0	.000
Feb 26	DRAKE	pr	0	Q	0	0	0	0	0	0	0	0	0	0	0	0	0	0	Q	0	.000
Feb 27	PURDUE	*2b	2	1	0	1	0	0	0	0	0	0	0	0	1	0	0	2	1	0	.000
Mar 04	TROY-1	pr	0	0	0	0	0	0	0	0	0	0	0	0	0	0	0	0	0	0	.000
Mar 05	UL-LAFAYETTE	pr	Q	0	0	0	0	0	0	0	0	0	0	0	0	0	Q	0	0	0	.000
Mar 15	SOUTHEASTERN LA.	ph/2b	1	Q	Q	0	0	0	Q	0	0	0	0	0	0	0	1	0	0	0	.000
<u>Mar 23</u>	NICHOLLS	*2b	3	1	1	3	0	0		0	0	0	0	0	0	0	1	0	0	0	.125
Totals		3gs	8	3	1	4	0	0	1	0	0	0	0	0	1	0	3	5	1	0	.125

On base pct. .111 • Slugging pct. .500

#2 Ali Kilponen - 9 games (All games)

Date	Opponent	Pos	AB	R	н	RBI	2B	3B	HR	BB	SB	CS	HBP S	AC	SF	GDP	Κ	PO	Α	Е	Avg
Feb 11	ILLINOIS	*р	0	0	0	0	0	0	0	0	0	0	0	0	0	0	0	0	2	0	.000
Feb 18	vs Oklahoma State	*p	0	0	0	0	0	0	0	0	0	0	0	0	0	0	0	0	1	0	.000
Feb 20	vs Texas Tech	*p	0	0	0	0	0	0	0	0	0	0	0	0	0	0	0	0	1	0	.000
Feb 25	STEPHEN F. AUSTIN	p	0	0	0	0	0	0	0	0	0	0	0	0	0	0	0	0	1	0	.000
Feb 27	STEPHEN F. AUSTIN	*b	0	0	0	0	0	0	0	0	0	0	0	0	0	0	0	0	1	0	.000
Mar 04	TROY-1	*ˈp	0	0	0	0	0	0	0	0	0	0	0	0	0	0	0	0	1	0	.000
Mar 05	UL-LAFAYETTE	*b	0	0	0	0	0	0	0	0	0	0	0	0	0	0	0	0	1	0	.000
Mar 27	at Arkansas	*p	0	0	0	0	0	0	0	0	0	0	0	0	0	0	0	0	3	0	.000
Mar 28	at Arkansas	þ	0	0	0	0	0	0	0	0	0	0	0	0	0	0	0	0	1	0	.000
Totals		7gs	0	0	0	0	0	0	0	0	0	0	0	0	0	0	0	0	12	0	.000

On base pct. .000 • Slugging pct. .000

#2 Ali Kilponen - 19 appearances (All games)

Date Feb 11	Opponent ILLINOIS	GS	IР 7.0	н 6	R 2	er 2	вв 0	so 4	2B 1	3В 0	hr 0	WP 0	вк 0	нвр 0	IBB 0	Score 4-2	W-L 1-0	Sv 0	ERA 2.00	NР 75
Feb 12	SOUTH ALABAMA	*	7.0	4	1	1	0	7	0	0	0	Q	0	0	0	8-1	2-0	0	1.50	98
Feb 13	ILLINOIS		2.2	4	3	1	2	1	Q	0	0	1	0	0	0	2-5	2-1	0	1.68	.48
Feb 18	vs Oklahoma State	×	6.0	8	_2	1	2	2	1	0	0	1	0	Q	0	10-2	3-1	0	1.54	117
Feb 19	vs Michigan		3.1	3	1	0	0	4	1	0	0	Q	0	1	0	1-6	3-1	0	1.35	48
Feb 20	vs Texas Tech	*	7.0	3	0	0	0	8	1	0	0	1	0	1	0	2-0	4-1	0	1.06	112
Feb 25	STEPHEN F. AUSTIN		3.0	2	0	0	3	2	0	0	0	0	0	0	0	10-4	5-1	0	0.97	56
Feb 26	PURDUE	*	5.0	2	0	0	Q	6	0	0	0	Q	0	0	0	8-0	6-1	0	0.85	62
Feb 27	STEPHEN F. AUSTIN	*	7.0	1	0	0	1	11	0	0	0	1	0	0	0	5-0	7-1	Q	0.73	94
Mar 03	at UL-Lafayette		1.0	0	0	0	Q	2	0	0	0	0	0	0	0	4-0	7-1	1	0.71	.24
Mar 04	TROY-1	*	5.1	6	5	3	4	6	0	0	2	2	0	0	0	4-5	7-2	1	1.03	115
Mar 05	UL-LAFAYETTE	*	6.0	5	2	2	4	2	Q	0	1	Q	0	Q	0	5-2	8-2	1	1.16	110
Mar 12	ALABAMA-1		4.0	4	3	3	5	2	1	0	Q	1	0	1	0	13-6	9-2	1	1.41	99
Mar 13	ALABAMA	*	7.0	5	2	2	3	6	1	0	1	2	0	0	0	1-2	9-3	1	1.47	117
Mar 18	at Texas	*	2.0	4	3	2	3	0	1	0	0	1	0	0	0	0-3	9-4	1	1.62	57
Mar 19	at Texas-2		1.2	4	5	5	3	2	0	0	0	0	0	0	0	10-11	9-4	1	2.05	53
Mar 23	NICHOLLS	*	5.0	0	Q	Q	2	11	0	0	Q	0	0	0	0	12-0	10-4	1	1.92	69
Mar 27	at Arkansas	×	7.0	7	4	4	3	5	2	0	1	0	0	0	0	7-4	11-4	1	2.09	133
<u>Mar 28</u>	at Arkansas		4.2			_1_			0	0	0	0	0	0	0	3-7	<u>11-4</u>		2.06	76
Totals		12	91.2	75	35	27	37	82	9	0	5	10	0	3	0	109-60	11-4	1	2.06	-

#37 Morgan Smith - 13 games (All games)

Date	Opponent	Pos	AB	R	н	RBI	2B	3B	HR	BB	SB	CS	HBP	SAC	SF	GDP	K	PO	Α	E	Avg
Feb 11	SÖUTH ALABAMA	pr/of	0	0	0	0	0	0	0	0	0	0	0	0	0	0	0	0	0	0	.00Ŏ
Feb 11	ILLINOIS	*of	3	0	0	0	0	0	0	0	0	0	0	0	0	0	1	1	0	0	.000
Feb 12	SOUTH ALABAMA	pr/of	0	0	0	0	0	0	0	0	0	0	0	0	0	0	0	1	0	0	.000
Feb 13	ILLINOIS	of	0	0	0	0	0	0	0	0	0	0	0	0	0	0	0	0	0	0	.000
Feb 20	vs Texas Tech	of	0	0	0	0	0	0	0	0	0	0	0	0	0	0	0	0	0	0	.000
Feb 25	STEPHEN F. AUSTIN	of	0	0	0	0	0	0	0	0	0	0	0	0	0	0	0	0	0	0	.000
Feb 26	PURDUE	*of	2	1	1	0	0	0	0	0	0	0	0	0	0	0	0	0	0	0	.200
Feb 27	PURDUE	*of	3	1	1	1	0	0	0	0	1	0	0	0	0	0	1	0	0	0	.250
Mar 04	TROY-2	*of	3	1	1	0	1	0	0	0	0	0	0	0	0	0	1	0	0	0	.273
Mar 05	UL-LAFAYETTE	ph	1	0	0	0	0	0	0	0	0	0	0	0	0	0	1	0	0	0	.250
Mar 12	ALABAMA-2	of	0	0	0	0	0	0	0	0	0	0	0	0	0	0	0	0	0	0	.250
Mar 15	SOUTHEASTERN LA.	pr/of	0	2	0	0	0	0	0	1	0	0	0	0	0	0	0	0	0	0	.250
<u>Mar 19</u>	at Texas-1	ph	1	0	0	0	0	0	0	0	0	0	0	0	0	0	1	0	0	0	.231
Totals		4gs	13	5	3	1	1	0	0	1	1	0	0	0	0	0	5	2	0	0	.231

On base pct. .286 • Slugging pct. .308

#42 KK Madrey - 16 games (All games)

Date	Opponent	Pos	AB	R	H	RBI	2B	3B	HŖ	BB	SB	cs	HBP S	SAC	SF	GDP	K	PO	A	E	Avg
Feb 11	SOUTH ALABAMA	pr	Ũ	Q	Q	0	0	0	0	0	1	Q	Q	Q	Q	Q	Q	0	0	Q	.00Ō
Feb 11	ILLINOIS	pr	0	1	0	0	0	0	0	0	0	0	0	0	0	0	0	0	0	0	.000
Feb 12	CENTRAL ARK.	pr	0	1	0	0	0	0	0	0	0	0	0	0	0	0	0	0	0	0	.000
Feb 13	ILLINOIS	pr	0	0	0	0	0	0	0	0	0	0	0	0	0	0	0	0	0	0	.000
Feb 13	CENTRAL ARK.	pr	Ó	Ó	Ó	Ó	Ó	Ó	Ó	Ó	1	Ó	Ó	Ó	Ó	Ó	Ó	Ó	Ó	Ó	.000
Feb 18	vs Oklahoma State	pr	0	1	0	0	0	0	0	0	1	0	0	0	0	0	0	0	0	0	.000
Feb 19	vs Michigan	pr	0	1	0	0	0	0	0	0	0	0	0	0	0	0	0	0	0	0	.000
Feb 26	PURDUĔ	pr	0	1	0	0	0	0	0	0	1	0	0	0	0	0	0	0	0	0	.000
Feb 26	DRAKE	pr	0	0	0	0	0	0	0	0	0	0	0	0	0	0	0	0	0	0	.000
Feb 27	PURDUE	ph/dh	0	1	0	0	0	0	0	1	0	0	0	0	0	0	0	0	0	0	.000
Feb 27	STEPHEN F. AUSTIN	pr	0	1	0	0	0	0	0	0	1	0	0	0	0	0	0	0	0	0	.000
Mar 04	TROY-1	pr	0	0	0	0	0	0	0	0	0	1	0	0	0	0	0	0	0	0	.000
Mar 15	SOUTHEASTERN LA.	pr	0	1	0	0	0	0	0	0	0	0	0	0	0	0	0	0	0	0	.000
Mar 19	at Texas-1	pr	0	0	0	0	0	0	0	0	0	1	0	0	0	0	0	0	0	0	.000
Mar 23	NICHOLLS	ph	1	0	0	0	0	0	0	0	0	0	0	0	0	0	1	0	0	0	.000
Mar 27	at Arkansas	pr	0	1	0	0	0	0	0	0	0	0	0	0	0	0	0	0	0	0	.000
Totals		0ġs	1	9	0	0	0	0	0	1	5	2	0	0	0	0	1	0	0	0	.000

On base pct. .500 • Slugging pct. .000

#44 Ali Newland - 32 games (All games)

Date Feb 11 Feb 12 Feb 12 Feb 13 Feb 13 Feb 19 Feb 20 Feb 25 Feb 25 Feb 25 Feb 26 Feb 26 Feb 27 Feb 27 Mar 03 Mar 04 Mar 04 Mar 05 Mar 06 Mar 12 Mar 13 Mar 18 Mar 18	Opponent SOUTH ALABAMA ILLINOIS SOUTH ALABAMA CENTRAL ARK. ILLINOIS CENTRAL ARK. vs Notre Dame vs Michigan vs Texas Tech STEPHEN F. AUSTIN DRAKE PURDUE DRAKE PURDUE STEPHEN F. AUSTIN at UL-Lafayette TROY-1 TROY-2 UL-LAFAYETTE LOUISIANA TECH CENTRAL CONN. ST. ALABAMA-1 ALABAMA-2 ALABAMA SOUTHEASTERN LA. at Texas	Pos *of *c *of *c *of *c *of *of *c *of *c *of *c *of *c *of *of *c *of *c *of *c *of *c *of *c *of *c *of *c *of *c *of *c *of *of *c *of *of *c *of *of *c *of *of *c *of *of *c *of *of *c *of *of *c *of *of *of *of *of *of *of *of *of *of	AB 33434332322244322323333333333333333333	R00000100110121111001200000	H0101211000201111010011200010	RBI 0 0 1 0 0 4 0 0 1 1 0 0 0 1 0 0 0 1 0 0 0 0	2B 0 1 0 0 0 0 0 0 0 0 0 0 0 0 0 0 0 0 0	3B 0 0 0 0 0 0 0 0 0 0 0 0 0 0 0 0 0 0 0	HR 0000010000000000000000000000000000000	BB 00000000000000000000000000000000000	SB 0000100000000000000000000000000000000		HBP 5. 0 0 0 0 0 0 0 0 0 0 0 0 0 0 0 0 0 0 0		SF 0 0 0 0 0 0 0 0 0 0 0 0 0 0 0 0 0 0 0	GDP 0 0 0 0 0 0 0 0 0 0 0 0 0 0 0 0 0 0 0	K 010000000000100010000130000	PO 0 1 7 1 4 1 1 3 1 1 0 6 0 0 11 1 8 3 1 4 11 2 4 0 0 3 6 0 0 1 1 1 1 1 1 1 1 1 1 1 1 1	A 00 00 30 00 10 00 00 00 00 00 00 00 00 00 00 00	E 0 0 0 0 0 0 0 0 0 0 0 0 0 0 0 0 0 0 0	Avg .000 .167 .100 .154 .235 .250 .261 .240 .214 .240 .250 .235 .237 .238 .244 .234 .240 .231 .218 .224 .230 .250 .239 .229 .219 .229 .215
Mar 12 Mar 13 Mar 15	ALABAMA-2 ALABAMA SOUTHEASTERN LA.	*of *of *of	3 3 3 3 3 4 2 3 4 2 3 4 3 95	0 0 0 0 1 1 1 0 16	0 0 1 0 1 2 0 20 22	0 0 0 0 2 0 4 0 19	0 0 1 0 1 0 1 0 7	0 0 0 0 0 0 0 0 0 0 0 0 0	0 0 0 0 0 0 0 0 0 1 0 4	0 0 0 0 0 0 0 0 0 0 0 0 0 0 0 0 0 0 0	Ó	Ŭ 0	0 0 0 0 0 0 0 0 0 0 0 0 0 0 2	0 0 0		0 0 0 0 0 0 0 0 0 1 0 0	1 3 0	4 0 3 6 2 11 2 0 97	0 0	Ŏ	.239 .229 .219

On base pct. .291 • Slugging pct. .453

#20 Jordyn Perkins - 8 games (All games)

	Date Feb 12 Feb 13 Feb 18 Feb 25 Feb 27 Mar 06 Mar 19	Opponent CENTRAL ARK. ILLINOIS vs Oklahoma State DRAKE PURDUE CENTRAL CONN. ST. at Texas	Pos pr/ph *dh ph/3b ph/3b *dh ph	AB 1 2 0 1 2 3 1	R 0 0 1 1 0	H 0 0 0 2 1 0	RBI 0 1 0 2 0 0	2B 0 0 0 0 0 1 0	3B 0 0 0 0 0 0 0	HR 0 0 0 0 0 0	BB 0 0 1 0 0 0	SB 0 0 0 0 0 0 0	CS 0 0 0 0 0 0 0	HBP 0 0 0 0 0 0 0	SAC 0 0 0 0 0 0 0	SF 0 1 0 0 0 0	GDP 0 0 0 0 0 0 0	K 0 0 0 0	PO 0 0 0 0 0 0	A 0 0 1 1 0 0	E 0 0 0 0 0 0 0	Avg .000 .000 .000 .333 .333 .300 273
Totals 2gs 11 2 3 3 1 0 0 1 0 0 0 1 0 3 0 2 0 .273	Mar 18 Mar 19 Totals	at Texas at Texas-2	ph	1	0	0	0	0	0	0	0	0	0	0	0	0	0	1	0	0	0	.300 <u>.273</u> .273

On base pct. .308 • Slugging pct. .364

#1 Sydney Peterson - 31 games (All games)

Date	Opponent	Pos	AB	R	H	RBI	2B	3B	HŖ	BB	SB	cs	HBP SAG					0	Ą	E	Avg
Feb 11	SOUTH ALABAMA	*2b	0	0	0	0	0	0	0	0	0	0	0 0) () () ()	2	4	0	.000
Feb 11	ILLINOIS	2b	Q	Q	0	0	Q	0	0	0	Q	0	0 () () () ()	1	2	0	.000
Feb 12	SOUTH ALABAMA	*2b/ss	1	1	0	0	0	0	0	0	1	0	2 () () () ()	3	1	0	.000
Feb 12	CENTRAL ARK.	2b	0	0	0	0	0	0	0	0	0	0	0 () () () ()	0	0	0	.000
Feb 13	ILLINOIS	*2b	0	0	0	0	0	0	0	0	0	0	0 () () () ()	4	0	0	.000
Feb 13	CENTRAL ARK.	2b	0	0	0	0	0	0	0	0	0	0	0 () () () ()	1	0	0	.000
Feb 18	vs Oklahoma State	2b	1	0	0	0	0	0	0	0	0	0	0 () () () '		1	1	0	.000
Feb 18	vs Washington	*2b	1	1	1	0	0	0	0	1	0	0	1 () () () ()	1	0	0	.333
Feb 19	vs Notre Dăme	*2b	0	0	0	0	0	0	0	0	0	0	0 () () () ()	2	3	0	.333
Feb 19	vs Michigan	*2b	1	Ó	Ó	Ó	Ó	Ó	Ó	2	Ó	Ó	0 () () () ()	0	2	Ó	.250
Feb 20	vs Texas Tech	*2b	2	Ő	Õ	Ŏ	Õ	Õ	Õ	ō	Õ	Ŏ	Õ () () (j ·	ĺ	2	Ō	Õ	.167
Feb 25	STEPHEN F. AUSTIN	*2Ď	ō	Õ	Õ	Ŏ	Õ	Ŏ	Ŏ	Ŏ	Õ	Õ	Õ (Ì	ñ d) ()	1	Õ	Ŏ	.167
Feb 25	DRAKE	*2Ď	1	Ž	Ĭ.	ŏ	1	Õ	ŏ	Ž	ľ	Õ	Ŏ () (ñ à	j (j	1	Õ	ŏ	.286
Feb 26	PURDUE	*2Ď	1	ō	Ó	ŏ	Ó	ŏ	ŏ	ō	Ó	ŏ	Õ	Ì	i d	j	Í	1	ŏ	ŏ	.250
Feb 26	DRAKE	*2Ď	ò	ŏ	ŏ	ŏ	ŏ	ŏ	ŏ	ŏ	ŏ	ŏ	ŏ (ÒÒ	ñ d	ό ()	3	3	ŏ	.250
Feb 27	STEPHEN F. AUSTIN	*2Ď	ž	ŏ	ŏ	ŏ	ŏ	ŏ	ŏ	ŏ	ŏ	ŏ	ŏ	i i	í č	í d	í	ň	ĭ	ŏ	.200
Mar 03	at UL-Lafayette	*2b	ō	1	ŏ	ŏ	ŏ	ŏ	ŏ	ŏ	ŏ	ŏ	ŏ č	n d	ň ď	ň d	í	ž	1	ŏ	.200
Mar 04	TROY-1	*2b	2	0	ŏ	ň	ŏ	ň	ŏ	ň	ň	ŏ	ŏ	i i	i d	í i	5	ž	2	ŏ	.167
Mar 04	TROY-2	*2b	6	ň	ň	ň	ň	ň	ň	ň	ň	ň			n d		5	ň	0	ŏ	.167
Mar 05	UL-LAFAYETTE	*2b	2	Ň	Ň	Ň	ň	ň	ň	ň	ň	Ň			i d	, ,	í	1	1	Ő	.143
Mar 06	LOUISIANA TECH	*2b	2	2	1	Ň	Ň	Ň	ŏ	Ň	Ň	0	1 (5 8	, ,		2	1	0	.143
Mar 12	ALABAMA-1	*2b	2	2		0	0	0	0	0	0	0			3 8		Ś	2		0	
		*2b	1	1	0	0	0	0	0	0	0	0					,	5	3	0	.188
Mar 12	ALABAMA-2	20 *25			0	Ŭ V	•	0	Ŭ	Ŭ	0	0)	4		0	.176
Mar 13	ALABAMA	*2b		Ŭ	Ŭ	U U	0	Ŭ	Ŭ	U	Ŭ	Ŭ	0			,	ļ		3	Ŭ	.167
Mar 15	SOUTHEASTERN LA.	*2b		Ŭ	Ų	Ŭ	Ŭ	Ŭ	Ŭ	1	Ŭ	Ŭ	0 0		j j		Į	0 0	3	Ŭ	.158
Mar 18	at Texas	*2b	2	Ŭ	1	Ŭ	Ŭ	Ŭ	Ŭ	Ŭ	Ŭ	Ŭ	0 ()	2	0	Ŭ	.190
Mar 19	at <u>T</u> exas-1	*2b	1	0	1	0	Q	0	0	0	0	0	0 0) () ()	3	2	0	.227
Mar 19	at Texas-2	*2b	3	0	Q	0	Q	0	Q	Q	0	0	0 () () () ()	Q	3	2	.200
Mar 26	at Arkansas	*2b	2	0	1	0	Q	0	0	1	0	0	0 () () () ()	1	4	0	.222
Mar 27	at Arkansas	*2b	2	0	1	0	0	0	0	0	0	0	0 () () () ()	0	3	0	.241
<u>Mar 28</u>	at Arkansas	*2b	3	0	1	0	0	0	0	0	0	0	0 () () () ()	0	5	0	.250
Totals		27gs	32	8	8	0	1	0	0	7	2	0	5 2	2 () () 7	74	1	51	2	.250

On base pct. .455 • Slugging pct. .281

#99 Presleigh Pilon - 9 games (All games)

Date	Opponent	Pos	AB	R	Н	RBI	2B	3B	HR	BB	SB	CS	HBP \$	SAC	SF	GDP	Κ	PO	Α	Е	Avg
Feb 11	ILLINOIS	*2b	2	1	0	0	0	0	0	0	0	0	0	0	0	0	0	1	1	0	.00Ō
Feb 12	SOUTH ALABAMA	2b	0	0	0	0	0	0	0	0	0	0	0	0	0	0	0	0	0	0	.000
Feb 13	ILLINOIS	2b	1	0	0	0	0	0	0	0	0	0	0	0	0	0	0	0	1	0	.000
Feb 13	CENTRAL ARK.	*2b	2	0	0	0	0	0	0	0	0	0	0	0	0	0	0	2	0	0	.000
Feb 18	vs Oklahoma State	*2b	1	0	0	0	0	0	0	0	0	0	0	0	0	0	0	0	3	0	.000
Feb 25	STEPHEN F. AUSTIN	2b	2	0	1	2	0	0	0	0	0	0	0	0	0	0	0	1	0	0	.125
Mar 04	TROY-1	pr	0	0	0	0	0	0	0	0	0	0	0	0	0	0	0	0	0	0	.125
Mar 06	CENTRAL CONN. ST.	*2b	2	0	1	0	0	0	0	1	0	0	0	0	0	0	0	2	1	0	.200
<u>Mar 12</u>	ALABAMA-1	ph/2b	5	0	1	1	0	1	0	0	0	0	0	0	0	0	3	1	3	0	.200
Totals		4gs	15	1	3	3	0	1	0	1	0	0	0	0	0	0	3	7	9	0	.200

On base pct. .250 • Slugging pct. .333

#17 Taylor Pleasants - 34 games (All games)

Date	Opponent	Pos	AB	R	Н	RBI	2B	3B	HR	BB	SB		HBP SA			GDP	K	PO	A	E	Avg
Feb 11	SOUTH ALABAMA	*SS	3	0	0	0	0	0	0	0	0	0	0	0	0	0		4	2	0	.000
Feb 11		*SS	3	0	0	Ŭ	0	0	0	0	1	0	0	Ŭ,	0	0	0	1	3	Ŭ	.000
Feb 12	SOUTH ALABAMA	*ss	4	1	1	2	1	0	0	0	0	0	Ŭ	0	0	0	1	U U	3	Q	.100
Feb 12	CENTRAL ARK.	*ss	3	0	0	0	0	0	0	0	0	0	Ų	1	0	0	Q	1	2	Q	.077
Feb 13	ILLINOIS	*ss	3	0	Q	0	0	0	0	Q	0	0	1	0	0	0	1	2	4	1	.062
Feb 13	CENTRAL ARK.	*ss	2	Q	1	Q	0	0	0	1	0	Q	0	0	0	0	0	2	3	Q	.111
Feb 18	vs Oklahoma State	*ss	4	0	Q	0	0	0	0	0	0	0	Q	0	0	0	2	1	0	1	.091
Feb 18	vs Washington	*ss	3	0	1	0	0	0	0	0	0	0	1	0	0	0	0	1	3	0	.120
Feb 19	vs Notre Dame	*ss	3	1	0	0	0	0	0	0	0	0	0	0	0	0	0	0	3	0	.107
Feb 19	vs Michigan	*ss	2	0	0	0	0	0	0	1	0	0	0	0	0	0	1	3	1	1	.100
Feb 20	vs Texas Tech	*ss	3	0	1	0	0	0	0	0	0	0	0	0	0	0	0	4	1	0	.121
Feb 25	STEPHEN F. AUSTIN	*ss	4	2	2	1	0	1	1	0	0	0	0	0	0	0	0	6	3	1	.162
Feb 25	DRAKE	*ss	3	1	0	2	0	0	0	1	1	0	0	0	0	0	0	1	1	0	.150
Feb 26	PURDUE	*ss	3	1	3	1	0	0	1	0	0	0	0	0	0	0	0	4	0	0	.209
Feb 26	DRAKE	*ss	5	0	1	1	1	0	0	0	0	0	0	0	0	0	0	2	1	1	.208
Feb 27	PURDUE	*ss	1	2	0	1	0	0	0	2	0	0	0	1	0	0	0	0	0	0	.204
Feb 27	STEPHEN F. AUSTIN	*ss	2	0	0	1	0	0	0	1	0	0	0	0	1	0	0	1	0	0	.196
Mar 03	at UL-Lafayette	*ss	2	1	Ó	0	Ó	Ó	Ó	0	Ó	Ó	1	Ó	0	Ó	1	3	4	Ó	.189
Mar 04	TROY-1	*ss	3	0	0	0	0	0	0	1	0	0	0	0	0	0	1	1	2	1	.179
Mar 04	TROY-2	*SS	3	1	1	1	Ó	Ó	Ó	1	Ó	Ó	Ó	Ó	Ó	Ó	0	1	4	0	.186
Mar 05	UL-LAFAYETTE	*ss	1	1	1	1	Ó	Ó	Ó	2	Ó	Ó	Ó	Ó	Ó	Ó	Ó	3	4	Ó	.200
Mar 06	LOUISIANA TECH	*ss	2	1	2	3	1	Ó	Ó	0	Ó	Ó	1	Ó	1	Ó	Ó	2	1	Ó	.226
Mar 06	CENTRAL CONN. ST.	*ss	3	1	1	Ó	0	Ó	Ó	Ó	1	Ó	0	Ó	0	Ó	Ó	0	3	Ó	.231
Mar 12	ALABAMA-1	*ss	3	1	2	3	Õ	Ő	1	Ž	Ó	Õ	Õ	Õ	Õ	Õ	Ŏ	3	4	Ő	.250
Mar 12	ALABAMA-2	*ss	1	1	Ō	Õ	Ŏ	Ŏ	Ó	2	Ő	Õ	Õ	Õ	Õ	Õ	Ŏ	Ž	1	Ő	.246
Mar 13	ALABAMA	*ss	3	Ó	Õ	Ŏ	Ō	Ő	Õ	Ō	Ő	Õ	Õ	Õ	Õ	Õ	2	2	2	Ő	.236
Mar 15	SOUTHEASTERN LA.	*ss	2	1	1	Ž	Ŏ	Ŏ	1	1	Ő	Õ	Õ	Õ	Õ	Õ	Ō	Ō	Ō	Ő	.243
Mar 18	at Texas	*ss	2	Ó	Ó	Ō	Ō	Ő	Ó	1	Ő	Õ	Õ	Õ	Õ	Õ	1	1	3	Ő	.237
Mar 19	at Texas-1	*ss	3	Ŏ	Õ	Ŏ	Ŏ	Ŏ	Õ	Ó	Ő	Õ	Õ	Õ	Õ	Õ	Ó	2	Õ	Ŏ	.228
Mar 19	at Texas-2	*ss	3	3	3	1	2	Ŏ	Õ	Õ	Ő	Õ	1	Õ	Õ	Õ	Ŏ	3	1	Ő	.256
Mar 23	NICHOLLS	*ss	3	2	3	Ó	Ō	Ŏ	Õ	Õ	Ő	Õ	Ó	Õ	Õ	Õ	Ŏ	1	Ó	Ŏ	.282
Mar 26	at Arkansas	*ss	4	1	- Š	Ž	Õ	Ŏ	1	Õ	Ő	Õ	Õ	Õ	Õ	Õ	Ŏ	Ó	Õ	1	.303
Mar 27	at Arkansas	*ss	3	1	1	Ō	Õ	Õ	Ó	1	Õ	Õ	Ŏ	Ŏ	Ŏ	Õ	Õ	1	2	Ó	.304
Mar 28	at Arkansas	*SS	3	1	1	1	Ō	Ŏ	1	Ó	Ō	Õ	Õ	Ó	Õ	Õ	Õ	3	2	1	.305
Totals		34gs	95	24	29	23	5	1	6	17	3	Ŏ	5	2	Ž	Ŏ	11	61	63	8	.305

On base pct. .429 • Slugging pct. .568

#4 McKenzie Redoutey - 26 games (All games)

Date Feb 11 Feb 12 Feb 13 Feb 18	Opponent SOUTH ALABAMA CENTRAL ARK. CENTRAL ARK. vs Oklahoma State	Pos *of *of *of *of	AB 3 1 2 2	R 0 0 1	н 1 0 1	RBI 0 0 0 3	2B 0 0 0	3B 0 0 0	HR 0 0 1	BB 0 2 1	SB 0 1 0	cs 0 0 0	HBP 5/ 0 0 0	AC 0 0 0	SF 0 0 0	GDP 0 0 0	K 1 0 1	PO 1 0 0	A 0 0 0	E 0 1 0	Avg .333 .250 .167 .250
Feb 18	vs Washington	*of	2	1	1	2	0	0	0	2	0	0	0	0	0	0	1	1	0	Q	.300
Feb 19	vs Notre Dame	*of *of	2	1	0	1	0	0	0	1	0	0	0	0	0	0	2	1	0	1	.250
Feb 19 Feb 20	vs Michigan vs Texas Tech	*of	3	1	2	0	1	0	0	0	0	0	0	0	0	0			0	0	.200 .278
Feb 25	STEPHEN F. AUSTIN	*of	2	3	0	2	0	ŏ	ŏ	1	ŏ	ŏ	Ő	ŏ	1	ŏ	ŏ	ő	ŏ	Ő	.250
Feb 25	DRAKE	*of	2	ŏ	ŏ	Ō	ŏ	ŏ	ŏ	Ó	ŏ	ŏ	ŏ	ĭ	Ó	ŏ	ŏ	ŏ	Ĭ	ŏ	.227
Feb 26	DRAKE	*of	3	Ó	1	Ó	1	Ó	0	1	Ó	Ó	Ó	0	Ó	Ó	Ó	Ó	0	Ō	.240
Feb 27	STEPHEN F. AUSTIN	*of	1	0	1	1	1	0	0	2	0	0	0	0	0	0	Q	2	0	0	.269
Mar 03	at UL-Lafayette	*of	2	0	1	1	0	0	0	1	0	0	0	0	0	0	1	2	0	0	.286
Mar 04 Mar 05	TROY-1 UL-LAFAYETTE	*of	2	0	0	0	0	0	0	1	0	0	Ŭ		0	0	0		0	0	.267 .267
Mar 05 Mar 06	LOUISIANA TECH	ot *of	2	Ň	Ň	0	0	Ň	Ő	1	Ň	0	Ő	0	Ň	0	1	0	0	Ň	.250
Mar 12	ALABAMA-1	*of	3	2	1	1	1	ŏ	ŏ	1	ŏ	ŏ	ŏ	ŏ	ŏ	ŏ	1	1	ŏ	ŏ	.257
Mar 12	ALABAMA-2	*of	3	Ō	Ó	Ó	Ó	ŏ	ŏ	Ó	ŏ	ŏ	ŏ	ŏ	ŏ	ŏ	Ó	2	ŏ	ŏ	.237
Mar 13	ALABAMA	*of	3	Õ	Ō	Ō	Ŏ	Õ	Õ	Ō	Ō	Ō	Ō	Õ	Õ	Ŏ	Ž	Ō	Ō	Õ	.220
Mar 18	at <u>T</u> exas	of	0	0	0	0	0	0	0	0	0	0	0	0	0	0	0	0	0	0	.220
Mar 19	at <u>T</u> exas-1	of	0	0	0	Q	Q	0	Q	Q	0	0	0	0	0	0	0	0	0	0	.220
Mar 19	at Texas-2	*of	3	2	3	1	1	0	1	1	0	0	0	0	0	0	0	0	0	0	.273
Mar 23 Mar 26	NICHOLLS at Arkansas	*of *of	2	2			0	0	0	1	0	0	0	0	0	0	0	2	0	1	.283 .265
Mar 27	at Arkansas	*of	3	2	2	0	1	ŏ	Ő	1	ő	0	0	ŏ	ŏ	0	ŏ	2	0	0	.205
Mar 28	at Arkansas	*of	2	Ó	Ō	ŏ	Ó	ŏ	ŏ	1	ŏ	ŏ	ŏ	ŏ	ŏ	ŏ	ŏ	Ó	ŏ	ŏ	.200
Totals		23gs	54	15	15	13	6	Ŏ	2	20	1	Ŏ	Ŏ	2	1	Ŏ	11	23	1	3	.278

On base pct. .467 • Slugging pct. .500

Individual Game-By-Game

#8 Savannah Stewart - 14 games (All games)																					
Date Feb 11	Opponent SOUTH ALABAMA	Pos *dh	AB	R	H 1	RBI	2B	3B	HR	BB 1	SB	cs	HBP	SAC	SF	GDP	ĸ	PO	A	E	Avg .500
Feb 12	SOUTH ALABAMA	*of	2	ŏ	Ó	ŏ	ŏ	ŏ	ŏ	Ó	ŏ	ŏ	ŏ	ŏ	ŏ	ŏ	1	2	ŏ	ŏ	.250
Feb 13	ILLINOIS	*of	3	Ó	1	Ó	1	0	Ó	Ó	Ó	Ó	Ó	Ó	0	Ó	1	2	Ó	Ó	.286
Feb 18	vs Oklahoma State	*of	3	2	1	1	0	0	0	0	0	0	0	0	0	0	0	1	0	0	.300
Feb 18	vs Washington	*of/dh	4	1	1	0	1	0	0	0	0	0	0	0	0	0	0	2	0	0	.286
Feb 19	vs Notre Dame	ph	1	0	0	0	0	0	0	0	0	0	0	0	0	0	0	0	0	0	.267
Feb 19	vs Michigan	*of	2	0	0	0	0	0	0	1	0	0	0	0	0	0	2	1	0	1	.235
Feb 20	vs Texas Tech	ph	1	Q	0	0	0	0	0	0	Q	0	0	0	0	0	0	0	0	0	.222
Feb 26	PURDUE	*of	3	1	0	0	0	0	0	0	1	0	0	0	0	0	0	2	0	0	.190
Feb 27	STEPHEN F. AUSTIN	*of	3	0	0	0	0	0	0	0	1	0	0	0	0	0	Q	1	0	0	.167
Mar 04	TROY-1	*of	3	0	0	0	0	0	0	0	0	0	0	0	0	0	1	1	0	0	.148
Mar 06	CENTRAL CONN. ST.	*of	2	Q	0	0	0	0	0	0	0	0	0	0	0	0	1	0	0	0	.138
Mar 23	NICHOLLS	*of/dh	2	1	2	0	0	0	0	0	0	0	0	0	0	0	0	0	0	0	.194
<u>Mar 26</u>	at Arkansas	ph		0	0	0	0	0	0	0	0	0	0	0	0	0	0	0	0	0	.188
Totals		11gs	32	5	6	1	2	0	0	2	2	0	0	0	0	0	6	12	0	1	.188

On base pct. .235 • Slugging pct. .250

#27 Shelbi Sunseri - 30 games (All games)

Date Feb 11 Feb 12 Feb 12 Feb 13 Feb 13 Feb 13 Feb 13 Feb 19 Feb 20 Feb 25 Feb 26 Feb 27 Feb 27 Mar 04 Mar 05 Mar 04 Mar 19 Mar 19 Mar 23 Mar 26	Opponent SOUTH ALABAMA ILLINOIS SOUTH ALABAMA CENTRAL ARK. ILLINOIS CENTRAL ARK. vs Oklahoma State vs Washington vs Notre Dame vs Michigan vs Texas Tech STEPHEN F. AUSTIN DRAKE PURDUE DRAKE PURDUE STEPHEN F. AUSTIN at UL-Lafayette TROY-1 TROY-2 UL-LAFAYETTE LOUISIANA TECH ALABAMA-1 at Texas at Texas-1 at Texas-2 NICHOLLS at Arkansas	Pos *p *dh *dh/p *dh/p *dh *dh/p *dh *dh *dh *dh *dh *dh *dh *dh *dh *dh	AB 2334312323230251133333033414	R11200110010120000010000000000000000000	H01211000002012101011100003	RBI 2 4 1 2 0 3 0 0 0 0 0 0 0 0 0 0 0 0 0	2B 0 0 0 0 0 0 0 0 0 0 0 0 0 0 0 0 0 0 0	3B 000000000000000000000000000000000000	HR01200010000012000001000000000000000000	BB 10 11 21 11 00 11 11 00 11 11 00 00 00 00 00 00	SB 000000000000000000000000000000000000	cs 000000000000000000000000000000000000	HBP SAC 0 0 <th>SF GD 0 0 0 0 0 0 0 0 0 0 0 0 0 0 0 0 0 0 0</th> <th>$\begin{array}{cccccccccccccccccccccccccccccccccccc$</th> <th>PO 000000000000000000000000000000000000</th> <th>A0000100020020030020010010100</th> <th>E 0 0 0 0 0 0 0 0 0 0 0 0 0 0 0 0 0 0 0</th> <th>Avg .000 .200 .375 .333 .312 .333 .286 .261 .231 .214 .258 .273 .289 .300 .302 .283 .286 .288 .291 .293 .293 .279 .262 .258 .258 .279 .262 .258 .262 .258</th>	SF GD 0 0 0 0 0 0 0 0 0 0 0 0 0 0 0 0 0 0 0	$\begin{array}{cccccccccccccccccccccccccccccccccccc$	PO 000000000000000000000000000000000000	A0000100020020030020010010100	E 0 0 0 0 0 0 0 0 0 0 0 0 0 0 0 0 0 0 0	Avg .000 .200 .375 .333 .312 .333 .286 .261 .231 .214 .258 .273 .289 .300 .302 .283 .286 .288 .291 .293 .293 .279 .262 .258 .258 .279 .262 .258 .262 .258
Mar 23	NICHOLLS	*ḋh	4 1 4 3 77	0 0 1 0 0 13	0 0 3 0 0 20	0 1 1 0 0 24	Ő	0 0 0 0 0	0 0 1 0 0 9	0 0 0 0 0	0 0 0 0 0	0 0 0 0 0	0 0	0 1 0 0 1	$ \begin{array}{cccc} 0 & 0 \\ 0 & 0 \\ 0 & 0 \\ 0 & 2 \\ 0 & 1 \\ 1 & 14 \\ \end{array} $	0 0 0 0 3	1 0 0 1 14	0 0 0 0 2	.258

On base pct. .389 • Slugging pct. .636

Individual Game-By-Game

#27 Shelbi Sunseri - 17 appearances (All games)

Date Feb 11	Opponent SOUTH ALABAMA	GS *	IР 7.0	H 2	R	ER	BB 1	SO 5	2B	3B	HR	WP	BK	HBP	IBB	Score 3-0	w- L 1-0	Sv	ERA 0.00	NP 76
Feb 12	CENTRAL ARK.		0.1	0	ő	Ő	0	1	Ő	ő	Ő	Ő	Ő	ŏ	Ő	2-3	1-0	ŏ	0.00	3
Feb 13	ILLINOIS	*	5.1	5	ž	ž	ŏ	5	3	ŏ	ŏ	ŏ	ŏ	ŏ	ŏ	2-5	1-Ŭ	ŏ	1.11	79
Feb 13	CENTRAL ARK.		1.1	1	Ō	Ō	Ŏ	1	Ŏ	Ŏ	Ŏ	Ŏ	Ŏ	Ŏ	Ŏ	2-1	2-Ŏ	Ŏ	1.00	15
Feb 18	vs Washington		2.0	1	Ó	0	1	1	1	Ó	Ó	Ó	Ó	Ó	0	4-9	2-0	Ó	0.88	40
Feb 19	vs Notre Dame	*	7.0	8	8	7	4	4	1	0	2	1	0	1	0	6-8	2-1	0	2.74	126
Feb 25	STEPHEN F. AUSTIN	*	4.0	6	4	3	1	2	1	0	1	0	0	0	0	10-4	2-1	0	3.11	66
Feb 26	DRAKE	*	10.0	3	2	0	1	11	1	0	0	0	0	2	0	3-2	3-1	0	2.27	130
Mar 03	at UL-Lafayette	*	6.0	3	0	0	6	2	0	0	0	0	0	0	0	4-0	4-1	0	1.95	111
Mar 04	TROY-1		1.2	0	0	0	0	1	0	0	0	0	0	0	0	4-5	4-1	0	1.88	10
Mar 04	TROY-2	*	6.0	4	2	0	1	5	1	0	0	1	0	0	0	10-2	5-1	0	1.66	88
Mar 05	UL-LAFAYETTE		1.0	0	0	0	0	0	0	0	0	1	0	0	0	5-2	5-1	1	1.63	12
Mar 12	ALABAMA-1	*	1.0	1	0	0	Q	0	Q	0	Q	0	0	0	0	13-6	5-1	1	1.59	_9
Mar 18	at Texas		4.0	3	0	0	1	Q	1	0	0	Q	0	0	0	0-3	5-1	1	1.48	50
Mar 19	at Texas-2	*	4.1	9	6	3	2	1	2	0	0	1	0	0	0	10-11	5-2	1	1.72	96
Mar 26	at Arkansas		5.1	8	6	3	5	3	2	0	Q	0	0	Q	0	7-8	5-3	1	1.90	85
<u>Mar 28</u>	at Arkansas	*	<u>1.1</u>			5	0		0	0		0	0		0	3-7	<u>5-4</u>		2.38	44
Totals		10	67.2	59	35	23	23	44	13	0	4	4	0	4	0	88-76	5-4	1	2.38	-

#11 Shelby Wickersham - 6 games (All games)

Date	Opponent	Pos	AB	R	Н	RBI	2B	3B	HR	BB	SB	CS	HBP	SAC	SF	GDP	Κ	PO	Α	Е	Avg
Feb 12	CENTRAL ARK.	р	0	0	0	0	0	0	0	0	0	0	0	0	0	0	0	0	1	0	.00Ŏ
Feb 13	CENTRAL ARK.	*p	0	0	0	0	0	0	0	0	0	0	0	0	0	0	0	0	1	0	.000
Feb 18	vs Washington	*p	0	0	0	0	0	0	0	0	0	0	0	0	0	0	0	0	1	0	.000
Feb 19	vs Michigan	*p	0	0	0	0	0	0	0	0	0	0	0	0	0	0	0	0	2	0	.000
Feb 27	PURDUĔ	*p	0	0	0	0	0	0	0	0	0	0	0	0	0	0	0	0	2	0	.000
Mar 06	LOUISIANA TECH	*p	0	0	0	0	0	0	0	0	0	0	0	0	0	0	0	0	1	0	.000
Totals		5gs	0	0	0	0	0	0	0	0	0	0	0	0	0	0	0	0	8	0	.000

On base pct. .000 • Slugging pct. .000

#11 Shelby Wickersham - 10 appearances (All games)

Date	Opponent	GS	IP	н	R	ER	BB	SO	2B	3B	HR	WP	BK	HBP	IBB	Score	W-L	Sv	ERA	NP
Feb 12	CENTRAL ARK.		2.2	2	1	0	0	4	1	0	0	0	0	0	0	2-3	0-1	0	0.00	43
Feb 13	CENTRAL ARK.	*	5.2	3	1	0	3	6	0	0	0	1	0	0	0	2-1	0-1	0	0.00	90
Feb 18	vs Washington	*	1.1	4	5	5	1	2	1	0	0	1	0	1	0	4-9	0-2	0	3.62	48
Feb 19	vs Michigan	*	3.2	2	5	2	3	2	1	0	0	0	0	0	0	1-6	0-3	0	3.68	75
Feb 25	DRAKE		1.0	0	0	0	0	2	0	0	0	1	0	0	0	12-4	0-3	0	3.42	14
Feb 27	PURDUE	*	4.0	1	0	0	3	5	0	0	0	0	0	0	0	17-0	1-3	0	2.67	71
Mar 06	LOUISIANA TECH	*	6.0	3	0	0	7	6	1	0	0	0	0	0	0	8-0	2-3	0	2.01	115
Mar 12	ALABAMA-1		2.0	2	3	3	2	0	0	0	2	1	0	0	0	13-6	2-3	0	2.66	40
Mar 19	at Texas-1		1.0	0	0	0	0	0	0	0	0	0	0	0	0	0-4	2-3	0	2.56	16
<u>Mar 19</u>	at Texas-2		0.2		0	0	0	0	1	0	0	1	0	0	0	10-11	2-3	0	2.50	10
Totals		5	28.0	18	15	10	19	27	5	0	2	5	0	1	0	69-44	2-3	0	2.50	-

Career Numbers

				l				Day	ylea	Dran	aon												
Year	avg	gp-gs	ab	r	h	2b	3b	hr	rbi	tb	slg%	bb	hbp	S 0	gdp	ob%	sf	sh	sb-att	ро	а	e	fld%
2022	.300	11-6	20	4	6	2	0	2	9	14	.700	1	0	2	0	.333	0	0	0-1	1	0	0	1.000
TOTAL	.300	11-6	20	4	6	2	0	2	9	14	.700	1	0	2	0	.333	0	0	0-1	1	0	0	1.000

Davias Drandan

SINGLE-GAME HIGHS [all-time ranking]: Hits: 3, Southeastern La., Mar 15, 2022 Doubles: 1, Stephen F. Austin, Feb 25, 2022; Southeastern La., Mar 15, 2022 Home runs: 1, Central Conn. St., Mar 06, 2022; Southeastern La., Mar 15, 2022 Total bases: 7, Southeastern La., Mar 15, 2022 RBI: 5, Southeastern La., Mar 15, 2022 Runs scored: 2, Southeastern La., Mar 15, 2022 Walks: 1, Purdue, Feb 27, 2022 Struck out: 1, South Alabama, Feb 12, 2022; Stephen F. Austin, Feb 25, 2022 At bats: 3, 4 times Caught stealing: 1, vs Notre Dame, Feb 19, 2022 Field chances: 1, Southeastern La., Mar 15, 2022 Putouts: 1, Southeastern La., Mar 15, 2022

Г

Year	avg	gp-gs	ab	r	h	2b	3b	hr	rbi	tb	slg%	bb	hbp	so	gdp	ob%	sf	sh	sb-att	ро	а	е	fld%
2020	.393	24-22	56	19	22	2	1	0	8	26	.464	9	1	6	0	.485	0	5	9-9	19	0	1	.950
2021	.339	57-57	171	32	58	7	3	4	17	83	.485	15	0	23	0	.392	0	1	11-12	89	4	2	.979
2022	.417	34-34	108	35	45	4	2	2	17	59	.546	13	0	12	0	.472	2	4	7-7	37	4	0	1.000
TOTAL	.373	115-113	335	86	125	13	6	6	42	168	.501	37	1	41	0	.435	2	10	27-28	145	8	3	.981

Ciara Briggs

SINGLE-GAME HIGHS [all-time ranking]: Hits: 3, 9 times Doubles: 1, 14 times Triples: 1, 6 times Home runs: 1, 6 times Total bases: 5, 4 times RBI: 3, McNeese St., Feb 11, 2021 Runs scored: 3, 4 times Walks: 3, Oklahoma State, Feb 26, 2021 Hit by pitch: 1, Belmont, Feb 22, 2020 Struck out: 2, 8 times Sac flies: 1, Alabama, Mar 13, 2022; at Texas, Mar 19, 2022 Sac bunts: 1, 10 times At bats: 5, at Kentucky, Apr 25, 2021; Alabama, Mar 12, 2022; UL-Lafayette, May 22, 2021 Stolen bases: 3, Illinois State, Mar 08, 2020 Caught stealing: 1, Auburn, May 09, 2021 Field chances: 4, 5 times Putouts: 4, 4 times Assists: 2, at Alabama, Feb 20, 2021; at Texas, Mar 19, 2022

								На	yden	Bro	wn												
Year	avg	gp-gs	ab	r	h	2b	3b	hr	rbi	tb	slg%	bb	hbp	so	gdp	ob%	sf	sh	sb-att	ро	а	е	fld%
2021	.143	5-2	7	1	1	0	0	0	0	1	.143	0	0	2	0	.143	0	0	0-0	4	1	0	1.000
2022	.273	7-2	11	0	3	0	0	0	2	3	.273	0	0	1	0	.250	1	0	0-0	0	0	0	.000
TOTAL	.222	12-4	18	1	4	0	0	0	2	4	.222	0	0	3	0	.211	1	0	0-0	4	1	0	1.000

SINGLE-GAME HIGHS [all-time ranking]: Hits: 2, Drake, Feb 26, 2022 Total bases: 2, Drake, Feb 26, 2022

RBI: 1, vs Texas Tech, Feb 20, 2022; Troy, Mar 04, 2022

Runs scored: 1, ULM, Mar 30, 2021

Struck out: 1, Ole Miss, Apr 01, 2021; Southern Miss, Mar 02, 2021; Troy, Mar 04, 2022

Sac flies: 1, Troy, Mar 04, 2022

At bats: 4, Drake, Feb 26, 2022

Field chances: 3, ULM, Mar 30, 2021 Putouts: 3, ULM, Mar 30, 2021

Assists: 1, Louisiana Tech, Apr 06, 2021

								C	ait C	allar	nd													
Year	avg	gp-gs	ab	r	h	2b	3b	hr	rbi	tb	slg%	bb	hbp	so	gdp	ob%	sf	sh	sb-att	ро	а	e	fld%	
2020	.364	8-7	11	5	4	0	1	0	3	6	.545	4	1	3	0	.563	0	0	2-2	64	1	0	1.000	
2021	.125	15-15	16	5	2	0	0	1	2	5	.313	8	0	8	0	.417	0	0	0-0	81	3	1	.988	
2022	.200	17-13	25	4	5	2	0	0	2	7	.280	4	1	7	0	.333	0	0	2-2	59	6	0	1.000	
TOTAL	.212	40-35	52	14	11	2	1	1	7	18	.346	16	2	18	0	.414	0	0	4-4	204	10	1	.995	

SINGLE-GAME HIGHS [all-time ranking]: Hits: 2, Florida A&M, Feb 09, 2020; Purdue, Feb 27, 2022 Doubles: 1, vs Oklahoma State, Feb 18, 2022; Southeastern La., Mar 15, 2022 Triples: 1, Florida A&M, Feb 09, 2020 Home runs: 1, Texas, Mar 06, 2021 Total bases: 4, Florida A&M, Feb 09, 2020; Texas, Mar 06, 2021 RBI: 2, Campbell, Mar 06, 2020 Runs scored: 3, Florida A&M, Feb 09, 2020 Walks: 2, Belmont, Feb 22, 2020; Southern Miss, Mar 02, 2021; Texas A&M, Mar 22, 2021 Hit by pitch: 1, Belmont, Feb 22, 2020; at Arkansas, Mar 26, 2022 Struck out: 3, UL-Lafayette, Mar 05, 2022 At bats: 3, 8 times Stolen bases: 1, 4 times Field chances: 16, Belmont, Feb 22, 2020; Campbell, Mar 07, 2020 Putouts: 16, Belmont, Feb 22, 2020; Campbell, Mar 07, 2020 Assists: 3, Central Ark., Feb 13, 2022 Runners CS: 2, Central Ark., Feb 13, 2022

Career Numbers

Emilee Casanova

Year	avg	gp-gs	ab	r	h	2b	3b	hr r	bi tl	o s	lg%	bb	hbp	S 0	gdp	ob%	sf	sh	sb-att		ро	а	е	fld%
Year	era	w-l	арр	gs	cg	sho	sv	ір	h	r	er	bb	so	2b	3b	hr	t	of b	avg	wp	hbp	bk	sfa	sha
2022	0.00	0-0	1	0	0	0/1	0	1.0	0	0	0	2	1	0	0	0		6.0	000	0	1	0	0	0
TOTAL	0.00	0-0	1	0	0	0/1	0	1.0	0	0	0	2	1	0	0	0		6.0	000	0	1	0	0	0

SINGLE-GAME HIGHS [all-time ranking]: Innings pitched: 1.0, Purdue, Feb 27, 2022 Walks allowed: 2, Purdue, Feb 27, 2022 Strikeouts: 1, Purdue, Feb 27, 2022 Batters faced: 6, Purdue, Feb 27, 2022

								Ra	elin C	Chaf	fin													
Year	avg	gp-gs	ab	r	h	2b	3b	hr	rbi	tb	slg%	bb	hbp	S 0	gdp	ob%	sf	sh	sb-att		ро	а	е	fld%
2022	.000	0-0	0	0	0	0	0	0	0	0	.000	0	0	0	0	.000	0	0	0-0		1	2	0	1.000
TOTAL	.000	0-0	0	0	0	0	0	0	0	0	.000	0	0	0	0	.000	0	0	0-0		1	2	0	1.000
Year	era	w-l	app	gs	cg	sho	sv	ij	o h		r ei	· bl	b so	2t) 3b	hr		bf	bavg	wp	hbp	bk	sfa	sha
2022	3.15	4-1	8	7	2	1/0	0	33.1	1 29	1	6 15	9	9 32	1	0	8	1	41	.223	1	2	0	0	0
TOTAL	3.15	4-1	8	7	2	1/0	0	33.1	1 29	1	6 15	9	9 32	1	0	8	1	41	.223	1	2	0	0	0

SINGLE-GAME HIGHS [all-time ranking]:

Innings pitched: 7.0, Central Conn. St., Mar 06, 2022; Alabama, Mar 12, 2022

Walks allowed: 2, 4 times

Strikeouts: 12, Central Conn. St., Mar 06, 2022

Batters faced: 27, Central Conn. St., Mar 06, 2022

Field chances: 3, Central Conn. St., Mar 06, 2022 Putouts: 1, Central Conn. St., Mar 06, 2022

Assists: 2, Central Conn. St., Mar 06, 2022

Year	avg	gp-gs	ab	r	h	2b	3b	hr	rbi	tb	slg%	bb	hbp	S 0	gdp	ob%	sf	sh	sb-att	ро	а	e	fld%
2019	.240	22-8	25	2	6	3	0	0	7	9	.360	7	0	9	0	.406	0	0	0-0	1	0	0	1.000
2020	.429	24-24	56	18	24	5	0	4	19	41	.732	16	0	4	1	.548	1	0	0-0	82	1	1	.988
2021	.252	56-56	151	15	38	4	0	10	32	72	.477	24	2	20	2	.356	3	1	0-0	181	6	1	.995
2022	.301	34-34	93	19	28	5	0	11	44	66	.710	19	0	17	1	.409	3	1	0-0	182	10	5	.975
TOTAL	.295	136-122	325	54	96	17	0	25	102	188	.578	66	2	50	4	.410	7	2	0-0	446	17	7	.985

Georgia Clark

SINGLE-GAME HIGHS [all-time ranking]:

Hits: 3, at Texas, Mar 19, 2022; Auburn, May 08, 2021; at Florida State, May 28, 2021

Doubles: 2, Sam Houston State, Feb 22, 2020

Home runs: 2, South Alabama, Feb 12, 2022; Alabama, Mar 12, 2022

Total bases: 8, South Alabama, Feb 12, 2022; Alabama, Mar 12, 2022

RBI: 5, Drake, Feb 25, 2022; Alabama, Mar 12, 2022; UL-Lafayette, May 23, 2021

Runs scored: 2, 9 times

Walks: 3, Florida A&M, Feb 09, 2020

Hit by pitch: 1, vs Liberty, Feb 20, 2021; at Southeastern La., Mar 16, 2021

Struck out: 2, 5 times

Sac flies: 1, 8 times

Sac bunts: 1, Louisiana Tech, Mar 06, 2022; Auburn, May 07, 2021

At bats: 5, Drake, Feb 26, 2022

Field chances: 13, Drake, Feb 26, 2022; UL-Lafayette, Mar 05, 2022

Putouts: 13, Drake, Feb 26, 2022; UL-Lafayette, Mar 05, 2022

Assists: 2, Illinois, Feb 13, 2022

								Da	nieca	a Co	ffey												
Year	avg	gp-gs	ab	r	h	2b	3b	hr	rbi	tb	slg%	bb	hbp	S 0	gdp	ob%	sf	sh	sb-att	ро	а	е	fld%
2021	.226	41-31	93	11	21	3	1	0	6	26	.280	3	0	13	0	.247	1	0	6-6	29	34	8	.887
2022	.411	34-34	112	24	46	6	3	0	14	58	.518	14	0	14	0	.476	0	1	8-9	20	52	10	.878
TOTAL	.327	75-65	205	35	67	9	4	0	20	84	.410	17	0	27	0	.377	1	1	14-15	49	86	18	.882

SINGLE-GAME HIGHS [all-time ranking]:

Hits: 3, vs Michigan, Feb 19, 2022; Stephen F. Austin, Feb 25, 2022; Purdue, Feb 27, 2022 Doubles: 1, 9 times Triples: 1, 4 times Total bases: 4, 5 times RBI: 2, 6 times Runs scored: 3, Purdue, Feb 27, 2022 Walks: 3, Troy, Mar 04, 2022 Struck out: 2, 4 times Sac flies: 1, at NC State, Apr 17, 2021 Sac bunts: 1, Drake, Feb 26, 2022 At bats: 5, Stephen F. Austin, Feb 25, 2022; at Texas, Mar 19, 2022 Stolen bases: 2, Troy, Mar 04, 2022 Caught stealing: 1, vs Texas Tech, Feb 20, 2022 Field chances: 7, Louisiana Tech, Apr 06, 2021 Putouts: 5, Louisiana Tech, Apr 06, 2021 Assists: 5, Drake, Feb 26, 2022

Morgan Cummins

Year	avg	gp-gs	ab	r	h	2b	3b	hr	rbi	tb	slg%	bb	hbp	so	gdp	ob%	sf	sh	sb-att	ро	а	е	fld%
2019	.267	47-25	15	3	4	0	0	0	2	4	.267	1	0	3	0	.313	0	0	0-0	122	5	3	.977
2020	.400	19-17	45	9	18	7	0	4	21	37	.822	5	1	8	0	.436	4	0	0-0	98	7	0	1.000
2021	.186	46-41	97	9	18	1	0	5	15	34	.351	6	7	18	0	.277	2	2	0-0	210	13	4	.982
2022	.257	16-13	35	2	9	4	0	1	5	16	.457	4	2	6	0	.366	0	0	0-0	76	7	1	.988
TOTAL	.255	128-96	192	23	49	12	0	10	43	91	.474	16	10	35	0	.335	6	2	0-0	506	32	8	.985

SINGLE-GAME HIGHS [all-time ranking]:

Hits: 3, Iowa, Feb 09, 2019

Doubles: 2, Stephen F. Austin, Feb 25, 2022

Home runs: 1, 9 times

Total bases: 6, ULL, Feb 16, 2020; Sam Houston State, Feb 21, 2020; Louisiana Tech, Mar 06, 2022

RBI: 6, Sam Houston State, Feb 21, 2020

Runs scored: 2, 4 times

Walks: 2, Stephen F. Austin, Feb 25, 2022; at Southeastern La., Mar 16, 2021

Hit by pitch: 2, at Tennessee, Mar 13, 2021

Struck out: 2, 4 times

Sac flies: 2, Sam Houston State, Feb 22, 2020

Sac bunts: 1, at Alabama, Feb 20, 2021; Auburn, May 09, 2021

At bats: 4, at Kentucky, Apr 23, 2021; vs Texas Tech, Feb 27, 2020; UL-Lafayette, May 22, 2021

Field chances: 14, Lamar, Mar 20, 2019

Putouts: 14, Lamar, Mar 20, 2019

Assists: 3, at Florida State, May 28, 2021

Runners CS: 1, 13 times

Taylor	Edwards
--------	---------

Year	avg	gp-gs	ab	r	h	2b	3b	hr	rbi	tb	slg%	bb	hbp	SO	gdp	ob%	sf	sh	sb-at	t	ро	а	е	fld%
2020	.333	4-0	3	1	1	1	0	0	0	2	.667	1	0	0	0	.500	0	0	0-0		0	1	0	1.000
2021	.000	1-0	0	0	0	0	0	0	0	0	.000	0	0	0	0	.000	0	0	0-0		0	0	0	.000
2022	.000	0-0	0	0	0	0	0	0	0	0	.000	0	0	0	0	.000	0	0	0-0		0	1	0	1.000
TOTAL	.333	5-0	3	1	1	1	0	0	0	2	.667	1	0	0	0	.500	0	0	0-0		0	2	0	1.000
Year	era	w-l	app	gs	cg	sho	sv	ip	o ł	h	re	r b	b so	2b) 3b	hr		bf	bavg	wp	hbp	bk	sfa	sha
2020	7.00	0-0	3	0	0	0/2	0	3.0) 2	2	3	3	32	C) 0	0		14	.200	3	1	0	0	0
2021	0.00	0-0	1	0	0	0/0	0	1.0) ()	0	0	1 1	C) 0	0		4	.000	0	0	0	0	0
2022	7.00	0-0	2	0	0	0/0	0	3.0) 2	4	3	3	21	C) 1	0		14	.333	0	0	0	0	0
TOTAL	6.00	0-0	6	0	0	0/2	0	7.0) (6	6	6	64	0) 1	0		32	.240	3	1	0	0	0

SINGLE-GAME HIGHS [all-time ranking]:

Hits: 1, Florida A&M, Feb 09, 2020

Doubles: 1, Florida A&M, Feb 09, 2020

Total bases: 2, Florida A&M, Feb 09, 2020

Runs scored: 1, Sam Houston State, Feb 22, 2020

Walks: 1, Sam Houston State, Feb 22, 2020

At bats: 1, Florida A&M, Feb 09, 2020; LA Tech, Feb 19, 2020; Campbell, Mar 06, 2020

Innings pitched: 2.0, vs Washington, Feb 18, 2022

Walks allowed: 2, Sam Houston State, Feb 22, 2020; Southeastern La., Mar 15, 2022 Strikeouts: 1, 4 times

Batters faced: 7, vs Washington, Feb 18, 2022; Southeastern La., Mar 15, 2022

Field chances: 1, Florida A&M, Feb 09, 2020; Southeastern La., Mar 15, 2022

Assists: 1, Florida A&M, Feb 09, 2020; Southeastern La., Mar 15, 2022

Career Numbers

				[Ма	adilyn	n Gię	glio												
Year	avg	gp-gs	ab	r	h	2b	3b	hr	rbi	tb	slg%	bb	hbp	SO	gdp	ob%	sf	sh	sb-att	ро	а	е	fld%
2022 TOTAL	.000 .000	15-0 15-0	1 1	4 4	0 0	0 0	0 0	0 0	0 0	0 0	.000. .000	0 0	0 0	0 0	0 0	.000 .000	0 0	0 0	2-2 2-2	0 0	0 0	0 0	.000 .000

SINGLE-GAME HIGHS [all-time ranking]:

Runs scored: 1, 4 times

At bats: 1, Central Conn. St., Mar 06, 2022

Stolen bases: 1, vs Notre Dame, Feb 19, 2022; Purdue, Feb 27, 2022

								Rae	een	Guti	errez												
Year	avg	gp-gs	ab	r	h	2b	3b	hr	rbi	tb	slg%	bb	hbp	S 0	gdp	ob%	sf	sh	sb-att	ро	а	е	fld%
2020	.400	22-5	15	8	6	2	0	0	4	8	.533	1	0	1	0	.438	0	0	0-1	49	0	0	1.000
2021	.250	52-37	104	16	26	7	0	3	18	42	.404	15	1	12	1	.341	3	0	4-4	195	10	3	.986
2022	.233	21-10	30	8	7	2	0	0	7	9	.300	1	2	8	0	.303	0	0	1-1	47	0	0	1.000
TOTAL	.262	95-52	149	32	39	11	0	3	29	59	.396	17	3	21	1	.343	3	0	5-6	291	10	3	.990

SINGLE-GAME HIGHS [all-time ranking]:

Hits: 3, Ole Miss, Apr 03, 2021; Alabama, Mar 12, 2022; UL-Lafayette, May 22, 2021

Doubles: 3, Ole Miss, Apr 03, 2021

Home runs: 1, at NC State, Apr 17, 2021; at Southeastern La., Mar 16, 2021; UL-Lafayette, May 22, 2021

Total bases: 7, UL-Lafayette, May 22, 2021

RBI: 4, at Southeastern La., Mar 16, 2021

Runs scored: 3, Alabama, Mar 12, 2022; Southeastern La., Mar 15, 2022; UL-Lafayette, May 22, 2021

Walks: 2, at Kentucky, Apr 25, 2021

Hit by pitch: 1, South Alabama, Feb 12, 2022; at Texas, Mar 19, 2022; at UL-Lafayette, May 23, 2021

Struck out: 2, Illinois, Feb 13, 2022; at UL-Lafayette, Mar 03, 2022; Auburn, May 08, 2021

Sac flies: 1, Ole Miss, Apr 02, 2021; at NC State, Apr 17, 2021; Auburn, May 07, 2021

At bats: 5, at Missouri, Apr 11, 2021

Stolen bases: 1, 5 times

Caught stealing: 1, North Dakota, Feb 16, 2020

Field chances: 10, Auburn, May 09, 2021

Putouts: 9, 5 times

Assists: 1, 10 times

Ka. Houshmandzadeh

Year	avg	gp-gs	ab	r	h	2b	3b	hr	rbi	tb	slg%	bb	hbp	SO	gdp	ob%	sf	sh	sb-att	ро	а	е	fld%
2019	.167	25-0	6	12	1	0	0	0	1	1	.167	0	0	1	0	.167	0	0	3-3	0	0	0	.000
2020	.222	10-2	9	2	2	0	1	0	4	4	.444	0	0	0	0	.222	0	0	0-0	3	0	0	1.000
2021	.200	19-0	5	4	1	0	0	0	0	1	.200	0	0	1	0	.200	0	0	1-1	5	2	1	.875
2022	.333	14-0	3	3	1	0	0	0	0	1	.333	0	0	2	0	.333	0	1	1-1	0	0	0	.000
TOTAL	.217	68-2	23	21	5	0	1	0	5	7	.304	0	0	4	0	.217	0	1	5-5	8	2	1	.909

SINGLE-GAME HIGHS [all-time ranking]:

Hits: 1, 5 times Triples: 1, Florida A&M, Feb 09, 2020 Total bases: 3, Florida A&M, Feb 09, 2020 RBI: 3, Florida A&M, Feb 09, 2020 Runs scored: 1, 21 times Struck out: 1, 4 times Sac bunts: 1, Nicholls, Mar 23, 2022 At bats: 3, Belmont, Feb 22, 2020 Stolen bases: 1, 5 times Field chances: 2, North Dakota, Feb 17, 2021; ULM, Mar 30, 2021 Putouts: 1, 8 times Assists: 1, at Florida, Mar 27, 2021; ULM, Mar 30, 2021

							K	e. Ho	bushr	nano	dzadel	1											
Year	avg	gp-gs	ab	r	h	2b	3b	hr	rbi	tb	slg%	bb	hbp	so	gdp	ob%	sf	sh	sb-att	ро	а	е	fld%
2021	.500	7-0	2	3	1	0	0	0	0	1	.500	0	0	1	0	.500	0	0	1-1	1	0	0	1.000
2022	.125	10-3	8	3	1	0	0	1	4	4	.500	0	0	3	0	.111	1	0	0-0	5	1	0	1.000
TOTAL	.200	17-3	10	6	2	0	0	1	4	5	.500	0	0	4	0	.182	1	0	1-1	6	1	0	1.000

SINGLE-GAME HIGHS [all-time ranking]:

Hits: 1, at Southeastern La., Mar 16, 2021; Nicholls, Mar 23, 2022 Home runs: 1, Nicholls, Mar 23, 2022 Total bases: 4, Nicholls, Mar 23, 2022 RBI: 3, Nicholls, Mar 23, 2022 Runs scored: 1, 6 times Struck out: 1, 4 times Sac flies: 1, Purdue, Feb 27, 2022 At bats: 3, Nicholls, Mar 23, 2022 Stolen bases: 1, at Southeastern La., Mar 16, 2021 Field chances: 3, Central Ark., Feb 12, 2022; Purdue, Feb 27, 2022 Putouts: 3, Central Ark., Feb 12, 2022 Assists: 1, Purdue, Feb 27, 2022

Year	avg	gp-gs	ab	r	h	ı 2b	3b	hr	rbi	tb	slg%	bb	hbp	SO	gdp	ob%	sf	sh	sb-at	t	ро	а	е	fld%
2019	.000	2-2	0	0	0	0	0	0	0	0	.000	0	0	0	0	.000	0	0	0-0		0	5	0	1.000
2020	.000	0-0	0	0	0	0	0	0	0	0	.000	0	0	0	0	.000	0	0	0-0		0	3	0	1.000
2021	.000	33-16	0	0	0) ()	0	0	0	0	.000	0	0	0	0	.000	0	0	0-0		3	33	5	.878
2022	.000	0-0	0	0	0) ()	0	0	0	0	.000	0	0	0	0	.000	0	0	0-0		0	12	0	1.000
TOTAL	.000	35-18	0	0	0	0 0	0	0	0	0	.000	0	0	0	0	.000	0	0	0-0		3	53	5	.918
Year	era	w-l	app	gs	cg	sho	sv	ip	h	l	r er	bb	SO	2b	3b	hr		bf	bavg	wp	hbp	bk	sfa	sha
2019	3.55	5-3	15	7	3	2/0	0	47.1	41	2	6 24	20	44	9	1	9	2	09	.228	2	5	0	3	1
2020	0.58	6-1	9	6	4	2/2	2	36.0	15		3 3	15	49	5	0	0	1	38	.125	4	1	0	0	2
2021	2.00	15-9	33	16	10	1/0	2	139.2	100	6	2 40	46	124	13	2	13	5	80	.195	5	8	0	5	9
2022	2.06	11-4	19	12	9	4/1	1	91.2	75	3	5 27	37	82	9	0	5	3	88	.219	10	3	0	0	4
TOTAL	2.09	37-17	76	41	26	9/3	5	314.2	231	12	6 94	118	299	36	3	27	13	15	.200	21	17	0	8	16

Ali Kilponen

SINGLE-GAME HIGHS [all-time ranking]: Innings pitched: 8.1, at Florida State, May 28, 2021 Walks allowed: 5, 5 times Strikeouts: 15, Campbell, Mar 07, 2020 Batters faced: 36, at Florida State, May 28, 2021 Field chances: 4, vs Liberty, Feb 21, 2021 Putouts: 1, vs Liberty, Feb 21, 2021; Texas, Mar 06, 2021; Auburn, May 09, 2021 Assists: 3, vs Liberty, Feb 21, 2021; at Arkansas, Mar 27, 2022; Arkansas, May 03, 2021

Runners CS: 1, Purdue, Feb 26, 2022; UL-Lafayette, May 23, 2021

				[KK M	adre	у												
Year	avg	gp-gs	ab	r	h	2b	3b	hr	rbi	tb	slg%	bb	hbp	so	gdp	ob%	sf	sh	sb-att	ро	а	e	fld%
2022	.000	16-0	1	9	0	0	0	0	0	0	.000	1	0	1	0	.500	0	0	5-7	0	0	0	.000
TOTAL	.000	16-0	1	9	0	0	0	0	0	0	.000	1	0	1	0	.500	0	0	5-7	0	0	0	.000

SINGLE-GAME HIGHS [all-time ranking]: Runs scored: 1, 9 times Walks: 1, Purdue, Feb 27, 2022 Struck out: 1, Nicholls, Mar 23, 2022 At bats: 1, Nicholls, Mar 23, 2022 Stolen bases: 1, 5 times Caught stealing: 1, Troy, Mar 04, 2022; at Texas, Mar 19, 2022

								Α	Ali Ne	wlar	nd												
Year	avg	gp-gs	ab	r	h	2b	3b	hr	rbi	tb	slg%	bb	hbp	S 0	gdp	ob%	sf	sh	sb-att	ро	а	e	fld%
2021	.200	25-14	40	6	8	1	1	3	8	20	.500	7	1	10	0	.333	0	0	0-0	9	0	0	1.000
2022	.232	32-32	95	16	22	7	1	4	19	43	.453	6	2	8	1	.291	0	0	4-5	97	6	4	.963
TOTAL	.222	57-46	135	22	30	8	2	7	27	63	.467	13	3	18	1	.305	0	0	4-5	106	6	4	.966
SINGLE-GAME HIGHS	[all-time rar	nkina).																					
Hits: 2, 5 times																							
Doubles: 1, 8 times																							
Triples: 1, Purdue, Feb 2	7. 2022: vs	Missouri.	May 13	. 2021																			
Home runs: 1, 7 times	, - , -	, , ,	., .	, -																			
Total bases: 6, at Arkans	as, Mar 27,	2022																					
RBI: 4, 4 times																							
Runs scored: 2, Purdue,	Feb 27, 20	22; Alaba	ma, Mai	12, 20	022; at	South	neaste	rn La.	, Mar [·]	16, 20	21												
Walks: 2, Stephen F. Au	stin, Feb 25	, 2022																					
Hit by pitch: 1, Southern	Miss, Mar C	2, 2021; ⁻	Troy, Ma	ır 04, 2	2022; /	Alaban	na, Ma	ır 12, 2	2022														
Struck out: 3, Alabama, M	Mar 13, 202	2																					
At bats: 4, 6 times																							
Stolen bases: 1, 4 times																							
Caught stealing: 1, Centr	al Ark., Feb	0 13, 2022																					
Field chances: 11, Steph	en F. Austi	n, Feb 27,	2022; 0	Central	l Conn	. St., M	Aar 06	, 2022	2; Nich	olls, N	1ar 23, 2	2022											
Putouts: 11, Stephen F. /	Austin, Feb	27, 2022;	Centra	Conn	. St., N	/lar 06	, 2022	; Nich	olls, M	lar 23,	2022												
Assists: 3, Illinois, Feb 13	3, 2022																						
Runners CS: 1, Purdue,	Feb 26, 202	22																					
								Jo	rdyn	Perk	kins												
Veer									.		-l=0/								ah att				

Year	avg	gp-gs	ab	r	h	2b	3b	hr	rbi	tb	slg%	bb	hbp	SO	gdp	ob%	sf	sh	sb-att	ро	а	е	fld%
2019	.222	11-0	9	2	2	0	0	1	4	5	.556	2	0	3	0	.364	0	0	0-0	0	0	0	.000
2020	.375	10-0	8	3	3	1	0	1	5	7	.875	2	0	2	0	.500	0	0	0-0	2	3	0	1.000
2021	.250	9-0	8	0	2	1	0	0	3	3	.375	2	0	3	0	.400	0	0	0-0	0	1	0	1.000
2022	.273	8-2	11	2	3	1	0	0	3	4	.364	1	0	3	0	.308	1	0	0-0	0	2	0	1.000
TOTAL	.278	38-2	36	7	10	3	0	2	15	19	.528	7	0	11	0	.386	1	0	0-0	2	6	0	1.000

SINGLE-GAME HIGHS [all-time ranking]:

Hits: 2, Purdue, Feb 27, 2022

Doubles: 1, Sam Houston State, Feb 22, 2020; Central Conn. St., Mar 06, 2022; McNeese St., May 21, 2021

Home runs: 1, Iowa, Feb 09, 2019; LA Tech, Feb 19, 2020

Total bases: 4, Iowa, Feb 09, 2019; LA Tech, Feb 19, 2020

RBI: 3, Iowa, Feb 09, 2019; Sam Houston State, Feb 22, 2020

Runs scored: 1, 7 times

Walks: 1, 7 times

Struck out: 2, at NC State, Apr 16, 2021

Sac flies: 1, vs Oklahoma State, Feb 18, 2022

At bats: 3, Central Conn. St., Mar 06, 2022

Field chances: 3, Campbell, Mar 06, 2020

Putouts: 2, Campbell, Mar 06, 2020

Assists: 1, 6 times

								Syd	ney	Pete	rson												
Year	avg	gp-gs	ab	r	h	2b	3b	hr	rbi	tb	slg%	bb	hbp	SO	gdp	ob%	sf	sh	sb-att	ро	а	e	fld%
2022	.250	31-27	32	8	8	1	0	0	0	9	.281	7	5	7	0	.455	0	2	2-2	41	51	2	.979
TOTAL	.250	31-27	32	8	8	1	0	0	0	9	.281	7	5	7	0	.455	0	2	2-2	41	51	2	.979
SINGLE-GAME HIGHS [all- Hits: 1, 8 times Doubles: 1, Drake, Feb 25, 2 Total bases: 2, Drake, Feb 2 Runs scored: 2, Drake, Feb 2 Walks: 2, vs Michigan, Feb 1 Hit by pitch: 2, South Alaban Struck out: 2, Troy, Mar 04, 2 Sac bunts: 1, Purdue, Feb 2 At bats: 3, at Texas, Mar 19, Stolen bases: 1, South Alaba Field chances: 6, South Alab Putouts: 4, Illinois, Feb 13, 2 Assists: 5, at Arkansas, Mar	2022 5, 2022 25, 2022 9, 2022 9, 2022 3, 2022 3, 2022; 2022; a ama, Fe ama, Fe ama, Fe	2; Louisian ; Drake, Fr 12, 2022 Alabama, t Arkansas b 12, 2022 sb 11, 202	eb 25, 20 Mar 13, s, Mar 28 ; Drake,	022 2022 3, 202 Feb	2 2 25, 20	22																	
								Pre	esleig	gh Pi	lon												
Year	avg	gp-gs	ab	r	h	2b	3b	hr	rbi	tb	slg%	bb	hbp	S 0	gdp	ob%	sf	sh	sb-att	ро	а	е	fld%
2022	.200	9-4	15	1	3	0	1	0	3	5	.333	1	0	3	0	.250	0	0	0-0	7	9	0	1.000
TOTAL	.200	9-4	15	1	3	0	1	0	3	5	.333	1	0	3	0	.250	0	0	0-0	7	9	0	
SINGLE-GAME HIGHS [all- Hits: 1, Stephen F. Austin, Fr		.	al Conn	. St.,	Mar 00	6, 202	2; Alat	oama,	Mar 1	2, 202	2												

Hits: 1, Stephen F. Austin, Feb 25, 2022; Central Conn. St., Mar 06, 2022; Alabama, Mar 12, 2022
Triples: 1, Alabama, Mar 12, 2022
Total bases: 3, Alabama, Mar 12, 2022
RBI: 2, Stephen F. Austin, Feb 25, 2022
Runs scored: 1, Illinois, Feb 11, 2022
Walks: 1, Central Conn. St., Mar 06, 2022
Struck out: 3, Alabama, Mar 12, 2022
At bats: 5, Alabama, Mar 12, 2022
Field chances: 4, Alabama, Mar 12, 2022
Putouts: 2, Central Ark., Feb 13, 2022; Central Conn. St., Mar 06, 2022
Assists: 3, vs Oklahoma State, Feb 18, 2022; Alabama, Mar 12, 2022

								Tayl	or P	leas	ants												
Year	avg	gp-gs	ab	r	h	2b	3b	hr	rbi	tb	slg%	bb	hbp	SO	gdp	ob%	sf	sh	sb-att	ро	а	е	fld%
2020	.383	24-24	60	23	23	3	1	4	21	40	.667	19	2	9	0	.530	2	0	0-0	21	45	6	.917
2021	.316	57-57	177	37	56	12	0	13	49	107	.605	27	4	14	0	.416	1	2	3-3	88	120	14	.937
2022	.305	34-34	95	24	29	5	1	6	23	54	.568	17	5	11	0	.429	2	2	3-3	61	63	8	.939
TOTAL	.325	115-115	332	84	108	20	2	23	93	201	.605	63	11	34	0	.443	5	4	6-6	170	228	28	.934
SINGLE-GAME HIGHS [Hits: 3, 13 times	all-time rar	iking]:																					
Doubles: 2, at Texas, Mai Triples: 1, Stephen F. Au Home runs: 2, vs Liberty,	stin, Feb 25 Feb 21, 20	5, 2022; vs 021			eb 28,	2020																	
Γotal bases: 10, vs Libert RBI: 6, vs Liberty, Feb 21	•	2021																					
Runs scored: 4, Sam Hou		. Feb 22. 2	2020																				
Walks: 5, Sam Houston S																							
Hit by pitch: 3, UL-Lafaye	tte, May 22	, 2021																					
Struck out: 2, 5 times	-																						
Sac flies: 2, Illinois State,	Mar 08, 20	20																					
Sac bunts: 1, 4 times																							
At bats: 5, 4 times																							
Stolen bases: 1, 6 times																							
Field chances: 11, UL-La	•																						
Putouts: 6, Stephen F. Au			. Tab (00 70	04																		
Assists: 7, Kansas, Feb 1	3, 2021, 01	L-Laiayelle	5, FED 2	1,20	21																		
								//cKe	nzie	Red	outey												
Year	avg	gp-gs	ab	r	h	2b	3b	hr	rbi	tb	slg%	bb	hbp	SO	gdp	ob%	sf	sh	sb-att	ро	а	e	
	uvy																	011		- PO	a	<u> </u>	fld%
	.278	26-23	54	15	15	6	0	2	13	27	.500	20	0	11	0	.467	1	2	1-1	23	1	3	fld% .889
2022 TOTAL		26-23 26-23	54 54	15 15	15 15	6 6	0 0	2 2	13 13	27 27	.500 .500	20 20		11 11	0 0								
2022 TOTAL	.278 .278	26-23											0			.467	1	2	1-1	23	1	3	.889
2022 TOTAL SINGLE-GAME HIGHS [.278 .278 all-time rar	26-23											0			.467	1	2	1-1	23	1	3	.889
2022 TOTAL SINGLE-GAME HIGHS [Hits: 3, at Texas, Mar 19,	.278 .278 all-time rar	26-23											0			.467	1	2	1-1	23	1	3	.889
2022 TOTAL SINGLE-GAME HIGHS [Hits: 3, at Texas, Mar 19, Doubles: 1, 6 times	.278 .278 all-time rar 2022	26-23 iking]:	54	15	15	6	0						0			.467	1	2	1-1	23	1	3	.889
2022 TOTAL SINGLE-GAME HIGHS [Hits: 3, at Texas, Mar 19, Doubles: 1, 6 times Home runs: 1, vs Oklahor	.278 .278 all-time rar 2022 ma State, F	26-23 iking]: Feb 18, 202	54	15	15	6	0						0			.467	1	2	1-1	23	1	3	.889
2022 FOTAL SINGLE-GAME HIGHS [Hits: 3, at Texas, Mar 19, Doubles: 1, 6 times Home runs: 1, vs Oklahor Fotal bases: 7, at Texas,	.278 .278 all-time rar 2022 ma State, F Mar 19, 20	26-23 iking]: Feb 18, 202 22	54	15	15	6	0						0			.467	1	2	1-1	23	1	3	.889
2022 FOTAL SINGLE-GAME HIGHS [Hits: 3, at Texas, Mar 19, Doubles: 1, 6 times Home runs: 1, vs Oklahor Fotal bases: 7, at Texas, RBI: 3, vs Oklahoma Stat	.278 .278 all-time rar 2022 ma State, F Mar 19, 20 e, Feb 18,	26-23 king]: Feb 18, 202 22 2022	54 22; at T	15	15	6	0						0			.467	1	2	1-1	23	1	3	.889
2022 FOTAL SINGLE-GAME HIGHS [Hits: 3, at Texas, Mar 19, Doubles: 1, 6 times Home runs: 1, vs Oklahor Fotal bases: 7, at Texas, RBI: 3, vs Oklahoma Stat Runs scored: 3, Stephen	.278 .278 all-time rar 2022 ma State, F Mar 19, 20 e, Feb 18, F. Austin, I	26-23 iking]: Feb 18, 202 22 2022 Feb 25, 20	54 22; at T 22	15 exas,	15 Mar 19	6 9, 2022	0	2	13	27	.500		0			.467	1	2	1-1	23	1	3	.889
2022 FOTAL SINGLE-GAME HIGHS [Hits: 3, at Texas, Mar 19, Doubles: 1, 6 times Home runs: 1, vs Oklahor Fotal bases: 7, at Texas, RBI: 3, vs Oklahoma Stat Runs scored: 3, Stephen Walks: 2, Central Ark., Fe	.278 .278 all-time rar 2022 ma State, F Mar 19, 20 e, Feb 18, F. Austin, I eb 12, 2022	26-23 king]: Feb 18, 202 22 2022 Feb 25, 20 ;; vs Washi	54 22; at T 22 ington,	15 exas, Feb 1	15 Mar 19 8, 202	6 9, 2022 2; Step	0	2	13	27	.500		0			.467	1	2	1-1	23	1	3	.889
2022 TOTAL SINGLE-GAME HIGHS [Hits: 3, at Texas, Mar 19, Doubles: 1, 6 times Home runs: 1, vs Oklahor Total bases: 7, at Texas, RBI: 3, vs Oklahoma Stat Runs scored: 3, Stephen Valks: 2, Central Ark., Fe Struck out: 2, vs Notre Da	.278 .278 all-time rar 2022 ma State, F Mar 19, 20 e, Feb 18, F. Austin, I eb 12, 2022 ame, Feb 1	26-23 king]: Feb 18, 202 22 2022 Feb 25, 20 ;; vs Washi 9, 2022; A	54 22; at T 22 ington,	15 exas, Feb 1	15 Mar 19 8, 202	6 9, 2022 2; Step	0	2	13	27	.500		0			.467	1	2	1-1	23	1	3	.889
2022 FOTAL SINGLE-GAME HIGHS [Hits: 3, at Texas, Mar 19, Doubles: 1, 6 times Home runs: 1, vs Oklahor Fotal bases: 7, at Texas, RBI: 3, vs Oklahoma Stat Runs scored: 3, Stephen Nalks: 2, Central Ark., Fe Struck out: 2, vs Notre Da Sac flies: 1, Stephen F. A	.278 .278 all-time rar 2022 ma State, F Mar 19, 20 e, Feb 18, F. Austin, I eb 12, 2022 ame, Feb 1 uustin, Feb	26-23 kking]: Feb 18, 202 22 2022 Feb 25, 20 ;; vs Washi 9, 2022; A 25, 2022	54 22; at T 22 ington, labama	15 exas, Feb 1 , Mar	15 Mar 19 8, 202	6 9, 2022 2; Step	0	2	13	27	.500		0			.467	1	2	1-1	23	1	3	.889
2022 FOTAL SINGLE-GAME HIGHS [Hits: 3, at Texas, Mar 19, Doubles: 1, 6 times Home runs: 1, vs Oklahor Fotal bases: 7, at Texas, RBI: 3, vs Oklahoma Stat Runs scored: 3, Stephen Walks: 2, Central Ark., Fe Struck out: 2, vs Notre Da Sac flies: 1, Stephen F. A Sac bunts: 1, Drake, Feb	.278 .278 all-time rar 2022 ma State, F Mar 19, 20 e, Feb 18, F. Austin, I eb 12, 2022 ame, Feb 1 uustin, Feb	26-23 kking]: Feb 18, 202 22 2022 Feb 25, 20 ;; vs Washi 9, 2022; A 25, 2022	54 22; at T 22 ington, labama	15 exas, Feb 1 , Mar	15 Mar 19 8, 202	6 9, 2022 2; Step	0	2	13	27	.500		0			.467	1	2	1-1	23	1	3	.889
2022 TOTAL SINGLE-GAME HIGHS [Hits: 3, at Texas, Mar 19, Doubles: 1, 6 times Home runs: 1, vs Oklahon Total bases: 7, at Texas, RBI: 3, vs Oklahoma Stat Runs scored: 3, Stephen Walks: 2, Central Ark., Fe Struck out: 2, vs Notre Da Sac flies: 1, Stephen F. A Sac bunts: 1, Drake, Feb At bats: 3, 9 times	.278 .278 all-time rar 2022 ma State, F Mar 19, 20 e, Feb 18, F. Austin, I eb 12, 2022 ame, Feb 1 ustin, Feb 25, 2022;	26-23 iking]: feb 18, 202 22 2022 Feb 25, 20 ; vs Washi 9, 2022; A 25, 2022 Troy, Mar (54 22; at T 22 ington, labama	15 exas, Feb 1 , Mar	15 Mar 19 8, 202	6 9, 2022 2; Step	0	2	13	27	.500		0			.467	1	2	1-1	23	1	3	.889
2022 TOTAL SINGLE-GAME HIGHS [Hits: 3, at Texas, Mar 19,	.278 .278 all-time rar 2022 ma State, F Mar 19, 20 e, Feb 18, F. Austin, I eb 12, 2022 ame, Feb 1 ustin, Feb 1 25, 2022; ⁻ Ark., Feb 12	26-23 iking]: feb 18, 202 22 2022 Feb 25, 20 ; vs Washi 9, 2022; A 25, 2022 Troy, Mar (2, 2022	54 22; at T 22 ington, labama 04, 202:	15 exas, Feb 1 , Mar	15 Mar 19 8, 202	6 9, 2022 2; Step	0	2	13	27	.500		0			.467	1	2	1-1	23	1	3	.889

Putouts: 6, vs Oklahoma State, Feb 18, 2022

Assists: 1, Drake, Feb 25, 2022

							Мо	rgar	ו S	mith														
Year avg	gp-gs	ab	r	h	2b	3b	hr	rbi	tk	b slg	j%	bb	hbp	so	gdp	ob%	sf	sh	sb-att		ро	а	е	fld%
2021 .111	10-4	9	5	1	0	0	0	2	1	1.1	11	5	1	2	0	.467	0	0	0-0		0	6	0	1.000
2022 .231	13-4	13	5	3	1	0	0	1	4	4.3	08	1	0	5	0	.286	0	0	1-1		2	0	0	1.000
TOTAL .182	23-8	22	10	4	1	0	0	3	5	5.2	27	6	1	7	0	.379	0	0	1-1		2	6	0	1.000
Year era	w-l	арр	gs	cg	sho	sv	ij	0	h	r	er	bb	S 0	2b	3b	hr		bf	bavg	wp	hbp	bk	sfa	sha
2021 3.11	2-0	6	3	2	0/0	0	18.0		8	10	8	2		3			8	82	.254	1	7	0	0	
TOTAL 3.11	2-0	6	3	2	0/0	0	18.0) 1	8	10	8	2	7	3	0	2	8	82	.254	1	7	0	0	2
SINGLE-GAME HIGHS [all-time ra Hits: 1, 4 times Doubles: 1, Troy, Mar 04, 2022 Total bases: 2, Troy, Mar 04, 2022 RBI: 2, North Dakota, Feb 17, 2021 Runs scored: 3, North Dakota, Feb 17, 2021 Runs scored: 3, North Dakota, Feb 17, 20 Hit by pitch: 1, North Dakota, Feb 27, 2 Innings pitched: 7.0, Buffalo, Feb 27, 2 Innings pitched: 7.0, Buffalo, Feb 27, 2 Walks allowed: 1, at Southeastern I Strikeouts: 3, North Dakota, Feb 17 Batters faced: 24, Buffalo, Feb 27, 2 Putouts: 1, Illinois, Feb 11, 2022; S Assists: 4, Buffalo, Feb 27, 2021	17, 2021 21; ULM 7, 2021 7, 2021 a., Mar 2021; E 2021 021	, Mar 30, 16, 2021; Buffalo, Fe	ULM, eb 27,	2021	30, 202		Sava	nnal	h S	itewa	ırt													

Year	avg	gp-gs	ab	r	h	2b	3b	hr	rbi	tb	slg%	bb	hbp	SO	gdp	ob%	sf	sh	sb-att	ро	а	е	fld%
2019	.362	44-40	105	21	38	6	3	0	8	50	.476	11	0	18	0	.419	1	3	6-6	60	2	4	.939
2020	.250	18-17	40	8	10	2	1	0	5	14	.350	3	0	10	0	.295	1	0	1-2	12	1	0	1.000
2021	.192	30-4	26	9	5	1	0	0	3	6	.231	3	0	7	0	.276	0	0	0-1	17	1	0	1.000
2022	.188	14-11	32	5	6	2	0	0	1	8	.250	2	0	6	0	.235	0	0	2-2	12	0	1	.923
TOTAL	.291	106-72	203	43	59	11	4	0	17	78	.384	19	0	41	0	.348	2	3	9-11	101	4	5	.955

SINGLE-GAME HIGHS [all-time ranking]: Hits: 3, at Northwestern State, Mar 05, 2019 Doubles: 2, Alabama, May 03, 2019 Triples: 1, 4 times Total bases: 5, South Alabama, Mar 10, 2020 RBI: 2, 4 times Runs scored: 2, 9 times Walks: 2, Iowa, Feb 08, 2019 Struck out: 2, 6 times Sac flies: 1, Samford, Feb 14, 2020; South Carolina, Mar 29, 2019 Sac bunts: 1, at Georgia, Mar 23, 2019; South Carolina, Mar 29, 2019; Texas Tech, May 18, 2019 At bats: 6, Texas Tech, May 18, 2019 Stolen bases: 1, 9 times Caught stealing: 1, at NC State, Apr 16, 2021; Florida A&M, Feb 09, 2020 Field chances: 8, at Northwestern State, Mar 05, 2019 Putouts: 7, Texas Tech, May 18, 2019 Assists: 1, 4 times

								0110		unse	/11													
Year	avg	gp-gs	ab	r	h	2b	3b	hr	rbi	tb	slg%	bb	hbp	S0	gdp	ob%	sf	sh	sb-att		ро	а	е	fld%
2018	.261	36-34	92	12	24	6	1	7	14	53	.576	14	0	21	0	.358	0	2	0-0		0	3	0	1.000
2019	.340	60-60	159	30	54	14	0	17	60	119	.748	37	5	33	0	.468	4	0	0-0		2	27	3	.906
2020	.328	24-24	58	8	19	5	1	1	18	29	.500	4	4	5	1	.386	4	1	0-1		1	6	0	1.000
2021	.234	56-56	128	14	30	6	2	8	26	64	.500	32	5	27	0	.404	1	0	0-0		3	24	2	.931
2022	.260	30-30	77	13	20	2	0	9	24	49	.636	16	1	14	1	.389	1	1	0-0		3	14	2	.895
TOTAL	.286	206-204	514	77	147	33	4	42	142	314	.611	103	15	100	2	.413	10	4	0-1		9	74	7	.922
Year	era	w-l	арр	gs	cg	sho	sv	ip) ł	n r	er	bb	SO	2b	3b	hr		bf	bavg	wp	hbp	bk	sfa	sha
2018	3.68	1-0	5	2	1	0/2	0	13.1	11	7	7	9	6	0	0	0	6	53	.224	0	1	0	1	3
2019	2.34	13-10	32	19	12	5/0	5	137.2	112	2 59	46	60	86	12	0	9	59	96	.218	9	4	0	2	16
2020	1.20	6-0	8	6	2	1/1	0	35.0	26	5 10	6	8	26	4	. 0	1	14	14	.202	0	3	0	2	2
2021	2.04	11-7	26	18	11	2/0	0	126.2	. 114	55	37	32	84	16	0	14	54	14	.232	4	9	0	5	7
2022	2.38	5-4	17	10	4	1/1	1	67.2	2 59	35	23	23	44	13	0	4	28	38	.230	4	4	0	0	4
TOTAL	2.19	36-21	88	55	30	9/4	6	380.1	322	2 166	119	132	246	45	0	28	163	35	.224	17	21	0	10	32

Shelbi Sunseri

SINGLE-GAME HIGHS [all-time ranking]:

Hits: 3, at Georgia, Mar 23, 2019; at Arkansas, Mar 26, 2022; UL-Lafayette, May 22, 2021 Doubles: 2, at Kentucky, Apr 25, 2021 Triples: 1, 5 times Home runs: 2, Tulsa, Feb 08, 2019; South Alabama, Feb 12, 2022; Drake, Feb 26, 2022 Total bases: 8, Tulsa, Feb 08, 2019; South Alabama, Feb 12, 2022; Drake, Feb 26, 2022 RBI: 4, 5 times Runs scored: 2, 12 times Walks: 3, 7 times Hit by pitch: 1, 15 times Struck out: 3, 4 times Sac flies: 1, 10 times Sac bunts: 1, 4 times At bats: 6, Ole Miss, Apr 06, 2018 Caught stealing: 1, vs Colorado State, Feb 29, 2020 Innings pitched: 13.0, Texas Tech, May 18, 2019 Walks allowed: 6, at UL-Lafayette, Mar 03, 2022; Florida, Mar 16, 2019; Arkansas, May 01, 2021 Strikeouts: 11, Drake, Feb 26, 2022 Batters faced: 53, Texas Tech, May 18, 2019 Field chances: 4, Kentucky, Apr 14, 2019; at Texas, Mar 18, 2022 Putouts: 3, at Texas, Mar 18, 2022 Assists: 4, Kentucky, Apr 14, 2019 Runners CS: 1, 7 times

Year	avg	gp-gs	ab	r	h	2b	3b	hr	rbi	tb	slg%	bb	hbp	S 0	gdp	ob%	sf	sh	sb-att	ро	а	e	fld%
2019	.167	6-0	6	0	1	0	0	0	2	1	.167	2	0	4	0	.333	1	0	0-0	3	2	0	1.000
2020	.351	17-17	37	13	13	4	1	3	14	28	.757	9	1	12	0	.489	0	0	1-1	30	14	2	.957
2021	.154	49-36	65	14	10	1	0	5	10	26	.400	14	5	19	1	.341	1	1	3-3	85	63	10	.937
TOTAL	.222	72-53	108	27	24	5	1	8	26	55	.509	25	6	35	1	.390	2	1	4-4	118	79	12	.943

Taylor Tidwell

SINGLE-GAME HIGHS [all-time ranking]: Hits: 2, 6 times Doubles: 2, Florida A&M, Feb 09, 2020 Triples: 1, Florida A&M, Feb 08, 2020 Home runs: 1, 8 times Total bases: 5, Samford, Feb 14, 2020; North Dakota, Feb 16, 2020; Texas, Mar 05, 2021 RBI: 3, Florida A&M, Feb 09, 2020; North Dakota, Feb 16, 2020 Runs scored: 2, 4 times Walks: 2, 5 times Hit by pitch: 1, 5 times Struck out: 2, 5 times Sac flies: 1, Iowa, Feb 09, 2019; Central Arkansas, Feb 23, 2021 Sac bunts: 1, at Tennessee, Mar 13, 2021 At bats: 4, at Kentucky, Apr 23, 2021 Stolen bases: 1, 4 times Field chances: 9, Auburn, May 09, 2021; UL-Lafayette, May 23, 2021 Putouts: 6, ULM, Mar 30, 2021; Auburn, May 07, 2021 Assists: 8, UL-Lafayette, May 23, 2021

Year	avg	gp-gs	ab	r	h	2b	3b	hr	rbi	tb	slg%	bb	hbp	S0	gdp	ob%	sf	sh	sb-att		ро	а	е	fld%
2019	.000	1-1	0	0	0	0	0	0	0	0	.000	0	0	0	0	.000	0	0	0-0		2	21	0	1.000
2020	.000	0-0	0	0	0	0	0	0	0	0	.000	0	0	0	0	.000	0	0	0-0		1	4	1	.833
2021	.000	17-10	0	0	0	0	0	0	0	0	.000	0	0	0	0	.000	0	0	0-0		1	9	1	.909
2022	.000	0-0	0	0	0	0	0	0	0	0	.000.	0	0	0	0	.000	0	0	0-0		0	8	0	1.000
TOTAL	.000	18-11	0	0	0	0	0	0	0	0	.000	0	0	0	0	.000	0	0	0-0		4	42	2	.958
Year	era	w-l	арр	gs	cg	sho	sv	ip	h	r	er	bb	so	2b	3b	hr		bf	bavg	wp	hbp	bk	sfa	sha
2019	2.29	10-2	24	15	7	4/0	1	98.0	79	44	32	36	48	12	0	9	41	19	.221	5	11	0	3	12
2020	0.40	5-1	6	6	4	2/1	0	35.1	18	5	2	10	31	0	0	2	13	32	.149	2	1	0	0	0
2021	3.68	5-3	16	10	2	1/0	0	53.1	60	39	28	37	43	8	0	3	26	59	.275	7	10	0	1	3
2022	2.50	2-3	10	5	1	1/1	0	28.0	18	15	10	19	27	5	0	2	12	23	.178	5	1	0	1	1
TOTAL	2.35	22-9	56	36	14	8/2	4	214.2	175	103	72	102	149	25	0	16	94	10	.220	19	23	0	5	16

Shelby Wickersham

SINGLE-GAME HIGHS [all-time ranking]: Innings pitched: 7.0, 7 times Walks allowed: 7, Louisiana Tech, Mar 06, 2022 Strikeouts: 8, vs Colorado State, Feb 29, 2020 Batters faced: 29, Florida, Mar 18, 2019 Field chances: 4, USC Upstate, Mar 01, 2019 Putouts: 1, 4 times Assists: 4, USC Upstate, Mar 01, 2019

Runners CS: 2, Central Ark., Feb 13, 2022

Team Game Records

BATTING

AT-BA	TS	
61	Ole Miss	04/06/18
48	Texas Tech	05/18/19
48	at Mississippi State	04/16/16
48	at Louisiana Tech	03/15/16
48	ULL	05/20/06
48	Michigan	05/27/04

RUNS SCORED

30	at Louisiana Tech	03/15/16
21	Campbell	03/06/20
20	Sam Houston State	02/22/20
20	Grambling State	02/15/06
20	Nicholls State	04/01/04
20	Alcorn State	02/20/04
19	Four times	

HITS

27	at Louisiana Tech	03/15/16
21	Alcorn State	02/20/04
21	Jackson State	02/28/03
21	Boston College	03/03/00
19	Three times	

DOUBLES

8	Grambling State	02/15/06
7	Tulsa	02/08/19
7	Jackson State	02/28/03
7	Mississippi State	04/04/98
6	Three times	

TRIPLES

3	Eastern Illinois	02/06/15
3	Penn State	02/17/14
3	Alcorn State	02/20/04
3	Arkansas	04/22/03
2	36 times	

HOME RUNS

7	at Louisiana Tech	03/15/16
5	at Texas A&M	03/08/19
5	at McNeese State	04/03/18
5 5	Stanford	05/19/07
5	Hawai`i	05/15/03
5	Auburn	04/27/03
5	Cal Poly	02/15/03
4	10 times	

RUNS BATTED IN

27	at Louisiana Tech	03/15/16
20	Nicholls State	04/01/04
20	Sam Houston State	02/22/20
20	Campbell	03/06/20
19	Tulsa	02/07/19
19	Texas Southern	02/20/06
19	Alcorn State	02/20/04
18	North Dakota	02/17/21
18	Grambling State	02/15/06

WALKS

14	Sam Houston State	02/22/20
12	North Dakota	02/17/21
12	at Mississippi State	04/16/16
12	SIU Edwardsville	02/07/14
11	Kentucky	04/13/19
11	Mississippi State	03/26/03

TOTAL BASES

BASES	
at Louisina Tech	03/15/16
Alcorn State	02/20/04
Campbell	03/06/20
Southern Miss	02/22/04
at Texas A&M	03/08/19
	at Louisina Tech Alcorn State Campbell Southern Miss

HIT-BY-PITCHES

7	South Alabama	03/05/10
6	Mississippi State	04/11/10
5	South Alabama	04/23/14
5	Ole Miss	04/22/11
4	15 times	

STOLEN BASES

10	Nicholls State	02/16/08
9	Bucknell	03/21/98
8	Seven times	

SACRIFICE FLIES

3	Sam Houston State	02/22/20
3	Cal State Northridge	02/18/12
3	Texas Southern	02/22/06
3	Southeastern Louisiana	02/07/04

SACRIFICE HITS

4	Eight times, most recently against	
4	Central Connecticut State	05/17/13
4	Troy	02/25/07
4	Ole Miss	04/17/04
4	Georgia	04/16/99
4	ULL	03/16/99

STRIKEOUTS

21	Southern Miss	05/20/00
20	Washington	03/03/07
15	Georgia	04/27/12
15	Arizona State	05/25/07
15	California	02/24/01

RUNNERS LEFT ON-BASE

20	Texas Tech	05/18/19
20	at Mississippi State	04/16/16
17	Auburn	03/09/18
16	Ole Miss	04/17/04

PITCHING **INNINGS PITCHED**

19.0	Ole Miss	04/06/18
15.0	Georgia	04/27/12
14.0	Mississippi State	03/08/13
14.0	Alabama	04/08/11

BATTERS FACED

68	Ole Miss	04/06/18
62	Georgia	04/27/12
59	Alabama	04/08/11
54	Southern Miss	05/20/00
53	Texas Tech	05/18/19
53	Missouri	05/27/12

STRIKEOUTS

22	Mississippi State	03/08/13
19	Oklahoma	05/26/01
18	Syracuse	05/20/11
17	Missouri	05/27/12
17	Ole Miss	04/18/03
17	Alabama	04/06/02
17	Florida	03/09/02
17	Northwestern State	05/16/02
17	Texas-San Antonio	03/12/00

STRIKEOUTS LOOKING

10	Ole Miss	04/18/03
9	Mississippi State	03/08/13
8	Syracuse	05/20/11
8	Southern Miss	02/24/07
8	Oklahoma	05/26/01

RUNS ALLOWED

14	California	02/19/12
14	Arizona	02/27/06
13	Six times	

EARNED RUNS ALLOWED

14	California	02/19/12
13	at No. 5 Alabama	02/21/21
13	Arizona	05/18/14
11	Four times	
10	Five times	

HITS ALLOWED

18	California	02/26/11
18	Arizona	02/27/06
17	Mississippi State	03/26/03
15	South Alabama	03/27/13
14	Arizona	05/18/14
14	UCLA	02/17/02

WALKS ALLOWED

11	Florida	03/14/14
10	ULL	05/18/08
9	at Missouri	04/25/15
9	Mississippi State	04/30/11
9	Alabama	03/26/05

DOUBLES ALLOWED

6	Florida	03/29/08
5	Alabama	04/06/08
5	Ole Miss	03/29/97
4	12 times	

TRIPLES ALLOWED

2	Five times most recer	ntly against
2	Florida State	04/03/13
2	Auburn	04/23/05
2	Louisville	02/12/05

HOME RUNS ALLOWED

5	Florida	03/09/11
5	Arizona	02/10/01
4	Eight times	

FIELDING

PUTOUTS

57	Ole Miss	04/06/18
45	Georgia	04/27/12
42	Mississippi State	03/08/13
42	Alabama	04/08/11
39	Four Times	

ASSISTS

27	Ole Miss	04/06/18
19	Alabama	04/08/11
19	Stetson	03/22/97
18	at Mississippi State	04/16/16
18	lowa	05/26/01

ERRORS

Alabama	03/12/16
Six times most recently	y against
Florida Atlantic	02/28/15
Oregon	03/01/13
Troy	03/09/12
	Six times most recentl Florida Atlantic Oregon

DOUBLE PLAYS

3	ULL	05/22/17
3	Mississippi State	04/11/10
3	South Carolina	05/10/03
3	Ole Miss	04/01/00
2	33 times	

Individual Game Records

SACRIFICE HITS

DA	TTINIO		
BA AT-B	TTING		
аг- р 8	Aliyah Andrews	Ole Miss	04/06/18
8	Amanda Doyle	Ole Miss	04/06/18
	S SCORED		
4	19, most recently by		
4	Taylor Pleasants	Sam Houston State	02/22/20
4	Bailey Landry	at Louisiana Tech	03/15/16
4	Bianka Bell	at Louisiana Tech	03/15/16
4	Kellsi Kloss	at Louisiana Tech	03/15/16
4 4	Jenna Kreamer Amber Serrett	at Louisiana Tech at Louisiana Tech	03/15/16 03/15/16
RUN	S BATTED IN		
9	Bianka Bell	at Louisiana Tech	03/15/16
9	Kellsi Kloss	vs. Bethune-Cookman	02/19/16
HITS	;		
5	Sahvanna Jaquish	South Carolina	04/19/14
5	Juliana Santos	Arkansas	04/01/11
5	Lauren Castle	Mississippi State	03/31/05
	BLES		04/00/01
3	Raeleen Gutierrez	Ole Miss	04/03/21
3	Amanda Sanchez	Tulsa Louisville	02/08/19
3	Allison Falcon		05/16/14
3 3	Tessa Lynam Tyra Perry	Jackson State Butler	02/28/03 03/11/98
TRIP 2	13 times, most recen	tly by	
2	Constance Quinn	Bethune-Cookman	02/23/17
2	A.J. Andrews	Stephen F. Austin	03/06/15
2	A.J. Andrews	Eastern Illinois	02/06/15
2	Allison Falcon	Penn State	02/17/14
2	Leslie Klein	Alcorn State	02/20/04
	IE RUNS		
3	Bianka Bell	at Louisiana Tech	03/15/16
3	Kellsi Kloss	at Louisiana Tech	03/15/16
	AL BASES	at Laudaiana Tach	00/15/10
<u>14</u> 13	Kellsi Kloss	at Louisiana Tech	03/15/16
13	Ashlee Ducote	South Carolina	04/14/00
WAL 5	KS Taylor Pleasants	Sam Houston State	02/22/20
			,,
3	NTIONAL WALKS Shelbi Sunseri	USC Upstate	03/01/19
3	Stephanie Hill	Ole Miss	03/01/13
HIT-I	BY-PITCHES		
3	Taylor Pleasants	ULL	05/22/21
3	Lauren Houston	Mississippi Valley St.	03/10/12
3	Anissa Young	Arizona	02/25/11
STO	LEN BASES		
4	Aliyah Andrews	Oregon State	02/17/18
4	Cassie Trosclair	Sacred Heart	05/21/11
4	Dee Dee Henderson	Texas-San Antonio	03/13/07
	RIFICE FLIES	1 b	
2	9 times, most recent		00/00/00
$\frac{2}{2}$	Taylor Pleasants	Illinois State	03/08/20
2	Morgan Cummins	Sam Houston State	02/22/20
2 2	Sahvanna Jaquish Sandra Simmons	vs. Arizona Penn State	02/20/15 02/17/14
2	Juliana Santos	Mississippi State	02/17/14 04/29/11
2	Anissa Young	South Carolina	04/29/11 03/14/10
4	/missa roung	South Carolina	55/14/10

3	Tara Asbill	Alabama	05/05/00
STDI	KEOUTS		
5	Ashley Lewis	Southern Miss	05/20/00
PIT	CHING		
	NGS PITCHED		
	Allie Walljasper	Ole Miss	04/06/18
10.0			04/00/10
RATT	ERS FACED		
68		Ole Miss	04/06/18
00	Alle Walijaspel	OIE MISS	04/00/18
STDI	KEOUTS		
	Rachele Fico	Mississippi State	03/08/13
22	Rachele Fico	Mississippi State	03/08/13
стри	KEOUTS LOOKING		
10	Kristin Schmidt	Ole Miss	04/18/03
10	Kilstin Schimut	Ole Miss	04/10/03
стри	KEOUTS (SEVEN-INNIN	IC CAME)	
31 Kii 17	Britni Sneed	Florida	03/09/02
17	Britin Sheeu	FIUITUA	03/09/02
MOG	FRUNS ALLOWED		
12	Tessa Lynam	Mississippi State	03/26/03
IZ	Tessa Lynann	Mississippi State	03/20/03
MOG	FEARNED RUNS ALLO	NED	
			05/10/14
10	Baylee Corbello	Arizona	05/18/14
MOC			
	T HITS ALLOWED		00/00/00
15	Tessa Lynam	Mississippi State	03/26/03
1400			
	F WALKS ALLOWED	Florido	00/14/14
9	Baylee Corbello	Florida	03/14/14
9	Baylee Corbello Dani Hofer	Arizona	05/18/14 05/18/08
9		ULL	05/18/08
	Daminorei	ÖLL	00/10/00
		OLL	00/10/00
	r DOUBLES ALLOWED		
MOS 6		Florida	03/29/08
6	F DOUBLES ALLOWED Dani Hofer		
6 MOS	T DOUBLES ALLOWED Dani Hofer T TRIPLES ALLOWED	Florida	03/29/08
6 MOS 2	T DOUBLES ALLOWED Dani Hofer T TRIPLES ALLOWED Rachele Fico	Florida Florida State	03/29/08
6 MOS 2 2	T DOUBLES ALLOWED Dani Hofer T TRIPLES ALLOWED Rachele Fico Megan Jolly	Florida Florida State Louisville	03/29/08 04/03/13 02/12/05
6 MOS 2 2 2	T DOUBLES ALLOWED Dani Hofer T TRIPLES ALLOWED Rachele Fico Megan Jolly Brandi Landry	Florida Florida State Louisville Alabama	03/29/08 04/03/13 02/12/05 03/09/97
6 MOS 2 2	T DOUBLES ALLOWED Dani Hofer T TRIPLES ALLOWED Rachele Fico Megan Jolly	Florida Florida State Louisville	03/29/08 04/03/13 02/12/05
6 2 2 2 2	T DOUBLES ALLOWED Dani Hofer T TRIPLES ALLOWED Rachele Fico Megan Jolly Brandi Landry Brandi Landry	Florida Florida State Louisville Alabama Alabama	03/29/08 04/03/13 02/12/05 03/09/97
6 MOS 2 2 2 2 MOS	T DOUBLES ALLOWED Dani Hofer T TRIPLES ALLOWED Rachele Fico Megan Jolly Brandi Landry Brandi Landry T HOME RUNS ALLOWE	Florida Florida State Louisville Alabama Alabama	03/29/08 04/03/13 02/12/05 03/09/97 05/09/98
6 MOS 2 2 2 2 MOS	T DOUBLES ALLOWED Dani Hofer T TRIPLES ALLOWED Rachele Fico Megan Jolly Brandi Landry Brandi Landry	Florida Florida State Louisville Alabama Alabama	03/29/08 04/03/13 02/12/05 03/09/97
6 MOS 2 2 2 2 2 MOS 4	T DOUBLES ALLOWED Dani Hofer T TRIPLES ALLOWED Rachele Fico Megan Jolly Brandi Landry Brandi Landry THOME RUNS ALLOWE Emily Turner	Florida Florida State Louisville Alabama Alabama	03/29/08 04/03/13 02/12/05 03/09/97 05/09/98
6 MOST 2 2 2 2 2 2 4 MOST	T DOUBLES ALLOWED Dani Hofer T TRIPLES ALLOWED Rachele Fico Megan Jolly Brandi Landry Brandi Landry THOME RUNS ALLOWE Emily Turner	Florida Florida State Louisville Alabama Alabama Fresno State	03/29/08 04/03/13 02/12/05 03/09/97 05/09/98 02/26/05
6 MOS 2 2 2 2 2 MOS 4	T DOUBLES ALLOWED Dani Hofer T TRIPLES ALLOWED Rachele Fico Megan Jolly Brandi Landry Brandi Landry THOME RUNS ALLOWE Emily Turner	Florida Florida State Louisville Alabama Alabama	03/29/08 04/03/13 02/12/05 03/09/97 05/09/98
6 MOST 2 2 2 2 2 2 4 MOST	T DOUBLES ALLOWED Dani Hofer T TRIPLES ALLOWED Rachele Fico Megan Jolly Brandi Landry Brandi Landry THOME RUNS ALLOWE Emily Turner	Florida Florida State Louisville Alabama Alabama Fresno State	03/29/08 04/03/13 02/12/05 03/09/97 05/09/98 02/26/05
6 MOS ⁻ 2 2 2 2 MOS ⁻ 4 MOS ⁻ 4	T DOUBLES ALLOWED Dani Hofer T TRIPLES ALLOWED Rachele Fico Megan Jolly Brandi Landry Brandi Landry T HOME RUNS ALLOWE Emily Turner T WILD PITCHES Carley Hoover	Florida Florida State Louisville Alabama Alabama Fresno State	03/29/08 04/03/13 02/12/05 03/09/97 05/09/98 02/26/05
6 MOS ^T 2 2 2 2 4 MOS ^T 4 FIE	T DOUBLES ALLOWED Dani Hofer T TRIPLES ALLOWED Rachele Fico Megan Jolly Brandi Landry Brandi Landry THOME RUNS ALLOWE Emily Turner TWILD PITCHES Carley Hoover LDING	Florida Florida State Louisville Alabama Alabama Fresno State	03/29/08 04/03/13 02/12/05 03/09/97 05/09/98 02/26/05
6 MOS ¹ 2 2 2 2 4 MOS ¹ 4 FIEI PUTO	T DOUBLES ALLOWED Dani Hofer T TRIPLES ALLOWED Rachele Fico Megan Jolly Brandi Landry Brandi Landry THOME RUNS ALLOWE Emily Turner TWILD PITCHES Carley Hoover LDING DUTS	Florida Florida State Louisville Alabama Alabama Fresno State vs. Florida State	03/29/08 04/03/13 02/12/05 03/09/97 05/09/98 02/26/05 05/26/18
6 MOS ^T 2 2 2 2 4 MOS ^T 4 FIE	T DOUBLES ALLOWED Dani Hofer T TRIPLES ALLOWED Rachele Fico Megan Jolly Brandi Landry Brandi Landry THOME RUNS ALLOWE Emily Turner TWILD PITCHES Carley Hoover LDING	Florida Florida State Louisville Alabama Alabama Fresno State	03/29/08 04/03/13 02/12/05 03/09/97 05/09/98 02/26/05
6 MOS ¹ 2 2 2 2 4 MOS ¹ 4 FIE PUTC 26	T DOUBLES ALLOWED Dani Hofer T TRIPLES ALLOWED Rachele Fico Megan Jolly Brandi Landry Brandi Landry T HOME RUNS ALLOWE Emily Turner T WILD PITCHES Carley Hoover LDING DUTS Amanda Doyle	Florida Florida State Louisville Alabama Alabama Fresno State vs. Florida State	03/29/08 04/03/13 02/12/05 03/09/97 05/09/98 02/26/05 05/26/18
6 MOST 2 2 2 2 4 MOST 4 FIE PUTO 26 ASSIS	T DOUBLES ALLOWED Dani Hofer T TRIPLES ALLOWED Rachele Fico Megan Jolly Brandi Landry Brandi Landry T HOME RUNS ALLOWE Emily Turner T WILD PITCHES Carley Hoover LDING DUTS Amanda Doyle STS	Florida Florida State Louisville Alabama Alabama Fresno State vs. Florida State Ole Miss	03/29/08 04/03/13 02/12/05 03/09/97 05/09/98 02/26/05 05/26/18 04/06/18
6 MOS ¹ 2 2 2 2 4 MOS ¹ 4 FIE PUTC 26	T DOUBLES ALLOWED Dani Hofer T TRIPLES ALLOWED Rachele Fico Megan Jolly Brandi Landry Brandi Landry T HOME RUNS ALLOWE Emily Turner T WILD PITCHES Carley Hoover LDING DUTS Amanda Doyle	Florida Florida State Louisville Alabama Alabama Fresno State vs. Florida State	03/29/08 04/03/13 02/12/05 03/09/97 05/09/98 02/26/05 05/26/18
6 MOS ¹ 2 2 2 MOS ¹ 4 MOS ¹ 4 FIE PUTO 26 ASSI: 10	T DOUBLES ALLOWED Dani Hofer T TRIPLES ALLOWED Rachele Fico Megan Jolly Brandi Landry Brandi Landry T HOME RUNS ALLOWE Emily Turner T WILD PITCHES Carley Hoover LDING DUTS Amanda Doyle STS Becca Schulte	Florida Florida State Louisville Alabama Alabama Fresno State vs. Florida State Ole Miss	03/29/08 04/03/13 02/12/05 03/09/97 05/09/98 02/26/05 05/26/18 04/06/18
6 MOS ¹ 2 2 2 MOS ¹ 4 MOS ¹ 4 FIE PUTO 26 ASSI: 10 ERRO	T DOUBLES ALLOWED Dani Hofer T TRIPLES ALLOWED Rachele Fico Megan Jolly Brandi Landry Brandi Landry T HOME RUNS ALLOWE Emily Turner T WILD PITCHES Carley Hoover LDING DUTS Amanda Doyle STS Becca Schulte DRS	Florida Florida State Louisville Alabama Alabama Fresno State vs. Florida State Ole Miss Ole Miss	03/29/08 04/03/13 02/12/05 03/09/97 05/09/98 02/26/05 05/26/18 04/06/18 04/06/18
6 MOS ¹ 2 2 2 MOS ¹ 4 MOS ¹ 4 FIEI PUTC 26 ASSI: 10 ERRC 4	T DOUBLES ALLOWED Dani Hofer T TRIPLES ALLOWED Rachele Fico Megan Jolly Brandi Landry Brandi Landry T HOME RUNS ALLOWE Emily Turner T WILD PITCHES Carley Hoover LDING DUTS Amanda Doyle STS Becca Schulte DRS Andrea Smith	Florida Florida State Louisville Alabama Alabama Fresno State vs. Florida State Ole Miss Ole Miss Arizona	03/29/08 04/03/13 02/12/05 03/09/97 05/09/98 02/26/05 05/26/18 04/06/18 04/06/18 04/06/18
6 MOST 2 2 2 2 4 MOST 4 FIEI PUTO 26 ASSIS 10 ERRCO 4 4	T DOUBLES ALLOWED Dani Hofer T TRIPLES ALLOWED Rachele Fico Megan Jolly Brandi Landry Brandi Landry T HOME RUNS ALLOWE Emily Turner T WILD PITCHES Carley Hoover LDING DUTS Amanda Doyle STS Becca Schulte RS Andrea Smith Andrea Smith	Florida Florida State Louisville Alabama Alabama Fresno State vs. Florida State Ole Miss Ole Miss Arizona ULL	03/29/08 04/03/13 02/12/05 03/09/97 05/09/98 02/26/05 05/26/18 04/06/18 04/06/18 04/06/18 05/26/06 05/20/06
6 MOS ¹ 2 2 2 MOS ¹ 4 MOS ¹ 4 FIEI PUTC 26 ASSI: 10 ERRC 4	T DOUBLES ALLOWED Dani Hofer T TRIPLES ALLOWED Rachele Fico Megan Jolly Brandi Landry Brandi Landry T HOME RUNS ALLOWE Emily Turner T WILD PITCHES Carley Hoover LDING DUTS Amanda Doyle STS Becca Schulte DRS Andrea Smith	Florida Florida State Louisville Alabama Alabama Fresno State vs. Florida State Ole Miss Ole Miss Arizona	03/29/08 04/03/13 02/12/05 03/09/97 05/09/98 02/26/05 05/26/18 04/06/18 04/06/18 04/06/18

Team Season Records

MOST SAVES

MOST AT-BATS AGAINST

FEWEST RUNS ALLOWED 2020*

84	2001
103	2007
104	2010
106	1999

FEWEST EARNED RUNS ALLOWED 2020*

FEWEST HITS ALLOWED

80	2020*
225	2001
259	2002
272	2000
283	2005
285	2007

FEWEST DOUBLES ALLOWED		
10	2020*	
25	2015	
29	2001	
33	2002	
34	2007	

FEWEST TRIPL	ES ALLOWED
0	2020*
0	2014
0	2007
0	2001
1	2010
1 2	2019
2	2017

FI Α

1997
2020*
1999
1998
1999
2000

8	2013
9	2007
10	2020*
10	2004
11	1997
12	2006

6	2020*
4	1998
4	1997
7	2004
7	2002
8	1999

MOST NO-HITTEPS

6	2002
6	2001
5	2003
4	2007
3	2020*
3	2006
3	1998

FIELDING HIGHEST FIELDING PERCENTAGE

PERCENTAGE	
.976	2010
.975	2018
.974	2008
.973	2011
.971	2002

MOST CHANCES

PICOT OTIANOLO	
2136	2000
2087	1998
2015	2017
2001	2016
1972	2004

MOST PUTOUTS

1492	2000
1415	2004
1407	2001
1398	2002
1394	1998

MOST ASSISTS

619	1998
583	1997
573	2017
573	2000
551	1999

FEWEST ERRORS

19	2020*
41	2010
42	2008
45	2011
48	2018
50	2014

MOST DOUBLE PLAYS

31	1998
27	2000
23	2004
22	2021
22	2010
22	2017

FEWEST STOLEN BASES AGAINST

AGAINST	
12	2020*
25	1998
27	2005
27	2006
28	2021
28	1999
29	2017

MOST CAUGHT STEALING

22	1998
21	2012
21	2004
20	2007
19	1999
18	2002

MOST RUNNERS PICKED OFF

6	1999
5	2007
5	2004
5	2002
5 5	2001
5	1998

FEWEST PASSED BALLS

2007
2003
2008
2020*
2015
2010

*2020 season cut short due to the pandemic (24 games)

TOTAL BASES BATTING GAMES PLAYED WALKS **BATTING AVERAGE** 2020* INTENT **SLUGGING PERCENTAGE** 2020* HIT-BY-**ON-BASE PERCENTAGE** 2020* SACRIF SACRIF **RUNS SCORED** STOLEN STOLEN

377	
365	

.344

.335

.334

,316

.314

.310

.310

.543

.523

.507

.498

.475

.440

.425

.423

.412

.406

AT-BATS

HITS	
612	

613	1998
605	2000
583	2004
577	2016
565	2015

DOUBLES

113	1998
102	2007
102	2006
99	2003
94	2016

TRIPLES

33	1998
24	2002
22	2015
22	2000
22	1999
21	1997

HOME RUNS

74	2019
65	2014
64	2021
62	2015
60	2004
58	2007
57	2008

RUNS BATTED IN

392	2015
363	2016
336	2004
331	2019
323	2014

		1715	2000
868	2016	1705	1998
842	2007	1697	2017
WALKS		LOWEST EARNI	ED RUN
315	2016	AVERAGE	
258	2015	0.85	2001
238	2014	0.87	2002
234	2014	0.95	2002
222	2003	1.11	2000
		1.20	1999
INTENTIONAL WAL		1.22	2007
13	2000		
11	2002	LOWEST OPPO	NENT
9	2004	AVERAGE	
9	2003	.140	2001
9	1999	.156	2020*
0	1000	.159	2002
HIT-BY-PITCHES		.159	2002
	0011		
86	2011	.176	2007
80	2010	.184	2018
60	2012		
57	2019	MOST STRIKEO	UTS
57	2013	696	2002
47	2001	602	2001
		552	2007
SACRIFICE HITS		491	2006
64	1997	491	2003
		490	2003
61	1999	MOOTOTO	
56	2000	MOST STRIKEO	
55	1998	204	2002
52	2006	197	2007
		184	2004
SACRIFICE FLIES		179	2001
30	2006	177	2003
27	1998		
25	2015	MOST STRIKEO	ITS DED 7
21	2013	INNINGS	OTSPER /
19	2019		2002
19	2000	10.45	2002
		8.99	2001
STOLEN BASES		8.47	2011
142	2000	8.42	2007
129	1998	7.64	2008
120			
125	2010		
125		FEWEST WALK	S ALLOWED
125 104	2001	FEWEST WALKS	
125		43	2020*
125 104 102	2001 1999	43 54	2020* 1997
125 104 102 STOLEN BASE PER	2001 1999 CENTAGE	43 54 70	2020* 1997 2002
125 104 102 STOLEN BASE PER .926 (75-81)	2001 1999 CENTAGE 2019	43 54 70 76	2020* 1997 2002 1998
125 104 102 STOLEN BASE PER .926 (75-81) .924 (61-66)	2001 1999 CENTAGE 2019 2021	43 54 70 76 78	2020* 1997 2002 1998 2004
125 104 102 STOLEN BASE PER .926 (75-81) .924 (61-66) .916 (77-84)	2001 1999 CENTAGE 2019 2021 2018	43 54 70 76	2020* 1997 2002 1998
125 104 102 STOLEN BASE PER .926 (75-81) .924 (61-66) .916 (77-84) .912 (125-137)	2001 1999 CENTAGE 2019 2021 2018 2010	43 54 70 76 78 103	2020* 1997 2002 1998 2004 1999
125 104 102 STOLEN BASE PER .926 (75-81) .924 (61-66) .916 (77-84)	2001 1999 CENTAGE 2019 2021 2018	43 54 70 76 78	2020* 1997 2002 1998 2004 1999
125 104 102 STOLEN BASE PER .926 (75-81) .924 (61-66) .916 (77-84) .912 (125-137)	2001 1999 CENTAGE 2019 2021 2018 2010	43 54 70 76 78 103	2020* 1997 2002 1998 2004 1999
125 104 102 STOLEN BASE PER .926 (75-81) .924 (61-66) .916 (77-84) .912 (125-137) .897 (35-39)	2001 1999 CENTAGE 2019 2021 2018 2010 2020*	43 54 70 76 78 103 FEWEST WALKS	2020* 1997 2002 1998 2004 1999
125 104 102 STOLEN BASE PER .926 (75-81) .924 (61-66) .916 (77-84) .912 (125-137) .897 (35-39)	2001 1999 CENTAGE 2019 2021 2018 2010 2020*	43 54 70 76 78 103 FEWEST WALKS INNINGS 0.95	2020* 1997 2002 1998 2004 1999 S PER 7 1997
125 104 102 STOLEN BASE PER .926 (75-81) .924 (61-66) .916 (77-84) .912 (125-137) .897 (35-39) .892 (99-111) STRIKEOUTS	2001 1999 CENTAGE 2019 2021 2018 2010 2020* 2008	43 54 70 76 78 103 FEWEST WALKS INNINGS 0.95 1.05	2020* 1997 2002 1998 2004 1999 S PER 7 1997 2002
125 104 102 STOLEN BASE PER .926 (75-81) .924 (61-66) .916 (77-84) .912 (125-137) .897 (35-39) .892 (99-111) STRIKEOUTS 311	2001 1999 CENTAGE 2019 2021 2018 2010 2020* 2008 2007	43 54 70 76 78 103 FEWEST WALKS INNINGS 0.95 1.05 1.14	2020* 1997 2002 1998 2004 1999 S PER 7 1997 2002 1998
125 104 102 STOLEN BASE PER .926 (75-81) .924 (61-66) .916 (77-84) .912 (125-137) .897 (35-39) .892 (99-111) STRIKEOUTS 311 299	2001 1999 CENTAGE 2019 2021 2018 2010 2020* 2008 <u>2007</u> 2012	43 54 70 76 78 103 FEWEST WALKS INNINGS 0.95 1.05 1.14 1.16	2020* 1997 2002 1998 2004 1999 S PER 7 1997 2002 1998 2004
125 104 102 STOLEN BASE PER .926 (75-81) .924 (61-66) .916 (77-84) .912 (125-137) .897 (35-39) .892 (99-111) STRIKEOUTS 311 299 284	2001 1999 CENTAGE 2019 2021 2018 2010 2020* 2008 2007 2012 2011	43 54 70 76 78 103 FEWEST WALKS INNINGS 0.95 1.05 1.14	2020* 1997 2002 1998 2004 1999 S PER 7 1997 2002 1998
125 104 102 STOLEN BASE PER .926 (75-81) .924 (61-66) .916 (77-84) .912 (125-137) .897 (35-39) .892 (99-111) STRIKEOUTS 311 299 284 281	2001 1999 CENTAGE 2019 2021 2018 2010 2020* 2008 2007 2012 2011 2003	43 54 70 76 78 103 FEWEST WALKS INNINGS 0.95 1.05 1.14 1.16 1.61	2020* 1997 2002 1998 2004 1999 S PER 7 1997 2002 1998 2004 1999
125 104 102 STOLEN BASE PER .926 (75-81) .924 (61-66) .916 (77-84) .912 (125-137) .897 (35-39) .892 (99-111) STRIKEOUTS 311 299 284 281 281	2001 1999 CENTAGE 2019 2021 2018 2010 2020* 2008 2007 2007 2012 2011 2003 2004	43 54 70 76 78 103 FEWEST WALKS INNINGS 0.95 1.05 1.14 1.16 1.61 FEWEST INTEN	2020* 1997 2002 1998 2004 1999 S PER 7 1997 2002 1998 2004 1999
125 104 102 STOLEN BASE PER .926 (75-81) .924 (61-66) .916 (77-84) .912 (125-137) .897 (35-39) .892 (99-111) STRIKEOUTS 311 299 284 281	2001 1999 CENTAGE 2019 2021 2018 2010 2020* 2008 2007 2012 2011 2003	43 54 70 76 78 103 FEWEST WALKS INNINGS 0.95 1.05 1.14 1.16 1.61	2020* 1997 2002 1998 2004 1999 S PER 7 1997 2002 1998 2004 1999
125 104 102 STOLEN BASE PER .926 (75-81) .924 (61-66) .916 (77-84) .912 (125-137) .897 (35-39) .892 (99-111) STRIKEOUTS 311 299 284 281 281 280	2001 1999 CENTAGE 2019 2021 2018 2010 2020* 2008 2007 2007 2012 2011 2003 2004	43 54 70 76 78 103 FEWEST WALKS INNINGS 0.95 1.05 1.14 1.16 1.61 FEWEST INTEN	2020* 1997 2002 1998 2004 1999 S PER 7 1997 2002 1998 2004 1999
125 104 102 STOLEN BASE PER .926 (75-81) .924 (61-66) .916 (77-84) .912 (125-137) .897 (35-39) .892 (99-111) STRIKEOUTS 311 299 284 281 281 280	2001 1999 CENTAGE 2019 2021 2018 2010 2020* 2008 2007 2012 2011 2003 2004 2001	43 54 70 76 78 103 FEWEST WALKS INNINGS 0.95 1.05 1.14 1.16 1.61 FEWEST INTEN WALKS	2020* 1997 2002 1998 2004 1999 S PER 7 1997 2002 1998 2004 1999 TIONAL
125 104 102 STOLEN BASE PER .926 (75-81) .924 (61-66) .916 (77-84) .912 (125-137) .897 (35-39) .892 (99-111) STRIKEOUTS 311 299 284 281 280 280 STRIKEOUTS LOOK	2001 1999 CENTAGE 2019 2021 2018 2010 2020* 2008 2007 2012 2011 2003 2004 2001 KING	43 54 70 76 78 103 FEWEST WALKS INNINGS 0.95 1.05 1.14 1.16 1.61 FEWEST INTEN WALKS 0 0 0	2020* 1997 2002 1998 2004 1999 S PER 7 1997 2002 1998 2004 1999 TIONAL 2021 1998
125 104 102 STOLEN BASE PER .926 (75-81) .924 (61-66) .916 (77-84) .912 (125-137) .897 (35-39) .892 (99-111) STRIKEOUTS 311 299 284 281 280 280 STRIKEOUTS LOOK 101	2001 1999 CENTAGE 2019 2021 2018 2010 2020* 2008 2007 2012 2011 2003 2004 2001 XING 2011	43 54 70 76 78 103 FEWEST WALKS INNINGS 0.95 1.05 1.14 1.16 1.61 FEWEST INTEN WALKS 0 0 0 0 0 0 0	2020* 1997 2002 1998 2004 1999 S PER 7 1997 2002 1998 2004 1999 TIONAL 2021 1998 2021 1998 2021
125 104 102 STOLEN BASE PER .926 (75-81) .924 (61-66) .916 (77-84) .912 (125-137) .897 (35-39) .892 (99-111) STRIKEOUTS 311 299 284 281 280 280 STRIKEOUTS LOOK 101 100	2001 1999 CENTAGE 2019 2021 2018 2010 2020* 2008 2007 2007 2012 2011 2003 2004 2001 CING 2011 2012	43 54 70 76 78 103 FEWEST WALKS INNINGS 0.95 1.05 1.14 1.16 1.61 FEWEST INTEN WALKS 0 0 0 0 0 0 0 0 0 0 0 0 0	2020* 1997 2002 1998 2004 1999 S PER 7 2002 1998 2004 1999 TIONAL 2021 1998 1997 2015
125 104 102 STOLEN BASE PER .926 (75-81) .924 (61-66) .916 (77-84) .912 (125-137) .897 (35-39) .892 (99-111) STRIKEOUTS 311 299 284 281 280 280 STRIKEOUTS LOOK 101 100 94	2001 1999 CENTAGE 2019 2021 2018 2010 2020* 2008 2007 2012 2011 2003 2004 2001 CING 2011 2012 2004	43 54 70 76 78 103 FEWEST WALKS 0.95 1.05 1.14 1.61 FEWEST INTEN WALKS 0 0 0 0 1	2020* 1997 2002 1998 2004 1999 S PER 7 1997 2002 1998 2004 1999 TIONAL 2021 1998 1997 2015 2012
125 104 102 STOLEN BASE PER .926 (75-81) .924 (61-66) .916 (77-84) .912 (125-137) .897 (35-39) .892 (99-111) STRIKEOUTS 311 299 284 281 280 280 STRIKEOUTS LOOK 101 100 94	2001 1999 CENTAGE 2019 2021 2018 2010 2020* 2008 2007 2012 2011 2003 2004 2001 CING 2011 2012 2004 2004 2003	43 54 70 76 78 103 FEWEST WALKS 0.95 1.05 1.14 1.16 1.61 FEWEST INTEN WALKS 0 0 0 1 1	2020* 1997 2002 1998 2004 1999 S PER 7 1997 2002 1998 2004 1999 TIONAL 2021 1998 1999 TIONAL 2021 1998 1997 2015 2012 2011
125 104 102 STOLEN BASE PER .926 (75-81) .924 (61-66) .916 (77-84) .912 (125-137) .897 (35-39) .892 (99-111) STRIKEOUTS 311 299 284 281 280 280 STRIKEOUTS LOOK 101 100 94	2001 1999 CENTAGE 2019 2021 2018 2010 2020* 2008 2007 2012 2011 2003 2004 2001 CING 2011 2012 2004	43 54 70 76 78 103 FEWEST WALKS 0.95 1.06 1.14 1.16 1.61 FEWEST INTEN WALKS 0 0 0 1 1 1 1	2020* 1997 2002 1998 2004 1999 S PER 7 1997 2002 1998 2004 1999 TIONAL 2021 1998 1997 2015 2012 2011 2005
125 104 102 STOLEN BASE PER .926 (75-81) .924 (61-66) .916 (77-84) .912 (125-137) .897 (35-39) .892 (99-111) STRIKEOUTS .811 299 284 281 280 280 STRIKEOUTS LOOK 101 100 94 92 88	2001 1999 CENTAGE 2019 2021 2018 2010 2020* 2008 2007 2012 2011 2003 2004 2001 CING 2011 2012 2004 2004 2003	43 54 70 76 78 103 FEWEST WALKS 0.95 1.05 1.14 1.16 1.61 FEWEST INTEN WALKS 0 0 0 1 1	2020* 1997 2002 1998 2004 1999 S PER 7 1997 2002 1998 2004 1999 TIONAL 2021 1998 1999 TIONAL 2021 1998 1997 2015 2012 2011
125 104 102 STOLEN BASE PER .926 (75-81) .924 (61-66) .916 (77-84) .912 (125-137) .897 (35-39) .892 (99-111) STRIKEOUTS 311 299 284 281 280 280 STRIKEOUTS LOOK 101 100 94	2001 1999 CENTAGE 2019 2021 2018 2010 2020* 2008 2007 2012 2011 2003 2004 2001 CING 2011 2012 2004 2004 2003	43 54 70 76 78 103 FEWEST WALKS 0.95 1.06 1.14 1.16 1.61 FEWEST INTEN WALKS 0 0 0 1 1 1 1	2020* 1997 2002 1998 2004 1999 S PER 7 1997 2002 1998 2004 1999 TIONAL 2021 1998 1997 2015 2012 2011 2005
125 104 102 STOLEN BASE PER .926 (75-81) .924 (61-66) .916 (77-84) .912 (125-137) .897 (35-39) .892 (99-111) STRIKEOUTS 311 299 284 281 280 280 STRIKEOUTS LOOK 101 100 94 92 88 PITCHING	2001 1999 CENTAGE 2019 2021 2018 2010 2020* 2008 2007 2012 2011 2003 2004 2001 CING 2011 2012 2014 2011 2012 2004 2003 2001	43 54 70 76 78 103 FEWEST WALKS 0.95 1.06 1.14 1.16 1.61 FEWEST INTEN WALKS 0 0 0 1 1 1 1	2020* 1997 2002 1998 2004 1999 S PER 7 1997 2002 1998 2004 1999 TIONAL 2021 1998 2004 1999 TIONAL 2021 1998 2015 2015 2015 2015 2015 2014
125 104 102 STOLEN BASE PER .926 (75-81) .924 (61-66) .916 (77-84) .912 (125-137) .897 (35-39) .892 (99-111) STRIKEOUTS 311 299 284 281 280 280 STRIKEOUTS LOOK 101 100 94 92 88 PITCHING MOST INNINGS PIT	2001 1999 CENTAGE 2019 2021 2018 2010 2020* 2008 2007 2008 2007 2012 2011 2012 2004 2001 CING 2011 2012 2004 2003 2001 COMMENTING 2011 2012 2004 2003 2001 2004 2003 2001 2004 2001 2004 20	43 54 70 76 78 103 FEWEST WALKS 0.95 1.05 1.14 1.6 1.61 FEWEST INTEN WALKS 0 0 0 1 1 1 1	2020* 1997 2002 1998 2004 1999 S PER 7 1997 2002 1998 2004 1999 TIONAL 2021 1998 2004 1999 TIONAL 2021 1998 2015 2015 2015 2015 2015 2014
125 104 102 STOLEN BASE PER .926 (75-81) .924 (61-66) .916 (77-84) .912 (125-137) .897 (35-39) .892 (99-111) STRIKEOUTS 311 299 284 281 280 280 STRIKEOUTS LOOK 101 100 94 92 88 PITCHING MOST INNINGS PIT 497.1	2001 1999 CENTAGE 2019 2021 2018 2010 2020* 2008 2007 2012 2011 2003 2004 2001 CING 2011 2012 2004 2003 2001 2012 2004 2003 2001 2015 2019 2010 2019 2010 2000* 2007 2011 2003 2001 2004 2001 2004 2004 2004 2004 2004 2004 2004 2004 2004 2004 2000 2004 2000 2004 2000 2004 2000 2004 2000 2004 2000 2004 2000 2004 2000 2001 2	43 54 70 76 78 103 FEWEST WALKS 0.95 1.05 1.14 1.16 1.61 FEWEST INTEN WALKS 0 0 0 1 1 1 1 1 59	2020* 1997 2002 1998 2004 1999 S PER 7 1997 2002 1998 2004 1999 TIONAL 2021 1998 2004 1999 TIONAL 2021 2015 2012 2011 2005 2014 TE GAMES 2004
125 104 102 STOLEN BASE PER .926 (75-81) .924 (61-66) .916 (77-84) .912 (125-137) .897 (35-39) .892 (99-111) STRIKEOUTS .811 299 284 281 280 280 STRIKEOUTS LOOK 101 100 94 92 88 PITCHING MOST INNINGS PIT 497.1 472.0	2001 1999 CENTAGE 2019 2021 2018 2010 2020* 2008 2007 2012 2011 2003 2004 2001 CHED 2000 2000 2004	43 54 70 76 78 103 FEWEST WALKS 0.95 1.05 1.14 1.16 1.61 FEWEST INTEN WALKS 0 0 0 0 1 1 1 1 1 1 59 56	2020* 1997 2002 1998 2004 1999 S PER 7 2002 1998 2004 1999 TIONAL 2021 1998 1997 2015 2012 2011 2005 2014 TE GAMES 2004 2006
125 104 102 STOLEN BASE PER .926 (75-81) .924 (61-66) .916 (77-84) .912 (125-137) .897 (35-39) .892 (99-111) STRIKEOUTS 311 299 284 281 280 STRIKEOUTS LOOK 101 100 94 92 88 PITCHING MOST INNINGS PIT 497.1 472.0 469.0	2001 1999 CENTAGE 2019 2021 2018 2010 2020* 2008 2007 2012 2011 2003 2004 2001 CHED 2000 2004 2000 2004 2000	43 54 70 76 78 103 FEWEST WALKS 0.95 1.05 1.14 1.16 1.61 FEWEST INTEN WALKS 0 0 0 0 1 1 1 1 1 1 1 59 56 54	2020* 1997 2002 1998 2004 1999 SPER 7 1997 2002 1998 2004 1999 TIONAL 2001 1998 1997 2015 2012 2011 2005 2014 TE GAMES 2004 2006 2003
125 104 102 STOLEN BASE PER .926 (75-81) .924 (61-66) .916 (77-84) .912 (125-137) .897 (35-39) .892 (99-111) STRIKEOUTS .811 299 284 281 280 STRIKEOUTS LOOK 101 100 94 92 88 PITCHING MOST INNINGS PIT 497.1 472.0 469.0 466.0	2001 1999 CENTAGE 2019 2021 2018 2010 2020* 2008 2007 2012 2011 2003 2004 2001 2004 2001 2001 CHED 2000 2004 2001 2000	43 54 70 76 78 103 FEWEST WALKS 0.95 1.05 1.16 1.61 FEWEST INTEN WALKS 0 0 0 0 1 1 1 1 1 1 1 59 56 54 51	2020* 1997 2002 1998 2004 1999 SPER 7 1997 2002 1998 2004 1999 TIONAL 2004 1999 TIONAL 2005 2012 2011 2005 2014 TE GAMES 2004 2006 2003 2012
125 104 102 STOLEN BASE PER .926 (75-81) .924 (61-66) .916 (77-84) .912 (125-137) .897 (35-39) .892 (99-111) STRIKEOUTS 311 299 284 281 280 STRIKEOUTS LOOK 101 100 94 92 88 PITCHING MOST INNINGS PIT 497.1 472.0 469.0	2001 1999 CENTAGE 2019 2021 2018 2010 2020* 2008 2007 2012 2011 2003 2004 2001 CHED 2000 2004 2000 2004 2000	43 54 70 76 78 103 FEWEST WALKS 0.95 1.05 1.14 1.16 1.61 FEWEST INTEN WALKS 0 0 0 0 1 1 1 1 1 1 1 59 56 54	2020* 1997 2002 1998 2004 1999 SPER 7 1997 2002 1998 2004 1999 TIONAL 2001 1998 1997 2015 2012 2011 2005 2014 TE GAMES 2004 2006 2003

MOST SHUTOUTS

35	2002
34	2001
31	2006
29	2000

EWEST TRIPLES ALL	ow
	20
	2
	20
	2
	2
	2
	2
EWEST HOME RUNS	
	1
	20

6	2020*
7	1999
12	1998
14	1999
18	2000

FEWEST WILD PITCHES


8	2013
9	2007
10	2020*
10	2004
11	1997
12	2006

FEWEST HIT BATTERS

i	2020*
4	1998
4	1997
7	2004
7	2002
8	1999

6	2002
6	2001
5	2003
1	2007
3	2020*
3	2006
3	1998

Team Season Records



BATTING LOWS

Fewest Games Played	24	2020
Lowest Batting Average	.220	2012
Lowest Slugging Percentage	.285	2012
Lowest On-Base Percentage	.329	1997
Fewest At-Bats	582	2020
Fewest Runs Scored	172	2020
Fewest Hits	200	2020
Fewest Doubles	40	2011
Fewest Triples	5	2010, 2013
Fewest Home Runs	13	2012
Fewest Runs Batted In	155	2020
Fewest Total Bases	316	2020
Fewest Walks	74	1997
Fewest Hit-by-Pitch	14	2020
Fewest Sacrifice Hits	9	2020
Fewest Sacrifice Flies	9	2001, 2009 & 2011
Fewest Stolen Bases	35	2020
Lowest Stolen Base Percentage	.765	2011
Fewest Strikeouts	80	2020
Fewest Strikeouts Looking	19	2020

PITCHING HIGHS

Fewest Innings Pitched	148.0	2020
Fewest At-Bats Against	513	2020
Highest ERA	3.23	2014
Highest Opponent Batting Averag	e .269	2021
Fewest Strikeouts	151	2020
Fewest Strikeouts Per 7 Innings	3.12	1997
Fewest Strikeouts Looking	38	2020

Most Walks	261	2014
Most Walks Per 7 Innings	4.56	2014
Most Intentional Walks	15	2008
Fewest Complete Games	15	2020
Fewest Shutouts	5	2021
Fewest Saves	1	2005 & 2014
Most Runs Allowed	220	2014
Most Earned Runs Allowed	185	2014
Most Hits Allowed	386	2016
Most Doubles Allowed	59	1997
Most Triples Allowed	11	1998
Most Home Runs Allowed	43	2008
Most Wild Pitches	42	1999
Most Hit Batters	59	2014
Fewest No-Hitters	0	1997, 2004, 2005, 2008 2010, 2012 & 2021
		2010, 2012 & 2021

FIELDING LOWS

Lowest Fielding Percentage	.958	2016
Fewest Chances	601	2020
Fewest Putouts	444	2020
Fewest Assists	138	2020
Most Errors	84	2016
Fewest Double Plays Turned	7	2006, 2020
Most Stolen Bases Against	65	2012,2018
Fewest Caught Stealing	3	2020
Most Passed Balls	22	2000, 2021

Individual Season Records

BATTING

GAMES	S PLAYED	
72	Stephanie Hastings	2000
72	Stacey Newton	2000
72	Tara Asbill	1998
	Jodi Otten	1998
72		
72	Stacey Newton	1998
GAMES	STARTED	
72	Stephanie Hastings	2000
72	Tara Asbill	1998
71	Four with	
	IG AVERAGE (MIN. 100 AT-BATS	
	•	-
.431	Ashlee Ducote	2000
.426	Bailey Landry	2015
.426	Kirsten Shortridge	2009
.415	Bianka Bell	2015
.410	Kirsten Shortridge	2010
SLUGG	ING PERCENTAGE (MIN. 100 AT	-BATS)
.790	Bianka Bell	2015
.790	Shelbi Sunseri	2015
.716	Ashlee Ducote	2000
.699	Sahvanna Jaquish	2014
.667	Bianka Bell	2016
	SE PCT. (MIN. 100 AT-BATS)	
.541	Bianka Bell	2016
.529	Amanda Sanchez	2019
.526	Ashlee Ducote	2000
.500	Bianka Bell	2015
.514	Sahvanna Jaquish	2017
AT-BAT	rs.	
240	LaDonia Hughes	2004
231	Leslie Klein	2004
230	Emily Griggs	2017
229	Bailey Landry	2017
228	Sara Fitzgerald	2003
RUNS	SCORED	
70	Bianka Bell	2015
65	A.J. Andrews	2015
65	Dee Douglas	1999
61	Aliyah Andrews	2019
61	Stephanie Hastings	2001
60	Bianka Bell	2016
HITS		
92	Bailey Landry	2017
91	Ashlee Ducote	2000
89	Bailey Landry	2015
89	Kirsten Shortridge	2010
85	Tara Asbill	1998
00		1550
DOUBL	.ES	
22	Leslie Klein	2007
20	Ashlee Ducote	1999
19	Sahvanna Jaguish	2016
19	Leslie Klein	2004
19	Tara Asbill	1998
19	Bianka Bell	2015
		_0.0
TRIPLE		
14	Trena Peel	2002
9	Bailey Landry	2017
9	Jodi Otten	1998
8	A.J. Andrews	2015
8	Ashlee Ducote	2000
8	Tara Asbill	1998

HOME RUNS

18	Bianka Bell	2015
17	Shemiah Sanchez	2019
17	Shelbi Sunseri	2019
17	Sahvanna Jaquish	2015
17	Sahvanna Jaquish	2014
14	Bianka Bell	2016
14	Leslie Klein	2004
14	Bianka Bell	2014
13	Taylor Pleasants	2021

RUNS BATTED IN

76	Sahvanna Jaquish	2016
76	Sahvanna Jaquish	2015
73	Bianka Bell	2015
63	Ashlee Ducote	2000
62	Bianka Bell	2016

TOTAL BASES

162	Bianka Bell	2015
153	Leslie Klein	2004
151	Ashlee Ducote	2000
132	Leslie Klein	2007
132	Tara Asbill	1998

WALKS

62	Sahvanna Jaquish	2017
56	Bianka Bell	2016
47	A.J. Andrews	2015
44	Sahvanna Jaquish	2016
43	Amanda Sanchez	2019
43	Ashley Langoni	2012

HIT-BY-PITCHES

26	Anissa Young	2011
21	Anissa Young	2010
20	Lauren Houston	2011
18	Amanda Sanchez	2019
16	Camille Harris	2006

STOLEN BASES

47	Aliyah Andrews	2019
45	Kirsten Shortridge	2010
45	Dee Douglas	1999
42	Aliyah Andrews	2018
41	Dee Douglas	2000

SACRIFICE HITS

18	Stephanie Hastings	2000
16	Aleshia Perry	2001
15	Stephanie Hastings	1998
12	Stephanie Hastings	1999
11	Three with	

SACRIFICE FLIES

8	Sahvanna Jaquish	2015
7	Vanessa Soto	2006
7	AJ Andrews	2015
6	Tara Asbill	1998
5	Eight, most recently by	
5	Amanda Doyle	2019

STRIKEOUTS

55	Julie Wiese	2001
52	Tammy Wray	2011
49	Bailey Landry	2016
49	Tammy Wray	2013
44	Lauren Castle	2004

PITCHING APPEARANCES

AFFEARANCES		
53	Kristin Schmidt	2003
50	Kristin Schmidt	2004
49	Britni Sneed	2001
46	Britni Sneed	2002
42	Britni Sneed	2000

GAMES STARTED

45	Kristin Schmidt	2004
45	Kristin Schmidt	2003
41	Britni Sneed	2002
41	Britni Sneed	2001
36	Emily Turner	2006

COMPLETE GAMES

41	Kristin Schmidt	2004
39	Kristin Schmidt	2003
35	Britni Sneed	2002
32	Emily Turner	2006
31	Britni Sneed	2001

INNINGS PITCHED

317.2	Kristin Schmidt	2004
306.1	Kristin Schmidt	2003
281.0	Britni Sneed	2002
275.2	Britni Sneed	2001
239.1	Britni Sneed	2000

WINS

38	Kristin Schmidt	2004
36	Britni Sneed	2001
34	Kristin Schmidt	2003
34	Britni Sneed	2002
28	Emily Turner	2006

WIN-LOSS PERCENTAGE (MIN. **DECISIONS)** Hofer (21-3)

.888.	Dani Hofer (24-3)	2007
.862	Ashley Lewis (25-4)	1999
.857	Britni Sneed (36-6)	2001
.844	Kristin Schmidt (38-7)	2004
.840	Sarah KnifeChief (21-4)	1997

SAVES

5	Shelbi Sunseri	2019
5	Carley Hoover	2015
5	Rachele Fico	2010
4	Britni Sneed	2000
4	Britni Sneed	1999
4	Sarah KnifeChief	1998

EARNED RUN AVERAGE (MIN. 100 IP)

0.66	Britni Sneed	2001
0.75	Britni Sneed	2002
0.84	Ashley Lewis	2000
0.93	Emily Turner	2006
0.99	Ashley Lewis	1999

OPPONENT BATTING AVG. (MIN. 100 IP)

.119	Britni Sneed	2001
.143	Britni Sneed	2002
.143	Ashley Lewis	2000
.152	Britni Sneed	2000
.160	Ashley Lewis	2001

SHUTOUTS

23	Britni Sneed	2002
16	Emily Turner	2006
16	Britni Sneed	2001
15	Kristin Schmidt	2003
14	Kristin Schmidt	2004

Individual Season Records

STRIKEOUTS

478	Britni Sneed	2002
410	Britni Sneed	2001
362	Kristin Schmidt	2004
345	Kristin Schmidt	2003
278	Britni Sneed	2000

STRIKEOUTS PER 7 INNINGS

11.91	Britni Sneed	2002
10.41	Britni Sneed	2001
10.02	Dani Hofer	2008
9.52	Ali Kilponen	2020
9.45	Dani Hofer	2007

FEWEST RUNS ALLOWED (MIN. 100 IP)

31	Rachele Fico	2010
32	Kristin Schmidt	2002
32	Britni Sneed	2001
33	Cody Trahan	2010
37	Ashley Lewis	1999

FEWEST EARNED RUNS ALLOWED (MIN. 100

IP)		
21	Ashley Lewis	2000
23	Kristin Schmidt	2002
24	Ashley Lewis	2001
24	Sarah KnifeChief	1997
24	Ashley Lewis	1999

MOST RUNS ALLOWED

105	Baylee Corbello	2014
95	Ashley Czechner	2014
93	Rachele Fico	2013
84	Kristin Schmidt	2003
83	Carley Hoover	2016

MOST EARNED RUNS ALLOWED

90	Baylee Corbello	2014
75	Ashley Czechner	2014
75	Rachele Fico	2013
64	Emily Turner	2005
63	Carley Hoover	2016

FEWEST HITS ALLOWED (MIN. 100 IP)

73	Brittany Mack	2009
79	Maribeth Gorsuch	2019
82	Sydney Smith	2017
84	Ashley Lewis	2000
94	Ashley Lewis	2001

MOST HITS ALLOWED

245	Kristin Schmidt	2004
203	Kristin Schmidt	2003
166	Rachele Fico	2013
164	Ashley Czechner	2014
162	Emily Turner	2006

FEWEST WALKS ALLOWED (MIN. 100 IP)

FEWEST WALKS ALLOWED (MIN. 100 IF)		
10	Ashley Lewis	2000
15	Brandi Landry	1998
24	Kristin Schmidt	2002
26	Cody Trahan	2010
27	Allie Walljasper	2016

MOST WALKS ALLOWED

153	Baylee Corbello	2014
98	Rachele Fico	2013
83	Rachele Fico	2012
82	Dani Hofer	2008
83	Carley Hoover	2016

WALKS ALLOWED PER 7 INNINGS (MIN. 100

IP)		
0.51	Brandi Landry	1997
0.58	Brandi Landry	1998
1.01	Kristin Schmidt	2004
1.05	Britni Sneed	2002
1.06	Kristin Schmidt	2002

FEWEST DOUBLES ALLOWED (MIN. 100 IP)

5	Allie Walljasper	2015
8	Cody Trahan	2010
9	Maribeth Gorsuch	2019
9	Ashley Lewis	2001
9	Ashley Lewis	2000
12	Shelbi Sunseri	2019
12	Rachele Fico	2011
13	Ali Kilponen	2021

MOST DOUBLES ALLOWED

29	Kristin Schmidt	2003
28	Brandi Landry	1998
26	Carley Hoover	2016
25	Sarah KnifeChief	1997
24	Britni Sneed	1999

FEWEST TRIPLES ALLOWED (MIN. 100 IP)

0	Shelbi Sunseri	2021
0	Shelbi Sunseri	2019
0	Carley Hoover	2018
0	Carley Hoover	2017
0	Baylee Corbello	2014
0	Ashley Czechner	2014
0	Cody Trahan	2010
0	Dani Hofer	2007
0	Emily Turner	2007
0	Ashley Lewis	2001

MOST TRIPLES ALLOWED

7	Brandi Landry	1998
5	Rachele Fico	2013
4	Rachele Fico	2012
4	Cody Trahan	2008
4	Emily Turner	2006
4	Megan Jolly	2005
4	Kristin Schmidt	2003
4	Sarah KnifeChief	1997

FEWEST HR ALLOWED (MIN. 100 IP)

0	Sarah KnifeChief	1997
1	Ashley Lewis	1999
2	Ashley Lewis	2000
3	Ashley Lewis	2001

MOST HOME RUNS ALLOWED

20	Baylee Corbello	2014
18	Emily Turner	2005
17	Kristin Schmidt	2003
16	Dani Hofer	2008
16	Rachele Fico	2011
16	Cody Trahan	2008
16	Kristin Schmidt	2004

FIELDING PUTOUTS

552Jennie Reeves2002514Shaunte' Fremin1997492Killian Roessner2006461Killian Roessner2007448Killian Roessner2008

ASSISTS

156	Tara Asbill	1998
152	Tara Asbill	1997
138	Shemiah Sanchez	2017
137	Amanda Sanchez	2019
137	Tara Asbill	1999
133	Ashlee Ducote	1997

ERRORS

29	Andrea Smith	2006
26	Lauren Delahoussaye	2004
24	Hailey Smith	2003
21	Bianka Bell	2016
20	Constance Quinn	2016

FIELDING PERCENTAGE (MIN. 75 CHANCES)

1.000	Morgan Cummins	2020
1.000	Emily Griggs	2017
1.000	Jacee Blades	2011
1.000	Leslie Klein	2006
1.000	Leigh Ann Danos	2002
1.000	Jennie Reeves	2001
1.000	Shaunte' Fremin	1999
1.000	Kelly Mashburn	1998

2022 TV/Radio Chart



Sydney Peterson Infielder 5-5 · Fr.-HS · R/R Stockton, Calif.



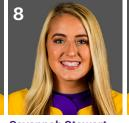
Ali Kiloponen Pitcher 6-0 · R-Jr.-3Y · R/R Highlands Ranch, Colo



Taylor Tidwell Infielder 5-11 · R-Jr.-3Y · R/R Gonzales, La.



McKenzie Redoutey Outfielder 5-6 · Fr.-HS · L/L Franklin, N.C.



Savannah Stewart Outfielder 5-8 · R-Jr.-3Y · L/R Marietta, Ga.



Madilyn Giglio Outfielder 5-3 · Fr.-HS · L/R Metairie, La.



Emilee Casanova Pitcher 6-2 · R-Fr.-HS · R/R Amite, La.



Shelby Wickersham Pitcher 5-10 · R-Jr.-3Y · R/R Metairie, La.



Danieca Coffey Infielder 5-6 · So.-1Y · L/R Richwood, Texas



Taylor Pleasants Infielder 6-0 · R-So.-2Y · L/R Houston, Texas.



Kennedi Houshmandzadeh Infielder 5-4 · So.-1Y · R/R Cerritos, Calif.



Jordyn Perkins Utility 5-3 · So.-2Y · R/R Metairie, La.



Taylor Edwards Pitcher 5-8·R-So.-2Y · R/R Marrero, La.



Baylea Brandon Utility 5-6 · Fr.-HS · L/L Leander, Texas



Hayden Brown Catcher 5-10 · So.-1Y · R/R Colleyville, Texas



Georgia Clark Infielder 5-9 · R-Jr.-3Y · R/R Houston, Texas



Morgan Cummins Catcher 5-8 · R-Jr.-3Y · R/R Sarasota, Fla.



Shelbi Sunseri Pitcher/Utility 5-10 · Sr.-5Y · R/R Santa Fe, Texas



Raelin Chaffin Pitcher 5-10 · Fr.-HS · R/R Bossier City, La.

84

Karrington

Cerritos, Calif.

Outfielder

Houshmandzadeh

5-9 · R-Jr.-3Y · L/R



Morgan Smith Pitcher 5-10 · So.-1Y · R/R Phoenix, Ariz.



KK Madrey Utility 5-7 · Fr.-HS · L/R Newnan, Ga.







Beth Torina Head Coach 11th Season



Cait Calland Catcher 5-3 · R-So.-2Y · L/R Katy, Texas



Howard Dobson Assistant Coach 11th Season



Raeleen Gutierrez Infielder 5-10 · R-So.-2Y · L/L Upland, Calif.



Lindsay Leftwich Assistant Coach 11th Season



Ciara Briggs Outfielder 5-5 · R-So.-2Y · L/R Yorba Linda, Calif.



Presleigh Pilon Infielder 5-8·R-Fr.-HS · L/R Murrieta, Calif.









