LSU

@LSUsoftball

@BethTorina

@LSUsoftball Ċ

SEC CHAMPIONS 1999 • 2000 • 2001 • 2002 • 2004 SEC TOURNAMENT CHAMPIONS 1999 • 2001 • 2002 • 2004 • 2007 WCWS APPEARANCES 2001 • 2004 • 2012 2015 • 2016 • 2017

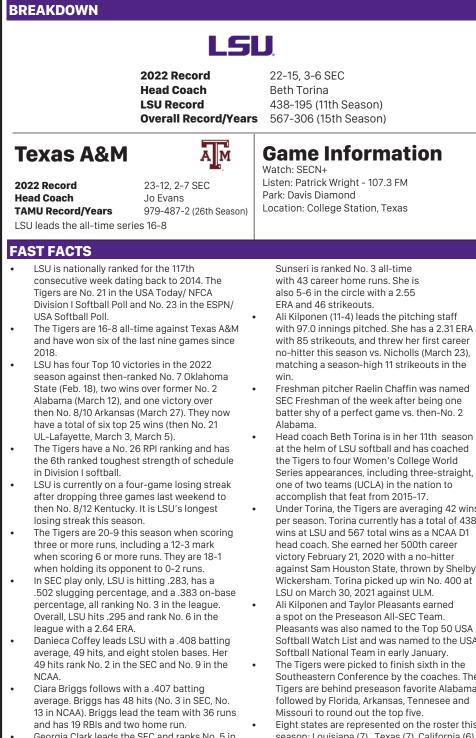
2022 SCHEDULE/RESULTS Date Opponent TV/StreamTime (CT)/Result

| | Opponent | TV/Stream | [ime (CT)/Resu |
|-------------|---|-----------|------------------|
| | RUARY (12-5) | | |
| 11 | South Alabama! | SECN+ | W, 3-0 |
| 11 | Illinois! | SECN+ | W, 4-2 |
| 12 | South Alabama! | SECN+ | W, 8-1 |
| 12 | Central Arkansas! | SECN+ | L, 2-3 |
| 13 | Illinois! | SECN+ | 1 2-5 |
| 13 | Central Arkansas! | SECN+ | Ŵ, 2-1 |
| 18 | vs. Oklahoma State\$ | ESPNU | W, 10-2 |
| 18 | vs. Washington\$ | ESPN+ | Ĺ, 4-9 |
| 19 | vs. Notre Dame\$ | SECN | L, 6-8 |
| 19 | vs. Michigan\$ | ESPN+ | 1 1-6 |
| 20 | vs. Texas Tech\$ | SECN | L, 1-6 W, 2-0 |
| 25 | Stephen F. Austin% | SECN+ | W, 10-4 |
| 25 | Drake% | SECN+ | W, 12-4 |
| 26 | Purdue% | SECN+ | |
| | | | W, 8-0 |
| 26 | Drake% | SECN+ | W, 3-2 |
| 27 | Purdue% | SECN+ | W, 17-0 |
| 27 | Stephen F. Austin% | SECN+ | W, 5-0 |
| | RCH (10-7) | | |
| 3 | at ULL | ESPN+ | W, 4-0 |
| 4 | Troy^ | SECN+ | L, 4-5 |
| 4 | Troy^ | SECN+ | W, 10-2 |
| 5 | ULL^ | SECN+ | Ŵ, 5-2 |
| 6 | LA Tech^ | SECN | W, 8-0 |
| 6 | Central Connecticut St.@ | SECN+ | W, 5-0 |
| 11 | Alabama* | SECN+ | W, 13-6 |
| 12 | Alabama* | SECN | W, 5-1 |
| 13 | Alabama* | SECN+ | L, 1-2 |
| 15 | Southeastern La. | SECN+ | W, 11-2 |
| 18 | at Texas | LHN | L, 0-3 |
| 19 | at Texas | LHN | L, 0-3 |
| 19 | | | L, 0-4 |
| | at Texas | LHN | L, 10-11 |
| 23 | Nicholls St. | SECN+ | W, 12-0 |
| 26 | at Arkansas* | ESPN2 | L, 7-8 |
| 27 | at Arkansas* | ESPN | W, 7-4 |
| 28 | at Arkansas* | SECN | L, 3-7 |
| | IL (0-3) | | |
| 1 | Kentucky* | SECN+ | L, 3-5 |
| 2 | Kentucky* | ESPNU | L, 5-8 |
| 3 | Kentucky* | SECN+ | L, 3-5 |
| 8 | at Texas Á&M* | SECN+ | 6 p.m. |
| 9 | at Texas A&M* | SECN+ | 2 p.m. |
| 10 | at Texas A&M* | SECN+ | Noon |
| 14 | South Carolina* | SECN+ | 6 p.m. |
| 15 | South arolina* | SECN+ | 6 p.m. |
| 16 | South Carolina* | SECN | 11 a.m. |
| 19 | at McNeese St. | OLON | 6:30 p.m. |
| 22 | at Georgia* | SECN+ | 5 p.m. |
| 23 | | ESPNU | |
| 23 24 | at Georgia* | | 1 p.m. |
| | at Georgia* | ESPNU | 11 a.m. |
| 26 | McNeese St. | SECN+ | 6 p.m. |
| 29 | Florida* | SECN+ | 6 p.m. |
| 30 | Florida* | ESPN2 | 11 a.m. |
| | (0-0) | | |
| 1 | Florida* | ESPN2 | 11 a.m. |
| 6 | at Mississippi St.* | SECN+ | 6 p.m. |
| 7 | at Mississippi St.* | SECN+ | 2 p.m. |
| 8 | at Mississippi St.* | SECN+ | Noon |
| | 4 SEC Tournament | SECN | TBA |
| | | | TBA |
| | ZINGAA REGIONAIS | | |
| | 22NCAA Regionals 29NCAA Super Regional | | TRA |
| 26-2 | 9NCAA Super Regional | | TBA |
| 26-2 JUN | | d Series | TBA TBA |

All times are central and subject to change. Home games are bolded and played at Tiger Park. ! - Tiger Classic [Baton Rouge, La.]; \$ - St. Pete/Clearwater Invitational [Clearwater, Fla.]; % -Purple & Gold Challenge [Baton Rouge, La.]; ^ - LSU Invitational [Baton Rouge, La.]; * - SEC Contest; SECN - SEC Network; SECN+ - SEC Network+; LHN - Longhorn Network



NO. 21/23 LSU (22-15, 3-6 SEC) AT TEXAS A&M (23-12, 2-7 SEC)



- Georgia Clark leads the SEC and ranks No. 5 in the country with 44 RBIs. She also leads the team with 11 home runs and is batting .291 this season with 21 two-out RBIs.
- Taylor Pleasants continues to trend upward as she is now batting .302 this season and .357 in conference games only.
- Shelbi Sunseri has 10 home runs this season and is hitting .267 behind 23 hits and 25 RBIs.

- Under Torina, the Tigers are averaging 42 wins per season. Torina currently has a total of 438 against Sam Houston State, thrown by Shelby
- Softball Watch List and was named to the USA
- Southeastern Conference by the coaches. The Tigers are behind preseason favorite Alabama
- Eight states are represented on the roster this season: Louisiana (7), Texas (7), California (6), Georgia (3), Arizona (1), Colorado (1), Florida (1) and North Carolina (1).
- In Tiger Park, LSU has won 30 games in four of the last seven seasons. In 2018, the Tigers put together 35 victories in Tiger Park, which was the second-most home wins in a season in program history.

SOFTBALL STAFF

| Head Coach | Beth Torina |
|-------------------------|-------------------------|
| Alma Mater, Year | Florida, 2000 |
| Record at LSU (Seasons) | 416-180 (10) |
| Career Record (Seasons) | 545-291 (14) |
| Year at LSU | 11th Season |
| Year in Career | 15th Season |
| Assistant Coach | Howard Dobson |
| Alma Mater, Year | McNeese State, 1997 |
| Year at LSU | 11th Season |
| Assistant Coach | Lindsay Leftwich |
| Alma Mater, Year | Northwesten State, 2005 |
| Year at LSU | 11th Season |
| Video Coordinator | Matt Karin |
| Alma Mater, Year | Alabama, 2016 |
| Year at LSU | 6th Season |
| Volunteer Coach | Sandra Simmons |
| Alma Mater, Year | LSU, 2016 |
| Year at LSU | 4th Season |
| Assistant Coach | Amanda Doyle |
| Alma Mater, Year | LSU, 2020 |
| Year at LSU | 1st Season |
| Director of Operations | Quinlan Duhon |
| Alma Mater, Year | LSU, 2008 |
| Year at LSU | 13th Season |
| | |

TEAM INFORMATION

| 2021 Overall Record | 35-22 |
|--|-----------------|
| 2021 SEC Record (Finish) | 13-11 (T5th) |
| 2021 SEC Tournament Finish | Second Round |
| 2021 Postseason | Super Regionals |
| 2021 Final Ranking (NFCA/USA Softball) | 15/T-15 |
| Starters Returning/Lost | 7/2 |
| Pitchers Returning/Lost | 5/2 |
| Newcomers | 6 |

PROGRAM HISTORY

| All-Time Record | 1226-445-1 (.734) |
|------------------------------------|------------------------------------|
| All-Time SEC Record | 440-213-1 (.663) |
| SEC Western Division Titles | 9 |
| Seasons | 1997-2002, 2004, 2007, 2013 |
| SEC Regular Season Titles | 5 |
| Seasons | 1999, 2000, 2001, 2002, 2004 |
| All-Time SEC Tournament Record | 45-24 (.652) |
| SEC Tournament Titles | 5 |
| Seasons | 1999, 2001, 2002, 2004, 2007 |
| NCAA Tournament Record | 80-52 (.606) |
| NCAA Tournament Appearances | 22 |
| Seasons | 1998-2004, 2006-2019, 2021 |
| Women's College World Series Appea | rances 6 |
| Seasons | 2001, 2004, 2012, 2015, 2016, 2017 |

UNIVERSITY

| Location | Baton Rouge, La. |
|-----------------------------|-----------------------------------|
| Founded | 1860 |
| Enrollment | 35,914 |
| Nickname | Tigers or Fighting Tigers |
| Colors | Purple (PMS 268) & Gold (PMS 123) |
| Mascot | Mike (Bengal tiger) |
| Conference | Southeastern |
| President | William F. Tate IV |
| NCAA Faculty Representative | Dr. Lori Martin |

ATHLETICS DEPARTMENT

| Director of Athletics | Scott Woodward |
|---|--------------------------------|
| Executive Deputy AD/Executive Director of Externa | al Relations Verge Ausberry |
| Executive Deputy AD/COO | Stephanie Rempe |
| Deputy AD for Leadership & Strategy | Lori Williams |
| Sr, Assoc. AD/Athletics Facility Management | Dan Gaston |
| Sr. Assoc. AD/Health and Wellness | Shelly Mullenix |
| Sr. Assoc. AD/Student Services & SWA | Miriam Segar |
| Chief of Staff | Andrea Tepe |
| Associate AD/Communications | Michael Bonnette |
| Associate AD/Ticket Sales & Operations | Brian Broussard |
| Associate AD/Diversity, Equity and Inclusion | Ashleigh Clare-Kearney-Thigpen |
| Assoc. AD/Administration | John Daniel |
| Associate AD/Compliance | Matt Jakoubek |
| Associate AD/Chief Financial Officer | Matthew LaBorde |
| Associate AD/Business and Finance | Neal Lamonica |
| Associate AD/Human Resources | Wendy Nall |
| Assistant AD/Marketing | Dave Haskins |
| Assistant AD/Compliance | Blair Napolitano |
| Assistant AD/Athletics Equipment | Greg Stringfellow |
| Associate AD/Ticket Sales & Operations | Brian Broussard |
| | |

COMMUNICATIONS

| Associate AD/Communications | Michael Bonnette |
|---|------------------|
| Sr. Assoc. Comm. Director | Bill Franques |
| Sr. Assoc. Comm. Director | Kent Lowe |
| Assoc. Director of Creative & Digital Content | Brandon Berrio |
| Asst. Comm. Director | Aaron Hyder |
| Asst. Comm. Director | Keonte' Herrera |
| Asst. Comm. Director | Grant Kauvar |
| Digital Media Writer | Cody Worsham |
| Herrera's Email Address | kkh@lsu.edu |
| Herrera's Office Phone | (225) 578-8204 |
| Herrera's Cell Phone | (254) 338-7609 |
| Administrative Specialist | Pam LeBlanc |

CREATIVE CONTENT

| Executive Director of Creative Content | Emily Dixon |
|--|----------------|
| Director of Post-Production | Matt Tornquist |
| Video Production Specialist | Garrison Floyd |

CREATIVE SERVICES

| Executive Director | Jason Feirman |
|----------------------------|------------------|
| Graphic Design Coordinator | Lindsey Thompson |
| Graphic Design Coordinator | Stephanie Lyles |
| Graphic Design Coordinator | Madison Leavelle |
| Photography Manager | Chris Parent |
| Photographer Coordinator | Gus Stark |

LSU SPORTS PRODUCTIONS

| Director of Media Productions | David Landry |
|---------------------------------------|----------------|
| Director of SEC Network TV Operations | John Schiebe |
| Director of Video Boards/Live Events | Lee Scioneaux |
| Director of Broadcasting | Chris Blair |
| Director of Digital Media | Todd Politz |
| Softball Radio Play-by-Play | Patrick Wright |
| Network Phone Number | (225) 578-1882 |
| Website | LSUsports.net |

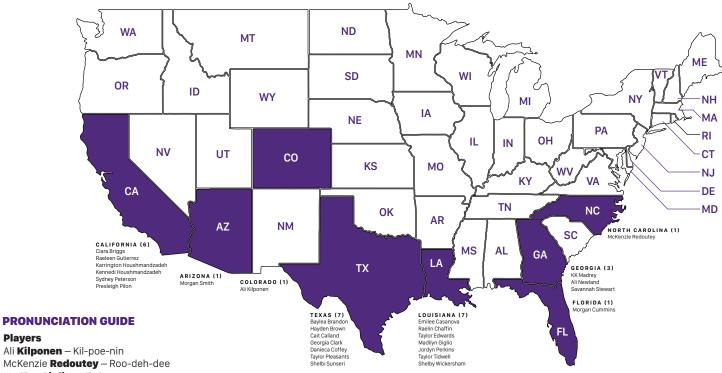
LSU Athletics Communications Mailing Address Fifth Floor, Athletics Administration Building

Baton Rouge, LA 70803

2022 Roster

| NUM | IERICAL | | | | | |
|-----|---------------------------|-------|------|-----|--------------|---|
| NO. | NAME | POS. | Н-Т | B-T | CLEXPLETTERS | HOMETOWN (PREVIOUS SCHOOL) |
| 1 | Sydney Peterson | INF | 5-5 | R-R | FrHS | Stockton, Calif. (Franklin HS) |
| 2 | Ali Kilponen | Р | 6-0 | R-R | R-Jr3L | Highlands Ranch, Colo. (Valor Christian HS) |
| 3 | Taylor Tidwell | INF | 5-11 | R-R | R-Jr3L | Gonzales, La. (St. Amant HS) |
| 4 | McKenzie Redoutey | OF | 5-6 | L-L | Fr-HS | Franklin, N.C. (Franklin HS) |
| 8 | Savannah Stewart | OF | 5-8 | L-R | R-Jr3L | Marietta, Ga. (Hillgrove HS) |
| 9 | Madilyn Giglio | OF | 5-3 | L-R | FrHS | Metairie, La (Mount Carmel Academy) |
| 10 | Emilee Casanova | Р | 6-2 | R-R | R-FrRS | Amite, La. (Oak Forest Academy) |
| 11 | Shelby Wickersham | Р | 5-10 | R-R | R-Jr3L | Metairie, La. (Mount Carmel Academy) |
| 13 | Danieca Coffey | INF | 5-6 | L-R | So1L | Richwood, Texas (Angelton HS) |
| 17 | Taylor Pleasants | INF | 6-0 | L-R | R-So2L | Houston, Texas (J. Frank Dobie HS) |
| 18 | Kennedi Houshmandzadeh | INF | 5-4 | R-R | So1L | Cerritos, Calif. (Los Alamitos HS) |
| 20 | Jordyn Perkins | UTL | 5-3 | R-R | R-Jr3L | Metairie, La. (Mount Carmel Academy) |
| 21 | Taylor Edwards | Р | 5-8 | R-R | R-So2L | Marrero, La. (De La Salle HS) |
| 23 | Baylea Brandon | UTL | 5-6 | L-L | FrHS | <u>Leander, Texas (Leander HS)</u> |
| 24 | Hayden Brown | С | 5-10 | R-R | So1L | Colleyville, Texas (Keller HS) |
| 25 | Georgia Clark | INF | 5-9 | R-R | R-Jr3L | Houston, Texas (Stratford HS) |
| 26 | Morgan Cummins | С | 5-8 | R-R | R-Jr3L | Sarasota, Fla. (Lakewood Ranch HS) |
| 27 | Shelbi Sunseri | P/UTL | 5-10 | R-R | Sr3L | Santa Fe, Texas (Santa Fe HS) |
| 34 | Raelin Chaffin | Р | 5-6 | R-R | FrHS | <u>Bossier City, La. (Airline HS)</u> |
| 37 | Morgan Smith | Р | 5-10 | R-R | So1L | Phoenix, Ariz. (Pinnacle HS) |
| 42 | KK Madrey | UTL | 5-7 | L-R | FrHS | <u>Newnan, Ga. (Newnan HS)</u> |
| 44 | Ali Newland | OF/C | 5-4 | L-R | So1L | <u>Bremen, Ga. (Bremen HS)</u> |
| 47 | Cait Calland | С | 5-3 | L-R | R-So2L | <u>Katy, Texas (Katy HS)</u> |
| 55 | Raeleen Gutierrez | UTL | 5-10 | L-L | R-So2L | Upland, Calif. (St. Lucy's Priory HS) |
| 84 | Karrington Houshmandzadeh | OF | 5-9 | L-R | R-Jr3L | Cerritos, Calif. (Los Alamitas HS) |
| 88 | Ciara Briggs | OF | 5-5 | L-R | R-So2L | Yorba Linda, Calif. (Orange Lutheran HS) |
| 99 | Presleigh Pilon | INF | 5-8 | L-R | R-FrRS | Murrieta, Calif. (Murrieta Mesa HS) |





McKenzie Redoutey - Roo-deh-dee Madilyn **Giglio** – Jih-leo Shelby Wickersham - Wik-err-sham Danieca Coffey – Dan-eh-kuh Kennedi Houshmandzadeh – who-sh-man-zah-duh Shelbi Sunseri – Sun-ser-ree Raelin **Chaffin** – Chay-fin Kaylen **Madrey** – Maa-dree Cait **Calland** – Cah-land ${\sf Raeleen}~{\textbf{Gutierrez}}-{\sf Goo-tee-eh-rez}$ Karrington Houshmandzadeh - who-sh-man-zah-duh Presleigh **Pilon** – Pie-lawn **Coaching Staff**

Beth Torina - tohr-REE-na

Players

The Torina File

YEARS

2008-11

2003-07

2000-02

1997-2000

2012-Present



| | Career Record: Record at LSU: | 567-306 438-195 | Year 2019 | Record 43-19 |
|-------------------------|----------------------------------|--------------------|---------------------------|---------------------------------|
| | Record at FIU: | 129-111 | 2020 | 21-3 |
| | | | 2021 | 35-22 |
| | Head Coach – LSU | | 2022 | 22-15 |
| | Year | Record | Head Coacl | h — FIU |
| | 2012 | 40-25 | Year | Record |
| | 2013 | 42-16 | 2011 | 31-27 |
| | 2014 | 38-24 | 2010 | 38-21 |
| | 2015 | 52-14 | 2009 | 31-29 |
| | 2016 | 52-18 | 2008 | 29-34 |
| | 2017 | 48-22 | | |
| | 2018 | 45-17 | | |
| SCHOOL | | | | NOTES |
| LSU Head Coach | | Nine NCAA Region | als, 2012, 2015, 2016, 20 | 17 Women's College World Series |
| Florida International U | Jniversity Head Coach | | | 2010 NCAA Regionals |
| University of Houston | Assistant Coach | | Two NCAA Regionals, 2 | 2007 Conference USA Champions |
| Stetson University As | sistant Coach | | 2001 Atlantic | Sun Regular Season Champions |

1998 SEC Championship Team

TORINA VS. OPPONENTS

University of Florida pitcher

| | •••• | | | U |
|---------------------------|------------|-----|--------|--------------|
| Opponent | LSU | | Totals | Jackson St |
| Alabama | 11-14 | 0-2 | 11-16 | James Mac |
| Alcorn State | 1-0 | 0-0 | 1-0 | Kansas |
| Arizona | 4-3 | 0-0 | 4-3 | Kentucky |
| Arizona State | 3-2 | 0-1 | 3-3 | Kent St. |
| Arkansas | 17-7 | 1-1 | 18-8 | Lamar |
| Auburn | 11-9 | 0-1 | 11-10 | Liberty |
| Ball State | 1-0 | 0-1 | 1-1 | Longwood |
| Baylor | 3-1 | 0-2 | 3-3 | Long Beacl |
| Belmont | 2-0 | 0-0 | 2-0 | Long Island |
| Bethune-Cookman | 2-0 | 3-0 | 5-0 | Louisiana-l |
| Bradley | 0-0 | 0-1 | 0-1 | Louisiana-I |
| Boston College | 0-0 | 1-0 | 1-0 | Louisiana T |
| Boston University | 1-0 | 1-1 | 2-1 | Louisville |
| Bucknell | 2-0 | 0-0 | 2-0 | Loyola Mar |
| Buffalo | 1-0 | 0-0 | 1-0 | Massachus |
| BYU | 3-0 | 0-0 | 3-0 | McNeese S |
| Campbell | 2-0 | 0-0 | 2-0 | Memphis |
| California | 1-2 | 0-0 | 1-2 | Michigan |
| Cal State Fullerton | 2-0 | 0-1 | 2-1 | Michigan S |
| Cal State Northridge | 2-0 | 0-0 | 2-0 | Middle Ten |
| Central Arkansas | 9-1 | 0-0 | 9-1 | Minnesota |
| Central Connecticut State | e 3-0 | 0-0 | 3-0 | Mississippi |
| Colorado State | 1-0 | 0-0 | 1-0 | Mississippi |
| Columbia | 0-0 | 1-0 | 1-0 | Missouri |
| Connecticut | 1-0 | 2-0 | 3-0 | Monmouth |
| Creighton | 0-0 | 0-1 | 0-1 | Murray Stat |
| DePaul | 0-1 | 0-1 | 0-2 | Nebraska |
| Drake | 2-0 | 0-1 | 2-1 | Nevada |
| Duke | 0-1 | 0-0 | 0-1 | New Mexic |
| East Tennessee State | 0-0 | 0-1 | 0-1 | New Mexic |
| Eastern Illinois | 1-0 | 2-0 | 3-0 | Nicholls |
| Eastern Michigan | 0-0 | 1-0 | 1-0 | Northweste |
| Fairfield | 1-0 | 0-0 | 1-0 | Northweste |
| Florida | 7-17 | 1-4 | 8-21 | North Caro |
| Florida A&M | 2-0 | 0-0 | 2-0 | North Caro |
| | | 7-5 | | |
| Florida Atlantic | 5-0 | | 12-5 | North Dako |
| Florida Gulf Coast | 0-0 5-6 | 7-3 | 7-3 | North Dako |
| Florida State | | 0-2 | 5-8 | North Florid |
| Fordham | 1-0 | 0-2 | 1-2 | North Texa |
| Fresno State | 1-0 | 0-0 | 1-0 | Notre Dam |
| George Washington | 2-0 | 3-0 | 5-0 | Ohio State |
| Georgetown | 0-0 | 1-0 | 1-0 | Oklahoma |
| Georgia | 12-7 | 0-1 | 12-8 | Oklahoma S |
| Georgia Southern | 4-0 | 0-0 | 4-0 | Ole Miss |
| Georgia Tech | 1-0 | 2-0 | 3-0 | Omaha |
| Hampton | 1-0 | 0-0 | 1-0 | Oregon |
| Harvard | 0-1 | 1-2 | 1-3 | Oregon Sta |
| Hofstra | 3-1 | 0-0 | 3-1 | Pacific |
| Houston | 1-0 | 0-0 | 1-0 | Pittsburgh |
| Illinois | 2-1 | 0-3 | 2-4 | Penn State |
| Illinois-Chicago | 1-0 | 1-0 | 2-0 | Purdue |
| Illinois State | 7-0 | 1-1 | 8-1 | Providence |
| Indiana | 0-1 | 2-0 | 2-1 | Quinnipiac |
| | 2-0 | 0-1 | 2-1 | Radford |
| lowa | | 01 | | |
| Iowa Iowa State | 1-0 | 0-0 | 1-0 | Robert Mor |

| Jackson State | 1-0 | 0-0 | 1-0 |
|-----------------------------------|------|------|-------------|
| James Madison | 2-1 | 0-0 | 2-1 |
| Kansas | 2-0 | 0-0 | 2-0 |
| Kentucky | 9-16 | 0-1 | 9-17 |
| Kent St. | 1-0 | 0-0 | 1-0 |
| Lamar | 2-0 | 0-0 | 2-0 |
| Liberty | 2-0 | 0-0 | 2-0 |
| Longwood | 2-0 | 0-0 | 2-0 |
| Long Beach State | 2-0 | 1-0 | 3-0 |
| Long Island | 1-0 | 3-0 | 4-0 |
| Louisiana-Lafayette | 10-6 | 4-11 | 14-17 |
| Louisiana-Monroe | 7-0 | 10-4 | 17-4 |
| Louisiana Tech | 9-0 | 0-0 | 9-0 |
| Louisville | 1-1 | 0-0 | 1-2 |
| | 0-1 | 1-0 | 1-2 |
| Loyola Marymount Massachusetts | 1-0 | | |
| McNeese State | 14-1 | 0-2 | 1-2 14-1 |
| | | | |
| Memphis | 4-0 | 1-0 | 5-0 |
| Michigan | 3-4 | 0-0 | 3-4 |
| Michigan State | 0-0 | 2-1 | 2-1 |
| Middle Tennessee | 0-0 | 12-2 | 12-2 |
| Minnesota | 0-4 | 0-0 | 0-4 |
| Mississippi State | 14-5 | 0-0 | 14-5 |
| Mississippi Valley State | 2-0 | 0-0 | 2-0 |
| Missouri | 12-9 | 0-3 | 12-12 |
| Monmouth | 1-0 | 0-0 | 1-0 |
| Murray State | 1-0 | 0-0 | 1-0 |
| Nebraska | 2-0 | 0-0 | 2-0 |
| Nevada | 1-0 | 0-1 | 1-1 |
| New Mexico | 0-0 | 0-2 | 0-2 |
| New Mexico State | 1-0 | 0-0 | 1-0 |
| Nicholls | 10-0 | 0-0 | 10-0 |
| Northwestern | 2-0 | 0-0 | 2-0 |
| Northwestern State | 7-0 | 0-0 | 7-0 |
| North Carolina | 1-1 | 0-2 | 1-3 |
| North Carolina State | 4-0 | 1-0 | 5-0 |
| North Dakota | 2-0 | 0-0 | 2-0 |
| North Dakota State | 1-1 | 0-0 | 1-1 |
| North Florida | 1-0 | 4-0 | 5-0 |
| North Texas | 0-0 | 8-6 | 8-6 |
| Notre Dame | 2-1 | 0-0 | 2-1 |
| Ohio State | 3-0 | 1-2 | 4-2 |
| Oklahoma | 2-5 | 0-0 | 2-5 |
| Oklahoma State | 8-3 | 0-0 | 8-3 |
| Ole Miss | 14-7 | 0-0 | 14-7 |
| Omaha | 1-0 | 0-0 | 1-0 |
| Oregon | 0-5 | 0-0 | 0-5 |
| Oregon State | 2-0 | 1-1 | 3-1 |
| Pacific | 2-1 | 0-0 | 2-1 |
| Pittsburgh | 0-0 | 0-3 | 0-3 |
| Penn State | 4-3 | 2-1 | 6-4 |
| Purdue | 4-0 | 0-0 | 4-0 |
| Providence | 0-0 | 3-0 | 3-0 |
| Quinnipiac | 0-0 | 2-1 | 2-1 |
| Radford | 0-0 | 1-0 | 1-0 |
| Robert Morris | 0-0 | 1-0 | 1-0 |
| Rutgers | 0-0 | 0-1 | 0-1 |
| Ruigeis | 0-0 | 0-1 | 0-1 |

| Samford | 3-0 | 0-0 | 3-0 |
|------------------------|------|-----|------|
| Sam Houston State | 2-0 | 0-0 | 2-0 |
| San Diego State | 1-0 | 0-0 | 1-0 |
| San Jose State | 1-0 | 0-1 | 1-1 |
| Stephen F. Austin | 6-0 | 0-0 | 6-0 |
| St. John's | 0-0 | 0-1 | 0-1 |
| St. Joseph's | 0-0 | 0-1 | 0-1 |
| South Alabama | 10-2 | 6-7 | 16-9 |
| South Carolina | 14-5 | 0-0 | 14-5 |
| South Florida | 1-0 | 0-0 | 1-0 |
| Southeast Missouri | 1-0 | 0-0 | 1-0 |
| Southeastern Louisiana | 7-0 | 0-0 | 7-0 |
| Southern Illinois | 0-0 | 1-0 | 1-0 |
| Southern Utah | 1-0 | 0-0 | 1-0 |
| SIUE | 1-0 | 0-0 | 1-0 |
| Southern Miss | 5-0 | 0-0 | 5-0 |
| Stanford | 1-1 | 0-0 | 1-1 |
| Stetson | 0-0 | 4-1 | 4-1 |
| Syracuse | 1-0 | 1-0 | 2-0 |
| Temple | 0-0 | 1-0 | 1-0 |
| Tennessee | 9-13 | 0-0 | 9-13 |
| Tennessee State | 1-0 | 0-0 | 1-0 |
| Tennessee Tech | 2-0 | 2-0 | 2-0 |
| Texas | 3-5 | 0-0 | 3-5 |
| Texas-Arlington | 1-0 | 1-1 | 2-1 |
| Texas A&M-CC | 0-0 | 1-0 | 1-0 |
| Texas A&M | 14-7 | 0-0 | 14-7 |
| Texas State | 1-0 | 0-0 | 1-0 |
| Texas Southern | 1-0 | 0-0 | 1-0 |
| Texas Tech | 6-1 | 0-0 | 6-1 |
| Troy | 5-1 | 6-7 | 11-8 |
| Tulsa | 3-1 | 0-0 | 3-1 |
| UCF | 1-0 | 2-2 | 3-2 |
| UCLA | 2-3 | 0-1 | 2-4 |
| UC Santa Barbara | 1-0 | 0-0 | 1-0 |
| UNLV | 1-0 | 0-0 | 1-0 |
| USC Upstate | 1-0 | 0-0 | 1-0 |
| Utah | 0-1 | 0-0 | 0-1 |
| Utah State | 1-0 | 0-0 | 1-0 |
| Virginia | 2-0 | 0-0 | 2-0 |
| Virginia Tech | 0-0 | 0-1 | 0-1 |
| Washington | 3-3 | 0-0 | 3-3 |
| Western Kentucky | 1-0 | 7-5 | 8-5 |
| Western Michigan | 0-0 | 1-0 | 1-0 |
| Wichita State | 1-0 | 0-0 | 1-0 |
| Wisconsin | 0-0 | 0-1 | 0-1 |
| | | | |

LSU's Record When....

| LSU'S Record | wne | n |
|---------------------------|-------|-------------|
| WIN-LOSS SUMMARY | 2022 | OVERALL |
| Overall | 22-15 | 1,226-445-1 |
| Non-Conference | 19-9 | 730-193 |
| SEC | 3-6 | 440-213-1 |
| SEC Tournament | 0-0 | 45-24 |
| | | |
| NCAA Tournament | 0-0 | 81-50 |
| Home | 18-7 | 721-143-1 |
| Away | 2-5 | 288-177 |
| Neutral | 2-3 | 193-95 |
| <u>vs. Top 10</u> | 4-7 | 106-172 |
| vs. Top 25 | 6-8 | 271-286-1 |
| Louisiana Teams | 5-0 | 199-17 |
| | | |
| Day Games | 14-8 | 822-302-1 |
| Night Games | 8-7 | 342-114 |
| | | |
| February | 12-5 | 334-82 |
| March | 10-7 | 362-112 |
| April | 0-3 | 312-107-1 |
| May | 0-0 | 167-110 |
| | | |
| Sunday | 7-3 | 239-102-1 |
| Monday | 0-1 | 11-5 |
| Tuesday | 1-0 | 89-8 |
| Wednesday | 1-0 | 135-20 |
| Thursday | 1-0 | 65-16 |
| Friday | 6-4 | 246-106 |
| Saturday | | |
| Saturday | 6-7 | 398-158 |
| ve BUB Ctexter | 00.10 | 1000 110 1 |
| vs. RHP Starter | 22-13 | 1069-116-1 |
| vs. LHP Starter | 0-2 | 112-50 |
| | | |
| Shutouts | 9-2 | 495-136 |
| Run-rule Games | 8-0 | 299-30 |
| Extra-inning Games | 1-2 | 84-50 |
| | | |
| One-run Games | 2-5 | 254-141 |
| Two-run Games | 2-3 | 141-78 |
| Five-run + Games | 13-2 | 725-169 |
| | | |
| Scored 0-2 Runs | 2-6 | 177-299 |
| Scored 3-5 Runs | 8-6 | 410-107-1 |
| Scored 6-9 Runs | 4-2 | 397-11 |
| Scored 10 + Runs | 8-1 | 199-2 |
| | | |
| Opp. Scored 0-2 Runs | 18-1 | 967-92 |
| Opp. Scored 3-5 Runs | 3-7 | 189-168-1 |
| Opp. Scored 6-9 Runs | 1-6 | 25-132 |
| Opp. Scored 10 + Runs | 0-1 | 3-25 |
| | | |
| Scored in 1st Inning | 7-5 | 545-54-1 |
| Opp. Scored in 1st Inning | 3-6 | 173-150 |
| Scored First | 14-5 | 949-113-1 |
| Opp. Scored First | 8-10 | 235-305 |
| <u></u> | 0 10 | 200 000 |
| Leading after 6 Innings | 12-2 | 747-29 |
| Trailing after 6 Innings | 12-2 | 36-302-1 |
| | | |
| Tied after 6 Innings | 1-4 | 97-51 |
| Out hit Oran | 20.4 | |
| Out-hit Opp. | 20-1 | 954-93-1 |
| Out-hit by Opp. | 2-13 | 110-278 |
| Hits are Tied | 0-1 | 79-45 |
| | | |

NEWS AND NOTES

The Series

LSU leads the all-time series vs. Texas A&M, 16-8. The Tigers won last season's three-game series, 2-1. LSU is 6-3 in the series dating back to 2018.

Tigers in the Polls

LSU ranks No. 21 in the USA Today/ NFCA Division I Softball Poll and No. 23 in the ESPN.com/USA Softball Top 25 Poll.

The Tigers have been ranked since the end of the 2014 season, marking 117 consecutive weeks in the Top 25 Poll.

The Tigers opened the season ranked No. 14 in the USA Today/ NFCA Division I Softball Preseason Poll, and No. 15 in the ESPN.com/USA Softball Preseason Top 25 Poll.

LSU is 4-7 against teams ranked in the top 10 this season and 6-8 overall against nationally ranked teams.

Last Time Out

LSU moved to 3-6 in SEC play after dropping three games against Texas A&M last weekend.

Ali Newland led the team in the series with a .500 batting average as she hit 5-for-10 and had three home runs with a .700 slugging percentage.

Tigers By The Numbers

Overal this season, LSU ranks No. 11 in the SEC with a .295 batting average, No. 5 with 282 hits, including 60 doubles and 39 home runs which is No. 2 and No. 7 in the SEC, respetively (doubles No. 10 in NCAA). LSU's 201 RBIs is No. 7 in the conference and the Tigers rank No. 2 in the league with 143 walks (No. 7 in NCAA).

In the circle, the Tigers have the sixth lowest ERA in the league at 2.64 (No. 48 in NCAA) and are holding opposing batters to a .227 average (No. 7 in SEC). LSU has a league-high 246.2 innings pitched, ranks No. 10 with 195 strikeouts, and leads the SEC with 1,066 chances and 740 putouts.

Two Out Shots

Fourteen of LSU's 39 home runs this season have come with two outs in the inning. LSU is 17-6 this season in games where a Tiger hits a home run and 8-4 in games where they hit multiple home runs. LSU leads the SEC with 95 two-out RBIs this season. Georgia Clark leads the team with 21 two-out RBIs, followed by Ali Newland's 15.

Come On Home

Four LSU Tigers are batting .350 or better with runners in scoring position, including Ciara Briggs (.441), Danieca Coffey (.393), Georgia Clark (.366), and Shelbi Sunseri (.353) with at least 25 at bats. Clark is a perfect 4-for-4 this season when she comes to the plate with bases loaded and has one of the Tigers two grand slams this season (March 12). The other grand slam is from Ali Newland (Feb. 20) who is batting .600 with the bases loaded.

Table Setters

Third baseman and leadoff hitter Danieca Coffey leads LSU with a .408 batting average, 49 hits (No. 2 in SEC), and eight stolen bases. Coffey has 27 runs scored and 15 RBIs this season. Centerfielder Ciara Briggs bats second in the lineup and has a .407 batting average. Briggs also leads the team with 36 runs (No. 5 in SEC) and has totaled 48 hits (No. 3 in SEC). Briggs has 19 RBIs this season and two home runs to go along with seven stolen bases. Coffey and Briggs rank No. 11 and No. 14 in the NCAA in hits, respectively. Briggs leads the team with 16 multiple hit games and Coffey is behind her with 15 multiple hit games this season.

Clean Up Time

Clean up hitter Georgia Clark has a team-high 11 home runs this season and is the SEC leader with 44 RBIs this season. That mark also ranks No. 5 in the NCAA. She is batting .291 on the year and has gathered 69 total bases on 30 hits, has drew 21 walks with a .670 slugging percentage.

Getting Back on Track

After a slow start from the 2021 SEC Newcomer of the Year, Taylor Pleasants is finding her groove and her batting average has continued to trend upwards. After batting 111 on the opening weekend, Pleasants is now batting .302 with 32 hits, 24 RBIs and six home runs.

In SEC play, Pleasants is third on the team with a .357 batting average and has 10 hits, including three home runs, and has seven RBIs.

Pitchers who Rake

Shelbi Sunseri has 10 home runs this season and has 25 RBIs. For her career, Shelbi has 43 home runs, a mark that ranks No. 3 in the program's record book behind Sahvanna Jaquish (56).

Sunseri is 5-6 in the circle with 46 strikeouts and a 2.55 ERA in 74.0 innings pitched. Sunseri threw a carerr-high 11 strikeouts against Drake (Feb. 26), a game where she also hit a walkoff home run in the 10th inning.

AK Leading in the Circle

Ali Kilponen has an 11-4 record in the circle this season in 21 appearances. She has a 2.31 ERA, one no-hitter, four shutouts, and one save this season. Kilponen has 85 strikeouts (No. 8 in SEC) in 97.0 innings pitched and her 24 stikeouts looking is the third most in the conference. Kilponen has handed out 43 walks and allowed 81 hits. Kilponen tossed a season-high 11 strikeouts twice. Once in the no-hit shutout vs. Nicholls (March 23) and against SFA (Feb. 27).

Kilpo with the No-No

Ali Kilponen tossed her first career no-hitter on March 23 against Nicholls State. Kilponen matched a season-high 11 strikeouts and handed out two free passes in five innings of work. Kilponen's first career no-no for the Tigers since Maribeth Gorsuch vs. Belmont in Feb. 2020.

Raelin Chaffin earns SEC Freshman of the Week

Pitcher Raelin Chaffin earned her first SEC Freshman of the Week accolade on March 15.

Chaffin was one batter shy of a perfect game against No. 2 Alabama on March 12. She retired 21 of the 22 batters she faced and gave up just one hit, a home run in the second inning. Chaffin went on to sit down 17 consecutive batters after that home run and had five strikeouts in the 5-1 victory over the Crimson Tide. Chaffin held UA to a .045 batting average.

USA Today/NECA Coaches Poll (4/5/22)

| USA IOUAY/NFCA COACHES POII (4/5/22) | | | | | | | | | | | |
|--------------------------------------|------------------|--------|----------|----------|--|--|--|--|--|--|--|
| RK | TEAM (1ST VOTES) | PTS '2 | 2 Record | Previous | | | | | | | |
| 1 | Oklahoma (32) | 800 | 32-0 | 1 | | | | | | | |
| 2 | Florida State | 764 | 35-2 | 2 | | | | | | | |
| 3 | UCLA | 736 | 31-3 | 3 | | | | | | | |
| 4 | Virginia Tech | 691 | 27-3 | 5 | | | | | | | |
| 5 | Alabama | 682 | 30-5 | 4 | | | | | | | |
| 6 | Oklahoma State | 639 | 28-6 | 6 | | | | | | | |
| 7 | Florida | 588 | 30-6 | 7 | | | | | | | |
| 8 | Kentucky | 559 | 25-8 | 8 | | | | | | | |
| 9 | Northwestern | 536 | 24-5 | 9 | | | | | | | |
| 10 | Arkansas | 509 | 24-7 | 10 | | | | | | | |
| 11 | Washington | 457 | 22-11 | 11 | | | | | | | |
| 12 | Tennessee | 421 | 25-10 | 13 | | | | | | | |
| 13 | Duke | 410 | 28-5 | 14 | | | | | | | |
| 14 | Oregon | 394 | 24-8 | 12 | | | | | | | |
| 15 | Georgia | 366 | 31-6 | 15 | | | | | | | |
| 16 | Arizona State | 339 | 25-5 | 16 | | | | | | | |
| 17 | Auburn | 304 | 29-6 | 17 | | | | | | | |
| 18 | Clemson | 269 | 25-10 | 18 | | | | | | | |
| 19 | Texas | 179 | 29-10-1 | 21 | | | | | | | |
| 20 | Arizona | 143 | 20-10 | 19 | | | | | | | |
| 21 | LSU | 133 | 22-15 | 20 | | | | | | | |
| 22 | Michigan | 124 | 20-11 | 23 | | | | | | | |
| 23 | UCF | 105 | 29-10 | 22 | | | | | | | |
| 24 | Missouri | 85 | 22-13 | 24 | | | | | | | |
| 25 | Notre Dame | 71 | 27-7 | 25 | | | | | | | |
| | | | | | | | | | | | |

Receiving Votes: Louisiana (30), Oregon State (30), USC Upstate (11), Stanford (9), Ohio State (6), Wisconsin (4), Boise State (2), UNLV (1), USF (7), Western Kentucky (1),

ESPN.com/USA Softball Poll (4/5/22)

| RKTEAM (1ST VOTES)1.Oklahoma (23)2.UCLA (2)3.Florida State4.Alabama5.Virgina Tech6.Florida7.Oklahoma State8.Northwestern9.Arkansas10.Duke11.Tennessee12.Kentucky13.Arizona State14.Oregon15.Washington16.Georgia | | | | |
|--|------------------|------------|-----|----------|
| RK | TEAM (1ST VOTES) | '22 Record | PTS | Previous |
| 1. | Oklahoma (23) | 32-0 | 623 | 1 |
| 2. | UCLA (2) | 31-3 | 598 | 2 |
| 3. | Florida State | 35-2 | 577 | 3 |
| 4. | Alabama | 30-5 | 537 | 4 |
| 5. | Virgina Tech | 27-3 | 518 | 5 |
| 6. | Florida | 30-6 | 453 | 7 |
| 7. | Oklahoma State | 28-6 | 446 | 8 |
| 8. | Northwestern | 24-5 | 442 | 6 |
| 9. | Arkansas | 24-7 | 408 | 9 |
| 10. | Duke | 28-5 | 398 | 10 |
| 11. | Tennessee | 25-10 | 375 | 11 |
| 12. | Kentucky | 25-8 | 354 | 12 |
| 13. | Arizona State | 25-5 | 299 | 15 |
| 14. | Oregon | 24-8 | 278 | 13 |
| 15. | Washington | 22-11 | 274 | 14 |
| 16. | Georgia | 31-6 | 234 | 18 |
| 17. | Auburn | 29-6 | 222 | 17 |
| 17. | Clemson | 25-10 | 222 | 17 |
| 19. | Texas | 29-10-1 | 200 | 19 |
| 20. | UCF | 29-10 | 129 | 20 |
| 21. | Michigan | 20-11 | 128 | 22 |
| 22. | Oregon State | 29-8 | 104 | 23 |
| 23. | LSU | 22-15 | 73 | 21 |
| 24. | Arizona | 20-12 | 36 | 24 |
| 25. | Missouri | 22-13 | 36 | 25 |

Others receiving votes: Ohio State (23), Mississippi State (14), Notre Dame (14), South Florida (14), Stanford (14), Ole Miss (11), Creighton (10), Nebraska (8), Louisiana (6), San Diego State (6), Georgia Tech (5), Wisconsin (4), USC Upstate (3), Boise State (2), Utah (1).

*The Tigers have been ranked every week since the end of the 2014 season.

NEWS AND NOTES

Pleasants Named to USA Softball Top 50 Watch List

LSU infielder Taylor Pleasants was named to the 2022 USA Softball Collegiate Player of the Year Top 50 "Watch List" announced by USA Softball.

Pleasants garnered several postseason awards in 2021 including being named a NFCA All-American, All-SEC First Team selection and SEC Newcomer of the Year after finishing the season with a .316 batting average, 56 hits, 49 RBI, 37 runs and 13 home runs. Earlier this month, Pleasants was selected to the 2022 USA Softball Women's National Team.

The Top 25 Finalists for the 2022 USA Softball Collegiate Player of the Year award will be announced April 20. While an athlete does not have to be on the "Watch List" to be considered for the Top 25, the eventual USA Softball Collegiate Player of the Year will come from the Top 25 Finalists. The Top 10 Finalists will be revealed May 4 with the Top 3 released May 18. The 2022 USA Softball Collegiate Player of the Year will be announced prior to the NCAA Women's College World Series

Two Tigers Named to Preseason All-SEC Softball Team

The Southeastern Conference announced the 2021 Preseason All-SEC Softball Team that featured two LSU softball players on the list. Ali Kilponen and Taylor Pleasants represented the Tigers.

The Tigers are one of eight SEC schools with multiple student-athletes listed. After Florida and Missouri with three players each, LSU along with Alabama, Arkansas, Kentucky, Tennessee, and Texas A&M each have two student-athletes mentioned. Auburn, Georgia, and Mississippi State each have one studentathlete selected.

The Preseason All-SEC Softball Team is voted on by the league's head coaches and consists of a minimum of 21 players. No ties were broken.

LSU Picked Sixth in Preseason SEC Poll

The 2022 SEC Softball Preseason Coaches' Poll was released January 31 and the league's coaches have predicted the LSU softball team to finish sixth in the conference. Alabama, Florida, Arkansas, Tennessee and Missouri make up the top five of the SEC Poll. Points for the poll were awarded on a 1-2-3-4-5-6-7-8-9-10-11-12 basis. Coaches were not allowed to vote for their own team.

2022 SEC Softball Preseason Coaches' Poll

(First-Place Votes in Parentheses) Place, School, Points 1. Alabama (7), 138 2. Florida (3), 131 3. Arkansas (2), 124 4. Tennessee (1), 103 5. Missouri, 97 6. LSU, 93 7. Georgia, 78 Kentucky, 78 9. Ole Miss, 47 10. Texas A&M, 41 11. Auburn, 36 12. Mississippi State, 35 13. South Carolina, 13

A Look at the 2022 Schedule

LSU ended the Tiger Classic with a 4-2 record with a pair of victories over South Alabama and one win each against Central Arkansas and Illinois. At the St. Pete/Clearwater Elite Invitational, LSU went 2-3 highlighted by a 10-2 sixinning win over No. 7 Oklahoma State. It was the Tigers first Top 10 victory of the season. The Tigers built momentum in their second home tournament, the Purple & Gold Challenge, by going 6-0 against Stephen F. Austin, Drake, and Purdue. LSU played each team twice and shutout half of its games in the tourney. The Tigers went 5-1 in its final tournament before SEC play, picking up two top 25 wins over in-state rivial and then-ranked No. 21 UL-Lafayette.

LSU opened SEC play with a 2-1 three-game series win over No. 2 Alabama. After winning the series opener 13-6, LSU took game two 5-1 before falling 2-1 in the series finale.

The Tigers played a five-game stretch against non-SEC teams. After defeating Southeastern Louisiana 11-2 in five-innings. LSU dropped all three games at Texas before runruling Nicholls 12-0 in five innings.

The Tigers battled the Razorbacks in Arkansas but fell in the three-game series, 2-1 after dropping the first and last game in the series. LSU then dropped all three games against Kentucky at home, 3-5, 5-8 (8

innings), and 3-5.

The Fighting Tigers will make another trip to Texas for a series against Texas A&M April 8-10, and will then host South Carolina for a trio of games April 14-16.

The lone midweek road game of the season at McNeese State on April 19 begins a stretch of four consecutive road games as the Tigers will travel to Athens, Ga. for a series at Georgia April 22-24. LSU will then host McNeese for is final midweek of the season on Tuesday, April 26, originally set for March 30. The final home series of the season will be against Florida April 29-May 1, and

the regular season conludes at Mississippi State May 6-8.

The 2022 SEC Softball Tournament is set for May 10-14 at Katie Seashole Stadium in Gainsville, Fla.

NCAA Regional dates are set for May 20-22 with Super Regionals following May 26-29. The Women's College World Series, held in Oklahoma City, will be held June 2-10.

Four Trips in Nine Years Under Torina

The LSU softball program has advanced to the Women's College World Series four times under Torina and three out of the last six seasons. LSU and UCLA were the only programs that advanced to Oklahoma for three-straight years (2015-2017).

SEC STANDINGS OVERALL OVERALL % STRK TEAM CONF CONF % Alabama 8-4 .667 31-5 .861 W2 Arkansas 6-3 .667 25-7 .781 W3 Kentucky 6-3 .667 25-8 .758 W3 7-4 .636 25-10 .714 W1 Tennessee 7-5 Auburn .583 29-6 .829 L2 Florida 7-5 .583 30-7 .811 L1 Georgia 5-4 .556 31-7 .816 L2 Mississippi State 5-4 .556 24-13 .649 L2 Ole Miss 4-5 .444 28-9 .757 W2 23-13 W4 Missouri 3-5 .375 .639 LSU 3-6 .333 22-15 .595 L4 Texas A&M 2-7 .222 23-12 .657 W5 South Carolina 2-10 .167 18-17 .514 L9

RECORD WATCH

Individual Season:

| BATTI | NG AVERAGE (MIN. 100 AT-BATS |) | |
|-------|------------------------------|------|--|
| .431 | Ashlee Ducote | 2000 | |
| .426 | Bailey Landry | 2015 | |
| .426 | Kirsten Shortridge | 2009 | |
| .415 | Bianka Bell | 2015 | |
| .410 | Kirsten Shortridge | 2010 | |
| .408 | Danieca Coffey | 2022 | |
| .407 | Ciara Briggs | 2022 | |
| номе | RUNS | | |
| 18 | Bianka Bell | 2015 | |
| 17 | Shemiah Sanchez | 2019 | |
| 17 | Shelbi Sunseri | 2019 | |
| 17 | Sahvanna Jaquish | 2015 | |
| 17 | Sahvanna Jaquish | 2014 | |
| 14 | Bianka Bell | 2016 | |
| 14 | Leslie Klein | 2004 | |
| 14 | Bianka Bell | 2014 | |
| 13 | Taylor Pleasants | 2021 | |
| 11 | Georgia Clark | 2022 | |
| 10 | Shelbi Sunseri | 2022 | |
| SACRI | FICE FLIES | | |
| 8 | Sahvanna Jaquish | 2015 | |
| 7 | Vanessa Soto | 2006 | |

| 3 | Georgia Clark | 2022 | |
|---|-------------------------|------|--|
| 5 | Amanda Doyle | 2019 | |
| 5 | Eight, most recently by | | |
| 6 | Tara Asbill | 1998 | |
| 7 | AJ Andrews | 2015 | |
| 7 | Vanessa Soto | 2006 | |
| 8 | Sahvanna Jaquish | 2015 | |

Individual Career:

HOME RUNS

| 58 | Bianka Bell | 2013-2016 | |
|----|------------------|--------------|--|
| 56 | Sahvanna Jaquish | 2014-2017 | |
| 43 | Shelbi Sunseri | 2018-Present | |
| 37 | Kellsi Kloss | 2013-2016 | |
| 33 | Rachel Mitchell | 2007-2010 | |
| 32 | Amanda Doyle | 2017-2021 | |
| 32 | Leslie Klein | 2004-2007 | |
| | | | |

NEWS AND NOTES

Softball Inks Six for 2023 Season

Head coach Beth Torina announced in the fall the signing of six during 2021 Signing Day. All will be freshman and eligible for the 2022-23 academic year. Extra Inning Softball ranked the Tigers' class as No. 6 in the country for the

Extra Inning Softball ranked the Tigers' class as No. 6 in the country for the second consecutive year as all signees are ranked in the Top 100 Prospect rankings.

The Tigers signed Maci Bergeron (Rayne, La.), Sydney Berzon (Buffalo, N.Y.), Alea Johnson (Fairhope, Ala.), Abigail Savoy (Branch, La.), Emma Strood (League City, Texas) and Maia Townsend (Morris, Ala.).

City, Texas) and Maia Townsend (Morris, Ala.). "This class is truly special, and we have been awaiting their arrival for a long time," said coach Torina. "They are the best of the best at their respective positions and will help us continue to compete at the absolute highest level. I fully expect that we will see an immediate impact on our program from this group. We are proud of all they have accomplished up to this point in their careers and we cannot wait to see what lies ahead for them as a part of our program."

Cummins, Stewart Earn Degrees in Fall 2021

Morgan Cummins and Savannah Stewart earned their degree this fall. Cummins graduated with a bachelor's degree in Interdisciplinary Studies, while Stewart received her bachelor'd degree in Sports Administration.



Mike Moore Performance Center

THE FIRST OF ITS KIND & A SOFTBALL PLAYER'S DREAM



FIRST-CLASS FACILITY

(Top left) Entrance into weight room & stairs to cardio equipment. (Top right) Cardio Room. (Bottom left) Five hitting lanes. (Bottom right) Weight & Cardio Room.

• The facility was named after the late Mike Moore, a longtime supporter of LSU softball. During his life, Mr. Moore was an avid and very active fan of LSU Athletics. Mr. Moore and his family were season ticket holders for multiple sports and often traveled across the country to watch the Tigers play.

• Mr. Moore tragically passed away while traveling with his wife supporting the LSU Softball team in Palm Springs, California in February of 2015. Before his passing, Mr. Moore and his family made a financial commitment to the LSU softball program for the performance center.

• This state-of-the-art facility features a fullsized infield, multiple hitting lanes and a team weight room, believed to be the first-ever exclusive weight room for a softball team in the nation.

• With a space of 14,500 square feet, 1,279 square feet is dedicated to the weight room to go along with 770 square feet on the second floor specifically for cardio equipment.

 Each hitting lane will has wired electricity which provides the staff and student-athletes the capability to set up multiple hitting machines throughout the facility. The facility is wired with a custom multi-camera system that provides a chance to immediately review film during practice.

• The building is also equipped with 517 square feet of storage space and a 240 square foot locker room area. Lighting is energy efficient with impact-resistant LED fixtures.

 A custom turf, that mirrors real grass in terms of playability and performance, was installed with LSU branding through the entire indoor.
 Graphics are placed throughout the interior of the facility that honors the history of LSU softball.

LAST TIME A TIGER...

| LAST TIME A TIGER | |
|--|--|
| Scored three runs in a game: | Ciara Briggs, Nicholls, 03/23/22 |
| Scored four runs in a game: | Aliyah Andrews & Morgan Smith, North Dakota 02/17/21 |
| Had four hits in a game: | Aliyah Andrews, Missouri, 04/11/21 |
| Had five hits in a game: | Sahvanna Jaquish, at South Carolina, 04/19/14 |
| Had five RBIs in a game: | Baylea Brandon, Southeastern Louisiana, 03/15/22 |
| Had six RBIs in a game: | Taylor Pleasants, vs. Liberty, 02/21/21 |
| Had seven RBIs in a game: | Amanda Doyle, North Dakota, 02/17/21 |
| Had nine RBIs in a game: | Bianka Bell, at Louisiana Tech, 03/15/16 |
| Had two doubles in a game: | Ali Newland, No. 8/12 Kentucky, 04/02/22 |
| Had three doubles in a game: | Raeleen Gutierrez, Ole Miss, 04/03/21 |
| Had two triples in a game: | Constance Quinn, vs. Bethune-Cookman, 02/23/17 |
| Had two home runs in a game: | Georgia Clark, No. 2 Alabama, 03/12/22 |
| Had three home runs in a game: | Bianka Bell, Kellsi Kloss, at Louisiana Tech, 03/15/16 |
| Hit a grand slam: | Georgia Clark, No. 2 Alabama, 03/12/22 |
| Lead off game with home run: | Kirsten Shortridge, at Hawai`i, 02/07/09 |
| Lead off inning with home run: | Shelbi Sunseri, No. 8/12 Kentucky, 04/01/22 |
| Hit an inside-the-park home run: | Raeleen Gutierrez, at Southeastern La., 03/16/21 |
| Hit a walk-off home run to win regulation ga | |
| Hit a walk-off home run to win an extra inni | |
| Had eight total bases in a game: | Georgia Clark, No. 2 Alabama, 03/12/22 |
| Had nine total bases in a game: | Amanda Doyle, North Dakota, 02/17/21 |
| Had 10 total bases in a game: | Taylor Pleasants, Liberty, 02/21/21 |
| Had 13 total bases in a game: | Bianka Bell, at Louisiana Tech, 03/15/16 |
| Had 14 total bases in a game: | Kellsi Kloss, at Louisiana Tech, 03/15/16 |
| Drew three walks in a game: | Danieca Coffey, Troy, 03/04/22 |
| Drew four walks in a game: | Sahvanna Jaquish, Missouri, 04/29/17 |
| Drew five walks in a game: | Taylor Pleasants, Sam Houston St., 02/22/20 |
| Drew two intentional walks in a game: | Amanda Doyle, Auburn, 03/11/18 |
| Drew three intentional walks in a game: | Shelbi Sunseri, USC Upstate, 03/01/19 |
| Hit by pitch twice in a game: | Sydney Peterson, South Alabama, 02/12/22 |
| Hit by pitch three times in a game: Struck out three times in a game: | Taylor Pleasants, vs. UL-Lafayette, 05/22/21 Ali Newland, No. 2 Alabama, 03/12/22 |
| Struck out four times in a game: | |
| Struck out four times in a game: | Taryn Antoine, Ole Miss, 04/06/18 Ashley Lewis, Southern Miss, 05/20/00 |
| Had two sacrifice hits in a game: | Emily Griggs, Auburn, 03/10/18 |
| Had three sacrifice hits in a game: | Tara Asbill, at Alabama [Gm 1], 05/05/00 |
| Had two sacrifice flies in a game: | Morgan Cummins, Sam Hosuton St., 02/22/20 |
| Had two stolen bases in a game: | Danieca Coffey, Troy, 03/04/22 |
| Had three stolen bases in a game: | Ciara Briggs, Illinois State, 03/08/20 |
| Had four stolen bases in a game: | Aliyah Andrews, Oregon State, 02/17/18 |
| Seven-inning complete-game shutout: | Raelin Chaffin, Central Conn. St., 03/06/22 |
| Extra-inning complete-game shutout: | Shelbi Suneri, Ole Miss [8 IP], 04/01/21 |
| Tossed a perfect game: | Maribeth Gorsuch, Belmont [7 IP], 02/22/20 |
| Tossed a no-hitter: | Ali Kilponen, Nicholls [5 IP], 03/23/22 |
| Tossed a combined no-hitter: | Kilponen, Edwards, Abrams, Florida A&M, 02/09/20 |
| Seven-inning no-hitter: | Maribeth Gorsuch, Belmont, 02/22/20 |
| Seven-inning complete-game one-hitter: | Ali Kilponen, Stephen F. Austin, 02/27/22 |
| Recorded 13 strikeouts in a game: | Carley Hoover, at Tennessee, 04/14/18 |
| Recorded 14 strikeouts in a game: | Ali Kilponen, Central Arkansas, 02/23/21 |
| Recorded 15 strikeouts in a game: | Ali Kilponen, Campbell, 03/07/20 |
| Recorded 16 strikeouts in a game: | Maribeth Gorsuch, Belmont, 02/22/20 |
| Recorded 17 strikeouts in a game: | Brittany Mack, at No. 10 Missouri [Gm 1], 05/27/11 |
| Recorded 18 strikeouts in a game: | Rachele Fico, vs. Syracuse, 05/20/11 |
| Recorded 19 strikeouts in a game: | Britni Sneed, vs. Oklahoma, 05/26/01 |
| Recorded 22 strikeouts in a game: | Rachele Fico, at Mississippi State, 03/08/13 |
| Pitched 10+ innings: | Shelbi Sunseri, Drake, 02/26/22 |
| Pitched 11+ innings: | Ashley Czechner, vs. Harvard, 02/28/14 |
| Pitched 13+ innings: | Rachele Fico, at Mississippi State [14 IP], 03/08/13 |
| Pitched 19+ innings: | Allie Walljasper, Ole Miss, 04/06/18 |
| Had 18 putouts: | Morgan Russell, vs. Syracuse, 05/20/11 |
| Had 19 putouts: | Jennifer Schuelke, vs. Oklahoma, 05/26/01 |
| Had 23 putouts: | Lauren Houston, at Mississippi State, 03/08/13 |
| Had 26 putouts: | Amanda Doyle, Ole Miss, 04/11/18 |
| Had six assists: | Sydney Peterson, No. 8/12 Kentucky 04/02/22 |
| Had seven assists: | Taylor Pleasants, vs. Kansas, 02/13/21 |
| Had eight assists: | Taylor Tidwell, vs. UL-Lafayette, 05/23/21 |
| Had 10 assists: | Becca Schulte, Ole Miss, 04/06/18 |
| Had two errors: | Sydney Peterson, at Texas, 03/19/22 |
| Had three errors: | Amber Serrett, Missouri, 04/29/17 |
| Had four errors: | Andrea Smith, vs. Arizona, 05/26/06 |
| | |

| Inning-by-Inning | | | | | | | | | | | | | |
|--|----|----|----|----|----|----|----|---|---|--------|-----|--|--|
| SCORE BY INNINGS 1 2 3 4 5 6 7 8 9 10 + TOTALS | | | | | | | | | | TOTALS | | | |
| LSU | 30 | 33 | 38 | 45 | 24 | 39 | 5 | 0 | 0 | 1 | 215 | | |
| Opponents | 20 | 16 | 21 | 21 | 14 | 14 | 10 | 6 | 0 | 0 | 122 | | |

HONORS & AWARDS Taylor Pleasants

- USA Softball Collegiate Player of the Year Top 50 Watch List
- Preseason All-SEC
- D1 Softball Preseason All-American (2nd Team)

Ali Kilponen

• Preseason All-SEC

Raelin Chaffin

• SEC Freshman of the Week (March 15)

Player ab 2b 3b hr rbi tb slg% bb hp so gdp ob% sf sh sb-att fld% gp-gs h ро avg е а 13 Danieca Coffey .408 37-37 .517 .486 8-10 .870 88 Ciara Briggs .407 37-37 .542 .467 7-7 1.000 .333 84 Ka. Houshmandzadeh .333 17-0 1-1 .000 23 Baylea Brandon .304 .696 .360 0-1 13-7 1.000 .420 17 Taylor Pleasants .302 .547 37-37 3-3 .939 .291 .670 .402 25 Georgia Clark 0 11 0-0 37-37 .976 24 Hayden Brown .273 .273 .250 0-0 .000 7-2 27 Shelbi Sunseri .267 .651 .402 33-33 0-0 .875 4 McKenzie Redoutey .262 29-25 .475 .446 1-1 .889 44 Ali Newland .257 35-35 .476 .316 4-5 .964 26 Morgan Cummins .250 18-15 .425 .362 0-0 .989 55 Raeleen Gutierrez .233 24-11 .300 .303 1-1 1.000 .286 .250 20 Jordyn Perkins .214 11-2 0-0 1.000 .267 37 Morgan Smith .214 14-4 1-1 1.000 1 Sydney Peterson .211 .237 .400 3-3 34-30 .965 99 Presleigh Pilon .333 .250 0-0 .200 9-4 1.000 8 Savannah Stewart .188 14-11 .250 .235 2-2 .923 47 Cait Calland .259 .313 .185 19-14 2-2 1.000 18 Ke. Houshmandzadeh .125 .500 .111 0-0 10-3 1.000 9 Madilyn Giglio .000. 15-0 0 0 .000 .000 2-2 .000 42 KK Madrey .000 18-0 .000 .500 5-7 .000 Totals .295 .497 .393 12 14 40-46 .960 Opponents .227 1 21 113 311 .330 102 12 195 .310 1 15 24-31 .969

Record: 22-15 Home: 18-7 Away: 2-5 Neutral: 2-3 SEC: 3-6

LOB - Team (230), Opp (211). DPs turned - Team (13), Opp (6). CI - Team (1), Newland 1. IBB - Team (1), Pleasants 1. Picked off - Coffey 1, Calland 1, Redoutey 1.

(All games Sorted by Earned run avg)

| Player | era | w-l | арр | gs | cg | sho | sv | ip | h | r | er | bb | so | 2b | 3b | hr | b/avg | wp | hp | bk | sfa | sha |
|----------------------|------|-------|-----|----|----|-----|----|-------|-----|-----|-----|-----|-----|----|----|----|-------|----|----|----|-----|-----|
| 10 Emilee Casanova | 0.00 | 0-0 | 1 | 0 | 0 | 0/1 | 0 | 1.0 | 0 | 0 | 0 | 2 | 1 | 0 | 0 | 0 | .000 | 0 | 1 | 0 | 0 | 0 |
| 2 Ali Kilponen | 2.31 | 11-4 | 21 | 13 | 9 | 4/1 | 1 | 97.0 | 81 | 40 | 32 | 43 | 85 | 10 | 0 | 5 | .223 | 12 | 3 | 0 | 0 | 7 |
| 27 Shelbi Sunseri | 2.55 | 5-6 | 19 | 11 | 4 | 1/1 | 1 | 74.0 | 66 | 41 | 27 | 25 | 46 | 14 | 0 | 5 | .232 | 4 | 4 | 0 | 0 | 6 |
| 11 Shelby Wickersham | 3.00 | 2-4 | 11 | 5 | 1 | 1/1 | 0 | 32.2 | 23 | 19 | 14 | 21 | 28 | 5 | 0 | 3 | .192 | 5 | 2 | 0 | 1 | 2 |
| 34 Raelin Chaffin | 3.05 | 4-1 | 9 | 8 | 2 | 1/0 | 0 | 39.0 | 40 | 19 | 17 | 9 | 34 | 3 | 0 | 8 | .250 | 2 | 2 | 0 | 0 | 0 |
| 21 Taylor Edwards | 7.00 | 0-0 | 2 | 0 | 0 | 0/0 | 0 | 3.0 | 4 | 3 | 3 | 2 | 1 | 0 | 1 | 0 | .333 | 0 | 0 | 0 | 0 | 0 |
| Totals | 2.64 | 22-15 | 37 | 37 | 16 | 9/2 | 2 | 246.2 | 214 | 122 | 93 | 102 | 195 | 32 | 1 | 21 | .227 | 23 | 12 | 0 | 1 | 15 |
| Opponents | 5.53 | 15-22 | 37 | 37 | 13 | 2/0 | 2 | 233.0 | 282 | 215 | 184 | 143 | 160 | 60 | 8 | 39 | .295 | 23 | 19 | 0 | 12 | 14 |

PB - Team (11), Calland 7, Newland 2, Cummins 2, Opp (12). Pickoffs - Team (1), Cummins 1, Opp (3). SBA/ATT - Cummins (12-15), Kilponen (9-10), Calland (7-10), Sunseri (5-8), Wickersham (4-7), Newland (5-6), Chaffin (5-5), Edwards (1-1).

| Discourse | | | | | | 01 | a 1. | | | | | | h., | | | | | | -h -4 | | | | 61-10/ |
|-----------------------|------|-------|-----|----|----|----|-------------|----|-----|-----|------|----|-----|----|-----|------|----|----|--------|-----|----|----|--------|
| Player | avg | gp-gs | ab | r | h | 2b | 3b | hr | rbi | tb | slg% | bb | hp | SO | gdp | ob% | sf | sh | sb-att | ро | а | е | fld% |
| 13 Danieca Coffey | .429 | 9-9 | 28 | 8 | 12 | 2 | 1 | 0 | 5 | 16 | .571 | 8 | 0 | 2 | 0 | .556 | 0 | 0 | 0-1 | 7 | 13 | 3 | .870 |
| 88 Ciara Briggs | .367 | 9-9 | 30 | 7 | 11 | 2 | 0 | 1 | 5 | 16 | .533 | 3 | 0 | 4 | 0 | .412 | 1 | 0 | 0-0 | 17 | 2 | 0 | 1.000 |
| 17 Taylor Pleasants | .357 | 9-9 | 28 | 5 | 10 | 1 | 0 | 3 | 7 | 20 | .714 | 6 | 0 | 4 | 0 | .471 | 0 | 0 | 0-0 | 17 | 19 | 3 | .923 |
| 44 Ali Newland | .310 | 9-9 | 29 | 5 | 9 | 3 | 0 | 1 | 7 | 15 | .517 | 2 | 1 | 4 | 1 | .375 | 0 | 0 | 1-1 | 13 | 0 | 0 | 1.000 |
| 27 Shelbi Sunseri | .300 | 7-7 | 20 | 2 | 6 | 1 | 0 | 2 | 2 | 13 | .650 | 3 | 0 | 4 | 0 | .391 | 0 | 0 | 0-0 | 0 | 5 | 1 | .833 |
| 55 Raeleen Gutierrez | .300 | 9-5 | 10 | 3 | 3 | 1 | 0 | 0 | 0 | 4 | .400 | 0 | 0 | 1 | 0 | .300 | 0 | 0 | 0-0 | 40 | 1 | 0 | 1.000 |
| 25 Georgia Clark | .286 | 9-9 | 28 | 6 | 8 | 3 | 0 | 4 | 13 | 23 | .821 | 5 | 0 | 8 | 0 | .382 | 1 | 0 | 0-0 | 34 | 2 | 0 | 1.000 |
| 1 Sydney Peterson | .200 | 9-9 | 15 | 1 | 3 | 0 | 0 | 0 | 0 | 3 | .200 | 1 | 1 | 2 | 0 | .294 | 0 | 1 | 1-1 | 13 | 26 | 2 | .951 |
| 99 Presleigh Pilon | .200 | 1-0 | 5 | 0 | 1 | 0 | 1 | 0 | 1 | 3 | .600 | 0 | 0 | 3 | 0 | .200 | 0 | 0 | 0-0 | 1 | 3 | 0 | 1.000 |
| 23 Baylea Brandon | .200 | 4-1 | 5 | 0 | 1 | 1 | 0 | 0 | 1 | 2 | .400 | 1 | 0 | 1 | 0 | .333 | 0 | 0 | 0-0 | 0 | 0 | 0 | .000 |
| 4 McKenzie Redoutey | .167 | 9-8 | 24 | 6 | 4 | 3 | 0 | 0 | 2 | 7 | .292 | 5 | 0 | 8 | 0 | .310 | 0 | 0 | 0-0 | 7 | 0 | 1 | .875 |
| 26 Morgan Cummins | .133 | 7-6 | 15 | 0 | 2 | 0 | 0 | 0 | 1 | 2 | .133 | 0 | 2 | 4 | 0 | .235 | 0 | 0 | 0-0 | 23 | 4 | 0 | 1.000 |
| 47 Cait Calland | .000 | 6-3 | 5 | 1 | 0 | 0 | 0 | 0 | 0 | 0 | .000 | 2 | 1 | 2 | 0 | .375 | 0 | 0 | 0-0 | 13 | 2 | 0 | 1.000 |
| 20 Jordyn Perkins | .000 | 3-0 | 3 | 0 | 0 | 0 | 0 | 0 | 0 | 0 | .000 | 0 | 0 | 1 | 0 | .000 | 0 | 0 | 0-0 | 0 | 0 | 0 | .000 |
| 8 Savannah Stewart | .000 | 1-0 | 1 | 0 | 0 | 0 | 0 | 0 | 0 | 0 | .000 | 0 | 0 | 0 | 0 | .000 | 0 | 0 | 0-0 | 0 | 0 | 0 | .000 |
| 37 Morgan Smith | .000 | 2-0 | 1 | 0 | 0 | 0 | 0 | 0 | 0 | 0 | .000 | 0 | 0 | 0 | 0 | .000 | 0 | 0 | 0-0 | 0 | 0 | 0 | .000 |
| 84 Ka. Houshmandzadeh | .000 | 5-0 | 0 | 0 | 0 | 0 | 0 | 0 | 0 | 0 | .000 | 0 | 0 | 0 | 0 | .000 | 0 | 0 | 0-0 | 0 | 0 | 0 | .000 |
| 42 KK Madrey | .000 | 3-0 | 0 | 3 | 0 | 0 | 0 | 0 | 0 | 0 | .000 | 0 | 0 | 0 | 0 | .000 | 0 | 0 | 0-0 | 0 | 0 | 0 | .000 |
| 9 Madilyn Giglio | .000 | 1-0 | 0 | 0 | 0 | 0 | 0 | 0 | 0 | 0 | .000 | 0 | 0 | 0 | 0 | .000 | 0 | 0 | 0-0 | 0 | 0 | 0 | .000 |
| Totals | .283 | 9 | 247 | 47 | 70 | 17 | 2 | 11 | 44 | 124 | .502 | 36 | 5 | 48 | 1 | .383 | 2 | 1 | 2-3 | 186 | 83 | 11 | .961 |
| Opponents | .286 | 9 | 255 | 46 | 73 | 10 | 0 | 9 | 41 | 110 | .431 | 30 | 3 | 32 | 3 | .367 | 1 | 7 | 8-8 | 186 | 63 | 2 | .992 |

Record: 3-6 Home: 2-4 Away: 1-2 SEC: 3-6

LOB - Team (58), Opp (64). DPs turned - Team (3), Opp (3). IBB - Team (1), Pleasants 1.

(SEC games only Sorted by Earned run avg)

| Player | era | w-l | app | gs | cg | sho | sv | ip | h | r | er | bb | so | 2b | 3b | hr | b/avg | wp | hp | bk | sfa | sha |
|----------------------|------|-----|-----|----|----|-----|----|------|----|----|----|----|----|----|----|----|-------|----|----|----|-----|-----|
| 34 Raelin Chaffin | 2.62 | 1-0 | 3 | 3 | 1 | 0/0 | 0 | 13.1 | 16 | 6 | 5 | 0 | 7 | 2 | 0 | 2 | .276 | 1 | 0 | 0 | 0 | 0 |
| 2 Ali Kilponen | 3.75 | 2-1 | 6 | 3 | 2 | 0/0 | 0 | 28.0 | 29 | 16 | 15 | 19 | 17 | 5 | 0 | 2 | .269 | 5 | 1 | 0 | 0 | 4 |
| 27 Shelbi Sunseri | 6.00 | 0-4 | 5 | 3 | 0 | 0/0 | 0 | 14.0 | 21 | 17 | 12 | 7 | 7 | 3 | 0 | 2 | .333 | 0 | 1 | 0 | 0 | 2 |
| 11 Shelby Wickersham | 7.35 | 0-1 | 2 | 0 | 0 | 0/0 | 0 | 6.2 | 7 | 7 | 7 | 4 | 1 | 0 | 0 | 3 | .269 | 1 | 1 | 0 | 1 | 1 |
| Totals | 4.40 | 3-6 | 9 | 9 | 3 | 0/0 | 0 | 62.0 | 73 | 46 | 39 | 30 | 32 | 10 | 0 | 9 | .286 | 7 | 3 | 0 | 1 | 7 |
| Opponents | 5.19 | 6-3 | 9 | 9 | 2 | 0/0 | 2 | 62.0 | 70 | 47 | 46 | 36 | 48 | 17 | 2 | 11 | .283 | 6 | 5 | 0 | 2 | 1 |

PB - Team (0), Opp (3). Pickoffs - Team (1), Cummins 1. SBA/ATT - Cummins (6-6), Kilponen (5-5), Chaffin (2-2), Calland (2-2), Wickersham (1-1).

Team Game By Game Batting

| Date | Opponent | ab | r | h | rbi | 2b | 3b | hr | tb | bb | ibb | sb | cs | hbp | sac | sf | gdp | k | ро | а | е | lob | avg |
|---------|-------------------|-----|-----|-----|-----|----|----|----|-----|-----|-----|----|----|-----|-----|----|-----|-----|-----|-----|----|-----|------|
| Feb 11 | SOUTH ALABAMA | 23 | 3 | 5 | 3 | 0 | 0 | 1 | 8 | 4 | 0 | 1 | 0 | 0 | 1 | 0 | 0 | 2 | 21 | 10 | 1 | 7 | .217 |
| Feb 11 | ILLINOIS | 24 | 4 | 4 | 3 | 0 | 0 | 1 | 7 | 1 | 0 | 2 | 0 | 0 | 0 | 0 | 0 | 5 | 21 | 11 | 0 | 3 | .191 |
| Feb 12 | SOUTH ALABAMA | 26 | 8 | 8 | 8 | 1 | 0 | 4 | 21 | 3 | 0 | 2 | 0 | 3 | 0 | 0 | 0 | 6 | 21 | 7 | 0 | 6 | .233 |
| Feb 12 | CENTRAL ARK. | 27 | 2 | 7 | 2 | 3 | 1 | 0 | 12 | 3 | 0 | 1 | 0 | 0 | 1 | 0 | 0 | 5 | 21 | 6 | 2 | 8 | .240 |
| Feb 13 | ILLINOIS | 30 | 2 | 8 | 2 | 1 | 0 | 0 | 9 | 2 | 0 | 3 | 0 | 1 | 0 | 0 | 0 | 7 | 24 | 11 | 1 | 7 | .246 |
| Feb 13 | CENTRAL ARK. | 21 | 2 | 6 | 2 | 1 | 0 | 0 | 7 | 3 | 0 | 1 | 1 | 0 | 1 | 0 | 0 | 2 | 21 | 11 | 2 | 5 | .252 |
| Feb 18 | vs Oklahoma State | 25 | 10 | 7 | 10 | 1 | 0 | 2 | 14 | 6 | 0 | 1 | 0 | 0 | 0 | 1 | 0 | 3 | 18 | 5 | 1 | 4 | .256 |
| Feb 18 | vs Washington | 29 | 4 | 9 | 4 | 2 | 0 | 0 | 11 | 7 | 0 | 0 | 0 | 2 | 0 | 0 | 1 | 8 | 21 | 6 | 1 | 13 | .263 |
| Feb 19 | vs Notre Dame | 24 | 6 | 3 | 5 | 0 | 0 | 1 | 6 | 5 | 0 | 1 | 1 | 0 | 0 | 0 | 0 | 4 | 21 | 9 | 2 | 2 | .249 |
| Feb 19 | vs Michigan | 24 | 1 | 4 | 1 | 1 | 0 | 0 | 5 | 4 | 0 | 0 | 0 | 0 | 1 | 0 | 0 | 11 | 21 | 8 | 4 | 7 | .241 |
| Feb 20 | vs Texas Tech | 25 | 2 | 7 | 2 | 1 | 0 | 0 | 8 | 0 | 0 | 1 | 1 | 1 | 0 | 1 | 0 | 3 | 21 | 5 | 2 | 7 | .245 |
| Feb 25 | STEPHEN F. AUSTIN | 30 | 10 | 11 | 10 | 4 | 1 | 1 | 20 | 7 | 0 | 1 | 0 | 0 | 0 | 1 | 0 | 1 | 21 | 10 | 2 | 10 | .256 |
| Feb 25 | DRAKE | 23 | 12 | 10 | 11 | 2 | 0 | 1 | 15 | 7 | 0 | 5 | 0 | 0 | 1 | 0 | 0 | 1 | 15 | 3 | 0 | 6 | .269 |
| Feb 26 | PURDUE | 21 | 8 | 8 | 8 | 1 | 0 | 3 | 18 | 3 | 0 | 3 | 0 | 0 | 1 | 0 | 0 | 2 | 15 | 1 | 0 | 5 | .276 |
| Feb 26 | DRAKE | 37 | 3 | 12 | 3 | 4 | 0 | 2 | 22 | 2 | 0 | 0 | 0 | 0 | 2 | 0 | 0 | 1 | 30 | 12 | 1 | 11 | .280 |
| Feb 27 | PURDUE | 25 | 17 | 14 | 14 | 2 | 1 | 0 | 18 | 6 | 0 | 4 | 0 | 0 | 1 | 1 | 0 | 2 | 15 | 5 | 0 | 4 | .297 |
| Feb 27 | STEPHEN F. AUSTIN | 23 | 5 | 4 | 5 | 1 | 0 | 1 | 8 | 8 | 0 | 4 | 0 | 0 | 0 | 1 | 1 | 2 | 21 | 4 | 0 | 9 | .291 |
| Mar 03 | at UL-Lafayette | 25 | 4 | 5 | 3 | 1 | 0 | 0 | 6 | 3 | 0 | 0 | 0 | 1 | 0 | 0 | 0 | 9 | 21 | 11 | 2 | 4 | .286 |
| Mar 04 | TROY | 22 | 4 | 3 | 4 | 0 | 0 | 2 | 9 | 11 | 0 | 2 | 1 | 0 | 1 | 0 | 0 | 5 | 21 | 7 | 4 | 9 | .279 |
| Mar 04 | TROY | 25 | 10 | 9 | 10 | 2 | 2 | 1 | 18 | 3 | 0 | 0 | 0 | 1 | 1 | 1 | 0 | 5 | 18 | 4 | 1 | 4 | .283 |
| Mar 05 | UL-LAFAYETTE | 25 | 5 | 8 | 5 | 0 | 0 | 0 | 8 | 4 | 0 | 0 | 0 | 0 | 0 | 0 | 0 | 7 | 21 | 12 | 0 | 6 | .285 |
| Mar 06 | LOUISIANA TECH | 25 | 8 | 12 | 7 | 2 | 0 | 1 | 17 | 2 | 0 | 2 | 0 | 2 | 1 | 1 | 0 | 2 | 18 | 6 | 0 | 8 | .293 |
| Mar 06 | CENTRAL CONN. ST. | 28 | 5 | 9 | 4 | 1 | 0 | 2 | 16 | 1 | 0 | 3 | 0 | 0 | 0 | 0 | 0 | 3 | 21 | 6 | 0 | 6 | .295 |
| *Mar 12 | ALABAMA | 32 | 13 | 15 | 11 | 3 | 1 | 2 | 26 | 8 | 0 | 1 | 0 | 1 | 0 | 0 | 0 | 8 | 21 | 8 | 0 | 10 | .304 |
| *Mar 12 | ALABAMA | 21 | 5 | 3 | 5 | 0 | 0 | 2 | 9 | 3 | 1 | 0 | 0 | 1 | 0 | 0 | 0 | 3 | 21 | 5 | 0 | 2 | .298 |
| *Mar 13 | ALABAMA | 22 | 1 | 3 | 1 | 0 | 0 | 0 | 3 | 1 | 0 | 0 | 0 | 0 | 1 | 1 | 0 | 10 | 21 | 9 | 0 | 3 | .293 |
| Mar 15 | SOUTHEASTERN LA. | 21 | 11 | 8 | 11 | 4 | 0 | 2 | 18 | 6 | 0 | 1 | 0 | 0 | 0 | 0 | 0 | 1 | 15 | 6 | 0 | 4 | .296 |
| Mar 18 | at Texas | 24 | 0 | 3 | 0 | 1 | 0 | 0 | 4 | 1 | 0 | 0 | 0 | 0 | 0 | 0 | 0 | 5 | 18 | 9 | 1 | 4 | .290 |
| Mar 19 | at Texas | 21 | 0 | 1 | 0 | 0 | 0 | 0 | 1 | 3 | 0 | 0 | 1 | 1 | 0 | 0 | 0 | 6 | 18 | 5 | 2 | 4 | .283 |
| Mar 19 | at Texas | 33 | 10 | 13 | 8 | 5 | 1 | 2 | 26 | 1 | 0 | 0 | 0 | 2 | 0 | 1 | 0 | 2 | 20 | 10 | 3 | 6 | .288 |
| Mar 23 | NICHOLLS | 23 | 12 | 14 | 12 | 2 | 0 | 1 | 19 | 1 | 0 | 0 | 0 | 0 | 1 | 2 | 0 | 2 | 15 | 0 | 0 | 3 | .297 |
| *Mar 26 | at Arkansas | 29 | 7 | 11 | 7 | 0 | 0 | 3 | 20 | 6 | 0 | 0 | 0 | 1 | 0 | 1 | 1 | 0 | 18 | 7 | 3 | 9 | .300 |
| *Mar 27 | at Arkansas | 31 | 7 | 10 | 7 | 4 | 0 | 1 | 17 | 2 | 0 | 0 | 0 | 1 | 0 | 0 | 0 | 5 | 21 | 9 | 0 | 6 | .301 |
| *Mar 28 | at Arkansas | 27 | 3 | 6 | 3 | 0 | 1 | 2 | 14 | 1 | 0 | 0 | 0 | 0 | 0 | 0 | 0 | 3 | 18 | 11 | 1 | 4 | .299 |
| *Apr 01 | KENTUCKY | 27 | 3 | 7 | 3 | 3 | 0 | 1 | 13 | 5 | 0 | 0 | 0 | 0 | 0 | 0 | 0 | 9 | 21 | 15 | 2 | 8 | .297 |
| *Apr 02 | KENTUCKY | 31 | 5 | 8 | 5 | 4 | 0 | 0 | 12 | 4 | 0 | 0 | 0 | 0 | 0 | 0 | 0 | 4 | 24 | 12 | 1 | 6 | .296 |
| *Apr 03 | KENTUCKY | 27 | 3 | 7 | 2 | 3 | 0 | 0 | 10 | 6 | 0 | 1 | 1 | 1 | 0 | 0 | 0 | 6 | 21 | 7 | 4 | 10 | .295 |
| Totals | | 956 | 215 | 282 | 201 | 60 | 8 | 39 | 475 | 143 | 1 | 40 | 6 | 19 | 14 | 12 | 3 | 160 | 740 | 283 | 43 | 230 | .295 |

Team Game By Game Pitching

| Date | Opponent | ір | h | r | er | bb | SO | 2b | 3b | hr | wp | bk | hbp | dp | ibb | score | w-l | sv | era |
|---------|-------------------|-------|-----|-----|----|-----|-----|----|----|----|----|----|-----|----|-----|---------|-------|----|------|
| Feb 11 | SOUTH ALABAMA | 7.0 | 2 | 0 | 0 | 1 | 5 | 0 | 0 | 0 | 0 | 0 | 0 | 1 | 0 | 3-0 | 1-0 | 0 | 0.00 |
| Feb 11 | ILLINOIS | 7.0 | 6 | 2 | 2 | 0 | 4 | 1 | 0 | 0 | 0 | 0 | 0 | 1 | 0 | 4-2 | 2-0 | 0 | 1.00 |
| Feb 12 | SOUTH ALABAMA | 7.0 | 4 | 1 | 1 | 0 | 7 | 0 | 0 | 0 | 0 | 0 | 0 | 0 | 0 | 8-1 | 3-0 | 0 | 1.00 |
| Feb 12 | CENTRAL ARK. | 7.0 | 7 | 3 | 1 | 2 | 10 | 1 | 0 | 1 | 0 | 0 | 0 | 0 | 0 | 2-3 | 3-1 | 0 | 1.00 |
| Feb 13 | ILLINOIS | 8.0 | 9 | 5 | 3 | 2 | 6 | 3 | 0 | 0 | 1 | 0 | 0 | 0 | 0 | 2-5 | 3-2 | 0 | 1.36 |
| Feb 13 | CENTRAL ARK. | 7.0 | 4 | 1 | 0 | 3 | 7 | 0 | 0 | 0 | 1 | 0 | 0 | 1 | 0 | 2-1 | 4-2 | 0 | 1.14 |
| Feb 18 | vs Oklahoma State | 6.0 | 8 | 2 | 1 | 2 | 2 | 1 | 0 | 0 | 1 | 0 | 0 | 0 | 0 | 10-2 | 5-2 | 0 | 1.14 |
| Feb 18 | vs Washington | 7.0 | 10 | 9 | 9 | 3 | 7 | 2 | 1 | 2 | 1 | 0 | 1 | 0 | 0 | 4-9 | 5-3 | 0 | 2.12 |
| Feb 19 | vs Notre Dame | 7.0 | 8 | 8 | 7 | 4 | 4 | 1 | 0 | 2 | 1 | 0 | 1 | 0 | 0 | 6-8 | 5-4 | 0 | 2.67 |
| Feb 19 | vs Michigan | 7.0 | 5 | 6 | 2 | 3 | 6 | 2 | 0 | 0 | 0 | 0 | 1 | 0 | 0 | 1-6 | 5-5 | 0 | 2.60 |
| Feb 20 | vs Texas Tech | 7.0 | 3 | 0 | 0 | 0 | 8 | 1 | 0 | 0 | 1 | 0 | 1 | 0 | 0 | 2-0 | 6-5 | 0 | 2.36 |
| Feb 25 | STEPHEN F. AUSTIN | 7.0 | 8 | 4 | 3 | 4 | 4 | 1 | 0 | 1 | 0 | 0 | 0 | 1 | 0 | 10-4 | 7-5 | 0 | 2.42 |
| Feb 25 | DRAKE | 5.0 | 6 | 4 | 4 | 2 | 5 | 1 | 0 | 0 | 1 | 0 | 2 | 0 | 0 | 12-4 | 8-5 | 0 | 2.60 |
| Feb 26 | PURDUE | 5.0 | 2 | 0 | 0 | 0 | 6 | 0 | 0 | 0 | 0 | 0 | 0 | 0 | 0 | 8-0 | 9-5 | 0 | 2.46 |
| Feb 26 | DRAKE | 10.0 | 3 | 2 | 0 | 1 | 11 | 1 | 0 | 0 | 0 | 0 | 2 | 0 | 0 | 3-2 | 10-5 | 0 | 2.22 |
| Feb 27 | PURDUE | 5.0 | 1 | 0 | 0 | 5 | 6 | 0 | 0 | 0 | 0 | 0 | 1 | 0 | 0 | 17-0 | 11-5 | 0 | 2.12 |
| Feb 27 | STEPHEN F. AUSTIN | 7.0 | 1 | 0 | 0 | 1 | 11 | 0 | 0 | 0 | 1 | 0 | 0 | 1 | 0 | 5-0 | 12-5 | 0 | 1.99 |
| Mar 03 | at UL-Lafayette | 7.0 | 3 | 0 | 0 | 6 | 4 | 0 | 0 | 0 | 0 | 0 | 0 | 1 | 0 | 4-0 | 13-5 | 1 | 1.88 |
| Mar 04 | TROY | 7.0 | 6 | 5 | 3 | 4 | 7 | 0 | 0 | 2 | 2 | 0 | 0 | 0 | 0 | 4-5 | 13-6 | 1 | 1.94 |
| Mar 04 | TROY | 6.0 | 4 | 2 | 0 | 1 | 5 | 1 | 0 | 0 | 1 | 0 | 0 | 0 | 0 | 10-2 | 14-6 | 1 | 1.85 |
| Mar 05 | UL-LAFAYETTE | 7.0 | 5 | 2 | 2 | 4 | 2 | 0 | 0 | 1 | 1 | 0 | 0 | 1 | 0 | 5-2 | 15-6 | 2 | 1.86 |
| Mar 06 | LOUISIANA TECH | 6.0 | 3 | 0 | 0 | 7 | 6 | 1 | 0 | 0 | 0 | 0 | 0 | 1 | 0 | 8-0 | 16-6 | 2 | 1.79 |
| Mar 06 | CENTRAL CONN. ST. | 7.0 | 3 | 0 | 0 | 2 | 12 | 0 | 0 | 0 | 1 | 0 | 0 | 0 | 0 | 5-0 | 17-6 | 2 | 1.71 |
| *Mar 12 | ALABAMA | 7.0 | 7 | 6 | 6 | 7 | 2 | 1 | 0 | 2 | 2 | 0 | 1 | 0 | 0 | 13-6 | 18-6 | 2 | 1.89 |
| *Mar 12 | ALABAMA | 7.0 | 1 | 1 | 1 | 0 | 5 | 0 | 0 | 1 | 0 | 0 | 0 | 0 | 0 | 5-1 | 19-6 | 2 | 1.85 |
| *Mar 13 | ALABAMA | 7.0 | 5 | 2 | 2 | 3 | 6 | 1 | 0 | 1 | 2 | 0 | 0 | 0 | 0 | 1-2 | 19-7 | 2 | 1.86 |
| Mar 15 | SOUTHEASTERN LA. | 5.0 | 4 | 2 | 2 | 2 | 4 | 0 | 0 | 0 | 0 | 0 | 0 | 0 | 0 | 11-2 | 20-7 | 2 | 1.88 |
| Mar 18 | at Texas | 6.0 | 7 | 3 | 2 | 4 | 0 | 2 | 0 | 0 | 1 | 0 | 0 | 2 | 0 | 0-3 | 20-8 | 2 | 1.90 |
| Mar 19 | at Texas | 6.0 | 5 | 4 | 4 | 2 | 0 | 0 | 0 | 3 | 0 | 0 | 0 | 0 | 0 | 0-4 | 20-9 | 2 | 1.98 |
| Mar 19 | at Texas | 6.2 | 14 | 11 | 8 | 5 | 3 | 3 | 0 | 0 | 2 | 0 | 0 | 0 | 0 | 10-11 | 20-10 | 2 | 2.20 |
| Mar 23 | NICHOLLS | 5.0 | 0 | 0 | 0 | 2 | 11 | 0 | 0 | 0 | 0 | 0 | 0 | 0 | 0 | 12-0 | 21-10 | 2 | 2.14 |
| *Mar 26 | at Arkansas | 6.0 | 12 | 8 | 5 | 5 | 3 | 2 | 0 | 1 | 0 | 0 | 0 | 1 | 0 | 7-8 | 21-11 | 2 | 2.25 |
| *Mar 27 | at Arkansas | 7.0 | 7 | 4 | 4 | 3 | 5 | 2 | 0 | 1 | 0 | 0 | 0 | 0 | 0 | 7-4 | 22-11 | 2 | 2.30 |
| *Mar 28 | at Arkansas | 6.0 | 12 | 7 | 6 | 2 | 3 | 0 | 0 | 1 | 0 | 0 | 1 | 2 | 0 | 3-7 | 22-12 | 2 | 2.43 |
| *Apr 01 | KENTUCKY | 7.0 | 6 | 5 | 4 | 4 | 4 | 1 | 0 | 1 | 2 | 0 | 0 | 0 | 0 | 3-5 | 22-13 | 2 | 2.48 |
| *Apr 02 | KENTUCKY | 8.0 | 10 | 8 | 8 | 6 | 2 | 1 | 0 | 1 | 0 | 0 | 1 | 0 | 0 | 5-8 | 22-14 | 2 | 2.63 |
| *Apr 03 | KENTUCKY | 7.0 | 13 | 5 | 3 | 0 | 2 | 2 | 0 | 0 | 1 | 0 | 0 | 0 | 0 | 3-5 | 22-15 | 2 | 2.64 |
| Totals | | 246.2 | 214 | 122 | 93 | 102 | 195 | 32 | 1 | 21 | 23 | 0 | 12 | 13 | 0 | 215-122 | 22-15 | 2 | 2.64 |

| Start | ing Lineups | | | | | | | | | | |
|----------|---------------------|--------|-----------|-----------|-----------|-----------|-----------|-----------|-----------|-----------|------------|
| DATE | OPPONENT | 1 | 2 | 3 | 4 | 5 | 6 | 7 | 8 | 9 | # (RECORD) |
| FEB. 11 | SOUTH ALABAMA | BRIGGS | PLEASANTS | SUNSERI | CLARK | NEWLAND | COFFEY | REDOUTEY | CUMMINS | STEWART | 1-0 |
| FEB. 11 | ILLINOIS | BRIGGS | PLEASANTS | SUNSERI | CLARK | NEWLAND | COFFEY | M. SMITH | PILON | CALLAND | 2-0 |
| FEB. 12 | SOUTH ALABAMA | BRIGGS | PLEASANTS | SUNSERI | CLARK | NEWLAND | COFFEY | GUTIERREZ | PETERSON | STEWART | 3-0 |
| FEB. 12 | CENTRAL ARKANSAS | BRIGGS | PLEASANTS | SUNSERI | CLARK | NEWLAND | COFFEY | CUMMINS | REDOUTEY | KE. HOUSH | 3-1 |
| FEB. 13 | ILLINOIS | COFFEY | BRIGGS | PLEASANTS | SUNSERI | CLARK | NEWLAND | GUTIERREZ | PERKINS | STEWART | 3-2 |
| FEB. 13 | CENTRAL ARKANSAS | COFFEY | BRIGGS | SUNSERI | CLARK | PLEASANTS | NEWLAND | REDOUTEY | CALLAND | PILON | 4-2 |
| FEB. 18 | VS. #7 OKLAHOMA ST. | COFFEY | BRIGGS | PLEASANTS | SUNSERI | CLARK | STEWART | REDOUTEY | CALLAND | PILON | 5-2 |
| FEB. 18 | VS. #5/6 WASHINGTON | COFFEY | BRIGGS | PLEASANTS | SUNSERI | CLARK | STEWART | REDOUTEY | CUMMINS | PETERSON | 5-3 |
| FEB. 19 | VS. NOTRE DAME | COFFEY | BRIGGS | PLEASANTS | SUNSERI | CLARK | REDOUTEY | NEWLAND | BRANDON | CALLAND | 5-4 |
| FEB. 19 | VS. #16/19 MICHIGAN | COFFEY | BRIGGS | SUNSERI | CLARK | PLEASANTS | NEWLAND | REDOUTEY | PETERSON | STEWART | 5-5 |
| FEB. 20 | VS. TEXAS TECH | COFFEY | BRIGGS | CLARK | PLEASANTS | SUNSERI | NEWLAND | REDOUTEY | CUMMINS | PETERSON | 6-5 |
| FEB. 25 | STEPHEN F. AUSTIN | COFFEY | BRIGGS | PLEASANTS | CLARK | SUNSERI | NEWLAND | REDOUTEY | CUMMINS | BRANDON | 7-5 |
| FEB. 25 | DRAKE | COFFEY | BRIGGS | PLEASANTS | CLARK | SUNSERI | NEWLAND | REDOUTEY | CALLAND | PETERSON | 8-5 |
| FEB. 26 | PURDUE | COFFEY | BRIGGS | PLEASANTS | CLARK | SUNSERI | NEWLAND | STEWART | M. SMITH | PETERSON | 9-5 |
| FEB. 26 | DRAKE | COFFEY | BRIGGS | PLEASANTS | CLARK | SUNSERI | REDOUTEY | CUMMINS | BROWN | NEWLAND | 10-5 |
| FEB. 27 | PURDUE | COFFEY | BRIGGS | PLEASANTS | SUNSERI | CLARK | NEWLAND | M. SMITH | CALLAND | KE. HOUSH | 11-5 |
| FEB. 27 | STEPHEN F. AUSTIN | COFFEY | BRIGGS | PLEASANTS | SUNSERI | CLARK | NEWLAND | REDOUTEY | PETERSON | STEWART | 12-5 |
| MARCH 3 | AT #21 UL-LAFAYETTE | COFFEY | BRIGGS | PLEASANTS | SUNSERI | CLARK | NEWLAND | REDOUTEY | GUTIERREZ | CALLAND | 13-5 |
| MARCH 4 | TROY | COFFEY | BRIGGS | PLEASANTS | SUNSERI | CLARK | REDOUTEY | NEWLAND | PETERSON | STEWART | 13-6 |
| MARCH 4 | TROY | COFFEY | BRIGGS | PLEASANTS | CLARK | SUNSERI | NEWLAND | CUMMINS | BROWN | M. SMITH | 14-6 |
| MARCH 5 | #21 UL-LAFAYETTE | COFFEY | BRIGGS | PLEASANTS | CLARK | SUNSERI | NEWLAND | GUTIERREZ | PETERSON | CALLAND | 15-6 |
| MARCH 6 | LOUISIANA TECH | COFFEY | BRIGGS | PLEASANTS | CLARK | SUNSERI | NEWLAND | REDOUTEY | CUMMINS | PETERSON | 16-6 |
| MARCH 6 | CENTRAL CONN. ST. | COFFEY | BRIGGS | PLEASANTS | CLARK | NEWLAND | BRANDON | PERKINS | PILON | STEWART | 17-6 |
| MARCH 12 | 2 #2 ALABAMA | COFFEY | BRIGGS | PLEASANTS | CLARK | SUNSERI | NEWLAND | GUTIERREZ | CUMMINS | REDOUTEY | 18-6, 1-0 |
| MARCH 12 | 2 #2 ALABAMA | COFFEY | BRIGGS | PLEASANTS | CLARK | NEWLAND | GUTIERREZ | REDOUTEY | CALLAND | PETERSON | 19-6, 2-0 |
| | 3 #2 ALABAMA | COFFEY | BRIGGS | PLEASANTS | CLARK | NEWLAND | GUTIERREZ | REDOUTEY | CUMMINS | PETERSON | 19-7, 2-1 |
| | 5 SOUTHEASTEN LA. | COFFEY | BRIGGS | PLEASANTS | CLARK | NEWLAND | GUTIERREZ | BRANDON | CALLAND | PETERSON | 20-7, 2-1 |
| | B AT TEXAS | COFFEY | BRIGGS | PLEASANTS | CLARK | SUNSERI | NEWLAND | BRANDON | CALLAND | PETERSON | 20-8, 2-1 |
| | AT TEXAS | COFFEY | BRIGGS | PLEASANTS | CLARK | SUNSERI | NEWLAND | CUMMINS | GUTIERREZ | PETERSON | 20-9, 2-1 |
| | AT TEXAS | COFFEY | BRIGGS | PLEASANTS | CLARK | SUNSERI | NEWLAND | BRANDON | REDOUTEY | PETERSON | 20-10, 2-1 |
| | 3 NICHOLLS | COFFEY | BRIGGS | PLEASANTS | CLARK | SUNSERI | REDOUTEY | NEWLAND | KE. HOUSH | STEWART | 21-10, 2-1 |
| | 6 AT #8/10 ARKANSAS | COFFEY | BRIGGS | PLEASANTS | CLARK | SUNSERI | REDOUTEY | NEWLAND | CALLAND | PETERSON | 21-11, 2-2 |
| | 7 AT #8/10 ARKANSAS | COFFEY | BRIGGS | PLEASANTS | CLARK | SUNSERI | REDOUTEY | NEWLAND | CUMMINS | PETERSON | 22-11, 3-2 |
| | 3 AT #8/10 ARKANSAS | COFFEY | BRIGGS | PLEASANTS | CLARK | SUNSERI | REDOUTEY | NEWLAND | CUMMINS | PETERSON | 22-12, 3-3 |
| APRIL 1 | #8/12 KENTUCKY | COFFEY | BRIGGS | PLEASANTS | CLARK | SUNSERI | REDOUTEY | NEWLAND | CUMMINS | PETERSON | 22-13, 3-4 |
| APRIL 2 | #8/12 KENTUCKY | COFFEY | BRIGGS | PLEASANTS | CLARK | SUNSERI | REDOUTEY | NEWLAND | CALLAND | PETERSON | 22-14, 3-5 |
| APRIL 3 | #8/12 KENTUCKY | COFFEY | BRIGGS | PLEASANTS | CLARK | SUNSERI | NEWLAND | BRANDON | CUMMINS | PETERSON | 22-15, 3-6 |

. .

| DATE | OPPONENT | C | 1B | 2B | 3B | SS | LF | CF | RF | DP | SP |
|-----------|---------------------|---------|-----------|-----------|--------|-----------|---------|--------|-----------|---------|------------|
| FEB. 11 | | CUMMINS | CLARK | PETERSON | COFFEY | PLEASANTS | NEWLAND | BRIGGS | REDOUTEY | STEWART | SUNSERI |
| FEB. 11 | ILLINOIS | CALLAND | CLARK | PILON | COFFEY | PLEASANTS | NEWLAND | BRIGGS | M. SMITH | SUNSERI | KILPONEN |
| FEB. 12 | SOUTH ALABAMA | NEWLAND | CLARK | PETERSON | COFFEY | PLEASANTS | STEWART | BRIGGS | GUTIERREZ | SUNSERI | KILPONEN |
| FEB. 12 | CENTRAL ARKANSAS | CUMMINS | CLARK | KE. HOUSH | COFFEY | PLEASANTS | NEWLAND | BRIGGS | REDOUTEY | SUNSERI | CHAFFIN |
| FEB. 13 | ILLINOIS | NEWLAND | CLARK | PETERSON | COFFEY | PLEASANTS | STEWART | BRIGGS | GUTIERREZ | PERKINS | SUNSERI |
| FEB. 13 | CENTRAL ARKANSAS | | CLARK | PILON | COFFEY | PLEASANTS | NEWLAND | BRIGGS | REDOUTEY | SUNSERI | WICKERSHAM |
| FEB. 18 | VS. #7 OKLAHOMA ST. | | CLARK | PILON | COFFEY | PLEASANTS | STEWART | BRIGGS | REDOUTEY | SUNSERI | KILPONEN |
| FEB. 18 | VS. #5/6 WASHINGTON | | CLARK | PETERSON | COFFEY | PLEASANTS | STEWART | BRIGGS | REDOUTEY | SUNSERI | WICKERSHAM |
| FEB. 19 | VS. NOTRE DAME | CALLAND | CLARK | PETERSON | COFFEY | PLEASANTS | NEWLAND | BRIGGS | REDOUTEY | BRANDON | SUNSERI |
| FEB. 19 | VS. #16/19 MICHIGAN | | CLARK | PETERSON | COFFEY | PLEASANTS | STEWART | BRIGGS | REDOUTEY | SUNSERI | WICKERSHAM |
| FEB. 20 | VS. TEXAS TECH | CUMMINS | CLARK | PETERSON | COFFEY | PLEASANTS | NEWLAND | BRIGGS | REDOUTEY | SUNSERI | KILPONEN |
| FEB. 25 | | CUMMINS | CLARK | PETERSON | COFFEY | PLEASANTS | NEWLAND | BRIGGS | REDOUTEY | BRANDON | SUNSERI |
| FEB. 25 | DRAKE | CALLAND | CLARK | PETERSON | COFFEY | PLEASANTS | NEWLAND | BRIGGS | REDOUTEY | SUNSERI | CHAFFIN |
| FEB. 26 | PURDUE | NEWLAND | CLARK | PETERSON | COFFEY | PLEASANTS | STEWART | BRIGGS | M. SMITH | SUNSERI | KILPONEN |
| FEB. 26 | DRAKE | CUMMINS | CLARK | PETERSON | COFFEY | PLEASANTS | NEWLAND | BRIGGS | REDOUTEY | BROWN | SUNSERI |
| FEB. 27 | PURDUE | CALLAND | CLARK | KE. HOUSH | COFFEY | PLEASANTS | NEWLAND | BRIGGS | M. SMITH | SUNSERI | WICKERSHAM |
| FEB. 27 | | NEWLAND | CLARK | PETERSON | COFFEY | PLEASANTS | STEWART | BRIGGS | REDOUTEY | SUNSERI | KILPONEN |
| MARCH 3 | AT #21 UL-LAFAYETTE | | GUTIERREZ | PETERSON | COFFEY | PLEASANTS | NEWLAND | BRIGGS | REDOUTEY | CLARK | SUNSERI |
| MARCH 4 | TROY | NEWLAND | CLARK` | PETERSON | COFFEY | PLEASANTS | STEWART | BRIGGS | REDOUTEY | SUNSERI | KILPONEN |
| MARCH 4 | TROY | CUMMINS | CLARK | PETERSON | COFFEY | PLEASANTS | NEWLAND | BRIGGS | M. SMITH | BROWN | SUNSERI |
| MARCH 5 | #21 UL-LAFAYETTE | CALLAND | CLARK | PETERSON | COFFEY | PLEASANTS | NEWLAND | BRIGGS | GUTIERREZ | SUNSERI | KILPONEN |
| MARCH 6 | LOUISIANA TECH | CUMMINS | CLARK | PETERSON | COFFEY | PLEASANTS | NEWLAND | BRIGGS | REDOUTEY | SUNSERI | WICKERSHAM |
| MARCH 6 | CENTRAL CONN. ST. | NEWLAND | CLARK | PILON | COFFEY | PLEASNATS | STEWART | BRIGGS | BRANDON | PERKINS | CHAFFIN |
| MARCH 12 | 2 #2 ALABAMA | CUMMINS | GUTIERREZ | PETERSON | COFFEY | PLEASANTS | NEWLAND | BRIGGS | REDOUTEY | CLARK | SUNSERI |
| MARCH 12 | 2 #2 ALABAMA | CALLAND | GUTIERREZ | PETERSON | COFFEY | PLEASANTS | NEWLAND | BRIGGS | REDOUTEY | CLARK | CHAFFIN |
| MARCH 1 | 3 #2 ALABAMA | CUMMINS | GUTIERREZ | PETERSON | COFFEY | PLEASANTS | NEWLAND | BRIGGS | REDOUTEY | CLARK | KILPONEN |
| MARCH 15 | 5 SOUTHEASTERN LA. | CALLAND | GUTIERREZ | PETERSON | COFFEY | PLEASANTS | NEWLAND | BRIGGS | BRANDON | CLARK | CHAFFIN |
| /IARCH 18 | B AT TEXAS | CALLAND | CLARK | PETERSON | COFFEY | PLEASANTS | NEWLAND | BRIGGS | BRANDON | SUNSERI | KILPONEN |
| /ARCH 19 | AT TEXAS | CUMMINS | CLARK | PETERSON | COFFEY | PLEASANTS | NEWLAND | BRIGGS | GUTIERREZ | SUNSERI | CHAFFIN |
| 1ARCH 19 | AT TEXAS | CALLAND | CLARK | PETERSON | COFFEY | PLEASANTS | NEWLAND | BRIGGS | REDOUTEY | BRANDON | SUNSERI |
| 1ARCH 2 | 3 NICHOLLS | NEWLAND | CLARK | KE. HOUSH | COFFEY | PLEASANTS | STEWART | BRIGGS | REDOUTEY | SUNSERI | KILPONEN |
| 1ARCH 26 | 6 AT#8/10 ARKANSAS | CUMMINS | CLARK | PETERSON | COFFEY | PLEASANTS | NEWLAND | BRIGGS | REDOUTEY | SUNSERI | CHAFFIN |
| 1ARCH 27 | 7 AT #8/10 ARKANSAS | CUMMINS | CLARK | PETERSON | COFFEY | PLEASANTS | NEWLAND | BRIGGS | REDOUTEY | SUNSERI | KILPONEN |
| 1ARCH 28 | 3 AT #8/10 ARKANSAS | CUMMINS | GUTIERREZ | PETERSON | COFFEY | PLEASANTS | NEWLAND | BRIGGS | REDOUTEY | CLARK | SUNSERI |
| APRIL 1 | #8/12 KENTUCKY | CUMMINS | GUTIERREZ | PETERSON | COFFEY | PLEASANTS | NEWLAND | BRIGGS | REDOUTEY | CLARK | SUNSERI |
| APRIL 2 | #8/12 KENTUCKY | CALLAND | CLARK | PETERSON | COFFEY | PLEASANTS | NEWLAND | BRIGGS | REDOUTEY | SUNSERI | KILPONEN |
| PRIL 3 | #8/12 KENTUCKY | CUMMINS | CLARK | PETERSON | COFFEY | PLEASANTS | NEWLAND | BRIGGS | BRANDON | SUNSERI | CHAFFIN |

Results

| DATE | OPPONENT | RESULT | INN | LSU R-H-E | OPP. R-H-E | RECORD [SEC] | PITCHER OF RECORD | ATT | TIME |
|----------------|-----------------------|----------|-----|-----------|------------|-----------------|----------------------|------|------|
| Feb. 11, 2022 | South Alabama! | W, 3-0 | 7 | 3-5-1 | 0-2-1 | 1-0 [0-0] | Sunseri [1-0] | 1866 | 1:49 |
| Feb. 11, 2022 | Illinois! | W, 3-0 | 7 | 4-4-0 | 2-6-2 | 2-0[0-0] | Kilponen [1-0] | 1866 | 1:48 |
| Feb. 12, 2022 | South Alabama! | W, 8-1 | 7 | 8-8-0 | 1-4-1 | 3-0[0-0] | Kilponen [2-0] | 2286 | 2:04 |
| Feb. 12, 2022 | Central Arkansas! | L, 2-3 | 7 | 2-7-2 | 3-7-1 | 3-1[0-0] | Wickersham [0-1] | 2286 | 2:21 |
| Feb. 13, 2022 | Illinois! | L, 2-5 | 8 | 2-8-1 | 5-9-0 | 3-2[0-0] | Kilponen [2-1] | 1760 | 2:48 |
| Feb. 13, 2022 | Central Arkansas! | W, 2-1 | 7 | 2-6-2 | 1-4-0 | 4-2[0-0] | Sunseri [2-0] | 1760 | 2:04 |
| Feb. 18, 2022 | vs. #7 Oklahoma St.# | W, 10-2 | 6 | 10-7-1 | 2-8-0 | 5-2[0-0] | Kilponen [3-1] | 4864 | 2:20 |
| Feb. 18, 2022 | vs. #5/6 Washington# | L, 4-9 | 7 | 4-9-1 | 9-10-0 | 5-3 [0-0] | Wickersham [0-2] | 4864 | 3:29 |
| Feb. 19, 2022 | vs. Notre Dame# | L, 6-8 | 7 | 6-3-2 | 8-8-1 | 5-4[0-0] | Sunseri [2-1] | 4853 | 1:30 |
| Feb. 19, 2022 | vs. #16/19 Michigan# | L, 1-6 | 7 | 1-4-4 | 6-5-0 | 5-5[0-0] | Wickersham [0-3] | 4853 | 2:29 |
| Feb. 20, 2022 | vs. Texas Tech# | W, 2-0 | 7 | 2-7-2 | 0-3-2 | 6-5[0-0] | Kilponen [4-1] | 4724 | 2:00 |
| Feb. 25, 2022 | Stephen F. Austin@ | W, 10-4 | 7 | 10-11-2 | 4-8-2 | 7-5[0-0] | Kilponen [5-1] | 1580 | 2:33 |
| Feb. 25, 2022 | Drake@ | W, 12-4 | 5 | 12-10-0 | 4-6-1 | 8-5[0-0] | Raelin Chaffin [1-0] | 1580 | 2:18 |
| Feb. 26, 2022 | Purdue@ | W, 8-0 | 5 | 8-8-0 | 0-2-2 | 9-5 [0-0] | Kilponen [6-1] | 1939 | 1:32 |
| Feb. 26, 2022 | Drake@ | W, 3-2 | 10 | 3-12-1 | 2-3-0 | 10-5 [0-0] | Sunseri [3-1] | 1939 | 2:50 |
| Feb. 27, 2022 | Purdue@ | W, 17-0 | 5 | 17-14-0 | 0-1-3 | 11-5 [0-0] | Wickersham [1-3] | 1553 | 2:13 |
| Feb. 27, 2022 | Stephen F. Austin@ | W, 5-0 | 7 | 5-4-0 | 0-1-3 | 12-5 [0-0] | Kilponen [7-1] | 1553 | 2:08 |
| March 3, 2022 | at #21 UL-Lafayette\$ | W, 4-0 | 7 | 4-5-2 | 0-3-1 | 13-5 [0-0] | Sunseri [4-1] | 2689 | 2:37 |
| March 4, 2022 | | L, 4-5 | 7 | 4-3-4 | 5-6-0 | 13-6 [0-0] | Kilponen [7-2] | 1631 | 2:39 |
| March 4, 2022 | 2 Troy\$ | W, 10-2 | 6 | 10-9-1 | 2-4-1 | 14-6 [0-0] | Sunseri [5-1] | 1631 | 2:00 |
| March 5, 2022 | #21 UL-Lafayette\$ | W, 5-2 | 7 | 5-8-0 | 2-5-0 | 15-6 [0-0] | Kilponen [8-2] | 2142 | 2:31 |
| March 6, 2022 | Louisiana Tech\$ | W, 8-0 | 6 | 8-12-0 | 0-3-1 | 16-6 [0-0] | Wickersham [2-3] | 1946 | 2:12 |
| March 6, 2022 | Central Conn. St.\$ | W, 5-0 | 7 | 5-9-0 | 0-3-1 | 17-6 [0-0] | Chaffin [2-0] | 1946 | 1:52 |
| March 12, 202 | 2 #2 Alabama* | W, 13-6 | 7 | 13-15-0 | 6-7-0 | 18-6 [1-0 SEC] | Kilponen [9-2] | 2394 | 3:16 |
| March 12, 202 | 2 #2 Alabama* | W, 5-1 | 7 | 5-3-0 | 1-1-0 | 19-6 [2-0 SEC] | Chaffin [3-0] | 2628 | 1:51 |
| March 13, 202 | 2 #2 Alabama* | L, 1-2 | 7 | 2-5-2 | 1-3-0 | 19-7 [2-1 SEC] | Kilponen [9-3] | 2923 | 2:07 |
| March 15, 202 | 2 Southeastern La. | W, 11-2 | 5 | 11-8-0 | 2-4-1 | 20-7 [2-1 SEC] | Chaffin [4-0] | 1880 | 1:49 |
| March 18, 2022 | 2 at Texas | L, 0-3 | 7 | 0-3-1 | 3-7-0 | 20-8 [2-1 SEC] | Kilponen [9-4] | 1212 | 1:56 |
| March 19, 2022 | 2 at Texas | L, 0-4 | 7 | 0-1-2 | 4-5-0 | 20-9 [2-1 SEC] | Chaffin [4-1] | 1242 | 2:12 |
| March 19, 2022 | 2 at Texas | L, 10-11 | 7 | 10-13-3 | 11-14-3 | 20-10 [2-1 SEC] | Sunseri [5-2] | 1292 | 3:00 |
| March 23, 202 | 2 Nicholls | W, 12-0 | 5 | 12-14-0 | 0-0-1 | 21-10 [2-1 SEC] | Kilponen [10-4] | 1609 | 1:26 |
| March 26, 2022 | 2 at #8/10 Arkansas* | L, 7-8 | 7 | 7-11-3 | 8-12-0 | 21-11 [2-2 SEC] | Sunseri [5-3] | 2991 | 2:39 |
| March 27, 2022 | | W, 7-4 | 7 | 7-10-0 | 4-7-0 | 22-11 [3-2 SEC] | Kilponen [11-4] | 2108 | 2:34 |
| March 28, 2022 | 2 at #8/10 Arkansas* | L, 3-7 | 7 | 3-6-1 | 7-12-0 | 22-12 [3-3 SEC] | Sunseri [5-4] | 1613 | 2:13 |
| April 1, 2022 | vs. #8/12 Kentucky* | L, 3-5 | 7 | 3-7-2 | 5-6-0 | 22-13 [3-4 SEC] | Sunseri [5-5] | 2013 | 2:51 |
| April 2, 2022 | vs. #8/12 Kentucky* | L, 5-8 | 8 | 5-8-1 | 8-10-0 | 22-14 [3-5 SEC] | Wickersham [2-4] | 2282 | 3:14 |
| April 3, 2022 | vs. #8/12 Kentucky* | L, 3-5 | 7 | 3-7-4 | 5-13-0 | 22-15 [3-6 SEC] | Sunseri [5-6] | 2283 | 3:02 |

Rankings reflect NFCA and USA Softball Top 25 on day of competition; Home games are bolded and played at Tiger Park; !-Tiger Classic; #-St. Pete/Clearwater Invitational; @-Purple and Gold Challenge; \$-LSU Invitational/ULL Crossover; &-LSU Round Robin; *-SEC contest; ^-SEC Tournament

HR Tracker

| NO. | PLAYER | OPPONENT (DATE) | PITCHER | ON-BASE | INNING | OUTS | COUNT | SCORE | FINAL |
|-----|----------------------------|-----------------------------------|-----------|---------|--------|------|-------|-------|----------|
| 1 | Georgia Clark [1] | South Alabama (Feb. 11) | Hughen | 1 | 1 | 2 | 1-1 | 0-0 | W, 3-0 |
| 2 | Shelbi Sunseri [1] | Illinois (Feb. 11) | Wiles | 1 | 3 | 2 | 0-0 | 1-0 | W, 4-2 |
| 3 | Shelbi Sunseri [2] | South Alabama (Feb. 12) | Lackie | 0 | 3 | 1 | 3-2 | 0-1 | W, 8-1 |
| 4 | Shelbi Sunseri [3]* | South Alabama (Feb. 12) | Lackie | 2 | 4 | 2 | 2-1 | 3-1 | W, 8-1 |
| 5 | Georgia Clark [2]* | South Alabama (Feb. 12) | Lackie | 0 | 4 | 2 | 3-2 | 6-1 | W, 8-1 |
| 6 | Georgia Clark [3] | South Alabama (Feb. 12) | Hardy | 0 | 6 | 2 | 2-0 | 7-1 | W, 8-1 |
| 7 | McKenzie Redoutey [1] | vs. No. 7 Oklahoma St. (Feb. 18) | Day | 2 | 5 | 2 | 2-2 | 4-2 | W, 10-2 |
| 8 | Shelbi Sunseri [4] | vs. No. 7 Oklahoma St. (Feb. 18) | Clopton | 2 | 6 | 2 | 0-0 | 7-2 | W, 10-2 |
| 9 | Ali Newland [1] | vs. Notre Dame (Feb. 20) | Tidd | 3 | 1 | 2 | 2-0 | 1-3 | L, 6-8 |
| 10 | Taylor Pleasants [1]& | Stephen F. Austin (Feb. 25) | Gainous | 0 | 5 | 0 | 3-2 | 4-4 | W, 10-4 |
| 11 | Georgia Clark [4] | Drake (Feb. 25) | Bedsworth | 1 | 5 | 1 | 3-1 | 10-4 | W, 12-4 |
| 12 | Taylor Pleasants [2]& | Purdue (Feb. 26) | Pinarski | 0 | 3 | 0 | 2-0 | 2-0 | W, 8-0 |
| 13 | Ciara Briggs [1] | Purdue (Feb. 26) | Pinarski | 1 | 4 | 1 | 3-2 | 4-0 | W, 8-0 |
| 14 | Shelbi Sunseri [5] | Purdue (Feb. 26) | Klochack | 1 | 4 | 2 | 2-1 | 6-0 | W, 8-0 |
| 15 | Shelbi Sunseri [6] | Drake (Feb. 26) | Timmons | 0 | 4 | 1 | 2-1 | 0-2 | W, 3-2 |
| 16 | Shelbi Sunseri [7]& | Drake (Feb. 26) | Timmons | 0 | 10 | 0 | 3-1 | 2-2 | W, 3-2 |
| 17 | Georgia Clark [5] | Stephen F. Austin (Feb. 27) | Wilbur | 2 | 5 | 1 | 3-2 | 1-0 | W, 5-0 |
| 18 | Georgia Clark [6] | Troy (March 4) | Johnson | 2 | 5 | 2 | 0-2 | 0-3 | L, 4-5 |
| 19 | Ali Newland [2]& | Troy (March 4) | Johnson | 0 | 6 | 0 | 0-0 | 3-5 | L, 4-5 |
| 20 | Shelbi Sunseri [8] | Troy (March 4) | Baker | 2 | 6 | 0 | 0-0 | 3-2 | W, 10-2 |
| 21 | Morgan Cummins [1]& | Louisiana Tech (March 6) | Pickett | 0 | 4 | 0 | 2-0 | 4-0 | W, 8-0 |
| 22 | Baylea Brandon [1] | Central Conn. St. (March 6) | Antonazzo | 1 | 2 | 1 | 0-0 | 0-0 | W, 5-0 |
| 23 | Ali Newland [3] | Central Conn. St. (March 6) | Antonazzo | 0 | 5 | 1 | 3-2 | 4-0 | W, 5-0 |
| 24 | Taylor Pleasants [3] | No. 2 Alabama (March 12) | Torrence | 2 | 5 | 1 | 0-0 | 7-6 | W, 13-6 |
| 25 | Georgia Clark [7] | No. 2 Alabama (March 12) | Salter | 1 | 6 | 2 | 2-2 | 11-6 | W, 13-6 |
| 26 | Georgia Clark [8] | No. 2 Alabama (March 12) | Kilfoyl | 3 | 3 | 2 | 2-0 | 0-1 | W, 5-1 |
| 27 | Georgia Clark [9]& | No. 2 Alabama (March 12) | Kilfoyl | 0 | 6 | 0 | 1-0 | 4-1 | W, 5-1 |
| 28 | Taylor Pleasants [4] | Southeastern Louisiana (March 15) | Zumo | 1 | 3 | 0 | 0-0 | 2-0 | W, 11-2 |
| 29 | Baylea Brandon [2] | Southeastern Louisiana (March 15) | Romano | 2 | 3 | 1 | 1-1 | 4-0 | W, 11-2 |
| 30 | Georgia Clark [10] | at Texas (March 19) | O'Leary | 1 | 1 | 1 | 3-2 | 1-0 | L, 10-11 |
| 31 | McKenzie Redoutey [2]& | at Texas (March 19) | Day | 0 | 2 | 0 | 1-1 | 3-0 | L, 10-11 |
| 32 | Kennedi Houshmandzadeh [1] | Nicholls (March 23) | Turner | 2 | 2 | 2 | 2-2 | 8-0 | W, 12-0 |
| 33 | Georgia Clark [11]* | at No. 8/10 Arkansas (March 26) | Haff | 0 | 3 | 1 | 3-1 | 2-4 | L, 7-8 |
| 34 | Shelbi Sunseri [9]* | at No. 8/10 Arkansas (March 26) | Haff | 0 | 3 | 1 | 2-1 | 3-4 | L, 7-8 |
| 35 | Taylor Pleasants [5] | at No. 8/10 Arkansas (March 26) | Bloom | 1 | 6 | 0 | 3-1 | 5-8 | L, 7-8 |
| 36 | Ali Newland [4] | at No. 8/10 Arkansas (March 27) | Delce | 2 | 6 | 2 | 1-0 | 1-3 | W, 7-4 |
| 37 | Ciara Briggs [2]* | at No. 8/10 Arkansas (March 28) | Bloom | 1 | 4 | 0 | 2-1 | 0-5 | L, 3-7 |
| 38 | Taylor Pleasants [6]* | at No. 8/10 Arkansas (March 28) | Bloom | 0 | 4 | 0 | 0-1 | 2-5 | L, 3-7 |
| 39 | Shelbi Sunseri [10]& | #8/12 Kentucky (April 1) | Sullivan | 0 | 2 | 0 | 1-1 | 0-1 | L, 3-5 |

Bold represents game tying or go-ahead home run *Back-to-Back Home Runs & Leadoff Home Run

Multi Hit Games, Multi RBI Games, Streaks

Multiple-Hit Games (Career # in parentheses)

| | 2 | 3 | 4 | 5+ | Total |
|-----------|---------|---------|---|----|---------|
| Briggs | 12 (23 |) 4 (9) | - | - | 16 (32) |
| Coffey | 12 (17) | 3 (3) | - | - | 15 (20) |
| Pleasants | 3 (15) | 5 (13) | - | - | 8 (28) |
| Clark | 6 (18) | 1(3) | - | - | 7 (21) |
| Newland | 5 (5) | 1 (1) | - | - | 6 (6) |
| Sunseri | 4 (33) | 1(3) | - | - | 5 (36) |
| Cummins | 3 (10) | 0 (1) | - | - | 3 (11) |
| Redoutey | 2 (2) | 1 (1) | - | - | 3 (3) |
| Stewart | 1 (9) | 0 (1) | - | - | 1 (10) |
| Gutierrez | 0 (5) | 1(3) | - | - | 1(8) |
| Calland | 1(2) | - | - | - | 1(2) |
| Brandon | - | 1 (1) | - | - | 1 (1) |
| Brown | 1 (1) | - | - | - | 1 (1) |
| Perkins | 1 (1) | - | - | - | 1 (1) |
| Tidwell | 0 (6) | - | - | - | 0 (6) |

Multiple-RBI Games (Career # in parentheses)

| | 2 | 3 | 4 | 5+ | Total |
|-------------------|--------------|--------------|-------|-------|--------------|
| Clark | 7 (17) | <u>5 (8)</u> | 0 (1) | 2 (3) | 14 (29) |
| Sunseri | 4 (22) | 2 (13) | 1(5) | - | 7 (40) |
| <u>Pleasants</u> | 4 (15) | 2 (6) | 0 (3) | 0 (1) | 6 (25) |
| Briggs | 5 (7) | 0 (1) | - | - | 5 (8) |
| Newland | 1(2) | 1 (1) | 3 (4) | - | 5 (7) |
| <u>Coffey</u> | <u>5 (6)</u> | - | - | - | <u>5 (6)</u> |
| <u>Redoutey</u> | 2 (2) | 1 (1) | - | - | 3 (3) |
| <u>Gutierrez</u> | 2 (4) | 0 (2) | 0 (1) | - | 2 (7) |
| Brandon | 1 (1) | - | - | 1 (1) | 2 (2) |
| Cummins | 0 (4) | 1(4) | 0 (1) | 0 (1) | 1 (10) |
| Perkins | 1(2) | 0 (2) | - | - | 1(4) |
| <u>Ke. Housh</u> | - | 1 (1) | - | - | 1 (1) |
| Pilon | 1 (1) | - | - | - | 1 (1) |
| Tidwell | 0 (5) | 0 (2) | - | - | 0(7) |
| Stewart | 0 (4) | - | - | - | 0 (4) |
| Calland | 0 (1) | - | - | - | 0 (1) |
| <u>Ka. Housh.</u> | - | 0 (1) | - | - | 0 (1) |
| <u>M. Smith</u> | 0 (1) | - | - | - | 0 (1) |

Longest Hitting Streak

| Longest | incling O | ucun | |
|------------------|-----------|------|----------------------|
| | Current | 2022 | Career |
| Newland | 3 | 4 | 4 (2022) |
| Pilon | 3 | 3 | 3 (2022) |
| Coffey | 2 | 14 | 14 (2022) |
| Briggs | 1 | 7 | 9 (2021) |
| Clark | 1 | 6 | 10 (2020) |
| Cummins | 1 | 2 | 8 (2020) |
| <u>Ka. Housh</u> | 1 | 1 | 1 (2019, 2020, 2022) |
| Ke. Housh | 1 | 1 | 1 (2021, 2022) |
| Pleasants | - | 6 | 6 (2020, 2022) |
| Sunseri | - | 4 | 12 (2019) |
| Brandon | - | 4 | 4 (2022) |
| Stewart | - | 3 | 11 (2019) |
| Gutierrez | - | 3 | 5 (2021) |
| Peterson | - | 3 | 3 (2022) |
| Redoutey | - | 3 | 3 (2022) |
| M. Smith | - | 3 | 3 (2022) |
| Brown | - | 2 | 2 (2022) |
| Calland | - | 2 | 2 (2022) |
| Perkins | - | 2 | 2 (2022) |
| Tidwell | - | - | 2 (2020, 2021) |
| Edwards | - | - | 1 (2021) |
| | | | |

Longest Reached Based Streak

| • | Current | 2022 | Career |
|-------------------|---------|------|----------------------|
| Briggs | 9 | 24 | 24 (2022) |
| Coffey | 8 | 25 | 25 (2022) |
| Sunseri | 3 | 13 | 30 (2019) |
| Newland | 3 | 9 | 9 (2022) |
| Pilon | 3 | 3 | 3 (2022) |
| Clark | 2 | 12 | 15 (2021) |
| Brandon | 2 | 5 | 5 (2022) |
| Pleasants | 1 | 16 | 16 (2022) |
| Cummins | 1 | 4 | 9 (2020) |
| <u>Ka. Housh</u> | 1 | 1 | 1 (2019, 2021, 2022) |
| <u>Ke. Housh.</u> | 1 | 1 | 1 (2021, 2022) |
| Redoutey | - | 7 | 7 (2022) |
| Stewart | - | 3 | 13 (2019) |
| Gutierrez | - | 3 | 12 (2021) |
| Perkins | - | 3 | 3 (2022) |
| Peterson | - | 3 | 3 (2022) |
| M. Smith | - | 3 | 3 (2022) |
| Calland | - | 2 | 6 (2021) |
| Brown | - | 2 | 2 (2022) |
| Madrey | - | 1 | 1 (2022) |
| Tidwell | - | - | 8 (2020) |
| Edwards | - | - | 1 (2020) |
| | - | - | |

#23 Baylea Brandon - 13 games (All games)

| Apr 03 KENTUCKY *of 2 0 0 0 0 0 1 0 0 0 0 1 0 0 0 304 | Date Feb 12 Feb 13 Feb 25 Feb 27 Mar 06 Mar 15 Mar 18 Mar 18 Mar 26 Mar 27 Apr 02 | Opponent SOUTH ALABAMA CENTRAL ARK. vs Notre Dame STEPHEN F. AUSTIN PURDUE CENTRAL CONN. ST. SOUTHEASTERN LA. at Texas at Texas-2 at Arkansas at Arkansas KENTUCKY | Pos ph tdh *dh ph *of/dh *of *dh ph ph | AB 1 3 2 0 3 3 2 1 1 | R 0 0 1 1 2 0 0 0 0 0 0 | H 0 1 1 0 1 3 0 0 0 1 | RBI 0 0 1 0 2 5 0 1 0 0 1 | 2B 0 0 1 0 0 1 0 0 0 0 0 | 3B 0 0 0 0 0 0 0 0 0 0 0 0 0 0 | HR 0 0 0 1 1 0 0 0 0 0 | BB 0 0 0 1 0 0 0 0 0 0 0 0 0 | SB 0 0 0 0 0 0 0 0 0 0 0 0 0 | cs 0 1 0 0 0 0 0 0 0 0 0 0 0 0 0 | HBP 0 0 0 0 0 0 0 0 0 0 0 0 0 0 0 | SAC 0 0 0 0 0 0 0 0 0 0 0 0 0 0 | SF 0 0 0 0 0 0 0 0 0 0 0 0 0 0 0 0 0 0 | GDP 0 0 0 0 0 0 0 0 0 0 0 0 0 0 0 0 | K 1001 00000000000000000000000000000000 | PO 0 0 0 0 0 0 1 0 0 0 0 0 0 | A 000000000000000000000000000000000000 | E 0 0 0 0 0 0 0 0 0 0 0 0 0 0 | Avg .000 .200 .286 .286 .300 .462 .375 .333 .316 .300 .333 |
|---|--|--|---|--|--|---|---|---|--|--|---|---|--|--|---|--|---|--|---|--|---|---|
| Apr 03 KENTUCKY *of 2 0 0 0 0 0 1 0 0 0 0 1 0 0 0 304 | Mar 27 | | | 1 | 0 | 0 | 0 | 0 | 0 | 0 | 0 | 0 | 0 | 0 | 0 | 0 | 0 | 0 | 0 | 0 | 0 | .300 |
| lotals / (gs 23 4 / 10 3 0 2 2 0 1 0 0 0 3 1 0 0 .304 | Apr 02 Apr 03 Totals | | | 2 23 | 0 | 0 | 0 10 | 0 | 0 | 0 | 1 | 0 | 0 | 0 | 0 | 0 | 0 | 1 3 | 0 | 0 | 0 | .333 . <u>304</u> .304 |

On base pct. .360 • Slugging pct. .696

#88 Ciara Briggs - 37 games (All games)

| Date | Opponent | Pos | AB | R | н | RBI | 2B | 3B | HR | BB | SB | cs | HBP SAC | SF | GDP | к | РО | Α | Е | Avg |
|---------------|-------------------|------|-----|----|----|-----|----|----|----|----|----|----|---------|----|-----|----|----|---|---|------|
| Feb 11 | SOUTH ALABAMA | *of | 2 | 0 | 0 | 1 | 0 | 0 | 0 | 1 | 0 | 0 | 0 1 | 0 | 0 | 0 | Ō | 0 | 0 | .00Ŏ |
| Feb 11 | ILLINOIS | *of | 3 | 1 | 1 | 1 | 0 | 0 | 0 | 0 | 1 | 0 | 0 0 | 0 | 0 | 1 | 0 | 0 | 0 | .200 |
| Feb 12 | SOUTH ALABAMA | *of | 3 | 1 | 1 | 0 | 0 | 0 | 0 | 1 | 0 | 0 | 0 0 | 0 | 0 | 1 | 2 | 0 | 0 | .250 |
| Feb 12 | CENTRAL ARK. | *of | 4 | 1 | 3 | 0 | 0 | 0 | 0 | 0 | 0 | 0 | 0 0 | 0 | 0 | 0 | 0 | 0 | 0 | .417 |
| Feb 13 | ILLINOIS | *of | 4 | 1 | 2 | 0 | 0 | 0 | 0 | 0 | 1 | 0 | 0 0 | 0 | 0 | 1 | 1 | 0 | 0 | .438 |
| Feb 13 | CENTRAL ARK. | *of | 3 | 1 | 1 | 0 | 0 | 0 | 0 | 0 | 0 | 0 | 0 0 | 0 | 0 | 0 | 1 | 0 | 0 | .421 |
| Feb 18 | vs Oklahoma State | *of | 2 | 2 | 1 | 0 | 0 | 0 | 0 | 2 | 0 | 0 | 0 0 | 0 | 0 | 0 | 0 | 0 | 0 | .429 |
| Feb 18 | vs Washington | *of | 4 | 0 | 1 | 1 | 1 | 0 | 0 | 1 | 0 | 0 | 0 0 | 0 | 0 | 1 | 2 | 0 | 0 | .400 |
| Feb 19 | vs Notre Dame | *of | 3 | 0 | Q | Q | 0 | 0 | 0 | 1 | 0 | 0 | 0 0 | 0 | 0 | 1 | 1 | 0 | 0 | .357 |
| Feb 19 | vs Michigan | *of | 3 | Q | 1 | 0 | 0 | 0 | 0 | 0 | Q | 0 | 0 1 | 0 | 0 | 1 | 1 | 0 | 0 | .355 |
| Feb 20 | vs Texas Tech | *of | 3 | 1 | 2 | 0 | 0 | 0 | 0 | Q | 1 | 0 | 0 0 | 0 | 0 | 0 | 3 | 0 | 0 | .382 |
| Feb 25 | STEPHEN F. AUSTIN | *of | 4 | 0 | 0 | Q | 0 | 0 | 0 | 1 | 0 | 0 | 0 0 | 0 | 0 | 0 | 1 | 0 | 0 | .342 |
| Feb 25 | DRAKE | *of | 3 | 3 | 3 | 1 | 0 | 0 | 0 | 1 | 1 | 0 | 0 0 | 0 | 0 | 0 | 2 | 0 | 0 | .390 |
| Feb 26 | PURDUE | *of | 3 | 2 | 1 | 2 | Q | 0 | 1 | 0 | 0 | 0 | 0 0 | 0 | 0 | 0 | 1 | 0 | 0 | .386 |
| Feb 26 | DRAKE | *of | 4 | 0 | 3 | 0 | 1 | 0 | 0 | 0 | 0 | 0 | 0 1 | 0 | 0 | 0 | 1 | 0 | 0 | .417 |
| Feb 27 | PURDUE | *of | 3 | 2 | 2 | 1 | 1 | 0 | 0 | 0 | Q | 0 | 0 0 | 0 | 0 | Q | 1 | 0 | 0 | .431 |
| Feb 27 | STEPHEN F. AUSTIN | *of | 4 | 1 | 1 | 0 | Q | 0 | 0 | 0 | 1 | 0 | 0 0 | 0 | 0 | 1 | 0 | 0 | 0 | .418 |
| Mar 03 | at UL-Lafayette | *of | 4 | 1 | 2 | 0 | 1 | 0 | 0 | 0 | 0 | 0 | 0 0 | 0 | 0 | 1 | 0 | 0 | 0 | .424 |
| Mar 04 | TROY-1 | *of | 2 | 1 | 0 | 0 | 0 | Q | 0 | 2 | 0 | 0 | 0 0 | 0 | 0 | 0 | 1 | 0 | 0 | .410 |
| Mar 04 | TROY-2 | *of | 3 | 2 | 2 | 2 | 0 | 1 | 0 | 0 | 0 | 0 | 0 1 | 0 | 0 | 0 | 1 | 0 | 0 | .422 |
| Mar 05 | UL-LAFAYETTE | *of | 4 | 2 | 2 | 0 | 0 | 0 | 0 | 0 | 0 | 0 | 0 0 | 0 | 0 | 0 | 0 | 0 | 0 | .426 |
| Mar 06 | LOUISIANA TECH | *of | 3 | 2 | 2 | 0 | 0 | 0 | 0 | 1 | 1 | 0 | 0 0 | 0 | 0 | Q | Q | 0 | 0 | .437 |
| Mar 06 | CENTRAL CONN. ST. | *of | 3 | 0 | 1 | Q | 0 | 0 | 0 | 0 | 1 | 0 | 0 0 | 0 | 0 | 1 | 1 | 0 | 0 | .432 |
| Mar 12 | ALABAMA-1 | *of | 5 | 2 | 2 | 0 | 0 | 0 | 0 | 0 | 0 | 0 | 0 0 | 0 | 0 | 1 | 3 | 0 | 0 | .430 |
| Mar 12 | ALABAMA-2 | *of | 3 | 0 | 0 | Q | 0 | 0 | 0 | 0 | 0 | 0 | 0 0 | Q | 0 | 0 | 1 | 0 | 0 | .415 |
| Mar 13 | ALABAMA | *of | 2 | Q | Q | 1 | 0 | 0 | 0 | 0 | 0 | 0 | 0 0 | 1 | 0 | 0 | 3 | 0 | 0 | .405 |
| Mar 15 | SOUTHEASTERN LA. | *of | 3 | 1 | 1 | 1 | 0 | 0 | 0 | 0 | 0 | 0 | 0 0 | 0 | 0 | 0 | 3 | 0 | 0 | .402 |
| Mar 18 | at <u>T</u> exas | *of | 3 | 0 | 0 | 0 | 0 | 0 | 0 | Q | 0 | 0 | 0 0 | 0 | 0 | 0 | 1 | 0 | 0 | .389 |
| Mar 19 | at Texas-1 | *of | 2 | Q | Q | 0 | 0 | Q | 0 | 1 | 0 | 0 | 0 0 | Q | 0 | 0 | 1 | 0 | 0 | .380 |
| Mar 19 | at Texas-2 | *of | 3 | 1 | 1 | 2 | 0 | 1 | 0 | 0 | 0 | 0 | 0 0 | 1 | 0 | 0 | 1 | 2 | 0 | .379 |
| Mar 23 | NICHOLLS | *of | 3 | 3 | 3 | 2 | 0 | 0 | 0 | Q | 0 | 0 | 0 0 | 0 | 0 | 0 | 1 | Q | 0 | .398 |
| Mar 26 | at Arkansas | *of | 3 | 2 | 2 | 0 | 0 | 0 | 0 | 1 | 0 | 0 | 0 0 | 0 | 0 | 0 | 2 | 1 | 0 | .406 |
| Mar 27 | at Arkansas | *of | 4 | 1 | 2 | 0 | 0 | 0 | 0 | 0 | 0 | 0 | 0 0 | 0 | 0 | 1 | 0 | 0 | 0 | .410 |
| Mar 28 | at Arkansas | *of | 3 | 1 | 2 | 2 | 0 | 0 | 1 | 0 | 0 | 0 | 0 0 | 0 | 0 | 1 | 1 | 1 | 0 | .417 |
| Apr 01 | KENTUCKY | *of | 3 | 0 | 1 | 1 | 1 | 0 | 0 | 1 | 0 | 0 | 0 0 | 0 | 0 | 0 | 0 | 0 | 0 | .414 |
| Apr 02 | KENTUCKY | *of | 3 | 1 | 0 | Q | Q | 0 | 0 | 1 | 0 | 0 | 0 0 | 0 | 0 | Q | 3 | 0 | 0 | .404 |
| <u>Apr 03</u> | KENTUCKY | *of | 4 | 0 | 2 | 1 | 1 | 0 | 0 | 0 | 0 | 0 | 00 | 0 | 0 | 1 | 4 | 0 | 0 | .407 |
| Totals | | 37gs | 118 | 36 | 48 | 19 | 6 | 2 | 2 | 15 | 7 | 0 | 04 | 2 | 0 | 13 | 44 | 4 | 0 | .407 |

On base pct. .467 • Slugging pct. .542

#24 Hayden Brown - 7 games (All games)

| Date | Opponent | Pos | AB | R | н | RBI | 2B | 3B | HR | BB | SB | CS | HBP | SAC | SF | GDP | κ | PO | Α | Е | Avg |
|--------|-------------------|-----|----|---|---|-----|----|----|----|----|----|----|-----|-----|----|-----|---|----|---|---|------|
| Feb 12 | CENTRAL ARK. | ph | 1 | 0 | 0 | 0 | 0 | 0 | 0 | 0 | 0 | 0 | 0 | 0 | 0 | 0 | 0 | 0 | 0 | 0 | .00Ō |
| Feb 20 | vs Texas Tech | ph | 1 | 0 | 1 | 1 | 0 | 0 | 0 | 0 | 0 | 0 | 0 | 0 | 0 | 0 | 0 | 0 | 0 | 0 | .500 |
| Feb 26 | DRAKE | *ḋh | 4 | 0 | 2 | 0 | 0 | 0 | 0 | 0 | 0 | 0 | 0 | 0 | 0 | 0 | 0 | 0 | 0 | 0 | .500 |
| Feb 27 | STEPHEN F. AUSTIN | ph | 1 | 0 | 0 | 0 | 0 | 0 | 0 | 0 | 0 | 0 | 0 | 0 | 0 | 0 | 0 | 0 | 0 | 0 | .429 |
| Mar 04 | TROY-2 | *ḋh | 2 | 0 | 0 | 1 | 0 | 0 | 0 | 0 | 0 | 0 | 0 | 0 | 1 | 0 | 1 | 0 | 0 | 0 | .333 |
| Mar 06 | CENTRAL CONN. ST. | ph | 1 | 0 | 0 | 0 | 0 | 0 | 0 | 0 | 0 | 0 | 0 | 0 | 0 | 0 | 0 | 0 | 0 | 0 | .300 |
| Mar 23 | NICHOLLS | ph | 1 | 0 | 0 | 0 | 0 | 0 | 0 | 0 | 0 | 0 | 0 | 0 | 0 | 0 | 0 | 0 | 0 | 0 | .273 |
| Totals | | 2qs | 11 | 0 | 3 | 2 | 0 | 0 | 0 | 0 | 0 | 0 | 0 | 0 | 1 | 0 | 1 | 0 | 0 | 0 | .273 |

On base pct. .250 • Slugging pct. .273

#47 Cait Calland - 19 games (All games)

On base pct. .312 • Slugging pct. .259

#10 Emilee Casanova - 1 appearance (All games)

| Date | Opponent | GS | IР | н | R | er | вв | so | 2B | 3В | hr | WP | вк | hbp | IBB | Score | W-L | Sv | ERA | NP |
|-------------|----------|----|-----------|---|----------|----|-----------|-----------|-----------|-----------|----|-----------|-----------|-----|------------|--------------|------------|-----------|------------|-----------|
| Feb 27 | PURDUE | | 1.0 | 0 | 0 | 0 | 2 | 1 | 0 | 0 | 0 | 0 | 0 | 1 | 0 | 17-0 | 0-0 | 0 | 0.00 | 27 |
| Totals | | 0 | 1.0 | 0 | 0 | 0 | 2 | 1 | 0 | 0 | 0 | 0 | 0 | 1 | 0 | 17-0 | 0-0 | 0 | 0.00 | - |

#34 Raelin Chaffin - 2 games (All games)

| Date Mar 06 | Opponent CENTRAL CONN, ST. | Pos *p | AB 0 | R 0 | н 0 | RBI 0 | 2B 0 | 3В 0 | hr 0 | вв 0 | SB 0 | cs 0 | нвр 0 | sac 0 | SF 0 | GDP 0 | к 0 | РО 1 | A 2 | Е 0 | Avg .000 |
|----------------|-------------------------------|-----------|----------------|---------------|--------|-----------------|----------------|----------------|---------|----------------|----------------|----------------|-----------------|----------|---------|----------|---------------|----------------|---------------|--------|--------------------|
| Apr 03 | KENTUCKY | *p | Ó | Ő | Ő | Ó | Ó | Ő | Ő | Ó | Ő | Ó | Ő | Ó | Ő | Ő | Ó | 0 | 1 | 1 | .000 |
| Totals | | 2ġs | 0 | 0 | 0 | 0 | 0 | 0 | 0 | 0 | 0 | 0 | 0 | 0 | 0 | 0 | 0 | 1 | 3 | 1 | .000 |

On base pct. .000 • Slugging pct. .000

#34 Raelin Chaffin - 9 appearances (All games)

| Date Feb 12 | Opponent CENTRAL ARK. | GS * | IР 4.0 | Н 5 | R 2 | ER 1 | вв 2 | so 5 | 2B 0 | 3В 0 | HR 1 | WP 0 | вк 0 | нвр 0 | IBB 0 | Score 2-3 | W-L 0-0 | Sv 0 | ERA 1.75 | NР 63 |
|----------------|---------------------------------|---------|------------------|--------|---------------|---------|---------|----------------|----------------|----------------|---------|----------------|----------------|-----------------|-----------------|--------------|-------------------|----------------|--------------------|-----------------|
| Feb 18 | vs Washington | | 1.2 | 3 | 3 | 3 | 1 | 3 | Ő | Õ | 2 | Ő | Ő | Õ | Ő | 4-9 | 0-0 | Õ | 4.94 | 43 |
| Feb 25 | DRAKE | * | 4.0 | 6 | 4 | 4 | 2 | 3 | 1 | 0 | 0 | 0 | 0 | 2 | 0 | 12-4 | 1-0 | 0 | 5.79 | 95 |
| Mar 06 | CENTRAL CONN. ST. | * | 7.0 | 3 | 0 | 0 | 2 | 12 | 0 | 0 | 0 | 1 | 0 | 0 | 0 | 5-0 | 2-0 | 0 | 3.36 | 99 |
| Mar 12 | ALABAMA-2 | * | 7.0 | 1 | 1 | 1 | 0 | 5 | 0 | 0 | 1 | 0 | 0 | 0 | 0 | 5-1 | 3-0 | 0 | 2.66 | 81 |
| Mar 15 | SOUTHEASTERN LA. | * | 4.0 | 2 | 0 | 0 | 0 | 4 | 0 | 0 | 0 | 0 | 0 | 0 | 0 | 11-2 | 4-0 | 0 | 2.28 | 49 |
| Mar 19 | at Texas-1 | * | 5.0 | 5 | 4 | 4 | 2 | 0 | 0 | 0 | 3 | 0 | 0 | 0 | 0 | 0-4 | 4-1 | 0 | 2.79 | 87 |
| Mar 26 | at Arkansas | * | 0.2 | 4 | 2 | 2 | 0 | 0 | 0 | 0 | 1 | 0 | 0 | 0 | 0 | 7-8 | 4-1 | 0 | 3.15 | 21 |
| Apr 03 | KENTUCKY | * | 5.2 | 11 | 3 | 2 | 0 | 2 | 2 | 0 | 0 | 1 | 0 | 0 | 0 | 3-5 | 4-1 | 0 | 3.05 | 96 |
| Totals | | 8 | 39.0 | 40 | 19 | 17 | 9 | 34 | 3 | 0 | 8 | 2 | 0 | 2 | 0 | 49-36 | 4-1 | 0 | 3.05 | - |

#25 Georgia Clark - 37 games (All games)

| Date Feb 11 Feb 12 Feb 12 Feb 13 Feb 13 Feb 13 Feb 13 Feb 18 Feb 19 Feb 20 Feb 25 Feb 25 Feb 25 Feb 26 Feb 27 Feb 27 Feb 27 Feb 27 Feb 27 Feb 27 Mar 03 Mar 04 Mar 04 Mar 05 Mar 06 Mar 12 Mar 13 Mar 19 Mar 23 Mar 28 Apr 01 | Opponent SOUTH ALABAMA ILLINOIS SOUTH ALABAMA CENTRAL ARK. ILLINOIS CENTRAL ARK. VS Oklahoma State VS Washington VS Notre Dame VS Michigan VS Texas Tech STEPHEN F. AUSTIN DRAKE PURDUE DRAKE PURDUE DRAKE PURDUE STEPHEN F. AUSTIN at UL-Lafayette TROY-1 TROY-2 UL-LAFAYETTE LOUISIANA TECH CENTRAL CONN. ST. ALABAMA-1 ALABAMA-2 ALABAMA-2 ALABAMA SOUTHEASTERN LA. at Texas-1 at Texas-2 NICHOLLS at Arkansas at Arkansas at Arkansas at Arkansas | Pos *1b *1b *1b *1b *1b *1b *1b *1b *1b *1b | AB 32443343132442513322133332131413434 | R10200010100020011101012200001111000 | H1121120100002001111101112200003111100 | RBI 2020021100011051101322300120350000032223000 | 2B 0 0 0 0 0 0 0 0 0 0 0 0 0 | 3B 000000000000000000000000000000000000 | HR 1020000000010001010000012000001010000000 | BB 010012000010110212000201110220000000000 | SB 000000000000000000000000000000000000 | | HBP SAC 0 0 <th></th> <th>GDP 0 0 0 0 0 0 0 0 0 0 0 0 0 0 0 0 0 0 0</th> <th>K0001110001110001111000011110000212</th> <th>P0806707761164540334406553334000065805872</th> <th>A00102100010100001000010000100001000010</th> <th>E0000101011000000000000000000000000000</th> <th>Avg 333 400 444 385 375 421 348 333 300 281 250 275 262 234 255 262 234 255 262 234 255 262 234 255 268 259 277 286 287 301 297 286 282 301 314 301 289 314 301 289</th> | | GDP 0 0 0 0 0 0 0 0 0 0 0 0 0 0 0 0 0 0 0 | K 0001110001110001111000011110000212 | P0 806707761164540334406553334000065805872 | A00102100010100001000010000100001000010 | E0000101011000000000000000000000000000 | Avg 333 400 444 385 375 421 348 333 300 281 250 275 262 234 255 262 234 255 262 234 255 262 234 255 268 259 277 286 287 301 297 286 282 301 314 301 289 314 301 289 |
|--|--|---|--|--------------------------------------|--|--|--|--|---|---|---|----|--|---|--|---|---|---|--|---|
| Mar 27 Mar 28 | at Arkansas at Arkansas | *1b *dh/1b | 4 3 4 2 4 103 | 0 0 1 0 20 | 1 0 0 2 30 | 3 0 0 0 0 44 | 1 | 0 0 | | ŏ | 0 0 | ų. | 0 0 | Ŏ | Ŭ 0 | 2 | 8 7 | Ŏ | 0 0 | .311 .301 |

On base pct. .402 • Slugging pct. .670

#13 Danieca Coffey - 37 games (All games)

| Date Feb 11 Feb 12 Feb 12 Feb 13 Feb 13 Feb 13 Feb 13 Feb 18 Feb 19 Feb 20 Feb 25 Feb 25 Feb 25 Feb 26 Feb 27 Feb 26 Feb 27 Feb 27 Mar 03 Mar 04 Mar 05 Mar 06 Mar 12 Mar 12 Mar 13 Mar 19 Mar 23 Mar 26 Mar 27 Mar 28 | Opponent SOUTH ALABAMA ILLINOIS SOUTH ALABAMA CENTRAL ARK. ILLINOIS CENTRAL ARK. VS Oklahoma State VS Washington VS Notre Dame VS Michigan VS Texas Tech STEPHEN F. AUSTIN DRAKE PURDUE DRAKE PURDUE DRAKE PURDUE STEPHEN F. AUSTIN at UL-Lafayette TROY-1 TROY-2 UL-LAFAYETTE LOUISIANA TECH CENTRAL CONN. ST. ALABAMA-1 ALABAMA-2 ALABAMA-2 ALABAMA SOUTHEASTERN LA. at Texas at Texas-1 at Texas at Arkansas at Arkansas at Arkansas at Arkansas | Pos *3b *3b *3b *3b *3b *3b *3b *3b *3b *3b | AB 3322434444353334333134433223333534444 | R1010101010021030001211001110011100111 | H1021112113131223001222121210021112 | RBI 0 0 0 0 0 1 1 0 0 0 0 0 0 0 0 0 0 0 0 | 2B 0 0 0 0 0 0 0 0 0 0 0 0 0 0 0 0 0 0 0 | 3B 0 0 0 0 0 0 0 0 0 0 0 0 0 0 0 0 0 0 0 | HR 000000000000000000000000000000000000 | BB 00 11 10 00 00 10 00 00 11 31 00 00 21 00 00 00 01 10 00 00 00 00 00 00 00 00 | SB 0 0 1 1 0 1 0 0 0 0 0 0 0 0 0 0 0 0 0 | | HBP SAG 0 0 | | K 00002111100000001110122110000000000000 | PO 2000 1000 1000 1000 1000 1000 1000 100 | A32220302111100511320200114243300111 | E1001010000000000000000000000000000000 | Avg .333 .167 .375 .400 .357 .353 .381 .360 .345 .394 .389 .415 .409 .426 .431 .409 .426 .438 .439 .417 .426 .438 .441 .444 .449 .450 .458 .453 .438 .424 .423 .420 .413 .407 .411 |
|--|--|---|---|--|-------------------------------------|---|---|---|---|---|---|---------------------------------|---|--|---|--|--------------------------------------|--|---|
| Mar 26 Mar 27 | at Arkansas at Arkansas | *3b *3b | 3 4 4 2 4 2 120 | 0 1 1 1 1 27 | 1 1 2 0 2 1 49 | 2 0 0 0 1 15 | 0 1 | 0 0 1 0 0 0 3 | ų, | 1 0 2 0 2 18 | 0 0 0 0 0 0 | 0 0 0 0 0 1 2 | 0 (0 (| | Ő | 2 0 1 1 1 23 | | 1 0 | .413 .407 |

On base pct. .486 • Slugging pct. .517

#26 Morgan Cummins - 18 games (All games)

| Date Feb 11 | Opponent SOUTH ALABAMA | Pos *C | АВ 2 | R 0 | н 1 | RBI 0 | 2B 0 | 3В 0 | hr 0 | вв 1 | SB 0 | cs 0 | нвр 0 | sac 0 | SF 0 | GDP 0 | к 0 | РО 6 | A 1 | Е 0 | Avg .500 |
|----------------|----------------------------------|-----------|----------------|---------------|--------|-----------------|----------------|----------------|---------|----------------|----------------|----------------|-----------------|----------|---------|----------|---------------|----------------|---------------|--------|--------------------|
| Feb 12 | CENTRAL ARK. | *с | 2 | 0 | 0 | 0 | 0 | 0 | 0 | 0 | 0 | 0 | 0 | 0 | 0 | 0 | 1 | 6 | 1 | 0 | .250 |
| Feb 18 | vs Washington | *с | 3 | 0 | 2 | 0 | 0 | 0 | 0 | 0 | 0 | 0 | 0 | 0 | 0 | 0 | 0 | 7 | 0 | 0 | .429 |
| Feb 19 | vs Michigan | C | 1 | 0 | 0 | 0 | 0 | 0 | 0 | 0 | 0 | 0 | 0 | 0 | 0 | 0 | 1 | 5 | 0 | 0 | .375 |
| Feb 20 | vs Texas Tech | *C | 2 | 0 | 0 | 0 | 0 | 0 | 0 | 0 | 0 | 0 | 0 | 0 | 0 | 0 | 1 | 7 | 2 | 0 | .300 |
| Feb 25 | STEPHEN F. AUSTIN | *C | 2 | 0 | 2 | 3 | 2 | 0 | 0 | 2 | 0 | 0 | 0 | 0 | 0 | 0 | 0 | 5 | 2 | 0 | .417 |
| Feb 26 | DRAKE | *C | 3 | 0 | 0 | 0 | 0 | 0 | 0 | 1 | 0 | 0 | 0 | 0 | 0 | 0 | 0 | 11 | 0 | 0 | .333 |
| Mar 04 | TROY-2 | *C | 3 | 0 | 1 | Q | 1 | 0 | 0 | 0 | 0 | 0 | 0 | 0 | 0 | 0 | 0 | 5 | Q | 0 | .333 |
| Mar 06 | LOUISIANA TECH | *c | 3 | 2 | 2 | 1 | 1 | 0 | 1 | 0 | 0 | 0 | 0 | 0 | 0 | 0 | Q | 6 | 1 | 0 | .381 |
| Mar 12 | ALABAMA-1 | *C | 2 | 0 | Q | 1 | 0 | 0 | 0 | 0 | 0 | 0 | 0 | 0 | 0 | 0 | 1 | Q | 0 | 0 | .348 |
| Mar 13 | ALABAMA | *c | 2 | 0 | 1 | 0 | 0 | 0 | 0 | 0 | 0 | 0 | 0 | 0 | 0 | 0 | 0 | 4 | 0 | Q | .360 |
| Mar 19 | at Texas-1 | *с | 3 | 0 | 0 | 0 | 0 | 0 | 0 | 0 | 0 | 0 | Q | 0 | 0 | 0 | 2 | 0 | 0 | 1 | .321 |
| Mar 19 | at Texas-2 | С | 1 | 0 | 0 | 0 | 0 | 0 | 0 | 0 | 0 | 0 | 1 | 0 | 0 | 0 | 0 | 2 | 0 | 0 | .310 |
| Mar 26 | at Arkansas | C | 1 | 0 | 0 | 0 | 0 | 0 | 0 | 0 | 0 | 0 | Q | 0 | 0 | 0 | 0 | 2 | 0 | 0 | .300 |
| Mar 27 | at Arkansas | *c | 2 | 0 | 0 | 0 | 0 | 0 | 0 | 0 | 0 | 0 | 1 | 0 | 0 | 0 | 0 | 5 | 0 | 0 | .281 |
| Mar 28 | at Arkansas | *C | 3 | 0 | 0 | 0 | 0 | 0 | 0 | 0 | 0 | 0 | 0 | 0 | 0 | 0 | 0 | 5 | 0 | 0 | .257 |
| Apr 01 | KENTUCKY | *C | 3 | 0 | Q | 0 | 0 | 0 | 0 | 0 | 0 | 0 | Q | 0 | 0 | 0 | 2 | 4 | 3 | 0 | .237 |
| <u>Apr 03</u> | KENTUCKY | <u>*C</u> | 2 | 0 | | 0 | 0 | 0 | 0 | 0 | 0 | 0 | 1 | 0 | 0 | 0 | | 3 | 1_ | 0 | .250 |
| Totals | | 15gs | 40 | 2 | 10 | 5 | 4 | 0 | 1 | 4 | 0 | 0 | 3 | 0 | 0 | 0 | 9 | 83 | 11 | 1 | .250 |

On base pct. .362 • Slugging pct. .425

#21 Taylor Edwards - 1 game (All games)

| Date | Opponent | Pos | AB | R | H | RBI | 2B | 3B | HR | BB | SB | CS | HBP | SAC | SF | GDP | ĸ | PO | A | E | Avg |
|--------|------------------|-----|----|---|---|-----|----|----|----|----|----|----|-----|-----|----|-----|---|----|---|---|------|
| Mar 15 | SOUTHEASTERN LA. | р | 0 | 0 | 0 | 0 | 0 | 0 | 0 | 0 | 0 | 0 | 0 | 0 | 0 | 0 | 0 | 0 | 1 | 0 | .00Ō |
| Totals | | 0gs | 0 | 0 | 0 | 0 | 0 | 0 | 0 | 0 | 0 | 0 | 0 | 0 | 0 | 0 | 0 | 0 | 1 | 0 | .000 |

On base pct. .000 • Slugging pct. .000

#21 Taylor Edwards - 2 appearances (All games)

| Date Feb 18 | Opponent vs Washington | GS | IР 2.0 | н 2 | R 1 | er 1 | вв 0 | so 1 | 2B 0 | 3В 1 | HR 0 | WP 0 | вк 0 | нвр 0 | ІВВ 0 | Score 4-9 | W-L 0-0 | Sv 0 | ERA 3.50 | NР 24 |
|-----------------------|----------------------------------|----|------------------|--------|---------------|---------|----------------|----------------|----------------|----------------|---------|----------------|----------------|-----------------|-----------------|--------------|-------------------|---------|--------------------|-----------------|
| Mar 15 | SOUTHEASTERN LA. | | 1.0 | 2 | 2 | 2 | Ž | Ó | Õ | Ó | Õ | Õ | Ő | Ő | Ő | 11-2 | 0-0 | Õ | 7.00 | 26 |
| Totals | | 0 | 3.0 | 4 | 3 | 3 | 2 | 1 | 0 | 1 | 0 | 0 | 0 | 0 | 0 | 15-11 | 0-0 | 0 | 7.00 | - |

#9 Madilyn Giglio - 15 games (All games)

| Date | Opponent | Pos | AB | R | H | RBI | 2B | 3B | HR | BB | SB | CS | HBP S | SAC | SF | GDP | K | PO | A | E | Avg |
|--------|-------------------|-----|----|---|---|-----|----|----|----|----|----|----|-------|-----|----|-----|---|----|---|---|------|
| Feb 11 | SOUTH ALABAMA | pr | 0 | 0 | 0 | 0 | 0 | 0 | 0 | 0 | 0 | 0 | 0 | 0 | 0 | 0 | 0 | 0 | 0 | 0 | .00Ō |
| Feb 12 | CENTRAL ARK. | pr | 0 | 0 | 0 | 0 | 0 | 0 | 0 | 0 | 0 | 0 | 0 | 0 | 0 | 0 | 0 | 0 | 0 | 0 | .000 |
| Feb 13 | ILLINOIS | pr | 0 | 0 | 0 | 0 | 0 | 0 | 0 | 0 | 0 | 0 | 0 | 0 | 0 | 0 | 0 | 0 | 0 | 0 | .000 |
| Feb 13 | CENTRAL ARK. | pr | 0 | 0 | 0 | 0 | 0 | 0 | 0 | 0 | 0 | 0 | 0 | 0 | 0 | 0 | 0 | 0 | 0 | 0 | .000 |
| Feb 18 | vs Washington | pr | 0 | 1 | 0 | 0 | 0 | 0 | 0 | 0 | 0 | 0 | 0 | 0 | 0 | 0 | 0 | 0 | 0 | 0 | .000 |
| Feb 19 | vs Notre Dame | pr | 0 | 0 | 0 | 0 | 0 | 0 | 0 | 0 | 1 | 0 | 0 | 0 | 0 | 0 | 0 | 0 | 0 | 0 | .000 |
| Feb 20 | vs Texas Tech | pr | 0 | 0 | 0 | 0 | 0 | 0 | 0 | 0 | 0 | 0 | 0 | 0 | 0 | 0 | 0 | 0 | 0 | 0 | .000 |
| Feb 25 | STEPHEN F. AUSTIN | pr | 0 | 1 | 0 | 0 | 0 | 0 | 0 | 0 | 0 | 0 | 0 | 0 | 0 | 0 | 0 | 0 | 0 | 0 | .000 |
| Feb 25 | DRAKE | pr | 0 | 1 | 0 | 0 | 0 | 0 | 0 | 0 | 0 | 0 | 0 | 0 | 0 | 0 | 0 | 0 | 0 | 0 | .000 |
| Feb 26 | DRAKE | pr | 0 | 0 | 0 | 0 | 0 | 0 | 0 | 0 | 0 | 0 | 0 | 0 | 0 | 0 | 0 | 0 | 0 | 0 | .000 |
| Feb 27 | PURDUE | pr | 0 | 1 | 0 | 0 | 0 | 0 | 0 | 0 | 1 | 0 | 0 | 0 | 0 | 0 | 0 | 0 | 0 | 0 | .000 |
| Mar 03 | at UL-Lafayette | pr | 0 | 0 | 0 | 0 | 0 | 0 | 0 | 0 | 0 | 0 | 0 | 0 | 0 | 0 | 0 | 0 | 0 | 0 | .000 |
| Mar 05 | UL-LAFAYETTE | pr | 0 | 0 | 0 | 0 | 0 | 0 | 0 | 0 | 0 | 0 | 0 | 0 | 0 | 0 | 0 | 0 | 0 | 0 | .000 |
| Mar 06 | CENTRAL CONN. ST. | ph | 1 | 0 | 0 | 0 | 0 | 0 | 0 | 0 | 0 | 0 | 0 | 0 | 0 | 0 | 0 | 0 | 0 | 0 | .000 |
| Mar 12 | ALABAMA-1 | pr | 0 | 0 | 0 | 0 | 0 | 0 | 0 | 0 | 0 | 0 | 0 | 0 | 0 | 0 | 0 | 0 | 0 | 0 | .000 |
| Totals | | 0gs | 1 | 4 | 0 | 0 | 0 | 0 | 0 | 0 | 2 | 0 | 0 | 0 | 0 | 0 | 0 | 0 | 0 | 0 | .000 |

On base pct. .000 • Slugging pct. .000

#55 Raeleen Gutierrez - 24 games (All games)

| Date | Opponent | Pos | AB | R | Н | RBI | 2B | 3B | HŖ | BB | SB | cs | HBP | SAC | SF | GDP | K | PO | A | E | Avg |
|--------|-------------------|-------|----|---|--------|-----|---------------|----|----|--------|----|----|-----|-----|----|----------|---|----|---|--------|------|
| Feb 12 | SOUTH ALABAMA | *of | 2 | Q | Ŭ | Ŭ | 0 0 | Ŭ | 0 | 0 0 | Ŭ | 0 | 1 | 0 | Ŭ | Ŭ | 1 | 0 | 0 | 0 0 | .000 |
| Feb 13 | ILLINOIS | *of | 3 | Ũ | 0 0 | Ŭ | Ŭ | Ŭ | Ŭ | Ŭ | Ŭ | Ŭ | Ŭ | Ũ | Ŭ | Ŭ | 2 | 1 | Ŭ | Ŭ | .000 |
| Feb 18 | vs Washington | ph | 1 | Q | Q | Ũ | Ũ | 0 | Ũ | Ŭ | Ũ | Q | Ũ | Q | Q | Ũ | 1 | Q | Ũ | Ŭ | .000 |
| Feb 25 | STEPHEN F. AUSTIN | pr/1b | 0 | 1 | 0 | 0 | 0 | Q | 0 | 0 | 0 | Q | 0 | Q | Q | 0 | Q | 1 | 0 | 0 | .000 |
| Feb 26 | PURDUE | 1b | 0 | 0 | 0 | 0 | 0 | 0 | 0 | 0 | 0 | 0 | 0 | 0 | 0 | 0 | 0 | 0 | 0 | 0 | .000 |
| Feb 27 | PURDUE | ph/1b | 2 | 0 | 1 | 1 | 0 | 0 | 0 | 0 | 0 | 0 | 0 | 0 | 0 | 0 | 0 | 1 | 0 | 0 | .125 |
| Feb 27 | STEPHEN F. AUSTIN | 1b | 0 | 0 | 0 | 0 | 0 | 0 | 0 | 0 | 0 | 0 | 0 | 0 | 0 | 0 | 0 | 0 | 0 | 0 | .125 |
| Mar 03 | at UL-Lafayette | *1b | 3 | 0 | 0 | 0 | 0 | 0 | 0 | 0 | 0 | 0 | 0 | 0 | 0 | 0 | 2 | 7 | 0 | 0 | .091 |
| Mar 04 | TROY-1 | ph | 1 | 0 | 0 | 0 | 0 | 0 | 0 | 0 | 0 | 0 | 0 | 0 | 0 | 0 | 0 | 0 | 0 | 0 | .083 |
| Mar 04 | TROY-2 | pr | 1 | 1 | 1 | 1 | 0 | 0 | 0 | 0 | 0 | 0 | 0 | 0 | 0 | 0 | 0 | 0 | 0 | 0 | .154 |
| Mar 05 | UL-LAFAYETTE | *of | 3 | 0 | 1 | 2 | 0 | 0 | 0 | 0 | 0 | 0 | 0 | 0 | 0 | 0 | 0 | 1 | 0 | 0 | .188 |
| Mar 06 | CENTRAL CONN. ST. | 1b | 0 | 0 | 0 | 0 | 0 | 0 | 0 | 0 | 0 | 0 | 0 | 0 | 0 | 0 | 0 | 2 | 0 | 0 | .188 |
| Mar 12 | ALABAMA-1 | *1b | 4 | 3 | 3 | Ó | 1 | Ó | Ó | Ó | Ó | Ó | Ó | Ó | Ó | Ó | 1 | 8 | Ó | Ó | .300 |
| Mar 12 | ALABAMA-2 | *1b | 3 | Ó | Ó | Ó | 0 | Ó | Ó | Ó | Ó | Ó | Ó | Ó | Ó | Ó | 0 | 5 | Ó | Ó | .261 |
| Mar 13 | ALABAMA | *1b | 3 | Õ | Õ | Õ | Õ | Õ | Õ | Õ | Õ | Õ | Õ | Õ | Ŏ | Ŏ | Õ | 9 | Õ | Õ | .231 |
| Mar 15 | SOUTHEASTERN LA. | *1b | 2 | 3 | 1 | 2 | 1 | Õ | Õ | 1 | 1 | Õ | Õ | Õ | Õ | Ő | Õ | Ž | Õ | Õ | .250 |
| Mar 19 | at Texas-1 | *of | 1 | Õ | Ó | ō | Ó | Õ | Õ | Ó | Ó | Õ | 1 | Õ | Ŏ | Ŏ | 1 | Ò | Õ | Õ | .241 |
| Mar 23 | NICHOLLS | 1b | 1 | Õ | Õ | 1 | Õ | Ŏ | Õ | Ŏ | Õ | Õ | Ó | Õ | Õ | Ŏ | Ó | Ĩ | Õ | Õ | .233 |
| Mar 26 | at Arkansas | 1Ď | Ó | ŏ | ŏ | Ö | ŏ | ŏ | ŏ | ŏ | ŏ | ŏ | ŏ | ŏ | ŏ | ŏ | ŏ | ò | ŏ | ŏ | .233 |
| Mar 27 | at Arkansas | pr/1b | ŏ | ŏ | ŏ | ŏ | ŏ | ŏ | ŏ | ŏ | ŏ | ŏ | ŏ | ŏ | ŏ | ŏ | ŏ | 3 | ŏ | ŏ | .233 |
| Mar 28 | at Arkansas | *1b | ŏ | ŏ | ŏ | ŏ | ŏ | ŏ | ŏ | ŏ | ŏ | ŏ | ŏ | ŏ | ŏ | ŏ | ŏ | ĭ | ŏ | ŏ | .233 |
| Apr 01 | KENTUCKY | *1b | ŏ | ŏ | ŏ | ŏ | ŏ | ŏ | ŏ | ŏ | ŏ | ŏ | ŏ | ŏ | ŏ | ŏ | ŏ | 11 | ŏ | ŏ | .233 |
| Apr 02 | KENTUCKY | 1b | ŏ | ŏ | ŏ | ŏ | ŏ | ŏ | ŏ | ŏ | ŏ | ŏ | ŏ | ŏ | ŏ | ŏ | ŏ | 'ż | 1 | ŏ | .233 |
| Apr 03 | KENTUČKY | pr/1b | ŏ | ň | ŏ | ŏ | ň | ŏ | ŏ | ŏ | ň | ŏ | ŏ | ŏ | ŏ | ŏ | ŏ | ŏ | Ó | ŏ | .233 |
| Totals | | 11gs | 30 | 8 | 7 | 7 | $\frac{1}{2}$ | 0 | 0 | 1 | 1 | 0 | - 2 | 0 | 0 | <u> </u> | 8 | 61 | 1 | 0 | .233 |
| 10(013 | | riyə | 50 | 0 | ' | 1 | 2 | U | U | | | 0 | 2 | U | 0 | U | 0 | 01 | 1 | U | .200 |

On base pct. .303 • Slugging pct. .300

#84 Ka. Houshmandzadeh - 17 games (All games)

| Date Feb 12 | Opponent SOUTH ALABAMA | Pos | AB | R | Н | RBI | 2B | 3B | HR | BB | SB | cs | HBP S | SAC | SF | GDP | K | PO | A | E | Avg .000 |
|----------------|----------------------------------|----------|----|--|----------|--|-------------------|--|--|--|----|--------------|-------|----------|--|-----|--------------|----|-------------------|--|--------------------|
| Feb 12 | CENTRAL ARK. | of pr | Ő | ň | Ő | Ő | ň | ň | Ő | ő | ň | Ő | Ő | ň | Ő | Ő | Ő | Ő | ň | Ő | .000 |
| Feb 18 | vs Washington | pr/of | 1 | ŏ | ŏ | ŏ | ŏ | ŏ | ŏ | ŏ | ŏ | ŏ | ŏ | ŏ | ŏ | ŏ | 1 | ŏ | ŏ | ŏ | .000 |
| Feb 25 | DRAKE | of | 1 | Ŏ | Ŏ | Ŏ | Ŏ | Ŏ | Ŏ | Ŏ | Ŏ | Ŏ | Ŏ | Ŏ | Ŏ | Ŏ | 1 | Ŏ | Ŏ | Ŏ | .000 |
| Feb 26 | DRAKE | pr | Ó | Õ | Õ | Õ | Õ | Õ | Ō | Õ | Õ | Ŏ | Ō | Ŏ | Õ | Ō | Ó | Ō | Ŏ | Ō | .000 |
| Feb 27 | STEPHEN F. AUSTIN | pr | 0 | 1 | 0 | 0 | 0 | 0 | 0 | 0 | 0 | 0 | 0 | 0 | 0 | 0 | 0 | 0 | 0 | 0 | .000 |
| Mar 04 | TROY-2 | pr | 0 | 1 | 0 | 0 | 0 | 0 | 0 | 0 | 0 | 0 | 0 | 0 | 0 | 0 | 0 | 0 | 0 | 0 | .000 |
| Mar 05 | UL-LAFAYETTE | pr | 0 | 0 | 0 | 0 | 0 | 0 | 0 | 0 | 0 | 0 | 0 | 0 | 0 | 0 | 0 | 0 | 0 | 0 | .000 |
| Mar 06 | CENTRAL CONN. ST. | of | 1 | 0 | 1 | 0 | 0 | 0 | 0 | 0 | 1 | 0 | 0 | 0 | 0 | 0 | 0 | 0 | 0 | 0 | .333 |
| Mar 12 | ALABAMA-1 | pr | 0 | 0 | 0 | 0 | 0 | 0 | 0 | 0 | 0 | 0 | 0 | 0 | 0 | 0 | 0 | 0 | 0 | 0 | .333 |
| Mar 18 | at Texas | pr | 0 | Q | 0 | 0 | 0 | 0 | 0 | 0 | 0 | 0 | 0 | 0 | 0 | 0 | 0 | 0 | 0 | 0 | .333 |
| Mar 19 | at Texas-2 | pr | 0 | 1 | 0 | 0 | 0 | 0 | 0 | 0 | 0 | 0 | 0 | Q | 0 | 0 | 0 | 0 | 0 | 0 | .333 |
| Mar 23 | NICHOLLS | ph/of | 0 | 0 | 0 | 0 | 0 | 0 | 0 | 0 | 0 | 0 | 0 | 1 | 0 | 0 | 0 | 0 | 0 | 0 | .333 |
| Mar 26 | at Arkansas | pr | 0 | 0 | 0 | 0 | 0 | 0 | 0 | 0 | 0 | 0 | 0 | 0 | 0 | 0 | 0 | 0 | 0 | 0 | .333 |
| Apr 01 | KENTUCKY | pr | 0 | 0 | 0 | 0 | 0 | 0 | 0 | 0 | 0 | 0 | 0 | 0 | 0 | 0 | 0 | 0 | 0 | 0 | .333 |
| Apr 02 | KENTUCKY | pr | 0 | 0 | 0 | Q | Q | 0 | 0 | 0 | Q | 0 | 0 | 0 | 0 | 0 | 0 | 0 | 0 | 0 | .333 |
| <u>Apr 03</u> | KENTUCKY | pr | 0 | <u> 0 </u> | <u> </u> | <u> 0 </u> | <u> 0 </u> | <u> 0 </u> | <u> 0 </u> | <u> 0 </u> | | <u> 0</u> | 0 | <u> </u> | <u> 0 </u> | 0 | <u> 0</u> | 0 | <u> 0 </u> | <u> 0 </u> | .333 |
| Totals | | 0gs | 3 | 3 | 1 | 0 | 0 | 0 | 0 | 0 | 1 | 0 | 0 | 1 | 0 | 0 | 2 | 0 | 0 | 0 | .333 |

On base pct. .333 • Slugging pct. .333

#18 Ke. Houshmandzadeh - 10 games (All games)

| Date | Opponent | Pos | AB | R | н | RBI | 2B | 3B | HR | BB | SB | CS | HBP 3 | SAC | SF | GDP | Κ | PO | Α | Е | Avg |
|--------|-------------------|-------|----|---|---|-----|----|----|----|----|----|----|-------|-----|----|-----|---|----|---|---|------|
| Feb 12 | C'ENTRAL ARK. | *2b | 2 | 0 | 0 | 0 | 0 | 0 | 0 | 0 | 0 | 0 | 0 | 0 | 0 | 0 | 1 | 3 | 0 | 0 | .00Ō |
| Feb 18 | vs Washington | pr | 0 | 0 | 0 | 0 | 0 | 0 | 0 | 0 | 0 | 0 | 0 | 0 | 0 | 0 | 0 | 0 | 0 | 0 | .000 |
| Feb 20 | vs Texas Tech | pr | 0 | 0 | 0 | 0 | 0 | 0 | 0 | 0 | 0 | 0 | 0 | 0 | 0 | 0 | 0 | 0 | 0 | 0 | .000 |
| Feb 25 | STEPHEN F. AUSTIN | pr | 0 | 1 | 0 | 0 | 0 | 0 | 0 | 0 | 0 | 0 | 0 | 0 | 0 | 0 | 0 | 0 | 0 | 0 | .000 |
| Feb 26 | DRAKE | pr | 0 | 0 | 0 | 0 | 0 | 0 | 0 | 0 | 0 | 0 | 0 | 0 | 0 | 0 | 0 | 0 | 0 | 0 | .000 |
| Feb 27 | PURDUE | *2b | 2 | 1 | 0 | 1 | 0 | 0 | 0 | 0 | 0 | 0 | 0 | 0 | 1 | 0 | 0 | 2 | 1 | 0 | .000 |
| Mar 04 | TROY-1 | pr | 0 | 0 | 0 | 0 | 0 | 0 | 0 | 0 | 0 | 0 | 0 | 0 | 0 | 0 | 0 | 0 | 0 | 0 | .000 |
| Mar 05 | UL-LAFAYETTE | pr | 0 | 0 | 0 | 0 | 0 | 0 | 0 | 0 | 0 | 0 | 0 | 0 | 0 | 0 | 0 | 0 | 0 | 0 | .000 |
| Mar 15 | SOUTHEASTERN LA. | ph/2b | 1 | 0 | 0 | 0 | 0 | 0 | 0 | 0 | 0 | 0 | 0 | 0 | 0 | 0 | 1 | 0 | 0 | 0 | .000 |
| Mar 23 | NICHOLLS | *2b | 3 | 1 | 1 | 3 | 0 | 0 | 1 | 0 | 0 | 0 | 0 | 0 | 0 | 0 | 1 | 0 | 0 | 0 | .125 |
| Totals | | 3gs | 8 | 3 | 1 | 4 | 0 | 0 | 1 | 0 | 0 | 0 | 0 | 0 | 1 | 0 | 3 | 5 | 1 | 0 | .125 |

On base pct. .111 • Slugging pct. .500

#2 Ali Kilponen - 9 games (All games)

| Date | Opponent | Pos | AB | R | н | RBI | 2B | 3B | HR | BB | SB | CS | HBP | SAC | SF | GDP | ĸ | PO | Α | Е | Avg |
|--------|-------------------|-----|----|---|---|-----|----|----|----|----|----|----|-----|-----|----|-----|---|----|----|---|------|
| Feb 11 | ILLINOIS | *р | 0 | 0 | 0 | 0 | 0 | 0 | 0 | 0 | 0 | 0 | 0 | 0 | 0 | 0 | 0 | 0 | 2 | 0 | .00Ŏ |
| Feb 18 | vs Oklahoma State | *p | 0 | 0 | 0 | 0 | 0 | 0 | 0 | 0 | 0 | 0 | 0 | 0 | 0 | 0 | 0 | 0 | 1 | 0 | .000 |
| Feb 20 | vs Texas Tech | *p | 0 | 0 | 0 | 0 | 0 | 0 | 0 | 0 | 0 | 0 | 0 | 0 | 0 | 0 | 0 | 0 | 1 | 0 | .000 |
| Feb 25 | STEPHEN F. AUSTIN | p | 0 | 0 | 0 | 0 | 0 | 0 | 0 | 0 | 0 | 0 | 0 | 0 | 0 | 0 | 0 | 0 | 1 | 0 | .000 |
| Feb 27 | STEPHEN F. AUSTIN | *p | 0 | 0 | 0 | 0 | 0 | 0 | 0 | 0 | 0 | 0 | 0 | 0 | 0 | 0 | 0 | 0 | 1 | 0 | .000 |
| Mar 04 | TROY-1 | *p | 0 | 0 | 0 | 0 | 0 | 0 | 0 | 0 | 0 | 0 | 0 | 0 | 0 | 0 | 0 | 0 | 1 | 0 | .000 |
| Mar 05 | UL-LAFAYETTE | *p | 0 | 0 | 0 | 0 | 0 | 0 | 0 | 0 | 0 | 0 | 0 | 0 | 0 | 0 | 0 | 0 | 1 | 0 | .000 |
| Mar 27 | at Arkansas | *p | 0 | 0 | 0 | 0 | 0 | 0 | 0 | 0 | 0 | 0 | 0 | 0 | 0 | 0 | 0 | 0 | 3 | 0 | .000 |
| Mar 28 | at Arkansas | p | 0 | 0 | 0 | 0 | 0 | 0 | 0 | 0 | 0 | 0 | 0 | 0 | 0 | 0 | 0 | 0 | 1 | 0 | .000 |
| Totals | | 7gs | 0 | 0 | 0 | 0 | 0 | 0 | 0 | 0 | 0 | 0 | 0 | 0 | 0 | 0 | 0 | 0 | 12 | 0 | .000 |

On base pct. .000 • Slugging pct. .000

#2 Ali Kilponen - 21 appearances (All games)

| Date Feb 11 | Opponent ILLINOIS | GS | IР 7.0 | н 6 | R 2 | er 2 | вв 0 | so 4 | 2B 1 | 3B 0 | hr 0 | WP | вк 0 | нвр 0 | IBB 0 | Score 4-2 | W-L 1-0 | Sv 0 | ERA 2.00 | NP 75 |
|------------------|------------------------------|----|------------------|--------|---------------|---------|----------------|----------------|----------------|---------|---------|-----------|----------------|-----------------|-----------------|--------------|-------------------|----------------|--------------------|-----------------|
| Feb 12 Feb 13 | SOUTH ALABAMA | * | 7.0 2.2 | 4 4 | 1 | 1 | 0 | 7 | 0 0 | 0 0 | 0 0 | 0 1 | 0 | 0 | 0 | 8-1 2-5 | 2-0 2-1 | 0 | 1.50 1.68 | 98 48 |
| Feb 18 | vs Oklahoma State | * | 6.0 | 8 | 2 | 1 | 2 | 2 | 1 | 0 | 0 | 1 | 0 | 0 | 0 | 10-2 | 3-1 | 0 | 1.54 | 117 |
| Feb 19 Feb 20 | vs Michigan vs Texas Tech | * | 7.0 | 3 | 0 | 0 | 0 | 4 | 1 | 0 | 0 | 1 | 0 | 1 | 0 | 1-6 2-0 | 3-1 4-1 | 0 | 1.35 1.06 | 48 112 |
| Feb 25 | STEPHEN F. AUSTIN | | 3.0 | Ž | Ŏ | Ŏ | 3 | Ž | Ó | Ŏ | Ŏ | Ó | Ŏ | Ò | Ŏ | 10-4 | 5-1 | Ŏ | 0.97 | 56 |
| Feb 26 Feb 27 | PURDUE STEPHEN F. AUSTIN | * | 5.0 7.0 | 2 | 0 | 0 | 0 | 6 11 | 0 | 0 | 0 | 0 | 0 | 0 | 0 | 8-0 5-0 | 6-1 7-1 | 0 | 0.85 0.73 | 62 94 |
| Mar 03 | at UL-Lafayette | | 1.0 | Ó | ŏ | Ő | Ó | 2 | ŏ | ŏ | Ő | Ó | ŏ | ŏ | Ő | 4-0 | 7-1 | 1 | 0.73 | 24 |
| Mar 04 | TROY-1 | * | 5.1 | 6 | 5 | 3 | 4 | 6 | 0 | 0 | 2 | 2 | 0 | 0 | 0 | 4-5 | 7-2 | 1 | 1.03 | 115 |
| Mar 05 Mar 12 | UL-LAFAYETTE ALABAMA-1 | | 6.0 4.0 | 5 4 | 2 | 2 | 4 | 2 | 0 | 0 | 0 | 0 | 0 | 1 | 0 | 5-2 13-6 | 8-2 9-2 | 1 | 1.16 1.41 | 110 99 |
| Mar 13 | ALABAMA | * | 7.0 | 5 | 2 | 2 | 3 | 6 | 1 | Ŏ | Ĭ | Ż | Ŏ | Ó | Ŏ | 1-2 | 9-3 | 1 | 1.47 | 117 |
| Mar 18 Mar 19 | at Texas at Texas-2 | * | 2.0 1.2 | 4 | 3 | 2 | 3 | 0 | 1 | 0 | 0 | 1 | 0 | 0 | 0 | 0-3 10-11 | 9-4 9-4 | 1 | 1.62 2.05 | 57 53 |
| Mar 23 | NICHOLLS | * | 5.0 | ō | ŏ | ŏ | 2 | 11 | ŏ | ŏ | ŏ | ŏ | ŏ | ŏ | ŏ | 12-0 | 10-4 | 1 | 1.92 | 69 |
| Mar 27 | at Arkansas | * | 7.0 | 7 | 4 | 4 | 3 | 5 | 2 | 0 | 1 | 0 | 0 | 0 | 0 | 7-4 | 11-4 | 1 | 2.09 | 133 |
| Mar 28 Apr 01 | at Arkansas KENTUCKY | | 4.2 2.0 | 1 | 1 | 1 | 2 | 2 | 0 | 0 | 0 | 2 | 0 | 0 | 0 | 3-7 3-5 | 11-4 11-4 | 1 | 2.06 2.09 | 76 39 |
| <u>Apr 02</u> | KENTUCKY | * | 3.1 | 5 | 4 | 4 | 4 | 1 | 1 | Ŏ | ŏ | Ō | Ŏ | ŏ | Ŏ | 5-8 | 11-4 | 1 | 2.31 | 78 |
| Totals | | 13 | 97.0 | 81 | 40 | 32 | 43 | 85 | 10 | 0 | 5 | 12 | 0 | 3 | 0 | 117-73 | 11-4 | 1 | 2.31 | - |

#37 Morgan Smith - 14 games (All games)

| Date Feb 11 | Opponent SOUTH ALABAMA | Pos | AB | R | Н | RBI | 2B | 3B | HR | BB | SB | cs | HBP | SAC | SF | GDP | K | PO | A | E | Avg .000 |
|----------------|----------------------------------|--------------|----|---|---|-----|----|----|----|----|----|----|-----|-----|----|-----|---|----|---|---|--------------------|
| Feb 11 | ILLINOIS | pr/of *of | 3 | 0 | 0 | 0 | 0 | 0 | 0 | 0 | 0 | 0 | 0 | 0 | 0 | 0 | 1 | 1 | 0 | 0 | .000 |
| Feb 12 | SOUTH ALABAMA | pr/of | ŏ | ŏ | ŏ | ŏ | ŏ | ŏ | ŏ | ŏ | ŏ | ŏ | ŏ | ŏ | ŏ | ŏ | ò | 1 | ŏ | ŏ | .000 |
| Feb 13 | ILLINOIS | of | 0 | 0 | 0 | 0 | 0 | 0 | 0 | 0 | 0 | 0 | 0 | 0 | 0 | 0 | 0 | 0 | 0 | 0 | .000 |
| Feb 20 | vs Texas Tech | of | 0 | 0 | 0 | 0 | 0 | 0 | 0 | 0 | 0 | 0 | 0 | 0 | 0 | 0 | 0 | 0 | 0 | 0 | .000 |
| Feb 25 | STEPHEN F. AUSTIN | of | 0 | 0 | 0 | 0 | 0 | 0 | 0 | 0 | 0 | 0 | 0 | 0 | 0 | 0 | 0 | 0 | 0 | 0 | .000 |
| Feb 26 | PURDUE | *of | 2 | 1 | 1 | 0 | 0 | 0 | 0 | 0 | 0 | 0 | 0 | 0 | 0 | 0 | 0 | 0 | 0 | 0 | .200 |
| Feb 27 | PURDUE | *of | 3 | 1 | 1 | 1 | 0 | 0 | 0 | 0 | 1 | 0 | 0 | 0 | 0 | 0 | 1 | 0 | 0 | 0 | .250 |
| Mar 04 | TROY-2 | *of | 3 | 1 | 1 | 0 | 1 | 0 | 0 | 0 | 0 | 0 | 0 | 0 | 0 | 0 | 1 | 0 | 0 | 0 | .273 |
| Mar 05 | UL-LAFAYETTE | ph | 1 | 0 | 0 | 0 | 0 | 0 | 0 | 0 | 0 | 0 | 0 | 0 | 0 | 0 | 1 | 0 | 0 | 0 | .250 |
| Mar 12 | ALABAMA-2 | of | 0 | 0 | 0 | 0 | 0 | 0 | 0 | 0 | 0 | 0 | 0 | 0 | 0 | 0 | 0 | 0 | 0 | 0 | .250 |
| Mar 15 | SOUTHEASTERN LA. | pr/of | 0 | 2 | 0 | 0 | 0 | 0 | 0 | 1 | 0 | 0 | 0 | 0 | 0 | 0 | 0 | 0 | 0 | 0 | .250 |
| Mar 19 | at Texas-1 | ph | 1 | 0 | 0 | 0 | 0 | 0 | 0 | 0 | 0 | 0 | 0 | 0 | 0 | 0 | 1 | 0 | 0 | 0 | .231 |
| Apr 02 | KENTUCKY | ph | 1 | 0 | 0 | 0 | 0 | 0 | 0 | 0 | 0 | 0 | 0 | 0 | 0 | 0 | 0 | 0 | 0 | 0 | .214 |
| Totals | | 4gs | 14 | 5 | 3 | 1 | 1 | 0 | 0 | 1 | 1 | 0 | 0 | 0 | 0 | 0 | 5 | 2 | 0 | 0 | .214 |

On base pct. .267 • Slugging pct. .286

#42 KK Madrey - 18 games (All games)

| Date Feb 11 Feb 12 Feb 13 Feb 13 Feb 13 Feb 13 Feb 19 Feb 26 Feb 26 Feb 27 Feb 27 Mar 04 Mar 15 Mar 19 Mar 23 Mar 27 Apr 02 Apr 03 | Opponent SOUTH ALABAMA ILLINOIS CENTRAL ARK. ILLINOIS CENTRAL ARK. vs Oklahoma State vs Michigan PURDUE DRAKE PURDUE STEPHEN F. AUSTIN TROY-1 SOUTHEASTERN LA. at Texas-1 NICHOLLS at Arkansas KENTUCKY KENTUCKY | Pos pr pr pr pr pr pr pr pr pr pr pr pr pr | AB 000000000000000000000000000000000000 | R 0 1 1 0 0 1 1 0 1 0 0 1 1 0 0 1 1 0 0 1 1 0 0 1 1 0 0 1 1 0 0 1 1 0 0 1 1 0 0 1 1 1 0 0 1 1 1 0 0 1 1 1 0 0 1 1 1 0 0 1 1 1 0 0 1 1 1 0 0 1 1 1 0 0 1 1 0 0 1 1 1 0 0 1 1 1 0 0 1 1 1 0 0 1 1 1 0 0 1 1 1 0 0 1 1 1 0 1 1 1 0 1 1 1 0 1 | H0000000000000000000000000000000000000 | RBI 0 0 0 0 0 0 0 0 0 0 0 0 0 0 0 0 0 0 0 | 2B 0 0 0 0 0 0 0 0 0 0 0 0 0 0 0 0 0 0 0 | 3B 0 0 0 0 0 0 0 0 0 0 0 0 0 0 0 0 0 0 0 | HR 000000000000000000000000000000000000 | BB 0 0 0 0 0 0 0 0 0 0 0 0 0 0 0 0 0 0 | SB 1000 11100 11000 10000000000000000000 | CS 0 0 0 0 0 0 0 0 0 0 0 0 0 0 0 0 0 0 0 | HBP 3 0 0 0 0 0 0 0 0 0 0 0 0 0 0 0 0 0 0 0 | 5AC 0 0 0 0 0 0 0 0 0 0 0 0 0 0 0 0 0 0 0 | SF 000000000000000000000000000000000000 | GDP 0 0 0 0 0 0 0 0 0 0 0 0 0 0 0 0 0 0 0 | K 000000000000000000000000000000000000 | PO 000000000000000000000000000000000000 | A 0 0 0 0 0 0 0 0 0 0 0 0 0 0 0 0 0 0 0 | E0000000000000000000000000000000000000 | Avg .000 .000 .000 .000 .000 .000 .000 .0 |
|--|--|---|---|--|--|---|---|---|---|---|---|---|--|--|--|--|---|---|--|--|---|
| Apr 03 Totals | KENTUCKY | pr Ogs | 1 | 11 | 0 | 0 | 0 | 0 | 0 | 1 | 5 | 2 | 0 | 0 | 0 | 0 | 1 | 0 | 0 | 0 | .000 |

On base pct. .500 • Slugging pct. .000

#44 Ali Newland - 35 games (All games)

| Date Feb 11 Feb 12 Feb 12 Feb 13 Feb 13 Feb 19 Feb 20 Feb 25 Feb 26 Feb 25 Feb 26 Feb 27 Feb 27 Mar 04 Mar 04 Mar 05 Mar 06 Mar 12 Mar 13 Mar 15 Mar 19 Mar 23 Mar 26 Mar 27 Mar 28 Mar | Opponent SOUTH ALABAMA ILLINOIS SOUTH ALABAMA CENTRAL ARK. ILLINOIS CENTRAL ARK. VS Notre Dame VS Michigan VS Texas Tech STEPHEN F. AUSTIN DRAKE PURDUE DRAKE PURDUE DRAKE PURDUE STEPHEN F. AUSTIN at UL-Lafayette TROY-1 TROY-2 UL-LAFAYETTE LOUISIANA TECH CENTRAL CONN. ST. ALABAMA-1 ALABAMA-2 ALABAMA-2 ALABAMA-1 ALABAMA-2 ALABAMA-3 SOUTHEASTERN LA. at Texas at Texas-1 at Texas-2 NICHOLLS at Arkansas at Arkansas at Arkansas at Arkansas | Pos *of *c *of *c *of *c *of *of *of *of *of *of *of *of *of *of | AB 33434332322244432333333333334223433 | R 00000100110121111001200000011100 | H010121100020111010011200010120201 | RBI 0 0 1 0 0 4 0 0 1 1 0 0 0 1 0 0 0 0 0 0 | 2B 0 1 0 1 0 0 0 0 0 0 0 0 0 0 0 0 0 | 3B 000000000000000000000000000000000000 | HR0000010000000000000000000000000000000 | BB 00000000000000000000000000000000000 | SB 000000000000000000000000000000000000 | | 0 0 0 0 0 0 0 0 0 0 0 0 0 0 0 0 0 0 0 | 5AC 0 0 0 0 0 0 0 0 0 0 0 0 0 0 0 0 0 0 0 | SF 000000000000000000000000000000000000 | GDP 000000000000000000000000000000000000 | K 01000000000010000130000100000 | PO01714113110600011183114112400362112200 | A00003001000100000010000000000000000000 | | Avg .000 .167 .100 .154 .235 .250 .261 .240 .214 .200 .250 .235 .237 .238 .244 .230 .239 .229 .219 .229 .219 .229 .219 .229 .219 .229 .217 .235 .227 .239 .227 .239 .237 |
|---|--|--|--|---|------------------------------------|--|--|---|---|---|---|---|---|--|---|---|--|--|---|---|---|
| Mar 26 Mar 27 | at Arkansas | *of *of | 3 4 3 2 4 4 105 | 1 0 0 1 17 | _ | 0 4 0 3 0 22 | 0 1 0 2 0 9 | 0 0 0 0 0 0 | 0 1 0 0 0 0 | 1 0 1 0 0 7 | Õ | Ŏ | 0 0 0 0 0 0 | | 0 0 0 0 0 0 | 1 0 0 0 0 0 | Ō | 2 | 0 0 0 0 0 0 | Ō | .227 .239 |

On base pct. .316 • Slugging pct. .476

#20 Jordyn Perkins - 11 games (All games)

| Date | Opponent | Pos | AB | R | H | RBI | 2B | 3B | HR | BB | SB | CS | HBP | SAC | SF | GDP | K | PO | A | E | Avg |
|--------|-------------------|--------------|----|---|---|-----|----|----|----|----|----|----|-----|-----|----|-----|---|----|---|---|------|
| Feb 12 | CENTRAL ARK. | pr/ph *dh | 1 | Q | Q | Û | 0 | Q | Û | Q | 0 | Q | 0 | Ũ | Q | Û | Q | 0 | 0 | 0 | .000 |
| Feb 13 | ILLINOIS | *dh | 2 | 0 | 0 | 0 | 0 | 0 | 0 | 0 | 0 | 0 | 0 | 0 | 0 | 0 | 1 | 0 | 0 | 0 | .000 |
| Feb 18 | vs Oklahoma State | ph | 0 | 0 | 0 | 1 | 0 | 0 | 0 | 0 | 0 | 0 | 0 | 0 | 1 | 0 | 0 | 0 | 0 | 0 | .000 |
| Feb 25 | DRAKE | ph/3b | 1 | 0 | 0 | 0 | 0 | 0 | 0 | 1 | 0 | 0 | 0 | 0 | 0 | 0 | 0 | 0 | 1 | 0 | .000 |
| Feb 27 | PURDUE | ph/3b | 2 | 1 | 2 | 2 | 0 | 0 | 0 | 0 | 0 | 0 | 0 | 0 | 0 | 0 | 0 | 0 | 1 | 0 | .333 |
| Mar 06 | CENTRAL CONN. ST. | *ḋh | 3 | 1 | 1 | 0 | 1 | 0 | 0 | 0 | 0 | 0 | 0 | 0 | 0 | 0 | 0 | 0 | 0 | 0 | .333 |
| Mar 18 | at Texas | ph | 1 | 0 | 0 | 0 | 0 | 0 | 0 | 0 | 0 | 0 | 0 | 0 | 0 | 0 | 1 | 0 | 0 | 0 | .300 |
| Mar 19 | at Texas-2 | ph | 1 | 0 | 0 | 0 | 0 | 0 | 0 | 0 | 0 | 0 | 0 | 0 | 0 | 0 | 1 | 0 | 0 | 0 | .273 |
| Apr 01 | KENTUCKY | ph | 1 | 0 | 0 | 0 | 0 | 0 | 0 | 0 | 0 | 0 | 0 | 0 | 0 | 0 | 1 | 0 | 0 | 0 | .250 |
| Apr 02 | KENTUCKY | ph | 1 | 0 | 0 | 0 | 0 | 0 | 0 | 0 | 0 | 0 | 0 | 0 | 0 | 0 | 0 | 0 | 0 | 0 | .231 |
| Apr 03 | KENTUCKY | ph | 1 | 0 | 0 | 0 | 0 | 0 | 0 | 0 | 0 | 0 | 0 | 0 | 0 | 0 | 0 | 0 | 0 | 0 | .214 |
| Totals | | 2gs | 14 | 2 | 3 | 3 | 1 | 0 | 0 | 1 | 0 | 0 | 0 | 0 | 1 | 0 | 4 | 0 | 2 | Ō | .214 |

On base pct. .250 • Slugging pct. .286

#1 Sydney Peterson - 34 games (All games)

| Date Feb 11 Feb 12 Feb 12 Feb 13 Feb 13 Feb 13 Feb 13 Feb 18 Feb 19 Feb 19 Feb 20 Feb 25 Feb 25 Feb 26 Feb 26 Feb 26 Feb 26 Feb 27 Mar 03 Mar 04 Mar 04 Mar 05 Mar 02 Mar 12 Mar 12 Mar 13 Mar 18 Mar 19 Mar 26 Mar 27 Mar 28 | Opponent SOUTH ALABAMA ILLINOIS SOUTH ALABAMA CENTRAL ARK. ILLINOIS CENTRAL ARK. VS Oklahoma State VS Washington VS Notre Dame VS Michigan VS Texas Tech STEPHEN F. AUSTIN DRAKE PURDUE DRAKE STEPHEN F. AUSTIN DRAKE STEPHEN F. AUSTIN at UL-Lafayette TROY-1 TROY-2 UL-LAFAYETTE LOUISIANA TECH ALABAMA-1 ALABAMA-1 ALABAMA-2 ALABAMA SOUTHEASTERN LA. at Texas at Texas-1 at Texas-2 at Arkansas at Arkansas at Arkansas at Arkansas | Pos *2b/ss 2b *2b/ss 2b *2b *2b *2b *2b *2b *2b *2b *2b *2b | AB 0011000110120110202022011112132233 | R 00100001000200010002010000000000000000 | H0000000000000000000000000000000000000 | RBI 0 0 0 0 0 0 0 0 0 0 0 0 0 0 0 0 0 0 0 | 2B 0 0 0 0 0 0 0 0 0 0 0 0 0 0 0 0 0 0 0 | 3B 000000000000000000000000000000000000 | HR 000000000000000000000000000000000000 | BB 00000000000000000000000000000000000 | SB 0010000000000000000000000000000000000 | | HBP S 0 2 0 0 0 0 0 0 0 0 0 0 0 0 0 0 0 0 0 | AC 000000000000000000000000000000000000 | | GDP 0 0 0 0 0 0 0 0 0 0 0 0 0 0 0 0 0 0 0 | K 00000100010001000201000010000000000000 | PO21304111202111303301202102301000 | A4210001032000031120410333023435 | E 0 0 0 0 0 0 0 0 0 0 0 0 0 0 0 0 0 0 0 | Avg .000 .000 .000 .000 .000 .000 .000 .0 |
|--|--|--|--|---|--|---|---|--|---|---|---|---------------------------------|--|--|----------------------------|--|---|------------------------------------|----------------------------------|---|---|
| Mar 26 Mar 27 | at Arkansas at Arkansas | *2b *2b | 2 2 3 2 2 2 2 38 | 0 0 0 0 0 0 8 | 1 1 0 0 0 8 | 0 0 0 0 0 0 | 0 | 0 0 0 0 0 0 | 0 0 0 0 0 0 | 1 0 0 0 0 0 7 | 0 0 0 0 1 3 | 0 0 0 0 0 0 0 | 0 0 0 0 0 0 5 | 0 0 0 0 0 0 0 2 | 0 0 0 0 0 0 | 0 0 0 0 0 0 | 0 | 1 0 2 5 2 50 | 4 3 5 2 6 0 59 | 0 | .222 .241 |

On base pct. .400 • Slugging pct. .237

#99 Presleigh Pilon - 9 games (All games)

| Date | Opponent | Pos | AB | R | н | RBI | 2B | 3B | HR | BB | SB | CS | HBP | SAC | SF | GDP | Κ | PO | Α | Е | Avg |
|---------------|-------------------|-------|----|---|---|-----|----|----|----|----|----|----|-----|-----|----|-----|---|----|---|---|------|
| Feb 11 | ILLINOIS | *2b | 2 | 1 | 0 | 0 | 0 | 0 | 0 | 0 | 0 | 0 | 0 | 0 | 0 | 0 | 0 | 1 | 1 | 0 | .00Ŏ |
| Feb 12 | SOUTH ALABAMA | 2b | 0 | 0 | 0 | 0 | 0 | 0 | 0 | 0 | 0 | 0 | 0 | 0 | 0 | 0 | 0 | 0 | 0 | 0 | .000 |
| Feb 13 | ILLINOIS | 2b | 1 | 0 | 0 | 0 | 0 | 0 | 0 | 0 | 0 | 0 | 0 | 0 | 0 | 0 | 0 | 0 | 1 | 0 | .000 |
| Feb 13 | CENTRAL ARK. | *2b | 2 | 0 | 0 | 0 | 0 | 0 | 0 | 0 | 0 | 0 | 0 | 0 | 0 | 0 | 0 | 2 | 0 | 0 | .000 |
| Feb 18 | vs Oklahoma State | *2b | 1 | 0 | 0 | 0 | 0 | 0 | 0 | 0 | 0 | 0 | 0 | 0 | 0 | 0 | 0 | 0 | 3 | 0 | .000 |
| Feb 25 | STEPHEN F. AUSTIN | 2b | 2 | 0 | 1 | 2 | 0 | 0 | 0 | 0 | 0 | 0 | 0 | 0 | 0 | 0 | 0 | 1 | 0 | 0 | .125 |
| Mar 04 | TROY-1 | pr | 0 | 0 | 0 | 0 | 0 | 0 | 0 | 0 | 0 | 0 | 0 | 0 | 0 | 0 | 0 | 0 | 0 | 0 | .125 |
| Mar 06 | CENTRAL CONN. ST. | *2b | 2 | 0 | 1 | 0 | 0 | 0 | 0 | 1 | 0 | 0 | 0 | 0 | 0 | 0 | 0 | 2 | 1 | 0 | .200 |
| <u>Mar 12</u> | ALABAMA-1 | ph/2b | 5 | 0 | 1 | 1 | 0 | 1 | 0 | 0 | 0 | 0 | 0 | 0 | 0 | 0 | 3 | 1 | 3 | 0 | .200 |
| Totals | | 4gs | 15 | 1 | 3 | 3 | 0 | 1 | 0 | 1 | 0 | 0 | 0 | 0 | 0 | 0 | 3 | 7 | 9 | 0 | .200 |

On base pct. .250 • Slugging pct. .333

#17 Taylor Pleasants - 37 games (All games)

| Date | Opponent | Pos | AB | R | H | RBI | 2B | 3B | HŖ | BB | SB | | HBP SA | | | DP | Ķ | PO | A | E | Avg |
|--------|-------------------|------|-----|----|----|-----|----|----|----|----|----|---|--------|---|---|----|----|----|----|---|------|
| Feb 11 | SOUTH ALABAMA | *ss | 3 | 0 | 0 | 0 | 0 | 0 | 0 | 0 | Q | 0 | | 0 | 0 | 0 | 1 | 4 | 2 | 0 | .000 |
| Feb 11 | ILLINOIS | *ss | 3 | Q | Q | 0 | Q | 0 | 0 | 0 | 1 | 0 | 0 | 0 | 0 | 0 | Q | 1 | 3 | 0 | .000 |
| Feb 12 | SOUTH ALABAMA | *ss | 4 | 1 | 1 | 2 | 1 | 0 | 0 | 0 | 0 | 0 | 0 | Q | 0 | 0 | 1 | 0 | 3 | 0 | .100 |
| Feb 12 | CENTRAL ARK. | *ss | 3 | 0 | 0 | 0 | 0 | 0 | 0 | 0 | 0 | 0 | Q | 1 | 0 | 0 | Q | 1 | 2 | Q | .077 |
| Feb 13 | ILLINOIS | *ss | 3 | 0 | Q | 0 | Q | 0 | 0 | Q | 0 | 0 | 1 | 0 | 0 | 0 | 1 | 2 | 4 | 1 | .062 |
| Feb 13 | CENTRAL ARK. | *ss | 2 | 0 | 1 | 0 | 0 | 0 | 0 | 1 | 0 | 0 | | 0 | 0 | 0 | 0 | _2 | 3 | Q | .111 |
| Feb 18 | vs Oklahoma State | *ss | 4 | 0 | Q | 0 | 0 | 0 | 0 | 0 | 0 | 0 | Q | 0 | 0 | 0 | 2 | 1 | 0 | 1 | .091 |
| Feb 18 | vs Washington | *ss | 3 | Q | 1 | 0 | 0 | 0 | 0 | 0 | 0 | 0 | 1 | 0 | 0 | 0 | 0 | 1 | 3 | 0 | .120 |
| Feb 19 | vs Notre Dame | *ss | 3 | 1 | 0 | 0 | 0 | 0 | 0 | Q | 0 | 0 | | 0 | 0 | 0 | Q | 0 | 3 | Q | .107 |
| Feb 19 | vs Michigan | *ss | 2 | 0 | Q | 0 | 0 | 0 | 0 | 1 | 0 | 0 | 0 | 0 | 0 | 0 | 1 | 3 | 1 | 1 | .100 |
| Feb 20 | vs Texas Tech | *ss | 3 | 0 | 1 | 0 | 0 | 0 | 0 | 0 | 0 | 0 | 0 | 0 | 0 | 0 | 0 | 4 | 1 | 0 | .121 |
| Feb 25 | STEPHEN F. AUSTIN | *ss | 4 | 2 | 2 | 1 | 0 | 1 | 1 | 0 | 0 | 0 | | 0 | 0 | 0 | 0 | 6 | 3 | 1 | .162 |
| Feb 25 | DRAKE | *ss | 3 | 1 | 0 | 2 | 0 | 0 | 0 | 1 | 1 | 0 | | 0 | 0 | 0 | 0 | 1 | 1 | 0 | .150 |
| Feb 26 | PURDUE | *ss | 3 | 1 | 3 | 1 | 0 | 0 | 1 | 0 | 0 | 0 | 0 | 0 | 0 | 0 | 0 | 4 | 0 | 0 | .209 |
| Feb 26 | DRAKE | *ss | 5 | 0 | 1 | 1 | 1 | 0 | 0 | 0 | 0 | 0 | 0 | 0 | 0 | 0 | 0 | 2 | 1 | 1 | .208 |
| Feb 27 | PURDUE | *ss | 1 | 2 | 0 | 1 | 0 | 0 | 0 | 2 | 0 | 0 | 0 | 1 | 0 | 0 | 0 | 0 | 0 | 0 | .204 |
| Feb 27 | STEPHEN F. AUSTIN | *ss | 2 | 0 | 0 | 1 | 0 | 0 | 0 | 1 | 0 | 0 | 0 | 0 | 1 | 0 | 0 | 1 | 0 | 0 | .196 |
| Mar 03 | at UL-Lafayette | *ss | 2 | 1 | 0 | 0 | 0 | 0 | 0 | 0 | 0 | 0 | 1 | 0 | 0 | 0 | 1 | 3 | 4 | 0 | .189 |
| Mar 04 | TROY-1 | *ss | 3 | 0 | 0 | 0 | 0 | 0 | 0 | 1 | 0 | 0 | 0 | 0 | 0 | 0 | 1 | 1 | 2 | 1 | .179 |
| Mar 04 | TROY-2 | *ss | 3 | 1 | 1 | 1 | 0 | 0 | 0 | 1 | 0 | 0 | 0 | 0 | 0 | 0 | 0 | 1 | 4 | 0 | .186 |
| Mar 05 | UL-LAFAYETTE | *ss | 1 | 1 | 1 | 1 | 0 | 0 | 0 | 2 | 0 | 0 | 0 | 0 | 0 | 0 | 0 | 3 | 4 | 0 | .200 |
| Mar 06 | LOUISIANA TECH | *ss | 2 | 1 | 2 | 3 | 1 | 0 | 0 | 0 | 0 | 0 | 1 | 0 | 1 | 0 | 0 | 2 | 1 | 0 | .226 |
| Mar 06 | CENTRAL CONN. ST. | *ss | 3 | 1 | 1 | 0 | 0 | 0 | 0 | 0 | 1 | 0 | 0 | 0 | 0 | 0 | 0 | 0 | 3 | 0 | .231 |
| Mar 12 | ALABAMA-1 | *ss | 3 | 1 | 2 | 3 | 0 | 0 | 1 | 2 | 0 | 0 | 0 | 0 | 0 | 0 | 0 | 3 | 4 | 0 | .250 |
| Mar 12 | ALABAMA-2 | *ss | 1 | 1 | 0 | 0 | 0 | 0 | 0 | 2 | 0 | 0 | 0 | 0 | 0 | 0 | 0 | 2 | 1 | 0 | .246 |
| Mar 13 | ALABAMA | *ss | 3 | 0 | 0 | 0 | 0 | 0 | 0 | 0 | 0 | 0 | 0 | 0 | 0 | 0 | 2 | 2 | 2 | 0 | .236 |
| Mar 15 | SOUTHEASTERN LA. | *ss | 2 | 1 | 1 | 2 | 0 | 0 | 1 | 1 | 0 | 0 | 0 | 0 | 0 | 0 | 0 | 0 | 0 | 0 | .243 |
| Mar 18 | at Texas | *ss | 2 | 0 | 0 | 0 | 0 | 0 | 0 | 1 | 0 | 0 | 0 | 0 | 0 | 0 | 1 | 1 | 3 | 0 | .237 |
| Mar 19 | at Texas-1 | *ss | 3 | 0 | 0 | 0 | 0 | 0 | 0 | 0 | 0 | 0 | 0 | 0 | 0 | 0 | 0 | 2 | 0 | 0 | .228 |
| Mar 19 | at Texas-2 | *ss | 3 | 3 | 3 | 1 | 2 | 0 | 0 | 0 | 0 | 0 | 1 | 0 | 0 | 0 | 0 | 3 | 1 | 0 | .256 |
| Mar 23 | NICHOLLS | *ss | 3 | 2 | 3 | 0 | 0 | 0 | 0 | 0 | 0 | 0 | 0 | 0 | 0 | 0 | 0 | 1 | 0 | 0 | .282 |
| Mar 26 | at Arkansas | *ss | 4 | 1 | 3 | 2 | 0 | 0 | 1 | 0 | 0 | 0 | 0 | 0 | 0 | 0 | 0 | 0 | 0 | 1 | .303 |
| Mar 27 | at Arkansas | *ss | 3 | 1 | 1 | 0 | 0 | 0 | 0 | 1 | 0 | 0 | 0 | 0 | 0 | 0 | 0 | 1 | 2 | 0 | .304 |
| Mar 28 | at Arkansas | *ss | 3 | 1 | 1 | 1 | 0 | 0 | 1 | 0 | 0 | 0 | 0 | 0 | 0 | 0 | 0 | 3 | 2 | 1 | .305 |
| Apr 01 | KENTUCKY | *ss | 4 | 0 | 3 | 1 | 1 | 0 | 0 | Ó | Ó | Ó | 0 | Ō | Ó | Ó | 1 | 1 | 5 | 0 | .323 |
| Apr 02 | KENTÜCKY | *ss | 4 | Õ | Õ | 0 | Ó | Õ | Õ | Ó | Ő | Ó | Ó | Õ | Õ | Õ | Ó | 3 | Ó | Õ | .311 |
| Apr 03 | KENTÜČKY | *ss | 3 | 0 | 0 | 0 | 0 | Ó | 0 | 1 | Ó | 0 | 0 | Ó | Ó | 0 | 1 | 2 | 3 | 1 | .302 |
| Totals | | 37gs | 106 | 24 | 32 | 24 | 6 | 1 | 6 | 18 | 3 | Ő | 5 | 2 | 2 | Ő | 13 | 67 | 71 | 9 | .302 |

On base pct. .420 • Slugging pct. .547

#4 McKenzie Redoutey - 29 games (All games)

| Date | Opponent | Pos | AB | R | Ĥ | RBI | 2B | 3B | HŖ | BB | SB | CS | HBP SAC | SF | GDP | Ķ | PO | A | E | Avg .333 |
|--------|-------------------|------|----|----|----|-----|----|----|----|----|----|----|---------|----|-----|--------|----|---|---|--------------------|
| Feb 11 | SOUTH ALABAMA | *of | 3 | 0 | 1 | 0 | 0 | 0 | 0 | 0 | Q | 0 | 0 0 | 0 | 0 | 1 | 1 | 0 | Q | .333 |
| Feb 12 | CENTRAL ARK. | *of | 1 | 0 | 0 | 0 | 0 | 0 | 0 | 2 | 1 | 0 | 0 0 | 0 | 0 | Q | 0 | 0 | 1 | .250 |
| Feb 13 | CENTRAL ARK. | *of | 2 | Q | Q | 0 | 0 | 0 | Q | 1 | 0 | 0 | 0 0 | 0 | 0 | 1 | 0 | 0 | 0 | .167 |
| Feb 18 | vs Oklahoma State | *of | 2 | 1 | 1 | 3 | Q | Q | 1 | 1 | 0 | 0 | 0 0 | 0 | 0 | Q | 6 | 0 | Q | .250 |
| Feb 18 | vs Washington | *of | 2 | 1 | 1 | 2 | 0 | 0 | 0 | 2 | 0 | 0 | 0 0 | 0 | 0 | 1 | 1 | 0 | Q | .300 |
| Feb 19 | vs Notre Dame | *of | 2 | 1 | 0 | 1 | 0 | 0 | 0 | 1 | 0 | 0 | 0 0 | 0 | 0 | 2 2 | 1 | 0 | 1 | .250 |
| Feb 19 | vs Michigan | *of | 3 | Q | 0 | 0 | Q | 0 | 0 | 0 | 0 | 0 | 0 0 | 0 | 0 | 1 | 1 | 0 | 0 | .200 |
| Feb 20 | vs Texas Tech | *of | 3 | 1 | 2 | 0 | 1 | 0 | 0 | Q | 0 | 0 | 0 0 | Q | 0 | 0 | 0 | 0 | 0 | .278 |
| Feb 25 | STEPHEN F. AUSTIN | *of | 2 | 3 | 0 | 2 | Q | 0 | 0 | 1 | 0 | 0 | 0 0 | 1 | 0 | 0 | 0 | Q | 0 | .250 |
| Feb 25 | DRAKE | *of | 2 | 0 | Q | 0 | 0 | 0 | 0 | 0 | 0 | 0 | 0 1 | 0 | 0 | 0 | 0 | 1 | 0 | .227 |
| Feb 26 | DRAKE | *of | 3 | 0 | 1 | 0 | 1 | 0 | 0 | 1 | 0 | 0 | 0 0 | 0 | 0 | 0 | 0 | 0 | 0 | .240 |
| Feb 27 | STEPHEN F. AUSTIN | *of | 1 | 0 | 1 | 1 | 1 | 0 | 0 | 2 | 0 | 0 | 0 0 | 0 | 0 | 0 | 2 | 0 | 0 | .269 |
| Mar 03 | at UL-Lafayette | *of | 2 | 0 | 1 | 1 | 0 | 0 | 0 | 1 | 0 | 0 | 0 0 | 0 | 0 | 1 | 2 | 0 | 0 | .286 |
| Mar 04 | TROY-1 | *of | 2 | 0 | 0 | 0 | 0 | 0 | 0 | 1 | 0 | 0 | 0 1 | 0 | 0 | 0 | 1 | 0 | 0 | .267 |
| Mar 05 | UL-LAFAYETTE | of | 0 | 0 | 0 | 0 | 0 | 0 | 0 | 0 | 0 | 0 | 0 0 | 0 | 0 | 0 | 0 | 0 | 0 | .267 |
| Mar 06 | LOUISIANA TECH | *of | 2 | 0 | 0 | 0 | 0 | 0 | 0 | 1 | 0 | 0 | 0 0 | 0 | 0 | 1 | 0 | 0 | 0 | .250 |
| Mar 12 | ALABAMA-1 | *of | 3 | 2 | 1 | 1 | 1 | 0 | 0 | 1 | 0 | 0 | 0 0 | 0 | 0 | 1 | 1 | 0 | 0 | .257 |
| Mar 12 | ALABAMA-2 | *of | 3 | 0 | 0 | 0 | 0 | 0 | 0 | 0 | 0 | 0 | 0 0 | 0 | 0 | 0 | 2 | 0 | 0 | .237 |
| Mar 13 | ALABAMA | *of | 3 | 0 | 0 | 0 | 0 | 0 | 0 | 0 | 0 | 0 | 0 0 | 0 | 0 | 2 | 0 | 0 | 0 | .220 |
| Mar 18 | at Texas | of | 0 | 0 | 0 | 0 | 0 | 0 | 0 | 0 | 0 | 0 | 0 0 | 0 | 0 | 0 | 0 | 0 | 0 | .220 |
| Mar 19 | at Texas-1 | of | 0 | 0 | 0 | 0 | 0 | 0 | 0 | 0 | 0 | 0 | 0 0 | 0 | 0 | 0 | 0 | 0 | 0 | .220 |
| Mar 19 | at Texas-2 | *of | 3 | 2 | 3 | 1 | 1 | 0 | 1 | 1 | 0 | 0 | 0 0 | 0 | 0 | 0 | 0 | 0 | 0 | .273 |
| Mar 23 | NICHOLLS | *of | 2 | 2 | 1 | 1 | 0 | 0 | 0 | 1 | 0 | 0 | 0 0 | 0 | 0 | 0 | 1 | 0 | 0 | .283 |
| Mar 26 | at Arkansas | *of | 3 | 0 | 0 | 0 | 0 | 0 | 0 | 1 | 0 | 0 | 0 0 | 0 | 0 | 0 | 2 | 0 | 1 | .265 |
| Mar 27 | at Arkansas | *of | 3 | 2 | 2 | 0 | 1 | 0 | 0 | 1 | 0 | 0 | 0 0 | 0 | 0 | 0 | 2 | 0 | 0 | .288 |
| Mar 28 | at Arkansas | *of | 2 | 0 | 0 | 0 | 0 | 0 | 0 | 1 | 0 | 0 | 0 0 | 0 | 0 | 0 | 0 | 0 | 0 | .278 |
| Apr 01 | KENTUCKY | *of | 3 | 1 | 1 | 0 | 1 | 0 | 0 | 0 | 0 | 0 | 0 0 | 0 | 0 | 2 | 0 | 0 | 0 | .281 |
| Apr 02 | KENTUCKY | *of | 3 | 1 | 0 | 1 | 0 | 0 | 0 | 1 | 0 | 0 | 0 0 | 0 | 0 | 2 | 0 | 0 | 0 | .267 |
| Apr 03 | KENTUCKY | of | 1 | 0 | 0 | 0 | 0 | 0 | 0 | 0 | 0 | 0 | 0 0 | 0 | 0 | 1 | 0 | 0 | 0 | .262 |
| Totals | | 25gs | 61 | 17 | 16 | 14 | 7 | 0 | 2 | 21 | 1 | 0 | 0 2 | 1 | 0 | 16 | 23 | 1 | 3 | .262 |

On base pct. .446 • Slugging pct. .475

#8 Savannah Stewart - 14 games (All games)

| Date | Opponent | Pos | AB | R | Н | RBI | 2B | 3B | HR | BB | SB | CS | HBP | SAC | SF | GDP | Κ | PO | Α | Е | Avg |
|--------|-------------------|--------|----|---|---|-----|----|----|----|----|----|----|-----|-----|----|-----|---|----|---|---|------|
| Feb 11 | SÖUTH ALABAMA | *dh | 2 | 0 | 1 | 0 | 0 | 0 | 0 | 1 | 0 | 0 | 0 | 0 | 0 | 0 | 0 | 0 | 0 | 0 | .50Õ |
| Feb 12 | SOUTH ALABAMA | *of | 2 | 0 | 0 | 0 | 0 | 0 | 0 | 0 | 0 | 0 | 0 | 0 | 0 | 0 | 1 | 2 | 0 | 0 | .250 |
| Feb 13 | ILLINOIS | *of | 3 | 0 | 1 | 0 | 1 | 0 | 0 | 0 | 0 | 0 | 0 | 0 | 0 | 0 | 1 | 2 | 0 | 0 | .286 |
| Feb 18 | vs Oklahoma State | *of | 3 | 2 | 1 | 1 | 0 | 0 | 0 | 0 | 0 | 0 | 0 | 0 | 0 | 0 | 0 | 1 | 0 | 0 | .300 |
| Feb 18 | vs Washington | *of/dh | 4 | 1 | 1 | 0 | 1 | 0 | 0 | 0 | 0 | 0 | 0 | 0 | 0 | 0 | 0 | 2 | 0 | 0 | .286 |
| Feb 19 | vs Notre Dame | ph | 1 | 0 | 0 | 0 | 0 | 0 | 0 | 0 | 0 | 0 | 0 | 0 | 0 | 0 | 0 | 0 | 0 | 0 | .267 |
| Feb 19 | vs Michigan | *of | 2 | 0 | 0 | 0 | 0 | 0 | 0 | 1 | 0 | 0 | 0 | 0 | 0 | 0 | 2 | 1 | 0 | 1 | .235 |
| Feb 20 | vs Texas Tech | ph | 1 | 0 | 0 | 0 | 0 | 0 | 0 | 0 | 0 | 0 | 0 | 0 | 0 | 0 | 0 | 0 | 0 | 0 | .222 |
| Feb 26 | PURDUE | *of | 3 | 1 | 0 | 0 | 0 | 0 | 0 | 0 | 1 | 0 | 0 | 0 | 0 | 0 | 0 | 2 | 0 | 0 | .190 |
| Feb 27 | STEPHEN F. AUSTIN | *of | 3 | 0 | 0 | 0 | 0 | 0 | 0 | 0 | 1 | 0 | 0 | 0 | 0 | 0 | 0 | 1 | 0 | 0 | .167 |
| Mar 04 | TROY-1 | *of | 3 | 0 | 0 | 0 | 0 | 0 | 0 | 0 | 0 | 0 | 0 | 0 | 0 | 0 | 1 | 1 | 0 | 0 | .148 |
| Mar 06 | CENTRAL CONN. ST. | *of | 2 | 0 | 0 | 0 | 0 | 0 | 0 | 0 | 0 | 0 | 0 | 0 | 0 | 0 | 1 | 0 | 0 | 0 | .138 |
| Mar 23 | NICHOLLS | *of/dh | 2 | 1 | 2 | 0 | 0 | 0 | 0 | 0 | 0 | 0 | 0 | 0 | 0 | 0 | 0 | 0 | 0 | 0 | .194 |
| Mar 26 | at Arkansas | ph | 1 | 0 | 0 | 0 | 0 | 0 | 0 | 0 | 0 | 0 | 0 | 0 | 0 | 0 | 0 | 0 | 0 | 0 | .188 |
| Totals | | 11ġs | 32 | 5 | 6 | 1 | 2 | 0 | 0 | 2 | 2 | 0 | 0 | 0 | 0 | 0 | 6 | 12 | 0 | 1 | .188 |

On base pct. .235 • Slugging pct. .250

#27 Shelbi Sunseri - 33 games (All games)

| Date Feb 11 | Opponent SOUTH ALABAMA | Pos *p | АВ 2 | R 1 | н 0 | RBI 0 | 2B 0 | 3B 0 | hr 0 | BB 1 | SB 0 | cs 0 | нвр S | AC | SF 0 | GDP 0 | к 0 | РО 0 | A 0 | Е 0 | Avg .000 |
|----------------|----------------------------------|-------------|----------------|---------------|--------|-----------------|----------------|----------------|---------|---------|----------------|---------|--------------|-----------|---------|----------|---------------|----------------|---------------|--------|--------------------|
| Feb 11 | ILLINOIS | *dh | 3 | 1 | ĭ | ž | ŏ | ŏ | ĭ | Ó | ŏ | ŏ | ŏ | ŏ | ŏ | ŏ | ž | ŏ | ŏ | ŏ | .200 |
| Feb 12 | SOUTH ALABAMA | *dh | ă | 2 | 2 | 4 | ŏ | ŏ | 2 | ĭ | ŏ | ŏ | ŏ | ŏ | ŏ | ŏ | ō | ŏ | ŏ | ŏ | .375 |
| Feb 12 | CENTRAL ARK. | *dh/p | Ă | Ō | 1 | 1 | Ĭ | ŏ | ō | Ó | ŏ | ŏ | ŏ | ŏ | ŏ | ŏ | Ĭ | ŏ | ŏ | ŏ | .333 |
| Feb 13 | ILLINOIS | *p/dh | 3 | ŏ | 1 | 2 | Ó | ŏ | ŏ | ĭ | ŏ | ŏ | ŏ | ŏ | ŏ | ŏ | Ó | ŏ | 1 | ŏ | .333 |
| Feb 13 | CENTRAL ARK. | *dh/p | 1 | ĭ | Ó | ō | ŏ | ŏ | ŏ | 1 | ŏ | ŏ | ŏ | ĭ | ŏ | ŏ | ŏ | ŏ | Ó | ŏ | .312 |
| Feb 18 | vs Oklahoma State | *dh | 2 | 1 | 1 | š | ŏ | ŏ | 1 | 2 | ŏ | ŏ | ŏ | ó | ŏ | ŏ | ŏ | ŏ | ŏ | ŏ | .333 |
| Feb 18 | vs Washington | *dh/p | 3 | Ó | Ó | ŏ | ŏ | ŏ | Ó | 1 | ŏ | ŏ | ŏ | ŏ | ŏ | 1 | ž | ŏ | ŏ | ŏ | .286 |
| Feb 19 | vs Notre Dame | *p | ž | ĭ | ŏ | ŏ | ŏ | ŏ | ŏ | 1 | ŏ | ŏ | ŏ | ŏ | ŏ | ò | ō | ŏ | ž | ŏ | .261 |
| Feb 19 | vs Michigan | *dh | 3 | Ó | ŏ | ŏ | ŏ | ŏ | ŏ | Ó | ŏ | ŏ | ŏ | ŏ | ŏ | ŏ | 3 | ŏ | ō | ŏ | .231 |
| Feb 20 | vs Texas Tech | *dh | ž | ŏ | ŏ | ŏ | ŏ | ŏ | ŏ | ŏ | ŏ | ŏ | ĭ | ŏ | ŏ | ŏ | ŏ | ŏ | ŏ | ŏ | .214 |
| Feb 25 | STEPHEN F. AUSTIN | *p/dh | 3 | ĭ | ž | ŏ | ĭ | ŏ | ŏ | Ĭ | ŏ | ŏ | ò | ŏ | ŏ | ŏ | ŏ | ŏ | Ž | Ĭ | .258 |
| Feb 25 | DRAKE | *dh | ŏ | ò | ō | ŏ | Ó | ŏ | ŏ | 1 | ŏ | ŏ | ŏ | ŏ | ŏ | ŏ | ŏ | ŏ | ō | ò | .258 |
| Feb 26 | PURDUE | *dh | ž | Ĭ | Ĭ | Ž | ŏ | ŏ | Ĭ | 1 | ŏ | ŏ | ŏ | ŏ | ŏ | ŏ | ŏ | ŏ | ŏ | ŏ | .273 |
| Feb 26 | DRAKE | *p | 5 | Ż | ż | 2 | ŏ | ŏ | ż | Ó | ŏ | ŏ | ŏ | ŏ | ŏ | ŏ | ŏ | ŏ | 3 | ŏ | .289 |
| Feb 27 | PURDUE | *dh | Ĭ | ō | 1 | 1 | ŏ | ŏ | ō | Ĭ | ŏ | ŏ | ŏ | ŏ | ŏ | ŏ | ŏ | ŏ | ŏ | ŏ | .308 |
| Feb 27 | STEPHEN F. AUSTIN | *dh | 1 | Õ | Ó | Ò | Õ | Ŏ | Õ | 3 | Õ | Õ | ŏ | Õ | Ŏ | Ŏ | Õ | Õ | Õ | Ŏ | .300 |
| Mar 03 | at UL-Lafayette | *p/dh | 3 | Ŏ | 1 | Ŏ | Ŏ | Ŏ | Ŏ | Õ | Ŏ | Ŏ | Ŏ | Ŏ | Ŏ | Ŏ | 1 | Ŏ | Ž | Ŏ | .302 |
| Mar 04 | TROY-1 | *dh/p | 3 | Õ | Ó | Õ | Õ | Õ | Õ | 1 | Õ | Õ | Õ | Õ | Ŏ | Õ | Ó | Õ | Ō | 1 | .283 |
| Mar 04 | TROY-2 | *р | 3 | 1 | 1 | 3 | Õ | Õ | 1 | Ó | Õ | Õ | Õ | Õ | Õ | Õ | Õ | Õ | Õ | Ó | .286 |
| Mar 05 | UL-LAFAYETTE | *dh/p | 3 | Ó | 1 | 1 | Õ | Õ | Ó | Õ | Õ | Õ | Õ | Õ | Ŏ | Õ | Õ | Õ | 1 | Ŏ | .288 |
| Mar 06 | LOUISIANA TECH | *dh | 3 | Õ | 1 | 1 | Õ | Õ | Õ | Õ | Õ | Õ | Õ | Õ | Õ | Ő | Õ | Õ | Ó | Ō | .291 |
| Mar 12 | ALABAMA-1 | *p | Ó | Ó | 0 | 0 | Ó | Ó | Ó | Ó | Ó | Ó | Ó | Ó | Ó | Ó | Ó | Ó | Ó | Ó | .291 |
| Mar 18 | at Texas | *p *dh/p | 3 | Ó | 1 | Ó | Ó | Ó | Ó | Ó | Ó | Ó | Ó | Ó | Ó | Ó | 1 | 3 | 1 | Ó | .293 |
| Mar 19 | at Texas-1 | *dh | 3 | Ó | 0 | Ó | Ó | Ó | Ó | Ó | Ó | Ó | Ó | Ó | Ó | Ó | 1 | Ō | 0 | Ó | .279 |
| Mar 19 | at Texas-2 | *p/dh | 4 | 0 | 0 | 0 | 0 | 0 | 0 | 0 | 0 | 0 | 0 | 0 | 0 | 0 | 0 | 0 | 1 | 0 | .262 |
| Mar 23 | NICHOLLS | *ḋh | 1 | 0 | 0 | 1 | 0 | 0 | 0 | 0 | 0 | 0 | 0 | 0 | 1 | 0 | 0 | 0 | 0 | 0 | .258 |
| Mar 26 | at Arkansas | *dh/p | 4 | 1 | 3 | 1 | 0 | 0 | 1 | 0 | 0 | 0 | 0 | 0 | 0 | 0 | 0 | 0 | 0 | 0 | .286 |
| Mar 27 | at Arkansas | *dh ' | 4 | 0 | 0 | 0 | 0 | 0 | 0 | 0 | 0 | 0 | 0 | 0 | 0 | 0 | 2 | 0 | 0 | 0 | .270 |
| Mar 28 | at Arkansas | *p/dh | 3 | 0 | 0 | 0 | 0 | 0 | 0 | 0 | 0 | 0 | 0 | 0 | 0 | 0 | 1 | 0 | 1 | 0 | .260 |
| Apr 01 | KENTUCKY | *ˈp/dh | 3 | 1 | 1 | 1 | 0 | 0 | 1 | 1 | 0 | 0 | 0 | 0 | 0 | 0 | 0 | 0 | 3 | 0 | .262 |
| Apr 02 | KENTUCKY | *ḋh | 4 | 0 | 2 | 0 | 1 | 0 | 0 | 0 | 0 | 0 | 0 | 0 | 0 | 0 | 1 | 0 | 0 | 0 | .274 |
| Apr 03 | KENTUCKY | *dh/p | 2 | 0 | 0 | 0 | 0 | 0 | 0 | 2 | 0 | 0 | 0 | 0 | 0 | 0 | 0 | 0 | 1 | 1 | .267 |
| Totals | | 33gs | 86 | 14 | 23 | 25 | 3 | 0 | 10 | 19 | 0 | 0 | 1 | 1 | 1 | 1 | 15 | 3 | 18 | 3 | .267 |

On base pct. .402 • Slugging pct. .651

#27 Shelbi Sunseri - 19 appearances (All games)

| Date Feb 11 | Opponent SOUTH ALABAMA | GS | IР 7.0 | H 2 | R 0 | ER 0 | BB 1 | so 5 | 2B ∩ | 3B ∩ | HR 0 | WP 0 | ВК 0 | HBP | IBB | Score 3-0 | W-L 1-0 | Sv | ERA 0.00 | NP 76 |
|----------------|----------------------------------|----|------------------|--------|--------|---------|---------|---------|---------|---------|---------|---------|----------------|-----|-----|--------------|-------------------|----|--------------------|-----------------|
| Feb 12 | CENTRAL ARK. | | 0.1 | Ō | ŏ | ŏ | Ó | ĭ | ŏ | ŏ | ŏ | ŏ | ŏ | ŏ | ŏ | 2-3 | 1-0 | ŏ | 0.00 | 3 |
| Feb 13 | ILLINOIS | * | 5.1 | 5 | Ž | Ž | Ŏ | 5 | 3 | ŏ | ŏ | Ŏ | Ŏ | ŏ | ŏ | 2-5 | 1-Ŭ | ŏ | 1.11 | 7 9 |
| Feb 13 | CENTRAL ARK. | | 1.1 | 1 | 0 | 0 | Ó | 1 | Ő | Ó | Ó | Ó | Ó | Ó | 0 | 2-1 | 2-0 | Ō | 1.00 | 15 |
| Feb 18 | vs Washington | | 2.0 | 1 | 0 | 0 | 1 | 1 | 1 | 0 | 0 | 0 | 0 | 0 | 0 | 4-9 | 2-0 | 0 | 0.88 | 40 |
| Feb 19 | vs Notre Dame | * | 7.0 | 8 | 8 | 7 | 4 | 4 | 1 | 0 | 2 | 1 | 0 | 1 | 0 | 6-8 | 2-1 | 0 | 2.74 | 126 |
| Feb 25 | STEPHEN F. AUSTIN | * | 4.0 | 6 | 4 | 3 | 1 | 2 | 1 | 0 | 1 | 0 | 0 | 0 | 0 | 10-4 | 2-1 | 0 | 3.11 | 66 |
| Feb 26 | DRAKE | * | 10.0 | 3 | 2 | 0 | 1 | 11 | 1 | 0 | 0 | 0 | 0 | 2 | 0 | 3-2 | 3-1 | 0 | 2.27 | 130 |
| Mar 03 | at UL-Lafayette | * | 6.0 | 3 | 0 | 0 | 6 | 2 | 0 | 0 | 0 | 0 | 0 | 0 | 0 | 4-0 | 4-1 | 0 | 1.95 | 111 |
| Mar 04 | TROY-1 | | 1.2 | 0 | 0 | 0 | 0 | 1 | 0 | 0 | 0 | Q | 0 | 0 | 0 | 4-5 | 4-1 | 0 | 1.88 | 10 |
| Mar 04 | TROY-2 | * | 6.0 | 4 | 2 | 0 | 1 | 5 | 1 | 0 | 0 | 1 | 0 | 0 | 0 | 10-2 | 5-1 | Q | 1.66 | 88 |
| Mar 05 | UL-LAFAYETTE | | 1.0 | 0 | 0 | 0 | 0 | 0 | 0 | 0 | 0 | 1 | 0 | 0 | 0 | 5-2 | 5-1 | 1 | 1.63 | 12 |
| Mar 12 | ALABAMA-1 | * | 1.0 | 1 | 0 | 0 | Q | 0 | Q | 0 | 0 | 0 | 0 | 0 | 0 | 13-6 | 5-1 | 1 | 1.59 | _9 |
| Mar 18 | at Texas | | 4.0 | 3 | 0 | 0 | 1 | Q | 1 | 0 | 0 | Q | 0 | 0 | 0 | 0-3 | 5-1 | 1 | 1.48 | 50 |
| Mar 19 | at Texas-2 | * | 4.1 | 9 | 6 | 3 | 2 | 1 | 2 | 0 | 0 | 1 | 0 | 0 | 0 | 10-11 | 5-2 | 1 | 1.72 | 96 |
| Mar 26 | at Arkansas | | 5.1 | 8 | 6 | 3 | 5 | 3 | 2 | 0 | Q | 0 | 0 | Q | 0 | 7-8 | 5-3 | 1 | 1.90 | 85 |
| Mar 28 | at Arkansas | * | 1.1 | 5 | 5 | 5 | 0 | 2 | Q | 0 | 1 | 0 | 0 | 1 | 0 | 3-7 | 5-4 | 1 | 2.38 | 44 |
| Apr 01 | KENTUCKY | * | 5.0 | 5 | 4 | 3 | 2 | 2 | 1 | 0 | 1 | 0 | 0 | 0 | 0 | 3-5 | 5-5 | 1 | 2.50 | 94 |
| <u>Apr 03</u> | KENTUCKY | | | 2 | 2 | 1 | 0 | 0 | 0 | 0 | 0 | 0 | 0 | Q | 0 | 3-5 | 5-6 | 1 | 2.55 | 25 |
| Totals | | 11 | 74.0 | 66 | 41 | 27 | 25 | 46 | 14 | 0 | 5 | 4 | 0 | 4 | 0 | 94-86 | 5-6 | 1 | 2.55 | - |

#11 Shelby Wickersham - 7 games (All games)

| Date | Opponent | Pos | AB | R | н | RBI | 2B | 3B | HR | BB | SB | CS | HBP | SAC | SF | GDP | κ | PO | Α | Е | Avg |
|--------|----------------|-----|----|---|---|-----|----|----|----|----|----|----|-----|-----|----|-----|---|----|---|---|------|
| Feb 12 | C'ENTRAL ARK. | р | 0 | 0 | 0 | 0 | 0 | 0 | 0 | 0 | 0 | 0 | 0 | 0 | 0 | 0 | 0 | 0 | 1 | 0 | .00Ō |
| Feb 13 | CENTRAL ARK. | *p | 0 | 0 | 0 | 0 | 0 | 0 | 0 | 0 | 0 | 0 | 0 | 0 | 0 | 0 | 0 | 0 | 1 | 0 | .000 |
| Feb 18 | vs Washington | *p | 0 | 0 | 0 | 0 | 0 | 0 | 0 | 0 | 0 | 0 | 0 | 0 | 0 | 0 | 0 | 0 | 1 | 0 | .000 |
| Feb 19 | vs Michigan | *p | 0 | 0 | 0 | 0 | 0 | 0 | 0 | 0 | 0 | 0 | 0 | 0 | 0 | 0 | 0 | 0 | 2 | 0 | .000 |
| Feb 27 | PURDUĔ | *p | 0 | 0 | 0 | 0 | 0 | 0 | 0 | 0 | 0 | 0 | 0 | 0 | 0 | 0 | 0 | 0 | 2 | 0 | .000 |
| Mar 06 | LOUISIANA TECH | *p | 0 | 0 | 0 | 0 | 0 | 0 | 0 | 0 | 0 | 0 | 0 | 0 | 0 | 0 | 0 | 0 | 1 | 0 | .000 |
| Apr 02 | KENTUCKY | p | 0 | 0 | 0 | 0 | 0 | 0 | 0 | 0 | 0 | 0 | 0 | 0 | 0 | 0 | 0 | 1 | 1 | 0 | .000 |
| Totals | | 5gs | 0 | 0 | 0 | 0 | 0 | 0 | 0 | 0 | 0 | 0 | 0 | 0 | 0 | 0 | 0 | 1 | 9 | 0 | .000 |

On base pct. .000 • Slugging pct. .000

#11 Shelby Wickersham - 11 appearances (All games)

| Date | Opponent | GS | IP | н | R | ER | BB | SO | 2B | 3B | HR | WP | BK | HBP | IBB | Score | W-L | Sv | ERA | NP |
|--------|----------------|----|------|----|----|----|----|----|----|----|----|----|----|-----|-----|-------|-----|----|------|-----|
| Feb 12 | CENTRAL ARK. | | 2.2 | 2 | 1 | 0 | 0 | 4 | 1 | 0 | 0 | 0 | 0 | 0 | 0 | 2-3 | 0-1 | 0 | 0.00 | 43 |
| Feb 13 | CENTRAL ARK. | * | 5.2 | 3 | 1 | 0 | 3 | 6 | 0 | 0 | 0 | 1 | 0 | 0 | 0 | 2-1 | 0-1 | 0 | 0.00 | 90 |
| Feb 18 | vs Washington | * | 1.1 | 4 | 5 | 5 | 1 | 2 | 1 | 0 | 0 | 1 | 0 | 1 | 0 | 4-9 | 0-2 | 0 | 3.62 | 48 |
| Feb 19 | vs Michigan | * | 3.2 | 2 | 5 | 2 | 3 | 2 | 1 | 0 | 0 | 0 | 0 | 0 | 0 | 1-6 | 0-3 | 0 | 3.68 | 75 |
| Feb 25 | DRAKE | | 1.0 | 0 | 0 | 0 | 0 | 2 | 0 | 0 | 0 | 1 | 0 | 0 | 0 | 12-4 | 0-3 | 0 | 3.42 | 14 |
| Feb 27 | PURDUE | * | 4.0 | 1 | 0 | 0 | 3 | 5 | 0 | 0 | 0 | 0 | 0 | 0 | 0 | 17-0 | 1-3 | 0 | 2.67 | 71 |
| Mar 06 | LOUISIANA TECH | * | 6.0 | 3 | 0 | 0 | 7 | 6 | 1 | 0 | 0 | 0 | 0 | 0 | 0 | 8-0 | 2-3 | 0 | 2.01 | 115 |
| Mar 12 | ALABAMA-1 | | 2.0 | 2 | 3 | 3 | 2 | 0 | 0 | 0 | 2 | 1 | 0 | 0 | 0 | 13-6 | 2-3 | 0 | 2.66 | 40 |
| Mar 19 | at Texas-1 | | 1.0 | 0 | 0 | 0 | 0 | 0 | 0 | 0 | 0 | 0 | 0 | 0 | 0 | 0-4 | 2-3 | 0 | 2.56 | 16 |
| Mar 19 | at Texas-2 | | 0.2 | 1 | 0 | 0 | 0 | 0 | 1 | 0 | 0 | 1 | 0 | 0 | 0 | 10-11 | 2-3 | 0 | 2.50 | 10 |
| Apr 02 | KENTUCKY | | 4.2 | 5 | 4 | 4 | 2 | 1 | 0 | 0 | 1 | 0 | 0 | 1 | 0 | 5-8 | 2-4 | 0 | 3.00 | 91 |
| Totals | | 5 | 32.2 | 23 | 19 | 14 | 21 | 28 | 5 | 0 | 3 | 5 | 0 | 2 | 0 | 74-52 | 2-4 | 0 | 3.00 | - |

| | | | | | | Baylea Brandon | | | | | | | | | | | | | | | | | |
|-------|------|-------|----|---|---|----------------|----|----|-----|----|------|----|-----|----|-----|------|----|----|--------|----|---|---|-------|
| Year | avg | gp-gs | ab | r | h | 2b | 3b | hr | rbi | tb | slg% | bb | hbp | so | gdp | ob% | sf | sh | sb-att | ро | а | е | fld% |
| 2022 | .304 | 13-7 | 23 | 4 | 7 | 3 | 0 | 2 | 10 | 16 | .696 | 2 | 0 | 3 | 0 | .360 | 0 | 0 | 0-1 | 1 | 0 | 0 | 1.000 |
| TOTAL | .304 | 13-7 | 23 | 4 | 7 | 3 | 0 | 2 | 10 | 16 | .696 | 2 | 0 | 3 | 0 | .360 | 0 | 0 | 0-1 | 1 | 0 | 0 | 1.000 |

SINGLE-GAME HIGHS [all-time ranking]:

Hits: 3, Southeastern La., Mar 15, 2022

Doubles: 1, Kentucky, Apr 02, 2022; Stephen F. Austin, Feb 25, 2022; Southeastern La., Mar 15, 2022

Home runs: 1, Central Conn. St., Mar 06, 2022; Southeastern La., Mar 15, 2022

Total bases: 7, Southeastern La., Mar 15, 2022

RBI: 5, Southeastern La., Mar 15, 2022

Runs scored: 2, Southeastern La., Mar 15, 2022 Walks: 1, Kentucky, Apr 03, 2022; Purdue, Feb 27, 2022

Struck out: 1, Kentucky, Apr 03, 2022; South Alabama, Feb 12, 2022; Stephen F. Austin, Feb 25, 2022

At bats: 3, 4 times

Caught stealing: 1, vs Notre Dame, Feb 19, 2022

Field chances: 1, Southeastern La., Mar 15, 2022

Putouts: 1, Southeastern La., Mar 15, 2022

| Ciara Briggs |
|--------------|
| |

| Year | avg | gp-gs | ab | r | h | 2b | 3b | hr | rbi | tb | slg% | bb | hbp | so | gdp | ob% | sf | sh | sb-att | ро | а | е | fld% |
|-------|------|---------|-----|----|-----|----|----|----|-----|-----|------|----|-----|----|-----|------|----|----|--------|-----|---|---|-------|
| 2020 | .393 | 24-22 | 56 | 19 | 22 | 2 | 1 | 0 | 8 | 26 | .464 | 9 | 1 | 6 | 0 | .485 | 0 | 5 | 9-9 | 19 | 0 | 1 | .950 |
| 2021 | .339 | 57-57 | 171 | 32 | 58 | 7 | 3 | 4 | 17 | 83 | .485 | 15 | 0 | 23 | 0 | .392 | 0 | 1 | 11-12 | 89 | 4 | 2 | .979 |
| 2022 | .407 | 37-37 | 118 | 36 | 48 | 6 | 2 | 2 | 19 | 64 | .542 | 15 | 0 | 13 | 0 | .467 | 2 | 4 | 7-7 | 44 | 4 | 0 | 1.000 |
| TOTAL | .371 | 118-116 | 345 | 87 | 128 | 15 | 6 | 6 | 44 | 173 | .501 | 39 | 1 | 42 | 0 | .434 | 2 | 10 | 27-28 | 152 | 8 | 3 | .982 |

SINGLE-GAME HIGHS [all-time ranking]: Hits: 3, 9 times Doubles: 1, 16 times Triples: 1, 6 times Home runs: 1, 6 times Total bases: 5, 4 times RBI: 3, McNeese St., Feb 11, 2021 Runs scored: 3, 4 times Walks: 3, Oklahoma State, Feb 26, 2021 Hit by pitch: 1, Belmont, Feb 22, 2020 Struck out: 2, 8 times Sac flies: 1, Alabama, Mar 13, 2022; at Texas, Mar 19, 2022 Sac bunts: 1, 10 times At bats: 5, at Kentucky, Apr 25, 2021; Alabama, Mar 12, 2022; UL-Lafayette, May 22, 2021 Stolen bases: 3, Illinois State, Mar 08, 2020 Caught stealing: 1, Auburn, May 09, 2021 Field chances: 4, 6 times Putouts: 4, 5 times Assists: 2, at Alabama, Feb 20, 2021; at Texas, Mar 19, 2022

Year

| | | | | | Hayden Brown | | | | | | | | | | | | | | | | | | |
|-------|------|-------|----|---|--------------|----|----|----|-----|----|------|----|-----|------------|-----|------|----|----|--------|----|---|---|-------|
| Year | avg | gp-gs | ab | r | h | 2b | 3b | hr | rbi | tb | slg% | bb | hbp | S 0 | gdp | ob% | sf | sh | sb-att | ро | а | e | fld% |
| 2021 | .143 | 5-2 | 7 | 1 | 1 | 0 | 0 | 0 | 0 | 1 | .143 | 0 | 0 | 2 | 0 | .143 | 0 | 0 | 0-0 | 4 | 1 | 0 | 1.000 |
| 2022 | .273 | 7-2 | 11 | 0 | 3 | 0 | 0 | 0 | 2 | 3 | .273 | 0 | 0 | 1 | 0 | .250 | 1 | 0 | 0-0 | 0 | 0 | 0 | .000 |
| TOTAL | .222 | 12-4 | 18 | 1 | 4 | 0 | 0 | 0 | 2 | 4 | .222 | 0 | 0 | 3 | 0 | .211 | 1 | 0 | 0-0 | 4 | 1 | 0 | 1.000 |

SINGLE-GAME HIGHS [all-time ranking]: Hits: 2, Drake, Feb 26, 2022 Total bases: 2, Drake, Feb 26, 2022 RBI: 1, vs Texas Tech, Feb 20, 2022; Troy, Mar 04, 2022 Runs scored: 1, ULM, Mar 30, 2021 Struck out: 1, Ole Miss, Apr 01, 2021; Southern Miss, Mar 02, 2021; Troy, Mar 04, 2022 Sac flies: 1, Troy, Mar 04, 2022 At bats: 4, Drake, Feb 26, 2022 Field chances: 3, ULM, Mar 30, 2021 Putouts: 3, ULM, Mar 30, 2021 Assists: 1, Louisiana Tech, Apr 06, 2021

| avo | ap-as | ab | r | h | 2b | 3b | hr | rbi | tb | slg% | bb | hbp | SO | adp | ob% | sf | sh | sb-att | |
|------|-------|----|---|---|----|----|----|-----|----|------|----|-----|----|----------|-----|----|----|--------|--|
| .364 | 8-7 | | | | | | | | | | | | | <u> </u> | | | | | |
| | | | _ | | | - | | - | _ | | | - | | - | | | | | |

| 2020 | .364 8-7 | 11 5 | 4 | 0 | 1 | 0 | 3 | 6 | .545 | 4 | 1 | 3 | 0 | .563 | 0 | 0 | 2-2 | 64 | 1 | 0 | 1.000 |
|-------|------------|-------|----|---|---|---|---|----|------|----|---|----|---|------|---|---|-----|-----|----|---|-------|
| 2021 | .125 15-15 | 16 5 | 2 | 0 | 0 | 1 | 2 | 5 | .313 | 8 | 0 | 8 | 0 | .417 | 0 | 0 | 0-0 | 81 | 3 | 1 | .988 |
| 2022 | .185 19-14 | 27 4 | 5 | 2 | 0 | 0 | 2 | 7 | .259 | 4 | 1 | 8 | 0 | .313 | 0 | 0 | 2-2 | 61 | 7 | 0 | 1.000 |
| TOTAL | .204 42-36 | 54 14 | 11 | 2 | 1 | 1 | 7 | 18 | .333 | 16 | 2 | 19 | 0 | .403 | 0 | 0 | 4-4 | 206 | 11 | 1 | .995 |

Cait Calland

fld%

po а е

SINGLE-GAME HIGHS [all-time ranking]: Hits: 2, Florida A&M, Feb 09, 2020; Purdue, Feb 27, 2022 Doubles: 1, vs Oklahoma State, Feb 18, 2022; Southeastern La., Mar 15, 2022 Triples: 1, Florida A&M, Feb 09, 2020 Home runs: 1, Texas, Mar 06, 2021 Total bases: 4, Florida A&M, Feb 09, 2020; Texas, Mar 06, 2021 RBI: 2, Campbell, Mar 06, 2020 Runs scored: 3, Florida A&M, Feb 09, 2020 Walks: 2, Belmont, Feb 22, 2020; Southern Miss, Mar 02, 2021; Texas A&M, Mar 22, 2021 Hit by pitch: 1, Belmont, Feb 22, 2020; at Arkansas, Mar 26, 2022 Struck out: 3, UL-Lafayette, Mar 05, 2022 At bats: 3, 8 times Stolen bases: 1, 4 times Field chances: 16, Belmont, Feb 22, 2020; Campbell, Mar 07, 2020 Putouts: 16, Belmont, Feb 22, 2020; Campbell, Mar 07, 2020 Assists: 3, Central Ark., Feb 13, 2022 Runners CS: 2, Central Ark., Feb 13, 2022

Career Numbers

Emilee Casanova

| Year | avg | gp-gs | ab | r | h | 2b | 3b | hr r | bi t | b s | ilg% | bb | hbp | \$0 | gdp | ob% | sf | sh | sb-att | | ро | a | е | fld% |
|-------|------|-------|-----|----|----|-----|----|------|------|-----|------|----|-----|-----|-----|-----|----|----|--------|----|-----|----|-----|------|
| Year | era | w-l | app | gs | cg | sho | sv | ip | h | r | er | bb | so | 2b | 3b | hr | t | of | bavg | wp | hbp | bk | sfa | sha |
| 2022 | 0.00 | 0-0 | 1 | 0 | 0 | 0/1 | 0 | 1.0 | 0 | 0 | 0 | 2 | 1 | 0 | 0 | 0 | | 6 | .000 | 0 | 1 | 0 | 0 | 0 |
| TOTAL | 0.00 | 0-0 | 1 | 0 | 0 | 0/1 | 0 | 1.0 | 0 | 0 | 0 | 2 | 1 | 0 | 0 | 0 | | 6 | .000 | 0 | 1 | 0 | 0 | 0 |
| | | | | | | | | | | | | | | | | | | | | | | | | |

SINGLE-GAME HIGHS [all-time ranking]: Innings pitched: 1.0, Purdue, Feb 27, 2022 Walks allowed: 2, Purdue, Feb 27, 2022 Strikeouts: 1, Purdue, Feb 27, 2022 Batters faced: 6, Purdue, Feb 27, 2022

| | | | | | | | | Rae | elin C | haf | fin | | | | | | | | | | | | | |
|-------|------|-------|-----|----|----|-----|----|------|--------|-----|------|----|------|----|------|------|----|----|--------|----|-----|----|-----|------|
| Year | avg | gp-gs | ab | r | h | 2b | 3b | hr | rbi | tb | slg% | bb | hbp | so | gdp | ob% | sf | sh | sb-att | | ро | а | е | fld% |
| 2022 | .000 | 0-0 | 0 | 0 | 0 | 0 | 0 | 0 | 0 | 0 | .000 | 0 | 0 | 0 | 0 | .000 | 0 | 0 | 0-0 | | 1 | 3 | 1 | .800 |
| TOTAL | .000 | 0-0 | 0 | 0 | 0 | 0 | 0 | 0 | 0 | 0 | .000 | 0 | 0 | 0 | 0 | .000 | 0 | 0 | 0-0 | | 1 | 3 | 1 | .800 |
| Year | era | w-l | app | gs | cg | sho | sv | ip | h h | | r ei | bł | o so | 2t | o 3b | hr | | bf | bavg | wp | hbp | bk | sfa | sha |
| 2022 | 3.05 | 4-1 | 9 | 8 | 2 | 1/0 | 0 | 39.0 | 40 | 1 | 9 17 | g | 9 34 | 3 | 30 | 8 | 1 | 71 | .250 | 2 | 2 | 0 | 0 | 0 |
| TOTAL | 3.05 | 4-1 | 9 | 8 | 2 | 1/0 | 0 | 39.0 | 40 | 1 | 9 17 | g | 9 34 | 3 | 30 | 8 | 1 | 71 | .250 | 2 | 2 | 0 | 0 | 0 |

SINGLE-GAME HIGHS [all-time ranking]:

Innings pitched: 7.0, Central Conn. St., Mar 06, 2022; Alabama, Mar 12, 2022

Walks allowed: 2, 4 times

Strikeouts: 12, Central Conn. St., Mar 06, 2022

Batters faced: 30, Kentucky, Apr 03, 2022

Field chances: 3, Central Conn. St., Mar 06, 2022

Putouts: 1, Central Conn. St., Mar 06, 2022 Assists: 2, Central Conn. St., Mar 06, 2022

| Year | avg | gp-gs | ab | r | h | 2b | 3b | hr | rbi | tb | slg% | bb | hbp | SO | gdp | ob% | sf | sh | sb-att | ро | а | е | fld% |
|-------|------|---------|-----|----|----|----|----|----|-----|-----|------|----|-----|----|-----|------|----|----|--------|-----|----|---|-------|
| 2019 | .240 | 22-8 | 25 | 2 | 6 | 3 | 0 | 0 | 7 | 9 | .360 | 7 | 0 | 9 | 0 | .406 | 0 | 0 | 0-0 | 1 | 0 | 0 | 1.000 |
| 2020 | .429 | 24-24 | 56 | 18 | 24 | 5 | 0 | 4 | 19 | 41 | .732 | 16 | 0 | 4 | 1 | .548 | 1 | 0 | 0-0 | 82 | 1 | 1 | .988 |
| 2021 | .252 | 56-56 | 151 | 15 | 38 | 4 | 0 | 10 | 32 | 72 | .477 | 24 | 2 | 20 | 2 | .356 | 3 | 1 | 0-0 | 181 | 6 | 1 | .995 |
| 2022 | .291 | 37-37 | 103 | 20 | 30 | 6 | 0 | 11 | 44 | 69 | .670 | 21 | 0 | 19 | 1 | .402 | 3 | 1 | 0-0 | 196 | 11 | 5 | .976 |
| TOTAL | .293 | 139-125 | 335 | 55 | 98 | 18 | 0 | 25 | 102 | 191 | .570 | 68 | 2 | 52 | 4 | .408 | 7 | 2 | 0-0 | 460 | 18 | 7 | .986 |

Georgia Clark

SINGLE-GAME HIGHS [all-time ranking]:

Hits: 3, at Texas, Mar 19, 2022; Auburn, May 08, 2021; at Florida State, May 28, 2021

Doubles: 2, Sam Houston State, Feb 22, 2020

Home runs: 2, South Alabama, Feb 12, 2022; Alabama, Mar 12, 2022

Total bases: 8, South Alabama, Feb 12, 2022; Alabama, Mar 12, 2022

RBI: 5, Drake, Feb 25, 2022; Alabama, Mar 12, 2022; UL-Lafayette, May 23, 2021

Runs scored: 2, 9 times

Walks: 3, Florida A&M, Feb 09, 2020

Hit by pitch: 1, vs Liberty, Feb 20, 2021; at Southeastern La., Mar 16, 2021

Struck out: 2, 6 times

Sac flies: 1, 8 times

Sac bunts: 1, Louisiana Tech, Mar 06, 2022; Auburn, May 07, 2021

At bats: 5, Drake, Feb 26, 2022

Field chances: 13, Drake, Feb 26, 2022; UL-Lafayette, Mar 05, 2022

Putouts: 13, Drake, Feb 26, 2022; UL-Lafayette, Mar 05, 2022

Assists: 2, Illinois, Feb 13, 2022

| | | | | | | | | Da | nieca | a Coi | ffey | | | | | | | | | | | | |
|-------|------|-------|-----|----|----|----|----|----|-------|-------|------|----|-----|------------|-----|------|----|----|--------|----|----|----|------|
| Year | avg | qp-qs | ab | r | h | 2b | 3b | hr | rbi | tb | slg% | bb | hbp | S 0 | qdp | ob% | sf | sh | sb-att | po | а | е | fld% |
| 2021 | .226 | 41-31 | 93 | 11 | 21 | 3 | 1 | 0 | 6 | 26 | .280 | 3 | 0 | 13 | 0 | .247 | 1 | 0 | 6-6 | 29 | 34 | 8 | .887 |
| 2022 | .408 | 37-37 | 120 | 27 | 49 | 7 | 3 | 0 | 15 | 62 | .517 | 18 | 0 | 15 | 0 | .486 | 0 | 1 | 8-10 | 23 | 57 | 12 | .870 |
| TOTAL | .329 | 78-68 | 213 | 38 | 70 | 10 | 4 | 0 | 21 | 88 | .413 | 21 | 0 | 28 | 0 | .387 | 1 | 1 | 14-16 | 52 | 91 | 20 | .877 |

SINGLE-GAME HIGHS [all-time ranking]:

Hits: 3, vs Michigan, Feb 19, 2022; Stephen F. Austin, Feb 25, 2022; Purdue, Feb 27, 2022 Doubles: 1, 10 times Triples: 1, 4 times Total bases: 4, 5 times RBI: 2, 6 times Runs scored: 3, Purdue, Feb 27, 2022 Walks: 3, Troy, Mar 04, 2022 Struck out: 2, 4 times Sac flies: 1, at NC State, Apr 17, 2021 Sac bunts: 1, Drake, Feb 26, 2022 At bats: 5, Stephen F. Austin, Feb 25, 2022; at Texas, Mar 19, 2022 Stolen bases: 2, Troy, Mar 04, 2022 Caught stealing: 1, Kentucky, Apr 03, 2022; vs Texas Tech, Feb 20, 2022 Field chances: 7, Louisiana Tech, Apr 06, 2021 Putouts: 5, Louisiana Tech, Apr 06, 2021 Assists: 5, Drake, Feb 26, 2022

Morgan Cummins

| Year | avg | gp-gs | ab | r | h | 2b | 3b | hr | rbi | tb | slg% | bb | hbp | so | gdp | ob% | sf | sh | sb-att | ро | а | е | fld% |
|-------|------|--------|-----|----|----|----|----|----|-----|----|------|----|-----|----|-----|------|----|----|--------|-----|----|---|-------|
| 2019 | .267 | 47-25 | 15 | 3 | 4 | 0 | 0 | 0 | 2 | 4 | .267 | 1 | 0 | 3 | 0 | .313 | 0 | 0 | 0-0 | 122 | 5 | 3 | .977 |
| 2020 | .400 | 19-17 | 45 | 9 | 18 | 7 | 0 | 4 | 21 | 37 | .822 | 5 | 1 | 8 | 0 | .436 | 4 | 0 | 0-0 | 98 | 7 | 0 | 1.000 |
| 2021 | .186 | 46-41 | 97 | 9 | 18 | 1 | 0 | 5 | 15 | 34 | .351 | 6 | 7 | 18 | 0 | .277 | 2 | 2 | 0-0 | 210 | 13 | 4 | .982 |
| 2022 | .250 | 18-15 | 40 | 2 | 10 | 4 | 0 | 1 | 5 | 17 | .425 | 4 | 3 | 9 | 0 | .362 | 0 | 0 | 0-0 | 83 | 11 | 1 | .989 |
| TOTAL | .254 | 130-98 | 197 | 23 | 50 | 12 | 0 | 10 | 43 | 92 | .467 | 16 | 11 | 38 | 0 | .335 | 6 | 2 | 0-0 | 513 | 36 | 8 | .986 |

SINGLE-GAME HIGHS [all-time ranking]:

Hits: 3, Iowa, Feb 09, 2019

Doubles: 2, Stephen F. Austin, Feb 25, 2022 Home runs: 1, 9 times

Total bases: 6, ULL, Feb 16, 2020; Sam Houston State, Feb 21, 2020; Louisiana Tech, Mar 06, 2022

RBI: 6, Sam Houston State, Feb 21, 2020

Runs scored: 2, 4 times

Walks: 2, Stephen F. Austin, Feb 25, 2022; at Southeastern La., Mar 16, 2021

Hit by pitch: 2, at Tennessee, Mar 13, 2021

Struck out: 2, 5 times

Sac flies: 2, Sam Houston State, Feb 22, 2020

Sac bunts: 1, at Alabama, Feb 20, 2021; Auburn, May 09, 2021

At bats: 4, at Kentucky, Apr 23, 2021; vs Texas Tech, Feb 27, 2020; UL-Lafayette, May 22, 2021

Field chances: 14, Lamar, Mar 20, 2019

Putouts: 14, Lamar, Mar 20, 2019

Assists: 3, Kentucky, Apr 01, 2022; at Florida State, May 28, 2021

7.00

6.00 0-0

0-0

Runners CS: 1, 13 times

Taylor Edwards

| Year | avg | gp-gs | ab | r | h | 2b | 3b | hr | rbi | tb | slg% | bl | b ł | hbp | so | gdp | ob% | sf | sh | sb-att | | ро | а | е | fld% |
|-------|------|-------|-----|----|----|-----|----|-----|-----|----|------|-----|-----|-----|----|-----|------|----|----|--------|----|-----|----|-----|-------|
| 2020 | .333 | 4-0 | 3 | 1 | 1 | 1 | 0 | 0 | 0 | 2 | .667 | | | 0 | 0 | 0 | .500 | 0 | 0 | 0-0 | | 0 | 1 | 0 | 1.000 |
| 2021 | .000 | 1-0 | 0 | 0 | 0 | 0 | 0 | 0 | 0 | 0 | .000 | (|) | 0 | 0 | 0 | .000 | 0 | 0 | 0-0 | | 0 | 0 | 0 | .000 |
| 2022 | .000 | 0-0 | 0 | 0 | 0 | 0 | 0 | 0 | 0 | 0 | .000 |) (|) | 0 | 0 | 0 | .000 | 0 | 0 | 0-0 | | 0 | 1 | 0 | 1.000 |
| TOTAL | .333 | 5-0 | 3 | 1 | 1 | 1 | 0 | 0 | 0 | 2 | .667 | · , | 1 | 0 | 0 | 0 | .500 | 0 | 0 | 0-0 | | 0 | 2 | 0 | 1.000 |
| | | | | | | | | | | | | | | | | | | | | | | | | | |
| Year | era | w-l | арр | gs | cg | sho | sv | i | р | h | r | er | bb | SO | 2b | 3b | hr | | bf | bavg | wp | hbp | bk | sfa | sha |
| 2020 | 7.00 | 0-0 | 3 | 0 | 0 | 0/2 | 0 | 3. | 0 | 2 | 3 | 3 | 3 | 2 | 0 | 0 | 0 | | 14 | .200 | 3 | 1 | 0 | 0 | 0 |
| 2021 | 0.00 | 0-0 | 1 | 0 | 0 | 0/0 | 0 | 1.0 | 0 | 0 | 0 | 0 | 1 | 1 | 0 | 0 | 0 | | 4 | .000 | 0 | 0 | 0 | 0 | 0 |

4 3 3 2

6 6

6

6 4 0 1 0

0

1

0

1

.333

14

32 .240

0 0 0 0 0

3 1 0

0 0

SINGLE-GAME HIGHS [all-time ranking]:

Hits: 1, Florida A&M, Feb 09, 2020

2022

TOTAL

Doubles: 1, Florida A&M, Feb 09, 2020

Total bases: 2, Florida A&M, Feb 09, 2020

Runs scored: 1, Sam Houston State, Feb 22, 2020

Walks: 1, Sam Houston State, Feb 22, 2020

At bats: 1, Florida A&M, Feb 09, 2020; LA Tech, Feb 19, 2020; Campbell, Mar 06, 2020

2 0

6 0

0 0/0

0 0/2

0

0

3.0

7.0

Innings pitched: 2.0, vs Washington, Feb 18, 2022

Walks allowed: 2, Sam Houston State, Feb 22, 2020; Southeastern La., Mar 15, 2022 Strikeouts: 1, 4 times

Batters faced: 7, vs Washington, Feb 18, 2022; Southeastern La., Mar 15, 2022

Field chances: 1, Florida A&M, Feb 09, 2020; Southeastern La., Mar 15, 2022

Assists: 1, Florida A&M, Feb 09, 2020; Southeastern La., Mar 15, 2022

Career Numbers

| | | | | [| | Madilyn Giglio | | | | | | | | | | | | | | | | | |
|-------|------|-------|----|---|---|----------------|----|----|-----|----|------|----|-----|----|-----|------|----|----|--------|----|---|---|------|
| Year | avg | gp-gs | ab | r | h | 2b | 3b | hr | rbi | tb | slg% | bb | hbp | S0 | gdp | ob% | sf | sh | sb-att | ро | а | е | fld% |
| 2022 | .000 | 15-0 | 1 | 4 | 0 | 0 | 0 | 0 | 0 | 0 | .000 | 0 | 0 | 0 | 0 | .000 | 0 | 0 | 2-2 | 0 | 0 | 0 | .000 |
| TOTAL | .000 | 15-0 | 1 | 4 | 0 | 0 | 0 | 0 | 0 | 0 | .000 | 0 | 0 | 0 | 0 | .000 | 0 | 0 | 2-2 | 0 | 0 | 0 | .000 |

SINGLE-GAME HIGHS [all-time ranking]:

Runs scored: 1, 4 times

At bats: 1, Central Conn. St., Mar 06, 2022

Stolen bases: 1, vs Notre Dame, Feb 19, 2022; Purdue, Feb 27, 2022

| | | | | | | | | Rae | leen | Guti | errez | | | | | | | | | | | | |
|-------|------|-------|-----|----|----|----|----|-----|------|------|-------|----|-----|------------|-----|------|----|----|--------|-----|----|---|-------|
| Year | avg | gp-gs | ab | r | h | 2b | 3b | hr | rbi | tb | slg% | bb | hbp | S 0 | gdp | ob% | sf | sh | sb-att | ро | а | е | fld% |
| 2020 | .400 | 22-5 | 15 | 8 | 6 | 2 | 0 | 0 | 4 | 8 | .533 | 1 | 0 | 1 | 0 | .438 | 0 | 0 | 0-1 | 49 | 0 | 0 | 1.000 |
| 2021 | .250 | 52-37 | 104 | 16 | 26 | 7 | 0 | 3 | 18 | 42 | .404 | 15 | 1 | 12 | 1 | .341 | 3 | 0 | 4-4 | 195 | 10 | 3 | .986 |
| 2022 | .233 | 24-11 | 30 | 8 | 7 | 2 | 0 | 0 | 7 | 9 | .300 | 1 | 2 | 8 | 0 | .303 | 0 | 0 | 1-1 | 61 | 1 | 0 | 1.000 |
| TOTAL | .262 | 98-53 | 149 | 32 | 39 | 11 | 0 | 3 | 29 | 59 | .396 | 17 | 3 | 21 | 1 | .343 | 3 | 0 | 5-6 | 305 | 11 | 3 | .991 |

SINGLE-GAME HIGHS [all-time ranking]:

Hits: 3, Ole Miss, Apr 03, 2021; Alabama, Mar 12, 2022; UL-Lafayette, May 22, 2021

Doubles: 3, Ole Miss, Apr 03, 2021

Home runs: 1, at NC State, Apr 17, 2021; at Southeastern La., Mar 16, 2021; UL-Lafayette, May 22, 2021

Total bases: 7, UL-Lafayette, May 22, 2021

RBI: 4, at Southeastern La., Mar 16, 2021

Runs scored: 3, Alabama, Mar 12, 2022; Southeastern La., Mar 15, 2022; UL-Lafayette, May 22, 2021

Walks: 2, at Kentucky, Apr 25, 2021

Hit by pitch: 1, South Alabama, Feb 12, 2022; at Texas, Mar 19, 2022; at UL-Lafayette, May 23, 2021

Struck out: 2, Illinois, Feb 13, 2022; at UL-Lafayette, Mar 03, 2022; Auburn, May 08, 2021

Sac flies: 1, Ole Miss, Apr 02, 2021; at NC State, Apr 17, 2021; Auburn, May 07, 2021

At bats: 5, at Missouri, Apr 11, 2021

Stolen bases: 1, 5 times

Caught stealing: 1, North Dakota, Feb 16, 2020

Field chances: 11, Kentucky, Apr 01, 2022

Putouts: 11, Kentucky, Apr 01, 2022

Assists: 1, 11 times

Ka. Houshmandzadeh

| Year | avg | gp-gs | ab | r | h | 2b | 3b | hr | rbi | tb | slg% | bb | hbp | so | gdp | ob% | sf | sh | sb-att | ро | а | е | fld% |
|-------|------|-------|----|----|---|----|----|----|-----|----|------|----|-----|----|-----|------|----|----|--------|----|---|---|-------|
| 2019 | .167 | 25-0 | 6 | 12 | 1 | 0 | 0 | 0 | 1 | 1 | .167 | 0 | 0 | 1 | 0 | .167 | 0 | 0 | 3-3 | 0 | 0 | 0 | .000 |
| 2020 | .222 | 10-2 | 9 | 2 | 2 | 0 | 1 | 0 | 4 | 4 | .444 | 0 | 0 | 0 | 0 | .222 | 0 | 0 | 0-0 | 3 | 0 | 0 | 1.000 |
| 2021 | .200 | 19-0 | 5 | 4 | 1 | 0 | 0 | 0 | 0 | 1 | .200 | 0 | 0 | 1 | 0 | .200 | 0 | 0 | 1-1 | 5 | 2 | 1 | .875 |
| 2022 | .333 | 17-0 | 3 | 3 | 1 | 0 | 0 | 0 | 0 | 1 | .333 | 0 | 0 | 2 | 0 | .333 | 0 | 1 | 1-1 | 0 | 0 | 0 | .000 |
| TOTAL | .217 | 71-2 | 23 | 21 | 5 | 0 | 1 | 0 | 5 | 7 | .304 | 0 | 0 | 4 | 0 | .217 | 0 | 1 | 5-5 | 8 | 2 | 1 | .909 |

SINGLE-GAME HIGHS [all-time ranking]: Hits: 1, 5 times Triples: 1, Florida A&M, Feb 09, 2020 Total bases: 3, Florida A&M, Feb 09, 2020 RBI: 3, Florida A&M, Feb 09, 2020 Runs scored: 1, 21 times Struck out: 1, 4 times Sac bunts: 1, Nicholls, Mar 23, 2022 At bats: 3, Belmont, Feb 22, 2020 Stolen bases: 1, 5 times Field chances: 2, North Dakota, Feb 17, 2021; ULM, Mar 30, 2021 Putouts: 1, 8 times Assists: 1, at Florida, Mar 27, 2021; ULM, Mar 30, 2021

| | | | | | | | <u> </u> | <u>e. Ho</u> | pushr | man | dzade | h | | | | | | | | | | | |
|-------|------|-------|----|---|---|----|----------|--------------|-------|-----|-------|----|-----|----|-----|------|----|----|--------|----|---|---|-------|
| Year | avg | gp-gs | ab | r | h | 2b | 3b | hr | rbi | tb | slg% | bb | hbp | S0 | gdp | ob% | sf | sh | sb-att | ро | а | e | fld% |
| 2021 | .500 | 7-0 | 2 | 3 | 1 | 0 | 0 | 0 | 0 | 1 | .500 | 0 | 0 | 1 | 0 | .500 | 0 | 0 | 1-1 | 1 | 0 | 0 | 1.000 |
| 2022 | .125 | 10-3 | 8 | 3 | 1 | 0 | 0 | 1 | 4 | 4 | .500 | 0 | 0 | 3 | 0 | .111 | 1 | 0 | 0-0 | 5 | 1 | 0 | 1.000 |
| TOTAL | .200 | 17-3 | 10 | 6 | 2 | 0 | 0 | 1 | 4 | 5 | .500 | 0 | 0 | 4 | 0 | .182 | 1 | 0 | 1-1 | 6 | 1 | 0 | 1.000 |

SINGLE-GAME HIGHS [all-time ranking]:

Hits: 1, at Southeastern La., Mar 16, 2021; Nicholls, Mar 23, 2022 Home runs: 1, Nicholls, Mar 23, 2022 Total bases: 4, Nicholls, Mar 23, 2022 RBI: 3, Nicholls, Mar 23, 2022 Runs scored: 1, 6 times Struck out: 1, 4 times Sac flies: 1, Purdue, Feb 27, 2022 At bats: 3, Nicholls, Mar 23, 2022 Stolen bases: 1, at Southeastern La., Mar 16, 2021 Field chances: 3, Central Ark., Feb 12, 2022; Purdue, Feb 27, 2022 Putouts: 3, Central Ark., Feb 12, 2022 Assists: 1, Purdue, Feb 27, 2022

| Year | avg | gp-gs | ab | r | h | 2b | 3b | hr | rbi | tb | slg% | bb | hbp | so | gdp | ob% | sf | sh | sb-att | | ро | а | е | fld% |
|---------------------|--------------|-------------------|------------------|---------------------|----------------|-------------------|----------------|--------------|----------------|-------------|---------------|-----------------|-----------------|----------------|---------------------|---------|----------|----------------|--------------|----------------|----------|---------|----------|-------------|
| 2019 | .000 | 2-2 | 0 | 0 | 0 | 0 | 0 | 0 | 0 | 0 | .000 | 0 | 0 | 0 | 0 | .000 | 0 | 0 | 0-0 | | 0 | 5 | 0 | 1.000 |
| 2020 | .000 | 0-0 | 0 | 0 | 0 | 0 | 0 | 0 | 0 | 0 | .000 | 0 | 0 | 0 | 0 | .000 | 0 | 0 | 0-0 | | 0 | 3 | 0 | 1.000 |
| 2021 | .000 | 33-16 | 0 | 0 | 0 | 0 | 0 | 0 | 0 | 0 | .000 | 0 | 0 | 0 | 0 | .000 | 0 | 0 | 0-0 | | 3 | 33 | 5 | .878 |
| 2022 | .000 | 0-0 | 0 | 0 | 0 | 0 | 0 | 0 | 0 | 0 | .000 | 0 | 0 | 0 | 0 | .000 | 0 | 0 | 0-0 | | 0 | 12 | 0 | 1.000 |
| TOTAL | .000 | 35-18 | 0 | 0 | 0 | 0 | 0 | 0 | 0 | 0 | .000 | 0 | 0 | 0 | 0 | .000 | 0 | 0 | 0-0 | | 3 | 53 | 5 | .918 |
| | | | | | | | | | | | | | | | | | | | | | | | | |
| Year | era | w-l | арр | gs | cg | sho | sv | ip | h | r | er | bb | S 0 | 2b | 3b | hr | | bf | bavg | wp | hbp | bk | sfa | sha |
| <u>Year</u> 2019 | era 3.55 | w-l 5-3 | арр 15 | gs 7 | cg 3 | <u>sho</u> 2/0 | <u>sv</u> 0 | ip 47.1 | <u>h</u> 41 | r 26 | | bb 20 | so 44 | 2b 9 | <u>3b</u> 1 | hr 9 | 20 | | bavg .228 | <u>wр</u> 2 | hbp 5 | bk 0 | sfa 3 | sha 1 |
| | | | | gs 7 6 | | | - | | 41 | 26 3 | 24 | | 44 | | <u>3b</u> 1 0 | | |)9 | | | | | | 1 |
| 2019 | 3.55 | 5-3 | 15 | 7 | 3 | 2/0 | 0 | 47.1 | 41 15 | | 24 3 | 20 | 44 | 9 | 1 | 9 | 20 |)9 38 | .228 | 2 | | 0 | 3 | 1 2 |
| 2019 2020 | 3.55 0.58 | 5-3 6-1 | 15 9 | 7 6 | 3 4 | 2/0 2/2 | 0 2 | 47.1 36.0 | 41 15 | 3 | 24 3 40 | 20 15 | 44 49 | 9 5 | 1 0 | 9 0 | 20 13 |)9 38 30 | .228 .125 | 2 4 | 5 1 | 0 0 | 3 0 | 1 2 9 |

Ali Kilponen

Γ

SINGLE-GAME HIGHS [all-time ranking]: Innings pitched: 8.1, at Florida State, May 28, 2021 Walks allowed: 5, 5 times Strikeouts: 15, Campbell, Mar 07, 2020 Batters faced: 36, at Florida State, May 28, 2021 Field chances: 4, vs Liberty, Feb 21, 2021 Putouts: 1, vs Liberty, Feb 21, 2021; Texas, Mar 06, 2021; Auburn, May 09, 2021 Assists: 3, vs Liberty, Feb 21, 2021; at Arkansas, Mar 27, 2022; Arkansas, May 03, 2021 Runners CS: 1, Purdue, Feb 26, 2022; UL-Lafayette, May 23, 2021

| | | | | | | KK Madrey | | | | | | | | | | | | | | | | | |
|-------|------|-------|----|----|---|-----------|----|----|-----|----|------|----|-----|----|-----|------|----|----|--------|----|---|---|------|
| Year | avq | qp-qs | ab | r | h | 2b | 3b | hr | rbi | tb | slg% | bb | hbp | so | qdp | ob% | sf | sh | sb-att | po | а | е | fld% |
| 2022 | .000 | 0.0 | 1 | 11 | 0 | 0 | 0 | 0 | 0 | 0 | Ŭ | | 0 | | | | | | 5-7 | 0 | 0 | 0 | .000 |
| TOTAL | .000 | 18-0 | 1 | 11 | 0 | 0 | 0 | 0 | 0 | 0 | .000 | 1 | 0 | 1 | 0 | .500 | 0 | 0 | 5-7 | 0 | 0 | 0 | .000 |

SINGLE-GAME HIGHS [all-time ranking]: Runs scored: 1, 11 times Walks: 1, Purdue, Feb 27, 2022 Struck out: 1, Nicholls, Mar 23, 2022 At bats: 1, Nicholls, Mar 23, 2022 Stolen bases: 1, 5 times Caught stealing: 1, Troy, Mar 04, 2022; at Texas, Mar 19, 2022

| | | | | | | | | A | li Ne | wlar | nd | | | | | | | | | | | | |
|--|--|---|--------------------------------|-------------------------------|-----------------------------------|--------------------|-------------------|-----------------------------|-----------------------------|-------------------|-------------------|-----|-----|----|-----|------|----|----|--------|-----|---|---|-------|
| Year | avg | gp-gs | ab | r | h | 2b | 3b | hr | rbi | tb | slg% | bb | hbp | so | gdp | ob% | sf | sh | sb-att | ро | а | e | fld% |
| 2021 | .200 | 25-14 | 40 | 6 | 8 | 1 | 1 | 3 | 8 | 20 | .500 | 7 | 1 | 10 | 0 | .333 | 0 | 0 | 0-0 | 9 | 0 | 0 | 1.000 |
| 2022 | .257 | 35-35 | 105 | 17 | 27 | 9 | 1 | 4 | 22 | 50 | .476 | 7 | 2 | 8 | 1 | .316 | 0 | 0 | 4-5 | 100 | 6 | 4 | .964 |
| TOTAL | .241 | 60-49 | 145 | 23 | 35 | 10 | 2 | 7 | 30 | 70 | .483 | 14 | 3 | 18 | 1 | .321 | 0 | 0 | 4-5 | 109 | 6 | 4 | .966 |
| SINGLE-GAME HIGHS [a Hits: 3, Kentucky, Apr 02, Doubles: 2, Kentucky, Apr Triples: 1, Purdue, Feb 27 Home runs: 1, 7 times Total bases: 6, at Arkansa RBI: 4, 4 times Runs scored: 2, Purdue, F Walks: 2, Stephen F. Ausl Hit by pitch: 1, Southern M Struck out: 3, Alabama, M At bats: 4, 8 times Stolen bases: 1, 4 times Caught stealing: 1, Centra Field chances: 11, Stephen Putouts: 11, Stephen F. A Assists: 3, Illinois, Feb 13, Runners CS: 1, Purdue, F | 2022 02, 2022; vs , 2022; vs s, Mar 27, 20, 202 in, Feb 25 liss, Mar 0 ar 13, 202 I Ark., Feb n F. Austin ustin, Feb 2022 | Missouri, 2022 22; Alabaı , 2022 2, 2021; 1 2 13, 2022 1, Feb 27, 27, 2022; | ma, Mar Ггоу, Ма 2022; (| 12, 20 ar 04, 2 Central | 022; at 2022; <i>A</i> Conn | Alaban . St., N | na, Ma Nar 06, | r 12, 2 , 2022 ; Nich | 2022 2; Nicho olls, M | olls, N ar 23, | 1ar 23, 2 2022 | 022 | | | | | | | | | | | |
| | | | | | | | | Jo | rdyn | Perk | kins | | | | | | | | | | | | |

| Year | avg | gp-gs | ab | r | h | 2b | 3b | hr | rbi | tb | slg% | bb | hbp | so | gdp | ob% | sf | sh | sb-att | ро | а | е | fld% |
|-------|------|-------|----|---|----|----|----|----|-----|----|------|----|-----|----|-----|------|----|----|--------|----|---|---|-------|
| 2019 | .222 | 11-0 | 9 | 2 | 2 | 0 | 0 | 1 | 4 | 5 | .556 | 2 | 0 | 3 | 0 | .364 | 0 | 0 | 0-0 | 0 | 0 | 0 | .000 |
| 2020 | .375 | 10-0 | 8 | 3 | 3 | 1 | 0 | 1 | 5 | 7 | .875 | 2 | 0 | 2 | 0 | .500 | 0 | 0 | 0-0 | 2 | 3 | 0 | 1.000 |
| 2021 | .250 | 9-0 | 8 | 0 | 2 | 1 | 0 | 0 | 3 | 3 | .375 | 2 | 0 | 3 | 0 | .400 | 0 | 0 | 0-0 | 0 | 1 | 0 | 1.000 |
| 2022 | .214 | 11-2 | 14 | 2 | 3 | 1 | 0 | 0 | 3 | 4 | .286 | 1 | 0 | 4 | 0 | .250 | 1 | 0 | 0-0 | 0 | 2 | 0 | 1.000 |
| TOTAL | .256 | 41-2 | 39 | 7 | 10 | 3 | 0 | 2 | 15 | 19 | .487 | 7 | 0 | 12 | 0 | .362 | 1 | 0 | 0-0 | 2 | 6 | 0 | 1.000 |

SINGLE-GAME HIGHS [all-time ranking]:

Hits: 2, Purdue, Feb 27, 2022

Doubles: 1, Sam Houston State, Feb 22, 2020; Central Conn. St., Mar 06, 2022; McNeese St., May 21, 2021

Home runs: 1, Iowa, Feb 09, 2019; LA Tech, Feb 19, 2020

Total bases: 4, Iowa, Feb 09, 2019; LA Tech, Feb 19, 2020

RBI: 3, Iowa, Feb 09, 2019; Sam Houston State, Feb 22, 2020

Runs scored: 1, 7 times

Walks: 1, 7 times

Struck out: 2, at NC State, Apr 16, 2021

Sac flies: 1, vs Oklahoma State, Feb 18, 2022

At bats: 3, Central Conn. St., Mar 06, 2022

Field chances: 3, Campbell, Mar 06, 2020 Putouts: 2, Campbell, Mar 06, 2020

Assists: 1, 6 times

| | | | |] | | | | Sydn | ney Pe | terso | n | | | | | | | | | | | | |
|---|--|---|---|---------------------------------|------------|-------|-------|---------|--------------------|----------------|-----|-----------|-----------------|----------------|-----------------|--------------------|----------------|-------------|----------------------|------------------|---------------|---|-------------------------|
| fear | avg | gp-gs | ab | r | h | 2b | 3b | hr | rbi | tb sl | g% | bb | hbp | so | gdp | ob% | ef | sh | sb-att | ро | а | | e fld' |
| 2022 | .211 | <u>34-30</u> | 38 | 8 | 8 | 1 | 0 | 0 | 0 | | 237 | 7 | 5 | 8 | <u>gup</u> 0 | .400 | 0 | 2 | 3-3 | po 50 | 59 | | |
| TOTAL | .211 | 34-30 | 38 | 8 | 8 | 1 | 0 | 0 | 0 | | 237 | 7 | 5 | 8 | 0 | .400 | 0 | 2 | 3-3 | 50 | 59 | 2 | |
| SINGLE-GAME HIGHS lits: 1, 8 times Doubles: 1, Drake, Feb 2 Total bases: 2, Drake, Fe | - 25, 2022 eb 25, 2022 | king]: | | | | 20 | | | | | | | | | | | | | | | | | |
| Valks: 2, vs Michigan, F dit by pitch: 2, South Ala Struck out: 2, Troy, Mar Sac bunts: 1, Purdue, Fe At bats: 3, at Texas, Mar Stolen bases: 1, Kentuck | eb 19, 2022 bama, Feb 04, 2022 eb 26, 2022; 19, 2022; a ky, Apr 03, 2 | ; Drake, F 12, 2022 Alabama, t Arkansas 022; Sout | eb 25, 20 , Mar 13, s, Mar 28 | 2022 2022 3, 202 | 2 | | Drake | , Feb 2 | 25, 2022 | | | | | | | | | | | | | | |
| Nalks: 2, vs Michigan, F Hit by pitch: 2, South Ala Struck out: 2, Troy, Mar (Sac bunts: 1, Purdue, Fe At bats: 3, at Texas, Mar Stolen bases: 1, Kentuck Field chances: 11, Kentu Putouts: 5, Kentucky, Ap | eb 19, 2022 bama, Feb 04, 2022 b 26, 2022; a 19, 2022; a (y, Apr 03, 2 icky, Apr 02, r 02, 2022 | ; Drake, F 12, 2022 Alabama, t Arkansas 022; Sout | eb 25, 20 , Mar 13, s, Mar 28 | 2022 2022 3, 202 | 2 | | Drake | , Feb 2 | 25, 2022 | | | | | | | | | | | | | | |
| Runs scored: 2, Drake, F Walks: 2, vs Michigan, F Hit by pitch: 2, South Ala Struck out: 2, Troy, Mar G Sac bunts: 1, Purdue, Fe At bats: 3, at Texas, Mar Stolen bases: 1, Kentuck Field chances: 11, Kentu Putouts: 5, Kentucky, Ap Assists: 6, Kentucky, Ap | eb 19, 2022 bama, Feb 04, 2022 b 26, 2022; a 19, 2022; a (y, Apr 03, 2 icky, Apr 02, r 02, 2022 | ; Drake, F 12, 2022 Alabama, t Arkansas 022; Sout | eb 25, 20 , Mar 13, s, Mar 28 | 2022 2022 3, 202 | 2 | | Drake | | | | | | | | | | | | | | | | |
| Walks: 2, vs Michigan, F Hit by pitch: 2, South Ala Struck out: 2, Troy, Mar (Sac bunts: 1, Purdue, Fe At bats: 3, at Texas, Mar Stolen bases: 1, Kentuck Field chances: 11, Kentu Putouts: 5, Kentucky, Ap | eb 19, 2022 bama, Feb 04, 2022 b 26, 2022; a 19, 2022; a (y, Apr 03, 2 icky, Apr 02, r 02, 2022 | ; Drake, F 12, 2022 Alabama, t Arkansas 022; Sout | eb 25, 20 , Mar 13, s, Mar 28 | 2022 2022 3, 202 | 2 | | Drake | | 25, 2022 sleigh | | n | | | | | | | | | | | | |
| Valks: 2, vs Michigan, F Hit by pitch: 2, South Ala Struck out: 2, Troy, Mar (Sac bunts: 1, Purdue, Fe At bats: 3, at Texas, Mar Stolen bases: 1, Kentuck Field chances: 11, Kentu Putouts: 5, Kentucky, Ap Assists: 6, Kentucky, Ap | eb 19, 2022 bama, Feb 04, 2022 b 26, 2022; a 19, 2022; a (y, Apr 03, 2 icky, Apr 02, r 02, 2022 | ; Drake, F 12, 2022 Alabama, t Arkansas 022; Sout | eb 25, 20 , Mar 13, s, Mar 28 | 2022 2022 3, 202 | 2 | | Drake | Pres | sleigh | Pilo | | bb | hbp | 50 | gdp | ob% | sf | sh | sb-att | ро | а | | e fld |
| Nalks: 2, vs Michigan, F Hit by pitch: 2, South Ala Struck out: 2, Troy, Mar (Sac bunts: 1, Purdue, Fe At bats: 3, at Texas, Mar Stolen bases: 1, Kentuck Field chances: 11, Kentu Putouts: 5, Kentucky, Ap | eb 19, 2022 bama, Feb 04, 2022 bb 26, 2022; a y, Apr 03, 2 icky, Apr 02, r 02, 2022 r 02, 2022 | ; Drake, F 12, 2022 Alabama, t Arkansa: 022; Sout 2022 | eb 25, 20 , Mar 13, s, Mar 28 h Alaban | 022 2022 3, 202 na, Fe | 2 b 12, | 2022; | | Pres | sleigh | Piloi tb sl | | <u>bb</u> | <u>hbp</u> 0 | <u>so</u> 3 | <u>gdp</u> 0 | <u>ob%</u> .250 | <u>sf</u> 0 | <u>sh</u> 0 | <u>sb-att</u> 0-0 | <u>ро</u> 7 | a 9 | | <u>∍ fild</u> 0 1.00 |

Total bases: 3, Alabama, Mar 12, 2022

RBI: 2, Stephen F. Austin, Feb 25, 2022

Runs scored: 1, Illinois, Feb 11, 2022

Walks: 1, Central Conn. St., Mar 06, 2022

Struck out: 3, Alabama, Mar 12, 2022

At bats: 5, Alabama, Mar 12, 2022

Field chances: 4, Alabama, Mar 12, 2022

Putouts: 2, Central Ark., Feb 13, 2022; Central Conn. St., Mar 06, 2022

Assists: 3, vs Oklahoma State, Feb 18, 2022; Alabama, Mar 12, 2022

| | | | | | | | | Тау | lor F | Pleas | ants | | | | | | | | | | | | |
|---|--|---|--------------------------|----------------|----------------|---------|----------------|----------------|------------------|-----------------|---------------------|-----------------|----------|-----------------|----------|--------------------|----------------|----------------|----------------------|-----------------|---------------|---------------|--------------|
| Year | avg | gp-gs | ab | r | h | 2b | 3b | hr | rbi | tb | slg% | bb | hbp | so | gdp | ob% | sf | sh | sb-att | ро | а | е | fld% |
| 2020 | .383 | 24-24 | 60 | 23 | 23 | 3 | 1 | 4 | 21 | 40 | .667 | 19 | 2 | 9 | 0 | .530 | 2 | 0 | 0-0 | 21 | 45 | 6 | .917 |
| 2021 | .316 | 57-57 | 177 | 37 | 56 | 12 | 0 | 13 | 49 | 107 | .605 | 27 | 4 | 14 | 0 | .416 | 1 | 2 | 3-3 | 88 | 120 | 14 | .937 |
| 2022 | .302 | | 106 | 24 | 32 | 6 | 1 | 6 | 24 | 58 | .547 | 18 | 5 | 13 | 0 | .420 | 2 | 2 | 3-3 | 67 | 71 | 9 | .939 |
| TOTAL | .324 | 118-118 | 343 | 84 | 111 | 21 | 2 | 23 | 94 | 205 | .598 | 64 | 11 | 36 | 0 | .440 | 5 | 4 | 6-6 | 176 | 236 | 29 | .934 |
| SINGLE-GAME HIGHS Hits: 3, 14 times Doubles: 2, at Texas, M Triples: 1, Stephen F. A Home runs: 2, vs Libert Total bases: 10, vs Liber RBI: 6, vs Liberty, Feb 2 Runs scored: 4, Sam H Walks: 5, Sam Houston Hit by pitch: 3, UL-Lafay Struck out: 2, 5 times Sac flies: 2, Illinois State Sac bunts: 1, 4 times At bats: 5, 4 times Stolen bases: 1, 6 times Field chances: 11, UL-L Putouts: 6, Stephen F. 7 Assists: 7, Kansas, Feb | lar 19, 2022; ustin, Feb 21, 20 rty, Feb 21, 20 21, 2021 ouston State State, Feb 2 rette, May 22 e, Mar 08, 20 afayette, Fe Austin, Feb 2 | Auburn, M 5, 2022; vs)21 2021 2, Feb 22, 2 22, 2020 2, 2021)20 b 27, 2021 b 27, 2021 25, 2022 | 2020 | nia, F | | 2020 | | | | | | | | | | | | | | | | | |
| A33333. 1, Nali343, 1 CD | 10, 2021, 0 | L-Lalayou | 5, 1 00 2 | ., 20 | | | | McKe | enzie | Red | outey | | | | | | | | | | | | |
| | | | | | · · · | | | | | | | | | | | | | | | | | | |
| <u>Year</u> 2022 | avg .262 | gp-gs 29-25 | <u>ab</u> 61 | <u>r</u> 17 | <u>h</u> 16 | 2b 7 | <u>3b</u> 0 | <u>hr</u> 2 | <u>rbi</u> 14 | <u>tb</u> 29 | <u>slg%</u> .475 | <u>bb</u> 21 | hbp 0 | so 16 | gdp 0 | <u>ob%</u> .446 | <u>st</u> 1 | <u>sh</u> 2 | <u>sb-att</u> 1-1 | <u>po</u> 23 | <u>a</u> 1 | <u>e</u> 3 | fld% .889 |
| TOTAL | .262 | | 61 | 17 | 16 | 7 | 0 | 2 | 14 | 29 | .475 | 21 | 0 | 16 | 0 | .446 | 1 | 2 | 1-1 | 23 | 1 | 3 | .889 |
| SINGLE-GAME HIGHS Hits: 3, at Texas, Mar 19 Doubles: 1, 7 times Home runs: 1, vs Oklah Total bases: 7, at Texas RBI: 3, vs Oklahoma St Runs scored: 3, Stephe Walks: 2, Central Ark., f Struck out: 2, 4 times Sac flies: 1, Stephen F. Sac bunts: 1, Drake, Fe At bats: 3, 11 times Stolen bases: 1, Centra Field chances: 6, vs Ok Putouts: 6, vs Oklahom Assists: 1, Drake, Feb 2 | 9, 2022 oma State, F s, Mar 19, 20 ate, Feb 18, n F. Austin, Feb 12, 2022 Austin, Feb b 25, 2022; I Ark., Feb 1 lahoma State | Feb 18, 20: 22 2022 Feb 25, 20 2; vs Wash 25, 2022 Troy, Mar (2, 2022 a, Feb 18, | 22 ington, 04, 202 | Feb 1 | | | | . Aust | in, Fe | b 27, 2 | 2022 | | | | | | | | | | | | |

| | | | | | | | | Мс | orga | n Sn | nith | | | | | | | | | | | | | |
|---|--|--|------------------------|---------------------|----------------------|---------|----------------|---------------------|---------------|-----------------------|------|-------|----------------------|-----------------------|----------------------|---------------------|----------------|---------------------|-----------------------------|----|-----------------------|--------------------|-------------|------------------------------|
| Vee | | | -h | | L | 26 | 21 | h., | | 46 | مام | 0/ hh | . | | araha | ah0/ | | . | ah a44 | | | | | £1,10/ |
| <u>Year</u> 2021 | avg .111 | gp-gs 10-4 | <u>ab</u> 9 | <u>r</u> 5 | <u>h</u> 1 | 2b 0 | <u>3b</u> 0 | <u>hr</u> 0 | rbi 2 | <u>tb</u> | | | hbp 1 | <u>so</u> 2 | gdp 0 | ob% .467 | 0 | <u>sh</u> 0 | sb-att 0-0 | | <u>ро</u> 0 | <u>а</u> 6 | <u>e</u> | fld% 1.000 |
| 2021 | .214 | 10-4 | 9 14 | 5 | 3 | | 0 | 0 | 1 | 4 | | | 0 | 5 | 0 | .407 | 0 | 0 | 1-1 | | 2 | 0 | | 1.000 |
| TOTAL | .174 | 24-8 | 23 | 10 | 4 | | 0 | 0 | 3 | 5 | | | 1 | 7 | 0 | .367 | 0 | 0 | 1-1 | | 2 | 6 | | 1.000 |
| TOTAL | | 240 | 20 | 10 | - | ' | Ū | Ŭ | Ū | 0 | .21 | , , | | ' | Ū | .007 | Ŭ | Ŭ | | | 2 | Ũ | U | 1.000 |
| Year | era | w-l | арр | gs | cg | sho | sv | i | р | h | r | er b | b s | o 21 | b 3b | hr | | bf | bavg | wp | hbp | bk | sfa | sha |
| 2021 | 3.11 | 2-0 | 6 | 3 | 2 | 0/0 | 0 | 18. | 0 | 18 | 10 | 8 | 2 | 7 3 | 3 0 | 2 | | 82 | .254 | 1 | 7 | 0 | 0 | 2 |
| TOTAL | 3.11 | 2-0 | 6 | 3 | 2 | 0/0 | 0 | 18. | 0 | 18 | 10 | 8 | 2 | 7 3 | 30 | 2 | | 82 | .254 | 1 | 7 | 0 | 0 | 2 |
| SINGLE-GAME HIG Hits: 1, 4 times Doubles: 1, Troy, M. Total bases: 2, Troy RBI: 2, North Dakot: Runs scored: 3, Nor Walks: 2, North Dak Hit by pitch: 1, North Struck out: 1, 7 time At bats: 3, 4 times Stolen bases: 1, Pui Innings pitched: 7.0. Walks allowed: 1, at Strikeouts: 3, North Batters faced: 24, B Field chances: 4, Bu Putouts: 1, Illinois, F Assists: 4, Buffalo, F | ar 04, 2022 x, Mar 04, 2022 a, Feb 17, 2021 rth Dakota, Feb 17, 202 h Dakota, Feb 17, 202 h Dakota, Feb 17, 202 h Dakota, Feb 17, 203 t Southeastern L Dakota, Feb 27, 20 Juffalo, Feb 27, 20 Feb 11, 2022; So | 17, 2021 1; ULM, 22, 2021 a., Mar 1 2021; Bi 021 021 | 6, 2021; uffalo, Fe | ULM, eb 27, | 2021 | 30, 202 | | | | | | | | | | | | | | | | | | |
| | | | | | | | | Sava | Inna | ah St | tewa | rt | | | | | | | | | | | | |
| Year | | | | | | | | | | | | | | | | | | | | | | | | |
| 2019 | ava | an-ae | ah | r | h | 2h | 3b | hr | rhi | th | sla | % hh | hbn | 50 | adp | oh% | sf | sh | sh-att | | no | а | ۵ | fld% |
| | avg 362 | gp-gs | ab 105 | <u>r</u> 21 | | | 3b 3 | hr 0 | rbi 8 | <u>tb</u> | | | | so 18 | gdp ∩ | ob% | | | sb-att | | po | a 2 | е 4 | fld% 030 |
| 2019 | avg .362 .250 | gp-gs 44-40 18-17 | ab 105 40 | <u>r</u> 21 8 | <u>h</u> 38 10 | 6 | 3b 3 1 | <u>hr</u> 0 0 | rbi 8 5 | <u>tb</u> 50 14 | .47 | 6 11 | <u>hbp</u> 0 0 | so 18 10 | gdp 0 0 | ob% .419 .295 | <u>sf</u> 1 | <u>sh</u> 3 0 | <u>sb-att</u> 6-6 1-2 | | <u>ро</u> 60 12 | a 2 1 | е 4 0 | <u>fld%</u> .939 1.000 |

8 .250

.384

0 17 78

2 0 6

19

0 41

0 .235 0 0

0.348

12 0

101

2-2

2 3 9-11

.923

5 .955

1

4

SINGLE-GAME HIGHS [all-time ranking]: Hits: 3, at Northwestern State, Mar 05, 2019 Doubles: 2, Alabama, May 03, 2019 Triples: 1, 4 times Total bases: 5, South Alabama, Mar 10, 2020 RBI: 2, 4 times Runs scored: 2, 9 times Walks: 2, Iowa, Feb 08, 2019 Struck out: 2, 6 times Sac flies: 1, Samford, Feb 14, 2020; South Carolina, Mar 29, 2019 Sac bunts: 1, at Georgia, Mar 23, 2019; South Carolina, Mar 29, 2019; Texas Tech, May 18, 2019 At bats: 6, Texas Tech, May 18, 2019 Stolen bases: 1, 9 times Caught stealing: 1, at NC State, Apr 16, 2021; Florida A&M, Feb 09, 2020 Field chances: 8, at Northwestern State, Mar 05, 2019 Putouts: 7, Texas Tech, May 18, 2019

32 5 6 2

203 43 59 11

0 0 1

4

.188 14-11

.291 106-72

Assists: 1, 4 times

2022

TOTAL

| | | | | | | | | 01 | | oun | 0011 | | | | | | | | | | | | | |
|-------|------|---------|-----|----|-----|-----|----|-----|------|------|-------|--------|-------|------------|------|------|----|----|--------|----|-----|----|-----|-------|
| Year | avg | gp-gs | ab | r | h | 2b | 3b | hr | rbi | tb | slg% | bb | hbp | S 0 | gdp | ob% | sf | sh | sb-att | | ро | а | е | fld% |
| 2018 | .261 | 36-34 | 92 | 12 | 24 | 6 | 1 | 7 | 14 | 53 | .576 | 14 | 0 | 21 | 0 | .358 | 0 | 2 | 0-0 | | 0 | 3 | 0 | 1.000 |
| 2019 | .340 | 60-60 | 159 | 30 | 54 | 14 | 0 | 17 | 60 | 119 | .748 | 37 | 5 | 33 | 0 | .468 | 4 | 0 | 0-0 | | 2 | 27 | 3 | .906 |
| 2020 | .328 | 24-24 | 58 | 8 | 19 | 5 | 1 | 1 | 18 | 29 | .500 | 4 | 4 | 5 | 1 | .386 | 4 | 1 | 0-1 | | 1 | 6 | 0 | 1.000 |
| 2021 | .234 | 56-56 | 128 | 14 | 30 | 6 | 2 | 8 | 26 | 64 | .500 | 32 | 5 | 27 | 0 | .404 | 1 | 0 | 0-0 | | 3 | 24 | 2 | .931 |
| 2022 | .267 | 33-33 | 86 | 14 | 23 | 3 | 0 | 10 | 25 | 56 | .651 | 19 | 1 | 15 | 1 | .402 | 1 | 1 | 0-0 | | 3 | 18 | 3 | .875 |
| TOTAL | .287 | 209-207 | 523 | 78 | 150 | 34 | 4 | 43 | 143 | 321 | .614 | 106 | 15 | 101 | 2 | .414 | 10 | 4 | 0-1 | | 9 | 78 | 8 | .916 |
| | | | | | | | | | | | | | | | | | | | | | | | | |
| Year | era | w-l | app | gs | cg | sho | sv | | ip | h | r | er bl | o so |) 2b | o 3b | hr | | bf | bavg | wp | hbp | bk | sfa | sha |
| 2018 | 3.68 | 1-0 | 5 | 2 | 1 | 0/2 | 0 | 13 | .1 | 11 | 7 | 7 9 | 96 | 6 (|) 0 | 0 | | 63 | .224 | 0 | 1 | 0 | 1 | 3 |
| 2019 | 2.34 | 13-10 | 32 | 19 | 12 | 5/0 | 5 | 137 | .2 1 | 12 | 59 4 | 6 6 | 0 86 | 5 12 | 2 0 | 9 | 5 | 96 | .218 | 9 | 4 | 0 | 2 | 16 |
| 2020 | 1.20 | 6-0 | 8 | 6 | 2 | 1/1 | 0 | 35 | .0 | 26 | 10 | 6 8 | 3 26 | <u></u> | 4 0 | 1 | 1 | 44 | .202 | 0 | 3 | 0 | 2 | 2 |
| 2021 | 2.04 | 11-7 | 26 | 18 | 11 | 2/0 | 0 | 126 | .2 1 | 14 | 55 3 | 37 32 | 2 84 | 16 | 6 0 | 14 | 5 | 44 | .232 | 4 | 9 | 0 | 5 | 7 |
| 2022 | 2.55 | 5-6 | 19 | 11 | 4 | 1/1 | 1 | 74 | .0 | 66 | 41 2 | 27 2 | 5 46 | 5 14 | 4 0 | 5 | 3 | 19 | .232 | 4 | 4 | 0 | 0 | 6 |
| TOTAL | 2.23 | 36-23 | 90 | 56 | 30 | 9/4 | 6 | 386 | .2 3 | 29 1 | 72 12 | 23 134 | 4 248 | 3 46 | 6 0 | 29 | 16 | 66 | .224 | 17 | 21 | 0 | 10 | 34 |
| | | | | | | | | | | | | | | | | | | | | | | | | |

Shelbi Sunseri

SINGLE-GAME HIGHS [all-time ranking]:

Hits: 3, at Georgia, Mar 23, 2019; at Arkansas, Mar 26, 2022; UL-Lafayette, May 22, 2021 Doubles: 2, at Kentucky, Apr 25, 2021 Triples: 1, 5 times Home runs: 2, Tulsa, Feb 08, 2019; South Alabama, Feb 12, 2022; Drake, Feb 26, 2022 Total bases: 8, Tulsa, Feb 08, 2019; South Alabama, Feb 12, 2022; Drake, Feb 26, 2022 RBI: 4, 5 times Runs scored: 2, 12 times Walks: 3, 7 times Hit by pitch: 1, 15 times Struck out: 3, 4 times Sac flies: 1, 10 times Sac bunts: 1, 4 times At bats: 6, Ole Miss, Apr 06, 2018 Caught stealing: 1, vs Colorado State, Feb 29, 2020 Innings pitched: 13.0, Texas Tech, May 18, 2019 Walks allowed: 6, at UL-Lafayette, Mar 03, 2022; Florida, Mar 16, 2019; Arkansas, May 01, 2021 Strikeouts: 11, Drake, Feb 26, 2022 Batters faced: 53, Texas Tech, May 18, 2019 Field chances: 4, Kentucky, Apr 14, 2019; at Texas, Mar 18, 2022 Putouts: 3, at Texas, Mar 18, 2022 Assists: 4, Kentucky, Apr 14, 2019 Runners CS: 1, 7 times

| Ta | ylor Tidwell | |
|----|--------------|--|

| Year | avg | gp-gs | ab | r | h | 2b | 3b | hr | rbi | tb | slg% | bb | hbp | SO | gdp | ob% | sf | sh | sb-att | ро | а | е | fld% |
|-------|------|-------|-----|----|----|----|----|----|-----|----|------|----|-----|----|-----|------|----|----|--------|-----|----|----|-------|
| 2019 | .167 | 6-0 | 6 | 0 | 1 | 0 | 0 | 0 | 2 | 1 | .167 | 2 | 0 | 4 | 0 | .333 | 1 | 0 | 0-0 | 3 | 2 | 0 | 1.000 |
| 2020 | .351 | 17-17 | 37 | 13 | 13 | 4 | 1 | 3 | 14 | 28 | .757 | 9 | 1 | 12 | 0 | .489 | 0 | 0 | 1-1 | 30 | 14 | 2 | .957 |
| 2021 | .154 | 49-36 | 65 | 14 | 10 | 1 | 0 | 5 | 10 | 26 | .400 | 14 | 5 | 19 | 1 | .341 | 1 | 1 | 3-3 | 85 | 63 | 10 | .937 |
| TOTAL | .222 | 72-53 | 108 | 27 | 24 | 5 | 1 | 8 | 26 | 55 | .509 | 25 | 6 | 35 | 1 | .390 | 2 | 1 | 4-4 | 118 | 79 | 12 | .943 |

SINGLE-GAME HIGHS [all-time ranking]: Hits: 2, 6 times Doubles: 2, Florida A&M, Feb 09, 2020 Triples: 1, Florida A&M, Feb 08, 2020 Home runs: 1, 8 times Total bases: 5, Samford, Feb 14, 2020; North Dakota, Feb 16, 2020; Texas, Mar 05, 2021 RBI: 3, Florida A&M, Feb 09, 2020; North Dakota, Feb 16, 2020 Runs scored: 2, 4 times Walks: 2, 5 times Hit by pitch: 1, 5 times Struck out: 2, 5 times Sac flies: 1, Iowa, Feb 09, 2019; Central Arkansas, Feb 23, 2021 Sac bunts: 1, at Tennessee, Mar 13, 2021 At bats: 4, at Kentucky, Apr 23, 2021 Stolen bases: 1, 4 times Field chances: 9, Auburn, May 09, 2021; UL-Lafayette, May 23, 2021

| | | | | | | | ę | Shelby | Wic | kers | sham | | | | | | | | | | | | | |
|-------|------|-------|-----|----|----|-----|----|--------|-----|------|------|-----|-----|------------|------|------|----|----|--------|----|-----|----|-----|-------|
| Year | avg | gp-gs | ab | r | h | 2b | 3b | hr | rbi | tb | slg% | bb | hbp | S 0 | gdp | ob% | sf | sh | sb-att | | ро | а | е | fld% |
| 2019 | .000 | 1-1 | 0 | 0 | 0 | 0 | 0 | 0 | 0 | 0 | .000 | 0 | 0 | 0 | 0 | .000 | 0 | 0 | 0-0 | | 2 | 21 | 0 | 1.000 |
| 2020 | .000 | 0-0 | 0 | 0 | 0 | 0 | 0 | 0 | 0 | 0 | .000 | 0 | 0 | 0 | 0 | .000 | 0 | 0 | 0-0 | | 1 | 4 | 1 | .833 |
| 2021 | .000 | 17-10 | 0 | 0 | 0 | 0 | 0 | 0 | 0 | 0 | .000 | 0 | 0 | 0 | 0 | .000 | 0 | 0 | 0-0 | | 1 | 9 | 1 | .909 |
| 2022 | .000 | 0-0 | 0 | 0 | 0 | 0 | 0 | 0 | 0 | 0 | .000 | 0 | 0 | 0 | 0 | .000 | 0 | 0 | 0-0 | | 1 | 9 | 0 | 1.000 |
| TOTAL | .000 | 18-11 | 0 | 0 | 0 | 0 | 0 | 0 | 0 | 0 | .000 | 0 | 0 | 0 | 0 | .000 | 0 | 0 | 0-0 | | 5 | 43 | 2 | .960 |
| Year | era | w-l | арр | gs | cg | sho | sv | ip | h | | r er | bb | so | 2b |) 3b | hr | | bf | bavg | wp | hbp | bk | sfa | sha |
| 2019 | 2.29 | 10-2 | 24 | 15 | 7 | 4/0 | 1 | 98.0 | 79 | 44 | 4 32 | 36 | 48 | 12 | 2 0 | 9 | 4 | 19 | .221 | 5 | 11 | 0 | 3 | 12 |
| 2020 | 0.40 | 5-1 | 6 | 6 | 4 | 2/1 | 0 | 35.1 | 18 | ļ | 52 | 10 | 31 | 0 | 0 | 2 | 1; | 32 | .149 | 2 | 1 | 0 | 0 | 0 |
| 2021 | 3.68 | 5-3 | 16 | 10 | 2 | 1/0 | 0 | 53.1 | 60 | 39 | 9 28 | 37 | 43 | 8 | 3 0 | 3 | 20 | 69 | .275 | 7 | 10 | 0 | 1 | 3 |
| 2022 | 3.00 | 2-4 | 11 | 5 | 1 | 1/1 | 0 | 32.2 | 23 | 19 | 9 14 | 21 | 28 | 5 | 5 0 | 3 | 14 | 46 | .192 | 5 | 2 | 0 | 1 | 2 |
| TOTAL | 2.43 | 22-10 | 57 | 36 | 14 | 8/2 | 1 | 219.1 | 180 | 10 | 7 76 | 104 | 150 | 25 | 5 0 | 17 | 9 | 66 | .221 | 19 | 24 | 0 | 5 | 17 |

SINGLE-GAME HIGHS [all-time ranking]:

Innings pitched: 7.0, 7 times

Walks allowed: 7, Louisiana Tech, Mar 06, 2022

Strikeouts: 8, vs Colorado State, Feb 29, 2020

Batters faced: 29, Florida, Mar 18, 2019

Field chances: 4, USC Upstate, Mar 01, 2019

Putouts: 1, 5 times

Assists: 4, USC Upstate, Mar 01, 2019

Runners CS: 2, Central Ark., Feb 13, 2022

Team Game Records

BATTING

| AT-BATS | | | | | | | | |
|---------|----------------------|----------|--|--|--|--|--|--|
| 61 | Ole Miss | 04/06/18 | | | | | | |
| 48 | Texas Tech | 05/18/19 | | | | | | |
| 48 | at Mississippi State | 04/16/16 | | | | | | |
| 48 | at Louisiana Tech | 03/15/16 | | | | | | |
| 48 | ULL | 05/20/06 | | | | | | |
| 48 | Michigan | 05/27/04 | | | | | | |

RUNS SCORED

| 30 | at Louisiana Tech | 03/15/16 |
|----|-------------------|----------|
| 21 | Campbell | 03/06/20 |
| 20 | Sam Houston State | 02/22/20 |
| 20 | Grambling State | 02/15/06 |
| 20 | Nicholls State | 04/01/04 |
| 20 | Alcorn State | 02/20/04 |
| 19 | Four times | |

HITS

| 27 | at Louisiana Tech | 03/15/16 |
|----|-------------------|----------|
| 21 | Alcorn State | 02/20/04 |
| 21 | Jackson State | 02/28/03 |
| 21 | Boston College | 03/03/00 |
| 19 | Three times | |

DOUBLES

| 8 | Grambling State | 02/15/06 |
|---|-------------------|----------|
| 7 | Tulsa | 02/08/19 |
| 7 | Jackson State | 02/28/03 |
| 7 | Mississippi State | 04/04/98 |
| 6 | Three times | |

TRIPLES

| 3 | Eastern Illinois | 02/06/15 |
|---|------------------|----------|
| 3 | Penn State | 02/17/14 |
| 3 | Alcorn State | 02/20/04 |
| 3 | Arkansas | 04/22/03 |
| 2 | 36 times | |

HOME RUNS

| 7 | at Louisiana Tech | 03/15/16 |
|--------|-------------------|----------|
| 5 | at Texas A&M | 03/08/19 |
| 5 | at McNeese State | 04/03/18 |
| 5 5 | Stanford | 05/19/07 |
| 5 | Hawai`i | 05/15/03 |
| 5 | Auburn | 04/27/03 |
| 5 | Cal Poly | 02/15/03 |
| 4 | 10 times | |

RUNS BATTED IN

| 27 | at Louisiana Tech | 03/15/16 |
|----|-------------------|----------|
| 20 | Nicholls State | 04/01/04 |
| 20 | Sam Houston State | 02/22/20 |
| 20 | Campbell | 03/06/20 |
| 19 | Tulsa | 02/07/19 |
| 19 | Texas Southern | 02/20/06 |
| 19 | Alcorn State | 02/20/04 |
| 18 | North Dakota | 02/17/21 |
| 18 | Grambling State | 02/15/06 |

WALKS

| 14 | Sam Houston State | 02/22/20 |
|----|----------------------|----------|
| 12 | North Dakota | 02/17/21 |
| 12 | at Mississippi State | 04/16/16 |
| 12 | SIU Edwardsville | 02/07/14 |
| 11 | Kentucky | 04/13/19 |
| 11 | Mississippi State | 03/26/03 |
| | | |

TOTAL BASES

| BASES | |
|------------------|---|
| at Louisina Tech | 03/15/16 |
| Alcorn State | 02/20/04 |
| Campbell | 03/06/20 |
| Southern Miss | 02/22/04 |
| at Texas A&M | 03/08/19 |
| | at Louisina Tech Alcorn State Campbell Southern Miss |

HIT-BY-PITCHES

| 7 | South Alabama | 03/05/10 |
|---|-------------------|----------|
| 6 | Mississippi State | 04/11/10 |
| 5 | South Alabama | 04/23/14 |
| 5 | Ole Miss | 04/22/11 |
| 4 | 15 times | |

STOLEN BASES

| 10 | Nicholls State | 02/16/08 |
|----|----------------|----------|
| 9 | Bucknell | 03/21/98 |
| 8 | Seven times | |

SACRIFICE FLIES

| 3 | Sam Houston State | 02/22/20 |
|---|------------------------|----------|
| 3 | Cal State Northridge | 02/18/12 |
| 3 | Texas Southern | 02/22/06 |
| 3 | Southeastern Louisiana | 02/07/04 |

SACRIFICE HITS

| 4 | Eight times, most recently against | |
|---|------------------------------------|----------|
| 4 | Central Connecticut State | 05/17/13 |
| 4 | Troy | 02/25/07 |
| 4 | Ole Miss | 04/17/04 |
| 4 | Georgia | 04/16/99 |
| 4 | ULL | 03/16/99 |

STRIKEOUTS

| 21 | Southern Miss | 05/20/00 |
|----|---------------|----------|
| 20 | Washington | 03/03/07 |
| 15 | Georgia | 04/27/12 |
| 15 | Arizona State | 05/25/07 |
| 15 | California | 02/24/01 |

RUNNERS LEFT ON-BASE

| 20 | Texas Tech | 05/18/19 |
|----|----------------------|----------|
| 20 | at Mississippi State | 04/16/16 |
| 17 | Auburn | 03/09/18 |
| 16 | Ole Miss | 04/17/04 |

PITCHING **INNINGS PITCHED**

| 19.0 | Ole Miss | 04/06/18 |
|------|-------------------|----------|
| 15.0 | Georgia | 04/27/12 |
| 14.0 | Mississippi State | 03/08/13 |
| 14.0 | Alabama | 04/08/11 |

BATTERS FACED

| 68 | Ole Miss | 04/06/18 |
|----|---------------|----------|
| 62 | Georgia | 04/27/12 |
| 59 | Alabama | 04/08/11 |
| 54 | Southern Miss | 05/20/00 |
| 53 | Texas Tech | 05/18/19 |
| 53 | Missouri | 05/27/12 |

STRIKEOUTS

| 22 | Mississippi State | 03/08/13 |
|----|--------------------|----------|
| 19 | Oklahoma | 05/26/01 |
| 18 | Syracuse | 05/20/11 |
| 17 | Missouri | 05/27/12 |
| 17 | Ole Miss | 04/18/03 |
| 17 | Alabama | 04/06/02 |
| 17 | Florida | 03/09/02 |
| 17 | Northwestern State | 05/16/02 |
| 17 | Texas-San Antonio | 03/12/00 |
| | | |

STRIKEOUTS LOOKING

| 10 | Ole Miss | 04/18/03 |
|----|-------------------|----------|
| 9 | Mississippi State | 03/08/13 |
| 8 | Syracuse | 05/20/11 |
| 8 | Southern Miss | 02/24/07 |
| 8 | Oklahoma | 05/26/01 |

RUNS ALLOWED

| 14 | California | 02/19/12 |
|----|------------|----------|
| 14 | Arizona | 02/27/06 |
| 13 | Six times | |

EARNED RUNS ALLOWED

| 14 | California | 02/19/12 |
|----|------------------|----------|
| 13 | at No. 5 Alabama | 02/21/21 |
| 13 | Arizona | 05/18/14 |
| 11 | Four times | |
| 10 | Five times | |

HITS ALLOWED

| 18 | California | 02/26/11 |
|----|-------------------|----------|
| 18 | Arizona | 02/27/06 |
| 17 | Mississippi State | 03/26/03 |
| 15 | South Alabama | 03/27/13 |
| 14 | Arizona | 05/18/14 |
| 14 | UCLA | 02/17/02 |

WALKS ALLOWED

| 11 | Florida | 03/14/14 |
|----|-------------------|----------|
| 10 | ULL | 05/18/08 |
| 9 | at Missouri | 04/25/15 |
| 9 | Mississippi State | 04/30/11 |
| 9 | Alabama | 03/26/05 |

DOUBLES ALLOWED

| 6 | Florida | 03/29/08 |
|---|----------|----------|
| 5 | Alabama | 04/06/08 |
| 5 | Ole Miss | 03/29/97 |
| 4 | 12 times | |

TRIPLES ALLOWED

| 2 | Five times most recer | ntly against |
|---|-----------------------|--------------|
| 2 | Florida State | 04/03/13 |
| 2 | Auburn | 04/23/05 |
| 2 | Louisville | 02/12/05 |

HOME RUNS ALLOWED

| 5 | Florida | 03/09/11 |
|---|-------------|----------|
| 5 | Arizona | 02/10/01 |
| 4 | Eight times | |

FIELDING

PUTOUTS

| 57 | Ole Miss | 04/06/18 |
|----|-------------------|----------|
| 45 | Georgia | 04/27/12 |
| 42 | Mississippi State | 03/08/13 |
| 42 | Alabama | 04/08/11 |
| 39 | Four Times | |

ASSISTS

| 27 | Ole Miss | 04/06/18 |
|----|----------------------|----------|
| 19 | Alabama | 04/08/11 |
| 19 | Stetson | 03/22/97 |
| 18 | at Mississippi State | 04/16/16 |
| 18 | lowa | 05/26/01 |

ERRORS

| Alabama | 03/12/16 |
|-------------------------|--|
| Six times most recently | y against |
| Florida Atlantic | 02/28/15 |
| Oregon | 03/01/13 |
| Troy | 03/09/12 |
| | Six times most recentl Florida Atlantic Oregon |

DOUBLE PLAYS

| 3 | ULL | 05/22/17 |
|---|-------------------|----------|
| 3 | Mississippi State | 04/11/10 |
| 3 | South Carolina | 05/10/03 |
| 3 | Ole Miss | 04/01/00 |
| 2 | 33 times | |

Individual Game Records

SACRIFICE HITS

| DA | TTINIO | | |
|-------------------|------------------------------------|--|----------------------|
| BA AT-B | TTING | | |
| аг- р 8 | Aliyah Andrews | Ole Miss | 04/06/18 |
| 8 | Amanda Doyle | Ole Miss | 04/06/18 |
| | S SCORED | | |
| 4 | 19, most recently by | | |
| 4 | Taylor Pleasants | Sam Houston State | 02/22/20 |
| 4 | Bailey Landry | at Louisiana Tech | 03/15/16 |
| 4 | Bianka Bell | at Louisiana Tech | 03/15/16 |
| 4 | Kellsi Kloss | at Louisiana Tech | 03/15/16 |
| 4 4 | Jenna Kreamer Amber Serrett | at Louisiana Tech at Louisiana Tech | 03/15/16 03/15/16 |
| RUN | S BATTED IN | | |
| 9 | Bianka Bell | at Louisiana Tech | 03/15/16 |
| 9 | Kellsi Kloss | vs. Bethune-Cookman | 02/19/16 |
| HITS | ; | | |
| 5 | Sahvanna Jaquish | South Carolina | 04/19/14 |
| 5 | Juliana Santos | Arkansas | 04/01/11 |
| 5 | Lauren Castle | Mississippi State | 03/31/05 |
| | BLES | | 04/00/01 |
| 3 | Raeleen Gutierrez | Ole Miss | 04/03/21 |
| 3 | Amanda Sanchez | Tulsa Louisville | 02/08/19 |
| 3 | Allison Falcon | | 05/16/14 |
| 3 3 | Tessa Lynam Tyra Perry | Jackson State Butler | 02/28/03 03/11/98 |
| | | | |
| TRIP 2 | 13 times, most recen | tly by | |
| 2 | Constance Quinn | Bethune-Cookman | 02/23/17 |
| 2 | A.J. Andrews | Stephen F. Austin | 03/06/15 |
| 2 | A.J. Andrews | Eastern Illinois | 02/06/15 |
| 2 | Allison Falcon | Penn State | 02/17/14 |
| 2 | Leslie Klein | Alcorn State | 02/20/04 |
| | IE RUNS | | |
| 3 | Bianka Bell | at Louisiana Tech | 03/15/16 |
| 3 | Kellsi Kloss | at Louisiana Tech | 03/15/16 |
| | AL BASES | at Laudaiana Tach | 00/15/10 |
| 14 13 | Kellsi Kloss | at Louisiana Tech | 03/15/16 |
| 13 | Ashlee Ducote | South Carolina | 04/14/00 |
| WAL 5 | KS Taylor Pleasants | Sam Houston State | 02/22/20 |
| | | | ,, |
| 3 | NTIONAL WALKS Shelbi Sunseri | USC Upstate | 03/01/19 |
| 3 | Stephanie Hill | Ole Miss | 03/01/13 |
| HIT-I | BY-PITCHES | | |
| 3 | Taylor Pleasants | ULL | 05/22/21 |
| 3 | Lauren Houston | Mississippi Valley St. | 03/10/12 |
| 3 | Anissa Young | Arizona | 02/25/11 |
| STO | LEN BASES | | |
| 4 | Aliyah Andrews | Oregon State | 02/17/18 |
| 4 | Cassie Trosclair | Sacred Heart | 05/21/11 |
| 4 | Dee Dee Henderson | Texas-San Antonio | 03/13/07 |
| | RIFICE FLIES | 1 b | |
| 2 | 9 times, most recent | | 00/00/00 |
| $\frac{2}{2}$ | Taylor Pleasants | Illinois State | 03/08/20 |
| 2 | Morgan Cummins | Sam Houston State | 02/22/20 |
| 2 2 | Sahvanna Jaquish Sandra Simmons | vs. Arizona Penn State | 02/20/15 02/17/14 |
| 2 | Juliana Santos | Mississippi State | 02/17/14 04/29/11 |
| 2 | Anissa Young | South Carolina | 04/29/11 03/14/10 |
| 4 | / mode roung | South Saronna | 55/14/10 |

| 3 | Tara Asbill | Alabama | 05/05/00 |
|--|---|---|--|
| STDI | KEOUTS | | |
| 5 | Ashley Lewis | Southern Miss | 05/20/00 |
| PIT | CHING | | |
| | NGS PITCHED | | |
| | Allie Walljasper | Ole Miss | 04/06/18 |
| 10.0 | | | 04/00/10 |
| RATT | ERS FACED | | |
| 68 | | Ole Miss | 04/06/18 |
| 00 | Alle Walijaspel | OIE MISS | 04/00/18 |
| STDI | KEOUTS | | |
| | Rachele Fico | Mississippi State | 03/08/13 |
| 22 | Rachele Fico | Mississippi State | 03/08/13 |
| стри | KEOUTS LOOKING | | |
| 10 | Kristin Schmidt | Ole Miss | 04/18/03 |
| 10 | Kilstin Schimut | Ole Miss | 04/10/03 |
| стри | KEOUTS (SEVEN-INNIN | IC CAME) | |
| 31 Kii 17 | Britni Sneed | Florida | 03/09/02 |
| 17 | Britin Sheeu | FIUITUA | 03/09/02 |
| MOG | FRUNS ALLOWED | | |
| 12 | Tessa Lynam | Mississippi State | 03/26/03 |
| IZ | Tessa Lynann | Mississippi State | 03/20/03 |
| MOG | FEARNED RUNS ALLO | NED | |
| | | | 05/10/14 |
| 10 | Baylee Corbello | Arizona | 05/18/14 |
| MOC | | | |
| | T HITS ALLOWED | | 00/00/00 |
| 15 | Tessa Lynam | Mississippi State | 03/26/03 |
| 1400 | | | |
| | F WALKS ALLOWED | Florido | 00/14/14 |
| 9 | Baylee Corbello | Florida | 03/14/14 |
| 9 | Baylee Corbello Dani Hofer | Arizona | 05/18/14 05/18/08 |
| 9 | | ULL | 05/18/08 |
| | Daminorei | ÖLL | 00/10/00 |
| | | OLL | 00/10/00 |
| | T DOUBLES ALLOWED | | |
| MOS 6 | | Florida | 03/29/08 |
| 6 | F DOUBLES ALLOWED Dani Hofer | | |
| 6 MOS | T DOUBLES ALLOWED Dani Hofer T TRIPLES ALLOWED | Florida | 03/29/08 |
| 6 MOS 2 | T DOUBLES ALLOWED Dani Hofer T TRIPLES ALLOWED Rachele Fico | Florida Florida State | 03/29/08 |
| 6 MOS 2 2 | T DOUBLES ALLOWED Dani Hofer T TRIPLES ALLOWED Rachele Fico Megan Jolly | Florida Florida State Louisville | 03/29/08 04/03/13 02/12/05 |
| 6 MOS 2 2 2 | T DOUBLES ALLOWED Dani Hofer T TRIPLES ALLOWED Rachele Fico Megan Jolly Brandi Landry | Florida Florida State Louisville Alabama | 03/29/08 04/03/13 02/12/05 03/09/97 |
| 6 MOS 2 2 | T DOUBLES ALLOWED Dani Hofer T TRIPLES ALLOWED Rachele Fico Megan Jolly | Florida Florida State Louisville | 03/29/08 04/03/13 02/12/05 |
| 6 2 2 2 2 | T DOUBLES ALLOWED Dani Hofer T TRIPLES ALLOWED Rachele Fico Megan Jolly Brandi Landry Brandi Landry | Florida Florida State Louisville Alabama Alabama | 03/29/08 04/03/13 02/12/05 03/09/97 |
| 6 MOS 2 2 2 2 MOS | T DOUBLES ALLOWED Dani Hofer T TRIPLES ALLOWED Rachele Fico Megan Jolly Brandi Landry Brandi Landry T HOME RUNS ALLOWE | Florida Florida State Louisville Alabama Alabama | 03/29/08 04/03/13 02/12/05 03/09/97 05/09/98 |
| 6 MOS 2 2 2 2 MOS | T DOUBLES ALLOWED Dani Hofer T TRIPLES ALLOWED Rachele Fico Megan Jolly Brandi Landry Brandi Landry | Florida Florida State Louisville Alabama Alabama | 03/29/08 04/03/13 02/12/05 03/09/97 |
| 6 MOS 2 2 2 2 2 MOS 4 | T DOUBLES ALLOWED Dani Hofer T TRIPLES ALLOWED Rachele Fico Megan Jolly Brandi Landry Brandi Landry THOME RUNS ALLOWE Emily Turner | Florida Florida State Louisville Alabama Alabama | 03/29/08 04/03/13 02/12/05 03/09/97 05/09/98 |
| 6 MOST 2 2 2 2 2 2 4 MOST | T DOUBLES ALLOWED Dani Hofer T TRIPLES ALLOWED Rachele Fico Megan Jolly Brandi Landry Brandi Landry THOME RUNS ALLOWE Emily Turner | Florida Florida State Louisville Alabama Alabama Fresno State | 03/29/08 04/03/13 02/12/05 03/09/97 05/09/98 02/26/05 |
| 6 MOS 2 2 2 2 2 MOS 4 | T DOUBLES ALLOWED Dani Hofer T TRIPLES ALLOWED Rachele Fico Megan Jolly Brandi Landry Brandi Landry THOME RUNS ALLOWE Emily Turner | Florida Florida State Louisville Alabama Alabama | 03/29/08 04/03/13 02/12/05 03/09/97 05/09/98 |
| 6 MOST 2 2 2 2 2 2 4 MOST | T DOUBLES ALLOWED Dani Hofer T TRIPLES ALLOWED Rachele Fico Megan Jolly Brandi Landry Brandi Landry THOME RUNS ALLOWE Emily Turner | Florida Florida State Louisville Alabama Alabama Fresno State | 03/29/08 04/03/13 02/12/05 03/09/97 05/09/98 02/26/05 |
| 6 MOS ⁻ 2 2 2 2 MOS ⁻ 4 MOS ⁻ 4 | T DOUBLES ALLOWED Dani Hofer T TRIPLES ALLOWED Rachele Fico Megan Jolly Brandi Landry Brandi Landry T HOME RUNS ALLOWE Emily Turner T WILD PITCHES Carley Hoover | Florida Florida State Louisville Alabama Alabama Fresno State | 03/29/08 04/03/13 02/12/05 03/09/97 05/09/98 02/26/05 |
| 6 MOS ^T 2 2 2 2 4 MOS ^T 4 FIE | T DOUBLES ALLOWED Dani Hofer T TRIPLES ALLOWED Rachele Fico Megan Jolly Brandi Landry Brandi Landry THOME RUNS ALLOWE Emily Turner TWILD PITCHES Carley Hoover LDING | Florida Florida State Louisville Alabama Alabama Fresno State | 03/29/08 04/03/13 02/12/05 03/09/97 05/09/98 02/26/05 |
| 6 MOS ¹ 2 2 2 2 4 MOS ¹ 4 FIEI PUTO | T DOUBLES ALLOWED Dani Hofer T TRIPLES ALLOWED Rachele Fico Megan Jolly Brandi Landry Brandi Landry THOME RUNS ALLOWE Emily Turner TWILD PITCHES Carley Hoover LDING DUTS | Florida Florida State Louisville Alabama Alabama Fresno State vs. Florida State | 03/29/08 04/03/13 02/12/05 03/09/97 05/09/98 02/26/05 05/26/18 |
| 6 MOS ^T 2 2 2 2 4 MOS ^T 4 FIE | T DOUBLES ALLOWED Dani Hofer T TRIPLES ALLOWED Rachele Fico Megan Jolly Brandi Landry Brandi Landry THOME RUNS ALLOWE Emily Turner TWILD PITCHES Carley Hoover LDING | Florida Florida State Louisville Alabama Alabama Fresno State | 03/29/08 04/03/13 02/12/05 03/09/97 05/09/98 02/26/05 |
| 6 MOS ¹ 2 2 2 2 4 MOS ¹ 4 FIE PUTC 26 | T DOUBLES ALLOWED Dani Hofer T TRIPLES ALLOWED Rachele Fico Megan Jolly Brandi Landry Brandi Landry T HOME RUNS ALLOWE Emily Turner T WILD PITCHES Carley Hoover LDING DUTS Amanda Doyle | Florida Florida State Louisville Alabama Alabama Fresno State vs. Florida State | 03/29/08 04/03/13 02/12/05 03/09/97 05/09/98 02/26/05 05/26/18 |
| 6 MOST 2 2 2 2 4 MOST 4 FIE PUTC 26 ASSIS | T DOUBLES ALLOWED Dani Hofer T TRIPLES ALLOWED Rachele Fico Megan Jolly Brandi Landry Brandi Landry T HOME RUNS ALLOWE Emily Turner T WILD PITCHES Carley Hoover LDING DUTS Amanda Doyle STS | Florida Florida State Louisville Alabama Alabama Fresno State vs. Florida State Ole Miss | 03/29/08 04/03/13 02/12/05 03/09/97 05/09/98 02/26/05 05/26/18 04/06/18 |
| 6 MOS ¹ 2 2 2 2 4 MOS ¹ 4 FIE PUTC 26 | T DOUBLES ALLOWED Dani Hofer T TRIPLES ALLOWED Rachele Fico Megan Jolly Brandi Landry Brandi Landry T HOME RUNS ALLOWE Emily Turner T WILD PITCHES Carley Hoover LDING DUTS Amanda Doyle | Florida Florida State Louisville Alabama Alabama Fresno State vs. Florida State | 03/29/08 04/03/13 02/12/05 03/09/97 05/09/98 02/26/05 05/26/18 |
| 6 MOS ¹ 2 2 2 4 MOS ¹ 4 FIE PUTO 26 ASSI: 10 | T DOUBLES ALLOWED Dani Hofer T TRIPLES ALLOWED Rachele Fico Megan Jolly Brandi Landry Brandi Landry T HOME RUNS ALLOWE Emily Turner T WILD PITCHES Carley Hoover LDING DUTS Amanda Doyle STS Becca Schulte | Florida Florida State Louisville Alabama Alabama Fresno State vs. Florida State Ole Miss | 03/29/08 04/03/13 02/12/05 03/09/97 05/09/98 02/26/05 05/26/18 04/06/18 |
| 6 MOST 2 2 2 4 MOST 4 MOST 4 4 FIE PUTO 26 ASSI: 10 ERRO | T DOUBLES ALLOWED Dani Hofer T TRIPLES ALLOWED Rachele Fico Megan Jolly Brandi Landry Brandi Landry T HOME RUNS ALLOWE Emily Turner T WILD PITCHES Carley Hoover LDING DUTS Amanda Doyle STS Becca Schulte DRS | Florida Florida State Louisville Alabama Alabama Fresno State vs. Florida State Ole Miss Ole Miss | 03/29/08 04/03/13 02/12/05 03/09/97 05/09/98 02/26/05 05/26/18 04/06/18 04/06/18 |
| 6 MOS ¹ 2 2 2 MOS ¹ 4 MOS ¹ 4 FIE PUTC 26 ASSI: 10 ERRC 4 | T DOUBLES ALLOWED Dani Hofer T TRIPLES ALLOWED Rachele Fico Megan Jolly Brandi Landry Brandi Landry T HOME RUNS ALLOWE Emily Turner T WILD PITCHES Carley Hoover LDING DUTS Amanda Doyle STS Becca Schulte DRS Andrea Smith | Florida Florida State Louisville Alabama Alabama Fresno State vs. Florida State Ole Miss Ole Miss Arizona | 03/29/08 04/03/13 02/12/05 03/09/97 05/09/98 02/26/05 05/26/18 04/06/18 04/06/18 04/06/18 |
| 6 MOST 2 2 2 2 4 MOST 4 FIEI PUTO 26 ASSIS 10 ERRCO 4 4 | T DOUBLES ALLOWED Dani Hofer T TRIPLES ALLOWED Rachele Fico Megan Jolly Brandi Landry Brandi Landry T HOME RUNS ALLOWE Emily Turner T WILD PITCHES Carley Hoover LDING DUTS Amanda Doyle STS Becca Schulte RS Andrea Smith Andrea Smith | Florida Florida State Louisville Alabama Alabama Fresno State vs. Florida State Ole Miss Ole Miss Arizona ULL | 03/29/08 04/03/13 02/12/05 03/09/97 05/09/98 02/26/05 05/26/18 04/06/18 04/06/18 04/06/18 05/26/06 05/20/06 |
| 6 MOS ¹ 2 2 2 MOS ¹ 4 MOS ¹ 4 FIEI PUTC 26 ASSI: 10 ERRC 4 | T DOUBLES ALLOWED Dani Hofer T TRIPLES ALLOWED Rachele Fico Megan Jolly Brandi Landry Brandi Landry T HOME RUNS ALLOWE Emily Turner T WILD PITCHES Carley Hoover LDING DUTS Amanda Doyle STS Becca Schulte DRS Andrea Smith | Florida Florida State Louisville Alabama Alabama Fresno State vs. Florida State Ole Miss Ole Miss Arizona | 03/29/08 04/03/13 02/12/05 03/09/97 05/09/98 02/26/05 05/26/18 04/06/18 04/06/18 04/06/18 |

Team Season Records

MOST SAVES

MOST AT-BATS AGAINST

FEWEST RUNS ALLOWED 2020*

| 84 | 2001 |
|-----|------|
| 103 | 2007 |
| 104 | 2010 |
| 106 | 1999 |
| | |

FEWEST EARNED RUNS ALLOWED 2020*

FEWEST HITS ALLOWED

| 80 | 2020* |
|-----|-------|
| 225 | 2001 |
| 259 | 2002 |
| 272 | 2000 |
| 283 | 2005 |
| 285 | 2007 |

| FEWEST DOUBLES ALLOWED | |
|------------------------|-------|
| 10 | 2020* |
| 25 | 2015 |
| 29 | 2001 |
| 33 | 2002 |
| 34 | 2007 |

| FEWEST TRIPL | ES ALLOWED |
|--------------|------------|
| 0 | 2020* |
| 0 | 2014 |
| 0 | 2007 |
| 0 | 2001 |
| 1 | 2010 |
| 1 2 | 2019 |
| 2 | 2017 |

FI Α

| 1997 |
|-------|
| 2020* |
| 1999 |
| 1998 |
| 1999 |
| 2000 |
| |

| 8 | 2013 |
|----|-------|
| 9 | 2007 |
| 10 | 2020* |
| 10 | 2004 |
| 11 | 1997 |
| 12 | 2006 |

| 6 | 2020* |
|---|-------|
| 4 | 1998 |
| 4 | 1997 |
| 7 | 2004 |
| 7 | 2002 |
| 8 | 1999 |

MOST NO-HITTEPS

| 6 | 2002 |
|---|-------|
| 6 | 2001 |
| 5 | 2003 |
| 4 | 2007 |
| 3 | 2020* |
| 3 | 2006 |
| 3 | 1998 |
| | |

FIELDING HIGHEST FIELDING PERCENTAGE

| PERCENTAGE | |
|------------|------|
| .976 | 2010 |
| .975 | 2018 |
| .974 | 2008 |
| .973 | 2011 |
| .971 | 2002 |

MOST CHANCES

| PICOT CHANCED | |
|---------------|------|
| 2136 | 2000 |
| 2087 | 1998 |
| 2015 | 2017 |
| 2001 | 2016 |
| 1972 | 2004 |
| | |

MOST PUTOUTS

| 1492 | 2000 |
|------|------|
| 1415 | 2004 |
| 1407 | 2001 |
| 1398 | 2002 |
| 1394 | 1998 |

MOST ASSISTS

| 619 | 1998 |
|-----|------|
| 583 | 1997 |
| 573 | 2017 |
| 573 | 2000 |
| 551 | 1999 |

FEWEST ERRORS

| 19 | 2020* |
|----|-------|
| 41 | 2010 |
| 42 | 2008 |
| 45 | 2011 |
| 48 | 2018 |
| 50 | 2014 |

MOST DOUBLE PLAYS

| 31 | 1998 |
|----|------|
| 27 | 2000 |
| 23 | 2004 |
| 22 | 2021 |
| 22 | 2010 |
| 22 | 2017 |

FEWEST STOLEN BASES AGAINST

| AGAINST | |
|---------|-------|
| 12 | 2020* |
| 25 | 1998 |
| 27 | 2005 |
| 27 | 2006 |
| 28 | 2021 |
| 28 | 1999 |
| 29 | 2017 |
| | |

MOST CAUGHT STEALING

| 22 | 1998 |
|----|------|
| 21 | 2012 |
| 21 | 2004 |
| 20 | 2007 |
| 19 | 1999 |
| 18 | 2002 |

MOST RUNNERS PICKED OFF

| 6 | 1999 |
|--------|------|
| 5 | 2007 |
| 5 | 2004 |
| 5 | 2002 |
| 5 5 | 2001 |
| 5 | 1998 |

FEWEST PASSED BALLS

| 2007 |
|-------|
| 2003 |
| 2008 |
| 2020* |
| 2015 |
| 2010 |
| |

*2020 season cut short due to the pandemic (24 games)

TOTAL BASES BATTING GAMES PLAYED WALKS **BATTING AVERAGE** 2020* INTENT **SLUGGING PERCENTAGE** 2020* HIT-BY-**ON-BASE PERCENTAGE** 2020* SACRIF SACRIF **RUNS SCORED** STOLEN STOLEN

| 377 | |
|-----|--|
| 365 | |
| | |

.344

.335

.334

,316

.314

.310

.310

.543

.523

.507

.498

.475

.440

.425

.423

.412

.406

AT-BATS

| HITS | |
|------|--|
| 612 | |

| 613 | 1998 |
|-----|------|
| 605 | 2000 |
| 583 | 2004 |
| 577 | 2016 |
| 565 | 2015 |
| | |

DOUBLES

| 113 | 1998 |
|-----|------|
| 102 | 2007 |
| 102 | 2006 |
| 99 | 2003 |
| 94 | 2016 |

TRIPLES

| 33 | 1998 |
|----|------|
| 24 | 2002 |
| 22 | 2015 |
| 22 | 2000 |
| 22 | 1999 |
| 21 | 1997 |

HOME RUNS

| 74 | 2019 |
|----|------|
| 65 | 2014 |
| 64 | 2021 |
| 62 | 2015 |
| 60 | 2004 |
| 58 | 2007 |
| 57 | 2008 |
| | |

RUNS BATTED IN

| 392 | 2015 |
|-----|------|
| 363 | 2016 |
| 336 | 2004 |
| 331 | 2019 |
| 323 | 2014 |

| | | 1715 | 2000 |
|--|--|---|---|
| 868 | 2016 | 1705 | 1998 |
| 842 | 2007 | 1697 | 2017 |
| | | | |
| WALKS | | LOWEST EARNI | ED RUN |
| 315 | 2016 | AVERAGE | |
| 258 | 2015 | 0.85 | 2001 |
| 238 | 2014 | 0.87 | 2002 |
| 234 | 2014 | 0.95 | 2002 |
| | | | |
| 222 | 2003 | 1.11 | 2000 |
| | | 1.20 | 1999 |
| INTENTIONAL WAL | | 1.22 | 2007 |
| 13 | 2000 | | |
| 11 | 2002 | LOWEST OPPO | NENT |
| 9 | 2004 | AVERAGE | |
| 9 | 2003 | .140 | 2001 |
| 9 | 1999 | .156 | 2020* |
| 0 | 1000 | .159 | 2002 |
| HIT-BY-PITCHES | | .159 | 2002 |
| | 0011 | | |
| 86 | 2011 | .176 | 2007 |
| 80 | 2010 | .184 | 2018 |
| 60 | 2012 | | |
| 57 | 2019 | MOST STRIKEO | UTS |
| 57 | 2013 | 696 | 2002 |
| 47 | 2001 | 602 | 2001 |
| | | 552 | 2007 |
| SACRIFICE HITS | | 491 | 2006 |
| 64 | 1997 | 491 | 2003 |
| | | 490 | 2003 |
| 61 | 1999 | MOOTOTO | |
| 56 | 2000 | MOST STRIKEO | |
| 55 | 1998 | 204 | 2002 |
| 52 | 2006 | 197 | 2007 |
| | | 184 | 2004 |
| SACRIFICE FLIES | | 179 | 2001 |
| 30 | 2006 | 177 | 2003 |
| 27 | 1998 | | |
| 25 | 2015 | MOST STRIKEO | ITS DED 7 |
| 21 | 2013 | INNINGS | OTSPER / |
| 19 | 2019 | | 2002 |
| 19 | 2000 | 10.45 | 2002 |
| | | 8.99 | 2001 |
| STOLEN BASES | | 8.47 | 2011 |
| 142 | 2000 | 8.42 | 2007 |
| 129 | 1998 | 7.64 | 2008 |
| 120 | | | |
| 125 | 2010 | | |
| 125 | | FEWEST WALK | S ALLOWED |
| 125 104 | 2001 | FEWEST WALKS | |
| 125 | | 43 | 2020* |
| 125 104 102 | 2001 1999 | 43 54 | 2020* 1997 |
| 125 104 102 STOLEN BASE PER | 2001 1999 CENTAGE | 43 54 70 | 2020* 1997 2002 |
| 125 104 102 STOLEN BASE PER .926 (75-81) | 2001 1999 CENTAGE 2019 | 43 54 70 76 | 2020* 1997 2002 1998 |
| 125 104 102 STOLEN BASE PER .926 (75-81) .924 (61-66) | 2001 1999 CENTAGE 2019 2021 | 43 54 70 76 78 | 2020* 1997 2002 1998 2004 |
| 125 104 102 STOLEN BASE PER .926 (75-81) .924 (61-66) .916 (77-84) | 2001 1999 CENTAGE 2019 2021 2018 | 43 54 70 76 | 2020* 1997 2002 1998 |
| 125 104 102 STOLEN BASE PER .926 (75-81) .924 (61-66) .916 (77-84) .912 (125-137) | 2001 1999 CENTAGE 2019 2021 2018 2010 | 43 54 70 76 78 103 | 2020* 1997 2002 1998 2004 1999 |
| 125 104 102 STOLEN BASE PER .926 (75-81) .924 (61-66) .916 (77-84) | 2001 1999 CENTAGE 2019 2021 2018 | 43 54 70 76 78 | 2020* 1997 2002 1998 2004 1999 |
| 125 104 102 STOLEN BASE PER .926 (75-81) .924 (61-66) .916 (77-84) .912 (125-137) | 2001 1999 CENTAGE 2019 2021 2018 2010 | 43 54 70 76 78 103 | 2020* 1997 2002 1998 2004 1999 |
| 125 104 102 STOLEN BASE PER .926 (75-81) .924 (61-66) .916 (77-84) .912 (125-137) .897 (35-39) | 2001 1999 CENTAGE 2019 2021 2018 2010 2020* | 43 54 70 76 78 103 FEWEST WALKS | 2020* 1997 2002 1998 2004 1999 |
| 125 104 102 STOLEN BASE PER .926 (75-81) .924 (61-66) .916 (77-84) .912 (125-137) .897 (35-39) | 2001 1999 CENTAGE 2019 2021 2018 2010 2020* | 43 54 70 76 78 103 FEWEST WALKS INNINGS 0.95 | 2020* 1997 2002 1998 2004 1999 S PER 7 1997 |
| 125 104 102 STOLEN BASE PER .926 (75-81) .924 (61-66) .916 (77-84) .912 (125-137) .897 (35-39) .892 (99-111) STRIKEOUTS | 2001 1999 CENTAGE 2019 2021 2018 2010 2020* 2008 | 43 54 70 76 78 103 FEWEST WALKS INNINGS 0.95 1.05 | 2020* 1997 2002 1998 2004 1999 S PER 7 1997 2002 |
| 125 104 102 STOLEN BASE PER .926 (75-81) .924 (61-66) .916 (77-84) .912 (125-137) .897 (35-39) .892 (99-111) STRIKEOUTS 311 | 2001 1999 CENTAGE 2019 2021 2018 2010 2020* 2008 2007 | 43 54 70 76 78 103 FEWEST WALKS INNINGS 0.95 1.05 1.14 | 2020* 1997 2002 1998 2004 1999 S PER 7 1997 2002 1998 |
| 125 104 102 STOLEN BASE PER .926 (75-81) .924 (61-66) .916 (77-84) .912 (125-137) .897 (35-39) .892 (99-111) STRIKEOUTS 311 299 | 2001 1999 CENTAGE 2019 2021 2018 2010 2020* 2008 <u>2007</u> 2012 | 43 54 70 76 78 103 FEWEST WALKS INNINGS 0.95 1.05 1.14 1.16 | 2020* 1997 2002 1998 2004 1999 S PER 7 1997 2002 1998 2004 |
| 125 104 102 STOLEN BASE PER .926 (75-81) .924 (61-66) .916 (77-84) .912 (125-137) .897 (35-39) .892 (99-111) STRIKEOUTS 311 299 284 | 2001 1999 CENTAGE 2019 2021 2018 2010 2020* 2008 2007 2012 2011 | 43 54 70 76 78 103 FEWEST WALKS INNINGS 0.95 1.05 1.14 | 2020* 1997 2002 1998 2004 1999 S PER 7 1997 2002 1998 |
| 125 104 102 STOLEN BASE PER .926 (75-81) .924 (61-66) .916 (77-84) .912 (125-137) .897 (35-39) .892 (99-111) STRIKEOUTS 311 299 284 281 | 2001 1999 CENTAGE 2019 2021 2018 2010 2020* 2008 2007 2012 2011 2003 | 43 54 70 76 78 103 FEWEST WALKS INNINGS 0.95 1.05 1.14 1.16 1.61 | 2020* 1997 2002 1998 2004 1999 S PER 7 1997 2002 1998 2004 1999 |
| 125 104 102 STOLEN BASE PER .926 (75-81) .924 (61-66) .916 (77-84) .912 (125-137) .897 (35-39) .892 (99-111) STRIKEOUTS 311 299 284 281 281 280 | 2001 1999 CENTAGE 2019 2021 2018 2010 2020* 2008 2007 2007 2012 2011 2003 2004 | 43 54 70 76 78 103 FEWEST WALKS INNINGS 0.95 1.05 1.14 1.16 1.61 FEWEST INTEN | 2020* 1997 2002 1998 2004 1999 S PER 7 1997 2002 1998 2004 1999 |
| 125 104 102 STOLEN BASE PER .926 (75-81) .924 (61-66) .916 (77-84) .912 (125-137) .897 (35-39) .892 (99-111) STRIKEOUTS 311 299 284 281 | 2001 1999 CENTAGE 2019 2021 2018 2010 2020* 2008 2007 2012 2011 2003 | 43 54 70 76 78 103 FEWEST WALKS INNINGS 0.95 1.05 1.14 1.16 1.61 | 2020* 1997 2002 1998 2004 1999 S PER 7 1997 2002 1998 2004 1999 |
| 125 104 102 STOLEN BASE PER .926 (75-81) .924 (61-66) .916 (77-84) .912 (125-137) .897 (35-39) .892 (99-111) STRIKEOUTS 311 299 284 281 281 280 | 2001 1999 CENTAGE 2019 2021 2018 2010 2020* 2008 2007 2007 2012 2011 2003 2004 | 43 54 70 76 78 103 FEWEST WALKS INNINGS 0.95 1.05 1.14 1.16 1.61 FEWEST INTEN | 2020* 1997 2002 1998 2004 1999 S PER 7 1997 2002 1998 2004 1999 |
| 125 104 102 STOLEN BASE PER .926 (75-81) .924 (61-66) .916 (77-84) .912 (125-137) .897 (35-39) .892 (99-111) STRIKEOUTS 311 299 284 281 281 280 | 2001 1999 CENTAGE 2019 2021 2018 2010 2020* 2008 2007 2012 2011 2003 2004 2001 | 43 54 70 76 78 103 FEWEST WALKS INNINGS 0.95 1.05 1.14 1.16 1.61 FEWEST INTEN WALKS | 2020* 1997 2002 1998 2004 1999 S PER 7 1997 2002 1998 2004 1999 TIONAL |
| 125 104 102 STOLEN BASE PER .926 (75-81) .924 (61-66) .916 (77-84) .912 (125-137) .897 (35-39) .892 (99-111) STRIKEOUTS 311 299 284 281 280 280 STRIKEOUTS LOOK | 2001 1999 CENTAGE 2019 2021 2018 2010 2020* 2008 2007 2012 2011 2003 2004 2001 KING | 43 54 70 76 78 103 FEWEST WALKS INNINGS 0.95 1.05 1.14 1.16 1.61 FEWEST INTEN WALKS 0 0 0 | 2020* 1997 2002 1998 2004 1999 S PER 7 1997 2002 1998 2004 1999 TIONAL 2021 1998 |
| 125 104 102 STOLEN BASE PER .926 (75-81) .924 (61-66) .916 (77-84) .912 (125-137) .897 (35-39) .892 (99-111) STRIKEOUTS 311 299 284 281 280 280 STRIKEOUTS LOOK 101 | 2001 1999 CENTAGE 2019 2021 2018 2010 2020* 2008 2007 2012 2011 2003 2004 2001 XING 2011 | 43 54 70 76 78 103 FEWEST WALKS INNINGS 0.95 1.05 1.14 1.16 1.61 FEWEST INTEN WALKS 0 0 0 0 0 0 0 | 2020* 1997 2002 1998 2004 1999 S PER 7 1997 2002 1998 2004 1999 TIONAL 2021 1998 2021 1998 2021 |
| 125 104 102 STOLEN BASE PER .926 (75-81) .924 (61-66) .916 (77-84) .912 (125-137) .897 (35-39) .892 (99-111) STRIKEOUTS 311 299 284 281 280 280 STRIKEOUTS LOOK 101 100 | 2001 1999 CENTAGE 2019 2021 2018 2010 2020* 2008 2007 2007 2012 2011 2003 2004 2001 CING 2011 2012 | 43 54 70 76 78 103 FEWEST WALKS INNINGS 0.95 1.05 1.14 1.16 1.61 FEWEST INTEN WALKS 0 0 0 0 0 0 0 0 0 0 0 0 0 | 2020* 1997 2002 1998 2004 1999 S PER 7 2002 1998 2004 1999 TIONAL 2021 1998 1997 2015 |
| 125 104 102 STOLEN BASE PER .926 (75-81) .924 (61-66) .916 (77-84) .912 (125-137) .897 (35-39) .892 (99-111) STRIKEOUTS 311 299 284 281 280 280 STRIKEOUTS LOOK 101 100 94 | 2001 1999 CENTAGE 2019 2021 2018 2010 2020* 2008 2007 2012 2011 2003 2004 2001 CING 2011 2012 2004 | 43 54 70 76 78 103 FEWEST WALKS 0.95 1.05 1.14 1.61 FEWEST INTEN WALKS 0 0 0 0 1 | 2020* 1997 2002 1998 2004 1999 S PER 7 1997 2002 1998 2004 1999 TIONAL 2021 1998 1997 2015 2012 |
| 125 104 102 STOLEN BASE PER .926 (75-81) .924 (61-66) .916 (77-84) .912 (125-137) .897 (35-39) .892 (99-111) STRIKEOUTS 311 299 284 281 280 280 STRIKEOUTS LOOK 101 100 94 | 2001 1999 CENTAGE 2019 2021 2018 2010 2020* 2008 2007 2012 2011 2003 2004 2001 CING 2011 2012 2004 2004 2003 | 43 54 70 76 78 103 FEWEST WALKS 0.95 1.05 1.14 1.16 1.61 FEWEST INTEN WALKS 0 0 0 1 1 | 2020* 1997 2002 1998 2004 1999 S PER 7 1997 2002 1998 2004 1999 TIONAL 2021 1998 1999 TIONAL 2021 1998 1997 2015 2012 2011 |
| 125 104 102 STOLEN BASE PER .926 (75-81) .924 (61-66) .916 (77-84) .912 (125-137) .897 (35-39) .892 (99-111) STRIKEOUTS 311 299 284 281 280 280 STRIKEOUTS LOOK 101 100 94 | 2001 1999 CENTAGE 2019 2021 2018 2010 2020* 2008 2007 2012 2011 2003 2004 2001 CING 2011 2012 2004 | 43 54 70 76 78 103 FEWEST WALKS 0.95 1.06 1.14 1.16 1.61 FEWEST INTEN WALKS 0 0 0 1 1 1 1 | 2020* 1997 2002 1998 2004 1999 S PER 7 1997 2002 1998 2004 1999 TIONAL 2021 1998 1997 2015 2012 2011 2005 |
| 125 104 102 STOLEN BASE PER .926 (75-81) .924 (61-66) .916 (77-84) .912 (125-137) .897 (35-39) .892 (99-111) STRIKEOUTS 311 299 284 281 280 280 STRIKEOUTS LOOK 101 100 94 92 88 | 2001 1999 CENTAGE 2019 2021 2018 2010 2020* 2008 2007 2012 2011 2003 2004 2001 CING 2011 2012 2004 2004 2003 | 43 54 70 76 78 103 FEWEST WALKS 0.95 1.05 1.14 1.16 1.61 FEWEST INTEN WALKS 0 0 0 1 1 | 2020* 1997 2002 1998 2004 1999 S PER 7 1997 2002 1998 2004 1999 TIONAL 2021 1998 1999 TIONAL 2021 1998 1997 2015 2012 2011 |
| 125 104 102 STOLEN BASE PER .926 (75-81) .924 (61-66) .916 (77-84) .912 (125-137) .897 (35-39) .892 (99-111) STRIKEOUTS 311 299 284 281 280 280 STRIKEOUTS LOOK 101 100 94 | 2001 1999 CENTAGE 2019 2021 2018 2010 2020* 2008 2007 2012 2011 2003 2004 2001 CING 2011 2012 2004 2004 2003 | 43 54 70 76 78 103 FEWEST WALKS 0.95 1.06 1.14 1.16 1.61 FEWEST INTEN WALKS 0 0 0 1 1 1 1 | 2020* 1997 2002 1998 2004 1999 S PER 7 1997 2002 1998 2004 1999 TIONAL 2021 1998 1997 2015 2012 2011 2005 |
| 125 104 102 STOLEN BASE PER .926 (75-81) .924 (61-66) .916 (77-84) .912 (125-137) .897 (35-39) .892 (99-111) STRIKEOUTS 311 299 284 281 280 280 STRIKEOUTS LOOK 101 100 94 92 88 PITCHING | 2001 1999 CENTAGE 2019 2021 2018 2010 2020* 2008 2007 2012 2011 2003 2004 2001 CING 2011 2012 2004 2003 2004 | 43 54 70 76 78 103 FEWEST WALKS 0.95 1.06 1.14 1.16 1.61 FEWEST INTEN WALKS 0 0 0 1 1 1 1 | 2020* 1997 2002 1998 2004 1999 S PER 7 1997 2002 1998 2004 1999 TIONAL 2021 1998 2004 1999 TIONAL 2021 1998 2015 2015 2015 2015 2015 2014 |
| 125 104 102 STOLEN BASE PER .926 (75-81) .924 (61-66) .916 (77-84) .912 (125-137) .897 (35-39) .892 (99-111) STRIKEOUTS 311 299 284 281 280 280 STRIKEOUTS LOOK 101 100 94 92 88 PITCHING MOST INNINGS PIT | 2001 1999 CENTAGE 2019 2021 2018 2010 2020* 2008 2007 2008 2007 2012 2011 2012 2004 2001 CING 2011 2012 2004 2003 2001 COMMENTING 2011 2012 2004 2003 2001 2004 2003 2001 2004 2001 2004 20 | 43 54 70 76 78 103 FEWEST WALKS 0.95 1.05 1.14 1.6 1.61 FEWEST INTEN WALKS 0 0 0 1 1 1 1 | 2020* 1997 2002 1998 2004 1999 S PER 7 1997 2002 1998 2004 1999 TIONAL 2021 1998 2004 1999 TIONAL 2021 1998 2015 2015 2015 2015 2015 2014 |
| 125 104 102 STOLEN BASE PER .926 (75-81) .924 (61-66) .916 (77-84) .912 (125-137) .897 (35-39) .892 (99-111) STRIKEOUTS 311 299 284 281 280 281 280 STRIKEOUTS LOOK 101 100 94 92 88 PITCHING MOST INNINGS PIT 497.1 | 2001 1999 CENTAGE 2019 2021 2018 2010 2020* 2008 2007 2012 2011 2003 2004 2001 CING 2011 2012 2004 2003 2001 COMBENTING 2011 2012 2004 2003 2001 2001 2003 2001 2003 2001 2003 2001 2003 2001 2003 2001 2003 2001 2003 2001 2003 2001 2003 2001 2003 2001 2003 2004 2001 2004 2003 2004 2004 2004 2004 2004 2005 2004 2004 2004 2004 2004 2005 2004 2004 2004 2004 2004 2004 2004 2005 2004 2004 2004 2004 2004 2004 2005 2004 2005 2004 2005 2004 2005 2004 2005 2004 2005 2004 2005 2004 2005 2004 2005 2004 2005 20 | 43 54 70 76 78 103 FEWEST WALKS 0.95 1.05 1.14 1.16 1.61 FEWEST INTEN WALKS 0 0 0 1 1 1 1 1 59 | 2020* 1997 2002 1998 2004 1999 S PER 7 1997 2002 1998 2004 1999 TIONAL 2021 1998 2004 1999 TIONAL 2021 2015 2012 2011 2005 2014 TE GAMES 2004 |
| 125 104 102 STOLEN BASE PER .926 (75-81) .924 (61-66) .916 (77-84) .912 (125-137) .897 (35-39) .892 (99-111) STRIKEOUTS 311 299 284 281 280 280 STRIKEOUTS LOOK 101 100 94 92 88 PITCHING MOST INNINGS PIT 497.1 472.0 | 2001 1999 CENTAGE 2019 2021 2018 2010 2020* 2008 2007 2012 2011 2003 2004 2001 CHED 2000 2000 2004 | 43 54 70 76 78 103 FEWEST WALKS 0.95 1.05 1.14 1.16 1.61 FEWEST INTEN WALKS 0 0 0 0 1 1 1 1 1 1 59 56 | 2020* 1997 2002 1998 2004 1999 S PER 7 2002 1998 2004 1999 TIONAL 2021 1998 1997 2015 2012 2011 2005 2014 TE GAMES 2004 2006 |
| 125 104 102 STOLEN BASE PER .926 (75-81) .924 (61-66) .916 (77-84) .912 (125-137) .897 (35-39) .892 (99-111) STRIKEOUTS 311 299 284 281 280 STRIKEOUTS LOOK 101 100 94 92 88 PITCHING MOST INNINGS PIT 497.1 472.0 469.0 | 2001 1999 CENTAGE 2019 2021 2018 2010 2020* 2008 2007 2012 2011 2003 2004 2001 CHED 2000 2004 2000 2004 2000 | 43 54 70 76 78 103 FEWEST WALKS 0.95 1.05 1.14 1.16 1.61 FEWEST INTEN WALKS 0 0 0 0 1 1 1 1 1 1 59 56 54 | 2020* 1997 2002 1998 2004 1999 SPER 7 1997 2002 1998 2004 1999 TIONAL 2001 1998 1997 2015 2012 2011 2005 2014 TE GAMES 2004 2006 2003 |
| 125 104 102 STOLEN BASE PER .926 (75-81) .924 (61-66) .916 (77-84) .912 (125-137) .897 (35-39) .892 (99-111) STRIKEOUTS .811 299 284 281 280 STRIKEOUTS LOOK 101 100 94 92 88 PITCHING MOST INNINGS PIT 497.1 472.0 469.0 466.0 | 2001 1999 CENTAGE 2019 2021 2018 2010 2020* 2008 2007 2012 2011 2003 2004 2001 2004 2001 CHED 2000 2004 2001 2004 2000 | 43 54 70 76 78 103 FEWEST WALKS 0.95 1.05 1.16 1.61 FEWEST INTEN WALKS 0 0 0 0 1 1 1 1 1 1 1 59 56 54 51 | 2020* 1997 2002 1998 2004 1999 SPER 7 1997 2002 1998 2004 1999 TIONAL 2004 1999 TIONAL 2005 2012 2011 2005 2014 TE GAMES 2004 2006 2003 2012 |
| 125 104 102 STOLEN BASE PER .926 (75-81) .924 (61-66) .916 (77-84) .912 (125-137) .897 (35-39) .892 (99-111) STRIKEOUTS 311 299 284 281 280 STRIKEOUTS LOOK 101 100 94 92 88 PITCHING MOST INNINGS PIT 497.1 472.0 469.0 | 2001 1999 CENTAGE 2019 2021 2018 2010 2020* 2008 2007 2012 2011 2003 2004 2001 CHED 2000 2004 2000 2004 2000 | 43 54 70 76 78 103 FEWEST WALKS 0.95 1.05 1.14 1.16 1.61 FEWEST INTEN WALKS 0 0 0 0 1 1 1 1 1 1 59 56 54 | 2020* 1997 2002 1998 2004 1999 SPER 7 1997 2002 1998 2004 1999 TIONAL 2001 1998 1997 2015 2012 2011 2005 2014 TE GAMES 2004 2006 2003 |

MOST SHUTOUTS

| 35 | 2002 |
|----|------|
| 34 | 2001 |
| 31 | 2006 |
| 29 | 2000 |
| | |

| EWEST TRIPLES ALL | ow |
|-------------------|----|
| | 20 |
| | 2 |
| | 20 |
| | 2 |
| | 2 |
| | 2 |
| | 2 |
| EWEST HOME RUNS | |
| | 1 |
| | 20 |
| | |

| 6 | 2020* |
|----|-------|
| 7 | 1999 |
| 12 | 1998 |
| 14 | 1999 |
| 18 | 2000 |

FEWEST WILD PITCHES


| 8 | 2013 |
|----|-------|
| 9 | 2007 |
| 10 | 2020* |
| 10 | 2004 |
| 11 | 1997 |
| 12 | 2006 |

FEWEST HIT BATTERS

| i | 2020* |
|---|-------|
| 4 | 1998 |
| 4 | 1997 |
| 7 | 2004 |
| 7 | 2002 |
| 8 | 1999 |

| 6 | 2002 |
|---|-------|
| 6 | 2001 |
| 5 | 2003 |
| 1 | 2007 |
| 3 | 2020* |
| 3 | 2006 |
| 3 | 1998 |
| | |

Team Season Records



BATTING LOWS

| Fewest Games Played | 24 | 2020 |
|-------------------------------|------|-------------------|
| Lowest Batting Average | .220 | 2012 |
| Lowest Slugging Percentage | .285 | 2012 |
| Lowest On-Base Percentage | .329 | 1997 |
| Fewest At-Bats | 582 | 2020 |
| Fewest Runs Scored | 172 | 2020 |
| Fewest Hits | 200 | 2020 |
| Fewest Doubles | 40 | 2011 |
| Fewest Triples | 5 | 2010, 2013 |
| Fewest Home Runs | 13 | 2012 |
| Fewest Runs Batted In | 155 | 2020 |
| Fewest Total Bases | 316 | 2020 |
| Fewest Walks | 74 | 1997 |
| Fewest Hit-by-Pitch | 14 | 2020 |
| Fewest Sacrifice Hits | 9 | 2020 |
| Fewest Sacrifice Flies | 9 | 2001, 2009 & 2011 |
| Fewest Stolen Bases | 35 | 2020 |
| Lowest Stolen Base Percentage | .765 | 2011 |
| Fewest Strikeouts | 80 | 2020 |
| Fewest Strikeouts Looking | 19 | 2020 |
| | | |

PITCHING HIGHS

| Fewest Innings Pitched | 148.0 | 2020 |
|---------------------------------|--------|------|
| Fewest At-Bats Against | 513 | 2020 |
| Highest ERA | 3.23 | 2014 |
| Highest Opponent Batting Averag | e .269 | 2021 |
| Fewest Strikeouts | 151 | 2020 |
| Fewest Strikeouts Per 7 Innings | 3.12 | 1997 |
| Fewest Strikeouts Looking | 38 | 2020 |

| Most Walks | 261 | 2014 |
|--------------------------|------|------------------------|
| Most Walks Per 7 Innings | 4.56 | 2014 |
| Most Intentional Walks | 15 | 2008 |
| Fewest Complete Games | 15 | 2020 |
| Fewest Shutouts | 5 | 2021 |
| Fewest Saves | 1 | 2005 & 2014 |
| Most Runs Allowed | 220 | 2014 |
| Most Earned Runs Allowed | 185 | 2014 |
| Most Hits Allowed | 386 | 2016 |
| Most Doubles Allowed | 59 | 1997 |
| Most Triples Allowed | 11 | 1998 |
| Most Home Runs Allowed | 43 | 2008 |
| Most Wild Pitches | 42 | 1999 |
| Most Hit Batters | 59 | 2014 |
| Fewest No-Hitters | 0 | 1997, 2004, 2005, 2008 |
| | | 2010, 2012 & 2021 |

FIELDING LOWS

| Lowest Fielding Percentage | .958 | 2016 |
|----------------------------|------|------------|
| Fewest Chances | 601 | 2020 |
| Fewest Putouts | 444 | 2020 |
| Fewest Assists | 138 | 2020 |
| Most Errors | 84 | 2016 |
| Fewest Double Plays Turned | 7 | 2006, 2020 |
| Most Stolen Bases Against | 65 | 2012,2018 |
| Fewest Caught Stealing | 3 | 2020 |
| Most Passed Balls | 22 | 2000, 2021 |
| | | |

Individual Season Records

BATTING

| GAMES | S PLAYED | |
|--------|------------------------------|--------|
| 72 | Stephanie Hastings | 2000 |
| 72 | Stacey Newton | 2000 |
| 72 | Tara Asbill | 1998 |
| | Jodi Otten | 1998 |
| 72 | | |
| 72 | Stacey Newton | 1998 |
| GAMES | STARTED | |
| 72 | Stephanie Hastings | 2000 |
| 72 | Tara Asbill | 1998 |
| 71 | Four with | |
| | IG AVERAGE (MIN. 100 AT-BATS | |
| | • | - |
| .431 | Ashlee Ducote | 2000 |
| .426 | Bailey Landry | 2015 |
| .426 | Kirsten Shortridge | 2009 |
| .415 | Bianka Bell | 2015 |
| .410 | Kirsten Shortridge | 2010 |
| SLUGG | ING PERCENTAGE (MIN. 100 AT | -BATS) |
| .790 | Bianka Bell | 2015 |
| .790 | Shelbi Sunseri | 2015 |
| | | |
| .716 | Ashlee Ducote | 2000 |
| .699 | Sahvanna Jaquish | 2014 |
| .667 | Bianka Bell | 2016 |
| | SE PCT. (MIN. 100 AT-BATS) | |
| .541 | Bianka Bell | 2016 |
| | | |
| .529 | Amanda Sanchez | 2019 |
| .526 | Ashlee Ducote | 2000 |
| .500 | Bianka Bell | 2015 |
| .514 | Sahvanna Jaquish | 2017 |
| AT-BAT | rs. | |
| 240 | LaDonia Hughes | 2004 |
| 231 | Leslie Klein | 2004 |
| | | |
| 230 | Emily Griggs | 2017 |
| 229 | Bailey Landry | 2017 |
| 228 | Sara Fitzgerald | 2003 |
| RUNS | SCORED | |
| 70 | Bianka Bell | 2015 |
| 65 | A.J. Andrews | 2015 |
| | | |
| 65 | Dee Douglas | 1999 |
| 61 | Aliyah Andrews | 2019 |
| 61 | Stephanie Hastings | 2001 |
| 60 | Bianka Bell | 2016 |
| HITS | | |
| 92 | Bailey Landry | 2017 |
| 91 | Ashlee Ducote | 2000 |
| 89 | Bailey Landry | 2015 |
| 89 | Kirsten Shortridge | 2010 |
| 85 | Tara Asbill | 1998 |
| 00 | | 1550 |
| DOUBL | .ES | |
| 22 | Leslie Klein | 2007 |
| 20 | Ashlee Ducote | 1999 |
| 19 | Sahvanna Jaguish | 2016 |
| 19 | Leslie Klein | 2004 |
| 19 | Tara Asbill | 1998 |
| 19 | Bianka Bell | 2015 |
| | | _0.0 |
| TRIPLE | | |
| 14 | Trena Peel | 2002 |
| 9 | Bailey Landry | 2017 |
| 9 | Jodi Otten | 1998 |
| 8 | A.J. Andrews | 2015 |
| 8 | Ashlee Ducote | 2000 |
| 8 | Tara Asbill | 1998 |
| | | |

HOME RUNS

| 18 | Bianka Bell | 2015 |
|----|------------------|------|
| 17 | Shemiah Sanchez | 2019 |
| 17 | Shelbi Sunseri | 2019 |
| 17 | Sahvanna Jaquish | 2015 |
| 17 | Sahvanna Jaquish | 2014 |
| 14 | Bianka Bell | 2016 |
| 14 | Leslie Klein | 2004 |
| 14 | Bianka Bell | 2014 |
| 13 | Taylor Pleasants | 2021 |

RUNS BATTED IN

| 76 | Sahvanna Jaquish | 2016 |
|----|------------------|------|
| 76 | Sahvanna Jaquish | 2015 |
| 73 | Bianka Bell | 2015 |
| 63 | Ashlee Ducote | 2000 |
| 62 | Bianka Bell | 2016 |

TOTAL BASES

| 162 | Bianka Bell | 2015 |
|-----|---------------|------|
| 153 | Leslie Klein | 2004 |
| 151 | Ashlee Ducote | 2000 |
| 132 | Leslie Klein | 2007 |
| 132 | Tara Asbill | 1998 |

WALKS

| 62 | Sahvanna Jaquish | 2017 |
|----|------------------|------|
| 56 | Bianka Bell | 2016 |
| 47 | A.J. Andrews | 2015 |
| 44 | Sahvanna Jaquish | 2016 |
| 43 | Amanda Sanchez | 2019 |
| 43 | Ashley Langoni | 2012 |

HIT-BY-PITCHES

| 26 | Anissa Young | 2011 |
|----|----------------|------|
| 21 | Anissa Young | 2010 |
| 20 | Lauren Houston | 2011 |
| 18 | Amanda Sanchez | 2019 |
| 16 | Camille Harris | 2006 |

STOLEN BASES

| 47 | Aliyah Andrews | 2019 |
|----|--------------------|------|
| 45 | Kirsten Shortridge | 2010 |
| 45 | Dee Douglas | 1999 |
| 42 | Aliyah Andrews | 2018 |
| 41 | Dee Douglas | 2000 |
| | | |

SACRIFICE HITS

| 18 | Stephanie Hastings | 2000 |
|----|--------------------|------|
| 16 | Aleshia Perry | 2001 |
| 15 | Stephanie Hastings | 1998 |
| 12 | Stephanie Hastings | 1999 |
| 11 | Three with | |

SACRIFICE FLIES

| 8 | Sahvanna Jaquish | 2015 |
|---|-------------------------|------|
| 7 | Vanessa Soto | 2006 |
| 7 | AJ Andrews | 2015 |
| 6 | Tara Asbill | 1998 |
| 5 | Eight, most recently by | |
| 5 | Amanda Doyle | 2019 |
| | | |

STRIKEOUTS

| 55 | Julie Wiese | 2001 |
|----|---------------|------|
| 52 | Tammy Wray | 2011 |
| 49 | Bailey Landry | 2016 |
| 49 | Tammy Wray | 2013 |
| 44 | Lauren Castle | 2004 |

PITCHING APPEARANCES

| AFFEARANCES | | | |
|-------------|----|-----------------|------|
| | 53 | Kristin Schmidt | 2003 |
| | 50 | Kristin Schmidt | 2004 |
| | 49 | Britni Sneed | 2001 |
| | 46 | Britni Sneed | 2002 |
| | 42 | Britni Sneed | 2000 |
| | | | |

GAMES STARTED

| 45 | Kristin Schmidt | 2004 |
|----|-----------------|------|
| 45 | Kristin Schmidt | 2003 |
| 41 | Britni Sneed | 2002 |
| 41 | Britni Sneed | 2001 |
| 36 | Emily Turner | 2006 |
| | | |

COMPLETE GAMES

| 41 | Kristin Schmidt | 2004 |
|----|-----------------|------|
| 39 | Kristin Schmidt | 2003 |
| 35 | Britni Sneed | 2002 |
| 32 | Emily Turner | 2006 |
| 31 | Britni Sneed | 2001 |

INNINGS PITCHED

| 317.2 | Kristin Schmidt | 2004 |
|-------|-----------------|------|
| 306.1 | Kristin Schmidt | 2003 |
| 281.0 | Britni Sneed | 2002 |
| 275.2 | Britni Sneed | 2001 |
| 239.1 | Britni Sneed | 2000 |

WINS

| 38 | Kristin Schmidt | 2004 |
|----|-----------------|------|
| 36 | Britni Sneed | 2001 |
| 34 | Kristin Schmidt | 2003 |
| 34 | Britni Sneed | 2002 |
| 28 | Emily Turner | 2006 |

WIN-LOSS PERCENTAGE (MIN. **DECISIONS)** Hofer (21-3)

| .888. | Dani Hofer (24-3) | 2007 |
|-------|-------------------------|------|
| .862 | Ashley Lewis (25-4) | 1999 |
| .857 | Britni Sneed (36-6) | 2001 |
| .844 | Kristin Schmidt (38-7) | 2004 |
| .840 | Sarah KnifeChief (21-4) | 1997 |

SAVES

| 5 | Shelbi Sunseri | 2019 |
|---|------------------|------|
| 5 | Carley Hoover | 2015 |
| 5 | Rachele Fico | 2010 |
| 4 | Britni Sneed | 2000 |
| 4 | Britni Sneed | 1999 |
| 4 | Sarah KnifeChief | 1998 |
| | | |

EARNED RUN AVERAGE (MIN. 100 IP)

| 0.66 | Britni Sneed | 2001 |
|------|--------------|------|
| 0.75 | Britni Sneed | 2002 |
| 0.84 | Ashley Lewis | 2000 |
| 0.93 | Emily Turner | 2006 |
| 0.99 | Ashley Lewis | 1999 |

OPPONENT BATTING AVG. (MIN. 100 IP)

| .119 | Britni Sneed | 2001 |
|------|--------------|------|
| .143 | Britni Sneed | 2002 |
| .143 | Ashley Lewis | 2000 |
| .152 | Britni Sneed | 2000 |
| .160 | Ashley Lewis | 2001 |

SHUTOUTS

| 23 | Britni Sneed | 2002 |
|----|-----------------|------|
| 16 | Emily Turner | 2006 |
| 16 | Britni Sneed | 2001 |
| 15 | Kristin Schmidt | 2003 |
| 14 | Kristin Schmidt | 2004 |

Individual Season Records

STRIKEOUTS

| 478 | Britni Sneed | 2002 |
|-----|-----------------|------|
| 410 | Britni Sneed | 2001 |
| 362 | Kristin Schmidt | 2004 |
| 345 | Kristin Schmidt | 2003 |
| 278 | Britni Sneed | 2000 |

STRIKEOUTS PER 7 INNINGS

| 11.91 | Britni Sneed | 2002 |
|-------|--------------|------|
| 10.41 | Britni Sneed | 2001 |
| 10.02 | Dani Hofer | 2008 |
| 9.52 | Ali Kilponen | 2020 |
| 9.45 | Dani Hofer | 2007 |
| | | |

FEWEST RUNS ALLOWED (MIN. 100 IP)

| 31 | Rachele Fico | 2010 |
|----|-----------------|------|
| 32 | Kristin Schmidt | 2002 |
| 32 | Britni Sneed | 2001 |
| 33 | Cody Trahan | 2010 |
| 37 | Ashley Lewis | 1999 |

FEWEST EARNED RUNS ALLOWED (MIN. 100

| IP) | | |
|-----|------------------|------|
| 21 | Ashley Lewis | 2000 |
| 23 | Kristin Schmidt | 2002 |
| 24 | Ashley Lewis | 2001 |
| 24 | Sarah KnifeChief | 1997 |
| 24 | Ashley Lewis | 1999 |

MOST RUNS ALLOWED

| 105 | Baylee Corbello | 2014 |
|-----|-----------------|------|
| 95 | Ashley Czechner | 2014 |
| 93 | Rachele Fico | 2013 |
| 84 | Kristin Schmidt | 2003 |
| 83 | Carley Hoover | 2016 |

MOST EARNED RUNS ALLOWED

| 90 | Baylee Corbello | 2014 |
|----|-----------------|------|
| 75 | Ashley Czechner | 2014 |
| 75 | Rachele Fico | 2013 |
| 64 | Emily Turner | 2005 |
| 63 | Carley Hoover | 2016 |
| | | |

FEWEST HITS ALLOWED (MIN. 100 IP)

| 73 | Brittany Mack | 2009 |
|----|------------------|------|
| 79 | Maribeth Gorsuch | 2019 |
| 82 | Sydney Smith | 2017 |
| 84 | Ashley Lewis | 2000 |
| 94 | Ashley Lewis | 2001 |
| | | |

MOST HITS ALLOWED

| 245 | Kristin Schmidt | 2004 |
|-----|-----------------|------|
| 203 | Kristin Schmidt | 2003 |
| 166 | Rachele Fico | 2013 |
| 164 | Ashley Czechner | 2014 |
| 162 | Emily Turner | 2006 |

FEWEST WALKS ALLOWED (MIN. 100 IP)

| FEWEST WALKS ALLOWED (MIN. 100 IF) | | |
|------------------------------------|------------------|------|
| 10 | Ashley Lewis | 2000 |
| 15 | Brandi Landry | 1998 |
| 24 | Kristin Schmidt | 2002 |
| 26 | Cody Trahan | 2010 |
| 27 | Allie Walljasper | 2016 |
| | | |

MOST WALKS ALLOWED

| 153 | Baylee Corbello | 2014 |
|-----|-----------------|------|
| 98 | Rachele Fico | 2013 |
| 83 | Rachele Fico | 2012 |
| 82 | Dani Hofer | 2008 |
| 83 | Carley Hoover | 2016 |

WALKS ALLOWED PER 7 INNINGS (MIN. 100

| IP) | | |
|------|-----------------|------|
| 0.51 | Brandi Landry | 1997 |
| 0.58 | Brandi Landry | 1998 |
| 1.01 | Kristin Schmidt | 2004 |
| 1.05 | Britni Sneed | 2002 |
| 1.06 | Kristin Schmidt | 2002 |
| | | |

FEWEST DOUBLES ALLOWED (MIN. 100 IP)

| 5 | Allie Walljasper | 2015 |
|----|------------------|------|
| 8 | Cody Trahan | 2010 |
| 9 | Maribeth Gorsuch | 2019 |
| 9 | Ashley Lewis | 2001 |
| 9 | Ashley Lewis | 2000 |
| 12 | Shelbi Sunseri | 2019 |
| 12 | Rachele Fico | 2011 |
| 13 | Ali Kilponen | 2021 |
| | | |

MOST DOUBLES ALLOWED

| 29 | Kristin Schmidt | 2003 |
|----|------------------|------|
| 28 | Brandi Landry | 1998 |
| 26 | Carley Hoover | 2016 |
| 25 | Sarah KnifeChief | 1997 |
| 24 | Britni Sneed | 1999 |

FEWEST TRIPLES ALLOWED (MIN. 100 IP)

| 0 | Shelbi Sunseri | 2021 |
|---|-----------------|------|
| 0 | Shelbi Sunseri | 2019 |
| 0 | Carley Hoover | 2018 |
| 0 | Carley Hoover | 2017 |
| 0 | Baylee Corbello | 2014 |
| 0 | Ashley Czechner | 2014 |
| 0 | Cody Trahan | 2010 |
| 0 | Dani Hofer | 2007 |
| 0 | Emily Turner | 2007 |
| 0 | Ashley Lewis | 2001 |
| | | |

MOST TRIPLES ALLOWED

| 7 | Brandi Landry | 1998 |
|---|------------------|------|
| 5 | Rachele Fico | 2013 |
| 4 | Rachele Fico | 2012 |
| 4 | Cody Trahan | 2008 |
| 4 | Emily Turner | 2006 |
| 4 | Megan Jolly | 2005 |
| 4 | Kristin Schmidt | 2003 |
| 4 | Sarah KnifeChief | 1997 |

FEWEST HR ALLOWED (MIN. 100 IP)

| 0 | Sarah KnifeChief | 1997 |
|---|------------------|------|
| 1 | Ashley Lewis | 1999 |
| 2 | Ashley Lewis | 2000 |
| 3 | Ashley Lewis | 2001 |

MOST HOME RUNS ALLOWED

| 20 | Baylee Corbello | 2014 |
|----|-----------------|------|
| 18 | Emily Turner | 2005 |
| 17 | Kristin Schmidt | 2003 |
| 16 | Dani Hofer | 2008 |
| 16 | Rachele Fico | 2011 |
| 16 | Cody Trahan | 2008 |
| 16 | Kristin Schmidt | 2004 |

FIELDING PUTOUTS

552Jennie Reeves2002514Shaunte' Fremin1997492Killian Roessner2006461Killian Roessner2007448Killian Roessner2008

ASSISTS

| 156 | Tara Asbill | 1998 | | |
|-----|-----------------|------|--|--|
| 152 | Tara Asbill | 1997 | | |
| 138 | Shemiah Sanchez | 2017 | | |
| 137 | Amanda Sanchez | 2019 | | |
| 137 | Tara Asbill | 1999 | | |
| 133 | Ashlee Ducote | 1997 | | |
| | | | | |

ERRORS

| 29 | Andrea Smith | 2006 | |
|----|---------------------|------|--|
| 26 | Lauren Delahoussaye | 2004 | |
| 24 | Hailey Smith | 2003 | |
| 21 | Bianka Bell | 2016 | |
| 20 | Constance Quinn | 2016 | |
| | | | |

FIELDING PERCENTAGE (MIN. 75 CHANCES)

| 1.000 | Morgan Cummins | 2020 |
|-------|-----------------|------|
| 1.000 | Emily Griggs | 2017 |
| 1.000 | Jacee Blades | 2011 |
| 1.000 | Leslie Klein | 2006 |
| 1.000 | Leigh Ann Danos | 2002 |
| 1.000 | Jennie Reeves | 2001 |
| 1.000 | Shaunte' Fremin | 1999 |
| 1.000 | Kelly Mashburn | 1998 |
| | | |

2022 TV/Radio Chart



Sydney Peterson Infielder 5-5 · Fr.-HS · R/R Stockton, Calif.



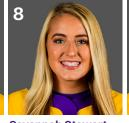
Ali Kiloponen Pitcher 6-0 · R-Jr.-3Y · R/R Highlands Ranch, Colo



Taylor Tidwell Infielder 5-11 · R-Jr.-3Y · R/R Gonzales, La.



McKenzie Redoutey Outfielder 5-6 · Fr.-HS · L/L Franklin, N.C.



Savannah Stewart Outfielder 5-8 · R-Jr.-3Y · L/R Marietta, Ga.



Madilyn Giglio Outfielder 5-3 · Fr.-HS · L/R Metairie, La.



Emilee Casanova Pitcher 6-2 · R-Fr.-HS · R/R Amite, La.



Shelby Wickersham Pitcher 5-10 · R-Jr.-3Y · R/R Metairie, La.



Danieca Coffey Infielder 5-6 · So.-1Y · L/R Richwood, Texas



Taylor Pleasants Infielder 6-0 · R-So.-2Y · L/R Houston, Texas.



Kennedi Houshmandzadeh Infielder 5-4 · So.-1Y · R/R Cerritos, Calif.



Jordyn Perkins Utility 5-3 · So.-2Y · R/R Metairie, La.



Taylor Edwards Pitcher 5-8·R-So.-2Y · R/R Marrero, La.



Baylea Brandon Utility 5-6 · Fr.-HS · L/L Leander, Texas



Hayden Brown Catcher 5-10 · So.-1Y · R/R Colleyville, Texas



Georgia Clark Infielder 5-9 · R-Jr.-3Y · R/R Houston, Texas



Morgan Cummins Catcher 5-8 · R-Jr.-3Y · R/R Sarasota, Fla.



Shelbi Sunseri Pitcher/Utility 5-10 · Sr.-5Y · R/R Santa Fe, Texas



Raelin Chaffin Pitcher 5-10 · Fr.-HS · R/R Bossier City, La.

84

Karrington

Cerritos, Calif.

Outfielder

Houshmandzadeh

5-9 · R-Jr.-3Y · L/R



Morgan Smith Pitcher 5-10 · So.-1Y · R/R Phoenix, Ariz.



KK Madrey Utility 5-7 · Fr.-HS · L/R Newnan, Ga.







Beth Torina Head Coach 11th Season



Cait Calland Catcher 5-3 · R-So.-2Y · L/R Katy, Texas



Howard Dobson Assistant Coach 11th Season



Raeleen Gutierrez Infielder 5-10 · R-So.-2Y · L/L Upland, Calif.



Lindsay Leftwich Assistant Coach 11th Season



Ciara Briggs Outfielder 5-5 · R-So.-2Y · L/R Yorba Linda, Calif.



Presleigh Pilon Infielder 5-8·R-Fr.-HS · L/R Murrieta, Calif.









