

EASTERN DIVISION

Week 8 - Games of October 22 Southeastern Conference Communications Office SECsports.com · CollegePressBox.com

Chuck Dunlap (Primary SEC Football Contact) • cdunlap@soc.org • @SEC_Chuck Ben Beaty (Secondary Football Contact) • bbeaty@sec.org • @BenBeaty Phone: (205) 458-3000

	<u>SEC</u>	Pct.	PF	PA	<u>Overall</u>	Pct.	PF	PA	Home	Away	Neutral	vs. Div.	<u>Top 25</u>	<u>Top 10</u>	<u>Streak</u>
Georgia	4-0	1.000	171	39	7-0	1.000	292	64	4-0	2-0	1-0	3-0	1-0	0-0	W7
Tennessee	3-0	1.000	130	95	6-0	1.000	286	138	4-0	2-0	0-0	1-0	4-0	1-0	W6
Kentucky	2-2	.500	86	79	5-2	.714	185	115	4-1	1-1	0-0	1-1	2-1	0-0	W1
South Carolina	1-2	.333	61	106	4-2	.667	202	150	3-1	1-1	0-0	1-1	1-2	0-1	W3
Florida	1-3	.250	108	126	4-3	.571	220	197	4-2	0-1	0-0	1-2	1-2	1-0	L1
Missouri	0-3	.000	53	67	2-4	.333	151	148	2-1	0-3	0-0	0-2	0-1	0-1	L3
Vanderbilt	0-3	.000	31	162	3-4	.429	199	276	1-2	2-2	0-0	0-1	0-4	0-3	L3
						WES1	FERN	DIV	ISION	1					
						WES	FERN	DIV	ISION	1					
	<u>SEC</u>	Pct.	PF	<u>PA</u>	<u>Overall</u>	WES	FERN PF	DIV <u>PA</u>	ISION <u>Home</u>	Away	Neutral	<u>vs. Div.</u>	<u>Top 25</u>	<u>Top 10</u>	<u>Streak</u>
Ole Miss	<u>SEC</u> 3-0	<u>Pct.</u> 1.000	<u>PF</u> 122	<u>PA</u> 81						-	<u>Neutral</u> 0-0	<u>vs. Div.</u> 1-0	<u>Top 25</u> 1-0	<u>Top 10</u> 1-0	<u>Streak</u> W7
Ole Miss Alabama					<u>Overall</u>	Pct.	PF	<u>PA</u>	Home	Away					
	3-0	1.000	122	81	<u>Overall</u> 7-0	<u>Pct.</u> 1.000	<u>PF</u> 286	<u>PA</u> 121	<u>Home</u> 5-0	<u>Away</u> 2-0	0-0	1-0	1-0	1-0	W7
Alabama	3-0 3-1	1.000 .750	122 177	81 101	<u>Overall</u> 7-0 6-1	<u>Pct.</u> 1.000 .857	<u>PF</u> 286 315	<u>PA</u> 121 127	<u>Home</u> 5-0 4-0	<u>Away</u> 2-0 2-1	0-0 0-0	1-0 2-0	1-0 2-1	1-0 0-1	W7 L1
Alabama LSU	3-0 3-1 3-1	1.000 .750 .750	122 177 110	81 101 108	<u>Overall</u> 7-0 6-1 5-2	<u>Pct.</u> 1.000 .857 .714	<u>PF</u> 286 315 236	<u>PA</u> 121 127 149	<u>Home</u> 5-0 4-0 3-1	<u>Away</u> 2-0 2-1 2-0	0-0 0-0 0-1	1-0 2-0 2-0	1-0 2-1 0-1	1-0 0-1 0-1	W7 L1 W1

NOTES: The SEC has four wins vs. non-conference opponents ranked in the current AP Top 25. All other conferences (including FBS independents) have three combined wins in this category. vs. Top 25 - Record vs. teams in Top 25 (AP, USA Today) when game was played; Teams listed in alphabetical order unless tie-breaker applicable

156

FIVE GAMES ON THE SCHEDULE WEEK EIGHT IN THE SEC

198

3-2

0-2

0-0

0-2

0-3

0-2

L3

SATURDAY, OCTOBER 22	
Tennessee-Martin (4-2) at Tennessee (6-0, 3-0 SEC)	Series: UT leads, 1-0
Noon ET • SEC Network	
Knoxville, Tenn. • Neyland Stadium (101,915)	SiriusXM: 137/190
Ole Miss (7-0, 3-0 SEC) at LSU (5-2, 3-1 SEC)	Series: LSU leads, 64-41-4
2:30 p.m. CT ● CBS	Last: UM, 31-17 (2021 at Oxford)
Baton Rouge, La. • Tiger Stadium (102,321)	SiriusXM: 113/191 - 106/192
Vanderbilt (3-4, 0-3 SEC) at Missouri (2-4, 0-3 SEC)	Series: MIZ leads, 9-4-1
3 p.m. CT • SEC Network	Last: MIZ, 37-28 (2021 at Nashville)
Columbia, Mo. • Faurot Field (62,621)	SiriusXM: 204 - 137/190

Mississippi State (5-2, 2-2 SEC) at Alabama (6-1, 3-1 SEC)	Series: UA leads, 84-18-3
6 p.m. CT ● ESPN	Last: UA, 49-9 (2021 at Starkville)
Tuscaloosa, Ala. • Bryant-Denny Stadium (100,077)	SiriusXM: 113/191 - 106/192
Texas A&M (3-3, 1-2 SEC) at South Carolina (4-2, 1-2 SE	EC) Series: TAMU leads, 8-0
7:30 p.m. ET • SEC Network Last: TA	MU, 44-14 (2021 at College Station)
Columbia, S.C. • Williams-Brice Stadium (77,559)	SiriusXM: 138/202 - 137/190

Open Date: Arkansas (4-3, 1-3 SEC); Auburn (3-4, 1-3 SEC); Florida (4-3, 1-3 SEC); Georgia (7-0, 4-0 SEC); Kentucky (5-2, 2-2 SEC).



Auburn

1-3

.250

78

125

3-4

.429



SECSports.com • CollegePressBox.com • SECSportsMedia.com • @SEC SEC on Facebook, Instagram, Twitter

#ItJustMeansMore





2022 SOUTHEASTERN CONFERENCE TEAM SCHEDULES AND RESULTS

Nov. 19

Nov. 24

at Arkansas*

MISSISSIPPI STATE* ESPN

6 p.m. CT

ALABAMA CRIMSON TIDE (6-1, 3-1 SEC)

Home Stadium: Bryant-Denny Stadium (101,821)

Sept. 3 Sept. 10	[1/1] UTAH STATE [1/1] at Texas (rv/22)	W, 55-0 W, 20-19	SEC Netwo FOX	ork	98,321 105,213
Sept. 17	[2/1] ULM	W, 63-7		ork	98,433
Sept. 24	[2/2] VANDERBILT*	W, 55-3	SEC Netwo	ork	96,246
0ct. 1	[2/2] at Arkansas* (20	/19) W, 4	9-26 CE	3S	75,579
0ct. 8	[1/1] Texas A&M* (rv/i	rv) W, 24	-20 CE	3S	100,077
0ct. 15	[3/1] at Tennessee* (6		-52 Cl	BS	101,915
0ct. 22	[6/6] MISSISSIPPI STAT	E* (24/24)	ESPN	6 p.m. CT	
Nov. 5	at LSU*				
Nov. 12	at Ole Miss*				
Nov. 19	AUSTIN PEAY	SEC+/ESPI	N+	11 a.m. CT	
Nov. 26	AUBURN*				

ARKANSAS RAZORBACKS (4-3, 1-3 SEC) Home Stadium(s): Reynolds Razorback (76,000); War Memorial (54,120)

Sept. 3 Sept. 10		NATI (23/23) CAROLINA* (rv/rv)			74,751 72 <i>,</i> 437
Sept. 17		JRI STATE			, -
Sept. 24		is A&M* (23/20) (A			N 68,580
0ct. 1	[20/19] ALABAI	MA* (2/2) L, 26-4	49 CBS	75,579	
0ct. 8	[RV/25] at Miss	issippi State* (23/2	23) L, 17-40	ESPN	57,849
0ct. 15	at BYU (rv/rv)	W, 52-35	ESPN 6	3,470	
Oct. 29	at Auburn*	SEC Netwo	ork 11 a.m	n. CT	
Nov. 5	LIBERTY				
Nov. 12	LSU*				
Nov. 19	OLE MISS*				
Nov. 25	at Missouri*	CBS	2	:30 p.m. (T

AUBURN TIGERS (3-4, 1-3 SEC)

Home Stadium: Jordan-Hare Stadium (87,451)

Sept. 3 Sept. 10 Sept. 17 Sept. 24 Oct. 1 Oct. 8 Oct. 15 Oct. 29 Nov. 5 Nov. 12 Nov. 19	[RV/RV] MERCER W, 42-16 SEC+/ESPN+ [RV/RV] SAN JOSÉ STATE W, 24-16 ESPNU [RV/RV] PENN STATE (22/23) L, 12-41 CBS MISSOURI* W 17-14 [OT] ESPN 85,750 LSU* (rv/rv) L, 17-21 ESPN 87,451 at Georgia* (2/2) L, 10-42 CBS 92,746 at Ole Miss* (9/9) L, 34-48 ESPN 65,243 ARKANSAS* SEC Network 11 a.m. CT at Mississippi State* TEXAS A&M* WESTERN KENTUCKY* VESTERN KENTUCKY*	84,562 83,340 87,451
Nov. 19 Nov. 26	WESTERN KENTUCKY* at Alabama	

FLORIDA GATORS (4-3, 1-3 SEC)

Home Stadium: Steve Spurrier-Florida Field at Ben Hill Griffin Stadium (88,548)

Sept. 3 Sept. 10	[RV/RV] UTAH (7/8) [12/19] KENTUCKY* (,		90,799 89,993		
Sept. 17	[18/21] SOUTH FLORI	, ,		,	88,49	6
Sept. 24	[20/22] at Tennessee	* (11/12) L,	33-38	CBS	101,9	15
0ct. 2	[RV/RV] EASTERN WA	SHINGTON	W, 52-17	SEC+/ESPN	l+ 7	2,462
0ct. 8	[RV/RV] MISSOURI*	W, 24-17	ESPNU	88,471		
0ct. 15	[RV/RV] LSU* (rv/rv)			90,585		
0ct. 29	vs. Georgia (Jacksonv	ille)* CBS	3:30 p.r	n. ET		
Nov. 5	at Texas A&M*					
Nov. 12	SOUTH CAROLINA*					
Nov. 19	at Vanderbilt*					
Nov. 25	at Florida State	ABC		7:30 p.m. E	Т	

	BULLDOGS (7-0, 4-0 SEC) lium: Dooley Field at Sanford Stadium (92,746)	
Sept. 3 Sept. 10 Sept. 17 Sept. 24 Oct. 1 OCT. 8 Oct. 15 Oct. 29 Nov. 5 Nov. 12 Nov. 19 Nov. 26	[3/3] vs. Oregon (11/12) (Atlanta) W, 49-3 ABC [2/2] SAMFORD W, 33-0 SEC Network 92,746 [1/2] at South Carolina* W, 48-7 ESPN 78,212 [1/1] KENT STATE W, 39-22 SEC+/ESPN+ [1/1] at Missouri* W, 26-22 SEC Network [2/2] AUBURN* W, 42-10 CBS [1/2] VANDERBILT* W, 55-0 SEC Network vs. Florida (Jacksonville)* CBS 3:30 p.m. ET TENNESSEE* at Mississippi State* at Kentucky* GEORGIA TECH	76,490 92,746 58,165 92,746 92,746
	Y WILDCATS (5-2, 2-2 SEC) Jium: Kroger Field (61,000)	
Sept. 3 Sept. 10 Sept. 17 Sept. 24 Oct. 1 Oct. 8 Oct. 15 Oct. 29 Nov. 5 Nov. 12 Nov. 19 Nov. 26	[20/20] at Florida* (12/19) W, 26-16 ESPN 8 [9/10] YOUNGSTOWN STATE W, 31-0 SEC Network 5 [8/9] NORTHERN ILLINOIS W, 31-23 ESPN2 6 [7/8] at Ole Miss* (14/11) L, 19-22 ESPN 6 [13/13] SOUTH CAROLINA L, 14-24 SEC Network 6 [22/22] MISSISSIPPI STATE* (16/17) W, 27-17 SEC Network at Tennessee* ESPN 7 p.m. ET at Missouri* ESPN 7 p.m. ET	1,579 4,828 1,612
	RS (5-2, 3-1 SEC) dium: Tiger Stadium (102,321)	
Sept. 4 Sept. 10 Sept. 17 Sept. 24 Oct. 1 Oct. 8 Oct. 15 Oct. 22 Nov. 5 Nov. 12 Nov. 19 Nov. 26	[RV/RV] vs. Florida St. (-/rv) (New Orleans) L, 23-24 AE SOUTHERN W, 65-17 SEC Network 102,321 MISSISSIPPI STATE* (rv/rv) W, 31-16 ESPN [RV/RV] NEW MEXICO W, 38-0 SEC+/ESPN+ [RV/RV] at Auburn* W, 21-17 ESPN 87,451 [25/RV] TENNESSEE* (8/8) L, 13-40 ESPN [RV/RV] at Florida* (rv/rv) W 45-35 ESPN [RV/RV] OLE MISS* (7/7) CBS 2:30 p.m. CT ALABAMA* at Arkansas* UAB at Texas A&M*	3C 68,388 98,250 100,501 102,371 90,585
	REBELS (7-0, 3-0 SEC) Jium: Vaught-Hemingway Stadium (64,038)	
Sept. 3 Sept. 10 Sept. 17 Sept. 24 Oct. 1 Oct. 8 Oct. 15 Oct. 22 Oct. 29 Nov. 12 Nov. 19	[21/24] TROY W, 28-10 SEC Network [22/23] CENTRAL ARKANSAS W, 59-3 SEC+/ESPN+ [20/17] at Georgia Tech W, 42-0 ABC [16/13] TULSA W, 35-27 SEC Network [14/11] KENTUCKY* (7/8) W, 22-19 ESPN [9/9] at Vanderbilt* W, 52-28 SEC Network [9/9] AUBURN* W, 48-34 ESPN [7/7] at LSU* (rv/rv) CBS 2:30 p.m. CT at Texas A&M* SEC Network 6:30 p.m. CT ALABAMA* at Arkansas*	60,533 58,373 40,293 60,641 64,828 31,567 65,243

2022 SOUTHEASTERN CONFERENCE TEAM SCHEDULES AND RESULTS

MISSISSIPPI STATE BULLDOGS (5-2, 2-2 SEC)	TENNESSEE VOLUNTEERS (6-0, 3-0 SEC)			
Home Stadium: Davis Wade Stadium at Scott Field (60,311)	Home Stadium: Neyland Stadium (101,915)			
Sept. 3 [RV/RV] MEMPHIS W, 49-23 ESPNU 54,360 Sept. 10 [RV/RV] at Arizona (-/rv) W, 39-17 FS1 46,275 Sept. 17 [RV/RV] at LSU* L, 16-31 ESPN 98,250 Sept. 24 [-/RV] BOWLING GREEN W, 45-14 SEC Network 48,376 Oct. 1 [-/RV] Texas A&M* (17/17) W, 42-24 SEC Network 51,930 Oct. 8 [23/23] ARKANSAS* (rv/25) W, 40-17 SEC Network 57,849 Oct. 15 [16/17] at Kentucky* (22/22) L, 17-27 SEC Network 61,451 Oct. 22 [24/24] at Alabama*(6/6) ESPN 6 p.m. CT Nov. 5 AUBURN* Nov. 12 GEORGIA* Nov. 19 EAST TENNESSEE STATE 6 p.m. CT Nov. 24 at Ole Miss* ESPN 6 p.m. CT	Sept. 1 [RV/RV] BALL STATE W, 59-10 SEC Network 92,236 Sept. 10 [24/RV] at Pittsburgh (17/14) W, 34-27 [OT] ABC 59,785 Sept. 17 [15/16] AKRON W, 63-6 SEC+/ESPN+ 101,915 Sept. 24 [11/12] FLORIDA* W, 38-33 CBS 101,915 Oct. 8 [8/8] at LSU* (25/rv) W, 40-13 ESPN 102,371 Oct. 15 [6/8] ALABAMA* (3/1) W, 52-49 CBS 101,915 Oct. 22 TENNESSEE-MARTIN SEC Network Noon ET Oct. 29 KENTUCKY* ESPN 7 p.m. ET Nov. 5 at Georgia* Nov. 12 MISSOURI* Nov. 19 at South Carolina* Nov. 26 at Vanderbilt*			
<u>MISSOURI TIGERS (2-4, 0-3 SEC)</u> Home Stadium: Memorial Stadium - Faurot Field (62,621)	TEXAS A&M AGGIES (3-3, 1-2 SEC) Home Stadium: Kyle Field (102,733)			
Sept. 1 LOUISIANA TECH W, 52-24 ESPNU 47,653 Sept. 10 at Kansas State (rv/-) L, 12-40 ESPN2 51,806 Sept. 17 ABILENE CHRISTIAN W, 34-17 SEC+/ESPN+ 53,253 Sept. 24 at Auburn* L, 14-17 [OT] ESPN 85,750 Oct. 1 GEORGIA* (1/1) L, 22-26 SEC Network 58,165 Oct. 8 at Florida* (rv/rv) L, 17-24 ESPNU 88,471 Oct. 22 VANDERBILT* SEC Network 3 p.m. CT Oct. 29 at South Carolina* SEC Network 3 p.m. CT Nov. 5 KENTUCKY* Nov. 12 at Tennessee* Nov. 19 NEW MEXICO STATE CBS 2:30 p.m. CT	Sept. 3 [6/7] SAM HOUSTON STATE W, 31-0 SEC Network 97,946 Sept. 10 [6/6] APPALACHIAN STATE L, 14-17 ESPN2 92,664 Sept. 17 [24/22] MIAMI (13/13) W, 17-9 ESPN 107,245 Sept. 24 [23/20] vs. Arkansas* (10/10) (Arlington)* W, 23-21 ESPN 63,580 Oct. 1 [17/17] at Mississippi State* (-/rv) L, 24-42 SEC Network 51,930 Oct. 8 [RV/RV] at Alabama* (1/1) L, 20-24 CBS 100,077 Oct. 22 at South Carolina* (rv/rv) SEC Network 6:30 p.m. CT Oct. 29 OLE MISS* SEC Network 6:30 p.m. CT Nov. 5 FLORIDA* Nov. 12 at Auburn* Nov. 19 UMASS JSU* SU*			
SOUTH CAROLINA GAMECOCKS (4-2, 1-2 SEC) Home Stadium: Williams-Brice Stadium (77,559)	VANDERBILT COMMODORES (3-4, 0-3 SEC) Home Stadium: FirstBank Stadium (40,350)			
Sept. 3 [RV/RV] GEORGIA STATE W, 35-14 SEC+/ESPN+ 78,297 Sept. 10 [RV/RV] at Arkansas* (16/17) L, 30-44 ESPN 72,437 Sept. 17 GEORGIA* (1/2) L, 7-48 ESPN 78,212 Sept. 24 CHARLOTTE W, 56-20 ESPNU 77,882 Sept. 29 SOUTH CAROLINA STATE W, 50-10 SEC Network 61,551 0ct. 8 at Kentucky* (13/13) W, 24-14 SEC Network 61,612 Oct. 22 [RV/RV] TEXAS A&M* SEC Network 7:30 p.m. ET 0ct. 29 MISSOURI* SEC Network 4 p.m. ET Nov. 5 at Vanderbilt* Nov. 12 at Florida* Nov. 19 TENNESSEE* Nov. 26 at Clemson	Aug. 27 at Hawaii W, 63-10 CBS Sports Network 9,346 Sept. 3 ELON W, 42-31 SEC+/ESPN+ 20,120 Sept. 10 WAKE FOREST (23/21) L, 25-45 SEC Network 24,431 Sept. 17 at Northern Illinois W, 38-28 CBS Sports Network 14,110 Sept. 24 at Alabama* (2/2) L, 3-55 SEC Network 96,246 Oct. 8 OLE MISS* (9/9) L, 28-52 SEC Network 92,746 Oct. 15 at Georgia* (1/2) L, 0-55 SEC Network 92,746 Oct. 22 at Missouri* SEC Network 3 p.m. CT Nov. 5 SOUTH CAROLINA* SOUTH CAROLINA* Nov. 12 at Kentucky* Nov. 26 TENNESSEE			

Team's AP & USA Today Rankings Listed Before Opponent's Name & Opponents' Rankings Listed after its Name (at time of game)

December 4 • SEC Football Championship Game • Atlanta • Mercedes-Benz Stadium • 4 p.m. ET • CBS Sports

BOLD denotes home game ; * - SEC Game

Г

2022 SEC WEEK-BY-WEEK SCHEDULES AND RESULTS

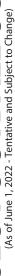
٦

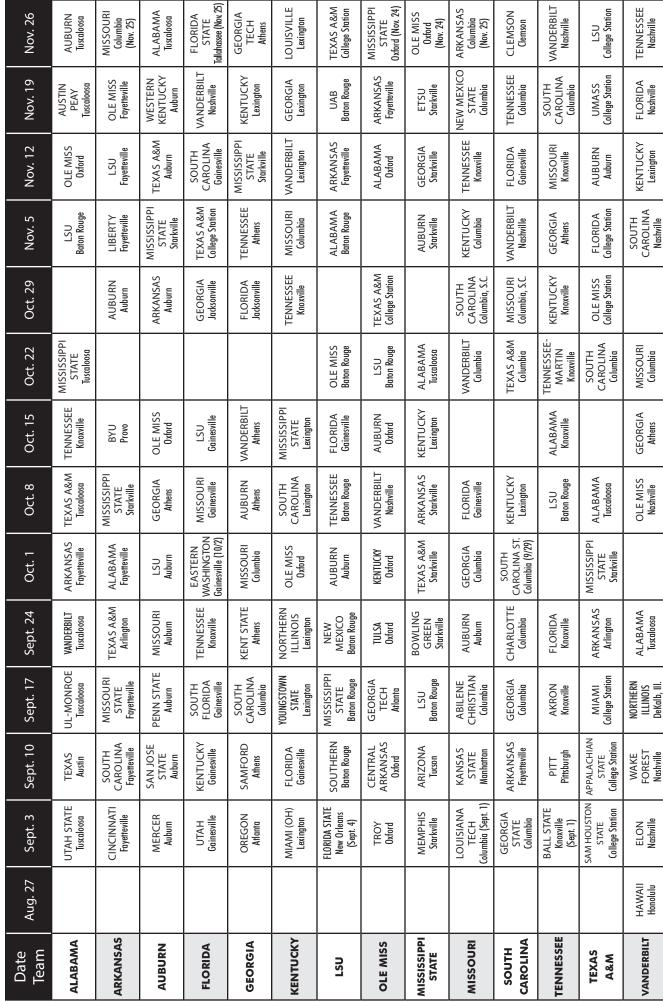
	ER-DI-WEER SCHEDULES	AND RESULTS
August 27	Arkansas (21) vs. Texas A&M (23) (Arlington) [TV: 2-6] (63,580)	November 5
Vanderbilt (63) at Hawaii (10) [TV: 11] (9,346)	Missouri (14) at Auburn (17) OT [TV: 2-6] (85,750)	Liberty at Arkansas
	Kent State (22) at Georgia (39) [TV: 10] (92,746)	Tennessee at Georgia
<u>September 1</u>	N. Illinois (23) at Kentucky (31) [TV: 3-6] (61,579)	Alabama at LSU
Louisiana Tech (24) at Missouri (52) [TV: 4-6] (47,653)	New Mexico (0) at LSU (38) [TV: 10] (100,501)	Auburn at Mississippi State
Ball State (10) at Tennessee (59) [TV: 5-6] (92,236)	Tulsa (27) at Ole Miss (35) [TV: 5-6] (60,641)	Kentucky at Missouri
	Bowling Green (14) at Mississippi St.(45) [TV: 5-6] (48,376)	Florida at Texas A&M
<u>September 3</u>	Charlotte (20)at S.Carolina (56) [TV: 4-6] (77,982)	South Carolina at Vanderbilt
Utah State (0) at Alabama (55) [TV: 5-6] (98,321)	Florida (33) at Tennessee (38) [TV: 1] (101,915)	
Cincinnati (24) at Arkansas (31) [TV: 2-6] (74,751)		November 12
Mercer (16) at Auburn (42)[TV: 10] (84,562)	September 29	LSU at Arkansas
Utah (26) at Florida (29) [TV: 2-6] (90,799)	SC State (10)at South Carolina (50) [TV: 5-6] (61,551)	Texas A&M at Auburn
Georgia (49) vs. Oregon (3) (Atlanta) [TV: 7-6] (76,490)		South Carolina at Florida
Miami (Ohio) (13) at Kentucky (37) [TV: 10] (61,139)	<u>October 1</u>	Vanderbilt at Kentucky
Troy (10) at Ole Miss (28) [TV: 5-6] (60,533)	Alabama (49) at Arkansas (26) [TV: 1] (75,579)	Alabama at Ole Miss
Memphis (23) at Mississippi State (49) [TV: 4-6] (54,360)	LSU (21) at Auburn (17) [TV: 2-6] (87,451)	Georgia at Mississippi State
Georgia State (14) at South Carolina (35) [TV: 10] (78,297)	Kentucky (19) at Ole Miss (22) [TV: 2-6] (64,828)	Missouri at Tennessee
Sam Houston St. (0) at Texas A&M (31) [TV: 5-6] (97,946)	Texas A&M (24) at Mississippi State (42) [TV: 2-6] (51,930)	
Elon (31) at Vanderbilt (42) [TV: 10] (20,120)	Georgia (26) at Missouri (22)[TV: 5-6] (58,165)	November 19
		Austin Peay at Alabama [TV: 10] (11 a.m. CT)
September 4	October 2	Ole Miss at Arkansas
LSU (23) vs. Florida St. (24) (New Orleans) [TV: 7-6] (68,388)	E. Washington (17) at Florida (52) [TV: 10] (72,462)	Western Kentucky at Auburn
		Georgia at Kentucky
September 10	October 8	UAB at LSU
Alabama (20) at Texas (19) [TV: 8] (105,213)	Texas A&M (20) at Alabama (24) [TV: 1] (100,077)	ETSU at Mississippi State [TV: 10]
S. Carolina (30) at Arkansas (44) [TV: 2-6] (72,437)	Missouri (17) at Florida (24) [TV: 4-6] (88,471)	New Mexico State at Missouri
San Jose State (16) at Auburn (24) [TV: 4-6] (83,340)	Auburn (10) at Georgia (42) [TV: 1] (92,746)	Tennessee at South Carolina
Kentucky (26) at Florida (16) [TV: 2-6] (89,993)	South Carolina (24) at Kentucky (14) [TV: 5-6] (61,612)	UMass at Texas A&M [TV: 10]
Samford (0) at Georgia (33) [TV: 5-6] (92,746)	Tennessee (40) at LSU (13) [TV: 2-6] (102,371)	Florida at Vanderbilt
Southern (17) at LSU (65) [TV: 5-6] (102,321)	Arkansas (17) at Mississippi State (40) [TV: 5-6] (57,849)	
C. Arkansas (3) at Ole Miss (59) [TV: 10] (58,373)	Ole Miss (52) at Vanderbilt (28) [TV: 5-6] (31,567)	November 24
Mississippi State (39) at Arizona (17) [TV: 12] (46,275)	0.1.15	Mississippi State at Ole Miss [TV: 2-6] (6 p.m. CT)
Missouri (12) at Kansas State (40) [TV: 3-6] (51,806)	$\frac{\text{October 15}}{\text{Advance}} (52) \rightarrow \text{DVH} (25) [TV - 2, (1, (2, 470))]$	Navan kan 25
Tennessee (34) at Pitt (27) OT [TV: 7-6] (59,785)	Arkansas (52) at BYU (35) [TV: 2-6] (63,470)	November 25
App State (17) at Texas A&M (14) [TV: 3-6] (92,664)	LSU (45) at Florida (35) [TV: 2-6] (90,585)	Florida at Florida State [TV: 7-6] (7:30 p.m. ET)
Wake Forest (45) at Vanderbilt (25) [TV: 5-6] (24,431)	Vanderbilt (0) at Georgia (55) [TV: 5-6] (92,746)	Arkansas at Missouri [TV: 1] (2:30 p.m. CT)
Contombox 17	Mississippi State (17) at Kentucky (27) [TV: 5-6] (61,451)	Neversher 20
September 17	Auburn (34) at Ole Miss (48) [TV: 2-6] (65,243)	November 26
UL-Monroe (7) at Alabama (63) [TV: 5-6] (98,433)	Alabama (49) at Tennessee (52) [TV: 1] (101,915)	Auburn at Alabama
Missouri State (27) at Arkansas (38) [TV: 10] (74,133)	0.44.6.47.22	Georgia Tech at Georgia
Penn State (41) at Auburn (12) [TV: 1] (87,451)	$\frac{\text{October 22}}{\text{Minimized for the state of Minimum [T]}(2) (1)(C = m (T))$	Louisville at Kentucky
USF (28) at Florida (31) [TV: 5-6] (88,496)	Mississippi State at Alabama [TV: 2-6] (6 p.m. CT)	South Carolina at Clemson
Youngstown St. (0) at Kentucky (31) [TV: 5-6] (59,308)	Ole Miss at LSU [TV: 1] (2:30 p.m. CT)	LSU at Texas A&M
Mississippi State (16) at LSU (31) [TV: 5-6] (98,250)	Vanderbilt at Missouri [TV: 5-6] (3 p.m. CT)	Tennessee at Vanderbilt
Ole Miss (42) at Georgia Tech (0) [TV: 7-6] (40,293)	Texas A&M at South Carolina [TV: 5-6] (7:30 p.m. ET)	Doc 2
Abilene Christian (17) at Missouri (34) [TV: 10] (53,253) Georgia (48) at South Carolina (7) [TV: 2-6] (78,212)	Tennessee-Martin at Tennessee [TV: 5-6] (Noon ET)	Dec. 3 SEC Easthall (hampionchin [TV: 1] (4 n m ET)
	October 20	SEC Football Championship [TV: 1] (4 p.m. ET)
Akron (6) at Tennessee (63) [TV: 10] (101,915)	$\frac{\text{October 29}}{\text{Advances at Automa [T]}(-5, c)}$	- (Atlanta, Ga.)
Miami (9) at Texas A&M (17) [TV: 2-6] (107,245) Vanderbilt (38) at N. Illinois (28) [TV: 11] (14,110)	Arkansas at Auburn [TV: 5-6] (11 a.m. CT)	
vanuerbiit (50) at iv. IIIIIIUIS (20) [1V: 11] (14,110)	Florida vs. Georgia (Jacksonville) [TV: 1] (3:30 p.m. ET)	
September 24	Missouri at South Carolina [TV: 5-6] (4 p.m. ET)	
September 24 Vanderbilt (3) at Alabama (55) [TV: 5-6] (96,246)	Kentucky at Tennessee [TV: 2-6] (7 p.m. ET)	
vanuci viit (5) at Alavania (55) [1V. 5-0] (90,240)	¹ Ole Miss at Texas A&M [TV: 5-6] (6:30 p.m. CT)	

TV Key - (1) CBS; (2) ESPN; (3) ESPN2; (4) ESPNU; (5) SEC Network; (6) ESPN App; (7) ABC; (8) Fox; (9) ESPNews; (10) SEC+; ESPN+; (11) CBS Sports Network (12) FS1



2022 SEC FOOTBALL SCHEDULE (As of June 1, 2022 - Tentative and Subject to Change)





2022 SEC CHAMPIONSHIP GAME • DECEMBER 3 • MERCEDES-BENZ STADIUM • ATLANTA, GA

2022 SEC FOOTBALL MEDIA SERVICES

SEC COACHES TELECONFERENCE

Dates: Every Wednesday (8/31- 11/16)

Number: (877) 692-8957 (Confidential)

Replays: www.SECSports.com

Order of Appearance (All Times Central) 10:00 a.m. Brian Kelly, LSU 10:10 a.m. Kirby Smart, Georgia 10:20 a.m. Billy Napier, Florida 10:30 a.m. OPEN 10:40 a.m. Sam Pittman, Arkansas 10:50 a.m. Josh Heupel, Tennessee 11:00 a.m. Nick Saban, Alabama 11:10 a.m. Shane Beamer, South Carolina 11:20 a.m. Eliah Drinkwitz, Missouri 11:30 a.m. Jimbo Fisher, Texas A&M 11:40 a.m. Mark Stoops, Kentucky 11:50 a.m. Mike Leach, Mississippi State 12:00 p.m. Lane Kiffin, Ole Miss 12:10 p.m. Bryan Harsin, Auburn 12:20 p.m. Clark Lea, Vanderbilt

SEC FOOTBALL WEEKLY MEDIA SERVICES

Sundays - Statistics, Standings (Early AM); Early Version of Release (Late PM) Mondays - Final Statistics (Early AM); Players of the Week (Mid to late AM); TV Selections (Mid to late AM)

Tuesdays - Entire Release available via email/SECSports.com/CollegePressBox (Mid to late AM) Wednesdays - Football Coaches Media Teleconference (10 a.m. CT) / Available on SECSports.com(mid-PM)

Thursdays/Fridays - Game previews/analysis on SECSports.com and SEC Network Saturdays - Post-game quotes, notes, books & stats available on CollegePressBox.com; Full gameday coverage at SECSports.com and on SEC Network

SEC COMMUNICATIONS STAFF

Herb Vincent, Associate Commissioner (hvincent@sec.org / @SECherbvin) Chuck Dunlap, Director (cdunlap@sec.org / @SEC_Chuck)

- Primary SEC Football Contact

Craig Pinkerton, Director (cpinkerton@sec.org / @SEC_Craig) Tammy Wilson, Director (twilson@sec.org / @SEC_Tammy) B.C. Romano, Creative Services Director (bcromano@sec.org) **Ben Beaty, Assistant Director (bbeaty@sec.org / @BenBeaty)**

- Secondary Football Contact

Jill Skotarczak, Assistant Director (jskotarczak@sec.org / @SEC_Jill) Taylor Brasher, Social Media Director (tbrasher@sec.org) Office Phone: (205) 458-3000 / Fax: (205) 458-3030

SEC FOOTBALL INFORMATION ON THE INTERNET

SECSports.com is the official website of the Southeastern Conference. Football information is updated regularly on the site including stats, standings, news and notes. The site also contains video highlights and features during the season.

CollegePressBox.com is the official media website for Division I football. Access and download game notes, quotes, statistics, media guides, headshots, logos and more for all FBS schools, conferences, postseason games, awards and the College Football Playoff. For access, please register for an account at collegepressbox.com/register. and features during the season.



SEC FOOTBALL CONTACTS

ALABAMA - Josh Maxson jmaxson@ia.ua.edu Phone: (205) 348-3631 Secondary Contact: Alex Thompson athompson@ia.ua.edu Phone: (205) 348-6084

ARKANSAS - Kyle Parkinson

kparkin@uark.edu Phone: (479) 387-4753 Twitter: @TheOtherKP Secondary Contact: Oliver Grigg ogrigg@uark.edu 479.502.6577 @Oliver_Grigg

AUBURN - Shelly Poe

slp0019@auburn.edu Phone: (334) 707-4910 Twitter: @shellypoe **Kirk Sampson** kirk@auburn.edu Phone: (334) 844-9800 Twitter: @AuburnSID

FLORIDA - Rick Hurtado

RickH@gators.ufl.edu (786) 712-1484 Twitter: @RickHurtadoPR Secondary Contact: Matthew Hutchison MatthewH@Gators.Ufl.edu Secondary Contact: Sullivan Bortner sullivanb@gators.ufl.edu

GEORGIA - Claude Felton

cfelton@sports.uga.edu Phone: (706) 542-1621 Secondary Contact: Christopher Lakos clakos@sports.uga.edu Secondary Contact: Leland Barrow leland@sports.uga.edu

KENTUCKY – Susan Lax

Slax0@uky.edu Phone: (859) 608-5019 Twitter: @slax0 **Tony Neely**

tneely@uky.edu; Twitter: @tneel Secondary Contact: Evan Crane wesley.crane@uky.edu; @UKMR_Evan Secondary Contact: Matt May matt.may@uky.edu; @MattMayKY Secondary Contact: Cami Moore Camiran.moore@uky.edu; @CamiranMoore

LSU - Michael Bonnette

mbonnet@lsu.edu Phone: (225) 241-4845 (cell) Twitter: @lsubonnette Secondary Contact: Brandon Berrio bberri1@lsu.edu Phone: (225) 328-7065 (cell) Secondary Contact: Bill Franques wfranqu@lsu.edu Phone: (225) 241-4359

OLE MISS - Kyle Campbell

kyle@olemiss.edu Phone: (662) 915-7522 Twitter: @CampbellKyle Secondary Contact: Brad Sheffield brads@olemiss.edu Phone: (662) 915-7526

MISSISSIPPI STATE - Brandon Langlois

BLanglois@athletics.msstate.edu Phone: (601) 405-5650 Twitter: LangloisMSU Secondary Contact: Josh Brunner JBrunner@athletics.msstate.edu Secondary Contact: Anna Claire Thomas ACThomas@athletics.msstate.edu Secondary Contact: Brian Ogden bogden@athletics.msstate.edu

MISSOURI - Molly O'mara Fillmore

momara@missouri.edu Phone: (573) 825-6956 Twitter: @HeyMollyMol

SOUTH CAROLINA - Steve Fink

finksc@mailbox.sc.edu Twitter: @SteveFink_SID Phone: (803) 777-7987 Secondary Contact: Kent Reichert kentr2@mailbox.sc.edu Phone: (803) 777-5257 Secondary Contact: David Fox DF25@mailbox.sc.edu Phone: 803-777-1994

TENNESSEE - Bill Martin

billmartin@tennessee.edu Phone: (865) 974-4167 Twitter: @Bill_Martin Secondary Contact: Sean Barows sbarows@tennessee.edu Phone: (865) 974-7478 Secondary Contact: Forest Jersey fjersey@tennessee.edu (865) 974-7489

TEXAS A&M - Alan Cannon

acannon@athletics.tamu.edu Phone: (979) 845-5725 Secondary Contact: Brad Marquardt bmarquardt@athletics.tamu.edu Secondary Contact: Matt Callaway mcallaway@athletics.tamu.edu

VANDERBILT - Michael Scholl

michael.j.scholl@vanderbilt.edu Phone: (574) 876-6248 Secondary Contact: Josh Foster joshua.foster@vanderbilt.edu Phone: (205) 213-5091

Primary Contacts in BOLD

2022 SEC FOOTBALL MEDIA SERVICES

SEC SCHOOL WEEKLY PRESS CONFERENCES (Streamed live on SEC Network +) (Some schools may not have a press conference prior to open date weekend.) <u>ALABAMA</u> – Game week Mondays at Noon CT in the Naylor Stone Media Room. <u>ARKANSAS</u> - Game week Mondays at Noon CT via Zoom and inside Broyles Center media room. <u>AUBURN</u> – Game week Mondays 1:30 p.m. CT in person. Also available via streamed live on Auburn Tigers Facebook.

<u>FLORIDA</u> – Game week Mondays on the second floor the new Heavener Football Training Center (Napier - approx.11:30 a.m. ET with players after). Live stream on YouTube and social media channels and video replay at FloridaGators.com/Watch.

<u>GEORGIA</u> – – Game week Mondays from Noon ET to 1 p.m. via zoom to start the season.

<u>KENTUCKY</u> – Game week Mondays at Noon ET in the Joe Craft Football Training Facility. <u>LSU</u> – Game week Mondays from Noon - 12:30 p.m. CT.

<u>OLE MISS</u> - Game week Mondays at Noon CT in Team Meeting Room of Manning Center. <u>MISSISSIPPI STATE</u> – Game week Mondays at 3 p.m. CT.

MISSOURI - Game week Tuesdays at Noon CT in the South End Zone Facility.

SOUTH CAROLINA – Game week Tuesdays at 1:30 p.m. ET, Media Room, Long Family Football Operations Center.

<u>TENNESSEE</u> — Game week Mondays at Noon ET, Ray and Lucy Hand Digital Studio in Brenda Lawson Center.

<u>TEXAS A&M</u> - Game week Monday beginning around 11:30 am CT, Kyle Field Media Center. (Fisher will begin at 2 pm CT and will be streamed live at 12thMan.com) VANDERBILT — Game week Tuesdays at 1 p.m. CT in McCall Room, McGugin Center

SEC SCHOOL WEEKLY TELECONFERENCES

(Contact school's SID office for additional teleconference information. Phone numbers are confidential and for media use only. Some schools may not have a teleconference prior to open date weekend.)

<u>ALABAMA</u> - Coach Saban participates in the weekly SEC media teleconference. <u>ARKANSAS</u> - Coach Pittman participates in the weekly SEC media teleconference.

<u>AUBURN</u> - Coach Harsin participates in the weekly SEC media teleconference.

FLORIDA - Coach Napier participates in the weekly SEC media teleconference.

GEORGIA - Coach Smart participates in the weekly SEC media teleconference.

KENTUCKY - Coach Stoops participates in the weekly SEC media teleconference.

LSU - Coach Kelly participates in the weekly SEC media teleconference.

<u>OLE MISS</u> - Coach Kiffin participates in the weekly SEC media teleconference. <u>MISSISSIPPI STATE</u> - Coach Leach participates in the weekly SEC media teleconference. <u>MISSOURI</u> - Coach Drinkwitz participates in the weekly SEC media teleconference. <u>SOUTH CAROLINA</u> - Sundays 7:15 p.m. ET at 800-753-1965; Access code 777 1579 for Beamer

Beamer participates in the weekly SEC media teleconference. <u>TENNESSEE</u> - Coach Heupel participates in the weekly SEC media teleconference. <u>TEXAS A&M</u> - Coach Fisher participates in the weekly SEC media teleconference. <u>VANDERBILT</u> - Coach Lea participates in the weekly SEC media teleconference.

SEC SCHOOL SATELLITE/FTP FEEDS

(Contact school's SID office for copyright and usage information. Some schools may not have a feed prior to open date weekend.)

<u>ALABAMA</u> - Weekly feeds available on FTP. For more information contact Christopher England (cengland@ia.ua.edu).

<u>ARKANSAS</u> - Weekly feeds available on FTP. Contact Michelle Glover (mlglover@uark.edu) for more information.

<u>AUBURN</u> - Weekly feeds availabl on auburn.imagencloud.com (sign up for free account) later Monday afternoon. Contact Parker Leppien, of AU Athletics Department at pkl0005@auburn.edu. <u>FLORIDA</u> - Weekly feed available the 2022 Gators Football Media Portal. Contact Rick Hurtado at RickH@Gators.ufl.edu for details.

<u>GEORGIA</u> - Weekly following Monday press conferences, Tuesdays following post-practice interviews and following home games. Contact the UGA Sports Communications Office (706) 542-1621.

<u>KENTUCKY</u> - Weekly feeds available on FTP. Contact Susan Lax at UK Media Relations (slax0@uky.edu) for information.

<u>LSU</u> - Weekly feeds available via FTP each Monday after 4:30 p.m. CT. Contact Michael Bonnette at mbonnet@lsu.edu for details.

<u>OLE MISS</u> - Weekly feeds available on FTP. Contact Seth Austin at saaustin@olemiss.edu for details.

<u>MISSISSIPPI STATE</u> - Weekly feeds available on FTP on Monday evenings. Please contact Brandon Langlois blanglois@athletics.msstate.edu.

MISSOURI - Missouri feeds and footage can be obtained via the Missouri Media Portal.

SOUTH CAROLINA - Weekly feeds available on FTP. Contact Steve Fink at USC Athletics Communications (finksc@mailbox.sc.edu) for details.

<u>TENNESSEE</u> - Coach Heupel's Monday press conference and weekly highlight feeds are available via FTP site. Contact Bill Martin (billmartin@tennessee.edu) for FTP information.

TEXAS A&M -Weekly feeds available on FTP. Contact Matt Callaway

(mcallaway@athletics.tamu.edu) for username and password information.

 $\underline{\textit{VANDERBILT}} \ - \ \textit{Contact Steven Parks} \ (steven.parks@vandrebilt.edu) \ for \ additional \ information.$

STUDENT-ATHLETE GAME WEEK INTERVIEWS

<u>ALABAMA</u> - Other than the Monday press conference attendees, players will be available before practice on Tuesdays or by specific request Monday-Tuesday. Consult weekly media schedule for times and locales.

<u>ARKANSAS</u> - Players will be available by request on Tuesday after practice. Please go through UA Communications Office to arrange interviews and check player availability.

<u>AUBURN</u> - Player interviews should be arranged through the Auburn Media Relations Office. The following are the opportunities for player interviews, including phone interviews: Tuesday and Wednesday midday.

<u>FLORIDA</u> - Players will be available on Monday at the weekly press conference. Players will also be available Wednesday after practice.

<u>GEORGIA</u> - Players are available at the Monday noon press conference and after practice Tuesdays and Wednesdays.

<u>KENTUCKY</u> - Players available for interviews after practice on Tuesdays and Wednesdays. <u>LSU</u> - Players are available for interviews from 6:30 - 7:15 p.m. CT on Tuesday via Zoom.

<u>OLE MISS</u> - Players available for interviews after practice on Tuesdays and Wednesdays.

<u>MISSISSIPPI STATE</u> - Players are available following Tuesday practice. Assistant coaches are available after practice on Wednesday.

<u>MISSOURI</u> - Tuesdays: defense, post-practice, in-person; Wednesdays: offense, post-practice, inperson. Contact Molly O'Mara (momara@missouri.edu) for more details.

<u>SOUTH CAROLINA</u> - Tuesdays after practice in the Media Room, Long Family Football Operations Center. Requests for specific players should be submitted by 10 a.m. ET on Monday.

<u>TENNESSEE</u> - Players are available on Mondays following Coach Heupel's press conference and on Tuesdays following practice. Assistant coaches are available on Tuesdays following practice.

<u>TEXAS A&M</u> - Players are available at Monday media luncheon. Requests for specific players must be made 24 hours in advance to Alan Cannon (acannon@athletics.tamu.edu). No interviews after Wednesday of game week.

<u>VANDERBILT</u> - Selected student-athletes are available for interviews after practice on Tuesday morning. Contact Michael Scholl (mike.scholl@vanderbilt.edu) to arrange interviews.

SCHOOL WEBSITES

ALABAMA - www. rolltide.com ARKANSAS - www.arkansasrazorbacks.com AUBURN - www.auburntigers.com FLORIDA - www.FloridaGators.com GEORGIA - www.georgiadogs.com KENTUCKY - www.ukathletics.com LSU - www.lsusports.net OLE MISS - www.olemisssports.com MISSISIPPI STATE - www.HailState.com MISSOURI - www.nutigers.com SOUTH CAROLINA - www.gamecocksonline.com TENNESSEE - www.utsports.com TENNESSEE - www.utsports.com (Media site: www.12thMan.com (Media site: www.vucommodores.com

WEEKLY DAY OFF

ALABAMA - Sunday ARKANSAS - Sunday AUBURN - Monday FLORIDA - Sunday GEORGIA - Sunday KENTUCKY - Sunday OLE MISS - Sunday MISSISSIPPI STATE - Monday MISSOURI - Monday SOUTH CAROLINA - Monday TENNESSEE - Sunday MISSOURI - Sunday ANDERBILT -Sunday

Statistical Comparisons



Ole Miss (7-0, 3-0 SEC) at LSU (5-2, 3-1 SEC) 2:30 p.m. CT | CBS Series: LSU leads 64-41-4

Last Week Ole Miss def. Auburn 48-34 LSU def. Florida 45-35

	Ole Miss	LSU
Rushing Offense	271.4 (3)	173.4 (49)
Passing Offense	231.4 (78)	269.6 (44)
Total Offense	502.9 (14)	443.0 (37)
Scoring Offense	40.9 (15)	33.7 (42)
Rushing Defense	144.0 (68)	145.6 (69)
Passing Defense	202.0 (33)	192.4 (24)
Total Defense	346.0 (34)	338.0 (29)
Scoring Defense	17.3 (16)	21.3 (31)
Interceptions	6 (44)	4 (87)
Sacks	2.71 (20)	2.0 (72)
Tackles for loss	6.7 (22)	4.7 (106)
Turnover margin	0.43 (34)	0.29 (46)

FBS rank in ()



Mississippi State (5-2, 2-2 SEC) at Alabama (6-1, 3-1 SEC) 6 p.m. CT | ESPN Series: Alabama leads 84-18-3

Last Week

Kentucky def. Mississippi State 27-17 Tennessee def. Alabama 52-49

	Miss. State	Alabama
Rushing Offense	93.0 (123)	236.7 (12)
Passing Offense	334.6 (8)	222.3 (37)
Total Offense	427.6 (54)	513.0 (7)
Scoring Offense	34.6 (35)	45.0 (4)
Rushing Defense	152.9 (79)	98.4 (15)
Passing Defense	222.3 (56)	197.6 (31)
Total Defense	375.1 (65)	296.0 (16)
Scoring Defense	21.9 (35)	18.1 (20)
Interceptions	9 (14)	3 (104)
Sacks	2.14 (65)	2.71 (20)
Tackles for loss	4.3 (121)	6.6 (28)
Turnover margin	0.43 (34)	-0.57 (101)

FBS rank in ()



Vanderbilt (3-4, 0-3 SEC) at Missouri (2-4, 0-3 SEC) 3 p.m. CT | SEC Network Series: Missouri leads 9-4-1

Last Week

Georgia def. Vanderbilt 55-0 Missouri: Bye

	Vanderbilt	Missouri
Rushing Offense	150.0 (70)	166.5 (57)
Passing Offense	197.0 (108)	207.7 (103)
Total Offense	347.0 (104)	374.2 (82)
Scoring Offense	28.4 (72)	25.2 (94)
Rushing Defense	160.7 (87)	138.3 (58)
Passing Defense	333.0 (130)	191.5 (23)
Total Defense	493.7 (129)	329.8 (23)
Scoring Defense	39.4 (130)	24.7 (57)
Interceptions	3 (104)	5 (64)
Sacks	1.29 (117)	2.0 (72)
Tackles for loss	5.1 (89)	6.3 (42)
Turnover margin	0.14 (67)	-0.33 (91)

FBS rank in ()



Texas A&M (3-3, 1-2 SEC) at South Carolina (4-2, 1-2 SEC) 7:30 p.m. ET | SEC Network Series: Texas A&M leads 8-0

> Last Week Texas A&M: Bye South Carolina: Bye

	Texas A&M	South Carolina
Rushing Offense	119.7 (101)	145.0 (75)
Passing Offense	213.3 (97)	244.0 (64)
Total Offense	333.0 (112)	389.0 (78)
Scoring Offense	21.5 (110)	33.7 (43)
Rushing Defense	189.5 (115)	174.7 (100)
Passing Defense	175.5 (14)	179.7 (17)
Total Defense	365.0 (55)	354.3 (43)
Scoring Defense	17.8 (19)	25.0 (61)
Interceptions	2 (113)	8 (18)
Sacks	1.67 (99)	1.67 (99)
Tackles for loss	5.2 (84)	5.2 (84)
Turnover margin	0.17 (60)	-1.0 (120)

FBS rank in ()

Associated	D	10-4	1()	
			161	

<u>No.</u>	<u>Team</u>	<u>Points</u>	<u>Prev.</u>
1	GEORGIA (31)	1530	1
2	Ohio State (17)	1509	2
3	TENNESSEE (15)	1474	6
4	Michigan	1384	5
5	Clemson	1336	4
6	ALABAMA	1232	3
7	OLE MISS	1173	9
8	TCU	1166	13
9	UCLA	1048	11
10	Oregon	953	12
11	Oklahoma State	913	8
12	Southern California	861	7
13	Wake Forest	790	14
14	Syracuse	751	18
15	Utah	715	20
16	Penn State	629	10
17	Kansas State	599	17
18	Illinois	433	24
19	KENTUCKY	414	T-22
20	Texas	368	T-22
21	Cincinnati	321	21
22	North Carolina	210	NR
23	NC State	155	15
24	MISSISSIPPI STATE	150	16
25	Tulane	115	NR

Others (SEC Only): LSU (87), South Carolina 13, Arkansas (1).

USA Today Coaches' Poll (Oct. 16)

	_		-
<u>No.</u>	<u>Team</u>	<u>Points</u>	<u>Prev.</u>
1	GEORGIA (7-0)	1,550	2
2	Ohio State (6-0)	1,511	3
3	Michigan (7-0)	1,411	4
4	TENNESSEE (6-0)	1,408	8
5	Clemson (7-0)	1,351	5
6	ALABAMA (6-1)	1,236	1
7	OLE MISS (7-0)	1,210	9
8	Texas Christian (6-0)	1,089	15
9	Oregon (5-1)	1,000	11
10	UCLA (6-0)	995	12
11	Oklahoma State (5-1)	868	7
12	Southern California (6-1)	852	6
13	Wake Forest (5-1)	823	14
14	Syracuse (6-0)	738	18
15	Utah (5-2)	663	19
16	Penn State (5-1)	653	10
17	Kansas State (5-1)	637	16
18	KENTUCKY (5-2)	450	22
19	Cincinnati (5-1)	370	21
20	Illinois (6-1)	341	NR
21	Texas (5-2)	336	24
22	North Carolina (6-1)	236	25
23	North Carolina State (5-2)	232	13
24	MISSISSIPPI STATE (5-2)	212	17
25	Tulane (6-1)	83	NR

Others (SEC Only): LSU (51), South Carolina (24), Arkansas (3).

SEC IN THE POLLS							
		College Football	Playoff Ran	kings (Fin	al 2021)		
• .		No. Toom	Decord	Last			
<u>ints</u>	<u>Prev.</u>	<u>No. Team</u>	Record	Last			
30	1	1 ALABAMA	12-1	3			
09	2	2 Michigan	12-1	2			
74	6	3 GEORGIA	12-1	1			
84	5	4 Cincinnati	13-0	4			
36	4	5 Notre Dame	11-1	6			
32	3	6 Ohio State	10-2	7			
73	9	7 Baylor	11-2	9			
66	13	8 OLE MISS	10-2	8			
48	11	9 Oklahoma State	11-2	5			
3	12	10 Michigan State	10-2	11			
3 1	8 7	11 Utah	10-3	17			
		12 Pittsburgh	11-2	15			
0	14 18	13 BYU	10-2	12			
1 5	20	14 Oregon	10-3	10			
9	20 10	15 Iowa	10-3	13			
9	10	16 Oklahoma	10-2	14			
3	24	17 Wake Forest	10-3	16			
4	T-22	18 NC State	9-3	18			
8	T-22	19 Clemson	9-3	20			
1	21	20 Houston	9-5 11-2	20			
0	NR						
5	15	21 ARKANSAS	8-4	22			
0	16	22 KENTUCKY	9-3	23			
5	NR	23 Louisiana	12-1	24			
		24 San Diego State	11-2	19			
na 13,		25 TEXAS A&M	8-4	25			





SEC Network has proven time and again that it is one of the most successful launches by a network in all of cable television. It placed the Southeastern Conference, its member institutions and sports teams on an international stage with brand recognition in every corner of the country and around the globe.

That was the vision when the SEC and ESPN signed a 20year agreement through 2034 to create and operate a multi-platform network, which launched on Aug. 14, 2014. The network and its accompanying digital platform, SEC Network+, carries SEC live events and programming 24/7.

Complementing the volume of network-produced programming, all 14 schools built state-of-the-art control rooms and purchased HD camera equipment to provide the same quality coverage for events that viewers have been accustomed to for years across ESPN networks.

These school-produced events are made available exclusively through the ESPN App as part of SEC Network+ on connected devices, allowing fans to watch their favorite teams anytime, anywhere.

SEC Network has also become known for its signature studio show, SEC Now, its traveling weekly football pregame show, SEC Nation, and of course, The Paul Finebaum Show, which welcomes callers and guests to share their thoughts on topics surrounding the SEC. On top of the network's wall-to-wall coverage of Saturday SEC football, SEC Network boasts three additional football-focused studio shows in the fall: Thinking Out Loud, SEC This Morning and Marty & McGee, as well as food and culture favorite, TrueSouth.



	SEC IN THE POLLS (AP / USA Today / CFP Ranking)													
	ALA	ARK	AUB	UF	UGA	UK	LSU	UM	MSU	MU	USC	UT	A&M	VU
Preseason	1/1/-	19/23	RV/RV/-	RV/RV/-	3/3/-	20/21/-	RV/RV/-	21/24/-	RV/RV/-	-/-/-	RV/RV/-	RV/RV/-	6/7/-	-/-/-
Week 1	1/1/-	16/17/-	RV/RV/-	12/19/-	2/2/-	20/20/-	-/-/-	22/23/-	RV/RV/-	-/-/-	RV/RV-/	24/RV/-	6/6/-	-/-/-
Week 2	2/1/-	10/11/-	RV/RV/-	18/21/-	1/2/-	9/10/-	-/-/-	20/17/-	RV/RV/-	-/-/-	-/-/-	15/16/-	24/22/-	-/-/-
Week 3	2/2/-	10/10/-	-/-/-	20/22/-	1/1/-	8/9/-	RV/RV/-	16/13/-	-/RV/-	-/-/-	-/-/-	11/12/-	23/20/-	-/-/-
Week 4	2/2/-	20/20/-	-/-/-	RV/RV/-	1/1/-	7/8/-	RV/RV/-	14/11/-	-/RV/-	-/-/-	-/-/-	8/9/-	17/17/-	-/-/-
Week 5	1/1/-	RV/25/-	-/-/-	RV/RV/-	2/2/-	13/13	25/RV/-	9/9/-	23/23/-	-/-/-	-/-/-	8/8/-	RV/RV/-	-/-/-
Week 6	3/1/-	-/-/-	-/-/-	RV/RV/-	1/2/-	22/22/-	RV/RV/-	9/9/-	16/17/-	-/-/-	-/-/-	6/8/-	-/RV/-	-/-/-
Week 7	6/6/-	RV/RV/-	-/-/-	-/-/-	1/1/-	19/18/-	RV/RV/-	7/7/-	24/24/-	-/-/-	RV/RV/-	3/4/-	-/-/-	-/-/-
Week 8														
Week 9														
Week 10														
Week 11														

SECCG

Bowls FINAL

School	Stadium(s)	Capacity	Games	100%+	Total Att.	Average Att.	Pct. of Capacity
Alabama	Bryant-Denny Stadium	100,077	4	1	393,077	98,269	98.19
Arkansas	Donald W. Reynolds Razorback (Fayetteville)	76,000	4	-	296,900	74,225	97.66
	War Memorial (Little Rock)	54,120	-	-	-	-	-
Auburn	Pat Dye Field at Jordan-Hare Stadium	87, 451	5	2	428,554	85,711	98.01
Florida	Steve Spurrier-Florida Field at Ben Hill Griffin Stadium	88,548	6	3	520,786	86,798	98.02
Georgia	Dooley Field at Sanford Stadium	92,746	4	4	379,984	92,746	100.00
Kentucky	Kroger Field	61,000	5	4	305,089	61,018	100.03
SU	Tiger Stadium	102,321	4	2	403,443	100,861	98.57
Ole Miss	Vaught-Hemingway/Hollingsworth Field	64,038	5	2	309,618	61,924	96.70
Mississippi State	Davis Wade Stadium at Scott Field	60,311	4	-	212,515	53,129	88.09
Vissouri	Memorial Stadium / Faurot Field	62,621	3	-	159,071	53,024	84.67
South Carolina	Williams-Brice Stadium	77,559	4	3	296,042	74,011	95.43
Tennessee	Neyland Stadium/Shields-Watkins Field	101,915	4	2	397,981	99,485	97.63
Texas A&M	Kyle Field	102,733	3	1	297,855	99,285	96.64
/anderbilt	Vanderbilt Stadium	40,350	3	-	76,567	25,373	62.88
TOTALS			58	24 (41%)	4,531,523	78,130	
Veutral Site Games	[Florida vs. Georgia, Jacksonville]		-	-	-		
	[Arkansas vs. Texas A&M, Arlington]		1	-	63,580		
	[SEC Championship Game, Atlanta]		-	-	-		

SEC OVERTIME RECORDS

Team	<u>Total</u>	Pct.	vs. Non-SEC	Last Overtime Game
Alabama	7-8	.467	0-1	Alabama 24, Auburn 22 (4) (2021)
Arkansas	13-7	.650	2-1	Arkansas 16, LSU 13 (1) (2021)
Auburn	9-8	.529	5-2	Auburn 17, Missouri 14 (1) (2022)
Florida	5-4	.556	1-0	Missouri 24, Florida 23 (1) (2021)
Georgia	8-7	.533	5-3	South Carolina 20, Georgia 17 (2) (2019)
Kentucky	3-8	.273	1-2	Ole Miss 42, Kentucky 41 (1) (2020)
LSU	8-8	.500	1-0	Arkansas 16, LSU 13 (1) (2021)
Ole Miss	7-9	.438	2-1	Ole Miss 42, Kentucky 41 (1) (2020)
Miss. State	5-5	.500	3-1	BYU 28, Mississippi State 21 (2) (2016)
Missouri	2-2	.500	0-1	Missouri 24, Florida 23 (1) (2021)
South Carolina	3-4	.429	0-1	South Carolina 20, Georgia 17 (2) (2019)
Tennessee	15-8	.652	4-4	Tennessee 34, Pitt 27 (1) (2022)
Texas A&M	7-0	1.000	1-0	Texas A&M 74, LSU 72 (7) (2018)
<u>Vanderbilt</u>	<u>4-6</u>	.400	<u>2-2</u>	Vanderbilt 36, Ole Miss 29 (1) (2018)
TOTALS			24-19 (.558)	

BREAKDOWN OF LENGTH OF OVERTIMES

Number/OTs	Games	Last Game
7	3	Texas A&M 74, LSU 72 (7) (2018)
6	1	Tennessee 41, Arkansas 38 (2002)
5	1	Tennessee 51, Alabama 43 (2003)
4	5	Alabama 24, Auburn 22 (4) (2021)
3	5	Florida 36, Kentucky 30 (2014)
2	18	South Carolina 20, Georgia 17 (2) (2019)
1	80	Auburn 17, Missouri 14 (1) (2022)

NOTES:

First Overtime Game: Nov. 16, 1996 at Auburn (Georgia 56, Auburn 49 - 4 0T) First Non-Conference Overtime Game: Aug. 30, 1997 at Oxford (Ole Miss 24, Central Florida 23) Longest Current Consecutive Win Streaks in Overtime Games: 7 (Texas A&M) Most Overtime Games in a Season: 12 (2014)

2022 SEC PLAYERS OF THE WEEK

OFFENSIVE

JALIN HYATT, WR, TENNESSEE

· He caught six passes for 207 yards and a school-record and SEC-record-tying five touchdowns. Hyatt became the fifth player in SEC history to catch five or more touchdowns in a game and the first since Alabama's DeVonta Smith vs. Ole Miss in 2019.

 Hvatt's 207 receiving vards ranked sixth in Vol single-game history and were the most by a UT player in an SEC contest since Denarius Moore had 228 vs. South Carolina on Oct. 30, 2010

• He was the first FBS player to have 200-plus receiving yards and five or more touchdowns since Smith in that 2019 Ole Miss game. Hyatt also tied the single-game program record for points with 30, a mark that evened with Gene McEver who had 30 points vs. South Carolina in Dec. 7, 1929. • He was the first FBS player with five or more receiving

touchdowns vs. an AP top-five team since NC State's Terry Holt did so vs. No. 3 Florida State on Nov. 8, 1997.

OFFENSIVE LINEMAN DARNELL WRIGHT, OT, TENNESSEE

• Wright, making his 35th career start on the offensive line, neutralized a dominant Alabama front as No. 6/8 Tennessee beat the Crimson Tide, 52-49, on Saturday for the Vols' first victory in the series since 2006.

· Protected and paved the way for a Tennessee offense that racked up 567 total yards against an Alabama defense that was first in the SEC allowing only 250.8 yards per game (+316.2).

• Wright, a 2023 NFL Draft prospect, played all 70 offensive snaps at right tackle and did not allow a sack or pressure as WILL CAMPBELL, LT, LSU

 Anchored LSU offense that racked up 28 first downs, 528 yards and 45 points in road win over Florida.

-Just a true freshman, played all 70 offensive snaps vs. Florida, not allowing a sack or QB pressure ... LSU averaged 4.7 yards per rush and converted 8-of-12 third-down opportunities and the Tigers were 2-of-2 on fourth-down chances.

DEFENSIVE

DEANDRE SQUARE, LB, KENTUCKY

 Made 11 tackles and had a game-clinching interception in Kentucky's CHASE MCGRATH, PK, TENNESSEE 27-17 win over No. 16/17 Mississippi State. Led the defense that limited MSU to 10 offensive points and season McGrath connected on his only field goal attempt of the night on the lows for total offense (225 yards), rushing (22 yards), passing (203 biggest stage, making a 40-yarder as time expired to give No. 6/8 Tennessee its first victory over No. 3/1 Alabama since 2006 by a score vards) and first downs (13). His interception with four minutes remaining ended MSU's final posof 52-49. • The kick was Tennessee's first game-winner as time expired since session and sealed the game for the Wildcats. Also had a tackle for loss that helped force a field goal attempt. Michael Palardy hit a 19-yard try to defeat No. 11 South Carolina on **HUDSON CLARK, S, ARKANSAS** Oct. 19, 2013. Anchored Arkansas' defense in a 52-35 win over BYU, finishing with a • It was McGrath's first game-winning field since a 43-yard make team and career high 11 stops, including four solo tackles, with one against Texas as a true freshman at Southern Cal on Sept. 16, 2017. interception and one fumble recovery. • From 40 yards or less, McGrath is 16-of-17 for his Tennessee career, Clark is the only defender in the SEC and one of two FBS defenders including 10 makes in a row. (Virginia DB Jonas Sanker) this season to record 10+ tackles with an interception and a fumble recovery. Recovered a fumble early in the fourth guarter to set up an Arkansas drive that knocked 10:29 off the clock, sealing the Razorback win. DEFENSIVE LINEMAN

JARED IVEY, DE, OLE MISS

· Led an opportunistic Ole Miss defense in the win over Auburn.

· Recorded his second forced fumble and his first recovery of the season - one of three turnovers forced by the Rebels.

• Totaled four tackles, 1.5 TFLs and a sack.

• Helped limit the Tigers to just 140 passing yards.

FRESHMAN

QUINSHON JUDKINS, RB, OLE MISS

• Scored three times in leading Ole Miss past Auburn.

• Led the Rebel rushing attack with 25 carries for 139 yards and two touchdowns.

 Also hauled in his first collegiate TD reception on a sevenyard catch.

• His 10 rushing TDs are the most by an any SEC freshman since John Rhys Plumlee scored 12 times for the Rebels in 2019.

OTHER OUTSTANDING PERFORMANCES LAST WEEK

KJ JEFFERSON, QB (Arkansas) -- Guided Arkansas to become the first SEC team to win in Provo since 2000, throwing for 367 yards (29-for-40), five touchdowns and zero interceptions - the first five-passing touchdown effort of his career. ... Helped Arkansas total 50+ points on the road against a non-conference foe for the first time since 1910, when Arkansas won, 50-0, on the road against Washington University...Set a career high in completions with 29 while averaging 12.7 yards per completion.

DILLON BELL, WR (Georgia) -- Bell had career highs of five catches and 54 yards to go along with his second career touchdown catch during the Bulldogs' 7-0 start...He was playing a larger role with a number of Georgia's receivers slowed by injuries as his side of the ball racked up 387 yards passing.

CHRIS RODRIGUEZ, JR., RB (Kentucky) -- Rushed 31 times for 197 yards and two touchdowns in Kentucky's 27-17 win over No. 16/17 Mississippi State...197 yards was the second-most of his career...Scored both of his touchdowns in the fourth quarter to keep the visitors at bay.

JAYDEN DANIELS, QB (LSU) -- Accounted for 6 TDs (3 rushing, 3 passing) in leading LSU to a 45-35 win over Florida in Gainesville ... Became first quarterback in LSU history to rush for 3 TDs and pass for 3 TDs in a game decided in regulation ... Only the second quarterback to ever do it, joining Joe Burrow who did it in 7 overtime game vs. Texas A&M in 2018 ... Completed 23-of-32 passes for career-best 349 yards ... Added another 44 rushing yards ... Directed LSU offense that racked up 28 first downs, 528 total yards and punted just once vs. Florida ... Only guarterback in LSU history to win at Auburn and at Florida in the same season.

ZACH EVANS, RB (Ole Miss) -- Pile up a team-high 159 all-purpose yards with a pair of scores in leading Ole Miss past Auburn...Rushed 21 times for a season-high 136 yards and one touchdown...Also hauled a TD reception from 23 yards out...It was his first receiving score at Ole Miss and the second in his career (one at TCU).

SPECIAL TEAMS

SEC FOOTBALL PLAYERS OF THE WEEK

2021 SEASON

Week 1 (Games of Sept. 2-5): Offense - Bryce Young, QB, Alabama; Defense - Christopher Smith, S, Georgia; Special Teams - Will Reichard, PK, Alabama; Offensive Lineman - Kenyon Green, OL, Texas A&M; Luke Fortner, C, Kentucky; Defensive Lineman - Jordan Davis, NG, Georgia; Zachary Carter, DL, Florida; Freshman - Debo Williams, LB, South Carolina; Caden Costa, PK, Ole Miss.

Week 2 (Games of Sept. 11): Offense - Chris Rodriguez Jr., RB, Kentucky; Stetson Bennett, QB, Georgia; Defense - Hayden Henry, LB, Arkansas; Special Teams - Parker White, PK, South Carolina; Joseph Bulovas, PK, Vanderbilt; Offensive Lineman - Charles Cross, Mississippi State; Defensive Lineman - Jayden Peevy, DL, Texas A&M; Freshman - Cam Little, PK, Arkansas.

Week 3 (Games of Sept. 18): Offense - Matt Corral, QB, Ole Miss; Defense - Will Anderson, LB, Alabama; Nolan Smith, OLB, Georgia; Special Teams - Nik Constantinou, P, Texas A&M; Offensive Lineman - Jeremy James, OL, Ole Miss; Ricky Stromberg, C, Arkansas; Defensive Lineman - BJ Ojulari, DE, LSU; Freshman - Adonais Mitchell, WR, Georgia.

Week 4 (Games of Sept. 25): Offense - Emory Jones, QB, Florida; Treylon Burks, WR, Arkansas; Defense - Damone Clark, LB, LSU; Special Teams - Jameson Williams, KR, Alabama; Offensive Lineman - Luke Fortner, C, Kentucky; Defensive Lineman - Tre Williams, DE, Arkansas; Freshman - Brock Bowers, TE, Georgia.

Week 5 (Games of Oct. 2): Offense - Brian Robinson, RB, Alabama; Will Rogers, QB, Mississippi State; Bo Nix, QB, Auburn; Defense - Jacquez Jones, LB, Kentucky ; Will Anderson, LB, Alabama; Special Teams - Joe Bulovas, PK, Vanderbilt; Josh Paschal, DE, Kentucky; Offensive Lineman - Cade Mays, OT, Tennessee; Defensive Lineman - Devonte Wyatt, DL, Georgia; Freshman - Len'Neth Whitehead, RB, Tennessee; Jarquez Hunter, RB, Auburn.

Week 6 (Games of Oct. 9): Offense - Zach Calzada, QB, Texas A&M; Defense - Brandon Turnage, DB, Tennessee; Special Teams - Devon Achane, KR, Texas A&M; Offensive Lineman -Nick Broeker, OL, Ole Miss; Eli Cox, OG, Kentucky; Defensive Lineman - Tyree Johnson, DL, Texas A&M; Octavious Oxendine, DT, Kentucky; Freshman - Ladd McConkey, WR, Georgia.

Week 7 (Games of Oct. 16): Offense - Ty Davis-Price, RB, LSU; Matt Corral, QB, Ole Miss; Defense - Will Anderson Jr., LB, Alabama; Special Teams - Kai Kroeger, P, South Carolina; Offensive Lineman - Kenyon Green, OL, Texas A&M; Defensive Lineman - Colby Wooden, DL, Auburn; Jalen Carter, DL, Georgia; Freshman - Brock Bowers, TE, Georgia.

Week 8 (Games of Oct. 23): Offense - Bryce Young, QB, Alabama; Defense - Chance Campbell, LB, Ole Miss; Special Teams - Ainias Smith, PR, Texas A&M; Offensive Lineman -Kenyon Green, OL, Texas A&M; Charles Cross, LT, Mississippi State; Defensive Lineman - Sam Williams, DL, Ole Miss; Tyree Johnson, DL, Texas A&M; Freshman - RaRa Thomas, WR, Mississippi State.

Week 9 (Games of Oct. 30): Offense - Will Rogers, QB, Mississippi State; Tyler Badie, RB, Missouri; Defense - Zakoby McClain, LB, Auburn; Nolan Smith, LB, Georgia ;Special Teams -Harrison Mevis, PK, Missouri; Offensive Lineman - LaQuinston Sharp, C, Mississippi State; Defensive Lineman - Colby Wooden, DL, Auburn; Freshman - Trevin Wallace, LB, Kentucky. Week 10 (Games of Nov. 6): Offense - Hendon Hooker, QB, Tennessee; Defense - Will

Anderson Jr., LB, Alabama; Special Teams - Seth Small, PK, Texas A&M; Parker White, PK, South Carolina; Offensive Lineman - Cade Mays, OT, Tennessee; Defensive Lineman - Tyree Johnson, DL, Texas A&M; Freshman - Cam Little, PK, Arkansas.

Week 11 (Games of Nov. 13): Offense - Will Rogers, QB, Mississippi State; Defense -Channing Tindall, ILB, Georgia; Special Teams - Cam Little, PK, Arkansas; Offensive Lineman -Caleb Warren, OL, Ole Miss; Darian Kinnard, OT, Kentucky; Defensive Lineman - Isaiah McGuire, DL, Missouri; Freshman - Caleb Warren, OL, Ole Miss.

Week 12 (Games of Nov. 20): Offense - Bryce Young, QB, Alabama; Defense - Henry To'oTo'o, LB, Alabama; Special Teams - Velus Jones Jr., KR/WR, Tennessee; Harrison Mevis, PK, Missouri; Offensive Lineman - Caleb Warren, OL, Ole Miss; Jovaughn Gwyn, RG, South Carolina; Defensive Lineman - Sam Williams, DL, Ole Miss; Freshman - Trai Jones, FB, South Carolina.

Week 13 (Games of Nov. 25-27): Offense - Treylon Burks, WR, Arkansas; Defense - Damone Clark, LB, LSU; Will Anderson, LB, Alabama; Special Teams - Cade York, PK, LSU; Offensive Lineman - Darian Kinnard, OT, Kentucky; Defensive Lineman - Trajan Jeffcoat, DL, Missouri; Freshman - Jaylen Wright, RB, Tennessee.

2022 SEASON

Week 1 (Games of Sept. 1-4): Offense - Anthony Richardson, QB, Florida; Defense -Christopher Smith, S, Georgia; Bumper Pool, LB, Arkansas; Special Teams - Barion Brown, KOR, Kentucky; Offensive Lineman - Darrian Dalcourt, C, Alabama; LaQuinston Sharp, OL, Mississippi State; Defensive Lineman - Brenton Cox Jr., DL, Florida; Jordan Domineck, DL, Arkansas; Freshman - Jayden McGowan, WR, Vanderbilt.

Week 2 (Games of Sept. 10): Offense - Hendon Hooker, QB, Tennessee; Defense - Jordan Wright, LB, Kentucky; Drew Sanders, LB, Arkansas; Special Teams - Will Reichard, PK, Alabama; Offensive Lineman - Ricky Stromberg, C, Arkansas; LaQuinston Sharp, OL, Mississippi State; Defensive Lineman - Byron Young, DE, Tennessee; Freshman - Dane Key, WR, Kentucky.

Week 3 (Games of Sept. 17): Offense - Brock Bowers, TE, Georgia; Defense - Jay Ward, S, LSU; Special Teams - Nik Constantinou, P/H, Texas A&M; Offensive Lineman - Nick Broeker, OL, Ole Miss; Defensive Lineman - BJ Ojulari, DE, LSU; Freshman - AJ Swann, QB, Vanderbilt.

Week 4 (Games of Sept. 24): Offense - Hendon Hooker, QB, Tennessee; Defense - Antonio Johnson, DB, Texas A&M; Will Anderson Jr., LB, Alabama; Special Teams - Jack Podlesny, PK, Georgia; Offensive Lineman - Javontez Spraggins, OG, Tennessee; Defensive Lineman - Derick Hall, DE, Auburn; Freshman - Barion Brown, WR, Kentucky; Quinshon Judkins, RB, Ole Miss.

Week 5 (Games of Oct. 1): Offense - Jahmyr Gibbs, RB, Alabama; Defense - Emmanuel Forbes, DB, Mississippi State; Special Teams - Jack Podlesny, PK, Georgia; Harrison Mevis, PK, Missouri; Offensive Lineman - Micah Pettus, OL, Ole Miss; Defensive Lineman - BJ Ojulari, DE, LSU; Freshman - Barion Brown, WR, Kentucky; Quinshon Judkins, RB, Ole Miss.

Week 6 (Games of Oct. 8): Offense - Will Rogers, QB, Mississippi State; Jonathan Mingo, WR, Ole Miss; Defense - Emmanuel Forbes, DB, Mississippi State; Special Teams - Chase McGrath, PK, Tennessee; Offensive Lineman - Jovaughn Gwyn, OL, South Carolina; Defensive Lineman - Byron Young, DE, Tennessee; Freshman - Branson Robinson, RB, Georgia.

Week 7 (Games of Oct. 15): Offense - Jalin Hyatt, WR, Tennessee; Defense - DeAndre Square, LB, Kentucky; Hudson Clark, S, Arkansas; Special Teams - Chase McGrath, PK, Tennessee; Offensive Lineman - Will Campbell, LT, LSU; Darnell Wright, OT, Tennessee; Jared Ivey, DE, Ole Miss; Freshman - Quinshon Judkins, RB, Ole Miss.

SEC FOOTBALL NOTES

SEC FOOTBALL INSTANT REPLAY STATISTICS

	Games Using SEC Replay	Play Stoppages	Plays Overturned	Average Length of Review
2005	77	66	17 (25.76%)	1:53
2006	89	123	29 (23.58%)	1:41
2007	87	139	38 (27.34%)	1:36
2008	85	122	39 (31.97%)	1:24
2009	85	115	28 (24.35%)	1:26
2010	85	119	37 (31.09%)	1:36
2011	86	95	36 (37.89%)	1:37
2012	101	138	52 (37.68%)	1:28
2013	101	146	54 (36.99%)	1:22
2014	101	166	62 (37.35%)	1:28
2015	103	203	76 (37.44%)	1:22
2016	98	219	93 (42.47%)	1:28
2017	102	211	93 (44.08%)	1:17
2018	101	235	119 (50.64%)	1:07
2019	101	223	100 (44.84%)	1:11
2020	69	200	85 (42.50%)	1:19
2021	104	229	120 (52.40%)	1:23
TOTALS	1477	2530	984 (38.89%)	

2022 INSTANT REPLAY STATISTICS

	Games Using SEC Replay	Play Stoppages	Plays Overturned	Average Length of Review
Week 1	11	17	6 (35.29%)	1:36
Week 2	10	23	15 (65.22%)	1:33
Week 3	9	11	4 (36.36%)	1:32
Week 4	10	15	9 (60.00%)	1:39
Week 5	7	21	2 (09.52%)	1:09
Week 6	7	19	6 (31.58%)	1:04
Week 7	6	26	8 (30.77%)	1:33
Week 8				
Week 9				
Week 10				
Week 11				
Week 12				
Week 13				
TOTALS	60	132	50 (37.88%)	1:26

THIS IS SEC FOOTBALL

• Fifteen times in the last 15 seasons, a team from the SEC has advanced to the national championship game. The SEC has won 12 of those contests, with two of the losses coming in the game's final seconds. The winner of the SEC Championship Game has advanced to the National Championship Game all but once since 2006.

• Since Florida in January 2009, five different teams from the SEC have played for and won the national championship. All five have multiple appearances and at least one victory since in the national championship game since 2007.

• The SEC has won three consecutive CFP National Championships, all by three different programs (LSU, Alabama, Georgia).

 Not counting games versus each other, the SEC is 12-3 all-time in College Football Playoff games, playing in seven of the eight CFP Championship Games (winning five of those seven). The SEC is 9-1 in CFP Semifinals.

• Since 2006, the SEC has posted a 29-15 (.659) record in BCS/CFP games, more wins, appearances, and winning percentage than any other A5 conference.

• More than 363 players from Southeastern Conference schools were listed on the initial 53-man NFL rosters to begin the 2021 season. Alabama led the league with 55 former players on NFL rosters, followed by LSU (47), Georgia (36) and Florida (33).

- A total of 27 former SEC players were on active rosters of Super Bowl LVI between the Rams and Bengals.

• The 2022 Super Bowl marked the second time since 2015 and third since 2006 that both starting quarterbacks in the Super Bowl were from the SEC.

• The SEC is 102-62 (.622) in bowl games since 2006, the only FBS league with a .600 or better winning percentage and 30 wins more than the next closest conference.

• The SEC has now won 53 games in the last eight postseasons and has sent no less than eight teams to post-season bowls in each of the last 15 seasons.

• In the eight seasons of the College Football Playoff era, only six programs nationally have been ranked No. 1 in the weekly CFP Top-25 Poll (which begins in late October each year) – four of those six programs (Alabama, Georgia, LSU, Mississippi State) are from the SEC. No team outside the SEC has been ranked No. 1 in the weekly CFP Poll since 2019.

• Nine different SEC teams, including all seven from the SEC Western Division, have made BCS/New Year's Six bowl game appearances since 2006: Alabama, Arkansas, Auburn, Florida, Georgia, LSU, Ole Miss, Mississippi State and Texas A&M. Since the formation of the College Football Playoff in 2014, six of the seven schools in the Western Division have advanced to a New Year's Six bowl.

• With Georgia and Alabama both earning victories in the CFP Semifinals in both 2021 and 2017, the national championship game has featured two SEC teams twice in the last five years and third time since the 2011 season.

- The SEC accounted for 82 of the total NFL Combine invites in 2022 - which accounts for just over 25% of the national total.

For the first time in league history, the SEC has now produced the Heisman Trophy winner in three consecutive seasons.

• The 2021 SEC Championship attracted over 15 million viewers, the most watched championship game in college football since 2018. Two of the four most viewed games in college football in 2021 were SEC contests, with both drawing over 10 million viewers.

• Eleven of the most 25 viewed college football games in 2021 involved teams from the SEC, including three of the top six and five of the top nine.

SEC vs. NON-CONFERENCE TEAMS

2022 SEC NON-CONFERENCE RECORD [39-5]

<u>Conference</u>	2022 Арр.	2022 W-L	Pct.	Since 1995*
American	4	4-0	1.000	47-38 (.553) #
Atlantic Coast	5	3-2	.600	137-91 (.601)
Big Ten	1	0-1	.000	65-44 (.596)
Big 12	2	1-1	.500	59-45-1 (.567)
Conference USA	2	2-0	1.000	168-29 (.853)
Mid-American	7	7-0	1.000	85-6 (.934)
Mountain West	4	4-0	1.000	33-11 (.750)
Pac-12	3	3-0	1.000	28-19 (.596)
Sun Belt	4	3-1	.750	180-13 (.933)
Western Athletic	0	0-0	-	50-7 (.877)
FBS Independent	1	1-0	1.000	70-22 (.761)
Non-FBS	11	11-0	1.000	221-5 (.978)

*-using alignment during year played.

- formerly BIG EAST.

SEC NON-CONFERENCE RECORD (SINCE 1992) Regular Season							
Year	App.	W-L	Pct.	Bowls			
1992	36	27-9	.750	5-1			
1993	36	28-7-1	.792	2-2			
1994	36	27-8-1	.764	3-2			
1995	36	29-7	.806	2-4			
1996	36	27-9	.750	5-0			
1997	36	32-4	.889	5-1			
1998	36	27-9	.750	4-4			
1999	36	28-8	.778	4-4			
2000	36	27-9	.750	4-5			
2001	36	29-7	.806	5-3			
2002	49	37-12	.755	3-4			
2003	46	31-15	.674	5-2			
2004	36	25-11	.694	3-3			
2005	36	27-9	.750	3-3			
2006	48	41-7	.854	6-3			
2007	48	40-8	.825	7-2			
2008	48	37-11	.771	6-2			
2009	48	42-6	.875	6-4			
2010	48	41-7	.854	5-5			
2011	48	42-6	.875	5-2			
2012	56	48-8	.857	6-3			
2013	56	47-9	.839	7-3			
2014	55	48-7	.863	7-5			
2015	55	45-10	.815	9-2			
2016	54	42-12	.778	6-7			
2017	55	45-10	.818	5-6			
2018	56	50-6	.893	6-6			
2019	56	42-14	.750	8-2			
2020	Regular seaso	on conference-only s	chedule	7-2			
2021	56	48-8	.857	6-8			
2022	44	39-5	.878	0-0			
TOTALS	1358	1,097-258-2	.809	147-103 (.588)			
TOTAL w/ BOWLS	1645	1,271-372-2	.773				

Non-Conference Records (Does not include bowl games)

		SINCE	1933						SINCE 20	000	
School	Games	Won	Lost	Tied	Pct.	Games	Won	Lost	Tied	Pct.	Current Streak
Alabama	350	283	61	6	.817	83	72	11	0	.867	W51
Arkansas	107	85	22	0	.794	83	70	13	0	.843	W7
Auburn	353	268	77	8	.771	83	69	14	0	.831	L1
Florida	376	260	107	9	.703	81	65	16	0	.802	W15
Georgia	404	301	89	14	.762	83	75	8	0	.904	W19
Kentucky	363	252	102	9	.706	83	65	18	0	.783	W15
LSU	383	290	82	11	.771	81	75	56	0	.926	W2
Ole Miss	373	275	90	8	.747	84	65	19	0	.774	W9
Mississippi State	345	252	85	8	.741	83	62	21	0	.747	W4
Missouri	39	31	8	0	.795	39	31	8	0	.795	W1
South Carolina	107	78	29	0	.729	83	65	18	0	.783	W3
Tennessee	386	305	72	9	.802	83	68	15	0	.819	W5
Texas A&M	39	35	4	0	.897	39	35	4	0	.897	W1
Vanderbilt	347	212	126	9	.624	84	54	30	0	.643	W1
TOTALS	3970	2926	953	91	.748	1072	871	201	0	.813	

SEC NON-CONFERENCE RECORD (Since 1992)

STATE OF THE SEC

Record Last Five Years (2018-2022)

	W-L	Pct.	Bowls	SECCG App.	SEC Champ	National Champ	AP Top 25
Alabama	57-5	.919	4	3	3	1	4
Georgia	51-8	.864	4	4	0	1	4
LSU	41-17	.707	3	1	1	1	2
Texas A&M	37-17	.685	3	0	0	0	2
Florida	39-19	.672	4	1	0	0	3
Kentucky	38-19	.667	4	0	0	0	2
Ole Miss	31-23	.574	2	0	0	0	1
Auburn	32-25	.561	4	1	0	0	1
Tennessee	29-25	.537	3	0	0	0	0
Mississippi State	30-27	.526	4	0	0	0	0
Missouri	27-27	.500	3	0	0	0	0
South Carolina	24-30	.444	3	0	0	0	0
Arkansas	20-34	.370	2	0	0	0	1
Vanderbilt	14-39	.264	2	0	0	0	0

	W-L	Pct.	Bowls	SECCG App	SEC Champ	Nationa Champ	AP Top 25
Alabama	121-12	.910	9	7	5	3	9
Georgia	100-26	.794	9	5	1	1	8
LSU	85-36	.702	9	1	1	1	6
Texas A&M	77-42	.647	9	0	0	0	3
Auburn	77-47	.621	9	3	2	0	5
Florida	73-47	.608	7	3	0	0	5
Ole Miss	69-48	.590	5	0	0	0	3
Mississippi State	71-51	.582	9	0	0	0	2
Missouri	66-53	.555	6	2	0	0	2
Kentucky	64-55	.538	6	0	0	0	2
Tennessee	63-54	.538	6	0	0	0	2
South Carolina	60-58	.508	7	0	0	0	1
Arkansas	49-68	.419	5	0	0	0	1
Vanderbilt	41-74	.357	3	0	0	0	1

CURRENT CONSECUTIVE GAMES WITHOUT BEING SHUTOUT

Which defenses in	the SEC have	posted the most shutouts since 1992:	Southeastern Conference	<u>Gms</u>	Last Time Shutout
			1. *Florida	430	Oct. 29, 1988 (lost to Auburn, 16-0)
Team	Total	Last	2. Georgia	347	Sept. 30, 1995 (lost to Alabama, 31-0)
Alabama	36	9/3/22 vs. Utah State (55-0)	3. Alabama	288	Nov. 18, 2000 (lost to Auburn, 9-0)
Georgia	22	10/15/22 vs. Vanderbilt (55-0)	4. Auburn	122	Nov. 24, 2012 (lost to Alabama, 49-0)
LSU	21	9/24/22 vs. New Mexico (38-0)	5. Texas A&M	96	Oct. 18, 2014 (lost to Alabama, 59-0)
Tennessee	21	9/18/21 vs. Tennessee Tech (56-0)	6. Ole Miss	92	Nov. 22, 2014 (lost to Arkansas, 30-0)
Auburn	18	9/11/21 vs. Alabama State (62-0)	7. Tennessee	60	Sept. 30, 2017 (lost to Georgia, 41-0)
Florida	16	10/9/21 vs. Vanderbilt (42-0)	8. LSU	48	Nov. 3, 2018 (lost to Alabama, 29-0)
Ole Miss	14	9/17/22 vs. Georgia Tech (42-0)	9. Kentucky	36	Oct. 19, 2019 (lost to Georgia, 21-0)
Missouri	12	11/28/20 vs. Vanderbilt (41-0)	10. Missouri	32	Nov. 9, 2019 (lost to Georgia, 27-0)
Texas A&M	13	9/3/22 vs. Sam Houston (31-0)	11. Mississippi State	26	Oct. 31, 2020 (lost to Alabama, 41-0)
Mississippi State	10	9/2/17 vs. Charleston Southern (49-0)	12. Arkansas	15	Oct. 2, 2021 (lost to Georgia, 37-0)
Arkansas	9	10/20/17 vs. Tulsa (23-0)	13. South Carolina	7	Nov. 27, 2021 (lost to Clemson 30-0)
South Carolina	8	9/4/21 vs. Eastern Illinois (46-0)	14. Vanderbilt	0	Oct. 15, 2022 (lost to Georgia, 55-0)
Kentucky	6	9/17/22 vs. Youngstown State (31-0)			
Vanderbilt	5	11/23/19 vs. ETSU (38-0)			

* - Longest streak in NCAA FBS history.

SEC STATISTICAL TRENDS

SHUTOUTS IN THE SEC SINCE 1992

Below are some statistical trends in the SEC since 2000 through the 2021 season (Averages per Game Only):

Category	2000	2001	2002	2003	2004	2005	2006	2007	2008	2009	2010	2011	2012	2013	2014	2015	2016	2017	2018	2019	2020	<u>2021</u>
Scoring Offense	26.4	27.7	25.6	27.3	25.0	24.1	25.4	30.3	25.6	28.4	31.0	27.3	30.4	31.7	31.5	28.4	29.8	29.8	32.2	30.0	29.4	30.7
Total Offense	364.8	399.2	360.4	376.9	368.9	348.3	351.6	385.9	342.9	378.6	400.2	355.0	402.4	432.5	417.7	399.6	422.2	400.2	425.1	410.6	415.3	422.7
Rushing Offense	140.9	154.1	163.9	157.8	166.6	141.4	140.5	168.4	147.1	175.8	175.2	161.1	168.4	197.0	189.0	177.1	198.3	181.6	186.3	177.3	152.8	169.7
Passing Offense	223.9	245.1	196.5	219.1	202.3	206.9	211.1	217.5	195.8	202.8	225.0	193.9	234.0	235.5	228.7	222.4	224.0	218.6	238.8	233.3	262.6	253.0
Percent Run	38.6%	38.6%	45.5%	41.9%	45.2%	40.6%	39.9%	43.6%	42.9%	46.4%	43.8%	45.4%	41.8%	45.5%	45.2%	44.3%	47.0%	45.4%	43.8%	43.2%	36.8%	40.1%
Percent Pass	61.4%	61.4%	54.5%	58.1%	54.8&	59.4%	60.1%	56.8%	57.1%	53.6%	56.2%	54.6%	58.2%	54.5%	54.8%	55.7%	53.0%	54.6%	56.2%	56.8%	63.2%	59.9%
Scoring Defense	22.2	23.7	21.2	22.5	21.2	20.7	19.4	23.8	20.5	20.8	23.7	20.7	23.0	24.8	23.4	21.9	24.8	25.1	23.5	22.7	29.3	24.0
Total Defense	337.1	372.5	329.2	346.6	336.9	327.6	315.0	352.9	309.4	328.7	350.3	320.7	361.3	379.8	370.3	358.1	393.1	366.3	365.3	354.8	413.1	366.7
Rushing Defense	128.8	140.7	143.1	137.7	149.5	131.7	128.4	147.4	122.3	140.7	141.2	143.8	140.2	161.0	157.7	151.0	174.8	162.9	148.1	141.3	152.8	145.2
Passing Defense	208.3	231.8	186.1	208.9	187.4	195.9	186.6	205.5	187.1	188.0	209.1	176.9	221.2	218.7	212.6	207.1	218.4	203.5	217.2	213.5	260.3	221.5
Percent Run	38.2%	37.8%	43.5%	39.7%	44.4%	40.2%	40.8%	41.8%	39.5%	42.8%	40.3%	44.8%	38.7%	42.4%	42.6%	42.3%	44.5%	44.5%	40.5%	39.8%	37.0%	39.6%
Percent Pass	61.8%	62.2%	56.5%	60.3%	55.6%	58.8%	59.2%	58.2%	60.5%	57.2%	59.7%	55.2%	61.3%	57.6%	57.4%	57.8%	55.5%	55.6%	59.5%	60.2%	63.0%	60.4%

Record Last 10 Years (2013-2022)

Touchdowns Scored

1.	57 - Tim Tebow, Florida2006-09	
	57 - Najee Harris, Alabama2017-20	
3.	53 - Kevin Faulk, LSU1995-98	
4.	52 - Herschel Walker, Georgia1980-82	
5.	50 - Dalton Hilliard, LSU1982-85	
6.	50 - Shaun Alexander, Alabama1996-99	
7.	48 - Nick Chubb, Georgia2014-17	
	48 - Benny Snell, Kentucky2016-18	
9.	46 - Carnell Williams, Auburn2001-04	
	46 - Anthony Dixon, Mississippi State2006-09	
	46 - Mark Ingram, Alabama	
	46 - Nick Fitzgerald, Mississippi State2015-18	

Total Offensive Yards

1.	13,562 - Aaron Murray, Georgia	2010-13
2.	12,630 - Drew Lock, Missouri	2015-18
3.	12,232 - Tim Tebow, Florida	2006-09
4.	11,897 - Dak Prescott, Mississippi State	2012-15
5.	11,380 - Chris Leak, Florida	2003-06
6.	11,270 - David Greene, Georgia	2001-04
7.	11,269- Kellen Mond, Texas A&M	2017-20
8.	11,020 - Peyton Manning, Tennessee	1994-97
9.	10,841 - Eric Zeier, Georgia	1991-94
10.	10,637 - Jared Lorenzen, Kentucky	2000-03

Rushing Yards Gained

	5	
1.	5,259 - Herschel Walker, Georgia	1980-82
2.	4,769 - Nick Chubb, Georgia	2014-17
3.	4,590 - Darren McFadden, Arkansas	2005-07
4.	4,557 - Kevin Faulk, LSU	1995-98
5.	4,303 - Bo Jackson, Auburn	1982-85
6.	4,178 - Ralph Webb, Vanderbilt	2014-17
7.	4,163 - Errict Rhett, Florida	1990-93
8.	4,050 - Dalton Hilliard, LSU	1982-85
9.	4,035 - Charles Alexander, LSU	1975-78
10.	3,994 - Anthony Dixon, Mississippi State .	2006-09

Rushing Touchdowns

1.	55 - Tim Tebow, Florida	2006-09
2.	49 - Herschel Walker, Georgia	1980-82
3.	48 - Benny Snell, Kentucky	2014-18
4.	46 - Kevin Faulk, LSU	1995-98
	46 - Nick Fitzgerald, Mississippi State	2014-18
6.	45 - Carnell Williams, Auburn	2001-04
7.	44 - Dalton Hilliard, LSU	1982-85
	44 - Nick Chubb, Georgia	2014-17
9.	43 - Bo Jackson, Auburn	1982-85
10.	42 - Anthony Dixon, Mississippi State	2006-09
	42 - Derrick Henry, Alabama	2013-15
	42 - Mark Ingram, Alabama	2008-10

Pass Completions

1.	972 - Will Rogers, Mississippi State	2020-22
2.	921 - Aaron Murray, Georgia	2010-13
3.	895 - Chris Leak, Florida	2003-06
4.	883- Drew Lock, Missouri	2015-18
5.	863 - Peyton Manning, Tennessee	1994-97
6.	862 - Jared Lorenzen, Kentucky	2000-03
7.	849 - David Greene, Georgia	2001-04
8.	838 - Eric Zeier, Georgia	1991-94
9.	829 - Eli Manning, Ole Miss	2000-03
10.	801 - Kellen Mond, Texas A&M	2017-20

Passing Yards

1.	13,166 - Aaron Murray, Georgia	2010-13
2.	12,193 - Drew Lock, Missouri	2015-18

Career Statistical Leaders

1	3.	11,528 - David Greene, Georgia2001-04	1
	4.	11,213 - Chris Leak, Florida2003-06	
	5.	11,201 - Peyton Manning, Tennessee	
	6.	11,153 - Eric Zeier, Georgia1991-94	
	7.	10,875 - Danny Wuerffel, Florida1993-96	
	8.	10,354 - Jared Lorenzen, Kentucky	
	9.	10,119 - Eli Manning, Ole Miss	
	10.	9,707 - Casey Clausen, Tennessee	
	10.	9,707 - Casey Clausen, Tennessee	
		,	

Passing Touchdowns

1.	121- Aaron Murray, Georgia	2010-13
2.	114 - Danny Wuerffel, Florida	1993-96
3.	99 - Drew Lock, Missouri	2015-18
4.	89 - Peyton Manning, Tennessee	1994-97
5.	88 - Chris Leak, Florida	2003-06
	88 - Tim Tebow, Florida	2006-09
7.	85 - Tua Tagovailoa, Alabama	2017-19
8.	81 - Eli Manning, Ole Miss	2000-03
9.	79 - Andre' Woodson, Kentucky	2004-07
10.	78 - Jared Lorenzen, Kentucky	2000-03
	78 - Jake Fromm, Georgia	2017-19
	70- Will Rogers, Mississippi State	2020-22

Receptions

nee	cptions
1.	262- Jordan Matthews, Vanderbilt (3,759 yards)2010-13
2.	236 - Earl Bennett, Vanderbilt (2,852 yards)
3.	235 - DeVonta Smith, Alabama (3,965 yards)2017-20
T4.	234 - Christian Kirk, Texas A&M (2,856 yards)2015-17
T4.	234- Bryan Edwards, South Carolina (3,045 yards)2016-19
6.	228 - Amari Cooper, Alabama (3,463 yards)2012-15
7.	224 - Calvin Ridley, Alabama (2,781 yards)
8.	208 - Craig Yeast, Kentucky (2,899 yards)

- 10. 204 Terrence Edwards, Georgia (3,093 yards)....1999-2002

Reception Yardage

3,965 - DeVonta Smith, Alabama	2017-20
3,759- Jordan Matthews, Vanderbilt	2010-13
3,463 - Amari Cooper, Alabama	2012-15
3,093 - Terrence Edwards, Georgia	1999-2002
3,045 - Bryan Edwards, South Carolina	2016-19
3,042 - Alshon Jeffery, South Carolina	2009-11
3,001 - Josh Reed, LSU	1999-2001
2,984 - A.J. Brown, Ole Miss	2016-18
2,964 - Boo Mitchell, Vanderbilt	1985-88
2,934 - Jarius Wright, Arkansas	2008-11
	3,759- Jordan Matthews, Vanderbilt3,463 - Amari Cooper, Alabama3,093 - Terrence Edwards, Georgia3,045 - Bryan Edwards, South Carolina3,042 - Alshon Jeffery, South Carolina3,001 - Josh Reed, LSU2,984 - A.J. Brown, Ole Miss2,964 - Boo Mitchell, Vanderbilt

Receiving Touchdowns

nea	erving rouchdowns	
1.	46 - DeVonta Smith, Alabama (54 games)	2017-20
T2.	31 - Chris Doering, Florida (40 games)	1992-95
T2.	31 - Amari Cooper, Alabama (40 games)	2012-14
T4.	30 - Terrence Edwards, Georgia (45 games)	1999-02
T4.	30 - Josh Reynolds, Texas A&M (38 games)	2014-16
T6.	29 - Ike Hilliard, Florida (32 games)	1994-96
T6.	29 - Terry Beasley, Auburn (30 games)	1969-71
T6.	29 - Jack Jackson, Florida (38 games)	1992-94
9.	28 - Craig Yeast, Kentucky (43 games)	1995-98
T10.	27 - Jabar Gaffney, Florida (23 games)	2000-01
T10.	27 - Marcus Monk, Arkansas (43 games)	2004-07

Tackles

1.	547 - Andy Spiva, Tennessee	1973-76
2.	528 - Freddie Smith, Auburn	1976-79
	528 - Jeff Herrod, Ole Miss	1984-87
4.	521 - Jim Kovach, Kentucky	1974-76, 1978

5.	482 - Chris Chenault, Kentucky	1985-88
6.	475 - David Little, Florida	1977-80
	475 - Jeff Kremer, Kentucky	1984-87
8.	472 - Kem Coleman, Ole Miss	1974-77
9.	470 - Marty Moore, Kentucky	1990-93
10.	467 - Scot Brantley, Florida	1976-79
	467 - Ben Zambiasi, Georgia	1974-77
	467 - Ray Costict, Mississippi State	1973-76

Interceptions

1.	20 - Bobby Wilson, Ole Miss (379 yards)1946-49
	20 - Chris Williams, LSU (91 yards)1977-80
3.	19 - Glenn Cannon, Ole Miss (180 yards)1967-69
	19 - Antonio Langham, Alabama (229 yards)1990-93
5.	18 - Buddy McClinton, Auburn (251 yards)1967-69
	18 - Tim Priest, Tennessee (305 yards)1968-70
7.	16 - Johnthan Banks, Mississippi State (318 yards).2009-12
	16 - Bacarri Rambo, Georgia (293 yards)2009-12
	16 - Harry Gilmer, Alabama (234 yards)1944-47
	16 - Jake Scott, Georgia (315 yards)1967-68
	16 - Mike Jones, Tennessee (305 yards)1967-69
	16 - Harry Harrison, Ole Miss (242 yards)
	16 - Jeremiah Castille, Alabama (186 yards)
	16 - John Mangum, Alabama (95 yards)
	16 - Walter Harris, Mississippi State (162 yards)1992-95
	16 - Senguez Golson, Ole Miss (232 yards)2011-15
	16 - Dominick Sanders, Georgia (381 yards)2014-17
	5

Points Scored

1.	480 - Daniel Carlson, Auburn (198 PATs, 92 FGs, 1TD, 53 games) 2014-17
2.	440 - Rodrigo Blankenship, Georgia (220 PAT, 80 FGs, 55 games)
3.	412 - Blair Walsh, Georgia (184 PATs, 76 FGs, 53 games)
4.	409 - Billy Bennett, Georgia (148 PAT, 87 FGs, 50 games)
5.	407 – Marshall Morgan, Georgia (215 PATs, 64 FGs, 51 games) 2012-15
6.	385 - Leigh Tiffin, Alabama (136 PATs, 83 FGs, 46 games) 2006-09
7.	384 - Anders Carlson, Auburn
8.	371 - Jeff Hall, Tennessee (188 PAT, 61 FGs, 46 games) 1995-98
9.	369 - Colt David, LSU (201 PATs, 54 FGs, 1 TD, 52 games)
10.	368 - Jeff Chandler, Florida (67 FGs, 167 PATs, 46 games) 1997-2001

Points Scored by Kicking

1.	474 - Daniel Carlson, Auburn (198 PATs, 92 FGs, 53 games)2014-17
2.	440 - Rodrigo Blankenship, Georgia (220 PAT, 80 FGs, 55 games)
3.	412 - Blair Walsh, Georgia (184 PATs, 76 FGs, 53 games)
4.	409 - Billy Bennett, Georgia (148 PAT, 87 FGs, 50 games)
5.	407 – Marshall Morgan, Georgia (215 PATs, 64 FGs, 51 games) 2012-15
6.	394 - Anders Carlson, Auburn
7.	385 - Leigh Tiffin, Alabama (136 PATs, 83 FGs, 46 games) 2006-09
8.	371 - Jeff Hall, Tennessee (188 PAT, 61 FGs, 46 games) 1995-98
9.	368 - Jeff Chandler, Florida (67 FGs, 167 PATs, 46 games) 1997-2001
	368 - Parker White, South Carolina (72 FGs, 152 PATs, 60 games)
Fie	ld Goals Made
1.	92 - Daniel Carlson, Auburn (114 atts.)2014-17
2.	87 - Billy Bennett, Georgia (110 atts.)
2	82 Loigh Tiffin Alabama (100 atts) 2006 00

3.	83 - Leigh Tiffin, Alabama (109 atts.)	2006-09
4.	80 - Rodrigo Blankenship, Georgia (97 atts.)	
5.	78 - Philip Doyle, Alabama (105 atts.)	1987-90
6.	77 - Kevin Butler, Georgia (98 atts.)	1981-84
7.	76 - Blair Walsh, Georgia (103 atts.)	2008-11
8.	75 - Anders Carlson, Auburn (103 atts.)	2018-22
9.	72 - Parker White, South Carolina (99 atts.)	2017-21
10.	71 - Fuad Reveiz, Tennessee (95 atts.)	1981-84
	71 - Austin MacGinnis, Kentucky	2014-17

Week 8

PRESEASON HONORS

2022 Media Days All-SEC Team

OFFENSE First-Team

- QB Bryce Young, Alabama
- RB Tank Bigsby, Auburn
- RB Jahmyr Gibbs, Alabama
- WR Kayshon Boutte, LSU
- WR Jermaine Burton, Alabama
- TE Brock Bowers, Georgia
- OL Emil Ekiyor Jr., Alabama OL - Warren McClendon, Georgia
- OL O'Cyrus Torrence, Florida
- OL Nick Broeker, Ole Miss
- C Ricky Stromberg, Arkansas

Second-Team

QB - Hendon Hooker, Tennessee RB - Chris Rodriguez Jr., Kentucky RB - Devon Achane, Texas A&M WR - Cedric Tillman, Tennessee WR - Jonathan Mingo, Ole Miss TE - Cameron Latu, Alabama OL - Layden Robinson, Texas A&M OL - Kenneth Horsey, Kentucky OL - Darnell Wright, Tennessee OL - Javion Cohen, Alabama C - Sedrick Van Pran, Georgia

Third-Team

QB - Will Levis, Kentucky RB - Zach Evans, Ole Miss RB - Kenny McIntosh, Georgia WR - Ainias Smith, Texas A&M WR - Josh Vann, South Carolina TE - Jaheim Bell, South Carolina OL - Brady Latham, Arkansas OL - Tyler Steen, Alabama OL - Javon Foster, Missouri *OL - Jeremy James, Ole Miss *OL - Kendall Randolph, Alabama C - Cooper Mays, Tennessee

DEFENSE

First-Team DL - Jalen Carter, Georgia DL - BJ Ojulari, LSU DL - Derick Hall, Auburn DL - Byron Young, Tennessee LB - Will Anderson Jr., Alabama LB - Nolan Smith, Georgia LB - Henry To'oTo'o, Alabama DB - Jordan Battle, Alabama DB - Kelee Ringo, Georgia DB - Eli Ricks, Alabama DB - Jalen Catalon, Arkansas Second-Team DL - Zacch Pickens, South Carolina DL - D.J. Dale, Alabama

- DL Ali Gaye, LSU
- DL Colby Wooden, Auburn
- LB Bumper Pool, Arkansas
- LB Dallas Turner, Alabama
- LB Brenton Cox Jr., Florida
- DB Cam Smith, South Carolina
- DB Antonio Johnson, Texas A&M
- DB Christopher Smith, Georgia
- DB Emmanuel Forbes, Mississippi State

- Third-Team
- DL Gervon Dexter, Florida
- DL Justin Eboigbe, Alabama
- DL Maason Smith, LSU DL - McKinnley Jackson, Texas A&M
- LB Owen Pappoe, Auburn
- LB Ventrell Miller. Florida
- LB Jeremy Banks, Tennessee
- DB Kool-Aid McKinstry, Alabama
- DB Trey Dean III, Florida
- DB Trevon Flowers, Tennessee
- DB Malachi Moore, Alabama

SPECIALISTS

- First-Team P - Nik Constantinou, Texas A&M PK - Will Reichard, Alabama
- RS Kearis Jackson, Georgia
- AP Jahmyr Gibbs, Alabama

Second-Team

P - Oscar Chapman, Auburn PK - Anders Carlson, Auburn RS - Ainias Smith, Texas A&M AP - Devon Achane, Texas A&M

Third-Team

P - Paxton Brooks, Tennessee PK - Harrison Mevis. Missouri RS - JoJo Earle, Alabama AP - Ainias Smith, Texas A&M

2022 Preseason Coaches All-SEC Team

First Team OFFENSE QB – Bryce Young, Alabama RB – Tank Bigsby, Auburn RB – Chris Rodriguez Jr., Kentucky WR – Kayshon Boutte, LSU WR - Cedric Tillman, Tennessee TE - Brock Bowers, Georgia OL - Warren McClendon, Georgia OL – Emil Ekiyor Jr., Alabama OL – O'Cyrus Torrence, Florida OL - Layden Robinson, Texas A&M C – Ricky Stromberg, Arkansas AP – Ainias Smith, Texas A&M DEFENSE DL – Jalen Carter, Georgia DL - Derick Hall, Auburn DL - BJ Ojulari, LSU DL – Byron Young, Tennessee LB – Bumper Pool, Arkansas LB – Will Anderson Jr., Alabama LB – Henry To'oTo'o, Alabama DB – Jordan Battle, Alabama DB – Eli Ricks, Alabama DB - Kelee Ringo, Georgia* DB - Cam Smith, South Carolina* DB - Jalen Catalon, Arkansas* SPECIAL TEAMS PK – Harrison Mevis, Missouri

P – Nik Constantinou, Texas A&M RS – Ainias Smith, Texas A&M

2022 Media Days Preseason Poll

Alabama was predicted to win the 2022 SEC Championship, according to a preseason poll of media covering SEC Football Media Days.

Alabama received an overwhelming 158 votes to be crowned SEC Champion on December 3 in Atlanta at Mercedes-Benz Stadium, while Georgia was second with 18 votes.

The Bulldogs were selected to win the SEC Eastern Division with 1254 points, including 172 first-place votes, while Kentucky was second with 932 points and four votes to win the division. Tennessee was third with 929 points. Points were awarded on a 7-6-5-4-3-2-1 scale.

Alabama was picked to win the SEC Western Division with 1262 total points, followed by Texas A&M with 968 and Arkansas with 844. Alabama received 177, all but four, first-place votes in the SEC West.

Only nine times since 1992 has the predicted champion prior to the season at SEC Media Days proceeded to win the SEC Championship Game, which includes the last two consecutive seasons.

EASTERN DIVISION		WESTERN DIVISION		SEC CHAMPION	
Georgia (172)	1254	Alabama (177)	1262	Alabama	158
Kentucky (4)	932	Texas A&M (3)	968	Georgia	18
Tennessee (1)	929	Arkansas (1)	844	South Carolina	3
Florida	712	Ole Miss	675	Vanderbilt	1
South Carolina	(3)662	LSU	591	Texas A&M	1
Missouri	383	Mississippi Stat	e 390		
Vanderbilt (1)	196	Auburn	338		

Second Team

- OFFENSE QB - Hendon Hooker, Tennessee*
- QB Stetson Bennett, Georgia* RB – Devon Achane, Texas A&M
- RB Jahmyr Gibbs, Alabama
- WR Jermaine Burton, Alabama
- WR Jonathan Mingo, Ole Miss
- TE Cameron Latu, Alabama
- OL Kenneth Horsey, Kentucky
- OL Nick Broeker, Ole Miss
- OL Darnell Wright, Tennessee
- OL Javon Foster, Missouri
- C Sedrick Van Pran, Georgia
- AP Jahmyr Gibbs, Alabama

DEFENSE

- DL Colby Wooden, Auburn
- DL Zacch Pickens, South Carolina
- DL Ali Gaye, LSU
- DL Gervon Dexter, Florida*
- DL McKinnley Jackson, Texas A&M*
- LB Nolan Smith, Georgia
- LB Brenton Cox Jr., Florida
- LB Dallas Turner, Alabama
- DB Christopher Smith, Georgia
- DB Emmanuel Forbes, Mississippi State DB – Antonio Johnson, Texas A&M
- DB Malachi Moore, Alabama

SPECIAL TEAMS

PK - Will Reichard, Alabama P – Oscar Chapman, Auburn RS – Kearis Jackson, Georgia

Third Team OFFENSE QB - Will Levis, Kentucky* RB – Jabari Small, Tennessee WR - Josh Vann, South Carolina* WR - Jaden Walley, Mississippi State* WR – Tayvion Robinson, Kentucky* TE – Jaheim Bell, South Carolina OL - Brady Latham, Arkansas OL - Javion Cohen, Alabama OL - Jeremy James, Ole Miss OL - Tyler Steen, Alabama* OL - Reuben Fatheree II, Texas A&M* C – Bryce Foster, Texas A&M AP - Devon Achane, Texas A&M DEFENSE DL – Jordan Davis, Mississippi State DL – D.J. Dale, Alabama DL – Justin Eboigbe, Alabama* DL – Jordan Burch, South Carolina* DL – Jaquelin Roy, LSU* DL - Cedric Johnson, Ole Miss* DL – Cameron Young, Mississippi State* LB – Ventrell Miller, Florida LB – Jeremy Banks, Tennessee LB – Anfernee Orji, Vanderbilt* LB – Jacquez Jones, Kentucky* LB – Tyrus Wheat, Mississippi State* LB – DeAndre Square, Kentucky* DB - Trevon Flowers, Tennessee DB - AJ Finley, Ole Miss DB - Brian Branch, Alabama DB - Kool-Aid McKinstry, Alabama* DB – Kris Abrams-Draine, Missouri* DB - Trey Dean III, Florida*

RB – Zach Evans, Ole Miss

WR – Ainias Smith, Texas A&M

WR - Ladd McConkey, Georgia*

SPECIAL TEAMS PK – Anders Carlson, Auburn P – Paxton Brooks, Tennessee RS – JoJo Earle, Alabama

SEC PLAYERS ON AWARD WATCH LISTS

PRESEASON

Devon Achane, Texas A&M Will Anderson, Alabama Barrett Banister, Missouri Jeremy Banks, Tennessee Micah Baskerville, LSU Jordan Battle, Alabama Reid Bauer, Arkansas Jaheim Bell, South Carolina Stetson Bennett, Georgia Tank Bigsby, Auburn Kayshon Boutte, LSU Brock Bowers, Georgia Nick Brahms, Auburn Jay Bramblett, LSU Ben Bresnahan, Vanderbilt Nick Broeker, Ole Miss Paxton Brooks, Tennessee Troy Brown, Ole Miss Jermaine Burton, Alabama Jalen Carter, Georgia Jalen Catalon, Arkansas Oscar Chapman, Auburn Nik Constantinou, Texas A&M Brenton Cox, Florida Eli Cox, Kentucky Gervon Dexter, Florida Jamon Dumas-Johnson, Georgia Justin Eboigbe, Alabama Kingsley Eguakun, Florida Emil Ekiyor, Alabama Warren Ericson, Georgia Emmanuel Forbes, Mississippi State Bryce Foster, Texas A&M Ali Gaye, LSU Jalen Geiger, Kentucky Jahmyr Gibbs, Alabama Arik Gilbert, Georgia Colin Goodfellow, Kentucky Sherrod Greene, South Carolina Derick Hall, Auburn Matthew Hayball, Vanderbilt KD Hill, Ole Miss Hendon Hooker, Tennessee Kearis Jackson, Georgia McKinnley Jackson, Texas A&M KJ Jefferson, Arkansas Dillon Johnson, Mississippi State Antonio Johnson, Texas A&M Mike Jones Jr., LSU Broderick Jones, Georgia Kai Kroeger, South Carolina Cameron Latu, Alabama Will Levis, Kentucky Cam Little, Arkansas

Walker, Maxwell, Hornung Bednarik, Nagurski, Maxwell, Camp Wuerffel Butkus Butkus Bednarik, Nagurski, Thorpe, Wuerffel Guy Mackey Davey O'Brien, Maxwell Walker, Maxwell, Hornung Biletnikoff, Maxwell, Camp Biletnikoff, Mackey, Maxwell, Camp Rimington, Wuerffel Guy Mackey, Wuerffel Outland Guy Butkus Biletnikoff Bednarik, Nagurski, Outland, Camp Bednarik, Nagurski, Thorpe Guy Guy Bednarik Outland Outland Butkus Outland Rimington Outland Outland Bednarik, Nagurski Rimington Wuerffel Wuerffel Hornung Mackey Guy **Butkus** Bednarik, Nagurski Guy Wuerffel Davey O'Brien, Maxwell Wuerffel Outland Davey O'Brien, Maxwell Walker Bednarik, Nagurski, Thorpe Wuerffel Outland Guy Mackey Davey O'Brien, Maxwell, Camp

Groza, Wuerffel

MarShawn Lloyd, South Carolina Joquavious Marks, Mississippi State Isaiah McGuire, Missouri Harrison Mevis, Missouri Ventrell Miller, Florida Jaylen Moody, Alabama BJ Ojulari, LSU Anfernee Orji, Vanderbilt Marco Ortiz, Florida Owen Pappoe, Auburn Nathaniel Peat, Missouri Jack Podlesny, Georgia Bumper Pool, Arkansas Spencer Rattler, South Carolina Will Reichard, Alabama Anthony Richardson, Florida Eli Ricks, Alabama Kelee Ringo, Georgia Layden Robinson, Texas A&M Chris Rodriguez, Kentucky Will Rogers, Mississippi State Jaquelin Roy, LSU Corey Rucker, South Carolina Raheim Sanders, Arkansas Wesley Schelling, Vanderbilt LaQuinston Sharp, Mississippi State Jabari Small, Tennessee Nolan Smith, Georgia Christopher Smith, Georgia Cam Smith, South Carolina DeAndre Square, Kentucky Austin Stogner, South Carolina Ricky Stromberg, Arkansas Cedric Tillman, Tennessee Henry To'o To'o, Alabama O'Cyrus Torrence, Florida Michael Trigg, Ole Miss Sedrick Van Pran, Georgia Jacob Warren, Tennessee Darnell Washington, Georgia Austin Williams, Mississippi State Dylan Wonnum, South Carolina Colby Wooden, Auburn Nay'Quan Wright, Florida Mike Wright, Vanderbilt Bryce Young, Alabama

Wuerffel Walker, Hornung Bednarik Groza Butkus Butkus Bednarik, Nagurski Bednarik, Butkus Mannelly **Butkus** Walker Groza Bednarik, Nagurski, Butkus Davey O'Brien, Maxwell, Camp Groza Maxwell Nagurski, Camp Bednarik, Nagurski, Thorpe, Camp Outland, Wuerffel Maxwell, Camp Maxwell Outland Biletnikoff Walker Mannelly Rimington Walker Bednarik Thorpe Bednarik, Nagurski, Thorpe Butkus Mackey Outland, Rimington Biletnikoff, Maxwell, Camp Bednarik, Nagurski, Butkus Outland Mackey Rimington Mackey, Wuerffel Mackey Wuerffel Outland Bednarik Walker, Wuerffel Maxwell Davey O'Brien, Maxwell, Camp

SEC FOOTBALL BOWL AGREEMENTS

The Southeastern Conference has six-year agreements with nine football post-season bowls, which includes the addition of the SRS Distribution Las Vegas Bowl and the Union Home Mortgage Gasparilla Bowl in Tampa, that began with the 2020 postseason.

The nine bowls are in addition to bowl games in the College Football Playoff system for which SEC teams are eligible to qualify. Also, the SEC participates in the Allstate Sugar Bowl in years it is not a CFP semifinal game and the Capital One Orange Bowl in selected years.

The SEC has extended its current agreements through 2025 with the Citrus Bowl in Orlando, the ReliaQuest Bowl in Tampa, the TaxSlayer Gator Bowl in Jacksonville, the Transperfect Music City Bowl in Nashville, the TaxAct Texas Bowl in Houston, the AutoZone Liberty Bowl in Memphis and the TicketSmarter Birmingham Bowl.

In addition, the SEC will continue its relationship with the Duke's Mayo Bowl in Charlotte, participating in that bowl game in 2021, 2023 and 2025. For the remaining three years of the sixyear cycle, SEC teams will participate in the SRS Distribution Las Vegas Bowl against a Pac-12 opponent in 2022 and 2024. The SEC has also added a new bowl partnership with the Union Home Mortgage Gasparilla Bowl in Tampa through 2025.

The SEC will maintain its current bowl selection process in which the Citrus Bowl has the first selection of available SEC teams after any conference schools have qualified for the College Football Playoff, the Allstate Sugar Bowl or the Capital One Orange Bowl, after which the SEC assigns teams to a Pool of Six bowls.

The SEC Pool of Six consists of the ReliaQuest Bowl, TaxSlayer Gator Bowl, Transperfect Music City Bowl, TaxAct Texas Bowl and Autozone Liberty Bowl, as well as the SRS Distribution Las Vegas Bowl in 2022 and 2024, and the Duke's Mayo Bowl in 2021, 2023 and 2025. In consultation with SEC member institutions, as well as these six bowls, the conference will make assignments for the bowl games in the pool system. ESPN Events selects teams to participate in the TicketSmarter Birmingham and Union Home Mortgage Gasparilla Bowls after the Pool of Six have been assigned.

2022 SEC Bowl Selection Process

CFP BOWLS: Fiesta (SF), Peach (SF), Sugar, Rose, Orange, Cotton, CFP Championship

Contract Bowls: Sugar (SEC vs. Big 12 when Sugar is not a semifinal game) Rose (Pac 12 vs. Big Ten when Rose is not a semifinal game) Orange (ACC vs. highest ranked SEC/Big Ten non-champion or Notre Dame when Orange is not a semifinal game)

Access Bowls: Fiesta (Semifinal in 2022) Peach (Semifinal in 2022) Cotton

1) Which SEC Team qualifies for the CFP?

The winner of the SEC Championship Game automatically qualifies for a spot in the Sugar Bowl if that team is not selected to participate in the four-team playoff. If the SEC Champion is selected to participate in the four-team playoff it will play in the Peach Bowl or Fiesta Bowl. The next highest-ranked SEC team not in the four-team playoff goes to the Sugar Bowl.

2) How can additional SEC teams be selected for the CFP?

Additional SEC teams may be selected for the CFP Semifinals (Peach or Fiesta) or one of the CFP access bowls (Cotton in 2022) based on its ranking in the final CFP Selection Committee rankings. There is no limit on the number of teams from any one conference that can be selected to participate in the CFP bowls.

3) How can a SEC Team be selected to participate in the Orange Bowl?

When the Orange Bowl is not a semifinal game and a SEC team is the highest ranked team by the CFP Selection Committee among the non-champions of the SEC and Big Ten and ranked higher than Notre Dame after the CFP semifinal games have been filled, then that team will participate in the Orange Bowl. There are eight years in which the Orange Bowl is not a semifinal game and the SEC is guaranteed three of the eight years, the Big Ten is guaranteed three of the eight years and the remaining two years can be filled by Notre Dame, the SEC or the Big Ten based on CFP Selection Committee rankings. The SEC Champion can never participate in the Orange Bowl unless it is a semifinal game.

4) How does the CFP selection process work in 2022-23?

The CFP Selection Committee ranks the top 25 teams and selects the four teams to participate in the semifinal games (Fiesta and Peach). Then, after the contract bowls (Sugar, Rose and Orange) are filled based on conference agreements, the Committee will assign teams to fill the remaining access bowls (Cotton). Each conference champion from the contract bowls (ACC, Big Ten, Big 12, SEC & Pac 12) has a guaranteed spot in its contracted bowl or in an access bowl (Cotton) if the contracted bowl is a semifinal game and the conference champion is not selected to participate in a semifinal game. The highest ranked champion from the Mountain West, American, Conference USA, Sun Belt or MAC is guaranteed a spot in a CFP bowl and the remaining spots are filled based on the rankings of teams after the contract bowls have been filled.

SEC FOOTBALL BOWL AGREEMENTS						
Bowl	<u>Contract Teams</u>	<u>Date</u>	<u>Time</u>	<u>Network</u>		
Fiesta Bowl	Semifinal	Dec. 31, 2022	4 or 8 p.m. ET	ESPN		
Peach Bowl	Semifinal	Dec. 31, 2022	4 or 8 p.m. ET	ESPN		
Cotton Bowl	Filled by CFP Selection Committee	Jan. 2, 2023	1 p.m. ET	ESPN		
Orange Bowl	ACC vs. SEC/B10/ND	Dec. 30, 2022	7:30 or 8 p.m. ET	ESPN		
Rose Bowl	Big Ten vs. Pac-12	Jan. 2, 2023	5:00 pm ET	ESPN		
Sugar Bowl	SEC vs. Big 12	Dec. 31, 2022	Noon ET	ESPN		
CFP National Championship	Winners of Semifinal Games (Inglewood, Calif.)	Jan. 9, 2023	7:30 p.m. ET	ESPN		

SEC BOWLS

CITRUS BOWL

(Orlando, FL) vs. Big 10 January 2, 2023 – 1 p.m. ET – ABC After the CFP selection process the Citrus Bowl gets the first selection of available SEC Teams.

POOL OF SIX BOWLS:

After the Citrus Bowl selects a team, there will be a pool of six bowls and the Conference, in consultation with the institutions and the bowls, will make the assignments for these six bowl games from all eligible SEC teams.

The pool of six bowls for 2022-23 are as follows:

Tax Act Texas Bowl (Houston, TX) vs. Big 12 – Dec. 28 – 9 p.m. ET – ESPN

SRS Distributors Las Vegas Bowl (Las Vegas, NV) vs. Pac-12 – December 17 – 7:30 p.m. ET – ABC

Transperfect Music City Bowl (Nashville, TN) vs. Big Ten – December 31 – Noon ET – ABC

TaxSlayer Gator Bowl (Jacksonville, FL) vs. ACC – Dec. 30 – 3:30 p.m. ET – ESPN

AutoZone Liberty Bowl (Memphis, TN) vs. Big 12 – December 28– 5:30 p.m. ET – ESPN

ReliaQuest Bowl (Tampa, FL) vs. Big 10/ACC – January 2 – Noon ET – ESPN2

BOWLLS AFTER THE POOL OF SIX:

TicketSmarter Birmingham Bowl

(Birmingham, AL) vs. American – December 27 – TBD – ESPN

Union Home Mortgage Gasparilla Bowl

ESPN Events selects teams to participate in the Birmingham and Gasparilla Bowls after the Citrus Bowl and Pool of Six.

(Tampa, FL) vs. American – December 23 – 6:30 p.m. ET – ESPN

SEC BOWL SUCCESS

NATIONAL CHAMPIONS SINCE 1992

Since the first SEC expansion in 1992, the SEC has the most national championships (AP, USA Today) with 16. During that time, the SEC has had more teams with national titles than any other conference (6). Here is a breakdown:

- SEC (16) Florida (2008, 2006, 1996), LSU (2003, 2007, 2019), Tennessee (1998), Alabama (1992, 2009, 2011, 2012, 2015, 2017, 2020), Auburn (2010), Georgia (2021)
- Big 12 (5) Texas (2005), Oklahoma (2000), Nebraska (1994, 1995, 1997)
- ACC (5) Florida State (1993, 1999, 2013), Clemson (2016, 18)
- Big Ten (3) Ohio State (2002, 2014), Michigan (1997)
- Pac-10 (2) Southern California (2003, 2004)

Big East (1) Miami, Fla. (2001)

The SEC was the first conference to claim four consecutive Associated Press (first poll - 1936), National Football Foundation and College Hall of Fame (first poll - 1959), Football Writers Association of America (first poll - 1954) and USA Today or UPI Coaches Poll (first poll - 1950) national championships.

SEC IN BOWL GAMES

• Since 2006, the SEC has accrued more bowl wins (102) and appearances (164) than any other conference. The conference's .622 bowl winning percentage is first among A5 leagues during that time.

SEC	102-62	.622
ACC	65-80	.448
Big 12	61-54	.530
Big Ten	60-73	.451
Mountain West	52-37	.584
Pac-12	49-51	.490
American	47-49	.490
Conference USA	47-52	.475
Sun Belt	35-21	.625
MAC	25-59	.298
Independents	20-17	.541

• The SEC is 12-3 in College Football Playoff games (not versus each other) and 3-2 in College Football Playoff National Championship Games (not versus each other). The SEC has appeared in seven of the eight CFP National Championship Games, winning five. The SEC finished 9-2 in BCS National Championship Games (LSU 2-1, Florida 2-0, Alabama 3-0, Tennessee 1-0, Auburn 1-1), 8-1 vs. non-SEC competition. The SEC had the most wins (17) and the highest winning percentage of any conference that has three-or-more appearances in BCS bowl games. The SEC was 17-10 in BCS games (.630 percentage), 16-9 (.640) in non-conference. Since 2006, the SEC has posted a 26-14 (.650) record in BCS/CFP games, more wins, appearances and winning percentage than any other A5 conference.

• Eight different SEC teams, including all seven from the SEC Western Division, have made BCS/New Year's Six bowl game appearances since 2006: Alabama, Arkansas, Auburn, Florida, Georgia, LSU, Ole Miss, Mississippi State and Texas A&M.

SEC IN THE COLLEGE FOOTBALL PLAYOFF

<u>Teams in the Playoff (Record-Winning %)</u> SEC: 10 (14-5; .737) (Includes 2018/2022 All-SEC National Championship Game) (12-3; .800 in games not versus each other) ACC: 7 (6-5; .545) Big Ten: 6 (3-5; .375) Pac-12: 2 (1-2; .333) Big 12: 4 (0-4; .000) Independent: 2 (0-2; .000) Group of Five: 1 (0-1; .000) <u>CFP National Championship Game Appearances</u> SEC: 9 ACC: 4

- Big Ten: 2 Pac-12: 1
- Big 12:0

Since 2006, the SEC has posted 28 wins in BCS – now New Year's Six/Access bowls – more wins than any other conference. Here are the BCS/CFP bowl records of all conferences since 2006:

SEC	28-15	.651
Big Ten	19-17	.528
Big 12	12-14	.462
ACC	11-17	.393
Pac-12	10-12	.455
AAC	7-7	.500
Mountain West	3-1	.750
WAC	2-1	.667
MAC	0-2	.000
Independents	0-5	.000

CFP Era (2014-Present) (Includes CFP Championship Game)

SEC	19-10	.655
Big Ten	14-9	.609
ACC	8-11	.421
Big 12	7-6	.538
Pac-12	3-7	.300
AAC	1-4	.200
Mountain West	1-0	1.000
MAC	0-1	.000
Independent	0-3	.000

Most Bowl Appearances – Single Season

- 1. 13 SEC, 2021 2. 12 - SEC, 2014, 2016
- 3. 11 SEC, 2014, 2
- 11 ACC, 2013, 2014, 2016, 2018
- 5. 10 SEC, 2009, 2010, 2013, 2015
- 10 ACC, 2008, 2017, 2019 10 – Big Ten, 2011, 2014, 2015, 2016, 2021 10 - Pac-12, 2015

Most Bowl Wins – Single Season

1. 9 – SEC, 2015 (9-2) 9 – ACC, 2016 (9-3) 3. 8 – SEC, 2019(8-2)

SEC FOOTBALL

SEC SUCCESS SINCE 2006	SEC vs. OTHER CONFERENCES
During the last 16 seasons (2006-21), Southeastern Conference football has experienced success that is unparalleled in its football history and in the history of college football. During this tenure, the SEC's achievements have been demonstrated by:	• Since 2006, the SEC has posted the highest non-conference winning percentage (regular season & bowls) than any other conference. The league has a 758-189 record, an 80.0 winning percentage. The SEC has won no less than 43 non-conference games (regular season & bowls) during the last 16 seasons (2006-2021). Last season (2021), the SEC was 53-15 (.779) including bowl games.
 Triumphs in major bowl games, including the National Championship Game Non-conference success in regular season and bowl games Defeating highly-ranked non-conference teams 	SEC IN FINAL RANKINGS • Since 2006, the SEC has had the most teams ranked in the final USA Today Coaches Poll. The con- ference has had 87 teams ranked in the final USA Today rankings during that span.
 Success in the polls and rankings Individual awards and All-America Teams Academic and Community Service Standouts 	• The SEC has either led or tied for the lead with the most teams ranked in the USA Today Top-25 for 14 of the last 16 seasons.
Continued accomplishments of former SEC student-athletes in the NFL and NFL Draft	THIS IS SEC FOOTBALL
SEC IN THE CFP/BCS ERA (Since 1998) • The SEC has won 12 of the last 16 national championships, 14 of the 24 BCS/CFP-era National Championships, six runner-up finishes and 28 overall national titles (CFP, AP, BCS, FWAA, Coaches Poll) in SEC history. The SEC has appeared in 15 of the last 16 National Championship Games and in 10 of the 16 BCS Championship Games, winning nine.	 Fifteen times in the last 16 seasons, a team from the SEC has advanced to the national championship game. The SEC has won 12 of those contests, with two of the losses coming in the game's final seconds. The winner of the SEC Championship Game has advanced to the National Championship Game all but once since 2006. Since Florida in January 2009, five different teams from the SEC have played for and won the national cham- pionship. All five have multiple appearances and at least one victory since in the national championship game
 Five different SEC schools have won the National Championship since 2006 (Auburn, 2010; Alabama, 2009, 2011, 2012, 2015, 2017, 2020; Florida, 2006, 2008; LSU, 2007, 2019; Georgia, 2021). Five programs have advanced to the national championship game since 2013. Tennessee (1998) has 	since 2007. • The SEC has won three consecutive CFP National Championships, all by three different programs (LSU, Alabama, Georgia).
also won the former BCS crown. Auburn appeared in the 2013 BCS Championship Game, as did LSU in 2011 and Alabama in 2021. A team from the SEC Western Division had advanced to five consecu-	 Not counting games versus each other, the SEC is 12-3 all-time in College Football Playoff games, playing in seven of the eight CFP Championship Games (winning five of those seven). The SEC is 9-1 in CFP Semifinals.
tive national championship games prior to the 2014 season, when Alabama lost in the CFP semifi- nals. The ACC (Clemson, Miami and Florida State) has had three schools win titles since 1998, while the Big 12 (Texas and Oklahoma) has had two.	 Since 2006, the SEC has posted a 29-15 (.659) record in BCS/CFP games, more wins, appearances, and win- ning percentage than any other A5 conference.
• Since 2006, over half of the slots in the National Championship Game have been taken by SEC teams (18 of 32). The ACC and Big Ten have four during that time, while the Big 12 and Pac-12 have	• More than 363 players from Southeastern Conference schools were listed on the initial 53-man NFL rosters to begin the 2021 season. Alabama led the league with 55 former players on NFL rosters, followed by LSU (47), Georgia (36) and Florida (33).
two.	A total of 27 former SEC players were on active rosters of Super Bowl LVI between the Rams and Bengals.
 The SEC has had more teams ranked in the BCS/CFP standings than any other conference since 2006. The league has had 13 of its 14 teams ranked at one time or another since 2006. Vanderbilt is the only team to not appear in the BCS/CFP rankings during this time, however, the Commodores 	The 2022 Super Bowl marked the second time since 2015 and third since 2006 that both starting quarter- backs in the Super Bowl were from the SEC.
finished ranked in the Top 25 in both 2012 and 2013 after bowl games with 9-4 records. The BCS/CFP does not produce a poll following bowl games.	The SEC is 102-62 (.622) in bowl games since 2006, the only FBS league with a .600 or better winning per- centage and nearly 40 wins more than the next closest conference.
 Since 2006, the SEC has posted 28 wins in BCS/New Year's Six/Access bowls - more wins than any other conference. 	• The SEC has now won 53 games in the last eight postseasons and has sent no less than eight teams to post- season bowls in each of the last 15 seasons.
• Five of the top 10 defensive performances in CFP/BCS history have been registered by SEC teams, more than any other conference. Alabama's shutout of LSU in the 2012 BCS National Championship Game was the first shutout in CFP/BCS history. Alabama defeated Michigan State soundly 38-0 in a CFP National Semifinal in 2015, while defeating Washington 24-7 in 2016 semifinal contest.	• In the eight seasons of the College Football Playoff era, only six programs nationally have been ranked No. 1 in the weekly CFP Top-25 Poll (which begins in late October each year) — four of those six programs (Alabama, Georgia, LSU, Mississippi State) are from the SEC. No team outside the SEC has been ranked No. 1 in the weekly CFP Poll since 2019.
Alabama dominated Clemson in the 2018 Sugar Bowl Semifinal, holding Clemson to just 188 yards, well short of their average 448 yards per game. In the 2001 CFP Semifinal, Alabama defeated Cincinnati 27-6, holding the Bearcats to 218 yards and a pair of field goals.	 Nine different SEC teams, including all seven from the SEC Western Division, have made BCS/New Year's Six bowl game appearances since 2006: Alabama, Arkansas, Auburn, Florida, Georgia, LSU, Ole Miss, Mississippi State and Texas A&M. Since the formation of the College Football Playoff in 2014, six of the seven schools in the Western Division have advanced to a New Year's Six bowl.
• The SEC has now won 53 games in the last six postseasons. With 12 teams advancing to bowl games in 2016, the SEC became the first conference to send at least 10 teams to postseason bowls in four consecutive seasons. The SEC also sent a NCAA-record 12 teams to participate in postseason	• With Georgia and Alabama both earning victories in the CFP Semifinals in both 2021 and 2017, the national championship game has featured two SEC teams twice in the last five years and third time since the 2011 season.
bowl games in 2014 and has sent no less than eight teams to post-season bowls in each of the last 14 seasons. The SEC established a national-record with nine postseason victories in 2015 and owned the previous record for postseason bowl victories with seven wins in 2007, 2013 and 2014. The SEC	The SEC accounted for 82 of the total NFL Combine invites in 2022 – which accounts for just over 25% of the national total.
qualifed a record-13 teams for postseason bowls in 2021. • The SEC is 102-62 (.622) in bowl games since 2006, the only Autonomy Five league with a .600 or	• For the first time in league history, the SEC has now produced the Heisman Trophy winner in three consecu- tive seasons.
better winning percentage and more than 30 wins than the next closest conference.	The 2021 SEC Championship attracted over 15 million viewers, the most watched championship game in college football since 2018. Two of the four most viewed games in college football in 2021 were SEC contests, with both drawing over 10 million viewers.
	Eleven of the most 25 viewed college football games in 2021 involved teams from the SEC, including three of the top six and five of the top nine.

E

SEC FOOTBALL					
SEC INDIVIDUAL AWARDS AND ALL-AMERICANS In the 31 individual awards, the SEC has had at least one recipient in all f them since 2006.	HOME DEPOT COACH OF THE YEAR (National Coach of the Year) — Ed Orgeron, LSU (2019); Les Miles, LSU (2011); Gene Chizik, Auburn (2010); Nick Saban, Alabama (2008); Gus Malzahn, Auburn (2013)				
Since 2006, SEC football student-athletes and coaches have won 131 major individual awards, an average of nine per year. The league won 10 awards in 2008, 12 individual honors in 2020 and 2010 and an all- time high 15 in 2019.	EDDIE ROBINSON FWAA COACH OF THE YEAR – Ed Orgeron, LSU (2019); Nick Saban, Alabama (2008); Gus Malzahn, Auburn (2013)				
 inne high 15 in 2019. The SEC has won a national player of the year in the last 15 seasons with 10 different players since 2007– Jarren McFadden, Arkansas, and Tim Tebow, Florida (Tebow in 2008, Mark Ingram, Alabama, in 2009; Cam Gagorailoa, Alabama, in 2018; Joe Burrow, LSU, in 2019, DeVionta Smith, Alabama, in 2020; Bryce Young, Jalabama, in 2017. The SEC did not have a national player of the year in 2011, 2013, 2014, 2016 or 2017. Three of the Heisman finalists in 2013 were, however, from the SEC, as well as one of three in 2014. SEC INDIVIDUAL AWARD WINNERS SINCE 2006 ERISMN MEMORAL TROPHY (Nation's best player) – Byrce Young, Alabama (2021); DeVionta Smith, Nalabama, 2020; Joe Burrow, LSU (2019); Derrick Henry, Alabama (2009); Tim Tebow, Florida (2007) CHUK BEDNARIK AWARD (Nation's best defensive player) – Patrick Peterson, LSU (2010); Jonan Allen, Alabama (2016); Minah Fitzpatrick, Alabama (2017); Josh Allen, Kentucky (2018); Jordan Davis, Georgia (2021). CHUK BEDNARIK AWARD (Nation's best player) – Byrce Young, Alabama (2017); Josh Allen, Kentucky (2018); Jordan Davis, Georgia (2021). CAY WARD (Nation's best player) – Byrce Young, Alabama (2017); Brandon Mann, Texas A&M (2018); Chas Henry, Florida (2010); Drew Butler, Georgia (2009) WAXWELL AWARD (Nation's best player) – Deyrce Young, Alabama (2012); DeVonta Smith, Alabama (2013); Cam Newton, Aubum (2010); Drew Butler, Georgia (2009). WAXWELL AWARD (Nation's best player) – Deyrce Young, Alabama (2015); Cam Newton, Aubum (2010); Tim Tebow, Florida (2008); Tim Tebow, Florida (2007); Jou Alabama (2013). NATTER CAMP AWARD (Nation's best player) – DeVonta Smith, Alabama (2020); De eurow, LSU (2019); Tim Tebow, Florida (2007); Jouren McFadden, Arkansas (2007). DOAK WALKER AWARD (Nation's best quarterback) – Najce Harris, Alabama (2021); Darren McFadden, Vriansas (2006). XMEY OMBARD (Nation's best quarterbac	 LIBERTY MUTUAL COACH OF THE YEAR — Ed Orgeron, LSU (2019); Nick Saban, Alabama (2008); Les Miles, LSU (2011); Gus Matzahn, Auburn (2013) GoSIDA/ESPN ACADEMIC ALL-AMERICAN OF THE YEAR — Mac Jones, Alabama (2020); Barrett Jones, Alabama (2012); Greg McElroy, Alabama (2010); Tim Tebow, Florida (2009) BUTKUS AWARD (Nation's best linebacker) — Rolando McClain, Alabama (2009); Patrick Willis, Ole Miss (2006); C.J. Modey, Alabama (2013); Reuben Foster, Alabama (2016); Roquan Smith, Georgia (2017); Devin White, LSU (2018); Nakobe Dean, Georgia (2021). WILLIAM V. CAMPBELL TROPHY (Nation's best center) — Landon Dickerson, Alabama (2020); Ryan Kelly, Alabama (2015); Rece Dismukes, Auburn (2014); Barrett Jones, Alabama (2012); Maurkice Pouncey, Florida (2009); Jonathan Luigs, Arkansas (2007) LOWE'S SENIOR CLASS AWARD (Nation's top senior student-athlete) — Dak Prescott, Missisippi State (2015; Tim Tebow, Florida (2009); Denrick Brown, Auburn (2019) WUERFFEL TROPHY (Community Service, Athletic and Academic Achievement) — Tim Tebow, Florida (2008); Barrett Jones, Alabama (2011); Trevor Knight, Texas A&M (2016); Courtiney Love, Kentucdy (2017) BILETNIKOFF AWARD (Wide Receiver) - DeVonta Smith, Alabama (2020); Ja Marr Chase, LSU (2019); Jenry Jeudy, Alabama (2011); Amar Cooper, Alabama (2014); OUTLAND TROPHY (Nation's top lineman) — Jordan Davis, Georgia (2021); Alex Leatherwood, Alabama (2020); Joa Barrett Jones, Alabama (2011); Andre Smith, Alabama (2020); Ja Marr Chase, LSU (2007); Cam Robinson, Alabama (2016); Guinnen Williams, Alabama (2020); Ja Marr Chase, LSU (2007); Cam Robinson, Alabama (2016); Guinnen Williams, Alabama (2016); CO21); Jan Tan Alaena (2020); Ja Marr Chase, SLU (2007); Cam Robinson, Alabama (2016); Guinnen Williams, Alabama (2018) WALTER CAMP COACH OF THE YEAR — Ed Orgeron, LSU (2019); Nick Saban, Alabama (2020); Janathan Allen, Alabama (2016); Josh Allen, Kentucky (2018); Will Anderson,				

SEC FOOTBALL

SEC FOOTBALL ACADEMIC & COMMUNITY SERVICE STANDOUTS

• 42 SEC football student-athletes have won 38 national academic and community service awards since 2006. The SEC has had 1/3 of the last 12 CoSIDA/ESPN Academic All-Americas of the Year in football, two recipients of the William V. Campbell Trophy (known as the "Academic Heisman"), 19 first-team CoSIDA/ESPN Academic All-America first team recipients, two recipients of the Wuerffel Trophy, eight National Football Foundation Scholar-Athletes and 28 representatives on the AFCA Good Works Team, including team captain Malcolm Mitchell of Georgia in 2015 and captain D.T. Shackelford of Ole Miss in 2014. The SEC has seen a football student-athlete win three of the last six Lowe's Senior CLASS Awards.

<u>2006</u>

CoSIDA/ESPN The Magazine Academic All-America First Team – Hayden Lane, OL, Kentucky National Football Foundation Scholar-Athlete – Chris Leak, QB, Florida AFCA Good Works Team – William Brown, OL, South Carolina; Quentin Moses, DE, Georgia; Jacob Tamme, TE, Kentucky; James Wilhoit, PK, Tennessee

<u>2007</u>

National Football Foundation Scholar-Athlete – Jacob Tamme, TE, Kentucky CoSIDA/ESPN The Magazine Academic All-America First Team – Tim Tebow, QB, Florida; Jacob Tamme, TE, Kentucky

AFCA Good Works Team – Jason Cook, FB, Ole Miss; Kelin Johnson, SS, Georgia;

<u>2008</u>

CoSIDA/ESPN The Magazine Academic All-America First Team – Tim Tebow, QB, Florida; Tim Masthay, P, Kentucky

CoSIDA/ESPN The Magazine Academic All-America of the Year – Tim Tebow, QB, Florida AFCA Good Works Team – Tim Masthay, P, Kentucky Wuerrfel Trophy – Tim Tebow, QB, Florida

<u>2009</u>

National Football Foundation Scholar-Athlete – Tim Tebow, QB, Florida

NFF William V. Campbell Trophy – Tim Tebow, QB, Florida

CoSIDA/ESPN The Magazine Academic All-America First Team — Tim Tebow, QB, Florida; Colin Peek, TE, Alabama

CoSIDA/ESPN The Magazine Academic All-America of the Year – Tim Tebow, QB, Florida AFCA Good Works Team – Tim Tebow, QB, Florida; Jeff Owens, DL, Georgia

<u>2010</u>

National Football Foundation Scholar-Athlete – Greg McElroy, QB, Alabama; Derek Sherrod, OT, Mississippi State

CoSIDA/ESPN Academic All-America First Team – Greg McElroy, QB, Alabama; Barrett Jones, OL, Alabama; Drew Butler, P, Georgia

<u>2011</u>

National Football Foundation Scholar-Athlete - Drew Butler, P, Georgia Capital One/CoSIDA Academic All-America First-Team - Barrett Jones, OL, Alabama; Drew Butler, P, Georgia AFCA Good Works Team - Aron White, TE, Georgia; Jacob Lewellen, DL, Kentucky

ARA Sportsmanship Award -- Barrett Jones, OL, Alabama

<u>2012</u>

National Football Foundation Scholar-Athlete - Barrett Jones, C, Alabama NFF William V. Campbell Trophy - Barrett Jones, C, Alabama

Capital One/CoSIDA Academic All-America First-Team - Barett Jones, C, Alabama; Dylan Breeding, P, Arkanass

AFCA Good Works Team - Barrett Jones, C, Alabama; Philip Lutzenkirchen, TE, Auburn; Aaron Murray, QB, Georgia

<u>2013</u>

National Football Foundation Scholar-Athlete - Aaron Murray, QB, Georgia Capital One/CoSIDA Academic All-America First-Team - Aaron Murray, QB, Georgia; AFCA Good Works Team - Carey Spear, PK, Vanderbilt

<u>2014</u>

AFCA Good Works Team - Deterrian Shackelford, Ole Miss (Captain); Chris Conley, Georgia; Andrew East, Vanderbilt; Max Godby, Kentucky

Community Spirit Award - Dylan Thompson, South Carolina

Pop Warner Award - Max Garcia, Florida

NFF Legacy Award - Mike McNeely, Florida

<u>2015</u>

Lowe's Senior CLASS Award - Dak Prescott, Mississippi State AFCA Good Works Team - Jonathan Wallace, Auburn; Malcolm Mitchell, Georgia (Captain); Landon Foster, Kentucky CoSIDA Academic All-America First-Team - Landon Foster, Kentucky Community Spirit Award - Malcolm Mitchell, Georgia

<u>2016</u>

Lowe's Senior CLASS Award - O.J. Howard, Alabama

AFCA Good Works Team - Jeb Blazevich, Georgia; Oren Burks, Vanderbilt CoSIDA Academic All-America First-Team - Brooks Ellis, LB, Arkansas National Football Foundation Scholar-Athlete – Brooks Ellis, LB, Arkansas

<u>2017</u>

AFCA Good Works Team - Daniel Carlson, Auburn; Aaron Davis, Georgia; Courtney Love, Kentucky; Courtney Openshaw, Vanderbilt CoSIDA Academic All-America First-Team - John David Moore, TE, LSU; Tyler Stovall, ST, Auburn Wuerffel Trophy - Courtney Love, Kentucky

<u>2018</u>

AFCA Good Works Team - Rodrigo Blankenship, Georgia CoSIDA Academic All-America First-Team - Miles Butler, Kentucky

<u>2019</u>

Lowe's Senior CLASS Award - Derrick Brown, Auburn

AFCA Good Works Team - Jake Fromm, Georgia; Landon Young, Kentucky, Spencer Eason-Riddle, South Carolina.

CoSIDA Academic All-America First-Team - Rodrigo Blankenship, Georgia; Blake Best, Kentucky.

<u>2020</u>

AFCA Good Works Team - Luke Fortner, Kentucky CoSIDA Academic All-America First-Team - Mac Jones, Alabama; Austin Williams, Mississippi State; Landon Dickerson, Alabama; Anders Carlson, Auburn.

Academic All-America® Team Member of the Year - Mac Jones, Alabama.

<u>2021</u>

AFCA Good Works Team - Nakobe Dean, Georgia (Captain); Mac Brown, Ole Miss; Kenneth Horsey, Kentucky; Elijah McAllister, Vanderbilt.

CoSIDA Academic All-America First-Team - Tyler Badie, Missouri; Austin Williams, MIssissippi State; Nick Brahms, Auburn; Anders Carlson, Auburn; Paxton Brooks, Tennessee.

The SEC leads all conferences with 80 selections to the Allstate AFCA Good Works Team since it began in 1992. No other conference has had more than 49 selections. Super Bowl XLII, XLVI and XLI champion quarterbacks Eli and Peyton Manning were members of the 2002 and 1997 Allstate AFCA Good Works Teams, respectively.

SEC FOOTBALL

SEC IN THE NFL

• The Southeastern Conference led the nation yet again in 2022 with 369 former players on opening weekend 53-man active rosters, including injured reserve.

• The SEC has had more of its former players on NFL rosters in the last 10 seasons than any other conference. Since 2012, the SEC has averaged 367 players per year on NFL opening weekend rosters.

• During the last 17 completed NFL seasons (2005-21), the SEC had had five of its former players named NFL MVP (2005, Shaun Alexander, RB, Alabama with Seattle; 2008-09-13, Peyton Manning, QB, Tennessee with Indianapolis and Denver; 2015, Cam Newton, QB, Auburn with Carolina).

• During the last 16 Super Bowls (2006-21), three former SEC players have been named game MVP five times (2006 – Hines Ward, WR, Georgia with Pittsburgh; 2007 – Peyton Manning, QB, Tennessee with Indianapolis; 2008 and 2012 – Eli Manning, QB, Ole Miss with New York Giants. Von Miller of Texas A&M was named MVP of Super Bowl 50, although his final year was the Aggies final season prior to joining the SEC.

SEC ON NFL ROSTERS

2013	2014	2015	2016	2017	2018	2019	2020	2021
340	345	355	362	368	379	432	356	363

• The SEC led the nation's conferences in NFL Draft picks for the 16th consecutive year in 2022 with 65 selections, which ties the SEC and national record. The SEC also saw 65 selections in the 2021 Draft.

• This marks the eighth straight year for the SEC to see 50 or more players taken in the NFL Draft. Only twice in the last 27 years has another conference other than the SEC seen 50 or more players drafted.

• A total of 13 SEC teams had selections in the 2022 NFL Draft.

• This is the sixth consecutive year the SEC has seen 25 or more players selected through the first three rounds of the NFL Draft. A total of 34 selections from the SEC were made in the first three rounds in 2022, only trailing 40 by the SEC in 2020. The most ever by a league outside the SEC is 25.

• The SEC has averaged over 50 selections per draft since 2006.

 Georgia led the SEC and the nation with 15 players drafted, which establishes a new NFL Draft record by a single school for a seven-round Draft. Seven of UGA's nine selections the first three rounds were on defense, which also sets a new national record by a school in a single Draft.

 For the 11th time in the last 12 years, the SEC once again led the nation in First Round NFL Draft selections, as the league produced 12 opening-round draft picks, which tied for the second most in history.

• During the last 16 NFL Drafts, the SEC has a nation-leading 159 players taken in the opening round, an average of nearly 10 per season.

 For the fifth time in the last six NFL Drafts, 10 or more players from the SEC were selected in the First Round.

• The SEC had seven of the first 15 selections of the 2022 NFL Draft.

• The SEC now has 135 First Round NFL Draft selections since 2010.

• Since 2010, the SEC has over double (135) the total amount of First Round selections than the next closest conference (ACC & Big Ten – 64).

• Seven different SEC teams (Alabama, Arkansas, Florida, Georgia, LSU, Mississippi State, Texas A&M) had a player taken in the First Round of the 2022 NFL Draft.

• The SEC now has 50 Top-10 picks since 2009 and 56 since 2007.

 Since 2009, Top 10 NFL picks by league: SEC (50); ACC (21); Pac-12 (21); Big 12 (20); B1G (14), Notre Dame (4); AAC (3); MAC (3); BYU (2); Mountain West (1).

 Georgia led the SEC and nation with a school-record five First Round selections in the 2022 NFL Draft. All five selections were from the UGA defense, which is a new NFL Draft record for opening round picks.

• Alabama has had a First-Round selection in each of the past 14 NFL Drafts, the longest streak in SEC History and tied for the longest in college football history, as well as the most First Round picks nationally since 2007 with 41.

2022 FIRST-ROUND SELECTIONS BY CONFERENCE

SEC: 12 B1G: 7 ACC: 4 Pac-12: 4 AAC: 2 FCS: 2 Independent: 1 Big 12: 0

FIRST-ROUND SELECTIONS SINCE 2010

SEC: 135 ACC: 64 Big Ten: 64 Pac-12: 53 Big 12: 42

SEC FIRST ROUND SELECTIONS SINCE 2010

2022: 12 2021: 12 2020: 15 2019: 9 2018: 10 2017: 12 2016: 8

2015: 7 2014: 11 2013: 12 2012: 9 2011: 11

2010: 7

SEC IN THE NFL SUCCESS

• Former Southeastern Conference football players have had success in the National Football League. Here is a snapshot of that success since 2000.

2000s All-Decade Team

OG - Alan Faneca, LSU (Pittsburgh, N.Y. Jets, Arizona)

C - Kevin Mawae, LSU (Seattle, N.Y. Jets, Tennessee)

- QB Peyton Manning, Tennessee (Indianapolis)
- RB Jamal Lewis, Tennessee (Baltimore, Cleveland)
- RB Shaun Alexander, Alabama (Seattle, Washington)
- DT Richard Seymour, Georgia (New England, Oakland)
- CB Champ Bailey, Georgia (Washington, Denver)

NFL MVPs

2003 - Peyton Manning, Indianapolis (Tennessee) Jamal Lewis, Baltimore (Tennessee)

- 2004 Peyton Manning, Indianapolis (Tennessee)
- 2005 Shaun Alexander, Seattle (Alabama)
- 2008 Peyton Manning, Indianapolis (Tennessee)
- 2009 Peyton Manning, Indianapolis (Tennessee)
- 2013 Peyton Manning, Denver (Tennessee)
- 2015 Cam Newton, Carolina (Auburn)

Super Bowl MVPs

XL - Hines Ward, Pittsburgh (Georgia)

XLI - Peyton Manning, Indianapolis (Tennessee)

XLII - Eli Manning, New York Giants (Ole Miss)

XLVI - Eli Manning, New York Giants (Ole Miss) 50 - *Von Miller, Denver Broncos (Texas A&M)

*-Final season at Texas A&M was season prior to school joining the SEC.

A total of 27 former players from current Southeastern Conference institutions were on the active rosters of the Cincinnati Bengals and Los Angeles Rams, the two National Football League teams who squared off in Super Bowl LVI on February 13. That number reflects players on active rosters only and does not include any injured reserve or practice squad players.

This year's Super Bowl was played at SoFi Stadium in Inglewood, Calif., marking only the second time in NFL history (and second consecutive) for a team to play in a Super Bowl hosted at their home stadium.

Florida and LSU led the SEC with five former players represented in the Super Bowl, while Alabama and Georgia were next with four each. Texas A&M had three.

Ten SEC schools had at least one player represented in the Super Bowl.

A representative from a SEC institution has been named MVP of the Super Bowl on five occasions since 2006.

Total 2022 NFL Draft Picks:

(Selections Per School in Parenthesis)

SEC: 65 (4.6)

Big Ten: 48 (3.4) Big 12: 25 (2.5) Pac-12: 25 (2.1) ACC: 21 (1.5)

SEC CHAMPIONSHIP GAME

SEC DIVISIONAL TIE-BREAKER

In the event of a tie for the division championship, the following procedures will be used to break all ties to determine the SEC Football Championship Game representative. All Conference versus Conference Games (both division and non-division) will be counted in the Conference Standings.

1. <u>Two-Team Tie</u>. In the event two teams are tied for a division title, the following procedure will be used in the following order:

A. Head-to-head competition between the two tied teams;

B. Records of the tied teams within the division;

C. Head-to-head competition against the team within the division with the best overall (divisional and non-divisional) Conference record, and proceeding through the division (multiple ties within the division will be broken from first to last and a tie for first place will be broken before a tie for fourth place);

D. Overall record against non-divisional teams;

E. Combined record against all common non-divisional teams;

F. Record against the common non-divisional team with the best overall Conference record (divisional or non-divisional) and proceeding through other common non-divisional teams based on their order of finish within their division;

G. Best cumulative Conference winning percentage of non-divisional opponents; and

Example: Tied Teams Non-Divisional Opponents Cumulative Record Western 1 Eastern Opponents: 14-2 Western 2 Eastern Opponents: 12-4 (Western 1 would be the representative)

H. Coin flip of the tied teams.

2. <u>Three-Team Tie (or more)</u>. If three teams (or more) are tied for a division title, the following procedure will be used in the following order: (Note: If one of the procedures results in one team being eliminated and two remaining, the two-team tiebreaker procedure as stated in No. 1 above will be used):

A. Combined head-to-head record among the tied teams;

B. Record of the tied teams within the division;

C. Head-to-head competition against the team within the division with the best overall Conference record (divisional and non-divisional) and proceeding through the division (multiple ties within the division will be broken from first to last and a tie for first place will be broken before a tie for fourth place);

D. Overall Conference record against non-divisional teams;

E. Combined record against all common non-divisional teams;

F. Record against the common non-divisional team with the best overall Conference record (divisional and non-divisional) and proceeding through other common non-divisional teams based on their order of finish within their division; and

G. Best cumulative Conference winning percentage of non-divisional opponents (Note: If two teams' non-divisional opponents have the same cumulative record, then the two-team tiebreaker procedures apply. If four teams are tied, and three teams' non-divisional opponents have the same cumulative record, the three-team tiebreaker procedures will be used beginning with 2.A.);

Example: Tied Teams Non-Divisional Opponents Cumulative Record Western 1 Eastern Opponents: 14-2 Western 2 Eastern Opponents: 12-4 Western 3 Eastern Opponents: 8-8 (Western 1 would be the representative)

H. Coin flip of the tied teams with the team with the odd result being the representative (Example: If there are two teams with tails and one team with heads, the team with heads is the representative).

2022 SEC CHAMPIONSHIP GAME

The Southeastern Conference's Eastern and Western Division winners will meet in Atlanta's Mercedes-Benz Stadium to battle for the league championship and the right to represent the conference in the College Football Playoff. The 31st-annual title game is set for December 3 and will be televised nationally by CBS Sports.

The game was born as a result of 1992 conference expansion, which saw Arkansas and South Carolina become the first members added in SEC history. Under NCAA regulations, a conference with 12 members may play an additional football game to determine its champion, provided the regular season is played in divisions.

The participants of the game are determined each year during the eight-game regular-season conference schedule as the teams with the best overall SEC winning percentage in each division.

The 2018 SEC Championship Game was the most-watched and highest-rated regular-season college football game on any network in seven years with a 10.1/23 rating/share and 17.5 million viewers. It also marked the second most-watched SEC Championship ever in 26 years since the game debuted in 1992. Nearly 14 million viewers watched the 2019 contest. Shifting to primetime, the Alabama-Florida SEC Championship in 2020 averaged a 4.9 and 8.92 million viewers on CBS. It was the first primetime SEC Championship since the 2006 game. The 2021 SEC Championship attracted over 15 million viewers, the most watched championship game in college football since 2018.

The 2009 SEC Championship Game earned an 11.8 rating and a 24 share, marking the highestrated SEC Championship Game in history. The game matched the No. 1 Florida Gators (12-0) vs. the No. 2 Alabama Crimson Tide (12-0).

The SEC Championship Game has drawn 27 capacity crowds in its 29-year history. Only 1993 (Birmingham) and 1995 (Atlanta) were not sellouts.

The SEC, along with AMB Sports & Entertainment (AMBSE) and the Georgia World Congress Center Authority (GWCCA), have an agreement to host the SEC Championship Game at Mercedes-Benz Stadium in Atlanta through 2026. The new agreement allows the SEC the option of adding up to two successive five-year extensions. The Georgia Dome hosted the SEC Championship Game for 23 years beginning in 1994, with capacity crowds in the last 22 consecutive years. By the end of the new agreement, including options, the Championship will have been played in Atlanta a total of 43 years.

Here's a chart of team history in the SEC Championship Game:

neres a chart or tea		e enampionsi	np samer
<u>Team</u>	<u>Appearances</u>	<u>W-L</u>	<u>Pct.</u>
Alabama	14	10-4	.714
Florida	13	7-6	.538
Georgia	9	3-6	.333
Auburn	6	3-3	.500
LSU	5	4-1	.800
Tennessee	5	2-3	.400
Arkansas	3	0-3	.000
Missouri	2	0-2	.000
Mississippi State	1	0-1	.000
South Carolina	1	0-1	.000

SEC CHAMPIONSHIP GAME

SEC CHAMPIONSHIP GAME RACE RECAPS

1992 - Both races decided before final weekend. Florida and Georgia (6-2 in the SEC) were co-champions in the Eastern Division. The Gators won the tie-breaker by virtue of a 26-24 win over the Bulldogs earlier in the season. Alabama (8-0) was the outright Western Division champion, even with a game against Auburn in the final weekend, which the Tide won, 17-0.

1993 - Both races decided before final weekend. Florida won the Eastern Division and Alabama won the Western Division. The Gators finished 1/2 game ahead of Tennessee (UT tied Alabama, 17-17). Alabama, at 5-2-1, finished two games ahead second-place Arkansas. Auburn was 8-0 in the SEC, but was ineligible for the conference title.

1994 - Both races decided before final weekend. Florida won the Eastern Division, finishing SEC play at 7-1, two games ahead of Tennessee. Alabama won the Western Division with an 8-0 SEC mark, three games ahead of Miss. State.

1995 - Both races decided before final weekend. Florida won the Eastern Division, finishing SEC play at 8-0, one game ahead of Tennessee. Arkansas won the Western Division with a 6-2 SEC mark, one game ahead of Auburn and Alabama.

1996 - Both races decided before final weekend. Florida won the Eastern Division, finishing SEC play at 8-0, one game ahead of Tennessee. Alabama won the Western Division with a 6-2 SEC mark, tying LSU. However, the Tide defeated the Tigers, 26-0, earlier in the year to win the tie-breaker.

1997 - Eastern Division race not finalized until after the final weekend. Tennessee defeated Vanderbilt, 17-10, to win the division on the final weekend. Tennessee, at 7-1 in the SEC, finished one game ahead of Georgia and Florida. Auburn had won the Western Division with a 6-2 SEC mark, tying LSU. However, Auburn defeated LSU, 31-28, earlier in the year to win the tie-breaker.

1998 - Western Division race not finalized until after the final weekend. Miss. State defeated Ole Miss, 28-6, on Thanksgiving night, to win division on final weekend. Arkansas and Miss. State finished in tie for the division title. However, Miss. State defeated Arkansas, 22-21, earlier that season to win the tie-breaker. Arkansas defeated LSU 41-14 on the final weekend, but when State defeated Ole Miss, the chase for the Championship Game had been won. Tennessee had clinched the Eastern Division before the final weekend and defeated Vanderbilt, 41-0, to finished the SEC at 8-0.

1999 - Both races decided before final weekend. Florida won the Eastern Division, finishing SEC play at 7-1, one game ahead of Tennessee. Alabama won the Western Division with a 7-1 SEC mark, one game ahead of Miss. State.

2000 - Both races decided before final weekend. Florida won the Eastern Division, finishing SEC play at 7-1, two games ahead of South Carolina, Georgia and Tennessee. Auburn won the Western Division with a 6-2 SEC mark, one game ahead of LSU. LSU lost to Arkansas in the final weekend, 14-3. Even if the Tigers would have beaten the Razorbacks, Auburn would have won the tie-breaker over LSU due to a 34-17 win earlier in the season.

2001 - Both races go down to the final weekend. Due to game postponements on Sept. 15, games were reschedule for Dec. 1. On that weekend, Tennessee defeated Florida, 34-32, in Gainesville, and LSU defeated Auburn, 27-14, in Baton Rouge, to clinch berths in the SEC Championship Game. The Vols won the East with a 7-1 mark while LSU had a 5-3 mark and tied with Auburn for the West, but won the head-to-head tiebreaker.

2002 - Western division race not finalized until after the final weekend. Georgia clinched the Eastern Division championship on Nov. 16 after defeating Auburn, 24-21, in Auburn. The 7-1 Bulldogs finish one game ahead of Florida, which was 6-2. Arkansas wins the Western Division on the season's final weekend, defeating LSU, 21-20, in Little Rock on Nov. 29. The Razorbacks, LSU Tigers and Auburn Tigers are tied at 5-3 but Arkansas wins the head-to-head tiebreakers.

2003 - Both races decided on final weekend. Tennessee defeats Kentucky, 20-7, to force a three-way tie for Eastern Division championship between Vols, Georgia and Florida. Using tie-breaker involving the BCS standings, Georgia has the highest BCS ranking and has defeated Tennessee (next highest ranking) during regular season to secure SEC Championship Game berth. LSU defeats Arkansas, 55-24, and Ole Miss beats Mississippi State, 31-0, to force a tie for the Western Division championship. LSU's 17-14 win over Ole Miss the week before earns the Tigers the Western Division berth.

2004 - Auburn clinches berth in the SEC Championship Game on Oct. 30, tying the earliest since the game began in 1992 (Alabama, 1993). The Tigers (8-0) finish two games ahead in the standings of second-place LSU (6-2). Tennessee clinches berth as Eastern Division representative with 38-33 win against Vanderbilt on Nov. 20. The Vols (7-1) would win their next game on the following weekend against Kentucky to claim the division title outright. Georgia was second in the Western Division with a 6-2 mark.

2005 - Georgia (6-2) clinched Eastern Division Championship with a 45-13 win over Kentucky on Nov. 19. The Bulldogs finish one full game ahead of South Carolina and Florida in the standings. LSU clinched Western Division title with a 19-17 win over Arkansas on Nov. 25. The Tigers finished tied for the Western Division title (7-1), but defeated Auburn, 20-17, on Oct. 22, to win the tie-breaker.

2006 - Florida (7-1) clinched Eastern Division Championship and berth in the SEC Championship Game on Nov. 4, by defeating Vanderbilt, 25-19. Arkansas clinched the Western Division title and SEC Championship Game berth with a 28-14 win over Mississippi State on Nov. 18.

2007 - LSU (6-2) clinched Western Division berth in the SEC Championship Game on Week 11 after

Alabama and Auburn both lose. Tennessee (6-2) gets Eastern Division berth with 52-50 four-overtime victory over Kentucky in Week 13. The Vols win the tie-breaker with Georgia (6-2), defeating the Bulldogs 35-14 in Week 6.

2008 - Alabarna (8-0) clinched Western Division berth in SEC Championship Game on Week 11 (Nov. 1) after defeating LSU, 27-21. Florida (7-1) clinched Eastern Division berth in SEC Championship Game on Week 12 (Nov. 8) after defeating Vanderbilt, 42-14.

2009 - Florida (8-0) clinched Eastern Division berth in SEC Championship Game on Week 9 (Oct. 31) after defeating Georgia, 41-17. Alabama (8-0) clinched Western Division berth in SEC Championship Game on Week 11 (Nov. 14) after defeating Mississippi State, 31-3.

2010 - Both spots in the SEC Championship Game were clinched on Week 11 (Nov. 13). Auburn (8-0) clinched Western Division berth with a 49-31 win against Georgia. South Carolina (5-3) clinched Eastern Division berth with a 36-14 win against Florida.

2011 - Georgia (7-1) clinched a berth in the SEC Championship Game in Week 12 (Nov. 19) with a 19-10 win over Kentucky while LSU (8-0) clinched its berth in Week 13 (last weekend of the regular season) with a 41-17 win over Arkansas

2012 - Georgia (7-1) clinched a berth in the SEC Championship Game in Week 11 (Nov. 10) with a 38-0 win over Auburn. Alabama clinched a berth in the SEC Championship Game in Week 13 (Nov. 24) with a 49-0 win over Auburn.

2013 - For the first time since 2003, both races were determined on the final weekend. Auburn (7-1) clinched a berth in the SEC Championship Game with a dramtic 34-28 win off a 109-yard missed field goal return for a touchdown on the game's final play at Auburn. SEC newcomer Missouri (7-1) clinched a berth in the SEC Championship Game with a 28-21 home win over Texas A&M.

2014 - For the second straight season, both divisional races were determined on the final weekend. Missouri won the SEC East outright by closing the season with three straight SEC wins, inlcuding two on the road for their second straight trip to Atlanta. Alabama won the Western Division outright as well, with Ole Miss defeating Mississippi State in the Egg Bowl, while Alabama topped Auburn in the Iron Bowl.

2015 - Florida (7-1) won the Eastern Division, clinching a spot after defeating Vanderbilt on Nov. 7. Alabama (7-1) claimed the Western Division with a victory over Auburn in the Iron Bowl on the final day of the regular season. It was the fourth straight season where the Western Champion was the Iron Bowl winner.

2016 - Florida (6-2) won the Eastern Division, clinching a spot after defeating LSU in Baton Rouge on Nov. 19. Alabama claimed the Western Division with a victory over Mississippi State on Nov. 12. This marked the first time since 2010 that saw the SEC Championship Game set prior to the final weekend of the regular season.

2017 - Georgia (7-1) won the Eastern Division, clinching a spot on Nov. 4 after defeating South Carolina 24-10 in Athens. Georgia's clinching of a spot in the SEC Championship Game on Nov. 4 is the earliest a team has done so since Florida (Oct. 31) in 2009. Auburn (7-1) claimed the Western Division with a victory over Alabama the final day of the regular season. Alabama and Auburn were co-champions of the division, with Auburn representing the SEC Western Division in Atlanta due to head-tohead tiebreaker.

2018 - Georgia won the Eastern Division, dinching a spot on Nov. 3 after defeating Kentucky 34-17 in Lexington. Alabama claimed the Western Division with a 29-0 victory over LSU in Baton Rouge later that same day. It is the earliest that both participants in the SEC Championship Game have ever been determined.

2019 - Georgia won the Eastern Division for the third consecutive year, clinching a spot on Nov. 16 after defeating Auburn 21-14 in Auburn. LSU claimed the Western Division for the first time since 2011 with a 56-20 victory over Arkansas in Baton Rouge on Nov. 23.

2020- Florida clinched the Eastern Division while Alabama claimed the Western Division on Dec. 5, two weeks prior to the SEC Championship Game. Due to COVID-19, the regular season was derived of 10 conference games only.

2021- Georgia clinched the Eastern Division on Oct. 30, tying the earliest any division had ever been clinched. Alabama claimed the Western Division on Nov. 20, two weeks prior to the SEC Championship Game.

SEC CHAMPIONSHIP GAME RACE RECAP

The earliest a berth has been clinched in the SEC Championship Game is Oct. 30 (Georgia, 2020; Auburn, 2004; Alabama, 1993).

In 17 of 58 divisional races (including 2021), a championship game berth has not been decided until the weekend prior to the SEC Championship Game. That occurred in 1997 (Tennessee), 1998 (Mississippi State), 2001 (Tennessee and LSU), 2002 (Arkansas), 2003 (Georgia and LSU), 2005 (LSU), 2007 (Tennessee), 2011 (LSU), 2012 (Alabama), 2013 (Auburn and Missouri), 2014 (Alabama and Missouri), 2015 (Alabama) and 2017 (Auburn).

2021 SEC FOOTBALL CHAMPIONSHIP GAME

DACCINIC

2021 SEC CHAMPIONSHIP GAME

The 30th annual SEC Football Championship Game was played on Dec. 4 at Mercedes-Benz Stadium in Atlanta, with No. 2 Alabama defeating No. 1 Georgia. It was Alabama's second consecutive SEC Championship. The SEC Champion has now advanced to the Playoff each year since its inception.

The 2021 SEC Championship attracted over 15 million viewers, the most watched championship game in college football since 2018.

The 2009 SEC Championship Game earned a 11.8 rating and a 24 share, the highest rated SEC Championship Game in history.

The game was first played at Birmingham's Legion Field in 1992 and 1993 and moved to the Georgia Dome in 1994.

The Championship Game has drawn 28 capacity crowds in its30-year history. Only 1993 (Birmingham) and 1995 (Atlanta) were not sellouts.

<u>Year</u>	Score	<u>Attendance</u>
1992	Alabama 28, Florida 21	83,091
1993	Florida 28, Alabama 13	76,345
1994	Florida 24, Alabama 23	74,751
1995	Florida 34, Arkansas 3	71,325
1996	Florida 45, Alabama 30	74,132
1997	Tennessee 30, Auburn 29	74,896
1998	Tennessee 24, Miss. State 14	74,795
1999	Alabama 34, Florida 7	71,500
2000	Florida 28, Auburn 6	73,427
2001	LSU 31, Tennessee 20	74,843
2002	Georgia 30, Arkansas 3	74,835
2003	LSU 34, Georgia 13	74,913
2004	Auburn 38, Tennessee 28	74,892
2005	Georgia 34, LSU 14	73,717
2006	Florida 38, Arkansas 28	73,374
2007	LSU 21, Tennessee 14	73,832
2008	Florida 31, Alabama 20	75,892
2009	Alabama 32, Florida 13	75,514
2010	Auburn 56, South Carolina 17	75,802
2011	LSU 42, Georgia 10	74,515
2012	Alabama 32, Georgia 28	75,624
2013	Auburn 59, Missouri 42	75,632
2014	Alabama 42, Missouri 13	73,526
2015	Alabama 29, Florida 15	75,320
2016	Alabama 54, Florida 16	74,632
2017	Georgia 28, Auburn 7	76,534
2018	Alabama 35, Georgia 28	77,141
2019	LSU 37, Georgia 10	74,150
2020		
2021	Alabama 41, Georgia 24	78,030
2020	Alabama 52, Florida 46	16,500

2021 SEC FOOTBALL CHAMPIONSHIP GAME

Alabama 41, Georgia 24

Dec. 4, 2021 • Mercedes-Benz Stadium (78,030) • Atlanta, Ga.	
--	--

Georgia Alabama	3	14	0	7	24
Alabama	0	24	7	10	41

Scoring Summary:

1st 06:01 UGA - #96 J.Podlesny 38 yd FG, 11-52, 06:28 3-0

2nd 14:56 UGA - #0 D.Washington 5 yd pass from #13 S.Bennett (#96 J.Podlesny kick), 8-97, 03:36 10-0

2nd 14:12 ALA - #1 J.Williams 67 yd pass from #9 B.Young (#16 W.Reichard kick), 3-75, 00:44 10-7

- 2nd 09:46 ALA #8 J.Metchie 13 yd pass from #9 B.Young (#16 W.Reichard kick), 6-80, 02:57 10-14
- 2nd 03:28 ALA #16 W.Reichard 33 yd FG, 12-79, 05:13 10-17

2nd 02:06 UGA - #84 L.McConkey 32 yd pass from #13 S.Bennett (#96 J.Podlesny kick), 3-75, 01:22 17-17

- 2nd 00:26 ALA #9 B.Young 11 yd rush (#16 W.Reichard kick), 9-75, 01:40 17-24
- 3rd 13:10 ALA #1 J.Williams 55 yd pass from #9 B.Young (#16 W.Reichard kick), 5-75, 0 1:50 17-31
- 4th 11:59 ALA #9 J.Battle 42 yd interception return (#16 W.Reichard kick), 01:17 17-38

4th 09:42 UGA - #19 B.Bowers 18 yd pass from #13 S.Bennett (#96 J.Podlesny kick), 7-75, 02:17 24-38

4th 01:59 ALA - #16 W.Reichard 41 yd FG, 12-62, 05:09 24-41

FIRST DOWNS	<u>Georgia</u>	<u>Alabama</u>
RUSHING	30	25
Total (Net)	109	115
Attempts	30	26
Avg. Per Rush	3.6	4.4
Rushing TDs	0	1
Yds. Gained	29	123
Yds. Lost	29	8

PASSING		
Total (Net)	340	421
CompAttInt.	29-48-2	26-44-0
Avg. / Att.	7.1	9.6
Avg. / Comp. 1	1.7	16.2
TDs	3	3
TOTAL OFFENSE		
Yards	449	536
Plays	78	70
Avg. / Play	5.8	7.7
Fumbles - Lost	0-0	1-0
Penalties - Yds.	6-45	7-85
PUNTING		
Punts - Yds.	4-210	5-219
Avg. / Punt	52.5	43.8
Inside 20	3	1
50+ Yds.	3 2	1
Touchbacks	1	0
Fair Catch	2	2
KICKOFFS		
Total - Yds.	5-325	8-520
Avg. Yds. / Kickoff	65.0	65.0
Touchbacks	5	6
RETURNS		
Punt: Total - Yds TDs	2-6-0	0-0-0
Punt: Avg. / Return	3.0	0
Kickoff: Total - Yds TDs	2-45-0	0-0-0
Kickoff: Avg. / Return	22.5	0
INT: Total - Yds TDs	0-0-0	1-42-1
Fumble: Total - Yds TDs	0-0-0	1-3-0
MISCELLANEOUS		
Poss. Time	34:13	25:47
3rd. Down Conv.	3 of 12	7 of 14
4th. Down Conversions	2 of 4	0 of 0
Red-Zone: Scores - Chances	3-5	3-3
Sacks: Total - Yds.	0-0	3-17
PAT: Total - Made	3-3	5-5
Field Goals: Total - Made	1-1	2-2
The seast for muce		

Full Game Statistics: <u>http://stats.statbroadcast.com/statmonitr/?id=380462</u>

MVP: Bryce Young was named the SEC Championship MVP. He is the third Alabama quarterback (Greg McElroy 2009, Blake Sims 2014) to take home the honor and the 16th quarterback in championship game history. Bryce Young finished with 421 yards is the most in the championship game, bettering the 418 set by Alabama's Mac Jones in 2020. This is the fourth time a QB has thrown for 400+ vards.

NOTES

- The attendance of 78,030 is the most in Mercedes-Benz Stadium and the second-highest in the championship game, trailing the 83,091 set in the inaugural championship game in 1992 between Alabama and Florida.

 - Alabama wins its 29th SEC Championship (second straight) and 10th SEC Championship game title (10-4 overall record).

- It is the eighth consecutive championship game victory for the Crimson Tide (last loss 2008 to Florida, 31-20).

- Alabama improves to 3-0 vs. Georgia in the championship game. It is 9-0 when leading at the half in the championship game.

 Alabama head coach Nick Saban improves to 10-1 in the championship game, including 8-1 with the Crimson Tide.

 Young's 461 yards of total offense (421 pass, 40 rush) is a championship game record, bettering Auburn's Jason Campbell's 431 yards in 2004.

- Jameson Williams' 184 yards receiving ties the second-most in the championship game with Alabama's DeVonta Parker (184 in 2020). Auburn's Darvin Adams owns the record with 217 in 2010.

- Jordan Battle's 42-yard interception return for a touchdown is the first since Alabama's

Minkah Fitzpatrick's return in 2016. It is the 12th in the championship game.

- This is the fifth time a team trailed by 10+ points in the championship game and came back to win. Alabama trailed 10-0.

SEC CHAMPIONSHIP GAME HISTORY

App.	Record	Titles
14	10-4 (.714)	9 (1992, 1999, '09, '12, '14, '15, '16, '18, '20,'21)
13	7-6 (.538)	7 (1993, 1994, 1995, 1996, 2000, 2006, 2008)
9	3-6 (.333)	3 (2002, 2005, 2017)
6	3-3 (.500)	3 (2004, 2010, 2013)
6	5-1 (.8033)	5 (2001, 2003, 2007, 2011, 2019)
5	2-3 (.400)	2 (1997, 1998)
3	0-3 (.000)	
2	0-2 (.000)	
1	0-1 (.000)	
1	0-1 (.000)	
	14 13 9 6	$\begin{array}{c ccccccccccccccccccccccccccccccccccc$

2022 SEC FOOTBALL LEGENDS CLASS

BIRMINGHAM, Alabama (October 6, 2022) – The Southeastern Conference on Thursday announced its 2022 SEC Football Legends class presented by T-Mobile, an assemblage of former football standouts who will be honored at events surrounding the SEC Football Championship Game in Atlanta in December.

The class will be honored at the 2022 SEC Football "Weekend of Champions" December 2-3 in Atlanta, Ga, highlighted by the annual SEC Legends Celebration presented by T-Mobile on Friday, December 2 at the College Football Hall of Fame in Atlanta. The group will also be recognized prior to the SEC Football Championship Game, which will be held at Mercedes-Benz Stadium on Saturday, December 3.

The 2022 Football Legends Class includes 14 former stars who excelled on the gridiron and helped write the rich history of the sport at their respective institutions. This year's class includes All-Americans, All-SEC selections, Academic All-Americans, a Heisman Trophy winner and a Hall of Fame head coach. The group represents teams that won SEC Championships, won Super Bowl titles and are represented in state, school and college football halls of fame.

Below is a listing and biographies of the 2019 SEC Football Legends:

2022 SEC FOOTBALL LEGEND BIOGRAPHIES

ALABAMA – Ozzie Newsome, Split End, 1974-77

Ozzie Newsome earned first-team All-America honors in 1977 and was a two-time All-SEC honoree while recording 102 receptions for 2,070 yards and 16 touchdowns during his Alabama playing career. Named the Alabama Player of the Decade for the 1970s, he led the Tide to a 42-6 record and three SEC titles during a stellar career. A first-round NFL draft pick, Newsome went on to a 13-year career for the Cleveland Browns and is considered one of the greatest NFL tight ends of all time. He earned Pro Bowl honors three times and also won the Byron "Whizzer" White NFL Man of the Year Award for community service. He is a member of both the College Football Hall of Fame and the Pro Football Hall of Fame. After his playing career, Newsome moved into the Browns - and then Baltimore Ravens - front office. He was the Ravens general manager from 2002-18 after serving as Baltimore's executive vice president/player personnel.

ARKANSAS – Steve Korte, Offensive Guard, 1981-82

Steve Korte lettered for Arkansas in 1981 and 1982, earning Consensus All-America honors at offensive guard as a senior while helping Arkansas rush for more than 2,300 yards and 22 touchdowns. In 1982, he helped lead the Razorbacks to a 9-2-1 record, a Bluebonnet Bowl victory and a final No. 8 national ranking. He was a consensus All-SWC selection in both 1981 and 1982, helping the Razorbacks to a 17-6-1 record in those two seasons. Known for his exceptional strength, he bench-pressed 585 pounds during his time in Fayetteville. A Senior Bowl selection, Korte was chosen as the No. 38 overall pick in the second round of the 1983 NFL Draft by the New Orleans Saints. He played eight seasons as a center and offensive guard with the Saints from 1983-90. Korte was a member of the UA All-Century Team and the UA All-Decade Team for the 1980's and was inducted into the UA Sports Hall of Honor in 2015.

AUBURN – Ben Tamburello, Guard/Center, 1983-86

Ben Tamburello was a four-year starter under Auburn coach Pat Dye from 1983-86. A two-time All-America selection, he was a finalist for both the Outland Trophy and Lombardi Award his senior season of 1986 as he anchored an offensive line that led the Southeastern Conference in rushing with 312.5 yards per game. A two-time All-SEC and Academic All-SEC selection, Tamburello blocked for Heisman Trophy winner

Bo Jackson and All-America tailback Brent Fullwood during his Auburn career. A team captain, he was one of just four offensive linemen in Auburn history, and the only center, to earn All-America honors in multiple seasons. Tamburello was named SEC Lineman of the Year in 1986 by the Atlanta Touchdown Club and Birmingham's Monday Morning Quarterback Club. He was drafted by the Philadelphia Eagles in the third round of the 1987 NFL Draft, playing in 50 games for the Eagles for five seasons from 1987-91. He currently works in real estate and resides in Birmingham.

FLORIDA – Alex Brown, Defensive End, 1998-2001

Alex Brown, a three-time All-American and three-time All-SEC selection, was the 2001 SEC Defensive Player of the year and a finalist for the Nagurski and Lombardi awards his senior season. He emerged as a sophomore, setting a school record with 13 quarterback sacks in 1999 and became only the third sophomore in UF history to garner first-team All-America honors. In his UF career he registered 160 tackles and 120 "big plays," including 33 quarterback sacks while helping lead Florida to four bowl appearances. Brown was a workhorse for the Gators, playing in 46 games for nearly 2,500 total career snaps in his career. A fourth-round pick of the Chicago Bears in 2002, he started 123 games for the Bears from 2002-09 before playing his final NFL season with the New Orleans Saints in 2010. His 43.5 career quarterback sacks ranks fourth in Chicago Bear history in that category. Brown was inducted into the University of Florida Athletic Hall of Fame in 2012.

GEORGIA – Thomas Davis, Linebacker, 2002-04

Thomas Davis started with Georgia as a redshirt freshman in 2002 and quickly made his presence known on the Dog defense. Davis helped the Dogs to three consecutive seasons of 10 wins or more and three bowl victories. He finished his career as a firstteam All-SEC selection, first team All-American and was a semi-finalist for the Bednarik Award given annually to the nation's top defensive player. Davis was drafted by the Carolina Panthers in the first round of the 2005 NFL draft. He survived three ACL surgeries and completed 14 seasons with the Panthers including a Super Bowl and Pro Bowl appearance. He completed his NFL career with the LA Chargers and Washington Football Team, finishing with 199 NFL games and 1,212 total tackles. He was named the Walter Payton NFL Man of the Year in 2014, an award recognizing a player's off-the-field community service as well as his playing excellence. Davis returned to Georgia in 2011 to complete requirements for his degree.

KENTUCKY – Joe Federspiel, Linebacker, 1969-71

One of the top linebackers in Kentucky history, Joe Federspiel lettered from 1969-71 and was named to the Kentucky All-Time Team by the Lexington Herald-Leader and Louisville Courier-Journal. He was named second-team All-America and first-team All-SEC as a senior and second-team All-SEC as a sophomore. Federspiel was chosen UK's Most Valuable Senior and twice received the team's "Unsung Hero Award." He would be later named to the SEC All-Decade Team for the 1970s by the Atlanta Journal-Constitution. A fourth-round NFL draft selection, he went on to a 10-year career in the NFL, including nine years with the New Orleans Saints and one season with the Baltimore Colts, plus one year in the USFL. He was named to the Saints' All-50th team in 2016. He is a member of the Saints Hall of Fame, the UK Athletics Hall of Fame and the (state of) Kentucky Sports Hall of Fame. After retiring as a player, Federspiel served several years as an SEC game official as an umpire.

LSU – Todd McClure, Center, 1995-98

A four-year starter at center for the Tigers from 1995-98, Todd McClure earned All-America honors as a senior in 1998 and first team All-SEC honors his junior and senior campaigns. He took over as LSU's starting center midway through his true freshman season in 1995, helping LSU to its first winning record and bowl appearance in seven years. LSU's team captain as a senior, McClure played his entire college career block-

2019 SEC FOOTBALL LEGENDS CLASS

ing for College Football Hall of Famer Kevin Faulk, who holds the school record for career rushing yards with 4,557. With McClure at center, LSU led the SEC in rushing yards in both 1996 and 1997. He was selected in the seventh round of the 1999 NFL Draft by the Atlanta Falcons and played 14 seasons in the NFL, all with the Falcons. He appeared in 198 games, starting 195 times for the Falcons at center. It was announced in July of 2022 that he would be inducted into the Atlanta Falcons Ring of Honor.

OLE MISS – Eli Manning, Quarterback, 1999-2003

Eli Manning set or tied 45 single-game, season or career records during his historic career at Ole Miss where he amassed more than 10,000 passing yards and threw for 81 touchdowns. A first-team All-American his senior season and second-team selection as a junior, he was recipient of the Johnny Unitas Golden Arm Award which goes to the nation's best quarterback and the Maxwell Award as the nation's best all-around player. He was the SEC Offensive Player of the Year in 2003, a two-time bowl MVP and a National Football Foundation Scholar-Athlete. Selected as the No. 1 pick in the 2004 draft, he played for the New York Giants from 2004-2019. He led the Giants to two Super Bowl titles and was named Super Bowl MVP in both games. A four-time Pro Bowl selection, he was the 2016 Walter Payton NFL Man of the Year and winner of the 2020 Bart Starr Award. His No. 10 has been retired by both Ole Miss and the New York Giants.

MISSISSIPPI STATE – K.J. Wright, Linebacker, 2007-10

K.J. Wright lettered four years at linebacker for Mississippi State and was MSU's second-leading tackler for three seasons from 2008-10 while starting 35 of 47 games in his career. He was named to the 2008 SEC Academic Honor Roll and later earned his degree from MSU in criminology in 2011. A 2011 Senior Bowl participant, Seattle selected Wright in the fourth round of the 2011 NFL Draft and he went on to play 11 seasons in the NFL, including 10 for the Seahawks. He helped Seattle win Super Bowl XLVIII and earned a Pro Bowl nod in 2016. Wright was a 2018 Walter Payton NFL Man of the Year Award nominee after traveling to Kenya and then raising money to build fresh-water wells. He has also been active in the Seattle community, lending support to numerous causes throughout his career. In 2020 he won the Seahawks' prestigious Steve Largent Award for best exemplifying the spirit, dedication and integrity of the former Seattle wide receiver.

MISSOURI – Gary Pinkel, Head Coach, 2001-15

Gary Pinkel is the winningest head coach in Missouri football history, winning 118 games from 2001-15 while earning two Conference Coach of the Year honors and a National Coach of the Year award in 2007. Pinkel is also the winningest coach in Toledo football history, making him one of only three coaches in college football history to hold that distinction at two Division I programs, joining Bear Bryant and Steve Spurrier. Pinkel led Missouri to five conference division titles, three in the Big 12 and two in the SEC, and led 10 teams to bowl games. He coached 10 first-team All-Americans, three Academic All-Americans, three National Scholar-Athletes and 79 first-team all-conference players. A member of multiple halls of fame, in December Pinkel will be inducted into the 2022 Class of the prestigious College Football Hall of Fame. Active in the community, he created the GP Made Foundation to help youth facing difficult challenges and he has raised more than \$10 million for charitable causes.

SOUTH CAROLINA – Alshon Jeffery, Wide Receiver, 2009-11 Alshon Jeffery was an All-American receiver for South Carolina and a finalist for the Biletnikoff Award in his breakout sophomore year, helping lead the Gamecocks to their first SEC Championship Game appearance in school history in 2010. For his three-year career, Jeffery caught 183 passes for 3,042 yards and 23 touchdowns while playing in 40 games. He led the Gamecocks in receptions all three seasons and he currently ranks first in school history in 100-yard receiving games, tied for first in receiving touchdowns, second in receiving yards and third in receptions. Selected in the second round of the NFL draft by the Chicago Bears in 2012, he played five seasons for the Bears, making the Pro Bowl in his second year. In 2019 the Bears listed Jeffrey as one of the Top 100 players in franchise history. Following his stint with the Bears he played four seasons with the Philadelphia Eagles, winning a Super Bowl title

TENNESSEE – Peyton Manning, Quarterback, 1994-97

following the 2017 season.

Peyton Manning finished his illustrious career holding 42 NCAA, SEC and Tennessee records. In 1997, Manning captured the Maxwell, Davey O'Brien and Johnny Unitas Golden Arm awards plus All-America honors and won the Sullivan Award as the nation's top amateur athlete. Manning became the fourth player in NCAA history to pass for 11,000 yards as he threw for more than 300 yards in 18 games, leading the Vols to the 1997 SEC Championship. The Indianapolis Colts made him the No. 1 pick in the 1998 NFL Draft and he won two Super Bowls during an 18-year, Hall of Fame career with the Colts and Denver Broncos. The MVP of Super Bowl XLI, Manning holds NFL records for MVP Awards, first-team All-Pro selections, 4,000-yard passing seasons, and most passing yards and touchdowns in a season. He was inducted to the College Football Hall of Fame in 2017 and the Pro Football Hall of Fame in 2021. His jersey number was retired by both Tennessee and the Indianapolis Colts.

TEXAS A&M – Johnny Manziel, Quarterback, 2012-13

The 2012 Heisman Memorial Trophy recipient, Johnny Manziel was also the College Player of the Year by the AP and The Sporting News and won the Davey O'Brien Award and Manning Award. The SEC Offensive Player of the Year and Freshman of the Year in 2012, he led the SEC in total offense in 2012 and 2013 and is the only player in NCAA FBS history to gain 5,000 total yards in a season while rushing for 1,000 yards. In 2013, Manziel became the first sophomore in FBS history to pass for 7,000 yards and rush for 2,000 career yards. Also in 2012, Manziel was the first player in NCAA history to have three games with 300 passing yards and 100 rushing yards. In his two seasons at Texas A&M, Manziel set at least 35 school, SEC and NCAA records. He was a first-round NFL Draft selection by the Cleveland Browns. Manziel was inducted to Texas A&M Athletics Hall of Fame in 2022.

VANDERBILT – Allama Matthews, Tight End, 1979-82

Allama Matthews was a first-team All-America selection by Football News at tight end his senior season of 1982, but early in his career Vanderbilt coaches tried his skills at safety and wide receiver. Once all parties settled on tight end, Matthews put together one of the finest receiving campaigns ever, helping spark the team's run to the Hall of Fame Bowl. His senior year he made 61 catches for 797 yards and 14 touchdowns, most ever by a Commodore. Later that season, Matthews was named SEC Offensive Lineman of the Year by the Atlanta Touchdown Club. He also earned All-SEC first team honors by the Associated Press and United Press International in 1982. A four-year letterman from 1979-82, he concluded his Commodore career with 114 catches and 18 touchdowns. Matthews was selected in the 12th round of the NFL draft by Atlanta and he played two seasons as a running back and one season as a tight with the Falcons from 1983-85.

2023 SEC FOOTBALL WEEKLY SCHEDULE

<u>August 26</u> Hawaii at Vanderbilt

September 2 Middle Tennessee at Alabama Western Carolina at Arkansas (Little Rock) UMass at Auburn Florida at Utah UT Martin at Georgia Ball State at Kentucky Mercer at Ole Miss Southeastern Louisiana at Mississippi State South Dakota at Missouri South Carolina vs. North Carolina (Charlotte) Tennessee vs. Virginia (Nashville) New Mexico at Texas A&M Alabama A&M at Vanderbilt

<u>September 3</u> LSU vs. Florida State (Orlando)

September 9 Texas at Alabama Kent at Arkansas Auburn at California McNeese State at Florida Ball State at Georgia Eastern Kentucky at Kentucky Grambling at LSU Ole Miss at Tulane Arizona at Mississippi State Middle Tennessee State at Missouri Furman at South Carolina Austin Peay at Tennessee Texas A&M at Miami Vanderbilt at Wake Forest

September 16 Alabama at South Florida BYU at Arkansas Samford at Auburn Tennessee at Florida South Carolina at Georgia Akron at Kentucky Georgia Tech at Ole Miss LSU at Mississippi State Kansas State at Missouri UL-Monroe at Texas A&M Vanderbilt at UNLV September 23 Ole Miss at Alabama Charlotte at Florida UAB at Georgia Arkansas at LSU Missouri vs. Memphis (St. Louis) Mississippi State at South Carolina UTSA at Tennessee Auburn at Texas A&M Kentucky at Vanderbilt

September 30 Texas A&M vs. Arkansas (Arlington) Georgia at Auburn Florida at Kentucky LSU at Ole Miss Alabama at Mississippi State South Carolina at Tennessee Missouri at Vanderbilt

October 7 Vanderbilt at Florida Kentucky at Georgia Arkansas at Ole Miss Western Michigan at Mississippi State LSU at Missouri Alabama at Texas A&M

October 14 Arkansas at Alabama Missouri at Kentucky Auburn at LSU Florida at South Carolina Texas A&M at Tennessee Georgia at Vanderbilt

October 21 Tennessee at Alabama Mississippi State at Arkansas Ole Miss at Auburn Army at LSU South Carolina at Missouri

October 28 Mississippi State at Auburn Georgia vs. Florida (Jacksonville) Tennessee at Kentucky Vanderbilt at Ole Miss South Carolina at Texas A&M November 4

LSU at Alabama Arkansas at Florida Missouri at Georgia Texas A&M at Ole Miss Kentucky at Mississippi State Jacksonville State at South Carolina UConn at Tennessee Auburn at Vanderbilt

<u>November 11</u> Auburn at Arkansas Ole Miss at Georgia Alabama at Kentucky Florida at LSU Tennessee at Missouri Vanderbilt at South Carolina Mississippi State at Texas A&M

<u>November 18</u> UT Chattanooga at Alabama Florida International at Arkansas New Mexico State at Auburn Georgia State at LSU UL-Monroe at Ole Miss Southern Miss at Mississippi State Florida at Missouri Kentucky at South Carolina Georgia at Tennessee Abilene Christian at Texas A&M

November 23 Ole Miss at Mississippi State

November 25 Missouri at Arkansas Alabama at Auburn Florida State at Florida Georgia at Georgia Tech Kentucky at Louisville Texas A&M at LSU Clemson at South Carolina Vanderbilt at Tennessee

<u>Dec. 2</u> SEC Football Championship (Atlanta)

	2023 SI	C FOOTBAL	L TEAM-BY-TEAM S	CHEDULE	
ALABAMA Sept. 2 Sept. 9 Sept. 16 Sept. 23 Sept. 30 Oct. 7 Oct. 14 Oct. 21 Oct. 28 Nov. 4 Nov. 4 Nov. 11 Nov. 18 Nov. 25	MIDDLE TENNESSEE TEXAS at South Florida OLE MISS at Mississippi State at Texas A&M ARKANSAS TENNESSEE Open Date LSU at Kentucky UT CHATTANOOGA at Auburn	KENTUCKY Sept. 2 Sept. 9 Sept. 16 Sept. 23 Sept. 30 Oct. 7 Oct. 14 Oct. 21 Oct. 28 Nov. 4 Nov. 4 Nov. 11 Nov. 18 Nov. 25	BALL STATE EASTERN KENTUCKY AKRON at Vanderbilt FLORIDA at Georgia MISSOURI Open Date TENNESSEE at Mississippi State ALABAMA at South Carolina at Louisville	SOUTH CAROLINA Sept. 2 Sept. 9 Sept. 16 Sept. 23 Sept. 30 Oct. 7 Oct. 14 Oct. 21 Oct. 28 Nov. 4 Nov. 4 Nov. 11 Nov. 18 Nov. 25	vs. No. Carolina (Charlotte) FURMAN at Georgia MISSISSIPPI STATE at Tennessee Open Date FLORIDA at Missouri at Texas A&M JACKSONVILLE STATE VANDERBILT KENTUCKY CLEMSON
ARKANSAS Sept. 2 Sept. 9 Sept. 16 Sept. 23 Sept. 30 Oct. 7 Oct. 14 Oct. 21 Oct. 28 Nov. 4 Nov. 11 Nov. 18 Nov. 25	W. CAROLINA (Little Rock) KENT BYU at LSU vs. Texas A&M (Arlington) at Ole Miss at Alabama MISSISSIPPI STATE Open Date at Florida AUBURN FLORIDA INTERNATIONAL MISSOURI	LSU Sept. 3 (Sun.) Sept. 9 Sept. 16 Sept. 23 Sept. 30 Oct. 7 Oct. 14 Oct. 21 Oct. 28 Nov. 4 Nov. 4 Nov. 11 Nov. 18 Nov. 25	vs. Florida State (Orlando) GRAMBLING at Mississippi State ARKANSAS at Ole Miss at Missouri AUBURN ARMY Open Date at Alabama FLORIDA GEORGIA STATE TEXAS A&M	TENNESSEE Sept. 2 Sept. 9 Sept. 16 Sept. 30 Oct. 7 Oct. 14 Oct. 21 Oct. 28 Nov. 4 Nov. 11 Nov. 25	vs. Virginia (Nashville) AUSTIN PEAY at Florida UTSA SOUTH CAROLINA Open Date TEXAS A&M at Alabama at Kentucky UCONN at Missouri GEORGIA VANDERBILT
AUBURN Sept. 2 Sept. 9 Sept. 16 Sept. 30 Oct. 7 Oct. 14 Oct. 21 Oct. 28 Nov. 4 Nov. 11 Nov. 18 Nov. 25	UMASS at California SAMFORD at Texas A&M GEORGIA Open Date at LSU OLE MISS MISSISSIPPI STATE at Vanderbilt at Arkansas NEW MEXICO STATE ALABAMA	OLE MISS Sept. 2 Sept. 9 Sept. 16 Sept. 23 Sept. 30 Oct. 7 Oct. 14 Oct. 21 Oct. 28 Nov. 4 Nov. 11 Nov. 18 Nov. 23 (Thu.)	MERCER at Tulane GEORGIA TECH at Alabama LSU ARKANSAS Open Date at Auburn VANDERBILT TEXAS A&M at Georgia UL-MONROE at Mississippi State	TEXAS A&M Sept. 2 Sept. 9 Sept. 16 Sept. 30 Oct. 7 Oct. 14 Oct. 21 Oct. 28 Nov. 4 Nov. 11 Nov. 18 Nov. 25	NEW MEXICO at Miami UL-MONROE AUBURN vs. Arkansas (Arlington) ALABAMA at Tennessee Open Date SOUTH CAROLINA at Ole Miss MISSISSIPPI STATE ABILENE CHRISTIAN at LSU
FLORIDA Sept. 2 Sept. 9 Sept. 16 Sept. 23 Sept. 30 Oct. 7 Oct. 14 Oct. 21 Oct. 28 Nov. 4 Nov. 11 Nov. 18 Nov. 25	at Utah McNEESE STATE TENNESSEE CHARLOTTE at Kentucky VANDERBILT at South Carolina Open Date vs. Georgia (Jacksonville) ARKANSAS at LSU at Missouri FLORIDA STATE	MISSISSIPPI STAT Sept. 2 Sept. 9 Sept. 16 Sept. 23 Sept. 30 Oct. 7 Oct. 14 Oct. 21 Oct. 28 Nov. 4 Nov. 11 Nov. 18 Nov. 23 (Thu.)	TE SOUTHEASTERN LOUISIANA ARIZONA LSU at South Carolina ALABAMA WESTERN MICHIGAN Open Date at Arkansas at Auburn KENTUCKY at Texas A&M SOUTHERN MISS OLE MISS	VANDERBILT Aug. 26 Sept. 2 Sept. 9 Sept. 16 Sept. 30 Oct. 7 Oct. 14 Oct. 21 Oct. 28 Nov. 4 Nov. 11 Nov. 25	HAWAII ALABAMA A&M at Wake Forest at UNLV KENTUCKY MISSOURI at Florida GEORGIA Open Date at Ole Miss AUBURN at South Carolina Open Date at Iennessee
GEORGIA Sept. 2 Sept. 9 Sept. 16 Sept. 23 Sept. 30 Oct. 7 Oct. 14 Oct. 21 Oct. 28 Nov. 4 Nov. 11 Nov. 18 Nov. 25	UT MARTIN BALL STATE SOUTH CAROLINA UAB at Auburn KENTUCKY at Vanderbilt Open Date vs. Florida (Jacksonville) MISSOURI OLE MISS at Tennessee at Georgia Tech	MISSOURI Sept. 2 Sept. 9 Sept. 16 Sept. 23 Sept. 30 Oct. 7 Oct. 14 Oct. 21 Oct. 28 Nov. 4 Nov. 11 Nov. 18 Nov. 25	SOUTH DAKOTA MIDDLE TENNESSEE STATE KANSAS STATE vs. Memphis (St. Louis) at Vanderbilt LSU at Kentucky SOUTH CAROLINA Open Date at Georgia TENNESSEE FLORIDA at Arkansas		



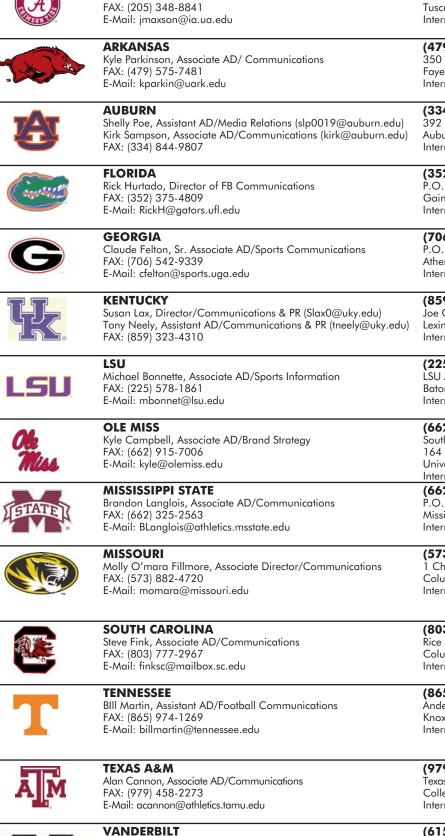
2023 SEC FOOTBALL SCHEDULE (As of September 20, 2022 - Tentative and Subject to Change)



Date Team	Aug. 26	Sept. 2	Sept. 9	Sept. 16	Sept. 23	Sept. 30	Oct. 7	Oct. 14	Oct. 21	Oct. 28	Nov. 4	Nov. 11	Nov. 18	Nov. 25
ALABAMA		MIDDLE TENNESSEE Tuscaloosa	TEXAS Tuscaloosa	SOUTH FLORIDA Tampa	OLE MISS Tuscaloosa	MISSISSIPPI STATE Starkville	TEXAS A&M College Station	ARKANSAS Tuscaloosa	TENNESSEE Tuscaloosa		LSU Tuscaloosa	KENTUCKY Lexington	ut chattanooga Tuscaloosa	AUBURN Aubum
ARKANSAS		WESTERN CAROLINA Little Rock	KENT Fayetteville	BYU Fayetteville	LSU Baton Rouge	TEXAS A&M Arlington	OLE MISS Oxford	ALABAMA Tuscaloosa	MISSISSIPPI STATE Fayetteville		FLORIDA Gainesville	AUBURN Fayetteville	FIU Fayetteville	MISSOURI Fayetteville
AUBURN		UMASS Auburn	CALIFORNIA Berkeley	SAMFORD Auburn	TEXAS A&M College Station	GEORGIA Auburn		LSU Baton Rouge	OLE MISS Auburn	MISSISSIPPI STATE Auburn	VANDERBILT Nashville	ARKANSAS Fayetteville	NEW MEXICO STATE Auburn	ALABAMA Auburn
FLORIDA		UTAH Salt Lake City	MCNEESE STATE Gainesville	TENNESSEE Gainesville	CHARLOTTE Gainesville	KENTUCKY Lexington	VANDERBILT Gainesville	SOUTH CAROLINA Columbia		GEORGIA Jacksonville	ARKANSAS Gainesville	LSU Baton Rouge	MISSOURI Columbia	FLORIDA STATE Gainesville
GEORGIA		UT MARTIN Athens	BALL STATE Athens	SOUTH CAROLINA Athens	UAB Athens	AUBURN Auburn	KENTUCKY Athens	VANDERBILT Nashville		FLORIDA Jacksonville	MISSOURI Athens	OLE MISS Athens	TENNESSEE Knoxville	GEORGIA TECH Atlanta
KENTUCKY		BALL STATE Lexington	EASTERN KENTUCKY Lexington	AKRON Lexington	VANDERBILT Nashville	FLORIDA Lexington	GEORGIA Athens	MISSOURI Lexington		TENNESSEE Lexington	MISSISSIPPI STATE Starkville	ALABAMA Lexington	SOUTH CAROLINA Columbia	LOUISVILLE Louisville
rsu		FLORIDA STATE Orlando (Sept. 3)	GRAMBLING Baton Rouge	MISSISSIPPI STATE Starkville	ARKANSAS Baton Rouge	OLE MISS Oxford	MISSOURI Columbia	AUBURN Baton Rouge	ARMY Baton Rouge		ALABAMA Tuscaloosa	FLORIDA Baton Rouge	GEORGIA STATE Baton Rouge	TEXAS A&M Baton Rouge
OLE MISS		MERCER 0xford	TULANE New Orleans	GEORGIA TECH Oxford	ALABAMA Tuscaloosa	LSU Oxford	ARKANSAS Oxford		AUBURN Auburn	VANDERBILT 0xford	TEXAS A&M 0xford	GEORGIA Athens	UL-MONROE Oxford	MISSISSIPPI STATE Starkville (Nov. 23)
MISSISSIPPI STATE		SE LOUISIANA Starkville	A RIZONA Starkville	LSU Starkville	SOUTH CAROLINA Columbia	ALABAMA Starkville	WESTERN MICHIGAN Starkville		ARKANSAS Fayetteville	AUBURN Auburn	KENTUCKY Starkville	TEXAS A&M College Station	SOUTHERN MISS Starkville	OLE MISS Starkville (Nov. 23)
MISSOURI		SOUTH DAKOTA Columbia	MIDDLE TENNESSEE Columbia	KANSAS STATE Columbia	MEMPHIS St. Louis	VANDERBILT Nashville	LSU Columbia	KENTUCKY Lexington	SOUTH CAROLINA Columbia, Mo.		GEORGIA Athens	TENNESSEE Columbia	FLORIDA Columbia	A RK AN SAS Fayetteville
SOUTH CAROLINA		NORTH CAROLINA Charlotte	FURMAN Columbia	GEORGIA Athens	MISSISSIPPI STATE Columbia	TENNESSEE Knoxville		FLORIDA Columbia	MISSOURI Columbia, Mo.	TEXAS A&M College Station	JACKSONVILLE STATE Columbia	VANDERBILT Columbia	KENTUCKY Columbia	CLEMSON Columbia
TENNESSEE		VIRGINIA Nashville	AUSTIN PEAY Knoxville	FLORIDA Gainesville	UTSA Knoxville	SOUTH CAROLINA Knoxville		TEXAS A&M Knoxville	ALABAMA Tuscaloosa	KENTUCKY Lexington	UCONN Knoxville	MISSOURI Columbia	GEORGIA Knoxville	VANDERBILT Knoxville
TEXAS A&M		NEW MEXICO College Station	MIAMI Miami	UL-MONROE College Station	AUBURN College Station	ARKANSAS Arlington	ALABAMA College Station	TENNESSEE Knoxville		SOUTH CAROLINA College Station	OLE MISS 0xford	MISSISSIPPI STATE College Station	ABILENE CHRISTIAN College Station	LSU Baton Rouge
VANDERBILT	HAWAII Nashville	ALABAMA A&M Nashville	WAKE FOREST Winston-Salem	Las Vegas Las Vegas	KENTUCKY Nashville	MISSOURI Nashville	FLORIDA Gainesville	GEORGIA Nashville		OLE MISS Oxford	AUBURN Nashville	SOUTH CAROLINA Columbia		TENNESSEE Knoxville

2023 SEC CHAMPIONSHIP GAME • DECEMBER 2 • MERCEDES-BENZ STADIUM • ATLANTA, GA

2022 PRIMARY SEC FOOTBALL CONTACTS



Josh Maxson/ Assistant AD / Football Communications

ALABAMA

(205) 348-3631 P.O. Box 870391 Tuscaloosa, AL 35487-0391 Internet: http://www.rolltide.com

(479) 575-2752 350 N Razorback Road Fayetteville, AR 72701 Internet: http://www.ArkansasRazorbacks.com

(334) 844-9800 392 S. Donahue Drive Auburn, AL 36849 Internet: http://www.auburntigers.com

(352) 692-6803 P.O. Box 14485 Gainesville, FL 32604-2485 Internet: http://www.FloridaGators.com

(706) 542-1621 P.O. Box 1472 Athens, GA 30603-1472 Internet: http://www.georgiadogs.com

(859) 257-3838 Joe Craft Center, 338 Lexington Avenue Lexington, KY 40506 Internet: http://www.UKathletics.com

(225) 578-8226 LSU Athletic Administration Building Baton Rouge, LA 70803 Internet: http://www.LSUsports.net

(662) 915-7522 South Oxford Center, 5th Floor 164 Jeanette Phillips Drive University, MS 38677-1848 Internet: http://www.OleMissSports.com

(662) 325-0093 P.O. Box 5308 Mississippi State, MS 39762 Internet: http://www.hailstate.com

(573) 825-6956 1 Champions Drive, Suite 200 Columbia, MO 65211 Internet: http://www.mutigers.com

(803) 777-7987 Rice Athletics Center, 1304 Heyward Street Columbia, SC 29208 Internet: http://www.gamecocksonline.com

(865) 974-4167 Anderson Training Center, 1551 Lake Loudoun Blvd. Knoxville, TN 37966 Internet: http://www.utsports.com

(979) 845-5725 Texas A&M Athletics Department, 1228 TAMU College Station, TX 77843-1228 Internet: http://www.12thMan.com

(615) 343-6811 2601 Jess Neely Drive Nashville, TN 37212 Internet: http://www.vucommodores.com

(205) 458-3000 2201 Arrington Blvd. No

2201 Arrington Blvd. North Birmingham, AL 35203-1103 Internet: http://www.SECsports.com



SEC OFFICE

FAX: (615) 343-7064

E-Mail: mike.scholl@vanderbilt.edu

Chuck Dunlap, Director of Communications (cdunlap@sec.org) Ben Beaty, Assistant Director (bbeaty@sec.org) FAX: (205) 458-3030

Michael Scholl, Director of Football Communications

Much has happened in the Southeastern Conference in the aftermath of the COVID pandemic.

The last three years presented a series of complex, unprecedented challenges for the entire sports world. Throughout each reality, the Southeastern Conference emerged as an unquestioned leader in all of sports for successfully managing a unique landscape of issues.

• The SEC's leadership through the COVID-19 pandemic provided a pathway for college sports to return to action in the fall of 2020. Thousands of student-athletes were therefore able to pursue their lifelong passions in a healthy way. Memories were created that otherwise would have never come to pass because the SEC's culture of collaboration among the leaders of the league allowed the 14 universities to move together through adversity, difficult decisions and unrelenting pressures.

• While the pandemic had a devastating effect on the finances of college athletics programs across the country in 2020, the long-term financial vitality of the SEC stayed in focus. The SEC finalized a milestone 10-year agreement with the Walt Disney Company that grants ABC and ESPN exclusive broadcast rights to premier SEC football and basketball events beginning in 2024-25 and continuing through 2033-34.

• The SEC continued to lead in its commitment to providing equal opportunities to historically underrepresented individuals. With an understanding of the tremendous cultural influence the SEC has in its region, the Conference exercised that influence in calling on Mississippi lawmakers to remove Confederate imagery from the state flag.

• The SEC's commitment to diversity, equity and inclusion continued to be evident in 2021 in a new initiative codified by an SEC bylaw aimed at encouraging, facilitating and assisting member institutions in attracting and hiring individuals in historically underrepresented groups in leadership positions of their athletics programs.

• The SEC expanded its leadership of college sports in 2021, and in no more impactful way than the announcement that historical powerhouses Oklahoma and Texas would join the Conference beginning in 2025. The SEC will expand for the third time since 1992, bringing to 16 the number of members in the SEC.

• Amidst a time of upheaval in college sports during the last year, the SEC continues to lead. In February 2022, the SEC announced its largest distribution of revenue in Conference history, enabling SEC universities to provide unrivaled opportunities to its student-athletes as it positions itself to lead college sports into the future.

• The SEC's popular slogan "It Just Means More" has struck a cultural nerve for the conference. And over the course of the last several years, it can certainly be applied to the continued effective and impactful leadership of the Southeastern Conference.

STUDENT-ATHLETE DEVELOPMENT AND ACHIEVEMENT STUDENT-ATHLETE CAREER TOUR

The SEC's successful student-athlete career tours were not derailed by the COVID pandemic. The program, that allows graduating student-athletes to connect with human resource recruiters in various careers and submit resumes for entry-level jobs and internships, continued in a virtual format during the pandemic and resumed in-person in Atlanta Nov. 30-Dec. 2, 2021.

The group visited the headquarters and met with executives at several corporations and organizations in the Atlanta area including Mercedes-Benz Stadium, The Home Depot, Atlanta Hawks, Atlanta Braves and Delta Airlines.

In addition to visits with executives, the students also learn about interview preparation, and ways to build effective business relationships through authenticity, curiosity, and social media best practices.

GRADUATE PATCHES

More than 1,300 student-athletes in all sports have worn the SEC Graduate Patch over the last three years. The SEC introduced the patch in 2016 for student-athletes who have graduated but have not exhausted their eligibility. The SEC logo patch on their uniforms is replaced with a special patch highlighting the word "Graduate" underneath the conference logo. The patch is similar in design for all conference schools, but is school-specific in color.

LANDMARK MEDIA AGREEMENT

The SEC and ESPN announced in December 2020 a milestone 10-year agreement that grants ABC and ESPN exclusive broadcast rights to premier SEC football and basketball events beginning in 2024-25 and continuing through 2033-34.

The landmark deal, which represents a significant expansion of the conference's current partnership with ESPN, will establish ABC as the new broadcast network home for Saturday afternoon SEC football games, as well as selected Saturday primetime football games and the annual SEC Football Championship Game, which has grown into one of the most popular sporting events of the year. In addition, approximately eight incremental marquee men's basketball games will be featured across ABC or ESPN.

The new First Tier rights agreement puts all SEC media rights under The Walt Disney Company umbrella, giving the SEC exposure on ABC, ESPN, ESPN2, ESPNU, ESPN+, SEC Network and SEC Network+.

The exclusive partnership with ESPN comes with significant scheduling flexibility that will produce an array of benefits for member schools, student-athletes and college football fans. Under the new agreement, a number of game times and broadcast windows will be announced in advance of the season, giving fans an ability to plan more seamlessly.

RECORD REVENUE DISTRIBUTION

For the fiscal year that ended August 31, 2021, the SEC distributed a Conference record \$764.4 million dollars to its 14 members, a record \$54.6 million per institution.

The SEC provides superior support to its 14 member universities as a direct result of the revenue distributed through the Southeastern Conference. The SEC's conference-wide commitment to the student-athlete experience is profound and translates into exceptional instruction, training, equipment, academic counseling, medical care, mental health and wellness support and life-skills development.

In addition, revenues generated through SEC athletics often contribute in significant and unique ways to the academic missions of the 14 SEC universities. Past examples of how this revenue has had an impact outside athletics has included participation in the construction and renovation of academic facilities, support of academic scholarship opportunities, funding of academic programs and direct transfers of funds to support academic budgets.

SEC VIEWERSHIP CONTINUES GROWTH

• For the last three years, the SEC on CBS was the highest rated college football package and the SEC Football Championship was highest rated championship game

• For a third straight year in 2021, the SEC was the most-watched football conference on ESPN with 2.8 million viewers. SEC games averaged +57% more viewers than any other conference on ESPN.

SEC men's basketball games on ESPN were up +27% year-over-year, averaging over 1 million viewers per game.

• South Carolina women's basketball won the national title in the most-watched Women's National Championship since 2004 and Tennessee vs. South Carolina on ABC on February 20, 2022, was the most-viewed regular season women's college basketball game since 2017.

• The first gymnastics meet ever on ABC, Alabama at Florida on January 16, 2022, was ESPN's second mostwatched gymnastics meet since 2011.

SEC Network has made achieving gender equity across live events a priority over the past few years, reaching that goal in the 2021-22 academic year. Moving forward, SECN will continue to program the network with gender equity as a north star, providing an equal platform to further the growth of all SEC sports.

A show that sets itself apart on every level, SEC Network's TrueSouth Presented by YellaWood was nominated for the prominent James Beard Award, earning a finalist nod in the Visual Media—Short Form category.

CONTINUED INNOVATION IN OFFICIATING

The SEC began use of Collaborative Video Review in women's basketball and Centralized Video Review in softball games in 2022, becoming the first conference to use those processes in those sports as permitted by NCAA rules. With the addition of women's basketball and softball, the SEC now has five sports that operate Video Review out of the SEC Video Center in the Conference Office.

The SEC has been a pioneer in collaborative and centralized video review. In baseball and softball, a Replay Official in the SEC Video Center reviews plays in SEC vs. SEC games and renders decisions that are communicated to the on-site umpire crew. In football, men's and women's basketball, replay officials in the Video Center collaborate with on-site officials to determine outcomes.

LEADERS IN ATTENDANCE

• For the 23rd straight year, the SEC led every other conference in college football with the most fans in attendance per game with an average of 72,195.

• The SEC Football Championship Game attendance of 78,030 is the most in Mercedes-Benz Stadium and the second-highest championship game history, trailing only the inaugural championship game in 1992 between Alabama and Florida.

• SEC Women's Basketball has led the nation in attendance every year since 2015. In 2022, more than 1 million fans attended games. The SEC was the only conference to eclipse 1 million fans.

• SEC Baseball has led the nation in attendance 26 years in a row. Seven of the nation's top-10 attendance leaders in 2021 were from the SEC, and total attendance during the 2022 regular season surpassed 2.3 million.

RACIAL EQUITY AND SOCIAL JUSTICE SEC LAUNCHES HIRING AND DEVELOPMENT INITIATIVE

The SEC in 2021 launched a new initiative aimed at encouraging, facilitating and assisting member institutions in attracting and hiring individuals in historically underrepresented groups in the leadership of their athletics departments.

The initiative was approved by the Conference's Presidents and Chancellors with the creation of a new conference bylaw that will help guide hiring practices at the member institutions within the Conference, particularly in the roles of athletics director, head coach, and senior woman administrator (SWA) and in positions that typically lead to employment in the positions of athletics director, head coach and SWA.

Under the new initiative, member institutions will employ intentional efforts to identify and consider candidates from historically underrepresented minority groups who may be outside the professional, social, and societal networks of those frequently making hiring decisions on behalf of the member institutions.



EVERY GAME COUNTS

The College Football Playoff (CFP) is a postseason event to determine college football's national champion on the field, while emphasizing the significance of college football's unique regular season where every game counts.

RANKINGS

The selection committee ranks the teams based on the members' evaluation of the teams' performance on the field, using conference championships won, strength of schedule, head-to-head results, and comparison of results against common opponents to decide among teams that are comparable.

TRADITION

The New Year's holiday period belongs to college football, with two semifinal games rotating annually among the Cotton Bowl, Fiesta Bowl, Orange Bowl, Peach Bowl, Rose Bowl and Sugar Bowl.

CHAMPIONSHIP MONDAY

The two teams that win the Playoff Semifinals compete for the College Football Playoff National Championship. The national championship game is in a different city each year, always on a Monday night.

UNIVERSAL ACCESS

Every Football Bowl Subdivision (FBS) team has equal access to the College Football Playoff based on its performance during the regular season. No team automatically qualifies.

GOVERNANCE

University presidents and chancellors from all 10 FBS conferences and Notre Dame serve as the board of managers and govern the administrative operations, with commissioners and Notre Dame athletics director (the Management Committee) managing the event. A small staff in the CFP office in Irving, Texas, carries out the day-to-day responsibilities.

SELECTION COMMITTEE

A talented group of 13 high-integrity individuals with experience as coaches, studentathletes, college administrators and journalists, along with sitting athletics directors, comprise the selection committee. Members of the committee are Mitch Barnhart, Tom Burman, Boo Corrigan (chair), Rick George, Chet Gladchuk, Jim Grobe, Warde Manuel, Will Shields, Gene Taylor, Joe Taylor, John Urschel, Rod West and Kelly Whiteside.





SELECTION COMMITTEE RESPONSIBILITIES

- Rank the top 25 teams and assign the top four to semifinals sites.
- Assign teams to New Year's bowls.
 - Create competitive matchups.
 - Attempt to avoid rematches of regular-season games and repeat appearances in specific bowls.
 - Consider geography.

PARTICIPANTS IN THE NEW YEAR'S BOWLS

Both participants in the Orange, Rose and Sugar Bowls are contracted outside the playoff arrangement (Big Ten and Pac-12 to Rose Bowl; SEC and Big 12 to Sugar Bowl; ACC to Orange Bowl against the highest-ranked available team from the SEC, Big Ten and Notre Dame). If a conference champion qualifies for the playoff, then the bowl will choose a replacement from that conference. When those bowls host the semifinals and their contracted conference champions do not qualify, then the displaced champion(s) will play in one of the other New Year's bowls.

When not hosting semifinals, the Cotton, Fiesta and Peach Bowls will welcome the highest-ranked teams, any displaced conference champions, and the top-ranked champion from a non-contract conference. The highest-ranked available teams will fill any other berths. The selection committee will make the pairings.



SCHEDULE

ACC 💓 BIG GAUSA 🐺 🍿 🖗 🚯 SBC FBS

collegefootballplayoff.com | 😝 🛛 🌲 cfbplayoff | #CFBPLAY@FF



2022-23 SCHEDULE



#BOWLSEASON @BOWLSEASON BOWLSEASON.COM